2019-20 WOMEN'S BASKETBALL IAMI HURRICANES

Twitter: @CanesWBB | Instagram: @CanesWBB | Facebook: /CanesWBB

BRING ON THE TOP DOGS 2

No stranger to tough opponents, Miami defeated a pair of top-10 teams in 2018-19, No. 2 Louisville and No. 4 Notre Dame.

HEY, IT'S GOOD TO BE BACK HOME 3 Miami is in the midst of a there-game homestand, incuding a

pair of top-10 opponents in Florida State and Louisville.

BALLIN' OUT 4

Four Canes set new season-highs in scoring against FSU: Gray (21), Jackons (14), Harden (seven) and Huston (seven).

REBOUNDING WARRIOR

7 Beatrice Mompremier ranks seventh among active Division I forwards for career rebounds with 978 so far in her career.

MOVE THE BALL

15 When the Canes record 15 or more assists in a game, they boast a 7-0 record.

ROAD TO 1,000 29

Junior Mykea Gray is just 50 points away from the 1,000-point mark in her career.

HOME SWEET HOME

400 The Canes are just two wins away from the 500-home win mark, sitting at 498-186 (.715) all-time at home.

2019-20 SCHEDULE

DATE	OPPONENT	TIME/SCORE (TV)
NOV 10	JACKSON STATE	W, 83-68
NOV 13	NORTH FLORIDA	W, 78-55
NOV 17	IUPUI	W, 75-65
Nov 22	NC A&T^	W, 68-67
Nov 23	#19/20 DEPAUL^	L, 89-83
NOV 29	#7/5 OREGON STATE#	L, 75-53
NOV 30	MIAMI (OH)#	W, 80-62
DEC 4	#14/16 INDIANA+	L, 58-45
DEC 17	BINGHAMTON	W, 79-56
DEC 20	UNC ASHEVILLE%	W, 75-46
DEC 21	WASHINGTON STATE%	W, 74-68
DEC 29	WAKE FOREST*	W, 59-56
Jan 2	Georgia Tech*	L, 61-54
JAN 5	#8/8 FLORIDA STATE*	L, 73-62
JAN 9	#7/7 LOUISVILLE*	8 PM (ACCN)
JAN 12	SYRACUSE*	12 PM (ACCN)
Jan 16	North Carolina*	6 PM (ACCNX)
Jan 19	Notre Dame*	1 PM (ESPN2/ACCN)
JAN 23	CLEMSON*	6 PM (ACCN)
Jan 26	#8/8 Florida State*	2 PM (ACCN)
JAN 30	GEORGIA TECH*	6 PM (ACCN)
Feb 2	Virginia Tech*	2 PM (ACCNX)
FEB 9	DUKE*	2 PM (ESPN2/ACCN)
Feb 13	Virginia*	7 PM (ACCNX)
Feb 16	Clemson*	1 PM (ESPN2/ACCN)
FEB 20	#9/8 NC STATE*	8 PM (ACCN)
Feb 23	Boston College*	4 PM (RSN)
Feb 27	Wake Forest*	7 PM (ACCNX)
MAR 1	PITTSBURGH*	3 PM (ACCNX)

BOLD CAPS - home game, played at the Watsco Center in Coral Gables, Fla. [#/#] - Associated Press Poll/USA TODAY Coaches Poll rankings * - ACC game

^ - Maggie Dixon Classic (Chicago, III.)

- Miami Thanksgiving Tournament (Coral Gables, Fla.) + - ACC/Big Ten Challenge (Coral Gables, Fla.)

% - Miami Holiday Classic (Coral Gables, Fla.)

All times Eastern and subject to change

ATHLETIC COMMUNICATIONS

WBB Contact: Megan Barnes Email: meganbarnes@miami.edu Office Phone: 305-284-6797

Cell Phone: 630-651-8801

GAME 15 JAN. 9, 2019 • 7 P.M. • CORAL GABLES, FLA.

MIAMI (FL) HURRICANES (9-5, 1-2 ACC) Head Coach: Katie Meier (Duke, 1989 [B.A.], 1990 [M.A.])

Record at UM: 286-177 (15th season), Career Record: 362-222 (19th season)

7/7 LOUISVILLE CARDINALS (14-1, 3-0 ACC)

Head Coach: Jeff Walz (Northern Kentucky '95, 13th season) Record at Louisville: 464-240 (23rd season), Career Record: 464-240 (23rd season)

SERIES HISTORY

This will be just the seventh meeting between the two programs as Louisville did not join the ACC until 2014. The Cardinals hold the 4-2 series edge over the Canes and Miami is 0-2 against Louisville when playing at home.

BROADCAST INFORMATION

RSN • Play-by-Play: Pam Ward • Color: Debbie Antonelli | https://es.pn/2Qm9Z3X WVUM 90.5 FM • Josh White • Brendan Reilly | WVUM.org

NEWS & NOTES

TOP 10 TEAMS

For the first time in program history, Miami will play back-to-back games against top-10 opponents. The Canes have played back-to-back contests against top-25 teams numerous times in program history, but never against top-10 teams. Miami has not hosted a pair of top-25 opponents in consecutive games since 2018 (No. 23 NC State, No. 12 Florida State). The Canes split those two games, besting the Wolfpack and falling to the Seminoles.

BOUNCE BACK

The Canes hold a 2-2 record following losses this season. Miami averages 74.0 points per contest in games after losses, six points better than its season average (69.1). In both of the victories following defeats, the Canes bested their opponents by at least 15 points.

SCHEDULE THE BEST

The Canes continue to climb the strength of schedule ladder, ranking third in the nation this week in strength of schedule. Miami competes in one of the toughest conferences in the nation as six ACC teams rank in the top 25 in strength of schedule, while four sit in the top five in RPI (rating percentage index). Four of the Canes' five losses have come to top-15 RPI teams (Oregon State - 6, DePaul - 9, Indiana -10, Florida State -12) with the outlier being Georgia Tech (31). Miami sits at No. 29 in the current RPI rankings.

AN ELITE GROUP

Redshirt senior Beatrice Mompremier is just 22 rebounds away from 1,000 career rebounds. She will join an elite club of active players who boast both 1,000 career points and 1,000 career boards, becoming just the fourth active NCAA Division I player to reach that milestone.

ATLANTIC COAST CONFERENCE

The Canes are 116-115 all-time in ACC games with an 112-105 record under head coach Katie Meier. After posting a 12-4 record in ACC action a season ago, Miami was picked to finish fourth and fifth in the conference by ACC coaches and the Blue Ribbon Panel, respectively.

	PROJECTED STARTERS				
4	ENDIA BANKS 5-9 G Jr. Duluth, Ga.		CAREER HIGHS Points: 23 Rebounds: 10 Assists: 8	Steals: 5 Blocks: 1 Minutes: 36	
5	MYKEA GRAY 5-4 G Jr. Upper Marlboro, Md.		CAREER HIGHS Points: 27 Rebounds: 7 Assists: 6	Steals: 4 Blocks: 1 Minutes: 37	
15	JAMIR HUSTON 6-0 F So. Cleveland, Ohio		CAREER HIGHS Points: 10 Rebounds: 13 Assists: 4	Steals: 3 Blocks: 3 Minutes: 19	
20	KELSEY MARSHALL 5-9 G Jr. Davie, Fla.		CAREER HIGHS Points: 22 Rebounds: 8 Assists: 6	Steals: 4 Blocks: 2 Minutes: 38	
32	BEATRICE MOMPREMIER 6-4 F R-Sr. Miami, Fla.		CAREER HIGHS Points: 31 Rebounds: 22 Assists: 4	Steals: 5 Blocks: 5 Minutes: 38	



QUICK FACTS

UNIVERSITY INFORMATION	
Location	Coral Gables, Fla.
Enrollment	17,348
Founded	1925
Nickname	Hurricanes
Colors	Orange, Green and White
President	Dr. Julio Frenk
Director of Athletics	Blake James
Faculty Athletics Representative	Dr. Marvin Dawkins
Conference	Atlantic Coast Conference
Arena / Capacity	Watsco Center / 7,972
Ticket Office Phone	1-800-GO-CANES
Press Row Phone	305-284-2111
Website	HurricaneSports.com
Mailing Address 5821 San Ama	aro Drive, Coral Gables, FL 33146

COACHING STAFF

Head Coach	Katie Meier (Duke, '89 [B.A.], '90 [M.A.])
Record at Miami	286-177 (15th season)
Career Record	362-222 (19th season)
Assistant Coach	Octavia Blue (Miami '98)
Assistant Coach	Tia Jackson (Iowa '95)
Assistant Coach	Fitzroy Anthony (Palm Beach Atlantic '08)
Dir. of Ops / Coord. of Re	cruiting Lonnette Hall (CSU-Northridge '94)
Director of Ops & Spec	al Projects Margie Gill (Florida '03)
Ops. Asst. / Analytics & Pl	ayer Development Josh Wathen (UNF '18)
Video Coordinator	Noelle Cobb (La Verne '16)

PROGRAM INFORMATION

PROGRAM HISTORY

First Year of Basketball		1972-73
All-Time Record		792-551 (.590)
All-Time ACC Record		116-115 (.504)
NCAA Tournament App	s.	14 (last, 2019)
Last NCAAT Opponent	Arizona St., 2019	(L, 57-55, 2nd Round)
WNIT Appearances		Six (last, 2014)
Last WNIT Opponent	Stetson, 2014	(L, 70-63, First Round)

TEAM INFORMATION

2018-19 Overall Record ACC Record / Finish Letter Winners Returning / Lost Starters Returning / Lost Newcomers		25-9 (17-3 H, 6-5 A, 2-1 N) 12-4 / 4th 6 / 5 3 / 2 5 (plus 2 eligible transfers)			
POS	PPG	RPG	APG		
F	16.7	12.2	0.9		
G	12.6	2.1	2.2		
G	7.8	2.3	1.8		
POS	PPG	RPG	APG		
С	14.2	8.3	1.9		
G	10.1	3.4	4.1		
	AVG		РСТ		
	44.7		.608		
ınds)	27.8		.657		
	8.6		.563		
	1.5		.386		
	4.1		.631		
	100 of 17	0	.588		
	POS F G G POS C G	Lost 5 (plus 2 POS PPG F 16.7 G 12.6 G 7.8 POS PPG C 14.2 G 10.1 AVG 44.7 mds) 27.8 8.6 1.5 4.1	Jacobi 5 (plus 2 eligible tr POS PPG RPG F 16.7 12.2 G 12.6 2.1 G 7.8 2.3 POS PPG RPG C 14.2 8.3 G 10.1 3.4 AVG 44.7 inds) 27.8 8.6 1.5		

10 STRAIGHT POSTSEASONS

Miami has now made the postseason in each of the last 10 years, tripling the program's prior top streak of three, which was set from 2002 to 2004

2009-10: WNIT Finals (22-14, 4-10 ACC)

- 2010-11: NCAA Tournament Second Round (28-5, 12-2 ACC) 2011-12: NCAA Tournament Second Round (26-6, 14-2 ACC) 2012-13: NCAA Tournament First Round (21-11, 11-7 ACC) 2013-14: WNIT First Round (16-15, 8-8 ACC) 2014-15: NCAA Tournament Second Round (20-13, 8-8 ACC) 2015-16: NCAA Tournament First Round (24-9, 10-6 ACC)
- 2016-17: NCAA Tournament Second Round (24-9, 10-6 ACC) 2017-18: NCAA Tournament First Round (21-11, 10-6 ACC) 2018-19: NCAA Tournament Second Round (25-9, 12-4 ACC)

the matchup

. The Canes welcome their second top-10 team in as many days on Thursday when they host No. 7/7 Louisville of the second game of a three-game homestand. Tipoff is set for 8 p.m. and the game will air on ACC Network with Pam Ward and Debbie Antonelli on the call. Fans can also listen to the game on WVUM 90.5.

 This will be just the seventh meeting between the two programs as Louisville did not join the ACC until the 2014-15 season. The Cardinals hold the 4-2 series edge over the Canes and Miami is 0-2 against Louisville when playing at home.

• A pair of wins for the Canes bookend the series with the first coming in 1989 and the second coming 20 years later in 2019. Miami knocked off No. 2/2 Louisville on the road a season ago, marking the first win over a top-3 opponent in Miami program history. Three of the six meetings between the schools have been decided by single-digits.

last time out

· Playing without ACC Preseason Player of the Year, Beatrice Mompremier, the Canes hung with Florida State for most of the game before falling 73-62 in the Watsco Center.

• Miami crashed the glass hard against Florida State, outrebounding the Seminoles, 36-33. This was the first time this season that Florida State has been outrebounded and the Canes held the Seminoles to 10 under their season average for rebounding (43.9).

 Junior Mykea Gray paced the Canes with a season-high 21 points, shooting 4-of-5 from beyond the arc in the game. Five Canes set new season-highs in points against Florida State including, Gray, Brianna Jackson (14), Jamir Huston (seven), Destiny Harden (seven) and Kenza Salgues (six). Jackson added 10 rebounds to her stat line for her first career double-double.

scouting the cardinals

· Louisville enters Thursday's contest 14-1 overall with a 3-0 record in ACC play. The Cards are riding a six-game win streak and have beaten a pair of ranked teams this season, including No. 1/1 Oregon. Louisville's only loss of the season was a 67-60 setback at Ohio State on Dec. 5.

 Junior Dana Evans paces the Cards in scoring this season averaging 18.5 points per game, good for second in the ACC. Senior Kylee Shook leads Louisville on the boards, hauling in 8.2 rebounds per game this season.

#QueenBea

· Redshirt senior Beatrice Mompremier continues to be a force to be reckoned with this season, averaging 16.3 points and 10.4 rebounds per game. She is one of 17 Division I players in the nation to average at least 15 points and 10 rebounds this season.

• The Miami native has tallied seven double-doubles this season, tied for third in the ACC and 16th in the nation for most double-doubles. Mompremier is one of three players in the Atlantic Coast Conference to rank in the top 10 in both scoring (seventh - 16.3) and rebounding (third - 10.4) this season.

1

1

1

HURRICANE LEADERS

Led Team in Points			2
	Season	Career	
Mykea Gray	3	19	B
Beatrice Mompremier*	5	16	Ν
Endia Banks	5 2	7	ĸ
Kelsey Marshall	4	6	E
Lad Team in Dehaum	. do		-
Led Team in Rebour			2
B 4 4 4 4 4	Season	Career	_
Beatrice Mompremier*	10	46	B
Endia Banks		3	N
Brianna Jackson	2 2	2	N E K
Jamir Huston	2	2 2 1	ĸ
Mykea Gray		1	
Taylor Mason		1	_ <u>C</u>
Kelsey Marshall		1	D
Double-Figure Scori	ng Games	5	B
	Season	Career	B
Beatrice Mompremier*	12	63	J
Mykea Gray	10	50	
Kelsey Marshall	9	38	E
Endia Banks	6	18	
Taylor Mason	1	14	B

Beatrice Mompremier [*]	12	
Mykea Gray	10	
Kelsey Marshall	9	
Endia Banks	6	
Taylor Mason	1	
Brianna Jackson	1	
Moulayna Johnson Sidi Baba	1	
Sydnee Roby	1	
Jamir Huston		

Consecutive Games in Double Figures Season Tareer Beatrice Mompremier* 12 17 Mykea Gray Kelsey Marshall 6 5 2 9 5 Endia Banks 4 20-Point Games Season Career Beatrice Mompremier 11 **Mykea** Gray 11 Endia Banks Kelsev Marshall 1 Double-Figure Rebounding Games Career Season Beatrice Mompremier 45 Brianna Jackson Endia Banks amir Huston 1 Double-Doubles Season Career **Beatrice Mompremier**³ 42 Brianna Jackson Endia Banks

*includes stats from previous schools

gray all the way

• Junior guard Mykea Gray continues to produce for the Canes, recording her sixth straight doubledigit outing on Sunday against Florida State. The guard ranks second on the team in scoring (12.1 points per game).

• Gray's 21 points against Florida State was a new season-high, with 10 of those 21 points coming in the fourth quarter alone. The Maryland native has recorded 50 double-digit outings in her career and is just 29 points away from 1,000 career points.

freshies are here

• With redshirt senior Beatrice Mompremier out, it was the freshmen's time to shine on Sunday. Forward Brianna Jackson recorded her first career double-double with 14 points and 10 rebounds, filling the hole left by Mompremier.

• Guard Kenza Salgues also showed up for the freshman class, knocking down a pair of threes, finishing the night with six points and two assists. She facilitated for Miami with the absence of freshman Moulayna Johnson Sidi Baba (ankle injury).

on the boards

• On Sunday, Miami became the first team to outrebound Florida State this season, taking the 36-33 edge over the Semionles. Miami has only been outrebounded twice this season and is 9-3 when outrebounding (or tied) its opponents this season.

• As a team, the Canes average 41.6 rebounds per game with redshirt senior Beatrice Mompremier accounting for a quarter of those boards (10.4 rpg).

acc weekly honors -

• Beatrice Mompremier has taken home two ACC weekly honors this season, earning ACC Co-Player of the Week on Nov. 26 and Dec. 23.

• Her stat lines for each week:

Nov. 26 - 24.5 ppg, 13.0 rpg, All-Tourney Team Dec. 23 - 16.7 ppg, 15.7 rpg, 3 double-doubles

january jammin'

• Historically, the Canes have succeeded during the month of January, holding a .547 winning percentage (208-174). In January ACC games, Miami posts a 57-56 record.

• The Canes have tallied 16 wins over ranked teams in January, tied with February for the most of any month.

new acc format

• The ACC moved to an 18-game schedule for the 2019-20 women's basketball season. Miami is in a pod with Wake Forest, Clemson, Florida State and Georgia Tech, all of whom it will play twice.

• Miami has played an 18-game ACC schedule once before in 2012-13, posting an 11-7 record in conference action that season.

decade in review

• The 2010s are arguably the best 10 years in Miami women's basketball history, full of individual and team accomplishments. Some highlights include:

<u>10</u> straight postseason appearances

- 9 20-win seasons
- 8 ACC All-Academic Team members
- <u>4</u> All-Americans
- 3 WNBA draft picks
- <u>1</u> ACC Player of the Year (Shenise Johnson)
- <u>1</u> ACC Coach of the Year (Katie Meier, 2011)

home sweet home

• The Hurricanes have historically succeeded when playing in front of the home crowd. Miami is just two wins away from the 500-home win mark, sitting at 498-187 (.715) all-time at home.

• Under Katie Meier, the Canes have historically dominated teams in Coral Gables, boasting a .732 win percentage (190-69). Over the past five years, Miami has lost just 19 games when playing at home.

#tough20

• Head coach Katie Meier signed three 2020 prospects to NLIs on November 13:

• Nyayongah Gony: A 6-foot, 3-inch forward, Gony is ranked the No. 56 overall player by espnW HoopGurlz. The forward comes in at No. 13 among forwards in the 2020 class and is considered the top recruit in the state of Nebraska.

• Paula Fraile Ruiz: Standing tall at 6-feet, 4-inches, Fraile Ruiz has a wealth of international experience, most recently competing at the FIBA U18 Women's European Championship – Division B in Sarajevo, Bosnia.

• Naomi Mbandu: Mbandu is currently playing at Gulf Coast State College and is considered the No. 2 junior college prospect in the nation by ASGR Basketball. Mbandu represented France at the 2019 FIBA U20 Women's European Championship.

		Team	ACC Rec.	ACC Pct.	Overall Rec.	Overall Pct.	Win Streak
	1.	NC State	3-0	1.000	14-0	1.000	W14
	2.	Louisville	3-0	1.000	14-1	0.933	W6
	3.	Florida State	3-1	0.750	14-1	0.933	W1
S	4.	Georgia Tech	2-1	0.667	11-3	0.786	L1
standings	5.	North Carolina	2-1	0.667	11-3	0.786	L1
1.5	6.	Wake Forest	2-1	0.667	9-5	0.643	W2
Ĕ	7.	Syracuse	2-1	0.667	8-6	0.571	W2
ta	8.	Virginia Tech	1-2	0.333	11-3	0.786	W1
	9.	Miami	1-2	0.333	9-5	0.643	L2
acc	10.	Boston College	1-2	0.333	8-6	0.571	W1
ğ	11.	Duke	1-2	0.333	7-7	0.500	L4
	12.	Notre Dame	1-2	0.333	6-9	0.400	L1
	13.	Clemson	1-2	0.333	5-9	0.357	L1
	14.	Virginia	0-3	0.000	5-9	0.357	L4
	15.	Pitt	0-3	0.000	3-11	0.214	L7

THE POLLS

Associated Press

Team (No. 1 votes)	Rec.	Pts.
UConn (19)	12-0	721
Oregon (7)	12-1	708
Oregon State (3)	14-0	682
South Carolina (1)	14-1	669
Stanford	13-1	626
Baylor	11-1	614
Louisville	14-1	574
UCLA	14-0	531
NC State	14-0	529
Texas A&M	13-1	468
Florida State	14-1	465
Indiana	12-2	389
Mississippi State	14-2	371
Kentucky	12-2	367
DePaul	13-2	316
Gonzaga	14-1	303
Maryland	10-3	278
Arizona	13-1	243
West Virginia	11-1	239
Missouri State	12-2	155
Arkansas	13-2	150
South Dakota	15-2	92
Tennessee	11-3	89
Michigan	11-3	71
Princeton	12-1	19
	Team (No. 1 votes)UConn (19)Oregon (7)Oregon State (3)South Carolina (1)StanfordBaylorLouisvilleUCLANC StateTexas A&MFlorida StateIndianaMississippi StateKentuckyDePaulGonzagaMarylandArizonaWest VirginiaMissouri StateArkansasSouth DakotaTennesseeMichigan	Team (No. 1 votes) Rec. UConn (19) 12-0 Oregon (7) 12-1 Oregon State (3) 14-0 South Carolina (1) 14-1 Stanford 13-1 Baylor 11-1 Louisville 14-0 NC State 14-0 NC State 14-0 Texas A&M 13-1 Florida State 14-1 Indiana 12-2 Mississippi State 14-2 Kentucky 12-2 DePaul 13-2 Gonzaga 14-1 Maryland 10-3 Arizona 13-1 West Virginia 11-1 Missouri State 12-2 Arkansas 13-2 South Dakota 15-2 Tennessee 11-3 Michigan 11-3

Others receiving votes: Northwestern 18, Rutgers 14, Iowa 10, Syracuse 9, TCU 9, Miami

6, Florida Gulf Coast 5, Arizona St. 3, Minnesota 2, Texas 2, Nebraska 2, Kansas 1

USA Today Coaches Poll

Rk.	Team (No. 1 votes)	Rec.	Pts.
1	Connecticut (24)	12-0	788
2	Oregon (5)	12-1	753
3	Oregon St. (3)	14-0	743
4	Stanford	13-1	684
5	South Carolina	14-1	653
6	Baylor	11-1	649
7	Louisville	14-1	613
8	NC State	14-0	570
9	UCLA	14-0	559
10	Texas A&M	14-1	490
11	Florida State	14-1	479
12	Mississippi State	14-2	424
13	Indiana	13-2	385
14	Kentucky	12-2	378
15	Gonzaga	14-1	346
16	Maryland	11-3	334
17	DePaul	13-2	311
18	Missouri St.	12-2	231
19	Arizona	13-1	226
20	West Virginia	11-1	197
21	Arkansas	13-2	160
22	South Dakota	14-2	141
23	Princeton	12-1	89
24	Tennessee	11-3	69
25	Florida Gulf Coast	15-2	52

Others receiving votes: Michigan 37; Arizona State 14; Northwestern 8; Rutgers 7; Syracuse 6; Iowa 2; James Madison 1; Creighton 1.

*updated 1/7/20

NCAA STATS

<u>Team</u>

leam	
Category (Value)	.NCAA .ACC
Assist Turnover Ratio (0.75)	208 11
Assists (189)	147 11
Assists Per Game (13.5)	157 11
Blocked Shots (55)	
Blocked Shots Per Game (3.9)	99 9
Fewest Fouls (260)	276 13
Fewest Turnovers (252)	
FG Percentage (41.9)	108 10
FG Percentage Defense (38.5)	142 12
Free Throw Attempts (272)	55 5
Free Throws Made (177)	
Free-Throw Percentage (65.1)	258 13
Personal Fouls Per Game (18.6)	
Rebound Margin (7.4)	41 8
Rebounds (583)	
Rebounds Per Game (41.64)	58 9
Scoring Defense (64.2)	163 9
Scoring Margin (4.9)	134 10
Scoring Offense (69.1)	122 9
Steals (124)	
Steals Per Game (8.9)	123 5
3-Point FG Defense (30.5)	164 11
3-Point FG Attempted (276)	
3-Point FG Made (88)	
3-Point FG Per Game (6.3)	154 7
3-Point FG Percentage (31.9)	143 10
Turnover Margin (-1.93)	261 10
Turnovers Forced (16.07)	215 7
Turnovers Per Game (18.0)	
Won-Lost Percentage (64.3)	104 7

Individual (Top-75 Nationally)

Category (Value)	NCAA	.ACC

Blocked Shots Per Game Beatrice Mompremier (1.69)
Double-Doubles Beatrice Mompremier (7) 16
Rebounds Beatrice Mompremier (135)
Rebounds Per Game Beatrice Mompremier (10.4)
*updated 1/7/20

preseason accolades

• Miami forward Beatrice Mompremier racked up the preseason awards ahead of the 2019-20 campaign:

- 2019 ACC Preseason Player of the Year
- 2019 Preseason AP All-American
- Lisa Leslie Center of the Year Award
- Wooden Award Top 30

- Naismith Trophy Top 50

• As a team, the Canes were picked to finish fourth in the ACC by league coaches, and fifth by the Blue Ribbon Panel.

family tradition

• Siblings: Three Hurricanes have older brothers who played college basketball. Kelsey Marshall's brother, Khyle, was a three-year starter at Butler and made the 2011 NCAA title game. Taylor Mason's brother, Nate, was a First Team All-Big Ten pick at Minnesota in 2016-17. Beatrice Mompremier's brother, Wadly, played at Ohio for three years and at Arkansas-LR for one. Iggy Allen's sister, Alicia Mardis, play basketball at Arkansas Tech.

• Parents: Four other Miami players have direct relatives who play(ed) basketball. Jacaira Allen's sister, Alicia Mardis, is on the team at Arkansas Tech after spending two years at Kilgore College. Brianna Jackson's father played semi-pro basketball while Sydnee Roby's mother played collegiate ball at Grambling State and Howard University. Roby's mom, Essie Washington, also played professional basketball for the Virginia Wave of the WABA.

• Cousins: Sydnee Roby's cousin, Ericka Haney, started on Notre Dame's 2001 national championship team.

VS. 2019-20 OPPPONENTS

OPPONENT	REC.	STRK	LAST MEETING
Arkansas State	N/A		
Binghamton	3-0	W3	12/19/09, W, 68-52
Boston College	28-17	W5	1/27/19, W, 76-73
Clemson	11-7	L1	1/10/19, L, 76-67
DePaul	N/A		
Duke	4-14	W2	1/17/19, W, 58-50
Florida State	15-45	W1	2/24/19, W, 64-54
Georgia Tech	16-14	W1	2/28/19, W, 69-56
Indiana	2-1	W1	12/20/15, W, 89-75
Louisville	2-4	W1	2/17/19, W, 79-73
Miami (OH)	2-0	W2	11/20/10, W, 96-64
NC A&T	2-0	W2	3/25/10, W, 84-77
North Carolina	10-13	W4	1/20/19, W, 76-68
UNC-Asheville	N/A		
NC State	11-11	L1	3/3/19, L, 70-68
Notre Dame	5-19	W1	2/7/19, W, 72-65
Oregon State	N/A		
Pittsburgh	22-9	W5	2/10/19, W, 65-51
Syracuse	20-10	L1	3/8/19, L, 92-85
Virginia	10-9	W3	2/3/19, W, 72-59
Virginia Tech	21-7	L1	2/21/19, L, 73-65
Washington St.	N/A		
Wake Forest	12-9	W2	1/6/19, W, 72-57
			, , -

*All information is as of the start of the 2019-20 season

USA basketball

• USA Basketball was full of the Canes this summer as Beatrice Mompremier represented Miami at the Pan American Games in Lima, Peru. Mompremier was one of 12 players on the U.S. team and the only ACC representative.

• Mompremier and junior Mykea Gray also had the opportunity to train with USA Basketball during their training camp in Coral Gables ahead of the AmeriCup in Puerto Rico. Training camp attendees included Sue Bird, Diana Taurasi, Sylvia Fowles and Tina Charles.

GAME-BY-GAME BREAKDOWN

Dete	0	0:4-	T :	T)/	1	T: 66	A 441	Desult
N10	Opponent Jackson State	Site	Time		Jersey	Tip-off Miami	Attend. 917	
N10	North Florida	Coral Gables, Fla.	3 p.m. 11 a.m.	ACCNX ACCNX	White	Miami		W, 83-68 W. 78-55
	IUPUI	Coral Gables, Fla.		ACCNX	Orange White	Miami	4,017 863	,
N17 N22	NC A&T	Coral Gables, Fla.	1 p.m.	ACCINA	White	Miami		W, 74-65
		Chicago, III.	2 ³⁰ p.m.				3,062	W, 68-67
N23 N29	DePaul	Chicago, III.	3 ³⁰ p.m.	ACCNIX	Green White	Miami	1,608 1,336	L, 89-83
	Oregon State	Coral Gables, Fla.	2 p.m.	ACCNX		Miami	,	L, 75-53
N30	Miami (OH)	Coral Gables, Fla.	4 ³⁰ p.m.	ACCNX	Orange	Miami	823	W, 80-62
D4	Indiana	Coral Gables, Fla.	6 p.m.	ACCN	White	Miami	848	L, 58-45
D17	Binghamton	Coral Gables, Fla.	7 p.m.	ACCNX	Orange	Miami	983	W, 79-56
D20	UNC Asheville	Coral Gables, Fla.	12 p.m.	ACCNX	White	Miami	733	W, 75-46
D21	Washington St.	Coral Gables, Fla.	11 a.m.	ACCNX	White	Miami	782	W, 74-68
D29	Wake Forest*	Coral Gables, Fla.	2 p.m.	ACCN	Orange	Miami	988	W, 59-56
J2	Georgia Tech*	Atlanta, Ga.	7 p.m.	ACCNX	Black	Miami	1,235	L, 61-54
J5	Florida State*	Coral Gables, Fla.	2 p.m.	RSN	White	Miami	1,984	L, 73-62
J9	Louisville*	Coral Gables, Fla.	8 p.m.	ACCN				
J12	Syracuse*	Coral Gables, Fla.	12 p.m.	ACCN				
J16	North Carolina*	Chapel Hill, N.C.	6 p.m.	ACCNX	001			
J19	Notre Dame*	South Bend, Ind.	1 p.m.	ESPN2/A	CCN			
J23	Clemson*	Coral Gables, Fla.	6 p.m.	ACCN				
J26	Florida State*	Tallahassee, Fla.	2 p.m.	ACCN				
J30	Georgia Tech*	Coral Gables, Fla.	6 p.m.	ACCN				
F2	Virginia Tech*	Blacksburg, Va.	2 p.m.	ACCNX	001			
F9	Duke*	Coral Gables, Fla.	2 p.m.	ESPN2/A	CCN			
F13	Virginia*	Charlottesville, Va.	7 p.m.	ACCNX				
F16	Clemson*	Clemson, S.C.	1 p.m.	ESPN2/A	CCN			
F20	NC State*	Coral Gables, Fla.	8 p.m.	ACCN				
F23	Boston College*	Chestnut Hill, Mass.	4 p.m.	RSN				
F27	Wake Forest*	Winston-Salem, N.C.	•	ACCNX				
M1	Pittsburgh*	Coral Gables, Fla.	3 p.m.	ACCNX				

MIAMI HURRICANES

- numerical

No	Name	Pos.	Ht.	Yr.	Hometown/HS/Previous
0	Kenza Salgues	G	5-9	Fr.	Montpellier, France / INSEP
1	Moulayna Johnson Sidi Baba	G/F	6-0	Fr.	Årsta, Sweden / Solna Gymnasium
3	Destiny Harden	F	6-0	R-So.	Chicago, III. // West Virginia
4	Endia Banks	G	5-9	Jr.	Duluth, Ga. / Duluth
5	Mykea Gray	G	5-4	Jr.	Upper Marlboro, Md. / National Christian Academy
12	lggy Allen	G	5-10	R-Jr.	Pompano Beach, Fla. // Mississippi State
13	Taylor Mason	G	5-9	Jr.	Decatur, Ga. / Norcross
15	Jamir Huston	F	6-0	So.	Cleveland, Ohio / John Hay
20	Kelsey Marshall	G	5-9	Jr.	Davie, Fla. / Miami Country Day School
21	Brianna Jackson	F	6-3	Fr.	Virginia Beach, Va. / Princess Anne
22	Yasmeen Chang	G	5-9	Fr.	Naples, Fla. / Gulf Coast
32	Beatrice Mompremier	F	6-4	R-Sr.	Miami, Fla. // Baylor
44	Sydnee Roby	С	6-3	Fr.	Milwaukee, Wis. / Rufus King

alphabetical

No.	Name	Pos.	Ht.	Yr.	Hometown/HS/Previous
12	lggy Allen	G	5-10	R-Jr.	Pompano Beach, Fla. // Mississippi State
4	Endia Banks	G	5-9	Jr.	Duluth, Ga. / Duluth
22	Yasmeen Chang	G	5-9	Fr.	Naples, Fla. / Gulf Coast
5	Mykea Gray	G	5-4	Jr.	Upper Marlboro, Md. / National Christian Academy
3	Destiny Harden	F	6-0	R-So.	Chicago, III. // West Virginia
15	Jamir Huston	F	6-0	So.	Cleveland, Ohio / John Hay
21	Brianna Jackson	F	6-3	Fr.	Virginia Beach, Va. / Princess Anne
1	Moulayna Johnson Sidi Baba	G/F	6-0	Fr.	Årsta, Sweden / Solna Gymnasium
20	Kelsey Marshall	G	5-9	Jr.	Davie, Fla. / Miami Country Day School
13	Taylor Mason	G	5-9	Jr.	Decatur, Ga. / Norcross
32	Beatrice Mompremier	F	6-4	R-Sr.	Miami, Fla. // Baylor
44	Sydnee Roby	С	6-3	Fr.	Milwaukee, Wis. / Rufus King
0	Kenza Salgues	G	5-9	Fr.	Montpellier, France / INSEP

basketball staff -

Head Coach: Katie Meier (Duke '89 [B.A] & '90 [M.A.], 15th season)
Assistant Coach: Octavia Blue (Miami '98, eighth season)
Assistant Coach: Tia Jackson (Iowa '95, fifth season)
Assistant Coach: Fitzroy Anthony (Palm Beach Atlantic '08, fifth season)
Director of Ops. & Special Projects: Margie Gill (Florida '03, sixth season)
Director of Ops. / Coordinator of Recruiting: Lonnette Hall (CSU-Northridge '94, 13th season)
Operations Assistant / Analytics & Player Development: Josh Wathen (UNF '18, first season)
Video Coordinator: Noelle Cobb (La Verne '17, first season)
Athletic Trainer: Natalie Fontela (Miami '13, fourth season)
Strength & Conditioning Coach: Brandi Walker (Towson '08 [B.S.] & George Washington '12 [M.S.]

PRONUNCIATION GUIDE

- Endia Banks: Mykea Gray: Jamir Huston: Brianna Jackson: Moulayna Johnson Sidi Baba: Katie Meier: Beatrice Mompremier: Sydnee Roby: Kenza Salgues:
 - IN-Dee-Uh (like the country) My-KEY-Uh Juh-MEER...HUE-stin (like the city) Bree-AHN-ah Moo-LAY-nah...See-dee...Bah-bah MY-Urr MOM-Prih-Meer ROH-bee SAHL-gh

roster breakdown

Seniors1 Beatrice Mompremier

By Class

Juniors
Iggy Allen Endia Banks Mykea Gray Kelsey Marshall Taylor Mason Sophomores 2 Destiny Harden Jamir Huston Freshmen 5 Yasmeen Chang Brianna Jackson Moulayna Johnson Sidi Baba Sydnee Roby Kenza Salgues By Position Guards 7 Iggy Allen Endia Banks Yasmeen Chang Mykea Gray Kelsey Marshall Taylor Mason Kelsey Marshall Taylor Mason Kenza Salgues Forwards 5 Destiny Harden Jamir Huston Brianna Jackson Moulayna Johnson Sidi Baba Beatrice Mompremier Center 1 Sydnee Roby By State/Country Florida 1 Kelsey Marshall Beatrice Mompremier France 1 Kenza Salgues Georgia 1 </td
Endia Banks Mykea Gray Kelsey Marshall Taylor Mason Sophomores
Mykea Gray Kelsey Marshall Taylor Mason Sophomores 2 Destiny Harden Jamir Huston 2 Freshmen 5 Yasmeen Chang Brianna Jackson Moulayna Johnson Sidi Baba Sydnee Roby Kenza Salgues By Position Guards 7 Iggy Allen Endia Banks Yasmeen Chang Mykea Gray Kelsey Marshall Taylor Mason Kenza Salgues Forwards 5 Destiny Harden Jamir Huston Brianna Jackson Moulayna Johnson Sidi Baba Beatrice Mompremier Center 1 Sydnee Roby 1 By State/Country 1 Florida 1 Iggy Allen Yasmeen Chang Kelsey Marshall Beatrice Mompremier 1 France 1 Sydnee Roby 1 By State/Country 1 Florida 1 Iggy Allen Yasmeen Chang Kelsey Marshall Beatrice Mompremier 1 France 1 Maykea Gray 1 Illinois 1 Destiny Harden 1 Ohio 1 Jamir Huston 1 Sweden 1 Moulayna Johnson Sidi Baba 1
Kelsey Marshall Taylor Mason Sophomores 2 Destiny Harden Jamir Huston 2 Freshmen 5 Yasmeen Chang Brianna Jackson Moulayna Johnson Sidi Baba Sydnee Roby Kenza Salgues By Position Guards 7 Iggy Allen Endia Banks Yasmeen Chang Mykea Gray Kelsey Marshall Taylor Mason Kenza Salgues Forwards 5 Destiny Harden Jamir Huston Brianna Jackson Moulayna Johnson Sidi Baba Beatrice Mompremier Center 1 Sydnee Roby 1 Florida 4 Iggy Allen Yasmeen Chang Kelsey Marshall Beatrice Mompremier France 1 Kenza Salgues 1 Georgia 1 Maryland 1 Mykea Gray 1 Illinois 1 Destiny Harden 1 Maryland 1 Ohio Jamir Huston Sweden 1 Moulayna Johnson Sidi Baba 1 Virginia 1
Taylor Mason Sophomores 2 Destiny Harden Jamir Huston Freshmen 5 Yasmeen Chang Brianna Jackson Moulayna Johnson Sidi Baba Sydnee Roby Kenza Salgues By Position Guards 7 Iggy Allen Endia Banks Yasmeen Chang Mykea Gray Kelsey Marshall Taylor Mason Kenza Salgues Forwards 5 Destiny Harden Jamir Huston Brianna Jackson Moulayna Johnson Sidi Baba Beatrice Mompremier Center 1 Sydnee Roby By State/Country Florida 4 Iggy Allen Yasmeen Chang Kelsey Marshall Beatrice Mompremier France 1 Kenza Salgues Georgia 1 Kenza Salgues 1 Maryland 1 Maykea Gray 1
Sophomores 2 Destiny Harden 3 Jamir Huston 5 Yasmeen Chang 5 Brianna Jackson Moulayna Johnson Sidi Baba Sydnee Roby Kenza Salgues By Position 7 Guards 7 Iggy Allen 7 Endia Banks Yasmeen Chang Mykea Gray Kelsey Marshall Taylor Mason Kenza Salgues Forwards 5 Destiny Harden Jamir Huston Brianna Jackson Moulayna Johnson Sidi Baba Beatrice Mompremier 1 Center 1 Sydnee Roby 1 By State/Country 1 Florida 4 Iggy Allen 4 Yasmeen Chang Kelsey Marshall Beatrice Mompremier 1 France 1 Kenza Salgues 1 Georgia 1 Maryland 1 Mykea Gray 1 Illinois 1 Destiny Harden 1
Destiny Harden Jamir Huston Freshmen .5 Yasmeen Chang Brianna Jackson Moulayna Johnson Sidi Baba Sydnee Roby Kenza Salgues By Position Guards .7 Iggy Allen Endia Banks Yasmeen Chang Mykea Gray Kelsey Marshall Taylor Mason Kenza Salgues Forwards .5 Destiny Harden Jamir Huston Brianna Jackson Moulayna Johnson Sidi Baba Beatrice Mompremier Center .1 Sydnee Roby By State/Country Florida .4 Iggy Allen Yasmeen Chang Kelsey Marshall Beatrice Mompremier France .1 Kenza Salgues .1 Mayde Gray .1 Mayland .1 Mykea Gray .1 Mayland .1 Maylea Gray .1 Maryland .1 Mykea Gray .1 Moulayna Johnson Sidi Baba .1 Mayland .1 Moulayna Johnson Sidi Baba .1
Destiny Harden Jamir Huston Freshmen .5 Yasmeen Chang Brianna Jackson Moulayna Johnson Sidi Baba Sydnee Roby Kenza Salgues By Position Guards .7 Iggy Allen Endia Banks Yasmeen Chang Mykea Gray Kelsey Marshall Taylor Mason Kenza Salgues Forwards .5 Destiny Harden Jamir Huston Brianna Jackson Moulayna Johnson Sidi Baba Beatrice Mompremier Center .1 Sydnee Roby By State/Country Florida .4 Iggy Allen Yasmeen Chang Kelsey Marshall Beatrice Mompremier France .1 Kenza Salgues .1 Mykea Gray .1 Ilinois .1 Maryland .1 Mykea Gray .1 Mykea Gray .1 Maryland .1 Moulayna Johnson Sidi Baba .1 Moulayna Johnson Sidi Baba .1 Maryland .1 Moulayna Johnson Sidi Baba .1
Jamir Huston Freshmen .5 Yasmeen Chang Brianna Jackson Moulayna Johnson Sidi Baba Sydnee Roby Kenza Salgues By Position Guards .7 Iggy Allen Endia Banks Yasmeen Chang Mykea Gray Kelsey Marshall Taylor Mason Kenza Salgues Forwards .5 Destiny Harden Jamir Huston Brianna Jackson Moulayna Johnson Sidi Baba Beatrice Mompremier Center .1 Sydnee Roby 1 By State/Country Florida .4 Iggy Allen Yasmeen Chang Kelsey Marshall Beatrice Mompremier 4 France .1 Kenza Salgues 1 Georgia .1 Maryland .1 Mykea Gray 1 Illinois .1 Ohio .1 Jamir Huston .1 Sweden .1 Moulayna Johnson Sidi Baba .1 Moulayna Johnson Sidi Baba .1
Freshmen .5 Yasmeen Chang Brianna Jackson Moulayna Johnson Sidi Baba Sydnee Roby Kenza Salgues By Position Guards .7 Iggy Allen Endia Banks Yasmeen Chang Mykea Gray Kelsey Marshall Taylor Mason Kenza Salgues Forwards .5 Destiny Harden Jamir Huston Brianna Jackson Moulayna Johnson Sidi Baba Beatrice Mompremier Center .1 Sydnee Roby .1 Florida .4 Iggy Allen Yasmeen Chang Kelsey Marshall Beatrice Mompremier France .1 France .1 Maryland .1 Mykea Gray .1 Maryland .1 Ohio .1 Jamir Huston .1 Sweden .1 Yasmeen .1 Moulayna Johnson Sidi Baba .1
Yasmeen Chang Brianna Jackson Moulayna Johnson Sidi Baba Sydnee Roby Kenza Salgues By Position Guards 7 Iggy Allen Endia Banks Yasmeen Chang Mykea Gray Kelsey Marshall Taylor Mason Kenza Salgues Forwards 5 Destiny Harden Jamir Huston Brianna Jackson Moulayna Johnson Sidi Baba Beatrice Mompremier Center 1 Sydnee Roby By State/Country 1 Florida 1 ggy Allen Yasmeen Chang Kelsey Marshall Beatrice Mompremier France 1 Kenza Salgues Georgia 1 Endia Banks Taylor Mason Maryland 1 Mykea Gray Illinois 1 Destiny Harden Ohio 1 Jamir Huston Sweden 1 Moulayna Johnson Sidi Baba
Yasmeen Chang Brianna Jackson Moulayna Johnson Sidi Baba Sydnee Roby Kenza Salgues By Position Guards 7 Iggy Allen Endia Banks Yasmeen Chang Mykea Gray Kelsey Marshall Taylor Mason Kenza Salgues Forwards 5 Destiny Harden Jamir Huston Brianna Jackson Moulayna Johnson Sidi Baba Beatrice Mompremier Center 1 Sydnee Roby By State/Country 1 Florida 1 ggy Allen Yasmeen Chang Kelsey Marshall Beatrice Mompremier France 1 Kenza Salgues Georgia 1 Endia Banks Taylor Mason Maryland 1 Mykea Gray Illinois 1 Destiny Harden Ohio 1 Jamir Huston Sweden 1 Moulayna Johnson Sidi Baba
Brianna Jackson Moulayna Johnson Sidi Baba Sydnee Roby Kenza Salgues By Position Guards 7 Iggy Allen Endia Banks Yasmeen Chang Mykea Gray Kelsey Marshall Taylor Mason Kenza Salgues Forwards 5 Destiny Harden Jamir Huston Brianna Jackson Moulayna Johnson Sidi Baba Beatrice Mompremier Center 1 Sydnee Roby By State/Country Florida 4 Iggy Allen Yasmeen Chang Kelsey Marshall Beatrice Mompremier France 1 Kenza Salgues 1 Georgia 1 Maykea Gray 1 Illinois 1 Mykea Gray 1 Mykea Gray 1 Maryland 1 Mykea Gray 1 Maryland 1 Mykea Gray 1 Ohio 1 Jamir Huston 1 Sweden 1 Yirginia 1
Moulayna Johnson Sidi Baba Sydnee Roby Kenza Salgues By Position Guards 7 Iggy Allen Endia Banks Yasmeen Chang Mykea Gray Kelsey Marshall Taylor Mason Kenza Salgues Forwards 5 Destiny Harden Jamir Huston Brianna Jackson Moulayna Johnson Sidi Baba Beatrice Mompremier Center 1 Sydnee Roby 1 By State/Country Florida 1 Iggy Allen Yasmeen Chang Kelsey Marshall Beatrice Mompremier France 1 Kenza Salgues Georgia 1 Endia Banks Taylor Mason 1 Maryland 1 Mykea Gray 1 Illinois 1 Ohio 1 Jamir Huston 1 Sweden 1 Virginia 1
Sydnee Roby Kenza Salgues By Position Guards 7 Iggy Allen Endia Banks Yasmeen Chang Mykea Gray Kelsey Marshall Taylor Mason Kenza Salgues Forwards 5 Destiny Harden Jamir Huston Brianna Jackson Moulayna Johnson Sidi Baba Beatrice Mompremier Center 1 Sydnee Roby 1 By State/Country Florida 4 Iggy Allen Yasmeen Chang Kelsey Marshall Beatrice Mompremier France 1 Kenza Salgues 1 Georgia 1 Endia Banks Taylor Mason 1 Maryland 1 Mykea Gray 1 Illinois 1 Ohio 1 Sweden 1 Woulayna Johnson Sidi Baba 1 Virginia 1
Kénza Salgués By Position Guards 7 Iggy Allen Fordia Banks Yasmeen Chang Mykea Gray Kelsey Marshall Taylor Mason Kenza Salgues 5 Forwards 5 Destiny Harden Jamir Huston Brianna Jackson Moulayna Johnson Sidi Baba Beatrice Mompremier 1 Center 1 Sydnee Roby 1 By State/Country 1 Florida Iggy Allen Yasmeen Chang Kelsey Marshall Beatrice Mompremier 1 France 1 Kenza Salgues 1 Georgia 1 Endia Banks Taylor Mason Maryland 1 Mykea Gray 1 Illinois 1 Destiny Harden 1 Ohio Jamir Huston Sweden 1 Moulayna Johnson Sidi Baba 1
By Position Guards 7 Iggy Allen 7 Endia Banks Yasmeen Chang Mykea Gray Kelsey Marshall Taylor Mason Kelsey Marshall Taylor Mason Kenza Salgues Forwards 5 Destiny Harden Jamir Huston Brianna Jackson Moulayna Johnson Sidi Baba Beatrice Mompremier 1 Center 1 Sydnee Roby 1 By State/Country 1 Florida 1 Iggy Allen Yasmeen Chang Yasmeen Chang Kelsey Marshall Beatrice Mompremier 1 France 1 Kenza Salgues 1 Georgia 1 Maryland 1 Mykea Gray 1 Illinois 1 Destiny Harden 1 Ohio Jamir Huston Sweden 1 Moulayna Johnson Sidi Baba 1
Guards Iggy Allen Endia Banks Yasmeen Chang Mykea Gray Kelsey Marshall Taylor Mason Kenza Salgues Forwards 5 Destiny Harden Jamir Huston Brianna Jackson Moulayna Johnson Sidi Baba Beatrice Mompremier Center 1 Sydnee Roby By State/Country Florida 4 Iggy Allen Yasmeen Chang Kelsey Marshall Beatrice Mompremier France 1 Kenza Salgues 1 Georgia 1 Maryland 1 Mykea Gray 1 Illinois 1 Destiny Harden 1 Ohio 1 Sweden 1 Moulayna Johnson Sidi Baba 1 Virginia 1
Guards Iggy Allen Endia Banks Yasmeen Chang Mykea Gray Kelsey Marshall Taylor Mason Kenza Salgues Forwards 5 Destiny Harden Jamir Huston Brianna Jackson Moulayna Johnson Sidi Baba Beatrice Mompremier Center 1 Sydnee Roby By State/Country Florida 4 Iggy Allen Yasmeen Chang Kelsey Marshall Beatrice Mompremier France 1 France 1 Kenza Salgues 1 Georgia 1 Maryland 1 Mykea Gray 1 Illinois 1 Destiny Harden 1 Ohio 1 Jamir Huston 1 Sweden 1 Moulayna Johnson Sidi Baba 1 Virginia 1
Iggy Allen Endia Banks Yasmeen Chang Mykea Gray Kelsey Marshall Taylor Mason Kelsey Marshall Taylor Mason Kenza Salgues Forwards 5 Destiny Harden Jamir Huston Brianna Jackson Moulayna Johnson Sidi Baba Beatrice Mompremier Center 1 Sydnee Roby By State/Country Florida 4 Iggy Allen Yasmeen Chang Kelsey Marshall Beatrice Mompremier France 1 Kenza Salgues Georgia 1 Endia Banks 1 Taylor Mason 1 Maryland 1 Mykea Gray 1 Illinois 1 Destiny Harden 1 Ohio 1 Jamir Huston 1 Sweden 1 Moulayna Johnson Sidi Baba 1
Iggy Allen Endia Banks Yasmeen Chang Mykea Gray Kelsey Marshall Taylor Mason Kelsey Marshall Taylor Mason Kenza Salgues Forwards 5 Destiny Harden Jamir Huston Brianna Jackson Moulayna Johnson Sidi Baba Beatrice Mompremier Center 1 Sydnee Roby By State/Country Florida 4 Iggy Allen Yasmeen Chang Kelsey Marshall Beatrice Mompremier France 1 Kenza Salgues Georgia 1 Endia Banks 1 Taylor Mason 1 Maryland 1 Mykea Gray 1 Illinois 1 Destiny Harden 1 Ohio 1 Jamir Huston 1 Sweden 1 Moulayna Johnson Sidi Baba 1
Endia Banks Yasmeen Chang Mykea Gray Kelsey Marshall Taylor Mason Kenza Salgues Forwards
Yasmeen Chang Mykea Gray Kelsey Marshall Taylor Mason Kenza Salgues Forwards 5 Destiny Harden Jamir Huston Brianna Jackson Moulayna Johnson Sidi Baba Beatrice Mompremier Center 1 Sydnee Roby 1 By State/Country Florida 1 By State/Country Florida 1 Beatrice Mompremier France 1 Kelsey Marshall Beatrice Mompremier France 1 Kenza Salgues 1 Georgia 1 Maryland 1 Mykea Gray 1 Illinois 1 Destiny Harden 1 Ohio 1 Sweden 1 Moulayna Johnson Sidi Baba 1 Virginia 1
Mykea Gray Kelsey Marshall Taylor Mason Kenza Salgues Forwards .5 Destiny Harden Jamir Huston Brianna Jackson Moulayna Johnson Sidi Baba Beatrice Mompremier Center .1 Sydnee Roby 1 By State/Country Florida .4 Iggy Allen Yasmeen Chang Kelsey Marshall Beatrice Mompremier France .1 Kenza Salgues 1 Georgia .1 Maryland .1 Mykea Gray 1 Illinois .1 Destiny Harden .1 Ohio .1 Sweden .1 Moulayna Johnson Sidi Baba .1 Virginia .1
Kelsey Marshall Taylor Mason Kenza Salgues Forwards .5 Destiny Harden Jamir Huston Brianna Jackson Moulayna Johnson Sidi Baba Beatrice Mompremier Center .1 Sydnee Roby By State/Country Florida .4 Iggy Allen Yasmeen Chang Kelsey Marshall Beatrice Mompremier France .1 Kenza Salgues .1 Georgia .1 Maryland .1 Maykea Gray .1 Illinois .1 Destiny Harden .1 Ohio .1 Sweden .1 Moulayna Johnson Sidi Baba .1 Virginia .1
Taylor Mason Kenza Salgues Forwards
Kenza Salgues Forwards .5 Destiny Harden Jamir Huston Brianna Jackson Moulayna Johnson Sidi Baba Beatrice Mompremier Center .1 Sydnee Roby 1 By State/Country Florida .4 Iggy Allen Yasmeen Chang Kelsey Marshall Beatrice Mompremier France .1 Kenza Salgues 1 Georgia .1 Endia Banks Taylor Mason 1 Maryland .1 Destiny Harden 1 Ohio .1 Sweden .1 Moulayna Johnson Sidi Baba 1 Virginia .1
Forwards .5 Destiny Harden Jamir Huston Brianna Jackson Moulayna Johnson Sidi Baba Beatrice Mompremier 1 Center .1 Sydnee Roby 1 By State/Country 1 Florida .4 Iggy Allen .4 Yasmeen Chang Kelsey Marshall Beatrice Mompremier 1 France .1 Kenza Salgues 1 Georgia .1 Endia Banks Taylor Mason Maryland .1 Destiny Harden 1 Ohio .1 Sweden .1 Moulayna Johnson Sidi Baba 1 Virginia .1
Destiny Harden Jamir Huston Brianna Jackson Moulayna Johnson Sidi Baba Beatrice Mompremier Center
Destiny Harden Jamir Huston Brianna Jackson Moulayna Johnson Sidi Baba Beatrice Mompremier Center
Jamir Huston Brianna Jackson Moulayna Johnson Sidi Baba Beatrice Mompremier Center
Brianna Jackson Moulayna Johnson Sidi Baba Beatrice Mompremier Center
Moulayna Johnson Sidi Baba Beatrice Mompremier Center 1 Sydnee Roby By State/Country Florida 4 Iggy Allen Yasmeen Chang Kelsey Marshall Beatrice Mompremier France 1 Kenza Salgues 1 Georgia 1 Endia Banks Taylor Mason 1 Maryland 1 Destiny Harden 1 Ohio 1 Jamir Huston 1 Sweden 1 Moulayna Johnson Sidi Baba 1
Beatrice Mompremier Center 1 Sydnee Roby 1 By State/Country 1 Florida 4 Iggy Allen Yasmeen Chang Kelsey Marshall Beatrice Mompremier 4 France 1 Kenza Salgues 1 Georgia 1 Endia Banks Taylor Mason 1 Maryland 1 Destiny Harden 1 Ohio 1 Jamir Huston 1 Sweden 1 Moulayna Johnson Sidi Baba 1
Center 1 Sydnee Roby 1 By State/Country 1 Florida 1 Iggy Allen 4 Yasmeen Chang 4 Kelsey Marshall Beatrice Mompremier France 1 Kenza Salgues 1 Georgia 1 Endia Banks 1 Taylor Mason 1 Maryland 1 Destiny Harden 1 Ohio 1 Jamir Huston 1 Sweden 1 Moulayna Johnson Sidi Baba 1
Sydnee Roby By State/Country Florida 4 Iggy Allen Yasmeen Chang Kelsey Marshall Beatrice Mompremier 4 France 1 France 1 Georgia 1 Endia Banks Taylor Mason 1 Maryland 1 Destiny Harden 1 Ohio 1 Jamir Huston 1 Sweden 1 Moulayna Johnson Sidi Baba 1
Sydnee Roby By State/Country Florida 1 Iggy Allen Yasmeen Chang Kelsey Marshall Beatrice Mompremier 4 France 1 France 1 Kenza Salgues 1 Georgia 1 Maryland 1 Mykea Gray 1 Illinois 1 Destiny Harden 1 Ohio 1 Sweden 1 Moulayna Johnson Sidi Baba 1
By State/Country Florida Iggy Allen Yasmeen Chang Kelsey Marshall Beatrice Mompremier France 1 Kenza Salgues 1 Georgia 1 Endia Banks Taylor Mason 1 Maryland 1 Destiny Harden 1 Ohio 1 Jamir Huston 1 Sweden 1 Moulayna Johnson Sidi Baba 1
Florida Iggy Allen Yasmeen Chang Kelsey Marshall Beatrice Mompremier France 1 Kenza Salgues 1 Georgia 1 Endia Banks Taylor Mason 1 Maryland 1 Destiny Harden 1 Ohio 1 Jamir Huston 1 Sweden 1 Moulayna Johnson Sidi Baba 1
Florida Iggy Allen Yasmeen Chang Kelsey Marshall Beatrice Mompremier France 1 Kenza Salgues 1 Georgia 1 Endia Banks Taylor Mason 1 Maryland 1 Destiny Harden 1 Ohio 1 Jamir Huston 1 Sweden 1 Moulayna Johnson Sidi Baba 1
Iggy Allen Yasmeen Chang Kelsey Marshall Beatrice Mompremier France 1 Kenza Salgues Georgia 1 Endia Banks 1 Taylor Mason 1 Maryland 1 Destiny Harden 1 Ohio 1 Jamir Huston 1 Sweden 1 Moulayna Johnson Sidi Baba 1
Iggy Allen Yasmeen Chang Kelsey Marshall Beatrice Mompremier France 1 Kenza Salgues Georgia 1 Endia Banks 1 Taylor Mason 1 Maryland 1 Destiny Harden 1 Ohio 1 Jamir Huston 1 Sweden 1 Moulayna Johnson Sidi Baba 1
Yasmeen Chang Kelsey Marshall Beatrice Mompremier France 1 Kenza Salgues 1 Georgia 1 Endia Banks Taylor Mason 1 Maryland 1 Mykea Gray 1 Illinois 1 Ohio 1 Jamir Huston 1 Sweden 1 Moulayna Johnson Sidi Baba 1
Kelsey Marshall Beatrice Mompremier France 1 Kenza Salgues Georgia 1 Endia Banks Taylor Mason Maryland 1 Mykea Gray Illinois 1 Ohio 1 Jamir Huston 1 Sweden 1 Moulayna Johnson Sidi Baba 1
Beatrice Mompremier France 1 Kenza Salgues 1 Georgia 1 Endia Banks Taylor Mason 1 Maryland 1 Mykea Gray 1 Illinois 1 Ohio 1 Jamir Huston 1 Sweden 1 Moulayna Johnson Sidi Baba 1
France 1 Kenza Salgues 1 Georgia 1 Endia Banks 1 Taylor Mason 1 Maryland 1 Mykea Gray 1 Illinois 1 Destiny Harden 1 Ohio 1 Jamir Huston 1 Sweden 1 Moulayna Johnson Sidi Baba 1
Kenza Salgues Georgia 1 Endia Banks 1 Taylor Mason 1 Maryland 1 Mykea Gray 1 Illinois 1 Destiny Harden 1 Ohio 1 Jamir Huston 1 Sweden 1 Moulayna Johnson Sidi Baba 1
Kenza Salgues Georgia 1 Endia Banks 1 Taylor Mason 1 Maryland 1 Mykea Gray 1 Illinois 1 Destiny Harden 1 Ohio 1 Jamir Huston 1 Sweden 1 Moulayna Johnson Sidi Baba 1
Georgia
Endia Banks Taylor Mason Maryland1 Mykea Gray Illinois1 Destiny Harden Ohio1 Jamir Huston Sweden1 Moulayna Johnson Sidi Baba Virginia1
Endia Banks Taylor Mason Maryland1 Mykea Gray Illinois1 Destiny Harden Ohio1 Jamir Huston Sweden1 Moulayna Johnson Sidi Baba Virginia1
Taylor Mason Maryland1 Mykea Gray Illinois1 Destiny Harden Ohio1 Jamir Huston Sweden1 Moulayna Johnson Sidi Baba Virginia1
Maryland
Mykea Gray Illinois
Mykea Gray Illinois
Illinois1 Destiny Harden Ohio1 Jamir Huston Sweden1 Moulayna Johnson Sidi Baba Virginia1
Destiny Harden Ohio1 Jamir Huston Sweden1 Moulayna Johnson Sidi Baba Virginia1
Destiny Harden Ohio1 Jamir Huston Sweden1 Moulayna Johnson Sidi Baba Virginia1
Ohio1 Jamir Huston 1 Sweden1 Moulayna Johnson Sidi Baba Virginia1
Ohio1 Jamir Huston 1 Sweden1 Moulayna Johnson Sidi Baba Virginia1
Jamir Huston Sweden1 Moulayna Johnson Sidi Baba Virginia1
Sweden1 Moulayna Johnson Sidi Baba Virginia1
Moulayna Johnson Sidi Baba Virginia1
Moulayna Johnson Sidi Baba Virginia1
Virginia1
Brianna Jackson
Wisconsin1
Sydnee Roby
-

RECORD WHEN

At home	8-3
On the road	
Neutral site	1-0
Scoring 90-plus points	0-0
Scoring 80-plus points	2_1
Scoring 70-plus points	61
	0-1
Scoring 60-plus points	8-2
Scoring under 60 points	1-3
Allowing under 60 points	3-1
Allowing under 50 points	1-0
Allowing under 40 points	
Leading at halftime	
Trailing at halftime	1-3
Tied at halftime	1-1
Outrebounding opponent	7-3
Outrobounded by opponent	
Outrebounded by opponent	0-2
Rebounds tied	2-0
Higher field goal percentage	7-1
Lower field goal percentage	2-4
Field goal percentage tied	0_0
Fewer turnovers	4 0
	4-0
More turnovers	
Turnovers tied	
40-plus field goal percentage	8-1
Under 40 field goal percentage	1-4
30-nlus 3-noint field goal porcontage	
30-plus 3-point field goal percentage Under 30 3-point field goal percentage	
Under 30 3-point field goal percentage	2-3
90-plus free throw percentage	0-0
80-plus free throw percentage	2-0
70-plus free throw percentage	4-2
Under 70 free throw percentage	5_3
Onder 70 nee tinow percentage	
20-plus 3-point attempts	5-3
Under 20 3-point attempts	4-2
More free throw attempts	6-3
Fewer free throw attempts	3-2
Free throw attempts tied	00
More made free throws	
Fewer made free throws	5-2
Made free throws tied	0-0
40-plus free throw attempts	0-0
30-plus free throw attempts	1_1
	4 0
20-plus free throw attempts	4-2
20-plus free throw attempts Under 20 free throw attempts	4-2 5-3
20-plus turnovers forced	4-2 5-3 3-1
20-plus turnovers forced	4-2 5-3 3-1
20-plus turnovers forced 15-plus turnovers forced	4-2 5-3 3-1 4-1
20-plus turnovers forced 15-plus turnovers forced 10-plus turnovers forced	4-2 5-3 3-1 4-1 9-4
20-plus turnovers forced 15-plus turnovers forced 10-plus turnovers forced Under 10 turnovers forced	4-2 5-3 3-1 4-1 9-4 0-0
20-plus turnovers forced 15-plus turnovers forced 10-plus turnovers forced Under 10 turnovers forced 15-plus turnovers	4-2 5-3 3-1 4-1 9-4 0-0 6-5
20-plus turnovers forced 15-plus turnovers forced 10-plus turnovers forced Under 10 turnovers forced 15-plus turnovers Under 15 turnovers	4-2 5-3 3-1 4-1 9-4 0-0 6-5 3-0
20-plus turnovers forced 15-plus turnovers forced 10-plus turnovers forced Under 10 turnovers forced 15-plus turnovers	4-2 5-3 3-1 4-1 9-4 0-0 6-5 3-0
20-plus turnovers forced	4-2 5-3 3-1 4-1 9-4 0-0 6-5 3-0 1-0
20-plus turnovers forced	4-2 5-3 3-1 4-1 9-4 0-0 6-5 3-0 1-0 7-0
20-plus turnovers forced 15-plus turnovers forced 10-plus turnovers forced Under 10 turnovers forced 15-plus turnovers 20-plus assists 15-plus assists Under 15 assists	4-2 5-3 3-1 9-4 0-0 6-5 3-0 1-0 7-0 1-5
20-plus turnovers forced 15-plus turnovers forced 10-plus turnovers forced Under 10 turnovers forced Under 15 turnovers 20-plus assists 15-plus assists Under 15 assists Under 15 assists	4-2 5-3 3-1 9-4 0-0 6-5 3-0 1-0 7-0 1-5 6-1
20-plus turnovers forced	4-2 5-3 3-1 4-1 9-4 0-0 6-5 3-0 1-0 1-0 1-5 6-1 3-3
20-plus turnovers forced 15-plus turnovers forced 10-plus turnovers forced Under 10 turnovers forced Under 15 turnovers 20-plus assists 15-plus assists Under 15 assists Under 15 assists	4-2 5-3 3-1 4-1 9-4 0-0 6-5 3-0 1-0 1-0 1-5 6-1 3-3
20-plus turnovers forced	4-2 5-3 3-1 9-4 9-6 9-6 9-6 9-6 9-1
20-plus turnovers forced	4-2 5-3 3-1 9-4 9-6 9-6 9-6 9-6 9-1
20-plus turnovers forced	4-2 5-3 3-1 9-4 9-4 0-0 1-0 1-0 1-5 6-1 3-3 0-1 2-0 5-3
20-plus turnovers forced	4-2 5-3 3-1 4-1 9-4 0-0 6-5 3-0 1-0 7-0 1-5 6-1 3-3 0-1 2-0 5-3 4-3
20-plus turnovers forced	4-2 5-3 3-1 4-1 9-4 0-0 6-5 3-0 1-0 7-0 1-5 6-1 3-3 0-1 2-0 5-3 4-3 2-0
20-plus turnovers forced	4-2 5-3 3-1 4-1 9-4 0-0 6-5 3-0 1-0 7-0 1-5 6-1 3-3 0-1 5-3 4-3 2-0 0-0
20-plus turnovers forced	4-2 5-3 3-1 4-1 9-4 0-0 6-5 3-0 1-0 7-0 1-5 6-1 3-3 0-1 5-3 4-3 2-0 0-0
20-plus turnovers forced	4-2 5-3 3-1 4-1 9-4 0-0 6-5 3-0 1-0 7-0 1-5 6-1 5-3 4-3 2-0 0-0 0-1
20-plus turnovers forced	4-2 5-3 3-1 9-4 0-0 6-5 3-0 1-0 1-5 6-1 3-3 0-1 5-3 4-3 2-0 0-1 0-1 1-2
20-plus turnovers forced	4-2 5-3 3-1 9-4 0-0 6-5 3-0 1-0 1-5 6-1 3-3 0-1 5-3 4-3 2-0 0-1 1-2 0-1 1-2 0-1
20-plus turnovers forced	4-2 5-3 3-1 4-1 9-4 0-0 1-5 3-0 1-0 7-0 1-5 6-1 3-3 4-3 2-0 0-1 1-2 0-1 1-2 0-4
20-plus turnovers forced	4-2 5-3 3-1 4-1 9-4 0-0 1-6 3-0 1-0 7-0 1-5 6-1 3-3 2-0 0-1 5-3 4-3 2-0 0-1 1-2 0-1 1-2 0-4 5-3
20-plus turnovers forced	
20-plus turnovers forced	4-2 5-3 3-1 4-1 9-4 0-0 6-5 3-0 1-0 7-0 1-5 3-3 0-1 5-3 0-1 1-2 0-0 0-1 0-1
20-plus turnovers forced	4-2 5-3 3-1 4-1 9-4 0-0 6-5 3-0 1-0 7-0 1-5 3-3 0-1 5-3 0-1 1-2 0-0 0-1 0-1
20-plus turnovers forced	4-2 5-3 3-1 4-1 9-4 0-0 6-5 3-0 1-0 7-0 1-5 6-1 2-0 0-1 0-1 0-1
20-plus turnovers forced	
20-plus turnovers forced	4-2 5-3 3-1 4-1 9-4 0-0 6-5 3-0 1-0 7-0 1-5 6-1 2-0 0-1 1-2 0-4 0-1 0-1 3-1 0-1 3-1 0-1 0-1 0-1 0-0
20-plus turnovers forced	
20-plus turnovers forced	4-2 5-3 3-1 4-1 9-4 0-0 1-5 3-0 1-0 1-5 6-1 2-0 5-3 0-1 1-2 0-4 0-1
20-plus turnovers forced	4-2 5-3 3-1 4-1 9-4 0-0 1-5 3-0 1-0 1-5 6-1 2-0 5-3 0-1 1-2 0-4 0-1

——— last time it happened

MIAMI INDIVIDUAL

Scored 20-29 points	Mykea Gray (21) vs. [8/8] Florida State (1/5/20)
	Beatrice Mompremier (31) at [19/20] DePaul (11/23/19)
Scored 40+ points	Renee Taylor (42) at Houston (12/19/05)
	. Beatrice Mompremier (27 vs. Syracuse, 21 vs. FGCU) (3/8-3/22)
Made 10-14 field goals	Beatrice Mompremier (12) at [19/20] DePaul (11/23/19)
Made 15+ field goals	
Made six 3-point field goals	Mykea Gray (6) at Virginia Tech (2/21/19)
Made seven-plus 3-point field goa	Is Sarah Mortensen (8) at FIU (11/6/18)
Made 10-14 free throws	Emese Hof (11) at [13/14] Syracuse (1/23/19)
Made 15+ free throws	Desma Thomas (16) vs. Georgetown (2/25/97)
Had 15-19 rebounds	Beatrice Mompremier (18) at [19/20] DePaul (11/23/19)
Had 20+ rebounds	Beatrice Mompremier (22) vs. [22/20] Arizona State (3/24/19)
Had 10+ assists	Laura Cornelius (10) at No. 13/14 Syracuse (1/23/19)
Had 5-9 steals	Mykea Gray (5) vs. NC A&T (11/22/19)
Had 5+ blocks	Beatrice Mompremier (5) vs. Washington State (12/21/19)
Had a double-double	Brianna Jackson (14 pts, 10 reb) vs. [8/8] Florida State (1/5/20)
20 points and 20 rebounds Bea	trice Mompremier (24 pts, 21 reb) vs. [11/11] Marquette (11/15/18)

MIAMI TEAM

Scored 80-89 points	
Scored 90-99 points	
Scored 100+ points	
Scored 100+ points in a conference game	
Had 50-59 rebounds	
Made 30-34 field goals	
Made 35-39 field goals	
Made 40+ field goals	
Made 10-14 3-point field goals	11 vs. Jackson State (11/10/19)
Made 15+ 3-point field goals	
Made 20-29 free throws	
Made 30 free throws	
Dished 20-25 assists	
Dished 25-29 assists	
Dished 30+ assists	
Recorded 15-19 steals	15 vs NC A&T (11/22/19)
Recorded 20+ steals	
Posted 10+ blocks	
Four players with 10+ points Mompremier (15), Gray (15), E	
Five players with 10+ points Hof (22), Mompremier (17), Marsha	
Two players with 20+ points Endia Banks (23), Be	
Two players with double-figure rebounds Emese Hof (
Two players with double-doubles Mompremier (21 pts,	
Won by 30-39 points	
Won by 40-49 points	
Won by 50+ points	
Won in overtime	
Lost in overtime	
Defeated a ranked opponent	
Lost to a ranked opponent	
Defeated a top 6-10 opponent	
Lost to a top 6-10 opponent	
Defeated a top-5 opponent	
Lost to a top-5 opponent	

MIAMI OPPONENT

Scored 80-89 points	
Scored 90-99 points	
Scored 100+ points	
Won by 30-39 points	
Won by 40-49 points	
Individual scored 30-39 points	Paris Kea (31) vs. North Carolina (2/4/18)
Individual scored 40+ points	
Individual had 15-19 rebounds	Regan Magarity (19) vs. Virginia Tech (2/21/19)
Individual had 20+ rebounds	Crystal Langhorne (22) vs. Maryland (2/17/05)
Individual had 10+ assists	Kennedy Leonard (13) vs. Colorado (12/2/18)
Individual had 5+ steals	Lauren Dickerson (6) vs. Miami (OH) (11/30/19)
Individual had 5+ blocks	Brianna Turner (5) vs. Notre Dame (2/7/19)



HEAD COACH KATIE MEIER

15th Season | Duke, 1989 (B.A.) | Duke, 1990 (M.A.)

Hometown: Wheaton, III. | Head Coach: Charlotte, 2001-05 | Miami, 2005-pres.

MEIER'S CAREER

Assistant Coach	
1993-94	UNC Asheville
1994-99	Tulane
Associate Head Coa	ach
1999-2001	Tulane
Head Coach	
2001-05	Charlotte
2005-pres.	Miami

EDUCATION

Wheaton Central High School, 1985 Duke University, 1989 B.A. English (Literature) Duke University, 1990 M.A. English (Teaching English)

NCAA APPEARANCES

2003 - Charlotte - First Round
2011 - Miami - Second Round
2012 - Miami - Second Round
2013 - Miami - First Round
2015 - Miami - Second Round
2016 - Miami - First Round
2017 - Miami - Second Round
2018 - Miami - First Round

WNIT APPEARANCES

2004 - Charlotte - Second Roun	10
2005 - Charlotte - First Round	
2006 - Miami - Second Round	
2010 - Miami - Finals	
2014 - Miami - First Round	

PLAYING CAREER

Wheaton Central High School, 1981-85 Duke University, 1985-90 BBC Mini-Flat Waregem (Belgium), 1990-93

MISCELLANEOUS

ACC Rookie of the Year, 1986 GTE Academic All-American, 1988 First Team All-ACC, 1990 Kodak/WBCA District All-American, 1990 Duke Hall of Honor Inductee, 2002 ACC 50th Anniversary Team, 2002 C-USA Coach of the Year, 2003 WBCA Region 4 Coach of the Year, 2003 ACC Legend, 2006 Wheaton Central HS HOF Inductee, 2009 ACC Coach of the Year, 2011 WBCA Region 2 Coach of the Year, 2011 AP National Coach of the Year, 2011 USA Basketball Coach of the Year, 2013 UM Sports HOF Inductee, 2017 Katie Meier completed her 14th season at the helm of the Hurricanes' women's basketball program in 2018-19. A well-known and respected figure in women's basketball with 18 years of head coaching experience, Meier has worked tirelessly to put her mark on Miami's program and to build a winning tradition.

In 2018-19, Meier guided her team to a 10th consecutive postseason appearance, including an eighth trip to the NCAA Tournament in the last nine years and fifth straight NCAA Tournament bid. Miami also reached 20-plus wins for the ninth time in 10 years and double-digit ACC victories for the seventh time in nine years.

Through the 2017-18 campaign, Meier has a career record of 353-217, including a 277-172 mark at Miami.

Honors and Accolades

Meier has been recognized for her coaching success numerous times throughout her career. From being named a co-recipient of the 2013 USA Basketball National Coach of the Year award following a 9-0 record and gold medal at the 2013 FIBA U19 World Championship, to being inducted into the University of Miami Sports Hall of Fame in 2017, Meier's name has become synonymous with elite basketball.

One of the most prestigious honors bestowed on Meier came at the conclusion of the 2010-11 season when she was named the Associated Press National Coach of the Year - sharing the award with Connecticut's Geno Auriemma and Stanford's Tara VanDerveer. That season, Meier led the Hurricanes into the NCAA tournament for the first time since 2004 and coached the Canes to their first NCAA Tournament win since 1993.

The Canes entered the 2010-11 season with high internal expectations, but were picked eighth in the Preseason ACC Poll. Miami exceeded all outside expectations posting a perfect 20-0 record inside BankUnited Center and finished conference play with a 12-2 record, earning their first regular season conference title since joining the league in 2004. As a result, Meier was named the ACC Coach of the Year and later would be selected as the WBCA/RUSSELL ATHLETIC Region 2 Coach of the Year, as voted on by her peers.

During the 2011-12 season, Meier coached the Canes to their highest ranking in program history at No. 5. Miami went undefeated at home for the second consecutive season, pushing the home win streak to 40 games.

Five people who have been assistants for Meier during her head coaching career have gone on to earn Division I head coaching positions: Lynn Bria (Stetson), Amanda Butler (Florida and Clemson), Darrick Gibbs (North Florida), Carolyn Kieger (Marquette) and Stephanie McCormick (Western Carolina). Additionally, 22 of Meier's players at Miami have gone on to play professionally after their college careers.

<u>A New Era</u>

Hired April 19, 2005, Meier was appointed by then-Miami AD Paul Dee in front of national and local media, fans, alumni and support staff, signifying the beginning of a new era.

Following an unprecedented career as one of the greatest athletes to ever play in the Atlantic Coast Conference, Meier quickly established herself in the coaching ranks. Following an impressive four-year tenure as the head coach at Charlotte where she helped

MEIER'S		RECOF	RDS
School	Years	Overall	Conf.
Charlotte	2001-05	76-45	36-20
Miami	2005-pres.	286-177	112-104
Overall	18		148-124

bring the 49er program into national prominence, Meier made it clear that her goal was to make Miami one of the premier women's basketball programs in the country.

Creating a Winning Program

In her first season, Meier wasted little time in making the first steps towards those goals. After receiving little attention in the ACC preseason polls, the Hurricanes posted an impressive overall record of 17-13. Under Meier, Miami earned a berth into the second round of the 2006 Women's National Invitation Tournament and standout Tamara James produced one of the greatest seasons ever seen by a UM player, becoming Miami's all-time leading scorer. James was selected with the eighth overall pick in the 2006 WNBA Draft by the Washington Mystics.

Over the next two years, the Hurricanes continued to develop under Meier's direction. Miami's Renee Taylor emerged as the ACC's leading scorer in 2006-07, while Maurita Reid finished the 2007-08 campaign with 110 steals, good for second in the ACC and fifth in the NCAA.

With the No. 21-ranked incoming recruiting class, Meier and the Hurricanes saw significant improvement during the 2008-09 season. The freshman class was highlighted by McDonald's All-American Shenise Johnson of Henrietta, N.Y., and Riquna Williams from nearby Pahokee, Fla. Under Meier's guidance, Johnson was named the ACC Rookie of the Week on three occasions and was named to the ACC All-Freshmen team as well as ACC Honorable Mention. The

versatile guard/forward also led the U19 USA team to a gold medal finish in the 2009 World Championships in Bangkok, Thailand. The 2009-10 season was one of the most successful in program history. Under Meier's vision, the Hurricanes advanced to the WNIT Championship game. Miami posted a 22-14 overall record - the first 20-win campaign since the 2002-03 season and just the eighth all-time in history. In her sophomore season, Johnson was named first team All-ACC, while a healthy Riquna Williams garnered second-team honors. The tandem led Miami to a 5-1 WNIT record - the deepest postseason run in team history, with both earning all-tournament honors along the way.

Following the success of the 2009-10 campaign, Meier signed a contract extension through 2015 and the Hurricanes continued their rise in the ACC. Miami earned a conference regular season title in 2010-11 and returned to the NCAA Tournament for the first time in seven seasons. Johnson was named to four different All-America squads and became the second player in program history to be named the conference player of the year (Frances Savage - BIG EAST - 1992). Williams, along with Johnson, was named First Team All-ACC and was the conference scoring leader, posting 21.7 points per game.

Miami's dominance continued into the 2011-12 season. The Canes finished second in the conference standings with a record of 14-2 and were 26-6 overall, earning a No. 3 seed in the NCAA Tournament. UM also defeated the eventual conference tournament champion, Maryland, both times they played in the regular season.

Seniors Shenise Johnson and Riquna Williams continued to shine in the ACC as the duo were second and third in the league in scoring and each were again named First Team All-ACC. Johnson was also named to the All-ACC Defensive Team for the third consecutive season and earned a place on five different All-America teams, including the WBCA squad for the second straight year. Williams earned AP All-America third team recognition in her final collegiate campaign as well.

The Hurricanes went to a school record third straight NCAA Tournament in 2012-13, earning a No. 8 seed. Meier's Hurricanes defeated two top-10 opponents during the season, besting No. 6/7 Penn State and knocking off No. 5/4 Duke on senior day, marking the first win over a team in the top four of either poll in program history and the school's first win over the Blue Devils, who went 20-1 against ACC opponents that season, including winning the ACC Tournament.

After reaching the WNIT in 2014, Meier guided the Hurricanes back to the NCAA

Tournament in 2015 and the 11th-seeded Hurricanes defeated No. 6 seed Washington in the first round, before dropping their second round matchup against third-seeded lowa, the host school.

Earlier in the 2014-15 season, Meier also led the Hurricanes to the program's first win over a team in the top four of the AP Poll. They defeated No. 4/4 Notre Dame, 78-63, the Fighting Irish's only loss in their first two years in the ACC. Sophomore guard Adrienne Motley went on to be named a consensus First Team All-ACC pick after averaging 16.9 points on 49.2 percent shooting. Meier also earned her 250th career win during the season.

In 2015-16, Meier led Miami to a 24-9 record to tie for the fifth-most wins in a season in program history. Miami received a No. 5 seed the NCAA Tournament and made its fifth appearance in the field in the past six years. The 2015-16 campaign also saw the Hurricanes beat both Duke and North Carolina in the same year for the first time. The victory at North Carolina was good for the 200th of Meier's tenure at Miami. Adrienne Motley was also tabbed as a consensus First Team All-ACC honoree for the second straight year, in addition to garnering WBCA All-America Team Honorable Mention recognition.

In 2016-17, Meier guided the Hurricanes to a second straight 24-9 record. In the quarterfinals of the ACC Tournament, Miami again defeated a Florida State team ranked in the top 10, downing the No. 8/12 Seminoles, 56-54, to earn back-to-back semifinal appearances for the first time. The Hurricanes beat four top-25 teams, defeating three ranked teams – two of which were in the top 10 – away from home for the first time in the ACC era. Miami earned a No. 4 seed in the NCAA Tournament, hosting the first two rounds of play, and reached the second round for the fourth time in seven years.

Adrienne Motley and Jessica Thomas were both Second Team All-ACC picks in 2016-17, with Motley becoming Miami's fifth WNBA Draft pick. In addition, Motley, Thomas and Keyona Hayes formed the second Miami teammate trio to all reach 1,000 points and each signed a WNBA contract, the first time three Hurricanes in the same class did so.

Despite losing many talented players to graduation and injuries, Meier led the Hurricanes to a 21-11 finish in 2017-18 and surpassed 250 wins in her tenure with the program. Erykah Davenport, a Second Team All-ACC honoree, and Keyanna Harris became the first Miami seniors to make four straight NCAA Tournaments. Miami had two freshman all-league honorees for the first time since 1992-93 in the BIG EAST, as Mykea Gray and Kelsey Marshall both made the cut.

Establishing Her Legacy as a Player

Meier's success as a coach is a direct reflection of her playing career as a standout at Duke University. A four-year letter winner for the Blue Devils under head coach Debbie Leonard from 1986-90, Meier's name is scattered throughout the Duke record books.

She currently ranks among the school's all-time career leaders in scoring average (16.2 points per game), steals (232), free throws made (447) and free throws attempted (624). She is also listed among Duke's leaders in career points (1,761), field goals made (653), field goals attempted (1,283), assists (409) and rebounding average (6.1 rebounds per game).

Meier wasted no time making her mark at Duke, earning ACC Rookie of the Year and Basketball Yearbook Freshman All-America honors in 1986. Meier injured her knee in 1988 during her junior season and ultimately missed the entire 1988-89 campaign while recovering.

Meier returned to Duke for her senior season in 1990 without missing a beat, earning Kodak/WBCA District 2 All-America and All-ACC first team accolades while being named the Blue Devils' most valuable player.

In 2002, Meier was honored by Duke for her efforts as a player when she was named to the inaugural induction class in the Blue Devils' Hall of Honor. That same year, Meier was named to the ACC's 50th Anniversary Team. In 2006, she was once again honored by the conference when she was named an ACC Legend at the 2006 ACC Women's Basketball Tournament.

Meier's success on the court was only outdone by her accomplishments in the classroom. She was named to the Dean's List from 1986-88. In 1988 she also earned GTE Academic All-America Second Team honors.

After receiving a bachelor's degree in English literature with cum laude honors in 1989, Meier went on to earn a master's degree in teaching English from Duke in 1990. Following her career at Duke, Meier moved overseas to play three seasons with BBC Mini-Flat Waregem in Belgium from 1990-93. There, she helped lead her team to three First Division regular season titles and one Belgian Cup Championship. While in Belgium, Meier also spent time teaching classes of conversational English while coaching teams of 15- to 17-year-olds.

A native of Wheaton, III., Meier graduated from Wheaton Central High School in 1985 and in October 2009 was inducted into her high school's athletic hall of fame.

MEIER	YEAR-B	Y-YEAR		
		Overall	Conf.	Post-
Year	School	W-L	W-L Fin	ish Season
2001-02	Charlotte	16-13	7-7 t-7	
2002-03	Charlotte	21-9	12-2 1	NCAA 0-1
2003-04	Charlotte	17-14	8-6 7	WNIT 1-1
2004-05	Charlotte	22-9	9-5 t-5	WNIT 0-1
2005-06	Miami	17-13	6-8 6	WNIT 1-1
2006-07	Miami	11-19	2-12 11	
2007-08	Miami	9-21	2-12 12	
2008-09	Miami	13-17	2-12 t-10	
2009-10	Miami	22-14	4-10 t-10	WNIT 5-1
2010-11	Miami	28-5	12-2 t-1	NCAA 1-1
2011-12	Miami	26-6	14-2 2	NCAA 1-1
2012-13	Miami	21-11	11-7 t-4	NCAA 0-1
2013-14	Miami	16-15	8-8 8	WNIT 0-1
2014-15	Miami	20-13	8-8 8	NCAA 1-1
2015-16	Miami	24-9	10-6 t-5	NCAA 0-1
2016-17	Miami	24-9	10-6 7	NCAA 1-1
2017-18	Miami	21-11	10-6 t-6	NCAA 0-1
2018-19	Miami	25-9	12-4 4	NCAA 1-1
2019-20	Miami	9-5	1-2 -	-
	Overall	362-222	148-125	12-14



G || Kenza Saglues Fr. || 5-9 || Montpellier, France

PLAYER HIGHS

- Knocked down her first collegiate bucket against Miami (OH) (11/30/19)
- Ranked the No. 20 international player in the 2018 class by ProspectsNations.com
- Four-star prospect and second-best player from France
- Represented France at the FIBA U18 Women's European Championship (Division A), helping her country to a seventh-place finish in Udine, Italy
- Averaged 8.1 points, 2.0 rebounds and 1.7 assists in seven games
- Also played in the FIBA U16 Women's European Championship in 2016
- Graduated from INSEP, a French training institute for the nation's elite athletes between 15-18 (alums include Tony Parker and Clint Capela)
- Is the first Frenchwoman to player under Katie Meier

2019-20 game-by-game

Minutes

19-20	JA NC
Points 19-20	IUF at a #7/ ML
Field Goals Made 19-202, 2x, last vs. Florida State (1/5/20) Career2, 2x, last vs. Florida State (1/5/20)	#14 BIN UN
Field Goals Attempted 19-207, 2x, last vs. Florida State (1/5/20) Career7, 2x, last vs. Florida State (1/5/20)	W/ W/ at (<u>#8</u>
3-Point Field Goals Made 19-202, 2x, last vs. Florida State (1/5/20) Career2, 2x, last vs. Florida State (1/5/20)	To Ga Mir
3-Point Field Goals Attempted 19-207, 2x, last vs. Florida State (1/5/20) Career7, 2x, last vs. Florida State (1/5/20)	Poi FG 3F(
Free Throws Made 19-20	FT
Free Throws Attempted 19-202, 2x, last vs. UNCA (12/20/19) Career2, 2x, last vs. UNCA (12/20/19)	
Rebounds 19-202, 3x, last vs. Florida State (1/5/20) Career2, 3x, last vs. Florida State (1/5/20)	
Assists 19-20	
Blocks 19-20N/A CareerN/A	
Steals N/A 19-20 N/A Career N/A	
Double-Doubles 19-20N/A CareerN/A	
Double-Digit Game 19-20N/A CareerN/A	

				Tota	ı	3-Point	ers	Free th	nrows		Rebour	nds								
Opponent	Date	gs	min	fg-fga	pct	3fg-fga	pct	ft-fta	pct	off	def	tot	avg	pf	а	t/o	blk		pts	av
JACKSON ST.	11/10/19		3	0-0	.000	0-0	.000	0-0	.000	0	0	0	0.0	0	0	3	0	0	0	0.
NORTH FLORIDA	11/13/19		5	0-0	.000	0-0	.000	0-0	.000	0	0	0	0.0	0	1	0	0	0	0	0.
UPUI	11/17/19		0	0-0	.000	0-0	.000	0-0	.000	0	0	0	0.0	0	0	0	0	0	0	0.
at #19/20 DePaul	11/23/19		dnp	-	-	-	-	-	-	-	-	-	-	-	-	-	-	-	-	
#7/5 OREGON STATE	11/29/19		6	0-1	.000	0-1	.000	0-0	.000	0	0	0	0.0	1	0	0	0	0	0	0.
Miami (OH)	11/30/19		12	1-2	.500	1-2	.500	0-0	.000	0	2	2	0.4	0	0	1	0	0	3	0.
#14/16 INDIANA	12/04/19		5	0-1	.000	0-1	.000	0-0	.000	0	0	0	0.3	1	0	0	0	0	0	0.
BINGHAMTON	12/17/19		6	0-3	.000	0-2	.000	2-2	1.000	0	0	0	0.3	1	1	1	0	0	2	0.
UNC ASHEVILLE	12/20/19		19	2-7	.286	2-7	.286	1-2	.500	0	2	2	0.5	2	2	2	0	0	7	1.
WASHINGTON ST.	12/21/19		2	0-0	.000	0-0	.000	0-0	.000	0	0	0	0.4	0	0	0	0	0	0	1.
WAKE FOREST	12/29/19		5	0-0	.000	0-0	.000	0-0	.000	0	0	0	0.4	0	0	0	0	0	0	1.
at Georgia Tech	01/02/20		0	0-0	.000	0-0	.000	0-0	.000	0	0	0	0.4	0	0	0	0	0	0	1.
#8 FLORIDA STATE	01/05/20		24	2-7	.286	2-7	.286	0-0	.000	1	0	1	0.4	2	2	2	0	0	6	1.
Totals		0	87	5-21	.238	5-20	.250	3-4	.750	1	4	5	0.4	7	6	9	0	0	18	1.
Vinutes/game: 7.3 Points/game: 1.5 FG Pct: 23.8 3FG Pct: 25.0 FT Pct: 75.0							Tu		me: 0.5 game: 0.8 over ratio:											

Career Stats

Jaice	71 Jlai	3																		
			Total		3-Point		F-Throw	Rebounds			Rebounds							Scoring		
Season	gp-gs	min/avg	fg-fga	pct	fg-fga	pct	ft-fta	pct	off	def	tot	avg	pf	fo	ast	to	blk	stl	pts	avg
2019-20	12-0	87/7.3	5-21	.238	5-20	.250	3-4	.750	1	4	5	0.4	7	0	6	9	0	0	18	1.5
TOTAL	12-0	87/7.3	5-21	.238	5-20	.250	3-4	.750	1	4	5	0.4	7	0	6	9	0	0	18	1.5



F || Moulayna Johnson Sidi Baba Fr. || 6-0 || Arsta, Sweden

PLAYER HIGHS

Steals 19-20 2, 2x, last vs. NC A&T (11/22/19) Career.... 2, 2x, last vs. NC A&T (11/22/19)

Field Goals Made 19-203, 2x, last vs. DePaul (11/23/19) Career.....3, 2x, last vs. DePaul (11/23/19)

Field Goals Attempted 19-209, vs. DePaul (11/23/19) Career.....9, vs. DePaul (11/23/19)

3-Point Field Goals Made 19-202, vs. DePaul (11/23/19) Career.....2, vs. DePaul (11/23/19)

3-Point Field Goals Attempted 19-204, vs. DePaul (11/23/19) Career.....4, vs. DePaul (11/23/19)

Free Throws Made 19-20...2, 3x, last vs. Washington St (12/21/19) Career......2, 2x, last vs. DePaul (11/23/19)

Free Throws Attempted

19-204, vs. DePaul (11/23/19) Career.....4, vs. DePaul (11/23/19)

....

Double-Doubles

19-20 Career	
Double-Digit Game 19-20 Career	

- · Paces all Miami freshmen in minutes, averaging 20.8 per game
- · Four-star international prospect according to Kelli Moore Basketball
- Represented Sweden in August 2018 at the FIBA U18 Women's European Championship in Udine, Italy
- Logged a double-double in all three outings, highlighted by a 12-point, 18-rebound performance against Ireland
- Played for Sweden in the FIBA U16 Women's European Championship (Div. A)
- Becomes the second Swedish player to sign with Miami during Katie Meier's tenure

2019-20 game-by-game

				Tota		3-Poin	ters	Free th	nrows		Rebou	nds								
Opponent	Date	gs	min	fg-fga	pct	3fg-fga	pct	ft-fta	pct	off	def	tot	avg	pf	а	t/o	blk	stl	pts	avg
JACKSON ST.	11/10/19		19	1-3	.333	1-3	.333	0-0	.000	1	1	2	2.0	1	3	1	1	2	3	3.0
NORTH FLORIDA	11/13/19		20	3-5	.600	1-3	.333	0-2	.000	1	1	2	2.0	0	1	0	0	0	7	5.0
IUPUI	11/17/19		27	0-3	.000	0-1	.000	0-0	.000	0	1	1	1.7	3	1	1	0	0	0	3.3
vs N.C. A&T	11/22/19	*	25	1-6	.167	1-4	.250	2-2	1.000	3	3	6	2.8	0	0	0	0	2	5	3.8
at #19/20 DePaul	11/23/19	*	33	3-9	.333	2-4	.500	2-4	.500	3	3	6	3.4	3	4	2	0	0	10	5.0
#7/5 OREGON STATE	11/29/19	*	24	1-4	.250	0-2	.000	1-2	.500	0	2	2	3.2	0	1	1	0	0	3	4.7
MIAMI (OH)	11/30/19		21	1-5	.200	1-3	.333	0-0	.000	1	2	3	3.1	0	2	2	0	0	3	4.4
#14/16 INDIANA	12/04/19		23	1-5	.200	1-3	.333	0-0	.000	1	4	5	3.4	0	1	1	0	0	3	4.3
BINGHAMTON	12/17/19		16	1-3	.333	0-1	.000	0-0	.000	1	2	3	3.3	1	0	2	0	1	2	4.0
WASHINGTON ST.	12/21/19		11	1-2	.500	0-0	.000	2-2	1.000	1	1	2	3.2	0	0	1	0	0	4	4.0
WAKE FOREST	12/29/19		21	2-6	.333	1-3	.333	0-3	.000	1	3	4	3.3	0	1	0	0	0	5	4.1
at Georgia Tech	01/02/20		10	0-1	.000	0-1	.000	0-0	.000	2	1	3	3.3	0	0	1	0	0	0	3.8
Totals		3	250	15-52	.288	8-28	.286	7-15	.467	15	24	39	3.3	8	14	12	1	5	45	3.8
Games played: 12							Re	bounds	game: 3.3	3										
Minutes/game: 20.8							As	sists/ga	ne: 1.2											

Rebounds/game: 3.3 Assists/game: 1.2 Turnovers/game: 1.0 Assist/turnover ratio: 1.2 Steals/game: 0.4 Blocks/game: 0.1

Ca	reer	Stats

<u> </u>			Total		3-Point		F-Throw	s	Rebounds						Scoring					
Season	gp-gs	min/avg	fg-fga	pct	fg-fga	pct	ft-fta	pct	off	def	tot	avg	pf	fo	ast	to	blk	stl	pts	avg
2019-20	12-0	87/7.3	5-21	.238	5-20	.250	3-4	.750	1	4	5	0.4	7	0	6	9	0	0	18	1.5
TOTAL	12-0	87/7.3	5-21	.238	5-20	.250	3-4	.750	1	4	5	0.4	7	0	6	9	0	0	18	1.5



G || Destiny Harden R-So. || 6-0 || Chicago, III.

PLAYER HIGHS

- Posted a season-high seven points against Florida State (1/5)
- · Sat out the 2018-19 season due to NCAA transfer rules
- Played her freshman season at West Virginia University (2017-18)
- · Played in 35 of 37 games for the Mountaineers, totaling 2.5 points and 1.5 rebounds in 8.2 minutes per game
- · Listed as a four-star recruit by ProspectsNation.com and a three-star prospect by espnW HoopGurlz
- · Earned Chicago Tribune Second Team All-State and USA TODAY All-USA Illinois Second Team honors
- Averaged 18.0 points, 8.0 rebounds and 4.0 assists as a senior in high school, leading her team to a regional title

2019-20 game-by-game

Minutes

19-20 11, vs. Florida State (1/5/20) Career......20, vs. Coppin State (12/10/17) Points Rebounds Assists 19-20N/A Career......3, vs. Morgan State (12/18/17) Steals Blocks 19-20N/A Career..2, 3x, last vs. Morehead State (12/21/17) Field Goals Made 19-203, vs. Florida State (1/5/20) Career..4, 4x, last vs. St. Joseph's (3/18/18) Field Goals Attempted 19-207, vs. Florida State (1/5/20) Career..7, 2x, last vs. Florida State (1/5/20) Free Throws Made **Free Throws Attempted** Double-Doubles 19-20N/A Career.....N/A Double-Digit Game 19-20N/A Career.....N/A

	2019-20	u game-	bv-da	ame											_	_				
		Ŭ																		
				Tota	I	3-Poin	ters	Free t	hrows		Rebou	nds								
	Opponent	Date gs	min	fg-fga	pct	3fg-fga	pct	ft-fta	pct	off	def	tot	avg	pf	а	t/o	blk	stl	pts	avg
))	JACKSON ST.	11/10/19	8	0-0	.000	0-0	.000	0-0	.000	0	1	1	1.0	2	0	1	0	1	0	0.0
$^{\prime}$	NORTH FLORIDA	11/13/19	4	0-1	.000	0-0	.000	0-0	.000	0	0	0	0.5	1	0	1	0	0	0	0.0
	IUPUI	11/17/19	dnp	-	-	-	-	-	-	-	-	-	-	-	-	-	-	-	-	-
<u>۱</u> ۱	vs N.C. A&T	11/22/19	3	0-0	.000	0-0	.000	0-0	.000	0	0	0	0.3	0	0	1	0	0	0	0.0
3)	at #19/20 DePaul	11/23/19	dnp	-	-	-	-	-	-	-	-	-	-	-	-	-	-	-	-	-
"	#7/5 OREGON STATE	11/29/19	2	0-1	.000	0-1	.000	0-0	.000	1	0	1	0.5	1	0	1	0	0	0	0.0
	MIAMI (OH)	11/30/19	5	1-1	1.000	0-0	.000	0-2	.000	1	0	1	0.6	2	0	0	0	1	2	0.4
))	BINGHAMTON	12/17/19	6	1-1	1.000	0-0	.000	0-0	.000	0	4	4	1.2	1	0	1	0	0	2	0.7
7)	UNC ASHEVILLE	12/20/19	9	0-5	.000	0-0	.000	2-2	1.000	1	0	1	1.1	2	0	1	0	3	2	0.9
	WASHINGTON ST.	12/21/19	dnp	-	-	-	-	-	-	-	-	-	-	-	-	-	-	-	-	-
.	at Georgia Tech	01/02/20	4	0-1	.000	0-0	.000	0-0	.000	0	0	0	1.0	0	0	0	0	0	0	0.8
A	#8 FLORIDA STATE	01/05/20	11	3-7	.429	1-1	1.000	0-0	.000	2	3	5	1.4	3	0	1	0	0	7	1.4
$^{\prime}$	Totals	0	52	5-17	.294	1-2	.500	2-4	.500	5	8	13	1.4	12	0	7	0	5	13	1.4

Games played: 9 Minutes/game: 5.8 Points/game: 1.4 FG Pct: 29.4 3FG Pct: 50.0 FT Pct: 50.0

Rebounds/game: 1.4 Turnovers/game: 0.8 Steals/game: 0.6

			Total		3-Point		F-Throw	s		Rebo	ounds								Scori	ng
Season	gp-gs	min/avg	fg-fga	pct	fg-fga	pct	ft-fta	pct	off	def	tot	avg	pf	fo	ast	to	blk	stl	pts	avg
2017-18*	35-0	286/8.2	35-79	.443	0-0	.000	18-41	.439	25	26	51	1.5	34	1	12	23	10	19	88	2.5
2019-20	9-0	52/5.8	5-17	.294	1-2	.500	2-4	.500	5	8	13	1.4	12	0	0	7	0	5	13	1.4
TOTAL	9-0	52/5.8	5-17	.294	1-2	.500	2-4	.500	5	8	13	1.4	12	0	0	7	0	5	13	1.4
All*	44-0	338/7.7	40-96	.417	1-2	.500	20-45	.444	30	34	64	1.5	46	1	12	30	10	24	101	2.3

* Statistics from prior team/school

Career Stats



G || Endia Banks Jr. || 5-9 || Duluth, Ga.

PLAYER HIGHS

Minutes

Points

Rebounds

19-206, vs. DePaul (11/2 Career......10, 2x, vs. Quinnipiac (3/1

Assists 19-20 6, 2x, last vs. NC A&T (11/2 Career......8, vs. Kentucky (12/1

Steals

Blocks

19-20 Career.... 1, 6x, last vs. Quinnipiac (3/

Field Goals Attempted

3-Point Field Goals Made

3-Point Field Goals Attempted 19-204, vs. Jackson St. (11/1 Career.....6, vs. Indiana (12

Free Throws Made

19-20 5, vs. Binghamton (12/1 Career......6, vs. Michigan State (11/3

Free Throws Attempted

Double-Doubles

12

19-20 Career	
Double-Digit Game	_
19-20	
Career	17

- · Recorded the first 20-point outing her career with 23 points against IUPUI
- Finished third among Hurricanes in 2018-19 rebounding (3.5), offensive rebounding (0.8) and assists (2.2)
- Tabbed to the All-ACC Academic Team as a freshman
- · Joined classmate Mykea Gray as the first Miami freshmen to start every game since Shenise Johnson in 2008-09
- · Listed by ProspectsNation.com as a four-star recruit and the No. 53 player in the

2019-20 game-by-game

					Tota	ı	3-Poir	nters	Free th	rows		Rebou	nds								
Opponer		Date	gs	min	fg-fga	pct	3fg-fga	pct	ft-fta	pct	off	def	tot	avg	pf	а	t/o	blk	stl	pts	av
9) JACKS	ON ST.	11/10/19	*	33	4-10	.400	1-4	.250	2-6	.333	2	1	3	3.0	0	6	6	0	3	11	11.0
 9) NORTH 	FLORIDA	11/13/19	*	29	3-6	.500	0-3	.000	0-0	.000	2	3	5	4.0	1	5	2	0	0	6	8.
IUPUI		11/17/19	*	36	9-13	.692	1-3	.333	4-4	1.000	0	3	3	3.7	0	4	2	0	5	23	13.3
 vs N.C. 	A&T	11/22/19	*	24	2-4	.500	1-1	1.000	2-3	.667	0	2	2	3.3	4	6	4	1	1	7	11.8
9) at #19/2	0 DePaul	11/23/19	*	36	2-5	.400	1-2	.500	4-6	.667	0	6	6	3.8	3	3	4	0	3	9	11.
"//5 OF	REGON STATE	11/29/19	*	26	5-8	.625	1-1	1.000	1-3	.333	0	4	4	3.8	2	1	3	0	1	12	11.
MIAMI (OH)	11/30/19	*	24	2-3	.667	1-2	.500	0-0	.000	0	3	3	3.7	1	4	3	0	1	5	10.
9) #14/16	NDIANA	12/04/19	*	30	3-14	.214	2-6	.333	5-6	.833	3	2	5	3.9	0	0	3	0	1	13	10.
8) BINGHA	AMTON	12/17/19	*	32	6-13	.462	0-1	.000	0-1	.000	2	3	5	4.0	0	4	2	0	0	12	10.
UNC AS	SHEVILLE	12/20/19	*	21	3-5	.600	2-3	.667	0-0	.000	2	2	4	4.0	1	3	0	0	0	8	10.
WASHI	NGTON ST.	12/21/19	*	35	6-9	.667	0-2	.000	2-2	1.000	1	2	3	3.9	1	1	1	0	0	14	10.9
9) WAKE	OREST	12/29/19		29	3-7	.429	0-1	.000	1-2	.500	0	3	3	3.8	1	3	4	0	0	7	10.6
7) at Geor	gia Tech	01/02/20	*	31	2-8	.250	1-3	.333	0-0	.000	0	3	3	3.8	1	2	4	0	0	5	10.
#8 FLO	RIDA STATE	01/05/20	*	27	1-8	.125	0-2	.000	0-2	.000	1	3	4	3.8	1	4	5	0	1	2	9.0
9) Totals 9)			14	413	51-113	.451	11-34	.324	21-35	.600	13	40	53	3.8	16	46	43	1	16	134	9.
Games	played: 14							Re	bounds/	game: 3.8	8										
	/game: 29.5								sists/gar												
	ame: 9.6									game: 3.	1										
8) FG Pct:										over ratio											
3FG Pct									eals/gan												
FT Pct									ocks/gan												
9)									o onto, guin												
9)																					
19)																					
9)																					
19)																					
19)																					
9)																					
9)																					
9)																					
7)																					
0)																					
9)																					

Caree	r Stat	ts																		
			Total		3-Point		F-Throws	s		Rebo	ounds								Scori	ng
Season	gp-gs	min/avg	fg-fga	pct	fg-fga	pct	ft-fta	pct	off	def	tot	avg	pf	fo	ast	to	blk	stl	pts	avg
2017-18	32-32	845/26.4	99-222	.446	12-48	.250	37-55	.673	36	105	141	4.4	55	0	87	90	3	34	247	7.7
2018-19	34-14	730/21.5	50-143	.350	14-46	.304	14-23	.609	26	94	120	3.5	43	0	74	48	3	18	128	3.8
2019-20	14-14	413/29.5	51-113	.451	11-34	.324	21-35	.600	13	40	53	3.8	16	0	46	43	1	16	134	9.6
TOTAL	80-60	1988/24.9	200-478	.418	37-128	.289	72-113	.637	75	239	314	3.9	114	0	207	181	7	68	509	6.4



G || Mykea Gray Jr. || 5-4 || Upper Marlboro, Md.

PLAYER HIGHS

· Has scored in double-figures in six straight games

- Tallied the first block of her career against Wake Forest (12/29)
- One of three Miami players to start all 34 contests in 2018-19
- · Scored double-digit points 22 times, including in 20 of the last 24 games with nine in a row, and tallied 15-plus 13 times, with 20-plus on six occasions
- Placed No. 28 in the ACC in scoring (12.6 ppg)
- Florida Sunshine Classic All-Tournament Team
- Tabbed ACC Rookie of the Week three times and earned a spot on the ACC All-Freshman Team in first season season (2017-18)

2019-20 game-by-game

Minutes

MINUTES	Opponent
19-20	JACKSON ST
Points 19-20	IUPUI vs N.C. A&T at #19/20 DeP #7/5 OREGON
Rebounds 19-204, vs. DePaul (11/23/19) Career7, vs. NC State (2/8/18)	MIAMI (OH) #14/16 INDIAN BINGHAMTON
Assists 19-20 5, vs. Binghamton (12/17/19) Career6, 2x, last vs. North Carolina (1/20/19)	UNC ASHEVIL WASHINGTOI WAKE FORES at Georgia Teo
Steals 19-205, vs. NC A&T (11/22/19) Career5, vs. NC A&T (11/22/19)	#8 FLORIDA S Totals
Blocks 19-20 1, vs. Wake Forest (12/29/19) Career	Games played Minutes/game: Points/game: 1 FG Pct: 37.2
Field Goals Made 19-207, 3x, last vs. Florida State (1/5/20) Career9, vs. Stephen F. Austin (11/9/18)	3FG Pct: 34.8 FT Pct: 76.6
Field Goals Attempted 19-2019, vs. NC A&T (11/22/19) Career19, vs. NC A&T (11/22/19)	
3-Point Field Goals Made 19-204, vs. Florida State (1/5/20) Career6, at Virginia Tech (2/21/19)	
3-Point Field Goals Attempted 19-208, vs. NC A&T (11/22/19) Career10, at Virginia Tech (2/21/19)	
Free Throws Made 19-207, 2x, last v vs. Washington St (12/21/19) Career 10, 2x, last vs. Boston College (1/27/19)	
Free Throws Attempted 19-209, vs. Washington St (12/21/19) Career11, 3x, last vs. Boston College (1/27/19)	
Double-Doubles 19-20N/A CareerN/A	
Double-Digit Game 19-20	

			Total		3-Point	ters	Free th	irows		Rebou	nds								
Date	gs	min	fg-fga	pct	3fg-fga	pct	ft-fta	pct	off	def	tot	avg	pf	а	t/o	blk	stl	pts	avg
11/10/19	*	25	4-8	.500	3-5	.600	1-2	.500	1	1	2	2.0	3	4	2	0	2	12	12.0
11/13/19	*	22	3-8	.375	2-6	.333	0-0	.000	0	2	2	2.0	1	3	2	0	1	8	10.0
11/17/19	*	23	4-10	.400	1-4	.250	7-8	.875	0	2	2	2.0	3	2	2	0	1	16	12.0
11/22/19	*	32	7-19	.368	3-8	.375	2-3	.667	1	1	2	2.0	4	1	2	0	5	19	13.8
11/23/19	*	21	0-5	.000	0-3	.000	0-2	.000	1	3	4	2.4	2	3	2	0	0	0	11.0
11/29/19	*	17	1-5	.200	0-3	.000	4-4	1.000	0	1	1	2.2	1	2	2	0	0	6	10.2
11/30/19	*	26	4-11	.364	2-4	.500	0-0	.000	0	3	3	2.3	0	4	4	0	0	10	10.1
12/04/19	*	26	3-14	.214	1-5	.200	0-0	.000	0	2	2	2.3	1	0	2	0	1	7	9.8
12/17/19	*	28	5-16	.313	1-6	.167	4-4	1.000	2	0	2	2.2	1	5	3	0	3	15	10.3
12/20/19	*	20	4-9	.444	1-4	.250	4-4	1.000	0	2	2	2.2	1	2	0	0	0	13	10.6
12/21/19	*	32	4-10	.400	0-1	.000	7-9	.778	1	0	1	2.1	0	2	3	0	2	15	11.0
12/29/19	*	35	7-12	.583	3-5	.600	0-0	.000	0	2	2	2.1	1	4	6	1	3	17	11.5
01/02/20	*	36	2-10	.200	2-7	.286	4-6	.667	1	2	3	2.2	2	4	2	0	4	10	11.4
01/05/20	*	32	7-11	.636	4-5	.800	3-5	.600	1	1	2	2.1	2	3	3	0	2	21	12.1
	14	375	55-148	.372	23-66	.348	36-47	.766	8	22	30	2.1	22	39	35	1	24	169	12.1
						Re	ebounds/	game: 2.	1										
						As	sists/gar	ne: 2.8											
						Τι	Irnovers/	game: 2.5	5										
	11/10/19 11/13/19 11/17/19 11/22/19 11/23/19 11/29/19 11/29/19 11/29/19 11/29/19 12/20/19 12/20/19 12/22/19 12/22/19 12/29/19 01/02/20	11/10/19 * 11/13/19 * 11/17/19 * 11/22/19 * 11/22/19 * 11/29/19 * 11/29/19 * 12/04/19 * 12/04/19 * 12/20/19 * 12/20/19 * 12/20/19 * 12/29/19 * 01/02/20 *	11/10/19 * 25 11/13/19 * 22 11/17/19 * 23 11/22/19 * 21 11/23/19 * 21 11/23/19 * 21 11/20/19 * 26 12/04/19 * 26 12/17/19 * 28 12/20/19 * 20 12/21/19 * 32 12/20/19 * 32 12/20/19 * 35 01/02/20 * 36 01/05/20 * 32	Date gs min fg-fga 11/10/19 * 25 4-8 11/13/19 * 22 3-8 11/17/19 * 23 4-10 11/22/19 * 32 7-19 11/22/19 * 21 0-5 11/29/19 * 17 1-5 11/20/19 * 26 3-14 12/04/19 * 26 3-14 12/17/19 * 28 5-16 12/20/19 * 20 4-9 12/20/19 * 32 4-10 12/29/19 * 35 7-12 01/02/20 * 36 2-10 01/05/20 * 32 7-11	$\begin{array}{cccccccccccccccccccccccccccccccccccc$	Date gs min fg-fga pcl 3fg-fga 11/10/19 * 25 4.8 500 3.5 11/13/19 * 22 3.8 3.75 2.6 11/17/19 * 22 3.48 .500 1.4 11/12/19 * 32 4.10 .400 1.4 11/22/19 * 32 7.19 .368 3.8 11/23/19 * 21 0.5 .000 0.3 11/29/19 * 17 1.5 .200 0.3 11/20/19 * 26 4.11 .364 2.4 12/04/19 * 26 3.14 1.5 1.2 12/04/19 * 20 4.9 .444 1.4 12/20/19 * 32 4.10 .400 0.1 12/20/19 * 35 7.12 .583 3.5 01/02/20 * 36 2.10 .20	Date gs min fg-fga pcd 3fg-fga pcd 11/10/19 * 25 4.8 500 3.5 600 11/13/19 * 22 3.8 3.75 2.6 .333 11/17/19 * 22 3.8 .375 2.6 .333 11/12/19 * 32 4.10 4.00 1.4 .250 11/22/19 * 32 7.719 .368 3.8 .375 11/23/19 * 21 0.5 .000 0.3 .000 11/29/19 * 26 4-11 .364 2.4 .500 12/04/19 * 26 4-11 .364 2.4 .500 12/17/19 * 28 5-16 .313 1.6 .167 12/17/19 * 20 4-9 .444 1.4 .250 12/20/19 * 35 7-12 .583 .3-5 .600 <	Date gs min fg-fga pcd 3fg-fga pcd ft-fta 11/10/19 * 25 4.8 .500 3.5 .600 1-2 11/13/19 * 22 3.8 .375 2-6 .333 0-0 11/17/19 * 23 4-10 .400 1-4 .250 7-8 11/12/19 * 32 -7.19 .368 3.88 .375 2-3 11/2/3/19 * 21 0-5 .000 0.3 .000 0-2 11/2/9/19 * 26 4-11 .364 2.4 .500 0-0 12/04/19 * 26 3-14 .214 1-5 .200 0-0 12/17/19 * 28 5-16 .313 1-6 .167 4.4 12/20/19 * 35 7-12 .583 3-5 600 0-0 12/17/19 * 32 2-10 .200	Date gs min fg-fga pcd 3fg-fga pcd ft-fta pcd 11/10/19 * 25 4.8 500 3-5 600 1-2 500 11/13/19 * 22 3-8 3.75 2-6 3.33 0-0 0.000 11/17/19 * 23 4-10 400 1-4 250 7-8 8.75 11/22/19 * 32 7-19 368 3-8 3.75 2-3 667 11/23/19 * 21 0-5 0.00 0-3 0.00 0-2 0.00 11/29/19 * 26 4-11 .364 2-4 .500 0-0 0.000 11/30/19 * 26 4-11 .364 2-4 .500 0-0 0.000 12/17/19 * 28 5-16 .313 1-6 167 4.4 1.000 12/17/19 * 32 4-10 400	Date gs min fg-fga pcl 3fg-fga pcl ft-fta pcl off 11/1/01/19 * 25 4-8 .500 3-5 .600 1-2 .500 1 11/1/31/19 * 22 3-8 .375 2-6 .333 0-0 .000 0 11/1/21/19 * 23 4-10 .400 1-4 .250 7-8 .875 0 11/1/21/19 * 32 7-19 .368 3-8 .375 2-3 .667 1 11/1/21/19 * 21 0-5 .000 0-3 .000 0-2 .000 1 11/1/21/19 * 26 4-11 .64 .24 .500 0-0 .000 0 12/04/19 * 26 3-14 .214 1-5 .200 0-0 .000 0 12/17/19 * 32 4-10 .400 0-1 .000	Date gs min fg-fga pcd 3fg-fga pcd ft-fta pcd off def 11/10119 * 25 4.8 500 3-5 600 1-2 500 1 1 11/13/19 * 22 3-8 3.75 2-6 .333 0-0 0.000 0 2 11/1/19 * 32 4-10 .400 1-4 250 7-8 .875 0 2 11/12/19 * 32 4-10 .400 1-4 250 7-8 .875 0 2 11/2/19 * 32 7-19 .368 3.83 .000 0-2 .000 1 3 11/2/19 * 26 4-11 .364 2.4 .500 0-0 .000 0 2 12/04/19 * 26 3-14 2.1 .5 .00 .00 .000 0 2 2	Date gs min fg-fga pcl 3fg-fga pcl ft-fta pcl off def tot 11/1/0/19 * 25 4.8 .500 3.5 .600 1-2 .500 1 1 2 11/13/19 * 22 3.8 .375 2.6 .333 0-0 .000 0 2 2 11/17/19 * 23 4-10 .400 1-4 .250 7.8 8.875 0 2 2 11/22/19 * 32 7-19 .368 3.85 3.75 2-3 .667 1 1 2 11/22/19 * 21 0-5 .000 0-3 .000 4-4 1.000 0 1 1 1 11/29/19 * 17 1-5 .200 0-0 .000 0 3 3 11/29/19 * 26 3-14 .214 .55 .00	Date gs min fg-fga pccl 3fg-fga pccl ft-fta pccl off def tot avg 11/1/01/9 * 25 4.8 5.00 3.5 6.60 1-2 5.00 1 1 2 2.0 11/1/10/19 * 22 3.8 3.75 2.6 .333 0.0 0.00 0 2 2 2.0 11/1/21/9 * 32 4.10 .40 1.4 .250 7.8 .875 0 2 2 2.0 11/12/19 * 32 7.19 .368 3.8 .375 2.3 .667 1 1 2 2.0 11/12/19 * 21 0.5 .000 0.3 .000 0.2 .000 1 1 2 2.0 11/12/19 * 26 4-11 .364 2.4 .500 0.00 0 2 2 2 2	Date gs min fg-fga pcd 3fg-fga pcd ft-fta pcd off def tot avg pf 11/10/19 * 25 4.8 .500 3.5 .600 1-2 .500 1 1 2 2.0 3 11/13/19 * 22 3.8 .375 2.6 .333 0.0 0.000 0 2 2 2.0 1 11/12/19 * 32 4.10 .400 1.4 .250 7.8 .875 0 2 2 2.0 3 11/12/19 * 32 7.19 .368 .375 2.3 .667 1 1 2 2.0 3 11/2/19 * 21 0.5 .000 0.3 .000 .2 .000 1 1 2 2.0 3 3 2 1 11/2/01/19 * 26 4-14 .500 0.0	Date gs min fg-fga pcd 3fg-fga pcd ft-fta pcd off def tot avg pf a 11/10/19 * 25 4.8 .500 3.5 .600 1-2 .500 1 1 2 2.0 3 4 11/13/19 * 22 3.8 .375 2.6 .333 0.0 .000 0 2 2 2.0 1 3 11/12/19 * 32 4.10 .400 1.4 .250 7.8 .875 0 2 2 2.0 4 1 1 2 2.0 4 1 1 1 2 2.0 4 1 1 1 2 2.0 4 1 1 2 2.0 4 1 1 2 2.0 4 1 1 2 2.0 4 1 1 1 2 2.0 3	Date gs min fg-fga pcd 3fg-fga pcd ft-fta pcd off def tot avg pf a tot 11/1/10/19 * 25 4.8 500 3-5 600 1-2 500 1 1 2 2.0 3 4 2 11/13/19 * 22 3-8 3.75 2-6 3.33 0-0 0.000 0 2 2 2.0 1 3 2 2 1/1/17/19 * 32 4-10 400 1-4 250 7-8 8.75 0 2 2 2.0 4 1 2 1 2 2.0 4 1 2 1 2 2.0 4 1 2 1 2 2 1 2 2 1 2 2 1 2 1 2 2 1 2 3 2 1 2 3 2 <td>Date gs min fg-fga pcl 3fg-fga pcl ft-fta pcl off def tot avgl pf a to bik 11/10/19 * 25 4.8 5.00 3.5 6.00 1.2 5.00 1 1 2 2.0 3 4 2 0 11/13/19 * 22 3.8 3.75 2.6 3.33 0.0 0.00 0 2 2 2.0 1 3 2 0 11/12/19 * 3.2 7-19 .368 3.8 3.75 2.3 6.67 1 1 2.2 0 4 1 2 0 11/2/19 * 21 0-5 .000 0.3 .000 4.4 1.000 0 1 1 2.2 1 2 2 0 11/20/19 * 26 4.11 .364 2.4 2.00 0.00</td> <td>Date gs min fg-fga pcd 3fg-fga pcd ft-fta pcd off def tot avg pf a tot bik stit 11/1/01/19 * 25 4.8 .500 3.5 .600 1-2 .500 1 1 2 2.0 3 4 2 0 2 11/13/19 * 22 3.8 .375 2.6 .333 0-0 .000 0 2 2 2.0 1 3 2 0 1 11/12/19 * 32 7-19 .368 3.8 .375 2.3 .667 1 1 2.2 0 4 2 0 5 11/2/19 * 21 0-5 .000 0.3 .000 4.4 1.000 0 1 1 2.2 1 2 2 0 0 11/2/01/19 * 26 3.14 .</td> <td>Date gs min fg-fga pccl 3fg-fga pcl ft-fta pcl off def tot avg pf a to bit sti pts 11/10/19 * 25 4.8 500 3.5 600 1-2 .500 1 1 2 2.0 3 4 2 0 2 12 11/13/19 * 22 3.8 3.75 2.6 .333 0.0 0.000 0 2 2 0 1 3 2 0 1 8 11/12/19 * 32 4.10 .400 1.4 .250 7.8 .875 0 2 2 0 1 1 2 2.0 4 1 2 0 5 19 11/12/19 * 21 0.5 .000 0.3 .000 1 1 1 2 2 2 0 0 0</td>	Date gs min fg-fga pcl 3fg-fga pcl ft-fta pcl off def tot avgl pf a to bik 11/10/19 * 25 4.8 5.00 3.5 6.00 1.2 5.00 1 1 2 2.0 3 4 2 0 11/13/19 * 22 3.8 3.75 2.6 3.33 0.0 0.00 0 2 2 2.0 1 3 2 0 11/12/19 * 3.2 7-19 .368 3.8 3.75 2.3 6.67 1 1 2.2 0 4 1 2 0 11/2/19 * 21 0-5 .000 0.3 .000 4.4 1.000 0 1 1 2.2 1 2 2 0 11/20/19 * 26 4.11 .364 2.4 2.00 0.00	Date gs min fg-fga pcd 3fg-fga pcd ft-fta pcd off def tot avg pf a tot bik stit 11/1/01/19 * 25 4.8 .500 3.5 .600 1-2 .500 1 1 2 2.0 3 4 2 0 2 11/13/19 * 22 3.8 .375 2.6 .333 0-0 .000 0 2 2 2.0 1 3 2 0 1 11/12/19 * 32 7-19 .368 3.8 .375 2.3 .667 1 1 2.2 0 4 2 0 5 11/2/19 * 21 0-5 .000 0.3 .000 4.4 1.000 0 1 1 2.2 1 2 2 0 0 11/2/01/19 * 26 3.14 .	Date gs min fg-fga pccl 3fg-fga pcl ft-fta pcl off def tot avg pf a to bit sti pts 11/10/19 * 25 4.8 500 3.5 600 1-2 .500 1 1 2 2.0 3 4 2 0 2 12 11/13/19 * 22 3.8 3.75 2.6 .333 0.0 0.000 0 2 2 0 1 3 2 0 1 8 11/12/19 * 32 4.10 .400 1.4 .250 7.8 .875 0 2 2 0 1 1 2 2.0 4 1 2 0 5 19 11/12/19 * 21 0.5 .000 0.3 .000 1 1 1 2 2 2 0 0 0

Turnovers/game: 2.5 Assist/turnover ratio: 1.1 Steals/game: 1.7 Blocks/game: 0.1

Career	Stats	

Caree		13																		
			Total		3-Point		F-Throw	s		Rebo	ounds								Scori	ng
Season	gp-gs	min/avg	fg-fga	pct	fg-fga	pct	ft-fta	pct	off	def	tot	avg	pf	fo	ast	to	blk	stl	pts	avg
2017-18	32-32	830/25.9	121-335	.361	48-152	.316	83-111	.748	8	44	52	1.6	74	0	74	86	0	45	373	11.7
2018-19	34-34	953/28.0	135-337	.401	61-176	.347	98-126	.778	7	63	70	2.1	71	0	76	97	1	41	429	12.6
2019-20	14-14	375/26.8	55-148	.372	23-66	.348	36-47	.766	8	22	30	2.1	22	0	39	35	1	24	169	12.1
TOTAL	80-80	2158/27.0	311-820	.379	132-394	.335	217-284	.764	23	129	152	1.9	167	0	189	218	2	110	971	12.1



G || Iggy Allen Jr. || 5-9 || Decatur, Ga.

DI	ΛV	ΈD	IGHS

Minutes 19-2014, vs. UNCA (12/20/19) Career15, vs. San Jose State (11/26/16)*	Oppone BINGH UNC A WASH
Points 19-203, vs. UNCA (12/20/19) Career 14, vs. San Jose State (11/26/16)*	WAKE #8 FLC Totals
Rebounds 19-204, vs. Florida State (1/5/20) Career6, vs. Villanova (11/11/16)*	Games Minute Points/
Assists 19-203, vs. UNCA (12/20/19) Career3, 2x, last vs. UNCA (12/20/19)	FG Pct FT Pct
Steals 19-202, vs. Florida State (1/5/20) Career 3, vs. Northwestern St (12/28/16)*	
Blocks 19-20N/A CareerN/A	
Field Goals Made 19-201, vs. UNCA (12/20/19) Career7, vs. San Jose State (11/26/16)*	
Field Goals Attempted 19-20	
3-Point Field Goals Made 19-20N/A Career2, 2x, last vs. Oregon St (11/29/19)	
3-Point Field Goals Attempted 19-20N/A Career1, at Hawaii (11/27/16)*	
Free Throws Made 19-201, vs. UNCA (12/20/19) Career 3, vs. Northwestern St (12/28/16)*	
Free Throws Attempted 19-202, vs. UNCA (12/20/19) Career 4, vs. Northwestern St (12/28/16)*	
Double-Doubles 19-20N/A CareerN/A	
Double-Digit Game 19-20N/A Career	

- Transferred from Mississippi State University after fall semester in 2018
- Redshirted in 2017-18 due to injury suffered in preseason practice
- Played in 20 games in 2016-17, helping the Bulldogs to the NCAA finals
- Averaged 2.7 points in 5.6 minutes per game, shooting 47.8 percent from the field and scoring in double figures twice
- Ranked by ProspectsNation.com as a four-star recruit, as well as the No. 43 overall player in the class
- Finished as a Florida Dairy Farmers 6A Player of the Year finalist as a senior
- Aided her team to a 31-2 record, a 5A state title and an appearance in the Dick's Sporting Goods High School Nationals title game at Madison Square Garden
- · Has a sister, Alicia Mardis, who plays basketball at Arkansas Tech

2019-20 game-by-game

		<u> </u>																			
					Total		3-Point	ers	Free th	rows		Rebou	nds								
	Opponent	Date	gs	min	fg-fga	pct	3fg-fga	pct	ft-fta	pct	off	def	tot	avg	pf	а	t/o	blk	stl	pts	avg
	BINGHAMTON	12/17/19		7	0-3	.000	0-0	.000	0-0	.000	0	0	0	0.0	1	0	0	0	0	0	0.0
2	UNC ASHEVILLE	12/20/19		14	1-3	.333	0-0	.000	1-2	.500	1	1	2	1.0	1	3	1	0	1	3	1.5
	WASHINGTON ST.	12/21/19		dnp	-	-	-	-	-	-	-	-	-	-	-	-	-	-	-	-	-
	WAKE FOREST	12/29/19		5	0-0	.000	0-0	.000	0-0	.000	0	0	0	0.7	1	0	0	0	0	0	1.0
))	#8 FLORIDA STATE	01/05/20		11	0-1	.000	0-0	.000	0-0	.000	2	2	4	1.5	2	0	2	0	2	0	0.8
*	Totals		0	37	1-7	.143	0-0	.000	1-2	.500	3	3	6	1.5	5	3	3	0	3	3	0.8

es played: 4 es/game: 9.3 s/game: 0.8 ct: 14.3 t: 50.0

Rebounds/game: 1.5 Assists/game: 0.8 Turnovers/game: 0.8 Assist/turnover ratio: 1.0 Steals/game: 0.8



Jaice	<u>FI Jlai</u>																			
			Total		3-Point		F-Throw	s		Rebo	ounds								Scorir	ıg
Season	gp-gs	min/avg	fg-fga	pct	fg-fga	pct	ft-fta	pct	off	def	tot	avg	pf	fo	ast	to	blk	stl	pts	avg
2016-17*	20-0	111/5.6	22-46	.478	0-1	.000	9-14	.643	8	9	17	0.9	13	0	9	16	0	8	53	2.7
2019-20	4-0	37/9.3	1-7	.143	0-0	.000	1-2	.500	3	3	6	1.5	5	0	3	3	0	3	3	0.8
TOTAL	4-0	37/9.3	1-7	.143	0-0	.000	1-2	.500	3	3	6	1.5	5	0	3	3	0	3	3	0.8
All*	24-0	148/6.2	23-53	.434	0-1	.000	10-16	.625	11	12	23	1.0	18	0	12	19	0	11	56	2.3





G || Taylor Mason Jr. || 5-9 || Decatur, Ga.

	2019-2	0 game-	by-ga	ame																
PLAYER HIGHS				Total		3-Poir	nters	Free th	nrows		Rebou	nds								
Minutes	Opponent	Date gs		fg-fga	pct	3fg-fga	pct	ft-fta	pct	off	def	tot	avg	pf	а	t/o	blk	stl	pts	avg
19-20 22, vs. Washington St (12/21/19)	JACKSON ST.	11/10/19	dnp	-	-	-	-	-	-	-	-	-	-	-	-	-	-	-	-	-
Career28, vs. Stephen F. Austin (11/9/18)	NORTH FLORIDA	11/13/19 11/17/19	19 19	4-7 1-2	.571 .500	0-1 0-1	.000 .000	0-1 2-2	.000. 1.000	0	1	1	1.0 1.0	1	2	2	0 0	0 2	8	8.0 6.0
Points	vs N.C. A&T	11/22/19	20	1-4	.250	0-0	.000	2-2	1.000	0	0	0	0.7	2	1	4	0	1	4	5.3
19-20 10, vs. Miami (OH) (11/30/19)	at #19/20 DePaul	11/23/19	16	1-3	.333	0-0	.000	1-2	.500	0	0	0	0.5	0	0	3	0	0	3	4.8
Career	#7/5 OREGON STATE	11/29/19	16	3-4	.750	2-2	1.000	1-2	.500	0	1	1	0.6	1	1	2	0	2	9	5.6
Dehoundo	MIAMI (OH)	11/30/19	20	2-5	.400	0-2	.000	6-7	.857	1	3	4	1.2	1	3	3	1	0		6.3
Rebounds 19-20 4, 3x, last at Georgia Tech (1/2/20)	#14/16 INDIANA BINGHAMTON	12/04/19	26 17	3-10 2-5	.300	0-1	.000 .500	0-0 0-0	.000 .000	1	3	4	1.6 1.6	3 0	0	0 0	0	1 0	6 5	6.3 6.1
Career	UNC ASHEVILLE	12/17/19 12/20/19	17	2-5 1-3	.400 .333	1-2 0-1	.000	0-0	.000	0	2	2	1.0	1	2	0	0 0	0	2	5.7
	WASHINGTON ST.	12/21/19	22	0-3	.000	0-0	.000	0-0	.000	Ő	2		1.7	2	2	Ö	Ő	3	0	5.1
Assists	WAKE FOREST	12/29/19	11	1-2	.500	0-1	.000	0-0	.000	0	0	0	1.5	1	0	2	0	1		4.8
19-20	at Georgia Tech	01/02/20	18	3-6	.500	1-3	.333	0-0	.000	0	4	4	1.8	0	2	2	0	0		5.0
	#8 FLORIDA STATE	01/05/20	21	1-6	.167	0-2	.000	0-0	.000	1	1	2	1.8	2	0	1	0	0		4.8
Steals	Totals	0	242	23-60	.383	4-16	.250	12-16	.750	3	20	23	1.8	15	14	20	1	10	62	4.8
19-20 3, vs. Washington St (12/21/19) Career 3, vs. Washington St (12/21/19)	Games played: 13								game: 1.8	5										
Blocks	Minutes/game: 18.6							sists/ga												
19-20 1, vs. Miami (OH) (11/30/19)	Points/game: 4.8 FG Pct: 38.3								game: 1.5 over ratio:											
Career1, vs. Miami (OH) (11/30/19)	3FG Pct: 25.0							eals/gan		0.7										
Field Goals Made	FT Pct: 75.0							ocks/gar												
19-20																				
Career4, 2x, last vs. North Florida (11/13/19)																				
Field Goals Attempted																				
19-20																				
Career 10, at Iowa State (11/18/18)																				
3-Point Field Goals Made																				
19-20																				
Career2, 2x, last vs. Oregon St (11/29/19)																				
0 Daint Field On als Attenueted																				
3-Point Field Goals Attempted 19-202, 2x, last vs. Binghamton (12/17/19)																				
Career																				
Free Throws Made 19-206, vs. Miami (OH) (11/30/19)																				
Career																				
Free Throws Attempted 19-207, vs. Miami (OH) (11/30/19)																				
Career																				
Double-Doubles																				
19-20N/A CareerN/A																				

Career Stats

Double-Digit Game

19-20

			Total		3-Point		F-Throw	s		Rebo	ounds								Scori	ng
Season	gp-gs	min/avg	fg-fga	pct	fg-fga	pct	ft-fta	pct	off	def	tot	avg	pf	fo	ast	to	blk	stl	pts	avg
2017-18	32-0	398/12.4	26-79	.329	4-15	.267	22-37	.595	16	30	46	1.4	34	0	23	26	0	13	78	2.4
2018-19	34-0	544/16.0	31-100	.310	8-36	.222	34-45	.756	22	45	67	2.0	45	0	41	32	1	11	104	3.1
2019-20	13-0	242/18.6	23-60	.383	4-16	.250	12-16	.750	3	20	23	1.8	15	0	14	20	1	10	62	4.8
TOTAL	79-0	1184/15.0	80-239	.335	16-67	.239	68-98	.694	41	95	136	1.7	94	0	78	78	2	34	244	3.1

- · Leads all bench players in points per game at 4.8
- One of seven Hurricanes to play in all 34 games in 2018-19
- · Finished with double-digit points twice and posted five assists twice
- Played in all 32 games as a freshman (2017-18)
- Tabbed by espnW HoopGurlz as a four-star prospect and the nation's No. 66 recruit
- · Teammate of Diamond DeShields as a freshman
- · Won the 2016 Nike EYBL title with Team Elite
- Older brother, Nate, played basketball at Minnesota and was a First Team All-Big Ten pick in 2016-17

LOUISVILLE · GAME 15





F || Jamir Huston So. || 6-0 || Cleveland, Ohio

PLAYER HIGHS

Minutes

19-20 25, vs. Washington St (12/21, Career..... 25, vs. Washington St (12/21, Points Rebounds Assists 19-20 ...2, 2x, last vs. Wake Forest (12/29 Career...... 4, vs. Alabama (12/21, Steals Blocks Field Goals Made 19-20....3, 4x, last vs. Florida State (1/5 Career..........4, vs. Alabama (12/21) **Field Goals Attempted** 19-20 6, vs. Washington St (12/21) Career..6, 2x, last vs. Washington St (12/21) 3-Point Field Goals Made 19-20 1, vs. Binghamton (12/17) Career...... 1, vs. Binghamton (12/17) **3-Point Field Goals Attempted** 19-20 ...1, 2x, last vs. Binghamton (12/17/19) Career...1, 2x, last vs. Binghamton (12/17/19) Free Throws Made 19-204, vs. Indiana (12/4/19) Career......4, 2x, last vs. Indiana (12/4/19) Free Throws Attempted 19-206, vs. Indiana (12/4/19) Career.......6, 3x, last vs. Indiana (12/4/19) **Double-Doubles** 19-20N/A Career.....N/A Double-Digit Game 19-20N/A Career.....1

- Set a career-high in rebounds with 13 against Miami (OH) (11/30/19), her first double-digit rebound game of her career
- Tabbed as a three-star recruit and the No. 14 wing prospect in the nation by espnW HoopGurlz
- Averaged 20.4 points, 11.5 rebounds, 2.2 assists and 4.1 steals as a senior
- Helped lead her AAU team, Sports City U, to the championship game of the U.S. Junior Nationals U17 National Championship in July 2018
- Cousin, Denzel Ward, plays for the Cleveland Browns and was the fourth pick in the 2018 NFL Draft

2019-20 game-by-game

	2010 2	o guin	<u> </u>	<i>y</i> 90																	
					Tot	al	3-Poin	ters	Free th	rows		Rebou	nds								
1/10)	Opponent	Date	gs	min	fg-fga	pct	3fg-fga	pct	ft-fta	pct	off	def	tot	avg	pf	а		blk		pts	avg
1/19) 1/19)	JACKSON ST.	11/10/19		9	3-4	.750	0-0	.000	0-1	.000	3	2	5	5.0	4	0	0	0	0	6	6.0
1/19)	NORTH FLORIDA	11/13/19		14	0-4	.000	0-0	.000	0-0	.000	2	2	4	4.5	2	1	1	0	1	0	3.0
	IUPUI	11/17/19		13	0-1	.000	0-0	.000	0-0	.000	1	1	2	3.7	0	0	2	0	0	0	2.0
0/19)	vs N.C. A&T	11/22/19		11	0-1	.000	0-1	.000	0-0	.000	2	0	2	3.3	2	0	2	2	0	0	1.5
8/18)	at #19/20 DePaul	11/23/19		11	2-3	.667	0-0	.000	0-0	.000	3	2	5	3.6	3	0	0	0	0	4	2.0
,	#7/5 OREGON STATE	11/29/19		18	0-0	.000	0-0	.000	1-2	.500	3	1	4	3.7	1	0	0	0	0	1	1.8
	MIAMI (OH)	11/30/19		17	2-3	.667	0-0	.000	0-2	.000	2	11	13	5.0	0	1	2	0	0	4	2.1
0/19)	#14/16 INDIANA	12/04/19		14	0-1	.000	0-0	.000	4-6	.667	5	3	8	5.4	4	1	2	0	1	4	2.4
0/19)	BINGHAMTON	12/17/19		18	3-5	.600	1-1	1.000	0-0	.000	3	6	9	5.8	2	1	3	0	3	7	2.9
	UNC ASHEVILLE	12/20/19		18	1-1	1.000	0-0	.000	0-0	.000	3	2	5	5.7	2	2	0	1	1	2	2.8
29/19)	WASHINGTON ST.	12/21/19		25	3-6	.500	0-0	.000	2-5	.400	3	2	5	5.6	3	0	1	0	1	8	3.3
1/18)	WAKE FOREST	12/29/19		18	0-4	.000	0-0	.000	1-2	.500	1	4	5	5.6	3	2	0	0	2	1	3.1
1/10)	at Georgia Tech	01/02/20		23	2-5	.400	0-0	.000	0-0	.000	1	5	6	5.6	2	0	0	0	0	4	3.2
	#8 FLORIDA STATE	01/05/20		12	3-4	.750	0-0	.000	1-2	.500	1	0	1	5.3	4	0	0	0	1	7	3.4
7/19) 7/19)	Totals		9	221	19-42	.452	1-2	.500	9-20	.450	33	41	74	5.3	32	8	13	3	10	48	3.4
,	Games played: 14							Re	bounds/g	game: 5.3	3										
	Minutes/game: 15.8							As	sists/gan	ne: 0.6											
2/19)	Points/game: 3.4							Tu	irnovers/g	ame: 0.9)										
6/18)	FG Pct: 45.2							As	sist/turno	ver ratio	0.6										
	3FG Pct: 50.0							St	eals/gam	e: 0.7											
5/20)	FT Pct: 45.0							Ble	ocks/gam	e: 0.2											
5/20) 1/18)																					
1/10)																					
1/19)																					
21/19)																					
,																					
7/19)																					
7/19)																					

Career Stats

Vai	CCL	Jua																			
				Total		3-Point		F-Throw	s		Rebo	ounds								Scori	ng
Seaso	n	gp-gs	min/avg	fg-fga	pct	fg-fga	pct	ft-fta	pct	off	def	tot	avg	pf	fo	ast	to	blk	stl	pts	avg
2018-	19	24-0	176/7.3	15-37	.405	0-0	.000	12-25	.480	20	25	45	1.9	30	0	9	15	7	13	42	1.8
2019-2	20	14-9	221/15.8	19-42	.452	1-2	.500	9-20	.450	33	41	74	5.3	32	0	8	13	3	10	48	3.4
TOTA	L	38-9	397/10.4	34-79	.430	1-2	.500	21-45	.467	53	66	119	3.1	62	0	17	28	10	23	90	2.4



G || Kelsey Marshall Jr. || 5-9 || Davie, Fla.

PLAYER HIGHS

• Set a new career-high in points (22) and minutes (38) against DePaul (11/23) and was named to the Maggie Dixon Classic All-Tournament Team

- Scored in double figures on eight occasions, including seven times in the first 15 contests
- Paced the Hurricanes in made 3-pointers (67), while finishing third in 3-point percentage (37.4)
- Lone Hurricane to connect on three-plus 3-pointers in a game without a miss, posting a 5-of-5 outing that tied for third-best in program history
- Tabbed to the Blue Ribbon Panel ACC All-Freshman Team and All-ACC Academic Team in 2017-18
- · Listed by espnW HoopGurlz as a five-star prospect and the No. 44 player in the nation

.

Head football coach Manny Diaz also attended Miami Country Day School

2019-20 game-by-game

Minutes

Points Rebounds 19-20 ...5, 2x, last vs. Wake Forest (12/29/19) Career...8, 2x, last vs. Marquette (11/15/19) Assists 19-20 5, vs. Miami (OH) (11/30/19) Career......6, vs. Virginia Tech (2/25/18) Steals 3, vs. Florida State (1/5/20) 19-20 Career... 4, 2x, last at Wake Forest (1/6/19) Blocks Field Goals Made 19-20 .. 6, 4x, last vs. Washington St (12/21/19) Career.. 6, 8x, last vs. Washington St (12/21/19) **Field Goals Attempted** 19-20 14, vs. Washington St (12/21/19) Career.. 14, 2x, last vs. Washington St (12/21/19) 3-Point Field Goals Made 19-20 ...4, 3x, last vs. Washington St (12/21/19) Career.......5, vs. Virginia (2/3/19) **3-Point Field Goals Attempted** 19-209, 2x, last vs. NC A&T (11/22/19) Career.......10, vs. Nebraska (11/23/18) Free Throws Made Free Throws Attempted 19-20......7, vs. DePaul (11/23/19) Career.....7, vs. DePaul (11/23/19) **Double-Doubles** 19-20N/A Career.....N/A Double-Digit Game 19-20 a

				Total		3-Point	ers	Free th	irows		Rebou	nds								
Opponent	Date	gs	min	fg-fga	pct	3fg-fga	pct	ft-fta	pct	off	def	tot	avg	pf	а	t/o	blk	stl	pts	avg
JACKSON ST.	11/10/19	*	31	6-11	.545	4-7	.571	2-2	1.000	1	3	4	4.0	1	4	4	1	1	18	18.0
NORTH FLORIDA	11/13/19	*	27	6-11	.545	4-9	.444	0-2	.000	0	4	4	4.0	3	1	2	0	2	16	17.0
IUPUI	11/17/19	*	32	3-9	.333	2-5	.400	0-0	.000	0	5	5	4.3	3	4	1	0	1	8	14.0
vs N.C. A&T	11/22/19	*	25	4-13	.308	2-9	.222	0-1	.000	1	1	2	3.8	4	3	3	1	2	10	13.0
at #19/20 DePaul	11/23/19	*	38	6-13	.462	3-8	.375	7-7	1.000	0	5	5	4.0	2	2	4	0	0	22	14.8
#7/5 OREGON STATE	11/29/19	*	32	1-8	.125	0-5	.000	1-1	1.000	1	1	2	3.7	0	2	1	0	1	3	12.8
MIAMI (OH)	11/30/19	*	21	1-7	.143	1-6	.167	0-0	.000	1	2	3	3.6	0	5	2	0	0	3	11.4
#14/16 INDIANA	12/04/19	*	22	0-2	.000	0-2	.000	0-0	.000	0	2	2	3.4	1	1	2	0	0	0	10.0
BINGHAMTON	12/17/19	*	23	4-9	.444	3-8	.375	0-0	.000	0	2	2	3.2	4	3	1	0	0	11	10.1
UNC ASHEVILLE	12/20/19	*	21	3-5	.600	3-5	.600	2-2	1.000	0	1	1	3.0	2	2	1	0	0	11	10.2
WASHINGTON ST.	12/21/19	*	29	6-14	.429	4-8	.500	2-2	1.000	0	3	3	3.0	1	2	0	0	0	18	10.9
WAKE FOREST	12/29/19	*	20	5-11	.455	2-6	.333	0-0	.000	0	5	5	3.2	1	3	0	2	0	12	11.0
at Georgia Tech	01/02/20	*	32	6-12	.500	2-7	.286	0-0	.000	0	0	0	2.9	4	2	3	0	2	14	11.2
#8 FLORIDA STATE	01/05/20	*	20	1-5	.200	0-3	.000	1-2	.500	0	0	0	2.7	1	2	3	0	3	3	10.6
Totals		14	373	52-130	.400	30-88	.341	15-19	.789	4	34	38	2.7	27	36	27	4	12	149	10.6

Games played: 14 Minutes/game: 26.6 Points/game: 10.6 FG Pct: 40.0 3FG Pct: 34.1 FT Pct: 78.9 Rebounds/game: 2.7 Assists/game: 2.6 Turnovers/game: 1.9 Assist/turnover ratio: 1.3 Steals/game: 0.9 Blocks/game: 0.3

Ca	reer	Stats	

<u></u>		10																		
			Total		3-Point		F-Throws	s		Rebo	ounds								Scorii	ng
Season	gp-gs	min/avg	fg-fga	pct	fg-fga	pct	ft-fta	pct	off	def	tot	avg	pf	fo	ast	to	blk	stl	pts	avg
2017-18	31-0	599/19.3	80-221	.362	51-155	.329	37-50	.740	11	57	68	2.2	49	0	39	49	1	25	248	8.0
2018-19	34-20	788/23.2	95-248	.383	67-177	.379	11-18	.611	8	71	79	2.3	66	1	59	49	5	25	268	7.9
2019-20	14-14	373/26.6	52-130	.400	30-88	.341	15-19	.789	4	34	38	2.7	27	0	36	27	4	12	149	10.6
TOTAL	79-34	1760/22.3	227-599	.379	148-420	.352	63-87	.724	23	162	185	2.3	142	1	134	125	10	62	665	8.4



F || Brianna Jackson Fr. || 6-3 || Virginia Beach, Va.

PLAYER HIGHS

- · Had a career outing against No. 8/8 Florida State with her first career double-double (14 points, 10 rebounds) and a career-high three steals
- · Earned her first collegiate start on Nov. 30 against Miami (OH), shooting 80 percent from the field for nine points and four rebounds
- · A four-star prospect as ranked by espnW HoopGurlz and ProspectsNation.com
- · Checks in as the No. 92 prospect in the nation according to HoopGurlz
- · Named the Virginia Class 5 State Player of the Year
- Helped Princess Anne to the Class 5A State Championship title, recording 23 points, 16 rebounds and five blocks in the game
- Averaged 13.2 points, 10.1 rebounds and 2.8 blocks as a senior
- · Won the state title all four years of high school

2019-20 game-by-game

Minutes Points Rebounds Assists Steals Blocks **Field Goals Made Field Goals Attempted**

3-Point Field Goals Made 19-201, vs. Jackson St. (11/10/19) Career......1, vs. Jackson St. (11/10/19)

3-Point Field Goals Attempted 19-202, vs. Jackson St. (11/10/19) Career......2, vs. Jackson St. (11/10/19)

Free Throws Made 19-20 ...2, 3x, last vs. Florida State (1/5/20) Career..2, 3x, last vs. Florida State (1/5/20)

Double-Doubles

19-20 1	
Career1	

Double-Digit Game 19-20

Career.....1

				Tota	al	3-Point	ers	Free th	nrows		Rebou	nds								
Opponent	Date	gs	min	fg-fga	pct	3fg-fga	pct	ft-fta	pct	off	def	tot	avg	pf	а	t/o	blk	stl	pts	av
JACKSON ST.	11/10/19		14	2-3	.667	1-2	.500	1-3	.333	0	4	4	4.0	2	0	1	4	2	6	6
NORTH FLORIDA	11/13/19		15	2-2	1.000	0-0	.000	0-0	.000	2	4	6	5.0	3	1	0	2	2	4	5
IUPUI	11/17/19		7	0-0	.000	0-0	.000	0-0	.000	1	2	3	4.3	1	0	0	0	1	0	3
vs N.C. A&T	11/22/19		16	1-1	1.000	0-0	.000	0-0	.000	1	2	3	4.0	3	2	0	0	0	2	3
at #19/20 DePaul	11/23/19		9	1-1	1.000	0-0	.000	2-2	1.000	0	0	0	3.2	3	0	0	1	1	4	3
#7/5 OREGON STATE	11/29/19		14	2-3	.667	0-1	.000	2-2	1.000	1	2	3	3.2	5	0	0	0	2	6	3
MIAMI (OH)	11/30/19	*	11	4-5	.800	0-0	.000	1-1	1.000	2	2	4	3.3	5	0	2	0	1	9	4
#14/16 INDIANA	12/04/19	*	12	0-0	.000	0-0	.000	0-0	.000	1	4	5	3.5	2	0	1	1	0	0	3
BINGHAMTON	12/17/19		9	0-1	.000	0-0	.000	0-0	.000	1	3	4	3.6	3	1	2	0	1	0	3
UNC ASHEVILLE	12/20/19		12	2-4	.500	0-0	.000	0-0	.000	1	1	2	3.4	5	0	0	0	0	4	3
WASHINGTON ST.	12/21/19		12	0-0	.000	0-0	.000	0-0	.000	1	2	3	3.4	0	0	0	0	0	0	3
WAKE FOREST	12/29/19		12	0-1	.000	0-0	.000	0-0	.000	1	0	1	3.2	3	1	1	1	0	0	2
at Georgia Tech	01/02/20		12	1-2	.500	0-1	.000	1-1	1.000	0	1	1	3.0	2	0	1	1	1	3	2
#8 FLORIDA STATE	01/05/20		27	6-13	.462	0-0	.000	2-6	.333	6	4	10	3.5	4	0	1	0	3	14	3
Totals		2	182	21-36	.583	1-4	.250	9-15	.600	18	31	49	3.5	41	5	9	10	14	52	3

Minutes/game: 13.0 Points/game: 3.7 FG Pct: 58.3 3FG Pct: 25.0 FT Pct: 60.0

Assists/game: 0.4 Turnovers/game: 0.6 Assist/turnover ratio: 0.6 Steals/game: 1.0 Blocks/game: 0.7

C:	ar	eer	5	tat	S	

			Total		3-Point		F-Throw	s		Rebo	unds								Scori	ng
Season	gp-gs	min/avg	fg-fga	pct	fg-fga	pct	ft-fta	pct	off	def	tot	avg	pf	fo	ast	to	blk	stl	pts	avg
2019-20 TOTAL	14-2 14-2	182/13.0 182/13.0	21-36 21-36	.583 .583	1-4 1-4	.250 .250	9-15 9-15	.600 .600	18 18	31 31	49 49	3.5 3.5	41 41	3 3	5 5	9 9	10 10	14 14	52 52	3.7 3.7



G || Yasmeen Chang Fr. || 5-9 || Naples, Fla.

PLAYER HIGHS

· Ranked the No. 21 overall player in the nation by ASGR Basketball

- Two-time Naples Daily News Player of the Year
- Has totaled seven 20-point outings and ten 10-rebound outings this season
- Led Gulf Coast in scoring (17.5 points per game) and scored in double-figures in 20 of her 22 games as a senior
- Tallied eight games with 20-plus points in 2018-19
- Helped Gulf Coast to a 19-5 record and a regional quarterfinals appearance in the FHSAA 8A State Championship

2019-20 game-by-game

Minutes

Points 19-207, 2x, last vs. Miami (OH) (11/30/19) Career7, 2x, last vs. Miami (OH) (11/30/19) Rebounds 19-203, 2x, last vs. North Florida (11/13/19) Career3, 2x, last vs. North Florida (11/13/19)	IUPUI vs N.C. A&T at #19/20 DeF #7/5 OREGO MIAMI (OH) #14/16 INDIA BINGHAMTO UNC ASHEVI
19-20 3, 2x, last vs. North Florida (11/13/19)	MIAMI (OH) #14/16 INDIA BINGHAMTO
Career	
Assists 19-20 1, 4x, last vs. Miami (OH) (11/30/19) Career 1, 4x, last vs. Miami (OH) (11/30/19)	WASHINGTO #8 FLORIDA Totals
Steals 19-203, vs. NC A&T (11/22/19) Career3, vs. NC A&T (11/22/19)	Games played Minutes/game Points/game:
Blocks 19-20 1, 2x, last vs. NC A&T (11/22/19) Career 1, 2x, last vs. NC A&T (11/22/19)	FG Pct: 27.3 3FG Pct: 0.0 FT Pct: 55.6
Field Goals Made 19-20	
Field Goals Attempted 19-205, vs. North Florida (11/13/19) Career5, vs. North Florida (11/13/19)	
3-Point Field Goals Made 19-20 N/A Career N/A	
3-Point Field Goals Attempted 19-20	
Free Throws Made 19-203, vs. North Florida (11/13/19) Career3, vs. North Florida (11/13/19)	
Free Throws Attempted 19-204, 2x, last vs. Jackson St. (11/10/19) Career4, 2x, last vs. Jackson St. (11/10/19)	
Double-Doubles 19-20N/A CareerN/A	
Double-Digit Game 19-20N/A CareerN/A	

				Tota	l I	3-Point	ers	Free th	nrows		Rebour									
Opponent	Date	gs	min	fg-fga	pct	3fg-fga	pct	ft-fta	pct	off	def	tot	avg	pf	а	t/o	blk		pts	avg
JACKSON ST.	11/10/19		18	1-3	.333	0-2	.000	1-4	.250	1	2	3	3.0	2	1	5	0	0	3	3.0
NORTH FLORIDA	11/13/19		10	2-5	.400	0-0	.000	3-4	.750	0	3	3	3.0	0	0	1	0	2	7	5.0
IUPUI	11/17/19		4	0-1	.000	0-0	.000	0-0	.000	0	0	0	2.0	1	0	0	0	0	0	3.3
vs N.C. A&T	11/22/19		7	0-2	.000	0-0	.000	0-0	.000	1	1	2	2.0	0	1	0	1	3	0	2.5
at #19/20 DePaul	11/23/19		dnp	-	-	-	-	-	-	-	-	-	-	-	-	-	-	-	-	-
#7/5 OREGON STATE	11/29/19		8	0-3	.000	0-1	.000	0-0	.000	0	0	0	1.6	2	1	1	0	1	0	2.0
MIAMI (OH)	11/30/19		13	3-4	.750	0-0	.000	1-1	1.000	0	1	1	1.5	0	1	1	0	0	7	2.8
#14/16 INDIANA	12/04/19		3	0-0	.000	0-0	.000	0-0	.000	0	0	0	1.3	0	0	0	0	1	0	2.4
BINGHAMTON	12/17/19		3	0-2	.000	0-0	.000	0-0	.000	2	0	2	1.4	2	0	0	0	0	0	2.1
UNC ASHEVILLE	12/20/19		10	0-2	.000	0-1	.000	0-0	.000	0	1	1	1.3	2	0	0	0	2	0	1.9
WASHINGTON ST.	12/21/19		dnp	-	-	-	-	-	-	-	-	-	-	-	-	-	-	-	-	-
#8 FLORIDA STATE	01/05/20		3	0-0	.000	0-0	.000	0-0	.000	0	0	0	1.2	0	0	1	0	0	0	1.7
Totals		0	79	6-22	.273	0-4	.000	5-9	.556	4	8	12	1.2	9	4	9	1	9	17	1.7
Games played: 10 Minutes/game: 7.9 Points/game: 1.7 FG Pct: 27.3 3FG Pct: 0.0 FT Pct: 55.6							As Tu As Ste	sists/gai rnovers/	game: 0.9 over ratio ne: 0.9)										

Career Stats

			Total		3-Point		F-Throw	s		Rebo	unds								Scori	ng
Season	gp-gs	min/avg	fg-fga	pct	fg-fga	pct	ft-fta	pct	off	def	tot	avg	pf	fo	ast	to	blk	stl	pts	avg
2019-20	10-0	79/7.9	6-22	.273	0-4	.000	5-9	.556	4	8	12	1.2	9	0	4	9	1	9	17	1.7
TOTAL	10-0	79/7.9	6-22	.273	0-4	.000	5-9	.556	4	8	12	1.2	9	0	4	9	1	9	17	1.7

19



F || Beatrice Mompremier R-Sr. || 6-4 || Miami, Fla.

- Recorded three double-doubles in five days to earn ACC Co-Player of the Week (12/22)
- Named ACC Co-Player of the Week (11/25) after averaging 24.5 points and 13.0 rebounds and earning a Maggie Dixon Classic All-Tournament Team nod
- 2019-20 ACC Preseason Player of the Year, Lisa Leslie Preseason Watch List
- Finished the 2018-19 season on several award lists
 AP/WBCA All-America Honorable Mention
 All-ACC First Team (Coaches and Blue Ribbon Panel)
 - Lisa Leslie Center of the Year Award Finalist

2019-20 game-by-game

- Paced the Hurricanes in scoring (16.7), rebounding (12.2), free throws made (103) and attempted (178)
- Set the Miami single-season rebounding record averaging 12.2 per game
- Posted the first 20-20 game by a Miami player since Tamara James on 11/22/02 and the first by an ACC player since Dearica Hamby on 2/12/15

PLAYER HIGHS

Minutes 19-20	
Points 19-20	
Rebounds 19-20 19, vs. Washington St (12/21/19) Career 22, vs. Arizona State (3/24/19)	
Assists 19-202, vs. IUPUI (11/17/19) Career4, 3x, last vs. Temple (11/25/18)	
Steals 19-204, vs. IUPUI (11/17/19) Career5, at Purdue (11/29/18)	
Blocks 19-20 5, vs. Washington St (12/21/19) Career5, 2x, last vs. Washington St (12/21/19)	
Field Goals Made 19-2012, at DePaul (11/23/19) Career12, at DePaul (11/23/19)	
Field Goals Attempted 19-2017, 2x, last vs. Washington St (12/21/19) Career21, vs. Virginia Tech (1/3/19)	
3-Point Field Goals Made 19-202, vs. North Florida (11/13/19) Career2, vs. North Florida (11/13/19)	
3-Point Field Goals Attempted 19-203, vs. North Florida (11/13/19) Career3, vs. North Florida (11/13/19)	
Free Throws Made 19-205, vs. IUPUI (11/17/19) Career9, vs. Kansas (1/1/17)^	
Free Throws Attempted 19-207, vs. IUPUI (11/17/19) Career 14, vs. Boston College (1/27/19)	
Double-Doubles 19-207, last vs. UNCA (12/20/19) Career42, last vs. UNCA (12/20/19)	
Double-Digit Game 19-20 12 Career 63	
S-Point Field Goals Attempted 19-20 3, vs. North Florida (11/13/19) Career 3, vs. North Florida (11/13/19) Free Throws Made 19-20 19-20 5, vs. IUPUI (11/17/19) Career 9, vs. Kansas (1/1/17)^A Free Throws Attempted 19-20 19-20 7, vs. IUPUI (11/17/19) Career 14, vs. Boston College (1/27/19) Double-Doubles 19-20 19-20 7, last vs. UNCA (12/20/19) Career 42, last vs. UNCA (12/20/19) Double-Digit Game 19-20 19-20 12	

				Total		3-Poin	ters	Free th	rows		Rebou	nds								
Opponent	Date	gs	min	fg-fga	pct	3fg-fga	pct	ft-fta	pct	off	def	tot	avg	pf	а	t/o	blk		pts	avg
JACKSON ST.	11/10/19		23	6-13	.462	1-1	1.000	3-5	.600	4	7	11	11.0	4	1	4	0	0	16	16.0
NORTH FLORIDA	11/13/19		24	5-9	.556	2-3	.667	4-5	.800	2	1	3	7.0	3	1	1	1	3	16	16.0
IUPUI	11/11/19		34	7-15	.467	1-1	1.000	5-7	.714	6	5	11	8.3	2	2	5	2	4	20	17.3
vs N.C. A&T	11/22/19	*	28	7-11	.636	0-1	.000	4-5	.800	3	5	8	8.3	4	0	5	4	1	18	17.5
at #19/20 DePaul	11/23/19	*	29	12-17	.706	0-0	.000	7-10	.700	6	12	18	10.2	2	1	6	0	0	31	20.2
#7/5 OREGON STATE	11/29/19	*	29	6-16	.375	0-3	.000	1-1	1.000	2	5	7	9.7	1	1	2	1	0	13	19.0
MIAMI (OH)	11/30/19		15	6-9	.667	0-0	.000	1-3	.333	1	3	4	8.9	4	0	3	0	2	13	18.1
#14/16 INDIANA	12/04/19	*	31	3-11	.273	0-0	.000	5-8	.625	3	3	6	8.5	4	1	6	3	0	11	17.3
BINGHAMTON	12/17/19		24	8-14	.571	0-0	.000	2-2	1.000	7	9	16	9.3	2	0	1	2	1	18	17.3
UNC ASHEVILLE	12/20/19	*	22	8-11	.727	0-1	.000	1-1	1.000	1	11	12	9.6	1	1	1	2	0	17	
WASHINGTON ST.	12/21/19		31	6-17	.353	0-1	.000	3-5	.600	4	15	19	10.5	2	1	3	5	2	15	17.1
WAKE FOREST	12/29/19	*	35	7-15	.467	0-0	.000	1-2	.500	6	6	12	10.6	1	1	4	1	0	15	16.9
at Georgia Tech	01/02/20		28	3-6	.500	0-1	.000	3-4	.750	0	8	8	10.4	4	0	5	1	1	9	16.3
Totals		12	353	84-164	.512	4-12	.333	40-58	.690	45	90	135	10.4	34	10	46	22	14	212	16.3
Games played: 13							De	hounda/	game: 10	4										
Minutes/game: 27.2								sists/gar		.4										
Points/game: 16.3									game: 3.5											
FG Pct: 51.2									over ratio											
3FG Pct: 33.3								eals/gam		. 0.2										
FT Pct: 69.0								ocks/gam												
11 F GL 09.0							DI	JUNG/Yall	IC. 1./											

Career Stats

			Total		3-Point		F-Throw	s		Rebo	ounds								Scori	ng
Season	gp-gs	min/avg	fg-fga	pct	fg-fga	pct	ft-fta	pct	off	def	tot	avg	pf	fo	ast	to	blk	stl	pts	avg
2015-16*	38-26	568/14.9	116-217	.535	0-0	.000	41-101	.406	86	147	233	6.1	66	0	25	69	60	25	273	7.2
2016-17*	32-10	464/14.5	104-189	.550	0-0	.000	59-102	.578	69	139	208	6.5	52	1	17	55	47	3	267	8.3
2018-19	33-32	976/29.6	223-423	.527	1-3	.333	103-178	.579	128	274	402	12.2	74	0	32	93	34	29	550	16.7
2019-20	13-12	353/27.2	84-164	.512	4-12	.333	40-58	.690	45	90	135	10.4	34	0	10	46	22	14	212	16.3
TOTAL	46-44	1329/28.9	307-587	.523	5-15	.333	143-236	.606	173	364	537	11.7	108	0	42	139	56	43	762	16.6
All*	116-80	2361/20.4	527-993	.531	5-15	.333	243-439	.554	328	650	978	8.4	226	1	84	263	163	71	1302	11.2

* Statistics from prior team/school

20

LOUISVILLE · GAME 15







C || Sydnee Roby Fr. || 6-3 || Milwaukee, Wis.

PLAYER HIGHS

- · Earned her first collegiate start against Binghamton (12/17)
- Checked in among the Top 65 nationally in the Class of 2019 according to ASGR Basketball, ProspectsNation.com and espnW HoopGurlz
- Two-time AP First Team All-State honoree (Wisconsin)
- 2018-19 USA Today ALL-USA Wisconsin Girls Basketball Team
- Led her team to a 26-4 record as a senior and an Elite Eight appearance
- Unanimous 2017-18 AP State Player of the Year, averaging 17.0 points, 11.0 rebounds and 2.7 blocks per game
- Mother, Essie Washington, played basketball at Grambling State and Howard University before playing professionally for the Virginia Wave of the WABA
- Cousin, Ericka Haney, started on Notre Dame's 2001 national championship team

2019-20 game-by-game

Minutes 19-20 17

19-20 17, 2x, last vs. UNCA (12/20/19) Career 17, 2x, last vs. UNCA (12/20/19)	
Points 19-2011, vs. Miami (OH) (11/30/19) Career11, vs. Miami (OH) (11/30/19)	
Rebounds 19-204, 2x, last vs. UNCA (12/20/19) Career4, 2x, last vs. UNCA (12/20/19)	
Assists 19-20 1, 4x, last at Georgia Tech (1/2/20) Career 1, 4x, last at Georgia Tech (1/2/20)	
Steals 19-20N/A CareerN/A	
Blocks 19-203, 2x, last vs. Wake Forest (12/29/19) Career3, 2x, last vs. Wake Forest (12/29/19)	
Field Goals Made 19-20	
Field Goals Attempted 19-20	
3-Point Field Goals Made 19-20N/A CareerN/A	
3-Point Field Goals Attempted 19-20 N/A Career N/A	
Free Throws Made 19-20	
Free Throws Attempted 19-20	
Double-Doubles 19-20N/A CareerN/A	
Double-Digit Game 19-20 1 Career 1	

				Tot	al	3-Point	ers	Free th	nrows		Rebou	nds								
Opponent	Date	gs	min	fg-fga	pct	3fg-fga	pct	ft-fta	pct	off	def	tot	avg	pf	а	t/o	blk	stl	pts	avg
JÁCKSON ST.	11/10/19		17	2-3	.667	0-0	.000	4-7	.571	0	2	2	2.0	4	0	0	2	0	8	8.0
NORTH FLORIDA	11/13/19		11	2-3	.667	0-0	.000	2-3	.667	1	2	3	2.5	1	0	0	1	0	6	7.0
IUPUI	11/17/19		5	1-2	.500	0-0	.000	1-1	1.000	0	0	0	1.7	2	0	3	0	1	3	5.7
vs N.C. A&T	11/22/19		9	0-1	.000	0-0	.000	3-6	.500	2	2	4	2.3	4	0	1	1	0	3	5.0
at #19/20 DePaul	11/23/19		7	0-0	.000	0-0	.000	0-0	.000	0	2	2	2.2	1	1	0	0	0	0	4.0
#7/5 OREGON STATE	11/29/19		8	0-1	.000	0-0	.000	0-0	.000	0	0	0	1.8	3	0	2	0	0	0	3.3
MIAMI (OH)	11/30/19		15	5-5	1.000	0-0	.000	1-1	1.000	1	1	2	1.9	2	0	0	0	0	11	4.4
#14/16 INDIANA	12/04/19		8	0-2	.000	0-0	.000	1-2	.500	2	0	2	1.9	3	0	1	0	0	1	4.0
BINGHAMTON	12/17/19		11	2-3	.667	0-0	.000	1-2	.500	2	1	3	2.0	0	1	0	0	0	5	4.1
JNC ASHEVILLE	12/20/19		17	2-3	.667	0-0	.000	2-4	.500	3	1	4	2.2	5	1	1	3	Ő	6	4.3
WASHINGTON ST.	12/21/19		1	0-0	.000	0-0	.000	0-0	.000	Ő	0	0	2.0	1	0	1	Õ	Ő	0	3.9
WAKE FOREST	12/29/19		9	0-0	.000	0-0	.000	0-0	.000	Ő	1	1	1.9	2	0	0	3	0	Ő	3.6
at Georgia Tech	01/02/20		6	0-1	.000	0-0	.000	2-2	1.000	Ő	0	0	1.8	1	1	Ő	0	0	2	3.5
#8 FLORIDA STATE	01/05/20		12	0-2	.000	0-0	.000	0-0	.000	0	1	1	1.7	3	0	1	1	1	0	3.2
Totals	01/00/20	2	136	14-26	.538	0-0	.000	17-28	.607	11	13	24	1.7	32	4	10	11	2	45	3.2

Career Stats

			Total		3-Point		F-Throw	s		Rebo	unds								Scori	ng
Season	gp-gs	min/avg	fg-fga	pct	fg-fga	pct	ft-fta	pct	off	def	tot	avg	pf	fo	ast	to	blk	stl	pts	avg
2019-20	14-2	136/9.7	14-26	.538	0-0	.000	17-28	.607	11	13	24	1.7	32	1	4	10	11	2	45	3.2
TOTAL	14-2	136/9.7	14-26	.538	0-0	.000	17-28	.607	11	13	24	1.7	32	1	4	10	11	2	45	3.2

2019-20 overall statistics

RECORD:	OVERALL	HOME	AWAY	NEUTRAL
ALL GAMES	9-5	8-3	0-2	1-0
CONFERENCE	1-2	1-1	0-1	0-0
NON-CONFERENCE	8-3	7-2	0-1	1-0

					Total		3-Poii	nt	F-Thro	w		Rebou	inds									
##	Player	gp-gs	min	avg	fg-fga	fg%	3fg-fga	3fg%	ft-fta	ft%	off	def	tot	avg	pf	dq	а	to	blk	stl	pts	avg
32	Beatrice Mompremier	13-12	353	27.2	84-164	.512	4-12	.333	40-58	.690	45	90	135	10.4	34	0	10	46	22	14	212	16.3
05	Mykea Gray	14-14	375	26.8	55-148	.372	23-66	.348	36-47	.766	8	22	30	2.1	22	0	39	35	1	24	169	12.1
20	Kelsey Marshall	14-14	373	26.6	52-130	.400	30-88	.341	15-19	.789	4	34	38	2.7	27	0	36	27	4	12	149	10.6
04	Endia Banks	14-14	413	29.5	51-113	.451	11-34	.324	21-35	.600	13	40	53	3.8	16	0	46	43	1	16	134	9.6
13	Taylor Mason	13-0	242	18.6	23-60	.383	4-16	.250	12-16	.750	3	20	23	1.8	15	0	14	20	1	10	62	4.8
01	Moulayna Johnson Sid	12-3	250	20.8	15-52	.288	8-28	.286	7-15	.467	15	24	39	3.3	8	0	14	12	1	5	45	3.8
21	Brianna Jackson	14-2	182	13.0	21-36	.583	1-4	.250	9-15	.600	18	31	49	3.5	41	3	5	9	10	14	52	3.7
15	Jamir Huston	14-9	221	15.8	19-42	.452	1-2	.500	9-20	.450	33	41	74	5.3	32	0	8	13	3	10	48	3.4
44	Sydnee Roby	14-2	136	9.7	14-26	.538	0-0	.000	17-28	.607	11	13	24	1.7	32	1	4	10	11	2	45	3.2
22	Yasmeen Chang	10-0	79	7.9	6-22	.273	0-4	.000	5-9	.556	4	8	12	1.2	9	0	4	9	1	9	17	1.7
00	Kenza Salgues	12-0	87	7.3	5-21	.238	5-20	.250	3-4	.750	1	4	5	0.4	7	0	6	9	0	0	18	1.5
03	Destiny Harden	9-0	52	5.8	5-17	.294	1-2	.500	2-4	.500	5	8	13	1.4	12	0	0	7	0	5	13	1.4
12	Jacaira Allen	4-0	37	9.3	1-7	.143	0-0	.000	1-2	.500	3	3	6	1.5	5	0	3	3	0	3	3	0.8
	Team										40	42	82					9				
	Total	14	2800		351-838	.419	88-276	.319	177-272	.651	203	380	583	41.6	260	4	189	252	55	124	967	69.1
	Opponents	14	2800		324-841	.385	87-285	.305	164-224	.732	157	322	479	34.2	265	-	191	225	35	97	899	64.2

TEAM STATISTICS	UM	OPP	_	Date	Opponent		Score	Att.
SCORING	967	899		11/10/19	JACKSON ST.	W	83-68	917
Points per game	69.1	64.2		11/13/19	NORTH FLORIDA	W	78-55	4017
Scoring margin	+4.9	-		11/17/19	IUPUI	W	74-65	863
FIELD GOALS-ATT	351-838	324-841	#	11/22/19	vs N.C. A&T	W	68-67	3062
Field goal pct	.419	.385	#	11/23/19	at #19/20 DePaul	L	83-89	1608
3 POINT FG-ATT	88-276	87-285	۸	11/29/19	#7/5 OREGON STATE	L	53-75	1336
3-point FG pct	.319	.305	۸	11/30/19	MIAMI (OH)	W	80-62	823
3-pt FG made per game	6.3	6.2		12/04/19	#14/16 INDIANA	L	45-58	848
FREE THROWS-ATT	177-272	164-224		12/17/19	BINGHAMTON	W	79-56	983
Free throw pct	.651	.732	8	12/20/19	UNC ASHEVILLE	W	75-46	733
F-Throws made per game	12.6	11.7		12/21/19	WASHINGTON ST.	W	74-68	782
REBOUNDS	583	479	*	12/29/19	WAKE FOREST	W	59-56	988
Rebounds per game	41.6	34.2	*	01/02/20	at Georgia Tech	L	54-61	1235
Rebounding margin	+7.4	-	*	01/05/20	#8 FLORIDA STATE	L	62-73	1984
ASSISTS	189	191						
Assists per game	13.5	13.6	*	- Conference	game			
TURNOVERS	252	225						
Turnovers per game	18.0	16.1						
Turnover margin	-1.9	-						
Assist/turnover ratio	0.8	0.8						

97

6.9

35

2.5

5905

2-1422 1-3062

Totals

967

899

124

8.9

55

3.9

-

14274

11-1298

224 267

1st 2nd 3rd 4th

208 174 243 274

253 223

STEALS

BLOCKS

Steals per game

Blocks per game

Home games-Avg/Game

Neutral site-Avg/Game

ATTENDANCE

Score by Periods

#23/rv Miami (FL)

Opponents

2019-20 conference statistics

_

RECORD:	OVERALL	HOME	AWAY	NEUTRAL
ALL GAMES	1-2	1-1	0-1	0-0
CONFERENCE	1-2	1-1	0-1	0-0
NON-CONFERENCE	0-0	0-0	0-0	0-0

					Tota		3-Poi	nt	F-Thr	ow	I	Rebou	nds									
##	Player	gp-gs	min	avg	fg-fga	fg%	3fg-fga	3fg%	ft-fta	ft%	off	def	tot	avg	pf	dq	а	to	blk	stl	pts	avg
05	Mykea Gray	3-3	103	34.3	16-33	.485	9-17	.529	7-11	.636	2	5	7	2.3	5	0	11	11	1	9	48	16.0
32	Beatrice Mompremier	2-2	63	31.5	10-21	.476	0-1	.000	4-6	.667	6	14	20	10.0	5	0	1	9	2	1	24	12.0
20	Kelsey Marshall	3-3	72	24.0	12-28	.429	4-16	.250	1-2	.500	0	5	5	1.7	6	0	7	6	2	5	29	9.7
21	Brianna Jackson	3-0	51	17.0	7-16	.438	0-1	.000	3-7	.429	7	5	12	4.0	9	0	1	3	2	4	17	5.7
04	Endia Banks	3-3	87	29.0	6-23	.261	1-6	.167	1-4	.250	1	9	10	3.3	3	0	9	13	0	1	14	4.7
15	Jamir Huston	3-3	53	17.7	5-13	.385	0-0	.000	2-4	.500	3	9	12	4.0	9	0	2	0	0	3	12	4.0
13	Taylor Mason	3-0	50	16.7	5-14	.357	1-6	.167	0-0	.000	1	5	6	2.0	3	0	2	5	0	1	11	3.7
03	Destiny Harden	2-0	15	7.5	3-8	.375	1-1	1.000	0-0	.000	2	3	5	2.5	3	0	0	1	0	0	7	3.5
01	Moulayna Johnson Sid	2-0	31	15.5	2-7	.286	1-4	.250	0-3	.000	3	4	7	3.5	0	0	1	1	0	0	5	2.5
00	Kenza Salgues	3-0	29	9.7	2-7	.286	2-7	.286	0-0	.000	1	0	1	0.3	2	0	2	2	0	0	6	2.0
44	Sydnee Roby	3-1	27	9.0	0-3	.000	0-0	.000	2-2	1.000	0	2	2	0.7	6	0	1	1	4	1	2	0.7
22	Yasmeen Chang	1-0	3	3.0	0-0	.000	0-0	.000	0-0	.000	0	0	0	0.0	0	0	0	1	0	0	0	0.0
12	Jacaira Allen	2-0	16	8.0	0-1	.000	0-0	.000	0-0	.000	2	2	4	2.0	3	0	0	2	0	2	0	0.0
	Team										13	5	18					1				
	Total	3	600		68-174	.391	19-59	.322	20-39	.513	41	68	109	36.3	54	0	37	56	11	27	175	58.3
	Opponents	3	600		68-162	.420	12-40	.300	42-62	.677	33	74	107	35.7	39	-	34	48	4	25	190	63.3

TEAM STATISTICS	UN		Date	Opponent		Score	Att.
SCORING	175	5 190	* 12/29/1	9 WAKE FOREST	W	59-56	988
Points per game	58.3		* 01/02/2) at Georgia Tech	L	54-61	1235
Scoring margin	-5.0) -	* 01/05/2		L	62-73	1984
FIELD GOALS-ATT	68-174	4 68-162					
Field goal pct	.391		0011010	nce game			
3 POINT FG-ATT	19-59			ů.			
3-point FG pct	.322						
3-pt FG made per game	6.3	3 4.0					
FREE THROWS-ATT	20-39						
Free throw pct	.513	3.677					
F-Throws made per game	6.7						
REBOUNDS	109						
Rebounds per game	36.3						
Rebounding margin	+0.7						
ASSISTS	37						
Assists per game	12.3						
TURNOVERS	56						
Turnovers per game	18.7						
Turnover margin	-2.7						
Assist/turnover ratio	0.7						
STEALS	27						
Steals per game	9.0						
BLOCKS	11						
Blocks per game	3.7						
ATTENDANCE	2972						
Home games-Avg/Game	2-1486						
Neutral site-Avg/Game		- 0-0					
Score by Periods 1st	2nd 3rd	4th Totals					
#23/rv Miami (FL) 46	40 37	52 175					
Opponents 43	38 48	61 190					

– miami game-by-game

-

				Total	- 1	3-Point	ers	Free thr	ows		Rebou	nds								
Opponent	Date	Score		fg-fga	pct	3fg-fga	pct	ft-fta	pct	off	def	tot	avg	pf	а	t/o	blk	stl	pts	avg
JACKSON ST.	11/10/19	83-68	W	29-58	.500	11-24	.458	14-30	.467	16	28	44	44.0	23	19	27	8	11	83	83.0
NORTH FLORIDA	11/13/19	78-55	W	30-61	.492	9-25	.360	9-17	.529	12	28	40	42.0	16	16	11	4	11	78	80.5
IUPUI	11/17/19	74-65	W	25-56	.446	5-15	.333	19-22	.864	11	21	32	38.7	16	14	18	2	15	74	78.3
vs N.C. A&T	11/22/19	68-67	W	23-62	.371	7-24	.292	15-22	.682	20	20	40	39.0	27	14	24	10	15	68	75.8
at #19/20 DePaul	11/23/19	83-89	L	27-56	.482	6-17	.353	23-33	.697	15	35	50	41.2	19	14	23	1	4	83	77.2
#7/5 OREGON STATE	11/29/19	53-75	L	19-54	.352	3-20	.150	12-17	.706	9	21	30	39.3	18	9	16	1	7	53	73.2
MIAMI (OH)	11/30/19	80-62	W	32-60	.533	6-19	.316	10-17	.588	13	39	52	41.1	15	20	24	1	5	80	74.1
#14/16 INDIANA	12/04/19	45-58	L	13-60	.217	4-18	.222	15-22	.682	19	27	46	41.8	19	4	18	4	5	45	70.5
BINGHAMTON	12/17/19	79-56	W	32-78	.410	6-21	.286	9-11	.818	22	36	58	43.6	18	16	16	2	9	79	71.4
UNC ASHEVILLE	12/20/19	75-46	W	27-58	.466	8-22	.364	13-17	.765	12	27	39	43.1	25	18	7	6	7	75	71.8
WASHINGTON ST.	12/21/19	74-68	W	26-61	.426	4-12	.333	18-25	.720	13	30	43	43.1	10	8	12	5	8	74	72.0
WAKE FOREST	12/29/19	59-56	W	25-58	.431	6-16	.375	3-9	.333	14	27	41	42.9	14	15	17	8	6	59	70.9
at Georgia Tech	01/02/20	54-61	L	19-52	.365	6-23	.261	10-13	.769	7	25	32	42.1	16	11	18	2	8	54	69.6
#8 FLORIDA STATE	01/05/20	62-73	L	24-64	.375	7-20	.350	7-17	.412	20	16	36	41.6	24	11	21	1	13	62	69.1
#23/rv Miami (FL)		967		351-838	.419	88-276	.319	177-272	.651	203	380	583	41.6	260	189	252	55	124	967	69.1
Opponents		899		324-841	.385	87-285	.305	164-224	.732	157	322	479	34.2	265	191	225	35	97	899	64.2

Games played: 14 Points/game: 69.1 FG Pct: 41.9 3FG Pct: 31.9 FT Pct: 65.1 Rebounds/game: 41.6 Assists/game: 13.5 Turnovers/game: 18.0 Assist/turnover ratio: 0.8 Steals/game: 8.9 Blocks/game: 3.9

opponent game-by-game

				Total		3-Point	ers	Free th	rows		Rebou	nds								
Opponent	Date	Score		fg-fga	pct	3fg-fga	pct	ft-fta	pct	off	def	tot	avg	pf	a	t∕o	blk	stl	pts	avg
JACKSON ST.	11/10/19	83-68	W	25-73	.342	2-13	.154	16-27	.593	24	20	44	44.0	25	12	22	4	9	68	68.0
NORTH FLORIDA	11/13/19	78-55	W	19-57	.333	6-26	.231	11-11	1.000	8	23	31	37.5	19	13	18	2	6	55	61.5
IUPUI	11/17/19	74-65	W	26-52	.500	8-19	.421	5-6	.833	6	20	26	33.7	24	15	23	0	5	65	62.7
vs N.C. A&T	11/22/19	68-67	W	23-54	.426	2-11	.182	19-26	.731	13	22	35	34.0	23	14	23	3	6	67	63.8
at #19/20 DePaul	11/23/19	83-89	L	28-77	.364	17-48	.354	16-17	.941	15	17	32	33.6	24	20	10	2	11	89	68.8
#7/5 OREGON STATE	11/29/19	53-75	L	28-57	.491	12-33	.364	7-11	.636	8	28	36	34.0	17	19	16	2	2	75	69.8
MIAMI (OH)	11/30/19	80-62	W	22-72	.306	4-19	.211	14-15	.933	11	18	29	33.3	21	15	10	4	12	62	68.7
#14/16 INDIANA	12/04/19	45-58	L	21-56	.375	5-17	.294	11-14	.786	8	31	39	34.0	18	13	13	7	9	58	67.4
BINGHAMTON	12/17/19	79-56	W	22-62	.355	7-24	.292	5-6	.833	5	25	30	33.6	16	17	16	3	2	56	66.1
UNC ASHEVILLE	12/20/19	75-46	W	14-55	.255	4-15	.267	14-22	.636	18	21	39	34.1	18	5	13	1	4	46	64.1
WASHINGTON ST.	12/21/19	74-68	W	28-64	.438	8-20	.400	4-7	.571	8	23	31	33.8	21	14	13	3	6	68	64.5
WAKE FOREST	12/29/19	59-56	W	22-62	.355	3-16	.188	9-13	.692	14	21	35	33.9	15	9	14	1	7	56	63.8
at Georgia Tech	01/02/20	54-61	L	23-56	.411	2-12	.167	13-20	.650	12	27	39	34.3	11	11	13	1	8	61	63.5
#8 FLORIDA STATE	01/05/20	62-73	L	23-44	.523	7-12	.583	20-29	.690	7	26	33	34.2	13	14	21	2	10	73	64.2
Opponents		899		324-841	.385	87-285	.305	164-224	.732	157	322	479	34.2	265	191	225	35	97	899	64.2
#23/rv Miami (FL)		967		351-838	.419	88-276	.319	177-272	.651	203	380	583	41.6	260	189	252	55	124	967	69.1

Games played: 14 Points/game: 64.2 FG Pct: 38.5 3FG Pct: 30.5 FT Pct: 73.2 Rebounds/game: 34.2 Assists/game: 13.6 Turnovers/game: 16.1 Assist/turnover ratio: 0.8 Steals/game: 6.9 Blocks/game: 2.5

----- game-by-game highs -------

Opponent	Date	Score	Points	Rebounds	Assists	Steals	Blocked shots
JACKSON ST.	11/10/19	83-68	18-Kelsey Marshall	11-Beatrice Momprem	6-Endia Banks	3-Endia Banks	4-Brianna Jackson
NORTH FLORIDA	11/13/19	78-55	16-Kelsey Marshall Beatrice Mompremie	6-Brianna Jackson	5-Endia Banks	3-Beatrice Mompremi	2-Brianna Jackson
IUPUI	11/17/19	74-65	23-Endia Banks	11-Beatrice Momprem	4-Endia Banks Kelsey Marshall	5-Endia Banks	2-Beatrice Mompremi
vs N.C. A&T	11/22/19	68-67	19-Mykea Gray	8-Beatrice Mompremi	6-Endia Banks	5-Mykea Gray	4-Beatrice Mompremi
at #19/20 DePaul	11/23/19	83-89	31-Beatrice Momprem	18-Beatrice Momprem	4-Moulayna Johnson	3-Endia Banks	1-Brianna Jackson
#7/5 OREGON STATE	11/29/19	53-75	13-Beatrice Momprem	7-Beatrice Mompremi	2-Kelsey Marshall Mykea Gray	2-Taylor Mason Brianna Jackson	1-Beatrice Mompremi
MIAMI (OH)	11/30/19	80-62	13-Beatrice Momprem	13-Jamir Huston	5-Kelsey Marshall	2-Beatrice Mompremi	1-Taylor Mason
#14/16 INDIANA	12/04/19	45-58	13-Endia Banks	8-Jamir Huston	1-Beatrice Mompremi Jamir Huston Kelsey Marshall Moulayna Johnson	1-Jamir Huston Taylor Mason Endia Banks Mykea Gray Yasmeen Chang	3-Beatrice Mompremi
BINGHAMTON	12/17/19	79-56	18-Beatrice Momprem	16-Beatrice Momprem	5-Mykea Gray	3-Jamir Huston Mykea Gray	2-Beatrice Mompremi
UNC ASHEVILLE	12/20/19	75-46	17-Beatrice Momprem	12-Beatrice Momprem	3-Endia Banks Jacaira Allen	3-Destiny Harden	3-Sydnee Roby
WASHINGTON ST.	12/21/19	74-68	18-Kelsey Marshall	19-Beatrice Momprem	2-Kelsey Marshall Mykea Gray Taylor Mason	3-Taylor Mason	5-Beatrice Mompremi
WAKE FOREST	12/29/19	59-56	17-Mykea Gray	12-Beatrice Momprem	4-Mykea Gray	3-Mykea Gray	3-Sydnee Roby
at Georgia Tech	01/02/20	54-61	14-Kelsey Marshall	8-Beatrice Mompremi	4-Mykea Gray	4-Mykea Gray	1-Brianna Jackson Beatrice Mompremie
#8 FLORIDA STATE	01/05/20	62-73	21-Mykea Gray	10-Brianna Jackson	4-Endia Banks	3-Brianna Jackson Kelsey Marshall	1-Sydnee Roby

-

individual game highs

#23/rv Miami (FL) - INDIVIDUAL GAME HIGHS

Points	31		Beatrice Momprem
1 onto	23		Endia Banks vs IUF
	22		Kelsev Marshall at
	21		Mykea Gray vs #8
	20		Beatrice Momprem
Field Goals Made	12		Beatrice Momprem
	.2		Endia Banks vs IUI
Field Goal Att.	19		Mykea Gray vs N.C
	17		Beatrice Momprem
	17		Beatrice Momprem
FG Pct (min 5 made)	1.000	(5-5)	Sydnee Roby vs M
	.727	(8-11)	Beatrice Momprem
3-Point FG Made	4	(0)	Mykea Gray vs #8
	4		Kelsey Marshall vs
	4		Kelsey Marshall vs
	4		Kelsey Marshall vs
3-Point FG Att.	9		Kelsey Marshall vs
	9		Kelsey Marshall vs
3-Pt FG Pct (min 2 made)	1.000	(2-2)	Taylor Mason vs #7
(.800	(4-5)	Mykea Gray vs #8
Free Throws Made	7	()	Mykea Gray vs Wa
	7		Beatrice Momprem
	7		Kelsey Marshall at
	7		Mykea Gray vs IUF
Free Throw Att.	10		Beatrice Momprem
	9		Mykea Gray vs Wa
FT Pct (min 3 made)	1.000	(7-7)	Kelsey Marshall at
	1.000	(4-4)	Mykea Gray vs UN
	1.000	(4-4)	Mykea Gray vs Bin
	1.000	(4-4)	Mykea Gray vs #7/
	1.000	(4-4)	Endia Banks vs IUI
Rebounds	19		Beatrice Momprem
	18		Beatrice Momprem
Assists	6		Endia Banks vs N.0
	6		Endia Banks vs Jao
Steals	5		Mykea Gray vs N.C
	5		Endia Banks vs IUI
Blocked Shots	5		Beatrice Momprem
	4		Beatrice Momprem
	4		Brianna Jackson v
Turnovers	6		Mykea Gray vs Wa
	6		Beatrice Momprem
	6		Beatrice Momprem
	6		Endia Banks vs Jao
Fouls	5		Sydnee Roby vs Ul
	5		Brianna Jackson v
	5		Brianna Jackson v
	5		Brianna Jackson v
Minutes	38		Kelsey Marshall at
	36		Mykea Gray at Geo
	36		Endia Banks at #19
	36		Endia Banks vs IUF
	35		Mykea Gray vs Wa

nier at #19/20 DePaul (11/23/19) JPUI (11/17/19) t #19/20 DePaul (11/23/19) B Florida State (01/05/20) nier vs IUPUI (11/17/19) nier at #19/20 DePaul (11/23/19) IPUI (11/17/19) C. A&T (11/22/19) nier vs Washington St. (12/21/19) nier at #19/20 DePaul (11/23/19) Vliami (OH) (11/30/19) nier vs UNC Asheville (12/20/19) Florida State (01/05/20) Washington St. (12/21/19) North Florida (11/13/19) Jackson St. (11/10/19) N.C. A&T (11/22/19) s North Florida (11/13/19) #7/5 Oregon State (11/29/19) 8 Florida State (01/05/20) Pashington St. (12/21/19) nier at #19/20 DePaul (11/23/19) t #19/20 DePaul (11/23/19) PUI (11/17/19) nier at #19/20 DePaul (11/23/19) ashington St. (12/21/19) t #19/20 DePaul (11/23/19) t #19/20 DePatit (11/23/19) NC Asheville (12/20/19) nghamton (12/17/19) 7/5 Oregon State (11/29/19) JPUI (11/17/19) mier vs Washington St. (12/21/19) nier at #19/20 DePaul (11/23/19) .C. A&T (11/22/19) ackson St. (11/10/19) C. A&T (11/22/19) JPUI (11/17/19) nier vs Washington St. (12/21/19) nier vs N.C. A&T (11/22/19) vs Jackson St. (11/10/19) ake Forest (12/29/19) nier vs #14/16 Indiana (12/04/19) nier at #19/20 DePaul (11/23/19) ackson St. (11/10/19) JNC Asheville (12/20/19) vs UNC Asheville (12/20/19) vs Miami (OH) (11/30/19) vs #7/5 Oregon State (11/29/19) t #19/20 DePaul (11/23/19) eorgia Tech (01/02/20) 19/20 DePaul (11/23/19) JPUI (11/17/19) ake Forest (12/29/19)

Points	27		Chante Stonewall at #19/20 DePaul (11/23/19)
	22		Carly Boland vs Binghamton (12/17/19)
	21		Kiah Gillespie vs #8 Florida State (01/05/20)
	21		Mikayla Pivec vs #7/5 Oregon State (11/29/19)
	21		Deja Winters vs N.C. A&T (11/22/19)
Field Goals Made	9		Chante Stonewall at #19/20 DePaul (11/23/19)
	8		Kiah Gillespie vs #8 Florida State (01/05/20)
	8		Carly Boland vs Binghamton (12/17/19)
	8		Mikayla Pivec vs #7/5 Oregon State (11/29/19)
Field Goal Att.	24		Chante Stonewall at #19/20 DePaul (11/23/19)
	21		Borislava Hristova vs Washington St. (12/21/19)
FG Pct (min 5 made)	.750	(6-8)	Olivia Ramil vs Binghamton (12/17/19)
	.750	(6-8)	Holly Hoopingarner vs IUPUI (11/17/19)
3-Point FG Made	.730	(0 0)	Chante Stonewall at #19/20 DePaul (11/23/19)
3-FOILT FG Made			
	4		Kiah Gillespie vs #8 Florida State (01/05/20)
	4		Carly Boland vs Binghamton (12/17/19)
	4		Bree Paulson vs Miami (OH) (11/30/19)
	4		Destiny Slocum vs #7/5 Oregon State (11/29/19)
	4		Lexi Held at #19/20 DePaul (11/23/19)
3-Point FG Att.	10		Kai Moon vs Binghamton (12/17/19)
	10		Lexi Held at #19/20 DePaul (11/23/19)
3-Pt FG Pct (min 2 made)	1.000	(2-2)	Nicki Ekhomu vs #8 Florida State (01/05/20)
	1.000	(2-2)	Ula Motuga vs Washington St. (12/21/19)
Free Throws Made	11		Deja Winters vs N.C. A&T (11/22/19)
	7		Jasmine Carson at Georgia Tech (01/02/20)
	7		Ivana Raca vs Wake Forest (12/29/19)
	7		Jaelynn Penn vs #14/16 Indiana (12/04/19)
Free Throw Att.	14		Deja Winters vs N.C. A&T (11/22/19)
	9		Ivana Raca vs Wake Forest (12/29/19)
FT Pct (min 3 made)	1.000	(6-6)	Kelly Campbell at #19/20 DePaul (11/23/19)
r r r et (min e made)	1.000	(4-4)	Peyton Scott vs Miami (OH) (11/30/19)
	1.000		
	1.000	(4-4)	Savannah Kluesner vs Miami (OH) (11/30/19)
		(4-4)	Lauren Dickerson vs Miami (OH) (11/30/19)
	1.000	(4-4)	Mikayla Pivec vs #7/5 Oregon State (11/29/19)
	1.000	(4-4)	Deja Church at #19/20 DePaul (11/23/19)
	1.000	(4-4)	Chante Stonewall at #19/20 DePaul (11/23/19)
	1.000	(4-4)	Jniya Tallie vs Jackson St. (11/10/19)
	1.000	(3-3)	Macee Williams vs IUPUI (11/17/19)
	1.000	(3-3)	Janesha Green vs North Florida (11/13/19)
Rebounds	13		Chanelle Molina vs Washington St. (12/21/19)
	11		Ameshya Williams vs Jackson St. (11/10/19)
Assists	7		Gina Conti vs Wake Forest (12/29/19)
	7		Aleah Goodman vs #7/5 Oregon State (11/29/19)
	7		Kelly Campbell at #19/20 DePaul (11/23/19)
Steals	6		Lauren Dickerson vs Miami (OH) (11/30/19)
	4		Sammie Puisis vs #8 Florida State (01/05/20)
	4		Lotta-Maj Lahtinen at Georgia Tech (01/02/20)
	4		Kelly Campbell at #19/20 DePaul (11/23/19)
	4		Holly Hoopingarner vs IUPUI (11/17/19)
Plankad Shata	4		, , ,
Blocked Shots			Savannah Kluesner vs Miami (OH) (11/30/19)
	2		Aleksa Gulbe vs #14/16 Indiana (12/04/19)
	2		Kennedy Brown vs #7/5 Oregon State (11/29/19)
_	2		Chante Stonewall at #19/20 DePaul (11/23/19)
Turnovers	6		Shantell Bostick vs N.C. A&T (11/22/19)
	6		Tiffany Tolbert vs North Florida (11/13/19)
	5		Olivia Ramil vs Binghamton (12/17/19)
Fouls	5		China Hanni VC Bhighanton (1211710)
Fouls	5		Deja Church at #19/20 DePaul (11/23/19)
Fouls			

OPPONENT INDIVIDUAL GAME HIGHS

team game highs/lows

#23/rv Miami (FL) - TEAM GAME HIGHS

POINTS	83	
	83	
	80	
	79	
FIELD GOALS MADE	78 32	
FIELD GOALS MADE	32	
FIELD GOAL ATTEMPTS	78	
	64	
FIELD GOAL PERCENTAGE	.533	(32-60)
	.500	(29-58)
3 PT FIELD GOALS MADE	11	
	9	
3 PT FG ATTEMPTS	25	
	24	
	24	(11.04)
3 PT FG PERCENTAGE	.458	(11-24) (6-16)
FREE THROWS MADE	.375	(0-10)
FREE THROWS MADE	19	
FREE THROW ATTEMPTS	33	
	30	
FREE THROW PERCENTAGE	.864	(19-22)
	.818	(9-11)
REBOUNDS	58	
	52	
ASSISTS	20	
OTENIO	19	
STEALS	15 15	
BLOCKED SHOTS	15	
BLOCKED SHOTS	8	
	8	
TURNOVERS	27	
	24	
	24	
FOULS	27	
	25	

at #19/20 DePaul (11/23/19) JACKSON ST. (11/10/19) MIAMI (0H) (11/30/19) BINGHAMTON (12/17/19) NORTH FLORIDA (11/13/19) BINGHAMTON (12/17/19) MIAMI (0H) (11/30/19) #3 FLORIDA STATE (01/05/20) #40 FLORIDA STATE (01/05/20) MIAMI (0H) (11/30/19) JACKSON ST. (11/10/19) NORTH FLORIDA (11/13/19) MAKE FOREST (12/29/19) at #19/20 DePaul (11/23/19) IUPUI (11/17/19) BINGHAMTON (12/17/19) BINGHAMTON (12/17/19) BINGHAMTON (12/17/19) MIAMI (0H) (11/30/19) MIAMI (0H) (11/

POINTS	89		at #19/20 D
	75		#7/5 OREG
	73		#8 FLORID
	68		WASHINGT
	68		JACKSON S
FIELD GOALS MADE	28		WASHINGT
	28		#7/5 OREG
	28		at #19/20 D
FIELD GOAL ATTEMPTS	77		at #19/20 D
	73		JACKSON S
FIELD GOAL PERCENTAGE	.523	(23-44)	#8 FLORID
	.500	(26-52)	IUPUI (11/1
3 PT FIELD GOALS MADE	17		at #19/20 D
	12		#7/5 OREG
3 PT FG ATTEMPTS	48		at #19/20 D
	33		#7/5 OREG
3 PT FG PERCENTAGE	.583	(7-12)	#8 FLORID
	.421	(8-19)	IUPUI (11/1
FREE THROWS MADE	20		#8 FLORID
	19		vs N.C. A&T
FREE THROW ATTEMPTS	29		#8 FLORID
	27		JACKSON S
FREE THROW PERCENTAGE	1.000	(11-11)	NORTH FLO
	.941	(16-17)	at #19/20 D
REBOUNDS	44		JACKSON S
	39		at Georgia 7
	39		UNC ASHE
	39		#14/16 INDI
ASSISTS	20		at #19/20 D
	19		#7/5 OREG
STEALS	12		MIAMI (OH)
	11		at #19/20 D
BLOCKED SHOTS	7		#14/16 INDI
	4		MIAMI (OH)
	4		JACKSON S
TURNOVERS	23		vs N.C. A&1
	23		IUPUI (11/1
FOULS	25		JACKSON S
	24		at #19/20 D

Opponent - GAME HIGHS

Opponent - GAME LOWS

	Obb	onent - GAME HIGHS
89		at #19/20 DePaul (11/23/19)
75		#7/5 OREGON STATE (11/29/19)
73		#8 FLORIDA STATE (01/05/20)
68		WASHINGTON ST. (12/21/19)
68		JACKSON ST. (11/10/19)
28		WASHINGTON ST. (12/21/19)
28		#7/5 OREGON STATE (11/29/19)
28		at #19/20 DePaul (11/23/19)
77		at #19/20 DePaul (11/23/19)
73		JACKSON ST. (11/10/19)
523	(23-44)	#8 FLORIDA STATE (01/05/20)
500	(26-52)	IUPUI (11/17/19)
17		at #19/20 DePaul (11/23/19)
12		#7/5 OREGON STATE (11/29/19)
48		at #19/20 DePaul (11/23/19)
33		#7/5 OREGON STATE (11/29/19)
583	(7-12)	#8 FLORIDA STATE (01/05/20)
421	(8-19)	IUPUI (11/17/19)
20		#8 FLORIDA STATE (01/05/20)
19		vs N.C. A&T (11/22/19)
29		#8 FLORIDA STATE (01/05/20)
27		JACKSON ST. (11/10/19)
000	(11-11)	NORTH FLORIDA (11/13/19)
941	(16-17)	at #19/20 DePaul (11/23/19)
44		JACKSON ST. (11/10/19)
39		at Georgia Tech (01/02/20)
39		UNC ASHEVILLE (12/20/19)
39		#14/16 INDIANA (12/04/19)
20 19		at #19/20 DePaul (11/23/19)
		#7/5 OREGON STATE (11/29/19)
12 11		MIAMI (OH) (11/30/19) at #19/20 DePaul (11/23/19)
7		#14/16 INDIANA (12/04/19)
4		MIAMI (OH) (11/30/19)
4		JACKSON ST. (11/10/19)
23		vs N.C. A&T (11/22/19)
23		IUPUI (11/17/19)
25		JACKSON ST. (11/10/19)
24		at #19/20 DePaul (11/23/19)
24		IUPUI (11/17/19)
27		

#23/rv Miami (FL) - GAME LOWS

POINTS	45		#14/16 INDIANA (12/04/19)	POINTS	46		UNC ASHEVILLE (12/20/19)
	53		#7/5 OREGON STATE (11/29/19)		55		NORTH FLORIDA (11/13/19)
	54		at Georgia Tech (01/02/20)		56		BINGHAMTON (12/17/19)
	59		WAKE FOREST (12/29/19)		56		WAKE FOREST (12/29/19)
	62		#8 FLORIDA STATE (01/05/20)		58		#14/16 INDIANA (12/04/19)
FIELD GOALS MADE	13		#14/16 INDIANA (12/04/19)	FIELD GOALS MADE	14		UNC ASHEVILLE (12/20/19)
	19		#7/5 OREGON STATE (11/29/19)		19		NORTH FLORIDA (11/13/19)
	19		at Georgia Tech (01/02/20)	FIELD GOAL ATTEMPTS	44		#8 FLORIDA STATE (01/05/20)
FIELD GOAL ATTEMPTS	52		at Georgia Tech (01/02/20)		52		IUPUI (11/17/19)
	54		#7/5 OREGON STATE (11/29/19)	FIELD GOAL PERCENTAGE	.255	(14-55)	UNC ASHEVILLE (12/20/19)
FIELD GOAL PERCENTAGE	.217	(13-60)	#14/16 INDIANA (12/04/19)		.306	(22-72)	MIAMI (OH) (11/30/19)
	.352	(19-54)	#7/5 OREGON STATE (11/29/19)	3 PT FIELD GOALS MADE	2		JACKSON ST. (11/10/19)
3 PT FIELD GOALS MADE	3		#7/5 OREGON STATE (11/29/19)		2		vs N.C. A&T (11/22/19)
	4		#14/16 INDIANA (12/04/19)		2		at Georgia Tech (01/02/20)
	4		WASHINGTON ST. (12/21/19)	3 PT FG ATTEMPTS	11		vs N.C. A&T (11/22/19)
3 PT FG ATTEMPTS	12		WASHINGTON ST. (12/21/19)		12		at Georgia Tech (01/02/20)
	15		IUPUI (11/17/19)		12		#8 FLORIDA STATE (01/05/20)
3 PT FG PERCENTAGE	.150	(3-20)	#7/5 OREGON STATE (11/29/19)	3 PT FG PERCENTAGE	.154	(2-13)	JACKSON ST. (11/10/19)
	.222	(4-18)	#14/16 INDIANA (12/04/19)		.167	(2-12)	at Georgia Tech (01/02/20)
FREE THROWS MADE	3		WAKE FOREST (12/29/19)	FREE THROWS MADE	4		WASHINGTON ST. (12/21/19)
	7		#8 FLORIDA STATE (01/05/20)		5		IUPUI (11/17/19)
FREE THROW ATTEMPTS	9		WAKE FOREST (12/29/19)		5		BINGHAMTON (12/17/19)
	11		BINGHAMTON (12/17/19)	FREE THROW ATTEMPTS	6		IUPUI (11/17/19)
FREE THROW PERCENTAGE	.333	(3-9)	WAKE FOREST (12/29/19)		6		BINGHAMTON (12/17/19)
	.412	(7-17)	#8 FLORIDA STATE (01/05/20)	FREE THROW PERCENTAGE	.571	(4-7)	WASHINGTON ST. (12/21/19)
REBOUNDS	30		#7/5 OREGON STATE (11/29/19)		.593	(16-27)	JACKSON ST. (11/10/19)
	32		IUPUI (11/17/19)	REBOUNDS	26		IUPUI (11/17/19)
	32		at Georgia Tech (01/02/20)		29		MIAMI (OH) (11/30/19)
ASSISTS	4		#14/16 INDIANA (12/04/19)	ASSISTS	5		UNC ASHEVILLE (12/20/19)
	8		WASHINGTON ST. (12/21/19)		9		WAKE FOREST (12/29/19)
STEALS	4		at #19/20 DePaul (11/23/19)	STEALS	2		#7/5 OREGON STATE (11/29/19)
	5		MIAMI (OH) (11/30/19)		2		BINGHAMTON (12/17/19)
	5		#14/16 INDIANA (12/04/19)	BLOCKED SHOTS	0		IUPUI (11/17/19)
BLOCKED SHOTS	1		at #19/20 DePaul (11/23/19)		1		UNC ASHEVILLE (12/20/19)
	1		#7/5 OREGON STATE (11/29/19)		1		WAKE FOREST (12/29/19)
	1		MIAMI (OH) (11/30/19)		1		at Georgia Tech (01/02/20)
	1		#8 FLORIDA STATE (01/05/20)	TURNOVERS	10		at #19/20 DePaul (11/23/19)
TURNOVERS	7		UNC ASHEVILLE (12/20/19)		10		MIAMI (OH) (11/30/19)
	11		NORTH FLORIDA (11/13/19)	FOULS	11		at Georgia Tech (01/02/20)
FOULS	10		WASHINGTON ST. (12/21/19)		13		#8 FLORIDA STATE (01/05/20)
	14		WAKE FOREST (12/29/19)				
			. ,				

points-rebounds-assists

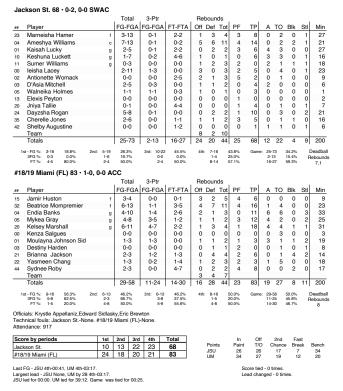
-

				00	01	03	04	05	12	13
Opponent	Date	Score		SALGUES,KE	SID, MOULAY	HARDEN,DES	BANKS, ENDI	GRAY, MYKEA	ALLEN, JACA	MASON, TAYL
JACKSON ST.	11/10/19	83-68	W	0-0-0	3-2-3	0-1-0	11-3-6	12-2-4	DNP	DNP
NORTH FLORIDA	11/13/19	78-55	W	0-0-1	7-2-1	0-0-0	6-5-5	8-2-3	DNP	8-1-2
IUPUI	11/17/19	74-65	W	0-0-0	0-1-1	DNP	23-3-4	16-2-2	DNP	4-1-1
vs N.C. A&T	11/22/19	68-67	W	DNP	5-6-0	0-0-0	7-2-6	19-2-1	DNP	4-0-1
at #19/20 DePaul	11/23/19	83-89	L	DNP	10-6-4	DNP	9-6-3	0-4-3	DNP	3-0-0
#7/5 OREGON STATE	11/29/19	53-75	L	0-0-0	3-2-1	0-1-0	12-4-1	6-1-2	DNP	9-1-1
MIAMI (OH)	11/30/19	80-62	W	3-2-0	3-3-2	2-1-0	5-3-4	10-3-4	DNP	10-4-3
#14/16 INDIANA	12/04/19	45-58	L	0-0-0	3-5-1	DNP	13-5-0	7-2-0	DNP	6-4-0
BINGHAMTON	12/17/19	79-56	W	2-0-1	2-3-0	2-4-0	12-5-4	15-2-5	0-0-0	5-2-0
UNC ASHEVILLE	12/20/19	75-46	W	7-2-2	DNP	2-1-0	8-4-3	13-2-2	3-2-3	2-2-2
WASHINGTON ST.	12/21/19	74-68	W	0-0-0	4-2-0	DNP	14-3-1	15-1-2	DNP	0-2-2
WAKE FOREST	12/29/19	59-56	W	0-0-0	5-4-1	DNP	7-3-3	17-2-4	0-0-0	2-0-0
at Georgia Tech	01/02/20	54-61	L	0-0-0	0-3-0	0-0-0	5-3-2	10-3-4	DNP	7-4-2
#8 FLORIDA STATE	01/05/20	62-73	L	6-1-2	DNP	7-5-0	2-4-4	21-2-3	0-4-0	2-2-0
				15	20	21	22	32	44	
Opponent	Date	Score		HUSTON, JAM	MARSHALL,K	JACKSON, BR	CHANG, YASM	MOMPREMIER	ROBY,SYDNE	_
JACKSON ST.	11/10/19	83-68	W	6-5-0	18-4-4	6-4-0	3-3-1	16-11-1	8-2-0	
NORTH FLORIDA	11/13/19	78-55	W	0-4-1	10.1.1					
IUPUI	44/47/40		vv	0 4 1	16-4-1	4-6-1	7-3-0	16-3-1	6-3-0	
vs N.C. A&T	11/17/19	74-65	W	0-2-0	16-4-1 8-5-4	4-6-1 0-3-0	7-3-0 0-0-0	16-3-1 20-11-2	6-3-0 3-0-0	
	11/17/19 11/22/19									
		74-65	W	0-2-0	8-5-4	0-3-0	0-0-0	20-11-2	3-0-0	
at #19/20 DePaul	11/22/19	74-65 68-67	W W	0-2-0 0-2-0	8-5-4 10-2-3	0-3-0 2-3-2	0-0-0 0-2-1	20-11-2 18-8-0	3-0-0 3-4-0	
at #19/20 DePaul #7/5 OREGON STATE	11/22/19 11/23/19	74-65 68-67 83-89	W W L	0-2-0 0-2-0 4-5-0	8-5-4 10-2-3 22-5-2	0-3-0 2-3-2 4-0-0	0-0-0 0-2-1 DNP	20-11-2 18-8-0 31-18-1	3-0-0 3-4-0 0-2-1	
at #19/20 DePaul #7/5 OREGON STATE MIAMI (OH)	11/22/19 11/23/19 11/29/19	74-65 68-67 83-89 53-75	W W L L	0-2-0 0-2-0 4-5-0 1-4-0	8-5-4 10-2-3 22-5-2 3-2-2	0-3-0 2-3-2 4-0-0 6-3-0	0-0-0 0-2-1 DNP 0-0-1	20-11-2 18-8-0 31-18-1 13-7-1	3-0-0 3-4-0 0-2-1 0-0-0	
at #19/20 DePaul #7/5 OREGON STATE MIAMI (OH) #14/16 INDIANA	11/22/19 11/23/19 11/29/19 11/30/19	74-65 68-67 83-89 53-75 80-62	W W L L W	0-2-0 0-2-0 4-5-0 1-4-0 4-13-1	8-5-4 10-2-3 22-5-2 3-2-2 3-3-5	0-3-0 2-3-2 4-0-0 6-3-0 9-4-0	0-0-0 0-2-1 DNP 0-0-1 7-1-1	20-11-2 18-8-0 31-18-1 13-7-1 13-4-0	3-0-0 3-4-0 0-2-1 0-0-0 11-2-0	
at #19/20 DePaul #7/5 OREGON STATE MIAMI (OH) #14/16 INDIANA BINGHAMTON	11/22/19 11/23/19 11/29/19 11/30/19 12/04/19	74-65 68-67 83-89 53-75 80-62 45-58	W L L W	0-2-0 0-2-0 4-5-0 1-4-0 4-13-1 4-8-1	8-5-4 10-2-3 22-5-2 3-2-2 3-3-5 0-2-1	0-3-0 2-3-2 4-0-0 6-3-0 9-4-0 0-5-0	0-0-0 0-2-1 DNP 0-0-1 7-1-1 0-0-0	20-11-2 18-8-0 31-18-1 13-7-1 13-4-0 11-6-1	3-0-0 3-4-0 0-2-1 0-0-0 11-2-0 1-2-0	
at #19/20 DePaul #7/5 OREGON STATE MIAMI (OH) #14/16 INDIANA BINGHAMTON UNC ASHEVILLE	11/22/19 11/23/19 11/29/19 11/30/19 12/04/19 12/17/19	74-65 68-67 83-89 53-75 80-62 45-58 79-56	W L L W L	0-2-0 0-2-0 4-5-0 1-4-0 4-13-1 4-8-1 7-9-1	8-5-4 10-2-3 22-5-2 3-2-2 3-3-5 0-2-1 11-2-3	0-3-0 2-3-2 4-0-0 6-3-0 9-4-0 0-5-0 0-4-1	0-0-0 0-2-1 DNP 0-0-1 7-1-1 0-0-0 0-2-0	20-11-2 18-8-0 31-18-1 13-7-1 13-4-0 11-6-1 18-16-0	3-0-0 3-4-0 0-2-1 0-0-0 11-2-0 1-2-0 5-3-1	
at #19/20 DePaul #7/5 OREGON STATE MIAMI (OH)	11/22/19 11/23/19 11/29/19 11/30/19 12/04/19 12/17/19 12/20/19	74-65 68-67 83-89 53-75 80-62 45-58 79-56 75-46	W L L W L W	0-2-0 0-2-0 4-5-0 1-4-0 4-13-1 4-8-1 7-9-1 2-5-2	8-5-4 10-2-3 22-5-2 3-2-2 3-3-5 0-2-1 11-2-3 11-1-2	0-3-0 2-3-2 4-0-0 6-3-0 9-4-0 0-5-0 0-5-0 0-4-1 4-2-0	0-0-0 0-2-1 DNP 0-0-1 7-1-1 0-0-0 0-2-0 0-1-0	20-11-2 18-8-0 31-18-1 13-7-1 13-4-0 11-6-1 18-16-0 17-12-1	3-0-0 3-4-0 0-2-1 0-0-0 11-2-0 1-2-0 5-3-1 6-4-1	
at #19/20 DePaul #7/5 OREGON STATE MIAMI (OH) #14/16 INDIANA BINGHAMTON UNC ASHEVILLE WASHINGTON ST.	11/22/19 11/23/19 11/29/19 11/30/19 12/04/19 12/17/19 12/20/19 12/20/19	74-65 68-67 83-89 53-75 80-62 45-58 79-56 75-46 74-68	W L W L W W W	0-2-0 0-2-0 4-5-0 1-4-0 4-13-1 4-8-1 7-9-1 2-5-2 8-5-0	8-5-4 10-2-3 22-5-2 3-3-5 0-2-1 11-2-3 11-1-2 18-3-2	0-3-0 2-3-2 4-0-0 6-3-0 9-4-0 0-5-0 0-5-0 0-4-1 4-2-0 0-3-0	0-0-0 0-2-1 DNP 0-0-1 7-1-1 0-0-0 0-2-0 0-2-0 0-1-0 DNP	20-11-2 18-8-0 31-18-1 13-7-1 13-4-0 11-6-1 18-16-0 17-12-1 15-19-1	3-0-0 3-4-0 0-2-1 0-0-0 11-2-0 1-2-0 5-3-1 6-4-1 0-0-0	

GAME ONE

#18/19 Miami vs. Jackson State

Nov. 10, 2019 || Coral Gables, Fla.



G/ #17/19 Miami vs. IUPUI

Nov. 17, 2019 || Coral Gables, Fla.

IUPUI 65 · 2-1, 0-0 Horizon

			Total	3-Ptr		Re	boun	ds							
**	Player		FG-FGA	FG-FGA	FT-FTA	Off	Def	Tot	PF	TP	Α	то	Blk	Stl	Min
30	Morgan Allen	f	0-0	0-0	2-2	0	1	1	4	2	0	3	0	0	15
50	Macee Williams	f	7-11	0-0	3-3	1	3	4	4	17	2	3	0	1	32
04	Holly Hoopingarner	g	6-8	2-3	0-0	0	1	1	3	14	4	5	0	4	36
14	Rachel McLimore	g	3-10	1-3	0-1	3	3	6	4	7	3	2	0	0	37
15	Sydney Roule	g	0-3	0-3	0-0	0	2	2	1	0	0	1	0	0	14
01	Destiny Perkins		2-5	2-3	0-0	0	1	1	3	6	2	4	0	0	14
02	Taylor Ramey		0-0	0-0	0-0	0	0	0	1	0	0	0	0	0	6
10	Ali Berg		1-1	0-0	0-0	0	0	0	1	2	0	0	0	0	4
20	Agatha Beier		0-0	0-0	0-0	0	1	1	1	0	1	0	0	0	5
24	Natalie Andersen		6-10	3-7	0-0	0	4	4	1	15	1	3	0	0	26
34	Katelyn O'Reilly		1-4	0-0	0-0	0	0	0	1	2	2	1	0	0	11
	Team					2	4	6				1			
	Totals		26-52	8-19	5-6	6	20	26	24	65	15	23	0	5	200
1	st - FG %: 4-14 28.6% 3FG %: 2-5 40.0%	2nd: 6-11 1-3	54.5% 33.3%	3rd: 10-14 4-7	57.1%	4th	1-4	1	46.2% 25.0%	Gam	8-	19	50.0% 42.1%		Deadball Rebounds
	FT %: 0-0 0.0%	2-2	100.0%	0-1	0.0%		3-3	10	00.0%		5-	6	83.3%		0

#17/19 Miami (FL) 74 · 3-0, 0-0 ACC Tetel

* • • •	// in main (i L) / + 0-0, 0	0 7.													
			Total	3-Ptr		Rel	boun	ds							
##	Player		FG-FGA	FG-FGA	FT-FTA	Off	Def	Tot	PF	TP	Α	TO	Blk	Stl	Min
15	Jamir Huston	f	0-1	0-0	0-0	1	1	2	0	0	0	2	0	0	13
32	Beatrice Mompremier	f	7-15	1-1	5-7	6	5	11	2	20	2	5	2	4	34
04	Endia Banks	g	9-13	1-3	4-4	0	3	3	0	23	4	2	0	5	36
05	Mykea Gray	g	4-10	1-4	7-8	0	2	2	3	16	2	2	0	1	23
20	Kelsey Marshall	g	3-9	2-5	0-0	0	5	5	3	8	4	1	0	1	32
00	Kenza Salgues		0-0	0-0	0-0	0	0	0	0	0	0	0	0	0	0+
01	Moulayna Johnson Sid		0-3	0-1	0-0	0	1	1	3	0	1	1	0	0	27
13	Taylor Mason		1-2	0-1	2-2	0	1	1	1	4	1	2	0	2	19
21	Brianna Jackson		0-0	0-0	0-0	1	2	3	1	0	0	0	0	1	7
22	Yasmeen Chang		0-1	0-0	0-0	0	0	0	1	0	0	0	0	0	4
44	Sydnee Roby		1-2	0-0	1-1	0	0	0	2	3	0	3	0	1	5
	Team					3	1	4							
_	Totals		25-56	5-15	19-22	11	21	32	16	74	14	18	2	15	200
1:	st - FG %: 6-17 35.3% 2nd:	8-13	61.5%	3rd: 4-15	26.7%	4th:	7-11		33.6%	Gam	e: 25-		44.6%	i.	Deadball
	3FG %: 3-7 42.9% FT %: 0-0 0.0%	1-2 5-6	50.0% 83.3%	0-5	0.0%		1-1 13-1		00.0% 36.7%		5- 19-		33.3% 86.4%	F	Rebounds 3
066	iale: Mark McClenney Eatou Cie	ooko (Stophono K	othioon i u	aab										5

Officials: Mark McClenney, Fatou Cissoko-Stephens, Kathleen Lynch Technical fouls: IUPUI-None. #17/19 Miami (FL)-None. Attendance: 863

30

/ periods	1st	2nd	3rd	4th	Total		In	Off	2nd	Fast	
	10	15	24	16	65	Points	Paint	T/O	Chance	Break	Be
fiami (FL)	15	22	9	28	74	UPUI UM	34 38	19 33	8	4	2
UPUI 4th-00:22, UM 4th-01:2 ad - IUPUI by 3 3rd-00:02. UM	9.			20	74	UM	Sco	re tied -	8 5 times. jed - 10 tim	4	

Largest lead - IUPUI by 3 3rd-00:02, UM by 13 4th-01:29. IUPUI led for 03:54. UM led for 32:20. Game was tied for 03:46.

GAME TWO

#17/19 Miami vs. North Florida

Nov. 13, 2019 || Coral Gables, Fla.

North Florida 55 · 1-2, 0-0 ASUN

			Total	3-Ptr		Re	boun	ds							
**	Player		FG-FG/	FG-FGA	FT-FTA	Off	Def	Tot	PF	TP	Α		Blk	Stl	Min
11	Jazz Bond	f	3-11	0-5	2-2	4	4	8	3	8	1	2	2	2	29
44	Dasha Eremeeva	f	3-8	0-1	2-2	0	4	4	3	8	0	1	0	1	30
03	Tiffany Tolbert	g	1-9	1-5	2-2	0	1	1	2	5	2	6	0	0	28
04	Adrienne Jackson	g	3-10	1-5	0-0	0	4	4	3	7	3	3	0	0	31
24	Janesha Green	9	3-8	1-2	3-3	2	2	4	2	10	2	4	0	1	28
05	Alexis Gordon		5-8	3-6	0-0	0	2	2	1	13	2	0	0	0	16
12	Ariel Scott		0-0	0-0	2-2	0	3	3	2	2	3	0	0	1	9
13	Rhetta Moore		0-0	0-0	0-0	0	0	0	0	0	0	0	0	0	2
30	Victoria Patrick		0-2	0-2	0-0	0	1	1	2	0	0	1	0	0	22
40	Emma Broermann		1-1	0-0	0-0	0	0	0	1	2	0	0	0	1	5
	Team					2	2	4				1			
	Totals		19-57	6-26	11-11	8	23	31	19	55	13	18	2	6	200
1	st - FG %: 4-11 36.4% 2nd:	5-17	29.4%	3rd: 5-12	41 7%	4th	5-17	, ,	9.4%	Gam	e 19-	57	33.3%		Deadball
	3FG %: 1-4 25.0%	2-10	20.0%	1-5	20.0%		2-7		8.6%		6-3		23.1%	F	Rebounds
	FT %: 5-5 100.0%	0-0	0.0%	0-0	0.0%		6-6	10	10.0%		11-	11 1	100.0%		2
#17	7/19 Miami (FL) 78 · 2-0, 0	-0 A(CC												
			Total	3-Ptr		Re	boun	ds							
**	Player		FG-FG/	FG-FGA	FT-FTA	Off	Def	Tot	PF	TP	А	то	Blk	Stl	Min
15	Jamir Huston	f	0-4	0-0	0-0	2	2	4	2	0	1	1	0	1	14
32	Beatrice Mompremier	f	5-9	2-3	4-5	2	1	3	3	16	1	1	1	3	24
04	Endia Banks	g	3-6	0-3	0-0	2	3	5	1	6	5	2	0	0	29
05	Mykea Grav	a	3-8	2-6	0-0	0	2	2	1	8	3	2	0	1	22
20	Kelsey Marshall	g	6-11	4-9	0-2	Ō	4	4	3	16	1	2	ō	2	27
00	Kenza Salques	5	0-0	0-0	0-0	0	0	0	0	0	1	0	0	0	5
01	Moulayna Johnson Sid		3-5	1-3	0-2	1	1	2	0	7	1	0	0	0	20
03	Destiny Harden		0-1	0-0	0-0	0	0	0	1	0	0	1	0	0	4
13	Taylor Mason		4-7	0-1	0-1	0	1	1	1	8	2	1	0	0	19
21	Brianna Jackson		2-2	0-0	0-0	2	4	6	3	4	1	0	2	2	15
22	Yasmeen Chang		2-5	0-0	3-4	0	3	3	0	7	0	1	0	2	10
44	Sydnee Roby		2-3	0-0	2-3	1	2	3	1	6	0	0	1	0	11
	Team					2	5	7							
	Totals		30-61	9-25	9-17	12	28	40	16	78	16	11	4	11	200
	st - FG %: 10-16 62.5% 2nd	4-17	23.5%	3rd: 8-15	53.3%	4th	8-12		1.5%		e: 30-		49.2%		Deadball
1:	3FG %: 3-6 50.0%	1-8	12.5%	3rd: 8-15 2-6	53.3% 33.3%	4th	3-5		1.5% 0.0%	Gam	e: 30- 9-1		49.2% 36.0%		Jeadball Rebounds
	FT %: 2-7 28.6%	0-0	0.0%	4-5	80.0%		3-5	e	10.0%		9-	17	52.9%		4
	ials: Nykesha Thompson,Luis Go														
	nical fouls: North Florida-None.	#17/1	9 Miami (F	L)-None.											
Atter	ndance: 4017														
Sco	re by periods	1st	2nd 3r	d 4th	Total				In	0	ff	2nd	Fa	ist	
	th Florida	14	12 1	1 18	55		Point	s	Paint	T/		Chance			Bench
#17	/19 Miami (FL)	25	9 2	2 22	78		UNF UM		12 36	10		9 13	1		17 32
				· ·			0.101		50	2.				-	01

Last FG - UNF 4th-00:02, UM 4th-01:54. Largest lead - UNF by 2 1st-09:13, UM by 33 4th-02:48. UNF led for 00:23. UM led for 37:23. Game was tied for 02:14.

GAN UR #16/17 Miami vs. NC A&T

Score tied - 2 times. Lead changed - 3 times

Nov. 22, 2019 || Chicago, III.

				Total	3-Ptr		Be	boun	ds							
**	Player				FG-FGA	FT-FTA		Def		PF	TP	А	то	Blk	Stl	Min
22	Le'On Hill		f	2-4	0-0	0-0	1	0	1	5	4	3	2	1	1	29
15	Alexus Lessears		с	2-4	0-0	1-2	1	5	6	4	5	1	2	2	1	26
03	Cinia McCray		g	2-7	0-3	1-1	1	1	2	3	5	0	1	0	0	22
05	Mikaya Wilson		g	5-8	0-1	1-2	0	0	0	4	11	3	2	0	1	22
13	Deja Winters		9	4-10	2-6	11-14	1	3	4	0	21	2	5	0	1	32
00	Jasmen Walton			0-3	0-0	0-0	0	2	2	0	0	0	1	0	1	7
02	Shantell Bostick			1-4	0-0	4-6	0	5	5	2	6	2	6	0	1	19
12	C'Coriea Foy			4-8	0-1	0-0	1	1	2	2	8	3	3	0	0	30
31	Jayla Jones-Pack			3-6	0-0	1-1	4	2	6	3	7	0	1	0	0	13
	Team						4	3	7							
	Totals			23-54	2-11	19-26	13	22	35	23	67	14	23	3	6	200
1:	st - FG %: 7-16 43.8%	2nd:	2-9	22.2%	3rd: 9-16	56.3%	4th			38.5%	Gam			42.6%		Deadball
	3FG %: 0-3 0.0% FT %: 4-6 66.7%		0-2 3-4	0.0%	1-3 4-4	33.3% 100.0%		1-3 8-12		33.3% 36.7%		2- 19-		18.2% 73.1%	F	Rebounds 5

140.	10/17 Milanii 00 · 4-0, 0	-U ACC													
			Total	3-Ptr		Re	boun	ds							
##	Player		FG-FGA	FG-FGA	FT-FTA	Off	Def	Tot	PF	TP	Α	то	Blk	Stl	Min
32	Beatrice Mompremier	f	7-11	0-1	4-5	3	5	8	4	18	0	5	4	1	28
01	Moulayna Johnson Sid	g	1-6	1-4	2-2	3	3	6	0	5	0	0	0	2	25
04	Endia Banks	g	2-4	1-1	2-3	0	2	2	4	7	6	4	1	1	24
05	Mykea Gray	g	7-19	3-8	2-3	1	1	2	4	19	1	2	0	5	32
20	Kelsey Marshall	g	4-13	2-9	0-1	1	1	2	4	10	3	3	1	2	25
03	Destiny Harden		0-0	0-0	0-0	0	0	0	0	0	0	1	0	0	3
13	Taylor Mason		1-4	0-0	2-2	0	0	0	2	4	1	4	0	1	20
15	Jamir Huston		0-1	0-1	0-0	2	0	2	2	0	0	2	2	0	11
21	Brianna Jackson		1-1	0-0	0-0	1	2	3	3	2	2	0	0	0	16
22	Yasmeen Chang		0-2	0-0	0-0	1	1	2	0	0	1	0	1	3	7
44	Sydnee Roby		0-1	0-0	3-6	2	2	4	4	3	0	1	1	0	9
	Team					6	3	9				2			
	Totals		23-62	7-24	15-22	20	20	40	27	68	14	24	10	15	200
1:	tt - FG %: 2-16 12.5% 2n		53.8%	3rd: 6-15	40.0%	4th			14.4%	Gam			37.1%		Deadball
	3FG %: 2-5 40.0% FT %: 4-6 66.7%	1-4 0-1	25.0% 0.0%	1-6 6-8	16.7% 75.0%		3-9 5-7		33.3% 71.4%		7-1 15-		29.2% 68.2%	F	Rebounds 4

Officials: Ashley Goode,Kevin Dillard,Tom Danaher Technical fouls: N.C. A&T-None. No. 16/17 Miami-None. Attendance: 3062

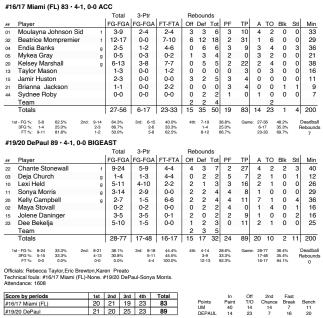
1st	2nd	3rd	4th	Total		In	Off	2nd	Fast	
18	7	23	19	67	Points	Paint	T/O	Chance	Break	Bencl
10	15	19	24	68	UM	34	23	9	17	21 9
	18	18 7	18 7 23	18 7 23 19	18 7 23 19 67	18 7 23 19 67 Points NCA&T	18 7 23 19 67 Points Paint 10 15 10 24 69 NCA&T 34	18 7 23 19 67 Points Paint T/O NCA&T 34 23	18 7 23 19 67 Points Paint T/O Chance 10 15 10 24 69 NCA&T 34 23 9	18 7 23 19 67 Points Paint T/O Chance Break 10 15 10 24 69 NCA&T 34 23 9 17

Largest lead - NCA&T by 11 4th-05:07, UM by 4 2nd-01:08. NCA&T led for 25:21, UM led for 11:10, Game was tied for 03:29.

GAM E FIVE

#16/17 Miami at #19/20 DePaul

Nov. 23, 2019 || Chicago, III.



Last FG - UM 4th-00:22, DEPAUL 4th-02:53. Largest lead - UM by 3 1st-09:55, DEPAUL by 12 4th-08:27. UM led for 07:56. DEPAUL led for 25:27. Game was tied for 06:37.

Miami (OH) 62 · 4-4, 0-0 MAC

Score tied - 12 times. Lead changed - 21 times

GAME SIX

#19/18 Miami vs. #7/5 Oregon State

Nov. 29, 2019 || Coral Gables, Fla.

42 Kennedy Brown r 1-9 1-7 1-4 3 4 7 2 4 1 44 Taylor Jones r 3-4 0-0 0-1 1 2 3 4 6 0 0 Mikayle Pivec 8 12 1-3 4-4 1 6 7 3 2 1 5 0 Mikayle Pivec 9 8-12 1-3 4-4 1 6 0 0 4 4 1 9 7 2.2 1 5 6 1 2.0 4 2.0 6 0 0 4.4 4 1 9 7 1.1 4.8 2.2 1 5 6 1 2.0 4 2.0 6 0 2 2.4 1 3 9 1 3 9 1 3 9 1 3 9 1 3 1 0 0	O Bik Stil 4 2 0 3 0 0 2 0 1 1 0 1 1 0 1 2 0 0 3 0 0 2 0 0 3 0 0 0 0 0 66 2 2 49.1% B6.4% B6.4%
44 Taylor Jones r 3-4 0-0 0-1 1 2 3 4 6 0 00 Mikayla Pivec g 3-8 1-3 4-4 1 6 7 3 21 6 01 Alean Goodman g 3-8 3-8 0-0 0 4 4 1 9 7 24 Destiny Slocum g 7-11 4-8 2-2 1 5 6 1 20 4 05 Maddie Washington 3-7 3-7 0-0 0 1 1 3 9 1 43 Jasmine Simmons 0-0 0-0 0 0 1 0 0 0 134-76% 24 24 6 0	3 0 0 2 0 1 1 0 1 1 0 0 2 0 0 3 0 0 0 0 0 6 2 2 2 2 49.1% Dec Ret
00 Mikayla Pivec 9 8-12 1-3 4-4 1 6 7 3 21 6 01 Aleah Goodman 9 3-8 3-8 0-0 4 4 1 9 7 24 Destiny Slocum 9 7-11 4-8 2-2 1 5 6 1 2.0 4 03 Maddie Washington 3-6 0-0 0-0 2 2 4 2 6 0 2< Kat Tudor	2 0 1 1 0 1 1 0 0 2 0 0 3 0 0 0 0 0 16 2 2 2 49.1% Det 36.4% Reb
oi Alean Goodman 9 3-8 3-8 0-0 0 4 4 1 9 7 24 Destiny Slocum 9 7-11 4-8 2-2 1 5 6 1 20 4 24 Destiny Slocum 9 7-11 4-8 2-2 1 5 6 1 20 4 20 Maddie Washington 3-6 0-0 0-0 2 2 4 2 6 0 28 Itarine Simmons 0-0 0-0 0 0 1 1 3 9 1 Totals 28-57 12-33 7-11 8 28 36 17 75 19 1 14-76% bit 2-11 82.6% 464 67% 36 55.6% 55.6% 55.6% 56.6% 71 13.8% Game: 28.77 14-76% bit 2-11 82.7% 46.7% 46.7% 36.7% 56.6% 56.6%	1 0 1 1 0 0 2 0 0 3 0 0 0 0 0 16 2 2 2 49.1% Dec 38.4% Reb
24 Destiny Slocum 9 7-11 4-8 2-2 1 5 6 1 20 4 03 Maddle Washington 3-6 0-0 0-0 2 2 4 2 6 0 22 Kat Tudor 3-7 7-0 0 1 1 3 9 1 43 Jasmine Simmons 0-0 0-0 0-0 0 0 1 0 0 Team 0-0 0-0 0-0 0 4 4 0 1 0 0 1 0 0 Totals 28-57 12-33 7-11 8 28 36 17 75 19 1 #16 - 56% 64 0-0% 64 57.5% 49 56.5% 17.13 38.9% 68 17 75 19 1 13.3 9.11 33.5% 49.5 59 56.5% 59 56.5% 57 17.13	1 0 0 2 0 0 3 0 0 0 0 0 16 2 2 2 49.1% Dec 38.4% Reb
03 Maddie Washington 3-6 0-0 0-0 2 2 4 2 6 0 22 Kat Tudor 3-7 3-7 0-0 0 1 1 3 9 1 3 Jasmine Simmons 0-0 0-0 0-0 0 1 1 0 0 Tetam 28-57 12-33 7-11 8 28 36 17 75 19 1 1st-r0%: 519 82.1% 246 7-11 85.0% 50.% 50.% 71: 143.% 71: 12.33 3F7K: 0.0 0.0% 0.0% 0.0 0.0% 50.0% 71: 12.33 71: 14.3% 71: 12.33 #T9K: 0.0% 0.0% 0.0% 52 50.0% 50.0% 71: 12.33 71: 14.3% #19/18 Miami 53 • 4.2, 0-0 ACC 74 30.0% 50.0% 50.0% 71: 14.3% 71: 14.3% #19/18 Player F0-FGA FG-FGA FG-FGA FT-FTA Oft Det Tot To	2 0 0 3 0 0 0 0 0 16 2 2 2 49.1% Det 36.4% Reb
22 Kat Tudor 3-7 3-7 0-0 0 1 1 3 9 1 43 Jasmine Simmons 0-0 0-0 0-0 0 0 1 1 3 9 1 Team 0-0 0-0 0-0 0 0 0 1 0 0 Totals 28-57 12-33 7-11 8 28 36 17 75 19 1 1st: F056 919 421% 2xt: 7-11 630% 3xd: 8+14 571% 4th: 571% 4th: 571 14.3% 59 55.0% 17.43%	3 0 0 0 0 0 16 2 2 2 49.1% Det 36.4% Reb
43 Jasmine Simmons 0-0 0-0 0-0 0-0 0 0 1 0 0 Team 28-57 12-33 7-11 8 28 36 17 75 19 1 1st - FG%, 8-19 42.1% 2nd: 7-11 63.0% 3d: 61.4 57.1% 4th: 5-13 38.0% 12.33 7-11 13 38.0% 22 100.0% 53.0% 53.0% 17 12.33 7-11 45% 55.0% 77.1 12.33 77.11 45% 55.0% 77.11 45% 55.0% 77.11 45% 12.33 77.11 45% 55.0% 77.11 45% 65.0% 77.11 12.33 77.11 45% 65.0% 77.11 12.33 77.11 12.33 77.11 45% 65.0% 77.11 13.0% 65.0% 77.11 12.33 77.11 12.33 77.11 77.11 77.11 77.11 77.11 77.11 77.11 77.11 77.11 77.11	0 0 0 0 16 2 2 2 49.1% Dec 36.4% Reb
Team 0 4 4 Totals 28-57 12-33 7-11 8 28 36 17 75 19 1 14-F0%: 201 7.11 826 36 17 75 19 1 13F0%: 201 0.0% 66 46 55.5% 41: 53.5% 41: 53.5% 41: 53.5% 71: 12.33 71:1 41:5% 0.20% 66 0.0% 52 100.0% 59 56.5% 71: 12.33 71:1 #19/18 Miami 53 · 4-2, 0-0 ACC Total 3-Ptr Rebounds 71:1	16 2 2 2 49.1% Det 36.4% Reb
Totals 28-57 12-33 7-11 8 28 36 17 75 19 1 1st: F05: 9-19 421% 2xt: 7-11 63.0% 3xt: 8-14 57.1% 4th: 57.1 3th: 57.1 5th: 57.1 7th: 37.1 7th: 3	49.1% De 36.4% Reb
1st-F0%: 8-19 42.1% 2nd: 7.11 63.6% 3rd: 6.17 5.13 38.5% Game: 28.57 3F0%: 2.11 18.2% 4.6 66.7% 5.9 55.6% 1.7 14.3% FT%: 0.0% 6.0 0.0% 2.2 100.0% 5.6 55.6% 7.11 #19/18 Miami 53 - 4-2, 0-0 ACC Total 3-Ptr Rebounds Player F0-FGA [FG-FGA] [FT-FTA [Off Def Tot] PF PT P_A T	49.1% De 36.4% Reb
3FG%: 211 18.2% 4-8 68.7% 5-9 55.6% 1-7 14.3% 12.33 FT%: 0-0 0.0% 0-0 0.0% 2-2 100.0% 5-9 55.6% 7-11 #19/18 Miami 53 - 4-2, 0-0 ACC Total 3-Ptr Rebounds Rebounds # Player FG-FGA [FG-FGA [FT-FTA] Off Def Tot [PF TP] A T	36.4% Reb
FT%: 0-0 0.0% 0-0 0.0% 2-2 100.0% 5-9 55.6% 7-11 #19/18 Miami 53 · 4-2, 0-0 ACC Total 3-Ptr Rebounds # Player FG-FGA FG-FGA FT-FTA Off Def Tot PF TP A T	
#19/18 Miami 53 • 4-2, 0-0 ACC Total 3-Ptr Rebounds # Player FG-FGA FG-FGA FT-FTA Off Def Tot PF TP A T	
Total 3-Ptr Rebounds # Player FG-FGA FG-FGA FT-FTA Off Def Tot PF TP A T	
# Player FG-FGA FG-FGA FT-FTA Off Def Tot PF TP A T	
	1
	O Blk Stl
	2 1 0
Moulayna Johnson Sid g 1-4 0-2 1-2 0 2 2 0 3 1	1 0 0
04 Endia Banks g 5-8 1-1 1-3 0 4 4 2 12 1	3 0 1
05 Mykea Gray g 1-5 0-3 4-4 0 1 1 1 6 2	2 0 0
20 Kelsey Marshall g 1-8 0-5 1-1 1 1 2 0 3 2	1 0 1
00 Kenza Salgues 0-1 0-1 0-0 0 0 0 1 0 0	0 0 0
03 Destiny Harden 0-1 0-1 0-0 1 0 1 1 0 0	1 0 0
13 Taylor Mason 3-4 2-2 1-2 0 1 1 1 9 1	2 0 2
15 Jamir Huston 0-0 0-0 1-2 3 1 4 1 1 0	0 0 0
21 Brianna Jackson 2-3 0-1 2-2 1 2 3 5 6 0	0 0 2
22 Yasmeen Chang 0-3 0-1 0-0 0 0 0 2 0 1	1 0 1
44 Sydnee Roby 0-1 0-0 0-0 0 0 0 3 0 0	2 0 0
Totals 19-54 3-20 12-17 9 21 30 18 53 9 1	6 1 7 2
1st - FG %: 5-14 35.7% 2nd: 7-12 58.3% 3rd: 3-13 23.1% 4th: 4-15 28.7% Game: 19-54	35.2% De
Team 1 4 5 Totals 19-54 3-20 12-17 9 21 30 18 53 9 1	1 16 1 7 35.2%

Largest lead - OSU by 25 4th-08:02, UM by 2 1st-09:04. OSU led for 37:45. UM led for 00:38. Game was tied for 01:37.

GA E SE

Roboundo

#19/18 Miami vs. Miami (OH) Nov. 30, 2019 || Coral Gables, Fla.

Total 2 Ptr

		Total	3-Ptr		Rel	boun	ds							
**	Player	FG-FGA	FG-FGA	FT-FTA	Off	Def	Tot	PF	TP	Α	то	Blk	Stl	Min
32	Savannah Kluesner	3-16	0-1	4-4	0	6	6	2	10	1	1	3	0	33
54	Kelly McLaughlin	4-11	0-0	2-3	1	1	2	4	10	0	1	1	1	24
04	Vannessa Garrelts	1-3	0-0	0-0	0	2	2	4	2	3	1	0	1	14
24	Bree Paulson	4-6	4-6	0-0	1	0	1	3	12	0	0	0	1	21
25	Peyton Scott	7-14	0-1	4-4	1	1	2	4	18	4	0	0	1	30
00	Monique Esbrand	1-5	0-3	0-0	2	2	4	1	2	0	0	0	0	17
11	Kennedy Taylor	0-1	0-1	0-0	0	0	0	1	0	1	0	0	0	3
13	Lauren Dickerson	1-12	0-6	4-4	1	0	1	0	6	5	5	0	6	24
23	Kenzie Schmitz	0-2	0-0	0-0	2	1	3	0	0	0	0	0	0	13
35	Abbey Hoff	1-2	0-1	0-0	1	1	2	2	2	1	1	0	2	15
45	Tihanna Fulton	0-0	0-0	0-0	0	1	1	0	0	0	1	0	0	6
_	Team				2	3	5							
	Totals	22-72	4-19	14-15	11	18	29	21	62	15	10	4	12	200
1:	tt - FG %: 7-20 35.0% 2nd: 4-16	25.0%	3rd: 3-17	17.6%	4th:	8-19		12.1%	Gam	e: 22-	72	30.6%	1	Deadball
	3FG %: 0-5 0.0% 1-5 FT %: 2-3 66.7% 2-2	20.0%	1-5 4-4	20.0% 100.0%		2-4		50.0% 00.0%		4- 14-		21.1% 93.3%	F	lebounds
														1
#15	/18 Miami 80 · 5-2. 0-0 ACC													
		Total	3-Ptr	I		boun			1			_		
**	Player	FG-FGA	FG-FGA		Off	Def	Tot		TP	A	то	Blk	Stl	Min
21	Brianna Jackson	FG-FGA 4-5	FG-FGA 0-0	1-1	Off 2	Def 2	Tot 4	5	9	0	2	0	1	11
21 32	Brianna Jackson Beatrice Mompremier	FG-FGA 4-5 6-9	FG-FGA 0-0 0-0	1-1 1-3	Off 2 1	Def 2 3	Tot 4 4	5 4	9 13	0 0	2 3	0	1 2	11 15
21	Brianna Jackson Beatrice Mompremier Endia Banks	FG-FGA 4-5 6-9 2-3	FG-FGA 0-0 0-0 1-2	1-1 1-3 0-0	Off 2 1 0	Def 2 3 3	Tot 4 4 3	5 4 1	9 13 5	0 0 4	2 3 3	0 0 0	1 2 1	11 15 24
21 32 04 05	Brianna Jackson Beatrice Mompremier Endia Banks Mykea Gray	FG-FGA 4-5 6-9 2-3 4-11	FG-FGA 0-0 0-0 1-2 2-4	1-1 1-3 0-0 0-0	Off 2 1 0 0	Def 2 3 3 3	Tot 4 3 3	5 4 1 0	9 13 5 10	0 0 4 4	2 3 3 4	0 0 0	1 2 1 0	11 15 24 26
21 32 04 05 20	Brianna Jackson Beatrice Mompremier Briana Banks Banks Mykea Gray Kelsey Marshall	FG-FGA 4-5 6-9 2-3 4-11 1-7	FG-FGA 0-0 0-0 1-2 2-4 1-6	1-1 1-3 0-0 0-0 0-0	Off 2 1 0 0 1	Def 2 3 3 3 2	Tot 4 3 3 3	5 4 1 0 0	9 13 5 10 3	0 0 4 4 5	2 3 3 4 2	0 0 0 0	1 2 1 0 0	11 15 24 26 21
21 32 04 05 20 00	Brianna Jackson Beatrice Mompremier Briana Jackson Beatrice Mompremier Briana Banks Briana Banks Briana Banks Beatrice Marshall Beatrice Marshall Beatrice Marshall Beatrice Bankson Beatrice Be	FG-FGA 4-5 6-9 2-3 4-11 1-7 1-2	FG-FGA 0-0 0-0 1-2 2-4 1-6 1-2	1-1 1-3 0-0 0-0 0-0 0-0 0-0	Off 2 1 0 0 1	Def 2 3 3 3 2 2 2	Tot 4 3 3 3 2	5 4 1 0 0	9 13 5 10 3 3	0 0 4 4 5 0	2 3 3 4 2 1	0 0 0 0 0	1 2 1 0 0 0	11 15 24 26 21 12
21 32 04 05 20 00 01	Brianna Jackson Beatrice Mompremier Endia Banks Mykea Gray Kelsey Marshall Kenza Salgues Moulayna Johnson Sid	FG-FGA 4-5 6-9 2-3 4-11 1-7 1-2 1-5	FG-FGA 0-0 0-0 1-2 2-4 1-6 1-2 1-3	1-1 1-3 0-0 0-0 0-0 0-0 0-0 0-0	Off 2 1 0 0 1 0 1	Def 2 3 3 3 2 2 2 2	Tot 4 3 3 3 2 3	5 4 1 0 0 0	9 13 5 10 3 3 3	0 4 4 5 0 2	2 3 3 4 2 1 2	0 0 0 0 0 0	1 2 1 0 0 0 0	11 15 24 26 21 12 21
21 32 04 05 20 00	Brianna Jackson Beatrice Mompremier Endia Banks G Mykea Gray G Kelsey Marshall G Kenza Salgues Moulayna Johnson Sid Destiny Harden	FG-FGA 4-5 6-9 2-3 4-11 1-7 1-2 1-5 1-1	FG-FGA 0-0 0-0 1-2 2-4 1-6 1-2 1-3 0-0	1-1 1-3 0-0 0-0 0-0 0-0 0-0 0-0 0-2	Off 2 1 0 1 1 0 1 1	Def 2 3 3 2 2 2 2 0	Tot 4 3 3 2 3 1	5 4 1 0 0 0 0 2	9 13 5 10 3 3 3 2	0 4 4 5 0 2 0	2 3 4 2 1 2 0	0 0 0 0 0 0 0 0	1 2 1 0 0 0 0 1	11 15 24 26 21 12 21 5
21 32 04 05 20 00 01 03 13	Brianna Jackson Beatrice Mompremier Endia Banks Mykea Gray G Mykea Gray G Kelsey Marshall G Kenza Salgues Moulayna Johnson Sid Destiny Harden Taylor Mason	FG-FGA 4-5 6-9 2-3 4-11 1-7 1-2 1-5 1-1 2-5	FG-FGA 0-0 0-0 1-2 2-4 1-6 1-2 1-3 0-0 0-2	1-1 1-3 0-0 0-0 0-0 0-0 0-0 0-0 0-2 6-7	Off 2 1 0 1 0 1 1 1 1	Def 2 3 3 2 2 2 0 3	Tot 4 3 3 3 2 3 1 4	5 4 1 0 0 0 0 2 1	9 13 5 10 3 3 3 2 10	0 4 4 5 0 2 0 3	2 3 4 2 1 2 0 3	0 0 0 0 0 0 0 0 1	1 2 1 0 0 0 0 1 0	11 15 24 26 21 12 21 5 20
21 32 04 05 20 00 01 03 13 15	Brianna Jackson Beatrice Mompremier Endia Banks Kelsey Marshall Kenza Salgues Moulayna Johnson Sid Destiny Harden Taylor Mason Jamir Huston	FG-FGA 4-5 6-9 2-3 4-11 1-7 1-2 1-5 1-1 2-5 2-3	FG-FGA 0-0 0-0 1-2 2-4 1-6 1-2 1-3 0-0 0-2 0-0	1-1 1-3 0-0 0-0 0-0 0-0 0-0 0-2 6-7 0-2	Off 2 1 0 1 1 0 1 1 1 2	Def 2 3 3 2 2 2 0 3 11	Tot 4 3 3 2 3 1 4 13	5 4 1 0 0 0 0 2 1 0	9 13 5 10 3 3 3 2 10 4	0 4 4 5 0 2 0 3 1	2 3 4 2 1 2 0 3 2	0 0 0 0 0 0 0 0 1	1 2 1 0 0 0 0 1 0 0	11 15 24 26 21 12 21 5 20 17
21 32 04 05 20 00 01 03 13	Brianna Jackson Beatrice Mompremier Endia Banks Kelsey Marshall Kenza Salgues Moulayna Johnson Sid Destiny Harden Taylor Mason Jamir Huston Yasmeen Chang	FG-FGA 4-5 6-9 2-3 4-11 1-7 1-2 1-5 1-1 2-5 2-3 3-4	FG-FGA 0-0 1-2 2-4 1-6 1-2 1-3 0-0 0-2 0-0 0-0	1-1 1-3 0-0 0-0 0-0 0-0 0-0 0-2 6-7 0-2 1-1	Off 2 1 0 1 0 1 1 1 2 0	Def 2 3 3 2 2 2 2 0 3 11 1	Tot 4 3 3 3 2 3 1 4 13 1	5 4 1 0 0 0 2 1 0 0	9 13 5 10 3 3 3 2 10 4 7	0 4 4 5 0 2 0 3 1	2 3 4 2 1 2 0 3 2 1	0 0 0 0 0 0 0 1 0 0	1 2 1 0 0 0 0 1 0 0 0 0 0	11 15 24 26 21 12 21 5 20 17 13
21 32 04 05 20 00 01 03 13 15	Brianna Jackson Beatrice Mompremier Endia Banks Kelsey Marshall Kenza Salgues Moulayna Johnson Sid Destiny Harden Taylor Mason Jamir Huston Yasmeen Chang Sydnee Roby	FG-FGA 4-5 6-9 2-3 4-11 1-7 1-2 1-5 1-1 2-5 2-3	FG-FGA 0-0 0-0 1-2 2-4 1-6 1-2 1-3 0-0 0-2 0-0	1-1 1-3 0-0 0-0 0-0 0-0 0-0 0-2 6-7 0-2	Off 2 1 0 0 1 0 1 1 2 0 1	Def 2 3 3 2 2 2 2 0 3 11 1 1	Tot 4 3 3 2 3 1 4 13 1 2	5 4 1 0 0 0 0 2 1 0	9 13 5 10 3 3 3 2 10 4	0 4 4 5 0 2 0 3 1	2 3 4 2 1 2 0 3 2 1 0	0 0 0 0 0 0 0 0 1	1 2 1 0 0 0 0 1 0 0	11 15 24 26 21 12 21 5 20 17
21 32 04 05 20 00 01 03 13 15 22	Brianna Jackson Beatrice Mompremier Brianna Jackson Beatrice Mompremier Markana Salawa	FG-FGA 4-5 6-9 2-3 4-11 1-7 1-2 1-5 1-1 2-5 2-3 3-4 5-5	FG-FGA 0-0 0-0 1-2 2-4 1-6 1-2 1-3 0-0 0-2 0-0 0-0 0-0	1-1 1-3 0-0 0-0 0-0 0-0 0-0 0-2 6-7 0-2 1-1 1-1	Off 2 1 0 1 1 1 2 0 1 3	Def 2 3 3 2 2 2 0 3 11 1 1 6	Tot 4 4 3 3 2 3 1 4 13 1 2 9	5 4 1 0 0 0 2 1 0 2	9 13 5 10 3 3 2 10 4 7 11	0 4 4 5 0 2 0 3 1 1 0	2 3 4 2 1 2 0 3 2 1 0 1	0 0 0 0 0 0 0 1 0 0	1 2 1 0 0 0 0 1 0 0 0 0	11 15 24 26 21 12 21 5 20 17 13 15
21 32 04 05 20 00 01 03 13 15 22	Brianna Jackson Beatrice Mompremier Endia Banks Kelsey Marshall Kenza Salgues Moulayna Johnson Sid Destiny Harden Taylor Mason Jamir Huston Yasmeen Chang Sydnee Roby	FG-FGA 4-5 6-9 2-3 4-11 1-7 1-2 1-5 1-1 2-5 2-3 3-4	FG-FGA 0-0 1-2 2-4 1-6 1-2 1-3 0-0 0-2 0-0 0-0	1-1 1-3 0-0 0-0 0-0 0-0 0-0 0-2 6-7 0-2 1-1	Off 2 1 0 0 1 0 1 1 2 0 1	Def 2 3 3 2 2 2 2 0 3 11 1 1	Tot 4 3 3 2 3 1 4 13 1 2	5 4 1 0 0 0 2 1 0 0	9 13 5 10 3 3 3 2 10 4 7	0 4 4 5 0 2 0 3 1	2 3 4 2 1 2 0 3 2 1 0	0 0 0 0 0 0 0 1 0 0	1 2 1 0 0 0 0 1 0 0 0 0 0	11 15 24 26 21 12 21 5 20 17 13
21 32 04 05 20 00 01 03 13 15 22 44	Brianna Jackson Beatrice Mompremier Endia Banks Kelsey Marshall Kenza Salgues Moulayna Johnson Sid Destiny Harden Taylor Mason Jamir Huston Yasmeen Chang Sydnee Roby Team Totals 4 F94s: 11-16 68.85 2nd: 7-16	FG-FGA 4-5 6-9 2-3 4-11 1-7 1-2 1-5 1-1 2-5 2-3 3-4 5-5 2-3 3-4 5-5 32-60 38.9%	FG-FGA 0-0 0-0 1-2 2-4 1-6 1-2 1-3 0-0 0-2 0-0 0-0 0-0 0-0 0-0 9:0774	1-1 1-3 0-0 0-0 0-0 0-0 0-2 6-7 0-2 1-1 1-1 1-1 10-17 50.0%	Off 2 1 0 1 1 1 2 0 1 3	Def 2 3 3 2 2 2 2 0 3 11 1 1 6 39	Tot 4 4 3 3 2 3 1 4 13 1 2 9 52	5 4 1 0 0 2 1 0 0 2 1 5 8.3%	9 13 5 10 3 3 2 10 4 7 11 80	0 0 4 4 5 0 2 0 3 1 1 0 20 e: 32-	2 3 4 2 1 2 0 3 2 1 0 1 24 80	0 0 0 0 0 0 0 0 0 0 0 0 1 0 0 0 1 53.3%	1 2 1 0 0 0 0 0 0 0 0 0 5	11 15 24 26 21 12 21 5 20 17 13 15 200 200
21 32 04 05 20 00 01 03 13 15 22 44	Brianna Jackson Beatrice Mompremier Beatrice Mompremier Beatrice Mompremier Marshall Kelsey Marshall Kelsey Marshall Kenza Salgues Moulayna Johnson Sid Destiny Harden Taylor Mason Jamir Huston Yasmeen Chang Sydnee Roby Team Totals	FG-FGA 4-5 6-9 2-3 4-11 1-7 1-2 1-5 1-1 2-3 3-4 5-5 32-60	FG-FGA 0-0 0-0 1-2 2-4 1-6 1-2 1-3 0-0 0-2 0-0 0-0 0-0 0-0 0-0 0-0 0-0	1-1 1-3 0-0 0-0 0-0 0-0 0-2 6-7 0-2 1-1 1-1 1-1	Offf 2 1 0 1 1 1 2 0 1 3 13	Def 2 3 3 2 2 2 2 0 3 11 1 1 6 39	Tot 4 3 3 2 3 1 4 13 1 2 9 52	5 4 1 0 0 2 1 0 2 1 5	9 13 5 10 3 3 2 10 4 7 11 80	0 4 4 5 0 2 0 3 1 1 0 20	2 3 4 2 1 2 0 3 2 1 0 3 2 1 0 1 24	0 0 0 0 0 0 0 1 0 0 1 0 0	1 2 1 0 0 0 0 0 0 0 0 0 5	11 15 24 26 21 12 21 5 20 17 13 15 200

Officials: Linda Miles,Ron Ledington,Pualani Spurlock Technical fouls: Miami (OH)-None. #19/18 Miami-Brianna Jackson. Attendance: 823

 1st
 2nd
 3rd
 4th
 Total

 16
 11
 11
 24
 62

 27
 16
 17
 20
 80
 Score by periods Points MIOH Miami (OH) #19/18 Miami

In Off 2nd Fast Paint T/O Chance Break Bench 30 18 2 4 10 50 22 15 13 40 Score tied - 3 times. Lead changed - 2 times

Last FG - MIOH 4th-00:53, UM 4th-01:02. Largest lead - MIOH by 2 1st-08:54, UM by 26 4th-08:00. MIOH led for 01:24. UM led for 36:59. Game was tied for 01:37.

@CANESWBB | HURRICANESPORTS.COM

GAME

#21/22 Miami vs. #14/16 Indiana Dec. 4, 2019 || Coral Gables, Fla.

	l/16 Indiana 58 · 7-1,0-0 Big	Те	n												
			Total	3-Ptr		Re	boun	ds							
**	Player		FG-FGA	FG-FGA	FT-FTA	Off	Def	Tot	PF	TP	Α	то	Blk	Stl	Min
50	Brenna Wise	f	3-9	2-6	0-0	1	7	8	2	8	1	3	1	0	34
54	Mackenzie Holmes	f	3-6	0-0	1-2	0	3	3	2	7	1	0	1	3	22
11	Chanel Wilson	g	1-6	0-1	0-0	1	2	3	4	2	1	2	1	2	28
13	Jaelynn Penn	g	4-10	2-4	7-8	1	4	5	3	17	1	4	0	1	28
14	Ali Patberg	9	6-10	0-0	0-0	0	5	5	1	12	6	4	1	1	40
02	Keyanna Warthen		0-2	0-1	0-0	0	1	1	1	0	2	0	1	0	11
10	Aleksa Gulbe		3-11	1-4	3-4	3	5	8	3	10	1	0	2	2	22
33	Jorie Allen		1-2	0-1	0-0	1	3	4	2	2	0	0	0	0	15
	Team					1	1	2							
	Totals		21-56	5-17	11-14	8	31	39	18	58	13	13	7	9	200
	FT %: 2-4 50.0% 3-4								3.3%			17	29.4%		
#21	FT%: 2-4 50.0% 3-4			0-0	0.0%	De	6-6	10	10.0%		11-		78.6%		3
	1/22 Miami (FL) 45 • 5-3,0-0 A	C	C Total	3-Ptr			boun	10 ds	10.0%		11-	14	78.6%		-
**	1/22 Miami (FL) 45 • 5-3,0-0 A		C Total FG-FGA	3-Ptr FG-FGA	FT-FTA	Off	boun Def	ds Tot	0.0%	TP	11-	TO	78.6% Blk	Stl	3 Min
##	1 /22 Miami (FL) 45 • 5-3,0-0 A Player Brianna Jackson	f	Total FG-FGA 0-0	3-Ptr FG-FGA 0-0	FT-FTA 0-0	Off 1	boun Def 4	ds Tot 5	0.0% PF 2	0	11- A 0	14 TO 1	^{78.6%} Blk 1	Stl 0	3 <u>Min</u> 12
## 21 32	1/22 Miami (FL) 45 • 5-3,0-0 A Player Brianna Jackson Beatrice Mompremier		C Total FG-FGA 0-0 3-11	3-Ptr FG-FGA 0-0 0-0	FT-FTA 0-0 5-8	Off 1 3	boun Def 4 3	ds Tot 5 6	PF 2 4	0 11	11- A 0 1	14 TO 1 6	78.6% Blk 1 3	Stl 0 0	3 Min 12 31
## 21 32 04	//22 Miami (FL) 45 • 5-3,0-0 A Player Brianna Jackson Beatrice Mompremier Endia Banks	f	C Total FG-FGA 0-0 3-11 3-14	3-Ptr FG-FGA 0-0 0-0 2-6	FT-FTA 0-0 5-8 5-6	Off 1 3 3	boun Def 4 3 2	ds Tot 5 6 5	PF 2 4 0	0 11 13	11- A 0 1 0	TO 1 6 3	78.6% Blk 1 3 0	Stl 0 0	3 Min 12 31 30
## 21 32 04 05	//22 Miami (FL) 45 • 5-3,0-0 A Player Brianna Jackson Beatrice Mompremier Endia Banks Mykea Gray	f f	C Total FG-FGA 0-0 3-11 3-14 3-14	3-Ptr FG-FGA 0-0 0-0 2-6 1-5	FT-FTA 0-0 5-8 5-6 0-0	Off 1 3 3 0	boun Def 4 3 2 2	ds Tot 5 6 5 2	PF 2 4 0	0 11 13 7	A 0 1 0 0	TO 1 6 3 2	78.6% Blk 1 3 0 0	Stl 0 0 1	3 Min 12 31 30 26
## 21 32 04 05 20	/22 Miami (FL) 45 • 5-3,0-0 A Player Brianna Jackson Beatrice Mompremier Endia Banks Mykea Gray Kelsey Marshall	f f g	C Total FG-FGA 0-0 3-11 3-14 3-14 3-14 0-2	3-Ptr FG-FGA 0-0 0-0 2-6 1-5 0-2	FT-FTA 0-0 5-8 5-6 0-0 0-0	Off 1 3 3 0 0	boun Def 4 3 2 2 2	10 ds Tot 5 6 5 2 2	PF 2 4 0 1	0 11 13 7 0	A 0 1 0 0	TO 1 6 3 2 2	78.6% Blk 1 3 0 0	Stl 0 1 1	3 Min 12 31 30 26 22
## 21 32 04 05 20 00	/22 Miami (FL) 45 • 5-3,0-0 A Player Brianna Jackson Beatrice Mompremier Endia Banks Mykea Gray Kelsey Marshall Kenza Salgues	f f g	C Total FG-FGA 0-0 3-11 3-14 3-14 0-2 0-1	3-Ptr FG-FGA 0-0 0-0 2-6 1-5 0-2 0-1	FT-FTA 0-0 5-8 5-6 0-0 0-0 0-0	Off 1 3 3 0 0 0	boun Def 4 3 2 2 2 0	ds Tot 5 6 5 2 2 0	PF 2 4 0 1 1	0 11 13 7 0 0	A 0 1 0 0 1 0 0	TO 1 6 3 2 2 0	78.6% Blk 1 3 0 0 0 0	Stl 0 1 1 0	3 Min 12 31 30 26 22 5
## 21 32 04 05 20 00 01	/22 Miami (FL) 45 • 5-3,0-0 A Player Brianna Jackson Beatrice Mompremier Endia Banks Mykea Gray Kelsey Marshall Kenza Salgues Moulayna Johnson Sid	f f g	C Total FG-FGA 0-0 3-11 3-14 3-14 0-2 0-1 1-5	3-Ptr FG-FGA 0-0 0-0 2-6 1-5 0-2 0-1 1-3	FT-FTA 0-0 5-8 5-6 0-0 0-0 0-0 0-0 0-0	Off 1 3 3 0 0 0 1	boun Def 4 3 2 2 2 0 4	ds Tot 5 6 5 2 2 0 5	PF 2 4 0 1 1 1 0	0 11 13 7 0 0 3	A 0 1 0 0 1 0 1 0	TO 1 6 3 2 2 0 1	78.6% Blk 1 3 0 0 0 0 0	Stl 0 1 1 0 0	³ Min 12 31 30 26 22 5 23
## 21 32 04 05	/22 Miami (FL) 45 • 5-3,0-0 A Player Brianna Jackson Beatrice Mompremier Endia Banks Mykea Gray Kelsey Marshall Kenza Salgues	f f g	C Total FG-FGA 0-0 3-11 3-14 3-14 0-2 0-1	3-Ptr FG-FGA 0-0 0-0 2-6 1-5 0-2 0-1	FT-FTA 0-0 5-8 5-6 0-0 0-0 0-0	Off 1 3 3 0 0 0	boun Def 4 3 2 2 2 0	ds Tot 5 6 5 2 2 0	PF 2 4 0 1 1	0 11 13 7 0 0	A 0 1 0 0 1 0 0	TO 1 6 3 2 2 0	78.6% Blk 1 3 0 0 0 0	Stl 0 1 1 0	3 Min 12 31 30 26 22 5

22	Yasm	een (Chang			0-0	0-	0	0-0	0	0	0	0	0	0	0	0	1	3
44	Sydne	ee Ro	by			0-2	0-	0	1-2	2	0	2	3	1	0	1	0	0	8
	Team									3	4	7							
	Totals	3				13-60	4-	18	15-22	19	27	46	19	45	4	18	4	5	200
1	st - FG %: 3FG %: FT %:	1-1	33.3% 100.0% 0.0%	2nd:	4-15 2-5 4-6	26.7% 40.0% 66.7%	3rd:	3-13 0-3 4-6	23.1% 0.0% 66.7%	4th:	1-17 1-9 7-8	1	5.9% 1.1% 97.5%	Game	: 13- 4-1 15-:	18	21.7% 22.2% 68.2%		Deadball Rebounds 4

Officials: Maggie Tieman, Bruce Morris, Dee Kantner Technical fouls: #14/16 Indiana-None. #21/22 Miami (FL)-None.

2

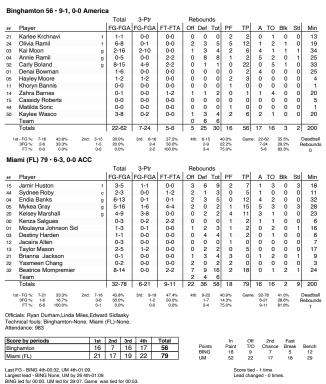
Attendance: 848 2019-20 Women's Basketball. Round: 0. Indiana vs Miami (FL). Played at Watsco

T/O Chance	
	Break Ber
10 5	0 1 2 1
	10 5 12 11 ied - 4 times

LOUISVILLE · GAME 15

GAME NINE

Miami vs. Binghamton Dec. 17, 2019 || Coral Gables, Fla.



Miami vs. Washington State

Dec. 21, 2019 || Coral Gables, Fla.

Washington St. 68 · 7-5,0-0 Pac-12

Wa	shington St. 68 • 7-5	5,0-0 I	Pac-	12												
				Total	3-Ptr		Re	boun	ds							
**	Player			FG-FGA	FG-FGA	FT-FTA	Off	Def	Tot	PF	TP	Α	то	Blk	Stl	Min
13	Shir Levy		f	0-1	0-0	0-0	0	0	0	2	0	0	0	0	1	9
15	Ula Motuga		f	4-6	2-2	1-1	1	2	3	4	11	4	1	0	0	37
45	Borislava Hristova		f	7-21	2-5	0-0	2	4	6	2	16	2	5	0	2	40
55	Bella Murekatete		с	0-4	0-0	0-0	0	0	0	2	0	0	2	0	0	11
11	Chanelle Molina		g	7-15	1-6	2-2	4	9	13	4	17	2	1	1	2	40-
03	Emma Nankervis			1-1	0-0	0-2	0	1	1	1	2	0	0	1	0	7
10	Johanna Muzet			3-6	2-5	1-2	0	2	2	3	9	3	3	0	1	28
22	Celena Molina			0-0	0-0	0-0	0	0	0	0	0	0	0	0	0	0+
33	Cherilyn Molina			0-1	0-0	0-0	0	1	1	1	0	1	0	0	0	6
41	Jovana Subasic			6-9	1-2	0-0	0	1	1	2	13	2	1	1	0	22
	Team						1	3	4							
	Totals			28-64	8-20	4-7	8	23	31	21	68	14	13	3	6	200
1	at - FG %: 8-17 47.1% 3FG %: 3-5 60.0% FT %: 0-0 0.0%	2nd:	7-17 0-2 2-2	41.2% 0.0% 100.0%	3rd: 6-14 2-4 1-3	42.9% 50.0% 33.3%	4th	7-16 3-9 1-2		43.8% 33.3% 50.0%	Gam	e: 28- 8-2 4-	20	43.8% 40.0% 57.1%		Deadball Rebounds 1

Rehound

Score tied - 3 times. Lead changed - 8 times.

Miami (FL) 74 · 8-3,0-0 ACC

			10101	0.10		110	ooun	u3							
**	Player		FG-FGA	FG-FGA	FT-FTA	Off	Def	Tot	PF	TP	А	то	Blk	Stl	Min
15	Jamir Huston	f	3-6	0-0	2-5	3	2	5	3	8	0	1	0	1	25
04	Endia Banks	g	6-9	0-2	2-2	1	2	3	1	14	1	1	0	0	35
05	Mykea Gray	g	4-10	0-1	7-9	1	0	1	0	15	2	3	0	2	32
20	Kelsey Marshall	g	6-14	4-8	2-2	0	3	3	1	18	2	0	0	0	29
32	Beatrice Mompremier	g	6-17	0-1	3-5	4	15	19	2	15	1	3	5	2	31
00	Kenza Salgues		0-0	0-0	0-0	0	0	0	0	0	0	0	0	0	2
01	Moulayna Johnson Sid		1-2	0-0	2-2	1	1	2	0	4	0	1	0	0	11
13	Taylor Mason		0-3	0-0	0-0	0	2	2	2	0	2	0	0	3	22
21	Brianna Jackson		0-0	0-0	0-0	1	2	3	0	0	0	0	0	0	12
44	Sydnee Roby		0-0	0-0	0-0	0	0	0	1	0	0	1	0	0	1
_	Team					2	3	5				2			
	Totals		26-61	4-12	18-25	13	30	43	10	74	8	12	5	8	200
1		3-14	21.4%	3rd: 8-15	53.3%	4th	6-14		12.9%	Game:	26-	61	42.6%		Deadball
	3FG %: 1-2 50.0% FT %: 1-3 33.3%	0-3	0.0%	2-4 4-6	50.0% 66.7%		1-3		33.3% 37.5%		4-1		33.3% 72.0%	F	Rebounds
	FT %: 1-3 33.3%	6-8									18-				

Officials: Krystle Apellaniz,Marc Merritt,Denise Brooks Technical fouls: Washington St.-None. Miami (FL)-None. Attendance: 722 2019-20 Women's Basketball. Round: 0. Miami (FL) vs Washington St.. Played at

Total 3-Ptr

 1st
 2nd
 3rd
 4th
 Total

 19
 16
 15
 18
 68

 20
 12
 22
 20
 74
 Score by periods Off 2nd Fast T/O Chance Break Bench 18 11 5 24 11 13 10 4 Paint 32 38 Points WSU UM Washington St. Miami (FL)

Last FG - WSU 4th-00:18, UM 4th-00:01. Largest lead - WSU by 6 2nd-04:47, UM by 10 3rd-03:22. WSU led for 18:40. UM led for 20:05. Game was tied for 01:15.

GAME TEN

Miami vs. UNC Asheville Dec. 20, 2019 || Coral Gables, Fla.

UNC Asheville 46 · 5-3, 0-0 BigSou

Player Brooke Jordan-Brown Nadiria Evans Amaryah Corpening Zip Scott Tamiah Lewis Evonna Dengokl Tamiah Lewis Evonna McGill Skye Green Jimeshia Lawson Nia Washington Faith Adams Kai Carter Team Tetals	с 9 9 9	FG-FGA 0-2 5-14 2-6 0-7 2-11 1-4 0-1 0-0 1-4 0-1 2-3 1-2	FG-FGA 0-0 2-4 0-3 0-0 1-4 0-0 0-0 0-0 0-0 0-1 0-1 1-2	FT-FTA 0-0 2-4 0-0 0-0 5-8 2-2 2-2 2-2 0-0 0-1 1-2 2-3	Off 3 1 0 0 0 0 1 0 5 2	Def 2 2 0 3 1 0 3 2 2 2	5 3 0 3 1 0 4 2	PF 2 2 2 2 2 2 0 2 1	TP 0 12 6 0 9 5 2 0	A 0 2 1 0 1 0 0 1 0	TO 0 4 2 1 0 0	Blk 0 0 0 0 0 0 0	Stl 1 0 1 0 1 0 1 0 0 0	Min 24 25 28 25 27 13 13 3	
Nadiria Evans Amaryah Corpening Zip Scott Sonora Dengokl Tamiah Lewis Evonna McGill Skye Green Jimeshia Lawson Nia Washington Faith Adams Kai Carter Team	9 9 9	5-14 2-6 0-7 2-11 1-4 0-1 0-0 1-4 0-1 2-3	0-0 2-4 0-3 0-0 1-4 0-0 0-0 0-0 0-0 0-1 0-1	2-4 0-0 5-8 2-2 2-2 0-0 0-1 1-2	1 0 0 0 1 0 5	2 0 3 1 0 3 2	3 0 3 1 0 4 2	2 2 2 2 0 2	12 6 0 9 5 2	2 1 0 1 0 0	4 4 2 1 0 0	0 0 0 0 0 0 0 0 0 0	0 1 0 1 0	25 28 25 27 13 13	
Nadiria Evans Amaryah Corpening Zip Scott Sonora Dengokl Tamiah Lewis Evonna McGill Skye Green Jimeshia Lawson Nia Washington Faith Adams Kai Carter Team	9 9 9	5-14 2-6 0-7 2-11 1-4 0-1 0-0 1-4 0-1 2-3	0-0 2-4 0-3 0-0 1-4 0-0 0-0 0-0 0-0 0-1 0-1	2-4 0-0 5-8 2-2 2-2 0-0 0-1 1-2	1 0 0 0 1 0 5	2 0 3 1 0 3 2	3 0 3 1 0 4 2	2 2 2 2 0 2	12 6 0 9 5 2	2 1 0 1 0 0	4 4 2 1 0 0	0 0 0 0 0 0 0 0 0 0	0 1 0 1 0	25 28 25 27 13 13	
Zip Scott Sonora Dengokl Tamiah Lewis Evonna McGill Skye Green Jimeshia Lawson Nia Washington Faith Adams Kai Carter Team	9 9	0-7 2-11 1-4 0-1 0-0 1-4 0-1 2-3	0-3 0-0 1-4 0-0 0-0 0-0 0-1 0-1	0-0 5-8 2-2 2-2 0-0 0-1 1-2	0 0 1 0 5	0 3 1 0 3 2	0 3 1 0 4 2	2 2 0 2	6 0 9 5 2	1 0 1 0 0	2 1 0 0	0 0 0 0	0 1 0 1 0	28 25 27 13 13	
Zip Scott Sonora Dengokl Tamiah Lewis Evonna McGill Skye Green Jimeshia Lawson Nia Washington Faith Adams Kai Carter Team	g	2-11 1-4 0-1 0-0 1-4 0-1 2-3	0-0 1-4 0-0 0-0 0-0 0-1 0-1	0-0 5-8 2-2 2-2 0-0 0-1 1-2	0 0 1 0 5	1 0 3 2	1 0 4 2	2 2 0 2	0 9 5 2	1 0 0	1 0 0	0 0 0	1 0 1 0	25 27 13 13	
Sonora Dengokl Tamiah Lewis Evonna McGill Skye Green Jimeshia Lawson Nia Washington Faith Adams Kai Carter Team	-	1-4 0-1 0-0 1-4 0-1 2-3	0-0 1-4 0-0 0-0 0-0 0-1 0-1	2-2 2-2 0-0 0-1 1-2	0 0 1 0 5	0 3 2	1 0 4 2	0 2	9 5 2	0	1 0 0	0 0 0	0 1 0	27 13 13	
Tamiah Lewis Evonna McGill Skye Green Jimeshia Lawson Nia Washington Faith Adams Kai Carter Team	9	1-4 0-1 0-0 1-4 0-1 2-3	1-4 0-0 0-0 0-0 0-1 0-1	2-2 2-2 0-0 0-1 1-2	0 1 0 5	0 3 2	0 4 2	0 2	5 2	0	0	0	1	13 13	
Evonna McGill Skye Green Jimeshia Lawson Nia Washington Faith Adams Kai Carter Team		0-1 0-0 1-4 0-1 2-3	0-0 0-0 0-0 0-1 0-1	2-2 0-0 0-1 1-2	1 0 5	3	4	2	2	Ō	Ō	Ō	0	13	
Skye Green Jimeshia Lawson Nia Washington Faith Adams Kai Carter Team		0-0 1-4 0-1 2-3	0-0 0-0 0-1 0-1	0-0 0-1 1-2	0 5	2	2	-		-	-		-		
Jimeshia Lawson Nia Washington Faith Adams Kai Carter Team		1-4 0-1 2-3	0-0 0-1 0-1	0-1 1-2	5										
Nia Washington Faith Adams Kai Carter Team		0-1 2-3	0-1 0-1	1-2			7	2	2	o.	o.	õ	1	17	
Faith Adams Kai Carter Team		2-3	0-1			0	2	0	1	0	0	ő	0	10	
Kai Carter Team					0	0	0	2	6	0	0	0	0	9	
Team		1-2		0-0	Ő	1	1	1	3	0	0	0	0	6	
			1-2	0-0	6	5	11		3	0	1	0	0	0	
TOTAIS		14-55	4-15	14-22	18	21	39	18	46	5	13	1	4	200	
		14-55	4-15	14-22	10	21	29	10	40	5	13	'	4	200	
- FG %: 3-11 27.3% 2nd		0.0%	3rd: 2-14	14.3%	4th:			0.0%	Gam	e: 14-		25.5%		Deadba	
3FG %: 0-2 0.0% FT %: 3-6 50.0%	0-3 0-1	0.0%	0-3 6-8	0.0% 75.0%		4-7 5-7		7.1% 1.4%		4- 14-		26.7% 63.6%	F	Rebound 4	
	0.	0.070	00	10.070		57		1.470				00.0 /0		4	
ni 75 • 7-3, 0-0 ACC															
		Total			Rel	ooun	ds .								
Player		FG-FGA	FG-FGA	FT-FTA	Off	Def	Tot	PF	TP	Α	то	Blk	Stl	Min	
Jamir Huston	f	1-1	0-0	0-0	3	2	5	2	2	2	0	1	1	18	
Beatrice Mompremier	f	8-11	0-1	1-1	1	11	12	1	17	1	1	2	0	22	
Endia Banks	a	3-5	2-3	0-0	2	2	4	1	8	3	0	0	0	21	
Mykea Grav	-	4-9	1-4	4-4	0	2	2	1	13	2	0	0	0	20	
	-		3-5	2-2		1		2	11		1			21	
		2-7	2-7	1-2	0	2	2	2	7	2	2	0	ō	19	
		0-5	0-0	2-2	1	0	1	2		0	1	0	3	9	
														14	
												-		17	
														12	
							-			-	-	-		10	
										-	-		-	17	
		2-0	0-0	2-4				J	0			0	0	17	
		27-59	9-00	12-17				25	75	10	7	6	7	200	
Totals		27-30	0-22	13-17	12	21	291	25	75	10	'	0	'	200	
		64.3%	3rd: 7-16	43.8%	4th:				Gam			46.6%		Deadba	
													F	Rebound 2	
														2	
	re. Wilan	II-INUI10.													
e by periods	1st	2nd 3rd	4th	Total				In			2nd				
Asheville	9	0 10	27	46										Bench 19	
1	23	22 17	13	75			A				9 12			19 24	
								20		-					
	ni 75 • 7-3, 0-0 ACC Player Jamir Huston Beatrice Mompremier Endia Banks Mykea Gray Kelsey Marshall Kenza Salgues Destiny Harden Jacaira Allen Taylor Mason Brianna Jackson Yasmeen Chang Sydnee Roby Team Totals Sydnee Roby Team Totals is Kryste Apellaniz.Nic Cap iance: 733 by periods Asheville i	ni 75 • 7-3, 0-0 ACC Player Jamir Huston f Beatrice Mompremier f Endia Banks Kenza Salgues Destiny Harden Jacaira Allen Taylor Mason Brianna Jackson Yasmeen Chang Sydnee Roby Team Totals F1% 7-13 S0.9% 2nd: 9-14 F1% 7-0 77.8% 2-4 Jackard Subscripts Strystel Apelatics, Xinc Sapeta	Total Player FG-FGA Jamir Huston t 1-1 Beatrice Mompremier t 8-11 Endia Banks g 3-5 Endia Banks g 3-5 Mykea Gray g 4-9 Kelsey Marshall g 3-5 Jacaira Allen 1-3 3 Brianna Jackson 2-4 Yasmeen Chang 0-2 Sydnee Roby 2-3 Totals 27-750% Totals 27-78% Totals 27-78% Totals 27-78 Totals 27-50% Trik 77 Sydnee Roby 2-3 Totals 27-78% Totals 27-78% Strik 7-26 77.78% Startle Apellaniz,Nic Cappel Maj Forsburg iarloubic WIC Sabeville-None. Iance: 733 1 21 By periods 1 23 22 3- UNC-A sch-00.09, UM thortor.05 1	Total 3-Ptr Player For-FGA FO-FGA FO-FGA Jamir Huston (1-1 0-0 Beatrice Mompremier (3-5 2-3 Mykea Gray (4-9 1-4 Kelsey Marshall (3-5 3-5 Jacaira Allen 0-5 0-0 1-3 Jacaira Allen 1-3 0-1 1-3 Totals Q-2 0-1 Sydnee Roby 2-3 0-0 Totals 27-58 8-22 7-58 8-22 1-6 1-6 Totals 27-58 3-23 2-4 760* 1-6 1-6 Stroke Apellaniz, Nic Cappel Maj Forsberg 2-8 2-9 2-2 1-7 1-6 Stroke Apellaniz, Nic Cappel Maj Forsberg 2-10 2-2 1-2 </td <td>Total 3-Ptr Player Total 3-Ptr Jamir Huston f 1-1 0-0 0-0 Beatrice Mompremier f 1-1 0-0 0-0 Beatrice Mompremier f 8-11 0-1 1-1 Endia Banks g 3-5 2-3 0-0 Mykea Gray g 9-9 1-4 4-4 Kelsey Marshall g 3-5 5-2 2-7 Destiny Harden 0-5 0-0 2-2 Jacaira Allen 1-3 0-0 1-2 Dasiny Harden 0-2 0-0 0-0 Yasmeen Chang 0-2 0-1 0-0 Sydnee Roby 2-3 0-0 0-4 4 14 15/2 13/17 Fds. 718 53.8% 2/4 16/4 43% 2/4 10/2 14 16/2% Sydnee Roby 2 12 10/2 1/4 14/2% 14/2% 16/2% 16/2% 16/2%</td> <td>Total 3-Ptr Ref Player For FGA FG-FGA FG-F</td> <td>Total 3-Ptr Reboun Player Total 3-Ptr Reboun Player FG-FGA FG-FGA<td>Total 3-Ptr Rebounds Player FG-FGA <t< td=""><td>Total Rebounds Payer For-FGA Rebounds Playmir Huston t 1-1 0-0 0-0 3 2 5 2 Beatrice Mompremier t 8-11 0-1 1-11 1<!--</td--><td>Total Rebounds Player FG-FGA FG-FGA FFG-FGA FFG-FGA FG-FGA FGA G 2</td><td>Total 3-Ptr Rebounds Player FG-FGA <th c<="" td=""><td>Total 3-Ptr Rebounds Player Total 3-Ptr Rebounds Player Total 3-Ptr Rebounds Player Total 3-Ptr Rebounds Player Total 3-Ptr Rebounds Deatrice Mompremier f 1-1 0-0 0-0 2 2 1 8 3 0 Mykea Gray g 3-5 3-5 2-2 0 1 1 2 1 1 2 1 1 2 1 2 2 7 2 2 0 1 2 1 2 1 2 1 2 1 2 1 2 1 2 1 2 1 2 1 2 2 0 1 Jacaira Allen 1-3 0-1 0-0 0 2 2 1 1 1 1 1 1 1 1 1 2<</td><td>$\begin{array}{c c c c c c c c c c c c c c c c c c c$</td><td>Total 3-Ptr Rebounds Player FG-FGA F</td></th></td></td></t<></td></td>	Total 3-Ptr Player Total 3-Ptr Jamir Huston f 1-1 0-0 0-0 Beatrice Mompremier f 1-1 0-0 0-0 Beatrice Mompremier f 8-11 0-1 1-1 Endia Banks g 3-5 2-3 0-0 Mykea Gray g 9-9 1-4 4-4 Kelsey Marshall g 3-5 5-2 2-7 Destiny Harden 0-5 0-0 2-2 Jacaira Allen 1-3 0-0 1-2 Dasiny Harden 0-2 0-0 0-0 Yasmeen Chang 0-2 0-1 0-0 Sydnee Roby 2-3 0-0 0-4 4 14 15/2 13/17 Fds. 718 53.8% 2/4 16/4 43% 2/4 10/2 14 16/2% Sydnee Roby 2 12 10/2 1/4 14/2% 14/2% 16/2% 16/2% 16/2%	Total 3-Ptr Ref Player For FGA FG-FGA FG-F	Total 3-Ptr Reboun Player Total 3-Ptr Reboun Player FG-FGA FG-FGA <td>Total 3-Ptr Rebounds Player FG-FGA <t< td=""><td>Total Rebounds Payer For-FGA Rebounds Playmir Huston t 1-1 0-0 0-0 3 2 5 2 Beatrice Mompremier t 8-11 0-1 1-11 1<!--</td--><td>Total Rebounds Player FG-FGA FG-FGA FFG-FGA FFG-FGA FG-FGA FGA G 2</td><td>Total 3-Ptr Rebounds Player FG-FGA <th c<="" td=""><td>Total 3-Ptr Rebounds Player Total 3-Ptr Rebounds Player Total 3-Ptr Rebounds Player Total 3-Ptr Rebounds Player Total 3-Ptr Rebounds Deatrice Mompremier f 1-1 0-0 0-0 2 2 1 8 3 0 Mykea Gray g 3-5 3-5 2-2 0 1 1 2 1 1 2 1 1 2 1 2 2 7 2 2 0 1 2 1 2 1 2 1 2 1 2 1 2 1 2 1 2 1 2 1 2 2 0 1 Jacaira Allen 1-3 0-1 0-0 0 2 2 1 1 1 1 1 1 1 1 1 2<</td><td>$\begin{array}{c c c c c c c c c c c c c c c c c c c$</td><td>Total 3-Ptr Rebounds Player FG-FGA F</td></th></td></td></t<></td>	Total 3-Ptr Rebounds Player FG-FGA FG-FGA <t< td=""><td>Total Rebounds Payer For-FGA Rebounds Playmir Huston t 1-1 0-0 0-0 3 2 5 2 Beatrice Mompremier t 8-11 0-1 1-11 1<!--</td--><td>Total Rebounds Player FG-FGA FG-FGA FFG-FGA FFG-FGA FG-FGA FGA G 2</td><td>Total 3-Ptr Rebounds Player FG-FGA <th c<="" td=""><td>Total 3-Ptr Rebounds Player Total 3-Ptr Rebounds Player Total 3-Ptr Rebounds Player Total 3-Ptr Rebounds Player Total 3-Ptr Rebounds Deatrice Mompremier f 1-1 0-0 0-0 2 2 1 8 3 0 Mykea Gray g 3-5 3-5 2-2 0 1 1 2 1 1 2 1 1 2 1 2 2 7 2 2 0 1 2 1 2 1 2 1 2 1 2 1 2 1 2 1 2 1 2 1 2 2 0 1 Jacaira Allen 1-3 0-1 0-0 0 2 2 1 1 1 1 1 1 1 1 1 2<</td><td>$\begin{array}{c c c c c c c c c c c c c c c c c c c$</td><td>Total 3-Ptr Rebounds Player FG-FGA F</td></th></td></td></t<>	Total Rebounds Payer For-FGA Rebounds Playmir Huston t 1-1 0-0 0-0 3 2 5 2 Beatrice Mompremier t 8-11 0-1 1-11 1 </td <td>Total Rebounds Player FG-FGA FG-FGA FFG-FGA FFG-FGA FG-FGA FGA G 2</td> <td>Total 3-Ptr Rebounds Player FG-FGA <th c<="" td=""><td>Total 3-Ptr Rebounds Player Total 3-Ptr Rebounds Player Total 3-Ptr Rebounds Player Total 3-Ptr Rebounds Player Total 3-Ptr Rebounds Deatrice Mompremier f 1-1 0-0 0-0 2 2 1 8 3 0 Mykea Gray g 3-5 3-5 2-2 0 1 1 2 1 1 2 1 1 2 1 2 2 7 2 2 0 1 2 1 2 1 2 1 2 1 2 1 2 1 2 1 2 1 2 1 2 2 0 1 Jacaira Allen 1-3 0-1 0-0 0 2 2 1 1 1 1 1 1 1 1 1 2<</td><td>$\begin{array}{c c c c c c c c c c c c c c c c c c c$</td><td>Total 3-Ptr Rebounds Player FG-FGA F</td></th></td>	Total Rebounds Player FG-FGA FG-FGA FFG-FGA FFG-FGA FG-FGA FGA G 2	Total 3-Ptr Rebounds Player FG-FGA FG-FGA <th c<="" td=""><td>Total 3-Ptr Rebounds Player Total 3-Ptr Rebounds Player Total 3-Ptr Rebounds Player Total 3-Ptr Rebounds Player Total 3-Ptr Rebounds Deatrice Mompremier f 1-1 0-0 0-0 2 2 1 8 3 0 Mykea Gray g 3-5 3-5 2-2 0 1 1 2 1 1 2 1 1 2 1 2 2 7 2 2 0 1 2 1 2 1 2 1 2 1 2 1 2 1 2 1 2 1 2 1 2 2 0 1 Jacaira Allen 1-3 0-1 0-0 0 2 2 1 1 1 1 1 1 1 1 1 2<</td><td>$\begin{array}{c c c c c c c c c c c c c c c c c c c$</td><td>Total 3-Ptr Rebounds Player FG-FGA F</td></th>	<td>Total 3-Ptr Rebounds Player Total 3-Ptr Rebounds Player Total 3-Ptr Rebounds Player Total 3-Ptr Rebounds Player Total 3-Ptr Rebounds Deatrice Mompremier f 1-1 0-0 0-0 2 2 1 8 3 0 Mykea Gray g 3-5 3-5 2-2 0 1 1 2 1 1 2 1 1 2 1 2 2 7 2 2 0 1 2 1 2 1 2 1 2 1 2 1 2 1 2 1 2 1 2 1 2 2 0 1 Jacaira Allen 1-3 0-1 0-0 0 2 2 1 1 1 1 1 1 1 1 1 2<</td> <td>$\begin{array}{c c c c c c c c c c c c c c c c c c c$</td> <td>Total 3-Ptr Rebounds Player FG-FGA F</td>	Total 3-Ptr Rebounds Player Total 3-Ptr Rebounds Player Total 3-Ptr Rebounds Player Total 3-Ptr Rebounds Player Total 3-Ptr Rebounds Deatrice Mompremier f 1-1 0-0 0-0 2 2 1 8 3 0 Mykea Gray g 3-5 3-5 2-2 0 1 1 2 1 1 2 1 1 2 1 2 2 7 2 2 0 1 2 1 2 1 2 1 2 1 2 1 2 1 2 1 2 1 2 1 2 2 0 1 Jacaira Allen 1-3 0-1 0-0 0 2 2 1 1 1 1 1 1 1 1 1 2<	$\begin{array}{c c c c c c c c c c c c c c c c c c c $	Total 3-Ptr Rebounds Player FG-FGA F

Last FG - UNC-A 4th-00:09, 0M 4th-01:05. Largest lead - UNC-A by 2 1st-07:55, UM by 45 4th-09:32. UNC-A led for 00:24. UM led for 37:18. Game was tied for 02:08.

GAME T W

24/rv Miami vs. Wake Forest Dec. 29, 2019 || Coral Gables, Fla.

Wake Forest 56 · 7-5, 0-1 ACC Total 3-Ptr Rebounds FG-FGA FG-FGA FT-FTA Off Def Tot TP Min 37 Player A TO Blk Stl Ivana Raca 2 2 3 2 1 4 11 3-15 1-4 7-9 3 2 14 2 1 1 533955000 23 Christina Morra 05 Gina Conti 4-7 0-0 0-2 2 2 8 12 0 7 0 0 2 0 29 33 2-2 5-11 0-3 0 Alex Sharp
Alexandria Scruggs
Maya Banks 1-2 1-4 0-0 0-0 0-0 0-0 39 34 8 6-13 3-8 1 4 3 1 1 0 0 0 0 3 2 6 13 0 2 3 2 7 2 1-3 3 0 1 0 0 0 1 0 0 0 0 00000 02 Kaia Harrison Ellen Hahne 0-2 0-0 0-2 0-0 0-0 0-0 0 0 0 0 0 0 12 10 0+ Raegyn Branch 0-3 0-1 0-0 0 0 ŏ 0 0 8 21 Team 2 3 5 9-13 14 21 35 15 22-62 3-16 56 9 14 7 200 1 Totals 1st - FG %: 6-14 42.9% 3FG %: 1-2 50.0% FT %: 3-5 60.0% 2nd: 3-13 0-5 0-0 23.1% 0.0% 0.0% 3rd: 9-16 1-4 3-4 4th: 4-19 1-5 3-4 Ga 22-62 3-16 9-13 Deadball Rebounds 56.3% 25.0% 75.0% 21.1% 20.0% 75.0% 35.5% 18.8% 69.2% #24/rv Miami (FL) 59 · 9-3, 1-0 ACC Total 3-Ptr Rebounds Player Jamir Huston Beatrice Mompremier Off Def Tot 1 4 5 6 6 12 Min 18 35 FG-FGA FG-FGA FT-FTA PF TP A TO Blk Stl ## 15 1-2 1-2 1-2 0-4 7-15 0-0 0-0 2 0 3 1 0 4 4 2 0 1 15 32 0 04 Endia Banks 3-7 0-1 0 3 7 3 29 3 2 5 0 4 0 0 1 1 3-5 2-6 0-0 05 Mykea Gray 7-12 0-0 0 2 17 1 35 6 0 0 2 1 0 3 0 0 20 5 21 Kelsey Marshall Kenza Salgues 5-11 0-0 0-0 0-0 5 0 12 0 2 0 0 0 3 0 01 Moulayna Johnson Sid 2-6 1-3 0-3 0-0 3 0 0 5 0 0 0-0 0 12 Jacaira Allen 0-0 0 1 5 11 Taylor Mason Brianna Jackson Sydnee Roby 0-0 0-0 0-0 0 1 0 2 0 0 1 0 0 1-2 0-1 001 0 0-1 0-0 12 9 3 2 21 1 0 1 3 44 Team 27 Totals 25-58 6-16 3-9 14 41 14 59 15 17 8 6 200

1st - FG %: 5-14 35.7% 3FG %: 1-4 25.0% FT %: 0-0 0.0% 2nd: 8-13 61.5% 1-2 50.0% 0-0 0.0% 4-15 26.7% 1-3 33.3% 1-2 50.0% 8-16 50.0% 3-7 42.9% 2-7 28.6% Officials: Tiara Cruse,Carla Fountain,Bryan Brunette Technical fouls: Wake Forest-None. #24/rv Miami (FL)-None Attendance: 988

Score by periods	1st	2nd	3rd	4th	Total		In	Off	2nd	Fast	
Wake Forest	16	6	22	12	56	Points	Paint	T/O	Chance	Break	Bench
#24/rv Miami (FL)	11	17	10	21	59	WF UM	22 24	16 18	3	4	2
Last FG - WF 4th-00:23, UM 4th-02:58. Largest lead - WF by 7 2nd-08:33, UM b	y 7 4th-	06:27.							· 3 times. ed - 8 time	15.	

4th:

WF led for 19:45. UM led for 17:53. Game was tied for 02:12.

Deadball Rebounds

25-58 43.1% 6-16 37.5% 3-9 33.3%

GAME THIRTEEN

23/rv Miami at Georgia Tech Jan. 2, 2020 || Atlanta, Ga.

# Z	3/rv Miami (FL) 54 • 9-4, 1	- A	Total	3-Ptr		Ret	ound	de la							
**	Player			FG-FGA	FT-FTA	l Off			PF	TP	А	то	Blk	Stl	Min
15	Jamir Huston	f	2-5	0-0	0-0	1	5	6	2	4	0	0	0	0	23
32	Beatrice Mompremier	f	3-6	0-1	3-4	o i	8	8	4	9	Ő	5	1	1	28
04	Endia Banks	9	2-8	1-3	0-0	ŏ	3	3	1	5	2	4	ö	ò	31
05	Mykea Grav	a	2-10	2-7	4-6	1	2	3	2	10	4	2	ő	4	36
20	Kelsey Marshall	g	6-12	2-7	0-0	o i	0	ŏ	4	14	2	3	õ	2	32
00	Kenza Salgues		0-0	0-0	0-0	0	0	ō	0	0	0	0	0	0	0+
01	Moulavna Johnson Sid		0-1	0-1	0-0	2	1	3	0	ō	ō	1	0	0	10
03	Destiny Harden		0-1	0-0	0-0	0	0	ő	Ő	ŏ	õ	0	Ő	Ő	4
13	Taylor Mason		3-6	1-3	0-0	ő	4	4	õ	7	2	2	õ	0	18
21	Brianna Jackson		1-2	0-1	1-1	ő	1	1	2	3	0	1	1	1	12
44	Sydnee Roby		0-1	0-0	2-2	Ō	0	0	1	2	1	0	0	0	6
	Team					3	1	4							
	Totals		19-52	6-23	10-13	7	25	32	16	54	11	18	2	8	200
					100.0%		5-8		2 5%		6-1 10-	13	76.9%		
Ge	orgia Tech 61 • 11-2, 2-0	ACC	Tatal	0 Dec	100.0%	Deb		-	12.5%			13	76.9%		1,1
	•	ACC	Total	3-Ptr			iound	ds ,		тр	10-			~	
**	Player		FG-FGA	FG-FGA	FT-FTA	Off	ound	ds Tot	PF	TP	10- A	то	Blk	Stl	Min
##	Player Lorela Cubaj	f	FG-FGA 4-10	FG-FGA 0-1	FT-FTA 2-4	Off 3	ound Def 7	ds Tot 10	PF 2	10	10- A 0	<u>TO</u>	Bik 0	0	Min 38
## 13 20	Player Lorela Cubaj Nerea Hermosa	f	FG-FGA 4-10 3-8	FG-FGA 0-1 0-0	FT-FTA 2-4 1-2	Off 3 3	ound Def 7 4	ds Tot 10 7	PF 2 2	10 7	10- A 0 1	TO 0 1	Bik 0 1	0	Min 38 19
## 13 20 31	Player Lorela Cubaj Nerea Hermosa Lotta-Maj Lahtinen	f c g	FG-FGA 4-10 3-8 7-11	FG-FGA 0-1 0-0 0-1	FT-FTA 2-4 1-2 1-2	Off 3 3 2	ound Def 7 4 3	ds Tot 10 7 5	PF 2 2 0	10 7 15	10- A 0 1 3	TO 0 1 4	Blk 0 1 0	0 0 4	Min 38 19 40
## 13 20 31 33	Player Lorela Cubaj Nerea Hermosa Lotta-Maj Lahtinen Francesca Pan	f c g	FG-FGA 4-10 3-8 7-11 3-12	FG-FGA 0-1 0-0 0-1 0-3	FT-FTA 2-4 1-2 1-2 0-0	Off 3 3 2 0	ound Def 7 4 3 3	ds Tot 10 7 5 3	PF 2 2 0 1	10 7 15 6	10- A 0 1 3 3	TO 0 1 4 2	Blk 0 1 0	0 0 4 1	Min 38 19 40 35
## 13 20 31 33 41	Player Lorela Cubaj Nerea Hermosa Lotta-Maj Lahtinen Francesca Pan Kierra Fletcher	f c g	FG-FGA 4-10 3-8 7-11 3-12 3-7	FG-FGA 0-1 0-0 0-1 0-3 0-1	FT-FTA 2-4 1-2 1-2 0-0 2-4	Off 3 2 0 3	ound Def 4 3 3 7	ds Tot 10 7 5 3 10	PF 2 2 0 1 3	10 7 15 6 8	10- A 0 1 3 3 2	TO 0 1 4 2 3	Blk 0 1 0 0	0 0 4 1	Min 38 19 40 35 39
## 13 20 31 33 41 00	Player Lorela Cubaj Nerea Hermosa Lotta-Maj Lahtinen Francesca Pan Kierra Fletcher Daijah Jefferson	f c g	FG-FGA 4-10 3-8 7-11 3-12 3-7 0-1	FG-FGA 0-1 0-0 0-1 0-3 0-1 0-1	FT-FTA 2-4 1-2 1-2 0-0 2-4 0-0	Off 3 2 0 3 0	ound Def 7 4 3 3 7 1	ds Tot 10 7 5 3 10 1	PF 2 2 0 1 3 0	10 7 15 6 8 0	10- A 0 1 3 2 0	TO 0 1 4 2 3 0	Blk 0 1 0 0 0 0	0 0 4 1 1 0	Min 38 19 40 35 39 1
## 13 20 31 33 41 00 02	Player Lorela Cubaj Nerea Hermosa Lotta-Maj Lahtinen Francesca Pan Kierra Fletcher Daijah Jefferson Jasmine Carson	f c g	FG-FGA 4-10 3-8 7-11 3-12 3-7 0-1 3-6	FG-FGA 0-1 0-0 0-1 0-3 0-1 0-1 2-4	FT-FTA 2-4 1-2 1-2 0-0 2-4 0-0 7-8	Off 3 3 2 0 3 0 0 0	00000 Def 7 4 3 3 7 1 1	ds Tot 10 7 5 3 10 1 1	PF 2 2 0 1 3 0 2	10 7 15 6 8 0 15	10- A 0 1 3 2 0 2	TO 0 1 4 2 3 0 2	Blk 0 1 0 0 0 0 0	0 4 1 1 0 2	Min 38 19 40 35 39 1 24
## 13 20 31 33 41 00 02 03	Player Lorela Cubaj Nerea Hermosa Lotta-Maj Lahtinen Francesca Pan Kierra Fletcher Daijah Jefferson Jasmine Carson Sarah Bates	f c g	FG-FGA 4-10 3-8 7-11 3-12 3-7 0-1 3-6 0-1	FG-FGA 0-1 0-0 0-1 0-3 0-1 0-1 2-4 0-1	FT-FTA 2-4 1-2 1-2 0-0 2-4 0-0 7-8 0-0	Off 3 2 0 3 0 0 0 0	Def 7 4 3 3 7 1 1 0	ds Tot 10 7 5 3 10 1 1 0	PF 2 2 0 1 3 0 2 1	10 7 15 6 8 0 15 0	10- A 0 1 3 3 2 0 2 0	TO 0 1 4 2 3 0 2 0	Blk 0 1 0 0 0 0 0 0 0	0 4 1 1 0 2 0	Min 38 19 40 35 39 1 24 1
## 13 20 31 33 41 00 02 03	Player Lorela Cubaj Nerea Hermosa Lotta-Maj Lahtinen Francesca Pan Kierra Fletcher Daijah Jefferson Jasmine Carson	f c g	FG-FGA 4-10 3-8 7-11 3-12 3-7 0-1 3-6	FG-FGA 0-1 0-0 0-1 0-3 0-1 0-1 2-4	FT-FTA 2-4 1-2 1-2 0-0 2-4 0-0 7-8	Off 3 3 2 0 3 0 0 0	00000 Def 7 4 3 3 7 1 1	ds Tot 10 7 5 3 10 1 1	PF 2 2 0 1 3 0 2	10 7 15 6 8 0 15	10- A 0 1 3 2 0 2	TO 0 1 4 2 3 0 2	Blk 0 1 0 0 0 0 0	0 4 1 1 0 2	Min 38 19 40 35 39 1 24
## 13 20 31 33 41 00 02 03	Player Lorela Cubaj Nerea Hermosa Lotta-Maj Lahtinen Francesca Pan Kierra Fletcher Daijah Jefferson Jasmine Carson Sarah Bates Anne Francoise Diouf	f c g	FG-FGA 4-10 3-8 7-11 3-12 3-7 0-1 3-6 0-1	FG-FGA 0-1 0-0 0-1 0-3 0-1 0-1 2-4 0-1	FT-FTA 2-4 1-2 1-2 0-0 2-4 0-0 7-8 0-0	Off 3 2 0 3 0 0 0 0 0	Def 7 4 3 7 1 1 0	ds Tot 10 7 5 3 10 1 1 0 1	PF 2 2 0 1 3 0 2 1	10 7 15 6 8 0 15 0	10- A 0 1 3 3 2 0 2 0	TO 0 1 4 2 3 0 2 0	Blk 0 1 0 0 0 0 0 0 0	0 4 1 1 0 2 0	Min 38 19 40 35 39 1 24 1 3
## 13 20 31 33 41 00 02 03 04	Player Lorela Cubaj Nerea Hermosa Lotta-Maj Lahtinen Francesca Pan Kierra Fletcher Daijah Jefferson Jasmine Carson Sarah Bates Anne Francoise Diouf Team	f c g g g	FG-FGA 4-10 3-8 7-11 3-12 3-7 0-1 3-6 0-1 0-0	FG-FGA 0-1 0-0 0-1 0-3 0-1 0-1 2-4 0-1 0-0	FT-FTA 2-4 1-2 1-2 0-0 2-4 0-0 7-8 0-0 0-0	Off 3 3 2 0 3 0 0 0 0 0 1 12	oound Def 7 4 3 7 1 1 0 1 0	ds Tot 10 7 5 3 10 1 1 1 0 1 1 39	PF 2 2 0 1 3 0 2 1 0	10 7 15 6 8 0 15 0 0 61	10- A 0 1 3 2 0 2 0 0 0	TO 0 1 4 2 3 0 2 0 1 1 13	Blk 0 1 0 0 0 0 0 0 0	0 4 1 0 2 0 0 8	Min 38 19 40 35 39 1 24 1 3 200 Deadba
## 13 20 31 33 41 00 02 03 04 1 2 Offic Tec Atte	Player Lorela Cubaj Nerea Hermosa Lotta-Maj Lahtinen Francesca Pan Kierra Fletcher Daijah Jefferson Jasmine Carson Sarah Bates Anne Francoise Diouf Team Totals srok: 15 200% Frs: 44 60% 2nd srok: 15 200% Jate Lake Lukanich, Jules Galiki Innical foul: #2370 Miami (FL)-M	f c g g g g g g s -16 0-3 1-2 en,Billy lone. C	FG-FGA 4-10 3-8 7-11 3-12 3-7 0-1 3-6 0-1 0-0 23-56 31.3% 0.0% 50.0% Somith	FG-FGA 0-1 0-0 0-1 0-1 0-1 0-1 0-1 2-4 0-1 0-0 2-12 3rd: 4-14 0-2 3-6	FT-FTA 2-4 1-2 1-2 0-0 2-4 0-0 7-8 0-0 0-0 13-20 28.8% 50.0%	Off 3 3 2 0 3 0 0 0 0 0 1 12	00und Def 7 4 3 7 1 3 7 1 1 0 1 0 27 12-14 1-2	ds Tot 10 7 5 3 10 1 1 1 0 1 1 39	PF 2 2 0 1 3 0 2 1 0 2 1 0 1 1 0 11 11 15.7% 5.33%	10 7 15 6 8 0 15 0 0 61 Game	10- A 0 1 3 2 0 2 0 0 0 0 11 13- 13-	TO 0 1 4 2 3 0 2 0 1 1 3 56 52 20	Blk 0 1 0 0 0 0 0 0 0 0 0 0 0 0 0 0 0	0 0 4 1 1 0 2 0 0 8	Min 38 19 40 35 39 1 24 1 3 200 Deadbal Rebound
## 13 20 31 33 41 00 02 03 04 1 1 00 02 03 04 1 1 00 02 03 04 1 1 00 02 03 04 1 1 1 1 1 1 1 1 1 1 1 1 1	Player Lorela Cubaj Nerea Hermosa Lotta-Maj Lahtinen Francesca Pan Kierra Fletcher Daijah Jefferson Jasmine Carson Sarah Bates Anne Francoise Diouf Team Totals =+ FG %: 212 16.7% 2nd =+ FG %: 212 0.0% FT %: 46 66.7% FT %: 46 66.7%FT %: 46 67.7%FT %: 46 67.7%	f c g g g g 9 	FG-FGA 4-10 3-8 7-11 3-12 3-7 0-1 3-6 0-1 0-0 23-56 23-56 Smith aeorgia Tec	FG-FGA 0-1 0-0 0-1 0-3 0-1 0-3 0-1 0-1 0-1 0-1 0-1 0-1 0-0 2-12 3rd: 4-14 0-2 3-6 sh-None. 4 4	FT-FTA 2-4 1-2 1-2 1-2 0-0 2-4 0-0 7-8 0-0 0-0 13-20 28.0% 50.0%	Off 3 3 2 0 0 3 3 0 0 0 0 0 0 1 12 4th:	oounc Def 7 4 3 3 7 1 1 0 1 0 27 12-14 1-2 5-6	ds Tot 10 7 5 3 10 1 1 0 1 1 39 4 5 8 8	PF 2 2 0 1 3 0 2 1 0 2 1 0 0 11 5.7% 5.0% 5.3.3%	10 7 15 6 8 0 15 0 0 61 Game	10- A 0 1 3 3 2 0 2 0 0 0 0 11 13- 13- 13-	TO 0 1 4 2 3 0 2 0 1 1 3 56 12 20 2nd	Blk 0 1 0 0 0 0 0 0 0 0 0 0 1 1 41.1% 65.0%	0 4 1 1 0 2 0 0 8 8	Min 38 19 40 35 39 1 24 1 3 200 Deadball Rebound 2,1
## 13 20 31 33 41 00 02 03 04 1 1 0 04 1 1 0 0 0 0 0 1 1 0 0 0 0 1 0 0 0 0 0 0 0 0 0 0 0 0 0	Player Lorela Cubaj Nerea Hermosa Lotta-Maj Lahtinen Francesca Pan Kierra Fletcher Daijah Jefferson Jasmine Carson Sarah Bates Anne Francoise Diouf Team Totals srok: 15 200% Frs: 44 60% 2nd srok: 15 200% Jate Lake Lukanich, Jules Galiki Innical foul: #2370 Miami (FL)-M	f c g g g g g g s -16 0-3 1-2 en,Billy lone. C	FG-FGA 4-10 3-8 7-11 3-12 3-7 0-1 3-6 0-1 0-0 23-56 31.3% 0.0% 50.0% Somith	FG-FGA 0-1 0-0 0-1 0-3 0-1 0-3 0-1 0-3 0-1 0-3 0-1 0-3 0-1 2-4 0-1 0-2 3rd: 4-14 0-2 3rd: 4-14	FT-FTA 2-4 1-2 1-2 0-0 2-4 0-0 7-8 0-0 0-0 13-20 28.8% 50.0%	Off 3 3 2 0 3 2 0 3 0 0 0 0 0 0 0 0 1 12 4th:	00und Def 7 4 3 7 1 3 7 1 1 0 1 0 27 12-14 1-2	ds Tot 10 7 5 3 10 1 1 0 1 1 39 4 5 8 8	PF 2 2 0 1 3 0 2 1 0 2 1 0 1 1 0 11 11 15.7% 5.33%	10 7 15 6 8 0 15 0 0 61 Game	10- A 0 1 3 2 0 2 0 0 0 11 13- 22- 13- 13- 13- 13- 13- 13- 13- 13- 13- 13	TO 0 1 4 2 3 0 2 0 1 1 3 56 52 20	Blk 0 1 0 0 0 0 0 0 0 0 0 0 1 1 41.1% 65.0%	0 4 1 1 0 2 0 0 8 8	Min 38 19 40 35 39 1 24 1 3 200 Deadbal Rebound

Score tied - 1 time. Lead changed - 1 time.

Last FG - UM 4th-01:22, GT 4th-00:33. Largest lead - UM by 16 1st-00:40, GT by 10 4th-02:16. UM led for 31:32. GT led for 06:55. Game was tied for 01:33.

GAME FOURTEEN

23/rv Miami vs. 8/8 Florida State Jan. 5, 2020 || Coral Gables, Fla.

			Total	3-Ptr		Ret	boun	ds							
88	Player		FG-FGA	FG-FGA	FT-FTA	Off	Def		PF	TP	Α	то	Blk	Stl	Min
15	Kiah Gillespie	f	8-11	4-6	1-1	1	4	5	4	21	0	2	0	0	31
32	Valencia Myers	f	2-3	0-0	1-2	0	3	3	2	5	1	4	1	0	14
12	Nicki Ekhomu	g	4-6	2-2	5-6	0	1	1	2	15	6	2	0	0	33
13	Nausia Woolfolk	g	3-10	1-1	4-6	3	5	8	4	11	5	3	1	3	35
24	Mo. Jones	g	5-7	0-0	6-8	1	3	4	0	16	0	3	0	2	30
01	River Baldwin		0-1	0-0	2-4	0	2	2	1	2	0	1	0	0	14
02	Sammie Puisis		0-2	0-2	0-0	0	5	5	0	0	2	0	0	4	28
04	Amaya Brown		0-0	0-0	0-0	0	0	0	0	0	0	1	0	0	1
10	Kourtney Weber		0-3	0-1	1-2	0	1	1	0	1	0	4	0	1	12
34	London Clarkson		1-1	0-0	0-0	0	0	0	0	2	0	1	0	0	2
	Team					2	2	4							
	Totals		23-44	7-12	20-29	7	26	33	13	73	14	21	2	10	200
	tst-FG % : 7-13 53.8% 2nd: 3FG % : 2-4 50.0% FT % : 2-4 50.0% 3/- Miami 62 • 9-5. 1-2 ACC	8-11 3-4 2-3	72.7% 75.0% 66.7%	3rd: 4-11 2-3 5-8	36.4% 66.7% 62.5%	4th:	4-9 0-1 11-1		14.4% 0.0% '8.6%	Gam	e: 23- 7-1 20-	12	52.3% 58.3% 69.0%		Deadba Reboun 7
#2.	5/- Mildini 02 · 5-5, 1-2 ACC		Total	3-Ptr		Ret	boun	ds							
**	Player		FG-FGA	FG-FGA	FT-FTA	Off	Def	Tot	PF	TP	А	то	Blk	Stl	Min
15	Jamir Huston	f	3-4	0-0	1-2	1	0	1	4	7	0	0	0	1	12
15 44	Jamir Huston Sydnee Roby	f c	3-4 0-2	0-0 0-0	1-2 0-0	1 0	0	1 1	4 3	7 0	0	0	0	1	
		c									-	-			12
44	Sydnee Roby		0-2	0-0	0-0	0	1	1	3	0	0	1	1	1	12 27
44 04	Sydnee Roby Endia Banks	c g g	0-2 1-8	0-0 0-2	0-0 0-2	0	1	1	3	0	0	1	1	1	12 27 32
44 04 05	Sydnee Roby Endia Banks Mykea Gray	c g	0-2 1-8 7-11	0-0 0-2 4-5	0-0 0-2 3-5	0 1 1	1 3 1	1 4 2	3 1 2	0 2 21	0 4 3	1 5 3	1 0 0	1 1 2	12 27 32 20
44 04 05 20	Sydnee Roby Endia Banks Mykea Gray Kelsey Marshall	c g g	0-2 1-8 7-11 1-5	0-0 0-2 4-5 0-3	0-0 0-2 3-5 1-2	0 1 1 0	1 3 1 0	1 4 2 0	3 1 2 1	0 2 21 3	0 4 3 2	1 5 3 3	1 0 0	1 1 2 3	12 27 32 20 24
44 04 05 20 00	Sydnee Roby Endia Banks Mykea Gray Kelsey Marshall Kenza Salgues	c g g	0-2 1-8 7-11 1-5 2-7	0-0 0-2 4-5 0-3 2-7	0-0 0-2 3-5 1-2 0-0	0 1 1 0 1	1 3 1 0 0	1 4 2 0 1	3 1 2 1 2	0 2 21 3 6	0 4 3 2 2	1 5 3 3 2	1 0 0 0	1 1 2 3 0	12 27 32 20 24 11
44 04 05 20 00 03	Sydnee Roby Endia Banks Mykea Gray Kelsey Marshall Kenza Salgues Destiny Harden	c g g	0-2 1-8 7-11 1-5 2-7 3-7	0-0 0-2 4-5 0-3 2-7 1-1	0-0 0-2 3-5 1-2 0-0 0-0	0 1 1 0 1 2	1 3 1 0 0 3	1 4 2 0 1 5	3 1 2 1 2 3	0 2 21 3 6 7	0 4 3 2 2 0	1 5 3 3 2 1	1 0 0 0 0	1 1 2 3 0 0	12 27 32 20 24 11
44 04 05 20 00 03 12	Sydnee Roby Endia Banks Mykea Gray Kelsey Marshall Kenza Salgues Destiny Harden Jacaira Allen	c g g	0-2 1-8 7-11 1-5 2-7 3-7 0-1	0-0 0-2 4-5 0-3 2-7 1-1 0-0	0-0 0-2 3-5 1-2 0-0 0-0 0-0	0 1 1 0 1 2 2	1 3 1 0 0 3 2	1 4 2 0 1 5 4	3 1 2 1 2 3 2	0 2 21 3 6 7 0	0 4 3 2 2 0 0	1 5 3 2 1 2	1 0 0 0 0 0 0	1 2 3 0 0 2	12 27 32 20 24 11 11 21
44 04 05 20 00 03 12 13	Sydnee Roby Endia Banks Mykea Gray Kelsey Marshall Kenza Salgues Destiny Harden Jacaira Allen Taylor Mason	c g g	0-2 1-8 7-11 1-5 2-7 3-7 0-1 1-6	0-0 0-2 4-5 0-3 2-7 1-1 0-0 0-2	0-0 0-2 3-5 1-2 0-0 0-0 0-0 0-0 0-0	0 1 1 0 1 2 2 1	1 3 1 0 3 2 1	1 4 2 0 1 5 4 2	3 1 2 1 2 3 2 2	0 21 3 6 7 0 2	0 4 3 2 2 0 0 0	1 5 3 2 1 2 1	1 0 0 0 0 0 0 0 0	1 1 2 3 0 2 0	12 27 32 20 24 11 11 21 27
44 04 05 20 00 03 12 13 21	Sydnee Roby Endia Banks Mykea Gray Kelsey Marshall Kenza Salgues Destiny Harden Jacaira Allen Taylor Mason Brianna Jackson	c g g	0-2 1-8 7-11 1-5 2-7 3-7 0-1 1-6 6-13	0-0 0-2 4-5 0-3 2-7 1-1 0-0 0-2 0-0	0-0 0-2 3-5 1-2 0-0 0-0 0-0 0-0 0-0 2-6	0 1 1 0 1 2 2 1 6	1 3 1 0 3 2 1 4	1 4 2 0 1 5 4 2 10	3 1 2 1 2 3 2 2 4	0 21 3 6 7 0 2 14	0 4 3 2 2 0 0 0 0 0	1 5 3 2 1 2 1	1 0 0 0 0 0 0 0 0 0 0	1 2 3 0 2 0 2 0 3	12 27 32 20 24 11 11 21 27
44 04 05 20 00 03 12 13 21	Sydnee Roby Endia Banks Mykea Gray Kelsey Marshall Kenza Salgues Destiny Harden Jacaira Allen Taylor Mason Brianna Jackson Yasmeen Chang	c g g	0-2 1-8 7-11 1-5 2-7 3-7 0-1 1-6 6-13	0-0 0-2 4-5 0-3 2-7 1-1 0-0 0-2 0-0	0-0 0-2 3-5 1-2 0-0 0-0 0-0 0-0 0-0 2-6	0 1 1 0 1 2 2 1 6 0	1 3 1 0 3 2 1 4 0	1 4 2 0 1 5 4 2 10 0	3 1 2 1 2 3 2 2 4	0 21 3 6 7 0 2 14	0 4 3 2 2 0 0 0 0 0	1 5 3 2 1 2 1 1 1	1 0 0 0 0 0 0 0 0 0 0	1 2 3 0 2 0 2 0 3	12 12 27 32 20 24 11 11 21 27 3 200
44 04 05 20 00 03 12 13 21 22 13 21 22	Sydnee Roby Endia Banks Mykea Gray Kelsey Marshall Kenza Salgues Destiny Harden Jacaira Allen Taylor Mason Brianna Jackson Yasmeen Chang Team	5-11 2-6 2-4 naher	0-2 1-8 7-11 1-5 2-7 3-7 0-1 1-6 6-13 0-0 24-64 45.5% 33.3% 50.0%	0-0 0-2 4-5 0-3 2-7 1-1 0-0 0-2 0-0 0-0 7-20 3rd: 7-22 1-4 2-5 sszily	0-0 0-2 3-5 1-2 0-0 0-0 0-0 0-0 0-0 2-6 0-0	0 1 1 0 1 2 2 1 6 0 5	1 3 1 0 3 2 1 4 0 1 16	1 4 2 0 1 5 4 2 10 6 36	3 1 2 1 2 3 2 2 4 0	0 2 21 3 6 7 0 2 14 0 62	0 4 3 2 2 0 0 0 0 0 0	1 5 3 2 1 2 1 1 1 1 2 1 1 2 1 2 1 2 1 2	1 0 0 0 0 0 0 0 0 0 0	1 1 2 3 0 0 2 0 3 0 13	12 27 32 20 24 11 11 21 27 3 200 Deadba
44 04 05 20 00 03 12 13 21 22 1 3 21 22	Sydnee Roby Endia Banks Mykea Gray Kelsey Marshall Kenza Salgues Destiny Harden Jacaira Allen Taylor Mason Brianna Jackson Yasmeen Chang Team Totals Fras 36 600% Pratice Construction Fras 36 600%	5-11 2-6 2-4 naher	0-2 1-8 7-11 1-5 2-7 3-7 0-1 1-6 6-13 0-0 24-64 45.5% 33.3% 50.0%	0-0 0-2 4-5 0-3 2-7 1-1 0-0 0-2 0-0 0-0 7-20 3rd: 7-22 1-4 2-5 aszily one.	0-0 0-2 3-5 1-2 0-0 0-0 0-0 0-0 2-6 0-0 7-17 31.8% 25.0%	0 1 1 0 1 2 2 1 6 0 5 20	1 3 1 0 3 2 1 4 0 1 16 8-19 3-6	1 4 2 0 1 5 4 2 10 6 36	3 1 2 1 2 3 2 2 4 0 24	0 2 21 3 6 7 0 2 14 0 62	0 4 3 2 2 0 0 0 0 0 0 0 0 0 0 0 0 0 0	1 5 3 2 1 2 1 1 1 1 2 1 1 2 1 2 1 2 1 2	1 0 0 0 0 0 0 0 0 0 0 0 0 0 0 0 0 0 0 0	1 1 2 3 0 2 0 3 0 13	12 27 32 20 24 11 11 21 27 3 200 Deadba Rebourn
44 04 05 20 00 03 12 13 21 22 13 21 22 1 0 Offic Tecc Atte	Sydnee Roby Endia Banks Mykea Gray Kelsey Marshall Kenza Salgues Destiny Harden Jacaira Allen Taylor Mason Brianna Jackson Yasmeen Chang Team Totals Fras 35 600% 2015 Fras 35 600%	5-11 9 9 9 9 9 9 9 9 9 9 9	0-2 1-8 7-11 1-5 2-7 3-7 0-1 1-6 6-13 0-0 24-64 45.5% 33.3% 50.0% 24-64	0-0 0-2 4-5 0-3 2-7 1-1 0-0 0-2 0-0 0-0 7-20 3rd: 7-22 1-4 2-5 sizily one.	0-0 0-2 3-5 1-2 0-0 0-0 0-0 0-0 0-0 2-6 0-0 7-17 31.8% 40.0%	0 1 1 0 1 2 2 1 6 0 5 20	1 3 1 0 3 2 1 4 0 1 16 8-19 3-6	1 4 2 0 1 5 4 2 10 6 36 36	3 1 2 1 2 3 2 2 4 0 2 4 0 2 4 0 2 4 0 0 5 5 0.0%	0 2 21 3 6 7 0 2 14 0 62 62 62 62	0 4 3 2 2 0 0 0 0 0 0 0 0 0 0 0 0 0 0 0 0 0	1 5 3 3 2 1 2 1 1 1 1 1 1 1 2 1 64 20 17	1 0 0 0 0 0 0 0 0 0 0 0 0 0 0 0 0 0 0 0	1 1 2 3 0 0 2 0 3 0 0 2 0 3 0 0 13	12 27 32 20 24 11 11 21 27 3 200 Deadba Rebourn

Last FG - FSU 4th-02:43, UM 4th-00:24. Largest lead - FSU by 18 3rd-09:21, UM None. FSU led for 38:57. UM led for 00:00. Game was tied for 01:03.

Score tied - 0 times. Lead changed - 0 times.

@CANESWBB | HURRICANESPORTS.COM

T	V/Radio C	hart	— U —	
0		KENZA SALGUES Fr. G 5-9 MONTPELLIER, FRANCE MAJOR: Sports Administration	GP-GS PPG RPG APG MPG 2019-20 12-0 1.5 0.4 0.5 7.3 CAREER 12-0 1.5 0.4 0.5 7.3	Ranked No. 20 international player in 2018 class by ProspectsNation.com Represented France at FIBA U18 European Championship Played against Moulayna Sidi Baba at the FIBA U16 European Champions First Frenchwoman to play under Katie Meier INSEP alums include Tony Parker and Clint Capela
1		MOULAYNA JOHNSON SIDI BABA Fr. F 6-0 ARSTA, SWEDEN MAJOR: Business Administration	GP-GS PPG RPG APG MPG 2019-20 12-3 3.8 3.3 1.2 20.8 CAREER 12-3 3.8 3.3 1.2 20.8	 Four-star international prospect according to Keil Moore Basketball Represented Sweden at the FIBA U18 European Championship Played against Kenza Salgues at the FIBA U16 European Championship Second Swedish player to sign with Coach Katie Meier Chose Miami over Baylor, California, Marquette and Kansas
3		DESTINY HARDEN R-So. F 6-0 CHICAGO, ILL. MAJOR: Criminal Justice	GP-GS PPG RPG APG MPG 2019-20 9-0 1.4 1.4 0.0 5.8 CAREER 44-0 2.3 1.5 0.3 7.7	 Sat out the 2018-19 season due to NCAA transfer rules Spent her freshman year at West Virginia Helped the Mountaineers to a WNIT semifinals appearance Earned Chicago Tribune and USA Today All-USA Illinois Second Team honors
4		ENDIA BANKS Jr. G 5-9 DULUTH, GA. MAJOR: Sports Administration	GP-GS PPG RPG APG MPG 2019-20 14-14 9.6 3.8 3.3 29.5 CAREER 80-60 6.4 3.9 2.6 24.9	 Scored a career-high 23 points against IUPUI (11/17) Elected as a team captain for 2019-20 Finished third among Hurricanes in rebounding (3.5) last year Tabbed to the All-ACC Academic Team as a freshman Started every game as a freshman
5		MYKEA GRAY Jr. G 5-4 UPPER MARLBORO, MD. MAJOR: Criminal Justice	GP-GS PPG RPG APG MPG 2019-20 14-14 12.1 2.1 2.8 26.4 CAREER 80-80 12.1 1.9 2.4 27.0	 Recorded a season-high 21 points against Florida State (1/5) Hit the game-winning three against North Carolina A&T (11/22) One of three UM players to start all 34 contests last year Has totaled 50 double-digit outings in her career Career goal is to become an FBI agent
12		IGGY ALLEN R-Jr. G 5-10 POMPANO BEACH, FLA. MAJOR: Communication	GP-GS PPG RPG APG MPG 2019-20 4-0 0.8 1.5 0.8 9.3 CAREER 24-0 2.4 1.0 0.5 6.2	Transferred from Mississippi State in the fall of 2018 Redshirted during the 2017-18 season due to a preseason injury Played in 20 games in 2016-17, helping the Bulldogs to the NCAA finals Shot 47.8 percent from the field and scored in double-figures twice Sister, Alica Mardis, plays basketball at Arkansas Tech
13		TAYLOR MASON Jr. G 5-9 DECATUR, GA. MAJOR: Interactive Media	GP-GS PPG RPG APG MPG 2019-20 13-0 4.8 1.8 1.1 18.6 CAREER 79-0 3.1 1.7 1.0 15.0	 Leads all bench players with 4.8 points per game this year Finished in double-digits twice last season Nation's No. 66 recruit in 2017 according to espnW HoopGurlz Older brother, Nate, played basketball at Minnesota Hopes to play basketball and become an entrepreneur upon graduating
15		JAMIR HUSTON So. F 6-0 CLEVELAND, OHIO MAJOR: Sports Administration	GP-GS PPG RPG APG MPG 2019-20 14-9 3.4 5.3 0.6 15.8 CAREER 38-9 2.4 3.1 0.5 10.4	 Hit a buzzer beater three right before halftime against Binghamton Set a career-high in rebounds with 13 against Miami (OH) Tabbed as the No. 14 wing prospect by espnW HoopGurlz Attended the same school as UM football standout Wesley Carroll Cousin, Denzel Ward, plays for the Cleveland Browns
20		KELSEY MARSHALL Jr. G 5-9 DAVIE, FLA. MAJOR: Sports Administration	GP-GS PPG RPG APG MPG 2019-20 14-14 10.6 2.7 2.6 26.6 CAREER 79-34 8.4 2.3 1.7 22.3	 Has scored in double-digits in nine games this season Posted a season-high 22 points at No. 19/20 DePaul Tied for eighth on UM's single-season made 3-pointers list Tabbed to the ACC All-Freshman Team in 2017-18 Older brother, Khyle, played at Butler and professionally in France
21		BRIANNA JACKSON Fr. F 6-3 VIRGINIA BEACH, VA. MAJOR: Sports Administration	GP-GS PPG RPC APG MPG 2019-20 14-2 3.7 3.5 0.4 13.0 CAREER 14-2 3.7 3.5 0.4 13.0	 Tallied her first career double-double against FSU (14 pts, 10 reb) No. 92 prospect in the nation according to espnW HoopGurlz Virginia Class 5 State Player of the Year Father, Brian, played semi-pro basketball Enjoys reading and watching anime outside of basketball
22		YASMEEN CHANG Fr. G 5-9 NAPLES, FLA. MAJOR: Exploratory Undecided	GP-GS PPG RPG APG MPG 2019-20 10-0 1.7 1.2 0.4 7.9 CAREER 10-0 1.7 1.2 0.4 7.9	 Ranked the No. 21 player nationally by ASGR Basketball Two-time Naples Daily News Player of the Year Scored in double-figures in 20 of 22 games as a senior Tallied eight games with 20-plus points in 2018-19 Nickname is Yas
32		BEATRICE MOMPREMIER R-Sr. F 6-4 MIAMI, FLA. MAJOR: Sociology	GP-GS PPG RPG APG MPG 2019-20 13-12 16.3 10.4 0.8 27.2 CAREER 116-80 11.2 8.4 0.7 20.4	Tied for second in the ACC for double-doubles this season (seven) Two-time ACC Co-Player of the Week this season (11/25 & 12/22) Only player in the ACC top five in points and rebounds Associated Press Preseason All-American 2019 ACC Preseason Player of the Year
44		SYDNEE ROBY Fr. C 6-3 MILWAUKEE, WIS. MAJOR: Exploratory Undecided	GP-GS PPG RPG APG MPG 2019-20 14-2 3.2 1.7 0.3 9.7 CAREER 14-2 3.2 1.7 0.3 9.7	 Made her first career start against Binghamton (12/17) Tabbed the No. 60 player in the nation by espnW HoopGurlz 2017-18 Wisconsin Gatorade Player of the Year Mother, Essie, played professionally for the Virginia Wave of the WABAalso at Howard University and Grambling State
HC		KATIE MEIER HEAD COACH 15TH SEASON ALMA MATER: Duke	Career Record: 362-222 Miami Record: 286-177 • Guided the Canes to 10 straight postseasons • 2011 AP National Coach of the Year • Has coached 24 Canes to professional careers • Four-year letterwinner at Duke	
34	LOUIS	/ILLE • GAME 15		CONTINUESSION PETINESSION PETINESSION