

2017-18 @CANESWBB GAME NOTES Miami Athletics Communications • 5821 San Amaro Drive • Coral Gables. FL 33146 • HurricaneSports.com

Assistant Director of Communications: Alex Schwartz • Email: alexschwartz@miami.edu • Phone: 609-802-3674/305-284-3249 Twitter: @CanesWBB | Instagram: @CanesWBB | Facebook: /CanesWBB

	8	0
2	APPROACHING A MILESTONE Katie Meier is two (2) wins away from joining Ferne Labati as the only head coaches to record 250 victories at Miami.	
8	ONE AWAY The Hurricanes' next ACC win will give them eight (8) straight years with at least a .500 mark in conference play.	
10	DOUBLE-DIGIT W's Miami, Duke, Notre Dame and Florida State are the only teams with 10 -plus ACC wins in five of the past eight years.	
10.6	DOMINANT DOWN LOW In the paint, the Hurricanes have outscored opponents by 264 points this year, good for a +10.6 margin, and have led in paint scoring in 17 of their 25 outings, tying in another.	Series H
20	HEATING UP Erykah Davenport has 20 -plus points in three of the past four games, matching her total from the rest of her career.	The Hur nine and Broadc
20	VICTORIES The Hurricanes have recorded 20 -plus wins in seven of the past eight seasons after doing so once in the prior 16 years.	ACC Ne WVUM
30	Back-To-Back Keyanna Harris had 10-plus points in consecutive games for the first time, with 30 points her most in a two-game span.	Silencin Pittsbur
43	LOCKDOWN DEFENSE The 43 points the Hurricanes allowed at Boston College are the fewest they have ever conceded in an ACC road game.	faced th current Reunite
600	CONSISTENT CANES With a 176-76 record since the start of the 2010-11 season, Miami's 698 winning percentage is the third-best of any	Mykea (season, Picking

.698 Miami's **.698** winning percentage is the third-best of any team that has been in the ACC for that entire stretch.

2017-18 SCHEDULE

DATE	OPPONENT	TIME/SCORE (TV)
OCT. 31	NOVA SOUTHEASTERN (EXHIB.)	W, 102-47 (ACCN Extra)
NOV. 10	[RV/24] FIU	W, 77-69 (ACCN Extra)
NOV. 12	[RV/24] VERMONT	W, 73-49 (ACCN Extra)
Nov. 18	[RV/24] at Colorado	L, 67-61 (Pac-12 Plus)
NOV. 21	[/24] NEW ORLEANS	W, 76-46 (ACCN Extra)
NOV. 24	[/RV] MAINE^	W, 80-70 (ACCN Extra)
NOV. 26	[/RV] 15/15 MARYLAND^	L, 79-71 (ACCN Extra)
NOV. 30	[/RV] RV/RV MICHIGAN STATE!	W, 67-57 (ACCN Extra)
DEC. 3	[/RV] ST. JOHN'S	L, 74-64 (ACCN Extra)
DEC. 10	20/23 KENTUCKY	W, 65-54 (ACCN Extra)
DEC. 15	[/RV] ALABAMA STATE	W, 79-31 (ACCN Extra)
Dec. 18	[/RV] vs. Sacramento State%	W, 82-56 (Facebook)
Dec. 20	[/RV] vs. Southern Illinois%	W, 75-65 (Facebook)
DEC. 28	BETHUNE-COOKMAN	W, 85-39 (ACCN Extra)
DEC. 31	14/15 DUKE*	W, 51-48 (<i>RSN</i>)
Jan. 4	[RV/RV] at 2/2 Notre Dame*	L, 83-76 (ACCN Extra)
JAN.7	[RV/RV] WAKE FOREST*	L, 61-50 (ACCN Extra)
Jan. 11	at 13/12 Florida State*	L, 105-67 (RSN)
Jan. 14	at Clemson*	W, 72-60 (ACCN Extra)
JAN. 18	RV/RV SYRACUSE*	W, 72-67 (<i>RSN</i>)
Jan. 21	at Boston College*	W, 65-43 (ACCN Extra)
JAN. 25	[/RV] 4/4 LOUISVILLE*	L, 84-74 (ACCN Extra)
Jan. 28	[/RV] at Virginia Tech*	W, 82-78 (ACCN Extra)
Feb. 4	[/RV] at North Carolina*	W, 92-72 (ACCN Extra)
FEB. 8 FEB. 11	/RV [23/23] NC STATE*	W, 52-48 (ACCN Extra)
FEB. 11	/RV [12/12] FLORIDA STATE* RV/RV PITTSBURGH*	L, 91-71 (ESPN2) 7 p.m. (ACCN Extra)
Feb. 13	RV/RV at [/RV] Virginia*	12:30 p.m. (<i>RSN</i>)
Feb. 22	at Georgia Tech*	7 p.m. (<i>RSN</i>)
Feb. 25	VIRGINIA TECH*	4 p.m. (ACCN Extra)
100.23	TROMATECH	+ p.m. (Acca Exila)
	5 - home game, played at the Watsco Center	
	mi's Associated Press Poll/USA TODAY Coacl	hes Poll rankings
* - ACC gan		
- Miami I	hanksgiving Tournament (Coral Gables, Fla.)	

- Big Ten/ACC Challenge (Coral Gables, Fla.) % - Puerto Rico Classic (Trujillo Alto, P.R.) All times Eastern and subject to change

GAME 26 | FEB. 15, 2018 • 7 P.M. ET • CORAL GABLES, FLA.



Record at UM: 248-160 (13th season), Career Record: 324-205 (17th season)



PITTSBURGH PANTHERS (10-15, 2-10 ACC)

Head Coach: Suzie McConnell-Serio (Penn State, 1988) Record at UP: 67-82 (fifth season), Career Record: 190-150 (11th season)

HISTORY

rricanes are 20-9 all-time against the Panthers, including 13-3 over the past 16 meetings, 8-1 in the last nd 4-1 since Pittsburgh joined the ACC. Most recently, Miami tallied an 82-50 road victory on Jan. 2, 2017. CAST INFORMATION

etwork Extra • Play-by-Play: Joe Zagacki • Color: Megan Perry | http://es.pn/2EjX8aa I 90.5 FM • Michael McCoy | Maxwell Trink | WVUM.org

NEWS & NOTES

ING SCORERS

rgh's Yacine Diop is the only one of the 13 players averaging at least 15 points per game Miami has not his year. Only four of the prior 14—the Hurricanes played Florida State's pair twice—have reached their: season average, with just three totaling 20 points. The group has combinbed to shoot 42.5 percent.

Gray will be facing a fellow freshman out of National Christian Academy (Md.) for the second time this ı, in Pittsburgh's Jaala Henry. The Hurricanes previously took on Amani Ball of Bethune-Cookman.

G UP THE PACE

In her first 15 outings, Kelsey Marshall was sixth on Miami at 6.9 points per game while shooting 28.9, 25.0 and 66.7 percent clips. In her last nine, she is second with 11.0 points per game and is posting 46.4, 45.2 and 80.0 percent marks. She had four double-digit performances in her first 15 games and has seven over the past nine.

STELLAR SEASON

Of the 23 games she has played at least 10 minutes this year, Erykah Davenport has led Miami in rebounding 17 times, doing so outright on 15 occasions. She has paced the Hurricanes in scoring nine times, solely atop the list in eight games. The senior has nine double-doubles, tied for fifth in the ACC. Davenport has double-digit points 17 times, with 20-plus in six outings, and 10-plus boards 10 times, the latter tied for fifth in the ACC. She is fifth in the conference with 8.9 rebounds per game and leads the way with 3.5 offensive boards per contest.

QUITE THE QUARTET

Miami's Katie Meier, Jim Larrañaga, Mark Richt and Jim Morris form the lone group of active coaches in their respective sports at the same school who have all won ACC Coach of the Year. It is the sixth such occurrence– fifth different school—in league history in those four sports and first since Florida State and Virginia in 2009.

POSTSEASON PLAY

(2002-04) and surpassing its total (six) from the prior 16 years. Additionally, the Hurricanes have reached the NCAA Tournament six times in the last seven years after making three appearances in the previous 17 seasons. PITTSBURGH

The Panthers, 10-15 (2-10 ACC) are paced by redshirt junior forward Yacine Diop's 15.6 points per game, No. 10 in the ACC. Pittsburgh, picked No. 13/14 in the ACC preseason poll, posted a 13-17 (4-12 ACC) record last year.

	PROJECTED STARTERS							
3	Endia Banks 5-9 G Fr. Duluth, Ga.		CAREER HIGHS Points: 15 Rebounds: 8 Assists: 8	Steals: 3 Blocks: 1 Minutes: 36				
4	Shaneese Bailey 5-9 G/F RSr. Callahan, Fla.		CAREER HIGHS Points: 29 Rebounds: 17 Assists: 4	Steals: 5 Blocks: 1 Minutes: 37				
5	Mykea Gray 5-4 G Fr. Upper Marlboro, Md.		CAREER HIGHS Points: 27 Rebounds: 7 Assists: 5	Steals: 4 Blocks: 0 Minutes: 35				
21	Emese Hof 6-3 F/C Jr. Utrecht, Netherlands		CAREER HIGHS Points: 26 Rebounds: 15 Assists: 4	Steals: 4 Blocks: 4 Minutes: 33				
30	Erykah Davenport 6-2 F/C Sr. Decatur, Ga.		CAREER HIGHS Points: 24 Rebounds: 19 Assists: 3	Steals: 6 Blocks: 5 Minutes: 35				

ROSTER BREAKDOWN

20

13 32

12

15 25

23

NUMERIC	AL ROSTER				
NO.	NAME	POS	HT	CL	HOMETOWN / LAST SCHOOL
0	Keyanna Harris	F	6-0	Sr.	Riviera Beach, Fla. / William T. Dwyer
1	Laura Cornelius	G	5-8	Jr.	Groningen, Netherlands / Caland Lyceum
3	Endia Banks	G	5-9	Fr.	Duluth, Ga. / Duluth
4	Shaneese Bailey	G/F	5-9	RSr.	Callahan, Fla. / Florida Atlantic / University Christian School
5	Mykea Gray	G	5-4	Fr.	Upper Marlboro, Md. / National Christian Academy
12	Sarah Mortensen	G/F	6-1	So.	Copenhagen, Denmark / Long Island Luthern (N.Y.)
13	Taylor Mason	G	5-9	Fr.	Decatur, Ga. / Norcross
15	Neydja Petithomme	G	5-8	Sr.	Boca Raton, Fla. / Auburn / Grandview Prep
20	Kelsey Marshall	G	5-9	Fr.	Davie, Fla. / Miami Country Day School
21	Emese Hof	F/C	6-3	Jr.	Utrecht, Netherlands / Caland Lyceum
23	Rebecca Ripley	G/F	6-0	Fr.	Stratham, N.H. / New Hampton School
25	Khaila Prather	F	6-1	Sr.	Upper Marlboro, Md. / Riverdale Baptist
30	Erykah Davenport	F/C	6-2	Sr.	Decatur, Ga. / Tucker
32	Beatrice Mompremier	F	6-4	Jr.	Miami, Fla. / Baylor / Miami Senior
51	Serena-Lynn Geldof	С	6-6	So.	Ostend, Belgium / KA Redingenhof Leuven
ΔΙ ρ μαβε	TICAL ROSTER				
NO.	NAME	POS	HT	CL	HOMETOWN / LAST SCHOOL
4	Shaneese Bailey	G/F	5-9	RSr.	Callahan, Fla. / Florida Atlantic / University Christian School
3	Endia Banks	G	5-9	Fr.	Duluth, Ga. / Duluth
1	Laura Cornelius	G	5-8	Jr.	Groningen, Netherlands / Caland Lycecum
30	Erykah Davenport	F/C	6-2	Sr.	Decatur, Ga. / Tucker
51	Serena-Lynn Geldof	С	6-6	So.	Ostend, Belgium / KA Redingenhof Leuven
5	Mykea Gray	G	5-4	Fr.	Upper Marlboro, Md. / National Christian Academy
0	Keyanna Harris	F	6-0	Sr.	Riviera Beach, Fla. / William T. Dwyer
21	Emese Hof	F/C	6-3	Jr.	Utrecht, Netherlands / Caland Lyceum

6-4 Miami, Fla. / Baylor / Miami Senior Jr So. Copenhagen, Denmark / Long Island Luthern (N.Y.) 6-1 Boca Raton, Fla. / Auburn / Grandview Prep Upper Marlboro, Md. / Riverdale Baptist 5-8 Sr. Sr. 6-1 6-0 Fr. Stratham, N.H. / New Hampton School Head Coach: Katie Meier (Duke '89 [B.A] & '90 [M.A.], 13th season) Coordinator of Video Operations: Michael Whalen (Ohio State '16, second season) Assistant Video Coordinator: Jay Carroll (North Carolina '16, first season) Assistant Coach: Fitzroy Anthony (Palm Beach Atlantic '08, third season))

Decatur, Ga. / Norcross

Davie, Fla. / Miami Country Day School

Coordinator of Program & Player Development: Sakellie Daniels (Charlotte '06, first season) Athletic Trainer: Natalie Fontela (Miami '13, third season) Strength & Conditioning Coach: Kristin Zdanczewicz (UW-Whitewater '03, first season)

FLORIDA (5)

GEORGIA (3)

MARYLAND (2)

NETHERLANDS (2)

No. 0

No. 4

No. 15

No. 20

No. 32

No 3 No. 13

No. 30

No. 5 No. 25

No. 1

No. 21

No. 51

No. 12

BELGIUM (1)

DENMARK (1)

NEW HAMPSHIRE (1)

No. 23 Rebecca Ripley

GEOGRAPHIC

BREAKDOWN

Keyanna Harris

Shaneese Bailey

Endia Banks

Taylor Mason

Mykea Gray

Khaila Prather

Laura Cornelius

Serena-Lynn Geldof

Sarah Mortensen

Emese Hof

Erykah Davenport

Neydja Petithomme Kelsey Marshall

Beatrice Mompremier

Director of Basketball Operations / Coordinator of Recruiting: Lonnette Hall (Cal State Northridge '94, 11th season)

_	 	_	_	_		
R		RN			(Q)	1
	•					

Kelsey Marshall

Sarah Mortensen

Khaila Prather

Rebecca Ripley

Neydja Petithomme

Beatrice Mompremier

Taylor Mason

No. 0 No. 1	Keyanna Harris Laura Cornelius
No. 4	Shaneese Bailey
No. 12	Sarah Mortensen
No. 12 No. 15	Nevdia Petithomme
No. 15	Emese Hof
No. 25	Khaila Prather
No. 30	Erykah Davenport
No. 51	Serena-Lynn Geldof

Assistant Coach: Octavia Blue (Miami '98, sixth season)

Assistant Coach: Tia Jackson (Iowa '95, third season)

No. 3	Endia Banks	
No. 5	Mykea Gray	
No. 13	Taylor Mason	
No. 20	Kelsey Marshall	
No. 23	Rebecca Ripley	

Fr.

Fr.

5-9

5-9

G

G

G/F

G/F

Director of Basketball Operations & Special Projects: Margie Gill (Florida '03, fourth season)

G

SOPHOMORES (2)

FRESHMEN (5)

No. 12 Sarah Mortensen No. 51 Serena-Lynn Geldof

JUNIORS (3)

- Laura Cornelius No.1
- No. 21 Emese Hof
- Beatrice Mompremier (redshirting as a transfer) No. 32

SENIORS (5)

- No. 0
- No. 4
- No. 15 Neydja Petithomme Khaila Prather
- No. 25 Erykah Davenport No. 30

PRONUNCIATION GUIDE

Endia Banks: IN-Dee-Uh Erykah Davenport: Erica Mykea Gray: My-KEY-Uh Keyanna Harris: Key-AH-Nuh Emese Hof: Uh-MASE-Uh HOFF Neydja Petithomme: NEE-Zhuh PET-Ee-Home Khaila Prather: KAY-Luh PRAY-Thur Beatrice Mompremier: BEE-Uh-Triss MOM-Prih-Meer

NEWCOMERS (6)

- No. 3 Endia Banks
- No. 5 Mykea Gray No. 13 Taylor Mason
- No. 20 Kelsey Marshall

2

- No. 23 Rebecca Ripley
- No. 32 Beatrice Mompremier (redshirting as a transfer)

Katie Meier: MY-Urr Sakellie Daniels: Suh-KELLY Kristin **Zdanczewicz**: Zuh-DAN-Sih-Vich **Shaneese** Bailey: Shuh-NEESE

@CANESWBB GAME 26

@CANESWBB | HURRICANESPORTS.COM

Keyanna Harris Shaneese Bailey (redshirt)

PLAYER SPOTLIGHTS



#O KEYANNA HARRIS SR • F • 6-0 • Riviera Beach, Fla.

-						
	GP-GS	PPG	RPG	APG	MPG	
2017-18	25-11	6.6	4.4	2.0	22.8	
CAREER	113-38	3.9	2.7	1.0	15.4	



#1 LAURA CORNELIUS JR • G • 5-8 • Groningen, Netherlands

	GP-GS	PPG	RPG	APG	MPG
2017-18	-	-	-	-	-
CAREER	64-6	6.8	2.6	2.7	24.0



#3 ENDIA BANKS FR • G • 5-9 • Duluth, Ga

	GP-GS	PPG	RPG	APG	MPG	
2017-18	25-25	7.7	4.4	2.8	26.0	
CAREER	25-25	7.7	4.4	2.8	26.0	



#4 SHANEESE BAILEY RSR • G/F • 5-9 • Callahan, Fla.

	GP-GS	PPG	RPG	APG	MPG
2017-18	25-17	7.6	4.0	1.0	22.4
CAREER	118-52	8.1	3.6	0.7	17.5



#5 MYKEA GRAY FR • G • 5-4 • Upper Marlboro, Md.

	GP-GS	PPG	RPG	APG	MPG
2017-18	25-25	11.6	1.7	2.3	24.8
CAREER	25-25	11.6	1.7	2.3	24.8



#12 SARAH MORTENSEN S0 • G/F • 6-1 • Copenhagen, Denmark

	GP-GS	PPG	RPG	APG	MPG
2017-18	19-5	4.5	2.6	0.3	14.6
CAREER	49-5	3.2	2.0	0.4	10.1



#13 TAYLOR MASON FR • G • 5-9 • Decatur, Ga.

				,	
	GP-GS	PPG	RPG	APG	MPG
2017-18	25-0	2.4	1.2	0.7	11.7
CAREER	25-0	2.4	1.2	0.7	11.7



#15 NEYDJA PETITHOMME SR • G • 5-8 • Boca Raton, Fla.

	GP-GS	PPG	RPG	APG	MPG	
2017-18	21-0	3.2	1.5	1.7	13.4	
CAREER	59-16	4.1	1.7	2.3	16.6	



#25 KHAILA PRATHER SR • F • 6-1 • Upper Marlboro, Md.

	GP-GS	PPG	RPG	APG	MPG
2017-18	-	-	-	-	-
CAREER	93-2	1.7	2.8	0.1	10.4



#20 KELSEY MARSHALL FR • G • 5-9 • Davie, Fla.

	GP-GS	PPG	RPG	APG	MPG
2017-18	24-0	8.4	2.1	1.2	19.5
CAREER	24-0	8.4	2.1	1.2	19.5



#30 ERYKAH DAVENPORT SR • F/C • 6-2 • Decatur, Ga.

SK · I/C · O-Z · Decatul, Ga.						
	GP-GS	PPG	RPG	APG	MPG	
2017-18	24-24	12.0	8.9	0.9	25.2	
CAREER	123-75	6.7	5.4	0.4	18.0	



#21 EMESE HOF JR • F/C • 6-3 • Utrecht, Netherlands

	GP-GS	PPG	RPG	APG	MPG
2017-18	22-18	8.1	5.2	1.0	21.7
CAREER	86-33	7.7	4.9	0.8	18.8



#32 BEATRICE MOMPREMIER JR • F • 6-4 • Miami, Fla.

	GP-GS	PPG	RPG	APG	MPG
2017-18	-	-	-	-	-
CAREER	70-36	7.7	6.3	0.6	14.7




#23 REBECCA RIPLEY FR • G/F • 6-0 • Stratham, N.H.

	GP-GS	PPG	RPG	APG	MPG
2017-18	-	-	-	-	-
CAREER	-	-	-	-	-



#51 SERENA-LYNN GELDOF S0 • C • 6-6 • Ostend, Belgium

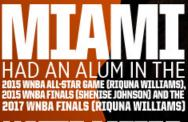
				<u>-</u>	
	GP-GS	PPG	RPG	APG	MPG
2017-18	21-0	2.9	2.4	0.1	9.6
CAREER	33-0	2.4	2.0	0.1	7.7




THE HURRICANES HAVE REACHED THE NCAA TOURNAMENT SIX TIMES IN THE LAST SEVEN YEARS

HAS RECORDED 20-PLUS VICTORIES IN SEVEN OF THE LAST EIGHT SEASONS

THE HURRICANES HAVE POSTED A 114-25 HOME RECORD (.820) SINCE THE START OF THE 2010-11 SEASON







UPCOMING CAREER MILESTONES

Shaneese Bailey is one made free throw away from 250 ... Endia Banks is two made free throws away from 50 and eight points from 200 . . . Mykea Gray is nine points away from 300 . . . Keyanna Harris is nine points away from 450 and 10 minutes from 1,750 . . . Sarah Mortensen is one game played and one rebound away from 100, plus six minutes from 500.

STARTING LINEUPS

- The Hurricanes have used five starting lineups thus far in 2017-18.
- ~ Banks/Davenport/Gray/Harris/Mortensen: 4-1 (most recent: 11/24/17)
- ~ Banks/Davenport/Gray/Harris/Hof: 1-2 (most recent: 12/3/17)
- ~ Bailey/Banks/Davenport/Gray/Hof: 10-4 (most recent: 2/11/18)
- ~ Bailey/Banks/Gray/Harris/Hof: 1-0 (most recent: 12/20/17)
- ~ Bailey/Banks/Davenport/Gray/Harris: 1-1 (most recent: 1/25/18)

ALL IN THE FAMILY

Four Hurricanes, three of whom are newcomers, have older brothers who play(ed) college basketball. Kelsey Marshall's brother, Khyle, was a three-year starter at Butler and made the 2011 NCAA title game. Taylor Mason's brother, Nate, is a senior at Minnesota and was a First Team All-Big Ten pick in 2016-17. Beatrice Mompremier's brother, Wadly, is a senior at Arkansas-Little Rock after playing three seasons at Ohio. Sarah Mortensen's brother, Daniel, is a junior at Barry and made the SSC All-Newcomer Team last year after transferring from Wright State. Both of Mortensen's parents also played basketball growing up. In addition. four other Miami players have direct relatives who play(ed) basketball. Keyanna Harris' sister, Shamar, played at Lynn. Emese Hof's parents both played and her sister, Roos, is a professional player in the Netherlands. Khaila Prather's father, Craig, was a teammate of David Robinson at Navy and was on the 1986-87 team that went 30-5. Rebecca Ripley's mother, Jen, played at UMass Dartmouth. Eight of the 15 Hurricanes have a sibling and/or parent who played basketball in college and/or professionally.

FROM NEAR AND FAR

Miami has four players from South Florida in Keyanna Harris (Riviera Beach), Kelsey Marshall (Davie), Beatrice Mompremier (Miami) and Neydja Petithomme (Boca Raton), plus a fifth in-state player in Shaneese Bailey (Callahan). The Hurricanes also have four players born outside the United States in Laura Cornelius (Netherlands), Serena-Lynn Geldof (Belgium), Emese Hof (Netherlands) and Sarah Mortensen (Denmark).

MAYOR JAMES

Miami's all-time leading scorer, Tamara James, is the mayor of Dania Beach, Fla. In 2006, the three-time conference scoring champion and UMSHoF member was an All-American and went No. 8 in the WNBA Draft.

TV TIME

This season, for the first time ever, all of Miami's games will be televised, with five set to be on RSN and one on ESPN2. Additionally, for the third straight year, each of the Hurricanes' home games will be broadcast live.

PRESEASON PICKS

Miami was one of seven schools-four were from the ACC-with its men's and women's basketball teams in the preseason USA TODAY Coaches Poll, along with Baylor, Duke, Louisville, Notre Dame, UCLA and West Virginia.

ERYKAH'S ACCOLADE

Erykah Davenport was one of 20 power forwards-three were from the ACC-named to the Katrina McClain Award Watch List before the season.

RECORDS AGAINST 2017-18 OPPONENTS

OPPONENT	RECORD	STREAK	LAST MEETING
FIU	35-22	W3	12/16/16, W, 69-49, away
Vermont	n/a	n/a	n/a
Colorado	n/a	n/a	n/a
New Orleans	1-0	W1	11/26/84, W, 77-57, neutral
Maine	2-2	W1	12/20/16, W, 76-51, home
Maryland	5-10	L2	2/13/14, L, 67-52, home
Michigan State	2-2	W1	12/1/11, W, 76-60, away
St. John's	19-6	W9	11/20/16, W, 62-50, away
Kentucky	1-6	L2	11/11/16, L, 82-66, away
Alabama State	n/a	n/a	n/a
Sacramento State	n/a	n/a	n/a
Southern Illinois	1-0	W1	12/20/95, W, 70-61, home
Bethune-Cookman	8-1	W6	11/15/15, W, 55-47, home
Duke	2-14	L2	3/4/17, L, 57-52, neutral (ACCT)
Notre Dame	4-18	L4	1/8/17, L, 67-55, home
Wake Forest	10-8	W2	2/2/17, W, 79-56, away
Florida State	14-41	W1	3/3/17, W, 56-54, neutral (ACCT)
Clemson	10-6	W3	2/12/17, W, 81-57, home
Syracuse	18-9	L2	1/22/17, L, 81-48, away
Boston College	26-17	W3	1/29/17, W, 58-51, home
Louisville	1-3	L3	1/15/17, L, 63-59, away
Virginia Tech	18-7	W12	2/23/17, W, 79-68, away
North Carolina	8-13	W2	1/26/17, W, 100-88, home
NC State	10-10	W2	1/5/17, W, 67-64, away
Pittsburgh	20-9	W3	1/2/17, W, 82-50, away
Virginia	8-9	W1	2/9/17, W, 63-52, home
Georgia Tech	15-13	W4	3/2/17, W, 87-71, neutral (ACCT)

All information is as of the start of the 2017-18 season

MEIER AT MIAMI

One of two coaches with over 200 wins at Miami, Katie Meier has led the team to a 198-90 (.688) mark since 2009-10, including 176-76 (.698) since 2010-11. Her nine postseason appearances in 12 seasons with the Hurricanes are two fewer than the program's six other coaches combined for in 33 years.

WELCOME TO THE HALL

Katie Meier was a part of the University of Miami Sports Hall of Fame's Class of 2017. The fourth Miami basketball coach, male or female, to be in inducted, Meier was joined by Ryan Braun, Jeremy Shockey and six others in the class. She is one of five female coaches in the UMSHoF, three of whom are still active at Miami. Chanivia Broussard (2000-04) will soon become the 10th former Miami women's basketball player to make the UMSHoF, as one of nine Class of 2018 honorees, along with Frank Gore, Devin Hester, John Salmons and five other greats.

MEIER'S PROCANES

Twenty of Katie Meier's players at Miami have played professionally: Diane Barnes, Maria Brown, Charmaine Clark, LaToya Drake, Keyona Hayes, Tamara James, Shenise Johnson, Suriya McGuire, Adrienne Motley, Laura Quevedo, Maurita Reid, Necole Sterling, Morgan Stroman, Renee Taylor, Jessica Thomas, Carla Williams, Jassany Williams, Riguna Williams, Shawnice Wilson and Stefanie Yderstrom. Of those 20, James, Johnson and Williams have all played in WNBA regular season games. Motley was also a WNBA draftee, while Hayes, Thomas and Wilson signed WNBA contracts.

DIFFERENT DYNAMIC

In 2016-17, Miami returned over 90 percent of its scoring, rebounding and blocks and at least 80 percent of its assists, steals and starts. This year, it brought back under 70 percent in all those areas, including below 45 percent in half of them.

TREMENDOUS TRIO

Three members of Miami's 2016-17 senior class—Keyona Hayes, Adrienne Motley and Jessica Thomas—signed WNBA contracts, becoming the first graduating trio in program history to do so. They were also the second trio of active Hurricanes to all have 1,000 points, finishing their careers with a combined total of 4,266. Motley and Thomas, All-ACC honorees who went on to be teammates in Sweden, placed sixth and No. 16, respectively, on the Hurricanes' all-time scoring list. Meanwhile, Hayes ended her career at No. 21 on the Hurricanes' leaderboard. Each finished top-10 all-time at Miami in at least three statistical categories. In both 2015-16 and 2016-17, Hayes, Motley and Thomas were Miami's top three scorers, averaging a combined 36.6 points per game last year and 36.5 the prior season. The three also combined for 194 of a possible 198 starts the past two years.

TWO YEARS TO REMEMBER

During the 2015-16 and 2016-17 seasons, the Miami men's and women's basketball teams combined to go 96-38, a .716 winning percentage. The 96 victories tied with 2011-12 and 2012-13 for the most the two teams have combined to post in a two-year span. The .716 mark ranks second behind 2011-12 and 2013-13 (.722) for the best two-year winning percentage between the two. In addition, 2015-16 and 2016-17 was the first time both Miami teams reached the NCAA Tournament in back-to-back campaigns.

WATSCO CENTER

After 13-plus years as the BankUnited Center, Miami's on-campus arena is now the Watsco Center. Watsco, Inc., based in Miami, is traded on the NYSE and is the largest distributor of air conditioning, heating and refrigeration products with annual sales of more than \$4 billion, 5,000 employees and 563 locations in North America. Watsco has provided funding to Miami since the 1990s through its "Watsco's Kids" program, giving kids in the community free access to performance arts, sports and other events at UM.

FACILITY UPGRADES

The Miami basketball facility has undergone a multimillion-dollar renovation. The project featured upgrades to the locker rooms, studentathlete lounges, office spaces, weight room, practice facility hallways and concourse. The coaches' offices and hallways of the facility now showcase highlights from great moments in program history, plus photos of select stars from both the men's and women's teams. Also on display are largescale images of UM's ProCanes, as well as the newest Miami adidas gear. The players' lounge has a gaming center with couches and televisions. The walls of the practice facility show photos of celebrity Canes fans throwing up the U. Student-athletes have custom lockers and the sound system in the locker room, film room, lounges and coaches' offices were upgraded, too. The concourse features a variety of changes and has new displays.

HERE TO STAY

On April 10, 2017, Miami Director of Athletics Blake James announced a three-year contract extension for Katie Meier through the 2023-24 season.

FIVE FANTASTIC FRESHMEN

Miami's 2017 signing class was one of the best in program history and includes five talented prospects. The group was ranked as a top-20 class by both ProspectsNation.com and espnW HoopGurlz. Four of Miami's signees were at least four-star, top-70 recruits according to both outlets, while all were four-star, top-125 players on at least one site.

- ~ Endia Banks, 5-9, Guard, Duluth, Ga.: ProspectsNation: 4 stars, No. 53 . . . espnW: 3 stars, unranked
- ~ Mykea Gray, 5-4, Guard, Upper Marlboro, Md.: ProspectsNation: 4 stars, No. 60 . . . espnW: 4 stars, No. 69
- ~ Kelsey Marshall, 5-9, Guard, Davie, Fla.: ProspectsNation: 4 stars, No. 90 . . . espnW: 5 stars, No. 44
- ~ Taylor Mason, 5-9, Guard, Decatur, Ga.: ProspectsNation: 4 stars, No. 82 . . . espnW: 4 stars, No. 66
- ~ Rebecca Ripley, 6-0, Guard/Forward, Stratham, N.H.: ProspectsNation: 4 stars, No. 125 . . . espnW: 3 stars, unranked

PRESEASON POLL

The Hurricanes will play six games this season against teams in the top 15 of the preseason USA TODAY Coaches Poll. Below is the full poll, in which Miami was No. 24, with the Hurricanes' 2017-18 opponents listed in bold.

1.	Connecticut
2.	South Carolina
3.	Baylor
4.	Mississippi State
5.	Notre Dame
6.	Texas
7.	UCLA
8.	Ohio State
9.	Stanford
10.	Louisville
11.	Oregon
12.	Duke
13.	Maryland
14.	Florida State (two meetings)
15.	West Virginia
16.	Missouri
17.	Oregon State
18.	Tennessee
19.	Marquette
20.	DePaul

- 21. Oklahoma
- 22. USF

- 23. Michigan
- 24. Miami
- T-25. California
- T-25. Washington

Miami has also has eight games against teams that received votes in the preseason USA TODAY Coaches Poll: Georgia Tech, Kentucky, Michigan State, NC State, Syracuse, Virginia and Virginia Tech (two meetings).

NEW AT THE U

Miami has three newcomers on its staff this year. Jay Carroll joins the fold as the assistant video coordinator, while Sakellie Daniels, who played for Katie Meier at Charlotte, is now the coordinator of program & player development and Kristin Zdanczewicz is the strength & conditioning coach.

FINAL ACC STANDINGS

Miami finished seventh in the ACC last season. It marked the seventh straight year the Hurricanes went at least .500 in ACC play and ended top-eight in the standings. It was also the fifth time in the last seven seasons Katie Meier led Miami to 10-plus ACC wins.

1.	Notre Dame	15-1
2.	Florida State	13-3
3.	Duke	13-3
4.	NC State	12-4
5.	Louisville	12-4
6.	Syracuse	11-5
7.	Miami	10-6
8.	Virginia	7-9
9.	Wake Forest	6-10
10.	Georgia Tech	5-11
11.	Pittsburgh	4-12
12.	Virginia Tech	4-12
13.	Clemson	3-13
14.	North Carolina	3-13
15.		

ACC PRESEASON POLL

Miami was picked to finish fifth in the ACC this year by the Blue Ribbon Panel and eighth by the ACC Coaches. It marked the second straight year the Hurricanes were voted fifth by the Blue Ribbon Panel. Below are the preseason polls from both outlets, with the number of points and first place votes received.

#	BRP	COACH
1.	ND (858, 35)	ND (212, 8)
2.	UL (809, 5)	UL (205, 1)
3.	DU (799, 10)	DU (200, 3)
4.	FS (752, 10)	FS (188, 3)
5.	UM (515)	VA (148)
6.	VA (505)	GT (141)
7.	SU (497)	SU (122)
8.	ST (463)	UM (113)
9.	GT (456)	NC (103)
10.	NC (434)	ST (97)
11.	VT (334)	WF (90)
12.	WF (316)	VT (82)
13.	UP (193)	CU (43)
14.	CU (164)	UP (37)
15.	BC (86)	BC (19)

WELCOME TO THE U

Miami inked one player in the early signing period, officially adding 6-foot forward Jamir Huston to the program. A Cleveland native who attends John Hay High School, Huston is ranked by espnW HoopGurlz as the No. 14 wing prospect in the 2018 class.

QUICK FACTS

UNIVERSITY INFORMATION	
Location	Coral Gables, Fla.
Enrollment	17,021
Founded	1925
Nickname	Hurricanes
Colors	Orange (PMS 1665), Green (PMS 3435) and White
President	Dr. Julio Frenk
Director of Athletics	Blake James
Conference	Atlantic Coast Conference
Arena / Capacity	Watsco Center / 7,972
Ticket Office / Press Row	1-800-GO-CANES / 305 - 284-2111
COACHING STAFF	
Head Coach	Katie Meier (Duke, 1989 [B.A.], 1990 [M.A.])
Record at Miami	248-160 (13th season)
Career Record	324-205 (17th season)
Assistant Coach	Octavia Blue (Miami '98, sixth season)
Assistant Coach	Tia Jackson (Iowa '95, third season)
Assistant Coach	Fitzroy Anthony (Palm Beach Atlantic '08, third season)
• •	ting Lonnette Hall (Cal State Northridge '94, 11th season)
Director of Ops & Special Projects	Margie Gill (Florida '03, fourth season)
Coordinator of Video Operations	Michael Whalen (Ohio State '16, second season)
Assistant Video Coordinator	Jay Carroll (North Carolina '16, first season
Coordinator of Program & Player Develo	· · · · · · · · · · · · · · · · · · ·
Athletic Trainer	Natalie Fontela (Miami '13, third season)
Strength & Conditioning Coach	Kristin Zdanczewicz (UW-Whitewater '03, first season)
DDACD	

PROGRAM INFORMATION

First Year of Basketball					1972-73
All-Time Record				754-5	34 (.585)
All-Time ACC Record					08 (.481)
NCAA Tournament Appearan	ices 12	(1989, '92, '93, '	[•] 98. 2003. [•] 04		• •
Last NCAA Tournament Oppo		. , , ,		85-78. Second	
WNIT Appearances			Six (1990,	'99, 2002, '06	, '10, '14)
Last WNIT Opponent		0		(L, 70-63, Firs	
2016-17 Overall Record					24-9
Home / Away / Neutral				15-2 /	7-5 / 3-2
ACC Record / Finish				1	0-6 / 7th
Letter Winners Returning / L	.ost				9/5
Starters Returning / Lost					2/3
Newcomers					6
RETURNING STARTERS	CL	POS	PPG	RPG	APG
Erykah Davenport	Sr.	F/C	6.8	4.9	0.4
Keyanna Harris	Sr.	F	4.8	3.5	1.0
KEY LOSSES (5.0+ PPG)		POS	PPG	RPG	APG
Keyona Hayes (graduation)		F	10.3	6.1	1.2
Adrienne Motley (graduation)		G	13.3	12.9	2.7
Jessica Thomas (graduation)		G	13.0	2.4	3.9
RETURNING NUMBERS		AVG/NUI	M	PCT	
Points		32.2		.447	
Rebounds		25.5		.669	
Assists		5.8		.414	
Blocks		2.4		.661	
Steals		5.5		.586	
Starts		68 of 165		.412	
NEWCOMERS		POS	HT	<u>CL</u>	
Endia Banks		G	5-9	Fr.	
Mykea Gray		G	5-4	Fr.	
Kelsey Marshall		G	5-9	Fr.	
Taylor Mason		G	5-9	Fr.	
Beatrice Mompremier (redshirti	ing as a transf		6-4	Jr.	
Rebecca Ripley		G/F	6-0	Fr.	

EIGHT STRAIGHT POSTSEASON BERTHS

Miami has now made the postseason in each of the last eight years, far more than doubling the program's prior top streak of three, which was set from 2002 to 2004.

2009-10: WNIT Finals (22-14, 4-10 ACC) 2010-11: NCAA Tournament Second Round (28-5, 12-2 ACC) 2011-12: NCAA Tournament Second Round (26-6, 14-2 ACC) 2012-13: NCAA Tournament First Round (21-11, 11-7 ACC) 2013-14: WNIT First Round (16-15, 8-8 ACC) 2014-15: NCAA Tournament Second Round (20-13, 8-8 ACC) 2015-16: NCAA Tournament First Round (24-9, 10-6 ACC)

2016-17: NCAA Tournament Second Round (24-9, 10-6 ACC)

THE LAST TIME IT HAPPENED...

100 vs. North Carolina (1/26/17)

92 at North Carolina (2/4/18)

82 at Virginia Tech (1/28/18)

84 by [4/4] Louisville (1/25/18)

51 vs. Illinois State (11/28/14)

58 by [1/1] Maryland (1/10/07)

40 by [5/5] Maryland (1/31/08)

30 vs. New Orleans (11/21/17)

46 vs. Bethune-Cookman (12/28/17)

38 by [13/12] Florida State (1/11/18)

94-89 (OT) at [9/10] Ohio State (12/1/16)

72-67 (OT) vs. Florida State (3/6/14)

52-48 vs. [23/23] NC State (2/8/18)

91-71 vs. [12/12] Florida State (2/211/18) 51-48 vs. [14/15] Duke (12/31/17)

91-71 vs. [12/12] Florida State (2/211/18)

56-54 vs. [8/12] Florida State (3/3/17) 63-59 at [9/8] Louisville (1/15/17)

78-63 vs. [4/4] Notre Dame (1/8/15)

43 by Monique Currie of Duke (2/19/06)

31 by Paris Kea of North Carolina (2/4/18)

21 by Tamara James vs. USF (11/22/02)

17 by Maya Singleton of St. John's (12/3/17)

10 by Riguna Williams at Cornell (12/21/09)

10 by Nausia Woolfolk of Florida State (2/11/18)

6 by Erykah Davenport vs. Louisville (1/25/18)

7 by Amber Campbell of Wake Forest (1/7/18)

84-74 vs. [4/4] Louisville (1/25/18)

105 by [13/12] Florida State (1/11/18)

91 by [12/12] Florida State (2/11/18)

TEAM SCORING

Miami scored 100+ points An opponent scored 100+ points Miami scored 90-99 points An opponent scored 90-99 points Miami scored 80-89 points An opponent scored 80-89 points

MARGIN OF VICTORY

Miami won by 50+ points An opponent won by 50+ points Miami won by 40-49 points An opponent won by 40-49 points Miami won by 30-39 points An opponent won by 30-39 points

OVERTIME

Miami won in overtime Miami lost in overtime

RANKINGS

Miami defeated a ranked opponent Miami lost to a ranked opponent Miami defeated a top 11-15 opponent Miami lost to a top 11-15 opponent Miami defeated a top 6-10 opponent Miami lost to a top 6-10 opponent Miami defeated a top 5 opponent Miami lost to a top 5 opponent

POINTS

A UM player scored 40+ points 42 by Renee Taylor at Houston (12/19/05) An opponent scored 40+ points A UM player scored 30-39 points 30 by Adrienne Motley vs. Washington (3/20/15) An opponent scored 30-39 points

REBOUNDS

A UM player had 20+ rebounds An opponent had 20+ rebounds 22 by Crystal Langhorne of Maryland (2/17/05) A UM player had 15-19 rebounds 15 by Erykah Davenport vs. Maryland (11/26/17) An opponent 15-19 rebounds

Assists

A UM player had 10+ assists An opponent had 10+ assists

STEALS.

A UM player had 5+ steals An opponent had 5+ steals

An opponent had 5+ blocks

BLOCKED SHOTS A UM player had 5+ blocks

5 by Erykah Davenport at Loyola Chicago (11/21/15) 6 by Brianna Turner of Notre Dame (2/14/16)

ATHLETICS COMMUNICATIONS

Assistant Director of Communications (Wome	n's Basketball Primary) Alex Schwartz
Phone	C: 609-802-3674 / O: 305-284-3249
Email	alexschwartz@miami.edu
Twitter	@AlexJSchwartz
Communications Assistant (Women's Basket	ball Secondary) Teodor Handarov
Phone / Email	C: 757-332-1542 / txh480@miami.edu
Athletics Website	HurricaneSports.com
Twitter	@CanesWBB @MiamiHurricanes
Coach Meier Twitter	@CoachKatieMeier
Instagram	@CanesWBB @Miami Hurricanes
Facebook	/CanesWBB /MiamiHurricanes
Mailing Address	5821 San Amaro Drive, Coral Gables, FL 3314

@CANESWBB GAME 26



HEAD COACH KATIE MEIER

13TH SEASON | DUKE, 1989 (B.A.) | DUKE, 1990 (M.A.)

Hometown: Wheaton, III. | Head Coach: Charlotte, 2001-05 | Miami, 2005-present

MEIER'S CAREER

Assistant Coach	
1993-94	UNC Asheville
1994-99	Tulane
Associate Head Coa	ch
1999-2001	Tulane
Head Coach	
2001-05	Charlotte
2005-pres.	Miami

EDUCATION

Wheaton Central High School, 1985 Duke University, 1989 B.A. English (Literature) Duke University, 1990 M.A. English (Teaching English)

NCAA APPEARANCES

2003 - Charlotte
2011 - Miami
2012 - Miami
2013 - Miami
2015 - Miami
2016 - Miami
2017 - Miami
WNIT APPEARANCES
2001 - Charlotto

2004 - Charlotte 2005 - Charlotte 2006 - Miami 2010 - Miami 2014 - Miami

PLAYING CAREER

Wheaton Central High School, 1981-85 Duke University, 1985-90 BBC Mini-Flat Waregem (Belgium), 1990-93

MISCELLANEOUS

ACC Rookie of the Year, 1986 GTE Academic All-American, 1988 First Team All-ACC, 1990 Kodak/WBCA District All-American, 1990 Duke Hall of Honor Inductee, 2002 C-USA Coach of the Year. 2003 WBCA Region 4 Coach of the Year, 2003 ACC Tournament Legend, 2006 ACC Coach of the Year. 2011 WBCA Region 2 Coach of the Year, 2011 AP National Coach of the Year, 2011 USA Basketball Coach of the Year, 2013

PERSONAL

8

Hometown: Wheaton. III.

Katie Meier completed her 12th season at the helm of the Hurricanes' women's basketball program in 2016-17. A well-known and respected figure in women's basketball with 16 years of head coaching experience, Meier has worked tirelessly to put her mark on Miami's program and to build a winning tradition.

In 2016-17, Meier guided her team to an eighth consecutive postseason, a sixth trip to the NCAA Tournament in the last seven years, and a seventh 20-plus win season in the last eight years, all extending program records. The Hurricanes finished with a 24-9 record, tied for the fifth-most wins in a single campaign in program history, and made the ACC Tournament semifinals for the second straight year.

Following the season, Meier was indcuted into the University of Miami Sports Hall of Fame, becoming the fourth basketball coach, male or female, to garner the prestigious honor.

In January 2014, Meier was named a co-recipient of the 2013 USA Basketball National Coach of the Year award after leading the USA U19 team to a gold medal and perfect 9-0 record at the 2013 FIBA U19 World Championship.

All of her hard work was rewarded after the 2010-11 season when she was named the Associated Press National Coach of the Year - sharing the award with Connecticut's Geno Auriemma and Stanford's Tara VanDerveer.

That season, Meier led the Hurricanes into the NCAA tournament for the first time since 2004 and their win over Gardner-Webb in the first round was the first tournament win for Miami since 1993. The Canes entered the 2010-11 season with high internal expectations, but were picked eighth in the Preseason ACC Poll after a season in which they were the No. 12 seed in the Atlantic Coast Conference Tournament.

However, the Hurricanes exceeded all of the outside expectations and, at one point, won 17 straight games. They were a perfect 20-0 inside the BankUnited Center and finished 12-2 in ACC play - earning their first regular season conference title since joining the league in 2004. As a reward, Meier was named the ACC Coach of the Year and later would be selected as the WBCA/RUSSELL ATHLETIC Region 2 Coach of the Year, as voted on by her peers.

Meier continued that success into the 2011-12 season, a year in which the Canes accomplished many firsts for the program. Miami defeated Maryland - the eventual ACC Tournament champ - twice during the regular season, the first when the Terrapins were ranked fifth in the nation. It was the first time in program history that the Hurricanes had defeated a top-five

team. Later in the year, UM ascended to its highest ranking ever, also at No. 5. The Hurricanes have proved to be formidable on the court in the BankUnited Center, as the 2011-12 season saw Miami go undefeated at home for the second consecutive season. Their 16-0 mark on the year pushed the Canes record home win streak to 40 straight games. Only Stanford ended the season with a longer active streak.

For her dedication to the University of Miami and the athletic department, Meier was signed to a two-year contract extension, securing the Wheaton, Ill., native through the 2017-18 season. Prior to the 2014-15 season, Meier received another extension, through the 2020-21 campaign, and donated \$75,000 back to the school to go towards women's athletics as well as challenged to community to contribute as well.

Meier earned another well-deserved extension after a 2016-17 season that included the Hurricanes hosting NCAA Tournament play for the first time since 1993. The new deal added three years to her contract, which now runs through the 2023-24 season.

Five people who have been assistants for Meier during her head coaching career have gone on to earn Division I head coaching positions: Lynn Bria (Stetson), Amanda Butler

(Florida), Darrick Gibbs (North Florida), Carolyn Kieger (Marquette) and Stephanie McCormick (Western Carolina). Additionally, 20 of Meier's players at Miami have signed professional contracts after their college careers.

Through the 2016-17 campaign, Meier has a career record of 307-197, including a 231-152 mark at Miami.

A New Era

Hired April 19, 2005, Meier was appointed by then-Miami AD Paul Dee in front of national and local media, fans, alumni and support staff, signifying the beginning of a new era.

Following an unprecedented career as one of the greatest athletes to ever play in the Atlantic Coast Conference, Meier quickly established herself in the coaching ranks. Following an impressive four-year tenure as the head coach at Charlotte where she helped bring the 49er program into national prominence. Meier made it clear that her goal was to make Miami one of the premier women's basketball programs in the country.

Creating a Winning Program

In her first season, Meier wasted little time in making the first steps towards those goals. After receiving little attention in the ACC preseason polls, the Hurricanes posted an impressive overall record of 17-13. They fought through a conference that would send nine teams to the postseason, including three to the NCAA Final Four. Miami finished with a sixth-place, 6-8 record in ACC play en route to earning a berth into the second round of the 2006 Women's National Invitation Tournament. During the season, Miami posted wins over ranked teams such as No. 25 Mississippi, No. 21 Boston College and No. 25

Virginia Tech, and nearly knocked off then-No. 1 Duke in double overtime. The Hurricanes also recorded wins over two eventual conference champions in Hartford (America East) and Oakland (Mid-Continent). Under Meier's direction, in 2005-06, standout Tamara James produced one of the greatest seasons ever seen by a UM player, becoming the Miami's all-time leading scorer. James was selected with the eighth overall pick in the 2006 WNBA Draft by the Washington Mystics.

In Meier's second season in 2006-07, the Hurricanes got off to a strong start, winning seven of their first eight games-including a 79-70 win over Indiana to claim the UM Thanksgiving Tournament title. On Dec. 1, Meier picked up her 100th career

victory as the Hurricanes defeated Jackson State, 77-50. Renee Taylor emerged as the ACC's leading scorer, upholding Miami's streak of producing the league's leading scorer in all three years it had been a member. The All-ACC Second Team selection a set school records in single-game scoring with 42 points at Houston. In addition, transfer Maurita Reid emerged as a defensive threat, tying the school record with 10 steals versus Wake Forest and finishing among the ACC's leaders and NCAA's top 10 in steals per game.

The 2007-08 season, Meier's third with the Hurricanes, saw Maurita Reid continue her rise among the ACC elite. The senior was nothing short of impressive shooting beyond the



@CANESWBB | HURRICANESPORTS.COM

arc and picking opponent's pockets. She hit four or more 3-pointers on 10 different occasions and finished the season with 110 steals, good for second in the conference and fifth in the NCAA. The Queens, N.Y. native led the team in points (15.3 ppg) and rebounding (5.6 rpg) and was named to the All-ACC Defensive Team.

With the No. 21-ranked incoming recruiting class. Meier and the Hurricanes saw significant improvement during the 2008-09 season. The freshman class was highlighted by McDonald's All-American Shenise Johnson of Henrietta, N.Y., and Riguna Williams from nearby Pahokee, Fla.

Johnson lived up to the hype, as she was the team leader on the season in points, rebounds, assists and steals. Under Meier's guidance, Johnson was named the ACC Rookie of the Week on three occasions and was named to the ACC All-Freshmen team as well as ACC Honorable Mention. The versatile guard/forward also led the U19 USA team to a gold medal finish in the 2009 World Championships in Bangkok, Thailand

The 2009-10 season was one of the most successful in program history. Under Meier's vision, the Hurricanes advanced to the WNIT Championship game. Miami posted a 22-14 overall record - the first 20-win campaign since the 2002-03 season and just the eighth all-time in history.

In her sophomore season, Johnson was joined by a healthy Riguna Williams and the duo racked up accolades throughout the season. Johnson was named first team All-ACC, while Williams garnered second-team honors. The tandem led Miami to a 5-1 WNIT record - the deepest postseason run in team history, with both earning all-tournament honors along the way.

Following the 2009-10 campaign, then-Miami AD Kirby Hocutt announced that Meier signed a contract extension through 2015.

Miami's success proved to be immediate, as it earned a conference regular season title in 2010-11

and returned to the NCAA Tournament for the first time in seven seasons. Johnson and Williams turned out to be the All-America candidates that they were expected to become. In fact, Johnson was named to four different All-America squads and became the second player in program history to be named the conference player of the year (Frances Savage - BIG EAST - 1992). Johnson also garnered All-ACC Defensive Team honors for the second straight season and was named to the ACC All-Tournament Team. Williams, along with Johnson, was named First Team All-ACC and was the conference scoring leader, posting 21.7 points per game.

The duo combined for seven ACC Player of the Week accolades on the season as Williams took

home the award on four occasions. No other team in the league was recognized more than twice for the weekly honor.

Miami's success continued into the 2011-12 season. The Canes finished second in the conference standings with a record of 14-2 and were 26-6 overall. UM also defeated the eventual conference tournament champion, Maryland, both times they played in the regular season.

Seniors Shenise Johnson and Riguna Williams continued to live up to the hype of being the nation's top backcourt duo as they were second and third in the league in scoring and each were again named First Team All-ACC. The accolade was the third straight honor for Johnson and the second for Williams. Johnson was also named to the All-ACC Defensive Team for the third consecutive season. Johnson earned a place on five different All-America teams, including the WBCA squad for the second straight year. Williams eanred AP All-America third team recognition in her final collegiate campaign as well.

Unfortunately, junior forward Morgan Stroman, a former McDonald's All-American who was a Third Team All-ACC pick in 2010-11 after posting a team-best 11 double-doubles, suffered a season-ending injury midway through the conference schedule. However, junior guard Stefanie Yderstrom stepped up and ended the season with more 3-pointers than any other player in the league and was rewarded with a Third Team All-ACC nod.

Miami once again advanced to the NCAA Tournament as a No. 3 seed. The Canes traveled to Spokane, Wash., and defeated the No. 14 seed, Idaho State in the first round, but fell to host Gonzaga in the second.

The Hurricanes went to a school record third straight NCAA Tournament in 2012-13, earning a No. 8 seed. Miami dropped its first round contest to ninth-seeded lowa, the host school, but picked up two top-10 wins during the season. Meier's Hurricanes defeated No. 6/7 Penn State and knocked off No. 5/4 Duke on senior day, marking the first win over a team in the top four of either poll in program history and the school's first win over the Blue Devils, who went 20-1 against ACC opponents that season, including winning the ACC Tournament. Stroman averaged 12.9 points and 8.8 rebounds, while Yderstrom posted 11.7 points per game, and both received First Team All-ACC honors.

After reaching the WNIT in 2014, Meier guided the Hurricanes back to the NCAA Tournament in 2015 and the 11th-seeded Hurricanes defeated No. 6 seed Washington in the first round, before dropping their second round matchup against third-seeded lowa, the host school. The victory over the Huskies made Meier the first coach in program history to win an NCAA Tournament game in three different years.

Earlier in the 2014-15 season, Meier also led the Hurricanes to the program's first win over a team in the top four of the AP Poll. They defeated No. 4/4 Notre Dame, 78-63, the Fighting Irish's only loss in their first two years in the ACC. Sophomore guard Adrienne Motley went on to be named a consensus First Team All-ACC pick after averaging 16.9 points on 49.2 percent shooting. Meier also earned her 250th career win during the season.

In 2015-16, Meier led Miami to a 24-9 record to tie for the fifth-most wins in a season in program history. The Hurricanes defeated No. 14/10 Florida State, 74-56, to reach the ACC Tournament semifinals for the second time. Miami received a No. 5 seed the NCAA Tournament and made its fifth appearance in the field in the past six years.

The 2015-16 campaign also saw the Hurricanes beat both Duke and North Carolina in the same year for the first time. The victory at North Carolina was good for the 200th of Meier's tenure at Miami. Adrienne Motley was also tabbed as a consensus First Team All-ACC honoree for the second straight year, in addition to garnering WBCA All-America Team Honorable Mention recognition.

In 2016-17, Meier guided the Hurricanes to a second straight 24-9 record. In the quarterfinals of the ACC Tournament, Miami again defeated a Florida State team ranked in the top 10, downing the No. 8/12 Seminoles, 56-54, to earn back-to-back semifinal appearances for the first time. The Hurricanes beat four top-25 teams, defeating three ranked teams – two of which were in the top 10 - away from home for the first time in the ACC era. Miami earned a No. 4 seed in the NCAA Tournament, hosting the first two rounds of play, and reached the second round for the fourth time in seven years.

Adrienne Motley and Jessica Thomas were both consensus Second Team All-ACC picks in 2016-17, with Motley becoming Miami's fifth WNBA Draft pick. In addition, Motley, Thomas and Keyona Hayes formed the second Miami teammate trio to all reach 1,000 points and each signed a WNBA contract, the first time three Hurricanes in the same class did so.

Establishing Her Legacy as a Player

Meier's success as a coach is a direct reflection of her playing career as a standout at Duke University. A four-year letter winner for the Blue Devils under head coach Debbie Leonard from 1986-90, Meier's name is scattered throughout the Duke record books.

She currently ranks among the school's all-time career leaders in scoring average (16.2 points per game), steals (232), free throws made (447) and free throws attempted (624). She is also listed among Duke's leaders in career points (1,761), field goals made (653), field goals attempted (1,283), assists (409) and rebounding average (6.1 rebounds per game). Meier wasted no time making her mark at Duke, earning ACC Rookie of the Year and Basketball Yearbook Freshman All-America honors in 1986. Meier injured her knee in 1988 during her junior season and ultimately missed the entire 1988-89 campaign while recovering.

Meier returned to Duke for her senior season in 1990 without missing a beat, earning Kodak/WBCA District 2 All-America and All-ACC first team accolades while being named the Blue Devils' most valuable player.

In 2002, Meier was honored by Duke for her efforts as a player when she was named to the inaugural induction class in the Blue Devils' Hall of Honor. That same year, Meier was named to the ACC's 50th Anniversary Team. In 2006, she was once again honored by the conference when she was named an ACC Legend at the 2006 ACC Women's Basketball Tournament.

Meier's success on the court was only outdone by her accomplishments in the classroom. She was named to the Dean's List from 1986-88. In 1988 she also earned GTE Academic All-America Second Team honors.

After receiving a bachelor's degree in English literature with cum laude honors in 1989, Meier went on to earn a master's degree in teaching English from Duke in 1990.

Following her career at Duke, Meier moved overseas to play three seasons with BBC Mini-Flat Waregem in Belgium from 1990-93. There, she helped lead her team to three First Division regular season titles and one Belgian Cup Championship. While in Belgium, Meier also spent time teaching classes of conversational English while coaching teams of 15- to 17-vear-olds

A native of Wheaton, III., Meier graduated from Wheaton Central High School in 1985 and in October 2009 was inducted into her high school's athletic hall of fame.

MEIER YEAR-BY-YEAR

Year	School	Overall W-L	erence Finish	Post- Season	
2001-02	Charlotte	16-13	<u>W-L</u> 7-7	t-7	Season
2002-03	Charlotte	21-9	12-2	1	NCAA 0-1
2003-04	Charlotte	17-14	8-6	7	WNIT 1-1
2004-05	Charlotte	22-9	9-5	t-5	WNIT 0-1
2005-06	Miami	17-13	6-8	6	WNIT 1-1
2006-07	Miami	11-19	2-12	11	
2007-08	Miami	9-21	2-12	12	
2008-09	Miami	13-17	2-12	t-10	
2009-10	Miami	22-14	4-10	t-10	WNIT 5-1
2010-11	Miami	28-5	12-2	t-1	NCAA 1-1
2011-12	Miami	26-6	14-2	2	NCAA 1-1
2012-13	Miami	21-11	11-7	t-4	NCAA 0-1
2013-14	Miami	16-15	8-8	8	WNIT 0-1
2014-15	Miami	20-13	8-8	8	NCAA 1-1
2015-16	Miami	24-9	10-6	t-5	NCAA 0-1
2016-17	Miami	24-9	10-6	7	NCAA 1-1
2017-18	Miami	17-8	7-5		
	Overall	324-205	132-1	18	11-12



SHANEESE BAILEY

Quinnipia



REDSHIRT SENIOR | GUARD/FORWARD | 5-9

Callahan, Fla. | Florida Atlantic | University Christian School

- Has scored doubledigit points in nine of her 19 starts as a Hurricane and done so once in her other 39 outings with Miami - Earned the first start of her Miami career against North Carolina (1/26/17) and set a season high in points (17), matching her total from the prior 12 games, as well as in rebounds (six), field goals made (seven) and minutes (24)

2017-18				
Opposition FIU	P 2	R 6	<u>A</u>	Opposition at Kentuck
	2	5		
Vermont at Colorado	2	5 4	2	vs. Albany Charlotte
at colorado New Orleans	8 14	4	2	
New Orleans Maine	5	1	2	at St. John
	5	4	0	Grambling Texas Tech
Maryland				
Michigan State	8 7	1 5	0	at Ohio Sta Old Domin
St. John's				
Kentucky	11 5	5	1	Loyola Chi
Alabama State		10		at FIU
vs. Sacramento State	13	4	2	Coppin Sta
vs. Southern Illinois	8 7	4		Maine
Bethune-Cookman		4	3 0	Florida Sta
Duke	13	2		at Pittsbur
at Notre Dame	13	8	4	at NC State
Wake Forest	10	4	0	Notre Dam
at Florida State	10	3	0	Virginia Te
at Clemson	5	2	1	at Louisvill
Syracuse		5	0	at Syracus
at Boston College	12	5 1	3 1	North Card
Louisville	8			Boston Col
at Virginia Tech	6	3	3	at Wake Fo
at North Carolina	11		1	at Florida
NC State	4	0	0	Virginia
Florida State	4	2	0	Clemson
Pittsburgh	-	-	-	at Duke
at Virginia	-	-	-	at Virginia
at Georgia Tech	-	-	-	Georgia Te
Virginia Tech	-	-	-	vs. Georgia
				vs. Florida
				vs. Duke
				FGCU

2016-17				2014-15 (at Florida	Atla	ntic)		2013-14 (at Florid	da Atl	antic)
on	Ρ	R	Α	Opposition	Р	R	Opposition	Р	R	A	
cky	0	2	0	at UCF	10	5	1	at Akron	2	1	0
ıy	3	2	0	at Bethune-Cookman	16	7	0	at Ohio State	4	1	2
2	4	3	2	Cleveland State	9	4	1	Florida Memorial	15	5	1
nn's	4	2	0	Western Illinois	6	1	0	at Western Illinois	0	1	0
ng State	9	2	0	NJIT	26	17	3	at Cleveland State	6	4	0
ch	2	4	0	Northeastern	21	6	3	Georgia Southern	6	6	1
State	4	0	0	Webber International	17	3	2	Rhode Island	4	0	0
inion	0	3	0	at Colorado State	11	5	1	UCF	9	9	2
hicago	7	3	2	at Long Beach State	16	1	1	vs. Abilene Christian	5	1	1
	0	4	0	vs. New Mexico State	12	12	0	at Texas Tech	0	4	0
itate	2	3	2	UNC-Wilmington	12	3	2	vs. Jacksonville	0	0	0
	0	1	1	at FIU	29	4	1	at UNC-Wilmington	3	3	0
tate	0	0	0	UAB	29	11	0	Bethune-Cookman	8	4	0
urgh	6	1	0	Middle Tennessee	27	7	0	at East Carolina	0	1	0
ate	0	0	0	at Western Kentucky	14	9	1	Rice	11	5	0
ime	0	0	0	at Marshall	16	5	1	FIU	5	3	2
Tech	0	0	0	FIU	25	4	0	at Old Dominion	9	4	0
rille	0	0	0	Charlotte	10	6	1	at Louisiana Tech	0	0	0
Ise	2	3	0	Old Dominion	15	7	1	North Texas	11	4	0
rolina	17	6	2	at UTEP	12	5	0	at FIU	14	10	1
ollege	4	0	0	at UTSA	9	2	0	UAB	4	2	0
Forest	5	0	0	Louisiana Tech	24	3	2	at Tulsa	9	4	1
a State	6	2	0	Southern Miss	11	3	0	Tulane	2	0	0
	5	1	0	at North Texas	17	5	1	Middle Tennessee	0	0	0
	3	2	1	at Rice	-	-	-	at Charlotte	4	1	0
	2	3	0	Western Kentucky	19	4	3	Southern Miss	18	4	0
ia Tech	0	0	0	Marshall	19	7	1	at Marshall	13	15	0
Tech	8	0	0	at UAB	13	3	2	at UTSA	7	8	1
gia Tech	8	5	2	at Middle Tennessee	5	2	0	UTEP	2	2	1
la State	3	2	1	vs. Louisiana Tech	19	3	1	vs. Marshall	11	7	2
	0	0	0								
	4	1	1								
ас	0	2	0								

One of four Floridians from the Orlando area and above to play for Katie Meier at Miami

- Recorded the highest single-game rebounding total in each of her seasons at Florida Atlantic (15 as a freshman. 17 as a sophomore)

- Listed by Katie Meier as possibly the most athletic player she has ever coached

- Versatile defender who is explosive, can make plays in the air and has improved her 3-point range

As a Redshirt Junior (2016-17): Played in all 33 games and earned a pair of starts ... Averaged 3.3 points and 1.7 rebounds in 10.1 minutes per game ... Shot 36-of-43 from the free throw line to post a team-best (no min.) clip of 83.7 percent and rank fourth in makes ... Co-led Miami in rebounding on one occasion ... Notched a pair of rebounds in seven minutes of action her Miami debut at No. 19/19 Kentucky (11/11) ... Scored her first three points as a Hurricane and logged a co-season-high two steals versus Albany (11/13) ... Registered four points, three rebounds and her first two assists as a Hurricane in the home opener against Charlotte (11/16) ... Notched four points and the first blocked shot of her career at St. John's (11/20) ... Logged nine points on 4-of-5 shooting and a season-high-tying two steals versus Grambling State (11/25) ... Registered seven points and a season-high-tying two assists against Loyola Chicago (12/6) ... Scored six points in her first ACC road game at Pittsburgh (1/2) ... In her first start as a Hurricane versus North Carolina (1/26), set season highs in points (17), rebounds (six), minutes (24), field goals made (seven) and field goals attempted (10), plus tied her season best with two assists ... Scored Miami's first nine points against the Tar Heels, matching her highest mark in any other full game all season ... Also

Assists Season: 4, at Notre Dame, 1/4/18 Career: 4, at Notre Dame, 1/4/18 ACC: 4, at Notre Dame, 1/4/18 Steals Season: 2*, vs. Florida State, 2/11/18 Career: 5, at Long Beach State, 12/19/14 2*, vs. Florida State, 2/11/18 ACC Blocked Shots Season: 1*, vs. NC State, 2/8/18 Career: 1*, vs. NC State, 2/8/18 ACC: 1*, vs. NC State, 2/8/18 Field Goals Made Season: 6. vs. Duke. 12/31/17 Career: 12, at FIU, 1/4/15 7, vs. North Carolina, 1/26/17 ACC: **Field Goal Attempts** Season: 11, vs. Duke, 12/31/17 Career: 21*, vs. UAB, 1/8/15 ACC: 11, vs. Duke 11, vs. Duke, 12/31/17 Season: 6. vs. Louisville, 1/28/17 Career: 10, at Marshall, 1/17/15 ACC: 6, vs. Louisville, 1/28/17 Free Throw Attempts Season: 9. vs. Louisville. 1/28/17 Career: 13, at Marshall, 1/17/15 ACC 9, vs. Louisville, 1/28/17 **3-Point Field Goals Made** Season: 2, at Colorado, 11/18/17 Career: 2*, at Colorado, 11/18/17 N/A **3-Point Field Goal Attempts** Season: 3, at Colorado, 11/18/17 Career: 4, vs. UAB, 1/8/15 2, vs. Duke, 12/31/17 Season: 35, at Notre Dame, 1/4/18 Career: 37*, vs. UAB, 1/8/15 35, at Notre Dame, 1/4/18 ACC: * Recorded more than once with most recent listed

Bailey Season / Career Highs

Season: 14, vs. New Orleans, 11/21/17

Season: 10, vs. Alabama State, 12/15/17

Career: 29, vs. UAB, 1/8/15

Career: 17, vs. NJIT, 11/28/14

Points

∆CC·

ACC:

Rehounds

(Career includes two seasons at Florida Atlantic)

17, vs. North Carolina, 1/26/17

6, vs. North Carolina, 1/26/17

ACC: ACC: Minutes

earned the starting nod against Boston College (1/29), logging four points ... Posted six points and made

all four of her free throw attempts at fifth-ranked Florida State (2/6) ... Registered eight points and went 4-of-4 from the stripe in the regular season finale against Georgia Tech (2/26) ... Totaled eight points, a co-game-high five rebounds and a season-high-tying two assists versus Georgia Tech (3/2) in the ACC Tournament opener.

As a Junior (2015-16): Transferred from Florida Atlantic University ... Sat out season due to NCAA transfer rules.

As a Sophomore at Florida Atlantic (2014-15): First Team All-C-USA ... C-USA Co-Player of the Week (12/1/14)

Played in 29 of 30 games with 28 starts and scored in double figures 25 times, including 16 games in a row ... Posted 15-plus points on 16 occasions and had a stretch of three straight games with 27-plus points ... Led the team in points per game (16.2), steals (34), field goal percentage (51.3), field goals made (175), free throws made (107) and free throws attempted (138) ... Ranked second on Florida Atlantic in rebounds per game (5.3), 3-point field goal percentage (min. 1 3PA per game, 35.3) and free throw percentage (77.5), as well as third in offensive rebounds (42) ... Finished fifth in Conference USA in field goal percentage, seventh in scoring and seventh in free throw percentage, one of just two players in the top seven of all three categories ... Set a career high with 37 minutes played in the season opener at UCF (11/14)

Continued on next page



@CANESWBB | HURRICANESPORTS.COM

SHANEESE BAILEY



and scored 10 points ... Tallied 16 points and seven rebounds in a victory at Bethune-Cookman (11/16) ... Posted a double-double with 26 points on 11-of-21 shooting and a career-high 17 rebounds, the most by an Owl all season, against NJIT (11/28), while setting a career high with three assists ... Scored 21 points and tied her career high with three assists in a win over Northeastern (11/29) ... Logged 17 points on 7-of-11 shooting in only 15 minutes in a victory over Webber International (12/6) ... Netted 16 points on 7-of-9 shooting against Long Beach State (12/19) and set a career high with five steals ... Recorded a double-double against New Mexico State (12/20) with 12 points and 12 rebounds ... Poured in a career-high 29 points on a career-best 12 made field goals (12-of-18) in a victory at FIU (1/4) ... Matched her career highs in minutes (37) and points (29) on 11-of-21 shooting in a win against UAB (1/8) and also had 11 rebounds for a double-double ... Tallied 27 points and seven rebounds against Middle Tennessee State (1/10) ... Logged 14 points and nine rebounds at Western Kentucky (1/15) ... Scored 16 points and shot 10-of-13 at the free throw line at Marshall (1/17) ... Had 25 points on 11-of-16 shooting to go along with four steals in only 18 minutes in a win over FIU (1/24) ... Netted 15 points on 7-of-11 shooting and had seven rebounds in just 18 minutes against Old Dominion (1/31) ... Recorded 24 points on 9-of-17 shooting against Louisiana Tech (2/12) ... Posted 17 points and shot 7-of-10 at the free throw line at North Texas (2/19) ... Tallied 19 points, seven rebounds and a career-high-tying three assists against Western Kentucky (2/26), while shooting 7-of-9 at the free throw line ... Had 19 points and seven rebounds in 34 minutes in a victory over Marshall (2/28) ... Scored 19 points in the C-USA Tournament opener against Louisiana Tech (3/11).

As a Freshman at Florida Atlantic (2013-14): C-USA Freshman of the Week (3/3/14)

Played in all 30 games with five starts and scored double digits seven times, including in three of the final five games of the season ... Finished second on the team in field goal percentage (48.6), third in offensive rebounds (50), fourth in rebounds per game (3.6), fourth in free throws attempted (64) and fifth in free throws made (41) ... Made her college debut at Akron (11/8), scoring two points in five minutes ... Poured in 15 points on 6-of-9 shooting in just 15 minutes in a win over Florida Memorial (11/16), also recording her first blocked shot ... Logged nine points, nine rebounds and a season-high four steals in a double overtime victory against UCF (12/13) ... Scored eight points in only 13 minutes in a victory over Bethune-Cookman (1/2) ... Started and posted 11 points in a vin against Rice (1/11) ... Tallied 11 points in only 13 minutes in a victory over North Texas (1/25) ... Tallied her first double-double with 14 points on 7-of-13 shooting and 10 rebounds at FIU (2/1) ... Scored a season-high 18 points on 6-of-9 shooting in just 20 minutes against Southern Miss (2/22), while also tying her season high with four steals and making the first 3-pointer of her career ... Played a season-high 24 minutes and logged a double-double with 13 points and a season-best 15 rebounds, the highest total by an Owl all season, in a win at Marshall (2/26), while also shooting 7-of-10 at the free throw line, both season highs ... Netted 11 points and pulled down seven rebounds in the first round of the C-USA Tournament against Marshall (3/11).

High School: Graduated from University Christian School ... Ranked among the top 250 prospects in her class by Collegiate Girls Basketball Report ... Listed as a three-star recruit by espnW HoopGurlz ... Scored over 1,000 points in her career ... Selected to the FABC/Source Hoops 3A All-State Team as a senior ... Named to the Florida Times-Union All-First Coast First Team as a senior, the second team as a junior and the third team as a sophomore and freshman ... Helped team to a 44-8 record over her final two seasons and won the district title both years ... Attended West Nassau High School as a freshman and led the 3A state classification in scoring ... Lettered in track and field all four years of high school and finished fourth in the 2A state high jump finals as a sophomore ... Earned a letter in volleyball as a freshman ... Member of the National Honor Society.

Personal: Full name is Shaneese Renae Bailey ... First name is pronounced Shuh-NEESE ... Born Sept. 15, 1994 ... Parents are Ken and Alma Bailey ... Mother is a physical education teacher ... Has an older sister, Shayla, and an older brother, Shannon ... Cousin of former NFL players Champ Bailey, a 12-time Pro Bowl selection, and Boss Bailey ... Majoring in communication studies ... Favorite athlete is Kobe Bryant because he will do whatever it takes to win ... Best sports memory is signing with Miami ... Chose Miami because of its atmosphere of both family and competition on the court and in the classroom ... Committed to Miami over Auburn, St. John's, USF and Temple.

CAREE	R ST	ATIS	TICS		Tota			3-P(oint		Free	Throw	S		Rebo	ounds								Scoring	1
Year	GP	GS	Min	Avg	FG	FGA	Pct	FG	FGA	Pct	FT	FTA	Pct	Off	Def	Tot	Avg	PF	FO	Ast	TO	Blk	Stl	Pts Av	/g
2013-14*	30	5	421	14.0	70	144	.486	1	12	.083	41	64	.640	50	59	109	3.6	72	2	15	27	2	37	182 6.1	
2014-15*	29	28	730	25.2	175	341	.513	12	34	.353	107	138	.775	42	112	154	5.3	80	2	29	59	1	34	469 16.	.2
2015-16	DN)																							
2016-17	33	2	333	10.1	36	86	.419	0	10	.000	36	43	.837	21	36	57	1.7	50	1	14	36	1	15	108 3.3	3
2017-18	25	17	559	22.4	61	142	.430	4	23	.174	65	88	.739	35	64	99	4.0	44	1	25	43	5	16	191 7.6	5
TOTAL	117	52	2043	17.5	342	713	.480	17	79	.215	249	333	.748	148	271	419	3.6	246	6	83	165	9	102	950 8.1	
* - at Flo	rida A	tlant	ic Hniv	ersitv																					



ENDIA BANKS

FRESHMAN | GUARD | 5-9



Duluth, Ga. | Duluth

- In the ninth game of her career, against No. 20/23 Kentucky (12/10/17), became the first Hurricane in over a year to record eight assists in an outing - One of three Miami players from the Atlanta area, along with fellow freshman Taylor Mason (Decatur) and senior Erykah Davenport (Decatur)

Of Miami's five freshmen, she is one of three who are 5-foot-9

- Possesses a high basketball IQ, has great command on the court and knows where everyone should be

- Has made a very smooth transition to the college game and can be a go-to scorer when needed

High School: Graduated from Duluth High School ... Listed by Prospects Nation. com as a four-star recruit and the No. 53 player in the country, including the No. 13 guard and the eighth-best player in Georgia ... McDonald's All-American Game nominee ... As a senior, named the Region 6-7A Player of the Year by the league's coaches and a *Gwinnett Daily Post* Super Six selection ... Helped lead her team to the state Sweet 16 while serving as a captain ... Tabbed as a Second Team All- Region 7-6A pick following a junior vea

year in which she averaged 13.6	points, 7.0 rebounds, 3.9 assists, 2.4 steals
and 1.3 blocks per game Also c	hosen as a Second Team All-Region 6-7A pick as a sophomore
George Rogers, the 1980 Heis	man Trophy winner and first pick in the 1981 NFL Draft, also
attended Duluth, as did Brian Mc	Cann of the Houston Astros and former MLB player Nick Green.

Personal: Full name is Endia Nakyra Banks ... First name is pronounced IN-Dee-Uh, like the country ... Born Feb. 9, 1999 in Starkville, Miss. ... Parents are Dewitt Banks and Yalunda Winters ... Has two younger sisters, Olivia and London ... Intends to major in physical therapy ... Enjoys playing the piano and drawing ... Favorite athlete is LeBron James because he is a champion and it is so rare it is to find a player with his size and athleticism ... Best sports memory is defeating her top rival, Norcross High School, as a freshman ... Chose Miami because of the way the coaches treated her and the family-oriented nature of the program ... Committed to Miami over Auburn, Cincinnati and Georgia Tech.

				ΙΓ	
2017-18					Bar
Opposition FIU	P 15	<u>R</u> 8	<u>A</u>		Poir
Vermont	3	8 4	4		
at Colorado	11	4	5		Seas
New Orleans	2	3	2		Care
Maine	4	3	2		ACC
Maryland	10	3	1		Reb
Michigan State	10	2	1		
St. John's	10	6	0		Seas
Kentucky	13	2	8		Care
Alabama State	7	6	3		ACC
vs. Sacramento State	6	10	5		
vs. Southern Illinois	14	6	5		Assi
Bethune-Cookman	4	3	1		Seas
Duke	6	3	4		Care
at Notre Dame	8	6	6		ACC
Wake Forest	8	4	1		
at Florida State	14	6	1		Stea
at Clemson	8	4	0		Seas
Syracuse	5	4	3		Care
at Boston College	6	5 2	2 0		ACC
at Virginia Tech	9 4	2	2		
at North Carolina	4 9	с 8	6		Bloo
NC State	0	1	1		Seas
Florida State	6	2	2		Care
Pittsburgh	-	-	-		ACC
at Virginia					
at Georgia Tech					Fiel
Virginia Tech	-				Seas
5					Care
				1	
					ACC

nks Season / Career Highs

Daliks Season / Career mights
Points
Season: 15, vs. FIU, 11/10/17
Career: 15, vs. FIU, 11/10/17
ACC: 14, at Florida State, 1/11/18
Rebounds
Season: 10, vs. Sacramento State, 12/18/17
Career: 10, vs. Sacramento State, 12/18/17
ACC: 8, at North Carolina, 2/4/18
Assists
Season: 8, vs. Kentucky, 12/10/17
Career: 8, vs. Kentucky, 12/10/17
ACC: 6 [*] , at North Carolina, 2/4/18
Steals
Season: 3*, vs. Duke, 12/31/17
Career: 3*, vs. Duke, 12/31/17
ACC: 3, vs. Duke, 12/31/17
Blocked Shots
Season: 1, at Boston College, 1/21/18
Career: 1, at Boston College, 1/21/18
ACC: 1, at Boston College, 1/21/18
Field Goals Made
Season: 7, vs. FIU, 11/10/17
Career: 7, vs. FIU, 11/10/17
ACC: 6, at Florida State, 1/11/18
Field Goal Attempts
Season: 13, vs. FIU, 11/10/17
Career: 13, vs. FIU, 11/10/17
ACC: 10, at Florida State, 1/11/18
Free Throws Made
Season: 6, vs. Michigan State, 11/30/17
Career: 6, vs. Michigan State, 11/30/17
ACC: 2*, at Clemson, 1/14/18
Free Throw Attempts
Season: 8, vs. Southern Illinois, 12/20/17
Career: 8, vs. Southern Illinois, 12/20/17
ACC: 2*, vs. Louisville, 1/28/17
3-Point Field Goals Made
Season: 1*, at North Carolina, 2/4/18
Career: 1*, at North Carolina, 2/4/18 ACC: 1*, at North Carolina, 2/4/18
ACC: 1*, at North Carolina, 2/4/18
3-Point Field Goal Attempts
Season: 3*, vs. Sacramento State, 12/18/17
Career: 3*, vs. Sacramento State, 12/18/17
Career: 3*, vs. Sacramento State, 12/18/17 ACC: 2*, at Virginia Tech, 1/28/18
Minutes
Season: 36, vs. Southern Illinois, 12/20/17
Career: 36, vs. Southern Illinois, 12/20/17
ACC: 32, at North Carolina, 2/4/18
,,,,,,,,
* Pacardad more than once with most recent listed

* Recorded more than once with most recent listed

CAREE	R ST	ATIS	TICS		Tota	al		3-P(oint		Free	Throw	s		Rebo	ounds								Scor	ing
Year																									
2017-18	25	25	650	26.0	77	176	.438	6	36	.167	32	48	.667	30	80	110	4.4	47	0	70	73	2	26	192	7.7
TOTAL	25	25	650	26.0	77	176	.438	6	36	.167	32	48	.667	30	80	110	4.4	47	0	70	73	2	26	192	7.7



LAURA CORNELIUS



JUNIOR | GUARD | 5-8

Groningen, Netherlands | Caland Lyceum

- While injured this season, team cocaptain is serving phenomenally on the sidelines helping the coaches, as well as taking the other guards under her wing and aiding in the film room

- In her first 45 games at Miami, recorded three of the 18 occurrences in program history of a player making at least six 3-pointers

- Has twice shot 6-of-6 from 3-point range, something no other Hurricane has done even once, doing so against NC State (12/30/15) in her first-career ACC game and at Pittsburgh (1/2/17)

- Missed Miami's game at St. John's last season due her to participation in the 2017 FIBA EuroBasket Qualifiers with the Dutch National Team and then did not play in the next game versus Grambling State as a coach's decision

- Verbally committed to Gonzaga as a class of 2014 prospect,

but reopened her recruitment after a right knee injury

- True court leader who excels in the pick and roll game and possesses both elite court vision and basketball IQ

As a Sophomore (2016-17): All-ACC Academic Team ... Miami Thanksgiving Tournament All-Tournament Team

Played in 31 of 33 games and earned six starts ... Scored in double figures 10 times, including posting 20-plus twice ... Led Miami in 3-point percentage (min. 1 3PM per game, 37.3) and placed second in assists (2.8) ... Ranked third on the team in minutes (25.8) and 3-pointers made (44) ... Finished fourth among Hurricanes in scoring (8.0), steals (1.2) and defensive rebounding (2.5), as well as tied for fifth in field goals made (87) ... Recorded the most 3-pointers made (six), 3-pointers made without a miss (six) and field goals made without a miss (eight) by a Hurricane all season ... Led or co-led Miami in scoring four times, in rebounding twice and in assists eight times ... Posted a top-10 singleseason 3-point percentage for the second year in a row, tying for No. 10 in the Miami record book ... Connected on six 3-pointers in a game without a miss for the second straight season, something no other Hurricane has done even once ... Logged the 17th and 18th occurences in program history of a Miami player making at least six 3-pointers in a game ... Lone player in the ACC all season to make eight field goals in a game without a miss and to make six 3-pointers without a miss ... Ranked No. 14

in the conference in 3-point percentage and placed No. 10 in ACC-only play (39.1) ... In conference action only, also finished No. 11 in assist/ turnover ratio (1.26:1) and No. 13 in assists (3.1) ... Making her first start as a collegian, logged a career-high-tying seven assists, good for a game best, at No. 19/19 Kentucky (11/11) in the season opener ... Had a team-best 12 points on 5-of-7 shooting, plus a co-season-high three steals, tying for the game lead, in a team-high 27 minutes versus Albany (11/13) ... Missed Miami's game at St. John's (11/20) due to her participation in the 2017 FIBA EuroBasket Qualifiers with the Dutch National Team and then did not play in the following game versus Grambling State (11/25) due to a coach's decision ... Upon returning to the court, scored a game-high 22 points, then a career best, against Texas Tech (11/27), shooting 8-of-13 from the field, including 6-of-10 from long range, with both marks co-career-highs in makes ... Logged 11 points and three assists in the overtime triumph at No. 9/10 Ohio State (12/1) ... Scored 13 points versus Loyola Chicago (12/6) ... Pulled down a team-best six boards at FIU (12/16) ... Tallied a season- and game-high 24 points in just 21 minutes at Pittsburgh (1/2), hitting all eight of her field goal attempts, including finishing 6-of-6 from beyond the arc ... Scored nine points and dished out a co-game-high five assists, with just one turnover, in 34 minutes in the win at RV/No. 23 NC State (1/5) ... Posted eight points at No. 9/8 Louisville (1/15) ... Recorded a team-best six assists versus No. 7/6 Notre Dame (2/8) ... Finished with 13 points and six rebounds against

Continued on next page

2017-18				2016-17				2015-16
Opposition	Р	R	Α	Opposition	Ρ	R	Α	Opposition
FIU	-	-	-	at Kentucky	5	5	7	Wright State
Vermont	-	-	-	vs. Albany	12	4	2	Bethune-Cookman
at Colorado	-	-	-	Charlotte	6	4	4	at Old Dominion
New Orleans	-	-	-	at St. John's	-	-	-	at Loyola Chicago
Maine	-	-	-	Grambling State	-	-	-	at Charlotte
Maryland	-	-	-	Texas Tech	22	1	0	Milwaukee
Michigan State	-	-	-	at Ohio State	11	5	3	La Salle
St. John's	-	-	-	Old Dominion	3	0	0	Illinois
Kentucky	-	-	-	Loyola Chicago	13	0	2	Coppin State
Alabama State	-	-	-	at FIU	4	6	1	UMass Lowell
vs. Sacramento State	-	-	-	Coppin State	5	4	3	vs. Baylor
vs. Southern Illinois	-	-	-	Maine	6	2	2	vs. Indiana
Bethune-Cookman	-	-	-	Florida State	2	5	2	FIU
Duke	-	-	-	at Pittsburgh	24	2	3	NC State
at Notre Dame	-	-	-	at NC State	9	4	5	at Virginia
Wake Forest	-	-	-	Notre Dame	2	3	6	Pittsburgh
at Florida State	-	-	-	Virginia Tech	13	6	2	at Clemson
at Clemson	-	-	-	at Louisville	8	3	1	Wake Forest
Syracuse	-	-	-	at Syracuse	0	0	2	at North Carolina
at Boston College	-	-	-	North Carolina	19	6	4	Florida State
Louisville	-	-	-	Boston College	15	3	1	at Virginia Tech
at Virginia Tech	-	-	-	at Wake Forest	8	4	5	Syracuse
at North Carolina	-	-	-	at Florida State	0	3	2	at Boston College
NC State	-	-	-	Virginia	0	2	2	Duke
Florida State	-	-	-	Clemson	14	4	3	at Georgia Tech
Pittsburgh	-	-	-	at Duke	10	4	5	at Notre Dame
at Virginia	-	-	-	at Virginia Tech	6	6	2	Virginia Tech
at Georgia Tech	-	-	-	Georgia Tech	0	0	4	Louisville
Virginia Tech	-	-	-	vs. Georgia Tech	8	5	3	at Florida State
				vs. Florida State	9	1	4	vs. Pittsburgh
	_	_	_	vs. Duke	6	1	3	vs. Florida State
				FGCU	7	7	2	vs. Notre Dame
				Quinnipiac	2	2	3	vs. South Dakota State

8, at North Carolina, 1/17/16 Assists Season: N/A Career: 7*, at Kentucky, 11/11/16 7, at North Carolina, 1/17/16 ACC Steals Season: N/A Career: 3*, at Wake Forest, 2/2/17 ACC: 3*, at Wake Forest, 2/2/17 **Blocked Shots** Season: N/A Career: 1, at Georgia Tech, 2/11/16 1, at Georgia Tech, 2/11/16 Field Goals Made Season: N/A Career: 8^{*}, at Pittsburgh, 1/2/17 8, at Pittsburgh, 1/2/17 Field Goal Attempts Season: N/A Career: 14, vs. North Carolina, 1/26/17 ACC 14, vs. North Carolina, 1/26/17 Free Throws Made Season: N/A Career: 4!*, vs. Georgia Tech, 3/2/17 ACC: 3*, at Duke, 2/19/17 Free Throw Attempts Season: N/A Career: 6, at Ohio State, 12/1/16 4*, at Duke, 2/19/17 ACC 3-Point Field Goals Made Season: N/A Career: 6*, at Pittsburgh, 1/2/17 ACC: 6*, at Pittsburgh, 1/2/17 3-Point Field Goal Attempts Season: N/A Career: 10, vs. Texas Tech, 11/27/16 8*, vs. North Carolina, 1/26/17 ∆CC· Minutes Season: N/A Career: 36, vs. North Carolina, 1/26/17 36, vs. North Carolina, 1/26/17 ACC * Recorded more than once with most recent listed ! ACC Tournament game

Cornelius Season / Career Highs

24, at Pittsburgh, 1/2/17

Career: 8, at North Carolina, 1/17/16

Career: 24, at Pittsburgh, 1/2/17

Points

ACC

ACC

4 0

10

0

12

20

17 0 13

0

0

0 2

18

1 0

0

Season: N/A

Rebounds

Season: N/A

LAURA CORNELIUS



No. 15/16 Virginia Tech (1/11) ... Playing a career- and game-high 36 minutes, registered 19 points, shooting 5-of-8 from 3-point range, and grabbed six boards versus North Carolina (1/26) ... Notched 15 points, tying for the team lead, against Boston College (1/29), shooting 5-of-6 from the floor, including 3-of-4 from beyond the arc ... At Wake Forest (2/2), logged eight points, a co-team-best five assists and a season-high-tying three steals ... Scored 14 points against Clemson (2/12) ... Had 10 points and a game-leading five assists at No. 13/14 Duke ... Tallied six boards at Virginia Tech (2/23) ... Scored eight points, grabbed a co-game-best five boards and tied her career high in free throws made by finishing 4-of-4 at the line versus Georgia Tech (3/2) in the ACC Tournament opener ... Logged nine points and a team-high four assists in the ACC Tournament quarterfinal win over No. 8/12 Florida State (3/3) ... Pulled down a season-best seven rebounds against FGCU (3/18) in the first round of the NCAA Tournament.

As a Freshman (2015-16): Played in all 33 games, logging double-digit points in six of them ... Led the team in 3-point percentage (42.3) and finished third in 3-pointers made (47) ... Also tied for third on the team in assists (2.5) and ranked fifth in minutes (22.4) ... Posted the third-best 3-point percentage in a single season in program history ... Tied the school record with four 3-pointers made in an NCAA Tournament game ... Became the first Hurricane to make six 3-pointers in a game without a miss and was the eighth (16th occurrence) with at least a half-dozen 3-pointers in a contest ... Finished third in the ACC in 3-point percentage and also ranked third in conferenceonly games with a 43.6 percent clip ... Ranked fourth among ACC freshmen in assists ... One of two ACC players to make six 3-pointers in game without a miss and the only one to do so in an ACC contest ... Made her Hurricane debut against Wright State (11/13), finishing with six points and four assists in 24 minutes ... Scored eight points and dished out a game-high five assists at Old Dominion (11/17) ... Logged her first double-digit scoring game with 10 points against Milwaukee (11/27), shooting 4-of-4 from the floor and 2-of-2 at the stripe ... Tallied a co-game-high five assists to go along with two assists, her first-career multi-steal game, versus UMass Lowell (12/6) ... Scored 12 points in the win over Indiana (12/20) ... In the first ACC game of her career, shot 6-of-6 from 3-point range and 2-of-2 at the line to tally a season-high 20 points in the victory against NC State (12/30) ... Posted five assists and a season-high three steals versus Pittsburgh (1/7) ... Poured in 17 points and shot 5-of-8 from 3-point range at Clemson (1/10) ... Filled the stat sheet in Miami's win at North Carolina (1/17). tallying 13 points, a team-best eight rebounds and a season- and game-high seven assists in a season-high 34 minutes ... Registered co-game-high five assists versus No. 10/10 Louisville (2/25) ... Scored 18 points on 7-of-11 shooting from the floor, including 4-of-6 from beyond the arc. in the NCAA Tournament against South Dakota State (3/19).

High School/Prior to Miami: Graduated from Caland Lyceum ... Played for CTO Amsterdam in Women's First Division in the Netherlands ... Averaged 15.8 points, 6.1 rebounds, 3.3 assists and 2.7 steals per game in 2013-14 ... Listed by ProspectsNation.com as a five-star prospect and the third-best international prospect in her class, including the top point guard ... Named to the Women's First Division All-Star Team in 2014 and helped her team reach the playoff semifinals ... Set the CTO Amsterdam career records for points, assists and steals, as well as ranked third in rebounds ... Named the Rookie of the Year in the Dutch Eredivisie in 2012-13 after posting 12.0 points, 4.3 rebounds, 4.0 assists and 1.6 steals per game ... Helped her team advance to the playoff semifinals that season ... Recorded 6.7 points, 3.3 rebounds, 2.8 assists and 1.0 steal per game in 2011-12 ... In July 2015, led the FIBA U19 World Championship in assists (6.7) and ranked fifth in average efficiency rating (18.1) ... Part of the first Dutch team regardless of age or gender to win a top-flight medal at a European Championship, earning bronze at the FIBA U20 European Championship in July 2015 ... Ranked eighth in the tournament in 3-point percentage (42.9) and ninth in assists (2.9) ... Averaged 11.4 points per game at the FIBA U19 World Championship in July 2013 ... Selected to the All-Star Five at the FIBA U18 European Championship Division A in July 2013 after finishing first in free throw percentage (85.2), seventh in 3-point percentage (40.0), eighth in field goal percentage (42.7) and ninth in assists (3.0) ... Also played in four other FIBA competitions from 2010-15, for a total of eight.

Personal: Full name is Laura Cornelius ... Born Feb. 8, 1996 ... Parents are Ernst-Jan Cornelius and Marie-Louise Cornelius-DeJonge ... Father is an agriculture official and mother works at a law firm ... Has a younger brother, Stefan ... Intends to major in public health ... Favorite athletes are Stephen Curry because of his shooting ability and great skills, and LeBron James because of his strong mentality and athleticism ... Best sports memory is winning the bronze medal at the 2015 U20 FIBA European Championship Division A ... Chose Miami because of its basketball program and high-level academics ... Committed to Miami over Duke, Gonzaga, Iowa State and Kansas State.

CAREE	R ST	ATIS	STICS		Tota	ıl		3-P(oint		Free	Throw	s		Rebo	ounds								Scoring
Year	GP	GS	Min	Avg	FG	FGA	Pct	FG	FGA	Pct	FT	FTA	Pct	Off	Def	Tot	Avg	PF	FO	Ast	TO	Blk	Stl	Pts Avg
2015-16	33	0	738	22.4	66	167	.395	47	111	.423	8	10	.800	14	53	67	2.0	55	1	84	56	1	23	187 5.7
2016-17	31	6	799	25.8	87	215	.405	44	118	.373	31	41	.756	25	77	102	3.3	59	1	88	77	0	38	249 8.0
2017-18	0	0	0	0.0	0	0	.000	0	0	.000	0	0	.000	0	0	0	0.0	0	0	0	0	0	0	0 0.0
TOTAL	64	6	1537	24.0	153	382	.401	91	229	.397	39	51	.765	39	130	169	2.6	114	2	172	133	1	61	436 6.8



ERYKAH DAVENPORT SENIOR | FORWARD/CENTER | 6-2



Davenport Season / Career Highs

24, at Notre Dame, 1/4/18

Season: 24, at Notre Dame, 1/4/18

Career: 24, at Notre Dame, 1/4/18

Season: 19. vs. New Orleans. 11/21/17

Career: 19, vs. New Orleans, 11/21/17

Season: 3*, vs. Alabama State, 12/15/17 Career: 3*, vs. Alabama State, 12/15/17

2*, vs. Syracuse, 1/18/18

15, vs. Duke, 2/7/16

Season: 6, vs. Louisville, 1/28/17

Career: 6, vs. Louisville, 1/28/17

ACC: 6, vs. Louisville, 1/28/17 Blocked Shots

Season: 3, vs. Kentucky, 12/10/17

Season: 12, at Notre Dame, 1/4/18

Career: 12, at Notre Dame, 1/4/18

Season: 19, at Notre Dame, 1/4/18 Career: 19, at Notre Dame, 1/4/18

Season: 10, at Virginia Tech, 1/28/18 Career: 10, at Virginia Tech, 1/28/18

Season: 12, at Virginia Tech, 1/28/18 Career: 12, at Virginia Tech, 1/28/18

12, at Notre Dame, 1/4/18

19, at Notre Dame, 1/4/18

10, at Virginia Tech, 1/28/18

12, at Virginia Tech, 1/28/18

Field Goals Made

Field Goal Attempts

Free Throws Made

Free Throw Attempts

3-Point Field Goals Made

3-Point Field Goal Attempts

Career: 1, vs. Virginia Tech, 2/21/16

Season: 35, vs. Kentucky, 12/10/17

Career: 35, vs. Kentucky, 12/10/17

34. vs. Duke. 12/31/17

1, vs. Virginia Tech, 2/21/16

N/A

Career: 5, at Loyola Chicago, 11/21/15 ACC: 2*, vs. Florida State, 2/11/18

Points

ACC:

ACC:

ACC

ACC:

ACC:

ACC:

ACC:

ACC:

∆CC· Minutes

ACC

Season: N/A Career: N/A

Season: N/A

Steals

Assists

Rebounds

Decatur, Ga. | Tucker

Opp at Ke vs. A Char at St Gran Texa at O Old

- Logged 11 doubledoubles in her career, including four against ranked teams, six versus ACC opponents and nine this season Has six 20-point outings this year after tallying zero in her first three campaigns

Suffered a lower extremity injury versus Sacramento State (12/18/17) and played iust three minutes

In Miami's victory over Southern Illinois (12/20/17), did not play for the first time as a collegian, snapping a streak of 110 straight appearances

FIU Vermont 10 6 16 0 0 0 2 at Colorado 8 19 New Orleans Maine 20 5 12 11 15 6 Maryland Michigan State 2 St. John's 7 12 14 4 8 12 7 1 23 Kentucky Alabama State Loyce at FI Copp Mair Flori at Pi at No Notr Bost at Sy Nort Bost at Sy Nort Bost at Sy Clen at Di at Virgij Clen at Virgi Clen vs. C vs. C FGCI Quir vs. Sacramento State vs. Southern Illinois -9 14 5 3 11 13 10 9 5 12 13 24 Bethune-Cookman Duke at Notre Dame 0 0 6 Wake Forest at Florida State 2 10 21 10 10 22 at Clemson 2 Svracuse at Boston College Louisville at Virginia Tech 0 0 20 0 21 11 5 12 0 0 0 at North Carolina NC State Florida State Pittsburgh at Virginia at Georgia Tech Virginia Tech

2017-18

Opposition

2016-17				2015-16
osition	Р	R	Α	Opposition P R A
entucky	10	5	0	Wright State 2 4 0
Albany	10	4	1	Bethune-Cookman 6 6
rlotte	11	4	2	at Old Dominion 10 9 0
t. John's	16	9	1	at Loyola Chicago 6 9 2
nbling State	9	2	0	at Charlotte 3 4 0
as Tech	8	8	1	Milwaukee 8 6 0
hio State	10	10	0	La Salle 12 3
Dominion	8	5	0	Illinois 6 1 0
ola Chicago	10	9	0	Coppin State 10 7 0
IU	4	5	0	UMass Lowell 10 5 0
pin State	15	4	0	vs. Baylor 2 2 0
ne	11	10	1	vs. Indiana 2 5 0
ida State	0	1	0	FIU 11 4
ittsburgh	8	6	1	NC State 0 5 0
C State	3	8	0	at Virginia 9 5 (
re Dame	2	5	0	Pittsburgh 6 4
inia Tech	2	0	0	at Clemson 12 4 0
ouisville	2	5	0	Wake Forest 2 2 0
yracuse	0	2	0	at North Carolina 4 5
th Carolina	4	4	0	Florida State 2 2 2
ton College	2	4	0	at Virginia Tech 9 7 (
/ake Forest	8	4	0	Syracuse 2 8 0
lorida State	9	5	0	at Boston College 8 9
inia	6	1	0	Duke 6 15
nson	10	5	1	at Georgia Tech 12 4 (
uke	6	2	0	at Notre Dame 4 2 0
irginia Tech	5	5	1	Virginia Tech 5 7 2
rgia Tech	8	2	2	Louisville 7 2 0
Georgia Tech	7	5	0	at Florida State 9 7 0
lorida State	6	2	1	vs. Pittsburgh 6 5
Duke	4	5	0	vs. Florida State 4 8 0
U	4	8	0	vs. Notre Dame 8 4 0
nipiac	5	8	0	vs. South Dakota State 0 2 0

	2014-15			
<u>A</u>	<u>Opposition</u>	P	R	<u>A</u>
0	Oakland	6	2	0
1	at Middle Tennessee	0	2	0
0	North Florida	2	4	0
2	Arizona State	4	2	0
0	Illinois State	5	2	0
0	Tulsa	0	0	0
1	Wisconsin	0	2	0
0	Jacksonville	9	5	1
0	Coppin State	5	5	0
0	vs. UCLA	4	4	0
0	at Tulane	4	0	0
0	Florida A&M	1	5	0
1	LSU	0	1	0
0	Boston College	7	4	0
0	Notre Dame	0	0	0
1	at Virginia Tech	2	5	0
0	Clemson	2	2	0
0	at Duke	4	7	1
1	Virginia	3	9	0
2	at Louisville	0	2	0
0	at Pittsburgh	13	8	0
0	Virginia Tech	5	7	0
1	at Florida State	2	3	0
1	at Syracuse	8	5	0
0	Georgia Tech	0	3	0
0	at NC State	4	3	1
2	North Carolina	10	3	0
0	at Wake Forest	4	2	0
0	Florida State	5	3	0
1	vs. Virginia	0	2	0
0	vs. Notre Dame	1	3	0
0	vs. Washington	6	13	1
0	at Iowa	0	3	0

- In Miami's victory over New Orleans (11/21/17), had the 18th 19-rebound game in

program history, tied for ninth on the single-game list and good for the most since Tamara James had 21 in 2002

- Against New Orleans (11/21/17) and Maine (11/24/17), became the first Hurricane with a double-double in consecutive games since Shawnice Wilson on 3/8/13 and 3/24/13, as well as the first with 30 rebounds in a two-game stretch since Wilson did so in the same two

- Versus New Orleans (11/21/17), Maine (11/24/17) and Maryland (11/26/17), became the first Miami player with double-digit rebounds in three straight games since Shawnice Wilson on 2/21/13, 2/24/13 and 2/28/13

- Against Clemson (1/14/18), Syracuse (1/18/18) and Boston College (1/21/18), became the first Miami player with three consecutive double-doubles since Shawnice Wilson on 2/21/13, 2/24/13 and 2/28/13

- Team co-captain represented Miami at 2017 ACC Women's Basketball Media Day

- First Hurricane freshman in the Meier era to record 13 rebounds in a game away from home (3/20/15 vs. Washington), with Shenise Johnson (FIU, 11/25/08) the only prior one with even 12

- Possesses quality composure and leadership, as well as tremendous athleticism

- Runs the floor well, has great speed and has improved her game to include pinch post play and a 10-foot jump shot

As a Senior (2017-18): Katrina McClain Award Watch List, Miami Thanksgiving Tournament All-Tournament Team

As a Junior (2016-17): Miami Holiday Tournament All-Tournament Team

Played in all 33 games, starting the first 18 outings and the final 12 for a total of 30 ... Scored double-digit points nine times, including eight times in the first 12 games of the season ... Posted 10 rebounds twice and had five steals three times ... Finished with two double-doubles ... Led the Hurricanes in field goal percentage (min. 1 FGM per game, 56.5) ... Ranked second on the team in blocked shots (23), rebounding (4.9), offensive rebounding (2.0) and defensive rebounding (2.9) ... Placed third among Hurricanes in steals (1.4), fourth in field goals made (95) and fifth in both scoring (6.8) and free throws made (33) ... Paced Miami in scoring twice and led or co-led the team in rebounding seven times ... Just missed qualifying for the ACC field goal percentage leaderboard and would have finished fifth if eligible ... Had 10 points and five rebounds in the season opener at No. 19/19 Kentucky (11/11) ... Posted 10 points and a co-game-high three steals versus Albany (11/13), finishing 4-of-5 at the line ... Notched 11 points on 5-of-5 shooting to go along with a game-leading four steals and a career-high-tying two assists against Charlotte (11/16) ... Set career highs in points (team-high 16) and minutes (34) at St. John's (11/20), as well as posted co-season-highs in field goals made (six), free throws made (four) and blocks (co-game-high two), plus grabbed nine rebounds ... Marked the fourth game in a row she scored in double figures ... Shot 3-of-3 from the field and from the line to finish with nine points against Grambling State (11/25) ... Logged eight points and eight rebounds versus Texas Tech (11/27) ... Posted 10 points on 5-of-7 shooting and a co-season-high 10 rebounds, good for the team lead, in the overtime victory at No. 9/10 Ohio State (12/1), earning her first double-double in 32 minutes of action ... Recorded eight points, five rebounds, a co-season-high five steals and a co-season-high two blocks, leading all players in the

Continued on next page

* Recorded more than once with most recent listed

ERYKAH DAVENPORT



latter two categories, versus Old Dominion (12/4) ... Finished with 10 points on 5-of-6 shooting to go along with a game-best nine rebounds against Loyola Chicago (12/6) ... Scored a co-game-high 15 points on 6-of-7 shooting from the field versus Coppin State (12/19) ... Registered her second double-double against Maine, tallying 10 points on 5-of-7 shooting and a game-best 10 boards, tying her season high ... Recorded eight points and a team-leading six rebounds to go along with a co-game-high two steals at Pittsburgh (1/2) ... Had a co-game-high three steals versus No. 7/6 Notre Dame (1/8) ... Grabbed eight rebounds in the win at RV/No. 23 NC State (1/5) ... Logged a season-high-tying five steals, tied for the game lead, against Boston College (1/29) ... At Wake Forest (2/2), had eight points and a co-season-high two blocked shots, tying for the game high ... Posted nine points, a team-high-tying five rebounds and a co-season-best two blocks, good for the game lead, at fifth-ranked Florida State (2/6) ... Against Virginia (2/9), led the team with a pair of blocks, notching two for the third game in a row ... Tallied 10 points, a co-team-high five boards and a game-best five steals, tying a season high, versus Clemson (2/12) ... Finished with eight points and a career-high-tying two steals against Georgia Tech (2/26) ... Co-led all players with five rebounds versus Georgia Tech (3/2) in the ACC Tournament opener ... Notched eight rebounds in both of Miami's NCAA Tournament games, against FGCU (3/18) and Quinnipiac (3/20), tying for the team lead in the latter.

As a Sophomore (2015-16): Played in all 33 games, starting the first 11 contests and the final 10 for a total of 21 ... Scored in double figures seven times ... Lone Hurricane to tally five blocked shots in a game and tied for the most rebounds (15) and steals (five) on the team in a game all season ... Led Miami in defensive rebounds (3.6) and finished second in blocked shots (25) ... Ranked third on the team in field goal percentage (51.2) and rebounding (5.2) ... Fourth among Hurricanes in offensive rebounding (1.6) and free throws attempted (72), as well as fifth in steals (31) ... Averaged 6.2 points, scoring a total of 203 points on the season ... Made her first-career start in the season opener against Wright State (11/13) ... Nearly recorded a double-double with 10 points on 5-of-6 shooting and a co-game-high nine rebounds at Old Dominion (11/17) ... Led the Hurricanes in rebounding for the second game in a row with nine at Loyola Chicago (11/21) ... Scored 12 points, recorded four steals and blocked two shots versus La Salle (11/29) ... Recorded double-digit points in back-to-back games for the first time in her career with 10 against both Coppin State (12/4) and UMass Lowell (12/6) ... Posted 11 points in Miami's victory over FIU (12/22) ... Tallied 12 points at Clemson (1/10) ... Finished with nine points and a co-team-high seven boards at Virginia Tech (1/28) ... Led all players with eight rebounds against eventual NCAA runner-up Syracuse (2/1) ... Scored eight points and grabbed a game-high nine rebounds versus Boston College (2/4) ... Set a career best with a game-high 15 rebounds in the Hurricanes' victory over Duke (2/7), marking her fourth straight game with at least seven boards ... Logged 12 points on 5-of-7 shooting blocked a pair of shots in her first-career game in her home state when Miami won at Georgia Tech (2/11) ... Tied for the team lead with seven rebounds against Virginia Tech (2/21) ... Registered nine points, seven rebounds, a game- and career-high five steals and two blocks at

As a Freshman (2014-15): Played in all 33 games, twice scored double figures and finished second on Miami with 18 blocks ... Ranked fifth on the team with 121 rebounds on the season and had the most boards of any Hurricane in a single game with 13 in the first round of the NCAA Tournament ... Had six points, two rebounds and one block in her Hurricane debut against Oakland (11/14) ... Recorded a block in each of the first five games of her career ... Set then-career bests in points (nine), rebounds (five), field goals (four) and field goal attempts (six) in the win over Jacksonville (12/6), with her five boards tying for the team lead ... Recorded multiple blocks for the first time in her career in Miami's win over Boston College (1/4) ... Set a season high with three steals at Virginia Tech (1/11) and also had five rebounds ... Set a then-career best with a team-high seven rebounds and also played a season-high 24 minutes at No. 16/14 Duke (1/18) ... Set a new career high in rebounds for the second consecutive game, this time grabbing nine to tie for the game's top mark in the win over Virginia (1/21) ... Recorded a season-high 13 points and pulled down eight rebounds, including a career-high six on the offensive end, at Pittsburgh (2/1), while also equaling her career best with two blocks ... Had seven rebounds in the win over Virginia (2/5), the fourth time in a five-game stretch she had seven-plus boards ... Posted eight points against No. 17/14 North Carolina (2/22), giving her 100 points as a Hurricane ... Led all players with a season-high 13 rebounds in the win over No. 6 seed Washington (3/20) in the first round of the NCAA Tournament, with the 13 boards placing her tied for seventh in program history with a block in multiple NCAA Tournament games when she recorded one in the second round against third-seeded lowa (3/22).

High School: Graduated from Tucker High School ... Averaged 15.0 points, 10.0 rebounds, 6.0 assists and 4.0 steals per game as a senior, leading her team in scoring, rebounding and steals ... Ranked as a three-star prospect and top-25 forward recruit by ESPN HoopGurlz ... Selected as the 5A Georgia Player of the Year as a senior ... Team captain and team MVP as both a junior and senior ... Won the first state title in school history as a senior, finishing the season with a 27-4 record ... Averaged 16 points and nine rebounds as a junior ... Named all-state as a sophomore and junior ... Received a varsity letter in basketball all four years of high school ... Played on the volleyball team as a junior and senior ... Junior class president ... Graduated with honors distinction ... Member of the beta club ... Part of the Cupcake Kids, a volunteer organization ... High school prom queen ... Notable Tucker alumni in athletics include Dwayne Harris of the New York Giants and former NBA player MarShon Brooks, who now plays in China.

Personal: Full name is Erykah Joyn'e Davenport ... First name is pronounced like Erica ... Nickname is "E" ... Born July 24, 1996 ... Mother is Quovadis Davenport ... Has an older brother, Erus ... Majoring in broadcast journalism ... Enjoys singing and taking pictures ... Favorite athlete is Érika de Souza of the Atlanta Dream.

CAREE					Tota			3-P(Free	Throw	s			ounds								Scoring
Year	GP	GS	Min	Avg	FG	FGA	Pct	FG	FGA	Pct	FT	FTA	Pct	Off	Def	Tot	Avg	PF	FO	Ast	TO	Blk	Stl	Pts Avg
2014-15	33	0	409	12.4	50	114	.439	0	0	.000	16	37	.432	47	74	121	3.7	76	2	4	48	18	21	116 3.5
2015-16	33	21	591	17.9	83	162	.512	0	1	.000	37	72	.514	53	119	172	5.2	80	3	14	53	25	31	203 6.2
2016-17	33	30	609	18.5	95	168	.565	0	0	.000	33	60	.550	65	97	162	4.9	86	3	13	50	23	45	223 6.8
2017-18	24	24	605	25.2	112	213	.526	0	0	.000	64	99	.646	83	130	213	8.9	69	0	22	50	18	35	288 12.0
TOTAL	123	75	2214	18.0	340	657	.518	0	1	.000	150	268	.560	248	420	668	5.4	311	8	53	201	84	132	830 6.7





Geldof Season / Career Highs

Season: 8*, vs. Sacramento State, 12/18/17

Career: 8*, vs. Sacramento State, 12/18/17

Season: 8, vs. Sacramento State, 12/18/17 Career: 8, vs. Sacramento State, 12/18/17

3*, at Florida State, 1/11/18

1, at Boston College, 1/21/18

Season: 1*, at Boston College, 1/21/18

Career: 1*, at Boston College, 1/21/18

4, at Syracuse, 1/22/17

Points

ACC:

ACC:

ACC

Steals

Assists

Rebounds

SOPHOMORE | CENTER | 6-6

Ostend, Belgium | KA Redingenhof Leuven

- After participating in just 12 of 33 games as a freshman. played in each of Miami's first 13 games this season

- Had at least eight points and seven rebounds in back-to-back games, against Alabama State (12/15/17) and Sacramento State (12/18/17), after never reaching either number once previously

- Blocked four shots in the victory over Vermont (11/12/17), matching her total from the entire 2016-17 season

Tallest player Miami has signed out of high school under Katie Meier

- Joins fellow 6-foot-6 center Shawnice "Pepper" Wilson as the two tallest Hurricanes to play for Meier

- Highly-skilled post player with great fluidity and dexterity for her size, allowing her to play in Miami's system

- Added about 15 pounds to her frame since her freshman year and is a player whose potential and development the staff is excited about

- Gained confidence while playing with the Belgian National Team at the 2017 FIBA European Championships, as the team won a bronze medal

2017-18				2016
Opposition	Р	R	<u>A</u>	Opposition
FIU	3	2	0	at Kentucky
Vermont	7	3	0	vs. Albany
at Colorado	5	4	0	Charlotte
New Orleans	6	3	0	at St. John's
Maine	6	2	0	Grambling State
Maryland	5	2	1	Texas Tech
Michigan State	0	1	0	at Ohio State
St. John's	4	5	0	Old Dominion
Kentucky	0	0	0	Loyola Chicago
Alabama State	8	7	1	at FIU
vs. Sacramento State	8	8	0	Coppin State
vs. Southern Illinois	0	3	0	Maine
Bethune-Cookman	4	3	0	Florida State
Duke	-	-	-	at Pittsburgh
at Notre Dame	-	-	-	at NC State
Wake Forest	0	0	0	Notre Dame
at Florida State	0	3	0	Virginia Tech
at Clemson	0	0	0	at Louisville
Syracuse	-	-	-	at Syracuse
at Boston College	3	2	1	North Carolina
Louisville	-	-	-	Boston College
at Virginia Tech	0	0	0	at Wake Forest
at North Carolina	0	1	0	at Florida State
NC State	0	2	0	Virginia
Florida State	2	0	0	Clemson
Pittsburgh	-	-	-	at Duke
at Virginia	-	-	-	at Virginia Tech
at Georgia Tech	-	-	-	Georgia Tech
Virginia Tech	-	-	-	vs. Georgia Tech
				vs. Florida State
				vs. Duke
				FGCU
				Quinnipiac

2016-17

3 0

1 2 0

2

0

3

0 0

0

0 С

2 0

0 2 0

2 0

2

2 1 0

2017-18

As a Freshman (2016-17): Played in 12 games and ended the year with 17 points, 16 rebounds and four blocked shots ... Shot 53.8 percent from the floor, connecing on seven of her 13 field goal attempts ... Made all three of her free throws ... Debuted with a co-season-high three rebounds and one blocked shot against Albany (11/13) ... Notched her first three points, plus two rebounds, versus Grambling State (11/25) in her first home appearance ... Logged two points and two rebounds in a season-high eight minutes against Coppin State (12/19) ... Had two points and one rebound at Pittsburgh (1/2) in her first ACC action ... Scored a season-best four points and pulled down a pair of rebounds at RV/No. 24 Syracuse (1/22) ... Recorded two points and season-high-tying three boards against Clemson (2/12).

High School/Prior to Miami: Graduated from KA Redingenhof Leuven ... Ranked by ProspectsNation. com as a four-star recruit and the No. 18 international player in her class, including fifth among post players ... Averaged 8.1 points and 8.3 rebounds per game at the U20 FIBA European Championship Division A in July 2016 ... Tallied 10.2 points, 8.1 rebounds and 2.1 blocks per contest at the FIBA U18 European Championship Division A in August 2015 ... Led all players in the event in blocks per game and single-game blocks (five), plus ranked ninth in defensive rebounds per contest (5.9) ... Notched 8.7 points and 6.1 rebounds a game at the FIBA U19 World Championship in July 2015 ... Averaged 10.8 points, 6.8 rebounds and 3.8 blocks an outing at the FIBA U16 European Championship Division A in July 2013 ... Logged two double-doubles in the tournament, led all players in blocks per game and single-

Steals
Season: 2*, at Boston College, 1/21/18
Career: 2*, at Boston College, 1/21/18
ACC: 2, at Boston College, 1/21/18
Blocked Shots
Season: 4, vs. Vermont, 11/12/17
Career: 4. vs. Vermont. 11/12/17
ACC: 1*, at Boston College, 1/21/18
Field Goals Made
Season: 4*, vs. Sacramento State, 12/18/17 Career: 4*, vs. Sacramento State, 12/18/17
Career: 4*. vs. Sacramento State. 12/18/17
ACC: 2, at Syracuse, 1/22/17
Field Goal Attempts
Season: 8, vs. Alabama State, 12/15/17
Career: 8, vs. Alabama State, 12/15/17
ACC: 2*, at Boston College, 1/21/18
Free Throws Made
Season: 3, vs. Vermont, 11/12/17
Career: 3, vs. Vermont, 11/12/17
ACC: 2, vs. Clemson, 2/12/17
Free Throw Attempts
Season: 4, vs. Vermont, 11/12/17
Career: 4, vs. Vermont, 11/12/17
ACC: 2 [*] , at Virginia Tech, 1/28/18
3-Point Field Goals Made
Season: N/A
Career: N/A
ACC: N/A
3-Point Field Goal Attempts
Season: N/A
Career: N/A
ACC: N/A
Minutes
Season: 20, vs. Sacramento State, 12/18/17
Career: 20, vs. Sacramento State, 12/18/17
ACC: 17, at Boston College, 1/21/18
,,

* Recorded more than once with most recent listed

game blocks (10), as well as finished fourth in field goal percentage (45.7) ... Also played in three other FIBA tournaments with Belgium from 2012-16 for a total of seven ... Participated in the EuroCup with the Lotto Young Cats in both 2014 and 2015 ... Soccer player Dries Mertens of the Belgian Men's National Team and former Alabama men's basketball player Retin Obasohan also attended KA Redingenhof Leuven.

Personal: Full name is Serena-Lynn Petra G Geldof ... The "G" in her middle name is for her godfather, whose name is Guy ... Goes by Serena ... Born March 2, 1997 ... Parents are Paul Covemaecker and Sandra Geldof ... Father is a mechanist and mother is a physiotherapist ... Has an older stepbrother, Vic ... Intends to major in forensic science ... Career goal is to be a forensic scientist for the police ... Enjoys swimming, lifeguarding and reading ... Favorite athletes are Ann Wauters and Emma Meesseman because they are Belgian centers who played in the WNBA ... Best sports memory is winning a tournament in Vienna ... Chose Miami because of the coaching staff, the vibe of the team and Katie Meier's familiarity with playing overseas ... Committed to Miami over Illinois.

CAREE	R ST/	ATIS	STICS		Tota			3-Pc	oint		Free	Throw	s		Rebo	ounds								Scor	ring
Year	GP	GS	Min	Avg	FG	FGA	Pct	FG	FGA	Pct	FT		Pct			Tot	Avg	PF	FO	Ast	TO	Blk	Stl	Pts	Avg
2016-17	12	0	52	4.3	7	13	.538	0	0	.000	3	3	1.000	7	9	16	1.3	11	0	0	4	4	3	17	1.4
2017-18	21	0	201	9.6	26	57	.456	0	0	.000	9	21	.429	23	28	51	2.4	33	1	3	16	23	11	61	2.9
TOTAL	33	0	253	7.7	33	70	.471	0	0	.000	12	24	.500	30	37	67	2.0	44	1	3	20	27	14	78	2.4



Mykea Gray

FRESHMAN | GUARD | 5-4



Upper Marlboro, Md. | National Christian Academy

 Scored double-digit points in each of her first six collegiate games, posting over 20 in three of them

- One of two players in program history to win multiple ACC Rookie of the Week honors, along with Shenise Johnson (three in 2008-09)

- Meier's second recruit at Miami from Maryland, following teammate Khaila Prather, who is also from Upper Marlboro

- Fourth player 5-foot-4 or shorter whom Katie Meier has coached at Miami. along with 5-foot-2-inch Renee Taylor (2005-07), 5-foot-3-inch Lee Anna Osei (2009-10) and 5-foot-4-inch Tara Schwitter (2013-14)

Electrifying point guard who reminds Katie Meier of Renee Taylor

 Plays downhill all the time offensively and is also a deceptively good, smart defender

As a Freshman (2017-18): Two-time ACC Rookie of the Week (11/13/17, 11/27/17), Miami Thanksgiving Tournament All-Tournament Team

High School: Graduated from SHABACH! Christian Academy Homeschool and played basketball for National Christian Academy ... Listed by

ProspectsNation.com as a four-star recruit, the No. 60 overall player and the No. ... Ranked as a four-star prospect and the No. 69 prospect in the country by espnW HoopGurlz. as well as the No. 14 point quard and third-best player in Maryland ... Two-time Washington Post First Team All-Met selection and a McDonald's All-American Game nominee ... Averaged 18.9 points per game as a senior, helping her team to a 25-7 record and a No. 3 finish in the Washington Post's area rankings ... Tabbed as the Maryland Gatorade Player of the Year and a USA TODAY First Team All-State pick as a junior ... Logged 18.1 points, 4.2 assists and 2.9 assists, as her team finished a perfect 30-0 ... Attended Capital Christian Academy as a freshman ... Member of the honor society ... Played on the AAU circuit with the Fairfax Stars and won the Nike EYBL championship in 2015 ... Dante Taylor, a 2013 McDonald's All-American, also played for National Christian Academy, as did Kevin Durant for his first two years of high school.

Personal: Full name is Mykea Denise Gray ... First name is pronounced My-KEY-Uh ... Nickname is Kea ... Born May 19, 1998 ... Parents are Michael II and Nakia Gray ... Father is a realtor and mother is a lawyer ... Has a younger brother, Michael III ... Intends to major in criminal justice ... Career goal is to be an FBI agent ... Enjoys dancing and listening to music ... Favorite athlete is Kyrie Irving because of how difficult he is to guard ... Best sports memory is hitting a gamewinning shot at the buzzer while playing up in age as a seventh grader and hugging her dad

2017-18				Gray Season / Career Highs
Opposition	Р	R	_ <u>A</u>	
FIU	27	3	5	Points
Vermont	21	1	0	Season: 27, vs. FIU, 11/10/17
at Colorado	10	2	3	Career: 27, vs. FIU, 11/10/17
New Orleans	13 16	2	4 4	ACC: 14*, at North Carolina, 2/4/18
Maine Maryland	21	0	4	
Michigan State	4	3	2	Rebounds
St. John's		0	2	Season: 7, vs. NC State, 2/8/18
Kentucky		1	1	Career: 7. vs. NC State. 2/8/18
Alabama State	18	3	5	ACC: 7, vs. NC State, 2/8/18
vs. Sacramento State	10	3	4	Assists
vs. Southern Illinois	9	1	3	
Bethune-Cookman		4	3	Season: 5 [*] , vs. Florida State, 2/11/18
Duke	7	1	0	Career: 5 [*] , vs. Florida State, 2/11/18
at Notre Dame	7	1	2	ACC: 5, vs. Florida State, 2/11/18
Wake Forest	2	3	0	Steals
at Florida State	11 14	1 0	1 0	
at Clemson Svracuse	9	2	2	Season: 4, vs. Sacramento State, 12/18/17
at Boston College	7	1	0	Career: 4, vs. Sacramento State, 12/18/17
Louisville		0	4	ACC: 3*, vs. Florida State, 2/11/18
at Virginia Tech	5	0	3	Blocked Shots
at North Carolina	14	1	3	
NC State	4	7	2	Season: N/A
Florida State	8	1	5	Career: N/A
Pittsburgh	-	-	-	ACC: N/A
at Virginia	-	-	-	Field Goals Made
at Georgia Tech	-	-	-	
Virginia Tech	-	-	-	Season: 8*, vs. Bethune-Cookman, 12/28/
				Career: 8 [*] , vs. Bethune-Cookman, 12/28/
				ACC: 5, at Clemson, 1/14/18
				Field Goal Attempts
Vo. 16 poin	t c	111	ar/	
in hour or hour	ιų	ju	ai	Carper: 17 vs. Vermont 11/12/17

Florida State, 2/11/18 nde Bethune-Cookman, 12/28/17 Bethune-Cookman, 12/28/17 lemson, 1/14/18 empts Vermont, 11/12/17 Career: 17, vs. Vermont, 11/12/17 ACC: 16, vs. Louisville, 1/28/17 Free Throws Made Season: 8, vs. FIU, 11/10/17 Career: 8, vs. FIU, 11/10/17 6, at Florida State, 1/11/18 Free Throw Attempts Season: 11, vs. FIU, 11/10/17 Career: 11, vs. FIU, 11/10/17 7, at Florida State, 1/11/18 3-Point Field Goals Made Season: 4*, vs. Bethune-Cookman, 12/28/17 Career: 4*, vs. Bethune-Cookman, 12/28/17 at North Carolina, 2/4/18 ACC. 3-Point Field Goal Attempts Season: 8*, vs. Vermont, 11/12/17 Career: 8*, vs. Vermont, 11/12/17 ACC 7, vs. Duke, 12/31/17 Minutes Season: 35, vs. FIU, 11/10/17

Career: 35, vs. FIU, 11/10/17 34, vs. Louisville, 1/28/17 ACC

* Recorded more than once with most recent listed

afterwards ... Chose Miami because it was the best school she visited in terms of the combination of academics and basketball ... Committed to Miami over DePaul, George Washington, Georgia, Penn State, Rhode Island, Seton Hall, USF and Temple.

CAREER STATISTICS Free Throws Rebounds Total 3-Point Scoring Pct Year GP GS Min Avg FG FGA Pct FG FGA Pct F1 FTA Off Def Tot Avq PF FO ∆st TO Rik Pts Δνα 2017-18 619 24.8 93 291 TOTAL 619 117 780 47 6 90 29



KEYANNA HARRIS



SENIOR | FORWARD | 6-0

Riviera Beach, Fla. | William T. Dwyer

Qu

2 0

5 9 1

10 2 7

5 13

2017-18

<u>Oppositior</u> FIU

Vermont

Maine Maryland Michigan State St. John's

Kentucky Alabama State vs. Sacramento State vs. Southern Illinois

Duke

Bethune-Cookman

at Notre Dame

at Florida State

at Virginia Tech at North Carolina

Wake Forest

at Clemson

Syracuse at Boston College

Louisville

NC State Florida State Pittsburgh

at Virginia

at Georgia Tech Virginia Tech

at Colorado

New Orleans

In the win at Virginia Tech (1/28/18), grabbed double-digit rebounds for the first time and had her first double-double

 Has tallied five-plus steals in a game six times as a Hurricane - Started 27 of 33 games as a junior after starting none in her first two years as a Hurricane Went to high school with Gage Batten, a fullback on the Miami football team in 2015 and 2016

- Really active, high-energy player who makes hustle plays and excels in pressing situations Has become more of a facilitator and some one whom the ball can swing through and will make the right reads

As a Junior (2016-17): Played in all 33 games and started 27, including each of the final 12 ... Averaged 4.8 points, 3.5 rebounds, 1.0 assist and 1.8 steals in 20.1 minutes per game ... Recorded double-digit points four times ... Placed

second on the team in steals, plus fourth in rebounding and offensive rebounding (1.5) ... Ranked fifth on Miami in both assists, blocks and minutes ... Led or co-led the Hurricanes in

]					
2016-17					2015-16				2014-15
position	Р	R	A		<u>Opposition</u>	P	R	<u>A</u>	Opposition P R
Kentucky	4	3	0		Wright State	4	1	0	Oakland 0 0
Albany	11	4	0		Bethune-Cookman	0	1	2	at Middle Tennessee 0 0
arlotte	2	9	3		at Old Dominion	2	1	1	North Florida 2 1
St. John's	2	5	0		at Loyola Chicago	2	2	0	Arizona State
ambling State	7	8	3		at Charlotte	10	3	0	Illinois State 9 2
xas Tech	4	5	1		Milwaukee	4	5	0	Tulsa 0 1
Ohio State	8	6	1		La Salle	3	2	0	Wisconsin 0 0
d Dominion	2	3	3		Illinois	0	0	0	Jacksonville 2 2
yola Chicago	4	3	1		Coppin State	10	5	1	Coppin State 2 1
FIU	6	5	1		UMass Lowell	8	2	2	vs. UCLA
ppin State	6	4	2		vs. Baylor	0	0	0	at Tulane 0 0
ine	9	2	0		vs. Indiana	2	0	0	Florida A&M 0 2
orida State	5	4	3		FIU	4	4	4	LSU
Pittsburgh	2	6	1		NC State	2	2	1	Boston College 0 0
NC State	6	3	0		at Virginia	0	2	1	Notre Dame
itre Dame	2	2	3		Pittsburgh	5	4	0	at Virginia Tech 0 0
ginia Tech	3	2	1		at Clemson	0	3	2	Clemson 0 1
Louisville	0	0	0		Wake Forest	0	1	0	at Duke 0 1
Syracuse	0	0	0		at North Carolina	5	2	0	Virginia 0 0
rth Carolina	17	1	2		Florida State	1	0	2	at Louisville
ston College	0	4	2		at Virginia Tech	3	0	0	at Pittsburgh 0 1
Wake Forest	10	3	1		Syracuse	2	3	0	Virginia Tech 0 1
Florida State	0	1	0		at Boston College	2	2	1	at Florida State 2 1
ginia	8	5	1		Duke	0	3	0	at Syracuse 5 0
emson	6	5	1		at Georgia Tech	2	1	1	Georgia Tech 0 0
Duke	6	2	0		at Notre Dame	3	1	0	at NC State 0 1
Virginia Tech	5	6	0		Virginia Tech	2	1	0	North Carolina
orgia Tech	3	2	0		Louisville	5	4	0	at Wake Forest 3 0
Georgia Tech	3	1	0		at Florida State	-	-	-	Florida State 0 0
Florida State	4	3	2		vs. Pittsburgh	2	1	0	vs. Virginia
Duke	0	2	1		vs. Florida State	0	2	0	vs. Notre Dame
CU	4	3	1		vs. Notre Dame	4	1	0	vs. Washington
innipiac	10	5	0		vs. South Dakota State	6	3	1	at lowa
				1					

rebounding five times and co-led the team in assists once ... Became the fourth player in program history to make multiple 3-pointers in an NCAA Tournament game without a miss ... Scored 11 points on 5-of-10 shooting and grabbed four rebounds versus Albany (11/13) ... Registered a game- and career-high nine rebounds and a co-season-high three assists in a team-best 27 minutes against Charlotte (11/16) in the home opener ... Grabbed five rebounds and a co-game-high two steals at St. John's (11/20) in the first start of her career ... Posted seven points, a game-high eight rebounds and a game-best four steals in 26 minutes versus Grambling State (11/25) ... Had eight points, six boards in the overtime victory at No. 9/10 Ohio State (12/1), shooting 2-of-2 from beyond the arc for her first outing with multiple made 3-pointers ... Notched six points and five rebounds ar FIU (12/16) ... Totaled six points, four rebounds and a co-game-high three steals versus Coppin State (12/19) ... Tallied nine points against Maine (12/20) ... Posted five points, four rebounds, a season-high-tying three assists, good for the team lead, and a co-team-high two steals versus seventh-ranked Florida (12/29) ... Grabbed a co-team-best six rebounds at Pittsburgh (1/2) ... Set career highs in points (17), field goals made (six) and free throws made (four) versus North Carolina (1/26), finishing 6-of-9 from the field and 4-of-4 at the line in 27 minutes of court time ... Logged four rebounds and a game-high-tying five steals against Boston College (1/29) ... Put up 10 points at Wake Forest (2/2) ... Tallied eight points, five rebounds and a game-leading five steals versus Virginia (2/9) ... Recorded six points and a co-team-high five rebounds against Clemson (2/12) ... Registered five points and six boards at Virginia Tech (2/23) ... Tied a career best with a game-high two blocked shots in a career-high 29 minutes versus FGCU (3/18) in the opening round of the NCAA Tournament, also tying for the game lead with two steals ... Finished with 10 points on 4-of-5 shooting, including making both of her 3-pointers, against Quinnipiac (3/20) in the second round of the NCAA Tournament, plus tallied a co-game-high two steals.

As a Sophomore (2015-16): Played in 32 of 33 games ... Averaged 2.9 points and 1.9 rebounds ... Tallied 22 steals ... Shot 26-of-39 at the free throw line ... Ranked fourth on the team in free throw percentage (min. 1 FTA per game, 66.7) ... Recorded her first double-digit scoring game with 10 points on a career-high five made field goals at Charlotte (11/23) ... Set a career best with five rebounds against Milwaukee (11/27) ... Posted 10 points for the second time in her career a win against Coppin State (12/4), while also matching her career best with five rebounds and shooting 4-of-5 at the stripe... Scored eight points against UMass Lowell (12/6) ... Logged a career-high and co-game-high four assists in a career-best 21 minutes the Hurricanes' victory over FIU (12/22) and also shot 4-of-4 at the line ... Posted three steals in a game for the first time against No. 10/10 Louisville (2/25), while also setting a career high with six free throws attempted ... Scored six points in Miami's NCAA Tournament game versus South Dakota State (3/19).

As a Freshman (2014-15): Played in 23 games and finished the season with 25 points, 15 rebounds, 14 steals and eight assists ... Connected on 8-of-11 free throws in her first season at Miami ... Made her Hurricane debut against Oakland (11/14), recording two steals ... Posted the first points, rebound and assist of her career in the win over North Florida (11/21) ... Set several season highs against Illinois State (11/28), including minutes (17), points (nine),

assists (three), field goals made (four) and field goal attempts (five), as well recorded her first block and made 3-pointer ... Scored her first career points in ACC play at No. 9/8 Florida State (2/8) ... Scored five points, the second-most of her season, to help Miami to a win at No. 23/22 Syracuse (2/12) ... Had three assists at Wake Forest (2/26), tying for the team lead and matching her season high, while also setting season bests in free throws made (three) and attempted (three).

High School: Graduated from William T. Dwver High School ... Averaged 20.4 points. 9.3 rebounds. 4.1 assists and 5.3 steals as a senior ... Ranked as a three-star prospect and a top-25 forward recruit by ESPN HoopGurlz ... McDonald's All-American Game nominee ... Named the Palm Beach Post Large Schools Player of the Year as a junior, as well as the Sun Sentinel 8A Player of the Year ... Palm Beach County Athletic Association First Team selection as a junior ... Won a district title and finished as the state runner-up her junior year ... First team all-conference as a sophomore ... Second team all-county and Outstanding Rookie of the Year as a freshman ... Member of the track and field team ... Set the school record in the high jump and made regionals ... Named to the honor roll ... Notable Dwyer alumni in athletics include eight-year NBA veteran Alonzo Gee, four-year NFL veteran Matt Elam and Nick O'Leary of the Buffalo Bills.

Personal: Full name is Keyanna Renika Harris ... Nickname is Keke ... Born Feb. 14, 1995 ... Parents are Lamar and Beverly Harris ... Has an older sister, Shamar, and an older brother, Chris ... Sister plaved basketball at Lynn University ... Cousin of former NBA player Jumaine Jones ... Majoring in criminology ... Loves to dance ... Lists former Miami All-American Shenise Johnson, a current standout with the Indiana Fever, as her role model and favorite athlete.

CAREE Year			STICS Min	Avg	Tota FG	I FGA	Pct	3-Po FG	oint FGA	Pct	Free FT	Throw FTA	's Pct	Off	Rebo Def	ounds Tot	Avg	PF	FO	Ast	то	Blk	Stl	Scor Pts	ring Avg
2014-15	23	0	148	6.4	8	23	.348	1	5	.200	8	11	.727	6	9	15	0.7	24	0	8	14	2	14	25	1.1
2015-16	32	0	361	11.3	33	87	.379	1	18	.056	26	39	.667	25	37	62	1.9	45	0	19	27	7	22	93	2.9
2016-17	33	27	662	20.1	65	153	.425	10	37	.270	19	35	.543	48	69	117	3.5	56	1	34	49	11	48	159	4.8
2017-18	25	11	569	22.8	68	162	.420	11	36	.306	17	29	.586	31	79	110	4.4	65	2	50	50	4	52	164	6.6
TOTAL	113	38	1740	15.4	174	425	.409	23	96	.240	70	114	.614	110	194	304	2.7	190	3	111	140	24	136	441	3.9

, tee. 17 , to. tte otate, 2, 0, 10
Rebounds
Season: 10, at Virginia Tech, 1/28/18
Career: 10, at Virginia Tech, 1/28/18
ACC: 10, at Virginia Tech, 1/28/18
Assists
Season: 6, vs. New Orleans, 11/21/17
Career: 6, vs. New Orleans, 11/21/17

Harris Season / Career Highs

Season: 17, vs. NC State, 2/8/18

Career: 17*, vs. NC State, 2/8/18 ACC: 17*, vs. NC State, 2/8/18

<u>A</u>

0

0

3 0

Points

ACC: Steals 3*, at Boston College, 1/21/18 Season: 6, vs. Southern Illinois, 12/20/17 Career: 6, vs. Southern Illinois, 12/20/17 ACC: 5*, vs. Virainia 2/9/17 , vs. Virginia, 2/9/17 **Blocked Shots** Season: 1*, vs. Wake Forest, 1/7/18 Career: 2+*, FGCU, 3/18/17 ACC: 1*, vs. Wake Forest, 1/7/18 Field Goals Made Season: 7, vs. Syracuse, 1/18/18 Career: 7, vs. Syracuse, 1/18/18 ACC: 7, vs. Syracuse, 1/18/18 Field Goal Attempts Season: 14, vs. Syracuse, 1/18/18 Career: 14, vs. Syracuse, 1/18/18 ACC: 14, vs. Syracuse, 1/18/18 Free Throws Made Season: 4, at Virginia Tech, 1/28/18 Career: 4*, at Virginia Tech, 1/28/18 ACC: 4, at Virginia Tech, 1/28/18 Free Throw Attempts Season: 5, at Virginia Tech, 1/28/18 Career: 6, vs. Louisville, 2/25/16 6, vs. Louisville, 2/25/16 **3-Point Field Goals Made** Season: 2, vs. Southern Illinois, 12/20/17 Career: 2*, vs. Southern Illinois, 12/20/17 ACC: 1*, at Virginia Tech, 1/28/18 **3-Point Field Goal Attempts** Season: 4, vs. Syracuse, 1/18/18 Career: 4*, vs. Syracuse, 1/18/18 4, vs. Syracuse, 1/18/18 ACC Minutes Season: 32, vs. Southern Illinois, 12/20/17

Career: 32, vs. Southern Illinois, 12/20/17 ACC: 31. vs. NC State. 2/8/18

* Recorded more than once with most recent listed



EMESE HOF

JUNIOR | FORWARD/CENTER | 6-3

2017-18

2

2

5 9

10

6 0

11

4

2

0 0

13

14 14

20

13

6 0 2016-17

Opposition

at Kentucky vs. Albany Charlotte

at St. John's Grambling State Texas Tech

at Ohio State Old Dominion

Loyola Chicago at FIU

Coppin State Maine Florida State

at Pittsburgh

at NC State

Notre Dame

Virginia Tech

at Louisville

at Syracuse North Carolina

Boston College

at Wake Forest

at Florida State Virginia

at Duke at Virginia Tech

Georgia Tech vs. Georgia Tech vs. Florida State vs. Duke FGCU

Quinnipiac

Clemson



Hof Season / Career Highs

Utrecht, Netherlands | Caland Lyceum

<u>Opposition</u> FIU

at Colorado

New Orleans Maine

Michigan State St. John's Kentucky

Alabama State

at Notre Dame Wake Forest at Florida State

Syracuse at Boston College

at Virginia Tech at North Carolina

at Clemson

Louisville

NC State

Florida State

Virginia Tech

Pittsburgh at Virginia at Georgia Tech

Duke

vs. Sacramento State vs. Southern Illinois Bethune-Cookman

Maryland

Vermont

- Serving as a team co-captain along with Laura Cornelius and Erykah Davenport - Has four double-doubles in her career.

including two this season

- Did not play in the Hurricanes' exhibition contest (injury) or their games against Vermont (injury), New Orleans (injury) and Boston College (fever)

Tied for the third-best field goal percentage at the 2016 ACC Tournament (71.4 percent. 15-of-21)

 Logged 15 rebounds in the fifth game of her career, the most by a Miami freshman in a game away from home during the Meier era

- Did not play in Miami's game at St. John's last year due her to participation in the 2017 FIBA EuroBasket Qualifiers with the Dutch National Team and then missed

the following game against Grambling State due to injury

Played with fellow Hurricane freshman Laura Cornelius in the

Netherlands, but the two made independent decisions to attend Miami

- Played through a significant ankle injury in 2016-17 and is more mobile this season

- Has tremendous touch for a post player, shares the ball as well as ant Hurricane and plays with great flow to her game

- Experienced player has extended her offensive game to 15 feet and is a high-level defender

As a Sophomore (2016-17): All-ACC Academic Team

Played in 31 of 33 games, making three starts ... Registered double-digit points eight times ... Led Miami in blocked shots (31) ... Placed third in field goal percentage (min. 1 FGM per game, 51.5), rebounding (4.1) and defensive rebounding (2.8) ... Also ranked fifth on the team in offensive rebounding (1.4) and free throws attempted (45), plus tied for fifth in field goals made (87) ... Topped Miami in scoring once, led or co-led the Hurricanes in rebounding seven times and tied for the lead in assists once ... Tied for No. 13 in the ACC in blocks per game (1.0) ... In ACC play only, shot 53.8 percent, good for the seventhbest mark in the conference ... Also tied for No. 13 in ACC-only acion with 1.1 blocks per outing ... Logged eight points and five rebounds in the home opener against Charlotte (11/16) ... Missed Miami's game at St. John's (11/20) due to her participation in the 2017 FIBA EuroBasket Qualifiers with the Dutch National Team and then did not play in the following game versus Grambling State (11/25) due to injury ... Recorded a co-season-high three blocked shots, good for the game lead, against Loyola Chicago

	ĸ	A	Upposition		R	_A	
2	0	0	Wright State	6	8	1	Points
4	5	1	Bethune-Cookman	0	1	0	Season: 21, vs. Sacramento State, 12/18/17
8	5	1	at Old Dominion	8	8	1	Career: 26. vs. Indiana. 12/20/15
-	-	-	at Loyola Chicago	14	7	2	
-	-	-	at Charlotte	11	15	2	ACC: 20, vs. Louisville, 1/28/17
2	2 3	0	Milwaukee	6	7	0	Rebounds
5	3	0	La Salle	12	6	4	Season: 11, at Clemson, 1/14/18
3	6	1	Illinois	13	6	0	
2	3	1	Coppin State	9	5	1	Career: 15, at Charlotte, 11/23/15
1	3 6	0	UMass Lowell	11 9	3 4	1	ACC: 11, at Clemson, 1/14/18
8 6	2	1	vs. Baylor vs. Indiana	9 26	4	0	Assists
12	6	2	FIU	4	2	0	Season: 3*, at North Carolina, 2/4/18
8	1	4	NC State	8	6	1	Career: 4*, at Pittsburgh, 1/2/17
6	2	0	at Virginia	8	3	1	
11	6	0	Pittsburgh	8	8	0	ACC: 4, at Pittsburgh, 1/2/17
14	7	1	at Clemson	7	5	1	Steals
10	5	1	Wake Forest	4	5	0	Season: 3*, at Notre Dame, 1/4/18
12	4	2	at North Carolina	10	4	2	Career: 4, vs. La Salle, 11/29/15
8	5	2	Florida State	6	4	0	
0	3	0	at Virginia Tech	0	2	1	ACC: 3*, at Notre Dame, 1/4/18
4	9	0	Syracuse	6	7	0	Blocked Shots
4	5 1	0	at Boston College	6 3	2	0	Season: 4*, vs. Wake Forest, 1/7/18
0	1	0	Duke	3 2	6 3	2	Career: 4*, vs. Wake Forest, 1/7/18
2	5	3	at Georgia Tech at Notre Dame	12	5 5	0	
12	6	2	Virginia Tech	12	5 7	0	ACC: 4*, vs. Wake Forest, 1/7/18
3	6	0	Louisville	4	3	0	Field Goals Made
14	5	2	at Florida State	5	3	0	Season: 10, vs. Sacramento State, 12/18/17
6	6	0	vs. Pittsburgh	11	5	1	Career: 10 [*] , vs. Sacramento State, 12/18/12
7	3	0	vs. Florida State	15	4	0	
14	5	1	vs. Notre Dame	8	3	0	ACC: 7*, vs. Louisville, 1/28/17
6	2	0	vs. South Dakota State	17	9	1	Field Goal Attempts

2015-16

Opposition

ason: 4*, vs. Wake Forest, 1/7/18 reer: 4*, vs. Wake Forest, 1/7/18 C: 4*, vs. Wake Forest, 1/7/18 d Goals Made ason: 10. vs. Sacramento State. 12/18/17 reer: 10*, vs. Sacramento State, 12/18/17 C: 7*, vs. Louisville, 1/28/17 Field Goal Attempts Season: 14, at Notre Dame, 1/4/18 Career: 14*, at Notre Dame, 1/4/18 14, at Notre Dame, 1/4/18 ACC Free Throws Made Season: 6, vs. Louisville, 1/28/17 Career: 9, vs. Virginia Tech, 2/21/16 ACC: 9, vs. Virginia Tech, 2/21/16 Free Throw Attempts Season: 8, vs. Alabama State, 12/15/17 Career: 11, vs. Virginia Tech, 2/21/16 11, vs. Virginia Tech, 2/21/16 ΔCC **3-Point Field Goals Made** Season: N/A Career: N/A ACC: N/A **3-Point Field Goal Attempts** Season: N/A Career: 1+, vs. South Dakota State, 3/19/16 ACC: N/A Minutes Season: 33*, vs. NC State, 2/8/18 Career: 33*, vs. NC State, 2/8/18 ACC: 33*, vs. NC State, 2/8/18

* Recorded more than once with most recent listed

(12/6) ... Had eight points and six rebounds versus Coppin State (12/19) ... Registered 12 points on 5-of-7 shooting to go along with six rebounds and a game-best two blocks against seventh-ranked Florida State (12/29) ... Notched eight points and a career-high-tying four assists, matching the team high, at Pittsburgh (1/2) ... Posted 11 points and a team-leading six rebounds in a co-season-best 26 minutes versus No. 7/6 Notre Dame (1/8) ... Logged a co-season-best 14 points to go along with a team- and season-high seven rebounds against No. 15/16 Virginia Tech (1/11), connecing on a season-high seven field goals ... Totaled 10 points on 5-of-7 shooting, plus five rebounds, in a season-high-tying 26 minutes of action at No. 9/8 Louisville (1/15) ... Scored in double figures for the fourth straight game with a co-teambest 12 points at RV/No. 24 Syracuse (1/22) in her first start of the year ... Started against North Carolina (1/26) and finished with eight points, five rebounds and a game-high two blocked shots ... Pulled down a season-best nine rebounds at Wake Forest (2/2) to lead all Hurricanes ... Tied for the team lead with five boards at fifth-ranked Florida State (2/6) ... Posted a team-high five rebounds and season-best three steals, tied for the game lead, at No. 13/14 Duke (2/19) ... Recorded 12 points, six rebounds and a co-game-high two blocks at Virginia Tech (2/23) ... Blocked a co-season-high three shots, good for the game lead, and grabbed six boards against Georgia Tech (2/26) ... Shot 7-of-11 in the ACC Tournament opener versus Georgia Tech (3/2), tying season bests in field goals made, points (14) and blocked shots (three), leading all players in blocks ... Tallied a season-high-tying 14 points against FGCU (3/18) in the opening round of the NCAA Tournament.

Continued on next page

EMESE HOF



As a Freshman (2015-16): All-ACC Academic Team

Played in 33 games, starting 12 of them ... Scored in double figures 12 times and tallied a pair of double-doubles ... Led the Hurricanes in field goal percentage (54.2), offensive rebounding (2.2) blocked shots (42) ... Ranked second on the team in rebounding (5.5), free throws made (50) and free throws attempted (81) ... Fourth on Miami in scoring (8.6) and field goals made (117) ... Scored the most points (26) and tied for the most rebounds (15) by a Hurricane all season ... Recorded the fourth-best single-season field goal percentage in program history, as well as the No. 10 single-season blocks total ... Tied the program record with four blocked shots in an NCAA Tournament game ... Became the first Hurricane in the Katie Meier era to log 15 rebounds in a game away from home ... Ranked fifth in the ACC in field goal percentage ... Also finished No. 11 in the ACC in blocked shots (1.3) and tied for No. 12 in conference-only games (1.1) ... Ranked second among ACC freshmen in both field goal percentage and blocked shots ... Also finished sixth among ACC freshmen in rebounding and No. 12 (min. 10 games played) in scoring ...Tied for the third-best field goal percentage at the 2016 ACC Tournament (71.4, 15-of-21) ... Made her Miami debut with six points and eight rebounds versus Wright State (11/13) ... Recorded eight points, the first three steals of her career and her first multi-block game at Old Dominion (11/17) ... Tallied her first double-digit scoring game with 14 points at Lovola Chicago (11/21), shooting 6-of-6 from the floor and 2-of-2 at the line, to go along with seven rebounds ... Registered her first double-double with 11 points and a season- and game-high 15 rebounds at Charlotte (11/23) ... Against La Salle (11/29), scored 12 points, shot 4-of-4 at the stripe and set season highs in assists (four) and steals (four) ... Logged 13 points on 6-of-10 shooting in the win over Illinois (12/2) ... Posted 11 points versus UMass Lowell (12/6) ... In the first start of her career, against Indiana (12/20), poured in a team-high 26 points and a game-high 14 rebounds for her second-career double-double, while shooting 10-of-13 from the floor and 6-of-7 from the line ... Recorded eight points, eight rebounds and a game-high four steals against Pittsburgh (1/7) ... Shot 5-of-5 in the victory at North Carolina (1/17) to finish with 10 points ... Tallied 12 points at thirdranked Notre Dame (2/14) ... Scored 15 points, pulled down a co-team-high seven boards and set season bests in free throws made (nine) and attempted (11) ... Registered 11 points in the ACC Tournament against Pittsburgh (3/3) ... Scored 15 points on 7-of-10 shooting in a season-best 32 minutes played in the ACC Tournament guarterfinal win versus No. 14/10 Florida State (3/4) ... Scored 17 points and tied her season high with four blocks in the NCAA Tournament against South Dakota State (3/19).

High School/Prior to Miami: Graduated from Caland Lyceum ... Played for CTO Amsterdam in the Women's First Division in the Netherlands ... Listed by ProspectsNation.com as a four-star recruit and the No. 14 international prospect in her class, including fifth among post players ... Named to the Women's First Division All-Star Team in 2015 and helped lead the team to the playoff semifinals ... Set the CTO Amsterdam career records for rebound and blocks, while ranking second in points and steals, as well as fourth in assists ... At the FIBA U19 World Championship in July 2015, ranked in the top five of the tournament in six different categories, finishing second in average efficiency rating (24.4) and free throw percentage (83.3), third in field goal percentage (51.8), fourth in both scoring (16.9) and rebounding (10.0) and fifth in blocks (2.1) ... Selected to the All-Star Five at the FIBA U20 European Championship Division A in July 2015 after helping the Netherlands win the bronze medal, the nation's first top-flight medal at the European Championship, regardless of age or gender ... Led all players in the tournament in field goal percentage (55.0), tied for third in double-doubles (three), ranked fourth in scoring (14.8) and finished fifth in both rebounding (7.9) and blocks (1.4) ... Finished fifth in blocks (1.1) and sixth in rebounding (7.9) at the FIBA U18 European Championship Division A in July 2014 ... Ranked fourth in field goal percentage (43.2), sixth in blocks (1.2) and seventh in offensive rebounds (3.0) at the FIBA U18 European Championship Division A in July 2012 ... Also participated in four other FIBA competitions from 2011-15, for a total of nine.

Personal: Full name is Emese Eva Hof ... Name is pronounced Uh-MASE-Uh HOFF ... Nickname is Mese ... Born May 29, 1996 ... Parents are Ed Hof and Lia Mourits ... Father is an ICT system analyst and mother runs a physiotherapy practice ... Has an older sister, Roos, and a younger brother, Rik ... Parents both played basketball and sister plays professionally in the Netherlands ... Major is undecided ... Favorite athlete is Elena Delle Donne of the Chicago Sky ... Best sports memory is winning the bronze medal at the 2015 U20 FIBA European Championship Division A ... Chose Miami because she felt it would help her grow on and off the court, as well as its academic quality and scenic campus ... Committed to Miami over Syracuse and Vanderbilt.

CAREE	R ST	ATIS	STICS		Tota			3-P(oint		Free	Throw	'S		Rebo	ounds								Scoring
Year	GP	GS	Min	Avg	FG	FGA	Pct	FG	FGA	Pct	FT	FTA	Pct	Off	Def	Tot	Avg	PF	FO	Ast	TO	Blk	Stl	Pts Avg
2015-16	33	12	631	19.1	117	216	.542	0	1	.000	50	81	.617	73	107	180	5.5	88	1	24	57	42	25	284 8.6
2016-17	31	3	510	16.5	87	169	.515	0	1	.000	27	45	.600	42	86	128	4.1	84	4	26	41	31	15	201 6.5
2017-18	22	18	478	21.7	73	139	.525	0	0	.000	33	50	.660	33	82	115	5.2	61	1	22	37	28	16	179 8.1
TOTAL	86	33	1619	18.8	277	524	.529	0	2	.000	110	176	.625	148	275	423	4.9	233	6	72	135	101	56	664 7.7





FRESHMAN | GUARD | 5-9

Davie, Fla. | Miami Country Day School

- In the victory at Clemson (1/14/18), set new career highs in points (19), assists (four), made field goals (five) and made free throws (five), as well as tied her top marks in made 3-pointers (four) and free-throw attempts (six).

- Did not play in the season opener due to a family matter

- One of four Hurricanes from South Florida, including the only one from Broward County

- Miami's first player from Broward County since fellow Davie native Jassany Williams (2013-15)

- Brings a winning pedigree, a scorer's mentality and great shooting range to the team

- A confident player who believes she is ready for any challenge and is adaptive to whatever is needed on the floor

High School: Graduated from Miami Country Day School ... Listed by espnW HoopGurlz as a five-star prospect and the No. 44 player in the nation, including the No. 13 guard and third-best Floridian ... Considered a four-star recruit by ProspectsNation.com, which ranked her No. 90 overall, No. 20 among guards and eighth in the state ... Four-year starter, three-time *Miami*

Herald First Team All-Dade selection and a McDonald's All-American Game nominee ... Aided her team to four state titles and the DICK's Nationals crown as both a senior and sophomore ... Served as a captain as a senior and averaged 18.5 points, 7.5 rebounds and 4.5 assists ... Led her team to a 29-1 and No. 1 national ranking in the *USA TODAY* Super 25 Expert Rankings in 2016-17 ... Posted 17.5 points, 6.2 rebounds and 4.7 assists per outing during a 21-6 junior campaign ... Attended The Sagemont School as a freshman ... Member of the honor roll her senior year ... Manny Diaz, the defensive coordinator of the Miami football team, also attended MCDS, as did singer Emily Estefan and actresses Zoë Kravitz and Navi Rawat.

Personal: Full name is Kelsey Allysandra Marshall ... Nickname is Kels ... Born Feb. 26, 1999 ... Parents are Joseph and Myrline Marshall ... Father is a culinary arts teacher and mother is the head manager of a hospital ... Has two older brothers, Khyle and Brandon ... Khyle, a former professional basketball player, was a three-year starter at Butler and played in the 2011 national title game ... Major is undecided ... Enjoys listening to music ... Favorite athlete is LeBron James because he is so versatile and is a hard worker ... Best sports memory is winning the DICK's Nationals title at Madison Square Garden in 2015 ... Chose Miami because of how much she liked the coaches and players when she visited ... Committed to Miami over Illinois and USF.

A	Marshall Season / Career Highs
-	Points
3 2	Season: 19, at Clemson, 1/14/18
1	Career: 19, at Clemson, 1/14/18
0	ACC: 19, at Clemson, 1/14/18
0	Rebounds
2	Season: 5, vs. Southern Illinois, 12/20/17
1	Career: 5, vs. Southern Illinois, 12/20/17
0	ACC: 4, at North Carolina, 2/4/18
1	Assists
3	Season: 4, at Clemson, 1/14/18
0 2	Career: 4, at Clemson, 1/14/18
2	ACC: 4, at Clemson, 1/14/18
0	Steals
4 0	Season: 4, vs. Vermont, 11/12/17
2	Career: 4, vs. Vermont, 11/12/17
0	ACC: 2*, vs. NC State, 2/8/18
2	Blocked Shots
0	Season: N/A
2	Career: N/A
1	ACC: N/A
-	Field Goals Made
-	Season: 5*, vs. NC State, 2/8/18
	Career: 5*, vs. NC State, 2/8/18 ACC: 5*, vs. NC State, 2/8/18
	Field Coal Attempts
~ d	Field Goal Attempts
ed	Season: 11*, vs. Kentucky, 12/10/17
	Career: 11*, vs. Kentucky, 12/10/17
	ACC: 10*, vs. Florida State, 2/11/18 Free Throws Made
ner	Season: 5, at Clemson, 1/14/18
16-	Career: 5, at Clemson, 1/14/18
	ACC: 5, at Clemson, 1/14/18
gn	Free Throw Attempts
·	Season: 6 [*] , at Clemson, 1/14/18
bib	Career: 6*, at Clemson, 1/14/18
liu	ACC: 6, at Clemson, 1/14/18
	3-Point Field Goals Made
	Season: 4*, at Clemson, 1/14/18
	Career: 4*, at Clemson, 1/14/18
	ACC: 4, at Clemson, 1/14/18
he	3-Point Field Goal Attempts
	Season: 9, vs. Maryland, 11/26/17
ner	Career: 9, vs. Maryland, 11/26/17
nal	ACC: 7, vs. Louisville, 1/28/17
	Minutes
ies	Season: 28, at Virginia Tech, 1/28/18
K's	Career: 28, at Virginia Tech, 1/28/18
	ACC: 28, at Virginia Tech, 1/28/18
ed	20, 40 mgm a reen, 1/20/10

2017-18

<u>Opposition</u> FIU

Vermont at Colorado New Orlear

Maryland

Kentucky

Michigan State St. John's

Alabama State vs. Sacramento State vs. Southern Illinois Bethune-Cookman

Duke at Notre Dame Wake Forest at Florida State

at Clemson Syracuse at Boston College

Louisville at Virginia Tech at North Carolina

NC State Florida State Pittsburgh at Virginia

at Georgia Tech

Virginia Tech

* Recorded more than once with most recent listed

CAREE	R ST	ATIS	STICS		Tota	ıl		3-Pc	oint		Free	Throw	S		Rebo	ounds								Scoring
Year																								Pts Avg
2017-18	24	0	468	19.5	65	183	.355	40	126	.317	32	44	.727	8	42	50	2.1	41	0	28	38	0	22	202 8.4
TOTAL	24	0	468	19.5	65	183	.355	40	126	.317	32	44	.727	8	42	50	2.1	41	0	28	38	0	22	202 8.4



TAYLOR MASON Freshman | Guard | 5-9



Decatur, Ga. | Norcross

- One of two Decatur natives on Miami's roster, along with senior Erykah Davenport

- Attended the rival high school of fellow Miami freshman Endia Banks
- Coached at Norcross by Angie Hembree, who was an assistant under Katie Meier at Miami from 2005-07 and coached Maya Moore in high school
- Gritty, gutsy, tough and a fearless competitor
- Plays with both speed and poise

High School: Graduated from Norcross High School ... Tabbed by espnW HoopGurlz as a four-star prospect and the nation's No. 66 recruit, including No. 21 among guards and sixth in Georgia ... Ranked as a four-star player by ProspectsNation.com, which ranks her No. 82 overall, No. 18 at the guard position and No. 13 among Georgians ... McDonald's All-American Game nominee ... Aided her team to the region title every year and earned all-county honors three times ... As a senior, selected as a 7A North All-State pick and First Team All-Region 7-7A choice by the coaches ... Also tabbed as a *Gwinnett Daily Post* First Team All-County and Super Six honoree ... Served as a captain and helped her team to the 7A state championship game, while

finishing 29-3 ... Posted 17 points and eight rebounds in the state final ... As a junior, chosen as a *Gwinnett Daily Post* Second Team All-County pick, as well as a *The Atlanta Journal Constitution* Class 6A all-state honorable mention ... Team captain as a junior and led her team to a 25-5 record ... Averaged 10.8 points, 6.4 rebounds and 2.4 assists per outing ... *Gwinnett Daily Post* Third Team All-County choice as a sophomore ... Reached the 6A state championship game ... Teammate of Diamond DeShields as a freshman ... Won the 2016 Nike EYBL title with Team Elite ... NBA players Al-Farouq Aminu, Jeremy Lamb, Gani Lawal and Jodie Meeks also attended Norcross, as did NFL players Jeff Backus, Brice Butler, Geremy Davis, Max Garcia, Larry Grant and Alvin Kamara.

Personal: Full name is Taylor Symone Mason ... Nickname is Taymay ... Born Sept. 8, 1998 in Baltimore ... Parents are Nate and LaTonya Mason ... Father is a car dealer and mother is a letter carrier ... Has an older brother, Nate, who plays basketball at Minnesota and was a First Team All-Big Ten pick in 2016-17 ... Intends to major in human development ... Career goal is play basketball and be an entrepreneur ... Enjoys running, writing poetry, meditating and listening to music ... Favorite athlete is Maya Moore because she is an all-around player who never quits or shows weakness ... Chose Miami because of the coaching staff, the genuine love the school is filled with and the family feeling of the basketball program ... Committed to Miami over Auburn, Georgia, Ole Miss and Virginia.

2017-18			
Opposition	P	R	<u>_</u> A
FIU	0	1	1
Vermont	6	4	1
at Colorado	0	2	1
New Orleans	9	1	0
Maine	4	1	1
Maryland	4	1	1
Michigan State	3	2	1
St. John's	2	1	1
Kentucky	0	1	0
Alabama State	0	4	2
vs. Sacramento State	4	0	0
vs. Southern Illinois	2	2	0
Bethune-Cookman	4	3	3
Duke	0	0	0
at Notre Dame	0	1	0
Wake Forest	0	0	1
at Florida State	2	1	1
at Clemson	4	0	0
Syracuse	0	1	1
at Boston College	2	0	0
Louisville	0	0	0
at Virginia Tech	3	2	0
at North Carolina	4	1	1
NC State	0	1	0
Florida State	6	0	2
Pittsburgh	-	-	-
at Virginia	-	-	-
at Georgia Tech	-	-	-
Virginia Tech	-	-	-

Rebounds Season: 4*, vs. Alabama State, 12/15/17 Career: 4*, vs. Alabama State, 12/15/17 ACC: 2, at Virginia Tech, 1/28/18 Assists Season: 3, vs. Bethune-Cookman, 12/28/17 Career: 3, vs. Bethune-Cookman, 12/28/17 ACC: 2, vs. Florida State, 2/11/18 Steals Season: 2*, vs. Southern Illinois, 12/20/17 Career: 2*, vs. Southern Illinois, 12/20/17

6, vs. Florida State, 2/11/18

Mason Season / Career Highs

Season: 9, vs. New Orleans, 11/21/17 Career: 9, vs. New Orleans, 11/21/17

Points

∆CC·

ACC

Blocked Shots Season: N/A Career: N/A ACC: N/A Field Goals Made Season: 3. vs. New Orleans. 11/21/17 Career: 3, vs. New Orleans, 11/21/17 , vs. Florida State, 2/11/18 ACC: Field Goal Attempts Season: 5*, at Clemson, 1/14/18 Career: 5*, at Clemson, 1/14/18 ACC: 5*, at Clemson, 1/14/18 Free Throws Made Season: 4, vs. Vermont, 11/12/17 Career: 4, vs. Vermont, 11/12/17 1, vs. Florida State, 2/11/18 ACC: Free Throw Attempts Season: 6, vs. Vermont, 11/12/17 Career: 6, vs. Vermont, 11/12/17 2*, vs. Florida State, 2/11/18 ACC **3-Point Field Goals Made** Season: 1*, vs. Florida State, 2/11/18 Career: 1*, vs. Florida State, 2/11/18 ACC: 1*, vs. Florida State, 2/11/18 **3-Point Field Goal Attempts** Season: 2*, at Florida State, 1/11/18 Career: 2*, at Florida State, 1/11/18 2, at Florida State, 1/11/18 ACC: Minutes Season: 18*, at Clemson, 1/14/18 Career: 18*, at Clemson, 1/14/18 18, at Clemson, 1/14/18 ACC:

* Recorded more than once with most recent listed

CAREE	R ST	ATI	STICS		Tota	I		3-P(oint		Free	Throw	s		Rebo	ounds								Scol	ring
Year	GP	GS	Min	Avg	FG	FGA	Pct	FG	FGA	Pct	FT	FTA	Pct	Off	Def	Tot	Avg	PF	FO	Ast	TO	Blk	Stl	Pts	Avg
2017-18	25	0	292	11.7	20	60	.333	3	11	.273	16	28	.571	11	19	30	1.2	25	0	18	21	0	11	59	2.4
TOTAL	25	0	292	11.7	20	60	.333	3	11	.273	16	28	.571	11	19	30	1.2	25	0	18	21	0	11	59	2.4



BEATRICE MOMPREMIER



JUNIOR | FORWARD | 6-4

Miami, Fla. | Baylor | Miami Senior

- Redshirting this season after transferring to Miami from Bavlor

- Former top-20 prospect is one of the most highly-recruited players to ever attend Miami

- In her 12th game as a freshman at Baylor, earned her third collegiate start versus the Hurricanes, finishing with five points and seven rebounds in 12 minutes of action in a neutralsite contest in Winter Park. Fla.

- Great help in Miami practices while redshirting, making her fellow post players better

- Intense competitor is mobile, rangy and makes it difficult to get shots off against her

As a Junior (2017-18): Transferred from Baylor University ... Sitting out season due to NCAA transfer rules.

As a Sophomore at Baylor (2016-17): Played in 32 of 37 games and started 10, all consecutively to open the season ... Scored double-digit points 13 times, doing so in 10 of the first 16 games and tallying 15-plus three times ... Finished with double figures in the rebounding column eight times, including 15-plus twice ... Recorded six double-doubles ... Ranked second on the team in rebounds per game (6.5), as well as third in both offensive (2.2) and defensive (4.3) board

per game ... Also ranked third in blocks (47) and free throw attempts (102) ... Placed fourth in field goal percentage (55.0) and free throws made (59), plus fifth in points per game (8.3) and field goals made (104) ... Opened the year with 14 points on 7-of-11 shooting and seven rebounds against Houston Baptist (11/11) ... Pulled down 10 boards at top-ranked Connecticut (11/17) ... Notched 11 points and 15 rebounds against Mississippi Valley State (11/20), shooting 7-of-10 at the line and blocking three shots ... Scored 18 points on 8-of-9 shooting against Southeastern Louisiana (11/22) ... Registered 14 points on 6-of-9 shooting in a season-high 26 minutes versus No. 18/17 DePaul (11/26) ... Posted 13 points, 14 rebounds and a co-season-best four blocks in a win over eighth-ranked Ohio State (11/27) ... Scored

2016-17 (at Ba	ylor)			2015-16 (at B	aylor)	
<u>Opposition</u>	P	R	Α	<u>Opposition</u>	P	R
Houston Baptist	14	7	1	UT Arlington	8	6
UCLA	3	4	1	Southern Miss	9	7
at Connecticut	6	10	1	USF	0	0
Mississippi Valley State		15	2	DePaul	8	4
Southeastern Louisiana		3	0	vs. Cincinnati	5	6
vs. Kent State	13	6	1	vs. Michigan State	2	7
vs. DePaul	14	6	0	Rice	0	0
vs. Ohio State	13	14	1	Northwestern State	12	7
Abilene Christian	2	3	0	Grambling State	18	8
at Tennessee	6	8	0	McNeese State	15	13
Texas State	12	4	1	Oral Roberts	8	5
Winthrop	9	17	1	vs. Miami	5	7
Kansas State	7	8	0	vs. James Madison	14	17
Kansas	15	10	1	at Oklahoma State	10	7
at West Virginia	12	8	0	Oklahoma	0	5
at Oklahoma State	12	2	0	at Kansas	1	4
TCU	8	4	0	TCU	18	5
at Kansas	3	7	1	West Virginia	3	6
Iowa State	2	2	0	at Texas	1	2
West Virginia	8	2	0	at Iowa State	7	6
at Kansas State	-	-	-	Texas Tech	6	6
Oklahoma	-	-	-	at West Virginia	16	15
at Iowa State	-	-	-	Kansas State	6	6
at Texas Tech	-	-	-	Kansas	14	12
Texas	-	-	-	at TCU	5	7
at TCU	0	0	0	at Texas Tech	4	1
Oklahoma State	6	6	0	Oklahoma State	6	7
at Texas	4	2	0	Iowa State	8	4
Texas Tech	11	11	1	at Oklahoma	9	9
at Oklahoma	8	9	1	at Kansas State	5	5
vs. Texas Tech	0	1	0	Texas	9	10
vs. Kansas State	4	2	0	vs. Texas Tech	5	5
vs. West Virginia	0	1	0	vs. Oklahoma	6	6
Texas Southern	22	11	4	vs. Texas	15	9
California	7	8	0	Idaho	6	5
vs. Louisville	14	13	0	Auburn	5	2
vs. Mississippi State	3	4	0	vs. Florida State	2	1
				vs. Oregon State	2	1

0

0 4 0

0

0

0

0

0

0

0

0

0

0

0 0

0

0

0

0 0

Mompremier Season / Career Highs (Recorded at Baylor University) Points Season: 22+, vs. Texas Southern, 3/18/17 Career: 22+, vs. Texas Southern, 3/18/17 Rebounds Season: 17, vs. Winthrop, 12/15/16 Career: 17*, vs. Winthrop, 12/15/16 Assists Season: 4+, vs. Texas Southern, 3/18/17 Career: 4+*, vs. Texas Southern, 3/18/17 Steals Season: 1!*, vs. Louisville, 3/24/17 Career: 3*, at Kansas State, 2/27/16 **Blocked Shots** Season: 4*, vs. Kansas, 1/1/17 Career: 5, vs. Oklahoma State, 2/17/16 Field Goals Made Season: 10+, vs. Texas Southern, 3/18/17 Career: 10+, vs. Texas Southern, 3/18/17 Field Goal Attempts Season: 14!, vs. Texas Southern, 3/18/17 Career: 15, at West Virginia, 1/30/16 Free Throws Made Season: 9, vs. Kansas, 1/1/17 Career: 9, vs. Kansas, 1/1/17 **Free Throw Attempts** Season: 12, vs. Kansas, 1/1/17 Career: 13. vs. TCU, 1/9/16 **3-Point Field Goals Made** Season: N/A Career: N/A 3-Point Field Goal Attempts Season: N/A Career: N/A Minutes Season: 26, vs. DePaul, 11/26/16 Career: 26*, vs. DePaul, 11/26/16

* Recorded more than once with most recent listed + NCAA Tournament game

12 points against Texas State (12/6) ... Tallied nine points, a season-best 17 boards and a season-high-tying four blocks versus Winthrop (12/15) ... Had 15 points, 10 rebounds and a co-season-high four blocked shots against Kansas (1/1) and went 9-of-12 at the line, both career bests ... Recorded 12 points and eight rebounds in the victory at No. 17/16 West Virginia (1/4) ... Scored 12 points at Oklahoma State (1/7) ... Logged 11 points and 11 rebounds versus Texas Tech (2/25) ... Registered nine points and eight boards in the win at No. 19/16 Oklahoma (2/27) ... Tallied a career-high 22 points on 10-of-14 shooting, both season bests, and added 11 rebounds, a season-high four assists and three blocks in just 21 minutes versus Texas Southern (3/18) in the opening round of the NCAA Tournament ... Posted 14 points and 13 rebounds in the victory over No. 13/12 Louisville (3/24) in the Sweet 16.

As a Freshman at Baylor (2015-16): Big 12 All-Freshman Team (unanimous) ... Two-time Big 12 Freshman of the Week (12/28/15, 3/3/16)

One of five Lady Bears to play in all 38 games ... Earned 26 starts, including each of the final 22 ... Scored in double figures nine times, including 15-plus on five occasions ... Grabbed double-digit rebounds in five outings, recording 15-plus twice ... Tallied four double-doubles ... Notched three-plus blocks 10 times ... Co-led the team in rebounds (6.1) and offensive rebounds per game (2.3), as well as placed second in defensive rebounds per game (3.9) ... Also paced Baylor in blocked shots (60) ... Ranked fourth in field goal percentage (53.5), field goals made (116) and free throws attempted (101), as well as fifth in points per game (7.2) and steals (25) ... Posted eight points and six rebounds in 14 minutes in her college debut against UT Arlington (11/13) ... Notched nine points, seven boards and her first two collegiate blocks and steals versus Southern Miss (11/16) ... Tallied a co-season-best four assists versus Cincinnati (11/26) ... Registered 12 points of 6-of-7 shooting to go along with seven rebounds against Northwestern State (12/4) ... Posted co-season-highs in points and field goals made against Grambling State (12/6), finishing with 18 points on 8-of-11 shooting and adding eight rebounds ... Recorded her first doubledouble with 15 points and 13 boards in her opening start against McNeese State (12/13), going 7-of-9 from the floor and posting a trio of

Continued on next page



BEATRICE MOMPREMIER



both assists and blocks ... Playing against No. 23/21 Miami (12/19), had five points and seven rebounds ... In a co-season-high 26 minutes versus James Madison (12/21), tallied 14 points and a season-best 17 rebounds ... Logged 10 points and seven boards at Oklahoma State (12/30) in her first conference game ... Scored a season-high-tying 18 points on a co-season-best eight made field goals against TCU (1/9) and set a season high with 13 free throw attempts ... Registered 16 points and 15 rebounds at No. 24/RV West Virginia (1/30) and set or tied season highs in minutes (26), field goals made (eight) and field goal attempts (15) ... Notched 14 points and 12 rebounds against Kansas (2/6) and made a season-best four free throws on five attempts ... Set a season high with five blocks in the win over No. 17/24 Oklahoma State (2/17) ... Finished with nine points and nine rebounds at No. 20/21 Oklahoma (2/22) ... Against No. 6/8 Texas (2/29), notched nine points, 10 rebounds and three blocked shots ... Tied a season high with four assists in the Big 12 Tournament quarterfinals versus Texas Tech (3/5) ... Blocked four shots in the semifinals in a win over No. 24/22 Oklahoma (3/6) ... Tallied 15 points on 6-of-10 shooting and added nine boards versus seventh-ranked Texas (3/7) to help the Lady Bears win the conference title ... Started all four of Baylor's NCAA Tournament games.

High School: Graduated from Miami Senior High School ... Started in the McDonald's All-American Game and also made the Jordan Brand Classic ... Ranked as a four-star prospect and the No. 11 player in the country, including third-best post recruit and top Floridian, by ProspectsNation.com ... Tabbed by espnW HoopGurlz as a five-star recruit, the No. 20 overall prospect, third-ranked post player and second-best Floridian ... Helped the USA U18 National Team to a FIBA Americas Championship gold medal in 2014 ... Played in all five games in the tournament, averaging 9.0 points and 5.4 rebounds, shooting 58.1 percent from the field, fourth-best among all players ... Two-time Florida Gatorade Player of the Year, three-time first team all-state pick and the 2015 Miss Florida Basketball honoree ... Two-time South Florida player of the year and three-time Miami Herald First Team All-Dade selection ... Named the Miami Herald All-Dade 8A-6A Girls' Athlete of the Year as a senior, becoming the first Miami High athlete to win the award in any classification ... Also tabbed as the 8A-6A Player of the Year as a senior ... Garnered 8A state tournament MVP honors and USA TODAY Florida Player of the Year recognition as a junior ... Won back-to-back 8A state titles to conclude her career after finishing as the runner-up her sophomore season ... Averaged a double-double all four years ... Posted 25.2 points, 15.2 rebounds, 5.0 blocks, 3.5 steals and 2.6 assists per game as a senior, shooting 63.2 percent and helping the team finish 29-3 ... As a junior, logged 14.2 points and 13.6 rebounds per outing, as the team went 31-1 ... Averaged 11.9 points and 14.5 rebounds per game in a 25-7 campaign as a sophomore ... Tallied 10.5 points and 13.5 rebounds per game her freshman year ... Also competed in volleyball and cross country ... Volunteered as a youth basketball instructor and scorekeeper with the school's special education program, as well as with Key Club International and Kiwanis International ... Among the many notable Miami High alumni are former University of Miami stars Eddie Brown, Doug Edwards, Andre Johnson Gardnar Mulloy and Roscoe Parrish, basketball coaches Anthony Grant and Frank Martin, Udonis Haslem of the Miami HEAT, Atlanta Falcons defensive coordinator Marguand Manuel, 1953 American League MVP AI Rosen, Pulitzer Prize-winning poet Donald Justice and 18-year U.S. Senator George Smathers.

Personal: Full name is Beatrice Mompremier ... Name is pronounced BEE-Uh-Triss MOM-Prih-Meer ... Nickname is "B" ... Born Aug. 8, 1996 ... Parents are Madilien Mompremier and Marie Claude Edouard ... Has three older brothers, Clifford, Wadly and Claudy, a younger brother, Rodney, and a younger sister, Marilyn ... Wadly plays basketball at Arkansas-Little Rock ... Intends to major within the business school ... Enjoys singing, reading comic books and doing yoga ... Speaks Creole ... Favorite athlete is Chris Bosh because he is a great athlete and she would like to expand her game like his ... Best sports memories are winning two state titles in high school ... Chose Miami because of the environment, the proximity to home and the quality of business school ... Committed to Miami over Florida State.

CAREE	R ST	ATIS	TICS		Tota			3-P(oint		Free	Throw	s		Rebo	ounds								Scorin	ıg
Year										Pct	FT	FTA	Pct	Off	Def	Tot	Avg							Pts A	
2015-16*	38	26	568	14.9	116	217	.535	0	0	.000	41	101	.406	86	147	233	6.1	66	0	25	69	60	25	273 7	.2
2016-17*	32	10	464	14.5	104	189	.550	0	0	.000	59	102	.578	69	139	208	6.5	52	1	17	55	47	3	267 8	8.3
TOTAL	70	36	1032	14.7	220	406	.542	0	0	.000	100	203	.493	155	286	441	6.3	118	1	42	124	107	28	540 7	.7
* - at Bay	lor U	niver	sity																						



SARAH MORTENSEN



SOPHOMORE | GUARD/FORWARD | 6-1

Copenhagen, Denmark | Long Island Lutheran (N.Y.)

2017-18

<u>Opposition</u> FIU

Vermont

at Colorado

New Orleans Maine

Alabama State

at Notre Dame

Wake Forest at Florida State

Syracuse at Boston College

at Virginia Tech at North Carolina NC State

Florida State

at Georgia Tech

Virginia Tech

Pittsburgh at Virginia

at Clemson

Louisville

Duke

vs. Sacramento State vs. Southern Illinois Bethune-Cookman

Maryland Michigan State St. John's Kentucky

- Missed the final five games of non-conference play this season because of a hand injury

- At Boston College (1/21/18), set new career highs for ACC play in points (11), made 3-pointers (three), 3-point attempts (five) and minutes (21), as well as tied her top marks in made field goals (four) and field-goal attempts (seven)

 Earned the first start of her career in Miami's 2017-18 season opener against FIU, beginning a stretch of five consecutive starting nods

- Made all three of her field-goal attempts in the first ACC Tournament game of her career, a win over Georgia Tech (3/2/17)

The Denmark native and Belgian sophomore Serena-Lynn Geldof represent the eighth and ninth different nations Katie Meier has had a player from at Miami (Belgium, Canada, Denmark, England, Jamaica, Lithuania, the Netherlands, Sweden and the U.S.)

- Swing player with deep 3-point range who is also a deceptive offensive rebounder and a quality back-side rebounder on the defensive end

- Highly coachable, has strong fundamentals, does things the right way on the court and has a great nose for the ball

As a Freshman (2016-17): Played in 30 of 33 games ... Averaged 2.4 points and 1.7 rebounds per outing ... Twice scored in double figures ... Shot 40.0 percent from 3-point range, the best mark on the team (no

min.) ... Ranked fifth on Miami in 3-pointers made (16) ... Led the Hurricanes in rebounding on one occasion and tied for the lead in assists once ... Made her collegiate debut with one assist in five

minutes of play at No. 19/19 Kentucky (11/11) ... Pulled down the first four rebounds of her career

versus Albany (11/13) ... Got in the scoring column for the first time by posting two points in the home opener ad Charlotte (11/16) ... Recorded six points, four rebounds and the first steal of her career in a season-high 20 minutes v Grambling State (11/25) ... Posted six points, six rebounds and a co-season-best three assists against Lovola Ch (12/6) ... Scored a season-high 12 points in 12 minutes at FIU (12/16), shooting 4-of-5 from the field, including from beyond the arc ... Notched six points and a season-best seven rebounds, good for a game high, versus C State (12/19) ... Tied her season high with a co-team-leading three assists against seventh-ranked Florida State (1 ... Registered 10 points in 15 minutes against No. 15/16 Virginia Tech (1/11), tying a season high with four made field and recording her first blocked shot ... Grabbed four rebounds at RV/No. 24 Syracuse (1/22) ... Totaled six points at ranked Florida State (2/6), making both of her shots from 3-point range ... Scored six points, connecting on both long range attempts, at No. 13/14 Duke (2/19) ... Logged seven points in the ACC Tournament opener against Georgia (3/2), hitting all three of her shots from the floor.

High School: Attended Long Island Lutheran (N.Y.) High School as a senior ... Went to Falkonergården in Denmark prior coming to the United States ... Ranked by ProspectsNation.com as a four-star recruit and the No. 15 international player in her class, including third among wings ... Led Long Island Lutheran to the AA state title game as a senior in 2015-16, as the team finished 19-5 and ranked third in the MSG Varsity tri-state (CT/NJ/NY) rankings ... Named by MSG Varsity as the Long Island Player of the Year and an All-Metro First Team pick as a senior ... Also selected as the team MVP after averaging 22.5 points, 9.5 rebounds and 3.0 assists, while shooting 57.0 percent from the field ... Averaged 14.0 points, 8.4 rebounds and 2.6 assists at the U18 European Championship Division B in July 2015 ... Recorded two double-doubles in the tournament, including posting 26 points and 13 rebounds against the host nation of Romania ... Led all players in the tournament in free throw percentage (85.7), while ranking fourth in free throws made per game (3.6), eighth in scoring and ninth in

<u>R A</u>	Mortensen Season / Career Highs
0 1	Points
4 0	Season: 13, at North Carolina, 2/4/18
1 0 1 0	Career: 13, at North Carolina, 2/4/18
4 2	ACC: 13, at North Carolina, 2/4/18
0 0	Rebounds
0	Season: 4*, at North Carolina, 2/4/18
6 3	Career: 7, vs. Coppin State, 12/19/16
3 0 7 1	ACC: 4*, at North Carolina, 2/4/18
7 1 0 1	Assists
1 3	Season: 2, at North Carolina, 2/4/18
1 0	Career: 3*, vs. Florida State, 12/29/16
0	ACC: 3, vs. Florida State, 12/29/16
3 0	Steals
2 0 4 0	Season: 2, at Florida State, 1/11/18
1 0	Career: 2, at Florida State, 1/11/18
2 0	ACC: 2, at Florida State, 1/11/18
1 1 2 0	Blocked Shots
0 0	Season: 1*, at Colorado, 11/18/17
1 0	Career: 1*, at Colorado, 11/18/17 ACC: 1*, at Virginia Tech, 2/23/17
0 0 4 1	ACC: 1*, at Virginia Tech, 2/23/17
1 0	Field Goals Made
1 0	Season: 5, at North Carolina, 2/4/18
0 0 0	Career: 5, at North Carolina, 2/4/18
0 0	ACC: 5, at North Carolina, 2/4/18
	Field Goal Attempts
	Season: 9, at North Carolina, 2/4/18
	Career: 9, at North Carolina, 2/4/18
gains	t ACC: 9, at North Carolina, 2/4/18
versu	I I I I I I I I I I I I I I I I I I I
nicaq	Jeason. J, vs. vennont, n/12/17
3-of-3	
Coppir	Free Throw Attempts
12/29	Season: 4*, vs. St. John's, 12/3/17 Career: 4*, vs. St. John's, 12/3/17 S ACC: 2*, at Florida State, 1/11/18
goal	S = ACC, 2* at Elorida Stato 1/11/10
t fifth	- 3-Point Field Goals Made
of he	J F VIIILTIEIU OVUIS FIUUE
a Tech	
	ACC: 3*, at North Carolina, 2/4/18
	3-Point Field Goal Attempts
	Season: 6 vs. New Orleans 11/21/17
rior to	Career: 6. vs. New Orleans, 11/21/17

2016-17

Opposition at Kentucky vs. Albany

Charlotte at St. John's Grambling State Texas Tech

at Ohio State

Loyola Chicago

Coppin State Maine Florida State

at Pittsburgh

at NC State

Notre Dame

Virginia Tech

at Syracuse North Carolina

Boston College

at Wake Forest

at Florida State

at Duke at Virginia Tech

vs. Georgia Tech

vs. Florida State

Georgia Tech

Virginia

Clemson

vs. Duke FGCU

Quinnipiac

at Louisville

Old Domini

at FIU

0

0

0 0

0

0 0

3 0

3 0

2

2 0

0 0

0

0

Career: 6, vs. New Orleans, 11/21/17 ACC: 5, at Boston College, 1/21/18 Minutes Season: 23, vs. New Orleans, 11/21/17 Career: 23, vs. New Orleans, 11/21/17 21, at Boston College, 1/21/18 ACC:

* Recorded more than once with most recent listed

rebounding ... Tallied 14.3 points and 8.9 rebounds per game at the U16 European Championship Division B in July 2013 ... Averaged 13.7 points and 11.1 rebounds at the U16 European Championship Division B in July 2012 ... Led Denmark to the U-18 Nordic Championship title in May 2015 and was selected as the tournament MVP ... Played club basketball with BMS at both the senior and U-19 level in 2014-15 ... Named tournament MVP after the U-19 team won the Nordic Championship ... In the senior age group, averaged 18.1 points, 9.3 rebounds, 2.3 assists and shot 45.8 percent from the field, en route to earning the Talent of the Year award, given to the top young player ... Played in the Eastern European Basketball League with BMS at the U-18 level in 2013-14 and the U-17 level in 2012-13 ... Selected as an all-star both years after leading the league in scoring ... Named to the honor roll her senior year ... Three-time NBA champion Bill Wennington also attended Long Island Lutheran.

Personal: Full name is Sarah Sofie Mortensen ... Nickname is Sosa ... Born May 5, 1997 ... Parents are René and Pia Mortensen ... Father is an appraiser and mother is a secretary ... Both parents played basketball growing up ... Has an older brother, Daniel, and a younger sister, Josefine ... Brother plays basketball at Barry ... Intends to major within the arts and sciences department ... Enjoys cooking and baking ... Favorite athlete is Maya Moore because of how she plays the game and how humble and likeable she is ... Best sports memories are winning Nordic Championships with both her club team and national team ... Chose Miami because of the coaching staff, family atmosphere and the hard competition in the ACC ... Committed to Miami over Boston College, George Washington and Virginia Tech.

C/	AREE	R ST/	ATIS	STICS		Tota	I		3-P	oint		Free	Throw	'S		Rebo	ounds								Sco	ring
														Pct												
20	16-17	30	0	217	7.2	26	69	.377	16	40	.400	4	9	.444	18	32	50	1.7	28	0	13	13	2	4	72	2.4
20	17-18	19	5	277	14.6	32	80	.400	14	43	.326	7	11	.636	20	29	49	2.6	23	0	6	10	3	8	85	4.5
TC	TAL	49	5	494	10.1	58	149	.389	30	83	.361	11	20	.550	38	61	99	2.0	51	0	19	23	5	12	157	3.2





SENIOR | GUARD | 5-8

Boca Raton, Fla. | Auburn | Grandview Prep

Suffered a season-ending injury to a lower extremity prior to the Hurricanes' game at Virginia Tech (1/28/18) and had surgery later that week

Set new then-highs for her Miami career in points (nine), assists (five) and minutes (21), plus free throws made (four) and attempted (four) against Michigan State (11/30/17), all eclipsing or tying her full totals from the 2016-17 season

- Connected on two 3-pointers in the win over Vermont (11/12/17) after not making one since March 1, 2015 as a freshman at Auburn

- Joined Miami for the 2016 spring semester and. in accordance with NCAA transfer rules, was eligible to begin competing for the Hurricanes following the 2016 fall semester when they played at FIU (12/16/16)

- Hails from Palm Beach County and is one of four South Florida natives on Miami's roster

at North Car NC State Florida State Pittsburgh at Virginia at Georgia Te Virginia Tech Speedy guard who plays the game at a great pace

Defends with toughness and effort

As a Junior (2016-17): Sat out the first nine games of the s the fall semester in accordance with NCAA transfer rules ... Played in seven games, finishing the year with two points, two rebounds and three assists

... Committed just one turnover ... Made her Miami debut at FIU (12/16) ... Tallied a pair of assists in the first home outing of her career against Coppin State (12/19) ... Notched her first point and rebound as a Hurricane in a season-high five minutes at Pittsburgh (1/2) in the first ACC playing time of her career ... Registered one point at RV/No. 24 Syracuse (1/22).

As a Sophomore (2015-16): Transferred from Auburn University after the fall semester ... Sat out season due to NCAA transfer rules.

As a Freshman at Auburn (2014-15): Played in all 31 games, starting the final 16 ... Scored in double digits five times ... Led the Tigers in assists per game (3.2) and finished third in steals (38) ... Also ranked fifth on the team in points per game (5.5) ... Made her college debut against Troy (11/14), tallying six points, five assists and four rebounds in 21 minutes ... Recorded 11 points and connected on a season-high three 3-pointers against Southeastern Louisiana (12/4) ... Scored 10 points and tallied a season-best eight assists at FIU (12/29) ... Posted 10 points her first-career conference game at top-ranked South Carolina (1/2) ... Logged five assists in the first start of her career at No. 10/11 Kentucky (1/8) ... Scored 11 points against No. 18/20 Mississippi State (1/26) ... Posted eight points and pulled down a season-high nine rebounds at Missouri (2/8) ... Tallied nine points in a season-high-tying 30 minutes of action at Vanderbilt (2/26) ... Notched a season-high 12 points at Alabama (3/1).

High School: Graduated from Grandview Preparatory School ... Played varsity basketball at American Heritage (Delray Beach) School in eighth and ninth grade ... Rated as a three-star prospect and a top-20 guard recruit by ESPN HoopGurlz ... McDonald's All-American Game nominee ... Grandview Prep's all-time leader in points, assists and steals ... Scored over 1,800 points in her career ... Four-time team captain and four-time district champion ... As a senior year, helped team to the class 2A state title, the first in school history ... Named MVP of the state final ... Tabbed as an FABC First Team All-State selection as a senior ... Chosen as the Palm Beach Post Small Schools Player of the Year as a junior ... Selected as the Sun

2017-18				2016-17				2014-15 (at Aut	ourn)
Opposition	Р	R	Α	Opposition	Р	R	Α	Opposition	P
FIU	2	1	0	at Kentucky	-	-	-	Troy	6
Vermont	6	5	2	vs. Albany	-	-	-	Grambling State	4
at Colorado	0	1	1	Charlotte	-	-	-	FGCU	7
New Orleans	1	1	1	at St. John's	-	-	-	at Virginia	5
Maine	6	1	2	Grambling State	-	-	-	at Winthrop	0
Maryland	5	2	1	Texas Tech	-	-	-	Marquette	8
Michigan State	9	2	5	at Ohio State	-	-	-	Southeastern Louisiana	11
St. John's	0	1	0	Old Dominion	-	-	-	Samford	9
Kentucky	0	2	0	Loyola Chicago	-	-	-	Savannah State	4
Alabama State	3	1	1	at FIU	0	0	0	at St. John's	0
vs. Sacramento State	6	2	6	Coppin State	0	0	2	at SMU	0
vs. Southern Illinois	9	3	0	Maine	0	0	0	at FIU	10
Bethune-Cookman	6	2	3	Florida State	-	-	-	vs. Hampton	0
Duke	5	0	3	at Pittsburgh	1	1	0	at South Carolina	10
at Notre Dame	6	3	0	at NC State	-	-	-	Florida	7
Wake Forest	0	1	3	Notre Dame	-	-	-	at Kentucky	4
at Florida State	3	0	0	Virginia Tech	-	-	-	Georgia	9
at Clemson	0	0	0	at Louisville	-	-	-	Tennessee	0
Syracuse	0	4	3	at Syracuse	1	0	1	at Alabama	5
at Boston College	0	0	3	North Carolina	0	1	0	Mississippi State	11
Louisville	0	0	2	Boston College	-	-	-	at Arkansas	1
at Virginia Tech	-	-	-	at Wake Forest	-	-	-	at Texas A&M	6
at North Carolina	-	-	-	at Florida State	-	-	-	LSU	0
NC State	-	-	-	Virginia	-	-	-	at Missouri	8
Florida State	-	-	-	Clemson	0	0	0	Arkansas	7
Pittsburgh	-	-	-	at Duke	-	-	-	Ole Miss	2
at Virginia	-	-	-	at Virginia Tech	-	-	-	at Georgia	4
at Georgia Tech	-	-	-	Georgia Tech	-	-	-	at Vanderbilt	9
Virginia Tech	-	-	-	vs. Georgia Tech	-	-	-	Alabama	12
				vs. Florida State	-	-	-	vs. Florida	8
				vs. Duke	-	-	-	vs. Texas A&M	4
of the seasor	h d	uri	na	FGCU	-	-	-		
or the sedsor	ı u	ull	пy	Quinnipiac	-	-	-		

Season: 5, vs. Vermont, 11/12/17 Career: 9, at Missouri, 2/8/15 4, vs. Syracuse, 1/18/18 ACC: Assists Season: 6, vs. Sacramento State, 12/18/17 Career: 8, at FIU, 12/29/14 3*, at Boston College, 1/21/18 ACC Steals Season: 3, vs. Maine, 11/24/17 Career: 4, vs. Grambling State, 11/17/14 ACC. 2, vs. Wake Forest, 1/7/18 Blocked Shots Season: N/A Career: 1*, at Missouri, 2/8/15 ACC: N/A **Field Goals Made** Season: 3, vs. Southern Illinois, 12/20/17 Career: 5, vs. Mississippi State, 1/26/15 ACC: 2*, at Notre Dame, 1/4/18 **Field Goal Attempts** Season: 6*, vs. Duke, 12/31/17 Career: 13, vs. Mississippi State, 1/26/15 ACC: 6, vs. Duke, 12/31/17 **Free Throws Made** Season: 4, vs. Michigan State, 11/30/17 Career: 4=, vs. Florida, 3/4/15 1*, at Syracuse, 1/22/17 ACC: Free Throw Attempts Season: 4, vs. Michigan State, 11/30/17 Career: 7, vs. Alabama, 3/1/15 ACC: 2*, at Syracuse, 1/22/17 **3-Point Field Goals Made** Season: 2*, at Notre Dame, 1/4/18 Career: 3, vs. SE Lousiana, 12/4/14 ACC: 2, at Notre Dame, 1/4/18 **3-Point Field Goal Attempts** Season: 5, vs. Duke, 12/31/17 Career: 5*, vs. Arkansas, 2/15/15 5, vs. Duke, 12/31/17 ACC Minutes Season: 24*, vs. Syracuse, 1/18/18 Career: 30*, at Vanderbilt, 2/26/15 ACC: 24, vs. Syracuse, 1/18/18

Petithomme Season / Career Highs

Season: 9*, vs. Southern Illinois, 12/20/17

6, at Notre Dame, 1/4/18

(Career includes one season at Auburn)

Career: 12, vs. Alabama, 3/1/15

Points

ACC

Rebounds

301213110041413213001292453311

C

* Recorded more than once with most recent listed = SEC Tournament game

Sentinel 5A-2A Player of the Year as a sophomore after leading the team to the first of three consecutive 2A state semifinal trips ... Four-time Sun Sentinel All-County selection, including as an eighth grader ... Participated in the 2011 USA U16 National Team Trials in Colorado Springs, Colo. ... Member of the Spanish National Honor Society, chess club and debate club.

Personal: Full name is Neydja D'Jenay Petithomme ... Name is pronounced NEE-Zhuh PET-Ee-Home ... Parents are Dr. Yveny Petithomme II and Junette Petithomme ... Father is a doctor and mother is a nurse ... Has a younger brother, Yveny III ... Majoring in broadcast journalism ... Career goal is to be a television anchor or broadcaster ... Enjoys playing the piano and volunteering at her church ... Favorite athlete is Chris Paul because of his finesse, smooth style of play ... Best sports memory is winning the state championship as a high school senior ... Chose Miami because of its great academics, guality of its conference and the coaching staff.

	CAREE					Tota	l	_	3-P(oint		Free	Throw	s		Rebo	ounds								Scor	ing
Y	'ear	GP	GS	Min	Avg	FG	FGA	Pct	FG	FGA	Pct	FT	FTA	Pct	Off	Def	Tot	Avg	PF	FO	Ast	TO	Blk	Stl	Pts	Avg
2	2014-15*	31	16	683	22.0	67	206	.325	19	66	.288	18	39	.462	13	53	66	2.1	40	0	98	87	3	38	171	5.5
2	015-16	DNF	2																							
2	016-17	7	0	13	1.9	0	2	.000	0	0	.000	2	4	.500	0	2	2	0.3	1	0	3	1	0	1	2	0.3
2	017-18	21	0	282	13.4	22	62	.355	12	36	.333	11	14	.786	4	28	32	1.5	15	0	36	28	0	12	67	3.2
T	OTAL	59	16	978	16.6	89	270	.330	31	102	.304	31	57	.544	17	83	100	1.7	56	0	137	116	3	51	240	4.1
*	- at Auk	ourn l	Inive	vrsitv																						



KHAILA PRATHER



JUNIOR | FORWARD | 6-1

Upper Marlboro, Md. | Riverdale Baptist

Opposition

at Kentucky

vs. Albany Charlotte at St. John's

Grambling State Texas Tech at Ohio State Old Dominion

Loyola Chicago at FIU

Coppin State

Florida State at Pittsburgh

at NC State

Notre Dame

Virginia Tech at Louisville

at Syracuse

North Carolina Boston College at Wake Forest

at Florida State

at Virginia Tech Georgia Tech vs. Georgia Tech vs. Florida State

Virginia Clemson at Duke

vs. Duke

Quinnipiac

FGCU

Maine

2017-18

Opposition

Vermont

Maine

at Colorado New Orleans

Maryland Michigan State

Kentucky Alabama State

vs. Sacramento State

vs. Southern Illinois

Bethune-Cookmar Duke at Notre Dame

Wake Forest

Syracuse

Louisville at Virginia Tech

at Florida State at Clemson

at Boston College

at North Carolina

NC State Florida State Pittsburgh

at Virginia at Georgia Tech Virginia Tech

St. John's

2016-17

- Will not play this year due to offseason surgery and will return to Miami in 2018-19 to conclude her eligibility in a fifth year with the Hurricanes - Member of Miami's Student-

Athlete Advisory Committee (SAAC) Executive Board - Missed the both 2017 ACC

Tournament and NCAA Tournament because of a left leg injury - Katie Meier's first recruit at

 Katle Meler's first recruit at Miami from Maryland
 Possesses the length and

 Possesses the length and energy typically seen on successful Miami teams
 A tremendous leader who

 A tremendous leader who is incredibly intelligent, plays with high mental energy, can defend anywhere on the floor and is relentless on the glass

As a Junior (2016-17): Allstate WBCA Good Works Team Nominee

Played in 27 games ... Missed the final five games of the season with a left leg injury ... Averaged 1.2 points and 2.5 rebounds ... Ranked third

... Averaged 1.2 points and 2.5 rebounds ... Ranked third among Hurricanes in offensive rebounding (1.5) ... Co-led

the team in rebounding one time ... Registered a co-season-high five points to go along with four rebounds against Charlotte (11/16) ... Posted a season-high-tying five points versus Grambling State (11/25), also pulling down five rebounds ... Notched two points and five rebounds against Loyola Chicago (12/6) ... Blocked a season-best two shots, good for a game high, and had two rebounds at FIU (12/16) ... Posted two points and four rebounds against No. 15/16 Virginia Tech (1/11) ... Tallied a season-high six rebounds, tied for the most on the team, at No. 9/8 Louisville (1/15) ... Registered two points and four rebounds in a season-high 17 minutes at No. 13/14 Duke (2/19) ... Suffered a season-ending injury in Miami's regular season finale versus Georgia Tech (2/26).

As a Sophomore (2015-16): Played in all 33 games and earned a pair of starts ... Averaged 1.9 points and 2.7 rebounds ... Finished fifth on the team in both blocked shots (nine) and offensive rebounds (38) ... Scored four points and grabbed six rebounds in 20 minutes against Bethune-Cookman (11/15) ... Tallied six points and made both of her free throw attempts versus Milwaukee (11/27) ... Led all players with eight rebounds in Miami's win over UMass Lowell (12/6) ... Recorded six boards and attempted a career-high six free throws against FIU (12/22) ... Pulled down seven rebounds in a co-season-high 21 minutes in the Hurricanes' victory at North Carolina (1/17) ... Blocked two shots at Boston College (2/4) ... Logged six points on 3-of-4 shooting to go along with a team-best six rebounds, a game- and career-high three blocked shots and a co-game-high, career-high-tying three steals at third-ranked Notre Dame (3/5) ... Made the first start of her career in an overtime win versus Virginia Tech (2/21) ... Also received the starting nod against No. 10/10 Louisville (2/25).

As a Freshman (2014-15): Played in all 33 games and ranked third on the team with 15 blocked shots ... Grabbed 105 rebounds on the season ... Made her Miami debut against Oakland (11/14), scoring four points in the game ... Had a then-career-best six rebounds in 13 minutes in the win over Northh Florida (11/21) to tie for the game high ... Grabbed five rebounds against Illinois State (11/28) ... Her five rebounds in 11 minutes against Jacksonville (12/6) tied for the game high ... Set career highs with six points and three made field goals against Florida A&M (12/28), also grabbing five rebounds in the game ... Matched career highs with six points, at eam-high six rebounds, three made field goals and two steals in the Miami Holiday Tournament championship game against LSU (12/29) ... Blocked multiple shots for the first time in her career in the win over Boston College (1/4) ... Matched a then-career high with six rebounds in 20 minutes of action at Virginia Tech (1/11) ... Set a then-career high with 23 minutes played against Virginia (1/21) and also equaled her then-career best with six rebounds ... Blocked two shots at fourth-ranked Louisville (1/25), tying her season best ... Recorded multiple assists for the first time in her career against Virginia Tech (2/5) and also equaled her season high with two blocks ... Grabbed a team-leading, career-high 10 rebounds at No. 9/8 Florida State (2/8) and also played a career-high 27 minutes in the game.

			2015-16				2014-15		
Р	R	<u>A</u>	<u>Opposition</u>	Р	R	A	Opposition	Р	R
0	0	0	Wright State	4	1	0	Oakland	4	1
2	1	0	Bethune-Cookman	4	6	0	at Middle Tennessee	0	3
5	4	0	at Old Dominion	2	5	0	North Florida	3	6
1	4	0	at Loyola Chicago	0	3	0	Arizona State	0	0
5	5	0	at Charlotte	0	3	0	Illinois State	2	5
0	0	0	Milwaukee	6	2	1	Tulsa	2	4
0	0	0	La Salle	1	3	0	Wisconsin	0	2
0	0	0	Illinois	0	2	0	Jacksonville	2	5
2	5	0	Coppin State	5	2	0	Coppin State	5	4
0	2	0	UMass Lowell	3	8	0	vs. UCLA	0	0
0	5	0	vs. Baylor	4	2	0	at Tulane	0	0
0	0	0	vs. Indiana	0	2	0	Florida A&M	6	5
-	-	-	FIU	3	6	1	LSU	6	6
0	2	0	NC State	3	5	0	Boston College	4	2
0	0	0	at Virginia	4	4	0	Notre Dame	2	3
2	2	0	Pittsburgh	1	2	0	at Virginia Tech	4	6
2	4	1	at Clemson	0	1	0	Clemson	2	5
0	6	0	Wake Forest	4	2	0	at Duke	2	3
0	1	0	at North Carolina	2	7	1	Virginia	2	6
0	4	0	Florida State	0	0	1	at Louisville	2	3
2	2	0	at Virginia Tech	4	2	0	at Pittsburgh	0	6
2	5	0	Syracuse	0	1	0	Virginia Tech	0	2
4	2	0	at Boston College	2	2	0	at Florida State	2	10
0	2	0	Duke	2	0	0	at Syracuse	2	3
2	1	0	at Georgia Tech	0	2	0	Georgia Tech	1	1
4	4	0	at Notre Dame	6	6	1	at NC State	0	1
0	5	0	Virginia Tech	2	1	0	North Carolina	1	2
0	1	0	Louisville	0	5	0	at Wake Forest	0	2
-	-	-	at Florida State	0	0	0	Florida State	2	2
-	-	-	vs. Pittsburgh	0	1	0	vs. Virginia	0	0
-	-	-	vs. Florida State	0	1	0	vs. Notre Dame	2	3
-	-	-	vs. Notre Dame	0	1	0	vs. Washington	1	1
-	-	-	vs. South Dakota State	0	0	0	at lowa	2	3

Season: N/A Career: 6*, at Notre Dame, 2/14/16 ACC: 6, at Notre Dame, 2/14/16 **Rebounds** Season: N/A Career: 10, at Florida State, 2/8/15 ACC: 10, at Florida State, 2/8/15 Assists

Prather Season / Career Highs

Season: N/A

Points

Career: 2, vs. Virginia Tech, 2/5/15 ACC: 2, vs. Virginia Tech, 2/5/15 Steals Season: N/A

Career: 3, at Notre Dame, 2/14/16 ACC: 3, at Notre Dame, 2/14/16 Blocked Shots

Season: N/A Career: 3, at Notre Dame, 2/14/16 ACC: 3, at Notre Dame, 2/14/16

Field Goals Made Season: N/A

Career: 3*, at Notre Dame, 2/14/16 ACC: 3, at Notre Dame, 2/14/16 Field Goal Attempts Season: N/A Career: 7, at Old Dominion, 11/17/15 ACC: 5, at North Carolina, 1/17/16

Free Throws Made Season: N/A Career: 3*, vs. Grambling State, 11/25/16 ACC: 3, vs. NC State, 12/30/15 Free Throw Attempts Season: N/A Career: 6, vs. Loyola Chicago, 12/6/16 ACC: 4*, at Virginia Tech, 2/23/17

Season: N/A Career: N/A ACC: N/A

3-Point Field Goal Attempts

Season: N/A Career: N/A ACC: N/A

Minutes Season: N/A Career: 27, at Florida State, 2/8/15 ACC: 27, at Florida State, 2/8/15

* Recorded more than once with most recent listed

High School: Graduated from Riverdale Baptist School ... Averaged 12 points, 12 rebounds and 2.5 blocks as a senior, and her team was ranked No. 10 by ESPN ... Won the Dick's Sporting Goods High School National Tournament at Madison Square Garden as a senior and the National Association of Christian Athletes championship ... McDonald's All-American Game nominee and MVP of the 2014 Roundball Classic ... Selected to the All-*Gazette* Second Team as a senior ... As a junior at North Point High School, helped the team to a 4A state title and the first undefeated season in school history at 27-0, finishing No. 25 in the ESPN rankings ... Started every game of her high school basketball career ... Received two varsity letters in cross country and two in track and field ... Won the Minds in Motion Scholar Award and the Scholar Athlete Award at North Point ... Riverdale Baptist Distinguished Honor Roll as a senior, North Point Highst Honors and Honor Roll the prior three years ... Member of the National Honor Society ... Three-year WNBA veteran Tianna Hawkins also attended Riverdale Baptist.

Personal: Full name is Khaila Alese Prather ... Name is pronounced KAY-Luh PRAY-Thur ... Nicknames are "KP" and "KK" ... Born June 21, 1996 ... Parents are Craig and Susan Prather ... Has an older brother, Craig, Jr. ... Father is a captain in the U.S. Navy and played basketball at the U.S. Naval Academy, where he was a teammate of eventual NBA Hall of Famer David Robinson on the 1986-87 team that went 30-5 ... Career goal is to be a pediatrician ... Enjoys writing poetry and reading ... Athletic role models are Elena Delle Donne of the Washington Mystics and Candace Parker of the Los Angeles Sparks.

CAREE Year			STICS Min	Avg	Tota FG	l FGA	Pct	3-Po FG	oint FGA	Pct	Free FT	Throw FTA	s Pct	Off	Rebo Def	ounds Tot	Avg	PF	FO	Ast	TO	Bik	Sti	Scor Pts	ing Avg
2014-15	33	0	393	11.9	22	69	.319	0	0	.000	17	36	.472	41	64	105	3.2	61	0	7	30	15	11	61	1.8
2015-16	33	2	351	10.6	24	67	.358	0	0	.000	14	35	.400	38	50	88	2.7	48	0	5	40	9	16	62	1.9
2016-17	27	0	220	8.1	12	43	.279	0	0	.000	9	26	.346	41	26	67	2.5	36	1	1	19	6	11	33	1.2
2017-18	0	0	0	0.0	0	0	.000	0	0	.000	0	0	.000	0	0	0	0.0	0	0	0	0	0	0	0	0.0
TOTAL	93	2	964	10.4	58	179	.324	0	0	.000	40	97	.412	120	140	260	2.8	145	1	13	89	30	38	156	1.7



REBECCA RIPLEY

FRESHMAN | GUARD/FORWARD | 6-0



Stratham, N.H. | New Hampton School

- Will not play this season after having surgery on Nov. 22, 2017 on a lower extremity injury
- The first player from New England whom Meier has signed in her tenure at Miami
- Only member of Miami's five-player freshman class who is not a pure guard and is over 5-foot-9
- Can stretch the floor with her shooting range and brings physicality to the guard/forward spot
- Relentless competitor on the glass who rebounds well

High School: Graduated from New Hampton School ... Ranked by ProspectsNation.com as a four-star recruit and the No. 125 player in the nation, including No. 21 among wings ... Four-year high school starter competed in the 2017 Rose Classic and was a McDonald's All-American Game nominee ... Averaged 20.0 points, 10.0 rebounds and 2.0 assists per game as a senior ... Garnered MVP honors and All-NEPSAC distinction for the second year in a row ... Aided her team to a 20-7 record and a berth in the NEPSAC AA championship game ... Named the New Hampshire Gatorade Player of the Year as a junior ... Posted 15.2 points, 10.5 points, 1.9 assists and 1.3 blocks per game ... Helped her team to a 21-7 mark and a NEPSAC AA semifinals appearance ... Averaged 15.0 points and 9.0 rebounds per game as a sophomore ... Logged 13.0 points and 8.0 rebounds an outing during her freshman season ... Member of the high honor roll her final three years of high school ... For her AAU basketball, played with the New York Gauchos on the Nike EYBL circuit ... Current NBA players Tyler Lydon and Noah Vonleh also attended New Hampton, as did former NBA players Rashad McCants and Darius Songaila, two-time MLB All-Star Roberto Hernandez, former U.S. Supreme Court justice Nathan Clifford and three ex-governors.

2017-18			
Opposition	Р	R	A
FIU	-	-	-
Vermont	-	-	-
at Colorado	-	-	-
New Orleans	-	-	-
Maine	-	-	-
Maryland	-	-	-
Michigan State	-	-	-
St. John's	-	-	-
Kentucky	-	-	-
Alabama State	-	-	-
vs. Sacramento State	-	-	-
vs. Southern Illinois	-	-	
Bethune-Cookman	-	-	-
Duke	-	-	-
at Notre Dame	-	-	-
Wake Forest	-	-	-
at Florida State	-	-	-
at Clemson	-	-	-
Syracuse	-	-	-
at Boston College	-	-	-
Louisville	-	-	-
at Virginia Tech	-	-	-
at North Carolina	-	-	-
NC State	-	-	-
Florida State	-	-	-
Pittsburgh	-	-	-
at Virginia	-	-	
at Georgia Tech		-	
Virginia Tech		-	
rigina real			

Personal: Full name is Rebecca Rae Ripley ... Goes by Becca ... Born Nov. 11, 1998 ... Parents are Jen and Bill Ripley ... Mother, a teacher, played Division III basketball at UMass Dartmouth ... Has an older brother, Neil ... Intends to major in marketing ... Career goal is to own a business or work at a large corporation ... Enjoys surfing, swimming and doing community service ... Favorite athlete is LeBron James because of his relentlessness, effort and ability ... Best sports memory is defeating the top team her league, Worcester Academy, to reach the championship game as a senior ... Chose Miami because of its location, the quality of the ACC and the coaching staff, with whom she formed a great bond ... Committed to Miami over Ohio State, St. John's and Syracuse.

CAREER STATISTICS Scoring Total 3-Point **Free Throws** Rebounds FG Def FG Pts **Avg** 0.0 Year GP GS Min FGA Pct FGA Pct F1 FTA Pct Off Tot Avg TO 0.0 000 000 2017-18 .000 000 000 000 0.0 0.0 IATO 00

BOX SCORES

FI	U 69 • 0-1		Total	3-Ptr		Rot	nound	le					
	Plaver				FT-FTA				TP		то е	sik s	al Mir
01	Kiandre'a Pound	f	3-7	2-2	5-6	0		11 3	13	0	0		2 40
23	Callie Cavanaugh	f	1-3	0-0	0-0	0	0	0 4	2	0	0		2 40
03	Laurvn Snipes	9	2-10	1-4	5-6	0	3	3 3	10	1	2		3 30
15	Kristian Hudson	9	6-16	3-4	6-7	0	5	5 2	21	1	6		1 39
21	Alexis Gordon	9	0-1	0-0	0-0	ŏ	ő	0 0	- 0	î	2		
00	Elizabeth Tove		0-0	0-0	0-0	0	0	0 0	0	0	0	0	0 1
05	Kayla Rogers		2-3	0-0	1-2	1	2	3 5	5	5	5	0	1 29
10	Tamiracle Taylor		3-3	0-0	0-1	0	0	0 1	6	0	2	0	0 15
34	Shante Walker		5-9	1-2	1-4	1	2	3 4	12	1	5	0	1 25
	Team					2	4	6			1		
	Totals		22-52	7-12	18-26	4	27	31 22	69	9	23	1	8 200
ist	- FG %: 5-11 45.5% 2nd 3FG %: 2-2 100.0% FT %: 7-11 63.6%	6-15 1-4 4-4	40.0% 25.0% 100.0%	3rd: 8-14 3-4 6-7	57.1% 75.0% 85.7%	4th:	3-12 1-2 1-4	25.0% 50.0% 25.0%	Gami	22-5 7-1 18-3	2 58	.3% .3% .2%	Deadb Rebout 3
RV	/#24 Miami 77 • 1-	0											
			Total	3-Ptr			ound						
**	Player				FT-FTA				TP		TO E		
00	Keyanna Harris	f	2-7	0-2	3-4	0	6	6 3	7	1	3		2 21
12	Sarah Mortensen	f	1-4	0-3	0-0	2	1	3 2	2	1	1		20
30	Erykah Davenport	c	3-7	0-0	5-8	6	3	9 4	11	0	2		1 19
03	Endia Banks	9	7-13	3-8	8-11	0	3	8 2	27	4	2		1 34
05	Mykea Gray Shaneese Bailey	9	8-16	0-0	0-1	2	4	5 3	2/	0	2		2 2
13	Taylor Mason		0-4	0-0	0-1	0	1	1 3	2	1	1		
15	Nevdia Petithomme		1-2	0-0	0-0	0	1	1 1	2	0	1		1 6
21	Emese Hof		4-6	0-0	0-0	2	3	5 2	8	1	1		16
	Serena-Lynn Geldof		1-3	0-0	1-2	0	2	2 2	3	0	1		1
51						2	2	4	-		1		-
51	Team												
51	Team Totals		28-66	3-15	18-30	17	31 .	48 24	77	13	20	4 1	200
151	Totals - FG %: 7-17 41.2% 2nd 3FG %: 1-4 25.0% FT %: 4-6 66.7%	7-15 1-3 4-5	46.7% 33.3% 80.0%	3rd: 8-20 1-5 0-1			6-14 0-3 10-18	42.9%			i6 42 5 20		Deadb
Offic Tecl Atte	Totals 2nd - FG %: 7:17 41.2% 2nd 3'G %: 1:4 25.0% 2nd FT %: 4:6 66.7% 5 cials: Mark Hardcastle, Mag unical fouls: FIU-None. RV/indance: 1073	1-3 4-5 gie Tie #24 Mi	46.7% 33.3% 80.0% man, Talis ami-None	3rd: 8-20 1-5 0-1 a Green	40.0% 20.0% 0.0%		6-14	42.9% 0.0% 55.6%	Gami	28-6 3-1 18-3	6 42 5 20 10 60	.4% .0%	Deadb
1st Offic Tech Atte	Totals 2nd -FG %: 7-17 41.2% 2nd 3FG %: 1-4 25.0% FT 4-6 66.7% FT %: 4-6 66.7% inials: Nark Hardcastle, Mag mical fouls: FIU-None. RV/indance: 1073	1-3 4-5 gie Tie #24 Mi	46.7% 33.3% 80.0% man, Talis ami-None 2nd 3rd	3rd: 8-20 1-5 0-1 a Green	40.0% 20.0% 0.0%		6-14 0-3 10-18	42.9% 0.0% 55.6% In	Gami	: 28-6 3-1 18-3	6 42 5 20 10 60 2nd	.4% .0% .0%	Deadb Rebout 6
1st Offic Tecl Atte	Totals 2nd -FG %: 7-17 41.2% 2nd 3FG %: 1-4 25.0% FT 4-6 66.7% FT %: 4-6 66.7% inials: Nark Hardcastle, Mag mical fouls: FIU-None. RV/indance: 1073	1-3 4-5 gie Tie #24 Mi	46.7% 33.3% 80.0% man, Talis ami-None	3rd: 8-20 1-5 0-1 a Green	40.0% 20.0% 0.0%		6-14	42.9% 0.0% 55.6% In	Gami	28-6 3-1 18-3	6 42 5 20 10 60 2nd	.4% .0%	Deadb Rebout 6

	mont vs RV/#24 Mia /12/17 2:02 p.m. at \			nter I (
		wat		inter (v	.01 81 98	Dies	, 114								
Ve	rmont 49 • 0-2		Total	3-Ptr			ounc								
					ET-FTA				PF	трІ				a.d	
**	Player											TO E		Stl	Mir
03	Sydney Smith	٠	1-6	0-1	0-0	0	0	0	3	2	0	4	0	0	16
10	Hanna Crymble	*	3-6	0-1	3-3	1	2	3	4	9	0	1	0	0	2
12	Katie Lavelle	٠	1-3	0-0	4-6	2	1	3	3	6	4	6	0	1	3
13	Kristina White	*	4-12	2-7	1-3	1	2	3		11	3	3	0	3	3
15	Cassidy Derda	•	0-2	0-2	0-0	0	2	2	3	0	1	2	0	1	17
02	Josie Larkins		0-2	0-2	0-0	0	0	0	2	0	0	0	1	0	10
04	Hayley Robertson		0-7	0-1	0-0	1	4	5	2	0	2	3	0	1	24
05	Kianna Funderburk		2-3	0-0	1-2	0	1	1	5	5	1	4	0	1	10
11	Candice Wright		1-3	0-1	2-2	2	4	6	2	4	0	4	0	0	2:
14	Lauren Handy		4-6	2-3	0-0	0	2	2		10	1	1	0	0	1
21	Courtney Wright		0-0	0-0	0-0	0	1	1	0	0	0	1	0	0	
24	Carmen Handy		0-0	0-0	2-2	0	0	0	0	2	0	0	0	0	
	Team			_		4	5	9		\rightarrow		1		_	
	Totals		16-50	4-18	13-18	11	24	35 2	8	49	12	30	1	7	200
1st	- FG %: 4-12 33.3% 2nd:	6.14	42.9%	3rd: 2-											
					22.2%	4th:	4-15	26.7	% (Same	16-5	0 32	.0%	D	(ead)
	3FG %: 1-3 33.3%	1-6	16.7%	0-	3 0.0%	4th:	2-6	33.3	%	Same	4-18	3 22	.2%		eboui
	FT %: 4-5 80.0%	1-6 0-2	16.7%		3 0.0%	4th:			%	Same	4-18	0 32 3 22 8 72	.2%		eboui 2
RV	3FG %: 1-3 33.3% FT %: 4-5 80.0% /#24 Miami 73 ● 2-0	1-6 0-2	16.7% 0.0%	0- 2-	3 0.0%		2-6 7-9	33.3 77.8	%	Same	4-18	3 22	.2%		eboui
RV	FT %: 4-5 80.0%	1-6 0-2	16.7% 0.0% Total	2- 2-	3 0.0%	Ret	2-6 7-9	33.3 77.8	16 16		4-18 13-1	8 22 8 72	12%	Ri	eboui
RV	FT %: 4-5 80.0%	1-6 0-2	Total	2- 2-	3 0.0%	Ret Off	2-6 7-9	33.3 77.8	™ ™	TP	4-18 13-1	3 22	12%	Ri	ebour 2 Mir
	FT%: 4-5 80.0% /#24 Miami 73 ● 2-0	1-6 0-2	16.7% 0.0% Total	2- 2-	3 0.0%	Ret Off 3	2-6 7-9	33.3 77.8	[%] PF 2	TP	4-18 13-1 A	8 22 8 72	12%	Ri Stl	ebour 2 Mir
**	FT %: 4-5 80.0% /#24 Miami 73 • 2-0 Player	1-6 0-2	Total	3-Ptr	A FT-FTA 0-0 1-2	Ret Off	2-6 7-9 Dound	33.3 77.8 Is Fot	[%] PF 2 2	TP	4-18 13-1 A 2 5	8 22 8 72	.2% .2% Blk	Ri	ebour 2 Mit 24
**	PT %: 4-5 80.0% /#24 Miami 73 • 2-0 Player Keyanna Harris	1-6 0-2	16.7% 0.0% Total FG-FG 5-9	0- 2- 3-Ptr A FG-FG/ 0-0	A FT-FTA 0-0 1-2 1-2	Ret Off 3 0	2-6 7-9 Dound Def 1 4 1	33.3 77.8 Is Fot I 4 4 4 1	[%] 2 2 2	TP 10 3 21	4-18 13-1 A 2 5 0	10 E	31k 0 0	Stl 5 1	Min 24 24 24 25
<i>0</i> 0 03	PT %: 4-5 80.0% /#24 Miami 73 • 2-0 Player Keyanna Harris Endia Banks	1-6 0-2 *	16.7% 0.0% Total FG-FG 5-9 1-2	3-Ptr A FG-FG 0-0 0-0	A FT-FTA 0-0 1-2	Ret Off 3 0	2-6 7-9 00und Def 1 1 4	33.3 77.8 Is Tot I 4 4	[%] PF 2 2	тр 10 3	4-18 13-1 A 2 5	10 E 2 2 2	31k 0 0	Stl	Min 24 24 24 25
## 00 03 05	/#24 Miami 73 • 2-0 Player Keyanna Harris Endia Banks Mykea Gray	1-6 0-2 *	16.7% 0.0% Total FG-FG 5-9 1-2 8-17	3-Ptr A FG-FGi 0-0 0-0 4-8	A FT-FTA 0-0 1-2 1-2	Ret Off 3 0	2-6 7-9 Dound Def 1 4 1	33.3 77.8 Is Fot 1 4 4 1 4 6	[%] 2 2 2 1	TP 10 3 21	4-18 13-1 A 2 5 0	1 22 8 72 1 2 1	31k 0 0	Stl 5 1	ebour 2 Mir 24 24 25 21
00 03 05 12 30	PT%: 4-5 80.0% /#24 Miami 73 • 2-0 Player Keyanna Harris Endia Banks Mykea Gray Sarah Mortensen	1-6 0-2 * *	16.7% 0.0% FG-FG 5-9 1-2 8-17 0-4	3-Ptr A FG-FGi 0-0 0-0 4-8 0-3	A FT-FTA 0-0 1-2 1-2 3-4	Ret 0ff 0 0 3	2-6 7-9 00und Def 1 1 4 1 1	33.3 77.8 Is Fot I 4 1 4	[%] [%] 2 2 2 1	TP 10 3 21 3	4-18 13-1 A 2 5 0 0	TO E 2 2 2 1 4	3lk 0 0 1	Ri Stl 1 1	Min 24 28 29 20 1
00 03 05 12 30 04	FT%: 4-5 80.0% /#24 Miami 73 • 2-0 Player Keyanna Harris Endia Banks Mykea Gray Sarah Mortensen Erykah Davenport	1-6 0-2 * *	Total FG-FG 5-9 1-2 8-17 0-4 4-7	3-Ptr A FG-FGi 0-0 0-0 4-8 0-3 0-0	A FT-FTA 0-0 1-2 1-2 3-4 2-5	Ret 0ff 3 0 0 3 2	2-6 7-9 Def 1 4 1 1 4	33.3 77.8 Is Fot 1 4 4 1 4 6	[%] 2 2 2 1 2	TP 10 3 21 3 10	4-18 13-1 2 5 0 0 0	TO E 2 2 1 4 3	3lk 0 0 1 0	Ri Stl 1 1 1	ebou 2
00 03 05 12 30 04 13	FT %: 4-5 80.0% /#24 Miami 73 • 2-0 Player Keyanna Harris Endia Banks Mykea Gray Sarah Mortensen Erykah Davenport Shaneese Bailey	1-6 0-2 * *	16.7% 0.0% Total FG-FG 5-9 1-2 8-17 0-4 4-7 1-3	3-Ptr A FG-FGi 0-0 0-0 4-8 0-3 0-0 0-0 0-0	A FT-FTA 0-0 1-2 1-2 3-4 2-5 0-0	Ret 0ff 0 0 3 2 1	2-6 7-9 Dound Def 1 4 1 1 4 4 4	33.3 77.8 Is Is Is 4 4 4 1 4 6 5	% % 2 2 2 2 1 2 1 2	TP 10 3 21 3 10 2	4-18 13-1 2 5 0 0 0 0 2	TO E 2 2 1 4 3	3lk 0 0 1 0 0	Ri 5 1 1 1 1 0	2 Min 24 28 29 20 19 20 14
00 03 05 12 30 04 13	FT %: 4-5 80.0% /#24 Miami 73 • 2-0 Player Keyanna Harris Endia Banks Mykea Gray Sarah Morknsen Erykah Davenport Shaneese Bailey Taylor Mason	1-6 0-2 * *	16.7% 0.0% Total FG-FG 5-9 1-2 8-17 0-4 4-7 1-3 1-2	3-Ptr A FG-FGi 0-0 0-0 4-8 0-3 0-0 0-0 0-0 0-1	A FT-FTA 0-0 1-2 1-2 3-4 2-5 0-0 4-6	Ret 0ff 0 3 2 1 3	2-6 7-9 Def 1 1 4 1 1 4 4 4 4	33.3 77.8 Is Fot I 4 4 4 4 4 5 4 5 2	% % 2 2 2 1 2 1 3	TP 10 3 21 3 10 2 6	A-11 13-1 2 5 0 0 0 0 2 1	TO E 2 1 4 3 2 2	3lk 0 0 0 1 0 0 0	Ri 5 1 1 1 1 1 1	2 Min 24 28 29 20 19 20 19 21 21 21 21 21 21 21 21 21 21 21 21 21
00 03 05 12 30 04 13 15 20	FT %: 4-5 80.0% /#24 Miami 73 e-0 Player Keyanna Harris Endia Banks Mykea Gray Sarah Mortensen Erykah Davenport Shaneese Bailey Taylor Mason Neydja Petthomme	1-6 0-2 * *	16.7% 0.0% Total FG-FG 5-9 1-2 8-17 0-4 4-7 1-3 1-2 2-5	3-Ptr 3-Ptr A FG-FGJ 0-0 0-0 4-8 0-3 0-0 0-0 0-1 2-4	A FT-FTA 0-0 1-2 1-2 3-4 2-5 0-0 4-6 0-2	Ret 0ff 0 3 2 1 3 0	2-6 7-9 Def 1 1 4 1 1 4 4 1 4 4 5	33.3 77.8 Is Fot I 4 4 4 4 5 4 5	% % 2 2 2 2 1 2 1 3 0	TP 10 3 21 3 10 2 6 6	A-18 13-1 2 5 0 0 0 2 1 2	1 22 8 72 1 2 1 4 3 1 2 0	3lk 0 0 1 0 0 0 0 0 0 0 0 0 0 0 0 0 0 0 0	Ref Stl 5 1 1 1 1 0 1 0	2 Min 24 28 29 20 19 20 19 20 19 20 19 20 19 20 19 20 19 20 19 20 19 20 20 20 20 20 20 20 20 20 20 20 20 20
00 03 05 12 30 04 13 15 20	FT %: 4-5 80.0% /#24 Miami 73 • 2-0 Player Keyanna Harris Endia Banks Mykea Gray Sarah Mortensen Erykah Davenport Shaneese Bailey Taylor Mason Neydja Petithomme Kelsey Marshall	1-6 0-2 * *	16.7% 0.0% Total FG-FG 5-9 1-2 8-17 0-4 4-7 1-3 1-2 2-5 1-9	3-Ptr 3-Ptr 4 FG-FG 0-0 0-0 4-8 0-3 0-0 0-0 0-1 2-4 1-5	A FT-FTA 0-0 1-2 1-2 3-4 2-5 0-0 4-6 0-2 2-2	Ret 0ff 3 0 3 2 1 3 0 1	2-6 7-9 Def 1 4 1 4 1 4 4 5 1	33.3 77.8 Is Fot I 4 4 4 4 4 5 4 5 2	PF 2 2 2 2 1 2 1 3 0 3	TP 10 3 21 3 10 2 6 6 5	A-18 13-1 2 5 0 0 0 2 1 2 3	1 22 8 72 1 2 1 4 3 1 2 0 2 2 1 2 1 2 2 1 2 1 2 0 2 2	3k 0 0 0 0 0 0 0 0 0 0 0 0 0 0 0 0 0 0 0	Rest	2 Min 24 28 29 20 19 20 19 20 19 20 19 20 19 20 19 20 19 20 19 20 19 20 20 20 20 20 20 20 20 20 20 20 20 20
00 03 05 12 30 04 13 15 20	PT%: 45 800% /#24 Miami 73 • 2-0 Player Keyanna Harris Endia Banks Mykea Gray Sarah Mortensen Erykah Davenport Shaneese Balley Taylor Mason Nevdja Petithomme Kelsey Marshall Serena-Lynn Geldof	1-6 0-2 * *	16.7% 0.0% Total FG-FG 5-9 1-2 8-17 0-4 4-7 1-3 1-2 2-5 1-9	3-Ptr 3-Ptr 0-0 0-0 0-0 4-8 0-3 0-0 0-0 0-1 2-4 1-5 0-0	A FT-FTA 0-0 1-2 1-2 3-4 2-5 0-0 4-6 0-2 2-2	Ret Off 3 0 3 2 1 3 0 1 1 3	2-6 7-9 Def 1 4 1 4 4 1 5 1 2 2	33.3 77.8 Is Fot I 4 4 4 4 5 4 5 2 3	^{%%} 2 2 2 2 1 2 1 3 0 3 3	TP 10 3 10 2 6 6 5 7	A-18 13-1 2 5 0 0 0 2 1 2 3	1 22 1 22 1 4 3 1 2 0 2 4 2 4 2 4 2 4 2 4 2 4 2 4 2 4	2% 2% 3lk 0 0 0 1 0 0 0 0 0 4	Rest	24 24 24 24 24 24 24 24 24 24 24 24 24 2
00 03 05 12 30 04 13 15 20 51	PT% 1-5 802% /#24 Miami 73 • 2-0 Player Keyana Harris Endia Banks Mykea Gray Sarah Mortensen Erykah Davenport Sarah Mortensen Erykah Davenport Sarah Mortensen Erykah Davenport Neydja Petithomme Kelsey Marshall Serena-Lyn Geldof Team Totals	* *	16.7% 0.0% FG-FG 5-9 1-2 8-17 0-4 4-7 1-3 1-2 2-5 1-9 2-2 25-60	3-Ptr 3-Ptr A FG-FGJ 0-0 0-0 4-8 0-0 0-0 0-1 2-4 1-5 0-0 0-0 0-0 0-1 2-4 0-0 0-0 0-1 2-4 1-5 0-0 0-0 0-0 0-0 0-0 0-0 0-0 0	A FT-FTA 0-0 1-2 1-2 3-4 2-5 0-0 4-6 0-2 2-2 2-2 3-4 16-27	Ret 0 0 3 2 1 3 0 1 1 3 0 1 1 3 7	2-6 7-9 000000 00000 1 4 4 1 1 4 4 1 1 4 4 1 5 1 2 2 2 6	33.3 77.8 fot 1 4 4 4 4 4 5 4 5 2 3 5 4 3 1	PF 2 2 2 2 2 1 2 1 3 0 3 3 3 9	TP 10 3 21 3 10 2 6 6 5 7 7 73	4-18 13-1 2 5 0 0 0 0 2 1 2 3 0	TO E 2 2 1 4 3 1 2 2 3 1 2 2 3 1 1 2 3 1 2 3 1 1 2 3 1 1 2 3 1 1 2 3 1 1 2 3 1 1 1 1	2% 2% 3k 0 0 0 0 0 0 0 0 0 4 5	Stl 5 1 1 1 1 1 1 0 4 1 1 5	2 Min 24 28 29 20 11 22 14 12 20 18 200
00 03 05 12 30 04 13 15 20 51	PT% 1-5 80.2% /#24 Miami 73 • 2-0 Player Keyanna Harris Endia Banks Mykea Gray Sarah Mortensen Erykah Davenport Sarah Mortensen Erykah Davenport Neydia Petithomme Keisey Marshall Serena-Lynn Geldof Team Totals 2% 1: 51 20.2% 2min 1: 51 20.0%	1-6 0-2 * * *	16.7% 0.0% FG-FG 5-9 1-2 8-17 0-4 4-7 1-3 1-2 2-5 1-9 2-2 25-60 S3.3% 50.0%	3-Ptr 3-Ptr 4 FG-FGJ 0-0 0-0 4-8 0-0 0-1 2-4 1-5 0-0 0-1 2-5 0-0 0-1 2-4 1-5 0-0 0-0 0-1 2-5 0-0 0-1 0-1 0-1 0-1 0-0 0-0 0-0	A FT-FTA 0-0 1-2 1-2 1-2 1-2 1-2 1-2 2-10-0 4-6 0-2 2-2 3-4 2-5 0-0 4-6 0-2 2-2 3-4 1-6 0-2 2-2 3-4 1-2 3-4 2-5 0-2 3-4 2-5 0-2 1-2 3-4 2-5 0-2 1-2 3-4 2-5 0-2 1-2 3-4 2-5 0-2 1-2 3-4 2-5 0-2 1-2 3-4 2-5 0-2 1-2 3-4 2-2 3-4 2-2 3-4 1-2 3-4 2-2 3-4 1-2 3-4 2-2 3-4 1-2 3-4 2-2 3-4 1-2 1-2 1-2 1-2 1-2 1-2 1-2 1-2	Ret 0 0 3 2 1 3 0 1 1 3 0 1 1 3 7	2-6 7-9 00unc Def 1 1 4 4 1 1 4 4 4 1 1 2 2 2 6 16 3-8	33.3 77.8 10 10 1 4 4 4 4 4 4 4 1 4 4 5 4 4 5 2 3 5 4 3 1 3 7.5 8	PF 2 2 2 2 2 2 2 1 2 2 2 1 2 2 2 1 2 2 2 2 2 2 1 2 3 0 3 3 3 3 9	TP 10 3 21 3 10 2 6 6 5 7 7 73	4-14 13-1 2 5 0 0 0 2 1 2 3 0 0 2 1 2 3 0 0 2 1 2 3 0 0	TO E 2 1 4 3 1 2 2 2 2 2 4 2 2 2 4 2 2 2 4 2 2 3 1 2 4 2 2 4 2 2 3 1 2 1 2 1 2 1 2 1 2 1 2 1 2 1 2 1	2% 2% 3lk 0 0 0 0 0 0 0 0 0 0 0 0 0 0 0 0 0 0 0	Sti 5 1 1 1 1 1 0 4 1 1 5	2 Min 24 28 29 20 19 20 18 20 200 200 200
00 03 05 12 30 04 13 15 20 51	PT%: 45 802% /#24 Misim 73 • 2-0 Player Keyanna Harris Endia Banks Mykea Gray Sarah Mortensen Erykah Davenport Shanese Bailey Taylor Mason Neydja Petithomme Kelsey Marshall Serena-Lynn Geldof Team Totals - 0%: 514 312% 2015	1-6 0-2 * * *	16.7% 0.0% FG-FG 5-9 1-2 8-17 0-4 4-7 1-3 1-2 2-5 1-9 2-2 25-60 \$3.3%	3-Ptr A FG-FG 0-0 0-0 4-8 0-3 0-0 0-1 2-4 1-5 0-0 0-7-21 3rd: 6:	A FT-FTA 0-0 1-2 1-2 1-2 1-2 1-2 1-2 2-10-0 4-6 0-2 2-2 3-4 2-5 0-0 4-6 0-2 2-2 3-4 1-6 0-2 2-2 3-4 1-2 3-4 2-5 0-2 3-4 2-5 0-2 1-2 3-4 2-5 0-2 1-2 3-4 2-5 0-2 1-2 3-4 2-5 0-2 1-2 3-4 2-5 0-2 1-2 3-4 2-5 0-2 1-2 3-4 2-2 3-4 2-2 3-4 1-2 3-4 2-2 3-4 1-2 3-4 2-2 3-4 1-2 3-4 2-2 3-4 1-2 1-2 1-2 1-2 1-2 1-2 1-2 1-2	Ret 0 0 3 2 1 3 0 1 1 3 0 1 1 3 7	2-6 7-9 000000 00000 1 4 4 1 1 4 4 1 1 2 2 6 -16	33.3 77.8 10 10 10 10 10 10 10 10 10 10 10 10 10	PF 2 2 2 2 2 2 2 1 2 2 2 1 2 2 2 1 2 2 2 2 2 2 1 2 3 0 3 3 3 3 9	TP 10 3 21 3 10 2 6 6 5 7 7 73	4-14 13-1 2 5 0 0 0 2 1 2 3 0 0 2 1 2 3 0 0 2 1 2 3 0 0	TO E 2 2 1 4 3 1 2 2 2 4 2 2 3 1 4 3 1 2 2 3 4 2 2 3 4 2 2 3 1 4 3 1 2 2 1 4 3 1 2 2 1 2 1 2 1 2 1 2 1 2 1 2 1 2 1	2% 2% 3lk 0 0 0 0 0 0 0 0 0 0 0 0 0 0 0 0 0 0 0	Sti 5 1 1 1 1 1 0 4 1 1 5	2 Min 24 28 29 20 19 20 18 20 200 200 200
88 00 03 05 12 30 04 13 15 20 51 1st Offic	FT% 1-5 82.0% /#24 Miami 7.3 e 2-0 Player Keyanna Harris Endia Banks Mykea Gray Eykah Davenport Shaneese Balley Taylor Mason Neydig Petithomme Kelsey Marshall Serena-Lynn Geldof Team Totals Tream Totals Tream Taylor Hason Neydig Petithomme Mathematical Serena-Lynn Geldof Totals Tream Totals Tream Taylor Hason Neydig Betithomme (Serena-Lynn Geldof Totals Tream Totals Tream Totals Tream Totals Tream	1-6 0-2 * * * * *	16.7% 0.0% Total FG-FG 5-9 1-2 8-17 0-4 4-7 1-3 1-2 2-5 1-9 2-2 25-60 \$3.3% 56.7% Kevin Performance of the second seco	3-Ptr 3-Ptr A FG-FG 0-0 0-0 0-0 0-0 0-1 2-4 1-5 0-0 0-1 2-4 1-5 0-0 0-1 3rd: 6-7 1-7 -2 -2 -2 -2 -2 -2 -2 -2 -2 -2	A FT-FTA 0-0 1-2 1-2 1-2 1-2 1-2 1-2 2-10-0 4-6 0-2 2-2 3-4 2-5 0-0 4-6 0-2 2-2 3-4 1-6 0-2 2-2 3-4 1-2 3-4 2-5 0-2 3-4 2-5 0-2 1-2 3-4 2-5 0-2 1-2 3-4 2-5 0-2 1-2 3-4 2-5 0-2 1-2 3-4 2-5 0-2 1-2 3-4 2-5 0-2 1-2 3-4 2-2 3-4 2-2 3-4 1-2 3-4 2-2 3-4 1-2 3-4 2-2 3-4 1-2 3-4 2-2 3-4 1-2 1-2 1-2 1-2 1-2 1-2 1-2 1-2	Ret 0 0 3 2 1 3 0 1 1 3 0 1 1 3 7	2-6 7-9 00unc Def 1 1 4 4 1 1 4 4 4 1 1 2 2 2 6 16 3-8	33.3 77.8 10 10 1 4 4 4 4 4 4 4 1 4 4 5 4 4 5 2 3 5 4 3 1 3 7.5 8	PF 2 2 2 2 2 2 2 1 2 2 2 1 2 2 2 1 2 2 2 2 2 2 1 2 3 0 3 3 3 3 9	TP 10 3 21 3 10 2 6 6 5 7 7 73	4-14 13-1 2 5 0 0 0 2 1 2 3 0 0 2 1 2 3 0 0 2 1 2 3 0 0	TO E 2 1 4 3 1 2 2 2 2 2 4 2 2 2 4 2 2 2 4 2 2 3 1 2 4 2 2 4 2 2 3 1 2 1 2 1 1 4 3 1 2 2 1 2 1 2 1 2 1 2 1 2 1 2 1 2 1 2	2% 2% 3lk 0 0 0 0 0 0 0 0 0 0 0 0 0 0 0 0 0 0 0	Sti 5 1 1 1 1 1 0 4 1 1 5	2 Min 24 28 29 20 19 20 11 20 14 11 20 18 200 200
00 03 05 12 30 04 13 15 20 51 1st Offic Tech	PT% 14 Bach /#24 Miamin 73 • 2-00 Player Keyanna Harris Endia Banks Mykea Gray Sarah Mortensen Erykah Davenport Taylor Mason Kelszy Marshane Kelszy Marshane Kelszy Marshane Serena-Lynn Geldof Team Totals 20% 1-13 20% 20% 20% 1-13 20% 20%	1-6 0-2 * * * * *	16.7% 0.0% Total FG-FG 5-99 1-2 8-17 0-4 4-7 1-3 1-2 2-5 1-9 2-2 25-60 \$3.3% \$66.7% Kevin Performance of the second se	3-Ptr 3-Ptr A FG-FG 0-0 0-0 0-0 0-0 0-1 2-4 1-5 0-0 0-1 2-4 1-5 0-0 0-1 3rd: 6-7 1-7 -2 -2 -2 -2 -2 -2 -2 -2 -2 -2	A FT-FTA 0-0 1-2 1-2 1-2 1-2 1-2 1-2 2-10-0 4-6 0-2 2-2 3-4 2-5 0-0 4-6 0-2 2-2 3-4 1-6 0-2 2-2 3-4 1-2 3-4 2-5 0-2 3-4 2-5 0-2 1-2 3-4 2-5 0-2 1-2 3-4 2-5 0-2 1-2 3-4 2-5 0-2 1-2 3-4 2-5 0-2 1-2 3-4 2-5 0-2 1-2 3-4 2-2 3-4 2-2 3-4 1-2 3-4 2-2 3-4 1-2 3-4 2-2 3-4 1-2 3-4 2-2 3-4 1-2 1-2 1-2 1-2 1-2 1-2 1-2 1-2	Ret 0 0 3 2 1 3 0 1 1 3 0 1 1 3 7	2-6 7-9 00unc Def 1 1 4 4 1 1 4 4 4 1 1 2 2 2 6 16 3-8	33.3 77.8 10 10 1 4 4 4 4 4 4 4 1 4 4 5 4 4 5 2 3 5 4 3 1 3 7.5 8	PF 2 2 2 2 2 2 2 1 2 2 2 1 2 2 2 2 1 2 2 2 2 2 2 1 3 0 3 3 3 3 9 %	TP 10 3 21 3 10 2 6 6 5 7 7 73	4-14 13-1 2 5 0 0 0 2 1 2 3 0 0 2 1 2 3 0 0 2 1 2 3 0 0	TO E 2 1 4 3 1 2 2 2 2 2 4 2 2 2 4 2 2 2 4 2 2 3 1 2 4 2 2 4 2 2 3 1 2 1 2 1 1 4 3 1 2 2 1 2 1 2 1 2 1 2 1 2 1 2 1 2 1 2	2% 2% 3lk 0 0 0 0 0 0 0 0 0 0 0 0 0 0 0 0 0 0 0	Sti 5 1 1 1 1 1 0 4 1 1 5	2 Min 24 28 29 20 19 20 11 20 14 11 20 18 200 200
00 03 05 12 30 04 13 15 20 51 1st Offic Atte	17% 4.5 store //424 Miami 73 s 2-0 Player Keyanna Harris Endia Banks Hykaa Grop- Endia Banks Hykaa Grop- Endia Banks Hykaa Grop- Endia Banks Hykaa Grop- Endia Banks Hykaa Grop- Endia Banks Hykaa Grop- Kaley Marshall Setrena-Lynn Geldof Team Totals Setrena-Lynn Geldof Team Totals Team Totals Setrena-Lynn Geldof Team	1-6 0-2 * * * * * * * * *	16.7% 0.0% Total FG-FG 5-9 1-2 8-17 0-4 4-7 1-3 2-5 1-9 2-2 25-60 53.3% 50.0% Kevin Pr 24 Mian	3-Ptr 3-Ptr A FG-FG 0-0 0-0 0-0 0-0 0-1 2-4 1-5 0-0 0-1 2-4 1-5 0-0 0-1 3rd: 6-7 1-7 -2 -2 -2 -2 -2 -2 -2 -2 -2 -2	A FT-FTA 0-0 1-2 1-2 1-2 1-2 1-2 1-2 2-10-0 4-6 0-2 2-2 3-4 2-5 0-0 4-6 0-2 2-2 3-4 1-6 0-2 2-2 3-4 1-2 3-4 2-5 0-2 3-4 2-5 0-2 1-2 3-4 2-5 0-2 1-2 3-4 2-5 0-2 1-2 3-4 2-5 0-2 1-2 3-4 2-5 0-2 1-2 3-4 2-5 0-2 1-2 3-4 2-2 3-4 2-2 3-4 1-2 3-4 2-2 3-4 1-2 3-4 2-2 3-4 1-2 3-4 2-2 3-4 1-2 1-2 1-2 1-2 1-2 1-2 1-2 1-2	Ret 0 0 3 2 1 3 0 1 1 3 0 1 1 3 7	2-6 7-9 000000 00000 1 1 4 4 1 1 4 4 1 1 4 4 1 5 1 2 2 6 	33.3 77.8 10 1 4 4 4 4 4 4 4 5 4 4 5 4 4 5 2 3 5 20.0	PF 2 2 2 1 2 1 3 0 3 3 3 9 9	TP 10 3 21 3 10 2 6 6 5 7 7 7 3 3 3 3 3 5 7 7 3 3 3 3 3 3 5 7 7 3 3 3 3	4-11 13-1 2 5 0 0 0 2 1 2 3 0 0 2 1 2 3 0 0 15 16-2	222 221 4 3 1 2 2 4 2 2 4 2 2 4 2 2 4 2 2 1 4 3 1 2 2 2 1 4 3 2 2 2 2 1 4 3 2 2 2 2 2 2 2 2 2 2 2 2 2	2% 2% 3k 0 0 0 0 0 0 0 0 0 0 0 0 0 0 0 0 0 0	Ri Stil 5 1 1 1 1 1 1 1 1 1 1 1 1 1	Mi 2 2 2 2 2 2 1 1 2 2 1 2 1 2 1 1 2 1 1 2 1 1 2 1 1 2 1 2 1 2 1 2 1 2 2 2 2 2 2 2 2 1 2
88 00 03 05 12 30 04 13 15 20 51 1st Offic Tech Atte	17% 14.5 80.7% Vir24 Miami 73.9 2-0 Player Keyamanalarris Keyamanalarris Keyamanalarris Keyamanalarris Keyamanalarris Keyamanalarris Keyamanalarris Keyamanalarris Sarah Mortensen Navejor Ason Keyamanalarris Sarah Mortensen Navejor Ason Keyamanalarris Serenal-Lynn Geldof Team Anio Serenal-Lynn Geldof Todals Serenal-Lynn Geldof Team Sarah Fisherston, Korne Jo Serenal-Lynn Geldof Serenal-Lynn Geldof Team Serenal-Lynn Geldof Serenal-Lynn Geldof Serenal-Lynn Geldof Team Serenal-Lynn Geldof Serenal-Lynn Geldof Serenal-Lynn Geldof Geldon Geldoc Yernen Geldoc Yerne Jo Serenal-Lynn Geldof Serenal-Lynn Keyamana Serenal-Lynn Keyamana	1-6 0-2 * * * * * * * * *	16.7% 0.0% 759 0.0% 759 0.0% 759 0.2% 759 0.4% 759 0.4% 759 0.4% 75 0.4% 75 0.5% 759 0.5\% 759 0.5% 759 0.5% 759 0.5% 759 0.5% 759 0.5% 759 0.5% 759 0.5% 759 0.5% 759 0.5% 759 0.5% 759 0.5% 759 0.5% 759 0.5% 759 0.5% 759 0.5% 759 0.5% 759 0.5% 759 0.5\% 759	3-Ptr 3-Ptr A FG-FG 0-0 0-0 4-8 0-3 0-0 0-1 2-4 1-2-2-4 1-2-2-2-2 1-2-2-2 1-2-2-2-2 1-2-2-2-2 1-2-2-2-2 1-2-2-2-2 1-2-2-2-2 1-2-2-2-2 1-2-2-2-2-2 1-2-2-2-2-2 1-2-2-2-2-2-2-2-2-2-2-2-2-2-2-2-2-2-2-2	A FT-FTA 0-0 1-2 1-2 1-2 1-2 1-2 1-2 1-2 1-2 1-2 1-2	Ret 0 0 3 2 1 3 0 1 1 3 0 1 1 3 7	2-6 7-9 00unc Def 1 1 4 4 1 1 4 4 4 1 1 2 2 2 6 16 3-8	33.3 77.8 77.8 77.8 77.8 77.8 77.8 77.8	PF 2 2 2 2 1 2 2 1 3 0 3 3 3 9 %	TP 10 3 21 3 10 2 6 6 5 7 7 73	4-11 13-1 2 5 0 0 0 2 1 2 3 0 0 2 1 2 3 0 0 0 2 1 2 3 0 0 0 0 0 0 0 2 1 2 3 0 0 0 0 0 0 0 0 0 0 0 0 0 0 0 0 0 0	222 1 2 1 4 3 1 2 2 4 2 2 4 2 2 4 2 2 4 2 2 4 3 1 2 2 4 3 1 2 2 3 3 2 2 2 2 2 3 3 2 2 2 2 2 2 2 2 2 2 2 2 2	2% 2% 3k 0 0 0 0 0 0 0 0 0 0 0 0 0 0 0 0 0 0	Ri Stil 5 1 1 1 1 1 1 1 1 1 1 1 1 1	2 Min 24 28 29 20 19 20 11 20 14 11 20 18 200 200

Official Basketball Box	Scon	e Ga	ne Tot	ale Fi	nal	Static	tice					
RV/#24 Miami vs Color		e	ne .ou	ais ·		Juans	illes.					
11/18/17 1:02 p.m. at		lder. Co	lo. (Co	ors Eve	nts	Cente	er)					
	Du	uci,		0.0			,					
RV/#24 Miami 61 • 2-1												
,		Total	3-Ptr		Reb	ounds						
** Player		EG-EGA	EG-EGA	FT-FTA	Off	Def To	t PF	TP	A TI) Blk	SH	Min
00 Kevanna Harris	r	1-4	0-0	1-2	2		3 5	3		4 0	0	24
12 Sarah Mortensen	r	4-6	1-2	0-0	1		3 3	9		1 1	1	18
30 Ervkah Davenport	c	3-7	0-0	0-0	0		8 3	6		2 0	1	24
03 Endia Banks	a	4-11	0-2	3-4	3		4 3	11		3 0	2	25
os Mykea Grav	9	2-11	1-7	5-5	õ		2 4	10		2 0	2	21
04 Shaneese Bailey		3-6	2-3	0-0	2		4 1	8		3 1	1	20
13 Taylor Mason		0-2	0-0	0-2	õ		2 1	õ		1 0	ô	14
15 Nevdia Petithomme		0-1	0-0	0-2	1		1 0	0		1 0	0	10
20 Kelsev Marshall		1-7	0-4	1-2	0		2 1	3		1 0	0	17
21 Emese Hof		3-6	0-0	0-0	0		2 4	6		2 1	0	18
Serena-Lynn Geldof		2-6	0-0	1-2	3		4 2	5		0	1	9
Team		2-0	0-0	1-2	0		3		0	5 0	-	,
Totals		23-67	4-18	11-17	12	26 3		61	14 1	9 3	8	200
			1 4 10	1			0127	01				
1st - FG %: 0-16 0.0% 2nd: 3FG %: 0-4 0.0%	9-16 3-6	56.3% 50.0%	3rd: 4-18 1-3	22.2%	4th:	10-17	58.8%	Game	23-67	34.3%		leadball
FT %: 1-2 50.0%	2-2	100.0%	3-4	75.0%		5-9	55.6%		4-10		ю	ebounds 3
Colorado 67 • 3-1												-
Colorado 67 • 3-1			3-Ptr									
		Total				ounds						
## Player				FT-FTA		Def To		TP			Sti	Min
1 Janea Bunn	r	3-6	0-0	2-3	1		9 4	8		2 3	0	28
as Annika Jank	f	6-14	0-2	2-2	1	11 1		14		4 1	0	36
00 Quinessa Caylao-Do	9	1-2	0-0	0-2 9-16	1		3 2 3 2	2		4 1 3 0	2	17
4 Kennedy Leonard	9	2-5	0-4	9-16	2		3 2 7 4	4		3 0		28
Aubrey Knight	9		0-1								2	
2 Alexis Robinson		3-6	1-3	0-0	1		1 0	7		0 0		13
13 Brecca Thomas		7-9	0-1	2-2	0		0 2	16		5 0	1	25
is Zoe Correal		1-1	0-0	3-7	0		3 1	5		2 0	0	11
Mya Hollingshed		0-1	0-1	0-0	0		1 0	0		1 0	0	4
23 Mathilde Diop		0-0	0-0	0-0				0			0	0+
Team		24.52	1.12	40.00	1		4	67		1		200
Totals		24-52	1-12	18-32	8	35 4	3 18	67	12 2	45	10	200
1st - FG %: 3-12 25.0% 2nd:	7-12	58.3%	3rd: 9-15	60.0%	4th:	5-13	38.5%	Game	24-52	46.2%		eadball
3FG %: 0-3 0.0% FT %: 1-5 20.0%	0-3	0.0%	1-4	25.0%		0-2	0.0%		1-12 18-32	8.3%	R	abounds
						7-10	70.0%		10-32	50.376		8
Officials: Michol Murray (R), Kin Technical fouls: RV/#24 Miami-				e								
Attendance: 1450	vone.	Colorado-	wone.									
Miami is ranked No. 24 in the W	BCA n	oll										
Miami #0 fouled out with 1:45 I												
Score by periods	1st 1	2nd 3rd 23 12		Total		Points	In Paint	Off T/C		d Fa		Bench
RV/#24 Miami	7			61 67		UM	32	22	1) 8		22
Colorado	/	17 26	17	6/		COLO	34	11	8	8		28
Last FG - UM 4th-00:10. COLO 4th-	01:02						c	core tie	id - 8 ti	mar		
Largest lead - UM by 2 2nd-05:57,	COLO b	by 15 3rd-0	0:34.							6 times.		
LIM led for 02:23 COLO led for 29:1	7 634	me was tie	d for 08-2	5								

ne	w Orleans 46 • 1-3														
			Total				oun								
	Player			A FG-FGA	FT-FTA	Off	Def	Tot	PF	TP		то			Min
21	Whitley Larry	×	0-2	0-0	0-0	0	1	1	3	0	0	0	0	0	17
22	Randi Brown	×	9-18	5-12	3-4	0	4	4	1	26	0	7	0	2	36
23	Mariah Wright	*	0-3	0-0	0-0	1	3	4	2	0	3	3	0	1	30
30	Shania Woods	×	2-10	0-0	3-3	3	6	9	3	7	0	0	1	2	24
32	Kavla Mundy	*	4-7	2-3	0-0	0	0	0	5	10	0	5	0	0	29
00	Halie Matthews		0-6	0-0	0-0	1	5	6	3	0	1	Ő	Ő	Ő	21
01	Jada Duncantell		0-3	0-1	0-0	1	0	1	0	0	0	2	0	Õ	7
03	Dionihae Thomas		0-0	0-0	0-0	Ô	Ő	Ô	1	Ő	Ő	õ	Ő	ŏ	3
11	Annalise Brisco		0-1	0-0	0-0	0	0	0	1	0	0	0	0	õ	3
20	Jada Swafford		0-0	0-0	0-0	0	Ő	0	2	Ő	Ő	2	Ő	ŏ	5
24	Katarina Maricic		0-1	0-0	0-0	0	0	0	1	0	0	0	0	õ	3
25	Alvssa Ouixlev		0-2	0-1	0-0	0	Ő	0	1	Ő	Ő	3	Ő	ŏ	8
31	Asia Woods		1-5	0-0	0-4	4	1	5	1	2	2	0	0	1	12
33	Nicole Hutchins		0-0	0-0	1-2	0	1	1	1	1	ñ	0	ő	Ô	2
	Team		1 3 0	1.0		3	4	7		-	0	1			~
_	Totals	_	16-58	3 7-17	7-13	13	25	38	25	46	6	23	1	6	200
	- FG %: 3-15 20.0% 2nd: 3FG %: 1-2 50.0% PT %: 1-3 33.3% #24 Miami 76 • 3-1	4-11 1-6 0-0	36.4% 16.7% 0.0%	3rd: 7-13 4-6 1-2 3-Ptr	66.7%		2-15 1-3 5-8	30	1.3% 1.3% 1.5%	Game	e: 16-: 7-1 7-1	58 2 7 4	7.6%		eadball
/	3PG %: 1-2 50.0% PT %: 1-3 33.3%	1-6	Total	4-6 1-2 3-Ptr A FG-FGA	66.7% 50.0%	Ret	1-3 5-8 Dound	33 63 1s Tot	PF	ТР	7-1	58 2 7 4 3 5	7.6% 1.2% 3.8%	r R Sti	eadball ebound 4 Min
/	376 %: 1-2 50.0% PT %: 1-3 33.3% #24 Miami 76 • 3-1 Player Keyanna Harris	1-6 0-0	16.7% 0.0% Total FG-FG 1-5	4-6 1-2 3-Ptr A FG-FGA 0-3	50.0% FT-FTA 0-0	Ret Off 0	1-3 5-8 Douni Def	ds Tot 5	PF 0	TP 2	7-1 7-1 A	58 2 7 4 3 5 TO 2	7.6% 1.2% 3.8% Blk	sti	Min 20
/	376 %: 1-2 50.0% PT %: 1-3 33.3% 7#24 Miami 76 • 3-1 Player Keyanna Harris Endia Banks	1-6 0-0 *	16.7% 0.0% Total FG-FG 1-5 1-5	4-6 1-2 3-Ptr A FG-FGA 0-3 0-2	66.7% 50.0% FT-FTA 0-0 0-1	Ret Off 0	1-3 5-8 Dound Def 5 2	ds Tot 5	PF 0 3	TP 2 2	7-1 7-1 A 6 2	58 2 7 4 3 5 TO 2 3	7.6% 1.2% 3.8% Blk 1 0	Stl 5	Min 20 22
/ 00 03 05	3°G %: 1-2 50.0% PT %: 1-3 33.3% #24 Miami 76 • 3-1 Player Keyanna Harris Endia Banks Mykea Gray	1-6 0-0 * *	16.7% 0.0% Total FG-FG 1-5 1-5 4-11	4-6 1-2 3-Ptr A FG-FGA 0-3 0-2 0-4	66.7% 50.0% FT-FTA 0-0 0-1 5-8	Ret Off 0 1	1-3 5-8 Dound Def 5 2 1	is Tot 3 2	PF 0 3 2	TP 2 13	7-1 7-1 A 6 2 4	58 2 7 4 3 5 TO 2 3 3	7.6% 1.2% 3.8% Blk 1 0	Stl 2	Min 20 22 26
/ 00 03 05 12	#24 Miami 76 • 3-1 Player Keyanna Harris Endia Banks Mykea Gray Sarah Mortensen	1-6 0-0 × × ×	Total FG-FG 1-5 4-11 2-8	4-6 1-2 3-Ptr A FG-FGA 0-3 0-2 0-4 2-6	66.7% 50.0% FT-FTA 0-0 0-1 5-8 0-0	Ret 0ff 1 2	1-3 5-8 00000 Def 5 2 1 1	1s Tot 5 3 2 3	PF 0 3 2 1	TP 2 13 6	7-1 7-1 A 6 2 4 0	58 2 7 4 3 5 TO 2 3 3 0	7.6% 1.2% 3.8% Blk 1 0 0	5 1 2 0	Min 20 22 26 23
/ 00 03 05 12 30	17 %: 1-3 33.% 17 %: 1-3 33.% 17 %: 1-3 33.% 17 42 Hiami 76 • 3-1 Player Keyanna Harris Endia Banks Mykea Gray Sarah Mortensen Erykah Davenport	1-6 0-0 * *	Total FG-FG 1-5 1-5 4-11 2-8 5-9	4-6 1-2 3-Ptr A FG-FGA 0-3 0-2 0-4 2-6 0-0	66.7% 50.0% FT-FTA 0-0 0-1 5-8 0-0 6-9	Rel Off 0 1 2 7	1-3 5-8 Def 5 2 1 1 12	ds Tot 5 3 2 3 19	PF 0 3 2 1 0	TP 2 13 6 16	7-1 7-1 A 6 2 4 0 0	58 2 7 4 3 5 TO 2 3 3 0 1	7.6% 1.2% 3.8% Blk 1 0 0 0 2	Stl 5 1 2 0	Min 20 22 26 23 30
/ 00 03 05 12 30 04	17 to 1-2 50.0% 17 to 1-3 33.3% 17 to 1-3 33.3% 17 to 1-3 33.3% 17 to 1-3 33.3% 17 to 1-2 to 1-	1-6 0-0 × × ×	Total FG-FG 1-5 1-5 4-11 2-8 5-9 5-9	4-6 1-2 3-Ptr A FG-FGA 0-3 0-2 0-4 2-6 0-0 0-1	FT-FTA 0-0 0-1 5-8 0-0 6-9 4-5	Ret 0ff 0 1 1 2 7 5	1-3 5-8 Doum Def 5 2 1 1 1 2 2 2 1 1 2 2 2	1s Tot 5 3 2 3 19 7	PF 0 3 2 1 0 4	TP 2 13 6 16 14	7-1 7-1 A 6 2 4 0 0 2	TO 2 3 0 1 3	7.6% 1.2% 3.8% Blk 1 0 0 0 2 0	Stl 5 1 2 0 1 2	Min 20 22 26 23 30 18
/ 00 03 05 12 30 04 13	17 %: 1-3 30.3% #24 Miami 76 • 3-1 Player Keyanna Harris Endia Banks Mykea Gray Sarah Mortensen Erykah Davenport Shaneese Bailey Taylor Mason	1-6 0-0 × × ×	Total FG-FG 1-5 1-5 4-11 2-8 5-9 5-9 3-3	4-6 1-2 3-Ptr A FG-FGA 0-3 0-2 0-4 2-6 0-0 0-1 0-0	FT-FTA 0-0 0-1 5-8 0-0 6-9 4-5 3-4	Ret 0ff 1 1 2 7 5 0	1-3 5-8 Def 5 2 1 1 2 1 1 2 1 2 1 1 2 1	15 15 3 2 3 19 7 1	PF 0 3 2 1 0 4 2	TP 2 13 6 16 14 9	7-1 7-1 A 6 2 4 0 0 2 0	TO 2 3 0 1 3 1	7.6% 1.2% 3.8% Blk 1 0 0 0 2 0 0	Sti 2 1 2 0 1 2 0	Min 20 22 26 23 30 18 16
/ 00 03 05 12 30 04 13 15	17 %: 1-3 30.% 17 %: 1-3 30.% #24 Miami 76 • 3-1 Player Keyanna Harris Endia Banks Mykea Gray Sarah Mortensen Erykah Davenport Shaneese Bailey Taylor Mason Neydja Petthomme	1-6 0-0 × × ×	16.7% 0.0% Total FG-FG 1-5 1-5 4-11 2-8 5-9 5-9 3-3 0-1	4-6 1-2 3-Ptr A FG-FGA 0-3 0-2 0-4 2-6 0-0 0-1 0-0 0-1	66.7% 50.0% FT-FTA 0-0 0-1 5-8 0-0 6-9 4-5 3-4 1-2	Ret 0 1 1 2 7 5 0 0	1-3 5-8 Def 5 2 1 1 2 1 2 1 1 2 1 1 2 1 1	1s Tot 5 3 2 3 19 7 1 1	PF 0 3 2 1 0 4 2 0	TP 2 13 6 16 14 9 1	7-1 7-1 A 6 2 4 0 0 2 0 1	TO 2 3 0 1 3 1 0	Blk 0 0 0 0 0 0 0 0	Stl 5 1 2 0 1 2 0 0	Min 20 22 26 23 30 18 16 7
/ 00 03 05 12 30 04 13 15 20	174 : 1-3 : 30.0% 174 : 1-3 : 30.3% #24 Miami 76 • 3-1 Player Keyanna Harris Endia Banks Mykea Gray Sarah Mortensen Erykah Davenport Shanese Bailey Taylor Mason Neydja Petithomme Kelsey Marshall	1-6 0-0 × × ×	Total FG-FG 1-5 1-5 4-11 2-8 5-9 5-9 3-3 0-1 1-8	4-6 1-2 3-Ptr A FG-FGA 0-3 0-2 0-4 2-6 0-0 0-1 0-0 0-1 1-8	66.7% 50.0% FT-FTA 0-0 0-1 5-8 0-0 6-9 4-5 3-4 1-2 4-6	Ret 0 1 1 2 7 5 0 0 0 0	1-3 5-8 Def 5 2 1 1 2 1 1 2 1 1 2 1 0	33 55 32 33 19 7 1 1 0	PF 0 3 2 1 0 4 2 0 1	TP 2 13 6 16 14 9 1 7	7-1 7-1 7-1 6 2 4 0 0 2 0 1 1	TO 2 3 3 0 1 3 1 0 1	Blk 1 0 0 0 0 0 0 0 0 0 0 0 0 0	Sti 5 1 2 0 1 2 0 3	Min 20 22 26 23 30 18 16 7 24
/ 00 03 05 12 30 04 13 15 20	Jaron 1: 3 500% #24 Miami 76 • 3-1 Player Keyanna Harris Endia Banks Mykea Gray Sarah Mortensen Erykah Davenport Sarah Kortensen Erykah Davenport Sarah Kortensen Kelsey Marshall Serena-Lynn Geldof	1-6 0-0 × × ×	16.7% 0.0% Total FG-FG 1-5 1-5 4-11 2-8 5-9 5-9 3-3 0-1	4-6 1-2 3-Ptr A FG-FGA 0-3 0-2 0-4 2-6 0-0 0-1 0-0 0-1	66.7% 50.0% FT-FTA 0-0 0-1 5-8 0-0 6-9 4-5 3-4 1-2	Ret 0ff 1 1 2 7 5 0 0 0 0	1-3 5-8 Def 5 2 1 12 2 1 12 2 1 1 0 2	is Tot 5 3 2 3 19 7 1 1 0 3	PF 0 3 2 1 0 4 2 0	TP 2 13 6 16 14 9 1	7-1 7-1 A 6 2 4 0 0 2 0 1	58 2 77 4 3 5 TO 2 3 3 0 1 3 1 0 1 1 1	Blk 0 0 0 0 0 0 0 0	Stl 5 1 2 0 1 2 0 0	Min 20 22 26 23 30 18 16 7
/ 00 03 05 12 30 04 13 15 20	Jarok: 13 500% #24 Miami 76 • 3-1 Player Keyanna Harris Endia Banks Mykea Gray Sarah Mortensen Erykah Davenport Shaneese Bailey Taylor Mason Neydja Petithomme Kelsey Marshall Serena-Lynn Geldof Team	1-6 0-0 × × ×	16.7% 0.0% FG-FG 1-5 1-5 1-5 1-5 4-11 2-8 5-9 5-9 3-3 0-1 1-8 3-5	4-6 1-2 3-Ptr A FG-FGA 0-3 0-2 0-4 2-6 0-0 0-1 0-0 0-1 1-8 0-0	66.7% 50.0% FT-FTA 0-0 0-1 5-8 0-0 6-9 4-5 3-4 1-2 4-6 0-2	Ret Off 0 1 1 2 7 5 0 0 0 0 0 1 2	1-3 5-8 Def 5 2 1 1 2 1 2 1 1 2 1 1 2 1 1 0 2 4	is Tot 5 3 2 3 19 7 1 1 0 3 6	PF 0 3 2 1 0 4 2 0 1 2	TP 2 13 6 16 14 9 1 7 6	7-1 7-1 6 2 4 0 2 0 1 1 0	TO 2 3 3 0 1 1 1 1 1	7.6% 1.2% 3.8% Blk 1 0 0 0 0 0 0 0 0 0 1	Sti 5 1 2 0 1 2 0 3 0 0 3	Min 20 22 26 23 30 18 16 7 24 14
/ 00 03 05 12 30 04 13 15 20	Jaron 1: 3 500% #24 Miami 76 • 3-1 Player Keyanna Harris Endia Banks Mykea Gray Sarah Mortensen Erykah Davenport Sarah Kortensen Erykah Davenport Sarah Kortensen Kelsey Marshall Serena-Lynn Geldof	1-6 0-0 × × ×	Total FG-FG 1-5 1-5 4-11 2-8 5-9 5-9 3-3 0-1 1-8	4-6 1-2 3-Ptr A FG-FGA 0-3 0-2 0-4 2-6 0-0 0-1 0-0 0-1 1-8 0-0	66.7% 50.0% FT-FTA 0-0 0-1 5-8 0-0 6-9 4-5 3-4 1-2 4-6	Ret 0ff 1 1 2 7 5 0 0 0 0	1-3 5-8 Def 5 2 1 12 2 1 12 2 1 1 0 2	is Tot 5 3 2 3 19 7 1 1 0 3	PF 0 3 2 1 0 4 2 0 1	TP 2 13 6 16 14 9 1 7	7-1 7-1 6 2 4 0 2 0 1 1 0	58 2 77 4 3 5 TO 2 3 3 0 1 3 1 0 1 1 1	Blk 1 0 0 0 0 0 0 0 0 0 0 0 0 0	Sti 5 1 2 0 1 2 0 3	Min 20 22 26 23 30 18 16 7 24
/ 00 03 05 12 30 04 13 15 20 51 1at	Jarok: 13 500% #24 Miami 76 • 3-1 Player Keyanna Harris Endla Banks Mykea Gray Sarah Mortensen Erykah Davenport Shanesse Bailey Taylor Mason Neydja Petithomme Kelsey Marshall Serena-Lynn Geldof Team Totals	1-6 0-0 × × ×	16.7% 0.0% FG-FG 1-5 1-5 1-5 1-5 4-11 2-8 5-9 5-9 3-3 0-1 1-8 3-5	4-6 1-2 3-Ptr A FG-FGA 0-3 0-2 0-4 2-6 0-0 0-1 0-0 0-1 1-8 0-0	66.7% 50.0% FT-FTA 0-0 0-1 5-8 0-0 6-9 4-5 3-4 1-2 4-6 0-2 23-37 3359%	Rel 0ff 1 2 7 5 0 0 0 1 2 19	1-3 5-8 Def 5 2 1 1 2 1 2 1 1 2 1 1 2 1 1 0 2 4	ds Tot 5 3 2 3 19 7 1 1 0 3 6 50	PF 0 3 2 1 0 4 2 0 1 2	TP 2 13 6 16 14 9 1 7 6 76	7-1 7-1 6 2 4 0 2 0 1 1 0	TO 2 3 0 1 1 1 1 16 5 1 1 1 1 1 1 1 1 1 1 1 1 1	7.6% 1.2% 3.8% Blk 1 0 0 0 0 0 0 0 0 0 1	5ti 5 1 2 0 1 2 0 3 0 1 2 0 1 2 0 1 2 0 1 2 0 1 2 0 1 2 0 1 2 0 1 2 0 1 2 0 1 2 0 1 2 0 1 1 2 0 1 1 2 0 1 1 2 0 1 1 2 0 1 1 2 0 1 1 2 1 1 2 1 2	Min 20 22 26 23 30 18 16 7 24 14
/ 00 03 05 12 30 04 13 15 20 51 1st Offic Tech	James 13 500% #24 Miami 76 • 3-1 Player Kevanna Harris Endia Banks Mykea Gray Sarah Mortensen Erykah Davenport Shanesse Bailey Taylor Maso Erykah Davenport Serena-Lynn Geldof Team Serena-Lynn Geldof Team Totals	* * * * * * * * * * * * * * * * * * *	16.7% 0.0% Total FG-FG 1-5 1-5 1-5 1-5 4-11 2-8 5-9 3-3 0-1 1-8 3-5 25-64 23.5% 18.2% 6.2%	4-6 1-2 3-Ptr A FG-FGA 0-3 0-2 0-4 2-6 0-0 0-1 1-8 0-0 0-1 1-8 0-0 3-2 3-4 2-6 0-0 0-1 0-3 -3 -3 -2 0-3 -3 -2 0-4 -3 -2 0-3 -3 -2 0-3 -3 -2 0-3 -3 -2 0-3 -3 -2 0-3 -3 -2 0-3 -3 -2 0-3 -3 -2 -2 -2 -2 -2 -2 -2 -2 -2 -2	66.7% 50.0% FT-FTA 0-0 0-1 5-8 0-0 6-9 4-5 3-4 1-2 4-6 0-2 23-37 23-37 23-37 5-5% 5-5% 5-5%	Rel 0ff 1 2 7 5 0 0 0 1 2 19	1-3 5-8 00000 0000 5 2 2 1 1 2 2 1 1 2 2 1 1 2 2 1 1 0 2 4 31 8-14 0-4	ds Tot 5 3 2 3 19 7 1 1 0 3 6 50	PF 0 3 2 1 0 4 2 0 1 2 15	TP 2 13 6 16 14 9 1 7 6 76	A 6 2 4 0 0 2 0 1 1 0 16 16	TO 2 3 0 1 1 1 1 16 5 1 1 1 1 1 1 1 1 1 1 1 1 1	Blk 12% 3.8% Blk 1 0 0 0 0 0 0 0 0 1 4 9.1% 4	5ti 5 1 2 0 1 2 0 3 0 1 2 0 1 2 0 1 2 0 1 2 0 1 2 0 1 2 0 1 2 0 1 2 0 1 2 0 1 2 0 1 2 0 1 1 2 0 1 1 2 0 1 1 2 0 1 1 2 0 1 1 2 0 1 1 2 1 1 2 1 2	Min 20 22 26 23 30 18 16 7 24 14 200 200 200
/ 00 03 05 12 30 04 13 15 20 51 1st Office Actes	Arter 1 3 335% #24 Miami 76 - 3-1 Player Keyanna Harris Endia Banks Mykea Gray Sarah Korteenbort Shanesse Bailey Sarah Korteenbort Shanesse Bailey Searah Sarah (2000) Sarah (2000	* * * * * * * * * * * * * * * * * * *	16.7% 0.0% Total FG-FG 1-5 1-5 1-5 4-11 2-8 5-9 3-3 0-1 1-8 3-5 0-1 1-8 3-5 (6.7% (6.7%) 725-6/ (6.7%) 725-6/ (6.7%) 725-6/ (6.7%) 725-6/ (6.7%) 725-6/ (6.7%) 725-6/ (6.7%) 725-6/ (7.7	4-6 1-2 3-Ptr A FG-FGA 0-3 0-2 0-4 2-6 0-0 0-1 1-8 0-0 0-1 1-8 0-0 3-2 3-4 2-6 0-0 0-1 0-3 -3 -3 -2 0-3 -3 -2 0-4 -3 -2 0-3 -3 -2 0-3 -3 -2 0-3 -3 -2 0-3 -3 -2 0-3 -3 -2 0-3 -3 -2 0-3 -3 -2 -2 -2 -2 -2 -2 -2 -2 -2 -2	66.7% 50.0% FT-FTA 0-0 0-1 5-8 0-0 6-9 4-5 3-4 1-2 4-6 0-2 23-37 23-37 23-37 5-5% 5-5% 5-5%	Rel 0ff 1 2 7 5 0 0 0 1 2 19	1-3 5-8 00UNN Def 5 2 1 1 2 2 1 1 1 2 2 1 1 1 2 2 1 1 1 2 2 1 1 1 2 2 1 1 1 2 2 3 1 8-18	Is Tot 5 3 2 3 19 7 1 1 0 3 6 50	PF 0 3 2 1 0 4 2 0 1 2 1 5 5 5 5 5 5 5 5 5 5 5 5 5 5 5 5 5	TP 2 2 13 6 16 14 9 1 7 6 76 6 6 6 6	A 6 2 4 4 0 0 2 0 1 1 0 16 16	58 2 3 3 TO 2 3 3 5 TO 2 3 3 1 0 1 1 1 1 6 54 3 37 6 2 4 2 4 2 4 2 4 2 4 2 4 2 4 2 4	7.6% 3.8% Blk 1 0 0 0 0 0 0 0 0 0 0 0 0 0 0 0 0 0 0	Sti 5120120030 14	Min 20 22 26 23 30 18 16 7 24 14 200 220 23 9
/ 00 03 05 12 30 04 13 15 20 51 1st Offic Tech	Party 2000 Payer Evant Evaluation Evant Keyanna Harris Endla Bahls Mykaa Gray Sarah Mortensen Erykah Erykah Varian Martensen Erykah Pettidome Varian Martensen Taylor Hassin Neydja Pettidome Totals Szena-Lynn Geldof Team Totals Trös & 63 925% Satz: carls Fourtain, Angels New Gran-Naminace Marce: 2035 Market, New Chenn-Naminace	4-17 4-17 4-17 4-6 ca Suf one	16.7% 0.0% Total FG-FG 1-5 1-5 1-5 1-5 1-5 1-5 1-5 1-5 1-5 1-5	4-6 1-2 3-Ptr A FG-FGA 0-3 0-2 0-4 2-6 0-0 0-1 1-8 0-0 0-1 1-8 0-0 4 3-25 3-8 -1 -1 -1 -2 -4 -5 -5 -5 -5 -5 -5 -5 -5 -5 -5	66.7% 50.0% FT-FTA 0-0 0-1 5-8 0-2 4-5 3-4 1-2 4-6 0-2 23-37 54.5% 54.5% street	Rel 0ff 1 2 7 5 0 0 0 1 2 19	1-3 5-8 00000 0000 5 2 2 1 1 2 2 1 1 2 2 1 1 2 2 1 1 0 2 4 31 8-14 0-4	ds Tot 5 3 2 3 19 7 1 1 0 3 6 50 50 50	PF 0 3 2 1 0 4 2 0 1 2 1 5 5 5 5 5 5 5 5 5 5 5 5 5 5 5 5 5	TP 2 2 13 6 16 14 9 1 1 7 6 76 Gama	A 6 2 4 0 0 2 0 1 1 0 16	TO 2 3 3 0 1 1 1 1 1 1 1 1 1 1 1 1 1	7.6% 3.8% Blk 1 0 0 0 0 0 0 0 0 0 0 0 0 0 0 0 0 0 0	Sti 51200120030014	Min 20 22 26 23 30 18 16 7 24 14 200 200 200

	ine vs Miami ′24/17 4:20 p.m. at	Wat	sco Cer	ter C	oral Ga	bles	, Fla	a.							
1a	ine 70 • 3-2		Total	3-Ptr			nun								
														1	
*	Player			FG-FGA			Def			TP		TO		Stl	Min
2	Parise Rossignol		1-1	1-1	0-0	0	0	0	3	3	0	0	0	1	10
5	Dor Saar	*	3-6	2-5	1-2	0	2	2	0	9	5	6	0	1	29
2	Blanca Millan Tanesha Sutton		6-16 2-6	4-8 0-1	5-6	0	4	4	0	21 5	3	0	1	6	39 20
			2-6	1-1	0-2	4	2	7	2	9	4	4	1	1	30
1	Fanny Wadling Sierra Tapley		4-7	0-0	0-2		0	0	2	0	2	0	0	0	30
2 4	Maddy McVicar		0-0	0-0	1-2	0	0	0	1	1	0	2	0	0	9
4 5	Maeve Carroll		0-0	0-0	0-0	1	0	1	1	0	0	2	0	0	3
5	Maeve Carroll Julie Brosseau		5-12	3-9	7-8	1	3	4	3	20	2	2	0	0	33
2	Kira Barra		0-2	0-0	0-0		2	2	2	20	0	0	0	0	9
2	Kirsten Johnson		1-2	0-0	0-0	1	1	2	2	2	0	2	0	0	18
3	Team		1-2	0-0	0-0	3	3	6	2	4	0	1	U	0	10
-	Totals		22-53	11-26	15-21	10	24	34	21	70	16	23	2	9	200
1st	- FG %: 4-10 40.0% 2nd: 3FG %: 3-7 42.9%	7-11 4-5	63.6% 80.0%	3rd: 4-16			7-16	5 4	3.8%		e: 22- 11-	53 4	1.5%		Neadball ebounds
41:	PT%: 5-6 83.3%	3-4	75.0%	6-10	60.0%		1-1	10	0.0%		15-	21 1	1.4%		5
			Total	3-Ptr		Dol	nun	de							
	Player			FG-FGA			Def		PF	тр		то	DIL	Sti	Min
2	Kevanna Harris		4-9	0-0	2-2	3	3	6	3	10	3	4	0	3	27
2	Endia Banks		2-3	0-0	0-0	1	2	3	2	4	2	1	0	0	21
5	Mykea Grav		6-11	3-6	1-3	1 ô	1	1	3	16	4	4	0	2	28
2 2	Sarah Mortensen		0-11	0-3	0-0	0	4	4	0	0	0	0	0	0	14
2	Ervkah Davenport		6-11	0-0	8-10	7	4	11	1	20	2	1	0	2	32
4	Shaneese Bailey		1-3	0-2	3-5	Ó	1	1	1	5	0	Ô	0	0	19
4	Taylor Mason		1-1	0-2	2-2	0	1	1	1	4	1	3	0	2	10
5	Nevdia Petithomme		2-3	0-1	2-2	0	1	1	1	6	2	1	0	3	14
0	Kelsev Marshall		1-7	1-7	2-2	0	1	1	3	5	0	1	0	0	15
1	Emese Hof		1-3	0-0	2-2	1	1	2	2	4	0	Ô	Ő	0	11
	Serena-Lynn Geldof		3-4	0-0	0-1	1 î	î	2	2	6	Ő	ŏ	ŏ	1	9
	Team					0	2	2	-			1			
1			27-58	4-19	22-31	13	22	35	19	80	14	16	0	13	200
1	Totals														eadball
1.00	- FG %- 11,18 61 1% 2wf	3-11	27.3%	3rd: 8-17	47.1%	4th:	5-12	2 4	1.7%	Gam	e: 27-	-58 -4	6.6%		
140	- FG %: 11-18 61.1% 2nd: 3FG %: 1-6 16.7%	3-11 0-4 5-6	27.3% 0.0% 83.3%	3rd: 8-17 1-4 12-19	25.0%	4th:	5-12 2-5 2-4	- 4	1.7%	Gam	4-:	19 2	16.6%		ebounds
1st	-FG %: 11-18 61.1% 2nd: 3FG %: 1-6 16.7% FT %: 3-5 60.0%	0-4 5-6	0.0% 83.3%	1-4 12-16	25.0%	4th:	2-5	- 4	0.0%	Gam	4-:	19 2	1.1%		ebounds 3
1st	- FG %: 11-18 61.1% 2nd: 3FG %: 1-6 16.7%	0-4 5-6 drich,	0.0% 83.3% Linda Mile	1-4 12-16	25.0%	4th:	2-5	- 4	0.0%	Gam	4-:	19 2	1.1%		
1st ffic	- FG %: 11-18 61.1% 2nd: 3FG %: 1-6 16.7% FT %: 3-5 60.0% ials: Billy Smith, Joanne Al	0-4 5-6 drich,	0.0% 83.3% Linda Mile	1-4 12-16	25.0%	4th:	2-5	- 4	0.0%	Gam	4-:	19 2	1.1%		
1st ffic tte	- 9G %: 11-18 61.1% 2nd: 38G %: 1-6 16.7% PT %: 3-5 60.7% ials: Billy Smith, Joanne Al- nical fouls: Maine-None. M ndance: 713 re by periods	0-4 5-6 drich, iami-N	0.0% 83.3% Linda Mile one.	1-4 12-11 5	25.0% 5 75.0% Total	4th:	2-5 2-4	4	0.0% 0.0%		4-: 22-	19 2 31 1 2nd	11.1% 11.0%	R	3
1st ffic tte	FG %: 11-18 61.1% 2nd: 3FG %: 1-6 16.7% FT %: 3-5 60.0% ials: Billy Smith, Joanne Alinical Fouls: Maine-None. M Mainee: 713 7 re by periods 10	0-4 5-6 drich, iami-N 1st 16	0.0% 83.3% Linda Mile one. 2nd 3rc 21 14	1-4 12-10 5 4 th 19	25.0% 75.0% Total 70	4th:	2-5 2-4 Point	4 5	0.0%	0	4-: 22-	19 1 31 1	11.1% 11.0%	R ist ist	3 Bench
ffic ech tte	FG %: 11-18 61.1% 2nd: 3FG %: 1-6 16.7% FT %: 3-5 60.0% ials: Billy Smith, Joanne Alinical Fouls: Maine-None. M Mainee: 713 7 re by periods 10	0-4 5-6 drich, iami-N	0.0% 83.3% Linda Mile one.	1-4 12-10 5 4 th 19	25.0% 5 75.0% Total	4th:	2-5 2-4	4 5	In Paint		4- 22- 10 C	19 1 31 1 2nd Dhanco	F2 Bru	R ist ist	3

	5/15 Marvland 79 •	F 2													
#1	5/15 Marylanu 79 •	5=2	Tota	al 3-Ptr		0-1	nun								
	Plaver				A FT-FTA				PF	тр		-	Blk	cul	Min
\$\$	Channise Lewis		5-1		2-2	1	4	5	0	12	3	3	2		40-
03														1	
05	Kaila Charles		9-13		0-0	4	8	12	4	18 10	1	7	0	3	31
12	Kristen Confroy		1-8		0-0	2	2	3	4	10	5	2	1	0	30
22	Blair Watson														
24	Stephanie Jones	•	4-6		2-4	2	2	4	3	10	1	2	1	1	29
01 21	Ieshia Small Sarah Myers		0-0		9-10	0	0	10	4	23	3	2	0	1	0+
21	Sarah Myers Brianna Fraser		0-0		0-0	0	3	4	0	3	1	1	1	0	17
34	Team		1-3	0-0	1-1	1	2	4	3	3	1	1	1	0	1/
_	Totals		31-6	5 3-20	14-17	17	27		19	79	15	20	5	-	200
	TULAIS		0-10	5 3-20	114-17	11/	2/	44	19	79	тЭ	20	2	9	200
1st		8-19	42.1%	3rd: 9-		4th:	8-14		7.1%	Gam	a: 31-		47.7%		Deadba
	3FG %: 1-4 25.0% FT %: 3-4 75.0%	0-6	0.0%	2	9 22.2% 3 66.7%		0-1		0.0%		3-3		15.0%		eboun
	ami 71 • 4-2		Tota	I 3-Ptr	A FT-FTA		oun	ds		тр	14-		82.4% Blk		0,2 Min
Mi:			Tota	I 3-Ptr GA FG-FG			oun	ds		TP 1					
	Player	•	Tota FG-FC	I 3-Ptr GA FG-FG 0-1	A FT-FTA	Off	boun Def	ids Tot	PF		A	то	Blk	Stl	Min
## 00	Player Keyanna Harris Endia Banks Mykea Gray		Tota FG-FC 0-4 5-8 8-1	I 3-Ptr GA FG-FG 0-1 0-1 5 3-4	A FT-FTA 1-2 0-0 2-4	0ff 0 2 0	Def 0 1 0	ds Tot 0 3 0	PF 3 2 4	1 10 21	A 2 1 0	TO 3 2 1	Blk 0 0	Stl 0 3	Min 13 30 24
## 00 03	Player Keyanna Harris Endia Banks Mykea Gray Emese Hof		Tota FG-F0 0-4 5-8 8-1 2-7	I 3-Ptr GA FG-FG 0-1 0-1 5 3-4 0-0	A FT-FTA 1-2 0-0 2-4 0-0	0ff 0 2 0 5	0 0 0 1 0 0	ds Tot 0 3 0 5	PF 3 2 4 2	1 10 21 4	A 2 1 0	TO 3 2 1 0	Blk 0 0 0	Stl 0 3 1 0	Min 13 30 24 20
## 00 03 05	Player Keyanna Harris Endia Banks Mykea Gray Emese Hof Erykah Davenport	•	Tota FG-FC 0-4 5-8 8-1 2-7 2-1	II 3-Ptr GA FG-FG I 0-1 I 0-1 5 3-4 1 0-0 1 0-0	A FT-FTA 1-2 0-0 2-4 0-0 1-2	0ff 0 2 0 5 5	0 0 0 0 0 1 0 10	ds Tot 0 3 0 5 15	PF 3 2 4 2 3	1 10 21 4 5	A 2 1 0 2	TO 3 2 1 0 3	Blk 0 0 0 1	Stl 0 3 1 0	Min 13 30 24 20 31
## 00 03 05 21 30 04	Player Keyanna Harris Endia Banks Mykea Gray Emese Hof Erykah Davenport Shaneese Bailey	:	Tota FG-FC 0-4 5-8 8-1 2-7 2-1 0-3	II 3-Ptr GA FG-FG I 0-1 I 0-1 5 3-4 1 0-0 1 0-0 I 0-2	A FT-FTA 1-2 0-0 2-4 0-0 1-2 0-0	Off 0 2 0 5 5 5 2	00000 0000 0000 10000 20000000000000000	ds Tot 0 3 0 5 15 4	PF 3 2 4 2 3 0	1 10 21 4 5 0	A 2 1 0 2 2 0	TO 3 2 1 0 3 0	Blk 0 0 0 1	Stl 0 3 1 0 1 0	Min 13 30 24 20 31 14
## 00 03 05 21 30 04 12	Player Keyanna Harris Endia Banks Mykea Gray Emese Hof Erykah Davenport Shaneese Bailey Sarah Mortensen	:	Tota FG-FC 0-4 5-8 8-1! 2-7 2-1: 0-3 2-6	I 3-Ptr GA FG-FG 0-1 0-1 5 3-4 0-0 1 0-0 1 0-0 0-2 0-2	A FT-FTA 1-2 0-0 2-4 0-0 1-2 0-0 1-1	0 0 2 0 5 5 2 4	0 0 1 0 10 10 2 0	ds Tot 0 3 0 5 15 4 4	PF 3 2 4 2 3 0 0	1 10 21 4 5 0 5	A 2 1 0 2 0 2 0	TO 3 2 1 0 3 0 0	Blk 0 0 0 1 0	Stl 0 3 1 0 1 0	Min 13 30 24 20 31 14 11
## 00 03 05 21 30 04 12 13	Player Keyanna Harris Endia Banks Mykea Gray Emese Hof Erykah Davenport Shaneese Bailey Sarah Mortensen Taylor Mason	:	Tota FG-FC 0-4 5-8 8-1 2-7 2-1 0-3 2-6 1-2	I 3-Ptr GA FG-FG 0-1 0-1 5 3-4 0-0 1 0-0 1 0-0 0-2 0-2 0-0	A FT-FTA 1-2 0-0 2-4 0-0 1-2 0-0 1-1 2-2	0 0 2 0 5 5 2 4 1	00000 0000 1000 10000 0000000000000000	ds Tot 0 3 0 5 15 4 4 1	PF 3 2 4 2 3 0 0 1	1 10 21 4 5 0 5 4	A 2 1 0 2 0 1 1	TO 3 2 1 0 3 0 0 2	Blk 0 0 0 1 0 0 0	Stl 0 3 1 0 1 0 1	Min 13 30 24 20 31 14 11 12
## 00 03 05 21 30 04 12 13 15	Player Keyanna Harris Endia Banks Mykea Gray Ernese Hof Erykah Davenport Shaneese Bailey Sarah Mortensen Taylor Mason Neydja Petithomme	:	Tota FG-FC 0-4 5-8 8-1 2-7 2-1 0-3 2-6 1-2 2-5	II 3-Ptr GA FG-FG 0-1 0-1 5 3-4 0-0 1 0-0 1 0-0 1 0-2 0-2 0-0 1 1-2	A FT-FTA 1-2 0-0 2-4 0-0 1-2 0-0 1-1 2-2 0-0	0 0 2 0 5 5 2 4 1 0	00000 0000 0000 10000 200000 0000000000	ds Tot 0 3 0 5 15 4 4 1 2	PF 3 2 4 2 3 0 0 1 1	1 10 21 4 5 0 5 4 5	A 2 1 0 2 0 2 0 1 1 1	TO 3 2 1 0 3 0 0 2 1	Blk 0 0 0 1 0 0 0 0 0	Stl 0 3 1 0 1 0 1 1 0	Min 13 30 24 20 31 14 11 12 9
## 00 03 05 21 30 04 12 13 15 20	Player Keyanna Harris Endia Banks Mykea Gray Ernese Hof Erykah Davenport Shaneese Bailey Sarah Mortensen Taylor Mason Neydja Petithomme Kelsey Marshall	:	Tota FG-FC 0-4 5-8 8-1 2-7 2-1 0-3 2-6 1-2 2-5 4-1	II 3-Ptr GA FG-FG I 0-1 I 0-1 5 3-4 I 0-0 1 0-0 I 0-0 I 0-2 I 0-2 I 1-2 I 3-9	A FT-FTA 1-2 0-0 2-4 0-0 1-2 0-0 1-1 2-2 0-0 0-0 0-0 0-0	0 0 2 0 5 5 2 4 1 0 0 0	00000 0000 0000 00000 00000 200000 2000000	ds <u>Tot</u> 0 3 0 5 15 4 4 1 2 2	PF 3 2 4 2 3 0 0 1 1 1	1 10 21 4 5 0 5 4 5 11	A 2 1 0 0 2 0 1 1 1 1 0	TO 3 2 1 0 3 0 0 2 1 1	Blk 0 0 0 1 0 0 0 0 0 0	Sti 0 3 1 0 1 0 1 1 0 0	Min 13 30 24 20 31 14 11 12 9 22
## 00 03 05 21 30 04 12 13 15	Player Keyanna Harris Endia Banks Mykaa Gray Emese Hof Erykah Davenport Shaneese Bailey Sarah Mortensen Taylor Mason Neydja Petithomme Kelsey Marshall Serena-Lynn Geldof	:	Tota FG-FC 0-4 5-8 8-1 2-7 2-1 0-3 2-6 1-2 2-5	II 3-Ptr GA FG-FG I 0-1 I 0-1 5 3-4 I 0-0 1 0-0 I 0-0 I 0-2 I 0-2 I 1-2 I 3-9	A FT-FTA 1-2 0-0 2-4 0-0 1-2 0-0 1-1 2-2 0-0	Off 0 2 0 5 5 2 4 1 0 0 1	00000 0000 0000 0000 00000 20000 200000 2000000	ds <u>Tot</u> 0 3 0 5 15 4 4 1 2 2 2	PF 3 2 4 2 3 0 0 1 1	1 10 21 4 5 0 5 4 5	A 2 1 0 2 0 2 0 1 1 1	TO 3 2 1 0 3 0 0 2 1 1 2	Blk 0 0 0 1 0 0 0 0 0	Stl 0 3 1 0 1 0 1 1 0	Min 13 30 24 20 31 14 11 12 9
## 00 03 05 21 30 04 12 13 15 20	Player Keyanna Harris Endia Banks Mykea Gray Ernese Hof Erykah Davenport Shaneese Bailey Sarah Mortensen Taylor Mason Neydja Petithomme Kelsey Marshall Serena-Lynn Geldof Team	:	Tota FG-FC 0-4 5-8 8-1 2-7 2-1 2-1 0-3 2-6 1-2 2-5 4-1 2-3	II 3-Ptr GA FG-FG I 0-1 0-1 5 3-4 1 0-0 1 0-0 1 0-0 1 0-2 1 0-2 1 0-2 1 1-2 1 3-9 1 3-9 1 3-9 0-0	A FT-FTA 1-2 0-0 2-4 0-0 1-2 0-0 1-1 2-2 0-0 0-0 1-2	Off 0 2 0 5 5 2 4 1 0 0 1 0 0	00000 0000 0000 0000 00000 20000 20000 200000 2000000	ds Tot 0 3 0 5 15 4 4 1 2 2 2 2	PF 3 2 4 2 3 0 0 1 1 1 2	1 10 21 4 5 0 5 4 5 11 5	A 2 1 0 0 2 0 1 1 1 1 0 1	TO 3 2 1 0 3 0 0 2 1 1 2 1	Blk 0 0 0 1 0 0 0 0 0 0 1	Stl 0 3 1 0 1 1 0 1 1 0 0 0 0	Min 13 30 24 20 31 14 11 12 9 22 14
## 00 03 05 21 30 04 12 13 15 20	Player Keyanna Harris Endia Banks Mykaa Gray Emese Hof Erykah Davenport Shaneese Bailey Sarah Mortensen Taylor Mason Neydja Petithomme Kelsey Marshall Serena-Lynn Geldof	:	Tota FG-FC 0-4 5-8 8-1 2-7 2-1 0-3 2-6 1-2 2-5 4-1	II 3-Ptr GA FG-FG I 0-1 0-1 5 3-4 1 0-0 1 0-0 1 0-0 1 0-2 1 0-2 1 0-2 1 1-2 1 3-9 1 3-9 1 3-9 0-0	A FT-FTA 1-2 0-0 2-4 0-0 1-2 0-0 1-1 2-2 0-0 0-0 0-0 0-0	Off 0 2 0 5 5 2 4 1 0 0 1	00000 0000 0000 0000 00000 20000 200000 2000000	ds <u>Tot</u> 0 3 0 5 15 4 4 1 2 2 2	PF 3 2 4 2 3 0 0 1 1 1 2	1 10 21 4 5 0 5 4 5 11	A 2 1 0 0 2 0 1 1 1 1 0	TO 3 2 1 0 3 0 0 2 1 1 2	Blk 0 0 0 1 0 0 0 0 0 0	Sti 0 3 1 0 1 0 1 1 0 0	Min 13 30 24 20 31 14 11 12 9 22 14
## 00 03 05 21 30 04 12 13 15 20 51	Player Keyanna Harris Endia Banks Mykea Gray Emese Hof Erykah Davenport Shaneese Bailey Sarah Mortensen Taylor Mason Neydja Petthomme Kelsey Marshall Steam Totals Totals (76 % 9.418 500% 2006	• • •	Tota FG-FC 0-4 5-8 8-1! 2-7 2-1: 0-3 2-6 1-2 2-5 4-1: 2-3 28-7 31.6%	II 3-Ptr GA FG-FG 0-1 1 0-1 5 3-4 1 0-0 1 0-0 1 0-2 1 0-2 1 0-2 1 1-2 1 3-9 1 0-0 1 0-2 1 3-9 1 0-0 1 0-2 1 3-9 1 0-0 1 1-2 1 3-9 1 0-1 1	A FT-FTA 1-2 0-0 2-4 0-0 1-2 0-0 1-1 2-2 0-0 0-0 1-2 8-13 19 42.15	Off 0 2 0 5 5 2 4 1 0 0 1 0 20	00000 Def 0 1 0 0 10 2 0 0 2 2 1 2 20 5-11	ds Tot 0 3 0 5 15 4 1 2 2 2 2 2 40	PF 3 2 4 2 3 0 0 1 1 1 2 19	1 10 21 4 5 0 5 4 5 11 5 71	A 2 1 0 2 0 1 1 1 1 1 0 1 9 8 2 8	TO 3 2 1 0 3 0 0 2 1 1 2 1 1 2 1 1 2 1 3 0 0 0 2 1 1 1 2 1 0 3 0 0 2 1 1 1 1 1 1 1 1 1 1 1 1 1	Blk 0 0 0 1 0 0 0 0 0 0 0 1 2 37.3%	Sti 0 3 1 0 1 1 1 0 0 0 7	Min 13 30 24 20 31 14 11 12 9 22 14 200 Deadba
## 00 03 05 21 30 04 12 13 15 20 51	Player Keyanna Harris Endia Banks Mykea Gray Ernsen Hof Errykah Davenport Shaneese Bailey Sarah Mortensen Taylor Mason Neydja Petithomme Kelsey Marshall Serena-Lynn Geldof Team Totals	•	Tota FG-FC 0-4 5-8 8-1 2-7 2-1 0-3 2-6 1-2 2-5 4-1 2-3 28-7	I 3-Ptr GA FG-FG 0-1 0-1 5 3-4 0-0 1 1 0-0 1 0-0 1 0-0 1 0-0 1 0-0 1 0-0 1 1-2 1 3-9 1 0-0 9 0-0 9 0-0	A FT-FTA 1-2 0-0 2-4 0-0 1-2 0-0 1-1 2-2 0-0 1-2 8-13 19 42.1% 6 50.0%	Off 0 2 0 5 5 2 4 1 0 0 1 0 20	00000 Def 0 1 0 0 10 2 0 0 2 1 2 20	ds Tot 0 3 0 5 15 4 4 1 2 2 2 40 9 2	PF 3 2 4 4 2 3 0 0 1 1 1 1 2 19	1 10 21 4 5 0 5 4 5 11 5 71	A 2 1 0 0 2 0 1 1 1 1 0 1 9	TO 3 2 1 0 3 0 0 2 1 1 2 1 1 1 2 1 1 1 2 1 1 1 2 1 1 1 1 2 1 1 1 1 1 1 1 1 1 1 1 1 1	Blk 0 0 0 0 1 0 0 0 0 0 1 2	Sti 0 3 1 0 1 1 1 0 0 0 7	Min 13 30 24 20 31 14 11 12 9 22 14 200 Deadbac
28 00 03 05 21 30 04 12 13 15 20 51	Player Keyanna Harris Endia Banks Mykea Gray Ermese Hof Erykah Davenport Sarah Mortensen Taylor Mason Neydja Petithomme Kelsey Marshall Serena-Lynn Geldof Totals 	* * *	Tota FG-FC 0-4 5-8 8-1! 2-7 2-1: 0-3 2-7 2-5 4-1: 2-3 28-7 31.6% 50.0%	II 3-Ptr GA FG-FG I 0-1 5 3-44 0-0 1 0-0 0-2 0-2 0-2 0-2 1 3-9 5 7-21 3-4 3 3 3 3	A FT-FTA 1-2 0-0 2-4 0-0 1-2 0-0 1-1 2-2 0-0 1-2 8-13 19 42.1% 6 50.0%	Off 0 2 0 5 5 2 4 1 0 0 1 0 20	Def 0 1 0 10 2 0 0 2 2 20 5-111 0-5	ds Tot 0 3 0 5 15 4 4 1 2 2 2 40 9 2	PF 3 2 4 2 3 0 0 1 1 1 1 2 19	1 10 21 4 5 0 5 4 5 11 5 71	A 2 1 0 0 2 0 1 1 1 1 0 1 9 9	TO 3 2 1 0 3 0 0 2 1 1 2 1 1 1 2 1 1 1 2 1 1 1 2 1 1 1 1 2 1 1 1 1 1 1 1 1 1 1 1 1 1	Blk 0 0 0 0 1 0 0 0 0 0 0 1 2 37.3%	Sti 0 3 1 0 1 1 1 0 0 0 7	Min 13 30 24 20 31 14 11 12 9 22 14
28 00 03 05 21 30 04 12 13 15 20 51 1st Offic	Player Kevanna Harris Endia Banks Mykea Gray Emese Hof Erykah Davenport Shaneese Bailey Sarah Mortensen Taylor Mason Neydja Petithomme Kelsey Marshall Serena-Lynn Geldof Team Totals 2019 24 300 241	6-19 2-4 1-2	Tota FG-FC 0-4 5-8 8-11 2-7 2-1: 0-3 2-6 1-2 2-5 4-1: 2-3 28-7 28-7 28-7 , Felici	II 3-Ptr SA FG-FG I 0-1 5 3-4 1 0-0 1 0-0 1 0-0 1 0-0 1 0-0 1 0-0 1 0-0 1 0-2 1 0-2 1 3-9 1 0-0 1 3-9 3-4 3-4 3-4 3-4 3-4 3-4 3-4 3-4	A FT-FTA 1-2 0-0 2-4 0-0 1-2 0-0 1-1 2-2 0-0 1-2 8-13 19 42.1% 6 50.0%	Off 0 2 0 5 5 2 4 1 0 0 1 0 20	Def 0 1 0 10 2 0 0 2 2 20 5-111 0-5	ds Tot 0 3 0 5 15 4 4 1 2 2 2 40 9 2	PF 3 2 4 2 3 0 0 1 1 1 1 2 19	1 10 21 4 5 0 5 4 5 11 5 71	A 2 1 0 0 2 0 1 1 1 1 0 1 9 9	TO 3 2 1 0 3 0 0 2 1 1 2 1 1 1 2 1 1 1 2 1 1 1 2 1 1 1 1 2 1 1 1 1 1 1 1 1 1 1 1 1 1	Blk 0 0 0 0 1 0 0 0 0 0 0 1 2 37.3%	Sti 0 3 1 0 1 1 1 0 0 0 7	Min 13 30 24 20 31 14 11 12 9 22 14 200 Deadbas
## 00 03 05 21 30 04 12 13 15 20 51 1st Offic Ted	Player Keyanna Harris Endia Banks Mykea Gray Ermese Hof Erykah Davenport Sarah Mortensen Taylor Mason Neydja Petithomme Kelsey Marshald Sesma-Lynn Geldof Totals Totals Prific 6-8 200% 2nd Prific 6-8 200% 2nd	6-19 2-4 1-2	Tota FG-FC 0-4 5-8 8-11 2-7 2-1: 0-3 2-6 1-2 2-5 4-1: 2-3 28-7 28-7 28-7 , Felici	II 3-Ptr SA FG-FG I 0-1 5 3-4 1 0-0 1 0-0 1 0-0 1 0-0 1 0-0 1 0-0 1 0-0 1 0-2 1 0-2 1 3-9 1 0-0 1 3-9 3-4 3-4 3-4 3-4 3-4 3-4 3-4 3-4	A FT-FTA 1-2 0-0 2-4 0-0 1-2 0-0 1-1 2-2 0-0 1-2 8-13 19 42.1% 6 50.0%	Off 0 2 0 5 5 2 4 1 0 0 1 0 20	Def 0 1 0 10 2 0 0 2 2 20 5-111 0-5	ds Tot 0 3 0 5 15 4 4 1 2 2 2 40 9 2	PF 3 2 4 2 3 0 0 1 1 1 1 2 19	1 10 21 4 5 0 5 4 5 11 5 71	A 2 1 0 0 2 0 1 1 1 1 0 1 9 9	TO 3 2 1 0 3 0 0 2 1 1 2 1 1 1 2 1 1 1 2 1 1 1 2 1 1 1 1 2 1 1 1 1 1 1 1 1 1 1 1 1 1	Blk 0 0 0 0 1 0 0 0 0 0 0 1 2 37.3%	Sti 0 3 1 0 1 1 1 0 0 0 7	Min 13 30 24 20 31 14 11 12 9 22 14 200 Deadbac
21 30 04 12 13 15 20 51 1st Offic Atte	Player Kevanna Harris Endia Banks Mykea Gray Emese Hof Erykah Davenport Erykah Davenport Faylor Mason Sarah Mortensen Taylor Mason Serena-Lynn Geldor Team This 6 0 0.00 Serena-Lynn Gidor Team This 6 0 0.00 Totals	* * * * * * *	Tota FG-FC 0-4 5-8 8-1! 2-7 2-1: 0-3 2-6 1-2 2-5 4-1: 2-3 2-5 4-1: 2-3 2-5 4-1: 2-3 2-6 50.0% 50.0% 50.0%	al 3-Ptr GA FG-FG 0-1 0-1 5 3-4 0-0 1 0-0 1 0-0 1 0-0 1 0-0 1 0-2 0 0-0 1 1-2 1 3-9 1 0-0 5 7-21 3-4 3 3 a Grinter mi-None.	A FT-FTA 1-2 0-0 2-4 0-0 1-1 2-2 0-0 1-1 2-2 0-0 0-0 1-2 8-13 19 42.1% 5 60.0%	Off 0 2 0 5 5 2 4 1 0 0 1 0 20	Def 0 1 0 10 2 0 0 2 2 20 5-111 0-5	ds Tot 0 3 0 5 15 4 4 1 2 2 2 40 9 2	PF 3 2 4 2 3 0 0 1 1 1 1 2 	1 10 21 4 5 0 5 4 5 11 5 71 Gam	A 2 1 0 2 0 1 1 1 1 1 0 1 1 2 8 *	TO 3 2 1 0 3 0 0 2 1 1 2 1 1 2 1 1 3 0 0 2 1 1 1 2 1 1 1 1 1 1 1 1 1 1 1 1 1	Blk 0 0 0 1 0 0 0 0 0 0 1 1 2 37.3% 51.5%	Sti 0 3 1 0 1 1 0 1 1 0 0 0 0 7	Min 13 30 24 20 31 14 11 12 9 22 14 200 Deadbas
## 00 03 05 21 30 04 12 13 15 20 51 1st 0ffic Ted Atte	Player Keyanna Harris Endia Banks Mykea Gray Emese Hof Erykah Davenport Shaneese Balleyn Taylor Mason Neydja Petthomme Kelsey Marshall Serena-Lynn Geldof Team Totals 	* * * * * * *	Tota FG-FC 0-4 5-8 8-11 2-7 2-1 0-3 2-6 1-2 2-5 4-11 2-3 28-7 31.6% 50.0% 50.0% 50.0% 1.6 High Participants 1.6 High P	II 3-Ptr SA FG-FG I 0-1 5 3-4 1 0-0 1 0-0 1 0-0 1 0-0 1 0-0 1 0-0 1 0-0 1 0-2 1 0-2 1 3-9 1 3-9 1 3-9 3-4 3-4 3-4 3-4 3-2 3-4 3-2 3-4 3-2 3-4 3-2 3-4 3-2 3-4 3-2 3-2 3-2 3-2 3-2 3-2 3-2 3-2	A FT-FTA 1-2 0-0 2-4 0-0 1-2 0-0 1-1 2-2 0-0 1-2 8-13 19 42.1% 6 50.0%	Off 0 2 0 5 5 2 4 1 0 0 1 0 20	Def 0 1 0 10 2 0 0 2 2 20 5-111 0-5	ds Tot 0 3 0 5 15 4 4 1 2 2 2 2 40 0 2 2 6	PF 3 2 4 2 3 0 0 1 1 1 1 2 19	1 10 21 4 5 0 5 4 5 11 5 71 6am	A 2 1 0 2 0 1 1 1 1 0 1 1 9 8 * 288	TO 3 2 1 0 3 0 0 2 1 1 2 1 1 6 2 2 1 2 1 2 1 2 2 1 2 2 1 2 2 1 2 2 1 2 2 2 2 2 2 2 2 2 2 2 2 2	Blk 0 0 0 0 1 0 0 0 0 0 0 1 2 37.3%	Stl 0 3 1 0 1 0 1 0 1 0 7 7	Min 13 30 24 20 31 14 11 12 9 22 14 200 Deadbas

Official Basketball Box Sco Michigan State vs Miami 11/30/17 7:00 p.m. at Wa							ics						
Michigan State 57 • 4-2													
-	Total	3-Ptr		Re	boun	ds							
## Plaver	FG-FGA	FG-FGA	FT-FTA	loff	Def	Tot	PF	TP	А	то	Blk	Sti	Min
01 Sidney Cooks	3-5	2-3	1-2	1	1	2	4	9	1	1	0	0	15
02 Mardrekia Cook	2-5	0-0	2-4	4	0	4	3	6	1	3	Ő	1	18
15 Victoria Gaines		0-2	0-0	2	3	5	5	2	1	2	1	1	24
00 Shav Colley	2-11	1-5	3-7	1	3	4	3	8	6	3	2	3	34
04 Taryn McCutcheon	5-8	4-4	0-0	1	1	2	1	14	3	4	0	0	31
10 Branndais Agee	1-3	1-3	0-0	1	3	4	2	3	0	6	0	2	15
12 Nia Hollie	1-2	0-0	0-0	0	1	1	1	2	2	0	0	0	14
24 Lexi Gussert	1-3	1-3	0-0	0	0	0	0	3	1	1	0	0	9
32 Taya Reimer	3-9	0-0	0-1	1	6	7	3	6	1	4	1	0	24
33 Jenna Allen	2-3	0-1	0-0	0	2	2	3	4	0	3	1	0	8
55 Kennedy Johnson	0-1	0-0	0-0	1	1	2	2	0	0	0	0	1	8
Team				3	3	6				1			
Totals	21-54	9-21	6-14	15	24	39	27	57	16	28	5	8	200
1st - FG %: 7-18 38.9% 2nd: 4-14 3FG %: 3-10 30.0% 2-5 FT %: 1-1 100.0% 0-0	28.6% 40.0% 0.0%	3rd: 5-10 0-1 1-6	50.0% 0.0% 16.7%	4th	: 5-12 4-5 4-7	8	1.7% 0.0% 7.1%	Gami	: 21- 9-2 6-3	11 4	8.9% 2.9% 2.9%		Deadball lebounds 4
Miami 67 • 5-2													
	Total	3-Ptr		P.o	houn	10							
** Plaver		IFG-FGA					PF	TP	Α	то	DII/	Stl	Min
00 Kevanna Harris		0-2	0-0	0	5	5	1	4	0	3	0	30	22
21 Emese Hof		0-2	0-0	3	6	9	4	2	2	1	0	1	26
30 Erykah Davenport		0-0	4-6	4	2	6	4	12	0	0	1	0	28
03 Endia Banks		0-3	6-6	0	2	2	1	10	1	3	0	0	28
os Mykea Gray		0-3	2-2	2	1	3	3	4	2	3	0	2	17
04 Shaneese Bailey	1-3	1-2	5-7	1	0	1	2	8	0	1	0	0	14
12 Sarah Mortensen	2-4	0-1	0-0	2	2	4	3	4	0	1	0	0	8
13 Taylor Mason	1-3	1-1	0-0		2	2	1	3	1	0	0	1	9
15 Nevdia Petithomme	2-4	1-1	4-4	1	1	2	2	9	5	0	0	0	21
20 Kelsev Marshall	4-6	3-5	0-2	1	1	2	0	11	0	4	0	2	22
51 Serena-Lynn Geldof	0-1	0-0	0-2	1	0	2	0	11	0	0	0	0	5
Team	01			2	0	2		Ŭ					
Totals	20-57	6-20	21-27	17	22	39	21	67	11	16	1	9	200
	1												
1st - FG %: 6-18 33.3% 2nd: 6-16 3FG %: 1-5 20.0% 1-6 FT %: 6-7 85.7% 2-2	37.5% 16.7% 100.0%	3rd: 4-14 2-5 7-10	40.0%	4th	: 4-9 2-4 6-8	ŝ	4.4% 0.0% 5.0%	Gami	6-2 21-	10 3	5.1% 0.0% 7.8%		Deadball lebounds 2
Officials: Denise Brooks, Karen Preat	o Bruce N	lorris											
Technical fouls: Michigan State-None													
Attendance: 1062													
Score by periods 1st	2nd 3rd		Total				In	01		2nd	Fa		
Michigan State 18	10 11		57		Point	s	Paint 12	T/ 9	o c	hance 18	Bre		Bench 18
Miami 19	15 17	16	67		UM		12 24	3	5	18 14	1		18 35
Last FG - MSU 4th-00:02, UM 4th-00:51. Largest lead - MSU by 4 1st-06:29, UM b MSU led for 06:16. UM led for 29:08. Ga								core ti ead ch				s.	

Official Basketball Box Score Game Totals Final Statistics St. John's values Total John's Total Total Total John's values Total John's Total Total John's Total John's Total Total John's Colspan="2">Total John's Total John's Total Total John's Total John's Total's Total'															
Total 3-Prime Rebounds ** Player FG-FGAR/FCFGAF TOT of To	St.	John's vs Miami							stics						
x Payer FC-FGA (FC-FGA Tot of the property of the pro	St.	John's 74 • 5-2													
jst. Maya Singleton i 71,75 0-0 1-2 51,2 1.3 1.5 4 3 1				Total	3-Ptr		Rel	ounds							
	**	Player		FG-FGA	FG-FGA	FT-FTA	Off	Def To	t PF	TP	A	то	Blk	Stl	Min
$ \begin{array}{c c c c c c c c c c c c c c c c c c c $	34	Maya Singleton	f	7-15	0-0	1-2	5	12 1	7 5	15	4	3	3	3	37
Back Weiler 5:12 2:5 0:0 1 1 3:12 1 3 0:1 2:12 20 daskshih Morpie 6:10 4:7 0:0 0:2 1 1 0:1	35	Imani Littleton	f	1-3	0-0	2-3	2	1	3 4	4	0	1	2	0	25
$ \begin{array}{c c c c c c c c c c c c c c c c c c c $	03	Tiana England	9	5-9	0-2	3-3	0	1	1 1	13	6	3	0	1	39
Dir Tanscha Alexander 0-2 0-0 0-2 0-1 0 0 1 0 0 1 0 0 1 1<	20	Akina Wellere	9	5-12	2-5	0-0	1			12	1	3	0		21
$\begin{array}{c c c c c c c c c c c c c c c c c c c $	21	Qadashah Hoppie	q	6-10	4-7	0-0	0	2	2 1	16	2	3	1	2	36
is Andrograph Adams 4-10 2-5 3-4 0 0 2 13 2 0 0 2 13 2 0 0 2 2 0 0 2 2 0 0 2 13 2 0 0 2 2 0 0 2 2 0 0 2 2 0 0 2 2 0 0 2 2 0 0 0 1 2 3 1 2 0 0 1 2 3 1 2 0 0 1 2 3 1 7 6 10 10 11 10 4 12 3 11 10 4 10 10 11 12 13 10 14 10 11 11 11 12 11 12 11 11 11 11 11 11 <th13< th=""> <th11< th=""> 11</th11<></th13<>	01	Tamesha Alexander		0-2	0-0	0-2	0	1	1 0	0	1	1	0	1	7
Team Image: Constraint of the second se		Kayla Charles		0-1		1-2						1			
Totals 128-62 8-19 10-16 12 22 14 10 14 16 12 12 14 10 16 12 12 14 10 16 12 12 14 10 11 12 12 14 10 10 10 12 12 14 10	15	Andrayah Adams		4-10	2-5	3-4	0	0	0 2	13	2	0	0	0	28
$ \begin{array}{c} \text{tr} \begin{tabular}{ c c c c c c c c c c c c c c c c c c c$	_	Team					1	2	3			2			
Print 2.4 BLPh 6.4 SLPh Feb of SLPh	_	Totals		28-62	8-19	10-16	12	22 3	4 19	74	16	17	6	8	200
Total 3-Pr Rebunds # Plaver FG-FGAR/FCFGA The OT for of Tot PT PF Th A TO BIK. SDI Min 00 Keyanna Harris (4-66 1-2 0-0 0 3 1 9 4 0 1 25 20 Ernese Hof (2-3 0-0 2-3 1 4 5 0 0 1 1 2 1 25 3 0 1 2 1 1 3 1 0 4 0 1 2 1 1 3 1 10 4 0 1 1 3 1 10 4 0 1 1 3 1 10 4 0 1 1 0 1 0 1 0 1 0 1 0 1 0 1 0 1 0 1 1 1 1 1 1 1 1 1		3FG %: 2-4 50.0% FT %: 2-2 100.0%	0-4	0.0%	5-6	83.3%	4th:	1-5	20.0%	Gam	8-1	9 4	2.1%		ebounds
Origonal Harris I 4-6 1-2 0-0 0 3 1 9 4 0 1 2 0 1 2 1 2 1 2 1 2 1 2 1 2 1 2 1 2 1 2 1 2 1 2 1 2 1 2 2 1 2 3 1 1 3 1 1 2 1 2 1 1 2 1 1 3 1 1 3 1 1 3 1 1 3 1 <th1< th=""> 1 1 1</th1<>	Mia	ami 64 • 5-3		Total	3-Ptr		Rel	ounds							
Image Hof f 2-3 0-00 2-2 1 4-5 3 6 0 1 1 2 00 Ends Dends 0-00 2-2 1 4-50 3 6 0 1		Plaver		FG-FGA	FG-FGA	FT-FTA	Off	Def To	t PF	TP	A	то	Blk	Stl	Min
Image Hof f 2-3 0-00 2-2 1 4-5 3 6 0 1 1 2 00 Ends Dends 0-00 2-2 1 4-50 3 6 0 1	00	Kevanna Harris	f	4-6	1-2	0-0	0	3	3 1	9	4	2	0	1	25
$ \begin{array}{ c c c c c c c c c c c c c c c c c c c$			f	2-3	0-0	2-2	1			6	0	2	1	1	21
or. Myckas Gray i 1 9 1.5 2.2 0 0 3 5 2 0 1 20 os. Shaneses Belley 2.2 0 0 3 5 2 0 1 20 0 1 20 0 1 20 0 1 20 0 1 20 0 1 20 0 1 20 0 1 1 1 0 0 0 1 10 1 2 0 1 1 1 1 0 0 0 1 1 1 0 0 0 1 1 1 0 0 0 1 1 1 0 0 0 0 1 <td>30</td> <td>Erykah Davenport</td> <td>f</td> <td>2-5</td> <td>0-0</td> <td>3-3</td> <td>2</td> <td>6</td> <td>8 3</td> <td>7</td> <td>2</td> <td>3</td> <td>0</td> <td>1</td> <td>31</td>	30	Erykah Davenport	f	2-5	0-0	3-3	2	6	8 3	7	2	3	0	1	31
Image: Stand Morensee: Balley 2-4 0-0 3-4 2-3 5 1 7 0 0 0 15 12< Sarah Mortensen	03	Endia Banks	g	4-10	1-2	1-1	3	3	6 1	10	0	4	0	0	26
$ \begin{array}{c c c c c c c c c c c c c c c c c c c $	05	Mykea Gray	q	1-9	1-5	2-2	0	0	0 3	5	2	2	0	1	20
$ \begin{array}{c c c c c c c c c c c c c c c c c c c $	04	Shaneese Bailey		2-4	0-0	3-4	2	3	5 1	7	0	0	0	0	15
Is: Neydig Petithormme 0-2 0-1 0-0 0 1 1 0 0 0 0 1 1 is: Keisey Marshall 3-11 2-7 0-0 0 1 1 3 2 3 0 1 1 3 2 3 0 1 1 3 2 3 0 1 1 3 2 3 0 1 1 3 2 3 0 1 1 3 2 3 0 0 1 1 3 2 0 0 1 1 3 2 0 <td< td=""><td>12</td><td>Sarah Mortensen</td><td></td><td>2-2</td><td>1-1</td><td>1-4</td><td>1</td><td>0</td><td></td><td>6</td><td>1</td><td>0</td><td>0</td><td>0</td><td>10</td></td<>	12	Sarah Mortensen		2-2	1-1	1-4	1	0		6	1	0	0	0	10
Sec Reset Marshall 3-11 2-7 0-0 0 1 3 8 2 3 0 0 2 is Secna-Lynn Geldof 1-4 0-0 2-2 4 1 5 2 4 0 3 2 0 0 22 is Secna-Lynn Geldof 1-4 1 1 1 3 8 2 0 0 2 0 0 2 0 0 2 0 3 0 0 2 0 3 0 0 2 0 1 2 1 1 1 3 8 2 0 0 2 0 0 2 0 1 3 1 2 3 0 0 2 0 0 2 0 1 2 0 0 2 0 1 3 8 2 1 0 0 0 0 0 0 0	13	Taylor Mason		0-2	0-0	2-2							0		12
Strends-Lynn Geldof 1-4 0-0 2-2 4 1 5 2 4 0 3 2 0 7 Team Total 21-58 6-18 16-20 18 23 12 16 12 12 14 15 12 40 12 2 40 12 2 20 3 2 0 7 7 16 53 120% 45 133% bit 6 13 133% 6 17 14 15 12 16 12 133% 6 17 14 15 12 16 12 15 12 12 16 12 13 15 12 13 16 12 12 13 16 12 12 13 12 12 12 12 12 12 12 12 12 12 12 12 12 12 12 12 12 12 12 <	15	Neydja Petithomme				0-0									
Team Image Image <thi< td=""><td>20</td><td>Kelsey Marshall</td><td></td><td>3-11</td><td>2-7</td><td>0-0</td><td>0</td><td>1</td><td>1 3</td><td>8</td><td>2</td><td>3</td><td>0</td><td>0</td><td>22</td></thi<>	20	Kelsey Marshall		3-11	2-7	0-0	0	1	1 3	8	2	3	0	0	22
Totals [21-58] 6-16 [16-20] [18 23 41] [21 - 64] [22 3 3 6] [2000] 16 36 31 11 275% 3-15 50 313% 66:13 135% 66:13 135% 66:13 135% 66:13 135% 66:13 135% 66:13 135% 66:13 135% 66:13 135% 66:14 135% 55:13 135% 66:14 135% 56:15 135% 56:15 135% 56:15 135% 56:15 135% 56:15 135% 56:15 135% 56:15 135%	51			1-4	0-0	2-2				4	0	3	2	0	7
Lie (56, 511 27) 279 bit (512 17) 26 1 213 60 1 215 61 125 0.000 <td< td=""><td></td><td></td><td></td><td></td><td></td><td></td><td></td><td></td><td></td><td></td><td></td><td></td><td></td><td></td><td></td></td<>															
BYC 0: 1.4 250% 2.4 21.3% 1.3 3.3.3% 2.5 4.0.0% 6.11 3.1.3% Exhause Official Luis Grazulaz, Noma Does, Timothy Bryant Technial Guos S. Unit-Mone. Bornes, Timothy Bryant 5 6.0.0% 5 6.0.0% 5 6.0.0% 6 6.0.0% <td></td> <td>Totals</td> <td></td> <td>21-58</td> <td>6-18</td> <td>16-20</td> <td>18</td> <td>23 4</td> <td>1 21</td> <td>64</td> <td>12</td> <td>23</td> <td>3</td> <td>6</td> <td>200</td>		Totals		21-58	6-18	16-20	18	23 4	1 21	64	12	23	3	6	200
Technical (bul): S1. John's-None. Jan Jand Total Score by periods 1a 2nd 1n Total SL, John's 20 15 22 17 74 Mami 16 12 18 8 64 Sum of the second sec		3FG %: 1-4 25.0% FT %: 9-10 90.0%	2-6 0-0	33.3% 0.0%	1-3 5-5	33.3%	4th:	2-5	40.0%	Gam	6-1	8 3	3.3%		ebounds
St. John's 20 15 22 17 74 Solution Paint Paint<	Tech	nnical fouls: St. John's-None			Bryant										
Sc. perms 20 13 22 17 7% Meamin 12 18 18 64 SJU 26 24 12 9 14 Meamin 12 18 18 64 SUU 30 12 11 4 11 4 11 4 11 14 12 12 18 16 64 UM 30 12 14								Delete							Banak
Miami 16 12 18 18 64 UM 30 12 11 4 27 Last FG - SJU 4th-02:07, UM 4th-01:16. Score tied - 4 times. Score tied - 4 times. Lead changed - 3 times. Lead changed - 3 times.															
Largest lead - SJU by 14 4th-03:50, UM by 3 1st-09:40. Lead changed - 3 times.	Mia	mi	16	12 18	18	64				1	2				
	Larg	est lead - SJU by 14 4th-03:50	UM by												

#20/23 Kentucky 54	• 8-3	Total	3-Ptr		Pot	nun	de							
## Player			FG-FGA	ET.ETA				PF	TP	•	то	Blk	CH	l Mi
14 Tatyana Wyatt	f	2-8	2-4	0-0	1	1	2	2	6	0	10	0	0	2
22 Makenzie Cann	f	0-6	0-4	1-2	2	2	4	5	1	2	2	0	1	3
45 Alvssa Rice	c	4-8	0-4	3-4	4	2	12	5	11	2	2	1	0	3
04 Maci Morris	9	7-22	2-8	2-2	2	5	7	3	18	1	4	1	2	3
24 Taylor Murray	9	3-8	1-1	1-2	1	7	8	4	8	2	1	Ô	0	3
03 Keke Mckinney	4	0-1	0-0	0-0	Ô	1	1	0	0	0	1	0	1	1
12 Amanda Paschal		1-3	0-1	2-2	1	1	2	3	4	1	ô	ő	1	2
15 Jessica Hardin		0-0	0-0	0-0	0	1	1	0	0	0	0	0	0	
20 Dorie Harrison		1-3	0-0	0-0	Ő	ô	Ô	3	2	ŏ	ŏ	ő	õ	_
23 Kameron Roach		2-4	0-1	0-0	0	0	0	0	4	0	4	0	0	1
Team		~ .			2	2	4		_					-
Totals		20-63	5-19	9-12	13	28	41	25	54	6	15	2	5	20
1st - FG %: 8-18 44.4% 2r 3FG %: 2-6 33.3% FT %: 0-0 0.0%	nd: 5-16 0-3 2-4	31.3% 0.0% 50.0%	3rd: 4-12 3-5 7-8	60.0%	4th:	3-17 0-5		7.6%).0%	Gam	a: 20	19 2	31.7% 26.3%		Deadl lebou
	2-4	50.0%	7-6	87.5%		0-0	1	0.0%		9-	12 7	75.0%		4
Miami 65 • 6-3	24	Total FG-FGA	3-Ptr FG-FGA	FT-FTA	Off	ooun Def	ds Tot	PF	ТР	9- A	то	Blk	Stl	M
Miami 65 • 6-3	1	Total FG-FGA 3-7	3-Ptr FG-FGA 0-0	FT-FTA 2-4	Off 4	ooun Def 3	ds Tot 7	PF 2	8	9- A	<u>то</u>	Blk 1	1	м 2
Miami 65 • 6-3 ** Player 21 Emese Hof 30 Erykah Davenport		Total FG-FGA 3-7 5-7	3-Ptr FG-FGA 0-0 0-0	FT-FTA 2-4 2-4	Off 4 5	Def 3 7	ds Tot 7 12	PF 2 2	8 12	9- A 1 3	TO 1 0	Bik 1 3	1	Mi 2 3
Miami 65 • 6-3 Player Emese Hof Frykah Davenport Alage States Frykah Davenport	1	Total FG-FGA 3-7 5-7 5-9	3-Ptr FG-FGA 0-0 0-0 0-1	FT-FTA 2-4 2-4 3-6	0ff 4 5 0	Def 3 7 2	ds Tot 7 12 2	PF 2 2 2	8 12 13	9- A 1 3 8	TO 1 0 4	Bik 1 3 0	1 1 2	Mi 2 3 3
Miami 65 • 6-3 Player 21 Emese Hof 22 Erykah Davenport 23 Endia Banks 24 Shaneese Bailey	f	Total FG-FGA 3-7 5-7 5-9 4-8	3-Ptr FG-FGA 0-0 0-1 1-2	FT-FTA 2-4 2-4 3-6 2-5	Off 4 5 0 0	00un Def 3 7 2 5	ds Tot 7 12 2 5	PF 2 2 2 1	8 12 13 11	9- A 1 3 8 1	TO 1 0 4 0	Blk 1 3 0	1 1 2 0	Mi 2 3 3
Miami 65 • 6-3 ^{##} Player ²¹ Emese Hof ³⁰ Erykah Davenport ³⁰ Endia Banks ⁴⁴ Shaneese Bailey ⁵⁰ Mykea Gray	f	Total FG-FGA 3-7 5-7 5-9 4-8 3-12	3-Ptr FG-FGA 0-0 0-0 0-1 1-2 0-4	FT-FTA 2-4 2-4 3-6 2-5 6-8	Off 4 5 0 0 0	00un Def 3 7 2 5 1	ds Tot 7 12 2 5 1	PF 2 2 2 1 3	8 12 13 11 12	9- A 1 3 8 1 1	TO 1 0 4 0 3	Blk 1 3 0 1	1 2 0 2	MI 2 3 3 3 3
Miami 65 • 6-3 Player Emese Hof Display English Fight Abayenport Display English Fight Abayenport Mykea Gray Keyanna Harris	f f g g	Total FG-FGA 3-7 5-7 5-9 4-8 3-12 0-1	3-Ptr FG-FGA 0-0 0-0 0-1 1-2 0-4 0-0	FT-FTA 2-4 2-4 3-6 2-5 6-8 0-0	0ff 4 5 0 0 0 0	00un Def 3 7 2 5 1	ds Tot 12 2 5 1	PF 2 2 2 1 3 3	8 12 13 11 12 0	9- A 1 3 8 1 1 1 0	TO 1 0 4 0 3 0	Bik 1 3 0 1 0	1 2 0 2 0	Mi 2 3 3 3 3
Miami 65 • 6-3 Player 21 Emese Hof 20 Erykah Davenport 21 Shanese Bailey 25 Mykea Gray 26 Kyanna Harris 21 Taylor Mason	f f g g	Total FG-FGA 3-7 5-7 5-9 4-8 3-12 0-1 0-4	3-Ptr FG-FGA 0-0 0-1 1-2 0-4 0-0 0-1	FT-FTA 2-4 3-6 2-5 6-8 0-0 0-0	0ff 4 5 0 0 0 0 0	Def 3 7 2 5 1 1 1	ds Tot 7 12 2 5 1 1	PF 2 2 2 1 3 3 2	8 12 13 11 12 0 0	9- A 1 3 8 1 1 0 0	TO 1 0 4 0 3 0 0	Bik 1 3 0 1 0 1 0	1 2 0 2 0	Mi 2 3 3 3 3 1 1
Miami 65 • 6-3 Player 21 Emese Hof 20 Errykah Davenport 21 Endia Banks 22 Shaneese Bailey 23 Mykea Gray 24 Keyanna Harris 23 Taylor Mason 24 Neydia Petithomme	f f g g	Total FG-FGA 5-7 5-9 4-8 3-12 0-1 0-4 0-1	3-Ptr FG-FGA 0-0 0-1 1-2 0-4 0-0 0-1 0-1 0-1	FT-FTA 2-4 2-4 3-6 2-5 6-8 0-0 0-0 0-0 0-0	Off 4 5 0 0 0 0 0 0 0 0	Def 3 7 2 5 1 1 1 2	ds Tot 12 2 5 1 1 1 2	PF 2 2 2 1 3 3 2 0	8 12 13 11 12 0 0 0	9- A 1 3 8 1 1 0 0 0	TO 1 0 4 0 3 0 0 1	Blk 1 3 0 1 0 1 0 0	1 2 0 2 0 1	Mi 2 3 3 3 1 1
Miami 65 • 6-3 ** Player 21 Ernese Hof 30 Erykah Davenport 40 Endia Banks 40 Shaneese Balley 50 Mykea Gray 40 Keyanna Harris 13 Taylor Mason 15 Neydja Petithomme 20 Kelsey Marshall	f f g g g	Total FG-FGA 3-7 5-7 5-9 4-8 3-12 0-1 0-4 0-1 4-11	3-Ptr FG-FGA 0-0 0-1 1-2 0-4 0-4 0-0 0-1 0-1 1-6	FT-FTA 2-4 2-4 3-6 2-5 6-8 0-0 0-0 0-0 0-0 0-1	Off 4 5 0 0 0 0 0 0 0 0 0	Def 3 7 2 5 1 1 1 2 4	ds Tot 12 2 5 1 1 1 2 4	PF 2 2 1 3 2 0 2	8 12 13 11 12 0 0 0 9	9- A 1 3 8 1 1 0 0 0 1	TO 1 4 0 3 0 0 1 2	Blk 1 3 0 1 0 1 0 0 0 0	1 2 0 2 0 1 0 1	Mi 2 3 3 3 3 1 1
Miami 65 • 6-3 ** Player 21 Emese Hof 21 Ernkah Davenport 22 Endia Banks 24 Shaneese Bailey 25 Mykea Gray 26 Keyanna Harris 21 Taylor Mason 26 Neydja Petithomme 26 Kelsey Marshall 26 Serena-Lynn Gelddo	f f g g g	Total FG-FGA 5-7 5-9 4-8 3-12 0-1 0-4 0-1	3-Ptr FG-FGA 0-0 0-1 1-2 0-4 0-0 0-1 0-1 0-1	FT-FTA 2-4 2-4 3-6 2-5 6-8 0-0 0-0 0-0 0-0	Off 4 5 0 0 0 0 0 0 0 0 0 0 0 0	Def 3 7 2 5 1 1 1 2 4 0	ds Tot 12 2 5 1 1 1 2 4 0	PF 2 2 2 1 3 3 2 0	8 12 13 11 12 0 0 0	9- A 1 3 8 1 1 0 0 0	TO 1 0 4 0 3 0 0 1 2 0	Blk 1 3 0 1 0 1 0 0	1 2 0 2 0 1	Mi 2 3 3 3 3 1 1
Miami 65 • 6-3 ** Player 21 Ernese Hof 30 Erykah Davenport 40 Endia Banks 40 Shaneese Balley 50 Mykea Gray 40 Keyanna Harris 13 Taylor Mason 15 Neydja Petithomme 20 Kelsey Marshall	f f g g g	Total FG-FGA 3-7 5-7 5-9 4-8 3-12 0-1 0-4 0-1 4-11	3-Ptr FG-FGA 0-0 0-1 1-2 0-4 0-1 0-1 0-1 1-6 0-0	FT-FTA 2-4 2-4 3-6 2-5 6-8 0-0 0-0 0-0 0-0 0-1	Off 4 5 0 0 0 0 0 0 0 0 0 0 0 5	Def 3 7 2 5 1 1 1 2 4	ds Tot 12 2 5 1 1 1 2 4	PF 2 2 1 3 2 0 2	8 12 13 11 12 0 0 0 9 0	9- A 1 3 8 1 1 0 0 0 1	TO 1 4 0 3 0 0 1 2	Blk 1 3 0 1 0 1 0 0 0 0	1 2 0 2 0 1 0 1	M 2 3 3 3 3 1 1 1
Miami 65 • 6-3 Player 21 Emese Hof 30 Erykah Davenport 40 Shancese Balley 40 Keyana Harris 13 Taylor Mason 50 Keyana Harris 13 Keydja Petithomme 40 Keyana Harris 13 Serena-Lynn Geldof Team Totals	f f g g g	Total FG-FGA 3-7 5-7 5-9 4-8 3-12 0-1 0-4 0-1 4-11 0-0	3-Ptr FG-FGA 0-0 0-1 1-2 0-4 0-1 0-1 0-1 1-6 0-0	FT-FTA 2-4 3-6 2-5 6-8 0-0 0-0 0-0 0-1 0-0 15-28	Off 4 5 0 0 0 0 0 0 0 0 0 0 0 14	Def 3 7 2 5 1 1 1 2 4 0 3	ds Tot 7 12 2 5 1 1 1 2 4 0 8 43	PF 2 2 2 1 3 3 2 0 2 0	8 12 13 11 12 0 0 0 9 0 0 65	9	TO 1 0 4 0 3 0 0 1 2 0 1 12	Bik 1 3 0 1 0 1 0 0 0 0 0	1 2 0 2 0 1 1 1 9	M 2 3 3 3 3 1 1 1 1 20
Miami 65 • 6-3 Player 21 Emese Hof 30 Erykah Davenport 40 Endia Banks 40 Shancese Bailey 50 Mykea Gray 40 Keyanna Harris 31 Taylor Mason 50 Keyanna Harris 31 Seryal-24 Petithomme 40 Keyen Marshall 31 Seryal-24 Junn Geldof Team Totals	f f g g g	Total FG-FGA 3-7 5-9 4-8 3-12 0-1 0-4 0-1 4-11 0-0 24-60	3-Ptr FG-FGA 0-0 0-1 1-2 0-4 0-1 0-1 0-1 1-6 0-0 2-15	FT-FTA 2-4 3-6 2-5 6-8 0-0 0-0 0-0 0-1 0-0 15-28	Off 4 5 0 0 0 0 0 0 0 0 0 0 0 14	Def 3 7 2 5 1 1 1 2 4 0 3 29	ds Tot 7 12 5 1 1 2 5 1 1 1 2 4 0 8 43	PF 2 2 2 1 3 3 2 0 2 0 2 0	8 12 13 11 12 0 0 0 9 0 0 65	9- A 1 3 8 1 1 0 0 0 1 0 15	TO 1 0 4 0 3 0 1 2 0 1 12 60 4 5	Blk 1 3 0 1 0 1 0 0 0 0 0 0 0	1 1 2 0 2 0 1 1 1 1 9	M 22 33 33 33 33 33 33 33 33 33 33 33 33
Hiami 65 • 6-3 ** Player 2: Ernese Hof 30: Erykahi Davenport. 30: Erykahi Davenport. 30: Erykahi Davenport. 31: Tofar Masommer. 30: Kelsey Marshall 31: Serena-Lynn Geldor Totals 32: Serena-Lynn Geldor Totals 33: Serena-Lynn Geldor Totals 34: Grav. 37: 2: 37: 2: 37: 2: 37: 2: 37: 2: 30: Serena-Lynn Geldor Totals 37: 2: 37: 2: 37: 2: 37: 2: 37: 2: 37: 2: 37: 2: 37: 2: 37: 2: 37: 2: 37: 2: 37: 2: 37: 2:	f f 9 9 9 9	Total FG-FGA 3-7 5-7 5-9 4-8 3-12 0-1 0-4 0-1 4-11 0-0 24-60 25.0% 0.0% 25.0% e, Jennife	3-Ptr FG-FGA 0-0 0-1 1-2 0-4 0-1 1-2 0-1 1-6 0-0 2-15 3rd: 11-1: 1-4 5-7 r Rezac	FT-FTA 2-4 2-5 6-8 0-0 0-0 0-1 0-0 15-28 7-3.3%	Off 4 5 0 0 0 0 0 0 0 0 0 0 0 14	Def 3 7 2 5 1 1 1 2 4 0 3 29 3-14	ds Tot 7 12 5 1 1 2 5 1 1 1 2 4 0 8 43	PF 2 2 2 1 3 3 2 0 2 0 17	8 12 13 11 12 0 0 0 9 0 0 65	9- A 1 3 8 1 1 0 0 0 1 0 1 5 : 244 2:	TO 1 0 4 0 3 0 1 2 0 1 12 60 4 5	Blk 1 3 0 1 0 1 0 0 0 0 0 0 0 0 0 0 0 0 0	1 1 2 0 2 0 1 1 1 1 9	M 2 3 3 3 3 1 1 1 1 1 20 Dead
Miami 65 e 6-3 Player 21 Emese Hof 20 Erykah Davenport 20 Erykah Davenport 20 Shaneese Bailey 20 Keyana Harris 21 Taylor Mason 20 Keyana Harris 21 Seyrad-24thomme 20 Keyana Harris 21 Seyrad-24thomme 21 Seyrad-24thomme 22 Keya Marshall 23 Seyrad-24 Constant 24 Seyrad-24 Constant 25 Seyrad-24 Constant 26 Seyrad-24 Constant 26 Seyrad-24 Constant 27 Seyrad-24 Constant 28 Seyrad-24 Sey	f f 9 9 9 9	Total FG-FGA 3-7 5-7 5-9 4-8 3-12 0-1 0-4 0-1 4-11 0-0 24-60 25.0% 0.0% 25.0% e, Jennife	3-Ptr FG-FGA 0-0 0-0 0-1 1-2 0-4 0-1 1-2 0-1 1-2 0-1 1-2 0-1 1-2 0-1 1-2 0-0 0-1 1-2 0-1 1-2 0-0 0-1 1-2 0-0 0-1 1-2 0-1 0-1 1-2 0-1 0-1 1-2 0-1 0-1 1-2 0-1 0-1 1-2 0-1 0-1 1-2 0-1 1-2 0-1 1-2 0-1 1-2 0-1 1-2 0-1 1-2 0-1 1-2 0-1 1-2 0-1 1-2 0-1 1-2 0-1 1-2 0-1 1-5 1-5 1-5 1-5 1-5 1-5 1-5 1	FT-FTA 2-4 2-5 6-8 0-0 0-0 0-1 0-0 15-28 7-3.3%	Off 4 5 0 0 0 0 0 0 0 0 0 0 0 14	00000 Def 3 7 2 5 1 1 2 4 0 3 29 3-14 7-12	ds Tot 7 12 2 5 1 1 1 2 4 0 8 43 2 2 2 5 5 5 5 5 5 5 5 5 5 5 5 5	PF 2 2 2 2 2 1 3 3 2 2 0 0 2 0 0	8 12 13 11 12 0 0 0 9 9 0 0 65 Gam	9	TO 1 0 4 0 3 0 1 12 0 1 12 60 4 5 28 2nd	Blk 1 3 0 1 0 1 0 0 0 0 0 0 0 0 0 0 0 0 0	1 1 2 0 2 0 1 1 1 1 8	M 2 3 3 3 3 1 1 1 1 1 20 20 20 7
Miami 65 • 6-3 2 Ernese Hof 30 Errykah Davenport 31 Ernese Hof 32 Errykah Davenport 33 Errykah Davenport 34 Ernese Bailey 35 Myka Gray 36 Stennese Bailey 36 Stense Hof 31 Taylor Mason 32 Stense Hof 33 Stense Hof 34 Stense Hof 35 Stense Hof 36 Stense Hof 36 Stense Hof 37 Stense Hof 38 Stense Hof 39 Stense Hof 30 Stense Hof	f f g g g g g g g g g g g g g g g g g g	Total FG-FGA 3-7 5-7 5-7 4-8 3-12 0-1 0-4 0-1 0-4 0-1 4-11 0-0 25.0% 25.0% 25.0% 25.0%	3-Ptr FG-FGA 0-0 0-0 0-1 1-2 0-4 0-0 0-1 1-6 0-0 2-15 3rd: 11-1 5-7 r Rezac -None.	FT-FTA 2-4 3-6 2-5 6-8 0-0 0-0 0-0 0-1 0-0 15-28 5 73.3% 25.0% 71.4%	Off 4 5 0 0 0 0 0 0 0 0 0 0 0 14	Def 3 7 2 5 1 1 1 2 4 0 3 29 3-14	ds Tot 7 12 2 5 1 1 1 2 4 0 8 43 2 2 2 5 5 5 5 5 5 5 5 5 5 5 5 5	PF 2 2 2 2 1 3 3 2 0 2 0 2 0 17	8 12 13 11 12 0 0 0 9 9 0 0 65 Gam	9	TO 1 0 4 0 3 0 1 12 0 1 12 60 4 5 28 2nd	Blk 1 3 0 1 0 0 0 0 0 0 0 0 0 0 0 0 0	1 1 2 0 2 0 1 1 1 1 8	MI 2 3 3 3 3 1 1 1

@CANESWBB GAME 26

@CANESWBB | HURRICANESPORTS.COM

BOX SCORES

		~													
Ala	abama State 31 • 1-	8	Total	3-Ptr		Rob	oun	de							
	Player			FG-FGA					PF	TP	•	то	DII/	CHI	Min
	Kavla Stephens	f	1-4	0-0	2-2	0	3	3	0	4	0	3	0	0	24
22 54	Tatvana Calhoun		1-3	0-0	0-2	2	2	4	5	2	0	3	1	0	13
54 02	Kenva Pve	c	0-5	0-2	0-2	0	1	1	3	2	1	4	0	0	14
02	Keimeshia Walker	9	4-19	2-9	2-2	0	1	1	3	12	Ô	5	0	1	29
11	Shamviah Smith	9	1-4	0-2	0-0	0	0	0	0	2	4	5	0	2	23
05	Alivah Nelson	4	0-1	0-2	1-1	2	5	7	1	1	0	1	0	0	15
10	Courtney Lee		0-7	0-0	0-0	ő	1	1	1	Ô	0	4	0	0	23
21	Nia Sapp		0-2	0-1	3-4	3	Ô	3	Ô	3	Ő	2	Ő	Ő	10
23	Arleatha Gipson		1-2	0-0	2-2	ő	õ	ő	1	4	1	õ	ŏ	4	15
25	Amber Hunt		1-6	1-3	0-0	0	3	3	1	3	0	2	0	0	11
34	Victoria Harvey		0-4	0-0	0-0	2	4	6	3	0	Õ	1	1	ō	23
	Team					4	4	8		Ĩ		1			
-	Totals		9-57	3-19	10-13	13	24	37	18	31	6	31	2	7	200
Mia	3FG %: 2-9 22.2% FT %: 0-0 0.0% ami 79 ● 7-3	: 1-10 1-3 2-2	10.0% 33.3% 100.0%	3rd: 1-15 0-2 5-7 3-Ptr	6.7% 0.0% 71.4%	Reb	2-17 0-5 3-4 OUN	ds .	1.8% 3.0% 5.0%			9 1 13 7		R	eboun 3
	3FG%: 2-9 22.2% FF%: 0-0 0.0% ami 79 ♦ 7-3 Player	1-3 2-2	33.3% 100.0% Total FG-FGA	0-2 5-7 3-Ptr FG-FGA	0.0% 71.4%	Reb Off I	0-5 3-4 oun Def	ds Tot	0.0% 5.0%	ТР	3-1 10-	9 1 13 7 TO	5.8% 6.9% Blk	R	eboun 3 Min
## 21	^{3FG} %: 2-9 22.2% FT%: 0-0 0.0% ami 79 ● 7-3 Player Emese Hof	1-3 2-2 f	33.3% 100.0% Total FG-FGA 4-8	0-2 5-7 3-Ptr	0.0% 71.4%	Reb Off I	0-5 3-4	ds Tot 10	3.0% 5.0%		3-1 10- A 3	9 1 13 7	5.8% 6.9% Blk	R Sti	ebour 3 <u>Min</u> 19
	3PG %: 2-9 22.2% PT %: 0-0 0.0% ami 79 • 7-3 Player Emese Hof Erykah Davenport	1-3 2-2 f	33.3% 100.0% Total FG-FGA	0-2 5-7 3-Ptr FG-FGA 0-0	0.0% 71.4% FT-FTA 5-8	Reb Off I	0-5 3-4 oun Def 5	ds Tot 10 7	0.0% 5.0% PF 3	TP 13	3-1 10-	9 1 13 7 TO 0	5.8% 6.9% Blk	R Stl 2 3	ebour 3 Min 19 24
21 30 03	^{3FG} %: 2-9 22.2% FT%: 0-0 0.0% ami 79 ● 7-3 Player Emese Hof	1-3 2-2 f f	33.3% 100.0% Total FG-FGA 4-8 6-11	0-2 5-7 3-Ptr FG-FGA 0+0 0+0	0.0% 71.4% FT-FTA 5-8 2-4	Reb Off 1 5 3	0-5 3-4 oun Def 5 4	ds Tot 10	PF 3 4	TP 13 14	3-1 10- A 3 3	9 1 13 7 TO 0 1	5.8% 6.9% Blk 2 0	R Sti	Min 19 24 26
21 30 03 04	ani 79 • 7-3 Player Ernykah Davenport Endia Banks	1-3 2-2 f	33.3% 100.0% Total FG-FGA 4-8 6-11 3-8	0-2 5-7 3-Ptr FG-FGA 0-0 0-0 1-2	0.0% 71.4% FT-FTA 5-8 2-4 0-0	Reb Off I 5 3 4	0-5 3-4 oun Def 5 4 2	ds Tot 10 7 6	PF 3 4	TP 13 14 7	3-1 10- A 3 3 3	9 1 13 7 TO 0 1 2	5.8% 6.9% Blk 2 0 0	R Stl 2 3 3	Min 19 24 26 24
21 30 03 04 05	3rG %: 2.9 22.2% pri %: 0.0 0.0% ami 79 • 7-3 Player Emese Hof Erykah Davenport Endia Banks Shaneese Bailey	1-3 2-2 f f g	33.3% 100.0% Total FG-FGA 4-8 6-11 3-8 2-8	0-2 5-7 3-Ptr FG-FGA 0+0 0-0 1-2 0-2	0.0% 71.4% FT-FTA 5-8 2-4 0-0 1-2	Reb Off 1 5 3 4 4	0-5 3-4 oun Def 5 4 2 6	ds Tot 10 7 6 10	PF 3 4 0	TP 13 14 7 5	3-1 10- A 3 3 3 0	9 1 13 7 TO 0 1 2 2	5.8% 6.9% Blk 2 0 0	R Stl 2 3 3 2	Min 19 24 26 24
21 30 03 04 05 00	ard 79 2.2 222% PT %: 0.0 0.0% anni 79 • 7-3 Player Ernese Hof Erykah Davenport Endia Banks Shaneese Bailey Mykea Gray	1-3 2-2 f f g	33.3% 100.0% FG-FGA 4-8 6-11 3-8 2-8 8-13	0-2 5-7 3-Ptr FG-FGA 0-0 0-0 1-2 0-2 2-6	0.0% 71.4% 5-8 2-4 0-0 1-2 0-0	Reb Off I 5 3 4 4 0	0-5 3-4 oun Def 5 4 2 6 3	ds Tot 10 7 6 10 3	PF 3 4 0 0	TP 13 14 7 5 18	A 3 3 3 3 0 5	9 1 13 7 TO 1 2 8	5.8% 6.9% Blk 2 0 0 0 0	R Stl 2 3 2 2 2	Min 19 24 26 24 26 23
21 30 03 04 05 00 13	ard 3° 2-0 222% Player Emese Hof Erykah Davenport Endia Banks Shaneese Bailey Mykea Gray Keyanna Harris	1-3 2-2 f f g	33.3% 100.0% FG-FGA 4-8 6-11 3-8 2-8 8-13 3-9	0-2 5-7 FG-FGA 0-0 0-0 1-2 0-2 2-6 0-3	0.0% 71.4% 5-8 2-4 0-0 1-2 0-0 0-0	Reb Off 1 5 3 4 4 0 3	0-5 3-4 0un Def 5 4 2 6 3 4 3 1	ds Tot 10 7 6 10 3 7 4 1	PF 3 4 0 0 3 1 0	TP 13 14 7 5 18 6 0 3	A 3 3 3 3 3 0 5 5 2 1	9 1 13 7 TO 0 1 2 8 1 2 0	5.8% 6.9% Blk 2 0 0 0 0 0	R Stl 2 3 2 2 3 1 0	Min 19 24 26 24 26 23 16 5
21 30 03 04 05 00 13 15 20	3°G %: 2 - 9 22.2% The : 0 - 0 20% ami 79 • 7-3 Player Emese Hof Enykah Davenport Endia Banks Shaneese Bailey Mykea Gray Keyanna Harris Taylor Masomme Kelsey Marshall	1-3 2-2 f f g	33.3% 100.0% FG-FGA 4-8 6-11 3-8 8-13 3-9 0-2 1-2 2-8	0-2 5-7 FG-FGA 0-0 0-0 1-2 0-2 2-6 0-3 0-0 1-2 1-6	0.0% 71.4% 5-8 2-4 0-0 1-2 0-0 0-0 0-0 0-0 0-0 0-0 0-0	Reb Off 1 5 3 4 4 4 0 3 1 0 0 0	0-5 3-4 000 00 5 4 2 6 3 4 3 4 3 1 2	ds Tot 10 7 6 10 3 7 4 1 2	PF 3 4 0 0 0 3 1 0 2	TP 13 14 7 5 18 6 0 3 5	A 3 3 3 3 3 3 0 5 5 2 1 0	9 1 13 7 10 1 2 8 1 2 8 1 2 0 2	5.8% 6.9% 6.9% 6.9% 0 0 0 0 0 0 0 0 0 0 0 0 0 0 0 0 0 0 0	R Stl 2 3 2 2 3 1 0 0	Min 19 24 26 24 26 23 16 5 18
21 30 03 04 05 00 13 15 20	3°G %: 2 > 22.2% The : 0 > 0 > 0 > 0 = 0 = 0 = 0 = 0 = 0 = 0 =	1-3 2-2 f f g	33.3% 100.0% FG-FGA 4-8 6-11 3-8 2-8 8-13 3-9 0-2 1-2	0-2 5-7 FG-FGA 0-0 0-0 1-2 0-2 2-6 0-3 0-0 1-2	0.0% 71.4% 5-8 2-4 0-0 1-2 0-0 0-0 0-0 0-0 0-0	Reb Off 1 5 3 4 4 4 0 3 1 0 0 4	0-5 3-4 0000 000 5 4 2 6 3 4 3 4 3 1 2 3	ds Tot 10 7 6 10 3 7 4 1 2 7	PF 3 4 0 0 3 1 0	TP 13 14 7 5 18 6 0 3	A 3 3 3 3 3 0 5 5 2 1	9 1 13 7 TO 0 1 2 8 1 2 0	5.8% 6.9% Blk 2 0 0 0 0 0 0 0 0	R Stl 2 3 2 2 3 1 0	Min 19 24 26 24 26 23 16 5 18
21 30 03 04 05 00 13 15 20	3°G %: 2 × 2 × 22.3% The 10 × 0 × 0.5% ami 79 • 7-3 Player Emesse Hof Enykah Davenport Endia Banks Shaneese Bailey Mykea Gray Keyana Harris Taylor Mason Neydja Petithomme Kelsey Marshall Serena-Lynn Geldof Team	1-3 2-2 f f g	33.3% Total FG-FGA 6-11 3-8 2-8 8-13 3-9 0-2 1-2 2-8 4-8	0-2 5-7 FG-FGA 0-0 0-0 1-2 0-2 2-6 0-3 0-0 1-2 1-6 0-0	0.0% 71.4% 5-8 2-4 0-0 1-2 0-0 0-0 0-0 0-0 0-0 0-0 0-2	Reb Off 1 5 3 4 4 0 3 1 0 0 4 0 4 0 0 4 0 0 4 0 0 0 4 0 0 0 0 0 0 0 0 0 0 0 0 0	0-5 3-4 000 5 4 2 6 3 4 3 4 3 1 2 3 2	ds Tot 10 7 6 10 3 7 4 1 2 7 2	PF 3 4 0 0 3 1 0 2 2	TP 13 14 7 5 18 6 0 3 5 8	A 3 3 3 3 0 5 5 2 1 0 1	9 1 13 2 TO 0 1 2 8 1 2 0 2 1 1	5.8% 6.9% 6.9% 0 0 0 0 0 0 0 0 0 0 3	R Stl 2 3 2 2 3 1 0 0 1	Min 19 24 26 24 26 23 16 5 18 19
21 30 03 04 05 00 13 15 20 51	1970 %: 2 49 222% 1976 %: 0 40 20% ami 79 • 7-3 Player Emese Hof Erykah Davenport Erykah Davenport Erykah Davenport Erykah Davenport Erykah Davenport Erykah Davenport Keyanna Harris Shanese Bailey Mykea Gray Keyanna Harris Savana Harris Savana Harris Serena-Lynn Geldof Team Totals	1-3 2-2 f f g g g	33.3% 100.0% FG-FGA 4-8 6-11 3-8 8-13 3-9 0-2 1-2 2-8 4-8 4-8 33-77	0-2 5-7 FG-FGA 0-0 0-0 1-2 0-2 2-6 0-3 0-0 1-2 1-6 0-0 5-21	0.0% 71.4% FT-FTA 5-8 2-4 0-0 1-2 0-0 0-0 0-0 0-0 0-0 0-0 0-2 8-16	Reb 0ff 1 5 3 4 4 0 3 1 0 0 0 4 0 2 4	0-5 3-4 0000 000 000 000 000 000 000 000 000	ds Tot 10 7 6 10 3 7 4 1 2 7 2 59	PF 3 4 0 0 3 1 0 2 2 15	TP 13 14 7 5 18 6 0 3 5 8 79	A 3 3 3 3 3 0 5 5 2 1 0 1 2 3	9 1 13 2 TO 0 1 2 8 1 2 0 2 1 19	5.8% 6.9% Blk 2 0 0 0 0 0 0 0 0 0 0 0 0 0 0 0 0 5	R Stl 2 3 3 2 2 3 1 0 0 1 1 7	eboun 3 Min 19 24 26 23 16 23 16 5 18 19 200
21 30 03 04 05 00 13 15 20 51	Jing at 24 2224 mani 29 e 7-3 Player Ermese Hof Errykah Davenport Endia Banks Shaneese Bailey Mykea Gray Keyanna Harris Keyanna Harris Keyanna Harris Senena-Lynn Geldof Team Totals Jing at 6-23 2000 2000	1-3 2-2 f f g g g q	33.3% Total FG-FGA 6-11 3-8 2-8 8-13 3-9 0-2 1-2 2-8 4-8	0-2 5-7 FG-FGA 0-0 0-0 1-2 0-2 2-6 0-3 0-0 1-2 1-2 0-0 1-2 1-2 0-0 1-2 3-7 3-7 7 	0.0% 71.4% 5-8 2-4 0-0 1-2 0-0 0-0 0-0 0-0 0-0 0-0 0-2 8-16	Reb 0ff 1 5 3 4 4 0 3 1 0 0 0 4 0 2 4	0-5 3-4 0000 000 5 4 2 6 3 4 2 6 3 4 3 1 2 3 5 9-17 1-5	ds Tot 10 7 6 10 3 7 4 1 2 7 2 59	PF 3 4 0 0 3 1 0 2 2	TP 13 14 7 5 18 6 0 3 5 8 79	A 3 3 3 3 3 3 0 5 5 2 1 0 1 2 3 	9 1 13 2 TO 0 1 2 8 1 2 0 2 1 19 77 4	5.8% 6.9% 6.9% 0 0 0 0 0 0 0 0 0 0 3	R Stl 2 3 2 2 3 1 0 0 1 17	eboun 3 Min 19 24 26 24 26 23 16 5 18 19 200 Deadba eboun
21 30 03 04 05 00 13 15 20 51	Jan 2 2 2 2 2 2 2 2 2 2 2 2 2 2 2 2 2 2 2	1-3 2-2 f f f g g g g g g	33.3% 100.0% Total FG-FGA 4-8 6-11 3-8 2-8 8-13 3-9 0-2 1-2 2-8 4-8 33-77 33-77 33.9% 25.0% 0.0%	0-2 5-7 FG-FGA 0-0 0-0 1-2 0-2 2-6 0-3 0-0 1-2 1-2 0-0 1-2 1-2 0-0 1-2 3 ⁻⁰ 1-2 3 ⁻⁰ 1-2 1-2 1-2 1-2 1-2 1-2 1-2 1-2 1-2 1-2	0.0% 71.4% 5-8 2-4 0-0 1-2 0-0 0-0 0-0 0-0 0-0 0-0 0-2 8-16 50.0%	Reb 0ff 1 5 3 4 4 0 3 1 0 0 0 4 0 2 4	0-5 3-4 000 000 000 5 4 2 6 3 4 2 6 3 4 3 1 2 3 5 9-17	ds Tot 10 7 6 10 3 7 4 1 2 7 2 59	PF 3 4 0 0 3 1 0 2 2 2 15	TP 13 14 7 5 18 6 0 3 5 8 79	A 3 3 3 3 0 5 5 2 1 0 1 2 3 8 3 3 0 5 5 2 1 0 1 2 3 8 3 3 0 5 5 5 2 1 0 5 5 5 2 1 0 8 5 5 5 2 1 0 8 5 5 5 5 8 10 8 10 8 10 8 10 8 10	9 1 13 2 TO 0 1 2 8 1 2 0 2 1 19 77 4	5.8% 6.9% 8lk 2 0 0 0 0 0 0 0 0 0 0 0 0 0 0 0 0 0 0	R Stl 2 3 2 2 3 1 0 0 1 17	eboun 3 Min 19 24 26 24 26 23 16 5 18 19 200 Deadby
21 30 03 04 05 00 13 15 20 51 1st Offic	Jing at 24 2224 mani 29 e 7-3 Player Ermese Hof Errykah Davenport Endia Banks Shaneese Bailey Mykea Gray Keyanna Harris Keyanna Harris Keyanna Harris Senena-Lynn Geldof Team Totals Jing at 6-23 2000 2000	1-3 2-2 f f f f g g g g g q	33.3% 100.0% Total FG-FGA 4-8 6-11 3-8 8-13 3-9 0-2 1-2 2-8 4-8 3-9 0-2 1-2 2-8 4-8 3-9 0-2 1-2 2-8 4-8	0-2 5-7 3-Ptr FG-FGA 0-0 0-0 1-2 2-6 0-3 0-0 1-2 1-6 0-0 5-21 3rd: 11-2 3-7 1-2 1-6 0-0 9-2 2-6 0-3 0-0 1-2 1-2 1-2 1-2 1-2 1-2 1-2 1-2	0.0% 71.4% 5-8 2-4 0-0 1-2 0-0 0-0 0-0 0-0 0-0 0-0 0-2 8-16	Reb 0ff 1 5 3 4 4 0 3 1 0 0 0 4 0 2 4	0-5 3-4 0000 000 5 4 2 6 3 4 3 4 3 2 35 9-17 1-5	ds Tot 10 7 6 10 3 7 4 1 2 7 2 59	PF 3 4 0 0 3 1 0 2 2 2 15	TP 13 14 7 5 18 6 0 3 5 8 79	A 3 3 3 3 3 3 0 5 5 2 1 0 1 2 3 	9 1 13 2 TO 0 1 2 8 1 2 0 2 1 19 77 4	5.8% 6.9% 8lk 2 0 0 0 0 0 0 0 0 0 0 0 0 0 0 0 0 0 0	R Stl 2 3 2 2 3 1 0 0 1 17	Min 19 24 26 24 26 23 16 5 18 19 200
21 30 04 05 00 13 15 20 51 1st 20 51	97% 20 22% anil 79 2.2% 2.2% anil 79 2.2% 2.2% anil 79 2.2% 2.2% anil 79 7.3 2.2% Payer Ernese Hof Eryksh Davesport Eryksh Davesport Bank's Shanesee Balley Keyana Harris Keyana Harris Keyana Harris Keyana Harris Keyana Harris Keyana Harris Caso 3.2% Sababab Sababab Sababab Totals Totals Sababab Sababab Sababab Karater, Aran Slatensia Sababab Sababb Sababab Sababb Sababb Sababb Sababb	1-3 2-2 f f f f g g g g q Q umphrn -None.	33.3% 100.0% FG-FGA 4-8 6-11 3-8 2-8 8-13 3-9 0-2 1-2 2-8 4-8 33-77 38.9% 25.0% 0.0% 33-97 2-2 8 4-8 33-77 38.9% 2.0% 2.0% 2.0% 2.0% 2.0% 2.0% 2.0% 2.0		0.0% 71.4% FT-FTA 5-8 2-4 0-0 1-2 0-0 0-0 0-0 0-0 0-0 0-0 0-0 0-2 8-16 \$50.0% \$50.0% \$50.0%	Reb 0ff 5 3 4 4 0 3 1 0 0 4 0 4 2 4 4th:	0-5 3-4 000 00 5 4 2 6 3 4 2 6 3 4 3 1 2 3 5 9-17 1-5 0-0	ds Tot 10 7 6 10 3 7 4 1 2 7 2 59	PF 3 4 0 0 0 3 1 1 0 2 2 2 15	TP 13 14 7 5 18 6 0 3 5 8 8 79 Game	A 3 3 3 3 3 3 0 5 5 2 1 0 1 2 3 	9 1 2 TO 0 1 2 2 8 1 2 0 2 1 1 9 2 1 1 9 2 1 1 2 2 8 1 2 0 2 1 2 2 8 1 2 2 8 1 2 2 2 8 1 2 2 2 8 1 2 2 2 2 2 2 2 2 2 2 2 2 2	5.8% 6.9% 6.9% 8 8 0 0 0 0 0 0 0 0 0 0 0 0 0 0 0 0 0	R Stl 2 3 3 2 2 3 1 0 0 1 17 R st	⁸ Min 19 24 26 23 16 5 18 19 200 Deadba eboun 4
21 30 03 04 05 00 13 15 20 51 1st 00ffic Tech Atte	91% 2012 22% mmi 79 4.24 Payer Emase Hof Enylah Davenport Endia Banks Shanesse Bailey Mykaa Gray Kesyana Han Naydja Petithomme Kesya Marshall Serena-Lynn Geldof Team Totals Chassing Serena Sate Marka Sate Mark	1-3 2-2 f f f f g g g g g g g g	33.3% 100.0% FG-FGA 4-8 6-11 3-8 2-8 8-13 3-9 0-2 1-2 2-8 4-8 33-97 0-2 1-2 2-8 4-8 33-77 33.9% 0.0%		0.0% 71.4% FT-FTA 5-8 2-4 0-0 1-2 0-0 0-0 0-0 0-0 0-0 0-0 0-2 8-16 \$0.0%	Reb 0ff 1 5 3 4 4 0 3 1 1 0 0 4 0 2 4 4th:	0-5 3-4 0000 000 5 4 2 6 3 4 3 4 3 2 35 9-17 1-5	ds Tot 10 7 6 10 3 7 4 1 2 7 2 59 53 20 0 52 20 0 52 20 0 52 20 0 52 52 20 52 52 52 52 52 52 52 52 52 52 52 52 52	PF 3 4 0 0 0 3 1 0 2 2 2 15 2.9% 2.0%	TP 13 14 7 5 18 6 0 3 5 8 79 Came	A 3 3 3 3 3 3 3 0 5 5 2 1 0 1 1 2 3 3 - 5 2 1 0 1 1 - 5 - 2 8-1 - 7 - 7 - 7 - 7 - 7 - 7 - 7 - 7 - 7 -	9 1 1 1 2 2 1 2 1 1 1 2 1 1 1 2 1 1 1 2 1 1 2 1 1 2 1 1 2 1 1 2 1 1 2 1 1 1 2 1 1 1 1 1 1 1 1 1 1 1 1 1	5.8% 6.9% 6.9% 8 8 0 0 0 0 0 0 0 0 0 0 0 0 0 0 0 0 0	R Stl 2 3 3 2 2 3 1 0 0 1 1 7 R st sk	eboun 3 Min 19 24 26 24 26 23 16 5 18 19 200 Deadba eboun

	ficial Basketball Box ami vs Sacramento S /18/17 4:30 p.m. at	State												
					45 1101	cunc								
Mi	ami 82 • 8-3		* • •	3-Ptr										
			Total				ounds							
\$\$	Player				FT-FTA				TP		TO			Min
03	Endia Banks	•	2-6	1-3	1-2		10 1		6	5	7	0	1	25
04	Shaneese Bailey	*	5-9	0-1	3-4	1		4 1	13	2	5	0	1	29
05	Mykea Gray	•	3-9	1-5	3-5	0		3 2	10	4	2	0	4	23
21		*	10-12	0-0	1-1	1	9 1		21	0	1	4	0	17
30	Erykah Davenport	•	2-2	0-0	0-1	0		1 1	4	1	0	0	0	3
00	Keyanna Harris		1-5	0-0	0-2	3		6 4	2	2	2	0	2	29
13	Taylor Mason		2-4	0-0	0-0	0		0 0	4	0	0	0	0	13
15			2-4	0-1	2-2	0		2 2	6	6	3	0	0	20
20	Kelsey Marshall		3-7	2-6	0-0	0		2 0	8	0	3	0	0	21
51			4-6	0-0	0-0	3		8 5	8	0	2	3	0	20
	Team					2		7						
	Totals		34-64	4-16	10-17	10	43 5	3 17	82	20	25	7	8	200
1st	- FG %: 6-16 37.5% 2nd 3FG %: 1-5 20.0% FT %: 5-10 50.0%	: 11-18 0-3 0-0	61.1% 0.0% 0.0%	3rd: 10-1 2-4 4-6	7 58.8% 50.0% 66.7%	4th:	7-13 1-4 1-1	53.8% 25.0% 100.0%	Game	2: 34- 4-: 10-	16 2	3.1% 5.0% 8.8%		Deadbal ebound 2
Sa	cramento State 56 •	2-8												
			Total	3-Ptr			ounds							
==	Player		FG-FGA	FG-FGA	FT-FTA	Off	Def To	ot PF	TP	Α	TO	Blk	Stl	Min
03	Tiara Scott		1-8	0-3	3-4	0		4 1	5	4	3	0	0	25
11			1-7	0-0	4-4	0		3 5	6	0	1	0	1	18
22	Maranne Johnson	*	5-13	3-7	0-2	3		5 4	13	2	2	0	5	27
32	Hannah Friend	*	4-18	1-9	4-7	3	3	6 1	13	0	6	0	3	27
33	Kennedy Nicholas	*	1-5	0-0	0-0	3		6 5	2	1	3	3	2	31
04	Justyce Dawson		4-7	3-4	0-0	1	3	4 1	11	0	2	0	1	26
12	Anna Weibel		0-1	0-0	0-0	1	1	2 1	0	0	1	0	0	9
14	Quayonna Harris		0-6	0-2	0-0	2	0	2 0	0	1	1	0	0	9
20	Raegen Rohn		3-9	0-5	0-0	0		1 2	6	0	1	0	0	28
	Team					2	5	7						
	Totals		19-74	7-30	11-17	15	25 4	0 20	56	8	20	3	12	200
	:-FG %: 4-19 21.1% 2nd	2-15	13.3%	3rd: 9-20	45.0%		4-20	20.0%		: 19-		5.7%		Deadbal
190	3FG %: 2-11 18.2%	0-6	0.0%	3-6	50.0%	4010	2-7	28.6%	Game	7-3	30 2	3.3%		ebound
	FT %: 3-4 75.0%	4-6	66.7%	3-3	100.0%		1-4	25.0%		11-	1/ 6	4.7%		3
	cials: Joel Ortiz, Pastor Torr													
	hnical fouls: Miami-None. S endance: 105	acrame	ento State	-None.										
Tecl			2nd 3rd	4+b	Total			In	0		2nd	Fa		
Teci Atte	ore by periods	1st												
Teci Atte		1st 18	22 26		82		Points	Paint				Bre		Bench
Tecl Atte Sco Mia				16	82 56		UM	54	2	2	10			28
Tecl Atte Sco Mia	imi	18	22 26	16						2				
Tecl Atte Sco Mia Sac	imi	18 13	22 26 8 24	16			UM	54 14 S	2	2 ed - (10 11) time	3 (28

Southern Illinois 65 • 5-		-										
Southern Illinois 65 • 5-	-o Tota	l 3-Ptr		Deb	nound							
## Plaver		GALFG-FGA					۶F	тр	А	то	0	St
	* 2-1		0-0	1	4	5	1	4	0	2	0	50
12 Makenzie Silvey	* 2-1		3-4	0	4	0	2	14	2	7	0	1
23 Kristen Nelson 32 Kylie Giebelhausen	* 5-1		0-0	0	2	2	2	12	2	2	1	1
	* 5-1		4-4	2	2		4	14	0	0	0	i
34 Nicole Martin 35 Celina VanHvfte	* 0-3		2-2	2	1	3	7	2	0	2	0	ï
10 Brittney Patrick	0-3		0-0	0	1	1	2	0	2	4	0	i
22 Tiajaney Hawkins	0-1		0-0	1	0	1	2	0	2	4	0	ï
25 Abby Brockmever	1-4		4-6	3	6	9	2	6	1	2	0	i
31 Lauren Hartman	1-3		0-0	2	0	2	0	2	Ô	0	0	č
33 Rachel Pudlowski	0-0		2-2	Õ	Ő	Ō	4	2	ŏ	1	ŏ	1
42 Ashley Hummel	3-8	1-1	2-3	2	1	3	0	9	1	2	õ	C
Team	1.1	1		0	5	5		-				
	5-14 35.79 1-4 25.09		35.7%	4th:	6-13	46.2	2	Game	22-	59 3	7.3%	
	2-2 100.09	7-8	87.5%		3-4	75.0				18 1 21 8	2.2%	
	2-2 100.09 Tota		87.5%	Rel	3-4	75.0						
Miami 75 • 9-3	Tota					75.0		тр	17-		1.0%	SI
Miami 75 • 9-3	Tota	I 3-Ptr SA FG-FGA			ound	75.0	%	TP 14	17-	21 8	1.0%	
Miami 75 • 9-3 Player Keyanna Harris	Tota FG-F	I 3-Ptr SA FG-FGA	FT-FTA	Off	ound Def 1	75.0 İs Fot F	% YF		17-	21 8 TO	1.0% Blk	1
Miami 75 • 9-3 Player Keyanna Harris Bindia Banks	Tota FG-F * 6-8	II 3-Ptr GA FG-FGA I 2-2 I 0-2	FT-FTA 0-0	Off 1	Dound Def 1 2	75.0 Is Tot F 3	% 2F 4	14	17- A 2	21 8 TO 2	Blk 0	1
Miami 75 • 9-3 Player Keyanna Harris Gi Endia Banks Gi Shaneese Bailey	Tota FG-F * 6-8 * 5-9	I 3-Ptr SA FG-FGA 2-2 0-2 0-2	FT-FTA 0-0 4-8	Off 1 0	Def 1 2 6	75.0 is Tot F 3 6	% ×F 4	14 14	17- A 2 5	21 8 TO 2 4	Blk 0	1
Miami 75 • 9-3 Player Keyanna Harris Keyanna Harris Keyanna Harris Staneese Bailey Mykea Gray	Tot FG-F * 6-8 * 5-9 * 2-6	II 3-Ptr <u>5A FG-FGA</u> 2-2 0-2 0-2 0-2 0-3	FT-FTA 0-0 4-8 4-4	0ff 1 0 0 0 2	000000 Def 1 2 6 4 1 4	75.0 fot F 3 6 4 1 6	% 4 1 3 0 2	14 14 8 9	17- A 2 5 1 3 2	TO 2 4 4 1 3	Blk 0 0 0 0 2	
Miami 75 • 9-3 Player Keyanna Harris Fndia Banks Shaneese Bailey Mykea Gray 21 Ernese Hof	Tota FG-F • 6-8 • 5-9 • 2-6 • 3-9 • 3-9 • 3-1	I 3-Ptr GA FG-FGA 2-2 0-2 0-2 0-3 0-0 0-0	FT-FTA 0-0 4-8 4-4 3-3 3-4 0-2	0ff 1 0 0	Dound Def 1 2 6 4 1 4 2	75.0 fot F 3 6 4 1 6 2	% 4 1 3 0 2 0	14 14 8 9 9 2	17- A 2 5 1 3	TO 2 4 4 1 3 1	Blk 0 0 0 0 2 0	
Miami 75 • 9-3 Player O Keyanna Harris G Endia Banks Shaneese Bailey Mykea Gray Emese Hof Taylor Mason S Neydja Petithomme	Tota FG-F * 6-8 * 5-9 * 2-6 * 3-9 * 3-1 1-1 3-9	I 3-Ptr GA FG-FGA 2-2 0-2 0-2 0-3 0-0 0-0 1-1	FT-FTA 0-0 4-8 4-4 3-3 3-4 0-2 2-2	0ff 1 0 0 2 0 1	Dound Def 1 2 6 4 1 4 2 2	75.0 fot 8 3 6 4 1 6 2 3	% 4 1 3 0 2 0 2	14 14 8 9 9 2 9	17- A 2 5 1 3 2 0 0	TO 2 4 4 1 3 1 3	Blk 0 0 0 0 2 0 0	
Miami 75 • 9-3 Player Keyanna Harris Keyanna Harris Keyanna Harris Shaneses Bailey Mykea Gray Lemese Hof Taylor Mason Shorydja Petithomme Netsely Marshall	FG-F * 6-8 * 5-6 * 2-6 * 3-6 * 3-7 1-1 3-1 3-1	I 3-Ptr GA FG-FGA 2-2 0-2 0-2 0-3 0-0 0-0 1-1 1-4	FT-FTA 0-0 4-8 4-4 3-3 3-4 0-2 2-2 3-3	Off 1 0 0 2 0 1 2	00000 00000 00000 00000 00000 00000 0000	75.0 is Fot F 3 6 4 1 6 2 3 5	% 4 1 3 0 2 0 2 2	14 14 8 9 9 2 9 2 9 10	17- A 2 5 1 3 2 0 0 1	TO 2 4 4 1 3 1 3 1	Blk 0 0 0 0 2 0 0 0 0	
Miami 75 • 9-3 Player 00 Keyanna Harris 00 Endia Banks 04 Shaneese Bailey 05 Mykka Gray 12 Emese Hoson 13 Taylor Mason 13 Neydja Petithomme 10 Keysa Marshall 15 Serena-Lynn Gelddof	Tota FG-F * 6-8 * 5-9 * 2-6 * 3-9 * 3-1 1-1 3-9	I 3-Ptr GA FG-FGA 2-2 0-2 0-2 0-3 0-0 0-0 1-1 1-4	FT-FTA 0-0 4-8 4-4 3-3 3-4 0-2 2-2	Off 1 0 0 2 0 1 2 1 2	00000 Def 1 2 6 4 1 4 2 2 3 2	75.0 fot F 3 6 4 1 6 2 3 5 3	% 4 1 3 0 2 0 2	14 14 8 9 9 2 9	17- A 2 5 1 3 2 0 0	TO 2 4 4 1 3 1 3	Blk 0 0 0 0 2 0 0	St (
Miami 75 • 9-3 Player to Keyanna Harris Sendia Banks Shaneese Bailey Mykea Gray Emese Hof Ja Taylor Mason Js Neydja Petithomme zo Kelsey Marshall Su Serena-Lynn Geldof Team	Tot: FG-F • 6-8 • 2-6 • 3-5 • 3-7 • 3-7 1-7 3-7 3-7 3-7 0-7	I 3-Ptr GA FG-FGA C-2 0-2 0-2 0-2 0-2 0-3 0-0 0-0 1-1 1-4 0-0	FT-FTA 0-0 4-8 4-4 3-3 3-4 0-2 2-2 3-3 0-0	Off 1 0 0 2 0 1 2 1 2 1 1	00000 Def 1 2 6 4 1 4 2 2 3 2 0	75.0 fot F 3 6 4 1 6 2 3 5 3 1	% 7 4 1 3 0 2 0 2 2 2 2	14 14 8 9 9 2 9 10 0	17- 2 5 1 3 2 0 0 1 0	TO 2 4 4 1 3 1 3 1 1	Blk 0 0 0 0 2 0 0 0 1	St (
Miami 75 • 9-3 *** Player 00 Keyanna Harris 01 Endia Banks 02 Shaneese Balley 05 Shaneese Balley 05 Hydrae Gray 12 Emese Hof n 13 Neydja Petthomme 26 Kelsey Marshall 20 Kelsey Marshall 21 Ences I (13) 45% 76 % (12) 433% 241 (17) 77% (12) 433% 76 % (12) 433% 241 (17) 77%	Tot. FG-F • 6-4 • 5-9 • 2-4 • 3-9 • 3-1 - - - - - - - - - - - - -	I 3-Ptr GA FG-FGA I 2-2 I 0-2 I 0-2 I 0-3 I 1-4 I 0-0 I 1-4 3rd: 4-14 3rd: 4-14 3rd: 4-14 2-6	FT-FTA 0-0 4-8 4-4 3-3 3-4 0-2 2-2 3-3 0-0 19-26 3.0% 3.3%	Off 1 0 0 2 0 1 2 1 1 8	00000 Def 1 2 6 4 1 4 2 2 3 2 0	75.0 fot F 3 6 4 1 6 2 3 5 3	% 2 2 2 2 2 2 2 2	14 14 8 9 2 9 10 0 75	A 2 5 1 3 2 0 0 1 0 1 4 : 2 6 : 4 :	TO 2 4 4 1 3 1 1 20 54 4	Blk 0 0 0 0 0 0 1 1 3 8.1% 8.86%	St 6 2 0 2 0 1 2 14
Miami 75 • 9-3 ## Player 00 Keyanna Harris 01 Keyanna Harris 02 Endia Banks 03 Shaneese Bailey 05 Marease Bailey 05 Marease Bailey 06 Mylae Gray 11 Ernese Hoff 12 Ernese Hoff 05 Keyanna Karshall 20 Kelsey Marshall 20 Kelsey Marshall <td>Tot: FG-F • 6-3 • 2-6 • 3-5 • 1-5 • 3-5 • 3</td> <td>I 3-Ptr GA FG-FGA I 2-2 I 0-2 I 0-2 I 0-3 I 1-4 I 0-0 I 1-4 3rd: 4-14 3rd: 4-14 3rd: 4-14 2-6</td> <td>FT-FTA 0-0 4-8 4-4 3-3 3-4 0-2 2-2 3-3 0-0 19-26 3.0% 3.3%</td> <td>Off 1 0 0 2 0 1 2 1 1 8</td> <td>Def 1 2 6 4 1 4 2 2 3 2 0 26 7-12 2-3</td> <td>75.0 Is Fot # 6 4 1 6 2 3 1 1 5 3 1 5 3 1 5 3 1 5 3 1 5 3 1 5 3 1 5 3 1 5 5 3 1 5 5 5 5 5 5 5 5 5 5 5 5 5</td> <td>% 2 2 2 2 2 2 2 2</td> <td>14 14 8 9 9 2 9 10 0 75 Gam</td> <td>A 2 5 1 3 2 0 0 1 0 1 4 1 9</td> <td>TO 2 4 4 1 3 1 1 20 54 4 20</td> <td>Blk 0 0 0 0 0 0 1 1 3 8.1% 8.86%</td> <td>St (</td>	Tot: FG-F • 6-3 • 2-6 • 3-5 • 1-5 • 3-5 • 3	I 3-Ptr GA FG-FGA I 2-2 I 0-2 I 0-2 I 0-3 I 1-4 I 0-0 I 1-4 3rd: 4-14 3rd: 4-14 3rd: 4-14 2-6	FT-FTA 0-0 4-8 4-4 3-3 3-4 0-2 2-2 3-3 0-0 19-26 3.0% 3.3%	Off 1 0 0 2 0 1 2 1 1 8	Def 1 2 6 4 1 4 2 2 3 2 0 26 7-12 2-3	75.0 Is Fot # 6 4 1 6 2 3 1 1 5 3 1 5 3 1 5 3 1 5 3 1 5 3 1 5 3 1 5 3 1 5 5 3 1 5 5 5 5 5 5 5 5 5 5 5 5 5	% 2 2 2 2 2 2 2 2	14 14 8 9 9 2 9 10 0 75 Gam	A 2 5 1 3 2 0 0 1 0 1 4 1 9	TO 2 4 4 1 3 1 1 20 54 4 20	Blk 0 0 0 0 0 0 1 1 3 8.1% 8.86%	St (
Miami 75 • 9-3 45 Bayer 05 Keynnin Harris 05 Keynnin Harris 05 Shaneses Bailey 05 Shaneses Bailey 05 Marka Gray 12 Ernse Hof 13 Taylor Mason 05 Serena-Lynn Geldof 12 Serena-Lynn Geldof 13 Taylor, S.J. 3.5% 241 17% 17% 10.2 18 6% 17% 10.2 18 7% 19% 241.11 19% 243.2 19% 243.2 19% 243.2 19% 243.2 10% 243.2	Tot: FG-F • 6-3 • 2-6 • 3-5 • 1-5 1-5 -1-5 • 3-5 •	3-Ptr SA FG-FGA 0-2 0-2 0-2 0-3 0-0 1-1 1-4 0-0 4 4-14 3rd: 4-14 3rd: 4-14 3rd: 4-14 3rd: 4-14 3rd: 4-14 3rd: 4-14	FT-FTA 0-0 4-8 3-3 3-4 0-2 2-2 3-3 0-0 19-26 30.8% 30.3%	Off 1 0 0 2 0 1 2 1 1 8	Def 1 2 6 4 1 4 2 2 3 2 0 26 7-12 2-3	75.0 is fot i 3 6 4 1 6 2 3 4 1 5 3 1 5 3 4 1 5 3 5 3 5 3 5 3 5 3 5 5 3 5 5 5 5 5 5 5 5 5 5 5 5 5	% PF 4 1 3 0 2 2 2 2 2 2 6 %	14 14 8 9 9 2 9 2 9 10 0 75 Game	A 2 5 1 3 2 0 0 1 0 1 4 1 2 9 0 0 1 0 1 4 1 9	21 8 TO 2 4 4 1 3 1 1 1 20 54 4 120 54 4 20 54 4 20 20 21	Blk 0 0 0 0 0 0 0 1 8.1% 8.6% 3.1%	1

•	/28/17 7:02 p.m. at V thune-Cookman 39 •				0.07 08	0.05	, . ie								
De	thune-cookman 39 •	0-4	Total	3-Ptr		Dok	nun	de							
	Plaver				FT-FTA				PF	тр		то		Stl	Min
**	Ashanti Hunt	r	2-4	1-2	2-4	1	3	4	2	7	2	7	0	1	28
11	Chasimmie Brown		3-9	0-0	1-2	1	2	4	4	7	2	1	0	2	28
12	Lyndsev Edwards	r	0-1	0-0	0-0	0	2	3	4	0	0	1	0	2	22
22	Emily Williams		1-5	1-4	0-0	0	0	0	1	3	4	2	0	2	28
24	Angel Golden	9	2-7	1-4	2-2	0	2	2	1	7	4	4	0	4	28
24	Brianna Battle	9	0-2	0-1	0-0	0	0	2	1	0	1	3	0	-4	16
03	Armani Walker		1-2	0-1	1-3	1	1	2	2	3	0	3	0	0	14
10	Briana Hardee		2-5	0-0	1-1	0	3	3	0	5	1	0	0	0	12
15	Amani Ball		0-2	0-0	0-0	0	3	3	0	0	0	0	0	0	9
21	Amaya Scott		1-3	0-0	0-2	0	3	3	2	2	0	4	0	0	16
21			1-5	1-1	0-2	0	0	0	0	3	0	1	0	0	9
25	Javla Powers		1-1	0-0	0-0	2	1	3	2	2	0	1	0	0	8
47	Chardanae Hamilton		0-1	0-0	0-0	õ	ô	0	õ	õ	Ő	î	0	0	2
**	Team		01	00		4	1	5		Ŭ				Ŭ	~
-	Totals		14-47	4-11	7-14	9	20	29	15	39	8	28	0	10	200
Mi	ami 85 • 10-3														
			Total	3-Ptr		Reb	ooun	ds							
	Player				FT-FTA				PF	TP	А	то	Blk	Sti	Min
	Player Emese Hof	r			FT-FTA				PF 3	TP 6	A	<u>то</u> 1	Blk 1	Stl 0	Min 19
<i># #</i> 21 30	Emese Hof Erykah Davenport	f f	FG-FGA	FG-FGA 0-0 0-0	0-0 0-0	0ff 1 3	Def 4 6	Tot 5 9	3		1	1	1	0	19 24
<i>**</i>	Emese Hof		FG-FGA 3-4	FG-FGA 0-0 0-0 0-2	0-0 0-0 2-2	0ff 1 3 2	Def 4 6	Tot 5 9 3	3 2 1	6 12 4	1 1 1	1 5 0	1 1 0	0 2 1	19 24 19
<i>e e</i> 21 30	Emese Hof Erykah Davenport	f	FG-FGA 3-4 6-9	FG-FGA 0-0 0-0	0-0 0-0	0ff 1 3	Def 4 6 1 3	Tot 5 9 3 4	3 2 1 3	6 12 4 7	1 1 1 3	1 5 0 2	1 1 0	0 2 1	19 24 19 20
<i># #</i> 21 30	Emese Hof Erykah Davenport Endia Banks Shaneese Bailey Mykea Gray	r g	FG-FGA 3-4 6-9 1-4 2-6 8-12	FG-FGA 0-0 0-0 0-2 0-2 4-6	0-0 0-0 2-2 3-4 4-4	0ff 1 3 2 1 1	Def 4 6 1 3 3	Tot 5 9 3 4 4	3 2 1 3 1	6 12 4 7 24	1 1 3 3	1 5 0 2 1	1 0 0 0	0 2 1 1 3	19 24 19 20 22
21 30 03 04	Emese Hof Erykah Davenport Endia Banks Shaneese Bailey Mykea Gray Keyanna Harris	f 9 9	FG-FGA 3-4 6-9 1-4 2-6 8-12 2-6	FG-FGA 0-0 0-0 0-2 0-2 4-6 0-1	0-0 0-0 2-2 3-4 4-4 0-0	0ff 1 3 2 1 1 0	Def 4 6 1 3 3 5	Tot 5 9 3 4 4 5	3 2 1 3 1 1	6 12 4 7 24 4	1 1 3 3 1	1 5 0 2 1 2	1 1 0 0 0 0	0 2 1 3 5	19 24 19 20 22 19
21 30 03 04 05 00 13	Emese Hof Erykah Davenport Endia Banks Shaneese Bailey Mykea Gray Keyanna Harris Taylor Mason	f 9 9	FG-FGA 3-4 6-9 1-4 2-6 8-12 2-6 1-5	FG-FGA 0-0 0-0 0-2 0-2 4-6 0-1 0-2	0-0 0-0 2-2 3-4 4-4 0-0 2-2	0ff 1 3 2 1 1 0 0	Def 4 6 1 3 5 3	Tot 9 3 4 4 5 3	3 2 1 3 1 1 0	6 12 4 7 24 4 4	1 1 3 3 1 3	1 5 0 2 1 2 0	1 0 0 0 0 0	0 2 1 3 5	19 24 19 20 22 19 18
21 30 03 04 05 00 13 15	Emese Hof Erykah Davenport Endia Banks Shaneese Bailey Mykea Gray Keyanna Harris Taylor Mason Neydja Petithomme	f 9 9	FG-FGA 3-4 6-9 1-4 2-6 8-12 2-6 1-5 2-6	FG-FGA 0-0 0-0 0-2 0-2 4-6 0-1 0-2 2-4	0-0 0-0 2-2 3-4 4-4 0-0 2-2 0-0	Off 1 3 2 1 1 0 0 0	Def 4 6 1 3 5 3 2	Tot 9 3 4 5 3 2	3 2 1 3 1 1 0 0	6 12 4 7 24 4 4 6	1 1 3 3 1 3 3	1 5 0 2 1 2 0 3	1 0 0 0 0 0 0	0 2 1 3 5 1 2	19 24 19 20 22 19 18 24
21 30 03 04 05 00 13 15 20	Emese Hof Erykah Davenport Endia Banks Shaneese Bailey Mykea Gray Keyanna Harris Taylor Mason Neydja Petithomme Kelsey Marshall	f 9 9	FG-FGA 3-4 6-9 1-4 2-6 8-12 2-6 1-5 2-6 4-8	FG-FGA 0-0 0-2 0-2 4-6 0-1 0-2 2-4 4-8	0-0 0-0 2-2 3-4 4-4 0-0 2-2 0-0 2-2	Off 1 3 2 1 1 0 0 0 0 1	Def 4 6 1 3 5 3 2 0	Tot 5 9 3 4 4 5 3 2 1	3 2 1 3 1 1 0 0 3	6 12 4 7 24 4 4 4 6 14	1 1 3 1 3 1 3 3 3 3	1 5 0 2 1 2 0 3 1	1 0 0 0 0 0 0 0 0	0 2 1 3 5 1 2 0	19 24 19 20 22 19 18 24 24 21
21 30 03 04 05 00 13 15 20	Emese Hof Erykah Davenport Endia Banks Shaneese Bailey Mykea Gray Keyanna Harris Taylor Mason Neydja Petithomme Kelsey Marshall Serena-Lynn Geldof	f 9 9	FG-FGA 3-4 6-9 1-4 2-6 8-12 2-6 1-5 2-6	FG-FGA 0-0 0-0 0-2 0-2 4-6 0-1 0-2 2-4	0-0 0-0 2-2 3-4 4-4 0-0 2-2 0-0	0ff 1 3 2 1 1 0 0 0 0 1 1	Def 4 6 1 3 5 3 5 3 2 0 2	Tot 5 9 3 4 4 5 3 2 1 3	3 2 1 3 1 1 0 0	6 12 4 7 24 4 4 6	1 1 3 3 1 3 3	1 5 0 2 1 2 0 3 1 0	1 0 0 0 0 0 0	0 2 1 3 5 1 2	19 24 19 20 22 19 18 24
21 30 03 04 05 00 13 15 20	Emese Hof Erykah Davenport Endia Banks Shaneese Bailey Mykea Gray Keyanna Harris Taylor Mason Neydja Petthomme Kelsey Marshall Serena-Lynn Geldof Team	f 9 9	FG-FGA 3-4 6-9 1-4 2-6 8-12 2-6 1-5 2-6 4-8 2-4	FG-FGA 0-0 0-2 0-2 4-6 0-1 0-2 2-4 4-8 0-0	0-0 0-0 2-2 3-4 4-4 0-0 2-2 0-0 2-2 0-0 2-2 0-0	0ff 1 3 2 1 1 0 0 0 1 1 1 1 1	Def 4 6 1 3 5 3 2 0 2 1	Tot 5 9 3 4 4 5 3 2 1 3 2	3 2 1 3 1 1 0 0 3 3	6 12 4 7 24 4 4 6 14 4	1 1 3 1 3 3 3 3 0	1 5 0 2 1 2 0 3 1 0 1	1 0 0 0 0 0 0 0 3	0 2 1 3 5 1 2 0 2	19 24 19 20 22 19 18 24 21 14
21 30 03 04 05 00 13 15 20	Emese Hof Erykah Davenport Endia Banks Shaneese Bailey Mykea Gray Keyanna Harris Taylor Mason Neydja Petithomme Kelsey Marshall Serena-Lynn Geldof	f 9 9	FG-FGA 3-4 6-9 1-4 2-6 8-12 2-6 1-5 2-6 4-8	FG-FGA 0-0 0-2 0-2 4-6 0-1 0-2 2-4 4-8	0-0 0-0 2-2 3-4 4-4 0-0 2-2 0-0 2-2	0ff 1 3 2 1 1 0 0 0 1 1 1 1 1	Def 4 6 1 3 5 3 5 3 2 0 2	Tot 5 9 3 4 4 5 3 2 1 3	3 2 1 3 1 1 0 0 3	6 12 4 7 24 4 4 4 6 14	1 1 3 1 3 1 3 3 3 3	1 5 0 2 1 2 0 3 1 0	1 0 0 0 0 0 0 0 0	0 2 1 3 5 1 2 0	19 24 19 20 22 19 18 24 21
21 30 03 04 05 00 13 15 20 51	Emese Hof Erykah Davenport Endia Banks Shaneese Bailey Mykea Gray Keyanna Harris Taylor Mason Neydja Petthomme Kelsey Marshall Serena-Lynn Geldof Team	r 9 9	FG-FGA 3-4 6-9 1-4 2-6 8-12 2-6 1-5 2-6 4-8 2-4	FG-FGA 0-0 0-2 0-2 4-6 0-1 0-2 2-4 4-8 0-0	0-0 0-0 2-2 3-4 4-4 0-0 2-2 0-0 2-2 0-0 2-2 0-0 13-14	Off 1 3 2 1 1 0 0 0 1 1 1 1 1 1 1 1 1 1 1 1 1	Def 4 6 1 3 5 3 2 0 2 1	Tot 5 9 3 4 4 5 3 2 1 3 2 41 41	3 2 1 3 1 1 0 0 3 3	6 12 4 7 24 4 4 4 6 14 4 85	1 1 3 1 3 3 3 3 0	1 5 0 2 1 2 0 3 1 0 1 1 6	1 0 0 0 0 0 0 3 5	0 2 1 3 5 1 2 0 2 17	19 24 19 20 22 19 18 24 21 14 200
21 30 03 04 05 00 13 15 20 51	Emese Hof Enykah Davenport Endia Banks Shaneese Bailey Mykea Gray Keyanna Harris Taylor Mason Neydja Petithomme Kelsey Marshall Serena-Lynn Geldof Team Totals	6-16 2-6 3-3	FG-FGA 3-4 6-9 1-4 2-6 8-12 2-6 1-5 2-6 4-8 2-4 31-64 33.3% 31-64 33.3% Jenna Sc	FG-FGA 0-0 0-2 0-2 4-6 0-1 0-2 2-4 4-8 0-0 10-25 3rd: 7-13 2-7 2-7 4-6 hroeder	0-0 0-0 2-2 3-4 4-4 0-0 2-2 0-0 2-2 0-0 13-14 41.2%	Off 1 3 2 1 1 0 0 0 1 1 1 1 1 1 1 1 1 1 1 1 1	Def 4 6 1 3 5 3 2 0 2 1 30 6-14	Tot 5 9 3 4 4 5 3 2 1 3 2 41 41	3 2 1 3 1 1 0 0 3 3 3 17	6 12 4 7 24 4 4 4 6 14 4 85	1 1 3 3 1 3 3 0 19	1 5 0 2 1 2 0 3 1 0 1 1 6	1 0 0 0 0 0 0 0 0 3 5	0 2 1 3 5 1 2 0 2 17	19 24 19 20 22 19 18 24 21 14 200 Deadbal
21 30 03 04 05 00 13 15 20 51 1st vector	Ernese Hof Ernykah Davenport Ernykah Davenport Enykah Davenport Kesyanan Harris Taylor Mason Neydja Petithomme Kelsey Marshall Serena-Lyno Reidof Team Serena-Lyno Reidof Team Totals Angel Lewis, Ryan Dur Holis, Bethune-Coolum nance: 793	6-16 2-6 3-3 ham	FG-FGA 3-4 6-9 1-4 2-6 8-12 2-6 1-5 2-6 4-8 2-4 31-64 33.3% 31-64 33.3% Jenna Sc	FG-FGA 0-0 0-2 0-2 4-6 0-1 0-2 2-4 4-8 0-0 10-25 3rd: 7-11 2-7 4-4 throeder i-None.	0-0 0-0 2-2 3-4 4-4 0-0 2-2 0-0 2-2 0-0 13-14 41.2%	Off 1 3 2 1 1 0 0 0 1 1 1 1 1 1 1 1 1 1 1 1 1	Def 4 6 1 3 5 3 2 0 2 1 30 30 6-14 3-6 5-6	Tot 5 9 3 4 4 5 3 2 1 3 2 4 1 4 5 8	1 3 1 1 1 0 0 3 3 17 17 10 0 0 3 17 10 10	6 12 4 7 24 4 4 6 14 4 85 Game	1 1 3 3 1 3 3 3 0 19	1 5 0 2 1 2 0 3 1 0 1 1 6 4 4 2 5 4 4 2 5 4 2 2 1 2 0 3 1 1 0 2 2 1 2 2 3 1 1 2 2 3 1 1 2 2 3 1 1 2 2 3 1 2 1 2	1 0 0 0 0 0 0 0 0 0 0 0 0 0 0 0 0 0 0 0	0 2 1 3 5 1 2 0 2 17	19 24 19 20 22 19 18 24 21 14 200 200 200 200
21 30 03 04 05 00 13 15 20 51 1st 0ffic ect	Ernese Hof Ernykah Davenport Ernykah Davenport Enykah Davenport Kesyanan Harris Taylor Mason Neydja Petithomme Kelsey Marshall Serena-Lyno Reidof Team Serena-Lyno Reidof Team Totals Angel Lewis, Ryan Dur Holis, Bethune-Coolum nance: 793	6-16 2-6 3-3 ham	FG-FGA 3-4 6-9 1-4 2-6 8-12 2-6 4-8 2-4 31-64 37.5% 33.3% 100.0% Jenna Scone, Miam	FG-FGA 0-0 0-2 0-2 0-2 4-6 0-1 0-2 2-4 4-8 0-0 10-25 3rd: 7-13 2-7 4-4 throeder i-None.	0-0 0-0 2-2 3-4 4-4 0-0 2-2 0-0 2-2 0-0 13-14 41.2% 28.6% 100.0%	Off 1 3 2 1 1 0 0 0 1 1 1 1 1 1 1 1 1 1 1 1 1	Def 4 6 1 3 3 5 3 2 0 2 1 30 6-14 3-6 5-6 Point	Tot 5934453213241	3 2 1 3 1 1 0 0 3 3 1 7 2.9% 0.0% 3.3%	6 12 4 7 24 4 4 6 14 4 85 Game	1 1 3 3 1 3 3 0 19 10 13 10 13 10 10 10 10 10 10 10 10 10 10	1 5 0 2 1 2 0 3 1 0 1 1 16 54 4 25 4 9 2nd hance	1 0 0 0 0 0 0 0 0 0 0 0 0 0 0 0 0 0 0 0	0 2 1 3 5 1 2 0 2 17 17	19 24 19 20 22 19 18 24 21 14 200 200 Deadbal cebound 2 Bench
21 30 03 04 05 00 13 15 20 51 1st 0ffic ect	Ernese Hof Ernykah Davenport Endia Banks Shaneese Balley Mykea Gray Mykea Gray Taylor Mason Neydja Petithomme Kelsey Marshall Serena-Lynn Geldof Team Totals Totals Serena-Lynn Geldof Team Totals Serena-Lynn Geldof Serena-Lynn Geldof Serena-Ly	6-16 2-6 3-3 tham n-N	FG-FGA 3-4 6-9 1-4 2-6 8-12 2-6 4-8 2-4 31-64 33.3% 100.0% Jenna Scone. Miam	FG-FGA 0-0 0-2 0-2 4-6 0-1 0-2 2-4 4-8 0-0 10-25 3rd: 7-13 2-7 4-4 throeder i-None.	0-0 0-0 2-2 3-4 4-4 0-0 2-2 0-0 2-2 0-0 13-14 41.2% 100.0%	Off 1 3 2 1 1 0 0 0 1 1 1 1 1 1 1 1 1 1 1 1 1	Def 4 6 1 3 5 3 2 0 2 1 30 30 6-14 3-6 5-6	Tot 5934453213241	1 3 1 1 1 0 0 3 3 17 17 10 0 0 3 17 10 10	6 12 4 7 24 4 4 6 14 4 85 Game	1 1 3 3 3 3 0 19 19 10 10 10 10 10 10 10 10 10 10	1 5 0 2 1 2 0 3 1 0 1 1 6 4 4 2 5 4 4 2 5 4 2 2 1 2 0 3 1 1 0 2 2 1 2 2 3 1 1 2 2 3 1 1 2 2 3 1 1 2 2 3 1 2 1 2	1 0 0 0 0 0 0 0 0 0 0 0 0 0 0 0 0 0 0 0	0 2 1 3 5 1 2 0 2 17 17	19 24 19 20 22 19 18 24 21 14 200 200 200 200

		-									_	
Official Basketball Box	Scor	e Ga	me Tota	als Fi	inal Sta	itist	ics					
#14/15 Duke vs Miami 12/31/17 12:32 p.m. a				Canal C	ables	El.						
12/31/1/12:32 p.m. a	r wa	LSCO CE	muer	coral G	iavies,	rıa.						
#14/15 Duke 48 • 11-	3, 0-	1 ACC										
	-, -	Total	3-Ptr		Rehou	nds						
## Plaver		EG-EGA	EG-EGA	FT-FTA	Off Det	Tot	PE	TP	Δ ΤΙ	Blk	Stl	Min
05 Leaonna Odom	f	5-10	0-0	2-2	3 4		1	12		3 1	1	35
35 Erin Mathias	f	2-6	0-0	1-2	2 5		3	5		5 0	0	30
02 Haley Gorecki	q	7-15	2-5	0-2	0 3		1	16	3	2 0	1	37
04 Lexie Brown	9	3-12	1-5	3-4	0 3	3	3	10	1 1	9 1	8	36
23 Rebecca Greenwell	q	2-8	0-5	0-0	0 6	6	3	4	1	0 0	3	32
14 Faith Suggs		0-0	0-0	0-0	1 0	1	0	0	0	1 0	0	4
21 Bego Faz Davalos		0-1	0-0	0-0	0 0		2	0	1	0 C	0	8
25 Jade Williams		0-2	0-0	0-0	1 1	2	3	0	0	1 1	0	8
32 Jayda Adams		0-1	0-1	1-2	0 0		0	1		0 C	0	10
Team					5 1	6				1		
Totals		19-55	3-16	7-12	12 23	35	16	48	8 2	23	13	200
1st - FG %: 7-15 46.7% 2nd:	3-12	25.0%	3rd: 5-14	35 7%	4th- 4-	14 2	8.6%	Game	19-55	34 5%)eadball
3FG %: 0-2 0.0%	2-4	50.0%	0.5	0.0%	1-		0.0%		3-16	18.8%	R	ebounds
		83.3%	1-2	50.0%	1.	2 5	0.0%		7-12	58.5%		1,1
Miami 51 • 11-3, 1-0 A	сс											
		Total	3-Ptr		Rebou	nds						
## Player		FG-FGA	FG-FGA	FT-FTA	Off Def	Tot	PF	TP	A TI) Blk	Stl	Min
21 Emese Hof	f	2-3	0-0	0-0	2 4		4	4	0	1 1	3	23
30 Erykah Davenport	f	5-9	0-0	3-4	3 11	14	1	13		12	0	34
03 Endia Banks	q	2-6	0-0	2-2	1 2		1	6		70	3	26
04 Shaneese Bailey	9	6-11	0-2	1-2	0 2		1	13		3 0	0	31
os Mykea Gray	9	2-11	1-7	2-2	1 0		2	7		2 0	2	19
00 Keyanna Harris		1-3	0-1	1-2	3 3		3	3		2 0	2	26
12 Sarah Mortensen		0-0	0-0	0-0	0 0		0	0		0 0	0	3
13 Taylor Mason		0-0	0-0	0-0	0 0		2	0		1 0	0	8
15 Neydia Petithomme		2-6	1-5	0-0	0 0		1	5		3 0	1	17
20 Kelsey Marshall Team		0-4	0-4	0-0	0 2		1	0		0	0	13
Totals		20-53	2-19	9-12	10 27		16	51	11 2		11	200
		20-53	2-19	9-12	110 2/	31	1 10	21	11 2	1 3	11	200
	7-16	43.8%	3rd: 6-12		4th: 3		3.3%	Game:	20-53	37.7%		Deadball
3FG %: 0-7 0.0% FT %: 1-2 50.0%	1-5	20.0%	1-5	20.0%	0-		0.0%		2-19 9-12	10.5% 75.0%	R	ebounds 3
Officials: Edward Sidlasky, Jeffr		ith Dan (Duttour									-
Technical fouls: #14/15 Duke-N	one. I	fiami-Nor	ne.									
Attendance: 878												
Company and the second s		2nd 3rd	4th	Total				Off				
Score by periods	1st 14	2nd 3rc 13 11		48	Poi	nts	In Paint		2n Cha	d Fa		Bench
#14/15 Duke Miami	9	15 15		48 51	DU		28	20	9		2	1
Pridini	3	15 13	1 1 2	31	UM		26	17	9	1	3	8
Last FG - DU 4th-00:28, UM 4th-05							s	core tie	d - 7 ti	nes.		
Largest lead - DU by 8 1st-04:39, U							Ŀ	ead cha	nged -	8 times		
DU led for 20:08. UM led for 12:50.	Game	was tied t	or u/:02.									

	icial Basketball Box mi vs #2/2 Notre D	ame								cs						
01,	/04/18 7:00 p.m. at	Notr	e Dar	ne,	Ind.	(Purcel	l Pa	vilio	n)							
Mia	ami 76 • 11-4, 1-1 A	CC														
			Tota		3-Ptr			ound								
::	Player					FT-FTA		Def 1		PF	TP		TO		Stl	Min
21	Emese Hof	f	6-14		0-0	2-4	1	5	6	2	14	2	5	2	3	33
30	Erykah Davenport	f	12-1	9	0-0	0-0	2	2	4	4	24	0	1	0	1	23
03	Endia Banks	9	4-8		0-2	0-0	1	5	6	3	8	6	6	0	2	31
04	Shaneese Bailey	9	4-9		0-0	5-6	3	5	8	5	13	4	2	0	0	35
05	Mykea Gray	9	2-7		1-3	2-2	0	1	1	1	7	2	2	0	0	20
00	Keyanna Harris		1-2		0-1	0-0	0	5	5	1	2	0	2	0	0	19
13	Taylor Mason		0-0		0-0	0-0	1	0	1	0	0	0	1	0	0	6
15	Neydja Petithomme		2-5		2-4	0-0	1	2	3	1	6	0	2	0	0	18
20	Kelsey Marshall Team		1-4	÷	0-1	0-0	0	3	3	1	2	2	0	0	2	15
_	Totals		32-6	8	3-11	9-12	11		42	18	76	16	21	2	8	200
	- FG %: 10-19 52.6% 2nd: 3FG %: 0-1 0.0% FT %: 2-3 66.7% /2 Notre Dame 83 ●	6-13 1-3 1-1	46.2% 33.3% 100.0%		rd: 9-19 1-4 0-0	47.4% 25.0% 0.0%	4th:	7-17 1-3 6-8	33	1.2% 3.3% 5.0%	Gam	2: 32-6 3-1 9-1	1 2	7.1% 7.3% 5.0%		Deadba Jebouni 2
# 2	/ 2 Notre Dame 83 •	14-	1, 3-0 Tota		3-Ptr		Rol	nound	łc							
	Plaver					FT-FTA		Def 1		PF	тр	А	то	BIk	stil	Min
23	Jessica Shepard	f	4-10		0-0	4-5	1	5	6	3	12	1	4	3	0	28
33	Kathryn Westbeld	f	5-10		0-2	0-0	1	2	3	4	10	3	1	0	2	31
03	Marina Mabrey	9	7-14		3-8	4-4	0	4	4	2	21	7	4	Õ	1	40-
05	Jackie Young	9	5-10	b I	0-1	1-2	2	5	7	0	11	5	3	0	3	38
24	Arike Ogunbowale		4-17	1	0-1	12-13	2	4	6	3	20	4	3	0	2	37
02	Kaitlin Cole		0-0		0-0	0-0	0	0	0	Ő	0	0	0	0	0	0+
21	Kristina Nelson		2-4	Т	0-0	0-0	1	2	3	0	4	2	1	0	1	12
32	Danielle Patterson		2-4		0-0	1-2	3	2	5	0	5	0	0	0	0	14
	Team			Т			2	2	4							
	Totals		29-6	9	3-12	22-26	12	26	38	12	83	22	16	3	9	200
	FG %: 5-15 33.3% 2nd: 3FG %: 1-4 25.0% FT %: 7-8 87.5%	9-22 1-1 3-5	40.9% 100.0% 60.0%	3	rd: 6-17 1-7 2-2	35.3% 14.3% 100.0%	4th:	9-15 0-0 10-11		1.0% 1.0% 1.9%	Gam	29-1 3-1 22-5	2 2	2.0% 5.0% 4.6%		Deadba Jebourn 1
	ials: Bryan Brunette, Bruce			ne-N	lone.											
Offic Tech	inical fouls: Miami-None. # ndance: 7828				4th	Total				In Paint	0 T/		2nd	Fa		
Offic Tech	ndance: 7828 re by periods	1st		Brd												
Offic Tech Atte Sco Miar	ndance: 7828 re by periods mi	22	14	19	21	76		Points UM	5	48 Paint	1		hance 10	: Bre		Bench 10
Offic Tech Atte Sco Miar	ndance: 7828 re by periods		14			76 83			5			7			2	

w	ake Forest 61 • 10-6	2-1	ACC												
•••		,	Total	3-Ptr		Reh	oun	1s							
	Plaver			EG-EGA	FT-FTA		Def		PF	TP	A	то	BIŁ	SH	Min
02	Amber Campbell		8-17	0-2	6-6	7	1	8	2	22	3	2	1	7	38
14	Alex Sharp		3-9	1-2	2-2	3	3	6	2	9	3	5	1	1	32
25	Ariel Stephenson		2-8	0-3	0-0	1	1	2	4	4	3	2	0	1	23
41	Elisa Penna		5-16	1-8	1-2	1	6	7	1	12	3	1	0	3	38
41 44	Ona Udoh		0-1	0-0	0-0	1	1	2	1	12	0	0	0	0	5
** DS	Gina Conti		0-2	0-1	0-0	Ô	1	1	0	0	1	0	0	1	11
11	Ivana Raca		0-2	0-0	0-0	0	1	1	0	0	0	1	0	0	4
15	Kortni Simmons		2-4	0-1	0-0	1	Ô	1	2	4	0	0	0	0	12
21	Raegyn Branch		2-6	1-2	0-2	2	3	5	0	5	1	0	0	0	24
	Tyra Whitehead		2-5	0-0	1-2	1	1	2	2	5	0	1	2	1	13
-	Team		125	1		5	1	6	-	-			~	1	1.5
_	Totals		24-68	3-19	10-14	22		41	14	61	14	12	4	14	200
	- FG %: 3-19 15.8% 2nd 3FG %: 0-8 0.0% FT %: 0-0 0.0% ami 50 • 11-5, 1-2 A	9-18 2-4 2-4	50.0% 50.0% 50.0%	3rd: 5-14 1-4 2-4	25.0%	4th:	7-15 0-3 6-6		5.7% 3.0% 3.0%	Gami	10-1 10-1		5.3% 5.8% 1.4%		leadball ebounds 1
			Total	3-Ptr		Doh	oun	1c							
	Player		Total	3-Ptr	FT-FTA		iouni Def		PF	тр	Α	то	Blk	Stil	Min
	Player Endia Banks			3-Ptr FG-FGA	FT-FTA		Def		PF	TP 8	A	<u>то</u> 5	Blk	Stl	Min 27
#			FG-FGA	FG-FGA		Off		Tot	PF 3			<u>то</u> 5 2			
)3)4	Endia Banks		FG-FGA 4-9	FG-FGA 0-2	0-0	Off 1	Def 3	Tot 4	3	8	1	5	0	0	27
03 04 05	Endia Banks Shaneese Bailey	*	FG-FGA 4-9 5-6	FG-FGA 0-2 0-0	0-0	Off 1	Def 3 3	Tot 4 4	3 1	8 10	1	5 2	0	0	27 27
03 04 05	Endia Banks Shaneese Bailey Mykea Gray	*	FG-FGA 4-9 5-6 1-4	FG-FGA 0-2 0-0 0-1	0-0 0-0 0-0	0ff 1 1	Def 3 3 2	4 4 3	3 1 0	8 10 2	1 0 0	5 2 4	0 0 0	000000000000000000000000000000000000000	27 27 15
03 04 05 21 30	Endia Banks Shaneese Bailey Mykea Gray Emese Hof	*	FG-FGA 4-9 5-6 1-4 7-9	FG-FGA 0-2 0-0 0-1 0-0	0-0 0-0 0-0 0-2	0ff 1 1 1 0	Def 3 3 2 5	4 4 3 5	3 1 0 2	8 10 2 14	1 0 0	5 2 4 3	0 0 0 4	0 0 0 1	27 27 15 28
03 04 05 21 30 00 12	Endia Banks Shaneese Bailey Mykea Gray Emese Hof Erykah Davenport	*	FG-FGA 4-9 5-6 1-4 7-9 2-5	FG-FGA 0-2 0-0 0-1 0-0 0-0 0-0	0-0 0-0 0-0 0-2 2-2	0ff 1 1 1 0 2 1 0	Def 3 2 5 3 2 1	Tot 4 3 5 5 3	3 1 2 3 3 2	8 10 2 14 6 5 0	1 0 0 0 2 0	5 2 4 3 2	0 0 4 0 1	0 0 1 0 1 0	27 27 15 28 22 25 3
03 04 05 21 80 00	Endia Banks Shaneese Bailey Mykea Gray Emese Hof Erykah Davenport Keyanna Harris	*	FG-FGA 4-9 5-6 1-4 7-9 2-5 2-5	FG-FGA 0-2 0-0 0-1 0-0 0-0 1-1	0-0 0-0 0-2 2-2 0-0	Off 1 1 0 2 1	Def 3 2 5 3 2	4 4 3 5 5 3	3 1 0 2 3 3	8 10 2 14 6 5	1 0 0 0 0 2	5 2 4 3 2 4	0 0 4 0	0 0 1 0 1 0 0	27 27 15 28 22 25
03 04 05 21 30 12 13	Endia Banks Shaneese Bailey Mykea Gray Emese Hof Erykah Davenport Keyanna Harris Sarah Mortensen	*	FG-FGA 4-9 5-6 1-4 7-9 2-5 2-5 2-5 0-1	FG-FGA 0-2 0-0 0-1 0-0 0-0 1-1 0-1	0-0 0-0 0-2 2-2 0-0 0-0	0ff 1 1 1 0 2 1 0	Def 3 2 5 3 2 1	Tot 4 3 5 5 3	3 1 2 3 3 2	8 10 2 14 6 5 0	1 0 0 0 2 0	5 2 4 3 2 4 0	0 0 4 0 1	0 0 1 0 1 0	27 27 15 28 22 25 3
03 04 05 21 30 00 12 13	Endia Banks Shaneese Bailey Mykea Gray Errese Hof Erykah Davenport Keyanna Harris Sarah Mortensen Taylor Mason	*	FG-FGA 4-9 5-6 1-4 7-9 2-5 2-5 0-1 0-0	FG-FGA 0-2 0-0 0-1 0-0 0-0 1-1 0-1 0-0	0-0 0-0 0-2 2-2 0-0 0-0 0-0 0-0 0-0 2-2	Off 1 1 0 2 1 0 0	Def 3 2 5 3 2 1 0	Tot 4 3 5 5 3 1 0	3 1 2 3 3 2 0	8 10 2 14 6 5 0 0	1 0 0 0 2 0 1	5 2 4 3 2 4 0 0	0 0 4 0 1 0 0	0 0 1 0 1 0 0 2 1	27 27 15 28 22 25 3 7
13 14 15 10 2 3 5 0	Endia Banks Shaneese Bailey Mykea Gray Emese Hof Erykah Davenport Keyanna Harris Sarah Mortensen Taylor Mason Neydja Petithomme	*	FG-FGA 4-9 5-6 1-4 7-9 2-5 2-5 0-1 0-0 0-3	FG-FGA 0-2 0-0 0-1 0-0 0-0 1-1 0-1 0-1 0-0 0-2	0-0 0-0 0-2 2-2 0-0 0-0 0-0 0-0 0-0	Off 1 1 1 0 2 1 0 0 0 0 0 0 0 0	Def 3 2 5 3 2 1 0 1 3 0	Tot 4 4 3 5 5 3 1 0 1 3 0	3 1 2 3 3 2 0 1	8 10 2 14 6 5 0 0 0	1 0 0 2 0 1 3	5 2 4 3 2 4 0 0 1	0 0 4 0 1 0 0 0 0	0 0 1 0 1 0 0 0 2	27 27 15 28 22 25 3 7 18
3 4 5 1 0 2 3 5 0	Endia Banks Shaneese Bailey Mykea Gray Emese Hof Erykah Davenport Keyanna Harris Sarah Mortensen Taylor Mason Neydja Petithomme Kelsey Marshall Serena-Lynn Geldof Team	*	FG-FG/ 4-9 5-6 1-4 7-9 2-5 2-5 0-1 0-0 0-3 1-6 0-0	FG-FGA 0-2 0-0 0-1 0-0 0-0 1-1 0-1 0-1 0-1 0-1 0-2 1-4 0-0	0-0 0-0 0-2 2-2 0-0 0-0 0-0 0-0 2-2 0-0	Off 1 1 1 1 0 2 1 0 0 0 0 0 0 0 2 2 1 0 0 0 0 0 0 0 0 0 0 0 0 0	Def 3 2 5 3 2 1 0 1 3 0 2 2	Tot 4 4 3 5 5 3 1 0 1 3 0 4	3 1 2 3 3 2 0 1 2 0	8 10 2 14 6 5 0 0 0 0 5 0	1 0 0 2 0 1 3 2 0	5 2 4 3 2 4 0 0 1 3 0	0 0 4 0 1 0 0 0 0 0 0	0 0 1 0 1 0 0 2 1 0	27 27 15 28 22 25 3 7 18 26 2
3 4 5 1 0 2 3 5 0	Endia Banks Shaneese Bailey Mykea Gray Emese Hof Erykah Davenport Keyanna Harris Sarah Mortensen Taylor Mason Neydja Petithomme Kelsey Marshall Serena-Lynn Geldof	*	FG-FGA 4-9 5-6 1-4 7-9 2-5 2-5 0-1 0-0 0-3 1-6	FG-FGA 0-2 0-0 0-1 0-0 0-0 1-1 0-1 0-0 0-2 1-4	0-0 0-0 0-2 2-2 0-0 0-0 0-0 0-0 0-0 2-2	Off 1 1 1 0 2 1 0 0 0 0 0 0 0 0	Def 3 2 5 3 2 1 0 1 3 0	Tot 4 4 3 5 5 3 1 0 1 3 0	3 1 2 3 3 2 0 1 2	8 10 2 14 6 5 0 0 0 0 5	1 0 0 2 0 1 3 2 0	5 2 4 3 2 4 0 0 1 3	0 0 4 0 1 0 0 0 0 0	0 0 1 0 1 0 0 2 1	27 27 15 28 22 25 3 7 18 26 2
03 04 05 21 30 00 12 13 15 20 51 1st	Endia Banks Shaneese Bailey Mykea Gray Ernese Hof Erykah Davenport Keyana Harris Sarah Nortensen Taylor Mason Neydja Petithomme Kelsey Marshall Serena-Lynn Geldof Team Totals	* * * * *	FG-FGA 4-9 5-6 1-4 7-9 2-5 0-1 0-0 0-3 1-6 0-0 22-48 3.3% 0.0%	FG-FGA 0-2 0-0 0-1 0-0 0-0 1-1 0-1 0-1 0-1 0-1 0-2 1-4 0-0 2-11 3nd: 7-1: 1-3 2-3 2-11 3nd: 7-2 2-11	0-0 0-0 0-2 2-2 0-0 0-0 0-0 0-0 0-0 2-2 0-0 4-6 4-6	Off 1 1 1 1 0 2 1 0 0 0 0 0 0 0 2 2 1 0 0 0 0 0 0 0 0 0 0 0 0 0	Def 3 3 2 5 3 2 1 0 1 3 0 2 25	Tot 4 4 3 5 5 3 1 0 1 3 0 4 33	3 1 2 3 3 2 0 1 2 0	8 10 2 14 6 5 0 0 0 0 5 0 50	1 0 0 2 0 1 3 2 0 9	5 2 4 3 2 4 0 0 1 3 0 24 **********************************	0 0 4 0 1 0 0 0 0 0 5	0 0 1 0 1 0 0 2 1 0 5	27 27 15 28 22 25 3 7 18 26 2
03 04 05 21 00 12 13 15 20 51 1st	Endia Banks Shaneese Bailey Mykea Gray Ernese Hof Erykah Davenport Keyanna Harris Sarah Mortensen Taylor Mason Neydjö Petithonme Serena-Lynn Geldof Team Serena-Lynn Geldof Team Protals Serena-Lynn Geldof Team Statis Dense Brooks, Pulani nincil fold: Wake Forest-N nincier 1138	* * * * * * * * * * * * * * * * * * *	FG-FGA 4-9 5-6 1-4 7-9 2-5 2-5 0-1 0-0 0-3 1-6 0-0 1-6 0-0 22-48 33.3% 5.0% 500% 500% 500% 500% 500% 500% 500	FG-FGA 0-2 0-0 0-1 0-0 0-0 1-1 0-0 0-2 1-4 0-0 2-11 3rd: 7-1: 1-3 2-2 tel Schmie	0-0 0-0 0-2 2-2 0-0 0-0 0-0 0-0 2-2 0-0 2-2 0-0 4-6 4 4-6 4 33.3%	Off 1 1 1 1 0 2 1 0 0 0 0 0 0 0 2 8	Def 3 3 2 5 3 2 1 0 1 3 0 2 25 4-8 1-3 	Tot 4 4 3 5 5 3 1 0 1 3 0 4 33	3 1 2 3 3 2 0 1 2 0 1 2 0	8 10 2 14 6 5 0 0 0 0 5 0 0 50 50 Came	1 0 0 2 0 1 3 2 0 9 9	5 2 4 3 2 4 0 0 1 3 0 2 4 0 0 2 4 8 4 0 0 2 4 8 6 6	0 0 4 0 1 0 0 0 0 0 5 5	0 0 1 0 1 0 2 1 0 5	27 27 15 28 22 25 3 7 18 26 2 200
03 04 05 21 30 00 12 13 15 20 51 1st 0ffic eccl Atte	Endia Banks Shaneese Bailey Mykea Gray Emese Hof Erykah Davenport Keyanah Harris Sarah Mortensen Taylor Mason Neydia Petithomme Kelsey Marshall Serena-Lynn Geldof Team Totals	* * * * * * * * * * * * * * * * * * *	FG-FGA 4-9 5-6 1-4 7-9 2-5 0-1 0-0 0-3 1-6 0-0 22-48 3.3% 0.0%	FG-FGA 0-2 0-0 0-1 0-1 0-0 0-0 1-1 0-0 0-0 1-1 0-0 0-2 1-4 0-0 0-2 1-4 0-0 0-2 1-4 0-0 0-2 1-4 0-0 0-2 1-4 0-0 0-2 0-2 0-1 0-1 0-1 0-1 0-1 0-1 0-1 0-1 0-1 0-1	0-0 0-0 0-2 2-2 0-0 0-0 0-0 0-0 0-0 2-2 0-0 4-6 4-6	Off 1 1 1 0 2 1 0 0 0 0 0 0 0 0 0 2 8 4th:	Def 3 3 2 5 3 2 1 0 1 3 0 2 25 4-8 1-3 	Tot 4 4 3 5 5 3 1 0 1 3 0 4 33	3 1 0 2 3 3 2 0 1 2 0 1 2 0 1 2 0 1 2 0 1 2 3 3 3 2 0 1 1 0 2 3 3 2 0 1 1 0 2 3 3 2 0 1 1 0 0 2 3 3 2 0 0 1 0 0 1 0 0 1 0 0 1 0 0 1 0 0 1 0 0 1 0 0 1 0 0 1 0 0 1 0 0 1 0 0 0 1 0 0 0 1 0 0 0 0 1 0	8 10 2 14 6 5 0 0 0 0 5 0 50	1 0 0 2 0 1 3 2 0 9 9	5 2 4 3 2 4 0 0 1 3 0 24 **********************************	0 0 4 0 1 0 0 0 0 0 0 0 0 0 5 5.8% 6.6.7%	0 0 1 0 1 0 2 1 0 5	27 27 15 28 22 25 3 7 18 26 2 200

Official Basketball Box Miami vs #13/12 Florid 01/11/18 7:00 p.m. at	la St	ate											
Miami 67 • 11-6, 1-3 A	cc												
		Total	3-Ptr		Reb	ounds	5						
## Player		EG-EGA	FG-FGA	FT-FTA	Off I	Def To	ot PF	TP	A	то	Blk	Stl	Min
30 Erykah Davenport	ŕ	1-7	0-0	0-2	1		3 2	2	1	4	0	1	23
21 Emese Hof	c	0-3	0-0	2-2	Ô		1 3	2	Ô	2	Ő	Ô	10
03 Endia Banks	9	6-10	1-2	1-1	2		6 4	14	1	3	õ	1	27
04 Shaneese Bailey	9	3-6	0-0	4-4	1		3 2	10	0	4	0	1	29
os Mykea Gray	9	2-7	1-4	6-7	Ô		1 2	11	1	1	õ	Ô	21
00 Kevanna Harris	, y	2-8	0-2	1-2	2		2 3	5	2	3	0	2	23
12 Sarah Mortensen		2-5	1-3	2-2	ĩ		3 2	7	1	1	õ	2	17
13 Taylor Mason		1-5	0-2	0-2	1		1 1	2	1	0	0	0	18
15 Nevdia Petithomme		1-5	1-1	0-2	0		0 1	4	0	1	0	1	10
20 Kelsev Marshall		3-6	2-4	3-4	0		1 2	11	0	1	0	1	14
51 Serena-Lynn Geldof		0-2	0-0	0-0	1		3 1	0	0	0	1	Ó	8
Team		0*2	0-0	0-0	3		4 1	U	0	U	+		0
Totals		21-60	6-18	19-26			8 23	67	7	20	1	9	200
Totals		21-00	0-10	119-20	112	10 2	0 25	67		20	1	31	200
1st - FG %: 4-14 28.6% 2nd 3FG %: 1-3 33.3% FT %: 6-8 75.0%	6-13 1-4 3-3	46.2% 25.0% 100.0%	3rd: 4-15 1-3 3-6	26.7% 33.3% 50.0%	4th:	7-18 3-8 7-9	38.9% 37.5% 77.8%	Gam	e: 21- 6-: 19-		5.0% 3.3% 3.1%		ebounds 5.2
#13/12 Florida State	-	15.2		-									
#13/12 Fiorida State	.05 •	Total	3-Ptr	-									
						ounds						- 1	
## Player			FG-FGA		Off I	Def To	ot PF	TP	А	то		Stl	Min
20 Shakayla Thomas	ŕ	6-9	FG-FGA 0-0	0-0	Off I	Def To 3	ot PF 8 3	12	1	1	0	0	17
20 Shakayla Thomas 25 Ama Degbeon	f	6-9 2-2	FG-FGA 0-0 0-0	0-0	0ff 1 5 2	Def To 3	ot PF 8 3 3 2	12 4	1	1	0	0	17 23
20 Shakayla Thomas 25 Ama Degbeon 50 Chatrice White		6-9 2-2 6-9	FG-FGA 0-0 0-0 1-3	0-0 0-1 1-3	Off 1 5 2 2	Def To 3 1 6	ot PF 8 3 3 2 8 3	12 4 14	1 2 1	1 3 0	0 0 1	0 2 2	17 23 24
20 Shakayla Thomas 25 Ama Degbeon 30 Chatrice White 04 AJ Alix	f	6-9 2-2 6-9 3-12	FG-FGA 0-0 0-0 1-3 2-8	0-0 0-1 1-3 2-2	0ff 1 5 2 2 0	Def To 3 1 6 2	ot PF 8 3 3 2 8 3 2 1	12 4 14 10	1 2 1 6	1 3 0 3	0 0 1	0 2 2 1	17 23 24 27
20 Shakayla Thomas 25 Ama Degbeon 50 Chatrice White 04 AJ Alix 32 Imani Wright	f	6-9 2-2 6-9 3-12 6-11	FG-FGA 0-0 1-3 2-8 4-6	0-0 0-1 1-3 2-2 1-2	Off 1 5 2 2 0 0	Def To 3 1 6 2 1	bt PF 8 3 3 2 8 3 2 1 1 4	12 4 14 10 17	1 2 1 6 3	1 3 0 3 2	0 0 1 0 0	0 2 2 1	17 23 24 27 24
20 Shakayla Thomas 25 Ama Degbeon 50 Chatrice White 04 AJ Alix 22 Imani Wright 11 Iho Lopez	f c g	6-9 2-2 6-9 3-12 6-11 0-2	FG-FGA 0-0 1-3 2-8 4-6 0-0	0-0 0-1 1-3 2-2 1-2 1-2	0ff 1 5 2 2 0 0 2	Def To 3 1 6 2 1 1	ot PF 8 3 3 2 8 3 2 1 1 4 3 1	12 4 14 10 17 1	1 2 1 6 3 0	1 3 0 3 2 2	0 1 0 0 1	0 2 2 1 1	17 23 24 27 24 14
 Shakayla Thomas Ama Degbeon Chatrice White AJ Alix Imani Wright Iho Lopez Nicki Ekhomu 	f c g	6-9 2-2 6-9 3-12 6-11 0-2 5-8	FG-FGA 0-0 1-3 2-8 4-6 0-0 1-2	0-0 0-1 1-3 2-2 1-2 1-2 1-2 6-8	Off 1 5 2 2 0 0 2 2 2	Def To 3 1 6 2 1 1 5	ot PF 8 3 2 2 8 3 2 1 1 4 3 1 7 3	12 4 14 10 17 1 17	1 2 1 6 3 0 5	1 3 0 3 2 2 1	0 1 0 0 1 1 0	0 2 1 1 1 3	17 23 24 27 24 14 31
20 Shakayla Thomas 25 Ama Degbeon 50 Chatrice White 04 AJ Alix 22 Imani Wright 11 Iho Lopez	f c g	6-9 2-2 6-9 3-12 6-11 0-2	FG-FGA 0-0 1-3 2-8 4-6 0-0	0-0 0-1 1-3 2-2 1-2 1-2	Off I 5 2 2 0 0 2 2 2 1	Def To 3 1 6 2 1 1 5 4	ot PF 8 3 2 1 1 4 3 1 7 3 5 2	12 4 14 10 17 1 17 23	1 2 1 6 3 0 5 2	1 3 0 3 2 2	0 1 0 0 1	0 2 1 1 1 3 1	17 23 24 27 24 14
20 Shakayla Thomas 25 Ama Degbeon 30 Chatrice White 32 Imani Wright 31 Iho Lopez 31 Nicki Ekhomu 33 Nausia Woolfolk 31 Savannah Wilkinson	f c g	6-9 2-2 6-9 3-12 6-11 0-2 5-8	FG-FGA 0-0 1-3 2-8 4-6 0-0 1-2	0-0 0-1 1-3 2-2 1-2 1-2 1-2 6-8	Off I 5 2 2 0 0 2 2 2 1 1	Def To 3 1 6 2 1 1 5 4 2	pt pf 8 3 2 1 1 4 3 1 7 3 5 2 3 2	12 4 14 10 17 1 17	1 2 1 6 3 0 5	1 3 0 3 2 2 1	0 1 0 0 1 1 0	0 2 1 1 1 3	17 23 24 27 24 14 31
20 Shakayla Thomas 25 Ama Degbeon 30 Chatrice White 04 AJ Alix 21 Imani Wright 11 Iho Lopez 12 Nicki Ekhomu 13 Nausia Woolfolk 31 Savannah Wilkinson Team	f c g	6-9 2-2 6-9 3-12 6-11 0-2 5-8 9-13 2-4	FG-FGA 0-0 1-3 2-8 4-6 0-0 1-2 2-4 2-3	0-0 0-1 1-3 2-2 1-2 1-2 1-2 6-8 3-4 1-2	Off I 5 2 2 0 0 2 2 2 1 1 1 1	Def To 3 1 6 2 1 1 5 4 2 4 2 4	pt pf 8 3 2 1 1 4 3 1 7 3 5 2 3 2	12 4 14 10 17 1 17 23 7	1 2 1 6 3 0 5 2 0	1 3 0 3 2 2 1 4 1	0 0 1 0 1 0 0 0 0 0	0 2 1 1 1 3 1 0	17 23 24 27 24 14 31 27 13
20 Shakayla Thomas 25 Ama Degbeon 30 Chatrice White 32 Imani Wright 31 Iho Lopez 31 Nicki Ekhomu 33 Nausia Woolfolk 31 Savannah Wilkinson	f c g	6-9 2-2 6-9 3-12 6-11 0-2 5-8 9-13	FG-FGA 0-0 0-0 1-3 2-8 4-6 0-0 1-2 2-4	0-0 0-1 1-3 2-2 1-2 1-2 1-2 6-8 3-4 1-2	Off I 5 2 2 0 0 2 2 2 1 1 1 1	Def To 3 1 6 2 1 1 5 4 2 4 2 4	pt pf 8 3 2 1 1 4 3 1 7 3 5 2 3 2	12 4 14 10 17 1 17 23	1 2 1 6 3 0 5 2 0	1 3 0 3 2 2 1 4	0 0 1 0 1 0 0 0 0 0	0 2 1 1 1 3 1	17 23 24 27 24 14 31 27
20 Shakayla Thomas 25 Ama Degbeon 30 Chatrice White 94 AJ Alix 32 Imani Wright 11 Iho Lopez 12 Nicki Ekhomu 13 Nausia Woolfolk 31 Savannah Wilkinson Team Totals Totals	f c g g	6-9 2-2 6-9 3-12 6-11 0-2 5-8 9-13 2-4	FG-FGA 0-0 1-3 2-8 4-6 0-0 1-2 2-4 2-3 12-26	0-0 0-1 1-3 2-2 1-2 1-2 6-8 3-4 1-2 15-24	Off 1 5 2 2 0 0 2 2 1 1 1 1 1 1 6	Def To 3 1 6 2 1 1 5 4 2 4 2 4 29 4	pt pf 8 3 2 1 1 4 3 1 7 3 5 2 3 2	12 4 14 10 17 1 17 23 7 105	1 2 1 6 3 0 5 2 0 2 0	1 3 0 3 2 2 1 4 1 1 7	0 0 1 0 1 0 0 0 0 0	0 2 1 1 1 3 1 0 11	17 23 24 27 24 14 31 27 13
20 Shakayla Thomas 25 Ama Degbeon 30 Chatrice White 44 Alix 25 Imani Wright 11 Iho Lopez 12 Nick Kchomu 13 Nausia Woolfolk 13 Savannah Wilkinson Team Totals 127-276 52.02 2nd	f c g g	6-9 2-2 6-9 3-12 6-11 0-2 5-8 9-13 2-4 39-70 52.6%	FG-FGA 0-0 1-3 2-8 4-6 0-0 1-2 2-4 2-3 12-26 3rd: 10-21 5-10	0-0 0-1 1-3 2-2 1-2 1-2 6-8 3-4 1-2 15-24	Off 1 5 2 2 0 0 2 2 1 1 1 1 1 1 6	Def To 3 1 6 2 1 1 5 4 2 4 29 4 29 4 7-13 2-5	ot PF 8 3 2 8 3 2 1 4 3 1 7 3 5 21 5 21 53.8% 40.0%	12 4 14 10 17 1 17 23 7 105	1 2 1 6 3 0 5 2 0 20 20	1 3 2 2 1 4 1 17 70 5 26 4	0 0 1 0 1 0 0 0 0 0 0 0 0 0	0 2 2 1 1 1 3 1 0 11	17 23 24 27 24 14 31 27 13 200 beadball ebounds
20 Shakayla Thomas 25 Ama Degbeon 30 Chatrice White 44 AJ Alix 32 Imani Wright 11 Iho Lopez 21 Nicki Ekhomu 13 Nausia Woolfolk 31 Savannah Wilkinson Team Totals 24 - 60% 24 - 26% 25 - 26% 26 - 26% 26 - 26% 26 - 26% 26 - 26% 27 - 26% 28 - 26% 28 - 26% 29 - 26% 29 - 26% 20 -	f c g g g	6-9 2-2 6-9 3-12 6-11 0-2 5-8 9-13 2-4 39-70 52.6%	FG-FGA 0-0 1-3 2-8 4-6 0-0 1-2 2-4 2-3 12-26 3rd: 10-21	0-0 0-1 1-3 2-2 1-2 1-2 6-8 3-4 1-2 15-24	Off 1 5 2 2 0 0 2 2 1 1 1 1 1 1 6	Def To 3 1 6 2 1 1 5 4 2 4 29 4 7-13	ot PF 8 3 2 8 3 2 1 4 3 1 7 3 5 21 5 21 5 21	12 4 14 10 17 1 17 23 7 105	1 2 1 6 3 0 5 2 0 20	1 3 2 2 1 4 1 17 70 5 26 4	0 0 1 0 1 0 0 0 0 0 2	0 2 2 1 1 1 3 1 0 11	17 23 24 27 24 14 31 27 13 200 weadball
30 Shakayla Thomas 25 Ama Degheon 30 Chatrice White 64 AJ Alix 32 Imani Wright 31 Ino Lopez 21 Nicki Ekhomu 32 Nicki Ekhomu 33 Nausia Woolfolk 31 Savanah Wilkinson Team Totals 3476 %: 25.18 66.27% 376 %: 26.45 50.0% 717 %: 23.46 50.0% 716 4: 50.7% File: 23.46	f c g g g : 10-19 2-5 6-8 : Danal	6-9 2-2 6-9 3-12 6-11 0-2 5-8 9-13 2-4 39-70 \$2.6% 75.0%	FG-FGA 0-0 0-0 1-3 2-8 4-6 0-0 1-2 2-4 2-3 12-26 3-14 3-14 8-10-21 5-14 3-14 Merritt	0-0 0-1 1-3 2-2 1-2 1-2 1-2 6-8 3-4 1-2 15-24	Off 1 5 2 2 0 0 2 2 1 1 1 1 6 4th:	Def To 3 1 6 2 1 1 5 4 2 4 29 4 29 4 7-13 2-5	ot PF 8 3 2 8 3 2 1 4 3 1 7 3 5 21 5 21 53.8% 40.0%	12 4 14 10 17 1 17 23 7 105	1 2 1 6 3 0 5 2 0 20 20	1 3 2 2 1 4 1 17 70 5 26 4	0 0 1 0 1 0 0 0 0 0 0 0 0 0	0 2 2 1 1 1 3 1 0 11	17 23 24 27 24 14 31 27 13 200 beadball ebounds
30 Shakayla Thomas 30 Shakayla Thomas 30 Chatrice White 40 Al Alix 31 Thonani Wright 11 Tho Lopez 12 Nicki Ekhomu 13 Nausia Wooflok 13 Nausia Wooflok 14 160 178 26.6% Officials: Eric Breaton, Thomas Officials: Eric Breaton, Thomas	f c g g g : 10-19 2-5 6-8 : Danal	6-9 2-2 6-9 3-12 6-11 0-2 5-8 9-13 2-4 39-70 \$2.6% 75.0%	FG-FGA 0-0 0-0 1-3 2-8 4-6 0-0 1-2 2-4 2-3 12-26 3-14 3-14 8-10-21 5-14 3-14 Merritt	0-0 0-1 1-3 2-2 1-2 1-2 1-2 6-8 3-4 1-2 15-24	Off 1 5 2 2 0 0 2 2 1 1 1 1 6 4th:	Def To 3 1 6 2 1 1 5 4 2 4 29 4 29 4 7-13 2-5	ot PF 8 3 2 8 3 2 1 4 3 1 7 3 5 21 5 21 53.8% 40.0%	12 4 14 10 17 1 17 23 7 105	1 2 1 6 3 0 5 2 0 20 20	1 3 2 2 1 4 1 17 70 5 26 4	0 0 1 0 1 0 0 0 0 0 0 0 0 0	0 2 2 1 1 1 3 1 0 11	17 23 24 27 24 14 31 27 13 200 beadball ebounds
30 Shakayla Thomas 25 Ama Degheon 30 Chatrice White 64 AJ Alix 32 Imani Wright 31 Ino Lopez 21 Nicki Ekhomu 32 Nicki Ekhomu 33 Nausia Woolfolk 31 Savanah Wilkinson Team Totals 3476 %: 25.18 66.27% 376 %: 26.45 50.0% 717 %: 23.46 50.0% 716 4: 51.76 50.0% 716 4: 51.76 50.0% 716 4: 51.76 50.0% 716 4: 51.76 50.0% 716 4: 51.76 50.0% 716 4: 51.76 50.0% 716 4: 51.76 50.0% 716 4: 51.76 50.0% 716 4: 51.76 50.0% 716 4: 51.76 50.0% 716 4: 51.76 50.0%	f c g g g : 10-19 2-5 6-8 : Danal	6-9 2-2 6-9 3-12 6-11 0-2 5-8 9-13 2-4 39-70 \$2.6% 75.0%	FG-FGA 0-0 0-0 1-3 2-8 4-6 0-0 1-2 2-4 2-3 12-26 3-14 3-14 8-10-21 5-14 3-14 Merritt	0-0 0-1 1-3 2-2 1-2 1-2 1-2 6-8 3-4 1-2 15-24	Off 1 5 2 2 0 0 2 2 1 1 1 1 6 4th:	Def To 3 1 6 2 1 1 5 4 2 4 29 4 29 4 7-13 2-5	ot PF 8 3 2 8 3 2 1 4 3 1 7 3 5 21 5 21 53.8% 40.0%	12 4 14 10 17 1 17 23 7 105	1 2 1 6 3 0 5 2 0 20 20	1 3 2 2 1 4 1 17 70 5 26 4	0 0 1 0 1 0 0 0 0 0 0 0 0 0	0 2 2 1 1 1 3 1 0 11	17 23 24 27 24 14 31 27 13 200 beadball ebounds
30 Shakayla Thomas 30 Shakayla Thomas 30 Chatrice White 40 Al Alix 31 Thonani Wright 11 Tho Lopez 12 Nicki Ekhomu 13 Nausia Wooflok 13 Nausia Wooflok 14 160 178 26.6% Officials: Eric Breaton, Thomas Officials: Eric Breaton, Thomas	f c g g g : 10-19 2-5 6-8 : Danal	6-9 2-2 6-9 3-12 6-11 0-2 5-8 9-13 2-4 39-70 \$2.6% 75.0%	FG-FGA 0-0 0-0 1-3 2-8 4-6 0-0 1-2 2-4 2-3 12-26 3rd: 10-21 5-10 3-4 Remritt Florida S	0-0 0-1 1-3 2-2 1-2 1-2 1-2 6-8 3-4 1-2 15-24	Off 1 5 2 2 0 0 2 2 1 1 1 1 6 4th:	Def To 3 1 6 2 1 1 5 4 2 4 29 4 29 4 7-13 2-5	ot PF 8 3 2 8 3 2 1 4 3 1 7 3 5 21 5 21 53.8% 40.0%	12 4 14 10 17 1 17 23 7 105	1 2 1 6 3 0 5 2 0 20 20 20 8: 39- 12- 15-	1 3 2 2 1 4 1 17 70 5 26 4	0 0 1 0 1 0 0 0 0 0 0 0 0 0	0 2 2 1 1 1 3 1 0 11	17 23 24 27 24 14 31 27 13 200 beadball ebounds
20 Shakayla Thomas 20 Ana Degbeon 30 Chatrice White 40 AJ Alix 21 Thoni Wright 21 Tho Lopez 21 Nické Ekhonu 21 Sovaa Woolfolk 21 Sovaa Woo	f c g g 9 2-5 6-8 a Harri	6-9 2-2 6-9 3-12 6-11 0-2 5-8 9-13 2-4 39-70 \$2.5% 40.0% 40.0% 75.0% brev, Marc 1 5. #13/12	FG-FGA 0-0 1-3 2-8 4-6 0-0 1-2 2-4 2-3 12-26 3rd: 10-21 5-10 3-4 Florida S	0-0 0-1 1-3 2-2 1-2 6-8 3-4 1-2 15-24 50.0% 50.0% 55.0%	Off 1 5 2 2 0 0 0 2 2 1 1 1 1 1 6 4th:	Def Tc 3 1 6 2 1 1 5 4 2 4 2 9 4 7-13 2-5 4-9 Points	Dt PF 8 3 2 1 1 4 3 1 7 3 5 21 55 21 53.8% 40.0% 44.4% 44.4%	12 4 14 10 17 1 17 23 7 7 105 Gam	1 2 1 6 3 0 5 2 0 20 20 20 4: 39- 12- 15- 15- 15- 15- 15- 15- 15- 15- 15- 15	1 3 0 3 2 2 1 4 1 1 70 5 26 4 4 1 1 70 5 26 4 6 24 6	0 0 1 0 0 1 0 0 0 0 0 0 0 2 5.7% 6.2% 5 7% 5 2.5%	0 2 1 1 1 3 1 0 11 8 8 8 8	17 23 24 27 24 14 31 13 200 Nesdball ebounds 6
> Shakayla Thomas >> Ana Degbeon >> Chatrice White >> Ana Degbeon >> Ana Degbeon >> Ana Degheon >> Ana Degheon >> Ana Degheon >> Ana Degheon >> Manail Wright >>> Manail Wright >>>>>>>>>>>>>>>>>>>>>>>>>>>>	f c g g 9 2-5 6-8 Danala Harri 15	6-9 2-2 6-9 3-12 5-8 9-13 2-4 39-70 5.0% 75.0% 75.0% 75.0% 75.0% 75.0%	FG-FGA 0-0 0-0 1-3 2-8 4-6 0-0 1-2 2-4 2-3 12-26 3rd: 10-2 5-3 3-4 Merritt Florida S	0-0 0-1 1-3 2-2 1-2 6-8 3-4 1-2 15-24 50.0% 50.0% 50.0% tate-AJ Al	Off 1 5 2 2 0 0 2 2 1 1 1 1 6 4th: ix.	Def Tc 3 1 6 2 1 1 5 4 2 4 2 9 4 2 9 4 - 2 - 5 - - - - - - - - - - - - -	ot PF 8 3 2 8 3 2 1 4 3 3 1 4 3 1 3 7 3 2 5 21 3 55 21 5 55 21 5 55 21 5 90% 44.4% 6 Pair 24 7	12 4 14 10 17 1 17 23 7 105 Gam	1 2 1 6 3 0 5 2 0 0 20 20 *: 39-12- 15- **********************************	1 3 0 3 2 2 1 4 1 1 70 5 26 4 4 1 1 70 5 26 4 4 24 6 2nd 2nd 2nd 2nd	0 0 1 0 0 0 1 0 0 0 0 0 0 0 0 0 0 0 0 0	0 2 1 1 1 3 1 0 11 1 1 1 1 1 1 1 1 1 1 1 1	17 23 24 27 24 14 31 27 13 200 beadball ebounds 6
> Shakayia Thomas > Ama Degbeon > Chatrice White > All Alix > Than Degbeon > All Alix > Than Wight >> The Memory >>>>>>>>>>>>>>>>>>>>>>>>>>>>	f c g g g 2-5 6-8 Harri 1st	6-9 2-2 6-9 3-12 5-8 9-13 2-4 39-70 5.0% 75.0% 75.0% 75.0% 75.0% 75.0%	FG-FGA 0-0 0-0 1-3 2-8 4-6 0-0 1-2 2-4 2-3 12-26 3rd: 10-2 5-3 3-4 Merritt Florida S	0-0 0-1 1-3 2-2 1-2 6-8 3-4 1-2 15-24 50.0% 50.0% 50.0% 75.0% tate-AJ Al Total 67	Off 1 5 2 2 0 0 2 2 1 1 1 1 6 4th: ix.	Def Tc 3 1 6 2 1 1 5 4 2 4 2 9 4 7-13 2-5 4-9 Points	Dt PF 8 3 2 1 1 4 3 1 7 3 5 21 55 21 53.8% 40.0% 44.4% 44.4%	12 4 14 10 17 1 17 23 7 7 105 Gam	1 2 1 6 3 0 5 2 0 0 20 20 *: 39-12- 15- **********************************	1 3 0 3 2 2 1 4 1 1 70 5 26 4 4 1 1 70 5 26 4 6 24 6	0 0 1 0 0 1 0 0 0 0 0 0 0 2 5.7% 6.2% 5 7% 5 2.5%	0 2 1 1 1 3 1 0 11 1 1 1 1 1 1 1 1 1 1 1 1	17 23 24 27 24 14 31 13 200 Nesdball ebounds 6
> Shakayia Thomas > Shana Degbeon >> Charlice White >> Ana Degheon >> Ana Degheon >> Ana Diak >> Thomani Wright >>> Thomani Wright >>>>>>>>>>>>>>>>>>>>>>>>>>>>	f c 9 9 9 2-5 6-8 Danaia Harri 15 29	6-9 2-2 6-9 3-12 6-11 0-2 5-8 9-13 2-4 39-70 52.6% 40.0% 75.0% 9-0% 75.0% 9-13 2-4 39-70 52.6% 40.0% 75.0% 9-13 2-4 39-70 52.6% 9-13 2-4 39-70 2-2% 9-13 2-2% 9-13 2-4 39-70 2-2% 9-13 2-4 39-70 2-2% 9-13 2-4 20% 9-13 2-2% 9-13 2-4 20% 9-13 2-2% 9-13 2-4 20% 9-13 2-4 20% 9-13 2-4 20% 9-13 2-4 20% 9-13 2-4 20% 9-13 2-4 20% 9-13 2-4 20% 9-13 2-4 20% 9-14 20% 9-14 20% 9-14 20% 9-14 20% 9-14 20% 9-14 20% 9-14 20% 9-14 20% 9-14 20% 9-14 20% 9-14 20% 9-14 20% 9-14 20% 9-14 20% 9-14 20% 9-14 20% 9-140 20% 9-140 20% 9-14 20% 9-14 20% 9-14 20% 9-14 20% 9-14 20% 9-14 20% 9-14 20% 9-14 20% 9-14 20% 9-14 20% 9-14 20% 9-14 20% 9-14 20% 9-14 20% 9-14 20% 9-14 20% 9-14 20% 9-140 100 1000000000000000000000000000000	FG-FGA 0-0 0-0 1-3 2-8 4-6 0-0 1-2 2-4 2-3 12-26 3rd: 10-2 5-3 3-4 Merritt Florida S	0-0 0-1 1-3 2-2 1-2 6-8 3-4 1-2 15-24 50.0% 50.0% 50.0% 75.0% tate-AJ Al Total 67	Off 1 5 2 2 0 0 2 2 1 1 1 1 6 4th: ix.	Def Tc 3 1 6 2 1 1 5 4 2 4 2 9 4 2 9 4 - 2 - 5 - - - - - - - - - - - - -	tt PF 8 3 3 2 8 3 2 1 4 4 3 1 7 3 5 2 5 21 5 3 5 3 5 3 5 3 5 3 5 3 5 3 5 3	12 4 14 10 17 1 17 23 7 105 Gam t 0 115 Score t	1 2 1 6 3 0 5 2 0 20 20 8: 30- 12- 15- 15- 16- 0 0 0 0 0 0 0 0 0 0 0 0 0 0 0 0 0 0 0	1 3 0 3 2 2 1 4 1 1 70 5 5 4 4 1 1 70 5 2 4 6 2 1 4 1 2 2 1 4 1 2 2 1 1 4 1 2 2 1 1 4 1 2 2 2 1 1 4 1 2 2 2 1 1 4 1 1 7 2 2 2 1 1 4 1 1 7 2 2 2 1 1 4 1 1 7 2 2 2 1 1 4 1 1 7 2 2 2 1 1 1 7 1 1 1 1 1 1 1 1 1 1	0 0 1 0 0 0 0 0 0 0 0 0 0 0 0 0 0 0 0 0	0 2 2 1 1 1 3 1 0 11 1 1 8 8 8 8 8	17 23 24 27 24 14 31 27 13 200 beadball ebounds 6
20 Shakayia Thomas 20 Shakayia Thomas 20 Chatrice White 20 Ana Degeton 20 Ana Degeton 21 Nicki Exhomu 23 Nicki Exhomu 23 Savanah Wilkison Total Savanah Wilkison Tritical 65.7% Officials: Eric Bereton, Thomas Kenders: 2311 Scareb Aperiods Mamin Mamin	f c 9 9 9 2-5 6-8 1 Danala 4 Harri 15 29 :13.	6-9 2-2 6-9 3-12 6-11 0-2 5-8 9-13 2-4 39-70 52.6% 40.0% 75.	FG-FGA 0-0 0-0 1-3 2-8 4-6 0-0 1-2 2-4 2-3 12-26 3rd: 10-21 3-4 Florida S 4th 24 20	0-0 0-1 1-3 2-2 1-2 6-8 3-4 1-2 15-24 50.0% 50.0% 50.0% 75.0% tate-AJ Al Total 67	Off 1 5 2 2 0 0 2 2 1 1 1 1 6 4th: ix.	Def Tc 3 1 6 2 1 1 5 4 2 4 2 9 4 2 9 4 - 2 - 5 - - - - - - - - - - - - -	tt PF 8 3 3 2 8 3 2 1 4 4 3 1 4 4 5 5 5 5 5 5 5 5 5 5 5 5 5	12 4 14 10 17 1 7 105 Gam	1 2 1 6 3 0 5 2 0 20 20 8: 30- 12- 15- 15- 16- 0 0 0 0 0 0 0 0 0 0 0 0 0 0 0 0 0 0 0	1 3 0 3 2 2 1 4 1 1 70 5 5 4 4 1 1 70 5 2 4 6 2 1 4 1 2 2 1 4 1 2 2 1 1 4 1 2 2 1 1 4 1 2 2 2 1 1 4 1 2 2 2 1 1 4 1 1 7 2 2 2 1 1 4 1 1 7 2 2 2 1 1 4 1 1 7 2 2 2 1 1 4 1 1 7 2 2 2 1 1 1 7 1 1 1 1 1 1 1 1 1 1	0 0 1 0 0 0 0 0 0 0 0 0 0 0 0 0 0 0 0 0	0 2 2 1 1 1 3 1 0 11 1 1 8 8 8 8 8	17 23 24 27 24 14 31 27 13 200 Neadball ebounds 6

Official Basketball Box Miami vs Clemson								cs						
01/14/18 2:00 p.m. at	Clen	nson, S	.C. (Lit	tlejohn	Coli	seun	n)							
	~~													
Miami 72 • 12-6, 2-3 A	cc													
		Total	3-Ptr			bound								
## Player			FG-FGA			Def T		PF	TP			Blk		Min
21 Emese Hof	f	2-7	0-0	0-0	3		11	3	4	2	6	1	1	31
30 Erykah Davenport	с	3-6	0-0	4-6	5		11	4	10	2	0	1	4	27
03 Endia Banks	9	3-8	0-1	2-2	1	3	4	3	8	0	2	0	0	20
04 Shaneese Bailey	9	1-3	0-0	3-4	2	0	2	2	5	1	3	0	0	14
os Mykea Gray	9	5-11	2-4	2-2	0	0	0	4	14	0	4	0	1	23
00 Keyanna Harris		2-4	0-1	0-0	0	1	1	4	4	1	1	0	1	23
12 Sarah Mortensen		2-4	0-1	0-0	0	3	3	2	4	0	0	0	1	12
13 Taylor Mason		2-5	0-0	0-0	0	0	0	2	4	0	1	0	0	18
15 Neydja Petithomme		0-0	0-0	0-0	0	0	0	0	0	0	0	0	0	5
20 Kelsey Marshall		5-7	4-5	5-6	0	3	3	2	19	4	1	0	1	25
51 Serena-Lynn Geldof		0-1	0-0	0-0	0	0	0	0	0	0	0	0	0	2
Team					1	1	2						-	
Totals		25-56	6-12	16-20	12	25 3	37	26	72	10	18	2	9	200
1st - FG %: 9-15 60.0% 2nd	6-14	42.9%	3rd: 5-13	38.5%	4th	5-14		.7%	Game	: 25-	-56	44.6%		Deadball
3FG %: 1-1 100.0% FT %: 4-6 66.7%	1-4	25.0%	2-4 7-8	50.0%		2-3	66	1.7%		6-	12	50.0% 80.0%	R	ebounds
			7-8	87.5%		4-4	100	1.0%		16-	-20	80.0%		4
Clemson 60 • 10-8, 0-	5 AC	C												
		Total	3-Ptr		Rel	bound	s.							
## Player		FG-FGA	FG-FGA	FT-FTA	Off	Def T	ot	PF	TP	Α	то	Blk	Stl	Min
24 Ivy Atkism	f	2-5	0-0	1-4	0	2	2	1	5	1	1	0	1	19
44 Kobi Thornton	f	7-9	0-0	4-6	3	6	9	1	18	1	5	3	2	35
os Danielle Edwards	a	4-13	2-6	2-2	1	0	1	4	12	4	2	1	4	34
10 Fran, Tagliapietra	9	1-2	0-0	0-0	1	4	5	2	2	1	2	1	0	22
33 Alexis Carter	a	1-4	0-1	0-0	0	1	1	3	2	2	4	0	2	27
01 Destiny Thomas		1-2	1-1	0-0	0	1	1	1	3	0	1	0	1	19
02 Jenise Strover		0-0	0-0	0-0	0	0	0	0	0	0	0	0	0	5
15 Jaia Alexander		6-14	0-0	6-8	1	4	5	4	18	1	4	0	1	31
20 Sirah Diarra		0-1	0-0	0-2	0	0	0	1	0	0	1	0	0	2
22 Keniece Purvis		0-0	0-0	0-0	0	0	0	1	0	0	0	0	0	0+
ss Tylar Bennett		0-0	0-0	0-2	2	0	2	2	0	0	0	0	0	6
Team					1	1	2							
Totals		22-50	3-8	13-24	9	19 3	28	20	60	10	20	5	11	200
					-							-		
1st - FG %: 3-11 27.3% 2nd 3FG %: 0-1 0.0%	2-3	53.3%	3rd: 6-13	33.3%	4th	5-12		.7%	Gam	a: 22-	-50	44.0% 37.5%		ebounds
FT %: 6-10 60.0%	0-1	0.0%	3-5	60.0%		4-8		1.0%			24	54.2%		5
Officials: Joseph Vaszily, Tiara	Cruse	Talisa Gr	een											
Technical fouls: Miami-None. Cl														
Attendance: 830														
Score by periods	1st	2nd 3r	d 4th	Total				In	0		2nd	E		
Niami	23	2nd 3r 14 19		72		Points		Paint				e Bri		Bench
Clemson	12	18 1		60		UM		28	ż	7	12	÷		31
Cierison	1 1 2	10 1	114	00		cu		20	1	5	11	-		21
Last FG - UM 4th-01:47, CU 4th-00	:43.							s	core ti	ed - 3	1 tim	e.		
Largest lead - UM by 13 3rd-01:31	CU by	1 1st-08:	29.						ead ch					
UM led for 38:36. CU led for 00:30	. Game	was tied	for 00:53.											

BOX SCORES

-	/18/18 7:03 p.m. at				0.0.08	5.65	,								
Sy	racuse 67 • 14-5, 2-	4 AC	C Total	3-Ptr		Rok	noun	de la							
	Plaver				FT-FTA				PF 1	ГР	. т	ов		ъI	Min
32	Miranda Drummond	f	6-12	2-6	3-3	5	4	9		17				0	28
32 45	Digna Strautmane	f	1-11	0-7	1-2	1	2	3	3	3			1	0	33
43 22	Amava Finklea-Guity	c	5-6	0-0	1-2	1	2	3		1			3	0	28
04	Tiana Mangakahia	a	5-12	2-7	5-6	1	8	9					0	1	37
11	Gabrielle Cooper	9	4-11	3-8	0-0	1	3	4		1			0	2	27
01	Raven Fox	9	2-4	1-2	0-0	1	1	2	1	5			0	3	13
02	Chelayne Bailey		1-1	1-1	0-0	ō	1	1	1	3				õ	3
23	Isis Young		0-4	0-3	0-0	0	1	1	2	0	1	3	0	0	19
44	Jasmine Nwajei		0-1	0-1	0-0	0	3	3	0	0	0	1	0	0	12
	Team					3	1	4							
	Totals		24-62	9-35	10-14	13	26	39 3	19 6	57 1	L7 2	1	4	6	200
ist	- FG %: 9-20 45.0% 2nd: 3FG %: 4-11 36.4% FT %: 0-1 0.0%	3-18 1-12 2-3	16.7% 8.3% 66.7%	3rd: 8-15 4-10 0-0	53.3% 40.0% 0.0%	4th:	4-9 0-2 8-10		0%	lame:	24-62 9-35 10-14	25.7	7%	De Rei	adbi boun
Mia	ami 72 • 13-6, 3-3 A	CC	Total	3-Ptr		Reb	oun	ds .							
	Player		FG-FGA	FG-FGA	FT-FTA	Off	Def	Tot	PF 1	ΓP	ΑT	о в	lk S	itl	Min
		f	3-7	0-0	0-0										
21	Emese Hof	r	3"/	0.0	0-0	2	2	4	5	6			1	1	24
	Erykah Davenport	f	10-14	0-0	1-3	5	8	13	4 2	21	2	4	1 0	1	30
30 03	Erykah Davenport Endia Banks		10-14 2-6	0-0	1-3 1-2	5	8	13 4	4 2	21	2	4	1 0 0	1	30
30 03 04	Erykah Davenport Endia Banks Shaneese Bailey	f	10-14 2-6 1-5	0-0 0-1 0-0	1-3 1-2 3-4	5 1 1	8 3 4	13 4 5	4 2 1 0	21 5 5	2 3 0	4 1 1	1 0 0 1	1 2 1	30 22 20
30 03 04 05	Erykah Davenport Endia Banks Shaneese Bailey Mykea Gray	f g	10-14 2-6 1-5 2-12	0-0 0-1 0-0 1-6	1-3 1-2 3-4 4-4	5 1 1 1	8 3 4 1	13 4 5 2	4 2 1 0 0	21 5 5 9	2 3 0 2	4 1 1 4	1 0 0 1 0	1 2 1 0	30 22 20 25
30 03 04 05 00	Erykah Davenport Endia Banks Shaneese Bailey Mykea Gray Keyanna Harris	f 9 9	10-14 2-6 1-5 2-12 7-14	0-0 0-1 0-0 1-6 1-4	1-3 1-2 3-4 4-4 1-1	5 1 1 1 2	8 3 4 1 3	13 4 5 2 5	4 2 1 0 0 4 1	21 5 9	2 3 0 2 3	4 1 1 4 0	1 0 1 0 0	1 2 1 0 3	30 22 20 25 27
30 03 04 05 00 12	Erykah Davenport Endia Banks Shaneese Bailey Mykea Gray Keyanna Harris Sarah Mortensen	f 9 9	10-14 2-6 1-5 2-12 7-14 3-6	0-0 0-1 0-0 1-6 1-4 1-2	1-3 1-2 3-4 4-4 1-1 0-0	5 1 1 1 2 1	8 3 4 1 3 0	13 4 5 2 5 1	4 2 1 0 4 1 0	21 5 9 16 7	2 3 0 2 3 0	4 1 4 0 0	1 0 1 0 0 0	1 2 1 0 3 0	30 22 20 25 27 12
30 03 04 05 00 12 13	Erykah Davenport Endia Banks Shaneese Bailey Mykea Gray Keyanna Harris Sarah Mortensen Taylor Mason	f 9 9	10-14 2-6 1-5 2-12 7-14 3-6 0-1	0-0 0-1 0-0 1-6 1-4 1-2 0-1	1-3 1-2 3-4 4-4 1-1 0-0 0-0	5 1 1 1 2 1 1	8 3 4 1 3 0 0	13 4 5 2 5 1 1	4 2 1 0 4 1 0 0	21 5 9 16 7 0	2 3 0 2 3 0 1	4 1 4 0 0 1	1 0 1 0 0 0 0	1 2 1 0 3 0 0	30 22 20 25 27 12 9
30 03 04 05 00 12 13 15	Erykah Davenport Erykah Davenport Erdia Banks Shaneese Bailey Mykea Gray Keyanna Harris Sarah Mortensen Taylor Mason Neydja Petithomme	f 9 9	10-14 2-6 1-5 2-12 7-14 3-6 0-1 0-2	0-0 0-1 0-0 1-6 1-4 1-2 0-1 0-1	1-3 1-2 3-4 4-4 1-1 0-0 0-0 0-0 0-0	5 1 1 1 2 1 1 0	8 3 4 1 3 0 0 4	13 4 5 2 5 1 1 4	4 2 1 0 4 1 0 0 0 0	21 5 9 16 7 0	2 3 0 2 3 0 1 3	4 1 4 0 0 1 2	1 0 1 0 0 0 0 0	1 2 1 0 3 0 0 0	30 22 20 25 27 12 9 24
30 03 04 05 00 12 13 15	Erykah Davenport Endia Banks Shaneese Bailey Mykea Gray Keyanna Harris Sarah Mortensen Taylor Mason Neydja Petithomme Kelsey Marshall	f 9 9	10-14 2-6 1-5 2-12 7-14 3-6 0-1	0-0 0-1 0-0 1-6 1-4 1-2 0-1	1-3 1-2 3-4 4-4 1-1 0-0 0-0	5 1 1 2 1 1 1 0 1	8 3 4 1 3 0 0 4 0	13 4 5 2 5 1 1 4 4 1	4 2 1 0 4 1 0 0	21 5 9 16 7 0	2 3 0 2 3 0 1 3	4 1 4 0 1 2 3	1 0 1 0 0 0 0	1 2 1 0 3 0 0	30 22 20 25 27 12 9 24
30 03 04 05 00 12 13 15	Erykah Davenport Erykah Davenport Erdia Banks Shaneese Bailey Mykea Gray Keyanna Harris Sarah Mortensen Taylor Mason Neydja Petithomme	f 9 9	10-14 2-6 1-5 2-12 7-14 3-6 0-1 0-2	0-0 0-1 0-0 1-6 1-4 1-2 0-1 0-1	1-3 1-2 3-4 4-4 1-1 0-0 0-0 0-0 0-0	5 1 1 1 2 1 1 0	8 3 4 1 3 0 0 4 0 4 0 3	13 4 5 2 5 1 1 4 1 6	4 2 1 0 4 1 0 0 0 1	21 5 9 16 7 0 3	2 3 0 2 3 0 1 3 0	4 1 4 0 1 2 3 2	1 0 1 0 0 0 0 0	1 2 1 0 3 0 0 0 1	30 22 20 25 27 12 9 24 7
1st	Erykah Davenport Endia Banks Shaneese Balley Mykea Gray Keyanna Harris Sarah Mortensen Taylor Mason Nevdja Petithomme Kelsey Marshall Team Totals 	f 9 9 9-20 2-8 0-0	10-14 2-6 1-5 2-12 7-14 3-6 0-1 0-2 1-3 29-70 45.0% 0.0%	0-0 0-1 0-0 1-6 1-4 1-2 0-1 0-1 1-3 3rd: 5-17 0-5 3-4	1-3 1-2 3-4 4-4 1-1 0-0 0-0 0-0 0-0 0-0 10-14	5 1 1 2 1 1 1 0 1 3 18	8 3 4 1 3 0 0 4 0 4 0 3	13 4 5 2 5 1 1 4 1 6 46	4 2 1 0 4 1 0 0 1 15 7 2% G	21 5 9 16 7 0 3 72	2 3 0 2 3 0 1 3 0	4 1 1 4 0 0 1 2 3 2 8 41.4 22.1	1 0 0 1 0 0 0 0 0 0 0 0 0 0 0 0	1 2 1 0 3 0 0 0 0 1 9	24 30 22 20 25 27 12 9 24 7 200 sadbs
30 03 04 05 00 12 13 15 20 1st Offic Tech	Erykah Davenport Erykah Davenport Endia Banks Shaneese Balley Mykas Gray Keyanan Harris Sarah Mortensen Taylor Mason Neydia Petithomme Kelsey Marshall Team Totals Frist 24 80% Additional Systems Annual Harris 24 80%	9-20 2-8 0-0 y Smit	10-14 2-6 1-5 2-12 7-14 3-6 0-1 0-2 1-3 29-70 45.0% 0.0% h, Norma i-None.	0-0 0-1 0-0 1-6 1-4 1-2 0-1 0-1 1-3 4-18 3rd: 5-17 0-5 3-4 Jones	1-3 1-2 3-4 4-4 1-1 0-0 0-0 0-0 0-0 0-0 10-14	5 1 1 2 1 1 1 0 1 3 18	8 3 4 1 3 0 0 4 0 3 28 6-14 0-0	13 4 5 2 5 1 1 4 4 1 6 46	4 2 1 0 4 1 0 0 1 15 7 9% G	21 5 5 9 16 7 0 0 3 7 2 1	2 3 0 2 3 0 1 3 0 1 2 9-70 0	4 1 1 4 0 0 1 2 2 3 2 2 2 8 8 41.4 71.4	1 0 0 1 0 0 0 0 0 0 0 0 0 0 0 0 0 0 0 0	1 2 1 0 3 0 0 0 0 1 9	30 222 20 25 27 12 9 24 7 200 24 7
30 03 04 05 00 12 13 15 20 1st 00ffic Tech Atte	Erykah Davenport Erykah Davenport Endia Banks Shaneese Bailey Mykea Gray Keyanna Harris Sarah Mortensen Taylor Mason Neydia Petithorme Keyanna Harris Sarah Mortensen Taylor Mason Neydia Petithorme Kesyana Harris Totals Totals Taylor Sangara Jaka: Eryan Burnette, Jeffremial folds: 5924 Material folds: 5931 res by periods	f 9 9 9 9 9 9 9 9 9 9 9 9 9 9 9 9 9 9 9	10-14 2-6 1-5 2-12 7-14 3-6 0-1 0-2 1-3 29-70 45.0% 0.0% 2.0% 0.0% h, Norma i-None. 2nd 3rc	0-0 0-1 0-0 1-6 1-4 1-2 0-1 0-1 1-3 3rd: 5-17 3-4 Jones	1-3 1-2 3-4 4-4 1-1 0-0 0-0 0-0 0-0 0-0 10-14 29.4% 75.0%	5 1 1 2 1 1 1 0 1 3 18	8 3 4 1 3 0 0 4 0 3 28 6-14 0-0 5-6	13 4 5 2 5 5 1 1 4 4 1 6 6 4 6 83.	4 2 1 0 4 1 0 0 1 15 7 9% G 3%	21 5 5 9 16 7 0 0 3 7 2 1 1 ame:	2 3 0 2 3 0 1 3 0 1 2 9-70 4-18 10-14	4 1 1 4 0 0 1 2 3 2 2 3 4 1,4 4 0 0 1 2 3 2 2 7 1,4 4 1 0 0 0 1 2 3 7 1,4 4 0 0 0 1 1 1 2 2 3 7 1,7 1,4 1,4 1,4 1,4 1,4 1,4 1,4 1,4 1,4 1,4	1 0 0 1 0 0 0 0 0 0 0 0 0 0 0 0	1 2 1 0 3 0 0 0 0 1 9	30 22 20 25 27 12 9 24 7 200 sadb: boun 1
30 03 04 05 00 12 13 15 20 1st 0ffic Tech Atte	Erykah Davenport Erykah Davenport Endia Banks Shaneese Bailey Mykea Gray Keyanna Harris Sarah Mortensen Taylor Mason Neydia Petithomme Kelsey Marshall Team Totals (Team 0.2, 24%) (Team 0.2,	9-20 2-8 0-0 y Smit	10-14 2-6 1-5 2-12 7-14 3-6 0-1 0-2 1-3 29-70 45.0% 0.0% h, Norma i-None.	0-0 0-1 0-0 1-6 1-4 1-2 0-1 0-1 1-3 3rd: 5-17 3-4 Jones	1-3 1-2 3-4 4-4 1-1 0-0 0-0 0-0 0-0 0-0 10-14	5 1 1 2 1 1 0 1 3 18	8 3 4 1 3 0 0 4 0 3 28 6-14 0-0	13 4 5 2 5 5 1 1 4 4 1 6 6 4 6 83.	4 2 1 0 4 1 0 0 1 15 7 9% G	21 5 5 9 16 7 0 0 3 7 2 1	2 3 0 2 3 0 1 3 0 1 29-70 4-18 10-14 22r Chai	4 1 1 4 0 0 1 2 3 2 2 3 4 1,4 4 0 0 1 2 3 2 2 7 1,4 4 1 0 0 0 1 2 3 7 1,4 4 0 0 0 1 1 1 2 2 3 7 1,7 1,4 1,4 1,4 1,4 1,4 1,4 1,4 1,4 1,4 1,4	1 0 0 1 0 0 0 0 0 0 0 0 0 0 0 0 0 0 0 0	1 2 1 0 3 0 0 0 0 1 9	30 222 20 25 27 12 9 24 7 200 24 7

	21/18 1:05 pm at C					,									
Mia	ami 65 • 14-6, 4-3 A	сс													
			Total	3-Ptr			ound								
22	Player				FT-FTA					TP		TO		Stl	Min
00	Keyanna Harris	f	3-9	1-2	0-0	3	6	9	0	7	3	3	0	2	26
30	Erykah Davenport	с	4-11	0-0	2-6	5		10	3	10	1	2	0	2	20
03	Endia Banks	9	2-5	1-1	1-2	0	5	5	0	6	2	1	1	0	21
04	Shaneese Bailey	g	4-8	0-1	4-4	1	4	5	3	12	3	1	1	1	23
05	Mykea Gray	9	2-7	1-3	2-2	0	1	1	0	7	0	2	0	3	24
12	Sarah Mortensen		4-7	3-5	0-0	1	2	3	0	11	0	0	1	0	21
13	Taylor Mason		1-2	0-0	0-2	0	0	0	0	2	0	0	0	0	15
15	Neydja Petithomme		0-3	0-1	0-0	0	0	0	2	0	3	1	0	0	17
20	Kelsey Marshall		3-7	1-3	0-0	1	0	1	2	7	2	0	0	0	16
51	Serena-Lynn Geldof		1-2	0-0	1-2	0	2	2	2	3	1	1	1	2	17
	Team					3	1	4				1			
	Totals		24-61	7-16	10-18	14	26	40	12	65	15	12	4	10	200
1st	- FG %: 8-19 42.1% 2nd: 3FG %: 3-6 50.0% FT %: 0-0 0.0%	7-15 3-3 4-4	46.7% 100.0% 100.0%	3rd: 5-13 1-3 3-8	38.5% 33.3% 37.5%	4th:	4+14 0+4 3+6		1.6% 1.0% 1.0%	Game	: 24- 7-1 10-	6 4 8 5	3.8%		Deadbal ebound 3
Bo															
	Player		Total FG-FGA	3-Ptr FG-FGA	FT-FTA		ound Def		PF	ТР	А	то	Blk	Stl	Min
	Player Georgia Pineau	f			FT-FTA 4-5				2	TP 16	A	2	Blk 1	Stl	Min 29
		f	FG-FGA	FG-FGA		Off	Def	Tot 8 8				2			
<i>s s</i> 02	Georgia Pineau		FG-FGA 6-9	FG-FGA 0-0	4-5	Off 1	Def 7	Tot 8	2	16	1	2	1	1	29
<i>ss</i> 02 11	Georgia Pineau Emma Guy	f	FG-FGA 6-9 2-8	FG-FGA 0-0 0-0	4-5 0-0	Off 1 3	Def 7 5	Tot 8 8	2 3	16 4	1	2	1	1	29 28
<i>ss</i> 02 11 03	Georgia Pineau Emma Guy Andie Anastos	f	FG-FGA 6-9 2-8 0-2	FG-FGA 0-0 0-0 0-1	4-5 0-0 0-0	0ff 1 3 0	Def 7 5 3	Tot 8 8 3 2 4	2 3 1	16 4 0	1 1 4	2 2 3	1 3 0	1 0 0 2	29 28 31 26 34
<i>ss</i> 02 11 03 04	Georgia Pineau Emma Guy Andie Anastos Taylor Ortlepp	f 9 9	FG-FGA 6-9 2-8 0-2 2-10	FG-FGA 0-0 0-0 0-1 0-6	4-5 0-0 0-0 0-0	Off 1 3 0 0	Def 7 5 3 2	Tot 8 3 2	2 3 1 3	16 4 0 4	1 1 4	2 2 3 5	1 3 0	1 0 0	29 28 31 26
## 02 11 03 04 23	Georgia Pineau Emma Guy Andie Anastos Taylor Ortlepp Milan Bolden-Morris	f 9 9	FG-FGA 6-9 2-8 0-2 2-10 4-12	FG-FGA 0-0 0-0 0-1 0-6 2-8	4-5 0-0 0-0 0-0 1-2	Off 1 3 0 0 1	Def 7 5 3 2 3	Tot 8 3 2 4 1	2 3 1 3 1	16 4 0 4 11 0 3	1 4 1 1	2 2 3 5 2	1 3 0 0 0	1 0 0 2	29 28 31 26 34
## 02 11 03 04 23 05	Georgia Pineau Emma Guy Andie Anastos Taylor Ortlepp Milan Bolden-Morris Rachel Gartner	f 9 9	FG-FGA 6-9 2-8 0-2 2-10 4-12 0-0	FG-FGA 0-0 0-0 0-1 0-6 2-8 0-0	4-5 0-0 0-0 1-2 0-0	Off 1 3 0 0 1 0	Def 7 5 3 2 3 1	Tot 8 8 3 2 4 1	2 3 1 3 1 0	16 4 0 4 11 0	1 4 1 1 0	2 2 3 5 2 1	1 3 0 0 0 0	1 0 0 2 0	29 28 31 26 34 3
22 02 11 03 04 23 05 21	Georgia Pineau Emma Guy Andie Anastos Taylor Ortlepp Milan Bolden-Morris Rachel Gartner Martina Mosetti	f 9 9	FG-FGA 6-9 2-8 0-2 2-10 4-12 0-0 1-4	FG-FGA 0-0 0-0 0-1 0-6 2-8 0-0 1-2	4-5 0-0 0-0 1-2 0-0 0-0	Off 1 3 0 0 1 1 0	Def 7 5 3 2 3 1 1	Tot 8 3 2 4 1	2 3 1 3 1 0 0	16 4 0 4 11 0 3	1 4 1 1 0 0	2 2 3 5 2 1 1	1 3 0 0 0 0 0 0	1 0 0 2 0 0	29 28 31 26 34 3 17
02 11 03 04 23 05 21 31	Georgia Pineau Emma Guy Andie Anastos Taylor Ortlepp Milan Bolden-Morris Rachel Gartner Martina Mosetti Sydney Lowery Katie Quandt Team	f 9 9	FG-FGA 6-9 2-8 0-2 2-10 4-12 0-0 1-4 2-5 0-1	FG-FGA 0-0 0-1 0-6 2-8 0-0 1-2 1-1 0-0	4-5 0-0 0-0 1-2 0-0 0-0 0-0 0-0	Off 1 3 0 1 1 0 2 0 2 0 2	Def 7 5 3 2 3 1 1 4 0 1	Tot 8 8 3 2 4 1 1 6 0 3	2 3 1 3 1 0 0 4 0	16 4 0 4 11 0 3 5 0	1 4 1 1 0 0 0 2	2 2 3 5 2 1 1 2 0 2	1 3 0 0 0 0 0 0 0 0	1 0 0 2 0 0 1 0	29 28 31 26 34 3 17 28 4
88 02 11 03 04 23 05 21 31 42	Georgia Pineau Emma Guy Andie Anastos Taylor Ortlepp Milan Bolden-Morris Rachel Gartner Martina Mosetti Sydney Lowery Katie Quandt Team Totals 	f 9 9 9	FG-FGA 6-9 2-8 0-2 2-10 4-12 0-0 1-4 2-5 0-1 17-51 25.0%	FG-FGA 0-0 0-1 0-6 2-8 0-0 1-2 1-1 0-0 4-18 3rd: 5-13	4-5 0-0 0-0 1-2 0-0 0-0 0-0 0-0 0-0 5-7	Off 1 3 0 1 0 1 0 0 2 0	Def 7 5 3 2 3 1 1 4 0 1 27 4-13	Tot 8 8 3 2 4 1 1 6 0 3 3 6	2 3 1 3 1 0 0 4 0 4 0	16 4 0 4 11 0 3 5 0 43	1 4 1 0 0 2 10	2 2 3 5 2 1 1 2 0 2 20	1 3 0 0 0 0 0 0 0 0 0 4 3,3%	1 0 0 2 0 0 1 0 4	29 28 31 26 34 3 17 28 4 200
## 02 11 03 04 23 05 21 31 42 1st	Georgia Pineau Emma Guy Andie Anastos Taylor Ortiepp Milan Bolden-Morris Rachel Gartner Martina Mosetti Sydney Lowery Katie Quandt Team Totals Coll State Team Totals 2006 - 2006 - 2006	3-12 1-6 3-4	FG-FGA 6-9 2-8 0-2 2-10 4-12 0-0 1-4 2-5 0-1 17-51 17-51 17-51	FG-FGA 0-0 0-1 0-6 2-8 0-0 1-2 1-1 0-0 4-18 3rd: 5-13 1-3 0-1	4-5 0-0 0-0 1-2 0-0 0-0 0-0 0-0 0-0 5-7	Off 1 3 0 1 1 0 1 0 2 0 2 9	Def 7 5 3 2 3 1 1 4 0 1 27	Tot 8 8 3 2 4 1 1 6 0 3 3 6	2 3 1 0 0 4 0 14	16 4 0 4 11 0 3 5 0 43	1 4 1 0 0 0 2	2 2 3 5 2 1 1 2 0 2 20	1 3 0 0 0 0 0 0 0 0 4	1 0 0 2 0 0 1 0 4	29 28 31 26 34 3 17 28 4 200
23 02 11 03 04 23 05 21 31 42 1st Offic Tech	Georgia Pineau Emma Guy Andie Anastos Taylor Ortlepp Milan Bolden-Morris Rachel Gartner Martina Mosetti Sydney Lowery Katie Quandt Team Totals 40% 5.2 40% 24%	3-12 1-6 3-4	FG-FGA 6-9 2-8 0-2 2-10 4-12 0-0 1-4 2-5 0-1 17-51 17-51 17-51 17-55 16.7% 75.0%	FG-FGA 0-0 0-0 0-1 0-6 2-8 0-0 1-2 1-1 0-0 4-18 3rd: 5-13 1-3 0-1 sch	4-5 0-0 0-0 1-2 0-0 0-0 0-0 0-0 0-0 5-7	Off 1 3 0 1 1 0 1 0 2 0 2 9	Def 7 5 3 2 3 1 1 4 0 1 27 4-13 2-7	Tot 8 8 3 2 4 1 1 6 0 3 3 6	2 3 1 3 1 0 0 4 0 14	16 4 0 4 11 0 3 5 0 43	1 4 1 1 0 0 2 10	2 2 3 5 2 1 1 2 0 2 20	1 3 0 0 0 0 0 0 0 0 0 0 0 0 0 0 0	1 0 0 2 0 0 1 0 4	29 28 31 26 34 3 17 28 4 200 200
11 02 11 03 04 23 05 21 31 42 1st 05 7 1st	Georgia Pineau Emma Guy Andie Anastos Taylor Ortiepp Milan Bolden-Morris Rachel Gartner Martina Mosetti Sydney Lowery Katie Quandt Team Totals Gene Li 3 8.5% 200 1974 5.2 a 200 1974 5.2	3-12 1-6 3-4 callien ston (FG-FGA 6-9 2-8 0-2 2-10 4-12 0-0 1-4 2-5 0-1 17-51 25.0% 16.7% 75.0% 75.0%	FG-FGA 0-0 0-1 0-6 2-8 0-0 1-2 1-1 0-0 4-18 3rd: 5-13 1-3 0-1 sch	4-5 0-0 0-0 1-2 0-0 0-0 0-0 0-0 0-0 0-0 5-7 5-7	Off 1 3 0 1 1 0 0 2 0 2 9	Def 7 5 3 2 3 1 1 4 0 1 27 4-13 2-7	Tot 8 8 3 2 4 1 1 6 0 3 3 6	2 3 1 3 1 0 0 4 0 14	16 4 0 4 11 0 3 5 0 43	1 1 4 1 1 0 0 0 2 10	2 2 3 5 2 1 1 2 0 2 20	1 3 0 0 0 0 0 0 0 0 0 0 0 0 0 0 0	1 0 0 0 0 0 0 1 0 4	29 28 31 26 34 3 17 28 4 200 200
23 04 23 05 21 31 42 1st 05 71 31 42 05 71 42 05 71 8 7 8 7 8 7 8 7 8 7 8 7 8 7 8 7 8 7	Georgia Pineau Emma Guy Andie Anastos Taylor Ortlepp Milan Bolden-Morris Rachel Garther Martina Mosetti Sydney Lowery Katie Quandt Team Totals - C ⁴ : 1:3 35% 246: - C ⁴ : - C ⁴ : 35% 246: - C ⁴ : - C ⁴ :	3-12 1-6 3-4 callien ston (FG-FGA 6-9 2-8 0-2 2-10 4-12 0-0 1-4 2-5 0-1 17-51 25.0% 16.7% 75.0% Mark Res- college-Nc	FG-FGA 0-0 0-0 0-1 0-6 2-8 0-0 1-2 1-1 0-0 4-18 3rd: 5-13 1-3 0-1 sch	4-5 0-0 0-0 1-2 0-0 0-0 0-0 0-0 5-7 5-7 33.3% 0.0%	Off 1 3 0 0 1 0 0 2 0 2 9 4th:	Def 7 7 5 3 2 3 1 1 4 0 1 27 4.13 2.7 2.2 Point:	Tot 8 8 3 2 4 1 1 6 0 3 6 3 6 3 6 3 10	2 3 1 3 1 0 0 4 0 14 14 1.8% 8.6% 1.0%	16 4 0 4 11 0 3 5 0 0 43 6am	1 1 1 1 1 0 0 0 2 2 10 5 5	2 2 3 5 2 1 1 2 0 2 20 5 1 3 8 2 2 20 5 7 7 7	1 3 0 0 0 0 0 0 0 0 0 0 0 0 0	1 0 0 2 0 0 1 0 4 8 8 8 8	29 28 31 26 34 3 17 28 4 200 200 200 200 200 200 200 200 200 2
23 02 11 03 04 23 05 21 31 42 1st 05 7 1st 05 7 1 1st 05 7 1 1st 05 7 1 31 42 9 7 1 1 1 05 7 1 31 42 7 1 1 05 7 1 1 05 7 1 1 05 7 1 1 05 7 1 1 05 7 1 1 05 7 1 1 05 7 1 1 05 7 1 1 05 7 1 1 05 7 1 1 05 7 1 1 05 7 1 1 0 5 7 1 1 1 0 5 7 1 1 1 0 5 7 1 1 1 1 1 1 1 1 1 1 1 1 1 1 1 1 1 1	Georgia Pineau Emma Guy Andie Anastos Taylor Ortlepp Milan Bolden-Morris Rachel Garther Martina Mosetti Sydney Lowery Katie Quandt Team Totals - C ⁴ : 1:3 35% 246: - C ⁴ : - C ⁴ : 35% 246: - C ⁴ : - C ⁴ :	3-12 9 9 9 9 9 9 9 9 9 9 9 9 9 9 9 9 9 9 9	FG-FGA 6-9 2-8 0-2 2-10 4-12 0-0 1-4 2-5 0-1 17-51 25.0% 16.7% 75.0% 75.0%	FG-FGA 0-0 0-1 0-6 2-8 0-0 1-2 1-1 0-0 4-18 3rd: 5-13 0-1 0-0 sch one.	4-5 0-0 0-0 1-2 0-0 0-0 0-0 0-0 0-0 0-0 5-7 5-7	Off 1 3 0 0 1 0 0 2 0 2 9 4th:	Def 7 5 3 2 3 1 1 4 0 1 27 27 2-2	Tot 8 8 3 2 4 1 1 6 0 3 6 3 6 3 6 3 10	2 3 1 3 1 0 0 4 0 4 0 14 14 14 18%	16 4 0 4 11 0 3 5 0 43 Gam	1 1 1 1 0 0 0 2 10 f 0 c t	2 2 3 5 2 1 1 2 0 2 20 5 1 3 2 2 20 5 7 7 7 2 2 2 2 2 2 2 2 2 3 5 2 2 1 1 2 2 2 2 2 2 3 5 2 2 2 2 2 2 2 2 2 2 2 2	1 3 0 0 0 0 0 0 0 0 0 4 3.3% 1.4%	1 0 0 2 0 0 1 0 4 8 8 8 8	29 28 31 26 34 3 17 28 4 200 Xeadbal ebound 1,1

	1-1.7	7-1 ACC									
,	, -	Total	3-Ptr		Ret	nun	1s				
## Plaver		EG-EGA	EG-EGA	FT-FTA	Off	Def 1	Tot P	FТ	pl.	а то	BIk
02 Mvisha Hines-Allen		11-13	1-1	3-4	2		11			1 2	1
03 Sam Fuehring	*	6-7	1-1	4-6	2	2		1 1		2 1	1
11 Arica Carter		1-4	0-1	4-0	2	2	4			21 74	0
23 Jazmine Jones	*	3-7	0-0	4-4	0	2	2			/ 4 1 3	0
23 Jazimine Jones 25 Asia Durr		1-7	0-3	5-7	0	1				J 3 1 3	0
01 Dana Evans		3-5	2-2	1-2	0	2				1 1	0
10 Svdnev Zambrotta		1-2	1-2	2-2	2	0				1 0	0
		0-3	0-2	0-0	0	2				1 0	0
21 Kylee Shook 24 Jessica Laemmle		0-3	0-2	0-0	0	2	2			1 0	0
		1-1	0-0	2-4	1	2				1 1	1
33 Bionca Dunham Team		1-1	0.0	2*4	3	3	6	· ·	4	2 2	1
Totals		27-49	5-12	25-35	12		37 3	0	4 1		3
Totals		27-45	1 2-12	23-35	12	25	5715		T 1 4.	5 10	5
3FG %: 0-3 0.0% FT %: 7-10 70.0%	6-13 2-3 2-4	46.2% 66.7% 50.0%	3rd: 8-10 2-2 8-10	100.0%	4th:	6-11 1-4 8-11	54.59 25.09 72.79			17-49 5-12 15-35	55.1% 41.7% 71.4%
Miami 74 • 14-7, 4-4 A	CC										
		Total	2 Dtr		Dok	00000	ic.				
as Player		Total	3-Ptr	FT-FTA		Dound		FТ	pl.	а то	BIL
## Player		FG-FGA	FG-FGA	FT-FTA	Off	Def	Tot P			A TO	
00 Keyanna Harris		FG-FGA 1-3	FG-FGA 1-2	0-0	Off 0	Def 1	Tot P	5	3	1 0	0
00 Keyanna Harris 03 Endia Banks	•	FG-FGA 1-3 4-6	FG-FGA 1-2 0-1	0-0 1-2	Off 0 0	Def 1 2	Tot P 1 2	5	3	1 0 D 3	0
00 Keyanna Harris 03 Endia Banks 04 Shaneese Bailey	•	FG-FGA 1-3 4-6 1-6	FG-FGA 1-2 0-1 0-1	0-0 1-2 6-9	0ff 0 0	Def 1 2 0	Tot P 1 2 1	3	3 1 9 1 8 1	1 0 D 3 1 0	0
00 Keyanna Harris 03 Endia Banks 04 Shaneese Bailey 05 Mykea Gray	:	FG-FGA 1-3 4-6 1-6 4-16	FG-FGA 1-2 0-1 0-1 1-6	0-0 1-2 6-9 4-5	0 0 1 0	Def 1 2 0 0	Tot P 1 2 1	5 3 4 1	3 1 9 1 8 1	1 0 D 3 1 0 4 3	000000000000000000000000000000000000000
00 Keyanna Harris 03 Endia Banks 04 Shaneese Bailey 05 Mykea Gray 30 Erykah Davenport	•	FG-FGA 1-3 4-6 1-6 4-16 4-7	FG-FGA 1-2 0-1 0-1 1-6 0-0	0-0 1-2 6-9 4-5 2-5	0 0 1 0 6	Def 1 2 0 0 3	Tot P 1 2 1 9	5 3 4 1 4 1	3 3 9 1 8 3 3 4 0 1	1 0 0 3 1 0 4 3 0 2	000000000000000000000000000000000000000
00 Keyanna Harris 03 Endia Banks 04 Shaneese Bailey 05 Mykea Gray 00 Erykah Davenport 12 Sarah Mortensen	:	FG-FGA 1-3 4-6 1-6 4-16 4-7 0-2	FG-FGA 1-2 0-1 0-1 1-6 0-0 0-1	0-0 1-2 6-9 4-5 2-5 0-0	0ff 0 1 0 6 0	Def 1 2 0 0 3 3	Tot P 1 2 1 0 9 3	5 3 4 1 4 1 2	3 1 9 1 8 1 3 4 0 1	1 0 0 3 1 0 4 3 0 2 0 1	000000000000000000000000000000000000000
00 Keyanna Harris 03 Endia Banks 04 Shaneese Bailey 05 Mykea Gray 06 Erykah Davenport 12 Sarah Mortensen 13 Taylor Mason	:	FG-FGA 1-3 4-6 1-6 4-16 4-7 0-2 0-1	FG-FGA 1-2 0-1 0-1 1-6 0-0 0-1 0-1 0-0	0-0 1-2 6-9 4-5 2-5 0-0 0-0	0ff 0 1 0 6 0 0	Def 1 2 0 3 3 0	Tot P 1 2 1 1 9 3 0 0 0 0 0 0 0 0 0 0 0 0 0 0 0 0 0 0	5 3 4 1 4 1 2	3 : 9 1 8 : 3 4 0 1 0 1 0 1	1 0 0 3 1 0 4 3 0 2 0 1 0 0	0 0 0 0 0 0
00 Keyanna Harris 03 Endia Banks 04 Shaneese Bailey 05 Mykea Gray 05 Erykah Davenport 12 Sarah Mortensen 13 Taylor Mason 15 Neydja Petithomme	:	FG-FGA 1-3 4-6 1-6 4-16 4-7 0-2 0-1 0-1	FG-FGA 1-2 0-1 0-1 1-6 0-0 0-1 0-0 0-1 0-0 0-1	0-0 1-2 6-9 4-5 2-5 0-0 0-0 0-0	0ff 0 1 0 6 0 0 0	Def 1 2 0 3 3 0 0	Fot P 1 2 1 1 0 9 3 3 0 0	5 3 4 1 4 1 2 1	3 3 9 1 8 3 3 4 0 1 0 1 0 1	1 0 0 3 1 0 4 3 0 2 0 1 0 0 2 1	0 0 0 0 0 0 0
 Keyanna Harris Endia Banks Shaneses Bailey Mykea Gray Erykah Davenport Sarah Mortensen Neydja Petithomme Kelsey Marshall 	:	FG-FGA 1-3 4-6 1-6 4-16 4-7 0-2 0-1 0-1 3-9	FG-FGA 1-2 0-1 0-1 1-6 0-0 0-1 0-0 0-1 3-7	0-0 1-2 6-9 4-5 2-5 0-0 0-0 0-0 0-0 2-2	0ff 0 1 0 6 0 0 0 0 0	Def 1 2 0 3 3 0 0 2	Fot P 1 2 2 1 0 9 3 2 0 1 0 1 2 2 1 1 0 1 0 1 0 1 0 1 0 1 0 1 0 1 2 1	5 3 4 1 4 1 2 1 3 1	3 3 9 1 8 3 3 4 0 1 0 1 0 1 0 1 1 1	1 0 0 3 1 0 4 3 0 2 0 1 0 0 2 1 0 1	0 0 0 0 0 0 0 0 0
 Keyanna Harris Endia Banks Shaneses Bailey Mykea Gray Erykah Davenport Sarah Mortensen Taylor Mason Neydja Petithomme Kelsey Marshall 	:	FG-FGA 1-3 4-6 1-6 4-16 4-7 0-2 0-1 0-1	FG-FGA 1-2 0-1 0-1 1-6 0-0 0-1 0-0 0-1 0-0 0-1	0-0 1-2 6-9 4-5 2-5 0-0 0-0 0-0	0ff 0 1 0 6 0 0 0	Def 1 2 0 3 3 0 0	Fot P 1	5 3 4 1 4 1 2 1 3 1	3 3 9 1 8 3 3 4 0 1 0 1 0 1 0 1 1 1	1 0 0 3 1 0 4 3 0 2 0 1 0 0 2 1	0 0 0 0 0 0 0
00 Keyanna Harris 03 Endia Banks 04 Shaneese Bailey 05 Mykea Gray 05 Mykea Gray 06 Erykah Davenport 12 Sarah Mortensen 13 Taylor Mason 15 Neydja Petithomme 20 Kelsey Marshall 21 Emese Hof	:	FG-FGA 1-3 4-6 1-6 4-16 4-7 0-2 0-1 0-1 3-9 7-9	FG-FGA 1-2 0-1 0-1 1-6 0-0 0-1 0-0 0-1 3-7 0-0	0-0 1-2 6-9 4-5 2-5 0-0 0-0 0-0 0-0 2-2 6-6	Off 0 1 0 6 0 0 0 0 0 0 4	Def 1 2 0 3 3 0 0 2 2 1	Fot P 1	5 3 4 1 4 1 2 1 3 1 1 2	3 9 8 3 4 0 0 0 0 1 0	1 0 0 3 1 0 4 3 0 2 0 1 0 0 2 1 0 1 1 0 1 0	0 0 0 0 0 0 0 0 0
bit Keyanna Harris co Endia Banks os Endia Banks os Shanesse Bailey os Mykea Gray 25 Sarah Mortensen 13 Tavlor Mason 15 Neydja Petthomme 26 Ermese Hof Team Totals 1976 v. 6 45 50.0% 1976 v. 16 5 50.0% 1976 v. 16 5 50.0%	* * * 6-15 2-8 0-0 Lewis,	FG-FGA 1-3 4-6 1-6 4-16 4-7 0-2 0-1 0-1 3-9 7-9 24-60 40.0% 5.0% 5.0% 5.0% Frank St	FG-FGA 1-2 0-1 0-1 1-6 0-0 0-1 3-7 0-0 5-19 3rd: 5-16 1-2 10-1 1-2 1-2 1-2 1-2 1-2 1-2 1-2 1	0-0 1-2 6-9 4-5 2-5 0-0 0-0 0-0 2-2 6-6 21-29	Off 0 1 0 6 0 0 0 0 0 0 0 4 11	Def 1 2 0 3 3 0 0 2 2 1	Fot P 1	5 3 4 1 4 1 2 1 3 1 1 2 3 1 1 2 3 1 1 2 3 1 1 2 3 1 1 2 3 3 1 1 2 3 3 1 1 2 3 3 1 1 3 1 1 1 2 3 1 1 1 1	3 3 4 9 1 8 3 3 4 0 1 0 1 0 1 0 1 0 1 0 1 1 1 0 1 1 1 0 1 1 1 0 1 1 1 1	1 0 0 3 1 0 4 3 0 2 0 1 0 0 2 1 0 1 1 0 1 0 2 1 0 1 1 0 1 0 1 0 1 0 1 0 1 0 1	0 0 0 0 0 0 0 0 0
os Keyanna Harris os Endía Banks ol Shancese Balley os Kejsey Marshall za Emese Hof Team Totals information States Soon Oficials: Lud Gonzelaz, Angela Technicaler, Angela Reindmanzer, 2000 Michaeselaz, Angela Reindmanzer, 2004 Soons	6-15 2-8 0-0 Lewis, None.	FG-FGA 1-3 4-6 1-6 4-16 4-7 0-2 0-1 0-1 3-9 7-9 24-60 40.0% 5.0% 5.0% Frank St Miami-No	FG-FGA 1-2 0-1 1-6 0-0 0-1 0-0 0-1 0-0 0-1 0-0 0-1 3-7 0-0 5-19 3rd: 5-10 1-2 10-1 1-2 0-1 1-2 0-1 0-0 0-1 0-0 0-1 0-0 0-1 0-1	0-0 1-2 6-9 4-5 2-5 0-0 0-0 0-0 2-2 6-6 21-29 50.0% 4 71.4%	Off 0 1 0 6 0 0 0 0 0 0 0 4 11	Def 1 1 2 0 3 3 0 0 2 2 1 14 7-20 1-4	Tot P 1 1 2 1 1 1 1 1 1 1 1 1 1 1 1 1	5 3 4 1 4 1 2 1 1 2 5 7 6 7	3 : 9 1 8 : 3 4 0 1 0 1 0 1 0 1 1 1 0 : 4 9	1 0 0 3 1 0 1 0 1 0 1 0 1 0 1 0 1 0 1 0	0 0 0 0 0 0 0 0 0 0 0 0 0 0 0 0 0 0 0
x0 Keyanna Harris x0 Endia Banks x0 Shaneese Bailey x0 Shaneese Bailey x0 Khaneese Bailey x0 Francese Bailey x0 Frankese Bailey x0 Frankese Bailey x0 Frankese Bailey x0 Erykah Davenport x1 Starah Mortensen x0 Erykah Davenport z1 Starah Mortensen x0 Erykah Bailey x1 Franke Hof Team Totals x1* Franke Hof x1* Franke Hof Team Totals x1* Franke Hof Team Totals x1* Franke Hof x1* Franke Hof Technical float: #44/44 Lossonike	* * * 6-15 2-8 0-0 Lewis,	FG-FGA 1-3 4-6 1-6 4-16 4-7 0-2 0-1 0-1 3-9 7-9 24-60 40.0% 5.0% 5.0% Frank St Miami-No	FG-FGA 1-2 0-1 1-6 0-0 0-1 0-0 0-1 0-0 0-1 3-7 0-0 3-7 0-0 3-7 0-0 3-7 0-0 4th	0-0 1-2 6-9 4-5 2-5 0-0 0-0 0-0 2-2 6-6 21-29	Off 0 1 0 6 0 0 0 0 0 0 0 4 11	Def 1 1 2 0 3 3 0 0 2 2 1 14 7-20 1-4	Fot P 1 1 2 1 1 2 1 2 1 1 0 - 9 - 3 - 0 - 2 - 5 - 255 21 35.00 - 88.99	1 1 1 1 1 1 1 1 1 1 1 1 1 1 1 1 1 1 1	3 3 4 9 1 8 3 3 4 0 1 0 1 0 1 0 1 0 1 0 1 1 1 0 1 1 1 0 1 1 1 0 1 1 1 1	1 0 0 3 1 0 2 3 1 0 2 1 0 1 1 0 0 1 1 0 1 0 1 0 1 0 1	0 0 0 0 0 0 0 0 0 0 0 0 0 0 0 0

01/28/18 2:00 p.m. at Cassell Coliseum, Blacksburg, Va.															
Mia	ami 82 • 15-7, 5-4 A	CC													
			Total	3-Ptr			oun							-	
\$\$	Player			FG-FGA						TP			Blk		
03	Endia Banks	•	1-8	0-2	2-2	1	4	5	1	4	2	3	0	0	22
04	Shaneese Bailey	*	1-3	0-0	4-6	2	1	3	1	6	3	2	0	1	23
05	Mykea Gray Emese Hof	•	2-10	1-2	0-0	0	0	0	1	5	3	2	0	1	29
21	Errykah Davenport		6-8	0-0	10-12	3	4	4	4	22	0	3	2	1	16 29
30 00	Kevanna Harris		4-5	1-1	4-5	2	8	10	2	13	1	3	0	1	29
12	Sarah Mortensen		3-5	2-3	0-0	1	1	2	1	8	1	1	0	1	18
12	Taylor Mason		1-3	1-1	0-0	2	0	2	0	3	0	0	0	0	7
20	Kelsev Marshall		5-10	2-7	2-2	1	2	3	3	14	1	1	0	2	28
51	Serena-Lynn Geldof		0-1	0-0	0-2	0	0	0	0	0	0	0	0	0	3
51	Team		0-1	0.0	0-2	2	0	2	0	0	0	0	0	0	5
-	Totals		25-56	7-16	25-33	14	22	36	17	82	10	15	4	6	200
	-FG %: 7.17 41.2% 2nd 3FG %: 2-2 100.0% FT %: 4-7 57.1% rginia Tech 78 • 14-1	7-13 4-6 9-13	53.8% 66.7% 69.2%	3rd: 8-16 1-4 2-2	50.0% 25.0% 100.0%	4th:	3-10 0-4 10-1		0.0% 0.0% 0.9%	Gam	e: 25- 7- 25-	16 4	14.6% 13.8% 75.8%		Deadball lebounds 5
VII	ginia i ech 78 • 14-1	5, 3-1	Total	3-Ptr		01	noun								
	Plaver			FG-FGA	FT-FTA				PF	TP	A	то	Blk	Stl	Min
01	Taylor Emery		6-12	1-4	1-2	2	6	8	1	14	1	3	1	0	36
	Taylor Emery Kendyl Brooks	•	6-12 1-5	1-4	1-2	2	6	8	1	14		3			
10								0			1		1	0	36
10 11	Kendyl Brooks Regan Magarity	•	1-5	1-5	0-0	0	0	Ő	3	3	1 0	Ö	1	0	36 23
10 11 23	Kendyl Brooks Regan Magarity Rachel Camp Alexis Jean	:	1-5 5-9	1-5 4-6	0-0 3-4	0	0	0 9 5 2	3 3 2 4	3 17	1 0 1	0	1 0 1	0 1 0 1 1 1	36 23 34
10 11 23 25	Kendyl Brooks Regan Magarity Rachel Camp Alexis Jean Aisha Sheppard	•	1-5 5-9 9-15 0-5 2-7	1-5 4-6 1-4 0-1 1-5	0-0 3-4 6-7 0-0 1-1	0520	0 4 3 2 1	0 9 5 2 1	3 3 2 4 2	3 17 25 0 6	1 0 1 2 2 1	0 5 1 2 1	1 0 1 0 0	0 0 1 0 1 0	36 23 34 35 21 15
10 11 23 25 02	Kendyl Brooks Regan Magarity Rachel Camp Alexis Jean Aisha Sheppard Chanette Hicks	•	1-5 5-9 9-15 0-5 2-7 4-7	1-5 4-6 1-4 0-1 1-5 0-0	0-0 3-4 6-7 0-0 1-1 5-8	0 5 2 0 0 2 0 2	0 4 3 2 1	0 9 5 2 1 3	3 3 2 4 2 5	3 17 25 0 6 13	1 0 1 2 2 1 4	05122	1 0 1 0 0 1 1	0 0 1 0 1 0 1	36 23 34 35 21 15 29
10 11 23 25 02 12	Kendyl Brooks Regan Magarity Rachel Camp Alexis Jean Aisha Sheppard Chanette Hicks Kaela Kinder	•	1-5 5-9 9-15 0-5 2-7 4-7 0-0	1-5 4-6 1-4 0-1 1-5 0-0 0-0	0-0 3-4 6-7 0-0 1-1 5-8 0-0	0 5 2 0 0 2 0 2 0	0 4 3 2 1 1 1	0 9 5 2 1 3 1	3 2 4 2 5 2	3 17 25 0 6 13 0	1 0 1 2 2 1 4 0	0 5 1 2 1 2 2 2	1 0 0 0 1 1 1 0	0 0 1 0 1 0 1 0	36 23 34 35 21 15 29 4
10 11 23 25 02 12 14	Kendyl Brooks Regan Magarity Rachel Camp Alexis Jean Aisha Sheppard Chanette Hicks Kaela Kinder Michelle Berry	•	1-5 5-9 9-15 0-5 2-7 4-7	1-5 4-6 1-4 0-1 1-5 0-0	0-0 3-4 6-7 0-0 1-1 5-8	0 5 2 0 0 2 0 1	0 4 3 2 1 1 1 1	0 9 5 2 1 3 1 2	3 3 2 4 2 5	3 17 25 0 6 13	1 0 1 2 2 1 4	05122	1 0 1 0 0 1 1	0 0 1 0 1 0 1	36 23 34 35 21 15 29
10 11 23 25 02 12 14	Kendyl Brooks Regan Magarity Rachel Camp Alexis Jean Aisha Sheppard Chanette Hicks Kaela Kinder Michelle Berry Team	•	1-5 5-9 9-15 0-5 2-7 4-7 0-0 0-2	1-5 4-6 1-4 0-1 1-5 0-0 0-0 0-0 0-1	0-0 3-4 6-7 0-0 1-1 5-8 0-0 0-0 0-0	052000000000000000000000000000000000000	0 4 3 2 1 1 1 1 1 0	0 9 5 2 1 3 1 2 1 2	3 3 2 4 2 5 2 2 2	3 17 25 0 6 13 0 0	1 0 1 2 2 1 4 0 0	0 5 1 2 1 2 2 0	1 0 0 1 1 1 0 1	0 0 1 0 1 0 1 0 0	36 23 34 35 21 15 29 4 3
10 11 23 25 02 12 14	Kendyl Brooks Regan Magarity Rachel Camp Alexis Jean Aisha Sheppard Chanette Hicks Kaela Kinder Michelle Berry	•	1-5 5-9 9-15 0-5 2-7 4-7 0-0	1-5 4-6 1-4 0-1 1-5 0-0 0-0 0-0 0-1	0-0 3-4 6-7 0-0 1-1 5-8 0-0	0 5 2 0 0 2 0 1	0 4 3 2 1 1 1 1	0 9 5 2 1 3 1 2	3 3 2 4 2 5 2 2 2	3 17 25 0 6 13 0	1 0 1 2 2 1 4 0 0	0 5 1 2 1 2 2 2	1 0 0 0 1 1 1 0	0 0 1 0 1 0 0 3	36 23 34 35 21 15 29 4 3 200
10 11 23 25 02 12 14 20	Kéndyl Brooks Regan Magarity Rachel Camp Alexis Jean Alsha Sheppard Chanette Hicks Kaela Kinder Michelle Berry Team Totals Totals	* * * *	1-5 5-9 9-15 0-5 2-7 4-7 0-0 0-2 27-62 41.7% 16.7% 71.4%	1-5 4-6 1-4 0-1 1-5 0-0 0-0 0-1 8-26 3rd: 9-18 3-6 6-8	0-0 3-4 6-7 0-0 1-1 5-8 0-0 0-0 0-0 16-22	0 5 2 0 0 2 0 1 1 1 3	0 4 3 2 1 1 1 1 1 0	0 9 5 2 1 3 1 2 1 32 32	3 3 2 4 2 5 2 2 2	3 17 25 0 6 13 0 0 78	1 0 1 2 2 1 4 0 0	0 5 1 2 1 2 0 16	1 0 0 1 1 1 0 1	0 0 1 0 1 0 1 0 0 3	36 23 34 35 21 15 29 4 3
10 11 23 25 02 12 14 20 1st	Kendyl Brooks Regan Magarity Rachel Camp Alexis Jean Alisha Sheppard Chanette Hicks Kaela Kinder Michelle Berry Team Totals Totals	* * * 5-12 1-6 5-7 n Lync	1-5 5-9 9-15 0-5 2-7 4-7 0-0 0-2 27-62 27-62 27-62	1-5 4-6 1-4 0-1 1-5 0-0 0-1 0-1 8-26 3rd: 9-18 3rd: 9-18 3rd: 9-18 6-8 Marsh	0-0 3-4 6-7 0-0 1-1 5-8 0-0 0-0 16-22	0 5 2 0 0 2 0 1 1 1 3	0 4 3 2 1 1 1 1 1 1 9 19	0 9 5 2 1 3 1 2 1 32 32	3 3 2 4 2 5 2 2 2 2 2 2 4 6.7%	3 17 25 0 6 13 0 0 78	1 0 1 2 2 1 4 0 0 11 * 27- * 27- *	0 5 1 2 1 2 0 16	1 0 1 0 1 1 1 0 1 1 5	0 0 1 0 1 0 1 0 0 3	36 23 34 35 21 15 29 4 3 200 Deadball lebounds
Offic Fech Atte	Kendyl Brooks Regan Magarity Rachel Camp Alexis Jean Alsha Sheppard Chanette Hicks Kaela Kinder Michelle Berry Team Totals Totals Cr64: 6-17 35-3% 2017 8-10 2028 2018 Kamer Person Kathlee unical fouds: Mami-None. V ndance: 2878	* * * * * * * * * * * * * * * * * *	1-5 5-9 9-15 0-5 2-7 4-7 0-0 0-2 27-62 41.7% 16.7% 71.4% 57.4% 57.4% h, Dawn I Tech-Non	1-5 4-6 1-4 0-1 1-5 0-0 0-0 0-1 8-26 3rd: 9-16 3-6 6-8 Marsh e.	0-0 3-4 6-7 0-0 1-1 5-8 0-0 0-0 0-0 16-22 50.0% 50.0% 75.0%	0 5 2 0 0 2 0 1 1 1 3	0 4 3 2 1 1 1 1 1 1 1 1 9 7.41 2-4 5-7	0 9 5 2 1 3 1 2 1 32 32 32 4 5 7	3 3 2 4 2 5 2 2 2 2 2 4 6.7% 0.0% 1.4%	3 17 25 0 6 13 0 0 0 78 Gam	1 0 1 2 2 1 4 0 0 0 11 11 *: 27- 8- 16-	0 5 1 2 1 2 2 0 16 62 22 2nd	1 0 0 1 1 1 0 1 1 5 5 43.5% 6 0.8% 5 72.7%	0 0 1 0 1 0 1 0 0 3 8	36 23 34 35 21 15 29 4 3 200 Deadball tebounds 6,1
10 11 23 25 02 12 14 20 1st Offic Fech Atte Sco Mia	Kendyl Brooks Regan Magarity Rachel Camp Alexis Jean Alsha Sheppard Chanette Hicks Kaela Kinder Michelle Berry Team Totals Totals Cr64: 6-17 35-3% 2017 8-10 2028 2018 Kamer Person Kathlee unical fouds: Mami-None. V ndance: 2878	* * *	1-5 5-9 9-15 0-5 2-7 4-7 0-0 0-2 27-62 41.7% 16.7% 15.7% 15.7% 16.7%	1-5 4-6 1-4 0-1 1-5 0-0 0-0 0-1 8-26 3-6 8-26 3-6-8 Marsh e.	0-0 3-4 6-7 0-0 1-1 5-8 0-0 0-0 16-22 \$0.0% \$5.0%	0 5 2 0 0 2 0 1 1 1 3	0 4 3 2 1 1 1 1 1 1 9 19	0 9 5 2 1 3 1 2 1 32 32 32 4 5 7	3 3 2 4 2 5 2 2 2 2 2 2 2 2 2 2 2 2 2 2 2 2	3 17 25 0 6 13 0 0 0 78 Gam	1 0 1 2 2 1 4 0 0 1 1 1 4 0 0 1 1 1 4 0 0 1 1 1 4 0 0 1 1 1 2 2 1 4 0 0 1 1 1 2 2 1 1 4 0 0 1 1 1 1 1 1 1 1 1 1 1 1 1 1 1	0 5 1 2 1 2 2 0 16 62 22 2nd	1 0 0 1 1 1 0 1 1 5 33.5% 5 30.8% 5 22.7%	0 0 1 0 1 0 1 0 0 3 8 8 8 8 8 8 8 8 8 8 8 8 8 8 8 8 8	36 23 34 35 21 15 29 4 3 200 Deadball lebounds

	icial Basketball Box So mi vs North Carolina	or	e Gar	ne Tota	als Fi	nal s	Stati	isti	ics						
)2/	04/18 2:00 p.m. at C	arn	nichael	Arena,	Chape	Hill									
Mia	mi 92 • 16-7, 6-4 AC	с													
			Total	3-Ptr		Reb	ound	ls .							
	Player		FG-FGA	FG-FGA	FT-FTA	Off I	Def 1	Tot	PF	TP	A	то	Blk	Stl	Min
1	Emese Hof	f	3-6	0-0	1-2	0	5	5	3	7	3	1	1	0	18
0	Erykah Davenport	f	9-16	0-0	2-2	3	8	11	4	20	0	0	1	2	26
13	Endia Banks	q	4-7	1-1	0-0	3	5	8	2	9	6	2	0	0	32
14	Shaneese Bailey	9	4-6	0-0	3-4	2	2	4	1	11	1	0	0	1	23
15	Mykea Gray	q	4-12	2-5	4-4	0	1	1	3	14	3	1	0	1	23
10	Keyanna Harris		2-5	0-1	0-0	1	1	2	3	4	3	1	0	1	16
2	Sarah Mortensen		5-9	3-3	0-0	1	3	4	1	13	2	0	0	1	20
13	Taylor Mason		2-5	0-0	0-0	0	1	1	1	4	1	1	0	0	11
10	Kelsey Marshall		4-8	2-4	0-0	0	4	4	0	10	2	2	0	1	25
51	Serena-Lynn Geldof		0-1	0-0	0-0	1	0	1	0	0	0	0	0	0	6
	Team					2	2	4							
	Totals		37-75	8-14	10-12	13	32	45	18	92	21	8	2	7	200
1st		-24 3-5 1-2	37.5% 60.0% 50.0%	3rd: 12-11 3-4 1-2	66.7% 75.0% 50.0%	4th:	6-13 1-2 6-6	50	6.2% 0.0% 0.0%	Game	: 37- 8-: 10-	75 4 14 5 12 8	9.3% 7.1% 3.3%		ebounds
No	rth Carolina 72 • 14-9	. 4	-6 ACC												
			Total	3-Ptr		Reb	ound	ls							
	Player		FG-FGA	FG-FGA	FT-FTA	Off	Def 1	Tot	PF	TP	А	то	Blk	Stl	Min
10	Jaelynn Murray	f	1-6	0-2	0-0	1	7	8	2	2	1	0	4	0	25
14	Janelle Bailey	c	5-10	0-0	4-5	1	5	6	4	14	1	3	3	1	32
01	Taylor Koenen	q	4-13	0-5	0-2	1	5	6	1	8	5	1	3	1	32
0	Jamie Cherry	q	2-11	2-7	6-6	1	0	1	1	12	5	4	0	0	36
2	Paris Kea	9	11-16	5-5	4-5	1	2	3	3	31	1	2	1	2	39
14	Jocelyn Jones		1-1	0-0	0-0	0	1	1	0	2	0	2	0	0	2
1	Emily Sullivan		0-0	0-0	0-0	0	0	0	0	0	0	0	0	0	2
4	Liz Roberts		0-0	0-0	0-0	0	0	0	0	0	0	0	0	0	1
5	Olivia Smith		0-1	0-1	0-0	0	1	1	0	0	1	0	0	0	11
20	Leah Church		1-6	1-5	0-0	0	3	3	2	3	0	0	0	0	15
14	Naomi Van Nes		0-0	0-0	0-0	0	1	1	0	0	0	0	0	0	5
	Team					1	0	1							
	Totals		25-64	8-25	14-18	6	25	31	13	72	14	12	11	4	200
	FG %: 7-16 43.8% 2nd: 5 3FG %: 1-6 16.7% FT %: 4-5 80.0%	-14 2-6 5-5	35.7% 33.3% 100.0%	3rd: 5-17 1-4 5-6	29.4% 25.0% 83.3%	4th:	8-17 4-9 0-2	- 44	7.1% 4.4% 0.0%	Game	: 25- 8-3 14-		9.1% 2.0% 7.8%		eadball ebounds
ech	ials: Edward Sidlasky, Dan Ou nical fouls: Miami-None. Nort ndance: 3549														
ico	re by periods 1	st	2nd 3rd	4th	Total				In	of		2nd	Fa		
liar	ni 2	23	22 28	19	92		Points		Paint	T/I		hance			Bench
Vort	h Carolina 1	9	17 16	20	72		UM NC		48 26	16	2	9 7	8	4	31 5
	FG - UM 4th-02:25. NC 4th-00:19								c.	nne ti	he	time			

Official Basketball Box Score Game Totals Final Statistics #23/23 NC State vs Miami 02/08/18 7:02 p.m. at Watsco Center Coral Gables, Fla.														
#23/23 NC State 48 •	19-6	, 8-4 A	CC 3-Ptr		0-1	houn								
## Player				FT-FTA		Def			TP			Blk		Min
01 Aislinn Konig	•	2-13	1-9	0-0	0	4	4	1	5	2	1	0	1	38
02 Kaila Ealey	•	1-11	1-4	3-4	1	4	5	2	6	2	5	0	1	36
05 Chelsea Nelson 11 Kiara Leslie	•	5-9	0-0	1-4	2	3	5	5	11	1	2	0	4	28
11 Kiara Leslie 32 Akela Maize		0-8	0-5	2-2	1	4	5	4	2	1	4	2	4	27
32 Akeid Malze		0-0	0-0	0-0	0	0	0	0	0	0	0	0	0	0+
24 Frika Cassell		5-7	1-3	0-0	8	3	11	1	11	1	1	0	1	25
so Armani Hawkins		1-3	0-2	0-0	0	0	0	0	2	0	0	0	0	8
Team		1-5	0-2	0-0	2	4	6	0	-	0	0	0	0	0
Totals		17-64	3-23	11-17	15	27	42	15	48	9	14	4	9	200
1st - FG %: 6-20 30.0% 2nd: 3FG %: 1-8 12.5% FT %: 4-5 80.0%	2-13 0-4 5-6	15.4% 0.0% 83.3%	3rd: 5-14 2-6 0-2	35.7% 33.3% 0.0%	4th:	4-17 0-5 2-4	- 1	3.5% 0.0% 0.0%	Game	: 17- 3-2 11-	64 2 23 2 17 6	16.6% 13.0% 54.7%		eadball ebounds 6
Miami 52 • 17-7, 7-4 A	сс	Total	3-Ptr		Ret	boun	ds							
## Plaver		FG-FGA	FG-FGA	FT-FTA	Off	Def	Tot	PF	TP	А	то	Blk	Stl	Min
03 Endia Banks		0-3	0-1	0-0	0	1	1	1	0	1	2	1	0	24
04 Shaneese Bailey		1-4	0-0	2-2	0	0	0	2	4	0	2	1	0	18
os Mykea Gray		2-7	0-2	0-0	0	7	7	3	4	2	3	0	1	29
21 Emese Hof		5-8	0-0	3-6	0	5	5	3	13	1	5	3	0	33
30 Erykah Davenport	•	0-2	0-0	0-0	1	4	5	3	0	0	3	2	0	18
00 Keyanna Harris		7-11	2-3	1-3	1	6	7	1	17	1	0	0	3	31
12 Sarah Mortensen		0-2	0-1	0-0	0	2	2	1	0	0	0	0	0	12
13 Taylor Mason		0-0	0-0	0-0	0	1	1	1	0	0	0	0	0	5
20 Kelsey Marshall		5-9	2-5	2-2	0	2	2	0	14	0	1	0	2	25
51 Serena-Lynn Geldof		0-1	0-0	0-0	0	2	2	3	0	0	0	1	0	5
Team Totals		20-47	4-12	8-13	2	32	34	18	52	5	18	8	6	200
	4-15 0-5 0-0	26.7% 0.0% 0.0%	3rd: 5-8 1-2 0-0	62.5% 50.0% 0.0%		5-10 0-0 4-7	51	0.0%		: 20- 4-1 8-1	47 4	12.6% 13.3% 51.5%	-	eadball ebounds 3
Officials: Maj Forsberg, Billy Sm Technical fouls: #23/23 NC Stat Attendance: 786				arota										
Score by periods	1st	2nd 3rd		Total		Point		In Paint	Of		2nd	Fa Bo		Bench
#23/23 NC State	17	9 12		48		ST	5	14	T/\ 6		hanc 11	e Bre		13
Miami	19	8 11	14	52		ŬМ		28	18	8	4	ě		31
Last FG - ST 4th-02:26, UM 4th-00: Largest lead - ST by 7 3rd-06:08, U ST led for 11:44. UM led for 24:31.	M by 7								core ti ead ch					

Official Basketball Box Score Game Totals Final Statistics #12/12 Florida State vs Miami														
02/11/18 4:02 p.m. at			ter C	oral Ga	bles	, Fla	ı.							
#12/12 Florida State 9			3 400											
#12/12 FIORIDA State 9		Total	3-Ptr		Rok		de la							
## Plaver			FG-FGA	-		Def '		PF	TP	А	то	Blk	Stil	Min
Shakavla Thomas	f	9-17	0-0	1-2	0	5	5	2	19	0	2	1	2	24
5 Ama Degbeon	c	4-6	0-0	1-2	2	5	7	4	9	1	1	1	1	29
Chatrice White	c	6-9	1-2	1-2	3	2	5	4	14	1	4	1	3	29
Al Alix	a	2-5	1-2	0-0	0	1	1	2	5	4	2	0	1	21
	9	7-14	4-9	3-3	0	3	3	2	21	3	2	0	1	36
Imani Wright I ho Lopez	4	0-0	0-0	0-0	0	2	2	2	0	1	1	Ő	Ó	3
Nicki Ekhomu		1-3	0-0	3-6	3	4	7	2	5	2	2	0	0	21
Nausia Woolfolk		5-8	0-2	8-10	2	7	9	3	18	10	5	1	4	33
Savannah Wilkinson		0-0	0-2	0-10	0	1	1	1	10	0	0	0	1	8
Team		0.0	0.0	0.0	1	2	3	-	0	0	1	0	-	0
Totals		34-62	6-16	17-26	11		43	22	91	22	20	4	13	200
ist - FG %: 11-20 55.0% 2nd: 3FG %: 4-8 50.0%	9-15	60.0%	3rd: 7-15	46.7%	4th:	7-12	58	13%	Gam	a: 34-	62 ! 16	54.8%		eadball ebounds
FT %: 2-4 50.0%	5-6	83.3%	4-6	66.7%		6-10	60	.0%		17-	26 1	55.4%		3
liami 71 • 17-8, 7-5 A	cc													
	~~	Total	3-Ptr		Roh		-le							
# Player			FG-FGA	ET.ETA				PF	TP	А	то	DII/	Stl	Min
Emese Hof	f	0-2	0-0	1-2	0	0	0	3	1	0	2	0	0	18
Ervkah Davenport	f	8-13	0-0	5-5	3	9	12	4	21	0	7	2	3	27
Endia Banks		3-4	0-0	0-0	0	2	2	4	6	2	1	2	0	27
Shaneese Bailev	9	1-3	0-0	2-2	0	2	2	3	4	0	0	0	2	23
Mykea Grav		2-9	1-5	3-5	0	1	1	3	- 8	5	3	0	3	30
	9	5-12	1-1	2-4	1	4	5	3	13	2	1	0	2	28
Keyanna Harris Sarah Mortensen		0-2	0-2	0-0	Ô	1	1	0	10	0	1	0	0	17
Taylor Mason		2-3	1-1	1-2	0	0	0	0	6	2	2	0	0	13
Kelsev Marshall		3-10	2-4	2-4	0	1	1	3	10	2	2	0	0	18
		1-1	0-0	0-0	0	0	0	0	2	0	0	0	0	10
Serena-Lynn Geldof Team		1-1	0-0	0-0	3	2	5	U	2	U	U	U	U	2
Totals		25-59	5-14	16-24	7	22	29	23	71	13	20	2	10	200
					1.1							-		
at - FG %: 5-13 38.5% 2nd: 3FG %: 3-5 60.0%	7-14	50.0% 100.0%	3rd: 7-16 1-3	43.8%	4th:	6-16	37	.5%	Gam	e: 25	59	42.4%		eadball ebounds
FT %: 5-6 83.3%	3-5	60.0%	3-5	60.0%		5-8	62	.5%		16		56.7%	n.	3,1
icials: Joseph Vaszily, Jeffrey	Smith	n, Jennifer	Rezac											
chnical fouls: #12/12 Florida														
tendance: 2527														
core by periods	1st	2nd 3rd	4th	Total				In	0	ff	2nd	Fa	st	
12/12 Florida State	28	24 19		91		Point	s	Paint	Τ/	0 0	hanc	e Bro	sak	Bench
iami	18	18 18		71		FSU		46	3		12	1		23
		- 10	1 22	-		JIN		32	1	-	2			21
st FG - FSU 4th-00:20, UM 4th-0									core t					
argest lead - FSU by 24 2nd-04:51 SU led for 38:20. UM led for 00:34								Le	ead ch	ange	d - 4	times		
50 No 101 50.20. UPI 100 101 00:54	. odili	- mes 000	101 01:00.				-			-	-		-	

Miami Player High/Low Analysis (as of Feb 11, 2018) All games

Miami - INDIVIDUAL GAME HIGHS

Points	27		Mykea Gray vs FIU (11/10/17)
1 on to	24		Erykah Davenport at #2/2 Notre Dame (01/04/18)
	24		Mykea Gray vs Bethune-Cookman (12/28/17)
	22		Erykah Davenport at Virginia Tech (01/28/18)
	21		Erykah Davenport vs #12/12 Florida State (02/11/18)
	21		Erykah Davenport vs Syracuse (01/18/18)
	21		Emese Hof vs Sacramento State (12/18/17)
	21		Mykea Gray vs #15/15 Maryland (11/26/17)
	21		Mykea Gray vs Vermont (11/12/17)
Field Goals Made	12		Erykah Davenport at #2/2 Notre Dame (01/04/18)
	10		Erykah Davenport vs Syracuse (01/18/18)
	10		Emese Hof vs Sacramento State (12/18/17)
Field Goal Att.	19		Erykah Davenport at #2/2 Notre Dame (01/04/18)
	17		Mykea Gray vs Vermont (11/12/17)
FG Pct (min 5 made)	.833	(10-12)	Emese Hof vs Sacramento State (12/18/17)
	.833	(5-6)	Shaneese Bailey vs Wake Forest (01/07/18)
3-Point FG Made	4		Kelsey Marshall at Clemson (01/14/18)
	4		Mykea Gray vs Bethune-Cookman (12/28/17)
	4		Kelsey Marshall vs Bethune-Cookman (12/28/17)
	4		Mykea Gray vs Vermont (11/12/17)
3-Point FG Att.	9		Kelsey Marshall vs $#15/15$ Maryland $(11/26/17)$
	8		Kelsey Marshall vs Bethune-Cookman (12/28/17)
	8		Kelsey Marshall vs New Orleans (11/21/17)
	8		Mykea Gray vs Vermont (11/12/17)
	8		Mykea Gray vs FIU (11/10/17)
3-Pt FG Pct (min 2 made)	1.000	(3-3)	Sarah Mortensen at North Carolina (02/04/18)
	1.000	(2-2)	Keyanna Harris vs Southern Illinois (12/20/17)
Free Throws Made	10	(= =)	Erykah Davenport at Virginia Tech (01/28/18)
	8		Erykah Davenport vs Maine (11/24/17)
	8		Mykea Gray vs FIU (11/10/17)
Free Throw Att.	12		Erykah Davenport at Virginia Tech (01/28/18)
	11		Mykea Gray vs FIU (11/10/17)
FT Pct (min 3 made)	1.000	(6-6)	Emese Hof vs $\#4/4$ Louisville (01/25/18)
i i i ee (iiiii 5 iiidde)	1.000	(6-6)	Endia Banks vs Michigan State (11/30/17)
	1.000	(5-5)	Erykah Davenport vs #12/12 Florida State (02/11/18)
	1.000	(5-5)	Mykea Gray at Colorado (11/18/17)
	1.000	(4-4)	Mykea Gray at North Carolina (02/04/18)
	1.000	(4-4)	Shaneese Bailey at Boston College (01/21/18)
	1.000	(4-4)	Mykea Gray vs Syracuse (01/18/18)
	1.000	(4-4)	Shaneese Bailey at #13/12 Florida State (01/11/18)
	1.000	(4-4)	Mykea Gray vs Bethune-Cookman (12/28/17)
	1.000	(4-4)	Shaneese Bailey vs Southern Illinois (12/20/17)
	1.000	(4-4)	Neydja Petithomme vs Michigan State (11/30/17)
	1.000	(3-3)	Kelsey Marshall vs Southern Illinois (12/20/17)
	1.000	(3-3)	Mykea Gray vs Southern Illinois (12/20/17)
	1.000	(3-3)	Erykah Davenport vs St. John's (12/03/17)
Rebounds	1.000	(3.5)	Erykah Davenport vs New Orleans (11/21/17)
	15		Erykah Davenport vs #15/15 Maryland (11/26/17)
Assists	8		Endia Banks vs $\#$ 20/23 Kentucky (12/10/17)
	6		Endia Banks at North Carolina (02/04/18)
	6		Endia Banks at $\#2/2$ Notre Dame $(01/04/18)$
	6		Neydja Petithomme vs Sacramento State (12/18/17)
	6		Keyanna Harris vs New Orleans (11/21/17)
	0		(11/21/17)

Steals	6	Erykah Davenport vs #4/4 Louisville (01/25/18)
	6	Keyanna Harris vs Southern Illinois (12/20/17)
Blocked Shots	4	Emese Hof vs Wake Forest (01/07/18)
	4	Emese Hof vs Sacramento State (12/18/17)
	4	Serena-Lynn Geldof vs Vermont (11/12/17)
Turnovers	8	Mykea Gray vs Alabama State (12/15/17)
	7	Erykah Davenport vs #12/12 Florida State (02/11/18)
	7	Endia Banks vs #14/15 Duke (12/31/17)
	7	Endia Banks vs Sacramento State (12/18/17)
Fouls	5	Keyanna Harris vs #4/4 Louisville (01/25/18)
	5	Emese Hof vs Syracuse (01/18/18)
	5	Shaneese Bailey at #2/2 Notre Dame (01/04/18)
	5	Serena-Lynn Geldof vs Sacramento State (12/18/17)
	5	Keyanna Harris at Colorado (11/18/17)
Minutes	36	Endia Banks vs Southern Illinois (12/20/17)
	35	Shaneese Bailey at #2/2 Notre Dame (01/04/18)
	35	Erykah Davenport vs #20/23 Kentucky (12/10/17)
	35	Mykea Gray vs FIU (11/10/17)
	34	Mykea Gray vs #4/4 Louisville (01/25/18)
	34	Erykah Davenport vs #14/15 Duke (12/31/17)
	34	Mykea Gray vs #20/23 Kentucky (12/10/17)
	34	Endia Banks vs FIU (11/10/17)

Miami Team High/Low Analysis (as of Feb 11, 2018) All games

Miami - TEAM GAME HIGHS

POINTS	92		at North Carolina (02/04/18)
	85		BETHUNE-COOKMAN (12/28/17)
	82		at Virginia Tech (01/28/18)
	82		vs Sacramento State (12/18/17)
	80		MAINE (11/24/17)
FIELD GOALS MADE	37		at North Carolina (02/04/18)
	34		vs Sacramento State (12/18/17)
FIELD GOAL ATTEMPTS	77		ALABAMA STATE (12/15/17)
	75		at North Carolina (02/04/18)
	75		#15/15 MARYLAND (11/26/17)
FIELD GOAL PERCENTAGE	.531	(34-64)	vs Sacramento State (12/18/17)
	.493	(37-75)	at North Carolina (02/04/18)
3 PT FIELD GOALS MADE	10		BETHUNE-COOKMAN (12/28/17)
	8		at North Carolina (02/04/18)
3 PT FG ATTEMPTS	25		BETHUNE-COOKMAN (12/28/17)
	25		NEW ORLEANS (11/21/17)
3 PT FG PERCENTAGE	.571	(8-14)	at North Carolina (02/04/18)
	.500	(6-12)	at Clemson (01/14/18)
FREE THROWS MADE	25		at Virginia Tech (01/28/18)
	23		NEW ORLEANS (11/21/17)
FREE THROW ATTEMPTS	37		NEW ORLEANS (11/21/17)
	33		at Virginia Tech (01/28/18)
FREE THROW PERCENTAGE	.929	(13-14)	BETHUNE-COOKMAN (12/28/17)
	.833	(10-12)	at North Carolina (02/04/18)
REBOUNDS	59		ALABAMA STATE (12/15/17)
	53		vs Sacramento State (12/18/17)
ASSISTS	23		ALABAMA STATE (12/15/17)
	21		at North Carolina (02/04/18)
STEALS	17		BETHUNE-COOKMAN (12/28/17)
	17		ALABAMA STATE (12/15/17)
BLOCKED SHOTS	8		#23/23 NC STATE (02/08/18)
	7		vs Sacramento State (12/18/17)
TURNOVERS	25		vs Sacramento State (12/18/17)
	24		WAKE FOREST (01/07/18)
FOULS	27		at Colorado (11/18/17)
	26		#4/4 LOUISVILLE (01/25/18)
	26		at Clemson (01/14/18)

Miami Season Schedule/Results & Leaders (as of Feb 11, 2018) All games

RECORD:	OVERALL	НОМЕ		AWAY	NEUTRAL	
ALL GAMES	17-8	11-5		4-3	2-0	
CONFERENCE		3-3		4-2	0-0	
NON-CONFER	RENCE 10-3	8-2		0-1	2-0	
Date	Opponent		Score	Att	High Points	High Rebounds
11/10/17	FIU	W	77-69	1073	8 (27)Mykea Gray	(9)Erykah Davenport
11/12/17	VERMONT	W	73-49	772	' (21)Mykea Gray	(6)Erykah Davenport
11/18/17	at Colorado		61-67	L 1450) (11)Endia Banks	(8)Erykah Davenport
11/21/17	NEW ORLEANS	W	76-46	2005	6 (16)Erykah Davenport	(19)Erykah Davenport
11/24/17	^MAINE	W	80-70	713	(20)Erykah Davenport	(11)Erykah Davenport
11/26/17	^#15/15 MARYLAND		71-79	L 884	(21)Mykea Gray	(15)Erykah Davenport
11/30/17	IMICHIGAN STATE	W	67-57	1062	(12)Erykah Davenport	(9)Emese Hof
12/03/17	ST. JOHN'S		64-74	L 665	5 (10)Endia Banks	(8)Erykah Davenport
12/10/17	#20/23 KENTUCKY	W	65-54	868	3 (13)Endia Banks	(12)Erykah Davenport
12/15/17	ALABAMA STATE	W	79-31	929) (18)Mykea Gray	(10)Emese Hof
						(10)Shaneese Bailey
12/18/17	<pre>#vs Sacramento State</pre>	W	82-56	105	5 (21)Emese Hof	(10)Endia Banks
						(10)Emese Hof
12/20/17	#vs Southern Illinois	W	75-65	116	5 (14)Keyanna Harris	(6)Endia Banks
					(14)Endia Banks	(6)Emese Hof
12/28/17	BETHUNE-COOKMAN	W	85-39	793	3 (24)Mykea Gray	(9)Erykah Davenport
12/31/17	*#14/15 DUKE	W	51-48	878	3 (13)Erykah Davenport	(14)Erykah Davenport
					(13)Shaneese Bailey	
01/04/18	*at #2/2 Notre Dame		76-83	L 7828	3 (24)Erykah Davenport	(8)Shaneese Bailey
01/07/18	*WAKE FOREST		50-61	L 1138	3 (14)Emese Hof	(5)Emese Hof
						(5)Erykah Davenport
01/11/18	*at #13/12 Florida State		67-105		. (14)Endia Banks	(6)Endia Banks
01/14/18	*at Clemson	W	72-60	830) (19)Kelsey Marshall	(11)Emese Hof
						(11)Erykah Davenport
01/18/18	*SYRACUSE	W	72-67	63:	(21)Erykah Davenport	(13)Erykah Davenport
01/21/18	*at Boston College	W	65-43		(12)Shaneese Bailey	(10)Erykah Davenport
01/25/18	*#4/4 LOUISVILLE		74-84	L 2706	6 (20)Emese Hof	(9)Erykah Davenport
01/28/18	*at Virginia Tech	W	82-78		3 (22)Erykah Davenport	(10)Keyanna Harris
02/04/18	*at North Carolina	W	92-72		0 (20)Erykah Davenport	(11)Erykah Davenport
02/08/18	*#23/23 NC STATE	W	52-48	786	5 (17)Keyanna Harris	(7)Mykea Gray
						(7)Keyanna Harris
02/11/18	*#12/12 FLORIDA STATE		71-91	L 2527	' (21)Erykah Davenport	(12)Erykah Davenport

* = Conference game
^ = Miami Thanksgiving Tournament (Coral Gables, Fla.)
! = Big Ten/ACC Challenge (Coral Gables, Fla.)
= Puerto Rico Classic (Trujillo Alto, P.R.)

Attendance Summary	Games	Attend	Avg/Game
Home	16	18435	1152
Away	7	21048	3007
Neutral	2	221	110
Total	25	39704	1588

Miami Team Game-by-Game (as of Feb 11, 2018) All games

TEAM STATISTICS

				Total		3-Point	ers	Free thr	ows		Rebou	nds	I							
Opponent	Date	Score		fg-fga	pct	3fg-fga	pct	ft-fta	pct	off	def	tot	avg	pf	а	t/o	blk	stl	pts	avg
FIU	11/10/17	77-69	W	28-66	.424	3-15	.200	18-30	.600	17	31	48	48.0	24	13	20	4	10	77	77.0
VERMONT	11/12/17	73-49	W	25-60	.417	7-21	.333	16-27	.593	17	26	43	45.5	19	15	23	5	15	73	75.0
at Colorado	11/18/17	61-67	L	23-67	.343	4-18	.222	11-17	.647	12	26	38	43.0	27	14	19	3	8	61	70.3
NEW ORLEANS	11/21/17	76-46	W	25-64	.391	3-25	.120	23-37	.622	19	31	50	44.8	15	16	16	4	14	76	71.8
MAINE	11/24/17	80-70	W	27-58	.466	4-19	.211	22-31	.710	13	22	35	42.8	19	14	16	0	13	80	73.4
#15/15 MARYLAND	11/26/17	71-79	L	28-75	.373	7-21	.333	8-13	.615	20	20	40	42.3	19	9	16	2	7	71	73.0
MICHIGAN STATE	11/30/17	67-57	W	20-57	.351	6-20	.300	21-27	.778	17	22	39	41.9	21	11	16	1	9	67	72.1
ST. JOHN'S	12/03/17	64-74	L	21-58	.362	6-18	.333	16-20	.800	18	23	41	41.8	21	12	23	3	6	64	71.1
#20/23 KENTUCKY	12/10/17	65-54	W	24-60	.400	2-15	.133	15-28	.536	14	29	43	41.9	17	15	12	6	9	65	70.4
ALABAMA STATE	12/15/17	79-31	W	33-77	.429	5-21	.238	8-16	.500	24	35	59	43.6	15	23	19	5	17	79	71.3
vs Sacramento State	12/18/17	82-56	W	34-64	.531	4-16	.250	10-17	.588	10	43	53	44.5	17	20	25	7	8	82	72.3
vs Southern Illinois	12/20/17	75-65	W	26-54	.481	4-14	.286	19-26	.731	8	26	34	43.6	16	14	20	3	14	75	72.5
BETHUNE-COOKMAN	12/28/17	85-39	W	31-64	.484	10-25	.400	13-14	.929	11	30	41	43.4	17	19	16	5	17	85	73.5
#14/15 DUKE	12/31/17	51-48	W	20-53	.377	2-19	.105	9-12	.750	10	27	37	42.9	16	11	21	3	11	51	71.9
at #2/2 Notre Dame	01/04/18	76-83	L	32-68	.471	3-11	.273	9-12	.750	11	31	42	42.9	18	16	21	2	8	76	72.1
WAKE FOREST	01/07/18	50-61	L	22-48	.458	2-11	.182	4-6	.667	8	25	33	42.2	17	9	24	5	5	50	70.8
at #13/12 Florida State	01/11/18	67-105	L	21-60	.350	6-18	.333	19-26	.731	12	16	28	41.4	23	7	20	1	9	67	70.5
at Clemson	01/14/18	72-60	W	25-56	.446	6-12	.500	16-20	.800	12	25	37	41.2	26	10	18	2	9	72	70.6
SYRACUSE	01/18/18	72-67	W	29-70	.414	4-18	.222	10-14	.714	18	28	46	41.4	15	17	18	2	9	72	70.7
at Boston College	01/21/18	65-43	W	24-61	.393	7-16	.438	10-18	.556	14	26	40	41.3	12	15	12	4	10	65	70.4
#4/4 LOUISVILLE	01/25/18	74-84	L	24-60	.400	5-19	.263	21-29	.724	11	14	25	40.6	26	9	12	0	9	74	70.6
at Virginia Tech	01/28/18	82-78	W	25-56	.446	7-16	.438	25-33	.758	14	22	36	40.4	17	10	15	4	6	82	71.1
at North Carolina	02/04/18	92-72	W	37-75	.493	8-14	.571	10-12	.833	13	32	45	40.6	18	21	8	2	7	92	72.0
#23/23 NC STATE	02/08/18	52-48	W	20-47	.426	4-12	.333	8-13	.615	2	32	34	40.3	18	5	18	8	6		71.2
#12/12 FLORIDA STATE	02/11/18	71-91	L	25-59	.424	5-14	.357	16-24	.667	7	22	29	39.8	23	13	20	2	10	71	71.2
Miami		1779		649-1537	.422	124-428	.290	357-522	.684	332	664	996	39.8	476	338	448	83	246	1779	71.2
Opponents		1596		568-1472	.386	140-478	.293	320-473	.677	303	625	928	37.1	495	309	512	86	207	1596	63.8

Games played: 25 Points/game: 71.2 FG Pct: 42.2 3FG Pct: 29.0 FT Pct: 68.4 Rebounds/game: 39.8 Assists/game: 13.5 Turnovers/game: 17.9 Assist/turnover ratio: 0.8 Steals/game: 9.8 Blocks/game: 3.3

Miami Combined Team Statistics (as of Feb 11, 2018) Conference games only

RECORD:					OVERALL				IOME	AWAY				NEU [.]	TRA	۱L						
ALL GAMES					7-5		3-3			4-2					-0		_					
	CONFERENCE					7-5			3-3		4-2					-0 -0						
	NON-CONFERENCE					0-0			0-0			0-0										
					Total		3-Poi	nt	F-Thro	W		Rebou	nds									
##	Player	gp-gs	min	avg	fg-fga	fg%	3fg-fga	3fg%	ft-fta	ft%	off	def	tot	avg	pf	dq	а	to	blk	stl	pts	avg
30	Erykah Davenport	12-12	309	25.8	64-117	.547	0-0	.000	31-47	.660	39	63	102	8.5	40	0	8	29	10	21	159	13.3
20	Kelsey Marshall	12-0	230	19.2	34-83	.410	20-51	.392	18-22	.818	3	23	26	2.2	20	0	15	16	0	11	106	8.8
04	Shaneese Bailey	12-12	287	23.9	32-70	.457	0-4	.000	37-47	.787	14	25	39	3.3	24	1	13	20	3	7	101	8.4
05	Mykea Gray	12-12	292	24.3	30-113	.265	12-48	.250	29-33	.879	3	15	18	1.5	23	0	22	31	0	12	101	8.4
21	Emese Hof	11-1(255	23.2	37-71	.521	0-0	.000	18-28	.643	8	41	49	4.5	33	1	12	25	15	11	92	8.4
00	Keyanna Harris	12-2	280	23.3	37-81	.457	8-20	.400	10-17	.588	16	40	56	4.7	32	1	21	20	1	17	92	7.7
03	Endia Banks	12-12	300	25.0	35-80	.438	3-15	.200	10-13	.769	11	39	50	4.2	26	0	28	36	2	8	83	6.9
12	Sarah Mortensen	11-0		13.9	19-43	.442	10-22	.455	2-2	1.000	5	18	23	2.1	11	0	3	4	1	5	50	4.5
13	Taylor Mason	12-0		10.7	9-25	.360	2-5	.400	1-6	.167	5	2	7	0.6	8	0	6	7	0	0	21	1.8
15	Neydja Petithomm			15.0	5-21	.238	4-15	.267	0-0	.000	1	7	8	1.0	6	0	14	11	0	5	14	1.8
51	Serena-Lynn Geld		46		2-9	.222	0-0	.000	1-4	.250	2	6	8	1.0	6	0	1	1	3	2	5	0.6
•	Team			0.0	- •						25	21	46			Ū		7	Ū	_	Ū	0.0
	Total	12	2400		304-713	.426	59-180	328	157-219	.717	132	300	432	36.0	229	3	143	207	35	99	824	68.7
	Opponents	12	2400		304-726		67-236		165-239			297						208				70.0
	oppononte	12	2400		001720		07 200	.201	100 200	.000	100	201		01.2	220		112	200	02	102	010	10.0
			UM	OF	PP		_	Date		Opponent								Scor			Att.	
	SCORING			824		40		*	12/31/17	#14/15 DUKE						W		51-4			878	
	Points per game			68.7	70	.0		*	01/04/18		at #2/2 Notre Dame						L		76-8 50-6			828
	Scoring margin -1.3 FIELD GOALS-ATT 304-713				304-72	- 26		*	* 01/07/18 WAKE FOREST * 01/11/18 at #13/12 Florida State								L		138			
	Field goal pct .426			.419			*	01/11/18								L W		67-10 72-6			281 830	
	POINT FG-ATT			-180	67-23			*	01/18/18			RACUSE					W		72-6			631
3	-point FG pct			.328	.284			*	01/21/18			on Coll	eqe				W		65-4			232
	-pt FG made per ga	me		4.9		.6		*	01/25/18			UISVI					L		74-8	34	2	706
	EE THROWS-ATT		157-		165-239			*	01/28/18		at Virginia Tech						W		82-7			878
		ee throw pct .717			.69			*	02/04/18		at North Carolina						W		92-7			549
	F-Throws made per game 13.1 REBOUNDS 432			13 44			*	02/08/18		#23/23 NC STATE #12/12 FLORIDA STATE						W		52-48 78 71-91 252				
	ebounds per game			36.0	37			•	02/11/18	#	2/12	FLUR	DA 5	IAIE			L		/ 1-9	1	2	527
	ebounding margin			-1.2	•••	-		* =	Conferen	ce dan	ne											
	SISTS			143	17	72						ourna	ment	(Cora	Gable	es. F	la.)					
	ssists per game			11.9	14			^ = Miami Thanksgiving Tournament (Coral Gables, Fla.) ! = Big Ten/ACC Challenge (Coral Gables, Fla.)														
	RNOVERS			207		08		# =	= Puerto R	ico Cla	ssic (Trujillo	Alto,	P.R.)								
	urnovers per game			17.3	17	.3																
	urnover margin ssist/turnover ratio			+0.1 0.7	0	.8																
	EALS			99		02																
	teals per game			8.3		5.5																
	OCKS			35		52																
	locks per game			2.9		.3																
	TENDANCE			8666	1959																	
	ome games-Avg/Ga		6-1	444	6-326																	
N	eutral site-Avg/Gam	ne		-	0	-0																
	ore by Periods		nd 3r																			
Mia		218 2																				
Οp	ponents	210 2	04 21	4 21	∠ 040	U																

Miami Combined Team Statistics (as of Feb 11, 2018) All games

RECORD:					OVERALL				НОМЕ							TR/	۹L	_					
ALL GAMES						11-5			4-3					-0									
	CONFERENCE				7-5				3-3		4-2					-0							
	NON-CONFERENCE				10-3			8-2			0-1			2									
					Total 3-Poir			nt F-Throw			Rebounds												
## Player		qp-qs	min	avq	fg-fga	fg%		3fg%	ft-fta	ft%	off	def	tot	avg	pf	dq	а	to	blk	stl	pts	avg	
30 Erykah Daven	nort	<u>99 93</u> 24-24			112-213	.526	<u>0-0</u>	.000	64-99	.646	83	130	213	8.9	<u>69</u>	0	22	50	18	35		12.0	
05 Mykea Gray	pon	25-25			93-263		34-117	.291	71-90	.789	7	35	42	1.7	53	0	58	67	0		200	11.6	
20 Kelsey Marsha	all	24-0			65-183	.355		.2317	32-44	.705	8	42	50	2.1	41	0	28	38	0	22	202	8.4	
21 Emese Hof	all	22-18			73-139	.525	0-0	.000	33-50	.660	33		115	5.2	61	1	20	37	28		179	8.1	
03 Endia Banks		25-25	-		77-176	.438	6-36	.000	32-48	.667	30	80	110	4.4	47	0	70	73	20	26	192	7.7	
	lov	25-25			61-142	.430	4-23		52-40 65-88		35	64	99	4.4	47	1	25	43	2	16	192	7.6	
04 Shaneese Bai		25-17			68-162	.430	4-23 11-36	.174	05-00 17-29	.739	35 31	64 79		4.0 4.4	44 65		25 50	43 50				7.0 6.6	
00 Keyanna Harri							14-43	.306	7-11	.586			110	4.4 2.6		2		10	4	52			
12 Sarah Mortens		19-5		14.6		.400		.326		.636	20	29	49		23	0	6		3	8	85	4.5	
15 Neydja Petitho		21-0		13.4	22-62	.355	12-36	.333	11-14	.786	4	28	32	1.5	15	0	36	28	0	12	67	3.2	
51 Serena-Lynn (Geldof	21-0	201	9.6		.456	0-0	.000	9-21	.429	23	28	51	2.4	33	1	3	16	23		61	2.9	
13 Taylor Mason		25-0	292	11.7	20-60	.333	3-11	.273	16-28	.571	11	19	30	1.2	25	0	18	21	0	11	59	2.4	
Team											47	48	95			_		15					
Total		25	5000		649-1537		124-428		357-522	.684	332	664		39.8	476	5	338	448			1779	71.2	
Opponents		25	5000		568-1472	.386	140-478	.293	320-473	.677	303	625	928	37.1	495	-	309	512	86	207	1596	63.8	
TEAM STATISTIC	CS			UM	OF				Date	0	ppone	ent							Scor	e		Att.	
SCORING				779	159				11/10/17	FI	-						W		77-6		1	073	
Points per game				71.2	63	.8			11/12/17		ERMC						W		73-4			777	
Scoring margin FIELD GOALS-AT				- 568-1472				11/18/17								L					450		
Field goal pct	I			557 422	.386				11/21/17								W				2005 713		
3 POINT FG-ATT			124-		140-478				11/24/17 11/26/17	#15/15 MARYLAND							W L						
3-point FG pct				290					11/30/17	MICHIGAN STATE							W		67-5			062	
3-pt FG made pe	er game			5.0	5			12/03/17								L		64-7			665		
FREE THROWS-A	ATT		357-		320-47			12/10/17 #20/23 KENTUCKY								W		65-5	4	868			
Free throw pct				684	.67			12/15/17	MA ST					W		79-3		929					
F-Throws made	per game			14.3	12.8 928												W		82-56			105	
REBOUNDS Rebounds per ga	mo			996 39.8				12/20/17		vs Southern Illinois						W	75-65 85-39			116 703			
Rebounding man				+2.7					12/28/17 12/31/17		BETHUNE-COOKMAN #14/15 DUKE						W W		ბე-კ 51-4		793 878		
ASSISTS	9			338					01/04/18		at #2/2 Notre Dame						L		76-8		7828		
Assists per game	9			13.5	12.4				01/07/18			FORE					L		50-6		1138		
TURNOVERS				448	5′			01/11/18								L					281		
Turnovers per ga				17.9	20.5				01/14/18	at	Clem	son					W		72-6	0	830		
Turnover margin				+2.6	0	-			01/18/18		YRAC						W		72-6			631	
Assist/turnover ra	atio			0.8		.6			01/21/18			on Col					W		65-4			232	
STEALS Steals per game				246 9.8)7 .3			01/25/18			UISVI					L		74-8			706	
BLOCKS		9.8 83				.5 36			01/28/18 02/04/18			nia Teo n Carol					W W		82-7 92-7			878 549	
Blocks per game	1	3.3			3.4				02/04/18			NC ST					W		92-7 52-4			549 786	
ATTENDANCE		18435			2126			02/11/18			FLOR		TATE			L		71-9			527		
Home games-Av	g/Game		16-1		7-300						,						-			·	_		
Neutral site-Avg/	Game			-	2-11	10			Conferen														
0 1 5 1 1	-							^ =	Miami Th	anksgi	iving 1					es, F	Fla.)						
Score by Periods		st 2n							Big Ten/A						Fla.)								
Miami		53 41 98 36						# =	Puerto R	ico Cla	assic (I rujillo	o Alto,	Р.R.)									
Opponents	5	50 50	U 44	1 39	1 1090	5																	