

2019-20 @CANESHOOPS GAME NOTES

Miami Athletics Communications • 5821 San Amaro Drive • Coral Gables, FL 33146 • HurricaneSports.com Associate Director of Communications: Alex Schwartz • Email: alexschwartz@miami.edu • Phone: 609-802-3674/305-284-3249 Twitter: @CanesHoops | Instagram: @CanesHoops | Facebook: /CanesHoops

CONSISTENT CANES

Before two (2) starters missed the North Carolina game, Miami was the lone ACC team to use the same lineup in each contest.

UNCOMMON OCCURRENCE

Miami is looking to avoid dropping five (5) straight games for just the second time since February 2007 (prior: 1/19/19 to 2/2/19).

STREAK SNAPPED

From 2014-15 to 2017-18, Miami, Duke, North Carolina and 10 Virginia were the only teams with 10-plus ACC wins each year.

BLIPS ON THE RADAR

Five of Miami's seven losses to Virginia Tech under Coach L came in 2013-14 and 2018-19, with the Hurricanes posting an 11-2 mark in the series over his other six years at the helm.

HARDLY HOME

Virginia Tech is the first of just four teams Miami meets at the Watsco Center during an 11-game stretch from 1/21 to 2/29.

TERRIFIC TRIO

Miami is the only team with three of the ACC's top 15 scorers and the only one with three players averaging 14-plus points.

McGUST-KEY

17.4 Kameron McGusty is averaging 17.4 points on 49.3 percent shooting in wins and 10.9 points on a 36.6 percent clip in losses.

M-I-A FOR M-I-A

After playing in the first 82 games of his career and starting the past 52, Chris Lykes missed the last outing with a groin injury.

WINNING WAYS

With a 655-440 career record, Jim Larrañaga ranks No. 10 in victories among active DI coaches and places No. 38 all-time (min. 10 years at DI school). *More on pages 9-10*

2019-20 SCHEDULE

DATE	OPPONENT 1	TIME/SCORE (TV)
OCT. 30	FLAGLER (EXHIB.)	W, 86-65 (ACCNX)
NOV. 5	#5/5 LOUISVILLE*	L, 87-74 (ACCN)
NOV. 8	FLORIDA ATLANTIC	W, 74-60 (RSN)
Nov. 12	at UCF	W, 79-70 (CBSSN)
NOV. 16	QUINNIPIAC	W, 80-52 (ACCNX)
Nov. 21	vs. Missouri State [^]	W, 74-70 (ESPNU)
Nov. 22	vs. RV/RV Florida [^]	L, 78-58 (ESPN2)
Nov. 24	vs. RV/ UConn^	L, 80-55 (ESPN2)
Dec. 2	at Illinois+	W, 81-79 (ESPN2)
DEC. 14	ALABAMA A&M	W, 88-74 (ACCN)
Dec. 17	vs. Temple&	W, 78-77 (ESPNU)
DEC. 21	COPPIN STATE	W, 91-60 (ACCN)
Dec. 31	at Clemson*	W, 73-68 (OT) (ACCN)
JAN. 4	#2/2 DUKE*	L, 95-62 (ESPN)
Jan. 7	at #13/11 Louisville*	L, 74-58 (ESPN2)
JAN. 12	PITTSBURGH*	W, 66-58 (ACCN)
Jan. 15	at NC State*	L, 80-63 (RSN)
JAN. 18	#9/9 FLORIDA STATE*	L, 83-79 (OT) (ACCN)
Jan. 21	at #8 Duke*	L, 89-59 (ESPN)
Jan. 25	at North Carolina*	L, 94-71 (ESPN2)
JAN. 28	VIRGINIA TECH*	8 p.m. (ACCN)
Feb. 2	at Pittsburgh*	12 p.m. (ACCN)
FEB. 5	NC STATE*	8:30 p.m. (ACCN)
Feb. 8	at Florida State*	12 p.m. (ACCN)
FEB. 12	BOSTON COLLEGE*	7 p.m. (RSN)
FEB. 15	WAKE FOREST*	2 p.m. (RSN)
Feb. 19	at Virginia Tech*	9 p.m. (RSN)
Feb. 23	at Notre Dame*	6 p.m. (ACCN)
Feb. 29	at Georgia Tech*	6 p.m. / 8 p.m. (ACCN)
MARCH 4	VIRGINIA*	9 p.m. (ACCN)
MARCH 7	SYRACUSE*	4 p.m. (ACCN)
March 10-14	ACC Tournament (Greensboro, N.C.)	TBD (ESPN/2/ACCN)

BOLD CAPS - home game, played at the Watsco Center in Coral Gables, Fla.

- ACC game
- ^ Charleston Classic (Charleston, S.C.)
- Big Ten/ACC Challenge (Champaign, III.)
- & Air Force Reserve Basketball Hall of Fame Invitational (Brooklyn, N.Y.)

All times Eastern and subject to change

GAME 20 | JAN. 28, 2020 • 8 P.M. ET • CORAL GABLES, FLA.,



MIAMI HURRICANES (10-9, 2-7 ACC)

Head Coach: Jim Larrañaga (Providence, 1971)

Record at UM: 185-106 (ninth season), Career Record: 655-440 (36th season)



VIRGINIA TECH HOKIES (14-6, 5-4 ACC)

Head Coach: Mike Young (Emory & Henry, 1986)

Record at VT: 14-6 (first season), Career Record: 313-250 (18th season)

All-Time: 22-17 (22-17 since rebirth) | Home: 11-5 | Away: 7-9 | Neutral: 4-3 | Coach L: 12-7 (12-7 at Miami) Streak: Lost 3 | Last Meeting: 71-56 neutral-site loss (March 13, 2019) | First Meeting: 85-74 road loss (Jan. 10, 2001)

BROADCAST INFORMATION

ACC Network • Play-by-Play: Dave O'Brien • Color: Cory Alexander • Reporter: Katie George | https://es.pn/2sZ40te

WQAM 560 AM • Joe Zagacki • Danny Rabinowitz | WQAM.Radio.com

WMYM 990 AM • Broderick Zerpa • Jose Martinez • Lorenzo Berry • Daniel Ramirez | http://bit.ly/2rMyePq

WVUM 90.5 FM • Philip Capuzzi • Cal Friedman | WVUM.org

<u>NEWS</u> & NOTES

GETTING GOING

Rodney Miller, Jr., is averaging 11.5 points and 8.0 boards per game over Miami's last four outings. He is shooting 64.3 percent (18-of-28) from the floor and 83.3 percent (10-of-12) from the line during that stretch, during which he has set new career highs in both points (16) and rebounds (13), as well as logged his first double-double.

FRESHMEN FILLING IT UP

Isaiah Wong's 19 points at North Carolina were the most by a Miami freshman since Lonnie Walker IV had 19 on 2/19/18 versus Notre Dame. Wong and Anthony Walker (14) combined for the top point total (33) by a Miami freshman duo since Walker IV (25) and Chris Lykes (nine) had 34 against Louisville in an overtime win on 1/24/18. It was also the most by a Miami freshman pair in regulation since Walker IV (26) and Lykes (eight) logged 34 versus Boston University on 12/5/17.

On Jan. 2, DJ Vasiljevic created a GoFundMe account to raise money for the New South Wales Rural Fire Service to aid its bushfire crisis relief in his home country of Australia. It has already generated over \$7,000, including \$110 from Vasiljevic, who is donating \$5 for every 3-pointer he makes in ACC play (22 in nine outings thus far).

THE U TO THE LEAGUE

Miami is one of nine schools—just two are in the ACC—with at least one player selected in the NBA Draft each of the last three years, along with Duke, Kentucky, Michigan, Oregon, Purdue, Texas, UCLA and Villanova. Miami is also one of 11 schools with at least four total players picked in the NBA Draft over the past three years, joining Duke, Florida State, Gonzaga, Kentucky, Michigan, North Carolina, Oregon, UCLA, Villanova and Virginia. The Hurricanes are one of only seven teams on both of those lists. More information can be found on page five.

Jim Larrañaga ranks second at Miami with 185 victories and third with a .636 winning percentage. His six 20-win seasons at The U are the most of any coach and a third of the program's total. Coach L has also led Miami to all three of its 25-win campaigns, two of its three Sweet 16 berths and half of its eight NCAA Tournament trips.

VIRGINIA TECH

The Hokies, 14-6 (5-4 ACC), are led by redshirt freshman guard/forward Landers Nolley II's 17.9 points per game. After going 26-9 (12-6) and advancing to the Sweet 16 last year, Virginia Tech was picked No. 14 in the ACC preseason poll.

PROJECTED STARTERS

CHRIS LYKES Jr. | G | 5-7 | 165 Mitchellville, Md.

2019-20: 15.7 ppg, 1.8 rpg, 2.6 apg

DEJAN "DJ" VASILJEVIC Sr. | G | 6-3 | 190 2019-20: 14.2 ppg, 3.8 rpg, 1.0 apg

Melbourne, Australia

RODNEY MILLER, JR. RJr. | C | 7-0 | 238 Laurelton, N.Y. 2019-20: 6.9 ppg, 5.7 rpg, 0.4 apg

SAM WAARDENBURG RJr. | F | 6-10 | 215 Auckland, New Zealand 2019-20: 6.0 ppg, 6.5 rpg, 1.2 apg

KAMERON McGUSTY RJr. | G | 6-5 | 192 Katy, Texas 2019-20: 14.5 ppg, 4.5 rpg, 1.9 apg



CAREER HIGHS Pts: 28 Stl: 5 Reb: 6 Blk: 2 Ast: 9 Min: 42 NOTES ACC's second-leading returning scorer (16.2 ppg); Preseason Second Team All-ACC



CAREER HIGHS Pts: 25 Stl: 4 Reb: 10 Blk: 1 Ast: 5 Min: 43 NOTES Led ACC in 3P% in 2017-18 (41.1%); Sits top-four all-time at Miami in 3PM and 3PA



Pts: 16 Stl: 2 Reb: 13 Blk: 2 Ast: 2 Min: 36

CAREER HIGHS

CAREER HIGHS

NOTES Redshirted in 2018-19; Played 109 total minutes in first two seasons at Miami



Stl: 3 Pts: 15 Blk: 3 Reb: 11 Ast: 5 Min: 41 ACC's lone player from New Zealand: Teamhigh five games with 10+ boards this year



CAREER HIGHS Pts: 28 Stl: 5 Reb: 10 Blk: 2 Ast: 6 Min: 44

NOTES

Averaged 9.4 ppg in two years at OU; Won Co-ACC Player of the Week on 12/23/19

ROSTER BREAKDOWN

	RICAL ROSTER					
NO.	NAME	POS	HT	WT	CL	HOMETOWN / LAST SCHOOL
0	Chris Lykes	G	5-7	165	Jr.	Mitchellville, Md. / Gonzaga College HS (D.C.)
1	Dejan "DJ" Vasiljevic	G	6-3	193	Sr.	Melbourne, Australia / Australian Institute of Sport
2	Isaiah Wong	G	6-3	170	Fr.	Piscataway, N.J. / Monsignor Bonner (Pa.)
3	Nysier Brooks	С	6-11	245	Sr.	Philadelphia, Pa. / Cincinnati / Advanced Prep International (Texas)
4	Keith Stone	F	6-8	244	RSr.	Deerfield Beach, Fla. / Florida / Zion Lutheran
5	Harlond Beverly	G	6-4	186	Fr.	Detroit, Mich. / Montverde Academy (Fla.)
11	Anthony Walker	F	6-9	208	Fr.	Baltimore, Md. / Brewster Academy (N.H.)
13	Filippos Gkogkos	G	6-3	190	Fr.	Athens, Greece / International School of Bucharest (Romania)
14	Rodney Miller, Jr.	С	7-0	238	RJr.	Laurelton, N.Y. / Oak Hill Academy (Va.)
15	Willie Herenton	G	6-1	173	Jr.	Lincolnshire, III. / Adlai Stevenson
21	Sam Waardenburg	F	6-10	215	RJr.	Auckland, New Zealand / Rangitoto College
22	Deng Gak	F	6-10	222	RSo.	Sydney, Australia / Blair Academy (N.J.)
23	Kameron McGusty	G	6-5	192	RJr.	Katy, Texas / Oklahoma / Sunrise Christian Academy (Kan.)
ALPHA ^I	BETICAL ROSTER					
NO.	NAME	POS	HT	WT	CL	HOMETOWN / LAST SCHOOL
5	Harlond Beverly	G	6-4	186	Fr.	Detroit, Mich. / Montverde Academy (Fla.)
3	Nysier Brooks	C	6-11	245	Sr.	Philadelphia, Pa. / Cincinnati / Advanced Prep International (Texas)
	Nysier Brooks Deng Gak		6-11 6-10	245 222	Sr. RSo.	
3 22 13		С				Philadelphia, Pa. / Cincinnati / Advanced Prep International (Texas)
3	Deng Gak	C F	6-10	222	RSo.	Philadelphia, Pa. / Cincinnati / Advanced Prep International (Texas) Sydney, Australia / Blair Academy (N.J.)
22	Deng Gak Filippos Gkogkos	C F G	6-10 6-3	222 193	RSo. Fr.	Philadelphia, Pa. / Cincinnati / Advanced Prep International (Texas) Sydney, Australia / Blair Academy (N.J.) Athens, Greece / International School of Bucharest (Romania)
22 13 15	Deng Gak Filippos Gkogkos Willie Herenton	C F G	6-10 6-3 6-1	222 193 173	RSo. Fr. Jr.	Philadelphia, Pa. / Cincinnati / Advanced Prep International (Texas) Sydney, Australia / Blair Academy (N.J.) Athens, Greece / International School of Bucharest (Romania) Lincolnshire, Ill. / Adlai Stevenson
3 5 3	Deng Gak Filippos Gkogkos Willie Herenton Chris Lykes	C F G G	6-10 6-3 6-1 5-7	222 193 173 165	RSo. Fr. Jr. Jr.	Philadelphia, Pa. / Cincinnati / Advanced Prep International (Texas) Sydney, Australia / Blair Academy (N.J.) Athens, Greece / International School of Bucharest (Romania) Lincolnshire, Ill. / Adlai Stevenson Mitchellville, Md. / Gonzaga College HS (D.C.)
3 5 3	Deng Gak Filippos Gkogkos Willie Herenton Chris Lykes Kameron McGusty	C F G G G	6-10 6-3 6-1 5-7 6-5	222 193 173 165 192	RSo. Fr. Jr. Jr. RJr.	Philadelphia, Pa. / Cincinnati / Advanced Prep International (Texas) Sydney, Australia / Blair Academy (N.J.) Athens, Greece / International School of Bucharest (Romania) Lincolnshire, Ill. / Adlai Stevenson Mitchellville, Md. / Gonzaga College HS (D.C.) Katy, Texas / Oklahoma / Sunrise Christian Academy (Kan.)
22 13 15	Deng Gak Filippos Gkogkos Willie Herenton Chris Lykes Kameron McGusty Rodney Miller, Jr.	C F G G G G	6-10 6-3 6-1 5-7 6-5 7-0	222 193 173 165 192 238	RSo. Fr. Jr. Jr. RJr. RJr.	Philadelphia, Pa. / Cincinnati / Advanced Prep International (Texas) Sydney, Australia / Blair Academy (N.J.) Athens, Greece / International School of Bucharest (Romania) Lincolnshire, Ill. / Adlai Stevenson Mitchellville, Md. / Gonzaga College HS (D.C.) Katy, Texas / Oklahoma / Sunrise Christian Academy (Kan.) Laurelton, N.Y. / Oak Hill Academy (Va.)
22 3 5 0 23 4	Deng Gak Filippos Gkogkos Willie Herenton Chris Lykes Kameron McGusty Rodney Miller, Jr. Keith Stone	C F G G G C F	6-10 6-3 6-1 5-7 6-5 7-0 6-8	222 193 173 165 192 238 244	RSo. Fr. Jr. Jr. RJr. RJr. RSr.	Philadelphia, Pa. / Cincinnati / Advanced Prep International (Texas) Sydney, Australia / Blair Academy (N.J.) Athens, Greece / International School of Bucharest (Romania) Lincolnshire, Ill. / Adlai Stevenson Mitchellville, Md. / Gonzaga College HS (D.C.) Katy, Texas / Oklahoma / Sunrise Christian Academy (Kan.) Laurelton, N.Y. / Oak Hill Academy (Va.) Deerfield Beach, Fla. / Florida / Zion Lutheran
22 3 5 0	Deng Gak Filippos Gkogkos Willie Herenton Chris Lykes Kameron McGusty Rodney Miller, Jr. Keith Stone Dejan "DJ" Vasiljevic	C F G G G G C F	6-10 6-3 6-1 5-7 6-5 7-0 6-8 6-3	222 193 173 165 192 238 244 190	RSo. Fr. Jr. Jr. RJr. RJr. RSr.	Philadelphia, Pa. / Cincinnati / Advanced Prep International (Texas) Sydney, Australia / Blair Academy (N.J.) Athens, Greece / International School of Bucharest (Romania) Lincolnshire, Ill. / Adlai Stevenson Mitchellville, Ild. / Gonzaga College HS (D.C.) Katy, Texas / Oklahoma / Sunrise Christian Academy (Kan.) Laurelton, N.Y. / Oak Hill Academy (Va.) Deerfield Beach, Fla. / Florida / Zion Lutheran Melbourne, Australia / Australian Institute of Sport

COACHES & STAFF

Head Coach: Jim Larrañaga (Providence '71, ninth season)

Associate Head Coach: Chris Caputo (Westfield State [Mass.] '02, ninth season) Assistant Coach: Adam Fisher (Penn State '06, seventh season, fifth as AC)

Assistant Coach: Bill Courtney (Bucknell '92, first season)

Director of Basketball Operations: Lamont Franklin (UNC Wilmington '97, third season) Associate Director of Basketball Operations: Jeff Dyer (Delaware '14, third season)

Athletic Trainer: Cory Kaplan (Florida '14, first season)

Strength & Conditioning Coach: Phil Baier (Springfield [Mass.] '13, first season)

RETURNERS (7)

Chris Lykes* Dejan "DJ" Vasiljevic* No 1 Rodney Miller, Jr.+ No. 14 Willie Herenton No 15 No. 21 Sam Waardenburg No. 22 Deng Gak Kameron McGusty+ No. 23

NEWCOMERS (6)

No. 2 Isaiah Wong No. 3 Nysier Brooks[^] No. 4 Keith Stone No. 5 Harlond Beverly No. 11 Anthony Walker No. 13 Filippos Gkogkos

FRESHMEN (4)

Isaiah Wong Harlond Beverly No 5 No. 11 Anthony Walker No. 13 Filippos Gkogkos

SOPHOMORES (1)

No. 22 Deng Gak (RS)

JUNIORS (5)

Chris Lykes Rodney Miller, Jr. (RS) No. 14 Willie Herenton Sam Waardenburg (RS) No. 21 No. 23 Kameron McGusty (RS)

SENIORS (3)

Dejan "DJ" Vasiljevic No 1 No. 3 Nysier Brooks[^] No. 4 Keith Stone (RS)

PRONUNCIATION GUIDE

Nysier Brooks: Nah-SEER Deng Gak: GACK

Filippos Gkogkos: Fili-EEP-Ose GO-Gose

BY STATE/COUNTRY

MARYLAND (2) No. 0 Chris Lykes No. 11 Anthony Walker

AUSTRALIA (2) No. 1 Dejan "DJ" Vasiljevic No. 22 Deng Gak

FLORIDA (1) No. 4 Keith Stone

ILLINOIS (1) No. 15 Willie Herenton

MICHIGAN (1) No. 5 Harlond Beverly

NEW JERSEY (1)

No. 2 Isaiah Wong

NEW YORK (1) No. 14 Rodney Miller, Jr.

PENNSYLVANIA (1)

Nysier Brooks

TEXAS (1)

No. 23 Kameron McGusty

GREECE (1)

No. 13 Filippos Gkogkos **NEW ZEALAND (1)** No. 21 Sam Waardenburg

Willie Herenton: HEHR-In-Ton

Dejan Vasiljevic: DAY-On Vuh-SEE-Luh-Vitch Sam Waardenburg: WAR-Din-Berg

Jim Larrañaga: Lare-Uh-NAY-Guh

Chris Caputo: Kuh-PEW-Toe

Phil Baier: BUY-er

^{*} returning starter

⁺ redshirted last season

[^] redshirting in 2019-20

PLAYER SPOTLIGHTS



#0 CHRIS LYKES Jr. • G • 5-7 • 165 Mitchellville, Md.

	GP-GS	PPG	RPG	APG	MPG
2019-20	18-18	15.7	1.8	2.6	30.8
CAREER	82-60	13.5	1.9	2.7	28.4



#3 NYSIER BROOKS Sr. • C • 6-11 • 245 Philadelphia, Pa.

	GP-GS	PPG	RPG	APG	MPG
2019-20	-	-	-	-	-
CAREER	103-37	4.4	4.9	0.2	13.8



#11 ANTHONY WALKER
Fr. • F • 6-9 • 208
Baltimore, Md.

	GP-GS	PPG	RPG	APG	MPG
2019-20	15-0	3.5	1.9	0.2	13.1
CAREER	15-0	3.5	1.9	0.2	13.1



#15 WILLIE HERENTON
Jr. • G • 6-1 • 173
Lincolnshire, III.

	GP-GS	PPG	RPG	APG	MPG
2019-20	8-0	0.8	0.3	0.1	3.1
CAREER	24-0	0.8	0.2	0.0	2.3




#1 DEJAN "DJ" VASILJEVIC Sr. • G • 6-3 • 190 Melbourne, Australia

	GP-GS	PPG	RPG	APG	MPG
2019-20	19-19	14.2	3.8	1.0	34.2
CAREER	116-64	9.8	2.9	0.7	25.7



#4 KEITH STONE RSr. • F • 6-8 • 244 Deerfield Beach, Fla.

	GP-GS	PPG	RPG	APG	MPG
2019-20	6-0	5.5	3.8	0.7	18.0
CAREER	91-39	6.1	3.4	0.6	18.3



#13 FILIPPOS GKOGKOS
Fr. • G • 6-3 • 193
Athens, Greece

	GP-GS	PPG	RPG	APG	MPG
2019-20	5-0	0.0	0.4	0.0	2.2
CAREER	5-0	0.0	0.4	0.0	2.2



#21 SAM WAARDENBURG

RJr. • F • 6-10 • 215

Auckland, New Zealand

	GP-GS	PPG	RPG	APG	MPG
2019-20	19-19	6.0	6.5	1.2	29.2
CAREER	72-30	4.9	4.1	1.1	23.1



#22 DENG GAK RSo. • F • 6-10 • 222 Sydney, Australia

	GP-GS	PPG	RPG	APG	MPG
2019-20	7-0	1.7	2.0	0.1	12.0
CAREER	15-1	2.1	3.1	0.4	13.4



#2 ISAIAH WONG Fr. • G • 6-3 • 172 Piscataway, N.J.

	GP-GS	PPG	RPG	APG	MPG
2019-20	19-1	3.9	1.7	0.7	14.1
CAREER	19-1	3.9	1.7	0.7	14.1



#5 HARLOND BEVERLY Fr. • G • 6-4 • 186 Detroit, Mich.

	GP-GS	PPG	RPG	APG	MPG
2019-20	19-1	6.6	1.8	2.3	19.0
CAREER	19-1	6.6	1.8	2.3	19.0



#14 RODNEY MILLER, JR. RJr. • C • 7-0 • 238 Laurelton, N.Y.

	GP-GS	PPG	RPG	APG	MPG
2019-20	19-19	6.9	5.7	0.4	24.6
CAREER	49-19	3.3	2.6	0.2	11.8



#23 KAMERON McGUSTY

RJr. • G • 6-5 • 192

Katy, Texas

	GP-GS	PPG	RPG	APG	MPG
2019-20	18-18	14.5	4.5	1.9	31.8
CAREER	81-43	10.5	2.6	0.9	23.9



Player Scored 40+ Points

Miami Darius Rice (43), vs. Connecticut, 1/20/03 Opponent Sean Singletary (41), vs. Virginia, 3/1/08

Player Scored 35+ Points

Miami Jack McClinton (35), vs. North Carolina, 3/15/09
Opponent Xavier Rathan-Mayes (35), vs. Florida State, 2/25/15

Player Scored 30+ Points

Miami Bruce Brown, Jr. (30), vs. North Carolina, 1/28/17 Opponent Coby White (33), at North Carolina, 2/9/19

Two Players Scored 20 Points

Miami Chris Lykes (28), DJ Vasiljevic (20), at Illinois, 12/2/19
Opponent Vernon Carey, Jr. (24), Cassius Stanley (20), vs. Duke, 1/4/20

Three Players Scored 20+ Points

Miami Dwayne Colins (23), Brian Asbury (21), Jack McClinton (20), vs. Virginia Tech,

1/25/09

Opponent Travis Mays (40), Alvin Heggs (22), Lance Blanks (21), Texas, 2/22/89

Five (not 5+) Players Scored in Double Figures

Miami Chris Lykes (17), Keith Stone (13), Kameron McGusty (12), Rodney Miller, Jr. (11), DJ Vasiljevic (11), vs. Temple, 12/17/19 (Note: second consecutive game

with five players in double figures)

Opponent Jordan Nwora (23), Ryan McMahon (16), Dwayne Sutton (16), Samuell

Williamson (13), Steven Enoch (11), Louisville, 11/5/19

Six (not 6+) Players Scored in Double Figures

Miami Chris Lykes (18), Ja'Quan Newton (15), Dewan Huell (14), Lonnie Walker IV

(13), Ebuka Izundu (12), DJ Vasiljevic (10), at North Carolina, 2/27/18

Opponent Phil Cofer (21), Braian Angola (18), CJ Walker (17), Terance Mann (14), MJ

Walker (13), Christ Koumadje (13), at Florida State, 1/27/18

Seven+ Players Scored in Double Figures

Miami Sheldon McClellan (18), Ja'Quan Newton (15), James Palmer (14), Ebuka Izundu (11) Angel Rodriguez (11), Ivan Cruz Uceda (10), Anthony Lawrence II

(10), vs. Mississippi State 11/19/15

Player Grabbed 15+ Rebounds

Miami Ebuka Izundu (19), vs. Stephen F. Austin, 11/13/18
Opponent Tulio Da Silva (17), vs. Missouri State, 11/21/19

Player Grabbed 20+ Rebounds

Miami Reggie Johnson (20), vs. Florida Atlantic, 3/16/11 Opponent Kelly Wise (21), vs. Memphis, 12/21/00

Two Players Grabbed 10+ Rebounds

Miami Ebuka Izundu (14) & Anthony Lawrence II (11), vs. Pittsburgh, 3/5/19
Opponent Steven Enoch (12) & Jordan Nwora (12), vs. Louisville, 11/5/19

Three Players Grabbed 10+ Rebounds

Mark Richardson (11), Eric Brown (10), Joe Wylie (10) vs. FIU, 3/6/89

Opponent Matt Harpring (12), Dion Glover (10), Michael Maddox (10), Georgia Tech,

12/27/97

Player Had 10+ Assists

Miami Bruce Brown, Jr. (10), vs. Gardner-Webb, 11/10/17

Opponent John Gillon (11), at Syracuse, 1/4/17

Player Had 10+ Blocks

Miami Anthony King (10) vs. Florida Atlantic, 11/29/04 Opponent Jarvis Varnado (10), Mississippi State, 12/13/07

Player Had a Double-Double

Miami Rodney Miller, Jr. (13 pts, 13 reb), at Duke, 1/21/20
Opponent Armando Bacot (19 pts, 12 reb), at North Carolina, 1/25/20

Player Had a Triple-Double

Miami Bruce Brown, Jr. (10 pts, 11 reb, 11 ast), vs. Gardner-Webb, 11/10/17 Opponent Brendan Haywood (18 pts, 14 reb, 10 blk), North Carolina, 12/4/00

Hit Last-Second Shot to Win

Miami Zach Johnson, jumper with 0.4 secs remaining vs. Clemson to win, 65-64, 2/13/19

Opponent Donte Ingram, Loyola Chicago, 3-pointer with 0.3 secs remaining to win, 64-62,

in NCAA Tournament, 3/15/18

Two Players Had Double-Doubles

Miami Anthony Lawrence II (27 pts, 11 reb) & Ebuka Izundu (14 pts, 14 reb),

vs. Pittsburgh, 3/5/19

Opponent Steven Enoch (12 pts, 10 reb) & Jordan Nwora (19 pts, 12 reb), at Louisville,

1/7/20

Team Scored 100+ Points

Miami 105, vs. Mississippi State, 11/19/15
Opponent 103, at Florida State, 1/27/18

Team Scored 90-99 Points

Miami 91, vs. Coppin State, 12/21/19
Opponent 94, at North Carolina, 1/25/20

Team Scored 50 Points in a Half

Miami 50, first half, at Illinois, 12/2/19 *Opponent* 51, first half, at North Carolina, 1/21/20

Team Shot 50 Percent in Both Halves

Miami .520 (13-25) / .538 (14-26), vs. Pittsburgh, 1/12/20 **Opponent** .550 (22-40) / .621 (18-29), at North Carolina, 1/25/20

Team Shot 60 Percent in a Half

Miami .667 (20-30), first half, at Illinois, 12/2/19 **Opponent** .621 (18-29), at North Carolina, 1/25/20

Team Shot 70 Percent in a Half

Miami .720 (18-25), second half, vs. Middle Tennessee, 12/25/17

Team Shot 60 Percent in a Game

Miami .600 (30-50), vs. Middle Tennessee, 12/25/17 **Opponent** .600 (33-55), at Florida State, 1/27/18

Team Shot Less Than 30 Percent in a Game

Miami .279 (17-61), at Louisville, 1/7/20 **Opponent** .288 (15-52), vs. La Salle, 11/22/17

Team Won by 50+ Points

Miami 50, vs. Nova Southeastern (108-58), 11/16/09 **Opponent** 53, vs. Notre Dame (126-73), 2/22/86

Team won by 40-49 Points

Miami 49, vs. Western Carolina (92-43), 11/11/16 **Opponent** 41, at North Carolina (105-64), 1/31/07

Team Won by 30-39 Points

Miami 31, vs. Coppin State (91-60), 12/21/19
Opponent 33, vs. Duke (95-62), 1/4/20

Overtime

Miami won in overtime 73-68 (OT), at Clemson, 12/31/19 Miami lost in overtime 83-79 (OT), vs. Florida State, 1/18/20

Rankings

Miami defeated a ranked opponent
Miami lost to a ranked opponent
Miami defeated a top-10 opponent
Miami lost to a top-10 opponent
Miami defeated a top-10 opponent
Miami defeated a top-five opponent
Miami lost to a top-five opponent

THE LAST TIME A MIAMI FRESHMAN...

Scored 30 Points: Bruce Brown, Jr., (30), vs. North Carolina, 1/28/17 Scored 20+ Points: Lonnie Walker IV (23), at Florida State, 1/27/18

Perfect from Field (5+ att): Reggie Johnson (RS), 8-of-8, vs. Wake Forest, 3/11/10 Perfect from 3-Pt (3+ att): Anthony Lawrence II, 4-of-4, vs. Notre Dame, 2/3/16

10+ Rebounds: Bruce Brown, Jr., 12, vs. George Washington, 12/22/16 10+ Assists: Bruce Brown, Jr., 10, vs. South Carolina State, 12/6/16

5-9 Assists: Harlond Beverly, 5, vs. Pittsburgh, 1/12/20
5+ Steals: Shane Larkin, 6, vs. North Carolina, 1/10/12
4+ Blocks: Raphael Akpejiori, 4, McNeese State, 11/24/10

Double: Bruce Brown, Jr. (14 pts, 12 reb), vs. George Washington, 12/22/16 **Triple-Double:** Bruce Brown, Jr. (11 pts, 11 reb, 10 ast), vs. South Carolina State, 12/6/16

UPCOMING CAREER MILESTONES

Harlond Beverly is seven assists away from 50 ... **Chris Lykes** is six free-throw attempts away from 300 ... **Rodney Miller, Jr.**, is one game played away from 50 ... **Keith Stone** is three blocks away from 50 ... **DJ Vasiljevic** is 10 rebounds away from 350, 19 minutes from 3,000 and 18 points from 1,150 ... **Sam Waardenburg** is five rebounds away from 300.

STARTING LINEUPS

Miami has used just two starting lineups thus far in 2019-20.

- ~ Lykes/McGusty/Miller/Vasiljevic/Waardenburg: 18x, 10-8 record, most recent: 1/21/20
- ~ Beverly/Miller/Vasiljevic/Waardenburg/Wong: 1x, 0-1 record, most recent: 1/25/20

EXCEEDING EXPECTATIONS

In seven of Jim Larrañaga's eight seasons at Miami, the Hurricanes have finished higher in the final ACC standings than they were picked in the preseason poll.

Year	Pre	Final	Margin
2011-12	5th	t-4th	+1
2012-13	5th	1st	+4
2013-14	12th	10th	+2
2014-15	10th	t-6th	+4
2015-16	5th	t-2nd	+3
2016-17	9th	t-7th	+2
2017-18	4th	t-3rd	+1
2018-19	10th	t-11th	-1

BEATING THE BLUE BLOODS

During Jim Larrañaga's eight seasons at Miami, the Hurricanes have an 11-16 combined record against Duke (5-7) and North Carolina (6-9), tied for the second-most wins–trailing only Virginia's 12–by any school against those two programs since 2011-12. They defeated at least one of the two in each of Coach L's first seven years, topping both in 2012-13 (four total wins) and 2016-17 (two). Prior to Jim Larrañaga's arrival, Miami was 4-31 all-time against the Blue Devils and Tar Heels. Miami is the only team in the country with five road wins against those two schools since 2011-12 (only other school school, Duke, has four). The Hurricanes are also the only school with at least five victories by double digits, posting six. In addition, Miami is the lone team with at least three triumphs by 15-plus, owning four, and joins Ohio State as the only schools with two decisions by 20-plus. Duke's most lopsided loss of the last eight years is to Miami (90-63 on 1/23/13) and North Carolina's second-most lopsded loss of that stretch is to the Hurricanes (87-61 on 2/9/13).

QUITE THE COACH

Jim Larrañaga is one of 20 active coaches with 650 career wins, including one of 11 at the DI level. He is the 64th of 66 NCAA coaches all-time to reach 650, including the 39th of 40 with DI experience and the 38th of 39 with at least 10 years at that level. Coach L ranks No. 16 all-time in ACC victories (regular season and ACC Tournament) with 91, including fifth among active coaches. He is also No. 20 all-time in total victories while serving as an ACC coach with 185, good for fifth-most among active coaches. In addition, Larrañaga is one of 17 coaches with 100-plus wins at three DI schools and one of just four such active coaches, alongside Steve Alford, John Calipari and Lon Kruger.

HEART OVER HEIGHT

Chris Lykes is one of just 13 recruited scholarship players under 6'0 at a high-major program (Power Five and BIG EAST), five of whom are in the ACC. Only 11 of them are competing in 2019-20 and just nine began college at a high-major school. Standing 5'7, Lykes is the shortest of the bunch, with 5'9 Kihei Clark of Virginia the lone other one under 5'10. At 16.2 points per game, Lykes was the second-leading scorer in 2018-19 of high-major players under 6'0, trailing only 5'11 Markus Howard of Marquette (25.0), and No. 12 among all DI players under 6'0. Of the six high-major starters under 6'0 last season, Lykes and Howard are the lone returnees.

THE U TO THE LEAGUE (CONTINUED FROM PAGE 1).

Four Hurricanes have been selected in the NBA Draft over the past three years. In 2017, Davon Reed went No. 32 to the Suns. In 2018–the third time Miami has had two players picked (1968 and 1970)–Lonnie Walker went No. 18 to the Spurs and Bruce Brown, Jr., went No. 42 to the Pistons. Most recently, in 2019, Dewan Hernandez went No. 59 to the Raptors.

MIAMI'S RECORD WHEN...

	2019-2	n	Larrañ	ana
Record All games	All 10-9	ACC 2-7	At UM 185-106	ACC
Home	5-3	1-3	104-33	
Away Neutral	3-4 2-2	1-4 _	51-50 31-23	32-44
November	4-3	0-1	44-14	0-1
December	5-0	1-0	41-12	3-1
January February	1-6 _	1-6 _	32-35 41-25	30-35 41-25
March	-	_	27-19	9-7
April	-	-	0-1	0-0
vs. Top-10 opponents	0-4	0-4	8-22	7-19
vs. Top-25 (includes Top-10)	0-5	0-5	19-50	13-39
vs. RV opponents (either poll) vs. Teams over .500 on gameday	0-2 5-7	- 1-5	15-10 114-94	8-4 59-60
vs. Teams under .500 on gameday	3-1	0-1	43-9	17-8
vs. Teams at .500 on gameday	2-1	1-1	24-3	6-1
While UM in Top 25 While UM is RV (only)	_	_	58-25 50-18	29-17 20-9
Willie OW IS IXV (OTTY)			30-10	20-3
Leading at halftime	9-0	1-0	140-21	57-17 20-47
Trailing at halftime Tied at halftime	0-9 1-0	0-7 1-0	35-77 10-8	4-5
In overtime games	1-1	1-1	9-9	6-5
Single overtime	1-1	1-1	6-8	4-4
Double overtime Leading w/2:00 left in regulation	- 10-1	- 2-1	3-1 171-12	2-1 74-7
Trailing w/2:00 left in regulation	0-8	0-6	11-90	6-71
Tied w/2:00 left in regulation	-	-	3-2	1-1
UM shoots 50% or better from field	5-0	1-0	77-8	25-3
UM shoots 40-49% from field	5-5	1-3	88-39	47-31
UM shoots under 40% from field Opp. shoots 50% or better from field	0-4 2-6	0-4 0-4	21-59 16-40	10-35 9-24
Opp. shoots 40-49% from field	4-3	1-3	80-46	41-31
Opp. shoots under 40% from field	4-0	1-0	91-18	33-12
UM shoots 70% or better from line UM shoots under 70% from line	6-5 4-4	1-5 1-2	115-57 70-48	52-39 39-28
UM makes more 3-point FGs	7-3	2-3	102-41	46-32
UM makes fewer 3-point FGs	3-6	0-4	52-49	25-31
3-point FGs are even	- 6-0	_	22-9 98-27	11-6 38-19
4+ Canes in double figures 3 Canes in double figures	4-6	2-6	66-39	35-23
2 or fewer Canes in double figures	0-3	0-1	21-40	9-27
Outrebounding opponent	2-2	0-2	115-32	45-22
Opponent outrebounds UM Tied in rebounds	7-7 1-0	1-5 1-0	60-73 8-1	33-45 4-1
UM records 10 or more steals	_	_	25-9	9-6
UM records 15 or more assists	3-0	-	61-7	26-6
UM commits fewer than 15 turnovers UM commits 15 or more turnovers	8-6 2-3	1-4 1-3	155-82 27-17	68-55 11-14
UM commits fewer turnovers than opp		1-3	107-41	46-26
UM commits more turnovers than opp.	2-6	1-4	60-46	27-31
Tied in turnovers	-	-	15-18	9-12
UM scores 59 points or fewer	0-4	0-2	13-48	7-30
UM scores 60-69 points UM scores 70-79 points	1-2 5-3	1-2 1-3	45-30 74-23	26-16 31-19
UM scores 80-89 points	3-0	-	38-4	13-3
UM scores 90-99 points	1-0	-	14-1	4-1
UM scores 100 or more points Playing in morning	- 1-0	_	1-0 4-1	0-0
Playing in afternoon (12-4:59 p.m.)	4-4	1-2	62-38	34-27
Playing in evening (5 p.m. or later)	5-5	1-5	117-66	48-42
Games decided by 3 points or fewer Games decided by 4-10 points	2-0 4-1	- 2-1	26-19 57-40	15-12 30-31
Games decided by 4-10 points Games decided by 11-19 points	2-3	0-3	60-31	26-16
Games decided by 20+ points	2-5	0-3	42-14	11-9

HAPPY AT HOME

The Hurricanes are 104-33 (.759) at the Watsco Center in Jim Larrañaga's nine seasons at the helm, including 54-13 (.806) over their last 67 outings. As a whole, Miami is 199-77 (.721) at the Watsco Center, which opened as the BankUnited Center Jan. 4, 2003. Prior to Coach L's arrival, the Hurricanes were 95-44 (.683) there.

Miami at the Watsco Center under Jim Larrañaga

Year	Overall	Non-Conf	ACC
2011-12	14-4	8-2	6-2
2012-13	14-1	6-0	8-1
2013-14	8-8	5-2	3-6
2014-15	12-6	7-2	5-4
2015-16	15-1	6-1	9-0
2016-17	14-2	7-0	7-2
2017-18	11-3	5-0	6-3
2018-19	11-5	6-1	5-4
2019-20	5-3	4-0	1-3
Totals	104-33	54-8	50-25

CURRENT PRO CANES (23)

NBA (3)

Name	Letter Years	Team
Bruce Brown, Jr.	2016-18	Detroit Pistons
Dewan Hernandez	2016-18	Toronto Raptors (two-way contract)
Lonnie Walker IV	2017-18	San Antonio Spurs

NFL (1) Name

Jimmy Graham	2005-09	Green Bay Packers
NDA O Lasanus (4)		

Lottor Voore

Letter Years Team

NBA G League (4)

Ivallic	Letter rears	I Calli
Anthony Lawrence II	2015-19	Northern Arizona Suns
Sheldon Mac	2014-16	Canton Charge
Davon Reed	2015-18	Sioux Falls Skyforce
Angel Rodriguez	2014-16	Rio Grande Valley Vipers

International (15)

iliterilational (13)			
Name	Letter Years	Team	Country
Brian Asbury	2005-09	Naturtex-SZTE-Szedeak	Hungary
Rion Brown	2010-14	Panathinaikos BC OPAP	Greece
Ivan Cruz Uceda	2014-16	RETAbet Bilbao Basket	Spain
Guillermo Diaz	2003-06	Plateados de Fresnillo	Mexico
Julian Gamble	2008-11; 12-13	Virtus Pallacanestro Bologna	Italy
Malcolm Grant	2009-12	BC Pieno Žvaigždės	Lithuania
Gary Hamilton	2002-06	Saga Ballooners	Japan
Ebuka Izundu	2015-19	Real Betis	Spain
Tonye Jekiri	2012-16	ASVEL	France
DeQuan Jones	2008-12	Pallacanestro Trieste	Italy
Kenny Kadji	2011-13	Movistar Estudiantes	Spain
Anthony King	2003-08	Keravnos Strovolou B.C.	Cyprus
Shane Larkin	2011-13	Anadolu Efes	Turkey
Trey McKinney Jones	2011-13	Telekom Baskets Bonn	Germany
Kamari Murphy	2015-17	SC Rasta Vechta	Germany

TOP TOTALS

On Dec. 21, Hurricanes set program records in both 3-pointers made and attempted in their 91-60 victory over Coppin State at the Watsco Center. Miami went 18-of-38 from long range in the triumph, good for a stellar 47.4 shooting percentage.

PRIME PROGRAM

Through Jim Larrañaga's first eight seasons at Miami (2011-19), the Hurricanes had the fifth-most victories (175) of any team in the ACC for that full stretch. In addition, Miami matched Duke for the third-most road victories (47) and had the fourth-most wins away from home (97) of any such program. In ACC play only, the Hurricanes tied for the fourth-most victories (80) and registered the fourth-most road triumphs (31).

SHORT BENCH

With Deng Gak out for the remainder of the 2019-20 campaign, Miami has just nine available scholarship players. The Hurricanes had just eight to begin the 2018-19 season and then played with only seven in the final 24 games, following Gak's previous injury. The last time Miami used double-digit scholarship players in the same game was Dec. 23, 2017, against New Mexico State in the Diamond Head Classic semifiinals in Honolulu. Miami had just six scholarship players for its game at North Carolina (Jan. 25), as Chris Lykes, Kameron McGusty and Keith Stone all sat out due to injury.

MAJOR MINUTES

In Miami's 73-68 overtime victory at Clemson Dec. 31, four Hurricanes played 40-plus minutes. It marked the first time since Miami joined the ACC (2004-05) that a quartet of Hurricanes reached that mark in the same game and the first time even three did so since Jan. 3, 2015, in an 89-80 double overtime loss at third-ranked Virginia. DJ Vasiljevic played a career-high 43 minutes in the victory, Chris Lykes logged a career-high-tying 41 minutes, Kameron McGusty posted a season-best 41 minutes and Sam Waardenburg notched a career-high 40 minutes.

Vasiljevic and Waardenburg played all 40 minutes Jan. 12 in Miami's 66-58 win over Pittsburgh. Prior to that, the last time even one Hurricane played a full game was McClellan's 50 minutes of action on Jan. 3, 2015. From the final 7:51 of the first half at No. 13/11 Louisville on Jan. 7 through the full 40 minutes against the Panthers and the first 5:54 versus the Wolfpack, Vasiljevic played 73 minutes and 45 seconds of consecutive action across three games. Against Pittsburgh and NC State, he also became the first Miami player to log 79 minutes in a two-game, non-overtime stretch since Shane Larkin did so March 16 and 17, 2013, against NC State and North Carolina, respectively, in the Hurricanes' ACC Tournament semifinal and championship wins.

WELCOME TO THE CLUB

Two Hurricanes have eclipsed 1,000 points during the 2019-20 season. DJ Vasiljevic did so in Miami's 78-77 triumph over Temple Dec. 17 at the Barclays Center in Brooklyn, N.Y., while Chris Lykes did so Dec. 31 in the overtime win at Clemson. They are the 40th and 41st quadruple-digit scorers in program history, including the ninth and 10th to reach 1,000 in Jim Larrañaga's nine-year tenure. In addition, Lykes is the 26th Hurricane to hit that mark in fewer than four seasons.

BALLIN' ABROAD

Former Miami star Shane Larkin set the EuroLeague scoring record Nov. 29, 2019, tallying 49 points in Anadolu Efes' 103-75 victory over FC Bayern Munich. The 2013 ACC Player of the Year, as voted by the league coaches, Larkin took just 19 shots to amass his total and went 10-of-12 from 3-point range in the record-setting performance. Larkin also owns the EuroLeague championship game scoring record of 29 points, which he set May 19, 2019, in Anadolu Efes' 91-83 loss to CSKA Moscow. In addition, the Orlando, Fla., native holds the EuroLeague record for most points in a Final Four with 59 in 2019, as he tallied 30 in his team's 92-73 semifinal win over Lokomotiv Kuban Krasnodar two days before posting 29 in the title game, both in Vitoria-Gasteiz, Spain. The No. 18 pick in the 2013 NBA Draft, Larkin has played four seasons in the NBA (2013-16 and 2017-18) with four franchises.

TRACKING VASILJEVIC

Below is DJ Vasiljevic's place on several Miami career leaderboard lists, as well as the all-time record-holder and those he is closing in on catching.

3-Pointers N	l ade		
Rank	Name	Years	Total
1.	Jack McClinton	2006-09	286
3.	Darius Rice	2000-04	260
4.	DJ Vasiljevic	2016-pres.	250
3-Pointers A	Attempted		
Rank	Name	Years	Total
1.	Steven Edwards	1992-96	766
2.	Darius Rice	2000-04	755
3.	DJ Vasiljevic	2016-pres.	654
3-Point Per	centage (min. 75 3PA)		
Rank	Name	Years	Total
1.	Jack McClinton	2006-09	.440 (286-650)
7.	Malcolm Grant	2009-12	.387 (223-576)
8.	Trey McKinney Jones	2011-13	.385 (99-257)
9.	Robert Hite	2002-06	.384 (228-593)
10.	James Jones	1999-2003	.3827 (124-324)
10. 11.	DJ Vasiljevic	2016-pres.	.3822 (250-654)
12.	Guillermo Diaz	2010-pres. 2003-06	.380 (174-458)
12.	Guillettilo Diaz	2003-00	.300 (174-430)
ACC-Only S	coring		
Rank	Name	Years	Total
1.	Jack McClinton	2006-09	888 (18.7)
9.	Anthony Harris	2004-07	560 (11.7)
10.	DJ Vasiljevic	2016-pres.	540 (8.6)
			(3.3)
ACC-Only 3	-Pointers Made		
Rank	Name	Years	Total
1.	Jack McClinton	2006-09	150
2.	DJ Vasiljevic	2016-pres.	120
ACC Only 2	Daintara Attampted		
-	-Pointers Attempted	Vaara	Tatal
Rank	Name Jack McClinton	Years 2006-09	Total
1.			357
2.	DJ Vasiljevic	2016-pres.	348
ACC-Only 3	-Point Percentage (min	. 100 3PA)	
Rank	Name	Years	Total
1.	Kenny Kadji	2011-13	.437 (52-119)
10.	Sheldon McClellan	2014-16	.348 (55-158)
11.	DJ Vasiljevic	2016-pres.	.345 (120-348)
12.	Rion Brown	2010-14	.336 (91-271)
=-	, = · + ····	₩ • • • • • • • • • • • • • • • • • • •	(,
ACC-Only N	linutes Played		
Rank	Name	Years	Total (Avg.)
1.	Durand Scott	2009-13	2,155 (32.7)
7.	James Dews	2010-14	1,579 (25.1)
8.	Dwayne Collins	2006-10	1,571 (25.1)
9.	DJ Vasiljevic	2016-pres.	1,559 (24.7)
	-	-	• •

NEW AT THE U

The Hurricanes have three scholarship freshmen on the roster in guard Harlond Beverly (No. 54 in 247Sports' Composite rankings), forward Anthony Walker (No. 225) and guard Isaiah Wong (No. 79). The group placed No. 30 nationally in 247Sports' Composite rankings, including third among three-player classes and sixth in the ACC.

TRACKING LYKES

Below is Chris Lykes' place on several Miami career leaderboard lists, as well as the all-time record-holder and those he is closing in on catching.

ACC-Only	Scoring		
Rank	Name	Years	Total (Avg.)
1.	Jack McClinton	2006-09	888 (18.7)
3.	Davon Reed	2013-17	752 (10.4)
4.			, ,
4.	Chris Lykes	2017-pres.	637 (14.5)
	Field Goals Made		
Rank	Name	Years	Total
1.	Durand Scott	2009-13	293
5.	Guillermo Diaz	2004-06	213
6.	Anthony Harris	2004-07	207
7.	Chris Lykes	2017-pres.	206
ACC-Only	Free Throws Made		
Rank	Name	Years	Total
T1.	Jack McClinton	2006-09	170
T1.	Durand Scott	2009-13	170
3.	Chris Lykes	2017-pres.	145
ACC-Only I	Free Throws Attempted		
Rank	Name	Years	Total
1.		2006-10	249
1	Dwayne Collins		
4.	Jack McClinton	2006-09	188
5.	Chris Lykes	2017-pres.	183
	Free Throw Percentage		•
Rank	Name	Years	Total
1.	Jack McClinton	2006-09	.904 (170-188)
6.	Brian Asbury	2005-09	.806 (112-139)
6. 7.	Brian Asbury Davon Reed	2005-09 2013-17	.806 (112-139) .805 (128-159)
6. 7. 8.	Brian Asbury Davon Reed Malcolm Grant	2005-09	.806 (112-139) .805 (128-159) .804 (82-102)
6. 7. 8. 9.	Brian Asbury Davon Reed Malcolm Grant Chris Lykes	2005-09 2013-17	.806 (112-139) .805 (128-159) .804 (82-102) . 792 (145-183)
6. 7. 8.	Brian Asbury Davon Reed Malcolm Grant	2005-09 2013-17 2009-12	.806 (112-139) .805 (128-159) .804 (82-102) .792 (145-183) .786 (77-98)
6. 7. 8. 9.	Brian Asbury Davon Reed Malcolm Grant Chris Lykes	2005-09 2013-17 2009-12 2017-pres .	.806 (112-139) .805 (128-159) .804 (82-102) . 792 (145-183)
6. 7. 8. 9. 10.	Brian Asbury Davon Reed Malcolm Grant Chris Lykes Lance Hurdle	2005-09 2013-17 2009-12 2017-pres. 2007-09	.806 (112-139) .805 (128-159) .804 (82-102) .792 (145-183) .786 (77-98)
6. 7. 8. 9. 10.	Brian Asbury Davon Reed Malcolm Grant Chris Lykes Lance Hurdle Manu Lecomte	2005-09 2013-17 2009-12 2017-pres. 2007-09	.806 (112-139) .805 (128-159) .804 (82-102) .792 (145-183) .786 (77-98)
6. 7. 8. 9. 10. 11.	Brian Asbury Davon Reed Malcolm Grant Chris Lykes Lance Hurdle Manu Lecomte	2005-09 2013-17 2009-12 2017-pres. 2007-09 2013-15	.806 (112-139) .805 (128-159) .804 (82-102) . 792 (145-183) .786 (77-98) .784 (58-74)
6. 7. 8. 9. 10. 11. ACC-Only 3 Rank 1.	Brian Asbury Davon Reed Malcolm Grant Chris Lykes Lance Hurdle Manu Lecomte 3-Pointers Made Name	2005-09 2013-17 2009-12 2017-pres. 2007-09 2013-15	.806 (112-139) .805 (128-159) .804 (82-102) . 792 (145-183) .786 (77-98) .784 (58-74)
6. 7. 8. 9. 10. 11. ACC-Only 3	Brian Asbury Davon Reed Malcolm Grant Chris Lykes Lance Hurdle Manu Lecomte 3-Pointers Made Name Jack McClinton Rion Brown	2005-09 2013-17 2009-12 2017-pres. 2007-09 2013-15 Years 2006-09 2010-14	.806 (112-139) .805 (128-159) .804 (82-102) . 792 (145-183) .786 (77-98) .784 (58-74) Total 170
6. 7. 8. 9. 10. 11. ACC-Only 3 Rank 1. 6.	Brian Asbury Davon Reed Malcolm Grant Chris Lykes Lance Hurdle Manu Lecomte 3-Pointers Made Name Jack McClinton	2005-09 2013-17 2009-12 2017-pres . 2007-09 2013-15 Years 2006-09	.806 (112-139) .805 (128-159) .804 (82-102) . 792 (145-183) .786 (77-98) .784 (58-74) Total 170 91
6. 7. 8. 9. 10. 11. ACC-Only 3 Rank 1. 6. T7.	Brian Asbury Davon Reed Malcolm Grant Chris Lykes Lance Hurdle Manu Lecomte 3-Pointers Made Name Jack McClinton Rion Brown Chris Lykes Anthony Lawrence II	2005-09 2013-17 2009-12 2017-pres. 2007-09 2013-15 Years 2006-09 2010-14 2017-pres.	.806 (112-139) .805 (128-159) .804 (82-102) . 792 (145-183) .786 (77-98) .784 (58-74) Total 170 91
6. 7. 8. 9. 10. 11. ACC-Only 3. Rank 16. 77. T7. ACC-Only 3.	Brian Asbury Davon Reed Malcolm Grant Chris Lykes Lance Hurdle Manu Lecomte 3-Pointers Made Name Jack McClinton Rion Brown Chris Lykes Anthony Lawrence II	2005-09 2013-17 2009-12 2017-pres. 2007-09 2013-15 Years 2006-09 2010-14 2017-pres. 2015-19	.806 (112-139) .805 (128-159) .804 (82-102) . 792 (145-183) .786 (77-98) .784 (58-74) Total 170 91 80 80
6. 7. 8. 9. 10. 11. ACC-Only 3. Rank 16. 77. T7. ACC-Only 3.	Brian Asbury Davon Reed Malcolm Grant Chris Lykes Lance Hurdle Manu Lecomte 3-Pointers Made Name Jack McClinton Rion Brown Chris Lykes Anthony Lawrence II 3-Pointers Attempted Name	2005-09 2013-17 2009-12 2017-pres. 2007-09 2013-15 Years 2006-09 2010-14 2017-pres. 2015-19	.806 (112-139) .805 (128-159) .804 (82-102) .792 (145-183) .786 (77-98) .784 (58-74) Total 170 91 80 80
6. 7. 8. 9. 10. 11. ACC-Only 3. Rank 16. 77. T7. ACC-Only 3. Rank 16.	Brian Asbury Davon Reed Malcolm Grant Chris Lykes Lance Hurdle Manu Lecomte 3-Pointers Made Name Jack McClinton Rion Brown Chris Lykes Anthony Lawrence II 3-Pointers Attempted Name Jack McClinton	2005-09 2013-17 2009-12 2017-pres. 2007-09 2013-15 Years 2006-09 2010-14 2017-pres. 2015-19 Years 2006-09	.806 (112-139) .805 (128-159) .804 (82-102) .792 (145-183) .786 (77-98) .784 (58-74) Total 170 91 80 80
6. 7. 8. 9. 10. 11. ACC-Only 3. Rank 16. 77. T7. ACC-Only 3.	Brian Asbury Davon Reed Malcolm Grant Chris Lykes Lance Hurdle Manu Lecomte 3-Pointers Made Name Jack McClinton Rion Brown Chris Lykes Anthony Lawrence II 3-Pointers Attempted Name	2005-09 2013-17 2009-12 2017-pres. 2007-09 2013-15 Years 2006-09 2010-14 2017-pres. 2015-19	.806 (112-139) .805 (128-159) .804 (82-102) .792 (145-183) .786 (77-98) .784 (58-74) Total 170 91 80 80
6. 7. 8. 9. 10. 11. ACC-Only : Rank 16. 77. T7. ACC-Only : Rank 16. 77.	Brian Asbury Davon Reed Malcolm Grant Chris Lykes Lance Hurdle Manu Lecomte 3-Pointers Made Name Jack McClinton Rion Brown Chris Lykes Anthony Lawrence II 3-Pointers Attempted Name Jack McClinton Adrian Thomas Chris Lykes	2005-09 2013-17 2009-12 2017-pres. 2007-09 2013-15 Years 2006-09 2010-14 2017-pres. 2015-19 Years 2006-09 2005-11	.806 (112-139) .805 (128-159) .804 (82-102) .792 (145-183) .786 (77-98) .784 (58-74) Total 170 91 80 80
6. 7. 8. 9. 10. 11. ACC-Only 3. Rank 16. 77. T7. ACC-Only 3. Rank 16. 77. ACC-Only 3. ACC-Only 4.	Brian Asbury Davon Reed Malcolm Grant Chris Lykes Lance Hurdle Manu Lecomte 3-Pointers Made Name Jack McClinton Rion Brown Chris Lykes Anthony Lawrence II 3-Pointers Attempted Name Jack McClinton Adrian Thomas Chris Lykes Assists	2005-09 2013-17 2009-12 2017-pres. 2007-09 2013-15 Years 2006-09 2010-14 2017-pres. 2015-19 Years 2006-09 2005-11 2017-pres.	.806 (112-139) .805 (128-159) .804 (82-102) .792 (145-183) .786 (77-98) .784 (58-74) Total 170 91 80 80 Total 357 258 247
6. 7. 8. 9. 10. 11. ACC-Only 3. Rank 16. 77. T7. ACC-Only 3. Rank 16. 7. ACC-Only 4. Rank	Brian Asbury Davon Reed Malcolm Grant Chris Lykes Lance Hurdle Manu Lecomte 3-Pointers Made Name Jack McClinton Rion Brown Chris Lykes Anthony Lawrence II 3-Pointers Attempted Name Jack McClinton Adrian Thomas Chris Lykes Assists Name	2005-09 2013-17 2009-12 2017-pres. 2007-09 2013-15 Years 2006-09 2010-14 2017-pres. 2015-19 Years 2006-09 2005-11 2017-pres.	.806 (112-139) .805 (128-159) .804 (82-102) .792 (145-183) .786 (77-98) .784 (58-74) Total 170 91 80 80 Total 357 258 247
6. 7. 8. 9. 10. 11. ACC-Only 3. Rank 16. 77. T7. ACC-Only 3. Rank 16. 7. ACC-Only 4. Rank 16. 7.	Brian Asbury Davon Reed Malcolm Grant Chris Lykes Lance Hurdle Manu Lecomte 3-Pointers Made Name Jack McClinton Rion Brown Chris Lykes Anthony Lawrence II 3-Pointers Attempted Name Jack McClinton Adrian Thomas Chris Lykes Assists Name Anthony Harris	2005-09 2013-17 2009-12 2017-pres. 2007-09 2013-15 Years 2006-09 2010-14 2017-pres. 2015-19 Years 2006-09 2005-11 2017-pres.	.806 (112-139) .805 (128-159) .804 (82-102) .792 (145-183) .786 (77-98) .784 (58-74) Total 170 91 80 80 Total 357 258 247 Total (Avg.) 187 (3.9)
6. 7. 8. 9. 10. 11. ACC-Only 3. Rank 16. 77. T7. ACC-Only 3. Rank 16. 7. ACC-Only 4. Rank	Brian Asbury Davon Reed Malcolm Grant Chris Lykes Lance Hurdle Manu Lecomte 3-Pointers Made Name Jack McClinton Rion Brown Chris Lykes Anthony Lawrence II 3-Pointers Attempted Name Jack McClinton Adrian Thomas Chris Lykes Assists Name	2005-09 2013-17 2009-12 2017-pres. 2007-09 2013-15 Years 2006-09 2010-14 2017-pres. 2015-19 Years 2006-09 2005-11 2017-pres.	.806 (112-139) .805 (128-159) .804 (82-102) .792 (145-183) .786 (77-98) .784 (58-74) Total 170 91 80 80 Total 357 258 247

STANDING ALONE

Miami is home to the ACC's only candidate for the Senior CLASS Award in both men's (DJ Vasiljevic) and women's basketball (Beatrice Mompremier).

10 COMMITMENTS OF MIAMI BASKETBALL

Prior to each practice, 10 poster boards are placed on the baseline, each featuring one commitment of Miami basketball. The 10 are as follows:

- ~ We will set our defense every time.
- ~ We will pressure the man with the ball.
- ~ We will pack the lane to prevent penetration.
- ~ We will contest all shots, hands high. Without fouling.
- ~ We will block out, rebound and run.
- ~ We will run for layups and open threes.
- ~ We will share the ball.
- ~ We will penetrate the defense.
- ~ We will create good shots both inside and outside.
- ~ We will attack the offensive boards.

PERFECTION

The Miami men's basketball team posted its first perfect Graduate Success Rate (GSR) in 2018 and then repeated the feat in 2019. The Hurricanes' 100 score was 12 points above the national average in 2019 (88) and 13 above it in 2018 (87). In addition, University of Miami studentathletes as a whole tallied a 92 in 2019, the top mark of any DI school in Florida and tied for No. 20 of all Football Bowl Subdivision (FBS) schools.

HURRICANES GO ABROAD

Miami went on a 10-day, eight-night foreign tour to Italy this past summer. From Aug. 9-18, the Hurricanes spent time sightseeing and exploring in Rome, Florence and Como, while also stopping in cities such as Lucca and Pisa. The team went 3-0 on the court during the trip, winning by an average of 18.0 points per game. DJ Vasiljevic led Miami in scoring (16.3), while Sam Waardenburg paced Miami in rebounding (10.0), Kameron McGusty did so in assists (4.3) and Chris Lykes did so in steals (3.0).

COACHING CONTINUITY

Miami's three assistant coaches are in the 35th combined season working for Jim Larrañaga. Associate head coach Chris Caputo is in his 18th year (nine at Miami, nine at George Mason), Bill Courtney is in his 10th (one at Miami, eight at George Mason, one at Bowling Green) and Adam Fisher is in his seventh (all at Miami). That is the second-highest total in the ACC, behind only the 40-year tally from North Carolina's three assistants. Florida State (31) is the lone other ACC school at the three-decade mark.

PRESEASON PICK

Chris Lykes earned 2019-20 Preseason Second Team All-ACC accolades. He is the fourth ACC preseason honoree in program history, joining fellow guards Jack McClinton (2008-09), Malcolm Grant (2011-12) and Bruce Brown, Jr., (2017-18) on the list.

ATTENDANCE INCREASE

Miami has sold over 5,400 season tickets at the Watsco Center in each of the past four years, fulling selling out the season ticket allotment in three of them (noted with asterisks). The 22,962 season tickets sold over the last four years (2015-19) is good for a 95.9 percent increase over the 11,724 sold in Coach L's first four seasons (2011-15).

2018-19: 5,461 **2017-18:** 5,986* **2016-17:** 5,965* **2015-16:** 5,550* **2014-15:** 3,427 **2013-14:** 3,674 **2012-13:** 2,372 **2011-12:** 2,251

COACHING COORDINATORS

Jim Larrañaga's assistant coaching staff is set up in a coordinator system. Associate head coach Chris Captuo, in his ninth year with the Hurricanes, is the defensive coordinator. Adam Fisher, in his seventh season at Miami (fifth as a coach) is the offensive coordinator. Bill Courtney, in his first year with the Hurricanes, handles the scout for every opponent.

AP PRESEASON POLL

The Hurricanes will play at least seven games this year against teams in the preseason Associated Press Poll, all of which started in the top 11. Below is the full poll with the Hurricanes' 2019-20 opponents in bold.

1. Michigan State 2. Kentucky 3. Kansas 4. Duke (2x) 5. Louisville (2x) 6. Florida 7. Maryland 8. Gonzaga 9. North Carolina 10. Villanova 11. Virginia 12. Seton Hall 13. Texas Tech 14. Memphis 15. Oregon

16. Baylor
17. Utah State
18. Ohio State
19. Xavier
20. St. Mary's
21. Arizona
22. LSU

23. Purdue24. Auburn25. VCU

Miami has also has seven games against teams that received votes in the preseason AP Poll: Florida State (twice), Illinois, NC State (twice), Notre Dame and Syracuse.

FAMILIAR FACES

Associate head coach Chris Caputo is in his 18th season as a member of Jim Larrañaga's coaching staff, dating back to the 2002-03 campaign at George Mason. Only three assistants in the ACC have worked for their current head coach longer: North Carolina's Steve Robinson (25), Florida State's Stan Jones (23) and Notre Dame's Rod Balanis (20). In addition, Caputo and Larrañaga are both New York natives and graduates of Archbishop Molloy High School, where they played for the legendary Jack Curran. The only other Division I staffs in the country with two coaches who attended the same high school are East Tennessee, Southern Illinois and St. Mary's. The Salukis, with brothers Bryan and Brendan Mullins, are the lone other team in which the head coach is a part of the duo.

ACC POLL

Miami was picked to finish ninth in the ACC this year, two positions above where it finished the 2018-19 season. Below is the predicted order of finish with each team's point total and number of first-place votes.

1. Duke (1564, 51)

2. North Carolina (1493, 19)

3. Louisville (1448, 29)

4. Virginia (1405, 12)

5. Florida State (1157)

6. NC State (1038)

7. Notre Dame (915)

8. Syracuse (910)

9. Miami (768)

10. Pittsburgh (577)

11. Clemson (564)

12. Georgia Tech (437)

13. Boston College (382)

14. Virginia Tech (334)

15. Wake Forest (328)

20-GAME SLATE

This season, 2019-20, is the first of the 20-game ACC schedule. Miami still has the same two primary rivals (Florida State and Virginia Tech) it plays twice each year, while its other repeats are Duke, Louisville, NC State and Pittsburgh. Four of those six were picked top-six in the ACC preseason poll, including two in the top three. Next year, in 2020-21, the Hurricanes' repeat foes will be Boston College, Clemson, Florida State, North Carolina, Notre Dame and Virginia Tech.

WELCOME TO THE U

The Hurricanes inked one recruit, Matt Cross, during the early signing period in November. A 6-foot-6, 225-pound forward from Beverly, Mass., Cross attends Brewster Academy in Wolfeboro, N.H., the alma mater of Miami freshman forward Anthony Walker. The consensus four-star, top-100 recruit checks in at No. 80 in the 247 Sports Composite rankings for the class of 2020. Cross chose Miami over schools such as Butler, Florida, Indiana, Iowa and Texas A&M.

HALL CALL

In 2020, Johnny Hemsley (1996-00) will become the 22nd Miami men's basketball player in the UM Sports Hall of Fame, joining a group that includes standouts such as Rick Barry, James Jones and John Salmons.

QUICK FACTS

UNIVERSITY INFORMATION	
Location	Coral Gables, Fla.
Enrollment	17,840
Founded	1925
Nickname	Hurricanes
Colors	Orange (PMS 1665), Green (PMS 3435) and White
President	Dr. Julio Frenk
Director of Athletics	Blake James
Faculty Athletics Representative	Dr. Marvin Dawkins
Conference	Atlantic Coast Conference (joined in 2004)
Arena / Capacity	Watsco Center / 7,972
Ticket Office Phone	1-800-GO-CANES
Press Row Phone	305 - 284-2111
Website	HurricaneSports.com
Mailing Address	5821 San Amaro Drive, Coral Gables, FL 33146
COACHING STAFF	
Head Coach	Jim Larrañaga (Providence, 1971)
Record at Miami	185-106, 82-69 ACC (ninth season)
Career Record	655-440 (36th season)
Associate Head Coach	Chris Caputo (Westfield State [Mass.] '02, ninth season)
Assistant Coach	Bill Courtney (Bucknell '92, first season)
Assistant Coach	Adam Fisher (Penn State '06, seventh season, fifth as AC)
Director of Basketball Operations	Lamont Franklin (UNC Wilmington '97, third season)
Associate Director of Basketball Operati	
Athletic Trainer	Cory Kaplan (Florida '14, first season)
Strength & Conditioning Coach	Phil Baier (Springfield [Mass.] '13, first season)

PROGRAM INFORMATION

First Year of Basketball 1926-27 (no team from 1971-72 to 19							
2018-19 Overall Record Home / Away / Neutral ACC Record / Finish Letter Winners Returning / Lost Starters Returning / Lost Newcomers			6		14-18 0-10 / 3-3 13 / T-11th 6 / 6 2 / 3 e transfer)		
RETURNING STARTERS	CL	POS	PPG	RPG	APG		
Chris Lykes	Jr.	G	16.2	2.7	3.2		
Dejan "DJ" Vasiljevic	Sr.	G	11.8	4.5	1.2		
KEY LOSSES (5.0+ PPG)		POS	PPG	RPG	APG		
Ebuka Izundu (graduation)		C	10.9	8.3	1.0		
Anthony Lawrence II (graduation)		G	12.6	6.7	3.1		
Zach Johnson (graduation)		G	11.8	2.8	2.4		
RETURNING NUMBERS		AVG/NUM		PCT			
Points		34.3		.478			
Rebounds (excludes team rebound	is)	11.8		.387			
Assists Blocks		5.7 0.7		.443 .220			
Steals		2.6		.220			
Starts		69 of 160		.431			
NEWCOMERS		POS	НТ	WT	CL		
Harlond Beverly		G	6-4	170	Fr.		
Nysier Brooks (redshirting)		Č	6-11	240	Sr.		
Filippos Gkogkos (walk-on)		G	6-3	190	Fr.		
Kameron McGusty (redshirted last	year)	G	6-5	192	RJr.		
Keith Stone	- /	F	6-8	253	RSr.		
Anthony Walker		F	6-9	210	Fr.		
Isaiah Wong		G	6-3	170	Fr.		

ELITE EIGHT SEASONS

In his first eight seasons, Jim Larrañaga has led Miami to 20 more wins (175) than it had in any prior eight-year stretch (155 from 1958-66). The six 20-win campaigns in Coach L's tenure are over half of the program's previous total (11) and match the full prior total since the reberth (1985-86). Miami's four NCAA Tournament trips under Larrañaga are two shy of its previous total and one short of its prior post-reberth total. The Hurricanes' six postseason trips under Coach L are one shy of their record for an eight-year stretch (seven from 1994-02 and 2010-18), the latter of which features Coach L's first seven years.

2011-12: 20-13 (9-7 ACC; T4th); NIT Second Round **2012-13**: 29-7 (15-3 ACC; 1st), NCAA Tournament Sweet 16

2013-14: 17-16 (7-11 ACC; 10th), no postseason **2014-15:** 25-13 (10-8 ACC; T6th), NIT Final

2015-16: 27-8 (13-5 ACC; T2nd), NCAA Tournament Sweet 16 2016-17: 21-12 (10-8; T7th), NCAA Tournament First Round 2017-18: 22-10 (11-7; T3rd), NCAA Tournament First Round 2018-19: 14-18 (5-13 ACC; T11th), no postseason

WINNINGEST COACHES OF ALL-TIME

			hing seasons in Division I	
			areer victories are listed; Coaches in bold are still ac	tive
			yed through Jan. 25, 2020	
		Name	Schools	Wins
1.	-	•	Army West Point, Duke	1,148
2.		Jim Boeheim	Syracuse	959
3.		Jim Calhoun	Northeastern, UConn, St. Joseph (CT)	904
4.		Bob Knight	Army West Point, Indiana, Texas Tech	902
5.		Roy Williams	Kansas, North Carolina	880
6.		Dean Smith	North Carolina	879
7.		Bob Huggins	Walsh (OH), Akron, Cincinnati, Kansas St., West Virginia	
٦		Adolph Rupp	Kentucky (2x)	876
9.	0.	Jim Phelan	Mount St. Mary's	830
		Eddie Sutton	Stony Brook, Villanova, UNLV, Cleveland St., Keiser (FL)	
	1. 2.		Creighton, Arkansas, Kentucky, Oklahoma St., San Francisco	805
	z. 3.	Rick Byrd Lefty Driesell	Maryville (TN), Lincoln Memorial, Belmont Davidson, Maryland, James Madison, Georgia State	
	3. 4.	Lute Olson	Long Beach State, Iowa, Arizona	781
	4. 5.	Lou Henson	Hardin-Simmons (TX), New Mexico St. (2x), Illinois	
	5. 6.	Cliff Ellis	South Alabama, Clemson, Auburn, Coastal Carolina	
	0 . 7.	Bo Ryan	Wisconsin-Platteville, Milwaukee, Wisconsin	762
	7. 8.	Ed Diddle	Western Kentucky	759
	0. 9.	Henry Iba	Northwest Missouri State, Colorado, Oklahoma State	
	0.	John Beilein	six schools	753
	1.	Phog Allen	Baker (KS) (2x), Kansas (3x), Haskell (KS), Central Missouri	
	2.	John Chanev	Cheyney (PA), Temple	741
	3.	Norm Stewart	Northern Iowa, Missouri	729
-	0.	Jerry Tarkanian	Long Beach State, UNLV, Fresno State	729
2	5.	Ray Meyer	DePaul	724
	6.	John Calipari	UMass, Memphis, Kentucky	723
-	٠.	Jerry Slocum	Nyack (NY), Geneva (PA), Gannon (PA), Youngstown St.	
2	8.	Don Haskins	UTEP	719
	9.	Rick Barnes	George Mason, Providence, Clemson, Texas, Tennessee	
	0.	Larry Hunter	Wittenberg, Ohio, Western Carolina	702
3	1.	Bill Self	Oral Roberts, Tulsa, Illinois, Kansas	696
3	2.	Mike Montgomery	Montana, Stanford, California	677
3	3.	Denny Crum	Louisville	675
3	4.	Gary Williams	American, Boston College, Ohio State, Maryland	668
3	5.	John Wooden	Indiana State, UCLA	664
3	6.	Dana Altman	Marshall, Kansas State, Creighton, Oregon	661
3	7.	Ralph Miller	Wichita State, Iowa, Oregon State	657
3	8.	Jim Larrañaga	American Int'l (MA), Bowling Green, George Mason, Miami	655
3	9.	Lon Kruger	six schools (currently at Oklahoma)	652
	0.	Tom Penders	seven schools	649
4	1.	Gene Bartow	six schools	647
		Rick Pitino	Hawai'i, Boston U., Providence, Kentucky, Louisville	647
	3.	Billy Tubbs	Southwestern (TX), Lamar (2x), Oklahoma, TCU	641
4		Homer Drew	Bethel (IN), Indiana-South Bend, Valparaiso	640
	5.		Pacific Lutheran (WA), Washington St., Washington	
	6.	Hugh Durham	Florida State, Georgia, Jacksonville	633
	7.		Montana Tech, Washington St. Oklahoma, Indiana, Houston	
	8.	Norm Sloan	Presbyterian, The Citadel, Florida (2x), NC State	624
	9.	Greg Kampe	Oakland	623
	0.	Tom Izzo	Michigan State	621
	1.	Stew Morrill	Montana, Colorado State, Utah State	620
	2.	Tubby Smith	seven schools (currently at High Point)	618
	3.	Ben Braun	Siena Heights (MI), Eastern Michigan, California, Rice	
5	4.	Steve Alford	six schools (currently at Nevada)	600

ATHLETICS COMMUNICATIONS

Associate Director of Communications (MBB Primary)
Phone
Email
Twitter
Communications Assistant (MBB Co-Secondary)

Phone / Email
Communications Assistant (MBB Co-Secondary)

Phone / Email Twitter

Instagram Facebook

Coach Larrañaga & Blake James Twitter

y) Alex Schwartz
C: 609-802-3674 / O: 305-284-3249
alexschwartz@miami.edu
@AlexJSchwartz
Ashleigh Young
C: 786-423-1320 / ashleigh.young@miami.edu
Kevin Ivany
C: 305-389-6612 / ksi3@miami.edu
@CanesHoops | @MiamiHurricanes
@CanesHoops | @Miami Hurricanes
/CanesHoops | MiamiHurricanes
@CanesCoachL | @CanesAllAccess



HEAD COACH JIM LARRAÑAGA

NINTH SEASON AT MIAMI | 36TH SEASON OVERALL

Alma Mater: Providence, 1971 | Hometown: Bronx, N.Y.

LARRAÑAGA'S CAREER

1971-76	Davidson Assistant Coach
1976-77	Geronemo BC Player/Coach
1977-79	American Int'l Head Coach
1979-86	Virginia Assistant Coach
1986-97	Bowling Green Head Coach
1997-2011	George Mason Head Coach
2011-pres.	Miami Head Coach

EDUCATION

Archbishop Molloy High School, 1967 Providence College, 1971 (B.A. Economics)

NCAA APPEARANCES

1999 - George Mason - First Round 2001 - George Mason - First Round 2006 - George Mason - First Round 2008 - George Mason - First Round 2011 - George Mason - Second Round 2013 - Miami - Sweet 16 2016 - Miami - Sweet 16 2017 - Miami - First Round 2018 - Miami - First Round

NIT APPEARANCES

1990 - Bowling Green - First Round 1991 - Bowling Green - First Round 1997 - Bowling Green - First Round 2002 - George Mason - Opening Round 2004 - George Mason - Round of 16 2009 - George Mason - First Round 2012 - Miami - Round of 16 2015 - Miami - Final

CIT APPEARANCES

2010 - George Mason - First Round

PLAYING CAREER

Archbishop Molloy High School, 1963-67 Providence College, 1968-71 1971 NBA Draft sixth-round pick (Detroit) Geronemo BC (Belgium), 1976-77

NATIONAL COACHING HONORS

Associated Press - 2013 Naismith - 2013 Rupp - 2013 USBWA Henry Iba - 2013 Clair Bee - 2006

REGION COACHING HONORS

USBWA District IV - 2016, 2013 (2x) NABC All-District II - 2013

CONFERENCE COACHING HONORS

ACC - 2016, 2013 (2x) CAA - 2011, 1999 (2x) MAC - 1997

TEAM SUCCESS

18 postseason appearances (six at Miami) Nine NCAA Tournament beths (four at Miami) Eight NIT appearances (two at Miami) 12 20-win campaigns (six at Miami) 21 10-win conference seasons (six at Miami) In his eight seasons at the University of Miami, head coach Jim Larrañaga has led the Hurricanes to four NCAA Tournament appearances, including two trips to the Sweet 16, and won the 2013 ACC regular-season and tournament titles. He has been named the Associated Press, Naismith, USBWA and Henry Iba National Coach of the Year, twice was both the ACC and USBWA District Coach of the Year and was the 2013 NABC District Coach of the Year.

LARRAÑAGA'S CAREER RECORDS School Years Overall Conf.								
American International	1977-79 (2)	27-26	n/a					
Bowling Green	1986-97 (11)	170-144	101-85					
George Mason	1997-2011 (14)	273-164	165-79					
Miami	2011-pres. (9)	185-106	82-69					
Overall	36	655-440	348-233					

Larrañaga has posted three 25-win seasons at UM – the only Miami coach to do so – and five in his career. He also has recorded six 20-win campaigns at Miami and 12 in his career. In conference action, the Canes have won nine or more league games in six of eight seasons, while prior to Larrañaga's arrival, Miami had never won more than eight ACC games in a season. Larrañaga has helped the Canes to 18 postseason victories, including four in the NCAA Tournament (three appearances), nine in the ACC Tournament (eight) and five in the NIT (two).

Miami's 47 total road wins in the past seven seasons are tied for the third-most among league teams and in that time the Canes are tied for fourth in conference wins (80), fourth in ACC road victories (31) and fifth in ACC home victories (49). In the six years prior to Larrañaga's arrival, when the ACC had only 12 teams, Miami was tied for ninth in ACC victories (36) and won just 10 total ACC road games.

Miami has seen unprecedented fan interest in the program under Larrañaga. For the third straight season in 2017-18, Miami sold out its season-ticket allotment at the Watsco Center. The 2015-16 season marked the first time in Miami Hurricanes' history that any team sold out of season tickets.

Miami played in its fourth NCAA Tournament in the past six years in 2017-18, claiming a No. 6 seed in the South Region. The Hurricanes tied for third in the ACC and finished the season with a 22-10 mark, including an 11-7 record in conference play. The Canes were nationally ranked for 15 weeks, reaching as high as No. 6 in the polls.

Freshman Lonnie Walker IV was named Honorable Mention All-ACC, becoming the first freshman all-conference honoree in program history. He also was named to the ACC All-Freshman Team. Miami earned road wins over then-No. 12 Minnesota and then-No. 9 North Carolina, the fourth straight year and the sixth time in Larrañaga's seven seasons that the Canes defeated two or more top-15 teams.

The 2015-16 Hurricanes played their way into the NCAA Tournament's Sweet 16 for the second time in four seasons, and just the third time in school history.

In 2012-13, Larrañaga helped Miami to a No. 2 national ranking by both the AP and USA TODAY and a No. 2 seed in the NCAA tournament. At the time, he was the 10th coach in the last 10 years to lead two top-10 programs, as Miami was No. 2 on Feb. 18, 2013, and George Mason was No. 8 in the final Top 25 poll in 2006.

Individually, Shane Larkin earned the ACC Player of the Year and Lute Olson National Player of the Year awards, as well as All-American status and finalist nods for the Bob Cousy, John Wooden and James Naismith player of the year honors before declaring early for the 2013 NBA Draft. Larkin was also the ACC Tournament MVP, on the ACC All-Defensive Team and a Defensive All-American. Durand Scott was the ACC Defensive Player of the Year.

Larrañaga came to Miami after serving as the head coach at George Mason for 14 seasons. He guided the program to five NCAA Tournament appearances (1999, 2001, 2006, 2008, 2011), including an unprecedented run to the 2006 Final Four that captured the nation's attention, as the Patriots defeated Michigan State, North Carolina, Wichita State and UConn along the way. Following that run, Larrañaga was selected the 2006 Clair Bee National Coach of the Year.

Larrañaga built the George Mason program

WINNINGEST ACTIVE COACHES AT MAJOR SCHOOLS (600+ VICTORIES)

Rank	Name	School	Wins
1.	Mike Krzyzewski	Duke	1,148
2.	Jim Boeheim	Syracuse	959
3.	Roy Williams	North Carolina	880
4.	Bob Huggins	West Virginia	876
5.	Cliff Ellis	Coastal Carolina	775
6.	John Calipari	Kentucky	723
7.	Rick Barnes	Tennessee	704
8.	Bill Self	Kansas	696
9.	Dana Altman	Oregon	661
10.	Jim Larrañaga	Miami	655
11.	Lon Kruger	Oklahoma	652
12.	Kelvin Sampson	Houston	631
13.	Greg Kampe	Oakland	623
14.	Tom Izzo	Michigan State	621
15.	Tubby Smith	High Point	618
16.	Steve Alford	Nevada	600
List inclu	ides games played th	rough Jan. 25, 2020	

into a perennial contender in the highly-regarded Colonial Athletic Association, winning more games than any other coach in program and conference history (273) en route to three conference titles (1999, 2001, 2008).

In 2006, Larrañaga became the first coach at a mid-major school to take his team to the Final Four in 27 years and earned the CAA's first NCAA tournament at-large berth in 20 years. Along the way, he led Mason to a school record in wins, its first-ever national ranking, its first-ever appearance in the Top 10 and its first wins over Top 10 teams.

Larrañaga served as the head coach at Bowling Green for 11 seasons (1986-1997) and at Division II American International for two seasons (1977-79).

At Bowling Green, he made an immediate impact in his first season. In 1986-87, the Falcons were the nation's most improved team under a first-year head coach that took over a program with a losing record, posting a 15-14 record for an eight-game improvement over the previous season. Larrañaga went on to record a 170-144 mark in 11 years at Bowling Green, earning 1997 Mid-American Conference Coach of the Year honors after leading Bowling Green to a 22-10 record, a conference regular season co-championship and a berth in the NIT. The 22 victories were the most by a Bowling Green team in 47 years and the 13 conference wins were the second- highest total in BGSU history.

Larrañaga's 170 victories at Bowling Green ranked second all-time on the Falcons' coaching list and he was only the second coach to record consecutive postseason appearances. Larrañaga led his squad to NIT berths in 1990 (18-11) and again in 1991 (17-13), the first time the Falcons enjoyed back-to-back postseason appearances since the early '60s. Bowling Green won better than 60 percent of its games in Larrañaga's last four years, recording a 70-44 mark during that stretch. The Falcons finished fourth or better in the MAC in five of Larrañaga's 11 seasons and he is among the winningest coaches in MAC history.

Larrañaga received his first head coaching position in 1977 when he was named to the post at American International, a Division II program in Springfield, Mass. Taking over a team that had suffered through five consecutive losing seasons prior to his arrival, Larrañaga turned AIC into a winning program in his first year and compiled a 28-25 mark in two seasons.

Larrañaga's first coaching opportunity came at Davidson College from 1971-76, serving as an assistant coach to Terry Holland. Davidson captured three Southern Conference regular-season championships and an NIT berth in his five years there, and he compiled a 47-12 record doubling as the freshman team coach. In 1976, he left Davidson and spent one season as player-coach for the Geronemo Basketball Club in Belgium.

After his two-year stint at American International, Larrañaga was reunited with Holland at the University of Virginia in April 1979. An assistant coach under Holland at UVA for seven seasons from 1979-86, he helped the Cavaliers reach the NCAA Final Four

on two occasions (1981 and 1984), finish in the top five of the AP and UPI polls and average more than 24 victories per season. The Cavaliers were 169-62, won three regular-season Atlantic Coast Conference championships and made four NCAA Tournament appearances in that span. Virginia also made a pair of NIT appearances.

NOTABLE NBA PLAYERS COACHED

INO IT IDEL INDICT	E/ (I E I (O O O / (O I I E D
Name	School
Lee Blanks	Virginia
Frank Booker	Bowling Green
Bruce Brown, Jr.	Miami
Rick Carlisle	Virginia
Antonio Daniels	Bowling Green
Dewan Hernandez	Miami
DeQuan Jones	Miami
Jeff Jones	Virginia
Andrew Kennedy	Virginia
Jeff Lamp	Virginia
Shane Larkin	Miami
Lewis Latimore	Virginia
Sheldon Mac	Miami
Trey McKinney Jones	Miami
Jason Miskiri	George Mason
Olden Polynice	Virginia
Lee Raker	Virginia
Davon Reed	Miami
Ralph Sampson	Virginia
Tom Sheehey	Virginia
Clinton Venable	Bowling Green
Lonnie Walker IV	Miami
Othell Wilson	Virginia

winning the NIT Championship in 1980. Larrañaga was on the staff during the careers of three-time National Player of the Year Ralph Sampson and NBA first-round draft choice Olden Polynice.

A 1971 graduate of Providence College with a degree in economics, Larrañaga was a four-year letterman for the Friars. As the team captain in his senior season, he led Providence to a 20-8 record and an NIT appearance. He graduated as the school's fifth all-time leading scorer with 1,258 points and was selected in the sixth round of the draft by the Detroit Pistons of the National Basketball Association. He was the team's top scorer as a sophomore and junior and was named New England's Division I Sophomore of the Year in 1969. He was inducted into the Providence College Hall of Fame in 1991.

Larrañaga and his wife, Liz, have two sons and four grandchildren. Their son, Jay, played for his father at Bowling Green, was the head coach of the NBDL's Erie Bayhawks and is now an assistant coach with the Boston Celtics. Jon was a member of his father's George Mason teams from 1999-2003, earning first team Academic All-America honors for NCAA Division I-AAA schools.

		Overall	Conf.		Post-
Year	School	W-L	W-L	Finish	Season
1977-78	American Int'l	14-13			
1978-79	American Int'l	13-13			
1986-87	Bowling Green	15-14	10-6	3	
1987-88	Bowling Green	12-16	7-9	t-5	
1988-89	Bowling Green	13-15	6-10	t-6	
1989-90	Bowling Green	18-11	9-7	t-3	NIT 0-1
1990-91	Bowling Green	17-13	9-7	t-4	NIT 0-1
1991-92	Bowling Green	14-15	8-8	5	
1992-93	Bowling Green	11-16	8-10	t-6	
1993-94	Bowling Green	18-10	12-6	t-2	
1994-95	Bowling Green	16-11	10-8	t-5	
1995-96	Bowling Green	14-13	9-9	t-6	
1996-97	Bowling Green	22-10	13-5	t-1	NIT 0-1
1997-98	George Mason	9-18	6-10	6	
1998-99	George Mason	19-11	13-3	1	NCAA 0-1
1999-2000	George Mason	19-11	12-4	t-1	
2000-01	George Mason	18-12	11-5	3	NCAA 0-1
2001-02	George Mason	19-10	13-5	2	NIT 0-1
2002-03	George Mason	16-12	11-7	4	
2003-04	George Mason	23-10	12-6	3	NIT 2-1
2004-05	George Mason	16-13	10-8	6	
2005-06	George Mason	27-8	15-3	t-1	NCAA 4-1
2006-07	George Mason	18-15	9-9	5	
2007-08	George Mason	23-11	12-6	2	NCAA 0-1
2008-09	George Mason	22-11	13-5	2	NIT 0-1
2009-10	George Mason	17-15	12-6	4	CIT 0-1
2010-11	George Mason	27-7	16-2	1	NCAA 1-1
2011-12	Miami	20-13	9-7	t-4	NIT 1-1
2012-13	Miami	29-7	15-3	1	NCAA 2-1
2013-14	Miami	17-16	7-11	10	
2014-15	Miami	25-13	10-8	t-6	NIT 4-1
2015-16	Miami	27-8	13-5	t-2	NCAA 2-1
2016-17	Miami	21-12	10-8	t-7	NCAA 0-1
2017-18	Miami	22-10	11-7	t-3	NCAA 0-1
2018-19	Miami	14-18	5-13	t-11	
2019-20	Miami	10-9	2-7		
	Overall	655-440	348-2	33	16-18

STUDENT-ATHLETE HONORS

AT MIAMI

One All-American One USBWA District IV selection One Basketball Times All-District honoree One ACC Player of the Year One ACC Defensive Player of the Year One ACC Skip Prosser Award winner One ACC Tournament MVP Two ACC All-Rookie Team selections Three NABC Honors Court designees Four Preseason All-ACC Team choices Five ACC All-Defensive Team honorees Five ACC Rookies of the Week Six ACC All-Tournament picks Seven ACC Players of the Week Eight NBA players (five drafted) 15 All-ACC Team selections

PRIOR TO MIAMI

Two All-Americans
Two MAC Freshman of the Year honorees
Three Dean Ehlers Award winners
Four MAC All-Freshman Team picks
Eight CAA All-Rookie Team choices
Nine CAA All-Defensive Team picks
12 All-MAC Team selections
28 All-CAA Team designees





HARLOND BEVERLY

FRESHMAN | GUARD | 6-4 | 186

Detroit, Mich. | Montverde Academy (Fla.)

- 10-Point Games: Four (all in 2019-20)
- Five-Assist Games: Two (both in 2019-20)
- Size, skill and versatility give Miami the flexibility to play him at multiple positions on both offense and defense
- Brings a genuine, youthful enthusiam to the team and is fun for everyone to be around and play basketball with
- Logged 15 points on 6-of-11 shooting at UCF (11/12) in the first road game of his college career
- One of two players at the Charleston Classic to attempt six-plus free throws and make all of them, along with UConn's Christian Vital
- With six assists against Coppin State (12/21), became the first Miami freshman to tally at least five in a game since Chris Lykes did so against Pittsburgh on 1/31/18
- Limited to three minutes at No. 13/11 Louisville (1/7) due to upper back spasms
- Earned his first collegiate start at North Carolina (1/25) in place of the injured Chris Lykes

High School: Graduated from Montverde Academy (Fla.) ... Consensus four-star recruit ... Tabbed as the No. 42 recruit nationally by Rivals, including ninth among shooting guards ... Ranked No. 69 in the country by 247Sports and No. 55 by ESPN ... Averaged 14.0 points per game in his lone year at Montverde, aiding the team to a 22-3 record and a No. 4 spot in the USA TODAY Super 25 Expert Rankings ... Scored a team-high 23 points in the GEICO Nationals semifinals against national champion IMG Academy ... Led Southfield Christian (Mich.) to the Class D state championship during his junior season, tallying 23 points, seven rebounds, four assists, eight blocks and six steals in the title game ... Earned Associated Press Class D Player of the Year honors after averaging 16 points, six rebounds, six assists and three steals per game ... Helped his team to the Class D semifinals as a sophomore ... Attended University of Detroit Jesuit as a freshman and scored 51 points in a junior varsity game... Former Montverde basketball players include RJ Barrett, Jordan Caroline, Joel Embiid, Dakari Johnson, Luc Richard Mbah a Moute, D'Angelo Russell and Ben Simmons.

2019-20 Opposition	P	R	A
Louisville	9	1	2 4
Florida Atlantic	14	3	4
at UCF	15	1	4
Quinnipiac	10	3	3
vs. Missouri State	6	1	-1
vs. Florida	2	2	-1
vs. UConn	7	3	3
at Illinois	2	0	0
Alabama A&M	12	4	3
vs. Temple	6	0	-1
Coppin State	3	4	6
at Clemson	3	3	-1
Duke	6	1	-1
at Louisville	2	0	0
Pittsburgh	6	1	5
at NC State	6	0	0
Florida State	8	3	3
at Duke	0	2	2
at North Carolina	9	3	2
Virginia Tech	-	-	-
at Pittsburgh	-	-	-
NC State	-	-	-
at Florida State	-	-	-
Boston College	-	-	-
Wake Forest	-	-	-
at Virginia Tech	-	-	-
at Notre Dame	-	-	-
at Georgia Tech	-	-	-
Virginia	-	-	-
Syracuse	-	-	-

BEVERL	Y CAREER / SEASON HIGHS
Points	
Career:	15, at UCF, 11/12/19
Caasan	15 at LICE 11/10/10

Season: 15, at UCF, 11/12/19 ACC: 9*, at North Carolina, 1/25/20 Rebounds

Career: 4*, vs. Coppin State, 12/21/19 Season: 4*, vs. Coppin State, 12/21/19 5, vs. Florida State, 1/12/20

Assists

Career: 6, vs. Coppin State, 12/21/19 Season: 6, vs. Coppin State, 12/21/19 5, vs. Pittsburgh, 1/12/20

Steals

Career: 3, at Clemson, 12/31/19 Season: 3, at Clemson, 12/31/19 3, at Clemson, 12/31/19

Blocked Shots

Career: 2, vs. Pittsburgh, 1/12/20 Season: 2, vs. Pittsburgh, 1/12/20 ACC: 2, vs. Pittsburgh, 1/12/20 Field Goals Made

Career: 6*, at UCF, 11/12/19 Season: 6*, at UCF, 11/12/19 ACC: 4, vs. Louisville, 11/5/19

Field Goal Attempts

Career: 13, vs. Quinnipiac, 11/16/19 Season: 13, vs. Quinnipiac, 11/16/19 ACC: 11, vs. Louisville, 11/5/19

Free Throws Made

Career: 6, vs. Alabama A&M, 12/14/19 Season: 6, vs. Alabama A&M, 12/14/19 ACC: N/A

Free Throw Attempts

Career: 8, vs. Alabama A&M, 12/14/19 Season: 8, vs. Alabama A&M, 12/14/19

ACC: N/A

3-Point Field Goals Made Career: 2*, vs. Quinnipiac, 11/16/19 Season: 2*, vs. Quinnipiac, 11/16/19

ACC: 1*, vs. Florida State, 1/18/20
3-Point Field Goal Attempts Career: 4*, vs. Quinnipiac, 11/16/19 Season: 4*, vs. Quinnipiac, 11/16/19 4, vs. Louisville, 11/5/19

Minutes

Career: 35, at North Carolina, 1/25/20 Season: 35, at North Carolina, 1/25/20 35, at North Carolina, 1/25/20

* Recorded more than once with most recent listed

Personal: Full name is Harlond Terrill Beverly ... Goes by "H" ... Born May 31, 2001 ... Parents are Clayton and Rebecca Holmes ... Father works for an energy company and mother works in a senior citizen community ... Has a younger sister, Madison ... Majoring in finance ... Favorite athlete is CJ McCollum ... Best sports memory is playing in the 2019 GEICO Nationals ... Committed to Miami over Georgia, Indiana, Kansas and Michigan State.

CAREER STATISTICS				Tota			3-Po	int		Free	Throws	S		Rebo	ounds							Sco	ring			
	Year	GP	GS	Min	Avg	FG	FGA	Pct	FG	FGA	Pct	FT	FTA	Pct	Off	Def	Tot	Avg	PF	FO	Ast	TO	Blk	StI	Pts	Avg
	2019-20	19	1	361	19.0	49	121	.405	10	36	.278	18	27	.667	6	29	35	1.8	35	0	43	47	5	12	126	6.6
	TOTAL	19	1	361	19.0	49	121	.405	10	36	.278	18	27	.667	6	29	35	1.8	35	0	43	47	5	12	126	6.6





Nysier Brooks

SENIOR | CENTER | 6-11 | 245

2018-19 (at Cincinnati)



Philadelphia, Pa. | Cincinnati | Advanced Prep International (Texas)

- 10-Point Games: 14 (13 in 2018-19 at Cincinnati)
- 10-Rebound Games: Six (six in 2018-19 at Cincinnati)
- As big and strong as he is, his greatest attribute is his ability to communicate and make teammates/team better
- Expected to help elevate the Hurricanes on a national level once eligible
- Played against current Miami teammate Keith Stone on 12/9/18 when Brooks was at Cincinnati and Stone was at Florida

As a Junior at Cincinnati (2018-19): Started all 35 games, averaging 8.1 points, 6.3 rebounds and 1.5 blocks in 22.9 minutes ... Ranked among the AAC leaders in blocks (third at 1.5), offensive rebounds (fourth at 2.7) and rebounds (11th at 6.3) ... Posted three double-doubles ... Led the Bearcats in rebounds in 15 games ... Recorded at least two blocks in 17 games ... Scored 17 points on 5-of-8 shooting from the field and 7-of-8 shooting from the free throw line with eight rebounds against South Carolina State (12/22) ... Matched a career high, scoring 17 points on 6-of-8 shooting against UConn (1/12) ... Matched a career high with five blocks against Wichita State (2/17) ... Grabbed a careerhigh 12 rebounds against SMU (2/27) and Memphis (3/2) ... Tallied 16 points on 6-of-8 shooting with six rebounds and two blocks against Houston (3/10) ... Scored a team-high 13 points to go with a game-high nine rebounds against Wichita State (3/16) in the semifinals of the AAC Tournament ... Aided the Bearcats to a 28-7 (14-4 AAC) finish, including winning the AAC Tournament and reaching the NCAA Tournament.

Opposition	Р	R	
Ohio State	7	6	-
North Carolina Central		7	
Milwaukee	12	10	-
Western Michigan	15	10	
vs. George Mason	3	3	-
vs. Ole Miss	4	4	
Arkansas-Pine Bluff	6	3	-
at UNLV	9	4	-
Northern Kentucky	10	2	-
Xavier	4	4	-
at Mississippi State	9	8	-
UCLA	14	6	
South Carolina State	17	8	
Tulane	0	2	
at East Carolina	15	5	
at Tulsa	2	4	
UConn	17	6	
USF	10	6	
at Wichita State	8	10	-
Tulsa	8	7	
at Temple	2	6	
SMU	10	5	
at Memphis	0	5	
at Houston	7	10	
Wichita State	3	6	
UCF	9	7	1
at UConn	4	5	-
at SMU	8	12	-
Memphis	13	12	-
at UCF	2	3	
Houston	16	6	
vs. SMU	7	8	
vs. Wichita State	13	9	-
vs. Houston	2	7	-
vs. Iowa	11	5	1

2017-18 (at Cin				2016-17 (at Cil		(I)	
Opposition `	Р	R	<u>A</u>	Opposition `	Р	R	_
Savannah State	3	7	0	Brown	1	1	
Western Carolina	4	8	2	Albany	1	1	
Coppin State	2	2	1	vs. Rhode Island	1	0	
vs. Buffalo	2	2	0	vs. Penn State	0	1	
vs. Richmond	2	1	0	Samford	10	4	
vs. Wyoming	2	2	0	Lipscomb	5	0	
Alabama State	9	1	0	at Iowa State	2	4	
at Xavier	0	0	0	Bowling Green	6	1	
vs. Florida	2	2	0	at Butler	0	0	
Mississippi State	0	1	0	Texas Southern	6	2	
at UCLA	2	1	0	Farleigh Dickinson	8	3	
Arkansas-Pine Bluff	7	1	0	Marshall	2	0	
Cleveland State	8	2	1	at Temple	0	2	
Memphis	6	3	0	Tulane	5	1	
at Temple	2	7	0	at Houston	0	1	
SMU	0	2	0	SMU	0	0	
at USF	6	2	0	at East Carolina	2	4	
at UCF	2	0	0	Temple	2	1	
East Carolina	8	5	1	at Tulane	0	3	
Temple	0	2	0	Xavier	4	3	
at Memphis	0	2	0	USF	-	-	
Houston	6	0	0	at Tulsa	-	-	
at UConn	0	0	0	UConn	-	-	
UCF	3	6	0	UCF	8	1	
at SMU	4	5	1	at SMU	0	0	
at Houston	0	5	0	at USF	1	1	
Wichita State	0	0	0	Tulsa	3	2	
UConn	2	3	1	Memphis	4	2	
Tulsa	0	0	0	at UCF	2	1	
at Tulane	4	3	0	Houston	0	2	
at Wichita State	0	3	0	at UConn	0	0	
vs. SMU	6	1	0	vs. Tulsa	0	3	
vs. Memphis	0	0	0	at UConn	3	5	
vs. Houston	0	1	0	vs. SMU	0	2	
vs. Georgia State	0	1	1	vs. Kansas State	1	1	
vs. Nevada	-	-	-	vs. UCLA	2	1	

	Opposition		-/\	
	Brown	1	1	0
	Albany	1	1	1
	vs. Rhode Island	1	0	0
	vs. Penn State	0	1	0
	Samford	10	4	0
	Lipscomb	5	0	0
	at Iowa State	2	4	0
	Bowling Green	6	1	0
	at Butler	0	0	0
	Texas Southern	6	2	0
	Farleigh Dickinson	8	3	0
	Marshall	2	0	0
	at Temple	0	2	0
	Tulane	5	1	0
	at Houston	0	1	0
	SMU	0	0	0
	at East Carolina	2	4	0
	Temple	2	1	0
	at Tulane	0	3	1
	Xavier	4	3	0
	USF	-	-	-
	at Tulsa	-	-	-
	UConn	-	-	-
	UCF	8	1	0
	at SMU	0	0	0
	at USF	1	1	0
	Tulsa	3	2	0
	Memphis	4	2	0
	at UCF	2	1	0
	Houston	0	2	0
	at UConn	0	0	0
	vs. Tulsa	0	3	0
	at UConn	3	5	0
	vs. SMU	0	2	0
	vs. Kansas State	1	1	0

BROOKS CAREER / SEASON HIGHS (Recorded at University of Cincinnati)

Career: 17*, vs. UConn, 1/13/19

Season: N/A N/A Rebounds

Career: 12*, vs. Memphis, 3/3/19

Season: N/A

Assists 3, vs. UCLA, 12/20/18 Career:

Season: N/A ACC: N/A Steals

Career: 3, at Tulsa, 1/10/19

Season: N/A ACC:

Blocked Shots Career: 5, vs. Wichita State, 2/17/19

Season: N/A N/A ACC:

Field Goals Made

Career: 6*, vs. Houston, 3/10/19 Season: N/A N/A

Field Goal Attempts Career: 12, at SMU, 2/27/19

Season: N/A ACC: N/A
Free Throws Made

Career: 7, vs. South Carolina State, 12/22/18

Season: N/A ACC: N/A

Free Throw Attempts

Career: 9, at East Carolina, 1/5/19

Season: N/A

3-Point Field Goals Made

Career: N/A Season: N/A

3-Point Field Goal Attempts

Career: N/A Season: N/A ACC: N/A Minutes

Career: 36[^], vs. Houston, 3/17/19

Season: N/A ACC:

^ AAC Tournament

* Recorded more than once with most recent listed

High School: Graduated from Advanced Prep International (API) in Dallas ... Tabbed as a three-star prospect by 247Sports, ESPN and Rivals ... Considered the No. 207 recruit nationally by 247Sports, as well as No. 213 on its composite list ... Averaged eight points, eight rebounds and two blocks in his lone year at API, helping the team go 34-7 and win the league title ... Helped the team finish No. 24 in the USA TODAY Super 25 Expert Rankings, alongside teammate Terrance Ferguson, the No. 21 pick in the 2017 NBA Draft ... Attended Life Center Academy (N.J.) as a

As a Sophomore at Cincinnati (2017-18): Started two of 35 games played, averaging 2.6 points, 2.3 rebounds and 0.6 blocks in 9.7 minutes .

Pulled down three or more rebounds in 11 games ... Recorded at least one block in 10 conference games ... Blocked two shots each at No. 21

Xavier (12/2), at USF (1/13) and at Wichita State (3/4) ... Scored a season-high nine points on 3-of-3 shooting from the field in 13 minutes against

Alabama State (11/27) ... Netted eight points on 4-of-5 shooting with two rebounds, a block and a steal in 12 minutes against Cleveland State (12/21) ... Tallied eight points with five rebounds in 11 minutes against ECU (1/20) ... Made his first collegiate start, pulling down a season-best

eight rebounds with four points and two assists in 12 minutes against Western Carolina (11/13) ... Grabbed a team-high seven rebounds at Temple

As a Freshman at Cincinnati (2016-17): Played in 33 games as a reserve, averaging 2.4 points, 1.6 rebounds and 0.7 blocks in 8.5 minutes

... Scored 10 points on 4-of-5 shooting with four rebounds and three blocks against Samford (11/23) ... Had eight points with three rebounds

against Fairleigh Dickinson (12/17) ... Recorded a season-best five blocks with four rebounds at East Carolina (1/15) ... Tallied eight points in a

season-high 16 minutes against USF (1/29) ... Grabbed a season-high five rebounds at UConn (3/5) ... Earned the Legion of Excellence award

for the highest GPA (3.5) on the men's basketball team ... Cincinnati finished 30-6 (16-2 AAC) and advanced to the second round of the NCAA

(1/4) ... Helped the Bearcats go 31-5 (16-2 AAC), sweep the AAC championships and make the NCAA Tournament Round of 32.

junior, tallying 12 points and eight rebounds per game while playing for the No. 1 pick in the 1989 NBA Draft, Pervis Ellison ... Went to Archbishop Carroll (Pa.) as a sophomore and Imhotep Charter (Pa.) as a freshman, claiming the Class AAA state title at the latter.

Personal: Full name is Nysier Ta-Jhon Brooks ... Goes by Nas ... First name is pronounced Nah-SEER... Born Dec. 5, 1996 ... Parents are John Walter Mitchell and Monique Brooks ... Guardian is James Johns ... Has 10 siblings (two older sisters, three younger sisters and five younger brothers) ... Majoring in criminology with a minor in sociology ... Career goal is to be a children's psychologist ... Enjoys giving back to the youth in his community ... Made the Dean's List in two of his three years at Cincinnati ... Favorite athlete is Russell Westbrook because of his activity on the court and determination to be the best ... Best sports memory is getting a late-game stop at Wichita State in 2018 to clinch the AAC regular season title with the Bearcats ... Chose Miami because he felt it would help him get better on and off the court, as well as allow him to build a resume and gain the tools he needs for the workplace when he is done with basketball ... Committed to Miami over Baylor, Georgia, LSU, Texas Tech, UCLA, Virginia Tech and West Virginia.

CAREER	STAT	ISTIC	cs		Total			3-Po	int		Free	Throws	5		Rebo	ounds							Sco	ring	
Year	GP	GS	Min	Avg	FG	FGA	Pct	FG	FGA	Pct	FT	FTA	Pct	Off	Def	Tot	Avg	PF	FO	Ast	TO	Blk	Stl	Pts	Avg
2016-17*	33	0	279	8.5	28	53	.528	0	0	.000	23	40	.575	20	33	53	1.6	55	1	2	19	22	4	79	2.4
2017-18*	35	2	340	9.7	38	77	.494	0	0	.000	16	29	.552	32	49	81	2.3	54	0	8	22	20	12	92	2.6
2018-19*	35	35	802	22.9	99	185	.535	0	0	.000	84	133	.632	94	127	221	6.3	114	6	14	31	51	13	282	8.1
2019-20																									
TOTAL	103	37	1421	13.8	165	315	.524	0	0	.000	123	202	.609	146	355	501	4.9	223	7	24	72	93	29	453	4.4
* - at Univ	ersit/	y of C	Cincinn	ati																					

Tournament



DENG GAK

Redshirt Sophomore | Forward | 6-10 | 222

Sydney, Australia | Blair Academy (N.J.)

- Suffered a season-ending injury to his right knee in practice the week before the Illinois (12/2) game and will miss the remainder of the 2019-20 season
- Missed the final 24 games of the 2018-19 season due to a serious left knee injury that needed surgery
- Height and length are exactly what Miami needs to protect the rim when the defense breaks down
- Offensive game is steadily improving
- Played against his brother, Gorjok, a redshirt junior center, in a competitive game for the first time in his life when Miami met Florida (11/22) in the Charleston Classic

As a Redshirt Freshman (2018-19): Played in eight games, including making one start ... Suffered season-

ending left knee injury on Dec. 1 against Yale ... Played at least 11 minutes

off the bench in each of his eight games ... Recorded six rebounds and three blocks in 14 minutes of action in his Miami debut against Lehigh (11/9) ... Scored first college points in win over Stephen F. Austin (11/13) ... Made first college start against Yale (12/1), scored five points in season-high 19 minutes.

As a Freshman (2017-18): Redshirted and did not compete.

High School: 2017 Jordan Brand Classic Regional Team ... Ranked No. 91 nationally by ESPN, including No. 16 among power forwards and first in New Jersey ... Joined current Hurricane Dejan Vasilievic on the Australian U19 team, averaging 4.0 points, 4.1 rebounds and 0.7 blocks for the Emus at the 2015 FIBA World Championship ... Played high school basketball at Australia's Centre of Excellence before attending Blair Academy in New Jersey ... Other Blair grads include NBA players Luol Deng, Charlie Villanueva and Royal Ivey ... Played on the AAU circuit for the PSA Cardinals ... Pangos All-American Camp Top 30 Cream of the Crop Game ... A long shot blocker who protects the rim with his

7-foot-5-inch wingspan ... A versatile big man who can run the floor and hit the mid-range jump shot ... Chose Miami over Connecticut, Florida and Kansas.

Personal: Born in Cairo and moved to Australia at three months old ... Of Dinka descent ... Older brother, Gorjok, plays basketball at Florida ... Moved to New Jersey in the fall of 2015 to begin his career at Blair Academy ... Majoring in sociology with a minor in sport administration.

CAREER	STAT	ISTI	cs		Tota	I		3-Pc	int		Free	Throws	5		Rebo	unds							Sco	ring	
Year	GP	GS	Min	Avg	FG	FGA	Pct	FG	FGA	Pct	FT	FTA	Pct	Off	Def	Tot	Avg	PF	F0	Ast	TO	Blk	StI	Pts	Avg
2017-18	DN	P																							
2018-19	8	1	117	14.6	8	24	.333	0	1	.000	4	10	.400	16	17	33	4.1	15	0	5	3	9	1	20	2.5
2019-20	7	0	84	12.0	5	8	.625	0	0	.000	2	6	.333	4	10	14	2.0	7	0	1	2	4	4	12	1.7
TOTAL	15	1	201	13.4	13	32	.406	0	1	.000	6	16	.375	20	27	47	3.1	22	0	6	5	13	5	32	2.1

ouisville Florida Atlantic at UCF Quinnipiac vs. Missouri State vs. Florida	P 2 0 4 4 0 4 0	R 2 0 2 4 0 3 3	<u>A</u> 0 0 0 0 0	Opposition Lehigh Stephen F. Austin Bethune-Cookman vs. La Salle vs. Fresno State	P 0 2 2 4 2	6 4 3 7	1 1 0
Louisville Florida Atlantic at UCF Quinnipiac vs. Missouri State vs. Florida	2 0 4 4 0 4	2 0 2 4 0 3	0 0 0 0	Lehigh Stephen F. Austin Bethune-Cookman vs. La Salle	0 2 2 4	6 4 3 7	1 0 1
Florida Atlantic at UCF Quinnipiac vs. Missouri State vs. Florida	0 4 4 0 4	0 2 4 0 3	0 0 0 0	Stephen F. Austin Bethune-Cookman vs. La Salle	2 2 4	4 3 7	1 0 1
at UCF Quinnipiac vs. Missouri State vs. Florida	4 4 0 4	2 4 0 3	0 0 0	Bethune-Cookman vs. La Salle	2	3	0
Quinnipiac vs. Missouri State vs. Florida	4 0 4	4 0 3	0	vs. La Salle	4	7	1
vs. Missouri State	0	0	0				
vs. Florida	4	3		vo Eroopo Stoto			
10. 1 101100			0			1	1
	0	3		vs. Seton Hall	4	3	0
	-		1	Rutgers	1	6	1
at Illinois		-	-	vs. Yale	5	3	0
Alabama A&M	-	-	-	at Penn	-	-	-
vs. Temple	-	-	-	Houston Baptist	-	-	-
Coppin State	-	-	-	Florida Atlantic	-	-	-
at Clemson	-	-	-	Campbell	-	-	-
Duke	-	-	-	NC State	-	-	-
at Louisville	-	-	-	at Louisville	-	-	-
Pittsburgh	-	-	-	at Florida State	-	-	-
at NC State	-	-	-	Wake Forest	-	-	-
Florida State	-	-	-	North Carolina	-	-	-
at Duke	-	-	-	at Syracuse	-	-	-
at North Carolina	-	-	-	Florida State	-	-	-
Virginia Tech	-	-	-	Virginia Tech	-	-	-
at Pittsburgh	-	-	-	at Virginia	-	-	-
VC State	-	-	-	Notre Dame	-	-	-
at Florida State	-	-	-	at North Carolina	-	-	-
Boston College	-	-	-	Clemson	-	-	-
Nake Forest	-	-	-	at Boston College	-	-	-
at Virginia Tech	-	-	-	Georgia Tech	-	-	-
at Notre Dame	-	-	-	at Wake Forest	-	-	-
at Georgia Tech	-	-	-	at Duke	-	-	-
√irginia	-	-	-	Pittsburgh	-	-	-
Syracuse	-	-	-	at Virginia Tech	-	-	-
				vs. Wake Forest	-	-	-

vs. Virginia Tech

GAK CAREER / SEASON HIGHS

Career: 5~, vs. Yale, 12/1/18 Season: 4~*, vs. Florida, 11/22/19 ACC: 2, vs. Louisville, 11/5/19 Rebounds Career: 7~, vs. La Salle, 11/25/18 Season: 4, vs. Quinnipiac, 11/16/19 2, vs. Louisville, 11/5/19 Assists Career: 1~*, vs. UConn, 11/24/19 Season: 1~, vs. UConn, 11/24/19 N/Á Steals Career: 2, vs. Louisville, 11/5/19 Season: 2, vs. Louisville, 11/5/19 2, vs. Louisville, 11/5/19 Blocked Shots Career: 3, vs. Lehigh, 11/9/18 Season: 2*, vs. Quinnipiac, 11/16/19 ACC: 2, vs. Louisville, 11/5/19 Field Goals Made Career: 2~*, vs. Florida, 11/22/19 Season: 2~*, vs. Florida, 11/22/19 N/A ACC: Field Goal Attempts Career: 6, vs. Stephen F. Austin, 1/13/18 Season: 3. vs. Quinnipiac. 11/16/19 ACC: N/A Free Throws Made Career: 3~, vs. Yale, 12/1/18 Season: 2, at UCF, 11/12/19 ACC: N/A
Free Throw Attempts Career: 4~, vs. Yale, 12/1/18 Season: 3, at UCF, 11/12/19 1, vs. Louisville, 11/5/19 3-Point Field Goals Made Career: N/A

Season: N/A

3-Point Field Goal Attempts Career: 1, vs. Lehigh, 11/9/18

Season: N/A ACC: N/A Minutes

Career: 20~, vs. UConn, 11/24/19 Season: 20~, vs. UConn, 11/24/19 12, vs. Louisville, 11/5/19

^{*} Recorded more than once with most recent listed

[~] Regular season game at neutral site





FILIPPOS GKOGKOS

#13

Freshman | Guard | 6-3 | 193

Athens, Greece | International School of Bucharest (Romania)

- A brilliant student who has added an energetic personality to the team
- Solid shooter and ball-handler
- After playing five total minutes in the first 18 games of his career, saw six minutes of action at North Carolina (1/25)

High School: Graduated from the International School of Bucharest in Romania ... Played for Ka Sam Basketball Club ... Aided his team to a third-place finish in the Romanian Basketball Federation tournament in 2019 ... Ranked as a top-five player in the league after averaging 23 points, 12 rebounds and four assists per game ... Helped his team finish second in 2018 after tallying 20 points, 11 boards and five assists per contest ... Finished in fourth place in Romania in 2017 and took second in 2016 ... Competed in national and international fencing tournaments, including winning the Romanian U16 title in 2017 and U17 crown in 2018, as well as the Greek U20 championship in 2018 ... High school prefect and high honors receipt for his academic success.

2019-20			
Opposition	Ρ	R	Α
Louisville	-	-	-
Florida Atlantic	-	-	-
at UCF	-	-	-
Quinnipiac	0	0	0
vs. Missouri State	-	-	-
vs. Florida	-	-	-
vs. UConn	-	-	-
at Illinois	-	-	-
Alabama A&M	-	-	-
vs. Temple	-	-	-
Coppin State	0	2	0
at Clemson	-	-	-
Duke	-	-	-
at Louisville	-	-	-
Pittsburgh	-	-	-
at NC State	0	0	0
Florida State	-	-	-
at Duke	0	0	0
at North Carolina	0	0	0
Virginia Tech	-	-	-
at Pittsburgh	-	-	-
NC State	-	-	-
at Florida State	-	-	-
Boston College	-	-	-
Wake Forest	-	-	-
at Virginia Tech	-	-	-
at Notre Dame	-	-	-
at Georgia Tech	-	-	-
Virginia	-	-	-
Syracuse	-	-	-

Personal: Full name is Filippos Gkogkos ... Name is pronounced Fill-EEP-Ose GO-Gose ... Goes by Filip ... Born June 16, 2001 ... Parents are Anargyros Gkogkos and Theano Milla ... Father is a business executive and mother owns a company ... Has an older brother, Alexandros ... Intends to major in finance ... Favorite athlete is LeBron James because of his athletic ability, accomplishments, community involvement and personality ... Best sports memory is winning the Romanian national title in 2015, the year before starting high school ... Chose Miami because of its great business school, receiving an academic scholarship and the opportunities the University provides ... Also considered attending Drexel, Hofstra, North Carolina and San Diego.

Points	N/A
areer:	
eason:	
CC:	N/A
Reboun	
	2, vs. Coppin State, 12/21/19
Season:	,
CC:	N/A
Assists	N1/A
areer:	N/A
eason:	
CC:	N/A
teals	4 -+ N 0 4/05/00
areer:	1, at North Carolina, 1/25/20
eason:	1, at North Carolina, 1/25/20
	1, at North Carolina, 1/25/20
Blocked	
Career:	
Season:	
CC:	N/A
	oals Made
Career:	
Season:	
ACC:	N/A
	oal Attempts
	2, at North Carolina, 1/25/20
eason:	2, at North Carolina, 1/25/20
	2, at North Carolina, 1/25/20
	rows Made
Career:	
Season:	
<u>.CC:</u>	N/A
	row Attempts
Career:	
Season:	
CC:	N/A
	Field Goals Made
Career:	
Season:	
ACC:	
	Field Goal Attempts
Career:	
Season:	
ACC:	N/A
/linutes	
	6, at North Carolina, 1/25/20
Season:	6, at North Carolina, 1/25/20
	6, at North Carolina, 1/25/20

CAF	REER	STAT	ISTIC	cs		Total			3-Po	int		Free	Throws	s		Rebo	ounds							Scor	ring	
Yea	r	GP	GS	Min	Avg	FG	FGA	Pct	FG	FGA	Pct	FT	FTA	Pct	Off	Def	Tot	Avg	PF	FO	Ast	TO	Blk	Stl	Pts	Avg
201	9-20	5	0	11	2.2	0	2	.000	0	0	.000	0	0	.000	0	2	2	0.4	1	0	0	0	0	1	0	0.0
TOT	ΓAL	5	0	11	2.2	0	2	.000	0	0	.000	0	0	.000	0	2	2	0.4	1	0	0	0	0	1	0	0.0



2019-20

Opposition Louisville Florida Atlantic

vs. UConn at Illinois Alabama A&M

vs. Temple Coppin State at Clemson Duke

at Louisville

Pittsburgh at NC State

at Duke at North Carolina Virginia Tech

Florida State

at Pittsburgh

NC State at Florida State Boston College

Wake Forest at Virginia Tech at Notre Dame at Georgia Tech

Virginia Syracuse

at UCF Quinnipiac vs. Missouri State vs. Florida



WILLIE HERENTON

#15

JUNIOR | GUARD | 6-1 | 173

Lincolnshire, III. | Adlai Stevenson

- Has created a solid role within the program
- Terrific practice player who may earn some playing time because of his tenacious defense and 3-point shooting ability
- Wore No. 2 as a sophomore in 2018-19
- Set new career highs in points (six), made field goals (two), rebounds (two), assists (one) and minutes (10) at North Carolina (1/25), as well as tied his top marks in made 3-pointers (one) steals (one) and field goal attempts (three)

As a Sophomore (2018-19): Joined team as walkon, but was awarded scholarship for remainder of season on Jan. 18 ... Played in 16 games, including 11 in conference action ... Hit 3-pointers in ACC play

at Syracuse (1/24), Boston College (2/17) and Duke (3/2) ... Saw his

first playing time in final minute of season opener against Lehigh (11/9) ... Scored first five Miami points against La Salle (11/22) ... Played two minutes, including final minute of first half, at Louisville (1/6) ... Played season-high four minutes at Boston College (2/17).

High School: Graduated from Adlai Stevenson High School ... Named First Team All-Area and First Team All-Conference by the *Daily Herald* in 2017 ... Finished as one of the top 10 scorers in Stevenson history despite only playing one year as a full-time starter (2016-17) ... Averaged 17.2 ppg during his senior season, including 19.8 ppg during conference play ... Also averaged 1.8 spg ... Shot 51.0 percent from the field and 80.0 percent at the charity stripe during his senior campaign ... Went to Whitney Young Magnet High School in Chicago his first two years of high school ... Once named Prep Hoops Player of the Week for Illinois ... Played in every AAU Basketball National since the second grade ... Was home schooled up until high school.

	1				
		2018-19	_	_	
<u>A</u>		Opposition	<i>P</i>	<i>R</i>	<u>A</u> 0
-		Lehigh	0	0	0
-		Stephen F. Austin	-	U	U
- 0		Bethune-Cookman	5	0	0
		vs. La Salle	5	U	U
0		vs. Fresno State	-	-	-
0		vs. Seton Hall	-	-	-
		Rutgers	-	-	-
-		vs. Yale	-	-	-
0		at Penn	-	-	-
-		Houston Baptist	-	-	-
		Florida Atlantic	0	0	0
- 0		Campbell	-	-	-
-		NC State	-	-	1
		at Louisville	0	0	0
0		at Florida State	0	0	0
		Wake Forest	-	-	-
0		North Carolina	-	-	-
0		at Syracuse	3	0	0
1		Florida State	0	0	0
-		Virginia Tech	-	-	-
-		at Virginia	-	-	-
-		Notre Dame	-	-	-
-		at North Carolina	0	0	0
-		Clemson	-	-	-
-		at Boston College	3	0	0
-		Georgia Tech	0	1	0
-		at Wake Forest	0	0	0
-		at Duke	3	0	0
-		Pittsburgh	0	0	0
-		at Virginia Tech	0	0	0

HERENTON CAREER / SEASON HIGHS
Points
Career: 6, at North Carolina, 1/25/20
Season: 6 at North Carolina 1/25/20

ACC: 6, at North Carolina, 1/25/20
Rebounds
Career: 2, at North Carolina, 1/25/20
Season: 2, at North Carolina, 1/25/20

ACC: 2, at North Carolina, 1/25/20

Assists
Career: 1, at North Carolina, 1/25/20
Season: 1, at North Carolina, 1/25/20
ACC: 1, at North Carolina, 1/25/20

Steals

Career: 1*, at North Carolina, 1/25/20 Season: 1*, at North Carolina, 1/25/20 ACC: 1, at North Carolina, 1/25/20

Blocked Shots
Career: N/A
Season: N/A
ACC: N/A

Field Goals Made

Career: 2, at North Carolina, 1/25/20 Season: 2, at North Carolina, 1/25/20 ACC: 2, at North Carolina, 1/25/20

Field Goal Attempts

Career: 3*, at North Carolina, 1/25/20 Season: 3, at North Carolina, 1/25/20 ACC: 3, at North Carolina, 1/25/20

Free Throws Made

Career: 2~, vs. La Salle, 11/22/18 Season: 1, at North Carolina, 1/25/20 ACC: 1, at North Carolina, 1/25/20

Free Throw Attempts

Career: 2~, vs. La Salle, 11/22/18 Season: 1, at North Carolina, 1/25/20

CC: 1, at North Carolina, 1/25/20

3-Point Field Goals Made
Career: 1*, at North Carolina, 1/25/20
Season: 1, at North Carolina, 1/25/20
ACC: 1*, at North Carolina, 1/25/20

3-Point Field Goal Attempts

Career: 2, vs. Coppin State, 12/21/19
Season: 2, vs. Coppin State, 12/21/19
ACC: 1*, at North Carolina, 1/25/20

Minutes

Career: 10, at North Carolina, 1/25/20 Season: 10, at North Carolina, 1/25/20 ACC: 10, at North Carolina, 1/25/20

~ Regular season game at neutral site

Personal: Parents are Rodney and Andrea Herenton, both of whom attended Harvard University ... Has two brothers, Rodney and Samuel ... Rodney is a senior on the Stanford basketball team ... Named after his grandfather, Dr. Willie Herenton, who was a five-time Golden Glove Boxing Champion and whose jersey is retired at Lemoyne-Owen College ... His grandfather was also a five-term mayor of Memphis and the first African-American mayor in the state of Tennessee ... Enjoys international travel and entrepreneurialism ... Chose Miami because it was his dream school ... Majoring in economics with a minor in marketing.

CAREER	STAT	ISTIC	cs		Tota			3-Po	int		Free	Throws	5		Rebo	ounds							Scor	ing	
Year	GP	GS	Min	Avg	FG	FGA	Pct	FG	FGA	Pct	FT	FTA	Pct	Off	Def	Tot	Avg	PF	F0	Ast	TO	Blk	StI	Pts	Avg
2018-19	16	0	30	1.9	4	11	.364	4	8	.500	2	2	1.000	1	1	2	0.1	2	0	0	0	0	0	14	0.9
2019-20	8	0	25	3.1	2	5	.400	1	3	.333	1	1	1.000	0	2	2	0.3	1	0	1	2	0	2	6	8.0
TOTAL	24	0	55	2.3	6	16	.375	5	11	.455	3	3	1.000	1	3	4	0.2	3	0	1	2	0	2	20	0.8

^{*} Recorded more than once with most recent listed



CHRIS LYKES

JUNIOR | GUARD | 5-7 | 165



Mitchellville, Md. | Gonzaga College HS (D.C.)

2019-20

R

16 27

Opposition

Louisville Florida Atlantic

at UCF Quinnipiac vs. Missouri State vs. Florida vs. UConn at Illinois Alabama A&M

vs. Temple Coppin State at Clemson Duke

at Louisville

Pittsburgh at NC State Florida State

at Duke at North Carolina Virginia Tech at Pittsburgh

NC State at Florida State Boston College

Wake Forest

at Virginia Tech at Notre Dame at Georgia Tech

at UCF

- 20-Point Games: 14 (four in 2019-20)
- 10-Point Games: 58 (15 in 2019-20)
- Five-Assist Games: 15 (three in 2019-20)
- An offensive dynamo with the ability to get in the paint repeatedly against anybody
- Expected to be one of the top scorers in the ACC, but for the Hurricanes to excel, needs to distribute and make others better
- Wore No. 2 as a freshman in 2017-18
- Fourth player in Miami history to garner Preseason All-ACC honors, joining Jack McClinton (2008-09), Malcolm Grant (2011-12) and Bruce Brown, Jr. (2017-18)
- Second-leading returning scorer in the ACC (16.2 ppg)
- Placed No. 12 nationally in 2018-19 among players under
- 6-foot, including second among players in a high-major league (ACC, Big 12, BIG EAST, Big Ten, Pac-
- Shortest of the 13 recruited scholarship players at a high-major program this season
- Tied a career high with 28 points in Miami's win at Illinois (12/2), as well as set career bests in made field goals (11) and steals (four), finishing 11-of-15 from the floor after starting 9-of-11
- Scored 18 points on 7-of-9 shooting in the first half at Illinois, good for a career-best before the break the third-most of his career in any half, one shy of the 19 he posted twice in the second stanza against both Bethune-Cookman (11/17/18) and Wake Forest (1/12/19) last season
- Named MVP in Miami's victory over Temple (12/17) in the Air Force Reserve Basketball HOF Invitational at the Barclays Center after posting 17 points, a season-high six assists and a career-best five steals, as well as making the game-winning free throws with 4.4 seconds left
- Scored 27 points, one shy of his career best, in the overtime victory at Clemson (12/31), to eclipse 1,000 in his career, becoming the 41st Hurricane to reach quadruple digits, including the 26th in fewer than four years and the 10th under Jim Larrañaga
- Needed just 43 games to enter the top five on Miami's all-time ACC-only scoring list, doing so against Florida State (1/18) when he passed Dwayne Collins
- Tallied 24 points and set career highs in minutes (42) and blocks (two), plus tied his career high in made 3-pointers (six), in the Hurricanes' overtime setback versus ninth-ranked Florida State (1/18)
- After appearing in the first 82 contests of his career and making 52 consecutive starts, missed the Hurricanes game at North Carolina (1/25) with a groin injury

As a Junior (2019-20): Preseason Second Team All-ACC ... Air Force Reserve Basketball HOF Invitational Game MVP (12/17)

As a Sophomore (2018-19): All-ACC Academic Team

Played and started in all 32 games ... Ranked ninth in ACC in overall scoring (16.2) and eighth in league play (15.9) ... was fifth in conference in free-throw shooting in ACC play at 80.8 percent (63-78) ... Racked up 10 games of 20 or more points, including six in conference action ... Scored in double figures in all but five games and 16 or more points in 20 games ... Upped his scoring average by 6.6 ppg (9.6 to 16.2), which was third highest among ACC players ... Played at least 30 minutes in 26 of 32 games ... Ranked No. 14 in ACC in minutes per game (33.8) and No. 16 in league-only action (34.8) ... Ranked fifth in ACC in free-throw shooting in conference games (63-78, 80.8 percent) ... First Miami player to record three straight 20-point efforts since Shane Larkin in March 2013 ... Scored 20 or more points

	2018-19		_		2017-18	_		
<u>A</u>	Opposition	P	R	<u>A</u>	Opposition	P	R	<u>A</u>
5	Lehigh	22	5	-	Gardner-Webb	3	1	1
2	Stephen F. Austin	20	2	6	Navy	8	1	2
3	Bethune-Cookman	21	2	6	Florida A&M	13	1	4
1	vs. La Salle	18	1	0	vs. La Salle	0	1	0
1	vs. Fresno State	17	5	2	North Florida	10	0	4
2	vs. Seton Hall	18	4	2	at Minnesota	10	1	0
1	Rutgers	8	2	4	vs. Princeton	5	1	2
2	vs. Yale	12	0	3	Boston University	8	0	0
5	at Penn	16	4	5	at George Washington	3	0	1
6	Houston Baptist	14	5	4	at Hawai'i	7	5	0
3	Florida Atlantic	12	1	7	vs. New Mexico State	1	1	0
2	Campbell	21	2	2	vs. Middle Tennessee	8	0	2
4	NC State	28	0	2	at Pittsburgh	10	1	0
2	at Louisville	18	4	4	at Georgia Tech	8	0	5
4	at Florida State	17	3	2	Florida State	18	1	2
1	Wake Forest	25	2	4	at Clemson	13	1	1
2	North Carolina	20	3	6	Duke	13	1	2
0	at Syracuse	8	3	2	at NC State	6	2	5
-	Florida State	1	2	2	Louisville	9	0	4
-	Virginia Tech	19	0	4	at Florida State	0	0	5
-	at Virginia	16	4	1	Pittsburgh	13	3	5
-	Notre Dame	11	3	1	at Virginia Tech	6	2	0
-	at North Carolina	27	2	4	Wake Forest	13	2	5
-	Clemson	21	4	2	at Boston College	16	3	2
-	at Boston College	10	2	4	Virginia	19	1	1
-	Georgia Tech	11	2	0	Syracuse	14	0	4
-	at Wake Forest	26	4	1	at Notre Dame	9	1	1
-	at Duke	4	3	2	Boston College	15	0	3
-	Pittsburgh	8	2	3	at North Carolina	18	1	4
-	at Virginia Tech	16	3	9	Virginia Tech	15	1	7
	vs. Wake Forest	13	5	4	vs. North Carolina	6	1	1
	vs. Virginia Tech	19	2	1	vs. Loyola Chicago	10	6	2

2018-19				2017-18		
osition	P	R	A	Opposition P	R .	<u>A</u>
h	22	5	4	Gardner-Webb 3		1
en F. Austin	20	2	6	Navy 8		2
ne-Cookman	21	2	6	Florida A&M 13		4
Salle	18	1	0	vs. La Salle 0		0
esno State	17	5	2	North Florida 10		4
eton Hall	18	4	2	at Minnesota 10		0
ers	8	2	4	vs. Princeton 5		2
ile	12	0	3	Boston University 8		0
nn	16	4	5	at George Washington 3		1
ton Baptist	14	5	4	at Hawai'i 7		0
a Atlantic	12	1	7	vs. New Mexico State 1		0
bell	21	2	2	vs. Middle Tennessee 8		2
tate	28	0	2	at Pittsburgh 10		0
uisville	18	4	4	at Georgia Tech 8		5
rida State	17	3	2	Florida State 18		2
Forest	25	2	4	at Clemson 13		1
Carolina	20	3	6	Duke 13		2
acuse	8	3	2	at NC State 6		5
a State	1	2	2	Louisville 9		4
ia Tech	19	0	4	at Florida State 0		5
ginia	16	4	1	Pittsburgh 13	3	5
Dame	11	3	1	at Virginia Tech 6		0
rth Carolina	27	2	4	Wake Forest 13		5
son	21	4	2	at Boston College 16	3	2
ston College	10	2	4	Virginia 19	1	1
gia Tech	11	2	0	Syracuse 14	0 -	4
ke Forest	26	4	1	at Notre Dame 9	1	1
ke	4	3	2	Boston College 15	0	3
urgh	8	2	3	at North Carolina 18	1 -	4
ginia Tech	16	3	9	Virginia Tech 15	1	7
ake Forest	13	5	4	vs. North Carolina 6	1	1
rainia Tooh	10	0	4	va Lavala Chianga 10	0	2

LYKES CAREER / SEASON HIGHS

Points

Career: 28*, at Illinois, 12/2/19 Season: 28, at Illinois, 12/2/19 ACC: 28, vs. NC State, 1/3/19

Rebounds

Career: 6!, vs. Loyola Chicago, 3/15/18 Season: 4*, at NC State, 1/15/20 4*, at NC State, 1/15/20

Assists

Career: 9, at Virginia Tech, 3/8/19 Season: 6~, vs. Temple, 12/17/19 9, at Virginia Tech, 3/8/19

Steals

Career: 5~, vs. Temple, 12/17/19 Season: 5~, vs. Temple, 12/17/19 3, at Virginia Tech, 3/8/19

Blocked Shots

Career: 2, vs. Florida State, 1/18/20 Season: 2, vs. Florida State, 1/18/20 ACC: 2, vs. Florida State, 1/18/20

Field Goals Made

Career: 11, at Illinois, 12/2/19 Season: 11, at Illinois, 12/2/19 ACC: 10*, at Clemson, 12/31/19

Field Goal Attempts

Career: 23, at North Carolina, 2/9/19 Season: 18, vs. Florida State, 1/18/20 ACC: 23, at North Carolina, 2/9/19

Free Throws Made

Career: 14, vs. Wake Forest, 1/12/19 Season: 8, at Louisville, 1/7/20 ACC: 14, vs. Wake Forest, 1/12/19

Free Throw Attempts

Career: 14, vs. Wake Forest, 1/12/19 Season: 9, at Illinois, 12/2/19

14, vs. Wake Forest, 1/12/19 3-Point Field Goals Made

Career: 6*, vs. Florida State, 1/18/20 Season: 6, vs. Florida State, 1/18/20 6*, vs. Florida State, 1/18/20

3-Point Field Goal Attempts Career: 11, at North Carolina, 2/9/19 Season: 10, vs. Florida State, 1/18/20 11, at North Carolina, 2/9/19

Minutes

Career: 42, vs. Florida State, 1/18/20 Season: 42, vs. Florida State, 1/18/20 42, vs. Florida State, 1/18/20 ACC:

Recorded more than once with most recent listed ! NCAA Tournament

[~] Regular season game at neutral site

CHRIS LYKES



in each of the first three games this season, becoming first UM player since Joe Wylie in 1989 to do so ... Scored 22 points and also played then-career-best 39 minutes in season opener against Lehigh (11/9) ... Averaged 17.7 ppg in three games at Wooden Legacy ... Scored career-high 28 points on 10-of-15 shooting in ACC opener against NC State (1/3) ... Scored 25 points against Wake Forest (1/12), including 14-of-14 from free-throw line which is second-best FT performance in program history (Jack McClinton, 16-16 vs. NC State, March 7, 2009) ... Recorded 27 points in career-high 41 minutes at North Carolina (2/9), including 19 points in second half and overtime ... Scored 21 points in win over Clemson (2/13) ... Scored 26 points and hit career-high six 3-pointers at Wake Forest (2/26) ... Had streak of 21 straight made free throws snapped against Florida State (1/27) ... Scored 16 points and dished out career-high nine assists at Virginia Tech (3/8) ... Totaled 19 points and hit 3-pointers against Virginia Tech in ACC Tournament (3/13).

As a Freshman (2017-18): All-ACC Academic Team ... ACC Rookie of the Week (1/8)

Played in all 32 games, with 10 starts ... Averaged 9.6 points and 2.3 assists per game ... Shot 72 percent (59-82) from free-throw line ... Averaged 11.9 points per game in ACC play (second on team) ... Scored in double figures in 12 ACC games, including eight of last 10 in regular season ... Averaged team-high 12.8 points per game in the 12 games after Bruce Brown Jr.'s injury ... Averaged 12.1 ppg in his 10 starts ... Hit at least one 3-pointer in 26 of 32 games, including two or more in 17 contests ... Hit a 3-pointer and played 18 minutes in college debut against Gardner-Webb (11/10) ... Scored 13 points and dished out four assists in win over Florida A&M (11/16) ... Scored 10 points and added three steals in win at No. 12 Minnesota (11/29) ... Recorded 10 points (2-3 3FG) in ACC opener at Pitt (12/30) ... Scored eight points and handed out five assists at Georgia Tech (1/3) ... Recorded 18 points on 6-of-10 shooting in 25 minutes in win over Florida State (1/7) ... Named ACC Rookie of Week on Jan. 8 after GT/FSU performances ... Scored 13 points (3-5 3FG) at Clemson (1/13) ... Made first college start at NC State (1/21) ... Started and played season-high 33 minutes against Pitt, scoring 13 points and dishing out five assists (1/31) ... Scored 16 points at Boston College (2/10) ... Scored career-high 19 points (17 in second half) against Virginia (2/13) ... Scored 15 points, including 11 in the game's final four minutes, in comeback win over Boston College (2/24) ... Recorded team-high 18 points, including four 3-pointers, in victory at UNC (2/27) ... Scored 15 points and dished out season-high seven assists against Virginia Tech (3/3); hit goahead free throw with three seconds remaining.

High School: 2017 Jordan Brand Classic Regional Team ... Ranked No. 45 in the ESPN Top 100, No. 12 at his position and first in Maryland ... 2017 All-Met Player of the Year ... 2017 DC State Athletic Association MVP... 2016 Washington, D.C. Gatorade Player of the Year ... 2017 American Family Insurance third team ALL-USA Boys Basketball Team ... 2017 Max Preps All-American, fifth team ... Two-time Washington Catholic Athletic Conference (WCAC) Player of the Year ... As a senior, set school's career scoring record with 2,266 points ... Won 2017 Triple Crown of WCAC Championship, DC State Athletic Association (DCSAA) Championship and Alhambra Catholic Invitational Tournament ... Also won Gonzaga D.C. Classic and took third at Les Schwab Invitational (Ore.) ... Eagles finished No. 1 in D.C. area, according to *The Washington Post final* rankings ... Averaged 17.6 points, 4.2 assists and 2.9 rebounds while leading Gonzaga to a 32-5 overall and 15-3 region record ... As a junior, averaged 22.0 points, 4.3 assists, 3.7 rebounds and 2.7 steals. Knocked down 47.3 percent of shots from three and hit 74.9 percent at the line ... Led Eagles (24-10) to the semifinals in both the WCAC and DCSAA ... As a sophomore won the WCAC Championship ... Skilled ball-handler with a dynamic combination of quickness and shooting ability who can finish in traffic with contact or hit long-range threes ... Played AAU ball for Team Takeover on the EYBL circuit ... Chose Miami over offers from Villanova, Georgetown, Notre Dame and Stanford.

Personal: Born July 22, 1998, in Mitchellville, Md. ... Parents are Marvin and Vanessa Lykes ... Sport administration major with a marketing minor ... Has donated his time as a youth basketball instructor, as well as volunteering both at his church and the National Foundation for Cancer Research as a peer tutor.

CAREER	STAT	ISTIC	cs		Total			3-Po	int		Free	Throw	s		Rebo	unds							Scor	ing	
Year	GP	GS	Min	Avg	FG	FGA	Pct	FG	FGA	Pct	FT	FTA	Pct	Off	Def	Tot	Avg	PF	FO	Ast	TO	Blk	StI	Pts	Avg
2017-18	32	10	690	21.6	100	249	.402	48	139	.345	59	82	.720	3	36	39	1.2	70	0	75	58	1	25	307	9.6
2018-19	32	32	1082	33.8	171	421	.406	61	192	.318	114	146	.781	14	72	86	2.7	72	0	103	93	1	43	517	16.2
2019-20	18	18	554	30.8	98	227	.432	32	87	.368	54	66	.818	4	29	33	1.8	45	1	46	40	6	21	282	15.7
TOTAL	82	60	2326	28.4	369	897	.411	141	418	.337	227	294	.772	21	137	158	1.9	187	1	224	191	8	89	1106	13.5





KAMERON McGusty

REDSHIRT JUNIOR | GUARD | 6-5 | 192

Katy, Texas | Oklahoma | Sunrise Christian Academy (Kan.)

- 20-Point Games: Nine (three in 2019-20)
- 10-Point Games: 43 (15 in 2019-20)
- 10-Rebound Games: Two (both in 2019-20)
- Double-Doubles: Two (both in 2019-20)
- Multi-dimensional offensive player adds experience to the backcourt
- Improved his strength, ball handling and 3-point shooting while redshirting in 2018-19
- A quality complement to Chris Lykes and DJ Vasilievic with the ability to help bring out the best in them
- Wore No. 20 both years at Oklahoma
- Played against current Miami teammate Keith Stone on 1/28/17 when McGusty was at Oklahoma and Stone was at Florida
- Recorded the first double-digit rebounding output (10) and first double-double of his career in his first road game at Miami, a victory at UCF (11/12) in which he also paced the team in scoring (17) and tied his career best in assists (three)
- Scored exactly 22 points for the fifth time in his career in Miami's win over Quinnipiac (11/16)
- Recorded three-plus assists in six of his first nine games as a Hurricane after doing so twice in two seasons at Oklahoma
- Tallied five-plus rebounds in eight of his first 17 games at Miami after doing so three times in two years as a Sooner
- Twice connected on buzzer-beating jump-shots to end the first half this season, doing so both at UCF (11/12/19) and against Florida (11/22/19)
- 2019-20 Opposition 2 3 10 Florida Atlantic 8 17 at UCF Quinnipiac vs. Missouri State vs. Florida vs. UConn at Illinois Alabama A&M 13 21 12 3 6 10 5 3 0 7 3 3 0 2 1 0 vs. Temple Coppin State at Clemson Duke at Louisville Pittsburgh at NC State Florida State at Duke at North Carolina Virginia Tech at Pittsburgh NC State at Florida State Boston College Wake Forest at Virginia Tech at Notre Dame at Georgia Tech

2017-18 (at Of	dahom	a)_		
Opposition	P		<u>A</u>	<u>Or</u>
Omaha	9	3	0	No
Ball State	8	3	1	VS.
vs. Arkansas	7	2	1	VS.
vs. Portland	7	2	2	VS.
vs. Oregon	5	0	0	Abi
North Texas	6	2	1	No
UTSA	3	4	0	at \
vs. USC	8	1	1	Ora
at Wichita State	13	1	0	Wie
Northwestern State	15	6	0	Me
Northwestern	11	2	0	VS.
at TCU	22	2	0	Ba
Oklahoma State	15	2	1	at "
at West Virginia	10	4	1	at I
Texas Tech	5	4	0	Kai
TCU	3	0	0	Tex
at Kansas State	0	1	0	at \
at Oklahoma State	5	2	0	low
Kansas	5	1	0	at "
at Alabama	3	2	0	Flo
Baylor	5	2	0	Ok
at Texas	4	1	0	at 1
West Virginia	0	0	0	We
at Iowa State	0	0	0	at I
at Texas Tech	13	1	0	Tex
Texas	9	0	0	at (
at Kansas	22	3	0	at I
Kansas State	4	2	0	Kai
at Baylor	6	4	1	at I
Iowa State	18	2	0	TC
vs. Oklahoma State	6	2	0	VS.
ve Dhodo Island	۵	1	2	

	vs. Ivoluletti lowa	J		U
	vs. Clemson	14		0
	Abilene Christian	6	2	3
	Northern Colorado	6	3	1
	at Wisconsin	11		
	Oral Roberts	8	3	2
	Wichita State	0		
	Memphis	0	0	1
	vs. Auburn	4		
	Baylor	9	2	0
	at TCU	11		3
	at Kansas State	20		0
	Kansas	13		1
	Texas Tech	10		1
	at West Virginia	17		
	Iowa State	19		0
	at Texas	21		1
	Florida	10		
	Oklahoma State	22		2
	at Texas Tech	16		1
	West Virginia	11		1
	at Iowa State	13		0
	Texas	11		1
	at Oklahoma State	10		1
	at Baylor	13		2
	Kansas State	7	4	0
	at Kansas	14		0
	TCU	22		0
	vs. TCU	9	7	1

2016-17 (at Oklahoma position P rthwestern State 3

Northern Io

- Set career riighs in points (20) and made 3-pointers (nine) versus	
Coppin State (12/23), tied his top career mark in made field goals	
(nine) and set a season high in steals (three), plus equaled his best	
marks of the year in free throws made (five) and attempted (six)	

- Earned Co-ACC Player of the Week distinction on 12/23 after averaging 20.0 points on 58.3 percent shooting to go along with 7.5 boards in Miami's wins over Temple (12/17) and Coppin State (12/23), becoming the 10th Hurricane—13th total honor—to claim the award, including the first since Tonye Jekiri on 11/23/15
- After totaling five assists in his first six ACC games, amassed six, to go along with 15 points, in the overtime setback versus ninth-ranked Florida State (1/18)
- Did not play in the Hurricanes' game at North Carolina (1/25) due to back spasms

As a Redshirt Junior (2019-20): Co-ACC Player of the Week (12/23)

As a Junior (2018-19): Transferred from the University of Oklahoma ... Sat out season in accordance with NCAA transfer rules.

As a Sophomore at the University of Oklahoma (2017-18): Preseason All-Big 12 Team Honorable Mention

Played in 32 games, making eight starts ... Averaged 8.0 points per game in 18.5 minutes per game ... Shot 42.3 percent from field, 33.3 percent from 3-point range and 75.0 percent from free-throw line ... Averaged 8.1 points and shot 40.0 percent (20-50) from 3-point range in Big 12 play ... Had nine games of double-digit scoring, including two games with 20-plus points ... Shot 4-of-6 from the field to score nine points against Omaha (11/12) ... Sunk a pair of 3-pointers and scored eight points against USC (12/8) ... Led Oklahoma reserves with a then-season-high 13 points at Wichita State (12/16), making 3-of-6 attempts from behind the arc ... Produced a career-high-tying 22 points against TCU (12/30) ... Came off bench to shoot 3-of-3 from deep and score 13 points at Texas Tech (2/13) ... Tied his career high with 22 points at Kansas (2/19) ... Scored 18 points with 4-of-7 3-point shooting against Iowa State (3/2) Started and scored nine points in the NCAA Tournament Round of 64 against Rhode Island (3/15).

As a Freshman at the University of Oklahoma (2016-17): All Big-12 Team Honorable Mention ... Big 12 All-Newcomer Team ... Big 12 Newcomer of the Week

Played in all 31 games with 17 starts ... Averaged 10.9 points and 2.2 rebounds in 24.9 minutes ... Shot 43.0 percent from the field, 35.2 percent from 3-point range and 77.8 percent from the line ... During conference play, led the Sooners with 14.4 points (No. 12 in Big 12), 2.3 rebounds and 1.0 steal in 30.7 minutes per game Shot 30-of-79 (38.0 percent) from 3-point range in Big 12 games (No. 11 in Big 12) ... First Oklahoma freshman to earn All-Big 12 honors and All-Newcomer status since Tommy Mason-Griffin in 2009-10 ... Finished third in conference scoring among freshmen ... Had a double-figure scoring streak of 15 consecutive outings (Jan. 3-Feb. 21), the longest streak by a Sooner freshman since Jeff Webster (22) in 1990-91 and longest by any Big 12 freshman on the season ... Shot 4-of-4 from the field to score 11 points in first true road game at Wisconsin (12/3) ... Logged 20 points, shooting 5-of-9 from the field and 2-of-3 from 3-point range while making 8-of-9 foul shots, against Kansas State (1/7) ... Made his starting debut versus Kansas (1/10), scoring a team-best 13 points ... Notched 17 points at seventh-ranked West Virginia (1/18) ... Tallied 21 points at Texas (1/23) ... Posted 19 points against Iowa State (1/21) ... Recorded a career-high 22 points against Oklahoma State (1/30) ... Scored 14 points against Kansas (2/27) ... Tied a career best with 22 points versus TCU (3/4).

McGUSTY CAREER / SEASON HIGHS (Includes two years at University of Oklahoma)

Career: 28, vs. Coppin State, 12/21/19 Season: 28, vs. Coppin State, 12/21/19 19, vs. Pittsburgh, 1/12/20

Rebounds

Career: 10~*, vs. Temple, 12/17/19 Season: 10~*, vs. Temple, 12/17/19 8, at NC State, 1/15/20 ACC:

Assists

Career: 6, vs. Florida State, 1/18/20 Season: 6, vs. Florida State, 1/18/20 ACC: 6, vs. Florida State, 1/18/20

Steals

Career: 5, vs. Texas, 2/14/17 Season: 3, vs. Coppin State, 12/21/19 ACC: 1*, at Louisville, 1/7/20

Blocked Shots

Career: 2, vs. Northern Colorado, 11/29/16 Season: 1, vs. Florida Atlantic, 11/8/19 N/A

Field Goals Made

Career: 9*, vs. Coppin State, 12/21/19 Season: 9*, vs. Coppin State, 12/21/19 8, vs. Pittsburgh, 1/12/20

Field Goal Attempts

Career: 18, at Clemson, 12/31/19 Season: 18, at Clemson, 12/31/19 18, at Clemson, 12/31/19

Free Throws Made

Career: 8, at Kansas State, 1/7/17 Season: 5*, vs. Coppin State, 12/21/19 ACC: 3*, vs. Florida State, 1/18/20

Free Throw Attempts

Career: 9, at Kansas State, 1/7/17 Season: 6*, vs. Coppin State, 12/21/19 ACC: 5*, vs. Florida State, 1/18/20

3-Point Field Goals Made

Career: 5, vs. Coppin State, 12/21/19 Season: 5, vs. Coppin State, 12/21/19 ACC: 3, at Louisville, 1/7/20

3-Point Field Goal Attempts

Career: 8, at Kansas, 2/9/18 Season: 7*, vs. Coppin State, 12/21/19 7, at Louisville, 1/7/20

Minutes

Career: 44. vs. Iowa State. 1/21/17 Season: 41, at Clemson, 12/31/19 ACC: 41, at Clemson, 12/31/19

* Recorded more than once with most recent listed ~ Regular season game at neutral site

High School: Graduated from Sunrise Christian Academy (Kan.) ... Consensus four-star, top-55 recruit ... Ranked as the No. 46 prospect, including the No. 10 shooting guard, by ESPN ... Tabbed as the No. 47 overall player, including seventh among shooting guards, by 247Sports, which placed him No. 41 on its composite list ... Listed as the nation's No. 51 recruit by Rivals ... Attended Seven Lakes High School (Texas) the first three years of his high school tenure ... Averaging 22 points, five rebounds and three rebounds as a junior, winning district offensive player of the year honors and helping team reach the third round of the state playoffs ... Became the first player in his district to win MVP as a sophomore after leading Seven Lakes to a perfect 14-0 mark in district play ... NBA standout Buddy Hield and former Miami basketball player Raphael Akpjeiori also attended Sunrise Christian

Personal: Full name is Kameron Alexander McGusty ... Goes by Kam ... Born Sept. 9, 1997 ... Parents are Kerol McGusty and Julie Winn ... Father played basketball at Stephen F. Austin ... Mother is a talent acquisition manager .. Has a younger half-sister, Kylie, a younger stepsister, Jayden, and a younger stepbrother, Jackson ... Majoring in sport administration with a minor in sociology ... Favorite athlete is LeBron James because of his influence ... Chose Miami because of the opportunity to play and accomplish his goals ... Committed to Miami over Houston and Virginia Tech.

CAREE	R STA	TISTIC	cs		Tota			3-Po	int		Free	Throws	3		Rebo	ounds							Sco	ring	
Year	GP	GS	Min	Avg	FG	FGA	Pct	FG	FGA	Pct	FT	FTA	Pct	Off	Def	Tot	Avg	PF	F0	Ast	TO	Blk	StI	Pts	Avg
2016-17	* 31	17	771	24.9	125	291	.430	38	108	.352	49	63	.778	12	55	67	2.2	41	0	27	48	8	24	337	10.9
2017-18	* 32	8	592	18.5	90	213	.423	34	102	.333	42	56	.750	12	50	62	1.9	34	0	11	26	1	11	256	8.0
2018-19	DN	Р																							
2019-20	18	18	573	31.8	97	218	.445	28	83	.337	39	52	.750	6	75	81	4.5	21	0	35	43	2	16	261	14.5
TOTAL	81	43	1936	23.9	312	722	.432	100	293	.341	130	171	.760	30	180	210	2.6	96	0	73	117	11	1	854	10.5
* - at U	niversi	tv of (Oklahoi	ma																					





RODNEY MILLER, JR.

REDSHIRT JUNIOR | CENTER | 7-0 | 238

Laurelton, N.Y. | Oak Hill Academy (Va.)

Opposition

Florida Atlantic

vs. UConn at Illinois Alabama A&M

vs. Temple Coppin State at Clemson at Louisville

Pittsburgh

at NC State

Virginia Tech at Pittsburgh

at Virginia Tech

at Notre Dame at Georgia Tech

Virginia

Syracuse

NC State at Florida State Boston College Wake Forest

at Duke at North Carolina

at UCF Quinnipiac vs. Missouri State vs. Florida

2019-20

- 10-Point Games: Six (all in 2019-20)
- 10-Rebound Games: One (one in 2019-20)
- Double-Doubles: One (one in 2019-20)
- Expected to have a strong season as one of the most improved players in the ACC
- Back-to-the-basket game is extremely fundamental
- Both left and right jump hooks are very difficult to guard
- In Miami's season opener against No. 5 Louisville (11/5), earned his first collegiate start and set thencareer highs in points (six), rebounds (nine) and minutes (20), as well as field goals made (three) and attempted (five)
- In the next game, against Florida Atlantic (11/8), logged his first double-digit point total, first two assists and first two steals as a Hurricane, while also setting new highs in field goals made (five) and attempted (six), plus minutes (32)
- Placed ninth in field goal percentage at the Charleston Classic with a 55.0 percent clip (11-
- Playing in his home state of New York, logged 11 points, a career-high-tying nine boards and a career-high-tying five made field goals in the Hurricanes' victory over Temple (12/17) at the Barclays Center
- Set career highs in points (16), made field goals (six) and made free throws (four), the latter since surpassed, at NC State
- In his first game action at Cameron Indoor Stadium, logged his first double-digit rebounding game and first double-double, finishing with 13 points and 13 rebounds, the latter the most by a Hurricane in 2019-20, in the setback versus eighth-ranked Duke (1/21)

As a Junior (2018-19): Redshirted and did not compete.

As a Sophomore (2017-18): Played in 15 games off bench, including seven in ACC play ... Averaged 1.1 points and 0.5 rebounds per game ... Scored four points in five minutes of action against Navy (11/12) ... Played season-high six minutes against Middle Tennessee (12/25) ... Scored two points and matched career high with three rebounds at Virginia Tech (2/3) ... Recorded three points in five minutes of action in ACC tournament against North Carolina (3/8).

As a Freshman (2016-17): Played 15 games ... Averaged 0.9 points, 0.6 rebounds, 0.1 blocks in 3.8 minutes per game ... Totaled 14 points, nine rebounds and one block in 57 minutes ... Hit 45.5 percent (5-of-11) from the field, and 44.4 percent (4-of-9) at the line ... Season highs: 5 points vs. Western Carolina (11/11); 3 rebounds at North Florida (11/16); 1 blocked shot vs. NC State (12/31); 11 minutes at North Florida (11/16) ... Played in six ACC games ... In ACC play, totaled one point in 10 minutes.

2017-18				2016-17			
Opposition	Ρ	R	Α	Opposition	Ρ	R	Α
Gardner-Webb	0	1	0	Western Carolina	5	2	0
Navy	4	0	0	at North Florida	4	3	0
Florida A&M	2	1	0	Penn	2	0	0
vs. La Salle	0	0	0	vs. Stanford	-	-	-
North Florida	-	-	-	vs. Iowa State	-	-	-
at Minnesota	-	-	-	vs. Florida	0	0	0
vs. Princeton	2	0	0	Rutgers	0	0	0
Boston University	-	-	-	vs. Wofford	-	-	-
at George Washington	-	-	-	South Carolina State	0	2	0
at Hawai'i	-	-	-	Florida Atlantic	0	0	0
vs. New Mexico State	0	1	0	George Washington	-	-	-
vs. Middle Tennessee	2	0	0	Columbia	-	-	-
at Pittsburgh	0	0	0	NC State	0	0	0
at Georgia Tech	0	0	0	at Syracuse	0	0	0
Florida State	-	-	-	Notre Dame	-	-	-
at Clemson	-	-	-	at Pittsburgh	0	0	0
Duke	-	-	-	at Wake Forest	1	0	0
at NC State	-	-	-	at Duke	-	-	-
Louisville	-	-	-	Boston College	-	-	-
at Florida State	-	-	-	North Carolina	-	-	-
Pittsburgh	-	-	-	Florida State	0	0	0
at Virginia Tech	2	3	0	at NC State	-	-	-
Wake Forest	1	0	0	Virginia Tech	-	-	-
at Boston College	0	0	0	at Louisville	0	0	0
Virginia	-	-	-	Georgia Tech	-	-	-
Syracuse	-	-	-	Clemson	-	-	-
at Notre Dame	0	0	0	at Virginia	-	-	-
Boston College	-	-	-	Duke	-	-	-
at North Carolina	-	-	-	at Virginia Tech	-	-	-
Virginia Tech	2	0	0	at Florida State	-	-	-
vs. North Carolina	3	1	0	vs. Syracuse	-	-	-
vs. Loyola Chicago	-	-	-	vs. North Carolina	2	1	0
				vs. Michigan State	0	1	0

2016-17			
<u>Opposition</u>	Р	R	<u>A</u>
Western Carolina	5	2	0
at North Florida	4	3	0
Penn	2	0	0
vs. Stanford	-	-	-
vs. Iowa State	-	-	-
vs. Florida	0	0	0
Rutgers	0	0	0
vs. Wofford	-	-	-
South Carolina State	0	2	0
Florida Atlantic	0	0	0
George Washington	-	-	-
Columbia	-	-	-
NC State	0	0	0
at Syracuse	0	0	0
Notre Dame	-	-	-
at Pittsburgh	0	0	0
at Wake Forest	1	0	0
at Duke	-	-	-
Boston College	-	-	-
North Carolina	-	-	-
Florida State	0	0	0
at NC State	-	-	-
Virginia Tech	-	-	-
at Louisville	0	0	0
Georgia Tech	-	-	-
Clemson	-	-	-
at Virginia	-	-	-
Duke	-	-	-
at Virginia Tech	-	-	-

MILLER, JR. CAREER / SEASON HIGHS 16, at NC State, 1/15/20 Season: 16, at NC State, 1/15/20

16, at NC State, 1/15/20

Rebounds

Career: 13, at Duke, 1/21/20 Season: 13, at Duke, 1/21/20 13, at Duke, 1/21/20

Assists

ACC:

Career: 2*, at Illinois, 12/2/19 Season: 2*, at Illinois, 12/2/19 1, vs. Clemson, 12/31/19

Steals

Career: 2~*, vs. Florida, 11/22/19 Season: 2~*, vs. Florida, 11/22/19 1*, at NC State, 1/15/20

Blocked Shots

Career: 2*, at North Carolina, 1/25/20 Season: 2*, at North Carolina, 1/25/20 ACC: 2*, at North Carolina, 1/25/20

Field Goals Made

Career: 6*, at North Carolina, 1/25/20 Season: 6*, at North Carolina, 1/25/20 ACC: 6*, at North Carolina, 1/25/20

Field Goal Attempts

Career: 9~, vs. Temple, 12/17/19 Season: 9~, vs. Temple, 12/17/19 8*, at North Carolina, 1/25/20 ACC:

Free Throws Made

Career: 5, at Duke, 1/21/20 Season: 5, at Duke, 1/21/20 ACC: 5, at Duke, 1/21/20

Free Throw Attempts

Career: 6*, at Duke, 1/21/20 Season: 6, at Duke, 1/21/20 6, at Duke, 1/21/20 3-Point Field Goals Made

Career: N/A Season: N/A

3-Point Field Goal Attempts

Career: N/A Season: N/A ACC: N/A

Minutes

Career: 36, vs. Pittsburgh, 1/12/20 Season: 36, vs. Pittsburgh, 1/12/20 36, vs. Pittsburgh, 1/12/20

High School: Consensus four-star recruit, ranked No. 90 overall by Scout.com and No. 96 by 247.com ... As a center, was ranked No. 15 by ESPN and No. 17 by Scout. com ... Has a 7-foot-1-inch wingspan ... In 2014 participated in the Nike Elite 100 ... Played AAU ball for the NY Lightning ... Played freshman season at St. Benedict's (N.J.) ... On Oak Hill's Honor Court, a leadership committee where student members are chosen by the administration for their citizenship and sound ethical and moral judgment.

Personal: Born Dec. 29, 1996 ... Parents are Rodney, Sr., and Maria ... Has a sister, Sasha ... Majoring in sport administration ... Started playing basketball at age 11 and first dunk was at age 12, in the Rucker League ... While attending Eaglebrook School (Mass.) in seventh and eighth grade, also competed in middle school baseball and water polo.

CAREER	STAT	ISTIC	S		Total			3-Po	int		Free	Throws	5		Rebo	ounds							Scor	ing	
Year	17 15 0 57 3.8 5 11				FGA	Pct	FG	FGA	Pct	FT	FTA	Pct	Off	Def	Tot	Avg	PF	FO	Ast	TO	Blk	Stl	Pts	Avg	
2016-17	15	0	57	3.8	5	11	.455	0	0	.000	4	9	.444	4	5	9	0.6	6	0	0	1	1	0	14	0.9
2017-18	15	0	52	3.5	8	14	.571	0	0	.000	2	12	.167	3	4	7	0.5	7	0	0	3	1	0	18	1.2
2018-19	DNF)																							
2019-20	19	19	467	24.6	58	100	.580	0	0	.000	16	29	.552	34	75	109	5.7	48	0	8	12	13	9	132	6.9
TOTAL	49	19	576	11.8	71	125	.568	0	0	.000	22	50	.440	41	84	125	2.6	61	0	8	16	15	9	164	3.3

^{*} Recorded more than once with most recent listed

[~] Regular season game at neutral site



KEITH STONE



REDSHIRT SENIOR | FORWARD | 6-8 | 244

Deerfield Beach, Fla. | Florida | Zion Lutheran

2018-19 (at Florida

Opposition
at Florida State
Charleston Southern

vs. Oklahoma
vs. Stanford
vs. Butler
North Florida
vs. West Virginia
Michigan State

vs. FGCU

at Arkansas

at Georgia

at TCU Ole Miss

at Aubum

at Tennesse Vanderbilt

at Alabama at LSU Missouri at Vanderbilt

Georgia LSU

vs. Arkansas

vs. LSU vs. Auburn vs. Nevada

vs. Michigan

Texas A&M

at Mississippi State

La Salle

- 20-Point Games: Three (zero in 2019-20)
- 10-Point Games: 20 (one in 2019-20)
- 10-Rebound Games: One (zero in 2019-20)
- A consistent threat from 3-point line
- Has the ability to switch all screens and quard smaller players
- Wore No. 25 his final three years at Florida after donning No. 23 during his redshirt season in 2015-16
- On 1/28/17, helped Florida to an 84-52 road win over current Miami teammate Kameron McGusty when he was at Oklahoma
- Also helped the Gators to a 66-60 victory in Newark, N.J., over current Miami teammate Nysier Brooks on 12/9/18 when Brooks was at Cincinnati
- Twice competed against Miami while at Florida, the first during his redshirt year when the Gators lost. 66-55, on 12/8/15 and the second

in a 65-56 victory on 11/27/16 in Orlando, Fla., a game in which he logged his first double-digit point total (15)

- Played 14 minutes in his Miami debut in the victory at Illinois
- (12/2/19), his first action in 317 days after missing 26 games (19
- at Florida and seven at Miami) due to a right knee injury suffered on 1/19/19 while with the Gators

Opposition

Florida Atlantic

at UCF Quinnipiac vs. Missouri State vs. Florida vs. UConn at Illinois Alabama A&M

vs. Temple Coppin State at Clemson Duke

at Louisville

Pittsburgh at NC State Florida State

at North Carolina

Virginia Tech

at Pittsburgh

at Florida State Boston College

Wake Forest

at Georgia Tech

NC State

at Duke

at UCF

- In just his third game playing for Miami, scored 13 points on 4-of-5 shooting from the field and 5-of-7 shooting from the line to help the team defeat Temple (12/17) at the Barclays Center
- Logged six points, a game-high nine rebounds and two assists in 27 minutes of action-the latter three marks all season highs-at Clemson (12/31) in his first appearance in an ACC contest
- Suffered a left knee injury in advance of Miami's game at No. 13/11 Louisville (1/7) and is out indefinitely

As a Redshirt Junior at Florida (2018-19): Averaged 6.1 points and 3.9 rebounds in 17 games with 13 starts ... Suffered a season-ending right knee injury at Georgia (1/19) ... Scored in double figures three times in non-conference play ... Posted nine points and eight boards in the victory over West Virginia (12/4) in the Jimmy V Classic at Madison Square Garden ... Logged a season-high 12 points in a win at Butler (12/29) ... Scored eight points in nine minutes in the aforementioned game against Georgia ... Gators went 20-16 (9-9 SEC) and advanced to the NCAA Tournament Round of 32.

As a Redshirt Sophomore at Florida (2017-18): Averaged 8.8 points and 4.3 rebounds per game, starting 26 games and appearing in all 34 ... Scored 20-plus points three times ... Scored a then-career-high 18 points and set new career highs in made field goals (seven) and 3-pointers (four) in a win at No. 11 Texas A&M (1/2) ... Tallied a career-high 23 points at Ole Miss (1/13) and shot 13-of-18 from the line, good for the most attempts by a Gator since Joakim Noah (22) in 2006 Led the team with 22 points in the SEC Tournament game against Arkansas (3/9) ... Posted his first 10-rebound game versus Texas Tech (3/17) in the NCAA Tournament Round of 32 ... Helped the team finish 21-13 (11-7) and make the second round of the NCAA Tournament.

As a Redshirt Freshman at Florida (2016-17): Averaged 3.6 points and 2.2 rebounds in 34 appearances, all off the bench ... Tallied 15 points and eight rebounds against Miami (11/27) at the AdvoCare Invitational ... Led the team with 14 points in a win at Alabama (1/10) ... Scored 17 points in a victory at Georgia (1/14), including making a go-ahead 3-pointer in overtime to give Florida the lead for good ... Helped the Gators go 27-9 (14-4 SEC) and reach the NCAA Tournament Elite Eight.

As a Freshman at Florida (2015-16): Redshirted and did not compete ... Gators finished 21-15 (9-9 SEC) and made the NIT quarterfinals.

High School: Graduated from Zion Lutheran ... Considered a four-star recruit by both ESPN and Rivals, as well as a three-star prospect by 247Sports ... Ranked No. 82 nationally, including seventh in the state and No. 13 nationally by ESPN ... Tabbed No. 94 overall by Rivals and No. 148 by 247Sports, placing No. 82 on the latter's composite list ... Named an FACA 2A All-State honoree as a senior ... Led his team to a 20-8 mark and an appearance in the 2A regional semifinals that year.

Personal: Full name is Keith Martin Stone ... Nicknames are K-Stone and K-Smooth ... Born Aug. 25, 1997 ... Parents are William Stone and Julia Nero ... Has an older brother, Jeremy, and a older sister, Kira ... Wears No. 4 because it was his number his last year of AAU basketball and as a dedication to someone close to him ... Graduated from the University of Florida in May 2018 and pursuing a master's degree in liberal arts at Miami ... Favorite athletes are Carmelo Anthony and Jamal Mashburn ... Best sports memory is hitting a game winner against Ocala High School ... Chose Miami because it is close to home and he loved both the staff and the players ... Committed to Miami over Arizona, Arkansas, Maryland, Nevada, USC and others.

u.o p.o.) o.						,	,	,	,																
CAREER	STAT	TISTIC	cs		Tota			3-Pc	int		Free	Throw	s		Rebo	ounds							Sco	ring	
Year	GP	GS	Min	Avg	FG	FGA	Pct	FG	FGA	Pct	FT	FTA	Pct	Off	Def	Tot	Avg	PF	FO	Ast	TO	Blk	StI	Pts	Avg
2015-16*	DN	Р																							
2016-17*	34	0	410	12.1	44	104	.423	15	46	.326	20	31	.645	29	45	74	2.2	46	1	18	23	7	11	123	3.6
2017-18*	34	26	817	24.0	98	224	.438	39	92	.424	65	90	.722	53	94	147	4.3	91	1	24	46	29	20	300	8.8
2018-19*	17	13	326	19.2	34	87	.391	15	37	.405	20	33	.606	21	46	67	3.9	34	0	10	24	9	14	103	6.1
2019-20	6	0	108	18.0	11	22	.500	1	6	.167	10	13	.769	12	11	23	3.8	21	2	4	3	2	6	33	5.5
TOTAL	91	39	1661	18.3	187	437	.428	70	181	.387	115	167	.689	115	196	311	3.4	192	4	56	96	47	51	559	6.1
* - at Univ	versit	y of F	lorida																						

		2017-18 (at F	lorida)		2016-17 (at Fl	orida)		
R	Α	Opposition (at 1)	P	R	A	Opposition (at 1)	P	R	Α
8	0	Gardner-Webb	3	2	3	vs. FGCU	0	2	0
2	2	North Florida	14	3	1	vs. Mercer	2	3	2
1	1	New Hampshire	2	1	0	vs. St. Bonaventure	0	0	0
7	0	vs. Stanford	5	3	1	vs. Belmont	4	1	2
5	0	vs. Gonzaga	9	4	2	vs. Seton Hall	0	0	0
5	0	vs. Duke	2	1	0	vs. Gonzaga	0	0	0
4	0	Florida State	5	3	0	vs. Miami	15	8	0
8	0	Loyola Chicago	8	5	0	at North Florida	8	1	1
6	1	vs. Cincinnati	5	3	0	vs. Duke	3	1	0
4	0	vs. Clemson	3	3	1	at Florida State	2	3	0
2	1	James Madison	7	4	0	vs. Charlotte	10	4	0
6	2	Incamate Word	6	4	0	Arkansas-Little Rock	5	2	0
2	0	Vanderbilt	6	6	1	at Arkansas	5	0	0
2	1	at Texas A&M	18	5	1	Ole Miss	0	1	1
3	0	at Missouri	13	6	1	Tennessee	5	1	1
2	1	Mississippi State	10	8	0	at Alabama	14	2	2
0	1	at Ole Miss	23	8	2	Georgia	17	2	1
-	-	Arkansas	7	3	0	at South Carolina	1	6	0
-	-	at Kentucky	14	3	1	Vanderbilt	0	0	0
-	-	South Carolina	2	2	1	at LSU	0	5	1
-	-	Baylor	9	1	1	at Oklahoma	0	3	0
-	-	at Georgia	5	6	1	Missouri	-	-	-
-	-	Alabama	12	5	1	Kentucky	-	-	-
-	-	LSU	15	3	0	at Georgia	0	5	1
-	-	at South Carolina	3	6	0	Texas A&M	0	2	0
-	-	Georgia	7	6	0	at Auburn	0	0	0
-	-	at Vanderbilt	20	6	0	at Mississippi State	0	1	0
-	-	at Tennessee	11	3	0	South Carolina	2	3	2
-	-	Auburn	0	2	1	at Kentucky	0	1	0
-	-	at Alabama	8	3	1	Arkansas	8	3	0
-	-	Kentucky	10	6	2	at Vanderbilt	6	4	3
-	-	vs. Arkansas	22	5	1	vs. Vanderbilt	6	5	0
-	-	vs. St. Bonaventure	9	8	1	vs. East Tenn. State	0	3	0
-	-	vs. Texas Tech	7	10	0	vs. Virginia	3	0	0

_				
^	2016-17 (at FI	orida)	_	
<u>4</u>	Opposition vs. FGCU	P 0	2 2	_ <u>A</u>
				0
1	vs. Mercer	2	3	2
U	vs. St. Bonaventure	0	0	0
1 2 0 0 0 0 0 0 0	vs. Belmont	4	1	2
2	vs. Seton Hall	0	0	0
D	vs. Gonzaga	0	0	0
D	vs. Miami	15	8	0
D	at North Florida	8	1	1
0	vs. Duke	3	1	0
1	at Florida State	2	3	0
0	vs. Charlotte	10	4	0
0	Arkansas-Little Rock		2	0
	at Arkansas	5	0	0
1	Ole Miss	0	1	1
1		5	1	1
0	at Alabama	14	2	2
0 2 0 1	Georgia	17	2	1
0	at South Carolina	1	6	0
	Vanderbilt	0	0	0
1	at LSU	0	5	1
1		0	3	0
1	Missouri	-	-	-
1	Kentucky	-	-	1
0 0 0 0 0 1	at Georgia	0	5	
0	Texas A&M	0	2	0
)	at Auburn	0	0	0
)	at Mississippi State		1	0
)	South Carolina	2	3	2
	at Kentucky	0	1	0
1	Airaileae	8	3	0
2		6	4	3
1	vs. Vanderbilt	6	5	0
1	vs. East Tenn. State	0	3	0
١.	ve Virginia	3	Λ	Λ

vs. South Carolina

STONE CAREER / SEASON HIGHS (includes three years at University of Florida)

Career: 23, at Ole Miss, 1/13/18 Season: 13~, vs. Temple, 12/17/19 6, at Clemson, 12/31/19

Rebounds

Career: 10!, vs. Texas Tech, 3/17/18 Season: 9, at Clemson, 12/31/19 9, at Clemson, 12/31/19

Assists

Career: 3*, vs. Gardner-Webb, 11/3/17 Season: 2, at Clemson, 12/31/19 2, at Clemson, 12/31/19 ACC: Steals

Career: 3*, vs. Duke, 1/4/20

Season: 3, vs. Duke, 1/4/20 3, vs. Duke, 1/4/20 ACC:

Blocked Shots

Career: 3!*, vs. St. Bonaventure, 3/15/18 Season: 1*, vs. Coppin State, 12/21/19 N/A ACC:

Field Goals Made

Career: 8° , vs. Arkansas, 3/9/18 Season: 4° , vs. Temple, 12/17/193, at Clemson, 12/31/19

Field Goal Attempts

Career: 14, at Texas A&M, 1/2/18 Season: 6, at Clemson, 12/31/19 6, at Clemson, 12/31/19

Free Throws Made

Career: 13, at Ole Miss, 1/13/18 Season: 5~, vs. Temple, 12/17/19 ACC: 2, vs. Duke, 1/4/20

Free Throw Attempts

Career: 18, at Ole Miss, 1/13/18 Season: 7~, vs. Temple, 12/17/19 2, vs. Duke, 1/4/20

3-Point Field Goals Made Career: 8^{*}, vs. Arkansas, 3/9/18 Season: 1, vs. Alabama A&M, 12/14/19

3-Point Field Goal Attempts Career: 6*, vs. Tennessee, 2/21/18

Season: 2*, at Clemson, 12/31/19 ACC: 2, at Clemson, 12/31/19

Minutes

Career: 35, at Ole Miss, 1/13/18 Season: 27, at Clemson, 12/31/19 27, at Clemson, 12/31/19

- * Recorded more than once with most recent listed
- ~ Regular season game at neutral site I NCAA Tournament
- ^ SEC Tournament





DEJAN "DJ" VASILJEVIC

Senior | Guard | 6-3 | 190

Melbourne, Australia | Australian Institute of Sport

- 20-Point Games: Nine (three in 2019-
- 10-Point Games: 57
- 10-Rebound Games:
- Five-Assist Games:
- Double-Doubles:
- Larrañaga to be one of the best 3-point shooters he has
- Long-range shooting

Opposition Louisville Florida Atlantic at UCF 4 10 2 at UCF Quinnipiac vs. Missouri State vs. Florida vs. UConn at Illinois Alabama A&M vs. Temple Coppin State at Clemson Duke at Louisville Pittsburgh at NC State Florida State at Duke at North Carolina at Pittsburgh NC State at Florida State Boston College Wake Forest at Georgia Tech

Opposition
Lehigh
Stephen F. Austin Bethune-Cookman vs. La Salle
vs. Fresno State
vs. Seton Hall
Rutgers
vs. Yale
at Penn
Houston Bantist 17 10 13 Houston Baptist Florida Atlantic Campbell NC State 6 19 at Louisville at Florida State Wake Forest North Carolina at Syracuse Florida State /irginia Tech at Virginia Notre Dame at North Carolina Clemson 10 7 3 at Boston College Georgia Tech at Wake Forest at Duke 5 6 5 4 6 6 3 4 0 0 0 13 Pittsburgh at Virginia Tech vs. Wake Forest vs. Virginia Tech

2017-18 Opposition Gardner-Webb Navy Florida A&M vs. La Salle North Florida at Minnesota vs. Princeton
Boston University
at George Washington
at Hawai'i vs. New Mexico State vs. Middle Tennessee at Pittsburgh at Georgia Tech Florida State at Clemson Duke at NC State Louisville at Florida State Pittsburgh at Virginia Tech Wake Forest at Boston College 8 14 Virginia Syracuse at Notre Dame at North Carolina 10 16 vs. Loyola Chicago

2016-17 Opposition Western Carolina at North Florida Penn vs. Stanford vs. Iowa State vs. Florida Rutgers vs. Wofford South Carolina State Florida Atlantic George Washington Columbia NC State at Syracuse Notre Dame at Pittsburgh at Wake Forest at Duke Boston College North Carolina Florida State at NC State Virginia Tech at Louisville Georgia Tech Clemson at Virginia Duke at Virginia Tech at Florida State vs. Syracuse vs. North Carolina vs. Michigan State

VASILJEVIC CAREER / SEASON HIGHS

25~, vs. Missouri State, 11/21/19 Season: 25~, vs. Missouri State, 11/21/19

ACC: 22, vs. Clemson, 2/13/19 Rebounds

Career: 10*, vs. Quinnipiac, 11/16/19 Season: 10, vs. Quinnipiac, 11/16/19 10, vs. Notre Dame, 2/6/19

Career: 5~, vs. Seton Hall, 11/25/18 Season: 4, at UCF, 11/12/19

4*, vs. Georgia Tech, 2/23/19 Steals Career: 4, vs. Pittsburgh, 3/5/19

Season: 2*, vs. Florida State, 1/18/20 4, vs. Pittsburgh, 3/5/19 Blocked Shots

Career: 1*, vs. Clemson, 2/13/19 Season: N/A 1, vs. Clemson, 2/13/19

Field Goals Made Career: 9,~ vs. Missouri State, 11/21/19 Season: 9~, vs. Missouri State, 11/21/19 ACC: 7*, vs. Georgia Tech, 2/23/19

Field Goal Attempts Career: 16, at North Carolina, 1/25/20 Season: 16, at North Carolina, 1/25/20 ACC: 16, at North Carolina, 1/25/20

Free Throws Made Career: 8, vs. Coppin State, 12/21/19 Season: 8, vs. Coppin State, 12/21/19

6, at NC State, 1/15/20 Free Throw Attempts Career: 8, vs. Coppin State, 12/21/19 Season: 8, vs. Coppin State, 12/21/19

5, at Clemson, 12/31/19 3-Point Field Goals Made Career: 6*, at Illinois, 12/2/19 Season: 6, at Illinois, 12/2/19 6*, at Florida State, 1/27/18

3-Point Field Goal Attempts Career: 12, at Syracuse, 1/4/17 Season: 11*, at Louisville, 1/7/20 12, at Syracuse, 1/4/17

Minutes

Career: 43, at Clemson, 12/31/19 Season: 43, at Clemson, 12/31/19 43, at Clemson, 12/31/19

* Recorded more than once with most recent listed

~ Regular season game at neutral site

- (15 in 2019-20)
- Two (one in 2019-20)
- One (zero in 2019-20)
- Two (one in 2019-20) - Considered by Jim
- coached
- ability is his most

consistent asset, but is also very effective

getting in the paint and then making runners, floaters and a variety of layups

- Wore No. 4 as a freshman in 2016-17
- Led the ACC with a 41.1 percent 3-point mark in 2017-18, becoming the fifth Hurricane to pace the league and the first since Malcolm Grant in 2010-11
- Set new career highs in points (25) and made field goals (nine) in the win over Missouri State (11/21), starting 9-of-11 from the floor before finishing 9-of-13
- Finished tied for first at the Charleston Classic in 3-point percentage (50.0, 7-of-14), as well as eighth in scoring (14.7) and No. 10 in field goal percentage (54.8, 17-of-31)
- In the Hurricanes' win over Temple (12/17) at the Barclays Center, became the 40th player in program history to reach 1,000 career points, including the ninth under Jim Larrañaga
- Went 8-of-8 from the line against Coppin State (12/21), setting career highs in both makes and attempts
- One of four Hurricanes with at least 250 made 3-pointers and one of four with at least 100 makes in ACC play, joining Jack McClinton as the lone players in both groups
- Ranks third all-time at Miami in 3-pointers attempted (265), fourth in 3-pointers made (250) and No. 11 in 3-point percentage (38.2)
- One of 30 Senior CLASS Award candidates in the country, including the only one from the ACC
- Started a GoFundMe page on 1/2 to raise money for the New South Wales Fire Service for its bushfire

crisis relief efforts in his home country of Australia and is donating \$5 for every 3-pointer he makes in ACC play-currently at \$110 from 22 makes in nine games-in a pledge that ESPN's Jay Bilas, Holly Rowe and Dan Shulman all matched on 1/4 before Miami's game against Duke

As a Senior (2019-20): Senior CLASS Award candidate

As a Junior (2018-19): Played in all 32 games, with 25 starts ... Finished sixth in ACC in 3-point field goals made (2.53/game) ... Hit three or more 3-pointers in 16 games ... Had streak of 33 consecutive games with at least one 3-pointer made snapped on Feb. 2 at Virginia (at the time, was longest active streak in ACC, third-longest in program history and 20th-longest in ACC history) ... Placed No. 21 in the ACC in minutes per game (32.0) ... Hit four 3-pointers and scored 16 points in season opener against Lehigh (11/9) ... Averaged 11.7 ppg and 5.7 rpg in three games at Wooden Legacy ... Hit season-high five 3-pointers and scored 19 points at Louisville (1/6) ... Recorded first-career double-double with 15 points and 10 rebounds against Notre Dame (2/6) ... Scored career-high 22 points in win over Clemson (2/13) and hit his first five 3-point attempts to start the second half ... Posted 21 points, including five 3-pointers, against Georgia Tech (2/23) ... Scored 21 points against Wake Forest (3/12) and 17 versus Virginia Tech (3/13) in ACC Tournament, finishing 8-of-17 overall from 3-point range ... Played all 40 minutes for



DEJAN "DJ" VASILJEVIC



first time in career in the contest against the Hokies.

As a Sophomore (2017-18): All-ACC Academic Team

Played in all 32 games, with 20 starts ... Averaged 9.0 points and 2.5 rebounds per game ... Led ACC in 3-point FG percentage at 41.1 percent (67-163) ... Led team in 3-point field goals (67) ... Hit at least one 3-pointer in 29 of 32 games, including 20 games with two or more ... Hit at least one 3-pointer in 13 straight games to end season ... Connected 32-of-66 3-point attempts over last 11 games of season (.485) ... Made first college start in 2017-18 season opener against Gardner-Webb after coming off bench in all 33 games his freshman year ... After tough shooting night in opener, bounced back to score 16 points against Navy and 15 against Florida A&M ... Hit 3-of-5 from 3-point range and scored 11 points in win at No. 12 Minnesota (11/29) ... Scored career-high 20 points and hit 5-of-7 3-pointers in win over Princeton (12/2) ... Recorded 15 points and hit 3-of-6 3-pointers in win over Boston U. (12/5) ... Averaged 11.3 points and 4.3 rebounds in three games at Diamond Head Classic ... Hit six 3-pointers (five in second half) and matched career high with 20 points at Florida State (1/27) ... Scored 14 points, including nine in the first 5:26, in win at Virginia Tech (2/3) ... Scored 17 points at Boston College, including 11 of Miami's first 16 points (2/10) ... Perfect from field in win at UNC: 4-4 FG, 2-2 3FG, 10 points (2/27) ... Scored team-high 16 points, including 4-6 from 3-point range, in win over Virginia Tech (3/3) ... Hit 4-of-5 field-goal attempts and scored nine points with five rebounds in NCAA Tournament against Loyola Chicago (3/15).

As a Freshman (2016-17):

Miami Record Book Listings: Freshman – Season (since 2004-05): No. 1 3-point field goals made (51), No. 1 3-point field goals attempted (146), No. 5 3-point field goal percentage (34.9% / 51-146).

Freshman – Game (since 2004-05): T-No. 1 3-point field goals made (6), T-No. 1 3-point field goal attempts (12), No. 3 3-point field goal attempts (11).

Season: Played in all 33 games ... Averaged 6.0 points, 1.3 rebounds, 0.5 assists, 0.3 steals in 17.5 minutes per game ... Totaled 197 points, 44 rebounds, 15 assists, 11 steals in 577 minutes ... Hit 35.7 percent (65-182) from the field, 34.9 percent (51-146) from three and 80.0 percent (16-20) at the line ... Led or tied for team high in scoring once and steals twice ... Scored in double digits in eight games ... Notched 3-pointer in 26 outings ... Hit multiple 3-pointers in 13 games ... Multiple assists twice ... Season highs: 18 points at Syracuse, 1/4; 4 rebounds at Virginia, 2/20; 2 assists, twice; 1 steal, 10 times; 1 blocked shot vs. Stanford, 11/24; 29 minutes at Virginia, 2/20 ... Played in all 18 ACC games ... In ACC play averaged 5.3 points, 1.4 rebounds, 0.2 assists, 0.2 steals in 16.7 minutes ... In ACC play totaled 96 points, 25 rebounds, 4 assists and 4 steals in 301 minutes ... Connected on 34.4 percent (32-93) from the field, 33.3 percent (26-78) from three and 60.0 percent (6-10) at the line ... In two ACC Tournament games, averaged 9.5 points, 1.0 rebounds, 1.0 assists and 1.0 steals in 20.5 minutes per game ... Shot 6-18 from the field, 4-14 from three and 3-3 at the line ... In one NCAA Tournament game, had two points, two rebounds, one assist and one steal in 16 minutes ... Hit 1-3 from the field.

High School: Experience of playing in FIBA World Championships ... At 2015 FIBA U19 World Championships in Greece, averaged 13.3 points, 3.1 rebounds and 1.0 assists per game ... At 2014 FIBA U18 Oceania Championships, averaged of 12.6 points, 4.6 rebounds and 4.2 assists per game ... All-tournament team at the 2014 U17s, where he averaged 17.4 points, 6.6 rebounds and 1.3 assists per game and led team to silver medal ... Leading scorer at the 2013 FIBA Oceania U16 Championships, putting up 19.3 points, 3.7 rebounds and 1.0 assists per game ... Won national title with Victorian U18s team ... Captain of the U17 Australian team ... Played in the 2015 Basketball Without Borders Camp ... Participated in adidas Nations Tournament in Los Angeles ... Played at the Australian Institute of Sport (AIS) ... Played in U20 National Championships in Ipswich, averaging 16.3 points, 3.9 rebounds and 1.9 assists, hitting 48 percent of his shots, while notching 20-plus points in three games, with a high of 25 in his first outing.

Personal: Name is pronounced Day-On Vuh-SEE-Luh-Vitch ... Goes by DJ ... Born April 26, 1997 in Calgary, Alberta, Canada, but moved to Melbourne, Australia, at age six ... Of Serbian descent ... Parents are Todor and Danijela Vasiljevic ... Both parents played semi-pro handball ... Has a younger sister, Ivana ... Started playing basketball at age 12 ... Shaping his game into the mold of Croatian scoring legend, Drazen Petrovic ... Chose to attend Miami over offers from LSU, Louisville and Stanford, among others ... Graduated in May 2019 after majoring in management and minoring in economics ... Enrolled in Miami's graduate sport administration program.

CAREER	STAT	ISTIC	s		Total			3-Po	int		Free	Throws	3		Rebo	ounds							Scor	ring	
Year	GP	GS	Min	Avg	FG	FGA	Pct	FG	FGA	Pct	FT	FTA	Pct	Off	Def	Tot	Avg	PF	FO	Ast	TO	Blk	StI	Pts	Avg
2016-17	33	0	577	17.5	65	182	.357	51	146	.349	16	20	.800	5	39	44	1.3	31	0	15	13	1	11	197	6.0
2017-18	32	20	731	22.8	104	231	.450	67	163	.411	14	16	.875	15	65	80	2.5	49	0	14	16	2	13	289	9.0
2018-19	32	25	1024	32.0	125	312	.401	81	221	.367	45	49	.918	33	111	144	4.5	50	0	37	27	1	22	376	11.8
2019-20	19	19	649	34.2	91	203	.448	51	124	.411	37	38	.974	4	68	72	3.8	22	0	19	17	1	12	270	14.2
TOTAL	116	64	2981	25.7	385	928	.415	250	654	.382	112	123	.911	57	283	340	2.9	152	0	85	73	5	58	1132	9.8





SAM WAARDENBURG

#21

REDSHIRT JUNIOR | FORWARD | 6-10 | 215

Auckland, New Zealand | Rangitoto College

- 10-Point Games: 11 (four in 2019-20)
- 10-Rebound Games: Five (all in 2019-20)
- Has the potential to be Miami's best defender and is both bigger and stronger than he was the past two seasons
- A quality 3-point shooter who can also drive to the rim and finish strong
- Only men's basketball player from New Zealand in the ACC
- Logged his first-career double-digit rebounding game by tallying 11 against Florida Atlantic (11/8) and finished one point shy of a double-double
- In the win over Alabama A&M (12/14), recorded a second straight double-digit scoring game for the first time in his career, as well as set career bests in both free throws made (five) and attempted (nine)
- Notched his first-career double-double in the win over Coppin State (12/23), posting a career-high 15 points and co-career-best 11 rebounds, as well as setting new top marks in made field goals (six) and 3-point attempts (five), plus matching his top total in made 3-pointers (three)

2019-20 Opposition	Р	R	
Louisville	2	4	
Florida Atlantic	9	11	
at UCF	2	2	
Quinnipiac	4	5	
vs. Missouri State	0	5	
vs. Florida	5	5	
vs. UConn	6	5	
at Illinois	12	8	
Alabama A&M	11	9	
vs. Temple	8	5	
Coppin State	15	11	
at Clemson	7	6	
Duke	11	6	
at Louisville	5	10	
Pittsburgh	7	10	
at NC State	1	3	
Florida State	7	11	
at Duke	0	5	
at North Carolina	2	2	
Virginia Tech	-	-	
at Pittsburgh	-	-	
NC State	-	-	
at Florida State	-	-	
Boston College	-	-	
Wake Forest	-	-	
at Virginia Tech	-	-	
at Notre Dame	-	-	
at Georgia Tech	-	-	
\ f::-:-			

2018-19				
Opposition	Р	R	_ <u>A</u>	Opposition
Lehigh	11	5	2	Gardner-Web
Stephen F. Austin	2	4	5	Navy
Bethune-Cookman	8	4	1	Florida A&M
vs. La Salle	10	4	2	vs. La Salle
vs. Fresno State	6	4	0	North Florida
vs. Seton Hall	5	5	0	at Minnesota
Rutgers	2	3	0	vs. Princeton
vs. Yale	0	0	0	Boston Unive
at Penn	14	3	0	at George Wa
Houston Baptist	6	3	1	at Hawai'i
Florida Atlantic	4	2	1	vs. New Mex
Campbell	2	4	1	vs. Middle Te
NC State	0	0	0	at Pittsburgh
at Louisville	2	8	1	at Georgia Te
at Florida State	4	0	0	Florida State
Wake Forest	6	9	3	at Clemson
North Carolina	5	3	3	Duke
at Syracuse	0	3	1	at NC State
Florida State	13	2	1	Louisville
Virginia Tech	9	6	3	at Florida Sta
at Virginia	10	3	0	Pittsburgh
Notre Dame	2	5	0	at Virginia Te
at North Carolina	8	3	1	Wake Forest
Clemson	6	2	0	at Boston Co
at Boston College	10	5	2	Virginia
Georgia Tech	7	2	1	Syracuse
at Wake Forest	4	1	3	at Notre Dam
at Duke	6	3	2	Boston Colle
Pittsburgh	0	1	2	at North Card
at Virginia Tech	0	5	0	Virginia Tech
vs. Wake Forest	6	5	1	vs. North Car
vs. Virginia Tech	2	6	1	vs. Loyola Ch

	2017-18			
<u>4</u> 2 5 1 2 0 0 0 1	<u>Opposition</u>	Р	R	<u>A</u>
2	Gardner-Webb	-	-	-
5	Navy	-	-	-
1	Florida A&M	-	-	-
2	vs. La Salle	7	2	0
)	North Florida	9	6	1
)	at Minnesota	0	1	0
)	vs. Princeton	0	4	0
)	Boston University	0	2	0
)	at George Washington	-	-	-
1	at Hawai'i	-	-	-
1	vs. New Mexico State	0	0	0
1	vs. Middle Tennessee	-	-	-
1	at Pittsburgh	-	-	-
	at Georgia Tech	-	-	-
)	Florida State	-	-	-
3	at Clemson	-	-	-
3	Duke	-	-	-
1	at NC State	0	0	0
1	Louisville	0	7	1
3	at Florida State	5	1	0
)	Pittsburgh	4	4	1
)	at Virginia Tech	3	5	0
1	Wake Forest	12	3	1
)	at Boston College	6	0	0
2	Virginia	6	0	0
1	Syracuse	2	4	0
3	at Notre Dame	6	2	0
0 1 1 0 2 1 1 3 2 2 1 1 1	Boston College	4	6	1
2	at North Carolina	3	2	4
)	Virginia Tech	0	5	1
	vs. North Carolina	2	3	3
1	vs. Loyola Chicago	0	2	4
	_			

at Notre Dame 6 2 0
Boston College 4 6 1
2 at North Carolina 3 2 4
Virginia Tech 0 5 1
vs. North Carolina 2 3 3
vs. Loyola Chicago 0 2 4

Deerfect shooting (3-3 FG,

As a Redshirt Sophomore (2018-19): Played in all 32 games, with 11 starts ... Scored 10 points on perfect shooting (3-3 FG, 2-2 3FG, 2-2 FT) at Boston College (2/17) ... Scored 10 points in 36 minutes at Virginia (2/2) ... Recorded nine points in 30 minutes against Virginia Tech (1/30) ... Scored 13 points on 4-for-4 shooting against Florida State (1/27) ... Grabbed career-high nine rebounds and added six points and three assists in 26 minutes against Wake Forest (1/12) ... Recorded eight rebounds at Louisville (1/6) ... Scored career-high 14 points in 37 minutes at Penn (12/4) ... Averaged 7.0 ppg and 4.3 rpg in three games at Wooden Legacy ... Made first-career start and scored 11 points with career-high five rebounds in career-high 28 minutes in season opener against Lehigh (11/9).

As a Redshirt Freshman (2017-18): Played in 21 games off bench, including each of last 15 contests ... Averaged 3.3 points and 2.8 rebounds per game ... Shot 43.8 percent (14-32) from 3-point range ... Averaged 16.7 minutes per game in conference play ... Did not play in first three games of season (back) ... Made solid Miami debut with seven points and two rebounds in 12 minutes of action vs. La Salle (11/22) ... Scored nine points and added six rebounds against North Florida (11/25) ... Saw first action in ACC play in final minute of first half at NC State (1/21) ... Played 13 minutes off bench against Louisville and recorded career-high seven rebounds (1/24) ... Hit three straight 3-pointers in second half and scored career-high 12 points in win over Wake Forest (2/7) ... Nailed pair of 3-pointers and racked up three steals at Boston College (2/10) ... Played season-high 23 minutes and pulled down six rebounds in comeback win over Boston College (2/24).

As a Freshman (2016-17): Enrolled at Miami at the semester break ... Did not compete and redshirted.

High School: Won tournament MVP honors when he helped Rangitoto College win the SAS Secondary Schools National

Championship. In the final game, he had 18 points, eight rebounds and four blocks ... Internationally, has represented New Zealand in the FIBA 3x3 U18 World Championship in Kazakhstan ... On the U17 team that won silver at the age-groups FIBA Oceania Championships ... Member of the U16 team that won bronze at the Australian State

Championships ... Played in adidas Nations Tournament in Los Angeles, averaging 13.4 points and 6.4 rebounds in five outings, finishing 7-of-11 from long range in the event and to be named one of the top 10 players of the camp ... Played in the National Basketball Players Association (NBPA) Top 100 High School Basketball Camp in Charlottesville, Va. ... Named the most outstanding player at both the Nike All Asia Camp in Beijing and the Basketball Without Borders Camp in Australia ... Spent time with the Supercity Rangers and the Breakers Academy, which led him to a role as a development player for the SKYCITY Breakers ... Played games in the United States with Harbour Basketball.

Personal: Joins Hurricanes DJ Vasiljevic and Deng Gak, both of Australia, as the third player from the Australasia region of the South Pacific ... Majoring in geography with a minor in sociology ... Chose Miami over offers from Virginia, SMU and Utah.

CAREER		TISTIC	cs		Tota			3-Po	int		Free	Throws	s		Rebo	ounds							Scor	ina	
Year	GP	GS	Min	Avg	FG	FGA	Pct	FG	FGA	Pct	FT	FTA	Pct	Off	Def	Tot	Avg	PF	FO	Ast	TO	Blk		•	Avg
2016-17	DN	P																							
2017-18	21	0	310	14.8	24	58	.414	14	32	.438	7	8	.875	26	33	59	2.8	31	0	17	14	9	10	69	3.3
2018-19	32	11	798	24.9	56	134	.418	19	54	.352	39	52	.750	35	78	113	3.5	71	0	38	37	11	16	170	5.3
2019-20	19	19	554	29.2	43	102	.422	8	33	.242	20	32	.625	37	86	123	6.5	32	0	23	21	22	15	114	6.0
TOTAL	72	30	1662	23.1	123	294	.418	41	119	.345	66	92	.717	98	197	295	4.1	134	0	78	72	42	41	353	4.9

WAARDENBURG CAREER / SEASON HIGHS Points

Career: 15, vs. Coppin State, 12/21/19 Season: 15, vs. Coppin State, 12/21/19 ACC: 13, vs. Florida State, 1/27/19

Rebounds

Career: 11*, vs. Florida State, 1/18/20 Season: 11*, vs. Florida State, 1/18/20 ACC: 11, vs. Florida State, 1/18/20

Assists

Career: 5, vs. Stephen F. Austin, 11/13/18 Season: 2*, at North Carolina, 1/25/20 ACC: 4, at North Carolina, 2/27/18

Steals

Career: 3, at Boston College, 2/10/18 Season: 2*, at Duke, 1/21/20 ACC: 3, at Boston College, 2/10/18

Blocked Shots

Career: 3~, vs. Temple, 12/17/19 Season: 3~, vs. Temple, 12/17/19 ACC: 2*, vs. Pittsburgh, 1/12/20

Field Goals Made

Career: 6, vs. Coppin State, 12/21/19 Season: 6, vs. Coppin State, 12/21/19 ACC: 4*, vs. Duke, 1/4/20

Field Goal Attempts

Career: 10~, vs. La Salle, 11/22/18 Season: 9*, vs. Pittsburgh, 1/12/20 ACC: 9*, vs. Pittsburgh, 1/12/20

Free Throws Made

Career: 5, vs. Alabama A&M, 12/14/19 Season: 5, vs. Alabama A&M, 12/14/19 ACC: 4*, vs. Virginia Tech, 1/30/19

Free Throw Attempts

Career: 9, vs. Alabama A&M, 12/14/19 Season: 9, vs. Alabama A&M, 12/14/19 ACC: 4*, vs. Duke, 1/4/20

3-Point Field Goals Made

Career: 3*, vs. Coppin State, 12/21/19 Season: 3, vs. Coppin State, 12/21/19 ACC: 3, vs. Wake Forest, 2/7/18

3-Point Field Goal Attempts Career: 5*, at Clemson, 12/31/19

Season: 5*, at Clemson, 12/31/19 ACC: 5, at Clemson, 12/31/19

Minutes

Career: 41, vs. Florida State, 1/18/20 Season: 41, vs. Florida State, 1/18/20 ACC: 41, vs. Florida State, 1/18/20

^{*} Recorded more than once with most recent listed

[~] Regular season game at neutral site





ANTHONY WALKER

Freshman | Forward | 6-9 | 208

#11

Baltimore, Md. | Brewster Academy (N.H.)

- 10-Point Games: One (one in 2019-20)
- Possesses tremendous long-term potential
- Expected to make an impact as a freshman, but will improve as he gains valuable experience
- Logged nine points and five rebounds versus fifth-ranked Louisville (11/5) in the first game of his career
- After playing 11 total minutes and logging three "DNPs" in the prior five games, saw 13 minutes of action in the game against Florida State (1/18) and followed that with a then-career-high 24 at Duke (1/21) in the Hurricanes' next outing
- Set career highs in points (14), field goals made (four) and attempted (eight), free throws made (five) and attempted (five), 3-point attempts (four) and minutes (25) at North Carolina (1/25), plus tied his high in made 3-pointers (one)

High School: Graduated from Brewster Academy (N.H.) ... Listed as a four-star prospect by ESPN, as well as a three-star recruit by 247Sports and Rivals ... Tabbed as the No. 33 power forward in the country by both 247Sports and Rivals ... McDonald's All-American Game nominee ... Helped Brewster win the National Prep Championships and a region championship, as well as reach the NEPSAC AAA title game, during his lone year with the team ... Led Perry Hall (Md.) to 4A state crowns, the first two in school history, as a junior and sophomore ... Attended Hope Academy (Ga.) as a freshman and did not play basketball ... Member of multiple high schools honor rolls ... Numerous NBA players have attended Brewster, including Will Barton, Donovan Mitchell, Thomas Robinson and TJ Warren.

Personal: Full name is Anthony Edward Walker III ... Born Feb. 9, 2001 ... Parents are Anthony Walker, Jr., and Towanda Hayes ... Has a younger brother, Darius ... Majoring in sociology ... Started playing competitive basketball as a 15-year-old sophomore ... Favorite athlete is Giannis Antetokounmpo ... Best sports memory is making a game-winning shot in the state playoffs as a junior ... Chose Miami because he felt was a great fit both basketballwise and academically ... Committed to Miami over Kansas, Maryland, Pittsburgh, Seton Hall and VCU.

2019-20 Opposition	Р	R	
Louisville	9	5	<u>A</u>
Florida Atlantic	4	2	1
at UCF	6	2	1
	4	3	1
Quinnipiac vs. Missouri State	0	1	0
vs. Missouri State	4	1	0
vs. UConn	2	2	0
at Illinois	0	0	0
Alahama A&M	0	0	0
	U	U	U
vs. Temple	3	2	-
Coppin State	3	2	0
at Clemson	0	-	-
Duke	•	0	0
at Louisville	0	0	0
Pittsburgh	-	-	-
at NC State	-	-	-
Florida State	2	3	0
at Duke	4	4	0
at North Carolina	14	3	0
Virginia Tech	-	-	-
at Pittsburgh	-	-	-
NC State	-	-	-
at Florida State	-	-	-
Boston College	-	-	-
Wake Forest	-	-	-
at Virginia Tech	-	-	-
at Notre Dame	-	-	-
at Georgia Tech	-	-	-
Virginia	-	-	-
Syracuse	-	-	-

WALKER CAREER / SEASON HIGHS Points

Career: 14, at North Carolina, 1/25/20 Season: 14, at North Carolina, 1/25/20 ACC: 14, at North Carolina, 1/25/20

Rebounds

Career: 5, vs. Louisville, 11/5/19 Season: 5, vs. Louisville, 11/5/19 ACC: 5, vs. Louisville, 11/5/19

Assists

Career: 1*, vs. Quinnipiac, 11/16/19 Season: 1*, vs. Quinnipiac, 11/16/19

ACC: N/A
Steals

Career: 2, at UCF, 11/12/19 Season: 2, at UCF, 11/12/19

CC: 1*, at North Carolina, 1/25/20

Blocked Shots

Career: 3~, vs. UConn, 11/24/19 Season: 3~, vs. UConn, 11/24/19 ACC: 1*, at Duke, 1/21/20

Field Goals Made

Career: 4, at North Carolina, 1/25/20 Season: 4, at North Carolina, 1/25/20 ACC: 4, at North Carolina, 1/25/20

Field Goal Attempts

Career: 8, at North Carolina, 1/25/20 Season: 8, at North Carolina, 1/25/20 ACC: 8, at North Carolina, 1/25/20

Free Throws Made

Career: 5, at North Carolina, 1/25/20 Season: 5, at North Carolina, 1/25/20 ACC: 5, at North Carolina, 1/25/20

Free Throw Attempts

Career: 5, at North Carolina, 1/25/20 Season: 5, at North Carolina, 1/25/20 ACC: 5, at North Carolina, 1/25/20

3-Point Field Goals Made

Career: 1*, at North Carolina, 1/25/20 Season: 1*, at North Carolina, 1/25/20 ACC: 1*, at North Carolina, 1/25/20

3-Point Field Goal Attempts

Career: 4, at North Carolina, 1/25/20 Season: 4, at North Carolina, 1/25/20 ACC: 4, at North Carolina, 1/25/20

Minutes

Career: 25, at North Carolina, 1/25/20 Season: 25, at North Carolina, 1/25/20 ACC: 25, at North Carolina, 1/25/20

* Recorded more than once with most recent listed

~ Regular season game at neutral site

CAREER	STAT	ISTI	cs		Tota	I		3-Po	int		Free	Throw	5		Rebo	unds							Scor	ring	
Year	GP	GS	Min	Avg	FG	FGA	Pct	FG	FGA	Pct	FT	FTA	Pct	Off	Def	Tot	Avg	PF	FO	Ast	TO	Blk	StI	Pts	Avg
2019-20	15	0	197	13.1	18	46	.391	3	15	.200	13	18	.722	13	15	28	1.9	16	0	3	11	11	10	52	3.5
TOTAL	15	0	197	13.1	18	46	.391	3	15	.200	13	18	.722	13	15	28	1.9	16	0	3	11	11	10	52	3.5



ISAIAH WONG

Freshman | Guard | 6-3 | 172



Piscataway, N.J. | Monsignor Bonner (Pa.)

- 10-Point Games: One (one in 2019-20)
- High-octane scorer who is consistently in attack mode
- Aggressive player at both ends of the court
- After scoring 12 points in the prior eight games combined, logged a career-high eight at eighth-ranked Duke (1/21), adding career bests in free throws made (four) and attempted (six), plus steals (two)
- At North Carolina (1/25), finished with career highs in points (19), field goals made (six) and attempted (11), 3-pointers made (two) and attempted (six), made free throws (five) and minutes (35), plus tied his top marks in assists (three) and blocked shots (one)
- His 19 points against the Tar Heels, which came in his first collegiate start in place of the injured Kameron McGusty, were the most by a Miami freshman since Lonnie Walker IV had the same total on 2/19/18 versus Notre Dame

High School: Graduated from Monsignor Bonner (Pa.) ... Consensus top-90, four-star recruit ... Ranked No. 78 nationally, including No. 12 among point guards, by Rivals ... Tabbed No. 83 in the country and No. 16 among shooting guards by ESPN ... Listed No. 87 overall, including No. 13 among combo guards, by 247Sports, as well as No. 79 nationally in its composite rankings ... McDonald's All-American Game nominee ... Helped Bonner go 22-6 and reach the 4A state finals his senior season, logging 29 points and eight rebounds in the title game ... Averaged 22.0 points and 7.4 rebounds per game, claiming a second straight Philadelphia Catholic League MVP distinction ... Posted 22.3 points and 6.9 boards per game as a junior, winning his first PCL MVP award ... Attended Notre Dame (N.J.) the first two years of his high school tenure ... Won the Mercer County Tournament title as a freshman ... Notable Bonner alums include former NBA general managers John Nash and Ed Stafanski, La Salle head men's basketball coach Ashley Howard, Villanova head women's basketball coach Harry Perretta, 1973 Heisman Trophy winner John Cappelletti and 12-year NFL veteran Anthony Becht.

2019-20	_	_	
Opposition	P	R	<u>A</u>
Louisville	2	2	
Florida Atlantic	4	1	0
at UCF	0	1	0
Quinnipiac	7	1	2
vs. Missouri State	5	0	2
vs. Florida	5	3	1
vs. UConn	7	1	3
at Illinois	2	2	0
Alabama A&M	4	2	1
vs. Temple	0	0	0
Coppin State	3	2	2
at Clemson	0	1	0
Duke	2	1	0
at Louisville	3	2	0
Pittsburgh	2	3	0
at NC State	2	6	0
Florida State	0	0	0
at Duke	8	1	0
at North Carolina	19	2	3
Virginia Tech	-	-	-
at Pittsburgh	-	-	-
NC State	-	-	-
at Florida State	-	-	-
Boston College	-	-	-
Wake Forest	-	-	-
at Virginia Tech	-	-	-
at Notre Dame	-	-	-
at Georgia Tech	-	-	-
Virginia	-	-	-
Syracuse	-	-	-

	JAKEER / SEASON HIGHS
Points	40 11 11 0 11 4/05/00
Career:	19, at North Carolina, 1/25/20 19, at North Carolina, 1/25/20
Season:	19, at North Carolina, 1/25/20
ACC:	19, at North Carolina, 1/25/20
Reboun	
Career:	6, at NC State, 1/15/20
Season:	6, at NC State, 1/15/20 6, at NC State, 1/15/20
	6, at NC State, 1/15/20
Assists	
Career:	
Season:	
ACC:	3, at North Carolina, 1/25/20
Steals	
Career:	2, at Duke, 1/21/20
Season:	2, at Duke, 1/21/20
ACC:	2, at Duke, 1/21/20
Blocked	
Career:	1*, at North Carolina, 1/25/20
Season:	1*, at North Carolina, 1/25/20
ACC:	1*, at North Carolina, 1/25/20 1, at North Carolina, 1/25/20
Field Go	oals Made
	6, at North Carolina, 1/25/20
Season:	6, at North Carolina, 1/25/20
ACC:	6, at North Carolina, 1/25/20
	oal Attempts
Career:	11, at North Carolina, 1/25/20
Season:	11, at North Carolina, 1/25/20
	11, at North Carolina, 1/25/20
Free Th	rows Made
	5, at North Carolina, 1/25/20
	5, at North Carolina, 1/25/20
	5, at North Carolina, 1/25/20
	row Attempts
	6, at Duke, 1/21/20
	6, at Duke, 1/21/20
ACC:	6, at Duke, 1/21/20
	Field Goals Made
Career:	2. at North Carolina, 1/25/20
Season:	2, at North Carolina, 1/25/20
ACC:	2, at North Carolina, 1/25/20
	Field Goal Attempts
	6, at North Carolina, 1/25/20
	6, at North Carolina, 1/25/20
	6, at North Carolina, 1/25/20
Minutes	
	35, at North Carolina, 1/25/20
	35, at North Carolina, 1/25/20
ocasull.	JJ, at NUITH Galuma, 1/23/20

35, at North Carolina, 1/25/20

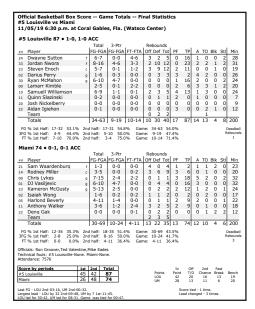
* Recorded more than once with most recent listed

WONG CAREER / SEASON HIGHS

Personal: Full name is Isaiah Robert-Johan Wong ... Nickname is Zay ... Born Jan. 28, 2001 ... Parents are Terrence and Lachelle Wong ... Has two older brothers, Brian and Tyler, and a younger brother, Elijah ... Majoring in sport administration ... Favorite athlete is Kobe Bryant ... Best sports memory is making a game-winning shot against Roman Catholic in a league game as a senior ... Chose Miami because he felt it was a great opportunity and he could have a big role ... Committed to Miami over Clemson, Connecticut, Pittsburgh and Villanova.

CAREE	R STAT	risti	cs		Tota			3-Po	int		Free	Throws	5		Rebo	ounds							Scor	ring	
Year	GP	GS	Min	Avg	FG	FGA	Pct	FG	FGA	Pct	FT	FTA	Pct	Off	Def	Tot	Avg	PF	FO	Ast	TO	Blk	Stl	Pts	Avg
2019-20	19	1	267	14.1	25	75	.333	6	19	.316	19	28	.679	13	20	33	1.7	17	0	14	20	4	4	75	3.9
TOTAL	19	1	267	14.1	25	75	.333	6	19	.316	19	28	.679	13	20	33	1.7	17	0	14	20	4	4	75	3.9

BOX SCORES



.1/08/19 7:00 p.m. at 0				Watso	o Ce	ntei	r)							
Florida Atlantic 60 • 1-1	, 0-													
		Total	3-Ptr FG-FGA			ooun			- 1					
Player						Def			TP		TO		Stl	Min
1 Madiaw Niang	f	2-7	0-2	3-4	4	8	12	2	7	0	1	3	1	23
3 Jaylen Sebree	f	1-10	0-6	1-2	1	3	4	0	3	1	0	1	0	24
s Karlis Silins	r	4-8	2-4	2-2	2	3		4	12	0	1	0	0	14
Michael Forrest Richardson, Maitre	9	1-4	1-3	0-0	2	0	2	1	3	2	3	0	1	2:
	9	4-9	2-4	0-0	1	1	2	1	10	1	2	0	0	21
o Cornelius Taylor						0	0	0						
2 Everett Winchester		1-4	0-1	1-2	0				3	1	1	0	1	1
4 D.J. Robertson		0-2	0-0	0-0	0	1	1	1	0	2	1	1	0	
s Carrington McCaskill		3-5		0-0	1	3	4	1	6	1	1	1	0	19
2 Aleksandar Zecevic		1-3	0-1	0-0	1	1	2	1	2	0	2	0	0	11
3 Kenan Blackshear 5 Jailyn Ingram		3-7	1-1	0-0	2	4	6	1	7	0	1	0	0	13
s Jailyn Ingram s Dardan Kapiti		0-1	0-0	0-0	1	0	1	2	ó	0	0	0	0	1.
		0-1	0-0	0-0	2	1	3	- 4	U	U	1	U	U	- 1
Team Totals		23-66	6-22	8-12	17	27	44	14	60	11	15	7	4	20
4iami 74 • 1-1, 0-1 ACC		Total	3-Ptr			ooun	ds							
Player		FG-FGA	FG-FGA		Off	Def	Tot	PF	TP		то			
Player Sam Waardenburg	r	FG-FGA 4-9	FG-FGA 0-1	1-2	Off 5	Def 6	Tot 11	4	9	2	1	1	1	2
Player Sam Waardenburg Rodney Miller	f	FG-FGA 4-9 5-6	0-1 0-0	1-2 2-2	Off 5	Def 6 4	Tot 11 5	4 2	9 12	2	1	1	1 2	21
Player Sam Waardenburg Rodney Miller Chris Lykes	f c g	FG-FGA 4-9 5-6 6-14	0-1 0-0 1-6	1-2 2-2 2-2	0ff 5 1 0	6 4 3	Tot 11 5 3	4 2 3	9 12 15	2 2 2	1 0	0	1 2 2	2: 3: 2:
Player Sam Waardenburg Rodney Miller Chris Lykes DJ Vasiljevic	f c g	FG-FGA 4-9 5-6 6-14 3-8	0-1 0-0 1-6 2-4	1-2 2-2 2-2 0-0	0ff 5 1 0 0	6 4 3	Tot 11 5 3	4 2 3 0	9 12 15 8	2 2 2 1	1 1 0 0	1 0 0	1 2 2 0	2: 3: 2: 2:
Player Sam Waardenburg Rodney Miller Of Chris Lykes DJ Vasiljevic Kameron McGusty	f c g	FG-FGA 4-9 5-6 6-14 3-8 4-12	0-1 0-0 1-6	1-2 2-2 2-2	0ff 5 1 0	6 4 3	Tot 11 5 3 3	4 2 3	9 12 15	2 2 2	1 0	0	1 2 2	2: 3: 2: 2: 2:
Player 1 Sam Waardenburg 4 Rodney Miller 0 Chris Lykes 1 DJ Vasiljevic X Kameron McGusty 2 Isalah Wong	f c g	FG-FGA 4-9 5-6 6-14 3-8	0-1 0-0 1-6 2-4 0-4	1-2 2-2 2-2 0-0 0-0	0ff 5 1 0 0	6 4 3 3	Tot 11 5 3 3 3	4 2 3 0 0	9 12 15 8 8	2 2 2 1	1 0 0 0	1 0 0 0	1 2 2 0 1	29 32 28 27 28 13
Player Sam Waardenburq Rodney Miller Chris Lykes D) Vasiljevic Kameron McGusty Isaiah Wong Harlond Beverly	f c g	FG-FGA 4-9 5-6 6-14 3-8 4-12 1-3	FG-FGA 0-1 0-0 1-6 2-4 0-4 0-0	1-2 2-2 2-2 0-0 0-0 2-2	Off 5 1 0 0 0	Def 6 4 3 3 3	Tot 11 5 3 3	4 2 3 0 0	9 12 15 8 8 4	2 2 2 1 1	1 1 0 0 0	1 0 0 0 1	1 2 2 0 1	2: 3: 2: 2: 2: 2: 2:
Player Sam Waardenburg Rodney Miller Chris Lykes Di Vasiljevic Kameron McGusty Isalah Wong Harlond Beverly Anthony Walker	f c g	FG-FGA 4-9 5-6 6-14 3-8 4-12 1-3 6-9	FG-FGA 0-1 0-0 1-6 2-4 0-4 0-0 2-3	1-2 2-2 2-2 0-0 0-0 2-2 0-2	0 0 0 0 1 0 0	Def 6 4 3 3 3 0 3	Tot 11 5 3 3 3 1	4 2 3 0 0 0	9 12 15 8 8 4 14	2 2 2 1 1 0 4	1 1 0 0 0 1 2	1 0 0 0 1 0	1 2 2 0 1 0	2: 3: 2: 2: 2: 1: 2:
Player Sam Waardenburg Rodney Miller Chris Lykes Di Vasiljevic Kameron McGusty Isaiah Wong Harlond Beverly Anthony Walker	f c g	FG-FGA 4-9 5-6 6-14 3-8 4-12 1-3 6-9 1-5	FG-FGA 0-1 0-0 1-6 2-4 0-4 0-0 2-3 0-0	1-2 2-2 2-2 0-0 0-0 2-2 0-2 2-4	0 0 0 0 1 0 1	Def 6 4 3 3 3 0 3	Tot 11 5 3 3 3 1 3	4 2 3 0 0 0 1	9 12 15 8 8 4 14 4	2 2 2 1 1 0 4	1 1 0 0 0 1 2	1 0 0 0 1 0 0	1 2 2 0 1 0 1	2: 3: 2: 2: 2: 1: 2:
Player Sam Waardenburq Rodney Miller Orbris Lykes DI Wasiljevic Kameron McGusty Slasiah Wong Harlond Beverly Anthony Walker Deng Galke	f c g	FG-FGA 4-9 5-6 6-14 3-8 4-12 1-3 6-9 1-5	FG-FGA 0-1 0-0 1-6 2-4 0-4 0-0 2-3 0-0 0-0	1-2 2-2 2-2 0-0 0-0 2-2 0-2 2-4	0 0 0 0 1 0 0 1 0 0	Def 6 4 3 3 3 0 3 1 0	Tot 11 5 3 3 3 1 3	4 2 3 0 0 0 1 0	9 12 15 8 8 4 14 4	2 2 2 1 1 0 4 1	1 1 0 0 0 1 2 0	1 0 0 0 1 0 0	1 2 2 0 1 0 1 1 0	2: 3: 2: 2: 2: 1: 2:
Ja Player 11 Sam Waardenburq 12 Rodney Miller 10 Chris Lykes 10 J Vasiljewic 13 Kameron McGusty 13 Sameron McGusty 14 Sasiah Wogerly 14 Anthony Walker 15 Denn Gak Team 17 Otals 16 % 1st Astr. 14-33 42.4% 17 Harris Haff: 16-31 62.0% 18 Haff: 16-31 62.0%	r c g g g g 2nc 2nc 2nc Caffri	FG-FGA 4-9 5-6 6-14 3-8 4-12 1-3 6-9 1-5 0-0 30-66 4 half: 16 4 half: 16 4 half: 3 ney,Tony	FG-FGA 0-1 0-0 1-6 2-4 0-4 0-0 2-3 0-0 0-0 5-18 i-33 48.5 i-10 40.5 i-4 75.6 Henderso	1-2 2-2 2-2 0-0 0-0 2-2 0-2 2-4 0-0 9-14 6% Gar 9% Gar	0 0 0 0 1 0 0 3	Def 6 4 3 3 3 0 3 1 0 5 28	Tot 111 5 3 3 3 1 1 3 2 0 8 8 3 9 4 5 2 7	4 2 3 0 0 0 1 0	9 12 15 8 8 4 14 4 0	2 2 2 1 1 0 4 1	1 1 0 0 0 1 2 0 0	1 0 0 0 1 0 0	1 2 2 0 1 0 1 1 0	29 32 28 27 28 13 28 12
Jayer Jamwardenburg Arodney Miller Chris Lykes Di Vasiligen Sameron McGusty Sameron McGusty Santond Beverly Anthony Walker Denn Gak Team Totals F6 % 1st Half: 14-33 42-4% F6 % 1st Half: 61-10 60.0% Fif % 1st Half: 61-10 60.0%	r c g g g g q 2nc 2nc 2nc Caffrillone.	FG-FGA 4-9 5-6 6-14 3-8 4-12 1-3 6-9 1-5 0-0 30-66 I half: 16 I half: 4 I half: 4	FG-FGA 0-1 0-0 1-6 2-4 0-0 2-3 0-0 0-0 5-18 i-33 48.5 i-33 48.5 i-4 75.6 Hendersone.	1-2 2-2 2-2 0-0 0-0 2-2 0-2 2-4 0-0 9-14 6% Gar 9% Gar	Off 5 1 0 0 0 1 0 1 0 3 11 me: 3 me: 3	Def 6 4 3 3 3 0 3 1 0 5 28	Tot 111 5 3 3 3 1 1 3 2 0 8 8 3 9 4 5 2 7	4 2 3 0 0 0 1 0 0 1 0 0 .5% .8% .3%	9 12 15 8 8 4 4 4 0	2 2 2 1 1 0 4 1 0	1 1 0 0 0 1 2 0 0 1 1 6	1 0 0 0 1 0 0 1 0 3	1 2 2 0 1 0 1 1 0 8	29 32 28 27 28 13 28 12 20 200 200 200
Jay Player 11 Sam Waardenburg 12 Rodney Miller 13 Christykes 15 Vasilyes 15 Vasilyes 15 Vasilyes 15 Vasilyes 16 Vasilyes 17 Vasilyes 17 Vasilyes 17 Vasilyes 18 Va	r c g g g g q 2nc 2nc 2nc Caffrilone.	FG-FGA 4-9 5-6 6-14 3-8 4-12 1-3 6-9 1-5 0-0 30-66 d half: 16 d half: 3 rey, Tony Miami-No	FG-FGA 0-1 0-0 1-6 2-4 0-4 0-0 2-3 0-0 0-0 5-18 i-33 48.5 i-33 48.5 i-4 75.0 Hendersoone.	1-2 2-2 2-2 0-0 0-0 2-2 0-2 2-4 0-0 9-14 6% Gar 9% Gar	Off 5 1 0 0 0 1 0 1 0 3 11 me: 3 me: 3	Def 6 4 3 3 3 0 3 1 0 5 28 10-66 6-69-14	Tot 11 5 3 3 3 1 3 2 0 8 8 39 64	4 2 3 0 0 0 1 0 0 1 0 .5% .8% .3%	9 12 15 8 8 4 14 4 0	2 2 2 1 1 0 4 1 0	1 1 0 0 0 1 2 0 0 1 1 6	1 0 0 0 1 0 0 1 0 3	1 2 2 0 1 0 1 1 1 0 8	
Ja Player Jan Waardenburg Rodney Miller Rodney Miller Rodney Miller Jan Wasiljevic Jan Wasiljevic Jan Wasiljevic Jan Harbon McGusty Janih Wong Janih Won	r c g g g q 2nc 2nc 2nc Gaffilone.	FG-FGA 4-9 5-6 6-14 3-8 4-12 1-3 6-9 1-5 0-0 30-66 6 half: 16 6 half: 16 6 half: 3 ney,Tony Miami-No	FG-FGA 0-1 0-0 1-6 2-4 0-4 0-0 2-3 0-0 0-0 5-18 i-0 40:6 i-4 75:0 Hendersoone.	1-2 2-2 2-2 0-0 0-0 2-2 0-2 2-4 0-0 9-14 6% Gar 9% Gar	Off 5 1 0 0 0 1 0 1 0 3 11 me: 3 me: 3	Def 6 4 3 3 3 0 0 3 1 0 0 5 28 10-666 5-18 9-14	Tot 11 5 3 3 3 1 3 2 0 8 8 39 64	4 2 3 0 0 0 1 0 0 1 0 0 1 0 0 1 0 0 1 0 0 0 1 1 0 0 1 0 0 1 0 0 0 1 0 1 0 0 1 0 0 1 0	9 12 15 8 8 8 4 14 4 0	2 2 2 2 1 1 0 4 4 1 0	1 1 0 0 0 0 1 2 0 0 1 1 2 6	1 0 0 0 0 1 0 0 1 0 3	1 2 2 0 1 1 0 0 1 1 1 0 8 R	29 32 28 21 28 12 28 12 200 200 200 200 3
13 Sam Waardenburg 48 Rodney Miller 40 Christ Lykes 51 DJ Vasiljewic 52 Sameron McGusty 53 Kameron McGusty 54 Sameron McGusty 54 Sameron McGusty 55 Harfond Beverly 56 Harfond Beverly 56 Sameron 56 S	r c g g g g q 2nc 2nc 2nc Caffrilone.	FG-FGA 4-9 5-6 6-14 3-8 4-12 1-3 6-9 1-5 0-0 30-66 6 half: 16 6 half: 16 6 half: 3 ney,Tony Miami-No	FG-FGA 0-1 0-0 1-6 2-4 0-4 0-0 2-3 0-0 0-0 5-18 i-33 48.5 i-33 48.5 i-4 75.0 Hendersoone.	1-2 2-2 2-2 0-0 0-0 2-2 0-2 2-4 0-0 9-14 6% Gar 9% Gar	Off 5 1 0 0 0 1 0 1 0 3 11 me: 3 me: 3	Def 6 4 3 3 3 0 0 5 28 10-66 5-18 9-14	Tot 11 5 3 3 3 1 3 2 0 8 8 39 64	4 2 3 0 0 0 0 1 1 0 0 0 1 1 0 .5% .8% .3%	9 12 15 8 8 8 4 14 4 0	2 2 2 2 1 1 0 4 4 1 0	1 1 0 0 0 1 2 0 0 1 1 6	1 0 0 0 0 1 0 0 1 0 0	1 2 2 0 1 1 0 0 1 1 1 0 8 R	21 21 21 21 21 21 21 21 21 21 21 21 21 2

Official Basketball Box Miami vs UCF 11/12/19 9:00 p.m. at														
Miami 79 • 2-1, 0-1 AC		,						,						
Miailii /9 • 2-1, 0-1 AC	·	Total	3-Ptr		Dob	nun	de							
## Plaver			FG-FGA	ET ETA				PF	TP		то	DIL	StI	Min
21 Sam Waardenburg	f	1-4	0-1	0-1	1	1	2	3	2	1	1	U	0	18
14 Rodney Miller		4-5	0-0	0-0	3	3	6	4	8	0	0	0	0	21
00 Chris Lykes		2-6	1-2	6-7	0	1	1	4	11	3	5	0	1	30
01 DJ Vasilievic	9	6-12	2-7	2-2	1	3	4	2	16	4	1	0	2	34
23 Kameron McGusty	9	6-17	1-7	4-5	Î	9	10	ñ	17	3	ô	0	1	35
02 Isaiah Wong	,	0-0	0-0	0-0	1	0	1	0	0	0	0	0	0	7
os Harlond Beverly		6-11	1-2	2-4	0	1	1	0	15	4	2	0	0	25
11 Anthony Walker		3-6	0-1	0-0	1	1	2	1	6	1	0	2	2	18
22 Deng Gak		1-1	0-0	2-3	1	1	2	2	4	0	0	0	1	12
Team					3	1	4							
Totals		29-62	5-20	16-22	12	21	33	16	79	16	9	2	7	200
FG % 1st Half: 12-32 37.59 3FG % 1st Half: 2-13 15.49 FT % 1st Half: 4-6 66.79 UCF 70 • 1-1, 0-0 AAC	6 2nd		1-30 56.7 1-7 42.9 1-16 75.0	9% Gan	ne: 2 ne: 5 ne: 1	5-20	72	.8% .0% .7%						Deadball ebounds 3,1
			3-Ptr FG-FGA	1				PF	1				1	
## Player								PF 5	TP 8		TO		StI	Min
35 Collin Smith	f	4-6	0-0	0-2	1	2	3		6	1	2	0		22
02 Matt Milon 04 Ceasar Delesus	9	2-10 4-12	1-7 0-3	1-2 3-4	3	2	5	0	11	0	1 4	0	3	23
12 Dazon Ingram	9	4-12	0-3	1-3	2	4	6	4	11	4	4	1	0	30
20 Frank Bertz	9	5-7	3-5	0-0	3	2	5	0	13	4	0	0	0	30
03 Dre Fuller Jr.	9	0-0	0-0	0-0	0	1	1	0	13	1	0	0	0	4
os Avery Diggs		3-5	0-0	0-0	1	4	5	2	6	1	3	0	0	23
13 Brandon Mahan		1-4	0-0	0-0	1	0	1	0	2	0	1	1	0	8
14 Ihrahim Famo Doumh	ia	1-3	0-0	0-0	3	4	7	2	2	1	5	1	0	9
22 Darin Green 1r.		5-9	3-7	0-1	1	2	3	2	13	0	0	0	1	20
Team		, ,	٠,	0.1	Î	n	1	~	13				-	20
Totals		29-62	7-24	5-12	16	24	40	18	70	14	17	3	4	200
FG % 1st Half: 11-26 42.39 3FG % 1st Half: 4-10 40.09 FT % 1st Half: 3-5 60.09 Officials: William Covington,Chu	6 2nd 6 2nd ack Jor	i half: 3 i half: 3 nes,Pat Ad	I-36 50.0 -14 21.4 !-7 28.6	1% Gan	ne: 2 ne: 3 ne: 5	-24	29	.8% .2% .7%						Deadball ebounds 2
Technical fouls: Miami-Chris Lyl Attendance: 7514			otal											
Score by periods Miami	1st 30		79			Point		In Paint	Of T/I		2nd hano	Fa Bro		Bench
UCF	29		70			UM	-	38 42	21	1	8 17	1		25 23
Last FG - UM 2nd-03:15, UCF 2nd- Largest lead - UM by 15 2nd-06:06 UM led for 34:33. UCF led for 04:3	, UCF b								core ti ead ch					

Qι	innipiac 52 • 0-2, 0-0	MA	AC												
			Total	3-Ptr			ooun								
	Player		FG-FGA	FG-FGA	FT-FTA	Off	Def			TP	Α	TO	Blk		Min
13	Aaron Falzon	f	1-6	1-6	0-0	0	0	0	2	3	1	3	0	1	25
25	Jacob Rigoni	f	5-12	3-8	0-0	0	3	3	1	13	1	1	0	0	27
45	Kevin Marfo	f	2-6	0-0	5-8	3	10	13	1	9	1	1	3	1	30
05	Tyrese Williams	9	2-7	0-4	0-0	1	4	5	3	4	2	2	1	1	26
22	Rich Kelly	9	2-12	1-8	2-2	1	3	4	1	7	0	3	0	0	32
02	Matt Balanc		0-6	0-4	0-0	0	4	4	1	0	2	1	0	0	24
03	Savion Lewis		8-13	0-0	0-0	0	3	3	2	16	1	1	0	0	26
04	Seth Pinkney		0-1	0-0	0-0	2	4	6	1	0	1	0	0	0	10
	Team					1	2	3							
	Totals		20-63	5-30	7-10	8	33	41	12	52	9	12	4	3	200
Mi	ami 80 • 3-1, 0-1 ACC		Total	3-Ptr		Rel	noun	ds							
	Player		FG-FGA	FG-FGA	FT-FTA	Off	Def	Tot	PF	TP	Α	то	Blk	Stil	Min
## 21		f	FG-FGA	FG-FGA	FT-FTA 0-0	Off	Def 0		PF O	TP 4	A 1	TO 1	Blk 1	Stl 1	Min 21
	Player Sam Waardenburg Rodney Miller	f						Tot 5							
21	Sam Waardenburg		2-6	0-0	0-0	5	0	5	0	4	1	1	1	1	21
21 14	Sam Waardenburg Rodney Miller	c	2-6 2-5	0-0 0-0	0-0 0-0	5 3	0	5 7	0	4	1	1	1	1	21 21
21 14 00	Sam Waardenburg Rodney Miller Chris Lykes	c q	2-6 2-5 5-12	0-0 0-0 2-6	0-0 0-0 0-0	5 3 0	0 4 4	5 7 4	0 3 2	4 4 12	1 0 1	1 1 0	1 1 1	0	21 21 28
21 14 00 01	Sam Waardenburg Rodney Miller Chris Lykes DJ Vasiljevic	q 9	2-6 2-5 5-12 4-11 7-11 2-8	0-0 0-0 2-6 3-9 4-6 1-1	0-0 0-0 0-0 2-2 4-4 2-2	5 3 0 0 0	0 4 4 10 3 0	5 7 4 10 3	0 3 2 1 0	4 4 12 13 22 7	1 0 1 1 3 2	1 0 1 2 0	1 1 1 0 0	1 0 1 0 1	21 21 28 28 33 15
21 14 00 01 23	Sam Waardenburg Rodney Miller Chris Lykes DJ Vasiljevic Kameron McGusty Isaiah Wong Harlond Beverly	q 9	2-6 2-5 5-12 4-11 7-11 2-8 4-13	0-0 0-0 2-6 3-9 4-6 1-1 2-4	0-0 0-0 0-0 2-2 4-4 2-2 0-1	5 3 0 0 0 1	0 4 4 10 3 0 3	5 7 4 10 3 1 3	0 3 2 1 0 0 3	4 4 12 13 22 7 10	1 0 1 1 3 2 3	1 0 1 2 0 2	1 1 0 0 0	1 0 1 0 1 0 2	21 28 28 33 15 21
21 14 00 01 23 02	Sam Waardenburg Rodney Miller Chris Lykes DJ Vasiljevic Kameron McGusty Isaiah Wong	q 9	2-6 2-5 5-12 4-11 7-11 2-8 4-13 2-3	0-0 0-0 2-6 3-9 4-6 1-1	0-0 0-0 0-0 2-2 4-4 2-2 0-1 0-0	5 3 0 0 0 1 0	0 4 4 10 3 0 3	5 7 4 10 3 1 3	0 3 2 1 0 0 3 1	4 4 12 13 22 7 10 4	1 0 1 1 3 2 3	1 0 1 2 0 2	1 1 0 0 0 0	1 0 1 0 1 0 2	21 28 28 33 15 21
21 14 00 01 23 02 05 11	Sam Waardenburg Rodney Miller Chris Lykes DJ Vasiljevic Kameron McGusty Isaiah Wong Harlond Beverly Anthony Walker Filippos Gkogkos	q 9	2-6 2-5 5-12 4-11 7-11 2-8 4-13 2-3 0-0	0-0 0-0 2-6 3-9 4-6 1-1 2-4 0-0	0-0 0-0 0-0 2-2 4-4 2-2 0-1 0-0	5 3 0 0 0 1 0	0 4 4 10 3 0 3 2	5 7 4 10 3 1 3 0	0 3 2 1 0 0 3 1	4 4 12 13 22 7 10 4 0	1 0 1 1 3 2 3 1 0	1 0 1 2 0 2 0	1 1 0 0 0 0 0	1 0 1 0 1 0 2 0	21 28 28 33 15 21 15
21 14 00 01 23 02 05 11 13	Sam Waardenburg Rodney Miller Chris Lykes DJ Vasiljevic Kameron McGusty Isaiah Wong Harlond Beverly Anthony Walker Filippos Gkogkos Willie Herenton	q 9	2-6 2-5 5-12 4-11 7-11 2-8 4-13 2-3 0-0 0-0	0-0 0-0 2-6 3-9 4-6 1-1 2-4 0-0 0-0	0-0 0-0 0-0 2-2 4-4 2-2 0-1 0-0 0-0	5 3 0 0 0 1 0 1 0	0 4 4 10 3 0 3 2 0	5 7 4 10 3 1 3 3 0 0	0 3 2 1 0 0 3 1 0	4 4 12 13 22 7 10 4 0	1 0 1 1 3 2 3 1 0	1 1 0 1 2 0 2 0 0	1 1 0 0 0 0 0 0	1 0 1 0 1 0 2 0 0	21 28 28 33 15 21 15 1
21 14 00 01 23 02 05 11 13	Sam Waardenburg Rodney Miller Chris Lykes DJ Vasiljevic Kameron McGusty Isaiah Wong Harlond Beverly Anthony Walker Filippos Gkogkos Willie Herenton Deng Gak	q 9	2-6 2-5 5-12 4-11 7-11 2-8 4-13 2-3 0-0	0-0 0-0 2-6 3-9 4-6 1-1 2-4 0-0	0-0 0-0 0-0 2-2 4-4 2-2 0-1 0-0	5 3 0 0 0 1 0 1 0 0	0 4 4 10 3 0 3 2 0 0 4	5 7 4 10 3 1 3 3 0 0 4	0 3 2 1 0 0 3 1	4 4 12 13 22 7 10 4 0	1 0 1 1 3 2 3 1 0	1 1 0 1 2 0 2 0 0 1 0	1 1 0 0 0 0 0	1 0 1 0 1 0 2 0	21 28 28 33 15 21 15
21 14 00 01 23 02 05 11	Sam Waardenburg Rodney Miller Chris Lykes DJ Vasiljevic Kameron McGusty Isaiah Wong Harlond Beverly Anthony Walker Filippos Gkogkos Willie Herenton Deng Gak Team	q 9	2-6 2-5 5-12 4-11 7-11 2-8 4-13 2-3 0-0 0-0 2-3	0-0 0-0 2-6 3-9 4-6 1-1 2-4 0-0 0-0 0-0	0-0 0-0 0-0 2-2 4-4 2-2 0-1 0-0 0-0 0-0	5 0 0 0 1 0 1 0 0	0 4 4 10 3 0 3 2 0 4 5	5 7 4 10 3 1 3 0 0 4 5	0 3 2 1 0 0 3 1 0 1	4 4 12 13 22 7 10 4 0 0 4	1 0 1 1 3 2 3 1 0 0	1 0 1 2 0 2 0 0 1 0	1 1 0 0 0 0 0 0 0 2	1 0 1 0 1 0 2 0 0 1	21 28 28 33 15 21 15 1 2
21 14 00 01 23 02 05 11 13 15 22 FG 3FG	Sam Waardenburg Rodney Miller Chris Lykes DJ Vasiljevic Kameron McGusty Isaiah Wong Harlond Beverly Anthony Walker Filippos Gkogkos Wille Herenton Deng Gak Team Totals % 1st Half: 1:137 32.4% % 1st Half: 1:11 51.6%	2no 2no 2no	2-6 2-5 5-12 4-11 7-11 2-8 4-13 2-3 0-0 0-0 2-3 30-72 8 half: 18 9 half: 18	0-0 0-0 2-6 3-9 4-6 1-1 2-4 0-0 0-0 0-0 0-0 12-26 -35 51.4 -15 73.3 -5 80.0	0-0 0-0 0-0 2-2 4-4 2-2 0-1 0-0 0-0 0-0 0-0 8-9	5 3 0 0 0 1 0 1 0 0 0 0 0 0 0 0 0 0 0 0 0	0 4 4 10 3 0 3 2 0 0 4 5 35	5 7 4 10 3 1 3 3 0 0 4 5 45	0 3 2 1 0 0 3 1 0 1 1 1	4 4 12 13 22 7 10 4 0	1 0 1 1 3 2 3 1 0 0	1 1 0 1 2 0 2 0 0 1 0	1 1 0 0 0 0 0 0	1 0 1 0 1 0 2 0 0 1 0 0 1	21 28 28 33 15 21 15 1
21 14 00 01 23 02 05 11 13 15 22 FC 3FC FC Atte	Sam Waardenburg Rodney Miller Chris Lykes DJ Wasiljevic Kameron McGusty Isaiah Wong Harlond Beverty Harlond Beverty Harlond Beverty Harlond Beverty Harlond Beverty Totals 9% 1st Half: 12-37 32-4%, \$% 1st Half: 13-18, \$% 1st Half: 44 10.0.0 hickais Kellen Millen Kypo Kasiahicial folisi Quinniplac-TEAM nickaies. Gelson: Quinniplac-TEAM nickaies. Gelson: Quinniplac-TEAM nickaies. Gelson: Guinniplac-TEAM nickaies. Gelson: Guinniplac-TEAM nickaies.	2nc 2nc 2nc 2nc 2nc 2nc	2-6 2-5 5-12 4-11 7-11 2-8 4-13 2-3 0-0 2-3 30-72 8 half: 18 1 half: 11 1 half: 11 1 half: 11	0-0 0-0 2-6 3-9 4-6 1-1 2-4 0-0 0-0 0-0 0-0 12-26 -35 51.4 -15 73.3 -5 80.0	0-0 0-0 0-0 2-2 4-4 2-2 0-1 0-0 0-0 0-0 0-0	5 3 0 0 0 1 0 1 0 0 0 0 0 0 0 0 0 0 0 0 0	0 4 4 10 3 0 3 2 0 0 4 5 35	5 7 4 10 3 1 3 3 0 0 4 5 45	0 3 2 1 0 0 3 1 0 1 1 1 1 1 1 1 2 7% 2% 9%	4 4 4 12 13 22 7 10 4 0 0 4 80	1 0 1 1 3 2 3 1 0 0 0	1 1 0 1 2 0 0 0 0 1 0 0 1 1 9	1 1 0 0 0 0 0 0 0 0 2	1 0 1 0 1 0 2 0 0 1 0 0 1 0	21 28 28 33 15 21 15 1 2 15
21 14 00 01 23 02 05 11 13 15 22 FC Office Atte	Sam Waardenburg Rodney Miller Chris Lykes DJ Wasiljevic Kameron McGusty Kameron McGusty Harlond Beverly Anthony Walker Filippos (Kogkos Willie Herenton Deng Gak Team Totals 11 11 11 11 11 11 11 11 11 11 11 11 11	2nc 2nc 2nc 2nc 2nc 2nc	2-6 2-5 5-12 4-11 7-11 2-8 4-13 2-3 0-0 0-0 2-3 30-72 half: 18 half: 11 half: 4	0-0 0-0 2-6 3-9 4-6 1-1 2-4 0-0 0-0 0-0 0-0 12-26 -35 51.4 -15 73.3 -5 80.0	0-0 0-0 0-0 2-2 4-4 2-2 0-1 0-0 0-0 0-0 0-0	5 3 0 0 0 1 0 1 0 0 0 0 0 0 0 0 0 0 0 0 0	0 4 4 10 3 0 3 2 0 0 4 5 35	5 7 4 10 3 1 3 3 0 0 4 5 45 45 46 88	0 3 2 1 0 0 3 1 0 1 1 1	4 4 4 12 13 22 7 10 4 0 0 4 80	1 0 1 1 3 2 3 1 0 0 0	1 0 1 2 0 2 0 0 1 0	1 1 1 0 0 0 0 0 0 0 2 5	1 0 1 0 1 0 2 0 0 1 0 0 1 0 0 1 0	21 28 28 33 15 21 15 1 2 15

Mi	ssouri State 70 • 2-3	. 0-0	MVC												
			Total	3-Ptr		Ret	bound	5							
	Player		FG-FGA	FG-FGA	FT-FTA	Off	Def T	ot	PF	TP	Α	TO	Blk	StI	Min
15	Lamont West	f	4-9	1-5	4-4	3	4	7	1	13	1	1	0	0	27
23	Kabir Mohammed	f	2-3	0-0	0-1	3	0	3	2	4	3	1	0	1	17
30	Tulio Da Silva	f	5-15	0-2	2-2	7	10 1	.7	0	12	1	5	0	0	38
00	Tyrik Dixon	g	2-4	0-0	0-0	2	2	4	3	4	4	2	0	0	30
01	Keandre Cook	9	4-13	2-6	2-3	1	6	7	3	12	1	3	0	1	38
04	Ja'Monta Black		0-0	0-0	0-0	0	0	0	0	0	0	0	0	0	2
11	Isiaih Mosley		1-1	0-0	0-0	0	0	0	0	2	0	0	0	0	2
24	Ford Cooper.Jr.		1-1	1-1	0-0	0	0	0	2	3	0	2	0	0	9
33	Josh Hall		1-4	0-1	0-0	1	0	1	2	2	1	0	0	0	14
44	Gaige Prim		8-15	0-0	2-3	1	2	3	3	18	2	2	2	0	23
	Team					2	1	3							
	Totals		28-65	4-15	10-13	20	25 4	5	16	70	13	16	2	2	200
	ami 74 • 4-1, 0-1 AC		Total	3-Ptr	FT-FTA		bound:		PF	ТР	А	то	DII	Sti	M-
00	Player														Min
21	Sam Waardenburg	f	0-1 4-8	0-0	0-0	1	4	5	4	0	1	2	2	2	29 31
14	Rodney Miller Chris Lykes	С	3-14	2-6	3-4	0	1	1	3	11	1	0	0	1	30
01	DJ Vasilievic	9	9-13	4-7	3-3	0	2	2	3	25	1	1	0	1	36
		9	6-14	2-7	5-6	0	5	5	1	19	1	1	0	1	32
23	Kameron McGusty Isaiah Wong	q	2-3	1-1	0-0	0		0	1	5	2	1	0	0	11
02	Harlond Beverly		1-4	0-1	4-4	0	1	1	1	6	1	2	0	0	13
11			0-0	0-0	0-0	1	0	1	1	0	0	1	1	0	7
22	Deng Gak		0-0	0-0	0-0	0	0	Ô	1	0	0	0	0	0	11
22	Team		0-0	0-0	0-0	2	0	2		۰	0	0	0	۰	11
	Totals		25-57	9-22	15-17	+			18	74	7	9	4	-	200
			23-37	9-22	13-17	1 /	10 2		10	/4	,	9	*	ol	200
	G % 1st Half: 12-25 48.09 G % 1st Half: 5-10 50.09 T % 1st Half: 9-9 100.0	5 2nd		12 33.3 -8 75.0	1% Gan	ne:	25-57 9-22 15-17	40.	9%						Deadba Seboun 0
3F0			Antinio P Miami-An	etty :hony Wa	lker.										
Offi Tec Atte	cials: Ray Natili, Jeffrey And hnical fouls: Missouri State- endance: 2914 rleston Classic Game 1	None.												ist	
3F0 F Offi Tec Atte Cha	hnical fouls: Missouri State- endance: 2914 irleston Classic Game 1 ore by periods	None.		otal					In	01		2nd			Bench
Offi Tec Atte Cha Sco Mis	hnical fouls: Missouri State- indance: 2914 irleston Classic Game 1 ore by periods souri State	1st 30	40 7	0			Points		Paint	T/	0 0	hano	e Bn		
3F0 F Offi Tec Atte Cha	hnical fouls: Missouri State- indance: 2914 irleston Classic Game 1 ore by periods souri State	None.	40 7				Points MSU UM				0 0		e Bn		25 11

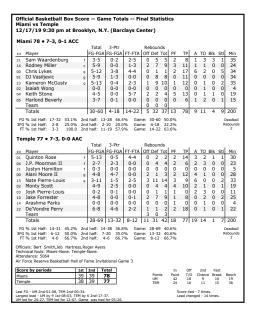
Official Basketball Box Miami vs Florida 11/22/19 12:00 p.m. a						Stat	isti	cs						
Miami 58 • 4-2, 0-1 AC	С													
		Total	3-Ptr			oun								
## Player	-			FT-FTA					TP 5		TO			Min
21 Sam Waardenburg	f	2-4	1-2 0-0	0-0	0	5	5	2	4	1	1	1	2	22
14 Rodney Miller	c					1					1	2		28
00 Chris Lykes	9	7-12	2-4	0-0	0	0	0	2	16	2	6	0	1	30
01 DJ Vasiljevic	9	3-9	2-5	0-0	0	1	1		8	1	1	0	0	34
23 Kameron McGusty	9	3-12	2-3	2-2	0	5	5	3	10	3	1	0	1	30
02 Isaiah Wong		2-4	0-2	1-1	0	3	3	0	5	1	1	0	0	11
os Harlond Beverly		0-3	0-2	2-2	1	1	2	2	2	1	2	0	0	13
11 Anthony Walker		2-5	0-1	0-0	0	1	1	2	4	0	0	1	1	19
15 Willie Herenton		0-0	0-0	0-0	0	0	0	0	0	0	0	0	0	2
22 Deng Gak		2-2	0-0	0-2	2	1	3	1	4	0	1	0	1	11
Team					1	3	4							
Totals		23-55	7-19	5-11	7	21	28	13	58	10	14	4	6	200
3FG % 1st Half: 5-10 50.09 FT % 1st Half: 0-2 0.09 Florida 78 • 4-2, 0-0 SI	2nd	f half: 5	-9 22.2 -9 55.6		ne:	5-11	45	.8% .5%						3
		Total				oun								
## Player				FT-FTA				PF	TP		TO		Stl	Min
11 Johnson, Keyontae	f	5-8	1-2	1-1	1	6	. 7	4	12	2	2	0	1	29
24 Blackshear,Kerry	f	6-12	3-4	5-6	3	8	11	1	20	5	2	1	1	35
02 Nembhard, Andrew	9	3-8	2-5	0-1	0	3	3	2	8	9	4	0	4	32
10 Locke,Noah	9	2-4	2-4	0-0	0	2	2	0	6	0	0	0	0	29
23 Lewis, Scottie	q	5-10	1-2	2-2	4	4	8	1	13	0	0	3	2	36
oo Glover,Ques		5-6	1-2	0-0	0	1	1	2	11	2	3	0	0	17
os Payne,Omar		3-6	0-0	0-1	1	4	5	2	6	0	0	1	0	14
21 Bassett, Dontay		0-0	0-0	0-0	0	0	0	2	0	0	0	0	0	3
33 Jitoboh, Jason		1-2	0-0	0-2	0	0	0	0	2	0	0	0	0	5
Team					0	0	0				_1			
Totals FG % 1st Half: 15-27 55.69 3FG % 1st Half: 7-12 58.39 FT % 1st Half: 1-1 100.	2nd	half: 7	-29 51.7 -7 42.9 12 58.3	9% Gan	9 ne: 3 ne: 1 ne: 1	0-19	52	.6% .6% .5%	78	18	12	5		200 Deadball ebounds
Officials: John Higgins, Ron Gro Technical fouls: Miami-None. Fli Attendance: 3245 Charleston Classic Semifinal 1			ney											
Score by periods	1st	2nd T	otal					In	0		2nd	Fa		
Miami	33	25	8			Point	s	Paint	T/		hano			Bench
Florida	38		78			UM		26 30	1 2		10	1		15 19
Last FG - UM 2nd-00:34, UF 2nd-01 Largest lead - UM by 6 1st-14:28, UM led for 03:28. UF led for 34:27.	JF by 2					ur.		s	core t	ied - :	3 time d - 4	is.		.,

Official Basketball Bo Miami vs UConn	x Scor	e Ga												
Miami vs UConn 11/24/19 1:00 p.m. a	at Chai	leston	, s.c. (1	D Aren	a)									
Miami 55 • 4-3, 0-1	ACC													
		Total	3-Ptr			ouno								
** Player			FG-FGA		Off	Def '		PF	TP			Blk	StI	
21 Sam Waardenburg	f	3-6	0-0	0-0	2	3	5	1	6	0	2	0	1	23
14 Rodney Miller	c	5-8	0-0	0-0	0	1	1	2	10	0	1	0	0	17
00 Chris Lykes	9	3-6	0-2	1-1	0	1	1	3	7	1	1	0	0	22
01 DJ Vasiljevic	9	5-9	1-2	0-0	0	3	3	1	11	1	0	0	0	32
23 Kameron McGusty	9	2-8	1-2	0-0	0	3	3	0	5	4	0	0	2	28
02 Isaiah Wong		3-5	1-2	0-0	0	1	1	1	7	3	1	1	0	20
os Harlond Beverly		3-6	1-1	0-0	0	3	3	4	7	3	3	0	0	17
11 Anthony Walker		1-4	0-1	0-1	1	1	2	0	2	0	3	3	1	20
15 Willie Herenton		0-0	0-0	0-0	0	0	0	0	0	0	0	0	0	1
22 Deng Gak		0-2	0-0	0-0	1			- 2	0	1	0	0	0	20
Team Totals		25-54	4-10	1-2	3	19	4 26	1.4		13	12	4	4	200
IULdIS		25-54	4-10	1-2	I /	19	20	14	22	13	12	4	41	200
								.0%						0,1
UConn 80 • 4-2, 0-0	AAC	Total	3-Ptr			oune								
** Player		FG-FGA	FG-FGA		Off	Def '	Tot	PF	TP			Blk		Min
12 Tyler Polley	f	FG-FGA	FG-FGA 0-2	0-0	Off	Def	Tot	PF 2	4	1	1	0	0	Min 15
** Player 12 Tyler Polley 23 Akok Akok	r r	FG-FGA 2-4 2-6	FG-FGA 0-2 1-2	0-0	0 1	Def 1 6	Tot 1 7	PF 2 0	4 5	1	1	6	0	Min 15 25
** Player 12 Tyler Polley 23 Akok Akok 25 Josh Carlton	r r c	2-4 2-6 7-8	0-2 1-2 0-0	0-0 0-0 2-4	Off 0 1 3	Def 1 6 2	Tot 1 7 5	PF 2 0 1	4 5 16	0 3	1 0	6	0 0 2	Min 15 25 29
** Player 12 Tyler Polley 23 Akok Akok 25 Josh Carlton 01 Christian Vital	r r c	2-4 2-6 7-8 5-10	FG-FGA 0-2 1-2 0-0 2-4	0-0 0-0 2-4 2-2	0 1 3 0	Def 1 6 2 5	Tot 1 7 5	PF 2 0 1 1 1	4 5 16 14	1 0 3 0	1 1 0 0	0 6 0	0 0 2	Min 15 25 29 24
## Player 12 Tyler Polley 23 Akok Akok 25 Josh Carlton 01 Christian Vital 03 Alterique Gilbert	r r c	2-4 2-6 7-8 5-10 2-5	FG-FGA 0-2 1-2 0-0 2-4 0-3	0-0 0-0 2-4 2-2 0-1	0 1 3 0 0	Def 1 6 2 5 3	Tot 1 7 5 5	PF 2 0 1 1 1 1	4 5 16 14 4	1 0 3 0 7	1 0 0 2	0 6 0 0	0 0 2 1	Min 15 25 29 24 27
** Player 12 Tyler Polley 23 Akok Akok 25 Josh Carlton 01 Christian Vital 3 Alterique Gilbert 00 Jalen Gaffney	r r c	2-4 2-6 7-8 5-10 2-5 1-4	FG-FGA 0-2 1-2 0-0 2-4 0-3 1-2	0-0 0-0 2-4 2-2 0-1 0-0	0 1 3 0 0	Def 1 6 2 5 3	Tot 1 7 5 5 3	PF 2 0 1 1 1 1 0	4 5 16 14 4 3	1 0 3 0 7	1 0 0 2 0	0 0 0 0	0 0 2 1 0	Min 15 25 29 24 27 13
** Player 12 Tyler Polley 23 Akok Akok 25 Josh Carlton 1 Christian Vital 23 Alterique Gilbert 20 Jalen Gaffney 20 James Bouknight	r r c	2-4 2-6 7-8 5-10 2-5 1-4 6-7	FG-FGA 0-2 1-2 0-0 2-4 0-3 1-2 1-1	0-0 0-0 2-4 2-2 0-1 0-0 0-0	0 1 3 0 0 0	Def 1 6 2 5 3 1 2	Tot 1 7 5 5 3 1	PF 2 0 1 1 1 1 0 1	4 5 16 14 4 3 13	1 0 3 0 7 1 2	1 0 0 2 0	0 6 0 0 0	0 0 2 1 0 0	Min 15 25 29 24 27 13 19
Player 12 Tyler Polley 23 Akok Akok 25 Josh Carlton 1 Christian Vital 24 Alterique Gilbert 25 James Bouknight 26 Isalah Whaley	r r c	FG-FGA 2-4 2-6 7-8 5-10 2-5 1-4 6-7 2-5	FG-FGA 0-2 1-2 0-0 2-4 0-3 1-2 1-1 0-0	0-0 0-0 2-4 2-2 0-1 0-0 0-0	0 1 3 0 0 0 1 1 2	Def 1 6 2 5 3 1 2 1	Tot 1 7 5 5 3 1 3	PF 2 0 1 1 1 0 1 2	4 5 16 14 4 3 13	1 0 3 0 7 1 2	1 0 0 2 0 1	0 6 0 0 0 0 0	0 0 2 1 0 0 1	Min 15 25 29 24 27 13 19
Player Tyler Polley Akok	r r c	FG-FGA 2-4 2-6 7-8 5-10 2-5 1-4 6-7 2-5 4-9	FG-FGA 0-2 1-2 0-0 2-4 0-3 1-2 1-1 0-0 2-5	0-0 0-0 2-4 2-2 0-1 0-0 0-0 0-0 3-3	Off 0 1 3 0 0 0 1 2 1	Def 1 6 2 5 3 1 2 1 0	Tot 1 7 5 5 3 1 3	PF 2 0 1 1 1 0 1 2 1	4 5 16 14 4 3 13 4 13	1 0 3 0 7 1 2 0 2	1 0 0 2 0 1 0	0 6 0 0 0 0 0	0 0 2 1 0 0 1	Min 15 25 29 24 27 13 19 11
Player Tyler Polley Akok Akok Josh Carlton Christian Vital Alterique Gilbert Jalen Gaffney James Bouknight Isaiah Whaley Brendan Adams Sidney Wilson	r r c	FG-FGA 2-4 2-6 7-8 5-10 2-5 1-4 6-7 2-5 4-9 1-2	FG-FGA 0-2 1-2 0-0 2-4 0-3 1-2 1-1 0-0 2-5 0-0	0-0 0-0 2-4 2-2 0-1 0-0 0-0 0-0 3-3 2-2	Off 0 1 3 0 0 0 1 2 1 2	Def 1 6 2 5 3 1 2 1 0 2	Tot 1 7 5 5 3 1 3 1 4	PF 2 0 1 1 1 0 1 2 1 1 1	4 5 16 14 4 3 13 4 13 4	1 0 3 0 7 1 2 0 2	1 0 0 2 0 1 0 0	0 6 0 0 0 0 0 1 0 2	0 0 2 1 0 0 1 0 0	Min 15 25 29 24 27 13 19 11 21
Player Tyler Polley Akok Akok Josh Cartton Christian Vital Alterique Gilbert James Bouknight Salah Whaley Brendan Adams Sidney Wilson Matter Attention	r r c	FG-FGA 2-4 2-6 7-8 5-10 2-5 1-4 6-7 2-5 4-9	FG-FGA 0-2 1-2 0-0 2-4 0-3 1-2 1-1 0-0 2-5	0-0 0-0 2-4 2-2 0-1 0-0 0-0 0-0 3-3	Off 0 1 3 0 0 0 1 2 1	Def 1 6 2 5 3 1 2 1 0	Tot 1 7 5 5 3 1 3	PF 2 0 1 1 1 0 1 2 1	4 5 16 14 4 3 13 4 13 4	1 0 3 0 7 1 2 0 2	1 0 0 2 0 1 0	0 6 0 0 0 0 0	0 0 2 1 0 0 1 0 0	Min 15 25 29 24 27 13 19 11 21 14
Player Tyler Polley Akok Akok Josh Carlton Christian Vital Alterique Gilbert Jalen Gaffney James Bouknight Isalah Whaley Brendan Adams Sidney Wilson Matt Garry Temi Alyegbusi	r r c	FG-FGA 2-4 2-6 7-8 5-10 2-5 1-4 6-7 2-5 4-9 1-2 0-0	FG-FGA 0-2 1-2 0-0 2-4 0-3 1-2 1-1 0-0 2-5 0-0 0-0	0-0 0-0 2-4 2-2 0-1 0-0 0-0 0-0 3-3 2-2 0-0	Off 0 1 3 0 0 0 1 2 1 2 0	Def 1 6 2 5 3 1 2 1 0 2 0	Tot 1 7 5 5 3 1 3 1 4 0	PF 2 0 1 1 1 1 0 1 2 1 1 0 0	4 5 16 14 4 3 13 4 13 4	1 0 3 0 7 1 2 0 2 1 0	1 0 0 2 0 1 0 0 1	0 6 0 0 0 0 0 1 0 2	0 0 2 1 0 0 1 0 0	Min 15 25 29 24 27 13 19 11 21
Player Tyler Polley Akok Akok Josh Cartton Christian Vital Alterique Gilbert James Bouknight Salah Whaley Brendan Adams Sidney Wilson Matter Attention	r r c	FG-FGA 2-4 2-6 7-8 5-10 2-5 1-4 6-7 2-5 4-9 1-2 0-0	FG-FGA 0-2 1-2 0-0 2-4 0-3 1-2 1-1 0-0 2-5 0-0 0-0	0-0 0-0 2-4 2-2 0-1 0-0 0-0 3-3 2-2 0-0 0-0	Off 0 1 3 0 0 0 1 2 1 2 0 0	Def 1 6 2 5 3 1 2 1 0 2 0 0 0 0	Tot 1 7 5 5 3 1 3 3 1 4 0 0	PF 2 0 1 1 1 1 0 1 2 1 1 0 0 0	4 5 16 14 4 3 13 4 13 4 0 0	1 0 3 0 7 1 2 0 2 1 0	1 0 0 2 0 1 0 0 1	0 6 0 0 0 0 0 1 0 2	0 0 2 1 0 0 1 0 0	Min 15 25 29 24 27 13 19 11 21 14
Player 12 Tyler Polley 22 Akok Akok 25 Josh Carlton Christian Vital on Alterique Gilbert Jalen Gaffney 02 James Bouknight 05 Isalah Whaley 10 Brendan Adams 15 Sidney Wilson 44 Matt Garry 45 Terni Alyegbusi Team Totals	f f c 9 9	FG-FGA 2-4 2-6 7-8 5-10 2-5 1-4 6-7 2-5 4-9 1-2 0-0 0-0	FG-FGA 0-2 1-2 0-0 2-4 0-3 1-2 1-1 0-0 2-5 0-0 0-0 7-19	0-0 0-0 2-4 2-2 0-1 0-0 0-0 3-3 2-2 0-0 0-0	Off 0 1 3 0 0 0 1 2 1 2 0 0 1 1 2 1 1 2	Def 1 6 2 5 3 1 2 1 0 2 0 0 0 23	Tot 1 7 5 5 3 1 3 3 1 4 0 0 1 1 34	PF 2 0 1 1 1 0 1 2 1 1 0 0 0 10	4 5 16 14 4 3 13 4 13 4	1 0 3 0 7 1 2 0 2 1 0	1 0 0 2 0 1 0 0 1 0	0 6 0 0 0 0 0 1 0 2 0	0 0 2 1 0 0 1 0 0 1	Min 15 25 29 24 27 13 19 11 21 14 1
Player 12 Tyler Polley 23 Akok Akok 25 Josh Carlton Christian Vital on Alterique Gilbert On Jalen Gaffunght On Horston District Adams 15 Sidney Wilson Hatt Garry 45 Temi Alyegbusi Team Totals F6 % 1st Heif: 15-29 S1.	r r c 9 9	FG-FGA 2-4 2-6 7-8 5-10 2-5 1-4 6-7 2-5 4-9 1-2 0-0 32-60	FG-FGA 0-2 1-2 0-0 2-4 0-3 1-2 1-1 0-0 2-5 0-0 0-0 7-19	0-0 0-0 2-4 2-2 0-1 0-0 0-0 3-3 2-2 0-0 0-0	Off 0 1 3 0 0 0 1 2 1 2 0 0 1 1 2 1 1 1 1 1 1 1 1	Def 1 6 2 5 3 1 2 1 0 2 0 0 0 23 12-60	Tot 1 7 5 5 3 1 3 3 1 4 0 0 1 3 3 4	PF 2 0 1 1 1 1 0 1 2 1 1 0 0 0 10 3%	4 5 16 14 4 3 13 4 13 4 0 0	1 0 3 0 7 1 2 0 2 1 0	1 0 0 2 0 1 0 0 1 0	0 6 0 0 0 0 0 1 0 2 0	0 0 2 1 0 0 1 0 0 1	Min 15 25 29 24 27 13 19 11 21 14 1
Player 12 Tyler Polley 22 Akok Akok 25 Josh Carlton Christian Vital on Alterique Gilbert On Jalen Gaffney On James Bouknight Sisaliah Whaley 10 Brendan Adams 15 Sidney Wilson 41 Matt Garry 42 Temi Alyegbusi Team Totals FG % 1st Half: 15-29 51. 876 % 1st Half: 3-10 30.	r r c g g g 9	FG-FGA 2-4 2-6 7-8 5-10 2-5 1-4 6-7 2-5 4-9 1-2 0-0 0-0	FG-FGA 0-2 1-2 0-0 2-4 0-3 1-2 1-1 0-0 2-5 0-0 0-0 7-19	0-0 0-0 2-4 2-2 0-1 0-0 0-0 3-3 2-2 0-0 0-0 9-12	Off 0 1 3 0 0 0 1 2 1 2 0 0 1 1 2 1 1 2	Def 1 6 2 5 3 1 2 1 0 2 0 0 0 23	Tot 1 7 5 5 3 1 3 3 1 4 0 0 1 3 3 3 3 1 4 5 3 3	PF 2 0 1 1 1 1 0 1 1 2 1 1 1 0 0 0 1 1 0 3 3 % 8 8 %	4 5 16 14 4 3 13 4 13 4 0 0	1 0 3 0 7 1 2 0 2 1 0	1 0 0 2 0 1 0 0 1 0	0 6 0 0 0 0 0 1 0 2 0	0 0 2 1 0 0 1 0 0 1	Min 15 25 29 24 27 13 19 11 21 14 1 1
Player 12 Tyler Polley 21 Tyler Polley 22 Akok Akok 25 Josh Cartton Christian Vital 20 Alterique Gilbert 20 Jalen Gaffney 21 Jalen Gaffney 22 Stalah Whaley 23 Eradha Adams 25 Sidney Wilson 24 Matt Garry 25 Termi Alyegbusi 76 % 1st Helf: 15-29 51. 376 % 1st Helf: 3-10 30.	f f c 9 9 9 9 9 9 9 9 9 9 9 9 9 9 9 9 9	FG-FGA 2-4 2-6 7-8 5-10 2-5 1-4 6-7 2-5 4-9 1-2 0-0 0-0 32-60	FG-FGA 0-2 1-2 0-0 2-4 0-3 1-2 1-1 0-0 2-5 0-0 0-0 7-19 7-19 4-9 44.6 6-6 101	0-0 0-0 2-4 2-2 0-1 0-0 0-0 3-3 2-2 0-0 0-0 9-12	Off 0 1 3 0 0 0 1 2 1 2 0 0 1 1 2 1 1 1 1 1 1 1 1	Def 1 6 2 5 3 1 2 1 0 2 0 0 0 23	Tot 1 7 5 5 3 1 3 3 1 4 0 0 1 3 3 3 3 1 4 5 3 3	PF 2 0 1 1 1 1 0 1 1 2 1 1 1 0 0 0 1 1 0 3 3 % 8 8 %	4 5 16 14 4 3 13 4 13 4 0 0	1 0 3 0 7 1 2 0 2 1 0	1 0 0 2 0 1 0 0 1 0	0 6 0 0 0 0 0 1 0 2 0	0 0 2 1 0 0 1 0 0 1	Min 15 25 29 24 27 13 19 11 21 14 1
Player 12 Tyler Polley 12 Tyler Polley 13 Tyler Polley 15 Josh Cartton 15 Josh Cartton 16 Josh Cartton 16 Janes Border 17 James Bouknight 18 Janes Janes 18 Janes	r r r r c g g g g g g g g g g g g g g g	FG-FGA 2-4 2-6 7-8 5-10 2-5 1-4 6-7 2-5 4-9 1-2 0-0 32-60 32-60	FG-FGA 0-2 1-2 0-0 2-4 0-3 1-2 1-1 0-0 2-5 0-0 0-0 7-19 7-31 54.8 4-9 44.6 5-6 101 ffney	0-0 0-0 2-4 2-2 0-1 0-0 0-0 3-3 2-2 0-0 0-0 9-12	Off 0 1 3 0 0 0 1 2 1 2 0 0 1 1 2 1 1 1 1 1 1 1 1	Def 1 6 2 5 3 1 2 1 0 2 0 0 0 23	Tot 1 7 5 5 3 1 3 3 1 4 0 0 1 3 3 3 3 1 4 5 3 3	PF 2 0 1 1 1 1 0 1 1 2 1 1 1 0 0 0 1 1 0 3 3 % 8 8 %	4 5 16 14 4 3 13 4 13 4 0 0	1 0 3 0 7 1 2 0 2 1 0	1 0 0 2 0 1 0 0 1 0	0 6 0 0 0 0 0 1 0 2 0	0 0 2 1 0 0 1 0 0 1	Min 15 25 29 24 27 13 19 11 21 14 1
Player 22 Tyler Polley 23 Akok Ako 3 Akok Ako 30 Akor 40 Akor 40 Akor 50 Ak	7 f f c g g g g 7% 2 nic 0% 2	FG-FGA 2-4 2-6 7-8 5-10 2-5 1-4 6-7 2-5 4-9 1-2 0-0 32-60 32-60	FG-FGA 0-2 1-2 0-0 2-4 0-3 1-2 1-1 0-0 2-5 0-0 0-0 7-19 7-31 54.8 4-9 44.6 5-6 101 ffney	0-0 0-0 2-4 2-2 0-1 0-0 0-0 3-3 2-2 0-0 0-0 9-12	Off 0 1 3 0 0 0 1 2 1 2 0 0 1 1 2 1 1 1 1 1 1 1 1	Def 1 6 2 5 3 1 2 1 0 2 0 0 0 23	Tot 1 7 5 5 3 1 3 3 1 4 0 0 1 3 3 3 3 1 4 5 3 3	PF 2 0 1 1 1 1 0 1 1 2 1 1 1 0 0 0 1 1 0 3 3 % 8 8 %	4 5 16 14 4 3 13 4 13 4 0 0	1 0 3 0 7 1 2 0 2 1 0	1 0 0 2 0 1 0 0 1 0	0 6 0 0 0 0 0 1 0 2 0	0 0 2 1 0 0 1 0 0 1	Min 15 25 29 24 27 13 19 11 21 14 1
** Player 21 Tyler Polley 22 Tyler Polley 23 Akok Akok Akok 24 Akok 25 Akok 26 Akok 27 Akok 28 Akok	7 f f c g g g g g g g g g g g g g g g g g	FG-FGA 2-4 2-6 7-8 5-10 2-5 1-4 6-7 2-5 4-9 1-2 0-0 0-0 32-60 d half: 1 d half: 1 d half: 1	FG-FGA 0-2 1-2 1-2 0-0 2-4 0-3 1-2 1-1 0-0 2-5 0-0 0-0 7-19 7-19 7-31 54.8 4-9 44.6 6-6 101 ffrey se.	0-0 0-0 2-4 2-2 0-1 0-0 0-0 3-3 2-2 0-0 0-0 9-12	0ff 0 1 3 0 0 0 0 1 2 1 2 2 0 0 0 1 1 1 1 1 ne: 3 ne:	Def 1 6 2 5 3 1 2 1 0 0 0 0 0 23 12-600 7-19 9-12	Tot 1 7 5 5 3 1 3 3 1 4 0 0 0 1 3 3 3 3 6 7 5	PF 2 0 1 1 1 0 1 2 1 1 1 0 0 0 0 10 33% 8% 0%	4 5 16 14 4 3 13 4 13 4 0 0	1 0 3 0 7 1 2 0 2 1 0 0	1 1 0 0 2 0 1 0 0 0 1 0 0 0 6	0 6 0 0 0 0 0 0 1 0 2 0 0	0 0 0 2 1 0 0 0 1 0 0 0 0 5 E R	Min 15 25 29 24 27 13 19 11 21 14 1 1 200 0
Player 12 Tyler Polley 12 Tyler Polley 13 Akok Akok 23 Josh Cakon 24 Josh Cakon 25 Josh Cann 26 Josh Cann 26 Josh Cann 26 Josh Cann 27 Josh 27 Josh 28 Jo	r r r c g g g g g g g g g g g g g g g g	FG-FGA 2-4 2-6 7-8 5-10 2-5 1-4 6-7 2-5 1-2 0-0 32-60 32-60 1 half: 1 1 half: 1 1 half: 1	PG-FGA 0-2 1-2 0-0 2-4 0-3 1-2 1-1 0-0 2-5 0-0 0-0 7-19 7-31 54.8 6-6 101 fffney se.	0-0 0-0 2-4 2-2 0-1 0-0 0-0 3-3 2-2 0-0 0-0 9-12	0ff 0 1 3 0 0 0 0 1 2 1 2 2 0 0 0 1 1 1 1 1 1 1 1	Def 1 6 2 5 3 1 2 1 0 2 0 0 0 23	Tot 1 7 5 5 3 1 3 3 1 4 0 0 0 1 3 3 3 3 6 7 5	PF 2 0 1 1 1 1 0 0 1 2 1 1 1 0 0 0 10 3% 8% 6.0%	4 5 16 14 4 3 13 4 13 4 0 0	1 0 3 0 7 1 2 0 0 2 1 0 0 0 17	1 1 0 0 2 0 1 0 0 0 1 0 0 0 6	0 6 0 0 0 0 0 0 0 0 0 0 0 0 0 0 0 0 0 0	0 0 0 2 1 0 0 0 1 0 0 0 0 5 E R	Min 15 25 29 24 27 13 19 11 21 14 1

	/02/19 7:00 p.m. at C	nar	npaign	, 111. (St	ate Fai	m C	ent	er)							
Mia	ami 81 • 5-3, 0-1 ACC			0.00											
			Total	3-Ptr			oun								
22	Player			FG-FGA						TP	A	TO		Stl	Min
21	Sam Waardenburg	f	4-7	2-4	2-2	1	7	8	2	12	1	1	0	1	34
14	Rodney Miller	C	1-2	0-0	0-0	1	1	2	3	2	2	0	1	0	25
00	Chris Lykes	9	11-17	1-3	5-9	0	0	0	4	28	2	0	0	4	27
01	DJ Vasiljevic	9	7-11	6-9	0-0	0	3	3	2	20	0	1	0	0	37
23	Kameron McGusty	9	6-13	1-2	0-2	1	2	3	1	13	3	3	0	0	35
02	Isaiah Wong		1-2	0-0	0-0	0	2	2	3	2	0	2	1	0	18
04			1-1	0-0	0-0	1	2	3	3	2	1	0	0	1	15
05			1-1	0-0	0-0	0	0	0	3	2	0	3	0	0	5
11	Anthony Walker		0-0	0-0	0-0	0	0	0	0	0	0	0	0	1	4
_	Team Totals	_		10-18	7-13	0	19	23	21	81	9	11	2	7	200
	F % 1st Half: 4-7 57.1% inois 79 • 6-2, 0-0 B16			-6 50.0	% Gan	ne: :			.8%						2
			Total	3-Ptr			oun								
22	Player			FG-FGA						TP		TO			
15	Giorgi Bezhanishvili	f	3-5	0-0	0-2	4	4	8	3	6	5	1	2	0	32
21	Kofi Cockburn	С	8-8	0-0	7-8	2	2	4	3	23	0	3	0	0	23
01	Trent Frazier	q	4-7	4-5	2-2	0	6	6	2	14	2	2	0	0	34
	Andres Feliz	9	4-8	0-1	3-5	0			3	11	4		0	2	25 36
11	Ayo Dosunmu Alan Griffin	9	5-14 2-4	0-4 2-4	2-2	0	2	0	3	12	0	2	2	0	15
					0-0	0	0	0	1	0	0	1	0	0	15
02	Kipper Nichols		0-1	0-1					0					0	
	Benjamin Bosmans-Ver Da'Monte Williams		0-0 2-6	0-0	0-0 1-2	0	0	7	1	0	0	0	0	2	27
13	Team		2-6	0-2	1-2	2	6	2	1	2		U	U	- 4	21
			28-53	6-17	17-23		22	32	17	79		13	4	4	200
13 20								22	1/	13	10		4		200 Deadba eboun
20 FG 3FG	Totals 5 % 1st Half: 11-25 44.0% 6 % 1st Half: 3-8 37.5%	2nd	half: 3		% Gan % Gan	ne: 2	5-17	35	.8% .3%						
FG 3FG FT Office Atte	Totals 5 % 1st Half: 11-25 44.0% 5 % 1st Half: 3-8 37.5% 6 % 1st Half: 6-8 75.0% cials: Chris Beaver, Larry Scirol nnical fouls: Miami-Chris Lykes ndance: 11819	2nd 2nd tto,E	I half: 3 I half: 11 3o Borosk inois-Alan	i-9 33.3 -15 73.3 i Griffin.	% Gan % Gan		5-17	35	.3% .9%					R	2
FG 3FG FT Office Atte	Totals 5 % 1st Half: 11-25 44.0% 6 % 1st Half: 3-8 37.5% 6 % 1st Half: 6-8 75.0% cials: Chris Beaver, Larry Scirol nical fouls: Miami-Chris Lykes midance: 11819 pre by periods 1	2nd 2nd tto,f	I half: 3 I half: 11 Bo Borosk inois-Alan	i-9 33.3 -15 73.3 i Griffin.	% Gan % Gan	ne: 6	5-17 7-23	35 73	.3% .9%	Of		2nd	Fa	R	
FO 3FO FT Office Atte	Totals 5 % 1st Half: 11-25 44.0% 5 % 1st Half: 3-8 37.5% 5 % 1st Half: 3-8 37.5% 6 sist Half: 6-8 75.0% cials: Chris Beaver, Larry Scirol nicial fouls: Miami-Chris Lykes midance: 11819 pre by periods In 1 5 5	2nd 2nd tto,fi i. III	I half: 3 I half: 11 3o Borosk inois-Alan 2nd Te 31	-9 33.3 -15 73.3 i Griffin.	% Gan % Gan	ne: f	5-17 7-23 Point UM	35 73	.3% .9% In Paint 28	T/-	0 0	2nd Chance 5	Bro	R st ak	Bench
FG 3FG FT Office Atte	Totals 5 % 1st Half: 11-25 44.0% 5 % 1st Half: 3-8 37.5% 5 % 1st Half: 3-8 37.5% 6 sist Half: 6-8 75.0% cials: Chris Beaver, Larry Scirol nicial fouls: Miami-Chris Lykes midance: 11819 pre by periods 1 mi 5	2nd 2nd tto,f	I half: 3 I half: 11 3o Borosk inois-Alan 2nd Te 31	i-9 33.3 -15 73.3 i Griffin.	% Gan % Gan	ne: f	5-17 7-23 Point	35 73	.3% .9% In Paint	T/	0 0	2nd	Bro	R st ak	2 Bench

Off	icial Basketball Box	Scor	e Gai	me Tota	ıls Fi	nal S	Stati	isti	cs						
	bama A&M vs Miami /14/19 2:00 p.m. at	Cora	l Gable	s, Fla.	(Watso	o Cei	nter	•)							
۸la	abama A&M 74 • 2-6	, 0-0	SWAC		-										
			Total	3-Ptr		Reb	ound	ds							
	Plaver		FG-FGA	FG-FGA	FT-FTA	Off t	Def '	Tot	PF	TP	Α	то	Blk	StI	Min
ю	TJ Parham	f	4-13	1-6	2-2	1	4	5	4	11	4	0	0	1	27
15	E3 Williams	c	4-6	0-0	1-2	0	4	4	1	9	0	0	0	2	18
03	Cameron Tucker	g	3-6	1-3	0-0	1	4	5	3	7	5	3	0	0	33
10	Garrett Hicks	9	5-12	2-6	0-0	0	5	5	4	12	2	1	0	1	28
13	Cameron Alford	g	4-8	2-4	0-0	0	2	2	4	10	4	3	0	0	26
02	Brandon Miller		1-3	1-2	0-0	0	1	1	2	3	4	1	0	1	18
15	Jalen Johnson		7-9	0-0	0-2	1	0	1	1	14	0	0	0	0	24
2	Gerron Scisssum		1-1	0-0	0-0	1	1	2	2	2	0	2	2	0	6
84	Evan Wiley		0-0	0-0	0-0	0	0	0	0	0	0	0	0	0	3
30	Brandon Houston		1-1	0-0	0-0	0	0	0	1	2	0	1	0	0	6
34	Walter Jones Jr.		1-1	0-0	2-2	0	1	1	1	4	1	0	0	0	11
	Team					3	0	3							
	Totals		31-60	7-21	5-8	7	22	29	23	74	20	11	2	5	200
	「% 1st Half: 2-4 50.0%			-12 33.3 I-4 75.0		ne: 7			.3% .5%					R	ebounds 2
	ami 88 • 6-3, 0-1 AC		d half: 3	1-4 75.0)% Gar	ne:	5-8 iound	62 ds .	.5%	то		TO	DIIL		2
	ami 88 • 6-3, 0-1 AC	c	Total	3-Ptr FG-FGA	% Gar	Reb Off I	5-8 ound	62 ds Tot	.5% PF	TP		то		Sti	2 Min
1	Player Sam Waardenburg	C	Total FG-FGA 3-5	3-Ptr FG-FGA 0-0	FT-FTA	Reb Off I	5-8 ound Def	ds Tot	.5% PF 0	11	1	0	2	Sti 0	Min 29
21	ami 88 • 6-3, 0-1 AC Player Sam Waardenburg Rodney Miller	c f	Total	3-Ptr FG-FGA	% Gar	Reb Off I	5-8 ound	ds Tot 9	PF 0 1					Sti	2 Min
21	ami 88 • 6-3, 0-1 AC Player Sam Waardenburg Rodney Miller Chris Lykes	c f	Total FG-FGA 3-5 2-2 5-12	3-Ptr FG-FGA 0-0 0-0 1-3	FT-FTA 5-9 2-2	Reb Off I	5-8 sound Def 1	ds Tot 9 3	.5% PF 0	11 6	1	0	2	Sti 0 1	Min 29 16
1 4 10 11	ami 88 • 6-3, 0-1 AC Player Sam Waardenburg Rodney Miller Chris Lykes DJ Vasiljevic	f c g	Total FG-FGA 3-5 2-2 5-12 5-6	3-Ptr FG-FGA 0-0 0-0 1-3 5-6	FT-FTA 5-9 2-2 2-2 2-2	Reb Off I 1 2 0	5-8 sound Def 1 3	62 ds Tot 9 3 3	PF 0 1 2 3	11 6 13 17	1 1 5	0 0 1	2 2 1	Stl 0 1 1 0	Min 29 16 33 34
11 4 10 11 13	ami 88 • 6-3, 0-1 AC Player Sam Waardenburg Rodney Miller Chris Lykes DJ Vasiljevic Kameron McGusty	c f	Total FG-FGA 3-5 2-2 5-12	3-Ptr FG-FGA 0-0 0-0 1-3	FT-FTA 5-9 2-2 2-2	Reb Off I 1 2	5-8 sound Def 1	ds Tot 9 3 1 6	PF 0 1 2	11 6 13	1 1 5	0 0 1	2 2 1	Sti 0 1	Min 29 16 33
21 14 00 01 23	ami 88 • 6-3, 0-1 AC Player Sam Waardenburg Rodney Miller Chris Lykes DJ Vasiljevic	f c g	Total FG-FGA 3-5 2-2 5-12 5-6 9-15	3-Ptr FG-FGA 0-0 0-0 1-3 5-6 1-6	FT-FTA 5-9 2-2 2-2 2-2 2-3	Reb Off I 2 0 0	5-8 sound Def : 8 1 3 1 5	62 ds Tot 9 3 1 6 2	PF 0 1 2 3 2	11 6 13 17 21	1 5 1 3	0 0 1 1 5	2 2 1 1	Stl 0 1 1 0 0 0	Min 29 16 33 34 30
21 14 00 01 23 02	ami 88 • 6-3, 0-1 AC Player Sam Waardenburg Rodney Miller Chris Lykes DJ Vasiljevic Kameron McGusty Isaiah Wong	f c g	Total FG-FGA 3-5 2-2 5-12 5-6 9-15 1-7	3-Ptr FG-FGA 0-0 0-0 1-3 5-6 1-6 0-1	FT-FTA 5-9 2-2 2-2 2-2 2-3 2-2	Reb Off I 2 0 0 1	5-8 sound Def ' 8 1 3 1 5	ds Tot 9 3 1 6	PF 0 1 2 3 2 0	11 6 13 17 21 4	1 5 1 3	0 0 1 1 5 0	2 2 1 1 0 0	Stl 0 1 1 0 0 1 1	29 16 33 34 30 16
11 4 10 11 13 12 14 15	ami 88 • 6-3, 0-1 AC Player Sam Waardenburq Rodney Miller Chris Lykes DJ Vasiljevic Kameron McGusty Isaiah Wong Keith Stone Harlond Beverly	f c g	Total FG-FGA 3-5 2-2 5-12 5-6 9-15 1-7 1-3	3-Ptr FG-FGA 0-0 0-0 1-3 5-6 1-6 0-1 1-2	FT-FTA 5-9 2-2 2-2 2-2 2-3 2-2 1-2	Reb Off I 2 0 0 1 1	5-8 sound Def 8 1 3 1 5	ds Tot 9 3 1 6 2 3	PF 0 1 2 3 2 0 2	11 6 13 17 21 4	1 5 1 3 1	0 0 1 1 5 0 2	2 2 1 1 0 0	Sti 0 1 1 0 0 1	Min 29 16 33 34 30 16 13
11 4 10 11 13 12 14 15	ami 88 • 6-3, 0-1 AC Player Sam Waardenburg Rodney Miller Chris Lykes DJ Vasiljevic Kameron McGusty Isaiah Wong Keith Stone	f c g	Total FG-FGA 3-5 2-2 5-12 5-6 9-15 1-7 1-3 3-6	3-Ptr FG-FGA 0-0 0-0 1-3 5-6 1-6 0-1 1-2 0-1	5-9 2-2 2-2 2-2 2-3 2-2 1-2 6-8	Reb Off I 2 0 0 1 1 1 2	5-8 lound Def 8 1 3 1 5 1 2 2	62 ds Tot 9 3 1 6 2 3 4	PF 0 1 2 3 2 0 2 2 2	11 6 13 17 21 4 4 12	1 5 1 3 1 1 3	0 0 1 1 5 0 2	2 1 1 0 0 1	Sti 0 1 1 0 0 1 0	Min 29 16 33 34 30 16 13 26
11 4 10 11 13 12 14 15	ami 88 • 6-3, 0-1 AC Player Sam Waardenburq Rodney Miller Chris Lykes DJ Vasiljevic Kameron McGusty Isaiah Wong Keith Stone Harlond Beverly Anthony Walker	f c g	Total FG-FGA 3-5 2-2 5-12 5-6 9-15 1-7 1-3 3-6	3-Ptr FG-FGA 0-0 0-0 1-3 5-6 1-6 0-1 1-2 0-1	5-9 2-2 2-2 2-2 2-3 2-2 1-2 6-8	Reb Off I 2 0 0 1 1 1 2 0 2	5-8 Def 8 1 3 1 5 1 2 2 0	ds Tot 9 3 3 1 6 2 3 4 0 2	PF 0 1 2 3 2 0 2 2 2	11 6 13 17 21 4 4 12 0	1 5 1 3 1 1 3	0 0 1 1 5 0 2 1 0	2 1 1 0 0 1	Sti 0 1 1 0 0 1 0 0 0 0	Min 29 16 33 34 30 16 13 26
21 14 00 01 23 02 04 05 11	ami 88 • 6-3, 0-1 AC Player Sam Waardenburg Rodney Miller Chris Lykes D J Vasiljevic Kameron McGusty Isaiah Wong Keth Stone Harlond Beverly Anthony Walker Team Totals % 1st Half: 16-31 5.16.% % 1st Half: 6-10 40.0%	f c g g q q	Total FG-FGA 3-5 2-2 5-12 5-6 9-15 1-7 1-3 3-6 0-0 29-56 d half: 13	3-Ptr FG-FGA 0-0 0-0 1-3 5-6 1-6 0-1 1-2 0-1 0-0 8-19	FT-FTA 5-9 2-2 2-2 2-3 2-2 1-2 6-8 0-0 22-30 0% Gara	Reb Off I 2 0 0 1 1 1 2 0 2	5-8 sound Def ' 8 1 3 1 5 1 2 2 0 0 0 23	ds Tot 9 3 3 1 6 2 3 4 0 2 33 51 42	PF 0 1 2 3 2 0 2 2 2 0 12 8% 1%	11 6 13 17 21 4 4 12 0	1 5 1 3 1 1 3 0	0 0 1 1 5 0 2 1 0	2 2 1 1 0 0 0 1	Sti 0 1 1 0 0 0 0 0 0 3	Min 29 16 33 34 30 16 13 26 3
21 14 00 01 23 02 04 05 11 FO	ami 88 • 6-3, 0-1 AC Player Sam Waardenburg Rodney Miller Chris Lykes Dy Vasiljee Loris Lykes Dy Vasiljee Loris Lykes Dy Vasiljee Loris Lykes Loris Lykes Loris Lo	f c g g g q q q dersoi dersoi done.	Total FG-FGA 3-5 2-2 5-16 9-15 1-7 1-3 3-6 0-0 29-56 d half: 13 d half: 4 d half: 14 mirror value Miarmi-Not	3-Ptr FG-FGA 0-0 0-0 1-3 5-6 1-6 0-1 1-2 0-1 0-0 8-19 1-25 52.0 1-9 44.4 1-19 73.1	FT-FTA 5-9 2-2 2-2 2-3 2-2 1-2 6-8 0-0 22-30 0% Gara	Reb Off I 2 0 0 1 1 1 2 0 2 10	5-8 sound Def ' 8 1 3 1 5 1 2 2 0 0 0 23	ds Tot 9 3 3 1 6 2 3 4 0 2 33 51 42	PF 0 1 2 3 2 0 2 2 2 0 12 8% 1%	11 6 13 17 21 4 4 12 0	1 5 1 3 1 1 3 0	0 0 1 1 5 0 2 1 0	2 2 1 1 0 0 0 1	Sti 0 1 1 0 0 0 0 0 0 3	Min 29 16 33 34 30 16 13 26 3 200
21 14 00 01 23 02 04 05 11 FO Officed	ami 88 • 6-3, 0-1 AC Player San Waardenburg Rochiey Miller Rochey Miller DI Vasiljevic Kameron McGusty Isaiah Wong Keth Stone Harlond Beverty	f c g g g g g g g g g g g g g g g g g g	Total FG-FGA 3-5 2-2 5-12 5-6 9-15 1-7 1-3 3-6 0-0 29-56 d half: 14 d half: 14 n,Ted Vale Miami-Noi 2nd Tr	3-Ptr FG-FGA 0-0 0-0 1-3 5-6 0-1 1-2 0-1 0-0 8-19 8-19 1-25 52.0 1-9 44.6 1-19 73.1	FT-FTA 5-9 2-2 2-2 2-3 2-2 1-2 6-8 0-0 22-30 0% Gara	Reb Off 1 1 2 0 0 1 1 1 1 2 0 2 10 ne: 2	5-8 sound Def ' 8 1 3 1 5 1 2 2 0 0 0 23 9-56 3-19 2-30	ds Tot 9 3 3 1 6 2 3 4 0 2 33 51 42 73	PF 0 1 2 3 2 0 2 2 2 0 12 8% 1% 3%	111 6 13 17 21 4 4 12 0	1 1 5 1 3 1 1 3 0	0 0 1 1 5 0 2 1 0	2 2 1 1 0 0 0 1 0 7	Stl 0 1 1 1 0 0 0 0 0 0 0 0 R	Min 29 16 33 34 30 16 13 26 3 200 Deadball ebounds 3
21 14 00 01 23 02 04 05 11 FO Officed	ami 88 • 6-3, 0-1 AC Player Sam Waardenburg Rodney Miller Chris Lykes D Vasiljevic Kameron McGusty Isaiah Wong Lasiah Wong Hardond Beverly Anthony Walker Team Totals **West 16-31 51-60 *** 154 16-31 51-60 **** 154 16-31 51-60 ***** 154 16-31 51-60 ****** 154 16-31 51-60 ************************************	f c g g g q s 2nn	Total FG-FGA 3-5 2-2 5-12 5-6 9-15 1-7 1-3 3-6 0-0 29-56 d half: 13 d half: 4 d half: 4 d half: 4 n,Ted Vale Miami-No:	3-Ptr FG-FGA 0-0 0-0 1-3 5-6 1-6 0-1 1-2 0-1 0-0 8-19 0-25 5-2.0 1-9 44.4 1-19 73.7	FT-FTA 5-9 2-2 2-2 2-3 2-2 1-2 6-8 0-0 22-30 0% Gara	Reb Off I 2 0 0 1 1 1 1 2 0 2 10 ne: 2	5-8 sound Def ' 8 1 3 1 5 1 2 2 0 0 0 23	ds Tot 9 3 3 1 6 2 3 4 4 0 2 73	PF 0 1 2 3 2 0 0 2 2 2 0 0 112 8% 33%	111 6 13 17 21 4 4 12 0	1 1 5 1 3 1 1 1 3 0	0 0 1 1 5 0 2 1 0	2 2 1 1 0 0 0 1 0 7	Stl 0 1 1 1 0 0 0 0 0 0 0 0 R	Min 29 16 33 34 30 16 13 26 3 200 Deadball ebounds
21 14 00 01 23 02 04 05 11 FO Officed	ami 88 • 6-3, 0-1 AC Player Sam Waardenburg Rodney Miller Chris Lykes D Vasiljevic Kameron McGusty Isaiah Wong Lasiah Wong Hardond Beverly Anthony Walker Team Totals **West 16-31 51-60 *** 154 16-31 51-60 **** 154 16-31 51-60 ***** 154 16-31 51-60 ****** 154 16-31 51-60 ************************************	f c g g g g g g g g g g g g g g g g g g	Total FG-FGA 3-5 2-2 5-12 5-6 9-15 1-7 1-3 3-6 0-0 29-56 d half: 13 d half: 4 d half: 4 d half: 4 n,Ted Vale Miami-No:	3-Ptr FG-FGA 0-0 0-0 1-3 5-6 0-1 1-2 0-1 0-0 8-19 8-19 1-25 52.0 1-9 44.6 1-19 73.1	FT-FTA 5-9 2-2 2-2 2-3 2-2 1-2 6-8 0-0 22-30 0% Gara	Reb Off 1 1 2 0 0 1 1 1 1 2 0 2 10 ne: 22	5-8 round Def 8 1 3 1 5 1 2 2 0 0 23 9-56 8-19 2-30	ds Tot 9 3 3 1 6 2 3 4 4 0 2 73	PF 0 1 2 3 2 0 2 2 2 0 12 8% 1% 3%	111 6 13 17 21 4 4 12 0	1 1 5 1 3 1 1 1 3 0	0 0 1 1 5 0 2 1 0	2 2 1 1 0 0 0 1 0 7	Sti 0 1 1 1 0 0 0 0 0 0 0 R	Min 29 16 33 34 30 16 13 26 3 200 Deadball 30 3 3 3 4 3 5 5 5 5 5 5 5 5 5 5 5 5 5 5 5

BOX SCORES



Official Basketball Box Sc Coppin State vs Miami	ore	Gar	ne Tota	ıls Fi	nal S	Stat	isti	cs						
12/21/19 2:00 p.m. at Co	ra	Gable	s, Fla. (Watsc	Cei	nter	7)							
	٠.													
Coppin State 60 • 4-9, 0-	U													
		Total	3-Ptr	I		oun			1					
## Player	_		FG-FGA					PF	TP		TO		Stl	Min
10 Koby Thomas	f	4-10	0-1	4-6	3	7	10	3	12	1	1	0	0	33
35 Brendan Medley-Bacon	c	1-3	0-0	0-0	1	2	3	2	2	1	1	1	0	15
00 Aaron Robinson	9	0-6	0-5	0-0	2	5	2	1	0	1	1	0	1	23
13 Dejuan Clayton	9	5-13	0-5	0-0	0		5	3	10	4	5	0	3	33
14 Andrew Robinson	9	1-12	1-6	4-5	3	2	5	1	7	0	3	0	0	25
01 Ibn Williams		4-10	3-7	0-1	0	1	1	3	11	2	1	0	1	23
03 Giir Ring		3-7	3-6	4-6	1	1	2	1	13	0	0	0	1	20
os Reggie James		1-2	0-0	1-1	1	1	2	0	3	2	1	0	2	17
20 Jordan Hardwick		1-3	0-0	0-0	1	1	2	0	2	0	1	0	0	11
Team	_				3	5	8					-	_	
Totals		20-66	7-30	13-19	15	25	40	14	60	11	14	1	8	200
			-13 69.2		ne: 7	3-19	68	.3% .4%					К	ebounds 3
		Total	3-Ptr			oun								
## Player			FG-FGA					PF	TP	Α	TO		Stl	Min
21 Sam Waardenburg	f	6-8	3-5	0-0	4		11	1	15	1	2	2	0	29
14 Rodney Miller	c	0-1	0-0	0-0	0	5	5	2	0	1	0	1	0	21
00 Chris Lykes	q	5-8	4-7	2-4	0	4	4	1	16	3	4	0	0	26
01 DJ Vasiljevic	9	5-15	3-11	8-8	0	1	1	1	21	1	1	0	2	27
23 Kameron McGusty	9	9-11	5-7	5-6	0	5	5	2	28	2	4	0	3	29
02 Isaiah Wong		1-3	1-2	0-0	0	2	2	1	3	2	2	1	0	14
04 Keith Stone		0-2	0-1	2-2	0	1	1	2	2	0	0	1	1	17
os Harlond Beverly		1-3	1-1	0-0	0	4	4	1	3	6	1	0	1	20
11 Anthony Walker		1-2	1-2	0-0	0	2	2	1	3	0	3	1	0	8
13 Filippos Gkogkos		0-0	0-0	0-0	0	2	2	1	0	0	0	0	0	3
15 Willie Herenton		0-2	0-2	0-0	0	0	0	0	0	0	0	0	0	6
Team					0	1	1							
Totals FG % 1st Half: 10-24 41.7%	2nd	28-55 half: 18	18-38 -31 58.1		4 ne: 2	34 8-55	38		91	16	17	6		200 Deadball
			-21 57.1		ne: 1								R	ebounds 1
FT % 1st Half: 8-9 88.9%	2nd	half: 9	11 81.8	™ Gan	ne: 1	/-20	85	.0%						1
Officials: Tommy Morrissey, Mark S														
Technical fouls: Coppin State-Koby Attendance: 4963	Th	omas; TE	AM 2. Mia	ımi-DJ Va	siljevi	ic.								
Score by periods 1:	st	2nd Te	otal					In	Of	rr	2nd	Fa	st	
Coppin State 2			50			Point		Paint	T/	0 0	hance	Bre	ak	Bench
Miami 3			91			CSUN	4	24 16	2		14	1		29 11
Last FG - CSUM 2nd-03:22. UM 2nd-01	-42					UM					time	-		11

Official Basketball Box : Miami vs Clemson 12/31/19 4:00 p.m. at								cs						
Miami 73 • 9-3, 1-1 AC		.50, 5.	C. (2.c.	,			,							
	•	Total	3.Ptr		Pol	nun	de							
PI	- 1		FG-FGA	l				PF	TP			Blk	cul	
## Player														Min
21 Sam Waardenburg	f	3-8	1-5	0-0	1	5	6	0	7	2	1	1	1	40
14 Rodney Miller	С	0-0	0-0	0-0	0	2	2	1	0	0	0	0	0	12
00 Chris Lykes	q	10-16	3-6	4-5	0	2	2	2	27	2	1	1	1	41
DJ Vasiljevic	g	4-11	2-5	5-5	1	6	7	3	15	1	1	0	1	43
23 Kameron McGusty	g	7-18	1-4	0-0	0	3	3	1	15	1	2	0	0	41
2 Isaiah Wong		0-0	0-0	0-0	0	1	1	2	0	0	2	0	0	5
4 Keith Stone		3-6	0-2	0-0	6	3	9	5	6	2	0	0	1	27
s Harlond Beverly		1-5	1-3	0-0	0	3	3	2	3	1	5	0	3	16
Team					0	3	3							
Totals		28-64	8-25	9-10	8	28	36	16	73	9	12	2	7	225
FG % 1st Half: 11-28 39.3% 3FG % 1st Half: 3-12 25.0% FT % 1st Half: 1-1 100.0 Clemson 68 • 6-7, 0-3	2nd	half: 4	-32 43.8 -12 33.3 -4 100	3% OT:	3-4 1-1 4-5		5.09 100.0 0.09	. G	ame: ame: ame:	8-2	15	32.09	6 R	eadball ebounds 0
		Total	3-Ptr		Ret	nun	ds							
# Plaver			FG-FGA	CT.CTA				PF	TP		то	Blk	c+ıl	Min
s Aamir Simms	f	8-14	1-2	4-5	4	4	8	0	21	4	1	2	2	41
o Clyde Trapp	- 1	4-8	3-5	2-3	0	5	5	3	13	1	2	0	1	35
o Curran Scott	g	5-9	0-3	0-0	1	2	3	3	10	2	2	0	2	42
	9		0-3	0-0	0	4	4	2	8		1	0	0	26
	9	4-11								1				
is John Newman III	q	3-9	0-2	1-1	1	6	7	0	7	2	2	0	1	29
2 Al-Amir Dawes		2-7	2-4	0-0	0	1	1	4	6	4	4	0	1	32
5 Hunter Tyson		1-4	0-3	1-1	0	3	3	0	3	1	0	0	0	16
55 Trey Jemison		0-0	0-0	0-2	2	0	2	2	0	0	0	0	0	4
Team					2	3	5				1		_	
Totals		27-62	6-22	8-12	10	28	38	14	68	15	13	2	7	225
FG % 1st Half: 11-26 42.3% 3FG % 1st Half: 4-11 36.4% FT % 1st Half: 0-2 0.0%	2nd		-28 50.0 -7 28.6 -8 75.0	% OT:	2-8 0-4 2-2		5.0% 0.0% 100.0	6 G	ame: ame: ame:	6-2	2 :	43.59 27.39 56.79	6 R	eadball ebounds 1,1
officials: Bert Smith,Bill Coving echnical fouls: Miami-None. Cl attendance: 5549	emson	-None.		_										
Score by periods		2nd OT		4				In	O		2nd		st	
	26	36 11	73			Point	s	Paint 28	T/		hanc 10	e Bro		Bench
Miami														
	26	36 6	68			CU		40	10		11	- 2		9

‡2 Duke vs Miami 01/04/20 8:00 p.m. at	Cora												
			-,	•									
#2 Duke 95 • 13-1, 3-	O AC												
		Total	3-Ptr			ound							
# Player			FG-FGA							TO.			
1 Matthew Hurt	f	6-8	1-2	0-0	2	4		0 1			2	3	27
1 Vernon Carey	c	11-14	0-0	2-4	2	7	9	2 2			1	1	25
2 Cassius Stanley	q	8-11	2-2	2-4	2	3	5	2 2			0	1	26
3 Tre Jones	g	4-7	0-1	1-2	0	2			9 5		0	2	22
15 Alex O'Connell	9	2-6	0-2	0-0	0	2	2		4 (0	1	10
Wendell Moore		3-7	0-0	0-0	3	1	4		6 2		0	0	21
12 Javin DeLaurier		1-2	0-0	4-4	2	1	3		6 1		0	0	13
3 Joey Baker		2-5	0-2	0-0	0	2			4 3		1	0	15
4 Jordan Goldwire		1-3	1-2	0-0	0	1			3 4		1	1	26
Jack White		1-3	1-2	0-0	1	2	3		3 0		0	0	13
Justin Robinson		1-1	1-1	0-0	0	1		0	3 0	0	0	0	- 2
Team Totals		40-67	6-14	9-14	13	28 4	3 41 1		5 23	14	5	9	200
FT % 1st Half: 4-8 50.09	% 2nd		1-33 57.6 1-5 40.0 i-6 83.3	9% Gar	ne: 4 ne: 6 ne: 9	-14	42.9	96					Deadb ebour 3
FG % 1st Half: 4-9 44.49 FT % 1st Half: 4-8 50.09	% 2nd	d half: 2 d half: 5	9-5 40.0 i-6 83.3 3-Ptr	1% Gar 8% Gar	ne: 6 ne: 9	i-14 I-14 ound	42.9 64.3	96 96					ebour
BFG % 1st Half: 4-9 44.4° FT % 1st Half: 4-8 50.0° Miami 62 • 9-4, 1-2 AC	% 2nd % 2nd	t half: 2 t half: 5 Total FG-FGA	3-Ptr	9% Gar 8% Gar	Reb	i-14 i-14 ound Def T	42.9 64.3 s	% % PF T	P /		Blk	Sti	ebour 3
BFG % 1st Half: 4-9 44.4° FT % 1st Half: 4-8 50.0° Miami 62 • 9-4, 1-2 AC	% 2nd	t half: 2 t half: 5 Total FG-FGA 4-6	9-5 40.0 i-6 83.3 3-Ptr	FT-FTA	Reb	ound	42.9 64.3 s ot F	% % PF T 0 1	1 (1	1	Stl	Mir 28
8FG % 1st Half: 4-9 44.4' FT % 1st Half: 4-8 50.0' Miami 62 • 9-4, 1-2 AC	% 2nd % 2nd	Total FG-FGA 4-6 4-8	3-Ptr FG-FGA 0-1 0-0	6% Gar 6% Gar FT-FTA 3-4 0-0	Reb Off I	ound Def T	42.9 64.3 s ot F	% % F T 0 1	1 0	1	1	Sti 1	Mir
## Player ## Player ## Sam Waardenburg ## Chris Lykes	% 2nd % 2nd	Total FG-FGA 4-6 4-8 2-15	3-Ptr FG-FGA 0-1 0-0 0-3	FT-FTA 3-4 0-0 4-4	Reb Off I	ound Def T 5 2	42.9 64.3 s ot F 6 3	% % F T 0 1 3 2	1 0	1 1	1 0	Sti 1 0 0	Mir 28 29 33
FIG % 1st Half: 4-9 44.4' FT % 1st Half: 4-8 50.0' Miami 62 ◆ 9-4, 1-2 AC ## Player 15 Sam Waardenburg 4 Rodney Miller 0 Chris Lykes 1D J Vasiljevic	% 2nd % 2nd CC	Total FG-FGA 4-6 4-8 2-15 3-9	3-Ptr FG-FGA 0-1 0-0 0-3 1-3	FT-FTA 3-4 0-0 4-4 2-2	Reb Off I 1 0	ound Def T 5 2 1	42.9 64.3 s fot F 6 3 1 4	% PF T 0 1 3 2 1	1 (0 8 (0 8 4 9 1	1 1 1 2	1 1 0 0	Stl 1 0 0 2	Mir 28 29 33
### August ### ### ### ### ### ### ### ### ### #	% 2nd % 2nd CC	Total FG-FGA 4-6 4-8 2-15 3-9 4-7	3-Ptr FG-FGA 0-1 0-0 0-3 1-3 1-3	FT-FTA 3-4 0-0 4-4 2-2 3-5	Reb Off I 1 1 0	ound Oef T 5 2 1 3	42.9 64.3 s ot F 6 3 1 4 0	% PF T 0 1 3 2 1 2 1	1 0 8 0 8 4 9 1 2 0	1 1 2 6	1 0 0 0	Stl 1 0 0 2 0	Mir 28 29 33 34 26
98G % 1st Half: 4-9 44.4 17 % 1st Half: 4-8 50.0 Miami 62 ● 9-4, 1-2 AC 18 Player 19 Sam Waardenburg 4 Rodney Miller 10 Chris Lykes 11 DJ Vasiljevic 13 Kameron McGusty 2 Isaiah Wong	% 2nd % 2nd CC	Total FG-FGA 4-6 4-8 2-15 3-9 4-7 1-2	3-Ptr FG-FGA 0-1 0-0 0-3 1-3 1-3 0-0	FT-FTA 3-4 0-0 4-4 2-2 3-5 0-1	Reb Off I 1 0 1 0	ound Def T 5 2 1 3 0	42.9 64.3 s ot F 6 3 1 4 0	% % PF T 0 1 3 2 1 2 1 0	1 0 8 0 8 4 9 1 2 0 2 0	1 1 2 6 1 1	1 0 0 0 0	Sti 1 0 0 2 0 0 0	Mir 28 29 33 34 26
### 44.4	% 2nd % 2nd CC	Total FG-FGA 4-6 4-8 2-15 3-9 4-7 1-2 2-5	3-Ptr FG-FGA 0-1 0-0 0-3 1-3 1-3 0-0 0-1	FT-FTA 3-4 0-0 4-4 2-2 3-5 0-1 2-2	Reb Off I 1 1 0 0 2	ound Def T 5 2 1 3 0	42.9 64.3 s fot F 6 3 1 4 0 1 3	% PF T 0 1 3 2 1 2 1 0 4	1 (0 8 (0 8 4 9 1 2 (0 2 (0 6 (0	1 1 1 2 6 1 1 0	1 0 0 0 0	Stl 1 0 0 2 0 0 3	Mir 28 29 33 34 26 8
second se	% 2nd % 2nd CC	Total FG-FGA 4-6 4-8 2-15 3-9 4-7 1-2 2-5 3-6	3-Ptr FG-FGA 0-1 0-0 0-3 1-3 1-3 0-0 0-1 0-1	FT-FTA 3-4 0-0 4-4 2-2 3-5 0-1 2-2 0-0	Reb Off I 1 0 0 0 2	ound Def T 5 2 1 3 0 1 1	42.9 64.3 s fot F 6 3 1 4 0 1 3	% % PF T 0 1 3 2 1 2 1 0 4 1	1 (0 8 (0 8 4 9 1 2 (0 6 (1	1 1 1 2 2 6 1 1 1 0 0 3	1 0 0 0 0 0	Stl 1 0 0 2 0 0 3 0	Mir 28 29 33 34 26 8
96 % iz Half: 4-9 44.4 4-8 50.0 4 4-8 50.0 4 50.0	% 2nd % 2nd CC	Total FG-FGA 4-6 4-8 2-15 3-9 4-7 1-2 2-5	3-Ptr FG-FGA 0-1 0-0 0-3 1-3 1-3 0-0 0-1	FT-FTA 3-4 0-0 4-4 2-2 3-5 0-1 2-2	Reb Off I 1 0 1 0 2 1	ound Def T 5 2 1 3 0 1 1 0	42.9 64.3 s fot F 6 3 1 4 0 1 3 1	% % PF T 0 1 3 2 1 2 1 0 4 1	1 (0 8 (0 8 4 9 1 2 (0 2 (0 6 (0	1 1 1 2 2 6 1 1 1 0 0 3	1 0 0 0 0	Stl 1 0 0 2 0 0 3	Mir 28 29 33 34 26 8
second se	% 2nd % 2nd CC	Total FG-FGA 4-6 4-8 2-15 3-9 4-7 1-2 2-5 3-6	3-Ptr FG-FGA 0-1 0-0 0-3 1-3 1-3 0-0 0-1 0-1	FT-FTA 3-4 0-0 4-4 2-2 3-5 0-1 2-2 0-0	Reb Off I 1 0 0 0 2	ound Def T 5 2 1 3 0 1 1	42.9 64.3 s fot F 6 3 1 4 0 1 3	% % PF T 0 1 3 2 1 2 1 0 4 1	1 (0 8 (0 8 4 9 1 2 (0 6 (1	1 1 1 2 2 6 1 1 1 0 0 3	1 0 0 0 0 0	Stl 1 0 0 2 0 0 3 0	Min 21 29 33 34 26 8 11 19
## A ##	% 2nd % 2nd CC	Total FG-FGA 4-6 4-8 2-15 3-9 4-7 1-2 2-5 3-6 0-0 23-58	3-Ptr FG-FGA 0-1 0-0 0-3 1-3 1-3 0-0 0-1 0-0 2-12	FT-FTA 3-4 0-0 4-4 2-2 3-5 0-1 2-2 0-0 14-18	Reb Off I 1 1 0 0 2 1 0 3	ound Oper T 5 2 1 3 0 1 1 0 0 2	42.9 64.3 s s o o o 1 1 3 1 0 0 5 24 1	% % % PF T 0 1 3 2 1 0 4 4 1 0 0 3 6	1 (0 8 (0 8 4 9 1 2 (0 6 (1	1 1 1 1 1 1 1 1 1 1 1 1 1 1 1 1 1 1 1 1	1 0 0 0 0 0	Stil 1 0 0 2 0 0 3 0 1 7	Mirror 3 34 26 8 17 19 6
## 160 % is theff: 4-9 44.4* ## 14 * 4-8 * 50.0* ## 14 * 50.0* ## 15 * 50.0*	% 2nd	Total FG-FGA 4-6 4-8 2-15 3-9 4-7 1-2 2-5 3-6 0-0 23-58	3-Ptr FG-FGA 0-1 0-0 0-3 1-3 1-3 0-0 0-1 0-0 2-12	FT-FTA 3-4 0-0 4-4 2-2 3-5 0-1 2-2 0-0 14-18	Reb Off I 1 0 1 0 2 1 0 3	ound Def T 5 2 1 3 0 0 1 1 0 0 2 2 15 2 3 3-58	42.9 64.3 is fot F 6 3 1 4 0 1 3 1 0 5 5 4 3 7 7 8 7 8 7 8 7 8 7 8 7 8 7 8 7 8 7 8	% % PF T 0 1 3 2 1 0 4 1 0 0 3 6 %	1 (0 8 (8 8 4 9 1 2 (0 2 (0 6 (1 0 (0	1 1 1 1 1 1 1 1 1 1 1 1 1 1 1 1 1 1 1 1	1 0 0 0 0 0 0	Stil 1 0 0 2 0 0 3 0 1 7	Mir 28 29 33 344 26 8 17 19 6
FIG % iz Half: 4-9 44.4 + 4-8 50.0 44iami 62 • 9-4, 1-2 AC 44iami 62 • 9-4, 1-2 AC 45 september 9	% 2nd % 2nd CC	Total FG-FGA 4-6 4-8 2-15 3-9 4-7 1-2 2-5 3-6 0-0 23-58	3-Ptr FG-FGA 0-1 0-0 0-3 1-3 1-3 0-0 0-1 0-1 0-0 2-12	9% Gar ST-FTA 3-4 0-0 4-4 2-2 3-5 0-1 2-2 0-0 14-18	Reb Off I 1 0 0 1 0 2 1 0 3 9	ound ound oef T 5 2 1 3 0 1 1 0 0 2 2 15 3 3 3 1 1 1 1 1 1 1 1 1 1 1 1 1	42.9 64.3 is fot F 6 3 1 4 0 0 5 1 3 3 1 0 5 3 1 3 1 3 3 7 1 1 1 1 1 1 1 1 1 1 1 1 1	% 70 1 3 2 1 0 4 1 0 3 6 %	1 (0 8 (8 8 4 9 1 2 (0 2 (0 6 (1 0 (0	1 1 1 1 1 1 1 1 1 1 1 1 1 1 1 1 1 1 1 1	1 0 0 0 0 0 0	Stil 1 0 0 2 0 0 3 0 1 7	Mir 28 29 33 344 26 8 17 19 6
## A ## ## ## ## ## ## ## ## ## ## ## ##	7 c q 9 9 9 2nd	Total FG-FGA 4-6 4-8 2-15 3-9 4-7 1-2 2-5 3-6 0-0 23-58 half: 9 1 half: 6 1 half: 8	3-Ptr FG-FGA 0-1 0-0 0-3 1-3 1-3 0-0 0-1 0-1 0-0 2-12 2-12 2-5 36.0 1-9 88.9	9% Gar ST-FTA 3-4 0-0 4-4 2-2 3-5 0-1 2-2 0-0 14-18	Reb Off I 1 0 1 0 2 1 0 3	ound ound oef T 5 2 1 3 0 1 1 0 0 2 2 15 3 3 3 1 1 1 1 1 1 1 1 1 1 1 1 1	42.9 64.3 is fot F 6 3 1 4 0 0 5 1 3 3 1 0 5 3 1 3 1 3 3 7 1 1 1 1 1 1 1 1 1 1 1 1 1	% 70 1 3 2 1 0 4 1 0 3 6 %	1 (0 8 (8 8 4 9 1 2 (0 2 (0 6 (1 0 (0	1 1 1 1 1 1 1 1 1 1 1 1 1 1 1 1 1 1 1 1	1 0 0 0 0 0 0	Stil 1 0 0 2 0 0 3 0 1 7	Mirr 28 29 33 34 26 8 17 19 6 200 Deadh
## A ##	6 2nd	Total FG-FGA 4-6 4-8 2-15 3-9 4-7 1-2 2-5 3-6 1 half: 9 1 half: 0	3-Ptr FG-FGA 0-1 0-0 0-3 1-3 1-3 0-0 0-1 0-1 0-0 2-12 2-12 2-5 36.0 1-9 88.9	9% Gar ST-FTA 3-4 0-0 4-4 2-2 3-5 0-1 2-2 0-0 14-18	Reb Off I 1 0 0 1 0 2 1 0 3 9	ound ound oef T 5 2 1 3 0 1 1 0 0 2 2 15 3 3 3 1 1 1 1 1 1 1 1 1 1 1 1 1	42.9 64.3 is fot F 6 3 1 4 0 0 5 1 3 3 1 0 5 3 1 3 1 3 3 7 1 1 1 1 1 1 1 1 1 1 1 1 1	% 70 1 3 2 1 0 4 1 0 3 6 %	1 (0 8 (8 8 4 9 1 2 (0 2 (0 6 (1 0 (0	1 1 1 1 1 1 1 1 1 1 1 1 1 1 1 1 1 1 1 1	1 0 0 0 0 0 0	Stil 1 0 0 2 0 0 3 0 1 7	Mirr 28 29 33 34 26 8 17 19 6 200 Deadh
## A ## ## ## ## ## ## ## ## ## ## ## ##	6 2nd	Total FG-FGA 4-6 4-8 2-15 3-9 4-7 1-2 2-5 3-6 1 half: 9 1 half: 0	3-Ptr FG-FGA 0-1 0-0 0-3 1-3 1-3 0-0 0-1 0-1 0-0 2-12 2-12 2-5 36.0 1-9 88.9	9% Gar ST-FTA 3-4 0-0 4-4 2-2 3-5 0-1 2-2 0-0 14-18	Reb Off I 1 0 0 1 0 2 1 0 3 9	ound ound oef T 5 2 1 3 0 1 1 0 0 2 2 15 3 3 3 1 1 1 1 1 1 1 1 1 1 1 1 1	42.9 64.3 is fot F 6 3 1 4 0 0 5 1 3 3 1 0 5 3 1 3 3 7 1 1 1 1 1 1 1 1 1 1 1 1 1 1 1	% 70 1 3 2 1 0 4 1 0 3 6 %	1 (0 8 (8 8 4 9 1 2 (0 2 (0 6 (1 0 (0	1 1 1 1 1 1 1 1 1 1 1 1 1 1 1 1 1 1 1 1	1 0 0 0 0 0 0	Stil 1 0 0 2 0 0 3 0 1 7	Mirr 28 29 33 34 26 8 17 19 6 200 Deadh
IFG % jat Heff. 4-9 4.4 540.** **Institute** 4-9 4.1 24 4.5 4.5 4.5 4.5 4.5 4.5 4.5 4.5 4.5 4.	6 2nd	Total FG-FGA 4-6 4-8 2-15 3-9 4-7 1-2 2-5 3-6 0-0 23-58 i half: 9 i half: 8 Mike Step i-None.	3-Ptr FG-FGA 0-1 0-0 0-3 1-3 1-3 0-0 0-1 0-1 0-1 0-1 0-0 2-12 1-3 0-0 0-1 0-1 0-0	9% Gar ST-FTA 3-4 0-0 4-4 2-2 3-5 0-1 2-2 0-0 14-18	Reb Off I 1 1 0 0 2 1 0 0 2 1 0 0 2 1 0 0 0 0 0 0	i-14 i-14 ound Oef T 5 2 1 3 0 1 1 1 0 0 2 2 15 2 4-18	42.9 64.3 is fot F 6 3 1 4 0 1 1 0 5 24 1 3 3 1 7 7 7 7 7 8	%% PF T 0 1 3 3 2 1 1 1 0 0 4 4 1 1 0 0 3 3 6 %%	11 (0 88 (0 88 4 99 1 122 (0 66 (1 0 0 (0) 1 1 1 1 1 1 2 2 1 6 1 1 1 1 1 1 1 1 1 1	1 1 0 0 0 0 0 1 0	Stil 1 0 0 2 0 0 3 0 1 7 R	Mir 28 29 33 34 26 8 17 19 6
## 160 % 11 Half: 4-9 44.4 ** ## 14 Half: 4-8 50.0 ** ## 15 Sam Waardenburg ## 15 Sam Waardenburg ## 16 Sam Waardenburg ## 16 Waster ##	6 2nd	Total FG-FGA 4-6 4-8 2-15 3-9 4-7 1-2 2-5 3-6 0-0 23-58 i half: 9 i half: 6 thicker i-None.	3-Ptr FG-FGA 0-1 0-0 1-3 1-3 0-0 0-1 0-1 0-1 0-1 0-1 0-1 0-1 0-1 0-1	9% Gar ST-FTA 3-4 0-0 4-4 2-2 3-5 0-1 2-2 0-0 14-18	Reb Off I 1 1 0 0 2 1 0 0 3 9	ound ound oef T 5 2 1 3 0 1 1 0 0 2 2 15 3 3 3 1 1 1 1 1 1 1 1 1 1 1 1 1	42.9 64.3 is solve for following for followi	%%%%%%%%%%%%%%%%%%%%%%%%%%%%%%%%%%%%%%	11 (688 499 1192 (666 66 1190 6) 1) 1 + 1 - 2) 6) 1) 0 0 0 0 0 0 1 5	1 1 0 0 0 0 0 1 0	Sti 1 0 0 2 0 0 3 0 1 7 R	Mirr 28 29 33 34 26 8 17 19 6 200 Deadh

-,,	Loui	sville, I	Ky. (KF	C Yum!	Cen	ter))							
Miami 58 • 9-5, 1-3 AC	С													
		Total	3-Ptr			oun			1				1	
## Player			FG-FGA				Tot	PF	TP		TO		Stl	Mir
21 Sam Waardenburg	f	1-4	1-3	2-2	2	8	10	4	5	2	2	1	1	30
4 Rodney Miller	c	0-3	0-0	0-1	0	6	6	3	0	0	0	0	1	2:
o Chris Lykes	9	4-16	2-6	8-8	1	3	4	2	18	2	1	1	0	38
1 DJ Vasiljevic	9	4-16	2-11	2-2	0	5	5	1	12	0	0	0	1	38
3 Kameron McGusty	q	6-13	3-7	3-5	2	5	7	2	18	1	1	0	1	37
12 Isaiah Wong		1-6	0-2	1-1	1	1	2	3	3	0	0	0	0	26
s Harlond Beverly		1-2	0-1	0-0	0	0	0	0	2	0	1	0	0	-
11 Anthony Walker		0-1	0-1	0-0	0	0	0	1	0	0	0	0	1	
5 Willie Herenton		0-0	0-0	0-0	0	0	0	0	0	0	0	0	0	- 2
Team Totals		17-61	8-31	16-19	7	30	37	16	58	5	5	2	5	200
roudis		11/-01	0-21	10-19	١ ′	JU	2/	10	20	9	2	-	기	200
#13/11 Louisville 74 •	12-	Total	3-Ptr			oun								
# Player			FG-FGA		Off			PF	TP		TO		Stl	Mir
24 Dwayne Sutton	f	4-9	0-2	1-2	0	13	13	2	9	3	2	2	1	35
33 Jordan Nwora	f	6-12	3-5	4-4	1	11	12	3	19	4	1	0	1	37
3 Steven Enoch	c	4-12	0-1	4-6	3	7	10	1	12	1	0	1	0	22
o Lamarr Kimble	9	0-4	0-0	0-0	1	1	2	1	0	0	0	0	0	2:
2 Darius Perry	9	4-7	1-2	1-1	0	2	2	3	10	3	0	0	0	25
ns Malik Williams		4-8	0-1	2-4	2	4	6	2	10	1	0	2	0	18
Samuell Williamson		3-3	0-0	0-1	1	0	1	3	6	0	2	0	0	11
n Ryan McMahon		2-5	2-4	0-0	0	1	1	1	6	1	0	0	0	22
Team		2-5	2-4	0-0	1	0	1	1	ь	1	U	U	U	2.
Totals		28-62	6-15	12-18	9	39	48	16	74	13	7	6	2	200
FG % 1st Half: 16-33 48.5%	2ni 2ni	d half: 6	1-5 20.0 5-9 66.7	1% Gan	ne: 2 ne: 0 ne: 1	5-15	40	.0%						Deadb ebour 1
3FG % 1st Half: 5-10 50.0% FT % 1st Half: 6-9 66.7% Officials: Matt Potter.Brent Han	noton.													
FT % 1st Half: 6-9 66.7% Officials: Matt Potter,Brent Han echnical fouls: Miami-None. #1 Ittendance: 14980	3/11								01		2nd	Fa		Bench
FT % 1st Half: 6-9 66.7% Officials: Matt Potter, Brent Han echnical fouls: Miami-None. #1 sttendance: 14980 Score by periods	3/11		otal			Point	he	In Paint		n c	bance	Bon		
FT % 1st Half: 6-9 66.7% Officials: Matt Potter,Brent Han echnical fouls: Miarmi-None. #1 ttendance: 14980 Score by periods Miarni	3/11 1st 32	26	58			UM	ts	Paint 12	T/-		12	2		5
FT % 1st Half: 6-9 66.7% Ifficials: Matt Potter,Brent Han echnical fouls: Miami-None. #1 ttendance: 14980 Score by periods	3/11	26					ts	Paint	T/					

Official Basketball Bo Pittsburgh vs Miami 01/12/20 6:00 p.m.								cs						
Pittsburgh 58 • 11-5	, 2-3 A													
		Total	3-Ptr			oun								
## Player				FT-FTA		Def '			TP		TO			Min
00 Eric Hamilton	f	0-2	0-0	0-0	1	2	3	1	0	0	0	0	0	14
11 Justin Champagnie	f	3-16	0-4	2-2	6	5	11	2	8	0	1	1	3	38
01 Xavier Johnson	9	1-5	0-2 1-3	2-2 5-5	1	1	2	3	18	7	3	0	1	24 39
02 Trey McGowens	9	6-16	1-3	0-0	1	3	4	2	18	0	1	0	0	39
24 Ryan Murphy	9	4-12	1-5	0-0	3	2	5	0	9	1	0	0	0	23
os Au'Diese Toney		5-6	0-0	0-2	2	2	4	3	10	0	0	1	0	26
Team		3-0	0-0	0-0	2	0	2	3	10	U	2	1	U	20
Totals		23-64	3-16	9-11	16		34	13	58	11	11	2	5	200
FG % 1st Half: 8-27 29 3FG % 1st Half: 1-8 12		d half: 15 d half: 2		5% Gan 0% Gan	ne: 2 ne: :	3-64 3-16	35 18	.9%	501			-		Deadball ebounds 2
11 70 ISCHBII. 3-3 II	JU.U 211	u IIali. 4	1-0 00.1	70 Gai	iie.	9-11	01	.070						
Miami 66 • 10-5, 2-3	ACC													
		Total	3-Ptr		Ret	oun	ds .							
## Player				FT-FTA		Def			TP		TO			Min
21 Sam Waardenburg	f	3-9	0-4	1-1	2	8	10	1	7	3	2	2	0	40
14 Rodney Miller	c	3-6	0-0	1-3	1	6	7	0	7	0	0	2	1	36
00 Chris Lykes	9	5-7	0-2	2-2	0	2	2	5	12	4	4	0	0	19
01 DJ Vasiljevic	9	4-10	3-9	2-2	0	1	1	1	13	1	1	0	1	40
23 Kameron McGusty	9	8-12	3-7	0-0	0	3	3	1	19	1	3	1	0	37
02 Isaiah Wong		1-2	0-0	0-2	2	1	3	1	2	0	1	0	0	10
05 Harlond Beverly		3-5	0-2	0-0		1	1	3	6	5		2	1	18
Team Totals		27-51	6-24	6-10	9	25	7	12	66	1.4	16	7	3	200
FG % 1st Half: 13-25 52 3FG % 1st Half: 4-12 33	.3% 2n	d half: 14 d half: 2	-26 53.8	3% Gan	ne: 2 ne: 1 ne: 1	7-51 5-24	52 25	.9%	001	14	10	,	-	Deadball ebounds
Officials: Jeffrey Anderson,P. Technical fouls: Pittsburgh-N Attendance: 6387			ıckie											
Score by periods	1st		otal					In	0		2nd		ıst	
Pittsburgh	22		58			Point	s	Paint 28	T/		hano 10		eak	Bench 19
	31	35 (56			IIM		32	11		7	- 3		8
Miami	31													
Miami Last FG - UP 2nd-00:06, UM 2n Largest lead - UP None, UM by 3 UP led for 00:00. UM led for 39	d-01:09. 20 2nd-13		for 00:42						core ti					

	ami vs NC State /15/20 7:00 p.m. at	t Rale	igh, N	(,									
Mi	ami 63 • 10-6, 2-4	ACC													
			Total				oun								
	Player		FG-FG	A FG-FGA	FT-FTA	Off	Def	Tot	PF	TP	Α	TO	Blk	Stl	Min
21	Sam Waardenburg	f	0-2	0-0	1-2	1	2	3	3	1	0	0	1	1	27
14		c		0-0	4-5	4	3	7	4	16	0	1	0	1	31
	Chris Lykes	g			7-7	3	1	4	3	20	1	5	0	0	35
	DJ Vasiljevic	g		2-5	6-7	1		7	2	16	1	1	0	0	39
	Kameron McGusty	9	1-9	0-4	0-0	0	8	8	0	2	1	5	0	0	30
	Isaiah Wong		0-6	0-0	2-4	4	2	6	2	2	0	0	0	1	20
	Harlond Beverly		3-7	0-2	0-0	0	0	0	2	6	0	3	1	0	18
	Filippos Gkogkos		0-0	0-0	0-0	0	0	0	0	0	0	0	0	0	0+
15	Willie Herenton		0-0	0-0	0-0	0	0	0	0	0	0	0	0	0	0+
	Team					4	1	5							
	Totals		20-55	3-16	20-25	17	23	40	16	63	3	15	2	3	200
F	T % 1st Half: 7-9 77.8	% 2n	d half:	1-6 16. 3-16 81.		ne: 3		18							Deadball sebounds 2,1
F		% 2n	d half: : C Total	3-16 81.	3% Gar	ne: 2	0-25 oun	18 80 ds	.8% .0%						ebounds
NC	T % 1st Half: 7-9 77.8 C State 80 • 12-5, 3- Player	% 2n	d half: : C Total FG-FG	3-16 81 3-Ptr	FT-FTA	Reb Off	0-25 oun Def	18 80 ds Tot	.8% .0%	ТР		то		Sti	ebounds 2,1 Min
NC ##	T % 1st Half: 7-9 77.8 C State 80 • 12-5, 3- Player DJ Funderburk	% 2n	Total	3-16 81.: 3-Ptr A FG-FGA 1-2	FT-FTA 8-11	Reb Off	ooun Def 4	ds Tot	.8% .0% PF 3	19	1	2	1	Sti 0	ebounds 2,1 Min 32
## 00 15	T % 1st Half: 7-9 77.8 C State 80 • 12-5, 3- Player DJ Funderburk Manny Bates	% 2n	Total FG-FG 5-12 1-1	3-16 81.: 3-Ptr A FG-FGA 1-2 0-0	FT-FTA 8-11 2-2	Reb Off 4	0-25 0oun Def 4 2	ds Tot 8	.8% .0% PF 3	19 4	1	0	1	Sti 0	Min 32 21
## 00 15	T % 1st Half: 7-9 77.8 C State 80 • 12-5, 3- Player DJ Funderburk Manny Bates Braxton Beverly	% 2n	Total FG-FG 5-12 1-1 2-10	3-Ptr A FG-FGA 1-2 0-0 2-8	FT-FTA 8-11 2-2 0-0	Reb Off 4 1	0-25 noun Def 4 2	18 80 ds Tot 8 3	.8% .0% PF 3 1	19 4 6	1 0 1	0	1 3 0	Sti 0 0 0	Min 32 21 29
00 15 10	T % 1st Half: 7-9 77.8 C State 80 • 12-5, 3- Player DJ Funderburk Manny Bates Braxton Beverly Markell Johnson	% 2n	Total FG-FG 5-12 1-1 2-10 4-10	3-Ptr A FG-FGA 1-2 0-0 2-8 1-1	FT-FTA 8-11 2-2 0-0 1-1	Reb Off 4 1 0	0-25 boun Def 4 2 2	18 80 ds Tot 8 3 2 4	.8% .0% PF 3 1 1	19 4 6 10	1 0 1 4	2 0 0	1 3 0 1	Stl 0 0 0 4	Min 32 21 29 35
## 00 15 10 11	T % 1st Half: 7-9 77.8 C State 80 • 12-5, 3- Player DJ Funderburk Manny Bates Braxton Beverly Markell Johnson Devon Daniels	% 2n	Total FG-FG 5-12 1-1 2-10 4-10 7-11	3-Ptr A FG-FGA 1-2 0-0 2-8 1-1 1-2	FT-FTA 8-11 2-2 0-0 1-1 0-0	Reb Off 4 1 0 0	0-25 0oun Def 4 2 2 4 2	18 80 ds Tot 8 3 2 4 2	.8% .0% PF 3 1 1 4	19 4 6 10 15	1 0 1 4	2 0 0 1	1 3 0 1	Sti 0 0 0 4 2	Min 32 21 29 35 29
00 15 10 11 24 02	T % 1st Half: 7-9 77.8 C State 80 • 12-5, 3- Player D) Funderburk Manny Bates Braxton Bewerly Markell Johnson Devon Daniels Chase Graham	% 2n	Total FG-FG 5-12 1-1 2-10 4-10 7-11 0-0	3-Ptr A FG-FGA 1-2 0-0 2-8 1-1 1-2 0-0	FT-FTA 8-11 2-2 0-0 1-1 0-0 0-0	Reb Off 4 1 0 0 0	0-25 boun Def 4 2 2 4 2 4	18 80 ds Tot 8 3 2 4 2	.8% .0% PF 3 1 1 1 4 0	19 4 6 10 15 0	1 0 1 4 1	2 0 0 1 1	1 3 0 1 0	Stl 0 0 0 4 2 0	Min 32 21 29 35 29 0+
98 00 15 10 11 24 02	T % 1st Half: 7-9 77.8 State 80 • 12-5, 3- Player DJ Funderburk Manny Bates Braxton Beverly Markell Johnson Devon Daniels Chase Graham Jericole Hellems	% 2n	Total FG-FG 5-12 1-1 2-10 4-10 7-11 0-0 4-7	3-Ptr A FG-FGA 1-2 0-0 2-8 1-1 1-2 0-0 2-3	FT-FTA 8-11 2-2 0-0 1-1 0-0 0-0 1-3	Reb Off 4 1 0 0 0 0	0-25 0oun Def 4 2 2 4 2 0	18 80 ds Tot 8 3 2 4 2 0 3	.8% .0% PF 3 1 1 4 0 4	19 4 6 10 15 0	1 0 1 4 1 0 2	2 0 0 1 1 0 2	1 3 0 1 0 0	Stl 0 0 0 4 2 0 0	Min 32 21 29 35 29 0+ 22
00 15 10 11 24 02 04 13	T % 1st Half: 7-9 77.8 C State 80 • 12-5, 3- Player D1 Funderburk Manny Bates Braxton Beverly Markell Johnson Devon Daniels Chase Graham Jericole Hellems C.J. Bryce	% 2n	Total FG-FG 5-12 1-1 2-10 4-10 7-11 0-0 4-7 3-5	3-Ptr A FG-FGA 1-2 0-0 2-8 1-1 1-2 0-0 2-3 0-2	FT-FTA 8-11 2-2 0-0 1-1 0-0 0-0 1-3 0-0	Reb Off 4 1 0 0 0 0 1	0-25 0oun Def 4 2 2 4 2 0 2	18 80 ds Tot 8 3 2 4 2 0 3 2	PF 3 1 1 4 0 4 3	19 4 6 10 15 0 11 6	1 0 1 4 1 0 2 5	2 0 0 1 1 0 2	1 3 0 1 0 0 1 1	Sti 0 0 0 4 2 0 0 2	Min 32 21 29 35 29 0+ 22 21
88 00 15 10 11 24 02 04 13 21	T % 1st Haff: 7-9 77.8 State 80 • 12-5, 3- Player DJ Funderburk Manny Bates Braxton Beverly Markell Johnson Devon Daniels Chase Graham Jericole Hellems C.J. Bryce Danny Dixon	% 2n	Total FG-FG 5-12 1-1 2-10 4-10 7-11 0-0 4-7 3-5 1-1	3-Ptr A FG-FGA 1-2 0-0 2-8 1-1 1-2 0-0 2-3 0-2 0-0	8-11 2-2 0-0 1-1 0-0 0-0 1-3 0-0	Reb Off 4 1 0 0 0 1 1	0-25 0oun Def 4 2 2 4 2 0 2	18 80 ds Tot 8 3 2 4 2 0 3 2 1	PF 3 1 1 4 0 4 3 3 3	19 4 6 10 15 0 11 6 2	1 0 1 4 1 0 2 5 0	2 0 0 1 1 0 2 1 0	1 3 0 1 0 0 1 1 1	Sti 0 0 0 4 2 0 0 2 0	Min 32 21 29 35 29 0+ 22 21 4
88 00 15 10 11 24 02 04 13 21 22	T % 1st Half: 7-9 77.8 State 80 • 12-5, 3- Player DI Funderburk Manny Bates Braxton Beverly Markell Johnson Devon Daniels Chase Graham Jericole Hellems C.J. Bryce Danny Dixon Max Farthing	% 2n	Total FG-FG 5-12 1-1 2-10 4-10 7-11 0-0 4-7 3-5 1-1	3-Ptr A FG-FGA 1-2 0-0 2-8 1-1 1-2 0-0 2-3 0-0 2-3 0-0 1-1	FT-FTA 8-11 2-2 0-0 1-1 0-0 0-0 1-3 0-0 0-0	Reb Off 4 1 0 0 0 1 1 1	0-25 0oun Def 4 2 2 4 2 0 2	18 80 ds Tot 8 3 2 4 2 0 3 2 1	PF 3 1 1 4 0 4 3 3 0	19 4 6 10 15 0 11 6 2 3	1 0 1 4 1 0 2 5 0	2 0 0 1 1 0 2 1 0	1 3 0 1 0 0 1 1 0 0	Sti 0 0 0 4 2 0 0 0 2 0 0	Min 32 21 29 35 29 0+ 22 21 4 0+
88 00 15 10 11 24 02 04 13 21 22	T% stst Half: 7-9 77.8 State 80 • 12-5, 3- Player DJ Funderburk Manny Bates Braxton Beverly Markell Johnson Devon Daniels Chase Graham Jericole Hellems C.J. Bryce Danny Dixon Max Farthing Pat Andree	% 2n	Total FG-FG 5-12 1-1 2-10 4-10 7-11 0-0 4-7 3-5 1-1	3-Ptr A FG-FGA 1-2 0-0 2-8 1-1 1-2 0-0 2-3 0-2 0-0	8-11 2-2 0-0 1-1 0-0 0-0 1-3 0-0	Reb Off 4 1 0 0 0 1 1 1 0	00-25 00un 00un 00un 4 2 2 4 2 0 2 1 0 0 2	18 80 ds Tot 8 3 2 4 2 0 3 2 1 0 3	PF 3 1 1 4 0 4 3 3 3	19 4 6 10 15 0 11 6 2	1 0 1 4 1 0 2 5 0	2 0 0 1 1 0 2 1 0	1 3 0 1 0 0 1 1 1	Sti 0 0 0 4 2 0 0 2 0	Min 32 21 29 35 29 0+ 22 21 4
88 00 15 10 11 24 02 04 13 21 22	T% 1st Half: 7-9 77.8 State 80 • 12-5, 3- Player DJ Funderburk Manny Bates Fraxton Beverly Markell Johnson Devon Daniels Chase Graham Jericole Hellems CJ. Bryce Danny Dixon Max Farthing Pat Andree Team	% 2n	Total FG-FG 5-12 1-1 2-100 4-7 3-5 1-1 1-3	3-Ptr A FG-FGA 1-2 0-0 2-8 1-1 1-2 0-0 2-3 0-2 1-1 1-1	FT-FTA 8-11 2-2 0-0 1-1 0-0 0-0 1-3 0-0 0-0 1-2	Reb Off 4 1 0 0 0 1 1 1 0 4	00-25 00un Def 4 2 2 4 2 0 2 1 0 0 2 2 2	1880 ds Tot 8 3 2 4 2 0 3 2 1 0 3 6	PF 3 1 1 1 4 4 0 4 3 3 0 0 0	19 4 6 10 15 0 11 6 2 3 4	1 0 1 4 1 0 2 5 0 0	2 0 0 1 1 0 2 1 0 0	1 3 0 1 0 0 1 1 0 0	Sti 0 0 0 4 2 0 0 0 1 1	Min 32 21 29 35 29 0+ 22 21 4 0+ 7
88 00 15 10 11 24 02 04 13 21 22 31	T% ist Half: 7-9 77.8 State 80 • 12-5, 3- Player DJ Funderburk Manny Bates Braxton Beverly Markell Johnson Devon Daniels Chase Graham Jericole Hellems C.J. Bryce Danny Dixon Max Farthing Pat Andree Team Totals	% 2n -3 AC	Total FG-FG 5-12 1-1 2-100 4-10 7-11 1-1 1-1 1-3 29-6:	3-Ptr 3-Ptr 4 FG-FGA 1-2 0-0 2-8 1-1 1-2 0-0 2-3 0-2 0-0 1-1 1-1 9-20	FT-FTA 8-11 2-2 0-0 1-1 0-0 0-0 1-3 0-0 0-0 1-2	Ret Off 1 0 0 0 0 1 1 1 0 1 4 1 3	00-25 00un Def 4 2 2 4 2 0 2 1 0 0 2 2 2 1	18 80 ds Tot 8 3 2 4 2 0 3 2 1 0 3 6	PF 3 1 1 1 4 0 4 3 3 0 0	19 4 6 10 15 0 11 6 2 3 4	1 0 1 4 1 0 2 5 0	2 0 0 1 1 0 2 1 0	1 3 0 1 0 0 1 1 0 0	Sti 0 0 0 4 2 0 0 0 1 9	Min 32 21 29 35 29 0+ 22 21 4 0+ 7
00 15 10 11 24 02 04 13 21 22 31 FG 3FG FF	T% start Meif. 7-9 77.8 Start Meif. 7-9 77.8 Start 80 • 12-5, 3- Player Di Funderburk Manny Bates Braxton Beverly Markell Johnson Devon Daniels Chasse Graham Jericole Hellems C.J. Bryce Danny Dixon Danny Dixon Danny Dixon Totals Team Totals % start Meif. 11-33 33.3 % start Meif. 13-3 13.3 % start Meif. 13-10 30.0 T% start Meif. 8-11 72.7	f f g g g g g www. 2n wugherty	Total FG-FG 5-12 1-1 2-10 4-10 7-11 1-3 29-6: d half: d half: d half: d, Mike E;	3-Ptr A FG-FGA 1-2 0-0 2-8 1-1 1-2 0-0 2-3 0-2 0-0 1-1 1-1 1-1 9-20 8-28 64.6-10 60.15-8 62.15-10 1-1 1-1 1-1 1-1 1-1 1-1 1-1 1-1 1-1	FT-FTA 8-11 2-2 0-0 1-1 0-0 0-0 1-3 0-0 0-0 1-2 13-19 3% Gar	Reb Off 4 1 0 0 0 1 1 1 0 4	00-25 00um Def 4 2 2 4 2 0 0 2 1 0 0 2 2 2 2 2 2 2 1 9 9 9 9 9 9 9 9 9 9 9 9	18 80 ds Tot 8 3 2 4 2 0 3 2 1 0 3 6 3 4 4 7 4 7 8 8 8 8 8 8 8 8 8 8 8 8 8 8 8	.8% .0% PF 3 1 1 1 4 0 4 3 3 0 0	19 4 6 10 15 0 11 6 2 3 4	1 0 1 4 1 0 2 5 0 0	2 0 0 1 1 0 2 1 0 0	1 3 0 1 0 0 1 1 0 0	Stil 0 0 0 4 2 0 0 0 2 0 0 1 1 9	Min 32 21 29 35 29 0+ 22 21 4 0+ 7
00 15 10 11 24 02 04 13 21 22 31 Offici Fictory	Twister 19-9 77.8 State 80 • 12-5, 3- Player D) Funderburk Manny Bates D) Funderburk Manny Bates Di Funderburk Manny Bates Date (11 June) Devon Daniels Chase Graham Jericole Hellems C, Di Bryce Devon Daniels Chase Graham Jericole Hellems C, Di Bryce Todali Toda	f f g g g g g www. 2n wugherty	Total FG-FG 5-12 1-1 2-10 4-10 7-11 0-0 4-7 3-5 1-1 1-3 29-6: d half: d half: e-None.	3-16 81 3-Ptr A FG-FGA 1-2 0-0 2-8 1-1 1-2 0-0 2-3 0-2 0-0 1-1 1-1 1-1 1-1 1-1 1-2 1-2 1-2 1-3 1-3 1-4 1-1 1-1 1-1 1-1 1-1 1-1 1-1 1-1 1-1	FT-FTA 8-11 2-2 0-0 1-1 0-0 0-0 1-3 0-0 0-0 1-2 13-19 3% Gar	Reb Off 4 1 0 0 0 1 1 1 1 0 1 4 13	00-25 00um Def 4 2 2 4 2 0 0 2 1 0 0 2 2 2 2 2 2 2 1 9 9 9 9 9 9 9 9 9 9 9 9	18 80 ds Tot 8 3 2 4 2 0 3 2 1 0 3 6 3 4 4 7 4 7 8 8 8 8 8 8 8 8 8 8 8 8 8 8 8	.8% .0% PF 3 1 1 1 4 0 4 3 3 0 0	19 4 6 10 15 0 11 6 2 3 4	1 0 1 4 1 0 2 5 0 0	2 0 0 1 1 0 2 1 0 0	1 3 0 1 0 0 1 1 0 0	Stil 0 0 0 4 2 0 0 0 2 0 0 1 1 9	Min 32 21 29 35 0+ 22 21 4 7 7 200 Decadball ebounds
00 15 10 11 24 02 04 13 21 22 31 FC 3FC FI	T% 1st Heif. 7-9 77.8. State 80 • 12-5, 3- Plaver D) Funderburk Manny Bates Braxton Beverly Markell Johnson Devon Daniels Dev	9% 2n 9 9 9 2n 9% 2n 9% 2n 9% 2n 9% 2n 9% 2n	Total FG-FG 5-12 1-1 2-10 4-10 7-11 0-0 4-7 3-5 1-1 1-3 29-6: d half: d half: e-None.	3-Ptr A FG-FGA 1-2 0-0 2-8 1-1 1-2 0-0 2-3 0-2 0-0 1-1 1-1 1-1 9-20 8-28 64.6-10 60.15-8 62.15-10 1-1 1-1 1-1 1-1 1-1 1-1 1-1 1-1 1-1	FT-FTA 8-11 2-2 0-0 1-1 0-0 0-0 1-3 0-0 0-0 1-2 13-19 3% Gar	Reb Off 1 0 0 0 1 1 1 0 1 4 1 1 0 1 1 1 1 1 1 1	00-25 00um Def 4 2 2 4 2 0 0 2 1 0 0 2 2 2 2 2 2 2 1 9 9 9 9 9 9 9 9 9 9 9 9	18 80 ds Tot 8 3 2 4 2 0 3 2 1 0 3 6 3 4 4 4 6 8 6 8 6 8 6 8 8 8 8 8 8 8 8 8 8	.8% .0% PF 3 1 1 1 4 0 4 3 3 0 0	19 4 6 10 15 0 11 6 2 3 4	1 0 1 4 1 0 2 5 0 0 0	2 0 0 1 1 0 2 1 0 0	1 3 0 1 0 0 1 1 1 0 0 0 7	Sti 0 0 0 4 2 0 0 0 1 1 9 I R	Min 32 21 29 35 0+ 22 21 4 7 7 200 Decadball ebounds

#9 Florida State vs Miami 01/18/20 12:00 p.m. at Coral Gables, Fla. (Watsco Center)													
	Florida State 83 • 1				(,						
		-,	Total	3-Ptr		Dah	ounds						
	Player			FG-FGA	FT-FTA			PF	TP	Α.	TO F	3lk S	tl Min
01	RaiOuan Grav	- 1	1-2	0-0	0-0	1	2 3	4	2	0	2		2 14
10	Malik Osborne	f	2-4	0-1	2-3	1	4 5	3	6	0	ō	1	1 31
03	Trent Forrest	9	4-9	0-0	4-4	2	1 3	1	12	5	3	1	2 39
23	M.J. Walker	9	6-15	4-9	3-3	0	0 0	3	19	2	1	1	1 23
24	Devin Vassell	9	9-16	2-5	3-4	3	8 11	1	23	5	4	2	3 37
00	RayQuan Evans		1-4	1-2	1-2	1	0 1	2	4	4	0	0	0 12
02	Anthony Polite		4-9	2-6	0-0	2	3 5	1	10	3	2	0	5 31
04	Patrick Williams		0-4	0-2	2-2	0	2 2	3	2	1	2	4	1 17
11	Nathanael Jack		0-0	0-0	0-0	0	0 0	1	0	0	1		0 1
15	Dominik Olejniczak		1-2	0-0	0-0	0	0 0	0	2	0	0		0 9
31	Wyatt Wilkes		1-4	1-3	0-0	0	1 1	1	3	1	0	0	0 11
_	Team Totals		20.60	10-28	1E 10	13		20	83	21	16	10 1	5 225
3FC	6 % 1st Half: 12-30 40.0% 6 % 1st Half: 4-11 36.4% 7 % 1st Half: 3-6 50.0% ami 79 ● 10-7, 2-5 A	6 2nd	half: 5	-33 39.4 -14 35.7 '-7 100	% OT:	4-6 1-3 5-5	66.79 33.39 100.	6 G	ame:	29-6 10-2 15-1	8 35	5.7%	Deadball Rebounds 3
			Total	3-Ptr									
							ounds						
	Player			FG-FGA	FT-FTA			PF	TP	Α.	то в	3lk S	tl Min
21	Sam Waardenburg	f	FG-FGA 3-9	FG-FGA 0-2	1-2	Off I	Def Tot 8 11	4	7	1	0	1	1 41
	Sam Waardenburg Rodney Miller	f	FG-FGA 3-9 2-4	FG-FGA 0-2 0-0	1-2 0-0	Off 1	8 11 5 8	4	7 4	1	0	1	1 41 0 25
21 14 00	Sam Waardenburg Rodney Miller Chris Lykes	c 9	FG-FGA 3-9 2-4 9-18	FG-FGA 0-2 0-0 6-10	1-2 0-0 0-3	3 3 0	8 11 5 8 0 0	4 4 1	7 4 24	1 0 2	0 1 6	1 0 2	1 41 0 25 1 42
21 14 00 01	Sam Waardenburg Rodney Miller Chris Lykes DJ Vasiljevic	g 9	3-9 2-4 9-18 6-11	0-2 0-0 6-10 4-6	1-2 0-0 0-3 3-3	3 3 0 0	8 11 5 8 0 0 3 3	4 4 1	7 4 24 19	1 0 2 1	0 1 6 2	1 0 2 0	1 41 0 25 1 42 2 40
21 14 00 01 23	Sam Waardenburg Rodney Miller Chris Lykes DJ Vasiljevic Kameron McGusty	c 9	3-9 2-4 9-18 6-11 6-10	FG-FGA 0-2 0-0 6-10 4-6 0-2	1-2 0-0 0-3 3-3 3-5	3 3 0 0	8 11 5 8 0 0 3 3 1 1	4 4 1 1 2	7 4 24 19 15	1 0 2 1 6	0 1 6 2 4	1 0 2 0	1 41 0 25 1 42 2 40 1 36
21 14 00 01 23 02	Sam Waardenburg Rodney Miller Chris Lykes DJ Vasiljevic Kameron McGusty Isaiah Wong	g 9	9-18 6-11 6-10 0-0	FG-FGA 0-2 0-0 6-10 4-6 0-2 0-0	1-2 0-0 0-3 3-3 3-5 0-0	3 3 0 0 0	8 11 5 8 0 0 3 3 1 1 2 2	4 4 1 1 2 0	7 4 24 19 15 0	1 0 2 1 6	0 1 6 2 4 2	1 0 2 0 0 0	1 41 0 25 1 42 2 40 1 36 0 2
21 14 00 01 23 02 05	Sam Waardenburg Rodney Miller Chris Lykes DJ Vasiljevic Kameron McGusty Isaiah Wong Harlond Beverly	g 9	FG-FGA 3-9 2-4 9-18 6-11 6-10 0-0 3-7	FG-FGA 0-2 0-0 6-10 4-6 0-2 0-0 1-2	1-2 0-0 0-3 3-3 3-5 0-0 1-2	0 0 0 0 0 1	0ef Tot 8 11 5 8 0 0 3 3 1 1 2 2 2 3	4 4 1 1 2 0 4	7 4 24 19 15 0 8	1 0 2 1 6 0 3	0 1 6 2 4 2 5	1 0 2 0 0 0	1 41 0 25 1 42 2 40 1 36 0 2 2 26
21 14 00 01 23 02 05	Sam Waardenburg Rodney Miller Chris Lykes DJ Vasiljevic Kameron McGusty Isaiah Wong Harlond Beverly Anthony Walker	g 9	9-18 6-11 6-10 0-0	FG-FGA 0-2 0-0 6-10 4-6 0-2 0-0	1-2 0-0 0-3 3-3 3-5 0-0	Off I	0ef Tot 8 11 5 8 0 0 3 3 1 1 2 2 2 3 1 3	4 4 1 1 2 0	7 4 24 19 15 0	1 0 2 1 6	0 1 6 2 4 2 5	1 0 2 0 0 0	1 41 0 25 1 42 2 40 1 36 0 2
21 14 00 01 23 02 05	Sam Waardenburg Rodney Miller Chris Lykes DJ Vasiljevic Kameron McGusty Isaiah Wong Harlond Beverly Anthony Walker Team	g 9	FG-FGA 3-9 2-4 9-18 6-11 6-10 0-0 3-7 0-3	FG-FGA 0-2 0-0 6-10 4-6 0-2 0-0 1-2 0-2	1-2 0-0 0-3 3-3 3-5 0-0 1-2 2-2	Off I	8 11 5 8 0 0 3 3 1 1 2 2 2 3 1 3 5 10	4 4 1 1 2 0 4 2	7 4 24 19 15 0 8 2	1 0 2 1 6 0 3	0 1 6 2 4 2 5 1	1 0 2 0 0 0	1 41 0 25 1 42 2 40 1 36 0 2 2 26 0 13
21 14 00 01 23 02 05 11 FC 3FC F	Sam Waardenburg Rodney Miller Chris Lykes DJ Vasiljevic Kameron McGusty Isaiah Wong Harlond Beverly Anthony Walker	g g q	FG-FGA 3-9 2-4 9-18 6-11 6-10 0-0 3-7 0-3 29-62 d half: 14 d half: 5-5 d half: 6 m, ßill Cov	FG-FGA 0-2 0-0 6-10 4-6 0-2 0-0 1-2 0-2 11-24 10 50.6 10 50.6 10 66.7 10 66.7 10 66.7	1-2 0-0 0-3 3-3 3-5 0-0 1-2 2-2 10-17 1% OT: 1% OT:	Off I	0ef Tot 8 11 5 8 0 0 3 3 1 1 2 2 2 3 1 3	4 4 1 1 2 0 4 2 18	7 4 24 19 15 0 8 2 79 ame:	1 0 2 1 6 0 3	0 1 6 2 4 2 5 1 3 24 2 4 2 5	1 0 2 0 0 0 0 1 4	1 41 0 25 1 42 2 40 1 36 0 2 2 26
21 14 00 01 23 02 05 11 FC 3FC F	Sam Waardenburg Rodney Miller Chris Lykes DJ Vasiljevic Kameron McGusty Lsaiah Wong Harlond Beverly Anthony Walker Team Totals % 1st Half: 11-29 37.9% % 1st Half: 41-1 36.4% 1% 1st Half: 48-50.0%	g g g q 6 2nd 6 2nd 6 2nd 6 2nd	FG-FGA 3-9 2-4 9-18 6-11 6-10 0-0 3-7 0-3 29-62 d half: 14 d half: 5-5 d half: 6 m, ßill Cov	FG-FGA 0-2 0-0 6-10 4-6 0-2 0-0 1-2 0-2 11-24 11-24 10-2 50.6 10-3 10-	1-2 0-0 0-3 3-3 3-5 0-0 1-2 2-2 10-17 1% OT: 1% OT:	Off 0 3 3 0 0 0 0 1 1 2 5 14 4-6 2-3 0-0	Def Tot 8 11 5 8 0 0 0 3 3 1 1 1 2 2 2 3 1 3 5 10 27 41 66.79 0.09	4 4 1 1 2 0 4 2 18 6 Gi 6 Gi	7 4 24 19 15 0 8 2 79	1 0 2 1 6 0 3 0 13 29-6 11-2 10-1	0 1 6 2 4 2 5 1 3 24 2 2 4 2 5 1 3 24 4 4 5 7 5 8 8 8 8 8 9 8 9 8 9 8 9 8 9 8 9 8 9 8	1 0 2 0 0 0 0 0 1 1 4 4 5.8%	1 41 0 25 24 2 40 1 36 0 2 2 2 6 0 13 7 225 Deadball Rebounds
21 14 00 01 23 02 05 11 FO 3FO F Tech	Sam Waardenburg Rodney Miller Chris Lykes DJ Vasiljevic Kameron McGusty Isaiah Wong Harlond Beverly Anthony Walker Team Totals % ist Half: 4-1 36.4% % ist Half: 4-1 36.4% isiak: Mike Roberts, Tory Hermical fools: 49 Florida Statendance: 6212	g g g q 6 2nd 6 2nd 6 2nd 6 2nd	FG-FGA 3-9 2-4 9-18 6-11 6-10 0-0 3-7 0-3 29-62 4 half: 14 4 half: 5-5 1 half: 6-6 on,Bill Cove. Miami-l	FG-FGA 0-2 0-0 6-10 4-6 0-2 0-0 1-2 0-2 11-24 11-24 1-27 51.5 10 50.6 10 50.6 1	1-2 0-0 0-3 3-3 3-5 0-0 1-2 2-2 10-17 1% OT: 1% OT:	Off E 3 3 0 0 0 0 1 2 5 14 4-6 2-3 0-0	Def Tot 8 11 5 8 0 0 3 3 1 1 2 2 2 3 1 3 5 10 27 41 66.79 66.79 0.09	4 4 1 1 2 0 4 2 18 6 Gi 6 Gi	7 4 24 19 15 0 8 2 79 aame: aame:	1 0 2 1 6 0 3 0 0 13 1 29-6 11-2 10-1	0 1 6 2 4 2 5 1 3 24 2 4 4 2 5 1 3 24 4 5 7 5 8 8 8 8 8 8 8 8 9 8 8 8 8 8 8 8 8 8 8	1 0 2 0 0 0 0 0 0 1 4 4 5.8%	1 41 0 25 1 42 2 40 1 36 0 2 2 2 2 0 13 7 225 Deadball Rebounds 3
21 14 00 01 23 02 05 11 FO 3FO F Tech	Sam Waardenburg Rodney Miller Chris Lykes DJ Vasiljevic Kameron McGusty Lsaiah Wong Harfond Beverly Anthony Walker Team 7 Totals 9% 1st Half: 11-29 37.9% 9% 1st Half: 4-11 36.4% 1% 1st Half: 1-29 17.9% 1% 1st Half: 1-29 17	g g g g q q s 2nd 6 2nd 6 2nd e-None	FG-FGA 3-9 2-4 9-18 6-11 6-10 0-0 3-7 0-3 29-62 3 half: 14 4 half: 5 4 half: 6 9 half: 6 9 half: 6 9 half: 6	FG-FGA 0-2 0-0 6-10 4-6 0-2 0-0 1-2 0-2 11-24 -27 51.9 10 50.0 -9 66.7 ington, Jr. None.	1-2 0-0 0-3 3-3 3-5 0-0 1-2 2-2 10-17 1% OT: 1% OT:	Off I 3 3 0 0 0 0 1 2 5 14 4-6 2-3 0-0	Def Tot 8 11 5 8 0 0 0 3 3 1 1 1 2 2 2 3 1 3 5 10 27 41 66.79 0.09	4 4 1 1 2 0 4 2 18 6 Gi 6 Gi	7 4 24 19 15 0 8 2 79	1 0 2 1 6 0 3 0 0 13 1 29-6 11-2 10-1	0 1 6 2 4 2 5 1 3 24 2 2 4 2 5 1 3 24 4 4 5 7 5 8 8 8 8 8 9 8 9 8 9 8 9 8 9 8 9 8 9 8	1 0 2 0 0 0 0 0 1 1 4 4 5.8%	1 41 0 25 24 2 40 1 36 0 2 2 2 6 0 13 7 225 Deadball Rebounds

Official Basketball Box Score -- Game Totals -- Final Statistics

Miami vs #8 Duke 01/21/20 9:00 p.m. at Durham, N.C. (Cameron Indoor Stadium)															
Miami 59 ◆ 10-8, 2-6 ACC															
114	ami 59 • 10-6, 2-6 A	L.C	Total	3-Ptr		D - 1	nun								
	Player			FG-FGA	I				PF	TP		то	ъ.	cul	Min
-	Sam Waardenburg	f	n-2	0-1	0-0	2	3	5	0	0	- A	0	O IK	2	29
1			4-8	0-0	5-6	4		13	3	13	0	1	0	0	29
9		c	3-13	1-4	2-2	0	1	13	1	13	0	1	0	1	26
1		9	5-11	2-6	0-0	0	3	3	0	12	0	3	0	0	28
3	Kameron McGustv	9	3-10	1-3	6-6	0	4	4	1	13	1	3	0	1	27
	Isaiah Wong	9	2-7	0-0	4-6	1	0	1	1	8	0	1	0	2	15
5	Harlond Beverly		0-6	0-3	0-0	1	1	2	2	0	3	3	0	0	21
1	Anthony Walker		1-3	0-1	2-2	3	1	4	2	4	0	0	1	1	24
3	Filippos Gkogkos		0-0	0-0	0-0	ő	Ô	ol	õ	ö	0	0	Ô	ô	1
5			0-0	0-0	0-0	0	0	0	0	0	0	1	0	0	2
-	Team		0.0	0 0	0.0	1	1	2			-	-	-	-	-
_	Totals		18-60	4-18	19-22				10	59	6	13	1	7	200
	% 1st Half: 10-36 27.8%		half 8			•			0%		_		-		headhall
	6 % 1st Half: 10-36 27.8% 6 % 1st Half: 1-10 10.0%			-24 33.1 I-8 37.5		ne: 1			2%						Deadball ebounds
	6 % 1st Half: 3-4 75.0%		half: 16			ne: 1									3
8	Duke 89 • 16-3, 6-2	ACC		3. Dtr		Dah	nun	1e							
	Player		Total FG-FGA	3-Ptr FG-FGA		Off		Tot	PF	TP		то			Min
,	Player Matthew Hurt	f	Total FG-FGA 8-11	FG-FGA 4-7	2-3	Off 1	Def 5	Tot 6	3	22	1	0	3	0	24
1	Player Matthew Hurt Vernon Carey	f	Total FG-FGA 8-11 3-9	FG-FGA 4-7 0-1	2-3 5-7	Off 1	Def 5	Fot 6	3	22 11	1 3	0	3	0	24 24
1 1 2	Player Matthew Hurt Vernon Carey Cassius Stanley	f c g	Total FG-FGA 8-11 3-9 4-10	FG-FGA 4-7 0-1 1-4	2-3 5-7 0-0	Off 1 1	5 5 0	6 6 1	3 3 3	22 11 9	1 3 2	0 1 3	0 0	0 0 0	24 24 31
1 1 2 3	Player Matthew Hurt Vernon Carey Cassius Stanley Tre Jones	f c g	Total FG-FGA 8-11 3-9 4-10 6-13	FG-FGA 4-7 0-1 1-4 2-4	2-3 5-7 0-0 2-2	0ff 1 1 1 0	5 5 0 6	6 6 1 6	3 3 3	22 11 9 16	1 3 2 6	0 1 3	3 0 0	0 0 0 1	24 24 31 35
1 1 2 3 4	Player Matthew Hurt Vernon Carey Cassius Stanley Tre Jones Jordan Goldwire	f c g	Total FG-FGA 8-11 3-9 4-10	FG-FGA 4-7 0-1 1-4	2-3 5-7 0-0	Off 1 1	5 5 0	6 6 1	3 3 1 3	22 11 9 16 4	1 3 2	0 1 3	0 0	0 0 0	24 24 31
1 1 2 3 4 2	Player Matthew Hurt Vernon Carey Cassius Stanley Tre Jones Jordan Goldwire Javin DeLaurier	f c g	Total FG-FGA 8-11 3-9 4-10 6-13 2-3	FG-FGA 4-7 0-1 1-4 2-4 0-1	2-3 5-7 0-0 2-2 0-0	Off 1 1 1 0 3	5 5 0 6 2	6 6 1 6 5	3 3 3	22 11 9 16	1 3 2 6 5	0 1 3 1	0 0 0	0 0 0 1 2	24 24 31 35 34
# 1 1 2 3 4 2 3	Player Matthew Hurt Vernon Carey Cassius Stanley Tre Jones Jordan Goldwire	f c g	Total FG-FGA 8-11 3-9 4-10 6-13 2-3 2-2	FG-FGA 4-7 0-1 1-4 2-4 0-1 0-0	2-3 5-7 0-0 2-2 0-0 1-1	Off 1 1 1 0 3 2	5 5 0 6 2 7	Tot 6 6 1 6 5	3 3 3 1 3	22 11 9 16 4 5	1 3 2 6 5	0 1 3 1 0 4	3 0 0 0 0 0	0 0 1 2	24 24 31 35 34 14
1 1 2 3 4 2	Player Matthew Hurt Vernon Carey Cassius Stanley Tre Jones Jordan Goldwire Javin DeLaurier Joey Baker	f c g	Total FG-FGA 8-11 3-9 4-10 6-13 2-3 2-2 3-8	FG-FGA 4-7 0-1 1-4 2-4 0-1 0-0 3-5	2-3 5-7 0-0 2-2 0-0 1-1 0-0	Off 1 1 1 0 3 2	5 5 0 6 2 7	Fot 6 6 1 6 5 9 2	3 3 1 3 3 2	22 11 9 16 4 5	1 3 2 6 5 0	0 1 3 1 0 4 0	3 0 0 0 0 0 2	0 0 0 1 2 0	24 24 31 35 34 14
1 1 2 3 4 2 3 5	Player Matthew Hurt Vernon Carey Cassius Stanley Tre Jones Jordan Goldwire Javin DeLaurier Joey Baker Alex O'Connell Jack White Justin Robinson	f c g	Total FG-FGA 8-11 3-9 4-10 6-13 2-3 2-2 3-8 4-5 2-3 0-0	FG-FGA 4-7 0-1 1-4 2-4 0-1 0-0 3-5 0-1	2-3 5-7 0-0 2-2 0-0 1-1 0-0 0-0	0ff 1 1 0 3 2 1 0 0 0	5 5 0 6 2 7 1 0	6 6 1 6 5 9 2 0	3 3 1 3 3 2 0 2	22 11 9 16 4 5 9 8 5 0	1 3 2 6 5 0 0 0 0	0 1 3 1 0 4 0 1 0	3 0 0 0 0 2 0 0 2	0 0 0 1 2 0 0 1 1	24 24 31 35 34 14 12 5 18
# 1 1 2 3 4 4 2 3 5 1	Player Matthew Hurt Vernon Carey Cassius Stanley Tre Jones Jordan Goldwire Javin DeLaurier Joey Baker Alex O'Connell Jack White	f c g	Total FG-FGA 8-11 3-9 4-10 6-13 2-3 2-2 3-8 4-5 2-3	FG-FGA 4-7 0-1 1-4 2-4 0-1 0-0 3-5 0-1 1-2	2-3 5-7 0-0 2-2 0-0 1-1 0-0 0-0	Off 1 1 1 0 3 2 1 0 0 0	5 5 0 6 2 7 1 0 1	Fot 6 6 1 6 5 9 2 0 1 1	3 3 1 3 3 2 0 2	22 11 9 16 4 5 9 8 5	1 3 2 6 5 0 0 0	0 1 3 1 0 4 0 1	3 0 0 0 0 2 0 0 2	0 0 0 1 2 0 0 1 1	24 24 31 35 34 14 12 5
# 1 1 2 3 4 4 2 3 5 1	Player Matthew Hurt Vernon Carey Cassius Stanley Tre Jones Jordan Goldwire Javin DeLaurier Joey Baker Alex O'Connell Jack White Justin Robinson	f c g	Total FG-FGA 8-11 3-9 4-10 6-13 2-3 2-2 3-8 4-5 2-3 0-0	FG-FGA 4-7 0-1 1-4 2-4 0-1 0-0 3-5 0-1 1-2 0-0	2-3 5-7 0-0 2-2 0-0 1-1 0-0 0-0 0-0 0-0	0ff 1 1 1 0 3 2 1 0 0 0 0 0	5 5 0 6 2 7 1 0 1 1 0	Fot 6 6 1 6 5 9 2 0 1 1 0 2	3 3 1 3 3 2 0 2 0	22 11 9 16 4 5 9 8 5 0	1 3 2 6 5 0 0 0 0	0 1 3 1 0 4 0 1 0 0	3 0 0 0 0 2 0 0 2 0	0 0 0 1 2 0 0 1 1 0	24 24 31 35 34 14 12 5 18 2
# 1 1 2 3 4 4 2 3 5 1	Player Matthew Hurt Vernon Carey Cassius Stanley Tre Jones Jordan Goldwire Javin DeLaurier Joey Baker Alex O'Connell Jack White Justin Robinson Mike Buckmire	f c g	Total FG-FGA 8-11 3-9 4-10 6-13 2-3 2-2 3-8 4-5 2-3 0-0	FG-FGA 4-7 0-1 1-4 2-4 0-1 0-0 3-5 0-1 1-2 0-0	2-3 5-7 0-0 2-2 0-0 1-1 0-0 0-0 0-0	0ff 1 1 1 0 3 2 1 0 0 0 0 0	5 5 0 6 2 7 1 0 1 1 0	Fot 6 6 1 6 5 9 2 0 1 1 0 2	3 3 1 3 3 2 0 2	22 11 9 16 4 5 9 8 5 0	1 3 2 6 5 0 0 0 0	0 1 3 1 0 4 0 1 0	3 0 0 0 0 2 0 0 2	0 0 0 1 2 0 0 1 1	24 24 31 35 34 14 12 5 18 2
# 1 1 2 3 4 2 3 5 1 0	Player Matthew Hurt Vernon Carey Cassius Stanley Tre Jones Jordan Goldwire Javin DeLaurier Joey Baker Alex O'Connell Jack White Justin Robinson Mike Buckmire Team	f c g g	Total FG-FGA 8-11 3-9 4-10 6-13 2-3 2-2 3-8 4-5 2-3 0-0	FG-FGA 4-7 0-1 1-4 2-4 0-1 0-0 3-5 0-1 1-2 0-0 0-0	2-3 5-7 0-0 2-2 0-0 1-1 0-0 0-0 0-0 0-0 10-13	0ff 1 1 1 0 3 2 1 0 0 0 0 0	5 5 0 6 2 7 1 0 1 1 0 2	Tot 6 6 6 1 6 5 9 2 0 1 1 0 0 2 3 9	3 3 1 3 3 2 0 2 0	22 11 9 16 4 5 9 8 5 0	1 3 2 6 5 0 0 0 0	0 1 3 1 0 4 0 1 0 0	3 0 0 0 0 2 0 0 2 0	0 0 0 1 2 0 0 1 1 0 0	24 24 31 35 34 14 12 5 18 2
1 1 2 3 4 4 2 3 5 1 1 1	Player Matthew Hurt Vernon Carey Cassius Stanley Tre Jones Jordan Goldwire Javin DeLaurier Joey Baker Alex O'Connell Jack White Justin Robinson Mike Buckmire Team Totals % 1st Half: 17-33 51.5% % 1st Half: 17-31 52.9%	f c 9 9 9 9 2no	Total FG-FGA 8-11 3-9 4-10 6-13 2-3 2-2 3-8 4-5 2-3 0-0 0-0	FG-FGA 4-7 0-1 1-4 2-4 0-1 0-0 3-5 0-1 1-2 0-0 0-0 11-25	2-3 5-7 0-0 2-2 0-0 1-1 0-0 0-0 0-0 0-0 0-0 10-13	Off 1 1 1 0 3 2 1 0 0 0 0 0 0	Def '5 5 0 6 2 7 1 0 1 1 0 2 30 4-64 1-25	Tot 6 6 6 1 6 5 9 2 0 1 1 0 2 39 53. 44	3 3 3 1 3 2 0 2 0 0 2 0 0	22 11 9 16 4 5 9 8 5 0	1 3 2 6 5 0 0 0 0	0 1 3 1 0 4 0 1 0 0	3 0 0 0 0 2 0 0 2 0	0 0 0 1 2 0 0 1 1 0 0	24 24 31 35 34 14 12 5 18 2 1
1 1 2 3 4 4 2 3 5 1 1 1	Player Matthew Hurt Vermon Carey Cassius Stanley Tre Jones Jordan Goldwire Javin DeLaurier Joey Baker Alex O'Connell Jack White Justin Robinson Mike Buckmire Team Totals % 1st Half: 17-33 51.5%	f c 9 9 9 9 2no	Total FG-FGA 8-11 3-9 4-10 6-13 2-3 2-2 3-8 4-5 2-3 0-0 0-0	FG-FGA 4-7 0-1 1-4 2-4 0-1 0-0 3-5 0-1 1-2 0-0 0-0 11-25	2-3 5-7 0-0 2-2 0-0 1-1 0-0 0-0 0-0 0-0 0-0 10-13	Off 1 1 1 0 3 2 1 0 0 0 0 0	Def '5 5 0 6 2 7 1 0 1 1 0 2 30 4-64 1-25	Tot 6 6 6 1 6 5 9 2 0 1 1 0 2 39 53. 44	3 3 3 1 3 2 0 2 0 0 2 0 0	22 11 9 16 4 5 9 8 5 0	1 3 2 6 5 0 0 0 0	0 1 3 1 0 4 0 1 0 0	3 0 0 0 0 2 0 0 2 0	0 0 0 1 2 0 0 1 1 0 0	24 24 31 35 34 14 12 5 18 2 1
# 1 1 2 3 4 4 2 3 5 1 0 1 FG	Player Matthew Hurt Vernon Carey Cassius Stanley Tre Jones Jordan Goldwire Javin DeLaurier Joey Baker Alex O'Connell Jack White Justin Robinson Mike Buckmire Team Totals % 1st Half: 17-33 51.5% % 1st Half: 17-31 52.9%	f c g g g g g	Total FG-FGA 8-11 3-9 4-10 6-13 2-3 2-2 3-8 4-5 2-3 0-0 0-0 34-64 d half: 17 d half: 2 d half: 5 d half: 5	FG-FGA 4-7 0-1 1-4 2-4 0-1 0-0 3-5 0-1 1-2 0-0 0-0 11-25 7-31 54.8 1-8 25.6 1-6 83.3	2-3 5-7 0-0 2-2 0-0 1-1 0-0 0-0 0-0 0-0 0-0 10-13	Off 1 1 1 0 3 2 1 0 0 0 0 0	Def '5 5 0 6 2 7 1 0 1 1 0 2 30 4-64 1-25	Tot 6 6 6 1 6 5 9 2 0 1 1 0 2 39 53. 44	3 3 3 1 3 2 0 2 0 0 2 0 0	22 11 9 16 4 5 9 8 5 0	1 3 2 6 5 0 0 0 0	0 1 3 1 0 4 0 1 0 0	3 0 0 0 0 2 0 0 2 0	0 0 0 1 2 0 0 1 1 0 0	24 24 31 35 34 14 12 5 18 2 1
1 1 1 2 3 4 4 2 3 5 1 1 1 1 1 1 1 1 1 1 1 1 1 1 1 1 1 1	Player Matthew Hurt Vernon Carey Cassius Stanley Tre Jones Jordan Goldwire Jordan Goldwire Jordan Goldwire Jordan Goldwire Jordan Goldwire Jordan Goldwire Josep Saker Alex O'Connell Jack White Justin Robinson Mike Buckmire Team Totals % 1st Half: 17-33 51.59% % 1st Half: 17-33 51.59% % 1st Half: 5-7 71.4% Lidat: Ted Velentins, Jeff And	f c g g g g g g g g g g g g g g g g g g	Total FG-FGA 8-11 3-9 4-10 6-13 2-3 2-3 3-8 4-5 2-3 0-0 0-0 34-64 I half: 17 I half: 2 I half: 2	FG-FGA 4-7 0-1 1-4 2-4 0-1 0-0 3-5 0-1 1-2 0-0 0-0 11-25 7-31 54.8 1-8 25.6 1-6 83.3	2-3 5-7 0-0 2-2 0-0 1-1 0-0 0-0 0-0 0-0 0-0 10-13	Off 1 1 1 0 3 2 1 0 0 0 0 0	Def '5 5 0 6 2 7 1 0 1 1 0 2 30 4-64 1-25	Tot 6 6 6 1 6 5 9 2 0 1 1 0 2 39 53. 44	3 3 3 1 3 2 0 2 0 0 2 0 0	22 11 9 16 4 5 9 8 5 0	1 3 2 6 5 0 0 0 0 1	0 1 3 1 0 4 0 1 0 0	3 0 0 0 0 2 0 0 2 0	0 0 0 1 2 0 0 1 1 0 0	24 24 31 35 34 14 12 5 18 2 1
1 1 1 2 3 4 4 2 3 5 1 1 1 1 1 1 1 1 1 1 1 1 1 1 1 1 1 1	Player Matthew Hurt Vermon Carey Cassius Stanley Tre Jones Jordan Goldwire Javin DeLaurier Joey Baker Alex O'Connell Justin Robinson Mike Buckmire Team Weist Half: 17-33 51.5% % 1st Half: 17-37 52.9% % 1st Half: 57-7 71.4%	f c g g g g g g g g g g g g g g g g g g	Total FG-FGA 8-11 3-9 4-10 6-13 2-3 2-3 3-8 4-5 2-3 0-0 0-0 34-64 I half: 17 I half: 2 I half: 2	FG-FGA 4-7 0-1 1-4 2-4 0-1 0-0 3-5 0-1 1-2 0-0 0-0 11-25 7-31 54.8 1-8 25.6 1-6 83.3	2-3 5-7 0-0 2-2 0-0 1-1 0-0 0-0 0-0 0-0 0-0 10-13	Off 1 1 1 0 3 2 1 0 0 0 0 0	Def '5 5 0 6 2 7 1 0 1 1 0 2 30 4-64 1-25	Tot 6 6 6 1 6 5 9 2 0 1 1 0 2 39 53. 44	3 3 3 1 3 2 0 2 0 0 2 0 0	22 11 9 16 4 5 9 8 5 0	1 3 2 6 5 0 0 0 0 1	0 1 3 1 0 4 0 1 0 0	3 0 0 0 0 2 0 0 2 0	0 0 0 1 2 0 0 1 1 0 0	24 24 31 35 34 14 12 5 18 2 1
1 1 2 3 4 2 3 5 1 0 1 FG echtte	Player Matthew Hurt Vermon Carey Cassius Stanley Tree Jones Jordan Goldwire Joavin Delaurier Joey Balker Joey Salker Joey Salk	f c g g g g g g g g s 2ncc s 2ncc s 2ncc erson, 8 Duke	Total FG-FGA 8-11 3-9 4-10 6-13 2-3 3-8 4-5 2-3 0-0 0-0 34-64 i half: 17 i half: 2 i half: 5 Roger Ayre-None.	FG-FGA 4-7 0-1 1-4 2-4 0-1 0-0 3-5 0-1 1-2 0-0 0-0 11-25 7-31 54.8 -8 25.6 -6 83.3 ers	2-3 5-7 0-0 2-2 0-0 1-1 0-0 0-0 0-0 0-0 0-0 10-13	Off 1 1 1 0 3 2 1 0 0 0 0 0	Def '5 5 0 6 2 7 1 0 1 1 0 2 30 4-64 1-25	Tot 6 6 6 1 6 5 9 2 0 1 1 0 2 39 53. 44	3 3 3 1 3 2 0 2 0 0 2 0 0	22 11 9 16 4 5 9 8 5 0 0	1 3 2 6 5 0 0 0 0 1 0	0 1 3 1 0 4 0 0 1 1 0 0 0	3 0 0 0 0 2 0 0 2 0 0 7	0 0 0 1 2 0 0 1 1 1 0 0	24 24 31 35 34 14 12 5 18 2 1
1 1 2 3 4 2 3 5 1 0 FG FF ffice ech	Player Matthew Hurt Vernon Carey Cassius Stanley Tre Jones Jordan Goldwire Jordan Goldwire Jordan Goldwire Jordan Goldwire Jordan Goldwire Jordan Goldwire Josep Saker Alex O'Connell Jack White Justin Robinson Mike Buckmire Team Totals % 1st Half: 17-33 51.59% % 1st Half: 17-33 51.59% % 1st Half: 5-7 71.4% Lidat: Ted Velentins, Jeff And	f c g g g g g g g g g g g g g g g g g g	Total FG-FGA 8-11 3-9 4-10 6-13 2-3 2-2 3-8 4-5 2-3 0-0 0-0 34-64 i half: 2 i half: 5 Roger Ayri-None.	FG-FGA 4-7 0-1 1-4 2-4 0-1 0-0 3-5 0-1 1-2 0-0 0-0 11-25 7-31 54.8 1-8 25.6 1-6 83.3	2-3 5-7 0-0 2-2 0-0 1-1 0-0 0-0 0-0 0-0 0-0 10-13	Off 1 1 1 0 3 2 1 0 0 0 0 0 0 0 0 0 0 0 0 1 1 1 1 1 1	Def '5 5 0 6 2 7 1 0 1 1 0 2 30 4-64 1-25	Tot 6 6 6 1 6 5 9 2 0 1 1 0 2 39 53. 44. 76.	3 3 3 1 3 3 2 0 0 2 0 0 0	22 11 9 16 4 5 9 8 5 0	1 3 2 6 5 0 0 0 0 1 0	0 1 3 1 0 4 0 1 0 0	3 0 0 0 0 2 0 0 0 2 0 0 7	0 0 0 1 2 0 0 0 1 1 0 0 0 5 ER	24 24 31 35 34 14 12 5 18 2 1

BOX SCORES

01/25/20 12:00 p.m. at Chapel Hill, N.C. (Dean E. Smith Center)														
Miami 71 • 10-9, 2-7 A	cc	Total	3-Ptr		Dob	nunc	10							
es Player				FT-FTA				PF	тр	Α	TO	DII.	Stil	Min
Player Sam Waardenburg		0-4	0-2	2-2	1	1	2	0	2	2	0	1	1	27
	f	6-8	0-2	1-1	0	4	4	3	13	0	1	2	0	30
	c	3-13	2-9	0-0	0	2	2	0	8	0	0	0	0	30
DJ Vasiljevic Isajah Wong	9	6-11	2-9	5-5	0	2	2	2	19	3	2	1	0	35
5 Harlond Beverly		3-9	0-2	3-4	0	3	3	2	9	2	4	0	0	35
	9	4-8	1-4	5-5	0	3	3	3	14	0	2	0	1	25
		0-2	0-0	0-0	0	0	0	0	0	0	0	0	1	6
13 Filippos Gkogkos 15 Willie Herenton		2-3	1-1	1-1	0	2	2	0	6	1	0	0	1	10
15 Willie Herenton Team		2-3	1-1	1-1	1	2	3	U	ь	1	1	U	-1	10
Totals		24-58	6-24	17-18	2		21	10	71	8	10	4	4	200
IULdis		24-58	0-24	17-18	- 2	19	21	10	/1	8	10	4	4	200
FG % 12t Half: 11-28 39.3%. 2nd Half: 13-30 43.3%. Game: 24-59. 41.4% Deschall 3FG % 12t Half: 1-14 7.1%. 2nd Half: 5-10 50.0% Game: 6-24 25.0% Rebounds FT % 12t Half: 45 80.0% 2nd End Half: 13-11 100.0 Game: 17-18 94.4% 12. North Carolina 94 • 9-10, 2-6 ACC														
		Total	3-Ptr			ounc								
Player				FT-FTA				PF	TP		TO		StI	Min
s Armando Bacot	f	8-11	0-0	3-3	2		12	2	19	7	1	2	0	32
15 Garrison Brooks	f	7-11	0-1	0-1	1	4	5	3	14	2	0	0	0	27
1 Leaky Black	9	1-7	1-3	0-0	0	5	5	2	3	6	2	0	3	27
3 Andrew Platek	9	3-7	1-3	0-0	0	1	1	0	7	4	1	0	0	27
14 Brandon Robinson	9	11-16	6-10	1-2	3	0	3	2	29	4	1	0	2	32
11 Shea Rush		0-1	0-1	0-0	0	0	0	1	0	0	1	1	0	2
22 Walker Miller		0-0	0-0	0-0	0	2	2	0	0	0	1	0	0	
25 Caleb Ellis		0-0	0-0	0-0	0	0	0	1	0	0	0	0		2
30 K.J. Smith		0-0 4-8	0-0 1-2	0-0	0	2	2	1	9	3	2	0	0	11
		0-0	0-0	0-0	0	1	1	0	0	0	1	0	0	1/
			0-0	0-0	0	0	0	0	0	1	0	0	0	2
34 Robbie O'Han													0	2
Robbie O'Han Ryan McAdoo		0-0	0.0	0.0		0								
Robbie O'Han Ryan McAdoo Brandon Huffman		2-2	0-0	0-0	1	0	1	0	4	0	0	0		1.5
Robbie O'Han Ryan McAdoo Ryan Huffman Christian Keeling			0-0 1-3	0-0	1	1	2	3	9	1	1	0	1	15
Robbie O'Han Ryan McAdoo Brandon Huffman		2-2			1									15
Robbie O'Han Ryan McAdoo Parandon Huffman Christian Keeling Team Totals FG % 1st Half: 22-40 55.09	2no	2-2 4-6 40-69 half: 18 half: 4	1-3	0-0 4-6 1% Gar 1% Gar	1 0 10 10 ne: 4	1 2 31 0-69	2 41 58 43	18		1			6	200 eadball abounds 0,1
Robbie O'Han Ryan McAdoo Ryan McAdoo Brandon Huffman Christian Keeling Team Totals FG % 1st Half: 22-40 55.0% 3FG % 1st Half: 6-14 42.99	2ni 2ni ephen	2-2 4-6 40-69 half: 18 half: 4 half: 3 s,Ron Gro arolina-No	1-3 10-23 -29 62.1 -9 44.4 -5 60.0	0-0 4-6 1% Gar 1% Gar	1 0 10 10 ne: 4	1 2 31 0-69 0-23	2 41 58 43	3 18 .0%	9	32	1	ō	6 R	200 leadball
Second S	2nd 2nd ephen orth Ca	2-2 4-6 40-69 half: 18 half: 4 half: 3 s,Ron Gro srolina-No	1-3 10-23 -29 62.1 -9 44.4 -5 60.0 over ne.	0-0 4-6 1% Gar 1% Gar	1 0 10 ne: 4 ne: 1	1 2 31 0-69 0-23	2 2 41 58 43 66	18 .0% .5% .7%	94	32	12	0 4	6 R	200 leadball



Miami Player High/Low Analysis (as of Jan 25, 2020) All games

Miami - INDIVIDUAL GAME HIGHS

Points	28		Kameron McGusty vs Coppin State (12/21/19)
Tomes	28		Chris Lykes at Illinois (12/02/19)
	27		Chris Lykes at Clemson (12/31/19)
	25		DJ Vasiljevic vs Missouri State (11/21/19)
	24		Chris Lykes vs #9 Florida State (01/18/20)
Field Goals Made	11		Chris Lykes at Illinois (12/02/19)
Tiela Goals Tiaac	10		Chris Lykes at Clemson (12/31/19)
Field Goal Att.	18		Chris Lykes vs #9 Florida State (01/18/20)
. 10.4 004. 7 100.	18		Kameron McGusty at Clemson (12/31/19)
FG Pct (min 5 made)	.833	(5-6)	DJ Vasiljevic vs Alabama A&M (12/14/19)
,	.833	(5-6)	Rodney Miller vs Florida Atlantic (11/08/19)
3-Point FG Made	6	,	Chris Lykes vs #9 Florida State (01/18/20)
	6		DJ Vasiljevic at Illinois (12/02/19)
3-Point FG Att.	11		DJ Vasiljevic at #13/11 Louisville (01/07/20)
	11		DJ Vasiljevic vs Coppin State (12/21/19)
3-Pt FG Pct (min 2 made)	.833	(5-6)	DJ Vasiljevic vs Alabama A&M (12/14/19)
	.714	(5-7)	Kameron McGusty vs Coppin State (12/21/19)
Free Throws Made	8		Chris Lykes at #13/11 Louisville (01/07/20)
	8		DJ Vasiljevic vs Coppin State (12/21/19)
Free Throw Att.	9		Sam Waardenburg vs Alabama A&M (12/14/19)
	9		Chris Lykes at Illinois (12/02/19)
FT Pct (min 3 made)	1.000	(8-8)	Chris Lykes at #13/11 Louisville (01/07/20)
	1.000	(8-8)	DJ Vasiljevic vs Coppin State (12/21/19)
	1.000	(7-7)	Chris Lykes at NC State (01/15/20)
	1.000	(6-6)	Kameron McGusty at #8 Duke (01/21/20)
	1.000	(5-5)	Isaiah Wong at North Carolina (01/25/20)
	1.000	(5-5)	Anthony Walker at North Carolina (01/25/20)
	1.000	(5-5)	DJ Vasiljevic at Clemson (12/31/19)
	1.000	(4-4)	Chris Lykes vs #2 Duke (01/04/20)
	1.000	(4-4)	Chris Lykes vs Temple (12/17/19)
	1.000	(4-4)	Harlond Beverly vs Missouri State (11/21/19)
	1.000	(4-4)	Kameron McGusty vs Quinnipiac (11/16/19)
	1.000	(3-3)	DJ Vasiljevic vs #9 Florida State (01/18/20)
	1.000	(3-3)	DJ Vasiljevic vs Missouri State (11/21/19)
Rebounds	13		Rodney Miller at #8 Duke (01/21/20)
	11		Sam Waardenburg vs #9 Florida State (01/18/20)
	11		Sam Waardenburg vs Coppin State (12/21/19)
	11		Sam Waardenburg vs Florida Atlantic (11/08/19)
Assists	6		Kameron McGusty vs #9 Florida State (01/18/20)
	6		Harlond Beverly vs Coppin State (12/21/19)
Charle	6		Chris Lykes vs Temple (12/17/19)
Steals	5		Chris Lykes vs Temple (12/17/19)
Display Chata	4		Chris Lykes at Illinois (12/02/19)
Blocked Shots	3		Sam Waardenburg vs Temple (12/17/19)
Tumpovona	3		Anthony Walker vs UConn (11/24/19)
Turnovers	6		Chris Lykes vs #9 Florida State (01/18/20)
	6		Kameron McGusty vs #2 Duke (01/04/20)
Fouls	6		Chris Lykes vs Florida (11/22/19)
louis	5 5		Chris Lykes vs Pittsburgh (01/12/20) Keith Stone at Clemson (12/31/19)
	5		Keith Stone vs Temple (12/17/19)
Minutes	43		DJ Vasiljevic at Clemson (12/31/19)
imuces	42		Chris Lykes vs #9 Florida State (01/18/20)
	74		Child Lynds vs π) Horida State (01/10/20)

41	Sam Waardenburg vs #9 Florida State (01/18/20)
41	Chris Lykes at Clemson (12/31/19)
41	Kameron McGusty at Clemson (12/31/19)

Miami Team High/Low Analysis (as of Jan 21, 2020) All games

Miami - TEAM GAME HIGHS

88 ALABAMA A&M (12/14/19) 81 at Illinois (12/02/19) 80 QUINNIPIAC (11/16/19) 79 #9 FLORIDA STATE (01/18/20) 79 at UCF (11/12/19) FIELD GOALS MADE 32 at Illinois (12/02/19) 30 vs Temple (12/17/19)
80 QUINNIPIÀC (11/16/19) 79 #9 FLORIDA STATE (01/18/20) 79 at UCF (11/12/19) FIELD GOALS MADE 32 at Illinois (12/02/19)
79 #9 FLORIDA STATE (01/18/20) 79 at UCF (11/12/19) FIELD GOALS MADE 32 at Illinois (12/02/19)
79 at UCF (11/12/19) FIELD GOALS MADE 32 at Illinois (12/02/19)
FIELD GOALS MADE 32 at Illinois (12/02/19)
30 VS LAMNIA (17/17/19)
30 QUINNIPIAC (11/16/19)
30 FLORIDA ATLANTIC (11/08/19)
30 #5 LOUISVILLE (11/05/19)
FIELD GOAL ATTEMPTS 72 QUINNIPIAC (11/16/19)
69 #5 LOUISVILLE (11/05/19)
FIELD GOAL PERCENTAGE .593 (32-54) at Illinois (12/02/19)
.529 (27-51) PITTSBURGH (01/12/20)
3 PT FIELD GOALS MADE 18 COPPIN STATE (12/21/19)
12 QUINNIPIAC (11/16/19)
3 PT FG ATTEMPTS 38 COPPIN STATE (12/21/19)
31 at #13/11 Louisville (01/07/20)
3 PT FG PERCENTAGE .556 (10-18) at Illinois (12/02/19)
.474 (18-38) COPPIN STATE (12/21/19)
FREE THROWS MADE 22 ALABAMA A&M (12/14/19)
20 at NC State (01/15/20)
FREE THROW ATTEMPTS 30 ALABAMA A&M (12/14/19)
25 at NC State (01/15/20)
FREE THROW PERCENTAGE .900 (9-10) at Clemson (12/31/19)
.889 (8-9) QUINNIPIAC (11/16/19)
REBOUNDS 45 QUINNIPIAC (11/16/19)
41 #9 FLORIDA STATE (01/18/20)
ASSISTS 16 COPPIN STATE (12/21/19)
16 ALABAMA A&M (12/14/19)
16 at UCF (11/12/19)
STEALS 9 vs Temple (12/17/19)
8 FLORIDA ATLANTIC (11/08/19)
BLOCKED SHOTS 7 PITTSBURGH (01/12/20)
7 ALABAMA A&M (12/14/19)
TURNOVERS 24 #9 FLORIDA STATE (01/18/20)
17 COPPIN STATE (12/21/19)
FOULS 21 at Illinois (12/02/19)
18 #9 FLORIDA STATE (01/18/20)
18 vs Missouri State (11/21/19)



Miami Season Schedule/Results & Leaders (as of Jan 25, 2020) All games

RECORD:	OVERALL	HOME	AWAY	NEUTRAL
ALL GAMES	10-9	5-3	3-4	2-2
CONFERENCE	2-7	1-3	1-4	0-0
NON-CONFERENCE	8-2	4-0	2-0	2-2

Date	Opponent		Score		Att.	High Points	High Rebounds
11/05/19	*#5 LOUISVILLE		74-87	L	7576	(18)Chris Lykes	(9)Rodney Miller
11/08/19	FLORIDA ATLANTIC	W	74-60		5168	(15)Chris Lykes	(11)Sam Waardenburg
11/12/19	at UCF	W	79-70		7514	(17)Kameron McGusty	(10)Kameron McGusty
11/16/19	QUINNIPIAC	W	80-52		4882	(22)Kameron McGusty	(10)DJ Vasiljevic
11/21/19	#vs Missouri State	W	74-70		2914	(25)DJ Vasiljevic	(8)Rodney Miller
11/22/19	#vs Florida		58-78	L	3245	(16)Chris Lykes	(5)Sam Waardenburg
							(5)Kameron McGusty
11/24/19	#vs UConn		55-80	L	3122	(11)DJ Vasiljevic	(5)Sam Waardenburg
12/02/19	+at Illinois	W	81-79		11819	(28)Chris Lykes	(8)Sam Waardenburg
12/14/19	ALABAMA A&M	W	88-74		4649	(21)Kameron McGusty	(9)Sam Waardenburg
12/17/19	&vs Temple	W	78-77		5064	(17)Chris Lykes	(10)Kameron McGusty
12/21/19	COPPIN STATE	W	91-60		4963	(28)Kameron McGusty	(11)Sam Waardenburg
12/31/19	*at Clemson	Wot	73-68		5549	(27)Chris Lykes	(9)Keith Stone
01/04/20	*#2 DUKE		62-95	L	7049	(12)Kameron McGusty	(6)Sam Waardenburg
01/07/20	*at #13/11 Louisville		58-74	L	14980	(18)Kameron McGusty	(10)Sam Waardenburg
						(18)Chris Lykes	
01/12/20	*PITTSBURGH	W	66-58		6387	(19)Kameron McGusty	(10)Sam Waardenburg
01/15/20	*at NC State		63-80	L	15801	(20)Chris Lykes	(8)Kameron McGusty
01/18/20	*#9 FLORIDA STATE		79-83	Lot	6212	(24)Chris Lykes	(11)Sam Waardenburg
01/21/20	*at #8 Duke		59-89	L	9314	(13)Rodney Miller	(13)Rodney Miller
						(13)Kameron McGusty	
01/25/20	*at North Carolina		71-94	L	21125	(19)Isaiah Wong	(4)Rodney Miller

^{* =} Conference game

[&]amp; = Air Force Reserve Basketball Hall of Fame Invitational (Brooklyn, N.Y.)

Attendance Summary	Games	Attend	Avg/Game
Home	8	46886	5861
Away	7	86102	12300
Neutral	4	14345	3586
Total	19	147333	7754

Miami Individual Double-Doubles (as of Jan 25, 2020) All games

Kameron McGusty
Kameron McGusty
Rodney Miller
DJ Vasiljevic
Sam Waardenburg
17 pts, 10 reb; at UCF, 11/12/19
12 pts, 10 reb; vs Temple, 12/17/19
13 pts, 13 reb; at #8 Duke, 01/21/20
13 pts, 10 reb; QUINNIPIAC, 11/16/19
15 pts, 11 reb; COPPIN STATE, 12/21/19

^{# =} Charleston Classic (Charleston, S.C.)

^{+ =} Big Ten/ACC Challenge (Champaign, Ill.)



Miami Team Game-by-Game (as of Jan 25, 2020) All games

TEAM STATISTICS

				Total		3-Point	ers	Free thre	ows		Rebou	nds								
Opponent	Date	Score		fg-fga	pct	3fg-fga	pct	ft-fta	pct	off	def	tot	avg	pf	а	t/o	blk	stl	pts	avg
#5 LOUISVILLE	11/05/19	74-87	L	30-69	.435	10-24	.417	4-11	.364	13	22	35	35.0	13	12	10	4	6	74	74.0
FLORIDA ATLANTIC	11/08/19	74-60	W	30-66	.455	5-18	.278	9-14	.643	11	28	39	37.0	10	13	6	3	8	74	74.0
at UCF	11/12/19	79-70	W	29-62	.468	5-20	.250	16-22	.727	12	21	33	35.7	16	16	9	2	7	79	75.7
QUINNIPIAC	11/16/19	80-52	W	30-72	.417	12-26	.462	8-9	.889	10	35	45	38.0	12	12	9	5	6	80	76.8
vs Missouri State	11/21/19	74-70	W	25-57	.439	9-22	.409	15-17	.882	7	18	25	35.4	18	7	9	4	6	74	76.2
vs Florida	11/22/19	58-78	L	23-55	.418	7-19	.368	5-11	.455	7	21	28	34.2	13	10	14	4	6	58	73.2
vs UConn	11/24/19	55-80	L	25-54	.463	4-10	.400	1-2	.500	7	19	26	33.0	14	13	12	4	4	55	70.6
at Illinois	12/02/19	81-79	W	32-54	.593	10-18	.556	7-13	.538	4	19	23	31.8	21	9	11	2	7	81	71.9
ALABAMA A&M	12/14/19	88-74	W	29-56	.518	8-19	.421	22-30	.733	10	23	33	31.9	12	16	10	7	3	88	73.7
vs Temple	12/17/19	78-77	W	30-60	.500	4-18	.222	14-22	.636	5	32	37	32.4	13	9	11	4	9	78	74.1
COPPIN STATE	12/21/19	91-60	W	28-55	.509	18-38	.474	17-20	.850	4	34	38	32.9	13	16	17	6	7	91	75.6
at Clemson	12/31/19	73-68	Wot	28-64	.438	8-25	.320	9-10	.900	8	28	36	33.2	16	9	12	2	7	73	75.4
#2 DUKE	01/04/20	62-95	L	23-58	.397	2-12	.167	14-18	.778	9	15	24	32.5	13	6	15	3	7	62	74.4
at #13/11 Louisville	01/07/20	58-74	L	17-61	.279	8-31	.258	16-19	.842	7	30	37	32.8	16	5	5	2	5	58	73.2
PITTSBURGH	01/12/20	66-58	W	27-51	.529	6-24	.250	6-10	.600	9	25	34	32.9	12	14	16	7	3	66	72.7
at NC State	01/15/20	63-80	L	20-55	.364	3-16	.188	20-25	.800	17	23	40	33.3	16	3	15	2	3	63	72.1
#9 FLORIDA STATE	01/18/20	79-83	Lot	29-62	.468	11-24	.458	10-17	.588	14	27	41	33.8	18	13	24	4	7	79	72.5
at #8 Duke	01/21/20	59-89	L	18-60	.300	4-18	.222	19-22	.864	12	23	35	33.8	10	6	13	1	7	59	71.8
at North Carolina	01/25/20	71-94	L	24-58	.414	6-24	.250	17-18	.944	2	19	21	33.2	10	8	10	4	4	71	71.7
Miami		1363		497-1129	.440	140-406	.345	229-310	.739	168	462	630	33.2	266	197	228	70	112	1363	71.7
Opponents		1428		553-1201	.460	142-411	.345	180-259	.695	227	508	735	38.7	310	309	233	85	116	1428	75.2

Games played: 19 Points/game: 71.7 FG Pct: 44.0 3FG Pct: 34.5 FT Pct: 73.9 Rebounds/game: 33.2 Assists/game: 10.4 Turnovers/game: 12.0 Assist/turnover ratio: 0.9 Steals/game: 5.9 Blocks/game: 3.7



Miami Combined Team Statistics (as of Jan 25, 2020) Conference games only

RECORD:	OVERALL	HOME	AWAY	NEUTRAL
ALL GAMES	2-7	1-3	1-4	0-0
CONFERENCE	2-7	1-3	1-4	0-0
NON-CONFERENCE	0-0	0-0	0-0	0-0

					Total		3-Poir	nt	F-Thro	W		Rebou	ınds									
##	Player	gp-gs	min	avg	fg-fga	fg%	3fg-fga	3fg%	ft-fta	ft%	off	def	tot	avg	pf	dq	а	to	blk	stl	pts	avg
00	Chris Lykes	8-8	266	33.2	46-114	.404	15-40	.375	29-33	.879	4	11	15	1.9	19	1	20	21	4	5	136	17.0
01	DJ Vasiljevic	9-9	326	36.2	39-100	.390	22-61	.361	20-21	.952	3	33	36	4.0	9	0	8	10	0	7	120	13.3
23	Kameron McGusty	8-8	258	32.2	40-92	.435	11-35	.314	15-21	.714	2	26	28	3.5	11	0	12	26	1	4	106	13.3
14	Rodney Miller	9-9	231	25.7	28-50	.560	0-0	.000	11-18	.611	16	43	59	6.6	24	0	0	6	5	3	67	7.4
04	Keith Stone	2-0	44	22.0	5-11	.455	0-3	.000	2-2	1.000	8	4	12	6.0	9	1	2	0	0	4	12	6.0
05	Harlond Beverly	9-1	178	19.8	21-58	.362	3-20	.150	4-6	.667	3	11	14	1.6	18	0	17	27	4	7	49	5.4
11	Anthony Walker	6-0	91	15.2	8-21	.381	2-10	.200	11-13	.846	8	7	15	2.5	10	0	0	4	2	4	29	4.8
21	Sam Waardenburg	9-9	285	31.7	15-47	.319	2-18	.111	10-13	.769	17	40	57	6.3	13	0	13	7	10	8	42	4.7
02	Isaiah Wong	9-1	138	15.3	12-40	.300	2-10	.200	12-21	.571	9	11	20	2.2	11	0	3	11	1	3	38	4.2
15	Willie Herenton	4-0	14	3.5	2-3	.667	1-1	1.000	1-1	1.000	0	2	2	0.5	0	0	1	1	0	1	6	1.5
13	Filippos Gkogkos	3-0	7	2.3	0-2	.000	0-0	.000	0-0	.000	0	0	0	0.0	0	0	0	0	0	1	0	0.0
22	Deng Gak	1-0	12	12.0	0-0	.000	0-0	.000	0-1	.000	0	2	2	2.0	0	0	0	1	2	2	0	0.0
	Team										21	22	43					6				
	Total	9	1850		216-538	.401	58-198	.293	115-150	.767	91	212	303	33.7	124	2	76	120	29	49	605	67.2
	Opponents	9	1850		284-581	.489	70-182	.385	90-125	.720	103	248	351	39.0	154	0	161	103	47	66	728	80.9

TEAM STATISTICS	UM	OPP
SCORING	605	728
Points per game	67.2	80.9
Scoring margin	-13.7	-
FIELD GOALS-ATT	216-538	284-581
Field goal pct	.401	.489
3 POINT FG-ATT	58-198	70-182
3-point FG pct	.293	.385
3-pt FG made per game	6.4	7.8
FREE THROWS-ATT	115-150	90-125
Free throw pct	.767	.720
F-Throws made per game	12.8	10.0
REBOUNDS	303	351
Rebounds per game	33.7	39.0
Rebounding margin	-5.3	-
ASSISTS	76	161
Assists per game	8.4	17.9
TURNOVERS	120	103
Turnovers per game	13.3	11.4
Turnover margin	-1.9	-
Assist/turnover ratio	0.6	1.6
STEALS	49	66
Steals per game	5.4	7.3
BLOCKS	29	47
Blocks per game	3.2	5.2
ATTENDANCE	27224	66769
Home games-Avg/Game	4-6806	5-13354
Neutral site-Avg/Game	-	0-0

Score by Periods	IST	2na	ΟI	lotais
Miami	257	327	21	605
Opponents	349	359	20	728

	Date	Opponent		Score	Att.
*	11/05/19	#5 LOUISVILLE	L	74-87	7576
*	12/31/19	at Clemson	Wot	73-68	5549
*	01/04/20	#2 DUKE	L	62-95	7049
*	01/07/20	at #13/11 Louisville	L	58-74	14980
*	01/12/20	PITTSBURGH	W	66-58	6387
*	01/15/20	at NC State	L	63-80	15801
*	01/18/20	#9 FLORIDA STATE	Lot	79-83	6212
*	01/21/20	at #8 Duke	L	59-89	9314
*	01/25/20	at North Carolina	L	71-94	21125

^{* -} Conference game



Miami Combined Team Statistics (as of Jan 25, 2020) All games

RECORD:	OVERALL	HOME	AWAY	NEUTRAL
ALL GAMES	10-9	5-3	3-4	2-2
CONFERENCE	2-7	1-3	1-4	0-0
NON-CONFERENCE	8-2	4-0	2-0	2-2

					Total		3-Poir	nt	F-Thro	W		Rebou	ınds									
##	Player	gp-gs	min	avg	fg-fga	fg%	3fg-fga	3fg%	ft-fta	ft%	off	def	tot	avg	pf	dq	а	to	blk	stl	pts	avg
00	Chris Lykes	18-18	554	30.8	98-227	.432	32-87	.368	54-66	.818	4	29	33	1.8	45	1	46	40	6	21	282	15.7
23	Kameron McGusty	18-18	573	31.8	97-218	.445	28-83	.337	39-52	.750	6	75	81	4.5	21	0	35	43	2	16	261	14.5
01	DJ Vasiljevic	19-19	649	34.2	91-203	.448	51-124	.411	37-38	.974	4	68	72	3.8	22	0	19	17	1	12	270	14.2
14	Rodney Miller	19-19	467	24.6	58-100	.580	0-0	.000	16-29	.552	34	75	109	5.7	48	0	8	12	13	9	132	6.9
05	Harlond Beverly	19-1	361	19.0	49-121	.405	10-36	.278	18-27	.667	6	29	35	1.8	35	0	43	47	5	12	126	6.6
21	Sam Waardenburg	19-19	554	29.2	43-102	.422	8-33	.242	20-32	.625	37	86	123	6.5	32	0	23	21	22	15	114	6.0
04	Keith Stone	6-0	108	18.0	11-22	.500	1-6	.167	10-13	.769	12	11	23	3.8	21	2	4	3	2	6	33	5.5
02	Isaiah Wong	19-1	267	14.1	25-75	.333	6-19	.316	19-28	.679	13	20	33	1.7	17	0	14	20	4	4	75	3.9
11	Anthony Walker	15-0	197	13.1	18-46	.391	3-15	.200	13-18	.722	13	15	28	1.9	16	0	3	11	11	10	52	3.5
22	Deng Gak	7-0	84	12.0	5-8	.625	0-0	.000	2-6	.333	4	10	14	2.0	7	0	1	2	4	4	12	1.7
15	Willie Herenton	8-0	25	3.1	2-5	.400	1-3	.333	1-1	1.000	0	2	2	0.3	1	0	1	2	0	2	6	0.8
13	Filippos Gkogkos	5-0	11	2.2	0-2	.000	0-0	.000	0-0	.000	0	2	2	0.4	1	0	0	0	0	1	0	0.0
	Team										35	40	75					10				
	Total	19	3850		497-1129	.440	140-406	.345	229-310	.739	168	462	630	33.2	266	3	197	228	70	112	1363	71.7
	Opponents	19	3850		553-1201	.460	142-411	.345	180-259	.695	227	508	735	38.7	310	1	309	233	85	116	1428	75.2

TEAM STATISTICS	UM	OPP
SCORING	1363	1428
Points per game	71.7	75.2
Scoring margin	-3.4	-
FIELD GOALS-ATT	497-1129	553-1201
Field goal pct	.440	.460
3 POINT FG-ATT	140-406	142-411
3-point FG pct	.345	.345
3-pt FG made per game	7.4	7.5
FREE THROWS-ATT	229-310	180-259
Free throw pct	.739	.695
F-Throws made per game	12.1	9.5
REBOUNDS	630	735
Rebounds per game	33.2	38.7
Rebounding margin	-5.5	-
ASSISTS	197	309
Assists per game	10.4	16.3
TURNOVERŠ	228	233
Turnovers per game	12.0	12.3
Turnover margin	+0.3	-
Assist/turnover ratio	0.9	1.3
STEALS	112	116
Steals per game	5.9	6.1
BLOCKS	70	85
Blocks per game	3.7	4.5
ATTENDANCE	46886	100447
Home games-Avg/Game	8-5861	7-12300
Neutral site-Avg/Game	-	4-3586

Score by Periods	1st	2nd	OT	Totals
Miami	616	726	21	1363
Opponents	656	752	20	1428

	Date	Opponent		Score	Att.
*	11/05/19	#5 LOUISVILLE	L	74-87	7576
	11/08/19	FLORIDA ATLANTIC	W	74-60	5168
	11/12/19	at UCF	W	79-70	7514
	11/16/19	QUINNIPIAC	W	80-52	4882
#	11/21/19	vs Missouri State	W	74-70	2914
#	11/22/19	vs Florida	L	58-78	3245
#	11/24/19	vs UConn	L	55-80	3122
+	12/02/19	at Illinois	W	81-79	11819
	12/14/19	ALABAMA A&M	W	88-74	4649
&	12/17/19	vs Temple	W	78-77	5064
	12/21/19	COPPIN STATE	W	91-60	4963
*	12/31/19	at Clemson	Wot	73-68	5549
*	01/04/20	#2 DUKE	L	62-95	7049
*	01/07/20	at #13/11 Louisville	L	58-74	14980
*	01/12/20	PITTSBURGH	W	66-58	6387
*	01/15/20	at NC State	L	63-80	15801
*	01/18/20	#9 FLORIDA STATE	Lot	79-83	6212
*	01/21/20	at #8 Duke	L	59-89	9314
*	01/25/20	at North Carolina	L	71-94	21125

^{* =} Conference game

^{# =} Charleston Classic (Charleston, S.C.)

^{+ =} Big Ten/ACC Challenge (Champaign, Ill.)
& = Air Force Reserve Basketball Hall of Fame Invitational (Brooklyn, N.Y.)