

MIAMI BASEBALL GAME NOTES

Miami Athletic Communications • 5821 San Amaro Drive • Coral Gables, FL 33146 Web: TheUBaseball.com • Facebook: Facebook.com/TheUBaseball • Twitter: @CanesBaseball Home to four National Championships in the last 30 years (1982, 1985, 1991, 2001)

GAME INFORMATION

Date: April 3, 2013 Game Time: 6 p.m.

Site: Coral Gables, Fla. / Alex Rodriguez Park (4,999)

TV: Canes All-Access

Radio: WVUM 90.5 FM

Live Stats: HurricaneSports.com Twitter Updates: @CanesBaseball Postgame Highlights: HurricaneSports.com

All-Time Series:

Miami leads Bethune, 24-3 Last Meeting: Miami won, 4-3 (Coral Gables, Fla.)

Streak: Miami, 5 wins Last Ten: Miami leads, 8-2

MIAMI 20-11, 5-7 ACC

Last Game: March 31, 2013 (Charlottesville, Va.)

May 6, 2012

• 4-3 win, #9 Virginia

Jim Morris (Elon, 1973) Head Coach: 1,374-599-4 (32nd season) Career: at UM: 870-332-3 (20th season)

Twitter: @CanesBaseball / @Coach3Morris

Facebook: /TheUBaseball

Bethune-Cookman 14-17, 7-5 MEAC

Last Game: April 2, 2013 (Jacksonville, Fla.)

• 1-3 loss, North Florida

Head Coach: Jason Beverlin (Western Carolina, 1994)

48-44 (second season) Career: at B-CU: 48-44 (second season)

Twitter: @BCUAthletics / @CookmanBaseball

MIAMI COMMUNICATIONS

Camron Ghorbi **Assistant Comm. Director** D: 305-284-3230

C: 786-877-7329

e: c.ghorbi@miami.edu t: @CamronGhorbi



GAME 32

CORAL GABLES, FL

MIAMI HURRICANES (20-11, 5-7 ACC)

Head Coach: Jim Morris (Elon, 1973)

Career Division I Record: 1,374-599-4 (32nd season) | at Miami: 870-332-3 (20th season)



BETHUNE-COOKMAN WILDCATS (14-17, 7-5 MEAC)

Head Coach: Jason Beverlin (Western Carolina, 1994)

Career Division I Record: 48-44 (second season) | at B-CU: 48-44 (second season)

STORY LINES

- After capturing their series finale with then No. 9 Virginia, the Miami Hurricanes will look to continue momentum as they open a five-game homestand Wednesday with a matchup against in-state foe Bethune-Cookman. First pitch is set for 6 p.m.
- The Hurricanes are looking to extend their run of dominance over the Wildcats, having taken 24 of 27 of the head-to-head matchups (.889 winning percentage), including each of the last five. Miami swept B-CU in a weekend series at home in 2012.
- . Junior RHP Javi Salas will be making his third consecutive midweek start. Salas allowed just one earned run in five innings of work last time out against FAU (March 27), but was charged the loss in a 6-1 defeat. He is 2-3 with a 4.19 ERA this season.
- Among last season's top performers against the Wildcats: Chantz Mack (four steals, three RBI's, .429 OBP), Brad Fieger (two doubles, three RBI's), and Dale Carey (three runs, four steals).
- Wildcats starter Montana Durapau is 3-3 with a 4.56 ERA in eight starts. He has three complete games this season.
- Despite their 5-7 start to Atlantic Coast Conference play, the Hurricanes are ranked No. 12 in the newest WarrenNolan.com Rating Percentage Index (RPI) and No. 2 in strength of schedule.

STARTING PITCHERS



RHP Javi Salas

2-3, 4.19 ERA





RHP Montana Durapau 3-3, 4.56 ERA

Starting Pitcher Notes

- Salas will be making his third consecutive start in the midweek role after opening 2013 on the weekend.
- The Coral Gables, Fla., native went five innings last time out against FAU (March 27), scattering three runs in five innings of work.
- Salas delivered one of the best starts of his UM career as a sophomore against FAU, striking out a career-best 10 batters in an April 24, 2012 win over the Owls.

PO	POTENTIAL STARTERS										
Pos.	#	Player	AVG.	AB	R	Н	2B	3B	HR	RBI	SB
C	10	Alex San Juan	.312	93	10	29	4	1	1	12	1-2
1B	17	Christopher Barr	.291	55	19	16	1	1	0	3	6-7
2B	7	Alex Hernandez	.274	106	22	29	5	0	0	16	3-9
SS	51	Brandon Lopez	.235	85	10	20	0	0	0	3	3-4
3B	27	Brad Fieger	.306	111	8	34	9	0	0	21	2-4
LF	8	Michael Broad	.271	70	10	19	4	0	0	11	1-2
CF	41	Ricky Eusebio	.246	69	10	17	3	0	0	6	6-7
RF	2	Chantz Mack	.269	104	24	28	7	1	0	16	2-3
DH	19	David Thompson	.286	77	5	22	7	0	2	21	0-1

MIAMI RESERVES											
Pos.	#	Player	AVG.	AB	R	Н	2B	3B	HR	RBI	SB
C	40	Garrett Kennedy	.244	41	3	10	1	0	1	7	0-1
0F	36	Dale Carey	.174	69	14	12	2	2	1	4	8-9
0F	9	Tyler Palmer	.179	39	6	7	2	0	0	1	1-2
0F	24	Grant Heyman	.194	31	1	6	1	1	0	4	1-1
3B	14	Esteban Tresgallo	.000	6	1	0	0	0	0	1	0-0









2013 SCHEDULE (20-11, 5-7 ACC)

2013	SCHEDULE (20-11,	J-7 AUU
DATE	OPPONENT	TIME/RESULT
2/15	Rutgers	W, 5-4
2/16	Rutgers	W, 4-1 (7 inn.)
2/17	Rutgers	W, 7-0
2/20	at Florida Atlantic	W, 5-4 (11 inn.)
2/22	Milwaukee	W, 6-1
2/23	Milwaukee	W, 6-1
2/24	Milwaukee	W, 7-6
2/26	Saint Thomas	W, 5-4
2/27	Barry	W, 5-1
3/1	at Florida	W, 3-2
3/2	at Florida	L, 4-6
3/3	at Florida	L, 3-6
3/5	Maine	W, 6-2
3/6	Central Florida	W, 5-0
3/8	Duke*	L, 2-4
3/9	Duke*	L, 2-9
3/10	Duke*	W, 5-3
3/12	Illinois State	L, 17-6
3/13	Illinois State	W, 9-2
3/15	at North Carolina*	W, 4-1
3/16	at North Carolina*	L, 2-14
3/17	at North Carolina*	L, 1-4
3/19	Columbia	W, 9-6
3/20	Columbia	W, 6-4
3/22	Virginia Tech*	W, 11-9
3/23	Virginia Tech*	W, 2-0
3/24	Virginia Tech*	L, 5-8 (10 inn.)
3/27	Florida Atlantic	L, 1-6
3/29	at Virginia*	L, 4-15
3/30	at Virginia*	L, 1-8
3/31	at Virginia*	W, 4-3
4/3	Bethune-Cookman	6 p.m.
4/5	Florida State*	7 p.m.
4/6	Florida State*	7 p.m.
4/7	Florida State*	12 p.m.
4/10	Stetson	6 p.m.
4/12	at Maryland*	6:30 p.m.
4/13	at Maryland*	TBA
4/14	at Maryland*	1 p.m.
4/17	Bethune-Cookman	6 p.m.
4/19	Clemson*	7 p.m.
4/20	Clemson*	7 p.m.
4/21	Clemson*	<u>1 p.m.</u>
4/24	Florida Atlantic	6 p.m.
4/26	at Boston College*	2:30 p.m.
4/27	at Boston College*	1:30 p.m.
4/28	at Boston College*	1 p.m.
5/3	St. John's	7 p.m.
5/4	St. John's	7 p.m.
5/5	St. John's	1 p.m.
5/10	at Wake Forest*	6 p.m.
5/11	at Wake Forest*	4 p.m.
5/12	at Wake Forest*	1 p.m.
5/16	Georgia Tech*	7 p.m.
5/17	Georgia Tech*	7 p.m.
5/18	Georgia Tech*	1 p.m.

All home games (in bold) played at Alex Rodriguez Park at Mark Light Field

2013 ROSTER

	Name	Yr.	Pos.	B/T.
0	Roger Gonzalez	Fr.	C	S/R
	Miami, Fla. Florida Christian			
2	Chantz Mack	Sr.	0F	L/L
	Homestead, Fla. Archbishop Carroll			
4	Alexander Fernandez	Jr.	SS	R/R
	Southwest Ranches, Fla. Archbishop			
7	Alexander Hernandez	Jr.	SS	R/R
	West Palm Beach, Fla. Palm Beach C			
В	Michael Broad	Sr.	0F	R/R
_	Fort Lauderdale, Fla. Nova			
9	Tyler Palmer	Jr.	INF	R/R
	Pembroke Pines, Fla. University			
10	Alex San Juan	Sr.	C	R/R
	Miami, Fla. Christopher Columbus		11.15	5
14	Esteban Tresgallo	Soph.	INF	R/R
	Guaynabo, Puerto Rico Colegio Mari:		1110	
16	AJ Salcines	Jr.	LHP	L/L
	Miami, Fla. Florida Christian	Г.,	10/05	1.0
17	Christopher Barr	Fr.	1B/0F	L/L
10	Royal Palm Beach, Fla. Royal Palm B		LUD	1.7
18	Chris Diaz	Soph.	LHP	L/L
10	Florida City, Fla. Gulliver Prep	Г.,	10/05	D /P
19	David Thompson	Fr.	1B/0F	R/R
,,	Miami, Fla. Westminster Christian	le .	DLID	D/D
22	Javi Salas	Jr.	RHP	R/R
	Crant Hayman		ΛΓ	L/D
24	Grant Heyman	Fr.	0F	L/R
77	Pittsford, N.Y. Pittsford-Sutherland	le .	INF	D /D
27	Brad Fieger	Jr.	INF	R/R
20	Naples, Fla. Naples Jace Herrera	R-Fr.	DUD	D/D
28		n-ΓI.	RHP	R/R
20	Apopka, Fla. Wekiva	D Er	LUD	1 /1
30	Andrew Suarez	R-Fr.	LHP	L/L
21	Miami, Fla. Christopher Columbus	D Conh	DUD	D/D
31	Sam Abrams Miami Ela Killian	R-Soph.	RHP	R/R
,,	Miami, Fla. Killian	lr.	DUD	D/D
32	Adam Sargent	Jr.	RHP	R/R
2/	Miami, Fla. Palmetto Senior	R-Fr.	DHD	D/D
34	Ryan Otero		RHP	R/R
36	Coral Gables, Fla. Ransom Everglade		0E	D/D
90	Dale Carey	Jr.	0F	R/R
	Marietta, Ga. Wheeler	C.	DUD	
37	Eric Nedeljkovic	Sr.	RHP	R/R
37	Eric Nedeljkovic Folsom, Calif. Sierra College			R/R
	Eric Nedeljkovic Folsom, Calif. Sierra College Garrett Kennedy	Sr. Soph.	RHP C	
37 40	Eric Nedeljkovic Folsom, Calif. Sierra College Garrett Kennedy Davie, Fla. Archbishop McCarthy	Soph.	C	R/R L/R
37 40	Eric Nedeljkovic Folsom, Calif. Sierra College Garrett Kennedy Davie, Fla. Archbishop McCarthy Ricky Eusebio			R/R
37 40 41	Eric Nedeljkovic Folsom, Calif. Sierra College Garrett Kennedy Davie, Fla. Archbishop McCarthy Ricky Eusebio Homestead, Fla. Gulliver Prep	Soph. Fr.	C OF	R/R L/R R/R
37 40 41	Eric Nedeljkovic Folsom, Calif. Sierra College Garrett Kennedy Davie, Fla. Archbishop McCarthy Ricky Eusebio Homestead, Fla. Gulliver Prep Edgard Michelangeli	Soph.	C	R/R L/R
37 40 41	Eric Nedeljkovic Folsom, Calif. Sierra College Garrett Kennedy Davie, Fla. Archbishop McCarthy Ricky Eusebio Homestead, Fla. Gulliver Prep Edgard Michelangeli Miami, Fla. Florida Christian	Soph. Fr. Fr.	C OF INF	R/R L/R R/R
37 40 41	Eric Nedeljkovic Folsom, Calif. Sierra College Garrett Kennedy Davie, Fla. Archbishop McCarthy Ricky Eusebio Homestead, Fla. Gulliver Prep Edgard Michelangeli Miami, Fla. Florida Christian Thomas Woodrey	Soph. Fr. Fr. Fr.	C OF	R/R L/R R/R
37 40 41 42	Eric Nedeljkovic Folsom, Calif. Sierra College Garrett Kennedy Davie, Fla. Archbishop McCarthy Ricky Eusebio Homestead, Fla. Gulliver Prep Edgard Michelangeli Miami, Fla. Florida Christian Thomas Woodrey Lighthouse Point, Fla. Cardinal Gibbo	Fr. Fr. Fr. pns	C OF INF LHP	R/R L/R R/R R/R
37 40 41 42	Eric Nedeljkovic Folsom, Calif. Sierra College Garrett Kennedy Davie, Fla. Archbishop McCarthy Ricky Eusebio Homestead, Fla. Gulliver Prep Edgard Michelangeli Miami, Fla. Florida Christian Thomas Woodrey Lighthouse Point, Fla. Cardinal Gibbo	Soph. Fr. Fr. Fr.	C OF INF	R/R L/R R/R
37 40 41 42 43	Eric Nedeljkovic Folsom, Calif. Sierra College Garrett Kennedy Davie, Fla. Archbishop McCarthy Ricky Eusebio Homestead, Fla. Gulliver Prep Edgard Michelangeli Miami, Fla. Florida Christian Thomas Woodrey Lighthouse Point, Fla. Cardinal Gibbi Vince Kossak Lake Worth, Fla. Trinity Christian	Fr. Fr. Fr. Sr.	C OF INF LHP	R/R L/R R/R R/R L/L
37 40 41 42 43	Eric Nedeljkovic Folsom, Calif. Sierra College Garrett Kennedy Davie, Fla. Archbishop McCarthy Ricky Eusebio Homestead, Fla. Gulliver Prep Edgard Michelangeli Miami, Fla. Florida Christian Thomas Woodrey Lighthouse Point, Fla. Cardinal Gibbo Vince Kossak Lake Worth, Fla. Trinity Christian John Lawroski	Fr. Fr. Fr. pns	C OF INF LHP	R/R L/R R/R R/R
37 40 41 42 43	Eric Nedeljkovic Folsom, Calif. Sierra College Garrett Kennedy Davie, Fla. Archbishop McCarthy Ricky Eusebio Homestead, Fla. Gulliver Prep Edgard Michelangeli Miami, Fla. Florida Christian Thomas Woodrey Lighthouse Point, Fla. Cardinal Gibbo Vince Kossak Lake Worth, Fla. Trinity Christian John Lawroski Ocala, Fla. Birmingham Southern	Fr. Fr. Fr. ons Sr. R-Soph.	C OF INF LHP RHP INF	R/R L/R R/R R/R L/L R/R R/R
37 40 41 42 43	Eric Nedeljkovic Folsom, Calif. Sierra College Garrett Kennedy Davie, Fla. Archbishop McCarthy Ricky Eusebio Homestead, Fla. Gulliver Prep Edgard Michelangeli Miami, Fla. Florida Christian Thomas Woodrey Lighthouse Point, Fla. Cardinal Gibbo Vince Kossak Lake Worth, Fla. Trinity Christian John Lawroski Ocala, Fla. Birmingham Southern Enrique Sosa	Fr. Fr. Fr. Sr. R-Soph. Fr.	C OF INF LHP RHP INF RHP	R/R L/R R/R R/R R/R R/R R/R R/R
37 40 41 42 43 45 46	Eric Nedeljkovic Folsom, Calif. Sierra College Garrett Kennedy Davie, Fla. Archbishop McCarthy Ricky Eusebio Homestead, Fla. Gulliver Prep Edgard Michelangeli Miami, Fla. Florida Christian Thomas Woodrey Lighthouse Point, Fla. Cardinal Gibbo Vince Kossak Lake Worth, Fla. Trinity Christian John Lawroski Ocala, Fla. Birmingham Southern Enrique Sosa Panama City, Panama Academia Inter	Fr. Fr. Fr. ons Sr. R-Soph. Fr. eramerican	C OF INF LHP RHP INF RHP a de Panan	R/R L/R R/R R/R R/R L/L R/R R/R R/R
37 40 41 42 43 45 46	Eric Nedeljkovic Folsom, Calif. Sierra College Garrett Kennedy Davie, Fla. Archbishop McCarthy Ricky Eusebio Homestead, Fla. Gulliver Prep Edgard Michelangeli Miami, Fla. Florida Christian Thomas Woodrey Lighthouse Point, Fla. Cardinal Gibbo Vince Kossak Lake Worth, Fla. Trinity Christian John Lawroski Ocala, Fla. Birmingham Southern Enrique Sosa Panama City, Panama Academia Inte	Fr. Fr. Fr. Sr. R-Soph. Fr.	C OF INF LHP RHP INF RHP	R/R L/R R/R R/R R/R R/R R/R R/R
37 40 41 42 43 45 46 47	Eric Nedeljkovic Folsom, Calif. Sierra College Garrett Kennedy Davie, Fla. Archbishop McCarthy Ricky Eusebio Homestead, Fla. Gulliver Prep Edgard Michelangeli Miami, Fla. Florida Christian Thomas Woodrey Lighthouse Point, Fla. Cardinal Gibbo Vince Kossak Lake Worth, Fla. Trinity Christian John Lawroski Ocala, Fla. Birmingham Southern Enrique Sosa Panama City, Panama Academia Intel Brandon Lopez Miramar, Fla. American Heritage	Soph. Fr. Fr. Fr. ons Sr. R-Soph. Fr. eramerican. Fr.	C OF INF LHP INF RHP a de Panara SS	R/R L/R R/R R/R L/L R/R R/R R/R R/R R/R
37 40 41 42 43 45 46 47	Eric Nedeljkovic Folsom, Calif. Sierra College Garrett Kennedy Davie, Fla. Archbishop McCarthy Ricky Eusebio Homestead, Fla. Gulliver Prep Edgard Michelangeli Miami, Fla. Florida Christian Thomas Woodrey Lighthouse Point, Fla. Cardinal Gibbo Vince Kossak Lake Worth, Fla. Trinity Christian John Lawroski Ocala, Fla. Birmingham Southern Enrique Sosa Panama City, Panama Academia Intel Brandon Lopez Miramar, Fla. American Heritage Eric Whaley	Soph. Fr. Fr. Fr. ons Sr. R-Soph. Fr. eramerican. Fr. Sr.	C OF INF LHP RHP INF RHP a de Panan	R/R L/R R/R R/R R/R L/L R/R R/R R/R
37 40 41 42 43 45 46 47 51	Eric Nedeljkovic Folsom, Calif. Sierra College Garrett Kennedy Davie, Fla. Archbishop McCarthy Ricky Eusebio Homestead, Fla. Gulliver Prep Edgard Michelangeli Miami, Fla. Florida Christian Thomas Woodrey Lighthouse Point, Fla. Cardinal Gibbo Vince Kossak Lake Worth, Fla. Trinity Christian John Lawroski Ocala, Fla. Birmingham Southern Enrique Sosa Panama City, Panama Academia Intel Brandon Lopez Miramar, Fla. American Heritage Eric Whaley Pompano Beach, Fla. Cardinal Gibbo	Soph. Fr. Fr. Fr. ons Sr. R-Soph. Fr. eramerican. Fr. Sr. ns	C OF INF LHP RHP INF RHP a de Panan SS RHP	R/R L/R R/R R/R L/L R/R R/R R/R R/R R/R
37 40 41 42 43 45 46 47 51	Eric Nedeljkovic Folsom, Calif. Sierra College Garrett Kennedy Davie, Fla. Archbishop McCarthy Ricky Eusebio Homestead, Fla. Gulliver Prep Edgard Michelangeli Miami, Fla. Florida Christian Thomas Woodrey Lighthouse Point, Fla. Cardinal Gibbo Vince Kossak Lake Worth, Fla. Trinity Christian John Lawroski Ocala, Fla. Birmingham Southern Enrique Sosa Panama City, Panama Academia Intel Brandon Lopez Miramar, Fla. American Heritage Eric Whaley Pompano Beach, Fla. Cardinal Gibbo Frank Grandinette	Soph. Fr. Fr. Fr. ons Sr. R-Soph. Fr. eramerican. Fr. Sr.	C OF INF LHP INF RHP a de Panara SS	R/R L/R R/R R/R L/L R/R R/R R/R R/R R/R
37	Eric Nedeljkovic Folsom, Calif. Sierra College Garrett Kennedy Davie, Fla. Archbishop McCarthy Ricky Eusebio Homestead, Fla. Gulliver Prep Edgard Michelangeli Miami, Fla. Florida Christian Thomas Woodrey Lighthouse Point, Fla. Cardinal Gibbo Vince Kossak Lake Worth, Fla. Trinity Christian John Lawroski Ocala, Fla. Birmingham Southern Enrique Sosa Panama City, Panama Academia Intel Brandon Lopez Miramar, Fla. American Heritage Eric Whaley Pompano Beach, Fla. Cardinal Gibbo	Soph. Fr. Fr. Fr. ons Sr. R-Soph. Fr. eramerican. Fr. Sr. ns	C OF INF LHP RHP INF RHP a de Panan SS RHP	R/R L/R R/R R/R L/L R/R R/R R/R R/R R/R

QUICK FACTS

THE UNIVERSITY

University of Miami
Coral Gables, FL, 33146
1925
15,629
Hurricanes
Orange (1665), Green (3435) & White
Sebastian the Ibis
Alex Rodriguez Park at Mark Light Field
4,999
NCAA Division I
Atlantic Coast
Dr. Donna E. Shalala
letics Blake James
(305) 284-2263
ite HurricaneSports.com

PROGRAM HISTORY First Year of Baseball

First Year of Baseball	1940
All-Time Record	2,381-965-18 (.709)
Years in College World Series/Last	23/2008
College World Series Record	47-38 (.553)
National Championships	4
*1982, 1985, 1999, 2001	
Years in NCAA Regional/Last	41/2012

NCAA Regional Record Years in NCAA Super Regional/Last NCAA Super Regional Record 116-41 (.739) 10/2010 14-10 **Last Postseason Opponent** Missouri State/2012 **Coral Gables Regional**

Lost, 12-2

Broward College, '03

TEAM INFORMATION

Result

36-23
25-10
10-5
9-9
6-9
2-4
16-14/3rd (Coastal)
2-4
2-2
0-2

COACHING STAFF

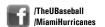
Alma Mater

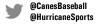
Head Coach	Jim Morris
Alma Mater	Elon, '73
Overall Record (Yrs.)	1,374-599-4 (31+)
Record at UM (Yrs.)	870-332-3 (19+)
Assistant Coach/Hitting	Gino DiMare
Alma Mater	Miami, '98
Assistant Coach/Pitching	J.D. Arteaga
Alma Mater	Miami, '02
Volunteer Coach	Lou Palmisano

Director of Operations Robert "G.M." McDaniel **Associate Athletic Trainer** Kenny Johnson

ATHLETIC COMMUNICATIONS

Assistant Director of Communications / Baseball Camron Ghorbi c.ghorbi@miami.edu Office (305) 284-3230 786) 877-7329 Cell









^{*} indicates Atlantic Coast Conference game

3 JIM MORRIS 2001, 1999 & 1994 COACH OF THE YEAR • 2008 ACC COACH OF THE YEAR



In his 20th season at Miami, no other program nor head coach, has qualified for the College World Series as much as Morris and his Hurricanes. which has qualified Miami, for Tournament an NCAA-record NCAA 40 consecutive years, has made it to Omaha in 11 of Morris' 19 seasons in Coral Gables. Morris set an NCAA record for guiding a program to the CWS in each of his first six years at UM. In addition, Morris won a record 13 consecutive NCAA Regionals from 1994-2006.

- Morris has directed the Hurricanes to a 870-332-3 (.724) mark since arriving in 1994. Including his 12 seasons at Georgia Tech (1982-93), Morris has forged a 1,374-599-4 (.696) Division I record in 31+ years as a head coach. Overall, Morris has been the head coach at the collegiate level for 34 seasons, spending the first four at DeKalb (Ga.) C.C. (now Georgia Perimeter College) from 1976-79, and has recorded a 1,505-640-4 (.701) mark
- In addition to carrying on Miami's great baseball reputation in the last 19 years, Morris personally led the charge in the construction of Alex Rodriguez Park, and logged hundreds of hours raising funds for the stadium project.

MORRIS IS A REGIONAL REGULAR

- Jim Morris earned his 28th consecutive NCAA regional bid in 2012 when he guided the Canes to one of 16 host sites for the first round of the postseason. He has led Miami to a regional in each of his 19 seasons (1994-2012), winning 15 of his last 19 appearances. The 13 consecutive regional championships (94-06) was an NCAA record. He also went to nine straight regionals from 1985-93 with Georgia Tech. Additionally, Miami has advanced to nine Super Regionals under Morris.
- Affectionately known as "3" by those surrounding the UM program, Morris led the 2012 Hurricanes to their 40th-straight NCAA Tournament. Five players from the 2012 team were selected in last year's Major League Baseball Draft: E.J. Encinosa, Eric Erickson, Steven Ewing, Peter O'Brien and Stephen Perez.

MORRIS IN 35th SEASON AS A COLLEGE COACH

- Morris currently has a 1,374-599-4 (.696) record at the Division I level. As a head coach overall, he has compiled a 1,505-640-4 (.701) record over 30-plus years.
- Jim Morris notched his milestone 1,000th win against his former school, Georgia Tech, with a 16-13 win on April 4, 2004. Thirteen days later, he notched win No. 500 at Miami with a 7-3 win against Florida State on April 17. Morris' 1,000th win as a head coach, including four years at DeKalb Junior College, came in a 5-3 win over Northeastern on March 23, 2001.
- Morris entered 2013 as the fifth-winningest active coach in Division I baseball history with 1,354 wins. His impressive win total ranks him No. 12 all-time for any coach, regardless of division.
- Including his time at DeKalb C.C., Morris won his 1,500th game as a head coach in Miami's 4-1 upset of No. 1 North Carolina on March 15, 2013 in Chapel Hill, N.C.



JIM MORRIS MAKING HISTORY

- The only coach in NCAA history to take a school to the College World Series in each of his first six years at a program. Morris has gone to Omaha with Miami in 11 of 19 seasons and led the Canes to NCAA Regional Championships, straight an NCAA
- Named National Coach of the Year five times while at Miami by Baseball America in 1994 and by the ABCA and Collegiate Baseball in 1999 and 2001.

HONORS AND AWARDS

2008 Atlantic Coast Conference Coach of the Year

2006 Federal Bureau of Investigation (FBI) Citizens Academy

2005 Recipient of the Iron Arrow - The highest honor bestowed upon a

person by the University of Miami

• 2005 Elected to Orange Bowl Committee Board

2004 Golden Key Honor Society

2003 Inducted into the University of Miami Athletics Hall of Fame

2001 College World Series Champion

2001 Collegiate Baseball National Coach of the Year

2001 ABCA National and Regional Coach of the Year

1999 College World Series Champion

1999 Collegiate Baseball National Coach of the Year 1999 ABCA National and Regional Coach of the Year

1999 Inducted into Georgia Tech Athletics Hall of Fame

1998 ABCA Atlantic Region Coach of the Year

 1997 ABCA Atlantic Region Coach of the Year 1996-2001 NCAA Rules Committee Member



HOMEWARD BOUND...

- The Hurricanes now boast an impressive 16-5 record (.762) inside the friendly confines of Alex Rodriguez Park, including an 8-2 mark in midweek contests played in Coral Gables.
- Including road games, the Canes are 18-7 this season inside Florida and have played just three games outside state lines (2-3).
 During a trip to No. 1 UNC, Miami handed the Tar Heels their first loss of the season (March 15) in Chapel Hill, N.C.

BUILDING MOMENTUM...

- In the latest Ratings Percentage Index from WarrenNolan.com,
 Miami is ranked No. 11 in RPI and No. 2 in strength of schedule.
- The Hurricanes have a 5-6 record against teams ranked in Baseball America's most recent Top 25 poll, including wins over No. 1 UNC, No. 5 Virginia and a series victory over No. 22 Virginia Tech.
- After their matchup with Bethune-Cookman, Miami wll host No.
 8 Florida State its fourth straight series against a ranked foe.

STARTING OFF STRONG...

- Sophomore Chris Diaz has impressed as Friday night starter, delivering five quality starts in seven chances this season.
- The Florida City, Fla., native ranks 10th in the ACC with an ERA of 2.38, and went a career-long eight innings against Virginia Tech (March 22).
- Junior Bryan Radziewski boasts a team-best ERA of 0.98, having surrendered just three earned runs all season. He has also recorded an eye-popping 41:5 strikeout-to-walk ratio through five starts.

LAST YEAR'S SERIES...

- The Hurricanes swept Bethune-Cookman at Alex Rodriguez in the tean's penultimate home series of the 2012 regular season.
- In a pitcher's duel in the Friday opener, Miami's Eric Erickson helped deal the Wildcats their first shutout defeat since a May 2011 loss against Florida.
- Miami's offense faltered in game two, but capitalized on its chances to earn a 5-4 decision. The team recorded only two hits on the night, the fewest in a win since Miami connected for only three in a 1-0 win over UCLA in 2007.
- An up-and-down series ended on a positive note when Miami finished off the sweep of B-CU with a walk-off win in the Sunday finale. A crafty slide from Dale Carey on a ninth-inning sacrifice fly from Michael Broad earned Miami its fifth straight victory over the Wildcats.

SCOUTING THE WILDCATS...

- B-CU is off to just a 14-17 start in 2013, but has recorded a 7-5 mark in MEAC play.
- Entering Tuesday's matchup with North Florida, the Wildcat offense has been powered by Josh Johnson (.349 average, 12 RBI's), Matt Noble (11 doubles, 23 RBI's) and Eros Modena (.310 average, 19 RBI's).
- On the hill, B-CU has been led by starters Anthony Stokes (2-1, 2.10 ERA) and Montana Durapau (3-3, 4.56).

WarrenNolan.com RPI Rankings April 3, 2013

	Strength of Schedule
1) Oregon State (23-4)	9
2) Vanderbilt (26-4)	29
3) Cal State Fullerton (25-4)	49
4) Florida State (25-4)	60
5) North Carolina (25-2)	78
6) Virginia Tech (21-9)	4
7) Louisiana State (27-2)	106
8) Indiana (22-3)	109
9) Virginia (26-3)	86
10) Notre Dame (16-9)	7
11) Mississippi State (24-8)	21
12) Miami (18-11)	2
13) Ole Miss (23-6)	57
14) Oregon (22-6)	50
15) Georgia Tech (21-7)	32

The Hurricanes in 201	3
Overall	20-11
ACC Record	- 5-7
Home	16-5
Away	
Neutral	0-0
Day	5-3
Night	15-8
vs. Left-hander	6-5
vs. Right-hander	14-6
In February	9-0
In March	_ 11-11
In April	0-0
In May	0.0
In June	_ 0-0
On Monday	0-0
On Tuesday	3-1
On Wednesday	5-1
On Thursday	0-0
On Friday	4-2
On Saturday	4-4
On Sunday	4-3
1-Run games	6-0
2-Run games	4-2
3-Run games	3-3
4-Run games	2-0
5 + Run games	5-6
In Extra Innings	1-1
Shutouts	3-0
Game 1 of a series	5-2
Game 2 of a series	3-4
Game 3 of a series	4-4
Scoring 0-2 runs	1-6
Scoring 3-5 runs	10-4
Scoring 6-9 runs	8-1
Scoring 10+ runs	1-0
Scored in 1st inn.	7-4
Opp. scored in 1st	
Scores first	15-4
Opp. scores first	5-7
Out-hit opponent	13-1
Out-hit by opp	7-9

S	TAR	TING	NIN	E				
Р	С	1B	2B	SS	3B	LF	CF	RF
18	10	19	7	51	27	8	36	9
22	40	19	7	51	27	9	36	2
30	10	19	7	51	27	9	36	2
43	10	19	7	51	27	9	36	2
18	10	19	7	51	27	9	36	2
22	10	19	7	51	27	9	36	2
77	10	19	7	51	27	41	36	2
43	40	19	7	51	27	24	36	2
18	10	19	7	51	27	9	36	2
22	10	19	7	51	27	9	36	2
30	40	19	7	51	27	8	41	2
43	10	19	7	51	27	24	41	2
77	10	19	7	51	27	41	36	2
18	10	19	7	51	27	41	36	2
22	10	19	7	51	27	41	36	2
30	40	17	7	51	27	24	36	2
52	10	17	7	51	27	24	36	2
77	40	19	7	51	27	17	36	2
18	10	17	7	51	27	41	36	2
22	40	19	7	51	27	17	36	2
30	10	17	7	51	27	41	36	2
52	40	17	7	51	27	41	36	2
22	10	17	9	7	27	41	36	2
18	10	17	7	51	27	8	41	2
77	40	17	7	51	27	8	41	2
30	10	17	7	51	27	41	36	2
22	40	17	7	51	27	8	41	2
18	10	17	7	51	27	41	36	2
77	40	17	46	7	27	8	41	2
30	40	17	46	7	27	8	41	2

В	ATT	ING	ORDE	R				
1	2 7	3	4	5	6	7	8	9
1 9		2	19	36	10	27	8	51
9	7	2	19	36	10	27	51	40
9	7	2	19	36	10	27	51	24
9 9	7	2	19	36	10	27	8	51
9	7	2	19	27	10	36	8	51
9	7	2	19	27	10	36	8	51
41	7	2	19	27	8	36	40	51
41	7	2	19	27	8	10	36	51
36	7	2	19	27	8	24	40	51
9	7	2	19	27	8	10	36	51
9	7	2	19	27	10	8	36	51
41	7	2	19	27	10	8	51	40
41	7	2	19	27	10	8	51	24
41	7	2	19	27	10	8	51	36
41	7	2	19	27	10	8	51	36
41	7	2	27	19	10	24	51	36
17	7	2	27	10	24	36	40	51
17	7	2	27	10	19	24	36	51
17	7	2	27	10	19	40	51	36
17	7	2	27	10	19	41	51	36
17	7	2	27	10	19	40	51	36
17	7	2	27	10	19	41	51	36
17	7	2	10	27	40	41	51	36
17	7	2	10	27	41	9	8	36
17	7	2	10	27	8	41	19	51
17	7	2	10	27	8	41	40	51
17	7	2	10	27	8	41	51	36
17	7	2	10	27	8	41	40	51
41	7	2	10	27	8	17	36	51
17	7	2	10	27	8	41	40	46
17	41	2	27	8	24	7	40	46







PITCHER PROFILES

31 • SAM ABRAMS

RHP

R/R • 5-9 • 160 • So. • Miami, Fla.

- Returnedto the team in 2013 after a one-year hiatus
- · Provides a different look out of the pen with sidearm delivery
- · Local product, who carried a perfect 4.0 GPA at nearby Killian

CAREER STATISTICS

YEAR	ERA	W-L	APP	ΙP	Н	R	ER	BB	SO	B/AVG
2013	10.80	0-0	3	1.2	1	2	2	2	2	.200
2011	3.72	0-0	7	9.2	9	5	4	4	5	.200 .243
CVBEEB	A 76	0.0	10	111	10	7	e	e	7	

nings: 3.2 (March 4, 2011 vs. Florida) lits: 2, four times

Earned Runs: 4 (March 26, 2011 vs. Georgia Tech)

Strikeouts: 2. twice

4 • ALEX FERNANDEZ

- R/R 5-9 180 So. Southwest Ranches, Fla.
- · Makes the permanent move to the mound after serving as both a pitcher and infielder as a freshman in 2012
- Registered nine appearances on the hill in 2012, finishing with a 2-O record and a 2.84 FRA
- · Struck out four batters across 6.1 combined innings of relief, allowing two earned runs on the year

CAREER STATISTICS

YEAR	ERA	W-L	APP	IP	Н	R	ER	BB	SO	B/AVG
2013	9.31	0.0	7	9.2	8	10	10	6	8	.229
YEAR 2013 2012	2.84	2-0	9	6.1	7	2	2	5	4	.318
CAREER	6.75	2-0	16	16.0	15	12	12	11	12	

CAREER HIGHS

Inninas: 3.0. twice

Hits: 3 (March 12, 2013 vs. Illinois State) Earned Runs: 5 (March 16, 2013 vs. North Carolina) Strikeouts: 3 (Feb. 27, 2013 vs. Barry)

55● FRANK GRANDINETTE

RHP

- R/R 5-9 160 So. Miami, Fla.
- Three year letter winner at Boone High School (2010-12)
- His senior season he was 10-1 with 53 strikeouts, to go along with a 0.74 ERA

CAREER STATISTICS

YEAR	ERA	W-L	APP	IP	Н	R	ER	BB	SO	B/AVG
2013	6.00	1-0	14	15.0	18	11	10	7	9	B/AVG .321

CAREER HIGHS

Innings: 2.0, twice

Hits: 3 (March 20, 2013 vs. Columbia)

Earned Runs: 3 (March 22, 2013 vs. Virginia Tech)

Strikeouts: 2. three times

28 • JACE HERRERA

RHP

- R/R 6-4 210 R-Fr. Apopka, Fla.
- Five-year letterman at Wekiva High (2007-2011)
- . Selected by the Red Sox in the 36th round of the 2011 Draft
- . Missed 2012 while recovering from Tommy John surgery

CAREER STATISTICS

YEAR	ERA	W-L	APP	IP	Н	R	ER	BB	SO	B/AVG
2013	0.00	0.0	3	3.2	5	0	0	2	1	B/AVG .333

CAREER HIGHS

Innings: 2.0 (March 16, 2013 vs. North Carolina) Hits: 3 (March 16, 2013 vs. North Carolina)

Farned Runs: N/A

Strikeouts: 1 (March 12, 2013 vs. Illinois State)

45 • VINCE KOSSAK

• R/R • 6-0 • 186 • Sr. • Lake Worth, Fla.

- Transferred to Miami in 2012 from Palm Beach State College
- · Served as a primary long relievers in his first season at Miami
- Factors as one of the team's key right-handed relievers in 2013

VEAR-RY-VEAR STATISTICS

YEAR	ERA	W-L	APP	IP	Н	R	ER	BB	SO	B/AVG
2013	6.28	0-0	8	14.1	18	10	10	7	13	.310
2012	7.71	0-0	8	11.2	12	10	10	5	7	.255
CAREER	6.92	0-0	16	26.0	30	20	20	12	20	

CAREER HIGHS

Innings: 3.0. twice

Earned Runs: 5 (March 12, 2013 vs. Illinois State)

Strikeouts: 3. three times

37 • ERIC NEDELJKOVIC

RHP

RHP

- R/R 6-0 175 Sr. Folsom, Calif.
- Has not allowed a run in 15 appearances this season
- Allowed only five runs in 2012, the fewest among bullpen regulars
- Registered the second-lowest ERA among relievers at 1.78 in '12
- Ranked second on the team with 29 appearances in 2012
- Went eight innings spanning seven appearances without allowing an earned run from March 21 to April 13

YEAR-BY-YEAR STATISTICS

YEAR	ERA	W-L	APP	IP	Н	R	ER	BB	SO	B/AVG
2013	0.00	2-0	15	16.2	9	0	0	2	18	.155
2012	1.78	0-1	29	25.1	27	10	5	6	18	.284
CADEEL	1 10	2.1	44	41.0	26	10	_	0	20	

CAREER HIGHS

Innings: 2.1 (Feb. 20, 2013 vs. FAU) Hits: 3 (May 23, 2012 vs. NC State) Farned Runs: 1 five times

Strikeouts: 4 (Feb. 24, 2013 vs. Milwaukee)

34 • RYAN OTERO

RHP

LHP

- R/R 6-3 185 R-Fr. Coral Gables, Fla.
- · Attended Ransom Everglades School in nearby Coconut Grove
- . During his senior season, batted .426 with four HR's & 31 RBI

YEAR-BY-YEAR STATISTICS

YEAR	ERA	W-L	APP	ΙP	Н	R	ER	BB	SO	B/AVG
2013	13.50	0-0	4	3.1	4	7	5	5	2	.267

CAREER HIGHS

Innings: 1 () three times Hits: 3 (March 29, 2013 vs. Virginia)

Earned Runs: 3 (March 12, 2013 vs. Illinois State)

Strikeouts: 1, twice

77 • BRYAN RADZIEWSKI

- L/L 5-10 195 Jr. Miami, Fla.
- Coming off the best start of his career, a complete game, two-hit shutout over No. 24 Virginia Tech, where he struck out 16 batters
- Recorded five starts before missing the rest of 2012 to seasonending shoulder surgery
- In 2011, named to the Baseball America Freshman All-America Second Team

CAREER STATISTICS

YEAR	ERA	W-L	GS	IP	Н	R	ER	BB	SO	B/AVG
2013	0.98	3-1	5	27.2	13	7	3	5	41	.137
2012	3.08	2-0	5	26.1	24	10	9	14	21	.250
2011	3.35	9-2	16	91.1	87	48	34	37	92	.252

CAREER 2.85 14-3 26 145.1 124 65 46 56 154

CARFER HIGHS

Innings: 9.0 (March 23, 2013 vs. Virginia Tech)

Hits: 9, two times

Earned Runs: 5, two times

Strikeouts: 16 (March 23, 2013 vs. Virginia Tech)

16 • AJ SALCINES

L/L • 6-0 • 202 • Jr. • Miami, Fla

2013 Preseason All-America Third Team (NCBWA) 2013 NCBWA Stopper of the Year Watch List

- Named 2012 Team MVP after a dominant sophomore season
- Ranked second on the team with seven saves in 2012
- Tied for the Atlantic Coast Conference lead in annearances (39)
- Registered the lowest ERA on the entire pitching staff (1.40)

CARFER STATISTICS

YEAR	ERA	W-L	APP	IP	Н	R	ER	BB	SO	B/AVG
2013	9.98	2-3	15	15.1	23	20	17	7	14	.348
2012	1.40	3-0	39	38.2	26	10	6	11	44	.193
2011	5.27	1-0	18	27.1	33	18	16	13	27	.306
CAREER	4.31	6-3	72	81.1	82	48	39	31	85	

CAREER HIGHS

Innings: 4.0 (March 23, 2011 vs. Florida Gulf Coast) Hits: 5 (March 30, 2013 vs. Virginia) Earned Runs: 4 (March 30, 2013 vs. Virginia)

47 • ENRIQUE SOSA

RHP

LHP

5-9 • 180 • Fr. • Panama City, Panama

- Enrolled as a freshman before the start of the spring semester
- Attended Academia Interamericana de Panama in his native Panama City

CAREER STATISTICS

YEAR	ERA	W-L	APP	IP	Н	R	ER	BB	SO	B/AVG
2013	6.43	0-0	5	7.0	8	5	5	6	3	.296

CAREER HIGHS

Innings: 2.2 (March 12, 2013 vs. Illinois State) Hits: 3 (March 9, 2013 vs. Duke) Earned Runs: 2, twice Strikeouts: 2 (March 12, 2013 vs. Illinois State)

52• ERIC WHALEY

RHP

6-3 • 190 • Sr. • Pompano Beach, Fla. 2012 All-ACC Championship Team

2012 Preseason All-America Third Team (Louisville Slugger)

- · Served as a starter in the weekend rotation for the second consecutive season in 2012
- Led all starters with a 2.68 ERA, the third-lowest figure of any member of the pitching staff
- · Delivered 12 quality starts on the year in 14 chances

CAREER STATISTICS

YEAR	ERA	W-L	GS	IP	Н	R	ER	BB	SO	B/AVG
2013	9.77	1-1	2	15.2	27	18	17	4	16	.375
2012	2.68	4-4	14	90.2	95	37	27	20	63	.270
2011	2.70	7-5	16	93.1	81	36	28	22	82	.233
2010	4.28	5-1	4	48.1	46	27	23	17	51	.258

CAREER 3.45 17-11 36 248.0 249 118 95 63 212

LHP 43 • THOMAS WOODREY

6-3 • 190 • Fr. • Lighthouse Point, Fla.

- Will factor into the team's rotation in 2013 after an impressive fall campaign
- · Four-year letterman at nearby Cardinal Gibbons
- Earned First-Team All-Broward recognition as a senior in 2012
- · Totaled 22 wins over his four seasons of high school

CARFER STATISTICS

UNITE	חוטוו	110110	,,,							
YEAR	ERA	W-L	APP	IP	Н	R	ER	BB	SO	B/AVG
2012	2 00	4.0	10	27.0	21	0	e	0	16	210

CAREER HIGHS

Innings: 8.0 (March 5, 2013 vs Maine) Hits: 7 (Feb. 20, 2013 vs. FAU) Earned Runs: 3 (Feb. 20, 2013 vs. FAU) Strikeouts: 5 (Feb. 20, 2013 vs. FAU)

HITTER PROFILES

17 • CHRISTOPHER BARR 1B/0F

- L/L 6-1 180 Fr. Royal Palm Beach, Fla.
- · Earned his first career start in the series finale against Duke (March 10), beginning his current string of 11 straight starts
- · Hit .405 with 30 stolen bases his senior year of high school
- Well-known for his glove and defensive prowess, he earned First Team All-Area distinction from the Palm Beach Post in 2012

CAREER STATISTICS

		GP-GS								
2013	.291	27-15	55	16	19	1	1	0	3	

INDIVIDUAL GAME HIGHS

At-bats: 5, three times Runs: 2. three times

Hits: 3 (March 13, 2013 vs. Illinois State)

RBI: 1, three times

8 • MICHAEL BROAD

0F

- R/R 5-10 196 Sr. Fort Lauderdale, Fla.
- Moved from the infield to the outfield for his senior season, where he figures to start in left field
- Belted four homeruns in 2012, including two grand slams, while adding 30 RBI's, good for fourth-most on the team

CAREER STATISTICS

YEAR						2B	3B	HR	RBI	
2013	.271	24-21 54-48	70	19	10	4	0	0	11	
2012	.243	54-48	173	42	28	10	1	4	30	
2011	.248	39-32	125	31	20	8	2	3	21	
2010	.343	51-39	143	49	33	7	3	7	28	
CAREER	.276	168-140	511	141	91	29	6	14	90	

INDIVIDUAL GAME HIGHS

At-bats: 7 (April 3, 2011 vs. Boston College)

Runs: 3, two times Hits: 3. five times RBI: 5, two times

36 • DALE CAREY

0F

- R/R 6-2 184 Jr. Marietta, Ga.
- Saw action in every game but one in 2012, recording 58 starts during his sophomore season
- Recorded 214 at-bats and 58 hits as a sophomore, good for second-most on the team in both categories

CAREER STATISTICS

YEAR	AVG	GP-GS	AB	Н	R	2B	3B	HR	RBI	
2013	.174	28-24	69	12	14	2	2	1	4	
2012	.271	58-58	214	58	42	11	2	2	20	
2011	.271	GP-GS 28-24 58-58 58-44	155	42	30	8	0	1	24	
CAREER	.256	144-126	438	112	86	21	4	4	48	

INDIVIDU<u>al game highs</u>

At-bats: 6, twice Runs: 3. four times Hits: 3, five times

RBI: 3 (May 7, 2011 vs. Hofstra)

41 • RICKY EUSEBIO 0F

- R/R 5-10 175 Fr. Homestead, Fla.
- · Recorded his first career hit in the series finale against Rutgers
- Earned Rawlings All-American Honorable Mention recognition as a senior in 2012
- . Hit .430 with 4 homeruns, 20 RBI, and 20 stolen bases his senior season

CAREER STATISTICS

YEAR	AVG	GP-GS	AB	Н	R	2B	3B	HR	RBI
2013	.246	27-18	69	17	10	3	0	0	6

INDIVIDUAL HIGHS

At-bats: 5, twice

Runs: 2 (March 5, 2013 vs. Maine)

Hits: 2. twice

RBI: 3 (March 22, 2013 vs. Virginia Tech)

27 • BRAD FIEGER

• R/R • 6-1 • 193 • Jr. • Naples, Fla.

- Finished as the only player to start every game of the season in 2012, ranking first on the team with 59 starts
- Hit .295 as a sonh., recording the second-highest average in 2012
- Led or tied for lead w/66 H, 224 ABs, 14 2B's and 92 total bases

CAREER STATISTICS

YEAR	AVG	GP-GS	AB	Н	R	2B	3B	HR	RBI	
2013	.306	31-31	111	34	8	9	0	0	21	
2012	.295	59-59	224	66	29	14	0	4	39	
2011	.280	61-60	225	63	28	14	0	2	29	
CAREER	201	151 150	E00	100	OF.	27			00	

INDIVIDUAL GAME HIGHS

Runs: 3 (April 29, 2011 vs. Florida Gulf Coast)

Hits: 4. twice

RBI: 5 (March 13, 2013 vs. Illinois State)

0 • ROGER GONZALEZ

• S/R • 5-9 • 195 • Fr. • Miami, Fla.

- Three year letterman at Florida Christian, where he helped lead the team to three district titles
- First Team All-Dade selection as a senior, batting .457 with 5 homers and 31 RBI
- Batted .456 with 5 homeruns and 35 RBI as a junior

CARFER STATISTICS

OALLE										
YEAR	AVG	GP-GS	AB	Н	R	2B	3B	HR	RBI	
2013	.500	9-0	10	5	1	1	0	0	1	

INDIVIDUAL GAME HIGHS

At-bats: 3 (March 12, 2013 vs. Illinois State) Runs: 1 (March 12, 2013 vs. Illinois State) Hits: 2 (March 12, 2013 vs. Illinois State) RBI: 1 (March 9, 2013 vs. Duke)

7 • ALEXANDER HERNANDEZ 2B

- R/R 5-8 170 Jr. West Palm Beach, Fla.
- · Opened his Hurricane career on a nine-game hitting streak
- Transferred to Miami after two seasons at Palm Beach State
- Will factor as a potential starter at both shortstop and second base, having impressed both defensively and offensively this fal
- Four year letterman at Palm Beach Central, where the team was district champions in three of his four years there

CARFER STATISTICS

OALLE										
YEAR	AVG	GP-GS	AB	Н	R	2B	3B	HR	RBI	
2013	.274	31-31	104	29	22	5	0	0	16	

INDIVIDUAL GAME HIGHS

At-bats: 5, twice

Runs: 3 (March 13, 2013 vs. Illinois State) Hits: 3 (Feb. 24, 2013 vs. Milwaukee) RBI: 2 (March 19, 2013 vs. Columbia)

24 • GRANT HEYMAN

- L/R 6-4 200 Fr. Pittsford, N.Y. · Recorded his first career hit and RBI in the team's 7-0 shutout over Rutgers in the series finale
- Selected in the 11th round of the 2012 Draft by Toronto
- · Four-year letterman in baseball, basketball and football
- · Rawlings National High School Gold Glove Award recipient

CAREER STATISTICS

YEAR	AVG	GP-GS	AB	Н	R	2B	3B	HR	RBI
2013	.194	17-7	31	6	1	1	1	0	4

INDIVIDUAL GAME HIGHS

At-bats: 4, three times Runs: 1 (Feb. 27, 2013 vs. Barry)

Hits: 2 (March 9, 2013 vs. Duke)

40 • GARRETT KENNEDY

• L/R • 6-1 • 185 • So. • Davie, Fla.

- Recorded a two-run walk-off single on Opening Day in the bottom of the ninth inning, his first career walk-off hit
- · Saw increased action late in 2012 due to a midseason hand injury suffered by fellow backstop Peter O'Brien

CAREER STATISTICS

3B

YEAR	AVG	GP-GS	AB	Н	R	2B	3B	HR	RBI	
2013	.244	18-12	41	10	3	1	0	1	7	
2012	.165	40-31	85	14	6	0	0	0	4	
CARFER	191	58.43	126	24	q	1	n	1	11	

INDIVIDUAL GAME HIGHS

At-bats: 5 (March 28, 2012 vs. St. Thomas)

Runs: 1, seven times Hits: 2, three times

51 • BRANDON LOPEZ

SS

C

- R/R 6-1 170 Fr. Miramar, Fla.
- Drafted in the 34th round by Toronto in the 2012 MLB Draft after a standout career at nearby American Heritage
- Has started 26 of 27 games this season at shortstop, missing just one due to an injury suffered in pregame practice
- Was rated the nation's 12th-best freshman by Baseball America

CARFER STATISTICS

YEAR	AVG	GP-GS	AB	Н	R	2B	3B	HR	RBI	
2013	.235	29-28	85	20	10	0	0	0	3	

INDIVIDUAL GAME HIGHS

At-bats: 4, eight times

Runs: 2 (March 10, 2013 vs. Duke) Hits: 3 (March 1, 2013 vs. Florida) RBI: 2 (March 5, 2013 vs. Maine)

2 • CHANTZ MACK

0F

• L/L • 6-0 • 205 • Sr. • Homestead, Fla.

2012 All-ACC Championship Team

- Saw his role dramatically increase as a junior in 2012
- Finished the year 3rd with a .289 AVG and 2nd with .399 OBP
- · Named ACC All-Championship after hitting .400 with five RBI's

CAREER STATISTICS

YEAR	AVG	GP-GS	AB	Н	R	2B	3B	HR	RBI
2013	.269	31-31	104	28	24	7	1	0	16
2012	.289	55-45	166	48	24	5	2	1	33
2011	.232	58-36	138	32	21	6	0	3	16
2010	.192	19-3	26	5	5	1	0	0	0
CAREER	.260	163-115	434	113	74	19	3	4	65

INDIVIDUAL GAME HIGHS

At-bats: 5, 11 times Runs: 3, three times Hits: 3, three times RBI: 3. six times

OF

9 • TYLER PALMER

INF/OF

- R/R 5-11 189 Jr. Pembroke Pines, Fla.
- · Started at four different positions in his first season at Miami, including first base, third base, right field and designated hitter
- · Transferred to Miami after spending his freshmen season at the University of Florida

CAREER STATISTICS

UMILLE									
YEAR	AVG	GP-GS	AB	Н	R	2B	3B	HR	RBI
2013	.184	18-9	39	7	6	2	0	0	1
2012	.250	46-44	152	38	30	8	0	4	20
CAREER	.236	64-53	191	45	36	10	0	4	21

INDIVIDUAL GAME HIGHS

At-bats: 6 (April 7, 2012 vs. North Carolina) Runs: 3 (Feb. 26, 2012 vs. Albany) Hits: 3 (April 7, 2012 vs. North Carolina) RBI: 3 (Feb. 26, 2012 vs. Albany)









HITTER PROFILES

10 • ALEX SAN JUAN

C

- R/R 5-11• 200 Sr. Miami, Fla.
- Has served as one of the team's most important hitters in 2013
- Notched his first career RBI and multihit game vs. Rutgers (2/17)
- Cranked his first career homerun, a two-run no doubter, in Miami's 3-2 win over in-state rival Florida March 1
- · Transferred to Miami after two seasons at Miami-Dade College

CAREER STATISTICS

YEAR	AVG	GP-GS	AB	Н	R	2B	3B	HR	RBI
2013	.312	28-28	93	29	10	4	1	1	12
YEAR 2013 2012									
CAREER	.282	37-34	117	33	11	5	1	1	12

INDIVIDUAL GAME HIGHS

At-bats: 5 (Feb. 20, 2013 vs. FAU) Runs: 2, twice

Runs: 2, twice Hits: 2, five times RBI: 2, twice

19 • DAVID THOMPSON

1B

- R/R 6-2 207 Fr. Miami, Fla.
- Led the team with five RBI's during opening weekend against Rutgers, starting all three games in the clean-up spot
- . Entering Wednesday, leads the team in HR's (two) and RBI's (21)
- Four year letterman in baseball and football at nearby Westminster Christian - also a quarterback on the Hurricanes' football team

CAREER STATISTICS

YEAR	AVG	GP-GS	AB	Н	R	2B	3B	HR	RBI
2013	.289	GP-GS 23-22	77	22	5	7	0	2	21

INDIVIDUAL GAME HIGHS

At-bats: 5 (March 1, 2013 vs. Florida)

Runs: 1, five times
Hits: 2, eight times
RBI: 3, twice

14 • ESTEBAN TRESGALLO INF

- R/R 6-1 200 So. Guaynabo, Puerto Rico
- Opened his career with a 15-game hitting streak, a season-best stretch lasting from Feb. 17 - March 13, 2012
- Hit a walkoff homerun in the bottom of the 14th inning against North Carolina, a solo shot that cleared the leftfield fence
- Drafted by the Seattle Mariners in the 50th round of the 2011 MLB Draft

CARFER STATISTICS

YEAR	AVG	GP-GS	AB	Н	R	2B	3B	HR	RBI	
2013	.000	6-0	6	0	1	0	0	0	1	
2012	.243	49-42	140	34	22	8	1	3	8	
CARFFR	234	54-42	145	34	23	8	1	3	9	

INDIVIDUAL GAME HIGHS

At-bats: 5, three times Runs: 4 (Feb. 24, 2012 vs. Albany)

Hits: 2, seven times
RBI: 2, three times



ALEX RODRIGUEZ PARK at MARK LIGHT FIELD

Renovations to Alex Rodriguez Park were thanks in large part to a \$3.9 million contribution by the New York Yankees' third baseman. The official announcement of his gift was made on Oct. 10, 2002.

Alex Rodriguez Park took form in a three-phase process:

- Phase I called for seating modifications, new dugouts, new stadium lighting and utility infrastructure and new rest rooms.
- Phase II entailed renovating below the grand stand area in addition to adding new concession areas.
- The final phase included adding a new clubhouse, weight room, training room, meeting room, video room and academic area. In addition, a new press box – along with four VIP suites – have been built atop the grandstand. This past offseason, addition seating was added down both lines while a new scoreboard was constructed in left field.

MAJOR DONOR LIST

Alex Rodriguez

Paul & Swanee DiMare and Family

Huizenga Family Foundation

Nelson and Tillie Lancione

Judi and Robert Newman

Thomas Adams

James Klotz

Frank Russo

Lois Kerr

Henry Burnett


Mr. & Mrs. Gino DiMare

The Herald Family

Jeronimo Esteve

ROOM NAMING RIGHTS

The Huizenga Family Ticket Tower and Box Office Tillie and Nelson Lancione Press Box Judi and Robert Newman Computer/Academic Room Tommy Adams Baseball Coaches Locker Room FMS Bonds, Inc. UM Players Locker Room Frank M. Russo Weight Room Lois Kerr Home Team Dugout













2013 University of Miami Baseball Game Results for Miami Hurricanes (as of Apr 03, 2013) (All games)



Feb 16, 2013 RUTGERS UNIVERSITY-1 W 5-4 9 1-0-0 0-0-0 A Salcines (W 1-0) 2787 2:52 Feb 16, 2013 RUTGERS UNIVERSITY-2 W 4-1 7 2-0-0 0-0-0 J Salas (W 1-0) 2981 2:07 Feb 17, 2013 RUTGERS UNIVERSITY W 7-0 9 3-0-0 0-0-0 A Suarez (W 1-0) 2795 2:28 Feb 20, 2013 at Florida Atlantic W 5-4 (11) 4-0-0 0-0-0 Nedeljkovic (W 1-0) 1074 3:53 Feb 22, 2013 MILWAUKEE PANTHERS W 6-1 9 5-0-0 0-0-0 C Diaz (W 1-0) 2777 2:26 Feb 23, 2013 MILWAUKEE PANTHERS W 6-1 9 6-0-0 0-0-0 J Salas (W 2-0) 2980 2:51 Feb 24, 2013 MILWAUKEE PANTHERS W 7-6 9 7-0-0 0-0-0 Gradinette (W 1-0) 2507 2:49 Feb 26, 2013 ST. THOMAS BOBCATS W 5-4 9 8-0-0 0-0-0 A Salcines (W 2-0) 2391 9:18 Feb 27, 2013 BARRY UNIVERSITY W 5-1 9 9-0-0 0-0-0 T Woodrey (W 1-0) 2422 2:35 Mar 01, 2013 at Florida Gators W 3-2 9 10-0-0 0-0-0 Nedeljkovic (W 2-0) 3412 3:08 Mar 02, 2013 at Florida Gators L 4-6 9 10-1-0 0-0-0 A Salcines (L 2-1) 3899 3:16 Mar 03, 2013 at Florida Gators L 3-6 9 10-2-0 0-0-0 T Woodrey (W 2-0) 2294 2:45 Mar 06, 2013 UCF KNIGHTS W 5-0 9 12-2-0 0-0-0 Radziewski (W 1-0) 2232 2:39 *Mar 08, 2013 DUKE BLUE DEVILS L 2-4 9 12-3-0 0-1-0 C Diaz (L 1-1) 3026 3:05 *Mar 09, 2013 DUKE BLUE DEVILS L 2-9 9 12-4-0 0-2-0 J Salas (L 2-1) 3030 3:23
Feb 17, 2013 RUTGERS UNIVERSITY W 7-0 9 3-0-0 0-0-0 A Suarez (W 1-0) 2795 2:28 Feb 20, 2013 at Florida Atlantic W 5-4 (11) 4-0-0 0-0-0 Nedeljkovic (W 1-0) 1074 3:53 Feb 22, 2013 MILWAUKEE PANTHERS W 6-1 9 5-0-0 0-0-0 C Diaz (W 1-0) 2777 2:26 Feb 23, 2013 MILWAUKEE PANTHERS W 6-1 9 6-0-0 0-0-0 J Salas (W 2-0) 2980 2:51 Feb 24, 2013 MILWAUKEE PANTHERS W 7-6 9 7-0-0 0-0-0 Gradinette (W 1-0) 2507 2:49 Feb 26, 2013 ST. THOMAS BOBCATS W 5-4 9 8-0-0 0-0-0 A Salcines (W 2-0) 2391 9:18 Feb 27, 2013 BARRY UNIVERSITY W 5-1 9 9-0-0 0-0-0 T Woodrey (W 1-0) 2422 2:35 Mar 01, 2013 at Florida Gators L 4-6 9 10-0-0 0-0-0 Nedeljkovic (W 2-0) 3412 3:08 Mar 02, 2013 at Florida Gators L 3-6 9 10-2-0 0-0-0
Feb 20, 2013 at Florida Atlantic w 5-4 (11) 4-0-0 0-0-0 Nedeljkovic (W 1-0) 1074 3:53 Feb 22, 2013 MILWAUKEE PANTHERS w 6-1 9 5-0-0 0-0-0 C Diaz (W 1-0) 2777 2:26 Feb 23, 2013 MILWAUKEE PANTHERS w 6-1 9 6-0-0 0-0-0 J Salas (W 2-0) 2980 2:51 Feb 24, 2013 MILWAUKEE PANTHERS w 7-6 9 7-0-0 0-0-0 Gradinette (W 1-0) 2507 2:49 Feb 26, 2013 ST. THOMAS BOBCATS w 5-4 9 8-0-0 0-0-0 A Salcines (W 2-0) 2391 9:18 Feb 27, 2013 BARRY UNIVERSITY w 5-1 9 9-0-0 0-0-0 T Woodrey (W 1-0) 2422 2:35 Mar 01, 2013 at Florida Gators w 3-2 9 10-0-0 0-0-0 Nedeljkovic (W 2-0) 3412 3:08 Mar 02, 2013 at Florida Gators L 4-6 9 10-1-0 0-0-0 A Salcines (L 2-1) 3899 3:16 Mar 05, 2013 MAINE BLACK BEARS w 6-2 9 11-2-0 0-0-0 T
Feb 22, 2013 MILWAUKEE PANTHERS W 6-1 9 5-0-0 0-0-0 C Diaz (W 1-0) 2777 2:26 Feb 23, 2013 MILWAUKEE PANTHERS W 6-1 9 6-0-0 0-0-0 J Salas (W 2-0) 2980 2:51 Feb 24, 2013 MILWAUKEE PANTHERS W 7-6 9 7-0-0 0-0-0 Gradinette (W 1-0) 2507 2:49 Feb 26, 2013 ST. THOMAS BOBCATS W 5-4 9 8-0-0 0-0-0 A Salcines (W 2-0) 2391 9:18 Feb 27, 2013 BARRY UNIVERSITY W 5-1 9 9-0-0 0-0-0 T Woodrey (W 1-0) 2422 2:35 Mar 01, 2013 at Florida Gators W 3-2 9 10-0-0 0-0-0 Nedeljkovic (W 2-0) 3412 3:08 Mar 02, 2013 at Florida Gators L 4-6 9 10-1-0 0-0-0 A Salcines (L 2-1) 3899 3:16 Mar 03, 2013 at Florida Gators L 3-6 9 10-2-0 0-0-0 A Suarez (L 1-1) 3786 3:01 Mar 05, 2013 MAINE BLACK BEARS W 6-2 9 11-2-0 0-0-0 T Woodrey (W 2-0) 2294 2:45 Mar 08, 2013 DUKE BLUE DEVILS
Feb 23, 2013 MILWAUKEE PANTHERS W 6-1 9 6-0-0 0-0-0 J Salas (W 2-0) 2980 2:51 Feb 24, 2013 MILWAUKEE PANTHERS W 7-6 9 7-0-0 0-0-0 Gradinette (W 1-0) 2507 2:49 Feb 26, 2013 ST. THOMAS BOBCATS W 5-4 9 8-0-0 0-0-0 A Salcines (W 2-0) 2391 9:18 Feb 27, 2013 BARRY UNIVERSITY W 5-1 9 9-0-0 0-0-0 T Woodrey (W 1-0) 2422 2:35 Mar 01, 2013 at Florida Gators W 3-2 9 10-0-0 0-0-0 Nedeljkovic (W 2-0) 3412 3:08 Mar 02, 2013 at Florida Gators L 4-6 9 10-1-0 0-0-0 A Salcines (L 2-1) 3899 3:16 Mar 03, 2013 at Florida Gators L 3-6 9 10-2-0 0-0-0 A Suarez (L 1-1) 3786 3:01 Mar 05, 2013 MAINE BLACK BEARS W 6-2 9 11-2-0
Feb 24, 2013 MILWAUKEE PANTHERS W 7-6 9 7-0-0 0-0-0 Gradinette (W 1-0) 2507 2:49 Feb 26, 2013 ST. THOMAS BOBCATS W 5-4 9 8-0-0 0-0-0 A Salcines (W 2-0) 2391 9:18 Feb 27, 2013 BARRY UNIVERSITY W 5-1 9 9-0-0 0-0-0 T Woodrey (W 1-0) 2422 2:35 Mar 01, 2013 at Florida Gators W 3-2 9 10-0-0 0-0-0 Nedeljkovic (W 2-0) 3412 3:08 Mar 02, 2013 at Florida Gators L 4-6 9 10-1-0 0-0-0 A Salcines (L 2-1) 3899 3:16 Mar 03, 2013 at Florida Gators L 3-6 9 10-2-0 0-0-0 A Suarez (L 1-1) 3786 3:01 Mar 05, 2013 MAINE BLACK BEARS W 6-2 9 11-2-0 0-0-0 T Woodrey (W 2-0) 2294 2:45 Mar 06, 2013 UCF KNIGHTS W 5-0 9 12-2-0 0-0-0 Radziewski (W 1-0) 2232 2:39 * Mar 08, 2013 DUKE BLUE DEVILS L 2-4 9 12-3-0 0-1-0 C Diaz (
Feb 26, 2013 ST. THOMAS BOBCATS W 5-4 9 8-0-0 0-0-0 A Salcines (W 2-0) 2391 9:18 Feb 27, 2013 BARRY UNIVERSITY W 5-1 9 9-0-0 0-0-0 T Woodrey (W 1-0) 2422 2:35 Mar 01, 2013 at Florida Gators W 3-2 9 10-0-0 0-0-0 Nedeljkovic (W 2-0) 3412 3:08 Mar 02, 2013 at Florida Gators L 4-6 9 10-1-0 0-0-0 A Salcines (L 2-1) 3899 3:16 Mar 03, 2013 at Florida Gators L 3-6 9 10-2-0 0-0-0 A Suarez (L 1-1) 3786 3:01 Mar 05, 2013 MAINE BLACK BEARS W 6-2 9 11-2-0 0-0-0 T Woodrey (W 2-0) 2294 2:45 Mar 06, 2013 UCF KNIGHTS W 5-0 9 12-2-0 0-0-0 Radziewski (W 1-0) 2232 2:39 * Mar 08, 2013 DUKE BLUE DEVILS L 2-4 9 12-3-0 0-1-0 C Diaz (L 1-1) 3026 3:05
Feb 27, 2013 BARRY UNIVERSITY W 5-1 9 9-0-0 0-0-0 T Woodrey (W 1-0) 2422 2:35 Mar 01, 2013 at Florida Gators W 3-2 9 10-0-0 0-0-0 Nedeljkovic (W 2-0) 3412 3:08 Mar 02, 2013 at Florida Gators L 4-6 9 10-1-0 0-0-0 A Salcines (L 2-1) 3899 3:16 Mar 03, 2013 at Florida Gators L 3-6 9 10-2-0 0-0-0 A Suarez (L 1-1) 3786 3:01 Mar 05, 2013 MAINE BLACK BEARS W 6-2 9 11-2-0 0-0-0 T Woodrey (W 2-0) 2294 2:45 Mar 06, 2013 UCF KNIGHTS W 5-0 9 12-2-0 0-0-0 Radziewski (W 1-0) 2232 2:39 * Mar 08, 2013 DUKE BLUE DEVILS L 2-4 9 12-3-0 0-1-0 C Diaz (L 1-1) 3026 3:05
Mar 01, 2013 at Florida Gators w 3-2 9 10-0-0 0-0-0 Nedeljkovic (W 2-0) 3412 3:08 Mar 02, 2013 at Florida Gators L 4-6 9 10-1-0 0-0-0 A Salcines (L 2-1) 3899 3:16 Mar 03, 2013 at Florida Gators L 3-6 9 10-2-0 0-0-0 A Suarez (L 1-1) 3786 3:01 Mar 05, 2013 MAINE BLACK BEARS W 6-2 9 11-2-0 0-0-0 T Woodrey (W 2-0) 2294 2:45 Mar 06, 2013 UCF KNIGHTS W 5-0 9 12-2-0 0-0-0 Radziewski (W 1-0) 2232 2:39 * Mar 08, 2013 DUKE BLUE DEVILS L 2-4 9 12-3-0 0-1-0 C Diaz (L 1-1) 3026 3:05
Mar 02, 2013 at Florida Gators L 4-6 9 10-1-0 0-0-0 A Salcines (L 2-1) 3899 3:16 Mar 03, 2013 at Florida Gators L 3-6 9 10-2-0 0-0-0 A Suarez (L 1-1) 3786 3:01 Mar 05, 2013 MAINE BLACK BEARS W 6-2 9 11-2-0 0-0-0 T Woodrey (W 2-0) 2294 2:45 Mar 06, 2013 UCF KNIGHTS W 5-0 9 12-2-0 0-0-0 Radziewski (W 1-0) 2232 2:39 * Mar 08, 2013 DUKE BLUE DEVILS L 2-4 9 12-3-0 0-1-0 C Diaz (L 1-1) 3026 3:05
Mar 03, 2013 at Florida Gators L 3-6 9 10-2-0 0-0-0 A Suarez (L 1-1) 3786 3:01 Mar 05, 2013 MAINE BLACK BEARS w 6-2 9 11-2-0 0-0-0 T Woodrey (W 2-0) 2294 2:45 Mar 06, 2013 UCF KNIGHTS w 5-0 9 12-2-0 0-0-0 Radziewski (W 1-0) 2232 2:39 * Mar 08, 2013 DUKE BLUE DEVILS L 2-4 9 12-3-0 0-1-0 C Diaz (L 1-1) 3026 3:05
Mar 05, 2013 MAINE BLACK BEARS w 6-2 9 11-2-0 0-0-0 T Woodrey (W 2-0) 2294 2:45 Mar 06, 2013 UCF KNIGHTS w 5-0 9 12-2-0 0-0-0 Radziewski (W 1-0) 2232 2:39 * Mar 08, 2013 DUKE BLUE DEVILS L 2-4 9 12-3-0 0-1-0 C Diaz (L 1-1) 3026 3:05
Mar 06, 2013 UCF KNIGHTS w 5-0 9 12-2-0 0-0-0 Radziewski (W 1-0) 2232 2:39 * Mar 08, 2013 DUKE BLUE DEVILS L 2-4 9 12-3-0 0-1-0 C Diaz (L 1-1) 3026 3:05
* Mar 08, 2013 DUKE BLUE DEVILS L 2-4 9 12-3-0 0-1-0 C Diaz (L 1-1) 3026 3:05
• • • • • • • • • • • • • • • • • • • •
* Mar 09 2013 DUKE BLUE DEVUS 1 2-9 9 12-4-0 0-2-0 1 Salas (1 2-1) 3030 3-23
Widi 07, 2013 DONE DECE DEVIES L 2-7 7 12-4-0 0-2-0 3 Salas (E 2-1) 3030 3.23
* Mar 10, 2013 DUKE BLUE DEVILS w 5-3 9 13-4-0 1-2-0 A Suarez (W 2-1) 3019 2:55
Mar 12, 2013 ILLINOIS STATE L 6-17 9 13-5-0 1-2-0 E Whaley (L 0-1) 2242 3:48
Mar 13, 2013 ILLINOIS STATE w 9-2 9 14-5-0 1-2-0 Radziewski (W 2-0) 2326 2:57
* Mar 15, 2013 at #1 North Carolina w 4-1 9 15-5-0 2-2-0 C Diaz (W 2-1) 1435 2:46
* Mar 16, 2013 at #1 North Carolina L 2-14 9 15-6-0 2-3-0 J Salas (L 2-2) 2405 3:17
* Mar 17, 2013 at #1 North Carolina L 1-4 9 15-7-0 2-4-0 A Salcines (L 2-2) 1225 2:37
Mar 19, 2013 COLUMBIA LIONS w 9-6 9 16-7-0 2-4-0 E Whaley (W 1-1) 2350 2:52
Mar 20, 2013 COLUMBIA LIONS w 6-4 9 17-7-0 2-4-0 T Woodrey (W 3-0) 2300 3:05
* Mar 22, 2013 #24 VIRGINIA TECH HOKIES w 11-9 9 18-7-0 3-4-0 C Diaz (W 3-1) 2428 2:59
* Mar 23, 2013 #24 VIRGINIA TECH HOKIES w 2-0 9 19-7-0 4-4-0 Radziewski (W 3-0) 3315 2:24
* Mar 24, 2013 #24 VIRGINIA TECH HOKIES L 5-8 (10) 19-8-0 4-5-0 A Salcines (L 2-3) 2576 3:26
Mar 27, 2013 FLORIDA ATLANTIC L 1-6 9 19-9-0 4-5-0 J Salas (L 2-3) 2603 2:50
* Mar 29, 2013 at #5 Virginia Cavaliers L 4-15 9 19-10-0 4-6-0 C Diaz (L 3-2) 3299 3:44
* Mar 30, 2013 at #5 Virginia Cavaliers L 1-8 9 19-11-0 4-7-0 Radziewski (L 3-1) 4258 2:52
* Mar 31, 2013 at #5 Virginia Cavaliers w 4-3 9 20-11-0 5-7-0 T Woodrey (W 4-0) 2760 3:17

^{* =} Conference game









⁽⁾ extra inning game



2013 University of Miami Baseball Overall Statistics for Miami Hurricanes (as of Mar 31, 2013) (All games Sorted by Batting avg)



Record: 20-11 Home: 16-5 Away: 4-6 ACC: 5-7

Player	avg	gp-gs	ab	r	h	2b	3b	hr	rbi	tb	slg%	bb	hp	so	gdp	ob%	sf	sh	sb-att	ро	а	е	fld%
10 Alex San Juan	.312	28-28	93	10	29	4	1	1	12	38	.409	10	2	19	2	.387	1	2	1-2	120	15	2	.985
27 Brad Fieger	.306	31-31	111	8	34	9	0	0	21	43	.387	5	2	19	2	.339	3	1	2-4	18	48	5	.930
7 Alex Hernandez	.274	31-31	106	22	29	5	0	0	16	34	.321	20	4	12	1	.405	1	3	3-9	51	89	5	.966
2 Chantz Mack	.269	31-31	104	24	28	7	1	0	16	37	.356	15	7	18	0	.391	2	1	2-3	64	0	1	.985
51 Brandon Lopez	.235	29-28	85	10	20	0	0	0	3	20	.235	10	1	21	3	.323	0	2	3-4	39	76	8	.935
0 Roger Gonzalez	.500	9-0	10	1	5	1	0	0	1	6	.600	1	0	3	0	.500	1	0	0-0	4	0	0	1.000
17 Chris Barr	.291	27-15	55	19	16	1	1	0	3	19	.345	16	2	12	1	.466	0	2	6-7	131	8	3	.979
19 David Thompson	.286	23-22	77	5	22	7	0	2	21	35	.455	7	2	15	2	.356	1	2	0-1	142	11	1	.994
8 Michael Broad	.271	24-21	70	10	19	4	0	0	11	23	.329	9	4	11	1	.386	0	1	1-2	11	0	0	1.000
41 Ricky Eusebio	.246	27-18	69	10	17	3	0	0	6	20	.290	11	1	15	1	.349	2	7	6-7	43	0	2	.956
40 Garrett Kennedy	.244	18-12	41	3	10	1	0	1	7	14	.341	10	0	9	0	.392	0	0	0-1	89	10	0	1.000
24 Grant Heyman	.194	17-7	31	1	6	1	1	0	4	9	.290	3	4	7	1	.342	0	0	1-1	8	0	0	1.000
9 Tyler Palmer	.179	18-9	39	6	7	2	0	0	1	9	.231	4	1	9	1	.273	0	6	1-2	25	11	0	1.000
36 Dale Carey	.174	28-24	69	14	12	2	2	1	4	21	.304	12	3	17	0	.321	0	6	8-9	56	3	1	.983
46 John Lawroski	.000	7-2	9	1	0	0	0	0	0	0	.000	0	0	6	0	.000	0	1	0-0	6	9	0	1.000
14 Esteban Tresgallo	.000	6-0	6	1	0	0	0	0	2	0	.000	1	2	3	0	.300	1	1	0-0	0	3	1	.750
Totals	.261	31	975	145	254	47	6	5	128	328	.336	134	35	196	15	.366	12	35	34-52	822	337	38	.968
Opponents	.270	31	1055	151	285	53	8	13	138	393	.373	91	24	215	23	.339	11	16	17-33	791	329	41	.965

LOB - Team (256), Opp (224). DPs turned - Team (27), Opp (24). CI - Team (0), Opp (3). IBB - Team (1), B Fieger 1, Opp (2). Picked off - A San Juan 1, A Hernandez 1, C Mack 1, B Lopez 1, D Carey 1.

(All games Sorted by Earned run avg)

Player	era	w-I	app gs	cq	sho	sv	ip	h	r	er	bb	so	2b	3b	hr I	b/avg	aw	ad	bk s	sfa s	sha
77 Bryan Radziewski	0.98	3-1	6 5	1	1/1	0	27.2	13	7	3	5	41	3	0	0	.137	1	2	0	0	0
43 Thomas Woodrey	2.00	4-0	10 3	0	0/0	1	27.0	21	8	6	8	16	2	1	1	.210	2	1	0	0	2
18 Chris Diaz	2.38	3-2	7 7	0	0/0	0	45.1	53	15	12	9	25	7	1	0	.298	3	1	0	0	2
30 Andrew Suarez	2.92	2-1	7 7	0	0/1	0	37.0	38	18	12	8	25	10	2	2	.266	1	3	0	3	2
22 Javi Salas	4.19	2-3	7 7	0	0/0	0	34.1	39	20	16	12	22	7	1	2	.295	0	6	0	3	3
37 Eric Nedeljkovic	0.00	2-0	15 0	0	0/1	6	16.2	9	0	0	2	18	2	0	0	.155	0	1	0	0	0
28 Jace Herrera	0.00	0-0	3 0	0	0/0	0	3.2	5	0	0	2	1	3	0	0	.333	0	0	0	0	0
32 Adam Sargent	0.00	0-0	1 0	0	0/0	0	0.1	0	0	0	1	0	0	0	0		2	0	0	0	1
55 Frank Grandinette	6.00	1-0	14 0	0	0/1	0	15.0	18	11	10	7	9	2	0	0	.321	0	1	0	1	2
45 Vince Kossak	6.28	0-0	8 0	0	0/1	0	14.1	18	10	10	7	13	2	1	1	.310	1	1	0	2	0
47 Enrique Sosa	6.43	0-0	5 0	0	0/0	0	7.0	8	5	5	6	3	0	0	0	.296	3	0	0	0	0
4 Alexander Fernandez	9.31	0-0	7 0	0	0/1	0	9.2	8	10	10	6	8	1	0	1	.229	1	2	0	0	2
52 Eric Whaley	9.77	1-1	8 2	0	0/1	0	15.2	27	18	17	4	16	6	2	3	.375	1	1	0	0	2
16 Aj Salcines	9.98	2-3	15 0	0	0/1	2	15.1	23	20	17	7	14	6	0	2	.348	0	4	0	1	0
31 Sam Abrams	10.80	0-0	3 0	0	0/0	0	1.2	1	2	2	2	2	0	0	0	.200	1	1	0	1	0
34 Ryan Otero	13.50	0-0	4 0	0	0/0	0	3.1	4	7	5	5	2	2	0	1	.267	1	0	0	0	0
Totals	4.11	20-11	31 31	1	3/2	9	274.0	285	151	125	91	215	53	8	13	.270	17	24	0	11	16
Opponents	4.22	11-20	31 31	0	0/0	2	264.1	254	145	124	134	196	47	6	5	.261	31	35	4	12	35

PB - Team (5), G Kennedy 3, A San Juan 2, Opp (4). Pickoffs - Team (9), C Diaz 3, Nedeljkovic 1, T Woodrey 1, J Salas 1, Radziewski 1, A Fernandez 1, A Salcines 1, Opp (5). SBA/ATT - A San Juan (8-16), G Kennedy (7-9), J Salas (6-9), A Suarez (2-6), A Salcines (2-3), E Whaley (1-3), C Diaz (0-3), T Woodrey (1-2), V Kossak (2-2), Radziewski (1-2), A Fernandez (1-1), Gradinette (0-1).



Score by innings

2013 University of Miami Baseball Games Summary for Miami Hurricanes (as of Apr 03, 2013) (All games)

1 2 3 4 5 6 7 8 9 EX Total



Miami Hurricanes Opponents		14 1	8 1	2 4	13 18	21 14	22 5	14 26	8 14	1 3		145 151			
Record who Confe Confe Non-Confe Home (Away (Neutr Day (Night (vs Left s					After 	tr 7 le tr tr 8 le	railin tie adin railin tie	9 9 9 9 9	17-1 2-9 1-1 16-1 2-8 1-2 16-0 0-10 3-1						
1-Run (2-Run (5+Run (Extra ii	games games games		4-6 6-0 4-2 5-6 1-1					Hit 0 h 1 2+ h	hom	ne ru	n	16-10 4-1 0-0			
	utouts 2 runs		3-0 1-6 0-4		Opponent 0 home runs 1 home run 2+ HRs							17-4 3-4 0-3			
6- 10- Opponent 0-	9 runs + runs		8-1 1-0			rs or rs	7-1 9-6 4-4								
3- 6- 10-	6-2 3-6 0-3					o. mad 	1	erro	or	2-5 8-3 10-3					
Scored in 1st Opp. scored Score Opp. score	in 1st es first	1	7-4 1-8 5-4 5-7		Out-hit opponent 13 Out-hit by opponent 7 Hits are tied 0										
	2	3 -1	4 3-2		5 6-1	<i>6</i>	5 -1	7 2-0	8 -0		9 2-0	10+ 1-0			
	2	es: 3 2-0	4 4-2		5 0-0	<i>6</i> 2-	6 -3	7 0-0	8 -0		9 1-1	10+ 0-3			
	3	4 3-0	5 15-1	,	6 17-1	16	7 1	8 16-0							
	3	4 2-8	5 4-9		6 2-9		7 -8	8 0-10							
	3	4 5-3	5 1-1		6 1-1		7 -2	8 3-1							
Current winning streak: Longest winning streak: Longest losing streak: 4															

Home attendance : 55381 (21 dates avg = 2637) Away attendance : 27553 (10 dates avg = 2755) Total attendance: 82934 (31 dates avg = 2675)