

2016-17 @CANESWBB GAME NOTES

Miami Athletics Communications • 5821 San Amaro Drive • Coral Gables, FL 33146 • HurricaneSports.com Assistant Director of Communications: Alex Schwartz • Email: alexschwartz@miami.edu • Phone: 609-802-3674/305-284-3249 Twitter: @CanesWBB | Instagram: @CanesWBB | Facebook: /CanesWBB

CENTURY MARK

Miami was one of two (2) ACC teams to score 100 points in conference play this year, its most ever in an ACC contest.

CONSISTENT CANES

Of the teams in the ACC since 2010-11, Miami is one of three (3) with a winning percentage over .700 in that timespan.

Miami, Florida State and Syracuse are the only teams in the ACC with three (3) active 1,000-point scorers.

AWESOME ACC

Of the eight schools ranked in both men's and women's basketball, five (5), including Miami, are in the ACC.

DOUBLE-DIGIT W's

Miami, Duke and Florida State are the only schools with **10**-plus ACC victories in at least five of the past seven seasons. 10

ELITE COMPANY

Just 13 teams have an AP top-10 road win: Miami, Baylor, Connecticut, Iowa State, Maryland, NC State, Oregon State, South Carolina, Stanford, Tennessee, Texas, UCLA and USC.

This year included, Miami has tallied 20-plus wins in seven 20 of the past eight seasons after doing so once in the prior 16.

STELLAR SHOOTING

Erykah Davenport is 87-of-144 from the floor thus far in 2016-17 and her **60.4** field goal percentage is the third-best **60.4** mark in the ACC.

SPECTACULAR START

63.8 Miami shot 37-of-58 in its ACC Tournament opener, setting a season best in field goal percentage with a 63.8% clip.

2016-17 SCHEDULE

	Z010-17 3CH	EDULE
DATE	OPPONENT	TIME/SCORE (TV)
Nov. 11	[14/20] at 19/19 Kentucky@	L, 82-66 (SECN +)
Nov. 13		W, 77-53
NOV. 16	[22/22] CHARLOTTE	W, 80-46 (ACCN Extra)
Nov. 20	[22/22] at/RV St. John's	W, 62-50 <i>(ESPN3)</i>
NOV. 25	[21/22] GRAMBLING STATE [^]	W, 89-61 (ACCN Extra)
NOV. 27	[21/22] TEXAS TECH [^]	W, 74-56 (ACCN Extra)
Dec. 1	[18/16] at 9/10 Ohio State!	W, 94-89 (OT) <i>(BTN)</i>
DEC. 4	[18/16] OLD DOMINION	W, 66-56 (ACCN Extra)
DEC. 6	[14/16] LOYOLA CHICAGO	W, 81-43 (ACCN Extra)
Dec. 16	[13/12] at FIU	W, 69-49 <i>(CUSA.tv)</i>
DEC. 19		W, 75-35 (ACCN Extra)
	[11/11] MAINE#	W, 76-51 (ACCN Extra)
	[11/11] 7/7 FLORIDA STATE*	L, 81-66 <i>(ACCN Extra)</i>
Jan. 2	[14/11] at Pittsburgh*	W, 82-50 <i>(ACCN Extra)</i>
Jan. 5	[14/14] at RV/23 NC State*	W, 67-64 (ACCN Extra)
JAN. 8	[14/14] 7/6 NOTRE DAME*	L, 67-55 (ESPN2)
JAN. 11	[14/14] 15/16 VIRGINIA TECH	, , ,
Jan. 15	[14/14] at 9/8 Louisville*	L, 63-59 (ESPN2)
Jan. 22	[14/14] at RV/24 Syracuse*	L, 81-48 (RSN/ACCN Extra)
	[17/17] NORTH CAROLINA* V	
	[17/17] BOSTON COLLEGE*	W, 58-51 (ACCN Extra)
Feb. 2	[16/16] at/RV Wake Forest*	
Feb. 6	[16/16] at 5/5 Florida State*	L, 80-71 (RSN/ACCN Extra)
FEB. 9	[16/17] VIRGINIA*	W, 63-52 (ACCN Extra)
FEB. 12	[16/17] CLEMSON*	W, 81-57 (ACCN Extra)
Feb. 19	[16/17] at 13/14 Duke*	L, 83-70 (RSN/ACCN Extra)
Feb. 23	[17/17] at Virginia Tech*	W, 79-69 (ACCN Extra)
	[17/17] GEORGIA TECH*	W, 75-70 (RSN/ACCN Extra)
	[16/16] vs. Georgia Tech+	W, 87-71 (RSN/ACCN Extra)
March 3	[16/16] vs. 8/12 Florida State+	6 p.m. (RSN/ACCN Extra)
BOLD CAR	C - home game played at the Water	Contor in Coral Cables Ela

BOLD CAPS - home game, played at the Watsco Center in Coral Gables, Fla. [#/#] - Miami's Associated Press Poll/USA TODAY Coaches Poll rankings

ACC game

@ - Kentucky Classic (Lexington, Ky.)
 ^ - Miami Thanksgiving Tournament (Coral Gables, Fla.)
 ! - ACC/Big Ten Challenge (Columbus, Ohio)

- Miami Holiday Tournament (Coral Gables, Fla.)

+ - ACC Tournament (Conway, S.C.)

GAME 30 | MARCH 3, 2017 • 6 P.M. ET • CONWAY, S.C.



16/16 [7] **MIAMI HURRICANES** (22-7, 10-6 ACC)



8/12 [2] FLORIDA STATE SEMINOLES (25-5, 13-3 ACC)

Head Coach: Sue Semrau (UC-San Diego, 1985)

Record at FSU: 398-231 (20th season), Career Record: 398-231 (20th season)

SERIES HISTORY

Miami is 13-41 all-time against Florida State, including 1-2 in the ACC Tournament, with all three games coming in the last four years. Most recently, the then-fifth-ranked Seminoles posted an 80-71 home win on Feb. 6.

RECORD CAST INFORMATION

RSN/ACCN Extra • Play-by-Play: Tom Werme • Color: Debbie Antonelli | FOX Sports Florida | http://es.pn/2mqkOAo WVUM 90.5 FM • Matt Walter | WVUM.org

NEWS & NOTES

FLASHBACK FRIDAY

Last year, fifth-seeded Miami earned a 74-56 triumph over fourth-seeded Florida State in the ACC Tournament quarterfinals. The Hurricanes, then ranked No. 21/21, shot 47.5% from the field and limited the then-No. 14/10 Seminoles to a 33.3% clip. Jessica Thomas scored 21 points on 8-of-13 shooting, including 5-of-6 from deep.

Jessica Thomas and Adrienne Motley were named Second Team All-ACC by the Blue Ribbon Panel. Miami last had two All-ACC players in 2013 and Motley is the sixth Hurricane with three-plus all-league awards. Thomas, Laura Cornelius and Emese Hof became the first Miami trio with All-ACC Academic Team honors the same year.

In 24 of 29 games, the Hurricanes have led their opponent in bench scoring, posting a differential of plus-10 or better 16 times, including at least plus-28 four times. On the season, Miami has registered 692 bench points and allowed just 373, good for a margin of plus-319 (11.0 per game). In total, 32.5 percent of the Hurricanes points have come from the bench, while opponents have recorded only 20.4 percent of points from the bench.

This is the first time since the 2011-12 campaign the Hurricanes have registered at least three top-25 victories in a season and the first time since 2003-04 they have won multiple top-25 road games in a year.

Miami posted a 94-89 overtime win at No. 9/10 Ohio State in the ACC/Big Ten Challenge on 12/1/16. It was the Hurricanes' first top-10 road win since 2/2/14 (83-80 at No. 6 North Carolina). It was also their first time with 90-plus points against a ranked team since 12/5/11 (92-81 in 20T vs. No. 11/12 Rutgers). Keyona Hayes had a then-career-high 23 points and Erykah Davenport notched her first double-double (10 points, 10 rebounds).

Miami has made the postseason in seven straight seasons, more than doubling the previous program record (2002-04) and surpassing its total (six) from the prior 16 years. Additionally, the Hurricanes have reached the NCAA Tournament five times in the last six years after making three appearances in the previous 17 seasons.

The Seminoles, 25-5 (13-3 ACC), had a double bye through the first two rounds of the ACC Tournament. Florida State is led in scoring by junior forward Shakayla Thomas, a First Team All-ACC pick, at 15.1 points per game.

		\bullet		^=		~	7	RT	,,,	
ш	ופו		-				M		-	ν,

	PR	OJECTED S	STARTERS	
0	Keyanna Harris 6-0 F Jr. Riviera Beach, Fla.		CAREER HIGHS Points: 17 Rebounds: 9 Assists: 4	Steals: 5 Blocks: 2 Minutes: 28
3	Jessica Thomas 5-6 G Sr. Gainesville, Fla.		CAREER HIGHS Points: 24 Rebounds: 9 Assists: 7	Steals: 5 Blocks: 2 Minutes: 42
20	Keyona Hayes 6-1 F RSr. Marietta, Ga.		CAREER HIGHS Points: 24 Rebounds: 15 Assists: 5	Steals: 3 Blocks: 4 Minutes: 36
23	Adrienne Motley 5-9 G Sr. Newport News, Va.		CAREER HIGHS Points: 32 Rebounds: 8 Assists: 8	Steals: 5 Blocks: 3 Minutes: 43
70	Erykah Davenport		CAREER HIGHS	Stoals: 5

6-2 | F/C | Jr.

Decatur, Ga.

Points: 16

Assists: 2

Rebounds: 15

Steals: 5

Blocks: 5

Minutes: 34

ROSTER BREAKDOWN

NUMERI	ICAL ROSTER				
NO.	NAME	POS	HT	CL	HOMETOWN / LAST SCHOOL
0	Keyanna Harris	F	6-0	Jr.	Riviera Beach, Fla. / William T. Dwyer
1	Laura Cornelius	G	5-8	So.	Groningen, Netherlands / Caland Lyceum
3	Jessica Thomas	G	5-6	Sr.	Gainesville, Fla. / Buchholz
4	Shaneese Bailey	G/F	5-9	RJr.	Callahan, Fla. / Florida Atlantic / University Christian School
5	Nigia Greene	G	5-10	Sr.	Atlanta, Ga. / St. Francis
12	Sarah Mortensen	G/F	6-1	Fr.	Copenhagen, Denmark / Long Island Luthern (N.Y.)
15	Neydja Petithomme	G	5-8	Jr.	Boca Raton, Fla. / Auburn / Grandview Prep
20	Keyona Hayes	F	6-1	RSr.	Marietta, Ga. / St. Francis
21	Emese Hof	F/C	6-3	So.	Utrecht, Netherlands / Caland Lyceum
22	Zada Williams	F/C	6-2	So.	Babson Park, Fla. / Lake Wales
23	Adrienne Motley	G	5-9	Sr.	Newport News, Va. / Woodside
25	Khaila Prather	F	6-1	Jr.	Upper Marlboro, Md. / Riverdale Baptist
30	Erykah Davenport	F/C	6-2	Jr.	Decatur, Ga. / Tucker
51	Serena-Lynn Geldof	С	6-6	Fr.	Ostend, Belgium / KA Redingenhof Leuven
ALDUAD	BETICAL ROSTER				
NO.	NAME	POS	HT	CL	HOMETOWN / LAST SCHOOL
4	Shaneese Bailey	G/F	5-9	RJr.	Callahan, Fla. / Florida Atlantic / University Christian School
1	Laura Cornelius		5-8	So.	Groningen, Netherlands / Caland Lycecum
30	Ervkah Davenport	F/C	6-2	Jr.	Decatur, Ga. / Tucker
51	Serena-Lynn Geldof	C	6-6	Fr.	Ostend, Belgium / KA Redingenhof Leuven
5	Nigia Greene	G	5-10	Sr.	Atlanta, Ga. / St. Francis
0	Keyanna Harris	F	6-0	Jr.	Riviera Beach, Fla. / William T. Dwyer
20	Keyona Hayes	F	6-1	RSr.	Marietta, Ga. / St. Francis
21	Emese Hof	F/C	6-3	So.	Utrecht, Netherlands / Caland Lyceum
12	Sarah Mortensen	G/F	6-1	Fr.	Copenhagen, Denmark / Long Island Luthern (N.Y.)
27	Adrienne Motlev				
23	Adiletitle Piolicy	G	5-9	Sr.	Newport News, Va. / Woodside
15	Neydja Petithomme	G G	5-9 5-8	Sr. Jr.	Boca Raton, Fla. / Auburn / Grandview Prep
					Boca Raton, Fla. / Auburn / Grandview Prep
15	Neydja Petithomme	G	5-8	Jr.	
15 25	Neydja Petithomme Khaila Prather	G F	5-8 6-1	Jr. Jr.	Boca Raton, Fla. / Auburn / Grandview Prep Upper Marlboro, Md. / Riverdale Baptist

Head Coach: Katie Meier (Duke '89 [B.A] & '90 [M.A.], 12th season)

Assistant Coach: Octavia Blue (Miami '98, fifth season) Assistant Coach: Tia Jackson (Iowa '95, second season)

Assistant Coach: Fitzroy Anthony (Palm Beach Atlantic '08, second season)

Director of Basketball Operations & Special Projects: Margie Gill (Florida '03, third season) **Director of Basketball Operations / Coordinator of Recruiting:** Lonnette Hall (Cal State Northridge '94, 10th season)

Special Assistant: Sarah Smoak (Lynchburg '06, second season)

Coordinator of Video Services: Michael Whalen (Ohio State '16, first season)

Coordinator of Program & Player Development: Michaela Mabrey (Notre Dame' 16, first season)

Athletic Trainer: Natalie Fontela (Miami '13, second season)

Strength & Conditioning Coach: Tyler Farwell (Illinois State '10, second season)

RETURNEES

No. 0	Keyanna Harris
No. 1	Laura Cornelius
No. 3	Jessica Thomas
No. 5	Nigia Greene
No. 20	Keyona Hayes
No. 21	Emese Hof
No. 22	Zada Williams
No. 23	Adrienne Motley
No. 25	Khaila Prather
No. 30	Erykah Davenport

NEWCOMERS

Shaneese Bailey (sat 2015-16 as a transfer) No. 4

No. 12 Sarah Mortensen

No. 15 Neydja Petithomme (sat 2015-16 as a transfer)

No. 51 Serena-Lynn Geldof

FRESHMEN

No. 12 Sarah Mortensen No. 51 Serena-Lynn Geldof

SOPHOMORES

Laura Cornelius No. 1 No. 21 Emese Hof Zada Williams

JUNIORS

No. 0 Keyanna Harris No. 4 Shaneese Bailey (redshirt) No. 15 Neydja Petithomme No. 25 Khaila Prather Erykah Davenport No. 30

SENIORS

Jessica Thomas No. 3 No. 5 Nigia Greene No. 20 Keyona Hayes (redshirt) Adrienne Motley

GEOGRAPHIC BREAKDOWN

FLORIDA

Keyanna Harris No. 0 No. 3 Jessica Thomas Shaneese Bailey No. 4 No. 15 Neydja Petithomme No. 22 Zada Williams

GEORGIA

No. 5 Nigia Greene No. 20 Keyona Hayes No. 30 Erykah Davenport

NETHERLANDS

No. 1 Laura Cornelius No. 21 Emese Hof

BELGIUM

No. 51 Serena-Lynn Geldof

DENMARK

Sarah Mortensen No. 12

MARYLAND

No. 25 Khaila Prather

VIRGINIA

No. 23 Adrienne Motley

PRONUNCIATION GUIDE

Katie Meier: MY-Urr Shaneese Bailey: Shuh-NEESE Erykah Davenport: Erica Nigia Greene: Nye-ZHEE-Uh **Keyona** Hayes: Key-AH-Nuh

Keyanna Harris: Key-AH-Nuh Emese Hof: Uh-MASE-Uh HOFF

Neydja Petithomme: NEE-Zhuh PET-Ee-Home

Khaila Prather: KAY-Luh PRAY-Thur

Zada Williams: ZAY-Duh

PLAYER SPOTLIGHTS



#O KEYANNA HARRIS
JR • F • 6-0 • Riviera Beach, Fla.

	GP-GS	PPG	RPG	APG	MPG
2016-17	29-23	4.9	3.6	1.0	19.7
CAREER	84-23	3.1	2.2	0.7	12.9



#1 LAURA CORNELIUS
SO • G • 5-8 • Groningen, Netherlands

			3 , -		
	GP-GS	PPG	RPG	APG	MPG
2016-17	76-6	8.3	3.4	2.7	25.4
CAREER	60-6	7.0	2.6	2.7	23.7



#3 JESSICA THOMAS SR • G • 5-6 • Gainesville, Fla.

	GP-GS	PPG	RPG	APG	MPG
2016-17	29-29	13.2	2.3	4.1	31.7
CAREER	126-96	9.8	2.7	2.9	26.7



#4 SHANEESE BAILEY RJR • G/F • 5-9 • Callahan, Fla.

	GP-GS	PPG	RPG	APG	MPG
2016-17	29-2	3.5	1.8	0.4	10.5
CAREER	88-35	8.6	3.6	0.6	16.5



#5 NIGIA GREENE SR • G • 5-10 • Atlanta, Ga.

		GP-GS	PPG	RPG	APG	MPG
2016-17	,	26-0	4.0	1.1	0.6	12.7
CAREE	?	75-4	4.2	1.1	0.5	13.2



#12 SARAH MORTENSEN
FR • G/F • 6-1 • Copenhagen, Denmark

	GP-GS	PPG	RPG	APG	MPG
2016-17	27-0	2.7	1.9	0.5	7.9
CAREER	27-0	2.7	1.9	0.5	7.9



#15 NEYDJA PETITHOMME JR • G • 5-8 • Boca Raton, Fla.

	GP-GS	PPG	RPG	APG	MPG
2016-17	7-0	0.3	0.3	0.4	1.9
CAREER	38-16	4.6	1.8	2.7	18.3



#20 KEYONA HAYES RSR • F • 6-1 • Marietta, Ga.

	GP-GS	PPG	RPG	APG	MPG
2016-17	29-28	9.4	5.9	1.2	23.3
CAREER	125-82	8.6	5.8	1.1	21.3



#21 EMESE HOF SO • F/C • 6-3 • Utrecht, Netherlands

50 .,		0110	otreent, recticitation					
	GP-GS	PPG	RPG	APG	MPG			
2016-17	27-3	6.2	4.1	0.9	16.1			
CAREER	60-15	7.5	4.9	0.8	17.8			




#22 ZADA WILLIAMS SO • F/C • 6-2 • Babson Park, Fla.

	GP-GS	PPG	RPG	APG	MPG
2016-17	13-0	1.5	1.0	0.0	3.6
CAREER	34-0	1.7	1.4	0.2	4.5



SR • G • 5-9 • Newport News, Va.

	GP-GS	PPG	RPG	APG	MPG
2016-17	28-28	14.0	2.8	2.8	29.8
CAREER	125-122	14.5	3.7	2.5	30.2



#25 KHAILA PRATHER
JR • F • 6-1 • Upper Marlboro, Md.

	GP-GS	PPG	RPG	APG	MPG
2016-17	27-0	1.2	2.5	0.0	8.1
CAREER	93-2	1.7	2.8	0.1	10.4



#30 ERYKAH DAVENPORT JR • F/C • 6-2 • Decatur, Ga.

	GP-GS	PPG	RPG	APG	MPG	
2016-17	29-26	7.0	4.8	0.4	18.2	
CAREER	95-47	5.5	4.5	0.3	16.1	



#51 SERENA-LYNN GELDOF FR • C • 6-6 • Ostend, Belgium

	GP-GS	PPG	RPG	APG	MPG
2016-17	12-0	1.4	1.3	0.0	4.3
CAREER	12-0	1.4	1.3	0.0	4.3



UPCOMING CAREER MILESTONES

Laura Cornelius is seven made field goals away from 150... **Nigia Greene** is nine minutes played away from 1,000... **Keyanna Harris** is one made field goal away from 100... **Keyona Hayes** is four made free throws away from 200... **Emese Hof** is one assist away from 50, eight rebounds from 200 and eight made field goals from 200... **Adrienne Motley** is two field goal attempts away from 1,500... **Jessica Thomas** is 16 points away from 1,250... **Zada Williams** is three rebounds away from 50.

POLL RANKINGS

Below are Miami's rankings (points received in parenthesis) by week this season, with the AP Poll listed first and the Coaches Poll second.

Preseason: 14 (328) / 20 (179) ... Week 2: 22 (163) / 22 (107) ... Week 3: 21 (155) / 22 (143) ... Week 4: 18 (245) / 16 (255) ... Week 5: 14 (398) / 13 (400) ... Week 6: 13 (415) / 12 (416) ... Week 7: 11 (459) / 11 (452) ... Week 8: 11 (473) / 11 (468) ... Week 9: 14 (405) / 14 (387) ... Week 10: 14 (388) / 14 (337) ... Week 11: 14 (401) / 14 (368) ... Week 12: 17 (254) / 17 (238) ... Week 13: 16 (320) / 16 (311) ... Week 14: 16 (331) / 17 (262) ... Week 15: 16 (301).

STARTING LINEUPS

- ~ Cornelius/Davenport/Hayes/Motley/Thomas: 2-1 (most recent: 11/16/16)
- ~ Davenport/Harris/Hayes/Motley/Thomas: 18-5 (most recent: 3/2/17)
- ~ Cornelius/Hayes/Hof/Motley/Thomas: 0-1 (most recent: 1/22/17)
- ~ Bailey/Cornelius/Hayes/Hof/Thomas: 1-0 (most recent: 1/26/17)
- ~ Bailey/Cornelius/Hof/Motley/Thomas: 1-0 (most recent: 1/29/17)

1K CLUB

Adrienne Motley ranks sixth all-time at Miami with 1,810 points, Jessica Thomas is No. 16 with 1,234 and Keyona Hayes checks in at No. 21 with 1,075. This is the second time in program history, joining the 1998-99 season, Miami has three active 1,000-point scorers on the same team.

ACC ACTIVE LEADERBOARD

- ~ Points: 2. Motley (1,810), 15. Thomas (1,234) and 20. Hayes (1,075)
- ~ Rebounds: 4. Hayes (723)
- ~ Assists: 7. Thomas (362) and 9. Motley (313)

SENIOR CLASS & GOOD WORKS LISTS

Two Hurricanes have been selected for lists for achievements not just limited to athletics. Adrienne Motley is one of 10 players, including one of three from the ACC, among the finalsts for the 2016-17 Senior CLASS Award. Khaila Prather was one of 64 DI players, seven of whom were in the ACC, nominated for the 2017 Allstate WBCA Good Works Team.

TV TIME

For the second straight year, all of Miami's home games were on TV. In total, 27 of the Hurricanes' 28 regular season contests were broadcast live.

FROM OVERSEAS TO THE U

Miami has five players born outside the United States: Laura Cornelius (Netherlands), Serena-Lynn Geldof (Belgium), Emese Hof (Netherlands), Sarah Mortensen (Denmark) and Adrienne Motley (Netherlands).

MAYOR JAMES

Miami's all-time leading scorer, Tamara James, was elected mayor of Dania Beach, Fla. A three-time conference scoring leader, an ACC Legend and a four-time all-conference pick, James scored 2,406 points from 2002-06.

RECORDS AGAINST 2016-17 OPPONENTS

OPPONENT	RECORD	STREAK	LAST MEETING				
Kentucky	1-5	L1	12/1/01, L, 60-57, away				
Albany	n/a	n/a	n/a				
Charlotte	1-1	W1	11/23/15, W, 77-70, away				
St. John's	18-6	W8	2/10/04, W, 85-74, home				
Grambling State	2-2	W1	12/21/08, W, 83-65, home				
Texas Tech	0-2	L2	12/6/04, L, 109-49, away				
Ohio State	0-2	L2	12/27/86, L, 79-75, away				
Old Dominion	1-3	W1	11/17/15, W, 61-35, away				
Loyola Chicago	1-0	W1	11/21/16, W, 77-50, away				
FIU	34-22	W2	12/22/15, W, 83-55, home				
Coppin State	3-0	W3	12/4/15, W, 78-59, home				
Maine	1-2	L1	12/29/07, L, 54-53, home				
Florida State	13-39	W1	3/4/16, W, 75-56, neutral (ACCT)				
Pittsburgh	19-9	W2	3/3/16, W, 77-55, neutral (ACCT)				
NC State	9-10	W1	12/30/15, W, 73-44, home				
Notre Dame	4-17	L3	3/5/16, L, 78-67, neutral (ACCT)				
Virginia Tech	16-6	W10	2/21/16, W, 67-56 (OT), home				
Louisville	1-2	L2	2/25/16, L, 79-51, home				
Syracuse	18-7	L1	2/1/16, L, 57-51, home				
North Carolina	7-13	W1	1/17/16, W, 76-61, away				
Boston College	25-17	W2	2/4/16, W, 67-62, away				
Wake Forest	9-8	W1	1/14/16, W, 71-60, home				
Virginia	7-9	L1	1/3/16, L, 76-56, away				
Clemson	9-6	W2	1/10/16, W, 83-49, away				
Duke	2-12	W1	2/7/16, W, 61-53, home				
Georgia Tech	13-13	W2	2/11/16, W, 58-55, away				
All information is as of the start of the 2016-17 season							

300 WINS AND GOING STRONG

With a 79-56 win at Wake Forest on Feb. 2, Katie Meier earned career victory No. 300. One of two coaches with over 200 wins at Miami, she has led the Hurricanes to a 179-80 (.691) mark since 2009-10, including 157-66 (.704) since 2010-11.

HEADED TO THE HALL

Katie Meier has been named a part of the University of Miami Sports Hall of Fame's Class of 2017. Meier, who will be the third head coach in program history inducted, is joined by Ryan Braun, Jeremy Shockey and six others in the class.

MEIER'S PROCANES

Seventeen of Katie Meier's players at Miami have played professionally: Diane Barnes, Maria Brown, Charmaine Clark, LaToya Drake, Tamara James (WNBA), Shenise Johnson (WNBA), Suriya McGuire, Laura Quevedo, Maurita Reid, Necole Sterling, Morgan Stroman, Renee Taylor, Carla Williams, Jassany Williams, Riquna Williams (WNBA), Shawnice Wilson and Stefanie Yderstrom.

MIAMI IN THE PRESEASON POLLS

At No. 14 in the AP Poll and No. 20 in the Coaches Poll, Miami received its highest preseason national rankings since checking in at No. 7 in both polls in 2011. The Hurricanes were voted as high as No. 11 in the AP Poll and were in the top 19 on 31 of the 33 ballots. The last time Miami was nationally ranked entering a season was in 2012, when it was No. 24 in the AP Poll and No. 23 in the Coaches Poll.

MOTLEY'S EARLY ACCOLADES

Adrienne Motley was tabbed as a Preseason First Team All-ACC pick by both the Blue Ribbon Panel and the ACC Coaches for the second year in a row. She was also chosen as a College Sports Madness Preseason Fourth Team All-American and was named to the Naismith Trophy and the Nancy Lieberman Award preseason watch lists, as well as the Wooden Award Preseason Top 30.

IN THE RECORD BOOKS

In 2015-16, three Hurricanes combined to post four top-10 single-season marks in the Miami record books across three statistical categories. Emese Hof's 54.2 field goal percentage placed fourth on Miami's list, while Keyona Hayes' 53.5 percent clip ranked eighth. Those marks were also fifth and eighth, respectively, in the ACC last year. Laura Cornelius registered a 42.3 3-point percentage, good for the third-best mark by a Hurricane and the third-best figure in the ACC in 2015-16. Also, Hof's 42 blocks put her No. 10 on Miami's single-season leaderboard, while her 1.3 blocks per game ranked No. 11 in the conference last season.

A YEAR TO REMEMBER

The 2015-16 season was the top combined season ever between Miami's men's and women's basketball programs. Together, they went 51-17, setting a school record for combined victories and winning percentage (.750). It was the third time, joining 1997-98 and 2012-13, both reached the NCAA Tournament the same year. Miami was one of 10 schools to have both teams conclude 2015-16 ranked in the USA TODAY Coaches Poll, checking in at No. 8 and No. 24, respectively. The men had the second-most wins in a season in program history, while the women tied for the fifth-most.

WATSCO CENTER

After 13-plus years as the BankUnited Center, Miami's on-campus arena is now the Watsco Center. Watsco, Inc., based in Miami, is traded on the NYSE and is the largest distributor of air conditioning, heating and refrigeration products with annual sales of more than \$4 billion, 5,000 employees and 563 locations in North America. Watsco has provided funding to Miami since the 1990s through its "Watsco's Kids" program, giving kids in the community free access to performance arts, sports and other events at UM.

FACILITY UPGRADES

The Miami basketball facility is undergoing a \$1.7 million renovation. The project features upgrades to the locker rooms, student-athlete lounges, office spaces, weight room and practice facility hallways. It is being split into two phases, with the second part to begin following the season. The coaches' offices and hallways of the facility will feature highlights from great moments in program history, plus photos of select stars from both the men's and women's teams. Also on display will be large-scale images of UM's ProCanes, as well as the newest Miami adidas gear. The players' lounge will have a gaming center with couches and televisions. The walls of the practice facility will show photos of celebrity Canes fans throwing up the U. Student-athletes will have custom lockers and the sound system in the locker room, lounges and coaches' offices will be upgraded, too.

EXTENSION, DONATION, CHALLENGE

On Oct. 13, 2014, Katie Meier received a contract extension from Miami that runs through 2020-21. Upon signing the deal, Meier announced plans to contribute \$75,000 back to the school towards women's athletics and she challenged the UM and South Florida communities to donate, too.

AP PRESEASON POLL

The Hurricanes are scheduled to play seven games this season against teams ranked in the top 20 of the preseason Associated Press Poll, with five of them on the road. Below is the preseason AP Poll, with Miami's 2016-17 opponents listed in hold

in bold.
Notre Dame
Baylor
Connecticut
South Carolina
Louisville
Maryland
Ohio State
Texas
UCLA
Mississippi State
Stanford
Florida State (two meetings)
Tennessee
Miami
Syracuse
Oklahoma
Washington
Arizona State
Kentucky
Florida

21. DePaul22. West Virginia23. Indiana24. Missouri

25. Oregon State

In addition, the Hurricanes will play four games, including three on the road, against teams that received votes in the preseason USA TODAY Coaches Poll and/or preseason AP Poll: Duke, Georgia Tech, NC State and St. John's.

NEW AT THE U

After having six new staff members last year, including two assistant coaches, Miami has just two newcomers in 2016-17. Michael Whalen joins the Hurricanes as the coordinator of video services, while former Notre Dame standout Michaela Mabrey is now the coordinator of program & player development.

FINAL ACC STANDINGS

Miami finished in seventh place in the ACC this season. It marked the seventh straight year the Hurricanes went at least .500 in ACC play and ended the season top eight of the standings. It was also the fifth time in the last seven seasons Katie Meier directed Miami to 10-plus ACC wins.

1.	Notre Dame	15-1
2.	Florida State	13-3
3.	Duke	13-3
4.	NC State	12-4
5.	Louisville	12-4
6.	Syracuse	11-5
7.	Miami	10-6
8.	Virginia	7-9
9.	Wake Forest	6-10
10.	Georgia Tech	5-11
11.	Pittsburgh	4-12
12.	Virginia Tech	4-12
13.	Clemson	3-13
14.	North Carolina	3-13
15.	Boston College	2-14

ACC PRESEASON POLL

Miami was picked to finish fifth in the ACC this year by the Blue Ribbon Panel and the ACC Coaches. It was the highest the team has been tabbed since 2011-12, when it was chosen in the top spot and went on to finish second. Below are the preseason polls from both outlets, with the number of points and first place votes received.

#	BRP	COACH
1.	ND (795, 44)	ND (221, 13)
2.	UL (758, 8)	UL (209, 1)
3.	FS (674, 2)	FS (194, 1)
4.	SU (646)	SU (178)
5.	UM (584)	UM (162)
6.	DU (516)	DU (144)
7.	ST (479)	ST (132)
8.	NC (415)	GT (110)
9.	GT (376)	NC (108)
10.	VA (296)	VA (85)
11.	WF (264)	WF (74)
12.	VT (224)	VT (72)
13.	UP (209)	BC (48)
14.	BC (176)	UP (47)
15.	CU (68)	CU (16)

WELCOME TO THE U

Miami's 2017 signing class is one of the best in program history and includes five highly-touted prospects. The group is ranked as a top-17 class by both ProspectsNation.com and espnW HoopGurlz. Three of Miami's signees are four-star, top-90 recruits according to both outlets, while all of them are four-star, top-125 players on at least one site.

- ~ Endia Banks, 5-9, Guard, Duluth, Ga. ProspectsNation: 4 stars, No. 53 . . . espnW: 3 stars, unranked
- ~ Mykea Gray, 5-6, Guard, Upper Marlboro, Md. ProspectsNation: 4 stars, No. 60 . . . espnW: 4 stars, No. 70
- ~ Kelsey Marshall, 5-9, Guard, Davie, Fla. ProspectsNation: 4 stars, No. 90 . . . espnW: 4 stars, No. 81
- ~ Taylor Mason, 5-9, Guard, Decatur, Ga. ProspectsNation: 4 stars, No. 82 . . . espnW: 4 stars, No. 66
- ~ Rebecca Ripley, 6-0, Wing/Forward, Stratham, N.H. ProspectsNation: 4 stars, No. 125 ... espnW: 3 stars, unranked ACC top 15 in PPG, 3P%, FT% and FG%.

MONEY MOT

Adrienne Motley was one of three players to finish 2015-16 in the top 10 in the ACC in PPG (15.7, sixth), 3P% (36.5, ninth) and FT% (76.7, 10th). In 2014-15, she was the lone player in the ACC top 15 in PPG, 3P%, FT% and FG%.



2017 ACC WOMEN'S BASKETBALL OURNAMEN

FIRST ROUND SECOND ROUND **OUARTERFINALS SEMIFINALS** CHAMPIONSHIP WEDNESDAY · MARCH 1 THURSDAY • MARCH 2 FRIDAY • MARCH 3 SATURDAY • MARCH 4 SUNDAY . MARCH 5 GAME 8 #5 LOUISVILLE - 68 11:00 AM RSN GAME 4 #12 VIRGINIA TECH - 60 11:00 AM RSN GAME 12 GAME 1 NOON ESPN2 RSN #1 NOTEF DAME 2:00 PM RSN GAME 5 2:00 PM CHAMPIONSHIP 1:00 PM ACC CHAMPION FSPN2 GAME 10 #7 MIΔMI - 87 6:00 PM RSN GAME 6 #10 GEORGIA TECH - 71 #7 MIAM 6:00 PM RSN GAME 2 GAME 13 ±10 GEORGIA TECH - 71 3:30 PM 2:30 PM RSN #15 BOSTON COLLEGE GAME 11 8:00 PM RSN GAME 7 #11 PITTSBURGH - 60 8:00 PM GAME 3 14 NORTH CAROLINA - 6 6:30 PM RSN

RSN, which reaches in excess of \$1.4 million homes and includes FOX Soorts South, FOX Soorts Carolinas, FOX Soorts Florida, FOX Soorts Sun, FOX Soorts Indiana, FOX Soorts Midwes

HTC CENTER | MARCH 1-5 | THEACC.COM | @ACCWBB | #ACCWBB40

CAREER CONFERNCE TOURNAMENT STATS

CARLER CO	Ш		110-		W	71117	1119		
NAME	GP	GS	FG	3P	FT	MPG	PPG	RPG	APG
Shaneese Bailey [^]	3	1	14-20	1-1	9-10	21.3	12.7	5.0	1.7
Laura Cornelius	4	0	4-11	1-5	5-6	19.8	3.5	2.5	2.0
Erykah Davenport	6	4	11-22	0-0	4-11	15.5	4.3	4.5	0.2
Nigia Greene	6	0	3-7	0-3	0-0	7.8	1.0	8.0	0.5
Keyanna Harris	4	0	4-6	0-1	1-2	11.5	2.3	1.3	0.0
Keyona Hayes	7	5	28-42	2-3	7-11	21.7	9.3	4.1	1.4
Emese Hof	4	0	22-32	0-0	4-6	20.5	12.0	4.3	8.0
Sarah Mortensen	1	0	3-3	1-1	0-0	8.0	7.0	1.0	0.0
Adrienne Motley	7	7	33-81	9-28	13-16	34.6	12.6	3.1	2.7
Neydja Petithomme*	2	2	4-14	0-2	4-5	26.0	6.0	1.0	3.0
Khaila Prather	5	0	1-3	0-0	0-1	6.0	0.4	1.2	0.0
Jessica Thomas	7	6	34-71	18-34	5-7	31.4	13.0	3.1	3.6
Zada Williams	3	0	0-0	0-0	0-0	2.3	0.0	0.7	0.0

^{^ =} includes C-USA Tournament

MIAMI'S MOMENTS

The Hurricanes had two moments selected for the "40 Days of 40 Moments" in conjunction with the 40th Annual ACC Tournament. First was Miami's 78-63 victory over Notre Dame on Jan. 8, 2015 to hand the Fighting Irish their first of just two losses in ACC play since joining the league. The second moment selected was Tamara James' buzzer beater to defeat Georgia Tech, 60-58, in the Hurricanes' first ACC **Against...** Tournament game on March 4, 2005. James, now the mayor of Dania Beach, is the all-time leading scorer in Miami program history.

MIAMI IN THE ACC TOURNAMENT (7-12)

2004-05 (No. 9 seed)

W, 60-58 vs. No. 8 Georgia Tech L, 64-57 vs. No. 1 North Carolina

2005-06 (No. 6 seed)

L, 79-62 vs. No. 11 Georgia Tech

2006-07 (No. 11 seed)

L, 66-52 vs. No. 6 Georgia Tech

2007-08 (No. 12 seed)

L, 76-49 vs. No. 5 Georgia Tech

2008-09 (No. 10 seed)

L, 76-59 vs. No. 7 Boston College

2009-10 (No. 12 seed)

L, 66-65 (OT) vs. No. 5 Wake Forest

2010-11 (No. 2 seed)

W, 93-85 vs. No. 10 NC State L. 83-57 vs. No. 6 North Carolina

2011-12 (No. 2 seed)

L, 81-74 vs. No. 7 Wake Forest

2012-13 (No. 5 seed)

W, 45-39 vs. No. 12 Virginia Tech L. 70-58 vs. No. 4 Florida State

2013-14 (No. 8 seed)

L, 72-67 (OT) vs. No. 9 Florida State

2014-15 (No. 8 seed)

W, 62-52 vs. No. 9 Virginia L, 77-61 vs. No. 1 Notre Dame

2015-16 (No. 5 seed)

W. 77-55 vs. No. 12 Pittsburgh W, 74-56 vs. No. 4 Florida State L, 78-67 vs. No. 1 Notre Dame

2016-17 (No. 7 seed)

W, 87-71 vs. No. 10 Georgia Tech

BREAKDOWN

As a . . .

- ~ Higher seed: 5-4
- ~ Lower seed: 2-8
- ~ No. 7 seed: 1-0
- ~ Top-seven seed: 5-5
- ~ Single-digit seed: 7-8

- ~ No. 2 seeds: 0-0
- ~ Florida State: 1-2
- ~ Single-digit seeds: 3-11
- ~ Double-digit seeds: 4-1

^{* =} SEC Tournament only

QUICK FACTS

UNIVERSITY INFORMATION	
Location	Coral Gables, Fla.
Enrollment	16,818
Founded	1925
Nickname	Hurricanes
Colors	Orange (PMS 1665), Green (PMS 3435) and White
President	Dr. Julio Frenk
Director of Athletics	Blake James
Conference	Atlantic Coast Conference
Arena / Capacity	Watsco Center / 7,972
Ticket Office Phone	1-800-GO-CANES

COACHING STAFF

Press Row

Katie Meier (Duke, 1989 [B.A.], 1990 [M.A.]) **Head Coach** Record at Miami 229-150 (12th season) Career Record 305-195 (16th season) **Assistant Coach** Octavia Blue (Miami '98, fifth season) **Assistant Coach** Tia Jackson (Iowa '95, second season) **Assistant Coach** Fitzroy Anthony (Palm Beach Atlantic '08, second season) **Director of Ops / Coordinator of Recruiting** Lonnette Hall (Cal State Northridge '94, 10th season) **Director of Ops & Special Projects** Margie Gill (Florida '03, third season) **Special Assistant** Sarah Smoak (Lynchburg '06, second season) **Coordinator of Video Services** Michael Whalen (Ohio State '16, first season) Coordinator of Program & Player Development Michaela Mabrey (Notre Dame '16, first season) Natalie Fontela (Miami '13, second season) **Athletic Trainer Strength & Conditioning Coach** Tyler Farwell (Illinois State '10, second season)

PROGRAM INFORMATION

First Year of Basketball					1972-73
All-Time Record				734-5	24 (.583)
All-Time ACC Record				93-1	03 (.474)
NCAA Tournament Appeara	nces	11 (1989, '92, '9	93, '98, 2003,	, '04, '11, '12, '13	3, '15, '16)
Last NCAA Tournament Opp	onent	South Dako	ta State, 2016	(L, 74-71, Firs	t Round)
WNIT Appearances			Six (1990,	'99, 2002, '06	5, '10, '14)
Last WNIT Opponent			Stetson, 2014	(L, 70-63, Firs	t Round)
2015-16 Overall Record					24-9
Home / Away / Neutral				13-3 /	8-3 / 3-3
ACC Record / Finish				1	10-6 / 5th
Letter Winners Returning /	Lost				10 / 1
Starters Returning / Lost					4 /1
Newcomers					4
RETURNING STARTERS	CL	POS	PPG	RPG	APG
Erykah Davenport	Jr.	F/C	6.2	5.2	0.4
Keyona Hayes	RSr.	F	9.1	5.5	1.5
Adrienne Motley	Sr.	G	15.7	3.6	2.5
Jessica Thomas	Sr.	G	11.7	3.7	3.6
KEY LOSSES		POS	PPG	RPG	APG
Michelle Woods (graduation)		G	6.5	3.6	3.1
RETURNING NUMBERS		AVG		PCT	
Points		64.2		.908	
Rebounds		36.1		.908	
Assists		12.5		.804	
Blocks		3.1		.904	
Steals		8.4		.866	
Starts		132 of 165		.800	
NEWCOMERS		POS	HT	CL	
Shaneese Bailey		G/F	5-9	RJr.	
Serena-Lynn Geldof		C	6-6	Fr.	
Sarah Mortensen		G/F	6-1	Fr.	
Neydja Petithomme		G	5-8	Jr.	

SEVEN STRAIGHT POSTSEASON BERTHS

Miami has now made the postseason in each of the last seven years, more than doubling the program's prior top streak of three. Below are the results from each of those tournaments, as well as the team's final record each season.

2009-10: WNIT Finals (22-14, 4-10 ACC)

2010-11: NCAA Tournament Second Round (28-5, 12-2 ACC)

2011-12: NCAA Tournament Second Round (26-6, 14-2 ACC)

2012-13: NCAA Tournament First Round (21-11, 11-7 ACC)

2013-14: WNIT First Round (16-15, 8-8 ACC)

2014-15: NCAA Tournament Second Round (20-13, 8-8 ACC) **2015-16:** NCAA Tournament First Round (24-9, 10-6 ACC)

THE LAST TIME IT HAPPENED...

TEAM SCORING

 Miami scored 100+ points
 100 vs. North Carolina (1/26/17)

 An opponent scored 100+ points
 111 by [1/1] Maryland (1/10/07)

 Miami scored 90-99 points
 94 at [9/10] Ohio State (12/1/16)

 An opponent scored 90-99 points
 90 by [3/3] Notre Dame (2/14/16)

 Miami scored 80-89 points
 87 vs. Georgia Tech (3/2/17)

 An opponent scored 80-89 points
 83 by [13/14] Duke (2/19/17)

MARGIN OF VICTORY

 Miami won by 50+ points
 51 vs. Illinois State (11/28/14)

 An opponent won by 50+ points
 58 by [1/1] Maryland (1/10/07)

 Miami won by 40-49 points
 40 vs. Coppin State (12/19/16)

 An opponent won by 40-49 points
 40 by [5/5] Maryland (1/31/08)

 Miami won by 30-39 points
 32 at Pittsburgh (1/2/17)

 An opponent won by 30-39 points
 33 by [RV/24] Syracuse (1/22/17)

OVERTIME

305-284-2111

Miami won in overtime 94-89 (OT) at [9/10] Ohio State (12/1/16)

Miami lost in overtime 72-67 (OT) vs. Florida State (3/6/14)

RANKINGS

Miami defeated a ranked opponent 82-75 vs. [15/16] Virginia Tech (1/11/17) Miami lost to a ranked opponent 83-70 at [13/14] Duke (2/19/17) 82-75 vs. [15/16] Virginia Tech (1/11/17) Miami defeated a top 11-15 opponent Miami lost to a top 11-15 opponent 83-70 at [13/14] Duke (2/19/17) Miami defeated a top 6-10 opponent 94-89 (OT) at [9/10] Ohio State (12/1/16) Miami lost to a top 6-10 opponent 63-59 at [9/8] Louisville (1/15/17) Miami defeated a top 5 opponent 78-63 vs. [4/4] Notre Dame (1/8/15) Miami lost to a top 5 opponent 80-71 at [5/5] Florida State (2/6/17)

POINT

A UM player scored 40+ points
An opponent scored 40+ points
A UM player scored 30-39 points
A UM player scored 30-39 points
An opponent scored 30-39 points
An opponent scored 30-39 points
Ty Marshall of Georgia Tech (2/24/13)

REBOUNDS

A UM player had 20+ rebounds
An opponent had 20+ rebounds
A UM player had 15-19 rebounds
An opponent 15-19 rebounds

Assists

A UM player had 10+ assists 10 by Riquna Williams at Cornell (12/21/09) An opponent had 10+ assists 11 by Emily Pollock of Austin Peay (11/28/08)

Steals

A UM player had 5+ steals 5 by Erykah Davenport vs. Clemson (2/12/17) An opponent had 5+ steals 5 by Kyley Simmons of Illinois (12/2/15)

BLOCKED SHOTS

A UM player had 5+ blocks 5 by Erykah Davenport at Loyola Chicago (11/21/15) An opponent had 5+ blocks 6 by Brianna Turner of Notre Dame (2/14/16)

ATHLETICS COMMUNICATIONS

Assistant Director of Communications (Women's Basketball Primary)

Phone C: 609-802-3674 / O: 305-284-3249 **Fmail** alexschwartz@miami.edu Twitter @AlexJSchwartz Communications Assistant (Women's Basketball Secondary) Kevin Ivany Phone / Email C: 848-480-3783 / ksi9@miami.edu Athletics Website HurricaneSports.com Twitter @CanesWBB | @MiamiHurricanes **Coach Meier Twitter** @CoachKatieMeier Instagram @CanesWBB | @Miami Hurricanes /CanesWBB | /MiamiHurricanes Facebook Mailing Address 5821 San Amaro Drive, Coral Gables, FL 3314

Alex Schwartz



HEAD COACH KATIE MEIER

12TH SEASON | DUKE, 1989 (B.A.) | DUKE, 1990 (M.A.)

Hometown: Wheaton, III. | Head Coach: Charlotte, 2001-05 | Miami, 2005-present

MEIER'S CAREER

Assistant Coach

1993-94 UNC Asheville 1994-99 Tulane Associate Head Coach

1999-2001 Tulane

Head Coach

2001-05 Charlotte 2005-pres. Miami

EDUCATION

Wheaton Central High School, 1985 Duke University, 1989 B.A. English (Literature) Duke University, 1990 M.A. English (Teaching English)

NCAA APPEARANCES

2003 - Charlotte

2011 - Miami

2012 - Miami

2013 - Miami

2015 - Miami

2016 - Miami

WNIT APPEARANCES

2004 - Charlotte

2005 - Charlotte 2006 - Miami

2010 - Miami

2014 - Miami

PLAYING CAREER

Wheaton Central High School, 1981-85 Duke University, 1985-90 BBC Mini-Flat Waregem (Belgium), 1990-93

MISCELLANEOUS

ACC Rookie of the Year, 1986
GTE Academic All-American, 1988
First Team All-ACC, 1990
Kodak/WBCA District All-American, 1990
Duke Hall of Honor Inductee, 2002
C-USA Coach of the Year, 2003
WBCA Region 4 Coach of the Year, 2003
ACC Tournament Legend, 2006
ACC Coach of the Year, 2011
WBCA Region 2 Coach of the Year, 2011
AP National Coach of the Year, 2011
USA Basketball Coach of the Year, 2013

PERSONAL

Hometown: Wheaton, III.

Katie Meier completed her 11th season as the head coach of the Hurricanes' women's basketball program in 2015-16. A well-known and respected figure in women's basketball, Meier has worked tirelessly to put her mark on Miami's program and to build a winning tradition.

In 2015-16, Meier guided her team to a seventh consecutive postseason, a fifth trip to the NCAA Tournament in the last six years, and a sixth 20-plus win season in the last seven years, all extending program records. The Hurricanes finished with a 24-9 record to tie for the fifth-most wins in a single campaign in program history.

In January 2014, Meier was named a co-recipient of the 2013 USA Basketball National Coach of the Year award after leading the USA U19 team to a gold medal and perfect 9-0 record at the 2013 FIBA U19 World Championship.

All of her hard work was rewarded after the 2010-11 season when she was named the Associated Press National Coach of the Year - sharing the award with Connecticut's Geno Auriemma and Stanford's Tara VanDerveer.

That season, Meier led the Hurricanes into the NCAA tournament for the first time since 2004 and their win over Gardner-Webb in the first round was the first tournament win for Miami since 1993. The Canes entered the 2010-11 season with high internal expectations, but were picked eighth in the Preseason ACC Poll after a season in which they were the No. 12 seed in the ACC Tournament.

However, the Hurricanes exceeded all of the outside expectations and, at one point, won 17 straight games. They were a perfect 20-0 inside the BankUnited Center and finished 12-2 in ACC play - earning their first regular season conference title since joining the league in 2004. As a reward, Meier was named the ACC Coach of the Year and later would be selected as the WBCA/RUSSELL ATHLETIC Region 2 Coach of the Year, as voted on by her peers.

Meier continued that success into the 2011-12 season, a year in which the Canes accomplished many firsts for the program. Miami defeated Maryland - the eventual ACC Tournament champ - twice during the regular season, the first when the Terrapins were ranked fifth in the nation. It was the first time in program history that the Hurricanes had defeated a top-five team. Later in the year, UM ascended to its highest ranking ever, also at No. 5.

The Hurricanes have proved to be formidable on the court in the BankUnited Center, as the 2011-12 season saw Miami go undefeated at home for the second consecutive season. Their 16-0 mark on the year pushed the Canes record home win streak to 40 straight games. Only Stanford ended the season with a longer active streak.

For her dedication to the University of Miami and the athletic department, Meier was signed to a two-year contract extension, securing the Wheaton, Ill., native through the 2017-18 season. Prior to the 2014-15 season, Meier received another extension, through the 2020-21 campaign, and donated \$75,000 back to the school to go towards women's athletics as well as challenged to community to contribute too.

Five people who have been assistants for Meier during her head coaching career have gone on to earn Division I head coaching positions: Lynn Bria (Stetson), Amanda Butler (Florida), Darrick Gibbs (North Florida), Carolyn Kieger (Marquette) and Stephanie McCormick (Western Carolina). Additionally, 17 of Meier's players at Miami have signed professional contracts after their college careers.

Through the 2015-16 season, Meier has a career record of 283-188, including a 207-143 mark at Miami.

A New Era

Hired April 19, 2005, Meier was appointed by then-Miami AD Paul Dee in front of national and local media, fans, alumni and support staff, signifying the beginning of a new era.

Following an unprecedented career as one of the greatest athletes to ever play in the Atlantic Coast Conference, Meier quickly established herself in the coaching ranks. Following an impressive four-year tenure as the head coach at Charlotte where she helped bring the 49er program into national prominence, Meier made it clear

School	Years	Overall	Conference
Charlotte	2001-05	76-45	36-20
Miami	2005-pres.	229-150	89-93
Overall	16	305-195	125-113

that her goal was to make Miami one of the premier women's basketball programs in the country.

Creating a Winning Program

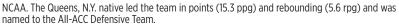
In her first season, Meier wasted little time in making the first steps towards those goals. After receiving little attention in the ACC preseason polls, the Hurricanes posted an impressive overall record of 17-13. They fought through a conference that would send nine teams to the postseason, including three to the NCAA Final Four. Miami finished with a sixth-place, 6-8 record in ACC play en route to earning a berth into the second round of the 2006 Women's National Invitation Tournament.

During the season, Miami posted wins over ranked teams such as No. 25 Mississippi, No. 21 Boston College and No. 25 Virginia Tech, and nearly knocked off then-No. 1 Duke in double overtime. The Hurricanes also recorded wins over two eventual conference champions in Hartford (America East) and Oakland (Mid-Continent). Under Meier's direction, in 2005-06, standout Tamara James produced one of the greatest seasons ever seen by a UM player, becoming the Miami's all-time leading scorer. James was selected with the eighth overall pick in the 2006 WNBA Draft by the Washington Mystics.

In Meier's second season in 2006-07, the Hurricanes got off to a strong start, winning seven of their first eight games-including a 79-70 win over Indiana to claim the UM Thanksgiving Tournament title. On Dec. 1, Meier picked up her 100th career victory as the Hurricanes defeated Jackson State, 77-50. However, with only eight healthy players to call upon by the start of the ACC schedule, Miami faced challenge after challenge competing in a league that ranked among the top-three strongest women's basketball conferences nationally and produced two of the NCAA Tournament's four No. 1 seeds in 2006-07.

Renee Taylor emerged as the ACC's leading scorer--upholding Miami's streak of producing the league's leading scorer in all three years it had been a member. The All-ACC Second Team selection set school records in single-game scoring with 42 points at Houston and becoming the 19th Hurricane to score at least 1,000 points--and just the sixth to do so in her first two seasons. In addition, transfer Maurita Reid emerged as a defensive threat, tying the school record with 10 steals versus Wake Forest and finishing among the ACC's leaders and NCAA's top 10 in steals per game.

The 2007-08 season, Meier's third with the Hurricanes, saw Maurita Reid continue her rise among the ACC elite. The senior was nothing short of impressive shooting beyond the arc and picking opponent's pockets. She hit four or more 3-pointers on 10 different occasions and finished the season with 110 steals, good for second in the conference and fifth in the



With the No. 21-ranked incoming recruiting class, Meier and the Hurricanes saw significant improvement during the 2008-09 season. The freshman class was highlighted by McDonald's All-American Shenise Johnson - out of Henrietta, N.Y. - and Riquna Williams - from nearby Pahokee, Fla.

Johnson lived up to the hype, as she was the team leader on the season in points, rebounds, assists and steals. Under Meier's guidance, Johnson was named the ACC Rookie of the Week on three occasions and was named to the ACC All-Freshmen team as well as ACC Honorable Mention. The versatile guard/forward also led the U19 USA team to a gold medal finish in the 2009 World Championships in Bangkok, Thailand.

The 2009-10 season was one of the most successful in program history. Under Meier's vision, the Hurricanes advanced to the WNIT Championship game. Miami posted a 22-14 overall record - the first 20-win campaign since the 2002-03 season and just the eighth all-time in history.

In her sophomore season, Johnson was joined by a healthy Riquna Williams and the duo racked up accolades throughout the season. Johnson was named first team All-ACC, while Williams garnered second-team honors. The tandem led Miami to a 5-1 WNIT record - the deepest postseason run in team history - with both earning all-tournament honors along the way.

Following the 2009-10 campaign, then-Miami AD Kirby Hocutt announced that Meier signed a contract extension through 2015.

"We are excited about the tremendous progress our women's basketball team achieved this past season," said Hocutt. "Coach Meier continues to assemble a special group of talented young women at the University of Miami and we look forward to the future success of our program."

Miami's success proved to be immediate, as it earned a conference regular season title in 2010-11 and returned to the NCAA Tournament for the first time in seven seasons.

Johnson and Williams proved to be the All-America candidates that they were expect to come. In fact, Johnson was named to four different All-America squads, including the prestigious WBCA/ State Farm Coaches' All-America Team. She also earned AP, USBWA and Full Court Press honors and became the second player in program history to be named the conference player of the year

(Frances Savage - BIG EAST - 1992). Johnson also garnered All-ACC Defensive Team honors for the second straight season and was named to the ACC Tournament Team. Williams, along with Johnson, was named first team All-ACC and was the conference scoring champion, pouring in 21.7 points per game.

The duo combined for seven ACC Player of the Week accolades on the season as Williams took home the award on four occasions. No other team in the league was recognized more than twice for the weekly honor.

The season also saw the emergence of sophomore forward Morgan Stroman. The 6-foot-1, 2009 McDonald's All-American matched Johnson for the team lead with 11 double-doubles on the season, as she scored 13.6 points and grabbed 8.2 rebounds per game. For her efforts she was named third team All-ACC.

Miami's success continued into the 2011-12 season. The Canes finished second in the conference standings with a record of 14-2 and were 26-6 overall. UM also defeated the eventual conference tournament champion - Maryland - both times they played in the regular season.

Seniors Shenise Johnson and Riquna Williams continued to live up to the hype of being the nation's top backcourt duo as they were second and third in the league in scoring and each were again named first team All-ACC. The accolade was the third straight honor for Johnson and the second for Williams. Johnson was also named to the All-ACC Defensive Team for the third consecutive season. Johnson earned a place on five different All-America teams, including the WBCA squad for the second straight year. Williams earned AP All-America third team recognition in her final collegiate campaign as well.

Unfortunately, Morgan Stroman suffered a season-ending injury midway through the conference schedule, leaving a seemingly insurmountable void in the lineup. However, junior guard Stefanie Yderstrom stepped up to the occasion. The native of Sweden ended the season with more 3-pointers than any other player in the league as was rewarded with a Third Team All-ACC selection.

Miami once again advanced to the NCAA Tournament as a No. 3 seed. The Canes traveled to Spokane, Wash., and defeated the No. 14 seed, Idaho State in the first round, but fell to host Gonzaga in the second.

The Hurricanes went to a school record third straight NCAA Tournament in 2012-13, earning a No. 8 seed. Miami dropped its first round contest to ninth-seeded lowa, the host school, but picked up two top-10 wins during the season. Meier's Hurricanes defeated No. 6/7 Penn State and knocked off No. 5/4 Duke on senior day, marking the first win over a team in the top four of either poll in program history and the school's first win over the Blue Devils, who went 20-1 against ACC opponents that season, including winning the ACC Tournament. Stroman averaged 12.9 points and 8.8 rebounds, while Yderstrom posted 11.7 points per game, and both received First Team All-ACC honors.

After reaching the WNIT in 2014, Meier guided the Hurricanes back to the NCAA Tournament in 2015 and the 11th-seeded Hurricanes defeated No. 6 seed Washington in the first round, before dropping their second round matchup against third-seeded lowa, the host school. The victory over the Huskies made Meier the first coach in program history to win an NCAA Tournament game in three different years.

Earlier in the 2014-15 season, Meier also led the Hurricanes to the program's first win over a team in the top four of the AP Poll. They defeated No. 4/4 Notre Dame, 78-63, the Fighting Irish's only loss in their first two years in the ACC. Sophomore guard Adrienne Motley scored 32 points in the game and went on to be named First Team All-ACC by both the Blue Ribbon Panel and the ACC Coaches after averaging 16.9 points on 49.2 percent shooting. Meier also earned her 250th career win during the season.

In 2015-16, Meier led Miami to a 24-9 record to tie for the fifth most wins in a season in program history. The Hurricanes defeated No. 14/10 Florida State, 74-56, to reach the ACC Tournament semifinals for the second time. Miami received a No. 5 seed the NCAA Tournament and made its fifth appearance in the field in the past six years.

The 2015-16 campaign also saw the Hurricanes beat both Duke and North Carolina in the same year for the first time. The victory at North Carolina was good for the 200th of Meier's tenure at Miami. Adrienne Motley was also tabbed as a consensus First Team All-ACC honoree for the second straight year, in addition to garnering WBCA All-America Team Honorable Mention recognition.

Establishing Her Legacy as a Player

Meier's success as a coach is a direct reflection of her playing career as a standout at Duke University. A four-year letter winner for the Blue Devils under head coach Debbie Leonard from 1986-90, Meier's name is scattered throughout the Duke record books.

She currently ranks among the school's all-time career leaders in scoring average (16.2 points per game), steals (232), free throws made (447) and free throws attempted (624). She is also listed among Duke's leaders in career points (1,761), field goals made (653), field goals attempted (1,283), assists (409) and rebounding average (6.1 rebounds per game). Meier wasted no time making her mark at Duke, earning ACC Rookie of the Year and Basketball Yearbook Freshman All-America honors in 1986. Meier injured her knee in 1988

during her junior season and ultimately missed the entire 1988-89 campaign while recovering.

Meier returned to Duke for her senior season in 1990 without missing a beat, earning Kodak/WBCA District 2 All-America and All-ACC first team accolades while being named the Blue Devils' most valuable player.

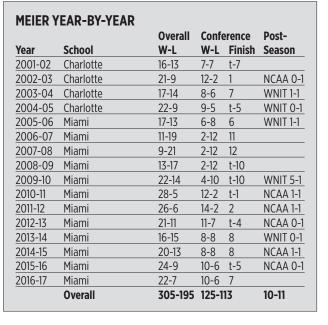
In 2002, Meier was honored by Duke for her efforts as a player when she was named to the inaugural induction class in the Blue Devils' Hall of Honor. That same year Meier was named to the Atlantic Coast Conference's 50th Anniversary Team. In 2006, she was once again honored by the conference when she was named one of 12 ACC Tournament Legends at the 2006 ACC Women's Basketball Tournament.

Meier's success on the court was only outdone by her accomplishments in the classroom. She was named to the Dean's List from 1986-88. In 1988 she also earned GTE Academic All-America Second Team honors.

After receiving a bachelor's degree in English literature with cum laude honors in 1989, Meier went on to earn a master's degree in teaching English from Duke in 1990.

Following her career at Duke, Meier moved overseas to play three seasons with BBC Mini-Flat Waregem in Belgium from 1990-93. There, she helped lead her team to three First Division regular season titles and one Belgian Cup Championship. While in Belgium, Meier also spent time teaching classes of conversational English while coaching teams of 15- to 17-year-olds.

A native of Wheaton, Ill., Meier graduated from Wheaton Central High School in 1985 and in October 2009 was inducted into her high school's athletic hall of fame.





SHANEESE BAILEY

REDSHIRT JUNIOR | GUARD/FORWARD | 5-9



Callahan, Fla. | Florida Atlantic | University Christian School

- Earned the first start of her Miami career against North Carolina (1/26/17) and set a new season high in points (17) matching her total from the prior 12 games, as well as in rebounds (six), field goals made (seven) and minutes (24)
- One of four Floridians from the Orlando area and above to play for Katie Meier at Miami
- Had the highest single-game rebounding total at Florida Atlantic in of both her seasons there (15 as a freshman, 17 as a sophomore)
- Listed by Katie Meier as possibly the most athletic player she has ever coached
- Explosive, can make plays in the air and a versatile defender

As a Junior (2015-16): Transferred from Florida Atlantic University ... Sat out season due to NCAA transfer rules.

As a Sophomore at Florida Atlantic (2014-15): First Team All-C-USA ... C-USA Co-Player of the Week (12/1/14)

Played in 29 of 30 games with 28 starts and scored in double figures 25 times, including 16 games in a row ... Posted 15-plus points on 16 occasions and had a stretch of three straight games with 27-plus points ... Led the team in points per game (16.2), steals (34), field goal percentage (51.3), field goals made (175), free throws made (107) and free throws attempted (138) ... Ranked second on Florida Atlantic in rebounds per game (5.3), 3-point field goal percentage (min. 1 3PA per game, 35.3) and free throw

2016-17	Р	R	
Opposition at Kentucky	0	2	A
vs. Albany	3	2	0
Charlotte	4	3	2
at St. John's	4	2	0
Grambling State	9	2	0
Texas Tech	2	4	0
at Ohio State	4	0	0
Old Dominion	0	3	0
Lovola Chicago	7	3	2
at FILI	0	4	0
Coppin State	2	3	2
Maine	0	1	1
Florida State	0	0	0
at Pittsburgh	6	1	0
at NC State	0	0	0
Notre Dame	0	0	0
Virginia Tech	0	0	0
at Louisville	0	0	0
at Syracuse	2	3	0
North Carolina	17	6	2
Boston College	4	0	0
at Wake Forest	5	0	0
at Florida State	6	2	0
Virginia	5	1	0
Clemson	3	2	1
at Duke	2	3	0
at Virginia Tech	0	0	0
Georgia Tech	8	0	0
vs. Georgia Tech	8	5	2
vs. Florida State	-	-	-
15. 1 TOTAGE STUTE			

2014-15 (at Florid	a Atlar	itic)	
Opposition	Ρ	R	Α
at UCF	10	5	- 1
at Bethune-Cookman	16	7	0
Cleveland State	9	4	- 1
Western Illinois	6	1	0
NJIT	26	17	3
Northeastern	21	6	3
Webber International	17	3	2
at Colorado State	11	5	-1
at Long Beach State	16	1	-1
vs. New Mexico State	12	12	0
UNC-Wilmington	12	3	2
at FIU	29	4	-1
UAB	29	11	0
Middle Tennessee	27	7	0
at Western Kentucky	14	9	-1
at Marshall	16	5	-1
FIU	25	4	0
Charlotte	10	6	-1
Old Dominion	15	7	-1
at UTEP	12	5	0
at UTSA	9	2	0
Louisiana Tech	24	3	2
Southern Miss	11	3	0
at North Texas	17	5	-1
at Rice	-	-	-
Western Kentucky	19	4	3
Marshall	19	7	-1
at UAB	13	3	2
at Middle Tennessee	5	2	0
vs. Louisiana Tech	19	3	1

<u>Opposition</u>	P	R	<u>A</u>	
at Akron	2	1	0	
at Ohio State	4	1	2	
Florida Memorial	15		1	
at Western Illinois	0	1	0	
at Cleveland State	6	4	0	
	6		1	
Rhode Island	4	0	0	
UCF	9	9	2	
vs. Abilene Christian	5		1	
at Texas Tech	0	4	0	
vs. Jacksonville	0	0	0	
at UNC-Wilmington	3	3	0	
Bethune-Cookman	8	4	0	
at East Carolina	0	1	0	
Rice	11	5	0	
FIU	5	3		
at Old Dominion	9	4	0	
at Louisiana Tech	0	0	0	
North Texas	11	4	0	
at FIU	14	10	1	
UAB	4	2	0	
at Tulsa	9	4	1	
Tulane	2	0	0	
Middle Tennessee	0	0	0	
at Charlotte	4	1	0	
Southern Miss	18	4	0	
at Marshall	13	15	0	
at UTSA	7	8	1	
UTEP	2	2	1	
vs. Marshall	11	7	2	

2013-14 (at Florida Atlantic)

percentage (77.5), as well as third in offensive rebounds (42) ... Finished fifth in Conference USA in field goal percentage, seventh in scoring and seventh in free throw percentage, one of just two players in the top seven of all three categories ... Set a career high with 37 minutes played in the season opener at UCF (11/14) and scored 10 points ... Tallied 16 points and seven rebounds in a victory at Bethune-Cookman (11/16) ... Posted a double-double with 26 points on 11-of-21 shooting and a career-high 17 rebounds, the most by an Owl all season, against NJIT (11/28), while setting a career high with three assists ... Scored 21 points and tied her career high with three assists in a win over Northeastern (11/29) ... Logged 17 points on 7-of-11 shooting in only 15 minutes in a victory over Webber International (12/6) ... Netted 16 points on 7-of-9 shooting against Long Beach State (12/19) and set a career high with five steals ... Recorded a double-double against New Mexico State (12/20) with 12 points and 12 rebounds ... Poured in a career-high 29 points on a career-best 12 made field goals (12-of-18) in a victory at FIU (1/4) ... Matched her career highs in minutes (37) and points (29) on 11-of-21 shooting in a win against UAB (1/8) and also had 11 rebounds for a double-double ... Tallied 27 points and seven rebounds against Middle Tennessee State (1/10) ... Logged 14 points and nine rebounds at Western Kentucky (1/15) ... Scored 16 points and shot 10-of-13 at the free throw line at Marshall (1/17) ... Had 25 points on 11-of-16 shooting to go along with four steals in only 18 minutes in a win over FIU (1/24) ... Netted 15 points on 7-of-11 shooting and had seven rebounds in just 18 minutes against Old Dominion (1/31) ... Recorded 24 points on 9-of-17 shooting against Louisiana Tech (2/12) ... Posted 17 points and shot 7-of-10 at the free throw line at North Texas (2/19) ... Tallied 19 points, seven rebounds and a career-high-tying three assists against Western Kentucky (2/26), while shooting 7-of-9 at the free throw line ... Had 19 points and seven rebounds in 34 minutes in a victory over Marshall (2/28) ... Scored 19 points in the C-USA Tournament opener against Louisiana Tech (3/11).

As a Freshman at Florida Atlantic (2013-14): C-USA Freshman of the Week (3/3/14)

Played in all 30 games with five starts and scored double digits seven times, including in three of the final five games of the season ... Finished second on the team in field goal percentage (48.6), third in offensive rebounds (50), fourth in rebounds per game (3.6), fourth in free throws attempted (64) and fifth in free throws made (41) ... Made her college debut at Akron (11/8), scoring two points in five minutes ... Poured in 15 points on 6-of-9 shooting in just 15 minutes in a win over Florida Memorial (11/16), also recording her first career blocked shot ... Logged nine points, nine rebounds and a season-high four steals in a double overtime victory against UCF (12/13) ... Scored eight points in her first career start, a win over Bethune-Cookman (1/2) ... Started and posted 11 points in a win against Rice (1/11) ... Tallied 11 points in only 13 minutes in a victory over North Texas (1/25) ... Recorded her first career double-double with 14 points on 7-of-13 shooting and 10 rebounds at FIU (2/1) ... Scored a season-high 18 points on 6-of-9 shooting in just 20 minutes against Southern Miss (2/22), while also tying her season high with four steals and making the first 3-pointer of her career ... Played a season-high 24 minutes and logged a double-double with 13 points and a season-best 15 rebounds, the highest total by an Owl all season, in a win at Marshall (2/26), while also shooting 7-of-10 at the free throw line, both season highs ... Netted 11 points and pulled down seven rebounds in the first round of the C-USA Tournament against Marshall (3/11).

Bailey Season / Career Highs

(Career includes two years at Florida Atlantic)

Season: 17, vs. North Carolina, 1/26/17 Career: 29, vs. UAB, 1/8/15 17, vs. North Carolina, 1/26/17

Rebounds

Season: 6, vs. North Carolina, 1/26/17 Career: 17, vs. NJIT, 11/28/14 6, vs. North Carolina, 1/26/17

Assists

Season: 2!*, vs. Georgia Tech, 3/2/17 Career: 3*, vs. Western Kentucky, 2/26/15 2, vs. North Carolina, 1/26/17

Season: 2*, at Duke, 2/19/17

Career: 5, at Long Beach State, 12/19/14 2, at Duke, 2/19/17

Blocked Shots

Season: 1, at St. John's, 11/20/16 Career: 1*, at St. John's, 11/20/16

ACC: N/A
Field Goals Made

Season: 7. vs. North Carolina, 1/26/17 Career: 12, at FIU, 1/4/15

7, vs. North Carolina, 1/26/17

Field Goal Attempts

Season: 10, vs. North Carolina, 1/26/17 Career: 21*, vs. UAB, 1/8/15 ACC: 10, vs. North Carolina, 1/26/17 Free Throws Made

Season: 4. at Florida State. 2/6/17 Career: 10, at Marshall, 1/17/15 4, at Florida State, 2/6/17

Free Throw Attempts

Season: 4*, vs. Virginia, 2/9/17 Career: 13, at Marshall, 1/17/15 ACC: 4*, vs. Virginia, 2/9/17 **3-Point Field Goals Made**

Season: N/A

Career: 2, vs. UAB, 1/8/15

ACC: N/A
3-Point Field Goal Attempts

Season: 1*, vs. North Carolina, 1/26/17 Career: 4, vs. UAB, 1/8/15 ACC: 1*, vs. Clemson, 2/12/17

Minutes

Season: 24, vs. North Carolina, 1/26/17 Career: 37*, vs. UAB, 1/8/15 24, vs. North Carolina, 1/26/17

* Recorded more than once with most recent listed ! ACC Tournament game

High School: Graduated from University Christian School ... Ranked among the top 250 prospects in her class by Collegiate Girls Basketball Report Listed as a three-star recruit by espnW HoopGurlz ... Scored over 1,000 points in her career ... Selected to the FABC/Source Hoops 3A All-State Team as a senior ... Named to the Florida Times-Union All-First Coast First Team as a senior, the second team as a junior and the third team as a sophomore and freshman ... Helped team to a 44-8 record over her final two seasons and won the district title both years ... Attended West Nassau High School as a freshman and led the 3A state classification in scoring ... Lettered in track and field all four years of high school and finished fourth in the 2A state high jump finals as a sophomore ... Earned a letter in volleyball as a freshman ... Member of the National Honor Society.

Personal: Full name is Shaneese Renae Bailey ... First name is pronounced Shuh-NEESE ... Born Sept. 15, 1994 ... Parents are Ken and Alma Bailey ... Mother is a physical education teacher ... Has an older sister, Shayla, and an older brother, Shannon ... Cousin of former NFL players Champ Bailey, a 12-time Pro Bowl selection, and Boss Bailey ... Majoring in communication studies ... Favorite athlete is Kobe Bryant because he will do whatever it takes to win ... Best sports memory is signing with Miami ... Chose Miami because of its atmosphere of both family and competition on the court and in the classroom ... Committed to Miami over Auburn, St. John's, USF and Temple.

CAREE	R ST	ATIS	TICS		Tota			3-P	oint		Free	Throw	S		Rebo	ounds								Scor	ing
Year	GP	GS	Min	Avg	FG	FGA	Pct	FG	FGA	Pct	FT	FTA	Pct	Off	Def	Tot	Avg	PF	F0	Ast	TO	Blk	Stl	Pts	Avg
2013-14*	30	5	421	14.0	70	144	.486	1	12	.083	41	64	.640	50	59	109	3.6	72	2	15	27	2	37	182	6.1
2014-15*	29	28	730	25.2	175	341	.513	12	34	.353	107	138	.775	42	112	154	5.3	80	2	29	59	1	34	469	16.2
2015-16	DNI)																							
2016-17	29	2	304	10.5	34	78	.436	0	10	.000	33	39	.846	19	33	52	1.8	47	1	12	33	1	14	101	3.5
TOTAL	88	35	1455	16.5	279	563	.496	13	56	.232	181	241	.751	111	205	315	3.6	139	5	56	119	4	85	752	8.5
* - at Flor	rida A	tlant	ic Univ	ersity																					



LAURA CORNELIUS

SOPHOMORE | GUARD | 5-8



Groningen, Netherlands | Caland Lyceum

- In her first 45 games at Miami, recorded three of the 18 occurrences in program history of a player making at least six 3-pointers
- Has twice shot 6-of-6 from 3-point range, something no other Hurricane has done even once, doing so against NC State (12/30/15) in her firstcareer ACC game and at Pittsburgh (1/2/17)
- Missed Miami's game at St. John's (11/20/16) due her to participation in the 2017 FIBA EuroBasket Qualifiers with the Dutch National Team and then did not play in the next game versus Grambling State (11/25/16) as a coach's decision
- Upon returning to the court after not playing in back-to-back games, scored a then-career-high 22 points versus Texas Tech and shot 6-of-10 from 3-point range, marking her second-career outing with six made
- Verbally committed to Gonzaga as a class of 2014 prospect, but reopened her recruitment after a right knee injury
- True court leader who excels in the pick and roll game and possesses both elite court vision and basketball IQ

As a Sophomore (2016-17): All-ACC Academic Team ... Miami Thanksgiving Tournament All-Tournament Team

As a Freshman (2015-16): Played in all 33 games, logging double-digit points in six of them ... Led the team in 3-point percentage (42.3) and

finished third in 3-pointers made (47) ... Also tied for third on the team in assists (2.5) and ranked fifth in minutes (22.4) ... Posted the third-best 3-point percentage in a single season in program

history ... Tied the school record with four 3-pointers made in an NCAA Tournament game ... Became the first Hurricane to make six 3-pointers in a game without a miss and was the eighth (16th occurrence) with at least a half-dozen 3-pointers in a contest ... Finished third in the ACC in 3-point percentage and also ranked third in conference-only games with a 43.6 percent clip ... Ranked fourth among ACC freshmen in assists ... One of two ACC players to make six 3-pointers in game without a miss and the only one to do so in an ACC contest ... Made her Hurricane debut against Wright State (11/13), finishing with six points and four assists in 24 minutes ... Scored eight points and dished out a game-high five assists at Old Dominion (11/17) ... Logged her first double-digit scoring game with 10 points against Milwaukee (11/27), shooting 4-of-4 from the floor and 2-of-2 at the stripe ... Tallied a co-game-high five assists to go along with two assists, her first-career multi-steal game, versus UMass Lowell (12/6) ... Scored 12 points in win over Indiana (12/20) ... In the first ACC game of her career, shot 6-of-6 from 3-point range and 2-of-2 at the line to tally a season-high 20 points in the victory against NC State (12/30) ... Posted five assists and a season-high three steals versus Pittsburgh (1/7) ... Poured in 17 points and shot 5-of-8 from 3-point range at Clemson (1/10) ... Filled the stat sheet in Miami's win at North Carolina (1/17), tallying 13 points, a team-best eight rebounds and a season- and game-high seven assists in a season-high 34 minutes ... Registered co-gamehigh five assists versus No. 10/10 Louisville (2/25) ... Scored 18 points on 7-of-11 shooting from the floor, including 4-of-6 from beyond the arc, in the NCAA Tournament against South Dakota State (3/19).

High School/Prior to Miami: Graduated from Caland Lyceum ... Played for CTO Amsterdam in Women's First Division in the Netherlands ... Averaged 15.8 points, 6.1 rebounds, 3.3 assists and 2.7 steals per game in 2013-14 ... Listed by ProspectsNation.com as a five-star prospect and the third-best international prospect in her class, including the top point guard ... Named to the Women's First Division All-Star Team in 2014 and helped her team reach the playoff semifinals ... Set the CTO Amsterdam career records for points, assists and steals, as well as ranked third in rebounds ... Named the Rookie of the Year in the Dutch Eredivisie in 2012-13 after posting 12.0 points, 4.3 rebounds, 4.0 assists and 1.6 steals per game ...

Helped her team advance to the playoff semifinals that season ... Recorded 6.7 points, 3.3 rebounds, 2.8 assists and 1.0 steal per game in 2011-12 ... In July 2015, led the FIBA U19 World Championship in assists (6.7) and ranked fifth in average efficiency rating (18.1) ... Part of the first Dutch team regardless of age or gender to win a top-flight medal at a European Championship, earning bronze at the FIBA U20 European Championship in July 2015 ... Ranked eighth in the tournament in 3-point percentage (42.9) and ninth in assists (2.9) ... Averaged 11.4 points per game at the FIBA U19 World Championship in July 2013 ... Selected to the All-Star Five at the FIBA U18 European Championship Division A in July 2013 after finishing first in free throw percentage (85.2), seventh in 3-point percentage (40.0), eighth in field goal percentage (42.7) and ninth in assists (3.0) ... Also played in four other FIBA competitions from 2010-15, for a total of eight.

Personal: Full name is Laura Cornelius ... Born Feb. 8, 1996 ... Parents are Ernst-Jan Cornelius and Marie-Louise Cornelius-DeJonge ... Father is an agriculture official and mother works at a law firm ... Has a younger brother, Stefan ... Intends to major in public health ... Favorite athletes are Stephen Curry because of his shooting ability and great skills, and LeBron James because of his strong mentality and athleticism ... Best sports memory is winning the bronze medal at the 2015 U20 FIBA European Championship Division A ... Chose Miami because of its basketball program and high-level academics ... Committed to Miami over Duke, Gonzaga, Iowa State and Kansas State.

CAREER STATISTICS Year GP GS Min Avg					Tota	ıl		3-P	oint		Free	: Throw	ıs		Rebo	ounds								Scor	Scoring	
2015-16	33	0	738	22.4	66	167	.395	47	111	.423	8	10	.800	14	53	67	2.0	55	1	84	56	1	23	187	5.7	
2016-17	27	6	685	25.4	77	187	.412	41	102	.402	30	39	.769	23	68	91	3.4	52	1	76	64	0	33	225	8.3	
TOTAL	60	6	1423	23.7	143	354	.404	88	213	.413	38	49	.776	37	121	158	2.6	107	2	160	120	1	56	412	6.9	

2016-17					015-16			
<u>Opposition</u>	Р	R	<u>A</u>	<u>Opposition</u>		Р	R	<u>A</u>
at Kentucky	5	5	7	Wright State		6	4	4
vs. Albany	12	4	2	Bethune-Cookm		6	1	2
Charlotte	6	4	4	at Old Dominion		8	4	5
at St. John's	-	-	-	at Loyola Chicag	10	5	0	4
Grambling State	-	-	-	at Charlotte		2	1	2
Texas Tech	22	1	0	Milwaukee		10	3	2
at Ohio State	11	5	3	La Salle		2	1	3
Old Dominion	3	0	0	Illinois		0	2	2
Loyola Chicago	13	0	2	Coppin State		3	2	3
at FIU	4	6	1	UMass Lowell		3	4	5
Coppin State	5	4	3	vs. Baylor		7	1	2
Maine	6	2	2	vs. Indiana		12	1	3
Florida State	2	5	2	FIU		6	1	1
at Pittsburgh	24	2	3	NC State		20	1	0
at NC State	9	4	5	at Virginia		7	4	2
Notre Dame	2	3	6	Pittsburgh		4	2	5
Virginia Tech	13	6	2	at Clemson		17	1	2
at Louisville	8	3	1	Wake Forest		0	3	5
at Syracuse	0	0	2	at North Carolina	a	13	8	7
North Carolina	19	6	4	Florida State		0	2	-1
Boston College	15	3	1	at Virginia Tech		3	2	2
at Wake Forest	8	4	5	Syracuse		8	2	2
at Florida State	0	3	2	at Boston Colleg	je	6	0	1
Virginia	0	2	2	Duke		3	5	3
Clemson	14	4	3	at Georgia Tech		3	1	2
at Duke	10	4	5	at Notre Dame		0	2	0
at Virginia Tech	6	6	2	Virginia Tech		3	2	1
Georgia Tech	0	0	4	Louisville		3	1	5
vs. Georgia Tech	8	5	3	at Florida State		3	1	2
vs. Florida State	-	-	-	vs. Pittsburgh		4	2	3
				vs. Florida State		0	2	1
				vs. Notre Dame		2	1	1
sicts (2 E) and		. 1		vs. South Dakota	State	18	0	1

Cornelius Season / Career Highs **Points** Season: 24, at Pittsburgh, 1/2/17 Career: 24, at Pittsburgh, 1/2/17 24, at Pittsburgh, 1/2/17

Rebounds

Season: 6*, at Virginia Tech, 2/23/17 Career: 8, at North Carolina, 1/17/16 8, at North Carolina, 1/17/16

Assists

Season: 7, at Kentucky, 11/11/16 Career: 7*, at Kentucky, 11/11/16 ACC: 7, at North Carolina, 1/17/16

Steals

Season: 3*, at Wake Forest, 2/2/17 Career: 3*, at Wake Forest, 2/2/17 ACC: 3*, at Wake Forest, 2/2/17

Blocked Shots Season: N/A

Career: 1, at Georgia Tech, 2/11/16 ACC: 1, at Georgia Tech, 2/11/16

Field Goals Made

Season: 8*, at Pittsburgh, 1/2/17 Career: 8*, at Pittsburgh, 1/2/17 8, at Pittsburgh, 1/2/17

Field Goal Attempts

Season: 14, vs. North Carolina, 1/26/17 Career: 14, vs. North Carolina, 1/26/17 14, vs. North Carolina, 1/26/17

Free Throws Made

Season: 4!*, vs. Georgia Tech, 3/2/17 Career: 4!*, vs. Georgia Tech, 3/2/17 ACC: 3*, at Duke, 2/19/17

Free Throw Attempts

Season: 6, at Ohio State, 12/1/16 Career: 6, at Ohio State, 12/1/16 ACC: 4*, at Duke, 2/19/17 **3-Point Field Goals Made**

Season: 6*, at Pittsburgh, 1/2/17 Career: 6*, at Pittsburgh, 1/2/17 ACC: 6*, at Pittsburgh, 1/2/17

3-Point Field Goal Attempts

Season: 10, vs. Texas Tech, 11/27/16 Career: 10, vs. Texas Tech, 11/27/16 8*, vs. North Carolina, 1/26/17

Minutes

Season: 36, vs. North Carolina, 1/26/17 Career: 36, vs. North Carolina, 1/26/17 36, vs. North Carolina, 1/26/17

^{*} Recorded more than once with most recent listed ! ACC Tournament game



ERYKAH DAVENPORT

JUNIOR | FORWARD/CENTER | 6-2

Decatur, Ga. | Tucker

- Has two double-doubles in her career, logging the first in Miami's overtime win at No. 9/10 Ohio State (12/1/16), as she finished with 10 points and 10 rebounds
- First Hurricane freshman in the Meier era to record 13 rebounds in a game away from home, with Shenise Johnson (12 at FIU, 11/25/08) the only prior one with
- One of three Hurricanes from the Atlanta area, along with Nigia Greene (Atlanta) and Keyona Hayes (Marietta)
- Possesses tremendous athleticism, as well as quality composure and leadership
- Runs the floor well and has great speed

As a Junior (2016-17): Miami Holiday Tournament All-Tournament Team

As a Sophomore (2015-16): Played in all 33 games, starting the first 11 contests and the final 10 for a total of 21 ... Scored in double figures seven times ... Lone Hurricane to tally five blocked shots in a game and tied for the most rebounds (15) and steals (five) on the team in a game all season ... Led Miami in defensive rebounds (3.6) and finished second in blocked shots (25) ... Ranked third on the team in field goal percentage (51.2) and rebounding (5.2) ... Fourth among Hurricanes in offensive rebounding (1.6) and free throws attempted

(72), as well as fifth in steals (31) ... Averaged 6.2 points, scoring a total of 203 points on the season ... Made her first-career start in the season opener against Wright

State (11/13) ... Nearly recorded a double-double with 10 points on 5-of-6 shooting and a co-game-high nine rebounds at Old Dominion (11/17) ... Led the Hurricanes in rebounding for the second game in a row with nine at Loyola Chicago (11/21) ... Scored 12 points, recorded four steals and blocked two shots versus La Salle (11/29) ... Recorded double-digit points in back-to-back games for the first time in her career with 10 against both Coppin State (12/4) and UMass Lowell (12/6) ... Posted 11 points in Miami's victory over FIU (12/22) ... Tallied 12 points at Clemson (1/10) ... Finished with nine points and a co-team-high seven boards at Virginia Tech (1/28) ... Led all players with eight rebounds against eventual NCAA runner-up Syracuse (2/1) ... Scored eight points and grabbed a game-high nine rebounds versus Boston College (2/4) ... Set a career best with a game-high 15 rebounds in the Hurricanes' victory over Duke (2/7), marking her fourth straight game with at least seven boards ... Logged 12 points on 5-of-7 shooting blocked a pair of shots in her first-career game in her home state when Miami won at Georgia Tech (2/11) ... Tied for the team lead with seven rebounds against Virginia Tech (2/21) ... Registered nine points, seven rebounds, a game- and career-high five steals and two blocks at No. 12/12 Florida State (2/28).

As a Freshman (2014-15): Played in all 33 games, twice scored double figures and finished second on Miami with 18 blocks ... Ranked fifth on the team with 121 rebounds on the season and had the most boards of any Hurricane in a single game with 13 in the first round of the NCAA Tournament ... Had six points, two rebounds and one block in her Hurricane debut against Oakland (11/14) ... Recorded a block in each of the first five games of her career ... Set then-career bests in points (nine), rebounds (five), field goals (four) and field goal attempts (six) in the win over Jacksonville (12/6), with her five boards tying for the team lead ... Recorded multiple blocks for the first time in her career in Miami's win over Boston College (1/4) ... Set a season high with three steals at Virginia Tech (1/11) and also had five rebounds ... Set a then-career best with a team-high seven rebounds and also played a season-high 24 minutes at No. 16/14 Duke (1/18) ... Set a new career high in rebounds for the second consecutive game, this time grabbing nine to tie for the game's top mark in the win over Virginia (1/21). Recorded a season-high 13 points and pulled down eight rebounds, including a career-high six on the offensive end, at Pittsburgh (2/1), while also equaling her career best with two blocks ... Had seven rebounds in the win over Virginia Tech (2/5), the fourth time in a five-game stretch she had seven-plus boards ... Posted eight points and a season-high-tying three steals in the victory at No. 23/22 Syracuse (2/12) ... Scored in double figures for the second time in her career with 10 points against No. 17/14 North Carolina (2/22), giving her 100 points as a Hurricane ... Led all players with a season-high 13 rebounds in the win over No. 6 seed Washington (3/20) in the first round of the NCAA Tournament, with the 13 boards placing her tied for seventh in program history in NCAA Tournament action, her five offensive rebounds tied for eighth and eight defensive boards tied for sixth ... Became the eighth player in program history with a block in multiple NCAA Tournament games when she recorded one in the second

round against third-seeded lowa (3/22).

2016-17 at Kentucky vs. Albany Charlotte at St. John's Grambling State
Texas Tech
at Ohio State Old Dominion 5 9 5 4 10 1 6 Loyola Chicago at FIU Coppin State Florida State at Pittsburgh at NC State Virginia Tech at Louisville at Syracuse North Carolina Boston College at Wake Forest at Florida State Virginia Clemson at Duke at Virginia Tech Georgia Tech vs. Georgia Tech vs. Florida State

2015-16 Opposition	Р	R		Opposition 2014-15	Р	R	
Wright State	2	4	<u>A</u>	Oakland	6	2	_ <u>A</u>
Bethune-Cookman	6	6	1	at Middle Tennessee	0	2	0
at Old Dominion	10	9	0	North Florida	2	4	0
at Lovola Chicago	6	9	2	Arizona State	4	2	0
at Charlotte	3	4	0	Illinois State	5	2	0
Milwaukee	8	6	0	Tulsa	0	0	0
La Salle	12	3	1	Wisconsin	0	2	0
Illinois	6	1	0	Jacksonville	9	5	1
Coppin State	10	7	0	Coppin State	5	5	0
UMass Lowell	10	5	0	vs. UCLA	4	4	0
vs. Baylor	2	2	0	at Tulane	4	0	0
vs. Indiana	2	5	0	Florida A&M	1	5	0
FILI	11	4	1	LSU	0	1	0
NC State	0	5	0	Boston College	7	4	0
at Virginia	9	5	0	Notre Dame	ó	0	0
Pittsburgh	6	4	1	at Virginia Tech	2	5	0
at Clemson	12	4	0	Clemson	2	2	0
Wake Forest	2	2	0	at Duke	4	7	1
at North Carolina	4	5	1	Virginia	3	9	0
Florida State	2	2	2	at Louisville	0	2	0
at Virginia Tech	9	7	0	at Pittsburgh	13	8	0
Syracuse	2	8	0	Virginia Tech	5	7	0
at Boston College	8	9	1	at Florida State	2	3	0
Duke	6	15	1	at Syracuse	8	5	0
at Georgia Tech	12	4	0	Georgia Tech	0	3	0
at Notre Dame	4	2	0	at NC State	4	3	1
Virginia Tech	5	7	2	North Carolina	10	3	0
Louisville	7	2	0	at Wake Forest	4	2	0
at Florida State	9	7	0	Florida State	5	3	0
vs. Pittsburgh	6	5	1	vs. Virginia	0	2	0
vs. Florida State	4	8	0	vs. Notre Dame	1	3	0
vs. Notre Dame	8	4	0	vs. Washington	6	13	-1
vs. South Dakota State	0	2	0	at Iowa	0	3	0

	2014-15			
A	<u>Opposition</u>	Р	R	<u>A</u>
0	Oakland	6	2	0
1	at Middle Tennessee	0	2	0
0	North Florida	2	4	0
2	Arizona State	4	2	0
0	Illinois State	5	2	0
0	Tulsa	0	0	0
1	Wisconsin	0	2	0
0	Jacksonville	9	5	1
0	Coppin State	5	5	0
0	vs. UCLA	4	4	0
0	at Tulane	4	0	0
0	Florida A&M	1	5	0
1	LSU	0	1	0
0	Boston College	7	4	0
0	Notre Dame	0	0	0
1	at Virginia Tech	2	5	0
0	Clemson	2	2	0
0	at Duke	4	7	1
1	Virginia	3	9	0
2	at Louisville	0	2	0
0	at Pittsburgh	13	8	0
0	Virginia Tech	5	7	0
1	at Florida State	2	3	0
1	at Syracuse	8	5	0
0	Georgia Tech	0	3	0
0	at NC State	4	3	1
2	North Carolina	10	3	0
0	at Wake Forest	4	2	0
0	Florida State	5	3	0
1	vs. Virginia	0	2	0
0	vs. Notre Dame	1	3	0
0	vs. Washington	6	13	1

Davenport Season / Career Highs Season: 16, at St. John's, 11/20/16

Career: 16, at St. John's, 11/20/16 13, at Pittsburgh, 2/1/15 Rebounds

Season: 10*. vs. Maine. 12/20/16 Career: 15, vs. Duke, 2/7/16 15, vs. Duke, 2/7/16

Assists

Season: 2*, vs. Georgia Tech, 2/26/17 Career: 2*, vs. Georgia Tech, 2/26/17 2*, vs. Georgia Tech, 2/26/17

Steals

Season: 5*, vs. Clemson, 2/12/17 Career: 5*, vs. Clemson, 2/12/17 ACC: 5*, vs. Clemson, 2/12/17

Blocked Shots

Season: 2!*, vs. Georgia Tech, 3/2/17 Career: 5, at Loyola Chicago, 11/21/15 ACC: 2*, vs. Virginia, 2/9/17

Field Goals Made

Season: 6*, vs. Coppin State, 12/19/16 Career: 6*, vs. Coppin State, 12/19/16 6, at Pittsburgh, 2/1/15

Field Goal Attempts

Season: 10, at St. John's, 11/20/16 Career: 10*, at St. John's, 11/20/16 10, at Pittsburgh, 2/1/15

Free Throws Made

Season: 4*, at Duke, 2/19/17 Career: 6, vs. Pittsburgh, 1/7/16 6, vs. Pittsburgh, 1/7/16

Free Throw Attempts

Season: 8, at St. John's, 11/20/16 Career: 8*, at St. John's, 11/20/16 8, vs. Pittsburgh, 1/7/16

3-Point Field Goals Made

Season: N/A Career: N/A

3-Point Field Goal Attempts

Season: N/A

Career: 1, vs. Virginia Tech, 2/21/16 1, vs. Virginia Tech, 2/21/16

Minutes

Season: 34, at St. John's, 11/20/16 Career: 34, at St. John's, 11/20/16 30, at Florida State, 2/28/16

* Recorded more than once with most recent listed ! ACC Tournament game

High School: Graduated from Tucker High School ... Averaged 15.0 points, 10.0 rebounds, 6.0 assists and 4.0 steals per game as a senior, leading her team in scoring, rebounding and steals ... Ranked as a three-star prospect and top-25 forward recruit by ESPN HoopGurlz ... Selected as the 5A Georgia Player of the Year as a senior ... Team captain and team MVP as both a junior and senior ... Won the first state title in school history as a senior, finishing the season with a 27-4 record ... Averaged 16 points and nine rebounds as a junior ... Named all-state as a sophomore and junior ... Received a varsity letter in basketball all four years of high school ... Played on the volleyball team as a junior and senior ... Junior class president ... Graduated with honors distinction ... Member of the Beta Club ... Part of the Cupcake Kids, a volunteer organization ... High school prom queen ... Notable Tucker alumni in athletics include Dwayne Harris of the New York Giants and former NBA player MarShon Brooks, who now plays in China.

Personal: Full name is Erykah Joyn'e Davenport ... First name is pronounced like Erica ... Nickname is "E" ... Born July 24, 1996 ... Mother is Quovadis Davenport ... Has an older brother, Erus ... Majoring in broadcast journalism ... Enjoys singing and taking pictures ... Favorite athlete is Érika de Souza of the Atlanta Dream.

CAREE	R ST	ATIS	STICS		Tota	ı		3-P	oint		Free	: Throw	S		Rebo	ounds								Scori	ng
Year	GP	GS	Min	Avg	FG	FGA	Pct	FG	FGA	Pct	FT	FTA	Pct	Off	Def	Tot	Avg	PF	FO	Ast	TO	Blk	Stl	Pts	Avg
2014-15	33	0	409	12.4	50	114	.439	0	0	.000	16	37	.432	47	74	121	3.7	76	2	4	48	18	21	116	3.5
2015-16	33	21	591	17.9	83	162	.512	0	1	.000	37	72	.514	53	119	172	5.2	80	3	14	53	25	31	203	6.2
2016-17	29	26	527	18.2	87	144	.604	0	0	.000	30	56	.536	56	83	139	4.8	76	3	12	44	20	40	204	7.0
TOTAL	95	47	1527	16.1	220	420	.524	0	1	.000	83	165	.503	156	276	432	4.5	232	8	30	145	63	92	523	5.5





SERENA-LYNN GELDOF

#51

Freshman | Center | 6-6

Ostend, Belgium | KA Redingenhof Leuven

- Tallest player Miami has signed out of high school under Katie Meier
- Joins fellow 6-foot-6 center Shawnice "Pepper" Wilson as the two tallest Hurricanes to play for Meier
- Highly-skilled post player with great fluidity and dexterity for her size, allowing her to play in Miami's system
- A player whose potential and development the staff is excited about

High School/Prior to Miami: Graduated from KA Redingenhof Leuven ... Ranked by ProspectsNation.com as a four-star recruit and the No. 18 international player in her class, including fifth among post players ... Averaged 8.1 points and 8.3 rebounds per game at the U20 FIBA European Championship Division A in July 2016 ... Tallied 10.2 points, 8.1 rebounds and 2.1 blocks per contest at the FIBA U18 European Championship Division A in August 2015 ... Led all players in the event in blocks per game and singlegame blocks (five), plus ranked ninth in defensive rebounds per contest (5.9) ... Notched 8.7 points and 6.1 rebounds a game at the FIBA U19 World Championship in July 2015 ... Averaged 10.8 points, 6.8 rebounds and 3.8 blocks an outing at the FIBA U16 European Championship Division A in July

2013 ... Logged two double-doubles in the tournament, led all players in blocks per game and single-game blocks (10), as well as finished fourth in field goal percentage (45.7) ... Also played in three other FIBA tournaments with Belgium from 2012-16 for a total of seven ... Participated in the EuroCup with the Lotto Young Cats in both 2014 and 2015 ... Soccer player Dries Mertens of the Belgian Men's National Team and former Alabama men's basketball player Retin Obasohan also attended KA Redingenhof Leuven.

Personal: Full name is Serena-Lynn Petra G Geldof ... The "G" in her middle name is for her godfather, whose name is Guy ... Goes by Serena ... Born March 2, 1997 ... Parents are Paul Covemaecker and Sandra Geldof ... Father is a mechanist and mother is a physiotherapist ... Has an older stepbrother, Vic ... Intends to major in forensic science ... Career goal is to be a forensic scientist for the police ... Enjoys swimming, lifeguarding and reading ... Favorite athletes are Ann Wauters and Emma Meesseman because they are Belgian centers who played in the WNBA ... Best sports memory is winning a tournament in Vienna ... Chose Miami because of the coaching staff, the vibe of the team and Katie Meier's familiarity with playing overseas ... Committed to Miami over Illinois.

2016-17 Opposition P R A														
Opposition	Р	R	_A											
at Kentucky	-	-	-											
vs. Albany	0	3	0											
Charlotte	0	1	0											
at St. John's	3	2	0											
Grambling State	-	-	-											
Texas Tech	-	-	-											
at Ohio State	-	-	-											
Old Dominion	-	-	-											
Loyola Chicago	2	0	0											
at FIU	2	2	0											
Coppin State	2	1	0											
Maine	0	1	0											
Florida State	-	-	-											
at Pittsburgh	2	1	0											
at NC State	-	-	-											
Notre Dame	-	-	-											
Virginia Tech	-	-	- - 0											
at Louisville	-	-	-											
at Syracuse	4	2	0											
North Carolina	-	-	-											
Boston College	-	-	-											
at Wake Forest	0	0	0											
at Florida State	-	-	-											
Virginia	-	-	-											
Clemson	2	3	0											
at Duke	-	-	-											
at Virginia Tech	-	-	-											
Georgia Tech	0	0	0											
vs. Georgia Tech	-	-	-											
vs. Florida State	-	-	-											

Geldof	Season	/	Career	Highs
				

P	oin	ts

Season: 4, at Syracuse, 1/22/17 Career: 4, at Syracuse, 1/22/17 ACC: 4, at Syracuse, 1/22/17

Rebounds

Season: 3*, vs. Clemson, 2/12/17 Career: 3*, vs. Clemson, 2/12/17 ACC: 3, vs. Clemson, 2/12/17

Assists

Season: N/A Career: N/A ACC: N/A

Steals

Season: 1*, at Syracuse, 1/22/17 Career: 1*, at Syracuse, 1/22/17 ACC: 1, at Syracuse, 1/22/17

Blocked Shots

Season: 1*, at FIU, 12/16/16 Career: 1*, at FIU, 12/16/16

ACC: N/A Field Goals Made

Season: 2, at Syracuse, 1/22/17 Career: 2, at Syracuse, 1/22/17 ACC: 2, at Syracuse, 1/22/17

Field Goal Attempts

Season: 2*, vs. Clemson, 2/12/17 Career: 2*, vs. Clemson, 2/12/17 ACC: 2*, vs. Clemson, 2/12/17

Free Throws Made

Season: 2, vs. Clemson, 2/12/17 Career: 2, vs. Clemson, 2/12/17 ACC: 2, vs. Clemson, 2/12/17

Free Throw Attempts

Season: 2, vs. Clemson, 2/12/17 Career: 2, vs. Clemson, 2/12/17 ACC: 2, vs. Clemson, 2/12/17

3-Point Field Goals Made

Season: N/A Career: N/A

ACC: N/A 3-Point Field Goal Attempts

Season: N/A Career: N/A ACC: N/A

Minutes

Season: 8, vs. Coppin State, 12/19/16 Career: 8, vs. Coppin State, 12/19/16 ACC: 6. at Pittsburgh. 1/2/17

* Recorded more than once with most recent listed

CAREE	R ST	ATIS	STICS		Tota	1		3-P	oint		Free	Throw	S		Rebo	ounds								Scor	ring
Year	GP	GS	Min	Avg	FG	FGA	Pct	FG	FGA	Pct	FT	FTA	Pct	Off	Def	Tot	Avg	PF	FO	Ast	TO	Blk	Stl	Pts	Avg
2016-17	12	0	52	4.3	7	13	.538	0	0	.000	3	3	1.000	7	9	16	1.3	11	0	0	4	4	3	17	1.4
TOTAL	12	0	52	4.3	7	13	.538	0	0	.000	3	3	1.000	7	9	16	1.3	11	0	0	4	4	3	17	1.4



NIGIA GREENE

SENIOR | GUARD | 5-10

Opposition

at Kentucky

vs. Albany Charlotte at St. John's

Grambling State Texas Tech at Ohio State Old Dominion

Loyola Chicago at FIU

Coppin State

Florida State at Pittsburgh

at NC State

Notre Dame

Virginia Tech at Louisville

at Syracuse

North Carolina Boston College

at Wake Forest

at Florida State

at Virginia Tech Georgia Tech vs. Georgia Tech

vs. Florida State

Virginia Clemson at Duke

Maine

2

0 2 0

0

2

0

0



Atlanta, Ga. | St. Francis

- Spent one year, 2011-12, as a high school teammate of fellow Hurricane Keyona Haves
- As a freshman, one of her two ACC contests with double-digit points and three of her season highs came in her first-career game against her hometown school, Georgia Tech
- Taken on the role as a tough on-ball defender
- Combo guard with a good 3-point shot

As a Junior (2015-16): Played in 16 games, missing 14 contests due to a right knee injury ... Averaged 10.3 minutes and 2.9 points per game ... Turned the ball over only seven times ... Made both of her free throw attempts in the B1G/ACC Challenge win over Illinois (12/2) ... Scored a season-high 10 points in a co-season-

high 17 minutes against UMass Lowell (12/6), connecting on two 3-pointers and tallying two steals in the victory ... Tallied

eight points, including connecting on a pair of 3-pointers, and two steals in her return from injury at thirdranked Notre Dame (2/14) ... Made two 3-pointers versus Virginia Tech (2/21) ... Tied her season best with 17 minutes of court time against No. 10/10 Louisville (2/25) ... Dished out a career-high-tying two assists in Miami's ACC Tournament win over Pittsburgh (3/3).

As a Sophomore (2014-15): Played in all 33 games with four starts and scored in double digits seven times ... Shot 81.8 percent (18-of-22) from the free throw line, the best mark of any Hurricane, and also finished third on the team in total steals (35) ... Scored eight points and shot 2-of-3 from 3-point range in her Miami debut against Oakland (11/14) ... Scored 10 points in her first-career road game at Middle Tennessee (11/17) ... Posted seven points in the first start of her career in Miami's win over North Florida (11/21) ... Tied for the team lead with a career-high 16 points against Illinois State (11/28) and also posted multiple steals for third straight game, leading or sharing the team lead each time ... Had 12 points in the Hurricanes' win over Jacksonville (12/6) ... Scored a game-high 11 points against Coppin State (12/13), giving her double digits for the fourth time in her first nine career games ... Had eight points and hit two 3-pointers in Miami's win over UCLA (12/18) ... Posted 14 points and set career highs in made 3-pointers (three) and minutes played (27) against Florida A&M (12/28) ... Recorded 12 points, the second-most on the team, in a victory at Virginia Tech (1/11) ... Scored 11 points, tied a career best with a team-high three steals and set career highs in free throws made (three) and attempted (four) against Georgia Tech (2/15).

2015-16				2014-15	
Opposition	Р	R	_A	Opposition P R	Α
Wright State		-	-	Oakland 8 1	0
Bethune-Cookman	-	-	-	at Middle Tennessee 10 3	0
at Old Dominion		-	-	North Florida 7 2	2
at Loyola Chicago	3	1	0	Arizona State 0 1	0
at Charlotte	3	0	1	Illinois State 16 2	0
Milwaukee	3	1	0	Tulsa 3 2	0
La Salle	5	1	0	Wisconsin 3 0	0
Illinois	2	1	1	Jacksonville 12 1	1
Coppin State	3	2	0	Coppin State 11 3	0
UMass Lowell	10	1	1	vs. UCLA 8 1	1
vs. Baylor	0	2	0	at Tulane 0 0	0
vs. Indiana	-	-	-	Florida A&M 14 3	2
FIU	-	-	-	LSU 7 1	0
NC State	-	-	-	Boston College 2 3	0
at Virginia	-	-	-	Notre Dame 2 0	0
Pittsburgh	-	-	-	at Virginia Tech 12 2	0
at Clemson	-	-	-	Clemson 4 3	1
Wake Forest	-	-	-	at Duke 6 0	0
at North Carolina	-	-	-	Virginia 7 0	1
Florida State	-	-	-	at Louisville 0 1	1
at Virginia Tech	-	-	-	at Pittsburgh 0 0	0
Syracuse	-	-	-	Virginia Tech 0 1	0
at Boston College	-	-	-	at Florida State 2 0	0
Duke	-	-	-	at Syracuse 5 4	1
at Georgia Tech	-	-	-	Georgia Tech 11 2	1
at Notre Dame	8	0	1	at NC State 0 0	0
Virginia Tech	6	1	0	North Carolina 0 0	1
Louisville	0	0	0	at Wake Forest 4 1	0
at Florida State	3	0	0	Florida State 4 2	0
vs. Pittsburgh	0	0	2	vs. Virginia 4 3	0
vs. Florida State	0	0	0	vs. Notre Dame 2 2	1
vs. Notre Dame	0	0	0	vs. Washington 0 0	1
vs. South Dakota State	0	0	0	at Iowa 3 2	0

Greene	Season /	Career	Highs
Dalmka			

Points

Season: 14, vs. Loyola Chicago, 12/6/16 Career: 16, vs. Illinois State, 11/28/14 12, at Virginia Tech, 1/11/15

Rebounds

Season: 4. vs. Lovola Chicago, 12/6/16 Career: 4*, vs. Loyola Chicago, 12/6/16 4, at Syracuse, 2/12/15

Assists

Season: 3*, vs. Grambling State, 11/25/16 Career: 3*, vs. Grambling State, 11/25/16 ACC: 2*, vs. Clemson, 2/12/17

Steals

Season: 3, vs. Loyola Chicago, 12/6/16 Career: 3*, vs. Loyola Chicago, 12/6/16 vs. Georgia Tech, 2/15/15

ACC: 3, vs. G Blocked Shots

Season: 1*, at FIU, 12/16/16 Career: 1*, at FIU, 12/16/16 N/A

Field Goals Made

Season: 5, vs. Loyola Chicago, 12/6/16 Career: 6, vs. Illinois State, 11/28/14 ACC: 4, at Virginia Tech, 1/11/15

Field Goal Attempts

Season: 9, vs. Loyola Chicago, 12/6/16 Career: 15, vs. Illinois State, 11/28/14 8, vs. Boston College, 1/4/15

Free Throws Made

Season: 2*, at Pittsburgh, 1/2/17 Career: 3, vs. Georgia Tech, 2/15/15 ACC: 3, vs. Georgia Tech, 2/15/15

Free Throw Attempts

Season: 3, at St. John's, 11/20/16 Career: 4*, vs. Milwaukee, 11/27/15 4, vs. Georgia Tech, 2/15/15

3-Point Field Goals Made

Season: 4, vs. Loyola Chicago, 12/6/16 Career: 4, vs. Loyola Chicago, 12/6/16 vs. Virginia Tech, 2/21/16

3-Point Field Goal Attempts

Season: 8, vs. Loyola Chicago, 12/6/16 Career: 8*, vs. Loyola Chicago, 12/6/16 6, at Duke, 1/18/15

Minutes

Season: 33, at St. John's, 11/20/16 Career: 33, at St. John's, 11/20/16 23, at Virginia Tech, 1/11/15

* Recorded more than once with most recent listed

As a Freshman (2013-14): Missed season due to right knee injury.

High School: Graduated from St. Francis High School ... Ranked No. 41 overall in the nation and eighth at position according to ESPN HoopGurlz ... Averaged 18.0 points per game while leading St. Francis to a 25-6 record ... Played for Peak Performance National ... Named to North Fulton All-Metro Honorable Mention ... As a sophomore was named Georgia All-State Class A Second Team.

Personal: Full name is Nigia Greene ... First name is pronounced Nye-ZHEE-Uh ... Goes by Gia ... Born on Oct. 5, 1994, in Chesapeake, Va. ... Majoring in electronic media ... Hobbies include shopping and listening to music ... Daughter of Shikena Greene.

O 4.14	CAREER STATISTICS Year GP GS Min A					ı		3-Pc				Throw	_			ounds								Scor	
Year	GP	GS	Min	Avg	FG	FGA	Pct	FG	FGA	Pct	FT	FTA	Pct	Off	Def	Tot	Avg	PF	FO	Ast	TO	Blk	Stl	Pts	Avg
2013-14	DNI)																							
2014-15	33	4	497	15.1	60	155	.387	29	103	.282	18	22	.818	12	34	46	1.4	24	0	14	27	0	35	167	5.1
2015-16	16	0	164	10.3	16	56	.286	11	38	.289	3	6	.500	1	9	10	0.6	3	0	6	7	0	9	46	2.9
2016-17	26	0	330	12.7	37	87	.425	23	62	.371	6	9	.667	12	17	29	1.1	14	0	16	17	2	12	103	4.0
TOTAL	75	4	991	13.2	113	298	.379	63	203	.310	27	37	.730	25	60	85	1.1	41	0	36	51	2	56	316	4.2



KEYANNA HARRIS

Junior | Forward | 6-0



Riviera Beach, Fla. | William T. Dwyer

- Recorded the first start of her career in Miami's win at St. John's (11/20/16)
- Went to high school with Gage Batten, a fullback on the Miami football team in 2015 and 2016
- High energy player who excels in pressing situations
- Really active and makes hustle plays

Posted 10 points for the second time in her

Opposition at Kentucky vs. Albany Charlotte Grambling State Texas Tech at Ohio State Old Dominion Loyola Chicago at FIU Coppin State Maine Florida State at Pittsburgh at NC State Notre Dame Virginia Tech at Louisville at Syracuse North Carolina Boston College at Wake Forest at Florida State Virginia at Virginia Tech Georgia Tech vs. Georgia Tech

<u>Opposition</u> Wright State Bethune-Cookmar at Old Dominion at Loyola Chicago at Charlotte Milwaukee La Salle 0 Coppin State UMass Lowell vs. Baylor vs. Indiana NC State at Virginia Pittsburgh at Clemson Wake Forest at North Carolina Florida State at Virginia Tech Syracuse at Boston College at Georgia Tech Virginia Tech at Florida State vs. Pittsburgh vs. Florida State vs. South Dakota State

<u>Opposition</u> at Middle Tennesse 0 North Florida Arizona State Illinois State Tulsa Wisconsin Jacksonville 0 2 1 Coppin State vs. UCLA at Tulane Florida A&M 0 LSU Boston College 0 0 at Virginia Tech at Duke 0 Virginia at Louisville at Pittsburgh Virginia Tech at Florida State 1 0 0 1 at Syracuse Georgia Tech at NC State North Carolina 0 at Wake Forest Florida State vs. Virginia vs. Notre Dame vs. Washington

Harris Season / Career Highs Season: 17, vs. North Carolina, 1/26/17 Career: 17, vs. North Carolina, 1/26/17 17, vs. North Carolina, 1/26/17 Rebounds Season: 9, vs. Charlotte, 11/16/16 Career: 9, vs. Charlotte, 11/16/16 6*, at Virginia Tech, 2/23/17 Assists Season: 3*, vs. Notre Dame, 1/8/17 Career: 4, vs. FIU, 12/22/15

3*, vs. Notre Dame, 1/8/17 Steals Season: 5*, vs. Virginia, 2/9/17 Career: 5*, vs. Virginia, 2/9/17 ACC: 5*, vs. Virginia, 2/9/17

Blocked Shots Season: 1!*, vs. Georgia Tech, 3/2/17 Career: 2!, vs. Notre Dame, 3/5/16 ACC: 1*, at Virginia Tech, 2/23/17

Field Goals Made Season: 6, vs. North Carolina, 1/26/17 Career: 6, vs. North Carolina, 1/26/17 6, vs. North Carolina, 1/26/17

Field Goal Attempts Season: 10, vs. Albany, 11/13/16 Career: 10, vs. Albany, 11/13/16 9, vs. North Carolina, 1/26/17

Free Throws Made Season: 4, vs. North Carolina, 1/26/17 Career: 4*, vs. North Carolina, 1/26/17 ACC: 4, vs. North Carolina, 1/26/17

Free Throw Attempts Season: 4*, vs. North Carolina, 1/26/17 Career: 6, vs. Louisville, 2/25/16 6, vs. Louisville, 2/25/16

3-Point Field Goals Made Season: 2, at Ohio State, 12/1/16 Career: 2, at Ohio State, 12/1/16 ACC: 1*, vs. North Carolina, 1/26/17 **3-Point Field Goal Attempts**

Season: 4, vs. Albany, 11/13/16 Career: 4, vs. Albany, 11/13/16 ACC: 2*, at Duke, 2/19/17 Minutes

Season: 28, vs. Georgia Tech, 2/26/17 Career: 28, vs. Georgia Tech, 2/26/17 28. vs. Georgia Tech. 2/26/17

* Recorded more than once with most recent listed I ACC Tournament game

As a Sophomore (2015-16): Played in 32 of 33 games ... Averaged 2.9 points and 1.9 rebounds ... Tallied 22 steals ... Shot 26-of-39 at the free throw line ... Ranked fourth on the team in free throw percentage (min. 1 FTA per game, 66.7) ... Recorded her first double-digit scoring game with 10 points on a career-high five made field goals at Charlotte (11/23) ... Set a career best with five rebounds against Milwaukee (11/27) ...

career a win against Coppin State (12/4), while also matching her career best with five rebounds and shooting 4-of-5 at the

stripe... Scored eight points against UMass Lowell (12/6) ... Logged a career-high and co-game-high four assists in a career-best 21 minutes the Hurricanes' victory over FIU (12/22) and also shot 4-of-4 at the line ... Posted three steals in a game for the first time against No. 10/10 Louisville (2/25), while also setting a career high with six free throws attempted ... Scored six points in Miami's NCAA Tournament game versus South Dakota State (3/19).

As a Freshman (2014-15): Played in 23 games and finished the season with 25 points, 15 rebounds, 14 steals and eight assists ... Connected on 8-of-11 free throws in her first season at Miami ... Made her Hurricane debut against Oakland (11/14), recording two steals ... Posted the first points, rebound and assist of her career in the win over North Florida (11/21) ... Set several season highs against Illinois State (11/28), including minutes (17), points (nine), assists (three), field goals made (four) and field goal attempts (five), as well recorded her first block and made 3-pointer ... Scored her first career points in ACC play at No. 9/8 Florida State (2/8) ... Scored five points, the second-most of her season, to help Miami to a win at No. 23/22 Syracuse (2/12) ... Had three assists at Wake Forest (2/26), tying for the team lead and matching her season high, while also setting season bests in free throws made (three) and attempted (three).

High School: Graduated from William T. Dwyer High School ... Averaged 20.4 points, 9.3 rebounds, 4.1 assists and 5.3 steals as a senior ... Ranked as a three-star prospect and a top-25 forward recruit by ESPN HoopGurlz ... McDonald's All-American Game nominee ... Named the Palm Beach Post Large Schools Player of the Year as a junior, as well as the Sun Sentinel 8A Player of the Year ... Palm Beach County Athletic Association First

Team selection as a junior ... Won a district title and finished as the state runner-up her junior year ... First team all-conference as a sophomore ... Second team all-county and Outstanding Rookie of the Year as a freshman ... Member of the track and field team ... Set the school record in the high jump and made regionals ... Named to the honor roll ... Notable William T. Dwyer alumni in athletics include Matt Elam of the Baltimore Ravens, Nick O'Leary of the Buffalo Bills and eight-year NBA veteran Alonzo Gee.

Personal: Full name is Keyanna Renika Harris ... Nickname is Keke ... Born Feb. 14, 1995 ... Parents are Lamar and Beverly Harris ... Has an older sister, Shamar, and an older brother, Chris ... Sister played basketball at Lynn University ... Cousin of former NBA player Jumaine Jones ... Majoring in criminology ... Loves to dance ... Lists former Miami All-American Shenise Johnson, a current standout with the Indiana Fever, as her role model and favorite athlete.

CAREE	R ST	ATIS	TICS		Tota	ı		3-P	oint		Free	Throw	s		Rebo	ounds								Scori	ng
Year	GP	GS	Min	Avg	FG	FGA	Pct	FG	FGA	Pct	FT	FTA	Pct	Off	Def	Tot	Avg	PF	FO	Ast	TO	Blk	Stl	Pts .	Avg
2014-15	23	0	148	6.4	8	23	.348	1	5	.200	8	11	.727	6	9	15	0.7	24	0	8	14	2	14	25	1.1
2015-16	32	0	361	11.3	33	87	.379	1	18	.056	26	39	.667	25	37	62	1.9	45	0	19	27	7	22	93	2.9
2016-17	29	23	572	19.7	58	136	.426	8	30	.267	17	32	.531	44	60	104	3.6	49	0	30	43	6	42	141	4.9
TOTAL	84	23	1081	12.9	99	246	.402	10	53	.189	51	82	.622	75	106	181	2.2	118	0	57	84	15	78	259	3.1



KEYONA HAYES

REDSHIRT SENIOR | FORWARD | 6-1

Marietta, Ga. | St. Francis

- In the win against Virginia (2/9/17), became the 26th Hurricane to eclipse 1,000 points and the ninth to surpass 700 rebounds
- Has recorded 13 doubledoubles in her career, including
- eight in her first two seasons
 Scored a career-high 24 points on her senior day versus her hometown school, Georgia Tech (2/26/17)
- Led all players at the 2016 ACC Tournament in field goal percentage (76.2)
- One of five Miami players to ever be named ACC Rookie of
- Possesses the best hands on the team and loves to finish with contact
- One of the toughest matchups on the Miami roster

As a Redshirt Senior (2016-17): NCAA.com Starting Five (12/7) ... Miami Thanksgiving Tournament MVP

at Kentucky vs. Albany Charlotte at St. John's Grambling State Texas Tech at Ohio State Old Dominion Loyola Chicago Coppin State Florida State at Pittsburgh at NC State Notre Dame Virginia Tech at Louisville North Carolina Boston College at Wake Forest at Florida State Virginia Clemson at Duke 13 at Virginia Tech Georgia Tech vs. Georgia Tech vs. Florida State

2015-16			
<u>Opposition</u>	Р	R	
Wright State	14	9	
Bethune-Cookman	12	11	2
at Old Dominion	6	4	0
at Loyola Chicago	8	8	3
at Charlotte	10	9	0
Milwaukee	8	7	0
La Salle	6	4	1
Illinois	6	5	3
Coppin State	8	9	1
UMass Lowell	8	1	5
vs. Baylor	7	5	2
vs. Indiana	10	9	2
FIU	4	4	4
NC State	8	7	1
at Virginia	9	5	2
Pittsburgh	15	5	0
at Clemson	8	3	2
Wake Forest	22	6	1
at North Carolina	7	7	1
Florida State	18	7	2
at Virginia Tech	7	7	1
Syracuse	4	2	2
at Boston College	11	2	1
Duke	13	7	2
at Georgia Tech	16	5	1
at Notre Dame	2	2	1
Virginia Tech	6	2	2
Louisville	0	2	0
at Florida State	10	9	3
vs. Pittsburgh	18	7	2
vs. Florida State	13	5	2
vs. Notre Dame	5	5	0
vs. South Dakota State	2	3	0

times, including three games in a row on two occasions, and had one double-double ... Led Miami in rebounding (5.5) and ranked second in field goal percentage (53.5), offensive rebounding (2.0) and defensive rebounding (3.6) ... Third on the team in scoring (9.1), field goals made (131) and free throw percentage (min. 1 FTA per game, 67.3) ... Was fourth among Hurricanes in minutes (24.0), steals (42) and blocks (10), as well as fifth in assists (1.5), free throws made (35) and free throws attempted (52) ... Registered the eighth-best field goal percentage in a single season in Miami history ... Ranked eighth

in the ACC in field goal percentage and had the second-best clip (56.3) in conference-only games ... One of two players in the ACC to make nine field goals in a game without a miss ... Had the best field goal percentage at the 2016 ACC Tournament (76.2, 16-of-21) ... Opened the season with 14 points and a

team-high nine rebounds against Wright State (11/3) ... Tallied a double-double with 12 points and a game-high 11 points versus Bethune-Cookman (11/15)

... Had eight points, eight rebounds and a season-high three blocks at Loyola Chicago (11/21) ... Posted 10 points and nine rebounds and a season-high three blocks at Loyola Chicago (11/21) ... Posted 10 points and nine rebounds at Charlotte (11/23) ... Tallied eight points, a team-high nine rebounds and a game-high three steals versus Coppin State (12/4) ... Recorded a career-high and co-game-high five assists in the win over UMass Lowell (12/6) ... Scored 10 points and grabbed nine rebounds against Indiana (12/20) ... Shot 7-of-7 and totaled 15 points versus Pittsburgh (1/7) ... Scored a season-high 22 points against Wake Forest, shooting 8-of-10 from the field and 6-of-7 at the stripe, in the win

over Wake Forest (1/14), while blocking a co-game-high two shots and tallying season-high-tying three steals ... Had 18 points and a co-season-high

three steals against No. 14/13 Florida State, shooting 7-of-11 from the floor and 4-of-5 from the line ... Totaled 11 points at Boston College (2/4) ... Scored 13 points in the win over Duke (2/7) ... Registered 16 points in her home state when Miami won at Georgia Tech (2/11) ... Fell just shy of a double-double win 10 points and a game-high nine boards in a season-best 34 minutes at No. 12/12 Florida State (2/28) ... Recorded 18 points and a team-high seven rebounds in the ACC Tournament victory over Pittsburgh (3/3), shooting 9-of-9 from the floor, her second perfect mark of the season against the Panthers

	2013-14				2012-13			
Opposition		Р	R	A	Opposition	Р	R	A
North Florid	la	13	9	2	North Florida	4	2	0
Richmond		2	6	0	at Richmond	10	11	2
Middle Tenn	essee	12	1	0	Tennessee	7	6	1
at Oakland		15	5	2	Florida Atlantic	14	11	0
Yale		17	7	0	Radford	0	5	0
St. Francis E	rooklyn	15	5	0	Penn State	4	6	0
Missouri		0	8	2	Alcorn State	3	0	0
at Minnesot	a	20	6	2	Davidson	12	4	0
Coppin Stat		8	12	0	at Rutgers	0	3	1
at Arizona S		15	6	2	NC State	10	4	0
Morgan Stat		17	10	4	Central Conn. State	11	15	0
New Mexico		12	8	2	Wisconsin	6	9	0
Penn		3	1	1	Clemson	5	1	0
at Wake For		8	4	0	Virginia	4	1	0
Florida Stat		2	3	1	at Maryland	2	3	0
at Virginia T		6	12	0	at Florida State	7	3	2
at Boston C	ollege	11	13	1	Georgia Tech	2	1	0
NC State		4	3	1	at Virginia	8	5	0
at Notre Da	me	0	7	0	at Wake Forest	3	2	0
at Clemson		11	7	0	North Carolina	0	1	0
Duke		2	2	0	at Duke	2	8	0
at North Car		14	3	0	Virginia Tech	8	11	0
Georgia Tec	h	14	7	2	at Clemson	12	10	0
Maryland		2	1	0	Florida State	8	10	1
at Florida St	ate	22	8	3	Boston College	7	9	1
Syracuse		6	7	1	at NC State	4	6	1
Wake Fores	t	12	4	0	at Georgia Tech	14	11	1
at Virginia		22	9	2	Duke	2	2	1
Pittsburgh		19	7	1	at Virginia Tech	2	3	0
vs. Florida S	itate	10	7	4	vs. Virginia Tech	2	1	0
Stetson		13	15	1	vs. Florida State	1	1	1
					at Iowa	0	1	0

	1				
		2012-13			
A 2 0 0 2 0		Opposition North Florida	<u>Р</u>	2 2	_ <u>A</u>
2		at Richmond	10	11	2
0		Tennessee	7	6	1
0		Florida Atlantic	14	11	0
2		Radford	0	5	0
0		Penn State	4	6	0
2		Alcorn State	3	0	0
2		Davidson	12		0
2		at Rutgers	0	3	1
0		NC State	10	4	0
0 2 0 2 4 2		Central Conn. State	11	15	0
4		Wisconsin	6	9	0
1		Clemson	5	1	0
0		Virginia	4	1	0
1		at Maryland	2	3	0
0		at Florida State	7	3	2
		Georgia Tech	2	1	0
1			8	5	0
0		at Virginia at Wake Forest	3	2	0
0		North Carolina	0	1	0
0		at Duke	2	8	0
0		Virginia Tech	8	11	0
0		at Clemson	12		0
2		Florida State	8	10	1
7			7	9	1
2 0 3 1		Boston College at NC State	4	6	1
1			14		1
2		at Georgia Tech		11	1
1		Duke	2	2	0
4		at Virginia Tech	2	5 1	0
4		vs. Virginia Tech	1	1	1
1		vs. Florida State	1	1	0

Hayes Season / Career Highs

Season: 24, vs. Georgia Tech, 2/26/17 Career: 24, vs. Georgia Tech, 2/26/17 24, vs. Georgia Tech, 2/26/17

Rebounds

Season: 13. vs. Virginia, 2/9/17 Career: 15#*, vs. Stetson, 3/20/14 ACC: 13*, vs. Virginia, 2/9/17

Assists

Season: 4*, at St. John's, 11/20/16 Career: 5, vs. UMass Lowell, 12/6/15 3*, at Florida State, 2/28/16

Steals

Season: 3*, vs. Virginia, 2/9/17 Career: 3*, vs. Virginia, 2/9/17 ACC: 3*, vs. Virginia, 2/9/17

Blocked Shots

Season: 2*, at Duke, 2/19/17 Career: 4, vs. Davidson, 12/8/12 ACC: 2*, at Duke, 2/19/17

Field Goals Made

Season: 9*, vs. Georgia Tech, 2/26/17 Career: 10, at Virginia, 2/27/14 10, at Virginia, 2/27/14

Field Goal Attempts

Season: 14*, vs. Georgia Tech, 2/26/17 Career: 16*, at Florida State, 2/16/14 16, at Florida State, 2/16/14

Free Throws Made

Season: 6*, vs. Georgia Tech, 2/26/17 Career: 10, vs. Georgia Tech, 2/9/14 10, vs. Georgia Tech, 2/9/14

Free Throw Attempts

Season: 9, at Virginia Tech, 2/23/17 Career: 10, vs. Georgia Tech, 2/9/14 10, vs. Georgia Tech, 2/9/14

3-Point Field Goals Made

Season: 2, at St. John's, 11/20/16 Career: 2, at St. John's, 11/20/16 ACC: 1*, at Florida State, 2/6/17

3-Point Field Goal Attempts

Season: 3, at St. John's, 11/20/16 Career: 3, at St. John's, 11/20/16 ACC: 2*, at North Carolina, 1/17/16

Minutes

WNIT game

Season: 35*, at NC State, 1/5/17 Career: 36!, vs. Florida State, 3/6/14 35*, at NC State, 1/5/17

* Recorded more than once with most recent listed ! ACC Tournament game

As a Junior (2014-15): Redshirted due to right ankle injury.

As a Redshirt Junior (2015-16): Played in all 33 games,

earning 31 starting nods ... Logged double-digit points 13

As a Sophomore (2013-14): Started 28 of 31 games ... Averaged 10.5 points, 6.5 rebounds, 1.1 assists in 23.7 minutes per game ... Totaled 327 points, 203 rebounds, 34 assists and 734 minutes ... Hit 50.6 percent (127-251) shots from field, 27.3 (38-115) shots from three and 67.3 (70-104) of shots at free throw line ... Started 11 of 16 ACC games ... In ACC play averaged 9.7 points and 6.1 rebounds in 22.1 minutes ... Totaled 155 points, 12 assists and 97 rebounds ... Connected on 51.7 percent (60-116) from field, 33.3 percent (33-46) from three and 71.7 percent (33-46) at free throw line ... Scored in double-figures in 19 games ... Led Canes in scoring in seven games ... Averaged team-high 14 ppg over last three games while shooting team-best 58 percent ... Finished season with team-high three double-doubles (12/28/13 vs Morgan State, 1/16/14 at Boston College, 3/20/14 vs. Stetson) ... Season highs: 22 points at Virginia, 02/27/14; 13 rebounds at Boston College, 01/16/14; 4 assists vs. Morgan State, 12/28/13; 32 minutes vs. Wake Forest, 02/23/14.

As a Freshman (2012-13): ACC Rookie of the Week (1/11/13) ... Miami Holiday Tournament All-Tournament Team

Notched 13 points in Miami's ACC Tournament quarterfinal win versus No. 14/10 Florida State (3/4).

Scored four points and grabbed two rebounds in collegiate debut vs. North Florida (11/9) ... Recorded first double-double of collegiate career with 10 points and 11 rebounds at Richmond (11/12) ... Second double-double came vs. Florida Atlantic, scored new career-high 14 points and grabbed 14 boards (11/23) ... Pulled down six rebounds in win over No. 6 Penn State (11/29) ... Scored 12 points to go with four rebounds and a season-best four block vs. Davidson (12/8) ... Poured in 10 points in ACC opener against NC State (12/20) ... Third double-double came with 11 points and 15 rebounds vs. Central Connecticut State (12/28) ... Scored seven points at Florida State (1/13) ... Led Miami with 11 rebounds vs. Virginia Tech (2/3), also scored eight points ... Netted fourth double-double of season with 12 points and 10 rebounds at Clemson (2/7) ... Pulled down nine rebounds and scored seven points vs. Boston College (2/17) ... Recorded her fifth double-double of the season with 14 points and 11 rebounds at Georgia Tech (2/24).

High School: Graduated from St. Francis High School ... Ranked as high as No. 31 overall prospect by Blue Star Basketball ... ESPN HoopGurlz ranked her as the No. 11 forward in nation ... Named to 2012 GSWA Class A All-State First Team and 2012 Atlanta Journal-Constitution Class A All-State First Team averaging 16.0 points and 6.0 rebounds per game as a senior ... Averaged 18.0 points, 12.0 rebounds, 6.0 assists and 5.0 blocks a game as junior ... Posted 19.0 points and 13.0 rebounds per game as sophomore.

CAREE	CAREER STATISTICS Year GP GS Min Av							3-Pc	oint		Free	Throw	s		Rebo	ounds								Scor	ing
Year	GP	GS	Min	Avg	FG	FGA	Pct	FG	FGA	Pct	FT	FTA	Pct	Off	Def	Tot	Avg	PF	FO	Ast	TO	Blk	Stl	Pts	Avg
2012-13	32	0	458	14.3	67	154	.435	0	1	.000	40	59	.678	65	101	166	5.2	45	0	12	41	18	25	174	5.4
2013-14	31	23	734	23.7	127	251	.506	3	11	.273	70	104	.673	72	131	203	6.5	86	3	34	68	18	39	327	10.5
2014-15	DNI)																							
2015-16	33	31	792	24.0	130	243	.535	6	18	.333	35	52	.673	65	118	183	5.5	67	0	51	57	10	42	301	9.1
2016-17	29	28	676	23.3	108	208	.519	6	14	.429	51	82	.622	57	114	171	5.9	62	0	36	50	21	26	273	9.4
TOTAL	125	82	2660	21.3	432	856	.505	15	44	.341	196	297	.660	259	464	723	5.8	260	3	133	216	67	132	1075	8.6



EMESE HOF

SOPHOMORE | FORWARD/CENTER | 6-3



Utrecht, Netherlands | Caland Lyceum

- Did not play in Miami's game at St. John's due her to participation in the 2017 FIBA EuroBasket Qualifiers with the Dutch National Team and then missed the following game against Grambling State due to injury
- Tied for the third-best field goal percentage at the 2016 ACC Tournament (71.4 percent, 15-of-21)
- Logged 15 rebounds in the fifth game of her career, the most by a Miami freshman in a game away from home during the Meier era
- Played with fellow Hurricane freshman Laura Cornelius in the Netherlands, but the two made independent decisions to attend Miami
- Has tremendous touch for a post player, shares the ball as well as anyone on the team and plays with great flow to her game

As a Sophomore (2016-17): All-ACC Academic Team

As a Freshman (2015-16): All-ACC Academic Team

Played in 33 games, starting 12 of them ... Scored in double figures 12 times and tallied a pair of double-doubles ... Led the Hurricanes in field goal percentage (54.2), offensive rebounding (2.2) blocked shots (42) ... Ranked second on the team in rebounding (5.5), free throws made (50) and free throws attempted (81) ... Fourth on Miami in scoring (8.6) and field goals made (117) ... Scored the most points (26) and tied for the most rebounds (15) by a Hurricane all season ... Recorded the fourth-best single-season field goal percentage in program history, as well as the No. 10 single-season blocks total ... Tied the program record with four blocked shots in an NCAA

Tournament game ... Became the first Hurricane in the Katie Meier era to log 15 rebounds in a game

away from home ... Ranked fifth in the ACC in field goal percentage ... Also finished No. 11 in the ACC in blocked shots (1.3) and tied for No. 12 in conference-only games (1.1) ... Ranked second among ACC freshmen in both field goal percentage and blocked shots ... Also finished sixth among ACC freshmen in rebounding and No. 12 (min. 10 games played) in scoring ...Tied for the third-best field goal percentage at the 2016 ACC Tournament (71.4, 15-of-21) ... Made her Miami debut with six points and eight rebounds versus Wright State (11/13) ... Recorded eight points, the first three steals of her career and her first multi-block game at Old Dominion (11/17) ... Tallied her first double-digit scoring game with 14 points at Loyola Chicago (11/21), shooting 6-of-6 from the floor and 2-of-2 at the line, to go along with seven rebounds ... Registered her first double-double with 11 points and a season- and game-high 15 rebounds at Charlotte (11/23) ... Against La Salle (11/29), scored 12 points, shot 4-of-4 at the stripe and set season highs in assists (four) and steals (four) ... Logged 13 points on 6-of-10 shooting in the win over Illinois (12/2) ... Posted 11 points versus UMass Lowell (12/6) ... In the first start of her career, against Indiana (12/20), poured in a teamhigh 26 points and a game-high 14 rebounds for her second-career double-double, while shooting 10-of-13 from the floor and 6-of-7 from the line ... Recorded eight points, eight rebounds and a game-high four steals against Pittsburgh (1/7) ... Shot 5-of-5 in the victory at North Carolina (1/17) to finish with 10 points ... Tallied 12 points at third-ranked Notre Dame (2/14) ... Scored 15 points, pulled down a co-team-high seven boards and set season bests in free throws made (nine) and attempted (11) ... Registered 11 points in the ACC Tournament against Pittsburgh (3/3) ... Scored 15 points on 7-of-10 shooting in a season-best 32 minutes played in the ACC Tournament quarterfinal win versus No. 14/10 Florida State (3/4) ... Scored 17 points and tied her season high with four blocks in the NCAA Tournament against South Dakota State (3/19).

High School/Prior to Miami: Graduated from Caland Lyceum ... Played for CTO Amsterdam in the Women's First Division in the Netherlands ... Listed by ProspectsNation.com as a four-star recruit and the No. 14 international prospect in her class, including fifth among post players ... Named to the Women's First Division All-Star Team in 2015 and helped lead the team to the playoff semifinals ... Set the CTO Amsterdam career records for rebound and blocks, while ranking second in points and steals, as well as fourth in assists ... At the FIBA U19 World Championship in July 2015, ranked in the top five of the tournament in six different categories, finishing second in average efficiency rating (24.4) and free throw percentage (83.3), third in field goal percentage (51.8), fourth in both scoring (16.9) and rebounding (10.0) and fifth in blocks (2.1) ... Selected to the All-Star Five at the FIBA U20 European Championship Division A in July 2015 after helping the Netherlands win the bronze medal, the nation's first top-flight

medal at the European Championship, regardless of age or gender ... Led all players in the tournament in field goal percentage (55.0), tied for third in double-doubles (three), ranked fourth in scoring (14.8) and finished fifth in both rebounding (7.9) and blocks (1.4) ... Finished fifth in blocks (1.1) and sixth in rebounding (7.9) at the FIBA U18 European Championship Division A in July 2014 ... Ranked fourth in field goal percentage (43.2), sixth in blocks (1.2) and seventh in offensive rebounds (3.0) at the FIBA U18 European Championship Division A in July 2013 ... Averaged a double-double with 13.7 points and 11.7 rebounds in the FIBA U16 European Championship in July 2012 ... Also participated in four other FIBA competitions from 2011-15, for a total of nine.

Personal: Full name is Emese Eva Hof ... Name is pronounced Uh-MASE-Uh HOFF ... Nickname is Mese ... Born May 29, 1996 ... Parents are Ed Hof and Lia Mourits ... Father is an ICT system analyst and mother runs a physiotherapy practice ... Has an older sister, Roos, and a younger brother, Rik ... Both parents played basketball and sister plays professionally in Europe ... Major is undecided ... Favorite athlete is Elena Delle Donne of the Chicago Sky ... Best sports memory is winning the bronze medal at the 2015 U20 FIBA European Championship Division A ... Chose Miami because she felt it would help her grow on and off the court, as well as its academic quality and scenic campus ...

Committed	ו נט ויו	lamı	over Sy	/racuse	and v	anuerb	III.																		
CAREEI Year					Tota FG	-	Pct	3-Po FG	-	Pct		Throw FTA	_	Off		ounds Tot	Avg	PF	FO	Ast	то	Blk	Stl	Scorin Pts A	
2015-16	33	12	631	19.1	117	216	.542	0	1	.000	50	81	.617	73	107	180	5.5	88	1	24	57	42	25	284 8	3.6
2016-17	27	3	434	16.1	75	146	.514	0	1	.000	18	34	.529	36	76	112	4.1	74	4	25	35	29	15	168 6	5.2
TOTAL	60	15	1065	17.8	192	362	.530	0	2	.000	68	115	.591	109	183	292	4.9	162	5	49	92	71	40	452 7.	' .5

2016-17			
<u>Opposition</u>	P	<i>R</i>	_A
at Kentucky	2		0
vs. Albany	4	5	
Charlotte	8	5	1
at St. John's	-	-	-
Grambling State	-	-	-
Texas Tech	2	2	0
at Ohio State	5	3	0
Old Dominion	3	6	1
Loyola Chicago	2	3	1
at FIU	- 1	3	0
Coppin State	8	6	1
Maine	6	2	1
Florida State	12	6	2
at Pittsburgh	8	1	4
at NC State	6	2	0
Notre Dame	11	6	0
Virginia Tech	14	7	1
at Louisville	10	5	1
at Syracuse	12	4	2
North Carolina	8	5	2
Boston College	0	3	0
at Wake Forest	4	9	0
at Florida State	4	5	0
Virginia	0	1	0
Clemson	5	1	0
at Duke	4	5	3
at Virginia Tech	12	6	2
Georgia Tech	3	6	0
vs. Georgia Tech	14	5	2
vs. Florida State	-	-	-

2015-16			
Opposition		R	_A
Wright State	6	8	1
Bethune-Cookman	0	1	0
at Old Dominion	8	8	1
at Loyola Chicago	14	7	2
at Charlotte	11	15	2
Milwaukee	6	7	0
La Salle	12	6	4
Illinois	13	6	0
Coppin State	9	5	1
UMass Lowell	11	3	-1
vs. Baylor	9	4	0
vs. Indiana	26	14	1
FIU	4	2	0
NC State	8	6	1
at Virginia	8	3	1
Pittsburgh	8	8	0
at Clemson	7	5	1
Wake Forest	4	5	0
at North Carolina	10	4	2
Florida State	6	4	0
at Virginia Tech	0	2	1
Syracuse	6	7	0
at Boston College	6	2	0
Duke	3	6	2
at Georgia Tech	2	3	1
at Notre Dame	12	5	0
Virginia Tech	15	7	0
Louisville	4	3	0
at Florida State	5	3	0
vs. Pittsburgh	11	5	1
vs. Florida State	15	4	0
vs. Notre Dame	8	3	0
vs. South Dakota State		9	1
13. Journ Dakota State	.,	,	

Hof Season / Career Highs

Points

Season: 14!*, vs. Georgia Tech, 3/2/17 Career: 26, vs. Indiana, 12/20/15 15, vs. Virginia Tech, 2/21/16

Rebounds

Season: 9, at Wake Forest, 2/2/17 Career: 15, at Charlotte, 11/23/15 9, at Wake Forest, 2/2/17

Assists

Season: 4, at Pittsburgh, 1/2/17 Career: 4*, at Pittsburgh, 1/2/17 4, at Pittsburgh, 1/2/17

Season: 3*, vs. Georgia Tech, 2/26/17 Career: 4, vs. La Salle, 11/29/15 , vs. Georgia Tech, 2/26/17

Blocked Shots

Season: 3!*, vs. Georgia Tech, 3/2/17 Career: 4*, vs. South Dakota State, 3/19/16 4, vs. Pittsburgh, 1/7/16

Field Goals Made

Season: 7!*, vs. Georgia Tech, 3/2/17 Career: 10, vs. Indiana, 12/20/15 ACC: 7, vs. Virginia Tech, 1/11/17

Field Goal Attempts

Season: 13, vs. Virginia Tech, 1/11/17 Career: 14+, vs. South Dakota State, 3/19/16 ACC: 13, vs. Virginia Tech, 1/11/17
Free Throws Made

Season: 3*, vs. Clemson, 2/12/17 Career: 9, vs. Virginia Tech, 2/21/16 ACC: 9, vs. Virginia Tech, 2/21/16 Free Throw Attempts

Season: 5, vs. Clemson, 2/12/17 Career: 11, vs. Virginia Tech, 2/21/16 11, vs. Virginia Tech, 2/21/16

3-Point Field Goals Made

Season: N/A Career: N/A

ACC: N/A 3-Point Field Goal Attempts

Season: N/A

Career: 1+, vs. South Dakota State, 3/19/16 N/A

Minutes

Season: 26*, at Louisville, 1/15/17 Career: 32!, vs. Florida State, 3/4/16

31, vs. Virginia Tech, 2/21/16

* Recorded more than once with most recent listed

! ACC Tournament game + NCAA Tournament game





SARAH MORTENSEN

Freshman | Guard/Forward | 6-1

#12

Copenhagen, Denmark | Long Island Lutheran (N.Y.)

- Made all three of her field goal attempts in the first ACC Tournament game of her career, a win over Georgia Tech (3/2/17)
- The Denmark native and Belgian freshman Serena-Lynn Geldof represent the eighth and ninth different nations Katie Meier has had a player from at Miami (Belgium, Canada, Denmark, England, Jamaica, Lithuania, the Netherlands, Sweden and the USA)
- Swing player with deep 3-point range and a great nose for the ball
- Highly coachable, has great fundamentals and does things the right way on the court

High School/Prior to Miami: Attended Long Island Lutheran (N.Y.) High School as a senior ... Went to Falkonergården in Denmark prior to coming to the United States ... Ranked by ProspectsNation.com as a four-star recruit and the No. 15 international player in her class, including third among wings ... Led Long Island Lutheran to the AA state title game as a senior in 2015-16, as the team finished 19-5 and ranked third in the MSG Varsity tri-state (CT/NJ/NY) rankings ... Named by MSG Varsity as the Long Island Player of the Year and an All-Metro First Team pick as a senior ... Also selected as

the team MVP after averaging 22.5 points, 9.5 rebounds and 3.0 assists, while shooting 57.0 percent from the field ... Averaged 14.0 points, 8.4 rebounds and 2.6 assists at the U18 European Championship Division B in July 2015 ... Recorded two double-doubles in the tournament, including posting 26 points and 13 rebounds against the host nation of Romania ... Led all players in the tournament in free throw percentage (85.7), while ranking fourth in free throws made per game (3.6), eighth in scoring and ninth in rebounding ... Tallied 14.3 points and 8.9 rebounds per game at the U16 European Championship Division B in July 2013 ... Averaged 13.7 points and 11.1 rebounds at the U16 European Championship Division B in July 2012 ... Led Denmark to the U-18 Nordic Championship title in May 2015 and was selected as the tournament MVP ... Played club basketball with BMS at both the senior and U-19 level in 2014-15 ... Named tournament MVP after the U-19 team won the Nordic Championship ... In the senior age group, averaged 18.1 points, 9.3 rebounds, 2.3 assists and shot 45.8 percent from the field, en route to earning the Talent of the Year award, given to the top young player ... Played in the Eastern European Basketball League with BMS at the U-18 level in 2013-14 and the U-17 level in 2012-13 ... Selected as an all-star both years after leading the league in scoring ... Named to the honor roll her senior year ... Three-time NBA champion Bill Wennington also attended Long Island Lutheran.

2016-17			
Opposition 2010-17	Р	R	A
at Kentucky	0	0	1
vs. Albany	0	4	0
Charlotte	2	1	0
at St. John's	1	1	0
Grambling State	6	4	2
Texas Tech	0	0	0
at Ohio State	-	-	-
Old Dominion	0	0	0
Loyola Chicago	6	6	3
at FIU	12	3	0
Coppin State	6	7	1
Maine	0	0	1
Florida State	0	1	3
at Pittsburgh	3	1	0
at NC State	-		-
Notre Dame	0	0	0
Virginia Tech	10	3	0
at Louisville	0	2	0
at Syracuse	0	4	0
North Carolina	3	1	0
Boston College	1	2	0
at Wake Forest	3	1	1
at Florida State	6	2	0
Virginia	0	0	0
Clemson	0	1	0
at Duke	6	0	0
at Virginia Tech	0	4	1
Georgia Tech	0	1	0
vs. Georgia Tech	7	1	0
vs. Florida State	-	-	-

Mortensen Season / Career Highs Points Season: 12, at FIU, 12/16/16

Career: 12, at FIU, 12/16/16 ACC: 10, vs. Virginia Tech, 1/11/17

Rebounds

Season: 7, vs. Coppin State, 12/19/16 Career: 7, vs. Coppin State, 12/19/16 ACC: 4*, at Virginia Tech, 2/23/17

Assists

Season: 3*, vs. Florida State, 12/29/16 Career: 3*, vs. Florida State, 12/29/16 ACC: 3, vs. Florida State, 12/29/16

Steals

Season: 1*, at Louisville, 1/15/17 Career: 1*, at Louisville, 1/15/17 ACC: 1*, at Louisville, 1/15/17

Blocked Shots

Season: 1*, at Virginia Tech, 2/23/17 Career: 1*, at Virginia Tech, 2/23/17 ACC: 1*, at Virginia Tech, 2/23/17

Field Goals Made

Season: 4*, vs. Virginia Tech, 1/11/17 Career: 4*, vs. Virginia Tech, 1/11/17 ACC: 4, vs. Virginia Tech, 1/11/17

Field Goal Attempts

Season: 7*, vs. Virginia Tech, 1/11/17 Career: 7*, vs. Virginia Tech, 1/11/17 ACC: 7, vs. Virginia Tech, 1/11/17

Free Throws Made

Season: 1*, vs. Boston College, 1/29/17 Career: 1*, vs. Boston College, 1/29/17 ACC: 1*, vs. Boston College, 1/29/17

Free Throw Attempts

Season: 2*, at Syracuse, 1/22/17 Career: 2*, at Syracuse, 1/22/17 ACC: 2*, at Syracuse, 1/22/17

3-Point Field Goals Made Season: 3, at FIU, 12/16/16 Career: 3, at FIU, 12/16/16

Career: 3, at FIU, 12/16/16 ACC: 2*, at Duke, 2/19/17 **3-Point Field Goal Attempts**

Season: 4*, vs. Virginia Tech, 1/11/17 Career: 4*, vs. Virginia Tech, 1/11/17 ACC: 4, vs. Virginia Tech, 1/11/17

Minutes

Season: 20, vs. Grambling State, 11/25/16 Career: 20, vs. Grambling State, 11/25/16 ACC: 15, vs. Virginia Tech, 1/11/17

* Recorded more than once with most recent listed

Personal: Full name is Sarah Sofie Mortensen ... Nickname is Sosa ... Born May 5, 1997 ... Parents are René and Pia Mortensen ... Father is an appraiser and mother is a secretary ... Both parents played basketball growing up ... Has an older brother, Daniel, and a younger sister, Josefine ... Brother plays basketball at Barry ... Intends to major within the arts and sciences department ... Enjoys cooking and baking ... Favorite athlete is Maya Moore because of how she plays the game and how humble and likeable she is ... Best sports memories are winning Nordic Championships with both her club team and national team ... Chose Miami because of the coaching staff, family atmosphere and the hard competition in the ACC ... Committed to Miami over Boston College, George Washington and Virginia Tech.

CA	REE	R ST	ATIS	STICS		Tota	ıl		3-Pc	oint		Free	: Throw	S		Rebo	ounds								Scor	ring
																										Avg
201	6-17	27	0	212	7.9	26	69	.377	16	40	.400	4	9	.444	18	32	50	1.9	26	0	13	12	2	4	72	2.7
TOT	ΓAL	27	0	212	7.9	26	69	.377	16	40	.400	4	9	.444	18	32	50	1.9	26	0	13	12	2	4	72	2.7



ADRIENNE MOTLEY

SENIOR | GUARD | 5-9

Newport News, Va. | Woodside

- Second-year team cocaptain
- Ranks second on the ACC's active scoring list and sits sixth on Miami's career leaderboard
- Moved into the top 10 on Miami's all-time scoring list against Grambling State (11/25/16) and became the eighth Hurricane to eclipse 1,700 points versus Virginia (2/9/17)
- Had her streak of 116 straight games played and 105 consecutive games started snapped against North Carolina (1/26/17) due to a family matter
- Moved into sole possession of second place on Miami's all-time games started list against Georgia Tech (2/26/17) on senior
- In the seventh game of 2015-16, became the 24th

Hurricane to reach 1,000 points and the 13th to do so in under four years

Opposition at Kentucky vs. Albany Charlotte

at St. John's Grambling State Texas Tech

at Ohio State

Old Dominion

Loyola Chicago at FIU

Coppin State

Florida State

at Pittsburgh

Notre Dame Virginia Tech

at Louisville

at Syracuse North Carolina Boston College

at Wake Fores

at Florida State

at Virginia Tech

vs. Florida State

Georgia Tech

Virginia

at Duke

at NC State

- One of three Hurricanes born in the Netherlands, as her parents were both stationed there with the U.S. Military (father with Air the Force, mother with the Army)

vs. South Dakota State

- Katie Meier's first recruit at Miami from Virginia
- Consistently hits the difficult midrange jump shot and has improved her 3-point shooting, passing and defensive effort
- Steadying force on the team who shines in big-time moments

As a Senior (2016-17): Blue Ribbon Panel Second Team All-ACC ... College Sports Madness Preseason Fourth Team All-American ... Blue Ribbon Panel Preseason All-ACC Team & ACC Coaches Preseason All-ACC Team ... John R. Wooden Award Preseason Top 30 ... Naismith Trophy Player of the Year Preseason Watch List ... The Dawn Staley Award Mid-Season Watch List ... Nancy Lieberman Award Pre-Season Watch List ... Senior CLASS Award Finalist ... Miami Holiday Tournament MVP ... Miami Thanksgiving Tournament All-Tournament Team

As a Junior (2015-16): WBCA Coaches' All-America Team Honorable Mention & Regional Finalist ... Blue Ribbon Panel First Team All-ACC & ACC Coaches First Team All-ACC ... Wade Watch List ... Naismith Trophy Player of the Year Early Season Watch List ... The Dawn Staley Award Mid-Season Watch List ... Blue Ribbon Panel Preseason All-ACC Team & ACC Coaches Preseason All-ACC Team ... College Sports Madness Preseason First Team All-ACC ... Florida Sunshine Classic All-Tournament Team

Team co-captain was one of three Hurricanes to start all 33 contests ... Scored in double digits on 28 occasions, including 17 of the final 18 games, with 10 in a row to start the stretch ... Tallied 15-plus points 20 times and 20-plus eight times, the latter mark tied for fifth-most in the ACC ... Led Miami in scoring (15.7), field goals made (191), free throws made (79), free throws attempted (103), free throw percentage (min 1.5 FTA per game, 76.7) and steals (1.6) ... Ranked second among Hurricanes in

2016-17 Opposition
Wright State
Bethune-Cookman at Old Dominion at Loyola Chicago at Charlotte Milwaukee La Salle Coppin State **UMass Lowell** vs. Baylor vs. Indiana FIU NC State at Virginia Pittsburgh at Clemson Wake Forest at North Carolina Florida State at Virginia Tech 9 16 9 15 15 at Boston College at Georgia Tech at Notre Dame 23 26 17 Virginia Tech at Florida State vs. Georgia Tech vs. Washington

at Iowa

2014-15				2013-14	
Opposition	Р	R	Α	Opposition P R	Α
Oakland	21	6	3	North Florida 9 8	2
at Middle Tennessee	0	3	0	Richmond 0 3	3
North Florida	21	4	1	Middle Tennessee 2 3	4
Arizona State	21	3	0	at Oakland 8 3	3
Illinois State	16	4	2	Yale 4 4	2
Tulsa	17	5	0	St. Francis Brooklyn 9 4	2
Wisconsin	21	7	6	Missouri 12 4	3
Jacksonville	17	1	3	at Minnesota 2 0	1
Coppin State	10	3	5	Coppin State 8 1	5
vs. UCLA	23	3	3	at Arizona State 6 1	2
at Tulane	17	3	1	Morgan State 10 4	2
Florida A&M	12	4	5	New Mexico 18 3	2
LSU	16	5	1	Penn 17 6	2
Boston College	16	4	3	at Wake Forest 10 6	1
Notre Dame	32	7	4	Florida State 8 4	5
at Virginia Tech	22	8	0	at Virginia Tech 11 3	3
Clemson	15	4	0	at Boston College 11 5	0
at Duke	8	3	1	NC State 14 2	3
Virginia	8	3	2	at Notre Dame 10 5	1
at Louisville	18	4	2	at Clemson 14 3	1
at Pittsburgh	17	7	2	Duke 15 7	6
Virginia Tech	16	5	1	at North Carolina 27 8	2
at Florida State	14	3	4	Georgia Tech 26 3	8
at Syracuse	14	3	3	Maryland 12 2	0
Georgia Tech	18	6	1	at Florida State 10 3	0
at NC State	27	8	2	Syracuse 5 1	3
North Carolina	13	2	1	Wake Forest 15 3	4
at Wake Forest	19	3	3	at Virginia 21 7	4
Florida State	20	5	2	Pittsburgh 2 6	2
vs. Virginia	15	5	3	vs. Florida State 11 5	3
Mala Danie	-	-	-	C1 1	-

Motley Season / Career Highs **Points**

Season: 26, at Virginia Tech, 2/23/17 Career: 32, vs. Notre Dame, 1/8/15 ACC: 32, vs. Notre Dame, 1/8/15

Rebounds

Season: 7, at Virginia Tech, 2/23/17 Career: 8*, at NC State, 2/19/15 8*, at NC State, 2/19/15

Assists

Season: 8, at Ohio State, 12/1/16 Career: 8*, at Ohio State, 12/1/16 8, vs. Georgia Tech, 2/9/14

Steals

Season: 3*, vs. Georgia Tech, 2/26/17 Career: 5!*, vs. Florida State, 3/4/16 ACC: 5, vs. Boston College, 1/4/15

Blocked Shots

Season: 3, vs. Texas Tech, 11/27/16 Career: 3, vs. Texas Tech, 11/27/16 vs. Boston College, 1/29/17

Field Goals Made

Season: 9, at Duke, 2/19/17 Career: 13. vs. Notre Dame, 1/8/15 13, vs. Notre Dame, 1/8/15 Field Goal Attempts

Season: 21, at Duke, 2/19/17

Career: 21, at Duke, 2/19/17 ACC: 21, at Duke, 2/19/17 Free Throws Made

Season: 8, at Virginia Tech, 2/23/17

Career: 8*, at Virginia Tech, 2/23/17 8*, at Virginia Tech, 2/23/17

Free Throw Attempts

Season: 11, at Virginia Tech, 2/23/17 Career: 11, at Virginia Tech, 2/23/17 11, at Virginia Tech, 2/23/17

3-Point Field Goals Made

Season: 4*, at Duke, 2/19/17 Career: 5, vs. Baylor, 12/19/15 ACC: 4*, at Duke, 2/19/17 **3-Point Field Goal Attempts**

Season: 11*, at Duke, 2/19/17 Career: 11*, at Duke, 2/19/17 11, at Duke, 2/19/17

Minutes

Season: 37, at Louisville, 1/15/17 Career: 43!, vs. Florida State, 3/6/14 38, at Georgia Tech, 2/11/16

3-point percentage (36.5), 3-pointers made (58) and minutes (30.2) ... Tied for third on the team in assists (2.5) and finished fourth in field goal percentage (min. 1 FGM per game, 43.4) ... Tied for the most steals in a game (five) by a Hurricane all year ... Led or co-led Miami in scoring 19 times ... Became the 24th Hurricane to reach 1,000 career points and the 13th to do so in fewer than four years ... Finished sixth in the ACC in scoring and No. 13 in conference-only games (14.8) ... Ranked ninth in the ACC in 3-point percentage and No. 11 in conference-only action (37.0) ... Ended the season No. 10 in the ACC in free throw percentage and No. 12 in conference-only contests (78.3) ... Was No. 15 in the ACC in 3-pointers made per game (1.8) and tied for No. 11 in conference-only matchups (1.9) ... Finished No. 15 in the ACC in steals ... One of three players in the ACC to rank top 10 (or top 15) in the conference in scoring, 3-point percentage and free throw percentage and one of just two players in the top 15 of all three categories in conference-only games ... Had 13 points in the first game of the season versus Wright State (11/13) ... Scored a game-high 22 points on 10-of-17 shooting at Old Dominion (11/17) ... Tallied a co-game-high 17 points, a co-game-high four assists and a game-high three steals at Loyola Chicago (11/21) ... Registered a team-high 22 points and cogame-highs in assists (four) and steals (three) in the win at Charlotte (11/23) ... Recorded a game-high 17 points versus Milwaukee (11/27) ... Finished with 14 points and a team-high five assists against La Salle (11/29), as well as a co-team-high and co-season-high seven rebounds, while eclipsing 1,000 career points in the victory ... Scored a game- and season-high 24 points and grabbed six rebounds while shooting 11-of-18 against Illinois (12/2) ... Posted a game-high 18 points on 7-of-10 shooting versus UMass Lowell (12/6) ... Facing fourth-ranked Baylor, scored 18 points on 9-of-16 shooting from the floor, connecting on a career-high five 3-pointers on only seven attempts ... Had 18 points, shot 8-of-14 from the field and tied for the game lead with four assists in the win over Indiana (12/20) ... Shot 9-of-14 from the floor against FIU (12/22) and scored a team-high 19 points ... Poured in 20 points versus Pittsburgh (1/7), shooting 8-of-11 from the field and 4-of-4 at the line, becoming the fifth Hurricane to make at least four 3-pointers in a game without a miss ... Went 4-of-6 from 3-point range at Clemson to finish with a game-high 18 points ... Totaled 18 point against Wake Forest (1/14) ... Recorded a game-high 20 points and shot 7-of-8 at the stripe in the victory at North Carolina (1/17) ... Logged a game-best 20 points versus No. 14/13 Florida State (1/24) ...

Continued on next page

^{*} Recorded more than once with most recent listed + NCAA Tournament game

ADRIENNE MOTLEY



Registered a game-high 17 points and pulled down six boards at Virginia Tech (1/28) ... Posted a co-game-high 16 points and a game-high four assists against eventual NCAA runner-up Syracuse (2/1) ... Had 13 points at Boston College (2/4) ... Tallied a game-high 21 points in the victory over Duke (2/7) ... Scored 13 points in a season-high 38 minutes at Georgia Tech (2/11), her 10th game in a row with over a dozen points ... Logged 12 points against Virginia Tech (2/21) ... Registered a team-best 12 points versus No. 10/10 Louisville (12/25) ... Scored 18 points at No. 12/12 Florida State (2/28) ... Shot 8-of-14 in the Hurricanes' ACC Tournament against Pittsburgh (3/3) to finish with a game-high 19 points ... Scored 13 points and came away with a game-high five steals to tie her career best in the ACC Tournament quarterfinal win over No. 14/10 Florida State (3/4) ... Notched 10 points versus Notre Dame (3/5) in the ACC Tournament semifinals ... Recorded a co-game-high 19 points in the NCAA Tournament against South Dakota State (3/19).

As a Sophomore (2014-15): Blue Ribbon Panel First Team All-ACC & ACC Coaches First Team All-ACC ... College Sports Madness First Team All-ACC ... espnW National Player of the Week (1/12/15) ... ACC Player of the Week (1/12/15) ... Miami Thanksgiving Tournament MVP ... Tulane/DoubleTree Classic MVP ... Miami Holiday Tournament MVP

One of two Hurricanes to start all 33 games and posted double figures 29 times, with 15-plus on 24 occasions, 20-plus 10 times and 30-plus twice ... Led the team in field goals made (214), field goal percentage (49.2), free throws made (94), free throw percentage (min. 1 FTA per game, 76.4) and steals (47) ... Ranked first on Miami in points (16.9) and minutes (31.4) per game, as well as second in 3-point percentage (35.4), plus third in rebounds (4.2) and assists (2.1) ... Finished fifth in the ACC in scoring. No. 11 in free throw percentage, No. 11 in field goal percentage and No. 15 in 3-point percentage, as the only player in the conference top 12 in the first three categories of top 15 in all four ... Ranked eighth in the NCAA among guards in field goal percentage and No. 11 among players under six-foot ... Scored a team-high 21 points, grabbed six rebounds and tied for a game-best three steals in the season-opening win over Oakland (11/14) ... Led all players with 21 points in just 22 minutes on 8-of-10 shooting against North Florida (11/21) ... Scored a game-high 21 points against Arizona State (11/25) ... Tied for the game lead with 16 points in only 18 minutes on 7-of-9 shooting in Miami's victory over Illinois State (11/28) ... Tied for a game-high 17 points in the Miami Thanksgiving Tournament championship game win against Tulsa (11/29) ... Led all players in points (21), rebounds (seven) and assists (six) in the win over Wisconsin (12/4) ... Posted game highs in points (17) and assists (three) against Jacksonville (12/6) ... In the victory over Coppin State (12/13), tied for game highs with five assists and three steals ... Scored 23 points and shot 7-of-7 at the free throw line in Miami's victory against UCLA (12/18) ... Posted 17 points at Tulane (12/19), scoring in double digits for the 10th straight game ... Recorded five assists in the win over Florida A&M (12/28) ... Posted a team-high 16 points in the Miami Holiday Tournament championship game win over LSU (12/29) ... Recorded 16 points and a career-high five steals against Boston College (1/4) ... Set career highs in points (32), field goals made (13), field goals attempted (19) and free throws attempted (10) in Miami's win over fourthranked Notre Dame (1/8), and also matched her then-career high in minutes (36) and then-season high in rebounds (seven) as well as led the team with four assists ... Scored a game-high 22 points and equaled a career high with eight rebounds at Virginia Tech (1/11) ... Scored 15 points in Miami's win over Clemson (1/15), her fifth consecutive game with 15-plus points ... Led the team with 18 points on 8-of-12 shooting at fourth-ranked Louisville (1/25) ... Netted 17 points and grabbed seven rebounds at Pittsburgh (2/1) ... Scored a game-high 16 points in the win over Virginia Tech (2/5) ... Had a team-high four assists and a game-high three steals at No. 9/8 Florida State (2/8) ... Posted 14 points in the victory at No. 23/22 Syracuse (2/12) ... Led all players with 18 points against Georgia Tech (2/15) and tied for the team high with six rebounds ... Scored a game-high 27 points, including 17 in the first half, on 11-of-16 shooting at NC State (2/19) and equaled her career bests with three made 3-pointers, 37 minutes played and a team-high-tying eight rebounds ... Scored 13 points against No. 17/14 North Carolina (2/22) and also played a career-high-tying 37 minutes for the third game in a row ... Poured in a game-high 19 points at Wake Forest (2/26), plus set a career high with four made 3-pointers and tied for the team lead with three assists ... Led all scorers with 20 points against No. 9/8 Florida State (3/1), her 10th game with 20-plus points on the season ... Scored a game-high 15 points, her 28th straight outing with eight-plus points, and tied for the game lead with three assists in the victory over Virginia (3/5) in the ACC Tournament ... Garnered "Performance of the Day" honors from espnW on the first day of the NCAA Tournament after scoring a school NCAA Tournament record 30 points in Miami's first round victory against sixth-seeded Washington (3/20) to lead all scorers across all games on the day, and also shot 8-of-10 at the free throw line, both marks tying season highs ... Made her mark in Miami's NCAA Tournament record books against Washington, finishing tied for second in field goals made with 10 and free throws made, tied for fifth in free throws attempted, seventh in field goal percentage (min. 10 FGA) at 55.6 percent (10-of-18), ninth in free throw percentage (min. 6 FTA), and becoming one of three players to make multiple 3-pointers without a miss ... Scored 18 points, including 14 in a stretch of six-and-a-half minutes in the second half, in the second round of the NCAA Tournament at No. 3 seed lowa (3/22) and her eight made field goals tied for the ninth-most in NCAA Tournament play in program history.

As a Freshman (2013-14): Blue Ribbon Panel ACC All-Freshman Team & ACC Coaches ACC All-Freshman Team ... All-ACC Academic Team ... ACC Rookie of the Week (2/3/14)

Started 28 of 31 games played ... Averaged team-leading 11.1 points, 3.9 rebounds, 2.6 assists in 29.3 minutes per game ... Totaled 343 points, 122 rebounds, 82 assists and 908 minutes ... Hit 44.4 percent of shots (128-288) from field, 30.0 percent (21-70) of shots from three and 72.5 percent (66-91) of shots at free throw line ... Started all 16 ACC games ... In ACC play averaged team-best 13.2 points and 4.3 rebounds in 31.1 minutes ... Totaled 211 points, team-high 43 assists and 68 rebounds ... Connected on 48.5 percent (79-of-163) from field, 38.9 percent (14-of-36) from three and 70.9 percent (39-of-55) at free throw line ... Reached double-figures in 10 straight ACC games from 1/9/14 to 1/16/14 ... Reached double-figures scoring in all but three ACC games ... Led the team in scoring in nine games ... Finished fifth among freshman in ACC play with 13.2 ppg ... Averaged impressive 15.8 ppg against top-10 opponents (Notre Dame, Duke, North Carolina, Maryland) ... Season highs: 26 points at No. 6 North Carolina, 2/2/14; 8 rebounds at No. 6 North Carolina, 2/2/14; 4 steals vs. Wake Forest 2/23/14; 36 minutes vs. Georgia Tech, 2/9/14.

High School: Graduated from Woodside High School ... Ranked as the No. 27 overall player in the nation and seventh at her position by ESPN HoopGurlz ... TCIS Player of the Year ... Named TCIS First Team All-Conference ... Named 2011, 2012 and 2013 Peninsula District Player of the Year ... 2012 and 2013 Gatorade Player of the Year Finalist ... 2012 and 2013 first team all-state ... Nominee for 2013 McDonald's All-American Game ... Rated No. 27 overall and No. 7 guard in 2013 ESPN HoopGurlz rankings ... Recipient of 2013 Peninsula Sports Club Award, Outstanding High School Female Athlete of the Year ... 2012 Virginia Co-Player of the Year ... 2011-12 Eastern Region Player of the Year.

Personal: Born Sept. 27, 1995, in Amsterdam, Netherlands ... Moved to the United States at age two ... Hobbies include listening to music ... Majoring in electronic media ... Held summer jobs at Hampton University communications program and as youth league coach ... Names Rajon Rondo as athletic role model ... Her uncle, Kenny Harris, played basketball at VCU ... Daughter of Adrian and Norma Motley ... Has two sisters, Nikesha Williams and Dominique Mason.

CAREE Year			STICS Min	Avg	Tota FG	FGA	Pct	3-Po FG	oint FGA	Pct	Free FT	Throw FTA	s Pct	Off		ounds Tot	Avg	PF	FO	Ast	то	Blk	Stl	Scorin Pts A	
2013-14	31	28	908	29.3	128	288	.444	21	70	.300	66	91	.725	49	73	122	3.9	69	1	82	64	5	39	343 1	11.1
2014-15	33	33	1035	31.4	214	435	.492	35	99	.354	94	123	.764	43	96	139	4.2	56	0	68	55	3	47	557 1	16.9
2015-16	33	33	1001	30.3	191	440	.434	58	159	.365	79	103	.767	56	63	119	3.6	53	0	84	51	2	53	519 1	15.7
2016-17	28	28	835	29.8	143	335	.427	54	137	.394	51	69	.739	20	59	79	2.8	60	1	79	48	10	30	391 1	14.0
TOTAL	125	122	3779	30.2	676	1498	.451	168	465	.361	290	386	.751	168	271	459	3.7	238	2	313	218	20	169	1810 1	14.5



NEYDJA **P**ETITHOMME

JUNIOR | GUARD | 5-8

Boca Raton, Fla. | Auburn | Grandview Prep

- Joined Miami for the 2016 spring semester and, in accordance with NCAA transfer rules, was eligible to begin playing for the Hurricanes following the 2016 fall semester when they played at FIU (12/16/16)
- Most local player on the Miami roster, hailing from Palm **Beach County**
- Speedy guard who plays the game at a great pace
- Defends with toughness and effort

As a Sophomore (2015-16): Transferred from Auburn University after the fall semester ... Sat out season due to NCAA transfer rules.

As a Freshman at Auburn (2014-15): Played in all 31 games, starting the final 16 ... Scored in double digits five times ... Led the Tigers in assists per game (3.2) and finished third in steals (38) ... Also ranked fifth on the team in points per game (5.5) ... Made her college debut against Troy (11/14), tallying six points, five assists and four rebounds in 21 minutes ... Recorded 11 points and connected on a season-high three

3-pointers against Southeastern Louisiana (12/4) ... Scored 10 points and tallied a season-best eight assists at FIU (12/29) ... Posted 10 points her first-career conference game at top-ranked South Carolina (1/2) ... Logged five assists in the first start of her career at No. 10/11 Kentucky (1/8) ... Scored 11 points against No. 18/20 Mississippi State (1/26) ... Posted eight points and pulled down a season-high nine rebounds at Missouri (2/8) ... Tallied nine points in a season-high-tying 30 minutes of action at Vanderbilt (2/26) ... Notched a season-high 12 points at Alabama (3/1).

High School: Graduated from Grandview Preparatory School ... Played varsity basketball at American Heritage (Delray Beach) School in eighth and ninth grade ... Rated as a three-star prospect and a top-20 guard recruit by ESPN HoopGurlz ... McDonald's All-American Game nominee ... Grandview Prep's all-time leader in points, assists and steals ... Scored over 1,800 points in her career ... Four-time team captain and four-time district champion ... As a senior year, helped team to the class 2A state title, the first in school history ... Named MVP of the state final ... Tabbed as an FABC First Team All-State selection as a senior ... Chosen as the Palm Beach Post Small Schools Player of the Year as a junior ... Selected as the Sun Sentinel 5A-2A Player of the Year as a sophomore after leading the team to the first of three consecutive 2A state semifinal trips ... Four-time Sun Sentinel All-County selection, including as an eighth grader ... Participated in the 2011 USA U16 National Team Trials in Colorado Springs, Colo. ... Member of the Spanish National Honor Society, chess club and debate club.

Personal: Full name is Neydja D'Jenay Petithomme ... Name is pronounced NEE-Zhuh PET-Ee-Home ... Parents are Dr. Yveny Petithomme II and Junette Petithomme ... Father is a doctor and mother is a nurse

... Has a younger brother, Yveny III ... Majoring in broadcast journalism ... Career goal is to be a television anchor or broadcaster ... Enjoys playing the piano and volunteering at her church ... Favorite athlete is Chris Paul because of his finesse, smooth style of play ... Best sports memory is winning the state championship as a high school senior ... Chose Miami because of its great academics, quality of its conference and the coaching staff.

2016-17			
Opposition	Р	R	A
at Kentucky	-	-	-
vs. Albany	-	-	-
Charlotte	-	-	-
at St. John's	-	-	-
Grambling State	-	-	-
Texas Tech	-	-	-
at Ohio State	-	-	-
Old Dominion	-	-	- - 0
Loyola Chicago	-	-	-
at FIU	0	0	0
Coppin State	0	0	2
Maine	0	0	0
Florida State	-	-	-
at Pittsburgh	1	1	0
at NC State	-	-	-
Notre Dame	-	-	-
Virginia Tech	-	-	-
at Louisville	-	-	-
at Syracuse	1	0	1
North Carolina	0	1	0
Boston College	-	-	-
at Wake Forest	-	-	-
at Florida State	-	-	-
Virginia	-	-	-
Clemson	0	0	0
at Duke	-	-	-
at Virginia Tech	-	-	-
Georgia Tech	-	-	-
vs. Georgia Tech	-	-	-
vs. Florida State	-	-	-

2014-15 (at Aut	ourn)	
Opposition	Р	R	<u>A</u>
Troy	6	4	5
Grambling State	4	3	5
FGCU	7	0	-1
at Virginia	5	1	2
at Winthrop	0	2	4
Marquette	8	1	3
Southeastern Louisiana		3	6
Samford	9	1	- 1
Savannah State	4	1	-1
at St. John's	0	0	0
at SMU	0	0	4
at FIU	10	4	8
vs. Hampton	0	1	-1
at South Carolina	10	4	3
Florida	7	1	3
at Kentucky	4	3	5
Georgia	9	2	4
Tennessee	0	1	3
at Alabama	5	3	3
Mississippi State	11	0	3
at Arkansas	1	0	3
at Texas A&M	6	1	2
LSU	0	2	0
at Missouri	8	9	5
Arkansas	7	2	1
Ole Miss	2	4	2
at Georgia	4	5	6
at Vanderbilt	9	3	3
Alabama	12	3	5
vs. Florida	8	1	4
vs. Texas A&M	4	1	2

Petithomme Season / Career Highs (Career includes one year at Auburn) Season: 1*, at Syracuse, 1/22/17 Career: 12, vs. Alabama, 3/1/15

1*, at Syracuse, 1/22/17 Rebounds

Season: 1*, at Wake Forest, 2/2/17 Career: 9, at Missouri, 2/8/15 1*, at Wake Forest, 2/2/17 **Assists**

Season: 2, vs. Coppin State, 12/19/16 Career: 8, at FIU, 12/29/14 1, at Syracuse, 1/22/17

Steals Season: 1, at Pittsburgh, 1/2/17 Career: 4, vs. Grambling State, 11/17/14 1, at Pittsburgh, 1/2/17

Blocked Shots Season: N/A Career: 1*, at Missouri, 2/8/15

N/A **Field Goals Made**

Season: N/A Career: 5, vs. Mississippi State, 1/26/15

Field Goal Attempts Season: 1*, vs. Clemson, 2/12/17 Career: 13, vs. Mississippi State, 1/26/15

1*, vs. Clemson, 2/12/17 Free Throws Made Season: 1*, at Syracuse, 1/22/17

Career: 4=, vs. Florida, 3/4/15 1*, at Syracuse, 1/22/17 Free Throw Attempts

Season: 2*, at Syracuse, 1/22/17 Career: 7, vs. Alabama, 3/1/15 ACC: 2*, at Syracuse, 1/22/17 **3-Point Field Goals Made**

Season: N/A Career: 3, vs. SE Lousiana, 12/4/14 3-Point Field Goal Attempts

Season: N/A Career: 5*, vs. Arkansas, 2/15/15

ACCN/A Minutes Season: 5, at Pittsburgh, 1/2/17 Career: 30*, at Vanderbilt, 2/26/15

* Recorded more than once with most recent listed = SEC Tournament game

5, at Pittsburgh, 1/2/17

CAREE Year			STICS Min	Avg	Tota FG	l FGA	Pct	3-Po FG	oint FGA	Pct	Free FT	Throw FTA	s Pct	Off		ounds Tot	Avg	PF	FO	Ast	TO	Blk	Stl	Scoi Pts	
2014-15*	31	16	683	22.0	67	206	.325	19	66	.288	18	39	.462	13	53	66	2.1	40	0	98	87	3	38	171	5.5
2015-16	DN	P																							
2016-17	7	0	13	1.9	0	2	.000	0	0	.000	2	4	.500	0	2	2	0.3	1	0	3	1	0	1	2	0.3
TOTAL	38	16	696	18.3	67	208	.322	19	66	.288	20	43	.465	13	55	68	1.8	41	0	101	88	3	39	173	4.6
* - at Auk	ourn	Unive	ersity																						



KHAILA PRATHER

Junior | Forward | 6-1



Upper Marlboro, Md. | Riverdale Baptist

- Member of the UM Student-Athlete Advisory Committee (SAAC) Executive Board
- Katie Meier's first recruit at Miami from Marvland
- Possesses the length and energy typically seen on successful Miami teams
- A tremendous leader who is incredibly intelligent, plays with high mental energy and can defend anywhere on the floor

As a Junior (2016-17): Allstate WBCA Good Works Team Nominee

eight rebounds in Miami's win over UMass Lowell

Opposition at Kentucky vs. Albany Charlotte at St. John's Grambling State
Texas Tech
at Ohio State Old Dominion 0 5 2 5 Loyola Chicago at FIU Coppin State 0 Florida State at NC State Notre Dame Virginia Tech at Louisville at Syracuse North Carolina Boston College at Wake Forest at Florida State Virginia Clemson at Duke at Virginia Tech Georgia Tech vs. Georgia Tech vs. Florida State

Wright State Bethune-Cookman at Old Dominion at Loyola Chicago at Charlotte Coppin State UMass Lowell vs. Indiana NC State at Virginia Pittsburgh at Clemson Wake Forest at North Carolina Florida State at Virginia Tech at Boston College at Georgia Tech at Notre Dame Virginia Tech at Florida State vs. Florida State vs. Notre Dame vs. South Dakota State

Jacksonville Coppin State vs. UCLA at Tulane Florida A&M Boston College at Virginia Tech Clemson at Duke Virginia at Louisville at Pittsburg Virginia Tech 2 10 at Florida State at Syracuse Georgia Tech at NC State North Carolina at Wake Forest Florida State vs. Virginia vs. Notre Dame vs. Washington at Iowa

at Middle Ten North Florida Arizona State Illinois State Tulsa Wisconsin

Season: 5*, vs. Grambling State, 11/25/16 Career: 6*, at Notre Dame, 2/14/16 6, at Notre Dame, 2/14/16 Rebounds

Season: 6, at Louisville, 1/15/17 Career: 10, at Florida State, 2/8/15 10, at Florida State, 2/8/15

Prather Season / Career Highs

Season: 1, vs. Virginia Tech, 1/11/17 Career: 2, vs. Virginia Tech, 2/5/15 2, vs. Virginia Tech, 2/5/15

Steals Season: 2, at Florida State, 2/6/17 Career: 3, at Notre Dame, 2/14/16

at Notre Dame, 2/14/16 Blocked Shots Season: 2, at FIU, 12/16/16

Career: 3, at Notre Dame, 2/14/16 ACC: 3, at Notre Dame, 2/14/16 Field Goals Made

Season: 2, vs. Charlotte, 11/16/16 Career: 3*, at Notre Dame, 2/14/16 ACC: 3, at Notre Dame, 2/14/16 **Field Goal Attempts**

Season: 6, vs. Charlotte, 11/16/16 Career: 7, at Old Dominion, 11/17/15 5, at North Carolina, 1/17/16

Free Throws Made Season: 3, vs. Grambling State, 11/25/16 Career: 3*, vs. Grambling State, 11/25/16 ACC: 3, vs. NC State, 12/30/15

Free Throw Attempts Season: 6, vs. Loyola Chicago, 12/6/16 Career: 6, vs. Loyola Chicago, 12/6/16 4*, at Virginia Tech, 2/23/17

3-Point Field Goals Made Season: N/A

Career: N/A 3-Point Field Goal Attempts

Season: N/A

Career: N/A N/A Minutes

Season: 17, at Duke, 2/19/17 Career: 27, at Florida State, 2/8/15 27. at Florida State, 2/8/15

* Recorded more than once with most recent listed

As a Sophomore (2015-16): Played in all 33 games and earned a pair of starts ... Averaged 1.9 points and 2.7 rebounds ... Finished fifth on the team in both blocked shots (nine) and offensive rebounds (38) ... Scored four points and grabbed six rebounds in 20 minutes against Bethune-Cookman (11/15) ... Tallied six points and made both of her free throw attempts versus Milwaukee (11/27) ... Led all players with

(12/6) ... Recorded six boards and attempted a career-high six free throws against FIU (12/22) ... Pulled down seven rebounds in a co-season-high

21 minutes in the Hurricanes' victory at North Carolina (1/17) ... Blocked two shots at Boston College (2/4) ... Logged six points on 3-of-4 shooting to go along with a team-best six rebounds, a game- and career-high three blocked shots and a co-game-high, career-high-tying three steals at third-ranked Notre Dame (3/5) ... Made the first start of her career in an overtime win versus Virginia Tech (2/21) and scored Miami's first basket of the game ... Also received the starting nod against No. 10/10 Louisville (2/25).

As a Freshman (2014-15): Played in all 33 games and ranked third on the team with 15 blocked shots ... Grabbed 105 rebounds on the season ... Made her Miami debut against Oakland (11/14), scoring four points in the game ... Had a thencareer-best six rebounds in 13 minutes in the win over North Florida (11/21) to tie for the game high ... Grabbed five rebounds against Illinois State (11/28) ... Her five rebounds in 11 minutes against Jacksonville (12/6) tied for the game high Set career highs with six points and three made field goals against Florida A&M (12/28), also grabbing five rebounds in the game ... Matched career highs with six points, a team-high six rebounds, three made field goals and two steals in the Miami Holiday Tournament championship game against LSU (12/29) ... Blocked multiple shots for the first time in her career in the win over Boston College (1/4) ... Matched a then-career high with six rebounds in 20 minutes of action at Virginia Tech (1/11) ... Set a then-career high with 23 minutes played against Virginia (1/21) and also equaled her thencareer best with six rebounds ... Blocked two shots at fourth-ranked Louisville (1/25), tying her season best ... Recorded multiple assists for the first time in her career against Virginia Tech (2/5) and also equaled her season high with two blocks ... Grabbed a team-leading, career-high 10 rebounds at No. 9/8 Florida State (2/8) and also played a career-high 27 minutes in the game.

High School: Graduated from Riverdale Baptist School ... Averaged 12 points, 12 rebounds and 2.5 blocks as a senior, and her team was ranked No. 10 by ESPN ... Won the Dick's Sporting Goods High School National Tournament at Madison Square Garden as a senior and the National Association of Christian Athletes championship ... McDonald's All-American Game nominee and MVP of the 2014 Roundball Classic ... Selected to the All-Gazette Second Team as a senior ... As a junior at North Point High School, helped the team to a 4A state title and the first undefeated season in school history at 27-0, finishing No. 25 in the ESPN rankings ... Started every game of her high school basketball career ... Received two varsity letters in cross country and two in track and field ... Won the Minds in Motion Scholar Award and the Scholar Athlete Award at North Point ... Riverdale Baptist Distinguished Honor Roll as a senior, North Point Highest Honors and Honor Roll the prior three years ... Member of the National Honor Society ... Three-year WNBA veteran Tianna Hawkins also attended Riverdale Baptist.

Personal: Full name is Khaila Alese Prather ... Name is pronounced KAY-Luh PRAY-Thur ... Nicknames are "KP" and "KK" ... Born June 21, 1996 ... Parents are Craig and Susan Prather ... Has an older brother. Craig. Jr. ... Father is a captain in the U.S. Navy and played basketball at the U.S. Naval Academy, where he was a teammate of eventual NBA Hall of Famer David Robinson on the 1986-87 team that went 30-5 ... Career goal is to be a pediatrician ... Enjoys writing poetry and reading ... Athletic role models are Elena Delle Donne of the Chicago Sky and Candace Parker of the Los Angeles Sparks.

CARE	ER S	TATI	STICS		Tota	ıl		3-P	oint		Free	Throw	S		Rebo	ounds								Scor	ring
Year	Gl	GS of	Min	Avg	FG	FGA	Pct	FG	FGA	Pct	FT	FTA	Pct	Off	Def	Tot	Avg	PF	FO	Ast	TO	Blk	Stl	Pts	Avg
2014-1	5 33	0	393	11.9	22	69	.319	0	0	.000	17	36	.472	41	64	105	3.2	61	0	7	30	15	11	61	1.8
2015-1	6 33	2	351	10.6	24	67	.358	0	0	.000	14	35	.400	38	50	88	2.7	48	0	5	40	9	16	62	1.9
2016-1	7 27	0	220	8.1	12	43	.279	0	0	.000	9	26	.346	41	26	67	2.5	36	1	1	19	6	11	33	1.2
TOTAL	93	2	964	10.4	58	179	.324	0	0	.000	40	97	.412	120	140	260	2.8	145	1	13	89	30	38	156	1.7



JESSICA THOMAS

SENIOR | GUARD | 5-6



Gainesville, Fla. | Buchholz

- Second-year team co-captain
- Became the 25th member of Miami's 1,000 points club when she scored 12 points versus Maine (12/20/16)
- Against Clemson (2/12/17), scored 18 points to become the 17th Hurricane with 1.200 points
- Moved into the top 10 on Miami's all-time assists list at Virginia Tech (2/23/17)
- Tied for second in assists per game (5.0), tied for second in 3-pointers made (11)

and tied for fourth in 3-point percentage (61.1

2016-17 at Kentucky 0 0 1 5 0 3 3 Charlotte at St. John's Grambling State Texas Tech at Ohio State Old Dominion Loyola Chicago at FIU Coppin State Florida State at NC State Notre Dame Virginia Tech at Louisville at Syracuse North Carolina Boston College at Wake Forest at Florida State /irginia Clemson 0 at Duke at Virginia Tech Georgia Tech vs. Georgia Tech vs. Florida State

Wright State Bethune-Cookman at Old Dominion at Loyola Chicago at Charlotte Milwaukee La Salle Illinois Coppin State UMass Lowell vs. Baylor vs. Indiana FIU NC State at Virginia Pittsburgh at Clemson Wake Forest at North Carolina Florida State at Virginia Tech at Boston College at Georgia Tech at Notre Dame Virginia Tech Louisville at Florida State

2014-15 Opposition at NC State North Carolina at Wake Forest Florida State vs. Virginia vs. Notre Dame vs. Washington 24 19 20 vs. Iowa

0 1 0 0 2 0 1 2 at Florida State Wake Forest at Virginia Pittsburgh vs. Florida State Stetson

2013-14

Dakland	7	2	4	North Florida	13	2	2
nt Middle Tennessee	17	2	0	Richmond	10	4	1
North Florida	11	3	5	Middle Tennessee	11	4	2
Arizona State	5	0	2	at Oakland	15	5	6
llinois State	14	1	5	Yale	10	2	3
ľulsa	10	4	3	St. Francis Brooklyn	7	2	2
Wisconsin	5	1	1	Missouri	3	1	0
lacksonville	13	5	1	at Minnesota	0	1	0
Coppin State	8	2	5	Coppin State	4	2	0
rs. UCLA	0	2	1	at Arizona State	10	2	- 1
nt Tulane	5	3	1	Morgan State	2	4	3
Florida A&M	11	0	3	New Mexico	2	1	- 1
.SU	9	1	2	Penn	3	1	2
Boston College	12	4	3	at Wake Forest	4	4	0
Notre Dame	2	2	0	Florida State	0	1	1
nt Virginia Tech	9	1	1	at Virginia Tech	9	3	2
Clemson	9	2	2	at Boston College	4	0	1
nt Duke	8	2	3	NC State	5	0	1
/irginia	18	0	2	at Notre Dame	7	2	3
nt Louisville	8	4	3	at Clemson	11	3	2
nt Pittsburgh	7	3	0	Duke	0	2	2
/irginia Tech	2	3	0	at North Carolina	4	3	5
nt Florida State	14	3	1	Georgia Tech	11	3	4

Career: 5*, vs. Illinois, 12/2/15 4*, at Wake Forest, 2/2/17 **Blocked Shots** Season: 1*, vs. Georgia Tech, 2/26/17

Season: 4, at Wake Forest, 2/2/17

Career: 2*, vs. Florida State, 3/4/16 ACC: 1*, vs. Georgia Tech, 2/26/17 Field Goals Made

Thomas Season / Career Highs

Season: 24, vs. North Carolina, 1/26/17

Career: 24*, vs. North Carolina, 1/26/17

Season: 5*, at Virginia Tech. 2/23/17

Career: 9, vs. North Carolina, 2/22/15

Season: 7*, vs. North Carolina, 1/26/17 Career: 7*, vs. North Carolina, 1/26/17

24, vs. North Carolina, 1/26/17

9, vs. North Carolina, 2/22/15

7*, vs. North Carolina, 1/26/17

Points

Rebounds

Assists

Steals

Season: 8, vs. North Carolina, 1/26/17 Career: 9!, vs. Notre Dame, 3/6/15 8, vs. North Carolina, 1/26/17 **Field Goal Attempts**

Season: 20, at Wake Forest, 2/2/17 Career: 22+, at Iowa, 3/22/15 20, at Wake Forest, 2/2/17

Free Throws Made Season: 13, at St. John's, 11/20/16 Career: 13, at St. John's, 11/20/16 8, at Boston College, 2/4/16

Free Throw Attempts Season: 15, at St. John's, 11/20/16 Career: 15, at St. John's, 11/20/16 10, vs. Virginia Tech, 1/11/17

3-Point Field Goals Made Season: 4*, at Wake Forest, 2/2/17 Career: 5!*, vs. Notre Dame, 3/5/16 at Wake Forest, 2/2/17 3-Point Field Goal Attempts

Season: 9. at Wake Forest, 2/2/17 Career: 11+~, at Iowa, 3/22/15 10, at North Carolina, 1/17/16 Minutes

Season: 42, at Ohio State, 12/1/16 Career: 42, at Ohio State, 12/1/16 38*, vs. Virginia, 2/9/17

* Recorded more than once with most recent listed ! ACC Tournament game

+ NCAA Tournament game

~ Program NCAA Tournament record

percent, 11-of-18) at the 2016 ACC Tournament

- Motor of the team who provides the fuel and the spark, and challenges her teammates vocally

- Has developed into a triple-threat point guard

As a Senior (2016-17): Blue Ribbon Panel Second Team All-ACC ... All-ACC Academic Team

As a Junior (2015-16): ACC All-Tournament Second Team ... All-ACC Academic Team ... Florida Sunshine Classic All-Tournament Team

vs. South Dakota State

Team co-captain was one of three Miami players to start all 33 games ... Scored in double figures 22 times, with 15plus points on eight occasions, and had five-plus assists 11 times ... Led the Hurricanes in assists (3.6), 3-pointers made (64) and minutes (31.6) ... Ranked second on the team in scoring (11.7), steals (1.5) and field goals made (139) ... Finished third on Miami in 3-point percentage (35.4), free throws made (45) and defensive rebounding (3.3), plus fourth in rebounding (3.7) ... Tied for the most steals in a game (five) by a Hurricane all season ... Logged the ninth-most 3-point field goal attempts (181) in a single season in program history ... Finished second in the ACC and No. 56 in Division I in assist/turnover ratio (1.94:1) and was also second in conference-only games (1.81:1) ... Ranked No. 11 in the ACC in assists, both overall and in conference-only contests (3.6) ... Ended the season tied for No. 11 in the ACC in 3-pointers made per game (1.9) both overall and in conference-only action ... Was No. 12 in the ACC in 3-point percentage ... Finished No. 24 in the ACC in scoring and tied for No. 27 in conference-only games (11.3) ... At the 2016 ACC Tournament, ranked second in assists (5.0), tied for second in 3-pointers made (11) and tied for fourth in 3-point percentage (61.1, 11-of-18) ... Scored 17 points in the first game of the season against Wright State (11/13) ... Shot 7-of-11 and posted a game-high 17 points at Loyola Chicago (11/21) ... Tallied 11 points and a co-team-high four assists at Charlotte (11/23) ... Recorded nine points, a game-high six assists and a gamehigh four steals versus Milwaukee (11/27) ... Had 12 points against La Salle (11/29) ... In the win over Illinois (12/2),

logged 15 points, a co-game high five assists and a season-high and co-game-high five steals, plus had a her first-career multi-block game with a gamehigh two ... Posted a game-high 16 points and a co-game-high five assists versus Coppin State (12/4) ... Registered 18 points, a co-game-high six assists and zero turnovers against fourth-ranked Baylor (12/19) ... Scored 14 points versus Indiana (12/20) ... Logged 15 points and six rebounds against FIU (12/22) ... Recorded 14 points and five boards versus NC State (12/30) ... Had a team-high 12 points at Virginia (1/3), her fifth straight outing with at least a dozen points ... Totaled 13 points to go along with a game- and career-high seven assists at Clemson (1/10) ... Finished with 12 points and a co-game-high five assists against Wake Forest (1/14) ... Posted 13 points in the win at North Carolina (1/17) ... Notched 14 points and a co-team-high seven boards at Virginia Tech (1/28) ... Scored 14 points, shooting 8-of-9 from the line, and grabbed six rebounds at Boston College (2/4) ... Had 13 points and shot 4-of-7 from 3-point range in 38 minutes in the victory over Duke (2/7) ... Posted 10 points at Georgia Tech (2/11) ... Registered 12 points and a game-high five assists at third-ranked Notre Dame (2/14) ... Scored 14 points at No. 12/12 Florida State (2/28) ... Poured in a season-high 21 points in 38 minutes and made a careerbest five 3-pointers on just six attempts in the ACC Tournament quarterfinal win over No. 14/10 Florida State (3/4), also tallying five assists and tying for the game lead with a career-high-tying two blocked shots ... In a career-high 39 minutes against No. 2/3 Notre Dame (3/5) in the ACC Tournament semifinals, finished with 17 points, a team-high five assists and made five 3-pointers for the second game in a row after having never previously done so.

Continued on next page

JESSICA THOMAS



As a Sophomore (2014-15): Started 32 of 33 games and led Miami in total assists (74) and made 3-pointers (45) ... Finished second on the team in points (9.3), steals (1.2) and minutes (26.3) per game ... Posted double figures 13 times, ending the season with the three highest points totals of her career in the final three games ... Pulled down five-plus rebounds four times in the final seven games of the year after doing so just twice in the first 57 games of her career ... Recorded a game-high four assists in the season opener against Oakland (11/14) ... Led the team with a then-career-high 17 points and three made 3-pointers at Middle Tennessee (11/17) ... Scored 11 points and had a game-high five assists in the win over North Florida (11/21) ... Had 14 points and a game-high five assists against Illinois State (11/28) ... Posted 10 points and tied for a game-high three assists in the Miami Thanksgiving Tournament championship win over Tulsa (11/29) ... Scored 13 points, hit three shots from 3-point range and tied for a game-high five rebounds against Jacksonville (12/6) ... Tied game highs with five assists, matching her season best, and three steals, equaling her then-career high, in the win over Coppin State (12/13) ... Scored 11 points in the victory against Florida A&M (12/28) and set a new career high in steals with five ... Finished with 12 points, four rebounds and three assists against Boston College (1/4) ... Netted a then-career-high 18 points and matched her then-career best with six made field goals in the victory over Virginia (1/21), while also committing just one turnover in 25 minutes and making all four of her free throw attempts ... Had zero turnovers in a thencareer-high 35 minutes at fourth-ranked Louisville (1/25), while tying for the team lead in assists and steals with three each ... Posted 14 points at No. 9/8 Florida State (2/8) to tie for the team lead ... Had a career-high seven assists and just two turnovers in a then-career-high-tying 35 minutes of play in the win at No. 23/22 Syracuse (2/12) ... Dished out a game-high-tying five assists at NC State (2/19), her fifth game of the season with five-plus assists ... Scored 12 points and tied for the team lead with a career-high nine rebounds against No. 17/14 North Carolina (2/22) ... Scored a career-high 24 points on 9-of-14 shooting to lead all players in scoring against second-ranked Notre Dame (3/6) in the ACC Tournament guarterfinals, while also setting career bests in field goals made (nine) and minutes played (36) ... Posted 19 points and six rebounds in Miami's win over No. 6 seed Washington (3/20) in the first round of the NCAA Tournament and also set season highs in free throws made (six) and attempted (10), with the six makes tied for ninth in an NCAA Tournament game in program history and the 10 attempts tied for fifth ... Scored a team-high 20 points to become the 16th Hurricane to reach 20 in an NCAA Tournament game, tied for the team lead with three assists and played a career-high 37 minutes in the second round against third-seeded lowa (3/22), with her 11 3-point attempts the most in an NCAA Tournament contest in program history, her 22 field goal attempts tied for fourth and her three made 3-pointers tied for third.

As a Freshman (2013-14): Played in all 31 games, starting two ... Averaged 5.1 points, 1.9 rebounds and 1.6 assists in 17.2 minutes per game ... Totaled 158 points, 58 rebounds and 50 assists in 533 minutes ... Hit 34.2 percent (52-of-152) of shots from field, 26.1 percent (24-of-92) from 3-point range and 73.2 percent (30-of-41) at free throw line ... Appeared in every ACC game where she averaged 3.8 points and 1.5 rebounds in 14.7 minutes ... Totaled 60 points, 22 assists and 24 rebounds... Hit 29.9 percent (20-67) shots from field, 17.5 percent (7-of-40) from three and 92.9 percent (13-of-14) at free throw line ... Scored in double figures in first five games of career ... Finished the year with eight double-digit scoring games ... Season highs: 15 points at Oakland, 11/19/13; 5 rebounds at Oakland, 11/19/13; 6 assists at Oakland, 11/19/13; 3 steals vs. Yale, 11/25/13; 29 minutes played vs. North Florida, 11/8/13.

High School: Graduated from Buchholz High School ... Named 2013 Florida Miss Basketball ... Named all-state, first team all-area, 7A MVP and Father Lopez Christmas Tournament MVP ... Named team captain and Queen of the Court ... Averaged 32.0 points, 6.0 assists and 3.0 steals in senior season ... Team won class 7A State Championship ... Also member of the golf team ... Member of National Honor Society and was named Scholar-Athlete of the Year.

Personal: Full name is Jessica Lauren Thomas ... Goes by "JT" ... Born Oct. 27, 1994, in Gainesville, Fla. ... Majoring in sport administration ... Daughter of Tara and Larone Thomas ... Has three older brothers, Eric, Daren and Lamar, who played football at Miami and in the NFL.

CAREE	R ST	ATIS	STICS		Tota	1		3-Pc	oint		Free	Throw	s		Rebo	ounds								Scoring
Year	GP	GS	Min	Avg	FG	FGA	Pct	FG	FGA	Pct	FT	FTA	Pct	Off	Def	Tot	Avg	PF	FO	Ast	TO	Blk	Stl	Pts Avg
2013-14	31	2	533	17.2	52	152	.342	24	92	.261	30	41	.732	11	47	58	1.9	50	1	50	57	3	27	158 5.1
2014-15	33	32	868	26.3	106	309	.343	45	155	.290	50	68	.735	9	79	88	2.7	64	0	74	67	2	41	307 9.3
2015-16	33	33	1044	31.6	139	363	.383	64	181	.354	45	73	.616	12	110	122	3.7	54	1	120	62	6	50	387 11.7
2016-17	29	29	918	31.7	121	325	.372	43	144	.299	97	123	.789	2	65	67	2.3	43	0	118	79	2	47	382 13.2
TOTAL	126	96	3363	26.7	418	1149	.364	176	572	.308	222	305	.728	34	301	335	2.7	211	2	362	265	13	165	1234 9.8





ZADA WILLIAMS

SOPHOMORE | FORWARD/CENTER | 6-2



Babson Park, Fla. | Lake Wales

- Lone first-year player to go with the Hurricanes on their European tour in the summer of 2015
- Great defensive rebounder who will put a body on someone
- Solid high post player

As a Freshman (2015-16): Played in 21 games and finished the vear with 38 points and 34 rebounds ... Shot 48.5 percent from the floor, good for the eighth-best mark among ACC freshmen with at least 30 field goal attempts and the fourth-best clip on the team ... Committed just five turnovers ... Made her Miami debut at Old Dominion (11/17), grabbing one rebound ... Posted three boards and scored the first points of her career against Milwaukee (11/27) ... Pulled down five rebounds versus UMass Lowell (12/6) ... Set season highs in points (seven) and rebounds (six) in Miami's victory over FIU (12/22) ... Played a season-high 12 minutes at Clemson (1/10) and attempted a season-best eight free throws ... Scored five points in just eight minutes on the road at third-ranked Notre Dame (2/14) ... Posted six points in eight minutes of play against No. 10/10 Louisville (2/25).

one in track and field ... Named to the honor roll.

2016-1			
Opposition	Р	R	
at Kentucky	-	-	
vs. Albany	0	3	
Charlotte	4	1	
at St. John's	-	-	
Grambling State	8	4	
Texas Tech	-	-	
at Ohio State	-	-	
Old Dominion	-	-	
Loyola Chicago	-	-	
at FIU	1	0	
Coppin State	2	3	
Maine	0	0	
Florida State	4	0	
at Pittsburgh	0	0	
at NC State	-	-	
Notre Dame	-	-	
Virginia Tech	-	-	
at Louisville	-	-	
at Syracuse	0	1	
North Carolina	-	-	
Boston College	-	-	
at Wake Forest	0	1	
at Florida State	-	-	
Virginia		-	
Clemson	0	0	
at Duke	-	-	
at Virginia Tech		-	
Georgia Tech	0	0	
vs. Georgia Tech	0	0	
vs. Florida State	-	-	

2015-16 Opposition	Р	R	
Wright State	Р_	K	_A
Rethune-Cookman	-	-	-
at Old Dominion	0	1	0
	0	0	0
at Loyola Chicago at Charlotte	U	U	-
at Charlotte Milwaukee	2	-	1
	2	3	0
La Salle	2	U	U
Illinois	4	-	-
Coppin State		2	0
UMass Lowell	3	5	1
vs. Baylor	0	0	0
vs. Indiana	-	-	-
FIU	7	6	2
NC State	2	3	0
at Virginia		1	0
Pittsburgh	0	0	0
at Clemson	3	2	0
Wake Forest	2	3	0
at North Carolina	0	1	0
Florida State	-	-	- 1
at Virginia Tech	0	0	0
Syracuse	-	-	-
at Boston College	0	2	0
Duke	-	-	-
at Georgia Tech	-	- 1	2
at Notre Dame	5	1	
Virginia Tech	0	1	0
Louisville	6	1	0
at Florida State	-	-	-
vs. Pittsburgh	0	2	0
vs. Florida State	-	-	-
vs. Notre Dame	0	0	0
vs. South Dakota State	-	-	-

High School: Graduated from Lake Wales High School ... Ranked as a three-star recruit by espnW HoopGurlz ... FABC/Source Hoops 6A Second Team All-State and PolkPreps.com First Team All-County as a senior ... McDonald's All-American Game nominee ... As a team captain, led her team to a 19-4 record as a senior, including 9-3 in conference play ... Named First Team All-County by PolkPreps.com as a junior after averaging 16.2 points, 10.0 rebounds and 4.0 assists per game and was selected to the second team as a sophomore ... Helped her team to a regional championship game appearance as a sophomore ... Tabbed as the Region 13 5A Player of the Year as a freshman ... Earned one varsity letter in volleyball and

Personal: Full name is Zada Keandre Williams ... First name is pronounced ZAY-Duh ... Born Dec. 12, 1996 ... Parents are Kindreek and Andrea Williams ... Father is a teacher and mother is a guidance counselor ... Has a younger sister, Zaria ... Intends to major in chemistry on a pre-med track ... Career goal is to work in forensic science ... Favorite athlete is LeBron James ... Best sports memory is making the regional finals as a sophomore ... Chose Miami because of its blend of great academics and a great basketball experience ... Committed to Miami over Auburn, LIU, Southern Miss and Virginia Tech.

Williams Season / Career Highs

Season: 8, vs. Grambling State, 11/25/16 Career: 8, vs. Grambling State, 11/25/16 6, vs. Louisville, 2/26/16

Rebounds

Season: 4. vs. Grambling State, 11/25/16 Career: 6, vs. FIU, 12/22/15

3*, vs. Wake Forest, 1/14/16 Assists

Season: N/A

Career: 2*, at Notre Dame, 2/14/16 ACC: 2, at Notre Dame, 2/14/16

Steals

Season: 1, vs. Albany, 11/13/16 Career: 2*, at Notre Dame, 2/14/16 2, at Notre Dame, 2/14/16

Blocked Shots

Season: 1*, at Wake Forest, 2/2/17 Career: 1*, at Wake Forest, 2/2/17 ACC: 1*, at Wake Forest, 2/2/17

Field Goals Made

Season: 4, vs. Grambling State, 11/25/16 Career: 4, vs. Grambling State, 11/25/16 ACC: 3, vs. Louisville, 2/26/16

Field Goal Attempts

Season: 4, vs. Grambling State, 11/25/16

Career: 6, vs. FIU, 12/22/15 5, vs. Louisville, 2/26/16

Free Throws Made

Season: 2, vs. Charlotte, 11/16/16 Career: 3, at Clemson, 1/10/16 3, at Clemson, 1/10/16

Free Throw Attempts

Season: 2. vs. Charlotte, 11/16/16 Career: 8, at Clemson, 1/10/16 8, at Clemson, 1/10/16

3-Point Field Goals Made

Season: N/A Career: N/A

3-Point Field Goal Attempts

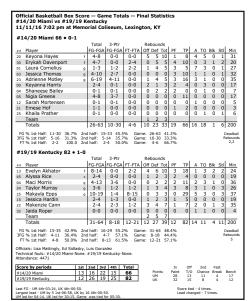
Season: N/A Career: N/A N/A

Minutes

Season: 12, vs. Grambling State, 11/25/16 Career: 12*, vs. Grambling State, 11/25/16 12. at Clemson, 1/10/16

* Recorded more than once with most recent listed

CAREE	R ST	ATIS	STICS		Tota	ıl		3-P	oint		Free	: Throw	S		Rebo	ounds								Scoi	ring
Year																									Avg
2015-16	21	0	105	5.0	16	33	.485	0	0	.000	6	16	.375	16	18	34	1.6	14	0	6	5	1	7	38	1.8
2016-17	13	0	47	3.6	8	10	.800	0	0	.000	3	4	.750	4	9	13	1.0	4	0	0	3	2	1	19	1.5
TOTAL	34	0	152	4.5	24	43	.558	0	0	.000	9	20	.450	20	27	47	1.4	18	0	6	8	3	8	57	1.7



#1	4/20 Miami 77 • 1-1														
#1	14/20 Miami // • 1-1		Total	3-Ptr		Dah	nun	de							
	Player			IFG-FGA	ET-ETA				PF	TP	l a	то	RIV	Sti	Min
20	Kevona Haves	- 1	3-4	0-0	0-0	1	6	7	0	6	1	2	2	0	20
30	Erykah Davenport	- 1	3-4	0-0	4-5	2	2	4	3	10	1	2	1	3	16
01	Laura Cornelius	9	5-7	2-4	0-0	2	2	4	1	12	2	4	ô	3	27
03	lessica Thomas	q	4-11	3-7	0-0	0	0	0	1	11	5	3	0	2	26
23	Adrienne Motlev	9	3-9	3-7	0-0	1	3	4	1	9	7	5	0	1	25
00	Kevanna Harris	9	5-10	1-4	0-1	3	1	4	1	11	0	1	0	2	17
04	Shaneese Bailey		0-2	0-1	3-4	1	1	2	4	3	0	3	0	2	12
05	Nigia Greene		3-4	3-4	0-0	1	0	1	1	9	3	3	0	0	18
12	Sarah Mortensen		0-5	0-3	0-0	3	1	4	1	0	ő	2	0	0	9
71	Emese Hof		2-4	0-0	0-2	3	2	5	2	4	1	3	0	1	9
22	Zada Williams		0-1	0-0	0-0	2	1	3	0	0	ô	0	0	1	5
25	Khaila Prather		1-1	0-0	0-0	1	0	1	2	2	0	1	0	0	9
51	Serena-Lynn Geldof		0-2	0-0	0-0	1	2	3	0	0	0	0	1	0	7
	Team					1	3	4	-	_		1		Ť	
3FG FT	Totals \$ % 1st Half: 18-35 51.4% \$ % 1st Half: 6-16 37.5% \$ % 1st Half: 4-5 80.0% bany 53 • 0-2	2nd	29-64 d half: d half: d half: d half:	1-29 37.9	9% Gan 9% Gan	ne: 2 ne: 1 ne: 1	2-30	40 58	.3%	77	20	30	4		Deadba
3FG FT	G % 1st Half: 18-35 51.4% G % 1st Half: 6-16 37.5% T % 1st Half: 4-5 80.0%	2nd	d half: d half: d half: Total	1-29 37.9 5-14 42.9 3-7 42.9 3-Ptr	9% Gan 9% Gan 9% Gan	ne: 2 ne: 1 ne: 1	9-64 2-30 7-12 ioun Def	45 40 58 ds Tot	.3% .0% .3%	тр	A	то	Blk	Sti	Deadba eboun 4,1
Alt	3 % 1st Half: 18-35 51.4% 3 % 1st Half: 6-16 37.5% 7 % 1st Half: 4-5 80.0% bany 53 • 0-2 Player Bailey Hixson	2nd	half: half: half: Total FG-FG.	1-29 37.9 5-14 42.9 3-7 42.9 3-Ptr 1-6 FG-FGA	9% Gan 9% Gan 9% Gan FT-FTA 0-0	ne: 2 ne: 1 ne: 1	9-64 2-30 7-12 soun Def	45 40 58 ds Tot	.3% .0% .3% PF 0	TP 5	A 0	TO 3	Blk 0	Sti 0	Min 21
Alt	G % 1st Half: 18-35 51.4% G % 1st Half: 6-16 37.5% T % 1st Half: 4-5 80.0% bany 53 • 0-2 Player Bailey Hixson Jessica Fequiere	2nd 2nd	thalf: it half: thalf: thalf: Total FG-FG. 2-6 2-8	1-29 37.9 5-14 42.9 3-7 42.9 3-Ptr 1-4 1-4	9% Gar 9% Gar 9% Gar 9% Gar 0-0	Reb Off	9-64 2-30 7-12 soun Def 0	45 40 58 ds Tot 0	.3% .0% .3%	TP 5 5	A 0 1	TO 3 1	Blk 0	Sti 0	Min 21 32
3FG FT All:	3 % 1st Half: 18-35 51.4% 3 % 1st Half: 6-16 37.5% T % 1st Half: 4-5 80.0% bany 53 • 0-2 Player Bailey Hixson Jessica Fequiere Heather Forster	2nd 2nd	Total FG-FG 2-6 2-8 1-2	1-29 37.5 5-14 42.5 3-7 42.5 3-Ptr 1-4 1-4 1-4 0-0	9% Gar 9% Gar 9% Gar 9% Gar 1-2	Reti Off 0	9-64 2-30 7-12 soun Def 0	45 40 58 ds Tot 0 3	.3% .0% .3% PF 0 2	TP 5 5 3	A 0 1	TO 3 1 1 1	Blk 0 0 0 0	Stl 0 0 2	Min 21 32
3FG FT Alt	3 % 1st Half: 18-35 51.4% 3 % 1st Half: 6-16 37.5% 7 % 1st Half: 4-5 80.0% bbany 53 • 0-2 Player Bailey Hixson Jessica Fequiere Heather Forster Mackenzie Trpcic	2nd 2nd	Total FG-FG 2-6 2-8 1-2 1-5	1-29 37.5 5-14 42.5 3-7 42.5 3-Ptr A FG-FGA 1-4 1-4 0-0 1-4	9% Gan 9% Gan 9% Gan 900 Gan 1-2 0-0	Ret: 0 0 2 0 2	9-64 2-30 7-12 soun Def 0 1 0	45 40 58 ds Tot 0 3 0 4	.3% .0% .3% PF 0 2 4	TP 5 5 3 3 3	A 0 1 0 5	TO 3 1 1 4	0 0 0	Stl 0 0 2 0	Min 21 32 13 27
3FG FT Alt 10 15 22 00 12	3 % 1st Half: 18-35 51.4% 3 % 1st Half: 6-16 37.5% 7 % 1st Half: 4-5 80.0% bany 53 • 0-2 Player Balley Hixson Jessica Fequiere Heather Forster Mackenzie Trpcic Imani Tatc	2nd 2nd	Total FG-FG 2-6 2-8 1-2 10-17	1-29 37.5 5-14 42.5 3-7 42.5 3-Ptr A FG-FGA 1-4 1-4 0-0 1-4 0-1	FT-FTA 0-0 0-0 1-2 0-0 3-3	Ret Off 0 2 0 2 3	9-64 2-30 7-12 soun Def 0 1 0 2	45 40 58 ds Tot 0 3 0 4 6	.3% .0% .3% PF 0 2 4 1 2	TP 5 3 3 23	A 0 1 0 5	TO 3 1 1 4 4 4	Blk 0 0 0 0 0 0 0	Stl 0 0 2 0 3	Min 21 32 13 27 35
3FG FT All: 10 15 22 00 12 03	5 % 1st Half: 18-35 51.4% 3 % 1st Half: 6-16 37.5% 5 % 1st Half: 6-16 37.5% bany 53 • 0-2 Player Balley Hixson Jessica Fequiere Heather Forster Mackenzie Trycic Imani Tate Khepera Stokes	2nd 2nd f f	Total FG-FG 2-6 2-8 1-2 1-5 10-17 1-5	3-Ptr 3-Ptr 5-14 42.9 3-Ptr 5-FGA 1-4 1-4 0-0 1-4 0-1 0-1	FT-FTA 0-0 0-0 1-2 0-0 3-3 0-0	Ret: 0 0 2 0 2 3 0	9-64 2-30 7-12 soun Def 0 1 0 2 3	45 40 58 ds Tot 0 3 0 4 6 2	.3% .0% .3% PF 0 2 4 1 2 0	TP 5 5 3 3 23 23 2	A 0 1 0 5 2	TO 3 1 1 4 4 4	0 0 0 0 0	Stl 0 0 2 0 3 2	Min 21 32 13 27 35
3FG FI All: 10 15 22 00 12 03 13	5 % 1st Half: 18-35 51.4% 5 % 1st Half: 6-16 37.5% 7 % 1st Half: 4-5 80.0% bany 53 • 0-2 Player Bailey Hixson Jessica Fequiere Heather Forster Mackenzie Trpcic Imani Tate Khepera Stokes Bose Alyalogbe	2nd 2nd f f	Total FG-FG 2-6 2-8 1-2 1-5 10-17 1-5 2-6	3-Ptr 3-Ptr 5-14 42.5 3-7 42.5 3-Ptr 5-FGA 1-4 1-4 0-0 1-4 0-1 0-1 0-0	FT-FTA 0-0 0-0 1-2 0-0 3-3 0-0 0-0	Ret: 0 0 2 0 2 3 0 2	9-64 2-30 7-12 noun Def 0 1 0 2 3 2 4	45 40 58 ds Tot 0 3 0 4 6 2 6	.3% .0% .3% PF 0 2 4 1 2 0 2	TP 5 5 3 23 23 4	A 0 1 0 5 2 1 0	TO 3 1 1 4 4 4 5	Blk 0 0 0 0 0	Sti 0 0 2 0 3 2 1	Min 21 32 13 27 35 16 23
3FG FT Alt 10 15 22 00 12 03 13 24	3 % 1st Half: 18-35 51.4% 3 % 1st Half: 616 37.5% bany 53 • 0-2 Player Balley Hixson Jessica Fequiere Heather Forster Mackenzie Trpcic Imani Tate Khepera Stokes Bose Alyalogbe Alexi Schecter	2nd 2nd f f	Total FG-FG 2-6 2-8 1-2 1-5 2-6 1-2	3-Ptr 42.5 3-Ptr 42.5 3-Ptr 42.5 3-Ptr 42.5 3-Ptr 42.5 1-4 1-4 0-0 1-4 0-1 0-1 0-0	FT-FTA 0-0 0-0 1-2 0-0 3-3 0-0 2-4	Reb Off 0 2 0 2 3 0 2	9-64 2-30 7-12 noun Def 0 1 0 2 3 2 4 1	45 40 58 ds Tot 0 3 0 4 6 2 6	.3% .0% .3% PF 0 2 4 1 2 0 2 3	TP 5 5 3 23 23 4 4	A 0 1 0 5 2 1 0	TO 3 1 1 4 4 4 5 3	Blk 0 0 0 0 0 0 0 0 3	Stil 0 0 2 0 3 2 1 0 0	Min 21 32 13 27 35 16 23
3FG FT Alt 10 15 22 00 12 03 13	S % 1st Half: 18-35 51.46 S % 1st Half: 61-37.5% S % 1st Half: 61-5 37.5% T % 1st Half: 61-5 80.0% bany 53 • 0-2 Player Bailey Hixson Jessica Fequiere Heather Forster Mackenzie Trpcic Imani Tate Khepera Stokes Bose Alyalogbe Alexi Schecter	2nd 2nd f f	Total FG-FG 2-6 2-8 1-2 1-5 10-17 1-5 2-6	3-Ptr 3-Ptr 5-14 42.5 3-7 42.5 3-Ptr 5-FGA 1-4 1-4 0-0 1-4 0-1 0-1 0-0	FT-FTA 0-0 0-0 1-2 0-0 3-3 0-0 0-0	Reti Off 0 2 0 2 3 0 2 0	9-64 2-30 7-12 noun Def 0 1 0 2 3 2 4 1	45 40 58 ds Tot 0 3 0 4 6 2 6	.3% .0% .3% PF 0 2 4 1 2 0 2	TP 5 5 3 23 23 4	A 0 1 0 5 2 1 0	TO 3 1 1 4 4 4 5 3 0	Blk 0 0 0 0 0	Sti 0 0 2 0 3 2 1	Min 21 32 13 27 35 16 23
3FG FT Alt 10 15 22 00 12 03 13 24	3 % 1st Half: 18-35 51 4% 3 % 1st Half: 61-3 7.5% 7 % 1st Half: 4-5 80.0% bany 53 • 0-2 Player Bailey Hixson Jessica Fequiere Heather Forster Mackenzie Trpcic Hopera Stokes Bose Alyalogbe Alexi Schecter Cassandra Edwards Team	2nd 2nd f f	Total FG-FG 2-6 2-8 1-2 1-5 10-17 1-5 2-6 1-2 1-4	1-29 37.5 5-14 42.5 3-7 42.5 3-Ptr 42.5 3-Ptr 42.5 1-4 1-4 1-4 1-4 1-1 1-1 1-1 1-1	FT-FTA 0-0 0-0 1-2 0-0 2-4 2-2	Reb 0 2 0 2 0 2 0 2 0 1	9-64 2-30 7-12 noun Def 0 1 0 2 3 2 4 1 1 0	45 40 58 ds Tot 0 3 0 4 6 2 6 1 2	.3% .0% .3% PF 0 2 4 1 2 0 2 3	TP 5 5 3 3 2 2 4 4 4 4	A 0 1 0 5 2 1 0 0 1	TO 3 1 1 4 4 4 5 3 0 1 1	Blk 0 0 0 0 0 0 0 0 0 0 0 0 0 0 0 0 0 0 0	Sti 0 0 2 0 3 2 1 0 0	Min 21 32 13 27 35 16 23 18
3FG FT Alt 10 15 22 00 12 03 13 24	S % 1st Half: 18-35 51.46 S % 1st Half: 61-37.5% S % 1st Half: 61-5 37.5% T % 1st Half: 61-5 80.0% bany 53 • 0-2 Player Bailey Hixson Jessica Fequiere Heather Forster Mackenzie Trpcic Imani Tate Khepera Stokes Bose Alyalogbe Alexi Schecter	2nd 2nd f f	Total FG-FG 2-6 2-8 1-2 1-5 2-6 1-2	1-29 37.5 5-14 42.5 3-7 42.5 3-Ptr 42.5 3-Ptr 42.5 1-4 1-4 1-4 1-4 1-1 1-1 1-1 1-1	FT-FTA 0-0 0-0 1-2 0-0 2-4 2-2	Reb 0 2 0 2 0 2 0 2 0 1	9-64 2-30 7-12 noun Def 0 1 0 2 3 2 4 1	45 40 58 ds Tot 0 3 0 4 6 2 6 1 2	.3% .0% .3% PF 0 2 4 1 2 0 2 3	TP 5 5 3 3 2 2 4 4 4 4	A 0 1 0 5 2 1 0	TO 3 1 1 4 4 4 5 3 0	Blk 0 0 0 0 0 0 0 0 3	Stil 0 0 2 0 3 2 1 0 0	Min 21 32 27 35 16 23 18
3FG FT Alb 10 15 22 00 12 03 13 24 34	3 % 1st Half: 18-35 51 4 % 3 % 1st Half: 61-3 7.5 % 5 % 1st Half: 61-3 7.5 % 5 % 1st Half: 64-5 80.0 % bany 53 * 0-2 Player Bailey Hixson Jessica Fequiere Heather Forster Heather Forster Heather Forster Heather Forster Heather Stokes Bose Alyalogbe Alexi Schecter Cassandra Edwards Team Totals 9 % 1st Half: 12-22 37.5 % 9 st st Half: 12-22 37.5 %	f f f g q	Total FG-FG 2-6 2-8 1-2 1-5 2-6 1-2 1-4 21-55 thalf:	3-Ptr A FG-FGA 1-4 0-0 1-4 0-1 0-0 0-0 0-0 0-0 3-14 3-23 39.1	FT-FTA 0-0 0-0 1-2 0-0 2-4 2-2 8-11	Reb Off 0 2 0 2 0 10 ne: 2	9-64 2-30 7-12 soun Def 0 1 0 2 3 2 4 1 1 0 14	45 40 58 ds Tot 0 3 0 4 6 2 6 1 2 0 24	PF 0 2 4 1 2 0 2 3 1 1 15 1.2%	TP 5 5 3 3 2 2 4 4 4 4	A 0 1 0 5 2 1 0 0 1	TO 3 1 1 4 4 4 5 3 0 1 1	Blk 0 0 0 0 0 0 0 0 0 0 0 0 0 0 0 0 0 0 0	Sti 0 0 2 0 3 2 1 0 0 0 8	Min 21 32 27 35 16 23 18 15
3FG FI Alb 10 15 22 00 12 03 13 24 34	2 % 1st Helf: 18-35 51.46 % 39.5% % 15-46 % 15-37.5% % 15-46 % 15-37.5% % 15-46 % 15-37.5% % 15-46 % 15-37.5% % 15-46 % 15-37.5% % 15-46 % 15-37.5% % 15-46 % 15-37.5% % 15-46 % 15-37.5% % 15-46 % 15-37.5% % 15-46 % 15-37.5% % 15-46 % 15-37.5% % 15-46 % 12-37.5% % 12-37.5% % 1	f f f g q	Total FG-FG 2-6 2-8 1-2 1-5 2-6 1-2 1-4 21-55 half:	1-29 37.5 5-14 42.5 3-7 42.5 3-Ptr 4 FG-FGA 1-4 1-4 0-0 1-4 0-1 0-0 0-0 0-0 0-0 3-14 3-14	FT-FTA 0-0 0-0 1-2 0-0 2-4 2-2 8-11 1-9% Gar	Reb Off 0 2 0 2 3 0 10 10	9-64 2-30 7-12 soun Def 0 1 0 2 3 2 4 1 1 0 14 1-55 3-14	45 40 58 ds Tot 0 3 0 4 6 2 6 1 2 0 24	PF 0 2 4 1 2 0 2 3 1 1 15 .2% .4%	TP 5 5 3 3 2 2 4 4 4 4	A 0 1 0 5 2 1 0 0 1	TO 3 1 1 4 4 4 5 3 0 1 1	Blk 0 0 0 0 0 0 0 0 0 0 0 0 0 0 0 0 0 0 0	Sti 0 0 2 0 3 2 1 0 0 0 8	Min 21 32 13 27 35 16 23 18 15
3FG FI Alt 10 15 22 00 12 03 13 24 34 FG FF	2 %, 1st Half: 18-35 51.46 % % 1st Half: 6-1 37.5% % 1st Half: 6-1 37.5% % 1st Half: 6-1 37.5% % 1st Half: 4-5 80.0% hang \$3 * 0-2 \$ \$ \$ \$ \$ \$ \$ \$ \$ \$ \$ \$ \$ \$ \$ \$ \$ \$ \$	f f f g q 2ncc2ncc2ncc2ncc2ncc2ncc2ncc2ncc2ncc2nc	Total FG-FG 2-8 1-2 1-5 1-2 1-4 21-55 1 half:	3-Ptr 42.9 3-Ptr 42.9 3-Ptr 42.9 3-Ptr 42.9 3-Ptr 42.9 1-4 1-4 0-1 0-1 0-1 0-0 0-0 0-0 3-14 3-14 3-9-23 39.1 5-8 62.9	FT-FTA 0-0 0-0 1-2 0-0 2-4 2-2 8-11 1-9% Gar	Reb Off 0 2 0 2 0 10 ne: 2	9-64 2-30 7-12 soun Def 0 1 0 2 3 2 4 1 1 0 14 1-55 3-14	45 40 58 ds Tot 0 3 0 4 6 2 6 1 2 0 24	PF 0 2 4 1 2 0 2 3 1 1 15 1.2%	TP 5 5 3 3 2 2 4 4 4 4	A 0 1 0 5 2 1 0 0 1	TO 3 1 1 4 4 4 5 3 0 1 1	Blk 0 0 0 0 0 0 0 0 0 0 0 0 0 0 0 0 0 0 0	Sti 0 0 2 0 3 2 1 0 0 0 8	Min 21 32 13 27 35 16 23 18 15 200 Seadou
3FG FI 10 15 22 00 12 03 13 24 34 FG 3FG FI	3 % 1st Half: 18-35 51,4% 3 % 1st Half: 6-3 73.5% 6 % 1st Half: 6-5 80.0% banny 53 • 0-2 7 % 1st Half: 4-5 80.0% banny 53 • 0-2 7 % 1st Half: 4-5 80.0% banny 53 • 0-2 7 % 1st Half: 4-5 80.0% banny 53 • 0-2 7 % 1st Half: 13-32 7 % 1st Half: 13-32 7 % 1st Half: 13-33 10.00 kill: First J Press, Glark: First J	f f f g q 2ncc2ncc2ncc2nccx, i	## Total FG-FG 2-6 2-8 1-2 1-5 1-4 21-55 1 half: 1 half:	3-Ptr 42.9 3-7 42.9 3-Ptr 45-FGA 1-4 1-4 1-4 1-4 0-1 0-1 0-0 0-0 0-0 3-14 9-23 39.1 9-23 39.1 9-23 9-23 9-29 9-29 9-29 9-29 9-29 9-29	FT-FTA 0-0 0-0 1-2 0-0 2-4 2-2 8-11 1-9% Gar	Reb Off 0 2 0 2 3 0 10 10	9-64 2-30 7-12 soun Def 0 1 0 2 3 2 4 1 1 0 14 1-55 3-14	45 40 58 ds Tot 0 3 0 4 6 2 6 1 2 0 24	PF 0 2 4 1 2 0 2 3 1 1 15 .2% .4%	TP 5 5 3 3 2 2 4 4 4 4	A 0 1 0 5 2 1 0 0 1	TO 3 1 1 4 4 4 5 3 0 1 1	Blk 0 0 0 0 0 0 0 0 0 0 0 0 0 0 0 0 0 0 0	Sti 0 0 2 0 3 2 1 0 0 0 8	Min 21 32 13 27 35 16 23 18 15 200 Seadou
3FG F1 10 15 22 00 12 03 13 24 34 3FG F1 Office	2 %, 1st Half: 18-35 51.46 % % 1st Half: 6-1 37.5% % 1st Half: 6-1 37.5% % 1st Half: 6-1 37.5% % 1st Half: 4-5 80.0% hang \$3 * 0-2 \$ \$ \$ \$ \$ \$ \$ \$ \$ \$ \$ \$ \$ \$ \$ \$ \$ \$ \$	f f f g q 2ncc2ncc2ncc2nccx, i	## Total FG-FG 2-6 2-8 1-2 1-5 1-4 21-55 1 half: 1 half:	3-Ptr 42.9 3-7 42.9 3-Ptr 45-FGA 1-4 1-4 1-4 1-4 0-1 0-1 0-0 0-0 0-0 3-14 9-23 39.1 9-23 39.1 9-23 9-23 9-29 9-29 9-29 9-29 9-29 9-29	FT-FTA 0-0 0-0 1-2 0-0 2-4 2-2 8-11 1-9% Gar	Reb Off 0 2 0 2 3 0 10 10	9-64 2-30 7-12 soun Def 0 1 0 2 3 2 4 1 1 0 14 1-55 3-14	45 40 58 ds Tot 0 3 0 4 6 2 6 1 2 0 24	PF 0 2 4 1 2 0 2 3 1 1 15 .2% .4%	TP 5 5 3 3 2 2 4 4 4 4	A 0 1 0 5 2 1 0 0 1	TO 3 1 1 4 4 4 5 3 0 1 1	Blk 0 0 0 0 0 0 0 0 0 0 0 0 0 0 0 0 0 0 0	Sti 0 0 2 0 3 2 1 0 0 0 8	Min 21 32 13 27 35 16 23 18 15 200 Seadou
## 10 15 22 00 12 13 24 34 FG 3FG FI Office Atte	"N as teller," 18-35 \$1.4%, % is teller," 18-35 \$1.4%, % is teller," 18-35 \$1.4%, % is teller, 4-5 80.0%, handy \$3 • 0.2 \$1.2%, % is teller, 4-5 80.0%, handy \$3 • 0.2 \$1.2%, % is teller, 4-5 80.0%, handy \$3 • 0.2 \$1.2%, % is teller, 4-5 80.0%, handy \$1.2%, \$1.2	f f f g q 2nc	Total FG-FG 2-6 2-8 1-2 1-5 1-4 21-55 1 half:	1-29 37.5 5-14 42.5 3-7 42.5 3-Ptr A FG-FGA 1-4 1-4 0-0 1-4 0-1 0-1 0-0 0-0 3-14 9-23 39.1 0-3 0.6 5-8 62.5 purlock kine.	9% Gar 9% Gar 9% Gar 0-0 1-2 0-0 1-2 0-0 0-0 2-4 2-2 8-11 1% Gar 5% Gar	Reb Off 0 2 0 2 3 0 10 10	9-64 2-30 7-12 soun Def 0 1 0 2 3 2 4 1 1 0 14 1-55 3-14	45 40 58 ds Tot 0 3 0 4 6 2 6 1 2 0 24	PF 0 2 4 1 2 0 2 3 1 1 15 .2% .4%7%	TP 5 5 3 3 2 3 2 4 4 4 4 5 3	A 0 1 0 5 2 1 0 0 1	TO 3 1 1 4 4 4 5 3 0 1 1 26	Bik 0 0 0 0 0 0 0 3 0	Stil 0 0 2 0 3 2 1 0 0 0 8	Min 21 32 13 27 35 16 23 18 15 200 Seadou
3FG F1 10 15 22 00 12 03 13 24 34 34 Office F1 Office F1 Office F1	" % is teller. 18-35 5.1 dh, % is teller. 18-35 5.1 dh, % is teller. 18-35 6.1 dh, % is teller. 4-5 80.0 h, hamp \$3 * 0-2 Player Balley Hixson Bassica Fequiere Heather Forster Mackenille Tripcic Kingera Stokes Bose Alyalopbe Alexi Schecter Cassandra Edwards Team Totalis 18-12-32 25-56, % is teller. 2-31 27-56, % is teller	f f f g q 2ncc2ncc2ncc2nccx, i	## Total FG-FG 2-6 2-8 1-2 1-5 1-4 21-55 1 half: 1 half:	3-Ptr 42.9 3-Ptr 1-4 1-4 1-4 1-4 1-4 1-4 1-4 1-4 1-4 1-4	FT-FTA 0-0 0-0 1-2 0-0 2-4 2-2 8-11 1-9% Gar	Reb Off 0 2 0 2 3 0 10 10	9-64 2-30 7-12 soun Def 0 1 0 2 3 2 4 1 1 0 14 1-55 3-14	45 40 58 ds Tot 0 3 0 4 6 2 6 1 2 0 24 3 8 21 72	PF 0 2 4 1 2 0 2 3 1 1 15 .2% .4%	TP 5 5 3 3 23 2 4 4 4 5 3	A 0 1 0 5 2 1 0 0 1 1	TO 3 1 1 4 4 4 5 3 0 1 1	Blk 0 0 0 0 0 0 0 0 3 0 0 3	Sti 0 0 2 0 3 2 1 0 0 8 8	Min 21 32 13 27 35 16 23 18 15 200 Seadou

Official Basketball Box S Charlotte vs #22/22 Mia 11/16/16 7:00 p.m. at V	ami							ics						
Charlotte 46 • 2-1														
		Total	3-Ptr			oun								
* Player				FT-FTA		Def		PF	TP		TO			Min
1 Ciara Gregory	*	2-12	1-8	0-0	2	0	2	3	5	3	2	0	1	25
14 Laia Raventos	×	1-6	0-1	1-2	1	2	3	2	3	4	8	0	3	34
21 Lefty Webster	*	2-11	0-4	3-4	1	3	4	3	7	2	3	0	2	32
23 Kenya Olley	×	2-2	0-0	0-0	0	1	1	2	4	0	0	0	0	9
44 Amaya Ransom	*	3-6	2-4	0-0	1	4	5	1	8	0	0	0	0	26
15 Nyilah Jamison-Myers		2-9	0-0	4-10	3	0	3	2	8	0	0	2	1	19
22 Lauren Harley		0-2	0-0	2-4	4	1	5	0	2	2	1	0	1	18
30 Jaida Robinson		1-4	0-2	1-4	0	5	5	0	3	0	2	1	0	18
34 Dara Pearson		3-5	0-0	0-0	1	3	4	1	6	0	0	1	2	19
Team					3	4	7				2			
Totals		16-57	3-19	11-24	16	23	39	14	46	11	18	4	10	200
FG % 1st Half: 7-29 24.1% 3FG % 1st Half: 2-11 18.2% FT % 1st Half: 4-10 40.0% #22/22 Miami 80 • 2-1	2nd		28 32.1 -8 12.5 -14 50.0	% Gar	ne: 1 ne: 1	3-19	15	.1% .8% .8%						eadball ebounds 5
# LL / LL · · · · · · · · · · · · · · · ·		Total	3-Ptr		Dol	noun	de							
* Player				FT-FTA				PF	TP	Α	то	DIL	SH	Min
	_	2-5							6					
1 Laura Cornelius	*	7-9	2-4	0-0	0	4	4	1	18	4	3	0	2	21
3 Jessica Thomas							1							
20 Keyona Hayes	*	1-1	0-0 3-4	0-0	0	6	6	1	12	1	2	0	1	16 25
23 Adrienne Motley														
30 Erykah Davenport		5-5 1-6	0-0	1-2 0-0	2	2	4	4	11	2	2	0	4	13
00 Keyanna Harris		2-3	0-0	0-0	0	3	3	1	4	2	2	0	0	13
04 Shaneese Bailey		2-3	2-5	0-0	0	0	0	0	6	1	1	0	2	19
os Nigia Greene		1-4	0-1	0-0	0	1	1			0	1	0	0	10
12 Sarah Mortensen								2	2					
21 Emese Hof		3-6	0-0	2-2	0	5	5	1	8	1	0	1	1	11
22 Zada Williams		1-1	0-0	2-2	0	1	1		4	0	0	0	0	4
25 Khaila Prather		2-6	0-0	1-2	1	3	4	3	5	0	0	0	1	14
51 Serena-Lynn Geldof		0-0	0-0	0-0	1	0	1	3	0	0	0	1	1	3
Team		24.65	40.45	0.47			3	24		24	2	-		200
Totals		31-63	10-19	8-11	11	33	44	21	80	21	16	2	14	200
FG % 1st Half: 18-31 58.1% 3FG % 1st Half: 9-17 52.9% FT % 1st Half: 2-4 50.0%	2nd 2nd	half: 6	-2 50.0 -7 85.7	1% Gar 1% Gar	ne: 3 ne: 1 ne: 1	0-19	52	.2% .6% .7%						eadball ebounds
Officials: Dee Kanter, Jennifer Re Fechnical fouls: Charlotte-None. Attendance: 582 Miami (Fla.) ranked No. 22/22	#22/	22 Miami-	None.											
		2nd 3rd		Total		Point		In Paint	Of T/	Ť .	2nd hance	Fa	st	Ronch
	10	10 13		46		CHA	36	18	1/1		nance 10	Bri		Bench 19
#22/22 Miami	30	17 20	13	80		UM		36	18		12	- 7		31
ast FG - CHA 4th-00:05, UM 4th-01 argest lead - CHA None, UM by 38 4	:45.								core ti) time			

#22/22 Miami vs St. John's													
11/20/16 7:00 p.m. at Que	ens, N.	Y. (Carı	nesecca	Are	ena)								
#22/22 Miami 62 • 3-1													
	Total	3-Ptr			ound			- 1					
* Player		FG-FGA					PF	TP		TO		Stl	Min
oo Keyanna Harris r	1-4	0-0	0-2	2	3	5	3	2	0	2	0	2	20
20 Keyona Hayes r		2-3	1-1			11	2	13	4	2	2	1	33
30 Erykah Davenport c	6-10	0-0	4-8	4	5	9	2	16	1	3	2	1	34
Jessica Thomas	1-10	0-2	13-15	1	4	5	3	15	4	6	0	1	35
23 Adrienne Motley 9	1-7	0-3	3-4	0	3	3	4	5	0	5	1	1	24
o4 Shaneese Bailey	1-3	0-0	2-2	2	0	2	4	4	0	2	1	0	10
os Nigia Greene	2-3	0-0	1-3	2	0	2	1	5	0	1	1	2	33
12 Sarah Mortensen	0-0	0-0	1-2	0	1	1	0	1	0	0	0	0	2
25 Khaila Prather	0-0	0-0	1-2	3	1	4	1	1	0	1	0	0	9
Team				0	6	6			_		_	_	
Totals	17-49	2-8	26-39	14	34	48	20	62	9	22	7	8	200
FT % 1st Half: 9-15 60.0% 2n St. John's 50 • 1-2	o nair: 17	-24 /0.8	ive Gan	ne: 2	6-39	00.	.7%						8
	Total	3-Ptr											
				Reb	ound	ds							
* Plaver		FG-FGA	FT-FTA				PF	те	Α	то	Blk	Stil	Min
			FT-FTA				PF 5	TP 19	A 1	TO 6	Blk 1	Stl 2	Min 31
20 Akina Wellere r	FG-FGA	FG-FGA		0 ff 1	Def 1	Tot 1 5	5	19 2	1		1	2	
20 Akina Wellere r 24 Jade Walker r	7-12 0-2 1-2	5-7 0-0 0-0	0-0 2-2 1-4	0 ff 1 3	Def 1 4 5	Tot 1 5 8	5 5 3	19	0 2	6 3 1	1 0 2	2 0 0	31
20 Akina Wellere r 24 Jade Walker r 35 Imani Littleton r	7-12 0-2	FG-FGA 5-7 0-0	0-0 2-2	0 ff 1	1 4 5 0	Tot 1 5 8	5 5 3 4	19 2	1	6 3 1	1	0 0 1	31 10
20 Akina Wellere r 24 Jade Walker r 35 Imani Littleton r 00 Alisha Kebbe g	7-12 0-2 1-2 0-5 2-13	5-7 0-0 0-0 0-2 0-6	0-0 2-2 1-4 1-2 0-0	0 1 3 1 0	1 4 5 0 7	Tot 1 5 8 1 7	5 5 3 4 5	19 2 3 1 4	1 0 2 0 4	6 3 1 1 3	1 0 2 0 0	2 0 0 1	31 10 22 10 36
Akina Wellere r Jade Walker r Jamani Littleton r Alisha Kebbe g Aaliyah Lewis g	7-12 0-2 1-2 0-5	5-7 0-0 0-0 0-2	0-0 2-2 1-4 1-2	0 1 3 1	1 4 5 0	Tot 1 5 8 1 7	5 5 3 4 5	19 2 3 1	1 0 2 0	6 3 1	1 0 2 0	2 0 0 1 0	31 10 22 10
20 Akina Wellere r 24 Jade Walker r 35 Imani Littleton r 30 Alisha Kebbe 9 4 Aaliyah Lewis 9 51 Tamesha Alexander	7-12 0-2 1-2 0-5 2-13	5-7 0-0 0-0 0-2 0-6	0-0 2-2 1-4 1-2 0-0	0 1 3 1 0	1 4 5 0 7	Tot 1 5 8 1 7 1	5 5 3 4 5 0	19 2 3 1 4 0	1 0 2 0 4 0	6 3 1 1 3	1 0 2 0 0	2 0 0 1 0 0	31 10 22 10 36
Akina Wellere Ade Walker Imani Littleton Alisha Kebbe Alisha Lewis Tamesha Alexander Crystal Simmons	FG-FGA 7-12 0-2 1-2 0-5 2-13 0-0 0-0 2-3	FG-FGA 5-7 0-0 0-0 0-2 0-6 0-0 0-0	0-0 2-2 1-4 1-2 0-0 0-2 0-0 1-4	0 1 3 1 0 0 1 1 1 1	Def 1 4 5 0 7 1 0	Tot 1 5 8 1 7 1 1	5 5 3 4 5 0 0	19 2 3 1 4 0 0	1 0 2 0 4 0 0	6 3 1 1 3 3 0	1 0 2 0 0 0 0	2 0 0 1 0 0 0	31 10 22 10 36 3 1
20 Akina Wellere r 24 Jade Walker r 25 Imani Littleton r 20 Alisha Kebbe 9 26 Alisha Kebbe 9 27 Tamesha Alexander 28 Kendyl Nunn 20 Crystal Simmons 28 Andrayah Adams	FG-FGA 7-12 0-2 1-2 0-5 2-13 0-0 0-0 2-3 1-8	5-7 0-0 0-0 0-2 0-6 0-0 0-0 0-0 0-0	0-0 2-2 1-4 1-2 0-0 0-2 0-0 1-4 3-4	0 1 3 1 0 0 1 1 1 0 0	Def 1 4 5 0 7 1 0 0	Tot 1 5 8 1 7 1 1 1	5 5 3 4 5 0 0 2 2	19 2 3 1 4 0 0 5	1 0 2 0 4 0 0 2	6 3 1 1 3 3 0 1 0	1 0 2 0 0 0 0	2 0 0 1 0 0 0 1	31 10 22 10 36 3 1 32 13
20	FG-FGA 7-12 0-2 1-2 0-5 2-13 0-0 0-0 2-3 1-8 0-3	FG-FGA 5-7 0-0 0-2 0-6 0-0 0-0 0-0 0-4 0-0	0-0 2-2 1-4 1-2 0-0 0-2 0-0 1-4 3-4 1-2	0 1 3 1 0 0 1 1 1 0 0 1 1	Def ' 4 5 0 7 1 0 0 1 0	Tot 1 5 8 1 7 1 1 1	5 5 3 4 5 0 0 2 2	19 2 3 1 4 0 0 5 5	1 0 2 0 4 0 0 2 0	6 3 1 1 3 3 0 1 0 2	1 0 2 0 0 0 0 0	2 0 0 1 0 0 0 1 0	31 10 22 10 36 3 1 32 13 9
20 Akina Wellere r 24 Jade Walker r 25 Imani Littleton r 26 Alisha Kebbe o 26 Aaliyah Lewis o 27 Amesha Alexander 28 Kendyl Nunn 213 Crystal Simmons 28 Andrayah Adams 28 Jordan Agustus 28 Jordan Agustus 38 Sandra Udobi	FG-FGA 7-12 0-2 1-2 0-5 2-13 0-0 0-0 2-3 1-8 0-3 1-3	FG-FGA 5-7 0-0 0-2 0-6 0-0 0-0 0-0 0-4 0-0 0-0	0-0 2-2 1-4 1-2 0-0 0-2 0-0 1-4 3-4 1-2 0-0	Off 1 0 1 3 1 0 0 1 1 1 0	Def ' 1 4 5 0 7 1 0 0 1 0 0 0	Tot 1 5 8 1 7 1 1 1 1	5 5 3 4 5 0 0 2 2 2	19 2 3 1 4 0 0 5 5 1 2	1 0 2 0 4 0 0 2 0 0	6 3 1 1 3 3 0 1 0 2	1 0 2 0 0 0 0 0 0	2 0 0 1 0 0 0 1 0 0	31 10 22 10 36 3 1 32 13 9
200 Akina Wellere	FG-FGA 7-12 0-2 1-2 0-5 2-13 0-0 0-0 2-3 1-8 0-3	FG-FGA 5-7 0-0 0-2 0-6 0-0 0-0 0-0 0-4 0-0	0-0 2-2 1-4 1-2 0-0 0-2 0-0 1-4 3-4 1-2	Off 1 0 1 3 1 0 0 1 1 0 1 0 2	Def ' 1 4 5 0 7 1 0 0 1 0 0 2	Tot 1 5 8 1 7 1 1 1 1 1 0 4	5 5 3 4 5 0 0 2 2	19 2 3 1 4 0 0 5 5	1 0 2 0 4 0 0 2 0	6 3 1 1 3 3 0 1 0 2	1 0 2 0 0 0 0 0	2 0 0 1 0 0 0 1 0	31 10 22 10 36 3 1 32 13 9
20 Akina Wellere 24 Jade Walker 25 Imani Littleton 26 Alisha Kebbe 26 Aaliyah Lewis 26 Kendyl Numesha Alexander 27 Kendyl Numn 28 Crystal Simmons 28 Jordan Agustus 28 Jordan Agustus 38 Sandra Udobi 28 Maya Singleton Team	FG-FGA 7-12 0-2 1-2 0-5 2-13 0-0 0-0 2-3 1-8 0-3 1-3 4-9	FG-FGA 5-7 0-0 0-0 0-2 0-6 0-0 0-0 0-0 0-4 0-0 0-0 0-0	0-0 2-2 1-4 1-2 0-0 0-2 0-0 1-4 3-4 1-2 0-0	Off I 0 1 3 1 0 0 1 1 1 0 2 4	Def 1 4 5 0 7 1 0 0 1 0 2 2	Tot 1 5 8 1 7 1 1 1 1 1 1 0 4 6	5 5 3 4 5 0 0 2 2 0 2 4	19 2 3 1 4 0 0 5 5 1 2 8	1 0 2 0 4 0 0 2 0 0 0	6 3 1 3 3 0 1 0 2 1 0	1 0 2 0 0 0 0 0 0 0	2 0 0 1 0 0 0 1 0 0 0 2	31 10 22 10 36 3 1 32 13 9 11 22
200 Akina Wellere	FG-FGA 7-12 0-2 1-2 0-5 2-13 0-0 0-0 2-3 1-8 0-3 1-3	FG-FGA 5-7 0-0 0-0 0-2 0-6 0-0 0-0 0-0 0-4 0-0 0-0 0-0	0-0 2-2 1-4 1-2 0-0 0-2 0-0 1-4 3-4 1-2 0-0	Off I 0 1 3 1 0 0 1 1 1 0 2 4	Def 1 4 5 0 7 1 0 0 1 0 2 2	Tot 1 5 8 1 7 1 1 1 1 1 0 4	5 5 3 4 5 0 0 2 2 0 2 4	19 2 3 1 4 0 0 5 5 1 2	1 0 2 0 4 0 0 2 0 0 0	6 3 1 1 3 3 0 1 0 2	1 0 2 0 0 0 0 0 0	2 0 0 1 0 0 0 1 0 0 0 2	31 10 22 10 36 3 1 32 13 9
20 Akina Wellere 22 Jade Waller 5 7 7 8 15 Imani Littleton 7 7 9 15 Imani Littleton 7 9 16 16 16 16 16 16 16 16 16 16 16 16 16	FG-FGA 7-12 0-2 1-2 0-5 2-13 0-0 0-0 2-3 1-8 0-3 1-3 4-9	FG-FGA 5-7 0-0 0-0 0-2 0-6 0-0 0-0 0-0 0-0 0-0 0-0 0-0	0-0 2-2 1-4 1-2 0-0 0-2 0-0 1-4 3-4 1-2 0-0 0-0	Off I 0 1 3 1 0 0 1 1 0 1 0 2 4 14 ne: 1	Def - 1 4 5 0 7 1 0 0 0 1 0 0 2 2 2 3 8-60	Tot 1 5 8 1 7 1 1 1 1 1 1 0 4 6 37 30	5 5 3 4 5 0 0 2 2 2 0 2 4	19 2 3 1 4 0 0 5 5 1 2 8	1 0 2 0 4 0 0 2 0 0 0	6 3 1 3 3 0 1 0 2 1 0	1 0 2 0 0 0 0 0 0 0	2 0 0 1 0 0 0 0 1 0 0 0 2	31 10 22 10 36 3 1 32 13 9 11 22
20 Akina Wellere r 24 Jade Walker r 55 Iman Littleton r 55 Iman Littleton r 56 Allsha Kebbe s 26 Allshyah Lewis 27 Lewis Robert 28 Kendy Nunn 28 Cendy Nunn 28 Cendy Nunn 28 Cystal Simmons 29 Jordan Agustus 29 Jordan Agustus 29 Jordan Agustus 20 Jordan Agustus 20 Sandra Udobi 28 Maya Singleton 27 Cendy Sandra Robert 28 C	FG-FGA 7-12 0-2 1-2 0-5 2-13 0-0 0-0 2-3 1-8 0-3 1-3 4-9 18-60 d half: 10 d half: 12	FG-FGA 5-7 0-0 0-0 0-2 0-6 0-0 0-0 0-0 0-0 0-0 5-19	0-0 2-2 1-4 1-2 0-0 0-2 0-0 1-4 3-4 1-2 0-0 0-0	Off I 0 1 3 1 0 0 1 1 1 0 2 4 14 ne: 1	Def 1 4 5 0 7 1 0 0 1 0 0 2 2 2 2 3 8-60 5-19	Tot 1 5 8 1 7 1 1 1 1 1 1 0 4 6 37 30 26	5 5 3 4 5 0 0 2 2 2 0 2 4	19 2 3 1 4 0 0 5 5 1 2 8	1 0 2 0 4 0 0 2 0 0 0	6 3 1 3 3 0 1 0 2 1 0	1 0 2 0 0 0 0 0 0 0	2 0 0 1 0 0 0 0 1 0 0 0 2	31 10 22 10 36 3 1 32 13 9 11 22
20 Akina Wellere	FG-FGA 7-12 0-2 1-2 0-5 2-13 0-0 0-0 2-3 1-8 0-3 1-3 4-9 18-60 d half: 10 d half: 12	FG-FGA 5-7 0-0 0-0 0-2 0-6 0-0 0-0 0-0 0-0 0-0 5-19	0-0 2-2 1-4 1-2 0-0 0-2 0-0 1-4 3-4 1-2 0-0 0-0	Off I 0 1 3 1 0 0 1 1 0 1 0 2 4 14 ne: 1	Def 1 4 5 0 7 1 0 0 1 0 0 2 2 2 2 3 8-60 5-19	Tot 1 5 8 1 7 1 1 1 1 1 1 0 4 6 37 30 26	5 5 3 4 5 0 0 2 2 2 0 2 4	19 2 3 1 4 0 0 5 5 1 2 8	1 0 2 0 4 0 0 2 0 0 0	6 3 1 3 3 0 1 0 2 1 0	1 0 2 0 0 0 0 0 0 0	2 0 0 1 0 0 0 0 1 0 0 0 2	31 10 22 10 36 3 1 32 13 9 11 22 200
20 Akina Wellere 1 23 Infana Littleton 1 25 Infana Littleton 2 26 Akina Kebbe 2 26 Akina Kebbe 3 26 Akina Kebbe 3 26 Akina Kebbe 4 26 Akina Kebbe 4 26 Akina Akina Akina 3 26 Akina	FG-FGA 7-12 0-2 1-2 0-5 2-13 0-0 0-0 2-3 1-8 0-3 1-3 4-9 18-60 d half: 10 d half: 5- Keith Mill	FG-FGA 5-7 0-0 0-0 0-2 0-6 0-0 0-0 0-4 0-0 0-0 5-19 1-30 33.3 3-3 1-8 25.6 12 41.7	0-0 2-2 1-4 1-2 0-0 0-2 0-0 1-4 3-4 1-2 0-0 0-0	Off I 0 1 3 1 0 0 1 1 1 0 2 4 14 ne: 1	Def 1 4 5 0 7 1 0 0 1 0 0 2 2 2 2 3 8-60 5-19	Tot 1 5 8 1 7 1 1 1 1 1 1 0 4 6 37 30 26	5 5 3 4 5 0 0 2 2 2 0 2 4	19 2 3 1 4 0 0 5 5 1 2 8	1 0 2 0 4 0 0 2 0 0 0	6 3 1 3 3 0 1 0 2 1 0	1 0 2 0 0 0 0 0 0 0	2 0 0 1 0 0 0 0 1 0 0 0 2	31 10 22 10 36 3 1 32 13 9 11 22
20 Akina Wellere 1 24 Jade Walker 1 25 Imani Littleton 1 25 Imani Littleton 1 26 Aligha Kebbe 0 26 Aligha Leebe 1 27 Aligha Leebe 1 28 Ali	FG-FGA 7-12 0-2 1-2 0-5 2-13 0-0 0-0 2-3 1-8 0-3 1-3 4-9 18-60 d half: 10 d half: 5- Keith Mill	FG-FGA 5-7 0-0 0-0 0-2 0-6 0-0 0-0 0-0 0-0 0-0 0-0 5-19 1-30 33.3 1-8 25.0 1-12 41.7 eerNone.	0-0 2-2 1-4 1-2 0-0 0-2 0-0 1-4 3-4 1-2 0-0 0-0	0 1 3 1 0 0 1 1 0 0 1 1 0 0 2 4 1 1 4 ne: 1 1 ne: 5 1 ne: 5 5	Def 1 4 5 0 7 1 0 0 1 0 0 2 2 2 2 3 8-60 5-19 3-20	Tot 1 5 8 1 7 1 1 1 1 1 1 0 4 6 37	5 5 3 4 5 0 0 2 2 2 0 2 4 32 .0%	19 2 3 1 4 0 0 5 5 1 1 2 8	1 0 2 0 4 0 0 0 2 0 0 0 0 0 0	6 3 1 1 3 3 0 1 0 2 1 0 2 1	1 0 2 0 0 0 0 0 0 0 0 0 4	2 0 0 1 0 0 0 1 0 0 0 2 6	31 10 22 10 36 3 1 32 13 9 11 22 200
20 Akina Wellere 1 23 Inman Littleton 1 23 Inman Littleton 2 24 Inman Littleton 2 25 Inman Littleton 2 26 Inman Li	FG-FGA 7-12 0-2 1-2 0-5 2-13 0-0 0-0 2-3 1-8 0-3 1-3 4-9 18-60 d half: 10 d half: 5 Keith Mill St. John's	FG-FGA 5-7 0-0 0-0 0-2 0-6 0-0 0-0 0-0 0-0 0-0 0-0 5-19 1-30 33.3 1-8 25.6 12 41.7 er -None.	0-0 2-2 1-4 1-2 0-0 0-2 0-0 1-4 3-4 1-2 0-0 0-0 9-20	0ff 1 3 1 0 0 1 1 0 0 1 1 0 0 2 4 14	Def 1 4 5 0 7 1 0 0 1 0 0 2 2 2 2 3 8-60 5-19	Tot 1 5 8 1 7 1 1 1 1 1 1 0 4 6 37	5 5 3 4 5 0 0 2 2 2 0 2 4 32 3% 3% 0.0%	19 2 3 1 4 0 0 5 5 5 1 2 8	1 0 2 0 4 0 0 0 2 0 0 0 0 0 0 0	6 3 1 1 3 3 0 1 0 2 1 0 2 1	1 0 2 0 0 0 0 0 0 0 0 1 0 0	2 0 0 1 0 0 0 0 1 0 0 2 6	31 10 22 10 36 3 1 32 13 9 11 22

irambling State vs #21			me Tota	als Fi	nal S	Statis	stics						
1/25/16 4:29 p.m. at			nter (Co	ral Gab	oles,	Fla.)	,						
Grambling State 61 • 1	-4												
		Total	3-Ptr		Reb	ounds	3						
# Player		FG-FGA	FG-FGA	FT-FTA	Off 1	Def To	ot PF	TP	lΑ	TO	Blk	Stil	Min
4 Monisha Neal		4-10	0-1	0-2	2	4	6 3	8	1	2	0	1	38
s Shakvla Hill		7-13	0-1	2-4	3	3	6 4	16	1	6	0	2	35
3 Jazmin Boyd		3-10	2-7	3-4	0	3	3 2	11	1	1	0	2	32
o Jazmine Torian	×	4-11	0-1	2-2	3	2	5 1	10	1	4	0	0	33
 Bre'Nae Andrews 		3-5	3-5	1-2	0	3	3 1	10	2	1	0	1	34
3 Takerra Parsons		1-3	0-0	0-0	0		0 1	2	2	1	1	0	7
o Kiana Jones		0-2	0-2	0-0	0		0 0	0	1	1	0	0	5
Khadijah Pearson		0-0	0-0	0-0	0		0 1	0	0	0	0	0	2
3 Darae Taylor		0-5	0-0	0-0	0	1	1 0	0	0	0	0	0	9
4 Chantiara Lewis		1-1	0-0	0-0	1	0	1 1	2	0	0	0	0	2
s Aliah Kennedy		1-2	0-0	0-0	0	1	1 1	2	0	0	0	0	3
Team Totals		24.62	5.43	0.44	3		0		9		1		200
lotais		24-62	5-17	8-14	12	24 3	6 15	61	9	16	1	6	200
FG % 1st Half: 0-8 0.0% FT % 1st Half: 2-4 50.0% #21/22 Miami 89 • 4-1	2ni	i half: 5 i half: 6	5-9 55.6 -10 60.0	9% Gan	ne: 8	-14	57.1%						3
		Total	3-Ptr		Reb	ounds	3 .						
 Player 		FG-FGA	FG-FGA	FT-FTA	Off I	Def To	ot PF	TP	Α	TO	Blk	StI	Min
Keyanna Harris		3-8	0-2	1-1	3	5	8 1	7	3	1	0	4	26
3 Jessica Thomas	*	5-12	4-7	0-0	0		0 0	14	5	0	0	2	29
Kevona Haves		3-6	1-1										20
				1-2	1	6	7 2	8	0	2	1	0	
3 Adrienne Motley		5-13	2-7	0-0	1	2	3 3	12	5	2	0	0	28
Adrienne Motley Erykah Davenport		3-3	2-7 0-0	0-0 3-3	1 0	2	3 3	12	5	2	0	0	28
Adrienne Motley Erykah Davenport Shaneese Bailey		3-3 4-5	2-7 0-0 0-0	0-0 3-3 1-3	0 0	2 2 2	3 3 2 4 2 1	12 9 9	0 0	1 2	0 1 0	0	28 12 14
Adrienne Motley Erykah Davenport Shaneese Bailey Nigia Greene		3-3 4-5 3-8	2-7 0-0 0-0 2-7	0-0 3-3 1-3 0-0	0 0	2 2 0	3 3 2 4 2 1 0 0	12 9 9 8	5 0 0 3	2 1 2 0	0 1 0 0	0 0 2 0	28 12 14 19
Adrienne Motley Erykah Davenport Shaneese Bailey Nigia Greene Sarah Mortensen		3-3 4-5 3-8 3-7	2-7 0-0 0-0 2-7 0-1	0-0 3-3 1-3 0-0 0-0	1 0 0 0 2	2 2 2 0 2	3 3 2 4 2 1 0 0 4 2	12 9 9 8 6	5 0 0 3 2	2 1 2 0	0 1 0 0 0	0 0 2 0	28 12 14 19 20
Adrienne Motley Erykah Davenport Shaneese Bailey Nigia Greene Sarah Mortensen Zada Williams		3-3 4-5 3-8 3-7 4-4	2-7 0-0 0-0 2-7 0-1 0-0	0-0 3-3 1-3 0-0 0-0 0-0	1 0 0 0 2	2 2 2 0 2 3	3 3 2 4 2 1 0 0 4 2 4 1	12 9 9 8 6	5 0 0 3 2 0	2 1 2 0 0	0 1 0 0 0	0 0 2 0 1	28 12 14 19 20 12
Adrienne Motley Frykah Davenport Shaneese Bailey Nigia Greene Sarah Mortensen Zada Williams Khaila Prather		3-3 4-5 3-8 3-7 4-4 1-2	2-7 0-0 0-0 2-7 0-1 0-0 0-0	0-0 3-3 1-3 0-0 0-0 0-0 3-4	1 0 0 0 2 1	2 2 2 0 2 3 3	3 3 2 4 2 1 0 0 4 2 4 1 5 1	12 9 9 8 6 8	5 0 0 3 2 0	2 1 2 0 0 1 2	0 1 0 0 0 0	0 0 2 0 1 0	28 12 14 19 20 12 13
3 Adrienne Motley 6 Erykah Davenport 4 Shaneese Bailey 5 Nigia Greene 2 Sarah Mortensen 2 Zada Williams 5 Khaila Prather 1 Serena-Lynn Geldof		3-3 4-5 3-8 3-7 4-4	2-7 0-0 0-0 2-7 0-1 0-0	0-0 3-3 1-3 0-0 0-0 0-0	1 0 0 0 2 1 2	2 2 2 0 2 3 3	3 3 2 4 2 1 0 0 4 2 4 1 5 1 2 1	12 9 9 8 6	5 0 0 3 2 0	2 1 2 0 0	0 1 0 0 0	0 0 2 0 1	28 12 14 19 20 12
Adrienne Motley Frykah Davenport Shaneese Bailey Nigia Greene Sarah Mortensen Zada Williams Khaila Prather		3-3 4-5 3-8 3-7 4-4 1-2	2-7 0-0 0-0 2-7 0-1 0-0 0-0	0-0 3-3 1-3 0-0 0-0 0-0 3-4	1 0 0 0 2 1 2 1 3	2 2 2 0 2 3 3 1 3	3 3 2 4 2 1 0 0 4 2 4 1 5 1	12 9 9 8 6 8	5 0 0 3 2 0 0	2 1 2 0 0 1 2	0 1 0 0 0 0	0 0 2 0 1 0	28 12 14 19 20 12
3 Adrienne Motley 4 Erykah Davenport 5 Shaneese Bailey 6 Nigia Greene 7 Sarah Mortensen 7 Zada Williams 8 Khaila Prather 8 Serena-Lynn Geldof 7 Team	2ni 2ni Mars	3-3 4-5 3-8 3-7 4-4 1-2 1-2 35-70 4 half: 6 6 half: 6 h, Linda N	2-7 0-0 0-0 2-7 0-1 0-0 0-0 0-0 9-25 5-32 50.0 5-16 37.5 5-9 66.3	0-0 3-3 1-3 0-0 0-0 0-0 3-4 1-1 10-14 10-14 10-6 6 Gar	1 0 0 0 2 1 2 1 3 14	2 2 2 0 2 3 3 1 3 29 4	3 3 2 4 2 1 0 0 4 2 4 1 5 1 2 1	12 9 9 8 6 8 5 3	5 0 0 3 2 0 0	2 1 2 0 0 1 2 0	0 1 0 0 0 0 1 1	0 0 2 0 1 0 1 0	28 12 14 19 20 12 13 7
3. Adrienne Motley 6. Erykah Davenport 4. Shaneese Bailey 6. Nigla Greene 2. Sarah Mortensen 2. Zada Williams 5. Khaila Prather 6. Serena - Vine Gelof Team 7. Totals 7. Totals 7. Totals 7. The 13-38 50.0% 7. The 1st Haif: 13-39 33.3% 7. The 1st Haif: 45-80.0% 6. The 1st Haif: 4	2ni 2ni 2ni Mars	3-3 4-5 3-8 3-7 4-4 1-2 1-2 35-70 d half: 10 d half: 6 d half: 6 h, Linda N e. #21/22	2-7 0-0 0-0 2-7 0-1 0-0 0-0 0-0 9-25 5-32 50.0 5-9 66.3	0-0 3-3 1-3 0-0 0-0 0-0 3-4 1-1 10-14 10-14 0% Gar	1 0 0 0 2 1 2 1 3 14	2 2 2 0 2 3 3 1 3 29 4	3 3 2 4 2 1 0 0 4 2 4 1 5 1 2 1 6 3 16 50.0% 36.0%	12 9 9 8 6 8 5 3	5 0 0 3 2 0 0 0	2 1 2 0 0 1 2 0	0 1 0 0 0 0 0 1 1 1	0 0 2 0 1 0 1 0	28 12 14 19 20 12 13 7 200
a Adrienne Motley Erykah Davenport Shaneese Bailey Shigla Greene Sarah Mortensen Zada Williams Lada Williams Serena-Lynn Geldof Team Totals Gwiss Half: 19-38 50 0% Gwiss Half: 39-3 33,3% Grifficials: Lawson Newton, Dawn Grifficials: Lawson Newton, Dawn Gwiss Half: 29-3 33,3% Grifficials: Lawson Newton, Dawn Grifficials: Lawso	2ni 2ni 2ni Mars	3-3 4-5 3-8 3-7 4-4 1-2 1-2 35-70 4 half: 6 6 half: 6 h, Linda N	2-7 0-0 0-0 2-7 0-1 0-0 0-0 0-0 9-25 5-32 50.0 16 37.5 5-9 66.3 4tiles 2 Miami-No	0-0 3-3 1-3 0-0 0-0 0-0 3-4 1-1 10-14 0% Gar 0% Gar	1 0 0 0 2 1 2 1 3 14	2 2 2 0 2 3 3 1 3 29 4 5-70 1-25 0-14	3 3 2 4 2 1 0 0 4 2 4 1 5 1 6 3 16 50.0% 36.0% 71.4%	12 9 9 8 6 8 5 3	5 0 0 3 2 0 0 0	2 1 2 0 0 1 2 0	0 0 0 0 0 0 1 1 1	0 0 2 0 1 0 1 1 0 1 1 0 R	28 12 14 19 20 12 13 7 200 Neadba
3. Adrienne Motley De Frykah Davenport Shaneese Bailey Shigia Greene Sarah Mortensen 2. Sarah Mortensen 2. Zada Williams S Khalia Prather Totals Tota	2ni 2ni 2ni Mars	3-3 4-5 3-8 3-7 4-4 1-2 1-2 35-70 4 half: 6 6 half: 6 6 half: 6 h, Linda Na. #21/22	2-7 0-0 0-0 2-7 0-1 0-0 0-0 0-0 9-25 5-32 50.0 166.7 4lles 2 Miami-Ne	0-0 3-3 1-3 0-0 0-0 0-0 3-4 1-1 10-14 10-14 0% Gar	1 0 0 0 0 2 1 2 1 3 14	2 2 2 2 0 2 3 3 1 3 1 3 29 4 5-70 1-25 0-14	3 3 2 4 2 1 0 0 0 4 2 4 1 1 5 1 6 3 16 50.0% 36.0% 71.4%	122 9 9 8 8 6 6 8 5 3 3 89	5 0 0 3 2 0 0 0 0	2 1 2 0 0 1 1 2 0	0 1 0 0 0 0 0 1 1 1	0 0 2 0 1 0 1 1 0	28 12 14 19 20 12 13 7 200 Deadbaneboune 1
3. Adrienne Motley De Frykah Davenport Shaneese Bailey Shigia Greene Sarah Mortensen 2. Sarah Mortensen 2. Zada Williams S Khalia Prather Totals Tota	2ni 2ni 2ni 2ni Mars 2-Non	3-3 4-5 3-8 3-7 4-4 1-2 1-2 1-2 35-70 d half: 16 d half: 6 d half: 6 half: 6 half: 6 half: 6 half: 6 half: 10 half: 10 h	2-7 0-0 0-0 2-7 0-1 0-0 0-0 0-0 9-25 5-32 50.0 166.7 4lles 2 Miami-Ne	0-0 3-3 1-3 0-0 0-0 0-0 3-4 1-1 10-14 10-14 9% Gar	1 0 0 0 0 2 1 2 1 3 14	2 2 2 0 2 3 3 1 3 29 4 5-70 1-25 0-14	3 3 2 4 2 1 0 0 4 2 4 1 5 1 6 3 16 50.0% 36.0% 71.4%	12 9 9 8 6 8 5 3	5 0 0 3 2 0 0 0 0	2 1 2 0 0 1 2 0	0 0 0 0 0 0 1 1 1	0 0 2 0 1 0 1 1 0	28 12 14 19 20 12 13 7 200 Neadba
3 Adrienne Mottey o Erykah Davenport 4 Shaneese Balley 6 Nigla Greene 2 Sarah Mortensen 2 Zada Williams 5 Khalla Prather 1 Serena-Lynn Geldof Team Totals FG % 1st Half: 19-38 50.0% FG % 1st Half: 3-9 33.3% FF % 1st Half: 4-5 80.0% fficials: Lawson Newton, Dawnethous Indie: Gramphilio State	2nn 2nn 2nn Mars 2-Non 1st 14 22	3-3 4-5 3-8 3-7 4-4 1-2 1-2 35-70 6 half: 16 6 half: 6 h, Linda N e. #21/22 2nd 3rd 23 21	2-7 0-0 0-0 2-7 0-1 0-0 0-0 0-0 9-25 5-32 50.6.3 7.5 5-9 66.3	0-0 3-3 1-3 0-0 0-0 0-0 3-4 1-1 10-14 10-14 9% Gar	1 0 0 0 0 2 1 2 1 3 14	2 2 2 2 0 2 3 3 1 3 1 3 29 4 5-70 1-25 0-14	3 3 3 2 4 2 1 0 0 0 0 4 1 1 1 1 1 1 1 1 1 1 1 1 1 1	122 9 9 8 8 6 6 8 5 3 3 89	5 0 0 3 2 0 0 0 0 18	2 1 2 0 0 1 1 2 0 1 1 2 1 1 1 1 1 1 2 1 1 1 1	0 1 0 0 0 0 0 1 1 1 4 4 Fa	0 0 2 0 1 0 1 0 1 0 1 0 1 0 1 0 1 0	28 12 14 19 20 12 13 7 200 Deadbaneboune 1

Official Basketball Box S	cor	e Gar	ne Tot:	ale Fi	nal	Stat	icti	ire	_	_	_	_	_	
Texas Tech vs #21/22 M	ian	ni												
11/27/16 12:00 p.m. at	Wa	tsco Ce	nter (C	Coral Ga	ble	s, Fl	a.)							
Texas Tech 56 • 3-2														
		Total	3-Ptr			oun								
## Player				FT-FTA	Off			PF	TP	Α	TO		Stl	Min
02 Ivonne CookTaylor	*	4-7	0-0	0-0	0	5	5	0	8	0	3	0	2	30
04 Recee Caldwell	*	2-12	2-9	2-2	0	2	2	1	8	2	2	0	1	35
os Larryn Brooks	*	2-6	2-4	0-0	1	0	1	1	6	3	2	0	0	30
12 Jada Terry	*	4-5	0-0	3-6	1	5	6	4	11	0	0	1	0	26
23 Arella Guirantes	*	6-16	1-5	1-2	0	3	3	1	14	2	3	0	1	36
10 Grayson Bright		0-0	0-0	0-2	1	0	1	0	0	1	0	1	1	10
20 Brittany Brewer		2-4	0-0	1-2	3	1	4	3	5	0	4	1	0	17
32 Dayo Olabode		1-2	1-1	1-2	1	2	0	0	4	0	1	0	0	13
42 Ionna McKenzie		0-0	0-0	0-0	3	5	8	0	U	0	0	0	0	3
Team Totals		21-52	6-19	8-16	10	23	33	12	56	8	15	3	5	200
FG % 1st Half: 10-26 38.5%	2nr	21-32 half: 11			ne: 2			12	20	۰	15	3	-	200 leadhall
3FG % 1st Half: 2-7 28.6%	2nd	half: 4	12 33.3	3% Gan	ne:			.6%						ebounds
FT % 1st Half: 1-4 25.0%	2nd	half: 7	12 58.3	3% Gan	ne:	8-16	50	0.0%						5
#21/22 Miami 74 • 5-1			3-Ptr											
		Total		l		oun							ا	
** Player				FT-FTA					TP		TO			Min
oo Keyanna Harris	*	2-5	0-1	0-1	2	3	5	2	4	1	3	0	1	23
03 Jessica Thomas	*	3-12 5-12	0-7	4-6	6	4	10	0	10	4	1 2	0	0	37 27
20 Keyona Hayes				2-2			4	1		3			2	
23 Adrienne Motley		6-11	2-4 0-0	0-0	1 4	4	8	2	14	1	0	3	0	33 26
30 Erykah Davenport	*	4-6 8-13		0-0	0	1	1	1	22	0	1	0	1	20
01 Laura Cornelius 04 Shaneese Bailey		1-2	6-10 0-1	0-0	1	3	4	1	22	0	1	0	0	12
os Nigia Greene		0-2	0-1	0-0	0	0	0	U	0	0	1	0	0	10
12 Sarah Mortensen		0-2	0-2	0-0	0	0	0	0	0	0	0	0	0	10
21 Fmese Hof		1-3	0-0	0-0	1	1	2	2	2	0	0	1	0	6
25 Khaila Prather		0-0	0-0	0-0	0	0	0	0	0	0	0	0	0	3
Team		0-0	0-0	0-0	0	2	2	0		0		0		,
Totals		30-66	8-25	6-9	15	24	39	12	74	12	9	6	6	200
					123	24	22	12	/	12	,	0	0	200
FG % 1st Half: 14-32 43.8%		half: 16			ne: 3	10-66 R-25		.5%						Deadball
3FG % 1st Half: 3-11 27.3% FT % 1st Half: 0-1 0.0%		half: 5	14 35.7 -8 75.0			6-9		7%					н	epounas 1
				on Gall	nu .	0 9	00							
Officials: Billy Smith, Carla Fount														
Technical fouls: Texas Tech-None Attendance: 722	. #2	1/22 Miar	ni-Keyona	Hayes.										
ALLEHUATICE. 722														
Score by periods	st	2nd 3rd	4th	Total				In	0		2nd	Fa		
Texas Tech	9	14 20	13	56		Point	s	Paint	T/		hance			Bench
#21/22 Miami	13	18 19	24	74		UTTU		22 30	1		12 13	1		9 26
-	_												-	
ast FG - TTU 4th-00:42, UM 4th-01: argest lead - TTU by 1 3rd-06:17. U	00.										2 time			
												imes		

#1	8/16 Miami 94 • 6-1	ı												
	.,		Total	3-Ptr		Reb	ounds							
	Player		FG-FG	FG-FGA	FT-FTA	Off I	Def To	t PF	TP	A	TO	Blk	StI	Min
00	Keyanna Harris	f	3-8	2-2	0-0	1		5 1	8	1	1	0	0	23
20	Keyona Hayes	f	9-14	1-1	4-7	1	5	5 4	23	1	2	0	0	35
30	Erykah Davenport	f	5-7	0-0	0-0	3	7 1	5 0	10	0	0	0	0	32
03	Jessica Thomas	q	4-8	1-1	7-8	0	3	3 2	16	5	1	0	1	42
23	Adrienne Motley	9	1-11	0-4	6-6	0	1	1 2	8	8	2	0	0	28
01	Laura Cornelius		3-7	1-3	4-6	1	4	5 4	11	3	1	0	1	31
04	Shaneese Bailey		1-1	0-0	2-2	0	0	0 2	4	0	1	0	1	7
05	Nigia Greene		3-7	2-4	1-2	1	1	2 0	9	0	0	0	2	17
21	Emese Hof		2-4	0-0	1-1	2		3 3	5	0	2	0	0	9
25	Khaila Prather		0-0	0-0	0-0	0	0	0 1	0	0	2	0	0	1
	Team					1	3 .	4	_		1			
	Totals		31-67	7-15	25-32	10	30 4	0 24	94	18	13	0	5	225
3FC FT	5 % 1st Half: 13-33 39.4% 5 % 1st Half: 3-6 50.0% 6 % 1st Half: 12-14 85.7% 0/10 Ohio State 89 •	6 2nd	d half:	6-31 51. 3-8 37. 8-12 66.	5% OT:	2-3 1-1 5-6	66.1 10 83.3	0.0	ame: ame: ame:	7-1	5 4	6.7%	b R	
3F0 F1 #9	5 % 1st Half: 3-6 50.0% ↑ % 1st Half: 12-14 85.7% 1/10 Ohio State 89 •	6 2nd	d half: d half: Total	3-8 37. 3-12 66.	5% OT: 7% OT:	1-1 5-6 Reb	10 83.3 ounds	0.0 G	ame:	7-1 25-	5 4 32 7	16.7% 18.1%	b R	ebouni 4
3F0 F1 #9	5 % 1st Half: 3-6 50.0% F % 1st Half: 12-14 85.7%	5 2nd	d half: d half: Total	3-8 37. 8-12 66. 3-Ptr	5% OT: 7% OT:	1-1 5-6 Reb	10 83.: ounds	0.0 G	iame:	7-1 25-	5 4 32 7	16.7% '8.1% Blk	b R	ebouni
3F0 F1 #9	5 % 1st Half: 3-6 50.0% F % 1st Half: 12-14 85.7% D/10 Ohio State 89 •	6 2nd	t half: t half: Total	3-8 37. 8-12 66. 3-Ptr	5% OT: 7% OT: FT-FTA	1-1 5-6 Reb	10 83.: ounds	0.0 C	ame: iame:	7-1 25-	5 4 32 7	16.7% 18.1%	Sti	ebouni 4 Min
#9 #8 22	5 % 1st Half: 3-6 50.0% 6 % 1st Half: 12-14 85.7% 1/10 Ohio State 89 • Player Alexa Hart	5-3	Total	3-8 37. 8-12 66. 3-Ptr A FG-FGA 0-0	5% OT: 7% OT: FT-FTA 1-3	1-1 5-6 Reb Off I	ounds Def To 3	0.0 C	TP	7-1 25-	5 4 32 7	16.7% '8.1% Blk 3	Stl 0	Min 33
3FC FT	3 % 1st Half: 3-6 50.0% 1 % 1st Half: 12-14 85.7% 10 Ohio State 89 ● Player Alexa Hart Shayla Cooper	5-3 f f	Total FG-FG 5-6 6-11	3-8 37.: 8-12 66. 3-Ptr A FG-FGA 0-0 1-4	5% OT: 7% OT: FT-FTA 1-3 4-6	1-1 5-6 Reb Off I	10 83.3 ounds Def To 3 7 1 4	t PF 5 2 1 4	TP 11 17	7-1 25-: A 1	TO 0 8	8.1% Blk 3	Stl 0	Min 33
#9 #2 22 32 03	3 % 1st Half: 3-6 50.0% 1 % 1st Half: 12-14 85.7% 1/10 Ohio State 89 ● Player Alexa Hart Shayla Cooper Kelsey Mitchell	5-3 f f g	Total FG-FG 5-6 6-11 9-21	3-8 37. 8-12 66. 3-Ptr A FG-FGA 0-0 1-4 5-11	FT-FTA 1-3 4-6 6-7	1-1 5-6 Reb Off I 2 4	10 83.3 ounds Def To 3 7 1 4	t PF 5 2 1 4 4 4	TP 11 17 29	7-1 25-1 A 1 3	TO 0 8 5	Blk 0 0	Stl 0 1	Min 33 30 45 32
#9 #9 22 32 03 04 20	3 % 1st Half: 3-6 50.0% 7 % 1st Half: 12-14 85.7% // 10 Ohio State 89 ● Player Alexa Hart Shayla Cooper Kelsey Mitchell Sierra Calhoun	5-3 f f	Total FG-FG 5-6 6-11 9-21 3-13	3-8 37. 8-12 66. 3-Ptr A FG-FGA 0-0 1-4 5-11 1-7	FT-FTA 1-3 4-6 6-7 1-2	1-1 5-6 Reb Off I 2 4 0	00 83.3 00 00 00 00 00 00 00 00 00 00 00 00 00	0.0 cs PF 5 2 1 4 4 4 3 1	TP 11 17 29 8	7-1 25-1 A 1 3 2	TO 0 8 5 0	Blk 3 0	Stl 0 1 1 0	Min 33 30 45 32
#9 #8 22 32 03 04 20 00	3 % 1st Half: 3-6 50.0% 5 % 1st Half: 12-14 85.7% 1/10 Ohio State 89 • Player Alexa Hart Shayla Cooper Kelsey Mitchell Siera Calhoun Asia Doss	5-3 f f g	Total FG-FG 5-6 6-11 9-21 3-13	3-8 37.1 8-12 66.1 3-Ptr A FG-FGA 0-0 1-4 5-11 1-7 0-3	FT-FTA 1-3 4-6 6-7 1-2 2-2	1-1 5-6 Reb Off I 2 4 0 2	10 83.: ounds Def To 3 7 1 4 1 4 3	0.0 C 8% C 5 2 1 4 4 4 3 1 5 5	TP 11 17 29 8 4	7-1 25-: A 1 3 2 0 2	TO 0 8 5 0 1	Blk 3 0 0	Stl 0 1 1 0 0 0	Min 33 30 45 32
#9 #9 22 32 03 04 20 00 23	3 % 1st Half: 3-6 50.0% fr % 1st Half: 12-14 85.7% //10 Ohio State 89 ● Player Alexa Hart Shayla Cooper Kelsey Mitchell Sierra Calhoun Asia Doss Tori Mccoy	5-3 f f g	Total FG-FG 5-6 6-11 9-21 3-13 1-6 2-2	3-8 37.1 8-12 66.1 3-Ptr A FG-FGA 0-0 1-4 5-11 1-7 0-3 0-0	FT-FTA 1-3 4-6 6-7 1-2 2-2 1-2	1-1 5-6 Off I 2 4 0 2 1	10 83.: ounds Def To 3 7 1 4 1 4 3	0.0 C 8% C 5 2 1 4 4 4 3 1 5 5 4 3	TP 11 17 29 8 4 5	A 1 3 2 0 2	TO 0 8 5 0 1 1	Blk 3 0 0 0	Stl 0 1 1 0 0 0 0	Min 33 30 45 32 40 14
#9 #9 22 32 03 04 20 00 23	3 % 1st Half: 3-6 50.0% (* % 1st Half: 12-14 85.7% * * * * * * * * * * * * * * * * * * *	5-3 f f g	Total FG-FG 5-6 6-11 9-21 3-13 1-6 2-2 5-8	3-8 37. 8-12 66. 3-Ptr A FG-FGA 0-0 1-4 5-11 1-7 0-3 0-0 1-3	5% OT: 7% OT: FT-FTA 1-3 4-6 6-7 1-2 2-2 1-2 0-0 0-5	1-1 5-6 Off I 2 4 0 2 1 1 0 1	10 83.3 ounds Def To 3 7 1 4 1 4 3 1 4	0.0 C 8% C 5 2 1 4 4 4 3 1 5 5 4 3 1 2	TP 11 17 29 8 4 5 11	A 1 3 2 0 2 0	TO 0 8 5 0 1 1 1	Blk 3 0 0 0 1	Stl 0 1 1 0 0 0 0 0	Min 33 30 45 32 40 14
#9 #9 22 32 03 04 20 00 23	3% 1st Half: 3-6 50,00 % 1st Half: 12-14 85.7% //10 Ohio State 89 ● Player Alexa Hart Shayla Cooper Kelsey Mitchell Sierra Callhoun Asia Doss Tori Mccoy Kiara Lewis Makayla Waterman	5-3 f f g	Total FG-FG 5-6 6-11 9-21 3-13 1-6 2-2 5-8	3-8 37. 8-12 66. 3-Ptr A FG-FGA 0-0 1-4 5-11 1-7 0-3 0-0 1-3 0-0	FT-FTA 1-3 4-6 6-7 1-2 2-2 1-2 0-0	1-1 5-6 Reb Off I 2 4 0 2 1 1 0 1	10 83.: ounds Def To 3 7 1 4 1 4 3 1 4 2	0.0 C PF 5 2 1 4 4 4 3 1 5 5 4 3 1 2 5 2	TP 11 17 29 8 4 5 11	7-1 25-1 3 2 0 2 0 1	TO 0 8 5 0 1 1 1 1 1	Blk 3 0 0 0 1	Stl 0 1 1 0 0 0 0 0	Min 33 30 45 32 40 14 16 15
#9 #9 22 32 03 04 20 00 23 24	3% ist Half: 3-6 50.00 7,10 Ohio State 89 ● Player Alexa Hart Shayla Cooper Kelsey Mitchell Sierra Calhoun Asia Doss Tori Mccoy Kiara Lewis Makayla Waterman Team Totals	5-3 f f g g	Total FG-FG. 5-6 6-11 9-21 3-13 1-6 2-2 5-8 2-2 33-69	3-8 37.3-12 66. 3-Ptr A FG-FGA 0-0 1-4 5-11 1-7 0-3 0-0 1-3 0-0 8-28	5% OT: 7% OT: 1-3 4-6 6-7 1-2 2-2 1-2 0-0 0-5	1-1 5-6 Off I 2 4 0 2 1 1 0 1 1	0 0 0 0 0 0 0 0 0 0 0 0 0 0 0 0 0 0 0	0.0 cs PF 5 2 1 4 4 4 3 1 5 5 4 3 1 2 2 3 3 1 2 3	TP 11 17 29 8 4 5 11 4 89	7-1 25-1 3 2 0 2 0 1 0	TO 0 8 5 0 1 1 1 1 1 1 7	Blk 3 0 0 0 1 0 1	Stl 0 1 1 0 0 0 0 0 0 0 0 0 0 0 0 0 0 0 0	Min 333 30 45 32 40 14 16 15
#9 #9 22 32 03 04 20 00 23 24	5% ist Half: 3-6 50.00 7, 1st Half: 12-16 85.79 7/10 Ohio State 89 ● Player Alexa Hart Shayla Cooper Kelsey Mitchell Sierra Calhoun Asia Doss Tori Mccoy Kiara Lewis Makayla Waterman Team	5-3 f f g g	Total FG-FG. 5-6 6-11 9-21 3-13 1-6 2-2 5-8 2-2 33-69	3-8 37 3-Ptr A FG-FGA 0-0 1-4 5-11 1-7 0-3 0-0 1-3 0-0 18-28 (1-28 75.)	5% OT: 7% OT: FT-FTA 1-3 4-6 6-7 1-2 2-2 1-2 0-0 0-5 15-27	1-1 5-6 Off I 2 4 0 2 1 1 0 1	10 83.: ounds Def To 3 7 1 4 1 4 3 1 4 2 29 4	0.0 C	TP 11 17 29 8 4 5 11 4 89 same:	7-1 25-1 3 2 0 2 0 1 0 9	TO 0 8 5 0 1 1 1 1 1 1 1 1 1 7 59 4 8 8 2	Blk 3 0 0 0 1 5 17.8%	Stl 0 1 1 1 0 0 0 0 0 0 0 0 0 0 0 0 0 0 0	Min 333 30 45 32 40 14 16 15 225 Deadba
#9 #9 22 32 03 04 20 00 23 24	5% ist Half: 3-6 50.00 % ist Half: 12-14 85.7% // 10 Ohio State 89 ● Player Alexa Hart Shayla Cooper Kelsey Mitchell Sierra Calhoun Asia Doss Tori Mccoy Kiara Lewis Makayla Waterman Team Team 5% ist Half: 10-31 32.3% ist Half: 1-13 7.7%	6 2nd 6 2nd 5-3 f f g g g	Total FG-FG. 5-6 6-11 9-21 3-13 1-6 2-2 5-8 2-2 33-69 1 half: 2 half:	3-8 37 3-Ptr A FG-FGA 0-0 1-4 5-11 1-7 0-3 0-0 1-3 0-0 18-28 (1-28 75.)	5% OT: 7% OT: 1-3 4-6 6-7 1-2 2-2 1-2 0-0 0-5 15-27	1-1 5-6 Reb Off 2 4 0 2 1 1 0 1 1 1 2 2-10 1-5	10 83.: ounds Def To 3 7 1 4 1 4 3 1 4 2 29 4	0.0 C	TP 11 17 29 8 4 5 11 4 89	7-1 25-1 3 2 0 2 0 1 0 9	TO 0 8 5 0 1 1 1 1 1 1 1 1 1 7 59 4 8 8 2	Blk 3 0 0 0 1 5 17.8%	Stl 0 1 1 1 0 0 0 0 0 0 0 0 0 0 0 0 0 0 0	Min 33 30 45 32 40 14 16 15
#9 #9 22 32 03 04 20 00 23 24	1% ist Half: 3-6 50.0% (iv. ist Half: 12-16 85.7% (iv. ist Half: 12-13 7.7% (iv. ist Half: 12-14 64.3% (iv. ist Half: 12-16 85.7% (iv. iv. ist Half: 12-16 85.7% (iv. iv. ist Half: 12-16 85.7% (iv. iv. iv. iv. iv. iv. iv. iv. iv. iv.	5-3 f f g g g g g	Total FG-FG. 5-6 6-11 9-21 3-13 1-6 2-2 33-69 1 half:	3-8 37 3-Ptr A FG-FGA 0-0 1-4 5-11 1-7 0-3 0-0 1-3	5% OT: 7% OT: 1-3 4-6 6-7 1-2 2-2 1-2 0-0 0-5 15-27	1-1 5-6 Reb Off 2 4 0 2 1 1 0 1 1 1 2 2-10 1-5	10 83.: ounds Def To 3 7 1 4 1 4 3 1 4 2 29 4	0.0 C	TP 11 17 29 8 4 5 11 4 89 same:	7-1 25-1 3 2 0 2 0 1 0 9	TO 0 8 5 0 1 1 1 1 1 1 1 1 1 7 59 4 8 8 2	Blk 3 0 0 0 1 5 17.8%	Stl 0 1 1 1 0 0 0 0 0 0 0 0 0 0 0 0 0 0 0	Min 333 30 45 32 40 14 16 15
#9 #9 22 32 03 04 20 00 23 24	5% ist Half: 3-6 50.00 % ist Half: 12-14 85.7% // 10 Ohio State 89 ● Player Alexa Hart Shayla Cooper Kelsey Mitchell Sierra Calhoun Asia Doss Tori Mccoy Kiara Lewis Makayla Waterman Team Team 5% ist Half: 10-31 32.3% ist Half: 1-13 7.7%	f f g g g g g	Total FG-FG 5-6 6-11 9-21 3-13 1-6 2-2 5-8 2-2 33-69 1 half: i half: in half: in a Cruse	3-8 37.3 3-12 66. 3-Ptr 66. 3-Ptr 7 66. 1-4 5-11 1-7 0-3 0-0 1-3 0-	5% OT: 7% OT: FT-FTA 1-3 4-6 6-7 1-2 2-2 1-2 0-0 0-5 15-27 0% OT: 0% OT:	1-1 5-6 Reb Off 2 4 0 2 1 1 0 1 1 1 2 2-10 1-5	10 83.: ounds Def To 3 7 1 4 1 4 3 1 4 2 29 4	0.0 C	TP 11 17 29 8 4 5 11 4 89 same:	7-1 25-1 3 2 0 2 0 1 0 9	TO 0 8 5 0 1 1 1 1 1 1 1 1 1 7 59 4 8 8 2	Blk 3 0 0 0 1 5 17.8%	Stl 0 1 1 1 0 0 0 0 0 0 0 0 0 0 0 0 0 0 0	Min 333 30 45 32 40 14 16 15
#9 #9 22 32 03 04 20 00 23 24 FG 3FG FI	i % ist Half: 3-6 50.0% // 10 Ohio State 89 ◆ Player Player Alexa Hart Shayla Cooper Kelsey Mitchell Sierra Calhoun Asia Doss Tori Mccov Makayla Waterman Team Team Sie ist Half: 10-31 32.3% % ist Half: 10-31 32.7% % ist Half: 10-31 32.7%	f f g g g g g	Total FG-FG 5-6 6-11 9-21 3-13 1-6 2-2 5-8 2-2 33-69 1 half: i half: in half: in a Cruse	3-8 37.3 3-12 66. 3-Ptr 66. 3-Ptr 7 66. 1-4 5-11 1-7 0-3 0-0 1-3 0-	5% OT: 7% OT: FT-FTA 1-3 4-6 6-7 1-2 2-2 1-2 0-0 0-5 15-27 0% OT: 0% OT:	1-1 5-6 Reb Off 2 4 0 2 1 1 0 1 1 1 2 2-10 1-5	10 83.: ounds Def To 3 7 1 4 1 4 3 1 4 2 29 4	0.0 C	TP 11 17 29 8 4 5 11 4 89 same:	7-1 25-1 3 2 0 2 0 1 0 9	TO 0 8 5 0 1 1 1 1 1 1 1 1 1 7 59 4 8 8 2	Blk 3 0 0 0 1 5 17.8%	Stl 0 1 1 1 0 0 0 0 0 0 0 0 0 0 0 0 0 0 0	Min 333 30 45 32 40 14 16 15
#9 #9 22 32 03 04 20 00 23 24 FG 3FG FI Offici Atte	"% 1st Hair: 3-6 50/4 65/7 % 1st Hair: 1-214	5-3 f f g g g g g	Total FG-FG. 5-6 6-11 9-21 3-13 1-6 2-2 33-69 1 half: if	3-8 37.3 3-12 66. 3-Ptr A FG-FGA 0-0 1-4 5-11 1-7 0-3 0-0 1-3 0-0 1-3 0-0 1-3 0-0 1-3 0-0 1-3 0-0 8-28 11-28 75.5-10 60.5-13 46.	5% OT: 7% OT: 7% OT: 7% OT: 01: 02: 02: 02: 02: 02: 02: 02: 02: 02: 02	1-1 5-6 Reb Off 1 2 4 0 2 1 1 0 1 1 1 1 2 2 2 1 0 1 1 1 1 2 0 0 0 0	10 83.: ounds Def To 3 7 1 4 1 4 3 1 4 2 29 4	tt PF 5 2 1 4 4 4 4 4 4 5 3 1 1 2 2 5 5 2 2 3 3 1 1 2 3 3 1 1 2 3 3 5 6 6 6 6 6 6 6 6 6 6 6 6 6 6 6 6 6	TP 11 17 29 8 4 5 5 11 4 89 Same:	7-1 25-1 3 2 0 2 0 1 0 9 33-1 8-2 15-1	TO 0 8 5 0 1 1 1 1 1 1 1 1 7 59 4 8 2 2 7 5	Blk 3 0 0 0 1 1 77.8% 17.86% 15.6%	Stl 0 1 1 0 0 0 0 0 0 0 0 0 0 0 0 0 0 0 0	Min 333 30 45 32 40 14 16 15
#9 #9 22 32 03 04 20 00 23 24 FG Tedi Atte	1% is their: 3-6 50.7% is their: 1-21 45.00% is their 1-21 45.00% is	f f g g g g g	Total FG-FG. 5-6 6-11 9-21 3-13 1-6 2-2 33-69 1 half: if	3-8 37.3 3-12 66. 3-Ptr A FG-FGA 0-0 1-4 5-11 1-7 0-3 0-0 1-3 0-0 8-28 75.5-10 60.5-13 46	5% OT: 7% OT: FT-FTA 1-3 4-6 6-7 1-2 2-2 1-2 0-0 0-5 15-27 0% OT: 0% OT:	1-1 5-6 Reb Off 2 4 0 2 1 1 1 0 1 1 1 1-5 0-0	10 83.: ounds Def To 3 7 1 4 1 4 3 1 4 2 29 4	0.0 C	TP 11 17 29 8 4 5 5 11 4 89 8 6 8 6 8 6 8 6 8 6 8 6 8 6 8 6 8 6	7-1 25-1 1 3 2 0 2 0 1 0 9 33-1 8-2 15-1	TO 0 8 5 0 1 1 1 1 1 1 1 7 559 4 2 27 5	Blk 3 0 0 0 1 5 17.8%	Stl 0 1 1 0 0 0 0 0 0 0 0 0 0 0 0 0 0 0 0	Min 333 30 45 32 40 14 16 15

Official Basketball Box Sco Old Dominion vs #18/16 M		me Tota	als Fi	nal St	tatisti	ics						
12/04/16 2:02 p.m. at Cor		s, Fla.	(Watsc	o Cen	ter)							
Old Dominion 56 • 3-3												
014 2011111011 30 - 3 3	Total	3-Ptr		Reho	unds							
** Player	FG-FGA	FG-FGA	FT-FTA	Off De	ef Tot	PF	TP	A	то	Blk	StI	Min
01 Manaya Jones	4-10	0-0	1-4	3	6 9	3	9	0	2	1	1	30
02 Makayla Timmons		0-2	0-0		1 1	3	2	2	5	0	0	21
25 Jennie Simms		3-5	5-6		4 5	4	24	3	4	0	3	37
30 Ashley Jackson		0-1	2-2		3 3	3	4	1	1	1	0	16
40 Destinee Young		0-0	0-1		0 13	4	12	3	3	1	1 2	36
00 Rhaven Kemp	0-2	0-1	0-0		1 1	0	0	0	0	0	0	16
	1-4	1-2	2-4		0 0	2	5	0	1	0	1	22
os Gianna Smith Annika Holonainen	0-0	0-0	0-0		0 0	0	0	0	0	0	0	0+
20 Kevana Brown	0-0	0-0	0-0		0 0	0	0	0	0	0	0	8
34 Odegua Olgbokie	0-2	0-2	0-0		1 1	1	0	0	0	0	0	9
Team	0.1				3 5	-			1		ĭ	_
Totals	21-55	4-13	10-19	10 2	9 39	21	56	12	22	3	8	200
FG % 1st Half: 9-28 32 1% 2s		-27 44 4				2%						
	d half: 12	-6 33 3		ne: 21-		8%						ebounds
		-11 45.5		ne: 10-								4
#18/16 Miami 66 • 7-1												
	Total	3-Ptr		Reho								
							- 1					
** Player			FT-FTA	Off D	ef Tot		TP		то			Min
00 Keyanna Harris	0-5	0-2	2-2	Off De	ef Tot	1	2	3	1	0	2	23
00 Keyanna Harris 03 Jessica Thomas	0-5 6-12	0-2 2-4	2-2 7-10	Off De 2 0	ef Tot 1 3 3 3	1	21	3	1 4	0	2	23 34
00 Keyanna Harris 03 Jessica Thomas 20 Keyona Hayes	0-5 6-12 6-12	0-2 2-4 0-1	2-2 7-10 6-7	Off De 2 0 2	ef Tot 1 3 3 3 5 7	1 3 3	2 21 18	3 5 2	4 2	0 0 1	2 3 1	23 34 28
00 Keyanna Harris 03 Jessica Thomas 20 Keyona Hayes 23 Adrienne Motley	0-5 6-12 6-12 1-6	0-2 2-4 0-1 0-1	2-2 7-10 6-7 0-0	Off De 2 0 2	ef Tot 1 3 3 3 5 7 1 2	1 3 3	2 21 18 2	3 5 2 2	1 4 2	0 0 1	2 3 1 0	23 34 28 23
00 Keyanna Harris 03 Jessica Thomas 20 Keyona Hayes 23 Adrienne Motley 30 Erykah Davenport	0-5 6-12 6-12 1-6 4-8	0-2 2-4 0-1 0-1 0-0	2-2 7-10 6-7 0-0 0-2	0 0 2 1 1 1	1 3 3 3 5 7 1 2 4 5	1 3 3 3 3	2 21 18 2 8	3 5 2 2 0	1 4 2 1 0	0 0 1 0 2	2 3 1 0 5	23 34 28 23 24
00 Keyanna Harris 03 Jessica Thomas 20 Keyona Hayes 23 Adrienne Motley 30 Erykah Davenport 01 Laura Cornelius	0-5 6-12 6-12 1-6 4-8 1-3	0-2 2-4 0-1 0-1 0-0 1-1	2-2 7-10 6-7 0-0 0-2 0-0	2 0 2 1 1	1 3 3 3 5 7 1 2 4 5 0 0	1 3 3 3 3	2 21 18 2 8 3	3 5 2 2 0 0	1 4 2 1 0 3	0 0 1 0 2 0	2 3 1 0 5 2	23 34 28 23 24 22
00 Keyanna Harris 03 Jessica Thomas 06 Keyona Hayes 27 Adrienne Motley 28 Frykah Davenport 10 Laura Cornelius 19 Shaneese Bailey	0-5 6-12 6-12 1-6 4-8 1-3 0-2	0-2 2-4 0-1 0-1 0-0 1-1 0-1	2-2 7-10 6-7 0-0 0-2 0-0 0-0	2 0 2 1 1 0 0	ef Tot 1 3 3 3 5 7 1 2 4 5 0 0 3 3	1 3 3 3 3 1	2 21 18 2 8 3 0	3 5 2 2 0 0	1 4 2 1 0 3	0 0 1 0 2 0	2 3 1 0 5 2	23 34 28 23 24 22 9
00 Keyanna Harris 03 Jessica Thomas 05 Keyona Hayes 26 Adrienne Motley 27 Adrienne Motley 28 Erykah Davenport 01 Laura Cornelius 04 Shaneese Balley 05 Nigja Greene	0-5 6-12 6-12 1-6 4-8 1-3 0-2 3-3	0-2 2-4 0-1 0-1 0-0 1-1 0-1 1-1	2-2 7-10 6-7 0-0 0-2 0-0 0-0 2-2	2 0 2 1 1 0 0	ef Tot 1 3 3 3 5 7 1 2 4 5 0 0 3 3 2 2	1 3 3 3 3 1 0	2 21 18 2 8 3 0	3 5 2 2 0 0 0	1 4 2 1 0 3 1	0 0 1 0 2 0 0	2 3 1 0 5 2 0	23 34 28 23 24 22 9
00 Keyanna Harris 03 Jessica Thomas 05 Jessica Thomas 06 Keyona Hayes 26 Adrienne Motley 27 Erykah Davenport 08 Laura Cornelius 09 Shaneese Bailey	0-5 6-12 6-12 1-6 4-8 1-3 0-2	0-2 2-4 0-1 0-1 0-0 1-1 0-1	2-2 7-10 6-7 0-0 0-2 0-0 0-0	0 0 2 1 1 0 0 0 0 0 0 0	ef Tot 1 3 3 3 5 7 1 2 4 5 0 0 3 3	1 3 3 3 3 1	2 21 18 2 8 3 0	3 5 2 2 0 0	1 4 2 1 0 3	0 0 1 0 2 0	2 3 1 0 5 2	23 34 28 23 24 22 9
00 Keyanna Harris 103 Jessica Thomas 20 Keyona Hayes 21 Adrienne Motley 22 Adrienne Motley 23 Erykah Davenport 25 Laura Cornelius 26 Shaneese Bailey 26 Nigla Greene 27 Sarah Mortensen	0-5 6-12 6-12 1-6 4-8 1-3 0-2 3-3 0-0	0-2 2-4 0-1 0-1 0-0 1-1 0-1 1-1 0-0	2-2 7-10 6-7 0-0 0-2 0-0 0-0 2-2 0-0	0 0 2 1 1 0 0 0 0 0 2 2	ef Tot 1 3 3 3 3 5 7 1 2 4 5 0 0 3 3 2 2 0 0	1 3 3 3 3 1 0 1	2 21 18 2 8 3 0 9	3 5 2 2 0 0 0 0	1 4 2 1 0 3 1 1	0 0 1 0 2 0 0 0	2 3 1 0 5 2 0 1	23 34 28 23 24 22 9 17
00 Keyanna Harris 103 Jessica Thomas 104 Keyona Hayes 105 Keyona Hayes 106 Keyona Hayes 107 Kadrienne Mottey 107 Laura Cornellius 108 Kanesse Bailey 108 Nigia Greene 109 Sarah Mortensen 110 Sarah Mortensen 1110 Keyanna	0-5 6-12 6-12 1-6 4-8 1-3 0-2 3-3 0-0 1-6	0-2 2-4 0-1 0-1 0-0 1-1 0-1 1-1 0-0 0-0	2-2 7-10 6-7 0-0 0-2 0-0 0-0 2-2 0-0 1-2	Off De 2 0 2 1 1 0 0 0 0 0 0 2 0 0 0 0 0 0 0 0	ef Tot 1 3 3 3 5 7 1 2 4 5 0 0 3 3 2 2 0 0 4 6	1 3 3 3 3 1 0 1 0 2	2 21 18 2 8 3 0 9 0 3	3 5 2 2 0 0 0 0 0	1 4 2 1 0 3 1 1 0 1	0 0 1 0 2 0 0 0 0	2 3 1 0 5 2 0 1 0	23 34 28 23 24 22 9 17 2
oo Keyanna Harris 3 Jessica Thomas 20 Keyona Hayes 21 Adrienne Mottey 50 Erykah Davenport 61 Laura Cornelius 65 Niglia Greene 71 Sarah Mortensen 72 Emese Hof 72 Khalla Prather	0-5 6-12 6-12 1-6 4-8 1-3 0-2 3-3 0-0 1-6	0-2 2-4 0-1 0-1 0-0 1-1 0-1 1-1 0-0 0-0	2-2 7-10 6-7 0-0 0-2 0-0 0-0 2-2 0-0 1-2	Off De 2 0 2 1 1 0 0 0 0 0 2 0 0 0 0 0 0 0 0 0	ef Tot 1 3 3 3 5 7 1 2 4 5 0 0 3 3 2 2 0 0 4 6 0 0	1 3 3 3 3 1 0 1 0 2	2 21 18 2 8 3 0 9 0 3	3 5 2 2 0 0 0 0 0	1 4 2 1 0 3 1 1 0	0 0 1 0 2 0 0 0 0	2 3 1 0 5 2 0 1 0	23 34 28 23 24 22 9 17 2
oo Keyanna Harris oo Jessica Thomas oo Keyona Hayes oo Adrienne Modey oo Erykah Davenport oo Laura Comelius oo Shaneese Balley oo Nigia Greene Sarah Mortensen Ernese Hof Khalla Prather Team Totals	0-5 6-12 6-12 1-6 4-8 1-3 0-2 3-3 0-0 1-6 0-1	0-2 2-4 0-1 0-1 0-0 1-1 0-1 1-1 0-0 0-0 0-0	2-2 7-10 6-7 0-0 0-2 0-0 0-0 2-2 0-0 1-2 0-0	Off De 2 2 1 1 1 0 0 0 0 0 2 2 0 0 0 8 2	ef Tot 1 3 3 3 5 7 1 2 4 5 0 0 3 3 3 2 2 0 0 4 6 6 9 37	1 3 3 3 3 1 0 1 0 2 1	2 21 18 2 8 3 0 9 0 3 0	3 5 2 2 0 0 0 0 0	1 4 2 1 0 3 1 1 0 1	0 0 1 0 2 0 0 0 0 0	2 3 1 0 5 2 0 1 0 0 1	23 34 28 23 24 22 9 17 2 15 3
00 Keyanna Harris 01 Jessica Thomas 02 Keyona Hayes 03 Adrienne Motley 03 Erykah Davenport 04 Laura Cornelius 04 Shaneses Balley 05 Shaneses Balley 05 Niglia Grean 05 Niglia Grean 07 Shaneses 07 Shaneses 08 Niglia Grean 08 Niglia Shaneses 08 Niglia Grean 08 Niglia Shaneses 08 Niglia Grean 08 Niglia Shaneses 08	0-5 6-12 6-12 1-6 4-8 1-3 0-2 3-3 0-0 1-6 0-1 22-58	0-2 2-4 0-1 0-1 0-0 1-1 0-0 1-1 0-0 0-0 0-0 4-11	2-2 7-10 6-7 0-0 0-2 0-0 0-0 2-2 0-0 1-2 0-0	Off De 2 0 2 1 1 0 0 0 0 0 2 0 0 0 0 0 0 0 0 0	ef Tot 1 3 3 3 5 7 1 2 4 5 0 0 3 3 2 2 0 0 4 6 0 0 6 6 9 37 11 36	1 3 3 3 3 1 0 1 0 2 1	2 21 18 2 8 3 0 9 0 3 0	3 5 2 2 0 0 0 0 0	1 4 2 1 0 3 1 1 0 1	0 0 1 0 2 0 0 0 0 0	2 3 1 0 5 2 0 1 0 0 1	23 34 28 23 24 22 9 17 2 15 3
00 Keyanna Harris 01 Jessica Thomas 02 Keyona Hayes 03 Adrienne Motley 03 Erykah Davenport 04 Laura Cornelius 04 Shaneses Balley 05 Shaneses Balley 05 Niglia Grean 05 Niglia Grean 07 Shaneses 07 Shaneses 08 Niglia Grean 08 Niglia Shaneses 08 Niglia Grean 08 Niglia Shaneses 08 Niglia Grean 08 Niglia Shaneses 08	0-5 6-12 6-12 1-6 4-8 1-3 0-2 3-3 0-0 1-6 0-1 22-58	0-2 2-4 0-1 0-1 0-0 1-1 0-0 1-1 0-0 0-0 0-0 4-11	2-2 7-10 6-7 0-0 0-2 0-0 0-0 2-2 0-0 1-2 0-0	Off De 2 0 2 1 1 0 0 0 0 0 2 0 0 0 8 2 2 ne: 22-	ef Tot 1 3 3 3 5 7 1 2 4 5 0 0 3 3 2 2 0 0 4 6 0 0 6 6 9 37 	1 3 3 3 3 1 0 1 0 2 1	2 21 18 2 8 3 0 9 0 3 0	3 5 2 2 0 0 0 0 0	1 4 2 1 0 3 1 1 0 1	0 0 1 0 2 0 0 0 0 0	2 3 1 0 5 2 0 1 0 0 1	23 34 28 23 24 22 9 17 2 15 3
00 Keyanna Harris 01 Jessica Thomas 03 Keyona Hayes 03 Adrienne Motles 04 Adrienne Motles 05 Niaples Balley 05 Niglia Greene 12 Emea Hof 12 Emea Hof 12 Emea Hof 15 Adrienne 16 Niglia Hadri: 7-25 28.0% 2 17 Niglia Hadri: 7-25 28.0% 2 17 Niglia Hadri: 8-10 8.0% 20 17 Niglia Hadri: 8-10 8.0% 20 18 Niglia Hadrien Niglia Hadrienne 16 Niglia Hadrien Niglia Hadrienne 17 Niglia Hadrien 16 8.00 00 00 00 18 Niglia Hadrienne 18 Niglia Hadr	0-5 6-12 1-6 4-8 1-3 0-2 3-3 0-0 1-6 0-1 22-58	0-2 2-4 0-1 0-1 0-0 1-1 0-1 1-1 0-0 0-0 0-0 4-11 6-33 45.5 6-7 42.5 6-15 6-6.7	2-2 7-10 6-7 0-0 0-2 0-0 0-0 2-2 0-0 1-2 0-0	Off De 2 0 2 1 1 0 0 0 0 0 2 0 0 0 8 2 2 2 2 2 2 2 2 2 2	ef Tot 1 3 3 3 5 7 1 2 4 5 0 0 3 3 2 2 0 0 4 6 0 0 6 6 9 37 	1 3 3 3 3 1 0 1 0 2 1	2 21 18 2 8 3 0 9 0 3 0	3 5 2 2 0 0 0 0 0	1 4 2 1 0 3 1 1 0 1	0 0 1 0 2 0 0 0 0 0	2 3 1 0 5 2 0 1 0 0 1	23 34 28 23 24 22 9 17 2 15 3
00 Keyanna Harris 01 Jessica Thomas 02 Keyona Hayes 03 Adrienne Motley 03 Erykah Davenport 04 Laura Cornelius 04 Shaneses Balley 05 Shaneses Balley 05 Niglia Grean 05 Niglia Grean 07 Shaneses 07 Shaneses 08 Niglia Grean 08 Niglia Shaneses 08 Niglia Grean 08 Niglia Shaneses 08 Niglia Grean 08 Niglia Shaneses 08	0-5 6-12 1-6 4-8 1-3 0-2 3-3 0-0 1-6 0-1 22-58 dd half: 15 dd half: 3 dd half: 15	0-2 2-4 0-1 0-1 0-0 1-1 0-1 1-1 0-0 0-0 0-0 4-11 5-7 42.5 1-7 42.5 1-7 42.5 1-7 42.5	2-2 7-10 6-7 0-0 0-2 0-0 0-0 2-2 0-0 1-2 0-0 18-25 5% Gar	Off De 2 0 2 1 1 0 0 0 0 0 2 0 0 0 8 2 2 2 2 2 2 2 2 2 2	ef Tot 1 3 3 3 5 7 1 2 4 5 0 0 3 3 2 2 0 0 4 6 0 0 6 6 9 37 	1 3 3 3 3 1 0 1 0 2 1	2 21 18 2 8 3 0 9 0 3 0	3 5 2 2 0 0 0 0 0	1 4 2 1 0 3 1 1 0 1	0 0 1 0 2 0 0 0 0 0	2 3 1 0 5 2 0 1 0 0 1	23 34 28 23 24 22 9 17 2 15 3
00 Keyanna Harris 01 Jessica Thomas 02 Keyona Hayes 03 Adrienne Motley 03 Erykah Davenport 04 Laura Cornelius 04 Shanesse Bailey 05 Shanesse Bailey 05 Shanesse Bailey 05 Shalia Prather 12 Emes Hof 07 Shalia Frather 16 Totals 17 Stat Half: 7-25 28.0% 24 07 Shalia Frather 16 Shalia Frather 16 Shalia Frather 16 Shalia Frather 17 Stat Half: 7-25 28.0% 24 07 Shalia Frather 17 Shalia Frather 18 Shalia Frather 1	0-5 6-12 1-6 4-8 1-3 0-2 3-3 0-0 1-6 0-1 22-58 dd half: 15 dd half: 3 dd half: 15	0-2 2-4 0-1 0-1 0-0 1-1 0-1 1-1 0-0 0-0 0-0 4-11 5-7 42.5 1-7 42.5 1-7 42.5 1-7 42.5	2-2 7-10 6-7 0-0 0-2 0-0 0-0 2-2 0-0 1-2 0-0 18-25 5% Gar	Off De 2 0 2 1 1 0 0 0 0 0 2 0 0 0 8 2 2 2 2 2 2 2 2 2 2	ef Tot 1 3 3 3 5 7 1 2 4 5 0 0 3 3 2 2 0 0 4 6 0 0 6 6 9 37 	1 3 3 3 3 1 0 1 0 2 1	2 21 18 2 8 3 0 9 0 3 0	3 5 2 2 0 0 0 0 0	1 4 2 1 0 3 1 1 0 1	0 0 1 0 2 0 0 0 0 0	2 3 1 0 5 2 0 1 0 0 1	23 34 28 23 24 22 9 17 2 15 3
00 Keyanna Harris 01 Jessica Thomas 02 Keyona Hayes 03 Adriema Bolos 03 Adriema Bolos 04 Adriema Bolos 05 Adriema Bolos 06 Adriema Bolos 06 Adriema Bolos 06 Adriema Bolos 06 Adriema 07 Adriema 07 Adriema 08 Adriema 09 Ad	0-5 6-12 6-12 1-6 4-8 1-3 0-2 3-3 0-0 1-6 0-1 22-58 dd half: 15 dd half: 3 dd half: 4 dd half: 4 ad half: 4 #18/16 M	0-2 2-4 0-1 0-1 0-0 1-1 0-1 1-1 0-0 0-0 0-0 4-11 i-33 45.5 1-7 42.9 1-15 66.3	2-2 7-10 6-7 0-0 0-2 0-0 0-0 2-2 0-0 1-2 0-0 18-25 5% Gar 9% Gar	Off De 2 0 2 1 1 0 0 0 0 0 2 0 0 0 8 2 2 2 2 2 2 2 2 2 2	ef Tot 1 3 3 3 5 7 1 2 4 5 0 0 3 3 2 2 0 0 4 6 0 0 6 6 9 37 	1 3 3 3 3 3 1 0 1 1 0 2 1 1 18 8 9% 4%	2 21 18 2 8 3 0 9 0 3 0	3 5 2 2 0 0 0 0 0 1 0	1 4 2 1 0 3 3 1 1 0 1 1 1	0 0 1 0 2 0 0 0 0 1 0 0 4	2 3 1 0 5 2 0 1 0 0 1 1 15	23 34 28 23 24 22 9 17 2 15 3
00 Keyanna Harris 01 Jessica Thomas 02 Keyona Hayes 03 Adrienne Motley 03 Erykah Davenport 04 Shaneses Balley 05 Niglia Greene 12 Ernese Hof 05 Niglia Greene 12 Ernese Hof 05 Khalla Prather 16 Tean 10 Total 07 Tean 10 Tean	0-5 6-12 6-12 1-6 4-8 1-3 0-2 3-3 0-0 1-6 0-1 22-58 ad half: 15 d half: 3 dd half: 3	0-2 2-4 0-1 0-1 0-1 1-1 0-0 0-0 0-0 0-0 4-11 i-33 45.9 i-7 42.9 i-15 66.7 Merritt liami-Non	2-2 7-10 6-7 0-0 0-2 0-0 0-2 0-0 1-2 0-0 18-25 66 Gar	Off De 2 0 2 1 1 0 0 0 0 0 0 2 0 0 0 8 2 0 0 8 2 0 0 0 8 2 0 0 0 0	ef Tot 1 3 3 3 5 7 1 2 0 0 0 3 3 2 2 0 0 0 4 6 6 6 9 37 	1 3 3 3 3 3 1 0 0 1 1 0 2 1 1 1 8 9%	2 21 18 2 8 3 0 9 0 3 0	3 5 2 2 0 0 0 0 0 0 1 0	1 4 2 1 0 3 1 1 1 0 1 1 1	0 0 1 0 2 0 0 0 0 0 0 1 0 4	2 3 1 0 5 2 0 0 1 1 15	23 34 28 23 24 22 9 17 2 15 3 200 Deadball ebounds 6
00 Keyanna Harris 01 Jessica Thomas 02 Keyona Hayes 03 Adriema Bolos 03 Adriema Bolos 04 Adriema Bolos 05 Adriema Bolos 06 Adriema Bolos 06 Adriema Bolos 06 Adriema Bolos 06 Adriema 07 Adriema 07 Adriema 08 Adriema 09 Ad	0-5 6-12 6-12 1-6 4-8 1-3 0-2 3-3 0-0 1-6 0-1 22-58 dd half: 15 dd half: 3 dd half: 4 dd half: 4 ad half: 4 #18/16 M	0-2 2-4 0-1 0-1 0-0 1-1 0-0 1-1 1-1 0-0 0-0 0-0	2-2 7-10 6-7 0-0 0-2 0-0 0-0 2-2 0-0 1-2 0-0 18-25 5% Gar 9% Gar	Off De 2 0 2 1 1 0 0 0 0 0 0 2 0 0 0 8 2 0 0 8 2 0 0 0 8 2 0 0 0 0	ef Tot 1 3 3 3 3 3 5 7 7 1 4 5 9 0 0 0 3 3 3 3 2 2 2 0 0 4 6 6 6 6 9 37 11 366 5 7 7 2 5 8 37 11 366 5 7 2 5 7 2	1 3 3 3 3 3 1 0 0 1 1 0 2 1 1 1 8 8 9%	2 21 18 2 8 3 0 9 0 3 0	3 5 2 2 0 0 0 0 0 0 1 0	1 4 2 1 0 3 1 1 1 0 1 1 1	0 0 1 0 2 0 0 0 0 0 1 0 4	2 3 1 0 5 2 0 0 1 0 1 1 15 R	23 34 28 23 24 22 9 17 2 15 3 200 beadball ebounds 6

12/06/16 11:00 a.m. a		diami ral Gabl	oc Fla	(Wate		ont.	or۱							
		u. oub.	C3, 11a	(*****			٠.,							
Loyola Chicago 43 • 0-	В	Total	3-Ptr		n - 1	houn								
			S-Ptr FG-FGA	i				PF		١.			1	
Player Ratie Salmon		5-13	n-2	2-4	Off	Def 4	1 ot	PF 1	TP 12	A 1	TO 4	BIK	StI	Min 34
	r	1-3	0-2	0-0	3	4	7	2	2	1	0	0	0	19
33 Lee Williams	f	2-8	2-6	0-0	0	0	0	0	6	0	2	0	1	31
10 Kaitlyn Williams 12 Citiana Negatu	q	1-5	0-0	3-5	1	0	1	0	5	0	4	0	1	31
12 Citiana Negatu 31 Miva Williams	9	0-2	0-0	0-0	0	2	2	0	0	0	1	0	0	11
31 Miya Williams 33 Kianna Mavers	9	0-2	0-2	0-0	0	1	1	0	0	0	0	1	0	3
os Tiara Wallace		3-5	1-1	0-0	0	1	1	2	7	4	2	0	1	19
11 Brandi Segars		1-10	0-1	1-2	1	3	4	1	3	3	2	1	2	28
22 Kiana Coomber		3-6	1-2	1-2	Ô	4	4	1	8	0	4	Ô	õ	24
Team		30			3	4	7	•	_		2		ď	
Totals		16-52	4-14	7-13	8	23	31	7	43	9	21	- 2	5	200
					٠.					-		_		
FG % 1st Half: 8-23 34.89 3FG % 1st Half: 2-7 28.69			-29 27.6 -7 28.6		ne: 1									eadball ebounds
FT % 1st Half: 4-6 66.79			-7 42 9		ne.								10	3
#14/16 Miami 81 • 8-1														
		Total	3-Ptr		Rel	boun	ds .							
* Player		FG-FGA	FG-FGA	FT-FTA	Off	Def		PF	TP	Α	TO	Blk		Min
00 Keyanna Harris	f	2-3	0-1	0-0	0	3	з	2	4	1	0	0	2	18
20 Keyona Hayes	f	2-2	0-0	1-2	1	5	6	2	5	1	0	1	1	18
30 Erykah Davenport	f	5-6	0-0	0-0	5	4	9	2	10	0	1	1	0	14
03 Jessica Thomas	9	2-9	0-5	0-0	0	4	4	0	4	5	2	0	2	26
23 Adrienne Motley	9	5-14	2-7	0-0	1	1	2	0	12	3	1	2	2	26
01 Laura Cornelius		5-8	2-5	1-1	0	0	0	2	13	2	1	0	2	18
		3-5	0-1	1-1			3	0	7	2	1	0	1	16
					0	3								22
os Nigia Greene		5-9	4-8	0-0	1	3	4	1	14	2	1	0	3	
os Nigia Greene 12 Sarah Mortensen		5-9 2-6	4-8 2-4	0-0	1	3	4	1	6	3	1	0	0	12
os Nigia Greene 12 Sarah Mortensen 21 Emese Hof		5-9 2-6 1-5	4-8 2-4 0-0	0-0 0-0 0-0	1 3 2	3 3	4 6 3	3 2	6 2	3 1	3	0	0	12
os Nigia Greene 12 Sarah Mortensen 21 Emese Hof 25 Khaila Prather		5-9 2-6 1-5 0-3	4-8 2-4 0-0 0-0	0-0 0-0 0-0 2-6	1 3 2 3	3 3 1 2	4 6 3 5	1 3 2 1	6 2 2	3 1 0	3	3	0 1 0	12 13 10
os Nigia Greene 12 Sarah Mortensen 12 Emese Hof 13 Khaila Prather 14 Serena-Lynn Geldof		5-9 2-6 1-5	4-8 2-4 0-0	0-0 0-0 0-0	1 3 2 3 0	3 3 1 2 0	4 6 3 5 0	3 2	6 2	3 1	3	0	0	12
os Nigia Greene 12 Sarah Mortensen 21 Emese Hof 25 Khaila Prather 35 Serena-Lynn Geldof Team		5-9 2-6 1-5 0-3 1-1	4-8 2-4 0-0 0-0 0-0	0-0 0-0 0-0 2-6 0-0	1 3 2 3 0	3 3 1 2 0 2	4 6 3 5 0 3	1 3 2 1 2	2 2 2	3 1 0 0	1 3 1	0 3 0 0	0 1 0 1	12 13 10 7
ns Nigia Greene Sarah Mortensen Emese Hof Khaila Prather Serena-Lynn Geldof		5-9 2-6 1-5 0-3 1-1	4-8 2-4 0-0 0-0	0-0 0-0 0-0 2-6	1 3 2 3 0	3 3 1 2 0	4 6 3 5 0	1 3 2 1	6 2 2	3 1 0 0	3	3	0 1 0	12 13 10
Nigia Greene Sarah Mortensen Emese Hof Khaila Prather Serena-Lynn Geldof Team Totals	200	5-9 2-6 1-5 0-3 1-1 33-71	4-8 2-4 0-0 0-0 0-0	0-0 0-0 0-0 2-6 0-0	1 3 2 3 0 1	3 3 1 2 0 2 31	4 6 3 5 0 3	1 3 2 1 2	2 2 2	3 1 0 0	1 3 1	0 3 0 0	0 1 0 1	12 13 10 7
os Nigia Greene 22 Sarah Mortensen 23 Emese Hof 24 Khaila Prather 25 Khaila Prather 26 Serena-Lynn Geldof Team 27 Totals 28 FG % 1st Half: 13-37 35.1%	5 2nd	5-9 2-6 1-5 0-3 1-1 33-71 thaif: 20	4-8 2-4 0-0 0-0 0-0 10-31 1-34 58.8 15 46.7	0-0 0-0 0-0 2-6 0-0 5-10	1 3 2 3 0 1 17	3 3 1 2 0 2 31 33-71	4 6 3 5 0 3 48	1 3 2 1 2 17 .5%	2 2 2	3 1 0 0	1 3 1	0 3 0 0	0 1 0 1	12 13 10 7 200 leadball
os Nigia Greene 12 Sarah Mortensen 12 Emese Hof 12 Khaila Prather 13 Serena-Lynn Geldof 15 Team 16 Totals 17 Totals 18 Test Haif: 13-37 35.19	5 2nd	5-9 2-6 1-5 0-3 1-1 33-71 thaif: 20	4-8 2-4 0-0 0-0 0-0 10-31	0-0 0-0 0-0 2-6 0-0 5-10	1 3 2 3 0 1 17	3 3 1 2 0 2 31 33-71	4 6 3 5 0 3 48	1 3 2 1 2 17 .5%	2 2 2	3 1 0 0	1 3 1	0 3 0 0	0 1 0 1	12 13 10 7 200
os Nigia Greene 12 Sarah Mortensen 12 Emese Hof 12 Khalla Prather 13 Serena-Lynn Geldof Team 17otals 16 FG % 1st Helf: 13-37 25.19 1876 % 1st Helf: 3-16 18.89 17 % 1st Helf: 3-6 50.09	2nd	5-9 2-6 1-5 0-3 1-1 33-71 3 half: 20 4 half: 7-1 5 half: 2	4-8 2-4 0-0 0-0 0-0 10-31 1-34 58.8 15 46.7 1-4 50.0	0-0 0-0 0-0 2-6 0-0 5-10	1 3 2 3 0 1 17	3 3 1 2 0 2 31 33-71	4 6 3 5 0 3 48	1 3 2 1 2 17 .5%	2 2 2	3 1 0 0	1 3 1	0 3 0 0	0 1 0 1	12 13 10 7 200 leadball
os Nigia Greene 12 Sarah Mortensen 12 Ernese Hof 13 Khalla Prather 15 Serena-Lynn Geldof Team 17 Totals 16 % 1st Helf: 13-37 35.19 376 % 1st Helf: 3-6 50.09 176/icisis: Maj Forsberg, Puslani Technical foolis: Lovels Chicaox	5 2nd 5 2nd Spurio	5-9 2-6 1-5 0-3 1-1 33-71 d half: 20 d half: 7- d half: 2 eck, Tim D	4-8 2-4 0-0 0-0 0-0 10-31 1-34 58.8 15 46.7 1-4 50.0	0-0 0-0 0-0 2-6 0-0 5-10 1% Gar 1% Gar	1 3 2 3 0 1 17	3 3 1 2 0 2 31 33-71	4 6 3 5 0 3 48	1 3 2 1 2 17 .5%	2 2 2	3 1 0 0	1 3 1	0 3 0 0	0 1 0 1	12 13 10 7 200 leadball
os Nigia Greene 12 Sarah Mortensen 12 Ermese Hof 25 Khaila Prather 51 Serena-Lynn Geldof Team Totals 76 % 1st Half: 13-37 35.19 376 % 1st Half: 3-16 18.89 FT % 1st Half: 3-6 50.09 FT förlicis: Maj Forsberg, Puaban Technical fouls: Loyola Chicago- ttendance: 490	Spurlo	5-9 2-6 1-5 0-3 1-1 33-71 d half: 20 d half: 7- d half: 2 eck, Tim D	4-8 2-4 0-0 0-0 0-0 10-31 1-34 58.8 15 46.7 1-4 50.0	0-0 0-0 0-0 2-6 0-0 5-10 1% Gar 1% Gar	1 3 2 3 0 1 17	3 3 1 2 0 2 31 33-71	4 6 3 5 0 3 48	1 3 2 1 2 17 .5%	2 2 2	3 1 0 0	1 3 1	0 3 0 0	0 1 0 1	12 13 10 7 200 leadball
os Nigia Greene 12 Sarah Mortensen 12 Ermese Hof 25 Khaila Prather 51 Serena-Lynn Geldof Team Totals 76 % 1st Half: 13-37 35.19 376 % 1st Half: 3-16 18.89 FT % 1st Half: 3-6 50.09 FT förlicis: Maj Forsberg, Pualani Technical fouls: Loyola Chicago- ttendance: 490	Spurlo	5-9 2-6 1-5 0-3 1-1 33-71 d half: 20 d half: 7- d half: 2 eck, Tim D	4-8 2-4 0-0 0-0 0-0 10-31 1-34 58.8 15 46.7 1-4 50.0	0-0 0-0 0-0 2-6 0-0 5-10 1% Gar 1% Gar	1 3 2 3 0 1 17	3 3 1 2 0 2 31 33-71	4 6 3 5 0 3 48	1 3 2 1 2 17 .5%	2 2 2	3 1 0 0	1 3 1	0 3 0 0	0 1 0 1	12 13 10 7 200 leadball
os Nigia Greene 12 Sarah Mortensen 12 Emese Hof 12 Khaila Prather 15 Serena-Lynn Geldof Team 17 Totals 176 % Ist Half: 13-37 35.19 376 % Ist Half: 3-16 18.89 FT % Ist Half: 3-6 50.09 Officials: Mg Forberg, Pulsan Inchinical feuls: Loryola Chicago- tethnalical feuls: Loryola Chicago- Victorial Control (1978) Orogram record for home attend	Spurio None.	5-9 2-6 1-5 0-3 1-1 33-71 d half: 20 d half: 20 d half: 2 eck, Tim D #14/16 l	4-8 2-4 0-0 0-0 0-0 10-31 1-34 58.8 15 46.7 1-4 50.0 Valery	0-0 0-0 0-0 2-6 0-0 5-10 5-10 % Gar	1 3 2 3 0 1 17	3 3 1 2 0 2 31 33-71	4 6 3 5 0 3 48	1 3 2 1 2 17 .5% .3%	81	3 1 0 0	1 3 1 1 1	0 3 0 0	0 1 0 1 15	12 13 10 7 200 leadball
os Nigia Greene 12 Sarah Mortensen 12 Ermese Hof 25 Khaila Prather 51 Serena-Lynn Geldof Team Totals 76 % 1st Half: 13-37 35.19 376 % 1st Half: 3-16 18.89 FT % 1st Half: 3-6 50.09 FT förlicis: Maj Forsberg, Pualani Technical fouls: Loyola Chicago- ttendance: 490	Spurlo	5-9 2-6 1-5 0-3 1-1 33-71 d half: 20 d half: 20 d half: 2 eck, Tim D #14/16 l	4-8 2-4 0-0 0-0 0-0 10-31 1-34 58.8 15 46.7 1-4 50.0 Valery	0-0 0-0 0-0 2-6 0-0 5-10 1% Gar 1% Gar	1 3 2 3 0 1 17	3 3 1 2 0 2 31 33-71	4 6 3 5 0 3 48 48 48 32 50	1 3 2 1 2 17 .5%	81	3 1 0 0	1 3 1	0 3 0 0 7	0 1 0 1 15 R	12 13 10 7 200 leadball

#13/12 Miami vs FIU 12/16/16 7:00 p.m. at	Lime													
#13/12 Miami 69 • 9-	1													
		Total				oun								
ee Player			A FG-FGA						TP		TO			
oo Keyanna Harris	r	2-5	1-1	1-2	1	4	5	1	6	1	2	1	1	23
20 Keyona Hayes	f	0-2	0-0	3-4	0	3	3	2	3	0	1	0	1	16
30 Erykah Davenport	c	2-4	0-0	0-1	2	3	5	3	4	0	2	1	1	17
03 Jessica Thomas	9	3-11		4-4	0	1	1	3	12	5	4	0	1	26
23 Adrienne Motley	q	8-13		4-5	0	5	5	2	22	2	0	0	1	31
01 Laura Cornelius		2-6	0-2	0-0	3	3	6	1	4	1	2	0	0	24
04 Shaneese Bailey		0-3	0-0	0-0	3	1	4	2	0	0	1	0	0	11
os Nigia Greene		1-3	0-0	0-0	0	1	1	0	2	0	0	1	1	17
12 Sarah Mortensen		4-5	3-3	1-2	2	1	3	1	12	0	2	0	1	12
15 Neydja Petithomme		0-0	0-0	0-0	0	0	0	0	0	0	0	0	0	1
21 Emese Hof		0-2	0-0	1-2	0	3	3	2	1	0	0	0	0	9
22 Zada Williams		0-1	0-0	1-2	0	0	0	1	1	0	2	1	0	3
25 Khaila Prather		0-1	0-0	0-0	2	0	2	1	0	0	0	2	0	7
51 Serena-Lynn Geldof		1-1	0-0	0-0	1	1	2	1	2	0	1	1	0	3
Team Totals					1	2	3							
FT % 1st Half: 10-14 71.49	6 2nd	23-51 half: half: half:		3% Gan	ne: 2 ne: 1 ne: 1	3-57 3-16	50	.4%	69	9	17	7		eadb
3FG % 1st Half: 6-10 60.09 FT % 1st Half: 10-14 71.49 FIU 49 • 1-7	6 2nd	half: half: half: half:	9-27 33.1 2-6 33.1 5-8 62.1	3% Gan 3% Gan 5% Gan	ne: 2 ne: 1 ne: 1	3-57 3-16 5-22	40 50 68 ds	.4% .0% .2%					R	Deadbourn 2
3FG % 1st Half: 6-10 60.0% FT % 1st Half: 10-14 71.49 FIU 49 • 1-7	6 2nd	half: half: half: half: Total	9-27 33.: 2-6 33.: 5-8 62.: 3-Ptr	3% Gan 3% Gan 5% Gan	ne: 2 ne: 1 ne: 1 Reb	3-57 3-16 5-22 sound	40 50 68 ds	.4% .0% .2%	тр	A	то	Blk	Sti	eadba eboun 2
3FG % 1st Half: 6-10 60.09 FT % 1st Half: 10-14 71.49 FIU 49 • 1-7 •• Player o: Kiandre'A Pound	6 2nd	half: half: half: Total FG-FG 0-3	9-27 33.: 2-6 33.: 5-8 62.: 3-Ptr A FG-FGA 0-1	3% Gan 3% Gan 5% Gan FT-FTA 0-0	ne: 2 ne: 1 ne: 1 Reb	3-57 3-16 5-22 sound	40 50 68 ds Tot	.4% .0% .2%	TP 0	A 1	TO 2	Blk 0	Sti 0	Deadba eboun 2 Min 16
3FG % 1st Half: 6-10 60.09 FT % 1st Half: 10-14 71.49 FIU 49 • 1-7 ** Player 01 Klandre'A Pound 13 Janka Hegedus	6 2nd	half: half: half: Total FG-FG 0-3 5-10	9-27 33.: 2-6 33.: 5-8 62.: 3-Ptr A FG-FGA 0-1 0-0	3% Gan 3% Gan 5% Gan FT-FTA 0-0 3-3	Ret Off 2	3-57 3-16 5-22 sound	40 50 68 ds Tot 3	.4% .0% .2%	TP 0 13	A 1 0	TO 2 2 2	Blk 0 1	Sti 0	Min 16 36
3F6 % 1st Half: 6-10 60.0° FT % 1st Half: 10-14 71.4° FIU 49 • 1-7 ** Player 01 Klandre'A Pound 13 Janka Hegedus 15 Kristian Hudson	6 2nd	half: half: half: Total FG-FG 0-3 5-10 6-14	9-27 33.: 2-6 33.: 5-8 62.! 3-Ptr A FG-FGA 0-1 0-0 0-3	8% Gan 8% Gan 5% Gan 5% Gan 500 Gan 700 Gan 700 Gan 700 Gan 700 Gan 700 Gan 700 Gan	Ret Off 2	3-57 3-16 5-22 sound Def 1 6	40 50 68 ds Tot 3 9	.4% .0% .2% PF 1 3 2	TP 0 13 14	A 1 0 1	TO 2 2 7	Blk 0 1 0	Sti 0 0	Min 16 36 39
3FG % 1st Half: 6-10 60.0° FT % 1st Half: 10-14 71.4° FTU 49 • 1-7 Player Player 13 Janka Hegedus 15 Kristian Hudson 1 Alexis Gordon	6 2nd	Total FG-FG 0-3 5-10 6-14 3-8	9-27 33.: 2-6 33.: 5-8 62.! 3-Ptr A FG-FGA 0-1 0-0 0-3 2-5	FT-FTA 0-0 3-3 2-2 2-2	Ret Off 2 3 0 0	3-57 3-16 5-22 sound Def 1 6 7	40 50 68 ds Tot 3 9 7	.4% .0% .2% PF 1 3 2 3	TP 0 13 14 10	A 1 0 1	TO 2 2 7 1	0 1 0	Sti 0 0 1 2	Min 16 36 39 24
3FG % 1st Half: 6-10 60.0° FT % 1st Half: 10-14 71.4° FTU 49 • 1-7 ** Player 10 Klandre'A Pound 13 Janka Hegedus 15 Kristian Hudson 14 Alexis Gordon 21 Alexis Gordon 21 Alexina Todorovic	6 2nd	Total FG-FG 0-3 5-10 6-14 3-8 0-3	9-27 33.: 2-6 33.: 5-8 62.! 3-Ptr A FG-FGA 0-1 0-0 0-3 2-5 0-0	63% Gan 63% Gan 63% Gan 70-0 3-3 2-2 2-2 0-0	Ret Off 2 3 0 0 0	3-57 3-16 5-22 sound Def 1 6 7 2	40 50 68 ds Tot 3 9 7 2	.4% .0% .2% PF 1 3 2 3 0	TP 0 13 14 10 0	A 1 0 1 0 1	TO 2 2 7 1 0	Blk 0 1 0 0 0 0	Stl 0 0 1 2 1	Min 16 36 39 24 20
3FG % 124 Half: 6-10 60.01 FT % 124 Half: 10-14 71.49 FTU 49 • 1-7 *** Player 13 Janka Hegedus 13 Janka Hegedus 13 Kristian Hudson 21 Alexis Gordon 22 Nikolina Todorovic 23 Nikolina Todorovic 23 Tianah Alvarado	6 2nd	Total FG-FG 0-3 5-10 6-14 3-8 0-3 3-9	9-27 33.: 2-6 33.: 5-8 62.! 3-Ptr A FG-FGA 0-1 0-0 0-3 2-5 0-0 1-4	FT-FTA 0-0 3-3 0-0 3-3 2-2 2-2 0-0 4-6	Ret Off 2 3 0 0 0 0	3-57 3-16 5-22 sound Def 1 6 7 2 1	40 50 68 ds Tot 3 9 7 2	.4% .0% .2% PF 1 3 2 3 0 3	TP 0 13 14 10 0	A 1 0 1 0 1 2	TO 2 2 7 1 0 2	Blk 0 1 0 0 0	Stl 0 0 1 2 1 1 1	Min 16 36 39 24 20 26
3FG % 1st Half: 6-10 60.01 FTW 1st Half: 10-14 71.49 FTW 1st Half: 10-14 71.49 FTW 49 • 1-7	6 2nd	Total FG-FG 0-3 5-10 6-14 3-8 0-3 3-9 0-4	9-27 33.: 2-6 33.: 5-8 62.! 3-Ptr A FG-FGA 0-1 0-0 0-3 2-5 0-0 1-4 0-1	3% Gam 3% Gam 5% Gam 5% Gam 5 - 2 - 2 2 - 2 2 - 2 0 - 0 4 - 6 1 - 2	Ret 0 0 0 0 0 0	3-57 3-16 5-22 sound Def 1 6 7 2 1 3 2	40 50 68 ds Tot 3 9 7 2 1 3	.4% .0% .2% PF 1 3 2 3 0 3 2	TP 0 13 14 10 0 11	A 1 0 1 0 1 2 4	TO 2 2 7 1 0 2 3	Blk 0 1 0 0 0 0 0 0 0	Stl 0 0 1 2 1 1 0 0	Min 16 36 39 24 20 26 28
## 1976 ## 197	6 2nd	Total FG-FG 0-3 5-10 6-14 3-8 0-3 3-9 0-4 0-0	9-27 33.: 2-6 33.: 5-8 62.! 3-Ptr A FG-FGA 0-1 0-0 0-3 2-5 0-0 1-4 0-1 0-0	9% Gan 13% Gan	Ret Off 2 3 0 0 0 0 0 1	3-57 3-16 5-22 sound Def 1 6 7 2 1 3 2	40 50 68 ds Tot 3 9 7 2 1 3 2	.4% .0% .2% PF 1 3 2 3 0 3 2	TP 0 13 14 10 0 11 1	A 1 0 1 0 1 2 4 0	TO 2 2 7 1 0 2 3 0	Bik 0 1 0 0 0 0 0 0 0 0 0	Stil 0 0 1 1 2 1 1 0 0 0	Min 16 36 39 24 20 26 28
376 % 1st Half: 6-10 60.01 FTW 1st Half: 10-14 71.45 FTW 1st Half: 10-14 71.45 FTW 49 • 1-7 ≠= Player 13 Janka Hegedus 15 Kristlan Hudson 21 Alexis Gordon 21 Alexis Gordon 21 Alexis Gordon 23 Nikolina Todorovic 03 Tianah Alvarado 05 Kayla Rogers 12 Sydney Fields 25 Amari Hawkins	6 2nd	Total FG-FG 0-3 5-10 6-14 3-8 0-3 3-9 0-4	9-27 33.: 2-6 33.: 5-8 62.! 3-Ptr A FG-FGA 0-1 0-0 0-3 2-5 0-0 1-4 0-1	3% Gam 3% Gam 5% Gam 5% Gam 5 - 2 - 2 2 - 2 2 - 2 0 - 0 4 - 6 1 - 2	Ret 0 0 0 0 0 0	3-57 3-16 5-22 sound Def 1 6 7 2 1 3 2	40 50 68 ds Tot 3 9 7 2 1 3	.4% .0% .2% PF 1 3 2 3 0 3 2	TP 0 13 14 10 0 11	A 1 0 1 0 1 2 4	TO 2 2 7 1 0 2 3	Blk 0 1 0 0 0 0 0 0 0	Stl 0 0 1 2 1 1 0 0	Min 16 36 39 24 20 26 28
## 1976 ## 197	6 2nd	Total FG-FG 0-3 5-10 6-14 3-8 0-3 3-9 0-4 0-0	9-27 33.3 5-8 62.1 3-Ptr A FG-FGA 0-1 0-0 0-3 2-5 0-0 1-4 0-1 0-0 0-0	9% Gan 13% Gan	Ret Off 2 3 0 0 0 0 0 1 0 3	3-57 3-16 5-22 sound Def 1 6 7 2 1 3 2 0 2	40 50 68 ds Tot 3 9 7 2 1 3 2 1	PF 1 3 2 3 0 3 2 0 1	TP 0 13 14 10 0 11 1	A 1 0 1 0 1 2 4 0	TO 2 2 7 1 0 2 3 0 0	Bik 0 1 0 0 0 0 0 0 0 0 0	Stil 0 0 1 1 2 1 1 0 0 0	Min 16 36 39 24 20 26 28
376 % is their 6-10 60.01 FTU 49 • 1-7 FTU 4	6 2nd	Total FG-FG 0-3 5-10 6-14 3-8 0-3 3-9 0-4 0-0 17-52 half:	9-27 33.: 2-6 33.: 5-8 62.: 3-Ptr A FG-FGA 0-1 0-0 0-3 2-5 0-0 1-4 0-1 0-0 0-2 3-14 6-22 27.: 2-7 28.8	9% Gan 3% Gan 5% Gan FT-FTA 0-0 3-3 2-2 2-2 0-0 4-6 1-2 0-0 0-0	Ret 1 Ret 0 0 0 0 0 0 0 0 0 0 0 0 0 0 0 0 0 0 0	3-57 3-16 5-22 sound Def 1 6 7 2 1 3 2 0 2 0 24 7-52 3-14	40 50 68 Tot 3 9 7 2 1 1 2 2 1 2 3 3 3 3 3	PF 1 3 2 3 0 1 1 15	TP 0 13 14 10 0 11 1 0	A 1 0 1 0 1 2 4 0 0	TO 2 2 7 1 0 2 3 0 0 1	Bik 0 1 0 0 0 0 0	Stil 0 0 1 1 2 1 1 0 0 0 0 5 1	Min 16 36 39 24 20 26 28 3 8
376 % iz triaf: 6-10 60.01 FTU 49 • 1-7 FTU	f f 2nc	Total FG-FG 0-3 5-10 6-14 3-8 0-3 3-9 0-4 0-0 1 17-52 half:	9-27 33.: 2-6 33.: 5-8 62.: 3-Ptr A FG-FGA 0-1 0-0 0-3 2-5 0-0 0-0 1-4 0-1 0-0 0-0 2 3-14 6-22 27.: 2-7 28.: 2-4 50.0 nter	9% Gan 3% Gan 5% Gan FT-FTA 0-0 3-3 2-2 2-2 0-0 4-6 1-2 0-0 0-0	Rek Off 2 3 0 0 0 0 1 0 3 9	3-57 3-16 5-22 sound Def 1 6 7 2 1 3 2 0 2 0 24 7-52 3-14	40 50 68 Tot 3 9 7 2 1 1 2 2 1 2 3 3 3 3 3	PF 1 3 2 3 0 1 1 15	TP 0 13 14 10 0 11 1 0	A 1 0 1 0 1 2 4 0 0	TO 2 2 7 1 0 2 3 0 0 1	Bik 0 1 0 0 0 0 0	Stil 0 0 1 1 2 1 1 0 0 0 0 5 1	Min 16 36 39 24 20 26 28 3 8
376 % ist Helf: 6-10 6.07 FFU 49 • 1-7 FFU 4	f 2nc 6 2nc 7 f f g g g g g g g g g g g g g g g g g	Total FG-FG 0-3 5-10 6-14 8 0-3 3-9 0-4 0-0 0-1 17-55 half:	9-27 33.: 2-6 33.: 5-8 62.: 3-Ptr A FG-FGA 0-1 0-0 0-3 2-5 0-0 1-4 10-1 0-0 0-0 0-2 3-14 6-22 27.: 2-7 28.: 2-8 50.0 internet	9% Gam 9% Gam 5% Gan 0-0 3-3 2-2 2-2 0-0 4-6 1-2 0-0 0-0 12-15 3% Gan 70tal	Ret 1 Ret 0 0 0 0 0 0 0 0 0 0 0 0 0 0 0 0 0 0 0	3-57 3-16 5-22 sound Def 1 6 7 2 1 3 2 0 2 0 24 7-52 3-14 2-15	40 50 68 ds Tot 3 9 7 2 1 3 2 1 2 3 3 3 3 3 3 3 3 3 3 3 3 3 3	PF 1 3 2 3 0 3 2 0 1 15 7% 15 15 15 15 15 15 15 15 15 15 15 15 15	TP 0 13 14 10 0 11 1 1 0 0	A 1 0 1 0 1 2 4 0 0	TO 2 2 7 1 0 0 2 3 0 0 1 18	Bik 0 1 1 0 0 0 0 0 0 0 0 0 1 1	Sti 0 0 1 1 2 1 1 0 0 0 0 5 R	Min 16 36 39 24 200 26 28 3 8
376 % 1st Half: 6-10 60.01 FFU 49 6 1-7 FFU	f 2nc 66 2nc 7 9 9 9 9 9 9 9 9 9 9 9 9 9 9 9 9 9 9	half: half: half: half: Total FG-FG 0-3 5-10 6-14 3-8 0-3 3-9 0-4 0-0 0-1 17-52 half: half	9-27 33.: 2-6 33.: 5-8 62.: 3-Ptr A FG-FGA 0-1 0-0 0-0 1-4 0-1 0-0 0-0 0-0 2 3-14 6-22 27.: 2-7 28.4 2-4 50.0 nter ne.	9% Gam 9% Gam 9% Gam 0-0 3-3 2-2 2-2 2-2 0-0 4-6 1-2 0-0 12-15 9% Gam	Ret 1 Ret 0 0 0 0 0 0 0 0 0 0 0 0 0 0 0 0 0 0 0	3-57 3-16 5-22 sound Def 1 6 7 2 1 3 2 0 2 0 24 7-52 3-14	40 50 68 ds Tot 3 9 7 2 1 3 2 1 2 3 3 3 3 3 3 3 3 3 3 3 3 3 3	.4% .0% .2% .2% .2 .3 .0 .3 .2 .3 .0 .1 .7% .4% .0%	TP 0 13 14 10 0 11 1 1 0 0	A 1 0 1 1 0 1 2 4 0 0	TO 2 2 7 1 0 2 3 0 0 1 1 18	Bik 0 1 1 0 0 0 0 0 0 0 0 0 1 1	Sti 0 0 1 1 2 1 1 0 0 0 0 5 R	Min 16 36 39 24 20 26 28 3 8

Coppin State 35 • 0-9		Total	3-Ptr			ound								
** Player			3-Ptr FG-FGA					PF	TP	Δ	то	D.II.	Stil	Min
	,	2-9	1-5	1-2	1	2 2	3	2	6	0	2	1 1	3	32 32
14 Tiara Goode 20 Vanessa Neal	f	1-4	0-1	0-0	0	0	0	3	2	1	0	1	0	18
20 Variessa Near 23 Chance Graham	-	2-6	0-1	0-0	3	3	6	2	4	0	1	1	1	31
ni Mia Crooms	a	2-12	1-4	0-2	1	2	3	1	5	2	2	0	2	29
21 Keena Samuels	9	4-9	0-3	0-2	0	2	2	2	8	0	4	0	3	36
11 Candice Beverly	q	3-4	0-0	0-0	1	0	1	2	6	1	4	0	0	16
12 Oluwadamilol Olovede		0-2	0-0	1-2	0	0	0	1	1	0	0	0	0	9
24 Alexis Taylor		1-3	0-0	1-2	2	3	5	0	3	0	0	1	0	25
25 Tordan Meaur Pickett		0-1	0-0	0-0	0	0	0	0	- 0	0	0	0	1	23
34 Oluwaseun Adeniii		0-0	0-0	0-0	0	0	0	0	0	0	0	0	0	2
Team				0	0	3	3	-			2	-		-
Totals		15-50	2-13	3-12	8		23	13	35	4	15	4	10	200
#11/12 Miami 75 • 10-1		Total FG-FGA	3-Ptr	ET ETA		ound		PF					Stil	Min
	-								TP 6		TO			17
00 Keyanna Harris	f	2-4	1-2	1-3	3	1	4	1	6	2	0	0	3	
00 Keyanna Harris 20 Keyona Hayes	f												3	17 17
00 Keyanna Harris 20 Keyona Hayes 30 Erykah Davenport	f f	2-4 2-3	1-2 0-1	1-3 0-1	3	1	4	1	6	2	0	0	3	17 18
00 Keyanna Harris 20 Keyona Hayes 30 Erykah Davenport 03 Jessica Thomas	f f g	2-4 2-3 6-7	1-2 0-1 0-0	1-3 0-1 3-4	3 0 3	1 3 1	4 3 4	1 1 0	6 4 15	0 0	0 1 2	0	3 0 2	17 18
00 Keyanna Harris 20 Keyona Hayes 30 Erykah Davenport 03 Jessica Thomas	f f	2-4 2-3 6-7 2-8	1-2 0-1 0-0 1-5	1-3 0-1 3-4 0-0	3 0 3 0	1 3 1 2 2 2	4 3 4 2 3 4	1 1 0 0	6 4 15 5 15	2 0 0 5 2	0 1 2 3 0 2	0 0 0	3 0 2 3 0	17 18 24 21
00 Keyanna Harris 20 Keyona Hayes 30 Erykah Davenport 31 Jessica Thomas 22 Adrienne Motley 01 Laura Cornelius	f f g	2-4 2-3 6-7 2-8 6-9	1-2 0-1 0-0 1-5 3-4	1-3 0-1 3-4 0-0 0-0	3 0 3 0	1 3 1 2 2	4 3 4 2 3	1 1 0 0	6 4 15 5 15 2	2 0 0 5	0 1 2 3 0	0 0 0 0	3 0 2 3 0	17 18 24 21 21
00 Keyanna Harris 20 Keyona Hayes 30 Erykah Davenport 31 Jessica Thomas 22 Adrienne Motley 01 Laura Cornellus	f f g	2-4 2-3 6-7 2-8 6-9 2-8	1-2 0-1 0-0 1-5 3-4 1-5	1-3 0-1 3-4 0-0 0-0 0-0	3 0 3 0 1 2	1 3 1 2 2 2 2 1	4 3 4 2 3 4 3 1	1 0 0 1 2 1	6 4 15 5 15	2 0 0 5 2	0 1 2 3 0 2	0 0 0 0 0	3 0 2 3 0	17 18 24 21 21
00 Keyanna Harris 20 Keyona Hayes 20 Erykah Davenport 31 Jessica Thomas 23 Adrienne Motley 12 Laura Cornelius 40 Shaneese Balley 50 Nigla Greene 12 Sarah Mortensen	f f g	2-4 2-3 6-7 2-8 6-9 2-8 0-2 2-7 2-3	1-2 0-1 0-0 1-5 3-4 1-5 0-1 1-4 2-3	1-3 0-1 3-4 0-0 0-0 0-0 2-2 0-0 0-0	3 0 3 0 1 2 1 0 2	1 3 1 2 2 2 2 2 1 5	4 3 4 2 3 4 3 1 7	1 1 0 0 1 2 1 1 3	6 4 15 5 15 5 2 5 6	2 0 0 5 2 3 2 1	0 1 2 3 0 2 2 2	0 0 0 0 0 0 0 0 0	3 0 2 3 0 0 1	17 18 24 21 21 14 19
Keyanna Harris Keyona Hayes Erykah Davenport Jessica Thomas Adrienne Motley Laura Cornellus Shaneses Bailey Nigla Greene Sarah Mortensen Neydja Petithomme	f f g	2-4 2-3 6-7 2-8 6-9 2-8 0-2 2-7 2-3 0-0	1-2 0-1 0-0 1-5 3-4 1-5 0-1 1-4 2-3 0-0	1-3 0-1 3-4 0-0 0-0 0-0 2-2 0-0 0-0	3 0 3 0 1 2 1 0 2	1 3 1 2 2 2 2 2 1 5	4 3 4 2 3 4 3 1 7	1 0 0 1 2 1 1 3	6 4 15 5 15 5 2 5 6 0	2 0 0 5 2 3 2 1 1	0 1 2 3 0 2 2 2 0	0 0 0 0 0 0 0 0	3 0 2 3 0 0 1 0 0	17 18 24 21 21 14 19 14
to Keyanna Harris Erykah Davenport Erykah Davenport Sessica Thomas Adrienne Motley Laura Cornelius Shaneses Balley Klija Greene Sarah Mortensen Neydja Petithomme Ermese Hof	f f g	2-4 2-3 6-7 2-8 6-9 2-8 0-2 2-7 2-3 0-0 4-6	1-2 0-1 0-0 1-5 3-4 1-5 0-1 1-4 2-3 0-0 0-0	1-3 0-1 3-4 0-0 0-0 0-0 2-2 0-0 0-0 0-0 0-0	3 0 3 0 1 2 1 0 2 0 2	1 3 1 2 2 2 2 2 1 5 0 4	4 3 4 2 3 4 3 1 7 0 6	1 1 0 0 1 2 1 1 3 0	6 4 15 5 15 5 2 5 6 0 8	2 0 0 5 2 3 2 1 1 2	0 1 2 3 0 2 2 2 2 0 1	0 0 0 0 0 0 0 0 0	3 0 2 3 0 0 1 0 0 0	17 18 24 21 21 14 19 14 3 15
00 Keyanna Harris 20 Keyona Hayes 20 Erykah Davenport 20 Jessica Thomas 21 Adrienne Motley 21 Laura Cornelius 22 Sarah Mortensen 23 Rarah Mortensen 24 Keyana Marensen 25 Reyana Motensen 26 Keyana Motensen 27 Keyana Motensen 28 Keyana Motensen 29 Keyana Motensen 20 Keyana Harris 20 Keyan	f f g	2-4 2-3 6-7 2-8 6-9 2-8 0-2 2-7 2-3 0-0 4-6 1-1	1-2 0-1 0-0 1-5 3-4 1-5 0-1 1-4 2-3 0-0 0-0	1-3 0-1 3-4 0-0 0-0 0-0 2-2 0-0 0-0 0-0 0-2	3 0 3 0 1 2 1 0 2 0 2	1 3 1 2 2 2 2 2 1 5 0 4 2	4 3 4 2 3 4 3 1 7 0 6 3	1 1 0 0 1 2 1 1 3 0 1	6 4 15 5 15 5 2 5 6 0 8 2	2 0 0 5 2 3 2 1 1 2	0 1 2 3 0 2 2 2 2 0 1 1	0 0 0 0 0 0 0 0 0 0	3 0 2 3 0 0 1 0 0 0	17 18 24 21 21 14 19 14 3 15
00 Keyanna Harris 20 Keyona Hayes 30 Erykah Davenport 31 Erykah Davenport 32 Sasica Thomas 23 Adrienne Motley 32 Laura Cornelius 40 Shaneses Bailey 50 Niglia Greene 51 Sarah Mortensen 51 Neydja Petithomme 21 Emese Hof 22 Zada Williams 25 Khalla Prather	f f g	2-4 2-3 6-7 2-8 6-9 2-8 0-2 2-7 2-3 0-0 4-6 1-1 0-1	1-2 0-1 0-0 1-5 3-4 1-5 0-1 1-4 2-3 0-0 0-0 0-0	1-3 0-1 3-4 0-0 0-0 0-0 2-2 0-0 0-0 0-2 0-0 0-0	3 0 3 0 1 2 1 0 2 0 2 0 2	1 3 1 2 2 2 2 2 1 5 0 4 2	4 3 4 2 3 4 3 1 7 0 6 3 5	1 0 0 1 2 1 1 3 0 1 1	6 4 15 5 15 5 2 5 6 0 8 2	2 0 0 5 2 3 2 1 1 2 1 0 0	0 1 2 3 0 2 2 2 0 1 1 0	0 0 0 0 0 0 0 0 0 0	3 0 2 3 0 0 1 0 0 0 0	17 18 24 21 21 14 19 14 3 15
00 Keyanna Harris 20 Keyona Harris 20 Erykah Davenport 21 Adrienne Motley 22 Adrienne Motley 23 Laura Cornelius 24 Shaneese Balley 25 Niglia Greene 26 Sarah Mortensen 27 Ermse Hof 28 Emse Hof 29 Zada Williams 25 Khalia Prather 25 Serena-Lynn Geldof	f f g	2-4 2-3 6-7 2-8 6-9 2-8 0-2 2-7 2-3 0-0 4-6 1-1	1-2 0-1 0-0 1-5 3-4 1-5 0-1 1-4 2-3 0-0 0-0	1-3 0-1 3-4 0-0 0-0 0-0 2-2 0-0 0-0 0-0 0-2	3 0 3 0 1 2 1 0 2 0 2 1 4	1 3 1 2 2 2 2 2 1 5 0 4 2 1	4 3 4 2 3 4 3 1 7 0 6 3 5	1 1 0 0 1 2 1 1 3 0 1	6 4 15 5 15 5 2 5 6 0 8 2	2 0 0 5 2 3 2 1 1 2	0 1 2 3 0 2 2 2 2 0 1 1	0 0 0 0 0 0 0 0 0 0	3 0 2 3 0 0 1 0 0 0	17 18 24 21 21 14 19 14 3 15
00 Keyanna Harris 20 Keyona Hayes 30 Erykah Davenport 31 Erykah Davenport 32 Sasica Thomas 23 Adrienne Motley 32 Laura Cornelius 40 Shaneses Bailey 50 Niglia Greene 51 Sarah Mortensen 51 Neydja Petithomme 21 Emese Hof 22 Zada Williams 25 Khalla Prather	f f g	2-4 2-3 6-7 2-8 6-9 2-8 0-2 2-7 2-3 0-0 4-6 1-1 0-1	1-2 0-1 0-0 1-5 3-4 1-5 0-1 1-4 2-3 0-0 0-0 0-0	1-3 0-1 3-4 0-0 0-0 0-0 2-2 0-0 0-0 0-2 0-0 0-0	3 0 3 0 1 2 1 0 2 0 2 0 2	1 3 1 2 2 2 2 2 1 5 0 4 2 1 4	4 3 4 2 3 4 3 1 7 0 6 3 5	1 0 0 1 2 1 1 3 0 1 1 1	6 4 15 5 15 5 2 5 6 0 8 2	2 0 0 5 2 3 2 1 1 2 1 0 0	0 1 2 3 0 2 2 2 0 1 1 0	0 0 0 0 0 0 0 0 0 0	3 0 2 3 0 0 1 0 0 0 0	17 18 24 21 21 14 19 14 3 15 3
00 Keyanna Harris 20 Keyona Harris 20 Eryikah Davenport 21 Eryikah Davenport 21 Essaka Thomas 22 Essaka Thomas 23 Essaka Thomas 24 Essaka Thomas 25 Essaka Thomas 26 Miglia Greene 26 Miglia Greene 26 Miglia Greene 27 Emese Hof 27 Essaka Thomas 28 Khalia Pratther 27 Endes Hof 28 Eryika Thomas 28 Khalia Pratther 27 Todals 27 To	f f g q	2-4 2-3 6-7 2-8 6-9 2-8 0-2 2-7 2-3 0-0 4-6 1-1 0-1 1-2 30-61 half: 14 half: 5 half: 3	1-2 0-1 0-0 1-5 3-4 1-5 0-1 1-4 2-3 0-0 0-0 0-0 0-0 9-25 11 45.5 1-6 50.0	1-3 0-1 3-4 0-0 0-0 0-0 2-2 0-0 0-0 0-2 0-0 0-0 0-2 0-0 0-0	3 0 3 0 1 2 1 0 2 2 1 4 0 2 2 1 4 0 2 2 1 1 1 1 1 1 1 1 1 1 1 1 1 1 1 1 1	1 3 1 2 2 2 2 2 2 1 5 0 4 2 1 1 1 4 3 1	4 3 4 2 3 4 3 1 7 0 6 3 5 1 1 6 5 2	1 0 0 1 2 1 1 3 0 1 1 1	6 4 15 5 15 5 2 5 6 0 8 2 0	2 0 0 5 2 3 2 1 1 2 1 0 0	0 1 2 3 0 2 2 2 2 0 1 1 1	0 0 0 0 0 0 0 0 0 0 0	3 0 2 3 0 0 0 1 1 0 0 0 0 0 0 0	17 18 24 21 21 14 19 14 3 15 3 6 8
00 Keyanna Harris 20 Keyona Hayan 20 Erykah Davenport 20 Erykah Davenport 20 Erykah Davenport 20 Elyah Davenport 20 Adrienne Motley 21 Adrienne Motley 22 Adrienne Motley 23 Migage Greent 24 English Migage 25 English Migage 26 Migage Hayan 26 Migage 27 Edda Williame 26 Migage 27 Edda Williame 27 Edda Williame 28 Serena-Lynn Geldof 28 Todal 29 Todal 20 Migage 27 File 18 Haif: 16-34 47.1% 20 Migage 27 File 18 Haif: 36-30 40.1% 21 File 18 Haif: 36-30 40.1% 22 File 18 Haif: 36-30 40.1% 23 File 18 Haif: 36-30 40.1% 24 File 18 Haif: 36-30 40.1% 25 File 18 Haif: 36-30 40.1% 26 File 18 Haif: 36-30 40.1% 27 File 18 Haif: 36-30 40.1% 26 File 18 Haif: 36-30	f f g g g g g g g g g g g g g g g g g g	2-4 2-3 6-7 2-8 6-9 2-8 6-9 2-7 2-3 0-0 4-6 1-1 1-2 30-61 1 half: 14 1 half: 5 half: 3	1-2 0-1 0-0 1-5 3-4 1-5 0-1 1-4 2-3 0-0 0-0 0-0 0-0 0-0 9-25 1-4 5.5 1-6 \$0.0 1-5 1-5 1-6 \$0.0	1-3 0-1 3-4 0-0 0-0 0-0 2-2 0-0 0-0 0-2 0-0 0-0 0-0	3 0 3 0 1 2 1 0 2 2 1 4 0 2 2 1 4 0 2 2 1 1 1 1 1 1 1 1 1 1 1 1 1 1 1 1 1	1 3 1 2 2 2 2 2 2 2 1 5 0 4 2 1 1 4 3 1 1 1 1 1 1 1 1 1 1 1 1 1 1 1 1	4 3 4 2 3 4 3 1 7 0 6 3 5 1 1 6 5 2	1 1 0 0 1 2 1 1 3 0 1 1 1 1 1 1 1 1 1 1 1 1 1 1 1 1	6 4 15 5 15 5 2 5 6 0 8 2 0 2	2 0 0 5 2 3 2 1 1 2 1 0 0 0	0 1 2 3 0 2 2 2 2 0 1 1 0 1 1	0 0 0 0 0 0 0 0 0 0 0 0 0 0 0 0 0 0 0 0	3 0 2 3 0 0 0 0 0 0 0 0 0 0 0	17 18 24 21 21 14 19 14 3 15 3 6 8
00 Keyanna Harris 20 Keyona Hayon 20 Keyona Hayon 20 Erykah Davenport 20 Eura Montey 21 Adrienne Motley 22 Adrienne Motley 23 Adrienne Motley 24 Ernese Hoff 25 Ernese Hoff 26 Ernese Hoff 26 Ernese Hoff 27 Ernese Hoff 28 Ernese Hoff 29 Ernese Hoff 29 Ernese Hoff 20 Ernese Hoff	f f g g q 2nd	2-4 2-3 6-7 2-8 6-9 2-8 0-2 2-7 2-3 0-0 4-6 1-1 0-1 1-2 30-61 half: 14 half: 5 half: 5	1-2 0-1 0-0 1-5 3-4 1-5 0-1 1-4 2-3 0-0 0-0 0-0 0-0 0-0 0-0 0-0 0	1-3 0-1 3-4 0-0 0-0 0-0 0-0 2-2 0-0 0-2 0-0 0-0 0-0	3 0 3 0 1 2 1 0 2 2 1 4 0 2 2 1 4 0 2 2 1 1 1 1 1 1 1 1 1 1 1 1 1 1 1 1 1	1 3 1 2 2 2 2 2 2 2 1 5 0 4 2 1 1 4 3 1 1 1 1 1 1 1 1 1 1 1 1 1 1 1 1	4 3 4 2 3 4 3 1 7 0 6 3 5 1 6 5 2 4 9 3 6 5 6 5 7 7 8 7 8 7 8 7 8 7 8 7 8 7 8 7 8 7 8	1 0 0 1 2 1 1 3 0 1 1 1 1 1 1	6 4 15 5 15 5 2 5 6 0 8 2 0	2 0 0 5 2 3 2 1 1 2 1 0 0 0 0 7 1 1 1 1 1 1 1 1 1 1 1 1 1 1	0 1 2 3 0 2 2 2 2 0 1 1 1	0 0 0 0 0 0 0 0 0 0 0 0 0 0 0 0 0 0 0	3 0 2 3 3 0 0 0 0 0 0 0 0 0 0 0	17 18 24 21 21 14 19 14 3 15 3 6 8

Flayer Forcial Total 3-Ptr Rebounds Forcial Forcial	0 3 0 0 2	2	Blk		
13 Laia Sole f 3-4 0-0 0-0 0 1 1 1 1 6 51 Fanny Wadling f 1-2 0-1 1-3 0 1 1 1 3 22 Blanca Millan 9 0-3 0-2 0-0 0 0 0 2 0 23 Tanesha Sutton 9 3-6 1-2 6-7 3 3 6 3 13 24 Sigil Köztar 9 2-13 1-10 2-2 0 2 2 1 7	0 3 0 0 2	2	DIII		
51 Fanny Wadling r 1-2 0-1 1-3 0 1 1 3 22 Blanca Millan g 0-3 0-2 0-0 0 <th>0 0</th> <th></th> <th></th> <th>Sti</th> <th>Min</th>	0 0			Sti	Min
22 Blanca Millan 9 0-3 0-2 0-0 0 0 0 2 0 23 Tanesha Sutton 9 3-6 1-2 6-7 3 3 6 3 13 42 Siqi Koizar 9 2-13 1-10 2-2 0 2 2 1 7	0 2		0	0	17
23 Tanesha Sutton 9 3-6 1-2 6-7 3 3 6 3 13 42 Sigi Koizar 9 2-13 1-10 2-2 0 2 2 1 7	2		1	1	32
42 Sigi Koizar g 2-13 1-10 2-2 0 2 2 1 7			0	1	11
	4		0	0	30
			0	0	28
03 Naira Caceres 0-3 0-0 0-0 0 0 1 0			0	2	24
04 Maddy Mcvicar	0		0	0	3
os T. Stojsavljevic 1-1 0-0 0-0 0 0 0 2 2 10 Julie Brosseau 4-11 2-6 0-0 0 0 0 2 10			0	1	21
21 Sheraton lones 1-3 0-0 2-4 3 2 5 0 4			0	0	11
21 Sheraton Jones 1-3 0-0 2-4 3 2 5 0 4 31 Anita Kelava 1-1 0-0 2-2 0 2 2 1 4			0	0	12
32 I. Hernandez Pepe 1-2 0-1 0-0 1 0 1 0 2			0	0	2
33 Kirsten Johnson 0-0 0-0 0-0 0 0 0 0			0	0	3
Team 2 3 5	ľ	3	·		1
Totals 17-49 4-22 13-18 9 14 23 13 51	9	15	1	6	200
Total 3-Ptr Rebounds		то.	Blk		Lie
become les soules soules en lor pur rul per un					
** Player FG-FGA FG-FGA FT-FTA Off Def Tot PF TP				Sti	
00 Keyanna Harris r 4-6 1-1 0-0 1 1 2 2 9	0	3	0	1	24
00 Keyanna Harris r 4-6 1-1 0-0 1 1 2 2 9 20 Keyona Hayes r 2-7 0-0 2-2 6 3 9 3 6	0 1	. 2	0	1	24 24
00 Keyanna Harris r 4-6 1-1 0-0 1 1 2 2 9 20 Keyona Hayes r 2-7 0-0 2-2 6 3 9 3 6 30 Erykah Davenport r 5-7 0-0 1-2 5 5 1 0 2 11	0 1	2 2	0	0 0	24 24 23
00 Keyanna Harris r 4-6 1-1 0-0 1 1 2 2 9 20 Keyona Hayes r 2-7 0-0 2-2 6 3 9 3 6 30 Erykah Davenport r 5-7 0-0 1-2 5 5 1 0 2 11	0 1 1 1 7	2 2	0 1 0	1	24 24
00 Keyanna Harris r 4-6 1-1 0-0 1 1 2 2 9 0 Keyanna Harris r 2-7 0-0 2-2 6 3 9 3 6 0 0 Eyyaha Davenport r 5-7 0-0 1-2 5 5 10 2 11 00 Jessica Thomas 9 5-14 1-6 1-1 0 5 5 0 12 22 Adrienne Motley 0 8-9 3-3 2-2 0 1 1 1 21 0 1 Laura Comelius 2-6 0-1 2-2 2 0 2 3 6	0 0 1 1 1 7 3 3 2	2 2 0	0 1 0 0 0	1 0 0 1 0	24 24 23 31 29
00 Keyanna Harris f 4-6 1-1 0-0 1 1 2 2 9 06 Keyona Heyes 1-7 0-0 2-2 6 3 9 3 6 30 Erykah Davenport 1 5-7 0-0 1-2 5 5 10 2 30 Jessica Thomas 9 5-14 1-6 1-1 0 5 5 0 12 22 Adrienne Mottey 0 8-9 3-3 2-2 0 1 1 0 0 4 Sharriesse Balley 0 1-1 0 0 0 1 1 0	0 0 5 1 1 1 7 7 1 3 5 2	2 2 0 1 2	0 1 0 0 0	1 0 0 1 0 1 1	24 24 23 31 29 19 8
00 Keynna Harris f 4-6 1-1 0-0 1 1 2 9 Meynor Hayer f 7-7 0-0 2-2 6 3 3 6 30 Ervland Davengort f 5-7 0-0 1-2 6 3 3 5 10 2 10 2 10 2 10 2 10 2 10 2 10 2 2 0 1 1 2 2 9 3 2 2 0 1 1 2 2 9 3 3 2 2 0 1 1 2 2 3 1 2 0 1 1 1 2 3 3 6 0 2 2 0 1 1 2 2 3 1 2 0 1 1 2 3 3 6 0 2 2 0	0 0 1 1 1 2 7 3 3 2 1 1 6 0	3 2 2 2 1 0 1 1 1	0 1 0 0 0 0	1 0 0 1 0 1 1	24 24 23 31 29 19 8 11
00 Keyanna Harris f 4-6 1-1 0-0 1 1 2 2 9 3 6 Meyna Hayes 7 7 0-0 2-2 6 3 9 3 6 0 1-2 2 5 10 2 1 0 1-2 5 5 10 2 1 0 5 5 0 12 2 0 1 0 5 0 12 2 0 1 0 5 0 12 2 0 1 0 5 0 12 2 0 1 0 0 1 1 1 2 2 0 1 0 0 1 1 2 4 0 1 0 0 1 1 2 1 2 3 2 0 1 0 1 2 2 2 2 0 2 0 1 0 </th <td>0 0 5 1 1 1 7 7 1 3 5 2 1 0 1</td> <td>2 2 2 1 1 1 2 2 2 1 0 2 1 0 2 1 0 1 1 0 1 0</td> <td>0 1 0 0 0 0 0</td> <td>1 0 0 1 0 1 1 1 0 0</td> <td>24 24 23 31 29 19 8 11</td>	0 0 5 1 1 1 7 7 1 3 5 2 1 0 1	2 2 2 1 1 1 2 2 2 1 0 2 1 0 2 1 0 1 1 0 1 0	0 1 0 0 0 0 0	1 0 0 1 0 1 1 1 0 0	24 24 23 31 29 19 8 11
00 Keynan Harris f 4-6 1-1 0-0 1 1 2 9 Meynan Harris f 2-7 0-0 2-2 6 3 3 6 30 Erivah Davenport f 5-7 0-0 1-2 2 5 10 2 11 5 10 2 11 5 10 2 11 5 10 2 11 1 12 2 9 3 3 2 2 1 1 1 1 2 2 9 1 1 2 2 9 3 3 2 2 1 1 1 2 2 9 3 3 2 4 1 3 2 2 2 1 1 1 2 2 2 2 2 2 2 2 2 2 2 2 2 2 2 2 3 3 2	0 0 5 1 1 7 7 3 5 2 1 3 0 1 0 0	3 2 2 2 1 1 1 1 2 2 0 0 0 0 0 0 0 0 0 0 0	0 1 0 0 0 0 0 0	1 0 0 1 0 1 1 0 0 0	24 24 23 31 29 19 8 11 11
00 Keynna Harris r 4-6 1-1 0-0 1 1 2 9 3 6 8 3 6 8 3 6 8 3 6 8 3 3 6 8 3 3 6 9 3 3 6 9 3 3 6 9 3 1 1 2 9 3 3 2 9 2 2 0 1 1 1 1 2 2 9 3 3 2 2 0 1 1 2 2 9 3 3 2 2 0 1 1 2 2 9 3 3 2 2 0 1 1 2 2 3 1 1 2 2 3 1 1 2 2 3 1 1 2 3 3 6 2 2 2 1	0 0 0 1 1 3 2 1 1 1 1 1 1 1 1 1 1 1 1 1 1 1 1	3 2 2 2 1 1 1 1 2 2 2 2 2 2 2 2 2 2 1 0 0 0 0	0 1 0 0 0 0 0 0 0	1 0 0 1 0 1 1 0 0 0	24 24 23 31 29 19 8 11 11 11
00 Keynan Harris f 4-6 1-1 0-0 1 1 2 2 9 3 3 6 3 3 6 3 3 6 3 3 6 3 3 6 3 3 6 3 3 6 0 1 2 5 0 1 2 2 9 3 3 6 0	0 0 0 1 1 1 2 7 3 3 2 1 3 3 5 2 1 1 5 0 0 1 1 0 0 0 5 1 1 0 0 0	2 2 2 1 1 1 2 2 1 0 0 0 0 0 0	0 1 0 0 0 0 0 0	1 0 0 1 0 1 1 0 0 0 0	24 24 23 31 29 19 8 11 11 1 14
00 Keynan Harris f 4-6 1-1 0-0 1 1 2 2 Meynan Hayes f 2-7 0-0 2-2 6 3 3 6 30 Erykan Davenport f 5-7 0-0 1-2 2 6 10 2 1 10 2 10 2 10 2 10 2 10 2 10 2 10 2 1 1 1 2 2 9 1 1 2 2 9 1 1 2 2 9 1 1 2 2 9 1 1 2 2 9 1 1 2 2 9 1 1 2 2 0 1 1 2 2 0 1 1 2 2 2 2 1 1 1 2 2 2 3 3 2 2 0 0	0 0 0 1 1 3 5 2 1 1 5 0 0 0 0 0 0 0 0	2 2 2 1 1 1 1 1 1 1 1 1 1 1 1 1 1 1 1 1	0 1 0 0 0 0 0 0 0 0	1 0 0 1 0 1 1 0 0 0	24 24 23 31 29 19 8 11 11 1 14
00 Keynan Harris f 4-6 1-1 0-0 1 1 2 2 Meynan Hayes f 2-7 0-0 2-2 6 3 3 6 30 Erykan Davenport f 5-7 0-0 1-2 2 6 10 2 1 10 2 10 2 10 2 10 2 10 2 10 2 10 2 1 1 1 2 2 9 1 1 2 2 9 1 1 2 2 9 1 1 2 2 9 1 1 2 2 9 1 1 2 2 9 1 1 2 2 0 1 1 2 2 0 1 1 2 2 2 2 1 1 1 2 2 2 3 3 2 2 0 0	0 0 0 1 1 3 5 2 1 1 5 0 0 0 0 0 0 0 0	2 2 2 1 1 1 1 1 1 1 1 1 1 1 1 1 1 1 1 1	0 1 0 0 0 0 0 0 0 0 0	1 0 0 1 0 1 1 0 0 0 0 0	24 24 23 31 29 19 8 11 11 1 14

26	icial Basketball Box :		- 6	T.A.	-I- F				_	_				_	
#7	/7 Florida State vs #	11/	11 Miar	ni					cs						
	/29/16 7:00 p.m. at				irai vat	nes,	Fla.	.)							
#7	//7 Florida State 81	13-													
			Total	3-Ptr			ound								
00	Player			FG-FGA					PF	TP		TO		Stl	
20	Shakayla Thomas	r	5-16	0-0	4-6	6		11	3	14	0	2	0	1	27
23	Ivey Slaughter	f	1-3 7-11	0-1 3-6	1-2	1	1	2	5	19	3	2	0	2	22 30
10	Leticia Romero	9		0-2	2-2 4-5	4	3	7	1		6	3	0	1	35
12	Brittany Brown	9	3-8 7-13	4-7	1-1	0	4	4	2	10	1	0	0	1	36
	Imani Wright A'Tvanna Gaulden	9	0-0	0-0	1-2	0	0	0	1	19	0	0	0	0	2
1	Maria Conde		1-3	0-0	0-0	0	1	1	1	2	1	0	0	0	14
3	Nausia Woolfolk		0-0	0-2	0-0	0	0	0	0	0	0	1	0	0	14
4	Nicole Ekhomu		0-0	0-0	0-0	0	0	0	1	0	0	0	0	0	2
5	Ama Degbeon		0-0	0-0	0-0	0	0	0	2	0	0	2	0	0	4
2	Kai James		0-0	0-0	0-0	2	2	4	0	0	0	0	0	0	5
	Chatrice White		5-11	0-3	3-3	6		10	2	13	0	1	1	0	22
U	Team		3-11	0-3	3-3	1	0	1		13	0	_	-	- 0	22
-	Totals		29-66	7-21	16-21				18	81	15	14	1	9	200
	6 % 1st Half: 14-33 42.4%		balf: 15			ne. 5		43		01	13		-		Deadhai
# 1	1/11 Miami 66 • 11-	2, 0	-1 ACC	3-Ptr											
	Player				ET-ETA		ound		DE	тр	۱ ۵	то	RIL	SH	Min
	Player Keyanna Harris	,	FG-FGA	FG-FGA		Off	Def 1	Tot	PF 1	TP 5		TO			
0	Keyanna Harris	f		FG-FGA 0-0	3-4			Fot 4	1	5	3	1	Blk 0	2	Min 18
0	Keyanna Harris Keyona Hayes	r r	FG-FGA 1-2	FG-FGA		Off 2	Def 1	Tot					0		18
00	Keyanna Harris	f	FG-FGA 1-2 1-4	0-0 0-1	3-4 0-2	Off 2 1	Def 1 2 0	7ot 4 1	1	5	3	1 2	0	2	18 18
10	Keyanna Harris Keyona Hayes Erykah Davenport	f	1-2 1-4 0-3	FG-FGA 0-0 0-1 0-0	3-4 0-2 0-0	Off 2 1 0	Def 1 2 0 1	4 1 1	1 0 1	5 2 0	3 0 1	1 2 2	0	2 1 0	18 18 17
10 10 13 13	Keyanna Harris Keyona Hayes Erykah Davenport Jessica Thomas	r r g	1-2 1-4 0-3 7-12	0-0 0-1 0-0 4-6	3-4 0-2 0-0 2-3	Off 2 1 0 0	Def 1 2 0 1 3	4 1 1 3	1 0 1	5 2 0 20	3 0 1	1 2 2 6	0 0 0	2 1 0	18 18 17 36
10 10 13 13 11	Keyanna Harris Keyona Hayes Erykah Davenport Jessica Thomas Adrienne Motley	r r g	1-2 1-4 0-3 7-12 6-11	0-0 0-1 0-0 4-6 4-7	3-4 0-2 0-0 2-3 2-4	Off 2 1 0 0	2 0 1 3	4 1 1 3	1 0 1 1	5 2 0 20 18	3 0 1 1	1 2 2 6	0 0 0	2 1 0 1	18 18 17 36 35
10 10 13 13 11 14	Keyanna Harris Keyona Hayes Erykah Davenport Jessica Thomas Adrienne Motley Laura Cornelius	r r g	FG-FGA 1-2 1-4 0-3 7-12 6-11 0-4	FG-FGA 0-0 0-1 0-0 4-6 4-7 0-1	3-4 0-2 0-0 2-3 2-4 2-2	Off 2 1 0 0 0	Def 7 2 0 1 3 1 4	1 1 3 1 5	1 0 1 1 2 3	5 2 0 20 18 2	3 0 1 1 1 2	1 2 2 6 1 3	0 0 0 0	2 1 0 1 0 2	18 18 17 36 35 23
10 10 13 13 11 14	Keyanna Harris Keyona Hayes Erykah Davenport Jessica Thomas Adrienne Motley Laura Cornelius Shaneese Bailey	r r g	FG-FGA 1-2 1-4 0-3 7-12 6-11 0-4 0-0	FG-FGA 0-0 0-1 0-0 4-6 4-7 0-1 0-0	3-4 0-2 0-0 2-3 2-4 2-2 0-0	Off 2 1 0 0 0 1 1 0	Def 7 2 0 1 3 1 4	Tot 4 1 1 3 1 5 0 1	1 0 1 1 2 3 2 1	5 2 0 20 18 2	3 0 1 1 1 2 0 1 3	1 2 2 6 1 3	0 0 0 0 0 0	2 1 0 1 0 2	18 18 17 36 35 23 5 11 8
10 10 13 13 14 14 15	Keyanna Harris Keyona Hayes Erykah Davenport Jessica Thomas Adrienne Motley Laura Cornellus Shaneese Bailey Nigia Greene	r r g	FG-FGA 1-2 1-4 0-3 7-12 6-11 0-4 0-0 1-3	FG-FGA 0-0 0-1 0-0 4-6 4-7 0-1 0-0 1-3	3-4 0-2 0-0 2-3 2-4 2-2 0-0 0-0	Off 2 1 0 0 0 1 0	Def 1 2 0 1 3 1 4 0	4 1 1 3 1 5 0	1 0 1 1 2 3 2	5 2 0 20 18 2 0 3	3 0 1 1 1 2 0	1 2 2 6 1 3 0 2	0 0 0 0 0 0 0	2 1 0 1 0 2 0	18 18 17 36 35 23 5
0 0 0 3 3 1 4 5 2	Keyanna Harris Keyona Hayes Erykah Davenport Jessica Thomas Adrienne Motley Laura Cornelius Shaneese Bailey Nigia Greene Sarah Mortensen	r r g	FG-FGA 1-2 1-4 0-3 7-12 6-11 0-4 0-0 1-3 0-1	FG-FGA 0-0 0-1 0-0 4-6 4-7 0-1 0-0 1-3 0-1	3-4 0-2 0-0 2-3 2-4 2-2 0-0 0-0	Off 2 1 0 0 0 1 0 0 0 0 0 0 0 0	Def 7 2 0 1 3 1 4 0 1 1 6	Fot 4 1 3 1 5 0 1 1 6 0	1 0 1 1 2 3 2 1	5 2 0 20 18 2 0 3 0	3 0 1 1 1 2 0 1 3	1 2 2 6 1 3 0 2	0 0 0 0 0 0 0	2 1 0 1 0 2 0 0	18 18 17 36 35 23 5 11 8
0 0 0 3 3 1 4 5 2	Keyanna Harris Keyona Hayes Erykah Davenport Jessica Thomas Adrienne Motley Laura Cornelius Shaneese Bailey Nigia Greene Sarah Mortensen Emese Hof	r r g	FG-FGA 1-2 1-4 0-3 7-12 6-11 0-4 0-0 1-3 0-1 5-7 2-2	FG-FGA 0-0 0-1 0-0 4-6 4-7 0-1 0-0 1-3 0-1 0-0	3-4 0-2 0-0 2-3 2-4 2-2 0-0 0-0 0-0 2-4	Off 2 1 0 0 0 1 0 0 0 0 0 2	Def 7 2 0 1 3 1 4 0 1 1 6 0	Fot 4 1 1 3 1 5 0 1 1 6 0 2	1 0 1 1 2 3 2 1 1 5	5 2 0 20 18 2 0 3 0 12	3 0 1 1 1 2 0 1 3 2	1 2 2 6 1 3 0 2 1	0 0 0 0 0 0 0 0	2 1 0 1 0 2 0 0 0	18 18 17 36 35 23 5 11 8 25
0 0 0 3 3 1 4 5 2	Keyanna Harris Keyona Hayes Erykah Davenport Jessica Thomas Adrienne Motley Laura Cornellus Shaneese Bailey Nigia Greene Sarah Mortensen Ernese Hof Zada Williams Team	r r g	FG-FGA 1-2 1-4 0-3 7-12 6-11 0-4 0-0 1-3 0-1 5-7 2-2	FG-FGA 0-0 0-1 0-0 4-6 4-7 0-1 0-0 1-3 0-1 0-0	3-4 0-2 0-0 2-3 2-4 2-2 0-0 0-0 0-0 2-4 0-0	Off 2 1 0 0 0 1 0 0 0 0 0 2	Def 7 2 0 1 3 1 4 0 1 1 6 0	Fot 4 1 1 3 1 5 0 1 1 6 0 2	1 0 1 1 2 3 2 1 1 5	5 2 0 20 18 2 0 3 0 12 4	3 0 1 1 1 2 0 1 3 2	1 2 2 6 1 3 0 2 1 0	0 0 0 0 0 0 0 0	2 1 0 1 0 2 0 0 0 1	18 18 17 36 35 23 5 11 8 25 4
00 80 80 83 93 94 94 95 12 21	Keyanna Harris Keyona Hayes Erykah Davenport Jessica Thomas Adrienne Motley Laura Cornellus Shaneese Bailey Nigla Greene Sarah Mortensen Emese Hof Zada Williams Team Totals 3% 1st Half: 12-26 46.2%	r r g q	FG-FGA 1-2 1-4 0-3 7-12 6-11 0-4 0-0 1-3 0-1 5-7 2-2 23-49	FG-FGA 0-0 0-1 0-0 4-6 4-7 0-1 0-0 1-3 0-1 0-0 0-0 9-19	3-4 0-2 0-0 2-3 2-4 2-2 0-0 0-0 0-0 2-4 0-0	Off 2 1 0 0 0 1 0 0 0 0 0 0 0 0 0 0 0 0 0 0	Def 7 2 0 1 3 1 4 0 1 1 6 0 0 19	Fot 4 1 1 3 1 5 0 1 1 6 0 2 2 2 5 46.	1 0 1 1 2 3 2 1 1 5 0	5 2 0 20 18 2 0 3 0 12 4	3 0 1 1 1 2 0 1 3 2	1 2 2 6 1 3 0 2 1	0 0 0 0 0 0 0 0	2 1 0 1 0 2 0 0 0 0 1 0 7	18 18 17 36 35 23 5 11 8 25 4
00 20 30 30 30 23 01 04 05 12 21 22 FO 3FO 6c 4tte	Kevanna Harris Keyona Hayes Erykah Davenport Jessica Thomas Adrienne Motley Laura Cornelius Shaneese Bailey Shaneese Bailey Sarah Mortensen Emese Hof Zada Williams Team Totals 9% 1st Half: 12-26 46.2% 9% 1st Half: 14 25.0% 9% 1st Half: 14 25.0% 10 11 11 11 11 11 11 11 11 11 11 11 11 1	f f g g g 2ncc 2ncc 2ncc 2ncc 2ncc 2ncc 2nc	FG-FGA 1-2 1-4 0-3 7-12 6-11 0-4 0-0 1-3 0-1 5-7 2-2 23-49 b half: 11 b half: 3 b half: 10 cone. #11/	FG-FGA 0-0 0-1 0-0 4-6 4-7 0-1 0-0 1-3 0-1 0-0 0-0 9-19 -23 47.8 -7 42.9 -15 66.7 Cruse 11 Miami-	3-4 0-2 0-0 2-3 2-4 2-2 0-0 0-0 2-4 0-0 11-19 % Gan % Gan	Off 2 1 0 0 0 1 0 0 0 0 0 2 6	Def 7 2 0 1 3 1 4 0 1 1 6 0 0 19	Fot 4 1 1 3 1 5 0 1 1 6 0 2 2 2 5 4 6 4 7 .	1 0 1 1 1 2 3 2 1 1 5 0	5 2 0 20 18 2 0 3 0 12 4	3 0 1 1 1 2 0 1 3 2 0	1 2 2 6 1 3 0 2 1 0 0	0 0 0 0 0 0 0 0 0 2 0 0	2 1 0 1 0 2 0 0 0 0 1 0 7	18 18 17 36 35 23 5 11 8 25 4
00 20 30 30 30 30 30 30 30 31 31 31 32 31 32 31 32 31 31 31 31 31 31 31 31 31 31 31 31 31	Kevanna Harris Keyona Hayes Erykah Davenport Jessica Thomas Adrienne Motley Adrienne Motley Shaneese Balley Nigia Greene Sarah Mortensen Emese Hof Zada Williams Team Totals 18: 12-26 - 46.2% % 1st Half: 6-12 50.0% % 1st Half: 14 25.0% clasis: Bryan Burnette, Liuis G kindland Sarah	f f f g g Q Q Q Q Q Q Q Q Q Q Q Q Q Q Q	FG-FGA 1-2 1-4 0-3 7-12 6-11 0-4 0-0 1-3 0-1 5-7 2-2 23-49 thalf: 13 thalf: 30 thalf: 10 thalf: 10 thalf: 30 thalf: 10 thalf: 30 thalf	FG-FGA 0-0 0-1 0-0 4-6 4-7 0-1 0-0 1-3 0-1 0-0 0-0 9-19 -23 47.8 -7 42.8 -7 42.8 -7 42.8 -7 42.8 -7 42.8 -7 42.8	3-4 0-2 0-0 2-3 2-4 2-2 0-0 0-0 0-0 2-4 0-0 11-19 146 Gan	Off 2 1 0 0 0 1 0 0 0 0 0 2 6 ne: 2 ne: 2	Def 7 2 0 1 3 1 4 0 1 1 1 6 0 0 0 1 9 9 9 9 1 1 1 1 1 1 1 1 1 1 1 1	Fot 4 1 1 3 1 5 0 1 1 6 0 2 2 2 5 46. 47. 57.	1 0 1 1 2 3 2 1 1 5 0	5 2 0 20 18 2 0 3 0 12 4	3 0 1 1 1 1 2 0 1 3 2 0	1 2 2 6 1 3 0 2 1 0 0	0 0 0 0 0 0 0 0 0 0 0 2 0	2 1 0 1 0 2 0 0 0 0 7	18 18 17 36 35 23 5 11 8 25 4 200 Deadba
00 20 30 30 30 30 30 30 30 40 50 51 22 21 22 50 60 60 60 60 60 60 60 60 60 60 60 60 60	Kevanna Harris Keyona Hayes Erykah Davenport Jessica Thomas Adrienne Motley Laura Cornelius Shaneese Bailey Shaneese Bailey Sarah Mortensen Emese Hof Zada Williams Team Totals 9% 1st Half: 12-26 46.2% 9% 1st Half: 14 25.0% 9% 1st Half: 14 25.0% 10 11 11 11 11 11 11 11 11 11 11 11 11 1	f f g g g 2ncc 2ncc 2ncc 2ncc 2ncc 2ncc 2nc	FG-FGA 1-2 1-4 0-3 7-12 6-11 0-4 0-0 1-3 0-1 5-7 2-2 23-49 b half: 11 b half: 3 b half: 10 cone. #11/	FG-FGA 0-0 0-1 0-0 4-6 4-7 0-1 0-0 1-3 0-1 0-0 0-0 9-19 -23 47.8 -7 42.9 -15 66.2 Cruse 11 Miami-	3-4 0-2 0-0 2-3 2-4 2-2 0-0 0-0 2-4 0-0 11-19 % Gan % Gan	Off 2 1 0 0 0 1 0 0 0 0 0 2 6 ne: 2 ne: 2	Def 1 2 0 1 3 1 4 0 1 1 1 6 0 0 1 9 1-19 1-19	Fot 4 1 1 3 1 5 0 1 1 6 0 2 2 2 5 46. 47. 57.	1 0 1 1 1 2 3 2 1 1 5 0 17 7 9% 4% 9%	5 2 0 20 18 2 0 3 0 12 4	3 0 1 1 1 2 0 1 3 2 0	1 2 2 6 1 3 0 2 1 0 0 0	0 0 0 0 0 0 0 0 0 0 0 0 0 0 0 0 2 0 0 2	2 1 0 1 0 2 0 0 0 1 0 7	18 18 17 36 35 23 5 111 8 25 4 4 200 Deadbal 5 5
3F0 F Offi 'ec Atte Sco #7,	Kevanna Harris Keyona Hayes Erykah Davenport Jessica Thomas Jessica Thomas Jessica Thomas Laura Cornelius Shaneese Balley Nigia Greene Sarah Mortensen Jessica Harris Jesica Harris Jessica Harris Jessic	f f g g g g g g g g g g g g g g g g g g	FG-FGA 1-2 1-4 0-3 7-12 6-11 0-4 0-0 1-3 0-1 5-7 2-2 23-49 half: 11 half: 3 half: 3 half: 3 half: 3 half: 11 half: 3 half: 13 half: 3 half: 3 half: 13 half: 3 half: 13 half: 3 half: 13 half: 3 half: 3 half: 3 half: 13 half: 3 half: 3	FG-FGA 0-0 0-1 0-0 4-6 4-7 0-1 0-0 1-3 0-1 0-0 0-0 9-19 -23 47.8 -7 42.9 -15 66.2	3-4 0-2 0-0 2-3 2-4 2-2 0-0 0-0 0-0 2-4 0-0 11-19 % Gan % Gan None.	Off 2 1 0 0 0 1 0 0 0 0 0 2 6 ne: 2 ne: 2	Def 7 2 0 1 3 1 4 0 1 1 1 6 0 0 0 1 9 9 9 9 1 1 9	Fot 4 1 1 3 1 5 0 1 1 6 0 2 2 2 5 46. 47. 57.	1 0 1 1 1 2 3 2 1 1 5 0 17 9% 4% 9%	5 2 0 20 18 2 0 3 0 12 4	3 0 1 1 1 2 0 1 3 2 0 1 1 4	1 2 2 6 6 1 3 0 0 2 1 0 0 18 18	0 0 0 0 0 0 0 0 0 0 0 0 0 0 0 0 0 0 0	2 1 0 1 0 2 0 0 0 1 0 7	18 18 17 36 35 23 5 11 8 25 4 200 Deadba

#14/11 Miami vs Pittsb	urgi													
01/02/17 7:00 PM at P	eter	sen Eve	ents Cei	nter (Pi	ttsb	urgi	h, F	a.)						
#14/11 Miami 82 • (12	-2,													
		Total	3-Ptr			ound								
Player				FT-FTA				PF	TP		TO		Stl	Mir
o Keyanna Harris	f	1-4	0-2	0-0	1	5	6	2	2	1	1	0	1	22
Keyona Hayes	f	3-7 4-7	0-1	0-2	1 5	3	4	2	6	2	0	1	2	1!
Erykah Davenport	c	3-7	0-0	4-4	0	3	6	0	10	3	3	0	2	2:
3 Jessica Thomas 3 Adrienne Motley	9	3-7	1-3	0-2	0	2	2	3	7	4	0	0	1	2
Laura Cornelius	q	8-8	6-6	2-2	0	2	2	0	24	3	5	0	0	2
4 Shaneese Bailey		2-2	0-0	2-2	1	0	1	1	6	0	1	0	1	-
s Nigia Greene		1-4	1-4	2-2	2	1	3	0	5	1	1	0	1	- 11
2 Sarah Mortensen		1-4	0-2	1-2	0	1	1	2	3	0	0	0	1	1
s Nevdia Petithomme		0-1	0-0	1-2	0	1	1	1	1	0	0	0	1	
1 Emese Hof		4-6	0-0	0-1	1	0	1	1	8	4	1	0	0	1
2 Zada Williams		0-0	0-0	0-0	0	0	0	0	0	0	0	0	0	
s Khaila Prather		0-1	0-0	0-0	1	1	2	0	0	0	1	0	1	
Serena-Lynn Geldof		1-1	0-0	0-0	0	1	1	1	2	0	1	0	0	
Team					0	3	3					_		
Totals		31-59	8-19	12-19	12	24	36	16	82	19	15	2	12	20
FT % 1st Half: 6-8 75.0%	2nd	half: 6	-5 40.0 -11 54.5	9% Gan	ne: 1	3-19 2-19	42 63	.5% .1% .2%						
BFG % 1st Half: 6-14 42.9% FT % 1st Half: 6-8 75.0% Pittsburgh 50 • (9-5, 0-	2nd	half: 2 half: 6 CC) Total FG-FGA	3-Ptr	% Gan % Gan	Ret	3-19 2-19 ound	42 63 Is	1% 2% PF	тр	A	то		Sti	S Mi
Player 2 Destinie Gibbs	2nd 2nd	half: 2 half: 6 CC) Total FG-FGA 3-7	3-Ptr FG-FGA 0-2	% Gan	Reb	2-19 2-19 ound	42 63 is Tot	1% 2% PF 0	6	2	5	0	Stl 0	Mi 3:
PRG % 1st Half: 6-14 42.9% FT % 1st Half: 6-8 75.0% Pittsburgh 50 ● (9-5, 0- Player Destinie Gibbs Brenna Wise	2nd 2nd -1 A	half: 2 half: 6 CC) Total FG-FGA 3-7 1-6	3-Ptr FG-FGA 0-2 0-3	% Gar % Gar FT-FTA 0-0 5-6	Reb Off	3-19 2-19 sound Def 3 4	42 63 is Tot 3	2% PF 0	6	2	5	0	Sti 0	Mi 3:
FIFG % 1st Half: 6-14 42.9% FT % 1st Half: 6-8 75.0% Pittsburgh 50 ● (9-5, 0-14) 	2nd 2nd -1 A	thalf: 2 thalf: 6 CC) Total FG-FGA 3-7 1-6 6-10	3-Ptr FG-FGA 0-2 0-3 1-3	FT-FTA 0-0 5-6 1-1	Reti	3-19 2-19 sound Def 3 4 2	42 63 is Tot 3 8	PF 0 0 3	6 7 14	1 2	5 4 2	0 1 0	Stl 0 0 1	Mi 3:
RFG % 1st Half: 6-14 42.9% FT % 1st Half: 6-8 75.0% Pittsburgh 50 ◆ (9-5, 0- 12 Destinie Gibbs Brenna Wise Harndi Harvey-Carr 22 Aysia Bugg	2nd	thalf: 2 thalf: 6 CC) Total FG-FGA 3-7 1-6 6-10 1-10	3-Ptr FG-FGA 0-2 0-3 1-3 1-2	FT-FTA 0-0 5-6 1-1 0-0	Ret 0 4 4 0	3-19 2-19 sound Def 3 4 2	42 63 is Tot 3 8 6	PF 0 0 3 2	6 7 14 3	2 1 2 3	5 4 2 4	0 1 0	Stl 0 0 1 0 0	Mi 3: 2: 2:
Player 2 Destinie Gibbs Berna Wise Brena Wise Brena Wise Brand Harvey-Carr 2 Aysia Bugg 3 Jasmine Whitney	2nd 2nd -1 A	thalf: 2 thalf: 6 CC) Total FG-FGA 3-7 1-6 6-10 1-10 3-8	3-Ptr FG-FGA 0-2 0-3 1-3 1-2 1-3	FT-FTA 0-0 5-6 1-1 0-0 1-2	Reb Off 0 4 4 0	3-19 2-19 sound Def 3 4 2 1	42 63 is Tot 3 8 6 1 4	PF 0 0 3 2 2 2	6 7 14 3 8	2 1 2 3 5	5 4 2 4 4	0 1 0 1	Sti 0 0 1 0 2	Mi 3: 2: 2: 2: 3:
IFG % 1st Half: 6-14 42.9% FT % 1st Half: 6-8 75.0% Pittsburgh 50 ● (9-5, 0-1) If year 1	2nd	thalf: 2 thalf: 6 CC) Total FG-FGA 3-7 1-6 6-10 1-10 3-8 1-2	3-Ptr FG-FGA 0-2 0-3 1-3 1-2 1-3 0-1	FT-FTA 0-0 5-6 1-1 0-0 1-2 0-0	Ret Off 0 4 4 0 1 0 0	3-19 2-19 sound Def 3 4 2 1 3	42 63 is Tot 3 8 6 1 4	PF 0 0 3 2 2 3	6 7 14 3 8 2	2 1 2 3 5	5 4 2 4 4 3	0 1 0 1 1	Stl 0 0 1 0 2 1	Mi 3: 2: 2: 2: 3: 1:
976 % Ist Half: 6-14 42.9% F1% Ist Half: 6-8 75.0% Pittsburgh 50 ● (9-5, 0- 14 Player 12 Destinie Gibbs Brenna Wise 14 Brandi Harvey-Carr 12 Aysia Bugg 13 Jasmine Whitney 15 Kauai Bradley 10 Cassidy Walsh	2nd	thalf: 2 thalf: 6 CC) Total FG-FGA 3-7 1-6 6-10 1-10 3-8	3-Ptr FG-FGA 0-2 0-3 1-3 1-2 1-3	FT-FTA 0-0 5-6 1-1 0-0 1-2	Reb Off 0 4 4 0	3-19 2-19 sound Def 3 4 2 1	42 63 is Tot 3 8 6 1 4	PF 0 0 3 2 2 2	6 7 14 3 8	2 1 2 3 5	5 4 2 4 4	0 1 0 1	Sti 0 0 1 0 2	Mi 3: 2: 2: 2: 3: 1: 1
Please Age of the Carlo	2nd	Total FG-FGA 3-7 1-6 6-10 1-10 3-8 1-2 2-4	3-Ptr FG-FGA 0-2 0-3 1-3 1-2 1-3 0-1 2-4	FT-FTA 0-0 5-6 1-1 0-0 1-2 0-0 0-2	Ret Off 0 4 4 0 1 0 1	3-19 2-19 sound Def 3 4 2 1 3 1	42 63 is Tot 3 8 6 1 4 1 2	PF 0 0 3 2 2 3 3 3	6 7 14 3 8 2 6	2 1 2 3 5 0 2	5 4 2 4 4 3 2	0 1 0 1 1 0 0	Stl 0 0 1 0 2 1 1 1	Mi 3: 2: 2: 3: 1: 1
PIG® 1st Half: 6-14 42.9% FT% 1st Half: 6-8 75.0% Pittsburgh 50 • (9-5, 0 pittsburgh 6-8 pittsburgh 6-8 pittsburgh 70	2nd	Total FG-FGA 3-7 1-6 6-10 1-10 3-8 1-2 2-4 0-2	3-Ptr FG-FGA 0-2 0-3 1-3 1-2 1-3 0-1 2-4 0-2	FT-FTA 0-0 5-6 1-1 0-0 1-2 0-0 0-2 0-0	Ret Off 0 4 4 0 1 0 1 0 0	3-19 2-19 sound Def 3 4 2 1 3 1 1	42 63 fot 3 8 6 1 4 1 2 0 0	PF 0 0 3 2 2 3 3 0	6 7 14 3 8 2 6	2 1 2 3 5 0 2	5 4 2 4 4 3 2 0	0 1 0 1 1 0 0 0	Stl 0 0 1 1 0 2 1 1 0 0	Mi 3: 2: 2: 3: 1: 1
FIG % 1st Half: 6-14 42,9% FIF % 1st Half: 6-8 75,0% Pittsburgh 50 • (9-5, 0	2nd	thalf: 2 thalf: 6 Total FG-FGA 3-7 1-6 6-10 1-10 3-8 1-2 2-4 0-2 0-0 2-3	3-Ptr FG-FGA 0-2 0-3 1-3 1-2 1-3 0-1 2-4 0-2 0-0	FT-FTA 0-0 5-6 1-1 0-0 1-2 0-0 0-2 0-0 0-0 0-0	Ret: 0 0 4 4 4 0 1 0 0 1 0 0 0	3-19 2-19 sound Def : 3 4 2 1 3 1 1 0 0 2	42 63 fs Tot 3 8 6 1 4 1 2 0 0 2 2	PF 0 0 3 2 2 3 3 0 2 2 2	6 7 14 3 8 2 6 0 0	2 1 2 3 5 0 2 0 0	5 4 2 4 4 3 2 0 1	0 1 0 1 1 0 0 0 0	Stil 0 0 1 1 1 1 0 0 0 1 1	Mii 3. 2. 2. 2. 3. 1. 1. 1. 2.
IFG % 1st Half: 6-14 42.9% FT % 1st Half: 6-8 75.0% Pittsburgh 50 ● (9-5, 0-9-5) Player Destinie Gibbs Brenna Wise Brandi Harvey-Carr Aysia Bugg Jasmine Whitney Kaual Bradley Cassidy Walsh Alayna Gribble Madison Serio Kalista Walters Kalista Walters	2nd	Total FG-FGA 3-7 1-6 6-10 1-10 3-8 1-2 2-4 0-2 0-0	3-Ptr FG-FGA 0-2 0-3 1-3 1-2 1-3 0-1 2-4 0-2 0-0	FT-FTA 0-0 5-6 1-1 0-0 1-2 0-0 0-2 0-0 0-0	Ret: 0 0 4 4 0 1 0 0 0 0 0	3-19 2-19 sound Def : 3 4 2 1 3 1 1 0 0 2	42 63 fot 3 8 6 1 4 1 2 0 0	PF 0 0 3 2 2 3 3 0 2	6 7 14 3 8 2 6 0	2 1 2 3 5 0 2 0 0	5 4 2 4 4 3 2 0 1	0 1 0 1 1 0 0 0	Sti 0 0 1 1 0 2 1 1 1 0 0 0	Mi 3 2 2 2 3 1 1 2
IFG % 1st Hair: 6-14 42.9% Player T % 1st Hair: 6-8 75.0% Player S with Hair	2nc-1 A	half: 2 half: 6 CC) Total FG-FGA 3-7 1-6 6-10 1-10 3-8 1-2 2-4 0-2 0-0 2-3 19-52 shalf: 10 10 10 10 10 10 10 10	3-Ptr FG-FGA 0-2 0-3 1-3 1-2 1-3 0-1 2-4 0-2 0-0 0-0	FT-FTA 0-0 5-6 1-1 0-0 1-2 0-0 0-2 0-0 0-0 7-11	Reb Off 0 4 4 0 1 0 0 1 1 0 0 1	3-19 2-19 3 ooung Def 3 4 2 1 3 1 1 0 0 2 1 18 9-52	42 63 is Tot 3 8 6 1 4 1 2 0 0 2 2 2 29	PF 0 0 3 2 2 3 3 0 2 2 2 17 5%	6 7 14 3 8 2 6 0 0	2 1 2 3 5 0 2 0 0	5 4 2 4 4 3 2 0 1	0 1 0 1 1 0 0 0 0	Stil 0 0 1 1 1 0 0 1 1 6	Mii 33 22 22 33 11 1 1 2 20 Deadli
IFO % 126 Hair. 6-14 42.9% Player Destinie Gibbo Destinie Gibbo Destinie Gibbo Destinie Gibbo Destinie Gibbo Electric Gibbo Service Gibbo Service Gibbo Kauai Pradi Harvey-Carr Aysia Bugg Jasmine Whitney Kauai Bradiley Madison Serio Alayana Gribbie Madison Serio Kaisa Walters Team Totalis Totalis Totalis Serio Serio Serio Serio Serio Serio Serio Serio Serio Serio Serio Serio Serio Serio Serio Serio Serio Serio Serio Serio Serio Serio Serio Serio Serio Serio Serio Serio Serio Serio Serio Serio Serio Serio Serio Serio Serio Serio Serio Serio Serio Serio Serio Serio Serio Serio Serio Serio Serio Serio Serio Serio Serio Serio Serio Serio Serio Serio Serio Serio Serio	2nc	Total FG-FGA 3-7 1-6 6-10 1-10 2-4 0-2 2-3 19-52 thalf: 10 thalf:	3-Ptr FG-FGA 0-2 0-3 1-3 1-3 0-1 2-4 0-2 0-0 0-0	FT-FTA 0-0 5-6 1-1 0-0 1-2 0-0 0-0 7-11	Reb Off 0 4 4 0 0 1 0 0 0 1 1 1 0 0 1 1 1 1 1 1	3-19 2-19 sound Def 3 4 2 1 3 1 1 0 0 2 1 1 18 9-52	42 63 3 8 6 1 4 1 2 0 0 2 2 2 2 3 3 8 6 1 2 2 3	PF 0 0 3 3 2 2 3 3 0 0 2 2 2 17 5 5 % 5 %	6 7 14 3 8 2 6 0 0	2 1 2 3 5 0 2 0 0	5 4 2 4 4 3 2 0 1	0 1 0 1 1 0 0 0 0	Stil 0 0 1 1 1 0 0 1 1 6	Mi 3 3 2 2 2 2 3 3 1 1 1 2 2 2 2 2 2 2 2 2
Jist's Nize Haif: 6-14 429/9 Pittsburgh 50 • (9-5, 0 P	2nc	Total FG-FGA 3-7 1-6 6-10 1-10 2-4 0-2 2-3 19-52 thalf: 10 thalf:	3-Ptr FG-FGA 0-2 0-3 1-3 1-2 1-3 0-1 2-4 0-2 0-0 0-0	FT-FTA 0-0 5-6 1-1 0-0 1-2 0-0 0-0 7-11	Reb Off 0 4 4 0 0 1 0 0 0 1 1 1 0 0 1 1 1 1 1 1	3-19 2-19 3 ooung Def 3 4 2 1 3 1 1 0 0 2 1 18 9-52	42 63 3 8 6 1 4 1 2 0 0 2 2 2 2 3 3 8 6 1 2 2 3	PF 0 0 3 2 2 3 3 0 2 2 2 17 5%	6 7 14 3 8 2 6 0 0	2 1 2 3 5 0 2 0 0	5 4 2 4 4 3 2 0 1	0 1 0 1 1 0 0 0 0	Stil 0 0 1 1 1 0 0 1 1 6	Mii 33 22 22 33 11 1 1 2 20 Deadli
150 % 124 Maff 6-14 42.9%	2nc 2nc	Half: 2 half: 6 CC) Total FG-FGA 3-7 1-6 6-10 3-8 1-2 2-4 0-2 0-0 2-3 19-52 d half: 10 half: 3 half: 3 half: 3 ayo, Gina	3-Ptr FG-FGA 0-2 0-3 1-3 1-2 1-3 0-1 2-4 0-2 0-0 0-0 5-20 1-27 37.0 127.3 1-27.3 1-2 62.5	FT-FTA 0-0 5-6 1-1 0-0 1-2 0-0 0-0 7-11	Reb Off 0 4 4 0 0 1 0 0 0 1 1 1 0 0 1 1 1 1 1 1	3-19 2-19 sound Def 3 4 2 1 3 1 1 0 0 2 1 1 18 9-52	42 63 3 8 6 1 4 1 2 0 0 2 2 2 2 3 3 8 6 1 2 2 3	PF 0 0 3 3 2 2 3 3 0 0 2 2 2 17 5 5 % 5 %	6 7 14 3 8 2 6 0 0	2 1 2 3 5 0 2 0 0	5 4 2 4 4 3 2 0 1	0 1 0 1 1 0 0 0 0	Stil 0 0 1 1 1 0 0 1 1 6	Min 32 25 22 22 32 11 11 12 24 200 Deads
JEG % Let Nat! 6-14 42.9% PIRESUMP 50 • (9-5, 0 PIRESUMP 50 • (9-5	2nc 2nc	Half: 2 half: 6 CC) Total FG-FGA 3-7 1-6 6-10 3-8 1-2 2-4 0-2 0-0 2-3 19-52 d half: 10 half: 3 half: 3 half: 3 ayo, Gina	3-Ptr FG-FGA 0-2 0-3 1-3 1-2 1-3 0-1 2-4 0-2 0-0 0-0 5-20 1-27 37.0 127.3 1-27.3 1-2 62.5	FT-FTA 0-0 5-6 1-1 0-0 1-2 0-0 0-0 7-11	Reb Off 0 4 4 0 0 1 0 0 0 1 1 1 0 0 1 1 1 1 1 1	3-19 2-19 sound Def 3 4 2 1 3 1 1 0 0 2 1 1 18 9-52	42 63 3 8 6 1 4 1 2 0 0 2 2 2 2 3 3 8 6 1 2 2 3	PF 0 0 3 3 2 2 3 3 0 0 2 2 2 17 5 5 % 5 %	6 7 14 3 8 2 6 0 0	2 1 2 3 5 0 2 0 0	5 4 2 4 4 3 2 0 1	0 1 0 1 1 0 0 0 0	Stil 0 0 1 1 1 0 0 1 1 6	Mi 3 3 2 2 2 2 3 3 1 1 1 2 2 2 2 2 2 2 2 2
JEG % Let Nat! 6-14 42.9% PIRESUMP 50 • (9-5, 0 PIRESUMP 50 • (9-5	2nc 2nc	Half: 2 half: 6 CC) Total FG-FGA 3-7 1-6 6-10 3-8 1-2 2-4 0-2 0-0 2-3 19-52 d half: 10 half: 3 half: 3 half: 3 ayo, Gina	3-Ptr FG-FGA 0-2 0-3 1-3 1-2 1-3 0-1 2-4 0-2 0-0 0-0 5-20 1-27 37.0 127.3 1-27.3 1-2 62.5	FT-FTA 0-0 5-6 1-1 0-0 1-2 0-0 0-0 7-11	Reb Off 0 4 4 0 0 1 0 0 0 1 1 1 0 0 1 1 1 1 1 1	3-19 2-19 sound Def 3 4 2 1 3 1 1 0 0 2 1 1 18 9-52	42 63 3 8 6 1 4 1 2 0 0 2 2 2 2 3 3 8 6 1 2 2 3	PF 0 0 3 3 2 2 3 3 0 0 2 2 2 17 5 5 % 5 %	6 7 14 3 8 2 6 0 0	2 1 2 3 5 0 2 0 0	5 4 2 4 4 3 2 0 1	0 1 0 1 1 0 0 0 0	Stil 0 0 1 1 1 0 0 1 1 6	Mi 3 3 2 2 2 2 3 3 1 1 1 2 2 2 2 2 2 2 2 2
## ST	2nc 2nc	half: 2 half: 6	3-Ptr FG-FGA 0-2 0-3 1-3 1-2 1-3 0-1 2-4 0-2 0-0 0-0 5-20 1-27 37.0 1-12 27.3 1-8 62.5 Cross 1-None.	FT-FTA 0-0 5-6 1-1 0-0 1-2 0-0 0-2 0-0 0-0 0-0 7-11 9% Garr 5% Garr	Reb Off 0 4 4 0 0 1 0 0 0 1 1 1 0 0 1 1 1 1 1 1	3-19 2-19 3-4 2-1 3-1 1-1 0-0 2-1 18 9-52 7-11	42 63 fis Tot 3 8 6 1 4 1 2 0 0 0 2 2 2 2 9	PF 0 0 3 2 2 3 3 0 2 2 2 17 5 % 6 % 6 %	6 7 14 3 8 8 2 6 0 0 0 4	2 1 2 3 5 0 2 0 0 2 17	5 4 2 4 4 3 2 0 1 0 1 26	0 1 0 1 1 1 0 0 0 0 0 1 1	Stl 0 0 1 1 0 2 1 1 1 0 0 1 1 6 R	Mii 3 3 2 2 2 2 3 3 1 1 1 2 2 2 2 2 2 2 3 3 2 2 2 2
### State 1-16 42 42 42 42 42 42 42 4	f c 2nc 2nc 2nc 2nc 2nc 2nc 2nc 2nc 2nc 2	half: 2 d half: 2 d half: 2 d half: 2 d half: 3 d half: 3 d half: 5 d half	3-Ptr FG-FGA 0-2 0-3 1-3 1-2 1-3 0-1 2-4 0-2 0-0 0-0 5-20 1-27 37.0 1-27 37.0 1-27 37.0 1-27 37.0 1-27 37.0 1-28 62.5	FT-FTA 0-0 5-6 1-1 0-0 1-2 0-0 0-0 0-0 7-11 9% Gars 9% Gars	Reb Off 0 4 4 0 1 0 0 1 1 0 0 1 1 1 1 1 1 1 1 1	3-19 2-19 sound Def 3 4 2 1 3 1 1 0 0 2 1 1 1 8 9-52 9-7-11	42 63 fis Tot 3 8 6 1 4 1 2 0 0 0 2 2 2 2 9	PF 0 0 0 3 2 2 3 3 3 0 2 2 2 17 55% 66%	6 7 14 3 8 8 2 6 0 0 4 50	2 1 2 3 5 0 0 2 0 0 2	5 4 2 4 4 3 2 0 1 0 1 26	0 1 0 1 1 1 0 0 0 0 0 1 1	Stil 0 0 0 1 1 0 0 0 1 1 6 6 6 6 6 6 6 6 6 6	Mii 33.2.2.2.2.3.1.1.1.2.2.2.2.3.3.1.2.2.2.2
HEG %) Let Half: 6-14 de 75.0% VILTABURG 50 * (9-5, 0 de 75.0% Player Destrine Gibbs Brenna Wils Brenna Hill Brenna	2nc 2nc	half: 2 half: 6	3-Ptr FG-FGA 0-2 0-3 1-3 1-2 1-3 0-1 2-4 0-2 0-0 0-0 5-20 1-27 37.0 1-27 37.0 1-27 37.0 1-27 37.0 1-27 37.0 1-28 62.5	FT-FTA 0-0 5-6 1-1 0-0 1-2 0-0 0-2 0-0 0-0 0-0 7-11 9% Garr 5% Garr	Reb Off 0 4 4 4 0 1 1 0 0 0 1 1 1 1 1 1 1 1 1 1 1 1 1 1	3-19 2-19 3-4 2-1 3-1 1-1 0-0 2-1 18 9-52 7-11	42 63 fis Tot 3 8 6 1 4 1 2 0 0 0 2 2 2 2 9	PF 0 0 3 2 2 3 3 0 2 2 2 17 5 % 6 % 6 %	6 7 14 3 8 8 2 6 0 0 0 4	2 1 2 3 5 0 0 2 0 0 2	5 4 2 4 4 3 2 0 1 0 1 26	0 1 0 1 1 1 0 0 0 0 0 1 4	Stl 0 0 1 1 0 0 2 1 1 1 6 R	Mi 3 3 2 2 2 2 3 3 1 1 1 2 2 2 2 2 2 2 2 2
## ST	f f c 2nc 2nc 2nc 2nc 2nc 2nc 2nc 2nc 2nc 2	half: 2 d half: 2 d half: 2 d half: 2 d half: 3 d half: 3 d half: 5 d half	3-Ptr FG-FGA 0-2 0-3 1-3 1-2 1-3 0-1 2-4 0-2 0-0 0-0 5-20 1-27 37.0 1-27 37.0 1-27 37.0 1-27 37.0 1-27 37.0 1-28 62.5	FT-FTA 0-0 5-6 1-1 0-0 1-2 0-0 0-0 0-0 7-11 9% Gars 9% Gars	Reb Off 0 4 4 4 0 1 1 0 0 0 1 1 1 1 1 1 1 1 1 1 1 1 1 1	8-19 2-19 sounce Def 3 4 2 1 3 1 1 0 0 0 2 1 1 18 9-52 9-52 9-7-11	42 63 fis Tot 3 8 6 1 4 1 2 0 0 0 2 2 2 2 9	PF 0 0 3 2 2 3 3 0 2 2 2 17 In Paint 336 20	6 7 14 3 8 2 6 0 0 4 50	2 1 2 3 5 0 2 0 0 2 17	5 4 2 4 4 3 2 0 1 1 0 1 26	0 1 0 1 1 0 0 0 0 0 1 1 4	Stl 0 0 1 1 0 0 2 1 1 1 6 R	Mii 33 22 22 23 3 11 1 1 20 Deadt tebour 2

Official Basketball Box #14/14 Miami vs RV/# 01/05/17 7:02 pm at F	23 N	C State						ics						
#14/14 Miami 67 • 13	-2 (2-	1 ACC)											
		Total	3-Ptr		Rel	boun	ds							
** Player	- 1	FG-FGA	FG-FGA	FT-FTA	Off	Def	Tot	PF	TP	Α	то	Blk	Stil	Min
00 Kevanna Harris		3-5	0-0	0-0	0	3	3	4	6	0	1	0	1	20
03 Jessica Thomas	×	3-10	0-4	3-3	0	2	2	3	9	5	2	0	3	31
20 Kevona Haves		8-13	0-1	2-6	4	6	10	2	18	1	2	1	2	35
23 Adrienne Motlev	×	6-15	2-4	2-2	1	2	3	3	16	1	1	0	0	34
30 Erykah Davenport		1-5	0-0	1-2	5	3	8	5	3	0	3	0	0	19
o1 Laura Cornelius	-	3-8	0-1	3-4	0	4	4	2	9	5	1	0	0	34
04 Shaneese Bailey		0-1	0-1	0-0	0	0	0	1	0	0	1	0	0	4
os Nigia Greene		0-0	0-0	0-0	0	0	0	0	0	0	0	0	0	5
		3-3	0-0	0-0	0	2	2	5	6	0	4	1	0	12
	_	0-0	0-0	0-0	0	0		0	0	0	0	0	0	
25 Khaila Prather		0-0	0-0	0-2			0	0	0	0		0	0	6
Team	_				6	3	9		_		1		_	
Totals	- 1	27-60	2-10	11-19	16	25	41	25	67	12	16	2	6	200
FG % 1st Half: 15-32 46.99 3FG % 1st Half: 2-5 40.09 FT % 1st Half: 4-6 66.79 RV/#23 NC State 64 •	6 2nd 6 2nd	half: 0 half: 7- (2-1 A	CC)	1% Gar	ne: 2 ne: 1	2-10 11-19	57	1.0%					R	Deadball ebounds 4
		Total	3-Ptr			boun								
** Player				FT-FTA		Def		PF	TP		TO		Sti	Min
03 Miah Spencer	×	6-12	0-2	4-5	1	2	3	4	16	5	4	0	1	32
04 Ashley Williams	×	1-4	1-4	0-0	0	6	6	4	3	2	2	0	1	35
os Chelsea Nelson		4-6	0-1	3-5	2	2	4	3	11	0	1	0	1	20
11 Jennifer Mathurin	×	6-13	2-7	3-3	2	2	4	3	17	0	0	0	0	35
22 Dominique Wilson		3-11	1-4	3-4	1	5	6	3	10	4	1	0	2	38
01 Aislinn Konig		2-6	1-4	0-0	0	1	1	1	5	1	2	0	0	12
02 Kaila Ealey		0-0	0-0	0-0	1	Ô	1	Ô	ő	Ô	1	0	ő	4
21 DD Rogers		0-1	0-0	0-2	0	1	1	1	0	0	1	0	0	5
24 Erika Cassell		0-1	0-0	0-2	0	0	0	1	0	0	0	0	0	3
	_	1-1	0-0	0-0	1	0	1	3	2	0	0	0	0	9
44 Nae Nae Cole	_	0-0	0-0	0-2	0	1	1	0	0	0	0	0	0	7
Team	_				2	1	3		_				_	
Totals FG % 1st Half: 13-31 41.99 3FG % 1st Half: 4-13 30.89 FT % 1st Half: 2-7 28.69	6 2nd	half: 1	5-22 -24 41.1 -9 11.1 -14 78.6	1% Gar	ne: 2	5-22	22	.8%	641	12	12	0		200 Deadball ebounds 5
Officials: Karen Preato, Frank S Technical fouls: #14/14 Miami- Attendance: 2574 Fouled Out: Miami: #21 Hof, E. #30 Davenpor, E.	None. F	(V/#23 N	C State-f	Vone.										
			1 1					In	٥	_		Fa		
Score by periods		2nd 3rd		Total		Point	re .	In Paint	O T/		2nd banc			Rench
#14/14 Miami		23 14	17	67		UM		36	1		11	e bre		15
RV/#23 NC State	23	9 12	20	64		ST		34	2		13	9		7
Last FG = UM 4th-01:17, ST 4th-00 Largest lead = UM by 11 4th-07:49 UM led for 24:28. ST led for 13:35.	ST by 1	4 1st-01: was tied fo	11. or 01:41.						core ti					

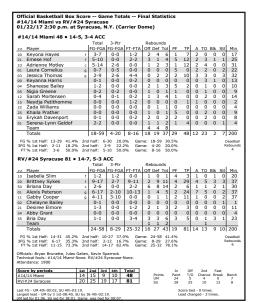
#7/6 Notre Dame vs #1 01/08/17 3:00 p.m. at V		sco Cen	iter (Co	ral Gat	oles,	FIA	,							
#7/6 Notre Dame 67 • 1	15-2													
		Total	3-Ptr			ooun								
** Player			FG-FGA						TP			Blk		
03 Marina Mabrey	*	5-11	2-7	3-4	1	4	5	1	15	4	4	0	4	3
11 Brianna Turner	*	3-4	0-0	1-2	2	8	10	4	7	2	4	0	1	3
15 Lindsay Allen	*	3-7	0-1	1-1	0	2	2	2	7	7	1	0	0	2
24 Arike Ogunbowale	*	5-12	0-3	1-1	0	4	4	1	11	1	4		1	1
33 Kathryn Westbeld	*	6-11	0-1	2-2	3	2	5	1	14	0	1	2	3	3
os Jackie Young		4-7	1-1	0-0	5	1	6	2	9	1	2		0	2
14 Mychal Johnson		0-0	0-0	0-0	0	1	1	3	0	0	0	0	1	1
20 Ali Patberg		0-0	0-0	0-2	0	0	0	2	0	1	2	0	0	1
21 Kristina Nelson		2-3	0-0	0-2	1	1	2	0	4	0	2	0	0	
22 Erin Boley		0-1	0-0	0-0	0	1	1	0	0	0	0	0	0	
Team					2	- 1	3				- 1			
Totals FG % 1st Half: 13-27 48.1%	2nd			1% Gan	14 ne: 2 ne:	25 8-56 3-13	39 50 23		67	16		3		eboi
Totals FG % 1st Half: 13-27 48.1% 3FG % 1st Half: 1-5 20.0% FT % 1st Half: 3-6 50.0%	2nd 2nd	half: 15 half: 2 half: 5	-29 51.7 -8 25.0 -8 62.5	1% Gan 1% Gan	14 ne: 2 ne: ne:	25 18-56 3-13 8-14	39 50 23 57	.0%	67	16		3		eboi
Totals FG % 1st Half: 13-27 48.1% 3FG % 1st Half: 1-5 20.0% FT% 1st Half: 3-6 50.0% #14/14 Miami 55 • 13-3	2nd 2nd	half: 15 half: 2 half: 5 -2 ACC Total	-29 51.7 -8 25.0 -8 62.5	1% Gan 1% Gan 1% Gan	14 ne: 2 ne: ne:	25 18-56 3-13 8-14	39 5 50 23 57	.0% .1% .1%			21		R	Dead eboi 4
Totals FG % 1st Half: 13-27 48.1% 3FG % 1st Half: 15 20.0% FT % 1st Half: 3-6 50.0% #14/14 Miami 55 • 13-3	2nd 2nd	half: 15 half: 2 half: 5 -2 ACC Total FG-FGA	-29 51.7 -8 25.0 -8 62.5 3-Ptr FG-FGA	% Gan 1% Gan 1% Gan	14 ne: 2 ne: ne:	25 18-56 3-13 8-14 Doun	39 5 50 23 57 ids Tot	.0% .1% .1%	TP	A	21 TO	Blk	Sti	Pead eboi 4
Totals FG % 1st Half: 13-27 48.1% FG % 1st Half: 1-5 20.0% FT % 1st Half: 3-6 50.0% #14/14 Miami 55 • 13-3 ## Player ## 100 Keyanna Harris	2nd 2nd 3, 2	half: 15 half: 2 half: 5 -2 ACC Total FG-FGA 1-2	-29 51.7 -8 25.0 -8 62.5 3-Ptr FG-FGA 0-1	% Gan % Gan % Gan FT-FTA	14 ne: 2 ne: ne: Rel Off	25 8-56 3-13 8-14 boun Def	39 5 50 23 57 ids Tot 2	.0% .1% .1%	TP 2	A 3	21 TO 2	Blk 0	Sti	Dead ebou 4
Totals FG % 1st Half: 13-27 48.1% FG % 1st Half: 1-5 20.0% FT % 1st Half: 3-6 50.0% #14/14 Miami 55 • 13-3 ## Player OK Keyanna Harris Jessica Thomas	2nd 2nd 3, 2	half: 15 half: 2 half: 5 -2 ACC Total FG-FGA	-29 51.7 -8 25.0 -8 62.5 3-Ptr FG-FGA 0-1 2-5	% Gan 1% Gan 1% Gan	14 ne: 2 ne: ne:	25 18-56 3-13 8-14 Doun	39 5 50 23 57 ids Tot 2	.0% .1% .1%	TP 2 15	A	21 TO	Blk	Sti	M 1
Totals Totals Totals 136 % 1st Helf: 13-27 48.1% 136 % 1st Helf: 1-5 20.0% FT % 1st Helf: 1-5 50.0% #14/14 Miami 55 • 13-3 Player Neyanna Harris Essica Thomas Keyanna Hayes Keyon Hayes	2nc 2nc 3, 2	half: 15 half: 2 half: 5 -2 ACC Total FG-FGA 1-2 6-11	-29 51.7 -8 25.0 -8 62.5 3-Ptr FG-FGA 0-1	% Gan % Gan % Gan FT-FTA 0-0 1-2	Ret Off	25 8-56 3-13 8-14 Doun Def 2	39 5 50 23 57 ids Tot 2	.0% .1% .1%	TP 2	A 3	21 TO 2 2	Blk 0 0 0 0	Sti 1 3 0	M 1
Totals FG % 1st Half: 13-27 48.1% FG % 1st Half: 1-5 20.0% FT % 1st Half: 3-6 50.0% #14/14 Miami 55 • 13-3 #18 Player O Keyanna Harris Jessica Thomas Jessica Thomas Jessica Thomas Adrienne Motley	2nd 2nd 3, 2	half: 15 half: 2 half: 5 -2 ACC Total FG-FGA 1-2 6-11 1-6	3-Ptr FG-FGA 0-1 2-5 0-1	96 Gan 96 Gan 96 Gan 1-2 0-0	Ret Off 0	25 8-56 3-13 8-14 coun Def 2 0	39 5 50 23 57 ds Tot 2 1	.0% .1% .1%	TP 2 15 2	A 3 3	70 2 2 1	Blk 0 0 0 0	Sti 1	M 1 3
Totals FG % 1st Half: 13-27 48.1% FG % 1st Half: 1-5 20.0% FT % 1st Half: 1-5 50.0% #14/14 Miami 55 • 13-3 #Player 00 Keyanna Harris 03 Jessica Thomas 03 Jessica Thomas 04 Keyona Hayes 05 Keyona Hayes 06 Erykah Davenport	2nc 2nc 3, 2	half: 15 half: 2 half: 5 -2 ACC Total FG-FGA 1-2 6-11 1-6 4-13	3-Ptr FG-FGA 0-1 2-5 0-1 2-4	FT-FTA 0-0 1-2 0-0 4-4	14 ne: 2 ne: ne: Ret Off 0 1 2 0	25 8-56 3-13 8-14 Doun Def 2 0 1	39 50 23 57 ds Tot 2 1 3	.0% .1% .1% .1%	TP 2 15 2 14	A 3 3 1 0	TO 2 2 1 4	Blk 0 0 0 0 0 0	Stl 1 3 0 3	Dead ebou 4
Totals FG %, sat Helf: 13-27 48-1%, FG %, sat Helf: 13-20.0%, FT % sat Helf: 3-45 50.0% #14/14 Miami 55 • 13-2 # Player 00 Keyanna Harris 01 Jessica Thomas 20 Keyona Hayes 20 Adrienne Motley 30 Erykah Davenport 01 Laura Cornelius	2nc 2nc 3, 2	half: 15 half: 2 half: 5 -2 ACC Total FG-FGA 1-2 6-11 1-6 4-13 1-1	3-Ptr FG-FGA 0-1 2-5 0-1 2-4 0-0	FT-FTA 0-0 1-2 0-0 4-4 0-0	14 ne: 2 ne: ne: Ret Off 0 1 2 0 1	25 8-56 3-13 8-14 Doun Def 2 0 1 1 4	39 50 23 57 ds Tot 2 1 3	.0% .1% .1% .2 3 0 2	TP 2 15 2 14 2	A 3 3 1 0 0	TO 2 2 1 4 3	Blk 0 0 0 0	Stl 1 3 0 3 3 3	M 1 3 2 3 1 2
Totals FG %: 1st Huff: 13-37 46.1% 3FG %: 1st Huff: 15-30.0% #14/14 Miami 55 • 13-3 Miamin Harris Miamin H	2nc 2nc 3, 2	half: 15 half: 2 half: 5 -2 ACC Total FG-FGA 1-2 6-11 1-6 4-13 1-1	3-Ptr FG-FGA 0-1 2-5 0-1 2-4 0-0 0-3	FT-FTA 0-0 1-2 0-0 4-4 0-0 0-2	Rel Off 0 1 2 0 1 0	25 8-56 3-13 8-14 Def 2 0 1 1 4 3	39 57 6 50 23 57 ds Tot 2 1 3 1 5	.0% .1% .1% .1%	TP 2 15 2 14 2 2	A 3 1 0 0 6	TO 2 2 1 4 3 2 2	Blk 0 0 0 0	Stl 1 3 0 3 3 1	M 1 3 2 3 1
Totals f	2nc 2nc 3, 2	half: 15 half: 2 half: 2 half: 5 half: 5 half: 5 half: 7 half: 7 half: 7 half: 7 half: 1 hal	3-Ptr FG-FGA 0-1 2-5 0-1 2-4 0-0 0-3 0-0	FT-FTA 0-0 1-2 0-0 4-4 0-0 0-2 0-0	Ret Off 0 1 2 0 0 0 0	25 88-56 3-13 88-14 000un Def 2 0 1 1 4 3 0	39 57 39 57 30 4ds Tot 2 1 3 1 5 3 0	.0% .1% .1% .1%	TP 2 15 2 14 2 2 0	A 3 3 1 0 0 6 0	TO 2 2 1 4 3 2 2 2	Blk 0 0 0 0 0 0 0 0 0 0	Stl 1 3 0 3 3 1 0	M 1 3 2 3 1 2
Totals FG % 1st Half: 13-27 48-1%, SFG % 1st Half: 13-5 20.6%, FT % 1st Half: 3-6 50.6% FT % 1st Half: 3-6 50.6% FT % 14-1/4 Maint 55 • 13-2 ## Player 00 Keyanna Harris 02 Jessica Thomas 20 Keyona Hayes 20 Adrienne Motley 10 Erykah Davenport 10 Laura Cornelius 04 Shaneese Bailey 05 Nigia Greene	2nc 2nc 3, 2	half: 15 half: 2 half: 5 hal	3-Ptr FG-FGA 0-1 2-5 0-1 2-4 0-0 0-3 0-0 1-4	% Gan % Gan % Gan 9% Gan 1-2 0-0 4-4 0-0 0-2 0-0	Ret Off 0 1 2 0 0 0 0 0	25 88-56 3-13 8-14 00um Def 2 0 1 1 4 3 0 0	39 5 50 23 57 Tot 2 1 3 1 5 3 0 0	.0% .1% .1% .2 3 0 2 1 2 2	TP 2 15 2 14 2 2 0 5	A 3 3 1 0 0 6 0 0	TO 2 2 1 4 3 3 2 2 0 0	Blk 0 0 0 0 0 0 0 0 0 0 0 0 0 0 0 0 0 0 0	Stil 1 3 0 3 3 3 1 0 0	M 1 3 2 3 1 2
Totals Totals	2nc 2nc 3, 2	half: 15 half: 2 half: 5 hal	3-Ptr FG-FGA 0-1 2-5 0-0 0-3 0-0 1-4 0-0	% Gan % Gan % Gan 7 Gan	Ret Off 0 1 2 0 0 0 0 0 0 0	25 88-56 3-13 8-14 000un Def 2 0 1 1 4 3 0 0	39 5 50 23 57 Tot 2 1 3 1 5 3 0 0 0	.0% .1% .1% .2 .3 .0 .2 .1 .2 .0 .0	TP 2 15 2 14 2 2 0 5 0	A 3 3 1 0 0 6 0 0	TO 2 2 1 4 3 2 2 0 0 0	Blk 0 0 0 0 0 0 0 0 0 0 0 0 0 0 0 0 0 0 0	Stil 1 3 0 3 3 1 0 0 0 0	M 1 3 2 3 1 1
Totals Totals	2nc 2nc 3, 2	Half: 15 half: 2 half: 2 half: 5 half:	3-Ptr FG-FGA 0-1 2-5 0-0 0-3 0-0 1-4 0-0	% Gan % Gan % Gan % Gan 7% Gan	Ret Off 0 1 2 0 0 0 0 0 0 2	25 28-56 3-13 8-14 000un Def 2 0 1 1 4 3 0 0 0 4	39 5 50 23 57 70t 2 1 3 1 5 3 0 0 0 6	PF 2 3 0 2 1 2 2 0 0 3	TP 2 15 2 14 2 2 0 0 5 0 11	A 3 3 1 0 0 6 0 0 0 0	TO 2 2 1 4 3 3 2 2 0 0 1 1	Blk 0 0 0 0 0 0 0 0 0 0 1	Stil 1 3 0 3 3 1 0 0 0 1	M 1 3 2 3 1 2
Totals Totals	2nc 2nc 3, 2	Half: 15 half: 2 half: 2 half: 5 half:	3-Ptr FG-FGA 0-1 2-5 0-0 0-3 0-0 1-4 0-0	% Gan % Gan % Gan % Gan 7% Gan	Ret Off 0 1 2 0 0 0 0 0 0 2 2 2	25 28-56 3-13 8-14 000un Def 2 0 1 1 4 3 0 0 0 4 0	39 5 50 23 57 70t 2 1 3 1 5 3 0 0 0 6 2	PF 2 3 0 2 1 2 2 0 0 3 1 1	TP 2 15 2 14 2 2 0 5 0 111 2	A 3 3 1 0 0 6 0 0 0 0	TO 2 2 1 4 3 2 2 0 0 0 1 0	Blk 0 0 0 0 0 0 0 0 0 0 1	Stil 1 3 0 3 3 1 0 0 0 1	M 1 3 3 1 2 2 1 2

01/	11/17 7:00 p.m. at	Wat	sco Cer	iter (Co	ral Gal	oles,	Fla	.)							
#1	5/16 Virginia Tech 7	5 •	15-1, 2	-1 ACC											
	.,		Total	3-Ptr			oun								
**	Player			FG-FGA						TP			Blk		
02	Sidney Cook	*	1-9	0-3	2-4	1	7	8	3	4	0	5	0	2	36
05	Vanessa Panousis	*	2-6	1-5	4-4	0	2	2	2	9	1	0	0	0	33
11	Regan Magarity	*	6-9	1-1	5-8	8	6	14	4	18	0	4	3	0	39
12	Chanette Hicks	*	8-18	0-2	3-3	2	0	2	5	19	3	2	1	1	31
25	Samantha Hill	*	9-17	4-9	1-2	0	3	3	4	23	2	3	0	0	34
10	Kendyl Brooks		0-3	0-2	0-0	0	1	1	5	0	1	0	0	0	17
14	Kaela Kinder		1-2	0-0	0-0	0	0	0	0	2	0	0	0	0	8
35	Tara Nahodil		0-0	0-0	0-0	0	0	0	0	0	0	0	0	0	2
_	Team					1	2	3							
	Totals		27-64	6-22	15-21	12	21	33	23	75	7	14	4	3	200
FT	% 1st Half: 2-9 22.2% % 1st Half: 5-9 55.6% 4/14 Miami 82 • 14-	2nd	half: 4 half: 10			ne: I			7.3% 1.4%					R	ebounds 5
			Total	3-Ptr			oun								
**	Player		FG-FGA	FG-FGA	FT-FTA	Off	Def	Tot	PF	TP	A	TO	Blk	Stl	Min
00	Keyanna Harris	*	1-3	0-0	1-2	1	1	2	1	3	1	1	0	0	15
03	Jessica Thomas	*	4-12	2-5	7-10	0	4	4	2	17	6	3	1	2	36
20	Keyona Hayes	*	1-5	0-1	1-2	2	1	3	4	3	0	3	2	0	15
23	Adrienne Motley	*	7-13	2-3	2-4	1	2	3	2	18	4	0	0	1	34
30	Erykah Davenport	*	1-1	0-0	0-0	0	0	0	2	2	0	2	0	0	5
01	Laura Cornelius		5-8	1-4	2-2	0	6	6	2	13	2	1	0	2	30
04	Shaneese Bailey		0-0	0-0	0-0	0	0	0	0	0	0	0	0	0	0+
05	Nigia Greene		0-0	0-0	0-0	0	2	2	0	0	2	0	0	0	11
12	Sarah Mortensen		4-7	2-4	0-0	1	2	3	2	10	0	0	1	0	15
21	Emese Hof		7-13	0-0	0-1	2	5	7	2	14	1	3	1	0	25
25	Khaila Prather		1-3	0-0	0-1	2	2	4	3	2	1	1	0	0	14
_	Team Totals		24.65	7.47	13-22		26	38	20	0.2	17	15	5	5	200
	lotals		31-65	7-17	13-22	12	26	38	20	82	1/	15	5	5	200
3FG FT Offic Tech	% 1st Half: 13-30 43.3% % 1st Half: 5-10 50.0% % 1st Half: 5-8 62.5% ials: Maj Forsberg, Cameror inical fouls: #15/16 Virginia indance: 685	2nd 2nd	i half: 8 ye, Roy 0	-7 28.6 -14 57.1 Sulbeyan	5% Gar 1% Gar	ne: 3 ne: 1	7-17	41	.2%						eadball ebounds 10
Sco	re by periods	1et	2nd 3rd	4th	Total				In	0	"	2nd	Fa		
	/16 Virginia Tech		17 23		75		Point	s	Paint	T/	0 0	hanc	e Bre	aak	Bench
	/16 Virginia Tech /14 Miami	17	19 21		82		VT		24	1	9	12	-		2
1014	y AT FIGURE	-/	10 21	123	<u> </u>		UM		38	1	U	6	-		39

Official Basketball Box Score -- Game Totals -- Final Statistics #15/16 Virginia Tech vs #14/14 Miami

01/15/17 1:32PM at KF														
#14/14 Miami 59 • 14-	4, 3	-3 ACC	3-Ptr		D - 1	nun								
# Player				FT-FTA		Def		PF	трІ	Δ	то	ъ	Stil	Min
Player Kevanna Harris	f	0-0	0-0	0-0	011	n n	not	3	0	0	0	0	0	6
Keyanna narns Kevona Haves	f	5-6	0-0	0-0	0	2	2	3	10	2	3	0	1	29
Reyolia nayes Erykah Davenport	f	1-4	0-0	0-0	2	3	5	0	2	0	1	0	0	10
3 Jessica Thomas	9	4-11	0-4	3-4	0	2	2	2	11	5	2	0	3	37
3 Adrienne Motlev	9	4-12	3-6	2-2	0	6	6	3	13	6	ĩ	0	ő	37
Laura Cornelius	-	3-8	2-5	0-0	1	2	3	3	8	1	3	0	1	22
4 Shaneese Bailey		0-1	0-0	0-0	0	0	0	1	0	0	0	0	0	3
s Nigia Greene		2-5	1-3	0-0	0	0	0	0	5	0	0	0	0	15
2 Sarah Mortensen		0-2	0-1	0-0	0	2	2	1	0	0	0	0	1	4
1 Emese Hof		5-7	0-0	0-0	2	3	5	3	10	1	1	1	1	26
s Khaila Prather		0-2	0-0	0-0	3	3	6	1	0	0	0	1	1	11
Team					0	0	0					_	_	
Totals		24-58	6-19	5-6	8	23	31	20	59	15	11	2	8	200
+0 /9 Louisvillo 62 • 16			-4 75.0	0% Gar	ne:	5-6	83.	6% 3%					R	1,1
.,		4-2 ACC	3-Ptr		Ret	oun	ds	3%	Tol		TO	DIL		
Player	-4,	4-2 ACC	3-Ptr	FT-FTA	Ret	oun Def	ds Tot		TP	A 1	TO 2	Blk 0	Sti	Min
Player Myisha Hines-Allen		Total	3-Ptr FG-FGA		Ret	oun	ds	3% PF			TO 2			Min 27
Player Myisha Hines-Allen Mariya Moore	- 4 , ·	Total FG-FGA 4-11	3-Ptr FG-FGA 0-0	FT-FTA	Ret Off	oun Def	ds Tot 11 7	9% PF 0	10	1	2	0	Sti 2 0 0	Min
Player Pl	-4, ·	Total FG-FGA 4-11 8-18 2-4 5-11	3-Ptr FG-FGA 0-0 4-9 0-0 0-1	FT-FTA 2-2 4-5 0-0 1-2	Ret Off 4 4 2	7 3 4	ds Tot 11 7 6	PF 0 2 4 4	10 24 4 11	1 2 0 4	2 4 0 1	0 0 0	Stl 2 0 0 3	Min 27 39 24 37
Player Myisha Hines-Allen Mariya Moore Cortnee Walton Briahanna Jackson Asia Durr	-4, -	Total FG-FGA 4-11 8-18 2-4 5-11 2-12	3-Ptr FG-FGA 0-0 4-9 0-0 0-1 1-5	FT-FTA 2-2 4-5 0-0 1-2 3-5	Ret Off 4 4 2 1 3	7 3 4 4 5	ds Tot 11 7 6 5	PF 0 2 4 4 1	10 24 4 11 8	1 2 0 4 4	2 4 0 1 3	0 0 0	Sti 2 0 0 3 1	Min 27 39 24 37 38
Player Myisha Hines-Allen Mariya Moore Cortnee Walton Briahanna Jackson Asia Durr Sam Fuehring	r r r	Total FG-FGA 4-11 8-18 2-4 5-11 2-12 0-1	3-Ptr FG-FGA 0-0 4-9 0-0 0-1 1-5 0-0	FT-FTA 2-2 4-5 0-0 1-2 3-5 0-0	Ret Off 4 4 2 1 3	7 7 3 4 4 5	ds Tot 11 7 6 5 8	PF 0 2 4 4 1 0	10 24 4 11 8 0	1 2 0 4 4 0	2 4 0 1 3	0 0 0 0	Stl 2 0 0 3 1 0	Min 27 39 24 37 38 6
Player Myisha Hines-Allen Mariya Moore Cortnee Walton Brilahanna Jackson Asia Durr Sam Fuehring Taylor Johnson	r r r	Total FG-FGA 4-11 8-18 2-4 5-11 2-12 0-1 0-1	3-Ptr FG-FGA 0-0 4-9 0-0 0-1 1-5 0-0	FT-FTA 2-2 4-5 0-0 1-2 3-5 0-0 0-0	Ret Off 4 4 2 1 3 1	7 3 4 4 5 2	ds Tot 11 7 6 5 8 3	PF 0 2 4 4 1 0 0	10 24 4 11 8 0	1 2 0 4 4 0 0	2 4 0 1 3 1 0	0 0 0 0 0	Sti 2 0 0 3 1 0 0 0	Min 27 39 24 37 38 6 3
# Player Myisha Hines-Allen Mariya Moore Cortnee Walton Briahanna Jackson Asia Durr Sam Fuehring Taylor Johnson Kylee Shook	r r r	Total FG-FGA 4-11 8-18 2-4 5-11 2-12 0-1 0-1 0-1	3-Ptr FG-FGA 0-0 4-9 0-0 0-1 1-5 0-0 0-0	FT-FTA 2-2 4-5 0-0 1-2 3-5 0-0 0-0	Ret Off 4 4 2 1 3 1 0	Def 7 3 4 4 5 2 0	ds Tot 11 7 6 5 8 3 0	PF 0 2 4 4 1 0 0 0 0	10 24 4 11 8 0 0	1 2 0 4 4 0 0	2 4 0 1 3 1 0	0 0 0 0 0 0	Sti 2 0 0 3 1 0 0 0 0	Min 27 39 24 37 38 6 3
Player Myisha Hines-Allen Mariya Moore Cortnee Walton Briahanna Jackson Sa Asia Durr Sa Sam Fuehring Taylor Johnson Kylee Shook Jazmine Jones	r r r	Total FG-FGA 4-11 8-18 2-4 5-11 2-12 0-1 0-1 0-1 1-3	3-Ptr FG-FGA 0-0 4-9 0-0 0-1 1-5 0-0 0-0 0-0	FT-FTA 2-2 4-5 0-0 1-2 3-5 0-0 0-0 0-0	Ret Off 4 4 2 1 3 1 0 0	7 3 4 4 5 2 0	ds Tot 11 7 6 5 8 3 0 0	PF 0 2 4 4 1 0 0 0	10 24 4 11 8 0 0 0	1 2 0 4 4 0 0 0	2 4 0 1 3 1 0 1 0	0 0 0 0 0 0	Sti 2 0 0 3 1 0 0 0 0 0 0	Min 27 39 24 37 38 6 3 1
Player Myisha Hines-Allen Mariya Moore Cortnee Walton Briahanna Jackson Sain Durr Sam Fuehring Taylor Johnson Kylee Shook Jazmine Jones Jessica Laemmle	r r r	FG-FGA 4-11 8-18 2-4 5-11 2-12 0-1 0-1 1-3 0-0	3-Ptr FG-FGA 0-0 4-9 0-0 0-1 1-5 0-0 0-0	2-2 4-5 0-0 1-2 3-5 0-0 0-0 0-0 0-0	Ret Off 4 4 2 1 3 1 0 0 0	7 3 4 4 5 2 0 0	ds Tot 11 7 6 5 8 3 0 0	PF 0 2 4 4 1 0 0 0 0	10 24 4 11 8 0 0	1 2 0 4 4 0 0	2 4 0 1 3 1 0 1 0	0 0 0 0 0 0 0	Sti 2 0 0 3 1 0 0 0 0 0 0 0	Min 27 39 24 37 38 6 3 1 16 0+
Player Myisha Hines-Allen Mariya Moore Ortnee Walton Briahanna Jackson Saia Durri Sam Fuehring Taylor Johnson Kylee Shook Jazmine Jones Jessica Laemmle Blonca Dunham	r r r	Total FG-FGA 4-11 8-18 2-4 5-11 2-12 0-1 0-1 0-1 1-3	3-Ptr FG-FGA 0-0 4-9 0-0 0-1 1-5 0-0 0-0 0-0 0-0	FT-FTA 2-2 4-5 0-0 1-2 3-5 0-0 0-0 0-0	Ret Off 4 4 2 1 3 1 0 0	7 3 4 4 5 2 0	ds Tot 11 7 6 5 8 3 0 0	PF 0 2 4 4 1 0 0 0 1	10 24 4 11 8 0 0 0 2	1 2 0 4 4 0 0 0 0	2 4 0 1 3 1 0 1 0	0 0 0 0 0 0	Sti 2 0 0 3 1 0 0 0 0 0 0	Min 27 39 24 37 38 6 3 1
Player Myisha Hines-Allen Mariya Moore Ortnee Walton Briahanna Jackson Saia Durr Sam Fuehring Taylor Johnson Kylee Shook Jazmine Jones Jessica Laemmle Blonca Dunham	r r r	Total FG-FGA 4-11 8-18 2-4 5-11 2-12 0-1 0-1 0-1 1-3 0-0 2-3	3-Ptr FG-FGA 0-0 4-9 0-0 0-1 1-5 0-0 0-0 0-0 0-0	FT-FTA 2-2 4-5 0-0 1-2 3-5 0-0 0-0 0-0 0-0 0-0	Ret Off 4 4 2 1 3 1 0 0 0 0 3	7 3 4 4 5 2 0 0	ds Tot 11 7 6 5 8 3 0 0 1 0 3	PF 0 2 4 4 1 0 0 0 1 0 0 0	10 24 4 11 8 0 0 0 2 0 4	1 2 0 4 4 0 0 0 0 0	2 4 0 1 3 1 0 1 0 0	0 0 0 0 0 0 0 0 0	Stl 2 0 0 3 1 0 0 0 0 0 0 0 0	Min 27 39 24 37 38 6 3 1 16 0+
* Player 2 Myisha Hines-Allen 4 Mariya Moore 3 Cortnee Walton 6 Briahanna Jackson 5 Asia Durr 5 Taylor Johnson 1 Kylee Shook 3 Jazmine Jones 4 Jessica Laemmle 6 Bionca Dunham 6 Ciera Johnson	r r r	Total FG-FGA 4-11 8-18 2-4 5-11 2-12 0-1 0-1 0-1 1-3 0-0 2-3	3-Ptr FG-FGA 0-0 4-9 0-0 0-1 1-5 0-0 0-0 0-0 0-0	FT-FTA 2-2 4-5 0-0 1-2 3-5 0-0 0-0 0-0 0-0 0-0	Ret Off 4 4 2 1 3 1 0 0 0 0 3 1	7 3 4 4 5 2 0 0 1 0 0	ds Tot 11 7 6 5 8 3 0 0 1 0 3 1	PF 0 2 4 4 1 0 0 0 1 0 0 0	10 24 4 11 8 0 0 0 2 0 4	1 2 0 4 4 0 0 0 0 0	2 4 0 1 3 1 0 1 0 0	0 0 0 0 0 0 0 0 0	Stl 2 0 0 3 1 0 0 0 0 0 0 0 0	Min 27 39 24 37 38 6 3 1 16 0+
Player Myish Hines-Allen Mariya Moore Cortnee Walton Briahnna Jackson Sani Burr Sam Fuehring Taylor Johnson Maile Johnson Maile Johnson Maile Johnson Marine Jones Bessica Leammle Blonca Dunham Clera Johnson Team Totals Totals	r r r g g g	4-2 ACC Total FG-FGA 4-11 8-18 2-4 5-11 2-12 0-1 0-1 1-3 0-0 2-3 0-0	3-Ptr FG-FGA 0-0 4-9 0-0 0-1 1-5 0-0 0-0 0-0 0-0 0-0 0-0 0-0 5-15	2-2 4-5 0-0 1-2 3-5 0-0 0-0 0-0 0-0 0-0 0-0 10-14	Ret Off 4 4 2 1 3 1 0 0 0 0 3 1 1	Def 7 3 4 4 5 2 0 0 1 0 0 0 0 26	ds Tot 11 7 6 5 8 3 0 0 1 1 0 3 1 1 1	PF 0 2 4 4 1 0 0 0 1 0 0 0 1 1 2	10 24 4 11 8 0 0 0 2 0 4	1 2 0 4 4 0 0 0 0 0 0	2 4 0 1 3 1 0 1 0 0 1	0 0 0 0 0 0 0 0 0	Stil 2 0 0 3 1 0 0 0 0 0 0 0 0 0 0 0 0 0 0 0 0	Min 27 39 24 37 38 6 3 1 16 0+ 6 3
Player Myisha Hines-Allen Mariya Moore Cortnee Walton Brishanna Jackson Asian Fuerking Taylor Johnson Kylee Shook Jazmine Jones Jesica Laemmle Blonca Dunham Clera Johnson Totals Clera Johnson Clera Shook See Shook See Shook See Shook Jesica Laemmle Shook See Shook S	-4, · · · · · · · · · · · · · · · · · · ·	Total FG-FGA 4-11 8-18 2-4 5-11 2-12 0-1 0-1 1-3 0-0 2-3 0-0 24-65 d half: 10	3-Ptr FG-FGA 0-0 4-9 0-0 0-1 1-5 0-0 0-0 0-0 0-0 0-0 0-0 5-15	FT-FTA 2-2 4-5 0-0 1-2 3-5 0-0 0-0 0-0 0-0 0-0 10-14 0% Gar	Reti 0ff 4 4 2 1 3 1 0 0 0 0 0 3 1 1 2 2 2 2 2 2 2 2 2 2 2 2 2	7 3 4 4 5 2 0 0 1 0 0 0 0 26	ds Tot 11 7 6 5 8 3 0 0 1 0 3 1 1 46	PF 0 2 4 4 1 1 0 0 0 1 1 0 0 0 1 1 2 9 9 % 3 3 %	10 24 4 11 8 0 0 0 2 0 4	1 2 0 4 4 0 0 0 0 0 0	2 4 0 1 3 1 0 1 0 0 1	0 0 0 0 0 0 0 0 0	Stil 2 0 0 0 3 1 0 0 0 0 0 0 0 0 0 0 0 0 0 0 0	Min 27 39 24 37 38 6 3 1 16 0+ 6 3 200 Deadball ebounds
Player Player Myisha Hines-Allen Mariya Moore Cornee Walton Brishanna Jackson Sain Fuerbring Sam Fuerbring Sam Fuerbring Jazmine Jones Jesical Lemmile Blonca Dunham Cliera Johnson Team Totals Totals Totals Totals Totals Totals Totals Totals Sain Sain Sain Sain Sain Sain Sain Sain	-4, · · · · · · · · · · · · · · · · · · ·	Total FG-FGA 4-11 8-18 2-4 5-11 2-12 0-1 0-1 1-3 0-0 2-3 0-0 24-65 d half: 10	3-Ptr FG-FGA 0-0 4-9 0-0 0-1 1-5 0-0 0-0 0-0 0-0 0-0 0-0 0-0	FT-FTA 2-2 4-5 0-0 1-2 3-5 0-0 0-0 0-0 0-0 0-0 10-14 0% Gar	Reti Off 4 4 2 1 3 1 0 0 0 0 3 1 1 20	7 3 4 4 5 2 0 0 1 0 0 0 0 26	ds Tot 11 7 6 5 8 3 0 0 1 0 3 1 1 46	PF 0 2 4 4 1 1 0 0 0 1 1 0 0 0 1 1 2 9 9 % 3 3 %	10 24 4 11 8 0 0 0 2 0 4	1 2 0 4 4 0 0 0 0 0 0	2 4 0 1 3 1 0 1 0 0 1	0 0 0 0 0 0 0 0 0	Stil 2 0 0 0 3 1 0 0 0 0 0 0 0 0 0 0 0 0 0 0 0	Min 27 39 24 37 38 6 3 1 16 0+ 6 3 200 Deadball
Player Player Myisha Hines-Allen Mariya Moore Control Wattor Control Wattor Control Wattor Control Co	r r r r g g	4-2 ACC Total FG-FGA 4-11 8-18 2-4 5-11 2-12 0-1 0-1 1-3 0-0 2-3 0-0 24-65 d half: 10 d half: 3 d half: 8 s, Mark Re	3-Ptr FG-FGA 0-0 4-9 0-0 0-1 1-5 0-0 0-0 0-0 0-0 0-0 0-0 5-15 -27 37.0 -7 42.9 ssch	FT-FTA 2-2 4-5 0-0 1-2 3-5 0-0 0-0 0-0 0-0 0-0 10-14 0% Gar 9% Gar	Reti 0ff 4 4 2 1 3 1 0 0 0 0 0 3 1 1 2 2 2 2 2 2 2 2 2 2 2 2 2	7 3 4 4 5 2 0 0 1 0 0 0 0 26	ds Tot 11 7 6 5 8 3 0 0 1 0 3 1 1 46	PF 0 2 4 4 1 1 0 0 0 1 1 0 0 0 1 1 2 9 9 % 3 3 %	10 24 4 11 8 0 0 0 2 0 4	1 2 0 4 4 0 0 0 0 0 0	2 4 0 1 3 1 0 1 0 0 1	0 0 0 0 0 0 0 0 0	Stil 2 0 0 0 3 1 0 0 0 0 0 0 0 0 0 0 0 0 0 0 0	Min 27 39 24 37 38 6 3 1 16 0+ 6 3 200 Deadball ebounds
29 Player 20 Myisha Hines-Allen 40 Mariya Moore 40 Myisha Hines-Allen 40 Brishanna Jackson 50 Asia Durr 50 Sam Fuelkring 50 Sam Fuelkring 50 Jazmine Jones 61 Jazmine Jones 62 Jazmine Jones 70 Jazmine Jones 70 Jazmine Jones 70 Jazmine Jones 70 Lessica Learnmie 62 Lessica Learnmie 70 Lessica Lessica Lessica Lessica 71 Lessica Lessica Lessica Lessica 72 Lessica Lessica Lessica Lessica 73 Lessica Lessica Lessica 74 Lessica Lessica Lessica 75 Lescica 75 Lessica 75 Less	r r r r g g	4-2 ACC Total FG-FGA 4-11 8-18 2-4 5-11 2-12 0-1 0-1 1-3 0-0 2-3 0-0 24-65 d half: 10 d half: 3 d half: 8 s, Mark Re	3-Ptr FG-FGA 0-0 4-9 0-0 0-1 1-5 0-0 0-0 0-0 0-0 0-0 0-0 5-15 -27 37.0 -7 42.9 12 66.7 ssch	FT-FTA 2-2 4-5 0-0 1-2 3-5 0-0 0-0 0-0 0-0 0-0 10-14 0% Gar 9% Gar	Reti 0ff 4 4 2 1 3 1 0 0 0 0 0 3 1 1 2 2 2 2 2 2 2 2 2 2 2 2 2	7 3 4 4 5 2 0 0 1 0 0 0 0 26	ds Tot 11 7 6 5 8 3 0 0 1 0 3 1 1 46	PF 0 2 4 4 1 1 0 0 0 1 1 0 0 0 1 1 2 9 9 % 3 3 %	10 24 4 11 8 0 0 0 2 0 4	1 2 0 4 4 4 0 0 0 0 0 0 0 0	2 4 0 1 3 1 0 1 0 0 1	0 0 0 0 0 0 0 0 0	Sttl 2 0 0 3 1 1 0 0 0 0 0 0 0 0 0 6 R	Min 27 39 24 37 38 6 3 1 16 0+ 6 3 200 Deadball ebounds
22 Myisha Hines-Allen 32 Arthree Walton 33 Cortnee Walton 34 Cortnee Walton 34 Sain Durr 35 Taylor Johnson 35 Taylor Johnson 36 Jassica Laemmile 35 Jazmine Jones 36 Jessica Laemmile 36 Jessica Laemmile 36 Jessica Laemmile 57 Walt Half: 14-18 16 Millen 57 Totals 57 Walton Johnson 57 Walton Johnson 57 Walton Johnson 58 Jessica Laemmile 58 Jessica Laemmile 58 Jessica Laemmile 59 Jessica Laemmile 59 Jessica Laemmile 50 Jessica	f f f g g g	4-2 ACC Total FG-FGA 4-11 8-18 8-18 2-4 5-11 2-12 0-1 0-1 1-3 0-0 2-3 0-0 24-65 d half: 10 d half: 3 i half: 8- s, Mark Re #9/8 Loul	3-Ptr FG-FGA 0-0 4-9 0-0 0-1 1-5 0-0 0-0 0-0 0-0 0-0 0-0 0-0 0-0 0-0 1-27 37.0 -7 42.9 -7 42.9	FT-FTA 2-2 4-5 0-0 1-2 3-5 0-0 0-0 0-0 0-0 0-0 10-14 9% Gar	Reti 0ff 4 4 2 1 3 1 0 0 0 0 0 3 1 1 2 2 2 2 2 2 2 2 2 2 2 2 2	7 3 4 4 5 2 0 0 1 0 0 0 0 26	ds Tot 11 7 6 5 8 3 0 0 1 0 3 1 1 1 46	PF 0 2 4 4 1 0 0 0 1 1 0 0 0 1 1 2 9 9 % 4 %	10 24 4 11 8 0 0 0 2 0 4 0	1 2 0 4 4 4 0 0 0 0 0 0 0 0	2 4 0 1 3 1 0 0 0 1 1 1	0 0 0 0 0 0 0 0 0 0 0 1 1	Sti 2 0 0 0 3 1 0 0 0 0 0 0 0 0 6 I R	Min 27 39 24 37 38 6 3 1 16 0+ 6 3 200 Deadball ebounds

28



01/26/17 7:03 p.m. at	Wat	sco cen	(00		1105,	110	٠,							
North Carolina 88 • 12	2-9, 1													
		Total	3-Ptr			oun								
## Player		FG-FGA	FG-FGA	FT-FTA	Off	Def		PF	TP	A	TO	Blk		Min
01 Taylor Koenen	g	2-7	0-2	0-0	1	1	2	0	4	0	3	1	1	21
os Stephanie Watts	g	3-12	1-7	1-2	0	3	3	2	8	2	0	1	0	37
10 Jamie Cherry	9	7-12	3-7	5-7	0	1	1	4	22	5	5	0	2	35
22 Paris Kea	g	12-18	1-2	1-2	0	4	4	5	26	4	3	1	2	36
24 Destinee Walker	g	7-12	4-4	5-6	3	3	6	3	23	1	1	0	3	39
15 Olivia Smith		0-2	0-2	0-0	0	0	0	2	0	0	0	0	0	6
21 Alyssa Okoene		2-2	0-0	1-2	3	3	6	5	5	1	1	1	1	26
Team					1	0	1							
Totals		33-65	9-24	13-19	8	15	23	21	88	13	13	4	9	200
#17/17 Miami 100 • 1	5-5,	4-4 AC												
		Total	3-Ptr			oun								
## Player				FT-FTA		Def			TP	А	то	Blk		
20 Keyona Hayes	f	FG-FGA 3-5	FG-FGA 0-0	2-2	Off 4	Def 6	Tot 10	3	8	1	1	0	0	26
20 Keyona Hayes 21 Emese Hof	f f	FG-FGA 3-5 4-7	FG-FGA 0-0 0-0	2-2 0-0	Off 4 2	Def 6 3	Tot 10 5	3	8	1 2	1	0	0	26 21
20 Keyona Hayes 21 Emese Hof 01 Laura Cornelius		FG-FGA 3-5 4-7 7-14	0-0 0-0 5-8	2-2 0-0 0-0	0ff 4 2 1	6 3 5	Tot 10 5 6	3 2 1	8 8 19	1 2 4	1 4	0 2 0	0 0 2	26 21 36
20 Keyona Hayes 21 Emese Hof 01 Laura Cornelius 03 Jessica Thomas	f	7-14 8-17	0-0 0-0 5-8 1-6	2-2 0-0 0-0 7-7	Off 4 2 1 0	6 3 5 2	Tot 10 5 6 2	3 2 1 2	8 8 19 24	1 2 4 7	1 1 4 3	0 2 0	0 2 0	26 21 36 34
20 Keyona Hayes 21 Emese Hof 01 Laura Cornelius 03 Jessica Thomas 04 Shaneese Bailey	f g	7-14 8-17 7-10	0-0 0-0 5-8 1-6 0-1	2-2 0-0 0-0 7-7 3-4	Off 4 2 1 0 3	6 3 5 2 3	Tot 10 5 6 2 6	3 2 1 2 3	8 19 24 17	1 2 4 7 2	1 1 4 3 2	0 2 0 0	0 0 2 0	26 21 36 34 24
20 Keyona Hayes 21 Emese Hof 01 Laura Cornelius 3 Jessica Thomas 04 Shaneese Bailey 00 Keyanna Harris	f 9	FG-FGA 3-5 4-7 7-14 8-17 7-10 6-9	FG-FGA 0-0 0-0 5-8 1-6 0-1 1-2	2-2 0-0 0-0 7-7 3-4 4-4	Off 4 2 1 0 3	Def 6 3 5 2 3	Tot 10 5 6 2 6	3 2 1 2 3 1	8 19 24 17	1 2 4 7 2 2	1 1 4 3 2 2	0 2 0 0 0	0 2 0 1	26 21 36 34 24 27
20 Keyona Hayes 21 Emese Hof 01 Laura Cornelius 03 Jessica Thomas 04 Shaneese Bailey 06 Keyanna Harris 05 Nigia Greene	f 9	FG-FGA 3-5 4-7 7-14 8-17 7-10 6-9 0-1	FG-FGA 0-0 0-0 5-8 1-6 0-1 1-2 0-1	2-2 0-0 0-0 7-7 3-4 4-4 0-0	Off 4 2 1 0 3 0	Def 6 3 5 2 3 1 0	Tot 10 5 6 2 6 1	3 2 1 2 3 1 2	8 19 24 17 17	1 2 4 7 2 2 0	1 1 4 3 2 2 1	0 2 0 0 0 0	0 0 2 0 1 1	26 21 36 34 24 27 5
20 Keyona Hayes 21 Emese Hof 1 Laura Cornelius 03 Jessica Thomas 04 Shaneese Bailey 06 Keyanna Harris 07 Nigia Greene 12 Sarah Mortensen	f 9	FG-FGA 3-5 4-7 7-14 8-17 7-10 6-9 0-1 1-3	FG-FGA 0-0 0-0 5-8 1-6 0-1 1-2 0-1 1-2	2-2 0-0 0-0 7-7 3-4 4-4 0-0 0-0	Off 4 2 1 0 3 0 1	Def 6 3 5 2 3 1 0	Tot 10 5 6 2 6 1 1	3 2 1 2 3 1 2 0	8 8 19 24 17 17 0 3	1 2 4 7 2 2 0 0	1 1 4 3 2 2 1	0 2 0 0 0 0 0	0 0 2 0 1 1 0	26 21 36 34 24 27 5
20 Keyona Hayes 21 Emese Hof 21 Emese Hof 22 Laura Cornelius 23 Jessica Thomas 24 Shaneese Balley 25 Keyanna Harris 26 Nigia Greene 26 Sarah Mortensen 27 Khaila Prather	f 9	FG-FGA 3-5 4-7 7-14 8-17 7-10 6-9 0-1 1-3 0-2	FG-FGA 0-0 0-0 5-8 1-6 0-1 1-2 0-1 1-2 0-0	2-2 0-0 0-0 7-7 3-4 4-4 0-0 0-0	Off 4 2 1 0 3 0 1 0 2	Def 6 3 5 2 3 1 0 1 2	Tot 10 5 6 2 6 1 1 4	3 2 1 2 3 1 2 0	8 8 19 24 17 17 0 3	1 2 4 7 2 2 0 0	1 1 4 3 2 2 1 0	0 2 0 0 0 0 0	0 2 0 1 1 0 0	26 21 36 34 24 27 5 8
20 Keyona Hayes 21 Emese Hof 12 Laura Cornelius 30 Jessica Thomas 40 Shaneese Bailey 50 Keyanna Harris 50 Nigla Greene 12 Sarah Mortensen 50 Khalia Prather 51 Frykah Davenport	f 9	FG-FGA 3-5 4-7 7-14 8-17 7-10 6-9 0-1 1-3	FG-FGA 0-0 0-0 5-8 1-6 0-1 1-2 0-1 1-2	2-2 0-0 0-0 7-7 3-4 4-4 0-0 0-0	Off 4 2 1 0 3 0 1 0 2 1	Def 6 3 5 2 3 1 0 1 2	Tot 10 5 6 2 6 1 1 1 4 4	3 2 1 2 3 1 2 0	8 8 19 24 17 17 0 3	1 2 4 7 2 2 0 0	1 1 4 3 2 2 1	0 2 0 0 0 0 0	0 0 2 0 1 1 0	26 21 36 34 24 27 5 8
20 Keyona Hayes 21 Emese Hof 21 Laura Cornelius 30 Jessica Thomas 40 Shaneese Bailey 40 Keyanna Harris 50 Nigia Greene 21 Sarah Mortensen 25 Khaila Prather 26 Erykah Davenport Team	f 9	FG-FGA 3-5 4-7 7-14 8-17 7-10 6-9 0-1 1-3 0-2 2-4	FG-FGA 0-0 0-0 5-8 1-6 0-1 1-2 0-1 1-2 0-0 0-0	2-2 0-0 0-0 7-7 3-4 4-4 0-0 0-0 0-0	Off 4 2 1 0 3 0 1 0 2 1 4	Def 6 3 5 2 3 1 0 1 2 3	Tot 10 5 6 2 6 1 1 4 4 5	3 2 1 2 3 1 2 0 0	8 8 19 24 17 17 0 3 0 4	1 2 4 7 2 2 0 0 0	1 1 4 3 2 2 1 0 1	0 2 0 0 0 0 0 0	0 0 2 0 1 1 0 0	26 21 36 34 24 27 5 8 5
20 Keyona Hayes 21 Emese Hof 12 Laura Cornelius 30 Jessica Thomas 40 Shaneese Bailey 50 Keyanna Harris 50 Nigla Greene 12 Sarah Mortensen 50 Khalia Prather 51 Frykah Davenport	f 9	FG-FGA 3-5 4-7 7-14 8-17 7-10 6-9 0-1 1-3 0-2	FG-FGA 0-0 0-0 5-8 1-6 0-1 1-2 0-1 1-2 0-0 0-0	2-2 0-0 0-0 7-7 3-4 4-4 0-0 0-0	Off 4 2 1 0 3 0 1 0 2 1 4	Def 6 3 5 2 3 1 0 1 2 3	Tot 10 5 6 2 6 1 1 4 4 5	3 2 1 2 3 1 2 0 0	8 8 19 24 17 17 0 3 0 4	1 2 4 7 2 2 0 0 0	1 1 4 3 2 2 1 0 1	0 2 0 0 0 0 0	0 0 2 0 1 1 0 0	26 21 36 34 24 27 5 8 5
20 Keyona Hayes 21 Emese Hof 22 Emese Hof 23 Laura Cornelius 20 Jessica Thomas 20 Shanesee Bailey 20 Keyanna Harris 25 Khaila Greene 21 Sarah Mortensen 25 Khaila Prather 26 Erykah Davenport Team 27 Totals 28 Fof % 1st Haff: 19-42 45.24	f g g g	FG-FGA 3-5 4-7 7-14 8-17 7-10 6-9 0-1 1-3 0-2 2-4 38-72	FG-FGA 0-0 0-0 5-8 1-6 0-1 1-2 0-1 1-2 0-0 0-0 8-20	2-2 0-0 0-0 7-7 3-4 4-4 0-0 0-0 0-0 0-0	Off 4 2 1 0 3 0 1 0 2 1 4 18	Def 6 3 5 2 3 1 0 1 2 3 1 27 8-72	Tot 10 5 6 2 6 1 1 1 4 4 4 5 45	3 2 1 2 3 1 2 0 0 3	8 8 19 24 17 17 0 3 0 4	1 2 4 7 2 2 0 0 0	1 1 4 3 2 2 1 0 1	0 2 0 0 0 0 0 0	0 0 2 0 1 1 0 0 1 0	26 21 36 34 24 27 5 8 5 14
20 Keyona Hayes 21 Emese Hof on Laura Comelius on Jessica Thomas on Shaneses Bailey on Keyanna Harris on Nigla Greene 12 Sarah Mortensen 12 Sarah Mortensen 13 Khalia Prather Team Totals F6 % 1st Half: 19-42 45,23 75 % 1st Half: 3-13 23,15	f g g g	FG-FGA 3-5 4-7 7-14 8-17 7-10 6-9 0-1 1-3 0-2 2-4 38-72 half: 19 half: 5	FG-FGA 0-0 0-0 5-8 1-6 0-1 1-2 0-1 1-2 0-0 0-0 8-20 -30 63.3 -7 71.4	2-2 0-0 0-0 7-7 3-4 4-4 0-0 0-0 0-0 0-0 0-0	Off 4 2 1 0 3 0 1 1 0 2 1 4 18 ne: 3 ne: 8	Def 6 3 5 2 3 1 0 1 2 3 1 27 8-72 8-72 8-72	Tot 10 5 6 2 6 1 1 1 4 4 5 45	3 2 1 2 3 1 2 0 0 3 1 7 8%.0%	8 8 19 24 17 17 0 3 0 4	1 2 4 7 2 2 0 0 0	1 1 4 3 2 2 1 0 1	0 2 0 0 0 0 0 0	0 0 2 0 1 1 0 0 1 0	26 21 36 34 24 27 5 8 5 14
20 Keyona Hayes 21 Emese Hof on Laura Comelius on Jessica Thomas on Shaneses Bailey on Keyanna Harris on Nigla Greene 12 Sarah Mortensen 12 Sarah Mortensen 13 Khalia Prather Team Totals F6 % 1st Half: 19-42 45,23 75 % 1st Half: 3-13 23,15	f g g g	FG-FGA 3-5 4-7 7-14 8-17 7-10 6-9 0-1 1-3 0-2 2-4 38-72	FG-FGA 0-0 0-0 5-8 1-6 0-1 1-2 0-1 1-2 0-0 0-0 8-20 -30 63.3 -7 71.4	2-2 0-0 0-0 7-7 3-4 4-4 0-0 0-0 0-0 0-0 0-0	Off 4 2 1 0 3 0 1 0 2 1 4 18	Def 6 3 5 2 3 1 0 1 2 3 1 27 8-72 8-72 8-72	Tot 10 5 6 2 6 1 1 1 4 4 5 45	3 2 1 2 3 1 2 0 0 3 1 7 8%.0%	8 8 19 24 17 17 0 3 0 4	1 2 4 7 2 2 0 0 0	1 1 4 3 2 2 1 0 1	0 2 0 0 0 0 0 0	0 0 2 0 1 1 0 0 1 0	26 21 36 34 24 27 5 8 5 14
20 Keyona Hayes 22 Emese Hof 01 Laura Cornelius 02 Jessica Thomas 03 Eshanese Bailey 05 Keyanna Harris 05 Nigia Greene 15 Sarah Mortensen 15 Khalia Prather 16 F6 % 1st Haff: 19-14 245.27 17 White Haff: 3-13 23.15 17 % 1st Haff: 3-1 32.15 17 % 1st Haff: 3-1 32.15 17 % 1st Haff: 3-1 32.15	f g g g g	FG-FGA 3-5 4-7 7-14 8-17 7-10 6-9 0-1 1-3 0-2 2-4 38-72 half: 19 half: 5 half: 13	FG-FGA 0-0 0-0 5-8 1-6 0-1 1-2 0-1 1-2 0-0 0-0 8-20 8-20 -30 63.3 -7 71.4 -13 100	2-2 0-0 0-0 7-7 3-4 4-4 0-0 0-0 0-0 0-0 16-17 % Gan	Off 4 2 1 0 3 0 1 0 2 1 4 18 ne: 3 ne: 8 ne: 1	Def 6 3 5 2 3 1 0 1 2 3 1 27 8-72 8-72 8-72	Tot 10 5 6 2 6 1 1 1 4 4 5 45	3 2 1 2 3 1 2 0 0 3 1 7 8%.0%	8 8 19 24 17 17 0 3 0 4	1 2 4 7 2 2 0 0 0	1 1 4 3 2 2 1 0 1	0 2 0 0 0 0 0 0	0 0 2 0 1 1 0 0 1 0	26 21 36 34 24 27 5 8 5 14
20 Keyona Hayes 22 Emese Hof 01 Laura Cornelius 02 Jessica Thomas 03 Shaneese Bailey 06 Keyanna Harris 05 Nigla Greene 125 Sarah Mortensen 126 Khalia Prather 126 Tessi Ist Half: 19-42 45.2' 376 % Ist Half: 19-43 45.2'	f g g g g	FG-FGA 3-5 4-7 7-14 8-17 7-10 6-9 0-1 1-3 0-2 2-4 38-72 half: 19 half: 5 half: 13	FG-FGA 0-0 0-0 5-8 1-6 0-1 1-2 0-1 1-2 0-0 0-0 8-20 8-20 -30 63.3 -7 71.4 -13 100	2-2 0-0 0-0 7-7 3-4 4-4 0-0 0-0 0-0 0-0 16-17 % Gan	Off 4 2 1 0 3 0 1 0 2 1 4 18 ne: 3 ne: 8 ne: 1	Def 6 3 5 2 3 1 0 1 2 3 1 27 8-72 8-72 8-72	Tot 10 5 6 2 6 1 1 1 4 4 5 45	3 2 1 2 3 1 2 0 0 3 1 7 8%.0%	8 8 19 24 17 17 0 3 0 4	1 2 4 7 2 2 0 0 0	1 1 4 3 2 2 1 0 1	0 2 0 0 0 0 0 0	0 0 2 0 1 1 0 0 1 0	26 21 36 34 24 27 5 8 5 14
20 Keyona Hayes 22 Emese Hof 01 Laura Cornellus 02 Jessica Thomas 03 Jessica Thomas 04 Shaneese Balley 05 Keyanna Harris 05 Nigla Greene 15 Sarah Mortensen 15 Sarah Mortensen 15 Khalia Prather 16 White Harris 17 White Harris 17 White Harris 17 White Harris 17 Harris 18 Harris 18 Harris 18 Harris 19 Harris 18 Harris 19 Harris	f g g g g % 2nd % 2nd Sidlask-None.	FG-FGA 3-5 4-7 7-14 8-17 7-10 6-9 0-1 1-3 0-2 2-4 38-72 half: 19 half: 15 half: 15	FG-FGA 0-0 0-0 5-8 1-6 0-1 1-2 0-1 1-2 0-0 0-0 8-20 8-20 8-20 30 63.3 -7 71.4 -13 100 Jones liami-Key	2-2 0-0 0-0 7-7 3-4 4-4 0-0 0-0 0-0 0-0 16-17 % Gan 0.0 Gan	Off 4 2 1 0 3 0 1 0 2 1 4 18 ne: 3 ne: 8 ne: 1	Def 6 3 5 2 3 1 0 1 2 3 1 27 8-72 8-72 8-72	Tot 10 5 6 2 6 1 1 1 4 4 5 45	3 2 1 2 3 1 2 0 0 3 17 .8% .0% .1%	8 8 19 24 17 17 0 3 0 4	1 2 4 7 2 2 0 0 0 0	1 1 4 3 2 2 2 1 0 1 0	0 2 0 0 0 0 0 0 0 0	0 0 2 0 1 1 0 0 1 0	26 21 36 34 24 27 5 8 5 14
20 Keyona Hayes 21 Emese Hof 01 Laura Comelius 03 Jessica Thomas 05 Shaneses Bailey 06 Nigla Greene 12 Sarah Mortensen 12 Sarah Mortensen 30 Erykah Davenport Team Totals 76 % 1st Half: 19-42 45,22 37 % 1st Half: 3-13 23,15	f g g g g % 2nd % 2nd Sidlask-None.	FG-FGA 3-5 4-7 7-14 8-17 7-10 6-9 0-1 1-3 0-2 2-4 38-72 half: 19 half: 5 half: 13	FG-FGA 0-0 0-0 5-8 1-6 0-1 1-2 0-0 1-2 0-0 0-0 8-20 -30 63.3 -7 71.4 -13 100 13 Jones liami-Key	2-2 0-0 0-0 7-7 3-4 4-4 0-0 0-0 0-0 0-0 16-17 % Gan	Off 4 2 1 0 3 0 1 0 2 1 4 18 ne: 3 ne: 8 ne: 1	Def 6 3 5 2 3 1 0 1 2 3 1 27 8-72 8-72 8-72	Tot 10 5 6 2 6 1 1 1 4 4 4 5 45 94	3 2 1 2 3 1 2 0 0 3 1 7 8%.0%	8 8 8 8 19 24 17 17 0 3 3 0 4 1000	1 2 4 7 2 2 0 0 0 0 0	1 1 4 3 2 2 1 0 1	0 2 0 0 0 0 0 0 0 2	0 0 2 0 1 1 0 0 1 0	Min 26 21 36 34 24 27 5 8 5 14 200 Deadby

er an Guy ay Edwards ellella Fasoula or Ortlepp Hughes rigia Pineau tina Mosetti eee Daley e Quandt Is t Half: 8-21 38.19 t Half: 1-6 16.79 7 Miami 58 • 16 er	f f c g g g g g g g g g g g g g g g g g	Total FG-FGA 1-6 3-6 7-11 2-5 2-8 2-4 1-2 1-3 0-0 19-45 i half: 11 i half: 10	3-Ptr FG-FGA 0-0 0-1 0-0 0-2 2-6 0-0 0-1 0-2 0-0	7% Gan	Off I 2 1 0 0 2 1 1 1 1 1 1 1 1 1 1 1 1	0 5 2 7 5 2 1 0 3 27 3 9-45 2-12		TP 3 8 21 4 6 6 4 3 2 0	A 1 3 0 2 3 1 0 0 0 0	TO 3 2 6 6 2 10 2 1 0 2 34	Blk 2 0 2 0 0 1 0 0 0 5	1 2 1 3 2 2 2 3 0 0	Min 21 34 34 25 37 24 17 7 1 200 Deadball ebounds
na Guy yy Edwards eella Fasoula or Ortlepp y Hughes rgia Pineau tina Mosetti ee Daley e Quandt m lsls tt Halff: 8-21 38.19 tt Halff: 1-6 16.79 7 Miami 58 • 16 er	f c g g g g G G G G G G G G G G G G G G G	FG-FGA 1-6 3-6 7-11 2-5 2-8 2-4 1-2 1-3 0-0 19-45 i half: 11 i half: 10 -4 ACC Total	FG-FGA 0-0 0-1 0-0 0-2 2-6 0-0 0-1 0-2 0-0 2-12 -24 45.8 -6 16.7 -15 66.7	1-1 2-2 7-12 0-0 0-0 1-2 0-0 0-0 11-17	Off I 2 1 0 0 2 1 1 1 1 1 1 1 1 1 1 1 1	Def To 2 0 5 2 7 5 2 1 0 3 27 3	ot PF 3 3 3 2 3 6 4 2 1 7 4 7 4 3 5 2 2 0 0 6 42.2%	3 8 21 4 6 4 3 2	1 3 0 2 3 1 0 0	3 2 6 6 2 10 2 1 0 2	2 0 2 0 0 1 0 0	1 2 1 3 2 2 2 3 0 0	21 34 34 25 37 24 17 7 1 200
na Guy yy Edwards eella Fasoula or Ortlepp y Hughes rgia Pineau tina Mosetti ee Daley e Quandt m lsls tt Halff: 8-21 38.19 tt Halff: 1-6 16.79 7 Miami 58 • 16 er	f c g g g g G G G G G G G G G G G G G G G	1-6 3-6 7-11 2-5 2-8 1-2 1-3 0-0 19-45 d half: 11 d half: 10 -4 ACC	0-0 0-1 0-0 0-2 2-6 0-0 0-1 0-2 0-0 2-12 -24 45.8 -6 16.7 -15 66.7	1-1 2-2 7-12 0-0 0-0 1-2 0-0 0-0 11-17	1 2 1 0 0 2 1 1 0 3 11	2 0 5 2 7 5 2 1 0 3 27 3	3 3 2 3 6 4 2 1 7 4 7 4 3 5 2 2 0 0 6 8 26	3 8 21 4 6 4 3 2	1 3 0 2 3 1 0 0	3 2 6 6 2 10 2 1 0 2	2 0 2 0 0 1 0 0	1 2 1 3 2 2 2 3 0 0	21 34 34 25 37 24 17 7 1 200
ey Edwards ieila Fasoula or Ortlepp y Hughes rgia Pineau tina Mosetti tee Daley e Quandt n sls t Half: 8-21 38.19 t Half: 1-6 16.79 t Half: 1-2 50.09 7 Miami 58 • 16 er	f c g g g g G G G G G G G G G G G G G G G	3-6 7-11 2-5 2-8 2-4 1-2 1-3 0-0 19-45 d half: 11 d half: 10 -4 ACC	0-1 0-0 0-2 2-6 0-0 0-1 0-2 0-0 2-12 1-24 45.8 1-6 16.7 1-15 66.7	2-2 7-12 0-0 0-0 1-2 0-0 0-0 11-17	2 1 0 0 2 1 1 0 3 11	0 5 2 7 5 2 1 0 3 27 3 9-45 2-12	2 3 6 4 2 1 7 4 7 4 3 5 2 2 2 0 0 6 8 26 42.2% 16.7%	8 21 4 6 4 3 2 0	3 0 2 3 1 0 0	2 6 6 2 10 2 1 0 2	0 2 0 0 1 0 0	2 1 3 2 2 3 0 0	34 34 25 37 24 17 7 1 200 Deadbal
iella Fasoula or Ortlepp y Huqhes rgia Pineau tina Mosetti lee Daley e Quandt m ols tt Half: 8-21 38.19 tt Half: 1-6 16.79 7 Miami 58 • 16	6 2nd 6 2nd 6 2nd	7-11 2-5 2-8 2-4 1-2 1-3 0-0 19-45 d half: 11 d half: 10 -4 ACC	0-0 0-2 2-6 0-0 0-1 0-2 0-0 2-12 -24 45.8 -6 16.7	7-12 0-0 0-0 1-2 0-0 0-0 11-17 3% Gan	1 0 0 2 1 1 0 3 11	5 2 7 5 2 1 0 3 27 3 9-45 2-12	6 4 2 1 7 4 7 4 3 5 2 2 0 0 6 8 26 42.2% 16.7%	21 4 6 4 3 2 0	0 2 3 1 0 0	6 2 10 2 1 0 2	2 0 0 1 0 0 0	1 3 2 2 3 0 0	34 25 37 24 17 7 1 200
or Ortlepp y Hughes rgia Pineau tina Mosetti lee Daley e Quandt m sils sils ti Halff: 8-21 38.19 ti Halff: 1-2 50.09 7 Miami 58 • 16	9 9 9 6 2nd 6 2nd 6 2nd	2-5 2-8 2-4 1-2 1-3 0-0 19-45 d half: 11 d half: 10 -4 ACC Total	0-2 2-6 0-0 0-1 0-2 0-0 2-12 1-24 45.8 1-6 16.7	0-0 0-0 0-0 1-2 0-0 0-0 11-17	0 0 2 1 1 0 3 11	2 7 5 2 1 0 3 27 3 9-45 2-12	2 1 7 4 7 4 3 5 2 2 0 0 6 8 26 42.2% 16.7%	4 6 4 3 2 0	2 3 1 0 0	6 2 10 2 1 0 2	0 0 1 0 0	3 2 2 3 0 0	25 37 24 17 7 1 200
y Hughes rgia Pineau tina Mosetti lee Daley e e Quandt m als tt Halff: 8-21 38.19 tt Halff: 1-6 16.79 tt Halff: 1-2 50.09 7 Miami 58 • 16 er	9 6 2nd 6 2nd 6 2nd	2-8 2-4 1-2 1-3 0-0 19-45 i half: 11 i half: 10 -4 ACC	2-6 0-0 0-1 0-2 0-0 2-12 -24 45.8 -6 16.7 -15 66.7	0-0 0-0 1-2 0-0 0-0 11-17 3% Gan	0 2 1 1 0 3 11	7 5 2 1 0 3 27 3 9-45 2-12	7 4 7 4 3 5 2 2 0 0 6 8 26 42.2% 16.7%	6 4 3 2 0	3 1 0 0	2 10 2 1 0 2	0 1 0 0 0	2 2 3 0 0	37 24 17 7 1 200 Deadbal
rgia Pineau tina Mosetti lee Daley e Quandt m ols tit Half: 8-21 38.19 tit Half: 1-6 16.79 t Half: 1-2 50.09 7 Miami 58 • 16	6 2nd	2-4 1-2 1-3 0-0 19-45 1 half: 11 1 half: 10 -4 ACC	0=0 0=1 0=2 0=0 2=12 -24 45.8 -6 16.7 1-15 66.7	0-0 1-2 0-0 0-0 11-17 3% Gan	2 1 1 0 3 11	5 2 1 0 3 27 3	7 4 3 5 2 2 0 0 6 8 26 42.2% 16.7%	4 3 2 0	0 0 0	10 2 1 0 2	1 0 0 0	2 3 0 0	24 17 7 1 200 Deadbal ebound
tina Mosetti lee Daley e e Quandt m slls lis tt Half: 8-21 38.19 tt Half: 1-6 16.79 tt Half: 1-2 50.09 7 Miami 58 • 16	6 2nd	1-2 1-3 0-0 19-45 1 half: 11 1 half: 10 -4 ACC Total	0-1 0-2 0-0 2-12 -24 45.8 -6 16.7	1-2 0-0 0-0 11-17	1 0 3 11 ne: 1 ne: 2	2 1 0 3 27 3 9-45	3 5 2 2 0 0 6 8 26 42.2% 16.7%	3 2 0	0 0	2 1 0 2	0	3 0 0	17 7 1 200 Deadbal
ee Daley e Quandt m h ils st Half: 8-21 38.19 st Half: 1-6 16.79 7 Miami 58 • 16	6 2nd	1-3 0-0 19-45 d half: 11 d half: 10 -4 ACC Total	0-2 0-0 2-12 -24 45.8 -6 16.7 -15 66.7	0-0 0-0 11-17 8% Gan	1 0 3 11 ne: 1 ne: 2	1 0 3 27 3 9-45 2-12	2 2 0 0 6 8 26 42.2% 16.7%	0	0	0 2	0	0 0	7 1 200 Deadbal
e Quandt m ils it Half: 8-21 38.19 it Half: 1-6 16.79 it Half: 1-2 50.09 7 Miami 58 • 16	6 2nd	0-0 19-45 half: 11 half: 1 half: 10 -4 ACC	0-0 2-12 -24 45.8 -6 16.7 -15 66.7	0-0 11-17 8% Gan 7% Gan	0 3 11 ne: 1 ne: 2	0 3 27 3 9-45 2-12	0 0 6 8 26 42.2% 16.7%	0	ō	0	ō	14	200 Deadbal
mils als als als als als als als als als a	6 2nd	19-45 half: 11 half: 1 half: 10 -4 ACC	2-12 -24 45.8 -6 16.7 -15 66.7	11-17 3% Gan	3 11 ne: 1	3 27 3 9-45 2-12	6 8 26 42.2% 16.7%			2	Ŭ	14	200 Deadball
als at Half: 8-21 38.19 at Half: 1-6 16.79 at Half: 1-2 50.09 7 Miami 58 • 16	6 2nd	half: 11 half: 1 half: 10 -4 ACC Total	-24 45.8 -6 16.7 1-15 66.7	9% Gan 7% Gan	11 ne: 1 ne: 2	27 3 9-45 2-12	8 26 42.2% 16.7%	51	10		5		Deadbal ebound
at Half: 8-21 38.19 at Half: 1-6 16.79 at Half: 1-2 50.09 7 Miami 58 • 16	6 2nd	half: 11 half: 1 half: 10 -4 ACC Total	-24 45.8 -6 16.7 1-15 66.7	9% Gan 7% Gan	ne: 1 ne: 2	9-45	42.2% 16.7%	21	10		,		Deadbal ebound
			2 Dtv										
					Reb	ounds	5 .						
		FG-FGA	FG-FGA	FT-FTA	Off I	Def To	ot PF	TP	Α	то	Blk	Sti	Min
se Hof	f	0-1	0-0	0-0	1		3 5	0	0	1	2	0	19
ra Cornelius	g	5-6	3-4	2-2	2		3 1	15	1	6	0	0	28
ica Thomas	9	5-13	1-3	4-6	0		2 1	15	3	6	0	2	35
neese Bailey	9	2-6	0-0	0-0	0	0	0 2	4	0	3	0	1	14
enne Motley	q	2-8	1-3	4-4	0		1 1	9	0	4	2	3	31
anna Harris		0-2	0-0	0-2	3		4 0	0	2	0	0	5	17
a Greene		0-0	0-0	0-0	0		1 0	0	0	1	0	0	5
ah Mortensen		0-2	0-2	1-1	0		2 1	1	0	0	0	0	7
ona Hayes		2-7	1-1	5-8	4		8 1	10	1	1	2	2	18
ila Prather		0-2	0-0	2-4	2		2 1	2	0	1	0	1	8
rah Davenport m		1-5	0-0	0-1	2		4 4	2	0	3	1	5	18
ıls		17-52	6-13	18-28	14	20 3	4 17	58	7	27	7	19	200
Rachelle Jones, Bob Er fouls: Boston College	6 2nd 6 2nd nterline	e, Timoth	!-6 33.3 !-19 63.2 y Bryant	3% Gan 2% Gan	ne: 6	5-13	32.7% 46.2% 64.3%						Deadbal ebound 4
e: 1868													
periods				Total			In						
ollege													Bench
liami	10	22 12	14	58		UM	14			9	- 5	-	15
Rac fou e: pe	helle Jones, Bob Ells: Boston College 1868 riods ge ni th-03:26. UM 4th-00	helle Jones, Bob Enterlin ls: Boston College-None. 1868 rriods 1st ge 9 ni 100 th-03:26, UM 4th-00:01. BC by 3 1st-05:21, UM by 3	helle Jones, Bob Enterline, Timoth Is: Boston College-None. #17/17 Seriods Ist 2nd 3re ge 9 9 1 16 In 10 22 12 In 10:3:26, UM 4th-00:01. BC by 3 14:03:27, UM by 14:204-00:	helle Jones, Bob Enterline, Timothy Bryant Is: Boston College-None. # 17/17 Miami-Nor 1868 1st 12ad 3rd eth gee 9 9 16 17 in 10 22 12 14 th:03:26, UM 4th-00:01 Eth 93:145:05:21, UM by 14 2nd-00:33.	helle Jones, Bob Enterline, Timothy Bryant Is: Boston College-None. \$17/17 Miami-None. 1868 1st 2nd 3rd 4th Total ge 9 9 16 17 51 ni 10 22 12 12 14 58	helle Jones, Bob Enterline, Timothy Bryant Is: Boston College-None. # 17/17 Mismi-None. BB8 ### State Ind 3 and 4th Yotal gee 9 9 16 17 51 ini 10 22 12 14 58 ### State College-None. ### State Coll	helie kones, Bob Enterline, Turnothy Bryant Monte College-None, \$171/1 Mean-None, 1808 18	helie Jones, Bob Enterline, Timothy Bryant 1868 October 497/17 Heim-Hone. 1868 October 497/17 Heim-Hone. 1868 October 497/17 Heim-Hone. 1869 October 497/18 Heim-Hone. 1860 October 497/1	hells Jones, Bob Enterline, Timothy Bryant. 1868 To Chieger-Brown, \$21/17/17-Mean-Horse. 1868 To Chieger-Brown, \$21/17/17-Mean-Horse. 1868 To Chieger-Brown, \$21/17/17-Mean-Horse. 1868 To Chieger-Brown, \$21/17/17-Mean-Horse. 1869 To Chieger-Brown, \$21/17-Mean-Horse. 1860 To Chi	helie Jones, Bob Enterline, Timothy Bryant 1808 1808	helis brines, Bob Enterline, Timothy Bryant 1608 160	hells Jones, 806 Enterline, Timothy Bryest. 1868 To Chieger-Bren. 4 2 1/2 1 7 Mann-Horse. 1868 To Chieger-Bren. 4 2 1/2 1 7 Mann-Horse. 1868 To Chieger-Bren. 4 2 1/2 1 7 Mann-Horse. 1869 To Chieger-Bren. 4 2 1/2 1 1 1 1 1 1 1 1 1 1 1 1 1 1 1 1 1	helle Jones, Bob Enterline, Timothy Bryant 1808 1808 1809

	6/16 Miami vs Wake														
12,	/02/17 7:00 p.m. at	Wins	ston-S	alem, N	.C. (LJ\	/M C	olis	eur	n)						
‡1	6/16 Miami 79 • 17	-5, 6	-4 ACC												
			Total	3-Ptr		Reb	oun	is .							
	Player		FG-FG/	FG-FGA	FT-FTA	Off	Def '	Tot	PF	TP	Α	то	Blk	Stl	Min
0	Keyanna Harris	f	5-12	0-2	0-0	2	1	3	1	10	1	1	0	2	24
0	Keyona Hayes	f	1-2	0-0	1-4	3	0	3	4	3	1	1	0	3	18
0	Erykah Davenport	f	4-6	0-0	0-2	2	2	4	3	8	0	0	2	2	13
3	Jessica Thomas	9	8-20	4-9	0-0	0	2	2	1	20	4	3	0	4	33
3	Adrienne Motley	q	5-13	1-6	5-6	2	3	5	1	16	5	2	0	1	29
	Laura Cornelius		3-9	2-6	0-0	1	3	4	1	8	5	1	0	3	25
4	Shaneese Bailey		2-5	0-1	1-2	0	0	0	3	5	0	1	0	1	15
5	Nigia Greene		0-0	0-0	0-0	0	0	0	0	0	0	0	0	0	2
2	Sarah Mortensen		1-1	1-1	0-0	0	1	1	1	3	1	0	0	0	6
5	Neydja Petithomme		0-0	0-0	0-0	0	7	9	0	0	0	0	0	0	0+
1	Emese Hof Zada Williams		2-2 0-0	0-0	0-0	0	7	9	0	4	0	0	1	2	22
2	Khaila Prather		1-3	0-0	0-0	4	1	5	0	2	0	1	0	1	9
	Serena-Lynn Geldof		0-0	0-0	0-0	0	0	0	0	0	0	U	0	0	2
1	Team		0-0	0-0	0-0	0	0	0	- 0	U	U	0	U	U	
-	Totals		32-73	8-25	7-14	16		38	10	70	4.7	13	4	10	200
FI	% 1st Half: 11-37 29.79 % 1st Half: 4-13 30.89 % 1st Half: 5-10 50.09 ke Forest 56 • 13-9	6 2nd	half: half:	2-4 50.	3% Gar	ne: 3 ne: 1 ne: 1	3-25 7-14	43 32 50		79	17	13	*		Deadba
FI	% 1st Half: 4-13 30.89 % 1st Half: 5-10 50.09 ske Forest 56 • 13-9	6 2nd	half: half: ACC Total	1-12 33. 2-4 50.	3% Gar 0% Gar	ne: 3 ne: 1 ne: 1	3-25 7-14 Iouni	43 32 50	.8% .0% .0%					R	eadba eboun 4,1
FT Na	i % 1st Half: 4-13 30.8% % 1st Half: 5-10 50.0% ske Forest 56 • 13-9 Player	6 2nd 6 2nd , 4-5	ACC Total	3-Ptr	3% Gar 0% Gar	ne: 3 ne: 1 ne: 1	3-25 7-14 iouni Def	43 32 50 ds Tot	.8% .0% .0%	TP	A	то	Blk	Sti	Deadba eboun 4,1 Min
FI FI Va	1% 1st Half: 4-13 30.8% % 1st Half: 5-10 50.0% ske Forest 56 • 13-9 Player Milan Quinn	6 2nd 6 2nd , 4-5	ACC Total FG-FG/	3-Ptr FG-FGA	3% Gar 0% Gar FT-FTA 1-2	Ret	3-25 7-14 iouni Def	43 32 50 ds Tot	.8% .0% .0%	TP 5	A 1	TO 3	Blk 2	Sti 3	Min 32
FI FI Va 2	1 % 1st Half: 4-13 30.8% % 1st Half: 5-10 50.0% ske Forest 56 ● 13-9 Player Millan Quinn Elisa Penna	6 2nd 6 2nd , 4-5	ACC Total FG-FG/ 2-7 1-8	3-Ptr FG-FGA 0-0 1-5	3% Gar 0% Gar 1-2 0-0	Ret Off	3-25 7-14 sound Def 4 2	43 32 50 ds Tot 7	.8% .0% .0%	TP 5 3	A 1 3	TO 3 5	Blk 2	Sti 3	Min 32 24
Va FI Va 2 1 2	% 1st Half: 4-13 30.89 % 1st Half: 5-10 50.09 ake Forest 56 • 13-9 Player Milan Quinn Elisa Penna Amber Campbell	6 2nd 6 2nd 7 4-5	ACC Total FG-FG/ 2-7 1-8 1-6	3-Ptr FG-FGA 0-0 1-5 0-0	3% Gar 0% Gar 1-2 0-0 2-2	Ret Off 3	3-25 7-14 sound Def 4 2 2	43 32 50 ds Tot 7 3	.8% .0% .0%	TP 5 3 4	A 1 3 3 3	TO 3 5 8	Blk 2 0 0	Sti 3 0 1	Min 32 24 25
Va FI Va 2 1 2 4	% 1st Half: 4-13 30.8° % 1st Half: 5-10 50.0° kke Forest 56 ● 13-9 Player Milan Quinn Elisa Penna Amber Campbell Alex Sharp	6 2nd 6 2nd 7 4-5	ACC Total FG-FG/ 2-7 1-8 1-6 4-12	3-Ptr FG-FGA 0-0 1-5 0-0 0-1	3% Gar 0% Gar 1-2 0-0 2-2 0-0	Ret Off	3-25 7-14 sound Def 4 2 2 7	43 32 50 ds Tot 7 3 2	.8% .0% .0%	TP 5 3 4 8	A 1 3	TO 3 5	Blk 2	Sti 3	Min 32 24 25
# 2 1 2 4 5 5	1% 1st Half: 4-13 30.8% % 1st Half: 5-10 50.0% ske Forest 56 • 13-9 Player Milan Quinn Elisa Penna Amber Campbell Alex Sharp Ariel Stephenson	6 2nd 6 2nd 7 4-5	ACC Total FG-FG/ 2-7 1-8 1-6	3-Ptr FG-FGA 0-0 1-5 0-0	3% Gar 0% Gar 1-2 0-0 2-2	Ret Off 3 1 0 4	3-25 7-14 sound Def 4 2 2	43 32 50 ds Tot 7 3	.8% .0% .0%	TP 5 3 4	A 1 3 3 1	TO 3 5 8 6	Blk 2 0 0 0	Stl 3 0 1 0	Min 32 24 25
# 2 1 2 4 5 5 5	% 1st Half: 4-13 30.8° % 1st Half: 5-10 50.0° kke Forest 56 ● 13-9 Player Milan Quinn Elisa Penna Amber Campbell Alex Sharp	6 2nd 6 2nd 7 4-5	ACC Total FG-FG/ 2-7 1-8 1-6 4-12 8-16	3-Ptr FG-FGA 0-0 1-5 0-0 0-1 2-4	3% Gar 0% Gar 1-2 0-0 2-2 0-0 6-6	Ret Off 3 1 0 4 0	3-25 7-14 sound Def 4 2 2 7 2	43 32 50 ds Tot 7 3 2 11	.8% .0% .0%	TP 5 3 4 8 24	A 1 3 3 1 4	TO 3 5 8 6 3	Blk 2 0 0 0	Stl 3 0 1 0 1	Min 32 24 25 40 38
FT Va 2 1 2 4 5 5 5 5 5	1 % 1st Half: 4-13 30.89 % 1st Half: 5-10 50.09 ke Forest 56 ◆ 13-9 Player Milan Quinn Elisa Penna Amber Campbell Alex Sharp Ariel Stephenson Clarisse Berranger	6 2nd 6 2nd 7 4-5	ACC Total FG-FG/ 2-7 1-8 1-6 4-12 8-16 0-0	3-Ptr A FG-FGA 0-0 1-5 0-0 0-1 2-4 0-0 0-0 0-0	FT-FTA 1-2 0-0 2-2 0-0 6-6 0-0 1-4 0-0	Ret Off 3 1 0 4 0 0	3-25 7-14 sound Def 4 2 2 7 2 1 0 3	43 32 50 ds Tot 7 3 2 11 2 1 1	.8% .0% .0% .0%	TP 5 3 4 8 24 0	A 1 3 3 1 4 0 1	TO 3 5 8 6 3 0	Blk 2 0 0 0 1 1 0 0 0 0	Stil 3 0 1 1 0 1 2	Min 32 24 25 40 38 3 11
# 2 1 2 4 5 5 5 5 2	% 1st Half: 4-13 30.89 % 1st Half: 5-10 50.09 like Forest 56 ● 13-9 Player Milan Quinn Elisa Penna Amber Campbell Alex Sharp Ariel Stephenson Clarisse Berranger Kortni Simmons	6 2nd 6 2nd 7 4-5	ACC Total FG-FG/ 2-7 1-8 1-6 4-12 8-16 0-0 1-2	3-Ptr 3-Ptr 50-0 1-5 0-0 0-1 2-4 0-0 0-0	FT-FTA 1-2 0-0 2-2 0-0 6-6 0-0 1-4	Ret Off 3 1 0 4 0 0 1 1 1 1	3-25 7-14 sound Def 4 2 2 7 2 1 0 3 3	43 322 50 ds Tot 7 3 2 11 2 1 1 4 4	.8% .0% .0% .0%	TP 5 3 4 8 24 0 3	A 1 3 3 1 4 0 1	TO 3 5 8 6 3 0	Blk 2 0 0 0 1 0 0 0	Stl 3 0 1 0 1 0 1 1	Min 32 24 25 40 38 3
# 2 1 2 4 5 5 5 5 2	% ist Half: 4-13 30.8% ist Half: 5-10 50.0% iske Forest 56 • 13-9 Player Milan Quinn Elisa Penna Amber Campbell Alex Sharp Ariel Stephenson Clarisse Berranger Kortni Simmons Tyra Whitehead Ona Udoh	6 2nd 6 2nd 7 4-5	ACC Total FG-FG/ 2-7 1-8 1-6 4-12 8-16 0-0 1-2 4-5 0-0	3-Ptr 3-50.0 3-Ptr 4-50.0 1-5 0-0 1-2-4 0-0 0-0 0-0 0-0 0-0 0-0 0-0 0-0 0-0 0	3% Gar 0% Gar 1-2 0-0 2-2 0-0 6-6 0-0 1-4 0-0 1-2	Ret Off 3 1 0 4 0 0 1 1 1 4	3-25 7-14 sound Def 2 2 7 2 1 0 3 3	43 32 50 ds Tot 7 3 2 11 2 1 1 4 4 4 8	.8% .0% .0% .0%	TP 5 3 4 8 8 24 0 3 3 8 1	A 1 3 3 1 4 0 1 0	TO 3 5 8 6 3 0 1 2	Blk 2 0 0 0 1 0 0 0 0 0 0	Stil 3 0 1 1 0 1 2 0	Min 32 24 25 40 38 3 11 19 8
# 2 1 2 4 5 5 5 5 2	% 1st Half: 4-13 30.8% \(\frac{1}{8}\) ts Half: 50 50.09 \(\frac{1}{8}\) ts Half: 50	6 2nd 6 2nd 7 4-5	ACC Total FG-FG/ 2-7 1-8 1-6 4-12 8-16 0-0 1-2 4-5	3-Ptr 3-50.0 3-Ptr 4-50.0 1-5 0-0 1-2-4 0-0 0-0 0-0 0-0 0-0 0-0 0-0 0-0 0-0 0	FT-FTA 1-2 0-0 2-2 0-0 6-6 0-0 1-4 0-0	Ret Off 3 1 0 4 0 0 1 1 1 4	3-25 7-14 sound Def 2 2 7 2 1 0 3 3	43 322 50 ds Tot 7 3 2 11 2 1 1 4 4	.8% .0% .0% .0%	TP 5 3 4 8 8 24 0 3 3 8 1	A 1 3 3 1 4 0 1	TO 3 5 8 6 3 0 1 2	Blk 2 0 0 0 1 1 0 0 0 0	Stil 3 0 1 1 0 1 2 0	Min 32 24 25 40 38 3 11
FG FG 2 1 2 4 5 5 5 7 7 7	% ist Half: 4-13 30.8% ist Half: 5-10 50.0% iske Forest 56 • 13-9 Player Milan Quinn Elisa Penna Amber Campbell Alex Sharp Ariel Stephenson Clarisse Berranger Kortni Simmons Tyra Whitehead Ona Udoh	6 2nd 6 2nd 7 4-5 7 f 9 9 9	ACC Total FG-FG/ 2-7 1-8 1-6 4-12 8-16 0-0 1-2 4-5 0-0	3-Ptr Solution Sol	FT-FTA 1-2 0-0 2-2 0-0 6-6 0-0 1-4 1-1-16 3% Gar 3% Gar	Ret Off 3 1 0 4 0 0 1 1 1 4	3-25 7-14 sound Def 4 2 2 7 2 1 0 3 3 4 28	43 32 50 ds Tot 7 3 2 11 2 1 1 4 4 8 43	.8% .0% .0% .0% .0% .0% .0 .0 .0 .0 .0 .0 .0 .0 .0 .0 .0 .0 .0	TP 5 3 4 8 8 24 0 3 3 8 1	A 1 3 3 1 4 0 1 0	TO 3 5 8 6 3 0 1 2	Blk 2 0 0 0 1 0 0 0 0 0 0	Stl 3 0 1 1 0 1 1 2 0 0 8	Min 32 24 25 40 38 3 11 19 8
P 2 1 2 4 5 5 5 2 4 FG FT fficechtte	'% 1st Mari 4-13 20.9 'Mari 4-15 15 50.0 Neke Forest 56 • 13-9 Mari 4-15 15 50.0 Mari 50 15 15 15 15 15 15 15 15 15 15 15 15 15	f f g g g g g g g g g g g g g g g g g g	half: half:	3-Ptr FG-FGA 0-0 1-5 0-0 0-0 0-0 0-0 3-10 1-2-6 42:1-3 33:2-6 33:on Feck rest-None	3% Gar 0% Gar 1-2 0-0 2-2 0-0 6-6 0-0 1-4 0-0 1-2 11-16 3% Gar 3% Gar	Reb Off 3 1 0 0 4 0 0 1 1 1 1 1 1 1 1 5	3-25 7-14 sound Def 4 2 2 7 2 1 0 3 3 4 28	43 32 50 ds Tot 7 3 2 11 2 1 1 4 4 8 43	.8% .0% .0% .0% .0% .0% .0 .0 .0 .0 .0 .0%	TP 5 3 4 8 8 24 0 3 8 1 56	A 1 3 3 1 4 0 1 0 0 1	TO 3 5 8 6 3 0 1 2 1	Bik 2 0 0 0 1 0 0 0 0 0 3	Stil 3 0 1 1 0 1 1 2 0 8 8	Min 32 24 25 40 38 3 11 19 8 200 0eadba
FG FG FG FG FG FG FG FG FG FG FG FG FG F	'% 1st Haff -4-13 20-8 'ks I talm': 5-10 50-0.0 kee Forest 56 • 13-9 Player Pilayer	f r g g g g g g g g g g g g g g g g g g	half: half: half: half: 1-8 1-8 1-8 4-12 8-16 0-0 1-2 4-5 0-0 21-56 half: half	3-Ptr FG-FGA 0-0 1-5 0-0 0-0 0-0 0-0 0-0 3-10 1-26 42.1-3 33.3-10 FEck rest-None	3% Gar 0% Gar 1-2 0-0 2-2 0-0 6-6 0-0 1-4 0-0 1-2 11-16 3% Gar 3% Gar	Reb Off 3 1 0 0 4 0 0 1 1 1 1 1 1 1 1 5	3-25 7-14 sound Def 4 2 2 7 2 1 0 3 3 4 28 1-56 3-10 1-16	43 32 50 ds Tot 7 3 2 11 2 1 1 4 4 4 8 43 30 68	.8% .0% .0% .0% .0% .0% .0% .0 .0 .0 .0 .0 .0 .0 .0 .0 .0 .0 .0 .0	TP 5 3 4 8 8 24 0 3 3 8 1 56	A 1 3 3 1 4 0 0 1 0 0 0	TO 3 5 8 6 3 0 1 2 1	Bik 2 0 0 0 1 0 0 0 0 3	Stil 3 0 1 1 0 1 1 2 0 0 8 R	Min 32 24 40 38 3 111 19 8 200 Deadba
Na 12 12 13 15 15 15 15 15 15 16 16 16 16 16 16 16 16 16 16 16 16 16	'% 1st Mari 4-13 20.9 'Mari 4-15 15 50.0 Neke Forest 56 • 13-9 Mari 4-15 15 50.0 Mari 50 15 15 15 15 15 15 15 15 15 15 15 15 15	f f g g g g g g g g g g g g g g g g g g	half: half:	3-Ptr FG-FGA 0-0 1-5 0-0 0-0 0-0 0-0 0-0 0-0 0-0 0-0 0-0 0	3% Gar 0% Gar 1-2 0-0 2-2 0-0 6-6 0-0 1-4 0-0 1-2 11-16 3% Gar 3% Gar	Reb Off 3 1 0 0 4 0 0 1 1 1 1 1 1 1 1 5	3-25 7-14 sound Def 4 2 2 7 2 1 0 3 3 4 28	43 32 50 ds Tot 7 3 2 11 2 1 1 4 4 4 8 43 30 68	.8% .0% .0% .0% .0% .0% .0 .0 .0 .0 .0 .0%	TP 5 3 4 8 8 24 0 3 3 8 1 56	A 1 3 3 1 4 0 0 0 0	TO 3 5 8 6 3 0 1 2 1	Bik 2 0 0 0 1 1 0 0 0 0 3	Stil 3 0 1 1 0 1 1 2 0 8 8 R R R R R R R R R R R R R R R R R	Min 32 24 25 40 38 3 11 19 8 200 0eadba

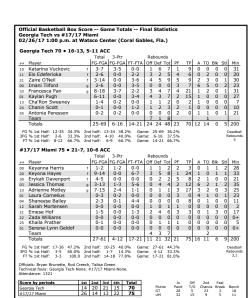
12/0	/16 Miami vs #5/5 06/17 7:00 pm at th				Tallaha	asse	e, F	L							
#16	/16 Miami 71 • 17-	6. 6	-5 ACC												
	, 20 1 1 1 1 1 1 1 1 1	0, 0	Total	3-Ptr		Rah	nun	de.							
	Player		FG-FGA		FT-FTA				PF	TP	A	TO	DIL	Stl	Min
	Kevanna Harris	f	0-2	0-0	0-0	011	1	1	4	0	0	2	1	0	8
	Keyona Hayes	f	7-11	1-1	2-3	0	3	3	3	17	0	3	1	1	30
	rykah Davennort		3-6	0-0	3-5	1	4	5	4	9	0	1	2	2	23
	lessica Thomas	q	6-15	2-7	2-3	0	1	1	0	16	2	5	0	1	38
	Adrienne Motley	9	4-11	0-1	1-2	0	0	Ô	4	9	3	1	0	2	32
	aura Cornelius	9	0-3	0-2	0-0	0	3	3	3	0	2	4	0	0	26
	Shaneese Bailey		1-3	0-0	4-4	1	1	2	3	6	0	1	0	0	10
	Sarah Mortensen		2-2	2-2	0-0	1	1	2	0	6	0	0	0	0	6
	mese Hof		1-6	0-0	2-2	2	3	5	4	4	0	1	1	0	18
	Chaila Prather		2-2	0-0	0-1	1 4	1	2	3	4	0	0	0	2	9
	Totals		26-61	5-13	14-20		21	31	28	71	7	18	5	8	200
FG 9	% 1st Half: 13-27 48.1% % 1st Half: 2-6 33.3% % 1st Half: 4-7 57.1%	2nd 2nd	i half: 13 i half: 3 i half: 10	-7 42.9	9% Gan	ne: 2 ne: 5 ne: 1	5-13	38	.5%						Deadba teboun 4
4E /			2 10 1	***											
#5/	5 Florida State 80	22-	-2, 10-1 Total	ACC 3-Ptr		Reh	nun	ds							
	5 Florida State 80 •	22-	Total	3-Ptr	let-eta				PF	трІ	A	то	Blk	Stl	l Min
. F		22-	Total	3-Ptr	FT-FTA				PF 2	TP	A 2	TO 2	Blk 1	Stl 0	Min 29
s F	Player		Total FG-FGA	3-Ptr FG-FGA		Off	Def	Tot							
o 9	Player Shakayla Thomas	f	Total FG-FGA 8-17	3-Ptr FG-FGA 0-0	3-9	Off 0	Def 2	Tot 2	2	19	2	2	1	0	29
s F	Player Shakayla Thomas Evey Slaughter	f	Total FG-FGA 8-17 3-5	3-Ptr FG-FGA 0-0 0-1	3-9 5-6	Off 0 3	Def 2 3	Tot 2 6	2	19 11	2	2	1	0	29 20
0 S	Player Shakayla Thomas Evey Slaughter Leticia Romero	f f	Total FG-FGA 8-17 3-5 3-5	3-Ptr FG-FGA 0-0 0-1 1-2	3-9 5-6 2-2	Off 0 3 3	2 3 4	Tot 2 6 7	2 4 4 1 4	19 11 9	2 0 1	2 3 2	1 1	0 2 2 0	29 20 24 35 35
0 S	Player Shakayla Thomas Evey Slaughter Leticia Romero Brittany Brown	f f g	Total FG-FGA 8-17 3-5 3-5 4-9	3-Ptr FG-FGA 0-0 0-1 1-2 1-4	3-9 5-6 2-2 4-6	Off 0 3 3	Def 2 3 4 4	Tot 2 6 7 4	2 4 4 1	19 11 9 13	2 0 1 6	2 3 2 4	1 1 1 0	0 2 2	29 20 24 35
0 S 3 I 0 L 2 I 1 I	Player Shakayla Thomas Ivey Slaughter Leticia Romero Brittany Brown Imani Wright Maria Conde Ima Deqbeon	f f g	Total FG-FGA 8-17 3-5 3-5 4-9 3-8 0-4 0-1	3-Ptr FG-FGA 0-0 0-1 1-2 1-4 2-3 0-1 0-0	3-9 5-6 2-2 4-6 1-3 0-0 0-0	0 3 3 0 0 0	Def 2 3 4 4 3 1	Tot 2 6 7 4 3 1	2 4 4 1 4 3 3	19 11 9 13 9 0	2 0 1 6 0 1	2 3 2 4 5 0	1 1 1 0 1 0	0 0 2 2 0 2	29 20 24 35 35 20 9
0 S 3 I 0 L 2 I 1 I	Player Shakayla Thomas Ivey Slaughter Leticia Romero Brittany Brown Imani Wright Maria Conde	f f g	Total FG-FGA 8-17 3-5 3-5 4-9 3-8 0-4	3-Ptr FG-FGA 0-0 0-1 1-2 1-4 2-3 0-1	3-9 5-6 2-2 4-6 1-3 0-0	0 3 3 0 0 0 0	Def 2 3 4 4 4 3 1 0	Tot 2 6 7 4 3 1 0	2 4 4 1 4 3	19 11 9 13 9	2 0 1 6 0	2 3 2 4 5	1 1 1 0 1	0 0 2 2 0 2	29 20 24 35 35 20 9
0 S S S S S S S S S S S S S S S S S S S	Player Shakayla Thomas ivey Slaughter Leticia Romero Srittany Brown mani Wright Maria Conde Ama Deqbeon Chatrice White Feam	f f g	Total FG-FGA 8-17 3-5 3-5 4-9 3-8 0-4 0-1 4-9	3-Ptr FG-FGA 0-0 0-1 1-2 1-4 2-3 0-1 0-0 1-3	3-9 5-6 2-2 4-6 1-3 0-0 0-0 10-10	0 3 3 0 0 0 0 5 4	Def 2 3 4 4 3 1 0 9	Tot 2 6 7 4 3 1 0 14 5	2 4 4 1 4 3 3 2	19 11 9 13 9 0 0	2 0 1 6 0 1 0	2 3 2 4 5 0 1	1 1 0 1 0 1 1	0 0 2 2 0 2 0	29 20 24 35 35 20 9 28
0 S S S S S S S S S S S S S S S S S S S	Player Shakayla Thomas vey Slaughter Leticia Romero Brittany Brown mani Wright Maria Conde Ama Deqbeon Chatrice White	f f g	Total FG-FGA 8-17 3-5 3-5 4-9 3-8 0-4 0-1	3-Ptr FG-FGA 0-0 0-1 1-2 1-4 2-3 0-1 0-0	3-9 5-6 2-2 4-6 1-3 0-0 0-0	0 3 3 0 0 0 0 5 4	Def 2 3 4 4 3 1 0 9	Tot 2 6 7 4 3 1 0	2 4 4 1 4 3 3 2	19 11 9 13 9 0	2 0 1 6 0 1 0	2 3 2 4 5 0	1 1 1 0 1 0	0 0 2 2 0 2	29 20 24 35 35 20 9
00 S 33 I 30 I 22 I 22 I 11 I 55 I 66 FF	Player Shakayla Thomas vey Slaughter eticia Romero Brittany Brown mani Wright Maria Conde ma Deqbeon Chatrice White leam Totals % 1st Half: 13-32 40.6% % 1st Half: 9-13 69.2% % 1st Half: 9-13 69.2%	f f g g g	Total FG-FGA 8-17 3-5 3-5 4-9 3-8 0-4 0-1 4-9 25-58 I half: 12 I half: 16 I h	3-Ptr FG-FGA 0-0 0-1 1-2 1-4 2-3 0-1 0-0 1-3 5-14 1-26 46.2 1-3 0.0 1-23 69.6	3-9 5-6 2-2 4-6 1-3 0-0 0-0 10-10 25-36	0 3 3 0 0 0 0 5 4	Def 2 3 4 4 3 1 0 9 1 27 5-58	Tot 2 6 7 4 3 1 0 14 5 42 43 35	2 4 4 1 4 3 3 2 23 .1%	19 11 9 13 9 0 0	2 0 1 6 0 1 0	2 3 2 4 5 0 1	1 1 0 1 0 1 1	0 0 2 2 0 2 0 0	29 20 24 35 35 20 9 28
FG of fficial echnittens	Naver Shakayla Thomas vey Slaughter eticla Romero Srittany Brown mani Wright Maria Conde Mana Dedpeon Chatrice White eam Totals N is st Half: 13-32 40.6% N is st Half: 5-11 45.5% N is st Half: 5-14 65.5% N is the Half: 5-14 65.5% N is the Half: 5-15 65.6% N is the Half: 5-15 65.6% N is the Half: 5-16 65	f f g g g g s 2nd	Total FG-FGA 8-17 3-5 3-5 4-9 3-8 0-4 0-1 4-9 25-58 d half: 12 d half: 10 d half: 16 bualani Spt. #5/5 Flori	3-Ptr FG-FGA 0-0 0-1 1-2 1-4 2-3 0-1 0-0 1-3 5-14 2-26 46.2 1-3 0.0 1-23 69.6 urlock ida State-	3-9 5-6 2-2 4-6 1-3 0-0 0-0 10-10 25-36 2% Gar 3% Gar None.	Off 0 3 3 0 0 0 0 5 4 15	Def 2 3 4 4 3 1 0 9 1 27 5-58	Tot 2 6 7 4 3 1 0 14 5 42 43 35	2 4 4 1 4 3 3 2 2 23 .1% .7% .4%	19 11 9 13 9 0 0 19	2 0 1 6 0 1 0 0	2 3 2 4 5 0 1 1	1 1 1 0 1 0 1 1 1	0 0 2 2 0 2 0 0	29 20 24 35 35 20 9 28 200 Deadbates
FG of FT of	Player Shakayi Thomas	f f g g g g g s 2nd	Total FG-FGA 8-17 3-5 3-5 4-9 3-8 0-4 0-1 4-9 25-58 I half: 12 I half: 16 ualani Spu #5/5 Flor	3-Ptr FG-FGA 0-0 0-1 1-2 1-4 2-3 0-1 0-0 1-3 5-14 2-26 46.2 3-3 0.0 i-23 69.6 urlock ida State-	3-9 5-6 2-2 4-6 1-3 0-0 0-0 10-10 25-36 Gar None.	Off 0 3 3 0 0 0 0 5 4 15 ne: 2 ne: 2	Def 2 3 4 4 3 1 0 9 1 27 5-58 5-14 5-36	Tot 2 6 7 4 3 1 0 14 5 42 43 35 69	2 4 4 1 1 4 3 3 2 2 23 .1% .7% .4%	19 11 9 13 9 0 0 19	2 0 1 6 0 1 0 0	2 3 2 4 5 0 1 1	1 1 1 0 1 1 1 1 6	0 0 2 2 0 2 0 0 6	29 20 24 35 35 20 9 28 200 Desadbatebound 8
FG of FT of	Player Shakayla Thomas Shakayl	f f f g g g g s 2nd s 2n	Total FG-FGA 8-17 3-5 3-5 4-9 3-8 0-1 4-9 25-58 d half: 16 half: 17 half: 17 half: 18 half: 1	3-Ptr FG-FGA 0-0 0-1 1-2 1-4 2-3 0-1 1-3 0-1 1-3 1-3 0-1 1-3 1-3 1-3 1-3 1-4 2-3 1-3 1-4 2-3 1-4 2-3 1-4 2-3 1-3 1-4 2-3 1-3 1-4 1-3 1-4 1-3 1-4 1-3 1-3 1-3 1-3 1-3 1-3 1-3 1-3 1-3 1-3	3-9 5-6 2-2 4-6 1-3 0-0 0-0 10-10 25-36 Gar None.	Off 0 3 3 0 0 0 0 5 4 15 ne: 2	Def 2 3 4 4 3 1 0 9 1 27 5-58 5-14 5-36	Tot 2 6 7 4 3 1 0 14 5 42 43 35 69	2 4 4 1 4 3 3 2 2 23 .1% .7% .4%	19 11 9 13 9 0 0 19 80	2 0 1 6 0 0 1 0 0	2 3 2 4 5 0 1 1 1 18	1 1 1 0 1 1 0 1 1 1	0 0 2 2 0 2 0 0 6	29 20 24 35 35 20 9 28 200 Deadbates
FG of FT of	Player Shakayi Thomas	f f g g g g g s 2nd	Total FG-FGA 8-17 3-5 3-5 4-9 3-8 0-4 0-1 4-9 25-58 I half: 12 I half: 16 ualani Spu #5/5 Flor	3-Ptr FG-FGA 0-0 0-1 1-2 1-4 2-3 0-1 1-3 0-1 1-3 1-3 0-1 1-3 1-3 1-3 1-3 1-4 2-3 1-3 1-4 2-3 1-4 2-3 1-4 2-3 1-3 1-4 2-3 1-3 1-4 1-3 1-4 1-3 1-3 1-4 1-3 1-3 1-3 1-3 1-3 1-3 1-3 1-3 1-3 1-3	3-9 5-6 2-2 4-6 1-3 0-0 0-0 10-10 25-36 Gar None.	Off 0 3 3 0 0 0 0 5 4 15 ne: 2	Def 2 3 4 4 3 1 0 9 1 27 5-58 5-14 5-36	Tot 2 6 7 4 3 1 0 14 5 42 43 35 69	2 4 4 1 1 4 3 3 2 23 .1% .7% .4%	19 11 9 13 9 0 0 19 80	2 0 1 6 0 0 1 0 0	2 3 2 4 5 0 1 1 1 18	1 1 1 0 1 0 1 1 1 6	0 0 2 2 0 2 0 0 6	29 20 24 35 35 20 9 28 200 Deadba 8

Official Basketball Box : Virginia vs #16/17 Mia 02/09/17 7:02 p.m. at	mi							ics						
Virginia 52 • 15-9, 4-7	ACC													
		Total	3-Ptr			boun								
## Player			FG-FGA			Def			TP		TO			
21 Lauren Moses	f	6-17	0-0	0-2	3	7	10	3	12	1	4	3	2	28
04 Dominique Toussaint	9	2-5	0-2	1-2	0	5	5	4	5	1	4	1	1	24
12 Breyana Mason	9	5-15	1-5	0-0	0	0	0	2	11	7	2	0	1	39
13 Jocelyn Willoughby	9	3-7	0-0	1-3	3	4	7	5	7	1	4	0	2	29
23 Aliyah Huland El	9	0-6	0-2	0-0	0	2	2	2	0	0	1	0	0	24
10 J'Kyra Brown		5-12	4-9	1-2	2	2	4	4	15	1	3	0	2	29
14 Lisa Jablonowski		0-1	0-0	0-0	1	0	1	0	0	0	0	0	0	10
30 Felicia Aiyeotan		1-1	0-0	0-0	0	0	0	0	2	0	4	0	0	7
32 Mone Jones		0-0	0-0	0-0	6	1	1	1	0	1	0	0	0	10
Team Totals		22-64	5-18	3-9	15	74	39	21	52	12	23	4	8	200
FG % 1st Half: 8-25 32.0% 3FG % 1st Half: 2-6 33.3% FT % 1st Half: 0-0 0.0% #16/17 Miami 63 • 18-	2n 2n	d half: 3	I-39 35.9 -12 25.0 I-9 33.3	9% Gar	ne: 2 ne: ne:		27	.4% !.8% !.3%						Deadball ebounds 5,1
#16/1/ Miami 63 • 18-	6, /	Total	3-Ptr		Pal	houn	de							
## Plaver			FG-FGA			Def		PF	TP		то	nu.	CH	Min
00 Kevanna Harris	f	3-7	0-2	2-2	2	3	5	0	8	1	3	O IK	5u	22
20 Keyona Haves	f	7-11	0-0	0-0	5	8	13	4	14	2	4	0	3	31
30 Ervkah Davenport	- 1	3-5	0-0	0-0	0	1	1	2	6	0	3	2	1	25
03 Jessica Thomas	g	5-13	1-6	4-8	0	5	5	0	15	3	3	0	1	38
23 Adrienne Motley		6-12	2-5	1-5	2	4	6	5	15	1	3	1	2	32
o1 Laura Cornelius	q	0-12	0-2	0-2	0	2	2	0	13	2	2	0	2	22
os Shaneese Bailey		1-2	0-0	3-4	0	1	1	0	5	0	0	0	0	9
12 Sarah Mortensen		0-0	0-0	0-0	0	0	0	0	0	0	0	0	0	3
21 Emese Hof		0-0	0-0	0-0	0	1	1	1	0	0	0	0	2	9
25 Khaila Prather		0-2	0-0	0-0	1	1	2	1	0	0	0	1	0	9
Team		0-2	0-0	0-0	3	2	5	1	U	U	3	1	U	9
Totals		25-58	3-15	10-22	13	28	41	13	63	9	21	4	16	200
FG % 1st Half: 12-29 41.4% 3FG % 1st Half: 1-7 14.3% FT % 1st Half: 1-3 33.3%	2n		1-29 44.8 1-8 25.0 -19 47.4	0% Gar	ne: 2 ne: ne: 1	3-15	20	1.0%						Deadball Debounds 7
Officials: Billy Smith, Bruce Mori Technical fouls: Virginia-None. # Attendance: 1008														
Score by periods	1st	2nd 3rd		Total				In	0		2nd		ist	
Virginia	12	6 13		52		Point VA	s	Paint 24	T/ 1:		hance		eak	Bench 17
#16/17 Miami	21	5 15	22	63		UM		34	2		10		2	5
Last FG - VA 4th-00:32, UM 4th-02: Largest lead - VA None, UM by 15 4 VA led for 00:00. UM led for 39:46.	th-03:	18. was tied f	or 00:11.						core ti					

Cle	emson 57 • 14-12, 3	-10 /												
	Player		Total	3-Ptr FG-FGA	ET ETA		ounds	PF	TP		то	DIL	сы	Min
24	Ivv Atkism	f	1-1	0-0	1-2	1	1 2	2	3	0	10	0	0	20
00	Nelly Perry	ı a	2-10	0-0	4-6	2	3 5		8	1	5	0	1	30
00	Victoria Cardaci	9	2-10	2-8	0-0	0	0 0	4	6	0	0	0	1	27
03	Danielle Edwards	9	3-12	0-3	4-5	0	1 1	2	10	5	6	1	1	36
12	Alivah Collier	9	7-10	0-0	3-4	4	6 10		17	1	3	1	0	31
11	Siana Fields	9	1-3	1-3	0-0	0	0 0		3	2	1	0	0	26
20	Sirah Diarra		1-1	0-0	0-0	1	0 1	0	2	0	0	0	0	20
44	Kohi Thornton		3-6	0-0	2-4	4	1 5	4	8	1	0	3	1	25
	Team					2	4 6		-	-	2	-		
	Totals	_	20-51	3-17	14-21	14	16 30	20	57	10	18	5	4	200
	6 % 1st Half: 10-23 43.59 6 % 1st Half: 2-7 28.69		l half: 10 l half: 1	1-28 35.7 -10 10.0	% Gan	ne: 2	0-51 3	9.2% 7.6%						ebour
	66.79 1st Half: 8-12		half: 6				4-21 6						-	6
	Player			3-Ptr FG-FGA		Off	ounds Def Tot		TP		то			Mir
00	Keyanna Harris	r	FG-FGA 3-5	FG-FGA 0-0	0-0	Off 2	Def Tot	2	6	1	1	0	0	20
00 20	Keyanna Harris Keyona Hayes	f	FG-FGA 3-5 1-3	FG-FGA 0-0 0-0	0-0 2-2	Off 2 0	Def Tot 3 5 1 1	2	6	1 2	1	0	0	20
00 20 30	Keyanna Harris Keyona Hayes Erykah Davenport	f f	FG-FGA 3-5 1-3 4-7	FG-FGA 0-0 0-0 0-0	0-0 2-2 2-2	Off 2 0 1	3 5 1 1 4 5	2 2	6 4 10	1 2 1	1 3 1	0 0 1	0 1 5	20 17 23
00 20 30 03	Keyanna Harris Keyona Hayes Erykah Davenport Jessica Thomas	f f	3-5 1-3 4-7 5-8	0-0 0-0 0-0 0-0 2-4	0-0 2-2 2-2 6-7	Off 2 0 1	3 5 1 1 4 5 1 1	2 2 1 2	6 4 10 18	1 2 1 0	1 3 1	0 0 1	0 1 5 2	20 17 23 24
00 20 30 03 23	Keyanna Harris Keyona Hayes Erykah Davenport Jessica Thomas Adrienne Motley	f f	3-5 1-3 4-7 5-8 7-14	FG-FGA 0-0 0-0 0-0 2-4 1-4	0-0 2-2 2-2 6-7 0-0	0 1 0 0	Def Tol 3 5 1 1 4 5 1 1	2 2 1 2 0	6 4 10 18 15	1 2 1 0 4	1 3 1 1 0	0 0 1 0	0 1 5 2 2	20 17 23 24 27
00 20 30 03 23 01	Keyanna Harris Keyona Hayes Erykah Davenport Jessica Thomas Adrienne Motley Laura Cornelius	f f	FG-FGA 3-5 1-3 4-7 5-8 7-14 4-9	FG-FGA 0-0 0-0 0-0 2-4 1-4 3-6	0-0 2-2 2-2 6-7 0-0 3-4	Off 2 0 1 0 0	Def Tol 3 5 1 1 4 5 1 1 1 1 3 4	2 2 1 2 0	6 4 10 18 15	1 2 1 0 4 3	1 3 1 1 0 1	0 0 1 0 0	0 1 5 2 2	20 17 23 24 27 25
00 20 30 03 23 01 04	Keyanna Harris Keyona Hayes Erykah Davenport Jessica Thomas Adrienne Motley Laura Cornelius Shaneese Bailey	f f	FG-FGA 3-5 1-3 4-7 5-8 7-14 4-9 1-5	FG-FGA 0-0 0-0 0-0 2-4 1-4 3-6 0-1	0-0 2-2 2-2 6-7 0-0 3-4 1-1	Off 2 0 1 0 0 1 1 2	Def Tol 3 5 1 1 4 5 1 1 1 1 3 4 0 2	2 2 1 2 0 0	6 4 10 18 15 14 3	1 2 1 0 4 3	1 3 1 1 0 1	0 0 1 0 0 0	0 1 5 2 2 1 0	20 17 23 24 27 25 17
00 20 30 03 23 01 04 05	Keyanna Harris Keyona Hayes Erykah Davenport Jessica Thomas Adrienne Motley Laura Cornelius Shaneese Bailey Nigia Greene	f f	FG-FGA 3-5 1-3 4-7 5-8 7-14 4-9 1-5 1-2	FG-FGA 0-0 0-0 0-0 2-4 1-4 3-6 0-1 0-1	0-0 2-2 2-2 6-7 0-0 3-4 1-1 0-0	Off 2 0 1 0 0 1 2 1 1 2 1	Def Tol 3 5 1 1 4 5 1 1 1 1 3 4 0 2 1 2	2 2 1 2 0 0 1	6 4 10 18 15 14 3 2	1 2 1 0 4 3 1 2	1 3 1 1 0 1 1 0	0 0 1 0 0 0 0	0 1 5 2 2 1 0	20 17 23 24 27 25 17
00 20 30 03 23 01 04 05	Keyanna Harris Keyona Hayes Erykah Davenport Jessica Thomas Adrienne Motley Laura Cornelius Shaneese Bailey Nigia Greene Sarah Mortensen	f f	FG-FGA 3-5 1-3 4-7 5-8 7-14 4-9 1-5 1-2 0-0	FG-FGA 0-0 0-0 0-0 2-4 1-4 3-6 0-1 0-1 0-0	0-0 2-2 2-2 6-7 0-0 3-4 1-1 0-0	Off 2 0 1 0 0 1 2 1 0 0	Def Tot 3 5 1 1 4 5 1 1 1 1 3 4 0 2 1 2	2 2 1 2 0 0 1 0 2	6 4 10 18 15 14 3 2 0	1 2 1 0 4 3 1 2	1 3 1 1 0 1 1 0 0	0 0 1 0 0 0 0	0 1 5 2 2 1 0 0	20 17 23 24 27 25 17
00 20 30 03 23 01 04 05 12	Keyanna Harris Keyona Hayes Erykah Davenport Jessica Thomas Adrienne Motley Laura Cornelius Shaneese Balley Nigia Greene Sarah Mortensen Neydja Petithomme	f f	FG-FGA 3-5 1-3 4-7 5-8 7-14 4-9 1-5 1-2 0-0 0-1	FG-FGA 0-0 0-0 0-0 2-4 1-4 3-6 0-1 0-1 0-0	0-0 2-2 2-2 6-7 0-0 3-4 1-1 0-0 0-0	Off 2 0 1 0 0 1 2 1 0 0	Def Tot 3 5 1 1 4 5 1 1 1 1 3 4 0 2 1 2 1 1 0 0	2 2 1 2 0 0 1 0 2 0	6 4 10 18 15 14 3 2 0	1 2 1 0 4 3 1 2 0	1 3 1 1 0 1 1 0 0 0	0 0 1 0 0 0 0 0	0 1 5 2 2 1 0 0 0	20 17 23 24 27 25 17 11
00 20 30 03 23 01 04 05 12 15	Keyanna Harris Keyona Hayes Erykah Davenport Jessica Thomas Adrienne Motley Laura Cornelius Shaneese Bailey Nigia Greene Sarah Mortensen Neydja Petithomme Emese Hof	f f	FG-FGA 3-5 1-3 4-7 5-8 7-14 4-9 1-5 1-2 0-0 0-1 1-1	FG-FGA 0-0 0-0 0-0 2-4 1-4 3-6 0-1 0-1 0-0 0-0	0-0 2-2 2-2 6-7 0-0 3-4 1-1 0-0 0-0 0-0 3-5	0 0 1 0 0 1 2 1 0 0 0 0 0 0 0	Def Tol 3 5 1 1 4 5 1 1 1 1 3 4 0 2 1 2 1 1 0 0 1 1	2 2 1 2 0 0 1 0 2 0 4	6 4 10 18 15 14 3 2 0 0 5	1 2 1 0 4 3 1 2 0 0	1 3 1 1 0 1 1 1 0 0 0	0 0 1 0 0 0 0 0 0	0 1 5 2 2 1 0 0 0 0	20 17 23 24 27 25 17 11
00 20 30 03 23 01 04 05 12 15 21	Keyanna Harris Keyona Hayes Erykah Davenport Jessica Thomas Adrienne Motley Laura Cornelius Shaneese Bailey Nigia Greene Sarah Mortensen Neydja Petithomme Emese Hof Zada Williams	f f	FG-FGA 3-5 1-3 4-7 5-8 7-14 4-9 1-5 1-2 0-0 0-1 1-1 0-0	FG-FGA 0-0 0-0 0-0 2-4 1-4 3-6 0-1 0-1 0-0 0-0 0-0	0-0 2-2 2-2 6-7 0-0 3-4 1-1 0-0 0-0 0-0 3-5 0-0	Off 2 0 1 0 0 1 2 1 0 0 0 0 0 0 0	Def Tol 3 5 1 1 4 5 1 1 1 1 3 4 0 2 1 2 1 1 0 0 1 1	2 2 1 2 0 0 1 0 2 0 4	6 4 10 18 15 14 3 2 0 0 5	1 2 1 0 4 3 1 2 0 0 0	1 3 1 1 0 1 1 1 0 0 0 0	0 0 1 0 0 0 0 0 0 0	0 1 5 2 2 1 0 0 0 0	20 17 22 24 27 25 17 17 18
00 20 30 03 23 01 04 05 12 15 21 22	Keyanna Harris Keyona Hayes Erykah Davenport Jessica Thomas Adrienne Motley Laura Cornelius Shaneese Balley Nigia Greene Sarah Mortensen Neydja Petithomme Emese Hof Zada Williams Khaila Prather	f f	FG-FGA 3-5 1-3 4-7 5-8 7-14 4-9 1-5 1-2 0-0 0-1 1-1	FG-FGA 0-0 0-0 0-0 2-4 1-4 3-6 0-1 0-1 0-0 0-0	0-0 2-2 2-2 6-7 0-0 3-4 1-1 0-0 0-0 0-0 3-5	0 0 1 0 0 1 2 1 0 0 0 0 0 0 0	Def Tol 3 5 1 1 4 5 1 1 1 1 3 4 0 2 1 2 1 1 0 0 1 1	2 2 1 2 0 0 1 0 2 0 4 0	6 4 10 18 15 14 3 2 0 0 5 0	1 2 1 0 4 3 1 2 0 0	1 3 1 1 0 1 1 1 0 0 0	0 0 1 0 0 0 0 0 0	0 1 5 2 2 1 0 0 0 0	20 12 24 25 12 13 13
00 20 30 03 23 01 04 05 12 15 21 22	Keyana Harris Keyana Hayes Erykah Davenport Jessica Thomas Adrienne Motley Laura Cornelius Shaneese Balley Nigla Greene Sarah Mortensen Neydja Petithomme Emese Hof Zada Williams Khaila Prather Serena-Lynn Geldof	f f	FG-FGA 3-5 1-3 4-7 5-8 7-14 4-9 1-5 1-2 0-0 0-1 1-1 0-0	FG-FGA 0-0 0-0 0-0 2-4 1-4 3-6 0-1 0-1 0-0 0-0 0-0	0-0 2-2 2-2 6-7 0-0 3-4 1-1 0-0 0-0 0-0 3-5 0-0	Off 2 0 1 0 0 1 2 1 0 0 0 0 0 1 1	Def Tol 3 5 1 1 4 5 1 1 1 1 3 4 0 2 1 2 1 1 0 0 1 1 0 0 0 1	2 2 1 2 0 0 1 0 2 0 4 0 1 1	6 4 10 18 15 14 3 2 0 0 5	1 2 1 0 4 3 1 2 0 0 0 0	1 3 1 1 0 1 1 0 0 0 0 0	0 0 1 0 0 0 0 0 0 0	0 1 5 2 2 1 0 0 0 0 1	20 17 22 24 27 25 17 11 12 12 12 13
00 20 30 03 23 01 04 05	Keyanna Harris Keyona Hayes Erykah Davenport Jessica Thomas Adrienne Motley Laura Cornelius Shaneese Balley Nigia Greene Sarah Mortensen Neydja Petithomme Emese Hof Zada Williams Khaila Prather	f f	FG-FGA 3-5 1-3 4-7 5-8 7-14 4-9 1-5 1-2 0-0 0-1 1-1 0-0 1-1	FG-FGA 0-0 0-0 0-0 2-4 1-4 3-6 0-1 0-0 0-0 0-0 0-0 0-0	0-0 2-2 2-2 6-7 0-0 3-4 1-1 0-0 0-0 0-0 3-5 0-0 0-0 2-2	Off 2 0 1 0 0 1 2 1 0 0 0 1 2 3	Def Tol 3 5 1 1 4 5 1 1 1 1 3 4 0 2 1 2 1 1 0 0 1 1 1 0 0 1 1 1 3 0 3	2 2 1 2 0 0 1 0 2 0 4 0 1 1	6 4 10 18 15 14 3 2 0 0 5 0 2 2	1 2 1 0 4 3 1 2 0 0 0 0 0	1 3 1 1 0 1 1 0 0 0 0 0	0 0 1 0 0 0 0 0 0 0	0 1 5 2 2 1 0 0 0 0 1 0 0	20 11 22 24 25 11 11 12
00 20 30 03 23 01 04 05 12 15 21 22 25 51	Keyanna Harris Keyona Hayes Erykah Davenport Jessica Thomas Adrienne Motley Laura Cornelius Shaneese Bailey Nigia Greene Sarah Mortensen Neydja Petithomme Emese Hof Zada Williams Khaila Prather Serena-Lynn Geldof Team	r r g g	FG-FGA 3-5 1-3 4-7 5-8 7-14 4-9 1-5 1-2 0-0 0-1 1-1 0-0 1-1 0-2	FG-FGA 0-0 0-0 0-0 2-4 1-4 3-6 0-1 0-1 0-0 0-0 0-0 0-0 0-0 0-0	0-0 2-2 2-2 6-7 0-0 3-4 1-1 0-0 0-0 3-5 0-0 0-0 2-2	Off 2 0 1 0 0 1 2 1 0 0 0 0 1 2 3 13	Def Tol 3	2 2 1 2 0 0 1 0 2 0 4 0 1 1	6 4 10 18 15 14 3 2 0 0 5 0 2 2	1 2 1 0 4 3 1 2 0 0 0 0	1 3 1 0 1 1 0 0 0 0 1 0 0	0 0 1 0 0 0 0 0 0 0 0 0	0 1 5 2 2 2 1 0 0 0 0 0 1 0 0	20 11 22 24 27 25 11 11 12 20 20
00 20 30 03 23 01 04 05 12 15 21 22 25 51	Keyana Harris Keyana Hayes Erykah Davenport Jessica Thomas Adrienne Motiey Laura Cornelius Shaneese Bailey Nigia Greene Sarah Mortensen Neydja Petithomme Emese Hof Zada Williams Khalia Prather Serena-Lynn Geldof Team Totals	r r g g	FG-FGA 3-5 1-3 4-7 5-8 7-14 4-9 1-5 1-2 0-0 0-1 1-1 0-0 1-1 0-2 28-58	FG-FGA 0-0 0-0 0-0 2-4 1-4 3-6 0-1 0-0 0-0 0-0 0-0 0-0 0-0 0-0	0-0 2-2 2-2 6-7 0-0 3-4 1-1 0-0 0-0 3-5 0-0 0-0 2-2	Off 2 0 1 0 0 0 1 2 1 0 0 0 0 1 2 2 3 13 13 me: 2	Def Toto 3 5 1 1 1 4 5 1 1 1 1 1 1 1 1 1 1 1 1 1 1	2 2 1 2 0 0 1 0 2 0 4 0 1 1 1	6 4 10 18 15 14 3 2 0 0 5 0 2 2	1 2 1 0 4 3 1 2 0 0 0 0 0	1 3 1 0 1 1 0 0 0 0 1 0 0	0 0 1 0 0 0 0 0 0 0 0 0	0 1 5 2 2 2 1 0 0 0 0 0 0 0 0 0	200 22 22 23 25 11 11 200 200 200
00 20 30 03 23 01 04 05 12 15 21 22 25 51	Keyanna Harris Keyona Hayes Erykah Davenport Jessica Thomas Adrienne Motley Laura Cornelius Shaneese Bailey Nigia Greene Sarah Mortensen Neydja Petithomme Emese Hof Zada Williams Khaila Prather Serena-Lynn Geldof Team	r r g g	FG-FGA 3-5 1-3 4-7 5-8 7-14 4-9 1-5 1-2 0-0 0-1 1-1 0-0 28-58 8 half: 10 8 half: 10 8 half: 10	FG-FGA 0-0 0-0 0-0 2-4 1-4 3-6 0-1 0-0 0-0 0-0 0-0 0-0 0-0 0-0	0-0 2-2 2-2 6-7 0-0 3-4 1-1 0-0 0-0 0-0 3-5 0-0 0-0 2-2 19-23	Off 2 0 1 0 0 0 1 2 1 0 0 0 0 1 2 3 13	Def Toto 3 5 1 1 1 4 5 1 1 1 1 1 1 1 1 1 1 1 1 1 1	2 2 1 2 0 0 1 0 2 0 0 4 0 1 1 1	6 4 10 18 15 14 3 2 0 0 5 0 2 2	1 2 1 0 4 3 1 2 0 0 0 0 0	1 3 1 0 1 1 0 0 0 0 1 0 0	0 0 1 0 0 0 0 0 0 0 0 0	0 1 5 2 2 2 1 0 0 0 0 0 0 0 0 0	201 22-2-2-2-1 1 1 1 1 1 1 1 1 1 1 1 1 1 1 1 1 1 1 1
00 20 30 03 23 01 04 05 12 15 21 22 25 51	Kevanna Harris Keyona Hayes Erykah Davenport Jessica Thomas Adrienne Motley Laura Cornelius Shanesse Bailey Nigla Greene Neydja Petithomne Femse Hof Zada Williams Khalia Prather Serena-Lynn Geldof Team Totals % 1st Half: 18-31 58.19 % 1st Half: 36.19 % 1st Half: 9-11 81.89	6 2nd 6 2nd 6 2nd 6 2nd	FG-FGA 3-5 1-3 4-7 5-8 7-14 4-9 1-5 1-2 0-0 0-1 1-1 0-0 1-1 0-2 28-58 half: 10 half: 3 half: 10	FG-FGA 0-0 0-0 0-0 2-4 1-4 3-6 0-1 0-0 0-0 0-0 0-0 0-0 0-0 0-0 0-0 0-1 37.0 0-12 83.3	0-0 2-2 2-2 6-7 0-0 3-4 1-1 0-0 0-0 0-0 3-5 0-0 0-0 2-2 19-23	Off 2 0 1 0 0 0 1 2 1 0 0 0 0 1 2 3 13	Def Tol 3 5 1 1 4 5 1 1 1 1 3 4 0 2 1 2 1 1 0 0 0 1 1 3 0 3 17 30 8-58 4 5-16 3	2 2 1 2 0 0 1 0 2 0 0 4 0 1 1 1	6 4 10 18 15 14 3 2 0 0 5 0 2 2	1 2 1 0 4 3 1 2 0 0 0 0 0	1 3 1 0 1 1 0 0 0 0 1 0 0	0 0 1 0 0 0 0 0 0 0 0 0	0 1 5 2 2 2 1 0 0 0 0 0 0 0 0 0	200 22 22 23 25 11 11 200 200 200
00 20 30 03 23 01 04 05 12 15 21 22 25 51	Kevanna Harris Keyona Hayes Erykah Davenport Jessica Thomas Adrienne Motley Laura Cornelius Nigia Greene Sarah Mortensen Neydja Petithomme Emese Hof Zada Williams Khalia Prather Totals % 1st Helf: 18-21 5.81 % 1st Helf: 18-31 5.81 Milliams Lynn Geldof Team *** ** ** ** ** ** ** ** ** ** ** **	6 2nd 6 2nd 6 2nd 6 2nd fer Re:	FG-FGA 3-5 1-3 4-7 5-8 7-14 4-9 1-5 1-2 0-0 0-1 1-1 0-0 1-1 0-2 28-58 i half: 10 tac, Luis 6	FG-FGA 0-0 0-0 0-0 2-4 1-4 3-6 0-1 0-1 0-0 0-0 0-0 0-0 0-0 6-16 1-27 37.6 1-12 83.3 Gonzalez	0-0 2-2 2-2 6-7 0-0 3-4 1-1 0-0 0-0 0-0 3-5 0-0 0-0 2-2 19-23	Off 2 0 1 0 0 0 1 2 1 0 0 0 0 1 2 3 13	Def Tol 3 5 1 1 4 5 1 1 1 1 3 4 0 2 1 2 1 1 0 0 0 1 1 3 0 3 17 30 8-58 4 5-16 3	2 2 1 2 0 0 1 0 2 0 0 4 0 1 1 1	6 4 10 18 15 14 3 2 0 0 5 0 2 2	1 2 1 0 4 3 1 2 0 0 0 0 0	1 3 1 0 1 1 0 0 0 0 1 0 0	0 0 1 0 0 0 0 0 0 0 0 0	0 1 5 2 2 2 1 0 0 0 0 0 0 0 0 0	201 22-2-2-2-1 1 1 1 1 1 1 1 1 1 1 1 1 1 1 1 1 1 1 1
00 20 30 03 23 01 04 05 12 15 21 22 25 51	Kevanna Harris Keyona Hayes Erykah Davenport Jessica Thomas Adrienne Motley Laura Cornelius Shanesse Bailey Nigla Greene Neydja Petithomne Femse Hof Zada Williams Khalia Prather Serena-Lynn Geldof Team Totals % 1st Half: 18-31 58.19 % 1st Half: 36.19 % 1st Half: 9-11 81.89	6 2nd 6 2nd 6 2nd 6 2nd fer Re:	FG-FGA 3-5 1-3 4-7 5-8 7-14 4-9 1-5 1-2 0-0 0-1 1-1 0-0 1-1 0-2 28-58 i half: 10 tac, Luis 6	FG-FGA 0-0 0-0 0-0 2-4 1-4 3-6 0-1 0-1 0-0 0-0 0-0 0-0 0-0 6-16 1-27 37.6 1-12 83.3 Gonzalez	0-0 2-2 2-2 6-7 0-0 3-4 1-1 0-0 0-0 0-0 3-5 0-0 0-0 2-2 19-23	Off 2 0 1 0 0 0 1 2 1 0 0 0 0 1 2 3 13	Def Tol 3 5 1 1 4 5 1 1 1 1 3 4 0 2 1 2 1 1 0 0 0 1 1 3 0 3 17 30 8-58 4 5-16 3	2 2 1 2 0 0 1 0 2 0 0 4 0 1 1 1	6 4 10 18 15 14 3 2 0 0 5 0 2 2	1 2 1 0 4 3 1 2 0 0 0 0 0	1 3 1 0 1 1 0 0 0 0 1 0 0	0 0 1 0 0 0 0 0 0 0 0 0	0 1 5 2 2 2 1 0 0 0 0 0 0 0 0 0	201 22-2-2-2-1 1 1 1 1 1 1 1 1 1 1 1 1 1 1 1 1 1 1 1
00 20 30 03 23 01 04 05 12 15 21 22 25 51 FI Offici	Keyana Harris Keyona Hayes Erykah Davenport Jessica Thomas Adrienne Motlev Jessica Thomas Adrienne Motlev Shaneese Balley Nigia Greene Sarah Mortensen Neydja Petithomme Emese Hof Zada Williamer Zada Williamer Zada Williamer Sernan-Lyun Geldof Team Nigia Greene Sarena-Lyun Geldof Team Nigia Greene Sarena-Lyun Geldof Team Nigia Halfi 18-31 58.19 % 18 Halfi 18-31 58.19 % 18 Halfi 19-11 81.89 Nigia Chember Nore.	6 2nnc 9 9 9 9	FG-FGA 3-5 1-3 4-7 5-8 7-14 4-9 1-5 1-2 0-0 0-1 1-1 0-0 1-1 0-2 28-58 6 half: 10 6 half: 3 6 half: 17 7 Miami-	FG-FGA 0-0 0-0 0-0 0-0 2-4 1-4 3-6 0-1 0-1 0-0 0-0 0-0 0-0 0-0 0-0 0-0 6-16 1-27 37.0 1-10 30.0 1-12 83.3 Sonzalez None.	0-0 2-2 2-2 6-7 0-0 3-4 1-1 0-0 0-0 3-5 0-0 0-0 2-2 19-23	Off 2 0 1 0 0 0 1 2 1 0 0 0 0 1 2 3 13	Def Tol 3 5 1 1 4 5 1 1 1 1 3 4 0 2 1 2 1 1 0 0 0 1 1 3 0 3 17 30 8-58 4 5-16 3	2 2 1 2 0 0 1 0 2 0 0 4 0 1 1 1	6 4 10 18 15 14 3 2 0 0 5 0 0 2 2 2	1 2 1 0 4 3 1 2 0 0 0 0 0 0 0	1 3 1 1 0 1 1 1 0 0 0 0 1 1 0 0 1 1 0 0	0 0 0 1 0 0 0 0 0 0 0 0 0 0 0 1 1	0 1 5 2 2 1 0 0 0 0 1 0 0 0	200 21 22 24 27 25 17 11 12 200 200 200 200 200 200 200 200 2
00 20 30 03 23 01 04 05 12 15 21 22 25 51 Figure 1	Kevanna Harris Keyona Hayes Erykah Davenport Jessica Thomas Adrienne Mottler Adrienne Mottler Shaneess Balley Nigia Greene Sarah Mortensen Neydja Petithomme Sarah Mortensen Neydja Petithomme Azada Williams Khalla Prather Serena-Lynn Geldof Team % 1st Half: 18-31 S8.19 % 1st Half: 18-31 S8.19 % 1st Half: 18-31 S8.10 in 19-31 S8.19 Serena-Lynn Geldof Team Williams Sarah S	6 2nnc 9 9 9 9	FG-FGA 3-5 1-3 4-7 5-8 7-14 4-9 1-5 1-2 0-0 0-1 1-1 0-0 1-1 0-2 28-58 i half: 10 tac, Luis 6	FG-FGA 0-0 0-0 0-0 0-0 2-4 1-4 3-6 0-1 0-1 0-0 0-0 0-0 0-0 0-0 0-0 0-0 6-16 1-27 37.0 1-10 30.0 1-12 83.3 Sonzalez None.	0-0 2-2 2-2 6-7 0-0 3-4 1-1 0-0 0-0 0-0 3-5 0-0 0-0 2-2 19-23	Off 2 0 1 0 0 0 1 2 1 0 0 0 0 1 2 3 13	Def Tol 3 5 1 1 4 5 1 1 1 1 3 4 0 2 1 2 1 1 0 0 0 1 1 3 0 3 17 30 8-58 4 5-16 3	2 2 1 2 0 0 1 0 2 0 0 4 0 1 1 1	6 4 4 10 18 15 14 3 2 0 0 5 0 0 2 2 2	1 2 1 0 4 3 1 2 0 0 0 0 0 0 1 1	1 3 1 0 1 1 0 0 0 0 1 0 0	0 0 1 0 0 0 0 0 0 0 0 0 0 0 0 0 0	0 1 5 2 2 1 0 0 0 0 0 0 1 1 1 2 1 1 1 1 1 1 1	200 21 22 24 27 25 17 11 12 200 200 200 200 200 200 200 200 2

#16/17 Miami 70 • 19-	7, 8	-6 ACC												
		Total	3-Ptr			ound								
## Player		FG-FGA	FG-FGA	FT-FTA	Off	Def '	Tot	PF	TP	Α	TO	Blk	Stl	Min
o Keyanna Harris	f	3-7	0-2	0-0	1	1	2	2	6	0	4	0	2	23
20 Keyona Hayes	f	0-2	0-0	3-4	1	2	3	1	3	0	0	2	0	21
50 Ervkah Davenport	f	1-1	0-0	4-6	0	2	2	3	6	0	1	0	1	18
3 Jessica Thomas	a	1-11	0-7	4-5	0	0	0	2	6	3	3	0	0	24
23 Adrienne Motlev	9	9-21	4-11	1-1	3	0	3	3	23	1	1	0	2	36
1 Laura Cornelius		3-10	1-5	3-4	2	2	4	4	10	5	1	0	1	27
34 Shaneese Bailey		0-2	0-0	2-2	1	2	3	1	2	0	0	0	2	8
os Nigia Greene		0-0	0-0	0-0	0	0	0	2	0	0	0	0	0	3
2 Sarah Mortensen		2-2	2-2	0-0	0	0	0	0	6	0	0	0	0	2
21 Emese Hof		2-6	0-1	0-0	1	4	5	4	4	3	1	0	3	21
s Khaila Prather		2-5	0-0	0-0	2	2	4	4	4	ő	ô	0	0	17
Team		2.3		0.0	2	2	4		- 1		1		_	/
Totals		23-67	7-28	17-22			30	26	70	12	12	2	11	200
FT % 1st Half: 6-7 85.7%	2nd	-3 ACC	-15 73.3		ne: 1	7-22	77						F	6
FT % 1st Half: 6-7 85.7% #13/14 Duke 83 • 24-4	2nd	half: 11 -3 ACC Total	-15 73.3 3-Ptr	8% Gan	ne: 1	7-22 oound	77 ds .	.3%	тоІ		TO	DIIL		6
FT % 1st Half: 6-7 85.7% #13/14 Duke 83 • 24-4	2nd	-3 ACC Total FG-FGA	-15 73.3 3-Ptr FG-FGA	FT-FTA	Ret	7-22 oound Def	77 ds Tot	.3% PF	TP 12		TO 1		Stl	6 Min
FT % 1st Half: 6-7 85.7% #13/14 Duke 83 • 24-4 ** Player ** Kendall Cooper	2nd	-3 ACC Total FG-FGA 5-9	3-Ptr FG-FGA 0-0	FT-FTA	Ret Off	7-22 oound Def	77 ds Tot 4	.3% PF 3	12	0	1	3	Sti 0	Min 23
FT % 1st Half: 6-7 85.7% #13/14 Duke 83 • 24-4 ### Player 22 Kendall Cooper 22 Oderah Chidom	2nd	Total FG-FGA 5-9 1-5	3-Ptr FG-FGA 0-0 0-1	FT-FTA 2-4 2-4	Ret Off	oound Def	77 ds Tot 4	PF 3 4	12 4	0	1	3	Sti 0 0	6 Min 23 28
FT % 1st Half: 6-7 85.7% #13/14 Duke 83 • 24-4 ## Player ## Kendall Cooper ## Oderah Chidom ## Lexie Brown	f f	-3 ACC Total FG-FGA 5-9 1-5 8-10	3-Ptr FG-FGA 0-0 0-1 4-4	FT-FTA 2-4 2-4 8-8	Ret Off 1 0	7-22 bound Def 3 5 2	77 ds Tot 4 5	PF 3 4 3	12 4 28	0 4 2	4	3 1 0	Stl 0 0 2	Min 23 28 39
#13/14 Duke 83 • 24-4 #13/14 Duke 83 • 24-4 ##13/14 Duke 83 • 24-4 ### Player ### Kendall Cooper ### Coderah Chidom ### Lexie Brown ### Skyra Lambert	f f g	Total FG-FGA 5-9 1-5 8-10 1-8	3-Ptr FG-FGA 0-0 0-1 4-4 0-1	FT-FTA 2-4 2-4 8-8 3-4	Ret Off 1 0 0	7-22 bound Def 3 5 2	77 ds Tot 4 5 2	PF 3 4 3 0	12 4 28 5	0 4 2 3	1 4 4 2	3 1 0 0	Sti 0 0 2	Min 23 28 39 25
#13/14 Duke 83 • 24-4 #13/14 Duke 83 • 24-4 #18 Player #19 Kendall Cooper #10 Oderah Chidom #10 Lexie Brown #10 Lexie Brown #11 Kepecca Greenwell	f f	FG-FGA 5-9 1-5 8-10 1-8 7-10	3-Ptr FG-FGA 0-0 0-1 4-4 0-1 1-2	FT-FTA 2-4 2-4 8-8 3-4 7-7	Ret Off 1 0 0 2	7-22 nound Def 3 5 2 3	77 ds Tot 4 5 2 5	PF 3 4 3 0 3	12 4 28 5 22	0 4 2 3 4	1 4 4 2 5	3 1 0 0	0 0 2 1	Min 23 28 39 25 36
FT % 1st Half: 6-7 85.7% #13/14 Duke 83 • 24-4 #Player It Kendall Cooper Oderah Chidom Lexie Brown It Lexie Brown It Kyra Lambert It Rebecca Greenwell It Leann Odom	f f g	Total FG-FGA 5-9 1-5 8-10 1-8	3-Ptr FG-FGA 0-0 0-1 4-4 0-1	FT-FTA 2-4 2-4 8-8 3-4	Ret Off 1 0 0	7-22 bound Def 3 5 2	77 ds Tot 4 5 2 5 13	PF 3 4 3 0	12 4 28 5	0 4 2 3	1 4 4 2	3 1 0 0	Sti 0 0 2	Min 23 28 39 25 36 20
#13/14 Duke 83 • 24-4 # Player 20 Oderah Chidom 31 Lexie Brown 52 Kyra Lambert 52 Rebecca Greenwell 53 Crystal Primm	f f g	Total FG-FGA 5-9 1-5 8-10 1-8 7-10 4-6 0-0	3-Ptr FG-FGA 0-0 0-1 4-4 0-1 1-2 0-0 0-0	FT-FTA 2-4 2-4 8-8 3-4 7-7 3-3 0-0	Ret Off 1 0 0 2 3 2	7-22 Def 3 5 2 3 10 1	77 ds Tot 4 5 2 5 13 3	PF 3 4 3 0 3 4 1	12 4 28 5 22 11 0	0 4 2 3 4 1	1 4 4 2 5 3 0	3 1 0 0 1 0	Stl 0 0 2 1 0 3 0	Min 23 28 39 25 36 20 6
## 13/14 Duke 83 • 24-4 ## 21/14 Duke 83 • 24-4 ## Player 12 Kendall Cooper 12 Oderah Chidom 14 Lexie Brown 15 Kyra Lambert 16 Rebecca Greenwell 16 Leaonna Odom 16 Cytyal Primm 17 Faith Sugs	f f g	Total FG-FGA 5-9 1-5 8-10 1-8 7-10 4-6 0-0 0-0	3-Ptr FG-FGA 0-0 0-1 4-4 0-1 1-2 0-0 0-0	FT-FTA 2-4 2-4 8-8 3-4 7-7 3-3 0-0 0-0	Ret Off 1 0 0 2 3 2 0	7-22 Def 3 5 2 3 10 1	77 ds Tot 4 5 2 5 13 3 1	PF 3 4 3 0 3 4	12 4 28 5 22 11 0	0 4 2 3 4 1 1	1 4 4 2 5 3 0	3 1 0 0 1	Stl 0 0 2 1 0 3 0 0 0	Min 23 28 39 25 36 20 6
#13/14 Duke 83 • 24-4 #15/14 Coper #15/14 C	f f g	Total FG-FGA 5-9 1-5 8-10 1-8 7-10 4-6 0-0	3-Ptr FG-FGA 0-0 0-1 4-4 0-1 1-2 0-0 0-0	FT-FTA 2-4 2-4 8-8 3-4 7-7 3-3 0-0	Ret Off 1 0 0 2 3 2	7-22 Def 3 5 2 3 10 1	77 ds Tot 4 5 2 5 13 3	PF 3 4 3 0 3 4 1 0	12 4 28 5 22 11 0	0 4 2 3 4 1	1 4 4 2 5 3 0	3 1 0 0 1 0 0 0	Stl 0 0 2 1 0 3 0	Min 23 28 39 25 36 20 6
FT % 1st Half: 6-7 85.7% #13/14 Duke 83 • 24-4 ## Player 12 Kendall Cooper 12 Oderah Chidom 13 Levie Brown 15 Kyra Lambert 12 Rebecca Greenwell 15 Leaonna Odom 13 Crystal Primm 16 Faith Sugs	f f g	Total FG-FGA 5-9 1-5 8-10 1-8 7-10 4-6 0-0 0-0	3-Ptr FG-FGA 0-0 0-1 4-4 0-1 1-2 0-0 0-0	FT-FTA 2-4 2-4 8-8 3-4 7-7 3-3 0-0 0-0	Ret Off 1 0 0 2 3 2 0	7-22 Def 3 5 2 3 10 1 1 0	77 ds Tot 4 5 2 5 13 3 1 0 2	PF 3 4 3 0 3 4 1 0	12 4 28 5 22 11 0 0	0 4 2 3 4 1 1	1 4 4 2 5 3 0 0 1	3 1 0 0 1 0 0 0	Stl 0 0 2 1 0 3 0 0 0	Min 23 28 39 25 36 20 6
FT % List hair. 6-7 85.7% ##13/14 Duke 83 • 24-4 ##13/14 Duke 83 • 24-4 ##12/14 Duke 84 ##12/14 Duke 84 ##12/14 Duke 84 ##12/14 Duke 84 ##12/14	2nd	Total FG-FGA 5-9 1-5 8-10 1-8 7-10 0-0 0-2 26-50 half: 13	3-Ptr FG-FGA 0-0 0-1 4-4 0-1 1-2 0-0 0-0 0-0	FT-FTA 2-4 2-4 8-8 3-4 7-7 3-3 0-0 0-0 1-2 26-32	Ret Off 1 0 0 2 3 2 0 0 1 0 9 me: 2	7-22 5 5 2 3 5 2 3 10 1 1 0 1 4 30 6-50 5-8	77 ds Tot 4 5 2 5 13 3 1 0 2 4 39 52 62	PF 3 4 3 0 3 4 1 1 0 3 3 21 .0% .5%	12 4 28 5 22 11 0 0	0 4 2 3 4 1 1 0	1 4 4 2 5 3 0 0 1	3 1 0 0 1 0 0 0	Stil 0 0 2 1 0 3 0 0 1 7	Min 23 28 39 25 36 20 6 3 20
FT % is that: 6-7 85.7% ##13/14 Duke 83 • 24-4 ## Player 22 Kendall Copper 22 Kendall Copper 23 Kendall Copper 24 Kendall Copper 25 Copper 26 Kendall Copper 26 Kendall Copper 26 Kendall Copper 27 Kendall Copper 28 Kendall Copper 28 Kendall Copper 28 Kendall Copper 29 Kendall Copper 29 Kendall Copper 20 Kendall Copper	f f q q q 2nd	Total FG-FGA 5-9 1-5 8-10 1-8 7-10 0-0 0-2 26-50 half: 23 ain, Ange	3-Ptr FG-FGA 0-0 0-1 4-4 0-1 1-2 0-0 0-0 0-0 0-0 5-8 1-24 54.2 3-66.3 1-29 79.3	FT-FTA 2-4 2-4 8-8 3-4 7-7 3-3 0-0 1-2 26-32 26-32 26-32 26-32	Ret Off 1 0 0 2 3 2 0 0 1 0 9 ne: 2 ne: 2	7-22 5 5 2 3 5 2 3 10 1 1 0 1 4 30 6-50 5-8	77 ds Tot 4 5 2 5 13 3 1 0 2 4 39 52 62	PF 3 4 3 0 3 4 1 1 0 3 3 21 .0% .5%	12 4 28 5 22 11 0 0	0 4 2 3 4 1 1 0	1 4 4 2 5 3 0 0 1	3 1 0 0 1 0 0 0	Stil 0 0 2 1 0 3 0 0 1 7	Min 23 28 39 25 36 20 6 3 20 200 200
FT % is thair. 6-7 85.7% ### 13/14 Duke 83 - 24-4 ### Player 22 Kendall Cooper 22 Gerah Chidom 31 Lexie Brown 31 Lexie Brown 32 Kyra Lambetenwell 35 Kyra Lambeten 36 Kyra Lambeten 36 Kyra Lambeten 37 Kyra Lambeten 37 Kyra Lambeten 38 Kyra Lambeten 38 Kyra Lambeten 39 Kyra Lambeten 30 Ky	f f g g g q	Total FG-FGA 5-9 1-5 8-10 1-8 7-10 0-0 0-2 26-50 half: 13 half: 23	3-Ptr FG-FGA 0-0 0-1 4-4 0-1 1-2 0-0 0-0 0-0 0-0 5-8 5-8 1-24 54.2 1-3 66.3 1-29 79.3 16a Suffre	FT-FTA 2-4 8-8 3-4 7-7 3-3 0-0 0-0 1-2 26-32 26-32 26-32	Ret Off 1 0 0 2 3 2 0 0 1 0 9 ne: 2 ne: 2	7-22 pound Def 3 5 2 3 10 1 1 0 1 4 30 6-50 5-8 6-32	777 ds Tot 4 5 2 5 13 3 1 0 2 4 39 52 62 81	PF 3 4 3 0 3 4 1 0 3 21 .0% .5% .3%	12 4 28 5 22 11 0 0 1	0 4 2 3 4 1 1 0 1	1 4 4 2 5 3 0 0 1 1 21	3 1 0 0 1 0 0 0 1 6	Stil 0 0 2 1 0 3 0 0 1 7 7	Min 23 28 39 25 36 20 6 3 20 200 Deadbalaebound 4
FT % is that: 6-7 85.7% ### ### ### ### ### ### ### ### ### #	f f q q q 2nd	Total FG-FGA 5-9 1-5 8-10 1-8 7-10 0-0 0-2 26-50 half: 23 ain, Ange	3-Ptr FG-FGA 0-0 0-1 4-4 0-1 1-2 0-0 0-0 0-0 5-8 1-24 542 1-29 79.3: lica Suffreuke-None	FT-FTA 2-4 2-4 8-8 3-4 7-7 3-3 0-0 1-2 26-32 26-32 26-32 26-32	Ret Off 1 0 0 2 3 2 0 0 1 0 9 ne: 2 ne: 2	7-22 5 5 2 3 5 2 3 10 1 1 0 1 4 30 6-50 5-8	777 ds Tot 4 5 2 5 13 3 1 0 2 4 39 52 62 81	PF 3 4 3 0 3 4 1 0 3 21 .0% .5% .3%	12 4 28 5 22 11 0 0 1	0 4 2 3 4 1 1 1 0 1	1 4 4 2 5 3 0 0 1 1 21	3 1 0 0 1 0 0 0 0 1 6	Stil 0 0 2 1 0 3 0 0 1 7 7	Min 23 28 39 25 36 20 6 3 20 200 200

17/17 Miami vs															
2/23/17 7:00 Pf	1 at Cas	se	II Colis	seum, B	IdCKSDL	ırg,	va.								
17/17 Miami 79	20-7,	9	-6 ACC												
			Total	3-Ptr			ooun								
≠ Player			FG-FG/	FG-FGA	FT-FTA	Off	Def	Tot	PF	TP	Α	TO	Blk	Stl	Min
 Keyanna Harris 		*	2-4	0-0	1-2	5	1	6	2	5	0	0	1	0	17
3 Jessica Thomas		*	1-8	1-6	4-6	0	5	5	3	7	4	2	0	0	30
Keyona Hayes		*	6-11	0-0	6-9	2	3	5	4	18	1	2	1	1	24
Adrienne Motle		*	8-17	2-7	8-11	3	4	7	2	26	1	2	1	2	36
Erykah Davenp		*	2-4	0-0	1-2	1	4	5	1	5	1	3	0	1	13
Laura Cornelius			2-7	2-4	0-0	2	4	6	1	6	2	2	0	0	31
 Shaneese Baile 	/		0-2	0-0	0-0	0	0	0	2	0	0	0	0	0	6
Nigia Greene			0-0	0-0	0-0	1	1	2	1	0	0	1	0	0	5
Sarah Mortense	n		0-5	0-3	0-0	1	3	4	1	0	1	0	1	0	10
Emese Hof			6-9	0-0	0-1	2	4	6	3	12	2	1	2	0	20
Khaila Prather			0-1	0-0	0-4	3	2	5	2	0	0	1	1	0	8
Team				_		1	5	6							
FG % 1st Half: 1-9 FT % 1st Half: 9-13	11.1% 69.2%	2nd 2nd	half: 4 half: 1	4-33 42. 4-11 36. 1-22 50.	4% Gar	21 ne: 2 ne: 2	5-20	25	.0%	79	12	14	7		200 Deadball sebounds 10,1
FG % 1st Half: 13-35 FG % 1st Half: 1-9 FT % 1st Half: 9-13 Firginia Tech 69	11.1% 69.2%	2nd 2nd	half: 1 half: 4 half: 1 -12 AC Total	4-33 42.4 4-11 36.4 1-22 50.0 CC 3-Ptr	4% Gar 4% Gar 3% Gar	ne: 2 ne: 2 ne: 2	7-68 5-20 9-35	39 25 57 ds	.7% .0% .1%					R	Deadball sebounds 10,1
FG % 1st Half: 13-35 FG % 1st Half: 1-9 FT % 1st Half: 9-13 Firginia Tech 69	11.1% 69.2%	2nd 2nd 3	half: 1 half: 1 half: 1 -12 AC Total	4-33 42.4 4-11 36.4 1-22 50.4 CC 3-Ptr	4% Gar 4% Gar 0% Gar	ne: 2 ne: 2 ne: 2 Ret	7-68 5-20 0-35 ooun Def	39 25 57 ds Tot	.7% .0% .1%	ТР	A	то	Blk	Sti	Deadball sebounds 10,1
FG % 1st Half: 13-35 FG % 1st Half: 1-9 FT % 1st Half: 9-13 Firginia Tech 69 # Player 2 Sidney Cook	11.1% 69.2% 16-12,	2nd 2nd 3	half: 1 half: 1 half: 1 -12 AC Total FG-FG/	4-33 42.4 4-11 36.4 1-22 50.1 CC 3-Ptr A FG-FGA 1-1	4% Gar 4% Gar 0% Gar FT-FTA 0-0	ne: 2 ne: 2 ne: 2 Ret Off	7-68 5-20 0-35 ooun Def	39 25 57 ds Tot	.7% .0% .1% PF 3	TP 3	A 1	TO 1	Blk 0	Sti 0	Deadball Debounds 10,1 Min
FG % 1st Half: 13-35 FG % 1st Half: 1-9 FT % 1st Half: 9-13 Firginia Tech 69 (# Player 2 Sidney Cook 5 Vanessa Panous	11.1% 69.2% 16-12,	2nd 2nd 3	half: 1 half: 1 half: 1 -12 AC Total FG-FG/ 1-1 6-20	4-33 42.4 4-11 36.4 1-22 50.0 CC 3-Ptr A FG-FGA 1-1 3-12	4% Gar 4% Gar 0% Gar FT-FTA 0-0 2-2	Ret Off	7-68 5-20 9-35 soun Def 1	39 25 57 ds Tot 1	.7% .0% .1% PF 3 4	TP 3 17	A 1 1	TO 1 1	Blk 0	Sti 0	Min 6 35
FG % 1st Half: 13-35 FG % 1st Half: 1-9 FT % 1st Half: 9-13 Virginia Tech 69 Player Sidney Cook Vanessa Panou: Regan Magarity	11.1% 69.2% 16-12,	2nd 2nd 3-	half: 1 half: 1 half: 1 -12 AC Total FG-FG/ 1-1 6-20 3-6	4-33 42.4 4-11 36.4 1-22 50.0 CC 3-Ptr A FG-FGA 1-1 3-12 0-2	FT-FTA 0-0 2-2 2-3	Ret Off 0 2	7-68 5-20 0-35 ooun Def 1 3	39 25 57 ds Tot 1 5	.7% .0% .1% PF 3 4	TP 3 17 8	A 1 1 1	TO 1 1 3	Blk 0 0	Sti 0 0 1	Min 6 35 26
FG % 1st Half: 13-35 FG % 1st Half: 1-9 FT % 1st Half: 9-13 Firginia Tech 69 d Player Sidney Cook Vanessa Panous Regan Magarity Chanette Hicks	11.1% 69.2% 16-12,	2nd 2nd 3	half: 1 half: 1 half: 1 Total FG-FG/ 1-1 6-20 3-6 6-22	4-33 42.4 4-11 36.4 1-22 50.1 3-Ptr A FG-FGA 1-1 3-12 0-2 0-3	FT-FTA 0-0 2-2 2-3 9-12	ne: 2 ne: 2 Ret Off 0 2 4 2	7-68 5-20 0-35 0oun Def 1 3 6	39 25 57 ds Tot 1 5 10 7	.7% .0% .1% PF 3 4 3	TP 3 17 8 21	A 1 1 1 4	TO 1 1 3 1 1	Blk 0 0 0	Stl 0 0 1 2	Deadball sebounds 10,1 Min 6 35 26 37
FG % 1st Half: 13-35 FG % 1st Half: 1-9 FT % 1st Half: 9-13 Virginia Tech 69 v # Player 2 Sidney Cook 5 Vanessa Panous 1 Regan Maçarity 2 Chanette Hicks 5 Samantha Hill	11.1% 69.2% 16-12,	2nc 2nc 3·	half: 1 half: 1 half: 1 -12 AC Total FG-FG/ 1-1 6-20 3-6	4-33 42.4 4-11 36.4 1-22 50.0 CC 3-Ptr A FG-FGA 1-1 3-12 0-2	FT-FTA 0-0 2-2 2-3	Ret Off 0 2	7-68 5-20 0-35 ooun Def 1 3	39 25 57 ds Tot 1 5	.7% .0% .1% PF 3 4	TP 3 17 8	A 1 1 1	TO 1 1 3	Blk 0 0	Sti 0 0 1	Min 6 35 26
FG % 1st Half: 13-35 FG % 1st Half: 1-9 FT % 1st Half: 9-13 Virginia Tech 69 # Player 2 Sidney Cook 5 Vanessa Panou: 1 Reqan Maqarity 2 Chanette Hicks 5 Samanth Hill 6 Kendyl Brooks	11.1% 69.2% 16-12,	2nc 2nc 3·	half: 1 half: 1 half: 1 -12 AC Total FG-FG/ 1-1 6-20 3-6 6-22 2-10	4-33 42.4 4-11 36.4 1-22 50.1 3-Ptr A FG-FGA 1-1 3-12 0-2 0-3 1-4	FT-FTA 0-0 2-2 2-3 9-12 5-6	Ret Off 0 2 4 2 3	7-68 5-20 0-35 0oun Def 1 3 6 5	39 25 57 ds Tot 1 5 10 7	.7% .0% .1% PF 3 4 3 4	TP 3 17 8 21	A 1 1 1 4 2	TO 1 1 3 1 1 1	Blk 0 0 0 2	Stl 0 0 1 2 2 2	Min 6 35 26 37
FG % 1st Half: 13-35 FG % 1st Half: 1-9 FT % 1st Half: 9-13 Firginia Tech 69 d Player 2 Sidney Cook 5 Vanessa Panou: 1 Regan Magarity 2 Chanette Hicks 5 Samantha Hill Kendyl Brooks 4 Kaela Kinder	11.1% 69.2% 16-12,	2nc 2nc 3·	half: 1 half: 1 half: 1 -12 AC Total FG-FG/ 1-1 6-20 3-6 6-22 2-10 2-7	4-33 42 4-11 36 1-22 50.1 CC 3-Ptr A FG-FGA 1-1 3-12 0-2 0-3 1-4 2-7	4% Gar 4% Gar 0% Gar 9% Gar 9-12 2-3 9-12 5-6 0-0	Ret Off 0 2 4 2 3 1	7-68 5-20 0-35 0oun Def 1 3 6 5 4 3	39 25 57 ds Tot 1 5 10 7 7	.7% .0% .1% PF 3 4 3 3 4 3	TP 3 17 8 21 10 6	A 1 1 4 2 0	TO 1 1 3 1 1 1 1 1	Blk 0 0 0 2 0	Stl 0 0 1 2 2 1	Min 6 35 26 37 37
FG % 1st Half: 13-35 FG % 1st Half: 1-9 FG % 1st Half: 9-13 irginia Tech 69 # Player Sidney Cook Vanessa Panou: Regan Magarity Chanette Hicks Samantha Hill Kendyl Brooks Kaela Kinder Tara Nahodil	11.1% 69.2% 16-12,	2nc 2nc 3·	half: 1 half:	4-33 42.4 4-11 36.1 1-22 50.1 CC 3-Ptr A FG-FGA 1-1 3-12 0-2 0-3 1-4 2-7 0-0	4% Gar 4% Gar 3% Gar 00 Gar 10 2-2 2-3 9-12 5-6 0-0 0-0	Ret Off 0 2 4 2 3 1 0	27-68 5-20 90-35 0oun Def 1 3 6 5 4 3	39 25 57 ds Tot 1 5 10 7 7 4	.7% .0% .1% PF 3 4 3 4 3 0	TP 3 17 8 21 10 6	A 1 1 1 4 2 0 0	TO 1 1 3 1 1 1 0	Blk 0 0 0 2 0 0	Stl 0 0 1 2 2 1 1 1	Min 6 35 26 37 37 31
FG % 1st Half: 13-35 FG % 1st Half: 1-9 FG % 1st Half: 9-13 irginia Tech 69 Player Sidney Cook Vanessa Panou: Reqan Maqarity Chanette Hicks Samantha Hill Kendyl Brooks Kaela Kinder Tara Nahodil	11.1% 69.2% 16-12,	2nc 2nc 3·	I half: 1 half	4-33 42.4-11 36.1-22 50.1 CC 3-Ptr A FG-FGA 1-1 3-12 0-2 0-3 1-4 2-7 0-0 0-0	#% Gar #% Gar 0% Gar 000 Car 000 2-2 2-3 9-12 5-6 0-0 0-0	Ret Off 0 2 4 2 3 1 0 0	27-68 5-20 20-35 2	39 25 57 ds Tot 1 5 10 7 7 7 4 1 2	.7% .0% .1% PF 3 4 3 3 4 3 0 3	TP 3 17 8 21 10 6 2	A 1 1 1 4 2 0 0	TO 1 1 3 1 1 1 0 0 0	Blk 0 0 0 2 0 0 0 2 2 0 0 2 2	Sti 0 0 1 2 2 1 1 0 0	Min 6 35 26 37 31 12 12 12
FG % 1st Half: 13-35 FG % 1st Half: 1-9 FG % 1st Half: 9-13 Firginia Tech 69 Player Player Sidney Cook Vanessa Panous Reqan Maqarity Chanette Hicks Samantha Hill Kendyl Brooks Kaela Kinder Tara Nahodil Erinn Brooks	11.1% 69.2% 16-12,	2nc 2nc 3·	I half: 1 half	4-33 42.4-11 36.1-22 50.1 3-Ptr A FG-FGA 1-1 3-12 0-2 0-3 1-4 2-7 0-0 0-0 0-0	#% Gar #% Gar 0% Gar 000 Car 000 2-2 2-3 9-12 5-6 0-0 0-0	Rel 2 2 3 1 0 0 2 3 3 3 3 3 3 3 3 3 3 3 3 3 3 3 3 3	17-68 5-20 10-35 00un Def 1 3 6 5 4 3 1 2	39 25 57 ds Tot 1 5 10 7 7 7 4 1 2 2	.7% .0% .1% PF 3 4 3 3 4 3 0 3	TP 3 17 8 21 10 6 2	A 1 1 1 4 2 0 0	TO 1 1 3 1 1 1 1 0 0 1 1	Blk 0 0 0 2 0 0 0 2 2 0 0 2 2	Sti 0 0 1 2 2 1 1 0 0	Min 6 35 26 37 37 31 12 4
FG % 1st Half: 13-35 FG % 1st Half: 13-35 FG % 1st Half: 9-13 Firginia Tech 69 · player Sidney Cook Vanessa Panou: Reqan Magarity Chanette Hicks Samantha Hill Sendyl Brooks Kaela Kinder Tara Nahodii Erinn Brooks Team Totals	11.1% 69.2% • 16-12,	200	I half: 1 I half: 1	4-33 42.4-11 36.1-22 50.10 CC 3-Ptr A FG-FGA 1-1 3-12 0-2 0-3 1-4 2-7 0-0 0-0 0-0 1 7-29 2-40 30.1	4% Gan 4% Gan 3% Gan 50% Gan FT-FTA 0-0 2-2 2-3 9-12 5-6 0-0 0-0 0-0 18-23	Ret Off 0 2 4 2 3 1 0 0 2 3 17 ne: 2	27-68 5-20 00-35 00-35 00-00 1 3 6 5 4 3 1 2 0 0 25	39 25 57 ds Tot 1 5 10 7 7 7 4 1 1 2 2 3	PF 3 4 3 3 4 4 3 0 0 3 1 1 24 .6%	TP 3 17 8 21 10 6 2 2	A 1 1 1 4 2 0 0 0 0	TO 1 1 3 1 1 1 0 0	Bik 0 0 2 0 0 0 2	Sti 0 0 1 2 2 1 1 0 0 0 7	Min 6 35 26 37 37 31 12 4 200 Deadball
FG % 1st Half: 13-35 FG % 1st Half: 13-35 FG % 1st Half: 1-9 FG % 1st Half: 1-9 FF % 1st Half: 3-13 Friginia Tech 69 FP Player FF % 1st Half: 1-9 FF % 1st Half: 1-9 FF % 1st Half: 1-9 FF % 1st Half: 10-32 FG % 1st Half:	11.1% 69.2% • 16-12,	200	half: 1 half: 1 half: 1 half: 1 -12 AC Total FG-FG/ 1-1 6-20 3-6 6-22 2-10 2-7 1-4 1-1 0-1 22-72 half: 1 half: 1	4-33 42.4 4-11 36.4 1-22 50.1 CC 3-Ptr 4 FG-FGA 1-1 3-12 0-2 0-3 1-4 2-7 0-0 0-0 0-0	4% Gar 4% Gar 3% Gar 0% Gar 000 Car 2-2 2-3 9-12 5-6 0-0 0-0 0-0 18-23 0% Gar 3% Gar 3% Gar	Rel Off 0 2 4 2 3 1 0 0 0 2 3 17	27-68 5-20 00-35 00-35 00-00 1 3 6 5 4 3 1 2 0 0 0 25	39 25 57 ds Tot 1 5 10 7 7 4 1 1 2 2 3 42 30 24	PF 3 4 3 3 4 3 0 3 1 24 .6% .1%	TP 3 17 8 21 10 6 2 2	A 1 1 1 4 2 0 0 0 0	TO 1 1 3 1 1 1 0 0	Bik 0 0 2 0 0 0 2	Sti 0 0 1 2 2 1 1 0 0 0 7	Min 6 35 26 37 37 31 12 4
FG % 1st Half: 13-35 FG % 1st Half: 13-35 FG % 1st Half: 1-43 Firginia Tech 69 (1) Firginia T	11.1% 69.2% • 16-12, sis	2nd 2nd 3	half: 1 half	4-33 42.4 4-11 36.1 1-22 50.1 3-Ptr A FG-FGA 1-1 3-12 0-2 0-3 1-4 2-7 0-0 0-0 1-7-29 1-7-29 1-8-16 18.1 3-14 92.1	FT-FTA 0-0 2-2 2-3 5-6 0-0 0-0 18-23 9% Gard	Ret 2 Ret Off O 2 4 2 3 1 1 O 2 3 1 1 The The	27-68 5-20 00-35 00-35 00-00 1 3 6 5 4 3 1 2 0 0 0 25	39 25 57 ds Tot 1 5 10 7 7 4 1 1 2 2 3 42 30 24	PF 3 4 3 3 4 3 0 3 1 24 .6% .1%	TP 3 17 8 21 10 6 2 2	A 1 1 1 4 2 0 0 0 0	TO 1 1 3 1 1 1 0 0	Bik 0 0 2 0 0 0 2	Sti 0 0 1 2 2 1 1 0 0 0 7	Min 6 35 26 37 31 12 4 200 Deadball ebounds
Fig. 9. 12 Half: 13-25 FG 9. 12 Half: 13-25 FG 9. 12 Half: 9-13 Frightal Tech 69 · Player 2 Sidney Cook 5 Vanessa Panou Regan Macarity 2 Chanette Hicks 5 Samantha Hill 2 Chanette Hicks 4 Kacka Kinder 5 Team Macarity 6 Kacka Kinder 1 Team Brooks Team Totals FG 9. 12 Half: 10-12 FG 9. 12 Half: 14-13 FG 9	11.1% 69.2% • 16-12, sis	2nc 2nc 3.* * * * * * * * * *	half: 1 half	4-33 42.4-11 36.4-122 50.1 3-Ptr A FG-FGA 1-1 3-12 0-2 0-3 1-4 2-7 0-0 0-0 0-0 0-0 0-0 0-1 7-29 1-4 1-4 1-4 1-4 1-4 1-4 1-4 1-4 1-4 1-4	FT-FTA 0-0 2-2 3 9-12 5-6 0-0 0-0 18-23 0% Garay	Ret 2 Ret Off O 2 4 2 3 1 1 O 2 3 1 1 The The	27-68 5-20 00-35 00-35 00-00 1 3 6 5 4 3 1 2 0 0 0 25	39 25 57 ds Tot 1 5 10 7 7 4 1 1 2 2 3 42 30 24	PF 3 4 3 3 4 3 0 3 1 1 24 6% 6% 1.1%	TP 3 17 8 21 10 6 2 2	A 1 1 1 4 2 0 0 0 0	TO 1 1 3 1 1 1 0 0	Bik 0 0 2 0 0 0 2	Sti 0 0 1 2 2 1 1 0 0 0 7	Min 6 35 26 37 31 12 12 4 200 Deadball ebounds
FG % 1st Half: 13-35 FG % 1st Half: 13-35 FG % 1st Half: 1-19 FG % 1st Half: 3-13 Firginia Tech 69 · 4 Player 2 Sidney Cook 5 Vanessa Panouv 1 Regan Magarity 2 Chanette Hicks 5 Samantha Half 1 FG % 1st Half: 10-32 FG % 1st Half: 4-13 FG % 1	11.1% 69.2% • 16-12,	2nd 2nd 2nd 2nd 2nd 2nd 2nd 2nd 2nd 2nd	half: 1 half:	4-33 42.4 4-11 36.1 1-22 50.1 CC 3-Ptr A FG-FGA 1-1 3-12 0-2 0-3 1-4 2-7 0-0 0-0 7-29 2-40 30.1 3-16 18.1 3-14 92.1 Humphre Tech-None	4% Gas 4% Gas 2% Gas 0% Gas 0.00 Cas 0.00 Cas 9-12 Cas 9-12 Cas 0.00 Cas 0.	Ret 2 Ret Off O 2 4 2 3 1 1 O 2 3 1 1 The The	27-68 5-20 00-35 00-35 00-00 1 3 6 5 4 3 1 2 0 0 0 25	39 25 57 ds Tot 1 5 10 7 7 4 1 1 2 2 3 42 30 24	PF 3 4 3 3 4 4 3 3 1 1 24 6% 3%	TP 3 17 8 21 10 6 2 2 0 69	A 1 1 1 4 2 0 0 0 0 0	TO 1 1 3 3 1 1 1 1 0 0 1 1 1 1 1 1 1 1 1 1	Bik 0 0 0 2 0 0 0 2 0	Std 0 0 1 2 2 1 1 0 0 0 7	Min 6 35 26 37 31 12 12 4 200 Deadball ebounds
FG % 1st Half: 13-35 FG % 1st Half: 1-9 FG % 1st Ha	11.1% 69.2% • 16-12, sis	2nd 2nd 3 * * * * * * * * * * * * * * * * * *	half: 1 half	4-33 42.4 -11 36.1 -1-22 50.1 CC 3-Ptr A FG-FGA 1-1 3-12 0-2 0-3 1-4 2-7 0-0 0-0 0-0 7-29 2-40 30.1 3-16 18.1 3-14 92.2 Humphre Tech-None	FT-FTA 0-0 2-2 3 9-12 5-6 0-0 0-0 18-23 0% Garay	Ret 2 Ret Off O 2 4 2 3 1 1 O 2 3 1 1 The The	27-68 5-20 00-35 00-35 00-00 1 3 6 5 4 3 1 2 0 0 0 25	39 25 57 ds Tot 1 5 10 7 7 7 4 1 2 2 3 3 24 2 7 8	PF 3 4 3 3 4 3 0 3 1 1 24 6% 6% 1.1%	TP 3 17 8 21 10 6 2 2 0 69	A 1 1 1 1 4 2 0 0 0 0	TO 1 1 3 1 1 1 0 0	Bik 0 0 0 2 0 0 0 2 0 0 4	Stil 0 0 1 1 2 2 1 1 1 0 0 7 IF R	Min 6 35 26 37 31 12 12 4 200 Deadball ebounds



	/02/17 6:00 pm at t		. C Celli	00	ау,	-									
Ge	orgia Tech 71 • 17-1	14, 5													
			Total	3-Ptr			ooun	ds .							
	Player		FG-FGA	FG-FGA	FT-FTA	Off	Def	Tot	PF	TP	Α	TO	Blk	StI	Min
10	Katarina Vuckovic	ſ	5-9	2-6	0-0	0	2	2	1	12	0	3	1	1	31
11	Elo Edeferioka	f	2-6	0-0	1-2	2	2	4	2	5	0	1	- 1	1	31
21	Zaire O'Neil	f	6-10	0-0	0-4	1	0	1	4	12	0	1	0	0	21
nn	Imani Tilford	q	3-11	0-0	5-6	1	2	3	5	11	5	5	1	- 1	35
33	Francesca Pan		2-10	1-6	0-0	1	0	1	3	5	2	2	0	0	28
01	Kaylan Pugh		8-12	0-0	5-9	2	3	5	3	21	1	1	0	2	23
04	Anne Diouf		0-0	0-0	0-0	0	0	0	0	0	0	0	0	0	0+
15	Chelsea Guimaraes		0-0	0-0	0-0	0	0	0	0	0	0	0	0	0	2
24	Chanin Scott		1-2	0-0	0-0	2	3	5	1	2	1	1	1	0	20
55	Antonia Peresson		1-1	1-1	0-0	o o	0	0	Ô	3	1	0	Ô	1	9
	Team					6	1	7			-			-	
_	Totals		28-61	4-13	11-21		13	28	19	71	10	14	4	6	200
3FC	6 % 1st Half: 11-30 36.79 6 % 1st Half: 2-6 33.39	6 2nd		-7 28.6	% Gan	ne: 2	4-13	30	.8%						Deadba
F	Г % 1st Half: 1-3 33.39			-18 55.6		ne: 1	1-21	52	.4%						6
	C (1 C Minus) 07 . 22			_											
#1	.6/16 Miami 87 • 22	-/, 1													
			Total	3-Ptr			ooun								
**	Player			FG-FGA			Def :		PF	TP		TO		Stl	Min
00	Keyanna Harris	f	1-1	0-0	1-2	0	1	1	3	3	0	1	1	1	18
	Keyona Hayes	f	8-11	0-0	0-1	0	3	3	3	16	1	1	0	0	22
20		f	3-5	0-0	1-2	2	3	5	2	7	0	0	2	0	18
30	Erykah Davenport				1-2										
	Jessica Thomas	9	4-9	1-2	0-0	0	1	1	2	9	4	2	0	1	28
30		9						1	2	9 15	4	2	0	1	31
30 03	Jessica Thomas		4-9	1-2	0-0 2-2 4-4	0	1	1 5	2 1 2	9 15 8	4 3 3	2	0	1 2	
30 03 23	Jessica Thomas Adrienne Motley		4-9 6-9	1-2 1-2	0-0 2-2	0	1	1 5 5	2	9 15	4	2	0	1 2 0	31
30 03 23 01	Jessica Thomas Adrienne Motley Laura Cornelius		4-9 6-9 2-5	1-2 1-2 0-1	0-0 2-2 4-4	0 0	1 1 4	1 1 5 5	2 1 2	9 15 8 8	4 3 3	3 5	0	1 1 2 0	31 30 22 1
30 03 23 01 04	Jessica Thomas Adrienne Motley Laura Cornelius Shaneese Bailey		4-9 6-9 2-5 3-4	1-2 1-2 0-1 0-0	0-0 2-2 4-4 2-2	0 0 1 1 0	1 1 4 4 0 0	1 5 5 0	2 1 2 2 0	9 15 8 8 0 7	4 3 3 2 0	2 3 5 1 0	0 0 0 0	1 1 2 0 0	31 30 22 1 8
30 03 23 01 04 05	Jessica Thomas Adrienne Motley Laura Cornelius Shaneese Bailey Nigia Greene		4-9 6-9 2-5 3-4 0-0	1-2 1-2 0-1 0-0 0-0	0-0 2-2 4-4 2-2 0-0	0 0 1 1 0	1 1 4 4 0	1 1 5 5	2 1 2 2 0	9 15 8 8	4 3 3 2 0	2 3 5 1 0	0 0 0 0	1 1 2 0	31 30 22 1
30 03 23 01 04 05	Jessica Thomas Adrienne Motley Laura Cornelius Shaneese Bailey Nigia Greene Sarah Mortensen		4-9 6-9 2-5 3-4 0-0 3-3	1-2 1-2 0-1 0-0 0-0 1-1	0-0 2-2 4-4 2-2 0-0 0-0	0 0 1 1 0	1 1 4 4 0 0	1 5 5 0 1 5 0	2 1 2 2 0	9 15 8 8 0 7	4 3 3 2 0	2 3 5 1 0	0 0 0 0	1 1 2 0 0	31 30 22 1 8
30 03 23 01 04 05 12 21	Jessica Thomas Adrienne Motley Laura Cornelius Shaneese Bailey Nigia Greene Sarah Mortensen Emese Hof		4-9 6-9 2-5 3-4 0-0 3-3 7-11	1-2 1-2 0-1 0-0 0-0 1-1 0-0	0-0 2-2 4-4 2-2 0-0 0-0	0 0 1 1 0 1 2	1 1 4 4 0 0 3	1 5 5 0 1 5	2 1 2 2 0 0	9 15 8 8 0 7 14	4 3 3 2 0 0 2	2 3 5 1 0 1 2	0 0 0 0 0 0 0	1 1 2 0 0 0	31 30 22 1 8 19
30 03 23 01 04 05 12 21	Jessica Thomas Adrienne Motley Laura Cornelius Shaneese Balley Nigla Greene Sarah Mortensen Emese Hof Zada Williams		4-9 6-9 2-5 3-4 0-0 3-3 7-11	1-2 1-2 0-1 0-0 0-0 1-1 0-0	0-0 2-2 4-4 2-2 0-0 0-0	0 0 1 1 0 1 2	1 1 4 4 0 0 3 0	1 5 5 0 1 5 0	2 1 2 2 0 0	9 15 8 8 0 7 14	4 3 2 0 0 2 0	2 3 5 1 0 1 2	0 0 0 0 0 0 0	1 1 2 0 0 0	31 30 22 1 8 19 3
30 03 23 01 04 05 12 21 22	Jessica Thomas Adrienne Motley Laura Cornelius Shaneese Bailey Nigla Greene Sarah Mortensen Emese Hof Zada Williams Team Totals	g	4-9 6-9 2-5 3-4 0-0 3-3 7-11 0-0	1-2 1-2 0-1 0-0 0-0 1-1 0-0 0-0	0-0 2-2 4-4 2-2 0-0 0-0 0-0 10-13	0 0 1 1 0 1 2 0 1 8	1 1 4 4 0 0 3 0 1	1 5 5 0 1 5 0 2	2 1 2 2 0 0 2 1	9 15 8 8 0 7 14 0	4 3 2 0 0 2 0	2 3 5 1 0 1 2 0	0 0 0 0 0 0 3 0	1 1 2 0 0 0 0	31 30 22 1 8 19 3
30 03 23 01 04 05 12 21 22	Jessica Thomas Adrienne Motley Laura Cornellius Shaneese Bailey Nigia Greene Sarah Mortensen Ernese Hof Zada Williams Team Totals 3 % 1st Half: 20-31 64.59	9 6 2nd	4-9 6-9 2-5 3-4 0-0 3-3 7-11 0-0 37-58	1-2 1-2 0-1 0-0 0-0 1-1 0-0 0-0 3-6	0-0 2-2 4-4 2-2 0-0 0-0 0-0 0-0 10-13	0 0 1 1 0 1 2 0 1 8	1 1 4 4 0 0 3 0 1 21	1 5 0 1 5 0 2 29	2 1 2 2 0 0 2 1	9 15 8 8 0 7 14 0	4 3 2 0 0 2 0	2 3 5 1 0 1 2 0	0 0 0 0 0 0 3 0	1 1 2 0 0 0 0	31 30 22 1 8 19 3
30 03 23 01 04 05 12 21 22	Jessica Thomas Adrienne Motley Laura Cornelius Shaneese Bailey Nigla Greene Sarah Mortensen Emese Hof Zada Williams Team Totals	9 6 2nd 6 2nd	4-9 6-9 2-5 3-4 0-0 3-3 7-11 0-0 37-58 half: 17	1-2 1-2 0-1 0-0 0-0 1-1 0-0 0-0	0-0 2-2 4-4 2-2 0-0 0-0 0-0 0-0 10-13	0 0 1 1 0 1 2 0 1 8	1 1 4 4 0 0 3 0 1 21 87-58 3-6	1 5 0 1 5 0 2 29	2 1 2 2 0 0 2 1 18 .8%	9 15 8 8 0 7 14 0	4 3 2 0 0 2 0	2 3 5 1 0 1 2 0	0 0 0 0 0 0 3 0	1 1 2 0 0 0 0	31 30 22 1 8 19 3
30 03 23 01 04 05 12 21 22 FC 3FC F	Jessica Thomas Adrienne Motley Laura Cornelius Shaneese Balley Nigia Greene Sarah Mortensen Ermese Hof Zada Williams Team Totals 9% 1st Half: 2-4 50.9 9% 1st Half: 2-4 50.9 9% 1st Half: 5-6 83.39	9 6 2nd 6 2nd 6 2nd	4-9 6-9 2-5 3-4 0-0 3-3 7-11 0-0 37-58 half: 17 half: 5	1-2 1-2 0-1 0-0 0-0 1-1 0-0 0-0 3-6	0-0 2-2 4-4 2-2 0-0 0-0 0-0 0-0 10-13	0 0 1 1 0 1 2 0 1 8	1 1 4 4 0 0 3 0 1 21 87-58 3-6	1 5 0 1 5 0 2 29	2 1 2 2 0 0 2 1 18 .8%	9 15 8 8 0 7 14 0	4 3 2 0 0 2 0	2 3 5 1 0 1 2 0	0 0 0 0 0 0 3 0	1 1 2 0 0 0 0	31 30 22 1 8 19 3 200 Deadba
30 03 23 01 04 05 12 21 22 FC 3FC F	Jessica Thomas Adrienne Motley Laura Comelius Shaneese Balley Nigla Greene Sarah Mortensen Ermese Hof Zada Williams Team Totals % Lat Half: 20-31 64.5% % 1st Half: 26-38.3% % 1st Half: 56-83.3%	6 2nd 6 2nd 6 2nd Preato	4-9 6-9 2-5 3-4 0-0 3-3 7-11 0-0 37-58 half: 17 half: 5	1-2 1-2 0-1 0-0 0-0 1-1 0-0 0-0 3-6 -27 63.0 -2 50.0 i-7 71.4	0-0 2-2 4-4 2-2 0-0 0-0 0-0 0-0 10-13	0 0 1 1 0 1 2 0 1 8	1 1 4 4 0 0 3 0 1 21 87-58 3-6	1 5 0 1 5 0 2 29	2 1 2 2 0 0 2 1 18 .8%	9 15 8 8 0 7 14 0	4 3 2 0 0 2 0	2 3 5 1 0 1 2 0	0 0 0 0 0 0 3 0	1 1 2 0 0 0 0	31 30 22 1 8 19 3 200 Deadba
30 03 23 01 04 05 12 21 22 FC 3FC F	Jessica Thomas Adrienne Motley Laura Cornelius Shaneese Balley Nigia Greene Sarah Mortensen Ermese Hof Zada Williams Team Totals 9% 1st Half: 2-4 50.9 9% 1st Half: 2-4 50.9 9% 1st Half: 5-6 83.39	6 2nd 6 2nd 6 2nd Preato	4-9 6-9 2-5 3-4 0-0 3-3 7-11 0-0 37-58 half: 17 half: 5	1-2 1-2 0-1 0-0 0-0 1-1 0-0 0-0 3-6 -27 63.0 -2 50.0 i-7 71.4	0-0 2-2 4-4 2-2 0-0 0-0 0-0 0-0 10-13	0 0 1 1 0 1 2 0 1 8	1 1 4 4 0 0 3 0 1 21 87-58 3-6	1 5 0 1 5 0 2 29	2 1 2 2 0 0 2 1 18 .8%	9 15 8 8 0 7 14 0	4 3 2 0 0 2 0	2 3 5 1 0 1 2 0	0 0 0 0 0 0 0 3	1 1 2 0 0 0 0	31 30 22 1 8 19 3 200 Deadba
30 03 23 01 04 05 12 21 22 FC 3FC F	Jessica Thomas Adrienne Mottey Laura Cornelius Shaneese Bailey Nigla Greene Sarah Mortensen Emese Hof Zease Hof Totals We Ist Half: 2-4 50.09 % Ist Half: 2-4 50.09 % Ist Half: 6-8 83.39 Laik: Joseph Waszily, Karen inical folia: Georgia Tech-Z	6 2nd 6 2nd 6 2nd 6 2nd Preato	4-9 6-9 2-5 3-4 0-0 3-3 7-11 0-0 37-58 half: 1 half: 5 , Bruce M Neil. #16	1-2 1-2 0-1 0-0 0-0 1-1 0-0 0-0 3-6 2-27 63.0 2-27 63.0 3-6 orris /16 Miam	0-0 2-2 4-4 2-2 0-0 0-0 0-0 0-0 10-13	0 0 1 1 0 1 2 0 1 8	1 1 4 4 0 0 3 0 1 21 87-58 3-6	1 5 0 1 5 0 2 29	2 1 2 2 0 0 2 1 18 .8%	9 15 8 8 0 7 14 0	4 3 2 0 0 2 0	2 3 5 1 0 1 2 0	0 0 0 0 0 0 0 3	1 1 2 0 0 0 0	31 30 22 1 8 19 3 200 Deadba
30 03 23 01 04 05 12 21 22 FC 3FC F Offlic Tecl Atte	Jessica Thomas Adrienne Mottey Laura Cornelius Shaneese Bailey Nigia Greene Sarah Mortensen Emese Hof Zada Williams Team Totals % 1st Hulf: 20-31 64.5% % 1st Hulf: 24 50.0% % 1st Hulf: 26-6 83.3% institution of the Sarah Mortensene Institution of the Sarah Mortensene Sarah Mort	6 2nd 6 2nd 6 2nd 6 2nd Preato	4-9 6-9 2-5 3-4 0-0 3-3 7-11 0-0 37-58 half: 17 half: 5 Neil. #16	1-2 1-2 0-1 0-0 0-0 1-1 0-0 0-0 3-6 2-27 63.0 1-7 71.4 forris	0-0 2-2 4-4 2-2 0-0 0-0 0-0 0-0 10-13 10% Garn 19% Garn 19% Garn	0 0 1 1 0 1 2 0 1 8 ne: 3	1 1 4 4 0 0 3 0 1 21 21 87-58 3-6 0-13	1 1 5 5 0 1 5 0 2 29 63 50 76	2 1 2 2 0 0 2 1 18 .8%	9 15 8 8 0 7 14 0	4 3 2 0 0 2 0	2 3 5 1 0 1 2 0	0 0 0 0 0 0 0 3	1 1 2 0 0 0 0	31 30 22 1 8 19 3 200 Deadba
30 03 23 01 04 05 12 21 22 FC 3FC F Offii Teccl Atte Gan #7-	Jessica Thomas Adrienne Mottey Laura Cornelius Shaneese Balley Nigia Greene Sarah Mortensen Emese Hof Zada Williams Totals We 1st Half: 20-31 64.5% We 1st Half: 26-83.0% We 1st Half: 56-83.3% Listing: Sosphiese Seepis Tech-2 Les Countries Countri	6 2nd 6 2nd 6 2nd 6 2nd Preato aire O en's To e #2-s	4-9 6-9 2-5 3-4 0-0 3-3 7-11 0-0 37-58 half: 17 half: 5 Neil. #16 verament eed Floric	1-2 1-2 0-1 0-0 0-0 1-1 0-0 0-0 3-6 2-27 63.0 2-27 63.0 1-7 71.4 lorris v/16 Miam	0-0 2-2 4-4 2-2 0-0 0-0 0-0 0-0 10-13 1% Gar 19% Gar i-None.	0 0 1 1 0 1 2 0 1 8 ne: 3	1 1 4 4 0 0 3 0 1 21 87-58 3-6 0-13	1 1 5 5 0 1 5 0 2 2 9 63 50 76	2 1 2 2 0 0 2 1 18 8% .0% .9%	9 15 8 8 0 7 14 0	4 3 3 2 0 0 2 0	2 3 5 1 0 1 2 0	0 0 0 0 0 0 0 0 0 0 0 0 0 0 6	1 1 2 0 0 0 0 0 0 0	31 30 22 1 8 19 3 200 Deadbatebound 3,1
30 03 23 01 04 05 12 21 22 FC 3FC F Offii Tect Atte Gan #7-	Jessica Thomas Adrienne Mottey Laura Cornelius Shaneese Balley Nigia Greene Sarah Mortensen Emese Hof Zada Williams Team Totals % 1st Half: 2-4 50.09 % 1st Half: 2-4 50.09 % 1st Half: 2-6 83.39 Listics: Joseph Vassily, Karen ninical fouls: Georgia Tech-2-9 e 6 of the 2017 ACC Wome coef Villem advances to foo	6 2nd 6 2nd 6 2nd 6 2nd Caire O	4-9 6-9 2-5 3-4 0-0 3-3 7-11 0-0 37-58 half: 17 half: 5 half: 5 half: 5	1-2 1-2 0-1 0-0 0-0 1-1 0-0 0-0 3-6 2-27 63.0 2-27 63.0 1-7 71.4 lorris v/16 Miam	0-0 2-2 4-4 2-2 0-0 0-0 0-0 10-13 19% Gar 19% Gar i-None.	0 0 1 1 0 1 2 0 1 8 ne: 3	1 1 4 4 0 0 3 0 1 21 87-58 3-6 (0-13	1 1 5 5 0 1 5 0 2 2 9 63 50 76	2 1 2 2 0 0 2 1 18 .8% .9%	9 15 8 8 8 0 7 14 0 87	4 3 3 2 0 0 2 0	2 3 5 1 0 1 2 0	0 0 0 0 0 0 0 0 0 0 0 0 0 6	1 1 2 0 0 0 0 0 0 0 5	31 30 22 1 8 19 3 200 Deadbatebound 3,1
30 03 23 01 04 05 12 21 22 FC 3FC F Offici Atte Gan #7-	Jessica Thomas Adrienne Mottey Laura Cornelius Shaneese Balley Nigia Greene Sarah Mortensen Emese Hof Zada Williams Totals 9, 91 st Helt; 20-31 (4.5% 9, 1st Helt; 20-4 50,09 9, 1st Helt; 6-6 83,39 static Loopen Wazzily, Zann micial folia; Georgia Tech-Z ndance: 3145,99 se of the 2017 ACC Wome seed Mismi advances to fac ree by periods	6 2nd 6 2nd 6 2nd 6 2nd Preato aire O en's To e #2-s	4-9 6-9 2-5 3-4 0-0 3-3 7-11 0-0 37-58 half: 17 half: 5 Neil. #16 verament eed Floric	1-2 1-2 0-1 0-0 0-0 1-1 0-0 0-0 3-6 2-27 63.0 1-7 71.4 lorris /16 Miam	0-0 2-2 4-4 2-2 0-0 0-0 0-0 0-0 10-13 1% Gar 19% Gar i-None.	0 0 1 1 0 1 2 0 1 8 ne: 3	1 1 4 4 0 0 3 0 1 21 87-58 3-6 0-13	1 1 5 5 0 1 5 0 2 2 9 63 50 76	2 1 2 2 0 0 2 1 18 8% .0% .9%	9 15 8 8 0 7 14 0	4 3 3 2 0 0 2 0 15	2 3 5 1 0 1 2 0	0 0 0 0 0 0 0 0 0 0 0 0 0 0 6 6	1 1 2 0 0 0 0 0 0 0	31 30 22 1 8 19 3 200 Deadbatebound 3,1

Miami Player High/Low Analysis (as of Mar 02, 2017) All games

Miami - INDIVIDUAL GAME HIGHS

Points	26		Adrienne Motley at Virginia Tech (02/23/17)
	24		Keyona Hayes vs Georgia Tech (02/26/17)
	24		Jessica Thomas vs North Carolina (01/26/17)
	24		Laura Cornelius at Pittsburgh (01/02/17)
	23		Adrienne Motley at #13/14 Duke (02/19/17)
	23		Keyona Hayes at #9/10 Ohio State (12/01/16)
Field Goals Made	9		Keyona Hayes vs Georgia Tech (02/26/17)
	9		Adrienne Motley at #13/14 Duke (02/19/17)
	9		Keyona Hayes at #9/10 Ohio State (12/01/16)
Field Goal Att.	21		Adrienne Motley at #13/14 Duke (02/19/17)
	20		Jessica Thomas at Wake Forest (02/02/17)
FG Pct (min 5 made)	1.000	(8-8)	Laura Cornelius at Pittsburgh (01/02/17)
,	1.000	(5-5)	Erykah Davenport vs Charlotte (11/16/16)
3-Point FG Made	6		Laura Cornelius at Pittsburgh (01/02/17)
	6		Laura Cornelius vs Texas Tech (11/27/16)
3-Point FG Att.	11		Adrienne Motley at #13/14 Duke (02/19/17)
	11		Adrienne Motley at #19/19 Kentucky (11/11/16)
3-Pt FG Pct (min 2 made)	1.000	(6-6)	Laura Cornelius at Pittsburgh (01/02/17)
, i	1.000	(3-3)	Adrienne Motley vs Maine (12/20/16)
	1.000	(3-3)	Sarah Mortensen at FIU (12/16/16)
	1.000	(2-2)	Sarah Mortensen at #13/14 Duke (02/19/17)
	1.000	(2-2)	Sarah Mortensen at #5/5 Florida State (02/06/17)
	1.000	(2-2)	Keyanna Harris at #9/10 Ohio State (12/01/16)
Free Throws Made	13		Jessica Thomas at St. John's (11/20/16)
	8		Adrienne Motley at Virginia Tech (02/23/17)
Free Throw Att.	15		Jessica Thomas at St. John's (11/20/16)
	11		Adrienne Motley at Virginia Tech (02/23/17)
FT Pct (min 3 made)	1.000	(7-7)	Jessica Thomas vs North Carolina (01/26/17)
	1.000	(6-6)	Adrienne Motley at #9/10 Ohio State (12/01/16)
	1.000	(4-4)	Laura Cornelius vs Georgia Tech (03/02/17)
	1.000	(4-4)	Shaneese Bailey vs Georgia Tech (02/26/17)
	1.000	(4-4)	Shaneese Bailey at #5/5 Florida State (02/06/17)
	1.000	(4-4)	Adrienne Motley vs Boston College (01/29/17)
	1.000	(4-4)	Keyanna Harris vs North Carolina (01/26/17)
	1.000	(4-4)	Jessica Thomas at RV/#24 Syracuse (01/22/17)
	1.000	(4-4)	Adrienne Motley vs #7/6 Notre Dame (01/08/17)
	1.000	(4-4)	Jessica Thomas at Pittsburgh (01/02/17)
	1.000	(4-4)	Jessica Thomas at FIU (12/16/16)
	1.000	(3-3)	Jessica Thomas at RV/#23 NC State (01/05/17)
	1.000	(3-3)	Erykah Davenport vs Grambling State (11/25/16)
Rebounds	13		Keyona Hayes vs Virginia (02/09/17)
	11		Keyona Hayes at St. John's (11/20/16)
Assists	8		Adrienne Motley at #9/10 Ohio State (12/01/16)
	7		Jessica Thomas vs North Carolina (01/26/17)
	7		Jessica Thomas vs Maine (12/20/16)
	7		Adrienne Motley vs Albany (11/13/16)
	7		Laura Cornelius at #19/19 Kentucky (11/11/16)
Steals	5		Erykah Davenport vs Clemson (02/12/17)
	5		Keyanna Harris vs Virginia (02/09/17)
	5		Keyanna Harris vs Boston College (01/29/17)
	5		Erykah Davenport vs Boston College (01/29/17)
	5		Erykah Davenport vs Old Dominion (12/04/16)
Blocked Shots	3		Emese Hof vs Georgia Tech (03/02/17)

	3	Emese Hof vs Georgia Tech (02/26/17)
	3	Emese Hof vs Loyola Chicago (12/06/16)
	3	Adrienne Motley vs Texas Tech (11/27/16)
Turnovers	6	Laura Cornelius vs Boston College (01/29/17)
	6	Jessica Thomas vs Boston College (01/29/17)
	6	Jessica Thomas vs #7/7 Florida State (12/29/16)
	6	Jessica Thomas at St. John's (11/20/16)
Fouls	5	Erykah Davenport vs Georgia Tech (02/26/17)
	5	Adrienne Motley vs Virginia (02/09/17)
	5	Emese Hof vs Boston College (01/29/17)
	5	Laura Cornelius at RV/#24 Syracuse (01/22/17)
	5	Khaila Prather at RV/#24 Syracuse (01/22/17)
	5	Emese Hof at RV/#24 Syracuse (01/22/17)
	5	Shaneese Bailey at RV/#24 Syracuse (01/22/17)
	5	Emese Hof at RV/#23 NC State (01/05/17)
	5	Erykah Davenport at RV/#23 NC State (01/05/17)
	5	Emese Hof vs #7/7 Florida State (12/29/16)
	5	Erykah Davenport at #9/10 Ohio State (12/01/16)
Minutes	42	Jessica Thomas at #9/10 Ohio State (12/01/16)
	38	Jessica Thomas vs Virginia (02/09/17)
	38	Jessica Thomas at #5/5 Florida State (02/06/17)
	37	Adrienne Motley at #9/8 Louisville (01/15/17)
	37	Jessica Thomas at #9/8 Louisville (01/15/17)
	37	Jessica Thomas vs Texas Tech (11/27/16)



Miami Team High/Low Analysis (as of Mar 02, 2017) All games

Miami - TEAM GAME HIGHS

POINTS	100		NORTH CAROLINA (01/26/17)
	94		at #9/10 Ohio State (12/01/16)
	89		GRAMBLING STATE (11/25/16)
	87		vs Georgia Tech (03/02/17)
	82		#15/16 VIRGINIA TECH (01/11/17)
	82		at Pittsburgh (01/02/17)
FIELD GOALS MADE	38		NORTH CAROLINA (01/26/17)
	37		vs Georgia Tech (03/02/17)
FIELD GOAL ATTEMPTS	73		at Wake Forest (02/02/17)
	72		NORTH CAROLINA (01/26/17)
FIELD GOAL PERCENTAGE	.638	(37-58)	vs Georgia Tech (03/02/17)
	.528	(38-72)	NORTH CAROLINA (01/26/17)
3 PT FIELD GOALS MADE	12	•	vs Albany (11/13/16)
	10		LOYOLA CHICAGO (12/06/16)
	10		CHARLOTTE (11/16/16)
	10		at #19/19 Kentucky (11/11/16)
3 PT FG ATTEMPTS	31		LOYOLA CHICAGO (12/06/16)
	30		vs Albany (11/13/16)
	30		at #19/19 Kentucky (11/11/16)
3 PT FG PERCENTAGE	.526	(10-19)	CHARLOTTE (11/16/16)
	.500	(8-16)	at FIU (12/16/16)
	.500	(3-6)	vs Georgia Tech (03/02/17)
FREE THROWS MADE	26		at St. John's (11/20/16)
	25		at #9/10 Ohio State (12/01/16)
FREE THROW ATTEMPTS	39		at St. John's (11/20/16)
	35		at Virginia Tech (02/23/17)
FREE THROW PERCENTAGE	.941	(16-17)	NORTH CAROLINA (01/26/17)
	.889	(8-9)	MAINE (12/20/16)
REBOUNDS	57		at Virginia Tech (02/23/17)
	52		COPPIN STATE (12/19/16)
ASSISTS	21		CHARLOTTE (11/16/16)
	20		LOYOLA CHICAGO (12/06/16)
	20		vs Albany (11/13/16)
STEALS	19		at Wake Forest (02/02/17)
	19		BOSTON COLLEGE (01/29/17)
BLOCKED SHOTS	7		at Virginia Tech (02/23/17)
	7		BOSTON COLLEGE (01/29/17)
	7		at FIU (12/16/16)
	7		LOYOLA CHICAGO (12/06/16)
	7		at St. John's (11/20/16)
TURNOVERS	30		vs Albany (11/13/16)
	27		BOSTON COLLEGE (01/29/17)
FOULS	29		at RV/#24 Syracuse (01/22/17)
	28		at #5/5 Florida State (02/06/17)



Miami Season Schedule/Results & Leaders (as of Mar 02, 2017) All games

RECORD:	OVERALL	HOME	AWAY	NEUTRAL
ALL GAMES	22-7	13-2	7-5	2-0
CONFERENCE	10-6	6-2	4-4	0-0
NON-CONFERENCE	12-1	7-0	3-1	2-0

Date	Opponent		Score		Att.	High Points	High Rebounds
11/11/16	@at #19/19 Kentucky		66-82	L	4471	(16)Adrienne Motley	(10)Keyona Hayes
11/13/16	@vs Albany	W	77-53		150	(12)Laura Cornelius	(7)Keyona Hayes
11/16/16	CHARLOTTE	W	80-46		582	(18)Jessica Thomas	(9)Keyanna Harris
11/20/16	at St. John's	W	62-50		695	(16)Erykah Davenport	(11)Keyona Hayes
11/25/16	^GRAMBLING STATE	W	89-61		725	(14)Jessica Thomas	(8)Keyanna Harris
11/27/16	^TEXAS TECH	W	74-56		722	(22)Laura Cornelius	(10)Keyona Hayes
12/01/16	!at #9/10 Ohio State	Wot	94-89		4165	(23)Keyona Hayes	(10)Erykah Davenport
12/04/16	OLD DOMINION	W	66-56		537	(21)Jessica Thomas	(7)Keyona Hayes
12/06/16	LOYOLA CHICAGO	W	81-43		4989	(14)Nigia Greene	(9)Erykah Davenport
12/16/16	at FIU	W	69-49		470	(22)Adrienne Motley	(6)Laura Cornelius
12/19/16	#COPPIN STATE	W	75-35		601	(15)Adrienne Motley	(7)Sarah Mortensen
						(15)Erykah Davenport	
12/20/16	#MAINE	W	76-51		624	(21)Adrienne Motley	(10)Erykah Davenport
12/29/16	*#7/7 FLORIDA STATE		66-81	L	1780	(20)Jessica Thomas	(6)Emese Hof
01/02/17	*at Pittsburgh	W	82-50		904	(24)Laura Cornelius	(6)Keyanna Harris
							(6)Erykah Davenport
01/05/17	*at RV/#23 NC State	W	67-64		2574	(18)Keyona Hayes	(10)Keyona Hayes
01/08/17	*#7/6 NOTRE DAME		55-67	L	1546	(15)Jessica Thomas	(6)Emese Hof
01/11/17	*#15/16 VIRGINIA TECH	W	82-75		685	(18)Adrienne Motley	(7)Emese Hof
01/15/17	*at #9/8 Louisville		59-63	L	10016	(13)Adrienne Motley	(6)Adrienne Motley
							(6)Khaila Prather
01/22/17	*at RV/#24 Syracuse		48-81	L	1900	(12)Emese Hof	(6)Keyona Hayes
						(12)Adrienne Motley	
01/26/17	*NORTH CAROLINA	W	100-88		1076	(24)Jessica Thomas	(10)Keyona Hayes
01/29/17	*BOSTON COLLEGE	W	58-51		1868	(15)Jessica Thomas	(8)Keyona Hayes
						(15)Laura Cornelius	
02/02/17	*at Wake Forest	W	79-56		419	(20)Jessica Thomas	(9)Emese Hof
02/06/17	*at #5/5 Florida State		71-80	L	3571	(17)Keyona Hayes	(5)Emese Hof
							(5)Erykah Davenport
02/09/17	*VIRGINIA	W	63-52		1008	(15)Jessica Thomas	(13)Keyona Hayes
						(15)Adrienne Motley	
02/12/17	*CLEMSON	W	81-57		2312	(18)Jessica Thomas	(5)Erykah Davenport
							(5)Keyanna Harris
02/19/17	*at #13/14 Duke		70-83	L	4153	(23)Adrienne Motley	(5)Emese Hof
02/23/17	*at Virginia Tech	W	79-69			(26)Adrienne Motley	(7)Adrienne Motley
02/26/17	*GEORGIA TECH	W	75-70		1321	(24)Keyona Hayes	(8)Keyona Hayes
03/02/17	+vs Georgia Tech	W	87-71			(16)Keyona Hayes	(5)Shaneese Bailey
							(5)Emese Hof
							(5)Laura Cornelius

Attendance Summary	Games	Attend	Avg/Game
Home	15	20376	1358
Away	12	35715	2976
Neutral	2	150	75
Total	29	56241	1939

^{* =} Conference game @ = Kentucky Classic (Lexington, Ky.) ^ = Miami Thanksgiving Tournament (Coral Gables, Fla.) ! = ACC/Big Ten Challenge (Columbus, Ohio) # = Miami Holiday Tournament (Coral Gables, Fla.) + = ACC Tournament (Conway, S.C.)



Miami Team Game-by-Game (as of Mar 02, 2017) All games

TEAM STATISTICS

				Total		3-Point	ers	Free thro	OWS		Rebou	ınds								
Opponent	Date	Score		fg-fga	pct	3fg-fga	pct	ft-fta	pct	off	def	tot	avg	pf	а	t/o	blk	stl	pts	avg
at #19/19 Kentucky	11/11/16	66-82	L	26-63	.413	10-30	.333	4-6	.667	10	23	33	33.0	19	16	18	1	6	66	66.0
vs Albany	11/13/16	77-53	W	29-64	.453	12-30	.400	7-12	.583	22	24	46	39.5	17	20	30	4	15	77	71.5
CHARLOTTE	11/16/16	80-46	W	31-63	.492	10-19	.526	8-11	.727	11	33	44	41.0	21	21	16	2	14	80	74.3
at St. John's	11/20/16	62-50	W	17-49	.347	2-8	.250	26-39	.667	14	34	48	42.8	20	9	22	7	8	62	71.2
GRAMBLING STATE	11/25/16	89-61	W	35-70	.500	9-25	.360	10-14	.714	14	29	43	42.8	16	18	11	4	10	89	74.8
TEXAS TECH	11/27/16	74-56	W	30-66	.455	8-25	.320	6-9	.667	15	24	39	42.2	12	12	9	6	6	74	74.7
at #9/10 Ohio State	12/01/16	94-89	Wot	31-67	.463	7-15	.467	25-32	.781	10	30	40	41.9	24	18	13	0	5	94	77.4
OLD DOMINION	12/04/16	66-56	W	22-58	.379	4-11	.364	18-25	.720	8	29	37	41.2	18	13	15	4	15	66	76.0
LOYOLA CHICAGO	12/06/16	81-43	W	33-71	.465	10-31	.323	5-10	.500	17	31	48	42.0	17	20	13	7	15	81	76.6
at FIU	12/16/16	69-49	W	23-57	.404	8-16	.500	15-22	.682	15	28	43	42.1	20	9	17	7	7	69	75.8
COPPIN STATE	12/19/16	75-35	W	30-61	.492	9-25	.360	6-12	.500	21	31	52	43.0	14	19	16	1	9	75	75.7
MAINE	12/20/16	76-51	W	31-60	.517	6-15	.400	8-9	.889	15	25	40	42.8	18	17	14	2	4	76	75.8
#7/7 FLORIDA STATE	12/29/16	66-81	L	23-49	.469	9-19	.474	11-19	.579	6	19	25	41.4	17	14	18	2	7	66	75.0
at Pittsburgh	01/02/17	82-50	W	31-59	.525	8-19	.421	12-19	.632	12	24	36	41.0	16	19	15	2	12	82	75.5
at RV/#23 NC State	01/05/17	67-64	W	27-60	.450	2-10	.200	11-19	.579	16	25	41	41.0	25	12	16	2	6	67	74.9
#7/6 NOTRE DAME	01/08/17	55-67	L	21-56	.375	5-18	.278	8-12	.667	12	16	28	40.2	16	13	18	1	12	55	73.7
#15/16 VIRGINIA TECH	01/11/17	82-75	W	31-65	.477	7-17	.412	13-22	.591	12	26	38	40.1	20	17	15	5	5	82	74.2
at #9/8 Louisville	01/15/17	59-63	L	24-58	.414	6-19	.316	5-6	.833	8	23	31	39.6	20	15	11	2	8	59	73.3
at RV/#24 Syracuse	01/22/17	48-81	L	18-59	.305	4-20	.200	8-16	.500	18	19	37	39.4	29	12	23	2	7	48	72.0
NORTH CAROLINA	01/26/17	100-88	W	38-72	.528	8-20	.400	16-17	.941	18	27	45	39.7	17	18	15	2	5	100	73.4
BOSTON COLLEGE	01/29/17	58-51	W	17-52	.327	6-13	.462	18-28	.643	14	20	34	39.4	17	7	27	7	19	58	72.7
at Wake Forest	02/02/17	79-56	W	32-73	.438	8-25	.320	7-14	.500	16	22	38	39.4	18	17	13	4	19	79	73.0
at #5/5 Florida State	02/06/17	71-80	L	26-61	.426	5-13	.385	14-20	.700	10	21	31	39.0	28	7	18	5	8	71	72.9
VIRGINIA	02/09/17	63-52	W	25-58	.431	3-15	.200	10-22	.455	13	28	41	39.1	13	9	21	4	16	63	72.5
CLEMSON	02/12/17	81-57	W	28-58	.483	6-16	.375	19-23	.826	13	17	30	38.7	16	14	10	1	12	81	72.8
at #13/14 Duke	02/19/17	70-83	L	23-67	.343	7-28	.250	17-22	.773	13	17	30	38.4	26	12	12	2	11	70	72.7
at Virginia Tech	02/23/17	79-69	W	27-68	.397	5-20	.250	20-35	.571	21	36	57	39.1	22	12	14	7	4	79	72.9
GEORGIA TECH	02/26/17	75-70	W	27-61	.443	4-12	.333	17-21	.810	11	21	32	38.8	21	16	11	6	9	75	73.0
vs Georgia Tech	03/02/17	87-71	W	37-58	.638	3-6	.500	10-13	.769	8	21	29	38.5	18	15	16	6	5	87	73.5
Miami		2131		793-1783	.445	191-540	.354	354-529	.669	393	723	1116	38.5	555	421	467	105	279	2131	73.5
Opponents		1829		665-1684	.395	143-513	.279	356-559	.637	376	658	1034	35.7	537	320	523	98	205	1829	63.1

Games played: 29 Points/game: 73.5 FG Pct: 44.5 3FG Pct: 35.4 FT Pct: 66.9 Rebounds/game: 38.5 Assists/game: 14.5 Turnovers/game: 16.1 Assist/turnover ratio: 0.9 Steals/game: 9.6 Blocks/game: 3.6



Miami Combined Team Statistics (as of Feb 26, 2017) Conference games

RECORD:	OVERALL	HOME	AWAY	NEUTRAL
ALL GAMES	10-6	6-2	4-4	0-0
CONFERENCE	10-6	6-2	4-4	0-0
NON-CONFERENCE	0-0	0-0	0-0	0-0

					Total		3-Poi	nt	F-Thro	W		Rebou	ınds									
##	Player	gp-gs	min	avg	fg-fga	fg%	3fg-fga	3fg%	ft-fta	ft%	off	def	tot	avg	pf	dq	а	to	blk	stl	pts	avg
23	Adrienne Motley	15-15	476	31.7	83-196	.423	29-74	.392	33-48	.688	13	30	43	2.9	35	1	36	26	4	22	228	15.2
03	Jessica Thomas	16-16	524	32.8	71-190	.374	23-82	.280	60-78	.769	1	38	39	2.4	26	0	58	49	2	28	225	14.1
20	Keyona Hayes	16-15	369	23.1	58-114	.509	2-7	.286	31-53	.585	34	49	83	5.2	35	0	17	26	11	18	149	9.3
01	Laura Cornelius	16-3	423	26.4	44-116	.379	25-64	.391	17-24	.708	11	44	55	3.4	31	1	49	39	0	18	130	8.1
21	Emese Hof	16-3	311	19.4	50-93	.538	0-1	.000	13-23	.565	22	50	72	4.5	53	4	17	23	18	12	113	7.1
30	Erykah Davenport	16-13	260	16.3	32-65	.492	0-0	.000	11-23	.478	23	36	59	3.7	40	2	6	27	9	22	75	4.7
00	Keyanna Harris	16-13	296	18.5	30-67	.448	2-13	.154	11-18	.611	20	26	46	2.9	27	0	15	23	4	22	73	4.6
04	Shaneese Bailey	16-2	149	9.3	19-44	.432	0-4	.000	20-23	.870	10	8	18	1.1	27	1	3	14	0	6	58	3.6
12	Sarah Mortensen	15-0	106	7.1	11-33	.333	8-21	.381	2-5	.400	5	18	23	1.5	13	0	5	3	2	2	32	2.1
51	Serena-Lynn Geldof	5-0	15	3.0	3-5	.600	0-0	.000	2-2	1.000	3	3	6	1.2	3	0	0	1	0	1	8	1.6
05	Nigia Greene	13-0	110	8.5	7-22	.318	4-18	.222	2-2	1.000	6	7	13	1.0	7	0	6	7	0	1	20	1.5
25	Khaila Prather	15-0	137	9.1	8-27	.296	0-0	.000	2-12	.167	25	16	41	2.7	23	1	1	9	3	7	18	1.2
22	Zada Williams	6-0	16	2.7	2-2	1.000	0-0	.000	0-0	.000	0	2	2	0.3	0	0	0	0	1	0	4	0.7
15	Neydja Petithomme	4-0	8	2.0	0-2	.000	0-0	.000	2-4	.500	0	2	2	0.5	1	0	1	0	0	1	2	0.5
	Team										40	32	72					10				
	Total	16	3200		418-976	.428	93-284	.327	206-315	.654	213	361	574	35.9	321	10	214	257	54	160	1135	70.9
	Opponents	16	3200		387-946	.409	84-290	.290	229-328	.698	231	377	608	38.0	326	-	197	294	59	117	1087	67.9

TEAM STATISTICS	UM	OPP
SCORING	1135	1087
Points per game	70.9	67.9
Scoring margin	+3.0	-
FIELD GOALS-ATT	418-976	387-946
Field goal pct	.428	.409
3 POINT FG-ATT	93-284	84-290
3-point FG pct	.327	.290
3-pt FG made per game	5.8	5.3
FREE THROWS-ATT	206-315	229-328
Free throw pct	.654	.698
F-Throws made per game	12.9	14.3
REBOUNDS	574	608
Rebounds per game	35.9	38.0
Rebounding margin	-2.1	-
ASSISTS	214	197
Assists per game	13.4	12.3
TURNOVERŠ	257	294
Turnovers per game	16.1	18.4
Turnover margin	+2.3	-
Assist/turnover ratio	8.0	0.7
STEALS	160	117
Steals per game	10.0	7.3
BLOCKS	54	59
Blocks per game	3.4	3.7
ATTENDANCE	11596	25914
Home games-Avg/Game	8-1450	8-3239
Neutral site-Avg/Game	-	0-0

Score by Periods	1st	2nd	3rd	4th	Totals
Miami	267	287	275	306	1135
Opponents	271	233	275	308	1087

	Date	Opponent		Score	Att.
*	12/29/16	#7/7 FLORIDA STATE	L	66-81	1780
*	01/02/17	at Pittsburgh	W	82-50	904
*	01/05/17	at RV/#23 NC State	W	67-64	2574
*	01/08/17	#7/6 NOTRE DAME	L	55-67	1546
*	01/11/17	#15/16 VIRGINIA TECH	W	82-75	685
*	01/15/17	at #9/8 Louisville	L	59-63	10016
*	01/22/17	at RV/#24 Syracuse	L	48-81	1900
*	01/26/17	NORTH CAROLINA	W	100-88	1076
*	01/29/17	BOSTON COLLEGE	W	58-51	1868
*	02/02/17	at Wake Forest	W	79-56	419
*	02/06/17	at #5/5 Florida State	L	71-80	3571
*	02/09/17	VIRGINIA	W	63-52	1008
*	02/12/17	CLEMSON	W	81-57	2312
*	02/19/17	at #13/14 Duke	L	70-83	4153
*	02/23/17	at Virginia Tech	W	79-69	2377
*	02/26/17	GEORGIA TECH	W	75-70	1321

^{* =} Conference game



Miami Combined Team Statistics (as of Mar 02, 2017) All games

RECORD:	OVERALL	HOME	AWAY	NEUTRAL
ALL GAMES	22-7	13-2	7-5	2-0
CONFERENCE	10-6	6-2	4-4	0-0
NON-CONFERENCE	12-1	7-0	3-1	2-0

					Total		3-Poir	nt	F-Thro	W		Rebou	ınds									
##	Player	gp-gs	min	avg	fg-fga	fg%	3fg-fga	3fg%	ft-fta	ft%	off	def	tot	avg	pf	dq	а	to	blk	stl	pts	avg
23	Adrienne Motley	28-28	835	29.8	143-335	.427	54-137	.394	51-69	.739	20	59	79	2.8	60	1	79	48	10	30	391	14.0
03	Jessica Thomas	29-29	918	31.7	121-325	.372	43-144	.299	97-123	.789	2	65	67	2.3	43	0	118	79	2	47	382	13.2
20	Keyona Hayes	29-28	676	23.3	108-208	.519	6-14	.429	51-82	.622	57	114	171	5.9	62	0	36	50	21	26	273	9.4
01	Laura Cornelius	27-6	685	25.4	77-187	.412	41-102	.402	30-39	.769	23	68	91	3.4	52	1	76	64	0	33	225	8.3
30	Erykah Davenport	29-26	527	18.2	87-144	.604	0-0	.000	30-56	.536	56	83	139	4.8	76	3	12	44	20	40	204	7.0
21	Emese Hof	27-3	434	16.1	75-146	.514	0-1	.000	18-34	.529	36	76	112	4.1	74	4	25	35	29	15	168	6.2
00	Keyanna Harris	29-23	572	19.7	58-136	.426	8-30	.267	17-32	.531	44	60	104	3.6	49	0	30	43	6	42	141	4.9
05	Nigia Greene	26-0	330	12.7	37-87	.425	23-62	.371	6-9	.667	12	17	29	1.1	14	0	16	17	2	12	103	4.0
04	Shaneese Bailey	29-2	304	10.5	34-78	.436	0-10	.000	33-39	.846	19	33	52	1.8	47	1	12	33	1	14	101	3.5
12	Sarah Mortensen	27-0	212	7.9	26-69	.377	16-40	.400	4-9	.444	18	32	50	1.9	26	0	13	12	2	4	72	2.7
22	Zada Williams	13-0	47	3.6	8-10	.800	0-0	.000	3-4	.750	4	9	13	1.0	4	0	0	3	2	1	19	1.5
51	Serena-Lynn Geldof	12-0	52	4.3	7-13	.538	0-0	.000	3-3	1.000	7	9	16	1.3	11	0	0	4	4	3	17	1.4
25	Khaila Prather	27-0	220	8.1	12-43	.279	0-0	.000	9-26	.346	41	26	67	2.5	36	1	1	19	6	11	33	1.2
15	Neydja Petithomme	7-0	13	1.9	0-2	.000	0-0	.000	2-4	.500	0	2	2	0.3	1	0	3	1	0	1	2	0.3
	Team										54	70	124					15				
	Total	29	5825		793-1783	.445	191-540	.354	354-529	.669	393	723	1116	38.5	555	11	421	467	105	279	2131	73.5
	Opponents	29	5825		665-1684	.395	143-513	.279	356-559	.637	376	658	1034	35.7	537	-	320	523	98	205	1829	63.1

TEAM STATISTICS	UM	OPP
SCORING	2131	1829
Points per game	73.5	63.1
Scoring margin	+10.4	-
FIELD GOALS-ATT	793-1783	665-1684
Field goal pct	.445	.395
3 POINT FG-ATT	191-540	143-513
3-point FG pct	.354	.279
3-pt FG made per game	6.6	4.9
FREE THROWS-ATT	354-529	356-559
Free throw pct	.669	.637
F-Throws made per game	12.2	12.3
REBOUNDS	1116	1034
Rebounds per game	38.5	35.7
Rebounding margin	+2.8	-
ASSISTS	421	320
Assists per game	14.5	11.0
TURNOVERŠ	467	523
Turnovers per game	16.1	18.0
Turnover margin	+1.9	-
Assist/turnover ratio	0.9	0.6
STEALS	279	205
Steals per game	9.6	7.1
BLOCKS	105	98
Blocks per game	3.6	3.4
ATTENDANČE	20376	39010
Home games-Avg/Game	15-1358	12-2976
Neutral site-Avg/Game	-	2-1648
-		

Score by Periods	1st	2nd	3rd	4th	OT	Totals
Miami	517	530	523	551	10	2131
Opponents	450	398	484	492	5	1829

	Date	Opponent		Score	Att.
@	11/11/16	at #19/19 Kentucky	L	66-82	4471
@	11/13/16	vs Albany	W	77-53	150
	11/16/16	CHARLOTTE	W	80-46	582
	11/20/16	at St. John's	W	62-50	695
٨	11/25/16	GRAMBLING STATE	W	89-61	725
٨	11/27/16	TEXAS TECH	W	74-56	722
!	12/01/16	at #9/10 Ohio State	Wot	94-89	4165
	12/04/16	OLD DOMINION	W	66-56	537
	12/06/16	LOYOLA CHICAGO	W	81-43	4989
	12/16/16	at FIU	W	69-49	470
#	12/19/16	COPPIN STATE	W	75-35	601
#	12/20/16	MAINE	W	76-51	624
*	12/29/16	#7/7 FLORIDA STATE	L	66-81	1780
*	01/02/17	at Pittsburgh	W	82-50	904
*	01/05/17	at RV/#23 NC State	W	67-64	2574
*	01/08/17	#7/6 NOTRE DAME	L	55-67	1546
*	01/11/17	#15/16 VIRGINIA TECH	W	82-75	685
*	01/15/17	at #9/8 Louisville	L	59-63	10016
*	01/22/17	at RV/#24 Syracuse	L	48-81	1900
*	01/26/17	NORTH CAROLINA	W	100-88	1076
*	01/29/17	BOSTON COLLEGE	W	58-51	1868
*	02/02/17	at Wake Forest	W	79-56	419
*	02/06/17	at #5/5 Florida State	L	71-80	3571
*	02/09/17	VIRGINIA	W	63-52	1008
*	02/12/17	CLEMSON	W	81-57	2312
*	02/19/17	at #13/14 Duke	L	70-83	4153
*	02/23/17	at Virginia Tech	W	79-69	2377
*	02/26/17	GEORGIA TECH	W	75-70	1321
+	03/02/17	vs Georgia Tech	W	87-71	3145

^{* =} Conference game
@ = Kentucky Classic (Lexington, Ky.)
^ = Miami Thanksgiving Tournament (Coral Gables, Fla.)
! = ACC/Big Ten Challenge (Columbus, Ohio)
= Miami Holiday Tournament (Coral Gables, Fla.)
+ = ACC Tournament (Conway, S.C.)