#Ca	anesVB	ATHLETIC OFFICE (30	CS CON	UNIVERSITY OF MIAMI ATHLETIC COMMUNICATIONS FLORIDA • PHONE (732) 284-3244 • FAX (305) 284-2807 IMUNICATIONS DIRECTOR (VOLLEYBALL) • JIMMY GILL -3249 • CELL (786) 422-4029 • E-MAIL: jgill@miami.edu canesports.com • @CanesVB • @hurricanesports
	-	2 (Louisville Tourna	iment)	NCAA Appearances: 2002, 2009, 2010, 2011
SCHED	DULE/RESULTS			RV MIAMI HURRICANES (7-1, 1-0 ACC)
August Hurrican	<b>Overall:</b> 7-1 <i>ne Invitational - Coral</i>	ACC: 1-0		Head Coach: Nicole Lantagne Welch (Maryland, 1994) Career Record: 225-115 (12th season), Record at UM: Same, Record vs. UNLV: 0-0, Record vs. MTSU: 3-0, Record vs. UofL: 0-1
Fri. 24	WOFFORD	Coral Gables, Fla.	W, 3-0	MATCH 9 LOUISVILLE, KY. (KFC YUM! CENTER)
Fri. 24	MISSISSIPPI	Coral Gables, Fla.	w, 3-2	
Sat. 25	RUTGERS	Coral Gables, Fla.	W, 3-0	NR UNLV REBELS (6-3, 0-0 MW)
Sat. 25	SAMFORD	Coral Gables, Fla.	W, 3-1	Head Coach: Cindy Fredrick (Augustana, 1974) Career Record: 447-371 (26th season), Record at UNLV: 20-20 (Second sea-
<i>Redbird</i> Fri. 31	Classic - Normal, Ill. vs. Oregon State	Normal, Ill.	W, 3-1	son), Record vs. UM: 1-0
Septem	-		vv, J⁻⊥	MATCH 10 LOUISVILLE, KY. (KFC YUM! CENTER)
Sat. 1	at Illinois State	Normal, III.	L, 3-1	
Sat. 1	vs. Presbyterian	Normal, Ill.	W, 3-0	NR MIDDLE TENN BLUE RAIDERS (3-9, 0-0 SB)
Fri. 7	6 FLORIDA STATE*	Coral Gables, Fla.	W, 3-1	Head Coach: Matt Peck (Arkansas Tech, 1983)
	e Tournament - Louis		5 n m	Career Record: 479-321 (18th season), Record at MTSU: 167-74 (Ninth season), Record vs. UM: 0-3
Fri. 14 Sat. 15	vs. UNLV vs. Middle Tenn.	Louisville, Ky. Louisville, Ky.	5 p.m. 1 p.m.	
Sat. 15	at 12 Louisville	Louisville, Ky.	7 p.m.	MATCH 11 LOUISVILLE, KY. (KFC YUM! CENTER)
Fri. 21	at Virginia*	Charlottesville, Va.	7 p.m.	12 LOUISVILLE CARDINALS (8-1, 0-0 BE)
Sun. 23	at Virginia Tech*	Blacksburg, Va.	1 p.m.	Head Coach: Anne Kordes (Louisville, 1998)
Fri. 28	DUKE*	Coral Gables, Fla.	7 p.m.	Career Record: 178-85 (Ninth season), Record at UofL: 32-10 (Second season), Record vs. UM: 0-0
Sun. 30	WAKE FOREST*	Coral Gables, Fla.	1 p.m.	
October Fri. 5	NC STATE*	Coral Gables, Fla.	7 p.m.	QUICK HITS
Sun. 7	NORTH CAROLINA*		1 p.m.	
Fri.12	at Maryland*	College Park, Md.	7 p.m.	• Miami will play its final non-conference matches of the regular season this
Sun. 14		Chestnut Hill, Mass.	Noon	weekend at the Louisville Tournament inside the KFC Yum! Center
Fri. 19	at Clemson*	Clemson, S.C.	7 p.m.	<ul> <li>The facility will host the NCAA Championship from Dec. 13-15</li> <li>The Canes are coming off arguably the best regular win in program history</li> </ul>
Sun. 21	at Georgia Tech*	Atlanta, Ga.	1 p.m.	over No. 6 Florida State, the highest ranked team it has ever defeated
Fri. 26		Coral Gables, Fla.	6 p.m.	• The match set a new attendance record (1,129) at the Knight Sports Complex
Novemb	VIRGINIA*	Coral Gables, Fla.	1 p.m.	and was televised nationally on ESPNU
Fri. 2	at North Carolina*	Chapel Hill, N.C.	7 p.m.	• Junior Alex Johnson was named the ACC Player of the Week after posting 16
Sun. 4	at NC State*	Raleigh, N.C.	1 p.m.	kills and 16 digs in the 3-1 win - she was also honored nationally as a Top Per-
Fri. 9	at Wake Forest*	Winston-Salem, N.C.6:		<ul><li>former by the Collegiate Volleyball Update</li><li>Junior Taylor Hollins has seven double-doubles in eight matches this season</li></ul>
Sat. 10	at Duke*	Durham, N.C.	7 p.m.	and is second in the ACC with 3.80 kills/set (114 total)
Fri. 16	BOSTON COLLEGE*		7 p.m.	<ul> <li>Senior setter Nrithya Sundararaman is second in the ACC with 11.00 assists/</li> </ul>
Sun. 18	MARYLAND*	Coral Gables, Fla.	1 p.m.	set this season
Fri. 23 Decemb	at Florida State*	Tallahassee, Fla.	1 p.m.	The Hurricanes have won their last 12 neutral site contests
TBD	NCAA Tournament		TBD	No. 12 Louisville will be the second ranked opponent this season
				Miami has never faced an opponent from Nevada     The Concernent for the Dadkind Classic in the indept terms and the opponent for the second sec
All Time	s Eastern			• The Canes won two of three at the Redbird Classic in their last tournament, as Taylor Hollins (43 kills, 37 digs) and Ryan Shaffer (65 digs) were named to the
	<b>APS</b> indicates home n	natches		all-tournament team
* - ACC Match				<ul> <li>Miami started the season winning all four matches at the Hurricane Invita-</li> </ul>
Rankings according to AVCA/CBS poll at time of match			atch	tional and has won 10 straight at home and 21 of the last 22 at the Knight SC
RALIKING	s according to AVCA/	сво рон at time of ma		• Alex Johnson, a native of Tallahassee, won MVP at the Hurricane Invitational
				after racking up 48 kills on a .421 hitting percentage; Taylor Hollins and Alexis
				Mourning were named all-tournament
				<ul> <li>Miami was predicted to finish fifth by the ACC coaches in a preseason poll</li> <li>Johnson and Sims were selected Preseason All-ACC</li> </ul>
				<ul> <li>The recruiting class was ranked No. 27 in the nation according to PrepVolley-</li> </ul>
				ball.com

## **AVCA DIVISION I COACHES POLL**

	(Sept. 1	0)		
<u>#</u>	<u>School</u>	<u>Points</u>	<u>Record</u>	<u>Last</u>
1	Nebraska (58)	1498	8-0	1
2	UCLA (1)	1418	6-1	3
3	Southern California (1)	1382	9-0	5
4	Penn State	1238	7-1	2
5	Washington	1222	8-0	7
6	Texas	1198	6-2	4
7	Stanford	1137	6-2	8
8	Hawai'i	1041	7-2	9
9	Oregon	988	7-0	13
10	Minnesota	964	6-1	14
11	Florida State	889	6-1	6
12	Louisville	710	8-1	24
13	Florida	642	6-2	15
14	Purdue	612	6-2	11
15	BYU	584	9-0	21
16	San Diego	577	5-2	17
17	Tennessee	539	7-2	16
18	Pepperdine	527	6-2	12
19	Kansas State	510	9-0	22
20	Dayton	451	7-2	10
21	Ohio State	305	8-1	NR
22	Michigan	165	10-1	23
23	Illinois	146	3-4	20
24	Kentucky	132	6-4	19
25	Iowa State	111	5-4	18

# NUMERICAL ROSTER

#	Name	Pos.	Ht.	Yr.	Hometown/HS/College
1	Alex Johnson	RS	6-0	JR	Tallahassee, Fla./Leon
3	Taylor Hollins	ОН	5-9	JR	Long Beach, Calif./Lakewood
4	Alexis Mourning	MB	6-1	SO	Arlington, Texas/Martin
5	Eryn Croft	ОН	5-8	R-FR	Gainesville, Fla./Gainesville
6	Julia Giampaolo	DS	5-8	JR	Torrington, Conn./Torrington
7	Mariel Schofield	DS	5-6	JR	Monrovia, Md./Urbana
8	Awele Nwaeze	MB	6-1	FR	Raleigh, N.C./Millbrook
9	Kelsie Groot	OH	6-1	FR	Irvine, Calif./Northwood
10	Ryan Shaffer	L	5-7	JR	San Jose, Calif./Archbishop Mitty
<u>11</u>	Blair Fuentez	S/H	6-0	SO	Ridgewood, N.J./Ridgewood
14	Misty Ma'a	ОН	6-1	FR	Kaneohe, Hawaii/Kamehameha
15	Caitilin Donahoe	S	6-0	FR	Pompano Beach, Fla./Cardinal Gibbons
16	Emani Sims	MB	5-11	R-SO	Glenview, Ill./Glenbrook South
21	Savanah Leaf	ОН	6-0	SO	San Anselmo, Calif./Marin Academy/San Jose St.
23	Nrithya Sundararaman	S	A5-10	SR	Naperville, Ill./Naperville

Head Coach – Nicole Lantagne Welch (Maryland, 1994), 12th Season Asst. Coach – Kolby O'Donnell (Lees-McRae, 2006), First Season Asst. Coach – Lee Nelson (UC Santa Barbara, 1991), First Season Volunteer Asst. - Joe Cameron (Pittsburgh, 2009), First Season

PRONUNCIATION GUIDE...

#6 Gi-amp-paul-o
#8 A-way-le Na-waz-ee
#10 Shaff-er
#11 Fu-went-ez
#14 Ma-ah Hometown: Con-o-hey
#23 Nith-e-uh Sun-da-ra-ra-man

<u>UNLV</u>

Record: 6-3, 0-0 Conference: Mountain West Head Coach: Cindy Fredrick Series vs. UM: 0-0 Last Time vs. UM: N/A First Time vs. UM: N/A

- UM and UNLV have never met on the volleyball court and UM has never faced a team from Nevada
- Madeline Westman leads the Rebels with 84 kills
- Most recently, the team won all three matches to win the UNLV Classic
- Since 2001, Miami has only played two current members of the Mountain West (New Mexico, 2002; San Diego State, 2003)
- Team is comprised of eight returners and six newcomers

## **SCOUTING THE FIELD**

MIDDLE TENNESSEE Record: 3-9, 0-0 Conference: Sun Belt Head Coach: Matt Peck Series vs. UM: Miami leads, 3-0 Last Time vs. UM: Miami won, 3-1 Sept. 5, 2010 at Murfreesboro, Tenn. First Time vs. UM: Miami won, 3-0 Sept. 21, 2001 at Coral Gables, Fla.

- Chelsea Ross leads the Blue Raiders with 177 kills and 103 digs this season
- The Blue Raiders have dropped their last six
- The team has victories over UAB, Harvard and Towson
- The Canes traveled to MT in 2010 and won the Blue Raider Bash
- The team is comprised of nine freshmen and six upperclassmen
- MT played in the NCAA Tournament last season

## <u>LOUISVILLE</u>

Record: 8-1, 0-0 Conference: BIG EAST Head Coach: Anne Kordes Series vs. UM: Louisville leads, 1-0 Last Time vs. UM: Louisville won, 3-1 Sept. 17, 2005 at Coral Gables, Fla.

First Time vs. UM: Same

- This will be the third non-conference tournament UofL has hosted this season
- The Cardinals have played seven of nine matches at home so far (6-1)
- The reigning BIG EAST Player of the Year, Lola Arslanbekova, is seventh in the nation with 4.79 kills/set (158 overall)
- UofL most recently defeated Purdue and Illinois at the BIG EAST/Big Ten Challenge
- Louisville advanced to the second round of the NCAA Tournament last season



NICOLE LANTAGNE WELCH 12TH SEASON 225-115 OVERALL 94-69 ACC ALMA MATER: MARYLAND '94

Nicole Lantagne Welch is in her 12th season as head coach of the University of Miami volleyball program. Under her guidance since 2001, the team has posted winning records in nine of the last 11 seasons, including ending the 2010 campaign ranked No. 26 in the RPI polls and No. 28 in the Pablo rankings.

Last season Lantagne Welch guided the Hurricanes to a 26-5 overall record and a 16-4 league mark to finish second in the Atlantic Coast Conference. The Canes spent several weeks in the AVCA Top 25. UM qualified for the NCAA Tournament for the third-straight year, defeating Northern Illinois to advance to the Second Round of the Ames [lowa] Regional. At the end of the campaign, numerous players earned recognition, including Lane Carico becoming the first Hurricane to win ACC Player of the Year. The senior also earned AVCA All-America honors to cap one of the best careers in Miami history.

This past summer, Lantagne Welch traveled to Ohio to work with the A2 program as part of development for Team USA. In addition, two players associated with the program - Ciara Michel and Savanah Leaf - both competed in the Olympic Games for Team GB.

In 2010, Lantagne Welch helped guide the Canes to their second 20-win season in the last three years, and the second consecutive year in which UMiami advanced to the NCAA Tournament. Miami ended the season with a 23-9 overall mark (13-7 Atlantic Coast Conference) and finished third in the conference regular season standings. Along the way, the Hurricanes defeated NCAA Tournament participants Florida State, Middle Tennessee State, Georgia Southern, Wichita State and North Carolina. At the end of the year, Lantagne Welch saw her first-ever AVCA All-American honored in the form of Carico, collecting third team accolades following a record-breaking year. Carico became the first player in school history with 1,000 kills and 1,000 digs in a career, as well as leading the ACC in double-doubles - and later being the only player in the league to amass at least 400 kills and 400 digs on the campaign. Carico and teammate Katie Gallagher each claimed AVCA All-East Region Team honors, while freshman libero Ryan Shaffer set a new school record for digs by a freshman (539 / 4.53 per set). As for Carico, she would also earn her third consecutive All-ACC Team nod and All-East Region honor.

In 2009, Lantagne Welch helped the Hurricanes to their second NCAA Tournament appearance, competing in the Gainesville [Fla.] Regional. UM earned an at-large bid to the NCAA Tournament after holding the 33rd toughest schedule in the nation according to the end-of-year RPI rankings. Earlier in the season, Lantagne Welch guided the Hurricanes to the Hampton Inn & Suites Northern Colorado Classic championship. She would add to her growing list of All-Atlantic Coast Conference student-athletes, as well as All-America honorable mention performers, seeing senior libero Cassie Loessberg and sophomore outside hitter Lane Carico named to both lists. Carico and Loessberg each collected AVCA All-America Honboth were tabbed to the AVCA All-East Region Team. During the 2008 campaign, Lantagne Welch led the Hurricanes to a tie for third place in the Atlantic Coast Conference (ACC) standings, and the team's best regular season record since 2002. During the year, Lantagne Welch

orable Mention selections, while

collected her 150th career victory when the `Canes defeated NC State, 3-0, on November 21, 2008. It was just two seasons ago that she posted her 100th career victory in the 2006 season-opener for UM with a 3-2 win over Alabama. The 2008 season was special for UM as the team posted a record of 26-6 overall (14-6 ACC), finishing just one match shy of tying for an ACC Championship. Not to be overlooked was Lantagne Welch leading the 'Canes to three in-season tournament titles, including a tournament title at NCAA Tournament participant University of San Francisco as part of the Asics/Coca-Cola Invitational in San Francisco, Calif. For those achievements and more. Lantagne Welch was tabbed ACC Coach of the Year, as well as American Volleyball Coaches Association (AVCA) East Region Coach of the Year. It was her first ACC coaching honor, while being the second AVCA Regional honor, collecting the award in 2002 during Miami's historic run to the Round of 16 in the NCAA Tournament.

Under her guidance, Lantagne Welch would later see freshman Lane Carico named ACC Freshman of the Year, as well as AVCA East Region Freshman of the Year. Carico would go on to be named to the All-ACC Second Team, as well as teammates Angelica Ellis and Genny Mayhew. Carico would represent the firstever ACC Freshman of the Year coached by Lantagne Welch, while Ellis and Mayhew would become the seventh and eighth players in school history to be named to the All-ACC Volleyball Team. Overall, her career at UM is highlighted in part by four seasons with at least 20 wins (2003-04, '08, `10) and a trip to the "Sweet 16" in the Hurricanes' first-ever appearance at the NCAA Tournament in 2002. In her 10 years at the helm in Coral Gables, Lantagne Welch has averaged 19.2 wins per seasons with a career record of 192-109.

#### PIONEERING THE FIRST SEASON

On Feb. 28, 2000, then University of Miami Athletic Director Paul Dee proclaimed the return of women's volleyball as the Hurricanes newest fully funded varsity sport at UM. On Sept. 12, 2000, Dee took the next major step in the evolution of the program by announcing the hiring of Lantagne Welch as head coach of the Hurricanes.

#### A WINNING HISTORY

A native of Encinitas, Calif., Lantagne Welch grew up in a family where volleyball had been a major part of their livelihood. Her parents, Joe and JoAnn, owned and operated a highly regarded volleyball scouting service that evaluated high school players, covering the regions of California, Nevada and Arizona. Lantagne Welch's sister, Jenelle Duvall, was an All-American at the University of Pittsburgh and served as an assistant coach at Northern Arizona and Northern Illinois. She also served as head coach at Metro State College of Denver.

Lantagne Welch played at the University of Maryland from 1990-1993. In her role as a four-year starting setter, she guided the Terrapins to their first-ever Atlantic Coast Conference Championship (ACC) title and an automatic berth to the NCAA Tournament in 1990. As a top collegiate setter, Lantagne Welch garnered First Team All-Atlantic Coast Conference honors in 1992 and '93, and earned Second Team All-ACC accolades in 1991. She would also be named AVCA National Player of the Week (Oct. 12, 1993) following an upset victory over Florida State.

Serving as a team captain through her final two seasons, Lantagne Welch finished her outstanding collegiate career as Maryland's all-time assists, digs and matches played leader. Throughout her career in College Park, Lantagne Welch accumulated various academic honors including ACC Honor Roll and district academic All-America as a senior. She graduated in 1994 with a Bachelor of Science degree in Business Marketing. For her accomplishments as a studentathlete, Lantagne Welch was named to the Atlantic Coast Conference 50th Anniversary Volleyball Team along with five other Terrapins from teams of the 1990s.

Lantagne Welch began her coaching career in 1994 as an assistant coach on the Maryland staff before becoming a graduate assistant coach at Ohio University in 1995. At Ohio, she developed training sessions for setters and assisted in the scouting of opponents and in the development of game plans. Lantagne Welch arrived at Miami after serving as an assistant coach at Texas A&M. During her three seasons there, the Aggies finished ranked in the top 20 and qualified for the NCAA Tournament each season (1997-99). In 1999, Texas A&M advanced to the elite eight of the NCAA Tournament, compiling a 28-6 record and a No. 9 final ranking. Under Lantagne Welch's training, Aggie setter Jenna Moscovic was named the 1999 Big 12 Conference Freshman of the Year and named to the All-American Freshman Team by Volleyball Magazine. As a sophomore, Moscovic was selected to the 2000 All-Big 12 Team and All-District 5 Team. Lantagne Welch also played a major role in bringing the Aggies back-to-back Top 10 recruiting classes. The 1999 class was ranked in the Top 10 by Student Sports Magazine and the 1998 class was ranked sixth by Volleyball Magazine.

In 2002, she married Wesley Paul Welch of Denver City, Texas, in her hometown of Encinitas, Calif. On Dec. 7, 2004, the couple celebrated the birth of their daughter, Riley Jaye and on April 8, 2007, son Ayden Fletcher was born. Lantagne Welch and her family reside in Miami.

<b>RESUME</b> 1994 1995 1997-99 2000-	Asst. Coach Graduate Ass Asst. Coach Head Coach	t. Coach C Tr	Maryland Ohio Texas A&M Miami (FL)	
RECORD				
Year	<u>School</u>	<u>Record</u>	<u>Overall</u>	
2001	Miami	17-7	17-7	
2002	Miami	27-6	44-13	
2003	Miami	22-9	66-22	
2004	Miami	17-9	83-31	
2005	Miami	16-14	99-45	
2006	Miami	12-19	111-64	
2007	Miami	14-17	125-81	
2008	Miami	26-6	151-87	
2009	Miami	18-13	169-100	
2010	Miami	23-9	192-109	
2011	Miami	26-5	218-114	
2012	Miami	7-1	225-115	

## ACC STANDINGS

School	ACC	Overall
Miami	1-0	7-1
Boston College	1-0	6-4
Duke	0-0	8-1
NC State	0-0	8-1
North Carolina	0-0	8-1
Clemson	0-0	8-2
Georgia Tech	0-0	7-2
Virginia Tech	AC 0-0 (2)	6-3
Virginia	0-0	4-5
Wake Forest	0-0	3-5
Florida State	R 0-1	6-1
Maryland	0-1	5-4

# QUICK FACTS

University	
Location	Coral Gables, Fla./33146
Enrollment	
Founded	
Nickname	Hurricanes
Colors Orange (PMS 1665), G	reen (PMS 3435), White
President	Donna E. Shalala
Athletics Director	Shawn Eichorst
Conference	Atlantic Coast
Ticket Office Phone 1-80	0-GO-CANES (462-2637)

### Coaching Staff

Head Coach	Nicole Lantagne Welch
Alma Mater	Maryland, 1994
Record at UM	
Career Record	Same
Assistant Coach	Kolby O'Donnell (First Season)
Alma Mater	Lees-McRae, 2006
Assistant Coach	Lee Nelson (First Season)
Alma Mater	UC Santa Barbara, 1991

#### Теат

2011 Record	
ACC Record	16-4 (2nd)
Starters Returning/Lost	3 + libero/4
Lettterwinners Returning/Lost	
Newcomers	5

#### Athletic Communications

Director Volleyball Contact	
Office	,
Cell Phone	(786) 422-4029
E-Mail	jgill@miami.edu
Twitter	@jgill027
Mailing Address	5821 San Amaro Drive
	Coral Gables, FL 33146
Volleyball Website	QR Code below



# PROGRAM RECORDS

Kills	
1.	Lane Carico (2008-11)1,749
2.	Karla Johnson (2002-05) 1,484
3.	Valeria Tipiana (2001-04)1,411
4.	Francheska Savage (2002-06) 1,325
5.	Genny Mayhew (2006-09) 1,018
6.	Elizabeth Tyson (2001-04) 1,002
7.	Ciara Michel (2003-07)962
8.	Marcela Gamarra (2001-02) 845
9.	Ali Becker (2008-11)839
10.	Christine Williamson (2007-11) 808
Assi	sts

1.	Katie Gallagher (2007-11)5,173
2.	Jill Robinson (2003-06) 4,937
3.	Mallory Jones (2001-04) 2,025
4.	Nrithya Sundararaman (2009-present) 1,487
5.	Margie Young (2002-03)634
6.	Jamie Gross (2001-04) 554
7.	Bridget Bomhack (2005-08)
8.	Valeria Tipiana (2001-04)254
9.	Cassie Loessberg (2006-09) 217
10.	Alex Johnson (2010 - present) 203

### Digs

1.	Cassie Loessberg (2006-09)	
2.	Lane Carico (2008-11)	1,715
3.	Jamie Gross (2001-04)	
4.	Katie Gallagher (2007-11)	1,221
5.	Ryan Shaffer (2010-present)	1,169
6.	Jill Robinson (2003-06)	
7.	Valeria Tipiana (2001-04)	
8.	Ann Gallo (2003-06)	
9.	Elizabeth Tyson (2001-04)	808
10.	Genny Mayhew (2006-09)	

### Total Blocks

1.	Ciara Michel (2003-07)573
2.	Karla Johnson (2002-05)
3.	Francheska Savage (2002-06)
4.	Ali Becker (2008-11)
5.	Valeria Tipiana (2001-04)
6.	Jill Robinson (2003-06) 270
7.	Angelica Ellis (2005-08)264
8.	Robin Lewullis (2002-03)254
9.	Ashley Woods (2004-08)238
10.	Lici McGee (2006-10)234

MIAMI RECORD VS. CONFERI	ENCES
Atlantic Coast	1-0
BIG EAST	1-0
BIG South	1-0
Missouri Valley	0-1
Mountain West	0-0
PAC-12	1-0
Southeastern	1-0
Southern	2-0
Sun Belt	0-0

## **BY THE NUMBERS**

BY THE NUMBERS
At home5-0 Away0-1 Neutral2-0
In night matches5-1 In day matches2-0 At a tournament6-1
August
In the ACC
Against ranked opponents1-0Top 5 opponents0-0Top 10 opponents1-0Against unranked opponents6-1
Leading in kills7-0 Trailing in kills0-1 Tied in kills0-0
Leading in blocks
Leading in digs5-1 Trailing in digs2-0 Tied in digs0-0
Leading in attack percentage7-0 Trailing in attack percentage0-1
Leading in service aces5-0 Trailing in service aces2-1 Tied in service aces0-0
Hitting .400 or better       1-0         Hitting .350 to .399       2-0         Hitting .300 to .349       1-0         Hitting .250 to .299       0-0         Hitting .200 to .249       2-0         Hitting below .200       1-1
Opponents hit below .100
In three games
When winning game one4-1When winning game two6-0When winning game three6-0When winning game four4-0When winning game five1-0
When losing game one3-0When losing game two1-1When losing game three1-1When losing game four0-1When losing game five0-0

### MIAMI SEASON PREVIEW

The Hurricanes, who are receiving votes in the Preseason AVCA Division I Coaches Poll, return 10 letterwinners, including three starters and the libero, from a team that went 26-5 with a 16-4 mark in the Atlantic Coast Conference a season ago. Miami qualified for the NCAA Tournament for the third-straight season, defeating Northern Illinois to advance to the Second Round of the Ames Regional.

"Although many outsiders see that we have lost several starters from our team a year ago, we know that our current team is strong, has depth, and we have very capable players ready to step in and have a strong season. Every position is a battle right now and this team has a lot of depth, which will really help us."

The Canes were predicted to finish fifth in the ACC in a preseason vote of the league's head coaches.

The 2012 schedule is expected to be challenging once again with nine matches against teams that made last season's NCAA Tournament and 20 contests within the ACC. After hosting the Hurricane Invitational, UM will take part in two other weekend tournaments at Illinois State and Louisville.

"Tournaments are a great chance to showcase yourself nationally in comparison to other conferences," Lantagne Welch continued. "It becomes an important factor in earning bids into the NCAA Tournament. We need to take care of business and treat every match with the utmost importance."

The first home conference match will take place against Florida State in a contest that will be televised nationally on ESPNU. Overall, there will be nine home league matches and 11 on the road. Lantagne Welch commented on the how the competiveness of the ACC has risen in recent years.

"Over the last few years the ACC has really taken a step up," she remarked. "There are a lot of strong players in our conference. There are a lot of seniors on the Preseason All-ACC Team so you can tell there are a lot of returning impact players around the league. Many freshman classes were ranked, so there is a lot of great young talent around as well. Every match matters and you have to be on top of your game each match to win in the ACC."

UM had two players earn nods on the Preseason All-ACC team, with junior Alex Johnson and sophomore Emani Sims selected. Johnson, who has started every match of her career, led all returning players with 390 kills a season ago while also recording 108 assists and 340 digs. Sims emerged in her rookie season with 105 blocks in the middle, finishing with the ninthbest hitting percentage in the ACC (.316).

Johnson, along with senior Nrithya Sundararaman and junior Taylor Hollins, have been named team captains for the season.

"All three are new to this role but they have been embracing it and we hope they will continue to develop and grow to help lead our team on and off the court," Lantagne Welch said.

In addition to the experienced returning talent on the roster, the program is excited to see the impact of the five newcomers on the team. The recruiting class was ranked No. 27 in the nation according to PrepVolleyball.com and features four freshmen and one transfer. The transfer, Savanah Leaf, joins UM after spending her summer competing for Great Britain at the Olympics in London.

"The newcomers are a very hard-working group and are very serious about volleyball," Lantagne Welch pointed out. "They all came in ready to go and are pushing for spots at all positions. We are excited about seeing what they can do this season and how they develop throughout the year."

In addition to the home FSU match, the Hurricanes were selected for six other broadcast matches by ACC rights-holders. UM was chosen more than any other program in the league.

### ACC PLAYER OF THE WEEK

<u>Aug.</u> 27 - Ashley Neff, Florida State (MB)

<u>Sept.</u> 4 - Chaniel Nelson, North Carolina (RS) 10 - Alex Johnson, Miami (RS)

#### ACC FRESHMAN OF THE WEEK

<u>Aug.</u> 27 - Emily Sklar, Duke (OH)

<u>Sept.</u> 4 - Emily Sklar, Duke (OH) 10 - Katty Workman, Boston College (OH)

### AVCA PLAYER OF THE WEEK

<u>Aug.</u> 28 - Saitaua Iosia, UMES (OH)

<u>Sept.</u> 5 - Kelsie Wills, Hofstra (OH) 11 - Megan Plourde, Colorado State (MB)

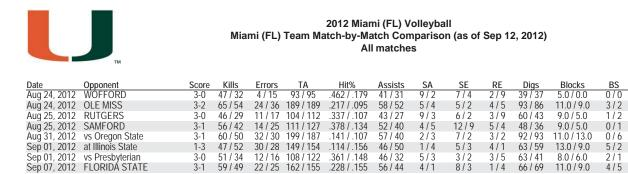
### **CVU.COM PLAYER OF THE WEEK**

<u>Aug.</u> 28 - Megan Bober, Creighton (S)

<u>Sept.</u> 4 - Kelsie Wills, Hofstra (OH) 11 - Kaitlynn Pelger, Kansas State (MB)

### **MATCH-BY-MATCH STARTING LINEUPS**

Date	Opponent	W/L	Score	Setter	<b>Right Side</b>	Outside Hitter	Outside Hitter	Middle Blocker	Middle Blocker	Libero
<u>Aug 24</u>	Wofford	W	3-0	Sundararaman	Johnson	Hollins	Leaf	Mourning	Sims	Shaffer
<u>Aug 24</u>	Ole Miss	W	3-2	Sundararaman	Johnson	Hollins	Leaf	Mourning	Sims	Shaffer
Aug 25	Rutgers	W	3-0	Sundararaman	Johnson	Hollins	Leaf	Mourning	Sims	Shaffer
<u>Aug 25</u>	Samford	W	3-1	Sundararaman	Johnson	Hollins	Leaf	Mourning	Sims	Shaffer
<u>Aug 31</u>	Oregon State	W	3-1	Sundararaman	Johnson	Hollins	Leaf	Mourning	Sims	Shaffer
<u>Sep 1</u>	Illinois State	L	3-1	Sundararaman	Johnson	Hollins	Leaf	Mourning	Sims	Shaffer
<u>Sep 1</u>	Presbyterian	W	3-0	Sundararaman	Johnson	Hollins	Leaf	Mourning	Sims	Shaffer
Sep 7	Florida State	W	3-1	Sundararaman	Johnson	Hollins	Groot	Mourning	Sims	Shaffer
<u>Sep 14</u>	UNLV									
<u>Sep 15</u>	Middle Tenn. St.									
<u>Sep 15</u>	Louisville									
<u>Sep 23</u>	Virginia Tech									
<u>Sep 28</u>	Duke									
<u>Sep 30</u>	Wake Forest									
<u>Oct 5</u>	NC State									
<u>Oct 7</u>	North Carolina									
<u>Oct 12</u>	Maryland									
<u>Oct 14</u>	Boston College									
<u>Oct 19</u>	Clemson									
<u>Oct 21</u>	Georgia Tech									
<u>Oct 26</u>	Virginia Tech									
<u>Oct 28</u>	Virginia									
Nov 2	North Carolina									
Nov 4	NC State									
Nov 9	Wake Forest									
<u>Nov 10</u>	Duke									
<u>Nov 16</u>	Boston College									
<u>Nov 18</u>	Maryland									
<u>Nov 23</u>	Florida State									



56/44

4/1

59/49 22/25 162/155 .228/.155

BHE

0/0

2/1 1/0

1/0

1/2

1/0

0/0

3/1

BE

0/6

0/5

0/30/5

0/0

2/2 0/4

BA 10/0

16/14

16/6

18/8

22/14

16/14

12/10

14/8

4/5

1/4

66 / 69

11.0/9.0

8/3

Note: Match totals are displayed in the format TEAM/OPPONENT for each category

3-1



ALEX JOHNSON RS, 6-0, Jr. Tallahassee, Fla.



3

OH, 5-9, Jr. Long Beach, Calif.



4

ALEXIS MOURNING S, 5-9, So. Arlington, Texas



ERYN CROFT OH, 5-8, RFr. Gainesville, Fla.



JULIA GIAMPAOLO DS, 5-7, Jr. Torrington, Conn.



BLAIR FUENTEZ S/H, 6-0, So. Ridgewood, N.J.



SHAFFER DS, 5-7, Jr. San Jose, Calif.



10




5

GROOT



23 NRITHYA SUNDARARAMAN S/H, 5-10, Sr. Naperville, Ill.



EMANI MB, 5-11, RSo. Glenview, Ill.



9



16



AWELE

NWAEZE

MB, 6-1, Fr.

Raleigh, N.C.

CAITILIN DONAHOE S, 6-0, Fr. Pompano Beach, Fla.



8

MARIEL

SCHOFIELD

DS, 5-5, Jr.

Monrovia, Md.

7

14

15 MISTY MA'A OH, 6-1, Fr.



NICOLE LANTAGNE WELCH Head Coach 12th Season



KOLBY O'DONNELL Asst. Coach **First Season** 



LEE NELSON Asst. Coach **First Season** 



JOE CAMERON Volunteer Asst. **First Season** 



San Anselmo, Calif.

21 SIMS



#### #1 Alex Johnson • Right Side • 6-0 • Junior • Tallahassee, Fla. • Leon

	2012 Match Highs	Career Match Highs
sists:	5, Rutgers (8/25)	9, vs. two opponents
empts:	39, vs. Oregon State (8/31)	43, at Pepperdine (9/3/11)
s:	16, v. two opponents	21, at Pepperdine (9/3/11)
ting:	.550, Rutgers (8/25)	.625, FAU (8/31/10)
gs:	17, vs. Oregon State (8/31)	23, Virginia (9/26/10)
es:	5, Rutgers (8/25)	Same
ocks:	4, vs. Presbyterian (9/1)	6, at NC State (10/7/11)

- Named ACC Player of the Week (Sept. 10) and a Collegiate Volleyball Update Top Performer (Sept. 11) after totaling 16 kills and 16 digs in win over No. 6 FSU
- Named Hurricane Invitational MVP after totaling 48 kills in tournament
- Four double-doubles this season
- Leads team with 13 service aces
- Second on team with 95 kills (3.17 k/s)
- Has started every match of her career
- Preseason All-ACC selection
- Accounting major

### #3 Taylor Hollins • Outside Hitter • 5-9 • Junior • Long Beach, Calif. • Lakewood

		2012 Match Highs	Career Match Highs
	Assists:	2, vs. two opponents	5, Boston College (11/19/10)
	Attempts:	62, Ole Miss (8/24)	Same
	Kills:	20, Oregon State (8/31)	Same
and the second s	Hitting:	.414, Wofford (8/24)	Same
	Digs:	19, Samford (8/25)	19, vs. two opponents
	Aces:	1, vs. three opponents	3, vs. two opponents
	Blocks:	5, Ole Miss (8/24)	Same

- Second in the ACC with 3.80 kills/set
- Named to Redbird Classic All-Tournament Team after notching 43 kills and 37 digs in three matches
- Notched a career-best 20 kills against Oregon State
- Has posted seven double-doubles in eight matches this season
- Named to Hurricane Invitational All-Tournament Team
- Moved to outside hitter after primarily playing in the back row as an underclassman
- Has started all eight matches
- Public Relations major, Sociology minor



### #4 Alexis Mourning • Middle Blocker • 6-1 • Sophomore • Arlington, Texas • Martin

	2012 Match Highs	Career Match Highs
Assists:	1, vs. Presbyterian (9/1)	1, vs. two opponents
Attempts:	31, Ole Miss (8/24)	Same
Kills:	14, Florida State (9/07)	Same
Hitting:	.722, Wofford (8/25)	Same
Digs:	4, Ole Miss (8/24)	Same
Aces:	N/A	N/A
Blocks:	7, vs. two opponents	Same

- Named to Hurricane Invitational All-Tournament Team
- Leads team with 35.0 total blocks (1.21 b/s)
- Notched a career-high 14 kills against #6 Florida State
- Has started all eight matches

### #5 Eryn Croft • Outside Hitter • 5-8 • Redshirt Freshman • Gainesville, Fla. • Gainesville

	· · · · · ·	2012 Match Highs	Career Match Highs
T	Assists:	N/A	N/A
100	Attempts:	N/A	N/A
	Kills:	N/A	N/A
1-1	Hitting:	N/A	N/A
	Digs:	N/A	N/A
	Aces:	N/A	N/A
AN DESCRIPTION OF AN	Blocks:	N/A	N/A

• Spent her summer in Vietnam teaching English and volleyball



- Saw action in the opener against Wofford, recording one assist
- Recorded two digs against Presbyterian
- Athletic training major

#7 Mariel Scl	hofield • Defensive Specialist • 5-5 • Junior • Monrovia, Md. • I		
	2012 Match Highs	Career Match Highs	
Assists:	N/A	1, at NC State (10/3/10)	
Attempts:	N/A	1, vs. four opponents	
Kills:	N/A	N/A	
Hitting:	N/A	N/A	
Digs:	3, Rutgers (8/25)	5, at Maryland (10/23/10)	
Aces:	1, vs. four opponents	1, vs. nine opponents	
Blocks:	N/A	N/A	

- Has seen action in all seven matches off the bench, playing 22 sets
- Exercise Physiology/Pre-Physical Therapy major

### #8 Awele Nwaeze • Middle Blocker • 6-1 • Freshman • Raleigh, N.C. • Millbrook

#0 Awele IN	"O Awele Hwacze - Hindale Dioeker - O I - Heshinan - Kaleign, H.e Hinda			
	2012 Match Highs	Career Match Highs		
Assists:	1, at Illinois State (9/1)	Same		
Attempts:	9, at Illinois State (9/1)	Same		
Kills:	4, at Illinois State (9/1)	Same		
Hitting:	N/A	N/A		
Digs:	N/A	N/A		
Aces:	N/A	N/A		
Blocks:	6, at Illinois State (9/1)	Same		

- Has appeared in four matches off the bench
- Picked up four kills against Illinois State
- Marketing major

and a second second	2012 Match Highs	Career Match Highs
Assists:	1, vs. Oregon State (8/31)	Same
Attempts:	29, Florida State (9/7)	Same
Kills:	6, vs. two opponents	Same
Hitting:	.286, Wofford (8/24)	Same
Digs:	7, Florida State (9/7)	Same
Aces:	2, Florida State (9/7)	Same
Blocks:	1, Wofford	Same

- Collected 10 kills in two matches at the Hurricane Invitational
- Picked up four kills and six digs in win over Oregon State
- Made first career start against #6 Florida State
- Picked up six kills and seven digs, both career highs, in win over Florida State
- Physical Therapy major



### #10 Ryan Shaffer • Defensive Specialist • 5-7 • Junior • San Jose, Calif. • Archbishop Mitty

	2012 Match Highs	Career Match Highs
Assists:	4, Florida State (9/7)	4, vs. two opponents
Attempts:	2, vs. two opponents	3, vs. two opponents
Cills:	1, vs. Oregon State (8/31)	1, vs. five opponents
litting:	N/A	N/A
Digs:	28, vs. Oregon State (8/31)	32, vs. two opponents
Aces:	2, Wofford (8/24)	6, Florida A&M (9/8/11)
Blocks:	N/A	N/A

- Has started all eight matches at libero
- Fifth-most digs in program history (1,169)
- Named to Redbird Classic all-tournament team after posting 65 digs in three matches
- Leads team with 146 digs (4.87 d/s) this season her 4.87 digs/set places her second overall in the ACC
- Racked up a season-high 28 digs against Oregon State
- Sports Administation major

### #11 Blair Fuentez • Setter/Hitter • 6-0 • Sophomore • Ridgewood, N.J. • Ridgewood

			<b>.</b>
A Real Property lies		2012 Match Highs	Career Match Highs
	Assists:	4, Samford (8/25)	Same
	Attempts:	N/A	4, at NC State (10/7/11)
65	Kills:	N/A	1, vs. two opponents
New A	Hitting:	N/A	N/A
	Digs:	1, vs. two opponents	Same
	Aces:	1, at Rutgers (8/25)	1, vs. two opponents
	Blocks:	N/A	N/A

- Has seen action in seven matches
- Picked up four assists off the bench as a setter against Samford
- Sister, Bridget, played collegiate volleyball at Alabama (2004-07)
- Business major

	2012 Match Highs	Career Match Highs
Assists:	N/A	N/A
Attempts:	N/A	N/A
Kills:	N/A	N/A
Hitting:	N/A	N/A
Digs:	N/A	N/A
Aces:	N/A	N/A
Blocks:	N/A	N/A

• 2010 Gatorade State Player of the Year in Hawai'i

• Helped lead high school team to three state championships and a runner-up finish

• Communications major

	2012 Match Highs	Career Match Highs
Assists:	4, at Ilinois State (9/1)	Same
Attempts:	1, at Illinois State (9/1)	Same
Kills:	N/A	N/A
Hitting:	N/A	N/A
Digs:	2, Ole Miss (8/24)	Same
Aces:	N/A	N/A
Blocks:	N/A	N/A

• Saw action in two matches at the Redbird Classic

Granddaughter of Miami Dolphins legendary quarterback Earl Morrall

### #16 Emani Sims • Middle Blocker • 5-11 • Redshirt Sophomore • Glenview, Ill. • Glenbrook South

	2012 Match Highs	Career Match Highs
Assists:	N/A	1, vs. four oppponents
Attempts:	32, Florida State (9/7)	32, vs. two opponents
Kills:	13, Florida State (9/7)	14, Florida State (11/26/11
Hitting:	.636, Samford (8/25)	Same
Digs:	3, Florida State (9/7)	3, vs. two opponents
Aces:	N/A	N/A
Blocks:	6, Florida State (9/7)	9, vs. two opponents

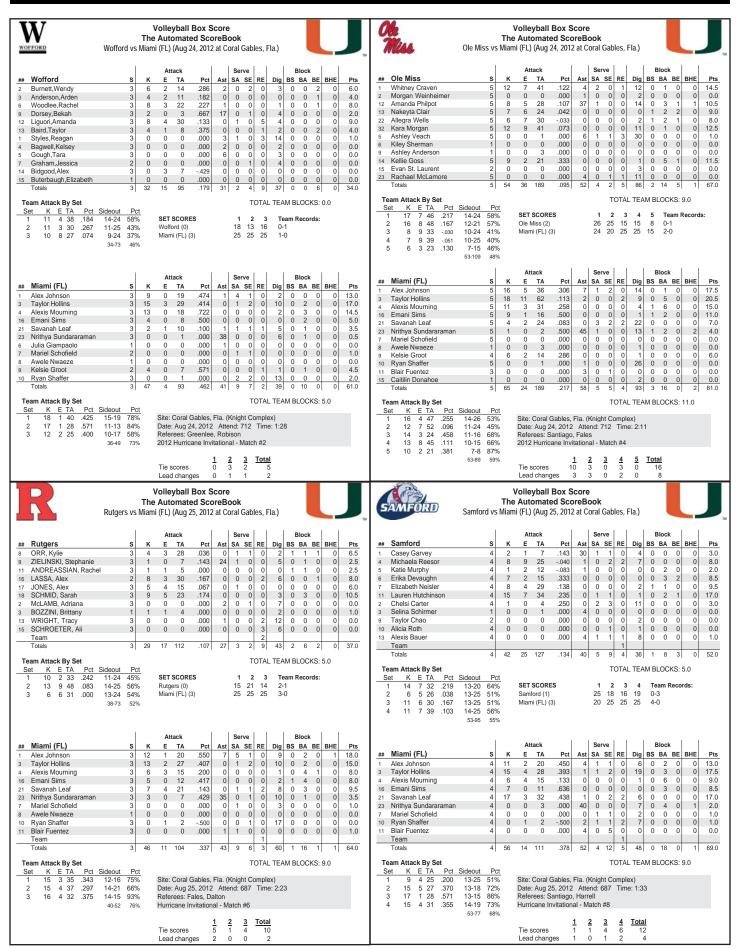
- Preseason All-ACC selection
- Season-high six total blocks against Florida State
- Has started all eight matches
- Returned home to play in Redbird Classic last weekend
- Led team with 105 blocks last season
- Played volleyball, basketball and track & field in high school
- Advertising major

#21 Savanah Leaf • Outside Hitter • 6-0	• Sophomore	San Anselmo, Calif.	• Marin Academy • San Jose State
---	-------------	---------------------	----------------------------------

- 2012 Match Highs Career Match Highs Assists: 1, vs. two opponents 3 (SJSU), vs. three opponents Attempts: 32, Samford (8/25) 57 (SJSU), at Pacific (9/15/11) Kills: 17, Samford (8/25) 21 (SJSU), vs. two opponents Hitting: .438, Samford (8/25) Same Digs: 22, Ole Miss (8/24) Same Aces: 3, Ole Miss (8/24) Same Blocks: 3, Rutgers (8/25) 7 (SJSU), vs. UC Riverside (9/17/11)
- Played in the Olympics for Team Great Britain over the summer
- Transferred from San Jose State, with 14 matches having at least 10 kills last season
- Has started in seven of eight matches this season
- Recorded 17 kills to help UM defeat Samford

	2012 Match Highs	Career Match Highs
Assists:	50, vs. two opponents	63, vs. UT-Arlington (8/27/10)
Attempts:	7, vs. two opponents	14, vs. North Dakota State (9/5/0
Kills:	3, vs. Rutgers (8/25)	8, vs. two opponents
Hitting:	N/A	.538, vs. Eastern Michigan (9/4/0
Aces:	1, vs. two opponents	3, vs. UT-Arlington (8/27/10)
Blocks:	4, vs. two opponents	6, at Wake Forest (10/8/09)

- Fourth all-time in assists in program history
- Second in the ACC with 11.00 assists/set
- Has started all eight matches at setter
- Notched 50 assists against Oregon State and Florida State
- Neuroscience major



Volleyball Box Score 2012 Miami (FL) Volleyball Oregon State vs Miami (FL) (Aug 31, 2012 at Normal, III.)	Volleyball Box Score 2012 Miami (FL) Volleyball Miami (FL) vs Illinois State (Sep 01, 2012 at Normal, III.)
##         Oregon State         Stack         Attack         Serve         Block         Block           3         Saxton, Camille         4         17         10         64         .109         0         1         0         1         4         4         2         2           19         Massey, Martie         4         0         0         0.00         0         1         1         4         2         2         1.25         0         0         1         1         4         2         2         1.25         0         0         1         1         1         4         2         2         1.25         0         0         0         1         1         1         1         2         2         2         1.0         1         1         1         1         2         2         2         1.0         1         1         1         0<	##         Miami (FL)         S         K         E         TA         Pct         Ast         SA         SE         PL         Dig         BS         BA         BE         PHE           1         Alex Johnson         4         12         2         32         .312         6         0         2         2         12         1         2         0         14.0           3         Taylor Hollins         4         11         6         39         .128         1         0         1         1         0         0         6.0
Total TEAM BLOCKS: 13.0           Set         K         E TA         Pct         Sideout         Pct         TOTAL TEAM BLOCKS: 13.0           1         1         6         46         174         13-24         54%         SET SCORES         1         2         3         4         Team Records:           2         14         8         47         .128         15-26         57%         Oregon State (1)         23         24         25         23         2-2           3         14         6         48         .167         12-19         63%         Miami (FL) (3)         25         26         19         25         5-0           4         8         10         46         .043         13-25         51%         53-94         56%	Total TEAM BLOCKS: 13.0           Set         K         TA         Pct.         TOTAL TEAM BLOCKS: 13.0           1         17         2 35         429         12-18         66%         SET SCORES         1         2         3         4         Team Records:           2         14         9 45         .111         13-24         54%         Miami (FL) (1)         25         23         21         1         5-1           3         10         10         40         .000         13-25         51%         Illinois State (3)         17         25         25         3-2           4         6         9         29         .103         9-24         37%         47-91         51%
##         Miami (FL)         S         K         E         TA         Pet         Ast         Serve         Biock         Biock           1         Alex Johnson         4         11         5         33         .154         1 <th>##         Illinois State         K         E         TA         Pct         Ast         SA         SE         PE         Dig         BS         BA         BE         PHE         Pts           1         Burris, Sierra         4         0         0         0         0.000         2         1         1         0         4         0         0         0         0.000         2         1         1         0         4         0         0         0         1.0           2         Hranka, LeighAnn         4         9         2         19         .368         0         2         0         4         1         4         0         14.0         13.5           15         Rosch, Ashley         4         8         8         35         .000         1         0         1         0         1.3.5           16         McGlaughin, Shannon         4         7         3         .121         1         0         1         0         0         2.3.5         6         Hlafka, Brooklyn         4         15         5         .31         .323         0         0         0         0         0         0         0</th>	##         Illinois State         K         E         TA         Pct         Ast         SA         SE         PE         Dig         BS         BA         BE         PHE         Pts           1         Burris, Sierra         4         0         0         0         0.000         2         1         1         0         4         0         0         0         0.000         2         1         1         0         4         0         0         0         1.0           2         Hranka, LeighAnn         4         9         2         19         .368         0         2         0         4         1         4         0         14.0         13.5           15         Rosch, Ashley         4         8         8         35         .000         1         0         1         0         1.3.5           16         McGlaughin, Shannon         4         7         3         .121         1         0         1         0         0         2.3.5         6         Hlafka, Brooklyn         4         15         5         .31         .323         0         0         0         0         0         0         0
TOTAL TEAM BLOCKS: 11.0           Set         K         E TA         Pct         Sideout         Pct           1         15         8         46         152         14-24         58%           2         18         6         53         226         15-24         62%         Date: Aug 31, 2012         Attend: 212         Time: 1:10           3         13         9         9.082         12-25         47%         Referees: Mike Gibbs, Nancy Nester           4         14         9         51         .098         13-23         56%         Tie scores         1         2         3         4         1         54-96         56%         Lead changes         3         2         14	Set         K         E         TA         Pct         Sideout         Pct           1         13         8         39         .128         11-24         45%         Site: Normal, Ill. (Redbird Arena)           2         14         6         47         .170         14-24         58%         Date: Sep 01, 2012         Attend: 427         Time: 1:49           3         13         10         44         .068         13-23         56%         Referees: Nancy Nester, Mike Gibbs           4         12         4         24         .333         10-12         83%           4         12         4         24         .333         10-12         83%           4         12         4         24         .333         10-12         83%           4         12         4         24         .333         10-12         83%           4         12         4         24         .333         10-12         3           1         1         1         0         23         Lead changes         0         7         3         0         10
Volleyball Box Score 2012 Miami (FL) Volleyball Presbyterian vs Miami (FL) (Sep 01, 2012 at Normal, IL)	Volleyball Box Score 2012 Miami (FL) Volleyball #6 Florida State vs Miami (FL) (Sep 07, 2012 at Coral Gables, Fla.)
##         Presbyterian         K         E         TA         Pet         Ast         Serve         Block         Block         Pets           2         HALL, Rachel         3         6         1         18         278         0         0         0         0         2         0         0         7         MABREY, Presley         3         6         3         28         .107         1         2         1         3         11         0         3         0	##         Florida State         K         E         TA         Pct         Ass         SA         SE         PL         Block         Pts           7         Fatma Yildirim         4         8         9         37         -027         3         0         1         3         0         0         0         0         8.0           12         Marija Milosavijevic         4         8         9         37         -027         3         0         1         3         0         0         0         0         8.0           12         Marija Milosavijevic         4         8         3         28         179         0         0         1         0         3         0         2         1         0         9.0           14         Ashley Neff         4         2         0         3         667         16         0         0         0         0         2         1         0         5.0           20         Duygu Duzceler         4         12         5         29         2.41         0         0         0         0         0         0         0         0         0         0         0
##         Miami (FL)         S         K         E         TA         Pct         Ast         SA         SE         RE         Dig         BS         BA         BE         BHE         Pts           1         Alex Johnson         3         8         2         21         .286         1         1         0         2         10         0         4         0         0         11.0           3         Taylor Hollins         3         12         4         31         .258         1         0         0         1         1         0         0         0         12.0           4         Alexis Mourning         3         13         3         18         .556         1         0         0         1         1         0         1         1         0.3         10.5           21         Savanah Leaf         3         9         2         19         .368         2         4         0         1         1         2         0         0         15.0           21         Savanah Leaf         3         9         2         19         .368         2         4         0         0         1         <	4         10         11         46         -022         11-25         43% 51-92         55%           ##         Miami (FL)         S         K         E         TA         Pct         Ast         SA         SE         RE         Dig         BS         BA         BE         Ptts           1         Alex Johnson         4         16         3         38         .342         2         0         3         0         16         1         2         0         18.0           3         Taylor Hollins         4         10         4         32         .188         0         0         1         10         1         0         10.5           4         Alexis Mourning         4         14         5         23         .391         0         0         1         0         0         17.0           9         Kelsis Groot         4         6         3         29         .103         0         2         0         0         0         8.0           16         Emani Sims         4         13         4         32         .281         0         0         0         0         3         1
7         Mariel Schöfeld         3         0         0         0         0         1         0         1         0         0         1         0         0         1         0         0         1         0         0         1         0         0         1         0         0         1         0         0         1         0         0         1         0         0         1         0         0         1         0	23         Nrithya Sundararaman         4         0         3         7         -429         50         1         0         12         0         4         0         3.0           7         Mariel Schofield         4         0         0         0.00         0         1         1         0         0         0         0         0         1.0           10         Ryan Shaffer         4         0         0         1         00         0         0         0         0         0.00           11         Blair Fuentez         2         0         0         0.000         0



## 2012 Miami (FL) Volleyball Miami (FL) Combined Team Statistics (as of Sep 07, 2012) All matches



RECORD:	OVERALL	HOME	AWAY	NEUTRAL
ALL GAMES	7-1	5-0	0-1	2-0
CONFERENCE	1-0	1-0	0-0	0-0
NON-CONFERENCE	6-1	4-0	0-1	2-0

				1	Attack			S	et		Serve			D	ig ,		В	locking				
##	Player	sp	k	k/s	e	ta	pct	а	a/s	sa	se	sa/s	re	dig	dig/s	bs	ba	total	blk/s	be	bhe	points
16	Emani Sims	30	60	2.00	13	138	.341	0	0.00	0	0	0.00	0	8	0.27	3	26	29	0.97	1	0	76.0
1	Alex Johnson	30	95	3.17	20	225	.333	29	0.97	13	11	0.43	5	86	2.87	2	16	18	0.60	0	2	118.0
4	Alexis Mourning	29	75	2.59	26	153	.320	1	0.03	0	1	0.00	0	12	0.41	4	31	35	1.21	2	0	94.5
3	Taylor Hollins	30	114	3.80	38	303	.251	7	0.23	3	9	0.10	5	95	3.17	1	14	15	0.50	0	0	125.0
21	Savanah Leaf	26	56	2.15	28	168	.167	4	0.15	9	6	0.35	8	71	2.73	2	11	13	0.50	0	1	72.5
9	Kelsie Groot	13	20	1.54	10	74	.135	1	0.08	3	3	0.23	3	15	1.15	0	1	1	0.08	0	0	23.5
8	Awele Nwaeze	6	4	0.67	3	12	.083	1	0.17	0	0	0.00	0	1	0.17	1	5	6	1.00	0	0	7.5
6	Julia Giampaolo	2	0	0.00	0	0	.000	1	0.50	0	0	0.00	0	2	1.00	0	0	0	0.00	0	0	0.0
11	Blair Fuentez	20	0	0.00	0	0	.000	10	0.50	1	9	0.05	0	2	0.10	0	0	0	0.00	0	1	1.0
7	Mariel Schofield	26	0	0.00	0	0	.000	0	0.00	4	5	0.15	0	8	0.31	0	0	0	0.00	0	0	4.0
23	Nrithya Sundararaman	30	6	0.20	8	32	062	330	11.00	2	1	0.07	0	76	2.53	2	20	22	0.73	0	4	20.0
10	Ryan Shaffer	30	1	0.03	2	9	111	8	0.27	4	8	0.13	2	146	4.87	0	0	0	0.00	0	0	5.0
15	Caitilin Donahoe	4	0	0.00	1	1	-1.000	7	1.75	0	0	0.00	0	2	0.50	0	0	0	0.00	0	1	0.0
	TEAM	-	-	-	-	-	-	-	-	-	-	-	2	-	-	-	-	-	-	-	-	-
	MIAMI (FL)	30	431	14.37	149	1115	.253	399	13.30	39	53	1.30	25	524	17.47	15	124	77.0	2.57	3	9	547.0
	Opponents	30	342	11.40	192	1141	.131	316	10.53	25	27	0.83	39	464	15.47	19	74	56.0	1.87	27	4	423.0

Team Statistics	UM	OPP	Date	Opponent		Score	Score by set	Att.
ATTACK			Aug 24	WOFFORD	W	3-0	25-18,25-13,25-16	712
Kills	431	342	Aug 24	OLE MISS	W	3-2	24-26,20-25,25-15,25-15,15-8	712
Errors	149	192	Aug 25	RUTGERS	W	3-0	25-15,25-21,25-14	687
Total Attacks	1115	1141	Aug 25	SAMFORD	W	3-1	20-25,25-18,25-16,25-19	687
Attack Pct	.253	.131	Aug 31	vs Oregon State	W	3-1	25-23,26-24,19-25,25-23	212
Kills/Set	14.4	11.4	Sep 01	at Illinois State	L	1-3	25-17,23-25,23-25,11-25	427
SET			Sep 01	vs Presbyterian	W	3-0	25-15,25-18,25-21	167
Assists	399	316	*Sep 07	#6 FLORIDA STATE	W	3-1	18-25,25-17,25-22,25-18	1129
Attomate	1110	1122						

Record in 3-set matches: 3-0 Record in 4-set matches: 3-1 Record in 5-set matches: 1-0

Attack Pct	.253	.131
Kills/Set	14.4	11.4
SET		
Assists	399	316
Attempts	1118	1133
Assist Pct	.357	.279
Assists/Set	13.3	10.5
SERVE		
Aces	39	25
Errors	53	27
Attempts	692	593
Serve Pct	.923	.954
Aces/Set	1.3	0.8
SERVE RECEPTIONS		
Errors	25	39
Errors/Set	0.8	1.3
Attempts	566	639
Reception Pct	.956	.939
DEFENSE		
Digs	524	464
Digs/Set	17.5	15.5
BLOCKING		
Block Solo	15	19
Block Assist	124	74
Total Blocks	77.0	56.0
Blocks/Set	2.6	1.9
Block Errors	3	27
Ball handling errors	9	4
ATTENDANCE		
Total	3927	427
Dates/Avg Per Date	5/785	1/427
Neutral site #/Avg	2/190	
Current win streak	2	-
Home win streak	5	-





	Date	Opponent		Score	Score-by-set	Overall	Conf	Time	Att.
	Aug 24	WOFFORD	W	3-0	25-18,25-13,25-16	1-0	0-0	1:28	712
	Aug 24	OLE MISS	W	3-2	24-26,20-25,25-15,25-15,15-8	2-0	0-0	2:11	712
	Aug 25	RUTGERS	W	3-0	25-15,25-21,25-14	3-0	0-0	2:23	687
	Aug 25	SAMFORD	W	3-1	20-25,25-18,25-16,25-19	4-0	0-0	1:33	687
	Aug 31	vs Oregon State	W	3-1	25-23,26-24,19-25,25-23	5-0	0-0	1:10	212
	Sep 01	at Illinois State	L	1-3	25-17,23-25,23-25,11-25	5-1	0-0	1:49	427
	Sep 01	vs Presbyterian	W	3-0	25-15,25-18,25-21	6-1	0-0	1:23	167
*	Sep 07	#6 FLORIDA STATE	W	3-1	18-25,25-17,25-22,25-18	7-1	1-0	2:06	1129

Team Record	W-L-T	Attend	Dates	Total	Avg.
Overall:	7-1	Total:	8	4733	592
Conference:	1-0	Home:	5	3927	785
Home:	5-0	Away:	1	427	427
Away:	0-1	Neutral:	2	379	190
Neutral:	2-0				
3 sets:	3-0				
4 sets:	3-1				
5 sets:	1-0				





### **INDIVIDUAL MATCH HIGHS**

ATTACK PERCENT (K-E-TA) minimum 12 kills		
.722 (13- 0-18)	Alexis Mourning vs Wolford (Aug 24, 2012)	
.556 (13- 3-18)	Alexis Mourning vs Presbyterian (Sep 01, 2012 in Normal, IL)	
.550 (12- 1-20)	Alex Johnson vs Rutgers (Aug 25, 2012)	
.438 (17- 3-32)	Savanah Leaf vs Samford (Aug 25, 2012)	
.414 (15- 3-29)	Taylor Hollins vs Wofford (Aug 24, 2012)	
.407 (13- 2-27)	Taylor Hollins vs Rutgers (Aug 25, 2012)	
.393 (15- 4-28)	Taylor Hollins vs Samford (Aug 25, 2012)	
.391 (14- 5-23)	Alexis Mourning vs Florida State (Sep 07, 2012)	
.342 (16- 3-38)	Alex Johnson vs Florida State (Sep 07, 2012)	
.312 (12- 2-32)	Alex Johnson at Illinois State (Sep 01, 2012)	
20 (20- 4-55) 4s	<u>KILLS (K-E-TA)</u> Taylor Hollins vs Oregon State (Aug 31, 2012 in Normal, III.)	
18 (18-11-62) 5s	Taylor Hollins vs Olegon State (Aug 31, 2012 in Normal, in.)	
17 (17- 3-32) 4s	Savanah Leaf vs Samford (Aug 25, 2012)	
16 (16- 5-36) 5s	Alex Johnson vs Ole Miss (Aug 24, 2012)	
16 (16- 3-38) 4s	Alex Johnson vs Florida State (Sep 07, 2012)	
15 (15- 3-29) 3s	Taylor Hollins vs Wofford (Aug 24, 2012)	
15 (15- 4-28) 4s	Taylor Hollins vs Samford (Aug 25, 2012)	
14 (14- 5-23) 4s	Alexis Mourning vs Florida State (Sep 07, 2012)	
13 (13- 2-27) 3s	Taylor Hollins vs Rutgers (Aug 25, 2012)	
13 (13- 3-18) 3s	Alexis Mourning vs Presbyterian (Sep 01, 2012 in Normal, IL)	
AE (4E 0.00)	KILLS 3-SETS (K-E-TA)	
15 (15- 3-29)	Taylor Hollins vs Wofford (Aug 24, 2012)	
13 (13- 0-18) 13 (13- 3-18)	Alexis Mourning vs Wofford (Aug 24, 2012)	
13 (13- 2-27)	Alexis Mourning vs Presbyterian (Sep 01, 2012 in Normal, IL) Taylor Hollins vs Rutgers (Aug 25, 2012)	
12 (12- 4-31)	Taylor Hollins vs Rugers (Aug 23, 2012) Taylor Hollins vs Presbyterian (Sep 01, 2012 in Normal, IL)	
( ,		
20 (20- 4-55)	<u>KILLS 4-SETS (K-E-TA)</u> Taylor Hollins vs Oregon State (Aug 31, 2012 in Normal, III.)	
17 (17- 3-32)	Savanah Leaf vs Samford (Aug 25, 2012)	
16 (16- 3-38)	Alex Johnson vs Florida State (Sep 07, 2012)	
15 (15- 4-28)	Taylor Hollins vs Samford (Aug 25, 2012)	
14 (14- 5-23)	Alexis Mourning vs Florida State (Sep 07, 2012)	
	KILLS 5-SETS (K-E-TA)	
18 (18-11-62)	Taylor Hollins vs Ole Miss (Aug 24, 2012)	
16 (16- 5-36)	Alex Johnson vs Ole Miss (Aug 24, 2012)	
11 (11- 3-31)	Alexis Mourning vs Ole Miss (Aug 24, 2012)	
9 ( 9- 1-16)	Emani Sims vs Ole Miss (Aug 24, 2012)	
6 ( 6- 2-14)	Kelsie Groot vs Ole Miss (Aug 24, 2012)	
	TOTAL ATTEMPTS (K-E-TA)	
62 (18-11-62) 5s	Taylor Hollins vs Ole Miss (Aug 24, 2012)	
55 (20- 4-55) 4s	Taylor Hollins vs Oregon State (Aug 31, 2012 in Normal, III.)	
39 (11- 5-39) 4s 39 (11- 6-39) 4s	Alex Johnson vs Oregon State (Aug 31, 2012 in Normal, III.) Taylor Hollins at Illinois State (Sep 01, 2012)	
38 (16- 3-38) 4s	Alex Johnson vs Florida State (Sep 07, 2012)	
36 (16- 5-36) 5s	Alex Johnson vs Ole Miss (Aug 24, 2012)	
34 (10- 9-34) 4s	Savanah Leaf at Illinois State (Sep 01, 2012)	
32 (13- 4-32) 4s	Emani Sims vs Florida State (Sep 07, 2012)	
32 (12- 2-32) 4s	Alex Johnson at Illinois State (Sep 01, 2012)	
32 (10- 4-32) 4s	Taylor Hollins vs Florida State (Sep 07, 2012)	
	<u>TOTAL ATTEMPTS 3-SETS (K-E-TA)</u>	
31 (12- 4-31)	Taylor Hollins vs Presbyterian (Sep 01, 2012 in Normal, IL)	
29 (15- 3-29)	Taylor Hollins vs Wofford (Aug 24, 2012)	
27 (13- 2-27)	Taylor Hollins vs Rutgers (Aug 25, 2012)	
21 ( 7- 4-21) 21 ( 8- 2-21)	Savanah Leaf vs Rutgers (Aug 25, 2012) Alex Johnson vs Presbyterian (Sep 01, 2012 in Normal, IL)	
21 (0 2 21)		
	TOTAL ATTEMPTS 4-SETS (K-E-TA)	
55 (20- 4-55) 39 (11- 5-39)	Taylor Hollins vs Oregon State (Aug 31, 2012 in Normal, III.) Alex Johnson vs Oregon State (Aug 31, 2012 in Normal, III.)	
39 (11- 5-39)	Taylor Hollins at Illinois State (Sep 01, 2012)	
38 (16- 3-38)	Alex Johnson vs Florida State (Sep 07, 2012)	
34 (10- 9-34)	Savanah Leaf at Illinois State (Sep 01, 2012)	
	TOTAL ATTEMPTS 5-SETS (K-E-TA)	
62 (18-11-62)	Taylor Hollins vs Ole Miss (Aug 24, 2012)	
36 (16- 5-36)	Alex Johnson vs Ole Miss (Aug 24, 2012)	
31 (11- 3-31)	Alexis Mourning vs Ole Miss (Aug 24, 2012)	
24 (4-2-24)	Savanah Leaf vs Ole Miss (Aug 24, 2012)	
16 ( 0- 1-16)	Emani Sime ve Ole Mise (Aug 24, 2012)	

16 (9-1-16) Emani Sims vs Ole Miss (Aug 24, 2012)





## POINTS

20.5 (18- 0- 2.5) 5s	Taylor Hollins vs Ole Miss (Aug 24, 2012)
20.0 (20- 0- 0.0) 4s	Taylor Hollins vs Oregon State (Aug 31, 2012 in Normal, III.)
18.0 (16- 0- 2.0) 4s	Alex Johnson vs Florida State (Sep 07, 2012)
18.0 (12- 5- 1.0) 3s	Alex Johnson vs Rutgers (Aug 25, 2012)
17.5 (16- 1- 0.5) 5s	Alex Johnson vs Ole Miss (Aug 24, 2012)
	POINTS 3-SETS
18.0 (12- 5- 1.0)	Alex Johnson vs Rutgers (Aug 25, 2012)
17.0 (15- 1- 1.0)	Taylor Hollins vs Wofford (Aug 24, 2012)
15.0 ( 9- 4- 2.0)	Savanah Leaf vs Presbyterian (Sep 01, 2012 in Normal, IL)
15.0 (13- 1- 1.0)	Taylor Hollins vs Rutgers (Aug 25, 2012)
14.5 (13- 0- 1.5)	Alexis Mourning vs Wofford (Aug 24, 2012)
	POINTS 4-SETS
20.0 (20- 0- 0.0)	Taylor Hollins vs Oregon State (Aug 31, 2012 in Normal, III.)
18.0 (16- 0- 2.0)	Alex Johnson vs Florida State (Sep 07, 2012)
17.5 (15- 1- 1.5)	Taylor Hollins vs Samford (Aug 25, 2012)
17.0 (14- 0- 3.0)	Alexis Mourning vs Florida State (Sep 07, 2012)
17.0 (17- 0- 0.0)	Savanah Leaf vs Samford (Aug 25, 2012)
	POINTS 5-SETS
20.5 (18- 0- 2.5)	Taylor Hollins vs Ole Miss (Aug 24, 2012)
· · · · · ·	
17.5 (16- 1- 0.5)	Alex Johnson vs Ole Miss (Aug 24, 2012)
15.0 (11- 0- 4.0)	Alexis Mourning vs Ole Miss (Aug 24, 2012)
11.0 ( 9- 0- 2.0)	Emani Sims vs Ole Miss (Aug 24, 2012)
7.0 ( 4- 3- 0.0)	Savanah Leaf vs Ole Miss (Aug 24, 2012)





#### **ASSISTS**

- 50 (4s) Nrithya Sundararaman vs Oregon State (Aug 31, 2012 in Normal, III.)
- 50 (4s) Nrithya Sundararaman vs Florida State (Sep 07, 2012)
- 45 (5s) Nrithya Sundararaman vs Ole Miss (Aug 24, 2012)
- 40 (4s) Nrithya Sundararaman vs Samford (Aug 25, 2012)
- Nrithya Sundararaman vs Presbyterian (Sep 01, 2012 in Normal, IL) 39 (3s)

### ASSISTS 3-SETS

- Nrithya Sundararaman vs Presbyterian (Sep 01, 2012 in Normal, IL) 39
- Nrithya Sundararaman vs Wofford (Aug 24, 2012) 38
- 35 Nrithya Sundararaman vs Rutgers (Aug 25, 2012)
- Alex Johnson vs Rutgers (Aug 25, 2012) 7
- Blair Fuentez vs Presbyterian (Sep 01, 2012 in Normal, IL) 2

#### ASSISTS 4-SETS

- Nrithya Sundararaman vs Oregon State (Aug 31, 2012 in Normal, III.) 50
- Nrithya Sundararaman vs Florida State (Sep 07, 2012) 50
- 40 Nrithya Sundararaman vs Samford (Aug 25, 2012)
- Nrithya Sundararaman at Illinois State (Sep 01, 2012) 33
- 6 Alex Johnson at Illinois State (Sep 01, 2012)

#### ASSISTS 5-SETS

- Nrithya Sundararaman vs Ole Miss (Aug 24, 2012) 45
- Alex Johnson vs Ole Miss (Aug 24, 2012) 7
- Blair Fuentez vs Ole Miss (Aug 24, 2012) 3
- 2 Taylor Hollins vs Ole Miss (Aug 24, 2012)
- 1 Ryan Shaffer vs Ole Miss (Aug 24, 2012)

#### DIGS

- Ryan Shaffer vs Oregon State (Aug 31, 2012 in Normal, III.) 28 (4s)
- 26 (5s) Ryan Shaffer vs Ole Miss (Aug 24, 2012)
- Savanah Leaf vs Ole Miss (Aug 24, 2012) 22 (5s)
- 19 (4s) Taylor Hollins vs Samford (Aug 25, 2012)
- Ryan Shaffer at Illinois State (Sep 01, 2012) 19 (4s)

#### DIGS 3-SETS

- Ryan Shaffer vs Presbyterian (Sep 01, 2012 in Normal, IL) 18
- 17 Ryan Shaffer vs Rutgers (Aug 25, 2012)
- Ryan Shaffer vs Wofford (Aug 24, 2012) 13
- Savanah Leaf vs Presbyterian (Sep 01, 2012 in Normal, IL) 11
- Taylor Hollins vs Presbyterian (Sep 01, 2012 in Normal, IL) 11

### DIGS 4-SETS

- Ryan Shaffer vs Oregon State (Aug 31, 2012 in Normal, III.) 28
- 19 Taylor Hollins vs Samford (Aug 25, 2012)
- 19 Ryan Shaffer at Illinois State (Sep 01, 2012)
- Ryan Shaffer vs Florida State (Sep 07, 2012) 18
- 17 Alex Johnson vs Oregon State (Aug 31, 2012 in Normal, III.)

#### DIGS 5-SETS

- 26 Ryan Shaffer vs Ole Miss (Aug 24, 2012)
- 22 Savanah Leaf vs Ole Miss (Aug 24, 2012)
- 14 Alex Johnson vs Ole Miss (Aug 24, 2012)
- 13 Nrithya Sundararaman vs Ole Miss (Aug 24, 2012)
- Taylor Hollins vs Ole Miss (Aug 24, 2012) 9

#### ACES

- 5 Alex Johnson vs Rutgers (Aug 25, 2012) 4
  - Alex Johnson vs Wofford (Aug 24, 2012)
- 4 Savanah Leaf vs Presbyterian (Sep 01, 2012 in Normal, IL)
- Savanah Leaf vs Ole Miss (Aug 24, 2012) 3
- 2 Kelsie Groot vs Florida State (Sep 07, 2012)

### **BLOCKS (BS-BA)**

- Alexis Mourning vs Ole Miss (Aug 24, 2012)
- 7 (0-7) Alexis Mourning vs Oregon State (Aug 31, 2012 in Normal, III.)
- 6 (1-5) Awele Nwaeze at Illinois State (Sep 01, 2012)
- 6 (1-5) Emani Sims vs Florida State (Sep 07, 2012)
- 6 (0-6) Alexis Mourning vs Samford (Aug 25, 2012)
- 5 (1-4) Emani Sims vs Rutgers (Aug 25, 2012)

7 (1-6)

- Emani Sims vs Presbyterian (Sep 01, 2012 in Normal, IL) 5 (0-5)
- 5 (0-5) Taylor Hollins vs Ole Miss (Aug 24, 2012)
- 4 (2-2) Alexis Mourning vs Florida State (Sep 07, 2012)
- 4 (0-4) Nrithya Sundararaman vs Oregon State (Aug 31, 2012 in Normal, III.)





### **TEAM MATCH HIGHS**

### ATTACK PERCENT (K-E-TA)

400 (47 4 00)	ALLACK PERCENT (K-E-TA)
.462 (47- 4- 93)	vs Wofford (Aug 24, 2012)
.378 (56-14-111)	vs Samford (Aug 25, 2012)
.361 (51-12-108)	vs Presbyterian (Sep 01, 2012 in Normal, IL)
.337 (46-11-104)	vs Rutgers (Aug 25, 2012)
.228 (59-22-162)	vs Florida State (Sep 07, 2012)
.217 (65-24-189)	vs Ole Miss (Aug 24, 2012)
.141 (60-32-199)	vs Oregon State (Aug 31, 2012 in Normal, III.)
.114 (47-30-149)	at Illinois State (Sep 01, 2012)
CE (CE 24 180) Ec	KILLS (K-E-TA)
65 (65-24-189) 5s	vs Ole Miss (Aug 24, 2012)
60 (60-32-199) 4s	vs Oregon State (Aug 31, 2012 in Normal, III.)
59 (59-22-162) 4s	vs Florida State (Sep 07, 2012)
56 (56-14-111) 4s	vs Samford (Aug 25, 2012)
51 (51-12-108) 3s	vs Presbyterian (Sep 01, 2012 in Normal, IL)
47 (47-30-149) 4s	at Illinois State (Sep 01, 2012)
47 (47- 4- 93) 3s	vs Wofford (Aug 24, 2012)
46 (46-11-104) 3s	vs Rutgers (Aug 25, 2012)
	KILLS 3-SETS (K-E-TA)
51 (51-12-108)	vs Presbyterian (Sep 01, 2012 in Normal, IL)
47 (47- 4- 93)	vs Wofford (Aug 24, 2012)
46 (46-11-104)	vs Rutgers (Aug 25, 2012)
40 (40 11 104)	
	<u>KILLS 4-SETS (K-E-TA)</u>
60 (60-32-199)	vs Oregon State (Aug 31, 2012 in Normal, III.)
59 (59-22-162)	vs Florida State (Sep 07, 2012)
56 (56-14-111)	vs Samford (Aug 25, 2012)
47 (47-30-149)	at Illinois State (Sep 01, 2012)
CE (CE 04 190)	KILLS 5-SETS (K-E-TA)
65 (65-24-189)	vs Ole Miss (Aug 24, 2012)
	TOTAL ATTEMPTS (K-E-TA)
199 (60-32-199) 4s	vs Oregon State (Aug 31, 2012 in Normal, III.)
189 (65-24-189) 5s	vs Ole Miss (Aug 24, 2012)
162 (59-22-162) 4s	vs Florida State (Sep 07, 2012)
149 (47-30-149) 4s	at Illinois State (Sep 01, 2012)
111 (56-14-111) 4s	vs Samford (Aug 25, 2012)
108 (51-12-108) 3s	vs Presbyterian (Sep 01, 2012 in Normal, IL)
104 (46-11-104) 3s	vs Rutgers (Aug 25, 2012)
93 (47- 4- 93) 3s	vs Wofford (Aug 24, 2012)
	TOTAL ATTEMPTS 3-SETS (K-E-TA)
108 (51-12-108)	vs Presbyterian (Sep 01, 2012 in Normal, IL)
104 (46-11-104)	vs Rutgers (Aug 25, 2012)
93 (47- 4- 93)	vs Wofford (Aug 24, 2012)
	TOTAL ATTEMPTS 4-SETS (K-E-TA)
199 (60-32-199)	vs Oregon State (Aug 31, 2012 in Normal, III.)
162 (59-22-162)	vs Florida State (Sep 07, 2012)
149 (47-30-149)	at Illinois State (Sep 01, 2012)
111 (56-14-111)	vs Samford (Aug 25, 2012)
	TOTAL ATTEMPTS 5-SETS (K-E-TA)
189 (65-24-189)	vs Ole Miss (Aug 24, 2012)





## <u>ASSISTS</u>

58 (5s)	vs Ole Miss (Aug 24, 2012)
57 (4s)	vs Oregon State (Aug 31, 2012 in Normal, III.)
56 (4s)	vs Florida State (Sep 07, 2012)
52 (4s)	vs Samford (Aug 25, 2012)
46 (4s)	at Illinois State (Sep 01, 2012)
10	ASSISTS 3-SETS
46	vs Presbyterian (Sep 01, 2012 in Normal, IL)
43	vs Rutgers (Aug 25, 2012)
41	vs Wofford (Aug 24, 2012)
	ASSISTS 4-SETS
57	vs Oregon State (Aug 31, 2012 in Normal, III.)
56	vs Florida State (Sep 07, 2012)
52	vs Samford (Aug 25, 2012)
46	at Illinois State (Sep 01, 2012)
	ASSISTS 5-SETS
58	vs Ole Miss (Aug 24, 2012)
	DIGS
93 (5s)	vs Ole Miss (Aug 24, 2012)
92 (4s)	vs Oregon State (Aug 31, 2012 in Normal, III.)
66 (4s)	vs Florida State (Sep 07, 2012)
63 (4s)	at Illinois State (Sep 01, 2012)
63 (3s)	vs Presbyterian (Sep 01, 2012 in Normal, IL)
00 (03)	
	DIGS 3-SETS
63	vs Presbyterian (Sep 01, 2012 in Normal, IL)
60	vs Rutgers (Aug 25, 2012)
39	vs Wofford (Aug 24, 2012)
92	DIGS 4-SETS vs Oregon State (Aug 31, 2012 in Normal, III.)
66	
63	vs Florida State (Sep 07, 2012)
48	at Illinois State (Sep 01, 2012)
40	vs Samford (Aug 25, 2012)
	DIGS 5-SETS
93	vs Ole Miss (Aug 24, 2012)
	ACES
9	vs Wofford (Aug 24, 2012)
9	
	vs Rutgers (Aug 25, 2012)
5 5	vs Presbyterian (Sep 01, 2012 in Normal, IL)
	vs Ole Miss (Aug 24, 2012)
4	vs Samford (Aug 25, 2012)
	BLOCKS
13.0	at Illinois State (Sep 01, 2012)
11.0	vs Oregon State (Aug 31, 2012 in Normal, III.)
11.0	vs Ole Miss (Aug 24, 2012)
11.0	vs Florida State (Sep 07, 2012)
9.0	vs Rutgers (Aug 25, 2012)
9.0	vs Samford (Aug 25, 2012)
8.0	vs Presbyterian (Sep 01, 2012 in Normal, IL)

 8.0
 vs Presbyterian (Sep 01, 2012 in Normal, IL)

 5.0
 vs Wofford (Aug 24, 2012)