

2015 MIAMI BASEBALL GAME NOTES

Miami Athletic Communications • 5821 San Amaro Drive • Coral Gables, FL 33146 HurricaneSports.com • Facebook: Facebook.com/TheUBaseball • Twitter: @CanesBaseball • Instagram: @TheUBaseball

Home to Four National Championships (1982, 1985, 1999, 2001) and 42 Consecutive NCAA Postseason Appearances

SERIES INFORMATION

Dates: Friday, February 13 - Sunday, February 15 Game Times: 7 p.m. | 2 p.m. (G1) | 7 p.m. (G2) | 1 p.m. Site: Coral Gables, Fla. / Alex Rodriguez Park (4,999)

TV: Canes All-Access (HurricaneSports.com) (all games) (\$)

Flagship Radio: 560 WQAM | WQAM.com (Saturday G2 only) • Talent: Curtis Stevenson

Student Radio: WVUM 90.5 FM | WVUM.org (all games) • Talent: AJ Ricketts, Jorge Salas Harry Kroll

Live Stats: HurricaneSports.com Twitter Updates: @CanesBaseball / @MiamiHurricanes Postgame Recap: HurricaneSports.com

Series History: Miami leads Rutgers, 52-12 Coral Gables: Miami leads, 52-12 First Meeting: March 18, 1967 - Miami won, 3-2 Last Meeting: February 17, 2013 - Miami won, 7-0 Streak: Miami, seven wins

#9 MIAM	0-0, 0-0 ACC
2014:	44-19, 24-6 ACC (first place, Coastal)
Last Game:	June 2, 2014
	0-4 loss, Texas Tech (NCAA Regionals)
Head Coach:	Jim Morris (Elon, 1973)
DI Career:	1,435-631-4 (34th season)
at UM:	931-364-3 (22nd season)
vs RU:	33-9-0
Friday:	R-JR LHP Andrew Suarez (0-0, 0.00 ERA)
Saturday (G1): 🕔	JR LHP Thomas Woodrey (0-0, 0.00 ERA)
Saturday (G2): 🕔	JR RHP Enrique Sosa (0-0, 0.00 ERA)
Sunday:	SO LHP Danny Garcia (O·O, O.OO ERA)
RUTGERS	0-0, 0-0 B1G
2014:	30-25, 14-9 AAC
Last Game:	May 24, 2014
	3-9 loss, Louisville (AAC Tournament)

Head Coach:	Joe Litterio (Rutgers, 1994)
Career:	30-25 (second season)
at RU:	30-25 (second season)
Twitter:	@BaseballRU
Friday:	JR LHP Howie Brey (0-0, 0.00 ERA)
Saturday (G1):	JR LHP Mark McCoy (0-0, 0.00 ERA)
Saturday (G2):	R-SO RHP Kyle Driscoll (0-0, 0.00 ERA)
Sunday:	SO RHP Gaby Rosa (0-0, 0.00 ERA)

UM ATHLETICS COMMUNICATIONS

Camron Ghorbi (Miami, 2011) c.ghorbi@miami.edu | @CamronGhorbi (305) 284-3230 (office) (786) 877-7329 (cell)



- A number of Hurricanes have earned 2015 Preseason All-America accolades, including Zack Collins, Bryan Garcia, Andrew Suarez & David Thompson. Collins was a unanimous first-team selection on all major Preseason All-America lists. Miami leads the all-time series with Rutgers by a 52-12 margin. The Hurricanes welcomed Rutgers to open both the 2012
- 2013 seasons, and swept both series. Miami is riding a seven-game winning streak over Rutgers into Friday's opener. Head coach Jim Morris became just the eighth coach in the history of Division I baseball to accumulate 1,400 wins in
- 2014. Morris is the fourth-winningest active coach in Division I by wins (1,435) and fifth by winning percentage (.694).
- Andrew Suarez was the highest-drafted player to return in 2014, selected in the MLB's second round by Washington (#57).

PROJECTED STARTERS









Game 1:	
P Andrew Suarez	L
6-3, 2.95 ERA	
(2014)	

LHP

Game 2:
LHP Thomas Woodrey
4-0, 2.54 ERA
(2014)



Game 4: LHP Danny Garcia 0-1, 6.30 ERA (2014)

POTENTIAL STARTING LINEUP (2014 Statistics)

Pos.	#	Player	AVG	AB	R	Η	2B	3B	HR	RBI	SB-SBA
C	0	Zack Collins	.298	205	32	61	14	3	11	54	0-0
1B	17	Christopher Barr									
2B	4	Johnny Ruiz	.229	131	22	30	7	0	0	11	2-4
SS	7	George Iskenderiar	ı								
3B	8	David Thompson	.278	108	15	30	6	1	0	15	0-1
LF	45	Carl Chester									
CF	2	Ricky Eusebio	263	57	16	15	2	0	0	7	6-6
RF	13	Willie Abreu	.277	220	29	61	8	1	1	28	4-5
DH	28	Jacob Heyward	.205	44	8	9	2	0	0	4	0-1

UNIVERSITY INFORMATION

Location Enrollment Founded	Coral Gables, Fla. 15,629 1925
Nickname	Hurricanes
Colors	Orange (PMS 1665), Green (PMS 3435) and White
	G () () ()
President	Donna E. Shalala
Athletics Director	Blake James
Conference	Atlantic Coast Conference
Stadium / Capacity	Alex Rodriguez Park at Mark Light Field / 4,999

BASEBALL COACHING / SUPPORT STAFF

Head Coach	Jim Morris
Record at Miami / Seasons	931-364-3 (.717) / 21
Career Division I Record / Seasons	1,435-631-4 (.694) / 33
Career Coaching Record / Seasons	1,566-671-4 (.698) / 37
Assistant Coach / Recruiting Coordinator / H	itting Gino DiMare (Miami, 1998)
Assistant Coach / Pitching	J.D. Arteaga (Miami, 2002)
Assistant Coach / Catchers	Michael DeLucia (Campbell, 2013)
Strength & Conditioning Coach	Brian Gabriel (Incarnate Word, 1996)
Athletic Trainer	Kenny Johnson (FIU, 2009)
Director of Baseball Operations / Camps	Robert "G.M." McDaniel (FIU, 2003)

PROGRAM HISTORY

First Year of Baseball	1940
All-Time Program Record	2,405-973-18 (.708)
College World Series Appearances / Las	t 23 / 2008
College World Series Record	47-38 (.553)
NCAA Regional Appearances/ Last	43 / 2014
NCAA Regional Record	119-43 (.734)
Last Postseason Opponent	Texas Tech / 2014 Coral Gables Regional

TEAM INFORMATION

2014 Overall Record 2014 ACC Record / Finish Letterwinners Returning / Lost 44-19 24 - 6 / 1st Place (Coastal Division, ACC) 21 / 12

POSTSEASON HISTORY

National Championships: 4 (1982, 1985, 1999, 2001) ACC Championships: 1 (2008)

College World Series Appearances: 23 (1974, 1978, 1979, 1980, 1981, 1982, 1984, 1985, 1986, 1988, 1989, 1992, 1994, 1995, 1996, 1997, 1998, 1999, 2001, 2003, 2004, 2006, 2008)

Super Regional Appearances: 10 (1999, 2000, 2001, 2002, 2003, 2004, 2005, 2006, 2008, 2010)

Super Regional Titles: 6 (1999, 2001, 2003, 2004, 2006, 2008) NCAA Regional Appearances: 43 (1971, 1973, 1974, 1975, 1976, 1977, 1978, 1979, 1980, 1981, 1982, 1983, 1984, 1985, 1986, 1987, 1988, 1989, 1990, 1991, 1992, 1993, 1994, 1995, 1996, 1997, 1998, 1999, 2000, 2001, 2002, 2003, 2004, 2005, 2006, 2007, 2008, 2009, 2010, 2011, 2012, 2013, 2014) NCAA Regional Titles: 27 (1974, 1978, 1979, 1980, 1981, 1982, 1984, 1985, 1986, 1988, 1989, 1992, 1994, 1995, 1996, 1997, 1998, 1999, 2001, 2002, 2003, 2004, 2005, 2006, 2008, 2010)

2015 SCHEDULE (0-0, 0-0 ACC)

DATE	DAY	ODDONENT	TIME (CT)	DECULT
DATE Feb. 5	DAY Thursday	OPPONENT First Pitch Banquet**	TIME (ET) 6:00 p.m.	RESULT
Feb. 7	Saturday	FanFest & Alumni Game**	4:00 p.m.	W (4-1)
Feb. 13	Friday	RUTGERS	7:00 p.m.	•• (-• 1)
Feb. 14	Saturday	RUTGERS (G1)	2:00 p.m.	
Feb. 14	Saturday	RUTGERS (G2)	7:00 p.m.	
Feb. 15	Sunday	RUTGERS	1:00 p.m.	
Feb. 18	Wednesday	at FAU	6:30 p.m.	
Feb. 20	Friday	at Florida	7:00 p.m.	
Feb. 21	Saturday	at Florida	7:30 p.m.	
Feb. 22	Sunday	at Florida	1:00 p.m.	
Feb. 25	Wednesday		6:00 p.m.	
Feb. 27 Feb. 28	Friday Saturday	WRIGHT STATE WRIGHT STATE	7:00 p.m. 7:00 p.m.	
reu. 20	Saturuay	WRIGHT STATE	7.00 p.m.	
March 1	Sunday	WRIGHT STATE	1:00 p.m.	
March 3	Tuesday	at Miami Marlins (<i>exhibition</i>)	1:05 p.m.	
March 4	Wednesday		6:00 p.m.	
March 6	Friday	at Louisville*	3:00 p.m.	
March 7	Saturday	at Louisville*	1:00 p.m.	
March 8 March 10	Sunday Tuesday	at Louisville* at FGCU	1:00 p.m. 6:20 p.m	
	i uesuay Wednesdav		6:30 p.m. 6:00 p.m.	
March 13		NC STATE*	7:00 p.m.	
March 14	,	NC STATE*	7:00 p.m.	
March 15		NC STATE*	1:00 p.m.	
March 17	Tuesday	ARMY	6:00 p.m.	
March 20	Friday	at Wake Forest*	6:00 p.m.	
March 21	Saturday	at Wake Forest*	4:00 p.m.	
March 22	Sunday	at Wake Forest*	1:00 p.m.	
March 25			6:00 p.m.	
March 27	Friday	at North Carolina*	6:30 p.m.	
March 28 March 29	Saturday	at North Carolina* at North Carolina*	3:00 p.m.	
Warch 29	Sunday		1:00 p.m.	
April 1	Wednesday	BETHUNE-COOKMAN	6:00 p.m.	
April 3	Friday	DUKE*	7:00 p.m.	
April 4	Saturday	DUKE*	7:00 p.m.	
April 5	Sunday	DUKE*	1:00 p.m.	
April 8	Wednesday		6:00 p.m. 7:00 p.m.	
April 10 April 11	Friday Saturday	VIRGINIA TECH* VIRGINIA TECH*	7:00 p.m. 7:00 p.m	
April 12	Sunday	VIRGINIA TECH*	7:00 p.m. 1:00 p.m.	
April 12 April 15	Wednesday		6:00 p.m.	
April 17	Friday	at Virginia*	6:00 p.m.	
April 18	Saturday	•	4:00 p.m.	
April 19	Sunday	at Virginia*	1:00 p.m.	
April 22	Wednesday	FAU	6:00 p.m.	
April 24	Friday	FLORIDA STATE*	7:00 p.m.	
April 25	Saturday	FLORIDA STATE*	7:00 p.m.	
April 26	Sunday	FLORIDA STATE*	1:00 p.m.	
May 2	Saturday	at Pittsburgh* (G1)	1:00 p.m.	
May 2	Saturday	at Pittsburgh* (G2)	7:00 p.m.	
May 3	Sunday	at Pittsburgh	1:00 p.m.	
May 6	Wednesday	BETHUNE-COOKMAN	6:00 p.m.	
May 8	Friday	NEW YORK TECH	7:00 p.m.	
May 9	Saturday	NEW YORK TECH	7:00 p.m.	
May 10	Sunday	NEW YORK TECH	1:00 p.m. 7:00 p.m.	
May 14 May 15	Thursday Friday	GEORGIA TECH*	7:00 p.m. 7:00 p.m	
May 15 May 16	Friday Saturday	GEORGIA TECH* GEORGIA TECH*	7:00 p.m. 1:00 p.m.	
	Jaturudy	GLUNUIA ILGN	1.00 p.m.	
May 20-24		2015 ACC Championship (Dur	ham, N.C)	
May 30 - J		2015 NCAA Baseball Champic		

* indicates Atlantic Coast Conference game







JB35EB3U

2015 UNIVERSITY OF MIAMI BASEBALL ROSTER

No.	Name	Pos.	B/T	HT.	WT.	Year	Hometown / High School / Previous School
0	Zack Collins	C	L/R	6-3	220	Soph.	Pembroke Pines, Fla. / American Heritage
2	Ricky Eusebio	OF	R/R	5-11	195	Jr.	Homestead, Fla. / Gulliver Prep
4	Johnny Ruiz	INF	L/R	5-11	195	Soph.	Coral Gables, Fla. / Westminster Christian
7	George Iskenderian	INF	R/R	6-0	190	Jr.	Englewood Cliffs, N.J. / Don Bosco Prep (Indian River CC)
8	David Thompson	3B	R/R	6-2	220	Jr.	Miami, Fla. / Westminster Christian
9	Sebastian Diaz	INF	R/R	6-0	180	Soph.	Southwest Ranches, Fla. / University
10	Justin Smith	OF	R/R	6-2	205	Fr.	St. John's, Fla. / Bartram Trail
13	Willie Abreu	OF	L/L	6-4	225	Soph.	Hialeah, Fla. / Mater Academy
14	Danny Garcia	LHP	L/L	6-1	195	Soph.	Miami, Fla. / Westwood Christian
17	Christopher Barr	1B/0F	L/L	6-1	200	Soph.	Royal Palm Beach, Fla. / Royal Palm Beach
18	Michael Mediavilla	LHP	L/L	6-5	225	Fr.	Hialeah, Fla. / Mater Academy
19	Bryan Garcia	RHP	R/R	6-1	205	Soph.	Miami, Fla. / Christopher Columbus
22	Luke Spangler	LHP	L/L	6-0	160	Fr.	Cape Coral, Fla. / Cape Coral
24	Jacob Heyward	OF	R/R	6-3	201	Soph.	McDonough, Ga. / Eagle's Landing Christian
27	Ryan Otero	RHP	R/R	6-5	205	R-Jr.	Coral Gables, Fla. / Ransom Everglades School
28	Malik Rosier	OF	R/R	6-3	213	Fr.	Mobile, Ala. / Faith Academy
30	Andrew Suarez	LHP	L/L	6-2	205	R-Jr.	Miami, Fla. / Christopher Columbus
31	Sam Abrams	RHP	R/R	5-9	175	Sr.	Miami, Fla. / Killian
32	Andy Honiotes	RHP	R/R	6-3	190	Fr.	Geneva, III. / Geneva Community
34	Derik Beauprez	RHP	L/R	6-5	233	Soph.	Cherry Hills Village, Colo. / Cherry Creek
35	Devin Meyer	RHP	L/R	6-3	180	Fr.	Coral Springs, Fla. / Coral Springs Christian Academy
37	Keven Pimentel	RHP	R/R	6-3	224	Fr.	Huntington Station, N.Y. / Montverde Academy
38	Daniel Briggi	RHP	R/R	6-0	190	Sr.	Croton, N.Y. / Hendrick Hudson
39	Cooper Hammond	RHP	R/R	6-2	195	Soph.	Venice, Fla. / Venice Senior
40	Garrett Kennedy	C	L/R	6-1	210	Sr.	Davie, Fla. / Archbishop McCarthy
42	Edgar Michelangeli	INF	R/R	6-1	210	R-Soph.	Miami, Fla. / Florida Christian
43	Thomas Woodrey	LHP	L/L	6-3	205	Jr.	Lighthouse Point, Fla. / Cardinal Gibbons
44	Peter Crocitto	1B	R/R	6-0	205	Fr.	Palm City, Fla. / South Fork
45	Carl Chester	OF	R/R	6-0	190	Fr.	Longwood, Fla. / Lake Brantley
47	Enrique Sosa	RHP	R/R	5-10	180	Jr.	Panama City, Panama / Acad. Interamericana de Panama
49	Daniel Epstein	LHP	L/L	6-0	160	Fr.	Weston, Fla. / University School
51	Brandon Lopez	SS	R/R	6-1	170	Jr.	Miramar, Fla. / American Heritage
52	Daniel Sayles	LHP	L/L	6-4	212	Sr.	Wauwatosa, Wisc / Wauwatosa E / Sac. City College
55	Jesse Lepore	RHP	R/R	6-4	210	Fr.	Beverly Hills, Fla. / Trinity Catholic

Head Coach: Jim Morris, Elon (1973), 22nd season Assistant Coaches: Gino DiMare, Miami (1998), 16th season J.D. Arteaga, Miami (2002), 13th season

Michael DeLucia, Campbell (2013), 1st season

Strength & Conditioning Coach: Brian Gabriel, Incarnate Word (1996), 2nd season Director of Baseball Operations & Camps: Robert McDaniel, FIU (2003), 15th season Athletic Trainer: Kenny Johnson, FIU (2009), 3rd season

GUIDE
uh-BRAY-oo
boh-PRAY
cruh-SHEE-toe
you-SAY-bee-oh
ehsk-in-DARE-ee-an
le-POOR-ee
me
my-cuh-LANJ-uh-lee
pim-ehn-TELL
ro-ZHEER

Will

Dei

Pet

Ric Geo

Jes

Mic Edg

Kev

Ма





3 **JIM MORRIS**

HEAD COACH

THE HURRICANES SKIPPER

1999 & 2001 National Coach of the Year (Collegiate Baseball) 1999 & 2001 National Coach of the year (ABCA) 1994 Coach of the Year (Baseball America) 2008 ACC Coach of the Year

Entering his 22nd season at Miami, few programs have qualified for the College World Series as much as Jim Morris and his Hurricanes. Miami, which has qualified for the NCAA Tournament an NCAA-record 42 consecutive years, has made it to Omaha in 11 of Morris' 21 seasons in Coral Gables. Morris set an NCAA record for guiding a program to the CWS in each of his first six years at UM. In addition, Morris won a record 13 consecutive NCAA Regionals from 1994-2006.

Morris has directed the Hurricanes to a 931-364-3 (.717) mark since arriving in 1994. Including his 12 seasons at Georgia Tech (1982-93), Morris has forged a 1,435-631-4 (.694) Division I record in 33 years as a head coach. Overall, Morris has been the head coach at the collegiate level for 36 seasons, spending the first four at DeKalb (Ga.) C.C. (now Georgia Perimeter College) from 1976-79, and has recorded a 1,566-671-4 (.698) mark.

In addition to carrying on Miami's great baseball reputation in the last 20 years, Morris personally led the charge in the construction of Alex Rodriguez Park, and logged hundreds of hours raising funds for the stadium project.

MORRIS IS A REGIONAL REGULAR

Jim Morris earned his 30th consecutive NCAA regional bid in 2014 when he guided the Canes to one of 16 host spots in the tournament. He has led Miami to a regional in each of his 21 seasons (1994-2014), winning 15 of those appearances. The 13 consecutive regional championships (1994-2006) was an NCAA record. He also went to nine straight regionals from 1985-93 with Georgia Tech. Additionally, Miami has advanced to nine Super Regionals under Morris.

Affectionately known as "3" by those surrounding the UM program, Morris led the 2014 Hurricanes to their 42nd-straight NCAA Tournament. Despite six signees being drafted in the 2013 MLB Draft, the Hurricanes reeled in a top-fve recruiting class by national publications, with Zack Collins named Baseball America National Freshman of the Year under his direction in 2014.

MORRIS IN 36th SEASON AS HEAD COACH

Morris enters 2015 as the fourth-winningest active coach in Division I baseball with 1,435 wins. His impressive win total ranks him No. 9 all-time for any coach, regardless of division. Including his time at DeKalb C.C., Morris won his 1,500th game as a head coach in Miami's 4-1 upset of No. 1 North Carolina on March 15, 2013 in Chapel Hill, N.C.

Morris reached two coaching milestones in the first half of the 2014 season. He became just the eighth Division I coach to reach 1,400 wins in a 5-2 win over Boston College on March 8, and won his 900th game at Miami in a 7-1 upset of No. 3 Virginia on March 22.

Morris notched his milestone 1,000th win against his former school, Georgia Tech, with a 16-13 win on April 4, 2004. Thirteen days later, he notched win No. 500 at Miami with a 7-3 win against Florida State on April 17. Morris' 1,000th win as a head coach, including four years at DeKalb Junior College, came in a 5-3 win over Northeastern in March 2001.



MAJOR LEAGUE GUIDANCE

Over 150 professional baseball players have played under Morris during their college careers at Miami, Georgia Tech and DeKalb.

Among the players Morris coached at Miami that went on to play in the Major Leagues were Yonder Alonso (San Diego), Ryan Braun (Milwaukee), Pat Burrell (Tampa Bay), Alex Cora (New York Mets), Yasmani Grandal (San Diego), Bobby Hill (San Diego), Aubrey Huff (Detroit), Ryan Jackson (St. Louis), Chris Perez (Cleveland), Cesar Carrillo (San Diego), Brian Barton (St. Louis), Eddy Rodriguez (San Diego), Gaby Sanchez (Florida), Blake Tekotte (Chicago White Sox), Charlton Jimerson (Houston), Jay Tessmer (New York Yankees), Danny Valencia (Minnesota Twins), Jon Jay (St. Louis), Danny Graves (Cincinnati) and Jason Michaels (Houston).

Standout players under Morris from his days at Georgia Tech were Nomar Garciaparra (Los Angeles Dodgers), Jay Payton (Oakland A's) and Jason Varitek (Boston Red Sox).

Morris has also enjoyed success on the International scene. From 1989-90, Morris served as head coach of the USA Baseball team that won a Silver Medal in the 1989 Presidential Cup (Taiwan), Bronze Medal at the Goodwill Games and the 1990 International Baseball Association (IBA) World All-Star Game in Atlanta. At the Goodwill Games, his USA squad won two of three games against Cuba, marking the first time in history a senior-level team won a series with Cuba. In 1987, Morris served as pitching coach under Ron Fraser at the Pan American Games (Silver Medal).

FAMILY MAN

Coach Morris and his wife Nhan live in Miami with their three-year old son, James W. Morris IV (Will).







OPENING DAY RESULTS

Jim Morris Era

2014	Maine	W, 6-3
2013	Rutgers	W, 6-2
2012	Rutgers	W, 6-2
2010	Rutgers	W, 12-1
2009	Rutgers	W, 6-1
2008	Cincinnati	W, 3-1
2007	Mercer	L, 5-6
2006	FIU	W, 17-3
2005	FIU	W, 7-0
2004	Florida	L, 0-3
2003	FIU	W, 12-7
2002	Tennessee	W, 5-4
2001	FAU	W, 9-3
2000	Lynn	W, 5-4
1999	Barry	W, 8-3
1998	Barry	W, 9-0
1997	Hawai'i	L, 2-3
1996	Barry	W, 25-0
1995	FAU	W, 5-2
1994	Barry	W, 8-0

IN THE POLLS

Baseball America: #9 Perfect Game: **#10** NCBWA: #13 Collegiate Baseball Newspaper: #14 USA Today Coaches Poll: #14 D1Baseball.com: #15

OPENING DAY STARTERS

- 2014 Chris Diaz vs. Maine (W)
- 2013 Chris Diaz vs. Rutgers (W)
- 2012 Eric Erickson vs. Rutgers (W)
- 2011 Bryan Radziewski vs. Rutgers (ND)
- 2010 Eric Erickson vs. Rutgers (W)

WINNINGEST ACTIVE COACHES

- 1) Augie Garrido (Texas) 1,920
- 2) Mike Martin (Florida State) 1,813
- 3) Mark Marquess (Stanford) 1,530
- 4) Jim Morris (Miami) 1,435
- 5) Jack Leggett (Clemson) 1,300
- 6) Jim Gilligan (Lamar) 1,297
- 7) Mike Fox (North Carolina) 1,268
- 8) Pete Dunn (Stetson) 1,254 9) Paul Mainieri (LSU) - 1,225
- 10) John Anderson (Minnesota) 1,151

BASEBALL AMERICA T-25

1) Vanderbilt (SEC)
2) Louisiana State (SEC)
3) Houston (The American)
4) <i>Virginia* (ACC)</i>
5) Texas Tech (Big 12)
6) <i>Florida (SEC)</i>
7) Texas Christian (Big 12)
8) Oklahoma State (Big 12)
9) Miami (ACC)
10) Texas (Big 12)
11) UCLA (Pac-12)
12) <i>Louisville</i> * (<i>ACC)</i>
13) South Carolina (SEC)
14) Mississippi State (SEC)
15) Rice (C-USA)
16) Maryland (B1G)
17) <i>North Carolina* (ACC)</i>
18) Arizona State (Pac-12)
19) Kennesaw State (A-Sun)
20) Oregon (Pac-12)
21) <i>Florida State* (ACC)</i>
22) UCF (The American)
23) Cal State Fullerton (Big West)
24) Clemson* (ACC)
25) Liberty (Big South)

bold italics indicates 2015 opponent

PRESEASON **ALL-AMERICANS**

Zack Collins

- Baseball America (1st Team)
- Collegiate Baseball (1st)
- D1Baseball.com (1st)
- Perfect Game (1st)
- NCBWA (1st)

Bryan Garcia

- NCBWA (1st Team)
- Collegiate Baseball (2nd)
- Perfect Game (3rd)

Andrew Suarez

- Collegiate Baseball (2nd Team)

David Thompson

- Baseball America (2nd Team)



sport nationwide.

OPENING WEEKEND NEWS & NOTES

• No. 9 Miami opens the 2015 regular season with a weekend series

weekend: Friday (7 p.m.), a doubleheader Saturday (2 p.m., 7 p.m.) and

• Miami has welcomed Rutgers to open its season five of the last six years dating back to 2009 - the Hurricanes played Maine to open

2014. Miami has a 13-2 advantage across those five weekend series

• Miami has not lost an Opening Day contest since falling 6-5 to

Mercer in 2007. Jim Morris has an 18-3 record on Opening Day in

• After capturing the 2014 ACC Regular Season Championship,

• Miami is also ranked No. 10 by Perfect Game, No. 14 by Collegiate

• The Hurricanes will feature a number of Preseason All-Americans

Baseball Newspaper, No. 14 in the USA Today Coaches Poll and No. 15

on Opening Weekend, including reigning 2014 ACC Freshman of the Year Zack Collins (consensus), All-ACC closer Bryan Garcia and

Washington Nationals' second-rounder & staff ace Andrew Suarez.

• Miami's 2014 recruiting class was ranked No. 2 nationwide by

After leading his team to a 44-19 record in 2014, head coach Jim

• Morris became just the eighth coach in the history of Division I

baseball to accumulate 1,400 wins when Miami beat Boston College

game with the Hurricanes in a 7.1 upset of No. 3 Virginia on March 22.

• Morris ranks as the fourth-winningest among active Division I coaches by career victories (1,435) and fifth in winning percentage

Morris moved into ninth place all-time in college baseball history

5-2 on March 8, 2014. Two weeks later, Morris won his 900th

(.694). He is also the second-winningest coach in ACC history.

DEATH, TAXES & THE NCAA POSTSEASON

2014. Miami has not missed the postseason since 1973.

• The Miami Hurricanes extended their own college baseball

record with their 42nd consecutive trip to the NCAA postseason in

longest active postseason streak of any Division I program in any

years - all 21 years at Miami and his final nine years at Georgia Tech.

• The Hurricanes' 42 straight trips to the NCAA postseason are the

Jim Morris has led teams to the NCAA postseason in 30 straight

(regardless of Division, four-year colleges) with 1,435 wins.

Perfect Game, and includes three MLB Draft picks: junior college

transfer George Iskenderian (34th round, St. Louis), freshman OF Carl Chester (38th round, Milwaukee) and freshman LHP Michael

the Hurricanes enter 2015 ranked in the **top 15 of every major** college baseball preseason poll. Miami's highest ranking is No. 9 by

against Rutgers at Mark Light Field beginning February 13. The

Hurricanes will take on the Scarlet Knights four times over the

PLAY BALL!

Sunday (1 p.m.).

Baseball America.

bv *D1Baseball*.com.

against the Scarlet Knights.

his 21 seasons as head coach at Miami.

HIGH EXPECTATIONS

Mediavilla (40th round, Cincinnati).

MILESTONES FOR MORRIS



@CANESBASEBALL

OPENING WEEKEND NEWS & NOTES

FRESHMAN SENSATION

• Zack Collins delivered one of the best offensive seasons by a freshman in program history in 2014 en route to ACC Freshman of the Year and Baseball America National Freshman of the Year honors.

 Collins, who batted .298 with 11 home runs and 54 RBI, became the sixth player in program history to earn National Freshman of the Year honors from Baseball America, joining Alex Fernandez (1989), Pat Burrell (1996), Kevin Howard (2000), Ryan Braun (2003) and Chris Hernandez (2008).

• The Pembroke Pines, Fla., native was a consensus 2015 Preseason All-America first-team selection, earning the recognition from: Baseball America, Collegiate Baseball Newspaper, NCBWA, Perfect Game and **D1Baseball.com**, among others.

SHUT THEM DOWN

• Then-freshman Bryan Garcia was named the team's closer just prior to the 2014 season opener and rewarded the coaching staff with an All-American campaign (NCBWA, third team).

• An All-ACC Second Team selection as a reliever, Garcia set the Miami freshman saves record and tied for 11th-most saves nationally with 15 in 2014. He was a consensus Freshman All American first-team selection at reliever.

 Garcia finished with a 7-4 record and a 1.75 ERA, allowing just 10 earned runs in 51.1 innings of work. He struck out 56 batters compared to 19 walks.

• Garcia, whose 15 saves were tied for the seventh-most in a single season in UM history, was named a 2015 Preseason All American by Collegiate Baseball Newspaper and Perfect Game.

SPIKES & STOPPER WATCH LISTS

• In addition to Preseason All-America accolades, Zack Collins and Andrew Suarez were among the 50 players on the watch list for the USA Baseball Golden Spikes Award, honoring the top amateur baseball player in the country.

• Miami was one of just seven programs with multiple players on the watch list for the Golden Spikes Award. The only Spikes winner in program history is Pat Burrell (1998).

 Sophomore closer Bryan Garcia was named to NCBWA's 37-man Stopper of the Year watch list, recognizing the top closer in the country.

2015 TEAM BESTS ALUMNI 4-1

• The 2015 edition of the Hurricanes topped a group of former players in the annual Alumni Game on Saturday, Feb. 7, earning a 4-1 win in front of a crowd of roughly 2,000 at Mark Light Field.

 Junior righthander Enrique Sosa tossed five innings, scattering four hits and one unearned run. Boston Red Sox' minor leaguer Chris Hernandez (AAA) started for the Alumni.

• A number of Hurricanes made their debuts in the game, including freshmen Carl Chester, Peter Crocitto, Malik Rosier, Justin Smith and Michael Mediavilla, as well as junior college transfer George Iskenderian, who started at shortstop.

2014 RETURNING STAT LEADERS

OFFENSE

Average: Zack Collins (.298) Games Played: Z. Collins / W. Abreu (61) Wins: Bryan Garcia (7) Games Started: Willie Abreu (59) At Bats: Willie Abreu (220) Runs: Zack Collins (32) Hits: Zack Collins / Willie Abreu (61) **Doubles:** Zack Collins (14) Triples: Zack Collins (3) Home Runs: Zack Collins (11) Runs Batted In: Zack Collins (54) Total Bases: Zack Collins (114) SLG Percent.: Zack Collins (.556) Walks: Zack Collins (42) **OB Percent.**: Zack Collins (.427) Stolen Bases: R. Eusebio / B. Lopez (6)

PITCHING

ERA (50+ IP): Bryan Garcia (1.75) Losses: Brvan Garcia (4) Appearances: Cooper Hammond (35) Games Started: Andrew Suarez (16) **Complete Games:** Andrew Suarez (1) Saves: Bryan Garcia (15) Innings Pitched: Andrew Suarez (109.2) Hits Allowed: Andrew Suarez (108) Runs Allowed: Andrew Suarez (46) Earned Runs Allowed: Andrew Suarez (36) Walks: Bryan Garcia (19) Strikeouts: Andrew Suarez (87) Wild Pitches: Andrew Suarez (11) B/AVG Against: Bryan Garcia (.220)

THE LAST TIME A HURRICANE...

Led Off Game with HR.... Had Six Hits in a Game... Five Hits... Two Hits in One Inning... Hit Three HR's in a Game... Two HR's... Hit Two HR's in One Inning... Hit Pinch Hit HR... Hit Inside the Park HR... Hit Grand Slam... Hit for the Cycle... Record 10 RBI in One Game... Nine RBI... Eight RBI... Seven RBI... Six RBI...

Threw CG Shutout... Recorded Back-to-Back CG's... Recorded CG 1-Hit S/O... Recorded a Perfect Game... Recorded a No-Hitter (non-PG)... Struck Out 10 Batters... **Recorded Three-Pitch Inning...** Threw Four Wild Pitches... Hit Four Batters... Balked Twice...

Zeke DeVoss (4/3/2011 vs. Boston College) Back-to-Back Games with Leadoff HR ... Charlton Jimerson (6/09/2001, 6/11/2001) Mark Sobolewski (3/18/2008 vs. Cornell) Nathan Melendres (4/23/2011 vs. North Carolina) Jason Hagerty (3/7/2008 vs. Boston College) Scott Lawson (6/5/2010 vs. Texas A&M) Zack Collins (6/1/2014 vs. Bethune-Cookman) Kevin Brown (3/16/1999 vs. Ohio State) Sebastian Diaz (5/2/2014 vs. Alabama St.) Paco Figueroa (5/8/2005 vs. Jacksonville) Dale Carey (5/10/2014 vs. Duke) Gaby Sanchez (5/2/2003 vs. Pace) Kevin Brown (5/27/2001 vs. Stetson) Chad Rupp (4/25/1998 vs. FSU) Danny Valencia (4/9/2005 vs. Virginia) Blake Tekotte (4/12/2008 vs. Georgia Tech) Zack Collins (3/30/2014 vs. NC State)

Andrew Suarez (5/30/2014 vs. Bethune-Cookman) David Gil (5/12/2000, 5/27/2000) J.D. Cockroft (5/31/2003 vs. FAU) Javi Salas (3/4/2014 vs. Villanova) Alex Fernandez (3/18/1989 vs. Maine) Andrew Suarez (5/30/2014 vs. Bethune-Cookman) Chris Hernandez (6/2/2010 vs. Florida) Recorded Three Pickoffs in a Game... Brian Walker (3/16/2001 vs. East Carolina) Chris Sheffield (5/5/2011 vs. Jacksonville) Iden Nazario (3/15/2009 vs. Duke) Enrique Garcia (6/8/2008 vs. Arizona)









2015 MIAMI HURRICANES PHOTO ROSTER / SPOTTING CHART



#0 Zack Collins



#10 Justin Smith



#22 Luke Spangler

#32 Andy Honiotes

#40 Garrett Kennedy

TheUBaseball

MiamiHurricanes



#2 Ricky Eusebio



#13 Willie Abreu




#24 Jacob Heyward

#34 Derik Beauprez



#4 Johnny Ruiz



#14 Danny Garcia






#35 Devin Meyer



#43 Thomas Woodrey



#51 Brandon Lopez






#17 Christopher Barr



#28 Malik Rosier



#37 Keven Pimentel



#44 Peter Crocitto









#18 Michael Mediavilla



#30 Andrew Suarez



#38 Daniel Briggi



#45 Carl Chester



#55 Jesse Lepore




#9 Sebastian Diaz



#19 Bryan Garcia



#31 Sam Abrams



#39 Cooper Hammond



#47 Enrique Sosa



#49 Daniel Epstein

















2015 MIAMI HURRICANES BASEBALL PLAYER PROFILES

.

RHP

RHP

RHP

LHP

PITCHER PROFILES

31 • SAM ABRAMS

5-9 • 185 • SR • Miami, FL • Killian

- · Has started grad school at Miami for final year of eligibility
- Provides different look out of bullpen with sidearm delivery
- Saw action in four games in 2014, totaling 2.2 innings
- Local product, who carried a perfect 4.0 GPA in high school

CARFER STATISTICS

PORTICE										
YEAR			APP	IP	Н	R	ER	BB	SO	B/AVG
2014	6.75	0-0	4	2.2	3	2	2	0	3	.300
2013	10.80	0-0	3	1.2	1	2	2	2	2	.200
2014 2013 2011	3.72	0-0	7	9.2	9	5	4	4	5	.243
CAREER	5.53	0-0	14	14.0	13	9	8	6	10	

CAREER HIGHS Innings: 3.2, vs. Florida, 3/26/2011 Hits: 2, four times Runs: 4, vs. Georgia Tech, 3/26/2011 Earned Runs: 4, vs. Georgia Tech, 3/26/2011

Strikeouts: 2, twice

Walks: 2, twice

34 • DERIK BEAUPREZ

- 6-5 233 SO Cherry Hills Vill., CO Cherry Creek
- Figures to see increased action in sophomore season
- · Saw action in 9 games as freshman 3 as DH, 6 as pitcher
- 4.0 scoreless innings in NCAA Regional start vs. Texas Tech
- Finished 2014 with 1-0 record and 0.83 FRA in 21.2 IP
- Drafted in 25th round of 2013 MLB Draft by Boston Red Sox
- · Ranked No. 128 high school senior nationwide by Perfect Game
- Back-to-back first-team All-Colorado from Denver Post (2012-13)

CAREER STATISTICS

YEAR	ERA	W·L	APP	IP	H	R	ER	BB	SO	B/AVG
2014	0.83	1.0	6	21.2	13	2	2	8	17	.167
CAREE										
Innings:	5.0, vs.	FGCU,	3/26/	2014						

mmigs. 5.0, vs. 1060, 5/20/2014
Hits: 5, vs. Bethune-Cookman, 4/2/2014
Runs: 1, twice
Earned Runs: 1, twice
Strikeouts: 4, vs. FGCU, 3/26/2014
Walks: 4, vs. Bethune-Cookman, 4/2/2014

38 • DANIEL BRIGGI

- 6-0 190 SR Croton, N.Y. Hendrick Hudson
- · Walk-on who will see action in bullpen in first college season
- Finished senior year of HS with 5-3 record with 2.80 ERA
- Major is economics, planning for medical school after graduation

49 • DANIEL EPSTEIN

- 6-0 160 FR Weston, Fla. University School
- Four-year letterwinner at University
- Finished senior season with 1.40 ERA and .321 batting AVG
- Went 14-of-16 on stolen base attempts

TheUBaseball

MiamiHurricanes

· Struck out 11 batters compared to two walks in final season

19 • BRYAN GARCIA

- 6-1 205 SO Miami, FL Christopher Columbus
- Named to NCBWA Stopper of the Year Watch List (top closer)
- UM freshman record w/15 saves NCBWA 3rd-Team All-American
- Finished with 1.75 ERA leads all 2015 returners with seven wins 10 of 15 saves in 2014 requires more than one inning of work ٠
 - Named 2013 Class 6A-8A Pitcher of the Year by Miami Herald

RHP

LHP

RHP

CAREER STATISTICS

B/AVG YEAR ERA W-L APP IP Н R ER BB SO 2014 1.75 7.4 31 51.1 40 12 10 19 56 .220

CAREER HIGHS

Innings: 3.0, vs. FGCU, 3/19/2014 Hits: 3. six times Runs: 2, vs. Virginia, 3/24/2014 Earned Runs: 2, vs. Virginia, 3/24/2014 Strikeouts: 4 twice

Walks: 2, four times

14 • DANNY GARCIA

- 6-1 195 SO Miami, FL Westwood Christian
- Will make fourth career start Sunday against Rutgers
- Should see increased action as starter in sophomore season
- Made career-first start versus Villanova (3/5/14), striking out eight
- Earned first-team All-Dade from *Miami Herald* last two HS seasons

CARFER STATISTICS

YEAR	ERA	W-L	APP	IP	Н	R	ER	BB	SO	B/AVG
2014	6.30	0-1	11	20.0	22	16	14	10	18	.282

CAREER HIGHS

Innings: 4.2, vs. Stetson, 3/12/2014 Hits: 9, vs. UCF, 3/18/2014 Runs: 4, vs. UNC, 4/16/14 Earned Buns: 3. twice Strikeouts: 8, vs. Villanova, 3/5/2014 Walks: 2, twice

39 • COOPER HAMMOND

6-2 • 195 • SO • Venice, FL • Venice

- · Served as one of team's top relievers, team-high 35 appearances
- Unorthodox submarine delivery, finished w/2.29 ERA in 35.1 IP
- Allowed just 1 ER over stretch of 21 APP from 3/14/14 5/17/14
- Named 2013 Sarasota-Herald Tribune 7A Player of the Year
- Registered 9-0 record with 0.13 ERA in 56 innings as HS senior

CAREER STATISTICS

YEAR	ERA	W·L	APP	IP	н	R	ER	BB	SO	B/AVG
2014	2.29	5-2	35	35.1	32	14	9	11	37	.252

CAREER HIGHS

Innings: 2.1, vs. Texas Tech, 6/2/14 Hits: 4, vs. Texas Tech, 6/2/14 Runs: 2, three times Earned Runs: 2, vs. Georgia Tech, 5/21/14 Strikeouts: 3, vs. Georgia Tech, 3/14/2014 Walks: 1, 11 times

32 • ANDY HONIOTES

- 6-3 190 FR Geneva, III. Geneva Community
- Three-year letterwinner at Geneva Community
- Named Perfect Game Preseason All-American in 2013 • Earned MVP honors at 2011 Perfect Game National Games

55 • JESSE LEPORE

- 6-4 210 FR Beverly Hills, Fla. Trinity Catholic
- Ranked No. 210 national high school prospect by Perfect Game
- Led team to state championship in final season at Trinity Catholic
- Named FACA 4A POY and Florida Dairy Farmers 4A POY in 2014

@CanesBasebal

@Coach3Morris

- Earned Pitcher of the Year from Ocala Star-Banner in 2014 •
- Finished final season with 8-1 record, 97 K's in 55.1 innings

18 • MICHAEL MEDIAVILLA LHP

- 6-5 225 FR Hialeah, Fla. Mater Academy
- Selected by Cincinnati Reds in 40th Round of 2014 MLB Draft
- Ranked No. 240 national high school prospect by Perfect Game
- Led Mater to '14 state championship & back-to-back district titles
- · Finished pitching career with 25-4 record and 237 strikeouts

35 • DEVIN MEYER

6-3 • 190 • FR • Coral Springs, Fla. • Coral Springs Christian · Four-year letterwinner at Coral Springs Christian Academy

RHP

RHP

RHP

LHP

B/AVG

.385

RR SO

2 3

- Named All-County 1st Team by Miami Herald in junior season
- Finished with 0.36 ERA, 64 K's and just 8 BB in junior season
- · Missed senior season at Coral Springs Christian due to surgery

38 • RYAN OTERO

6-5• 205 • JR • Coral Gables, FL • Ransom Everglades

- · Could factor into weekend rotation in redshirt junior season
- Led team in strikeouts during fall ball, where he impressed
- Older brother Dan plays for Oakland Athletics

CAREER STATISTICS

CAREER HIGHS

Innings: 1.0, three times

Earned Runs: 3, twice

Strikeouts: 1, three time:

Hits: 3, vs. Virginia, 3/29/2013

Buns: 4, vs. Virginia, 3/29/2013

Walks: 2, vs. Illinois State, 3/12/2013

37 • KEVEN PIMENTEL

52 • DANIEL SAYLES

CAREER STATISTICS

CAREER HIGHS

Innings: 1.0, twice

Walks: 1 twice

YFAR

2014

RHP

RHP

ERA W-L APP

7.36 0.1

Hits: 2, vs. Stetson, 3/12/2014

Runs: 3, vs. Stetson, 3/12/2014

Strikeouts: 2, vs. UCF, 3/18/2014

Earned Runs: 3, vs. Stetson, 3/12/2014

· Spent two seasons at Sacramento City College

IP Н R FR

5 3.2

YEAR	ERA	W·L	APP	IP	Н	R	ER	BB	SO	B/AVG
2014	0.00	0-0	1	0.1	1	0	0	0	1	.333
2013	13.50	0-0	4	3.1	4	7	5	5	2	.267
CAREER	12.27	0-0	5	3.2	5	7	5	5	2	

6-3 • 225 • FR. • Huntington Station, NY • Montverde

• Ranked No. 105 national high school prospect by Perfect Game

6-4 • 212 • Jr. • Wauwatosa, Wisc. • Sacra. City Coll.

Made career debut with scoreless inning in win over Villanova (3/5)

Named 2012-13 Male Scholar-Athlete of the Year in final season

5 4 3

TheUBaseball

Miami Hurricanes

Name to 2014 Louisville Slugger Preseason All-America first team

· All-conference recognition & All-America from Perfect Game

PLAYER PROFILES

C/3B

INF

OF

SB-A

7

0 15

6-6

8-9

0F

SB-A

0-1

14.15

47 • ENRIQUE SOSA

5-10 • 180 • JR • Panama City, Panama • Will make first career start Saturday night versus Rutgers

- Impressed during fall ball & spring practice to earn rotation spot
- Made 11 appearances out of bullpen in 2014, totaling 15.1 IP
- True swing & miss curveball, low 90's fastball in repertoire

CAREER STATISTICS

YEAR	ERA	W·L	APP	IP	Н	R	ER	BB	SO	B/AVG
2014	7.04	0-1	11	15.1	12	14	12	11	14	.207
2014 2013	6.43	0-0	5	7.0	8	5	5	6	3	.296
CAREER	6.85	0-1	16	22.1	20	19	17	17	17	-

CAREER HIGHS

Innings: 2.2, twice Hits: 3. vs. Duke. 3/9/2013 Runs: 4, vs. Virginia, 3/23/2014 Earned Runs: 4, vs. Virginia, 3/23/2014 Strikeouts: 4, vs. Bethune-Cookman, 3/11/2014 Walks: 2, four times

30 • ANDREW SUAREZ

6-2 • 205 • R-JR. • Miami, FL • Christopher Columbus

- Returned to UM after being selected in MLB Draft 2nd Rd. (WAS)
- · Named to '15 Golden Spikes Award watch list, honoring top player
- 2014 All-ACC Third Team selection with team-high 109.2 innings
- Struck out 87 batters compared to just 15 walks last season
- Figures to be among top pitchers in country in 2015
- Missed almost all freshman season (2012) due to shoulder surgery

CARFER STATISTICS

DOVINEED	YEAR ERA W-L APP IP H R ER BB SO B/AVG													
YEAR	ERA	W·L	APP	IP	H	R	ER	BB	SO	B/AVG				
2014	2.95	6-3	16	109.2	108	46	36	15	87	.256				
2013	3.95	3-5	15	86.2	94	47	38	19	57	.282				
2014 2013 2012	19.29	0-0	3	2.1	6	5	5	1	1	.462				
CAREER	3.59	9-8	34	198.2	208	98	79	35	145					

CAREER HIGHS

Innings: 9.0, four times Hits: 11, twice Runs: 7, twice

Earned Runs: 7, twice Strikeouts: 10 twice Walks: 5, vs. Wake Forest, 5/12/2013

22 • LUKE SPANGLER

6-0 • 150 • FR. • Cape Coral, FL • Cape Coral

- Ranked No. 233 national high school prospect by Perfect Game
- · Career record of 11-4 on mound with 100 strikeouts over career
- Also batted .278 with 24 RBI and 42 runs scored in first 3 years

43 • THOMAS WOODREY

- 6-3 205 JR. Lighthouse Point, FL Card. Gibbons
- Will make move to rotation from bullpen to rotation (G1 Saturday)
- Has perfect 8-0 career record with 2.80 ERA in 90.0 IP
- Had 31 appearances in 2014, all out of bullpen 2.54 ERA
- Last career start came vs. Maine (W 3/5/2013) 8 IP, 1 ER, 2 K's Has 66 strikeouts in career, career-high 5 vs FAU (2/20/2013)

CAREER STATISTICS												
YEAR	ERA	W·L	APP	IP	H	R	ER	BB	SO	B/AVG		
2014	2.54	4-0	31	49.2	38	14	14	11	36	.221		
2013	3.12	4-0	19	40.1	35	18	14	14	30	.230		
CAREER	2.80	8-0	50	90.0	73	32	28	25	66			
CAREER	HIGH	S										

Innings: 8.0, vs. Maine, 3/5/2013 Hits: 7, vs. FAU, 2/20/2013 Runs: 4, vs. Florida State, 3/1/2014 Earned Runs: 4, vs. Florida State, 3/1/2014 Strikeouts: 5, vs. FAU, 2/20/2013 Walks: 5, vs. FAU, 2/20/2013

TheUBaseball

MiamiHurricanes

HITTER PROFILES

13 • WILLIE ABREU

- 6-4 225 SO Hialeah, FL Mater Academy
- All-ACC third-team outfielder is among team's top hitters
- Hit .277 freshman year in 59 starts, most of any freshman
- · 61 hits were tied for third-most among all Hurricanes
- Drafted in 14th round of 2013 MLB Draft by Cincinnati Reds
- Ranked No. 175 Draft-eligible prosect in 2013 by Perfect Game

CAREER STATISTICS

YEAR	AVG	GP-GS	AB	R	Н	2B	3B	HR	RBI	SB-A
2014	.277	61-59	220	29	61	8	1	1	28	4-5

CAREER HIGHS

RHP

LHP

LHP

LHP

At Bats: 7, vs. North Carolina, 5/16/2014 **Buns:** 3. twice Hits: 3, twice RBI: 3, vs. Virginia, 3/24/2014 Walks: 2, eight times Steals: 1, four times Hitting Streak: 12 games

17 • CHRISTOPHER BARR

- 6-1 200 S0 Royal Palm Beach, FL RPBeach HS
- · Returns to team after one-year hiatus, could start at 1B
- Saw action in 55 games in 2013, including 29 starts
- Solid defensively at 1B and offers a threat on basepaths

CAREER STATISTICS

YEAR	AVG	GP-GS	AB	R	Н	2B	3B	HR	RBI	SB-A
2013	.217	55-29	115	27	25	1	1	0	6	7-10

CAREER HIGHS At Bats: 5, twice

Runs: 2. twice Hits: 2, twice RBI: 3, vs. Virginia Tech, 3/22/2013 Walks: 2, vs. Virginia Tech, 3/22/2013 Steals: 2, vs. North Carolina, 3/17/2013

Hitting Streak: 5 games

45 • CARL CHESTER

- 6-0 190 FR. Longwood, FL Lake Brantley
- Selected in 38th round of 2014 MLB Draft by Milwaukee
- Ranked No. 68 high school prospect by Perfect Game Chosen by D1Baseball.com as pick for ACC Freshman of the Year
- Recognized for exceptional speed, will likely start in outfield

0 • ZACK COLLINS

- 6-3 220 SO Pembroke Pines, Fla. Amer. Heritage
- · Consensus Preseason All-America after dominant freshman season
- . 6th Baseball America National Freshman of the Year from Miami
- Named ACC Freshman of the Year and to All-ACC Third Team at C
- Finished with 11 homers, 54 RBI, .427 on-base % & .556 slug %
- Ranked by Perfect Game as ton 2016 Draft-eligible player in ACC
- . Became 1st since Y. Alonso ('06) to have HR as 1st career hit
- Drafted by Cincinnati Reds in 27th round of 2013 MLB Draft

CAREER STATISTICS

 AVG
 GP-GS
 AB
 R
 H
 2B
 3B
 HR
 RBI

 .298
 61·58
 205
 32
 61
 14
 3
 11
 54
 SB-A VFAR 2014 ٥.0

> @CanesBaseball @Coach3Morris

CAREER HIGHS

At Bats: 6, twice Runs: 2, seven times Hits: 4, vs. Notre Dame, 4/20/2014 RBI: 6, vs. NC State, 3/30/2014 Walks: 3, three times Hitting Streak: 9 games

44 • PETER CROCITTO

- 6-0 205 FR. Palm City, FL South Fork
- · Four-year letterman and two-time first-team All-Area selection
- Sportsmanship Player of the Year Award for last two seasons
- Perfect Game High School Honorable Mention from 2012-14
- Hit. 396 with one home run in final season, .409 as junior

9 • SEBASTIAN DIAZ

6.0 • 180 • SO • Southwest Ranches, FL • University

- Saw action in 16 games, including five starts, as freshman in '14
- Hit career-first home run against Alahama State (5/2/2014) Earned 2012 second-team All-Broward honors from Miami Herald
- Named All-Broward honorable mention by *Miami Herald* in 2011

CAREER STATISTICS

YEAR	AVG	GP-GS	AB	R	H	2B	3B	HR	RBI	SB-A
2014	.179	16-5	28	8	5	2	0	1	3	0-0

CAREER HIGHS

•

YEAR

2014

2013

CAREER STATISTICS

CAREER HIGHS At Bats: 5. three times

Runs: 2, four times

Steals: 2, three times

Hitting Streak: 5 games

CAREER STATISTICS

Hits: 3. vs. Duke, 5/24/2014 RBI: 3, vs. Duke, 5/10/2014

CAREER HIGHS

Walks: 1, five times

Hitting Streak: 2 games

At Bats: 4, twice

Runs: 2. twice

Steals: N/A

2014

AVG GP-GS AB

Hits: 3, twice RBI: 3. twice

AVG GP-GS AB

Walks: 2, vs. Virginia Tech, 3/22/2013

.263 44-13 57 16 15

.221 47-23 95 14 21 3

CAREER 237 91-36 152 30 36 5 0

28 • JACOB HEYWARD

· Could start in outfield or at designated hitter

6-3 • 201 • SO • McDonough, GA • Eagle's Landing • Will see increased role in 2015 after 11 starts freshman season

Drafted in the 38th round of the 2013 MLB Draft by Atlanta

· Ranked No. 196 senior overall (No. 11 in Georgia) by Perfect Game

TheUBaseball

Miami Hurricanes

Younger brother of St. Louis Cardinals' outfielder Jacob Heyward

H 2B 3B HR RBI

Batted .205 in 2014 with two doubles and four RBI

R

.160 14-6 25 5 4 1 0 0 3

OF

1B

OF

C/DH

At Bats: 4, four times Runs: 2, vs. Bethune-Cookman, 4/2/2014 Hits: 1, five times RBI: 2, vs. Alabama State, 5/2/2014 Walks: 5, vs. Bethune-Cookman, 4/2/2014 Steals: N/A Hitting Streak: 2 games

2 • RICKY EUSEBIO

5-11 • 195 • JR • Homestead, FL • Gulliver Prep

• Batted .263 with 16 runs and seven RBI sophomore year (2014) Served as one of team's primary defensive replacements

Named to first team All-Dade senior season by Miami Herald

R H 2B 3B HR RBI

0 0 8

2 0 0

· Will start as team's top centerfielder, excels defensively • Saw action in 44 games in 2014, including 13 starts

INF

С

SS

INF

PLAYER PROFILES

7 • GEORGE ISKENDERIAN

6-0 • 190 • JR • Englewood Cliffs, NJ • IRCC

- · Picked by St. Louis (34th RD) in MLB Draft out of Indian River CC
- Played freshman season at South Carolina, hitting .250 with 6 RBI Rated No. 321 best prospect and No. 3 in NJ by Perfect Game
- Will start at shortstop to open season, could also play 3B

40 • GARRETT KENNEDY

- 6-1 210 SR Davie, Fla. Archbishop McCarthy
- One of team's most experienced players, one of four seniors · Saw action in 43 games in 2014, including 38 starts at catcher
- Batted .231 with three doubles, two HRs and 16 RBI junior year
- Connected in homers in hack-to-back names against Florida
- Named to 2014 Coral Gables Regional All-Tournament Team
- Has seen action in 128 games since freshman year (2012)

CAREER STATISTICS

YEAR	AVG	GP-GS	AB	R	Н	2B	3B	HR	RBI	SB-A
2014	.231	GP-GS 43-38 45-39 40-31	117	14	27	3	0	2	16	1-1
2013	.282	45-39	124	17	35	4	0	3	16	0-2
2012	.165	40-31	85	6	14	0	0	0	4	0-1
CAREER	.233	128-108	326	37	76	6	0	5	36	1-4

CAREER HIGHS At Bats: 5, vs. St. Thomas, 3/28/2012 Runs: 3, twice Hits: 3, vs. Oklahoma State, 5/31/2013 RBI: 3, vs. Oklahoma State, 5/31/2013 Walks: 3, vs. St. John's, 3/5/2013 Steals: 1, vs. UCF, 4/9/2014 litting Streak: 4 games

51 • BRANDON LOPEZ

6 1 • 170 • JR • Miramar, FL • American Heritage

- One of the top defensive infielders in the conference
- Has made 114 starts at shortstop in two seasons at Miami
- Hit .233 with 29 RBI and six steals as a sophomore in 2014
- Drafted in 34th round of 2012 MLB Draft by Toronto

CAREER STATISTICS

YEAR	AVG	GP-GS	AB	R	Н	2B	3B	HR	RBI	SB-A
2014	.233	56-56	189	23	44	6	1	0	29	6-11
		GP-GS 56-56 59-58								
CAREER	.239	115-114	370	40	88	7	1	1	1	11-18

CAREER HIGHS

At Bats: 7, vs. North Carolina, 5/16/2014 Runs: 2, five times Hits: 3. four times RBI: 4, twice Walks: 3, twice Steals: 2, vs. Clemson, 4/27/2014 Hitting Streak: 7 games

42 • EDGAR MICHELANGELI

- 6-1 210 R-SO Miami, FL Florida Christian
- Made 18 appearances in first full season, including 10 starts
- · Batted .196 with nine hits (three doubles) & 9 RBI in 46 at bats
- Made first start of career against Stetson on 3/12/14
- Sat out 2013 season due to NCAA transfer rules (Miami-Dade JC)
- CAREER STATISTICS



CAREER HIGHS

At Bats: 4, five times Runs: 1, four times Hits: 1, nine times RBI: 2, vs. Georgia Tech, 3/15/2014 Walks: 1. four times Hitting Streak: 4 game

4 • JOHNNY RUIZ

5-11 • 195 • SO • Coral Gables, FL • Westminster Chris.

2B

OF

INF

- Will start season at second base, where he saw time in 2014
- Saw action in 45 games freshman year, including 38 starts
- Batted .229 with seven doubles and 11 RBI
- Took over 3B midway thru '14 after Thompson suffered blood clot
- Named 2013 4A-2A Player of the Year by Miami Herald . • Hit .564 with five home runs and 40 RBI during senior season
- · Selected first-team All-Dade as junior by Miami Herald

CAREER STATISTICS

YEAR	AVG	GP-GS	AB	R	Н	2B	3B	HR	RBI	SB-A
2014	.229	45-38	131	22	30	7	0	0	11	2-4

- CAREER HIGHS At Bats: 4, eight times Runs: 2, four times Hits: 3, twice RBI: 2, three times Walks: 2, six times Steals: 1, twice
- Hitting Streak: 6 games

28 • MALIK ROSIER

- 6-3 213 FR Mobile, AL Faith Academy
- Four-year letterman at Faith Academy, speedy & can hit for power
- Played catcher first three seasons before switching to outfield
- Hit over .400 junior season as starting catcher for Rams
- · Also playing quarterback for football team at Miami

8 • DAVID THOMPSON

6-2 • 220 • JR • Miami, FL • Westminster Christian

- Enters 2015 fully healthy after injury-plaqued 2014 season
- Preseason All-America second-team selection by Baseball America
- · Named to prestigious Cape Cod League All-Star Game last summer
- Developed blood clot in arm midway though '14, missed 32 games
- Started 30 contests in '14, batting .278 with six 2Bs and 15 RBI

CAREER STATISTICS

YEAR	AVG	GP-GS	AB	R	Н	2B	3B	HR	RBI	SB-A	
2014	.278	30-30	108	15	30	6	1	0	15	0-1	
2013	.286	52-51	182	22	52	14	0	6	46	3-5	
CAREE	R .283	82-81	290	37	82	20	1	6	61	3-6	

 .200	02 01	200	 02	20

CAREER HIGHS

Runs: 3, vs. Georgia Tech, 5/17/2013 Hits: 3, vs. Georgia Tech, 3/14/2014 RBI: 5, vs. Georgia Tech, 5/17/2013 Walks: 2. three times Steals: 1. three times Hitting Streak: 9 games

10 • JUSTIN SMITH

- 6-2 205 FR St. John's, FL Bartram Trail
- Ranked No. 51 national high school prospect by Perfect Game
- Ranked No. 43 high school prospect by Baseball America
- Named Perfect Game First Team All-American from 2011-14
- All-First Coast Honorable Mention from Florida Times-Union in '13

@CanesBasebal @Coach3Morris



OF

- Earned Freshman All-America honors from Perfect Game in 2013
- Was the first three-time Miami Herald Athlete of the Year winner
- State home run leader for single season (19) and career (55)

At Bats: 5, five times



2014 Miami Hurricanes Baseball Game Results for Miami Hurricanes (as of Feb 12, 2015) (All games)

Date	Opponent		Score	Inns	Overall	ACC	Pitcher of record	Attend	Time
Feb 14, 2014	MAINE BLACK BEARS	W	6-3	9	1-0-0	0-0-0	Diaz, C. (W 1-0)	2914	3:13
Feb 15, 2014	MAINE BLACK BEARS	L	1-3	9	1-1-0	0-0-0	Radziewski (L 0-1)	3001	2:43
Feb 16, 2014	MAINE BLACK BEARS	w	11-2	9	2-1-0	0-0-0	Suarez, A. (W 1-0)	2726	2:45
Feb 19, 2014	FLORIDA ATLANTIC	L	2-5	9	2-2-0	0-0-0	Salas, J. (L 0-1)	2407	2:59
Feb 21, 2014	#16 FLORIDA GATORS	w	6-4	9	3-2-0	0-0-0	Diaz, C. (W 2-0)	3481	2:54
Feb 22, 2014	#16 FLORIDA GATORS	w	5-2	9	4-2-0	0-0-0	Hammond, C. (W 1-0)	4076	3:22
Feb 23, 2014	#16 FLORIDA GATORS	L	4-6	9	4-3-0	0-0-0	Suarez, A. (L 1-1)	3500	2:53
Feb 28, 2014	at #2 Florida State	W	3-1	9	5-3-0	0-0-0	Diaz, C. (W 3-0)	5599	2:36
Mar 01, 2014	at #2 Florida State	L	2-10	9	5-4-0	0-0-0	Radziewski (L 0-2)	6593	3:09
Mar 02, 2014	at #2 Florida State	L	6-13	9	5-5-0	0-0-0	Salcines, A. (L 0-1)	5902	2:50
Mar 04, 2014	VILLANOVA WILDCATS	w	17-0	9	6-5-0	0-0-0	Salas, J. (W 1-1)	2435	2:48
Mar 05, 2014	VILLANOVA WILDCATS	w	7-2	9	7-5-0	0-0-0	Hammond, C. (W 2-0)	1383	2:50
* Mar 07, 2014	BOSTON COLLEGE	W	6-2	9	8-5-0	1-0-0	Diaz, C. (W 4-0)	2727	2:43
* Mar 08, 2014	BOSTON COLLEGE	w	5-2	9	9-5-0	2-0-0	Radziewski (W 1-2)	3212	2:47
* Mar 09, 2014	BOSTON COLLEGE	W	4-3	9	10-5-0	3-0-0	Suarez, A. (W 2-1)	2650	2:42
Mar 11, 2014	BETHUNE-COOKMAN	L	3-7	9	10-6-0	3-0-0	Salas, J. (L 1-2)	2316	2:45
Mar 12, 2014	at Stetson	L	3-7	9	10-7-0	3-0-0	Sayles, D. (L 0-1)	975	2:59
* Mar 14, 2014	at Georgia Tech	w	10-8	9	11-7-0	4-0-0	Garcia, B. (W 1-0)	1309	3:41
* Mar 15, 2014	at Georgia Tech-1	L	7-13	9	11-8-0	4-1-0	Salas, J. (L 1-3)		3:12
* Mar 15, 2014	at Georgia Tech-2	L	2-3	(10)	11-9-0	4-2-0	Garcia, B. (L 1-1)	1961	2:24
Mar 18, 2014	UCF KNIGHTS	L	2-9	9	11-10-0	4-2-0	Garcia, D. (L 0-1)	2406	2:54
Mar 19, 2014	vs FGCU	w	5-2	(10)	12-10-0	4-2-0	Garcia, B. (W 2-1)	2136	3:15
* Mar 22, 2014	#3 VIRGINIA CAVALIERS	W	7-1	9	13-10-0	5-2-0	Diaz, C. (W 5-0)	3337	3:10
* Mar 23, 2014	#3 VIRGINIA CAVALIERS	L	3-8	(11)	13-11-0	5-3-0	Sosa, E. (L 0-1)	2812	4:01
* Mar 24, 2014	#3 VIRGINIA CAVALIERS	L	3-5	9	13-12-0	5-4-0	Garcia, B. (L 2-2)	2607	3:05
Mar 26, 2014	FGCU	w	4-0	9	14-12-0	5-4-0	Beauprez, D. (W 1-0)	2464	2:19
* Mar 28, 2014	at #19 NC State	W	2-1	9	15-12-0	6-4-0	Woodrey, T. (W 1-0)	496	2:31
* Mar 29, 2014	at #19 NC State	W	2-1	9	16-12-0	7-4-0	Suarez, A. (W 3-1)	496	2:20
* Mar 30, 2014	at #19 NC State	W	12-5	9	17-12-0	8-4-0	Hammond, C. (W 3-0)	749	3:19
Apr 02, 2014	BETHUNE-COOKMAN	W	10-1	9	18-12-0	8-4-0	Salas, J. (W 2-3)	2322	3:08
* Apr 04, 2014	at Virginia Tech Hokies	W	8-7	9	19-12-0	9-4-0	Hammond, C. (W 4-0)	1045	3:39
* Apr 05, 2014	at Virginia Tech Hokies	W	4-3	9	20-12-0	10-4-0	Suarez, A. (W 4-1)	1468	2:18
* Apr 06, 2014	at Virginia Tech Hokies	W	9-2	9	21-12-0	11-4-0	Radziewski (W 2-2)	1083	2:50
Apr 09, 2014	at UCF Knights	W	6-5	9	22-12-0	11-4-0	Garcia, B. (Ŵ 3-2)	2021	3:45
* Apr 11, 2014	PITTSBURGH PANTHERS	W	12-2	9	23-12-0	12-4-0	Diaz, Ć. (Ŵ 6-0)	2991	3:23
* Apr 12, 2014	PITTSBURGH PANTHERS	W	1-0	(10)	24-12-0	13-4-0	Hammond, C. (W 5-0)	3117	2:36
* Apr 13, 2014	PITTSBURGH PANTHERS	W	7-2	9	25-12-0	14-4-0	Radziewski (W 3-2)	2784	2:52
Apr 16, 2014	FLORIDA ATLANTIC	W	2-1	9	26-12-0	14-4-0	Salas, J. (W 3-3)	2224	2:54
* Apr 19, 2014	NOTRE DAME	W	3-2	9	27-12-0	15-4-0	Woodrey, T. (W 2-0)	3694	2:24
* Apr 20, 2014	NOTRE DAME	L	4-7	9	27-13-0	15-5-0	Suarez, A. (L 4-2)	2936	3:06
* Apr 21, 2014	NOTRE DAME	W	6-3	9	28-13-0	16-5-0	Garcia, B. (W 4-2)	2748	2:51
Apr 23, 2014	at Florida Atlantic	W	10-9	9	29-13-0	16-5-0	Garcia, B. (W 5-2)	1092	4:09
* Apr 25, 2014	at #20 Clemson Tigers	W	5-2	9	30-13-0	17-5-0	Diaz, C. (W 7-0)	4856	2:43
* Apr 26, 2014	at #20 Clemson Tigers	W	3-2	(12)	31-13-0	18-5-0	Woodrey, T. (W 3-0)	5588	3:06
* Apr 27, 2014	at #20 Clemson Tigers	W	10-2	9	32-13-0	19-5-0	Radziewski (W 4-2)	4300	3:27
May 02, 2014	ALABAMA STATE	W	11-1	9	33-13-0	19-5-0	Diaz, C. (W 8-0)	3021	2:47
May 03, 2014	ALABAMA STATE	L	5-6	9	33-14-0	19-5-0	Garcia, B. (L 5-3)	3026	3:04
May 04, 2014	ALABAMA STATE	W		9	34-14-0	19-5-0	Radziewski (W 5-2)	2648	2:54
May 07, 2014	FGCU	W	7-3	9	35-14-0	19-5-0	Woodrey, T. (W 4-0)	2601	3:04
* May 09, 2014	at Duke Blue Devils	W	6-1	9	36-14-0	20-5-0	Diaz, C. (W 9-0)	437	2:33
* May 10, 2014	at Duke Blue Devils	W	9-1	9	37-14-0	21-5-0	Suarez, A. (W 5-2)	506	3:01
* May 11, 2014	at Duke Blue Devils	W	4-3	9	38-14-0	22-5-0	Radziewski (W 6-2)	488	3:06
* May 16, 2014	NORTH CAROLINA-1	W	6-5	(16)	39-14-0	23-5-0	Salas, J. (W 4-3)	2568	5:05
* May 16, 2014	NORTH CAROLINA-2	L	2-11	9	39-15-0	23-6-0	Suarez, A. (L 5-3)	3214	2:59
* May 17, 2014	NORTH CAROLINA	W	2-0	9	40-15-0	24-6-0	Radziewski (W 7-2)	3163	2:49
May 21, 2014	vs Georgia Tech	L	3-6	9	40-16-0	24-6-0	Hammond, C. (L 5-1)	2469	2:19
May 22, 2014	vs Clemson Tigers	L	2-3	9	40-17-0	24-6-0	Garcia, B. (L 5-4)	3417	3:20
May 24, 2014	vs Duke Blue Devils	W	6-5	(12)	41-17-0	24-6-0	Garcia, B. (W 6-4)	3572	4:23
May 30, 2014	vs Bethune-Cookman	W	1-0	9	42-17-0	24-6-0	Suarez, A. (W 6-3)	1843	2:35
May 31, 2014	vs #23 Texas Tech	L	0-3	9	42-18-0	24-6-0	Diaz, C. (L 9-1)	2350	2:46
Jun 01, 2014	vs Bethune-Cookman	W	10-0	9	43-18-0	24-6-0	Radziewski (W 8-2)	0	2:52
Jun 01, 2014	vs #23 Texas Tech	w	2-1	(10)	44-18-0	24-6-0	Garcia, B. (W 7-4)	2050	3:32
Jun 02, 2014	vs #23 Texas Tech	L	0-4	9	44-19-0	24-6-0	Hammond, C. (L 5-2)	1542	2:37

* = Conference game () extra inning game









2014 Miami Hurricanes Baseball Overall Statistics for Miami Hurricanes (as of Jun 02, 2014) (All games Sorted by Batting avg)



Record: 44-19 Home: 23-10 Away: 16-5 Neutral: 5-4 ACC: 24-6

Player	avg	gp-gs	ab	r	h	2b	Зb	hr	rbi	tb	slg%	bb	hp	so	gdp	ob%	sf	sh	sb-att	ро	а	е	fld%
Dale Carey	.305	63-63	246	53	75	16	1	7	29	114	.463	30	12	43	1	.405	1	12	16-25	113	2	0	1.000
Zack Collins	.298	61-58	205	32	61	14	3	11	54	114	.556	42	6	47	2	.427	2	0	0-0	239	29	2	.993
Tyler Palmer	.294	62-62	238	47	70	15	4	2	33	99	.416	22	8	36	3	.373	0	16	19-27	105	5	3	.973
David Thompson	.278	30-30	108	15	30	6	1	0	15	38	.352	14	2	17	2	.368	1	3	0-1	232	28	5	.981
Willie Abreu	.277	61-59	220	29	61	8	1	1	28	74	.336	34	0	61	1	.371	2	1	4-5	52	4	1	.982
Ricky Eusebio	.263	44-13	57	16	15	2	0	0	7	17	.298	6	1	14	0	.344	0	1	6-6	33	0	0	1.000
Alex Hernandez	.248	63-61	214	25	53	10	1	0	25	65	.304	19	2	33	7	.312	2	7	3-5	122	191	7	.978
Brandon Lopez	.233	56-56	189	23	44	6	1	0	29	52	.275	24	2	27	9	.320	4	7	6-11	85	176	11	.960
Garrett Kennedy	.231	43-38	117	14	27	3	0	2	16	36	.308	15	4	23	1	.336	1	4	1-1	306	31	5	.985
Johnny Ruiz	.229	45-38	131	22	30	7	0	0	11	37	.282	24	2	24	2	.352	2	6	2-4	26	83	11	.908
Brad Fieger	.214	55-49	187	19	40	9	0	1	29	52	.278	10	1	24	4	.252	4	7	0-1	319	50	5	.987
Laz Rivera	.263	14-6	19	6	5	1	0	0	3	6	.316	4	2	4	0	.440	0	0	1-2	7	14	5	.808
Jacob Heyward	.205		44	8	9	2	0	0	4	11	.250	5	2	17	1	.314	0	2	0-1	17	0		1.000
Edgar Michelangeli	.196	18-10	46	4	9	3	0	0	9	12	.261	4	0	15	2	.260	0	2	0-1	4	22	3	.897
Sebastian Diaz	.179	16-5	28	8	5	2	0	1	3	10	.357	7	0	10	0	.343	0	0	0-0	5	11	0	1.000
Brad Zunica	.175	23-7	40	4	7	2	0	0	6	9	.225	4	0	13	2	.250	0	0	0-0	8	0	0	1.000
Carlos Diaz	.000	13-0	10	1	0	0	0	0	0	0	.000	0	1	3	1	.091	0	0	0-0	24	2	0	1.000
Derik Beauprez	.000	3-1	4	0	0	0	0	0	0	0	.000	1	0	2	0	.200	0	0	0-0	1	1	0	1.000
John Lawroski	.000	28-0	3	6	0	0	0	0	0	0	.000	2	1	2	0	.500	0	0	1-4	2	0	1	.667
Totals	.257	63	2106	332	541	106	12	25	301	746	.354	267	46	415	38	.350	19	68	59-94	1742	773	73	.972
Opponents	.241	63	2143	234	516	88	8	10	208	650	.303	207	43	530	49	.318	16	56	39-62	1692	671	86	.965

LOB - Team (486), Opp (489). DPs turned - Team (56), Opp (43). CI - Team (0), Opp (4). IBB - Team (11), Abreu, W. 3, Z. Collins 3, Lopez, B. 2, Thompson, D. 1, Ruiz, J. 1, Carey, D. 1, Opp (8). Picked off - Carey, D. 7, Palmer, T. 3, Fieger, B. 2, Hernandez, A 2, Thompson, D. 1, Ruiz, J. 1.

(All games Sorted by Earned run avg)

Player	era	w-l	app gs	cg	sho	sv	ip	h	r	er	bb	so	2b	Зb	hr	b/avg	wp	hp	bk si	ia s	sha
Chris Diaz	2.41	9-1	16 16	0	0/0	0 1	L01.0	88	34	27	41	86	16	1	1	.236	13	8	0	1	9
Bryan Radziewski	2.86	8-2	16 16	1	1/1	0 1	100.2	81	41	32	49	111	10	1	2	.228	5	10	0	4	11
Andrew Suarez	2.95	6-3	16 16	1	1/1	0 1	109.2	108	46	36	15	87	16	4	3	.256	11	3	0	4	12
Ryan Otero	0.00	0-0	1 0	0	0/0	o	0.1	1	0	0	0	1	0	0	0	.333	0	0	0	0	0
Derik Beauprez	0.83	1-0	64	0	0/1	0	21.2	13	2	2	8	17	3	0	0	.167	1	0	0	0	0
Bryan Garcia	1.75	7-4	31 0	0	0/1	15	51.1	40	12	10	19	56	9	0	1	.220	4	1	0	1	7
Cooper Hammond	2.29	5-2	35 0	0	0/3	2	35.1	32	14	9	11	37	4	1	1	.252	0	5	0	1	3
Thomas Woodrey	2.54	4-0	31 0	0	0/1	0	49.2	38	14	14	11	36	4	0	0	.221	2	2	1	1	7
Javi Salas	2.92	4-3	14 8	1	1/0	1	52.1	47	22	17	15	43	7	0	1	.235	2	5	0	0	2
Adam Sargent	5.68	0-0	90	0	0/0	0	6.1	11	4	4	5	7	5	0	0	.379	0	1	0	0	0
Danny Garcia	6.30	0-1	11 3	0	0/0	0	20.0	22	16	14	10	18	4	0	1	.282	1	5	0	3	1
AJ Salcines	6.75	0-1	13 0	0	0/0	1	10.2	15	9	8	10	11	3	0	0	.357	0	1	0	1	2
Sam Abrams	6.75	0-0	4 0	0	0/0	0	2.2	3	2	2	0	3	2	1	0	.300	0	1	0	0	1
Enrique Sosa	7.04	0-1	11 0	0	0/0	0	15.1	12	14	12	11	14	3	0	0	.207	1	1	0	0	1
Daniel Sayles	7.36	0-1	50	0	0/0	0	3.2	5	4	3	2	3	2	0	0	.385	2	0	0	0	0
Totals	2.94	44-19	63 63	3	6/3	19	580.2	516	234	190	207	530	88	8	10	.241	42	43	1 :	16	56
Opponents	4.55	19-44	63 63	2	2/1	9	564.0	541	332	285	267	415	106	12	25	.257	44	46	9 :	19	68

PB - Team (9), Kennedy, G. 7, Z. Collins 2, Opp (14). Pickoffs - Team (21), Radziewski 9, Woodrey, T. 4, Suarez, A. 3, Hammond, C. 2, Beauprez, D. 1, Garcia, B. 1, Diaz, C. 1, Opp (16). SBA/ATT - Kennedy, G. (21-27), Z. Collins (13-18), Suarez, A. (9-13), Radziewski (10-12), Garcia, B. (4-8), Hammond, C. (6-8), Woodrey, T. (1-6), Salas, J. (1-4), Diaz, C. (1-3), Sosa, E. (2-3), Diaz, Ca. (2-2), Sargent, A. (1-1), Otero, R. (1-1), Garcia, D. (1-1).









2014 Miami Hurricanes Baseball Overall Statistics for Miami Hurricanes (as of Jun 02, 2014) (All games Sorted by Fielding pct)



Player	c	po	а	е	fld%	dp	sba	csb	sba%	pb	ci
Dale Carey	115	113	2	0	1.000	0	0	0		0	0
Chris Diaz	35	4	31	0	1.000	1	1	2	.333	0	0
Ricky Eusebio	33	33	0	0	1.000	0	0	0		0	0
Carlos Diaz	26	24	2	0	1.000	0	2	0	1.000	0	0
Jacob Heyward	17	17	0	0	1.000	0	0	0		0	0
Thomas Woodrey	17	4	13	0	1.000	0	1	5	.167	0	0
Sebastian Diaz	16	5	11	0	1.000	2	0	0		0	0
Cooper Hammond	13	4	9	0	1.000	1	6	2	.750	0	0
Brad Zunica	8	8	0	0	1.000	0	0	0		0	0
Bryan Garcia	7	2	5	0	1.000	0	4	4	.500	0	0
Adam Sargent	3	1	2	0	1.000	0	1	0	1.000	0	0
AJ Salcines	2	0	2	0	1.000	0	0	0		0	0
Derik Beauprez	2	1	1	0	1.000	0	0	0		0	0
Daniel Sayles	1	0	1	0	1.000	0	0	0		0	0
Sam Abrams	1	0	1	0	1.000	0	0	0		0	0
Zack Collins	270	239	29	2	.993	8	13	5	.722	2	0
Brad Fieger	374	319	50	5	.987	30	0	0		0	0
Garrett Kennedy	342	306	31	5	.985	0	21	6	.778	7	0
Willie Abreu	57	52	4	1	.982	1	0	0		0	0
David Thompson	265	232	28	5	.981	20	0	0		0	0
Alex Hernandez	320	122	191	7	.978	44	0	0		0	0
Tyler Palmer	113	105	5	3	.973	1	0	0		0	0
Brandon Lopez	272	85	176	11	.960	36	0	0		0	0
Andrew Suarez	34	8	23	3	.912	0	9	4	.692	0	0
Javi Salas	11	6	4	1	.909	0	1	3	.250	0	0
Johnny Ruiz	120	26	83	11	.908	10	0	0		0	0
Edgar Michelangeli	29	4	22	3	.897	0	0	0		0	0
Bryan Radziewski	48	12	28	8	.833	1	10	2	.833	0	0
Laz Rivera	26	7	14	5	.808	1	0	0		0	0
Danny Garcia	5	1	3	1	.800	0	1	0	1.000	0	0
Enrique Sosa	3	0	2	1	.667	0	2	1	.667	0	0
John Lawroski	3	2	0	1	.667	0	0	0		0	0
Ryan Otero	0	0	0	0	.000	0	1	0	1.000	0	0
Totals	2588	1742	773	73	.972	56	39	23	.629	9	0
Opponents	2449	1692	671	86	.965	43	59	35	.628	14	4

Hitting minimums - 30 Games Pitching minimums - 1 Games 1.0 IP/Game







2014 Miami Hurricanes Baseball Conference statistics for Miami Hurricanes (as of May 17, 2014) (ACC games only Sorted by Batting avg)



Record: 24-6 Home: 11-4 Away: 13-2 ACC: 24-6

	1		1																				
Player	avg	gp-gs	ab	r	h	2b	3b	hr	rbi	tb	slg%	bb	hp	SO (gdp	ob%	sf	sh	sb-att	ро	а	е	fld%
Zack Collins	.320	28-28	103	20	33	5	2	5	28	57	.553	16	2	23	0	.415	2	0	0-0	93	17	0	1.000
Ricky Eusebio	.316	23-4	19	8	6	0	0	0	1	6	.316	4	1	7	0	.458	0	0	2-2	12	0	0	1.000
Dale Carey	.302	30-30	126	27	38	9	1	3	16	58	.460	10	4	23	1	.369	1	5	7-10	46	2	0	1.000
Willie Abreu	.299	29-29	107	10	32	4	1	0	16	38	.355	22	0	34	1	.412	2	0	3-3	28	3	1	.969
Tyler Palmer	.289	30-30	114	25	33	9	3	1	14	51	.447	10	6	20	2	.377	0	9	8-13	51	3	0	1.000
Brandon Lopez	.240	30-30	104	13	25	3	1	0	19	30	.288	12	0	17	4	.316	1	5	5-6	51	109	5	.970
Johnny Ruiz	.227	19-19	66	10	15	3	0	0	9	18	.273	10	1	14	1	.329	2	1	1-2	12	40	7	.881
Alex Hernandez	.208	30-28	101	11	21	2	0	0	8	23	.228	8	0	17	6	.266	0	2	1-2	48	95	4	.973
Brad Fieger	.190	27-26	100	11	19	3	0	0	12	22	.220	6	1	15	3	.239	2	3	0-1	211	26	1	.996
Garrett Kennedy	.179	20-18	56	7	10	2	0	0	6	12	.214	8	2	10	0	.299	1	2	0-0	141	20	1	.994
Laz Rivera	.500	5-0	6	1	3	1	0	0	2	4	.667	0	0	0	0	.500	0	0	0-0	3	2	1	.833
David Thompson	.484	9-9	31	8	15	0	1	0	4	17	.548	5	1	6	1	.568	0	2	0-1	101	8	0	1.000
Edgar Michelangeli	.176	13-8	34	2	6	1	0	0	7	7	.206	3	0	12	1	.243	0	2	0-1	3	15	3	.857
Brad Zunica	.167	9-3	18	1	3	1	0	0	4	4	.222	2	0	6	0	.250	0	0	0-0	1	0	0	1.000
Sebastian Diaz	.167	8-3	18	3	3	2	0	0	0	5	.278	1	0	4	0	.211	0	0	0-0	4	11	0	1.000
Jacob Heyward	.118	8-4	17	3	2	0	0	0	4	2	.118	4	0	6	1	.286	0	1	0-1	11	0	0	1.000
Carlos Diaz	.000	4-0	4	0	0	0	0	0	0	0	.000	0	0	2	0	.000	0	0	0-0	6	0	0	1.000
Derik Beauprez	.000	2-1	3	0	0	0	0	0	0	0	.000	1	0	1	0	.250	0	0	0-0	0	0	0	.000
John Lawroski	.000	14-0	1	4	0	0	0	0	0	0	.000	2	0	0	0	.667	0	0	0-2	2	0	0	1.000
Totals	.257	30	1028	164	264	45	9	9	150	354	.344	124	18	217	21	.344	11	32	27-44	847	410	31	.976
Opponents	.235	30	1021	107	240	45	5	6	96	313	.307	104	22	242	26	.316	12	31	21-31	823	342	47	.961

LOB - Team (228), Opp (236). DPs turned - Team (30), Opp (24). CI - Team (0), Opp (2). IBB - Team (8), Z. Collins 3, Abreu, W. 3, Ruiz, J. 1, Carey, D. 1, Opp (3). Picked off - Carey, D. 3, Palmer, T. 1, Thompson, D. 1, Ruiz, J. 1.

(ACC games only Sorted by Earned run avg)

Player	era	w-l	app gs	cg	sho	sv	ip	h	r	er	bb	so	2b	3b	hr l	b/avg	wp	hp	bk s	fa s	sha
Andrew Suarez	2.43	4-2	10 10	0	0/1	0	70.1	63	24	19	10	45	9	2	3	.240	2	0	0	4	8
Chris Diaz	2.52	5-0	10 10	0	0/0	0	64.1	52	24	18	27	56	10	1	1	.224	6	6	0	1	6
Bryan Radziewski	2.92	6-0	10 10	0	0/1	0	64.2	54	27	21	32	68	7	1	2	.235	4	7	0	3	7
Cooper Hammond	0.00	3-0	14 0	0	0/2	1	13.1	7	0	0	4	12	1	0	0	.167	0	2	0	0	0
Derik Beauprez	0.00	0-0	1 0	0	0/0	0	3.1	1	0	0	1	6	1	0	0	.083	0	0	0	0	0
Daniel Sayles	0.00	0-0	1 0	0	0/0	0	0.2	1	0	0	1	0	0	0	0	.500	0	0	0	0	0
Bryan Garcia	1.37	2-2	17 0	0	0/1	11	26.1	18	5	4	10	28	5	0	0	.202	0	1	0	1	5
Thomas Woodrey	1.98	3-0	11 0	0	0/0	0	13.2	12	3	3	5	4	1	0	0	.245	0	0	0	0	1
AJ Salcines	2.84	0-0	70	0	0/0	0	6.1	6	2	2	4	7	2	0	0	.286	0	1	0	1	2
Javi Salas	4.32	1-1	30	0	0/0	0	8.1	9	4	4	4	4	2	0	0	.273	1	1	0	0	0
Enrique Sosa	6.35	0-1	4 0	0	0/0	0	5.2	3	5	4	3	5	0	0	0	.143	0	1	0	0	1
Sam Abrams	13.50	0-0	20	0	0/0	0	0.2	2	1	1	0	0	1	1	0	.667	0	0	0	0	1
Danny Garcia	21.00	0-0	3 0	0	0/0	0	3.0	6	8	7	2	4	2	0	0	.429	0	2	0	2	0
Adam Sargent	21.60	0-0	4 0	0	0/0	0	1.2	6	4	4	1	3	4	0	0	.545	0	1	0	0	0
Totals	2.77	24-6	30 30	0	2/2	12	282.1	240	107	87	104	242	45	5	6	.235	13	22	0	12	31
Opponents	4.53	6-24	30 30	1	0/0	3	274.1	264	164	138	124	217	45	9	9	.257	25	18	4	11	32

PB - Team (4), Kennedy, G. 4, Opp (4). Pickoffs - Team (7), Radziewski 4, Suarez, A. 2, Woodrey, T. 1, Opp (6). SBA/ATT -Kennedy, G. (11-14), Z. Collins (9-12), Suarez, A. (7-10), Radziewski (7-8), Hammond, C. (2-4), Garcia, B. (1-3), Woodrey, T. (1-2), Garcia, D. (1-1), Diaz, C. (0-1), Sosa, E. (1-1).









2014 Miami Hurricanes Baseball Conference statistics for Miami Hurricanes (as of May 17, 2014) (ACC games only Sorted by Fielding pct)



Player	с	ро	а	е	fld%	dp	sba	csb	sba%	pb	ci
Zack Collins	110	93	17	0	1.000	3	9	3	.750	0	0
David Thompson	109	101	8	0	1.000	7	0	0		0	0
Tyler Palmer	54	51	3	0	1.000	1	0	0		0	0
Dale Carey	48	46	2	0	1.000	0	0	0		0	0
Chris Diaz	20	3	17	0	1.000	0	0	1	.000	0	0
Sebastian Diaz	15	4	11	0	1.000	2	0	0		0	0
Ricky Eusebio	12	12	0	0	1.000	0	0	0		0	0
Jacob Heyward	11	11	0	0	1.000	0	0	0		0	0
Carlos Diaz	6	6	0	0	1.000	0	0	0		0	0
Thomas Woodrey	5	3	2	0	1.000	0	1	1	.500	0	0
Cooper Hammond	5	3	2	0	1.000	1	2	2	.500	0	0
Bryan Garcia	5	2	3	0	1.000	0	1	2	.333	0	0
AJ Salcines	2	0	2	0	1.000	0	0	0		0	0
John Lawroski	2	2	0	0	1.000	0	0	0		0	0
Adam Sargent	2	1	1	0	1.000	0	0	0		0	0
Brad Zunica	1	1	0	0	1.000	0	0	0		0	0
Sam Abrams	1	0	1	0	1.000	0	0	0		0	0
Danny Garcia	1	0	1	0	1.000	0	1	0	1.000	0	0
Brad Fieger	238	211	26	1	.996	17	0	0		0	0
Garrett Kennedy	162	141	20	1	.994	0	11	3	.786	4	0
Alex Hernandez	147	48	95	4	.973	19	0	0		0	0
Brandon Lopez	165	51	109	5	.970	26	0	0		0	0
Willie Abreu	32	28	3	1	.969	1	0	0		0	0
Andrew Suarez	23	5	16	2	.913	0	7	3	.700	0	0
Johnny Ruiz	59	12	40	7	.881	4	0	0		0	0
Edgar Michelangeli	21	3	15	3	.857	0	0	0		0	0
Laz Rivera	6	3	2	1	.833	0	0	0		0	0
Bryan Radziewski	25	6	14	5	.800	1	7	1	.875	0	0
Enrique Sosa	1	0	0	1	.000	0	1	0	1.000	0	0
Javi Salas	0	0	0	0	.000	0	0	0		0	0
Derik Beauprez	0	0	0	0	.000	0	0	0		0	0
Daniel Sayles	0	0	0	0	.000	0	0	0		0	0
Totals	1288	847	410	31	.976	30	21	10	.677	4	0
Opponents	1212	823	342	47	.961	24	27	17	.614	4	2











2014 Miami Hurricanes Baseball Games Summary for Miami Hurricanes (as of Feb 12, 2015) (All games)



Score by Miami Hu Opponent	rricar	ngs nes	1 35 36	2 28 18	3 49 32	4 36 18	5 23 30	6 49 19	7 28 35	8 49 21	9 23 15	EX 12 10		o tal 332 234
		C	when Over onferen	all ce	44-19 24-0 20-13	6					t	adin railin	g	32-3 5-11 7-5
		Hor Aw Ne D Nig vs Le	onferen ne gam ay gam eutral si ay gam ht gam eft start ht start	es es te es es er	20-1 23-1 16- 16- 28-1 15-9 29-1	0 5 4 6 3 9				 Afte	r 7 le ti r 8 le ti	tie eadin railin tie eadin railin tie	g g d g g	30-2 5-12 9-5 33-0 2-15 9-4
		1-Ri 2-Ri 5+Ri	un gam un gam un gam ra innin	es es es	16-3 4-3 14-0 6-2	3 3 6				Hit 0 1 2+	hom	ne ru	n	29-15 10-4 5-0
		Scoring	Shutou 0-2 ru	its ns	6-2 7-9	2 9		Ор		ent 0 1	. hon		n	38-16 5-3 1-0
			3-5 ru 6-9 ru 10+ ru	ns	11-8 16-2 10-0	2 0					1	error erro error	r	19-3 16-7 9-9
	Op	·	: 0-2 ru 3-5 ru 6-9 ru 10+ ru	ns ns	29-0 12-1 3-8 0-4	7 8				o. mao	1	. erro	r	10-7 15-9 19-3
	0	pp. sco So	1st innii red in 1 cores fii cores fii	st st	16-! 8- 31-8 13-1	7 8		(C Out-	Out-hit hit by H	/ opp	onen onen e tie	it	29-2 12-15 3-2
Record v Runs W-L (vhen 0 0-2	team 1 2-1	scores 2 5-6	3 3-5	4 4-		5 4-1	6 9-		7 4-1		3 -0	9 2-0	10+ 10-0
Record v Runs W-L (0	1	2 13-0	3	4 1-		5 4-2	6 0-		7 1-3		3 -1	9 1-1	10+ 0-4
Record v Inn. W-L 1	vhen 1 .6-1	2		4	5 28		6 32-3		, -2	8 33-0				
	vhen 1 7-6	2	g afte 3 6-12	4		5 12	6 5-11	7 5-1	, 12	8 2-15				





2014 Miami Hurricanes Baseball

Miscellaneous Stats for Miami Hurricanes (as of Feb 12, 2015) (All games)



Multiple Hit Games	2	3	4	5+	Total
Dale Carey	16	4	1	-	21
Tyler Palmer	14	4	-	1	19
Willie Abreu	14	2	-	-	16
Zack Collins	8	7	1	-	16
Alex Hernandez	10	3	1	-	14
Brandon Lopez	12	-	-	-	12
Johnny Ruiz	6	2	-	-	8
David Thompson	6	2	-	-	8
Brad Fieger	5	2	-	-	7
Garrett Kennedy	4	-	-	-	4
Ricky Eusebio	2	2	-	-	4
Brad Zunica	1	-	-	-	1
Jacob Heyward	-	1	-	-	1
TEAM	98	29	3	1	131

Multiple RBI Games	2	3	4	5+	Total
Zack Collins	9	4	-	2	15
Brandon Lopez	8	-	1	-	9
Alex Hernandez	7	-	1	-	8
Tyler Palmer	7	-	1	-	8
Brad Fieger	6	1	-	-	7
Dale Carey	3	-	-	1	4
Willie Abreu	3	1	-	-	4
David Thompson	2	1	-	-	3
Johnny Ruiz	3	-	-	-	3
Brad Zunica	2	-	-	-	2
Ricky Eusebio	-	1	-	-	1
Jacob Heyward	-	1	-	-	1
Sebastian Diaz	1	-	-	-	1
Edgar Michelangeli	1	-	-	-	1
Garrett Kennedy	1	-	-	-	1
TEAM	53	9	3	3	68

Hitting Streaks	Longest	Current
Willie Abreu	12	-
Tyler Palmer	11	-
Dale Carey	10	-
Zack Collins	9	-
Brandon Lopez	6	1
Johnny Ruiz	6	-
Alex Hernandez	6	-
David Thompson	5	-
Brad Fieger	5	-
Edgar Michelangeli	4	-
Garrett Kennedy	4	-
Ricky Eusebio	3	-
Jacob Heyward	2	1
Sebastian Diaz	2	-
Laz Rivera	2	2
Brad Zunica	1	1

Reached Base Streaks	Longest	Current
Zack Collins	20	-
Dale Carey	16	8
Tyler Palmer	15	3
Willie Abreu	12	-
Alex Hernandez	10	-
Brandon Lopez	9	2
Ricky Eusebio	8	-
Johnny Ruiz	8	1
Brad Fieger	8	-
David Thompson	7	-
Sebastian Diaz	5	-
Garrett Kennedy	5	-
Brad Zunica	4	1
Edgar Michelangeli	4	-
Jacob Heyward	3	2
Laz Rivera	3	3
John Lawroski	2	2
Carlos Diaz	1	-
Derik Beauprez	1	-







2014 Miami Hurricanes Baseball



Miscellaneous Stats for Miami Hurricanes (as of Feb 12, 2015)

(All games)

Starting Lineup By Position (Team W-L record when starter)

PITCHER: Bryan Radziewski Chris Diaz Andrew Suarez Javi Salas Derik Beauprez Danny Garcia CATCHER:	16 16 16 8 4 3	(12-4) (14-2) (8-8) (6-2) (3-1) (1-2)
Garrett Kennedy Zack Collins	38 25	(25-13) (19-6)
FIRST BASE: Brad Fieger David Thompson Zack Collins SECOND BASE:	34 22 7	
Alex Hernandez Johnny Ruiz Sebastian Diaz THIRD BASE:	56 5 2	(38-18) (4-1) (2-0)
Johnny Ruiz Edgar Michelangeli David Thompson Brad Fieger Laz Rivera SHORTSTOP:	33 10 8 8 4	(25-8) (6-4) (5-3) (5-3) (3-1)
Brandon Lopez Alex Hernandez Laz Rivera LEFT FIELD:	56 5 2	(40-16) (4-1) (0-2)
Tyler Palmer Ricky Eusebio CENTER FIELD:	62 1	(44-18) (0-1)
Dale Carey Ricky Eusebio RIGHT FIELD:	51 12	(37-14) (7-5)
Willie Abreu Dale Carey Jacob Heyward DESIGNATED HITTER:	43 12 8	`(7-5)´
Zack Collins Willie Abreu Brad Fieger Brad Zunica Sebastian Diaz Jacob Heyward Derik Beauprez	26 16 7 3 3	(19-7) (13-3) (2-5) (5-2) (2-1) (2-1) (1-0)

Starting Lineup By Lineup Spot (Team W-L record when starter)

-		-
LEADOFF: Dale Carey	63	(44-19)
2ND SPOT: Tyler Palmer Ricky Eusebio	62 1	(44-18) (0-1)
3RD SPOT: Zack Collins Willie Abreu Brad Fieger David Thompson CLEANUP:	26 25 8 4	(19-7) (18-7) (5-3) (2-2)
Zack Collins David Thompson Brad Fieger Willie Abreu Alex Hernandez	15 15 14 14 5	
5TH SPOT: Brad Fieger Willie Abreu Alex Hernandez Brandon Lopez Ricky Eusebio Zack Collins David Thompson Johnny Ruiz Garrett Kennedy	18 14 10 7 5 4 2 2 1	(16-2) (11-3) (5-5) (4-3) (3-2) (3-1) (0-2) (2-0) (0-1)
6TH SPOT: Brandon Lopez Johnny Ruiz Alex Hernandez David Thompson Zack Collins Ricky Eusebio Willie Abreu Brad Fieger Sebastian Diaz Jacob Heyward 7TH SPOT:	17 11 9 8 5 4 3 2 2 2	(14-3) (9-2) (5-4) (6-2) (2-3) (3-1) (1-2) (1-1) (2-0) (1-1)
Brandon Lopez Johnny Ruiz Alex Hernandez Garrett Kennedy Zack Collins Brad Zunica Willie Abreu Brad Fieger Ricky Eusebio Edgar Michelangeli	13 13 10 8 6 5 3 1 1 1	(8-5) (8-5) (6-2) (5-1) (4-1) (2-1) (1-0) (0-1) (1-0)







2014 Miami Hurricanes Baseball Miscellaneous Stats for Miami Hurricanes (as of Feb 12, 2015) (All games)



STARTERS SUMMARY

						Po	Position	-							Ē	attin	Batting Order	ler			
Player	gs	٩	U	1b	2b	Зb	SS	۳	ç	۳	of	dh	1st 2nd	2nd	3rd 、	4th	5th 6	6th 7	7th 8	8th 9	9th
Dale Carey	63	-	•	•	•	•		•	51	12	•	•	63	•	•	•	•	-	•	•	•
Tyler Palmer	62		•	•			•	62	•					62			•			•	•
Alex Hernandez	61	•	•	•	56	•	ഹ	•	•	•	•	•	•	•	•	ഹ	10	б	10	24	m
Willie Abreu	59		•	•	•					43		16			25	14	14		m	•	•
Zack Collins	58		25	~	•	•		•				26		•	26	15	4	ഹ	9		2
Brandon Lopez	56	•	•	•	•	•	56	•	-					•	•		~	17	13	~	12
Brad Fieger	49	-	•	34	•	∞	•	•	•	•	•	~	•	•	∞	14	18	2	ч	9	•
Garrett Kennedy	38		38	•	•												Ч		∞	14	15
Johnny Ruiz	38	-	•	•	ഹ	33		•	-	•	•	•		•	•	•	2	11	13	2	10
David Thompson	30	-	•	22	•	∞	-	•	-					-	4	15	2	∞	•	Ч	•
Bryan Radziewski	16	16	•	•	•	•	•	•	-	•	•		•	•	•	•	•	-	•	•	•
Chris Diaz	16	16	•	•	•	•	•	•	•		•			•	•		•			•	•
Andrew Suarez	16	16	•	•	•	•	•	•	•	•	•	•	•	•	•	•	•	•	•	•	•
Ricky Eusebio	13		•	•	•				12								ഹ	4	ч		Ч
Jacob Heyward	11		•	•	•	•	•	•	•	8		m		•		•		2			б
Edgar Michelangel	10		•	•	•	10		•	•					•			•	•	ч	4	Ŋ
Javi Salas	8	∞	•	•	•	•	•	•	•	•	•		•	•	•	•	•		•	•	•
Brad Zunica	~	•	•	•	•	•	•	•	•		•	~		•	•		•		ഹ	2	•
Laz Rivera	9	-	•	•	•	4	2	•	•	•	•	•		•	•	•	•		ч		4
Derik Beauprez	S	4	•	•	•	•	•	•	•		•		-	•	•	•	•	•		•	Ч
Sebastian Diaz	Ŋ	•	·	•	2	•	•	•	•	•	·	m	•	•	•	•		2	ч		Ч
Danny Garcia	m	m	•	•	•	•	•	•	•					•	•		•	•	•	•	•



