

CONTACT: Amy (Woodruff) LaBrie, Associate Communications Director 0: (305) 284-3241 | C: (813) 410-1194 A.Woodruff@miami.edu | @CanesHoops

2014-15 SCHEDULE

DATE	OPPONENT	TV TI	ME/SCORE
Nov. 6	Eckerd College (exh.)	HurricaneSports.com	n W, 74-58
Nov. 14	Howard	ESPN3	W, 84-49
Nov. 17	at No. 8/7 Florida	ESPNU	W, 69-67
Nov. 20	vs. Drexel &	ESPNU	W, 66-46
Nov. 21	vs. Akron &	ESPNU	W, 79-51
Nov. 23	vs. Charlotte &	ESPN2	W, 77-58
Nov. 25	at Charlotte &	FSN	W, 77-74
Nov. 28	South Alabama	ESPN3	W, 87-75
Dec. 2	Illinois!	ESPN2	9 p.m.
Dec. 6	UW-Green Bay	ESPN3	2 p.m.
Dec. 8	Savannah State	ESPN3	7 p.m.
Dec. 19	Eastern Kentucky	ESPN3	7 p.m.
Dec. 22	vs. Providence ^	FOX Sports 1	9 p.m.
Dec. 30	College of Charleston	ESPN3	7 p.m.
Jan. 3	Virginia *	ESPN2	2/4:30 p.m.
Jan. 10	Boston College *	RSN	4 p.m.
Jan. 13	at Duke *	ESPNU	9 p.m.
Jan. 17	at Notre Dame *	ESPN/2	2 p.m.
Jan. 22	NC State *	ACCN	8 p.m.
Jan. 24	at Syracuse *	ESPN/2	4 p.m.
Jan. 28	Georgia Tech *	RSN	9 p.m.
Feb. 1	at Florida State *	ESPNU	12:30 p.m.
Feb. 3	Louisville *	ACCN	8 p.m.
Feb. 8	Clemson *	ESPNU	6:30 p.m.
Feb. 11	at Wake Forest *	RSN	7 p.m.
Feb. 15	at Boston College *	ESPNU	6:30 p.m.
Feb. 18	Virginia Tech *	RSN	7 p.m.
Feb. 21	at Louisville *	ESPN/2	2 p.m.
Feb. 25	Florida State *	RSN	9 p.m.
Feb. 28	North Carolina *	CBS	2 p.m.
March 4	at Pittsburgh *	RSN	8 p.m.
March 7	at Virginia Tech *	RSN	Noon

ACC Tournament, Greensboro (N.C.) Coliseum

March 10 First Round

March 11 Second Round

March 12 Quarterfinals

March 13 Semifinals

March 14 Finals

All home games are played at the BankUnited Center

Game times are ET and subject to change

* ACC game

! ACC/Big Ten Challenge Presented by DICK'S Sporting Goods

& Gildan Charleston Classic, S.C.

^ Brooklyn Hoops Holiday Invitational, Barclays Center, N.Y.

ACCN - ACC Network RSN - Regional Sports Network

All conference games on an ESPN network will also be available on WatchESPN. All conference games carried on ACCN or RSN will also be available on ESPN3. All games can be heard on WQAM 560 and Canes All Access on HurricaneSports.com

SOCIAL MEDIA

Website: HurricaneSports.com

Twitter, Instagram, Facebook: @CanesHoops

MIAMI MEDIA GUIDE

Miami is not printing media guides again this season. The Canes' stats, notes and almanac are online at: http://gocan.es/mbbnotes.



17/20 MIAMI

HURRICANES (7-0)

LEADERS Points per Game

Sheldon McClellan, 16.7 Angel Rodriguez, 14.9

Rebounds per Game Tonye Jekiri, 10.9

Assists per Game Angel Rodriguez, 4.7

ILLINOIS

FIGHTING ILLINI (6-0)

LEADERS Points per Game

Rayvonte Rice, 17.8 Malcolm HilJ, 14.2

Rayvonte Rice, 7.3

Assists per Game Ahmad Starks, 3.5

SETTING THE SCENE

Dec. 2, 2014 | 9 p.m. BankUnited Center | Coral Gables, Fla.

TV: ESPN2 - Mark Jones & Kara Lawson

Web: WatchESPN

After leading Miami to the 2013 NCAA Sweet 16 and winning the school's first ACC regular season and tournament championships, Jim Larrañaga was honored as the AP, Naismith, USBWA Rebounds per Game Henry Iba, Adolph Rupp Cup and ACC Coach of the Year. The Bronx, N.Y., native helped Miami to a No. 2 national ranking by both the AP and USA TODAY, and a No. 2 seed in the NCAA Tournament.



THE GAME

No. 17/20 Miami hosts Illinois in the ACC-Big Ten Challenge matchup Dec. 2 at 9 p.m. in the BUC.

THE ACC/BIG TEN CHALLENGE

Miami is 2-5 in the ACC-Big Ten Challenge, with a 2-1 record at home. The ACC has won 10 of the 15 Challenges played to date; there have been two ties. ACC teams have won 88 of the 155 Challenge games (.568) played to date. Teams that lead at halftime are 115-38 (.752) in Challenge play.

THE SERIES

Miami is tied 1-1 in the all-time series against Illinois, which dates back to the 1969-70 season. The Canes are 0-1 against the Fighting Illini at home and 1-0 at neutral sites. Miami won the last matchup against Illinois, defeating the Fighting Illini, 63-59, on Mar. 24, 2013 in Austin, Texas.

THE **BROADCASTS**

Catch the game on ESPN2 with Mark Jones and Kara Lawson making the call. Also check out the game on 560 WQAM Radio with Joe Zagacki, the Voice of the Hurricanes, as well as WVUM 90.5 radio, Miami's student station.

THE COACH

Head coach Jim Larrañaga has a 543-370 overall record in his 31st season as a head coach. He is 73-36 in his third season at the University of Miami.

THE **POLLS** (as of Nov. 30)

AP: Miami 17, Illinois RV USA TODAY: Miami - 20, Illinois RV

KenPom.com: Miami - 22, Illinois - 24

THE WEATHER

Projected temperatures on game day: Coral Gables - 76/71. Champaign, III. - 38/29.

2014-15 ROSTER

#	NAME	POS.	HT.	WT.	YR.	HOMETOWN PREVIOUS SCHOOL (S)
0	Ja'Quan Newton	G	6-2	185	Fr.	Philadelphia, Pa. / Neumann-Goretti HS
All-	time leading scorer (1,972	p) in Phila	delphia (Catholic Sc	hool Leag	ue No. 58 in ESPN Top 100.
1	Deandre Burnett	G	6-2	195	RFr.	Miami, Fla. / Massanutten Military (Va.) / Carol City HS
Thi	d in nation in scoring as HS	senior (3	7 ppg)	2012 Para	de All-Am	erican Redshirted after injuring wrist prior to opener in 2013-14.
2	Joe Thomas	F	6-7	245	Gr.	Miami, Fla. / Niagara / Dr. Krop HS
Car	er 3.1 ppg, 2.9 rpg, 55.4%	FG in 13.0) mpg at	Niagara	Played HS	ball with Angel Rodriguez Only senior or graduate on the team.
5	Davon Reed	G	6-6	208	So.	Ewing, N.J. / Princeton Day School (N.J.)
Ave	raged 6.6 ppg, 1.7 rpg and	1.2 apg ir	20.7 mp	g rookie s	eason Si	idelined until at least Jan. with left lower extremity injury.
10	Sheldon McClellan	G	6-5	205	RJr.	Houston, Texas / Texas / Bellaire
Per	fect 6-6 FG and 4-4 FT vs. U	SA Has	hit 11 st	raight FTs	31 pts, 1	11 rebs at Charlotte Gained 60 lbs on bench since arrival at Miami.
11	Mike Fernandez	G	6-1	190	So.	Coral Gables, Fla. / Belen Jesuit
Wa	k-on Scored first collegia	ate points	(2) Nov.	14 against	Howard	. All-Dade County honorable mention two seasons.
12	James Palmer	G	6-5	200	Fr.	Washington, D.C. / St. John's College HS
Hit	two 3-pointers in each of fi	rst five ga	mes Te	am-best 6	8% FG in :	Spain Can play positions 1-4 No. 1 player in D.C. region by ESPN.
13	Angel Rodriguez	G	5-11	180	RJr.	Cupey, P.R. / Kansas State / Dr. Krop HS
Bob	Cousy & Oscar Robertson A	Award wat	tch lists	. Scored 22	2 points in	final nine minutes (24 total) to down No. 7 Florida, hitting five 3s.
20	Manu Lecomte	G	5-11	170	So.	Brussels, Belgium / Athene des Pagodes
12-	- points in six games Mu	ltiple 3-po	ointers in	six games	FIBA UZ	20 Division B 2014 All-Tournament Team for Belgium.
22	Omar Sherman	F	6-8	260	Fr.	Duncanville, Texas / Duncanville HS
4+	rebounds in six games H	it a 3-poir	nter in fiv	e games	. Smooth-	shooting lefty Dropped 20 lbs since June arrival at UM.
23	Tonye Jekiri	C	7-0	244	Jr.	Hialeah, Fla. / Champagnat Catholic / Port Harcourt, Nigeria
10-	- rebounds in four games	. 8 assists	vs. USA .	Block in	every gam	ne Only returner from 2013 ACC Championship team.
33	Ivan Cruz Uceda	F	6-10	237	Jr.	Madrid, Spain / Harcum College (Pa.)
Ave	raged 14.6 ppg, 9.6 rpg and	d 2.0 assis	ts in JuCo	Set sch	ool record	ls for rebounds in a game (29) and career (635).
35	Chris Stowell	F	6-7	190	Fr.	Exeter, N.H. / Tilton School (N.H.) / Exeter HS
Wa	k-on Post grad year at Ti	Iton Schoo	ol Can	communic	ate in five	languages: English, Spanish, Italian, Russian, Chinese & Hebrew.

REDSHIRT (Will sit 2014-15 season after transferring from Oklahoma State)

21 Kamari Murphy* F 6-9 216 Jr. Brooklyn, N.Y. / Oklahoma State / IMG / Lincoln HS Led OSU in total rebounds and blocks as a sophomore ... Averaged 6.1 ppg and 6.3 rpg in 25.9 mpg during sophomore campaign.

1959-60

LARRAÑAGA BY THE NUMBERS

- 5 Coach Jim Larrañaga is one of five ACC coaches with a Final Four appearance to his credit. In 2006, Larrañaga became the first coach at a mid-major school to take his team to the NCAA Final Four in 27 years.
- 7 Larrañaga is no stranger to the ACC. In his seven seasons as an assistant coach at Virginia, the Cavaliers participated in the NCAA Final Four in 1981 and 1984, won three ACC Championships and finished in the Top 5 of the AP rankings.
- 14 Larrañaga has made 14 postseason appearances in the past 24 years, including six NCAA tournaments.
- 31 Larrañaga is in his 31st year as a head coach and has successfully transitioned three institutions into successful programs: Miami, Bowling Green and George Mason.
 - 500 Coach L is one of five ACC coaches with 500 or more wins.

LARRAÑAGA - WHY MIAMI?

Along with returning to the best basketball conference in the country, Coach L had a few personal reasons for accepting the head coaching job at Miami. Coach's grandfather was from Cuba, where he produced the Larrañaga [lare-en-YAH-ga] cigar. Coach's father was raised in Key West before moving to The Bronx, N.Y., getting married and raising six children. Coach L was raised in The Bronx, but vacationed to Florida as a boy. He also has owned a house in Sarasota - which he bought from Dick Vitale's daughter - and three of his siblings have retired to Florida.

MIAMI ALL-TIME RANKINGS IN NOVEMBER & DECEMBER

UPI

AP

12/30/59	15th	_
<u>1999-2000</u>	AP	USA TODAY
Preseason	25th (222 points)	24th (118 pts)
11/22/99	RV (168 pts-26th)	24th (94 pts)
11/29/99	RV (126 pts-26th)	25th (71 pts)
2001-02	AP	USA TODAY
12/24/01	24th (277 pts)	23rd (109 pts)
12/31/01	21st (471 pts)	21st (175 pts)
2007-08	AP	USA TODAY
12/17/07	22nd (274 pts)	22nd (98 pts)
12/24/07	19th (443 pts)	19th (188 pts)
2008-09	AP	USA TODAY
Preseason	17th (570 pts)	16th (233 pts)
11/17/08	17th (591 pts)	16th (238 pts)
11/24/08	22nd (272 pts)	21st (146 pts)
12/1/08	21st (309 pts)	22nd (158 pts)
12/8/08	RV (63 pts-29th)	25th (69 pts)
2014-15	AP	USA TODAY
11/24/14 12/1/14	17	20
14/1/17		

PRONUNCIATIONS

Players			
33 Ivan Cruz Uceda	E-von Cruise Ew-say-duh		
23 Tonye Jekiri	Tahn-yay Jah-keer-ee		
20 Manu Lecomte	Man-ew La-conn-t		
21 Kamari Murphy	Kuh-mar-ee		
5 Davon Reed	Dave-on		
35 Chris Stowell	Stole		
Coaches			
Jim Larrañaga	lare-uh-nay-guh		
Michael Huger	hue-gur		
Chris Caputo	ca-poo-toe		
Locations			
Belen Jesuit	buh-lin		
Cupey, P.R.	kew-pay		
Champagnat School	schomp-un-yaht		

CLASS BREAKDOWN

Graduates	Joe Thomas
Seniors	None
Juniors	Ivan Cruz Uceda, Tonye Jekiri,
Sh	eldon McClellan, Kamari Murphy,
	Angel Rodriguez
Sophomore	Mike Fernandez,
	Manu Lecomte, Davon Reed
Freshmen	Deandre Burnett,
	Ja'Quan Newton, James Palmer,
	Omar Sherman, Chris Stowell

GEOGRAPHIC BREAKDOWN

Belgium		Manu Lecomte
Nigeria		Tonye Jekiri
Puerto Ri	СО	Angel Rodriguez
Spain		Ivan Cruz Uceda
United St	ates	
Florida	Deandre	Burnett, Mike Fernandez,
		Joe Thomas
New Ham	pshire	Chris Stowell
New Jerse	ey .	Davon Reed
New York		Kamari Murphy
Pennsylva	nia	Ja'Quan Newton
Texas	Sheldon A	AcClellan, Omar Sherman
Washingt	on, D.C.	James Palmer

2014-15 ACC PRESEASON POLL

1. Duke (41): 935

2. North Carolina (12): 870

3. Louisville (3): 847

4. Virginia: 824 (7)

5. Syracuse: 706 (2)

6. Pitt: 592

7. Notre Dame: 515

8. Florida State: 506

9. NC State: 478

10. Miami: 442

11. Clemson: 330

12. Wake Forest: 221

13. Georgia Tech: 195 14. Boston College: 184

15. Virginia Tech: 155

SERIES VS. ILLINOIS

Overall	Tied 1-1
Games at Miami	0-1
Games at Champaign	0-0
Games on neutral courts	1-0
Current streak	Miami won 1
Last meeting Mar. 24. 2	013. W, 63-59
Larrañaga at UM vs. Illinois	1-0
Larrañaga all-time vs. Illinois	s 1-0

DID YOU KNOW

Coach L became the first Miami coach to win 20+ games in his first two seasons at UM and only the fourth of 12 UM coaches to post two 20-win seasons.

Former Cane Rick Barry was named one of the Greatest Players in NBA History.

Miami native and former Cane James Jones won the 2010-2011 NBA All-Star Weekend 3-Point Contest and the NBA Championship in the 2011-2012 season.

Six-time NBA All Star Amar'e Stoudemire enrolled at UM last year and is taking classes to earn his bachelor's degree.

UM is in its 11th season in the ACC.

Coach L led the George Mason Patriots to the Final Four with big wins over some of basketball's elite teams such as Michigan State, UNC, and UConn. He was the first coach to take a mid-major to a Final Four in 27 years when his team advanced in 2006.

In 14 years at George Mason, Larrañaga led the Patriots to five NCAA Tournament appearances (2011, 2008, 2006, 2001, 1999), including the 2006 Final Four.

Miami basketball received APR (academic progress rate) Public Recognition Awards for being among the top 10 percent in APR in their sport. Miami ranks in the top 10 percent NCAA men's basketball with a 990 APR.

The Miami Department of Athletics recorded a Graduation Success Rate (GSR) of 92 percent. Miami's department-wide GSR is tied for third among ACC schools and 10th overall among FBS programs. UM has exceeded the NCAA average GSR in each of the last 10 years.

According to latest US News & World Report rankings, the University of Miami is tied as the top academic institution in the state of Florida and ranks 48th nationally.

The Canes have averaged 20+ wins in each of the last eight seasons.

The Hurricanes have made at least one trey in 874 of 880 games since the NCAA adopted the 3-point shot in 1986.

Miami has held 733 of its last 734 opponents to less than 100 points. UNC was the last team to score 100+, defeating UM 105-64 on Jan. 31, 2007.

TRENDING

- UM has made at least six 3-pointers in every game, topping out with 14 at Charlotte.
- Miami is 4-0 when dishing out more than 15 assists.
- The Canes are 7-0 when posting less than 15 turnovers.
- Miami has shot at least 43.9 percent from the field in every game.
- Other than the 27.3 percent at Charlotte and 39.1 percent against Howard, the Canes have hit 43.8 percent or better from the 3-point line in every game. Miami's best was 60.9 percent (14-23) at Charlotte.
- Miami's low point total is 66 points, with an average of 77.0 ppg. One season ago, the team averaged 61.5 ppg.
- · UM has posted four-or-more blocks in five-of-seven games.

CANES OPEN 7-0 FOR FIRST TIME SINCE 2009

Miami improved to 7-0 to open the season for the first time of Coach Larrañaga's UM career. The Canes opened 4-1 in 2011-12 and 2012-13, and 3-2 in 2013-14. The last time UM opened 7-0 was in 2009-10, when Miami opened 8-0.

THE LAST TIME OUT AGAINST ILLINOIS

With the 63-59 win over Illinois in the Third Round of the NCAA Tournament on March 24, 2013 in Austin, Texas, Miami moved on to face Marquette in its second Sweet 16 game in program history. The ACC Champion Canes improved to 29 wins on the season. Rion Brown led the way with 21 points, and Shane Larkin added 17, while Kenny Kadji pulled down a team-high eight rebounds. Tonye Jekiri, then a freshman, scored four points, grabbed two rebounds and had one steal and one assist in seven minutes. The complete box score is on page 5 of the notes.

SHARING THE BALL

Through seven games, the Hurricanes have averaged 16.1 assists per game on 28.3 made field goals per outing. Miami's high was 21 assists against South Alabama. Angel Rodriguez leads the way with 4.7 per outing.

UM SHOOTING 50 PERCENT

Miami is shooting 50.4 percent from the field and 45.7 percent from three while holding opponents to 39.6 percent and 30.5 percent, respectively.

The Canes have shot better than 50 percent from the field in their last four games, and have made no less than 43.9 percent of their shots in any game. UM has also hit 50.0 percent or better from distance in three games.

TAKING EACH GAME HALF BY HALF

Through seven games, Miami has shot 50 percent or better from the field in seven halves and 50 percent or better from three in six halves.

Field Goals	Half	Percent	3FG	Half	Percent
at Florida	2	.652	at Florida	2	.700
vs. Drexel	2	.517	vs. Drexel	2	.583
vs. Akron	1	.583	vs. Akron	2	.500
vs. Akron	2	.600	at Charlotte	1	.500
vs. Charlotte	2	.517	at Charlotte	2	.778
at Charlotte	2	.609	South Alabama	1	.571
South Alabama	1	.600			

WHAT A DIFFERENCE A YEAR MAKES

Miami's only two returners - Manu Lecomte and Tonye Jekiri - have drastically improved their stats from a season ago. The chart below shows 1) 2014-15 overall stats 2) 2013-14 stats through seven games 3) 2013-14 overall stats.

	MPG	FG%	3FG%	FT%	REB	Α	В	S	PTS
Lecomte-14-15	29.9	55.9	51.4	1.00	1.6	18	0	5	13.0
Lecomte-13-14 (7)	29.9	38.0	31.3	92.9	2.4	14	1	6	8.0
Lecomte-13-14 (all)	28.0	42.5	39.7	77.8	2.1	77	1	21	7.7
Jekiri-14-15	30.7	47.7	.000	84.2	10.9	16	18	2	8.3
Jekiri-13-14 (7)	16.9	40.0	.000	1.00	3.6	2	3	2	3.7
Jekiri-13-14 (all)	21.4	45.6	.000	58.1	5.5	22	29	21	4.2

SINCE THE ARRIVAL OF COACH LARRAÑAGA IN 2011-12 ...

- Miami has posted the fourth-most wins (31) of all ACC schools in league play, trailing only Duke (40), UNC (39) and Virginia (36).
- Miami has the most wins (6) combined of any ACC school against the two winningest ACC programs - UNC and Duke - in the past three seasons. The next highest is four wins: Virginia is 4-5 against both teams, and Duke is 4-2 against UNC.
- Miamī is the only school with a winning record (6-4) over Duke and North Carolina combined in the past tree seasons. Duke is 4-2 against North Carolina.
- Miami is one of three schools with five or more wins in the ACC Tournament.
- Miami is one of four ACC schools with a winning record in the NCAA tournament.
- Miami has the third-most ACC road wins (14) in league play, behind Duke (17) and UNC (17).
- Miami has posted the most overall road wins (21) of all ACC teams the past three seasons. UNC is second with 20 while Duke and Virginia each have 17.
- Miami's seeds in the ACC Tournament have been No. 1, No. 6 and No. 10.
- Miami is one of eight ACC teams to make an NCAA tournament appearance.
- Miami is one of five ACC teams to make an NIT appearance.
- One ACC Coach of the Year, one ACC Player of the Year, ACC Defensive Player of the Year, one ACC Tournament MVP, four ACC All-Tournament, one first-team All-ACC, one second-team All-ACC, three third-team All-ACC, two honorable mention All-ACC, one ACC All-Rookie Team and three ACC All-Defensive Team selections.
- Miami has the most lopsided win over Duke (27 points) and second-most lopsided wins over Boston College (27 points), North Carolina (26 points) and Florida State (24 points) of any ACC team.
- Miami has won seven ACC games by 20 or more points: Boston College (27, 22, 22 and 21), Duke (27), North Carolina (26) and Florida State (24).
- All 13 seniors earned academic degrees from UM: Garrius Adams, Rion Brown, Julian Gamble, Malcolm Grant, Justin Heller, Reggie Johnson, DeQuan Jones, Kenny Kadji, Donnavan Kirk, Trey McKinney Jones, Ryan Quigtar, Durand Scott, Erik Swoope.

IN THE THREE YEARS PRIOR TO THE ARRIVAL OF COACH L (2008-11) ...

- Miami posted the eighth-most ACC wins (17) in the league, ahead of NC State (16), Virginia (16) and Georgia Tech (14).
- Miami recorded 60 overall wins, seventhmost in the ACC.
- Miami's seeds in the ACC Tournament were No. 9 (twice) and No. 12.
- Miami was one of four ACC teams to not play in the NCAA tournament.
- Miami was one of five ACC teams to play in the NIT.
- Miami had one first-team All-ACC, one third-team All-ACC, one honorable mention All-ACC, one ACC All-Rookie Team and one ACC Tournament Team selection.

GAME 8 | VS. ILLINOIS - Page 4

UM COMMUNICATIONS

MBB Contact	Amy Woodruff LaBrie
Associa	ate Director of Communications
Work/Cell (3	05) 284-3241 / (813) 410-1194
E-mail	a.woodruff@miami.edu
Website	www.HurricaneSports.com

2014-15 UM OUICK FACTS

zorr is om goren incis				
Location	Coral Gables, Fla.			
Stadium [BankUnited Center (7,972)			
Press Row	305-284-2111			
Capacity	7,900			
Enrollment	15,629			
Founded	1925			
Colors	Orange, Green, White			
Nickname	Hurricanes			
Mascot	Sebastian the Ibis			
Conference	Atlantic Coast			
President	Dr. Donna E. Shalala			
Director of Athlet	tics Blake James			
Address	5821 San Amaro Drive			
	Coral Gables, Fla. 33146			

2013-14 Overall Record	17-16
Home/Away/Neutral	8-8 / 7-6 / 2-2
2013-14 ACC Record / Finish	h 7-11 / 10th
Scholarship Players Returni	ing/Lost 2/6
Newcomers	9

Head Coach	Jim Larrañaga
Alma Mater	Providence, 1971
Record at UM	73-36 / 4th season
Overall Record	543-370 / 31st season

Eric Konkol	Wisconsii	n-Eau Claire, '00
Michael Huger	Bov	wling Green, '94
Chris Caputo	Westfield (I	Mass.) State, '02
Director of Opera	tions	Adam Fisher
Assoc. Director of	Operations	Jaime Vathielil
Athletic Trainer		Jason Robey
Strength & Condi	tioning Coac	h Steve Felde

HISTORY

First Season of Basketball	1926
Overall All-Time Record	945-706
Year UM Joined ACC	2004-05
NCAA Appearances	Seven
1960, 1998, 1999, 2000, 2002	, 2008, 2013
Last NCAA Appearance	L, 71-61
Sweet 16 vs. Mar	quette, 2013
NIT Appearances	10
1961, 1963, 1964,	1995, 1997,
2001, 2005, 2006	, 2009, 2011
Last NIT Appearance	L, 79-64
Quarterfinale ve. Ale	shama 2011

Quarterfinals vs. Alabama, 2011

COMMUNICATIONS POLICIES

All interview requests for assistant coaches or athletics department staff members must be approved and cleared by Amy Woodruff LaBrie in the UM Communications office. Credential requests are taken via e-mail to LaBrie (A.Woodruff@miami.edu). Any misuse of credentials will result in removal from the BankUnited Center and the permanent voiding of the credential. The UM locker room is closed at all times. For home games, Coach L and a handful of Hurricane players will report to the media room for interviews following the opposing team's postgame press conference.

Player	10+ points	20+ points	7+ rebounds	2+ blocks	4+ assists	3+ steals
Burnett	1					
Jekiri	2		7	5	2	
Lecomte	6				2	
McClellan	5	1	3		1	1
Newton						
Palmer	2					
Rodriguez	6	1	1	2	4	4
Sherman	2		1			
Thomas				1		

LED (TIED) THE TEAM IN....

	Points	Rebounds	Assists	Steals	Blocks
Burnett					
Jekiri		5	(1)		3 (2)
Lecomte	(1)		1 (1)		
McClellan	5	2	1	2	
Newton					
Palmer					(1)
Rodriguez	1 (1)		3 (2)	5	1 (1)
Sherman					
Thomas					1

RODRIGUEZ ON ROBERTSON & COUSY AWARD WATCH LISTS

Junior PG Angel Rodriguez is one of 36 players listed on the watch list for the 2015 Bob Cousy Collegiate Point Guard of the Year Award and was one of 24 players named to the early-season watch list for the 2014-15 Oscar Robertson Trophy for national player of the year, the U.S. Basketball Writers Association announced Nov. 24.

MIAMI RANKED IN BOTH POLLS

Fresh off its championship run through the Charleston Classic, Miami made its season debut in the top 20 of both major college basketball polls Nov. 24. Miami checked in at No. 17 in the Associated Press top 25, and earned a No. 20 ranking in the USA TODAY Coaches Poll.

The Hurricanes were last ranked in the final polls of the 2012-13 season, holding the No. 5 spot in the AP poll and No. 10 in USA Today Coaches Poll. The last time Miami was ranked in the month of November was in 2008-09 when the Canes opened the year No. 17/16, then were No. 22/21 in polls released on Nov. 24, 2008.

BENCH POINTS KEY FOR THE HURRICANES

The Hurricanes have recorded 19+ points off the bench in six of seven games this season, led by 34 against South Alabama. Against Howard, Florida and Akron, the subs scored 25 points. Omar Sherman leads the way with 53 bench points, followed by James Palmer (51), Ja'Quan Newton (32), Deandre Burnett (21) and Mike Fernandez (2).

CANE STRONG: UMBB IN THE WEIGHT ROOM

Under strength Coach Steve Felde (fell-dee), five Canes bench at least 300 pounds and eight bench press more than 250 pounds. Joe Thomas leads the way at 375, followed by Deandre Burnett (315), who is up 85 pounds since arriving at UM. Also in the 300-club are Angel Rodriguez (300/+60), Manu Lecomte (300/+85) and Mike Fernandez (300/+95).

JEKIRI CONTROLLING THE BOARDS

Junior forward Tonye Jekiri is controlling the boards for Miami, averaging 10.9 through seven games. Jekiri tied his career high of 13 against Drexel, then set his new mark of 16 the next night, against Akron. The last time a Cane grabbed more than 15 rebounds was in 2011, when Reggie Johnson grabbed 20 against Florida Atlantic.

Jekiri has secured 8+ rebounds in all seven games this season. Jekiri also has 18 blocks and 16 assists for the Canes.

FIRSTS UNDER JIM LARRAÑAGA

First game: Nov. 11, 2011 vs. Tennessee Tech. W, 69-58. First starting lineup: Malcolm Grant, Durand Scott, Garrius Adams, Erik Swoope, Kenny Kadji. First opening tip: Miami – Kenny Kadji. First UM FG: 18:38, Durand Scott, 3-pointer. First lead: 18:38, 3-0. First halftime score: Tennessee Tech 32, Miami 27. First win: Nov. 11, 2011. Miami 69, Tennessee Tech 58. Attendance at first game: 3,600.

First loss: Nov. 25, 2011 at Ole Miss, 64-61 (OT). First road win: Dec. 22, 2011 at Charlotte, 76-61. First ACC game: Jan. 7, 2012 at Virginia, L, 52-51. First ACC win: Jan. 18, 2012 vs. Clemson, 76-73. First ACC regular season title: 2012-13

LARRAÑAGA'S CAREER RECORDS

School	Years	Overall	Conf.
American Int'l	1977-1979	27-26	none
Bowling Green	1986-1997	170-144	101-85
George Mason	1997-2011	273-164	165-79
Miami	2011-pres.	73-36	31-21
Overall	31	543-370	297-185

JIM LARRAÑAGA = PROGRAM CHANGER In Coach L's Three Seasons at Miami ...

- ACC Regular Season and Tournament Championships
- .656 winning percentage
- Two 20-win seasons
- Two postseason appearances with three victories
- 15 ACC wins in 2013
- One All-American

Seven Seasons before Coach L at UM ...

- .561 winning percentage
- Best conference finish was fifth place
- One NCAA Tournament appearance
- Most ACC wins in a season was eight

In Coach L's 14 Seasons at George Mason ...

- .626 winning percentage
- 13 straight winning seasons
- A Final Four appearance
- Five trips to the NCAA tournament
- Nine postseason appearances
- First national ranking
- First appearance in Top 10
- First wins over Top 10 teams
- Winningest coach in league history

Seven Seasons before Coach L at GMU...

- .340 winning percentage
- · Seven straight losing seasons
- Zero postseason appearances
- Worst team in the CAA

MCCLELLAN PERFECT AGAINST JAGUARS

Against South Alabama, junior guard Sheldon McClellan was perfect from the field hitting all six shots, and was 4-4 at the charity stripe. He knocked down his only 3-point shot on his way to 17 points for the game.

In the previous game, McClellan notched 31 points and 11 rebounds at Charlotte, marking the first time a Cane posted at least 31 points and 11 rebounds in a game since Steve Rich (43-13), 2/20/96, according to AP.

MIAMI VS. SOUTH ALABAMA NOTES

Starters: Angel Rodriguez, Manu Lecomte, Sheldon McClellan, Joe Thomas, Tonye Jekiri ... Miami's 87 points were season high ... The Hurricanes had five players score in double figures for the second time in three games. The Canes are 3-0 this season when four-or-more Canes score in double figures ... Miami's 87-75 win over South Alabama was just its second wire-to-wire win of the year ... Miami opened the game on a 23-0 run with 11:32 minutes to go in the first half ... South Alabama scored its first basket at the 11:15 mark of the first half ... Miami held a 43-21 halftime lead. The Canes outshot South Alabama 60-31 percent in the first stanza. UM also held a 57-0 percent advantage from beyond the arc ... The Canes' 60 percent shooting clip in the first half marked the second-consecutive half in which UM has shot 60 percent or better from the floor. Miami shot .609 percent from the floor in the second half at Charlotte ... Center Tonye Jekiri scored a season high 13 points. He also dished out a career-high eight assists. Coming into tonight's game Jekiri had eight assists total in the Canes' six previous games ... Jekiri finished the game with eight rebounds. He has posted eight-or-more rebounds in every game this season ... Guard Sheldon McClellan finished with a game-high 17 points, which marked the fifth time this season in which he has finished in double figures ... McClellan finished the game by going a perfect 6-for-6 from the field.

RODRIGUEZ NAMED ACC PLAYER OF THE WEEK

Angel Rodriguez was named Atlantic Coast Conference Player of the Week, the league announced Nov. 24.

Rodriguez opened his week by scoring 22 points in the final nine minutes at No. 8/7 Florida, draining five second-half three-pointers to help Miami earn an impressive win. Rodriguez also demonstrated his defensive prowess by drawing a charge with three seconds remaining in the game against the Gators.

He flirted with a triple-double in a semifinal game against Akron, posting 15 points, nine assists and eight rebounds. His stat line also included two blocked shots and a steal, while shooting 66.7-percent (6-for-9) from the field.

MIAMI'S LARGEST IN 2014-15

Lead	37, vs. Howard, 11/14
Deficit	15, at Florida, 11/17
Margin of Victory	35, vs. Howard, 11/14
Margin of Defeat	
Halftime Lead	24, vs. Howard, 11/14
Halftime Deficit	12, at Florida, 11/17
Deficit in Win	15, at Florida, 11/17
Halftime Deficit in Win	12, at Florida, 11/17
Lead in Loss	
Halftime Lead in Loss	

For the week, Rodriguez averaged 16.8 points, 5.3 assists, 3.8 rebounds, 3.0 steals and 1.3 blocks per game. He hit 45.8 percent from the field, including 45.5 percent from three, and 76.5 percent from the line. The junior scored 13 plus points in all four games this week, and despite standing 5-foot-11, blocked five shots over four games. He drained a three-pointer in every game, including five against UF.

RODRIGUEZ MVP; JEKIRI ALL-TOURNAMENT

Angel Rodriguez was named the Gildan Charleston Classic Most Valuable Player and Tonye Jekiri was named to the All-Tournament Team. In three games, Rodriguez averaged 14.3 points, 6.0 assists, 4.3 rebounds, 3.0 steals and 1.7 blocks in 30.0 minutes. Jekiri nearly averaged a double-double with 12.0 rebounds and 9.0 points, along with 2.7 blocks and 1.7 assists per game.

RODRIGUEZ FLIRTS WITH TRIPLE-DOUBLE

Junior guard Angel Rodriguez flirted with a tripledouble against Akron, posting 15 points, nine assists and eight rebounds. His stat line also included two blocked shots and a steal, while shooting 66.7 percent from the

RODRIGUEZ PLAYS D, DROPS 24 IN WIN OVER UF

Junior PG Angel Rodriguez scored 22 his 24 points in the final nine minutes against No. 8/7 Florida, draining five 3-pointers in the last seven minutes to help Miami to the win. Rodriguez also showed his strong defense by drawing a charge with three seconds remaining in the game. In 36 minutes, Rodriguez totaled three assists, three steals and two rebounds with his 7-14 shooting, hitting five from distance, and 5-7 mark at the

COACHING COORDINATORS FOR MIAMI

a coordinator system, with Eric Konkol as the offensive coordinator, Michael Huger manning the defense and Chris Caputo handling the scout for every opponent.

THE LAST TIME OUT AGAINST ILLINOIS

#5/t4 Miami 63, Illinois 59 **NCAA Third Round** Frank Erwin Center, Austin, Texas March 24, 2013

Illinois 23-13	tot-fg	3-pt		rebou	ınds			
## Player	fg fga	ı fg ^ʻ fg	aft fta	of de	tot pf	tp a	to b s	min
00 McLaurin, Sam f	0 2	0 0	0 0	2 3	5 1	0 0	4 2 0	20
32 Egwu, Nnanna c	59	0 0	2 2	7 5	12 0	12 0	0 1 0	31
01 Richardson, D.J. g	1 11	1 10	2 2	2 1	3 5	5 2	0 0 0	33
		29	0 0	1 3	4 4	18 2	2 0 1	37
13 Abrams, Tracy q	3 10	0 2	2 3	1 2	3 2	8 2	1 0 0	29
02 Bertrand, Joseph	2 3	0 0	0 0	1 1	2 2	4 0	0 0 1	21
20 Henry, Myke	0 0	0 0	0 0	0 0	0 0	0 0	0 0 0	2
42 Griffey, Tyler	4 6	4 6	0 0	1 6	7 3	12 1	1 0 0	27
TEAM				1 1	2			
Totals	23 61	7 27	6 7	16 22	38 17	59 7	8 3 2	200
TOTAL FG% 1st Half: 1	1-283	9.3%	2nd Hal	f: 12-33	36.4%	G	ame: 37.7	7%
3-Pt. FG% 1st Half: 4	-10 40	.0%	2nd Hali	f: 3-17	17.6%	G	ame: 25.9	9%
F Throw % 1st Half: 0	-0 0.09	%	2nd Hali	f: 6-78	5.7%	G	ame: 85.7	7%

## Player		fg	fga	fg	fga	ft	fta	of	de	tot	pf	tp	а	to	b	s	min
35 Kenny Kadji	f	4	11	0	1	2	6	1	7	8	3	10	0	0	0	0	31
45 Julian Gamble	f	1	2	0	0	0	0	3	2	5	0	2	0	1	2	0	13
00 Shane Larkin	q	5	12	3	7	4	5	0	2	2	1	17	5	3	0	1	40
01 Durand Scott	g	2	8	0	4	2	2	1	2	3	2	6	3	0	0	2	36
04 McKinney Jones	q	1	3	1	3	0	0	1	2	3	0	3	0	0	0	0	26
15 Rion Brown	-	7	14	5	10	2	2	1	4	5	2	21	2	0	0	0	29
23 Tonye Jekiri		2	4	0	0	0	0	2	0	2	0	4	1	1	0	1	7
42 Reggie Johnson		0	1	0	0	0	0	3	2	5	2	0	1	1	0	0	18
TEĂM								1	1	2							
Totals		22	55	9	25	10	15	13	22	35	10	63	12	6	2	4	200
TOTAL FG% 1st Hal	f:	12-2	28 42	2.9	% 2	nc	l Hal	f: 1(0-27	37.	0%		G	ame	e: 4	0.	0%
3-Pt. FG% 1st Hal							l Hal						G	ame	e: 3	6.	0%
FThrow % 1st Hal	f٠	n_ 2	n no	6	7	nr	Hal:	f. 11	n_13	76	90%		G	ama	o• 6	6	70%

Officials: Doug Shows, Gary Maxwell, Antinio Perry Technical fouls: Illinois-None. University of Miami-None. Attendance: 14,520

Score by Periods	1st	2nd	Total
Illinois	26	33	59
University of Miami	29	34	63
Third Round Game #2	(Session	3 - East R	egional)

Points in the paint-ILL 24,UM 22. Points off turnovers-ILL 2,UM 7. 2nd chance points-ILL 21,UM 8. Fast break points-ILL 3,UM 5. Bench points-ILL 16,UM 25. Score tied-4 times. Lead changed-8 times. Last FG-ILL 2nd-00:08, UM 2nd-01:00. Largest lead-ILL by 4 1st-10:46, UM by 7 1st-03:52.

Miami's assistant coaching staff is set up in

SIAKIEKS	DY GAME
Howard	Rodrigue

Miami 29-6

Howard	Koariguez	Lecomte	McClellan	inomas	Jekiri
Florida	Rodriguez	Lecomte	McClellan	Thomas	Jekiri
Drexel	Rodriguez	Lecomte	McClellan	Thomas	Jekiri
Akron	Rodriguez	Lecomte	McClellan	Thomas	Jekiri
Charlotte	Rodriguez	Lecomte	McClellan	Thomas	Jekiri
Charlotte	Rodriguez	Lecomte	McClellan	Thomas	Jekiri
So. Alabam	a Rodriguez	Lecomte	McClellan	Thomas	Jekiri

RECORD BY STARTING LINEUP

Rodriguez, Lecomte, McClellan, Thomas, Jekiri7-0

PRO CANES

free throw line.

James Jones	Cleveland Cavaliers (NBA)
Shane Larkin	New York Knicks (NBA)
John Salmons	New Orleans Pelicans (NBA)
Adrian Thomas	Bakersfield Jam (D-League)
Garrius Adams	Liege (Belgium)
Brian Asbury	A.E Sao Jose/Unimed/Vinac (Brazil)
Rion Brown	Hapoel T-A (Israel)
Guillermo Diaz	Arecibo (Puerto Rico)
Julian Gamble	Brussels (Belgium)
Lawrence Gilbe	rt Manizales (Colombia)
Malcom Grant	Renaissance Sportive Tanger (Morocco)
Gary Hamilton	Osaka Evessa (Japan)
Dequan Jones	AV Cantu (Italy)
Kenny Kadji	Trikalla (Greece)
Anthony King	Artland Dragons (Germany)
Donnavan Kirk	Michelin Etha Engomis Nicosia (Cyprus)
Trey McKinney	Jones Gravelines (France)
Darrius Rice	Maccabi Ashdod (Israel);
Durand Scott	Hapoel T-A (Israel)

COACH L COACHING TREE

Jamie Angeli - Women's Basketball HC- City College of New York

Joe Barer — Assistant — Truman St. Scott Cherry - HC - High Point

Bill Courtney - HC - Cornell

Kent Dernbach - Assistant - University of Wisconsin Stephens Point

Brian Ellerbe - Former HC - Michigan. Left DePaul in 2013

Jerry Francis - Former HC - Prairie View Mike Gillian - Assistant - Florida Int'l

Stan Heath - Former HC - University of South Florida, Kent State, Arkansas

Marc lavaroni - Former HC - Memphis Grizzlies. James Johnson - Former HC - Virginia Tech

Derek Kellogg - HC - UMass Scott Lombardi - Director of Men's Basketball Operations - High Point

Steve Merfeld - Assistant to Head Coach at Creighton

Keith Noftz - Assistant - Massillon HS

Jeff Schneider - Former HC - Cal Poly San Luis Obispo

Anthony Solomon - Assistant - Notre Dame Ricky Stokes - Former head coach - Virginia Tech

Jeff Westlund — Former HC - Bethel University

Ricky Yahn - HC - Concordia University

ANTHONY LAWRENCE, JR. SIGNS NLI WITH CANES

Anthony Lawrence, Jr. has signed a National Letter of Intent to play basketball for the University of Miami.

Nicknamed "Amp," Lawrence is a 6-7, 200-pound guard/ forward from Saint Petersburg, Fla., who led his Lakewood Senior High School team to the Class 5A state championship game as a junior. Lawrence scored 18 points in the championship game and totaled 25 rebounds in two state tournament games.

Lawrence averaged 20 points and 13 rebounds as a junior at Lakewood, and in his sophomore campaign, averaged 21 points, eight rebounds and four steals. Listed as a four-star recruit by ESPN, the long wing can finish on the break or knock down the three. He brings a complete game to the Hurricanes with the ability to handle the ball, pass, shoot, rebound and play defense with great intensity.

Lawrence, who played AAU ball for Each 1 Teach 1 Elite, chose Miami over offers from USC, Clemson and Texas, among others. Anthony's father, Anthony Lawrence Sr. was a two-year letterman at Miami from 1991-93. After college, he played overseas in Portugal, Mexico and the Dominican Republic. His brother, Patrick, also played at Miami from 1991-94.

NEW SCOREBOARD HUNG IN BANKUNITED CENTER

Miami Hurricanes home basketball games will be more exciting this year as a new state-of-the-art center-hung scoreboard — made possible by a \$1 million Momentum2 campaign gift from FMSbonds, Inc. — will be unveiled for the 2014-15 season.

The gift was made possible by FMSbonds, Inc. President James A. Klotz and Chairman Paul Feinsilver. Klotz is a long-time University of Miami Athletics donor and is a member of the Athletics Visiting Committee.

The center-hung scoreboard is 24 feet wide by 17 feet tall (including ring). The main screen is 10' 8.8" in height and the ring is 2'5". The main screen has 2,848 columns of resolution.

CANES IN SPAIN

In August, the University of Miami embarked on a 10-day educational and competitive tour to Spain. The Canes were 4-0 against teams from Barcelona, Valencia and Madrid. In four games in Spain, Miami outscored its opponent 89.8 to 65.8 ppg and pulled down nearly twice as many rebounds, 51.8 to 27.0 per night. The Canes hit 51.8 percent from the field, 27.8 percent from three and 62.4 percent at the line. UM also averaged 17.8 assists and 13.3 steals per night.

Individually, four Canes averaged double digits, led by Sheldon McClellan (20.0), followed by Dre Burnett (14.3), Ja'Quan Newton (13.5) and James Palmer (11.5). Spaniard Ivan Cruz Uceda averaged 11.0 rebounds per game while Tonye Jekiri averaged 8.5 rpg. Senior Angel Rodriguez did not play any games in Spain due to injury.

SEASONS OF CHANGE

Miami faces back-to-back seasons with roster turnover after losing six players from the 2012-13 ACC Championship season - five to graduation, one to NBA - then six seniors (5 scholarship) after the 2013-14 campaign.

LARRAÑAGA CONTRACT EXTENDED THROUGH 2022

The University of Miami extended Coach Jim Larrañaga's contract through May 31, 2022, Director of Athletics Blake

James announced in September 2014. Larrañaga first signed a five-year contract in April 2011, then was granted a three-year extension in 2012.

US NEWS AND WORLD REPORT

According to latest US News & World Report rankings, the University of Miami is tied for the top academic institution in the state of Florida and ranks 48th nationally.

LECOMTE NAMED TO U20 ALL-TOURNAMENT TEAM

Manu Lecomte was named to U20 Men Division B 2014 All-Tournament Team after leading Belgium to the championship game of the FIBA U20 European Championships, Division B, held in Sarajevo, Bosnia & Herzegovina.

The Canes sophomore averaged 20.0 points, 5.0 rebounds, 3.0 assists, 1.1 steals in 30.4 minutes per game in the tournament. In his eight games, he averaged 47.1 percent from the field, including 53.8 percent from 2-point range, and was 79.5 percent at the line. He ranked second in the tournament in points per game, fourth in field goals made and free throw percentage and seventh in free throws made. He posted a 34-point night against Belarus, also recording four assists, three steals and three rebounds in the 21-point win. Against Cyprus, Lecomte hit 11-of-13 from the line. He drained four shots from long distance in two outings and had six or more rebounds in four games.

Lecomte has been part of Belgium's national team program for most of the past decade. He was a member of the U16 team for two years, the U18 team for two years and is in his second year with the U20 squad. With the appearance in the title game, the Belgian team will move from Division B to the top league, Division A.

POSTGAME NOTES: MIAMI DOWNS NO. 8/7 FLORIDA

The Canes snapped Florida's 33 game home winning streak and 25-game home non-conference winning streak at the Stephen C. O'Connell Center. The 33-game streak was the third-longest in the country, behind 34 from both Duke and Stephen F. Austin ... Miami's last road win over a Top 10 team was Feb. 5, 2012 at No. 7/5 Duke (78-74, OT) ... Miami's last road win over a ranked team was Feb. 2, 2013 at No. 19 NC State (79-78) ... Angel Rodriguez scored 24 points his first 20-point game as a Cane, also topping his previous collegiate career-high. His previous career-high was 22 points against Baylor (2/16/13) when he played for Kansas State ... Rodriguez knocked down five 3-pointers in the game, all five in the last 6:21 in the game. He also knocked down three-straight FTs after being fouled on a 3-point attempt ... Rodriguez also notched three assists, three steals and two rebounds in 36 minutes ... Tonye Jekiri tied the game with a free throw and then took a 56-55 lead at the 3:48 mark, which was Miami's first lead of the game. Miami was down by 14 at the 8:29 mark ... Tonye Jekiri grabbed eight rebounds and blocked three shots to lead the Canes on the boards ... Freshman James Palmer had his first doublefigure scoring game of his collegiate career with 10 points ... Omar Sherman scored his first points of his collegiate career on a 3-point play at the 10:10 mark in the first half ... Omar Sherman made a 3-point shot, then blocked a Gator shot. which led to a Tonye Jekiri shot, in which he got fouled, then tied and gave Miami the lead with 3:48 left in the game ... Miami was 9-of-11 (81.8 percent) from the free throw

line in the last five minutes of the game ... Miami shot 65.2

percent from the field and 70 percent from the 3-point line in the second half ... Miami's game against Florida was the first of an 11-day roadtrip where the Canes play five games in nine days in three states.

MIAMI BASKETBALL - THE EARLY YEARS

The University of Miami basketball program was dormant for 14 years from 1971-1985. In 1983 Director of Athletics Sam Jankovich announced the resurrection of men's basketball at Miami, with the reinstatement vote by the UM Board of Trustees on Oct. 12, 1983. Head coach Bill Foster was hired March 21, 1984, adding assistants Clint Bryant, Seth Greenberg and Cesar Odio by July 1. Tim Harvey was the staff's first recruit, a 6-10, 240-pound center from Plainfield, N.J., who transferred from Georgia Tech. On Oct. 15, 1984 the first men's basketball practice in 12 years was held on the patio in the center of campus, viewed by more than 200 students. Miami defeated The Citadel, 85-77, on Nov. 22, 1985, in the first game of the new era of UM basketball.

2014-15 QUICK HITS

- UM has nine scholarship players available. This is the second-straight season the Canes open the campaign with eight or more new players and only nine available scholarship players.
- Miami has 10 new players on the roster for 2014-15: Eight scholarship newcomers, one D-I transfer who must sit out and one walk-on.
- UM opens the 2014-15 campaign with just two players from the 2013-14 season, in sophomore Manu Lecomte and junior Tonye Jekiri. Sophomore Davon Reed is out until at least January with a lower extremity injury.
- Seven of Miami's nine available scholarship players didn't wear a Miami uniform last season.
- Miami's 14-man roster includes players from five countries
- Belgium, Nigeria, Puerto Rico, Spain, U.S. six states -Florida, Texas, New York, Pennsylvania, New Jersey, New Hampshire - and Washington, D.C.
- There are no seniors playing for the Canes: One graduate student, five juniors, three sophomores and five freshmen.
- Three D-I transfers are eligible to play in 2014-15: Sheldon McClellan (Texas), Angel Rodriguez (Kansas State) and Joe Thomas (Niagara).
- The Canes lost six players including three starters and the team's top two scorers from the 2013-14 season, five to graduation and one transferred.
- Miami lost five of its top seven players from 2013-14. To open the 2013-14 season, Miami had lost its top six players from the 2012-13 campaign.
- The Canes return 11.9 points, 7.6 rebounds, 3.0 assists, 1.3 steals and 0.9 blocks per game from the 2013-14 season. A year ago, Miami opened the 2013-14 season returning 9.3 points, 5.1 rebounds, 1.1 assists, 0.8 steals and 0.5 blocks per game.
- For the second-straight season, Miami returns the fewest points per game (18.4) and rebounds per game (9.2) of all ACC schools.
- The Canes held opponents to just 59.5 points per game in 2013-14, which was ranked No. 11 of 345 teams in Division I. Miami also averaged 61.5 ppg, which was ranked No. 337.
- The Canes lost 10 games by five points or less, or in overtime, during the 2013-14 season, on their way to a 17-16 overall record.

UNIVERSITY OF MIAMI

MIAMI'S RECORD WHEN RECORD	2014-15 ALL ACC	CO/ AT UM	ACH L ACC
All games	7-0	73-36	31-21
Home	2-0	38-13	17-9
Away	2-0	24-17	14-12
Veutral	3-0	11-6	n/a
November	7-0	19-6	n/a
December		12-6	0-1
January		14-8	12-8
ebruary		16-9	<u>15-9</u>
March		12-7	4-3
/s. Top 10 opponents	1-0	3-6	2-5
/s. Top 25 opponents (includes Top 10)	1-0	6-14	4-10
/s. RV opponents	2.0	7-2	2-0
/s. teams over .500 on game day	3-0	42-31	19-18
/s. teams under .500 on game day	2-0	19-4	8-3
/s. teams at .500 on game day	2-0	11-1	4-0
While UM is in the top 25	2-0	18-4	12-3
While UM is RV (only)	5-0	12-3	2-1
eading at halftime	6-0	59-9	25-6
Frailing at halftime	1-0	12-26	4-14
Tied at halftime		4-1	2-1
Single overtime		2-6	1-2
Double overtime		2-0	1-0
In overtime games Leading with 2:00 left in regulation	6.0	4-6	2-2
	6-0 1-0	66-4	29-1
Trailing with 2:00 left in regulation Tied with 2:00 left in regulation	1-0	6-30 1-1	2-19 0-1
·			•
UM shoots 50% or better from field	4-0	24-2	8-2
JM shoots 40-49% from field	3-0	42-9	21-6
JM shoots under 40% from field		7-25	2-13
Opp. shoots 50% or better from field	1-0	4-9	2-5
Opp. shoots 40-49% from field	3-0	31-16	13-9
Opp. shoots under 40% from field	3-0	38-11	16-7
JM shoots 70% or better from the line	5-0	39-16	14-10
JM shoots less than 70% from the line	6-0	34-20	17-10 16-11
JM has more 3-point FGs JM has fewer 3-point FGs	0-0	32-13 27-15	12-9
B-point FGs are even	1-0	5-1	3-1
Four or more Canes in double figures	3-0	36-6	14-5
Three Canes score in double figures	2-0	27-16	13-6
Two or less Canes score in double figures		10-14	4-10
UM outrebounds opponent	4-0	48-15	19-10
Opp. outrebounds UM	2-0	22-21	11-11
Tied in rebounds	1-0	3-0	1-0
UM records 10 or more steals	2-0	11-3	3-1
UM records 15 or more assists	4-0	22-0	10-0
UM commits less than 15 turnovers	7-0	65-29	28-17
UM commits 15 or more turnovers		8-2	3-4
UM commits less turnovers than opp.	3-0	41-14	16-6
UM commits more turnovers than opp.	3-0	27-14	13-10
Fied in turnovers	1-0	5-7	2-5
UM scores 59 points or less		7-19	4-12
UM scores between 60-69 points	2-0	20-11	9-4
UM scores between 70-79 points	3-0	32-6	14-5
UM scores between 80-89 points	2-0	10-0	2-0
JM scores between 90-99 points		4-0	2-0
UM scores 100 or more points		0-0	0-0
om secres roo or more points		25-10	12-7
Playing during the afternoon		47-25	19-14
	7-0	4/-/7	
Playing in the evening (5 p.m. or later)	7-0 2-0		
Playing in the evening (5 p.m. or later) Games decided by three points or less	7-0 2-0	9-8	4-6
Playing during the afternoon Playing in the evening (5 p.m. or later) Games decided by three points or less Games decided by four to 10 points Games decided by 11-19 points			

UM SINCE THE ARRIVAL OF JIM LARRAÑAGA IN 2011

- 2013 ACC Regular Season Champions
- 2013 ACC Tournament Champions
- Ranked No. 2/2 Miami's program high Feb. 18, 2013
- No. 1 seed at 2013 ACC Tournament
- No. 2 seed in 2013 NCAA Tournament
- Won school record 29 games in 2013
- Won 15 ACC games in 2013
- 14-game win streak (tied 1946-47 & 2001-02) from Jan. 2 Feb. 19, 2013
- 13-0 start in 2013 conference play, topping school-best nine ACC victories, which was set in 2011-12
- Sophomore Shane Larkin selected No. 18 in the 2013 NBA Draft by Atlanta Hawks, then traded to Dallas Mayericks
- All six seniors from 2013-14 championship season earned academic degree from UM: Garrius Adams, Julian Gamble, Reggie Johnson, Kenny Kadji, Trey McKinney Jones, Durand Scott
- Defeated No. 1 Duke, 90-63, on Jan. 23, 2013 in Coral Gables
- Defeated Duke twice within 12 months, at both Cameron Indoor Stadium and the BankUnited Center
- First team to beat Duke and UNC by 20+ points in the same season since Maryland in '74-75 season
- First team to beat Duke and UNC by 25+ points since the start of ACC play in 1953
- Defeated three teams in The Triangle in the same season: UNC, Duke & NC State
- In 2012-13 defeated three teams in the Top 20 for the first time since joining the ACC the last time was in 1999-00
- Students camped out for the game vs. Duke more than four hours before tipoff, then did it again for the game vs. Florida State
- Five home sellouts of 7,972 fans vs. Duke, Florida State, North Carolina, Virginia and Clemson
- Set a record for the most games with 1,200 or more students (7)
- Set record student average attendance at 808. The past average attendance was 641 per game
- Set the record for cumulative season student attendance at 12,008. The previous record was 10,269

AWARDS

- 2013 AP Coach of the Year Jim Larrañaga
- 2013 Naismith Coach of the Year Jim Larrañaga
- 2013 ACC Coach of the Year Jim Larrañaga
- 2013 Henry Iba National Coach of the Year Jim Larrañaga
- 2013 Adolph Rupp Cup Coach of the Year Jim Larrañaga
- 2013 ACC Player of the Year (Coaches) Shane Larkin
- 2013 ACC Defensive Player of the Year Durand Scott
- Six All-ACC selections: Shane Larkin 1st team, Kenny Kadji 2nd team & 3rd team, Scott H.M. (twice), Rion Brown 3rd team.
- Three All-ACC Defensive Team players: Shane Larkin, Durand Scott, Julian Gamble
- 2012 ACC All-Rookie Team Shane Larkin
- 2013 ACC All-Academic Team Raphael Akpejiori
- 2013 ACC Tournament MVP Shane Larkin
- Four ACC All-Tournament team nods: Shane Larkin (1st), Durand Scott (1st), Julian Gamble (2nd), Trey McKinney Jones (2nd)
- Four ACC Player of the Week awards: Reggie Johnson (2012), Durand Scott (2012 & 2013) and Shane Larkin (2013)
- One ACC Rookie of the Week: Shane Larkin (2012)
- NABC Honors Court: Raphael Akpejiori
- ACC Academic Honor Roll: Raphael Akpejiori, Justin Heller, Donnavan Kirk.

COACH LARRAÑAGA'S MILESTONE VICTORIES Victory Date Opponent Score School **Bowling Green** 02/10/88 Miami (Ohio) 65-59 100 02/23/91 Kent State 84-57 Bowling Green 12/22/94 at Ohio State 59-50 **Bowling Green** 200 12/27/97 Northeastern 66-60 George Mason 250 12/20/00 Coastal Carolina 81-65 George Mason 300 12/02/03 East Carolina 76-65 George Mason 350 01/26/06 William & Mary 81-58 George Mason William & Mary George Mason 400 02/27/08 68-59 450 12/08/10 Loyola (Md.) 66-52 George Mason 500 62-49 Miami 01/05/12 at Georgia Tech

UNIVERSITY OF MIAMI MIAMI HIGHS 87, vs. South Alabama, 11/28 **Points** Points/Half 48, at Florida, 11/17 Field Goals Made 32, vs. Akron, 11/21 60, vs. Charlotte, 11/23 Field Goal Att. Field Goal Pct 59.3, vs. Akron, 11/21 14, at Charlotte, 11/25 3-Point FG Made 3-Point FG Att. 23 (2x) last at Charlotte, 11/25 Free Throws Made 21, vs. Howard, 11/14 25, vs. Howard, 11/14 Free Throw Att. 43, vs. Howard, 11/14 Rebounds 21, vs. South Alabama, 11/28 Assists 12, vs. Howard, 11/14 Steals 8, vs. South Alabama, 11/28 Blocks 13 (2x) last at Florida, 11/17 Turnovers Victory Margin 35, vs. Howard, 11/14

OPPONENT HIGHS	
Points	75, vs. South Alabama, 11/28
Points/Half	54 (2nd), vs. South Alabama, 11/28
Field Goals Made	32, vs. South Alabama, 11/28
Field Goal Att.	79, vs. South Alabama, 11/28
Field Goal Pct.	52.0, Florida, 11/17
3-Point FG Made	8, Florida, 11/17
3-Point FG Att.	22, at Charlotte, 11/25
Free Throws Made	11, vs. Howard, 11/14
Free Throw Att.	21, vs. Howard, 11/14
Rebounds	43 (2x) last vs. South Alabama, 11/28
Assists	17, at Charlotte, 11/25
Steals	10, vs. Howard, 11/14
Blocks	5 (2x) last vs. Drexel, 11/20
Turnovers	19, vs. Charlotte, 11/23
Victory Margin	

MIAMI LOWS	
Points	66, vs. Drexel, 11/20
Points/Half	21, at Florida, 11/17
Field Goals Made	24, at Florida, 11/17
Field Goal Att.	49, at Florida, 11/17
Field Goal Pct.	43.9, vs. Drexel, 11/20
3-Point FG Made	7, vs. South Alabama, 11/28
3-Point FG Att.	16, vs. South Alabama, 11/28
Free Throws Made	5 (2x) last at Charlotte, 11/25
Free Throw Att.	6, vs. Drexel, 11/20
Rebounds	27, at Florida, 11/17
Assists	12, at Charlotte, 11/25
Steals	3, vs. South Alabama, 11/28
Blocks	2, at Charlotte, 11/25
Turnovers	9 (3x) last vs. South Alabama, 11/28
Victory Margin	2, at Florida, 11/17
OPPONENT INDIVI	DUAL HIGHS

	OPPONENT LOWS	
	Points	46, Drexel, 11/20
	Points/Half	20, Drexel, 11/20
	Field Goals Made	16, Drexel, 11/20
	Field Goal Att.	50, Florida, 11/17
	Field Goal Pct.	28.6, Howard, 11/14
	3-Point FG Made	2, Howard, 11/14
	3-Point FG Att.	15, vs. Charlotte, 11/23
	Free Throws Made	4 (2x) last vs. Charlotte, 11/23
	Free Throw Att.	7, Akron, 11/21
	Rebounds	24, Florida, 11/17
	Assists	5, Howard, 11/14
	Steals	3, Akron, 11/21
	Blocks	2 (2x) last vs. South Alabama, 11/28
	Turnovers	6, vs. South Alabama, 11/28
	Victory Margin	
_		

GAME 8 | VS. ILLINOIS - Page 8

MIAMI INDIVIDUAL HIGH	IS
Points	31, Sheldon McClellan, at Charlotte, 11/25
Field Goals Made	11, Sheldon McClellan, at Charlotte, 11/25
Field Goal Attempts	17, Shedon McClellan, at Charlotte, 11/25
3-Point FG Made	5 (2x) last Sheldon McClelllan, at Charlotte, 11/25
3-Point FG Attempts	10, Manu Lecomte, vs. Charlotte, 11/23
Free Throws Made	5 (5x), last Tonye Jekiri, vs. South Alabama, 11/28
Free Throw Attempts	7 , Angel Rodriguez, at Florida, 11/17
Rebounds	16, Tonye Jekiri, vs. Akron, 11/21
Assists	9, Angel Rodriguez, vs. Akron, 11/21
Blocks	5, Tonye Jekiri, vs. South Alabama, 11/28

OFFUNENT INDIVIDUAL	CIDIL
Points	21, Eli Carter, Florida, 11/17
Field Goals Made	9, Mike Thorne Jr., Charlotte, 11/23
Field Goal Attempts	19, Ken Williams, South Alabama, 11/28
3-Point FG Made	3, five players
3-Point FG Attempts	9 (2x), last Ken Williams, South Alabama, 11/28
Free Throws Made	4 (2x), last Jon Horford, Florida, 11/17
Free Throw Attempts	6 (3x), last Abdul Lewis, South Alabama, 11/28
Rebounds	14, Dionte Ferguson, South Alabama, 11/28
Assists	9, Pierria Henry, at Charlotte, 11/25
Blocks	3, Jon Horford, Florida, 11/17

THE LAST TIME ...

Player Scored 30 Points

Miami Sheldon McClellan (31), at Charlotte, 11/25/14 Opponent Ryan Kelly (36), at Duke, 3/2/13

Player Scored 35 Points

Miami Jack McClinton (35) vs. North Carolina, 3/15/09

Opponent Ryan Kelly (36), at Duke, 3/2/13

Player Scored 40 Points

Miami Darius Rice (43) vs. Connecticut, 1/20/03 Opponent Sean Singletary (41), Virginia, 3/1/08

Two Players Scored 20 Points

Miami Shane Larkin (28), Trey McKinney Jones (20) vs. North Carolina, 3/17/13

Opponent T.J. Warren (24), Ralston Turner (22), NC State, 3/13/14

Three Players Scored 20 Points

Miami Dwayne Colins (23), Brian Asbury (21), Jack McClinton (20) vs. Virginia Tech, 1/25/09

Opponent Travis Mays (40), Alvin Heggs (22), Lance Blanks (21), Texas, 2/22/89

Five Players Scored in Double Figures

Miami Sheldon McClellan (17), Manu Lecomte (14), Tonye Jekiri (13)

Omar Sherman (13), Deandre Burnett (10), vs. South Alabama, 11/28/14

Opponent Ken Williams (16), Taishaun Johnson (13), Dionte Ferguson (12)

Barrington Stevens (12), Abdul Lewis (10), South Alabama, 11/28/14

Six Players Scored in Double Figures

Miami James Kelly (17), Donnavan Kirk (15), Rion Brown (13), Manu Lecomte (12),

Davon Reed (11), Garrius Adams (10) vs. Texas Southern, 11/14/13

Player Grabbed 15 Rebounds

Miami Tonye Jekiri (16), vs. Akron, 11/21/14 Opponent Jabari Parker (15), Duke, 1/22/14

Two Players Grabbed 10 Rebounds

Miami Tonye Jekiri (13), Sheldon McClellan (11), at Charlotte, 11/25/14 Opponent Marcus Ginyard (12), John Henson (12), North Carolina, 3/2/10

Three Players Grabbed 10 Rebounds

Miami Mark Richardson (11), Eric Brown (10), Joe Wylie (10) vs. FIU, 3/6/89

Opponent Matt Harpring (12), Dion Glover (10), Michael Maddox (10), Georgia Tech, 12/2/7/97

Player Had 10 Assists

Miami Durand Scott (10) vs. North Carolina Central, 11/14/09 Opponent Kendall Marshall (10), North Carolina, 3/11/11

Player Had 10 Blocks

Miami Anthony King (10) vs. Florida Atlantic, 11/29/04 Opponent Jarvis Varnado (10), Mississippi State, 12/13/07

Player Had a Double-Double

Miami Sheldon McClellan (31 pts, 11 rebs) at Charlotte, 11/25/14
Opponent Dionte Ferguson (12 pts, 14 rebs), South Alabama, 11/28/14

Player Had a Triple-Double

Miami Anthony King (11 pts, 10 reb, 13 blks) vs. Florida Atlantic, 11/29/04 Opponent Brendan Haywood (18 pts, 14 reb, 10 blks), North Carolina, 12/4/00

Two Players Had Double-Doubles

Miami Reggie Johnson (22 pts, 11 rebs) & Kenny Kadji (12 pts, 12 rebs), vs. Stetson, 11/9/12 Opponent Hasheem Thabeet (19 pts, 14 reb), A.J. Price (13 pts, 11 reb), Connecticut, 11/23/08

Team Scored 100 Points

Miami 108 vs. Nova Southeastern, 11/16/09 Opponent 105, North Carolina, 1/31/07

Team Scored 50 Points in a Half

Miami 51, (2nd half) at Hawaii, 12/22/12 Opponent 54, (2nd half) South Alabama, 11/28/14

Team Shot 50 Percent in Both Halves

Miami .583 (14-24) / .600 (18-30) vs. Akron, 11/21/14 Opponent .538 (14-26) / .500 (16-32) vs. Georgia Tech, 3/6/13

Team Shot 60 Percent in a Half

Miami .600 (18-30), first half, vs. South Alabama, 11/28/14 Opponent .609 (14-23), first half, Florida, 11/17/14

Team Shot 70 Percent in a Half

Miami .739 (17-23), first half, at Florida State, 2/13/13

Team Shot 60 Percent in a Game

Miami .638 (30-47), at Florida State, 2/13/13 Opponent .622 (23-37), Clemson, 12/21/08

Team Shot Less Than 30 Percent in a Game

Miami .261 (12-46), at Virginia, 2/26/14 Opponent .295 (13-44), Georgia Tech, 1/18/14

THE LAST TIME A FRESHMAN ...

Scored 26+ Points:	Durand Scott, 29, vs. North Carolina, 3/02/10
Scored 20-25 Points:	Durand Scott, 21, vs. Duke, 03/13/10
Perfect from the Field:	Reggie Johnson (RS), 8-of-8, vs. Wake Forest, 3/11/10
Perfect from 3-Point Line:	Shane Larkin, 4-of-4, vs. Purdue, 11/29/11
10+ Rebounds:	Reggie Johnson (RS), 12, vs. Virginia Tech, 03/12/10
10+ Assists:	Durand Scott, 10, vs. North Carolina Central, 11/14/09
5-9 Assists:	Davon Reed, 7, vs. Loyola, 12/30/13
5+ Steals:	Shane Larkin, 6, vs. North Carolina, 01/10/12
4+ Blocks:	Raphael Akpejiori, 4, McNeese State, 11/24/10
Double-Double:	Julian Gamble (RS), 13 points, 13 rebounds, North Florida, 12/31/08

Miami 74, Eckerd 58 **Exhibition** 11-06-14 **BankUnited Center** Eckerd total property to the property of the p CARTER, Altavious 1 3 0 1 0 0 1 1 2 1 2 1 0 0 1 1 1 COBB, Brian 1 1 0 0 0 0 3 0 3 3 2 1 1 0 0 1 1 TEAM 3 2 5 32 COBB, Brian 20 52 7 19 1119 14 19 33 22 58 9 13 1 4 200 Totals TOTAL FG% 1st Half: 12-27 44.4% 2nd Half: 8-25 32.0% Game: 38.5% 3-Pt. FG% 1st Half: 4-9 44.4% 2nd Half: 3-10 30.0% F Throw % 1st Half: 2-5 40.0% 2nd Half: 9-14 64.3% Game: 36.8% Game: 57.9% tot-fg 3-pt

TOTAL FG% 1st Half: 10-24 41 7% 2nd Half: 13-21 61 9% Game: 51 1% 3-Pt. FG% 1st Half: 4-12 33.3% 2nd Half: 3-8 37.5% FThrow% 1st Half: 5-6 83.3% 2nd Half: 16-25 64.0% Game: 67.7%

23 45 7 20 2131 9 23 32 17 74 16 9 4 7 200

Officials: Raymond Styons, Jeff Nichols, Matt Potter Score by Periods 1st 2nd Total Eckerd College 30 28 58 University of Miami 29 45

Totals

Points in the paint-FCM 22 UM 28 Points off turnovers-FCM 13 UM 19 2nd chance points-ECM 16,UM 7. Fast break points-ECM 0,UM 13. Bench points-ECM 24,UM 22. Score tied-6 times. Lead changed-11 times. Largest lead-ECM by 5 1st-05:18, UM by 16 2nd-00:14. ECM led for 08:28. UM led for 26:27. Game was tied for 04:30.

-/RV Miami 84, Howard 49 11-14-14 **BankUnited Center**

Howard	to	t-fg	3-	рt	_				nds							
## Player	tg	tga				fta			tot	pt	tp	а	to	b	s	min
15 COLLINS, Damon f	4	8	0	0	4	4	3	3	6	2	12	0	6	0	3	30
33 MILLER, James f	1	6	0	0	0	0	0	0	0	3	2	1	0	0	1	18
22 BOYD.Marcel c	2	3	0	0	0	0	3	1	4	2	4	1	1	0	0	15
01 CARLTON, James g	2	10	0	3	0	1	1	4	5	5	4	1	1	2	0	18
11 DANIEL, James g	3	15	1	8	3	4	0	2	2	1	10	0	3	0	5	25
00 MINGO, Dalique	0	2	0	2	0	0	1	1	2	0	0	0	0	0	0	9
04 MADISÓN, Ausar	0	2	0	1	0	0	0	0	0	2	0	2	1	0	1	13
10 HILL, Keon	0	1	0	0	0	0	0	0	0	0	0	0	1	0	0	4
20 MANGHAM, Solomon	0	4	0	2	0	2	1	1	2	1	0	0	1	0	0	7
21 NORSWORTHY, Jared	2	3	1	2	2	6	0	3	3	2	7	0	2	0	0	21
25 BOYOMO.Theodore		2	0	0	0	0	1	2	3	1	2	0	0	0	0	9
32 STONE, Tyler	3	4	0	0	2	2	1	2	3	3	8	0	0	1	0	14
44 ELLISÓN, Oliver	0	3	0	0	0	2	2	2	4	0	0	0	1	0	0	17
TEAM							7	2	9							
Totals	18	63	2	18	11	21	20	23	43	22	49	5	17	3	10	200
TOTAL ECOV. 1 III.IC V	٠.٠	4 22		,	٠. i	i Tii ii	r - 1		2.4	F0/		~			0.7	-0/

TOTAL FG% 1st Half: 8-34 23.5% 3-Pt. FG% 1st Half: 2-10 20.0% F Throw % 1st Half: 3-7 42.9% 2nd Half: 10-29 34.5% Game: 28.6% 3-Pt. FG% F Throw % 2nd Half: 0-8 0.0% 2nd Half: 8-14 57.1% Game: 11.1% Game: 52.4%

Miami		to	t-fq	3-	pt			re	bou	nds							
## Player		fq	fga	fq	['] fga	ft	fta	of	de	tot	pf	tp	a	to	b	s	min
02 Joe Thomas	f	2	2	0	0	0	1	3	2	5	ì	4	0	2	2	1	27
23 Tonye Jekiri	C	2	6	0	0	2	2	5	6	11	5	6	1	1	1	1	26
10 Sheldon McClellan	q	8	12	0	3	3	4	0	4	4	1	19	2	2	0	1	25
13 Angel Rodriguez	ď	4	11	3	6	5	7	1	2	3	0	16	3	2	1	4	26
20 Manu Lecomte	ď	5	9	3	6	1	1	1	1	2	4	14	3	1	0	2	21
00 Ja'Quan Newton	•	1	2	0	0	6	6	0	0	0	2	8	0	0	0	0	16
01 Deandre Burnett		2	11	1	3	4	4	1	3	4	2	9	1	2	0	1	20
11 Mike Fernandez		1	1	0	0	0	0	0	0	0	0	2	0	0	0	0	2
12 James Palmer		2	5	2	5	0	0	0	2	2	1	6	2	2	1	1	18
22 Omar Sherman		0	0	0	0	0	0	1	4	5	3	0	0	0	0	1	17
35 Chris Stowell		0	0	0	0	0	0	0	0	0	1	0	1	0	0	0	2
TEAM								1	6	7				1			
Totals		27	59	9	23	21	25	13	30	43	20	84	13	13	5	1	2200

TOTAL FG% 1st Half: 5-12 41.7% 2nd Half: 12-12 91.7% 1st Half: 5-12 41.7% 2nd Half: 4-11 36.4% 1st Half: 5-12 41.7% 2nd Half: 4-11 36.4% 1st Half: 10-13 76.9% 2nd Half: 11-12 91.7% Game: 45.8% Game: 39.1% Game: 84.0%

Officials: Bill Covington, Dwayne Gladden, William Humes Attendance: 4544 Score by Periods 1st 2nd Total

2nd Total 28 49

Points in the paint-HOW-M 28,UM 32. Points off turnovers-HOW-M 16,UM 21. 2nd chance points-HOW-M 15,UM 15. Fast break points-HOW-M 10,UM 16. Bench points-HOW-M 17,UM 25. Score tied-0 times. Lead changed-0 times. Last FG-HOW-M 2nd-00:01, UM 2nd-01:25. Largest lead-HOW-M None, UM by 37 2nd-02:29. HOW-M led for 00:00. UM led for 39:26. Game was tied for 00:34.

-/RV Miami 69, 8/7 Florida 67 O'Connell Center 11-17-14

Miami 2-0	to	t-fg	3-	pt			re	bou	nds							
## Player	fg	fga	fg	fga	ft	fta	of	de	tot	pf	tp	a	to	b	s	min
02 Joe Thomas f	0	0	0	0	0	0	0	0	0	Ō	0	0	0	0	0	10
23 Tonye Jekiri o	2	4	0	0	4	4	3	5	8	4	8	1	2	3	1	28
10 Sheldon McClellan o	1 4	10	0	1	1	3	2	5	7	1	9	5	1	0	0	39
13 Angel Rodriguez o	7	14	5	8	5	7	0	2	2	0	24	3	3	0	3	36
20 Manu Lecomte	1	3	1	3	0	0	0	1	1	4	3	1	3	0	0	22
00 Ja'Quan Newton	2	3	0	0	1	2	0	1	1	0	5	3	1	0	0	12
01 Deandre Burnett	1	2	0	1	0	0	0	0	0	0	2	0	0	0	0	6
12 James Palmer	4	9	2	3	0	0	0	0	0	2	10	0	3	0	0	27
22 Omar Sherman	3	4	1	2	1	1	0	4	4	1	8	1	0	1	0	20
TEAM							2	2	4							
Totals	24	49	9	18	12	17	7	20	27	12	69	14	13	4	4	200

TOTAL FG% 1st Half: 9-26 34.6% 2nd Half: 15-23 65.2% Game: 49.0% 1st Half: 2-8 25.0% 2nd Half: 7-10 70.0% Game: 50.0% F Throw % 1st Half: 1-1 100% 2nd Half: 11-16 68.8% Game: 70.6%

Florida tot-fg 3-pt											rebounds										
	fg	fga	fg	fga	ft	fta	of	de	tot	pf	tp	a	to	b	s	min					
f	3	6	0	0	0	0	3	5	8	4	6	2	2	0	0	36					
C	5	9	3	6	4	4	0	7	7	2	17	0	2	3	1	31					
g	1	9	0	1	0	0	1	1	2	3	2	8	2	0	1	33					
g	8	9	3	4	2	2	0	1	1	5	21	2	3	0	1	29					
g	6	11	1	2	0	0	0	2	2	0	13	1	1	1	2	36					
-	1	3	1	3	1	2	0	1	1	2	4	1	2	1	2	16					
	2	3	0	1	0	1	0	0	0	1	4	1	1	0	1	19					
	0	0	0	0	0	0	0	0	0	1	0	0	0	0	0	0+					
							1	2	3												
26	5	50	8	17	7	9	5	19	24	18	67	15	13	5	8	200					
	f c g	fg f 3 c 5 g 1 g 8 g 6 1 2	fg fga f 3 6 c 5 9 g 1 9 g 8 9 g 6 11 1 3 2 3	fg fga fg f 3 6 0 c 5 9 3 g 1 9 0 g 8 9 3 g 6 11 1 1 3 1 2 3 0	fg fga fg fga f 3 6 0 0 c 5 9 3 6 g 1 9 0 1 g 8 9 3 4 g 6 11 1 2 1 3 1 3 2 3 0 1	fg fga fg fga ft f 3 6 0 0 0 c 5 9 3 6 4 g 1 9 0 1 0 g 8 9 3 4 2 g 6 11 1 2 0 1 3 1 3 1 2 3 0 1 0	fg fga fg fga ft fta f 3 6 0 0 0 0 0 c 5 9 3 6 4 4 g 1 9 0 1 0 0 g 8 9 3 4 2 2 g 6 11 1 2 0 0 1 3 1 3 1 2 2 3 0 1 0 1	fg fga fg fga ft fta of f 3 6 0 0 0 0 3 c 5 9 3 6 4 4 0 0 g 1 9 0 1 0 0 1 g 8 9 3 4 2 2 2 0 g 6 11 1 2 0 0 0 1 3 1 3 1 2 0 2 3 0 1 0 1 0	fg fga fg ga ft fta of de f 3 6 0 0 0 0 3 5 5 5 5 9 3 6 4 4 0 7 9 1 9 9 0 1 1 0 0 1 1 1 9 8 9 3 4 2 2 0 1 1 2 0 0 1 2 3 0 1 1 0 0 0 0 2 1 3 1 3 1 2 0 1 2 3 0 1 0 1 0 0 0 0 0 0 0 0 0 0 0 0 0 0 0	fg fga fg/ga ft fta of de tot f 3 6 0 0 0 0 3 5 8 c 5 9 3 6 4 4 0 7 7 g 1 9 0 1 0 0 1 1 2 g 8 9 3 4 2 2 0 1 1 g 6 11 1 2 0 0 0 0 2 2 1 3 1 3 1 2 0 1 0 0 2 2 1 3 1 3 1 2 0 1 0 0 0 0 0 0 0 0 0 0 0 0 0 0 0 1 2 3 0 1 0 1 0 0 0 1 2 3 2 3	$\begin{array}{cccccccccccccccccccccccccccccccccccc$	$\begin{array}{cccccccccccccccccccccccccccccccccccc$	$ \begin{array}{cccccccccccccccccccccccccccccccccccc$	$\begin{array}{cccccccccccccccccccccccccccccccccccc$	$\begin{array}{cccccccccccccccccccccccccccccccccccc$	$\begin{array}{cccccccccccccccccccccccccccccccccccc$					

TOTAL FG% 1st Half: 14-23 60.9% 2nd Half: 12-27 44.4% Game: 52.0% 3-Pt. FG% 1st Half: 3-8 37.5% 2nd Half: 5-9 55.6% F Throw % 1st Half: 2-3 66.7% 2nd Half: 5-6 83.3% Game: 47.1%

Officials: Pat Adams, Joe Lindsay, Ron Groover

Attendance: 11156

Score by Periods 2nd Total 48 69 33 34 67 Florida

Points in the paint-UM 22,UF 30. Points off turnovers-UM 12,UF 18. 2nd chance points-UM 7,UF 2. Fast break points-UM 8,UF 6. Bench points-UM 25,UF 8. Score tied-3 times. Lead changed-5 times. Last FG-UM 2nd-00:16, UF 2nd-01:01. Largest lead-UM by 3 2nd-03:25, UF by 15 2nd-17:05 UM led for 01:29. UF led for 37:42. Game was tied for 00:47.

RV Miami 66, Drexel 46 Game 3 11-20-14 TD Arena

Drexel 0-3		t-fg							nds							
## Player	fg	fga	fg	fga	ft	fta	of	de	tot	pf	tp	а	to	b	s	min
15 Bah, Mohamed f	2	5	0		0		2		4		4	0	1	2	0	32
24 Williams, Rodney f	1	8	0	0	1	2	3	5	8	1	3	1	3	0	1	34
11 Allen, Tavon g	4	17	2	9	3	4	0	2	2	1	13	1	2	1	1	38
13 London, Rashann g	2	2	0	0	0	0	0	3	3	1	4	1	1	0	1	19
14 Lee, Damion g	2	6	2	4	3	4	2	4	6	0	9	2	0	2	0	37
00 Derboghosian, Soorer	0 ו	0	0	0	0	0	1	0	1	2	0	0	2	0	0	6
01 Wilson, Freddie	5	12	2	7	0	0	0	2	2	3	12	1	1	0	1	21
02 Mojica, Sammy	0	0	0	0	0	0	0	1	1	1	0	1	0	0	0	5
55 Myles, Tyshawn	0	1	0	0	1	2	0	1	1	1	1	0	0	0	0	8
TEAM							2	2	4				1			
Totals	16	51	6	20	8	12	10	22	32	10	46	7	11	5	4	200

TOTAL FG% 1st Half: 6-23 26.1% 2nd Half: 10-28 35.7% 3-Pt. FG% 1st Half: 3-10 30.0% 2nd Half: 3-10 30.0% Game: 31.4% Game: 30.0% 1st Half: 5-6 83.3% 2nd Half: 3-6 50.0% Game: 66 7%

Miami 3-0		t-fg							nds							
## Player	fg	fga	fg	fga	ft	fta	of	de	tot	pf	tp	a	to	b	s	min
02 Joe Thomas f	1	3	0	0	0	0	0	3	3	2	2	0	0	0	0	21
23 Tonye Jekiri c	4	9	0	0	0	0	3	10	13	3	8	4	2	2	0	29
10 Sheldon McClellan q	2	7	1	3	0	0	1	4	5	0	5	3	1	0	1	32
13 Angel Rodriguez g	5	13	3	6	2	3	0	3	3	3	15	4	1	2	3	31
20 Manu Lecomte g	6	9	3	5	0	0	1	2	3	0	15	1	1	0	0	34
00 Ja'Quan Newton	2	3	0	0	3	3	0	1	1	1	7	3	4	0	1	19
12 James Palmer	2	3	2	2	0	0	0	0	0	0	6	0	0	0	0	12
22 Omar Sherman	3	10	2	5	0	0	3	3	6	1	8	0	0	1	0	22
TEAM							3		3							
Totals	25	57	11	21	5	6	11	26	37	10	66	15	9	5	5	200

TOTAL FG% 1st Half: 10-28 35.7% 2nd Half: 15-29 51.7% Game: 43 9% 3-Pt. FG% 1st Half: 4-9 44.4% 2nd Half: 7-12 58.3% F Throw % 1st Half: 4-5 80.0% 2nd Half: 1-1 100% Game: 52.4% Game: 83.3%

Officials: Ted Valentine, Kelly Self, Kip Kissinger

Score by Periods	1st	2nd	Total
Drexel	20	26	46
Miami	28	38	66

Points in the paint-DREXEL 10,UM 22. Points off turnovers-DREXEL 8,UM 16. 2nd chance points-DREXEL 6,UM 13. Fast break points-DREXEL 2,UM 6. Bench points-DREXEL 13,UM 21. Score tied-1 time. Lead changed-5 times. Last FG-DREXEL 2nd-00:34, UM 2nd-00:52. Largest lead-DREXEL by 4 1st-16:50, UM by 22 2nd-00:52. DREXEL led for 08:05. UM led for 31:10. Game was tied for 00:45.

RV Miami 79, Akron 51 Game 4 11-21-14 TD Arena

Akron 2-1	tot-fo	j 3-pi	t	re	bou	ınds							
## Player	fg fg	a fg f	ga ft ft	a of	de	tot	pf	tp	а	to	b	S	min
	1 6	0 2	2 2	1	1	2	4	4	0	0	1	0	20
21 McADAMS, Reggie f	03	0 3	0 0	0	1	1	4	0	1	0	0	1	12
34 FORSYTHE, Pat c	5 15	0 0	1 2	1	5	6	3	11	3	0	2	0	30
03 EVANS, Nyles g	1 3	0 1	0 0	0	0	0	0	2	1	0	0	0	11
14 ROBOTHAM, Noah g	49	2 3	0 0	0	3	3	0	10	2	3	0	0	35
04 IBITAYO, Deji	12	0 0	0 0	0	1	1	0	2	0	1	0	0	16
05 GLADDEN, B.J.	12	1 1	1 2	1	0	1	1	4	2	2	0	1	12
10 WALTERS, Malcolm	0 1	0 0	0 0	0	0	0	0	0	0	0	0	0	3
11 JACKSON, Aaron	0 0	0 0	0 0	0	1	1	0	0	1	0	0	0	4
15 KRETZER, Jake	4 8	3 4	0 0	6	0	6	2	11	1	1	0	1	18
	25	0 0	0 1	0	0	0	0	4	1	1	1	0	18
55 JACKSON, Antino	16	1 4	0 0	1	1	2	1	3	1	0	0	0	21
TEAM				4		4				1			
						27		51		9	4		200
TOTAL FG% 1st Half: 1	3-34 3	8.2%	2nd H	alf: 7	-26	26.9	%		G	ame	e: 3	3.3	%
3-Pt. FG% 1st Half: 4	-10 40	0.0%	2nd H	alf: 3	-83	7.5%	ó		G	ame	e: 3	8.9	%

Miami 4-0			t-fg							nds							
## Player		fg	fga	fg	fga	ft	fta	of	de	tot	pf	tp	a	to	b	s	min
02 Joe Thomas	f	0	0	0	0	0	2	0	2	2	3	0	0	0	0	0	12
23 Tonye Jekiri	c	4	10	0	0	0	0	7	9	16	4	8	0	2	4	0	34
10 Sheldon McClellan	q	7	11	1	3	2	3	0	6	6	2	17	3	3	0	3	27
13 Angel Rodriguez	q	6	9	1	3	2	2	3	5	8	1	15	9	3	2	1	29
20 Manu Lecomte	ģ	6	7	2	3	0	0	1	0	1	2	14		0	0	0	32
00 Ja'Quan Newton	_	1	5	0	0	2	4	0	0	0	0	4	1	0	0	1	19
12 James Palmer		3	5	2	4	0	0	1	2	3	1	8	0	3	1	0	23
22 Omar Sherman		5	7	2	4	1	1	0	4	4	0	13	1	0	0	0	24
TEAM																	
Total L		22	F 4	n	17	7	11	12	20	40	12	70	10	11	7	г	200

Game: 57.1%

32 54 8 17 7 12 12 28 40 13 79 19 11 7 5 200 TOTAL FG% 1st Half: 14-24 58.3% 2nd Half: 18-30 60.0% 3-Pt. FG% 1st Half: 4-9 44.4% 2nd Half: 4-8 50.0% 1st Half: 3-7 42.9% 2nd Half: 4-5 80.0% Game: 59.3% Game: 47 1% Game: 58.3%

Officials: Doug Shows, Pat Driscoll, Lamont Simpson Attendance: 855

F Throw % 1st Half: 0-0 0.0% 2nd Half: 4-7 57.1%

Score by Periods	1st	2nd	Tota
Akron	30	21	51
Miami	35	44	79

Points in the paint-AKRON 20,UM 42. Points off turnovers-AKRON 9,UM 9. 2nd chance points-AKRON 12,UM 10. Fast break points-AKRON 0,UM 14. Bench points-AKRON 24,UM 25. Score tied-0 times. Lead changed-3 times. Last FG-AKRON 2nd-01:29, UM 2nd-00:55. Largest lead-AKRON by 5 1st-16:58, UM by 29 2nd-01:40. AKRON led for 07:25. UM led for 30:49. Game was tied for 01:37.

RV Miami 77, Charlotte 58 Game 5 11-23-14 **TD Arena**

Mian	ni 5-0			t-tg							nds							
## P	layer		fg	fga	fg	fga	ft				tot	pf	tp	a	to	b	s	min
02 Jo	e Thomas	f	0	1	0	0	0	0	2	1	3	0	0	2	0	0	1	11
23 To	nye Jekiri	c	3	5	0	0	5	5	2	5	7	2	11	1	0	2	0	36
10 Sh	neldon McClellan	q	9	15	0	2	1	1	3	5	8	3	19	3	3	0	1	36
13 Aı	ngel Rodriguez	g	4	12	1	5	4	5	0	2	2	4	13	5	3	1	5	30
20 M	anu Lecomte	ğ	6	13	3	10	0	0	0	0	0	0	15	2	0	0	1	36
00 Ja	'Quan Newton	-	1	3	0	0	1	4	1	2	3	0	3	3	2	0	1	14
12 Ja	ımes Palmer		5	7	2	3	0	0	1	1	2	0	12	1	1	0	1	23
22 0	mar Sherman		2	4	0	2	0	0	1	2	3	2	4	0	0	0	0	14
TE	AM								1	3	4							
To	otals		30	60	6	22	11	15	11	21	32	11	77	17	9	3	10	200

TOTAL FG% 1st Half: 15-31 48.4% 2nd Half: 15-29 51.7% Game: 50.0% 3-Pt. FG% 1st Half: 4-14 28.6% 2nd Half: 2-8 25.0% FThrow % 1st Half: 4-6 66.7% 2nd Half: 7-9 77.8%

Cna	ariotte 3- i		τοι	t-tq	3-	pτ			re	DOU	ınas							
##	Player		fq	fga	fq	fga	ft	fta	of	de	tot	pf	tp	a	to	b	s	min
21	CLAYTON, Willie	f	0	5	o o	0	0	0	4	3	7	4	0	2	2	1	0	29
12	THORNE JR., M	c	9	17	0	0	1	4	3	3	6	1	19	0	1	1	1	33
01	OGBUEZE, Brax	q	0	0	0	0	0	0	0	1	1	0	0	0	0	0	0	5
14	WILLIAMS, Terr	ģ	2	5	0	1	2	2	4	3	7	2	6	2	3	0	0	23
15	HENRY, Pierria	q	5	12	1	4	0	0	0	5	5	2	11	2	6	1	1	34
02	DORN, Torin	•	2	4	0	1	1	2	0	4	4	1	5	2	2	0	1	25
05	WOODS, Keyshaw	/n	3	7	2	4	0	0	0	2	2	0	8	0	4	0	2	29
11	BENKOVIC, Ívan		3	4	3	4	0	0	0	0	0	2	9	0	0	0	0	18
20	BLAKLEY, Camero	n	0	1	0	1	0	0	0	0	0	1	0	0	1	1	0	4
	TEAM								1		1							
	Taxable		24		-	4.5			12	24	22	12		•			_	200

24 55 6 15 4 8 12 21 33 13 58 8 19 4 5 200 TOTAL FG% 1st Half: 12-26 46.2% 2nd Half: 12-29 41.4% Game: 43.6% 3-Pt. FG% 1st Half: 4-8 50.0% 2nd Half: 2-7 28.6% FThrow % 1st Half: 3-6 50.0% 2nd Half: 1-2 50.0% Game: 40.0% Game: 50.0%

Officials: John Higgins, Kelly Self, Tony Greene

Attendance: 1532			
Score by Periods	1st	2nd	Total
Miami	38	39	77
Charlotte	31	27	58
Charlecton Classic Cha	mnionch	in	

Points in the paint-UM 44,CHA 30. Points off turnovers-UM 27,CHA 7. 2nd chance points-UM 21,CHA 10. Fast break points-UM 8,CHA 4. Bench points-UM 19,CHA 22. Score tied-6 times. Lead changed-6 times. Last FG-UM 2nd-00:14, CHA 2nd-02:49. Largest lead-UM by 23 2nd-08:12, CHA by 2 1st-13:13. UM led for 31:31. CHA led for 05:12. Game was tied for 03:03.

UNIVERSITY OF MIAMI

GAME 8 | VS. ILLINOIS - Page 10

UNIVERSITY OF	MIAMI		G/	AME 8 VS. ILLI	NOIS - Page 10
#17/20 Miami 77, Charlo		#17/20 Miami 87, Sout		Miami vs. Illinois	Game 8
11-25-14 Halton A	rena, Charlotte, N.C.	11-28-14	BankUnited Center	12-02-14	BankUnited Center
02 Joe'Thomas	0 2 2 3 14 6 2 0 1 37 1 0 1 1 18 1 2 0 1 36 0 0 0 2 0 0 0 0 7 0 2 2 2 3 0 2 1 0 21 1 4 5 2 7 1 0 0 0 20 1 1 8 27 35 17 77 12 11 2 4 200 alf: 14-23 60.9% Game: 50.9%	10 Boyanov, Georgi f 3 4 1 2 1 2 2 4 Ferguson, Diontef 5 14 0 0 2 2 2 10 Williams, Ken g 7 19 2 9 0 0 0 4 Stevens, Barnington g 6 12 0 2 0 0 0 2 2 Brown, John g 1 5 0 0 0 0 0 0 10 10 10 10 10 10 10 10 10	1 9 5 14 2 12 1 1 0 0 24 1 1 3 4 0 16 2 0 1 4 31 1 0 3 3 4 12 5 2 0 0 36 1 1 0 1 1 2 3 1 0 2 22 2 0 2 2 5 13 0 0 0 0 20 3 3 4 7 2 10 0 1 0 0 22 1 1 0 1 1 2 0 0 1 0 9 1 0 0 0 2 0 0 0 0 0 4 4 1 0 1 1 0 0 0 0 0 0 10 4 4 22 21 43 19 75 116 2 7 200 1 alif: 22-47 46.8% Game: 40.5% 1 alif: 4-9 44.4% Game: 22.2%		
21 CLAYTON, Willie f 4 6 0 0 3 6 12 THORNE JR., Mike c 8 11 0 0 1 3 01 OGBUEZE, Brax g 4 9 3 7 2 3 14 WILLIAMS, Terr g 2 4 0 2 0 0 15 HENRY, Pierria g 1 10 0 6 2 2 02 DORN, Torin 7 12 1 3 2 5 05 WOODS, Keyshawn 3 6 2 3 0 0 11 BENKOVIC, Ivan 0 0 0 0 0 0 0 20 BLAKLEY, Cameron 0 1 0 1 0 0 1EAM Totals 29 59 6 22 1019 TOTAL FG% 1st Half: 16-28 57.1% 2nd Hc 3-Pt. F6% 1st Half: 4-11 36.4% 2nd Hc	3 2 5 0 17 0 0 0 27 0 0 0 2 13 2 2 0 0 28 0 4 4 3 4 3 0 0 0 28 3 8 11 4 4 9 2 1 0 36 1 2 3 0 17 2 2 0 3 26 0 1 1 1 8 1 0 0 0 19 0 0 0 0 0 0 0 0 0 0 6 0 2 2 0 0 0 0 1 0 5 9 9 22 31 1174 178 2 4 200 alf: 13-31 41.9% Game: 49.2% daft: 2-11 18.2% Game: 27.3%	Miami 7-0 tot-fg 3-pt ## Player fg 4g 6g 6g ft 1	2 0 3 3 1 7 1 3 0 2 24 5 1 2 3 1 14 5 0 0 1 28 6 0 1 1 1 5 0 1 0 0 128 7 1 1 2 0 10 0 0 1 0 16 7 2 2 4 0 6 3 0 1 0 20 7 3 13 1 2 1 0 20 7 3 13 1 2 1 0 20 8 3 3 8 3 27 35 11 87 21 9 8 3 200 8 3 3 3 3 3 3 3 3 3 3 3 3 3 3 3 3 3 3 3		
Officials: Bryan Kersey, Karl Hess, Bill Covinc Technical fouls: Miami-None. Charlotte-Noi Attendance: 7163 Score by Periods 1st 2nd 1 Miami 38 39 7	alf: 9-15 60.0% Game: 52.6% gton Jr. ne. Iotal 77 74	Officials: Sean Casady, Waly Rutecki, Briar Technical fouls: USA-Johnson, Taishaun. N Attendance: 4267	lalf: 15-18 83.3% Game: 78.3% Shey liami-None. Total 75 87		
Points in the paint-UM 24,CHA 44. Points of 2nd chance points-UM 9,CHA 12. Fast break Bench points-UM 10,CHA 25. Score tied-0 ti Last FG-UM 2nd-05:20, CHA 2nd-01:04. Largest lead-UM by 13 2nd-05:20, CHA by 5 UM led for 21:50. CHA led for 17:54. Game	k points-UM 6,CHA 10. imes. Lead changed-3 times. 9 1st-07:36.	Points in the paint-USA 40,UM 40. Points 2nd chance points-USA 13,UM 12. Fast br Bench points-USA 25,UM 34. Score tied-0 Last FG-USA 2nd-00:30, UM 2nd-02:02. Largest lead-U5A None, UM by 24 1st-04: USA led for 00:00. UM led for 39:10. Gam	eak points-USA 6,UM 3. times. Lead changed-0 times. 24.		
Miami vs. UW-Green Bay		Miami vs. Savannah Sta		Miami vs. Eastern Ke	•
12-06-14	BankUnited Center	12-08-14	BankUnited Center	12-19-14	BankUnited Center



HEAD COACH JIM LARRAÑAGA

Hometown: The Bronx, N.Y. | Head Coach: American International, 1977-79 | Bowling Green, 1986-97 | George Mason, 1997-2011 | Miami, 2011-present

LARRAÑAGA'S CAREER

Head Coach

2011-pres. Miami 1997-2011 George Mason

1986-97 Bowling Green

1977-79 American International

Assistant

1979-86 Virginia Davidson 1971-76

Player / Coach

Geronemo Basketball Club (Belgium)

EDUCATION

Providence College, 1971, B.A. Economics Archbishop Malloy High School, 1967

NCAA APPEARANCES

1999 - George Mason

2001 - George Mason

2006 - George Mason (Final Four)

2008 - George Mason

2011 - George Mason

2013 - Miami (Sweet 16)

NIT APPEARANCES

1990 - Bowling Green 1991 - Bowling Green

1997 - Bowling Green

2002 - George Mason 2004 - George Mason

2009 - George Mason

2012 - Miami

PLAYING CAREER

Geronemo Basketball Club (Belgium) 1976-77 Providence College, 1967-71 Archbishop Molloy, 1963-67

MISCELLANEOUS

AP, Naismith, Henry Iba Coach of the Year, 2013 ACC Coach of the Year, 2013 Clair Bee Coach of the Year, 2006 CAA Coach of the Year, 2011, 1999

PERSONAL

Born: Oct. 2, 1949 Hometown: The Bronx, N.Y. Wife: Liz Sons: Jay and Jon

Jim Larrañaga was named the 12th head coach of the University of Miami men's basketball program on April 22, 2011.

After leading UM to the 2013 NCAA Sweet 16, and winning the school's first ACC regular season and tournament championships, Larrañaga was honored as the AP, Naismith, USBWA Henry Iba and ACC Coach of the Year. The Bronx native helped Miami to a No. 2 national ranking by both the AP and USA TODAY, and a No. 2 seed in the NCAA tournament. He is the 10th

coach in the last 10 years to lead two top-10 programs, as Miami was No. 2 on Feb. 18, 2013, and George Mason was No. 8 in the final Top 25 poll in 2006.

Larrañaga directed the Canes to a 27-point win over No. 1 Duke and three other 20+ point wins over ACC opponents that season, including North Carolina (+26), Florida State (+24) and Boston College (+22). UM's 29 overall and 15 ACC wins in 2012-13 were program-bests, as was the 14game winning streak and 13-0 start in conference play. Other program firsts include defeating all three teams in the North Carolina Triangle in the same season, beating a trio of teams in the Top 20 since joining the ACC and hosting five home sellouts at the BankUnited Center.

Individually, Coach L saw Shane Larkin earn the ACC Player of the Year and Lute Olson National Player of the Year awards, as well as All-American status and finalist nods for the Bob Cousy, John Wooden and James Naismith player of the year honors before declaring early for the 2013 NBA Draft. Larkin was also the ACC Tournament MVP, on the All-ACC Defensive team and a defensive All-American. Durand Scott was the ACC Defensive Player of the Year, three players — Larkin, Scott and Kenny Kadji — were listed on all-conference teams and four were on the ACC All-Tournament Team — Larkin, Scott, Julian Gamble and Trey McKinney Jones. All six seniors on the Sweet 16 team earned academic degrees from the University of Miami and one player was listed on the All-ACC Academic Team.

Larrañaga came to Miami after serving as the head coach at George Mason for 14 seasons. He guided that program to five NCAA Tournament appearances (1999, 2001, 2006, 2008, 2011) - including an unprecedented run to the 2006 Final Four that captured the nation's attention, defeating Michigan State, North Carolina, Wichita State and UConn along the way. Following that run, he was selected the 2006 Clair Bee Coach of the Year. Larrañaga built the GMU Patriots' program into a perennial contender in the highly-regarded Colonial Athletic Association, winning more games (273) than any other coach in program and conference history en

route to three conference titles (1999, 2001, 2008). A two-time CAA Coach of the Year honoree, Larrañaga earned the accolade in 2011, leading the Patriots to a 27-7 overall record and 16-2 conference mark en route to the CAA regularseason title and their fifth NCAA Tournament appearance under his leadership. Seeded a program-best eighth in the NCAA Tournament, George Mason rallied from a double-digit deficit to defeat ninth-seeded Villanova, 61-57, before falling to overall No. 1 seed Ohio State in the third round. In 2006, Larrañaga became the first coach at a mid-major school to take his team to the Final Four in 27 years and earned an at-large berth for a CAA team for the first time in 20 years. Along the way, he led Mason to a school record in wins, the school's first national ranking, George Mason's first appearance in the Top 10 and the school's first wins over Top 10 teams.

With 29 years of head coaching experience, the native of The Bronx, N.Y., previously served as the head coach at Bowling Green for 11 seasons (1986-1997) and at Division II American International for two seasons (1977-79). His first coaching opportunity came at Davidson College, where he served as an assistant coach to Terry Holland. Davidson captured three Southern Conference regular-season championships and an NIT berth in his five years there, and he compiled a 47-12 record doubling as the freshman team coach. In 1976, he left Davidson and spent one season as player-coach for the Geronemo Basketball Club in Belgium. A 1971 graduate of Providence College with a degree in economics, Larrañaga was a four-year letterman for the Friars. As the team captain in his senior season, he led Providence to a 20-8 record and an NIT appearance. He graduated as the school's fifth all-time leading scorer with 1,258 points and was selected in the sixth round of the draft by the Detroit Pistons of the National Basketball Association. He was the team's top scorer as a sophomore and junior and was named New England's Division I Sophomore of the Year in 1969. He was inducted into the Providence College Hall of Fame in 1991.

Larrañaga, 65, and his wife, Liz, have two sons - Jay, who played for his father at Bowling Green and is an assistant coach with the Boston Celtics, and Jon, who was a member of his father's George Mason teams from 1999-2003 - and four grandchildren.

LARRAÑAGA'S CAREER RECORDS School Years American International 1977-1979 Conference Overall 27-26 none 1986-1997 1997-2011 170-144 101-85 Bowling Green 273-164 George Mason 165-79

Miami 2011-pres. 543-370 297-185 Overall

COACH JIM LARRAÑAGA AT A GLANCE

2013 AP Coach of the Year 2006 Clair Bee Coach of the Year 2013 ACC Coach of the Year 2013 NABC All-District II Coach 2001 & 1999 CAA Coach of the Year 1999 CAA Coach of the Year

1997 MAC Coach of the Year Eight 20-win seasons

2013 Naismith Coach of the Year 2013 Henry Iba Coach of the Year 2013 Adolph Rupp Cup Coach of the Year 2013 USBWA District IV Coach of the Year Six NCAA tournament appearances 2013, 2011, 2008, 2006, 2001, 1999 Seven postseason NIT appearances 2012, '09, '04, '02, '97, '91, '90

Coached Shane Larkin - ACC Player of the Year, ACC Tournament MVP, USBWA All-District, Sporting News All-American, finalist for Cousy, Naismith & Wooden awards, All-ACC First Team and All-ACC Defensive Team

Coached Durand Scott - ACC Defensive Player of the Year, ACC Tournament First Team, All-ACC Third Team

Coached George Evans, who was a three-time CAA Player of the Year, the CAA Rookie of the Year, a three-time CAA Defensive Player of the Year and on the CAA All-Defensive Team three times.

Six All-Atlantic Coast Conference selections

Four ACC All-Tournament team selections
Three coaches and two media ACC All-Defensive Team selections

28 All-Colonial Athletic Conference selections

Three AP All-America players

Nine CAA All-Defensive Team selections

Eight CAA All-Rookie Team selections

Three Dean Ehlers Award winners - given to the CAA player who best meets the criteria of academic achievement, leadership and community service. 12 All-MAC Conference selections

Coached Antonio Daniels - MAC Player of the Year and MAC Freshman of the Year Two MAC Freshman of the Year selections

Four MAC All-Freshman Team selections

LARRAÑAGA YEAR-BY-YEAR

LAIMAN	MUNICAN DI ILAN	Overall	Conference	Post-
Year	School	W-L	W-L Finish	Season
1977-78	American International	14-13		
1978-79	American International	13-13		
1986-87	Bowling Green	15-14	10-6 3	
1987-88	Bowling Green	12-16	7-9 t-5	
1988-89	Bowling Green	13-15	6-10 t-6	
1989-90	Bowling Green	18-11	9-7 t-3	NIT 0-1
1990-91	Bowling Green	17-13	9-7 t-4	NIT 0-1
1991-92	Bowling Green	14-15	8-8 5	
1992-93	Bowling Green	11-16	8-10 t-6	
1993-94	Bowling Green	18-10	12-6 t-2	
1994-95	Bowling Green	16-11	10-8 t-5	
1995-96	Bowling Green	14-13	9-9 t-6	
1996-97	Bowling Green	22-10	13-5 t-1	NIT 0-1
1997-98	George Mason	9-18	6-10 6	
1998-99	George Mason	19-11	13-3 1	NCAA 0-1
1999-00	George Mason	19-11	12-4 t-1	
2000-01	George Mason	18-12	11-5 3	NCAA 0-1
2001-02	George Mason	19-10	13-5 2	NIT 0-1
2002-03	George Mason	16-12	11-7 4	
2003-04	George Mason	23-10	12-6 3	NIT 2-1
2004-05	George Mason	16-13	10-8 6	
2005-06	George Mason	27-8	15-3 t-1	NCAA 4-1
2006-07	George Mason	18-15	9-9 5	
2007-08	George Mason	23-11	12-6 2 13-5 2	NCAA 0-1
2008-09	George Mason	22-11		NIT 0-1
2009-10	George Mason	17-15	12-6 4	CIT 0-1
2010-11	George Mason	27-7	16-2 1	NCAA 1-1
2011-12	Miami	20-13	9-7 t-4	NIT 1-1
2012-13	Miami	29-7	15-3 1	NCAA 2-1
2013-14	Miami	17-16	7-11 10	
2014-15	Miami	7-0		
	0verall	543-370	297-185	10-14

Burnett Season Highs





Redshi

Miami,

"There's basketball terminology to describe Dean

- Name is Deandre, but goes by Dre.
- · Scorer's DNA.
- · Attack mentality off the dribble.
- A pure scorer who can fill it up from deep, kno
- · Loves the gym and working on his game; wan
- · Coachable.
- Throws his body into gaps and creates contact.
- Possesses an array of shots layup, floater, pu
- Max bench: 315, up 85 pounds since his arriva
- Took advantage of redshirt year, and made both himself and others better.
- 2012 Parade All-American.
- Red shirted 2013-14 season after injuring wrist between exhibition game and first regular season game, so will be a 20-year-old freshman in 2014-15. Scored 16 points in 22 minutes in the exhibition game.
- In Spain in August 2014, was the team's second-leading scorer at 14.3 ppg in four contests.
- As a high school senior, averaged 37 ppg, 5 apg and 6 rpg.
- Dropped 25 points and dished 11 assists against Hialeah, when Coach L was watching in the stands.
- Notched 45 points three times in his final prep season.
- Brother Dalvin Cook is a freshman football player at Florida State.
- Favorites: Food: Chicken Ramen Noodles. Pro athlete: Dwyane Wade, Cuban dish: Rice and beans. Quote: Only the strong survive. Ice cream: Vanilla.
- Best advice received: Never give up. Why UM: To stay close to my family in Miami. Started playing basketball: Ninth grade. Dream job: Basketball analyst. Favorite UM athlete: Sean Taylor.

As a Freshman (2013-14): Injured left wrist in early November and redshirted freshman season.

High School: A 2012 Parade All-American, one of only two players from the state of Florida and one of five Atlantic Coast Conference recruits to earn the honor ... Third in the nation in scoring as a high school senior ... As a senior, averaged 37 ppg, 5 apg, and 6 rpg ... Notched 45 points three times in his final prep season ... Recorded 25 points and 11 assists in first game Coach L saw him play ... Class AA Player of the Year ... All-state ... First team Miami-Dade County ... As a junior, averaged 28 ppg ... Played for Barry Robinson at Carol City High School ... Earned varsity letters all four years ... On academic honor roll ... Played final year at Massanutten Military Academy in Virginia.

Personal: Name is Deandre, but goes by Dre ... Born Deandre Jammal Burnett on January 29, 1994 in Miami ... Son of Varondria Burnett and James Cook ... Brother to Dalvin, James, Daneisha, Jamiya, and Jameisha ... Brother Dalvin Cook is a freshman football player at Florida State ... Grew up a Canes fan ... Also recruited by South Carolina, Ole Miss, Marshall, Virginia, and La Salle ... Majoring in sports administration ... Played AAU for Team U ... Larrañaga's third signee from the state of Florida, joining former Hurricane Shane Larkin (Dr. Phillips) and current junior Tonye Jekiri (Champagnat).

ANDRE BURNETT	Points Season: 10, vs. South Alabama, 11/28/14 ACC: Rebounds
irt Freshman Guard 6-2 195	Season: 4, vs. Howard, 11/14/14 ACC:
Fla. Carol City HS	Assists Season: 1, vs. Howard, 11/14/14 ACC:
ndre to a tee — two words: Bucket getter. He gets buckets. He just knows how to score." — Coach L	Steals Season: 1, vs. Howard, 11/14/14 ACC:
	Blocked Shots Season: 1, vs. South Alabama, 11/28/14 ACC:
and day on mandious was as in manage duting to the banks to be flower and also finish in terms sixten	Field Goals Season: 4, vs. South Alabama, 11/28/14 ACC:
ock down medium range jumpers, drive to the basket, hit floaters, and also finish in transition. nts to be a great player.	Field Goal Attempts Season: 11, vs. Howard, 11/14/14 ACC:
ct. Crafty and strong.	Free Throws Season: 4, vs. Howard, 11/14/14
oull up jumper, 3-pointer.	ACC:
val. 185 Bench: 20x.	Free Throw Attempts
and the control of an income to an an	Season: 4, vs. Howard, 11/14/14

Season: 2, vs. South Alabama, 11/28/14
ACC:
3-Point Field Goal Attempts
Season: 4, vs. South Alabama, 11/28/14
ACC:
Foul Disqualifications
Season:
ACC:
Minutes
Season: 20, vs. Howard, 11/14/14

3-Point Field Goals

В	URNET	TT C	AREI	ER ST	ATIS	TIC:	S			3-Po	int		Fr	ee Thr	ows			Rebo	unds								Sco	ring
Se	eason	GP	GS	Min.	Av	g.	FG	FGA	Pct.	FG	FGA	Pct.	FT	F	TA Pct	t.	Off.	Def.	Tot.	Avg.	PF	F0	Ast.	TO	Blk	Stl	Pts.	Avg.
20	14-15	3	0	42	14.	0	7	22	.318	3	8	.375	4	4	1.0	00	2	4	6	2.0	2	0	1	2	1	1	21	7.0
В	URNETT	2014-	15				тот	AL		3-PT	s		FRE	E THRO)WS	RE	BOUND	os										
0	pponent		Dat	te	GS	Min	FG	FGA	Pct	3FG	FGA	Pct	FT	FTA	Pct	0ff	Def	Tot	Avg	PF	F0	A	TO	Blk	St	l	Pts	Avg
H	OWARD		11-	14-14		20	2	11	.182	1	3	.333	4	4	1.000	1	3	4	4.0	2	0	1	2	0	1		9	9.0
at	t Florida		11-	17-14		6	1	2	.500	0	1	.000	0	0	.000	0	0	0	2.0	0	0	0	0	0	0		2	5.5
1 7	OUTH ALA			28-14		16			.444			.500																7.0



IVAN CRUZ UCEDA Junior | Forward | 6-10 | 237

33

Madrid, Spain | Harcum College (Pa.)

- First name Ivan is pronounced E-von. Born in Madrid, Spain. First language is Spanish.
- European style game; Vlade Divac type of player.
- Inside-outside threat.
- · Clever player. Will beat guys with his intelligence and skill.
- · Very good passer.
- Transforming his body, getting leaner and stronger. Never consistently lifted weights before coming to Miami.
- Max bench: 235. 185 Bench: 9x.
- Good instincts for offensive situations.
- Did not speak English before attending Harcum College.
- All-American (H.M.) and All-National Tournament Team at Harcum.
- Set school record for rebounds in game (29) and career (635) at Harcum.
- Averaged 14.6 points, 9.6 rebounds, 2.0 assists, 1.1 steals and 1.1 blocks per game at Harcum.
- Helped lead Harcum to the junior college national semifinals.
- Holds season record for 3-point percentage (45.5%).
- Favorites: Food: Cocido (chickpea-based stew from Madrid, Spain). Music: 80s Music, Otis Redding, Marvin Gaye. Movie: Gladiator. Book: Drazen Petrovic book. Pro athlete: Larry Bird. Cuban dish: Rice and beans with fried plantains.
- Biggest fear: Insects. Best advice received: Believe in yourself. Why UM: Coaches and location. Started playing basketball: 12 years old.

Harcum College

Ranked No. 55 overall by ESPN ... All-American (H.M.) ... All-National Tournament Team ... Averaged 14.6 points, 9.6 rebounds, 2.0 assists, 1.1 steals and 1.1 blocks in 23.3 minutes per game in second season ... Hit 62.5 percent from field, 45.5 percent from long range and 72.4 percent at line ... Advanced to NJCAA Division I National Semifinals in Hutchinson, Kan., marking first final four appearance in school history ... In NJCAA Region XV Championship, hit 15 of team-best 21 points from behind 3-point line, making five of 10 tries, and grabbed 12 rebounds ... Set school record for rebounds in game (29) and career (635) ... Fourth-highest scorer in Harcum history with 957 points, sixth in blocked shots (76) ... Holds season record for 3-point percentage (45.5%) ... Honors Society.

Personal

First name Ivan is pronounced E-von ... Born Oct. 24, 1991 in Madrid, Spain ... Son of Jose Gabriel Cruz and Pilar Uceda ... Brother to Maria ... Father played pro basketball for Club Deportivo Cajamadrid in Spain ... Majoring in sports management ... Attended Giner de los Rios high school ... Played basketball for Estudiantes in Spain where he averaged 12 points and seven rebounds per game ... Also played for Club Baloncesto Alcobendas, Colegio Brains, Club Baloncesto Las Rozas ... Also recruited by Marquette, Ohio State, Penn State and Villanova.





Tonye Jekiri

Junior | Center | 7-0 | 244

Hialeah, Fla. | Champagnat Catholic School (Fla.) | Port Harcourt, Nigeria

"Tonye is playing with a lot more confidence than he did last season" — Coach L

- Only remaining player from the 2013 ACC Championship and NCAA Sweet 16 team, after 10 graduated and one player jumped to the NBA.
- Has only played basketball for five years after moving from Nigeria to South Florida in September 2010 to begin hoops career. Previously played soccer in Africa, but his height
- Gained 30 pounds from arrival on campus freshman year.
- Terrific learner who picks up concepts quickly.
- Good passer for his size.
- One of three players returning from the 2013-14 squad.
- Rebounder and shot blocker who is developing his offensive game.
- Can play with back to basket or step out for a 15-17-foot jump shot.
- 185 Bench: 14x.
- Runs the floor like a guard and has unstoppable motor. Exceptionally fast and athletically gifted for a big man.
- Saints fan because of former Hurricane Jimmy Graham.
- Second Florida recruit in Larrañaga era, following Shane Larkin.
- First time he saw snow was on a roadtrip to UMass on Dec. 1, 2012, during freshman season.
- Acclimated himself well from Nigeria to U.S. culture.
- Chose jersey number 23 because July 23 is birthday.
- · Approach vertical: 37.
- Favorites: Food: Rice and chicken. Basketball movie: Love and Basketball. Sport besides basketball: Soccer.
- Why UM: The coaching staff.
- Jekiri on his arrival in the United States: "I remember I took a shower, was wondering where

the water was coming from. In Africa you go fetch it with a bucket, or you see a tank that stores the water at the back of the house. Over here I was asking where the water was coming from. I kept looking because I'd been in the shower for so long and the water just kept coming out, didn't run out. That was one thing I was shocked about it."

As a Sophomore (2013-14): In ACC stats: No. 17 rebounding (6.1) ... Played 33 games, starting 16 ... Averaged 4.2 points, 5.5 rebounds, 0.9 blocks, 0.7 assists and 0.6 steals in 21.4 minutes ... Totaled 139 points, 180 rebounds, 29 blocks, 22 assists, 21 steals in 705 minutes ... In ACC play averaged 4.1 points, 6.1 rebounds and 0.9 blocks in 22.5 minutes ... Totaled 73 points, 110 rebounds and 16 blocks in 405 minutes ... In two ACC Tournament games averaged 5.5 points, 10.5 rebounds and 2.0 blocks in 33.0 minutes ... Totaled 11 points, 21 rebounds and four blocks in 66 minutes ... Led team in rebounding 10 times ... Recorded first double-double with 14 points and 13 rebounds at NC State (3/1) ... Scored in double digits three times ... Grabbed 10+ rebounds three times, 7+ 12 times, including four of last five games ... Recorded multiple blocks in six outings, and three-straight to end season ... Started eight-straight games from 1/5 to 2/8 ... Season highs: 15 points at Florida State, 2/10; 13 rebounds at NC State, 3/1; 4 assists vs. Syracuse, 1/25; 2 steals, six times, last at NC State, 3/1; 3 blocked shots, two times, last vs. Wake Forest, 3/8; 37 minutes vs. Virginia Tech, 3/12.

As a Freshman (2012-13): Two blocked shots vs. Pacific, tied for second-most by a Cane in an NCAA tournament game ... Averaged 3.3 points,

3.3 rebounds, 0.7 blocks and 10.3 minutes in three NCAA tournament games ... Hit 5-of-10 from the field ... Notched 1.0 points and 1.7 rebounds in 5.7 minutes in the three ACC tournament outings ... Played all 18 ACC games, posting 1.7 points, 1.7 rebounds 0.3 blocks in 6.9 minutes ... Saw time in 34 of 36 total games, averaging 1.4 points and 1.6 rebounds in 6.9 minutes ... 11 blocks were fourth-most on the team ... Hit 51.4 percent (18-of-35) of his shots ... Led (or tied) the Canes in blocks three times ... Season highs: 6 points vs. Pacific; 4 free throws made vs. Virginia Tech; 5 rebounds vs. Pacific; 1 assist four times; 1 steal seven times; 2 blocked shots three times; 16 minutes vs. Pacific.

High School: Rated the 17th-best center in the country by ESPN.com and No. 13 by Scout.com ... Averaged 20 points, 12 rebounds and 5 blocks per game as a senior ... Notched 45 points and 20 rebounds in regional semifinals and 18 points, 14 rebounds and six blocks in regional finals ... Led his team to the 2A state title game ... First team 2011-12 Boys Class 2A All-State Team ... First Team All-FHSAA Tournament at state championships ... Orlando Sentinel's 2011-12 All-Florida boys basketball team ... Averaged 14 points and 10 rebounds per game as a junior with Champagnat, his first year of organized hoops ... Team MVP ... Team captain ... On the AAU circuit, played for Team Breakdown ... Dominated at the Source Hoops Elite Camp and led Team Breakdown to championships in the Breakdown Hoops Festival and the Big Shots Myrtle Beach I ... Can play with his back to the basket or step out for a 10-12-foot shot ... Runs the floor like a guard and has an unstoppable motor.

Personal: Born July 23, 1994 in Nigeria ... Given name is Tonye Frank Jekiri (TAHN-yay Ja-KEER-EE) ... Son of Emilinia and Frank ... Brother to Tammie, Omiebi and Boma ... Majoring in sports administration ... Chose his jersey number 23 because July 23 is his birthday ... Originally from Nigeria, Jekiri moved to South Florida in September 2010 to begin his basketball career ... Previously played soccer ... Chose Miami over considerations from Virginia Tech, Clemson, Florida State, Auburn, Vanderbilt and Alabama ... Jekiri was Larrañaga's second recruit from the state of Florida, joining former Canes PG Shane Larkin from Orlando, Fla.

JEKIRI (CARI	ER:	STATI:	STICS				3-Pc	int		Free	Throw	S		Rebo	unds								Sco	ring
Season	GP	GS	Min.	Avg.	FG	FGA	Pct.	FG	FGA	Pct.	FT	FTA	Pct.	Off.	Def.	Tot.	Avg.	PF	F0	Ast.	TO	Blk	Stl	Pts.	Avg.
2012-13	34	0	235	6.9	18	35	.514	0	0	.000	11	20	.550	28	27	55	1.6	35	0	4	11	11	7	47	1.4
2013-14	33	16	705	21.4	57	125	.456	0	0	.000	25	43	.581	67	113	180	5.5	87	5	22	31	29	21	139	4.2
2014-15	7	7	215	30.7	21	44	.477	0	0	.000	16	19	.842	27	49	76	10.9	26	2	16	10	18	2	58	8.3
TOTAL	74	23	1155	15 6	96	204	471	0	0	000	52	82	634	122	189	311	4 2	148	7	47	52	58	30	244	3.3

JEKIRI 2014-15				TOTA	L		3-PTS	5		FRE	E THRO	OWS	REE	OUND	S									
Opponent	Date	GS	Min	FG	FGA	Pct	3FG	FGA	Pct	FT	FTA	Pct	Off	Def	Tot	Avg	PF	F0	Α	TO	Blk	Stl	Pts	Avg
HÖWARD	11-14-14	*	26	2	6	.333	0	0	.000	2	2	1.000	5	6	11	11.0	5	1	1	1	1	1	6	6.0
at Florida	11-17-14	*	28	2	4	.500	0	0	.000	4	4	1.000	3	5	8	9.5	4	0	1	2	3	1	8	7.0
vs Drexel	11-20-14	*	29	4	9	.444	0	0	.000	0	0	.000	3	10	13	10.7	3	0	4	2	2	0	8	7.3
vs Akron	11-21-14	*	34	4	10	.400	0	0	.000	0	0	.000	7	9	16	12.0	4	0	0	2	4	0	8	7.5
vs Charlotte	11-23-14	*	36	3	5	.600	0	0	.000	5	5	1.000	2	5	7	11.0	2	0	1	0	2	0	11	8.2
at Charlotte	11-25-14	*	32	2	3	.667	0	0	.000	0	2	.000	5	8	13	11.3	5	1	1	1	1	0	4	7.5
SOUTH ALABAMA	11-28-14	*	30	4	7	.571	0	0	.000	5	6	.833	2	6	8	10.9	3	0	8	2	5	0	13	8.3

2013-1	4				2012-1	3		
	P	R	Α			P	R	Α
Opposition St. Francis (NY)		9	1	l	Opposition at FGCU	i	2	0
Ga. Southern	6 2 4 6 2 2 4 9 10 5 2 2 0 8 3 0 4 3 0 4 3 0 4 3 0 4 3 0 4 3 0 4 0 4	1	Ó		Jacksonville	Ó	Ō	Ō
Texas Southern	4	4	0		Michigan State at Massachusetts	0	2	0
at C of Charleston	6	4 3 3 1	0		at Massachusetts	0	0	0
UCF	2	3	0		Charlotte	0	0	0
vs Geo. Wash.	2	1	1		at UCF	0 3 1	2	0
at CS Fullerton	4	4 3 7 7	0		at Hawai`i		Ō	0
vs Arizona State	0	3	0		vs. Arizona	0	2	0
at Nebraska	2	7	1		vs. Indiana State	0	0	0
Virginia Tech _	2	7	0		La Salle	0	1	0
at Savannah St.	4	1	1		at Georgia Tech	2	2	0
La Salle	9	7	0		at North Carolina	0 2	1	0
Loyola	10	4	2		Maryland	2	4	0
at Syracuse	5	3	0 2 2 1		at Bóston College	0	1 2 2	1
at North Carolina	2	10	1		Duke	4	2	0
Florida State	2	/	0		Florida State	4	4	0
at Georgia Tech Duke	U	7 3 9 5 6 2 4	0		at Virginia Tech at NC State	2	1 2 4 2 2	1
Syracuse	0	9	4		Boston College	2	7	0
at Maryland	0	6	0		North Carolina	2	2	0
Norfolk State	1	2	1		at Florida State	2	5	ŏ
Pittsburgh	3	Δ	ó		at Clemson	ń	Ó	ŏ
NC State	ñ	4	ŏ		Virginia	ž	ŏ	ŏ
at Florida State	15	6	ŏ		at Wake Forest	5	3	ŏ
at Virginia Tech		6 3 6 7	Ŏ		Virginia Tech	0 2 4 2 0 2 2 2 2 0 2 2 4 2 0 2 2 4 2	3	ŏ
Notre Dame	0 2 5 4	6	2		at Duke	2	ō	Ō
Boston College	5	7	1		Georgia Tech	ō	Ō	Ō
at Virginia	4	6	0		Clemson	2	3	0
at Virginia at NC State	14		0		vs. Boston College	0	1	0
at Clemson	2 6	2	0		vs. NC State	0 2 0 2 1	3 1 3 1	0
Wake Forest	6	9	1		vs. North Carolina	1	1	0
vs Virginia Tech	5	12	2		vs. Pacific	6	5	0
vs NC State	6	9	1		vs. Illinois	4	2	1
				1	vs Marquette	0	3	0

Jekiri Season / Career Highs Points

Season: 13, vs. South Alabama, 11/28/14 Career: 15, at Florida State, 2/10/14 15, at Florida State, 2/10/14

Rebounds

Season: 16, vs. Akron, 11/21/14 Career: 16, vs. Akron, 11/21/14 13, at NC State, 3/1/14

Season: 8, vs. South Alabama, 11/28/14 Career: 8, vs. South Alabama, 11/28/14 4, vs. Syracuse, 1/25/14

Season: 1 (2x) last at Florida, 11/17/14 Career: 2 (6x) last at NC State, 3/1/14 2 (5x) last at NC State, 3/1/14

Blocked Shots

Season: 5, vs. South Alabama, 11/28/14 Career: 5, vs. South Alabama, 11/28/14 3 (2x) last vs. Wake Forest, 3/8/14

Field Goals

Season: 4(3x), last, vs. So. Alabama, 11/28/14 Career: 5 (2x) last at NC State, 3/1/14 5 (2x) last at NC State, 3/1/14

Field Goal Attempts

Season: 10, vs. Akron, 11/21/14 Career: 10, vs. Akron, 11/21/14 7 (3x) last at NC State, 3/1/14

Free Throws

Season: 5 (2x) last vs. So. Alabama, 11/28/14 Career: 5 (3x) last vs. So. Alabama, 11/28/14 5, at Florida State, 2/10/14

Free Throw Attempts

Season: 6, vs. South Alabama, 11/28/14 Career: 7, at Florida State, 2/10/14

7, at Florida State, 2/10/14 3-Point Field Goals

Season: --Career: --ACC:

3-Point Field Goal Attempts

Season: Career: --

Foul Disqualifications

Season: 2, last at Charlotte, 11/25/14 Career: 5, last vs. Howard, 11/14/14 4, last at NC State, 3/1/14

Season: 36, vs. Charlotte, 11/23/14 Career: 37, vs. Virginia Tech, 3/12/14

35, at Maryland, 1/29/14



Manu Lecomte Sophomore | Guard | 5-11 | 170

Brussels, Belgium | Athene des Pagodes

- Manu Lecomte pronounced Man-ew La-conn-t (French).
- Increased strength since arriving at UM in 2013.
- Competed in Belgium's U16, U18 and U20 championships, leading Belgian team to championship game of FIBA U20 European Championships, Division B. Named to U20 Men Division B 2014 All-Tournament Team after averaging 20.0 points, 5.0 rebounds, 3.0 assists, 1.1 steals in 30.4 minutes per game.
- Can shoot the three or pull up for jumpers.
- Max bench: 300, up 85 pounds since his arrival. 185 Bench: 18x.
- One of three players returning from the 2013-14 squad.
- Played as an amateur at the pro level in Belgium since he was 16.
- Head coach Larrañaga and assistant coach Michael Huger both played pro ball in Belgium.
- Young collegiate player, turning 18 in August of his freshman year at Miami.
- Very good shooter who averages in upper 60s in five minutes of threes drill.
- Adjusted well to American culture and has acclimated himself well to Miami.
- Did not visit campus before attending UM.
- · Improved strength in short amount of time.
- Approach vertical: 35.5 | Bench max: 245 | 185 test: 11
- Very professional about his game, wants to improve, spends a lot of time working at it.
- First language is French. Mother is Cameroonian and father is Belgian.
- Played for second division Mons-Hainant Belfius in Belgium where he averaged 12.4 points, 2.8 rebounds, and 3.2 assists per game
- Favorites: Food: Spaghetti. Movie: Space Jam. Pro athlete: Tony Parker. Ice cream flavor: Strawberry.
- Biggest fear: Spiders. Best advice given: Visualize how you want to play. Why UM: Coaching staff. Started playing basketball: Age 4.

Summer of 2014: Led Belgian team to championship game of FIBA U20 European Championships, Division B, held in Sarajevo, Bosnia & Herzegovina ... Named to U20 Men Division B 2014 All-Tournament Team ... Averaged 20.0 points, 5.0 rebounds, 3.0 assists, 1.1 steals in 30.4 minutes per game ... In eight games, averaged 47.1 percent from the field, including 53.8 percent from 2-point range, and was 79.5 percent at the line ... Ranked second in the tournament in points per game, fourth in field goals made and free throw percentage and seventh in free throws made ... Posted a 34-point night against Belarus, also recording four assists, three steals and three rebounds in the 21-point win ... Against Cyprus hit 11-of-13 from the line .. Drained four shots from long distance in two outings ... Six or more rebounds in four games.

As a Freshman (2013-14): Started 17 of 33 games ... Averaged 7.7 points, 2.3 assists, 2.1 rebounds, 0.6 steals in 28.0 minutes ... Totaled 253 points, 77 assists, 70 rebounds, 21 steals and 924 minutes ... Made 85-200 (42.5%) from field, 27-68 (39.7%) from long range and 56-72 (77.8%) at free throw line ... Started eight of 18 ACC games ... In ACC averaged 8.2 points, 2.4 assists, 2.2 rebounds in 28.9 minutes ... Totaled 147 points, 44

assists and 39 rebounds in 520 minutes ... Knocked down 43.1 percent (50-116) of shots from field, 38.5 percent (15-39) from distance and 74.4 percent (32-43) at free throw line ... In two ACC Tournament games averaged 4.5 points, 1.5 assists and 1.0 rebound in 27.0 minutes ... Shot 33.3 percent (3-9) from field, 20.0 percent (1-5) from distance and 100.0 percent (2-2) at free throw line ... Led team in scoring once ... Led team at free throw line with 77.8 percent (56-72) shooting ... Second on team in assists (77) ... Tallied multiple assists in 21 games, 3+ in 12 outings ... Scored in double digits 11 times, six times in ACC play ... Hit multiple 3-pointers in eight games ... Season highs: 19 points at Maryland, 1/29; 5 rebounds, three times, last vs. Wake Forest, 3/8; 7 assists at North Carolina, 1/8; 3 steals vs. Wake Forest, 3/8; 38 minutes vs. North Carolina, 1/8.

Personal: Full name is Emmanuel Lecomte ... Goes by Manu [man-ew] ... Last name pronounced La-conn-t ... Born Aug. 16, 1995 ... Son of Philippe and Marie ... Brother to Christina ... Played for second division Mons-Hainant Belfius in Belgium ... Majoring in economics ... Also played for Dexia Mons-Hainaut where he has averaged 12.4 points, 2.8 rebounds, and 3.2 assists per game ... A true point quard who can also shoot the three or pull up for jumpers ... Competed in Belgium's U16, U18 and U20 championships, most recently playing in the U18 European Championship, where he lad his country in scoring with 120 ppg and 20 assists in eight outings. Also recruited by Congago Craighten and HAP

where ii	e ieu	IIIS CO	untry m	scoring	with 12	z.u ppg	allu 2.9 a	1221212 11	i eigiit o	utiligs	AISO IE	cruitea i	y dolizay	a, creig	iitoii ai	iu UAD.										
LECOMI	E CA	AREE	R STA	TISTIC	CS			3-Po	int		Free	Throws	5		Rebo	unds								Scor	ring	
Season	GP	GS	Min.	Avg.	FG	FGA	Pct.	FG	FGA	Pct.	FT	FTA	Pct.	Off.	Def.	Tot.	Avg.	PF	F0	Ast.	TO	Blk	Stl	Pts.	Avg.	
2013-14	33	17	924	28.0	85	200	.425	27	68	.397	56	72	.778	23	47	70	2.1	63	0	77	58	1	21	253	7.7	Ī
2014-15	7	7	209	29.9	33	59	.559	18	35	.514	7	7	1.000	5	6	11	1.6	12	0	18	7	0	5	91	13.0	
ΤΩΤΔΙ	40	74	1133	78 3	118	259	456	45	103	437	63	79	797	28	53	Ջ1	2.0	75	n	95	65	1	26	344	86	Γ

LECOMTE 2014-1	5			TOTA	L		3-PTS	;		FRE	E THRO	OWS	REE	OUND	S									
Opponent	Date	GS	Min	FG	FGA	Pct	3FG	FGA	Pct	FT	FTA	Pct	Off	Def	Tot	Avg	PF	F0	Α	TO	Blk	Stl	Pts	Avg
HÖWARD	11-14-14	*	21	5	9	.556	3	6	.500	1	1	1.000	1	1	2	2.0	4	0	3	1	0	2	14	14.0
at Florida	11-17-14	*	22	1	3	.333	1	3	.333	0	0	.000	0	1	1	1.5	4	0	1	3	0	0	3	8.5
vs Drexel	11-20-14	*	34	6	9	.667	3	5	.600	0	0	.000	1	2	3	2.0	0	0	1	1	0	0	15	10.7
vs Akron	11-21-14	*	32	5	6	.833	2	3	.667	0	0	.000	1	0	1	1.8	2	0	5	0	0	0	12	11.0
vs Charlotte	11-23-14	*	36	6	13	.462	3	10	.300	0	0	.000	0	0	0	1.4	0	0	2	0	0	1	15	11.8
at Charlotte	11-25-14	*	36	7	13	.538	4	5	.800	0	0	.000	1	0	1	1.3	1	0	1	2	0	1	18	12.8
SOUTH ALABAMA	11-28-14	*	28	3	6	.500	2	3	.667	6	6	1.000	1	2	3	1.6	1	0	5	0	0	1	14	13.0

2013-14 Opposition St. Francis (NY) Ga. Southern UCF vs Geo. Wash. at CS Fullerton vs Arizona State at Nebraska Virginia Tech at Savannah State La Salle Lovala La Salle Loyola at Syracuse at North Carolina Florida State at Georgia Tech Duke Syracuse at Maryland Norfolk State Pittsburgh NC State at Florida State 19 13 8 13 at Virginia Tech Notre Dame Boston College 13522520 at Virginia at NC State at Clemson 0 3 1 Wake Forest vs Virginia Tech vs NC State

Lecomte Season Highs

Points

Season: 18, at Charlotte, 11/25/14 Career: 19, at Maryland, 1/29/14 19, at Maryland, 1/29/14

Season: 3 (2x) last vs. So. Alabama, 11/28/14 Career: 5 (3x), last vs. Wake Forest, 3/8/14 5 (3x), last vs. Wake Forest, 3/8/14

Assists

Season: 5 (2x) last vs. So. Alabama, 11/28/14 Career: 7, at North Carolina, 1/8/14 7, at North Carolina, 1/8/14

Steals

Season: 2, vs. Howard, 11/14/14 Career: 3, vs. Wake Forest, 3/8/14 ACC: 3, vs. Wake Forest, 3/8/14

Blocked Shots

Season:

Career: 1, vs. Ga. Southern, 11/11/13

Field Goals

Season: 7 at Charlotte, 11/25/14 Career: 8, at Maryland, 1/29/14 8, at Maryland, 1/29/14

Field Goal Attempts

Season: 13 (2x) last at Charlotte, 11/25/14 Career: 13 (2x) last at Charlotte, 11/25/14 12, at Georgia Tech, 1/18/14

Free Throws

Season: 6, vs. South Alabama, 11/28/14 Career: 6 (4x) last vs. So. Alabama, 11/28/14 6 (2x) last at Georgia Tech, 1/18/14

Free Throw Attempts

Season: 6, vs. South Alabama, 11/28/14 Career: 8, at North Carolina, 1/8/14 8, at North Carolina, 1/8/14

3-Point Field Goals Season: 4, at Charlotte, 11/25/14

Career: 4, at Charlotte, 11/25/14 3, (2x) last at NC State, 3/1/14 3-Point Field Goal Attempts

Season: 10, vs. Charlotte, 11/23/14 Career: 10, vs. Charlotte, 11/23/14 4, (2x) last at Maryland, 1/29/14 Foul Disqualifications

Season: -Career: --ACC: Minutes

Season: 36 (2x) last at Charlotte, 11/25/14 Career: 38, at North Carolina, 1/8/14 38, at North Carolina, 1/8/14





SHELDON McCLELLAN

Redshirt Junior | Guard | 6-5 | 205

10

2012-13

Houston, Texas | Texas | Bellaire

Double-double: 31 points, 11 rebounds at Charlotte, Nov. 25, 2014

"He's an extremely gifted athlete. Running, jumping, changing directions, balance. He's as high a level an athlete as I've coached in 43 years. He has a certain way of playing that's very, very good. Sheldon is very good at driving to the basket. He is terrific in the open court, is very good at drawing fouls and is a very good free throw shooter. He is also one of the best guys we've ever had at shooting three-pointers in practice in the drills. But he rarely shoots the three (in games). If my coaching staff can convince him that about one-third of your shots are three-pointers you're going to be really hard to guard." — Coach L

"No question, he's been one of the most talented guys we've ever been around." — Assistant Coach Eric Konkol

- · Nickname is Mac.
- Tremendous redshirt year, making himself more of an offensive threat. A volume scorer.
- Good in transition, making a wide assortment of layups, both left and right handed.
- Now a proficient 3-point shooter, and worked on perimeter jump shot.
- Strength numbers are at highest levels of his career, including a 60-pound gain in bench press.
- Ability to get fouled a lot due to his attack mentality.
- Max bench: 285, up 80 pounds since his arrival. 185 Bench: 13x.
- Entertaining personality with a quick wit.
- Coaches want him to be the Carmelo Anthony of the team.
- Grew up working on his game with John Lucas.
- Transferred from University of Texas in fall of 2013, sitting out 2013-14 due to NCAA transfer rules.
- Averaged 13.5 points and 3.9 rebounds as a sophomore for the Longhorns.
- Favorites: Food: Sloppy Joe and Chipotle. Movie: Chuckie. Pro athlete: Kyrie Irving. Quote: Elite. Ice cream flavor: Vanilla.
- Why UM: Coach L. Started playing basketball: Age 3.
- McClellan after watching Miami play in the 2013 NCAA Tournament games in Austin, Texas: "I liked the plays they ran, the open-court stuff, and the way they all seemed to be playing for each other. They seemed to be having fun, and the coaches seemed positive on the bench. I wish I had come here as a freshman."
- "At UM, everything is positive, never any negative energy. Coach L is like a father on the court. I love him to death. I like how positive he is, whether after a bad shot or reminding us to move on to the next play. That's how I liked to be pushed, not by negative reinforcement." Sheldon McClellan As a Junior at Miami (2013-14): Transferred from Texas ... Sat out season due to NCAA transfer rules.

As a Sophomore at Texas (2012-13): Played in 34 games with 15 starts ... Averaged 13.5 points, 3.9 rebounds, 0.9 assists, 0.8 steals ... Shot 38.2 percent from the field, 27.3 percent from distance and 83.3 percent at the line ... Season-high 27 points scored at Texas Tech on March 9.

As a Freshman at Texas (2011-12): Played in all 34 games with nine starts ... Second on the team in scoring (11.3 ppg) while converting 44.8 percent from the floor (129-of-288) and 75.6 percent from the free throw line (90-of-119) ... Topped the 20-point mark twice ... Double figures in scoring in 21 games ... Averaged 12.5 points in 26.1 minutes per game while hitting 54-of-118 (.458) field goals over the last 12 contests of the season.

High School: No. 47 prospect nationally in the ESPNU 100 and No. 60 prospect by Rivals.com following senior season ... Averaged a team-best 25.6 points, 7.2 rebounds, 5.0 assists and 2.0 steals per game while helping Bellaire to a 20-9 mark and the first round of the Class 5A state playoffs ... Career-high 56 points in the season-

25.6 points, 7.2 rebounds, 5.0 assists and 2.0 steals per game while helping Bellaire to a 20-9 mark and the first round of the Class 5A state playoffs ... Career-high 56 points in the season-opening win against Booker T. Washington ... Averaged 20 points per game while leading Bellaire to a 35-2 record and a trip to the Class 5A regional finals in his junior season ... Coached by Bruce Glover.

Personal: Born Dec. 21, 1992 in Houston, Texas ... Full name is Sheldon Reeves McClellan ... Son of Angel Johnson (mother) ... Brother to Justin Jones ... Majoring in liberal arts ... Played AAU for Houston Select ... Cousin Jawaan McClellan played basketball for Arizona and professionally overseas ... Favorite food is a homemade sloppy joe.

	Opposition Boston Univ.	P	R	Α	П	Opposition Fresno State	P	R	A
	Boston Univ.	6	1	2	1	Fresno State	20	2	0
	Rhode Island	10	2	0	П	Coppin State	25	2	1
	vs Oregon State vs NC State	12	5	1	П	vs Chaminade	14	ī	1
	vs NC State	16	3	0	П	vs USC	11	7	1
1	Sam Houston St.	12	6	0	П	vs Mississippi St. Sam Houston St.	19	5 8	0
	North Texas	8	1	0	П	Sam Houston St.	16	8	0
•	at UCLA	8	2	0	П	UT Arlington	14	5	1
	UT Arlington	23	6	0	П	vs Georgetown vs UCLA	12	5 4 2	0
	lexas State	13	6	1	П	vs UCLA	12	2	3
	Nichols State	12	3	1	П	Texas State	10	8	2
'	Temple	6	8	0	П	North Carolina	18	6	3
	at North Carolina	16	2	0	П	at Michigan St.	13	2	0
	Rice	19	2	0	П	Rice	14	9 5 5	0
	at Iowa State	14	4	0	П	at Baylor	21	5	2
	Oklahoma State	6	4	1	П	West Virginia	9	5	0
	Texas A&M	7	0	1	П	at Iowa State	0	Ō	0
	at Missouri	6	3	2	П	Kansas	18	1	1
	at Kansas State	19	0 3 3 5 2 0 3 3 7	1 1 2 2 1	П	at Oklahoma	25	4 3 4 3 8 2	0 3 2 3 0 0 2 0 0 1 2 0
	Kansas	11	5	1	П	Texas Tech	10	3	0
	Iowa State	5 2 2	2	1	П	at Kansas State	15	4	1
	at Baylor	2	0	1	П	TCU	15	3	0
	Missouri	2	3	0	П	at West Virginia	14	8	1
	Texas Tech	17	3	1	П	Oklahoma State	4	2	0
	at Texas A&M	15	3	0	П	Iowa State	18	8	0
	Kansas State	11	/	0	П	at Kansas	7	4	0
	at Oklahoma	13	5	0	П	at TCU	0	Õ	0
	at Oklahoma St.	15	Ž	0	П	Kansas State	15	5	1
	Baylor	13	5	0	П	Oklahoma	18	8	3
	at Texas Tech	7	3	1	П	at Oklahoma St.	0	2	0
	Oklahoma	24	3	0	П	Baylor	23	1	0
	at Kansas	6	5 2 5 3 3 2 2	2		at Texas Tech	27	4	0 1 3 0 0 2
	vs Iowa State	9		0		vs TCU	12	1	1
	vs Missouri	10	4	0		vs Kansas State	5	1	1
	vs Cincinnati	10	2	3		at Houston	6	2	- 2

2011-12

McClellan Season / Career Highs

Points

Season: 31, at Charlotte, 11/25/14 Career: 31, at Charlotte, 11/25/14 ACC:

Rebounds

Season: 11, at Charlotte, 11/25/14 Career: 11, at Charlotte, 11/25/14 ACC:

Assists

Season: 5, at Florida, 11/17/14 Career: 5, at Florida, 11/17/14 ACC:

Steals

Season: 3, vs. Akron, 11/21/14 Career: 4, at Kansas, 2/16/13

Blocked Shots

Season: --

Career: 1 (6x), last at Houston 3/20/13 ACC:

Field Goals

Season: 11, at Charlotte, 11/25/14 Career: 11, at Charlotte, 11/25/14

Field Goal Attempts

Season: 17, at Charlotte, 11/25/14 Career: 20, at Oklahoma, 1/21/13 ACC:

Free Throws

Season: 4 (2x), last vs. So. Alabama, 11/28/14 Career: 14, vs. Fresno State, 11/9/12

Free Throw Attempts

Season: 4 (3x) last vs. So. Alabama, 11/28/14 Career: 14, vs. Fresno State, 11/9/12 ACC:

3-Point Field Goals

Season: 5, at Charlotte, 11/25/14 Career: 5, at Charlotte, 11/25/14

3-Point Field Goal Attempts

Season: 7, at Charlotte, 11/25/14 Career: 9, vs. Oklahoma 2/29/12 ACC:

Minutes

Season: 39, at Florida, 11/17/14 Career: 41, at Baylor 1/5/13

ACC:

MCCLEL	LAN	CAF	REER S	TATIS	TICS			3-Po	int		Free	Throws	5		Rebo	unds								Scoring
Texas	GP	GS	Min.	Avg.	FG	FGA	Pct.	FG	FGA	Pct.	FT	FTA	Pct.	Off.	Def.	Tot.	Avg.	PF	F0	Ast.	TO	Blk	Stl	Pts. Avg
2011-12	34	9	879	25.9	129	288	.448	35	113	.310	90	119	.756	39	73	112	3.3	34	0	21	30	3	35	383 11.3
2012-13	34	15	929	27.3	136	356	.382	33	121	.273	155	186	.833	36	96	132	3.9	28	0	29	57	3	28	460 13.5
TOTAL	68	24	1808	26.6	265	644	.411	68	234	.291	245	305	.803	75	169	244	3.6	62	0	50	87	6	63	843 12.4
Miami	GP	GS	Min.	Avg.	FG	FGA	Pct.	FG	FGA	Pct.	FT	FTA	Pct.	Off.	Def.	Tot.	Avg.	PF	FO	Ast.	TO	Blk	Stl	Pts. Avg
2014-15	7	7	222	31.7	47	78	.603	8	20	.400	15	19	.789	7	36	43	6.1	9	0	21	14	0	8	117 16.7

MCCLELLAN 2014	I-15			TOTA	\L		3-PT	S		FRI	E THR	ows	REI	BOUND	S									
Opponent	Date	GS	Min	FG	FGA	Pct	3FG	FGA	Pct	FT	FTA	Pct	0ff	Def	Tot	Avg	PF	F0	Α	TO	Blk	Stl	Pts	Avg
HÖWARD	11-14-14	*	25	8	12	.667	0	3	.000	3	4	.750	0	4	4	4.0	1	0	2	2	0	1	19	19.0
at Florida	11-17-14	*	39	4	10	.400	0	1	.000	1	3	.333	2	5	7	5.5	1	0	5	1	0	0	9	14.0
vs Drexel	11-20-14	*	32	2	7	.286	1	3	.333	0	0	.000	1	4	5	5.3	0	0	3	1	0	1	5	11.0
vs Akron	11-21-14	*	27	7	11	.636	1	3	.333	2	3	.667	0	6	6	5.5	2	0	3	3	0	3	17	12.5
vs Charlotte	11-23-14	*	36	9	15	.600	0	2	.000	1	1	1.000	3	5	8	6.0	3	0	3	3	0	1	19	13.8
at Charlotte	11-25-14	*	34	11	17	.647	5	7	.714	4	4	1.000	1	10	11	6.8	1	0	3	3	0	2	31	16.7
COLITH ALABAMA	11_28_14	*	20	6	6	1 000	1	1	1 000	4	Λ	1 000	0	2	2	6.1	1	0	2	1	0	0	17	16.7



KAMARI MURPHY

Junior | Forward | 6-9 | 216

21

Brooklyn, N.Y. | Oklahoma State | IMG | Lincoln HS

- Transferred from Oklahoma State in fall of 2014. Sitting out 2014-15 season due to NCAA transfer rules.
- Explosive athlete with pogo-stick type hops.
- Takes pride in defense can guard positions 1-5.
- Treats practice like games, competing hard and wanting to win drills.
- Focused on increasing skill level to become a consistent perimeter shooter and gain a proficient inside-outside game.
- Led Cowboys in total rebounds and total blocks as a sophomore.
- Spent post-graduate year at IMG Academy in Bradenton, Fla.
- Graduated from Lincoln High School in Brooklyn, N.Y., same school that produced Stephon Marbury, Sebastian Telfair and Lance Stephenson.
- Also played football for two seasons in high school.
- Favorites: Food: Baked mac and cheese. Movies: Gone in 60 Seconds and Friday Night Lights. Pro athlete: LeBron James, Tiger Woods. Advice received: Life is not a sprint, it is a marathon. Ice cream flavor: Strawberry.
- Biggest fear: Bugs. Why UM: Coach L. Started playing basketball: Age 10.

As a Sophomore at Oklahoma State (2013-14)

Led Cowboys in total rebounds pulling down 199 for the season, as well as blocks with total of 40, despite missing the season opener vs MVSU ... Pulled down six rebounds and blocked two shots in first game of the season vs. Utah Valley ... Grabbed six rebounds and blocked career high four shots vs. Delaware State ... Recorded first career double-double with 10

2013-1	4				2012-1	3		
Opposition Utah Valley Arkansas-Pine-Bluf	P	R	Α			P	R	A
Utah Valley	2	6	1		Opposition UC Davis	7	6	0
Arkansas-Pine-Bluf	f 7	6	0		vs Akron	1	6	0
Memphis at USF	5	7	1		vs Tennessee	4	7	1
	0	5	2		vs NC State	4	10	1
vs Purdue	6	6	Ō		Portland State	9	5	0
vs Butler	10	8	ž		at Virginia Tech USF	13	5 7	1
vs Memphis South Carolina	6	6 7	0		USF	8		2
South Carolina	8	7	0		Missouri State	4	9	2 2 1
vs Louisiana Tech	10	3 7	1		Central Arkansas	9		
Delaware State	5	7	1		UT Arlington Tennessee Tech	2	1	0
vs Colorado	4	5 8 3 5 5 8	0		lennessee lech	12	5	2
Robert Morris	10	8	3		Gonzaga	Ó	1	Ō
at Kansas State	2	3	1		at Kansas State	6	1	0
Texas	4	5	1		TCU	4	6 3 5	0 3 0 2
at West Virginia TCU	8	5	0		at Oklahoma Texas Tech	0 5	3	0
at Kansas	12	8 1	1			0	0	0
	0				at Baylor	0	0	0
West Virginia at Oklahoma	4	2 9 5	0		West Virginia Iowa State	0	1	0
		9	0		at Kansas		5	1
Baylor Iowa State	9	6	0		Bavlor	4	4	il
at Texas Tech	4	6	1		at Texas	0	6	il
at Texas iecii	10	10	0		at Texas Tech	4 8 5 4	4	0
Oklahoma	7	13	1		Oklahoma	2	4	ŏ
	3	9			Kansas	^	Ö	ŏ
at Baylor Texas Tech	10	6	2		at West Virginia	2	2	1
at TCU	6	11	1		at West Virginia at TCU	0 2 2	1	o l
Kansas	8	4	ó		Texas	1	4	ŏ
Kansas State	4	6	0		at Iowa State	2		1
at Iowa State	6	9	ŏ		Kansas State	2 0 2 2	2	o l
vs Texas Tech	2	1	ŏ		ve Raylor	2	ó	ĭ
vs Kansas	6	6	ŏ		vs Baylor vs Kansas State	2	6	o l
vs. Gonzaga	8	8	Õ		Oregon	4	6	ŏ
vs. donzaga	U	U	U	Ш	orcgon	-7	U	٧

Murphy	y Season / Career Highs
Points	•
Career:	13 at Virginia Tech, 12/1/12
Reboui	nds
Career:	13 vs. Oklahoma, 2/15/14
Assists	
Career:	3 (2x) last vs. Robert Morris, 12/30/13
Steals	
Career:	3 vs. Texas, 1/8/14
Blocke	d Shots
Career:	4 (3x) last vs. Texas, 1/8/14
Field G	oals
Career:	6 at Virginia Tech, 12/1/12
Field G	oal Attempts
Career:	11 vs. Gonzaga, 3/21/14
Free Th	rows
Career:	4 (2x) last vs. Kansas State, 3/3/14
	row Attempts
	6 vs. Texas Tech, 1/19/13
3-Point	t Field Goals
Career:	1 (2x) last vs. Central Ark., 12/16/12
3-Point	t Field Goal Attempts
	1 (4x) last vs. Central Ark., 12/16/12
Foul Di	squalifications
Career:	12 total
Minute	=
Career:	41 at Iowa State, 3/8/14

points and 10 rebounds at Texas ... Scored season high 12 points at Kansas ... Established career high with three steals and matched career high with four blocked shots vs. Texas ... Recorded second 10-point, eight-rebound effort of season against Robert Morris ... Perfect 5-of -5 from floor for 10 points vs. Louisiana Tech ... Ten points and eight rebounds vs. Butler ... Seven points, six boards and two shots vs. Arkansas-Pine Bluff ... Grabbed team-leading, season high 13 rebounds vs. Oklahoma (2/15) ... Eighth in blocks per game (1.3 bpg) and 15th in rebounding in Big 12.

As a Freshman at Oklahoma State (2012-13)

Grabbed six rebounds in semifinal game against Kansas State at Big 12 Championship ... Scored eight points, including six in first half, and grabbed four boards against Baylor ... Extremely efficient at Kansas, scoring four points, grabbing five rebounds and dishing out an assist in eight minutes ... Came off bench last five games after starting first 15 contests of season ... Careerhigh six trips to charity stripe vs Texas Tech ... Dished out career-best three assists vs TCU ... Scored 12 points against Tennessee Tech ... Scored career-high 13 points at Virginia Tech ... Recorded first collegiate double-figure rebounding game with career-high 10 boards vs sixth-ranked N.C. State ... Started first game as collegian in season opener against UC Davis ... Blocked four shots against the Aggies, tying for ninth-most by a Cowboy freshman in school history.

High School

Ranked No. 10 on HoopScoop's list of top fifth-year players in 2012 ... Spent post-graduate year at IMG Academy in Bradenton, Fla., and was starting forward for IMG ... Averaged 20 points, 10 rebounds and three assists for team that finished 28-2 against prep schools and was ranked among the top-five nationally ... Graduated from Lincoln High School in Brooklyn, N.Y. -- same school that produced Stephon Marbury, Sebastian Telfair and Lance Stephenson ... Team captain junior and senior seasons under head coach Dwayne Marton ... Averaged 17 points and more than 10 rebounds per game as senior ... Helped lead Railsplitters to PSAL Class-AA title game as senior and Brooklyn regular-season crown and borough title ... Ranked as No. 6 player in state of New York in 2011 according to HoopScoop ... Listed as one of four "standout players" at Super 16 Showcase in Hartford, Conn., in July of 2011 ... Also played football for two seasons in high school ... Recruited by UConn, Miami, Missouri, Louisville, Virginia, Virginia Tech, St. Johns, Rutgers, Florida and Florida State out of high school.

Personal

Born Kamari Michael Murphy on Dec. 14, 1993 ... Son of Michael Murphy and Kemel and Kaheem Draper ... Second oldest of six boys: Jacori, Kusamae, Maalik, Mikwan and Kieron ... Enjoys swimming, playing volleyball and football, and playing video games in his spare time.

MURPH	IY O	KL <i>I</i>	HOM	A ST	ATE S	STAT	ISTIC	S 3-F	Point		Fre	e Throv	NS		Reb	ounds								Scoring
Season	GP	GS	Min.	Avg.	FG	FGA	Pct.	FG	FGA	Pct.	FT	FTA	Pct.	Off.	Def.	Tot.	Avg.	PF	FO	Ast.	TO	Blk	Stl	Pts. Avg.
2012-13	33	15	596	18.1	53	115	.461	2	4	.500	18	35	.514	52	78	130	3.9	73	2	21	35	20	8	126 3.8
2013-14	33	21	855	25.9	82	153	.536	0	0	.000	36	63	.571	63	144	207	6.3	113	10	23	38	41	17	200 6.1
Totals	66	36	1451	22.0	135	268	.504	2	4	.500	54	98	.551	115	222	337	5.1	186	12	44	73	61	25	326 4.9





JA'QUAN NEWTON Freshman | Guard | 6-2 | 185



Philadelphia, Pa. | Neumann-Goretti HS

"One of the things about Ja'Quan, is that he played in a very competitive league in high school and is versatile, so he can play with a lot of different types of guys. He knows how to score." — Coach L

- Competitor with a real feel for the game. Fearless and relentless. Passionate and energetic.
- Knack for getting in the lane off the dribble, then makes good decisions in the lane: floater, pass, dribble.
- Improved defensively and can play multiple positions, on and off of the ball.
- · Getting stronger daily.
- Tremendous ability to finish 8-feet and in. Working to become a better 3-point shooter.
- Max bench: 236, up 60 pounds since his arrival. 185 Bench: 7x.
- Ranked No. 58 in ESPN's Top 100.
- Ranked No. 1 in the state and is the 12th-best PG in the country by ESPN.
- Scored 1,972 career points in high school.
- Leading scorer in both the history of the Catholic School League in Philadelphia and in Neumann-Goretti history. Owns three PIAA state titles.
- Mother passed away March 2014 after 3-year battle with breast cancer, one day prior to state championship game in which Newton scored 33 points
- Played on Cherashore Playground basketball court at 10th and Olney in Philadelphia. Played in the Chosen League.
- Dad, Joe Newton, was NABC Division II national player of the year out of the University of Central Oklahoma.
- Favorites: Food: Fried chicken. Movie: Friday. Pro athlete: LeBron James. Subject in school: Math. Ice cream flavor: Vanilla. Cartoon: Tom and Jerry. Player when I was a kid: Allen Iverson.
- Why UM: Style of play and city of Miami. Ideal job after hoops: Coach.

High School

Ranked No. 58 in ESPN's Top 100 ... Ranked No. 1 in the state and is the 12th-best PG in the country by ESPN ... Catholic League MVP ... All-Catholic
First Team ... Led team with 21.7 points Scored 1,972 career points in high school ... Guided the Saints to 22-4 record and sixth-straight Catholic League Championship ... Scored 15 of his 23
points in second half to seal the victory ... Started four-straight years in Catholic League Championship game ... Leading scorer in both the history of the Catholic School League in Philadelphia
and in Neumann-Goretti history ... Secured a double-double with 14 points and 10 rebounds in first round of the Pennsylvania Interscholastic Athletic Association playoffs ... Scored 33 points
and go-ahead bucket in overtime to win PIAA Class AAA Championship ... Consensus Top 60 player ... Averaged 18.0 points as a junior.

Personal

Born Ja'Quan Naasir Newton on August 23, 1995 in Philadelphia ... Son of the late Lisa Brown, and Joe Newton ... Brother to Cary Rudd and Miing Newton ... Mother passed away March 2014 after 3-year battle with breast cancer, one day prior to state championship game in which Newton scored 33 points ... NBPA Top 100 Camp ... LeBron James Skills Academy ... Played AAU ball for Team Final, the same squad as Miami teammate Davon Reed ... Also recruited by UCLA, Texas A&M and Minnesota.

NEWTO	N CA	REE	R STA	TISTIC	CS .			3-Po	int		Free	Throw	s		Rebo	unds								Sco	ring
Season	GP	GS	Min.	Avg.	FG	FGA	Pct.	FG	FGA	Pct.	FT	FTA	Pct.	Off.	Def.	Tot.	Avg.	PF	F0	Ast.	T0	Blk	Stl	Pts.	Avg.
2014-15	7	0	104	14.9	9	20	.450	0	0	.000	14	21	.667	1	5	6	0.9	6	0	10	8	0	3	32	4.6

NEWTON 2014-1	5			TOTA	L		3-PTS	5		FRE	E THRO	OWS	REE	BOUND	S									
Opponent	Date	GS	Min	FG	FGA	Pct	3FG	FGA	Pct	FT	FTA	Pct	0ff	Def	Tot	Avg	PF	F0	Α	TO	Blk	Stl	Pts	Avg
HÖWARD	11-14-14		16	1	2	.500	0	0	.000	6	6	1.000	0	0	0	0.0	2	0	0	0	0	0	8	8.0
at Florida	11-17-14		12	2	3	.667	0	0	.000	1	2	.500	0	1	1	0.5	0	0	3	1	0	0	5	6.5
vs Drexel	11-20-14		19	2	3	.667	0	0	.000	3	3	1.000	0	1	1	0.7	1	0	3	4	0	1	7	6.7
vs Akron	11-21-14		19	1	5	.200	0	0	.000	2	4	.500	0	0	0	0.5	0	0	1	0	0	1	4	6.0
vs Charlotte	11-23-14		14	1	3	.333	0	0	.000	1	4	.250	1	2	3	1.0	0	0	3	2	0	1	3	5.4
at Charlotte	11-25-14		7	0	1	.000	0	0	.000	0	0	.000	0	0	0	0.8	2	0	0	0	0	0	0	4.5
SOUTH ALABAMA	11-28-14		17	2	3	.667	0	0	.000	1	2	.500	0	1	1	0.9	1	0	0	1	0	0	5	4.6

	Season Highs
Points	0 11 1 44/44/4
	8, vs. Howard, 11/14/14
ACC:	•
Reboun	
	1 (3x), last vs. So. Alabama, 11/28/14
ACC: Assists	
	3 (3x), last vs. Charlotte, 11/23/14
ACC:	3 (3x), last vs. Charlotte, 11/23/14
Steals	
Season:	1 (3x), last vs. Charlotte, 11/23/14
ACC:	1 (3x), last vs. Charlotte, 11/23/14
Blocked	Shots
Season:	1 311003
ACC:	
Field Go	nals
Season:	2 (3x) last vs. So. Alabama, 11/28/14
ACC:	_ (, ,
	oal Attempts
	5, vs. Akron, 11/21/14
ACC:	
Free Th	rows
Season:	6, vs. Howard, 11/14/14
ACC:	
	row Attempts
	6, vs. Howard, 11/14/14
ACC:	
	Field Goals
Season:	
ACC:	
	Field Goal Attempts
Season:	
ACC:	
	qualifications
Season:	
ACC:	
Minute	
Season:	19 (2x) last vs. Akron, 11/21/14
ACC:	



JAMES PALMER Freshman | Guard | 6-5 | 200

Washington, D.C. | St. John's College HS

"Not necessarily as a freshman, but during the course of his career he could be one of our best players. James has size, he has skill, can pass, dribble, shoot, can shoot threes. He's very good. As he matures he's going to be a terrific player." — Coach L

- Intelligent with a high basketball IQ after playing at a high level in high school and AAU due to good coaching.
- Maturing physically and growing into his long limbs.
- Young player turned 18 in late July, prior to freshman year.
- · Can play positions 1-4.
- Makes tough left- and right-handed layups.
- Good pull-up jumper and can make 3-pointers.
- Max bench: 240, up 35 pounds since his arrival. 185 Bench: 7x.
- In Spain in August 2014, shot team best 68 percent from the floor and hit 57 percent (8-15) from distance en route to 11.5 ppg.
- Enjoys life and has a good sense of humor.
- Ranked No. 1 player in the D.C. region, by ESPN.
- Played AAU ball for Team Takeover.
- Favorites: Food: Shrimp. Movie: Friday. Pro athletes: Kobe Bryant and Michael Jordan. Ice cream: Cookies and cream.
- Best advice received: Stay humble, stay hungry. Why UM: Great coaches, playing style and weather. Started playing basketball: Age 7.

High School

Ranked No. 1 player in the D.C. region, by ESPN ... Senior year averaged team-high 15.7 points per game ... Played in D.C. State Athletic Association semifinal ... Led Cadets to 27-4 record ... Helped squad to a 20-win season by averaging 12 points, five rebounds and two assists as a junior ... First team all-conference ... Team captain ... Coached by Sean McAloon at St. John's College HS.

Points Season: 12, vs. Charlotte, 11/23/14

Rebounds

Palmer Season Highs

Season: 4, vs. South Alabama, 11/28/14

Assists

Season: 3, vs. South Alabama, 11/28/14

Steals

Season: 1 (2x) last vs. Charlotte, 11/23/14

Blocked Shots

Season: 1 (4x) last vs. So. Alabama, 11/28/14

Field Goals

Season: 5, vs. Charlotte, 11/23/14

Field Goal Attempts

Season: 9, at Florida, 11/17/14

Free Throws

Season: 1, at Charlotte, 11/25/14

Free Throw Attempts

Season: 2, at Charlotte, 11/25/14

3-Point Field Goals

Season: 2 (5x) last vs. Charlotte, 11/23/14

3-Point Field Goal Attempts Season: 5, vs. Howard, 11/14/14

Foul Disqualifications

Season:

Minutes

Season: 27, at Florida, 11/17/14

Born James Alfred Palmer, Jr., on July 31, 1996 in Washington, D.C. ... Son of Diane McFadden and the late James Palmer, Sr. ... Brother to Tijree and Tijisha ... Played AAU ball for Team Takeover ... Also recruited by Memphis, Wake Forest, Rutgers, Cincinnati and Maryland.

PALMEI	R CA	REE	R STAT	TISTIC	S			3-P	oint		Free	e Throw	S		Rebo	unds								Sco	ring
Season	GP	GS	Min.	Avg.	FG	FGA	Pct.	FG	FGA	Pct.	FT	FTA	Pct.	Off.	Def.	Tot.	Avg.	PF	F0	Ast.	TO	Blk	Stl	Pts.	Avg.
2014-15	7	0	147	21.0	20	40	.500	10	22	.455	1	3	.333	4	9	13	1.9	6	0	6	11	4	2	51	7.3

PALMER 2014-15	;			TOTA	L		3-PT	S		FRI	EE THR	ows	REE	BOUND	S									
Opponent	Date	GS	Min	FG	FGA	Pct	3FG	FGA	Pct	FT	FTA	Pct	0ff	Def	Tot	Avg	PF	F0	Α	TO	Blk	Stl	Pts	Avg
HÖWARD	11-14-14		18	2	5	.400	2	5	.400	0	0	.000	0	2	2	2.0	1	0	2	2	1	1	6	6.0
at Florida	11-17-14		27	4	9	.444	2	3	.667	0	0	.000	0	0	0	1.0	2	0	0	3	0	0	10	8.0
vs Drexel	11-20-14		12	2	3	.667	2	2	1.000	0	0	.000	0	0	0	0.7	0	0	0	0	0	0	6	7.3
vs Akron	11-21-14		23	3	5	.600	2	4	.500	0	0	.000	1	2	3	1.3	1	0	0	3	1	0	8	7.5
vs Charlotte	11-23-14		23	5	7	.714	2	3	.667	0	0	.000	1	1	2	1.4	0	0	1	1	0	1	12	8.4
at Charlotte	11-25-14		21	1	4	.250	0	2	.000	1	2	.500	0	2	2	1.5	2	0	0	2	1	0	3	7.5
SOUTH ALABAMA	11-28-14		23	3	7	429	0	3	000	0	1	000	2	2	4	19	0	0	3	0	1	0	6	73





DAVON REED Sophomore | Guard | 6-6 | 208

5

Ewing, N.J. | Princeton Day School (N.J.)

"I really like the progress he's made. Everything he did last year he's doing better." — Coach L

- Focused. Structured. Determined. Competitive. True student of the game. Will do whatever it takes to win.
- A 3 guard who played out of position at the point his freshman season for Miami.
- One of three players returning from the 2013-14 squad.
- Can guard multiple positions, has long arms and a fierce tenacity.
- Mostly a catch-and-shoot guy.
- Improved both his ability to attack the basket and his layup-making skills.
- Improved bench 175 to 250 pounds in four months as a freshman.
- Good student. Professional approach to life and everything he does. Mature for his age.
- Approach vertical: 40.5 | Bench max: 250 | 185 test: 15x.
- Four-star swingman listed as a Top 100 player (No. 97) by Rivals.com and No. 78 in the Class of 2013 by ESPN
- Third-best talent in New Jersey and 18th best nationally at the shooting guard position, according to ESPN.com.
- Kevin Durant Skills Academy. McDonald's All-American candidate.
- 2,000 point scorer. Averaged 24 points and 10 rebounds as a senior.
- Youth Role Model Award from Join-Effort Princeton for both dedication to his community and excellence in his personal life.
- Favorites: Food: Italian. Movie: I am Legend. Book: Great Gatsby. Pro athlete: LeBron James. Quote: Dreams don't work unless you do. Subject in school: Science. Ice cream flavor: Chocolate chip cookie dough. Cuban dish: Pechuga de pollo (chicken breast).
- Best advice received: Do what makes you happy. Why UM: ACC basketball, Coach L and sunny south Florida. Started playing basketball: Age 5.

As a Sophomore (2014-15)

Underwent surgery on left lower extremity Sept. 4 after being injured Sept. 2 ... Expected to be sidelined until January.

As a Freshman (2013-14)

Started 10 of 33 games ... Averaged 6.6 points, 1.7 rebounds, 1.2 assists in 20.7 minutes ... Totaled 217 points, 55 rebounds, 38 assists and 683 minutes ... Hit 34.3 percent (71-207) of shots from field, 35.7 percent (40-112) from three and 66.0 percent (35-53) at free throw line ... Started four of 18 ACC games ... In ACC play averaged 4.8 points and 1.5 rebounds in 15.9 minutes ... Totaled 86 points, 27 rebounds and 287 minutes ... Connected on 30.1 percent (28-93) from field, 30.4 percent (14-46) from three and 69.6 percent (16-23) at free throw line ... In two ACC Tournament games, averaged 11.5 points off bench ... Shot 50 percent (5-11) from field, 45.5 percent (5-11) from three and 100.0 percent (2-2) at free throw line ... Led team in scoring two games ... Scored in double digits seven games ... Hit multiple 3-pionters in seven games ... Notched 3-pointer in 13-straight games from 11/11 to 1/4 ... Season highs: 19 points vs. Arizona State, 12/1; 5 rebounds, twice, last vs. Virginia Tech, 12/8; 7 assists vs. Loyola, 12/30; 5 3-pointers vs. Arizona State, 12/1; 36 minutes, twice, last vs. Arizona State, 12/1 ... Book Buster (3.0 spring semester GPA) ... Athletic Director's Honor Roll (3.2 spring semester GPA) ... Dean's List (3.5 spring semester GPA).

High School

Four-star swingman listed as a Top 100 player (No. 97) by Rivals.com and No. 78 in the Class of 2013 by ESPN ... Third-best talent in New Jersey and 18th best nationally at the shooting guard position, according to ESPN.com ... Rivals ranks him as 24th among shooting guards ... Kevin Durant Skills Academy ... 2,000 point scorer ... Averaged 24 points and 10 rebounds as a senior ... McDonald's All-American candidate ... Prep B Player of the Year in New Jersey .. All-area player of the year twice ... Averaged 27 points and nine rebounds per game for Princeton Day School (N.J.) junior season ... Coached by Paris McClean ... Youth Role Model Award from Join-Effort Princeton for both dedication to his community and excellence in his personal life.

Personal

Name is pronounced Day-von ... Born Davon Malcolm Reed on June 11, 1995 ... Son of David and Rose Reed ... Brother to Miles ... Majoring in sports administration ... Played AAU ball with Team Final ... Chose Miami over offers from Wake Forest, Cincinnati, Xavier and Memphis ... Student-Athlete Advisory Committee representative at UM.

Reed 2013-14 Season Highs Points

Points Season:

> Career: 19 vs. Arizona State, 12/1/13 ACC: 16, vs. Syracuse, 1/25/14

Rebound

eason:

Career: 5 (2x) last vs. Virginia Tech, 12/8/13 ACC: 5, vs. Virginia Tech, 12/8/13

Assists

Season: Career: 7, vs. Loyola, 12/30/13

ACC: 2, at Florida State, 2/10/14

Steals Season:

Career: 2 (4x) last vs. Loyola, 12/30/13 ACC: 1 (5x) last at Virginia, 2/26/14

Blocked Shots

Season:

Career: 1 (4x) last at Florida State, 2/10/14 ACC: 1 (2x) last at Florida State, 2/10/14

Field Goals

Season:

Career: 7, vs. UCF, 11/21/13 ACC: 5, vs. Syracuse, 1/25/14

Field Goal Attempts

Season:

Career: 12, at Cal State Fullerton, 11/29/13 ACC: 10 (2x) last vs. Notre Dame, 2/19/14

Free Throws

Season:

Career: 5, vs. Loyola, 12/30/13 ACC: 4, vs. Notre Dame, 2/19/14

Free Throw Attempts

Season:
Career: 6, vs. Arizona State, 12/1/13
ACC: 4 (2x) last vs. Notre Dame, 2/19/14

3-Point Field Goals

Season

Career: 5, vs. Arizona State, 12/1/13 ACC: 3, vs. Syracuse, 1/25/14

3-Point Field Goal Attempts

Season:

Career: 8, vs. Arizona State, 12/1/13 ACC: 6, at Virginia Tech, 2/15/14

Foul Disqualifications

Season: Career: ---ACC: ---

Minutes Season:

Career: 36 (2x) last vs. Arizona State, 12/1/13 ACC: 32, vs. Virginia Tech, 12/8/13

REED C	AREI	ER S'	TATIS	TICS				3-Po	int		Free	Throws	S		Rebo	unds								Scor	ring
Season	GP	GS	Min.	Avg.	FG	FGA	Pct.	FG	FGA	Pct.	FT	FTA	Pct.	Off.	Def.	Tot.	Avg.	PF	F0	Ast.	T0	Blk	Stl	Pts.	Avg.
2013-14	33	10	683	20.7	71	207	.343	40	112	.357	35	53	.660	12	43	55	1.7	55	0	38	44	4	16	217	6.6



ANGEL RODRIGUEZ

Redshirt Junior | Guard | 5-11 | 180

Cupey, P.R. | Kansas State | Miami Krop HS

2012-13

2015 Bob Cousy Collegiate Point Guard of the Year Award Watch List 2015 Oscar Robertson Trophy Watch List ACC Player of the Week - Nov. 24

"He can get other people shots, he can score, but what he's really great at is directing traffic. He loves to direct traffic. When you watch him play you'll think to yourself 'You know, one day he's probably going to be a coach.' His court presence is outstanding. He does it at the defensive end of the floor, offensive end of the floor, just has a great all-around game." — Coach L
"He's not afraid to bark out directions and motivate his teammates. His best attribute is his ability to generate confidence in his teammates."— Coach L
"Angel is a bulldag on defense, he's one of those guys that clenches his teeth, sinks his teeth into you and doesn't let you go. You've got to try and shake free from him. It's a great characteristic for a point guard and a great way for a coach to build the team defense."— Coach L
Floor general. Vocal and physical leader.

Ultra competitive. A bulldog. Very physical. Will use his strength on defensive and to go to the rim.
High energy, Quick side-to-side.
Defensive mindset. Takes pride in his D.
Gets the best out of others. Can create for teammates and score off the dribble.

Gets the best out of others. Can create for teammates and score off the dribble.

• dets the best out of others. Can create for teammates and score on the dribble.

• Makes an array of layups, floaters and pull-up jumpers.

• Max bench: 300, up 60 pounds since his arrival. 185 Bench: 15x.

• Played high school ball with teammate Joe Thomas at Miami Krop High School.

• Transferred from Kansas State in fall of 2013, sitting out 2013-14 due to NCAA transfer rules.

• As a sophomore at K-State (2012-13): NABC District 8 second team. All-Big 12 Second Team. Big 12 All-Defensive Team. Phillips 66 All-Championship Team. Big 12 Co-Champions.

• Ranked third in the Big 12 in assists, fourth in steals and fifth in assist-to-turnover ratio during his sophomore season in 2012-13.

- Born in San Juan, Puerto Rico. First language is Spanish. Left Puerto Rico at age 15 to come to the U.S. to play basketball. Transferred to Miami to be closer to home so his mother can watch his games.

Despite baseball being a pastime in Puerto Rico, never played because the action was too slow.

"Coming to Miami was the best decision | ever made in my life. There are just so many positive things ever since | came here. | got healthy. | met the great staff that we have, from top to bottom. | m close to my family. | see my friends. | have a life other than basketball. | So my mind is not just stuck in besteval. | kind of get my time to relax. | I'm from Puerto Rico, | get to go to the beach and kind of feel like I'm at home, too. And at the same time it motivates me to get to be close to my family because it's something | don't want to take for granted any more. I'm enjoying every single moment that I cased with them. | the presidence metals and make them proved because findly they caping act to so me at the came."

too. And at the same time it motivates me to get to be close to my family because it's something I don't want to take for granted any more. I'm enjoying every single moment that I spend with them. It motivates me to do good, and make them proud, because finally they're going get to see me at the games."

As a Junior (2013-14): Transferred from Kansas State ... Sat out season due to NCAA transfer rules.

As a Sophomore at Kansas State (2012-13): NABC District 8 second team ... All-Big 12 Second Team ... Big 12 All-Defensive Team ... Phillips 66 All-Championship Team ... Big 12 Co-Champions ... Phillips 66 co-Big 12 Player of the Week (Feb. 18) ... Averaged 11.4 points on 36.1 percent shooting, including 34.4 percent from 3-point range, to go with 5.2 assists, 2.1 rebounds and 1.5 steals in 28.2 minutes per game ... Started all 33 games ... Hit 82.6 percent at the free throw line and posted a 2.2 assist to turnover ratio ... Led the Wildcats in 3-point field goals (55), assists (173) and steals (50) ... Second on team in scoring (11.4 ppg.), double-digit scoring games (23) and minutes per game (28.2) ... Among Top 5 in the Big 12 in assist-to-turnover ratio (second), assists (third), free throw percentage (third) and steals (fourth) ... 173 assists are second-most in a single-season at K-State ... 5.24 assists per game average and 2.22 assist-to-turnover ratio rank fifth in school history ... Earned Jack Hartman Top Defensive Player and the Emie Barrett Play Hard team awards.

As A Freshman at Kansas State (2011-12): Saw action in 32 games with 17 starts as a true freshman ... 17 starts all came in the last 17 games ... Fall 2011 Big

Earned Jack Hartman Top Defensive Player and the Emie Barrett Play Hard team awards.

As A Freshman at Kansas State (2011-12): Saw action in 32 games with 17 starts as a true freshman ... 17 starts all came in the last 17 games ... Fall 2011 Big 12 Commissioner's Honor Roll ... Averaged 8.3 points on 36 percent shooting (80-of-222), including 31.7 percent (32-of-101) from 3-point range, with 3.2 assists, 2.5 rebounds and 1.3 steals in 21.7 minutes per game ... Ranked among the Top 5 in seven categories, first in assists and steals, third in field goal attempts, 3-point field goals, free throws and fourth in scoring and minutes ... First freshman to pace the team in both assists and steals since Steve Henson in 1986-87 ... Ranked 11th in the Big 12 in assists, steals and assist-to-turnover ratio (1.2) ... One of just two freshmen in the league to rank in Top 15 in all three categories ... 14 double-digit points of packed in assists, steals and assist-to-turnover ratio (1.2) ... One of just two freshmen in the league to rank in Top 15 in all three categories ... 14 double-digit points on in 1986-87 ... Ranked 11th in the Big 12 in assists, steals and assist-to-turnover ratio (1.2) ... One of just two freshmen in the league to rank in Top 15 in all three categories ... 14 double-digit points on season-best 17 points vis. Southern Illinois (12/22/11) ... Connected on at least two 3-point field goals in nine games, including a season-best 17 points vis. Southern Illinois (12/22/11) ... Had a season-high six rebounds in a win at Oklahoma State (1/21/12)... Paced the squad in assists in a team-best 13 games, including 12 play ... Dished out a season-best eight vs. lowa State (2/25/12) ... Had at least five assists in eight games ... Nabbed at least one steal in 21 games, including a season-best four at Baylor (2/18/12) and lowa State (2/25/12) ... Averaged 8.2 points on 39.1 percent shooting (45-of-115), including 31.1 percent (14-of-45), with 3.8 assists, 2.6 rebounds and 1.6 steals per game in Big 12 play ... Ranked

ACC: 12 Championship Quarterfinal game vs. Baylor (3/8/12) and both NCAA Tournament games, the only freshman to do so on the squad ... Finished the year with double-digit points in five of the last six games ... Coached by Frank Martin.

High School: No. 4 prospect in the state of Florida by Florida Hoops.com... A three-year letterman at Dr. Michael Krop High School in Miami, Fla. ... Averaged 23 points and six assists as a senior ... Named first team All-Class 6A by the Florida Association of Basketball Coaches (FABC) ... All-Dade County team by the Miami Herald ... Had the steal and game-winning basket in a 57-55 win over Hialeah-Miami Lakes and future Kansas State teammate Adrian Diaz to capture the District 13-6A title ... Posted 32 points against Carol City (2/10/11) in the District 13-6A semifinals ... Helped the Lightning to a 26-6 record and its first trip to the Class 6A state final four as a junior in 2009-10 ... Averaged 20.9 points, seven assists and 3.9 rebounds as a junior... Miami Herald's 2009-10 Class 6A Player of the Year. ... First team All-Class 6A by FloridalHoops.com as a junior ... Collected a team-high 23 points and eight rebounds in the loss to Orlando Dr. Phillips in the state semifinals ... Posted 39 points in the Regional Final win over Columbus ... 38 points in a win over Arlington Country Day ... Led the team in scoring and assists as a sophomore en route to guiding the Lightning to district title ... First team All-Dade County by the Miami Herald ... Injured knee during the summer after senior year of high school ... Coached by Marcos "Shakey" Rodriguez.

Personal: Angel Daniel Rodriguez Tricoche was born Dec. 5, 1992, in San Juan, Puerto Rico ... Left Puerto Rico at age 15 to come to the U.S. to play basketball ... Mother is Jacqueline Tricoche ... Has two younger brothers, Luis Rivera and Yaniel Rivera... Cousin, Javi Gonzalez, played three seasons (2007-10) at NC State ... Received scholarship offers from a number of schools, including Louisville, Florida and N.C. State ... Major is

Opposition	ľ	K	Α		Opposition	Υ_	K	Α
Charleston So.	5	<u>K</u>	1		North Dakota	13	2	A 2
Loyola Chicago	7	2 0 2 4 4 3 3 2	2	П	Lamar	19	2 5 2 4 3	4
UMES	5	2	ī		Ala. Huntsville	10	5	6
George Washington	0	0	1		North Florida	2	2	6
at Virginia Tech vs West Virginia	1	2	4 3 2 7		vs Delaware	12	4	5
vs West Virginia	7	4	3	П	vs Michigan	10	3	6
North Florida	6	4	2	П	USC Upstate	1	0	2
Alabama	13	3	7	П	at George Washington	17	0	5
vs So. Illinois	17	3	1		vs Gonzaga Texas Southern	14	0	3
vs UTEP	16	2	4	П	Texas Southern	9	1	5
vs Long Beach State	0	0	1		FLORIDA	4	1	3
Howard	11	3 1 2 0	ż		Oklahoma State	4 3 9	1 3 0 2 2 5 1	6 5 6 2 5 3 5 3 8 2 3 9 8 6
at Kansas	0	1	Ō	П	at West Virginia	9	0	2
Missouri	3	2	4		at TCU	3	2	3
Baylor	7	0	4 1 2 3 3 2 5 4 3 3 5 6		Oklahoma	12	2	9
l lexas	4	1	2	П	Kansas	12	5	8
at Oklahoma State	14	6	3	П	at Iowa State	9	1	6
at Texas Tech	8	3	3	П	Texas	11	2	8 3 2 3 6
Oklahoma	10	2	2	П	at Oklahoma	4	0	3
at Iowa State	8	3	5	П	at Texas Tech	13	0 2 2	2
Texas A&M	13	5	4	П	Iowa State	20	2	3
Texas Tech	7	2	3	П	at Kansas	17	2	6
at Texas	15	2	3		Baylor West Virginia	22	5	10
Kansas	0	2	5		West Virginia	11	0	7
at Baylor at Missouri	15	3	6	П	at lexas	16	2	6
at Missouri	7	3	6	П	Texas Tech	16	4	7
Iowa State	11	2	8	П	at Baylor TCU	13	3	8
at Texas A&M	13	2	6 8 5 5 2	П	TCU	21	0	10
Oklahoma State	5	5	5	П	at Oklahoma State	10	5	6
vs Baylor	12	632352223322513	2		vs Texas	13	3	5
vs Southern Miss	13	3	4		vs Oklahoma State	17	6	4
vs Syracuse	12	4	1		vs Kansas	10	1	1
					vs La Salle	2	1	4
				П				

2011-12

nn .	P	R	Α	ı	Onnocition	P	R	Δ
on 1 So.	5	2	1	1	Opposition North Dakota	13		A 2466562535382398683236107678106541
icago	5 7 5 0 1	2 2 2 0 2 4 4 3 3 2 0 3 1	12114327141204123325433566855241		Lamar	19	2 2 5 2 4 3	4
icayo	5	2	1	ı	Ala. Huntsville	10	5	6
shington	۸	ń	1	ı	North Florida	19 10 2 12	2	6
Tech	1	2	1	ı	vs Delaware	12	7	5
rainia	7	7	2	ı	vs Delawale	10	2	5
rginia 'ida	6	4	י	ı	vs Michigan USC Upstate	1	0	י
lua	6 13 17	4	4	ı	osc upstate	17	0	2
-:-	17	2	1	ı	at deorge washington	14		כ
ois	1/	2	4		at George Washington vs Gonzaga Texas Southern	14	0	3
JL CALL	16	2	4		FLORIDA	9	1	2
ıch State	0 11 0 3 7 4 14	Ú	1			4 3 9 3 12 12 9 11	1 3 0 2 2 5 1	3
	ij	3	2		Oklahoma State	3	3	ğ
	Q	1	Ü	ı	at West Virginia at TCU	9	0	2
	3	2	4	ı	l at icu	3	2	3
	/		1	ı	Öklahoma	12	Ž	9
	4	1	2	ı	Kansas	12	5	8
na State	14	6	3	ı	at Iowa State	9	1	6
ch	8	3	3	ı	Texas	11	2	8
1	10	2	2	ı	at Oklahoma	4	0	3
ate A	8	3	5	ı	at Texas Tech	13	0 2 2 5 0	2
Λ	13	5	4	ı	Iowa State	20	2	3
1	7	2	3	ı	at Kansas	17	2	6
	15	2	3	ı	Baylor	22	5	10
	0	2	5	ı	Baylor West Virginia at Texas	11	0	7
	15	3	6	ı	at Texas	16	2	6
ri	7	3	6	ı	Texas Tech	20 17 22 11 16 16	4	7
	8 13 7 15 0 15 7 11	2	8		at Baylor	13		8
ri 2 &M	13	632352223322513	5		at Baylor TCU	13 21	3	10
State	5	5	5		at Oklahoma State	10	5	6
Juic	12	1	2		vs Texas	10 13	5	5
rn Miss	12	3	1		vs Oklahoma State	17	6	1
(A)	5 12 13 12	4	1		vs Kansas	10	1	1

Rodriguez Season / Career Highs
Points

Season: 24. at Florida, 11/17/14 Career: 24, at Florida, 11/17/14

ACC: Rebounds

Season: 8, vs. Akron, 11/21/14 Career: 8, vs. Akron, 11/21/14

Assists

Season: 9, vs. Akron, 11/21/14

Career: 10, twice

Steals

Season: 5, vs. Charlotte, 11/23/14 Career: 5, vs. Charlotte, 11/23/14

Blocked Shots

Season: 2 (2x), last vs. Akron, 11/21/14 Career: 2 (2x) last vs. Akron, 11/21/14

ACC:

Field Goals

Season: 7, at Florida, 11/17/14 Career: 8, vs. TCU, 3/5/13

ACC:

Field Goal Attempts

Season: 14, at Florida, 11/17/14 Career: 19, vs. Lamar, 11/12/12

Free Throws

Season: 5 (2x) last at Florida, 11/17/14 Career: 8, at Texas, 2/23/13

Free Throw Attempts

Season: 7 (2x) last at Florida, 11/17/14 Career: 11, at Oklahoma State, 1/21/12

ACC:

3-Point Field Goals Season: 5. at Florida, 11/17/14 Career: 5, (3x) last at Florida, 11/17/14

3-Point Field Goal Attempts Season: 8, at Florida, 11/17/14 Career: 10, vs. TCU, 3/5/13

ACC: Minutes


Season: 37. at Charlotte, 11/25/14 Career: 39, at Baylor, 2/18/12

is sports a	admini	istratio	on Enjo	ys singi	ng and v	vatching r	eality IV.																		
RODRIC	GUE			R ST	ATIS'	TICS		3-F	oint		Free	e Throv	NS		Reb	ounds								Sc	oring
K-State	GP	GS	Min.	Avg.	. FG	FGA	Pct.	FG	FGA	Pct.	FT	FTA	Pct.	Off.	Def.	Tot.	Avg.	PF	FO	Ast.	TO	Blk	Stl	Pts.	Avg.
2011-12	32	7	694	21.7	80	222	.360	32	101	.317	73	106	.689	18	61	79	2.5	89	4	101	85	1	41	265	8.3
2012-13	33	33	930	28.2	115	319	.361	55	160	.344	90	109	.826	18	51	69	2.1	70	1	173	78	0	50	375	11.4
Totals	65	40	1,624	25.0	195	541	.360	87	261	.333	163	215	.758	36	112	148	2.3	159	5	274	163	1	91	640	9.8
Miami	GP	GS	Min.	Avg.	FG	FGA	Pct.	FG	FGA	Pct.	FT	FTA	Pct.	Off.	Def.	Tot.	Avg.	PF	F0	Ast.	TO	Blk	Stl	Pts.	Avg.
2014-15	7	7	213	30.4	33	78	.423	18	37	.486	20	27	.741	4	19	23	3.3	12	0	33	17	6	19	104	14.9
RODRIGUI	EZ 201	4-15			TO	TAL		3-P1	rs		FREE 1	THROWS	;	REBOU	NDS										
Opponent	t	Da		GS N	∕lin FO	i FGA		3FG	FGA	Pct	FT F	FTA Po		Off De	<u>ef Tot</u>	Avg	PF	F F0	A	TO_	Blk	St	:	Pts	Avg
HÖWARD			-14-14		6 4	11	.364	3	6	.500	5 7		14	1 2	3	3.0	0	0	5	2	1	4		16	16.0
at Florida		11-	-17-14	* 3	6 7	14	.500	5	8	.625	5 7	7 .7 [.]	14	0 2	2	2.5	0	0	3	3	0	3		24	20.0

11-28-14

vs Drexel vs Akron vs Charlotte





OMAR **S**HERMAN Freshman | Forward | 6-8 | 260

Duncanville, Texas | Duncanville HS

"Omar has great hands and a great shooting touch, a beautiful jump hook inside and an outstanding 3-point shot." - <code>Coach L</code>

- · Smooth-shooting lefty.
- Inside-outside player who can drain a three or drop a baby hook.
- Dropped 20 pounds and has added strength since arriving on UM campus summer of 2014.
- Max bench: 275, up 50 pounds since his arrival. 185 Bench: 13x.
- Easy-going, steady personality with no highs or lows emotionally.
- Will play the power forward, possibly the four on offense and five on defense.
- No. 10 recruit in Texas and No. 19 center in the country, according to ESPN.
- No. 20 power forward in the country by Scout.com, No. 94 player overall.
- Favorites: Food: Asian or steak. Movie: Friday. Pro athlete: Kobe Bryant and Kareem Abdul Jabbar. Quote: Hard work beats talent when talent falls to hard work. Subject in school: History. Ice cream flavor: Orange sherbet.
- Best advice received: If you don't fall, how are you going to know what getting up is like. Why UM: Great opportunity, atmosphere, tradition and culture. Started playing basketball: Age 3. Plays the trombone.

High School

Four-star prospect by ESPN and Scout.com ... No. 20 power forward in the country by Scout.com, No. 94 player overall ... No. 10 recruit in Texas and No. 19 center in the country, says ESPN ... Helped Duncanville to 20-12 season, and berth in the regional quarterfinals of the Texas UIL Boys State Basketball Championships ... Led team with 17.1 points per game and 8.4 rebounds per game ... Coached by Kenny Boren.

Personal

vs Charlotte

Born Omar Rivas Sherman on November 14, 1995 in Dallas, Texas ... Son of Maricela Herron and Alphonso Sherman ... Has seven siblings with three brothers: D'Anthony, Alphonso Jr., Ja'mall and four sisters: Monique, Antecia, Christina and Geneva ... Majoring in business marketing and entrepreneurship ... Played AAU with Deron Williams Elite ... Chose Miami over Wichita State, North Texas and Weber State ... Cousin to Mergerson basketball family: Laramie (Navy), Mariana (Texas), Veronica (UT Arlington) and Luke (Texas State/Mid-America Christian).

Sherman Season Highs Points

Season: 13 (2x) last vs. So. Alabama, 11/28/14

Rebounds

Season: 7, vs. South Alabama, 11/28/14 ACC:

Assists

Season: 1 (4x) last vs. So. Alabama, 11/28/14 ACC:

Steals

Season: 1, vs. Howard, 11/14/14

Blocked Shots

Season: 1 (3x) last vs. So. Alabama, 11/28/14

Field Goals

Season: 6, vs. South Alabama, 11/28/14

Field Goal Attempts

Season: 11, vs. South Alabama, 11/28/14

Free Throws

Season: 1 (2x), last vs. Akron, 11/21/14

Free Throw Attempts

Season: 1 (2x) last vs. Akron, 11/21/14

3-Point Field Goals

Season: 2 (2x) last vs. Akron, 11/21/14

3-Point Field Goal Attempts

Season: 5, vs. Drexel, 11/20/14

Foul Disqualifications

Season: ACC:

Minutes

Season: 24, vs. Akron, 11/21/14

	2HFKW <i>i</i>	AN C	AKEEK :	ΙA	111211	CS			3-Po	int		Fr	ree Thi	rows			Rebo	unds								Sco	ring
	Season	GP	GS Mir	١.	Avg.	FG	FGA	Pct.	FG	FGA	Pct.	FT	F	TA Pci	t.	Off.	Def.	Tot.	Avg.	PF	F0	Ast.	TO	Blk	Stl	Pts.	Avg.
	2014-15	7	0 137		19.6	22	43	.512	7	18	.389	2	2	1.0	00	7	27	34	4.9	12	0	4	2	3	1	53	7.6
ľ			· · · · · ·																								
ı	SHERMAN	2014	-15			TO	TAL		3-PT	S		FRE	E THRO	OWS	RE	BOUN	DS										
ı	Opponent	:	Date	G	S Mir	n FG	i FGA	Pct	3FG	FGA	Pct	FT	FTA	Pct	0ff	Def	Tot	Avg	PF	F0	Α	TO	Blk	Stl		Pts	Avg
ı	HÖWARD		11-14-14		17	0	0	.000	0	0	.000	0	0	.000	1	4	5	5.0	3	0	0	0	0	1		0	0.0
ı	at Florida		11-17-14		20	3	4	.750	1	2	.500	1	1	1.000	0	4	4	4.5	1	0	1	0	1	0		8	4.0
ı	vs Drexel		11-20-14		22	3	10	.300	2	5	.400	0	0	.000	3	3	6	5.0	1	0	0	0	1	0		8	5.3
ı	vs Akron		11-21-14		24	5	7	.714	2	4	.500	1	1	1.000	0	4	4	4.8	0	0	1	0	0	0		13	7.3



JOE THOMAS Graduate | Forward | 6-7 | 245

Miami, Fla. | Niagara | Miami Krop HS

- · Strongest player on the current team and in program history for a Coach Larrañaga team. Benched 370 pounds on his first day, topping former record-holder Erik Swoope's 365 pounds.
- Coaches would like Thomas to model his game after Kenneth Faried with high energy, rebounding, screening and the dirty work.
- Scores primarily from dump offs and putbacks.
- Coachable player who works hard and is a hustle guy.
- Provides needed collegiate experience in the front court.
- Max bench: 375. 185 Bench: 23x.
- Played high school ball with teammate Angel Rodriguez at Miami Krop High School.
- Favorites: Food: Chicken alfredo. Movie: Antwone Fisher. Pro athlete: Charles Barkley and Scottie Pippen. Subject in school: Art. Ice cream flavor: Cookies and cream. Thing to do in Miami: Beach and fish. TV channel: Discovery.
- Why UM: Always wanted to be here, since I was a little kid. It's all about the U.

As a Redshirt Junior at Niagara (2013-14): Started 10 games ... Saw action in 33 games ... Set a career-high in blocks with a game-high four, had a then-season-high seven rebounds and played in a then-season-high 17 minutes vs. Siena (12/6) ...

Recorded first-career double-double with a season-high 13 points and career high 11 rebounds at Rider (1/2) ... Tied career highs in field goals (six) and field goal attempts (nine) vs. Quinnipiac (2/22) ... Led/tied team in blocks 13 times ... Led/tied team in rebounds three times ... Led/tied team

As a Redshirt Sophomore at Niagara (2012-13): Saw action in 28 games while starting eight ... Tied career high with eight rebounds in win vs. St. Francis (11/13) ... Scored season-high five points at Fairfield (1/13) ... Set new season high in points with seven vs. Rider (2/28) ... Led team

As a Redshirt Freshman at Niagara (2011-12): Played in every game ... Started last four games ... First career start at Saint Peter's (2/24) ... Career-high night in his first-ever game. Scored 13 points, three blocks, five field goals and three free throws versus Central Connecticut State (11/14) ... Tied career-high three blocks at Marist (2/26) ... Set new career-highs in points, assists, field goals and minutes in Niagara's win over Canisius (3/2) at the MAAC Tournament.

As a Freshman at Niagara (2010-11): Redshirt season.

High School: Averaged 12 points, 10 rebounds and four assists as a senior ... Led Krop High School to the Florida Class 6A semifinals in 2010 ... Coached by Marcos "Shakey" Rodriguez. Personal: Full name is Joseph Emory Thomas ... Born Sept. 6, 1991 in Miami, Fla. ... Son of Nicole Wells ... Has a brother, Tracelyn, and a sister, Kahaila ... Favorite athlete is Amar'e Stoudemire ... Earned degree in criminal justice from Niagara in May 2014 ... Pursuing a masters in community and social change at Miami ... Bench presses 370 pounds, topping former Canes record of 365 pounds, held by UM hooper turned Indianapolis Colt, Erik Swoope ... Student-Athlete Advisory Committee representative at UM.

at Seton Hall	2	1	0	1	at Oregon State	4	4	1	Central Conn.	13	5	0
		2	ŏ	-	St. Francis (Pa.)	ö		ó	at Missouri	6		ŏ
ve IICC Unetato	7	1	ŏ	-	Bucknell	8	5	ŏ	vs South Dakota St.		2	ŏ
Buffalo vs USC Upstate vs Western Carolina at Kent State	4	ó	2	1	New Mexico State	0	8 5 1	0	at Mercer	2	5 2 3 1	1
at Vant Ctata	ů,	0	1	-	vs St. Bonaventure	2	4	0	vs Sam Houston St.	2	1	0
at Penn	4	1	2	-	vs st. bollavelitule	4	4	0			ı	1
	1		1	1	at iona college	Ų	2		at Saint Francis	2	ŏ	
at Northwestern St.		2		1	at Iona College at Central Michigan at Loyola Maryland	4	3	0	Fairfield	2 2 2	8 6 3 0 8 5 2 3 4 3 5	0
at Arkansas State	0	0	0	-	at Loyola Maryland	4	5	0	lona	2	3	1
Siena	4	7	1	-	Hartford Vermont	2	1	0	Buffalo	0 5	0	0
Saint Peter's	4	3	0	-	Vermont	0	0	0	at Hartford	5	8	1
Davidson	0	3	3	1	at Notre Dame	0 2 0	3	1	Drexel	4	5	0
St. Bonaventure	4	0	0	-	Marist	0	0	0	at Quinnipiac	0 4	2	0
Brown	4	7	0	-	at Brown	Ŏ	1	0	UMBC '	4	3	1
at Rider University	13	11	0	1	at Saint Peter's	0 5 0	0	0	St. Bonaventure	4	4	1 1 0
at Iona College	4	3	1	-	at Fairfield	5	2	0	at Loyola Maryland	2	3	
at Iona College Monmouth	0	3	0	1	Siena	0	3	0	at Loyola Maryland at Iona College	2	5	0
Rider	6	3 7 2	0	-	Manhattan	0	0	0	at Siena	0	0	0
at Fairfield	4	2	Ō	1	at Siena	2	2	0	Saint Peter's	2	8	1 0
at Quinnipiac	6 4 0 2 7	1	0	-	Loyola at Rider	0 2 2 4	0 2 3 0 2 3 2	0	Marist	2 0 2 0	0 8 3 8 6 5	0
at Canisius	2	2	0	1	at Rider	4	2	0	at Canisius	6 2 6 1 2 0	8	1
Marist	7	3	0	1	at Marist	0	0	0	at Manhattan	2	6	0
at Siena	0	1	0	-	at Manhattan	3	0	0	Lovola	6	5	0
at Marist	0	4	1	1	Northwestern State	2	1	Ō	Loyola Manhattan	1	4	ō l
lona	6	2	1	-	Rider	7	6	Ō	at Fairfield	2	0	ō l
Manhattan	4	5	o l	1	Saint Peter's	4	š	ŏ	at Rider	ō	ĭ	ŏ
Canisius	Ó	2	ŏ	-	vs Siena	6	3	ŏ	Siena	Ŏ	i	ŏ
at Manhattan	ň	ī	ŏ	1	vs lona	ŏ	ĭ	ŏ	Rider	ž	i	ŏ
Fairfield	0	ว่	ĭ	-	Maryland	ŏ	4	ž	Canisius	5	Ġ	ŏ
	12	3	o l	1	Maryiana	U	7	-	at Vermont	2	1	ĭ
Qunnipiac at Monmouth	2	i	ŏ	-					at Saint Peter's	2 2 3 5 2	2	o l
at Saint Peter's	9	4	ŏ	1					at Marist	2	2	ŏ
vs Marist	ń	i	ŏ	-					vs Canisius	15	6	ŏ
vs Quinnipiac	0	3	0	1					Loyola	9	6 1 3 3 6 2	1
vs Quilliplac	J)	U	1					Luyula	7	2	'
				- 1								

2013-14 2012-13

2011-12

Thomas Season / Career Highs

Points

Season: 4, vs. Howard, 11/14/14 Career: 15 vs. Canisius, 3/2/12

Rebounds

Season: 5, vs. Howard, 11/14/14 Career: 11 vs. Rider, 1/2/14

Assists

Season: 2, vs. Charlotte, 11/23/14 Career: 3 vs. Davidson, 12/11/13

Steals

Season: 1 (2x) last vs. Charlotte, 11/23/14 Career: 2 (2x) last vs. Qunnipiac, 2/22/14

Blocked Shots

Season: 2, vs. Howard, 11/14/14 Career: 4 vs. Siena, 12/6/13

Field Goals

Season: 2, vs. Howard, 11/14/14 Career: 6 (3x), last time vs. Quinnipiac, 2/2/14

Field Goal Attempts

Season: 3, vs. Drexel, 11/20/14

Career: 9 (2x), last time vs. Quinnipiac, 2/2/14

Free Throws Season:

Career: 3 (2x) last time vs. Canisius, 3/2/12

Free Throw Attempts

Season: 2 (2x), last vs. So. Alabama, 11/28/14 Career: 6 vs. Canisius, 3/2/12

3-Point Field Goals

Season: Career:

3-Point Field Goal Attempts

Season: Career:

Foul Disqualifications Season: Career: 8 total

Minutes

Season: 27, vs. Howard, 11/14/14 Career: 33 vs. Canisius, 3/2/12

· ·																									
THOMA	AS C	ARI	EER S	TATIS	STIC	S		3-Pc	int		Fre	e Throv	vs		Reb	ounds								Scori	ing
Niagara	GP	GS	Min.	Avg.	FG	FGA	Pct.	FG	FGA	Pct.	FT	FTA	Pct.	Off.	Def.	Tot.	Avg.	PF	FO	Ast.	TO	Blk	Stl	Pts. A	۱vg.
2011-12	33	4	507	15.4	51	95	.537	0	0	.000	12	31	.387	56	65	121	3.7	86	4	10	28	26	15	114 3	3.5
2012-13	28	8	263	9.4	31	52	.596	0	0	.000	5	19	.263	28	39	67	2.4	52	1	4	12	15	7	67 2	2.4
2013-14	33	10	452	13.7	51	93	.548	0	0	.000	9	35	.257	37	50	87	2.6	80	3	14	23	27	7	111 3	3.4
TOTAL	94	22	1222	13.0	133	240	.554	0	0	.000	26	85	.306	121	154	275	2.9	218	8	28	63	68	29	292 3	3.1
Miami	GP	GS	Min.	Avg.	FG	FGA	Pct.	FG	FGA	Pct.	FT	FTA	Pct.	Off.	Def.	Tot.	Avg.	PF	FO	Ast.	T0	Blk	Stl	Pts. A	lvg.
2014-15	7	7	107	15.3	5	8	.625	0	0	.000	0	5	.000	6	9	15	2.1	8	0	3	3	2	2	10 1.	.4

THOMAS 2014-15	5			TOT/	۱L		3-PT	5		FRI	EE THR	OWS	REE	BOUND	S									
Opponent	Date	GS	Min	FG	FGA	Pct	3FG	FGA	Pct	FT	FTA	Pct	Off	Def	Tot	Avg	PF	F0	Α	TO	Blk	Stl	Pts	Avg
HÖWARD	11-14-14	*	27	2	2	1.000	0	0	.000	0	1	.000	3	2	5	5.0	1	0	0	2	2	1	4	4.0
at Florida	11-17-14	*	10	0	0	.000	0	0	.000	0	0	.000	0	0	0	2.5	0	0	0	0	0	0	0	2.0
vs Drexel	11-20-14	*	21	1	3	.333	0	0	.000	0	0	.000	0	3	3	2.7	2	0	0	0	0	0	2	2.0
vs Akron	11-21-14	*	12	1	1	1.000	0	0	.000	0	2	.000	0	2	2	2.5	3	0	0	0	0	0	2	2.0
vs Charlotte	11-23-14	*	11	0	1	.000	0	0	.000	0	0	.000	2	1	3	2.6	0	0	2	0	0	1	0	1.6
at Charlotte	11-25-14	*	13	0	0	.000	0	0	.000	0	0	.000	0	0	0	2.2	1	0	0	1	0	0	0	1.3
SOUTH ALABAMA	11-28-14	*	13	1	1	1.000	0	0	.000	0	2	.000	1	1	2	2.1	1	0	1	0	0	0	2	14

Fernandez Career Highs

Season: 2, vs. Howard, 11/14/14

Points





MIKE FERNANDEZ

Sophomore | Guard | 6-1 | 190

99

Coral Gables, Fla. | Belen Jesuit

- Local Coral Gables product. Walk on.
- Hard working. Plays hard on defense in practice, making others better.
- Dedicated to improving his game.
- Tremendous increase in strength since arriving in 2013.
- Max bench: 300, up 95 pounds since his arrival.
- Cuban descent. First language is Spanish.
- Despite an offer from Cornell, stayed in Miami to be close to cousin who has leukemia.
- Favorites: Food: Cuban. Cuban dish: Vaca frita (crispy beef), arroz con frijoles (rice and beans) y tres leches (three milks dessert). Movies: Godfather and Will Ferrell movies. Book: Mediations by Marcu Aurelius. Athlete: Rudy Garcia-Tolson (Paralympic runner). Quote: "Ubuntu" Nguni Bantu African for I am because we are. Ice cream flavor: Fish Food.
- Ideal profession: Business magnate and investor. Best piece of advice: Never take no for an answer. Started playing basketball: Fifth grade. Why UM: Why not?

As a Freshman (2013-14)

Walk on ... Played in three games, including one ACC game against Boston College (2/22) ... Season highs: 2 minutes vs. Loyola 12/30.

High School

All-Dade county team honorable mention two years ... Dade vs. Palm Beach County all-star game ... Averaged 8.0 ppg senior year ... Hit 40 percent of field goals senior year ... Three-year varsity letterman ... Two-year starter at guard ... Coached by Jose Roca ... Honor roll ... Played water polo, winning second place at state ... Also on track team.

Personal

Born Michael Brandon Fernandez April 5, 1995 ... Son of Ilena and Joaquin Novoa and Mike and Constance Fernandez ... Brother to George, Alexander, Cristofer and Michelle Fernandez, and Joaquin Novoa ... Majoring in finance ... First language is Spanish ... Played AAU for Gold Coast: Team Miami ... Recruited by Cornell University.



CHRIS STOWELL Freshman | Forward | 6-7 | 190

35

Exeter, N.H. | Tilton School (N.H.) | Exeter HS

- Last name is pronounced Stoll.
- Walk on from New Hampshire who played postgraduate year at Tilton School.
- Foote Fellow at UM a program that is offered to a select number of incoming freshmen who have a record of curricular and co-curricular distinction in high school and exhibit an interest in and capacity for independent and self-motivated learning.
- Good athleticism and is improving his strength.
- Max bench: 260, up 70 pounds since his arrival. 185 Bench: 11x.
- Looking to expand his offensive game to shoot 3-pointers.
- Brother, Bill, played basketball at Plymouth State University.
- $\bullet \ Speaks \ English, Spanish, some \ Italian, \ a \ little \ Russian, and \ is \ learning \ Chinese \ and \ Hebrew. \\$
- Favorites: Food: Pasta with Italian meatballs. Movie: Transformers and Hoosiers. Book: Mind Gym by Gary Mack. Pro athlete: Derek Jeter. Quote: Winners never quit and quitters never win. Actor: Mark Harmon. Subject in school: Math. Ice cream flavor: Peanut butter. Cuban dish: Dulce de Ieche (caramel dessert).
- Biggest fear: Clowns. Ideal profession: Entrepreneur. Why UM: Best combination of academics and athletics. Started playing basketball: Age 4.

Tilton School


During post graduate year in 2013-14, won postseason coaches award ... Coached by Marcus O'Neil ... Honor roll.

Eexter High School

Helped Blue Hawks to state playoffs in both the 2011-12 and 2012-13 seasons ... Reached quarter-finals senior year ... In 2012-13 assisted team to championship game of the 50th Annual Queen City Invitational by scoring 10 points and going 6-for-6 from line in semi-final game ... Coached by Jeff Holmes at Exeter ... Twice earned scholar-athlete award ... Honor roll.

Persona

Born Christopher Michael Stowell on Dec. 29, 1994 in Exeter, N.H. ... Last name is pronounced Stoll ... Son of Bill and Maria ... Brother to Bill, Jr., who played basketball at Plymouth State University ... One of 560 students (out of 10,000 undergrads) to be named a Foote Fellow at UM - a program that is offered to select incoming freshmen who have a record of curricular and co-curricular distinction in high school and exhibit an interest in and capacity for independent and self-motivated learning ... Student-Athlete Advisory Committee representative at UM.



1 DEANDRE BURNETT RFr. | G | 6-2 | 195 Miami, Fla. | Carol City HS



33 IVAN CRUZ UCEDA Jr. | F | 6-10 | 237 Madrid, Spain | Harcum College (Pa.)



11 MIKE FERNANDEZ So. | G | 6-1 | 190 Coral Gables, Fla. | Belen Jesuit




23 TONYE JEKIRI Jr. | C | 7-0 | 244 Hialeah, Fla. | Champagnat Catholic



20 MANU LECOMTE So. | G | 5-11 | 170 Brussels, Belgium | Athene des Pagodes



10 SHELDON McCLELLAN RJr. | G | 6-5 | 205 Houston, Texas | Texas | Bellaire




KAMARI MURPHY

Jr. | F | 6-9 | 216

Brooklyn, N.Y. | Oklahoma St | IMG | Lincoln HS




JA'QUAN NEWTON
Fr. | G | 6-2 | 185
Philadelphia, Pa. | Neumann-Goretti




JAMES PALMER
Fr. | G | 6-5 | 200
Washington, D.C. | St. John's College HS



DAVON REED
So. | G | 6-6 | 208
Ewing, N.J. | Princeton Day



13
ANGEL RODRIGUEZ
RJr. | G | 5-11 | 180
San Juan, P.R. | Kansas State | Miami Krop



22
OMAR SHERMAN
Fr. | F | 6-8 | 260
Duncanville, Texas | Duncanville HS



35 CHRIS STOWELL Fr. | F | 6-7 | 190 Exeter, N.H. | Tilton School | Exeter HS



2 JOE THOMAS Gr. | F | 6-7 | 245 Miami, Fla. | Niagara | Miami Krop HS



JIM LARRAÑAGA Head Coach



ERIC KONKOL Assistant Coach



MICHAEL HUGER
Assistant Coach



CHRIS CAPUTO
Assistant Coach



ADAM FISHER Director of Operations

2014-15 Miami Men's Basketball Miami Combined Team Statistics (as of Nov 30, 2014) All games

RECORD:	OVERALL	HOME	AWAY	NEUTRAL
ALL GAMES	7-0	2-0	2-0	3-0
CONFERENCE	0-0	0-0	0-0	0-0
NON-CONFERENCE	7-0	2-0	2-0	3-0

					Total		3-Poii	nt	F-Thro	w		Rebou	ınds									
##	Player	gp-gs	min	avg	fg-fga	fg%	3fg-fga	3fg%	ft-fta	ft%	off	def	tot	avg	pf	dq	a	to	blk	stl	pts	avg
10	Sheldon McClellan	7-7	222	31.7	47-78	.603	8-20	.400	15-19	.789	7	36	43	6.1	9	0	21	14	0	8	117	16.7
13	Angel Rodriguez	7-7	213	30.4	33-78	.423	18-37	.486	20-27	.741	4	19	23	3.3	12	0	33	17	6	19	104	14.9
20	Manu Lecomte	7-7	209	29.9	33-59	.559	18-35	.514	7-7	1.000	5	6	11	1.6	12	0	18	7	0	5	91	13.0
23	Tonye Jekiri	7-7	215	30.7	21-44	.477	0-0	.000	16-19	.842	27	49	76	10.9	26	2	16	10	18	2	58	8.3
22	Omar Sherman	7-0	137	19.6	22-43	.512	7-18	.389	2-2	1.000	7	27	34	4.9	12	0	4	2	3	1	53	7.6
12	James Palmer	7-0	147	21.0	20-40	.500	10-22	.455	1-3	.333	4	9	13	1.9	6	0	6	11	4	2	51	7.3
01	Deandre Burnett	3-0	42	14.0	7-22	.318	3-8	.375	4-4	1.000	2	4	6	2.0	2	0	1	2	1	1	21	7.0
00	Ja'Quan Newton	7-0	104	14.9	9-20	.450	0-0	.000	14-21	.667	1	5	6	0.9	6	0	10	8	0	3	32	4.6
11	Mike Fernandez	1-0	2	2.0	1-1	1.000	0-0	.000	0-0	.000	0	0	0	0.0	0	0	0	0	0	0	2	2.0
02	Joe Thomas	7-7	107	15.3	5-8	.625	0-0	.000	0-5	.000	6	9	15	2.1	8	0	3	3	2	2	10	1.4
35	Chris Stowell	1-0	2	2.0	0-0	.000	0-0	.000	0-0	.000	0	0	0	0.0	1	0	1	0	0	0	0	0.0
	Team										7	15	22					1				
	Total	7	1400		198-393	.504	64-140	.457	79-107	.738	70	179	249	35.6	94	2	113	75	34	43	539	77.0
	Opponents	7	1400		165-417	.396	39-128	.305	51-90	.567	92	141	233	33.3	108	3	76	83	25	41	420	60.0

TEAM STATISTICS	UM	OPP
SCORING	539	420
Points per game	77.0	60.0
Scoring margin	+17.0	-
FIELD GOALS-ATT	198-393	165-417
Field goal pct	.504	.396
3 POINT FG-ATT	64-140	39-128
3-point FG pct	.457	.305
3-pt FG made per game	9.1	5.6
FREE THROWS-ATT	79-107	51-90
Free throw pct	.738	.567
F-Throws made per game	11.3	7.3
REBOUNDS	249	233
Rebounds per game	35.6	33.3
Rebounding margin	+2.3	-
ASSISTS	113	76
Assists per game	16.1	10.9
TURNOVERŠ	75	83
Turnovers per game	10.7	11.9
Turnover margin	+1.1	-
Assist/turnover ratio	1.5	0.9
STEALS	43	41
Steals per game	6.1	5.9
BLOCKS	34	25
Blocks per game	4.9	3.6
ATTENDANČE	8811	21837
Home games-Avg/Game	2-4406	2-9160
Neutral site-Avg/Game	-	3-1173

Score by Periods	1st	2nd	Totals
Miami	248	291	539
Opponents	193	227	420

	Date	Opponent		Score	Att.
	11-14-14	HOWARD	W	84-49	4544
	11-17-14	at Florida	W	69-67	11156
&	11-20-14	vs Drexel	W	66-46	1131
&	11-21-14	vs Akron	W	79-51	855
&	11-23-14	vs Charlotte	W	77-58	1532
	11-25-14	at Charlotte	W	77-74	7163
	11-28-14	SOUTH ALABAMA	W	87-75	4267

[&]amp; = Gildan Charleston Classic, S.C. * = Conference game