Syracuse (17-13)) at M	liami	(14-14	5
Watero Canta					

March 7, 2020 Coral Gables, Fla.

	2019-20 (17-13, 1	10-9)
	November	
\mathbb{Y}	6 #11/9 VIRGINIA	L, 34-48
	13 COLGATE	W, 70-54
	NIT Season Tipoff, Syracus	e, N.Y.
S	16 SEATTLE	W, 89-67
S	20 CORNELL	W, 72-53
	NIT Season Tipoff, Syracus	e, N.Y.
BUCKNELL	23 BUCKNELL	W, 97-46
	NIT Season Tipoff, Brookly	'n, N.Y.
<u>s</u>	27 vs. Oklahoma State	L, 72-86
Ô	29 vs. Penn State	L, 64-85
	December	
	Big Ten/ACC Challenge	
1 20	3 IOWA	L, 54-68
Gr	7 at Georgia Tech	W, 97-63
G	14 at rv/ Georgetown	L, 79-89
	18 OAKLAND	W, 74-62
FLORIDA	21 NORTH FLORIDA	W, 84-72
ŊÆJ	28 NIAGARA	W, 71-47
	January	
中	4 NOTRE DAME	L, 87-88
Y	7 VIRGINIATECH	L, 63-67
×	11 at #18/18 Virginia	W, 63-55 OT
Ł	15 BOSTON COLLEGE	W, 76-50
_	18 at Virginia Tech	W, 71-69
垫	22 at Notre Dame	W, 84-82
Patt	25 PITTSBURGH	W, 69-61
3	28 at Clemson	L, 70-71
	February	
	1 #9/8 DUKE	L, 88-97
Wr	8 WAKE FOREST	W, 75-73
	11 NC STATE	L, 74-78
	15 at #8/8 Florida State	L, 77-80
	19 at #11/11 Louisville	L, 66-90
G	22 GEORGIATECH	W, 79-72
Sm	26 at Pittsburgh	W, 72-49
(<u>2</u>)	29 NORTH CAROLINA	L, 79-92
	March	
*	3 at Boston College	W, 84-71
	7 at Miami	4:00 p.m.
ΑСС	10- ACC Tournament	TBD
	14 at Greensboro, N.C.	

Jay Alter

WAER Matt Park JD Raucci

Matt Doherty Jim Satalin Justin Paura

SU Ends Regular Season at Miami Syracuse (17-13, 10-9 ACC) completes its

regular-season schedule with a match against Miami (14-15, 6-13 ACC) in Coral Gables on March 7. Both teams are angling for seeding position in the upcoming ACC Tournament, which begins on March 10.

Coach Jim Boeheim's crew enters the contest winners of three-of-the-last four.

The Orange have locked up a first-round bye in the conference tournament and can finish as high as fifth in the regular-season standings depending on the results from Saturday.

Syracuse has a 19-8 advantage in the all-time series with the Hurricanes. The Orange have won two straight pairings with Miami. Syracuse Notes

- Elijah Hughes has scored 20-or-more points 14 times this season.
- Buddy Boeheim has posted back-to-back 20-point scoring outings -- 22 versus North Carolina and 22 at Boston College.
- ✓ Bourama Sidibe has four straight 10-ormore rebound games for the Orange. Miami Notes
- Senior guard Dejan Vasiljevic (12.9 ppg.) is the only Miami player who has started all 29 contests.
- ✓ Junior guard Chris Lykes (15.2 ppg.) and Kameron McGusty (12.5 ppg.), a redshirt junior, give the Hurricanes two additional double-digit scorers.
- Miami has seven regulars averaging at least 20 minutes per game.

5	VS.	IJ
2019-20	Season	2019-20
17-13, 10-9	W-L	14-15, 6-13
4-6	Last 10	4-6
3-2	Last 5	2-3
74.4	PPG	71.5
69.8	OPP PPG	73.7
+4.6	Margin	-2.1
.437	FG%	.433
.410	FG%DEF	.445
.333	3PT%	.318
.325	3PT%DEF	.346
.748	FT%	.756
35.5	RPG	34.2
36.7	OPP RPG	38.7
-1.2	Margin	-4.5
14.1	Assists PG	9.9
11.5	Turnovers PG	12.1
1.2	A/TO Ratio	0.8
4.5	Blocks PG	3.8
7.3	Steals PG	5.9

SYRACUSE STORYLINES

- 1. Syracuse owns the top seven home crowds in college basketball in 2019-20.
- 2. Elijah Hughes (19.1 ppg.) continues to lead the ACC in scoring average.
- 3. Buddy Boeheim and Bourama Sidibe were named to the Men's Basketball All-ACC Academic Team.

		91		GO	
	No. Player	Pos.	Class		19-20 RPG
6	35 Buddy Boeheim	G	So.	15.4	1.9
	Career-high 26 points at G	eorgia	Tech,at	Virginia	a Tech
	Seven 3-pointers at Geo	rgetov	ın, vs. l	Notre E	Dame
	20 Robert Braswell	F	So.	1.7	1.1
E.	Season-best six po	oints ve	ersus N	iagara	
V _	Lower leg pain e	ended	his sea	son	
	5 Jalen Carey	G	So.	1.5	3.0
	Started first two	games	of 201	9-20	
	Successful surgery of	n his ri	ght hai	nd 11/2	2
	21 Marek Dolezaj	F	Jr.	10.1	6.5
T	Averaging 9.8 ppg, 6.9 rp	og. in A	ACC cor	ntests	
A.	Career-high 22 p	oints v	ersus E	Duke	

SYRACUSE VETERANS

	No.	Player	Pos.	Class		19-20 RPG
	33	Elijah Hughes	F	RJr.	19.1	5.0
		Double-digit points	s in 29	-of-30 g	games	
		Career-high 33 poi	nts at	Georgi	a Tech	
	34	Bourama Sidibe	F	Fr.	6.0	7.3
E	Ave	raging 11.3 ppg., 11.8	8 rpg.	over las	st 4 coi	ntests
		17 points and 15 boa	rds vs.	North	Carolir	na
	10	Howard Washingtor	n G	Jr.	1.3	0.9
10	On 1	1/13 made first game a	appeard	ance sin	ce 11/2:	1/2018
		Career-high eight as	sists d	t Georg	gia Tec	h
Pronunciation Guide						
Marek Do	leza	ij ma-WRE	CK D	OUG⊦	I-le-ji	
Bourama	Sidi	be boe-RAH	-ma (C-D-Ba	ау	





February's Best Elijah Hughes			
1 game			
28.o ppg.			
4.0 rpg.			
1.0 apg.			
o.o bpg.			
1.0 spg.			
39.0 mpg.			

Elijah Hughes

March Orange Notes

- March 3: Elijah Hughes had 28 points and Buddy Boeheim added 21 in an 84-71 triumph at Boston College. SU fought off 19 3-point baskets from the Eagles.
- Bourama Sidibe produced his fourth straight double-digit board game with 12.



Elijah Hughes

February's Best Elijah Hughes 8 games 17.5 ppg. 4.6 rpg. 2.5 apg. 0.9 bpg. 1.1 spg. 34.7 mpg.

February Orange Notes

- Feb. 29: North Carolina hit 11-of-26 3-point shots and defeated the Orange, 92-79. The Heels beat SU for the ninth straight time.
- ✓ Buddy Boeheim had 22 points and Bourama Sidibe had 17 points and 15 boards.
- Feb. 26: Syracuse earned a regular-season, series sweep of Pittsburgh but capturing a road win, 72-49. Elijah Hughes had 25 points and nine rebounds and Bourama Sidibe added 13 pionts and 10 boards.
- Feb. 22: After trailing by as many as 12 points in the first half, Syracuse outscored Georgia Tech 52-34 after intermission and emerged with a win, 79-72.
- Marek Dolezaj and Elijah Hughes led the Orange with 20 points each. Dolezaj was 12-of-12 from the foul line. Bourama Sidibe had 10 rebounds and three steals.
- ✓ Feb. 19: #11 Louisville handed Syracuse its biggest loss of the season, 90-66. The Cards built a lead that expanded to 29 before the end of the contest.
- Buddy Boeheim led the Orange with 15 points and Quincy Guerrier posted his third double-double of the campaign with 14 points and 12 rebounds.
- Feb. 15: Elijah Hughes posted 25 points, including 18 in the second half, but #8 Florida State edged the Orange, 80-77.

		B I		90	26	
	No. Player	Pos.	Class		19-20 RPG	
	2 John Bol Ajak	С	Fr.			6
	Pennsylvania Sports Writ Ajak is redshiri				Team	
2.0	14 Jesse Edwards	5	5		1.6	T
P.	10 points, 5 rebounds, 2 blocks against Bucknell					S
<u> </u>	7 points, 3 rebounds, 2 b	lockea	l shots	at Loui	isville	
	11 Joseph Girard III	G	Fr.	12.7	3.0	John
	All-time leading scorer ir	NYS	high sc	hool hi	istory	Bryc
	30 points aga	inst N	IC State	2		Quin

- Joseph Girard III contributed 22 points, seven rebounds and five assists. The Seminoles won their 19th straight at home.
- ✓ Feb. 11: Joseph Girard III tallied a careerhigh 30 points but NC State emerged with the victory, 78-74.
- Quincy Guerrier posted a career-high 16 points and 10 rebounds. Elijah Hughes left the game three minutes in with an injury.
- Feb. 8: Brycen Goodine scored on a putback with two seconds remaining to lift Syracuse past Wake Forest, 75-73.
- Buddy Boeheim had 23 points and Elijah Hughes had 20 points and eight rebounds.
- Feb. 1: A career-high 22 points from Marek Dolezaj and 21 from Elijah Hughes were not enough and #8/9 Duke defeated the Orange, 97-88.
- ✓ Duke scored 44 points in the paint and freshman Vernon Carey contributed 26 points and 17 rebounds.
- Joseph Girard III tallied 17 points, seven assists, four rebounds and four steals.



January's Best Elijah Hughes 8 games 18.6 ppg. 5.8 rpg. 3.1 apg. 0.5 bpg. 1.8 spg. 39.5 mpg.

Elijah Hughes January Orange Notes

- Jan. 25: Syracuse jumped out to a 30-10 advantage, thanks in part to 18 first-half points from Buddy Boeheim, and went on to defeat Pittsburgh, 69-61.
- Boeheim finished with a squad-best 21 points and Marek Dolezaj added 17 points and seven rebounds in the win versus PITT.

SYRACUSE FRESHMEN



- Jan. 22: Elijah Hughes had a game-high 26 points and Syracuse won its fourth straight game, 84-82, at Notre Dame. The Orange overcame an 11-point, first-half deficit.
- Joseph Girard III scored 15 points and hauled in a career-high nine rebounds.
- ✓ Jan. 18: Buddy Boeheim scored 18 consecutive points during one first-half stretch and finished with 26 points in Syracuse's 71-69 victory at Virginia Tech.
- Elijah Hughes added 17 points and Marek
 Dolezaj tallied 11 points and 11 boards.
- ✓ Jan. 15: The Syracuse defense forced Boston College to miss its first 18 3-point attempts in a 76-50 victory. The Orange limited the Eagles to 13 first-half points.
- Marek Dolezaj had 10 points and 11 rebounds and Buddy Boeheim tallied a game-high 22 points versus the Eagles.
- Jan. 11: Syracuse defeated defending national champion Virginia, 63-55, in overtime.
- The Orange tallied 20 points in the extra session, converting 6-of-7 shots from the field, including 5-of-6 3-point attempts.
- Joseph Girard III had 19 points and Elijah Hughes contributed 18 points and nine rebounds. Marek Dolezaj had 12 boards.
- Jan. 7: Syracuse squandered an 11-point, halftime lead, and lost to Virginia Tech, 67-63. Elijah Hughes led four players in double digits with 18 points.
- Jan. 5: Syracuse announced that Robert Braswell would sit out the remainder of the season due to lower leg pain.
- ✓ Jan. 4: Notre Dame rallied from a threepoint deficit in the final 1:33 to defeat the Orange, 88-87.Syracuse's 15 3-pointers tied the school record.
- Buddy Boeheim (23) led five Syracuse players in double digits -- Joseph Girard III (20), Elijah Hughes (19), Marek Dolezaj (13) and Quincy Guerrier (10). Dolezaj had a squad-best 10 boards and seven assists.





2019-20 SU Free Throw Shooting In Last 5 Minutes, OT includes Boston College game

					5 5				
No.	Player	5:00-2:00	1:59-1:00	:59-0:00	Total	Pct.	ОТ	2019-20	Pct.
33	Hughes	14-19	9-9	10-12	33-40	.825		129-159	.811
21	Dolezaj	11-19		7-8	18-27	.667		105-140	.750
1	Guerrier	4-10	1-2	4-8	9-20	.450		60-96	.625
11	Girard III	6-6	4-6	8-10	18-22	.818	2-2	83-92	.902
34	Sidibe	1-4			1-4	.250		27-50	.540
35	Boeheim	2-5			2-5	.400	1-2	31-42	.738
14	Edwards	1-2		2-3	3-5	.600		9-15	.600
0	Goodine	7-10		2-2	9-12	.750		11-14	.786
10	Washington	4-4		2-2	6-6	1.000		7-7	1.000
5	Carey							1-4	.250
Tot	als	50-78	14-17	35-55	99-140	.707	3-4	463-619	.748



December's Best Elijah Hughes 6 games 20.7 ppg. 5.3 rpg. 5.2 apg. 0.8 bpg. 0.7 spg. 38.7 mpg.

Elijah Hughes

December Orange Notes

- Dec. 28: Bourama Sidibe (13 rebounds) and Marek Dolezaj (12 rebounds) helped Syracuse to a season-high 46 boards and a 71-57 victory against Niagara.
- Elijah Hughes contributed 18 points, nine rebounds and nine assists.
- Dec. 21: Syracuse had five players score in double digits -- Elijah Hughes (18 points), Marek Dolezaj (17 points), Buddy Boeheim (16 points), Joseph Girard III (14 points) and Quincy Guerrier (10 points)-- and Syracuse defeated North Florida, 84-72.
- ✓ The Orange had 22 assists and just four turnovers against the Osprey. Syracuse equaled the Dome record for fewest turnovers in a game.
- ✓ Dec. 18: Elijah Hughes produced 23 points and Joseph Girard III added 20 to help Syracuse past Oakland, 74-62. Girard was 7-of-7 from the free-throw line and added seven assists while committing just one turnover.
- Syracuse tallied double-digit 3-point totals for the third straight game, converting 11 against the Grizzlies. Bourama Sidibe led both clubs with 13 rebounds.
- ✓ Dec. 14: Former BIG EAST Conference rivals Syracuse and Georgetown squared off for the 95th time in series history and the Hoyas emerged, 89-79.

- ✓ Buddy Boeheim scored all 25 of his points in the second half and had a career-best seven 3-pointers. Elijah Hughes had 18 of his 21 points in the first half and contributed a personal-best nine assists.
- ✓ Dec. 7: Elijah Hughes (33 points) and Buddy Boeheim (28 points) posted careerhigh point totals and the Orange won at Georgia Tech, 97-63.
- Syracuse posted its best-ever point total in a regular season ACC game, thanks in part to 14 3-pointers.
- Dec. 3: Iowa broke open a one-point game with a 21-4 run in the second half and went on to defeat Syracuse, 68-54. The contest was part of the Big Ten/ACC Challenge.
- Marek Dolezaj led the Orange with 12 points while Elijah Hughes contributed 10 points and seven rebounds.

SU DUNK BOARD

Includes Boston College game					
Player	Games	Dunks	Career		
Bourama Sidibe	29	22	26		
Elijah Hughes	29	11	18		
Quincy Guerrier	29	16	16		
Marek Dolezaj	29	6	10		
Jesse Edwards	20	4	4		
Total	30	59			

SU INDIVIDUAL 3FGM AVG.

Includes Boston College game					
Player	Season	Games	Avg.		
Gerry McNamara	2003-04	31	3.39		
Andrew White	2016-17	34	3.29		
Gerry McNamara	2004-05	34	3.15		
Buddy Boeheim	2019-20	30	3.10		
Gerry McNamara	2005-06	35	2.94		
Demetris Nichols	2006-07	35	2.86		
Andy Rautins	2009-10	35	2.80		
Andy Rautins	2008-09	37	2.76		
Trevor Cooney	2013-14	34	2.65		
Elijah Hughes	2019-20	30	2.43		

ORANGE CAREER TOTALS

Includes	Boston Colle	ege gam	e
Double-Digit Sco	oring Gam	es	
Name	2019		Total
Elijah Hughes	29		54
Buddy Boeheim	25		36
Marek Dolezaj	13		23
Joseph Girard III	19		19
Quincy Guerrier	12		12
, Bourama Sidibe	4		7
Jalen Carey			2
Jesse Edwards	1		1
20 + Point Game	s		
Name	2019	-20	Total
Elijah Hughes	13		18
Buddy Boeheim	11		12
Joseph Girard III	5		5
Marek Dolezaj	1		2
Jalen Carey			1
30 + Point Game	s		
Name	2019	-20	Total
Joseph Girard III	1		1
Elijah Hughes	1		1
10 + Rebound Ga	_		-
Name	2019	-20	Total
Bourama Sidibe	7		10
Marek Dolezaj	5		6
Quincy Guerrier	3		3
Elijah Hughes	2		5
Double-Double			-
Name	2019	-20	Total
Bourama Sidibe	4		6
Marek Dolezaj	4		3
Quincy Guerrier	3		
Elijah Hughes	3		3
3+ Block Games			-
Name	2019	-20	Total
Bourama Sidibe			6
Marek Dolezaj	4		-
Elijah Hughes	3		4
5 5	1		3
Quincy Guerrier	T		1
3+ Steal Games Name	2010	20	Total
	2019		
Marek Dolezaj	5		11
Bourama Sidibe	4		7
Elijah Hughes	1		5
Joseph Girard III	4		4
Buddy Boeheim	3		4
Jalen Carey			3
Brycen Goodine	1		1
Howard Washing	ton 1		1
Robert Braswell			1
Starts		.	C
Name	2019-20	Total	Consec.
Elijah Hughes	30	64	64
Buddy Boeheim	30	35	33
Marek Dolezaj	30	55	30
Bourama Sidibe	30	30	30
Joseph Girard III	28	28	28
Jalen Carey	2	4	



ALL-TIME SERIES

Overall	Syracuse leads, 19-8
Home Total (Dome)	Syracuse leads, 9-2
Away Total	Syracuse leads, 10-6
Away (Miami Beach Conv. Center)	Syracuse leads, 1-0
Away (Miami Arena)	Syracuse leads, 5-4
Away (Convocation/Watsco Center)	Syracuse leads, 4-1
Neutral Sites	Miami leads, 1-0
Current SYR Streak	W2
Longest SYR Winning Streak	4 (2003-14)
Longest SYR Losing Streak	2 (2015-16)
Largest SYR Margin of Victory	29 (81-52, 12/22/1993)
Largest SYR Margin of Defeat	13 (76-63, 2/8/1999)
	13 (64-51, 1/2/2016)

ALL-TIME RESULTS

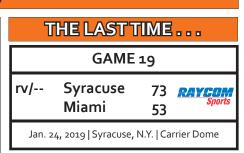
Date	Site	W-L	SU-OPP
12/28/1963	Miami Beach Conv. Center	W	86-85 OT
1/11/1992	Carrier Dome	W	73-57
Johnson pour	s in 35 points in win.		
2/29/1992	Miami Arena	W	68-63
Moten hits fiv	e 3-pointers on his way to 20	point	s.
1/9/1993	Carrier Dome	W	89-81
Autry dishes	out seven assists to lead the C	Drange	2.
2/6/1993	Miami Arena	L	74-81
Gardner's 21	points and 11 assists too muci	h for (Cuse.
12/22/1993	Carrier Dome	W	81-52
Orange set ne	ew school Big EAST record wit	th 11 t	hrees.
3/1/1994	Miami Arena	W	71-69
Wallace's 16	points and 10 rebounds pace t	he Or	ange.
12/6/1994	Miami Arena	W	83-65
Orange cruise	e to a victory behind Wallace a	and Ll	oyd.
1/28/1995	Carrier Dome	W	76-51
Moten and W	allace too much for the Canes	s to st	op.
1/3/1996	Miami Arena	L	66-75
James's 19 pc	oints off the bench guides Mia	mi to	a win.
2/1/1996	Carrier Dome	W	72-51
Hill and Wall	ace nearly perfect from the lin	e, car	ry Cuse
12/7/1996	Miami Arena	L	63-67
Clark scores 2	o in Hurricanes win.		
1/18/1998	Carrier Dome	W	85-67
Burgan score.	s 26 to lead the Orange.		
2/10/1998	Miami Arena	W	72-63
Hart's 19 brin	gs Orange to road win.		
2/8/1999	Miami Arena	L	63-76
Four Hurrican	es score in double figures to b	eat O	range.
1/8/2000	Miami Arena	W	67-55
Thomas's dou	uble-double too much for the H	lurric	anes.
2/13/2001	Carrier Dome	L	57-68
Miami's defer	nse stifles Orange, holds offen	se in i	check.
1/26/2003	Convocation Center	W	55-49
Anthony, Wa	rrick power Orange to win.		
2/14/2004	Convocation Center	W	91-74
Warrick's per	fect shooting night guides Ora	inge t	o victory.
1/4/2014	Carrier Dome	W	49-44
Syracuse win	s ACC Debut.		
1/25/2014	Watsco Center	W	64-52
Four Orange	score in double figures, improv	e to 1	9-0.

SYRACUSE-MIAMI SERIES

1/24/2015	Carrier Dome	L	62-66						
Christmas's 2	Christmas's 23 points not enough to best Hurricanes.								
1/2/2016	Watsco Center	L	51-64						
McCellan's 22	2 carries Miami to win.								
1/4/2017	Carrier Dome	W	70-55						
White (22 poin	its) and Lydon (20) help 'Cuse sh	oot pa	st Miami.						
3/8/2017	Barclays Center (ACCT)	L	57-62						
Murphy's 16 p	points, 10 rebounds lead Hurric	anes.							
2/17/2018	Watsco Center	W	62-55						
Brissett produ	ices double-double (16 points-:	12 boc	ırds).						
1/24/2019	Carrier Dome	W	73-53						
Hughes tallie	s 22, Orange convert 14 3-poin	ters.							

INDIVIDUAL HIGHS

- Points: 35, Dave Johnson (at Miami, 1/11/1992) Rebounds:14, Carmelo Anthony (at Miami, 1/26/2003); Tyler Roberson (at SU, 1/24/15) Assists: 11, John Gillon (at SU, 1/4/2017) Steals: 5, Conrad McRae (at Miami, 1/11/1992) Blocks: 7, Etan Thomas (at Miami, 2/8/1999)
- Turnovers: 8, Michael Gbinije (at Miami, 1/2/2016)
- Field Goals Made: 11, John Wallace (at Miami, 12/6/1994); Hakim Warrick (at Miami, 2/14/2004)
- Field Goal Attempts: 19, Lawrence Moten (at SU, 1/28/1995); Tood Burgan (at Miami, 12/7/1996)
- Best FG Percentage (min. 7 made): 1.000 11-11, Hakim Warrick (at Miami, 2/14/2004)
- Free Throws Made: 13, Dave Johnson (at Miami, 1/11/1992) Free Throw Attempts: 15, Dave Johnson (at Miami,
- 1/11/1992); Lawrence Moten (at Miami, 3/1/1994) Best FT Percentage (min. 4 made): 1.000, 4-4, John Wallace (at Miami, 3/1/1994); 8-8, Damone Brown (at SU, 2/13/2002);4-4, Andrew White III, Tyler Lydon (at SU,1/4/17)
- 3-Point FGs Made: 6, Dave Johnson, (at Miami, 1/11/1992); Elijah Hughes (at SU, 1/24/19)
- 3-Point FGs Attempted: 12, DeShaun Williams (at SU, 2/13/2001); Trevor Cooney (at SU, 1/4/14)
- Best 3-Point FG Percentage (min. 3 made): .833 5-6, Malachi Richardson (at Miami, 1/2/2016)
 - **TEAM HIGHS**
- Points: 91 (at Miami, 2/14/2004)
- Rebounds: 52 (at SU, 1/28/1995)
- Assists: 25 (at Miami, 12/6/1994)
- Steals: 14 (at SU, 12/22/93); (at Miami, 12/7/1996)
- Blocks: 11 (at SU, 1/24/2019)
- Fewest Turnovers: 6 (at SU, 1/24/2019)
- Turnovers: 21 (at Miami, 1/8/2000)
- Field Goals Made: 38 (at Miami, 2/14/2004)
- Field Goal Attempts: 67 (at SU, 1/28/1995)
- Best FG Percentage: 64.4 (at Miami, 2/14/2004)
- Free Throws Made: 28 (at SU, 2/1/1996)
- Free Throw Attempts: 39 (at SU, 1/9/1993); (at Miami, 3/1/1994)
- Best FT Percentage: 923, 12-13 (at Miami, 1/3/1996); (at Barclays, 3/08/2017)
- 3-Point FGs Made: 14, (at SU, 1/24/2019)
- 3-Point FGs Attempted: 30, (at SU, 1/24/2018)
- Best 3-Point FG Percentage (min. 5 made): .524, 8-14 (at SU, 12/22/1993)



A season-high 14 3-pointers, including six from Elijah Hughes, led Syracuse to a 73-53 defeat of Miami.

The Orange finished the night just one shy of the school record for game 3-pointers, a mark set in five different contests.

Hughes' six three-pointers helped him tie a careerhigh 22 points. He connected on 8-of-13 from the floor, including 6-of-9 of his 3-point attempts. Hughes contributed three rebounds, three assists, three steals and three blocks.

Buddy Boeheim reached double-digits for the second consecutive game, adding 12 points on a night where he shot 3-of-6 from 3-point range. In his 8oth consecutive start, Tyus Battle narrowly missed his first career double-double with 10 points and a personalbest nine assists.

The Orange were helped by a balanced scoring offense that saw eight players score at least two points.

With Syracuse holding a slim, 42-39, second-half lead, the Orange offense exploded for a 19-5 run that gave them a 14-point, 61-44 advantage.

The Orange finished with a season-high 22 assists.

Visitor: Miam	(9-9, 1-5 ACC)
---------------	----------------

10100111	(<i>, , , , , ,</i> ,	nee,								
PLAYER	FG-FGA	3G-3GA	FT-FT/	A R	PF	ТΡ	Α	то	В	S	MP
Waardenburg	f 0-2	0-1	0-0	3	0	1	5	0	0	0	22
Izundu	c 3-7	0-0	2-2	10	2	8	2	1	0	0	37
Lykes	g 4-15	o-8	0-0	3	1	8	2	3	1	2	32
Vasiljevic	g 4-9	3-8	0-0	8	1	11	1	0	0	0	33
Lawrence	g 2-8	1-4	3-4	7	0	8	3	2	0	2	34
Herenton	1-1	1-1	0-0	0	0	3	0	0	0	0	2
Johnson	4-13	1-5	0-0	1	0	9	1	1	0	0	26
Mack	2-4	2-2	0-0	0	0	6	1	0	0	0	14
TEAM	0-0	0-0	0-0	7	1	0	0	1	0	0	0
TOTALS	20-59	8-29	5-6	39	8	53	11	13	1	4	200
Total FG% 3-Pt. FG% F Throw%	1st Half: 1 1st Half: 5 1st Half: 7	-17 29	.4%	2nd Ha 2nd Ha 2nd Ha	alf: 3-	12	33- 25. 50.	- o%	Gam	ie: 2	3.9% 7.6% 3.3%

Home: Syracuse (14-5, 5-1 ACC)

PLAYER	F	G-FGA	3G-30	GΑ	FT-FT	AF	R P	F	ТΡ	Α	то	В	S	MP
Brissett	f	2-8	0-2		3-3	1	3 3	1	7	2	1	1	0	26
Hughes	f	8-13	6-9		0-0	1	3 (С	22	3	0	3	3	37
Chukwu	С	3-3	0-0		0-0	4		3	6	0	0	5	0	21
Howard	g	3-7	3-6		0-0	1	2 3	1	9	1	1	1	1	27
Battle	g	3-8	1-5		3-3	6	5 0	C	10	9	0	0	0	36
Carey		0-1	0-0		0-0	() (D	0	0	0	1	0	3
Braswell		0-1	0-0		0-0	0) (C	0	0	0	0	0	2
Dolezaj		2-3	1-2		0-0	!	5 0	С	5	5	2	0	0	23
Sidibe		1-2	0-0		0-0	1	L :	2	2	0	2	0	3	10
Boeheim		4-7	3-6		1-2	1	3 3	1	12	2	0	0	0	15
TEAM		0-0	0-0		0-0	1	LO	C	0	0	0	0	0	0
TOTALS		26-53	14-3	0	7-8	2	8 8	В	73	22	6	11	7	200
Total FG% 3-Pt. FG% F Throw%	1	st Half: 1 st Half: 8 st Half: 2	-16	50.	.7% .0% .7%	2nd	Half: Half: Half:	6	14		7% 9% 0.0%	Gam	e: 4	9.1% 6.7% 7.5%
Officials: Ro Technical fo Attendance	ouls	s: Miami						on.	Jr.					
Score by Pe	erio	ds	15	t	2	nd			То	tal				
Miami			20			24				53				
Syracuse			33	2		41				73				





Includes games of March 5							
Team	Stat	NCAA	ACC				
W-L %	.567	136th	7th				
Scoring	74.4	88th	4th				
Scoring Defense	69.8	188th	10th				
Scoring Margin	+4.6	104th	6th				
Rebounds	35.53	161st	8th				
Off. Rebounds	10.3	148th	7th				
Def. Rebounds	25.2	196th	10th				
Rebound Margin	-1.2	235th	9th				
Assists	14.1	96th	5th				
Assist:TO Ratio	1.22	45th	3rd				
Turnovers	11.5	44th	3rd				
Turnovers Forced	14.0	122nd	7th				
Turnover Margin	+2.4	4oth	3rd				
Steals	7.3	77th	6th				
Blocks	4.5	41st	6th				
FG %	-437	182nd	6th				
FG % Defense	.410	69th	5th				
3FG	8.2	70th	2nd				
3FG %	·333	177th	7th				
3FG % Defense	.325	156th	9th				
FT %	.748	59th	4th				
1.1.1.1.1.1.1							
Individual							
Points Per Game	Stat	NCAA	ACC				
Points Per Game Elijah Hughes	19.1	48th	ıst				
Points Per Game Elijah Hughes Free-Throw Perce	19.1 ntage (mi	48th n. 2.5 FTM p	1st er game)				
Points Per Game Elijah Hughes Free-Throw Perce Joseph Girard III	19.1 ntage (mi .902	48th	ıst				
Points Per Game Elijah Hughes Free-Throw Perce Joseph Girard III 3-pt Field Goal Att	19.1 ntage (mi .902 tempts	48th i n. 2.5 FTM p 7th	1st er game) 1st				
Points Per Game Elijah Hughes Free-Throw Perce Joseph Girard III <u>3-pt Field Goal At</u> Buddy Boeheim	19.1 ntage (mi .902 tempts 248	48th n. 2.5 FTM p 7th 13th	1st er game) 1st 1st				
Points Per Game Elijah Hughes Free-Throw Perce Joseph Girard III 3-pt Field Goal Att Buddy Boeheim Elijah Hughes	19.1 ntage (mi .902 tempts 248 215	48th i n. 2.5 FTM p 7th	1st er game) 1st				
Points Per Game Elijah Hughes Free-Throw Perce Joseph Girard III 3-pt Field Goal Att Buddy Boeheim Elijah Hughes 3-pt Field Goal Ma	19.1 ntage (mi .902 tempts 248 215 ade	48th i n. 2.5 FTM p 7th 13th 56th	1st er game) 1st 1st 2nd				
Points Per Game Elijah Hughes Free-Throw Perce Joseph Girard III 3-pt Field Goal Att Buddy Boeheim Elijah Hughes 3-pt Field Goal Ma Buddy Boeheim	19.1 ntage (mi .902 tempts 248 215 ade 90	48th in. 2.5 FTM p 7th 13th 56th 13th	1st er game) 1st 1st 2nd 1st				
Points Per Game Elijah Hughes Free-Throw Perce Joseph Girard III 3-pt Field Goal Att Buddy Boeheim Elijah Hughes 3-pt Field Goal Ma Buddy Boeheim Elijah Hughes	19.1 ntage (mi .902 tempts 248 215 ade 90 70	48th i n. 2.5 FTM p 7th 13th 56th	1st er game) 1st 1st 2nd				
Points Per Game Elijah Hughes Free-Throw Perce Joseph Girard III 3-pt Field Goal Att Buddy Boeheim Elijah Hughes 3-pt Field Goal Ma Elijah Hughes 3-pt Field Goal Av	19.1 ntage (mi .902 tempts 248 215 ade 90 70	48th in. 2.5 FTM p 7th 13th 56th 13th 101th	1st er game) 1st 1st 2nd 1st 3rd				
Points Per Game Elijah Hughes Free-Throw Perce Joseph Girard III 3-pt Field Goal Att Buddy Boeheim Elijah Hughes 3-pt Field Goal Ma Elijah Hughes 3-pt Field Goal Av Buddy Boeheim	19.1 ntage (mi .902 tempts 248 215 ade 90 70	48th in. 2.5 FTM p 7th 13th 56th 13th	1st er game) 1st 2nd 1st 3rd 1st				
Points Per Game Elijah Hughes Free-Throw Perce Joseph Girard III 3-pt Field Goal Att Buddy Boeheim Elijah Hughes 3-pt Field Goal Ma Buddy Boeheim Elijah Hughes 3-pt Field Goal Av Buddy Boeheim Elijah Hughes	19.1 ntage (mi .902 tempts 248 215 ade 90 70 erage 3.10 2.43	48th in. 2.5 FTM p 7th 13th 56th 13th 101th	1st er game) 1st 1st 2nd 1st 3rd				
Points Per Game Elijah Hughes Free-Throw Perce Joseph Girard III 3-pt Field Goal Att Buddy Boeheim Elijah Hughes 3-pt Field Goal Ma Buddy Boeheim Elijah Hughes 3-pt Field Goal Av Buddy Boeheim Elijah Hughes 3-pt Field Goal Pe	19.1 ntage (mi .902 tempts 248 215 ade 90 70 erage 3.10 2.43	48th in. 2.5 FTM p 7th 13th 56th 13th 101th 15th 103rd	1st er game) 1st 2nd 1st 3rd 1st				
Points Per Game Elijah Hughes Free-Throw Perce Joseph Girard III 3-pt Field Goal Att Buddy Boeheim Elijah Hughes 3-pt Field Goal Ma Buddy Boeheim Elijah Hughes 3-pt Field Goal Av Buddy Boeheim Elijah Hughes 3-pt Field Goal Pe Buddy Boeheim	19.1 ntage (mi .902 tempts 248 215 ade 90 70 erage 3.10 2.43	48th in. 2.5 FTM p 7th 13th 56th 13th 101th 15th	1st er game) 1st 2nd 1st 3rd 1st				
Points Per Game Elijah Hughes Free-Throw Perce Joseph Girard III 3-pt Field Goal Att Buddy Boeheim Elijah Hughes 3-pt Field Goal Ma Buddy Boeheim Elijah Hughes 3-pt Field Goal Av Buddy Boeheim Elijah Hughes 3-pt Field Goal Pe Buddy Boeheim Assists Per Game	19.1 ntage (mi .902 tempts 248 215 ade 90 70 erage 3.10 2.43 rcentage .375	48th in. 2.5 FTM p 7th 13th 56th 13th 101th 15th 103rd 55th	1st er game) 1st 2nd 1st 3rd 1st 3rd 1st				
Points Per Game Elijah Hughes Free-Throw Perce Joseph Girard III 3-pt Field Goal Att Buddy Boeheim Elijah Hughes 3-pt Field Goal Ma Buddy Boeheim Elijah Hughes 3-pt Field Goal Av Buddy Boeheim Elijah Hughes 3-pt Field Goal Pe Buddy Boeheim Elijah Hughes	19.1 ntage (mi .902 tempts 248 215 ade 90 70 erage 3.10 2.43 rcentage .375 3.6	48th in. 2.5 FTM p 7th 13th 56th 13th 101th 15th 103rd	1st er game) 1st 2nd 1st 3rd 1st 3rd				
Points Per Game Elijah Hughes Free-Throw Perce Joseph Girard III 3-pt Field Goal Att Buddy Boeheim Elijah Hughes 3-pt Field Goal Ma Buddy Boeheim Elijah Hughes 3-pt Field Goal Av Buddy Boeheim Elijah Hughes 3-pt Field Goal Pe Buddy Boeheim Assists Per Game Elijah Hughes Assist Turnover Ris	19.1 ntage (mi .902 tempts 248 215 ade 90 70 erage 3.10 2.43 rcentage .375 3.6 atio	48th in. 2.5 FTM p 7th 13th 56th 13th 101th 15th 103rd 55th	1st er game) 1st 2nd 1st 3rd 1st 3rd 1st 1st				
Points Per Game Elijah Hughes Free-Throw Perce Joseph Girard III 3-pt Field Goal Att Buddy Boeheim Elijah Hughes 3-pt Field Goal Ma Buddy Boeheim Elijah Hughes 3-pt Field Goal Av Buddy Boeheim Elijah Hughes 3-pt Field Goal Pe Buddy Boeheim Assists Per Game Elijah Hughes Assist Turnover Ra Joseph Girard III	19.1 ntage (mi .902 tempts 248 215 ade 90 70 erage 3.10 2.43 rcentage .375 3.6 atio 1.68	48th in. 2.5 FTM p 7th 13th 56th 13th 101th 15th 103rd 55th	1st er game) 1st 2nd 1st 3rd 1st 3rd 1st				
Points Per Game Elijah Hughes Free-Throw Perce Joseph Girard III 3-pt Field Goal Att Buddy Boeheim Elijah Hughes 3-pt Field Goal Ma Buddy Boeheim Elijah Hughes 3-pt Field Goal Av Buddy Boeheim Elijah Hughes 3-pt Field Goal Pe Buddy Boeheim Assists Per Game Elijah Hughes Assist Turnover Ra Joseph Girard III Minutes Played Ar	19.1 ntage (mi .902 tempts 248 215 ade 90 70 erage 3.10 2.43 rcentage .375 3.6 atio 1.68	48th in. 2.5 FTM p 7th 13th 56th 13th 101th 15th 103rd 55th 200th	1st er game) 1st 2nd 1st 3rd 1st 3rd 1st 1st				
Points Per Game Elijah Hughes Free-Throw Perce Joseph Girard III 3-pt Field Goal Att Buddy Boeheim Elijah Hughes 3-pt Field Goal Ma Buddy Boeheim Elijah Hughes 3-pt Field Goal Av Buddy Boeheim Elijah Hughes 3-pt Field Goal Pe Buddy Boeheim Assists Per Game Elijah Hughes Assist Turnover Ra Joseph Girard III	19.1 ntage (mi .902 tempts 248 215 ade 90 70 erage 3.10 2.43 rcentage .375 3.6 atio 1.68	48th in. 2.5 FTM p 7th 13th 56th 13th 101th 15th 103rd 55th 200th	1st er game) 1st 2nd 1st 3rd 1st 3rd 1st 1st				

SU ALL-TIME 3FG TRIOS

Rank	Season	Games	3FG
1.	2015-16	37	262
	Cooney (92), Gbinije (9	1), Richardson (79)	
2.	2019-20	30	233
	Boeheim (93), Hughes	(73), Girard III (67)	
3.	2008-09	38	229
	Rautins (102), Devend	orf (82), Flynn (45)	
4.	2005-06	35	226
	McNamara (103), Nichols	6 (73), Devendorf (50)	
	2016-17	34	226
	White III (112), Battle	e (60), Gillon (54)	

2019-20

SPECIALTY STATISTICS

	РР	РТО	SCP	FBP	BP
Opponent	SU-OPP	SU-OPP	SU-OPP	SU-OPP	SU-OPP
VIRGINIA	16-26	10-4	9-6	5-2	16-5
COLGATE	34-8	27-19	7-15	16-0	19-16
SEATTLE	34-26	12-14	<u> </u>	14-6	14-14
CORNELL	24-14		<u>3-9</u> 9-4	12-6	
BUCKNELL	<u>40</u> -20	<u>13-7</u> 37 -16	<u>9-4</u> 15-7	28 -12	<u>13-17</u> 27 -12
vs Oklahoma State	16-34	<u>37-10</u> 15-21	<u></u>	16-35	<u> </u>
vs Penn State	20-28	<u> </u>			
IOWA		10-11	<u>7-17</u>	12-19	<u>13-24</u> 11-8
	26-24		8-15	12-5	
at Georgia Tech	24-26	20-21	13-12	21-10	12-12
at Georgetown	26-22	13-10	<u>5-16</u>	0-11	2-9
	20-30	15-11	11-8	12-11	5-12
NORTH FLORIDA	30-10	18-9	14-16	10-8	13-6
NIAGARA	24-32	7-12	15-11	14-6	8-33
NOTRE DAME	26-26	9-21	14- 24	14-10	11-10
VIRGINIA TECH	28-14	8-7	11-5	1-14	12-27
<u>at Virginia</u>	12-20	11-18	4-10	13-15	1-6
BOSTON COLLEGE	36-18	13-10	9-5	24-7	11-19
<u>at Virginia Tech</u>	34-12	13-3	6-6	6-0	7-22
at Notre Dame	36-26	10-16	13-13	8-3	12-26
<u>PITTSBURGH</u>	36-28	10-15	10-8	18-8	10-21
at Clemson	30-32	15-11	11-8	4-0	6-8
DUKE	38-44	22-13	23 -18	25-22	7-27
WAKE FOREST	24-22	19-20	13-18	11-21	16-29
NC STATE	40 -26	12- 23	11-10	13-21	19-21
at Florida State	40 -24	18-11	13-12	6-6	13- 41
at Louisville	24-30	8-8	8-13	3-2	24-27
GEORGIA TECH	34-34	15-10	4-3	21-9	5-7
<u>at Pittsburgh</u>	32-18	16-13	12-10	16-9	12-26
NORTH CAROLINA	38-32	6-15	10-22	10-11	6-24
at Boston College	28-12	23-16	15-12	5-2	14-15
<u>at Miami</u>					
	870-718	441-399	308-349	370-300	350-538
2019-20 Avg.	29.0-23.9	14.7-13.3	10.3-11.6	12.3-10.0	11.7-17.9
2018-19 Avg.	27.6-21.2	19.2-19.9	10.0-8.8	7.8-5.1	11.2-15.5
2017-18 Avg.	26.0-23.6	12.7-12.2	11.1-10.6	4.8-6.6	6.9-14.9
2016-17 Avg.	26.2-27.2	15.6-13.5	11.7-12.1	8.0-7.6	14.7-16.7
2015-16 Avg.	26.3-28.8	14.7-12.5	11.5-11.7	7.0-6.3	12.8-19.2
2014-15 Avg.	33.1-26.1	15.5-11.3	12.5-10.9	8.9-6.7	10.2-14.6
2013-14 Avg.	29.9-22.0	16.2-8.7	13.1-9.8	7.3-5.1	11.8-13.4
2012-13 Avg.	32.7-22.3	16.2-12.5	12.8-10.4	10.1-6.7	18.3-15.2
2011-12 Avg.	34.1-23.9	19.9-10.0	12.8-11.7	13.2-6.5	31.6-14.3
2010-11 Avg.	34.3-23.8	17.6-12.3	11.9-9.5	13.0-6.4	19.0-15.2
2009-10 Avg.	40.1-27.7	18.4-15.4	13.1-12.3	<u>13.0-0.4</u> 14.3-6.6	24.4-15.7
2009-10 Avg. 2008-09 Avg.	40.4-30.2	16.0-15.9	13.1-12.3	16.3-10.2	<u> </u>
2008-09 Avg.	<u>38.6-28.1</u>	17.4-16.6	13.6-12.5	14.0-8.6	<u>9.0-18.5</u>
2007-08 Avg. 2006-07 Avg.	30.0-20.1	17.2-15.1		14.0-8.6	
			12.2-13.4		22.9-17.0
2005-06 Avg.	30.1-24.5	16.8-16.9	13.3-11.1	11.6-8.2	13.5-14.7
<u>2004-05 Avg.</u>	39.9-23.5	17.9-13.6	13.9-13.0	9.5-5.3	16.0-13.9
PP=points in the paint FBP=fast break points		points off turn ench points	lovers	SCP=second ch	ance points



2019-20 OPPONENTS

		includes ga	mes of March	15			
Date	Opponent	W-L	Rank	Series	Post	N 77	ΤV
11/6	VIRGINIA						ACCN
11/13	COLGATE	24-8		127-45			RSN
11/16	SEATTLE	14-15		1-0		S	
11/20	CORNELL	6-19		94-31			
11/23	BUCKNELL	14-19		10-1		BUCKNELL	
11/27	vs. Oklahoma State	16-14		2-4		<u>A</u>	25FN 2
11/29	Penn State	21-9	16/14	62-44			5
12/3	IOWA	20-10	18/17	1-3		123	25FN 2
12/7	at Georgia Tech						
12/14	at Georgetown	15-15		51-44			
12/18	OAKLAND	14-18		4-0			H
12/21	NORTH FLORIDA	21-12		2-0			ACCN
12/28	NIAGARA	11-19		53-28			
1/4	NOTRE DAME					种	ESFN 2
1/7	VIRGINIA TECH					V7	
1/11	at Virginia	22-7	rv/rv	6-8		\mathbf{X}	ESFN
1/15	BOSTON COLLEGE					Æ	ACCN
1/18	at Virginia Tech	16-14		10-5		V7	RSN
1/22	at Notre Dame	18-12		30-22		政	25FN 2
1/25	PITTSBURGH					Putt	ACCN
1/28	at Clemson	15-14		4-6		:	RSN
2/1	DUKE	24-6	7/7	6-10			ESFN
2/8	WAKE FOREST	13-16		9-1		WF	ACCN
2/11	NC STATE	18-12		7-6		1	ESPN 2
2/15	at Florida State	25-5	6/6	7-5			ESPN 2
2/19	at Louisville	24-6	11/10	10-19		Þ	ESPN
2/22	GEORGIA TECH	16-14		7-6		Gr	RSN
2/26	at Pittsburgh	15-16		73-45		Patt	ESPN
2/29	NORTH CAROLINA	13-17		4-13			ESFN
3/3	at Boston College	13-17		50-26		- Starter Star	esen e
3/7	at Miami	14-15		19-8		U	ACCN
ΤΟΤΑΙ	-	420-328	, .561				

In-Season Media Services

Interview Opportunities

Postgame: The Syracuse lockeroom is open after **Coach Boeheim's** postgame press conference.

Coach Boeheim: Media should contact Pete Moore in Athletic Communications (315-443-2080) to check on Coach Boeheim's availability.

Student-Athletes and Assistant Coaches: Please respect the privacy of the student-athletes and their families by NOT contacting them directly. Interviews SHOULD NOT be conducted without making the arrangements through Pete Moore.

Attending Practice: Contact Pete Moore to obtain the practice schedule and site, to learn if the practice is open and to notify him if you plan to attend. REPORTING ON INJURIES OR THE SPECIFIC PRACTICE IS PROHIBITED.

Radio

Syracuse IMG Sports Network: Voice of the Orange Matt Park '97 and analyst Jim Satalin broadcast all of Syracuse's games on the Syracuse IMG Radio Network. The programming originates from WTKW-FM (99.5) and is carried by affiliates in New York, Pennsylvania and Vermont. WAER-FM (88.3) also carries SU men's basketball games home and away.

SU on Sirius: SIRIUS Satellite radio carries SU men's basketball games on a family of more than 120 stations. Visit www.sirius.com for a quide.

Internet

www.cuse.com: The site includes up-to-the minute SU athletics news, rosters, schedules, results and statistics for all 21 varsity sports. Broadcasts of Syracuse University men's basketball can be heard through the website.

Cuse.com

Coach Jim Boeheim's post-game press conference and game highlights are available on Cuse.com.

Atlantic Coast Conference (www.acc.com): The ACC website contains current news, standings, notes, results and statistics.

Athletic Communciations Men	's Basketball Directory
Pete Moore, director	
cell phone	
e-mail address	pimoore@syr.edu
Susie Mehringer, assistant	
Brett Hetnik, assistant	

SYRACUSE OPPONENT RECORDS

Season	Won-Lost	Pct.
2019-20	420-328	.561
2018-19	576-381	.602
2017-18	624-384	.619
2016-17	565-417	·575
2015-16	594-413	.590
2014-15	527-337	.583
2013-14	547-430	.560
2012-13	613-415	.596
2011-12	638-453	.585
2010-11	534-423	.558



November's Best Elijah Hughes 7 games 19.0 ppg. 4.4 rpg. 4.3 apg. 1.3 bpg. 1.0 spg. 36.1 mpg.

Elijah Hughes

November Orange Notes

- Nov. 29: Penn State, aided by a 57-28 rebound advantage, defeated Syracuse, 85-64, in the NIT Season Tip-off in Brooklyn.
- Elijah Hughes had 19 points and Quincy Guerrier posted his first career doubledouble with 13 points and 10 rebounds.
- Nov. 27: Elijah Hughes had a career-best 28 points but it was not enough in an 86-72 loss to Oklahoma State in Brooklyn.
- Joseph Girard III had 12 points and a squadbest nine assists versus the Cowboys.
- ✓ Nov. 23: Buddy Boeheim had a career-high 22 points and the SU beat Bucknell, 97-46.
- The Orange led by as many as 53 against Bucknell, keyed by 37-of-66 (.561) shooting.
 Elijah Hughes added 21 points.
- Nov. 20: Elijah Hughes had 22 points and Buddy Boeheim added 16 to help Syracuse past Cornell, 72-53.
- Syracuse beat the Big Red for the 40th straight time in the 125th overall matchup.
- Nov. 16: Joseph Girard III scored a gamehigh 24 points and SU beat Seattle, 89-67.
- Marek Dolezaj and Elijah Hughes added 19 and 15 points, respectively.
- Nov. 13: The Orange overcame a 9-1 deficit, and emerged from their 172nd meeting with Colgate, 70-54. It marked Syracuse's 54th straight win against the Raiders.
- Buddy Boeheim tossed in 17 points and six rebounds and Bourama Sidibe posted 12 points and 14 rebounds.
- Elijah Hughes tallied a career-high eight assists to go with 14 points.
- ✓ Nov. 6: Defending NCAA champion Virginia limited Syracuse to its lowest point total since 1945 in a 48-34, Cavalier victory.
- Elijah Hughes had 14 points and Marek
 Dolezaj had nine rebounds for the Orange.

LEAD/DEFICIT COMPARISON

Opponent	Lead	Deficit	Run	Changes	Ties	Result
VIRGINIA	2 (18:12-1st)	18 (6:00-2nd)	8-o (1st)	1	1	L, 34-48
COLGATE	24 (7:33-2nd)	8 (14:10-1st)	11-0 (2nd)	3	4	W, 70-54
SEATTLE	23 (2:40-1st)	2 (19:03-1st)	10-0 (1st)	1	1	W, 89-67
CORNELL	19 (0:27-2nd)	3 (19:02-1st)	8-0 (2nd)	3	0	W, 72-53
BUCKNELL	53 (1:05-2nd)	0	10-0 (1st)	0	0	W, 97-46
vs. Okla. State	7 (9:06-1st)	21 (7:09-2nd)	10-0 (1st)	4	4	L, 72-86
vs. Penn State	0	21 (0:11-2nd)	8-0 (2nd)	0	1	L, 64-85
Iowa	4 (18:17-1st)	19 (4:14-2nd)	4-0 (1st-2nd) 9	6	L, 54-68
at Georgia Tech	37 (2:31-2nd)	2 (19:38-1st)	14-0 (2nd)	3	0	W, 97-63
at Georgetown	1 (19:27-1st)	16 (17:11-2nd)	6-o (1st)	4	3	L, 79-89
OAKLAND	2 (19:39-1st)	12 (16:06-2nd)	8-0 (1st)	1	0	W, 74-62
NORTH FLORIDA	3 (14:26-1st)	13 (1:50-2nd)	11-0 (2nd)	14	9	W, 84-72
NIAGARA	20 (12:35-2nd)	0	10-0 (1st)	0	0	W, 71-57
NOTRE DAME	6 (5:25-1st)	9 (12:43-1st)	11-0 (1st)	12	9	L, 87-88
VIRGINIATECH	11 (2:01-1st)	8 (7:46-2nd)	8-o (1st)	4	3	L, 63-67
at Virginia	11 (0:46-OT)	5 (12:03-2nd)	9-0 (OT)	11	8	W, 63-55
BOSTON COLLEGE	29 (15:50-2nd)	1 (17:24-1st)	11-0 (1st)	1	0	W, 76-50
at Virginia Tech	16 (4:05-1st)	7 (16:32-1st)	11-0 (1st)	4	2	W, 71-69
at Notre Dame	13 (16:35-2nd)	11 (10:45-1st)	13-0 (1st)	16	3	W, 84-82
PITTSBURGH	20 (4:51-1st)	0	8-o (1st)	0	1	W, 69-61
at Clemson	10 (16:26-2nd)	9 (13:47-1st)	9-0 (1st)	10	5	L, 70-71
DUKE	7 (9:11-1st)	15 (12:06-2nd)	7-0 (1st)	1	5	L, 97-88
WAKE FOREST	16 (18:21-2nd)	4 (5:29-2nd)	14-0 (1st)	4	5	W, 75-73
NC STATE	6 (6:16-2nd)	9 (9:22-1st)	9-0 (2nd)	9	5	L, 74-78
at Florida State	4 (3:49-2nd)	11 (12:44-2nd)	9-0 (2nd)	11	6	L, 77-80
at Louisville	0	29 (6:19-2nd)	6-o (1st)	0	0	L, 66-90
GEORGIATECH	10 (1:25-2nd)	12 (1:50-1st)	8-0 (1st)	2	2	W, 79-72
at Pittsburgh	25 (10:31-2nd)	1 (12:27-1st)	9-0 (1st)	2	3	W, 72-49
NORTH CAROLINA	3 (18:12-1st)	16 (5:40-2nd)	11-0 (1st)	8	5	L, 79-92
at Boston College	24 (5:37-2nd)	4 (16:42-1st)	9-0 (1st)	4	2	W, 84-71
at Miami						



October's Best Elijah Hughes
2 exhibition games
19.5 ppg.
6.o rpg.
4.5 apg.
o.5 bpg.
1.5 spg.
25.5 mpg.

Elijah Hughes

October Orange Notes

- Oct. 29: Elijah Hughes tallied 15 points and 10 rebounds, and Joseph Girard III contributed 14 points off the bench in a 77-58, exhibition-game triumph against Carleton (Canada).
- ✓ The Orange defense limited the Ravens to 21-of-54 (.389) from the field, including 4-of-23 (.174) from the 3-point line.
- ✓ Oct. 26: The Orange posted a 90-71 victory against Division II Daemen in an exhibition contest at the Dome. Syracuse outrebounded the Wildcats, 42-24.
- ✓ Elijah Hughes hit 8-of-11 from the field, including 5-of-7 3-point attempts, and finished with 24 points. Robert Braswell had 17 points in 22 minutes.



2019-20



Wallace Jersey To Be Retired At SU

The jersey of former basketball standout John Wallace (#44) was officially retired in a ceremony on Saturday, February 29, 2020, in the Dome. The Orange host ACC rival North Carolina that day.

"John Wallace is one of the great all around players in Syracuse history," said Syracuse Director of Athletics John Wildhack. "He is our third all-time scorer and rebounder and ranks ninth all-time in blocked shots. All Syracuse fans will remember John hitting the 3-pointer to beat Georgia in the Sweet 16 and leading the Orange to the Championship game in 1996. John deserves to be recognized among the greatest players in our storied history. "

Wallace joined a group of 14 Syracuse players who have had their jerseys retired: Carmelo Anthony, Dave Bing, Roosevelt Bouie, Derrick Coleman, Sherman Douglas, Dennis DuVal, Billy Gabor, Vic Hanson, Lawrence Moten, Louis Orr, Billy Owens, Rony Seikaly, Wilmeth Sidat-Singh and Dwayne "Pearl" Washington.

"John was one of the most important recruits we signed during my time as head coach," said Coach Jim Boeheim. "He was a highprofile player from the Rochester area who had a great impact on our program. He is very deserving of this honor. John's jersey definitely fits with the others we have retired."

ORANGE OVERSEAS

Player	at SU	Team	Notes includes games of 3/5
🖤 Rakeem Christmas	2011-15	Guaynabo (Puerto Rico)	2 games, 20.5 ppg., 2.0 rpg.
쿌 Paschal Chukwu	2016-19	Massagno (Switzerland)	10 games, 7.6 ppg., 6.9 rpg.
🎯 C.J. Fair	2010-13	Al Naser (United Arab Emirates)	Team is 14-4
🔋 Michael Gbinije	2013-16	Nevezis (Lithuania)	1 game, 10.0 ppg., 5.0 rpg.
త John Gillon	2016-17	Pieno Zvaigzdes (Lithuania)	22 games, 12.6 ppg., 4.5 apg.
😨 Donte Greene	2007-08	Al Ahli Jeddah (Saudi Arabia)	Team is 11-7
🐲 Rick Jackson	2007-11	KB Borea Peja (Kosovo)	5 games, 10.0 ppg., 7.4 rpg.
蓾 Wesley Johnson	2009-10	Panathinaikos (Greece)	25 games, 3.5 ppg., 2.3 rpg.
🚳 Kris Joseph	2008-12	ADA Blois (France)	11 games, 6.5 ppg., 4.2 rpg.
餯 Chris McCullough	2014-15	Anyang KGC (South Korea)	34 games, 15.5 ppg., 5.4 rpg.
蓾 Andy Rautins	2005-10	Panathinaikos (Greece)	6 games, 1.0 ppg., 0.3 rpg.
🙈 Malachi Richardson	2015-16	Cremona (Italy)	6 games, 11.8 ppg., 3.5 rpg.
🐨 James Southerland	2009-13	Yokohama BC (Japan)	22 games, 17.8 ppg., 7.9 rpg.
👸 🛛 Brandon Triche	2009-13	Pinar Karsiyaka (Turkey)	14 games, 9.6 ppg., 2.4 apg.
🐲 Darryl Watkins	2003-07	Aguada (Uruguay)	2 games, 8.0 ppg., 5.5 rpg.

2019-20 BY CLASS

includes Bo	ston College game	
Scoring		
Class	PPG	Pct.
Graduate	0.0	.000
Junior	35.9	.483
Sophomore	16.0	.215
Freshman	22.5	.302
Rebounding		
Class	RPG	Pct.
Graduate	0.0	.000
Junior	19.4	.608
Sophomore	2.4	.076
Freshman	10.0	.315
Assists	4.5.5	
Class	APG	Pct.
Graduate	0.0	.000
Junior	7.5	.530
Sophomore	2.1	.151
Freshman	4.5	.319
Blocks		
Class	BPG	Pct.
Graduate	0.0	.000
Junior	3.0	.679
Sophomore	0.2	.045
Freshman	1.2	.276
Steals	CDC	D.t
Class	SPG	Pct.
Graduate	0.0	.000
Junior	3.8	.514
Sophomore	1.1	.155
Freshman	2.4	.332
Field Goal Percenta	ige	Det
Class		Pct.
Graduate		
Junior		
Sophomore		
Freshman		406
3PT Field Goal Perc Class	entage	Pct.
Graduate		
Junior Sophomore		325 -280
Freshman		
Free Throw Percent		294
Class	-	Pct.
Graduate		
Junior		
Sophomore		
Freshman		
riconinari		

The Allen Griffin Show



CUSE.COM

2019-20 Syracuse Basketball Roster

Alphabetical

No.	Name	Pos.	Ht.	Wt.	Yr.	Hometown (H.S./Prep/College)
	Ajak, John Bol	C	6-10		Fr.	Natinga, South Sudan (Westtown School, Pa.)
2	5 1	-		215		5.
24	Belbey, Shaun	G	5-10	165	Gr.	Brick, N.J. (Christian Brothers Academy)
35	Boeheim, Buddy	G	6-6	195	So.	Fayetteville, N.Y. (Jamesville-DeWitt/ Brewster Academy, N.H.)
20	Braswell, Robert	F	6-7	200	So.	Jacksonville, Fla. (Blythewood, S.C.)
5	Carey, Jalen	G	6-3	186	So.	Harlem, N.Y. (Immaculate Conception, N.J.)
21	Dolezaj, Marek	F	6-10	185	Jr.	Bratislava, Slovakia (Karlovka)
14	Edwards, Jesse	С	6-11	215	Fr.	Amsterdam, Netherlands (IMG Academy, Fla.)
32	Giancola, Nick	F	6-5	183	Jr.	Lexington, Ken. (Lexington Catholic)
11	Girard III, Joseph	G	6-1	181	Fr.	Glens Falls, N.Y. (Glens Falls)
0	Goodine, Brycen	G	6-3	183	Fr.	New Bedford, Mass. (St. Andrew's School, R.I.)
1	Guerrier, Quincy	F	6-7	220	Fr.	Montreal, Quebec (Thetford Academy, Quebec)
33	Hughes, Elijah	F	6-6	215	RJr.	Beacon, N.Y. (Beacon/Kennedy/ South Kent Prep, Conn./East Carolina)
13	LaValle, Chris	G	5-11	175	Jr.	Syracuse, N.Y. (West Genesee)
12	Paul, Brendan	G	6-2	175	So.	Shaker Heights, Ohio (Hawken/Brewster Academy, N.H.)
34	Sidibe, Bourama	F	6-10	210	Jr.	Bamako, Mali (St. Benedict's Prep, N.J.)
10	Washington, Howard	G	6-3	175	Jr.	Buffalo, N.Y. (Canisius/Montverde Academy, Fla./Athlete Institute Prep)

Year indicates athletic eligibility standing

Head Coach: Jim Boeheim
Associate Head Coach: Adrian Autry

Assistant Coaches: Allen Griffin, Gerry McNamara



Orange Sign Five-Year Old Campbell

The Syracuse men's basketball team signed then five-year-old Mason Campbell to an honorary letter-of-intent on October 13, 2019 as part of the program's media day.

Campbell was brought to the Orange through Team Impact, a non-profit organization that "connects children facing serious and chronic illnesses with local college athletic teams, forming life-long bonds and life-changing outcomes."

Campbell was born in 2013 with spina bifida, a condition that occurs when the spine and spinal cord do not properly develop.

He has attended various games, practices and other team functions since "signing."

Campbell is the son of Chris and Jesse Campbell. The family resides in Minoa.

201	9-20 AT	TEN	DANCE /	WG.
Rank	School	G	Attendance	Avg.

Nank	JCHOOL	U.	Attenuance	Avy.
1.	SYRACUSE	18	390,666	21,704
2.	Kentucky	18	362,872	20,160
3.	North Carolina	15	301,544	20,103
4.	Tennessee	16	301,666	18,854
5.	Creighton	17	293,132	17,243
6.	Wisconsin	16	270,587	16,912
7.	Louisville	18	299,846	16,658
8.	Kansas	16	262,202	16,388
9.	Memphis	17	276,601	16,271
10.	Indiana	18	292,477	16,249

2019-20 ON-CAMPUS CROWD


Date	Game	Arena	Att.
Feb. 1	Duke at SYR	Carrier Dome	31,458
Feb. 29	UNC at SYR	Carrier Dome	29,312
Feb. 22	Ga. Tech at SYR	Carrier Dome	26,661
Jan. 25	Pittsburgh at SYR	Carrier Dome	23,711
Feb. 8	Wake Forest at SYR	Carrier Dome	22,927
Nov. 6	Virginia at SYR	Carrier Dome	22,518
Feb. 11	NC State at SYR	Carrier Dome	22,137
Dec. 14	Memphis at Tenn.	Thompson-	21,868
		Boling Arena	
Nov. 6	Notre Dame at UNC	Smith Center	21,750
Dec. 28	Wisconsin at Tenn.	Thompson-	21,678
		Boling Arena	

DOME-INATING

Syracuse In The Dome

Unbeaten Season W-L Pct. Start 2019-20 11-7 .611 0-1 2018-19 13-6 .684 6-0 2017-18 14-5 .737 8-0 2016-17 17-4 .810 6-0 2015-16 13-4 .765 3-0 2014-15 13-5 .722 4-0 2013-14 16-2 .889 16-0 2011-12 19-0 1.000 19-0 2010-11 16-3 .842 13-0 2009-10 17-2 .895 9-0 2008-09 16-3 .842 7-0 2007-08 16-6 .727 3-0 2006-07 18-4 .818 6-0 2005-06 14-5 .909 2-0
2019-20 11-7 .611 0-1 2018-19 13-6 .684 6-0 2017-18 14-5 .737 8-0 2016-17 17-4 .810 6-0 2015-16 13-4 .765 3-0 2014-15 13-5 .722 4-0 2013-14 16-2 .889 16-0 2011-12 19-0 1.000 19-0 2010-11 16-3 .842 13-0 2009-10 17-2 .895 9-0 2008-09 16-3 .842 7-0 2007-08 16-6 .727 3-0 2006-07 18-4 .818 6-0
2018-19 13-6 .684 6-0 2017-18 14-5 .737 8-0 2016-17 17-4 .810 6-0 2015-16 13-4 .765 3-0 2014-15 13-5 .722 4-0 2013-14 16-2 .889 16-0 2012-13 17-2 .895 16-0 2010-11 16-3 .842 13-0 2009-10 17-2 .895 9-0 2008-09 16-3 .842 7-0 2007-08 16-6 .727 3-0 2006-07 18-4 .818 6-0
2017-18 14-5 .737 8-0 2016-17 17-4 .810 6-0 2015-16 13-4 .765 3-0 2014-15 13-5 .722 4-0 2013-14 16-2 .889 16-0 2012-13 17-2 .895 16-0 2011-12 19-0 1.000 19-0 20010-11 16-3 .842 13-0 2009-10 17-2 .895 9-0 2008-09 16-3 .842 7-0 2007-08 16-6 .727 3-0 2006-07 18-4 .818 6-0
2016-17 17-4 .810 6-0 2015-16 13-4 .765 3-0 2014-15 13-5 .722 4-0 2013-14 16-2 .889 16-0 2011-13 17-2 .895 16-0 2011-12 19-0 1.000 19-0 2010-11 16-3 .842 13-0 2009-10 17-2 .895 9-0 2008-09 16-3 .842 7-0 2007-08 16-6 .727 3-0 2006-07 18-4 .818 6-0
2015-16 13-4 .765 3-0 2014-15 13-5 .722 4-0 2013-14 16-2 .889 16-0 2012-13 17-2 .895 16-0 2011-12 19-0 1.000 19-0 2010-11 16-3 .842 13-0 2009-10 17-2 .895 9-0 2008-09 16-3 .842 7-0 2007-08 16-6 .727 3-0 2006-07 18-4 .818 6-0
2014-15 13-5 .722 4-0 2013-14 16-2 .889 16-0 2012-13 17-2 .895 16-0 2011-12 19-0 1.000 19-0 2010-11 16-3 .842 13-0 2009-10 17-2 .895 9-0 2008-09 16-3 .842 7-0 2007-08 16-6 .727 3-0 2006-07 18-4 .818 6-0
2013-14 16-2 .889 16-0 2012-13 17-2 .895 16-0 2011-12 19-0 1.000 19-0 2010-11 16-3 .842 13-0 2009-10 17-2 .895 9-0 2008-09 16-3 .842 7-0 2007-08 16-6 .727 3-0 2006-07 18-4 .818 6-0
2012-13 17-2 .895 16-0 2011-12 19-0 1.000 19-0 2010-11 16-3 .842 13-0 2009-10 17-2 .895 9-0 2008-09 16-3 .842 7-0 2007-08 16-6 .727 3-0 2006-07 18-4 .818 6-0
2011-12 19-0 1.000 19-0 2010-11 16-3 .842 13-0 2009-10 17-2 .895 9-0 2008-09 16-3 .842 7-0 2007-08 16-6 .727 3-0 2006-07 18-4 .818 6-0
2010-11 16-3 .842 13-0 2009-10 17-2 .895 9-0 2008-09 16-3 .842 7-0 2007-08 16-6 .727 3-0 2006-07 18-4 .818 6-0
2009-10 17-2 .895 9-0 2008-09 16-3 .842 7-0 2007-08 16-6 .727 3-0 2006-07 18-4 .818 6-0
2008-09 16-3 .842 7-0 2007-08 16-6 .727 3-0 2006-07 18-4 .818 6-0
<u>2007-08 16-6 .727 3-0</u> 2006-07 18-4 .818 6-0
<u>2006-07 18-4 .818 6-0</u>
2003 00 14 3 .909 20
<u>2004-05 16-2 .889 14-0</u>
<u>2003-04 14-3 .824 0-1</u>
<u>2002-03</u> <u>17-0</u> <u>1.000</u> <u>17-0</u>
<u>2001-02 15-4 .789 6-0</u>
<u>2000-01 15-2 .882 6-0</u>
<u>1999-00 17-1 .944 13-0</u>
<u>1998-99 9-7 .563 3-0</u>
<u>1997-98 12-4 750 8-0</u>
<u>1996-97 9-7 .563 1-0</u>
$\frac{-555}{1995-96} + \frac{57}{15-1} + \frac{525}{938} + \frac{55}{10-0}$
<u>1994-95 14-2 .875 12-0</u>
<u>1993-94 16-1 .941 4-0</u>
-5000000000000000000000000000000000000
$\begin{array}{cccccccccccccccccccccccccccccccccccc$
<u>1990-91 16-1 .941 8-0</u>
<u>1989-90 13-3 .813 7-0</u>
1988-89 18-1 .947 10-0
<u>1987-88 13-3 .813 8-0</u>
<u>1986-87 17-2 .895 11-0</u>
<u>1985-86 17-2 .895 14-0</u>
<u>1984-85 13-2 .867 6-0</u>
<u>1983-84 14-3 .824 4-0</u>
<u>1982-83 14-2 .875 8-0</u>
<u>1981-82 11-6 .647 2-0</u>
<u>1980-81 17-3 .850 2-0</u>
Overall 587-128 .821





49th Annual Hardwood Club Banquet To Honor Matt Park and Jim Satalin

The 49th annual Syracuse University Men's Basketball Hardwood Banquet, sponsored by TK99, will be held on March 8 at the OnCenter in Syracuse.

The Vic Hanson Medal of Excellence will be awarded to Syracuse's radio broadcast team of Matt Park '97 and Jim Satalin. The honor is bestowed on an individual or individuals who have ties to the men's basketball program and have made outstanding contributions to college basketball.

Park has been the Voice of the Orange since 2004. In that role, he has handled play-byplay duties for football and men's basketball and hosted the Dino Babers and Jim Boeheim radio shows. He originally joined what was then the Syracuse ISP Sports Network in 2003.

Satalin was a basketball standout at St. John the Baptist in Syracuse and then at St. Bonaventure. He was a successful head coach at St. Bonaventure and Duquesne. He was named the Atlantic 10 Coach of the Year twice. In addition to his broadcast work, Satalin has worked for the American Cancer Society and its Coaches vs. Cancer program, and as the basketball officials assigner for the Atlantic 10.

Proceeds from the banquet benefit the Conrad McRae Endowed Men's Basketball Scholarship and the men's basketball program. Tickets to the event are available by contacting the Orange Club at 315-443-1419 or oclub@syr.edu.

The Adrian Autry Show



Vic Hanson Medal of Excellence

Vic Hanson enjoyed a standout career as a college basketball performer at Syracuse. He was a member of the 1925-26 team that went 19-1 and was named the Helms Foundation Champions.

Hanson also played and coached football at his alma mater. He is the only individual who has been enshrined in the Naismith Memorial Basketball Hall of Fame and the College Football Hall of Fame.

Syracuse radio broadcast team of Matt Park and Jim Satalin are scheduled to receive the 2019-20 Vic Hanson Medal of Excellence at the program's annual Hardwood Banquet on March 1.



Vic Hanson

VIC HANSON MEDAL OF EXCELLENCE

2019-20	Matt Park and Jim Satalin
2018-19	Gerry McNamara
2017-18	Rudy Hackett
2016-17	Adrian Autry
2015-16	Craig Forth
2014-15	Mike Hopkins
2013-14	Rob Edson, SU athletics administrator
2012-13	Etan Thomas
2011-12	Sean Kerins
2010-11	Jason Hart
2009-10	John Wallace
2008-09	Lawrence Moten
2008-09	Billy Owens
2007-08	Stephen Thompson
2006-07	Derrick Coleman
2005-06	Rony Seikaly
2004-05	Greg Monroe
	Howard Triche
2003-04	Sherman Douglas
2002-03	Danny Schayes
	Terry MacDonald, administrator
2001-02	Conrad McRae
2000-01	Joe Szombathy, administrator
	Larry Kimball, administrator
1999-00	Mike Tirico, broadcaster
1998-99	Raphael Addison
	Doug Logan, broadcaster


1997-98 1995-96 1994-95 1993-94 1992-93 1991-92 1988-89 1987-88 1986-87 1985-86 1984-85 1984-85 1983-84 1982-83 1981-82 1980-81 1979-80 1978-79 1977-78 1976-77 1975-76 1974-75 1973-74	George Hicker Pearl Washington Leo Rautins Roosevelt Bouie Marty Byrnes John Wooden, former UCLA coach Ray Meyer, former DePaul coach Louis Orr Dave Gavitt, BIG EAST Commissioner Bob Costas, broadcaster Roy Danforth, former SU coach Mark Wadach Dennis DuVal Jim Lee Danny Biasone, Syracuse Nats Tom Niland, LeMoyne coach Dick Stockton, broadcaster Fred Lewis, former SU coach John Cincebox Red Holtzman, NY Knicks coach Bob Felasco Lew Andreas, former SU coach Vince Cohen Billy Gabor Dave Biog
	Vince Cohen
1972-73	Dave Bing
1971-72	Vic Hanson

ORANGE IN THE NBA

	Player	at SU	Team	Notes	includes games of 3/5
	Carmelo Anthony	2002-03	Portland	47 games, 15.5 ppg.	, 6.4 rpg.; 12/2 Player of the Week
	Oshae Brissett	, ,	Toronto	19 games, 1.9 ppg.	, 1.4 rpg.
1	Michael Carter-Williams	2011-13	Orlando	39 games, 6.4 ppg.	, 3.4 rpg., 2.4 apg.
1000	Jerami Grant	2012-14		61 games, 11.6 ppg	J., 3.5 rpg.
O	Dion Waiters	2010-12	free agent	3/6 signed with the	Los Angeles Lakers

ORANGE IN THE NBA G LEAGUE

	Player	at SU	Team	Notes	includes games of 3/5
6	Tyus Battle	2016-19	lowa	40 games, 8.0 ppg	J., 3.5 rpg.
905	Oshae Brissett	2017-19	Raptors 905	26 games, 15.1 pp	g., 6.6 rpg.
905	Tyler Ennis	2013-14	Raptors 905	39 games, 17.1 pp	g., 7.4 apg., 5.4 rpg.
Ð	Tyler Roberson	2013-17	Agua Caliente	20 games, 6.1 ppg	., 4.4 rpg.
Same Same	Andrew White	2016-17	Westchester	40 games, 12.1 pp	g., 4.2 rpg.



Jim Boeheim is in his 44th year as head coach at Syracuse, his alma mater.

JIM BOEHEIM RECORDS

1976-present (44th season)

At Syracuse:	963-397 (.708)*
*record reflects 101 wins vacated	between 2004-07 and
2010-12 by the NCAA	
As an SU Player:	52-24 (.684)
	<u> </u>
As an SU Assistant:	139-65 (.681)
NCAA Tournament:	
#record reflects 4 NCAA Tournam	
between 2004-07 and 2010-12 by	the NCAA
NIT:	11-8 (.579)^
^record reflects 2 NIT wins vacated	between 2004-07 and
2010-12 by the NCAA	
	(
ACC Tournament:	2-5 (.286)
BIG EAST Tournament:	50-29 (.633)
In Overtime:	<u>45-29 (.608)</u>

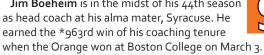
Division I Coaches Wins At Alma Mater

	Coach	Schools	Wins
1.	JIM BOEHEIM	Syracuse	*963
2.	Norm Stewart	Missouri	634
3.	Slats Gill	Oregon State	599
4.	Guy Lewis	Houston	592
5.	Phog Allen	Kansas	588
*reco	ord reflects 101 wins vaca	ted between 2004-07 and 2010-12 by	the NCAA

Division I Coaches by Wins

	Coach	Schools	Wins
1.	M. KRZYZEWSK	Army, Duke	1,156
2.	JIM BOEHEIM	Syracuse	*963
3.	Bob Knight	Army, Indiana, Texas Tech	902
4.	ROY WILLIAMS	Kansas, North Carolina	884
5.	Bob Huggins	Walsh, Akron, Cincy,	880
		Kansas State, West Virg	inia
6.	Dean Smith	North Carolina	879
*reco	ord reflects 101 wins vacat	ted between 2004-07 and 2010-12 by th	e NCAA

Boeheim Second All-Time In Wins Jim Boeheim is in the midst of his 44th season





Mike Krzyzewski (Army, Duke) is the only active Division I coach who

is ahead of Boeheim on the wins and games-coached list. Boeheim's 43 seasons completed put him first on the list of Division I coaches at their current schools. Krzyzewski is second with 38 campaigns at Duke. Boeheim leads all Division I coaches in wins at his alma mater.

The Book On Boeheim

Boeheim owns a career record of *963-397 (.708).

His 1,360 games (total reflects 101 games vacated between 2004-07 and 2010-12 by the NCAA) ranks first for coaches who have served at only one institution in the Division I ranks.

The 2019 NCAA berth gave SU 40 post-season appearances under Boeheim, including 34 NCAA Tournaments. He has guided his alma mater to the NCAA title game three times, winning it for the first time in 2003.

*record reflects 101 wins vacated between 2004-07 and 2010-12 by the NCAA



"Ball" In The Family

Basketball in the Boeheim family extends beyond Coach Boeheim. The eldest son, Jimmy, is a junior starter and leading scorer at Cornell. He graduated from Jamesville-DeWitt High School.

Buddy is a sophomore at Syracuse. He played at Jamesville-DeWitt through his junior year before spending his senior season at Brewster Academy (N.H.).

NABC Foundation Honors Boeheim

Coach Boeheim received the 2019 Court of Honor Award from the National Association of Basketball Coaches Foundation at the 10th Court of Honor Gala on Tuesday, June 18. The Court of Honor Award is presented to individuals who have roots in college basketball, values those roots, and have gone on to distinguish themselves in their profession, exhibiting the highest standards of leadership.



The Gala was held at Gotham Hall in New York City. Previous recipients have included Duke Coach Mike Krzyzewski and former Georgetown Coach John Thompson, Jr. .

Active Division I Coaches by Games

Coach	Schools	Games		
1. Mike Krzyzewski	Army, Duke	1,456		
2. JIM BOEHEIM	Syracuse	*1,360		
Cliff Ellis	S. Alabama, Clemson,	1,297		
	Auburn, Coastal Carol	ina		
4. Bob Huggins	Walsh, Akron, Cincinnat	i 1,252		
	Kansas State, West Vi	rginia		
5. Roy Williams	Kansas, North Carolina	a 1,135		
*total reflects 101 games vacated between 2004-07 and 2010-12 by the NCAA.				
Division I Coaches 20-Win Seasons				
Coach	Schools	No.		

	Coach	SCHOOIS	INO.
1.	M. KRZYZEWSKI	Army, Duke	36
2.	JIM BOEHEIM	Syracuse	*33
3.	Dean Smith	North Carolina	30
4.	ROY WILLIAMS	Kansas, North Carolina	29
	Bob Knight	Army, Indiana, Texas Tech	1 29
	Lute Olson	Iowa, Arizona	29
*total reflects five 20-win seasons vacated between 2004-07 and 2010-12 by the NCAA			

Active Coaches in CAPS -- includes 2019-20 season

Division I Seasons With Current School

Л	VIVISION I Seasons with Content School				
	Coach	School	Seasons		
1.	JIM BOEHEIM	Syracuse	43		
2.	M. Krzyzewski	Duke	38		
3.	Greg Kampe	Oakland	36		
4.	Bob McKillop	Davidson	30		
5.	Ron Cottrell	Houston Baptist	28		
epr	presents seasons completed				

Division I NCAA Tournament Wins

	Coach	Schools	Wins
1.	M. KRZYZEWSKI	Duke	97
2.	ROY WILLIAMS	N. Carolina, Kansas	79
3.	Dean Smith	North Carolina	65
4.	JIM BOEHEIM	Syracuse	*56
5.	TOM IZZO	Michigan State	52
6.	Jim Calhoun	Northeastern, Connecticut	t 49
7.	BILL SELF	Tulsa, Illinois, Kansas	48
8.	John Wooden	UCLA	47
	ord reflects 4 tourname -12 by the NCAA	nt wins vacated between 2004-0	7 and

includes games of March 5, 2020



2019-20 AP POLL

2019-20 Week 18				
No.	Team	W-L	Points	
1.	Kansas (64)	26-3	1,600	
2.	Gonzaga	29-2	1,514	
3.	Dayton	27-2	1,453	
4.	Baylor	25-3	1,395	
5.	San Diego State	28-1	1,375	
6.	Kentucky	24-5	1,253	
7.	Florida State	24-5	1,164	
8.	Seton Hall	21-7	1,145	
9.	Maryland	23-6	1,041	
10.	Louisville	24-6	948	
11.	Creighton	22-7	843	
12.	Duke	23-6	809	
-	Oregon	22-7	802	
14.	Villanova	22-7	779	
15.	BYU	24-7	756	
16.	Michigan State	20-9	726	
17.	Auburn	24-5	575	
18.	lowa	20-9	492	
19.	Ohio State	20-9	489	
20.	Penn State	21-8	367	
21.	Houston	22-7	265	
22.	Virginia	21-7	219	
5	Illinois	20-9	208	
24.	Wisconsin	19-10	179	
25.	Michigan	18-11	94	

Others receiving votes: Butler 68, UCLA 54, S. F. Austin 47, E. Tenn. State 31, W. Virginia 22, Providence 17, Colorado 13, Marquette 12, Arizona 9, Texas Tech 9, N. Iowa 4, Oklahoma 4, Stanford 4, Arizona State 4, Wichita State 2, Saint Mary's 2, LSU 2, New Mexico State 2, USC 1, Belmont 1, Vermont 1

SU IN THE 2019-20 POLLS

Date	AP	USA Today
Preseason	rv	rv
11/11/2019		
11/18/2019		rv
11/25/2019		
12/2/2019		
12/9/2019		
12/16/2019		
12/23/2019		
12/30/2019		
1/6/2020		
1/13/2020		
1/20/2020		
1/27/2020		
2/3/2020		
2/10/2020		
2/17/2020		
2/24/2020		
3/2/2020		

2019-20 USA TODAY POLL

	2019-20 Week 18				
No.	Team	W-L	Points		
1.	Kansas (32)	26-3	800		
2.	Gonzaga	29-2	742		
3.	Dayton	27-2	741		
4.	Baylor	25-3	694		
5.	San Diego State	28-1	680		
6.	Kentucky	24-5	628		
7.	Seton Hall	21-7	567		
8.	Florida State	24-5	555		
9.	Maryland	23-6	516		
10.	Louisville	24-6	494		
11.	Duke	23-6	419		
12.	Villanova	22-7	392		
13.	Oregon	22-7	387		
· ·	Creighton	22-7	385		
15.	Auburn	24-5	323		
	BYU	24-7	323		
17.	Michigan State	20-9	310		
18.		20-9	301		
-	Ohio State	20-9	240		
20.	Penn State	21-8	232		
21.	Houston	21-7	79		
22.	Virginia	21-7	79		
	Illinois	20-9	79		
24.	Wisconsin	19-10	78		
25.	Butler	20-9	60		

Others receiving votes: Michigan 31, West Virginia 27, Colorado 26, Northern Iowa 19, East Tennessee State 16, Stephen F. Austin 15, Texas Tech 14, Arizona 14, Marquette 13, Saint Mary's 13, LSU 4 Providence 3, Texas 3, Yale 2, USC 2, Stanford 1, Wichita State 1

SU'S MOST FAMILIAR FOES


	Opponents	Games			
1.	Colgate (Nov. 13)	172			
2.	Cornell (Nov. 20)	125			
3.	Pittsburgh (Jan. 26, Feb. 26)	117			
4.	Penn State (Nov. 29)	106			
5.	Georgetown (Dec. 14)	95			
	Connecticut	95			
7.	St. John's	91			
8.	Niagara (Dec. 28)	82			
9.	Boston College (Jan. 15, Mar. 3	3) 77			
10.	Villanova	72			
bold	bold indicates 2019-20 opponent				

SYRACUSE POLL POINTS

The last tir	ne	
SU vs.	2/15/20	#8 Florida State 80, SU 77
ranked team		
SU win vs.	1/11/20	SU 63, #18/18 Virginia 55 OT
ranked team		
Both ranked	11/16/18	#13 Oregon 80, #15 SU 65
Both top 10	2/22/14	#5 Duke 66, #1 SU 60
Both top 5	2/22/14	#5 Duke 66, #1 SU 60
SU vs. ranked	3/4/19	#2 Virginia 79, SU 53
back-to-back	2/26/19	#5 North Carolina 93, SU 85
SU played #1	2/23/19	#1 Duke 75, SU 65
SU beat #1	1/14/19	SU 95, #1 Duke 91 OT
SU played #2	3/4/19	#2 Virginia 79, SU 53
SU beat #2	2/3/03	SU 67, #2 Pittsburgh 65
SU played #3	1/9/18	#3 Virginia 68, SU 60
SU beat #3	3/12/09	#18 SU 127, #3 UConn 117 6 OT
SU played #4	3/27/16	SU 68, #4 Virginia 62 (NCAA)
SU beat #4	3/27/16	SU 68, #4 Virginia 62 (NCAA)
SU played #5	3/14/19	#5 Duke 84, SU 72 (ACCT)
SU beat #5	3/18/18	SU 55, #5 Mich. State (NCAA) 53
SU played #6 SU beat #6	1/28/17	SU 82, #6 Florida State 72
	1/28/17	SU 82, #6 Florida State 72
SU played #7	2/26/17	#7 Louisville 88, SU 68
SU beat #7	12/7/10 2/15/20	#8 SU 72, #7 Michigan State 58
SU played #8 SU beat #8		#8 Florida State 80, SU 77
SU played #9	12/28/13 2/1/20	#2 SU 78, #8 Villanova 62 #9 Duke 97, SU 88
SU beat #9	2/4/17	SU 66, #9 Virginia 62
SU played #10	2/4/1/ 1/26/19	#10 Virginia Tech 78, SU 56
SU beat #10	2/22/17	SU 78, #10 Duke 75
SU played #11	11/6/19	#11 Virginia 48, SU 34
SU beat #11	2/26/11	#17 SU 58, #11 Georgetown 51
SU played #12	3/7/18	#12 N. Carolina 78, SU 59 (ACCT)
SU beat #12	2/18/15	SU 69, #12 Louisville 59
SU played #13	11/16/18	#13 Oregon 80, #15 SU 65
SU beat #13	11/19/09	SU 95, #13 California 73
SU played #14	12/18/18	#14 Buffalo 71, SU 59
SU beat #14	3/22/12*	#2 SU 64, #14 Wisconsin 63 (NCAA)
SU played #15	1/21/17	#15 Notre Dame 85, SU 68
SU beat #15	3/30/13	#16 SU 55, #15 Marquette 39 (NCAA)
SU played #16	11/28/18	SU 72, #16 Ohio State 62
SU beat #16	11/28/18	SU 72, #16 Ohio State 62
SU played #17	11/29/16	#17 Wisconsin 77, #22 SU 60
SU beat #17	2/1/14	#2 SU 91, #17 Duke 89 OT
SU played #18	1/11/20	SU 63, #18/18 Virginia 55 OT
SU beat #18	1/11/20	SU 63, #18/18 Virginia 55 OT
SU played #19	3/3/12*	#2 SU 58, #19 Louisville 49
SU beat #19	3/3/12*	#2 SU 58, #19 Louisville 49
SU played #20	1/18/16	SU 64, #20 Duke 62
SU beat #20	1/18/16	SU 64, #20 Duke 62
SU played #21	1/21/13	#t3 SU 57, #21 Cincinnati 55
SU beat #21	1/21/13	#t3 SU 57, #21 Cincinnati 55
SU played #22	2/5/19	#22 Florida State 80, SU 62
SU beat #22	1/18/14	#2 SU 59, #22 Pittsburgh 54
SU played #23	1/13/18	#23 Florida State 101, SU 90 2OT
SU beat #23	12/20/08	SU 72, #23 Memphis 65
SU played #24	11/19/04	SU 71, #24 Memphis 62
SU beat #24	11/19/04	SU 71, #24 Memphis 62
SU played #25	1/28/16	SU 81, #25 Notre Dame 66
SU beat #25	1/28/16	SU 81, #25 Notre Dame 66
Ranked oppone		
in a season	15	2008-09

*wins vacated by NCAA sanctions





'Cuse Staff Part of Suits and Sneakers Week

College basketball coaches across the land sported a slight fashion alteration as part of Coaches vs. Cancer Suits and Sneakers Week, Jan. 20-26. A Who's Who of elite court bosses signed up, including Syracuse Coach Jim Boeheim and his staff.

The Orange coaches and support staff participated twice during the week, donning sneakers for the Jan. 22 game at Notre Dame and the home encounter with Pittsburgh on Jan 25.

Boeheim has been one of the leading fundraisers for Coaches vs. Cancer, now in its 27th year. He joined with Kentucky's John Calipari, High Point's Tubby Smith and North Carolina's Roy Williams, as well as the full slate of men's basketball coaches from the Big Ten Conference, as part of a national advertising campaign this winter.

In excess of 350 NCAA coaches are expected to join in, as well as a number of high school coaches.

The funds raised by Coaches vs. Cancer Suits And Sneakers contests will go toward supporting childhood cancer research, services, and awareness, as well as promote cancer prevention efforts targeting children.



CLASS OF 2020

Newton, Richmond Sign NLI With Syracuse

Woody Newton from Mt. Zion Prep and Brewster Academy (N.H.) product Kadary Richmond have signed National Letters of Intent (NLI) to enroll and play basketball for Syracuse next season, according to the University.

Newton, a 6-8, 190 forward, is a member of the Mt. Zion Prep team led by Coach Rodrick Harrison. The native of Baltimore is ranked 79th overall in the 2020 class by 247Sports.com. Newton's play helped the Warriors advance to the 2019 National Prep Championship during his junior season.

Richmond, a 6-5, 175 guard, is playing for Coach Jason Smith at Brewster Academy this season, the same school attended by current Syracuse performer Buddy Boeheim. Richmond had previously attended South Shore High School in his hometown, Brooklyn, N.Y. Richmond led the Vikings to a PSAL (Public Schools Athletic League) Championship in 2019 with the team finishing the year ranked first overall among the New York City metro area's PSAL, Catholic High School Athletic Association (CHSAA) and AIS schools by the New York State Sportswriters Association. He was the most valuable player of the City Championship Game and was the New York City Public School Player of the Year. Richmond is ranked 98th overall in the 2020 class by 247Sports.com.

The National Letter-of-Intent program was started in 1964. Administered by the Collegiate Commissioners Association (CCA), the program was designed with prospective student-athletes in mind. A signed letter-ofintent indicates a prospective student-athlete agrees to attend the designated college or university for one academic year. Institutions agree to provide athletics financial aid for one academic year to the student-athlete, provided the student-athlete is admitted to the institution and is eligible for financial aid under NCAA rules.



Syracuse Celebrates Sesquicentennial

Since 1870, Syracuse University has upheld the idea that "brains and heart shall have a fair chance" at achieving a University degree. We were pioneers in recognizing women's achievements, the academic validity of the fine arts, the emergence of information studies and the importance of educational opportunities that serve veterans. Our founding values are embedded in 150 years of educational innovation, expansion, discovery and change.

SU TEAM 3FGM AVG.

			1
Season	Games	3FGM	Avg.
2016-17	34	300	8.82
2015-16	37	315	8.51
2019-20	30	247	8.23
2018-19	34	274	8.06
2005-06	35	260	7.43
2006-07	35	257	7.34
1996-97	32	233	7.28
2009-10	35	244	6.97
2008-09	38	256	6.74
2010-11	34	222	6.34

2019-20 MEN'S BASKETBALL SCORING BROTHERS

			includes games of March 5			
No.	Player	School	GP	Points	Avg.	Total
1.	Jimmy Boeheim	Cornell	19	329	17.3	32.7
	Buddy Boeheim	Syracuse	30	462	15.4	
2.	Kameron Edwards	Pepperdine	28	461	16.5	30.2
	Kessler Edwards	Pepperdine	30	411	13.7	
3.	Andre Wesson	Ohio State	27	250	9.3	23.3
	Kaleb Wesson	Ohio State	29	407	14.0	
4.	Grant Golden	Richmond	28	376	13.4	22.0
	Bryce Golden	Butler	30	240	8.6	

2019-20



#35 BUDDY BOEHEIM

Guard • 6-6 • 195 • Sophomore • Fayetteville, N.Y. Jamesville-DeWitt H.S. • Brewster Acad. (N.H.)

- Boeheim ranks 13th in the nation in total 3-pt. made (93), 15th in 3-point field goals per game (3.1) and 13th in 3-pt. field goal attempts (248).
- He is averaging 16.4 points in his last 22 games. He has scored in double figures in 25 games.
- He scored a career-high 26 points at Georgia Tech.
- Boeheim hit career-high seven 3-pointers at Georgetown and against Notre Dame.
- He scored 18 consecutive points in the first half at Virginia Tech. Boeheim made a career-high 10 field goals and tied his career high with 26 points.

FT

0-0

0-0

2-2

0-0

0-0

3-4

1-2

2-2

4-4

0-0

3-3

0-0

0-0

0-0

0-0

1-2

0-0

1-2

0-0

3-5

0-0

3-5

0-1

0-0

0-0

0-0

2-2

0-0

2-2

4-5

Year

2016-17

2004-05

2003-04

2005-06

2008-09

2006-07

2009-10

2019-20

2013-14

2007-08

REB

6

6

0

Boeheim led team with 23 points and career-high four steals against Wake Forest.

зРТ

1-8

3-5

2-7

4-13

6-8

1-7

3-8

1-5

6-13

7-13

3-11

4-10

5-9

7-12

2-6

3-9

4-7

5-13

0-5

4-8

4-9

2-7

5-9

2-8

0-5

3-10

1-3

0-2

2-7

3-11

.403

.340

.389

.334

.366

.417

.407

·375

·375

.345

He blocked a career-high two shots at Florida State.

2019-20 GAME-BY-GAME

MP

32

33

34

37

23

20

20

29

33

36

40

40

34

40

40

43

34

40

36

40

40

40

40

39

33

*31

38

14

38

22

1. Andrew White III 112-278

Gerry McNamara 107-315

Gerry McNamara 105-270

Gerry McNamara 103-308

Demetris Nichols 100-240

Andy Rautins

Andy Rautins

9. Trevor Cooney

Donte Greene

BUDDY BOEHEIM

FG

3-12

7-14

3-9

6-18

8-12

2-11

5-16

2-10

8-15

9-18

4-12

6-13

5-11

8-16

4-12

5-16

9-17

10-20

5-14

7-13

9-21

4-13

9-18

4-15

0-7

6-15

5-8

0-3

9-17

7-15

3FG-3FGA Pct.

SYRACUSE SEASON 3-PT FIELD GOALS

102-279

98-241

93-248

90-240

90-261

Opponent

VIRGINIA *

COLGATE *

SEATTLE *

CORNELL *

BUCKNELL *

IOWA *

vs Penn State *

at Georgia Tech *

at Georgetown *

NORTH FLORIDA *

OAKLAND *

NIAGARA *

at Virginia *

NOTRE DAME *

VIRGINIA TECH*

at Virginia Tech *

at Notre Dame *

PITTSBURGH *

WAKE FOREST *

at Florida State

GEORGIA TECH

at Pittsburgh *

NORTH CAROLINA

at Boston College

<u>at Mi</u>ami

No. Name

3.

4.

5.

6.

7.

8.

at Louisville *

at Clemson *

NC STATE *

DUKE *

BOSTON COLLEGE *

vs Oklahoma State *

SEASON HIGHS

- Points: 26 at Georgia Tech, Virginia Tech, 2019-20
- FG Made: 10 at Virginia Tech, 2019-20
- FG Attempted: 21 at Clemson, 2019-20
- 3-Point FGM: 7 at Georgetown, vs. Notre Dame, 2019-20
- **3-Point FGA**: 13 vs. Cornell, at Georgia Tech, Georgetown, Virginia Tech, 2019-20
- FT Made: 4 at Georgia Tech, Boston College, 2019-20
- FT Attempted: 5 vs. Pittsburgh, Duke, Boston College, 2019-20
- **Rebounds**: 6 vs. Colgate, North Florida, 2019-20
- Off. Rebounds: 2 vs. North Florida, at Notre Dame, Louisville, 2019-20
- Def. Rebounds: 6 vs. Colgate, 2019-19
- Assists: 4 vs. Seattle, Bucknell, Oakland, North Florida, Notre Dame, 2019-20 Steals: 4 vs. Wake Forest, NC State, 2019-20
- Blocks: 2 at Florida State, 2019-20
- Minutes: 43 at Virginia, 2019-20

CAREER HIGHS

Points: 26 at Georgia Tech, Virginia Tech, 2019-20
FG Made: 10 at Virginia Tech, 2019-20
FG Attempted: 21 at Clemson, 2019-20
3-Point FGM: 7 at Georgetown, Notre Dame, 2019-20
3-Point FGA: 13 vs. Cornell, at Georgia Tech, Georgetown, Virginia Tech, 2019-20
FT Made: 5 vs. Pittsburgh (ACCT), 2018-19

- FT Attempted: 7 vs. Pittsburgh (ACCT), 2018-19 Rebounds: 6 vs. Colgate, North Florida, 2019-20; vs.
- Pittsburgh (ACCT), 2018-19
- Off. Rebounds: 4 vs. Duke, 2018-19
- Def. Rebounds: 6 vs. Colgate, 2019-20

Assists: 4 vs. Seattle, Bucknell, Oakland, North Florida, Notre Dame, 2019-20; vs. Pittsburgh (ACCT), 2018-19 Steals: 4 vs. Wake Forest, NC State, 2019-20 Blocks: 2 at Florida State, 2019-20 Minutes: 43 at Virginia, 2019-20



BOEHEIM'S CAREER STATISTICS

			TOTAL			3-PTS					R	EBO	UNDS							
Year	G GS	FG	FGA	Pct	3FG	3FGA	Pct	FT	FTA	Pct	0	D	Tot Avg	PF	FO	Α	то	Blk	Stl	Pts Avg
2018-19	32 5	72	189	.381	47	133	.353	26	33	.788	18	34	52 1.6	38	0	33	25	3	18	217 6.8
2019-20	30 30	169	411	.411	93	248	.375	31	42	.738	12	46	- 58 1.9	49	2	63	45	6	30	462 15.4
Totals	62 36	241	600	.402	140	381	.367	57	75	.760	30	80	110 1.8	87	2	96	70	9	48	679 11.0





TP

7

17

10

16

22

8

14

26

25

14

16

15

23

10

14

22

26

10

21

22

13

23

10

0

Ω

a

0

o

o

0

0

0

0

0

0

0

a

0

0

Ω

0

o

o

0

0

Λ

0

0

0

ର	T	0	6 7	G
	Ŀ	5		יי





#20 ROBERT BRASWELL

Forward • 6-7 • 200 • Sophomore • Jacksonville, Fla. Blythewood H.S. (S.C.)

- Braswell made his season debut in Syracuse's win against Colgate.
- Braswell scored his first points of the year against Oklahoma St.
- He was 2-for-2 from 3-point range to tie his career high with six points against Niagara.
- On Jan. 5 the team announced that Braswell would miss the remainder of the 2019-20 season because of lower leg pain.

SEASON HIGHS

Points: 6 vs. Niagara, 2019-20 FG Made: 2 vs. Niagara, 2019-20 FG Attempted: 2 vs. Colgate, Bucknell, Niagara, 2019-20 3-Point FGM: 2 vs. Niagara, 2019-20 3-Point FGA: 2 vs. Niagara, 2019-20 FT Made: FT Attempted: Rebounds: 2 vs. Colgate, Bucknell, Niagara, 2019-20 Off. Rebounds: 1 vs. Colgate, 2019-20 Def. Rebounds: 2 vs. Bucknell, at Georgia Tech, Niagara, 2019-20 Assists: Steals: 2 vs. Bucknell, 2019-20 Blocks Minutes: 9 vs. Bucknell, 2019-20

CAREER HIGHS

- Points: 6 vs. Niagara, 2019-20; vs. Arkansas State, 2018-19
- FG Made: 2 vs. Niagara, 2019-20; vs. Arkansas State, St. Bonaventure, 2018-19
- FG Attempted: 3 vs. St. Bonaventure, 2018-19
- 3-Point FGM: 2 vs. Niagara, 2019-20;
- 3-Point FGA: 2 vs. Niagara, 2019-20
- FT Made: 2 vs. Northeastern, Arkansas State, at Virginia Tech, 2018-19
- FT Attempted: 2 vs. Colgate, Northeastern, Arkansas State, at Virginia Tech, NC State, 2018-19

Rebounds: 4 vs. Eastern Washington, 2018-19

Off. Rebounds: 1 vs. Colgate, 2019-20; vs. Eastern

Washington, St. Bonaventure, 2018-19 Def. Rebounds: 3 vs. Eastern Washington, 2018-19

Assists: 2 vs. Eastern Washington, 2018-19

Steals: 3 at NC State, 2018-19

Blocks: 1 vs. Arkansas State, 2018-19

Minutes: 11 vs. Eastern Washington, 2018-19

2019-20 GAME-BY-GAME

<u>Opponent</u>	MP	FG	3PT	FT	REB	F	Α	Т	В	S	TP
VIRGINIA	DNP										
COLGATE	8	0-2	0-0	0-0	2	1	0	1	0	0	0
SEATTLE	DNP										
CORNELL	DNP										
BUCKNELL	9	0-2	0-1	0-0	2	1	0	0	0	2	0
vs Oklahoma State	7	1-1	1-1	0-0	0	0	0	0	0	0	3
vs Penn State	1	0-0	0-0	0-0	0	1	0	0	0	0	0
IOWA	DNP										
at Georgia Tech	8	0-1	0-1	0-0	2	0	0	1	0	1	0
at Georgetown	DNP										
OAKLAND	DNP										
NORTH FLORIDA	8	1-1	1-1	0-0	0	0	0	0	0	0	3
NIAGARA *	7	2-2	2-2	0-0	2	0	0	0	0	0	6
NOTRE DAME	DNP										
VIRGINIA TECH	DNP										
<u>at Virginia</u>	DNP										
BOSTON COLLEGE	DNP										
<u>at Virginia Tech</u>	DNP										
at Notre Dame	DNP										
PITTSBURGH	DNP										
at Clemson	DNP										
DUKE	DNP										
WAKE FOREST	DNP										
NC STATE	DNP										
at Florida State	DNP										
at Louisville	DNP										
GEORGIA TECH	DNP										
at Pittsburgh	DNP										
NORTH CAROLINA	DNP										
at Boston College	DNP										
at Miami											

HISE COM

BRASWELL'S CAREER STATISTICS

				TOTAL			3-PTS					F	REBO	UNDS	5								
Year	G	GS	FG	FGA	Pct	зFG	зFGA	Pct	FT	FTA	Pct	0	D	Tot	Avg	PF	FO	Α	TO	Blk	Stl	Pts	Avg
2018-19	12	0	8	12	.667	1	2	.500	9	12	.750	2	8	10	0.8	2	0	5	7	1	6	26	2.2
2019-20	7	0	4	9	.444	4	6	.667	0	0	.000	1	7	8	1.1	З	0	0	2	0	З	12	1.7
Totals	19	0	12	21	.571	5	8	.625	9	12	.750	З	15	18	0.9	5	0	5	9	1	9	38	2.0



#5 JALEN CAREY

Guard • 6-3 • 186 • Sophomore • Harlem, N.Y. Immaculate Conception H.S. (N.J.)

- Carey was a member of the starting five in the first two games of the season.
- He had surgery on his wrist and is expected to miss the remainder of the year.

2019-20 GAME-BY-GAME

Opponent	MP	FG	зРТ	FT	REB	F	Α	Т	В	S	TP
VIRGINIA *	18	1-6	0-0	0-2	5	0	1	1	0	1	2
COLGATE *	6	0-2	0-0	1-2	1	1	0	2	0	0	1
SEATTLE	DNP										
CORNELL	DNP										
BUCKNELL	DNP										
vs Oklahoma State	DNP										
vs Penn State	DNP										
IOWA	DNP										
at Georgia Tech	DNP										
at Georgetown	DNP										
OAKLAND	DNP										
NORTH FLORIDA	DNP										
NIAGARA	DNP										
NOTRE DAME	DNP										
VIRGINIA TECH	DNP										
at Virginia	DNP										
BOSTON COLLEGE	DNP										
at Virginia Tech	DNP										
at Notre Dame	DNP										
PITTSBURGH	DNP										
at Clemson	DNP										
DUKE	DNP										
WAKE FOREST	DNP										
NC STATE	DNP										
at Florida State	DNP										
at Louisville	DNP										
GEORGIA TECH	DNP										
at Pittsburgh	DNP										
NORTH CAROLINA	DNP										
at Boston College	DNP										
at Miami											

SEASON HIGHS

Points: 2 vs. Virginia, 2019-20 FG Made: 1 vs. Virginia, 2019-20 FG Attempted: 6 vs. Virginia, 2019-20 3-Point FGM: 3-Point FGA: FT Made: 1 vs. Colgate, 2019-20 FT Attempted: 2 vs. Colgate, Virginia, 2019-20 Rebounds: 2 vs. Virginia, 2019-20 Off. Rebounds: 3 vs. Virginia, 2019-20 Def. Rebounds: 3 vs. Virginia, 2019-20 Steals: 1 vs. Virginia, 2019-20 Steals: 1 vs. Virginia, 2019-20 Blocks: Minutes: 18 vs. Virginia, 2019-20

CAREER HIGHS

Points: 26 vs. Connecticut, 2018-19 FG Made: 9 vs. Connecticut, 2018-19 FG Attempted: 14 vs. Connecticut, 2018-19 3-Point FGM: 1 vs. Eastern Washington, Connecticut, Oregon, Georgetown, 2018-19 3-Point FGA: 4 vs. Connecticut, 2018-19 FT Made: 7 vs. Connecticut, 2018-19 FT Attempted: 8 vs. Connecticut, 2018-19 Rebounds: 7 vs. Connecticut, 2018-19 Off. Rebounds: 2 vs. Virginia, 2019-20; vs. Eastern Washington, 2018-19 Def. Rebounds: 6 vs. Connecticut, 2018-19 Assists: 4 vs. Georgetown, 2018-19 Steals: 3 vs. Connecticut, Oregon, St. Bonaventure, 2018-19 Blocks: 1 vs. Morehead State, Northeastern, Georgetown, Miami, 2018-19

Minutes: 38 vs. Connecticut, 2018-19

CAREY'S CAREER STATISTICS

				TOTAL			3-PTS					R	EBO	UNDS								
Year	G	GS	FG	FGA	Pct	3FG	3FGA	Pct	FT	FTA	Pct	0	D	Tot Avg	PF	FO	Α	то	Blk	Stl	Pts	Avg
<u>2018-19</u>	25	2	29	74	.392	4	23	.174	25	40	.625	6	33	39 1.6	12	0	25	41	4	16	87	3.5
2019-20	2	2	1	8	.125	0	0	.000	1	4	.250	2		6 3.0	1	0	1	3	0	1	3	1.5
Totals	27	4	30	82	.366	4	23	.174	26	44	.591	8	37	45 1.7	13	0	26	44	4	17	90	3.3







#21 MAREK DOLEZAJ

Forward • 6-10 • 185 • Junior • Bratislava, Slovakia Karlovka

- Dolezaj ranks second on the team in rebounding (6.5 rpg.).
- He has scored in double figures in 12 of the last 24 games, averaging 10.5 ppg. during the stretch.
- Dolezaj scored 17 points and dished out a career-high eight assists against North Florida.
- He recorded career highs with 12 rebounds and four blocks against Niagara.
 - Dolezaj posted his first career double-double against Notre Dame. Also recorded back-to-back double-doubles against Boston College and Virginia Tech.
 - He tied his career high with 12 rebounds at Virginia.
- Dolezaj was 8-for-14 from the field on his way to a career-high 22 points against Duke.
- He was 12-for-12 from the free throw line on his way to 20 points against Georgia Tech.

SEASON HIGHS

Points: 22 vs. Duke, 2019-20 FG Made: 8 vs. Duke, 2019-20 FG Attempted: 14 vs. Duke, 2019-20 3-Point FGM: 1 vs. Iowa, 2010-20 3-Point FGA: 2 vs. Virginia, Oakland, 2019-20 FT Made: 12 vs. Georgia Tech, 2019-20 FT Attempted: 12 vs. Georgia Tech, 2019-20 Rebounds: 12 vs. Niagara, at Virginia, 2019-20 Off. Rebounds: 7 at Virginia, 2019-20 Def. Rebounds: 10 at Virginia Tech, 2019-20 Assists: 8 vs. North Florida, 2019-20 Steals: 3 vs. Seattle, Oklahoma St., North Florida, 2019-20 Blocks: 4 vs. Niagara, 2019-20

5

CAREER HIGHS

Minutes: 42 at Virginia, 2019-20

Steals: 5 vs. Georgia Tech, 2018-19 Blocks: 4 vs. Niagara, 2019-20 Minutes: 42 at Virginia, 2019-20

Points: 22 vs. Duke, 2019-20
FG Made: 8 vs. Duke, 2019-20; vs. TCU (NCAAT), 2017-18
FG Attempted: 14 vs. Duke, 2019-10
3-Point FGM: 2 at Ohio State, Clemson, 2018-19
3-Point FGA: 4 vs. Clemson, 2018-19
FT Made: 12 vs. Georgia Tech, 2019-20
FT Attempted: 12 vs. Georgia Tech, 2019-20
Rebounds: 12 vs. Niagara, at Virginia, 2017-18
Off. Rebounds: 7 at Virginia Tech, 2019-20
Assists: 8 vs. North Florida, 2019-20

2019-20 GAME-BY-GAME

Opponent	MP	FG	3PT	FT	REB	F	Α	Т	В	S	TP
VIRGINIA *	40	2-8	0-2	0-0	9	3	2	2	0	0	4
COLGATE *	24	2-3	0-0	3-4	6	2	1	0	1	2	7
SEATTLE *	37	7-8	0-0	5-10	2	2	4	0	0	3	19
CORNELL *	34	3-4	0-0	0-2	8	5	2	1	0	0	6
BUCKNELL *	24	2-4	0-0	2-2	7	2	3	0	3	2	6
vs Oklahoma State *	34	1-3	0-1	5-10	2	4	1	3	0	3	7
vs Penn State *	31	3-4	0-0	4-8	5	5	2	1	0	1	10
IOWA *	29	4-6	1-1	3-4	4	3	2	3	0	1	12
at Georgia Tech *	30	3-6	0-0	5-6	9	3	3	1	3	3	11
at Georgetown *	35	6-9	0-0	1-2	9	5	4	2	0	0	13
OAKLAND *	38	3-6	0-2	3-4	5	3	2	2	1	2	9
NORTH FLORIDA *	34	5-10	0-0	7-7	5	5	8	0	0	3	17
NIAGARA *	33	2-5	0-0	5-6	12	2	2	3	4	0	9
NOTRE DAME *	40	6-13	0-0	1-2	10	2	7	2	1	0	13
VIRGINIA TECH	33	2-5	0-0	2-4	6	5	2	2	1	1	6
at Virginia *	42	1-4	0-0	5-7	12	4	5	1	2	2	7
BOSTON COLLEGE *	38	2-5	0-0	6-6	11	2	3	1	2	1	10
at Virginia Tech *	40	5-7	0-0	1-2	11	1	2	1	1	1	11
at Notre Dame *	32	3-7	0-0	3-6	6	4	3	3	0	0	9
PITTSBURGH *	33	5-11	0-0	7-7	7	2	3	2	1	1	17
at Clemson *	26	2-4	0-0	4-4	3	5	1	1	1	0	8
DUKE *	37	8-14	0-0	6-7	6	4	2	2	0	1	22
WAKE FOREST *	34	1-7	0-0	5-6	7	5	4	3	1	0	7
NC STATE *	40	4-10	0-0	5-6	3	4	2	5	0	1	13
at Florida State *	32	4-5	0-0	0-0	6	3	2	3	2	0	8
at Louisville *	29	0-1	0-0	3-4	3	5	2	2	1	1	3
GEORGIA TECH *	31	4-6	0-0	12-12	5	3	1	2	0	0	20
at Pittsburgh *	33	3-11	0-0	0-0	9	3	3	5	1	0	6
NORTH CAROLINA *	19	3-4	0-0	0-0	3	5	3	2	1	1	6
at Boston College *	33	2-6	0-0	2-2	5	ō	4	2	0	2	6
at Miami	2.0				2		-				

DOLEZAJ'S CAREER STATISTICS

			TOTAL			3-PTS					F	EBO	UND	s								
Year	G GS	FG	FGA	Pct	3FG	3FGA	Pct	FT	FTA	Pct	0	D	Tot	Avg	PF	FO	Α	то	Blk	Stl	Pts	Avg
2017-18	37 17	79	147	.537	2	- 9	.222	54	76	.711	72	107	179	4.8	102	4	57	51	28	30	214	5.8
2018-19	34 6	52	93	559	11	29	.379	26	44	.591	39	81	120	3.5	94	6	54	38	16	43	141	4.1
2019-20	30 30	98	196	.500	1	6	.167	105	140	.750	70	126	196	6.5	98	9	86	57	26	33	302	10.1
Totals	101 53	220	426	525	14		218	185	260	712	181	21/	4 O F	4.0	20/	10	107	146	70	106	657	6 5









#14 JESSE EDWARDS

Center • 6-11 • 215 • Freshman • Amsterdam, Netherlands IMG Academy (Fla.)

- Edwards made his collegiate debut in the season opener against Virginia.
- He was 5-for-5 from the field for a season-high 10 points against Bucknell. He also pulled down a season-best five rebounds against the Bison.
- Edwards has connected on 17-of21 shot attempts (.810).
- He was a key part of Syracuse's win against Wake Forest as he recorded two rebounds and two steals in 10 minutes of action.
- Edwards was 3-for-4 from the field on his way to seven points at Louisville. He also tied his season high with two blocks against the Cardinals.

SEASON HIGHS

Points: 10 vs. Bucknell, 2019-20 FG Made: 5 vs. Bucknell, 2019-20 FG Attempted: 5 vs. Bucknell, 2019-20 3-Point FGM: 3-Point FGA: FT Made: 2 vs. Georgia Tech, 2019-20 FT Attempted: 2 vs. Oklahoma St., at Georgia Tech, vs. Oakland, Wake Forest, NC State, at Louisville, vs. Georgia Tech, 2019-20 Rebounds: 5 vs. Bucknell, 2019-20 Off. Rebounds: 2 vs. Bucknell, NC State, 2019-20 Def. Rebounds: 3 vs. Seattle, Bucknell, at Georgia Tech, vs. Boston College, 2019-20 Assists: Steals: 2 vs. Wake Forest, 2019-20 Blocks: 2 vs. Bucknell, at Louisville, 2019-20 Minutes: 14 vs Bucknell, 2019-20

2019-20 GAME-BY-GAME

<u>Opponent</u>	MP	FG	3PT	FT	REB	F	Α	Т	В	S	TP
VIRGINIA	6	1-1	0-0	0-0	1	0	0	0	1	0	2
COLGATE	13	2-3	0-0	0-0	1	1	0	0	0	0	4
SEATTLE	6	0-0	0-0	0-0	3	2	0	1	0	0	0
CORNELL	2	0-0	0-0	0-0	0	0	0	0	0	0	0
BUCKNELL	14	5-5	0-0	0-0	5	1	0	1	2	0	10
vs Oklahoma State	6	0-1	0-0	1-2	1	0	0	0	0	0	1
vs Penn State	DNP										
IOWA	3	1-1	0-0	0-0	Ō	0	0	0	0	0	2
at Georgia Tech	7	3-3	0-0	1-2	3	1	0	0	1	0	
at Georgetown	11	0-0	0-0	0-0	0	3	0	0	0	0	0
OAKLAND	7	1-1	0-0	1-2	2	2	0	0	1	1	3
NORTH FLORIDA	DNP										_
NIAGARA	DNP										
NOTRE DAME	DNP										
VIRGINIA TECH	DNP										
at Virginia	3	0-0	0-0	0-0	0	0	0	0	0	0	0
BOSTON COLLEGE	10	0-0	0-0	0-0	4	2	0	1	1	0	0
at Virginia Tech	DNP										
at Notre Dame	DNP										
PITTSBURGH	DNP										
at Clemson	6	0-0	0-0	0-0	1	2	0	1	0	0	C
DUKE	1	0-0	0-0	0-0	0	0	0	0	0	0	0
WAKE FOREST	10	0-0	0-0	1-2	2	2	0	0	0	2	1
NC STATE	13	1-2	0-0	1-2	4	3	0	1	1	1	3
at Florida State	DNP										-
at Louisville	8	3-4	0-0	1-2	3	1	0	1	2	0	7
GEORGIA TECH	5	0-0	0-0	2-2	0	0	0	0	0	0	2
at Pittsburgh	1	0-0	0-0	0-0	0	0	0	0	0	0	0
NORTH CAROLINA	DNP										
at Boston College	З	1-2	0-0	1-1	2	0	0	0	0	0	3
at Miami											

EDWARDS' CAREER STATISTICS

			TOTAL			3-PTS					R	ЕВО	UNDS								
Year	G GS	FG	FGA	Pct	зFG	зFGA	Pct	FT	FTA	Pct	0	D	Tot Ava	PF	FO	Α	TO	Blk	Stl	Pts	Ava
2019-20	20 0	18	23	.783	0	0	.000	9	15	.600	10	22	32 1.6	20	0	0	6	9	4	45	2.3









#11 JOSEPH GIRARD III

Guard • 6-1 • 181 • Freshman • Glens Falls, N.Y. Glens Falls H.S.

2019-20 GAME-BY-GAME

Opponent

at Clemson *

NC STATE *

WAKE FOREST *

at Florida State

GEORGIA TECH *

NORTH CAROLINA *

at Boston College *

at Pittsburgh *

at Miami

at Louisville *

DUKE *

MP

34

26

38

39

40

32

38

37

34

27

4-11

4-14

3-12

9-22

7-22

4-14

5-15

5-10

3-12

1-5

2-7

3-10

1-6

1-10

5-12

2-6

2-5

4-7

2-8

1-3

- Girard III made his first career start against Seattle. He was 7-for-8 from the field and 5-for-5 from the free throw line for a game-high 24 points.
- Girard ranks seventh in the nation in free throw percentage (.902).
- Girard III dished out a season-high nine assists against Oklahoma St.

FG

- He scored 15 of his 20 points in the second half, including 10 in a row, against Notre Dame.
- He pulled down a season-best nine rebounds and tied his season high with three steals at Notre Dame.
- Girard set a Syracuse Carrier Dome record for points by a freshman with a career-high 30 against NC State.

FT

REB

ΤР

3,

5

24

9

12

12

6

6

10

16

20

14

10

20

12

19

12

6

15

7

10

17

7

30

22

12

15

16

9

6

0

0

o

0

0

HISEROM

0

0

0

0

0

0

0

He followed that performance with 22 points and seven rebounds at Florida State.

зРТ

SEASON HIGHS

Points: 30 vs. NC State, 2019-20
FG Made: 9 vs. NC State, 2019-20
FG Attempted: 22 vs. NC State, at Florida State, 2019-20
3-Point FGM: 5 vs. Seattle, at Virginia, Florida State, 2019-20
3-Point FGA: 12 at Florida State, 2019-20
FT Attempted: 12 vs. NC State, 2019-20
FT Attempted: 12 vs. NC State, 2019-20
Off. Rebounds: 3 at Notre Dame, 2019-20
Def. Rebounds: 7 at Florida State, 2019-20
Assists: 9 vs. Oklahoma St., 2019-20
Blocks: 1 vs. Bucknell, Notre Dame, at Louisville, 2019-20



Minutes: 40 vs. North Florida, Virginia Tech, at Virginia, Notre Dame, Florida State, 2019-20

SYRACUSE SEASON FT PERCENTAGE

No.	Name	FTM-FTA	Pct.	Year
1.	Gerry McNamara	90-99	.909	2002-03
2.	Gerry McNamara	111-123	.902	2005-06
	JOSEPH GIRARD	83-92	.902	2019-20
4.	Jim Lee	93-105	.885	1972-73
5.	Rich Cornwall	103-117	.880	1966-67
6.	Marty Headd	49-56	.875	1980-81
7.	Gerry McNamara	111-127	.874	2004-05
8.	Gerry McNamara	123-141	.872	2003-04
9.	Greg Kohls	222-257	.863	1971-72
10.	John Gillon	93-108	.861	2016-17
11.	Jim Lee	98-114	.860	1974-75

DIVISION I SEASON FT PERCENTAGE

FTM-FTA Pct.

No.	Name	
1	Terrell	G

1.	Terrell Gomez, CSUN	104-110	-945
2.	Nathan Hoover, Wofford	85-91	·934
3.	Immanuel Quickley, Kentucky	144-156	.923
4.	AJ Green, Northern Iowa	111-121	.917
5.	Cameron Healy, Albany	87-96	.906
6.	Christian Vital, UConn	124-137	.905
7.	JOSEPH GIRARD III, SYRACUSE	83-92	.902
8.	Antoine Davis, Detroit Mercy	154-171	.901
9.	Dru Smith, Missouri	115-128	.898
10	Davide Moretti, Texas Tech	88-98	.898

GIRARD'S CAREER STATISTICS

			TOTAL			3-PTS					F	EBC	UND	s								
Year	G GS	FG	FGA	Pct	зFG	3FGA	Pct	FT	FTA	Pct	0	D	Tot	Avq	PF	FO	Α	TO	Blk	Stl	Pts	Ava
2019-20	30 28	116	328	.354	67	202	.332	83	92	.902	5	85	90	3.0	45	0	101	60	3	45	382	12.7

VIRGINIA 1-6 1-4 0-0 22 0 COLGATE 2-6 0-0 19 1-4 0 0 0 SEATTLE * 7-8 31 5-6 5-5 0 CORNELL * 36 2-8 2-7 3-3 0 BUCKNELL * *ı*.-6 21 2-1. 2-2 vs Oklahoma State 37 3-11 1-7 5-5 9 0 vs Penn State * 32 1-9 0-4 4-5 0 IOWA * 30 2-8 0-4 2-2 at Georgia Tech * 3-7 2-5 2-2 22 at Georgetown * 35 5-11 4-9 2-2 0 OAKLAND * 36 5-15 3-10 7-7 0 0 NORTH FLORIDA * 40 4-13 4-10 2-2 6 0 NIAGARA * 31 4-12 1-7 1-2 NOTRE DAME * 34 6-12 4-9 4-4 o VIRGINIA TECH 2-6 40 4-11 2-2 0 0 at Virginia * 40 5-14 5-11 4-4 6 0 BOSTON COLLEGE * 1.-6 1-1 25 3-4 0 at Virginia Tech * 3-6 24 0-1 0-0 0 o at Notre Dame * 40 4-14 3-10 4-4 9 0 PITTSBURGH * 2-8 33 1-7 2-3 0

0-0

6-8

0-0

11-12

3-3

2-2

3-5

2-2

1-2

3-3

0

CAREER S	TATIS	TICS
, Texas Tech	88-98	.898
	115-128	5
Detroit Mercy	154-171	.901
D III, SYRACUSE	83-92	.902
UConn	124-137	.905
r , Albany	87-96	.906





#0 BRYCEN GOODINE

Guard • 6-3 • 183 • Freshman • New Bedford, Mass. St. Andrew's School (R.I.)

- Goodine made his collegiate debut in the season opener against Virginia.
- He recorded season highs in points (6), field goals made (3) and attempted (7), blocks (1), steals (3) and minutes played (20) against Bucknell.
- Goodine suffered a broken nose in practice, which has limited his playing time.
- He returned to the lineup against Boston College and scored five points.
 - Goodine recorded two offensive rebounds at Notre Dame.
 - He scored the game-winning basket off an offensive rebound with less the two seconds remaining against Wake Forest.
 - Goodine dished out a season-high four assists at Pittsburgh.

SEASON HIGHS

Points: 6 vs. Bucknell, 2019-20

- FG Made: 3 vs.Bucknell, 2019-20
- FG Attempted: 7 vs. Bucknell, 2019-20
- 3-Point FGM: 1 at Notre Dame, Louisville, Pittsburgh, 2019-20
- **3-Point FGA**: 3 vs. Oklahoma St., Niagara, at Louisville, Pittsburgh, 2019-20
- FT Made: 3 at Georgia Tech, Boston College, 2019-20
- FT Attempted: 4 at Georgia Tech, 2019-20

Rebounds: 3 vs. NC State, 2019-20

- Off. Rebounds: 2 at Notre Dame, vs. NC State, 2019-20 Def. Rebounds: 2 vs. Colgate, Seattle, Bucknell,
- Oklahoma St., Niagara, at Louisville, 2019-20
- Assists: 4 at Pittsburgh, 2019-20
- Steals: 3 vs. Bucknell, 2019-20
- Blocks: 1 vs. Bucknell, at Pittsburgh, 2019-20 Minutes: 20 vs. Bucknell, 2019-20

2019-20 GAME-BY-GAME


<u>Opponent</u>	MP	FG	3PT	FT	REB	F	Α	Т	В	S	TF
VIRGINIA	8	0-2	0-2	0-0	0	0	0	0	0	0	C
COLGATE	16	1-1	0-0	0-0	2	0	2	0	0	0	2
SEATTLE	14	0-2	0-0	0-0	2	2	3	3	0	1	C
CORNELL	7	1-1	0-0	1-2	0	0	1	1	0	0	
BUCKNELL	20	3-7	0-2	0-0	2	3	1	3	1	3	6
vs Oklahoma State	11	1-4	0-3	1-2	2	0	0	1	0	1	
vs Penn State	9	0-2	0-1	0-0	0	2	0	2	0	1	(
IOWA	14	0-2	0-2	0-0	0	1	1	2	0	0	(
at Georgia Tech	4	0-0	0-0	3-4	0	0	0	0	0	1	
at Georgetown	DNP										
OAKLAND	DNP										
NORTH FLORIDA	DNP										
NIAGARA	11	0-4	0-3	2-2	2	0	0	1	0	1	
NOTRE DAME	DNP		5								
VIRGINIA TECH	DNP										
at Virginia	DNP										
BOSTON COLLEGE	5	2-2	0-0	1-1	1	1	0	1	0	0	
at Virginia Tech	DNP										
at Notre Dame	4	1-1	1-1	0-0	2	0	0	0	0	0	
PITTSBURGH	6	0-1	0-1	0-0	1	0	1	0	0	1	(
at Clemson	DNP										
DUKE	DNP										
WAKE FOREST	6	1-2	0-1	0-0	2	1	0	0	0	0	
NC STATE	4	0-1	0-0	0-0	3	1	0	0	0	0	(
at Florida State	7	0-1	0-0	0-0	0	3	0	0	0	0	(
at Louisville	10	1-3	1-3	0-0	2	1	1	2	0	0	
GEORGIA TECH	5	0-1	0-0	0-0	0	1	0	0	0	0	(
at Pittsburgh	19	2-6	1-3	0-0	1	0	4	0	1	0	
NORTH CAROLINA	7	0-2	0-1	0-0	0	0	1	0	0	0	(
at Boston College	11	1-3	0-0	3-3	2	0	1	1	0	1	

GOODINE'S CAREER STATISTICS

			TOTAL			3-PTS					F	EBC	UND	s								
Year	G GS	FG	FGA	Pct	зFG	3FGA	Pct	FT	FTA	Pct	0	D	Tot	Avq	PF	FO	Α	TO	Blk	Stl	Pts	Ava
2019-20	21 0	14	48	.292	3	23	.130	11	14	.786	6	18	24	1.1	16	0	16	17	2	10	42	2.0









#1 QUINCY GUERRIER

Forward • 6-7 • 220 • Freshman • Montreal, Quebec Thetford Academy (Quebec)

- Guerrier made his collegiate debut in the season opener against Virginia.
- He ranks third on the team in rebounding (5.2 rpg.) and total rebounds (153).
- He hit a season-high eight free throws on his way to 14 points against Seattle.
- He recorded is first career double-double with 13 points and 10 rebounds against Penn State.
- Guerrier recorded a season-high three assists against Oakland.
- He blocked a season-high three shots against Notre Dame.
- Guerrier grabbed nine rebounds and recorded a season-high two steals at Virginia Tech.
- He posted his second career double-double with a career-high 16 points and 10 rebounds vs. NC State.
 - Guerrier's third double-double came at Louisville as he posted 14 points and career-high 12 rebounds.

SEASON HIGHS

2019-20

Points: 16 vs. NC State, 2019-20 FG Made: 6 vs. NC State, 2019-20 FG Attempted: 12 vs. NC State, 2019-20 3-Point FGM: 1 vs. Cornell, Penn St., Notre Dame,

3-Point FGA: 3 vs. Virginia, 2019-20 FT Made: 8 vs. Seattle, 2019-20 FT Attempted: 14 vs. Seattle, 2019-20

2019-20 GAME-BY-GAME

Opponent	MP	FG	3PT	FT	REB	F	Α	Т	В	S	TP
VIRGINIA	13	0-4	0-3	0-0	0	1	0	0	0	1	0
COLGATE	13	2-5	0-1	1-1	2	2	1	2	2	0	5
SEATTLE	17	3-5	0-2	8-14	7	0	0	1	1	0	14
CORNELL	16	3-5	1-1	3-4	5	3	0	2	0	0	10
BUCKNELL	24	4-8	0-2	0-1	8	2	1	3	2	1	8
vs Oklahoma State	20	0-2	0-1	4-5	6	3	0	2	1	1	4
vs Penn State	31	5-9	1-2	2-4	10	3	0	3	0	1	13
IOWA	22	2-5	0-2	0-0	7	4	0	1	0	1	4
at Georgia Tech	12	0-3	0-1	0-0	2	5	1	3	0	0	0
at Georgetown	5	0-2	0-1	0-0	1	2	0	2	0	0	0
OAKLAND	12	1-2	0-1	0-0	2	4	3	0	0	0	2
NORTH FLORIDA	15	3-5	0-0	4-8	7	1	0	1	1	0	10
NIAGARA	15	0-3	0-0	0-1	3	1	0	2	1	0	0
NOTRE DAME	17	3-3	1-1	3-4	5	4	1	1	3	0	10
VIRGINIA TECH	25	5-7	0-0	2-3	9	4	0	1	0	0	12
<u>at Virginia</u>	19	0-0	0-0	1-2	2	4	0	1	0	0	1
BOSTON COLLEGE	21	2-5	0-1	0-0	5	0	0	1	1	0	4
at Virginia Tech	24	2-3	0-1	1-1	9	4	2	0	0	2	5
at Notre Dame	17	3-5	0-1	3-3	5	0	0	1	1	2	9
PITTSBURGH	28	4-7	0-1	2-4	8	4	0	2	0	1	10
at Clemson	27	2-5	0-2	2-2	5	1	0	2	0	1	6
DUKE	20	2-5	0-0	3-3	7	5	1	2	1	0	7
WAKE FOREST	15	3-4	0-0	7-8	3	5	0	1	2	0	13
NC STATE	37	6-12	0-0	4-7	10	1	1	1	1	2	16
at Florida State	22	4-5	0-0	5-6	2	3	1	1	2	1	13
at Louisville	33	5-8	0-0	4-7	12	2	2	2	0	1	14
GEORGIA TECH	16	1-3	0-0	1-2	1	4	0	0	2	0	3
at Pittsburgh	25	2-3	0-0	0-3	7	3	2	3	0	0	4
NORTH CAROLINA	24	3-5	0-0	0-0	3	1	2	0	0	0	6
at Boston College	16	1-3	0-0	0-2	2	3	0	1	1	1	2
at Miami											

Rebounds: 12 at Louisville, 2019-20 Off. Rebounds: 4 vs. North Florida, Duke, at Louisville, 2019-20

Def. Rebounds: 8 vs. Penn St., at Louisville, 2019-20 Assists: 3 vs. Oakland, 2019-20

Steals: 2 at Virgina Tech, Notre Dame, vs. NC State, 2019-20

Blocks: 3 vs. Notre Dame, 2019-20 Minutes: 37 vs. NC State., 2019-20

			TOTAL			3-PTS						REBC	DUND									
Year	G GS	FG	FGA	Pct	зFG	зFGA	Pct	FT	FTA	Pct	0	D	Tot	Avq	PF	FO	Α	TO	Blk	Stl	Pts	Avg
2019-20	30 0	71	141	.504	- 3	23	.130	60	96	.625	50	105	155	5.2	79	3	18	42	23	14	205	6.8

8



CUSE.COM



#33 ELIJAH HUGHES

Forward • 6-6 • 215 • RS-Junior • Beacon, N.Y. Beacon/Kennedy/South Kent Prep/E. Carolina

- Hughes leads the ACC and the Orange in scoring (19.1 ppg.).
- He also leads the team in assists average (3.6).
- Hughes has recorded 20 or more points in 14 of his last 27 games. He is averaging 21.1 points during that stretch.
- He was 10-for-15 from the field and 7-for-7 from the free throw line on his way to a career-high 33 points at Georgia Tech.
- Hughes dished out a career-high nine assists at Georgetown and against Niagara.
- Left the NC State game after 2:33 with a lower body injury.
- He returned to the lineup at Florida State and scored 25 points.

SEASON HIGHS

Points: 33 at Georgia Tech, 2019-20 FG Made: 11 at Boston College, 2019-20 FG Attempted: 20 at Virginia, Florida State, Boston College, 2019-20

3-Point FGM: 6 at Georgia Tech, 2019-20
3-Point FGA: 11 at Georgia Tech, vs. Oakland, 2019-20
FT Made: 11 vs. Penn St., Wake Forest, 2019-20
FT Attempted: 13 vs. Penn St., Wake Forest, 2019-20
Rebounds: 9 vs. Niagara, at Virginia, Pittsburgh, 2019-20

Off. Rebounds: 2 vs. Notre Dame, 2019-20 Def. Rebounds: 9 at Pittsburgh, 2019-20 Assists: 9 at Georgetown, vs. Niagara, 2019-20 Steals: 5 at Clemson, 2019-20 Blocks: 4 vs. Wake Forest, 2019-20 Minutes: 45 at Virginia, 2019-20

CAREER HIGHS

Points: 33 at Georgia Tech, 2019-20 FG Made: 10 at Georgia Tech, 2019-20

- FG Attempted: 20 at Virginia, 2019-20 3-Point FGM: 6 at Notre Dame, vs. Miami, Baylor
- (NCAAT), 2018-19; at Georgia Tech, 2019-20 3-Point FGA: 13 at Notre Dame, 2018-19
- **FT Made**: 11 vs. Penn St., Wake Forest, 2019-20
- FT Attempted: 13 vs. Penn St., Wake Forest, 2019-20
- Rebounds: 10 at Notre Dame, 2018-19

Off. Rebounds: 2 vs. Notre Dame, 2019-20; vs.

- Morehead State, Northeastern, at Boston College, vs. Duke (ACCT), 2018-19; Houston, at Connecticut, vs. SMU, 2016-17;
- Def. Rebounds: 9 at Pittsburgh, 2019-20; at Notre Dame, 2018-19

Assists: 9 at Georgetown, vs. Niagara, 2019-20

Steals: 5 at Clemson, 2019-20; vs. Oregon, 2018-19

Blocks: 4 vs. Wake Forest, 2019-20

Minutes: 45 at Virginia, 2019-20; at Duke, 2018-19

2019-20 GAME-BY-GAME

Opponent	MP	FG	3PT	FT	REB	F	Α	Т	В	S	TP
VIRGINIA *	40	4-14	3-10	3-5	5	2	1	1	1	1	14
COLGATE *	36	5-11	3-6	1-2	3	1	8	3	1	2	14
<u>SEATTLE *</u>	40	6-13	2-8	1-1	6	3	4	3	2	1	15
CORNELL *	38	7-14	3-6	5-7	3	2	7	0	Ō	0	22
BUCKNELL *	26	7-12	5-10	2-2	6	1	5	3	2	1	21
vs Oklahoma State *	33	8-15	5-10	7-8	4	4	1	2	1	0	28
vs Penn State *	40	3-11	2-7	11-13	4	3	4	1	2	2	19
IOWA *	40	3-13	3-5	1-2	7	0	2	4	2	1	10
at Georgia Tech *	34	10-15	6-11	7-7	5	1	4	3	1	1	33
at Georgetown *	40	8-18	3-9	2-5	6	1	9	2	0	1	21
OAKLAND *	40	9-19	5-11	0-0	2	3	3	0	0	0	23
NORTH FLORIDA *	40	6-13	1-5	5-7	3	1	4	1	1	1	18
NIAGARA *	38	6-11	1-4	6-7	9	0	9	5	1	0	19
NOTRE DAME *	40	7-17	3-9	2-2	5	2	5	2	0	2	19
VIRGINIA TECH	40	6-16	2-5	4-6	4	3	2	2	0	1	18
at Virginia *	45	7-20	4-9	0-0	9	ō	2	6	0	2	18
BOSTON COLLEGE *	31	7-14	1-5	4-4	4	1	5	1	0	1	19
at Virginia Tech *	40	6-18	1-7	4-5	7	1	2	1	0	1	17
at Notre Dame *	40	9-19	4-9	4-4	7	1	3	1	1	2	26
PITTSBURGH *	40	4-13	0-4	2-4	6	3	4	4	3	0	10
at Clemson *	40	6-14	2-8	8-9	4	1	2	3	0	5	22
DUKE *	40	6-19	1-9	8-8	2	2	1	2	2	2	21
WAKE FOREST *	40	4-11	1-4	11-13	8	0	3	4	4	1	20
NC STATE *	3	0-0	0-0	0-0	0	0	0	1	0	0	0
at Florida State *	39	10-20	2-8	3-6	4	3	2	3	0	2	25
at Louisville *	37	3-13	1-6	3-3	4	2	2	2	1	1	10
GEORGIA TECH *	40	5-12	2-6	8-10	7	3	7	4	0	0	20
at Pittsburgh *	39	8-15	2-8	7-8	9	2	3	1	0	2	25
NORTH CAROLINA *	39	5-16	2-7	7-7	3	4	2	3	0	1	19
at Boston College *	39	11-20	3-9	3-4	4	3	1	2	0	1	28
at Miami											

HUGHES'S CAREER STATISTICS

				TOTAL			3-PTS					R	ЕВО	UND	5								
Year	G	GS	FG	FGA	Pct	зFG	зFGA	Pct	FT	FTA	Pct	0	D	Tot	Ava	PF	FO	Α	TO	Blk	Stl	Pts	Ava
<u>2016-17</u>	25	7	58	166	.349	24	88	.273	54	79	.684	11	47	58	2.3	46	1	32	24	11	14	194	7.8
<u>2017-18</u>	-		-					-	sa	t out as	transfer			-	-							-	
2018-19	34	34	155	369	.420	87	236	.369	69	93	.742	23	124	147	4.3	72	3	50	63	27	42	466	13.7
2019-20	30	30	186	436	.427	73	215	.340	129	159	.811	13	137	150	5.0	53	0	107	70	25	35	574	19.1
Totals	89	71	399	971	.411	184	539	.341	252	331	.761	47	308	355	4.0	171	4	189	157	63	91	1,234	13.9





(🖯



#33 ELIJAH HUGHES

Forward • 6-6 • 215 • RS-Junior • Beacon, N.Y. Beacon/Kennedy/South Kent Prep/E. Carolina

SYRACUSE SCORING LEADERS

The Syracuse program has 63 players who have scored 1,000-or-more career points. Elijah Hughes is the latest, reaching the century mark in his Orange career against North Carolina on Feb. 29.

cui	eer agamser toren ea	nonna	0111 CD. 29.	
No	'	Points	Avg.	Years
1.	Lawrence Moten	2,334	19.3	1991-95
2.	Derrick Coleman	2,143	15.0	1986-90
3.	John Wallace	2,119	16.7	1992-96
4.	Gerry McNamara	2,099	15.6	2002-06
5.	Hakim Warrick	2,073	15.4	2001-05
6.	Sherman Douglas	2,060	14.9	1985-89
7. 8.	Stephen Thompson		13.6	1986-90
	Preston Shumpert Dave Bing	1,907 1,883	14.2	1998-02 1963-66
9. 10.	Rafael Addison	1,876	24.8	1903-00
10.	Erich Santifer	1,845	14.9 14.9	1902-00
11.	Billy Owens	1,840	14.9	19/9-03
13.	Rony Seikaly	1,716	12.6	1984-88
14.	Eric Devendorf	1,680	14.5	2005-09
15.	C.J. Fair	1,660	11.6	2005 05
16.	Tyus Battle	1,647	16.0	2016-19
17.	Dave Johnson	1,614	12.2	1988-92
18.	Brandon Triche	1,564	10.6	2009-13
19.	Roosevelt Bouie	1,560	13.2	1976-80
-j.	Todd Burgan	1,560	12.5	1994-98
21.	Adrian Autry	1,538	12.7	1990-94
22.	Dennis DuVal	1,504	18.6	1971-74
23.	Jason Hart	1,503	11.4	1996-00
24.	Rudy Hackett	1,496	17.2	1972-75
'	Dale Shackleford	1,496	12.8	1975-79
26.	D. Washington	1,490	15.7	1983-86
27.	Louis Orr	1,487	12.8	1976-80
28.	Kris Joseph	1,476	10.5	2008-12
29.	Bill Smith	1,451	20.7	1968-71
30.	Trevor Cooney	1,437	10.2	2012-16
31.	Otis Hill	1,416	10.9	1993-97
32.	Greg Kohls	1,360	19.2	1969-72
33.	Mike Lee	1,351	16.3	1970-73
34.	Billy Gabor	1,344	14.6	1942-48
	Demetris Nichols	1,344	10.9	2003-07
36.	Etan Thomas	1,340	11.0	1996-00
37.	Vinnie Cohen	1,337	19.7	1953-56
38.	Tony Bruin	1,294	11.6	1979-83
39.	Scoop Jardine	1,265	9.0	2007-12
40.	Paul Harris	1,253	11.7	2006-09
41.	George Hicker	1,245	16.0	1965-68
	Rick Jackson	1,245	8.7	2007-11
43.	Arinze Onuaku	1,232	9.2	2005-10
44.	Damone Brown	1,230	10.9	1997-01
45.	Wendell Alexis	1,212	9.7	1982-86
46.	Jonny Flynn	1,211	16.6	2007-09
47.	Jack Kiley	1,193	15.1	1948-51
48	Ryan Blackwell	1,175	11.8	1997-00
49.	Jim Lee	1,165	13.4	1972-75
50.	Marty Byrnes	1,159	11.0	1974-78
	Marty Headd	1,159	10.9	1977-81
52.	Michael Gbinije DeShaun Williams	1,144	11.3	2013-16
53.		1,136	11.7 8.8	1999-02
54.	Andy Rautins James Williams	1,121	11.0	2005-10
55.	Ed Stickel	1,119		1973-77
56. 57	Jon Cincebox	1,096 1,087	11.0 15.8	1945-49 1956-59
57. 58.	Kueth Duany	1,084	8.5	1950-59
50. 59.	Pete Chudy	1,004	16.1	1958-61
59. 60.		1,079	13.5	1955-68
61.		1,046	-3·5 7·4	2011-15
	Elijah Hughes	1,040	16.3	2011 1 ₃ 2019-
	Leo Rautins	1,031	12.1	1980-83
		,-54		J 0J

JULIUS ERVING AWARD

JULIUS ERVING SMALL FORWARD OF THE YEAR CANDIDATES

The Naismith Memorial Basketball Hall of Fame
announced the top 10 candidates for the 2020Julius Erving Small Forward of the Year Award.The award will be presented on April 10, 2020.Derrick Alston Jr., Boise St.Devin Vassell, Florida St.Corey Kispert, Gonzaga
Jordan Nworam LouisvillePrecious Achiuwa, MemphisAnthony Lamb, Vermont
Saddig Bey, VillanovaNaji Marshall, Xavier







4 BOURAMA SIDIBE

Center • 6-10 • 210 • Junior • Bamako, Mali St. Benedict's Prep (N.J.)

- Sidibe leads the team in rebounding (7.3 rpg.) and is second in steals per game (1.2 spg.).
- He is averaging 11.8 rebounds in his last four games.

2019-20 GAME-BY-GAME

Opponent

VIRGINIA *

MP

FG

зРТ

- He recorded his third career double-double with 12 points and 14 rebounds against Colgate.
- Sidibe recorded his fourth career double-double with 10 points and 13 rebounds against Niagara. He pulled down 10 rebounds against Georgia Tech.
- Sidibe posted his fifth career double-double with 13 points and 10 rebounds at Pitt. He also tied his career high with five steals
- He posted his second straight double-double with 17 points and 15 rebounds against North Carolina. He also blocked a career-high six shots against the Tar Heels.

FT

0-0

REB

SEASON HIGHS

Points: 17 vs. North Carolina, 2019-20 FG Made: 6 vs. Colgate, at Notre Dame, 2019-20 FG Attempted: 6 vs. Colgate, Niagara, at Notre Dame, Pittsburgh, vs. North Carolina, at Boston College, 2019-20

- 3-Point FGM:
- 3-Point FGA:
- FT Made: 7 vs. North Carolina, 2019-20
- FT Attempted: 8 vs. North Carolina, 2019-20
- Rebounds: 15 vs. North Carolina, 2019-20 Off. Rebounds: 6 vs. Notre Dame, at Boston College,
- 2019-20
- Def. Rebounds: 12 vs. Colgate, 2019-20
- Assists: 1 vs. Seattle, Cornell, Niagara, Notre Dame, 2019-20
- Steals: 5 at Georgia Tech, Pittsburgh, 2019-20 Blocks: 6 vs. North Carolina, 2019-20
- Minutes: 36 vs. North Carolina, 2019-20

CAREER HIGHS

- Points: 18, at Pittsburgh, 2017-18 FG Made: 6, vs. Colgate, Niagara, at Notre Dame, 2019-20; at Pittsburgh, 2017-18
- FG Attempted: 8, at Pittsburgh, 2017-18
- 3-Point FGM: 0
- 3-Point FGA: 0
- FT Made: 7 vs. North Carolina, 2019-20
- FT Attempted: 9 vs. Colgate, 2018-19
- Rebounds: 16 at Pittsburgh, 2017-18
- Off. Rebounds: 6 vs. Notre Dame, at Boston College, 2019-20
- Def. Rebounds: 13 at Pittsburgh, 2017-18
- Assists: 1, vs. Seattle, Cornell, Niagara, Notre Dame, 2019-20; vs. Eastern Washington, Connecticut, Colgate, Cornell, St. Bonaventure, 2018-19; Texas
- Southern, Toledo, Wake Forest, at Duke, 2017-18 Steals: 5 at Georgia Tech, Pittsburgh, 2019-20
- Blocks: 6 vs. North Carolina, 2019-20
- Minutes: 36 vs. North Carolina

SIDIBE'S CAREER STATISTICS

				TOTAL			3-PTS					RE	BOU	NDS								
Year	G	GS	FG	FGA	Pct	зFG	зFGA	Pct	FT	FTA	Pct	0	D	Tot Ava	PF	FO	Α	TO	Blk	Stl	Pts	Avg
2017-18	30	0	31	52	.596	0	0	.000	19	40	.475	37	59	96 3.2	71	3	4	27	20	10	81	2.7
2018-19	29	0	19	41	.463	0	0	.000	17	43	.395	29	48	77 2.7	68	1	5	9	14	15	55	1.9
2019-20	30	30	76	109	.697	0	0	.000	27	50	.540	78 :	141 2	219 7.3	122	8	4	26	40	37	179	6.0
Totals	80	20	126	202	624	0	0	000	62	122	1.71	166 2	×8 3	02 / /	261	12	12	62	7/.	62	215	2 5


COLGATE *	27	6-6	0-0	0-2	14	3	0	2	1	0	12
<u>SEATTLE *</u>	20	2-2	0-0	3-4	6	3	1	2	1	0	7
CORNELL *	30	3-3	0-0	0-0	4	4	1	0	Ō	0	6
BUCKNELL *	19	3-5	0-0	3-4	9	2	0	0	2	1	9
vs Oklahoma State *	21	3-7	0-0	0-0	9	4	0	2	Ō	1	6
vs Penn State *	17	1-3	0-0	0-0	1	5	0	0	0	1	2
IOWA *	26	3-4	0-0	2-5	8	3	0	2	0	0	8
at Georgia Tech *	28	2-4	0-0	1-3	8	4	0	2	1	5	5
at Georgetown *	28	1-2	0-0	0-0	5	4	0	1	3	1	2
OAKLAND *	23	1-3	0-0	1-2	13	4	0	1	1	4	3
NORTH FLORIDA *	22	2-4	0-0	0-0	8	4	0	0	2	0	4
NIAGARA *	32	5-6	0-0	0-0	13	5	1	3	5	3	10
NOTRE DAME *	23	1-3	0-0	0-1	6	4	1	2	1	0	2
VIRGINIA TECH	22	2-2	0-0	1-2	9	4	0	1	0	2	5
<u>at Virginia</u>	26	2-6	0-0	0-0	7	5	0	1	0	1	4
BOSTON COLLEGE *	17	1-1	0-0	0-0	6	3	0	1	1	1	2
at Virginia Tech *	16	2-2	0-0	0-0	5	4	0	0	1	0	4
at Notre Dame *	31	6-6	0-0	0-0	5	4	0	0	1	1	12
PITTSBURGH *	20	2-2	0-0	0-0	8	4	0	0	2	1	4
at Clemson *	21	1-1	0-0	0-0	4	5	0	0	2	1	2
DUKE *	22	3-5	0-0	2-6	7	5	0	1	1	0	8
WAKE FOREST *	15	1-1	0-0	0-0	2	5	0	0	2	0	2
NC STATE *	25	1-2	0-0	0-0	3	5	0	1	0	2	2
at Florida State *	27	3-3	0-0	3-3	5	4	0	0	1	0	9
at Louisville *	11	1-1	0-0	0-0	5	5	0	1	Ō	0	2
GEORGIA TECH *	25	3-5	0-0	0-3	10	5	0	2	1	3	6
at Pittsburgh *	27	5-6	0-0	3-6	10	4	0	0	4	5	13
NORTH CAROLINA *	36	5-6	0-0	7-8	15	4	0	0	6	1	17
at Boston College *	27	4-6	0-0	1-1	12	3	0	0	1	2	9
at Miami											







ΤР



#10 HOWARD WASHINGTON

Guard • 6-3 • Junior • Buffalo, N.Y. Canisius/Montverde Academy (Fla.)/Athlete Institute Prep

- Washington returned to the lineup against Colgate after medically redshirting in 2018-19 after suffering a stroke last fall.
- He dished out a career-high three assists against Bucknell.
- Washington was 2-for-3 from the field on his way to a season-high five points against Iowa.
- He dished out a career-best eight assists at Georgia Tech.
- Washington recorded a career-high three steals against Boston College.
- He tied his career highs in free throws made (4) and attempted (4) at Boston College. .

SEASON HIGHS

Points: 5 vs. lowa, 2019-20 FG Made: 2 vs. lowa, 2019-20 FG Attempted: 4 vs. Bucknell, at Virginia Tech, 2019-20 3-Point FGM: 1 vs. Bucknell, Iowa, 2019-20 3-Point FGA: 2 vs. lowa, 2019-20 FT Made: 4 at Boston College, 2019-20 FT Attempted: 4 at Boston College, 2019-20 Rebounds: 2 vs. Colgate, at Georgia Tech, at Georgetown, Boston College, 2019-20

- Off. Rebounds: 1 vs, Bucknell, at Boston College, 2019-20
- Def. Rebounds: 2 vs. Colgate, at Georgia Tech, at Georgetown, 2019-20

Assists: 8 at Georgia Tech, 2019-20

Steals: 3 vs. Boston College, 2019-20 Blocks:

Minutes: 17 at Georgia Tech, 2019-2

CAREER HIGHS

Points: 9 at Florida State, 2017-18

FG Made: 3 at Florida State, 2017-18

- FG Attempted: 4 vs. Bucknell, at Virginia Tech, 2019-20; at Florida State, 2017-18
- 3-Point FGM: 1, Colgate; at Florida State, 2017-18; vs. Bucknell, 2019-20
- 3-Point FGA: 2 vs. Iowa, at Virginia Tech, 2019-20; vs. Kansas, 2017-18
- FT Made: 4 at Pittsburgh, 2017-18; at Boston College, 2019-20
- FT Attempted: 4 at Florida State, at Pittsburgh, 2017-18; at Boston College, 2019-20
- Rebounds: 3 vs. Oakland, at Florida State, at
- Pittsburgh, 2017-18, Eastern Washington, 2018-19 Off. Rebounds: 1 vs. Bucknell, 2019-20
- Def. Rebounds: 3 vs. Oakland, at Pittsburgh, at Florida
- State, 2017-18; Eastern Washington, 2018-19
- Assists: 8 at Georgia Tech, 2019-20
- Steals: 3 vs. Boston College, 2019-20

Blocks: 1, Eastern Michigan, at Virginia, 2017-18

Minutes: 24 at Florida State, 2017-18

WASHINGTON'S CAREER STATISTICS

				TOTAL			3-PTS					R	EBO	UND	S								
Year	G	GS	FG	FGA	Pct	3FG	3FGA	Pct	FT	FTA	Pct	0	D	Tot	Avg	PF	FO	Α	то	Blk	Stl	Pts	Avg
2017-18	18	0	5	17	.294	2	12	.167	7	10	.700	0	15	15	0.8	5	0	10	7	1	6	19	1.1
2018-19	3	0	0	1	.000	0	1	.000	0	0	.000	0	4	4	1.3	0	0	1	0	0	0	0	0.0
2019-20	18	0	7	25	.280	2	13	.154	7	7	1.000	2	14	16	0.9	З	0	24	11	0	8	23	1.3
Totals	20	0	12	<i>(</i> ,2	270	6	26	15/	1.6	17	82/	2	22	25	0 0	8	0	25	18	1	14		11

2019-20 GAME-BY-GAME

Opponent	MP	FG	зPT	FT	REB	F	А	т	В	s	TP
VIRGINIA	DNP		-								
COLGATE	8	1-2	0-1	1-1	2	1	2	1	0	0	3
SEATTLE	DNP										
CORNELL	DNP										
BUCKNELL	12	1-4	1-1	0-0	1	0	3	1	0	0	3
<u>vs Oklahoma State</u>	4	0-1	0-1	0-0	1	0	0	0	0	0	0
vs Penn State	DNP										
IOWA	6	2-3	1-2	0-0	0	1	1	1	0	1	5
at Georgia Tech	17	0-2	0-2	2-2	2	1	8	1	0	1	2
at Georgetown	10	1-2	0-0	0-0	2	0	Ō	1	0	0	2
OAKLAND	4	0-0	0-0	0-0	0	0	1	2	0	0	0
NORTH FLORIDA	DNP										
NIAGARA	DNP										
NOTRE DAME	6	0-0	0-0	0-0	1	0	2	1	0	0	0
VIRGINIA TECH	DNP										
<u>at Virginia</u>	8	0-0	0-0	0-0	1	0	1	0	0	0	0
BOSTON COLLEGE	13	1-3	0-1	0-0	1	1	3	2	0	3	2
<u>at Virginia Tech</u>	15	1-4	0-2	0-0	1	0	1	0	0	1	2
<u>at Notre Dame</u>	DNP										
<u>PITTSBURGH</u>	DNP										
at Clemson	6	0-1	0-1	0-0	1	0	0	0	0	1	0
DUKE	5	0-0	0-0	0-0	Ō	1	Ō	0	0	1	0
WAKE FOREST	2	0-1	0-1	0-0	0	0	0	0	0	0	0
NC STATE	DNP										
at Florida State	DNP										
at Louisville	9	0-1	0-1	0-0	1	0	1	0	0	0	0
GEORGIA TECH	2	0-1	0-0	0-0	0	0	0	0	0	0	0
at Pittsburgh	2	0-0	0-0	0-0	0	0	1	0	0	0	0
NORTH CAROLINA	DNP										
at Boston College	11	0-0	0-0	4-4	2	0	0	1	0	0	4
at Miami											





2019-20 Record	Break	co v	vn	
Record	Overall	ACC	ACCT	NCAA
SU overall	17-13	10-9		NOCEMPINE
SU at home	11-7	4-6		
SU on the road	6-4	4-0 6-3		
SU at neutral sites	0-2	05		
SU in overtime	0-2			
After a loss	7-6	F -1		
SU scores first	,	5-4		
	10-5	7-4		
Opponent scores first	7-8	3-5	0.000	0000.0
Halftime	Overall	ACC	ACCT	NCAA
SU led at the half	16-3	9-3		
SU trailed at the half	1-10	1-6		
Tied at the half				
Rebounding	Overall	ACC	ACCT	NCAA
SU outrebounded Opp.	13-2	8-2		
SU was outrebounded	4-11	2-7		
Rebounds were equal	4	2 /		
SU 36-or-more rebounds	12 (7 2		
SU 35-or-less rebounds	13-4	7-3		
55	4-9	3-6		
SU 21-or-more def rebounds	16-7	10-4		
SU 20-or-less def. rebounds	1-6	0-5		
SU 11-or-more off. rebounds	8-5	3-3		
SU 10-or-less off. rebounds	9-8	7-6		0000 0
Field Goal Percentage	Overall	ACC	ACCT	NCAA
SU shot 50-60% FG	5-0	2-0		
SU shot 40-50% FG	10-6	6-5		
SU shot 30-40% FG	2-6	2-3		
SU shot 20-30% FG	0-1	0-1		
Opp. shot 50-60% FG	1-2	1-2		
Opp. shot 40-50% FG	6-9	4-6		
Opp. shot 30-40% FG	9-1	5-0		
Opp. shot 20-30% FG	2-0	1-0		
SU outshot Opp. FG%	15-4	9-3		
Opp. outshot SU FG%		9-3 1-6		
	2-9			
3-Point FG	Overall	ACC	ACCT	NCAA
SU 10-or-more 3-pointers	6-2	2-1		
SU 9-or-less 3-pointers	11-11	8-8		
SU made more 3-pointers	10-2	5-1		
OPP made more 3-pointers	6-9	4-6		
3-pointers made were equal	1-2	1-2		
Free Throw Percentage	Overall	ACC	ACCT	NCAA
	Could	100		dochdd
SLL outchot Opp ET06	0.7	06		
SU outshot Opp. FT%	9-7	8-6		
Opp. outshot SU FT%	9-7 5-6	8-6 2-3		
Opp. outshot SU FT% FT% was equal	5-6 3-0	2-3		
Opp. outshot SU FT% FT% was equal SU shot more FT	5-6 3-0 14-8	2-3 10-5		
Opp. outshot SU FT% FT% was equal SU shot more FT Opp. shot more FT	5-6 3-0	2-3		
Opp. outshot SU FT% FT% was equal SU shot more FT Opp. shot more FT Free throws shot were equal	5-6 3-0 14-8 3-5	2-3 10-5		
Opp. outshot SU FT% FT% was equal SU shot more FT Opp. shot more FT Free throws shot were equal	5-6 3-0 14-8	2-3 10-5	ACCT	NCAA
Opp. outshot SU FT% FT% was equal SU shot more FT Opp. shot more FT Free throws shot were equal Scoring	5-6 3-0 14-8 3-5	2-3 10-5 0-4	ACCT	NCAA
Opp. outshot SU FT% FT% was equal SU shot more FT Opp. shot more FT Free throws shot were equal Scoring SU scored 90-99 pts.	5-6 3-0 14-8 3-5 Overall 2-0	2-3 10-5 0-4 ACC 1-0	ACCT	NCAA
Opp. outshot SU FT% FT% was equal SU shot more FT Opp. shot more FT Free throws shot were equal Scoring SU scored 90-99 pts. SU scored 80-89 pts.	5-6 3-0 14-8 3-5 Overall 2-0 4-2	2-3 10-5 0-4 ACC 1-0 2-2	ACCT	NCAA
Opp. outshot SU FT% FT% was equal SU shot more FT Opp. shot more FT Free throws shot were equal Scoring SU scored 90-99 pts. SU scored 80-89 pts. SU scored 70-79 pts.	5-6 3-0 14-8 3-5 Overall 2-0 4-2 9-6	2-3 10-5 0-4 ACCC 1-0 2-2 5-4	ACCT	NCAA
Opp. outshot SU FT% FT% was equal SU shot more FT Opp. shot more FT Free throws shot were equal Scoring SU scored 90-99 pts. SU scored 80-89 pts. SU scored 70-79 pts. SU scored 60-69 pts.	5-6 3-0 14-8 3-5 Overall 2-0 4-2 9-6 2-3	2-3 10-5 0-4 ACCC 1-0 2-2	ACCT	NCAA
Opp. outshot SU FT% FT% was equal SU shot more FT Opp. shot more FT Free throws shot were equal Scoring SU scored 90-99 pts. SU scored 80-89 pts. SU scored 70-79 pts. SU scored 60-69 pts. SU scored 50-59 pts.	5-6 3-0 14-8 3-5 Overall 2-0 4-2 9-6	2-3 10-5 0-4 ACCC 1-0 2-2 5-4	ACCT	NCAA
Opp. outshot SU FT% FT% was equal SU shot more FT Opp. shot more FT Free throws shot were equal Scoring SU scored 90-99 pts. SU scored 80-89 pts. SU scored 70-79 pts. SU scored 60-69 pts. SU scored 50-59 pts. SU scored 40-49 pts.	5-6 3-0 14-8 3-5 Overall 2-0 4-2 9-6 2-3 0-1	2-3 10-5 0-4 ACC 1-0 2-2 5-4 2-2	ACCT	NCAA
Opp. outshot SU FT% FT% was equal SU shot more FT Opp. shot more FT Free throws shot were equal Scoring SU scored 90-99 pts. SU scored 80-89 pts. SU scored 80-89 pts. SU scored 70-79 pts. SU scored 60-69 pts. SU scored 50-59 pts. SU scored 40-49 pts. SU scored 30-49 pts.	5-6 3-0 14-8 3-5 Overall 2-0 4-2 9-6 2-3 0-1 0-1	2-3 10-5 0-4 ACCC 1-0 2-2 5-4 2-2 0-1	ACCT	NCAA
Opp. outshot SU FT% FT% was equal SU shot more FT Opp. shot more FT Free throws shot were equal Scoring SU scored 90-99 pts. SU scored 80-89 pts. SU scored 70-79 pts. SU scored 70-79 pts. SU scored 50-59 pts. SU scored 40-49 pts. SU scored 30-49 pts. Opp. scored 90-99 pts.	5-6 3-0 14-8 3-5 Overall 2-0 4-2 9-6 2-3 0-1 0-1 0-3	2-3 10-5 0-4 ACCC 1-0 2-2 5-4 2-2 0-1 0-3	ACCT	NCAA
Opp. outshot SU FT% FT% was equal SU shot more FT Opp. shot more FT Free throws shot were equal Scoring SU scored 90-99 pts. SU scored 80-89 pts. SU scored 80-89 pts. SU scored 70-79 pts. SU scored 60-69 pts. SU scored 60-69 pts. SU scored 40-49 pts. SU scored 30-49 pts. Opp. scored 80-89 pts.	5-6 3-0 14-8 3-5 Overall 2-0 4-2 9-6 2-3 0-1 0-1 0-1 0-3 1-5	2-3 10-5 0-4 ACCC 1-0 2-2 5-4 2-2 0-1	ACCT	NCAA
Opp. outshot SU FT% FT% was equal SU shot more FT Opp. shot more FT Free throws shot were equal Scoring SU scored 90-99 pts. SU scored 80-89 pts. SU scored 80-89 pts. SU scored 70-79 pts. SU scored 60-69 pts. SU scored 40-49 pts. SU scored 30-49 pts. Opp. scored 80-89 pts. Opp. scored 80-89 pts. Opp. scored 80-89 pts.	5-6 3-0 14-8 3-5 Overall 2-0 4-2 9-6 2-3 0-1 0-1 0-3	2-3 10-5 0-4 ACCC 1-0 2-2 5-4 2-2 0-1 0-3	ACCT	NCAA
Opp. outshot SU FT% FT% was equal SU shot more FT Opp. shot more FT Free throws shot were equal Scoring SU scored 90-99 pts. SU scored 80-89 pts. SU scored 70-79 pts. SU scored 70-79 pts. SU scored 50-59 pts. SU scored 30-49 pts. SU scored 30-49 pts. Opp. scored 90-99 pts. Opp. scored 90-99 pts. Opp. scored 70-79 pts. Opp. scored 70-79 pts. Opp. scored 70-79 pts. Opp. scored 60-69 pts.	5-6 3-0 14-8 3-5 Overall 2-0 4-2 9-6 2-3 0-1 0-1 0-1 0-3 1-5	2-3 10-5 0-4 ACCC 1-0 2-2 5-4 2-2 0-1 0-3 1-2	ACCT	NCAA
Opp. outshot SU FT% FT% was equal SU shot more FT Opp. shot more FT Free throws shot were equal Scoring SU scored 90-99 pts. SU scored 80-89 pts. SU scored 70-79 pts. SU scored 70-79 pts. SU scored 60-69 pts. SU scored 30-49 pts. SU scored 30-49 pts. Opp. scored 90-99 pts. Opp. scored 90-99 pts. Opp. scored 70-79 pts. Opp. scored 70-79 pts. Opp. scored 60-69 pts. Opp. scored 60-69 pts. Opp. scored 60-69 pts.	5-6 3-0 14-8 3-5 Overall 2-0 4-2 9-6 2-3 0-1 0-1 0-1 0-3 1-5 4-2	2-3 10-5 0-4 1-0 2-2 5-4 2-2 5-4 2-2 0-1 0-3 1-2 3-2	ACCT	NCAA
Opp. outshot SU FT% FT% was equal SU shot more FT Opp. shot more FT Free throws shot were equal Scoring SU scored 90-99 pts. SU scored 80-89 pts. SU scored 70-79 pts. SU scored 70-79 pts. SU scored 60-69 pts. SU scored 50-59 pts. SU scored 30-49 pts. Opp. scored 90-99 pts. Opp. scored 90-99 pts. Opp. scored 80-89 pts. Opp. scored 60-69 pts. Opp. scored 60-69 pts. Opp. scored 50-59 pts. Opp. scored 50-59 pts. Opp. scored 50-59 pts. Opp. scored 50-59 pts. Opp. scored 40-49 pts.	5-6 3-0 14-8 3-5 Overall 2-0 4-2 9-6 2-3 0-1 0-1 0-3 1-5 4-2 5-2	2-3 10-5 0-4 1-0 2-2 5-4 2-2 5-4 2-2 0-1 0-3 1-2 3-2 3-1	ACCT	NCAA
Opp. outshot SU FT% FT% was equal SU shot more FT Opp. shot more FT Free throws shot were equal Scoring SU scored 90-99 pts. SU scored 80-89 pts. SU scored 70-79 pts. SU scored 70-79 pts. SU scored 60-69 pts. SU scored 30-49 pts. SU scored 30-49 pts. Opp. scored 90-99 pts. Opp. scored 90-99 pts. Opp. scored 70-79 pts. Opp. scored 70-79 pts. Opp. scored 60-69 pts. Opp. scored 60-69 pts. Opp. scored 60-69 pts.	5-6 3-0 14-8 3-5 Overall 2-0 4-2 9-6 2-3 0-1 0-1 0-1 0-3 1-5 4-2 5-2 5-0	2-3 10-5 0-4 1-0 2-2 5-4 2-2 5-4 2-2 0-1 0-3 1-2 3-2 3-1 2-0	ACCT	NCAA
Opp. outshot SU FT% FT% was equal SU shot more FT Opp. shot more FT Free throws shot were equal Scoring SU scored 90-99 pts. SU scored 80-89 pts. SU scored 70-79 pts. SU scored 70-79 pts. SU scored 60-69 pts. SU scored 40-49 pts. SU scored 30-49 pts. Opp. scored 80-89 pts. Opp. scored 80-89 pts. Opp. scored 80-89 pts. Opp. scored 60-69 pts. Opp. scored 60-69 pts. Opp. scored 60-69 pts. Opp. scored 50-59 pts. Opp. scored 50-59 pts. Opp. scored 40-49 pts. Opp. scored 40-49 pts. Opp. scored 30-39 pts.	5-6 3-0 14-8 3-5 Overall 2-0 4-2 9-6 2-3 0-1 0-1 0-3 1-5 4-2 5-2 5-0 2-1	2-3 10-5 0-4 1-0 2-2 5-4 2-2 0-1 0-3 1-2 3-2 3-1 2-0 1-1		
Opp. outshot SU FT% FT% was equal SU shot more FT Opp. shot more FT Free throws shot were equal Su scored 90-99 pts. SU scored 80-89 pts. SU scored 70-79 pts. SU scored 60-69 pts. SU scored 50-59 pts. SU scored 40-49 pts. Opp. scored 90-99 pts. Opp. scored 90-99 pts. Opp. scored 90-99 pts. Opp. scored 80-89 pts. Opp. scored 60-69 pts. Opp. scored 60-69 pts. Opp. scored 60-69 pts. Opp. scored 50-59 pts. Opp. scored 50-59 pts. Opp. scored 30-39 pts. ByStartingLineup	5-6 3-0 14-8 3-5 Overall 2-0 4-2 9-6 2-3 0-1 0-1 0-1 0-3 1-5 4-2 5-2 5-0 2-1 Overall	2-3 10-5 0-4 1-0 2-2 5-4 2-2 0-1 0-3 1-2 3-2 3-1 2-0 1-1 ACCC	ACCT	NCAA
Opp. outshot SU FT% FT% was equal SU shot more FT Opp. shot more FT Free throws shot were equal Su scored 90-99 pts. SU scored 90-99 pts. SU scored 80-89 pts. SU scored 70-79 pts. SU scored 60-69 pts. SU scored 40-49 pts. SU scored 40-49 pts. Opp. scored 90-99 pts. Opp. scored 90-99 pts. Opp. scored 90-99 pts. Opp. scored 90-99 pts. Opp. scored 80-89 pts. Opp. scored 60-69 pts. Opp. scored 60-69 pts. Opp. scored 60-69 pts. Opp. scored 50-59 pts. Opp. scored 30-39 pts. ByStartingLineup Dolezaj, Hughes, Sidibe, Boeheim,	5-6 3-0 14-8 3-5 Overall 2-0 4-2 9-6 2-3 0-1 0-1 0-3 1-5 4-2 5-2 5-0 2-1	2-3 10-5 0-4 1-0 2-2 5-4 2-2 0-1 0-3 1-2 3-2 3-1 2-0 1-1		
Opp. outshot SU FT% FT% was equal SU shot more FT Opp. shot more FT Free throws shot were equal Su scored 90-99 pts. SU scored 80-89 pts. SU scored 80-89 pts. SU scored 70-79 pts. SU scored 60-69 pts. SU scored 40-49 pts. SU scored 40-49 pts. Opp. scored 80-89 pts. Opp. scored 80-89 pts. Opp. scored 80-89 pts. Opp. scored 60-69 pts. Opp. scored 60-69 pts. Opp. scored 60-69 pts. Opp. scored 60-69 pts. Opp. scored 50-59 pts. Opp. scored 30-39 pts. Opp. scored 30-39 pts. By Starting Lineup Dolezaj, Hughes, Sidibe, Boeheim, Girard	5-6 3-0 14-8 3-5 Overall 2-0 4-2 9-6 2-3 0-1 0-1 0-1 0-3 1-5 4-2 5-2 5-0 2-1 Overall	2-3 10-5 0-4 1-0 2-2 5-4 2-2 5-4 2-2 0-1 0-3 1-2 3-2 3-1 2-0 1-1 ACCC 10-8		
Opp. outshot SU FT% FT% was equal SU shot more FT Opp. shot more FT Free throws shot were equal Scoring SU scored 90-99 pts. SU scored 80-89 pts. SU scored 80-89 pts. SU scored 60-69 pts. SU scored 60-69 pts. SU scored 40-49 pts. SU scored 40-49 pts. Opp. scored 90-99 pts. Opp. scored 90-99 pts. Opp. scored 80-89 pts. Opp. scored 60-69 pts. Opp. scored 60-69 pts. Opp. scored 60-69 pts. Opp. scored 50-59 pts. Opp. scored 50-59 pts. Opp. scored 30-39 pts. Opp. scored 30-39 pts.	5-6 3-0 14-8 3-5 Overall 2-0 4-2 9-6 2-3 0-1 0-1 0-1 0-3 1-5 4-2 5-2 5-0 2-1 Overall	2-3 10-5 0-4 1-0 2-2 5-4 2-2 0-1 0-3 1-2 3-2 3-1 2-0 1-1 ACCC		

	Overall	Maa	ACCT	NICAA	
Turnovers	Overall	ACC	ACCT	NCAA	
SU 10-or-less turnovers	6-6	4-6			
SU 11-20 turnovers	11-7	7-3			
SU 21-or-more turnovers					
Opp. 10-or-less turnovers	4-3	2-3 8-6			
Opp. 11-20 turnovers	13-10	0-0			
Opp 21-or-more turnovers	1-0		0.000	0000.0	
5U Players' Scoring	Overall	ACC	ACCT	NCAA	
Five in double digits	2-1	0-1			
Four in double digits	7-6	5-4			
Three in double digits	7-3	4-3			
Two in double digits	2-2	1-0 0-1			
One in double digits Two with 20-or-more points	0-1 6 r				
One with 20-or-more points	6-5	4-4			
One with 30-or-more points	7-2 1-1	5-1 1-1			
By Month	_		ACCT	NCAA	
	Overall	ACC	ACCT	NCAA	
November	4-3	0-1			
December January	4-2 5-2	1-0 5-2			
February	5-3 3-5	5-3 3-5			
March	3-5 1-0	3-5 1-0			
By Day	Overall	ACC	ACCT	NCAA	
Monday	Conciliant	Made	Madau	uner na	
Tuesday	1-4	1-3			
Wednesday	6-3	3-2			
Thursday	- J	5 -			
Friday	0-1				
Saturday	10-5	6-4			
Sunday	-	-			
By Live Television	Overall	ACC	ACCT	NCAA	
CBS					
CBS ESPN	1-3	1-3			
	1-3 2-6	1-3 2-3			
ESPN ESPN2 ESPNU	-	-			
ESPN ESPN2 ESPNU RSN	2-6 2-0 3-1	-			
ESPN ESPN2 ESPNU RSN ACCN	2-6 2-0 3-1 6-2	2-3			
ESPN ESPN2 ESPNU RSN ACCN ACCN Extra	2-6 2-0 3-1 6-2 3-0	2-3 2-1			
ESPN ESPN2 ESPNU RSN ACCN ACCN Extra Fox	2-6 2-0 3-1 6-2	2-3 2-1			
ESPN ESPN2 ESPNU RSN ACCN ACCN Extra Fox	2-6 2-0 3-1 6-2 3-0	2-3 2-1		Overall	
ESPN ESPN2 ESPNU RSN ACCN ACCN Extra Fox By Conference ACC (Virginia, at Georgia Tech, N	2-6 2-0 3-1 6-2 3-0 0-1	2-3 2-1 5-2		Overall 10-9	
ESPN ESPN2 ESPNU RSN ACCN ACCN Extra Fox ByConference ACC (Virginia, at Georgia Tech, N- at Virginia, Boston College, at Vi	2-6 2-0 3-1 6-2 3-0 0-1 otre Dame, \ rginia Tech, a	2-3 2-1 5-2 /irginia Te	Dame,		
ESPN ESPN2 ESPNU RSN ACCN ACCN Extra Fox By Conference ACC (Virginia, at Georgia Tech, N- at Virginia, Boston College, at Vi Pittsburgh, at Clemson, Duke, W	2-6 2-0 3-1 6-2 3-0 0-1 otre Dame, V rginia Tech, a /ake Forest, l	2-3 2-1 5-2 /irginia Te at Notre I NC State,	Dame,		
ESPN ESPN2 ESPNU RSN ACCN ACCN Extra Fox By Conference ACC (Virginia, at Georgia Tech, N- at Virginia, Boston College, at Vi Pittsburgh, at Clemson, Duke, W at Florida State, at Louisville, Ge	2-6 2-0 3-1 6-2 3-0 0-1 otre Dame, V rginia Tech, a /ake Forest, l corgia Tech, a	2-3 2-1 5-2 /irginia Te at Notre I NC State,	Dame,		
ESPN ESPN2 ESPNU RSN ACCN ACCN Extra Fox By Conference ACC (Virginia, at Georgia Tech, N- at Virginia, Boston College, at Vi Pittsburgh, at Clemson, Duke, W at Florida State, at Louisville, Ge North Carolina, at Boston College	2-6 2-0 3-1 6-2 3-0 0-1 otre Dame, V rginia Tech, a /ake Forest, l corgia Tech, a	2-3 2-1 5-2 /irginia Te at Notre I NC State,	Dame,	10-9	
ESPN ESPN2 ESPN2 ESPNU RSN ACCN ACCN Extra Fox By Conference ACC (Virginia, at Georgia Tech, N- at Virginia, Boston College, at Vi Pittsburgh, at Clemson, Duke, W at Florida State, at Louisville, Ge North Carolina, at Boston Colleg Atlantic Sun (North Florida)	2-6 2-0 3-1 6-2 3-0 0-1 otre Dame, V rginia Tech, a /ake Forest, l corgia Tech, a	2-3 2-1 5-2 /irginia Te at Notre I NC State,	Dame,	10-9	
ESPN ESPN2 ESPN2 ESPNU RSN ACCN ACCN Extra Fox ByConference ACC (Virginia, at Georgia Tech, N- at Virginia, Boston College, at Vi Pittsburgh, at Clemson, Duke, W at Florida State, at Louisville, Ge North Carolina, at Boston Colleg Atlantic Sun (North Florida) BIG EAST (at Georgetown)	2-6 2-0 3-1 6-2 3-0 0-1 otre Dame, V rginia Tech, a /ake Forest, l corgia Tech, a	2-3 2-1 5-2 /irginia Te at Notre I NC State,	Dame,	10-9 1-0 0-1	
ESPN ESPN2 ESPNU RSN ACCN Extra Fox ByConference ACC (Virginia, at Georgia Tech, N- at Virginia, Boston College, at Vi Pittsburgh, at Clemson, Duke, W at Florida State, at Louisville, Ge North Carolina, at Boston Colleg Atlantic Sun (North Florida) BIG EAST (at Georgetown) Big Ten (Iowa, Penn State)	2-6 2-0 3-1 6-2 3-0 0-1 otre Dame, V rginia Tech, a /ake Forest, l corgia Tech, a	2-3 2-1 5-2 /irginia Te at Notre I NC State,	Dame,	10-9 1-0 0-1 0-2	
ESPN ESPN2 ESPN2 ESPNU RSN ACCN EXTRA Fox ByConference ACC (Virginia, at Georgia Tech, N at Virginia, Boston College, at Vi Pittsburgh, at Clemson, Duke, W at Florida State, at Louisville, Ge North Carolina, at Boston Colleg Atlantic Sun (North Florida) BIG EAST (at Georgetown) Big Ten (Iowa, Penn State) Big 12 (Oklahoma State)	2-6 2-0 3-1 6-2 3-0 0-1 otre Dame, V rginia Tech, a /ake Forest, l corgia Tech, a	2-3 2-1 5-2 /irginia Te at Notre I NC State,	Dame,	10-9 1-0 0-1 0-2 0-1	
ESPN ESPN2 ESPN2 ESPNU RSN ACCN ACCN Extra Fox ByConference ACC (Virginia, at Georgia Tech, N- at Virginia, Boston College, at Vi Pittsburgh, at Clemson, Duke, W at Florida State, at Louisville, Ge North Carolina, at Boston Colleg Atlantic Sun (North Florida) BIG EAST (at Georgetown) Big Ten (Iowa, Penn State) Big 12 (Oklahoma State) Horizon (Oakland)	2-6 2-0 3-1 6-2 3-0 0-1 otre Dame, V rginia Tech, a /ake Forest, l corgia Tech, a	2-3 2-1 5-2 /irginia Te at Notre I NC State,	Dame,	10-9 1-0 0-1 0-2	
ESPN ESPN2 ESPN2 ESPNU RSN ACCN Extra Fox ByConference ACC (Virginia, at Georgia Tech, N at Virginia, Boston College, at Vi Pittsburgh, at Clemson, Duke, W at Florida State, at Louisville, Ge North Carolina, at Boston Colleg Atlantic Sun (North Florida) BIG EAST (at Georgetown) Big Ten (Iowa, Penn State) Big 12 (Oklahoma State)	2-6 2-0 3-1 6-2 3-0 0-1 otre Dame, V rginia Tech, a /ake Forest, l corgia Tech, a	2-3 2-1 5-2 /irginia Te at Notre I NC State,	Dame,	10-9 1-0 0-1 0-2 0-1 1-0	
ESPN ESPN2 ESPN2 ESPNU RSN ACCN ACCN Extra Fox ByConference ACC (Virginia, at Georgia Tech, N at Virginia, Boston College, at Vi Pittsburgh, at Clemson, Duke, W at Florida State, at Louisville, Ge North Carolina, at Boston Colleg Atlantic Sun (North Florida) BIG EAST (at Georgetown) Big Ten (Iowa, Penn State) Big 12 (Oklahoma State) Horizon (Oakland) Ivy (Cornell)	2-6 2-0 3-1 6-2 3-0 0-1 otre Dame, V rginia Tech, a /ake Forest, l corgia Tech, a	2-3 2-1 5-2 /irginia Te at Notre I NC State,	Dame,	10-9 1-0 0-1 0-2 0-1 1-0 1-0	
ESPN ESPN2 ESPN2 ESPNU RSN ACCN ACCN Extra Fox ByConference ACC (Virginia, at Georgia Tech, N- at Virginia, Boston College, at Vi Pittsburgh, at Clemson, Duke, W at Florida State, at Louisville, Ge North Carolina, at Boston Colleg Atlantic Sun (North Florida) BIG EAST (at Georgetown) Big Ten (Iowa, Penn State) Big 12 (Oklahoma State) Horizon (Oakland) Ivy (Cornell) MAAC (Niagara)	2-6 2-0 3-1 6-2 3-0 0-1 otre Dame, V rginia Tech, a /ake Forest, l corgia Tech, a	2-3 2-1 5-2 /irginia Te at Notre I NC State,	Dame,	10-9 1-0 0-1 0-2 0-1 1-0 1-0 1-0	
ESPN ESPN2 ESPN2 ESPNU RSN ACCN ACCN Extra Fox ByConference ACC (Virginia, at Georgia Tech, N at Virginia, Boston College, at Vi Pittsburgh, at Clemson, Duke, W at Florida State, at Louisville, Ge North Carolina, at Boston Colleg Atlantic Sun (North Florida) BIG EAST (at Georgetown) Big Ten (Iowa, Penn State) Big 12 (Oklahoma State) Horizon (Oakland) Ivy (Cornell) MAAC (Niagara) Patriot (Colgate, Bucknell) Western Athletic (Seattle)	2-6 2-0 3-1 6-2 3-0 0-1 otre Dame, \ rginia Tech, a /ake Forest, l corgia Tech, a le)	2-3 2-1 5-2 /irginia Te at Notre I NC State, at Pittsbu	Dame, rgh,	10-9 1-0 0-1 0-2 0-1 1-0 1-0 2-0 1-0	
ESPN ESPN2 ESPNU RSN ACCN ACCN Extra Fox ByConference ACC (Virginia, at Georgia Tech, N- at Virginia, Boston College, at Vi Pittsburgh, at Clemson, Duke, W at Florida State, at Louisville, Ge North Carolina, at Boston Colleg Atlantic Sun (North Florida) BIG EAST (at Georgetown) Big Ten (Iowa, Penn State) Big 12 (Oklahoma State) Horizon (Oakland) Ivy (Cornell) MAAC (Niagara) Patriot (Colgate, Bucknell) Western Athletic (Seattle) Games Decided By	2-6 2-0 3-1 6-2 3-0 0-1 otre Dame, V rginia Tech, a (ake Forest, l corgia Tech, a (e)	2-3 2-1 5-2 /irginia Te at Notre I NC State, at Pittsbu	Dame,	10-9 1-0 0-1 0-2 0-1 1-0 1-0 1-0 2-0	
ESPN ESPN2 ESPNU RSN ACCN ACCN Extra Fox ByConference ACC (Virginia, at Georgia Tech, N at Virginia, Boston College, at Vi Pittsburgh, at Clemson, Duke, W at Florida State, at Louisville, Ge North Carolina, at Boston Colleg Atlantic Sun (North Florida) BIG EAST (at Georgetown) Big Ten (Iowa, Penn State) Big 12 (Oklahoma State) Horizon (Oakland) Ivy (Cornell) MAAC (Niagara) Patriot (Colgate, Bucknell) Western Athletic (Seattle) Games Decided By o-5 points	2-6 2-0 3-1 6-2 3-0 0-1 otre Dame, V rginia Tech, a vake Forest, l corgia Tech, a le) Overall 3-5	2-3 2-1 5-2 /irginia Te at Notre I NC State, at Pittsbu	Dame, rgh,	10-9 1-0 0-1 0-2 0-1 1-0 1-0 2-0 1-0	
ESPN ESPN2 ESPN2 ESPNU RSN ACCN ACCN Extra Fox ByConference ACC (Virginia, at Georgia Tech, N- at Virginia, Boston College, at Vi Pittsburgh, at Clemson, Duke, W at Florida State, at Louisville, Ge North Carolina, at Boston Colleg Atlantic Sun (North Florida) BIG EAST (at Georgetown) Big Ten (Iowa, Penn State) Big 12 (Oklahoma State) Horizon (Oakland) Ivy (Cornell) MAAC (Niagara) Patriot (Colgate, Bucknell) Western Athletic (Seattle) Big Ten (Iowa, Penn State) Big 12 (Oklahoma State) Horizon (Oakland) Ivy (Cornell) MAAC (Niagara) Patriot (Colgate, Bucknell) Western Athletic (Seattle) Big Ten (Iowa, Penn State) Big 12 (Oklahoma State) Horizon (Oakland) Ivy (Cornell) MAAC (Niagara) Patriot (Colgate, Bucknell) Western Athletic (Seattle) Big Ten (Iowa, Penn State) Big 12 (Oklahoma State) Horizon (Oakland) Ivy (Cornell) MAAC (Niagara) Patriot (Colgate, Bucknell) Western Athletic (Seattle) Big Ten (Iowa, Penn State) Big Ten (Iowa, Penn State) Big 12 (Oklahoma State) Horizon (Oakland) Ivy (Cornell) MAAC (Niagara) Patriot (Colgate, Bucknell) Western Athletic (Seattle) Big Ten (Iowa, Penn State) Big Ten (Iowa, Penn State) Big 12 (Oklahoma State) Horizon (Oakland) Ivy (Cornell) MAAC (Niagara) Patriot (Colgate, Bucknell) Western Athletic (Seattle) Big Ten (Iowa, Penn State) Big Ten (Iowa, Penn State) B	2-6 2-0 3-1 6-2 3-0 0-1 otre Dame, V rginia Tech, a /ake Forest, l corgia Tech, a le) Overall 3-5 3-2	2-3 2-1 5-2 /irginia Te at Notre I NC State, at Pittsbu	Dame, rgh,	10-9 1-0 0-1 0-2 0-1 1-0 1-0 2-0 1-0	
ESPN ESPN2 ESPN2 ESPNU RSN ACCN ACCN Extra Fox ByConference ACC (Virginia, at Georgia Tech, N- at Virginia, Boston College, at Vi Pittsburgh, at Clemson, Duke, W at Florida State, at Louisville, Ge North Carolina, at Boston Colleg Atlantic Sun (North Florida) BIG EAST (at Georgetown) Big Ten (Iowa, Penn State) Big 12 (Oklahoma State) Horizon (Oakland) Ivy (Cornell) MAAC (Niagara) Patriot (Colgate, Bucknell) Western Athletic (Seattle) Big Ten points 6-10 points 11-15 points	2-6 2-0 3-1 6-2 3-0 0-1 otre Dame, V rginia Tech, a lake Forest, l corgia Tech, a le) Overall 3-5 3-2 4-4	2-3 2-1 5-2 /irginia Te at Notre I NC State, at Pittsbu ACC 3-5 3-1 1-2	Dame, rgh,	10-9 1-0 0-1 0-2 0-1 1-0 1-0 2-0 1-0	
ESPN ESPN2 ESPN2 ESPNU RSN ACCN ACCN Extra Fox ByConference ACC (Virginia, at Georgia Tech, N- at Virginia, Boston College, at Vi Pittsburgh, at Clemson, Duke, W- at Virginia, Boston College, at Vi Pittsburgh, at Clemson, Duke, W- at Florida State, at Louisville, Ge North Carolina, at Boston College Atlantic Sun (North Florida) BIG EAST (at Georgetown) Big Ten (Iowa, Penn State) Big 12 (Oklahoma State) Horizon (Oakland) Ivy (Cornell) MAAC (Niagara) Patriot (Colgate, Bucknell) Western Athletic (Seattle) Gemes Decided Byr 0-5 points 6-10 points 11-15 points 16 or more points	2-6 2-0 3-1 6-2 3-0 0-1 otre Dame, V rginia Tech, a /ake Forest, l corgia Tech, a le) Overall 3-5 3-2 4-4 7-2	2-3 2-1 5-2 /irginia Te at Notre I NC State, at Pittsbu ACC 3-5 3-1 1-2 3-1	Dame, rgh,	10-9 1-0 0-1 0-2 0-1 1-0 1-0 2-0 1-0 NCAA	
ESPN ESPN2 ESPNU RSN ACCN ACCN Extra Fox ByConference ACC (Virginia, at Georgia Tech, N. at Virginia, Boston College, at Vi Pittsburgh, at Clemson, Duke, W. at Florida State, at Louisville, Ge North Carolina, at Boston College Atlantic Sun (North Florida) BIG EAST (at Georgetown) Big Ten (Iowa, Penn State) Big 12 (Oklahoma State) Horizon (Oakland) Ivy (Cornell) MAAC (Niagara) Patriot (Colgate, Bucknell) Western Athletic (Seattle) Games Decided Byron o-5 points 6-10 points 11-15 points 16 or more points ByUhiform	2-6 2-0 3-1 6-2 3-0 0-1 otre Dame, V rginia Tech, a vake Forest, l corgia Tech, a pe) Overall 3-5 3-2 4-4 7-2 Overall	2-3 2-1 5-2 /irginia Te at Notre I NC State, at Pittsbu ACC 3-5 3-1 1-2 3-1 1-2 3-1	Dame, rgh,	10-9 1-0 0-1 0-2 0-1 1-0 1-0 2-0 1-0	
ESPN ESPN2 ESPN2 ESPNU RSN ACCN ACCN Extra Fox ByConference ACC (Virginia, at Georgia Tech, N- at Virginia, Boston College, at Vi Pittsburgh, at Clemson, Duke, W- at Virginia, Boston College, at Vi Pittsburgh, at Clemson, Duke, W- at Florida State, at Louisville, Ge North Carolina, at Boston College Atlantic Sun (North Florida) BIG EAST (at Georgetown) Big Ten (Iowa, Penn State) Big 12 (Oklahoma State) Horizon (Oakland) Ivy (Cornell) MAAC (Niagara) Patriot (Colgate, Bucknell) Western Athletic (Seattle) Games Decided By o-5 points 6-10 points 11-15 points 16 or more points SyUniform White	2-6 2-0 3-1 6-2 3-0 0-1 otre Dame, V rginia Tech, a /ake Forest, l corgia Tech, a leo porgia Tech porgia Tech porgi	2-3 2-1 5-2 /irginia Te at Notre I NC State, at Pittsbu ACC 3-5 3-1 1-2 3-1	Dame, rgh,	10-9 1-0 0-1 0-2 0-1 1-0 1-0 2-0 1-0 NCAA	
ESPN ESPN2 ESPN2 ESPNU RSN ACCN ACCN Extra Fox ByConference ACC (Virginia, at Georgia Tech, N- at Virginia, Boston College, at Vi Pittsburgh, at Clemson, Duke, W- at Florida State, at Louisville, Ge North Carolina, at Boston Colleg Atlantic Sun (North Florida) BIG EAST (at Georgetown) Big Ten (Iowa, Penn State) Big 12 (Oklahoma State) Horizon (Oakland) Ivy (Cornell) MAAC (Niagara) Patriot (Colgate, Bucknell) Western Athletic (Seattle) Games Decided By- 0-5 points 6-10 points 11-15 points 16 or more points 15 White White White throwback	2-6 2-0 3-1 6-2 3-0 0-1 otre Dame, V rginia Tech, a /ake Forest, l corgia Tech, a le) Overall 3-5 3-2 4-4 7-2 Overall 11-9 1-0	2-3 2-1 5-2 /irginia Te at Notre I NC State, at Pittsbu ACCC 3-5 3-1 1-2 3-1 ACCC 4-6	Dame, rgh,	10-9 1-0 0-1 0-2 0-1 1-0 1-0 2-0 1-0 NCAA	
ESPN ESPN2 ESPN2 ESPNU RSN ACCN ACCN Extra Fox ByConference ACC (Virginia, at Georgia Tech, N- at Virginia, Boston College, at Vi Pittsburgh, at Clemson, Duke, W- at Virginia, Boston College, at Vi Pittsburgh, at Clemson, Duke, W- at Florida State, at Louisville, Ge North Carolina, at Boston College Atlantic Sun (North Florida) BIG EAST (at Georgetown) Big Ten (Iowa, Penn State) Big 12 (Oklahoma State) Horizon (Oakland) Ivy (Cornell) MAAC (Niagara) Patriot (Colgate, Bucknell) Western Athletic (Seattle) Games Decided By o-5 points 6-10 points 11-15 points 16 or more points SyUniform White	2-6 2-0 3-1 6-2 3-0 0-1 otre Dame, V rginia Tech, a /ake Forest, l corgia Tech, a le) Overall 3-5 3-2 4-4 7-2 Overall 11-9	2-3 2-1 5-2 /irginia Te at Notre I NC State, at Pittsbu ACC 3-5 3-1 1-2 3-1 1-2 3-1	Dame, rgh,	10-9 1-0 0-1 0-2 0-1 1-0 1-0 2-0 1-0 NCAA	

Team Highs and Lows

Syracuse Highs

Points

	97
Points – First Half	51
Points – Second Half	52
	52
Points – Overtime	20
Field Goals Made	37
Field Goal Attempts	70
Field Goal %	.596 (28-47)
3-Point FG Made	15
3-Point FG Attempts	35
3-Point FG %	.484 (15-31)
Free Throws Made	28
Free Throws Attempted	37
	37
Free Throw %	1.000 (12-12)
Offensive Rebounds	21
Defensive Rebounds	34
Rebounds	46
Rebounds – Overtime	47
Assists	25
Steals	14
	14
Blocked Shots	13
Turnovers	17

Fouls

Opponent Highs Points

Points - Second Half57Points - Overtime12Field Goals Made31J31Field Goal Attempts69Field Goal Attempts69Field Goal %.574 (31-54)3-Point FG Made193-Point FG Attempts423-Point FG %.484 (15-31)Free Throws Made29Free Throws Attempted33Free Throw %.929 (13-0f-14)Offensive Rebounds37Rebounds47Assists26Steals13Blocked Shots6Turnovers23	Points	97
Points – Overtime12Field Goals Made313131Field Goal Attempts69Field Goal Made193-Point FG Made193-Point FG Attempts423-Point FG %.484 (15-31)Free Throws Made29Free Throws Made33Free Throw %.929 (13-of-14)Offensive Rebounds37Rebounds47Assists26Steals13Blocked Shots6Turnovers23	Points – First Half	48
Field Goals Made31313131313131313132Field Goal Attempts32323232323232333435353637373839393131323334353536363737383939303031313131353636373738393939303031313131313131313233343435353637373839<	Points – Second Half	57
3132333435353637373839393930313131313131313131393031323334343535363637373839393939393939393939393939393939393939 <td>Points – Overtime</td> <td>12</td>	Points – Overtime	12
Jield Goal Attempts31Field Goal Matempts69Field Goal Matempts.574 (31-54)3-Point FG Made193-Point FG Attempts423-Point FG Made293-Point FG Made29Free Throws Made29Free Throws Attempted33Free Throw Made29 (13-0f-14)Offensive Rebounds37Rebounds47Assists26Steals13Blocked Shots6Turnovers23	Field Goals Made	31
Field Goal Attempts69Field Goal M.574 (31-54)3-Point FG Made193-Point FG Attempts423-Point FG Made293-Point FG %.484 (15-31)Free Throws Made29Free Throws Attempted33Free Throw %.929 (13-0f-14)Offensive Rebounds37Rebounds47Assists26Steals13Blocked Shots6Turnovers23		31
Field Goal %.574 (31-54)3-Point FG Made193-Point FG Attempts423-Point FG %.484 (15-31)Free Throws Made29Free Throws Attempted33Free Throw %.929 (13-0f-14)Offensive Rebounds23Defensive Rebounds37Rebounds47Assists26Steals13Blocked Shots6Turnovers23		31
3-Point FG Made193-Point FG Attempts423-Point FG Made293-Point FG %.484 (15-31)Free Throws Made29Free Throws Attempted33Free Throw %.929 (13-of-14)Offensive Rebounds23Defensive Rebounds37Rebounds47Assists26Steals13Blocked Shots6Turnovers23	Field Goal Attempts	69
3-Point FG Attempts423-Point FG %484 (15-31)Free Throws Made29Free Throws Attempted33Free Throw %.929 (13-of-14)Offensive Rebounds23Defensive Rebounds37Rebounds47Assists26Steals13Blocked Shots6Turnovers23	Field Goal %	.574 (31-54)
3-Point FG %.484 (15-31)Free Throws Made29Free Throws Attempted33Free Throw %.929 (13-of-14)Offensive Rebounds23Defensive Rebounds37Rebounds47Rebounds47Stasists26Steals13Blocked Shots6Turnovers23	3-Point FG Made	19
Free Throws Made29Free Throws Attempted33Free Throw %.929 (13-of-14)Offensive Rebounds23Defensive Rebounds37Rebounds474747Rebounds – Overtime47Assists26Steals13Blocked Shots6Turnovers23	3-Point FG Attempts	42
Free Throws Attempted33Free Throw %.929 (13-0f-14)Offensive Rebounds23Defensive Rebounds37Rebounds47Rebounds47Assists26Steals13Blocked Shots6Turnovers23	3-Point FG %	.484 (15-31)
Free Throw %.929 (13-of-14)Offensive Rebounds23Defensive Rebounds37Rebounds474747Rebounds – Overtime47Assists26Steals13Blocked Shots6Turnovers23	Free Throws Made	29
Offensive Rebounds23Defensive Rebounds37Rebounds474747Rebounds – Overtime47Assists26Steals13Blocked Shots6Turnovers23	Free Throws Attempted	33
Defensive Rebounds 37 Rebounds 47 Rebounds – Overtime 47 Assists 26 Steals 13 Blocked Shots 6 Turnovers 23	Free Throw %	.929 (13-of-14)
Rebounds47Rebounds – Overtime47Assists26Steals13Blocked Shots6Turnovers23	Offensive Rebounds	23
47Rebounds – Overtime47Assists26Steals13Blocked Shots6Turnovers23	Defensive Rebounds	37
Rebounds – Overtime47Assists26Steals13Blocked Shots6Turnovers23	Rebounds	47
Assists 26 Steals 13 Blocked Shots 6 Turnovers 23		47
Steals13Blocked Shots6Turnovers23	Rebounds – Overtime	47
Blocked Shots 6 Turnovers 23	Assists	26
Turnovers 23	Steals	13
	Blocked Shots	6
Fouls 29	Turnovers	23
5	Fouls	29

97	at Georgia Tech
97	Bucknell
51	Bucknell
52	Georgia Tech
52	Duke
20	at Virginia
37	Bucknell
70	Duke
596 (28-47)	Seattle
15	Notre Dame
35	Oakland
484 (15-31)	Notre Dame
28	Duke
37	Duke
37	vs. Oklahoma State
000 (12-12)	Boston College
21	Duke
34	Niagara
46	Niagara
47	at Virginia
25	Bucknell
14	at Georgia Tech
14	Bucknell
13	Bucknell
17	at Georgia Tech
17	Oklahoma State
25	Duke

Duke

Duke

at Virginia Duke

at Georgetown

at Notre Dame

at Boston College

at Boston College

Notre Dame

Notre Dame Duke

Notre Dame

Duke

Duke

Seattle vs. Penn State

Virginia

Virginia at Virginia

Niagara

NC State

Bucknell

Duke

at Florida State

Notre Dame

Syracuse Lows

Points	24	Virginia
	34	Virginia
Points – First Half	19	Virginia
Points – Second Half	15	Virginia
Points – Overtime	20	at Virginia
Field Goals Made	13	Virginia
Field Goal Attempts	47	Seattle
Field Goal %	.236 (13-55)	Virginia
3-Point FG Made	3	NC State
3-Point FG Attempts	17	Colgate
3-Point FG %	.167 (3-18)	NC State
Free Throws Made	3	Virginia
Free Throws Attempted	7	Virginia
Free Throw %	.429 (3-7)	Virginia
Offensive Rebounds	5	at Virginia Tech
	5	Seattle
Defensive Rebounds	18	at Clemson
Rebounds	26	at Clemson
Assists	4	at Clemson
Steals	2	at Georgetown
	2	Cornell
Blocked Shots	0	Cornell
Turnovers	4	at Virginia Tech
	4	North Florida
Fouls	11	at Boston College
	11	Niagara
	11	Colgate
		2

Opponent Lows

Points	48	Virginia
Points – First Half	13	Boston College
Points – Second Half	23	at Virginia
	23	Virginia
Points – Overtime	12	at Virginia
Field Goals Made	14	Cornell
Field Goal Attempts	40	Cornell
Field Goal %	.263 (15-57)	Colgate
3-Point FG Made	3	Bucknell
3-Point FG Attempts	23	at Georgia Tech
3-Point FG %	.125 (3-24)	Virginia
Free Throws Made	4	Virginia
Free Throws Attempted	6	Virginia
Free Throw %	.200 (2-10)	at Boston College
Offensive Rebounds	5	NC State
Defensive Rebounds	17	Colgate
Rebounds	24	Cornell
Assists	10	Bucknell
Steals	1	Virginia Tech
Blocked Shots	0	GeorgiaTech
	0	Virginia Tech
	0	Seattle
Turnovers	7	at Notre Dame
	7	at Virginia Tech
Fouls	7	Virginia



Syracuse Individual Highs	Turnovers (overtime game)
30 Boeheim, Dolezaj, Girard, Guerrier, Hughes, Sidibe	6 Hughes at Virginia
Games Started:	Game Fouls:
40 Boeheim, Dolezaj, Hughes, Sidibe	5 Dolezaj (9), North Carolina, at Louisville, Wake Forest, at
Points in a Half:	Clemson, Virginia Tech, North Florida, at Georgetown, vs.
26 Hughes (1st) at Georgia Tech	Penn State, Cornell; Sidibe (9), Georgia Tech, at Louisville, NC
Game Points:	State, Wake Forest, Duke, at Clemson, at Virginia, Niagara,
33 Hughes at Georgia Tech	vs. Penn State; Guerrier (2), Wake Forrest, Duke; Boeheim,
Minutes Played (regulation game):	NC State
40 Hughes (16), Georgia Tech, Wake Forest, Duke, at Clemson,	Led SU in Scoring:
Pittsburgh, at Notre Dame, at Virginia Tech, Virginia Tech,	Hughes (15 ^{2 shared}), Boeheim (11 ^{1 shared}), Dolezaj (3 ^{1 shared}), Girard (3)
Notre Dame, North Florida, Oakland, at Georgetown, Iowa,	Double-Figure Scoring Games:
vs. Penn State, Seattle, Virginia; Boeheim (9), Wake Forest,	Hughes (29), Boeheim (25), Girard (20), Dolezaj (13), Guerrier (11),
Duke, at Clemson, Pittsburgh, at Virginia Tech, Virginia Tech,	Sidibe (5), Edwards (1)
Notre Dame, North Florida, Oakland; Dolezaj (4), NC State,	20-29-point Games:
at Virginia Tech, Notre Dame; Virginia; Girard III (4), at Florida	Hughes (13), Boeheim (11), Girard (5), Dolezaj (2)
State, at Notre Dame, Virginia Tech, North Florida.	30-39-point Games:
Minutes Played (overtime game):	Girard (1), Hughes (1)
45 Hughes at Virginia	Scored First:
Game FG Attempted:	Hughes (9), Sidibe (8), Boeheim (6), Dolezaj (6), Girard (1)
22 Girard (2), at Florida State, NC State	Led SU in Rebounding:
Game FG Made:	Sidibe (14 ^{2 shared}), Dolezaj (8), Guerrier (7 ^{2 shared}), Girard (2),
11 Hughes at Boston College	Hughes (1) (3) , (3)
Game FG Percentage (min. 8 made)	Double-Figure Rebounding Games:
-	
.667 (10-15) Hughest at Georgia Tech Game FT Attempted:	Sidibe (7), Dolezaj (5), Guerrier (3) Double-Doubles:
14 Guerrier, Seattle	Sidibe (4), Dolezaj (3), Guerrier (3)
Game FT Made:	Led SU in Assists:
12 Dolezaj, Georgia Tech	Girard (13 ^{5 shared}), Hughes (12 ^{6 shared}), Dolezaj (10 ^{6 shared}), Boeheim
Game FT Percentage (min. 8 made):	(4 ^{3 shared}), Guerrier (2 ^{2 shared}), Goodine (1), Washington (1)
1.000 (12-12) - Dolezaj, Georgia Tech	Double-Figure Assist Games:
Game 3 pt. FG Attempted:	
13 Boeheim (4), at Virginia Tech, at Georgetown, at Georgia	Largest Lead:
Tech, Cornell	53 (97-44), Bucknell
Game 3 pt. FG Made:	Largest Margin of Victory:
7 Boeheim (2), Notre Dame, at Georgetown	51 (97-44), Bucknell
Game 3 pt. FG Percentage (min. 3 made)	Largest Deficit:
.833 (5-6) - Girard, Seattle	29 (81-52) at Louisville
Game Rebounds:	Largest Margin of Defeat:
15 Sidibe, North Carolina	24 (90-66) at Louisville
Game Assists:	Deficit Overcome in a Win:
9 Hughes (2), Niagara, at Georgetown; Girard vs. Oklahoma	12 (34-22), Georgia Tech
State	Largest Lead in a Loss:
Game Steals:	12 (30-19), Virginia Tech
5 Sidibe (2) at Pittsburgh, at Georgia Tech; Hughes at Clemson	Largest Halftime Lead:
Blocked Shots:	25 (38-13), Boston College
6 Sidibe, North Carolina	Largest Halftime Deficit:
Turnovers	12 (43-31) vs. Oklahoma State
5 Dolezaj (2) at Pittsburgh, NC State; Girard (2) at Pittsburgh,	



vs Oklahoma State; Boeheim, NC State; Hughes, Niagara

Game-by-Game Statistics

Opponent	Score	TOTA FG-FGA	Pct	3-P1 3FG-FGA	Pct	FT-FTA	Pct	REBO Off-Def	Tot	PF	А	то	Blk	
Syracuse	L, 34-48	13-55	.236	5-29	.172	3-7	.429	8-20	28	12	7	9	3	
Virginia	-/ 54 40	20-49	.408	4-25	.160	4-6	.667	10-37	47	7	14	16	4	
Syracuse	W, 70-54	28-55	.509	7-17	.412	7-12	.583	12-30	42	, 11	20	14	6	
Colgate		18-60	.300	13-41	.317	5-7	.714	14-17	31	14	14	15	4	
Syracuse	W, 89-67	28-47	.596	9-23	.391	24-36	.667	5-31	36	16	18	14	4	
Seattle		23-62	.371	8-25	.320	13-14	.929	9-21	30	16	14	13	0	
Syracuse	W, 72-53	25-53	.472	10-27	.370	12-18	.667	12-23	35	16	18	7	0	
Cornell		14-40	.350	6-27	.222	19-25	.760	6-18	24	13	11	9	2	
Syracuse	W, 97-46	37-66	.561	14-29	.483	9-11	.818	12-32	44	12	25	15	13	
Bucknell	1 00	15-57	.263	3-24	.125	13-17	.765	13-19	32	13	10	23	2	_
Syracuse	L, 72-86	19-56	-339	8-31	.258	26-37	.703	12-19	31	20	14	17	2	
vs. Oklahoma State Syracuse	L, 64-85	27-55 18-54	.491	9-26 6-20	.346	23-28	.821 .667	11-28 7-21	<u>39</u> 28	24 21	17 14	20 12	2	_
vs. Penn State	L, 04-05	27-67	·333 .403	10-30	.300 .333	22-33 21-31	.677	23-34	57	21	18	12	4	
Syracuse	L, 54-68	19-52	.365	6-21	.286	10-15	.667	<u>-23 34</u> 11-25	<u> </u>	13	13	14	2	
lowa	-, 54 00	26-61	.426	11-34	.324	5-8	.625	12-25	30	15	-5 17	10	1	
Syracuse	W, 97-63	29-57	.509	14-33	.424	25-30	.833	10-30	40	19	23	17	6	-
at Georgia Tech	157 5	24-63	.381	8-23	.348	7-18	.389	13-17	30	20	19	19	2	
Syracuse	L, 79-89	30-62	.556	14-32	.438	5-9	.556	5-24	29	24	18	12	3	
, at Georgetown		27-61	.443	11-25	.440	24-31	.774	14-27	41	14	20	11	2	_
Syracuse	W, 74-62	24-58	.414	11-35	.314	15-18	.833	9-20	29	16	20	7	3	
Oakland		19-44	.432	4-18	.222	20-24	.833	7-27	34	16	15	16	1	_
Syracuse	W, 82-70	27-59	.458	10-26	.385	18-24	.750	13-22	35	15	22	4	4	
North Florida		22-55	.400	17-46	.370	9-12	.750	13-24	37	20	19	12	3	
Syracuse	W, 71-57	24-54	.444	9-25	.360	14-18	.778	12-34	46	11	15	16	11	
Niagara Syracuse	L, 87-88	22-68	.324	6-27	.222	7-9	.778	14-19	33	17	16 20	9	<u>5</u> 6	
Notre Dame	L, 0/-00	31-64 31-69	.484	15-31 15-31	.484 .484	10-13 11-15	.769	13-23 17-22	36	13 11	20 26	11		
Syracuse	L, 63-67	23-53	.449 .434	<u>15-31</u> 6-17	.353	11-15 11-17	<u>.733</u> .647	9-25	<u>39</u> 34	17	6	<u>9</u> 9	<u>4</u> 6	-
Virginia Tech	-, 03 0/	21-50	.420	10-36	.278	15-21	.714	9 - 5 8-25	33	18	20	9 11	0	
	N, 63-55 OT	20-60	.333	12-29	.414	11-15	.733	11-33	44	17	12	12	2	-
at Virginia	1 5 55 -	21-67	.313	7-31	.226	6-11	.545	16-31	47	18	15	15	3	
Syracuse	W, 76-50	28-54	.519	8-18	.444	12-12	1.000	8-32	40	11	14	15	6	-
Boston College		20-61	.328	6-30	.200	4-8	.500	10-18	28	14	15	11	4	
Syracuse	W, 71-69	29-60	.483	6-24	.250	7-10	.700	5-30	35	14	10	4	2	
at Virginia Tech		25-59	.424	15-37	.405	4-8	.500	7-26	33	14	22	7	1	
Syracuse	W, 84-82	31-66	.470	8-26	.308	14-17	.824	14-27	41	14	13	8	4	
at Notre Dame		31-68	.456	13-36	.361	7-10	.700	12-22	34	14	23	7	5	
Syracuse	W, 69-61	24-55	.436	5-21	.238	16-23	.696	10-29	39	15	13	13	6 <i>8</i>	
Pittsburgh Syracuse	L, 70-71	21-54 24-57	.389 .421	<u>5-21</u> 8-27	.238 .296	14-20 14-15	.700	<i>8-25</i> 8-18	<u>33</u> 26	20 16	14 4	<u>11</u> 8	3	
at Clemson	2,7071	26-54	.481	9-28	.290	10-12	.933 .833	11-25	36	13	4 17	16	2	
Syracuse	L, 88-97	27-70	.386	6-26	.231	28-37	.757	21-14	35	25	13	10	4	-
Duke	-1 57	31-54	.574	6-17	.353	29-33	.879	12-29	41	29	19	19	5	
Syracuse	W, 75-73	22-56	-393	7-21	.333	24-30	.800	10-24	34	20	11	11	9	-
Wake Forest		23-61	.377	6-27	.222	21-27	.778	16-28	44	23	15	15	3	
Syracuse	L, 74-78	25-64	.391	3-18	.167	21-27	.778	14-23	37	21	7	15	2	
at NC State		25-48	.521	11-25	.440	18-28	.643	5-27	32	19	18	19	6	
Syracuse	L, 77-80	28-63	.444	7-25	.280	14-18	.778	10-19	29	20	11	11	7	
at Florida State		28-65	.431	11-25	.440	13-17	.765	20-27	47	22	17	18	3	
Syracuse	L, 66-90	23-60	.383	7-26	.269	13-18	.722	8-28	36	20	11	13	5	
at Louisville Syracuse	W, 79-72	30-64	.469	10-24 5 -14	.417	20-29 28-36	.690	12- <u>33</u> 7-26	45	16 20	23 12	10 12	1	
Georgia Tech	W, /9 ⁻ /2	23-51 24-52	.451 .462	6-15	-357 .400	28-30 18-26	.778 .692	7-20 8-24	33 32	20	12	12	3 0	
Syracuse	W, 72-49	26-56	.464	8-22	.364	12-19	.632	10-31	<u> </u>	13	16	15	5	-
at Pittsburgh		16-55	.291	6-26	.231	11-14	.786	8-24	32	18	10	15 17	2 2	
Syracuse	L, 79-92	28-63	.444	6-24	.250	17-19	.895	10-19	29	18	14	-/	7	-
North Carolina		33-64	.516	11-26	.423	15-17	.882	13-26	39	19	25	10	6	
Syracuse	W, 84-71	28-60	.467	7-23	.304	21-25	.840	13-25	38	11	9	10	3	-
at Boston College		25-58	.431	19-24	.452	2-10	.200	13-21	34	21	23	18	1	
Syracuse														
at Miami														_
Syracuse														
ACCT SYRACUSE TOTALS		-6.				. (- (_ ^			.0				_
		761-1,741	-437	247-741	-333	463-619	.748	309-757	1,066	489-23	422	346	134	

The Last Time That -- Individual

Syracuse Individual

Synacose mannaoan	
Scored 40 or more points:	Andrew White III, Georgia Tech, 3/4/17
Scored 40 or more points (OT):	John Gillon, 43, at NC State, 2/1/17
Scored 30 or more points:	Joseph Girard III, NC State, 2/11/20
Scored 30 or more points (OT):	Tyus Battle, 37, at Florida State, 1/13/18
Made 15 FGs:	Lawrence Moten, 15 at Villanova, 2/14/95
Made 10 FGs:	Elijah Hughes, 11 at Boston College, 3/3/20
Made 10 FGs (OT):	Tyus Battle, 12 at Duke OT, 1/14/19
Made 9 3PT FGs:	Trevor Cooney, 9, Notre Dame, 1/30/12
Made 9 3PT FGs (OT):	John Gillon, 9, at NC State, 2/1/17
Made 8 3PT FGs:	Andrew White III, 8, Georgia Tech, 3/4/17
Made 7 3PT FGs	Buddy Boeheim, 7, Notre Dame, 1/4/20
Made three pointer active streak:	Joseph Girard III, 12, 1/22/20-present
Made 17+ FTs:	Hakim Warrick, 18 vs. Rhode Island,
,	11/30/03
Made 15+ FTs:	Oshae Brissett, 16, Buffalo, 12/19/17
Made 15+ FTs (OT):	Jonny Flynn, 16 vs. Conn. (BET), 3/12/09
Made 10+ FTs:	Marek Dolezaj, 12 vs. Georgia Tech, 2/22/20
Made 10+ FTs (OT):	Tyus Battle, 10 at Florida State, 1/13/18
Had 30+ rebounds:	Frank Reddout, 34 vs. Temple, 2/9/52
Had 25+ rebounds:	Dave Bing, 25 vs Cornell, 2/8/66
Had 20+ rebounds:	Tyler Roberson, 20 at Duke, 1/18/16
Had 15+ rebounds:	Bourama Sidibe, 16, at Pittsburgh, 1/27/18
Had 15+ rebounds (OT)	Paschal Chukwu, 18 at Duke (OT), 1/14/19
Had 12+ offensive rebounds:	Tyler Roberson, at Duke, 1/18/16
Had 10+ offensive rebounds:	Paschal Chukwu, at Virginia, 1/9/18
Had 15+ defensive rebounds:	Rick Jackson, Providence, 12/28/10
Had 10+ defensive rebounds:	
	Marek Dolezaj, 10, at Virginia Tech, 1/18/20 Michael Carter-Williams, 16, Monmouth,
Had 15+ assists:	12/8/12
Had 10+ assists:	
	Frank Howard, 10, Maryland, 11/27/17
Had 10+ assists (OT):	Kaleb Joseph, 12/20/14 at Villanova John Gillon (11, Miami, 1/4/2017; 11,
Had consecutive 10+ assist games:	
Had 8+ blocks:	Pittsburgh, 1/7/2017)
	Paschal Chukwu, 8, Buffalo, 12/19/17
Had 5+ blocks	Bourama Sidibe, 6, North Carolina, 2/29/20
Had 5+ blocks (OT):	Rakeem Christmas, 6, Duke, 2/1/14
Had 10 steals:	Todd Burgan vs. Colgate, 12/30/97
Had 8+ steals:	DeShaun Williams, 9 vs. B.C., 3/3/02
Had 6+ steals:	Tyus Battle, 6, St. Bonaventure, 12/29/18
Had 5+ steals:	Bourama Sidibe, 5, at Pittsburgh, 2/26/20
Played 6o+ minutes:	Jonny Flynn (67), Eric Devendorf, (61) vs.
	Connecticut (BET), 3/12/09
Played 50+ minutes:	Paul Harris (56), Andy Rautins (50) vs.,
	Connecticut (BET), 3/12/09
Played 40+ minutes:	Elijah Hughes (45) at Virginia (OT),
	1/11/20
Played 40 minutes	Elijah Hughes, Georgia Tech, 2/22/20
(40-minute game)	
Three players had a	Tyler Lydon (14-10 reb.), Tyler Roberson
double-double	(13-12 reb.), Frank Howard (10-11
	assists), S. Carolina St., 11/22/16
Three players had a	Donte Greene (19-13), Arinze
Three players had a double-double (pts-rebs):	Donte Greene (19-13), Arinze Onuaku (17-14), Kristof Ongenaet (10-11
	Donte Greene (19-13), Arinze

double-double:Oshae Bris Notre DanHad a double-doubleBourama (pts-rebs):2/29/20Had a double-double OTPaschal CH (pts-rebs):State, 1/2Had a double-doubleFrank How (pts-assists):11/27/17Had a double-double OTKaleb Jose	Sidibe (17-15) North Carolina, hukwu (10-11), at Florida 13/18
Notre DanHad a double-doubleBourama(pts-rebs):2/29/20Had a double-double OTPaschal CH(pts-rebs):State, 1/2Had a double-doubleFrank How(pts-assists):11/27/17Had a double-double OTKaleb Jose	ne, 1/5/19 Sidibe (17-15) North Carolina, hukwu (10-11), at Florida 13/18
Had a double-doubleBourama(pts-rebs):2/29/20Had a double-double OTPaschal Ch(pts-rebs):State, 1/2Had a double-doubleFrank How(pts-assists):11/27/17Had a double-double OTKaleb Jose	Sidibe (17-15) North Carolina, hukwu (10-11), at Florida 13/18
(pts-rebs):2/29/20Had a double-double OTPaschal CH(pts-rebs):State, 1/2Had a double-doubleFrank How(pts-assists):11/27/17Had a double-double OTKaleb Jose	hukwu (10-11), at Florida 13/18
Had a double-double OTPaschal CH(pts-rebs):State, 1/2Had a double-doubleFrank How(pts-assists):11/27/17Had a double-double OTKaleb Jose	13/18
(pts-rebs):State, 1/1Had a double-doubleFrank How(pts-assists):11/27/17Had a double-double OTKaleb Jose	13/18
Had a double-doubleFrank How(pts-assists):11/27/17Had a double-double OTKaleb Jose	
(pts-assists): 11/27/17 Had a double-double OT Kaleb Jose	vard (15-10), Maryland,
(ntc_accists),	eph (10-10) at Villanova,
(pts-assists): 12/20/14	
Had a double-double Fab Melo,	(12-10) vs. Seton Hall,
(pts-blocks): 12/28/11	
	in, (14-11-10) vs. Pittsburgh,
2/27/01	
	est, 2/8/20; Marek Dolezaj,
	uerrier, Bourama Sidibe
	rgh, 2/11/72; Greg Kohls (34),
Mike Lee (
	setts, 11/28/07: Eric Devendorf
(23), Johny Arinze On	y Flynn (20), Donte Greene (20),
	cticut (BET), 3/12/09: Jonny , Paul Harris (29), Eric Devendorf
	/ Rautins (29), Enc Devendorr / Rautins (20)
	setts, 11/28/07: Eric Devendorf
	y Flynn (20), Donte Greene (20),
Arinze On	
	cticut (BET), 3/12/09: Jonny
	, Paul Harris (29), Eric Devendorf
	Rautins (20)
	College, 3/3/20: Elijah Hughes
	ddy Boeheim (21)
	town, 12/16/17: Tyus Battle (29),
Oshae Bris	
	NIT), 3/18/17: Taurean Thompson
	ew White III (18), Tyus Battle (17),
Tyler Lydo	
	an, 12/19/16; Tyus Battle (18),
	n (14), Andrew White (14),
	pleman (12), Tyler Lydon (12),
	erson (11), Frank Howard (10),
	hompson (10)
	h, 12/8/12: Brandon Triche (18), M.
	liams (15), Trevor Cooney (15), C.J.
	ames Southerland (14), Rakeem
	(11), DaJuan Coleman (11)
	a State, 11/22/16: Andrew White
	nn Gillon (14), Tyler Lydon (14),
	erson (13), Taurean Thompson
	(Howard (10)
	me, 1/4/20: Buddy Boeheim
	ph Girard III (20), Elijah Hughes
	ek Dolezaj (13), Quincy Guerrier
(19), Mare	
(19), Mare (10)	h, 12/8/12: DaJuan Coleman (14).
(19), Mare (10) Three players had 10+ rebounds: Monmout	
(19), Mare (10) Three players had 10+ rebounds: Monmout C.J. Fair (1	o), Baye Moussa Keita (10)
(19), Mare (10) Three players had 10+ rebounds: Monmout C.J. Fair (1 Two players had 10+ rebounds: Niagara, 2	.o), Baye Moussa Keita (10) 12/28/19; Bourama Sidibe (13),
(19), Mare (10) Three players had 10+ rebounds: Monmout C.J. Fair (1 Two players had 10+ rebounds: Niagara, 2 Marek Do	.0), Baye Moussa Keita (10) 12/28/19; Bourama Sidibe (13), lezaj (12)
(19), Mare (10) Three players had 10+ rebounds: Monmout C.J. Fair (1 Two players had 10+ rebounds: Niagara, 2 Marek Do Two players had 10+ reb. (OT): at George	.o), Baye Moussa Keita (10) 12/28/19; Bourama Sidibe (13), Ilezaj (12) town, 12/16/17; Oshae Brissett
(19), Mare (10) Three players had 10+ rebounds: Monmout C.J. Fair (1 Two players had 10+ rebounds: Niagara, 2 Marek Do Two players had 10+ reb. (OT): at George (14), Matte	.o), Baye Moussa Keita (10) 12/28/19; Bourama Sidibe (13), Ilezaj (12) town, 12/16/17; Oshae Brissett hew Moyer (11)
(19), Mare (10) Three players had 10+ rebounds: Monmout C.J. Fair (1 Two players had 10+ rebounds: Niagara, 2 Marek Do Two players had 10+ reb. (OT): at George (14), Mattl Led team in pts., rebs. and assists Oshae Bris	12/28/19; Bourama Sidibe (13), lezaj (12) town, 12/16/17; Oshae Brissett



The Last Time That -- Team

Syracuse Team

-/	
Won in overtime:	63-55 at Virginia, 1/11/20
Lost in overtime:	60-57, St. Bonaventure, 12/22/17
Played two overtimes:	90-101, at Florida State, 1/13/18
Played three overtimes:	87-85, Connecticut, 2/18/84
Played six overtimes:	127-117, vs. Connecticut (BET), 3/12/09
Won by 30+ points	97-63, at Georgia Tech, 12/7/19
Lost by 30+ points	93-60, St. John's, 12/21/16
Won by 40+ points	97-46, Bucknell, 11/23/19
Lost by 40+ points	59-122, vs. NYU, 12/15/1961
Won by 6o+ points	127-67, American, 12/2/64
Scored 100 points:	105, Eastern Michigan, 12/19/16
Scored 100 points (overtime):	100, at NC State, 2/1/17
Scored 100 points in consec. games:	104, Lafayette, 12/13/93; 108, MD-Eastern
	Shore, 12/18/93
Scored 90 points	97, at Georgia Tech, 12/7/19
Scored 90 points (overtime):	95, at Duke OT, 1/14/19
Scored 90 points in consec. games:	98, Albany, 11/15/11; 92, Colgate, 11/19/11
Scored less than 40 points:	34, Virginia, 11/6/19
Scored 50+ in the first half:	51, Bucknell, 11/23/19
Scored 50+ in the second half	52, Georgia Tech, 2/22/20
Scored 6o+ in the first half	60, Maine, 12/5/09
Scored 6o+ in the second half	63, Charlotte, 11/26/03
Scored less than 20 in a half:	19, at Virginia (2nd), 1/20/20
Gave up 100 points:	102, at Villanova, 2/7/09
Gave up 100 points (OT):	101, at Florida State, 1/13/18 (OT)
Gave up 100 points and won:	104, West Virginia, 2/11/67
Gave up 100 points and won (OT):	117, Connecticut, 3/12/09
Gave up 90 points:	92, North Carolina, 2/29/20
Gave up 90 points (overtime):	91, at Duke (OT), 1/14/19
Gave up 90 points and won:	92 Southern Illinois, 3/17/95
Gave up 90 points and won (OT):	91 at Duke, 1/14/19
Came back from down 15+ to win	15, Georgetown, 12/8/18
Came back from down 20+ to win	20, Rutgers, 1/24/05
Gave up less than 50 points:	49, at Pittsburgh, 2/26/20
Gave up less than 40 points:	34, E. Washington, 11/6/18
Gave up more than 45 in a half:	52, North Carolina (2nd), 2/29/20
Gave up less than 20 in a half:	13, Boston College, 1/15/20
Shot over 60% FG:	.620 (31-50), Florida State, 2/11/16
Shot under 32% FG:	.236 (13-55), Virginia, 11/6/19
Held opponent under 30% FG:	.291 (16-55) at Pittsburgh, 2/26/20
Made 45+ FG:	47 vs. E. Tennessee State, 12/15/07
Made 15+ 3PT:	15, Georgia Tech, 3/4/17
Made 15+ 3PT (overtime)	15, at NC State, 2/1/17
Made 12+ 3PT:	14 at Georgetown, 12/14/19
Made 12+ 3PT (overtime)	12 at Virginia, 1/11/20
Shot 60% 3PT (min. 10 makes)	.625 (15-24), Georgia Tech, 3/4/2017
Did not make a 3PT:	Holy Cross, 11/28/14
Attempted 50 FT:	51 vs. Connecticut (BET), 3/12/09
Attempted 40 FT:	41 vs. California (NCAA), 3/23/13
Attempted less than 6 FT	5 at Notre Dame, 1/5/19
Made 40 FT:	40 vs. Connecticut (BET), 3/12/09
Made 35 FT:	40 vs. Connecticut (BET), 3/12/09
Made less than 5 FT:	4 at Notre Dame, 1/5/19
Had 60+ rebounds:	63, Monmouth, 12/8/12
Had 50+ rebounds:	50, Toledo, 11/22/17
Had 20+ rebound margin	+22, South Carolina State, 11/22/16
Had 30+ rebound margin	+30, Kennesaw State, 11/14/14
Committed 25 fouls:	25, Duke, 2/1/20
Had 30+ assists:	34, Eastern Michigan, 12/19/16
	54, Eustern Michigan, 12/19/10

Committed less that 5 turnovers: Committed less than 10 turnovers:	
Committed 25+ turnovers:	26 vs. E. Tennessee State, 12/15/07
Forced 30-or-more turnovers:	32, Albany, 11/9/09
Had 20+ steals:	21, Albany, 11/9/09
Had 15+ blocked shots:	15, Oakland, 11/20/17
Won on last-second shot	Duke, 78-75, 2/22/17 (John Gillon 3-pt)

S





The defending national champion Virginia Cavaliers defeated Syracuse on Atlantic Coast Conference (ACC) opening night, 48-34. Elijah Hughes' 14 points, were the most for the Orange.

"It's hard. They have guys who can guard the ball, they have shot blockers, they have good help side defense, so it's just really hard to get in a rhythm against them."

- Elijah Hughes

Virginia opened up an early 10-2 lead in the first 10 minutes of the contest. The teams shot a combined 5-for-25 from the field in that span. The Cavaliers converted only one-of-seven 3-point attempts, while the Orange missed all five of its attempts from behind the arc.

With 1:22 left in the opening half and Syracuse down by seven points, a Joseph Girard III shot from behind the arc bounced around the rim and in to bring 'Cuse back to within four. The Cavaliers took a 25-19 lead into the locker room.

With 8:32 to play, Virginia's Kody Stattman drilled a 3-point bucket to give his team a 42-27 cushion that carried the Cavaliers to victory.

Syracuse forced 16 Virginia turnovers. The Orange capitalized with 10 points off those miscues.

Visitor: Virginia (1-0)

VISILOI: V											
	FG-FGA	3G-3GA	FT-FT	A R	PF	ТΡ	Α	то	В	S	MP
Key f	3-10	0-5	1-2	10	2	7	2	2	0	2	33
Woldetensae f	0-4	0-3	0-0	0	1	0	0	2	0	0	13
Diakite c	6-10	0-0	0-0	6	1	12	1	2	2	1	35
Clark g	3-9	2-8	2-2	11	0	10	7	3	0	1	40
Morsell g	1-6	1-6	0-0	2	2	3	1	2	1	0	26
Huff	5-6	0-0	1-2	12	1	11	1	2	0	0	29
Stattman	2-4	1-3	0-0	3	0	5	2	1	1	0	21
McKoy	0-0	0-0	0-0	0	0	0	0	1	0	0	3
TEAM				3				1			
TOTALS	20-49	4-25	4-6	47	7	48	14	16	4	4	200
Total FG%				d Ha	lf: 6-	28	.214	Ga	me:	.236	5
Total FG%			8 2n	d Ha	lf: 9-	25	.360	Gai	me:	.40	8
3-Pt. FG%				d Ha			.154	Gai	me:	.160	D
F Throw%	1st Half: 1	-2 .50	0 2N	d Ha	lf: 3-	4	.750	Gai	me:	.66	7
Home: S	yracuse	(0-1)									
PLAYER	FG-FGA	3G-3GA	FT-FT.	AR	PF	ТΡ	Α	то	В	S	MP
Hughes f	4-14	3-10	3-5	5	2	14	1	1	1	1	40
Dolezaj f	2-8	0-2	0-0	9	3	4	2	2	0	0	40
Sidibe c	1-2	0-0	0-0	2	4	2	0	1	0	1	22
Boeheim g	3-12	1-8	0-0	2	1	7	1	1	1	1	32
Carey g	1-6	0-0	0-2	5	0	2	1	1	0	1	18
Girard III	1-6	1-4	0-0	0	1	3	2	2	0	0	22
Edwards	1-1	0-0	0-0	1	0	2	0	0	1	0	5
Guerrier	0-4	0-3	0-0	0	1	0	0	0	0	1	13
Goodine	0-2	0-2	0-0	0	0	0	0	0	0	0	8
TEAM				4				1			
TOTALS	13-55	5-29	3-7	28	12	34	7	9	3	5	200
Total FG%	1st Half:	7-27 250		d Hal	f. 6	. 8	21/	Ga	me	.23	6
3-Pt. FG%	1st Half:			d Hal						.17	
F Throw%	1st Half:			d Hal		-	+33 500			/. :	
1 111000/0	15011011.	2-5 .40	211	11101	1. 1-2		500	Ga	me.	-42	9
Officials: C								ie Lu	cki	е	
Technical f	ouls: Virg	inia - no	one, Sy	racu	Jse -	no	ne				
Attendanc	e: 22,518										
Score by P	eriods	1st	2	nd			Tot	al			
Virginia		25	-	23				.8			
Syracuse		25 19		23 15				4			
Jyracuse		19		-5			3	4			



Nov. 13 | Syracuse, N.Y. | Carrier Dome

Three players in double figures carried Syracuse to its first victory of the season, a 70-54 triumph against in-state foe Colgate (1-2). Buddy Boeheim led the way with 17 points, Bourama Sidibe posted a double-double (12 points, 14 rebounds) and Elijah Hughes added 14.

"I thought we really located shooters well. We were flying around and we contested a lot of hard shots. We were rebounding really well and trying to push the tempo."

- Buddy Boeheim

Three early 3-pointers from the visitors helped Colgate to an early 9-1 advantage. Syracuse was unable to secure its first field goal until 6:07 into the contest, on a layup from Sidibe.

Five straight points from Hughes, and a jumper from the top of the key from Joseph Girard III opened a 24-18 lead for the Orange. Three made free throws from Marek Dolezaj and jumpers from Hughes and Boeheim propelled 'Cuse to a 31-25 lead at the break.

Syracuse came to life early in the second half, after Dolezaj threw down a two-handed slam to give the home team a 10-point advantage.Hughes' third 3-point make of the game pushed his team's lead to 51-31 with just over 10 minutes remaining in regulation. Boeheim added another long-range bucket three minutes later to give 'Cuse a 58-34 lead, its largest of the night.

Nr. 1.											
Visitor: C								-		~	
	FG-FGA				PF	ΤР	Α	то	В	S	MP
., .	f 2-9	1-2	0-0	8	3	5	2	1	0	1	31
	f 4-12	4-10	0-0	2	1	12	0	3	1	2	32
Ivanauskas		0-3	1-3	9	3	5	6	3	2	0	31
Cummings		2-9	2-2	1	1	10	1	0	0	1	35
Richardson	,	2-8	0-0	2	4	6	3	5	0	1	29
Ferguson	2-6	2-6	0-0	1	0	6	1	1	0	1	12
Maynard	2-3	2-3	0-0	0	1	6	0	0	0	0	9
Records	0-0	0-0	2-2	1	1	2	1	0	1	0	5
Light	1-1	0-0	0-0	0	0	2	0	0	0	0	2
Moffatt	0-0	0-0	0-0	2	0	0	0	2	0	0	12
Williams	0-0	0-0	0-0	0	0	0	0	0	0	0	2
TEAM				5							
TOTALS	18-60	13-41	5-7	31	14	54	14	15	4	6	200
Total FG%	1st Half	: 9-28 .	321	2nd H	Half:	9-3	2	.281		Gar	me: .300
3-Pt. FG%								.350			me: .317
F Throw%			500	2nd H				.800			me: .714
			J			1.5					- / 1
Home: S											
	FG-FGA		FT-F	ta r	PF	ТΡ	А	то	В	S	MP
Hughes f	5-11	3-6	1-2	3	1	14	8	3	1	2	36
Dolezaj f	2-3	0-0	3-4	6	2	7	1	0	1	2	24
Sidibe c	6-6	0-0	0-2	14	3	12	0	2	1	0	27
Boeheim g	7-14	3-5	0-0	6	0	17	2	1	1	2	33
Carey g	0-2	0-0	1-2	1	1	1	0	2	0	0	5
Girard III	2-6	1-4	0-0	0	0	5	4	1	0	3	19
Guerrier	2-5	0-1	1-1	2	2	5	1	2	2	0	13
Edwards	2-3	0-0	0-0	1	1	4	0	0	0	0	12
Washington	1-2	0-1	1-1	2	0	3	2	1	0	0	7
Goodine	1-1	0-0	0-0	2	0	2	2	0	0	0	16
Braswell	0-2	0-0	0-0	2	1	0	0	1	0	0	8
TEAM				3				1			
TOTALS	28-55	7-17	7-12	42	11	70	20	14	6	9	200
Total FG%	act Half	. 12-28	(20	and	Half	- 16	- 77	.593		Ga	me: .509
3-Pt. FG%				2nd				555			
FThrow%			375					.444			me: .412
F Inrow%	1st Haii	:4-8 .	500	200	нап	: 3-2	÷	.750		Ga	me: .583
Officials: Ti	ey Styor	ns, Mike	Robe	erts, L	ee C	ass	ell				
Technical f	ouls: Col	gate - no	one, S	Syraci	use -	no	ne				
Attendance				· · ·							
Score by P	eriods	ıst		2nd			Tot				
Colgate		25		29				54			
Syracuse		31		39				70			

	Game 3	
S Şj	Syracuse Seattle	89 67
No	v. 16 Syracuse, N.Y	. Carrier Dome

In his first career start, freshman guard Joseph Girard III tallied 24 points and led Syracuse to an 89-67 victory against Seattle (2-3). Four other Orange finished in double figures -- Marek Dolezaj (19), Elijah Hughes (15), Quincy Guerrier (14) and Buddy Boeheim (10). The scoring was plentiful early, as the teams made 18-of-31 combined field-goal attempts in the first 12 minutes of the game.

"When we have our spacing and get into the lane and get guys open, that's when we're at our best. We made a lot of shots in that first half for sure, and we made a lot in the second half as well. " - Joe Girard

A two-handed slam from Guerrier ignited the Dome crowd and gave the Orange a 16-point lead with 6:41 remaining. Two minutes later, Hughes blocked an attempt from Seattle's Myles Carter, sending Syracuse on a fast break that was capped off by a Girard 3-ball. The freshman paced the Orange with 13 points in the first half and his team took an 18-point lead into the locker room, 44-26.

Trailing 44-26 entering the second half, the Redhawks made six of seven three pointers in the first seven and a half minutes to cut the 'Cuse lead to 11.

Following the Seattle surge, the Orange regained its command and rebuilt its lead to as large as 22 points.

Visitor: Sea	attle (2-2 -G-FGA		ET-ETA	R	PF	ТР	А	то	в	s	МР	
Jones f	4-11	0-0	2-2	10	1	10	0	3	0	0	35	
Carter f	4-11	0-0	2-2	10	1	10	0	3	0	0	35	
Dallas c	1-1	0-0	1-1	10	4	3	0	3 2	0	0	35	
Brown q	10-24	1-3	2-3	7	4	3 23	3	1	0	1	9 39	
	10-24	2	2-3	2		-	-		0			
Means g Nettles		1-7			3 1	5	5	3 2	0	4	31	
Hopkins	2-3 1-1	2-3	1-1	3 1	0	7	3	0	0	0	23	
		0-0	2-2			4	0				4	
Da Campo Hundal	1-1	1-1	0-0	3	5	3	3	0	0	2	19	
	0-1	0-1	0-0	2	1	0	0	0	0	0	8	
Economou	0-3	0-3	0-0	0	3	0	0	0	0	0	7	
Hauge	0-0	0-0	0-0	0	0	0	0	1	0	0	2	
Pinskus TEAM	0-0	0-0	0-0	0	0	0	0	0	0	0	2	
TOTALS	23-62	8-25	13-14	30	0 26	67	14	13	0 0	8	200	
Total FG%	act Half	F. O. 22		2nd H	lalf.		. , c	2	Gan	· · ·	271	
3-Pt. FG%	1st Half 1st Half			2nd H 2nd H				-	Gan			
5							.53		Gan		-	
F Throw%	1st Half	1:7-7	1.000 2	2nd ⊢	air:	o-7	.85	7	Gan	ie:	.929	
Home: Syr	acuse (2-	-1)										
PLAYER I	G-FGA	3G-3GA	FT-FTA	R	PF	ТΡ	Α	то	в	S	MP	
Dolezaj f	7-8	0-0	5-10	2	2	19	4	0	0	3	37	
Hughes f	6-13	2-8	1-1	6	3	15	4	3	2	1	40	
Sidibe c	2-2	0-0	3-4	6	3	7	1	2	1	0	20	
Girard III g	7-8	5-6	5-5	5	3	24	2	3	0	2	31	
Boeheim g	3-9	2-7	2-2	2	1	10	4	1	0	1	34	
Guerrier	3-5	0-2	8-14	7	0	14	0	1	1	0	17	
Goodine	0-2	0-0	0-0	2	2	0	3	3	0	1	13	
Edwards	0-0	0-0	0-0	3	2	0	0	1	0	0	6	
Paul	0-0	0-0	0-0	0	0	0	0	0	0	0	1	
Belbey	0-0	0-0	0-0	0	0	0	0	0	0	0	1	
TEAM				3				0				
TOTALS	28-47	9-23	24-36	36	16	89	18	14	4	8	200	
Total FG%	1st Half	15-24	.625	2nd ⊦	lalf:	13-23	3 .56	5	Gan	ne: .	.596	
3-Pt. FG%	1st Half	7-14	.500 :	2nd H	lalf:	2-9	.22		Gan			
F Throw%			-			-					.667	
	1st Half	7-12	.583 :	2nd H	lait:	17-24	+.70	8	Gan	ic		
Officials: La Technical fo Attendance	amar Sim ouls: Syra	ipson, J	ames Br	eedir	ng, B	ert S			Gan	ic		
Technical for Attendance	amar Sim ouls: Syra 2: 21,487	npson, J acuse -	ames Br none, Se	eedir attle	ng, B	ert S ne	mith		Gan	ic		
Technical for Attendance Score by Pe	amar Sim ouls: Syra 2: 21,487	npson, J acuse - 1st	ames Br none, Se 2nd	eedir attle d	ng, B	ert S ne Tota	mith al		Gan	ic		
Technical for Attendance	amar Sim ouls: Syra 2: 21,487	npson, J acuse -	ames Br none, Se	eedir attle d	ng, B	ert S ne Tota	mith		Gan	ic		





Syracuse defeated Cornell in the "Battle of the Boeheim's" on Wednesday night. Orange coach Jim Boeheim benefited from Buddy Boeheim's 16 points in overcoming the game-high 25 points Cornell received from Jimmy Boeheim.

" Just being with Jimmy is really special. I grew up looking up to him, he gave me that competitive edge and never let me beat him in whatever we did. I always wanted to be better than him and tried to be at the level he was at."

- Buddy Boeheim

Shots were not falling for either side during the first half, and Cornell outscored the Orange 16-10 in 14:29 before the break. Syracuse went to the locker room with a 26-25 lead, behind Buddy Boeheim's 10 points.

The Syracuse offense picked up to start the second half. Marek Dolezaj made three baskets in the first six minutes to help push the Syracuse lead to six with 14:43 to go in regulation. The Orange took control of the glass, outrebounding the Big Red, 8-4, in the first eight minutes after halftime.

Ahead 57-46, Hughes and Boeheim knocked down consecutive three-pointers to put the Orange up by 14 points with 2:46 left in the game. Hughes knocked down another 3-point strike, increasing the lead to 15 with a minute and a half to play, sealing the third straight Syracuse victory.

Visitor: Cornell (1-4) ----

PLAYER	FG-FGA	3G-3GA	FT-FTA	R	PF	ΤР	Α	то	в	s	MP
Boeheim f	7-16	2-7	9-11	2	0	25	2	1	0	0	35
McCarty f	1-5	1-5	0-1	3	2	3	0	0	1	0	24
Warren c	1-1	0-0	4-6	2	4	6	2	3	0	0	31
Knapp g	1-3	0-1	0-0	1	0	2	0	0	0	1	15
McBride g	0-3	0-3	0-0	0	2	0	5	0	0	0	33
Jones	3-7	3-7	6-7	5	2	15	1	1	0	1	25
Voss	1-2	0-1	0-0	1	1	2	0	0	0	1	13
Noll	0-2	0-2	0-0	3	0	0	1	1	0	1	11
Dickson	0-0	0-0	0-0	1	2	0	0	0	0	0	10
Filien	0-0	0-0	0-0	0	0	0	0	0	0	0	1
Dolan	0-1	0-1	0-0	0	0	0	0	0	0	0	1
Mack	0-0	0-0	0-0	0	0	0	0	0	0	0	1
TEAM				2				3			
TOTALS	14-40	6-27	19-25	24	13	53	11	9	1	4	
200											
Total FG%	1 ct H	alf: 8-23	2/7 2	nd H	alf.	6-17	.35	- (Sam	<u>-0-</u>	.350
3-Pt. FG%		alf: 3-16				3-11					.222
F Throw%			1.000 21								.760
1 11110 44 70	13011	an. 0-0	1.000 21	iu i	an.	13-19	,.00	4	Jan	ie.	.700
Home: S	yracus	e (3-1)									
PLAYER	FG-FGA	3G-3GA	FT-FTA	R	PF	ΤР	Α	то	В	S	MP
Hughes f	7-14	3-6	5-7	3	2	22	7	0	0	0	38
Dolezaj f	3-4	0-0	0-2	8	5	6	2	1	0	0	34
Sidibe c	3-3	0-0	0-0	4	4	6	1	0	0	0	30
Boeheim g	6-18	4-13	0-0	2	1	16	3	0	0	1	37
Girard III g	2-8	2-7	3-3	6	1	9	4	3	0	1	36
Guerrier	3-5	1-1	3-4	5	3	10	0	2	0	0	16
Goodine	1-1	0-0	1-2	0	0	3	1	1	0	0	7
Edwards	0-0	0-0	0-0	0	0	0	0	0	0	0	2
TEAM				7							
TOTALS	25-53	10-27	12-18	35	16	72	18	7	0	2	200
Total FG%											
3-Pt. FG%		lf: 4-14 .				-13		2 G			
F Throw%	1st Ha	lf: 2-2 1	1.000 2n	d Ha	lf: 1	0-16	.62	5 G	ame	e: .6	667
Officials: G											
Technical f			ne, Syrac	use	- no	ne					
Attendance	e: 21,123	3									
Score by P	eriods	1st	2nd			Tot	al				
		200	2.110								

Cornell 28 53 Svracuse

(Game 5		
	Syracuse	97	
	Bucknell	46	

Nov. 23 | Syracuse, N.Y. | Carrier Dome

A career-high 22 points from Buddy Boeheim led the way in Syracuse's 97-46 victory against Bucknell. The victory was the Orange's fourth straight this season.

"We played well. We made shots. That was the biggest thing from today. I'm just trying to be a complete basketball player."

- Elijah Hughes

Along with Boeheim's 22, Elijah Hughes provided 21, Joseph Girard III added 12 and freshman Jesse Edwards had a career-high 10 points off the bench.

Eight of the first 10 Orange points in the contest came from Hughes as Syracuse built a 10-5 lead. Hughes stayed hot as the half went on, burying two more 3-pointers to push the Orange lead to 31-12 with 9:30 remaining in the half. He ended the half with 16 points, four rebounds and three assists.

The Orange forced 13 Bison turnovers in the first half and converted them into 19 points.

Syracuse put together a 12-0 run early in the second half to push its lead to 37. Boeheim hit back-to-back 3-pointers in the stretch. Eventually, the Orange margin swelled to as many 53 points, and Syracuse outscored Bucknell after the break, 46-20.

Visitor: Bucknell (2-4)

		. (= +/							-		
		3G-3GA	FT-FT/		PF	ТΡ	Α	то	в	S	MP
Moore f	6-9	0-0	5-7	5	2	17	0	2	0	1	21
Sotos f	2-5	1-4	2-2	4	1	7	4	2	0	2	27
Newmanc	0-4	0-0	4-6	5	2	4	0	2	0	1	19
Funk g	1-5	1-5	0-0	1	0	3	2	0	1	1	25
Toomer g	1-8	1-4	0-0	0	2	3	1	4	0	0	21
Meeks	2-5	0-1	0-0	1	1	4	0	4	0	0	19
Spear	1-6	0-1	0-0	5	1	2	0	1	1	0	17
Ellis	1-7	0-5	0-0	0	2	2	2	3	0	1	15
Rice	0-2	0-1	2-2	2	0	2	1	2	0	0	14
van der Heijder	1-3	0-1	0-0	0	1	2	0	2	0	0	6
Robertson	0-3	0-2	0-0	3	1	0	0	0	0	0	12
Rhodes	0-0	0-0	0-0	0	0	0	0	0	0	0	2
Timmerman	0-0	0-0	0-0	0	0	0	0	1	0	0	2
TEAM				6							
TOTALS	15-57	3-24	13-17	32	13	46	10	23	2	6	200
Total FG%	1st H	alf: 9-27	.333	2nd H	alf:	6-30	.20	0 (Gan	ne:	263
3-Pt. FG%		alf: 3-13		2nd H	alf:	0-11	.00	0 (Gan	ne:	.125
F Throw%	1st H	alf: 5-7	.714	2nd H	alf:	8-10	.80	0 (Gan	ne:	.765
Home: Sy									_		
		3G-3GA	FT-FT/		PF	ТΡ	Α	то	В	S	MP
Hughes f	7-12	5-10	2-2	6	1	21	5	3	2	1	26
Dolezaj f	2-4	0-0	2-2	7	2	6	3	0	3	2	24
Sidibe c	3-5	0-0	3-4	9	2	9	0	0	2	1	19
Boeheim g	8-12	6-8	0-0	0	0	22	4	1	0	2	23
Girard III g	4-6	2-4	2-2	0	0	12	6	1	1	2	21
Edwards	5-5	0-0	0-0	5	1	10	0	1	2	0	14
Guerrier	4-8	0-2	0-1	8	2	8	1	3	2	1	24
Goodine	3-7	0-2	0-0	2	3	6	1	3	1	3	20
Washington	1-4	1-1	0-0	1	0	3	3	1	0	0	12
Braswell	0-2	0-1	0-0	2	1	0	0	0	0	2	9
Paul	0-1	0-1	0-0	0	0	0	0	0	0	0	2
LaValle	0-0	0-0	0-0	0	0	0	2	1	0	0	2
Belbey	0-0	0-0	0-0	0	0	0	0	0	0	0	2
Giancola	0-0	0-0	0-0	0	0	0	0	0	0	0	2
TEAM				4				1			
TOTALS	37-66	14-29	9-11	44	12	97	25	15	13	14	200
Total FG%	1st Ha	lf: 18-31 .	581 2	nd Ha	lf: 19	9-35	.543	3 G	ame	e: .5	61
3-Pt. FG%	1st Ha	lf: 8-17 .	471 2	nd Ha	lf: 6	-12	.500	G	ame	e: .4	83
FThrow%	1st Ha	lf: 7-9 .	778 2	nd Ha	lf: 2	-2	1.00	oo G	ame	e: .8	818
Officials: Je Technical fe						ne					
Attendance	e: 17,181										
Score by Pe	eriods	1st	21	d		Tot	al				
Bucknell		26		10			.6				
Syracuse		51		.6			97				
-,		- ر	4	-		2					



The four-game winning streak for Syracuse came to an end as the Orange were defeated, 86-72, by Oklahoma State in the NIT Season Tip-Off. Elijah Hughes posted a career-high 28 points in the loss.

"I thought we fought about as hard as we could but when we don't shoot a little better from the field and we miss that many free throws it's not going to be a good outcome for us."

- Coach Jim Boeheim

The Orange fell into an early 11-0 hole. Marek Dolezaj hit two free throws 3:03 into the action to get Syracuse on the board and Joseph Girard III added three points from the line shortly after.

The Orange answered with a 10-0 run capped off by a Buddy Boeheim 3-pointer. Hughes began to heat up, knocking down a 3-ball to tie the score at 13 and giving 'Cuse its first lead of the night, 15-14, with a pair of free throws

Oklahoma State led by as many as 19 points before the Orange rattled off a 9-0 run to make the score 58-48 with 11:44 to play. Girard logged five points in that span, including a 3-point strike. Oklahoma State led 66-51 with 8:54 to play, and a 3-pointer from senior Thomas Dziagwa made the score 69-52, 13 seconds later

The Orange decreased the gap to 13, but the Cowboys ultimately cruised to the 14-point victory.

Visitor: O	klahor	na Stat	e (6-o)								
PLAYER F	G-FGA	3G-3GA	FT-FTA	R	PF	ТΡ	Α	то	В	S	MP
Likekele f	8-11	1-1	9-10	5	1	26	8	3	0	5	35
McGriff f	3-4	1-2	0-0	8	5	7	2	4	0	0	26
Anei c	6-9	0-0	7-8	8	4	19	0	1	2	2	24
Dziagwa g	5-12	4-11	2-2	3	1	16	2	0	0	1	32
Waters IIIg	1-4	0-2	2-2	3	4	4	0	4	0	2	27
Harris Jr.	3-7	3-7	0-0	3	0	9	2	2	0	0	18
Boone, Kal.	1-2	0-0	0-0	1	2	2	0	1	0	0	8
Laurent	0-0	0-0	2-2	0	1	2	0	1	0	0	2
Roessink	0-2	0-1	1-4	1	3	1	1	2	0	0	17
Anderson III	0-4	0-2	0-0	4	2	0	2	2	0	2	9
Boone, Key.	0-0	0-0	0-0	0	1	0	0	0	0	0	2
TEAM				3				2			
TOTALS	27-55	9-26	23-28	39	24	86	17	20	2	12	200
Total FG%	1st H	alf: 13-26	.500 2	nd ⊢	lalf: :	14-29	9.48	3 (Gan	ne:	.491
3-Pt. FG%	1st H	alf: 5-15	.333 2	nd H	lalf:	4-11	.36	4 (Gan	ne:	.346
F Throw%	1st H	alf: 12-17	.706 2	nd H	lalf: :	11-11	1.0	00 (Gan	ne:	.821
Home: Sy	racuse	((- -)									
		3G-3GA	FT-FTA	R	PF	ΤР	А	то	в	s	MP
Hughes f	8-15	5-10	7-8	4	4	28	1	2	1	0	33
Dolezaj f	1-3	0-1	5-10	4	4	7	1	3	ō	3	33 34
Sidibe c	3-7	0-0	0-0	9	4	6	0	2	o	1	21
Girard III g	3-11	1-7	5-5	2	4	12	9	5	0	3	35
Boeheim g	2-11	1-7	3-4	1	1	8	3	2	0	0	29
Guerrier	0-2	0-1	4-6	6	3	4	0	2	1	1	19
Goodine	1-4	0-3	1-2	2	ō	3	0	1	0	1	12
Braswell	1-1	1-1	0-0	0	0	3	0	0	0	0	7
Edwards	0-1	0-0	1-2	1	0	1	0	0	0	0	6
Washington	0-1	0-1	0-0	1	0	0	0	0	0	0	4
TEAM				3							
TOTALS	19-56	8-31	26-37	31	20	72	14	17	2	9	200
Total FG%	1st Ha	f: 7-25 .	280 2n	d Ha	lf. 1	2-31	.38	7 G	ame	a	20
3-Pt. FG%		f: 4-13 .			lf: 4		.22		ame		
F Throw%		f: 13-18 .				3-19			ame		-
		-	-			, ,				,	-)
Officials: A.											
Technical fo		ianoma S	state - no	one,	Syra	cuse	- no	ne			
Attendance	2: 4,114										
Score by Pe		ıst	200	1		Tot					
Oklahoma	State	43	43	3		8	86				
Syracuse		31	41	L		7	/2				





A tough shooting night and a one-sided battle on the boards left Syracuse (4-3) with its second straight loss, falling to Penn State (6-1), 84-65, Friday night at the Barclays Center. The Nittany Lions earned third place in the NIT Season Tip-Off tournament with the win.

"We're not making some of the shots we need to make, but the bottom line of this game is we have to rebound the ball."

- Coach Jim Boeheim

Penn State grabbed four quick offensive boards in the early-going and sophomore guard Myreon Jones drilled two of his first three 3-pointers to give his team a 10-5 advantage. The Nittany Lions built a 12-2 scoring run in the next five minutes of play, and led 22-9 early on.

Hughes began to ignite the 'Cuse offense, nailing two 3-pointers of his own and going 4-for-5 from the charity stripe. Hughes ended the half with 10 points, three rebounds and three assists. Penn State led 34-27 at half.

The Orange started strong in the second half, tying the game at 35 thanks to an 8-1 run. Hughes tied the score with an emphatic two-handed slam and Joseph Girard III added four points and two steals in the stretch.

With a 63-56 cushion, the Nittany Lions' 11-4 run was enough to put the Orange out of reach. A 3-ball from freshman Seth Lundy and field goals from seniors Mike Watkins and Lamar Stevens gave Penn State a 74-60 edge with 2:21 to go in the contest. The Nittany Lions cruised from that point to the 21-point victory.

Visitor: Penn State (6-1)

Visitor: P											
	G-FGA	3G-3GA		R	PF	ТΡ	Α	то	В	S	MP
Stevens f	6-12	1-4	7-8	7	4	20	4	3	0	1	27
Jones, M.f	4-13	3-8	5-6	10	2	16	3	2	0	0	37
Watkins c	5-13	0-0	5-10	16	4	15	1	3	4	2	31
Dread g	2-9	2-8	0-0	3	3	6	3	1	0	0	18
Wheeler g	1-2	0-1	2-4	7	1	4	3	2	0	2	34
Jones, C.	5-10	3-7	1-2	2	2	14	4	0	0	0	26
Lundy	4-8	1-2	1-1	4	3	10	0	1	0	1	15
Harrar	0-0	0-0	0-0	0	1	0	0	0	0	0	7
Brockington	0-0	0-0	0-0	2	1	0	0	1	0	0	4
Hazle	0-0	0-0	0-0	0	0	0	0	0	0	0	1
TEAM				6				1			
TOTALS	27-67	10-30	21-31	57	21	85	18	14	4	6	200
Total FG%	1st H	alf: 11-34	.324 21	nd H	lalf: :	16-3:	3 .48	5 (Gan	ne:	.403
3-Pt. FG%		alf: 4-16				6-14					.333
F Throw%	1st H	alf: 8-12	.667 21	nd H	alf: :	13-19	.68	3 ₄ (Gan	ne:	.677
Home: Sy				_					_	-	
		3G-3GA		R		ТΡ	Α	то	В	S	MP
Hughes f	3-11	2-7	11-13	4	3	19	4	1	2	2	40
Dolezaj f	3-4	0-0	4-8	5	5	10	2	1	0	1	31
Sidibe c	1-3	0-0	0-0	1	5	2	0	0	0	1	17
Boeheim g	5-16	3-8	1-3	1	1	14	1	3	0	0	39
Girard III g	1-9	0-4	4-5	2	1	6	7	2	0	2	32
Guerrier	5-9	1-2	2-4	10	3	13	0	3	0	1	31
Goodine	0-2	0-1	0-0	0	2	0	0	2	0	1	9
Braswell	0-0	0-0	0-0	0	1	0	0	0	0	0	1
TEAM TOTALS		6		5		c.				•	200
TOTALS	18-54	6-22	22-33	28	21	64	14	12	2	8	200
Total FG%	1st Hal	lf: 9-26 .	346 2ni	d Ha	lf: 9	-28	.32:	L G	ame	e: .3	33
3-Pt. FG%					If: 2		.143	3 G	ame	e: .2	273
F Throw%	1st Hal	lf: 5-10 .	500 2n	d Ha	lf: 17	7-23	·739) G	ame	e: .6	667
Officials: O	wen Sho	ortt. Anti	nio Pettv	Tin	n Clo	uah	•rtv				
Technical fo											
Attendance				,							
Score by Pe	rioda	1st	2nd			Tot	-				
Penn State	nous										
renn State											
Syracuse		34 27	51 37				35 54				



lowa (6-2) handed Syracuse (4-4) its third straight loss, 68-54, in a Big Ten/ACC Challenge matchup Tuesday night in the Carrier Dome. Marek Dolezaj's 12 points led the Orange, followed by Elijah Hughes who scored 10.

"You just have to forget about it. We just need to come back, play defense and keep adding baskets. We need to start moving the ball and play better. " - Marek Dolezaj

Coach Jim Boeheim's famous zone defense proved to be effective to start the contest, as the Orange forced four Hawkeye turnovers in the opening three minutes. Joseph Girard III swiped the ball twice in that span. 'Cuse cashed in on the takeaways, scoring eight fast-break points in the early going, compared to two for lowa.

In the closing moments of a back-and-forth first half, Buddy Boeheim knocked down a 3-point shot to put the Orange on top 26-25. Dolezaj added a make from the perimeter and Iowa went to the break with a 30-29 advantage. Five different Orange players scored points in the first 20 minutes, Dolezaj leading the way with 10. Bourama Sidibe grabbed five boards to top the squad.

Luke Garza and Jordan Bohannon each buried 3-balls to push the Hawkeye lead to six out of the gates in the second half. Iowa hit seven of its first 10 field goals out of the intermission and outscored Syracuse 26-9 in 11 minutes of play, leading by as many as 18.

The Hawkeyes hit 11 3-point shots. Syracuse finished with six makes from the perimeter.

Visitor: Iowa (6-2

Visitor: Ic											
		3G-3GA	FT-FTA	R	PF	ТΡ	Α	то	В	S	MF
McCaffery f	2-6	1-4	0-0	5	2	5	4	0	0	1	36
Kriener f	1-3	0-0	0-0	5	3	2	2	2	0	1	14
Garza c	9-15	1-1	4-5	9	1	23	2	2	0	1	36
Bohannon g	6-15	5-14	0-0	1	3	17	1	1	0	1	37
Wieskamp g	5-12	3-8	0-0	9	0	13	4	2	1	3	36
Toussaint	2-7	0-4	1-2	2	3	5	2	1	0	2	13
Evelyn	1-3	1-3	0-0	1	1	3	1	2	0	1	18
Till	0-0	0-0	0-1	3	2	0	1	0	0	0	10
TEAM				2				2			
TOTALS	26-61	11-34	5-8	37	15	68	17	12	1	10	200
Total FG%	1st H	alf: 11-32	.344 21	nd ⊢	alf: :	15-20	9.51	7	Gan	ne:	.426
3-Pt. FG%	1st H	alf: 5-18	.278 21	nd ⊢	alf:	6-16	.37	5	Gan	ne:	324
F Throw%	1st H	alf: 3-5	.600 21	nd ⊢	alf:	2-3	.66	57 ·	Gan	ne:	624
						5					
Home: Sy				_					_		
		3G-3GA		R		ТΡ	Α	то	В	S	M
Dolezaj f	4-6	1-1	3-4	4	3	12	2	3	0	1	29
Hughes f	3-13	3-5	1-2	7	0	10	2	4	2	1	40
Sidibe c	3-4	0-0	2-5	8	3	8	0	2	0	0	27
Boeheim g	2-10	1-5	2-2	1	2	7	3	2	0	0	30
Girard III g	2-8	0-4	2-2	3	0	6	4	1	0	2	29
Washington		1-2	0-0	0	0	5	1	1	0	1	6
Guerrier	2-5	0-2	0-0	7	4	4	0	1	0	1	22
Edwards	1-1	0-0	0-0	0	0	2	0	0	0	0	3
Goodine	0-2	0-2	0-0	0	1	0	1	2	0	0	14
TEAM				6							
TOTALS	19-52	6-21	10-15	36	13	54	13	16	2	6	200
Total FG%	1st Ha	lf: 10-27 .	370 2nd	d Ha	lf: 9	-25	.360	o G	ame	e: .3	65
3-Pt. FG%	1st Ha	lf: 4-12 .	333 2nd	d Ha	lf: 2	-9	.222	2 G	ame	e: .2	86
F Throw%	1st Ha	lf: 5-8 .	625 2nd	d Ha	lf: 5	-7	.714	ų G	am	e: .6	67
Officials: W	allv Ret	ecki, Bria	an Dorsev	. Te	d Va	lenti	ne				
Technical fo											
Attendance			, 2,	~ '							
Score by Pe			2nd			Tot	al.				
lowa	11005	1st					ai 58				
		30	38								
Syracuse		29	25			5	54				

	Game 9	
5 Gr	Syracuse Georgia Tech	97 6 ₃
D	ec. 7 Atlanta, GA McCar	nish Pavilion

Redshirt junior Elijah Hughes and sophomore Buddy Boeheim recorded career highs in points to lead Syracuse to a 97-63 victory at Georgia Tech on Saturday. The win was the first for the Orange in ACC play this season and snaps a three-game losing streak.

"I saw the first two or three go in and I just felt good after that. I really felt like every shot I shot was going in."

- Elijah Hughes

Syracuse's performance wasn't just one of the best of the season, but one of its most dominating since joining the ACC in 2013-14. The 97 points and 34-point margin of victory are the most for the Orange against an ACC opponent.

The teams traded baskets before Hughes' second 3-pointer of the game at the 18:41 mark sparked Syracuse on a 23-5 scoring run. The five-minute stretch gave the Orange a commanding, 23-7 lead. Hughes scored 14 of his 26 first-half points during the offensive outburst. Syracuse took a 48-28 lead into the locker room at halftime.

Boeheim got Syracuse off on the right foot in the second half as he scored the Orange's first 11 points after intermission. The shooting spree helped the Orange increase their advantage to 27, 59-32, at the first media timeout. Syracuse continued to pull away and led by as many as 37 points in the 97-63 victory. **Visitor: Syracuse (5-4)**

		3G-3GA	FT-FTA	R	PF	ΤР	А	то	в	s	MP
Hughes f	10-15	6-11	7-7	5	1	33	4	3	1	1	34
Dolezaj f	3-6	0-0	5-6	8	3	55 11	3	5 1	3	3	34 30
Sidibe c	2-4	0-0	1-3	9	2 4	5	0	2	5 1	5 5	28
Boeheimg	2 4 8-15	6-13	4-4	9		5 26			0	5 1	
Girard III g	3-7	2-5	4-4 2-2	3	3 1	10	3 4	3	0	1	33 22
Edwards	3-7	0-0	1-2	3	1	7	4	3 0	1	0	7
Goodine	3-3 0-0	0-0	3-4	3 0	0	3	0	0	0	1	4
Washington	0-0	0-0	3-4 2-2	2	1	3 2	8	1	0	1	4 17
Guerrier	0-2	0-2	0-0	2	5	0	1	3	0	0	12
Braswell	0-3	0-1	0-0	2	5	0	0	5	0	1	8
Belbey	0-1	0-0	0-0	0	0	0	0	0	0	0	2
Paul	0-0	0-0	0-0	0	0	0	0	0	0	0	1
Lavalle	0-0	0-0	0-0	0	0	0	0	0	0	0	1
Giancola	0-0		0-0	0	0	0	0	0	0	0	1
TEAM	0-0	0-0	0-0		0	0	0	0	0	0	1
TOTALS	20-57	1/-22	25-20	5	10	07	22	17	6	1/	200
TOTALS	29-57	14-33	25-30	40	19	97	23	17			200
Total FG%		alf: 14-32									.509
3-Pt. FG%		alf: 7-20				7-13			Gan	ne:	.424
F Throw%	1st H	alf: 13-16	.813 21	nd ⊢	lalf: :	12-1/	4.85	57 (Gan	ne:	.833
Home: Ge	oraia	Tash //	-)								
				R	PF	тр	۵	то	в	s	MP
PLAYER I	G-FGA	3G-3GA	FT-FTA	R		TP	A	то	B	S	MP
PLAYER I Wright f	G-FGA 8-17	3G-3GA 0-0	FT-FTA 1-5	9	4	17	1	4	1	2	28
PLAYER F Wright f Moore f	FG-FGA 8-17 2-4	3G-3GA 0-0 2-3	FT-FTA 1-5 2-5	9 2	4	17 8	1 6	4	1 0	2 1	28 23
PLAYER I Wright f Moore f Banks III c	FG-FGA 8-17 2-4 3-6	3G-3GA 0-0 2-3 0-0	FT-FTA 1-5 2-5 2-3	9 2 3	4 5 5	17 8 8	1 6 0	4 2 1	1 0 0	2 1 0	28 23 24
PLAYER I Wright f Moore f Banks III c Parham g	FG-FGA 8-17 2-4 3-6 4-11	3G-3GA 0-0 2-3 0-0 3-9	FT-FTA 1-5 2-5 2-3 0-0	9 2 3 1	4 5 5 2	17 8 8 11	1 6 0 3	4 2 1 4	1 0 0	2 1 0 1	28 23 24 34
PLAYERIWrightfMoorefBanks IIIcParhamgDevoeg	FG-FGA 8-17 2-4 3-6 4-11 2-12	3G-3GA 0-0 2-3 0-0 3-9 1-5	FT-FTA 1-5 2-5 2-3 0-0 2-4	9 2 3 1	4 5 2 1	17 8 8 11 7	1 6 0 3 6	4 2 1 4 3	1 0 0 0	2 1 0 1 2	28 23 24 34 38
PLAYER f Wright f Moore f Banks III c Parham g Devoe g Price	FG-FGA 8-17 2-4 3-6 4-11 2-12 2-5	3G-3GA 0-0 2-3 0-0 3-9 1-5 1-4	FT-FTA 1-5 2-5 2-3 0-0 2-4 0-0	9 2 3 1 0 2	4 5 2 1	17 8 8 11 7 5	1 6 0 3 6 2	4 2 1 4 3 2	1 0 0 0 0	2 1 0 1 2 0	28 23 24 34 38 26
PLAYER f Wright f Moore f Banks III c Parham g Devoe g Price Cole	FG-FGA 8-17 2-4 3-6 4-11 2-12 2-5 2-6	3G-3GA 0-0 2-3 0-0 3-9 1-5 1-4 0-0	FT-FTA 1-5 2-5 2-3 0-0 2-4 0-0 0-1	9 2 3 1 0 2 6	4 5 2 1 2	17 8 8 11 7 5 4	1 6 0 3 6 2 0	4 2 1 4 3 2 2	1 0 0 0 0 0	2 1 0 1 2 0 1	28 23 24 34 38 26 16
PLAYER f Wright f Moore f Banks III c Parham g Devoe g Price Cole Phillips	FG-FGA 8-17 2-4 3-6 4-11 2-12 2-5	3G-3GA 0-0 2-3 0-0 3-9 1-5 1-4	FT-FTA 1-5 2-5 2-3 0-0 2-4 0-0	9 2 3 1 0 2 6 0	4 5 2 1	17 8 8 11 7 5	1 6 0 3 6 2	4 2 1 4 3 2	1 0 0 0 0	2 1 0 1 2 0	28 23 24 34 38 26
PLAYER f Wright f Moore f Banks III c Parham g Devoe g Price g Philips TEAM	FG-FGA 8-17 2-4 3-6 4-11 2-12 2-5 2-6 1-2	3G-3GA 0-0 2-3 0-0 3-9 1-5 1-4 0-0 1-2	FT-FTA 1-5 2-5 2-3 0-0 2-4 0-0 0-1 0-0	9 2 3 1 0 2 6 0 7	4 5 2 1 2 0	17 8 8 11 7 5 4 3	1 6 0 3 6 2 0 1	4 2 1 4 3 2 2 1	1 0 0 0 0 0 1	2 1 0 1 2 0 1 1	28 23 24 34 38 26 16 11
PLAYER f Wright f Moore f Banks III c Parham g Devoe g Price Cole Phillips TEAM TOTALS	-G-FGA 8-17 2-4 3-6 4-11 2-12 2-5 2-6 1-2 24-63	3G-3GA 0-0 2-3 0-0 3-9 1-5 1-4 0-0 1-2 8-23	FT-FTA 1-5 2-5 2-3 0-0 2-4 0-0 0-1 0-0 7-18	9 2 3 1 0 2 6 0 7 3 0	4 5 2 1 2 0 20	17 8 11 7 5 4 3 63	1 6 3 6 2 0 1 19	4 2 1 4 3 2 1 1 19	1 0 0 0 0 0 1 2	2 1 0 1 2 0 1 1 1 8	28 23 24 34 38 26 16 11 200
PLAYER f Wright f Moore f Banks III c Parham g Devoe g Price Cole Phillips TEAM TOTALS Total FG%	-G-FGA 8-17 2-4 3-6 4-11 2-12 2-5 2-6 1-2 24-63 1st Ha	3G-3GA 0-0 2-3 0-0 3-9 1-5 1-4 0-0 1-2 8-23 If: 12-32.	FT-FTA 1-5 2-5 2-3 0-0 2-4 0-0 0-1 0-0 7-18 375 200	9 2 3 1 0 2 6 0 7 30 30	4 5 2 1 2 0 20	17 8 11 7 5 4 3 63 2-31	1 6 3 6 2 0 1 19 .387	4 2 1 4 3 2 1 1 19	1 0 0 0 0 1 2 ame	2 1 0 1 2 0 1 1 1 8	28 23 24 34 38 26 16 11 200 881
PLAYER F Wright f Moore f Banks III c Parham g Devoe g Price Cole Phillips TEAM TOTALS Total FG% 3-Pt. FG%	-G-FGA 8-17 2-4 3-6 4-11 2-12 2-5 2-6 1-2 24-63 1st Ha 1st Ha	3G-3GA 0-0 2-3 0-0 3-9 1-5 1-4 0-0 1-2 8-23 If: 12-32. If: 12-32.	FT-FTA 1-5 2-5 2-3 0-0 2-4 0-0 0-1 0-0 7-18 375 2nd 333 2nd	9 2 3 1 0 2 6 0 7 30 3 0 4 Ha	4 5 2 1 2 0 20 alf: 1:	17 8 8 11 7 5 4 3 63 2-31 -14	1 6 0 3 6 2 0 1 19 .387 .357	4 2 1 4 3 2 1 1 9 6 7 6	1 0 0 0 0 1 2 ame	2 1 0 1 2 0 1 1 8 8 8 :.3	28 23 24 34 38 26 16 11 200 881 848
PLAYER f Wright f Moore f Banks III c Parham g Devoe g Price Cole Phillips TEAM TOTALS Total FG%	-G-FGA 8-17 2-4 3-6 4-11 2-12 2-5 2-6 1-2 24-63 1st Ha 1st Ha	3G-3GA 0-0 2-3 0-0 3-9 1-5 1-4 0-0 1-2 8-23 If: 12-32. If: 12-32.	FT-FTA 1-5 2-5 2-3 0-0 2-4 0-0 0-1 0-0 7-18 375 2nd 333 2nd	9 2 3 1 0 2 6 0 7 30 3 0 4 Ha	4 5 2 1 2 0 20	17 8 8 11 7 5 4 3 63 2-31 -14	1 6 3 6 2 0 1 19 .387	4 2 1 4 3 2 1 1 9 6 7 6	1 0 0 0 0 1 2 ame	2 1 0 1 2 0 1 1 8 8 8 :.3	28 23 24 34 38 26 16 11 200 881 848
PLAYER F Wright f Moore f Banks III c Parham g Devoe g Price Cole Phillips TEAM TOTALS Total FG% 3-Pt. FG% F Throw%	-G-FGA 8-17 2-4 3-6 4-11 2-12 2-5 2-6 1-2 24-63 1st Ha 1st Ha 1st Ha	3G-3GA 0-0 2-3 0-0 3-9 1-5 1-4 0-0 1-2 8-23 If: 12-32. If: 3-9 If: 1-5	FT-FTA 1-5 2-5 2-3 0-0 2-4 0-0 0-1 0-0 7-18 375 200 333 200 200 200	9 2 3 1 0 2 6 0 7 30 d Ha d Ha d Ha	4 5 2 1 2 0 11 2 0 11 2 0	17 8 8 11 7 5 4 3 63 •14 •13	1 6 0 3 6 2 0 1 19 .387 .357	4 2 1 4 3 2 1 1 9 6 7 6	1 0 0 0 0 1 2 ame	2 1 0 1 2 0 1 1 8 8 8 :.3	28 23 24 34 38 26 16 11 200 881 848
PLAYER I Wright f Moore f Banks III c Parham g Devoe g Price Cole Phillips TEAM TOTALS Total FG% 3-Pt. FG% F Throw%	-G-FGA 8-17 2-4 3-6 4-11 2-12 2-5 2-6 1-2 24-63 1st Ha 1st Ha 1st Ha	3G-3GA 0-0 2-3 0-0 3-9 1-5 1-4 0-0 1-2 8-23 If: 12-32 . If: 12-32 . If: 1-5 1-5 ter, Doug	FT-FTA 1-5 2-5 2-3 0-0 2-4 0-0 0-1 0-0 7-18 375 200 200 200 200 200 200 200 20	9 2 3 1 0 2 6 0 7 30 3 1 Ha d Ha d Ha Lee	4 5 2 1 1 2 0 20 elf: 1: 5 fif: 6 Case	17 8 8 11 7 5 4 3 63 22-31 -14 -13 sell	1 6 0 3 6 2 0 1 19 .387 .465	4 2 1 4 3 2 1 1 9 6 7 6	1 0 0 0 0 1 2 ame	2 1 0 1 2 0 1 1 8 8 8 :.3	28 23 24 34 38 26 16 11 200 881 848
PLAYER I Wright f Moore f Banks III c Parham g Devoe g Price Cole Philips TEAM TOTALS Total FG% 3-Pt. FG% F Throw%	-G-FGA 8-17 2-4 3-6 4-11 2-12 2-5 2-6 1-2 24-63 1st Ha 1st Ha 1st Ha strry Hea	3G-3GA 0-0 2-3 0-0 3-9 1-5 1-4 0-0 1-2 8-23 If: 12-32 . If: 12-32 . If: 1-5 1-5 ter, Doug	FT-FTA 1-5 2-5 2-3 0-0 2-4 0-0 0-1 0-0 7-18 375 200 200 200 200 200 200 200 20	9 2 3 1 0 2 6 0 7 30 3 1 Ha d Ha d Ha Lee	4 5 2 1 1 2 0 20 elf: 1: 5 fif: 6 Case	17 8 8 11 7 5 4 3 63 22-31 -14 -13 sell	1 6 0 3 6 2 0 1 19 .387 .465	4 2 1 4 3 2 1 1 9 6 7 6	1 0 0 0 0 1 2 ame	2 1 0 1 2 0 1 1 8 8 8 :.3	28 23 24 34 38 26 16 11 200 881 848
PLAYER I Wright f More f Parham g Devoe g Price 2 Phillips TEAM TOTALS Total FG% 3-Pt.FG% Officials: Je Technical fc Attendance	-G-FGA 8-17 2-4 3-6 4-11 2-12 2-5 2-6 1-2 24-63 1st Ha 1st Ha 1st Ha 1st Ha 1st Ha 2-5 1st Ha 1st Syn 2-5 2-6 1-2	3G-3GA 0-0 2-3 0-0 3-9 1-5 1-4 0-0 1-2 8-23 If: 12-32. If: 12-32. If: 1-5 ter, Doug racuse - n	FT-FTA 1-5 2-5 2-3 0-0 2-4 0-0 0-1 0-0 7-18 375 2nd 333 2nd 200 2nd Shows, one, Geo	9 2 3 1 0 2 6 0 7 30 3 1 Ha d Ha d Ha Lee	4 5 2 1 1 2 0 20 elf: 1: 5 fif: 6 Case	17 8 8 11 7 5 4 3 63 2-31 -14 -13 sell h - n	1 6 0 3 6 2 0 1 19 .387 .46:	4 2 1 4 3 2 1 1 9 6 7 6	1 0 0 0 0 1 2 ame	2 1 0 1 2 0 1 1 8 8 8 :.3	28 23 24 34 38 26 16 11 200 881 848
PLAYER I Wright f Moore f Banks III c Parham g Devoe g Price Cole Phillips TEAM TOTALS Total FG% 3-Pt. FG% FThrow% Officials.Je Technical if a	-G-FGA 8-17 2-4 3-6 4-11 2-12 2-5 2-6 1-2 24-63 1st Ha 1st Ha 1st Ha 1st Ha 1st Ha 2-5 1st Ha 1st Syn 2-5 2-6 1-2	3G-3GA 0-0 2-3 0-0 3-9 1-5 1-4 0-0 1-2 8-23 If: 12-32 . If: 12-32 . If: 1-5 ter, Doug racuse - n 1st	FT-FTA 1-5 2-5 2-3 0-0 2-4 0-0 0-1 0-0 7-18 375 2nd 333 2nd 200 2nd Shows, one, Geo	9 2 3 1 0 2 6 0 7 30 3 1 Ha d Ha d Ha Lee	4 5 2 1 1 2 0 20 elf: 1: 5 fif: 6 Case	17 8 8 11 7 5 4 3 63 2-31 -14 -13 sell h - n Tot	1 6 0 3 6 2 0 1 19 .387 .46: one	4 2 1 4 3 2 1 1 9 6 7 6	1 0 0 0 0 1 2 ame	2 1 0 1 2 0 1 1 8 8 8 :.3	28 23 24 34 38 26 16 11 200 881 848
PLAYER I Wright f More f Parham g Devoe g Price g Phillips TCAN TOTALS TOTALS TOTALS Officials: Je Technical for Attendance	-G-FGA 8-17 2-4 3-6 4-11 2-12 2-5 2-6 1-2 24-63 1st Ha 1st Ha 1st Ha st Ha st Ha st Syl 2: 5, 743 2: 5, 743	3G-3GA 0-0 2-3 0-0 3-9 1-5 1-4 0-0 1-2 8-23 If: 12-32. If: 12-32. If: 1-5 ter, Doug racuse - n	FT-FTA 1-5 2-5 2-3 0-0 2-4 0-0 0-1 0-0 7-18 375 2nd 333 2nd 200 2nd Shows, one, Geo	9 2 3 1 0 2 6 0 7 30 3 1 Ha d Ha d Ha Lee	4 5 2 1 1 2 0 20 elf: 1: 5 fif: 6 Case	17 8 8 11 7 5 4 3 63 2-31 -14 -13 sell h - n Tot	1 6 0 3 6 2 0 1 19 .387 .46:	4 2 1 4 3 2 1 1 9 6 7 6	1 0 0 0 0 1 2 ame	2 1 0 1 2 0 1 1 8 8 8 :.3	28 23 24 34 38 26 16 11 200 881 848

@CUSE MBB



	Game 10	FOX
G	Georgetown Syracuse	89 79
	. 14 Washington, D.C. Ca	, 5

In the latest chapter of one of college basketball's most storied rivalries, Georgetown defeated Syracuse, 89-79, Saturday afternoon. It was the 95th meeting between the former BIG EAST rivals and the Orange now lead the series 51-44.

"I think by far this is the best team we've seen from Georgetown in the past few years. I thought we fought hard. We came back, we kept doing things but we really couldn't get stops at the other end when we needed to."

- Coach Jim Boeheim

After not scoring in the first half, Buddy Boeheim exploded for 25 points in the second. The sophomore finished 7-for-13 from 3-point range and 9-18 from the field.

A 14-2 Hoya burst to close the half put them on top, 48-36, headed into the locker room. Georgetown's Mac McClung led all players with 21 points in the first 20 minutes and provided nine straight points, including a 3-pointer, during his team's push.

Hughes and Marek Dolezaj each ended the first half in double figures. Hughes led the way with 18 points, shooting 7-11 from the field and knocking down three shots from beyond the arc. Dolezaj made five of his first six field goals and went to the break with 10 points. Each player had a team-high three assists.

Georgetown center Omer Yurtseven's dunk with 2:46 left to play pushed the Hoya lead to 82-68. Syracuse would get within 8 points thanks to two more 3-balls from Boeheim, but Georgetown held on for the 89-79 victorv

Visitor: Syracuse (5-5)

Visitor: S											
		3G-3GA	FT-FTA	R	PF	ТΡ	Α	то	В	S	MP
Hughes f	8-18	3-9	2-5	6	1	21	9	2	0	1	40
Dolezaj f	6-9	0-0	1-2	9	5	13	4	2	0	0	35
Sidibe c	1-2	0-0	0-0	5	4	2	0	1	3	1	28
Boeheimg	9-18	7-13	0-0	2	5	25	3	1	0	0	36
Girard III g	5-11	4-9	2-2	4	3	16	2	3	0	0	35
Washington	1-2	0-0	0-0	2	0	2	0	1	0	0	10
Edwards	0-0	0-0	0-0	0	3	0	0	0	0	0	11
Guerrier	0-2	0-2	0-0	3	0	0	1	1	0	1	11
TEAM											
TOTALS	30-62	14-32	5-9	29	23	79	18	12	3	2	200
Total FG%	1st H	lalf: 15-30	.500 2	nd ⊦	alf:	15-32	.46	9 (Gan	ne: .	.484
3-Pt. FG%		lalf: 5-13				9-19					.438
F Throw%		lalf: 1-3			alf:		.66				.556
											55
Home: Ge											
		3G-3GA		R	PF	ТΡ	А	то	В	S	MP
Mosely f	5-8	4-6	2-3	7	1	16	5	0	1	1	36
Pickett f	2-8	1-3	0-0	9	3	5	2	2	0	1	25
Yurtsevenc	7-13	0-0	5-7	9	4	19	1	6	0	0	34
McClung g	7-16	3-8	9-10	4	2	26	2	0	0	1	36
Allen g	3-5	0-0	8-11	2	4	14	6	2	0	2	38
Blair	3-8	3-8	0-0	3	0	9	3	0	0	0	17
Wahab	0-1	0-0	0-0	4	0	0	1	1	1	0	8
Edwards	0-2	0-0	0-0	1	0	0	0	0	0	0	6
TEAM				2							
TOTALS	27-61	11-25	24-31	41	14	89	20	11	2	5	200
Total FG%	act Lia	If. 12.22	(4 11 -	lf	4-31			- m-		12
3-Pt. FG%		alf: 7-12 .				4-31 -13			ame ame		
3-Pt. FG% FThrow%							.308				
r inrow%	1st Ha	lf: 15-19.	/90 2N	u Ha	alf: 9	-12	.750	, G	ame	:: .7	/4
Officials: Ro	oqer Ay	ers, John	Gaffney,	Mic	hael	Ster	bhen	s			
Technical fo									Clun	q	
A ++			,				·			5	

Attendance: 15,102

Score by Periods	1st	2nd	Total	
Syracuse	36	43	79	
Georgetown	48	41	89	

(jawe 11		¥
S	Syracuse	74	
(F)	Oakland	62	

Dec. 18 | Syracuse, N.Y. | Carrier Dome

Elijah Hughes' 23 points lifted Syracuse over Oakland, 74-62, Wednesday night in the Dome. The Orange remain unbeaten in four contests against the Golden Grizzlies

"We just have to compete. You have to come out and compete. We try to hold it down back there. I know it's hard, they've got some big guys back there, but we still have to play with a lot of heart and compete."

- Elijah Hughes

The teams were a combined 5-for-21 from the field in the first eight and a half minutes.

With Syracuse clinging to a 12-11 lead, Buddy Boeheim scored the next 11 points for the Orange on two 3-pointers, three free throws and a jumper.

Hughes began to heat up with a thunderous onehanded slam and followed that with a pair of 3-balls to give Syracuse a 41-33 cushion. The Orange took a 43-35 lead into halftime, Hughes leading the way with 15 points.

After battling back-and-forth for the next seven minutes, a pair of free throws from Girard and a layup from Sidibe gave the Orange a 70-60 advantage with 3:21 to go in regulation. Girard hit the 20-point mark for the second time this season with the two makes from the free throw line. The Orange would coast from that point to the 12-point victory.

Syracuse

43

31

74

VISITOR: O	akland	1 (5-7)									
PLAYER F	G-FGA	3G-3GA	FT-FTA	R	PF	ТΡ	Α	то	в	S	MP
Hill-Mais f	6-9	0-0	4-4	6	5	16	3	2	0	0	30
Oladapo f	1-6	0-0	1-2	3	0	3	1	0	0	0	26
Brechting C	6-7	0-0	8-8	6	4	20	1	2	1	0	31
Monroe g	0-2	0-1	2-3	4	2	2	2	2	0	1	14
Maddox Jr. g	3-5	2-3	1-1	2	2	9	4	4	0	3	31
Lampman	1-7	1-7	2-4	2	0	5	0	1	0	0	29
Kangu	1-3	0-2	2-2	2	0	4	1	2	0	0	11
Gettlefinger	1-2	1-2	0-0	0	1	3	0	1	0	0	6
Pittman Jr.	0-1	0-1	0-0	2	1	0	1	1	0	0	16
Harris	0-1	0-1	0-0	2	0	0	2	0	0	0	4
Newsome	0-1	0-1	0-0	0	1	0	0	0	0	0	1
Sowunmi	0-0	0-0	0-0	0	0	0	0	0	0	0	1
TEAM				5				1			
TOTALS	19-44	4-18	20-24	34	16	62	15	16	1	4	200
Total FG%	1st H	alf: 11-24	.458 2	nd H	lalf:	8-20	.40	0 0	Gan	ne:	432
3-Pt. FG%	1st H	alf: 2-9	.222 2	nd H	lalf:	2-9	.22	2 (Gan	ne: .	222
F Throw%	1st H	alf: 11-14	.786 2	nd H	lalf:	9-10	.90	0 (Gan	ne: .	833
Home: Sy		. (6 -)									
DIAVED	C.ECA	26-264	ET.ETA	D	DE	TD	۸	TΟ	D	c	MD
		3G-3GA	FT-FTA	R	PF		A	то	В	S	MP
Hughes f	9-18	5-10	0-0	2	3	23	3	0	0	0	40
Hughes f Dolezaj f	9-18 3-6	5-10 0-2	0-0 3-4	2 5	3 2	23 9	3	0	0	0	40 38
Hughes f Dolezaj f Sidibe c	9-18 3-6 1-3	5-10 0-2 0-0	0-0 3-4 1-2	2 5 13	3 2 4	23 9 3	3 2 0	0 2 1	0 1 1	0 2 4	40 38 23
Hughes f Dolezaj f Sidibe c Girard III g	9-18 3-6 1-3 5-15	5-10 0-2 0-0 3-10	0-0 3-4 1-2 7-7	2 5 13 1	3 2 4 0	23 9 3 20	3 2 0 7	0 2 1 1	0 1 1 0	0 2 4 2	40 38 23 36
Hughes f Dolezaj f Sidibe c Girard III g Boeheim g	9-18 3-6 1-3 5-15 4-13	5-10 0-2 0-0 3-10 3-11	0-0 3-4 1-2 7-7 3-3	2 5 13 1 0	3 2 4 0 1	23 9 3 20 14	3 2 0 7 4	0 2 1 1 1	0 1 1 0 0	0 2 4 2 2	40 38 23 36 40
Hughes f Dolezaj f Sidibe c Girard III g Boeheim g Edwards	9-18 3-6 1-3 5-15 4-13 1-1	5-10 0-2 0-0 3-10 3-11 0-0	0-0 3-4 1-2 7-7 3-3 1-2	2 5 13 1 0 2	3 2 4 0 1 2	23 9 3 20 14 3	3 2 0 7 4 0	0 2 1 1 1 0	0 1 1 0 0	0 2 4 2 2 1	40 38 23 36 40 7
Hughes f Dolezaj f Sidibe c Girard III g Boeheim g Edwards Guerrier	9-18 3-6 1-3 5-15 4-13 1-1 1-2	5-10 0-2 0-0 3-10 3-11 0-0 0-1	0-0 3-4 1-2 7-7 3-3 1-2 0-0	2 5 13 1 0 2 2	3 2 4 0 1 2 4	23 9 3 20 14 3 2	3 2 0 7 4 0 3	0 2 1 1 1 0 0	0 1 1 0 0 1 0	0 2 4 2 2 1 0	40 38 23 36 40 7 12
Hughes f Dolezaj f Sidibe c Girard III g Boeheim g Edwards Guerrier Washington	9-18 3-6 1-3 5-15 4-13 1-1	5-10 0-2 0-0 3-10 3-11 0-0	0-0 3-4 1-2 7-7 3-3 1-2	2 5 13 1 0 2 2 0	3 2 4 0 1 2	23 9 3 20 14 3	3 2 0 7 4 0	0 2 1 1 1 0	0 1 1 0 0	0 2 4 2 2 1	40 38 23 36 40 7
Hughes f Dolezaj f Sidibe c Girard III g Boeheim g Edwards Guerrier Washington TEAM	9-18 3-6 1-3 5-15 4-13 1-1 1-2 0-0	5-10 0-2 0-0 3-10 3-11 0-0 0-1 0-0	0-0 3-4 1-2 7-7 3-3 1-2 0-0 0-0	2 5 13 1 0 2 2 0 4	3 2 4 0 1 2 4 0	23 9 3 20 14 3 2 0	3 2 0 7 4 0 3 1	0 2 1 1 0 0 2	0 1 1 0 0 1 0	0 2 4 2 1 0 0	40 38 23 36 40 7 12 4
Hughes f Dolezaj f Sidibe c Girard III g Boeheim g Edwards Guerrier Washington	9-18 3-6 1-3 5-15 4-13 1-1 1-2	5-10 0-2 0-0 3-10 3-11 0-0 0-1	0-0 3-4 1-2 7-7 3-3 1-2 0-0	2 5 13 1 0 2 2 0	3 2 4 0 1 2 4	23 9 3 20 14 3 2	3 2 0 7 4 0 3	0 2 1 1 1 0 0	0 1 1 0 0 1 0	0 2 4 2 1 0 0	40 38 23 36 40 7 12
Hughes f Dolezaj f Sidibe c Girard III g Boeheim g Edwards Guerrier Washington TEAM	9-18 3-6 1-3 5-15 4-13 1-1 1-2 0-0 24-58	5-10 0-2 0-0 3-10 3-11 0-0 0-1 0-0 11-34	0-0 3-4 1-2 7-7 3-3 1-2 0-0 0-0 15-18	2 5 13 0 2 0 4 29	3 2 4 0 1 2 4 0 16	23 9 3 20 14 3 2 0	3 2 0 7 4 0 3 1	0 2 1 1 0 0 2 7	0 1 1 0 0 1 0 0 3	0 2 4 2 1 0 0	40 38 23 36 40 7 12 4 200
Hughes f Dolezaj f Sidibe c Girard III g Boeheim g Edwards Guerrier Washington TEAM TOTALS	9-18 3-6 1-3 5-15 4-13 1-1 1-2 0-0 24-58 1st Ha	5-10 0-2 0-0 3-10 3-11 0-0 0-1 0-0 11-34	0-0 3-4 1-2 7-7 3-3 1-2 0-0 0-0 15-18 438 2n	2 5 13 2 2 0 4 29 d Ha	3 2 4 0 1 2 4 0 16	23 9 3 20 14 3 2 0 74 0 -26	3 2 0 7 4 0 3 1 20	0 2 1 1 0 2 7 7	0 1 1 0 0 1 0 0 0 3 3	0 2 4 2 1 0 0 11	40 38 23 36 40 7 12 4 200
Hughes f Dolezaj f Sidibe c Girard III g Boeheim g Edwards Guerrier Washington TEAM TOTALS Total FG%	9-18 3-6 1-3 5-15 4-13 1-1 1-2 0-0 24-58 1st Ha 1st Ha	5-10 0-2 0-0 3-10 3-11 0-0 0-1 0-0 11-34 If: 14-32.	0-0 3-4 1-2 7-7 3-3 1-2 0-0 0-0 15-18 438 2n 318 2n	2 5 13 2 2 0 4 29 d Ha	3 2 4 0 1 2 4 0 16	23 9 3 20 14 3 2 0 74 0-26 -12	3 2 0 7 4 0 3 1 20 .38	0 2 1 1 0 2 7 7 5 G	0 1 0 0 1 0 0 0 3 ame	0 2 4 2 1 0 0 11 e:4	40 38 23 36 40 7 12 4 200
Hughes f Dolezaj f Sidibe c Girard III g Boeheim g Edwards Guerrier Washington TEAM TOTALS Total FG% 3-Pt. FG% F Throw%	9-18 3-6 1-3 5-15 4-13 1-1 1-2 0-0 24-58 1st Ha 1st Ha	5-10 0-2 0-0 3-10 3-11 0-0 0-1 0-0 11-34 If: 14-32 . If: 7-22 . If: 8-10 .	0-0 3-4 1-2 7-7 3-3 1-2 0-0 0-0 15-18 438 2n 318 2n 800 2n	2 5 13 2 2 0 4 29 d Ha d Ha d Ha	3 2 4 0 1 2 4 0 16 16:10 0 16:17	23 9 3 20 14 3 2 0 74 5-26 -12 .8	3 2 0 7 4 0 3 1 20 .38! .33!	0 2 1 1 0 2 7 7 5 G	0 1 0 0 1 0 0 0 3 ame	0 2 4 2 1 0 0 11 e:4 e:3	40 38 23 36 40 7 12 4 200
Hughes f Dolezaj f Sidibe c Girard III g Boeheim g Edwards Guerrier Washington TEAM TOTALS Total FG% 3-Pt. FG% F Throw%	9-18 3-6 1-3 5-15 4-13 1-1 1-2 0-0 24-58 1st Ha 1st Ha 2san Hull	5-10 0-2 0-0 3-10 3-11 0-0 0-1 0-0 11-34 If: 14-32 . If: 7-22 . If: 8-10 .	0-0 3-4 1-2 7-7 3-3 1-2 0-0 0-0 15-18 438 2n 318 2n 800 2n ymer, Mi	2 5 13 2 2 0 4 29 d Ha d Ha d Ha ke E	3 2 4 0 1 2 4 0 16 16 16 16 16 16 16 16	23 9 3 20 14 3 2 0 74 0 -26 -12 -8	3 2 0 7 4 0 3 1 20 .38! .33!	0 2 1 1 0 2 7 7 5 G	0 1 0 0 1 0 0 0 3 ame	0 2 4 2 1 0 0 11 e:4 e:3	40 38 23 36 40 7 12 4 200
Hughes f Dolezaj f Sidibe c Girard III g Boeheim g Edwards Guerrier Washington TEAM TOTALS TOTAL FG% 3-Pt. FG% F Throw%	9-18 3-6 1-3 5-15 4-13 1-1 1-2 0-0 24-58 1st Ha 1st Ha 1st Ha san Hull puls: Oa	5-10 0-2 0-0 3-10 3-11 0-0 0-1 0-0 11-34 If: 14-32 . If: 7-22 . If: 8-10 . , Terry WY kland - no	0-0 3-4 1-2 7-7 3-3 1-2 0-0 0-0 15-18 438 2n 318 2n 800 2n ymer, Mi	2 5 13 2 2 0 4 29 d Ha d Ha d Ha ke E	3 2 4 0 1 2 4 0 16 16 16 16 16 16 16 16	23 9 3 20 14 3 2 0 74 0 -26 -12 -8	3 2 0 7 4 0 3 1 20 .38! .33!	0 2 1 1 0 2 7 7 5 G	0 1 0 0 1 0 0 0 3 ame	0 2 4 2 1 0 0 11 e:4 e:3	40 38 23 36 40 7 12 4 200
Hughes f Dolezaj f Sidibe c Girard III g Boeheim g Edwards Guerrier Vashington TEAM TOTALS Total FG% 3.Pt. FG% F Throw% Officials: Se Technical: Ica	9-18 3-6 1-3 5-15 4-13 1-1 1-2 0-0 24-58 1st Ha 1st	5-10 0-2 0-0 3-10 0-1 0-0 0-1 0-0 11-34 If: 14-32 . If: 8-10 . , Terry WV kland - no	0-0 3-4 1-2 7-7 3-3 1-2 0-0 0-0 15-18 438 2n 318 2n 319 2n 319 2n 318 2n	2 5 13 2 2 0 4 29 d Ha d Ha d Ha ke E	3 2 4 0 1 2 4 0 16 16 16 16 16 16 16 16	23 9 3 20 14 3 2 0 74 0 -26 -12 -8 5 5 0 0	3 2 0 7 4 0 3 1 20 .38 .333 .879	0 2 1 1 0 2 7 7 5 G	0 1 0 0 1 0 0 0 3 ame	0 2 4 2 1 0 0 11 e:4 e:3	40 38 23 36 40 7 12 4 200
Hughes f Dolezaj f Sidibe c Girard III g Boeheim g Edwards Guerrier Washington TEAM TOTALS TOTAL FG% 3-Pt. FG% F Throw%	9-18 3-6 1-3 5-15 4-13 1-1 1-2 0-0 24-58 1st Ha 1st	5-10 0-2 0-0 3-10 3-11 0-0 0-1 0-0 11-34 If: 14-32 . If: 7-22 . If: 8-10 . , Terry WY kland - no	0-0 3-4 1-2 7-7 3-3 1-2 0-0 0-0 15-18 438 2n 318 2n 800 2n ymer, Mi	2 5 13 0 2 0 4 29 d Ha d Ha d Ha ke E	3 2 4 0 1 2 4 0 16 16 16 16 16 16 16 16	23 9 3 20 14 3 2 0 74 0 -26 -12 -8 5 one Toto	3 2 0 7 4 0 3 1 20 .38 .333 .879	0 2 1 1 0 2 7 7 5 G	0 1 0 0 1 0 0 0 3 ame	0 2 4 2 1 0 0 11 e:4 e:3	40 38 23 36 40 7 12 4 200

(jame 12	
S	Syracuse	82
TORIDA	North Florida	70
De	c. 21 Syracuse, N.Y. Ca	arrier Dome

Five different players in double figures carried Syracuse past a record-setting 3-point assault from North Florida, 82-70, Saturday night at the Carrier Dome.

"No matter who you're playing against or what team you are, if you have four turnovers in 40 minutes, that's usually pretty good. More likely than not, you're going to be coming out on top. We pride ourselves in that. If you can keep the possession and not turn it away, usually you're going to be successful."

- Buddy Boeheim

The Orange benefited from double-digit scoring efforts by Elijah Hughes (18), Marek Dolezaj (17), Buddy Boeheim (16), Joseph Girard III (14) and Quincy Guerrier (10).

The Ospreys buried 17 shots from behind the arc, second most by a Syracuse opponent in history, and their 46 attempts were the most any team has tried against the Orange. The Orange utilized the 3-pointer as well, converting 10-of-26 in the contest. It marked the fourth straight outing Syracuse had made 10-ormore 3-pointers.

A layup from Hughes gave Syracuse its first doubledigit cushion of the evening with 9:06 to play, 65-54. The Ospreys briefly got to within six points, but consecutive 3-point plays from Hughes and Guerrier put the Orange back up, 76-64, with 2:54 to go in regulation. Syracuse entered the double-bonus and sealed the victory at the line in the final minutes.

Visitor: North Florida (7-7)											
PLAYER F	G-FGA	3G-3GA	FT-FTA	R	PF	ТΡ	Α	то	В	s	MP
Hendricksen f	6-14	5-12	0-1	5	3	17	2	1	1	0	38
Sams f	4-12	3-11	0-0	4	4	11	1	1	0	0	29
Aminu c	1-2	0-0	4-4	10	4	6	4	3	1	2	28
Escobar g	6-13	6-12	1-1	1	2	19	4	2	0	0	33
Gandia-Rosa g	3-10	3-10	2-2	3	3	11	5	1	0	0	36
Day	2-2	0-0	0-2	3	3	4	0	1	0	0	7
Adedoyin	0-0	0-0	2-2	0	0	2	1	0	0	0	10
James	0-1	0-0	0-0	2	1	0	2	3	1	0	13
Burkhardt	0-1	0-1	0-0	0	0	0	0	0	0	0	6
TEAM				9							
TOTALS	22-55	17-46	9-12	37	20	70	19	12	3	2	200
Total FG%	1st H	alf: 9-26	.346 21	nd H	lalf: :	13-29	.44	8 (Gam	ne: .	400
3-Pt. FG%	1st H	alf: 8-23	.348 21	nd H	lalf:	9-23	.39	1 (Gam	ne: .	370
FThrow%	1st H	alf: 7-10	.700 21	nd H	lalf: :	2-2	1.0	00 (Gam	ne: .	750
Home: Sy	racuse) (7 _ F)									
		3G-3GA	FT-FTA	R	PF	ΤР	Α	то	в	s	MP
Hughes f	6-13	1-5		3	1	18	4	10	1	1	40
Dolezaj f	5-10	0-0	5-7 7-7			17	4 8	0	0		
Sidibe c	2-4	0-0	0-0	5 8	5 4	4	0	0	2	3 0	34 22
Boeheim g	6-13	4-10	0-0	6	4	4 16	4	1	0	2	40
Girard III g	4-13	4-10	2-2	3	2	14	4	1	0	2	40 40
Guerrier	3-5	0-0	4-8	3 7	1	10	0	1	1	2	16
Braswell	3-5 1-1	1-1	4-0 0-0	0	0	3	0	0	0	0	8
TEAM			00	3	0	С	0	0	0	0	0
TOTALS	27-59	10-26	18-24	35	15	82	22	4	4	8	200
	-/ 55		4	"	-5			7	7		
Total FG%		lf: 12-30 .				5-29			ame		
3-Pt. FG%		lf: 5-13 .			lf: 5∙		.38		ame		
FThrow%	1st Hal	lf: 6-8	750 2n	d Ha	lf: 1:	2-16	.750	G	ame	2: .7	50
Officials: N	athan Fi	arroll I a	mar Simr		Tin		uaha	arty			
Technical fo											
Attendance			ia none	, .,.			0.110				
	11551										
Score by Pe	eriods	ıst	2nd			Tot	al				
North Florid		33	37			7	0				
Syracuse		35	47			é	32				





Redshirt junior Elijah Hughes scored a game-high 19 points to lead Syracuse to a 71-57 victory against Niagara in its non-conference finale.

"I think every game is important for this team. I thought we played well up until tonight after that start. We played really well in a lot of situations; turnovers and shooting, everything's been good. Even the Georgetown loss, I thought we played really well there offensively. We need to grow as a team. I think it's going be a day-to-day thing. But we have to be better."

- Coach Jim Boeheim

Hughes hit six of his 11 attempts from the floor and was 6-for-7 from the foul line to lead four Orange players in double figures. He added nine rebounds and tied his career high with nine assists to narrowly miss becoming the first Syracuse player since current assistant coach Allen Griffin in 2001 to record a triple-double. Sophomore Buddy Boeheim chipped in 15 points, while junior Bourama Sidibe and freshman Joseph Girard III each had 10 points to round out Syracuse's doublefigure scorers.

Syracuse started the game by making four of its first six shots and led 10-0 before a field goal by Nicholas Kratholm at the 15:34 mark of the first half ended the Niagara drought. During the last 12 minutes, the Orange never the let Niagara cut the deficit to single digits.

Visitor: Niagara (2-9)

PLAYER FG-FGA 3G-3GA FT-FTA R PF TP A TO B S MP											
						TP	Α	то	В	S	MP
Solomon f	3-9	1-6	1-2	2	5	8	1	3	2	1	27
Levnaic f	0-0	0-0	0-0	0	1	0	1	0	0	1	7
Kratholm c	1-4	0-0	2-2	5	1	4	0	0	0	1	14
Roberts g	3-9	2-7	0-0	2	2	8	4	2	0	1	25
Hammond g	2-9	0-4	0-0	2	0	4	4	1	0	3	22
MacDonald	4-10	3-9	0-0	1	1	11	0	0	0	0	26
Kuakumensal	n <u>5</u> -10	0-0	0-0	11	3	10	3	2	3	1	30
Towns	3-14	0-1	4-5	6	1	10	3	0	0	3	27
Brown	1-3	0-0	0-0	2	3	2	0	1	0	2	22
TEAM				2							
TOTALS	22-68	6-27	7-9	33	17	57	16	9	5	13	200
Total FG%		alf: 13-32		nd H	alf:	9-36	.25	0 (Gan	ne:	.324
3-Pt. FG%	1st H	alf: 2-12	.167 2	nd H	alf:	4-15	.26	7 (Gan	ne:	.222
F Throw%	1st H	alf: o-o	.000 2	nd H	alf:	7-9	.778	B (Gan	ne:	.778
Home: Syracuse (8-5)											
		3G-3GA	FT-FTA	R	PF	ΤР	Α	то	в	s	MP
Hughes f	6-11	1-4	6-7	9	0	19	9	5	1	0	38
Dolezaj f	2-5	0-0	5-6	12	2	9	2	3	4	0	32
Sidibe c	- J 5-6	0-0	0-0	13	5	9 10	1	3	5	3	32
Girard III q	4-12	1-7	1-2	1	0	10	1	1	0	2	31
Boeheim g	5-11	5-9	0-0	2	3	15	2	1	0	õ	34
Braswell	2-2	2-2	0-0	2	0	6	0	ō	0	0	7
Goodine	0-4	0-3	2-2	2	0	2	0	1	0	1	11
Guerrier	0-3	0-0	0-1	3	1	0	0	2	1	ō	15
TEAM	• 5	00	01	2	-	Ŭ	0	~	-	Ŭ	- <u>-</u>)
TOTALS	24-54	9-25	14-18	46	11	71	15	16	11	6	200
							-				
Total FG%							.381		ame		
3-Pt. FG%		lf: 6-17 .		d Ha			·375		ame		
FThrow%	1st Ha	lf: 3-3 1	L.000 2N	d Ha	lf: 1:	1-15	·733	G G	ame	e: .7	78
Officials: B	rian Dor	sev. Tony	/ Hender	son.	Pat	Drise	oll				
Technical fo											
Attendance											
	10/12	,									

Score by Periods	ıst	2nd	Total
Niagara	28	29	57
Syracuse	41	30	71

	Game 14	ESPN 2
Φ	Notre Dame	88
3	Syracuse	87

Jan. 4 | Syracuse, N.Y. | Carrier Dome

In a game that evolved into a 3-point shootout, Notre Dame (10-4, 1-2 ACC) edged Syracuse (8-6, 1-2 ACC), 88-87, Saturday afternoon in the Carrier Dome. Both teams connected on 15 3-pointers in a game clinched by two free throws from Prentiss Hubb with 18 seconds remaining.

"Everyone was locked in. But we can't let two guys shoot the ball like that. We're not going to win if we're not playing well on defense."

- Quincy Guerrier

Girard scored 10 consecutive Syracuse points, including two shots from behind the arc, to put the Orange on top, 79-75, with 3:37 to go in regulation. Syracuse held on to the lead until the game's final minute.

A basket by Quincy Guerrier with 1:33 left gave the Orange an 84-81 advantage. Notre Dame answered quickly when Hubb converted his sixth 3-pointer of the afternoon to knot the score, 84-84.

Following a Syracuse miss, Notre Dame's John Mooney gathered consecutive offensive rebounds and scored off the second one to put Notre Dame in front by two. The Orange missed again and then fouled Hubb with 18 seconds left. He made both to up his game total to 22 points.

The Orange failed on two 3-point attempts before Joseph Girard III buried a long 3-pointer in the final second to end the game's scoring.

j-												
Visitor: Notre Dame (10-4)												
		3G-3GA	FT-FTA	R		ТΡ	Α	то	В	S	MP	
Mooney f	11-21	1-2	5-9	14	2	28	2	1	0	1	32	
Pflueger f	0-3	0-1	0-0	2	0	0	4	0	0	2	15	
Durham c	3-6	0-0	0-0	10	5	6	2	0	3	0	21	
Hubb g	7-16	6-12	2-2	2	2	22	9	4	0	1	39	
Gibbs g	6-10	6-8	3-3	1	2	21	3	2	0	0	38	
Laszewski	2-4	2-4	0-0	2	0	6	1	0	1	0	25	
Goodwin	2-9	0-4	1-1	4	0	5	5	1	0	0	29	
Djogo	0-0	0-0	0-0	0	0	0	0	0	0	0	1	
TEAM				4		~~	- 6	1				
TOTALS	31-69	15-31	11-15	39	11	88	26	9	4	4	200	
Total FG%		alf: 13-31		2nd H	alf: :	18-38	3 .47	4	Gan	ne:	.449	
3-Pt. FG%	1st H	alf: 7-16	.438 2	2nd H	alf: 8	8-15	·53	3	Gan	ne:	.484	
FThrow%	1st H	alf: 4-5	.800 2	2nd H	alf: ;	7-10	.70	0	Gan	ne:	·733	
		(0 ()										
Home: Sy PLAYER F		3G-3GA	FT-FTA	R	PF	ΤР	А	то	в	s	MP	
Hughes f			2-2					2	в 0	2		
Dolezaj f	7-17 6-13	3-9		5	2	19	5				40	
Sidibe c	2	0-0 0-0	1-2 0-1	10 6	0	13 2	7	2	1	0	40 22	
Boeheim g	1-3 8-16	7-12		2	4			2	1	2		
Girard III g	6-10	4-9	0-0		2	23 20	4	1	1	2	40	
Guerrier		4-9 1-1	4-4	4		10	1	1	3	0	34 18	
Washington	3-3 0-0	0-0	3-4 0-0	5 1	4	010	2	1	3	0	6	
TEAM	0-0	0-0	0-0	3	0	0	2	1	0	0	0	
TOTALS	31-64	15-31	10-13	≾ 36	13	87	20	11	6	,	200	
IOIALS	31-04	12-31	10-13	30	-3	0/	20		0	4	200	
Total FG%	1st Ha	lf: 15-30 .	500 2r	nd Ha	lf: 16	5-34	.47	ιG	ame	e: .4	84	
3-Pt. FG%		lf: 7-15 .		nd Ha			.500		ame			
F Throw%		lf: 3-5		nd Ha			.874		ame			
		55			,			-		,	5	
Officials: Ti												
Technical fo			e - (1) Hi	ubb, S	Syra	cuse	- no	ne				
Attendance	: 19,821	L										
Score by Pe		1st	20	d		Tot						
Notre Dam	e	37	5	1			88					
Syracuse		40	4	7		8	37					

	Game 15	ACCN
v77 5	Virginia Tech Syracuse	67 63
	Jan. 7 Syracuse, N.Y. C	arrier Dome

A strong second half from Virginia Tech (11-4, 2-2 ACC) helped them grind out a 67-63 victory against Syracuse (8-7, 1-3 ACC) Tuesday night in the Carrier Dome.

"In the past two games, we've gotten to a point where we were playing really well. There's just a few little things that happen where they get open shots or they force a turnover or something to get the advantage. We have to figure it out and clean those things up. We just have to figure out how to win games."

- Joe Girard

With the visitors ahead by three points and 1:41 remaining in the game, Hokie freshman guard Jalen Cone buried his fifth 3-ball of the night to put his team on top, 60-54. The teams each hit a pair of free throws before Hughes knocked down a shot from downtown to bring the Orange back within three with 1:19 on the clock.

Landers Nolley II hit a long 2-point field goal to put Virginia Tech on top 64-59 with 47 seconds to play before Guerrier made a layup and earned a trip to the free throw stripe. Guerrier missed the free throw and the Hokies held on to the four-point victory.

Elijah Hughes once again led the Orange with 18 points, while Bourama Sidibe and Quincy Guerrier each had a game-high nine rebounds. Three other Syracuse players finished the game in double figures (Girard - 12, Guerrier - 12, Boeheim -10). Marek Dolezaj's first field goal of the night gave him his 500th Orange point.

NC · · · - I /

Virginia Tech

Syracuse

27

33

40

30

Visitor: Virginia Tech (11-4)												
PLAYER	FG-FGA	3G-3GA	FT-FTA	R	PF	ΤР	Α	то	В	S	MP	
Landers II f	4-14	1-11	4-6	5	3	13	4	1	0	1	36	
Radford f	2-2	0-0	3-4	9	4	7	2	1	0	0	25	
Horne c	5-8	0-3	2-2	2	3	12	0	1	0	1	23	
Alleyne g	2-6	2-6	0-2	3	3	6	1	2	0	0	23	
Bede g	0-1	0-0	2-2	3	1	2	8	3	0	2	33	
Cone	5-7	5-7	4-4	1	1	19	1	1	0	0	19	
Cattoor	1-7	1-6	0-0	0	2	3	3	1	0	1	20	
Wilkins	1-3	1-3	0-0	3	0	3	1	1	0	1	15	
Ojiako	1-2	0-0	0-1	2	1	2	0	0	0	0	6	
TEAM				5								
TOTALS	21-50	10-36	15-21	33	18	67	20	11	0	6	200	
Total FG% 3-Pt. FG% F Throw%	1st H	alf: 11-26 alf: 5-18 alf: 0-2	.278 2	and H and H and H	alf:	5-18	.27	8 (Gan	ne:	.420 .278 .714	
Home: Sy	yracuse	e (8-7)										
PLAYER	FG-FGA	3G-3GA	FT-FTA	R	PF	ΤР	Α	то	В	S	MP	
Hughes f	6-16	2-5	4-6	4	3	18	2	2	0	1	40	
Dolezaj f	2-5	0-0	2-4	6	5	6	2	2	1	1	33	
Sidibe c	2-2	0-0	1-2	9	4	5	0	1	0	2	22	
Girard III g	4-11	2-6	2-2	0	1	12	2	2	0	1	40	
Boeheim g	4-12	2-6	0-0	4	0	10	0	1	0	1	40	
Guerrier TEAM	5-7	0-0	2-3	9 2	4	12	0	1	0	0	25	
TOTALS	23-53	6-17	11-17	34	17	63	6	9	1	6	200	
Total FG% 3-Pt. FG% F Throw%		lf: 4-7 .	- 571 2r	nd Ha nd Ha nd Ha	lf: 2	-10	.367 .200 .665	G	ame ame	e: .3	53	
Officials: Ju Technical f Attendance	ouls: Vir	ginia Tecł						ell				
Score by Pe	eriods	ıst	200	d		Tot	al					

67





Syracuse hit five 3-pointers in overtime to defeat #18/18 Virginia, 63-55, in Charlottesville on Saturday, Jan. 11. The victory, which was the first for the Orange in Paul Jones Arena since 2007, snapped Syracuse's two-game losing streak.

"To be able to make plays was tremendous for our team. I thought it was a tremendous, gritty effort for the whole game and we were very happy to get this win."

- Coach Jim Boeheim

Freshman Joseph Girard III led the way with 19 points, while redshirt junior Elijah Hughes added 18 points and nine rebounds. Sophomore Buddy Boeheim also reached double figures in scoring with 14 points, and junior Marek Dolezaj pulled down a team-best 12 rebounds to go along with five assists.

The squads entered the extra session tied at 43-43, but Mamadi Diakite converted a layup on Virginia's first possession to give the Cavaliers a 45-43 advantage. The Orange responded with three consecutive 3-pointers -- by Hughes, Girard and Boeheim -- to take the lead for good with 3:21 on the clock. Virginia cut the margin to five before Boeheim heaved a 3-pointer from 30 feet as the shot clock expired to push the lead back to eight at 57-49. Girard followed with another 3-pointer to give the Orange their largest lead of the day, 60-49. Boeheim went 1-for-2 from the free throw line with 24 seconds remaining for the 63-55 final.

Visitor: S	yracus	e (9-7,	2-3)								
PLAYER F	G-FGA	3G-3GA	FT-FT	AR	PF	ТΡ	Α	то	В	S	MP
Hughes f	7-20	4-9	0-0	9	0	18	2	6	0	2	45
Dolezaj f	1-4	0-0	5-7	12	4	7	5	1	2	2	41
Sidibe c	2-6	0-0	0-0	7	5	4	0	1	0	1	27
Boeheimg	5-16	3-9	1-2	1	0	14	0	0	0	0	43
Girard III g	5-14	5-11	4-4	6	4	19	3	3	0	2	40
Guerrier	0-0	0-0	1-2	2	4	1	0	1	0	0	18
Washington	0-0	0-0	0-0	1	0	0	1	0	0	0	8
Edwards TEAM	0-0	0-0	0-0	0 5	0	0	0	0	0	0	3
TOTALS	20-60	12-29	11-15	-	17	63	11	12	2	7	200
Total FG%	1st Ha	lf: 8-31		2nd Ha			.273		Gam	e: .3	33
-Pt. FG%	1ct Ho	lf: 4-12		Overtii 2nd Ha			.857		Gam	Δ. ,	1/
3-r t. r G%	me: 5		.2/3		Jalli	c4	4				
F Throw%	1st Ha	lf: 4-4		2nd Ha			.033 .571 Game: .733				
				Overti	me: 3	-4	.750				
Home: Vi	rainia	(11-/	o-2)								
		3G-3GA		AR	PF	ΤР	А	то	в	s	MF
Diakite f	5-13	1-3	2-2	8	4	13	0	2	1	0	37
Stattman f	0-4	0-4	0-0	4	0	0	4	4	0	0	24
Huff c	7-12	0-0	2-7	10	4	16	0	4	2	0	41
Clark g	4-14	3-9	2-2	6	3	13	9	4	0	1	45
Key g	3-11	1-5	0-0	11	3	7	1	1	0	4	39
Woldetensae	2-9	2-9	0-0	3	1	6	0	0	0	1	26
Morsell	0-3	0-1	0-0	1	2	0	1	0	0	0	9
МсКоу	0-0	0-0	0-0	1	1	0	0	0	0	0	2
Caffaro	0-1	0-0	0-0	0	0	0	0	0	0	0	2
TEAM											
TOTALS	27-61	7-31	6-11	47	18	55	15	15	3	6	200
Total FG%	1st Half	8-26		nd Half vertim			.273 .500		ame	.31	3
3-Pt. FG%	1st Half	2-11	.182 2	nd Half	: 3-17	,	.177	Ga	ame	. 22	6
F Throw%	1st Half	2-5		nd Half			.5007		ame	.54	5
		5		vertim			1.00			.54	-
Officials: Ra Technical fo Attendance	, ouls: Syı	acuse -					roov	er			

Attendance: 14,133

20920

	Game 17 -	ACCN
5	Syracuse	76
E.	Boston College	50
	Jan. 15 Syracuse, NY Carrier	Dome

After holding Boston College to just 13 points in the first half, Syracuse maintained its advantage and eventually prevailed, 76-50. Buddy Boeheim earned game scoring honors with 22 points.

"I thought that our defense was really good in the first half and it got them out of position. We were able to get our offense going and that was the difference."

- Coach Jim Boeheim

Redshirt junior Elijah Hughes added 19 points, freshman Joseph Girard had 12 points, and junior Marek Dolezaj contributed 10 points and 12 rebounds. It was the second double-double for Dolezaj in three games.

Syracuse jumped out to a 6-1 start, thanks to a threepoint play from Girard and Boeheim's long-distance 3-pointers. After the Eagles narrowed the gap to 11-7, the Orange closed the half with a 25-6 run. Boeheim's contributed seven points in a row and two 3-balls and Hughes produced nine points in the stretch.

The Orange defense was strong in the first half, holding Boston College to 5-of-27 (.185) from the field, including a 0-of-14 (.000) effort on its 3-point tries.

Syracuse held on to its advantage through the second half as Boston College was unable to get closer than 21 points. The Orange were perfect from the charity stripe, connecting on all 12 attempts.

Visitor: Boston College (9-8, 3-3)

Syracuse

38

38

76

Visitor: Boston College (9-8, 3-3)													
PLAYER		G-FGA	3G-3GA	FT-F	TA	R	PF	ТΡ	Α	то	В	S	MP
Hamilton	f	4-12	1-5	0-	D	3	2	9	1	1	1	0	23
Mitchell	f	1-4	0-1	2-	4	4	2	4	3	1	1	3	34
Felder	С	4-9	0-0	1-3	2	9	0	9	2	0	0	1	32
Heath	g	2-8	0-5	1-3	2	2	4	5	1	2	0	2	21
Thornton	g	2-7	0-4	0-	D	3	1	4	3	1	1	0	27
Hamilton		3-7	1-4	0-	0	0	2	7	2	2	0	0	23
Rishwain		2-7	2-6	0-	D	0	2	6	2	1	0	1	20
Herren Jr.		2-6	2-4	0-	D	1	0	6	0	1	1	0	11
Kraljevic		0-0	0-0	0-	0	0	0	0	1	1	0	0	6
Williams		0-1	0-1	0-	D	1	1	0	0	0	0	0	3
TEAM						5		0		1			
TOTALS		20-61	6-30	4-	В	28	14	50	15	11	4	7	200
Total FG%		1st Ha	lf: 5-27	.185	2N	d Ha	lf: 15	-34	.441		Gam	e: .3	28
3-Pt. FG%			lf: 0-14	.000			lf: 6-:		-375	(Gam	e: .2	00
F Throw%		1st Ha	lf: 3-6	.500	2N	d Ha	lf: 1-:	2	.500) (Gam	e: .5	00
Home:	S٧	racuse	- (10-7	2-2)									
PLAYER			3G-3G/		ТА	R	PF	ΤР	А	то	в	s	MP
Hughes	f	7-14	1-5	4-		4	1	19	5	1	0	1	31
Dolezaj	f	2-5	0-0	6-1		11	2	10	3	1	2	1	38
Sidibe	с	1-1	0-0	0-	0	6	3	2	0	1	1	1	17
Girard III	q	4-6	3-4	1-:	1	2	ō	12	1	4	0	0	26
Boeheim	q	9-17	4-7	0-	D	2	1	22	2	2	1	1	34
Goodine	5	2-2	0-0	1-:	1	1	1	5	0	1	0	0	5
Guerrier		2-5	0-1	0-	0	5	0	4	0	1	1	0	22
Washingto	on	1-3	0-1	0-	D	1	1	2	3	2	0	3	13
Edwards		0-0	0-0	0-	0	4	2	0	0	1	1	0	11
Paul		0-0	0-0	0-	0	0	0	0	0	0	0	0	1
Lavalle		0-0	0-0	0-	0	0	0	0	0	0	0	0	1
Belbey		0-1	0-0	0-	0	0	0	0	0	0	0	0	1
Giancola		0-0	0-0	0-	D	0	0	0	0	0	0	0	1
TEAM						4		0		1			
TOTALS		28-54	8-18	12-:	12	40	11	76	14	15	6	7	200
Total FG%		1st Half	13-28	.464	2nd	Half	: 15-2	26	-577	Ga	me:	.51	9
3-Pt. FG%													
FThrow% 1st Half: 7-7 1.000 2nd Half: 5-5 1.000 Game: 1.000									00				
Technica	Officials: Roger Ayers, A.J Desai, Matt Potter Technical fouls: Syracuse - none, Boston College - none Attendance: 21, 645												
Score by	Pe	riods	- 1st		2nd			Tot	al				
Boston C			13		37				50				
		-3-			57				,				

RSN Game 18 Syracuse S 71 Virginia Tech 69

Jan. 18 | Blacksburg, Va. | Cassell Coliseum

After an 18-point first half from Buddy Boeheim, Syracuse (11-7, 4-3 ACC) held on in the second to defeat Virginia Tech (13-5, 4-3), 71-69, Saturday afternoon in Blacksburg.

"It's a hard place to play, and if they make 15 35, you have to have a lot of resilience and a lot of character to be able to hang in there in that situation. "

- Coach Jim Boeheim

Boeheim led all scorers and tied his season high with 26 points, shooting 10-of-20 from the field and adding five buckets from behind the arc. The sophomore scored 18 consecutive points for the Orange in the first half, knocking down four 3-pointers in the process. Elijah Hughes added 17 points and Marek Dolezaj posted his second straight double-double (11 points, 11 rebounds).

Trailing 66-58 with 4:11 on the clock, Virginia Tech put together a 7-o run with 3-pointers from Nahiem Alleyne and Landers Nolley II that cut the Syracuse lead to one with less than two minutes to play. The Orange lead was 70-69 with 40 seconds left in regulation following field goals from Hughes and Dolezaj, and Wabissa Bede failing to convert a 3-point play for the Hokies.With the ball and 10 seconds left, Virginia Tech's Nolley misfired on a 3-pointer and Dolezaj secured the miss. Dolezaj then sealed the triumph with a free throw.

A turnaround floater in the paint by Elijah Hughes with 8:52 to play in the second half gave the redshirt junior 1,000 points for his collegiate career. The Orange used a different method to produce points in this outing and outscored the Hokies in the paint, 34-12.

	_											
Visitor:					_					_	_	
PLAYER			3G-3GA	FT-FTA	R	PF	ТΡ	Α	то	В	S	MP
Hughes		6-18	1-7	4-5	7	1	17	2	1	0	1	40
Dolezaj	f	5-7	0-0	1-2	11	1	11	2	1	1	1	40
Sidibe	С	2-2	0-0	0-0	5	4	4	0	0	1	0	16
Boeheim	g	10-20	5-13	1-2	2	2	26	2	1	0	0	40
Girard III	g	3-6	0-1	0-0	0	2	6	1	1	0	1	24
Guerrier		2-3	0-1	1-1	9	4	5	2	0	0	2	24
Washingt	on	1-4	0-2	0-0	1	0	2	1	0	0	1	16
TEAM												
TOTALS		29-60	6-24	7-10	35	14	71	10	4	2	6	200
Total FG%		1st Ha	lf: 15-32	.469 2	nd Ha	lf: 14	-28	.500		Gam	e: .4	.83
3-Pt. FG%			lf: 4-13		nd Ha			.189		Gam		
F Throw%		1st Ha	lf: 2-2	1.000 2	nd Ha	alf: 5-	8	.625	; (Gam	e: .7	00
Home:	Vi	rginia [*]	Tech (1	2-5. 1-2)							
PLAYER				FT-FTA		PF	ΤР	А	то	в	s	MP
Nolley II	f	5-16	3-13	0-0	6	1	13	7	4	1	0	39
Radford	f	0-4	0-0	2-2	6	2	2	5	0	0	0	25
Horne	с	3-5	1-2	2-5	5	0	9	ō	0	0	1	27
Bede	q	4-7	1-3	0-1	5	4	9	3	0	0	0	25
Cone	q	5-11	4-8	0-0	0	2	14	1	1	0	0	32
Alleyne	2	6-7	5-6	0-0	3	1	17	4	0	0	0	29
Wilkins		2-6	1-2	0-0	3	3	5	2	2	0	0	15
Cattoor		0-3	0-3	0-0	ō	1	ō	0	0	0	0	8
TEAM					5							
TOTALS		25-59	15-37	4-8	33	14	69	22	7	1	1	200
Total FG%		1st Half	10-30	.333 2n	d Half	15-2	29	.517	Ga	ame	.42	4
3-Pt. FG%		1st Half			d Half			.444		ame		
F Throw%		1st Half	1-3	333 2ni	d Half	: 3-5		.600	Ga	ame	.50	0
Officials:												
Technica			racuse - r	none, Vir	ginia	Tec	h - n	one				
Attendar	nce	: 9,275										
Score by	Pe	riods	ıst	200			Tot	al				

Syracuse

Virginia Tech

36

28

35

41

71

Game 19	ESPN 2
S Syracuse	84 82
Jan. 22 Notre Dame, Indiar	na Joyce Center

Elijah Hughes scored a game-high 26 points and Syracuse overcame an 11-point, Notre Dame advantage to defeat the Irish, 84-82. The victory avenged a onepoint defeat Notre Dame handed Syracuse on Jan. 4.

"We played about the same in both games, I mean we probably played just as good or better in Syracuse. Neither one of us could get a stop. We can't stop them and they can't stop us."

- Coach Jim Boeheim

In a first half that featured seven lead changes in the first four minutes, Notre Dame managed to break open a tight contest with a 13-4 run. The stretch featured two 3-pointers from reserve Nate Laszewski and put the Irish ahead, 30-19. Quincy Guerrier keyed an Orange counter punch with back-to-back baskets that ignited 13 consecutive Syracuse points. Joseph Girard had five points in the comeback. By the end of the first 20 minutes, the Orangehad a 46-42 advantage.

Hughes scored seven straight Syracuse points after the break to help the Orange to a 57-44 margin. With Syracuse leading 66-56 and 11:59 remaining, the Irish mounted a counter-offensive that had the hosts ahead, 69-68 at the 5:58 mark.

Syracuse was able to close out the contest with some adept efforts from the foul line. The Orange converted all eight free throw attempts in the final 43 seconds to secure the victory. Notre Dame connected on two 3-pointers in the same time span but the deficit was too large.

In addition to Hughes' showing, Girard contributed 15 points and a career-high nine rebounds, Bourama Sidibe made all six of his field-goal attempts for 12 points and Buddy Boeheim tallied 10 points.

	_						-					
Visitor: Syracuse (12-7, 5-3) PLAYER FG-FGA 3G-3GA FT-FTA R PF TP A TO B S MP												
										-		
Hughes		9-19	4-9	4-4	7	1	26	3	1	1	2	40
Dolezaj	f	3-7	0-0	3-6	6	4	9	3	3	0	0	31
Sidibe	С	6-6	0-0	0-0	5	4	12	0	0	1	1	31
Girard III	g	4-14	3-10	4-4	9	2	15	4	0	0	3	40
Boeheim	g	5-14	0-5	0-0	4	3	10	3	1	0	0	36
Guerrier		3-5	0-1	3-3	5	0	9	0	1	2	0	18
Goodine		1-1	1-1	0-0	2	0	3	0	0	0	0	4
TEAM					3				2			
TOTALS		31-66	8-26	14-17	41	14	84	13	8	4	6	200
Total FG% 3-Pt. FG% F Throw%		1st Ha	lf: 18-36 lf: 7-15 lf: 3-3	.467 2	nd Ha nd Ha nd Ha	lf: 1-:	11	.433 .091 .786	. (Gam Gam Gam	e: .3	08
				1-7, 2-5								
PLAYER			3G-3GA	FT-FTA	R	PF	ТΡ	Α	то	В	S	MP
Mooney	f	/	0-0	5-7	13	3	21	6	0	1	1	35
Pflueger	f	3-6	2-5	0-0	2	1	8	6	0	1	0	30
Durham	С	2-3	0-0	2-2	1	3	6	0	1	2	0	12
Gibbs	g	5-10	3-7	0-0	2	3	13	0	0	0	1	34
Hubb	g	3-10	2-9	0-0	4	3	8	5	4	0	1	36
Goodwin		6-15	3-9	0-1	3	0	15	3	2	0	0	31
Laszwesk	i	4-7	3-6	0-0	5	1	11	3	0	1	0	22
					,							
TEAM					4							
		31-68	13-36	7-10	4 34	14	82	23	7	5	3	200
TEAM		31-68 1st Half						23 -457		5 ame:	-	
TEAM TOTALS Total FG% 3-Pt. FG%	ò	1st Half 1st Half	15-33 7-19	.455 2ni .368 2ni	34 d Half d Half	: 16-: : 6-17	35 7	.457 .353	Ga	ame:	-45 .36	6 1
TEAM TOTALS Total FG%	ò	1st Half	15-33 7-19	.455 2ni .368 2ni	34 d Half	: 16-: : 6-17	35 7	-457	Ga	ame	-45 .36	6 1

Officials: Mike Eades, Jeffery Clark, Tim Cloughtery Technical fouls: Syracuse - none, Notre Dame - none

Attendance: 7,492

20920

Score by Periods	ıst	2nd	Total
Syracuse	46	38	84
Notre Dame	42	40	82

Game 20	ACCN
Syracuse	69

61

Jan. 25 | Syracuse, N.Y. | Carrier Dome

Pittsburgh

Patt

Syracuse won its fifth straight decision, defeating Pittsburgh, 69-61, Saturday afternoon in the Carrier Dome. Buddy Boeheim led all players with 21 points and Marek Dolezaj added 17 points and seven rebounds for the Orange.

"Earlier in the year, we were always in the game and there would be one or two possessions that would cost us the game. More recently, we've been making the plays that help win us the game. We have to keep that up and keep making the right decisions at the end of the game."

- Joseph Girard III

With Syracuse holding on to a 61-58 lead with under two minutes to play in regulation, Dolezaj grabbed an offensive rebound and converted the put-back to put the Orange back up by five. The junior from Slovakia then came up with a huge defensive play at the basket to force a Panther turnover and completed a Hail Mary pass to Elijah Hughes on the next possession, who slammed down a dunk to make the score 65-60, in favor of Syracuse. Dolezaj then stepped up to the line and converted two free throws and Joseph Girard III added two more to secure the fifth straight win for the Orange.Dolezaj ended up a perfect 7-for-7 from the charity stripe.

The Orange took a 32-21 advantage into halftime, but led by as many as 19 points. Boeheim paced all players with 18 points in the first 20 minutes on three 3-balls, and Hughes set a new season-high with three blocked shots. Pittsburgh cut the lead to nine in the second half thanks to 3-pointers from Ryan Murphy and Trey McGowens. Justin Champagnie buried a pair of free throws to make the score 61-58 with 2:01 to play.

Visitor: I											
PLAYER		3G-3GA	FT-FTA	R	PF	ТΡ	Α	то	В	S	MF
Champagnie		0-0	4-6	9	3	14	1	0	0	1	26
Toney	f 2-7	1-3	3-4	5	3	8	1	2	0	4	28
Hamilton	C 0-2	0-0	2-2	2	1	2	0	1	2	0	12
Johnson	g 3-13	1-5	2-4	5	5	9	7	1	0	1	39
McGowens	g 2-8	1-4	2-2	2	3	7	3	0	0	2	29
Brown	5-6	0-0	1-2	7	2	11	0	1	1	0	28
Murphy	3-9	2-7	0-0	2	1	8	1	4	0	0	31
Drumgoole	Jr. 1-3	0-2	0-0	0	2	2	1	0	1	0	7
Ezeakudo	0-0	0-0	0-0	0	0	0	0	0	0	0	01
TEAM				1				2			
TOTALS	21-54	5-21	14-20	33	20	61	14	11	4	8	20
Total FG% 3-Pt. FG% F Throw%	1st Ha	lf: 6-26 lf: 2-11 lf: 7-10	.182 2r	nd Ha	ılf: 15 ılf: 3-: ılf: 7-:	10	.534 .300 .700	(Sam Sam Sam		38
		, .	/		,		,			. /	
Home: S			,		,		,			- ,	
	yracus	e (13-7,	,	R	PF	ТР	A	то	в	s	м
Home: S PLAYER Dolezaj	yracus	e (13-7,	6-3)		,					,	
PLAYER Dolezaj	yracuse FG-FGA	e (13-7, 3G-3GA	6-3) FT-FTA	R	PF	тр	A	то	в	s	34
PLAYER Dolezaj Hughes Sidibe	FG-FGA	e (13-7, 3G-3GA 0-0	6-3) FT-FTA 7-7	R 7	PF 2	TP 17	A 3	TO 2	B 1	5 1	34 40
PLAYER Dolezaj Hughes Sidibe	FG-FGA f 5-11 f 4-13	e (13-7, 3G-3GA 0-0 0-4	6-3) FT-FTA 7-7 2-4	R 7 6	PF 2 3	TP 17 10	A 3 4	TO 2 4	B 1 3	S 1 0	34 40 20
PLAYER Dolezaj Hughes Sidibe Girard III Boeheim	FG-FGA f 5-11 f 4-13 c 2-2	e (13-7, 3G-3GA 0-0 0-4 0-0	6-3) FT-FTA 7-7 2-4 0-0	R 7 6 8 4 2	PF 2 3 4	TP 17 10 4	A 3 4 0	TO 2 4 0	B 1 3 2	5 1 0 1	MI 34 20 33 40
PLAYER Dolezaj Hughes Sidibe Girard III Boeheim Guerrier	FG-FGA f 5-11 f 4-13 c 2-2 g 2-8	e (13-7, 3G-3GA 0-0 0-4 0-0 1-7	6-3) FT-FTA 7-7 2-4 0-0 2-3	R 7 6 8 4	PF 2 3 4 1	TP 17 10 4 7	A 3 4 0 4	TO 2 4 0 1	B 1 3 2 0	5 1 0 1 2	34 40 20 33 40 27
PLAYER Dolezaj Hughes Sidibe Girard III Boeheim Guerrier Goodine	FG-FGA f 5-11 f 4-13 c 2-2 g 2-8 g 7-13	e (13-7, 3G-3GA 0-0 0-4 0-0 1-7 4-8	6-3) FT-FTA 7-7 2-4 0-0 2-3 3-5	R 7 6 8 4 2	PF 2 3 4 1	TP 17 10 4 7 21	A 3 4 0 4 1	TO 2 4 0 1 4	B 1 3 2 0	5 1 0 1 2 0	34 40 20 33
PLAYER Dolezaj Hughes Sidibe Girard III Boeheim Guerrier Goodine TEAM	FG-FGA f 5-11 f 4-13 c 2-2 g 2-8 g 7-13 4-7	2 (13-7, 3G-3GA 0-0 0-4 0-0 1-7 4-8 0-1	6-3) FT-FTA 7-7 2-4 0-0 2-3 3-5 2-4 0-0	R 7 6 8 4 2 8	PF 2 3 4 1 1 4	TP 17 10 4 7 21 10	A 3 4 0 4 1 0	TO 2 4 0 1 4 2	B 1 3 2 0 0 0 0	5 1 0 1 2 0 1	34 40 20 33 40 27
PLAYER Dolezaj Hughes Sidibe Girard III Boeheim Guerrier Goodine TEAM	FG-FGA f 5-11 f 4-13 c 2-2 g 2-8 g 7-13 4-7	2 (13-7, 3G-3GA 0-0 0-4 0-0 1-7 4-8 0-1	6-3) FT-FTA 7-7 2-4 0-0 2-3 3-5 2-4	R 7 6 8 4 2 8 1	PF 2 3 4 1 1 4	TP 17 10 4 7 21 10	A 3 4 0 4 1 0	TO 2 4 0 1 4 2	B 1 3 2 0 0	S 1 0 1 2 0 1 1	34 40 20 33 40 27 6
PLAYER Dolezaj Hughes Sidibe Girard III Boeheim Guerrier Goodine TEAM TOTALS	FG-FGA f 5-11 f 4-13 c 2-2 g 2-8 g 7-13 4-7 0-1	e (13-7, 3G-3GA 0-0 0-4 0-0 1-7 4-8 0-1 0-1 5-21	6-3) FT-FTA 7-7 2-4 0-0 2-3 3-5 2-4 0-0 16-23	R 7 6 8 4 2 8 1 3 39	PF 2 3 4 1 1 4 0	TP 17 10 4 7 21 10 0	A 3 4 0 4 1 0 1	TO 2 4 0 1 4 2 0 13	B 1 3 2 0 0 0 0	5 1 0 1 2 0 1 1 1	34 40 20 33 40 27 6 200
PLAYER Dolezaj Hughes Sidibe Girard III Boeheim Guerrier Goodine	FG-FGA f 5-11 f 4-13 c 2-2 g 2-8 g 7-13 4-7 o-1 24-55	e (13-7, 3G-3GA 0-0 0-4 0-0 1-7 4-8 0-1 0-1 5-21 :12-32 3-14	6-3) FT-FTA 7-7 2-4 0-0 2-3 3-5 2-4 0-0 0-0 16-23	R 7 6 8 4 2 8 1 3 3 9 1 Halt	PF 2 3 4 1 4 0 15	TP 17 10 4 7 21 10 0 69 33	A 3 4 0 4 1 0 1 1 3	TO 2 4 0 1 4 2 0 1 3 6 2 6 2 6 2 6 2 6 2 6	B 1 3 2 0 0 0 0 0	S 1 0 1 2 0 1 1 1 6 	34 40 20 33 40 27 6 200 5 3

Technical fouls: Pittsburgh - none, Syracuse - none A

ıst	2nd	Total
21	40	61
32	37	69
	21	21 40

RSN Game 21 4 Clemson 71 S Syracuse 70 Jan. 28 | Clemson, S.C. | Littlejohn Coliseum

A layup by junior guard Clyde Trapp with 2.4 seconds remaining in regulation propelled Clemson past Syracuse, 71-70, Tuesday night at Littlejohn Coliseum. The loss snapped the Orange's five-game winning streak.

"I thought we played a good game. We had a dead spot in the second half, and we didn't get that many trips down the floor. We just made some mistakes you can't make. Clemson is a good team, a good defensive team. It's not that easy to play against them."

- Coach Jim Boeheim

Syracuse was led by Elijah Hughes and Buddy Boeheim, who each finished the night with 22 points. After leading by as many as 10 points in the second half, the Orange found themselves trailing, 59-56, with 7:04 to play in the game. Two 3-balls down the stretch from Joseph Girard III and four points in less than a minute from Elijah Hughes put Syracuse ahead, 70-67, with 1:34 on the clock.

Clemson responded with four consecutive points, including a layup through contact from junior guard Clyde Trapp with two seconds left to give the Tigers the edge, 71-70. The Orange had .9 seconds and the ball, but Trapp's score was enough to snap the streak at five and secure the win for Clemson.

The Orange turned over the Tigers 16 times in the outing with 10 steals. Syracuse only gave up the ball eight times.

Visiter		- / 0									
Visitor: S						-		T 0		~	
			FT-FTA			ΤР	Α	то	В	S	MP
	6-14	2-8	8-9	4	1	22	2	3	0	5	40
Dolezaj f		0-0	4-4	3	5	8	1	1	1	0	26
Sidibe c		0-0	0-0	4	5	2	0	0	2	1	21
Boeheim g	-	4-9	0-0	1	1	22	0	1	0	0	40
Girard III g		2-7	0-0	3	1	10	1	0	0	2	34
Guerrier	2-5	0-2	2-2	5	1	6	0	2	0	1	27
Washington	0-1	0-1	0-0	1	0	0	0	0	0	1	6
Edwards	0-0	0-0	0-0	1	2	0	0	1	0	0	6
TEAM				4				0			
TOTALS	24-57	8-27	14-15	26	16	70	4	8	3	10	200
Total FG%	1st Ha	lf: 13-29	.448 2	2nd Ha	lf: 11	-28	-393	0	Gam	e: .4	21
3-Pt. FG%	1st Ha	lf: 4-14	.286 2	2nd Ha	lf: 4-	13	.308		Gam	e: .2	96
F Throw%	1st Ha	lf: 5-5	1.000	2nd Ha	lf: 9-	10	.900) (Gam	e: .9	33
Home: Cl	emeor	(11-0	r-r)								
		3G-3GA		A R	PF	ΤР	А	то	в	s	MP
Mack f		4-8	3-5	2	1	21	1	4	0	0	31
Trapp f	/-5	0-0	7-7	7	2	17	3	2	1	1	35
Simms c	5	0-0	0-0	8	4	4	0	0	2	1	28
Newman III g		0-4	2-4	6	3	10	4	4	3	ō	40
Scott q		1-7	2-3	4	5 1	7	4	4	0	2	20
Dawes	4-7	0-1	2-4	8	4	10	0	2	o	1	22
Moore	4 / 1-1	0-0	0-0	1	1	2	1	0	o	1	6
Tyson	0-1	0-1	0-0	1	2	0	0	0	0	ō	9
Jemison	0-1	0-0	0-0	1	0	0	o	o	o	0	5
Hemenway	0-1	0-1	0-0	0	0	0	1	o	o	0	4
TEAM	01	01	00	2	0	0	-	1	Ŭ	0	4
TOTALS	26-54	9-28	10-12	36	13	71	17	16	2	5	200
Total FG%	1st Half	11-25	.440 2r	nd Half	15-2	29	.517	Ga	ame	.48	1
3-Pt. FG%	1st Half			nd Half		L	.182	Ga	ame	.32	1
F Throw%	1st Half	4-4	1.000 21	nd Half	: 6-8		·759	Ga	ame	.83	3
Officials: Pa Technical fo Attendance	ouls: Syı										
Score by Pe	eriods	1st	20	d		Tot	al				
Syracuse		35	3				70				
Clemson		33	3				71				
2.0115011		22	2	-			, -				



A career-high 22 points for Marek Dolezaj was not enough as #9/8 Duke defeated Syracuse, 97-88, in the Carrier Dome Saturday night. The contest was played in front of college basketball's largest crowd of the year to date -- 31,458.

"Duke's very good. They've got a tremendous group of players. We battled back, we did everything we could to try to compete back in there but we had a little gap there where they got the lead and we just couldn't overcome that." - Coach Jim Boeheim

After a 15-point Duke advantage was reduced to five with 3:06 to go in the game, the Blue Devils inflated their lead back to 10, thanks to a 3-point play by freshman guard Cassius Stanley and two free throws from sophomore Tre Jones.

Joseph Girard drilled a 3-pointer with 1:37 on the clock to bring the Orange back to within six, but Stanley cashed in another 3-point play on his next offensive possession to give Duke a 91-82 lead, essentially sealing the Blue Devil triumph.

Duke grabbed control of the game in the first 8:09 of the second half, outscoring the Orange, 22-11 in that stretch to build a 62-47 cushion. The Blue Devils knocked down nine field goals on 12 tries with three 3-balls, while Syracuse only converted four of 12 attempts from the field during the same span. Vernon Carey Jr. was responsible for eight Duke points during the burst, bringing his game total to 20.

Visitor: Duke (18-3, 8-2)

VISITOR: L	локе (1	8-3, 8-2)									
PLAYER	FG-FGA	3G-3GA	FT-FTA	R	PF	ΤР	Α	то	В	S	MP	
Jones f	3-8	1-3	10-10	3	3	17	6	4	0	1	40	
Hurt f	3-6	1-4	5-6	3	3	12	1	1	1	0	26	
Goldwire c	0-1	0-0	0-0	0	0	0	0	1	0	0	15	
Stanley g	6-8	1-3	2-2	4	5	15	5	3	1	1	26	
Carey g	9-14	0-0	8-10	17	4	26	1	3	0	1	28	
O'Connell	4-8	1-4	2-3	2	3	11	3	1	1	2	15	
DeLaurier	4-4	0-0	0-0	4	5	8	0	0	1	0	12	
Moore	1-3	1-1	2-2	1	5	5	3	5	0	1	24	
White	1-2	1-2	0-0	2	1	3	0	0	1	0	14	
TEAM				5				1				
TOTALS	31-54	6-17	29-33	41	29	97	19	19	5	6	200	
Total FG% 3-Pt. FG% F Throw%	1st Ha	lf: 2-7	.286 21	nd Ha	alf: 16 alf: 4-: alf: 21	10	.615 .400 .913		Gam Gam Gam	e: .3	53	

Home: Syracuse (13-9, 6-5)

PLAYER F	G-FGA	3G-3GA	FT-FTA	R	PF	ТΡ	Α	то	В	S	MP	
Dolezaj f	8-14	0-0	6-7	6	4	22	2	2	0	1	37	
Hughes f	6-19	1-9	8-8	2	2	21	1	2	2	2	40	
Sidibe c	3-5	0-0	2-6	7	5	8	0	1	1	0	22	
Girard III g	4-14	3-10	6-8	4	4	17	7	1	0	4	36	
Boeheim g	4-13	2-7	3-5	2	4	13	2	2	0	0	40	
Guerrier	2-5	0-0	3-3	7	5	7	1	2	1	0	20	
Washington	0-0	0-0	0-0	0	1	0	0	0	0	1	5	
Edwards	0-0	0-0	0-0	0	0	0	0	0	0	0	0+	
TEAM												
TOTALS	27-70	6-26	28-37	35	25	88	13	10	4	8	200	
Total FG% 3-Pt. FG% F Throw%	1st Half 1st Half 1st Half	1-12	.083 2nd	Hal	f: 14-3 f: 5-14 f: 19-3	÷	.400 .357 .731	Ga	ame: ame: ame:	.23	1	
Officials: Le Technical fo Attendance	ouls: Du	ke - (1) C										
Score by Pe	eriods	ıst	2nd			Tot	al					
, Duke												
Duke		40	57				97					
Syracuse		40 36	57 52				97 38					

(Game 23	ACCN
5 Wf	Syracuse Wake Forest	75 73
	Feb. 8 Syracuse, N.Y. Car	rrier Dome

Brycen Goodine's only field goal of the night proved to be the most important one as Syracuse edged Wake Forest, 75-73. Goodine played the final six minutes of the contest after key Orange players had fouled out and his basket with two seconds left was the difference.

"Brycen has been working hard and Jesse (Edwards) set him up with the tip and he was in the right spot to finish. I'm really happy for him. Those two guys are working really hard for us and I'm very happy to see that it paid off for them." - Buddy Boeheim

Buddy Boeheim and Elijah Hughes carried Syracuse to an early 16-4 lead, going on a 14-0 scoring run for which they provided all of the Orange points. The Orange led by as many as 12 points over the first half.

The teams played almost even basketball to open the second half, with Syracuse outscoring Wake Forest 16-14 in the first five minutes. Wake scored the next seven points, shrinking the Orange lead to three for the first time since 13:36 of the first half.

Midway through the second half, Quincy Guerrier left after his fifth foul. Bourama Sidibe recorded his fifth nine seconds later and Marek Dolezaj was assessed a technical foul, his fifth of the contest, with 5:42 to play.

After Ishmael Massoud buried a three to tie the game at 73 with 21 seconds to go, Syracuse had the ball and the chance to win. Elijah Hughes took a shot from three that missed, but Goodine was there to lay in the decisive field goal.

Visitor: Wake Forest (10-13, 3-10)

PLAYER	FG-FGA	3G-3GA	FT-FTA	Ŕ	PF	ΤР	Α	то	в	s	MP
Childress f	2-8	1-5	4-4	6	2	9	2	2	0	3	37
Oguama f	0-1	0-0	2-4	1	3	2	0	0	1	0	13
Sarr c	4-10	0-0	7-8	9	5	15	1	2	1	1	32
Johnson g	4-7	0-2	1-1	3	3	9	3	1	0	0	32
White g	3-10	2-9	1-2	2	4	9	0	4	0	0	21
Brown	6-13	0-4	2-4	8	1	14	1	2	0	2	28
Massoud	2-5	2-5	2-2	2	1	8	2	3	1	0	10
Neath	2-3	1-1	2-2	5	3	7	5	1	0	0	15
Muscius	0-4	0-1	0-0	1	1	0	1	0	0	0	12
TEAM				7							
TOTALS	23-61	6-27	21-27	44	23	73	15	15	3	6	200
Total FG% 3-Pt. FG% F Throw%	1st Ha	lf: 2-12	.167 21	nd Ha nd Ha nd Ha	lf: 4-:	15	.469 .267 .692	, (Gami Gami Gami	e: .2	22

Home: Syracuse (14-9, 7-5)

nome. 5)	1403	- (+4-9)	1-51									
PLAYER I	G-FGA	3G-3GA	FT-FTA	R	PF	ТΡ	Α	то	В	s	MP	
Dolezaj f	1-7	0-0	5-6	7	5	7	4	3	1	0	34	
Hughes f	4-11	1-4	11-13	8	0	20	3	4	4	1	40	
Sidibe c	1-1	0-0	0-0	2	5	2	0	0	2	0	15	
Boeheim g	9-18	5-9	0-1	0	2	23	1	0	0	4	40	
Girard III g	3-12	1-6	0-0	4	0	7	3	3	0	1	38	
Guerrier	3-4	0-0	7-8	3	5	13	0	1	2	0	15	
Goodine	1-2	0-1	0-0	2	1	2	0	0	0	0	6	
Edwards	0-0	0-0	1-2	2	2	1	0	0	0	2	10	
Washington	0-1	0-1	0-0	0	0	0	0	0	0	0	2	
TEAM				6								
TOTALS	22-56	7-21	24-30	34	20	75	11	11	9	8	200	
Total FG%	1st Half	11-32	.344 2n	d Half	f: 11-2	4	.458	Ga	me:	-39	3	
3-Pt. FG%	1st Half	6-15	.400 2n	d Hali	f: 1-6		.167	Ga	me:	·333	3	
F Throw%	1st Half	10-10	1.000 2N	d Half	f: 14-3	20	.700	Ga	me:	.80	0	
Officials: To	ony Hen	derson,	Clarence	Arm	stroi	ng, R	loger	Ave	rs			
Technical fo												
Attendance	2: 21,824	4						5				
Score by Pe	eriods	1st	200	1		Tot	al					
Wake Fores		30	43	2			73					
Syracuse		38	37				75					

	Game 24	ESFN 2
1	NC State	79
Ŝ	Syracuse	74
	Feb. 11 Svracuse, N.Y.	Carrier Dome

Eleven three pointers for North Carolina State spoiled Joseph Girard III's career night, and the Wolfpack outlasted Syracuse, 79-74. Girard set a Syracuse Dome record for points by a freshman (30). Classmate Quincy Guerrier also posted a career-high 16 points and his second double-double of the season with 10 boards.

"No matter what the circumstances are we're gonna fight. Joe was tremendous tonight, Quincy was great, and just to be able to hang in with them without Elijah shows a lot about the character. I wish we could've won that, but we just have to look forward to Saturday."

- Buddy Boeheim

An 8-o scoring run put the visiting Wolfpack ahead of the Orange, 12-7, 7:34 into the contest and forced Coach Jim Boeheim to call an early timeout. Syracuse converted only two of its first 13 attempts from the field, while NC State knocked down four of its first nine.

Trailing 20-11, 'Cuse cut the deficit to two points thanks to buckets from Guerrier and Marek Dolezaj and a 3-point play from Girard.

NC State went to the intermission with a 39-35 advantage, paced by 12 points and three 3-pointers from C.J. Bryce.

Senior Markell Johnson and Bryce hit two of NC State's 11 3-balls to push the Pack's advantage to 77-70 with 2:35 on the clock. A pair of Girard free throws brought 'Cuse back to within four, but the visitors hung on for their seventh ACC win of the 2019-20 campaign.

Vi	sitor:	NC	State	(16	5-8,	7-	6)

PLAYER	FG-FGA	3G-3GA	FT-FTA	R	PF	ТΡ	Α	то	В	s	MP
Bryce f	5-7	4-6	5-7	5	2	19	2	4	0	0	39
Bates f	1-2	0-0	2-4	4	4	4	0	0	2	0	14
Funderburk C	3-3	0-0	3-4	4	4	9	0	3	2	0	21
Daniels g	8-15	2-6	5-9	3	2	23	1	1	2	3	38
Beverly g	1-5	1-4	0-0	1	3	3	1	1	0	0	18
Hellems	3-7	1-1	3-4	7	1	10	4	4	0	0	30
Johnson	3-7	2-6	0-0	3	3	8	8	4	0	4	32
Andree	1-2	1-2	0-0	1	0	3	0	0	0	0	2
Dixon	0-0	0-0	0-0	1	0	0	0	1	0	0	5
Graham	0-0	0-0	0-0	0	0	0	0	0	0	0	1
TEAM				3				1			
TOTALS	25-48	11-25	18-28	32	19	79	16	19	6	7	200
Total FG% 3-Pt. FG% F Throw%	1st Ha	lf: 13-25 lf: 6-14 lf: 7-11	.429 2	nd Ha nd Ha nd Ha	alf: 5-:	11	.522 .455 .647	; (Gam Gam Gam	e: .4	40

Home: Syracuse (14-10, 7-6)

PLAYER	, FG-FGA	3G-3GA	FT-FTA	R	PF	ТΡ	Α	то	в	s	MP
Dolezaj f	4-10	0-0	5-6	3	4	13	2	5	0	1	40
Hughes f	0-0	0-0	0-0	0	0	0	0	1	0	0	3
Sidibe c	1-2	0-0	0-0	3	5	2	0	1	0	2	25
Boeheimg	4-15	2-8	0-0	2	5	10	3	5	0	4	40
Girard III g	9-22	1-10	11-12	5	2	30	1	1	0	1	38
Guerrier	6-12	0-0	4-7	10	1	16	1	1	1	2	37
Edwards	1-2	0-0	1-2	4	3	3	0	1	1	1	13
Goodine	0-1	0-0	0-0	3	1	0	0	0	0	0	4
TEAM				7							
TOTALS Total FG% 3-Pt. FG% F Throw%	25-64 1st Half 1st Half 1st Half	2-11	.182 2nd	l Half	: 13-2	-	7 .448 .143 .800	Ga	2 ame: ame: ame:	·39 .16	7
Total FG% 3-Pt. FG%	1st Half 1st Half 1st Half Mike Step fouls: NC	12-35 2-11 9-12 ohens, Br State - I	343 2nd 182 2nd 750 2nd rian Dors	l Half I Half I Half I Half ey, I	13-2 1-7 12-1 Vike	9 5 Ead	.448 .143 .800	Ga Ga	ame: ame:	·39 .16	1 7
Total FG% 3-Pt. FG% F Throw% Officials: N Technical	1st Half 1st Half 1st Half 1st Half Mike Step fouls: NC	12-35 2-11 9-12 ohens, Br State - I	343 2nd 182 2nd 750 2nd rian Dors	I Half I Half I Half ey, I acus	13-2 1-7 12-1 Vike	9 5 Ead	.448 .143 .800 es	Ga Ga	ame: ame:	·39 .16	1 7
Total FG% 3-Pt. FG% F Throw% Officials: N Technical Attendance	1st Half 1st Half 1st Half 1st Half Mike Step fouls: NC	: 12-35 : 2-11 : 9-12 : 9hens, Br State - 1	343 2nd 182 2nd 750 2nd rian Dors none, Syr	I Half I Half I Half ey, I acus	13-2 1-7 12-1 Vike	5 Ead one Tot	.448 .143 .800 es	Ga Ga	ame: ame:	·39 .16	1 7





G	ame 25	ESPN 2
@ 8/8	Florida State	80
S	Syracuse	77
Feb. 15 Ta	allahassee, Fla. Dona	ld L. Tucker Center

#8 Florida State secured its 20th straight win at the Donald L. Tucker Center by defeating Syracuse, 80-77. Two free throws by Trent Forest with eight seconds left secured the win for the Seminoles

"It was a tremendous second-half effort offensively, we just couldn't get a stop. We couldn't rebound. We've been rebounding better but the rebounding, that was the difference at the end of the game.

- Coach Jim Boeheim

There were five lead changes in the first half. FSU tallied eight of the final 10 points to enter the intermission with a 41-33 advantage.

The Orange trailed by 11 in the second half, 55-44, with 12:44 left in regulation. Syracuse mounted a rally in the form of an 18-4 run, to take a 62-59 advantage with 5:40 remaining. Joseph Girard III keyed the comeback, tallying 10 of the 18 points in the stretch.

Elijah Hughes, who scored 18 of his game-leading 25 points in the second half, converted a traditional 3-point play to put the Orange in front, 65-61 at the 4:42 mark. Quincy Guerrier provide Syracuse with another three-point lead at 3:49 by connecting from the free-throw line.

A 3-pointer from M.J. Walker brought the Seminoles back even, 69-69. The lead changed hands five times in the final 2:36, before Forest clinched the victory.

Girard ended up with 22 points, seven rebounds and five assists. Guerrier scored 13 points off the bench.

				51.							
Visitor: S	yracus	e (14-1	1, 7-7)								
PLAYER	FG-FGA	3G-3GA	FT-FTA	R	PF	ΤР	Α	то	В	S	MP
Hughes f	10-20	2-8	3-6	4	3	25	2	3	0	2	39
Dolezaj f	4-5	0-0	0-0	6	3	8	2	3	2	0	32
Sidibe c	3-3	0-0	3-3	5	4	9	0	0	1	0	27
Girard III g	7-22	5-12	3-3	7	3	22	5	1	0	1	40
Boeheim g	0-7	0-5	0-0	3	1	0	1	3	2	1	33
Guerrier	4-5	0-0	5-6	2	3	13	1	1	2	1	22
Goodine	0-1	0-0	0-0	0	3	0	0	0	0	0	7
TEAM				2							
TOTALS	28-63	7-25	14-18	29	20	77	11	11	7	5	200
Total FG%	1st Ha	lf: 12-32	.375 2	nd Ha	lf: 16	-31	.516		Gam	e: .4	44
3-Pt. FG%	ıst Ha	lf: 3-14		nd Ha			.364		Gam		
F Throw%	ıst Ha	lf: 6-8	.750 2	nd Ha	lf: 8-:	10	.800		Gam	e: .7	78
Home: Fl	orida 9	tate /a	1./ 11	-2)							
			FT-FTA		PF	ΤР	А	то	в	s	MP
Polite f	1-5	30-30A 0-2					1	10	1	0	
Gray f	0-8	0-2	2-3 2-2	5 10	4	4	3	3	0	0	25 21
Osborne c	1-4	0-3	2-2	3	4	4	3	3	0	2	17
Walker g	5-11	5-9	1-1	3	1	4 16	1	1	0	0	18
Forrest q	5-7	59 1-1	2-5	5	1	13	6	6	0	2	37
Williams	57 7-14	1-2	2-2	5	3	-5 17	1	2	1	2	32
Wilkes	3-6	2-5	0-0	3	2	8	1	1	0	1	13
Evans	2-4	2-3	0-0	2	1	6	4	0	0	0	17
Olejniczak	2-3	0-0	2-2	4	5	6	0	2	0	0	14
Koprivica	2-3	0-0	0-0	3	ō	4	0	1	1	0	6
TEAM	5			5				1			
TOTALS	28-65	11-25	13-17	47	22	80	17	18	3	7	200
Total FG%	1st Half:	15-27	.405 2n	d Half	- 1 -		.464	G	ame:		1
3-Pt. FG%	1st Half:			d Half			.364		ame:		
F Throw%	1st Half	<i>,</i> ,		d Half			.750		ame:		
Officials: Je					-					ŕ	-
Technical f											
Attendance			e - none	, 3yı	acus	e - II	one				
Score by P		1st	200	ł		Tot					
Florida Sta	te	41	39				30				
Syracuse		33	44	÷			77				

Game 26	ESPN 2

p11/11 Louisville Syracuse

Feb. 19 | Louisville, Ky. | KFCYum! Center

Syracuse fell to a ranked club on the road for the second straight game when the Orange lost at #11 Louisville, 90-66. Quincy Guerrier earned his third double-double of the season with a team-high 12 boards

"Our defense was good the whole game. I thought their defense was just better than our offense. I think they're a really good team. I think they've got a chance to beat anybody."

- Coach Jim Boeheim

90

66

Louisville knocked down three of its first five 3-ball attempts en route to an 11-5 start. The Cardinals forced four Orange turnovers in the opening four minutes.

Jordan Nwora drilled a 3-pointer with 6:35 remaining in the half to extend the Louisville lead to 12. Back-toback 3-balls from Joseph Girard III and Buddy Boeheim and a layup from Guerrier chopped away at the deficit, making the score 33-27 with 3:34 to go in the first.

Another make by Boeheim helped bring Syracuse to within four points, but Louisville's seventh 3-pointer of the half gave the Cards a 41-34 halftime lead.

Louisville grew its lead to 19 with 11:49 to go in the game after a 16-4 scoring run. The Cardinals outscored the Orange 22-10 in the first 8:11 of the second half.

The Cardinals maintained an advantage for the remainder of the contest.

Visitor: Svracuse (14-12, 7-8)

visitor: S											
	G-FGA	3G-3GA	FT-FTA	R	PF	ТΡ	Α	то	В	S	MP
Hughes f	3-13	1-6	3-3	4	2	10	2	2	1	1	37
Dolezaj f	0-1	0-0	3-4	3	5	3	2	2	1	1	29
Sidibe c	1-1	0-0	0-0	5	5	2	0	1	0	0	11
Boeheim g	6-15	3-10	0-0	3	1	15	1	1	0	0	32
Girard III g	4-14	2-6	2-2	2	2	12	2	2	1	2	32
Guerrier	5-8	0-0	4-7	12	2	14	2	2	0	1	32
Edwards	3-4	0-0	1-2	3	1	7	0	1	2	0	8
Goodine	1-3	1-3	0-0	2	1	3	1	2	0	0	10
Washington	0-1	0-1	0-0	1	0	0	1	0	0	0	8
Belbey	0-0	0-0	0-0	0	0	0	0	0	0	0	1
TEAM				1							
TOTALS	23-60	7-26	13-18	36	19	66	11	13	5	5	200
Total FG%	1st Ha	lf: 12-27	.444 2	nd Ha	lf: 11	-33	.333	C	Gam	e: .3	83
3-Pt. FG%		lf: 5-13	5 5	nd Ha			.154	C	Sam	e: .2	69
F Throw%	1st Ha	lf: 5-6	.833 2	nd Ha	lf: 8-	12	.667	(Gam	e: .7	22
Home: Lo	ouisvill	e (22-5,	13-3)								
PLAYER F	G-FGA	3G-3GA	FT-FTA	R	PF	ΤР	Α	то	В	s	MP
Nwora f	5-18	2-7	5-7	7	3	17	3	1	0	0	29
Sutton f	5-6	3-4	3-5	8	1	16	5	2	1	1	35
Williams c	5-9	0-0	4-7	13	3	14	0	0	0	1	23
McMahon g	4-10	4-10	1-2	1	1	13	4	1	0	1	31
Johnson g	1-4	0-1	1-2	4	1	3	7	0	0	1	24
Enoch	5-7	0-0	0-0	5	2	10	0	2	0	0	11
Kimble	2-3	0-0	2-2	2	0	6	2	2	0	2	20
Williamson	2-5	0-0	2-2	3	4	6	1	2	0	0	12
Slazinski	1-1	1-1	0-0	0	0	3	0	0	0	0	5
Oddo	0-0	0-0	2-2	0	0	2	0	0	0	0	1
Perry	0-1	0-1	0-0	1	0	0	1	0	0	1	7
Williams	0-0	0-0	0-0	0	0	0	0	0	0	0	1
Orbaugh	0-0	0-0	0-0	0	1	0	0	0	0	0	1
TEAM				1							
TOTALS	30-64	10-24	20-29	45	16	90	23	10	1	7	200
Total FG%	1st Half:			d Half		31	.516	Ga	ame:	.46	9
3-Pt. FG%	1st Half:			d Half			.429		ame:		
F Throw%	1st Half:	6-10	.600 2n	d Half	: 14-1	19	.737	Ga	ame:	.69	0
Officials: Ro	n Groo	ver Brer	t Hamn	ton F	2006	r Av	ers				
Technical fo								am			
Attendance			(1) 21100	., ., .,			1) 10	unn			
Score by Pe	riods	ıst	200	b		Tot	al				
Louisville		41	49	Э		c	90				
Syracuse		34	33	-			56				
			5								

Game 27	RSN
C	

S Syracuse 79 Gr Georgia Tech 72

Feb. 22 | Syracuse, N.Y. | Carrier Dome

In front of the second-largest on-campus crowd this season (26,662), Syracuse shot a season-high 64 percent (16-for-25) from the field in the second half to defeat Georgia Tech, 79-72.

"There's a lot of fight. We're fighting every play, we still have four games left and we're taking it day by day, one game at a time. We're not going to stop; we've made it this far. We have four more games left and we'll see what we can do." - Buddy Boeheim

Elijah Hughes and Marek Dolezaj led the Orange in scoring with each contributing 20 points.

In the first six minutes of play, Georgia Tech jumped out to a 12-7 lead with four of those points coming off turnovers.

After the Orange constructed a 7-2 run, Tech tightened up on defense, limiting the Orange to just six points during the last seven minutes of the half. The visitors took a 38-27 lead to the locker room at the intermission.

Protecting a three-point lead with under seven minutes to play, the teams each tacked six points onto their scores in a two-minute window before Bourama Sidibe converted in the paint to put the Orange ahead 64-59 with 4:07 to play in the contest.

A Bubba Parham triple and a three-point play from Moses Wright moved the Jackets within five with 59 seconds to play, but the Orange were able to hit their free throws down the stretch to close out the win.

Visitor: Georgia Tech (13-14, 7-9)											
PLAYER	FG-FGA	3G-3GA	FT-FTA	R	PF	ТΡ	Α	то	В	S	MP
Wright f	14-17	0-0	5-8	10	4	33	2	4	0	0	38
Usher f	1-8	1-2	2-3	8	3	5	3	2	0	1	30
Banks III c	3-7	0-0	2-5	1	5	8	0	2	0	0	31
Devoe g	2-6	2-4	5-6	2	3	11	4	3	0	0	32
Alvarado g	3-8	2-6	0-0	2	5	8	6	3	0	3	39
Parham	1-4	1-3	2-2	2	2	5	3	0	0	0	23
Cole	0-2	0-0	2-2	3	4	2	0	2	0	0	7
Moore	0-0	0-0	0-0	0	0	0	0	0	0	0	0+
TEAM				4				1			
TOTALS	24-52	6-15	18-26	32	26	72	18	17	0	4	200
Total FG%	1st Hal	f: 13-27	.482 2	nd Ha	alf: 11	-25	.440	5 (Gam	e: .4	62
3-Pt. FG%	1st Hal	f: 4-9	.444 2	nd Ha	alf: 2-	6	-333	. (Gam	e: .4	.00
F Throw%	1st Hal	f: 8-13	.615 2	nd Ha	alf: 10	-13	.769	9 (Gam	e: .6	92
Home: S											
PLAYER	FG-FGA	3G-3GA	FT-FTA	R	PF	TΡ	Α	ΤO	В	S	MP

PLAYER H	-G-FGA	3G-3GA	FI-FIA	R	P۴	IP	Α	10	в	S	MP
Hughes f	5-12	2-6	8-10	7	3	20	7	4	0	0	40
Dolezaj f	4-6	0-0	12-12	5	3	20	1	2	0	0	31
Sidibe c	3-5	0-0	0-3	10	5	6	0	2	1	3	25
Girard III g	5-15	2-5	3-5	2	3	15	3	4	0	2	38
Boeheim g	5-8	1-3	2-2	1	1	13	1	0	0	1	38
Guerrier	1-3	0-0	1-2	1	4	3	0	0	2	0	16
Edwards	0-0	0-0	2-2	0	0	2	0	0	0	0	5
Goodine	0-1	0-0	0-0	0	1	0	0	0	0	0	5
Washington	0-1	0-0	0-0	0	0	0	0	0	0	0	2
TEAM				7							
TOTALS	23-51	5-14	28-36	33	20	79	12	12	3	6	200
Total FG%	1st Half	7-26	.269 2n	d Half	f: 16-:	25	.640	Ga	me:	.45	1
3-Pt. FG%	1st Half	: 3-8	.375 2n	d Half	f: 2-6		·333	Ga	me:	·35	7
F Throw%	1st Half	10-10	1.000 2N	d Half	f: 18-:	26	.692	Ga	me:	.77	3
Officials: Ju Technical fo Attendance	ouls: Syr	acuse -						s			
Score by Pe	riods	1st	200	Ł		Tot	al				
Syracuse		27	5	2			79				
Georgia Teo	h	38	34	,			72				



Ē	iame 28	ACCN
S Patt	Syracuse Pittsburgh	72 49
Feb. 26	Pittsburgh, P.A. Pete	rsen Events Center

Elijah Hughes produced 25 points and Bourama Sidibe posted a double-double (13 points, 10 rebounds) to help Syracuse sweep the season series with Pittsburgh, 72-49.

"Our defense was better than it has been. We were better inside the perimeter and rebounded the ball well. That really makes a difference. " - Coach Jim Boeheim

The Panthers earned an early, 9-8 advantage, but the Orange responded with runs of 11-2 and 9-0. Hughes totaled 16 points and Sidibe 11 over the first 20 minutes and the Orange constructed a 37-21 halftime margin.

Hughes opened up the second half by scoring seven of the first nine points, putting Syracuse ahead by 18 points, 44-26. Joseph Girard III connected on four 3-pointers after the intermission and tallied 12-of-his-16 points in the second half. The Orange received a boost off the bench from Brycen Goodine, who finished with five points and four assists.

Syracuse had a 41-32 advantage on the boards, keyed by contributions from Sidibe (10 rebounds), Marek Dolezaj (nine) and Hughes (nine).

The Orange zone was effective, limiting Plttsburgh to 16-of-55 (.291) from the field, including a 9-of-32 (.281) effort on 3-point attempts.

-- --

Visitor: Syracuse (16-12, 9-8) PLAYER FG-FGA 3G-3GA FT-FTA

PLAYER F	G-FGA	3G-3GA	FT-FTA	R	PF	ΤР	Α	то	В	S	MP
Dolezaj f	3-11	0-0	0-0	9	3	6	3	5	1	1	33
Hughes f	8-15	2-8	7-8	9	2	25	3	1	0	2	39
Sidibe c	5-6	0-0	3-6	10	4	13	0	0	4	5	26
Girard III g	5-10	4-7	2-2	3	0	16	1	5	1	1	37
Boeheim g	0-3	0-2	0-0	0	1	0	1	1	0	0	14
Guerrier	2-3	0-0	0-3	7	3	4	2	3	0	0	25
Washington	0-0	0-0	0-0	0	1	0	1	0	0	1	2
Edwards	0-0	0-0	0-0	0	0	0	0	0	0	0	1
Goodine	2-6	1-3	0-0	1	0	5	4	0	1	0	19
Paul	1-2	1-2	0-0	1	3	0	0	0	0	0	1
LaValle	0-0	0-0	0-0	0	0	0	1	0	0	0	1
Belbey	0-0	0-0	0-0	0	0	0	0	0	0	0	1
Giancola	0-0	0-0	0-0	0	0	0	0	0	0	0	1
TEAM				1		0					
TOTALS	27-70	6-26	28-37	35	25	88	13	10	4	8	200
Total FG%	1st Half				: 14-4		.519		ame:		
3-Pt. FG%	1st Half	5			7-13		.538		ame:		
F Throw%	1st Half	:12-16 .	750 2nd	Halt	0-3		.000	Gá	ame:	.63	2
Home: Pit	ttsbur	ah (15-	14. 6-12)							
		3G-3GA		R	PF	ΤР	А	то	в	s	MP
George f		0-0	0-0	0	0	0	0	0	0	0	4
Toney f		3-8	1-3	4	3	8	0	0	1	0	24
Hamilton c	-	0-0	2-2	1	1	4	0	0	0	0	11
McGowens q		2-5	0-0	1	2	8	2	5	0	0	35
Starzynski g	1-6	1-6	0-0	1	1	3	0	1	0	0	11
Johnson	1-6	1-3	2-2	0	2	5	5	3	1	2	30
Champagnie	4-11	0-3	5-5	17	1	13	2	1	2	3	36
Brown	1-2	0-2	1-2	6	3	3	0	2	1	ō	16
Coulibaly	1-3	0-0	0-0	1	3	2	1	3	1	1	13
Murphy	1-4	1-3	0-0	0	0	3	0	1	0	2	11
Drumgoole	0-3	0-2	0-0	0	1	ō	0	0	1	0	7
Marshall	0-1	0-1	0-0	0	0	0	0	0	0	0	1
Aiken Jr.	0-1	0-1	0-0	0	0	0	0	0	0	0	1
TEAM				1		0		1			
TOTALS	16-55	6-26	11-14	32	18	49	10	17	7	8	200
Total FG%					lf: 9-		.281		Gam		
3-Pt. FG%		lf: 2-10			lf: 4-		.250		Gam		
F Throw%	1st Ha		55		lf: 6-		.750	(Gam	e: .7	80
Officials: Mike Technical foul: Attendance: 9	s: Pittsbu										
Score by Perio	ds	ıst	2nd			To	tal				
Syracuse Pittsburgh		37 21	35 28				72 49				

(Game 29	ESPN
© 5		79 92
	Feb. 29 Syracuse, N.Y. Ca	arrier Dome

Buddy Boeheim had 22 points and Bourama Sidibe posted 17 points and 15 rebounds but it was not enough as North Carolina won at Syracuse, 92-79.

"Bourama was great tonight. He's really found himself. But they've got everybody back now and I think they're a really good team"

- Coach Jim Boeheim

After the teams played to a 10-10 score through five and a half minutes of play, Garrison Brooks asserted his will on offense, hitting two free throws and finishing in the paint on a pass from Anthony to give UNC a four-point advantage. Through the first 10 minutes of play, Brooks compiled eight points and four rebounds as the Tar Heels built a 19-17 advantage.

The Tar Heels came out firing in the second half, led by Anthony, who tallied nine points in the first seven minutes of the half to help push the UNC advantage to 64-48 with 13 to play in the game. Anthony's points came on a perfect three-for-three stretch from beyond the arc.

After a dominant 12 minutes to open the second half, the two teams played nearly even basketball in the final 8:21 of the game with the Tar Heels outscoring the Orange by only three points, 21-18.

Hughes netted seven of his 19 points during this stretch while Garrison Brooks chipped on nine for UNC.

Bourama Sidibe came one point shy of tying his career high in points, finishing with 17 on the game.

Visitor: North Carolina (12-17, 5-13)

VISITOR:									_		
PLAYER		3G-3GA		R	PF	ΤР	Α	то	В	S	MP
Brooks	· J-+	0-0	8-8	14	4	26	4	5	2	0	37
Black	1.5	0-3	0-0	5	4	8	6	3	1	1	36
Bacot d		0-0	1-2	4	0	3	0	0	0	0	9
Anthony g		7-11	2-3	2	2	25	7	2	1	2	36
Robinson g	J 2-8	2-6	0-0	5	3	6	4	0	0	1	30
Keeling	7-11	2-4	2-2	3	2	18	2	0	0	0	27
Pierce	2-7	0-2	0-0	3	4	4	2	0	2	0	18
Platek	0-0	0-0	2-2	1	0	2	0	0	0	0	5
Miller	0-0	0-0	0-0	0	0	0	0	0	0	0	1
Smith	0-0	0-0	0-0	0	0	0	0	0	0	0	1
TEAM				2		0					
TOTALS	33-64	11-26	15-17	39	19	92	25	10	6		200
Total FG%	1st Half				f: 17-3		.567		ame:		
3-Pt. FG% F Throw%	1st Half 1st Half				f: 9-14 f: 9-10		.643		ame:		
F IIIIOW%	1St Hall	: 0-/	.857 2nd		9-10		.900	60	ame:	.00	2
Home: S	Syracus	e (16-1	3, 9-9)								
PLAYER	, FG-FGA	3G-3GA	FT-FTA	R	PF	ΤР	Α	то	В	S	MP
Hughes	f 5-16	2-7	7-7	3	4	19	2	3	0	1	39
Dolezaj	f 3-4	0-0	0-0	3	5	6	3	2	1	1	19
Sidibe	c 5-6	0-0	7-8	15	4	17	0	0	6	1	35
Boeheim	g 9-17	2-7	2-2	1	2	22	3	1	0	1	37
Girard III	q 3-12	2-8	1-2	1	2	9	3	3	0	0	34
Guerrier	3-5	0-0	0-0	3	1	6	2	0	0	0	25
Goodine	0-2	0-1	0-0	0	0	0	1	0	0	0	7
Paul	0-1	0-1	0-0	0	0	0	0	0	0	0	1
LaValle	0-0	0-0	0-0	0	0	0	0	0	0	0	1
Belbey	0-0	0-0	0-0	0	0	0	0	0	0	0	1
Giancola	0-0	0-0	0-0	0	0	0	0	0	0	0	1
TEAM				3		0					
TOTALS	28-63	6-24	17-19	29	18	79	14	9	7	4	200
Total FG%		lf: 12-29			alf: 16		.471		Gam		
3-Pt. FG%		lf: 3-11			alf: 3-:		.231		Gam		
F Throw%		lf: 8-9			alf: 9-	10	.900) (Gam	e: .8	95
Officials: Do Technical fo	uls: North					e					
Attendance	: 29,312										
Score by Pe	riode	1st	200			Tot	-al				
North Carol		40	2/10				92				
Syracuse		35	44				79				
-,		55	-				,,,,,,,,,,,,,,,,,,,,,,,,,,,,,,,,,,,,,,,				

	Game 30	ESPN 2
5 ∲	Syracuse Boston Colleg	84 e 71
N	lar. 3 Chestnut Hill, Mass	s. Conte Forum

Elijah Hughes (28) and Buddy Boeheim (21) combined for 49 points and propelled Syracuse past Boston College, 84-71. With the victory the Orange swept the season series with the Eagles and extend their winning streak to four against their ACC foes from Boston.

"Elijah was really good tonight he got into some space, he was hard to guard tonight. Buddy got going in the first half so the combination of those two guys got us some separation"

- Coach Jim Boeheim

Syracuse scored the first two baskets of the contest, but an 8-o Eagle run that included two 3-pointers put the home team ahead, 8-4, in the opening 3:18. 'Cuse countered the strong start for the Eagles with a 9-0 run to take a 13-8 lead, with seven consecutive points coming from Hughes.

The Orange concluded the first 20 minutes on a 10-3 surge to take a 35-27 advantage into the break.

'Cuse went ahead by 13 after scoring the first five points out of the break. The Eagles stayed afloat, as they put together an 11-4 push to bring BC back within six, but another perimeter make from Boeheim and two more field goals from Hughes put the Orange back up, 51-38 with 14:20 to play.

Boston College hit five 7-balls in the final 4:33 of the contest and finished with a school-record 19 makes from beyond the arc to cut the 'Cuse edge to 11 but ran out of time as the Orange secured the 13-point victory.

Visitor: Syracu					-		то		s	мр
Hughes f 11-20	3 G-3GA 3-9		R	PF 3	TP 28	A 1	TO 2	B o	1	MP
Dolezai f 2-6	3-9	3-4 2-2	4	3	6	4	2	0	2	39 33
Sidibe c 4-6	0-0	1-1	5 12	3	9	4	0	1	2	33 27
Boeheim g 7-15	3-11	4-5	1	2	9 21	1	2	1	3	32
Girard III g 1-5	1-3	3-3	4	0	6	2	1	0	0	27
Goodine 1-3	- 5 0-0	3-3	4	0	5	1	1	0	1	10
Washington o-o	0-0	4-4	2	0	4	0	1	0	0	11
Edwards 1-2	0-0	1-1	2	0	3	0	0	0	0	3
Guerrier 1-3	0-0	0-2	2	3	2	0	1	1	1	17
Belbey o-o	0-0	0-0	0	0	0	0	0	0	0	1
TEAM			4		0					
TOTALS 28-60	7-23	21-25	38	11	84	9	10	з	10	200
	lf: 12-27			f: 16-3	33 '	.485	Ga		.46	7
3-Pt. FG% 1st Ha				: 4-1		.267			.30	
F Throw% 1st Ha	lf: 8-10	.800 2nd	I Half	f: 13-1	-5	.867	Ga	me	.84	0
Home: Boston	College	(13-17.	7-1	2)						
	G-3GA		'n	ΡF	ΤР	А	то	в	s	MP
Williams f 3-8	2-7	0-1	3	5	8	3	0	0	0	26
Felder f 2-4	0-0	2-4	7	4	6	3	2	0	1	34
Mitchell c 3-6	1-1	0-4	11	2	7	10	2	1	1	39
Thornton g 6-11	6-10	0-0	2	5	18	4	2	0	1	31
Heath g 6-17	5-14	0-1	2	1	17	3	5	0	0	38
Rishwain 4-10	4-9	0-0	5	1	12	0	4	0	1	23
Kenny 1-2	1-1	0-0	0	1	3	0	0	0	0	3
Kraljevic o-o	0-0	0-0	1	2	0	0	2	0	0	4
Herren Jr. o-o	0-0	0-0	1	0	0	0	0	0	0	2
TEAM			2				1			
TOTALS 25-58	19-42	2-10	34	21	71	23	18	1	4	200
	alf: 10-26 alf: 6-18			alf: 15 alf: 13		.46	-		e: .4 e: .4	
	alf: 1-7			alf: 1-:		.333			e: .2	
Officials: Tony Hende	rson, Bill Co		Ber	t Smit	th	555				
Technical fouls: Syrac Attendance: 6,471										
Accordance: 0/4/1										
Score by Periods	ıst	2nd			То					
Syracuse	35	49				84				
Boston College	27	44				71				



2019-20 Syracuse Men's Basketball Combined Team Statistics All games

Game Records					Score by Periods				
Record	Overall	Home	Away	Neutral	Team	1st	2nd	ОТ	тот
ALL GAMES	17-13	11-7	6-4	0-2	Svracuse	1055	1157	20	2232
CONFERENCE	10-9	4-6	6-3	0-0	Syracuse		1157		
NON-CONFERENCE	7-4	7-1	0-1	0-2	Opponents	944	1138	12	2094

	Diaman				Tota		3-Poi	nt	F-Thr	ow		Reb	ounds									
NO.	Player	GP-GS	MIN	AVG	FG-FGA	FG%	3FG-FGA	3FG%	FT-FTA	FT%	OFF	DEF	тот	AVG	PF	DQ	Α	то	BLK	STL	PTS	AVG
33	HUGHES, Elijah	30-30	1117:13	37.2	186-436	.427	73-215	.340	129-159	.811	13	137	150	5.0	53	0	107	70	25	35	574	19.1
35	BOEHEIM, Buddy	30-30	1056:34	35.2	169-411	.411	93-248	.375	31-42	.738	12	46	58	1.9	49	2	63	45	6	30	462	15.4
11	GIRARD III, Joseph	30-28	981:12	32.7	116-328	.354	67-202	.332	83-92	.902	5	85	90	3.0	45	0	101	60	3	45	382	12.7
21	DOLEZAJ, Marek	30-30	996:51	33.2	98-196	.500	1-6	.167	105-140	.750	70	126	196	6.5	98	9	86	57	26	33	302	10.1
1	GUERRIER, Quincy	30-0	601:27	20.0	71-141	.504	3-23	.130	60-96	.625	50	105	155	5.2	79	3	18	42	23	14	205	6.8
34	SIDIBE, Bourama	30-30	705:25	23.5	76-109	.697	0-0	.000	27-50	.540	78	141	219	7.3	122	9	4	26	40	37	179	6.0
14	EDWARDS, Jesse	20-0	130:46	6.5	18-23	.783	0-0	.000	9-15	.600	10	22	32	1.6	20	0	0	6	9	4	45	2.3
0	GOODINE, Brycen	21-0	198:10	9.4	14-48	.292	3-23	.130	11-14	.786	6	18	24	1.1	16	0	16	17	2	10	42	2.0
20	BRASWELL, Robert	7-0	48:05	6.9	4-9	.444	4-6	.667	0-0	.000	1	7	8	1.1	3	0	0	2	0	3	12	1.7
05	CAREY, Jalen	2-2	23:18	11.7	1-8	.125	0-0	.000	1-4	.250	2	4	6	3.0	1	0	1	3	0	1	3	1.5
10	WASHINGTON, Howard	18-0	139:33	7.8	7-25	.280	2-13	.154	7-7	1.000	2	14	16	0.9	3	0	24	11	0	8	23	1.3
12	PAUL, Brendan	6-0	05:60	1.0	1-4	.250	1-4	.250	0-0	.000	0	1	1	0.2	0	0	0	0	0	0	3	0.5
24	BELBEY, Shaun	8-0	08:21	1.0	0-2	.000	0-0	.000	0-0	.000	0	0	0	0.0	0	0	0	0	0	0	0	0.0
32	GIANCOLA, Nick	5-0	05:20	1.1	0-0	.000	0-0	.000	0-0	.000	0	0	0	0.0	0	0	0	0	0	0	0	0.0
13	LAVALLE, Chris	5-0	05:20	1.1	0-0	.000	0-0	.000	0-0	.000	0	0	0	0.0	0	0	3	1	0	0	0	0.0
Теа	am										60	51	111					6				
Tot	al	30	6024		761-1741	.437	247-741	.333	463-619	.748	309	757	1066	35.5	489	23	422	346	134	220	2232	74.4
Op	ponents	30	6025		715-1745	.410	276-848	.325	388-536	.724	355	746	1101	36.7	534	17	524	419	81	181	2094	69.8

Team Statistics

	SYR	OPP	Date	Opponent		Score	Att.
Scoring	2232	2094	11/06/2019	Virginia	L	34-48	22518
Points per game	74.4	69.8	11/13/2019	Colgate	W	70-54	21281
Scoring margin	+4.6	-	11/16/2019	Seattle U	W	89-67	21487
Field goals-att	761-1741	715-1745	11/20/2019	Cornell	W	72-53	21123
Field goal pct	.437	.410	11/23/2019	Bucknell	w	97-46	17181
3 point fg-att	247-741	276-848	11/27/2019	vs Oklahoma St.	L	72-86	4114
3-point FG pct	.333	.325	11/29/2019	vs Penn St.	L	64-85	4159
3-pt FG made per game	8.2	9.2	12/03/2019	Iowa	L	54-68	20844
Free throws-att	463-619	388-536	12/07/2019	at Georgia Tech	w	97-63	5743
Free throw pct	.748	.724	12/14/2019	at Georgetown	L	79-89	15102
F-Throws made per game	15.4	12.9	12/18/2019	Oakland	W	74-62	16394
Rebounds	1066	1101	12/21/2019	North Florida	W	82-70	17537
Rebounds per game	35.5	36.7	12/28/2019	Niagara	w	71-57	18125
Rebounding margin	-1.2	-	01/04/2020	Notre Dame	L	87-88	19821
Assists	422	524	01/07/2020	Virginia Tech	L	63-67	16504
Assists per game	14.1	17.5	01/11/2020	at Virginia	Wot	63-55	14133
Turnovers	346	419	01/15/2020	Boston College	W	76-50	21645
Turnovers per game	11.5	14.0	01/18/2020	at Virginia Tech	W	71-69	9275
Turnover margin	+2.4	-	01/22/2020	at Notre Dame	W	84-82	7492
Assist/turnover ratio	1.2	1.3	01/25/2020	Pittsburgh	W	69-61	23711
Steals	220	181	01/28/2020	at Clemson	L	70-71	6402
Steals per game	7.3	6.0	02/01/2020	Duke	L	88-97	31458
Blocks	134	81	02/08/2020	Wake Forest	W	75-73	22927
Blocks per game	4.5	2.7	02/11/2020	NC State	L	74-79	22137
Winning streak	1	2.7	02/15/2020	at Florida St.	L	77-80	11500
Home win streak	0	-	02/19/2020	at Louisville	L	66-90	16428
	390666	101547	02/22/2020	Georgia Tech	W	79-72	26661
Attendance			02/26/2020	at Pittsburgh	W	72-49	9001
Home games-Avg/Game	18-21704	10-10155	02/29/2020	North Carolina	L	79-92	29312
Neutral site-Avg/Game	-	2-4137	03/03/2020	at Boston College	W	84-71	6471





2019-20 Syracuse Men's Basketball Combined Team Statistics In Conference games

Game Records					Score by Periods				
Record	Overall	Home	Away	Neutral	Team	1st	2nd	ОТ	тот
ALL GAMES	10-9	4-6	6-3	0-0	-	661	727	20	1408
CONFERENCE	10-9	4-6	6-3	0-0	Syracuse				
NON-CONFERENCE	0-0	0-0	0-0	0-0	Opponents	591	754	12	1357

	-				Tota		3-Poi	nt	F-Thr	ow		Rebo	ounds	;								
NO.	Player	GP-GS	MIN	AVG	FG-FGA	FG%	3FG-FGA	3FG%	FT-FTA	FT%	OFF	DEF	тот	AVG	PF	DQ	Α	то	BLK	STL	PTS	AVG
33	HUGHES, Elijah	19-19	706:43	37.2	118-286	.413	40-134	.299	88-105	.838	9	88	97	5.1	34	0	51	46	13	26	364	19.2
35	BOEHEIM, Buddy	19-19	682:57	35.9	112-267	.419	54-152	.355	20-28	.714	9	26	35	1.8	32	1	30	31	5	20	298	15.7
11	GIRARD III, Joseph	19-18	635:50	33.5	77-221	.348	44-131	.336	50-57	.877	5	58	63	3.3	31	0	49	38	2	24	248	13.1
21	DOLEZAJ, Marek	19-19	643:34	33.9	60-134	.448	0-2	.000	67-81	.827	44	87	131	6.9	61	5	55	42	17	16	187	9.8
1	GUERRIER, Quincy	19-0	411:44	21.7	48-90	.533	1-11	.091	38-57	.667	34	63	97	5.1	54	3	13	23	15	10	135	7.1
34	SIDIBE, Bourama	19-19	439:08	23.1	46-64	.719	0-0	.000	18-33	.545	48	81	129	6.8	81	7	1	13	25	26	110	5.8
14	EDWARDS, Jesse	12-0	71:12	5.9	9-12	.750	0-0	.000	7-11	.636	5	15	20	1.7	11	0	0	4	6	3	25	2.1
0	GOODINE, Brycen	13-0	94:51	7.3	8-25	.320	3-12	.250	7-8	.875	6	8	14	1.1	8	0	8	4	1	3	26	2.0
05	CAREY, Jalen	1-1	17:50	17.8	1-6	.167	0-0	.000	0-2	.000	2	3	5	5.0	0	0	1	1	0	1	2	2.0
10	WASHINGTON, Howard	12-0	95:44	8.0	2-13	.154	0-8	.000	6-6	1.000	1	9	10	0.8	3	0	17	5	0	7	10	0.8
12	PAUL, Brendan	4-0	03:39	0.9	1-3	.333	1-3	.333	0-0	.000	0	1	1	0.3	0	0	0	0	0	0	3	0.8
24	BELBEY, Shaun	6-0	06:00	1.0	0-2	.000	0-0	.000	0-0	.000	0	0	0	0.0	0	0	0	0	0	0	0	0.0
20	BRASWELL, Robert	1-0	08:29	8.5	0-1	.000	0-1	.000	0-0	.000	0	2	2	2.0	0	0	0	1	0	1	0	0.0
32	GIANCOLA, Nick	4-0	03:39	0.9	0-0	.000	0-0	.000	0-0	.000	0	0	0	0.0	0	0	0	0	0	0	0	0.0
13	LAVALLE, Chris	4-0	03:39	0.9	0-0	.000	0-0	.000	0-0	.000	0	0	0	0.0	0	0	1	0	0	0	0	0.0
Теа	im										36	35	71					4				
Tot	tal	19	3825		482-1125	.428	143-455	.314	301-388	.776	199	476	675	35.5	315	16	225	212	84	137	1408	74.1
Op	ponents	19	3825		475-1115	.426	178-525	.339	229-330	.694	219	487	706	37.2	341	13	353	265	56	105	1357	71.4

Team Statistics

	SYR	OPP
Scoring	1408	1357
Points per game	74.1	71.4
Scoring margin	+2.7	-
Field goals-att	482-1125	475-1115
Field goal pct	.428	.426
3 point fg-att	143-455	178-525
3-point FG pct	.314	.339
3-pt FG made per game	7.5	9.4
Free throws-att	301-388	229-330
Free throw pct	.776	.694
F-Throws made per game	15.8	12.1
Rebounds	675	706
Rebounds per game	35.5	37.2
Rebounding margin	-1.6	-
Assists	225	353
Assists per game	11.8	18.6
Turnovers	212	265
Turnovers per game	11.2	13.9
Turnover margin	+2.8	-
Assist/turnover ratio	1.1	1.3
Steals	137	105
Steals per game	7.2	5.5
Blocks	84	56
Blocks per game	4.4	2.9
Winning streak	1	-
Home win streak	0	-
Attendance	236694	86445
Home games-Avg/Game	10-23669	9-9605
Neutral site-Avg/Game	-	0-0

Team Results				
Date	Opponent		Score	Att.
11/06/2019	Virginia	L	34-48	22518
12/07/2019	at Georgia Tech	w	97-63	5743
01/04/2020	Notre Dame	L	87-88	19821
01/07/2020	Virginia Tech	L	63-67	16504
01/11/2020	at Virginia	Wot	63-55	14133
01/15/2020	Boston College	w	76-50	21645
01/18/2020	at Virginia Tech	w	71-69	9275
01/22/2020	at Notre Dame	w	84-82	7492
01/25/2020	Pittsburgh	w	69-61	23711
01/28/2020	at Clemson	L	70-71	6402
02/01/2020	Duke	L	88-97	31458
02/08/2020	Wake Forest	w	75-73	22927
02/11/2020	NC State	L	74-79	22137
02/15/2020	at Florida St.	L	77-80	11500
02/19/2020	at Louisville	L	66-90	16428
02/22/2020	Georgia Tech	w	79-72	26661
02/26/2020	at Pittsburgh	w	72-49	9001
02/29/2020	North Carolina	L	79-92	29312
03/03/2020	at Boston College	w	84-71	6471

