

2016 MIAMI BASEBALL GAME NOTES

Miami Athletic Communications • 5821 San Amaro Drive • Coral Gables, FL 33146

HurricaneSports.com • Twitter & Instagram: @CanesBaseball • Facebook: Facebook.com/TheUBaseball
Home to Four National Championships (1982, 1985, 1999, 2001) and 43 Consecutive NCAA Postseason Appearances

GAME INFORMATION

Date: Wednesday, March, 23, 2016

Game Times: 6 p.m.

Site: Coral Gables, Fla. | Mark Light Field (4,999)

TV: ESPN3 / WatchESPN

• Talent: Kyle Sielaff (pxp), Wicho Hernandez (color)

Student Radio: WVUM 90.5 FM | WVUM.org (all games)

Live Stats: HurricaneSports.com

Twitter Updates: @CanesBaseball / @MiamiHurricanes

Postgame Recap: HurricaneSports.com

Series History: Miami leads, 30-5 Coral Gables: Miami leads, 30-5

Daytona Beach: N/A Neutral: N/A

First Meeting: February 15, 1983 - Miami won, 12-3 Last Meeting: May 6, 2015 - Miami won, 14-0

Streak: Miami, five wins

#4 MIAMI

16-4, 4-2 ACC

2015: 50-17, 22-8 ACC (first place, Coastal)

Last Game: March 20, 2016

3-4 loss, Louisville

Head Coach: Jim Morris (Elon, 1973)

DI Career: 1,501-653-4 (35th season)

at UM: 997-409-3 (23rd season)

vs B-CU: 27-5-0

Starting Pitcher: SO RHP Jesse Lepore (3-0, 2.66 ERA)

BETHUNE-COOKMAN 8-12, 2-4 MEAC

2015: 19-40, 14-10 MEAC (second place, Southern)

Last Game: March 22, 2016

North Florida

Head Coach: Jason Beverlin (Western Carolina, 1994)

DI Career: 122-137 (sixth season) at B-CU: 122-137 (sixth season)

Twitter: @CookmanBaseball

Starting Pitcher: JR LHP Donte Lindsay (2-1, 5.51 ERA)

MIAMI ATHLETICS COMMUNICATIONS

Camron Ghorbi (Miami, 2011) c.ghorbi@miami.edu | @CamronGhorbi (305) 284-3230 (office) (786-877-7329 (cell)



GAME 21

CORAL GABLES, Fla. (Alex Rodriguez Park at Mark Light Field)



#6 MIAMI HURRICANES (16-4, 4-2 ACC)

Head Coach: Jim Morris (Elon, 1973)

Career Division I Record: 1,501-653-4 (35th season) | Record at Miami: 997-409-3 (23rd season)



BETHUNE-COOKMAN WILDCATS (8-12, 2-4 MEAC)


Manager: Jason Beverlin (Western Carolina, 1994)

Career Division | Record: 122-137 (sixth season) | Record at B-CU: 122-137 (sixth season)


MIDWEEK STORY LINES & NEWS

- No. 4 Miami continues a seven-game homestand with a matchup against visiting Bethune-Cookman on March 23 (ESPN3).
- Miami leads the all-time series against the Wildcats 30-5, and has won five straight games in the head-to-head series.
- The Hurricanes' #4 ranking from Baseball America is its highest from BA since a similar #4 ranking in the final poll of 2008.
- Miami is ranked in the top 10 of every major college baseball poll. The Hurricanes check in at No. 4 in NCBWA and
 Baseball America, No. 5 in Collegiate Baseball Newspaper and the USA Today Coaches Poll & No. 7 by D1Baseball.com.
- Head coach Jim Morris won his 1,500th game as a Division I head coach in an 8-4, walk-off win over No. 4 Louisville
 on March 18. With eight more wins in 2016, Morris will move into fifth place in all-time Division I wins (Larry Hays, 1,508).
- . Bryan Garcia is in sole possession of fourth place in all-time saves (32) in UM history; he leads the ACC with seven saves.
- The Hurricanes made their 24th trip to the College World Series in 2015, finishing with a 50-17 record and a 22-8 mark
 in ACC play. Miami was the No. 5 national seed for the postseason, and won its second straight ACC Coastal Division title.
- In a preseason poll of ACC head coaches, the Hurricanes were picked to win the ACC Coastal Division in 2016.
- Miami returned several hitters from an offense that ranked No. 1 nationwide in runs scored in 2015, including Preseason All-America Zack Collins, two-time All-ACC outfielder Willie Abreu and CWS All-Tournament selection Jacob Heyward.

PROJECTED STARTERS



Miami: Jesse Lepore 3-0, 2.66 ERA



B-CU: Donté Lindsay 2-1, 5.51 ERA

POTENTIAL STARTING LINEUP											
Pos.	#	Player	AVG	AB	R	Н	2B	3B	HR	RBI	SB-SBA
C	0	Zack Collins	.421	57	16	24	1	0	6	22	0-1
1B	17	Christopher Barr	.250	76	11	19	1	1	0	8	5-5
2B	4	Johnny Ruiz	.366	71	10	26	5	0	1	19	1-4
SS	51	Brandon Lopez	.292	48	11	14	6	0	0	4	0-1
3B	16	Edgar Michelangeli	.297	64	10	19	1	0	0	9	0-2
LF	24	Jacob Heyward	.266	64	13	17	4	0	2	9	4-6
CF	9	Carl Chester	.342	76	17	26	6	0	0	9	5-8
RF	13	Willie Abreu	.265	68	15	18	5	0	4	17	1-3
DH	44	Peter Crocitto	.263	19	2	5	1	0	0	0	0-0



2016 SCHEDULE (16-4, 4-2 ACC) DATE OPPONENT TIME / RESULT DAY eb. 13 Saturday FanFest & Alumni Game** W. 17-4 Feb. 19 **RUTGERS** W, 4-1 Friday Feb. 20 Saturday RUTGERS W 2-N Feb. 21 Sunday RUTGERS W, 8-1 ST. THOMAS (FL) Feb. 24 Wednesday W, 7-6 (10) Feb. 26 Friday #1 FLORIDA L. 0-5 Feh. 27 Saturday #1 FLORIDA W. 5-3 Feb. 28 Sunday #1 FLORIDA L. 3-7 March 1 Tuesday at Miami Marlins (exhibition) L, 1-5 March 2 Wednesday **FGCU** W. 6-2 March 4 Friday MANHATTAN W. 10-0 March 5 Saturday MANHATTAN W, 14-4 MANHATTAN W 7-4 March 6 Sunday March 8 Tuesday MAINE W, 6-2 March 9 Wednesday STETSON W. 4-2 March 11 Friday at Virginia Tech* 1.3-14 March 12 W, 8-6 Saturday at Virginia Tech* March 13 Sunday at Virginia Tech* W. 7-2 March 16 at UCF W. 5-2 Wednesday March 18 LOUISVILLE* W, 8-4 Friday LOUISVILLE* W. 6-3 March 19 Saturday March 20 LOUISVILLE* L, 3-4 Sunday March 23 Wednesday BETHUNE-COOKMAN 6:00 p.m. March 25 7:00 p.m. CLEMSON* Friday March 26 Saturday **CLEMSON*** 7:00 p.m. March 27 Sunday **CLEMSON*** 1:00 p.m. March 30 Wednesday at FAU 6:30 p.m. April 1 **NORTH CAROLINA*** 7:00 p.m. Friday April 2 **NORTH CAROLINA*** 7:00 p.m. Saturday April 3 Sunday **NORTH CAROLINA*** 1:00 p.m. April 5 Tuesday at FGCU 6:30 p.m. April 8 at Notre Dame* 6:05 p.m. Friday April 9 Saturday at Notre Dame* 4:05 p.m. April 10 1:05 p.m. Sunday at Notre Dame³ April 13 Wednesday UCF 6:00 p.m. April 15 Friday at Duke* 6:00 p.m. April 16 at Duke* 1:00 p.m. Saturday April 17 at Duke* 1:00 p.m. Sunday April 20 6:00 p.m. Wednesday FAU April 22 VIRGINIA* 7:00 p.m. Friday April 23 **VIRGINIA*** 7:00 p.m. Saturday April 24 **VIRGINIA*** 1:00 p.m. Sunday April 29 Friday FLORIDA A&M 7:00 p.m. April 30 Saturday FLORIDA A&M 7:00 p.m. FLORIDA A&M May 1 Sunday 1:00 p.m. May 4 Wednesday FAU 7:00 p.m. May 7 7:00 p.m. Saturday at Georgia Tech* May 8 Sunday at Georgia Tech* 4:00 p.m. May 9 Monday at Georgia Tech* 7:00 p.m. May 10 Tuesday BETHUNE-COOKMAN 7:00 p.m. May 13 PITTSBURGH* 7:00 p.m. Friday May 14 PITTSRIIRGH* 7:00 p.m. Saturday May 15 PITTSBURGH* 1:00 p.m. Sunday May 17 Tuesday **FGCU** 7:00 p.m. at Florida State* May 19 Thursday 6:00 p.m. May 20 Friday at Florida State* 6:00 p.m. May 21 Saturday at Florida State* 1:00 p.m. May 24-29 Tues.-Sun. 2016 ACC Championship (Durham, N.C)

Home games in CAPS, played at Mark Light Field in Coral Gables, Fla. * indicates Atlantic Coast Conference game



Location	Coral Gables, Fla.
Enrollment	15,629
Founded	1925
Nickname	Hurricanes
Colors	Orange (PMS 1665), Green (PMS 3435) and White
President	Dr. Julio Frenk
Athletics Director	Blake James
Conference	Atlantic Coast Conference
Stadium / Capacity	Alex Rodriguez Park at Mark Light Field / 4,999
Ticket Office Phone	305-284-2263

BASEBALL COACHING / SUPPORT STAFF

Head Coach	Jim Morris
Record at Miami / Seasons	997-409-3 (.719) / 22+
Career Division I Record / Seasons	1,501-653-4 (.695) / 34+
Career Coaching Record / Seasons	1,631-692-4 (.700) / 38+

Associate Head Coach / Hitting / Recruiting Coor. Gino DiMare (Miami, 1998)
Assistant Coach / Pitching J.D. Arteaga (Miami, 2002)
Assistant Coach / Catchers Norberto Lopez (Nova Southeastern, 1999)

Strength & Conditioning Coach
Athletic Trainer

Brian Gabriel (Incarnate Word, 1996)
H.R. Powell (Montclair State, 2013)

Director of Baseball Operations / Camps Robert "G.M." McDaniel (FIU, 2003)

PROGRAM HISTORY

First Year of Baseball	1940
All-Time Program Record	2,468-994-18 (.708)
College World Series Appearances / Last	24 / 2015
College World Series Record	48-40 (.545)
NCAA Regional Appearances/ Last	44 / 2015
NCAA Regional Record	122-44 (.735)
NCAA Super Regional Appearances / Last	11 / 2015
NCAA Super Regional Record	16-10 (.615)
Last Postseason Opponent	Florida / 2015
	College World Series (Omaha, Neb.)
Result	Lost, 2-10

POSTSEASON HISTORY

National Championships: 4 (1982, 1985, 1999, 2001)

College World Series Appearances: 24 (1974, 1978, 1979, 1980, 1981, 1982, 1984, 1985, 1986, 1988, 1989, 1992, 1994, 1995, 1996, 1997, 1998, 1999, 2001, 2003, 2004, 2006, 2008, 2015)

Super Regional Appearances: 11 (1999, 2000, 2001, 2002, 2003, 2004, 2005, 2006, 2008, 2010, 2015)

Super Regional Titles: 7 (1999, 2001, 2003, 2004, 2006, 2008, 2015)

NCAA Regional Appearances: 44 (1971, 1973, 1974, 1975, 1976, 1977, 1978, 1979, 1980, 1981, 1982, 1983, 1984, 1985, 1986, 1987, 1988, 1989, 1990, 1991, 1992, 1993, 1994, 1995, 1996, 1997, 1998, 1999, 2000, 2001, 2002, 2003, 2004, 2005, 2006, 2007, 2008, 2009, 2010, 2011, 2012, 2013, 2014, 2015)

NCAA Regional Titles: 28 (1974, 1978, 1979, 1980, 1981, 1982, 1984, 1985, 1986, 1988, 1989, 1992, 1994, 1995, 1996, 1997, 1998, 1999, 2001, 2002, 2003, 2004, 2005, 2006, 2008, 2010, 2015)







^{*} indicates Atlantic Coast Conference game



JBaseBall

No.	Name	Pos.	B/T	HT.	WT.	Year	Hometown / High School / Previous School
0	Zack Collins	C	L/R	6-3	220	Jr.	Pembroke Pines, Fla. / American Heritage
2	Randy Batista	INF	S/R	6-0	185	Jr.	Kissimmee, Fla. / Gateway / Indian River St.
4	Johnny Ruiz	INF	L/R	5-11	195	Jr.	Coral Gables, Fla. / Westminster Christian
9	Carl Chester	OF	R/R	6-0	200	Soph.	Longwood, Fla. / Lake Brantley
10	Romy Gonzalez	INF	R/R	6-2	200	Fr.	Miami, Fla. / American Senior
13	Willie Abreu	OF	L/L	6-4	225	Jr.	Hialeah, Fla. / Mater Academy
14	Danny Garcia	LHP	L/L	6-1	195	Jr.	Miami, Fla. / Westwood Christian
16	Edgar Michelangeli	INF	R/R	6-1	210	R-Jr.	Miami, Fla. / Florida Christian
17	Christopher Barr	1B	L/L	6-1	200	R-Jr.	Royal Palm Beach, Fla. / Royal Palm Beach
18	Michael Mediavilla	LHP	L/L	6-5	225	Soph.	Hialeah, Fla. / Mater Academy
19	Bryan Garcia	RHP	R/R	6-1	205	Jr.	Miami, Fla. / Christopher Columbus
21	Isaiah Musa	RHP	R/R	6-0	170	Fr.	Miami, Fla. / Westminster Christian
24	Jacob Heyward	OF	R/R	6-3	210	Jr.	McDonough, Ga. / Eagle's Landing Christian
27	Daniel Epstein	LHP	L/L	6-0	160	R-Fr.	Weston, Fla. / University School
31	Barry Buchowski	OF	R/R	6-3	215	Jr.	Moorestown, N.J. / St. Augustine / Indian River St.
35	Devin Meyer	RHP	L/R	6-3	190	R-Fr.	Coral Springs, Fla. / Coral Springs Christian
36	Ryan Alvarez	OF	L/R	6-1	185	Fr.	Miami, Fla. / Christopher Columbus
37	Keven Pimentel	RHP	R/R	6-3	225	R-Fr.	Huntington Station, N.Y. / Montverde Academy
39	Cooper Hammond	RHP	R/R	6-3	205	Jr.	Venice, Fla. / Venice Senior
40	Joe Gomez	C	S/R	6-0	190	Jr.	Wellington, Fla. / King / Indian River St.
41	Alex MacDonagh	C	R/R	6-0	177	Fr.	Milton, Mass. / Milton Academy
43	Thomas Woodrey	LHP	L/L	6-3	205	Sr.	Lighthouse Point, Fla. / Cardinal Gibbons
44	Peter Crocitto	C/1B	R/R	6-0	205	Soph.	Palm City, Fla. / South Fork
45	Ryan Guerra	RHP	R/R	6-1	220	R-Jr.	Miami, Fla. / Christopher Columbus
47	Enrique Sosa	RHP	R/R	5-10	180	Sr.	Panama City, Panama / Academia Interamericana
51	Brandon Lopez	SS	R/R	6-1	190	Sr.	Miramar, Fla. / American Heritage
52	Frankie Bartow	RHP	R/R	6-3	180	Fr.	Miami, Fla / TERRA
53	Andrew Cabezas	RHP	R/R	6-0	180	Fr.	Miami, Fla. / Coral Gables Senior
55	Jesse Lepore	RHP	R/R	6-4	210	Soph.	Beverly Hills, Fla. / Trinity Catholic

Head Coach: Jim Morris, Elon (1973), 23rd season

Assistant Coaches: Gino DiMare, Miami (1998), 17th season

J.D. Arteaga, Miami (2002), 14th season

Norberto Lopez, Nova Southeastern (1999), first season

Strength & Conditioning Coach: Brian Gabriel, Incarnate Word (1996), third season **Director of Baseball Operations & Camps:** Robert McDaniel, FIU (2003), 14th season

Athletic Trainer: H.R. Powell, Montclair State (2013), first season Communications: Camron Ghorbi, Miami (2011), fifth season

PRONUNCIATION GUIDE

uh-BRAY-oo Willie Abreu Barry **Buchowski** buh-KOW-skee Frankie Bartow bar-TOE Andrew Cabezas kuh-BAY-suss Peter Crocitto cruh-SHEE-toe leh-POR-ee Jesse Lepore Michael Mediavilla med-EE-uh-VEE-uh my-cuh-LANJ-uh-lee Edgar Michelangeli MOOSE-uh Isaiah Musa Keven Pimentel PIM-in-tell J.D. Arteaga are-tee-AH-gah









JIM MORRIS

HEAD COACH

THE HURRICANES SKIPPER

1999 & 2001 National Coach of the Year (*Collegiate Baseball*)
1999 & 2001 National Coach of the Year (*ABCA*)
1994 Coach of the Year (*Baseball America*)
2008 ACC Coach of the Year

It doesn't matter if his roster is full of rookies or veterans, University of Miami head coach Jim Morris continues to produce some of college baseball's most consistent and dominant teams in his 23rd season in Coral Gables. With a talented staff around him, Morris' Hurricanes are continually the class of collegiate baseball, having won national titles in 1999 and 2001 and the ACC Baseball Regular Season Championship in both 2008 and 2014.

In his 22-plus season tenure at Miami, no program has qualified for the College World Series as much as Morris and his Hurricanes. Miami, which has qualified for the NCAA Tournament a college baseball-record 43 consecutive years, has made it to Omaha in 12 of Morris' 22 seasons in Coral Gables - including most recently in 2015, when Miami was awarded the No. 5 national seed heading into the NCAA postseason.

Morris set an NCAA record for guiding a program to the CWS in each of his first six years at UM. In addition, Morris has won 16 of 22 NCAA Regional appearances at UM, including a record 13-straight to start his tenure in Coral Gables. His teams have qualified for NCAA Regionals for the last 31 years - 22 at Miami and nine at Georgia Tech.

A three-time national coach of the year and 2008 Atlantic Coast Conference Coach of the Year, Morris has directed the Hurricanes to a 997-409-3 (.706) mark since arriving in 1994. Including his 12 seasons at Georgia Tech (1982-93), Morris has forged a 1,501-653-4 (.694) Division I record in 33 years as a head coach. Overall, Morris has been the head coach at the collegiate level for 37 seasons, spending the first four at DeKalb (Ga.) C.C. from 1976-79, and has recorded a 1,631-694-4 (.698) mark.


In addition to carrying on Miami's great baseball reputation in the last 22 years, Morris personally led the charge in the construction of Alex Rodriguez Park, and logged hundreds of hours raising funds for the stadium's renovation prior to its reopening in 2009.

In 2015, Morris led the Hurricanes to their second straight ACC Coastal Division title, the 24th College World Series appearance in program history, and reached the 50-win mark for the 12th time in his 22 seasons.

Morris entered 2015 as among the winningest active coaches in Division I baseball with 1,435 wins. He wasted little time in moving up the record books, moving into sole possession of eighth place in all-time wins (1,439) on Feb. 15 with a 25-4 win over Rutgers and then seventh place with a 9-5 win over Louisville on March 7 (1,445).

Miami captured the 2014 ACC Regular Season Championship under his watch, recording 24 wins in conference play for the first time in program history. The conference win total set a new record for the program and tied the ACC's all-time single-season win total.

Morris reached two coaching milestones in the first half of the 2014 season. He became just the eighth Division I coach to reach 1,400 wins in a 5-2 win over Boston College on March 8, and won his 900th game at Miami in a 7-1 upset of No. 3 Virginia on March 22. The Hurricanes, who have never missed the Atlantic Coast Conference Championship since joining the ACC in 2004, qualified for their 10th straight conference tournament under Morris and earned a Regional host spot for their 42nd consecutive postseason trip.



Morris has reached a number of other coaching milestones in his time in Coral Gables. His 1,000th Division-I game on April 4, 2004, at his old stomping grounds at Georgia Tech. He also achieved another milestone during the 2004 season, winning his 500th game at the helm of the Miami program. Morris' 500th win came just a few weeks following his 1,000th overall win as a Division-I head coach by beating Florida State 7-3 on April 17.

Over 150 professional baseball players have played under Morris during their college careers at Miami, Georgia Tech and DeKalb.

Among the players Morris coached at Miami that went on to play in the Major Leagues were Ryan Braun (Milwaukee), Pat Burrell (Tampa Bay), Alex Cora (New York Mets), Bobby Hill (San Diego), Aubrey Huff (Detroit), Chris Perez (Cleveland), Cesar Carrillo (San Diego), Brian Barton (St. Louis), Gaby Sanchez (Florida), Charlton Jimerson (Houston), Jay Tessmer (New York Yankees), and Danny Graves (Cincinnati) and Jason Michaels (Houston). Several more Hurricanes during the Morris tenure are right on the cusp of making the show, including Mike Rodriguez (Houston), David Gil (Cincinnati) and Jon Jay (St. Louis). Standout players under Morris from his days at Georgia Tech were Nomar Garciaparra (Los Angeles Dodgers), Jay Payton (Oakland A's) and Jason Varitek (Boston Red Sox).

Morris has also enjoyed success on the International scene. From 1989-90, Morris served as head coach of the USA Baseball team that won a Silver Medal in the 1989 Presidential Cup (Taiwan), Bronze Medal at the Goodwill Games and the 1990 International Baseball Association (IBA) World All-Star Game in Atlanta.

FAMILY MAN

Coach Morris and his wife Nhan live in Miami with their four-year old son, James W. Morris IV (Will).







L J

MIDWEEK NEWS & NOTES

HOMESTAND CONTINUES WITH WILDCATS

- Miami continues a seven-game homestand Wednesday with a matchup vs. Bethune-Cookman. First pitch is set for 6 p.m on ESPN3.
- The Hurricanes have won 11 of their last 13 games overall and are 13-3 in home games in 2016 heading into Wednesday's game.
- Miami is 30-5 all-time against Bethune-Cookman, and has won five straight matchups in the head-to-head series.
- Sophomore Jesse Lepore (3-0, 2.66 ERA), who has earned three straight midweek wins, will face lefty Donte Lindsay (2-1, 5.51 ERA).

MORRIS EARNS #1500 IN STYLE

- With a walk-off grand slam by junior Willie Abreu vs. Louisville on March 18, Miami head coach Jim Morris became just the sixth coach in history of Division I baseball to reach the 1,500-win milestone.
- Morris, who has won **997 games** during his illustrious 22-year-plus tenure at Miami, is **three** wins away from becoming the second coach in Miami history to reach **1,000 wins** at the helm (Ron Fraser 1,267).
- With eight more wins, Morris will move past Larry Hays (1,508) as the fifth-winningest coach in Division I baseball history by victories.
 - Since his arrival in 1994, Miami's 997 wins are sixth-most in D1.

CANES HAND CARDS 1ST ACC SERIES LOSS

- By capturing the **first two games** of a weekend series against **Louisville** (8-4 in Game 1, 6-3 in Game 2) from March 18-20, Miami handed the Cardinals their **first ACC series loss** since joining the conference prior to the 2015 season.
- Miami is now **4-2 in ACC play** through its first two weekends, having won **both of its first two ACC series** (Virginia Tech, Louisville).

USA TODAY TABS MIAMI #3 PROGRAM

- In a ranking of Division I baseball programs by athletic competitiveness, academic quality, return on investment and leadership, Miami was ranked the No. 3 program in America by USA Today.
 - Miami trailed only Vanderbilt & LSU in the list released on March 4.

COMEBACK CANES TOP HOKIES

- After dropping its ACC opener 14-3 on March 11 in Blacksburg, Miami came back to win the final two games of the series (11-6, 7-2).
- The road series win marked Miami's fourth in its last five ACC road trips dating to 2015, and the Hurricanes' fourth straight series win over the Hokies overall. UM is 28-8 all-time against Virginia Tech.
- Miami's offense led the way in the series win, connecting for 29 hits, seven doubles and four home runs.

CLIMBING UP THE RECORD BOOKS

- Closer Bryan Garcia entered the year with the fifth-most saves in Miami history (25), and recorded back-to-back saves against Rutgers (Feb. 19-20); his seventh save of 2016 was vs. Louisville on March 19.
- Garcia is chasing the all-time record for saves in a career, which is **39** held by **George Huguet** (2001-2004). Garcia's 15 saves as a freshman in 2014 tied for the **seventh-most in a single season**.
- Garcia moved past **Danny Graves** (1992-94) for sole possession of fourth place (29), and needs two more to tie **Robbie Morrison** (1996 98) for third (34), five more to tie **Rick Raether** (1984-86) for second (37) and is seven behind **Huguet** for first (39).

SERIES HISTORY

Canes / Wildcats (UM leads 8-2)

2015	5/6	Coral Gables, Fla.	14-0 W
2015	4/1	Coral Gables, Fla.	13-3 W
2014	6/1+	Coral Gables, Fla.	10-0 W
2014	5/30+	Coral Gables, Fla.	1-0 W
2014	4/2	Coral Gables, Fla.	10-1 W
2014	3/11	Coral Gables, Fla.	3-7 L
2013	4/16	Coral Gables, Fla.	6-1 W
2013	4/3	Coral Gables, Fla.	3-5 L
2012	5/6	Coral Gables, Fla.	4-3 W
2012	5/5	Coral Gables, Fla.	5-4 W

+ NCAA Regional game

TEAM COMPARISON

HURRICANE	WILDCATS	
.293	AVG	.262
13	HR	10
119	RUNS	103
.396	<u>OBP</u>	.352
3.25	ERA	5.10
147	<u>so</u>	149
.234	B/AVG	.307

IN THE POLLS: WEEK 5

- Baseball America: #4
- NCBWA: #4
- Collegiate Baseball Newspaper: #5
- USA Today Coaches Poll: #5
- Perfect Game: #6
- D1Baseball.com: #7

WINNINGEST ACTIVE COACHES

- 1) Augie Garrido (Texas) 1,958
- 2) Mike Martin (Florida State) 1,872
- 3) Mark Marquess (Stanford) 1,564
- 4) JIM MORRIS (Miami) 1,501
- 5) Jim Gilligan (Lamar) 1,331
- 6) Mike Fox (North Carolina) 1,313
- 7) Pete Dunn (Stetson) 1,295
- 8) Paul Mainieri (LSU) 1,293
- 9) John Anderson (Minnesota) 1,181
- 10) Keith Guttin (Missouri State) 1,155

BASEBALL AMERICA TOP 25

- 1) Florida*
- 2) Texas A&M
- 3) Oregon State
- 4) MIAMI
- (5) Texas Christian
- 6) North Carolina*
- 7) Mississippi
- 8) Louisville*
- 9) Virginia*
- 10) Mississippi State
- 11) Vanderbilt
- 12) Florida State*
- 13) Louisiana State
- 14) UCLA
- 15) California
- 16) Houston
- 17) Clemson*
- 18) South Carolina
- 19) Oklahoma State
- 20) Long Beach State
- 21) North Carolina State
- 22) Alabama
- 23) Michigan
- 24) U.C. Santa Barbara
- 25) Arkansas

ACC PRESEASON POLL

Atlantic Division

- 1) Louisville (14) 98
- 2) Florida State 74
- 3) NC State 72
- 4) Notre Dame 50
- 5) Clemson 46
- 6) Wake Forest 35
- 7) Boston College 17

Coastal Division

1) MIAMI (13) - 97

- 2) Virginia (1) 80
- 3) North Carolina 71
- 4) Georgia Tech 58
 - 5) Duke 38
- 6) Virginia Tech 30
- 7) Pittsburgh 18

Overall Champion:

Louisville (14)





^{*} indicates 2016 opponent

MIDWEEK NEWS & NOTES

LOOKING FOR A THREE-PEAT

- Miami won its second straight ACC Coastal Division title in 2015, posting a 22-8 record in ACC play to earn the division crown.
- The Hurricanes, who were picked to win the ACC Coastal Division once again in 2016, won 46 ACC games over the 2014-2015 seasons - the second-best two-year stretch by any program since ACC expanded to a 30-game conference schedule prior to 2005.
- Miami has won the ACC Regular Season Championship twice, most recently in 2014 when the Canes finished 24-6; the Hurricanes won the ACC regular season crown & ACC Tournament in 2008.

HEATING UP

- Miami has won eight of its last 10 games key to that stretch has been junior Zack Collins (.433, three HRs, 11 RBI), junior Jacob Heyward (.344, two HRs, seven RBI), and sophomore Carl Chester (.341, two doubles, three steals).
- Leaders on the hill include junior Danny Garcia (2-1, 1.50 ERA, 18.0 innings), junior **Bryan Garcia** (1.93 ERA, seven appearances, four saves, 17 strikeouts, 9.1 innings) and freshman Andrew Cabezas (1-0, 1.54 ERA, 11.2 innings, 15 strikeouts).

CANES SWEEP JASPERS

- Miami cruised to a weekend sweep of Manhattan at Mark Light Field from March 4-6; the Hurricanes outscored the Jaspers 31-8 in the three-game series, while the staff recorded a collective 2.33 ERA.
- Among Miami's top performers at the plate against the Jaspers were Edgar Michelangeli (.750, 9-for-12, 3 RBI), junior Zack Collins (.625, 5-for-8, 1 HR, 5 RBI) & sophomore Carl Chester (.400, 4-for 10, 5 runs, 3 RBI); UM hit .371 as a team and recorded 39 hits vs. MC.
- Senior lefthander Thomas Woodrey delivered a brilliant start against the Jaspers in the series opener, tossing eight shutout innings, allowing two hits, one walk and striking out a career-best 10 batters.
- In 20 combined innings against Manhattan, Miami's starting pitchers went 3-0, allowed 11 hits, surrendered one earned run and totaled 18 strikeouts and just five walks (0.45 combined ERA).

MIAMI HANDS #1 FLORIDA FIRST LOSS

- Miami dropped two of three in its weekend series with No. 1 Florida at Mark Light Field from Feb. 26-28; the Hurricanes won Game 2 by a final score of 5-3, but dropped Games 1 and 3.
- The Hurricanes got five strong innings from lefthander Michael Mediavilla (2-0) Saturday and four RBI from sluger Zack Collins.
- Saturday's 5-3 win was played in front of a sellout crowd of 4,999; over 13,000 fans made their way through the gates to see the annual rivalry between the Hurricanes and Gators.

OPENING WEEKEND SWEEP

- Led by dominant performances from the starting rotation, Miami opened its 2016 season with a sweep of visiting Rutgers Feb. 19-21.
- Lefthanders Thomas Woodrey (5 IP, 1 ER), Michael Mediavilla (6 IP, O R, 7 K) and Danny Garcia (7 IP, O R, 4 K) combined for a 0.50 ERA with two walks and 15 strikeouts in 18 innings of work.
- Junior Johnny Ruiz led the offense with a .667 (6-for-9) average against the Scarlet Knights.

2015 TEAM LEADERS: RETURNERS

OFFENSE

Average: Jacob Heyward (.327) Games Played: Z. Collins / W. Abreu (66) Games Started: Z. Collins / W. Abreu (66)

At Bats: Zack Collins (242) Runs: Zack Collins (61) Hits: Zack Collins (73) **Doubles:** Zack Collins (14) Triples: Z. Collins/C. Barr (5) Home Runs: Zack Collins (15) Runs Batted In: Zack Collins (70) Total Bases: Zack Collins (142) SLG Percent.: Zack Collins (.587) Walks: Zack Collins (57)

OB Percent.: Zack Collins (.445) Stolen Bases: Christopher Barr (14)

PITCHING

ERA: Thomas Woodrey (2.88) Wins: T Woodrey / D Garcia / E Sosa (7)

Losses: Enrique Sosa (5)

APP: C. Hammond / M. Mediavilla (37) Starts: T. Woodrey / E. Sosa (17) Complete Games: Thomas Woodrey (1)

Saves: Bryan Garcia (10) Innings: Thomas Woodrey (103.0) Hits Allowed: Thomas Woodrey (90) Runs Allowed: Thomas Woodrey (50) E. Runs Allowed: Enrique Sosa (39)

Walks: Enrique Sosa (31) Strikeouts: Danny Garcia (80) Wild Pitches: Enrique Sosa (8) B/AVG: Thomas Woodrey (.234)

THE LAST TIME A HURRICANE...

Led Off Game with HR....

Back-to-Back Games with Leadoff HR ... Had Six Hits in a Game...

Five Hits...

Two Hits in One Inning...

Hit Three HR's in a Game...

Two HR's...

Hit Two HR's in One Inning...

Hit Pinch Hit HR...

Hit Inside the Park HR...

Hit Grand Slam...

Hit for the Cycle...

Recorded 10 RBI in One Game...

Nine RBI... Eight RBI... Seven RBI... Six RBI...

Threw Complete Game Shutout...

Recorded Back-to-Back CG's... Recorded CG 1-Hit S/O...

Recorded a Perfect Game... Recorded a No-Hitter (non-PG)...

Struck Out 10 Batters... Recorded Three-Pitch Inning...

Carl Chester (3/21/2015 vs. Wake Forest) Charlton Jimerson (6/09/2001, 6/11/2001) Mark Sobolewski (3/18/2008 vs. Cornell) George Iskenderian (6/12/2015 vs. FAU) Zack Collins (3/6/2016 vs. Manhattan) David Thompson (5/15/2015 vs. Georgia Tech) Zack Collins (3/2/2016 vs. FGCU) Kevin Brown (3/16/1999 vs. Ohio State) Sebastian Diaz (5/2/2014 vs. Alabama St.) Paco Figueroa (5/8/2005 vs. Jacksonville)

David Thompson (5/15/2015 vs. Georgia Tech) Gaby Sanchez (5/2/2003 vs. Pace)

Kevin Brown (5/27/2001 vs. Stetson) David Thompson (5/15/2015 vs. Georgia Tech) Danny Valencia (4/9/2005 vs. Virginia) David Thompson (3/20/2015 vs. Wake Forest) Jacob Heyward (5/16/2015 vs. Georgia Tech)

Thomas Woodrey (5/14/2015 vs. Georgia Tech) David Gil (5/12/2000, 5/27/2000) Thomas Woodrey (5/14/2015 vs. Georgia Tech) Javi Salas (3/4/2014 vs. Villanova) Alex Fernandez (3/18/1989 vs. Maine)

Andrew Suarez (4/4/2015 vs. Duke) Chris Hernandez (6/2/2010 vs. Florida) Recorded Three Pickoffs in a Game... Brian Walker (3/16/2001 vs. East Carolina)







EBALL

MIDWEEK SERIES NEWS & NOTES

HIGH EXPECTATIONS

- Miami was ranked in the top 10 in preseason polls from nearly every major college baseball outlet, including a No. 4 ranking from Collegiate Baseball Newspaper and a No. 6 ranking from several outlets.
- Miami's preseason ranking of No. 4 from *Collegiate Baseball Newspaper* was its **highest from the publication since 2005**; its No. 6 ranking from *Baseball America* was its highest from BA since **2007**.

DESTINATION: OMAHA

- Miami made its return to the College World Series in 2015, marking the program's first trip to Omaha, Neb., since 2008. Miami's 24 College World Series trips are the second-most of any program.
- The Hurricanes have won **48 games** in the College World Series, the **fourth-most** of any program nationwide; Miami's **four national championships** (1982, 1985, 1999, 2001) rank **fifth-most**.

ONES TO WATCH

- Two Hurricanes picked up 2016 Preseason All-America honors: junior catcher **Zack Collins** and junior closer **Bryan Garcia**.
- Collins, a unanimous Preseason All-America candidate, was among the 50 players named to the initial watch list for the Golden Spikes Award by USA Baseball. He was also named to last year's list.
- Garcia, who was recognized by Louisville Slugger and Perfect Game, was named to the watch list for the Stopper of the Year Award by NCBWA for the second straight year.
- Both players have earned All-America recognition in their two-year Hurricane careers; Collins was a third-team ABCA/Rawlings All America choice last season, while Garcia was a NCBWA third-team All American after his freshman year in 2014.
- UM had three All-Americans in 2015: **David Thompson** (unanimous), **George Iskenderian** (NCBWA) & **Collins** (ABCA).

MIAMI ADDS ANOTHER MAJOR LEAGUER

- Arizona Diamondbacks slugger **Peter O'Brien** became the **53rd** former University of Miami player to play in Major League Baseball when he was called up late in 2015.
- O'Brien joined a 2015 group that included now Oakland A's teammates **Yonder Alonso** and **Danny Valencia**, new San Diego Padres outfielder **Jon Jay**, Dodgers All-Star catcher **Yasmani Grandal**, new D-Backs catcher/outfielder **Chris Herrmann**, infielders **Ryan Jackson** and **Jemile Weeks** and Milwaukee All-Star **Ryan Braun**.
- Miami had five players selected in the 2015 MLB Draft: lefthander Andrew Suarez, third baseman David Thompson, infielder George Iskenderian, catcher Garrett Kennedy and outfielder Ricky Eusebio.

ESPN NETWORK TO CARRY HOME SCHEDULE

- All 37 of Miami's home games will be carried on the ESPN Networks in 2016; 35 games will be broadcast on ESPN3, while a pair of games against Louisville are tentatively slated for ESPNU.
- In total, 46 of Miami's 55 games are tentatively slated for broadcast on ESPN Networks.
- 560 WQAM, the flagship radio station for Miami Athletics, is tentatively slated to carry 15 regular season games throughout the 2016 season. WVUM 90.5 FM carries every game, home and away.

MORRIS ERA: YEAR-BY-YEAR

2016		16-4
2015	College World Series	50-17
2014	NCAA Regional	44-19
2013	NCAA Regional	37-25
2012	NCAA Regional	36-23
2011	NCAA Regional	38-23
2010	NCAA Super Regional	43-20
2009	NCAA Regional	38-22
2008	College World Series	53-11
2007	NCAA Regional	37-24
2006	College World Series	42-24
2005	NCAA Super Regional	41-19-
2004	College World Series	50-13
2003	College World Series	45-17-
2002	NCAA Super Regional	34-29
2001	National Champions	53-12
2000	NCAA Super Regional	41-19-
1999	National Champions	50-13
1998	College World Series	51-12
1997	College World Series	51-18
1996	College World Series	40-14
1995	College World Series	48-17
1994	College World Series	49-14

ACC YEAR-BY-YEAR RECORDS

2016	4-2	Coastal Division
2015	22-8	First Place, Coastal
2014	24-6	First Place, Coastal
2013	14-16	Fifth Place, Coastal
2012	16-14	Third Place, Coastal
2011	19-10	Fourth Place, Coastal
2010	20-10	Third Place, Coastal
2009	18-12	Third Place, Coastal
2008	23-5	First Place, Coastal
2007	17-13	Third Place, Coastal
2006	17-13	Fourth Place, Coastal
2005	19-10-1	Third Place, ACC

D1BASEBALL TOP 25

- 1) Florida*
- 2) Texas A&M
- 3) Oregon State
- 4) North Carolina*
- 5) Vanderbilt
- 6) Texas Christian
- 7) MIAMI
- 3) Mississippi
- 9) Louisville*
- 10) Louisiana State
- | 11) | Florida State*
- 12) Clemson*
- 13) North Carolina State
- 14) South Carolina
- 15) Mississippi State
- |16) Virginia*
- 17) California
- 18) UCLA
- 19) East Carolina
- 20) Arkansas
- 21) Long Beach State
- 22) Oklahoma State
- 23) Missouri State
- 24) Florida Atlantic*
- 25) Houston

GAMEWINNING HITS / RBI

2/19	Rutgers	Abreu HR (4th)
2/20	Rutgers	Chester 1B (5th)
2/21	Rutgers	Ruiz 1B (1st)
2/24	St. Thomas	Heyward E-1 (10th)
2/27	Florida	Collins 1B (3rd)
3/2	FGCU	Collins HR (5th)
3/4	Manhattan	Ruiz 1B (1st)
3/5	Manhattan	N/A (E-1, 3rd)
3/6	Manhattan	Ruiz 1B (3rd)
3/8	Maine	Batista 1B (6th)
3/9	Stetson	Abreu 1B (2nd)
3/12	Virginia Tech	Chester 2B (7th)
3/13	Virginia Tech	Heyward HR (1st)
3/16	UCF	Ruiz 1B (5th)
3/18	Louisville	Abreu HR (9th)
3/19	Louisville	Heyward HR (4th)

HOME RUN TRACKER (13)

Date		Player	RBI	INN.
2/19	Rutgers	Abreu	solo	4th
3/2	FGCU	Collins	solo	1st
3/2	FGCU	Collins	2-R	5th
3/5	Manhattan	Collins	2-R	3rd
3/9	Stetson	Abreu	3-R	4th
3/11	Va. Tech	Collins	solo	5th
3/12	Va. Tech	Ruiz	solo	2nd
3/13	Va. Tech	Heyward	2-R	1st
3/13	Va. Tech	Collins	3-R	8th
3/18	Louisville	Abreu	3-R	2nd
3/18	Louisville	Abreu	slam	9th
3/19	Louisville	Heyward	2-R	4th
320	Louisville	Collins	solo	6th







^{*} indicates 2016 opponent



2016 MIAMI HURRICANES BASEBALL

PITCHER PROFILES

52 • FRANKIE BARTOW RHP

6-3 • 180 • FR • Miami, FL • TERRA

- · Has impressed as one of team's primary relievers in first season
- Team leader in appearances (12), been mostly used in 8th inning
- · Heavy sink on fastball leads to groundball outs just 4 K's on year
- Pitching coach JD Arteaga says freshman has "no fear on mound"
- · Was second-team All-Dade honoree by Miami Herald in final year
- Sisters Ashley & Brittany are UM grads; sis Chelsey is UM student

CARFER STATISTICS

YEAR 2016	ERA	W-L	APP	ΙP	Н	R	ER	BB	SO	SV
2016	3.77	1-0	12	14.1	16	6	6	2	4	0

CAREER HIGHS

nnings: 2.1, vs. Florida, 2/27/2016 Hits: 4, vs. Manhattan, 3/6/2016 Runs: 3, vs. Manhattan, 3/6/2016 Farned Runs: 3 vs. Manhattan, 3/6/2016

Strikeouts: 1, three times (last vs. Maine, 3/8/2016)

Walks: 1, vs. Rutgers, 2/19/2016

53 • ANDREW CABEZAS

6-0 • 180 • FR • Miami Gardens, FL • Coral Gables Sr.

- Has turned a corner with streak of 10.1 straight scoreless innings
- . 19.0 innings are tops amongst relievers; 20 strikeouts are second • Earned first career win with 3.0 scoreless innings vs. VT (3/11)
- Struck out career-high five batters, dominated vs. Hokies in win
- Drafted in 34th round of 2015 MLB Draft by Cleveland Indians
- Earned All-Dade recognition from Miami Herald in final three years
- Einished senior season at Gables with 84 strikenuts and 0.39 FRA

CARFER STATISTICS

YEAR	ERA	W-L	APP	IP	Н	R	ER	BB	SO	SV
2016	5.21	1-0	9	19.0	15	11	11	9	20	0

CAREER HIGHS

Innings: 3.2, vs. St. Thomas, 2/24/2016 **Hits:** 4, vs. St. Thomas, 2/24/2016 Runs: 4. vs. St. Thomas, 2/24/2016 **Earned Runs:** 4, vs. St. Thomas, 2/24/2016

Strikeouts: 5, vs. Virginia Tech, 3/11/2016 Walks: 2, vs. Manhattan, 3/5/2016

27 • DANIEL EPSTEIN

- 6-0 175 R-FR Weston, FL University School • Made career debut vs. Manhattan (3/4) and allowed just one 1B
- Four-year letterwinner at University School in Weston
- Finished senior season with 1.40 FRA and .321 hatting average

CAREER STATISTICS

YEAR	ERA	W-L	APP	ΙP	Н	R	ER	BB	SO	SV
YEAR 2016	6.75	0-0	2	1.1	3	1	1	1	0	0

19 • BRYAN GARCIA RHP

6-1 • 205 • JR • Miami, FL • Christopher Columbus

- Picked up first win of season on Friday night vs. Louisville (3/18)
- 4th place in UM history 32nd save of career was vs. UofL (3/19)
- Recorded back-to-back six-out saves vs. Stetson (3/9) & VT (3/12)
- Preseason All-America pick by Perfect Game & Louisville Slugger
- Preseason Watch List for Stopper of the Year Award (top closer)
- Refined his changeup in offseason, coaches call it "out" nitch
- 3rd-team All-ACC relief pitcher in back-to-back years (2014/2015)
- Two-year team captain, two-time ACC All-Academic Team pick

Named 2013 Class 6A-8A Pitcher of the Year by Miami Herald

CAREER STATISTICS

YEAR	ERA	W-L	APP	IP	Н	R	ER	BB	SO	SV
2016	1.42	1-0	11	12.2	6	2	2	4	24	7
YEAR 2016 2015 2014	2.50	6-2	35	39.2	29	12	11	20	38	10
2014	1.75	7-4	31	51.1	40	12	10	19	56	15
l										
CAREER	1.99	14-6	77	103.2	75	26	23	43	118	31

BRYAN GARCIA CAREER HIGHS

Innings: 3.0, three times (last vs. Texas Tech, 6/1/2014) Hits: 3, 10 times (last vs. Virginia, 4/18/2015)

Runs: 4, vs. Virginia, 4/18/2015 Earned Runs: 4, vs. Virginia, 4/18/2015

Strikeouts: 4, five times (last vs. Virginia Tech, 3/12/2016) Walks: 3, four times (last vs. NC State, 5/22/2015)

45 • RYAN GUERRA

6-1 • 220 • JR • Miami, FL • Christopher Columbus

- Made career debut vs. VT (3/1): 3.2 IP, 1 H, 1 ER, 2 BB, 3 Ks
- Made Miami debut in exhibition vs. Marlins, allowed 1R in 9th
- Played at Broward College in 2014-15, led team to state tourney
- Older brother Rene played at Miami in 2008-2009
- Described by coaches as having "great makeup" locker room guy

CARFER STATISTICS

YEAR	ERA	W-L	APP	IP	Н	R	ER	BB	SO	SV
2016	2.45	0-0	1	3.2	1	1	1	2	3	0

39 • COOPER HAMMOND RHP

6-3 • 205 • JR • Venice, FL • Venice

- Was pulled from game last time out vs. Maine with arm injury (3/8)
- Has served as Miami's top righthanded reliever for both years
- Tied for team lead with 37 total appearances in 2015
- Named 2013 Sarasota-Herald Tribune 7A Player of the Year

CAREER STATISTICS

YEAR	ERA	W-L	APP	IP	Н	R	ER	BB	SO	SV
2016	3.18	0.0	7	5.2	2	2	2	0	6	0
2015	2.25	5-1	37	40.0	40	12	10	9	30	2
2014	2.29	5-2	35	35.1	32	14	9	11	37	2
CAREER	2.33	10-3	79	81.0	74	28	21	20	73	4

CAREER HIGHS

Innings: 2.1, vs. Texas Tech, 6/2/2014 Hits: 4, twice (last at Wake Forest, 3/21/2015) Runs: 3, vs. Florida, 6/13/2015

Earned Runs: 2, four times (last vs. Florida, 6/13/2015) Strikeouts: 4. at Pittsburgh, 5/3/2015

Walks: 2, vs. Florida State, 4/24/2015

35 • DEVIN MEYER RHP

6-3 • 190 • R-FR • Coral Springs, FL • Cor. Sp. Christian

- One scoreless inning vs. Manhattan (3/5), allowed one hit, one BB
- Made career debut in opener vs. Florida, tossed scoreless inning
- Was progressing well in spring 2015 before suffering nerve injury
- Coaching staff has worked on regaining arm strength & velo
- All-County first-team recognition by Miami Herald junior season

CAREER STATISTICS

YEAR	ERA	W-L	APP	IΡ	Н	R	ER	BB	SO	SV
2016	0.00	0-0	2	2.0	1	0	0	1	0	0

21 • ISAIAH MUSA

6-0 • 170 • FR • Miami, FL • Westminster Christian

- Allowed three eanred runs in 1.1 inning stint vs. VT last time (3/11)
- Tossed scoreless inning (1K, 1 BB) vs. Manhttan (3/5)
- Ranked No. 255 nationally in Perfect Game's senior rankings
- Four-year letterwinner at nearby Westminster Christian
- · Sister Kaitlyn plays softball at FIU, also has sister Katrina

CARFER STATISTICS

YEAR	ERA	W-L	APP	IP	Н	R	ER	BB	SO	SV
2016	5.06	0-0	4	5.1	4	3	3	7	4	0

37 • KEVEN PIMENTEL

RHP

- 6-3 225 R-FR Huntington Station, N.Y. Montverde
- Delivered impressive first career start vs. Stetson: 5.2 IP. 2 H. 0 R
- Started vs. Marlins in exhibition, held his own: 4 IP, 6 H, 3 ER Made career debut vs. Rutgers, allowed one run but K'd the side
- Ranked No. 105 national high school prospect by Perfect Game Broke arm in high school that caused loss of velocity; missed 2015

CARFER STATISTICS

UMILLI	IJIM	11311	uu							
YEAR	ERA	W-L	APP	IP	Н	R	ER	BB	SO	SV
2016	1.17	1-0	3	7.2	6	1	1	2	5	0

HITTER PROFILES

13 • WILLIE ABREU

0F

6-4 • 225 • JR • Hialeah, FL • Mater Academy

- Walk-off grand slam vs. Louisville (3/18) capped 2 HR, 7 RBI game
- Added two 2Bs vs. LOU in G2: has picked up steam offensively
- Drove in all 4 of team's runs (1B, 3-R HR) in W over Stetson (3/9)
- Two-year team captain, described as "heart & soul" of Hurricanes
- Toolset stacks up among nation's best; rocket arm & big LH power
- Ranked No. 70 Draft-eligible college prospect by D1Baseball.com
- Drafted in 14th round of 2013 MLB Draft by Cincinnati Reds

CAREER STATISTICS

YEAR	AVG	GP-GS	AB	R	Н	2B	3B	HR	RBI	SB-A
2016	.265	20-20	68	15	18	5	0	4	17	1-3
2015	.288	66-66	229	44	66	10	1	6	47	4-4
2014	.277	61-59	220	29	61	8	1	1	28	4-5
	,,	0.00			٠.	•				

CAREER HIGHS

At Bats: 7, vs. North Carolina, 5/16/2014 Runs: 3, three times (last vs. Columbia, 6/1/2015)

CAREER .280 147-145 517 88 145 23

Hits: 4, twice (last at Virginia, 4/19/2015) RBI: 7, vs. Louisville, 3/19/2016

Walks: 2, 10 times (last vs. FGCU, 3/2/2016) Steals: 1, nine times (last vs. Louisville, 3/19/2016) Hitting Streak: 13 games (2015)

36 • RYAN ALVAREZ

1B

9-12

6-1 • 185 • FR • Miami, FL • Christopher Columbus

- Four-year letterman and two-time Miami Herald All-Dade honoree
- Known for bat in HS, hit .392 with four HR and 46 RBI senior year

CAREER STATISTICS

OAIILL	0 1 7	1110110	·							
YEAR	AVG	GP-GS	AB	R	Н	2B	3B	HR	RBI	SB-A
2016	nnn	4.0	4	n	n	n	Π	n	Π	n.n

17 • CHRISTOPHER BARR

6-1 • 200 • R-JR • Royal Palm Beach, FL • R. Palm Beach

- RBI single helped seal win over UCF in Orlando (3/16)
- Had three hits (3-for-13) with one RBI in series win over VT Rated No. 37 first baseman in country by D1Baseball.com
- One of best defensive first baseman in recent Miami history
- Made 100th start of career in midweek game vs. Stetson (3/9)
- Single in ninth inning in finale broke up no-hitter by Florida (2/28) Father Jim won college championship w/Florida Southern in 1985

Returned in 2015 after one-year hiatus due to shoulder injury

CANEL	:n	4110116	· o							
YEAR	AVG	GP-GS	AB	R	Н	2B	3B	HR	RBI	SB-A
2016	.250	20-20	76	11	19	1	1	0	8	5-5
2015	.306	61-58	206	44	63	7	5	1	32	14-14
2013	.217	55-29	115	27	25	1	1	0	6	7-10

BARR CAREER HIGHS At Bats: 6, vs. Florida State, 4/24/2015 Runs: 3, twice (last vs. NYIT, 5/10/2015) Hits: 3, three times (last vs. Maine, 3/8/2016) RBI: 3, three times (last vs. Columbia, 6/1/2015) Walks: 2, three times (last vs. UCF, 4/1/2015) Steals: 2, twice (last vs. Maine, 3/8/2016) Hitting Streak: 11 (2015-2016)

CAREER .270 136-107 397 82 107 9 7

2 • RANDY BATISTA

5-11 • 170 • JR • Kissimmee, FL • Indian River State

- Has started nine games, mostly at designated hitter in 9-hole
- Had game-tying and game-winning hits in win over Maine (3/8)
- Coaches say he is a "spray" hitter: battled light elbow ini. in spring Brother Roman Jr. played four years college and some pro baseball

CAREER STATISTICS

			_							
YEAR	AVG	GP-GS	AB	R	Н	2B	3B	HR	RBI	SB-A
2016	.200	16-9	35	4	7	0	0	0	3	0-1







PLAYER PROFILES

31 • BARRY BUCHOWSKI

0F

6-3 • 215 • JR • Moorestown, NJ • Indian River State

- Had first career RBI sacrifice fly in team's series vs. Manhattan
- Made Miami debut in finale vs. Rutgers as replacement leftfielder
- Four-year high school letterman started college career at Tulane

CAREER STATISTICS

R H 2B 3B HR RBI 2 0 0 0 4-0 0

9 • CARL CHESTER

CF

6-0 • 200 • SO • Longwood, FL • Lake Brantley

- Ranks 3rd on Miami with .342 average; 17 runs, six 2Bs leads UM
- Catalyst vs. VT: 4-for-10, 3 RS, 3-3 SB, 1 BB, 2 HBP, .500 OBP
- .416 on-base percentage is fourth-best on team: 7 HBPs is most Showed power with five HRs in '15; also is fastest player on team
- Ranked No. 59 college prospect for 2017 Draft by D1Baseball.com
- Scored game-winning run as pinch runner vs. Arkansas at CWS Selected in 38th round of 2014 MLB Draft by Milwaukee Brewers
- Ranked No. 69 high school prospect by Baseball America in 2014

CAREER STATISTICS

YEAR	AVG	GP-GS	AB	R	Н	2B	3B	HR	RBI	SB-A
2016	.342	20-20	76	17	26	6	0	0	9	5-8
2015	.267	64-47	191	37	51	10	1	5	25	SB-A 5-8 11-14
CAREER	.288	84-67	267	54	77	16	1	5	34	16-22

CAREER HIGHS

At Bats: 6, vs. Wake Forest, 3/21/2015 Runs: 2, 11 times (last at UCF, 3/16/2016) Hits: 3, four times (last at UCF, 3/16/2016) RBI: 2, four times (last at Virginia Tech, 3/12/2016) Walks: 2, twice (last at Wake Forest, 3/20/2015) Hitting Streak: 7 (2015)

0 • ZACK COLLINS

6-3 • 220 • JR • Pembroke Pines, Fla. • Amer Heritage

- Reached base in 15 straight games; .583 OBP is second in nation
- 24 walks is T-2nd most in nation; .754 SLG is 26th in the country
- 5 of 6 home runs have gone opposite field; HR last time out (3/20)
- Had fourth career multi-HR game vs. FGCU (3/2) 5 HRs team-high
- Returning leader in H, 2B, 3B, HR, RBI, OBP, SLG, BB, TB, runs
- 1 of just 50 on Golden Spikes Award Watch List by USA Baseball
- Rawlings 3T All-America in 2015; tied for sixth in nation w/70 RBI
- Rated No. 2 catcher in country entering 2016 by D1Baseball.com
- Ranked No. 17 Draft-eligible college prospect by D1Baseball.com
- Became 1st Cane since Y. Alonso (2006) w/HR as career-first hit
- Drafted by Cincinnati Reds in 27th round of 2013 MLB Draft

CAREER STATISTICS

YEAR	AVG	GP-GS	AB	R	Н	2B	3B	HR	RBI	SB-A
2016	.421	20-20	57	16	24	1	0	6	22	0-1
2015 2014	.302	66-66	242	61	73	14	5	15	70	7-8
2014	.298	61-58	205	32	61	14	3	11	54	0-0
CAREER	.314	147-144	504	109	158	29	8	32	146	7-9

CAREER HIGHS

At Bats: 8, vs. Florida State, 4/24/2015 Runs: 4, vs. NYIT, 5/8/2015

Hits: 4. twice (last vs. NYIT, 5/8/2015)

RBI: 6, at NC State, 3/30/2014 Walks: 3, seven times (last vs. St. Thomas, 2/24/2016)

Hitting Streak: 15 games (2015)

44 • PETER CROCITTO

1B/3B

6-0 • 205 • SO • Palm City, FL • South Fork

- Started two games in series with Louisville; reached base at .500
- Will see increased role in 2016 after hitting .389 in 2015
- Swung bat well in fall and spring, impressed in practices
- Four-year letterman at South Fork; named team MVP in final year

CAREER STATISTICS

DAILE		1110110									
YEAR	AVG	GP-GS	AB	R	Н	2B	3B	HR	RBI	SB-A	
2016	.263	10-6	19	2	5	1	0	0	0	0-0	
2015	.389	GP-GS 10-6 14-0	18	4	7	4	0	0	4	0-0	
CAREER	.324	24-6	37	6	12	5	0	0	4	0-0	

CROCITTO CAREER HIGHS

At Bats: 4, vs. Rutgers, 2/19/2016

Runs: 1, three times (last vs. Florida State, 4/25/2015)

Hits: 2, vs. Rutgers, 2/19/2016

RBI: 1, four times (last at Pittsburgh, 5/2/2015)

Hitting Streak: 3 games

40 • JOE GOMEZ

6-0 • 190 • JR • Wellington, FL • Indian River State

- Saw action in all three games vs. Manahttan went went 3-for-4
- Played two seasons at Indian River State before moving to Miami
- Will serve as primary backup catcher to Zack Collins in 2016
- Helped lead team to back-to-back district title at King's Academy

CARFER STATISTICS

YEAR	AVG	GP-GS	AB	R	Н	2B	3B	HR	RBI	SB-A
2016	.750	3-0	4	3	3	1	0	0	2	0-0

10 • ROMY GONZALEZ

3B

0F

6-2 • 200 • FR • Miami, FL • American Senior

- Had opened career on four-game hitting streak in 1st four starts
- Scored five runs and had two RBI in team's series with Manhattan
- Only freshman in Opening Day lineup starter at third base
- Heralded recruit w/RH power Miami Herald All-Dade (2013-15)
- Checked in at No. 44 in D1Baseball's college freshman rankings
- Batted .420 with four HRs and 36 RBI senior season at American

CAREER STATISTICS

YEAR	AVG	GP-GS	AB	R	Н	2B	3B	HR	RBI	SB-A
2016	.143	13-12	42	7	6	4	0	0	2	0-0

24 • JACOB HEYWARD

6-3 • 210 • JR • McDonough, GA • Eagle's Landing Christian

- 2-run HR vs. LOU (3/19) proved to be GWH; hit .400 vs. Cardinals
- Belted first home run of season (2R) in series finale vs. VT (3/13)
- Hitting .344 over lat 10 games (11-for-32) with two HRs, 7 RBI
- Highlight reel catch was #2 on SportsCenter Top 10 on March 5
- Coaches think his toolset stacks up against nation's best Ranked No. 65 Draft-eligible college prospect by D1Baseball.com
- 2015 CWS All-Tourney pick; hero w/walkoff hit & HR vs. Arkansas
- Older brother is new Chicago Cubs outfielder Jason Heyward

CAREER STATISTICS

YEAR	AVG	GP-GS	AB	R	Н	2B	3B	HR	RBI	SB-A
2016	.266	20-20	64	13	17	4	0	2	9	4-6
2015	.327	56-22	110	37	36	4	0	4	24	7-9
2014	.205	24-11	44	8	9	2	0	0	4	0-1
CAREE	.287	100-53	216	58	62	10	0	6	37	11-16

CAREER HIGHS

Hitting Streak: 8 games (2015)

At Bats: 5, three times (last vs. Columbia, 6/1/2015) Runs: 3, four times (last vs. Maine, 3/8/2016) Hits: 3, four times (last vs. Maine, 3/8/2016) RBI: 6, vs. Georgia Tech, 5/16/2015 Walks: 3, at UCF, 3/16/2016 Steals: 2, twice (last vs. Maine, 3/8/2016)

51 • BRANDON LOPEZ

6-3 • 210 • JR • McDonough, GA • Eagle's Landing Christian

- Tied for team lead with six doubles despite playing in 14 games
- One of just 3 seniors on team (Woodrey, Sosa) four-year starter
- Went 2-for-3 with two doubles, two runs scored vs. Stetson (3/9)
- Started 2016 season on bench to suspension missed 6 games Has started 176 games at SS since freshman season in 2013
- Had big season for Miami in CWS run in 2015, bitting .303
- Ranked No. 37 shortstop nationwide by D1Baseball.com
- Finished 3-for-3 at the plate in CWS debut against Florida in 2015

Known for highlight-reel plays in infield and powerful arm at SS

LOPEZ CAREER STATISTICS

YEAK	AVG	GP-65	AB	K	н	ZB	3B	нк	KBI	2R-Y	
2016	.292	14-14	48	11	14	6	0	0	4	0-1	
2015	.303	49-47	165	29	50	9	2	0	23	1-2	
2014	.233	56-56	189	23	44	6	1	0	29	6-11	
2013	.243	59-58	181	17	44	1	0	1	15	5-7	
CAREER	3 .256	179-176	593	80	152	22	3	1	71	12-20	

LOPEZ CARFER HIGHS

At Bats: 7, vs. North Carolina, 5/16/2014 Runs: 3, vs. Louisville, 3/18/2016 Hits: 3, five times (last vs. Manhattan, 3/4/2016) RBI: 4, twice (last vs. Boston College, 3/7/2014) Walks: 3, twice (last at Clemson, 4/27/2014) Steals: 2, at Clemson, 4/27/2014 Hitting Streak: 7 games (2013)

41 • ALEX MACDONAGH

6-0 • 177 • FR • Milton, MA • Milton Academy

- Two-year letterwinner in baseball at Milton Academy
- Joined team in spring as walk-on will add to catcher depth
- Intends to major in biochemistry

16 • EDGAR MICHELANGELI

6-1 • 210 • R-JR • Miami, FL • Florida Christian

- Turning it up of late, .340 average in last 15 games (17-for-50)
- Has already surpassed 2015 hitting totals in nearly every category
- .297 average through first 19 starts is fourth-highest on UM
- Saw action in 36 games in 2015 can play both 3B and 2B Hit .231 with four doubles and six RBI in 65 at bats in 2015
- Saw action in two postseason games, including CWS debut vs. UF
 - Sat out 2013 season due to NCAA transfer rules (Miami-Dade Coll)

CARFER STATISTICS

YEAR	AVG	GP-GS	AB	R	Н	2B	3B	HR	RBI	SB-A
2016	.297	19-19	64	10	19	1	0	0	9	0-2
2015	.231	36-10	65	10	15	4	0	0	6	1-1
2014	.196	18-10	46	4	9	3	0	0	9	0-1

CAREER HIGHS

At Bats: 5, twice (last vs. Manhattan, 3/5/2016) Runs: 3, vs. Manhattan, 3/5/2016 Hits: 3, four times (last at Virginia Tech, 3/12/2016) RBI: 2, five times (last at Virginia Tech, 3/12/2016) Walks: 2, vs. Wright State, 2/26/2015 Hitting Streak: 4 games, twice (last 2016)

CAREER .259 73-39 175 24 43 8 0

4 • JOHNNY RUIZ

INF

C

INE

5-11 • 195 • JR • Coral Gables, FL • Westminster Chr.

- Batted .400 (4-for-10) with .538 OBP in series W over Louisville
- 2-out 1B was GWH in Orlando vs. UCF (3/16) 19 RBI is 2nd-most
- Batted .400 (4-for-10) with first career HR in series at Va. Tech Has switched between hitting fourth and fifth in lineup in 2016
- Moved to cleanup before FGCU (3/2), went 1-for-3 with 2B & BB
- Posted team-high .400 average vs. Gators (4-for-10) with four RBI Bases-clearing double in finale in ninth cut UF lead from 7-0 to 7-3
- Led UM with .667 AVG vs. Rutgers, including 4 hits in Sunday G3
- Started at SS on Opening Day, has seen most time at second Hit .315 sophomore year in 21 starts - had 19 RBI and 16 runs
- Named 2013 4A-2A Player of the Year by Miami Herald
- Hit .564 with five home runs and 40 RBI during senior season

R H 2R 3R HR RRI

1 49

3.8

CAREER STATISTICS ۸R

LEAN	AVU	ui ·uo	70			20	JD		шы	OD-M
2016	.366	20-20	71	10	26	5	0	1	19	1.4
2015	.315	47-21	108	16	34	3	1	0	19	0-0
2014	.229	45-38	131	22	30	7	0	0	11	2-4

CARFER HIGHS At Bats: 5. twice (last vs. Manhattan, 3/5/2016) Runs: 2, five times (last vs. Duke, 5/10/2014) Hits: 4, vs. Rutgers, 2/21/2016 RBI: 4, at Virginia Tech, 3/12/2016

CAREER .290 112-79 310 48 90 15 1

Walks: 2, eight times (last vs. Duke, 4/5/2015) Steals: 1 twice (last at Virginia Tech, 4/6/2014) Hitting Streak: 6 games (2014)











2016 Miami Hurricanes Baseball Overall Statistics for Miami (FL) (as of Mar 20, 2016) (All games Sorted by Batting avg)



Record: 16-4 Home: 13-3 Away: 3-1 ACC: 4-2


Player	avg	gp-gs	ab	r	h	2b	3b	hr	rbi	tb	slg%	bb	hp	so	gdp	ob%	sf	sh	sb-att	ро	а	е	fld%
Zack Collins	.421	20-20	57	16	24	1	0	6	22	43	.754	24	1	12	2	.583	2	0	0-1	136	9	3	.980
Johnny Ruiz	.366	20-20	71	10	26	5	0	1	19	34	.479	11	1	12	2	.447	2	0	1-4	50	53	2	.981
Carl Chester	.342	20-20	76	17	26	6	0	0	9	32	.421	4	7	14	0	.416	2	6	5-8	49	0	0	1.000
Edgar Michelangeli	.297	19-19	64	10	19	1	0	0	9	20	.313	7	0	14	2	.361	1	3	0-2	16	27	1	.977
Brandon Lopez	.292	14-14	48	11	14	6	0	0	4	20	.417	5	3	9	1	.393	0	2	0-1	24	41	3	.956
Jacob Heyward	.266	20-20	64	13	17	4	0	2	9	27	.422	17	3	17	0	.435	1	1	4-6	25	1	1	.963
Willie Abreu	.265	20-20	68	15	18	5	0	4	17	35	.515	7	1	25	1	.342	0	4	1-3	44	1	0	1.000
Christopher Barr	.250	20-20	76	11	19	1	1	0	8	22	.289	6	5	16	1	.337	2	3	5-5	162	12	1	.994
Randy Batista	.200	16-9	35	4	7	0	0	0	3	7	.200	5	2	8	2	.326	1	3	0-1	6	14	0	1.000
Joe Gomez	.667	4-0	6	3	4	1	0	0	2	5	.833	0	1	1	0	.714	0	0	0-0	9	1	0	1.000
Peter Crocitto	.263	10-6	19	2	5	1	0	0	0	6	.316	1	2	4	0	.364	0	1	0-0	4	0	0	1.000
Romy Gonzalez	.143	13-12	42	7	6	4	0	0	2	10	.238	2	1	13	1	.200	0	3	0-0	6	15	3	.875
Ryan Alvarez	.000	4-0	4	0	0	0	0	0	0	0	.000	0	0	1	0	.000	0	0	0-0	1	0	0	1.000
Barry Buchowski	.000	4-0	2	0	0	0	0	0	1	0	.000	0	0	2	0	.000	1	0	0-0	2	0	0	1.000
Totals	.293	20	632	119	185	35	1	13	105	261	.413	89	27	148	12	.396	12	26	16-31	540	218	16	.979
Opponents	.234	20	658	72	154	20	2	13	69	217	.330	65	14	147	14	.313	7	9	11-20	507	203	28	.962

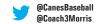
LOB - Team (160), Opp (141). DPs turned - Team (14), Opp (17).

(All games Sorted by Earned run avg)

Player	era	w-l	app gs	сg	sho	sv	ip	h	r	er	bb	so	2b	3b	hr	b/avg	wp	hp	bk s	sfa s	sha
Danny Garcia	1.78	3-2	5 5	0	0/0	0	30.1	23	10	6	10	16	0	0	1	.217	1	2	0	2	3
Michael Mediavilla	2.25	4-0	5 5	0	0/1	0	28.0	21	9	7	11	29	5	0	1	.210	1	4	0	2	0
Jesse Lepore	2.66	3-0	5 4	0	0/0	0	23.2	25	7	7	9	18	3	0	3	.284	1	1	0	0	1
Thomas Woodrey	6.15	2-2	5 5	0	0/1	0	26.1	31	19	18	7	18	2	0	6	.301	1	3	0	1	4
Devin Meyer	0.00	0-0	2 0	0	0/0	0	2.0	1	0	0	1	0	0	0	0	.167	0	0	0	0	0
Keven Pimentel	1.17	1-0	3 1	0	0/0	0	7.2	6	1	1	2	5	1	0	0	.200	1	0	0	0	0
Bryan Garcia	1.42	1-0	11 0	0	0/1	7	12.2	6	2	2	4	24	2	0	1	.136	1	0	0	0	0
Ryan Guerra	2.45	0-0	1 0	0	0/0	0	3.2	1	1	1	2	3	0	0	0	.083	0	1	0	0	0
Cooper Hammond	3.18	0-0	7 0	0	0/1	0	5.2	2	2	2	0	6	1	0	0	.100	0	0	0	0	0
Frankie Bartow	3.77	1-0	12 0	0	0/1	0	14.1	16	6	6	2	4	5	1	0	.291	0	0	0	1	1
Isaiah Musa	5.06	0-0	4 0	0	0/0	0	5.1	4	3	3	7	4	0	0	0	.211	0	0	0	0	0
Andrew Cabezas	5.21	1-0	9 0	0	0/0	0	19.0	15	11	11	9	20	1	1	1	.221	1	3	0	1	0
Daniel Epstein	6.75	0-0	2 0	0	0/1	0	1.1	3	1	1	1	0	0	0	0	.429	0	0	0	0	0
Totals	3.25	16-4	20 20	0	2/2	7	180.0	154	72	65	65	147	20	2	13	.234	7	14	0	7	9
Opponents	4.74	4-16	20 20	1	1/0	1	169.0	185	119	89	89	148	35	1	13	.293	14	27	2	12	26

PB - Team (0), Opp (1). Pickoffs - Team (9), Lepore, J. 3, Mediavilla 3, Garcia, D. 2, Woodrey, T. 1, Opp (5).









2016 Miami Hurricanes Baseball Overall Statistics for Miami (FL) (as of Mar 20, 2016) (All games Sorted by Fielding pct)



Player	_ c	ро	а	е	fld%	dp	sba	csb	sba%	pb	ci
Carl Chester	49	49	0	0	1.000	0	0	0		0	0
Willie Abreu	45	44	1	0	1.000	0	0	0		0	0
Randy Batista	20	6	14	0	1.000	2	0	0		0	0
Michael Mediavilla	13	2	11	0	1.000	0	5	1	.833	0	0
Joe Gomez	10	9	1	0	1.000	0	0	0		0	0
Jesse Lepore	8	0	8	0	1.000	2	0	3	.000	0	0
Frankie Bartow	6	1	5	0	1.000	0	0	0		0	0
Thomas Woodrey	6	1	5	0	1.000	0	0	2	.000	0	0
Peter Crocitto	4	4	0	0	1.000	1	0	0		0	0
Andrew Cabezas	3	1	2	0	1.000	0	2	1	.667	0	0
Cooper Hammond	2	0	2	0	1.000	0	1	0	1.000	0	0
Barry Buchowski	2	2	0	0	1.000	0	0	0		0	0
Keven Pimentel	1	0	1	0	1.000	0	0	0		0	0
Bryan Garcia	1	1	0	0	1.000	0	0	0		0	0
Ryan Alvarez	1	1	0	0	1.000	0	0	0		0	0
Ryan Guerra	1	0	1	0	1.000	0	0	0		0	0
Christopher Barr	175	162	12	1	.994	12	0	0		0	0
Johnny Ruiz	105	50	53	2	.981	13	0	0		0	0
Zack Collins	148	136	9	3	.980	0	9	5	.643	0	0
Edgar Michelangeli	44	16	27	1	.977	4	0	0		0	0
Jacob Heyward	27	25	1	1	.963	0	0	0		0	0
Brandon Lopez	68	24	41	3	.956	8	0	0		0	0
Romy Gonzalez	24	6	15	3	.875	0	0	0		0	0
Danny Garcia	11	0	9	2	.818	1	0	2	.000	0	0
Devin Meyer	0	0	0	0	.000	0	0	0		0	0
Isaiah Musa	0	0	0	0	.000	0	1	0	1.000	0	0
Daniel Epstein	0	0	0	0	.000	0	0	0		0	0
Totals	774	540	218	16	.979	14	11	9	.550	0	0
Opponents	738	507	203	28	.962	17	16	15	.516	1	0

Hitting minimums - 14 Games 3 AB
Pitching minimums - 1 Games 1.0 IP/Game









2016 Miami Hurricanes Baseball Conference statistics for Miami (FL) (as of Mar 20, 2016) (ACC games only Sorted by Batting avg)



Record: 4-2 Home: 2-1 Away: 2-1 ACC: 4-2

Player	avg	gp-gs	ab	r	h	2b	3b	hr	rbi	tb	slg%	bb	hp	so g	jdp	ob%	sf	sh	sb-att	ро	а	e fld%
Zack Collins	.471	6-6	17	7	8	1	0	3	8	18	1.059	7	0	3	0	.577	2	0	0-0	51	2	0 1.000
Johnny Ruiz	.400	6-6	20	4	8	1	0	1	4	12	.600	5	0	5	2	.520	0	0	0-2	13	16	2 .935
Jacob Heyward	.350	6-6	20	4	7	2	0	2	6	15	.750	3	2	4	0	.462	1	0	1-2	6	0	0 1.000
Carl Chester	.292	6-6	24	3	7	1	0	0	4	8	.333	1	2	6	0	.357	1	2	3-3	17	0	0 1.000
Willie Abreu	.286	6-6	21	7	6	4	0	2	7	16	.762	1	1	7	0	.348	0	1	1-1	13	1	0 1.000
Edgar Michelangeli	.200	6-6	20	2	4	0	0	0	3	4	.200	2	0	5	0	.273	0	2	0-1	8	11	1 .950
Brandon Lopez	.182	6-6	22	5	4	2	0	0	1	6	.273	2	1	2	1	.280	0	1	0-0	5	18	2 .920
Christopher Barr	.154	6-6	26	3	4	0	0	0	1	4	.154	2	0	6	1	.214	0	1	1-1	43	1	1 .978
Randy Batista	.143	6-4	14	2	2	0	0	0	1	2	.143	2	1	4	0	.278	1	2	0-0	0	0	0 .000
	ı		ı																			
Peter Crocitto	.500	3-2	4	1	2	0	0	0	0	2	.500	0	1	1	0	.600	0	0	0-0	0	0	0 .000
Joe Gomez	.500	1-0	2	0	1	0	0	0	0	1	.500	0	0	0	0	.500	0	0	0-0	2	0	0 1.000
Romy Gonzalez	.000	1-0	1	0	0	0	0	0	0	0	.000	0	0	1	0	.000	0	0	0-0	0	1	0 1.000
Ryan Alvarez	.000	1-0	1	0	0	0	0	0	0	0	.000	0	0	0	0	.000	0	0	0-0	0	0	0 .000
Barry Buchowski	.000	1-0	1	0	0	0	0	0	0	0	.000	0	0	1	0	.000	0	0	0-0	1	0	0 1.000
Totals	.275	6	193	38	53	11	0	8	35	88	.456	25	8	45	4	.372	5	9	6-10	159	56	7 .968
Opponents	.266	6	203	33	54	8	1	5	32	79	.389	24	8	52	4	.357	6	3	4-6	157	72	9 .962

LOB - Team (45), Opp (52). DPs turned - Team (4), Opp (4).

(ACC games only Sorted by Earned run avg)

Player	era	w-l	арр д	s	cg	sho	sv	ip	h	r	er	bb	so	2b	3b	hr	b/avg	wp	hp	bk s	sfa :	sha_
Andrew Cabezas	0.00	1-0	3	0	0	0/0	0	8.1	3	0	0	2	10	0	0	0	.115	0	1	0	1	0
Danny Garcia	2.25	1-1	2	2	0	0/0	0	12.0	9	6	3	7	8	0	0	1	.200	1	1	0	2	1
Michael Mediavilla	4.09	1-0	2	2	0	0/0	0	11.0	12	6	5	3	13	4	0	1	.286	0	3	0	1	0
Thomas Woodrey	12.96	0-1	2	2	0	0/0	0	8.1	18	13	12	3	4	1	0	3	.450	1	2	0	1	2
Bryan Garcia	1.69	1-0	4	0	0	0/0	2	5.1	2	1	1	1	12	2	0	0	.111	0	0	0	0	0
Ryan Guerra	2.45	0-0	1	0	0	0/0	0	3.2	1	1	1	2	3	0	0	0	.083	0	1	0	0	0
Frankie Bartow	6.75	0-0	4	0	0	0/0	0	2.2	5	2	2	1	1	1	1	0	.417	0	0	0	1	0
Isaiah Musa	20.25	0-0	1	0	0	0/0	0	1.1	2	3	3	4	1	0	0	0	.400	0	0	0	0	0
Daniel Epstein	27.00	0-0	1	0	0	0/0	0	0.1	2	1	1	1	0	0	0	0	.667	0	0	0	0	0
Totals	4.75	4-2	6	6	0	0/0	2	53.0	54	33	28	24	52	8	1	5	.266	2	8	0	6	3
Opponents	5.16	2-4	6	6	0	0/0	1	52.1	53	38	30	25	45	11	0	8	.275	2	8	0	5	9

Pickoffs - Team (2), Mediavilla 2, Opp (1).







2016 Miami Hurricanes Baseball Conference statistics for Miami (FL) (as of Mar 20, 2016) (ACC games only Sorted by Fielding pct)



Player	c	ро	a	е	fld%	dp	sba	csb	sba%	pb	ci
Zack Collins	53	51	2	0	1.000	0	2	1	.667	0	0
Carl Chester	17	17	0	0	1.000	0	0	0		0	0
Willie Abreu	14	13	1	0	1.000	0	0	0		0	0
Jacob Heyward	6	6	0	0	1.000	0	0	0		0	0
Michael Mediavilla	3	0	3	0	1.000	0	1	1	.500	0	0
Joe Gomez	2	2	0	0	1.000	0	0	0		0	0
Thomas Woodrey	1	0	1	0	1.000	0	0	0		0	0
Ryan Guerra	1	0	1	0	1.000	0	0	0		0	0
Romy Gonzalez	1	0	1	0	1.000	0	0	0		0	0
Barry Buchowski	1	1	0	0	1.000	0	0	0		0	0
Christopher Barr	45	43	1	1	.978	4	0	0		0	0
Edgar Michelangeli	20	8	11	1	.950	1	0	0		0	0
Johnny Ruiz	31	13	16	2	.935	4	0	0		0	0
Brandon Lopez	25	5	18	2	.920	3	0	0		0	0
Danny Garcia	2	0	1	1	.500	0	0	1	.000	0	0
Isaiah Musa	0	0	0	0	.000	0	0	0		0	0
Andrew Cabezas	0	0	0	0	.000	0	1	0	1.000	0	0
Bryan Garcia	0	0	0	0	.000	0	0	0		0	0
Ryan Alvarez	0	0	0	0	.000	0	0	0		0	0
Randy Batista	0	0	0	0	.000	0	0	0		0	0
Frankie Bartow	0	0	0	0	.000	0	0	0		0	0
Peter Crocitto	0	0	0	0	.000	0	0	0		0	0
Daniel Epstein	0	0	0	0	.000	0	0	0		0	0
Totals	222	159	56	7	.968	4	4	2	.667	0	0
Opponents	238	157	72	9	.962	4	6	4	.600	0	0

Hitting minimums - 6 Games 3 AB
Pitching minimums - 1 Games 1.0 IP/Game









2016 Miami Hurricanes Baseball Games Summary for Miami (FL) (as of Mar 20, 2016) (All games)



Score by inn Miami (FL) Opponents	ings	1 13 14	2 14 5	3 10 9	4 19 7	5 9 7	6 9 7	7 15 8	8 14 11	9 15 4	EX 1 0		otal 119 72
	Confe Non-Confe Home Away Neutr Day Night vs Left	Overagerence game game al sit game game starte	e e e e e e e e e e e e e e e e e e e	16- 4- 12- 13- 3- 0- 5- 11- 8-	2 3 1 0 3 1 2				Afte	t t t t t	eading railing tie eading tie ading railing tie	9 d 9 d 9	14-0 2-4 0-0 15-0 1-4 0-0 14-0 1-4 1-0
		!S !S !S	8- 1- 3- 5- 1-	1 0 2				Hit 0 1 . 2+	hon	ne ru	n	8-2 5-2 3-0	
	5+Run games Extra innings Shutouts Scoring 0-2 runs 3-5 runs 6-9 runs						Ор		ent 0 1	hon		n	9-1 5-2 2-1
0										1	error error	r	9-1 3-2 4-1
O	3- 	5 run 9 run	IS IS	9- 5- 2- 0-	2 1				o. mad	1	Lerro	r	1-2 9-0 6-2
Sc (g st st st	7- 3- 13- 3-	4 0			C Out-	ut-hit hit by Hi	opp	onen onen re tie	ıt	14-0 2-4 0-0		
Record when Runs 0 W-L 0-1	1	ores: 2 -0	3 0-3		1 -0	5 2-0		5 -0	7 3-0		8 -0	9 0-0	10+ 3-0
Record when Runs 0 W-L 2-0	1	t sco 2 -0	res: 3 2-0		1 -1	5 0-1		5 -0	7 0-1		8 -0	9 0-0	10+ 0-1
Record when			: 4	ı	5	6	-	7	8				

Inn. 1 2 3 4 5 6 7 8 7-1 10-1 9-1 10-0 13-0 14-0 15-0 14-0 W-L

Record when trailing after:

Inn. 1 2 1-4 3-3 2-3 2-3 2-4 W-L 1-3 1-4

Record when tied after:

Inn. 5 2-0 6 1 5-0 6-0 5-0 W-L 4-1 0-0 0-0 1-0

Current losing streak: 1 Longest winning streak: 6 Longest losing streak: 1

Home attendance : 49452 (16 dates avg = 3090) Away attendance : 5301 (4 dates avg = 1325) Total attendance: 54753 (20 dates avg = 2737)











2016 Miami Hurricanes Baseball Game Results for Miami (FL) (as of Mar 20, 2016) (All games)



Date	Opponent		Score	Inns	Overall	ACC	Pitcher of record	Attend	Time
Feb 19, 2016	RUTGERS	W	4-1	9	1-0-0	0-0-0	Woodrey, T. (W 1-0)	3299	2:28
Feb 20, 2016	RUTGERS	W	2-0	9	2-0-0	0-0-0	Mediavilla (W 1-0)	3047	2:23
Feb 21, 2016	RUTGERS	W	8-1	9	3-0-0	0-0-0	Garcia, D. (W 1-0)	2888	2:52
Feb 24, 2016	ST. THOMAS	W	7-6	(10)	4-0-0	0-0-0	Bartow, F. (W 1-0)	2470	10:1
Feb 26, 2016	#1 FLORIDA	L	0-5	9	4-1-0	0-0-0	Woodrey, T. (L 1-1)	4147	2:25
Feb 27, 2016	#1 FLORIDA	W	5-3	9	5-1-0	0-0-0	Mediavilla (W 2-0)	4999	3:24
Feb 28, 2016	#1 FLORIDA	L	3-7	9	5-2-0	0-0-0	Garcia, D. (L 1-1)	4784	3:03
Mar 02, 2016	FLORIDA GULF COAST	W	6-2	9	6-2-0	0-0-0	Lepore, J. (W 1-0)	2289	2:50
Mar 04, 2016	MANHATTAN	W	10-0	9	7-2-0	0-0-0	Woodrey, T. (W 2-1)	2608	2:32
Mar 05, 2016	MANHATTAN	W	14-4	9	8-2-0	0-0-0	Mediavilla (W 3-0)	2734	3:03
Mar 06, 2016	MANHATTAN	W	7-4	9	9-2-0	0-0-0	Garcia, D. (W 2-1)	2659	2:29
Mar 08, 2016	MAINE	W	6-2	9	10-2-0	0-0-0	Lepore, J. (W 2-0)	2411	2:38
Mar 09, 2016	STETSON	W	4-2	9	11-2-0	0-0-0	Pimentel, K. (W 1-0)	2393	2:37
* Mar 11, 2016	at Virginia Tech	L	3-14	9	11-3-0	0-1-0	Woodrey, T. (L 2-2)	1053	3:03
* Mar 12, 2016	at Virginia Tech	W	11-6	9	12-3-0	1-1-0	Cabezas, A. (W 1-0)	1457	3:21
* Mar 13, 2016	at Virginia Tech	W	7-2	9	13-3-0	2-1-0	Garcia, D. (W 3-1)	357	2:36
Mar 16, 2016	at UCF	W	5-2	9	14-3-0	2-1-0	Lepore, J. (W 3-0)	2434	3:35
* Mar 18, 2016	#4 LOUISVILLE	W	8-4	9	15-3-0	3-1-0	Garcia, B. (W 1-0)	2905	3:19
* Mar 19, 2016	#4 LOUISVILLE	W	6-3	9	16-3-0	4-1-0	Mediavilla (W 4-0)	3316	3:07
* Mar 20, 2016	#4 LOUISVILLE	L	3-4	9	16-4-0	4-2-0	Garcia, D. (L 3-2)	2503	2:47

() extra inning game









2015 Miami Hurricanes Baseball Bethune-Cookman at #12 Miami (FL)



Apr 01, 2015 at Coral Gables, Fla. (Mark Light Field)

Bethune-Cookman 3 (10-22)

Miami (FL) 13 (21-9)

Player	ab	r	h	rbi	bb	so	ро	а	lob
Jameel Edney 2b	4	0	1	1	0	1	1	2	0
Marcus Stump ph	1	0	0	0	0	0	0	0	0
Jake Welch If	4	0	0	0	0	3	2	0	1
Jordan Thomas ph	1	0	1	0	0	0	0	0	0
Nathan Bond rf	3	0	1	0	1	1	2	0	0
Bryant Munoz ph	1	0	1	0	0	0	0	0	0
Jordan Robinson cf	4	1	1	1	0	0	6	0	1
Austin Garcia 1b	3	0	2	0	0	0	4	0	0
Jose Carballo 1b	1	0	0	0	0	0	1	0	0
Zach Olszewski c	2	0	0	0	2	1	4	1	0
Brandon McCalla dh	3	0	0	0	1	1	0	0	1
Mijon Cummings 3b	3	1	2	1	0	1	1	4	2
Brandon Amendolare ph/3b	1	0	0	0	0	1	0	0	3
Demetrius Sims ss	4	1	1	0	0	2	3	1	0
Donte Lindsay p	0	0	0	0	0	0	0	1	0
Ivan Coutinho p	0	0	0	0	0	0	0	0	0
Michael Austin p	0	0	0	0	0	0	0	0	0
Clint Clymer p	0	0	0	0	0	0	0	0	0
Danny Melgarejo p	0	0	0	0	0	0	0	0	0
German Hernandez p	0	0	0	0	0	0	0	0	0
Juan Pizarro p	0	0	0	0	0	0	0	0	0
Totals	35	3	10	3	4	11	24	9	9

Player	ab	r	h	rbi	bb	so	ро	а	lob
Carl Chester If/cf	3	1	0	0	1	0	1	0	0
Malik Rosier ph/cf	1	0	0	0	0	1	0	0	0
Ricky Eusebio cf	3	2	1	0	1	1	2	0	1
Justin Smith ph/lf	1	0	1	0	0	0	0	0	0
David Thompson 3b	4	1	1	1	0	1	1	0	2
Johnny Ruiz 3b	1	0	0	0	0	0	1	1	0
Zack Collins c	4	3	3	2	1	1	11	1	0
George Iskenderian 2b	3	3	1	1	1	0	3	1	0
Willie Abreu rf	1	1	1	2	2	0	0	0	0
Jacob Heyward ph/rf	2	0	1	0	0	0	1	0	2
Edgar Michelangeli dh	2	0	0	0	0	0	0	0	2
Garrett Kennedy ph	2	1	1	2	0	0	0	0	0
Peter Crocitto ph	1	1	1	0	0	0	0	0	0
Brandon Lopez ss	4	0	1	1	1	0	0	3	0
Christopher Barr 1b	5	0	1	2	0	0	7	0	2
Danny Garcia p	0	0	0	0	0	0	0	4	0
Daniel Briggi p	0	0	0	0	0	0	0	0	0
Andy Honiotes p	0	0	0	0	0	0	0	0	0
Totals	37	13	13	11	7	4	27	10	9

Score by Innings	1	2	3	4	5	6	7	8	9	R	Н	E
Bethune-Cookman	0	0	1	1	1	0	0	0	0	3	10	3
Miami (FL)	3	0	1	0	6	1	1	1	Χ	13	13	1

E - Edney, J.(7); Olszewski, Z(1); Lindsay, D.(2); Barr, C.(2). DP - BCU 1. LOB - BCU 9; Miami 9. 2B - Edney, J.(6); Garcia, A.(5); Collins, Z. 2(6); Kennedy, G.(6); Crocitto, P.(1). HR - Robinson, J.(3); Cummings, M.(1). HBP - Chester, C.; Iskenderian. SB - Eusebio, R.(11); Iskenderian 2(10); Abreu, W.(3); Barr, C.(5). CS - Edney, J.(2); Thomas, J.(2).

Bethune-Cookman	ip	h	r	er	bb	so	ab	bf	np
Donte Lindsay	2.2	3	4	3	3	2	11	15	62
Ivan Coutinho	1.1	1	2	2	1	0	5	6	22
Michael Austin	0.0	1	3	2	1	0	2	3	18
Clint Clymer	1.0	2	1	1	1	1	5	6	24
Danny Melgarejo	1.0	3	1	1	1	0	5	6	21
German Hernandez	1.0	2	1	1	0	0	5	6	20
Juan Pizarro	1.0	1	1	1	0	1	4	4	11

Miami (FL)	ip	h	r	er	bb	so	ab	bf	np
Danny Garcia	5.0	7	3	3	1	8	21	22	80
Daniel Briggi	2.0	1	0	0	0	2	7	7	25
Andy Honiotes	2.0	2	Λ	Ω	3	1	7	10	37

Win - Garcia, D. (5-1). Loss - Lindsay, D. (0-4). Save - None.

HBP - by Lindsay, D. (Iskenderian); by Hernandez, G (Chester, C.). PB - Olszewski, Z 2(8). Pitches/strikes: Lindsay, D. 62/36; Coutinho, I. 22/15; Austin, M. 18/8; Clymer, C. 24/14; Melgarejo, D 21/9; Hernandez, G 20/10;

Pizarro, J. 11/9; Garcia, D. 80/53; Briggi, D. 25/18; Honiotes, A. 37/21.

Umpires - HP: Dave Meyer 1B: Joseph Judkowitz 3B: AJ Lostaglio

Start: 6:01 p.m Time: 3:00 Attendance: 1950

Coutinho, I. faced 2 batters in the 5th. Austin, M. faced 3 batters in the 5th.









2015 Miami Hurricanes Baseball Bethune-Cookman at #12 Miami (FL)



May 06, 2015 at Coral Gables, Fla. (Mark Light Field)

Bethune-Cookman 0 (16-38)

Miami (FL) 14 (35-13)

Player	ab	r	h	rbi	bb	so	ро	а	lob
Demetrius Sims ss	4	0	1	0	0	1	2	4	1
Jameel Edney 2b	4	0	0	0	0	2	1	2	1
Austin Garcia 1b	2	0	0	0	0	2	5	0	0
Brandon McCalla ph/1b	2	0	0	0	0	2	4	0	0
Jordan Robinson rf	4	0	1	0	0	0	3	0	0
Zach Olszewski c	4	0	1	0	0	0	2	0	0
Jake Welch cf	3	0	0	0	1	2	3	0	1
Rakeem Quinn dh	3	0	0	0	0	1	0	0	3
Jordan Thomas If	2	0	0	0	1	2	3	0	0
Mijon Cummings 3b	3	0	0	0	0	1	1	2	0
Michael Austin p	0	0	0	0	0	0	0	1	0
Sidney Duprey p	0	0	0	0	0	0	0	0	0
Donte Lindsay p	0	0	0	0	0	0	0	0	0
Joseph Calamita p	0	0	0	0	0	0	0	0	0
Ivan Coutinho p	0	0	0	0	0	0	0	0	0
German Hernandez p	0	0	0	0	0	0	0	0	0
Totals	31	0	3	0	2	13	24	9	6

Player	ab	r	h	rbi	bb	so	ро	а	lob
Ricky Eusebio cf	2	1	1	2	1	0	1	0	0
Jacob Heyward ph/lf	2	1	0	0	1	0	0	0	0
Christopher Barr 1b	4	3	3	1	0	0	6	0	0
Peter Crocitto ph/1b	1	1	0	0	1	0	2	0	0
George Iskenderian 2b	3	1	2	1	1	0	1	1	0
Johnny Ruiz 3b	2	0	0	0	0	0	0	1	0
Zack Collins c	3	1	2	2	2	0	13	0	2
David Thompson 3b	2	1	1	1	1	0	0	2	2
Edgar Michelangeli ph/2b	0	1	0	0	2	0	0	1	0
Willie Abreu rf	4	0	0	0	1	0	2	0	2
Garrett Kennedy dh	4	1	2	3	0	0	0	0	3
Justin Smith ph	1	0	0	0	0	0	0	0	0
Brandon Lopez ss	3	1	0	0	2	1	0	2	1
Carl Chester If/cf	4	2	1	0	0	1	2	0	0
Malik Rosier ph/cf	1	0	0	0	0	0	0	0	0
Derik Beauprez p	0	0	0	0	0	0	0	1	0
Daniel Briggi p	0	0	0	0	0	0	0	0	0
Sam Abrams p	0	0	0	0	0	0	0	0	0
Andy Honiotes p	0	0	0	0	0	0	0	0	0
Jesse Lepore p	0	0	0	0	0	0	0	0	0
Totals	36	14	12	10	12	2	27	8	10

Score by Innings	1	2	3	4	5	6	7	8	9	R	Н	E
Bethune-Cookman	0	0	0	0	0	0	0	0	0	0	3	2
Miami (FL)	1	2	3	1	5	2	0	0	Χ	14	12	1

E - Sims, D. 2(17); Rosier, M.(1). LOB - BCU 6; Miami 10. 2B - Robinson, J.(11); Eusebio, R.(11); Collins, Z.(7); Kennedy, G.(8); Chester, C.(9). HR - Thompson, D.(12). SB - Barr, C.(8); Iskenderian(17).

Bethune-Cookman	ip	h	r	er	bb	so	ab	bf	np
Michael Austin	2.2	5	6	6	6	1	13	19	74
Sidney Duprey	1.2	4	3	3	1	0	9	10	41
Donte Lindsay	0.1	1	3	3	3	0	2	5	27
Joseph Calamita	1.1	2	2	2	2	1	6	8	35
Ivan Coutinho	1.0	0	0	0	0	0	3	3	5
German Hernandez	1.0	0	0	0	0	0	3	3	10

Miami (FL)	ip	h	r	er	bb	so	ab	bf	np
Derik Beauprez	5.0	0	0	0	1	6	15	16	62
Daniel Briggi	1.0	0	0	0	0	1	3	3	15
Sam Abrams	1.0	2	0	0	1	2	5	6	24
Andy Honiotes	1.0	1	0	0	0	2	4	4	16
Jesse Lepore	1.0	0	0	0	0	2	4	4	13

Win - Beauprez, D. (2-2). Loss - Austin, M. (3-3). Save - None.

WP - Austin, M. 2(8); Duprey, S.(7). PB - Olszewski, Z 2(13). Pitches/strikes: Austin, M. 74/35; Duprey, S. 41/20; Lindsay, D. 27/9; Calamita, J. 35/20; Coutinho, I. 5/3; Hernandez, G 10/6; Beauprez, D. 62/43; Briggi, D. 15/10; Abrams, S. 24/13; Honiotes, A. 16/10; Lepore, J. 13/9.

Umpires - HP: Dave Meyer 1B: Olindo Mattia 3B: Cory Gottsegen

Start: 7:02 p.m Time: 2:59 Attendance: 2067

Weather: Fair 79 deg. NE 13mph

