GAME 10 | VS. SAVANNAH STATE

CONTACT: Amy (Woodruff) LaBrie, Associate Communications Director 0: (305) 284-3241 | C: (813) 410-1194 A.Woodruff@miami.edu | @CanesHoops

SETTING THE SCENE

BankUnited Center | Coral Gables, Fla.

Radio: 560 WQAM | WVUM 90.5 | XM 119

Dec. 8, 2014 | 7 p.m.

TV: ESPN3

Web: WatchESPN

2014-15 SCHEDULE

DATE	OPPONENT	т т	IME/SCORE
Nov. 6	Eckerd College (exh.)	HurricaneSports.co	om W, 74-58
Nov. 14	Howard	ESPN3	W, 84-49
Nov. 17	at No. 8/7 Florida	ESPNU	W, 69-67
Nov. 20	vs. Drexel &	ESPNU	W, 66-46
Nov. 21	vs. Akron &	ESPNU	W, 79-51
Nov. 23	vs. Charlotte &	ESPN2	W, 77-58
Nov. 25	at Charlotte &	FSN	W, 77-74
Nov. 28	South Alabama	ESPN3	W, 87-75
Dec. 2	No. 24/25 Illinois !	ESPN2	W, 70-61
Dec. 6	Green Bay	ESPN3	L, 55-68
Dec. 8	Savannah State	ESPN3	7 p.m.
Dec. 19	Eastern Kentucky	ESPN3	7 p.m.
Dec. 22	vs. Providence ^	FOX Sports 1	9 p.m.
Dec. 30	College of Charleston	ESPN3	7 p.m.
Jan. 3	Virginia *	ESPN2	2/4:30 p.m.
Jan. 10	Boston College *	RSN	4 p.m.
Jan. 13	at Duke *	ESPNU	9 p.m.
Jan. 17	at Notre Dame *	ESPN/2	2 p.m.
Jan. 22	NC State *	ACCN	8 p.m.
Jan. 24	at Syracuse *	ESPN/2	4 p.m.
Jan. 28	Georgia Tech *	RSN	9 p.m.
Feb. 1	at Florida State *	ESPNU	12:30 p.m.
Feb. 3	Louisville *	ACCN	8 p.m.
Feb. 8	Clemson *	ESPNU	6:30 p.m.
Feb. 11	at Wake Forest *	RSN	7 p.m.
Feb. 15	at Boston College *	ESPNU	6:30 p.m.
Feb. 18	Virginia Tech *	RSN	7 p.m.
Feb. 21	at Louisville *	ESPN/2	2 p.m.
Feb. 25	Florida State *	RSN	9 p.m.
Feb. 28	North Carolina *	CBS	2 p.m.
March 4	at Pittsburgh *	RSN	8 p.m.
March 7	at Virginia Tech *	RSN	Noon
	nament, Greensboro	(N.C.) Coliseur	n
March 10	First Round		



- March 11 Second Round March 12 Quarterfinals
- March 13 Semifinals

March 14 Finals

All home games are played at the BankUnited Center Game times are ET and subject to change * ACC game ! ACC/Big Ten Challenge Presented by DICK'S Sporting Goods & Gildan Charleston Classic, S.C. ^ Brooklyn Hoops Holiday Invitational, Barclays Center, N.Y. ACCN - ACC Network RSN - Regional Sports Network All conference games on an ESPN network will also be available on WatchESPN. All conference games carried on ACCN or RSN will also be available on ESPN3. All games can be heard on WQAM 560 and Canes All Access on HurricaneSports.com

SOCIAL MEDIA

Website: HurricaneSports.com

Twitter, Instagram, Facebook: @CanesHoops

MIAMI MEDIA GUIDE

Miami is not printing media guides again this season. The Canes' stats, notes and almanac are online at: http://gocan.es/mbbnotes.



15 MIAMI HURRICANES (8-1)

LEADERS **Points per Game**

Sheldon McClellan, 16.3 Angel Rodriguez, 13.9 **Rebounds per Game**

Tonye Jekiri, 9.8

Assists per Game Angel Rodriguez, 4.6

1 L L L C	SAVANNAH STATE
	SAVANNAH ST TIGERS (3-6)

LEADERS **Points per Game** Terel Hall, 9.4 Saadiq Muhammad, 9.3 Saadig Muhammad, 5.7 Assists per Game

Terel Hall, 4.0

Sweet 16 and winning the school's first ACC regular season and tournament championships, Jim Larrañaga was honored as the AP, Naismith, USBWA Rebounds per Game Henry Iba, Adolph Rupp Cup and ACC Coach of the Year. The Bronx, N.Y., native helped Miami to a No. 2 national ranking by both the AP and USA TODAY, and a No. 2 seed in the NCAA Tournament.

After leading Miami to the 2013 NCAA

THE GAME

No. 15 Miami hosts Savannah State on Dec. 8 at 7 p.m. in the BankUnited Center, in the fourth of fivestraight home games for the Hurricanes.

THE SERIES

Miami is 4-0 in the all-time series against Savannah State, which dates back to the 1988-89 season. The Canes are 3-0 against the Tigers at home and 1-0 on the road. Miami won the last matchup with Savannah State, defeating the Tigers, 68-51, on Dec. 19, 2013 in Georgia.

THE BROADCASTS

Catch the game on ESPN3 with Drew Fellios and Drew Nicholas making the call. Also check out the game on 560 WQAM Radio with Joe Zagacki, the Voice of the Hurricanes, as well as WVUM 90.5 radio, Miami's student station.

THE COACH

Head coach Jim Larrañaga has a 544-371 overall record in his 31st season as a head coach. He is 74-37 in his third season at the University of Miami.

THE **POLLS** (as of Dec. 7)

AP: Miami -15; Savannah State - None KenPom.com: Miami - 27; Savannah State - 310 USA TODAY: Miami - 15; Savannah State - None NCAA RPI: Miami - 19; Savannah State - 290

THE WEATHER

Projected temperatures on game day: Coral Gables - 79/61. Savannah, Ga. - 53/41.

GAME 10 | VS. SAVANNAH STATE - Page 2

2014-15 ROSTER

# NAME	POS.	HT.	WT.	YR.	HOMETOWN PREVIOUS SCHOOL (S)
0 Ja'Quan Newton	G	6-2	185	Fr.	Philadelphia, Pa. / Neumann-Goretti HS
All-time leading scorer (1,972	p) in Phila	adelphia C	atholic Sch	iool Leagi	No. 58 in ESPN Top 100.
1 Deandre Burnett	G	6-2	195	RFr.	Miami, Fla. / Massanutten Military (Va.) / Carol City HS
20.0 ppg, 5.5 rpg in last two g	ames Th	nird in nat	ion in scori	ng as HS s	senior (37 ppg) 2012 Parade All-American.
2 Joe Thomas	F	6-7	245	Gr.	Miami, Fla. / Niagara / Dr. Krop HS
Grabbed career-best 13 rebou	nds vs. Gre	en Bay	Played HS	ball with	Angel Rodriguez Only senior or graduate on the team.
5 Davon Reed	G	6-6	208	So.	Ewing, N.J. / Princeton Day School (N.J.)
Returned from injury 12/6 vs.	Green Bay	Averag	jed 6.6 ppg	, 1.7 rpg a	and 1.2 apg in 20.7 mpg rookie season.
10 Sheldon McClellan	G	6-5	205	RJr.	Houston, Texas / Texas / Bellaire
Perfect 6-6 FG and 4-4 FT vs. I	JSA ACC	PoW Dec	. 1 31 pt	s, 11 rebs	at Charlotte Gained 60 lbs on bench since arrival at Miami.
11 Mike Fernandez	G	6-1	190	So.	Coral Gables, Fla. / Belen Jesuit
Walk-on Scored first collegi	ate points	(2) Nov. 1	4 against H	loward	All-Dade County honorable mention two seasons.
12 James Palmer	G	6-5	200	Fr.	Washington, D.C. / St. John's College HS
Hit two 3-pointers in each of f	irst five ga	mes Te	am-best 68	3% FG in 9	Spain Can play positions 1-4 No. 1 player in D.C. region by ESPN.
13 Angel Rodriguez	G	5-11	180	RJr.	Cupey, P.R. / Kansas State / Dr. Krop HS
Bob Cousy & Oscar Robertson	Award wa	tch lists	Scored 22	points in	final nine minutes (24 total), hitting five 3s, to down No. 7 Florida.
20 Manu Lecomte	G	5-11	170	So.	Brussels, Belgium / Athene des Pagodes
12+ points in seven games	Multiple 3	-pointers	in seven g	ames F	IBA U20 Division B 2014 All-Tournament Team for Belgium.
22 Omar Sherman	F	6-8	260	Fr.	Duncanville, Texas / Duncanville HS
4+ rebounds in seven games	Hit a 3-p	pointer in	five games	Smoot	h-shooting lefty Dropped 20 lbs since June arrival at UM.
23 Tonye Jekiri	C	7-0	244	Jr.	Hialeah, Fla. / Champagnat Catholic / Port Harcourt, Nigeria
10+ rebounds in four games.	8 assists	vs. USA	. Block in e	very gam	e Only returner from 2013 ACC Championship team.
33 Ivan Cruz Uceda	F	6-10	237	Jr.	Madrid, Spain / Harcum College (Pa.)
Averaged 14.6 ppg, 9.6 rpg ar	id 2.0 assis	ts in JuCo	Set scho	ol record	s for rebounds in a game (29) and career (635).
35 Chris Stowell	F	6-7	190	Fr.	Exeter, N.H. / Tilton School (N.H.) / Exeter HS
Walk-on Post grad year at T	ilton Scho	ol Can c	ommunica	te in five	languages: English, Spanish, Italian, Russian, Chinese & Hebrew.

REDSHIRT (Will sit 2014-15 season after transferring from Oklahoma State)

21 Kamari Murphy * F 6-9 216 Jr. Brooklyn, N.Y. / Oklahoma State / IMG / Lincoln HS Led OSU in total rebounds and blocks as a sophomore ... Averaged 6.1 ppg and 6.3 rpg in 25.9 mpg during sophomore campaign.

3/2/89

1/3/04

12/19/13

11/30/02

W

W

W

W

107-98

105-65

68-51

91-57

(h)

(h)

(h)

(a)

LARRAÑAGA BY THE NUMBERS

5 - Coach Jim Larrañaga is one of five ACC coaches with a Final Four appearance to his credit. In 2006, Larrañaga became the first coach at a mid-major school to take his team to the NCAA Final Four in 27 years.

7 - Larrañaga is no stranger to the ACC. In his seven seasons as an assistant coach at Virginia, the Cavaliers participated in the NCAA Final Four in 1981 and 1984, won three ACC Championships and finished in the Top 5 of the AP rankings.

14 - Larrañaga has made 14 postseason appearances in the past 24 years, including six NCAA tournaments.

31 - Larrañaga is in his 31st year as a head coach and has successfully transitioned three institutions into successful programs: Miami, Bowling Green and George Mason.

500 - Coach L is one of five ACC coaches with 500 or more wins.

LARRAÑAGA - WHY MIAMI?

Along with returning to the best basketball conference in the country, Coach L had a few personal reasons for accepting the head coaching job at Miami. Coach's grandfather was from Cuba, where he produced the Larrañaga [lare-en-YAH-ga] cigar. Coach's father was raised in Key West before moving to The Bronx, N.Y., getting married and raising six children. Coach L was raised in The Bronx, but vacationed to Florida as a boy. He also has owned a house in Sarasota - which he bought from Dick Vitale's daughter and three of his siblings have retired to Florida.

	IME RANKINGS IN DECE	
<u>1959-60</u>	AP	UPI
12/30/59	15th	—
2001-02	AP	USA TODAY
12/24/01	24th (277 pts)	23rd (109 pts)
12/31/01	21st (471 pts)	21st (175 pts)
2007-08	AP	USA TODAY
12/17/07	22nd (274 pts)	22nd (98 pts)
12/24/07	19th (443 pts)	19th (188 pts)
2008-09	AP	USA TODAY
12/1/08	21st (309 pts)	22nd (158 pts)
12/8/08	RV (63 pts-29th)	25th (69 pts)
2014-15	AP	USA TODAY
12/1/14	15 (697)	15 (324)
12/7/14		
VS. SAVANNA	H STATE (4-0)	
Home: 3-0	Away: 1-0	
Neutral: 0-0	Under Coach L: 1-0	
Since rebirth in	1985: 4-0	

PRONUNCIATIONS P

Pla	ayers				
33	Ivan Cruz Uceda	E-von Cruise Ew-say-duh			
23 Tonye Jekiri		Tahn-yay Jah-keer-ee			
20	Manu Lecomte	Man-ew La-conn-t			
21	Kamari Murphy	Kuh-mar-ee			
5	Davon Reed	Dave-on			
35	Chris Stowell	Stole			
Coa	aches				
Jim Larrañaga		lare-uh-nay-guh			
Michael Huger		hue-gur			
Chris Caputo		ca-poo-toe			
Lo	Locations				
Belen Jesuit		buh-lin			
Cupey, P.R.		kew-pay			
Champagnat School		schomp-un-yaht			

CLASS BREAKDOWN

Graduates	Joe Thomas
Seniors	None
Juniors	Ivan Cruz Uceda, Tonye Jekiri,
Sheld	don McClellan, Kamari Murphy,
	Angel Rodriguez
Sophomores	Mike Fernandez,
	Manu Lecomte, Davon Reed
Freshmen	Deandre Burnett,
J	a'Quan Newton, James Palmer,
	Omar Sherman, Chris Stowell

GEOGRAPHIC BREAKDOWN

Belgium	Manu Lecomte
Nigeria	Tonye Jekiri
Puerto Rico	Angel Rodriguez
Spain	Ivan Cruz Uceda
United States	
Florida Deandre Bu	rnett, Mike Fernandez,
	Joe Thomas
New Hampshire	Chris Stowell
New Jersey	Davon Reed
New York	Kamari Murphy
Pennsylvania	Ja'Quan Newton
Texas Sheldon McC	Clellan, Omar Sherman
Washington, D.C.	James Palmer

2014-15 ACC PRESEASON POLL

1. Duke (41): 935 2. North Carolina (12): 870 3. Louisville (3): 847 4. Virginia: 824 (7) 5. Syracuse: 706 (2) 6. Pitt: 592 7. Notre Dame: 515 9. Elscieta 506
8. Florida State: 506 9. NC State: 478
10. Miami: 442
11. Clemson: 330
12. Wake Forest: 221
13. Georgia Tech: 195
14. Boston College: 184
15. Virginia Tech: 155

SERIES VS. SAVANNAH STATE

Overall	Miami leads 4-0
Games at Miami	3-0
Games at Savannah	1-0
Games on neutral courts	0-0
Current streak	Miami won 4
Last meeting Dec. 1	9,2013. W, 68-51
Larrañaga at UM vs. Savai	nnah State 1-0
Larrañaga all-time vs. Sav	/annah State 1-0

DID YOU KNOW

Coach L became the first Miami coach to win 20+ games in his first two seasons at UM and only the fourth of 12 UM coaches to post two 20-win seasons.

Former Cane Rick Barry was named one of the Greatest Players in NBA History.

Miami native and former Cane James Jones won the 2010-2011 NBA All-Star Weekend 3-Point Contest and the NBA Championship in the 2011-2012 season.

Six-time NBA All Star Amar'e Stoudemire enrolled at UM last year and is taking classes to earn his bachelor's degree.

UM is in its 11th season in the ACC.

Coach L led the George Mason Patriots to the Final Four with big wins over some of basketball's elite teams such as Michigan State, UNC, and UConn. He was the first coach to take a mid-major to a Final Four in 27 years when his team advanced in 2006.

In 14 years at George Mason, Larrañaga led the Patriots to five NCAA Tournament appearances (2011, 2008, 2006, 2001, 1999), including the 2006 Final Four.

Miami basketball received APR (academic progress rate) Public Recognition Awards for being among the top 10 percent in APR in their sport. Miami ranks in the top 10 percent NCAA men's basketball with a 990 APR.

The Miami Department of Athletics recorded a Graduation Success Rate (GSR) of 92 percent. Miami's department-wide GSR is tied for third among ACC schools and 10th overall among FBS programs. UM has exceeded the NCAA average GSR in each of the last 10 years.

According to latest US News & World Report rankings, the University of Miami is tied as the top academic institution in the state of Florida and ranks 48th nationally.

The Canes have averaged 20+ wins in each of the last eight seasons.

The Hurricanes have made at least one trey in 876 of 882 games since the NCAA adopted the 3-point shot in 1986.

Miami has held 735 of its last 736 opponents to less than 100 points. UNC was the last team to score 100+, defeating UM 105-64 on Jan. 31, 2007.

REED RETURNS TO THE LINEUP

Sophomore guard Davon Reed returned to the court on Dec. 6 against Green Bay after sitting out the first eight games rehabbing a knee injury. Reed tallied one steal in eight minutes against the Phoenix, bringing needed energy to the game.

BURNETT BREAKS OUT IN BACK-TO-BACK GAMES

Redshirt freshman Deandre Burnett broke out for 40 points off the bench over two games this week for the Hurricanes, after missing the past four contests due to an injury. He hit six shots from long range and shot 46.9 percent from the field, and added 5.5 rebounds and 1.5 steals, in 26.5 minutes per game. Against No. 24/25 Illinois, Burnett notched 19 points and 8 rebounds in 24 minutes, hitting 7-16 from the field and knocking down a trio of 3-pointers. Against Green Bay, Burnett scored 21 of Miami's 55 points, adding three rebounds, two steals and a block in 29 minutes. He hit 50 percent (8-16) of his shots, again draining three shots from distance.

Burnett has now led the team in scoring in two of his three appearances.

With his 21 points against the Phoenix, Burnett is the first freshman to score more than 20 points in a game since Durand Scott had 21 against Duke on March 13, 2010.

THOMAS STRONG IN THE PAINT VS. GREEN BAY

Senior forward Joe Thomas grabbed a career-high 13 rebounds against Green Bay on Dec. 6. His previous season-best was five against Howard, and career-best was when he played at Niagara, an 11-rebound performance vs. Rider on Jan. 2, 2014.

UM SHOOTING NEARLY 50 PERCENT

Miami is shooting 46.9 percent from the field and 41.1 percent from three while holding opponents to 39.2 percent and 28.5 percent, respectively.

The Canes have shot better than 50 percent from the field in four of their last six games, and have shot better than 43.9 percent in every game except vs. Illinois (37.9%) and Green Bay (32.8%).

TAKING EACH GAME HALF BY HALF

Through nine games, Miami has shot 50 percent or better from the field in seven halves and 50 percent or better from three in six halves.

Field Goals	Half	Percent	3FG	Half	Percent
at Florida	2	.652	at Florida	2	.700
vs. Drexel	2	.517	vs. Drexel	2	.583
vs. Akron	1	.583	vs. Akron	2	.500
vs. Akron	2	.600	at Charlotte	1	.500
vs. Charlotte	2	.517	at Charlotte	2	.778
at Charlotte	2	.609	South Alabama	1	.571
South Alabama	1	.600			

LECOMTE ON FIRE

Sophomore guard Manu Lecomte is hitting 53.6 percent (37-69) from the field, 48.8 percent (20-41) from long range and 85.7 percent (12-14) at the line in his sophomore season with the Canes. After averaging 7.7 points per game as a rookie, Lecomte has improved to 11.8 ppg this year, scoring in double digits in seven of nine games. Last year Lecomte scored in double digits 11 times in 33 games played.

WHAT A DIFFERENCE A YEAR MAKES

Miami's only two returners - Manu Lecomte and Tonye Jekiri - have drastically improved their stats from a season ago. The chart below shows 2014-15 overall stats and 2013-14 overall stats.

MPG	FG%	3FG%	FT%	REB	A	В	S	PTS
29.0	53.6	48.8	85.7	1.6	19	0	6	11.8
28.0	42.5	39.7	77.8	2.1	77	1	21	7.7
30.3	48.1	.000	84.2	9.8	19	21	2	7.3
21.4	45.6	.000	58.1	5.5	22	29	21	4.2
	29.0 28.0 30.3	29.0 53.6 28.0 42.5 80.3 48.1	29.0 53.6 48.8 28.0 42.5 39.7 30.3 48.1 .000	29.0 53.6 48.8 85.7 28.0 42.5 39.7 77.8 30.3 48.1 .000 84.2	10.0 53.6 48.8 85.7 1.6 128.0 42.5 39.7 77.8 2.1 130.3 48.1 .000 84.2 9.8	100 100 100 100 19 128.0 42.5 39.7 77.8 2.1 77 100.3 48.1 .000 84.2 9.8 19	101 101 <td>100 100</td>	100 100

RODRIGUEZ ON ROBERTSON & COUSY AWARD WATCH LISTS

Junior PG Angel Rodriguez is one of 36 players listed on the watch list for the 2015 Bob Cousy Collegiate Point Guard of the Year Award and was one of 24 players named to the early-season watch list for the 2014-15 Oscar Robertson Trophy for national player of the year, the U.S. Basketball Writers Association announced Nov. 24.

GAME 10 | VS. SAVANNAH STATE - Page 3

SINCE THE ARRIVAL OF COACH LARRAÑAGA IN 2011-12 ...

• Miami has posted the fourth-most wins (31) of all ACC schools in league play, trailing only Duke (40), UNC (39) and Virginia (36).

• Miami has the most wins (6) combined of any ACC school against the two winningest ACC programs - UNC and Duke - in the past three seasons. The next highest is four wins: Virginia is 4-5 against both teams, and Duke is 4-2 against UNC.

• Miami is the only school with a winning record (6-4) over Duke and North Carolina combined in the past tree seasons. Duke is 4-2 against North Carolina.

• Miami is one of three schools with five or more wins in the ACC Tournament.

• Miami is one of four ACC schools with a winning record in the NCAA tournament.

• Miami has the third-most ACC road wins (14) in league play, behind Duke (17) and UNC (17).

• Miami has posted the most overall road wins (21) of all ACC teams the past three seasons. UNC is second with 20 while Duke and Virginia each have 17.

• Miami's seeds in the ACC Tournament have been No. 1, No. 6 and No. 10.

• Miami is one of eight ACC teams to make an NCAA tournament appearance.

• Miami is one of five ACC teams to make an NIT appearance.

• One ACC Coach of the Year, one ACC Player of the Year, ACC Defensive Player of the Year, one ACC Tournament MVP, four ACC All-Tournament, one first-team All-ACC, one second-team All-ACC, three third-team All-ACC, two honorable mention All-ACC, one ACC All-Rookie Team and three ACC All-Defensive Team selections.

• Miami has the most lopsided win over Duke (27 points) and second-most lopsided wins over Boston College (27 points), North Carolina (26 points) and Florida State (24 points) of any ACC team.

• Miami has won seven ACC games by 20 or more points: Boston College (27, 22, 22 and 21), Duke (27), North Carolina (26) and Florida State (24).

• All 13 seniors earned academic degrees from UM: Garrius Adams, Rion Brown, Julian Gamble, Malcolm Grant, Justin Heller, Reggie Johnson, DeQuan Jones, Kenny Kadji, Donnavan Kirk, Trey McKinney Jones, Ryan Quigtar, Durand Scott, Erik Swoope.

IN THE THREE YEARS PRIOR TO THE ARRIVAL OF COACH L (2008-11) ...

• Miami posted the eighth-most ACC wins (17) in the league, ahead of NC State (16), Virginia (16) and Georgia Tech (14).

• Miami recorded 60 overall wins, seventh-most in the ACC.

• Miami's seeds in the ACC Tournament were No. 9 (twice) and No. 12.

• Miami was one of four ACC teams to not play in the NCAA tournament.

 ${\boldsymbol \cdot}$ Miami was one of five ACC teams to play in the NIT.

• Miami had one first-team All-ACC, one third-team All-ACC, one honorable mention All-ACC, one ACC All-Rookie Team and one ACC Tournament Team selection.

UM COMMUNICATIONS						
MBB Contact Amy Woodruff LaBri						
Ass	ociate Director of Communications					
Work/Cell	(305) 284-3241 / (813) 410-1194					
E-mail	a.woodruff@miami.edu					
Website www.HurricaneSports.co						

2014-15 UM QUICK FACTS

Location	Coral Gables, Fla.
Stadium	BankUnited Center (7,972)
Press Row	305-284-2111
Capacity	7,900
Enrollment	15,629
Founded	1925
Colors	Orange, Green, White
Nickname	Hurricanes
Mascot	Sebastian the Ibis
Conference	Atlantic Coast
President	Dr. Donna E. Shalala
Director of Athl	etics Blake James
Address	5821 San Amaro Drive
	Coral Gables, Fla. 33146

2013-14 Overall Record	17-16
Home/Away/Neutral	8-8/7-6/2-2
2013-14 ACC Record / Finis	h 7-11 / 10th
Scholarship Players Return	ing/Lost 2/6
Newcomers	9

Head Coach	Jim Larrañaga				
Alma Mater	Providence, 1971				
Record at UM	74-37 / 4th season				
Overall Record	544-371 / 31st season				
Eric Konkol	Wisconsin-Eau Claire, '00				
Michael Huger	Bowling Green, '94				
Chris Caputo	Westfield (Mass.) State, '02				
Director of Opera	tions Adam Fisher				
Assoc. Director of	Operations Jaime Vathielil				
Athletic Trainer	Jason Robey				
Strength & Condi	tioning Coach Steve Felde				

HISTORY

First Season of Basketball	1926	
Overall All-Time Record	947-706	
Year UM Joined ACC	2004-05	
NCAA Appearances	Seven	
1960, 1998, 1999, 2000, 2002,	2008, 2013	
Last NCAA Appearance L, 71-61		
Sweet 16 vs. Marqu	uette, 2013	
NIT Appearances 10		
1961, 1963, 1964, 1	995, 1997 <u>,</u>	
2001, 2005, 2006,	2009, 2011	
Last NIT Appearance	L, 79-64	
Quarterfinals vs. Alab	oama, 2011	

COMMUNICATIONS POLICIES

All interview requests for assistant coaches or athletics department staff members must be approved and cleared by Amy Woodruff LaBrie in the UM Communications office. Credential requests are taken via e-mail to LaBrie (A.Woodruff@miami.edu). Any misuse of credentials will result in removal from the BankUnited Center and the permanent voiding of the credential. The UM locker room is closed at all times. For home games, Coach L and a handful of Hurricane players will report to the media room for interviews following the opposing team's postgame press conference.

	Points	Rebounds	Assists	Steals	Blocks
Burnett	2			(2)	
Jekiri		5 (1)	(1)		4 (2)
Lecomte	(1)		1 (1)		
McClellan	5	2 (1)	1	2	
Newton					
Palmer					(1)
Reed					
Rodriguez	1 (1)		5 (2)	6 (1)	1 (1)
Sherman					1
Thomas		1			1

FRESHMEN PLAYING WITH CONFIDENCE

Miami's four scholarship freshmen are playing with confidence as Deandre Burnett is the team's third-leading scorer (12.2 ppg) while coming off the bench. With Omar Sherman (6.4), James Palmer (5.7) and Ja'Quan Newton (3.6) add depth to the Canes' offensive attack. Palmer leads the freshmen with his 45.5 percent shooting, followed by Sherman (45.1%), Newton (40.9%) and Burnett (40.7%).

MIAMI RANKED NO. 15 IN BOTH POLLS

Miami is ranked No. 15 in both polls, as of Dec. 1. It is the highest ranking in December in the history of Canes basketball (chart on page 2). When Miami is ranked in the Top 25 under Coach L, the Canes are 19-5.

Miami made its season debut in the Top 20 of both major college basketball polls Nov. 24. Miami checked in at No. 17 in the Associated Press top 25, and earned a No. 20 ranking in the USA TODAY Coaches Poll.

The Hurricanes were last ranked in the final polls of the 2012-13 season, holding the No. 5 spot in the final AP poll and No. 10 in USA Today Coaches Poll. The last time Miami was ranked in the month of November was in 2008-09 when the Canes opened the year No. 17/16, then were No. 22/21 in polls released on Nov. 24, 2008.

RECAPPING MIAMI VS. GREEN BAY

No. 15 Miami lost to Green Bay in the third of five-straight home games for the Hurricanes ... Miami trailed at halftime (25-23) for just the second time of the season. The other game was a 12-point deficit at No. 7 Florida, a game that the Hurricanes won 69-67 ... Miami shot a season low 32.8 percent (20-61) for the game. The Canes' previous low was 37.9 percent against Illinois ... With 21 bench points, the Hurricanes have recorded 19+ points off the bench in eight of nine games this season, led by 34 against South Alabama ... Miami sophomore Davon Reed checked into the game in the second half, clocking his first minutes of the season after sustaining a knee injury in September. Reed added needed energy to the court ended the night with a steal in eight minutes ... R-Freshman Deandre Burnett set his career high in points for the second-straight night, after 19 against Illinois and knocking down 21 against Green Bay ... Senior forward Joe Thomas grabbed 13 rebounds, a career high. His previous season-best was five against Howard. Thomas' career-best was at Niagara, when he had 11 vs. Rider on Jan. 2, 2014.

	10+	20+	7+	2+	4+	3+
Player	points	points	rebounds	blocks	assists	steals
Burnett	3	1	1			
Jekiri	2		8	6	2	
Lecomte	7				2	
McClellan	6	1	5		1	1
Newton						
Palmer	2					
Reed						
Rodriguez	6	1	1	2	5	5
Sherman	2		1	1		
Thomas			1	1		

GAME 10 | VS. SAVANNAH STATE - Page 4

CANES IN THE POLLS

	AP	USA TODAY	RPI
11/10		RV - 1 vote	
11/17		RV - 1 vote	
11/24	17	20	
12/1	15	15	3
12/8			

FIRSTS UNDER JIM LARRAÑAGA

First game: Nov. 11, 2011 vs. Tennessee Tech. W, 69-58. First starting lineup: Malcolm Grant, Durand Scott, Garrius Adams, Erik Swoope, Kenny Kadji. First opening tip: Miami – Kenny Kadji. First UM FG: 18:38, Durand Scott, 3-pointer. First lead: 18:38, 3-0. First halftime score: Tennessee Tech 32, Miami 27. First win: Nov. 11, 2011. Miami 69, Tennessee Tech 58. Attendance at first game: 3,600. First loss: Nov. 25, 2011 at Ole Miss, 64-61 (0T). First road win: Dec. 22, 2011 at Charlotte, 76-61. First ACC game: Jan. 7, 2012 at Virginia, L, 52-51. First ACC game: Jan. 18, 2012 vs. Clemson, 76-73. First ACC regular season title: 2012-13

LARRAÑAGA'S CAREER RECORDS

School	Years	Overall	Conf.
American Int'l	1977-1979	27-26	none
Bowling Green	1986-1997	170-144	101-85
George Mason	1997-2011	273-164	165-79
Miami	2011-pres.	74-37	31-21
Overall	31	544-371	297-185

JIM LARRAÑAGA = PROGRAM CHANGER In Coach L's Three Seasons at Miami ...

• ACC Regular Season and Tournament Championships

- .656 winning percentage
- Two 20-win seasons
- Two postseason appearances with three victories
- 15 ACC wins in 2013
- One All-American

Seven Seasons before Coach L at UM ...

- .561 winning percentage
- Best conference finish was fifth place
- One NCAA Tournament appearance
- Most ACC wins in a season was eight

In Coach L's 14 Seasons at George Mason ...

- .626 winning percentage
- 13 straight winning seasons
- A Final Four appearance
- Five trips to the NCAA tournament
- Nine postseason appearances
- First national ranking
- First appearance in Top 10
- First wins over Top 10 teams
- Winningest coach in league history

Seven Seasons before Coach L at GMU...

- .340 winning percentage
- Seven straight losing seasons
- Zero postseason appearances
- Worst team in the CAA

CANES OPEN 8-0 FOR FIRST TIME SINCE 2009

Miami opened the season 8-0 for the first time of Coach Larrañaga's UM career. The Canes opened 4-1 in 2011-12 and 2012-13, and 3-2 in 2013-14. The last time UM opened 8-0 was in 2009-10, when Miami opened 8-0. In 2007-08, Miami started the year 12-0.

MCCLELLAN TABBED ACC PLAYER OF THE WEEK

Junior guard Sheldon McClellan was named the Atlantic Coast Conference Player of the Week, the league announced Dec. 1.

McClellan hit 73.9 percent (17-of-23) from the field, 75 percent (6-of-8) from 3-point range and 100 percent (8-of-8) from the foul line in two Miami wins this week. The Houston native averaged 24.0 points, 6.5 rebounds, 2.5 assists and 1.0 steals in 31.5 minutes per game. On the 10th day of an 11-day road trip, McClellan notched a double-double with 31 points and 11 rebounds while shooting 11-of-17 (64.7 percent) from the field and 5-of-7 (.714) from beyond the arc in Miami's 77-74 win at Charlotte. In an 87-75 win over South Alabama, McClellan scored 17 points on a perfect 6-of-6 performance from the field.

BENCH POINTS KEY FOR THE HURRICANES

The Hurricanes have recorded 19+ points off the bench in eight of nine games this season, led by 34 against South Alabama. Against Howard, Florida and Akron, the subs scored 25 points. Deandre Burnett leads the way with 61 bench points, in just five games played.

CANE STRONG: UMBB IN THE WEIGHT ROOM

Under strength Coach Steve Felde (fell-dee), five Canes bench at least 300 pounds and eight bench press more than 250 pounds. Joe Thomas leads the way at 375, followed by Deandre Burnett (315), who is up 85 pounds since arriving at UM. Also in the 300-club are Angel Rodriguez (300/+60), Manu Lecomte (300/+85) and Mike Fernandez (300/+95).

JEKIRI CONTROLLING THE BOARDS

Junior forward Tonye Jekiri is controlling the boards for Miami, averaging 9.8 through nine games. Jekiri tied his career high of 13 against Drexel, then set his new mark of 16 the next night, against Akron. Jekiri has secured 8+ rebounds in eight of nine games this season. Jekiri also has 21 blocks and 19 assists for the Canes.

RODRIGUEZ NAMED ACC PLAYER OF THE WEEK

Angel Rodriguez was named Atlantic Coast Conference Player of the Week, the league announced Nov. 24.

Rodriguez opened his week by scoring 22 points in the final nine minutes at No. 8/7 Florida, draining five second-half three-pointers to help Miami

Lead	37, vs. Howard, 11/14
Deficit	16, vs. Green Bay, 12/6
Margin of Victory	35, vs. Howard, 11/14
Margin of Defeat	13, vs. Green Bay, 12/6
Halftime Lead	24, vs. Howard, 11/14
Halftime Deficit	12, at Florida, 11/17
Deficit in Win	15, at Florida, 11/17
Halftime Deficit in Win	12, at Florida, 11/17
Lead in Loss	4, vs. Green Bay, 12/6
Halftime Lead in Loss	

earn an impressive win. Rodriguez also demonstrated his defensive prowess by drawing a charge with three seconds remaining in the game against the Gators.

For the week, Rodriguez averaged 16.8 points, 5.3 assists, 3.8 rebounds, 3.0 steals and 1.3 blocks per game. He hit 45.8 percent from the field, including 45.5 percent from three, and 76.5 percent from the line. The junior scored 13 plus points in all four games this week, and despite standing 5-foot-11, blocked five shots over four games. He drained a three-pointer in every game, including five against UF.

RODRIGUEZ MVP; JEKIRI ALL-TOURNAMENT

Angel Rodriguez was named the Gildan Charleston Classic Most Valuable Player and Tonye Jekiri was named to the All-Tournament Team. In three games, Rodriguez averaged 14.3 points, 6.0 assists, 4.3 rebounds, 3.0 steals and 1.7 blocks in 30.0 minutes. Jekiri nearly averaged a double-double with 12.0 rebounds and 9.0 points, along with 2.7 blocks and 1.7 assists per game.

RODRIGUEZ FLIRTS WITH TRIPLE-DOUBLE

Junior guard Angel Rodriguez flirted with a triple-double against Akron, posting 15 points, nine assists and eight rebounds. His stat line also included two blocked shots and a steal, while shooting 66.7 percent from the field.

ANTHONY LAWRENCE, JR. SIGNS NLI WITH CANES

Anthony Lawrence, Jr. has signed a National Letter of Intent to play basketball for the University of Miami.

Nicknamed "Amp," Lawrence is a 6-7, 200-pound guard/ forward from Saint Petersburg, Fla., who led his Lakewood Senior High School team to the Class 5A state championship game as a junior. Lawrence scored 18 points in the championship game and totaled 25 rebounds in two state tournament games. Akron

Lawrence averaged 20 points and 13 rebounds as a junior at Lakewood, and in his sophomore campaign, averaged 21 points, eight rebounds and four steals. Listed as a four-star recruit by ESPN, the long wing can finish on the break or knock down the three. He brings a complete game to the Hurricanes with the ability to handle the ball, pass,

PRO CANES	
James Jones	Cleveland Cavaliers (NBA)
Shane Larkin	New York Knicks (NBA)
John Salmons	
	New Orleans Pelicans (NBA)
Adrian Thomas	Bakersfield Jam (D-League)
Garrius Adams	Liege (Belgium)
	A.E Sao Jose/Unimed/Vinac (Brazil)
Rion Brown	Hapoel T-A (Israel)
Guillermo Diaz	Arecibo (Puerto Rico)
Julian Gamble	Brussels (Belgium)
Lawrence Gilbe	rt Manizales (Colombia)
Malcom Grant	Renaissance Sportive Tanger (Morocco)
Gary Hamilton	Osaka Evessa (Japan)
Dequan Jones	AV Cantu (Italy)
Kenny Kadji	Trikalla (Greece)
Anthony King	Artland Dragons (Germany)
Donnavan Kirk	Michelin Etha Engomis Nicosia (Cyprus)
Trey McKinney	lones Gravelines (France)
Darrius Rice	Maccabi Ashdod (Israel);
Durand Scott	Hapoel T-A (Israel)

GAME 10 | VS. SAVANNAH STATE - Page 5

shoot, rebound and play defense with great intensity.

Lawrence, who played AAU ball for Each 1 Teach 1 Elite, chose Miami over offers from USC, Clemson and Texas, among others. Anthony's father, Anthony Lawrence Sr. was a two-year letterman at Miami from 1991-93. After college, he played overseas in Portugal, Mexico and the Dominican Republic. His brother, Patrick, also played at Miami from 1991-94.

CANES IN SPAIN

In August, the University of Miami embarked on a 10-day educational and competitive tour to Spain. The Canes were 4-0 against teams from Barcelona, Valencia and Madrid. In four games in Spain, Miami outscored its opponent 89.8 to 65.8 ppg and pulled down nearly twice as many rebounds, 51.8 to 27.0 per night. The Canes hit 51.8 percent from the field, 27.8 percent from three and 62.4 percent at the line. UM also averaged 17.8 assists and 13.3 steals per night.

Individually, four Canes averaged double digits, led by Sheldon McClellan (20.0), followed by Dre Burnett (14.3), Ja'Quan Newton (13.5) and James Palmer (11.5). Spaniard Ivan Cruz Uceda averaged 11.0 rebounds per game while Tonye Jekiri averaged 8.5 rpg. Senior Angel Rodriguez did not play any games in Spain due to injury.

COACHING COORDINATORS FOR MIAMI

Miami's assistant coaching staff is set up in a coordinator system, with Eric Konkol as the offensive coordinator and schedule coordinator, Michael Huger manning the defense and Chris Caputo handling the scout for every opponent.

STARTERS B	Y GAME				
Howard	Rodriguez	Lecomte	McClellan	Thomas	Jekiri
Florida	Rodriguez	Lecomte	McClellan	Thomas	Jekiri
Drexel	Rodriguez	Lecomte	McClellan	Thomas	Jekiri
Akron	Rodriguez	Lecomte	McClellan	Thomas	Jekiri
Charlotte	Rodriguez	Lecomte	McClellan	Thomas	Jekiri
Charlotte	Rodriguez	Lecomte	McClellan	Thomas	Jekiri
So. Alabama	Rodriguez	Lecomte	McClellan	Thomas	Jekiri
Illinois	Rodriguez	Lecomte	McClellan	Thomas	Jekiri
Green Bay	Rodriguez	Lecomte	McClellan	Thomas	Jekiri

RECORD BY STARTING LINEUP

COACH L COACHING TREE

Jamie Angeli - Women's Basketball HC- City College of New York Joe Barer – Assistant – Truman St. Scott Cherry - HC - High Point Bill Courtney - HC - Cornell Kent Dernbach - Assistant - University of Wisconsin Stephens Point Brian Ellerbe - Former HC - Michigan. Left DePaul in 2013 Jerry Francis - Former HC - Prairie View Mike Gillian - Assistant - Florida Int'l Stan Heath - Former HC - University of South Florida, Kent State, Arkansas Marc lavaroni - Former HC - Memphis Grizzlies. James Johnson - Former HC - Virginia Tech Derek Kellogg - HC - UMass Scott Lombardi - Director of Men's Basketball Operations - High Point Steve Merfeld - Assistant to Head Coach at Creighton Keith Noftz - Assistant - Massillon HS Jeff Schneider - Former HC - Cal Poly San Luis Obispo Anthony Solomon - Assistant - Notre Dame Ricky Stokes - Former head coach - Virginia Tech Jeff Westlund – Former HC - Bethel University Ricky Yahn - HC - Concordia University

GAME 10 | VS. SAVANNAH STATE - Page 6

NEW SCOREBOARD HUNG IN BANKUNITED CENTER

Miami Hurricanes home basketball games will be more exciting this year as a new state-of-the-art center-hung scoreboard — made possible by a \$1 million Momentum2 campaign gift from FMSbonds, Inc. — will be unveiled for the 2014-15 season.

The gift was made possible by FMSbonds, Inc. President James A. Klotz and Chairman Paul Feinsilver. Klotz is a longtime University of Miami Athletics donor and is a member of the Athletics Visiting Committee.

The center-hung scoreboard is 24 feet wide by 17 feet tall (including ring). The main screen is 10'8.8" in height and the ring is 2'5". The main screen has 2,848 columns of resolution.

US NEWS AND WORLD REPORT

According to latest US News & World Report rankings, the University of Miami is tied for the top academic institution in the state of Florida and ranks 48th nationally.

SEASONS OF CHANGE

Miami faces back-to-back seasons with roster turnover after losing six players from the 2012-13 ACC Championship season - five to graduation, one to NBA - then six seniors (5 scholarship) after the 2013-14 campaign.

LARRAÑAGA CONTRACT EXTENDED THROUGH 2022

The University of Miami extended Coach Jim Larrañaga's contract through May 31, 2022, Director of Athletics Blake James announced in September 2014. Larrañaga first signed a five-year contract in April 2011, then was granted a three-year extension in 2012.

LECOMTE NAMED TO U20 ALL-TOURNAMENT TEAM

Manu Lecomte was named to U20 Men Division B 2014 All-Tournament Team after leading Belgium to the championship game of the FIBA U20 European Championships, held in Sarajevo, Bosnia & Herzegovina.

The Canes sophomore averaged 20.0 points, 5.0 rebounds, 3.0 assists, 1.1 steals in 30.4 minutes per game in the tournament. In his eight games, he averaged 47.1 percent from the field, including 53.8 percent from 2-point range, and was 79.5 percent at the line. He ranked second in the tournament in points per game, fourth in field goals made and free throw percentage and seventh in free throws made. He posted a 34-point night against Belarus, also recording four assists, three steals and three rebounds in the 21-point win. Against Cyprus, Lecomte hit 11-of-13 from the line. He drained four shots from long distance in two outings and had six or more rebounds in four games.

Lecomte has been part of Belgium's national team program for most of the past decade. He was a member of the U16 team for two years, the U18 team for two years and is in his second year with the U20 squad. With the appearance in the title game, the Belgian team will move from Division B to the top league, Division A.

MIAMI BASKETBALL – THE EARLY YEARS

The University of Miami basketball program was dormant for 14 years from 1971-1985. In 1983 Director of Athletics Sam Jankovich announced the resurrection of men's basketball at Miami, with the reinstatement vote by the UM Board of Trustees on Oct. 12, 1983. Head coach Bill Foster was hired March 21, 1984, adding assistants Clint Bryant, Seth Greenberg and Cesar Odio by July 1. Tim Harvey was the staff's first recruit, a 6-10, 240-pound center from Plainfield, N.J., who transferred from Georgia Tech. On Oct. 15, 1984 the first men's basketball practice in 12 years was held on the patio in the center of campus, viewed by more than 200 students. Miami defeated The Citadel, 85-77, on Nov. 22, 1985, in the first game of the new era of UM basketball.

DIVERSITY AT UM EXTENDS TO COURT

Five Miami players speak English as a second language: Ivan Cruz Uceda - Spanish (Spain); Mike Fernandez - Spanish (Cuba); Tonye Jekiri - African; Manu Lecomte - French; Angel Rodriguez - Spanish (Puerto Rico). UM is the academic home of nearly 1,700 foreign students of all socioeconomic backgrounds, from more than 110 countries as diverse as Peru, Pakistan, and Poland. Miami's diversity also is evident in its full-time faculty, which is nearly 36 percent minority, making UM one of the most diverse major private research universities.

LARRAÑAGA MEMBER OF UM FACULTY

Coach Jim Larrañaga is an Adjunct Assistant Professor of Kinesiology and Sport Sciences at the University of Miami. Due to his head coaching responsibilities, Larrañaga is a guest lecturer at several different classes in the School of Education and Human Development throughout the semester.

COACH L TIES TO THE ACC

Coach Jim Larrañaga was an assistant coach at Virginia from 1979-1986, under the leadership of Terry Holland. In those seven seasons, Larrañaga helped the Cavaliers to five NCAA appearances: Final Four twice, Elite Eight once, Sweet 16 once and Round of 64 once, as well as two NIT appearances, including the Championship and Quarterfinal round.

APPROACHING WIN NO. 550

Coach Jim Larrañaga is six wins away from 550 career victories and three wins away from 300 conference victories. He started the 2014-15 season with a 536-370 overall and 297-185 conference record in 30 years as a head coach.

CORAL GABLES AND MIAMI FACTS

The Florida city of Coral Gables, situated just a few miles southwest of Miami, is part of Miami-Dade County. Incorporated in 1925, Coral Gables was created as a fully-planned community by George Merrick, who envisioned an upscale Miami suburb with large elements of Mediterranean-style architecture to highlight the region's Spanish influence. In 1925, roughly simultaneous to the founding of Coral Gables, the city was selected as the home to the University of Miami, which was constructed that year on 240 acres of land just west of U.S. Route 1, approximately two miles south of downtown Coral Gables.

The average temperature in Coral Gables is 75 degrees.

Coral Gables averages 300 days of sunshine per year.

The Venetian Pool, located in Coral Gables, is acclaimed as "the world's most beautiful public swimming pool."

The Biltmore Golf Course in Coral Gables, has been played by Tiger Woods, and by amateur golf lovers Bill Clinton and Will Smith.

Miami has 84 miles of beaches.

Miami is the most southerly major city in the continental

United States.

Miami is the consistently ranked by Dr. Beach's top 10 beaches in the U.S.

Miami is the only major city to be founded by a woman - Julia Tuttle.

Bordered by The Everglades National Park & Biscayne National Park, Miami is the only city in the US that is bordered by two national parks.

Miami is home to 150+ ethnicities and 60+ languages. Memorable films made in Miami: Scarface, True Lies, 2

Fast 2Furious, Bad Boys series, Caddyshack, The Bodyguard. TV shows set/filmed in Miami: Miami Vice, Burn Notice, Dexter, The Golden Girls.

ATTITUDE, COMMITMENT AND CLASS

Attitude, commitment and class are the cornerstone values of the Miami basketball program. Attitude: Be positive. Life is 10% what happens to you and 90% how you react to it. Commitment: Make a total and unconditional commitment to our program. Be passionate about what you do. Class: Show pride and respect in yourself and our program. Be the best you can be in thought, word and deed.

2014-15 QUICK HITS

• UM opened the season with nine scholarship players available. This is the second-straight season the Canes open the campaign with eight or more new players and only nine available scholarship players.

• Miami has 10 new players on the roster for 2014-15: Eight scholarship newcomers, one D-I transfer who must sit out and one walk-on.

• UM opened the 2014-15 campaign with just two players from the 2013-14 season, in sophomore Manu Lecomte and junior Tonye Jekiri. Sophomore Davon Reed was out through Dec. 5 with a lower extremity injury.

• Seven players didn't wear a Miami uniform last season.

Miami's 14-man roster includes players from five countries

- Belgium, Nigeria, Puerto Rico, Spain, U.S. - six states -Florida, Texas, New York, Pennsylvania, New Jersey, New Hampshire - and Washington, D.C.

• There are no seniors playing for the Canes: One graduate student, five juniors, three sophomores and five freshmen.

• Three D-I transfers are eligible to play in 2014-15: Sheldon McClellan (Texas), Angel Rodriguez (Kansas State) and Joe Thomas (Niagara).

• The Canes lost six players – including three starters and the team's top two scorers – from the 2013-14 season, five to graduation and one transferred.

• Miami lost five of its top seven players from 2013-14. To open the 2013-14 season, Miami had lost its top six players from the 2012-13 campaign.

• Without Reed, the Canes returned 11.9 points, 7.6 rebounds, 3.0 assists, 1.3 steals and 0.9 blocks per game from the 2013-14 season. A year ago, Miami opened the 2013-14 season returning 9.3 points, 5.1 rebounds, 1.1 assists, 0.8 steals and 0.5 blocks per game.

• For the second-straight season, Miami returns the fewest points per game (18.4) and rebounds per game (9.2) of all ACC schools.

The Canes held opponents to just 59.5 points per game in 2013-14, which was ranked No. 11 of 345 teams in Division I. Miami also averaged 61.5 ppg, which was ranked No. 337.
The Canes lost 10 games by five points or less, or in overtime, during the 2013-14 season, on their way to a 17-

16 overall record.

MIAMI'S RECORD WHEN	2014-15		ACH L
RECORD	ALL ACC	AT UM	ACC
All games Home	<u>8-1</u> 3-1	74-37 39-14	<u>31-21</u> 17-9
Away	2-0	24-17	14-12
Neutral	3-0	11-6	n/a
November	7-0	19-6	n/a
December	1-1	13-7	0-1
January		14-8	12-8
February		16-9	15-9
March		12-7	4-3
Vs. Top 10 opponents	1-0	3-6	2-5
Vs. Top 25 opponents (includes Top 10)	2-0	7-14	4-10
Vs. RV opponents		7-2	2-0
Vs. teams over .500 on game day	4-1	43-32	19-18
Vs. teams under .500 on game day Vs. teams at .500 on game day	<u>2-0</u> 2-0	<u>19-4</u> 11-1	<u>8-3</u> 4-0
While UM is in the top 25	3-1	19-5	12-3
While UM is RV (only)	5-0	12-3	2-1
	7.0	(0.0	25.6
Leading at halftime Trailing at halftime	7-0	<u>60-9</u> 12-27	<u>25-6</u> 4-14
Tied at halftime		4-1	2-1
Single overtime		2-6	1-2
Double overtime		2-0	1-0
In overtime games		4-6	2-2
Leading with 2:00 left in regulation	7-0	67-4	29-1
Trailing with 2:00 left in regulation	1-1	6-31	2-19
Tied with 2:00 left in regulation		1-1	0-1
UM shoots 50% or better from field	4-0	24-2	8-2
UM shoots 40-49% from field	3-0	42-9	21-6
UM shoots under 40% from field	1-1	8-26	2-13
Opp. shoots 50% or better from field	1-0	4-9	2-5
Opp. shoots 40-49% from field	3-1	31-17	13-9
Opp. shoots under 40% from field	4-0	39-11	16-7
UM shoots 70% or better from the line	6-0	40-16	14-10
UM shoots less than 70% from the line	<u>2-1</u> 7-1	<u>34-21</u> 33-14	<u>17-10</u> 16-11
UM makes more 3-point FGs UM makes fewer 3-point FGs	/-1	27-15	12-9
3-point FGs are even	1-0	5-1	3-1
Four or more Canes in double figures	3-0	36-6	14-5
Three Canes score in double figures	3-1	28-17	13-6
Two or less Canes score in double figures	2-0	10-14	4-10
UM outrebounds opponent	4-0	48-15	19-10
Opp. outrebounds UM	2-1	22-22	11-11
Tied in rebounds	2-0	4-0	1-0
UM records 10 or more steals	2-0	11-3	3-1
UM records 15 or more assists	4-0	22-0	10-0
UM commits less than 15 turnovers	8-1	66-30	28-17
UM commits 15 or more turnovers		8-2	3-4
UM commits less turnovers than opp.	4-1	42-15	16-6
UM commits more turnovers than opp.	3-0	27-14	13-10
Tied in turnovers	1-0	5-7	2-5
UM scores 59 points or less	0-1	7-20	4-12
UM scores between 60-69 points	2-0	20-11	9-4
UM scores between 70-79 points	4-0	33-6	14-5
UM scores between 80-89 points	2-0	10-0	2-0
· · · · · · · · · · · · · · · · · · ·		4-0	<u>2-0</u> 0-0
UM scores between 90-99 points			()_()
UM scores between 90-99 points UM scores 100 or more points	0.1	0-0	
UM scores between 90-99 points UM scores 100 or more points Playing during the afternoon	0-1	25-11	12-7
UM scores between 90-99 points UM scores 100 or more points Playing during the afternoon Playing in the evening (5 p.m. or later)	8-0	25-11 48-25	12-7 19-14
UM scores between 90-99 points UM scores 100 or more points Playing during the afternoon Playing in the evening (5 p.m. or later) Games decided by three points or less	8-0 2-0	25-11 48-25 9-8	12-7 19-14 4-6
UM scores between 90-99 points UM scores 100 or more points Playing during the afternoon Playing in the evening (5 p.m. or later)	8-0	25-11 48-25	12-7 19-14

UM SINCE THE ARRIVAL OF JIM LARRAÑAGA IN 2011

- 2013 ACC Regular Season Champions
- 2013 ACC Tournament Champions
- Ranked No. 2/2 Miami's program high Feb. 18, 2013
- No. 1 seed at 2013 ACC Tournament
- No. 2 seed in 2013 NCAA Tournament
- Won school record 29 games in 2013
- Won 15 ACC games in 2013
- 14-game win streak (tied 1946-47 & 2001-02) from Jan. 2 Feb. 19, 2013
- 13-0 start in 2013 conference play, topping school-best nine ACC victories, which was set in 2011-12

• Sophomore Shane Larkin selected No. 18 in the 2013 NBA Draft by Atlanta Hawks, then traded to Dallas Mavericks

- All six seniors from 2013-14 championship season earned academic degree from UM: Garrius Adams, Julian Gamble, Reggie Johnson, Kenny Kadji, Trey McKinney Jones, Durand Scott
- Defeated No. 1 Duke, 90-63, on Jan. 23, 2013 in Coral Gables
- Defeated Duke twice within 12 months, at both Cameron Indoor Stadium and the BankUnited Center
- First team to beat Duke and UNC by 20+ points in the same season since Maryland in '74-75 season
- First team to beat Duke and UNC by 25+ points since the start of ACC play in 1953
- Defeated three teams in The Triangle in the same season: UNC, Duke & NC State
- In 2012-13 defeated three teams in the Top 20 for the first time since joining the ACC the last time was in 1999-00
- Students camped out for the game vs. Duke more than four hours before tipoff, then did it again for the game vs. Florida State
- Five home sellouts of 7,972 fans vs. Duke, Florida State, North Carolina, Virginia and Clemson
- Set a record for the most games with 1,200 or more students (7)
- Set record student average attendance at 808. The past average attendance was 641 per game
- Set the record for cumulative season student attendance at 12,008. The previous record was 10,269

AWARDS

- 2013 AP Coach of the Year Jim Larrañaga
- 2013 Naismith Coach of the Year Jim Larrañaga
- 2013 ACC Coach of the Year Jim Larrañaga
- 2013 Henry Iba National Coach of the Year Jim Larrañaga
- 2013 Adolph Rupp Cup Coach of the Year Jim Larrañaga
- 2013 ACC Player of the Year (Coaches) Shane Larkin
- 2013 ACC Defensive Player of the Year Durand Scott
- Six All-ACC selections: Shane Larkin 1st team, Kenny Kadji 2nd team & 3rd team, Scott H.M. (twice), Rion Brown 3rd team.
- Three All-ACC Defensive Team players: Shane Larkin, Durand Scott, Julian Gamble
- 2012 ACC All-Rookie Team Shane Larkin
- 2013 ACC All-Academic Team Raphael Akpejiori
- 2013 ACC Tournament MVP Shane Larkin
- Four ACC All-Tournament team nods: Shane Larkin (1st), Durand Scott (1st), Julian Gamble (2nd), Trey McKinney Jones (2nd)
- Four ACC Player of the Week awards: Reggie Johnson (2012), Durand Scott (2012 & 2013) and Shane Larkin (2013)
- One ACC Rookie of the Week: Shane Larkin (2012)
- NABC Honors Court: Raphael
- Akpejiori
 - ACC Academic Honor Roll: Raphael Akpejiori, Justin Heller, Donnavan Kirk.

COACH LARRAÑAGA'S MILESTONE VICTORIES							
Victory	Date	Opponent	Score	School			
50	02/10/88	Miami (Ohio)	65-59	Bowling Green			
100	02/23/91	Kent State	84-57	Bowling Green			
150	12/22/94	at Ohio State	59-50	Bowling Green			
200	12/27/97	Northeastern	66-60	George Mason			
250	12/20/00	Coastal Carolina	81-65	George Mason			
300	12/02/03	East Carolina	76-65	George Mason			
350	01/26/06	William & Mary	81-58	George Mason			
400	02/27/08	William & Mary	68-59	George Mason			
450	12/08/10	Loyola (Md.)	66-52	George Mason			
500	01/05/12	at Georgia Tech	62-49	Miami			

GAME 10 | VS. SAVANNAH STATE - Page 8

Points

Points/Half

Field Goals Made

Field Goal Att.

Field Goal Pct

3-Point FG Made

Free Throws Made

3-Point FG Att.

Free Throw Att.

Rebounds

Assists

Steals

Blocks

Turnovers

Victory Margin

55, vs. Green Bay, 12/6

20, vs. Green Bay, 12/6

32.8, vs. Green Bay, 12/6

16, vs. South Alabama, 11/28

5 (2x) last at Charlotte, 11/25

3, vs. South Alabama, 11/28

49, at Florida, 11/17

5, vs. Green Bay, 12/6

6, vs. Drexel, 11/20

27, at Florida, 11/17

9, vs. Green Bay, 12/6

21, at Florida, 11/17

OPPONENT LOWS

46, Drexel, 11/20

20, Drexel, 11/20

16, Drexel, 11/20

50, Florida, 11/17

2, Howard, 11/14

7, Akron, 11/21

24, Florida, 11/17

5, Howard, 11/14

1, Illinois, 12/2

1, Illinois, 12/2

6, South Alabama, 11/28

13. vs. Green Bav. 12/6

14, Green Bay, 12/6

4 (2x) last vs. Charlotte, 11/23

28.6, Howard, 11/14

MIAMI HIGHS		OPPONENT HIGHS	
Points	87, vs. South Alabama, 11/28	Points	75, South Alabama, 11/28
Points/Half	48, at Florida, 11/17	Points/Half	54 (2nd), South Alabama, 11/28
Field Goals Made	32, vs. Akron, 11/21	Field Goals Made	32, South Alabama, 11/28
Field Goal Att.	61, vs. Green Bay, 12/6	Field Goal Att.	79, South Alabama, 11/28
Field Goal Pct.	59.3, vs. Akron, 11/21	Field Goal Pct.	52.0, Florida, 11/17
3-Point FG Made	14, at Charlotte, 11/25	3-Point FG Made	8, Florida, 11/17
3-Point FG Att.	30, vs. Illinois, 12/2	3-Point FG Att.	30, Illinois, 12/2
Free Throws Made	21, vs. Howard, 11/14	Free Throws Made	15, Green Bay, 12/6
Free Throw Att.	25, vs. Howard, 11/14	Free Throw Att.	23, Green Bay, 12/6
Rebounds	44, vs. Illinois, 12/2	Rebounds	46, Green Bay, 12/6
Assists	21, vs. South Alabama, 11/28	Assists	17, at Charlotte, 11/25
Steals	12, vs. Howard, 11/14	Steals	10, Howard, 11/14
Blocks	8, vs. South Alabama, 11/28	Blocks	5 (3x) last, Green Bay, 12/6
Turnovers	13 (2x) last at Florida, 11/17	Turnovers	19, vs. Charlotte, 11/23
Victory Margin	35, vs. Howard, 11/14	Victory Margin	13, Green Bay, 12/6

MIAMI INDIVIDUAL HIGHS		OPPC
Points	31, Sheldon McClellan, at Charlotte, 11/25	Points
Field Goals Made	11, Sheldon McClellan, at Charlotte, 11/25	Field
Field Goal Attempts	17, Shedon McClellan, at Charlotte, 11/25	Field
3-Point FG Made	5 (2x) last Sheldon McClelllan, at Charlotte, 11/25	3-Poir
3-Point FG Attempts	10 (2x) last Deandre Burnett, vs. Illinois, 12/2	3-Poir
Free Throws Made	7, Angel Rodriguez, vs. Green Bay, 12/6	Free T
Free Throw Attempts	8, Angel Rodriguez, vs. Green Bay, 12/6	Free T
Rebounds	16, Tonye Jekiri, vs. Akron, 11/21	Rebou
Assists	9, Angel Rodriguez, vs. Akron, 11/21	Assist
Blocks	5, Tonye Jekiri, vs. South Alabama, 11/28	Block

OPPONENT INDIVIDUAL HIGHS	22 D-
Victory Margin	2, at Florida, 11/17
Turnovers	5, vs. Illinois, 12/2
Blocks	2, at Charlotte, 11/25

25	Points	22, Ray Rice, Illinois, 12/2
25	Field Goals Made	9, Mike Thorne Jr., Charlotte, 11/23
25	Field Goal Attempts	19, Ken Williams, South Alabama, 11/28
25	3-Point FG Made	3, five players
2/2	3-Point FG Attempts	9 (2x), last Ken Williams, South Alabama, 11/28
25 25 25 22 2/2 2/6 2/6 2/6 22 21 22 22 22 22 22 22 22 22 22 22 22	Free Throws Made	7, Love & Sykes, Green Bay, 12/6
2/6	Free Throw Attempts	8, Love & Sykes, Green Bay, 12/6
21	Rebounds	14, Dionte Ferguson, South Alabama, 11/28
21	Assists	9, Pierria Henry, at Charlotte, 11/25
28	Blocks	3, Jon Horford, Florida, 11/17

THE LAST TIME ...

MIAMI LOWS

Points/Half

Field Goals Made

Field Goal Att.

Field Goal Pct

3-Point FG Made

Free Throws Made

3-Point FG Att

Free Throw Att.

Rebounds

Assists

Steals

Points

Player Scored 30 Points

Sheldon McClellan (31), at Charlotte, 11/25/14 Miami Opponent Ryan Kelly (36), at Duke, 3/2/13

Player Scored 35 Points

Jack McClinton (35) vs. North Carolina, 3/15/09 Miami Ryan Kelly (36), at Duke, 3/2/13 Opponent

Player Scored 40 Points

Darius Rice (43) vs. Connecticut, 1/20/03 Miami Sean Singletary (41), Virginia, 3/1/08 Opponent

Two Players Scored 20 Points

Miami Shane Larkin (28), Trey McKinney Jones (20) vs. North Carolina, 3/17/13 Opponent T.J. Warren (24), Ralston Turner (22), NC State, 3/13/14

Three Players Scored 20 Points

Dwayne Colins (23), Brian Asbury (21), Jack McClinton (20) vs. Virginia Tech, 1/25/09 Miami Travis Mays (40), Alvin Heggs (22), Lance Blanks (21), Texas, 2/22/89 Opponent

Five Plavers Scored in Double Figures

Sheldon McClellan (17), Manu Lecomte (14), Tonye Jekiri (13) Miami Omar Sherman (13), Deandre Burnett (10), vs. South Alabama, 11/28/14 Ken Williams (16), Taishaun Johnson (13), Dionte Ferguson (12) Opponent Barrington Stevens (12), Abdul Lewis (10), South Alabama, 11/28/14

Six Players Scored in Double Figures

James Kelly (17), Donnavan Kirk (15), Rion Brown (13), Manu Lecomte (12), Miami Davon Reed (11), Garrius Adams (10) vs. Texas Southern, 11/14/13

Player Grabbed 15 Rebounds

Miami	Tonye Jekiri (16), vs. Akron, 11/21/14	
Opponent	Jabari Parker (15), Duke, 1/22/14	

Two Players Grabbed 10 Rebounds

Tonye Jekiri (13), Sheldon McClellan (11), at Charlotte, 11/25/14 Miami Opponent Marcus Ginyard (12), John Henson (12), North Carolina, 3/2/10

Three Players Grabbed 10 Rebounds

Mark Richardson (11), Eric Brown (10), Joe Wylie (10) vs. FIU, 3/6/89 Miami Opponent Matt Harpring (12), Dion Glover (10), Michael Maddox (10), Georgia Tech, 12/2/7/97

Player Had 10 Assists

Durand Scott (10) vs. North Carolina Central, 11/14/09 Miami Opponent Kendall Marshall (10), North Carolina, 3/11/11

Player Had 10 Blocks

Miami	Anthony King (10) vs. Florida Atlantic, 11/29/04
Opponent	Jarvis Varnado (10), Mississippi State, 12/13/07

Player Had a Double-Double

Sheldon McClellan (31 pts, 11 rebs) at Charlotte, 11/25/14 Miami Ray Rice (22 pts, 12 rebs), Illinois, 12/2/14 Opponent

Player Had a Triple-Double

Anthony King (11 pts, 10 reb, 13 blks) vs. Florida Atlantic, 11/29/04 Miami Brendan Haywood (18 pts, 14 reb, 10 blks), North Carolina, 12/4/00 Opponent

Two Players Had Double-Doubles

Miami Reggie Johnson (22 pts, 11 rebs) & Kenny Kadji (12 pts, 12 rebs), vs. Stetson, 11/9/12 Hasheem Thabeet (19 pts, 14 reb), A.J. Price (13 pts, 11 reb), Connecticut, 11/23/08 **Opponent**

Team Scored 100 Points

Miami 108 vs. Nova Southeastern, 11/16/09 Opponent 105, North Carolina, 1/31/07

Team Scored 50 Points in a Half

51, (2nd half) at Hawaii, 12/22/12 Miami 54, (2nd half) South Alabama, 11/28/14 Opponent

Team Shot 50 Percent in Both Halves

.583 (14-24) / .600 (18-30) vs. Akron, 11/21/14 Miami Opponent .538 (14-26) / .500 (16-32) vs. Georgia Tech, 3/6/13

Team Shot 60 Percent in a Half

.600 (18-30), first half, vs. South Alabama, 11/28/14 Miami .609 (14-23), first half, Florida, 11/17/14 Opponent

Team Shot 70 Percent in a Half

Miami .739 (17-23), first half, at Florida State, 2/13/13

Team Shot 60 Percent in a Game

.638 (30-47), at Florida State, 2/13/13 Miami Opponent .622 (23-37), Clemson, 12/21/08

Team Shot Less Than 30 Percent in a Game

Miami .261 (12-46), at Virginia, 2/26/14 Opponent .295 (13-44), Georgia Tech, 1/18/14

THE LAST TIME A FRESHMAN ...

Scored 26+ Points:	Durand Scott, 29, vs. North Carolina, 3/02/10
Scored 20-25 Points:	Deandre Burnett, 21, vs. Green Bay, 12/6/14
Perfect from the Field:	Reggie Johnson (RS), 8-of-8, vs. Wake Forest, 3/11/10
Perfect from 3-Point Line:	Shane Larkin, 4-of-4, vs. Purdue, 11/29/11
10+ Rebounds:	Reggie Johnson (RS), 12, vs. Virginia Tech, 03/12/10
10+ Assists:	Durand Scott, 10, vs. North Carolina Central, 11/14/09
5-9 Assists:	Davon Reed, 7, vs. Loyola, 12/30/13
5+ Steals:	Shane Larkin, 6, vs. North Carolina, 01/10/12
4+ Blocks:	Raphael Akpejiori, 4, McNeese State, 11/24/10
Double-Double:	Julian Gamble (RS), 13 points, 13 rebounds, North Florida, 12/31/08

GAME 10 | VS. SAVANNAH STATE - Page 9

Miami 74, Eckerd 58	Exhibition	
11-06-14	BankUnited Center	
Eckerd tot-fg 3-pt ## Player fg	$\begin{array}{c c c c c c c c c c c c c c c c c c c $	
	lf: 8-25 32.0% Game: 38.5% lf: 3-10 30.0% Game: 36.8% lf: 9-14 64.3% Game: 57.9%	
Miami tot-fg 3-pt fg fga fg fga ft fta 22 Omar Sherman f fg fga fg fga ft fta 8 1 5 3 4 02 Joe Thomas g 1 1 0 0 2 1 1 0 0 2 1 1 0 0 2 1 1 0 0 2 1 1 0 0 2 1 1 0 0 2 1 1 0 0 2 1 1 0 0 2 1 1 0 0 2 1 1 0 0 2 1 1 0 0 2 1 1 0 <td< td=""><td>$\begin{array}{cccccccccccccccccccccccccccccccccccc$</td></td<>	$ \begin{array}{cccccccccccccccccccccccccccccccccccc$	
	lf: 3-8 37.5% Game: 35.0% lf: 16-25 64.0% Game: 67.7%	
Eckerd College 30 28 5 University of Miami 29 45 7 Points in the paint-ECM 22,UM 28. Points of 2nd chance points-ECM 16,UM 7. Fast break 20 20	otal 8 4 f turnovers-ECM 13,UM 19.	
EACH POINTS-ECM 24,0M 22, SCORE tied-6 ti Last FG-ECM 2nd-02:41, UM 2nd-00:14. Largest lead-ECM by 5 1st-05:18, UM by 16 ECM led for 08:28. UM led for 26:27. Game	mes. Lead changed-11 times. 2nd-00:14.	
Last FG-ECM 2nd-02:41, UM 2nd-00:14. Largest lead-ECM by 5 1st-05:18, UM by 16 ECM led for 08:28. UM led for 26:27. Game RV Miami 66, Drexel 46	mes. Lead changed-11 times. 2nd-00:14. was tied for 04:30. Game 3	
Last FG-ECM 2nd-02:41, UM 2nd-00:14. Largest lead-ECM by 5 1st-05:18, UM by 16 ECM led for 08:28. UM led for 26:27. Game	mes. Lead changed-11 times. 2nd-00:14. was tied for 04:30. Game 3 TD Arena rebounds	
$\begin{array}{c} \text{Last FG-ECM 2nd-02:41, UM 2nd-00:14.}\\ \text{Largest lead-ECM by 5 1st-05:18, UM by 16 ECM led for 08:28. UM led for 26:27. Game}\\ \hline \textbf{RV Miami 66, Drexel 46}\\ \hline \textbf{11-20-14}\\ \hline \textbf{Drexel 0-3} & \textbf{tot-fg 3-pt} \\ \textit{ff fg a fg fg a ft fta} \\ \textit{ff Player} & f f fg a fg fg a ft fta ff a fg a fg fg a ft fta ff a fg a fg$	$\begin{array}{c} \text{mes. Lead changed-11 times.} \\ \hline \begin{tabular}{lllllllllllllllllllllllllllllllllll$	
Last FG-ECM 2nd-02:41, UM 2nd-00:14. Largest lead-ECM by 5 1st-05:18, UM by 16 ECM led for 08:28. UM led for 26:27. Game RV Miami 66, Drexel 46 11-20-14 Drexel 0-3 tot-fg 3-pt fg fga fg fga ft fta 15 Bah, Mohamed f 2 5 0 0 0 0 24 Williams, Rodney f1 8 0 0 1 2 11 Allen, Tavon g 4 17 2 9 3 4 13 London, Rashann g 2 2 0 0 0 0 0 14 Lee, Darnion g 2 6 2 4 3 4 00 Derboghosian, Sooren 0 0 0 0 0 0 01 Willison, Freddie 5 12 2 7 0 0 02 Molica, Sammy 0 1 0 0 1 2 TEAM 16 51 6 20 8 12 Totals 16 51 6 20 8 12 15 Half: 3-10 30.0% 2nd Ha Phr FG% 1st Half: 5-683.3% 2nd Ha THawer fg fga fg fga ft fta 01 Sheldon McClellan g 2 7 1 3 0 0 0 0 13 Angel Rodriguez g 5 13 3 6 2 3 20 1 3 0 0 0 13 Angel Rodriguez g 5 13 3 6 2 3 2 0 0 3 3 3 2 3 0 0 3 13 Angel Rodriguez g 5 13 3 0 0 3 0 0 3 3	$\begin{array}{c} \mbox{mes. Lead changed-11 times.} \\ \mbox{2nd-00:14.} \\ \mbox{was tied for 04:30.} \\ \hline \\ \mbox{Game 3} \\ \mbox{TD Arena} \\ \mbox{TD Arena} \\ \mbox{a fd tot pf tp} & to b s min \\ \mbox{2 } 2 & 0 & 4 & 0 & 4 & 0 & 1 & 2 & 0 & 32 \\ \mbox{3 } 5 & 8 & 1 & 3 & 1 & 3 & 0 & 1 & 34 \\ \mbox{0 } 2 & 2 & 1 & 13 & 1 & 2 & 1 & 1 & 38 \\ \mbox{0 } 3 & 3 & 1 & 4 & 1 & 1 & 0 & 1 & 34 \\ \mbox{0 } 2 & 2 & 1 & 13 & 1 & 2 & 1 & 1 & 38 \\ \mbox{0 } 3 & 3 & 1 & 4 & 1 & 1 & 0 & 1 & 34 \\ \mbox{0 } 2 & 2 & 1 & 13 & 1 & 2 & 1 & 1 & 38 \\ \mbox{0 } 3 & 3 & 1 & 4 & 1 & 1 & 0 & 1 & 0 & 0 & 0 & 8 \\ \mbox{0 } 2 & 2 & 1 & 21 & 1 & 0 & 0 & 0 & 5 \\ \mbox{0 } 1 & 1 & 1 & 0 & 1 & 0 & 0 & 0 & 5 \\ \mbox{0 } 1 & 1 & 1 & 0 & 1 & 0 & 0 & 0 & 5 \\ \mbox{0 } 1 & 1 & 1 & 0 & 1 & 0 & 0 & 0 & 0 & 8 \\ \mbox{1 } 2 & 2 & 4 & 0 & 1 & 0 & 0 & 0 & 0 & 8 \\ \mbox{1 } 2 & 3 & 12 & 1 & 1 & 0 & 1 & 1 & 0 \\ \mbox{1 } 1 & 1 & 0 & 1 & 0 & 0 & 0 & 0 & 8 \\ \mbox{1 } 2 & 2 & 4 & 0 & 1 & 0 & 0 & 0 & 0 \\ \mbox{1 } 1 & 1 & 0 & 1 & 1 & 0 & 0 & 0 & 0 & 0 \\ \mbox{1 } 1 & 1 & 0 & 1 & 0 & 0 & 0 & 0 & 0 \\ \mbox{1 } 1 & 1 & 0 & 3 & 3 & 2 & 2 & 0 & 0 & 0 & 0 & 21 \\ \mbox{1 } 3 & 3 & 0 & 15 & 1 & 1 & 0 & 0 & 34 \\ \mbox{1 } 1 & 1 & 7 & 3 & 4 & 0 & 1 & 19 \\ \mbox{0 } 0 & 0 & 0 & 6 & 0 & 0 & 0 & 0 & 12 \\ \mbox{3 } 3 & 6 & 1 & 8 & 0 & 0 & 1 & 0 & 22 \\ \mbox{3 } 3 & 6 & 1 & 8 & 0 & 0 & 1 & 0 \\ \mbox{2 } \mbox{2 } \mbox{3 } $	
Last FG-ECM 2nd-02:41, UM 2nd-00:14. Largest lead-ECM by 5 1st-05:18, UM by 16 ECM led for 08:28. UM led for 26:27. Game RV Miami 66, Drexel 46 11-20-14 Drexel 0-3 the dor 08:28. UM led for 26:27. Game Contropy 10 Drexel 0-3 tot-fg 3-pt tot-fg 3-pt Totag fg fg af t ftr 1 Allen, Tavon g 4 1 Allen, Tavon g 4 1 Allen, Tavon g 4 2 0 0 0 0 14 Lee, Damion g 2 6 2 4 3 4 0 0 0 0 0 0 0 0 0 0 0 0 0 0 0 0 0 0 0 0 0 0 0 0 0 0 0 0 0 0 0 0 0 0 0 0 0 0 0 0 0 0 0 0 0 0 0 0 0 0 0 0 0 0 0 0 0 0 0 0 0 0 0 0 0 0 0 0 0 0 0 0 0 0 0 0 0 0 0 <td colspan<="" td=""><td>mes. Lead changed-11 times. 2nd-00:14. was tied for 04:30. Game 3 TD Arena TD Arena a to b s min 2 4 0 2 0 4 0 1 2 3 3 1 3 3 3 3 3 3 3 3 3 3 3 1 3 1 3 3 3 3 3 3 1 3 1 3 1 3 1 3 1 3 1 3 1 3 1 3 1 3 1 3 1 <</td></td>	<td>mes. Lead changed-11 times. 2nd-00:14. was tied for 04:30. Game 3 TD Arena TD Arena a to b s min 2 4 0 2 0 4 0 1 2 3 3 1 3 3 3 3 3 3 3 3 3 3 3 1 3 1 3 3 3 3 3 3 1 3 1 3 1 3 1 3 1 3 1 3 1 3 1 3 1 3 1 3 1 <</td>	mes. Lead changed-11 times. 2nd-00:14. was tied for 04:30. Game 3 TD Arena TD Arena a to b s min 2 4 0 2 0 4 0 1 2 3 3 1 3 3 3 3 3 3 3 3 3 3 3 1 3 1 3 3 3 3 3 3 1 3 1 3 1 3 1 3 1 3 1 3 1 3 1 3 1 3 1 3 1 <
Last FG-ECM 2nd-02:41, UM 2nd-00:14. Largest lead-ECM by 5 1st-05:18, UM by 16 ECM led for 08:28. UM led for 26:27. Game RV Miami 66, Drexel 46 11-20-14 Drexel 0-3 the for 08:28. UM led for 26:27. Game RV Miami 66, Drexel 46 11-20-14 Drexel 0-3 the for 08:28. UM led for 26:27. Game Drexel 0-3 the for 08:28. UM led for 26:27. Game Drexel 0-3 tot-fg 3-pt fg fg fg fg ff ff ff The fg fg fg fg fg ff ff ff 1 Allen, Tavon g 4 17 2 9 3 4 1 Allen, Tavon g 4 17 2 9 3 4 1 Allen, Tavon g 4 17 2 9 3 4 1 Allen, Tavon g 4 17 2 9 3 4 1 Allen, Tavon g 4 17 2 9 3 4 1 Allen, Tavon g 4 17 2 9 3 4 1 Allen, Tavon g 4 17 2 9 3 4 1 Allen, Tavon g 4 17 2 9 3 4 1 Allen, Tavon g 4 17 2 9 3 4 1 Allen, Tavon g 4 17 2 9 3 4 1 Allen, Tavon g 4 17 2 9 3 4 1 Allen, Tavon g 4 17 2 9 3 4 1 Allen, Tavon g 4 17 2 9 3 4<	mes. Lead changed-11 times. 2nd-00:14. was tied for 04:30. Game 3 TD Arena TD Arena of de tot pf tp a to b s min 2 2 4 0 4 0 1 2 0 32 3 5 8 1 3 1 3 0 1 34 0 2 2 1 13 1 2 1 1 38 0 3 3 1 4 1 1 0 1 19 2 4 4 0 9 2 0 2 0 37 1 0 1 2 0 0 2 0 0 6 0 3 2 1 4 1 1 0 1 19 2 4 4 0 0 9 2 0 2 0 37 1 0 1 2 0 0 2 0 0 6 0 1 1 1 1 0 0 1 0 0 0 5 0 1 1 1 1 0 0 0 0 5 1 1 1 1 0 0 0 0 5 0 1 1 1 1 0 0 0 0 5 0 1 1 1 1 0 0 0 0 8 2 2 4 1 10 22 32 10 46 7 11 5 4 200 If: 10-28 35.7% Game: 31.4% Game: 30.0% af de tot pf tp a to b s min 0 3 3 2 2 0 0 0 0 0 1 3 10 13 3 8 4 2 2 0 29 1 4 5 0 5 3 1 0 1 32 0 3 3 15 4 1 2 3 31 1 2 3 0 15 1 1 0 0 34 0 1 1 1 7 3 4 0 1 19 0 0 0 0 0 0 12 3 3 15 4 1 2 3 31 1 2 3 7 10 66 15 9 5 5 200 If: 15-29 51.7% Game: 43.9% game: 43.9% Game: 83.3%	

Points in the paint-DREXEL 10, UM 22. Points off turnovers-DREXEL 8, UM 16. 2nd chance points-DREXEL 6, UM 13. Fast break points-DREXEL 2, UM 6. Bench points-DREXEL 13, UM 21. Score tied-1 time. Lead changed-5 times. Last FG-DREXEL 2nd-00:34, UM 2nd-00:52. Largest Iead-DREXEL by 4 1st-16:50, UM by 22 2nd-00:52. DREXEL Ied for 08:05. UM led for 31:10. Game was tied for 00:45.

-/RV Miami 8	4, Hov		Game 1
11-14-14		Bankl	Inited Center
00 MINGO,Dalique 04 MADISON,Ausar 10 HILL,Keon 21 NORSWORTHY, Jared 25 BOYOMO,Theodore 23 STONE, Tyler 44 ELLISON, Oliver TEAM Totals 10TAL FG% 1st Half: 3-PE,FG% 1st Half:	$\begin{array}{cccccccccccccccccccccccccccccccccccc$		$\begin{array}{cccccccccccccccccccccccccccccccccccc$
Miami ## Player 02 Joe Thomas f 23 Tonye Jekiri c	2 2 0 2 6 0	fgaft fta of de tot 0 0 1 3 2 5 0 2 2 5 6 11	1 4 0 2 2 1 2/ 5 6 1 1 1 1 26
10 Sheldon McClellan g 13 Angel Rodriguez g 20 Manu Lecomte g 00 Ja'Quan Newton 01 Deandre Burnett 11 Mike Fernandez 12 James Palmer 22 Omar Sherman 35 Chris Stowell TEAM	$\begin{array}{cccccccccccccccccccccccccccccccccccc$	$\begin{array}{cccccccccccccccccccccccccccccccccccc$	$ \begin{array}{cccccccccccccccccccccccccccccccccccc$
Totals TOTAL FG% 1st Half: 3-Pt. FG% 1st Half:	15-31 48.4 5-12 41.7%	23 2125 13 30 43 % 2nd Half: 12-28 42.9	% Game: 39.1%
Officials: Bill Covingtor Attendance: 4544 Score by Periods Howard Miami	n, Dwayne 1st 21 45	Gladden, William Hume <u>2nd Total</u> 28 49 39 84	s
Bench points-HOW-M Last FG-HOW-M 2nd-0 Largest lead-HOW-M N	17,UM 25. 0:01, UM 2 lone, UM b	A 32. Points off turnove A 15. Fast break points- Score tied-0 times. Lead Ind-01:25. y 37 2nd-02:29. 39:26. Game was tied f	l changed-0 times.
RV Miami 79, 11-21-14	Akroi	n 51	Game 4 TD Arena
11-21-14 Akron 2-1 ## Player 20 GHEATHAM, Ir, Kwan f 21 McADAMS, Reggief 34 FORSYTHE, Pat c 35 GUANS, Nyles g 4 BOTOTHAM, Noahg 4 BOTOTHAM, Noahg 5 GLADDEN, B.J. 10 WALTERS, Malcolm 11 JACKSON, Aaron 15 KRETZER, Jake 23 JOHNSON, Isaiah 5 JACKSON, Antino TEAM Totals TOLALF6% 1st Half:	tot-fg 3- fg fga fg 1 6 0 5 15 0 1 3 0 4 9 2 1 2 0 1 2 1 0 1 0 0 0 0 0 1 0 1 6 1 20 60 7 13-34 38.2 1-34 38.2 1-34 38.2 1-0 40.0%	pt rebounds fga ft fta of de tot 2 2 1 1 3 0 0 1 1 0 1 2 1 1 0 0 0 1 1 0 0 0 0 3 0 0 0 3 3 0 0 0 1 1 1 1 2 1 1 0 0 0 1 1 1 1 1 1 1 1 0 0 0 0 1 1 4 0 6 0 6 0 0 1 0 0 6 0 6 0 1 1 2 4 4 1 2 4 4 1 1 2 4 4 3 2 2 </td <td>Game 4 TD Arena pf tp a to b s min 4 4 0 0 0 1 0 20 4 0 1 0 0 1 12 3 11 3 0 2 0 30 0 2 1 0 0 0 11 3 0 2 0 30 0 1 0 2 0 0 11 1 0 0 0 11 2 0 1 0 0 11 1 0 0 0 11 1 0 0 0 11 2 0 1 0 0 15 0 0 1 0 0 0 4 1 1 1 1 0 18 1 3 1 0 0 0 21 1 551 139 4 3 200 % Game: 33.3% Game: 38.9%</td>	Game 4 TD Arena pf tp a to b s min 4 4 0 0 0 1 0 20 4 0 1 0 0 1 12 3 11 3 0 2 0 30 0 2 1 0 0 0 11 3 0 2 0 30 0 1 0 2 0 0 11 1 0 0 0 11 2 0 1 0 0 11 1 0 0 0 11 1 0 0 0 11 2 0 1 0 0 15 0 0 1 0 0 0 4 1 1 1 1 0 18 1 3 1 0 0 0 21 1 551 139 4 3 200 % Game: 33.3% Game: 38.9%
11-21-14 Akron 2-1 ## Player 02 GHEATHAM, Jr, Kwan f 21 McADAMS, Reggief 24 FORSYTHE, Pat c 05 GLADDEN, BJ. 10 WALTERS, Malcolm 11 JACKSON, Aaron 15 KRETZER, Jake 23 JOHNSON, Isaiah 55 JACKSON, Antinio TEAM Totals 107AL FG% 1st Half: 3-Pt. FG% 1st Half: Miami 4-0 ## Player 02 Joe Ihomas f	tot-fg 3- fg fga fg 0 3 0 5 15 0 1 3 0 4 9 2 1 2 1 0 1 0 0 0 0 0 0 0 1 6 1 20 60 7 25 0 1 6 1 20 60 7 3-34 38.2 4-10 40.0% -0 0.0%	pt rebounds fgaft fta of de tot 2 2 1 2 3 0 0 1 1 2 0 1 2 1 5 6 0 1 2 1 5 6 0 0 0 1 1 1 1 0 0 0 3 3 0 0 0 0 1 1 1 1 1 1 1 1 1 0 0 0 0 1 1 4 1<	Game 4 TD Arena pf tp a to b s min 4 4 0 0 1 0 20 4 0 1 0 0 1 12 3 11 3 0 2 0 30 0 2 1 0 0 0 11 0 1 0 0 1 12 3 11 3 0 2 0 30 0 1 0 0 0 11 10 2 3 0 0 35 0 2 1 0 0 0 11 1 4 2 2 0 1 12 0 0 1 0 0 0 4 1 1 1 1 0 1 18 1 4 1 1 0 1 18 1 3 1 0 0 0 21 15 51 139 4 3 200 Game: 33.3% Game: 33.3% Game: 37.1% pf tp a to b s min 3 0 0 0 0 0 0 12
11-21-14 Akron 2-1 ## Player 02 GHEATHAM, Lr, Kwan f 21 McADAMS, Reggief 34 FORSYTHE, Pat c 03 EVANS, Nyles g 14 ROBOTHAM, Noah g 04 IBITAYO, Deji 05 GLADDEN, BJ. 10 WALTERS, Malcolm 11 JACKSON, Aaron 15 KRETZER, Jake 23 JOHNSON, Isaiah 55 JACKSON, Antinio TEAM Totals 10TAL FG% 1st Half: 3-Pt. FG% 1st Half: FThrow % 1st Half: FThrow % 1st Half: 4 Miami4-0 ## Player 02 Joe Thomas f	tot-fg 3- fg fga fg 0 3 0 5 15 0 1 3 0 4 9 2 1 2 1 0 1 2 1 0 1 0 0 0 0 0 4 8 3 2 5 0 1 6 1 20 60 7 25 0 1 6 1 20 60 7 3-34 38.2 4-10 40.0% -0 0.0% tot-fg 3- fg fga fg 0 0 0 0 4 10 0 7 11 1 0 1 0 9 1	rebounds fga ff ta of de tot 2 2 1 2 3 0 0 1 1 1 2 1 5 6 0 0 0 1 1 1 2 1 5 6 0 0 0 0 3 3 0 0 0 0 3 3 0 0 0 0 1 1 1 1 1 1 1 1 1 0 0 0 1 1 2 4 4 0 0 6 0 6 6 0 1 1 2 4 4 1 4 18 4 7 14 3 27 16 3 2 2 3 5 8 3 0 0 2 2	Game 4 TD Arena pf tp a to b s min 4 4 0 0 1 0 20 4 0 1 0 0 1 12 3 11 3 0 2 0 30 0 2 1 0 0 0 11 0 1 0 0 1 12 3 11 3 0 2 0 30 0 1 0 0 0 11 10 2 3 0 0 35 0 2 1 0 0 0 11 1 4 2 2 0 1 12 0 0 1 0 0 0 4 1 1 1 1 0 1 18 1 4 1 1 0 1 18 1 3 1 0 0 0 21 15 51 139 4 3 200 Game: 33.3% Game: 33.3% Game: 37.1% pf tp a to b s min 3 0 0 0 0 0 0 12
11-21-14 Akron 2-1 ## Player 02 GHEATHMA, LK Kwan f 21 McADAMS, Reggief 34 FORSYTHE, Pat c 03 EVANS, Nyles g 14 ROBOTHAM, Noah g 04 IBITAYO, Deji 05 GLADDEN, B.J. 10 WALTERS, Malcolm 11 JACKSON, Aaron 15 KRETZER, Jake 23 JOHNSON, Isaiah 55 JACKSON, Antinio TEAM Totals 10TAL FG% 1st Half: 3-Pt. FG% 1st Half: 4 Miami 4-0 ## Player 02 Joe Thomas f 23 Gnye Jekiri Co Shedon McClellan g 13 Angel Rodriguez g 20 Manu Lecomte g 00 Ja/Quan Newton 12 James Palmer 22 Omar Sherman TEAM Totals 10TAL FG% 1st Half: 3-Pt. FG% 1st Half: 10TAL FG% 1st Hal	tot-fg 3- fg fga fg 0 3 0 5 15 0 1 2 1 0 1 2 0 1 2 0 1 2 0 1 2 0 1 2 0 1 2 0 1 2 1 0 1 0 0 0 0 4 8 3 2 5 0 1 6 1 20 60 7 13-3438.24 + 10 40.0% tot-fg 3- fg fga fg 0 0 0 0 4 10 0 7 11 1 6 7 2 1 5 0 3 5 2 5 7 2 32 54 8	pt rebounds fga ff fta of de tot 2 2 1 1 0 0 0 1 1 0 1 2 1 5 6 0 0 0 0 0 3 3 0 0 0 0 3 3 0 0 0 0 3 3 0 0 0 0 1 1 1 1 1 0 1 1 0 0 0 0 1 1 0 0 0 1 1 2 4 0 0 6 0 6 0 1 1 2 4 4 4 1 3 2 7 7 % 2 1 4 1 3 7 % 2 1 </td <td>Game 4 TD Arena pf tp a to b s min 4 0 0 0 20 4 0 0 0 20 10 2 10 0 11 3 11 3 0 2 0 10 2 3 0 3 0 10 2 0 0 3 0 10 2 0 0 3 0 11 1 0 1 1 18 1 1 1 1 18 1 1 1 1 1 18 1 15 13 9 4 200 Game: 38.9% Game: 38.9% Game: 58.9% Game: 57.1% 15 9 2 12 2 12 2 12 2 2 2 2 2 2 2 2 2</td>	Game 4 TD Arena pf tp a to b s min 4 0 0 0 20 4 0 0 0 20 10 2 10 0 11 3 11 3 0 2 0 10 2 3 0 3 0 10 2 0 0 3 0 10 2 0 0 3 0 11 1 0 1 1 18 1 1 1 1 18 1 1 1 1 1 18 1 15 13 9 4 200 Game: 38.9% Game: 38.9% Game: 58.9% Game: 57.1% 15 9 2 12 2 12 2 12 2 2 2 2 2 2 2 2 2
11-21-14 Akron 2-1 ## Player 02 GHEATHMA, LK Kwan f 21 McADAMS, Reggief 34 FORSYTHE, Pat c 03 EVANS, Nyles g 14 ROBOTHAM, Noah g 04 IBITAYO, Deji 05 GLADDEN, B.J. 10 WALTERS, Malcolm 11 JACKSON, Aaron 15 KRETZER, Jake 23 JOHNSON, Isaiah 55 JACKSON, Antinio TEAM Totals 10TAL FG% 1st Half: 3-Pt. FG% 1st Half: 4 Miami 4-0 ## Player 02 Joe Thomas f 23 Gnye Jekiri Co Shedon McClellan g 13 Angel Rodriguez g 20 Manu Lecomte g 00 Ja/Quan Newton 12 James Palmer 22 Omar Sherman TEAM Totals 10TAL FG% 1st Half: 3-Pt. FG% 1st Half: 10TAL FG% 1st Hal	tot-fg 3- fg fga fg 1 6 0 5 15 0 1 3 0 4 9 2 1 2 0 1 2 1 2 1 2 0 1 2 1 2 1 2 0 1 2 1 2 1 2 0 0 0 0 4 8 3 2 5 0 1 6 1 1 6 1 20 60 7 13-3438.2 4-10 40.0% -0 0.0% tot-fg 3- fg fg afg 1 5 0 0 0 0 0 4 10 0 7 11 1 6 9 1 6 7 2 2 5 7 2 5 7 2 3 2 54 8 34-2458.3 4-944.4% 3-742.9%	pt rebounds fga ft fta of de tot 2 2 1 1 2 3 0 0 1 1 0 1 2 2 1 1 1 2 1 1 1 1 1 0 0 0 1	Game 4 TD Arena pf tp a to b s min 4 0 0 0 20 4 0 0 0 20 10 2 10 0 11 3 11 3 0 2 0 10 2 3 0 3 0 10 2 0 0 3 0 10 2 0 0 3 0 11 1 0 1 1 18 1 1 1 1 18 1 1 1 1 1 18 1 15 13 9 4 200 Game: 38.9% Game: 38.9% Game: 58.9% Game: 57.1% 15 9 2 12 2 12 2 12 2 2 2 2 2 2 2 2 2

-/RV Mia	ami 69	9, 8/7	7 Flo	orida	67		Gai	me 2
11-17-1 ⁴	4				0′0	onne	ell Ce	nter
Miami 2-0 ## Player 02 Joe Thoma 23 Tonye Jeki 10 Sheldon M 13 Angel Rod 20 Manu Lecc 00 Ja'Quan N 10 Deandre B 12 James Pali 22 Omar Sher TEAM Totals	as f (ri c 2 cClellan g 4 lriguez g 2 omte g ewton 2 surnett mer 4 rman 3	D 0 0 0 2 4 0 4 10 0 7 14 <u>4</u> 1 3 7 2 3 0 1 2 0 4 9 2	fg fga 0 0 0 1 5 8 1 3 0 0 0 1 2 3 1 2	0 0 4 4 1 3 5 7 0 0 1 2 0 0 0 0 1 1	$\begin{array}{cccccc} 0 & 1 & 1 \\ 0 & 0 & 0 \\ 0 & 0 & 0 \\ 0 & 4 & 4 \\ 2 & 2 & 4 \end{array}$	t pf tp 0 0 4 8 1 9 0 24 4 3 0 5 0 2	0 0 1 2 5 1 3 3 1 3 3 1 0 0 0 3 1 0	3 1 28 0 0 39 0 3 36 0 0 22 0 0 12 0 0 6
TOTAL FG% 1 3-Pt. FG% 1	Ist Half: 9- Ist Half: 2- Ist Half: 1-	-26 34.6 -8 25.09	% 2 6 2	2nd Half 2nd Half	: 15-23 65 : 7-10 70.0 : 11-16 68	.2% 0%	Game: Game:	49.0% 50.0% 70.6%
Florida ## Player 30 Kurtz, Jacc 21 Horford, J. 00 Hill, Kasey 01 Carter, Eli 20 Frazier, Mi, 03 Robinson, 11 Chiozza, C 14 Edwards, I TEAM Totals	bb f on c g g chael g Devin hris Lexx 26	3 6 (5 9 2 1 9 (8 9 3 6 11 7 1 3 7 2 3 (0 0 (50 8	f g fga 0 0 3 6 0 1 3 4 1 2 1 3 0 1 0 1 0 0 3 17	0 0 4 4 0 0 2 2 0 0 1 2 0 1 0 1 0 0 7 9	$\begin{array}{ccccccc} 0 & 1 & 1 \\ 0 & 0 & 0 \\ 0 & 0 & 0 \\ 1 & 2 & 3 \\ 5 & 19 & 24 \end{array}$	t pf tp 4 6 2 17 3 2 5 21 0 13 2 4 1 4 1 4 1 0 18 67	2 2 0 2 8 2 2 3 1 1 1 2 1 1 0 0	3 1 31 0 1 33 0 1 29 1 2 36 1 2 16 0 1 19 0 0 0+ 5 8 200
3-Pt. FG% 1	lst Half: 14 Ist Half: 3- Ist Half: 2-	8 37.59	6 2	2nd Half	: 12-27 44 : 5-9 55.6 : 5-6 83.3	%	Game:	52.0% 47.1% 77.8%
Officials: Pat A Attendance: 1 <u>Score by Per</u> Miami Florida	dams, Joe 1156			Groove	r	-		
Piona 33 34 67 Points in the paint-UM 22,UF 30. Points off turnovers-UM 12,UF 18. 2nd chance points-UM 7,UF 2. Fast break points-UM 8,UF 6. Bench points-UM 25,UF 8. Score tied-3 times. Lead changed-5 times. Last FG-UM 2nd-00:16, UF 2nd-01:01. Largest lead-UM by 3 2nd-03:25, UF by 15 2nd-17:05. UM led for 01:29. UF led for 37:42. Game was tied for 00:47.								
on lea for on	:29. UF led	for 37:4	42. Ga	me wa	s tied for 0	0:47.		
RV Mian	ni 77,		_		s tied for 0			me 5
	ni 77,		_		s tied for 0			me 5 rena
RV Mian	ni 77, 4 as f (ric c c ciclellan g biriguez g 4 comte g 6 ewton mer 2 riman	Chai tot-fg : fg fga : 0 1 (3 5 (9 15 (4 12 : 6 13 : 1 3 (5 7 :	3-pt fg fga 0 0 0 2 1 5 3 10 0 0 2 3 0 2 3 2	te 58	s tied for 0	s t pf tp 0 0 2 11 3 19 4 13 0 15 0 3 0 3 0 12 2 4	a to 2 0 1 0 3 3 5 3 2 0 3 2 1 1 0 0	rena b s min 0 1 11 2 0 36
RV Miam 11-23-1 <i>4</i> Miami 5-0 ## Player 02 Joe Thome 23 Tonye Jeki 10 Shedon Mk 13 Angel Rod 20 Manu Leco 00 Ja'Quan Mk 12 James Pali 22 Omar Shet TEAM Totals TOTAL FG% 1 5 Throw % 1	ni 77, 4 as f (cclellan g cclellan g eviton mer g eviton mer g st Half: 19 Ist Half: 4- Ist Half: 4-	Char tot-fg : fg fgat 0 1 (3 5 (4 12 - 6 13 : 1 3 (5 7 7 : 2 4 (30 60 (5-31 48. 6 6 66.79	3-pt fg fga 0 0 0 2 1 5 3 10 0 2 3 0 2 3 0 2 5 22 4% 2 4% 2 6 2	te 58 ft fta 0 0 5 5 1 1 4 5 0 0 1 4 0 0 0 0 1115 2nd Half	rebound of de to' 2 1 3 2 5 7 3 5 8 0 2 2 0 0 0 1 2 3 1 1 2 3 1 2 3 1 3 4	s t pf tp 0 0 2 11 3 19 4 13 0 15 0 3 0 12 2 4 11 77 .7%	a to 1 2 0 1 1 0 2 3 3 5 3 2 2 0 1 3 2 0 1 1 1 0 0 1 17 9 2 Game: Game:	b s min 0 1 11 2 0 36 0 1 36 1 5 30 0 1 36 0 1 36 0 1 36 0 1 36 0 1 36 0 1 36 0 1 36 0 1 36 0 1 40
RV Miam 11-23-14 Miami 5-0 ## Player 02 Joe Thoma 23 Tonye Jeki 10 Sheldon Mi 13 Angel Rod 20 Manu Lecc 00 Ja'Quan N 12 James Pal 22 Omar Sher TEAM Totals TOTAL FG% 1 3-Pt. FG% 1	ni 77, 4 as f (cri c c Clellan g omte g o ewton f mer frman ist Half: 19 ist Half: 4 ist	Chai tot-fg : fg fga 1 0 1 (9 15 (1 3 2 4 (30 60 (5-314 8, 36 6 66.79 tot-fg : fg fga 1 0 5 (1 4 2 6 6 6.79 tot-fg : fg fga 1 0 5 (0 0 1 (2 4 (0 0 0 1 (2 5 (2 4 (3 7 7 2 3 4 2))	3-pt rg fga 0 0 0 2 1 5 3 10 2 3 0 2 3 5 2 3 0 2 3 5 2 3 9 6 2 3 9 7 3 7 4 % 2 3 0 0 0 0 0 0 0 2 1 5 5 22 4 % 2 3 9 0 0 0 0 0 0 0 0 2 1 5 5 22 4 % 2 3 9 0 0 0 0 0 0 0 0 0 0 0 0 0 0 0	te 58 ft fta 0 0 5 5 1 1 4 5 0 0 1 4 0 0 0 0 11115 2nd Half 2nd Half	rebound of de to 2 1 3 2 5 7 3 5 8 0 2 2 0 0 0 2 1 2 3 1 1 2 3 4 1 2 3 1 1 2 1 2 3 1 1 2 1 3 4 4 11 21 32 15-29 51 2-8 25.0 ⁶	s t pf tp 2 11 3 19 0 15 0 3 1 2 4 11 77 .7% % 5 t pf tp 1 19 0 0 2 11 7.7% % % 5 t pf tp 0 0 2 2 4 11 77 .7% % % 5 t pf tp 0 0 0 12 2 4 11 77 .7% % % 5 t pf tp 0 0 0 0 12 2 4 11 77 .7% % % % 5 t pf tp 0 0 0 0 0 12 2 11 3 19 2 4 11 77 .7% % % % % % % % % % % % % % % % % %	a to 2 0 3 3 5 3 2 0 3 2 1 1 0 0 3 2 1 1 0 0 17 9 Game: Game: Game: 0 2 2 0 0 2 2 0 0 2 2 0 0 2 2 0 0 2 2 0 0 2 2 0 0 0 1	b s min 0 1 11 2 0 36 0 1 36 0 1 36 0 1 36 0 1 36 0 1 36 0 1 40 3 10200 50.0% 27.3%
RV Mian 11-23-14 Miami 5-0 ## Player 02 Joe Thoma 23 Tonye Jeki 10 Shedon Mi 13 Angel Rod 20 Joe Thoma 21 Orar Jage Rod 20 Manu Lecc 00 Ja'Quan N 12 James Pall 20 Omar Shei TEAM Totals TOTAL FG% 13 -Pt. FG% 14 Fhrow % 15 Henry Pia 21 CLAYTON, 21 CLAYTON, 22 THORNE JI 20 Non, Tor 20 DORN, Tor 20 DORN, Tor 20 BLAKLEY, TEAM Totals TOTAL FG% 13 BENKOVIC 20 BLAKLEY, TEAM Totals TOTAL FG% 13 A-Pt. FG%	ni 77, 4 as f (cri c science) cClellan g omte g (ewton g ewton g mer g frman ist Half: 19 ist Half: 4 ist Half:	Chai tot-fg : fg fga f 3 5 (9 12 (5 7 2 2 4 (3 6 13 2 5 7 2 2 4 (3 6 6 66.79 3 7 2 2 4 (3 6 6 66.79 5 14 28.6 6 66.79 5 12 (5 7 148.6 6 66.79 5 12 (5 7 148.6 6 66.79 5 12 (5 7 148.6 6 66.79 5 12 (5 7 12 (5 12	3-pt 3-gt 3-gt 3-gt 3-gt 3-gt 3-gt 3-gt 3-2 3-2 3-2 3-2 3-2 3-2 3-2 3-2 3-2 3-2 3-2 3-2 3-2 3-2 3-2 3-2 3-2 3-2 3-2 3-2 3-2 3-2 3-2 3-2 3-2 3-2 3-2 3-2 3-2 3-2 3-2 3-2 3-2 3-2 3-2 3-2 3-2 3-2 3-2 3-2 3-2 3-2 3-2 3-2 3-2 3-2 3-2 3-2 3-2 3-2 3-2 3-2 3-2 3-2 3-2 3-2 3-2 3-2 3-2 3-2 3-2 3-2 3-2 3-2 3-2 3-2 3-2 3-2 3-2 3-2 3-2 3-2 3-2 3-2 3-2 3-2 3-2 3-2 3-2 3-2 3-2 3-2 3-2 3-2 3-2 3-2 3-2 3-2 3-2 3-2 3-2 3-2 3-2 3-2 3-2 3-2 3-2 3-2 3-2 3-2 3-2 3-2 3-2 3-2 3-2 3-2 3-2 3-2 3-2 3-2 3-2 3-2 3-2 3-2 3-2 3-2 3-2 3-2 3-2 3-2 3-2 3-2 3-2 3-2 3-2 3-2 3-2 3-2 3-2 3-2 3-2 3-2 3-2 3-2 3-2 3-2 3-2 3-2 3-2 3-2 3-2 3-2 3-2 3-2 3-2 3-2 3-2 3-2 3-2 3-2 3-2 3-2 3-2 3-2 3-2 3-2 3-2 3-2 3-2 3-2 3-2 3-2 3-2 3-2 3-2 3-2 3-2 3-2 3-2 3-2 3-2 3-2 3-2 3-1 3-2 3-1 3-1 3-1 3-1 3-1 3-1 3-1 3-1 3-1 3-1 3-1 3-1 3-1 3-1 3-1 3-1 3-1 3-1 3-1 3-1 3-1 3-1 3-1 3-1 3-1 3-1 3-1 3-1 3-1 3-1 3-1 3-1 3-1 3-1 3-1 3-1 3-1 3-1 3-1 3-1 3-1 3-1 3-1 3-1 3-1 3-1 3-1 3-1 3-1 3-1 3-1 3-1 3-1 3-1 3-1 3-1 3-1 3-1 3-1 3-1 3-1 3-1 3-1 3-1 3-1 3-1 3-1 3-1 3-1 3-1 3-1 3-1 3-1 3-1 3-1 3-1 3-1 3-1 3-1 3-1 3-1 3-1 3-1 3-1 3-1 3-1 3-1 3-1 3-1 3-1 3-1 3-1 3-1 3-1 3-1 3-1 3-1 3-1 3-1 3-1 3-1 3-1 3-1 3-1 3-1 3-1 3-1 3-1 	te 58 off fta 0 5 1 0 5 1 0 1 0 1 0 1 1 0 0 1 1 0 1 1 1 0 0 1 1 0 1 1 1 1 0 1 1 0 1 1 0 1 1 0 1 1 0 1 1 1 1 1 1 1 1 <td< td=""><td>rebound of de to: 2 1 3 2 5 7 3 5 8 0 2 2 0 0 0 1 2 3 1 2 3 1 2 3 1 2 3 1 2 3 1 2 3 1 2 3 1 2 3 2 2 2 0 0 0 1 2 3 2 2 2 0 0 0 0 0 0 0 0 0</td><td>s t pf tp 0 0 2 11 3 19 4 13 0 15 0 3 0 0 12 2 4 11 77 % % % % % % % % % % 1 19 7 0 0 2 6 2 11 3 19 0 0 0 2 2 4 11 77 % % % % % % % % % % %</td><td>a to 2 0 1 1 0 2 0 1 1 0 3 3 2 0 1 2 0 1 3 3 2 0 1 3 2 0 1 3 2 0 1 1 1 0 0 0 1 17 9 2 Game: Game: a to 2 2 1 0 0 0 2 2 0 0 1 1 1 1 0 0 0 1 17 9 2 3 2 0 0 0 1 17 9 2 3 2 0 1 3 2 0 1 1 1 0 0 0 1 17 9 2 3 2 0 1 1 1 0 0 0 1 17 9 2 3 2 0 1 1 1 0 0 0 1 17 9 2 3 2 0 1 1 1 0 0 0 1 17 9 2 3 2 0 1 1 1 0 0 0 1 17 9 2 1 1 1 0 0 0 17 9 2 1 2 2 0 0 0 1 2 2 1 0 0 0 1 2 2 2 0 0 0 1 2 2 2 0 0 0 0 0 1 2 2 2 0 0 0 0 0 0 0 1 2 2 2 0 0 0 0 0 0 0 1 2 2 2 0 0 0 0 0 0 0 0 0 0 0 0 0</td><td>b s min 2 0 36 0 1 11 2 0 36 0 1 36 0 1 36 0 1 36 0 1 36 0 1 36 0 1 36 0 1 36 0 1 36 0 1 37 0 1 33 0 1 43 3 10200 50.0% 27.3% 6 s min 1 0 29 1 1 33 0 0 233 1 1 34 0 1 22 0 0 13 1 0 29 0 0 13 1 0 29 0 0 13 1 0 20 1 0 29 0 0 18 1 0 4</td></td<>	rebound of de to: 2 1 3 2 5 7 3 5 8 0 2 2 0 0 0 1 2 3 1 2 3 1 2 3 1 2 3 1 2 3 1 2 3 1 2 3 1 2 3 2 2 2 0 0 0 1 2 3 2 2 2 0 0 0 0 0 0 0 0 0	s t pf tp 0 0 2 11 3 19 4 13 0 15 0 3 0 0 12 2 4 11 77 % % % % % % % % % % 1 19 7 0 0 2 6 2 11 3 19 0 0 0 2 2 4 11 77 % % % % % % % % % % %	a to 2 0 1 1 0 2 0 1 1 0 3 3 2 0 1 2 0 1 3 3 2 0 1 3 2 0 1 3 2 0 1 1 1 0 0 0 1 17 9 2 Game: Game: a to 2 2 1 0 0 0 2 2 0 0 1 1 1 1 0 0 0 1 17 9 2 3 2 0 0 0 1 17 9 2 3 2 0 1 3 2 0 1 1 1 0 0 0 1 17 9 2 3 2 0 1 1 1 0 0 0 1 17 9 2 3 2 0 1 1 1 0 0 0 1 17 9 2 3 2 0 1 1 1 0 0 0 1 17 9 2 3 2 0 1 1 1 0 0 0 1 17 9 2 1 1 1 0 0 0 17 9 2 1 2 2 0 0 0 1 2 2 1 0 0 0 1 2 2 2 0 0 0 1 2 2 2 0 0 0 0 0 1 2 2 2 0 0 0 0 0 0 0 1 2 2 2 0 0 0 0 0 0 0 1 2 2 2 0 0 0 0 0 0 0 0 0 0 0 0 0	b s min 2 0 36 0 1 11 2 0 36 0 1 36 0 1 36 0 1 36 0 1 36 0 1 36 0 1 36 0 1 36 0 1 36 0 1 37 0 1 33 0 1 43 3 10200 50.0% 27.3% 6 s min 1 0 29 1 1 33 0 0 233 1 1 34 0 1 22 0 0 13 1 0 29 0 0 13 1 0 29 0 0 13 1 0 20 1 0 29 0 0 18 1 0 4
RV Mian 11-23-14 Miami 5-0 ## Player 02 Joe Thoma 10 Shedon Mi 13 Angel Rod 20 Joe Thoma 13 Angel Rod 20 Jaget Rod 12 James Pail 20 Omar Sher TEAM Totals TOTAL FG% 11 OFGBUZE 12 Charlotte 3- ## Player 21 CLAYTON, 22 DORN, Tor 05 DORDN, Tor	ni 77, 4 as f (ri c : Clellan g omte g ewton mer g trman ist Half: 14 st Half: 4 st Half: 4 ist Half:	Chai tot-fg : fg fga i 0 1 (0 3 5 (0 9 15 (0 1 3 0 (0 5 7 2 4 (0 3 6 13 : 1 3 0 (0 5 7 2 4 (0 3 6 6 6 6 7 9 1 3 (0 5 7 2 4 (0 3 7 2 3 4 (0 2 4 (0 2 5 (0 2 4 (0 3 7 2 3 4 (0 2 - 26 4 6 6 7 9 0 1 (0 2 2 5 (0 2 2 4 (0 3 7 2 3 4 (0 2 - 26 4 6 6 7 9 0 1 (0 2 - 26 4 6 6 7 9 0 1 (0 2 - 26 4 6 6 7 9 0 1 (0 2 - 26 4 6 6 7 9 0 1 (0 2 - 26 4 6 6 7 9 0 1 (0 2 - 26 4 6 6 7 9 0 1 (0 2 - 26 4 6 6 7 9 0 1 (0 2 - 26 4 6 6 7 9 0 1 (0 2 - 26 4 6 6 7 9 0 1 (0 2 - 26 4 6 6 7 9 0 1 (0 2 - 26 4 6 6 7 9 0 1 (0 2 - 26 4 6 6 7 9 0 1 (0 2 - 26 4 6 6 7 9 0 1 (0 2 - 26 4 6 6 7 9 0 1 (0 2 - 26 4 6 6 7 9 0 1 (0 2 - 26 4 6 6 7 9 0 1 (0 2 - 26 4 6 6 7 9 3 4 1 1 1 1 1 1 1 1 1 1 1 1 1 1 1 1 1 1	3-pt 3-pt 125 300 230 244% 25 27 27 27 27 27 27 27 27	te 58 off fta 0 0 5 5 1 1 4 5 0 0 1 4 0 0 0 0 1 4 2 0 0 0 1 115 2 nd Half nd Half ft fta 0 0 2 2 0 0 0 0 4 8 2 nd Half 2	rebound of de toi 2 1 2 5 7 3 8 0 0 2 0 0 1 2 1 2 1 2 1 2 1 2 1 2 1 2 1 2 1 2 1 2 1 3 4 1 1 2 1 2 1 2 1 2 1 2 1 1 5 0 4 3 0 2 0 0 0 0 1 2 2 2 0 0 1 2 2 2 0 0 1 2 2 2 <td>s t pf tp 0 0 2 11 3 19 0 15 2 4 11 77 % % % s t pf tp 0 0 0 12 2 4 11 77 .7% % % % 1 19 0 0 0 12 2 4 11 77 .7% % % %</td> <td>a to 2 0 1 0 3 3 2 0 3 2 3 2 1 1 0 0 17 9 Game: Game: 2 0 2 2 0 0 2 2 0 0 2 2 0 0 2 2 0 0 2 2 0 0 2 2 0 0 8 19 Game: Game: Game: Game:</td> <td>b s min 2 0 36 0 1 11 2 0 36 1 15 30 0 1 36 0 1 37 1 5 30 0 1 34 0 1 33 0 1 34 1 233 0 1 44 1 0 29 1 1 33 0 0 55 0 0 55 0 0 55 0 0 1 34 1 0 29 1 1 33 0 1 235 0 0 55 0 0 55 0 0 55 0 0 55 0 0 55 0 0 55 0 0 55 0 0 55 0 0 55 0 0 55 0 0 55 1 1 255 0 0 55 0 0 18 1 0 4 4 5 200 43.6% 40.0%</td>	s t pf tp 0 0 2 11 3 19 0 15 2 4 11 77 % % % s t pf tp 0 0 0 12 2 4 11 77 .7% % % % 1 19 0 0 0 12 2 4 11 77 .7% % % %	a to 2 0 1 0 3 3 2 0 3 2 3 2 1 1 0 0 17 9 Game: Game: 2 0 2 2 0 0 2 2 0 0 2 2 0 0 2 2 0 0 2 2 0 0 2 2 0 0 8 19 Game: Game: Game: Game:	b s min 2 0 36 0 1 11 2 0 36 1 15 30 0 1 36 0 1 37 1 5 30 0 1 34 0 1 33 0 1 34 1 233 0 1 44 1 0 29 1 1 33 0 0 55 0 0 55 0 0 55 0 0 1 34 1 0 29 1 1 33 0 1 235 0 0 55 0 0 55 0 0 55 0 0 55 0 0 55 0 0 55 0 0 55 0 0 55 0 0 55 0 0 55 0 0 55 1 1 255 0 0 55 0 0 18 1 0 4 4 5 200 43.6% 40.0%

Last FG-UM 2nd-U0:14, CHA 2nd-U2:49. Largest lead-UM by 23 2nd-08:12, CHA by 2 1st-13:13. UM led for 31:31. CHA led for 05:12. Game was tied for 03:03.

#17/20 Miami 77, Charlotte 74 Game 6 11-25-14 Halton Arena, Charlotte, N.C.

Total	29 57	1423	59	8 27 35	17 77	12 11 2 4 200
TOTAL FG%1st Half:3-Pt. FG%1st Half:F Throw %1st Half:	7-145	0.0%	2nd Ha	f: 14-23 60 f: 7-9 77.89 f: 4-7 57.19	6	Game: 50.9% Game: 60.9% Game: 55.6%
Charlotte 3-2						
## Player					pf tp	a to b s min
21 CLAYTON, Willie f	46	00	36	235	1 11	0 2 0 1 25
12 THORNE JR., Mike o	8 11	0 0	13	325	0 17	0 0 0 0 27
01 OGBUEZE, Brax o	4 9	37	23	0 0 0	2 13	2 2 0 0 28
		0 2		0 4 4		3 0 0 0 28
	1 10	0.6	22	3 8 11	4 4	9 2 1 0 36
				1 2 3		2 2 0 3 26
05 WOODS, Keyshawi				0 1 1		
11 BENKOVIC, Ivan		0 0		0 0 0		
20 BLAKLEY, Cameror		0 1	0 0	0 2 2	0 0	0 0 1 0 5
TEAM	V I	0 1	0 0	0 2 2	0 0	0010 0
	20.50	C 33	1010	0 22 21	11 74	17.0 2 4 200
Totals	29.55	0 22	1019	9 22 31	11 74	17 8 2 4 200
TOTAL FG% 1st Half	16-28	57 1%	2nd Ha	f· 13-31 41	9%	Game: 49 2%

 TOTAL FG%
 1st Half: 16-28 57.1%
 2nd Half: 13-31 41.9%

 3-Pt. FG%
 1st Half: 4-11 36.4%
 2nd Half: 2-11 18.2%

 F Throw %
 1st Half: 1-4 25.0%
 2nd Half: 9-15 60.0%
 Game: 27 3% Game: 52.6%

Officials: Bryan Kersey, Karl Hess, Bill Covington Jr. Technical fouls: Miami-None. Charlotte-None.

Attendance: / 163				
Score by Periods	1st	2nd	Total	
Miami	38	39	77	
Charlotte	37	37	74	

Points in the paint-UM 24,CHA 44. Points off turnovers-UM 10,CHA 10. 2nd chance points-UM 9,CHA 12. Fast break points-UM 6,CHA 10.

Earch points-UM 0,CHA 12, rasis there points-UM 0,CHA 10. Bench points-UM 10,CHA 25, Score tied-0 times. Lead changed - times. Last FG-UM 2nd-05:20, CHA 2nd-01:04. Largest lead-UM by 13 2nd-05:20, CHA by 9 1st-07:36. UM led for 21:50. CHA led for 17:54. Game was tied for 00:15.

Green Bay 68, No. 15 Miai	mi 55	Game 10
12-06-14	BankUnite	ed Center
	$\begin{array}{cccccccccccccccccccccccccccccccccccc$	a to b s min 3 1 2 3 3 4 3 5 2 4 36 1 3 1 3 1 3 1 3 1 3 1 3 1 3 1 3 1 3 1 3 1 3 1 3 1 3 1 3 1 3 1 3 1 3 1 <th1< th=""> 1 1 1</th1<>
	$\begin{array}{cccccccccccccccccccccccccccccccccccc$	$\begin{array}{cccccccccccccccccccccccccccccccccccc$
Officials: Lamar Simpson, Jerry Heater, Tony G Technical fouls: Green Bay-None. Miami-Non Attendance: 4735 Score by Periods 1st 2nd To Green Bay 25 43 68 Miami 23 32 55 Points in the paint-GB 32,UM 28. Points off th 2nd chance points-GB 10,UM 13. Fast break g	e. tal urnovers-GB 17,UM	14.

Miami	23	32	55		
Points in the paint-GB	32,UM 28	3. Points	off turr	iovers-GB 1	7,UM 14.
2nd chance points-GB	10,UM 13	8. Fast b	reak poi	nts-GB 6,U	M 6.
Bench points-GB 9,UM	21. Score	e tied-1	time. Le	ad change	d-1 time.
Last FG-GB 2nd-02:12,	UM 2nd-	01:01.			
Largest lead-GB by 162	2nd-09:3	0, UM b	y 4 1st-	17:21.	
GB led for 34:20. ÚM le	d for 03:	13. Gam	, e was t	ied for 02:0)7.

GAME 10 | VS. SAVANNAH STATE - Page 10

#17/20 Miami 87, South Alabama 75 Game 7	#15 Miami 70, #24/25 Illinois 61
11-28-14 BankUnited Center	12-02-14 BankU
So. Alabama 1-3 tot-fg 3-pt rebounds ## Player fg fga fg fga ft fta of de tot pf tp a to s min 10 Boyanov, Georgi f 3 4 1 2 1 2 3 3 6 2 8 0 1 0 1 22 24 Ferguson, Diontef 5 14 0 2 3 9 5 14 2 12 1 1 0 0 24 01 Williams, Ken g7 19 2 0 0 1 3 4 0 1 2 0 1 3 4 0 2 0 0 3 4 12 5 0 0 2 0 0 3 4 10 2 0 0 2 0 0 3 4 0 2 2 0 1 0 2 2 0 1 0	Illinois 6-1 tot-fg 3-pt rebounds ## Player fg fga fg fga ft fta of de tot p 32 Egwu, Nannad c 4 11 0 3 0 0 3 6 9 4 03 Starks, Ahmad g 1 10 1 7 0 0 0 1 1 2 1 1 11 Cosby, Aaron g 1 10 1 7 0 0 0 1 1 2 2 2 24 Rike, Rayvonte g 8 16 2 6 4 5 5 7 12 2 0 0 2 2 0 0 2 21 Tate, Jaylon 0 0 0 0 0 2 2 2 0 0 0 2 1 2 4 2 20 Tate, Jaylon 1 3 0 0 0 0 1 1 2 4 2 3 5 12 Globert, Austin 0 3 0 0 0 0 1 1 2 0 2 3 5 Totals 23 69 7 30 8 12 16 28 44 2 2 3 4 10TLFG% 1st Half: 9-36 25.0% 2nd Half: 14-33 42.4% 2nd Half: 4-13 0.8% 2nd Half: 4-13 0.8% 3-Pt. FG% 1st Half: 3-177.6% 2nd Half: 5-68.3% 2nd Half: 5-68.3% 2nd Half: 5-68.3%
Miami 7-0 tot-fg 3-pt rebounds ## Player fg fga fg fga ft fta of de tot pf tp a to b s min 02 0e Thomas f 1 0 0 2 1 2 1 0 0 13 23 Tonye Jekiri c 7 0 0 5 2 6 8 3 13 8 2 5 0 0 2 1 1 2 1 0 0 13 23 Tonye Jekiri c 1 4 4 0 2 1 17 2 1 0 0 29 13 Angel Rodriguez 2 7 1 2 2 0 3 1 1 3 0 2 2 0 3 1 1 3 0 2 2 0 3 1 1 0 0 1 0	Miami 8-0 ## Player tot-fg 3-pt fg fga fg fga ft fta of de tot p 02. Joe Thomas f 0 0 2 0 0 0 2 0 0 0 2 0 0 0 2 0 0 0 2 0 0 0 2 0 0 0 2 0 0 0 2 0 0 0 2 0 0 0 2 0 0 0 2 0 0 0 2 2 0
Officials: Sean Casady, Waly Rutecki, Brian Shey Technical fouls: USA-Johnson, Taishaun. Miami-None. Attendance: 4267 Score by Periods 1st 21 54 75 Miami 43 44 87 South Alabama- Johnson (fouled out) Points in the paint-USA 40,UM 40. Points off turnovers-USA 6,UM 7. 2nd chance points-USA 13,UM 12. Fast break points-USA 6,UM 3. Bench points-USA 25, UM 34. Score tied-0 times. Lead changed-0 times. Last FG-USA 2nd-0030, UM 2nd-02:02. Larest Lead-USA None. UM by 24 1st-04:24.	S-FL (1950) 1st Half: 12-12 100% 2nd Half: 5-955.6% Officials: Bill Covington Jr., Mike Eades, Sean Hull Attendance: 6086 Score by Periods 1st 2nd Total Illinois 24 37 33 70 Points in the paint-ILL 26,UM 24. Points off turnovers-ILL 2 2nd chance points-ILL 21,UM 8. Fast break points-ILL 7,UM Bench points-ILL 12,UM 24. Score tied-2 times. Lead chang Largest lead-ILL by 3 1st-19:37, UM by 13 1st-00:26. ILL led for 00:54. UM led for 37:09. Game was tied for 01:5

Largest lead-US UM by 24 1ct 04.24

12-08-14

Miami vs. Savannah State Game 11 **BankUnited Center**

Illinois 6-1 ## Player 32 Egwu, Nnanna 03 Starks, Ahmad 11 Cosby, Aaron 21 Hill, Malcolm 24 Rice, Rayvonte 01 Tate, Jaylon 12 Black, Leron	tot-fg 3-pt rebounds fg fga fg fga ft fta of de tot p 4 11 0 0 3 6 9 4 1 0 7 0 0 3 6 9 4 1 0 1 0 0 1 1 2 1 0 1 0 2 2 1 3 4 5 10 1 2 5 2 4 6 2 8 16 2 6 4 5 7 12 2 0 0 0 2 2 0 0 0 2 1 3 0 0 0 1 1 2 4	8 0 2 1 0 35 3 1 1 0 0 27 3 1 0 0 0 23 13 3 0 0 27 22 1 0 0 34 2 1 0 0 34 2 0 0 0 38
25 Nunn, Kendrick 31 Colbert, Austin TEAM Totals	$\begin{array}{cccccccccccccccccccccccccccccccccccc$	
3-Pt. FG% 1st Hal F Throw % 1st Hal	3-36 25.0% 2nd Half: 14-33 42.4' 3-17 17.6% 2nd Half: 4-13 30.8% 3-6 50.0% 2nd Half: 5-6 83.3%	
Miami 8-0 ## Player 02 Joe Thomas 23 Tonye Jekiri 10 Sheldon McClelan 13 Angel Rodriguez 20 Manu Lecomte 00 Ja'Quan Newton 01 Deandre Burnet 12 James Palmer 22 Omar Sherman TEAM		$\begin{array}{cccccccccccccccccccccccccccccccccccc$

Game 8

Game 12

BankUnited Center

BankUnited Center

3 3 6 1 22 58 9 30 1721 10 34 44 16 70 12 5 3 4 200 Totals
 TOTAL FG%
 1st Half: 10-26 38.5%
 2nd Half: 12-32 37.5%

 3-Pt. FG%
 1st Half: 5-14 35.7%
 2nd Half: 4-16 25.0%

 F Throw %
 1st Half: 12-12 100%
 2nd Half: 5-9 55.6%
 Game: 37 9% Game: 30.0% Game: 81 0%

Miami vs. Eastern Kentucky

12-19-14

2nd Total Illinois Miami 24 37 61 37 33 70 Points in the paint-ILL 26,UM 24. Points off turnovers-ILL 2,UM 9. 2nd chance points-ILL 21,UM 8. Fast break points-ILL 7,UM 0. Bench points-ILL 12,UM 24. Score tied-2 times. Lead changed-1 time.

Last FG-ILL 2nd-01:08, UM 2nd-02:45. Largest lead-ILL by 3 1st-19:37, UM by 13 1st-00:26. ILL led for 00:54. UM led for 37:09. Game was tied for 01:57.

-USA None, UM by 24	IST-04:24.
00:00. UM led for 39:1). Game was tied for 00:50.



Iead Coach Jim Larrañaga Fourth Season | Providence, 1971

Hometown: The Bronx, N.Y. | Head Coach: American International, 1977-79 | Bowling Green, 1986-97 | George Mason, 1997-2011 | Miami, 2011-present

LARRAÑAGA'S CAREER

Head Coach 2011-pres. Miami 1997-2011 George Mason 1986-97 Bowling Green 1977-79 American International Assistant 1979-86 Virginia Davidson 1971-76 Player / Coach 1977 Geronemo Basketball Club (Belgium)

EDUCATION

Providence College, 1971, B.A. Economics Archbishop Malloy High School, 1967

NCAA APPEARANCES

1999 - George Mason 2001 - George Mason 2006 - George Mason (Final Four) 2008 - George Mason 2011 - George Mason 2013 - Miami (Sweet 16) **NIT APPEARANCES**

1990 - Bowling Green 1991 - Bowling Green

- 1997 Bowling Green
- 2002 George Mason
- 2004 George Mason
- 2009 George Mason
- 2012 Miami

PLAYING CAREER

Geronemo Basketball Club (Belgium) 1976-77 Providence College, 1967-71 Archbishop Molloy, 1963-67

MISCELLANEOUS

AP, Naismith, Henry Iba Coach of the Year, 2013 ACC Coach of the Year, 2013 Clair Bee Coach of the Year, 2006 CAA Coach of the Year, 2011, 1999

PERSONAL

Born: Oct. 2, 1949 Hometown: The Bronx, N.Y. Wife: Liz Sons: Jay and Jon

Jim Larrañaga was named the 12th head coach of the University of Miami men's basketball program on April 22, 2011.

After leading UM to the 2013 NCAA Sweet 16, and winning the school's first ACC regular season and tournament championships, Larrañaga was honored as the AP, Naismith, USBWA Henry Iba and ACC Coach of the Year. The Bronx native helped Miami to a No. 2 national ranking by both the AP and USA TODAY, and a No. 2 seed in the NCAA tournament. He is the 10th

coach in the last 10 years to lead two top-10 programs, as Miami was No. 2 on Feb. 18, 2013, and George Mason was No. 8 in the final Top 25 poll in 2006.

Larrañaga directed the Canes to a 27-point win over No. 1 Duke and three other 20+ point wins over ACC opponents that season, including North Carolina (+26), Florida State (+24) and Boston College (+22). UM's 29 overall and 15 ACC wins in 2012-13 were program-bests, as was the 14game winning streak and 13-0 start in conference play. Other program firsts include defeating all three teams in the North Carolina Triangle in the same season, beating a trio of teams in the Top 20 since joining the ACC and hosting five home sellouts at the BankUnited Center.

Individually, Coach L saw Shane Larkin earn the ACC Player of the Year and Lute Olson National Player of the Year awards, as well as All-American status and finalist nods for the Bob Cousy, John Wooden and James Naismith player of the year honors before declaring early for the 2013 NBA Draft. Larkin was also the ACC Tournament MVP, on the All-ACC Defensive team and a defensive All-American. Durand Scott was the ACC Defensive Player of the Year, three players - Larkin, Scott and Kenny Kadji - were listed on all-conference teams and four were on the ACC All-Tournament Team – Larkin, Scott, Julian Gamble and Trey McKinney Jones. All six seniors on the Sweet 16 team earned academic degrees from the University of Miami and one player was listed on the All-ACC Academic Team.

Larrañaga came to Miami after serving as the head coach at George Mason for 14 seasons. He guided that program to five NCAA Tournament appearances (1999, 2001, 2006, 2008, 2011) - including an unprecedented run to the 2006 Final Four that captured the nation's attention, defeating Michigan State, North Carolina, Wichita State and UConn along the way. Following that run, he was selected the 2006 Clair Bee Coach of the Year. Larrañaga built the GMU Patriots' program into a perennial contender in the highly-regarded Colonial Athletic Association, winning more games (273) than any other coach in program and conference history en

route to three conference titles (1999, 2001, 2008). A two-time CAA Coach of the Year honoree, Larrañaga earned the accolade in 2011, leading the Patriots to a 27-7 overall record and 16-2 conference mark en route to the CAA regularseason title and their fifth NCAA Tournament appearance under his leadership. Seeded a program-best eighth in the NCAA Tournament, George Mason rallied from a double-digit deficit to defeat ninth-seeded Villanova, 61-57, before falling to overall No. 1 seed Ohio State in the third round. In 2006, Larrañaga became the first coach at a mid-major school to take his team to the Final Four in 27 years and earned an at-large berth for a CAA team for the first time in 20 years. Along the way, he led Mason to a school record in wins, the school's first national ranking, George Mason's first appearance in the Top 10 and the school's first wins over Top 10 teams.

With 29 years of head coaching experience, the native of The Bronx, N.Y., previously served as the head coach at Bowling Green for 11 seasons (1986-1997) and at Division II American International for two seasons (1977-79). His first coaching opportunity came at Davidson College, where he served as an assistant coach to Terry Holland. Davidson captured three Southern Conference regular-season championships and an NIT berth in his five years there, and he compiled a 47-12 record doubling as the freshman team coach. In 1976, he left Davidson and spent one season as player-coach for the Geronemo Basketball Club in Belgium. A 1971 graduate of Providence College with a degree in economics, Larrañaga was a four-year letterman for the Friars. As the team captain in his senior season, he led Providence to a 20-8 record and an NIT appearance. He graduated as the school's fifth all-time leading scorer with 1,258 points and was selected in the sixth round of the draft by the Detroit Pistons of the National Basketball Association. He was the team's top scorer as a sophomore and junior and was named New England's Division I Sophomore of the Year in 1969. He was inducted into the Providence College Hall of Fame in 1991.

Larrañaga, 65, and his wife, Liz, have two sons - Jay, who played for his father at Bowling Green and is an assistant coach with the Boston Celtics, and Jon, who was a member of his father's George Mason teams from 1999-2003 - and four grandchildren.

LARRAÑAGA'S CAREER RECORDS

School	Years	Overall	Conference
American Internati		27-26	none
Bowling Green	1986-1997	170-144	101-85
George Mason	1997-2011	273-164	165-79
Miami	2011-pres.	74-37	31-21
Overall	31	544-371	297-185

COACH JIM LARRAÑAGA AT A GLANCE

2013 AP Coach of the Year 2006 Clair Bee Coach of the Year 2013 ACC Coach of the Year 2013 NABC All-District II Coach 1999 CAA Coach of the Year 1997 MAC Coach of the Year Eight 20-win seasons

2013 Naismith Coach of the Year 2013 Henry Iba Coach of the Year 2013 Adolph Rupp Cup Coach of the Year 2013 USBWA District IV Coach of the Year 2001 & 1999 CAA Coach of the Year Six NCAA tournament appearances 2013, 2011, 2008, 2006, 2001, 1999 Seven postseason NIT appearances 2012, '09, '04, '02, '97, '91, '90

Coached Shane Larkin - ACC Player of the Year, ACC Tournament MVP, USBWA All-District, Sporting News All-American, finalist for Cousy, Naismith & Wooden awards, All-ACC First Team and All-ACC Defensive Team

Coached Durand Scott - ACC Defensive Player of the Year, ACC Tournament First Team, All-ACC Third Team

Coached George Evans, who was a three-time CAA Player of the Year, the CAA Rookie of the Year, a three-time CAA Defensive Player of the Year and on the CAA All-Defensive Team three times.

Six All-Atlantic Coast Conference selections

Four ACC All-Tournament team selections Three coaches and two media ACC All-Defensive Team selections

28 All-Colonial Athletic Conference selections

Three AP All-America players

Nine CAA All-Defensive Team selections

Eight CAA All-Rookie Team selections

Three Dean Ehlers Award winners - given to the CAA player who best meets the criteria of academic achievement, leadership and community service. 12 All-MAC Conference selections

Coached Antonio Daniels - MAC Player of the Year and MAC Freshman of the Year Two MAC Freshman of the Year selections Four MAC All-Freshman Team selections

LARRAÑAGA YEAR-BY-YEAR

Year	School	Overall W-L	Confe W-L	rence Finish	Post- Season
1977-78	American International	14-13			Jeason
1978-79	American International	13-13			
1986-87	Bowling Green	15-14	10-6	3	
1987-88	Bowling Green	12-16	7-9	t-5	
1988-89	Bowling Green	13-15	6-10	t-6	
1989-90	Bowling Green	18-11	9-7	t-3	NIT 0-1
1990-91	Bowling Green	17-13	9-7	t-4	NIT 0-1
1991-92	Bowling Green	14-15	8-8	5	
1992-93	Bowling Green	11-16	8-10	t-6	
1993-94	Bowling Green	18-10	12-6	t-2	
1994-95	Bowling Green	16-11	10-8	t-5	
1995-96	Bowling Green	14-13	9-9	t-6	
1996-97	Bowling Green	22-10	13-5	t-1	NIT 0-1
1997-98	George Mason	9-18	6-10	6	
1998-99	George Mason	19-11	13-3	1	NCAA 0-1
1999-00	George Mason	19-11	12-4	t-1	
2000-01	George Mason	18-12	11-5	3	NCAA 0-1
2001-02	George Mason	19-10	13-5	3	NIT 0-1
2002-03	George Mason	16-12	11-7	4	
2003-04	George Mason	23-10	12-6	3	NIT 2-1
2004-05	George Mason	16-13	10-8	6	
2005-06	George Mason	27-8	15-3	t-1	NCAA 4-1
2006-07	George Mason	18-15	9-9	5	
2007-08	George Mason	23-11	12-6	5 2 2	NCAA 0-1
2008-09	George Mason	22-11	13-5	2	NIT 0-1
2009-10	George Mason	17-15	12-6	4	CIT 0-1
2010-11	George Mason	27-7	16-2	1	NCAA 1-1
2011-12	Miami	20-13	9-7	t-4	NIT 1-1
2012-13	Miami	29-7	15-3	1	NCAA 2-1
2013-14	Miami	17-16	7-11	10	
2014-15	Miami	8-1			
	Overall	545-370	297-1	85	10-14

Burnett Season Highs

Season: 21, vs. Green Bay, 12/6/14



Miami, Fla. | Carol City HS

"There's basketball terminology to describe Deandre to a tee — two words: Bucket getter. He gets buckets. He just knows how to score." – Coach L

Redshirt Freshman | Guard | 6-2 | 195

DEANDRE **B**URNETT

- Name is Deandre, but goes by Dre.
- Scorer's DNA.
- Attack mentality off the dribble.
- A pure scorer who can fill it up from deep, knock down medium range jumpers, drive to the basket, hit floaters, and also finish in transition.
- Loves the gym and working on his game; wants to be a great player.
- Coachable.
- Throws his body into gaps and creates contact. Crafty and strong.
- Possesses an array of shots layup, floater, pull up jumper, 3-pointer.
- Max bench: 315, up 85 pounds since his arrival. 185 Bench: 20x.
- Took advantage of redshirt year, and made both himself and others better.
- 2012 Parade All-American.

• Red shirted 2013-14 season after injuring wrist between exhibition game and first regular season game, so will be a 20-year-old freshman in

- 2014-15. Scored 16 points in 22 minutes in the exhibition game.
- In Spain in August 2014, was the team's second-leading scorer at 14.3 ppg in four contests.
- As a high school senior, averaged 37 ppg, 5 apg and 6 rpg.
- Dropped 25 points and dished 11 assists against Hialeah, when Coach L was watching in the stands.
- Notched 45 points three times in his final prep season.
- Brother Dalvin Cook is a freshman football player at Florida State.
- Favorites: Food: Chicken Ramen Noodles. Pro athlete: Dwyane Wade. Cuban dish: Rice and beans. Quote: Only the strong survive. Ice cream: Vanilla. • Best advice received: Never give up. Why UM: To stay close to my family in Miami. Started playing basketball: Ninth grade. Dream job: Basketball
- analyst. Favorite UM athlete: Sean Taylor.

As a Freshman (2013-14): Injured left wrist in early November and redshirted freshman season.

High School: A 2012 Parade All-American, one of only two players from the state of Florida and one of five Atlantic Coast Conference recruits to earn the honor ... Third in the nation in scoring as a high school senior ... As a senior, averaged 37 ppg, 5 apg, and 6 rpg ... Notched 45 points three times in his final prep season ... Recorded 25 points and 11 assists in first game Coach L saw him play ... Class AA Player of the Year ... All-state ... First team Miami-Dade County ... As a junior, averaged 28 ppg ... Played for Barry Robinson at Carol City High School ... Earned varsity letters all four years ... On academic honor roll ... Played final year at Massanutten Military Academy in Virginia.

Personal: Name is Deandre, but goes by Dre ... Born Deandre Jammal Burnett on January 29, 1994 in Miami ... Son of Varondria Burnett and James Cook ... Brother to Dalvin, James, Daneisha, Jamiya, and Jameisha ... Brother Dalvin Cook is a freshman football player at Florida State ... Grew up a Canes fan ... Also recruited by South Carolina, Ole Miss, Marshall, Virginia, and La Salle ... Majoring in sports administration ... Played AAU for Team U ... Larrañaga's third signee from the state of Florida, joining former Hurricane Shane Larkin (Dr. Phillips) and current junior Tonye Jekiri (Champagnat).

BURNE	TT C	ARE	ER ST/	ATISTI	CS			3-Po	int		Free	Throws	;		Rebo	unds						Scoring					
Season	GP	GS	Min.	Avg.	FG	FGA	Pct.	FG	FGA	Pct.	FT	FTA	Pct.	Off.	Def.	Tot.	Avg.	PF	FO	Ast.	T0	Blk	Stl	Pts.	Avg.		
2014-15	5	0	95	19.0	22	54	.407	9	26	.346	8	10	.800	4	13	17	3.4	3	0	1	3	2	4	61	12.2		

BURNETT 2014-1	15			TOTA	L		3-PTS	5		FR	EE THR	ows	REE	BOUND	s									
Opponent	Date	GS	Min	FG	FGA	Pct	3FG	FGA	Pct	FT	FTA	Pct	0ff	Def	Tot	Avg	PF	FO	A	T0	Blk	Stl	Pts	Avg
HÖWARD	11-14-14		20	2	11	.182	1	3	.333	4	4	1.000	1	3	4	4.0	2	0	1	2	0	1	9	9.0
at Florida	11-17-14		6	1	2	.500	0	1	.000	0	0	.000	0	0	0	2.0	0	0	0	0	0	0	2	5.5
SOUTH ALABAMA	11-28-14		16	4	9	.444	2	4	.500	0	0	.000	1	1	2	2.0	0	0	0	0	1	0	10	7.0
ILLINOIS	12-02-14		24	7	16	.438	3	10	.300	2	2	1.000	1	7	8	3.5	0	0	0	0	0	1	19	10.0
GREEN BAY	12-06-14		29	8	16	.500	3	8	.375	2	4	.500	1	2	3	3.4	1	0	0	1	1	2	21	12.2

Points ACC:

> ACC: Steals

Season: 2, vs. Green Bay, 12/6/14 ACC:

Blocked Shots Season: 1 (2x) last vs. Green Bay, 12/6/14 ACC

Field Goals Season: 8, vs. Green Bay, 12/6/14

ACC **Field Goal Attempts**

Season: 16 (2x) last vs. Green Bay, 12/6/14 ACC:

Free Throws Season: 4, vs. Howard, 11/14/14

ACC: **Free Throw Attempts**

Season: 4 (2x) last vs. Green Bay, 12/6/14 ACC

3-Point Field Goals Season: 3 (2x) last vs. Green Bay, 12/6/14 ACC:

3-Point Field Goal Attempts Season: 10, vs. Illinois, 12/2/14

ACC **Foul Disqualifications** Season:

ACC:

Minutes Season: 29, vs. Green Bay, 12/6/14 ACC:







IVAN CRUZ UCEDA Junior | Forward | 6-10 | 237



Madrid, Spain | Harcum College (Pa.)

• First name Ivan is pronounced E-von. Born in Madrid, Spain. First language is Spanish.

- European style game; Vlade Divac type of player. Inside-outside threat.
- Clever player. Will beat guys with his intelligence and skill.

Very good passer.

• Transforming his body, getting leaner and stronger. Never consistently lifted weights before coming to Miami. • Max bench: 235. 185 Bench: 9x.

Good instincts for offensive situations.

• Did not speak English before attending Harcum College.

• All-American (H.M.) and All-National Tournament Team at Harcum.

• Set school record for rebounds in game (29) and career (635) at Harcum.

• Averaged 14.6 points, 9.6 rebounds, 2.0 assists, 1.1 steals and 1.1 blocks per game at Harcum.

• Helped lead Harcum to the junior college national semifinals.

• Holds season record for 3-point percentage (45.5%).

• Favorites: Food: Cocido (chickpea-based stew from Madrid, Spain). Music: 80s Music, Otis Redding, Marvin Gaye. Movie: Gladiator. Book: Drazen Petrovic book. Pro athlete: Larry Bird. Cuban dish: Rice and beans with fried plantains.


Biggest fear: Insects. Best advice received: Believe in yourself. Why UM: Coaches and location. Started playing basketball: 12 years old.

Harcum College

Ranked No. 55 overall by ESPN ... All-American (H.M.) ... All-National Tournament Team ... Averaged 14.6 points, 9.6 rebounds, 2.0 assists, 1.1 steals and 1.1 blocks in 23.3 minutes per game in second season ... Hit 62.5 percent from field, 45.5 percent from long range and 72.4 percent at line ... Advanced to NJCAA Division I National Semifinals in Hutchinson, Kan., marking first final four appearance in school history ... In NJCAA Region XV Championship, hit 15 of team-best 21 points from behind 3-point line, making five of 10 tries, and grabbed 12 rebounds ... Set school record for rebounds in game (29) and career (635) ... Fourth-highest scorer in Harcum history with 957 points, sixth in blocked shots (76) ... Holds season record for 3-point percentage (45.5%) ... Honors Society.

Personal

First name Ivan is pronounced E-von ... Born Oct. 24, 1991 in Madrid, Spain ... Son of Jose Gabriel Cruz and Pilar Uceda ... Brother to Maria ... Father played pro basketball for Club Deportivo Cajamadrid in Spain ... Majoring in sports management ... Attended Giner de los Rios high school ... Played basketball for Estudiantes in Spain where he averaged 12 points and seven rebounds per game ... Also played for Club Baloncesto Alcobendas, Colegio Brains, Club Baloncesto Las Rozas ... Also recruited by Marguette, Ohio State, Penn State and Villanova.



Tonye Jekiri Junior | Center | 7-0 | 244

"Tonye is playing with a lot more confidence than he did last season" – Coach L • Only remaining player from the 2013 ACC Championship and NCAA Sweet 16 team, after graduated and one player jumped to the NBA.

• Has only played basketball for five years after moving from Nigeria to South Florida Septembér 2010 to begin hoops careér. Previously played soccer in Africa, but his heic led him to hoops.

- Gained 30 pounds from arrival on campus freshman year.
- Terrific learner who picks up concepts quickly.
- Good passer for his size.
- One of three players returning from the 2013-14 squad.
- Rebounder and shot blocker who is developing his offensive game. • Can play with back to basket or step out for a 15-17-foot jump shot.

• 185 Bench: 14x. • Runs the floor like a guard and has unstoppable motor. Exceptionally fast and athletic

- gifted for a big man.
- Saints fan because of former Hurricane Jimmy Graham.
- Second Florida recruit in Larrañaga era, following Shane Larkin.
- First time he saw snow was on a roadtrip to UMass on Dec. 1, 2012, during freshman sease
- Acclimated himself well from Nigeria to U.S. culture.
- Chose jersey number 23 because July 23 is birthday.
- Approach vertical: 37.

• Favorites: Food: Rice and chicken. Basketball movie: Love and Basketball. Sport beside basketball: Soccer.

• Why UM: The coaching staff.

Jekiri on his arrival in the United States: "I remember I took a shower, was wonderi where the water was coming from. In Africa you go fetch it with a bucket, or you see a ta that stores the water at the back of the house. Over here I was asking where the water wa coming from. I kept looking because I'd been in the shower for so long and the water just

kept coming out, didn't run out. That was one thing I was shocked about it." As a Sophomore (2013-14): In ACC stats: No. 17 rebounding (6.1) ... Played 33 games, starting 16 ... Averaged 4.2 points, 5.5 rebounds, 0.9 blocks, 0.7 assists and 0.6 steals in 21.4 minutes ... Totaled 139 points, 180 rebounds, 29 blocks, 22 assists, 21 steals in 705 minutes ... In ACC play averaged Career: --4.1 points, 6.1 rebounds and 0.9 blocks in 22.5 minutes ... Totaled 73 points, 110 rebounds and 16 blocks in 405 minutes ... In two ACC Tournament Foul Disqualifications games averaged 5.5 points, 10.5 rebounds and 2.0 blocks in 33.0 minutes ... Totaled 11 points, 21 rebounds and four blocks in 66 minutes ... Led team in rebounding 10 times ... Recorded first double-double with 14 points and 13 rebounds at NC State (3/1) ... Scored in double digits three times ... Grabbed 10+ rebounds three times, 7+ 12 times, including four of last five games ... Recorded multiple blocks in six outings, and three-straight to Season: 2, last at Charlotte, 11/25/14 Career: 5, last vs. Howard, 11/14/14 4, last at NC State, 3/1/14 end season ... Started eight-straight games from 1/5 to 2/8 ... Season highs: 15 points at Florida State, 2/10; 13 rebounds at NC State, 3/1; 4 assists Minutes vs. Syracuse, 1/25; 2 steals, six times, last at NC State, 3/1; 3 blocked shots, two times, last vs. Wake Forest, 3/8; 37 minutes vs. Virginia Tech, 3/12. Season: 36, vs. Charlotte, 11/23/14 Career: 37, vs. Virginia Tech, 3/12/14 As a Freshman (2012-13): Two blocked shots vs. Pacific, tied for second-most by a Cane in an NCAA tournament game ... Averaged 3.3 points, 3.3 rebounds, 0.7 blocks and 10.3 minutes in three NCAA tournament games ... Hit 5-of-10 from the field ... Notched 1.0 points and 1.7 rebounds in 5.7 minutes in the three ACC tournament outings ... Played all 18 ACC games, posting 1.7 points, 1.7 rebounds 0.3 blocks in 6.9 minutes ... Saw time in ACC: 35, at Maryland, 1/29/14 34 of 36 total games, averaging 1.4 points and 1.6 rebounds in 6.9 minutes ... 11 blocks were fourth-most on the team ... Hit 51.4 percent (18-of-35) of his shots ... Led (or tied) the Canes in blocks three times ... Season highs: 6 points vs. Pacific; 4 free throws made vs. Virginia Tech; 5 rebounds vs. Pacific; 1 assist four times; 1 steal seven times: 2 blocked shots three times: 16 minutes vs. Pacific.

High School: Rated the 17th-best center in the country by ESPN.com and No. 13 by Scout.com ... Averaged 20 points, 12 rebounds and 5 blocks per game as a senior ... Notched 45 points and 20 rebounds in regional semifinals and 18 points, 14 rebounds and six blocks in regional finals ... Led his team to the 2A state title game ... First team 2011-12 Boys Class 2A All-State Team ... First Team All-FHSAA Tournament at state championships ... Orlando Sentinel's 2011-12 All-Florida boys basketball team ... Averaged 14 points and 10 rebounds per game as a junior with Champagnat, his first year of organized hoops ... Team MVP ... Team captain ... On the AAU circuit, played for Team Breakdown ... Dominated at the Source Hoops Elite Camp and led Team Breakdown to championships in the Breakdown Hoops Festival and the Big Shots Myrtle Beach I ... Can play with his back to the basket or step out for a 10-12-foot shot ... Runs the floor like a guard and has an unstoppable motor.

Personal: Born July 23, 1994 in Nigeria ... Given name is Tonye Frank Jekiri (TAHN-yay Ja-KEER-EE) ... Son of Emilinia and Frank ... Brother to Tammie, Omiebi and Boma ... Majoring in sports administration ... Chose his jersey number 23 because July 23 is his birthday ... Originally from Nigeria, Jekiri moved to South Florida in September 2010 to begin his basketball career ... Previously played soccer ... Chose Miami over considerations from Virginia Tech, Clemson, Florida State, Auburn, Vanderbilt and Alabama ... Jekiri was Larrañaga's second recruit from the state of Florida, joining former Canes PG Shane Larkin from Orlando. Fla.

	, j	<u>j</u>						,	-																
JEKIRI	CARI	ER	STATI:	STICS				3-Pc	oint		Free	Throws	5		Rebo	ounds								Sco	ring
Season	GP	GS	Min.	Avg.	FG	FGA	Pct.	FG	FGA	Pct.	FT	FTA	Pct.	Off.	Def.	Tot.	Avg.	PF	FO	Ast.	T0	Blk	Stl	Pts.	Avg.
2012-13	34	0	235	6.9	18	35	.514	0	0	.000	11	20	.550	28	27	55	1.6	35	0	4	11	11	7	47	1.4
2013-14	33	16	705	21.4	57	125	.456	0	0	.000	25	43	.581	67	113	180	5.5	87	5	22	31	29	21	139	4.2
2014-15	9	9	273	30.3	25	52	.481	0	0	.000	16	19	.842	31	57	88	9.8	32	2	19	12	21	2	66	7.3
TOTAL	76	25	1213	16.0	100	212	.472	0	0	.000	52	82	.634	126	197	323	4.3	154	7	45	54	61	30	252	3.3
IFKIRI 20	IFKIRI 2014-15 TOTAI							3-D.	rs		FRFF	THROWS		REBOUN	אמו										

JEKIRI 2014-15				TOTA	L		3-PTS	5		FRE	E THR	DWS	REE	BOUND	S									
Opponent	Date	GS	Min	FG	FGA	Pct	3FG	FGA	Pct	FT	FTA	Pct	0ff	Def	Tot	Avg	PF	FO	A	TO	Blk	Stl	Pts	Avg
HÖWARD	11-14-14	*	26	2	6	.333	0	0	.000	2	2	1.000	5	6	11	11.0	5	1	1	1	1	1	6	6.0
at Florida	11-17-14	*	28	2	4	.500	0	0	.000	4	4	1.000	3	5	8	9.5	4	0	1	2	3	1	8	7.0
vs Drexel	11-20-14	*	29	4	9	.444	0	0	.000	0	0	.000	3	10	13	10.7	3	0	4	2	2	0	8	7.3
vs Akron	11-21-14	*	34	4	10	.400	0	0	.000	0	0	.000	7	9	16	12.0	4	0	0	2	4	0	8	7.5
vs Charlotte	11-23-14	*	36	3	5	.600	0	0	.000	5	5	1.000	2	5	7	11.0	2	0	1	0	2	0	11	8.2
at Charlotte	11-25-14	*	32	2	3	.667	0	0	.000	0	2	.000	5	8	13	11.3	5	1	1	1	1	0	4	7.5
SOUTH ALABAMA	11-28-14	*	30	4	7	.571	0	0	.000	5	6	.833	2	6	8	10.9	3	0	8	2	5	0	13	8.3
ILLINOIS	12-02-14	*	29	3	6	.500	0	0	.000	0	0	.000	3	6	9	10.6	4	0	2	1	2	0	6	8.0
GREEN BAY	12-06-14	*	29	1	2	.500	0	0	.000	0	0	.000	1	2	3	9.8	2	0	1	1	1	0	2	7.3

@CANESHOOPS


Jekiri Season / Career Highs



Hialeah, Fla. | Champagnat Catholic School (Fla.) | Port Harcourt, Nigeria

	2013-1	4			2012-1	z		
r 10		P	R	A	Opposition	P	R	A
r 10 a in ight	Opposition St. Francis (NY) Ga. Southern Texas Southern at C of Charleston UCF vs Geo. Wash. at CS Fullerton vs Arizona State at Nebraska Virginia Tech at Savannah St.	6 2 4 6 2 2 4 0 2 2 4 9	9 1 4 3 3 1 4 3 7 7 1	1 0 0 0 1 0 0 1 0 1 0	at FGCU Jacksonville Michigan State at Massachusetts Charlotte at UCF at Hawai`i vs. Arizona vs. Indiana State La Salle at Georgia Tech	1 0 0 0 0 3 1 0 0	2 0 2 0 2 0 2 0 2 0 2 0 2 0 1 2	0 0 0 0 0 0 0 0 0 0 0 0
cally	La Salle Loyola at Syracuse at North Carolina Florida State at Georgia Tech Duke Syracuse at Maryland Norfolk State Pittsburgh	9 10 5 2 2 0 8 3 0 4 3	743107395624	0 2 2 1 1 0 0 4 0 1 0	at North Carolina Maryland at Boston College Duke Florida State at Virginia Tech at NCState Boston College North Carolina at Florida State at Clemson	0 2 0 2 0 2 0 2 4 2 0 2 2 2 0 2 2 4 2 0 2 0	1 4 1 2 2 1 2 4 2 2 0	0 0 1 0 0 1 0 0 0 0 0
son. ides	NC State at Florida State at Virginia Tech Notre Dame Boston College at Virginia at NC State at Clemson	0 15 0 2 5 4 14	4 3 6 7 6 13 2	0 0 2 1 0 0 0	Virginia at Wake Forest Virginia Tech at Duke Georgia Tech Clemson vs. Boston College vs. NC State	2 2 4 2 0 2 0 2 0 2	0 0 3 2 0 0 3 1 3 1 5 2	0 0 0 0 0 0 0 0
ring tank was	Wake Forest vs Virginia Tech vs NC State	2 6 5 6	9 12 9	1 2 1	vs. North Carolina vs. Pacific vs. Illinois vs. Marquette	1 6 4 0	1 5 2 3	0 0 1 0

Pointe Season: 13, vs. South Alabama, 11/28/14 Career: 15, at Florida State, 2/10/14 ACC: 15, at Florida State, 2/10/14 Rebounds Season: 16, vs. Akron, 11/21/14 Career: 16, vs. Akron, 11/21/14 ACC: 13, at NC State, 3/1/14 Assists Season: 8, vs. South Alabama, 11/28/14 Career: 8, vs. South Alabama, 11/28/14 ACC: 4, vs. Syracuse, 1/25/14 Steals Season: 1 (2x) last at Florida, 11/17/14 Career: 2 (6x) last at NC State, 3/1/14 2 (5x) last at NC State, 3/1/14 Blocked Shots Season: 5, vs. South Alabama, 11/28/14 Career: 5, vs. South Alabama, 11/28/14 ACC: 3 (2x) last vs. Wake Forest, 3/8/14 Field Goals Season: 4 (3x), last, vs. So. Alabama, 11/28/14 Career: 5 (2x) last at NC State, 3/1/14 5 (2x) last at NC State, 3/1/14 Field Goal Attempts Season: 10, vs. Akron, 11/21/14 Career: 10, vs. Akron, 11/21/14 ACC: 7 (3x) last at NC State, 3/1/14 Free Throws Season: 5 (2x) last vs. So. Alabama, 11/28/14 Career: 5 (3x) last vs. So. Alabama, 11/28/14 5, at Florida State, 2/10/14 ACC: Free Throw Attempts Season: 6, vs. South Alabama, 11/28/14 Career: 7, at Florida State, 2/10/14 ACC: 7, at Florida State, 2/10/14 3-Point Field Goals Season: --Career: --ACC: 3-Point Field Goal Attempts Season:



MANU LECOMTE Sophomore | Guard | 5-11 | 170



Brussels, Belgium | Athene des Pagodes

• Manu Lecomte – pronounced Man-ew La-conn-t (French).	2013-14 Opposition		
Increased strength since arriving at UM in 2013.	St. Francis (NY)	P R 9 1	1
• Competed in Belgium's U16, U18 and U20 championships, leading Belgian team to championship game of FIBA U20	Ga. Southern Texas Southern	12 4 12 3	1
European Championships, Division B. Named to U20 Men Division B 2014 All-Tournament Team after averaging 20.0		14 4	5
	UCF	0 0	2
points, 5.0 rebounds, 3.0 assists, 1.1 steals in 30.4 minutes per game.	vs Geo. Wash. at CS Fullerton	5 Z	1
Can shoot the three or pull up for jumpers.	vs Arizona State	2 1	1
Max bench: 300, up 85 pounds since his arrival. 185 Bench: 18x.	at Nebraska	5 2 7 4	4
	Virginia Tech at Savannah State	10 2	4
 One of three players returning from the 2013-14 squad. 	La Salle	54	ż
Played as an amateur at the pro level in Belgium since he was 16.	Loyola at Syracuse	6 0	3
Head coach Larrañaga and assistant coach Michael Huger both played pro ball in Belgium.	at North Carolina	11 3	7
	Florida State	2 1	6
Young collegiate player, turning 18 in August of his freshman year at Miami.	at Georgia Tech Duke	16 4 4 0	2
 Very good shooter who averages in upper 60s in five minutes of threes drill. 	Svracuse	3 Õ	ī
 Adjusted well to American culture and has acclimated himself well to Miami. 	at Maryland Norfolk State	19 0 13 3 8 5	2
Did not visit campus before attending UM.	Pittsburgh	8 5	2
	NC State at Florida State	13 4	1
 Improved strength in short amount of time. 	at Virginia Tech	6 0 0 0	3
Approach vertical: 35.5 Bench max: 245 185 test: 11	Notre Dame	8 1	2
 Very professional about his game, wants to improve, spends a lot of time working at it. 	Boston College at Virginia	11 3 3 5	1
	at NC State	15 2	3
 First language is French. Mother is Cameroonian and father is Belgian. 	at Clemson	4 2	
• Played for second division Mons-Hainant Belfius in Belgium where he averaged 12.4 points, 2.8 rebounds, and 3.2	Wake Forest vs Virginia Tech	9 5 2 2	6
assists per game	vs NC State	2 2 7 0	ŏ
Favorites: Food: Spaghetti. Movie: Space Jam. Pro athlete: Tony Parker. Ice cream flavor: Strawberry.			

• Biggest fear: Spiders. Best advice given: Visualize how you want to play. Why UM: Coaching staff. Started playing basketball: Age 4.

Summer of 2014: Led Belgian team to championship game of FIBA U20 European Championships, Division B, held in Sarajevo, Bosnia & Herzegovina ... Named to U20 Men Division B 2014 All-Tournament Team ... Averaged 20.0 points, 5.0 rebounds, 3.0 assists, 1.1 steals in 30.4 minutes per game ... In eight games, averaged 47.1 percent from the field, including 53.8 percent from 2-point range, and was 79.5 percent at the line ... Ranked second in the tournament in points per game, fourth in field goals made and free throw percentage and seventh in free throws made ... Posted a 34-point night against Belarus, also recording four assists, three steals and three rebounds in the 21-point win ... Against Cyprus hit 11-of-13 from the line ... Drained four shots from long distance in two outings ... Six or more rebounds in four games.

As a Freshman (2013-14): Started 17 of 33 games ... Averaged 7.7 points, 2.3 assists, 2.1 rebounds, 0.6 steals in 28.0 minutes ... Totaled 253 Career: 38, at North Carolina, 1/8/14 points, 77 assists, 70 rebounds, 21 steals and 924 minutes ... Made 85-200 (42.5%) from field, 27-68 (39.7%) from long range and 56-72 (77.8%) at free throw line ... Started eight of 18 ACC games ... In ACC averaged 8.2 points, 2.4 assists, 2.2 rebounds in 28.9 minutes ... Totaled 147 points, 44

assists and 39 rebounds in 520 minutes ... Knocked down 43.1 percent (50-116) of shots from field. 38.5 percent (15-39) from distance and 74.4 percent (32-43) at free throw line ... In two ACC Tournament games averaged 4.5 points, 1.5 assists and 1.0 rebound in 27.0 minutes ... Shot 33.3 percent (3-9) from field, 20.0 percent (1-5) from distance and 100.0 percent (2-2) at free throw line ... Led team in scoring once ... Led team at free throw line with 77.8 percent (56-72) shooting ... Second on team in assists (77) ... Tallied multiple assists in 21 games, 3+ in 12 outings ... Scored in double digits 11 times, six times in ACC play ... Hit multiple 3-pointers in eight games ... Season highs: 19 points at Maryland, 1/29; 5 rebounds, three times, last vs. Wake Forest, 3/8; 7 assists at North Carolina, 1/8; 3 steals vs. Wake Forest, 3/8; 38 minutes vs. North Carolina, 1/8.

Personal: Full name is Emmanuel Lecomte ... Goes by Manu [man-ew] ... Last name pronounced La-conn-t ... Born Aug. 16, 1995 ... Son of Philippe and Marie ... Brother to Christina ... Played for second division Mons-Hainant Belfius in Belgium ... Majoring in economics ... Also played for Dexia Mons-Hainaut where he has averaged 12.4 points, 2.8 rebounds, and 3.2 assists per game ... A true point guard who can also shoot the three or pull up for jumpers ... Competed in Belgium's U16, U18 and U20 championships, most recently playing in the U18 European Championship, where he led his country in scoring with 12.0 ppg and 2.9 assists in eight outings ... Also recruited by Gonzaga, Creighton and UAB.

					-					-	-				-												
LECOM	TE C/	AREE	ER ST/	ATIS	STIC	S			3-Po	oint		Fre	e Throw	IS		R	lebou	unds								Sco	oring
Season	GP	GS	Min.	Av	/g.	FG	FGA	Pct.	FG	FGA	Pct.	FT	FTA	Pct.	01	f. D)ef.	Tot.	Avg.	PF	FO	Ast.	T0	Blk	Stl	Pts.	Avg.
2013-14	33	17	924	28	3.0	85	200	.425	27	68	.397	56	72	.778	23	4	7	70	2.1	63	0	77	58	1	21	253	7.7
2014-15	9	9	261	29	0.0	37	69	.536	20	41	.488	12	14	.857	7	7		14	1.6	17	0	19	10	0	6	106	11.8
TOTAL	42	26	1185	28	3.2	122	269	.454	47	109	.431	68	86	.791	30	5	4	84	2.0	80	0	96	68	1	27	359	8.5
LECOMTE	2014-	15				T0 1	TAL		3-P1	S		FREE	THROW	s	REBO	UNDS											
Opponent	t	Dat	te	GS	Min	FG	FGA	Pct	3FG	FGA	Pct	FT	FTA P	ct	0ff	Def	Tot	Avg	PF	F0	A	TO	Blk	St	tl 📃	Pts	Avg
HÖWARD		11-	14-14	*	21	5	9	.556	3	6	.500	1	1 1	.000	1	1	2	2.0	4	0	3	1	0	2		14	14.0
						-			-	-			÷ ÷			-				-	-						

HOWARD	11-14-14	*	21	5	9	.556	3	6	.500	1	1	1.000	1	1	2	2.0	4	0	3	1	0	2	14	14.0
at Florida	11-17-14	*	22	1	3	.333	1	3	.333	0	0	.000	0	1	1	1.5	4	0	1	3	0	0	3	8.5
vs Drexel	11-20-14	*	34	6	9	.667	3	5	.600	0	0	.000	1	2	3	2.0	0	0	1	1	0	0	15	10.7
vs Akron	11-21-14	*	32	5	6	.833	2	3	.667	0	0	.000	1	0	1	1.8	2	0	5	0	0	0	12	11.0
vs Charlotte	11-23-14	*	36	6	13	.462	3	10	.300	0	0	.000	0	0	0	1.4	0	0	2	0	0	1	15	11.8
at Charlotte	11-25-14	*	36	7	13	.538	4	5	.800	0	0	.000	1	0	1	1.3	1	0	1	2	0	1	18	12.8
SOUTH ALABAMA	11-28-14	*	28	3	6	.500	2	3	.667	6	6	1.000	1	2	3	1.6	1	0	5	0	0	1	14	13.0
ILLINOIS	12-02-14	*	35	4	8	.500	2	5	.400	5	7	.714	2	1	3	1.8	3	0	1	0	0	0	15	13.3
GREEN BAY	12-06-14	*	17	0	2	.000	0	1	.000	0	0	.000	0	0	0	1.6	2	0	0	3	0	1	0	11.8

Lecomte Season Highs Season: 18, at Charlotte, 11/25/14 Career: 19, at Maryland, 1/29/14 ACC: 19, at Maryland, 1/29/14 Rebound Season: 3 (3x) last vs. Illinois, 12/2/14 Career: 5 (3x), last vs. Wake Forest, 3/8/14 5 (3x), last vs. Wake Forest, 3/8/14 Assists Season: 5 (2x) last vs. So. Alabama, 11/28/14 Career: 7, at North Carolina, 1/8/14 ACC: 7, at North Carolina, 1/8/14 Steals Season: 2, vs. Howard, 11/14/14 Career: 3, vs. Wake Forest, 3/8/14 3, vs. Wake Forest, 3/8/14 Blocked Shots Season. Career: 1, vs. Ga. Southern, 11/11/13 Field Goals Season: 7 at Charlotte, 11/25/14 Career: 8, at Maryland, 1/29/14 8, at Maryland, 1/29/14 Field Goal Attempts Season: 13 (2x) last at Charlotte, 11/25/14 Career: 13 (2x) last at Charlotte, 11/25/14 12, at Georgia Tech, 1/18/14 ACC Free Throws Season: 6, vs. South Alabama, 11/28/14 Career: 6 (4x) last vs. So. Alabama, 11/28/14 6 (2x) last at Georgia Tech, 1/18/14 **Free Throw Attempts** Season: 7, vs. Illinois, 12/2/14 Career: 8, at North Carolina, 1/8/14 8, at North Carolina, 1/8/14 **3-Point Field Goals** Season: 4, at Charlotte, 11/25/14 Career: 4, at Charlotte, 11/25/14 3, (2x) last at NC State, 3/1/14 **3-Point Field Goal Attempts** Season: 10, vs. Charlotte, 11/23/14 Career: 10, vs. Charlotte, 11/23/14 4, (2x) last at Maryland, 1/29/14 **Foul Disgualifications** Season: -Career: --

ACC: --Minutes

Season: 36 (2x) last at Charlotte, 11/25/14

ACC: 38, at North Carolina, 1/8/14

2014-15 UNIVERSITY OF MIAMI BASKETBALL





Houston, Texas | Texas | Bellaire

Double-double: 31 points, 11 rebounds at Charlotte, Nov. 25, 2014

"He's an extremely gifted athlete. Running, jumping, changing directions, balance. He's as hi a level an athlete as I've coached in 43 years. He has a certain way of playing that's very, ve good. Sheldon is very good at driving to the basket. He is terrific in the open court, is very go at drawing fouls and is a very good free throw shooter. He is also one of the best guys we've ev had at shooting three-pointers in practice in the drills. But he rarely shoots the three (in game If my coaching staff can convince him that about one-third of your shots are three-point you're going to be really hard to guard." – Coach L

"No question, he's been one of the most talented quys we've ever been around." – Assist Coach Eric Konkol

Nickname is Mac.

- Tremendous redshirt year, making himself more of an offensive threat. A volume scorer.
- Good in transition, making a wide assortment of layups, both left and right handed.
- Now a proficient 3-point shooter, and worked on perimeter jump shot.
- Strength numbers are at highest levels of his career, including a 60-pound gain in bench pre
- Ability to get fouled a lot due to his attack mentality.
- Max bench: 285, up 80 pounds since his arrival. 185 Bench: 13x.
- Entertaining personality with a quick wit.
- Coaches want him to be the Carmelo Anthony of the team.
- Grew up working on his game with John Lucas.
- Transferred from University of Texas in fall of 2013, sitting out 2013-14 due to NC transfer rules.
- Averaged 13.5 points and 3.9 rebounds as a sophomore for the Longhorns.

• Favorites: Food: Sloppy Joe and Chipotle. Movie: Chuckie. Pro athlete: Kyrie Irving. Quote: Elite. Ice cream flavor: Vanilla

• Why UM: Coach L. Started playing basketball: Age 3.

• McClellan after watching Miami play in the 2013 NCAA Tournament games in Austin, Texas: "I liked the plays they ran, the open-court stuff, and the way they all seemed to be playing for each other. They seemed to be having fun, and the coaches seemed positive on the bench. I wish I had come here as a freshman.

•"At UM, everything is positive, never any negative energy. Coach L is like a father on the court. I love him to death. I like how positive he is, whether after a bad shot or reminding us to move on to the next play. That's how I liked to be pushed, not by negative reinforcement." - Sheldon McClellan As a Junior at Miami (2013-14): Transferred from Texas ... Sat out season due to NCAA transfer rules.

As a Sophomore at Texas (2012-13): Played in 34 games with 15 starts ... Averaged 13.5 points, 3.9 rebounds, 0.9 assists, 0.8 steals ... Shot 38.2 percent from the field, 27.3 percent from distance and 83.3 percent at the line ... Season-high 27 points scored at Texas Tech on March 9.

As a Freshman at Texas (2011-12): Played in all 34 games with nine starts ... Second on the team in scoring (11.3 ppg) while converting 44.8 High School: No. 47 prospect nationally in the ESPNU 100 and No. 60 prospect by Rivals.com following senior season ... Averaged a team-best

percent from the floor (129-of-288) and 75.6 percent from the free throw line (90-of-119) ... Topped the 20-point mark twice ... Double figures in scoring in 21 games ... Averaged 12.5 points in 26.1 minutes per game while hitting 54-of-118 (.458) field goals over the last 12 contests of the season. 25.6 points, 7.2 rebounds, 5.0 assists and 2.0 steals per game while helping Bellaire to a 20-9 mark and the first round of the Class 5A state playoffs ... Career-high 56 points in the season-opening win against Booker T. Washington ... Averaged 20 points per game while leading Bellaire to a 35-2 record and a trip to the Class 5A regional finals in his junior season ... Coached by Bruce Glover.

- AAU for Houston Select ... Cousin Jawaan McClellan played basketball for Arizona and professionally overseas ... Favorite food is a homemade sloppy joe.

ACCLELLAN	CA	REER S	STATIS	TICS			3-Po	int		Free	Throws	s		Rebo	unds								Sco	ring
exas GP	GS	Min.	Avg.	FG	FGA	Pct.	FG	FGA	Pct.	FT	FTA	Pct.	Off.	Def.	Tot.	Avg.	PF	FO	Ast.	T0	Blk	Stl	Pts.	Avg.
011-12 34	9	879	25.9	129	288	.448	35	113	.310	90	119	.756	39	73	112	3.3	34	0	21	30	3	35	383	11.3
012-13 34	15	929	27.3	136	356	.382	33	121	.273	155	186	.833	36	96	132	3.9	28	0	29	57	3	28	460	13.5
OTAL 68	24	1808	26.6	265	644	.411	68	234	.291	245	305	.803	75	169	244	3.6	62	0	50	87	6	63	843	12.4
iami GP	GS	Min.	Avg.	FG	FGA	Pct.	FG	FGA	Pct.	FT	FTA	Pct.	Off.	Def.	Tot.	Avg.	PF	FO	Ast.	TO	Blk	Stl	Pts.	Avg.
)14-15 9	9	292	32.4	59	104	.567	11	27	.407	18	23	.783	10	50	60	6.7	15	0	24	14	0	8	147	16.3
MCCLELLAN 20	14-15			тот	AL		3-PT	s		FREE	THROWS	5	REBOUN	IDS										
	14-15 Da	te	GS Mi		AL Fga	Pct	3-PT 3FG	'S FGA	Pct		THROWS		REBOUN Off De		Avg	PF	FO	A	то	Blk	St	:1	Pts	Avg
pponent OWARD	Da 11-	-14-14	* 25		FGA 12	.667			.000		TA Po	ct 50			4.0	PF 1	FO 0	A 2	TO 2	Blk 0	St 1	:	19	19.0
pponent OWARD t Florida	Da 11- 11-	-14-14 -17-14	* 25 * 39		FGA	.667 .400			.000 .000		TA Po 1.7. 3	ct 50 33	Off De		4.0	PF	F0 0	A 2 5	T0 2	Bik 0	St 1 0	:1		<u>19.0</u> 14.0
Opponent IOWARD It Florida Is Drexel	Da 11- 11- 11-	-14-14 -17-14 -20-14	* 25 * 39 * 32		FGA 12	.667 .400 .286			.000 .000 .333		TA Po 1	ct 50 33 00	Off De 0 4 2 5 1 4	f Tot 4 7 5	4.0 5.5 5.3	PF 1 1 0	F0 0 0	A 2 5 3	T0 2 1	Bik 0 0	5t	:1	19 9 5	19.0 14.0 11.0
Ipponent IOWARD t Florida s Drexel s Akron	Da 11- 11- 11- 11- 11-	-14-14 -17-14 -20-14 -21-14	* 25 * 39 * 32 * 27	n FG 8 4 2 7	FGA 12 10 7 11	.667 .400 .286 .636			.000 .000 .333 .333		TA Pc .7 .7 .3 .3 .3 .0 .6 .6	ct 50 33 00 67	Off De	f Tot 4 7 5 6	4.0 5.5 5.3 5.5	PF 1 1 0 2	FO 0 0 0	A 2 5 3 3	T0 2 1 1 3	Blk 0 0 0 0	St 1 0 1 3	:1	19 9 5 17	19.0 14.0 11.0 12.5
Dpponent IOWARD It Florida Is Drexel Is Akron Is Charlotte	Da 11- 11- 11- 11- 11- 11-	-14-14 -17-14 -20-14 -21-14 -23-14	* 25 * 39 * 32 * 27 * 36	n FG 8 4 2 7 9	FGA 12 10 7 11 15	.667 .400 .286 .636 .600			.000 .000 .333 .333 .000		TA Pc 1 .7 3 .3 0 .0 3 .6 1 1.1	ct 50 33 00 67 000	Off De 0 4 2 5 1 4 0 6 3 5	f Tot 4 7 5 6 8	4.0 5.5 5.3 5.5 6.0	PF 1 1 0 2 3	FO 0 0 0 0 0	A 2 5 3 3 3 3	T0 2 1 1 3 3	Blk 0 0 0 0	St 1 0 1 3 1	:1	19 9 5 17 19	19.0 14.0 11.0 12.5 13.8
Deponent IOWARD It Florida 's Drexel 's Akron 's Charlotte t Charlotte	Da 11- 11- 11- 11- 11- 11- 11- 11-	-14-14 -17-14 -20-14 -21-14 -23-14 -23-14	* 25 * 39 * 32 * 27 * 36 * 34	n FG 8 4 2 7 9 11	FGA 12 10 7 11 15 17	.667 .400 .286 .636 .600 .647			.000 .000 .333 .333 .000 .714		TA Pc .7 .7 3 .3 0 .0 3 .6 1 1.1	ct 50 33 00 67 000 000	Off De 0 4 2 5 1 4	f Tot 4 7 5 6	4.0 5.5 5.3 5.5 6.0 6.8	PF 1 1 0 2 3 1	FO 0 0 0 0 0 0	A 2 5 3 3 3 3 3	T0 2 1 1 3 3 3 1	Blk 0 0 0 0 0 0	St 1 0 1 3 1 2	:	19 9 5 17 19 31	19.0 14.0 11.0 12.5 13.8 16.7
MCCLELLAN 20 Dpponent HOWARD It Florida is Drexel is Akron is Charlotte OUTH ALABAM LLINOIS	Da 11- 11- 11- 11- 11- 11- 11- 11- 11- 11	-14-14 -17-14 -20-14 -21-14 -23-14	* 25 * 39 * 32 * 27 * 36	n FG 8 4 2 7 9	FGA 12 10 7 11 15	.667 .400 .286 .636 .600			.000 .000 .333 .333 .000		TA Pc .7. .7. 3 .3 0 .0 3 .6 1 1.1 1 1.1 1 1.1	ct 50 33 00 67 000	Off De 0 4 2 5 1 4 0 6 3 5	f Tot 4 7 5 6 8	4.0 5.5 5.3 5.5 6.0	PF 1 0 2 3 1 1	FO 0 0 0 0 0 0 0 0	A 2 5 3 3 3 3 3 2 2	T0 2 1 1 3 3 3 1 0	Blk 0 0 0 0 0 0 0	St 1 0 1 3 1 2 0	:	19 9 5 17 19	19.0 14.0 11.0 12.5 13.8

ACCLEL	LAN	CAF	REER	STAT	fisti	CS			3-Poi	int		Free	Throw	S		Rebo	unds								Sco	ring
exas	GP	GS	Min.	Av	g. F	G	FGA	Pct.	FG	FGA	Pct.	FT	FTA	Pct.	0ff	Def.	Tot.	Avg.	PF	FO	Ast.	T0	Blk	Stl	Pts.	Avg
011-12	34	9	879	25.	9 1	29	288	.448	35	113	.310	90	119	.756	39	73	112	3.3	34	0	21	30	3	35	383	11.
012-13	34	15	929	27.	3 1	36	356	.382	33	121	.273	155	186	.833	36	96	132	3.9	28	0	29	57	3	28	460	13.5
OTAL	68	24	1808	26.	6 2	65	644	.411	68	234	.291	245	305	.803	75	169	244	3.6	62	0	50	87	6	63	843	12.4
liami	GP	GS	Min.	Av	g. F	G	FGA	Pct.	FG	FGA	Pct.	FT	FTA	Pct.	0ff	Def.	Tot.	Avg.	PF	FO	Ast.	TO	Blk	Stl	Pts.	Avg
014-15	9	9	292	32.	4 5	9	104	.567	11	27	.407	18	23	.783	10	50	60	6.7	15	0	24	14	0	8	147	16.
	,	<i>`</i>	272	52.		-																				
MCCLELLA	N 201	4-15				TOTA		Pct	3-PT:		Pct		THROW:	-	REBOL		Δνα	DE	FO	۸	то	Rik	54	-1	Pts	Δ.
MCCLELLA Opponent	N 201	4-15 Dat	te	GS *	Min	TOTA Fg	FGA	Pct	3FG	S FGA	Pct		FTA P	ct	Off [NDS ef Tot		PF	F0	A 2	TO	Blk	<u>St</u>	:1	Pts	Av
MCCLELLA Dpponent HOWARD	N 201	4-15 Dat	te -14-14			TOTA	FGA 12	.667			.000		F TA P 4 .7	ct /50			4.0	PF	F0 0	A 2 5	TO 2		St 1 0	:I	Pts 19 9	19
MCCLELLA Dpponent HOWARD at Florida	N 201	4-15 Dat <u>11-</u> 11-	te		<u>Min</u> 25	TOTA Fg	FGA		3FG			FT 3 4	F TA P 4 .7 3 .3	ct	Off [PF 1 1 0	FO 0 0	A 2 5 3	TO 2 1	0	St 1 0	:1	19	19 14
MCCLELLA	N 201	4-15 Dat <u>11-</u> 11- 11-	te -14-14 -17-14		Min 25 39	TOTA Fg	FGA 12	.667 .400	3FG		.000 .000	FT 3 4	FTA P 4 .7 3 .3 0 .0	ct 750 333 1000	Off [4.0 5.5	1 1	FO 0 0 0	A 2 5 3 3	TO 2 1 1 3	0	St 1 0 1 3	t l	19	19 14 11 12
MCCLELLA Dpponent HOWARD at Florida /s Drexel /s Akron /s Charlotte	N 201	4-15 Dat 11- 11- 11- 11- 11- 11-	te -14-14 -17-14 -20-14 -21-14 -23-14		Min 25 39 32 27 36	TOTA Fg	FGA 12 10 7 11 15	.667 .400 .286 .636 .600	3FG		.000 .000 .333 .333 .000	FT 3 4	FTA P 4 .7 3 .3 0 .0 3 .6 1 1.	ct /50 333 000 667 .000	Off I 0 4 2 5 1 4 0 6 3 5	ef Tot 4 7 5 6 8	4.0 5.5 5.3 5.5 6.0	1 1	F0 0 0 0 0 0	A 2 5 3 3 3 3	T0 2 1 1 3 3	0	St 1 0 1 3 1	t l	19 9 5 17 19	19 14 11 12 13
MCCLELLA Dpponent HOWARD at Florida rs Drexel rs Akron rs Charlotte at Charlotte	N 201	4-15 <u>Dat</u> <u>11-</u> <u>11-</u> <u>11-</u> <u>11-</u> <u>11-</u> <u>11-</u>	te -14-14 -17-14 -20-14 -21-14 -23-14 -25-14		Min 25 39 32 27 36 34	TOTA Fg	FGA 12 10 7 11	.667 .400 .286 .636 .600 .647	3FG		.000 .000 .333 .333 .000 .714	FT 3 4	FTA P 4 .7 3 .3 0 .0 3 .6 1 1. 4 1.	ct 750 133 1000 1667 1000 1000	Off I 0 4 2 5 1 4 0 6 3 5	ef Tot 4 7 5 6	4.0 5.5 5.3 5.5 6.0 6.8	1 1	F0 0 0 0 0 0 0	A 2 5 3 3 3 3 3	T0 2 1 1 3 3 3	0	St 1 0 1 3 1 2	: I	19 9 5 17 19 31	19 14 11 12 13 16
ACCLELLA Dpponent HOWARD It Florida Is Drexel Is Akron Is Charlotte OUTH ALA	N 201	4-15 <u>Dat</u> <u>11-</u> <u>11-</u> <u>11-</u> <u>11-</u> <u>11-</u> <u>11-</u> <u>11-</u> <u>11-</u>	te 14-14 17-14 20-14 21-14 23-14 23-14 25-14 28-14		Min 25 39 32 27 36 34 29	TOTA Fg	FGA 12 10 7 11 15 17 6	.667 .400 .286 .636 .600 .647 1.000	3FG		.000 .000 .333 .333 .000 .714 1.000	FT 3 1 2 1 1	FTA P 4 .7 3 .3 0 .0 3 .6 1 1 4 1 4 1	ct 750 133 1000 167 1000 1000 1000 1000	Off I 0 4 2 5 1 4 0 6 3 5	ef Tot 4 7 5 6 8 0 11 2 2	4.0 5.5 5.3 5.5 6.0 6.8 6.1	1 1	F0 0 0 0 0 0 0 0	A 2 5 3 3 3 3 2	T0 2 1 1 3 3 3 1	0 0 0 0 0 0 0 0	1 0 1 3 1 2 0	:1	19 9 5 17 19 31 17	19 14 11 12 13 16 16
MCCLELLA Dpponent HOWARD at Florida vs Drexel vs Akron	e BAMA	4-15 <u>Dat</u> <u>11-</u> <u>11-</u> <u>11-</u> <u>11-</u> <u>11-</u> <u>11-</u> <u>11-</u> <u>12-</u>	te -14-14 -17-14 -20-14 -21-14 -23-14 -25-14		Min 25 39 32 27 36 34	TOTA Fg	FGA 12 10 7 11 15	.667 .400 .286 .636 .600 .647	3FG		.000 .000 .333 .333 .000 .714	FT 3 1 2 1 1	FTA P 4 .7 3 .3 0 .0 3 .6 1 1. 4 1. 4 1. 4 1. 2 1.	ct 750 133 1000 1667 1000 1000	Off L 0 4 2 5 1 4 0 6 3 5 1 1	ef Tot 4 7 5 6 8	4.0 5.5 5.3 5.5 6.0 6.8	1 1	FO 0 0 0 0 0 0 0 0 0 0	A 2 5 3 3 3 3 2 2	T0 2 1 1 3 3 3 1 0	0 0 0 0 0 0 0	St 1 0 1 3 1 2 0 0 0	:I	19 9 5 17 19 31	1 1 1 1 1 1

WWW.HURRICANESPORTS.COM

					1				
	2011-					2012-1			
	Opposition Boston Univ.	P	R	<u>A</u>		Opposition	P	R	A
high	Boston Univ.	6	1	2		Fresno State	20	2	0
	Rhode Island	10 12	ź	0 1		Coppin State	25 14	2	1
very	vs Oregon State vs NC State	12	2	Ó		vs Chaminade vs USC	14	7	1
ood	Sam Houston St.	12	5 3 6	0		VS USC vc Micciccinni St	19	5	0
ever	North Texas	8	1	ŏ		vs Mississippi St. Sam Houston St.	16	8	ŏ
	at UCLA	8	ź	ŏ		UT Arlington	14	8 5 4 2 8 6 2	ĭ
les).	UT Arlington	23	6	ŏ		vs Georgetown	12	4	ò
ters	Texas State	13		1		vs Georgetown vs UCLA	12	ż	3
icrs	Nichols State	12	6 3 8 2 2	1		Texas State	10	8	0 3 2 3 0 0 2 0
	Temple	6	8	0		North Carolina	18	6	3
tant	at North Carolina	16	2	0		at Michigan St.	13	2	0
	Rice	19	2	0		Rice	14	9	0
	at Iowa State	14	4	0 1		at Baylor West Virginia	21	5	2
	Oklahoma State Texas A&M	6	4			at Iowa State	9 0	0 0	0
	at Missouri	6		2		Kansas	18	1	1
	at Kansas State	19	3 3 5 2 0 3 3 3 3	1 2 2		at Oklahoma	25	4	1 2
r.	Kansas	Ϊĺ	5	ī		Texas Tech	10	ż	ō
	Iowa State		ž	1		at Kansas State	15	4	ľ
	at Baylor	5 2	0	1		TCU	15	3	0
	Missouri	2	3	0		at West Virginia	14	3 8 2	1
æss.	Texas Tech	17	3	1		Oklahoma Štate	4	2	0
	at Texas A&M	15	3	0		lowa State	18	8	0
	Kansas State	11	7	0		at Kansas	7	4	Ō
	at Oklahoma	13	5	0		at TCU	0	õ	0
	at Oklahoma St.	15 13	Ļ	0 0		Kansas State Oklahoma	15 18	5	1 3
	Baylor at Texas Tech	7	2	1		at Oklahoma St.	0	5 8 2	3 0
	Oklahoma	24	2	Ó		at Okianoma St. Baylor	23	1	
	at Kansas	6	5 2 5 3 3 2 2 2	2		at Texas Tech	27	4	0 2
CAA	vs Iowa State	9	2	ō		vs TCU	12	1	í
	vs Missouri	10	4	ŏ		vs Kansas State	5	i	i
	vs Cincinnati	10	ż	š		at Houston	6	ż	ż
			_				-	-	

Personal: Born Dec. 21, 1992 in Houston, Texas ... Full name is Sheldon Reeves McClellan ... Son of Angel Johnson (mother) ... Brother to Justin Jones ... Majoring in liberal arts ... Played

@CANESHOOPS

McClellan Season / Career Highs

Points Season: 31, at Charlotte, 11/25/14 Career: 31, at Charlotte, 11/25/14 ACC:

Rebounds

Season: 11, at Charlotte, 11/25/14 Career: 11, at Charlotte, 11/25/14 ACC

Assists

Season: 5, at Florida, 11/17/14 Career: 5, at Florida, 11/17/14 ACC:

Steals

Season: 3, vs. Akron, 11/21/14 Career: 4, at Kansas, 2/16/13

Blocked Shots

Season:

Career: 1 (6x), last at Houston 3/20/13 ACC:

Field Goals

Season: 11, at Charlotte, 11/25/14 Career: 11, at Charlotte, 11/25/14

Field Goal Attempts

Season: 17, at Charlotte, 11/25/14 Career: 20. at Oklahoma, 1/21/13 ACC:

Free Throws

Season: 4 (2x), last vs. So. Alabama, 11/28/14 Career: 14, vs. Fresno State, 11/9/12 ACC:

Free Throw Attempts

Season: 4 (3x) last vs. So. Alabama, 11/28/14 Career: 14, vs. Fresno State, 11/9/12 ACC

3-Point Field Goals

Season: 5, at Charlotte, 11/25/14 Career: 5, at Charlotte, 11/25/14

3-Point Field Goal Attempts

Season: 7, at Charlotte, 11/25/14 Career: 9, vs. Oklahoma 2/29/12

Minutes

Season: 39, at Florida, 11/17/14 Career: 41, at Baylor 1/5/13 ACC:



Brooklyn, N.Y. | Oklahoma State | IMG | Lincoln HS

 Transferred from Oklahoma State in fall of 2014. Sitting out 2014-15 season due to NCAA transfer rules. Explosive athlete with pogo-stick type hops. Takes pride in defense - can guard positions 1-5. Treats practice like games, competing hard and wanting to win drills. Focused on increasing skill level to become a consistent perimeter shooter and gain a proficient inside-outside game. Led Cowboys in total rebounds and total blocks as a sophomore. Spent post-graduate year at IMG Academy in Bradenton, Fla. Graduated from Lincoln High School in Brooklyn, N.Y., same school that produced Stephon Marbury, Sebastian Telfair and Lance Stephenson. Also played football for two seasons in high school. Favorites: Food: Baked mac and cheese. Movies: Gone in 60 Seconds and Friday Night Lights. Pro athlete: LeBron James, Tiger Woods. Advice received: Life is not a sprint, it is a marathon. Ice cream flavor: Strawberry. 	2013-14 Opposition P R Utah Valley 2 61 Arkansas-Pine-Bluff 6 0 Memphis 5 7 1 at USF 0 5 2 vs Purdue 6 6 0 vs Butler 10 8 2 vs Memphis 6 6 0 vs Memphis 6 0 0 vs Louisiana Tech 10 1 1 vs Colorado 4 5 0 Robert Morris 10 8 3 at Kansas State 2 3 1 rexas 4 5 1 at West Virginia 7 5 0 at Keas Tech 4 9 2 Baylor 9 2 0 1 texas 10 0 0 0 at Kasa State 7 6 0 at Texas	2012-13 Opposition P R UC Davis 7 6 vs Akron 1 6 vs Skron 1 10 Portland State 9 5 at Virginia Tech 13 5 USF 8 7 2 Missouri State 4 9 2 Central Arkanasa 7 1 U Tennessee Tech 12 5 2 Gonzaga 0 1 0 at Oklahoma 3 0 1 Texas Tech 5 2 at Baylor 0 West Virginia 0 0 0 lowa State 1 1 1 Baylor 4 1 1 <th>Murphy Season / Career Highs Points Career: 13 at Virginia Tech, 12/1/12 Rebounds Career: 13 vs. Oklahoma, 2/15/14 Assists Career: 3 (2x) last vs. Robert Morris, 12/30/13 Steals Career: 3 vs. Texas, 1/8/14 Blocked Shots Career: 4 (3x) last vs. Texas, 1/8/14 Field Goals Career: 6 at Virginia Tech, 12/1/12 Field Goal Attempts Career: 1 vs. Gonzaga, 3/21/14 Free Throws Career: 6 vs. Texas State, 3/3/14 Free Throw Attempts Career: 6 vs. Texas Tech, 1/19/13 3-Point Field Goals</th>	Murphy Season / Career Highs Points Career: 13 at Virginia Tech, 12/1/12 Rebounds Career: 13 vs. Oklahoma, 2/15/14 Assists Career: 3 (2x) last vs. Robert Morris, 12/30/13 Steals Career: 3 vs. Texas, 1/8/14 Blocked Shots Career: 4 (3x) last vs. Texas, 1/8/14 Field Goals Career: 6 at Virginia Tech, 12/1/12 Field Goal Attempts Career: 1 vs. Gonzaga, 3/21/14 Free Throws Career: 6 vs. Texas State, 3/3/14 Free Throw Attempts Career: 6 vs. Texas Tech, 1/19/13 3-Point Field Goals
marathon. Ice cream flavor: Strawberry. • Biggest fear: Bugs. Why UM: Coach L. Started playing basketball: Age 10.	Oklahoma 7 13 1 at Baylor 3 9 2 Texas Tech 10 6 2 at TCU 6 11 1	Oklahoma 2 4 0 Kansas 0 0 0 0 at West Virginia 2 2 1 1 at TCU 2 1 0 0	3-Point Field Goals Career: 1 (2x) last vs. Central Ark., 12/16/12 3-Point Field Goal Attempts
As a Sophomore at Oklahoma State (2013-14) Led Cowboys in total rebounds pulling down 199 for the season, as well as blocks with total of 40, despite missing the season opener vs MVSU Pulled down six rebounds and blocked	Kansas840Kansas State460at lowa State690vs Texas Tech210vs Kansas660vs. Gonzaga880	Texas 1 4 0 at lowa State 2 2 1 Kansas State 0 1 0 vs Baylor 2 0 1 vs Kansas State 2 6 0 Oregon 4 6 0	Career: 1 (4x) last vs. Central Ark., 12/16/12 Foul Disqualifications Career: 12 total Minutes Career: 41 at Iowa State 3/8/14

points and 10 rebounds at Texas ... Scored season high 12 points at Kansas ... Established career high with three steals and matched career high with four blocked shots vs. Texas ... Recorded second 10-point, eight-rebound effort of season against Robert Morris ... Perfect 5-of -5 from floor for 10 points vs. Louisiana Tech ... Ten points and eight rebounds vs. Butler ... Seven points, six boards and two shots vs. Arkansas-Pine Bluff ... Grabbed team-leading, season high 13 rebounds vs. Oklahoma (2/15) ... Eighth in blocks per game (1.3 bpg) and 15th in rebounding in Big 12.

As a Freshman at Oklahoma State (2012-13)

two shots in first game of the season vs. Utah Valley ... Grabbed six rebounds and blocked career high four shots vs. Delaware State ... Recorded first career double-double with 10

Grabbed six rebounds in semifinal game against Kansas State at Big 12 Championship ... Scored eight points, including six in first half, and grabbed four boards against Baylor ... Extremely efficient at Kansas, scoring four points, grabbing five rebounds and dishing out an assist in eight minutes ... Came off bench last five games after starting first 15 contests of season ... Careerhigh six trips to charity stripe vs Texas Tech ... Dished out career-best three assists vs TCU ... Scored 12 points against Tennessee Tech ... Scored career-high 13 points at Virginia Tech ... Recorded first collegiate double-figure rebounding game with career-high 10 boards vs sixth-ranked N.C. State ... Started first game as collegian in season opener against UC Davis ... Blocked four shots against the Aggies, tying for ninth-most by a Cowboy freshman in school history.

High School

Ranked No. 10 on HoopScoop's list of top fifth-year players in 2012 ... Spent post-graduate year at IMG Academy in Bradenton, Fla., and was starting forward for IMG ... Averaged 20 points, 10 rebounds and three assists for team that finished 28-2 against prep schools and was ranked among the top-five nationally ... Graduated from Lincoln High School in Brooklyn, N.Y. -- same school that produced Stephon Marbury, Sebastian Telfair and Lance Stephenson ... Team captain junior and senior seasons under head coach Dwayne Marton ... Averaged 17 points and more than 10 rebounds per game as senior ... Helped lead Railsplitters to PSAL Class-AA title game as senior and Brooklyn regular-season crown and borough title ... Ranked as No. 6 player in state of New York in 2011 according to HoopScoop ... Listed as one of four "standout players" at Super 16 Showcase in Hartford, Conn., in July of 2011 ... Also played football for two seasons in high school ... Recruited by UConn, Miami, Missouri, Louisville, Virginia, Virginia Tech, St. Johns, Rutgers, Florida and Florida State out of high school.

Personal

Born Kamari Michael Murphy on Dec. 14, 1993 ... Son of Michael Murphy and Kemel and Kaheem Draper ... Second oldest of six boys: Jacori, Kusamae, Maalik, Mikwan and Kieron ... Enjoys swimming, playing volleyball and football, and playing video games in his spare time.

MURPH												e Throv				ounds								Scoring
Season	GP	GS	Min.	Avg.	FG	FGA	Pct.	FG	FGA	Pct.	FT	FTA	Pct.	Off.	Def.	Tot.	Avg.	PF	FO	Ast.	TO	Blk	Stl	Pts. Avg.
2012-13	33	15	596	18.1	53	115	.461	2	4	.500	18	35	.514	52	78	130	3.9	73	2	21	35	20	8	126 3.8
2013-14	33	21	855	25.9	82	153	.536	0	0	.000	36	63	.571	63	144	207	6.3	113	10	23	38	41	17	200 6.1
Totals	66	36	1451	22.0	135	268	.504	2	4	.500	54	98	.551	115	222	337	5.1	186	12	44	73	61	25	326 4.9





Philadelphia, Pa. | Neumann-Goretti HS

"One of the things about Ja'Quan, is that he played in a very competitive league in high school and is versatile, so he can play with a lot of different of guys. He knows how to score." - Coach L

Competitor with a real feel for the game. Fearless and relentless. Passionate and energetic.

- Knack for getting in the lane off the dribble, then makes good decisions in the lane: floater, pass, dribble.
- Improved defensively and can play multiple positions, on and off of the ball.
- Getting stronger daily.
- Tremendous ability to finish 8-feet and in. Working to become a better 3-point shooter.
- Max bench: 236, up 60 pounds since his arrival. 185 Bench: 7x.
- Ranked No. 58 in ESPN's Top 100.
- Ranked No. 1 in the state and is the 12th-best PG in the country by ESPN.
- Scored 1,972 career points in high school.
- Mother passed away March 2014 after 3-year battle with breast cancer, one day prior to state championship game in which Newton score points.
- Played on Cherashore Playground basketball court at 10th and Olney in Philadelphia. Played in the Chosen League.
- Dad, Joe Newton, was NABC Division II national player of the year out of the University of Central Oklahoma.
- Favorites: Food: Fried chicken. Movie: Friday. Pro athlete: LeBron James. Subject in school: Math. Ice cream flavor: Vanilla. Cartoon: Tom and Plaver when I was a kid: Allen Iverson.
- Why UM: Style of play and city of Miami. Ideal job after hoops: Coach.

Hiah School

Ranked No. 58 in ESPN's Top 100 ... Ranked No. 1 in the state and is the 12th-best PG in the country by ESPN ... Catholic League MVP ... All-Catholic First Team ... Led team with 21.7 points Scored 1,972 career points in high school ... Guided the Saints to 22-4 record and sixth-straight Catholic League Championship ... Scored 15 of his 23 points in second half to seal the victory ... Started four-straight years in Catholic League Championship game ... Leading scorer in both the history of the Catholic School League in Philadelphia and in Neumann-Goretti history ... Secured a double-double with 14 points and 10 rebounds in first round of the Pennsylvania Interscholastic Athletic Association playoffs ... Scored 33 points and go-ahead bucket in overtime to win PIAA Class AAA Championship ... Consensus Top 60 player ... Averaged 18.0 points as a junior.

Personal

Born Ja'Quan Naasir Newton on August 23, 1995 in Philadelphia ... Son of the late Lisa Brown, and Joe Newton ... Brother to Cary Rudd and Miing Newton ... Mother passed away March 2014 after 3-year battle with breast cancer, one day prior to state championship game in which Newton scored 33 points ... NBPA Top 100 Camp ... LeBron James Skills Academy ... Played AAU ball for Team Final, the same squad as Miami teammate Davon Reed ... Also recruited by UCLA, Texas A&M and Minnesota.

NEWTON CA Season GP 2014-15 9	REER ST <u>GS Min.</u> 0 113		CS <u>FG</u> 9	FGA 22	Pct. .409	3-Poi FG 0	nt FGA 1	Pct.	Fr FT 14	ee Th F 21	TA Pct.	(0ff. 1	Rebo Def. 7	unds Tot. 8	Avg. 0.9	PF 8	F0 0	Ast. 11	TO 9	Bik 0	Stl 3	Sco Pts. 32	ring Avg. 3.6
NEWTON 2014-1. Opponent	5 Date	GS M		TAL Fga	Pct	3-PTS 3FG	FGA	Pct	FRE FT	E THRO FTA)WS Pct	REE Off	BOUND Def)S Tot	Ava	PF	FO	A	то	Blk	St	1	Pts	Avg
HOWARD	11-14-14	16	1	2	.500	0	0	.000	6	6	1.000	0	0	0	0.0	2	0	0	0	0	0		8	8.0
at Florida	11-17-14	12	2	3	.667	0	0	.000	1	2	.500	0	1	1	0.5	0	0	3	1	0	0		5	6.5
vs Drexel	11-20-14	19	2	3	.667	0	0	.000	3	3	1.000	0	1	1	0.7	1	0	3	4	0	1		7	6.7
vs Akron	11-21-14	19	1	5	.200	0	0	.000	2	4	.500	0	0	0	0.5	0	0	1	0	0	1		4	6.0
vs Charlotte	11-23-14	14	1	3	.333	0	0	.000	1	4	.250	1	2	3	1.0	0	0	3	2	0	1		3	5.4
at Charlotte	11-25-14	7	0	1	.000	0	0	.000	0	0	.000	0	0	0	0.8	2	0	0	0	0	0		0	4.5
SOUTH ALABAMA	11-28-14	17	2	3	.667	0	0	.000	1	2	.500	0	1	1	0.9	1	0	0	1	0	0		5	4.6
ILLINOIS	12-02-14	5	0	0	.000	0	0	.000	0	0	.000	0	2	2	1.0	2	0	1	0	0	0		0	4.0
GREEN BAY	12-06-14	4	0	2	.000	0	1	.000	0	0	.000	0	0	0	0.9	0	0	0	1	0	0		0	3.6

@CANESHOOPS





Leading scorer in both the history of the Catholic School League in Philadelphia and in Neumann-Goretti history. Owns three PIAA state titles

Newton Season Highs
Points
Season: 8, vs. Howard, 11/14/14
ACC:
Rebounds
Season: 2, vs. Illinois, 12/2/14
ACC:
Assists
Season: 3 (3x), last vs. Charlotte, 11/23/14
ACC:
Steals
Season: 1 (3x), last vs. Charlotte, 11/23/14
ACC:
Blocked Shots
Season:
ACC:
Field Goals
Season: 2 (3x) last vs. So. Alabama, 11/28/14
ACC:
Field Goal Attempts
Season: 5, vs. Akron, 11/21/14
ACC:
Free Throws
Season: 6, vs. Howard, 11/14/14
ACC:
Free Throw Attempts
Season: 6, vs. Howard, 11/14/14
ACC:
3-Point Field Goals
Season:
ACC:
3-Point Field Goal Attempts
Season:
ACC:
Foul Disgualifications
Season:
ACC:
Minutes
Season: 19 (2x) last vs. Akron, 11/21/14
ACC:
L



Palmer Season Highs

Season: 12, vs. Charlotte, 11/23/14

Season: 4, vs. South Alabama, 11/28/14

Season: 3, vs. South Alabama, 11/28/14

Season: 1 (2x) last vs. Charlotte, 11/23/14

Season: 1 (4x) last vs. So. Alabama, 11/28/14

Season: 5, vs. Charlotte, 11/23/14

Season: 9, at Florida, 11/17/14

Season: 1, at Charlotte, 11/25/14

Season: 2, at Charlotte, 11/25/14

3-Point Field Goal Attempts

ACC: Foul Disqualifications

Season:

Minutes

ACC:

ACC:

Season: 5, vs. Howard, 11/14/14

Season: 27, at Florida, 11/17/14

Season: 2 (5x) last vs. Charlotte, 11/23/14

Points

Rebound

ACC: Assists

Steals

Blocked Shots

Field Goal Attempts

Free Throw Attempts

ACC: 3-Point Field Goals

ACC: Field Goals

Free Throws



JAMES PALMER Freshman | Guard | 6-5 | 200

Washington, D.C. | St. John's College HS

"Not necessarily as a freshman, but during the course of his career he could be one of our best players. James has size, he has skill, can pass, dribble, shoot, can shoot threes. He's very good. As he matures he's going to be a terrific player." – Coach L

• Intelligent with a high basketball IQ after playing at a high level in high school and AAU due to good coaching.

- Maturing physically and growing into his long limbs.
- Young player turned 18 in late July, prior to freshman year.
- Can play positions 1-4.
- Makes tough left- and right-handed layups.
- Good pull-up jumper and can make 3-pointers.
- Max bench: 240, up 35 pounds since his arrival. 185 Bench: 7x.
- In Spain in August 2014, shot team best 68 percent from the floor and hit 57 percent (8-15) from distance en route to 11.5 ppg. • Enjoys life and has a good sense of humor.
- Ranked No. 1 player in the D.C. region, by ESPN.
- Played AAU ball for Team Takeover.
- Favorites: Food: Shrimp. Movie: Friday. Pro athletes: Kobe Bryant and Michael Jordan. Ice cream: Cookies and cream.
- Best advice received: Stay humble, stay hungry. Why UM: Great coaches, playing style and weather. Started playing basketball: Age 7.

High School

Ranked No. 1 player in the D.C. region, by ESPN ... Senior year averaged team-high 15.7 points per game ... Played in D.C. State Athletic Association semifinal ... Led Cadets to 27-4 record ... Helped squad to a 20-win season by averaging 12 points, five rebounds and two assists as a junior ... First team all-conference ... Team captain ... Coached by Sean McAloon at St. John's College HS.

Personal

Born James Alfred Palmer, Jr., on July 31, 1996 in Washington, D.C. ... Son of Diane McFadden and the late James Palmer, Sr. ... Brother to Tijree and Tijisha ... Played AAU ball for Team Takeover ... Also recruited by Memphis, Wake Forest, Rutgers, Cincinnati and Maryland.

PALMER CAR	REER ST	ATIS	TICS				3-Pc	oint		Fr	ee Th	rows			Rebo	unds								Sco	ring
Season GP	GS Min	. A	vg.	FG	FGA	Pct.	FG	FGA	Pct.	FT	F	TA Pct		Off.	Def.	Tot.	Avg.	PF	FO	Ast.	TO	Blk	Stl	Pts.	
2014-15 9	0 172	19	9.1	20	44	.455	10	24	.417	1	3	.33	3	4	9	13	1.4	8	0	8	12	4	2	51	5.7
PALMER 2014-15	;			тот/	AL.		3-PT	;		FRE	E THRO	ws	RE	BOUN	DS										
Opponent	Date	GS	Min	FG	FGA	Pct	3FG	FGA	Pct	FT	FTA	Pct	0ff	Def		Avg	PF	FO	A	TO	Blk	St	1	Pts	Avg
HÖWARD	11-14-14		18	2	5	.400	2	5	.400	0	0	.000	0	2	2	2.0	1	0	2	2	1	1		6	6.0
at Florida	11-17-14		27	4	9	.444	2	3	.667	0	0	.000	0	0	0	1.0	2	0	0	3	0	0		10	8.0
vs Drexel	11-20-14		12	2	3	.667	2	2	1.000	0	0	.000	0	0	0	0.7	0	0	0	0	0	0		6	7.3
vs Akron	11-21-14		23	3	5	.600	2	4	.500	0	0	.000	1	2	3	1.3	1	0	0	3	1	0		8	7.5
vs Charlotte	11-23-14		23	5	7	.714	2	3	.667	0	0	.000	1	1	2	1.4	0	0	1	1	0	1		12	8.4
at Charlotte	11-25-14		21	1	4	.250	0	2	.000	1	2	.500	0	2	2	1.5	2	0	0	2	1	0		3	7.5
SOUTH ALABAMA	11-28-14		23	3	7	.429	0	3	.000	0	1	.000	2	2	4	1.9	0	0	3	0	1	0		6	7.3
ILLINOIS	12-02-14		9	0	2	.000	0	1	.000	0	0	.000	0	0	0	1.6	0	0	0	0	0	0		0	6.4
GREEN BAY	12-06-14		16	0	2	.000	0	1	.000	0	0	.000	0	0	0	1.4	2	0	2	1	0	0		0	5.7





Ewing, N.J. | Princeton Day School (N.J.)

"I really like the progress he's made. Everything he did last year he's doing better." – Coach L

- Focused. Structured. Determined. Competitive. True student of the game. Will do whatever it takes to win.
- A 3 guard who played out of position at the point his freshman season for Miami.
- One of three players returning from the 2013-14 squad.
- Can guard multiple positions, has long arms and a fierce tenacity.
- Mostly a catch-and-shoot guy.
- Improved both his ability to attack the basket and his lavup-making skills.
- Improved bench 175 to 250 pounds in four months as a freshman.
- Good student. Professional approach to life and everything he does. Mature for his age. • Approach vertical: 40.5 | Bench max: 250 | 185 test: 15x.
- Four-star swingman listed as a Top 100 player (No. 97) by Rivals.com and No. 78 in the Class of 2013 by ESPN
- Third-best talent in New Jersey and 18th best nationally at the shooting guard position, according to ESPN.com.
- Kevin Durant Skills Academy. McDonald's All-American candidate.
- 2,000 point scorer. Averaged 24 points and 10 rebounds as a senior.
- Youth Role Model Award from Join-Effort Princeton for both dedication to his community and excellence in his personal life.
- Favorites: Food: Italian. Movie: I am Legend. Book: Great Gatsby. Pro athlete: LeBron James. Quote: Dreams don't work unless you do. Subject in school: Science. Ice cream flavor: Chocolate chip cookie dough. Cuban dish: Pechuga de pollo (chicken breast).
- Best advice received: Do what makes you happy. Why UM: ACC basketball, Coach L and sunny south Florida. Started playing basketball: Age 5.

As a Sophomore (2014-15)

Underwent surgery on left lower extremity Sept. 4 after being injured Sept. 2 ... Expected to be sidelined until January.

As a Freshman (2013-14)

Started 10 of 33 games ... Averaged 6.6 points, 1.7 rebounds, 1.2 assists in 20.7 minutes ... Totaled 217 points, 55 rebounds, 38 assists and 683 minutes ... Hit 34.3 percent (71-207) of shots from field, 35.7 percent (40-112) from three and 66.0 percent (35-53) at free throw line ... Started four of 18 ACC games ... In ACC play averaged 4.8 points and 1.5 rebounds in 15.9 minutes ... Totaled 86 points, 27 rebounds and 287 minutes ... Connected on 30.1 percent (28-93) from field, 30.4 percent (14-46) from three and 69.6 percent (16-23) at free throw line ... In two ACC Tournament games, averaged 11.5 points off bench ... Shot 50 percent (5-11) from field, 45.5 percent (5-11) from three and 100.0 percent (2-2) at free throw line ... Led team in scoring two games ... Scored in double digits seven games ... Hit multiple 3-pionters in seven games ... Notched 3-pointer in 13-straight games from 11/11 to 1/4 ... Season highs: 19 points vs. Arizona State, 12/1; 5 rebounds, twice, last vs. Virginia Tech, 12/8; 7 assists vs. Loyola, 12/30; 5 3-pointers vs. Arizona State, 12/1; 36 minutes, twice, last vs. Arizona State, 12/1 ... Book Buster (3.0 spring semester GPA) ... Athletic Director's Honor Roll (3.2 spring semester GPA) ... Dean's List (3.5 spring semester GPA) ... ACC Honor Roll.

High School

Four-star swingman listed as a Top 100 player (No. 97) by Rivals.com and No. 78 in the Class of 2013 by ESPN ... Third-best talent in New Jersey and 18th best nationally at the shooting guard position, according to ESPN.com ... Rivals ranks him as 24th among shooting guards ... Kevin Durant Skills Academy ... 2,000 point scorer ... Averaged 24 points and 10 rebounds as a senior ... McDonald's All-American candidate ... Prep B Player of the Year in New Jersey .. All-area player of the year twice ... Averaged 27 points and nine rebounds per game for Princeton Day School (N.J.) junior season ... Coached by Paris McClean ... Youth Role Model Award from Join-Effort Princeton for both dedication to his community and excellence in his personal life.

Personal

Name is pronounced Day-von ... Born Davon Malcolm Reed on June 11, 1995 ... Son of David and Rose Reed ... Brother to Miles ... Majoring in sports administration ... Played AAU ball with Team Final ... Chose Miami over offers from Wake Forest, Cincinnati, Xavier and Memphis ... Student-Athlete Advisory Committee representative at UM

REED C	AREE	R S	TATIS	TICS					3-Po	int		Fre	e Throws	5		Rebo	ounds								Sco	ring
Season	GP	GS	Min.	Avg	. F(G	FGA	Pct.	FG	FGA	Pct.	FT	FTA	Pct.	Off.	Def.	Tot.	Avg.	PF	FO	Ast.	TO	Blk	Stl	Pts.	Avg.
2013-14	33	10	683	20.7	7	1 2	207	.343	40	112	.357	35	53	.660	12	43	55	1.7	55	0	38	44	4	16	217	6.6
2014-15	1	0	8	8.0	0		1	.000	0	0	.000	0	0	.000	0	0	0	0.0	2	0	0	0	0	1	0	0.0
TOTAL	34	10	691	20.3	7	1 2	208	.341	40	112	.357	35	53	.660	12	43	55	1.6	57	0	38	44	4	17	217	6.4
REED 2014	4-15					TOTAL	L		3-PT	S		FREE	THROWS		REBOU	NDS										
Opponent		Dat	te	GS I	Min	FG	FGA	Pct	3FG	FGA	Pct	FT	FTA Pc	t	Off D	<u>ef Tot</u>	Avg	PF	F0	A	T0	Blk	St		Pts	Avg
GRÉEN BAY		12-	06-14	8	}	0	1	.000	0	0	.000	0	0.00	00	0 0	0	0.0	2	0	0	0	0	1		0	0.0

,		
۱		
,		



2013-1 pposition L. Francis (NY) a. Southern exas Southern C. Of Charleston GF S Geo. Wash. C. S Fullerton s Arizona State C. S Fullerton s Arizona State C. Savannah State a Salle oyola C. Savannah State Georgia Tech Visora C. Savannah State Georgia Tech Waryland Maryland Orfolk State titsburgh C. State Virginia Tech State Virginia Tech State C. State t. Florida State Uriginia Tech State C. State t. Florida State Uriginia Tech State C. State t. Clemson Jake Forest S. Virginia Tech NCState	4 P 37113176991510888850032166443751202533149	R 113252312510202102214312230101110	A 02331222201471000001111200000101	

	@CANESHOOPS
Reed 2	013-14 Season Highs
Points	
Season:	
Career:	19 vs. Arizona State, 12/1/13
ACC:	16, vs. Syracuse, 1/25/14
Rebour	nds
Season:	
Career:	5 (2x) last vs. Virginia Tech, 12/8/13
ACC:	5, vs. Virginia Tech, 12/8/13
Assists	
Season:	
Career:	
ACC:	2, at Florida State, 2/10/14
Steals	
	1, vs. Green Bay, 12/6/14
Career:	
ACC:	· · ·
Blocke	d Shots
Season:	
	1 (4x) last at Florida State, 2/10/14
	1 (2x) last at Florida State, 2/10/14
Field G	oals
Season:	7
Career:	
ACC:	5, vs. Syracuse, 1/25/14
	oal Attempts
	1, vs. Green Bay, 12/6/14
	12, at Cal State Fullerton, 11/29/13
ACC:	10 (2x) last vs. Notre Dame, 2/19/14
Free Th	rows
Season:	E vic Lovala 12/20/12
	5, vs. Loyola, 12/30/13
ACC:	4, vs. Notre Dame, 2/19/14
Season:	row Attempts
Career:	6, vs. Arizona State, 12/1/13
	4 (2x) last vs. Notre Dame, 2/19/14
	t Field Goals
Season:	
Career:	5, vs. Arizona State, 12/1/13
ACC:	
	Field Goal Attempts
Season:	
Career:	8, vs. Arizona State, 12/1/13
	6, at Virginia Tech, 2/15/14
	squalifications

Season: Career: --ACC:

Minutes Season: 8, vs. Green Bay, 12/6/14 Career: 36 (2x) last vs. Arizona State, 12/1/13

ACC: 32, vs. Virginia Tech, 12/8/13



ANGEL RODRIGUEZ Redshirt Junior | Guard | 5-11 | 180

2011-12

oyola Chicago

George Washington

at Virginia Tech vs West Virginia North Florida

vs Long Beach State

at Oklahoma State at Texas Tech

Oklahoma

at Iowa State Texas A&M Texas Tech

at Baylor at Missouri

wa State

vs Baylor

vs Svracuse

at Texas A&M

Oklahoma State

s Southern Miss

at Texas

Alabama vs So. Illinoi: vs UTEP

Howard at Kansas

Missouri

Baylor Texas

Cupey, P.R. | Kansas State | Miami Krop HS

ACC Player of the Week - Nov. 24

"He can get other people shots, he can score, but what he's really great at is directing traffic. He loves to direct traffic.

When you watch him play you'll think to yourself 'You know, one day he's probably going to be a coach.' His court presence is outstanding. He does it at the defensive end of the floor, offensive end of the floor, just has a great all-around

confidence in his teammates." – Coach L "Angel is a bulldog on defense, he's one of those guys that clenches his teeth, sinks his teeth into you and doesn't let

you go. You've got to try and shake free from him. It's a great characteristic for a point guard and a great way for a coach

As a sophomore at K-State (2012-13): NABC District 8 second team. All-Big 12 Second Team. Big 12 All-Defensive

Team. Phillips 66 All-Championship Team. Big 12 Co-Champions. • Ranked third in the Big 12 in assists, fourth in steals and fifth in assist-to-turnover ratio during his sophomore

• Born in San Juan, Puerto Rico. First language is Spanish. Left Puerto Rico at age 15 to come to the U.S. to play

"Coming to Miami was the best decision I ever made in my life. There are just so many positive things ever since came here. I got healthy. I met the great staff that we have, from top to bottom. I'm close to my family. I see my friends. I

have a life other than basketball. So my mind is not just stuck in basketball. I kind of get my time to relax. I'm from Puerto

assist-to-turnover ratio rank fifth in school history ... Earned Jack Hartman Top Defensive Player and the Ernie Barrett Play Hard team awards.

Rico, I get to go to the beach and kind of feel like I'm at home, too. And at the same time it motivates me to get to be close

As a Junior (2013-14): Transferred from Kansas State ... Sat out season due to NCAA transfer rules.

• Ultra competitive. A bulldog. Very physical. Will use his strength on defensive and to go to the rim.

Played high school ball with tearmate Joe Thomas at Miami Krop High School.
 Transferred from Kansas State in fall of 2013, sitting out 2013-14 due to NCAA transfer rules.

basketball. Transferred to Miami to be closer to home so his mother can watch his games.

Despite baseball being a pastime in Puerto Rico, never played because the action was too slow

Gets the best out of others. Can create for teammates and score off the dribble.

"He's not afraid to bark out directions and motivate his teammates. His best attribute is his ability to generate

2015 Bob Cousy Collegiate Point Guard of the Year Award Watch List

2015 Oscar Robertson Trophy Watch List

to build the team defense." – Coach L

High energy. Quick side-to-side

• Floor general. Vocal and physical leader.

Defensive mindset. Takes pride in his D.

Makes an array of layups, floaters and pull-up jumpers

finally they're going get to see me at the games."

Max bench: 300, up 60 pounds since his arrival. 185 Bench: 15x

aame." – Coach L

season in 2012-13.



10 1 1

2012-13

Ala. Huntsville

North Florida

vs Delaware vs Michigan USC Upstate

at George Washing vs Gonzaga Texas Southern FLORIDA

Oklahoma State

at West Virginia

at TCU Oklahoma

Kansas at Iowa State

at Oklahoma

at Texas Tech Iowa State at Kansas

West Virginia at Texas Texas Tech

vs Texas

vs Kansas

vs La Salle

at Baylor TCU at Oklahoma State

vs Oklahoma State 17

Fexas

Baylor

Season: 24, at Florida, 11/17/14 Career: 24, at Florida, 11/17/14 ACC

Points

Rebounds Season: 8, vs. Akron, 11/21/14 Career: 8, vs. Akron, 11/21/14

Rodriguez Season / Career Highs

Career: 5, vs. Charlotte, 11/23/14

ACC:

Season: 2 (2x), last vs. Akron, 11/21/14 Career: 2 (2x) last vs. Akron, 11/21/14

Field Goals Season: 7, at Florida, 11/17/14

Career: 8, vs. TCU, 3/5/13

ACC:

Season: 15, vs. Green Bay, 12/6/14 Career: 19, vs. Lamar, 11/12/12

Free Throws Season: 7, vs. Green Bay, 12/6/14

Free Throw Attempts

Season: 8, vs. Green Bay, 12/6/14 Career: 11, at Oklahoma State, 1/21/12

3-Point Field Goals

Season: 5, at Florida, 11/17/14 Career: 5, (3x) last at Florida, 11/17/14

Career: 10, vs. TCU, 3/5/13

3-Point Field Goal Attempts

rebounds and 1.5 steals in 28.2 minutes per game ... Started all 33 games ... Hit 82.6 percent at the free throw line and posted a 2.2 assist to turnover ratio ... Led the Wildcats in 3-point field goals (55), assists (173) and steals (50) ... Second on team in scoring (11.4 ppg.), double-digit scoring games (23) and minutes per game (28.2) ... Among Top 5 in the Big 12 in assist-toturnover ratio (second), assists (third), free throw percentage (third) and steals (fourth) ... 173 assists are second-most in a single-season at K-State ... 5.24 assists per game average and 2.22 As A Freshman at Kansas State (2011-12): Saw action in 32 games with 17 starts as a true freshman ... 17 starts all came in the last 17 games ... Fall 2011 Big 12 Commissioner's Honor Roll ... Averaged 8.3 points on 36 percent shooting (80-of-222), including 31.7 percent (32-of-101) from 3-point range, with 3.2 assists, 2.5 rebounds and 1.3 steals in 21.7 minutes per game ... Ranked among the Top 5 in seven categories, first in assists and steals, third in field goal attempts, 3-point field goals, free throws and fourth in scoring and minutes ... First freshman to pace the team in both assists and steals since Steve Henson in 1986-87 ... Ranked 11th in the Big 12 in assists, steals and assist-to-turnover ratio (1.2) ... One of just two freshmen in the league to

Season: 8, at Florida, 11/17/14

Minutes Season: 37, at Charlotte, 11/25/14

Career: 39, at Baylor, 2/18/12 ACC:

High School: No. 4 prospect in the state of Florida by FloridaHoops.com... A three-year letterman at Dr. Michael Krop High School in Miami, Fla. ... Averaged 23 points and six assists as a senior ... Named first team All-Class 6A by the Florida Association of Basketball Coaches (FABC) ... All-Dade County team by the Miami Herald ... Had the steal and game-winning basket in a 57-55 win over Hialeah-Miami Lakes and future Kansas State teammate Adrian Diaz to capture the District 13-6A title ... Posted 32 points against Carol City (2/10/11) in the District 13-6A

to my family because it's something I don't want to take for granted any more. I'm enjoying every single moment that I spend with them. It motivates me to do good, and make them proud, because

As a Sophomore at Kansas State (2011-13): NABC District 8 second team ... All-Big 12 Second Team ... Big 12 All-Defensive Team ... Phillips 66 All-Championship Team ... Big 12

Co-Champions ... Phillips 66 co-Big 12 Player of the Week (Feb. 18) ... Averaged 11.4 points on 36.1 percent shooting, including 34.4 percent from 3-point range, to go with 5.2 assists, 2.1

rank in Top 15 in all three categories ... 14 double-digit points efforts ... Led the team in scoring in five games, including a season-best 17 points vs. Southern Illinois (12/22/11) ... Connected on at least two 3-point field goals in nine games, including a season-high five vs. Southern Illinois (12/22/11) ... Had a season-high six rebounds in a win at Oklahoma State (1/21/12)... Paced

the squad in assists in a team-best 13 games, including 12 in Big 12 play ... Dished out a season-best eight vs. lowa State (2/25/12) ... Had at least five assists in eight games ... Nabbed at least one steal in 21 games, including a season-best four at Baylor (2/18/12) and lowa State (2/25/12) ... Averaged 8.2 points on 39.1 percent shooting (45-of-115), including 31.1 percent (14-of-45), with 3.8 assists, 2.6 rebounds and 1.6 steals per game in Big 12 play... Ranked among the Top 5 on the team in six categories in Big 12 play, including first in assists and steals, third

in scoring, field goals and 3-point field goals and fourth in minutes ... Placed in the Top 10 in the Big 12 in assists (eighth), steals (fourth) and assist-to-turnover ratio (10th), the only Big 12 freshman to rank among the Top 10 in all three categories ... Started the Big 12 Championship Quarterfinal game vs. Baylor (3/8/12) and both NCAA Tournament games, the only freshman to do so on the squad ... Finished the year with double-digit points in five of the last six games ... Coached by Frank Martin.

semifinals ... Helped the Lightning to a 26-6 record and its first trip to the Class 6A state final four as a junior in 2009-10 ... Averaged 20.9 points, seven assists and 3.9 rebounds as a junior... Miami Herald's 2009-10 Class 6A Player of the Year .. First team All-state... Second team All-Florida (all classifications) ... First team All-Class 6A by FloridaHoops.com as a junior ... Collected a team-high 23 points and eight rebounds in the loss to Orlando Dr. Phillips in the state semifinals ... Posted 39 points in the Regional Final win over Columbus ... 38 points in a win over Arlington Country Day ... Led the team in scoring and assists as a sophore en route to guiding the Lightning to district title ... First team All-Dade County by the Miami Herald ... Injured knee during the summer after senior year of high school ... Coached by Marcos "Shakey" Rodriguez

Personal: Angel Daniel Rodriguez Tricoche was horn Dec 5, 1992 in San Juan Puerto Rico. Left Puerto Rico at age 15 to come to the U.S. to play baskethall. Mother is lacqueline Tricoche. Has two younger brothers Luis Rivera and Yaniel Rivera... Cousin, Javi Gonzalez, played three seasons (2007-10) at NC State ... Received scholarship offers from a number of schools, including Louisville, Florida and N.C. State... Major is sports administration ... Enjoys singing and watching reality

RODRIG	GUE	Z C/	REEF	R STA	TIST	ICS		3-P	oint		Free	Throv	vs		Rebo	ounds								Sco	oring
K-State	GP	GS	Min.	Avg.	FG	FGA	Pct.	FG	FGA	Pct.	FT	FTA	Pct.	Off.	Def.	Tot.	Avg.	PF	FO	Ast.	TO	Blk	Stl	Pts.	Avg.
2011-12	32	7	694	21.7	80	222	.360	32	101	.317	73	106	.689	18	61	79	2.5	89	4	101	85	1	41	265	8.3
2012-13	33	33	930	28.2	115	319	.361	55	160	.344	90	109	.826	18	51	69	2.1	70	1	173	78	0	50	375	11.4
Totals	65	40	1,624	25.0	195	541	.360	87	261	.333	163	215	.758	36	112	148	2.3	159	5	274	163	1	91	640	9.8
Miami	GP	GS	Min.	Avg.	FG	FGA	Pct.	FG	FGA	Pct.	FT	FTA	Pct.	Off.	Def.	Tot.	Avg.	PF	FO	Ast.	T0	Blk	Stl	Pts.	Avg.
2014-15	9	9	280	31.1	37	102	.363	20	48	.417	31	41	.756	4	26	30	3.3	19	1	41	23	6	24	125	13.9

RODRIGUEZ 2014	-15			TOTA	L		3-PTS	5		FRE	E THRO	OWS	REE	BOUND	S									
Opponent	Date	GS	Min	FG	FGA	Pct	3FG	FGA	Pct	FT	FTA	Pct	0ff	Def	Tot	Avg	PF	FO	Α	T0	Blk	Stl	Pts	Avg
HÖWARD	11-14-14	*	26	4	11	.364	3	6	.500	5	7	.714	1	2	3	3.0	0	0	5	2	1	4	16	16.0
at Florida	11-17-14	*	36	7	14	.500	5	8	.625	5	7	.714	0	2	2	2.5	0	0	3	3	0	3	24	20.0
vs Drexel	11-20-14	*	31	5	13	.385	3	6	.500	2	3	.667	0	3	3	2.7	3	0	4	1	2	3	15	18.3
vs Akron	11-21-14	*	29	6	9	.667	1	3	.333	2	2	1.000	3	5	8	4.0	1	0	9	3	2	1	15	17.5
vs Charlotte	11-23-14	*	30	4	12	.333	1	5	.200	4	5	.800	0	2	2	3.6	4	0	5	3	1	5	13	16.6
at Charlotte	11-25-14	*	37	5	12	.417	4	7	.571	0	1	.000	0	2	2	3.3	3	0	6	2	0	1	14	16.2
SOUTH ALABAMA	11-28-14	*	24	2	7	.286	1	2	.500	2	2	1.000	0	3	3	3.3	1	0	1	3	0	2	7	14.9
ILLINOIS	12-02-14	*	32	2	9	.222	1	5	.200	4	6	.667	0	6	6	3.6	2	0	5	3	0	3	9	14.1
GREEN BAY	12-06-14	*	35	2	15	.133	1	6	.167	7	8	875	0	1	1	3.3	5	1	3	3	0	2	12	13.9

OMAR SHERMAN Freshman | Forward | 6-8 | 260

Duncanville, Texas | Duncanville HS

"Omar has great hands and a great shooting touch, a beautiful jump hook inside and an outstanding 3-point shot." – Coach L

Smooth-shooting lefty.

- Inside-outside player who can drain a three or drop a baby hook.
- Dropped 20 pounds and has added strength since arriving on UM campus summer of 2014.
- Max bench: 275, up 50 pounds since his arrival. 185 Bench: 13x.
- · Easy-going, steady personality with no highs or lows emotionally.
- Will play the power forward, possibly the four on offense and five on defense.
- No. 10 recruit in Texas and No. 19 center in the country, according to ESPN.
- No. 20 power forward in the country by Scout.com, No. 94 player overall.
- Favorites: Food: Asian or steak. Movie: Friday. Pro athlete: Kobe Bryant and Kareem Abdul Jabbar. Quote: Hard work beats talent when talent falls
- to hard work. Subject in school: History. Ice cream flavor: Orange sherbet.
- Best advice received: If you don't fall, how are you going to know what getting up is like. Why UM: Great opportunity, atmosphere, tradition and culture. Started playing basketball: Age 3. Plays the trombone.

High School

Four-star prospect by ESPN and Scout.com ... No. 20 power forward in the country by Scout.com, No. 94 player overall ... No. 10 recruit in Texas and No. 19 center in the country, says ESPN ... Helped Duncanville to 20-12 season, and berth in the regional guarterfinals of the Texas UIL Boys State Basketball Championships ... Led team with 17.1 points per game and 8.4 rebounds per game ... Coached by Kenny Boren.

Personal

Born Omar Rivas Sherman on November 14, 1995 in Dallas, Texas ... Son of Maricela Herron and Alphonso Sherman ... Has seven siblings with three brothers: D'Anthony, Alphonso Jr., Ja'mall and four sisters: Monique, Antecia, Christina and Geneva ... Majoring in business marketing and entrepreneurship ... Played AAU with Deron Williams Elite ... Chose Miami over Wichita State, North Texas and Weber State ... Cousin to Mergerson basketball family: Laramie (Navy), Mariana (Texas), Veronica (UT Arlington) and Luke (Texas State/Mid-America Christian).

SHERMAN CA Season GP	GS Min.	Avg.	FG	FGA	Pct.	3-Po FG	FGA	Pct.	Fr FT	ee Thi Fi	TA Pct		Off.	Rebo Def.	Tot.	Avg.	PF	FO	Ast.	TO	Bik	Stl	Pts.	ring Avg.
2014-15 9	0 165	18.3	23	51	.451	8	23	.348	4	4	1.0	00	10	29	39	4.3	15	0	5	3	6	1	58	6.4
SHERMAN 2014- Opponent	15 Date	GS Mi	TO n FG	TAL Fga	Pct	3-PTS 3FG	5 FGA	Pct	FRE FT	E THRO FTA)WS Pct	RE Off	BOUND Def)S Tot	Avg	PF	FO	A	то	Blk	St	1	Pts	Avg
HÖWARD	11-14-14	17	0	0	.000	0	0	.000	0	0	.000	1	4	5	5.0	3	0	0	0	0	1		0	0.0
at Florida	11-17-14	20	3	4	.750	1	2	.500	1	1	1.000	0	4	4	4.5	1	0	1	0	1	0		8	4.0
vs Drexel	11-20-14	22	3	10	.300	2	5	.400	0	0	.000	3	3	6	5.0	1	0	0	0	1	0		8	5.3
vs Akron	11-21-14	24	5	7	.714	2	4	.500	1	1	1.000	0	4	4	4.8	0	0	1	0	0	0		13	7.3
vs Charlotte	11-23-14	14	2	4	.500	0	2	.000	0	0	.000	1	2	3	4.4	2	0	0	0	0	0		4	6.6
at Charlotte	11-25-14	20	3	7	.429	1	2	.500	0	0	.000	1	4	5	4.5	2	0	1	0	0	0		7	6.7
SOUTH ALABAMA	11-28-14	20	6	11	.545	1	3	.333	0	0	.000	1	6	7	4.9	3	0	1	2	1	0		13	7.6
ILLINOIS	12-02-14	18	1	6	.167	1	5	.200	2	2	1.000	0	1	1	4.4	3	0	1	0	1	0		5	7.3
GREEN BAY	12-06-14	10	0	2	.000	0	0	.000	0	0	.000	3	1	4	4.3	0	0	0	1	2	0		0	6.4

2014-15 UNIVERSITY OF MIAMI BASKETBALL

ACC: Assists Season: 9, vs. Akron, 11/21/14 Career: 10. twice ACC:

Steals Season: 5, vs. Charlotte, 11/23/14

Blocked Shots

ACC:

Field Goal Attempts

ACC:

Career: 8, at Texas, 2/23/13

ACC:

@CANESHOOPS

Season: 13 (2x) last vs. So. Alabama, 11/28/14

Season: 7, vs. South Alabama, 11/28/14

Season: 1 (5x) last vs. Illinois, 12/2/14

Season: 1, vs. Howard, 11/14/14

Season: 2, vs. Green Bay, 12/6/14

Season: 6, vs. South Alabama, 11/28/14

Season: 11, vs. South Alabama, 11/28/14

Sherman Season Highs

Points

ACC

ACC

Assists

Steals

Blocked Shots

Field Goals

Free Throws

Field Goal Attempts

Free Throw Attempts

3-Point Field Goals

Foul Disgualifications

Season

Minutes

ACC

Season: 2, vs. Illinois, 12/2/14

Season: 2, vs. Illinois, 12/2/14

3-Point Field Goal Attempts

Season: 24, vs. Akron, 11/21/14

Season: 2 (2x) last vs. Akron, 11/21/14

Season: 5 (2x) last vs. Illinois, 12/2/14

Rebounds





2014-15 UNIVERSITY OF MIAMI BASKETBALL

Thomas Season / Career Highs Points Season: 4 (2x) last vs. Green Bay, 12/6/14 Career: 15 vs. Canisius, 3/2/12 ACC: Rebounds

Season: 13, vs. Green Bay, 12/6/14 Career: 13, vs. Green Bay, 12/6/14 ACC Assists

Season: 2 (2x) last vs. Green Bay, 12/6/14 Career: 3 vs. Davidson, 12/11/13 Steals

Season: 1 (2x) last vs. Charlotte, 11/23/14 Career: 2 (2x) last vs. Qunnipiac, 2/22/14

ACC Blocked Shots

Season: 2, vs. Howard, 11/14/14 Career: 4 vs. Siena, 12/6/13

Season: 2 (2x) last vs. Green Bay, 12/6/14

Career: 6 (3x), last vs. Quinnipiac, 2/2/14

Field Goal Attempts

Career: 3 (2x) last vs. Canisius, 3/2/12

Season: 2 (4x), last vs. Green Bay, 12/6/14 Career: 6 vs. Canisius, 3/2/12

ACC Field Goals St. Bonaventure at Loyola Maryland at Iona College at Siena Saint Peter's Marist

Season: 3 (2x) last vs. Green Bay, 12/6/14 Career: 9 (2x), last vs. Quinnipiac, 2/2/14 ACC

Free Throws Season: 2, vs. Illinois, 12/2/14

Free Throw Attempts

ACC: **3-Point Field Goal**s Season:

3-Point Field Goal Attempts Season Career:



Faried with high energy, rebounding, screening and the dirty work. • Scores primarily from dump offs and putbacks. • Coachable player who works hard and is a hustle guy. • Provides needed collegiate experience in the front court. • Max bench: 375. 185 Bench: 23x.

• Strongest player on the current team and in program history for

a Coach Larrañaga team. Benched 370 pounds on his first day,

• Coaches would like Thomas to model his game after Kenneth

topping former record-holder Erik Swoope's 365 pounds.

JOE THOMAS

Graduate | Forward | 6-7 | 245

Miami, Fla. | Niagara | Miami Krop HS

2013-14

s USC Upstate

Kent State

at Arkansas State

Siena Saint Peter's

t. Bonaventure

at Iona College

Fairfield

Canisiu

t Siena t Marist

ona Aanhattan

at Saint Peter's

vs Ouinnipiac

anisius t Manhattan

Brown at Rider University

avidson

Penn Northwestern St

Western Carolina

2012-13

t Oregon State t. Francis (Pa.)

New Mexico State

vs St. Bonaventure at Iona College at Central Michigan

at Loyola Maryland Hartford

at Notre Dame

Marist at Brown at Saint Peter's at Fairfield

Siena Manhattan

Loyola at Rider at Marist at Manhattan

Rider Saint Peter's

vs Siena vs Iona Maryland

Northwestern State

at Siena

Bucknell

• Played high school ball with teammate Angel Rodriguez at Miami Krop High School.

• Favorites: Food: Chicken alfredo. Movie: Antwone Fisher. Pro athlete: Charles Barkley and Scottie Pippen. Subject in school: Art. Ice cream flavor: Cookies and cream. Thing to do in Miami: Beach and fish. TV channel: Discovery.

• Why UM: Always wanted to be here, since I was a little kid. It's all about the U.

As a Redshirt Junior at Niagara (2013-14): Started 10 games ... Saw action in 33 games ... Set a career-high in blocks with a game-high four, had a then-season-high seven rebounds and played in a then-season-high 17 minutes vs. Siena (12/6) ...

Recorded first-career double-double with a season-high 13 points and career high 11 rebounds at Rider (1/2) ... Tied career highs in field goals (six) and field goal attempts (nine) vs. Quinnipiac (2/22) ... Led/tied team in blocks 13 times ... Led/tied team in rebounds three times ... Led/tied team in steals three times.

As a Redshirt Sophomore at Niagara (2012-13): Saw action in 28 games while starting eight ... Tied career high with eight rebounds in win vs. St. Francis (11/13) ... Scored season-high five points at Fairfield (1/13) ... Set new season high in points with seven vs. Rider (2/28) ... Led team in blocks once

As a Redshirt Freshman at Niagara (2011-12): Played in every game ... Started last four games ... First career start at Saint Peter's (2/24) ... Career-high night in his first-ever game. Scored 13 points, three blocks, five field goals and three free throws versus Central Connecticut State (11/14) ... Tied career-high three blocks at Marist (2/26) ... Set new career-highs in points, assists, field goals and minutes in Niagara's win over Canisius (3/2) at the MAAC Tournament.

Personal: Full name is Joseph Emory Thomas ... Born Sept. 6, 1991 in Miami, Fla. ... Son of Nicole Wells ... Has a brother, Tracelyn, and a sister, Kahaila ... Favorite athlete is Amar'e Stoudemire ... Earned degree in criminal justice from Niagara in May 2014 ... Pursuing a masters in community and social change at Miami ... Bench presses 370 pounds, topping former Canes record of 365 pounds, held by UM hooper turned Indianapolis Colt, Erik Swoope ... Student-Athlete Advisory Committee representative at UM.

THOMAS C	ARE	EER S	TATIS	STIC	S		3-Po			Fre	e Throv	vs		Rebo	ounds								Sco	oring
Niagara GP	GS	Min.	Avg.	FG	FGA	Pct.	FG	FGA	Pct.	FT	FTA	Pct.	Off.	Def.	Tot.	Avg.	PF	FO	Ast.	TO	Blk	Stl	Pts.	Avg.
2011-12 33	4	507	15.4	51	95	.537	0	0	.000	12	31	.387	56	65	121	3.7	86	4	10	28	26	15	114	3.5
2012-13 28	8	263	9.4	31	52	.596	0	0	.000	5	19	.263	28	39	67	2.4	52	1	4	12	15	7	67	2.4
2013-14 33	10	452	13.7	51	93	.548	Õ	Õ	.000	9	35	.257	37	50	87	2.6	80	3	14	23	27	7		3.4
TOTAL 94	22	1222	13.0	133	240	.554	0	0	.000	26	85	.306	121	154	275	2.9	218		28	63	68	29	292	
IOTAL OF	22	1222	10.0	100	240	.004	0	0	.000	20	00	.000	121	134	275	2.0	210	0	20	00	00	20	202	0.1
Miami GP	GS	Min.	Arres	FG	FGA	Pct.	FG	FGA	Pct.	FT	FTA	Pct.	Off.	Def.	Tot.	A	PF	FO	Ast.	TO	Blk	Stl	Dte	A
			Avg.	ru						<u></u>						Avg.		<u>rv</u>	<u>ASL.</u>	10	DIK	<u> </u>	Pts.	
2014-15 9	9	137	15.2	7	12	.583	0	0	.000	2	9	.222	10	18	28	3.1	10	0	5	3	3	2	16	1.8
				, i																				
THOMAS 2014-1	5			тот	AL		3-PT	s		FREE	THROWS		REBOUN	DS										
THOMAS 2014-1		e i	GS Mi	TOT. n FG			3-PT 3FG				THROWS FTA Pct	F	REBOUN ff Def		Ανα		FO	A	то	Bik	St		Pts	Ava
THOMAS 2014-1 Opponent HOWARD	Dat	e 14-14	<mark>GS Mi</mark> i * 27		AL <u>FGA</u> 2	Pct	3-PT: 3FG	S FGA	Pct .000		THROWS FTA Pct	t O			Avg	PF	F0	A 0	TO	Blk 2	Stl		Pts 4	<u>Avg</u> 4.0
Opponent	Dat 11-1		GS Mi n * <u>27</u> * 10				3FG		Pct		FTA Pct	t<u>0</u>					FO 0	A 0 0	TO 2 0	Bik 2 0	<u>Stl</u> 1		Pts 4 0	
Opponent HOWARD	Dat 11-	14-14	* 27			Pct 1.000	3FG 0		Pct .000		FTA Pct 1 .00	t 0 0 3 0 0		Tot 5		PF	FO 0 0	A 0 0 0	TO 2 0 0	2	1		4	4.0
Opponent HOWARD at Florida	Dat 11-1 11-1 11-1	14-14 17-14	* 27			Pct 1.000 .000	3FG 0 0		Pct .000 .000		FTA Pct 1 .00 0 .00	t O 10 3 10 0 10 0		Tot 5		PF	FO 0 0 0	•	T0 2 0 0 0	2 0	1 0		4	4.0 2.0
Opponent HOWARD at Florida vs Drexel	Dat 11- 11- 11- 11- 11-	14-14 17-14 20-14	* 27			Pct 1.000 .000 .333	3FG 0 0		Pct .000 .000 .000		FTA Pct 1 .00 0 .00 0 .00	t O 0 3 0 0 0 0 0 0 0 0		Tot 5		PF	FO 0 0 0 0 0	Ő	T0 2 0 0 0 0	2 0 0	1 0 0		4	4.0 2.0 2.0
Opponent HOWARD at Florida vs Drexel vs Akron vs Charlotte at Charlotte	Dat 11- 11- 11- 11- 11- 11-	14-14 17-14 20-14 21-14	* 27			Pct 1.000 .000 .333 1.000 .000 .000	3FG 0 0 0 0		Pct .000 .000 .000 .000 .000 .000		FTA Pct 1 .00 0 .00 0 .00 2 .00 0 .00 0 .00 0 .00 0 .00 0 .00 0 .00 0 .00	Image: boot state Image: boot state t O O 0 3 0 0 0 0 0 0 0 0 0 0 0 0 0 0 0 2 0 0		Tot 5	5.0 2.5 2.7 2.5	PF 1 0 2 3	FO 0 0 0 0 0 0	Ő	T0 2 0 0 0 0 1	2 0 0 0	1 0 0		4 0 2 2	4.0 2.0 2.0 2.0 1.6 1.3
Opponent HOWARD at Florida vs Drexel vs Akron vs Charlotte at Charlotte SOUTH ALABAMA	Dat 11- 11- 11- 11- 11- 11- 11- 11-	14-14 17-14 20-14 21-14 23-14 25-14 25-14 28-14	* 27			Pct 1.000 .000 .333 1.000 .000	3FG 0 0 0 0 0		Pct .000 .000 .000 .000 .000 .000 .000		FTA Pct 1 .00 0 .00 0 .00 2 .00 0 .00	Image: boot state Image: boot state t O O 0 3 0 0 0 0 0 0 0 0 0 0 0 0 0 0 0 2 0 0		Tot 5 0 3 2 3	5.0 2.5 2.7 2.5	PF 1 0 2 3	F0 0 0 0 0 0 0 0 0	0 0 2	T0 2 0 0 0 0 1 0	2 0 0 0 0	1 0 0 0 1		4 0 2 2 0	4.0 2.0 2.0 1.6 1.3 1.4
Opponent HOWARD at Florida vs Drexel vs Akron vs Charlotte at Charlotte	Dat 11- 11- 11- 11- 11- 11- 11- 11-	14-14 17-14 20-14 21-14 23-14 23-14	* 27 * 10 * 21 * 12 * 11 * 13 * 13			Pct 1.000 .000 .333 1.000 .000 .000	3FG 0 0 0 0 0 0 0		Pct .000 .000 .000 .000 .000 .000		FTA Pct 1 .00 0 .00 0 .00 2 .00 0 .00 0 .00 0 .00 0 .00 0 .00 0 .00 0 .00	t 0 0 3 0 0 0 0 0 0 0 0 0 0 0 0 0 0 0 0 0		Tot 5 0 3 2 3	5.0 2.5 2.7 2.5	PF 1 0 2 3	FO 0 0 0 0 0 0 0 0 0 0	0 0 2	T0 2 0 0 0 0 0 1 0 0	2 0 0 0 0 0	1 0 0 1 0		4 0 2 2 0	4.0 2.0 2.0 2.0 1.6 1.3

As a Freshman at Niagara (2010-11): Redshirt season.

High School: Averaged 12 points, 10 rebounds and four assists as a senior ... Led Krop High School to the Florida Class 6A semifinals in 2010 ... Coached by Marcos "Shakey" Rodriguez.

WWW.HURRICANESPORTS.COM



MIKE FERNANDEZ Sophomore | Guard | 6-1 | 190

Coral Gables, Fla. | Belen Jesuit


- Local Coral Gables product, Walk on.
- Hard working. Plays hard on defense in practice, making others better.
- Dedicated to improving his game.
- Tremendous increase in strength since arriving in 2013.
- Max bench: 300, up 95 pounds since his arrival.
- Cuban descent. First language is Spanish.
- Despite an offer from Cornell, stayed in Miami to be close to cousin who has leukemia.

As a Freshman (2013-14)

Walk on ... Played in three games, including one ACC game against Boston College (2/22) ... Season highs: 2 minutes vs. Loyola 12/30. High School

All-Dade county team honorable mention two years ... Dade vs. Palm Beach County all-star game ... Averaged 8.0 ppg senior year ... Hit 40 percent of field goals senior year ... Three-year varsity letterman ... Two-year starter at guard ... Coached by Jose Roca ... Honor roll ... Played water polo, winning second place at state ... Also on track team. Personal

Born Michael Brandon Fernandez April 5, 1995 ... Son of Ilena and Joaquin Novoa and Mike and Constance Fernandez ... Brother to George, Alexander, Cristofer and Michelle Fernandez, and Joaquin Novoa ... Majoring in finance ... First language is Spanish ... Played AAU for Gold Coast: Team Miami ... Recruited by Cornell University.



- · Last name is pronounced Stoll.
- Walk on from New Hampshire who played postgraduate year at Tilton School.
- and capacity for independent and self-motivated learning.
- Good athleticism and is improving his strength.
- Max bench: 260, up 70 pounds since his arrival. 185 Bench: 11x.
- Looking to expand his offensive game to shoot 3-pointers.
- Brother, Bill, played basketball at Plymouth State University.
- Speaks English, Spanish, some Italian, a little Russian, and is learning Chinese and Hebrew. Actor: Mark Harmon. Subject in school: Math. Ice cream flavor: Peanut butter. Cuban dish: Dulce de leche (caramel dessert).
- Biggest fear: Clowns. Ideal profession: Entrepreneur. Why UM: Best combination of academics and athletics. Started playing basketball: Age 4.

Tilton School

During post graduate year in 2013-14, won postseason coaches award ... Coached by Marcus O'Neil ... Honor roll. Eexter High School

Helped Blue Hawks to state playoffs in both the 2011-12 and 2012-13 seasons ... Reached quarter-finals senior year ... In 2012-13 assisted team to championship game of the 50th Annual Queen City Invitational by scoring 10 points and going 6-for-6 from line in semi-final game ... Coached by Jeff Holmes at Exeter ... Twice earned scholar-athlete award ... Honor roll. Personal

Born Christopher Michael Stowell on Dec. 29, 1994 in Exeter, N.H. ... Last name is pronounced Stoll ... Son of Bill and Maria ... Brother to Bill, Jr., who played basketball at Plymouth State University ... One of 560 students (out of 10,000 undergrads) to be named a Foote Fellow at UM - a program that is offered to select incoming freshmen who have a record of curricular and co-curricular distinction in high school and exhibit an interest in and capacity for independent and self-motivated learning ... Student-Athlete Advisory Committee representative at UM.

at Marist vs Canisius 15 6 0 9 2 1 Lovola Career: ACC ACC

2011-12

Opposition Central Conn.

at Missouri vs South Dakota St. at Mercer

vs Sam Houston St. at Saint Francis Fairfield

lona Buffalo at Hartford

Drexel at Quinnipiac UMBC

at Canisius at Manhattar

Loyola Manhattan

Administration at Fairfield at Rider Siena Rider Canisius at Vermont at Saint Peter's

@CANESHOOPS





2013-	14			
Opposition	P	R	A	
Texas Southern	0	0	0	
Loyola	0	0	0	
Loyola Boston College	0	0	0	

Fernandez Career Highs Season: 2, vs. Howard, 11/14/14

• Favorites: Food: Cuban. Cuban dish: Vaca frita (crispy beef), arroz con frijoles (rice and beans) y tres leches (three milks dessert). Movies: Godfather and Will Ferrell movies. Book: Mediations by Marcu Aurelius. Athlete: Rudy Garcia-Tolson (Paralympic runner). Quote: "Ubuntu" - Nguni Bantu African for I am because we are. Ice cream flavor: Fish Food. • Ideal profession: Business magnate and investor. Best piece of advice: Never take no for an answer. Started playing basketball: Fifth grade. Why UM: Why not?

• Foote Fellow at UM - a program that is offered to a select number of incoming freshmen who have a record of curricular and co-curricular distinction in high school and exhibit an interest in

• Favorites: Food: Pasta with Italian meatballs. Movie: Transformers and Hoosiers. Book: Mind Gym by Gary Mack. Pro athlete: Derek Jeter. Quote: Winners never quit and quitters never win.

2014-15 UNIVERSITY OF MIAMI BASKETBALL



1 DEANDRE BURNETT RFr.|G|6-2|195 Miami, Fla. | Carol City HS



33 IVAN CRUZ UCEDA Jr. | F | 6-10 | 237 Madrid, Spain | Harcum College (Pa.)



11 MIKE FERNANDEZ So. | G | 6-1 | 190 Coral Gables, Fla. | Belen Jesuit



23 TONYE JEKIRI Jr. | C | 7-0 | 244 Hialeah, Fla. | Champagnat Catholic




20 MANU LECOMTE So. | G | 5-11 | 170 Brussels, Belgium | Athene des Pagodes



10 SHELDON McCLELLAN RJr. | G | 6-5 | 205 Houston, Texas | Texas | Bellaire



KAMARÍ MURPHY Jr. | F | 6-9 | 216 Brooklyn, N.Y. | Oklahoma St | IMG | Lincoln HS



JA'QUAN NEWTON Fr. | G | 6-2 | 185 Philadelphia, Pa. | Neumann-Goretti



12 JAMES PALMER Fr. | G | 6-5 | 200 Washington, D.C. | St. John's College HS



DAVON REED So. | G | 6-6 | 208 Ewing, N.J. | Princeton Day



13 ANGEL RODRIGUEZ RJr. | G | 5-11 | 180 San Juan, P.R. | Kansas State | Miami Krop



22 OMAR SHERMAN Fr. | F | 6-8 | 260 Duncanville, Texas | Duncanville HS



JIM LARRAÑAGA Head Coach




ERIC KONKOL Assistant Coach



35 CHRIS STOWELL Fr. | F | 6-7 | 190 Exeter, N.H. | Tilton School | Exeter HS



MICHAEL HUGER Assistant Coach



2 JOE THOMAS Gr. | F | 6-7 | 245 Miami, Fla. | Niagara | Miami Krop HS



CHRIS CAPUTO Assistant Coach



ADAM FISHER Director of Operations

2014-15 Miami Men's Basketball Miami Combined Team Statistics (as of Dec 06, 2014) All games

	-	RECORD				ov	ERAL	.L	H	IOME			WAY			NEU		L	_				
							8-1			3-1			2-0			-	-0						
		CONFERE			F		0-0 8-1			0-0 3-1			0-0 2-0			0- 3-							
	·				-		-			-						0	Ū						
шш	Player	ar		min	01/0	Total fg-fga	fg%	3-Poir 3fg-fga	nt 3fg%	F-Thro ft-fta	N ft%	off	Rebou def	nds tot	01/0	pf	da	•	to	blk	ctl	nte	21/2
<u>##</u> 10	Sheldon McClel		o-gs)_9		avg	59-104	.567	11-27	.407	18-23	.783	10	<u>uer</u> 50	60	avg 6.7	15	<u>uq</u> 0	<u>a</u> 24	14	0	<u> </u>	<u>pts</u> 147	<u>avg</u> 16.3
13	Angel Rodriguez					37-104	.363	20-48	.407		.756	4	26	30	3.3	19	1	41	23	6	24	125	13.9
01	Deandre Burnet		5-0		19.0	22-54	.303	9-26	.346	8-10	.800	4	13	17	3.4	3	0	1	23	2	4	61	12.2
20	Manu Lecomte				29.0	37-69	.536	20-41	.488	12-14	.857	7	7	14	1.6	17	0	19	10	0	6	106	12.2
	Tonye Jekiri				30.3	25-52	.481	0-0	.400	12-14	.842	, 31	, 57	88	9.8	32	2	19	10	21	2	66	7.3
23 22	Omar Sherman				18.3	23-52	.401	8-23	.348	4-4		10	29	39	4.3	15	2	5	3	6	2	58	6.4
	James Palmer				10.3	20-44			.340		1.000								3 12			50 51	
12							.455	10-24		1-3	.333	4	9	13	1.4	8	0	8		4	2		5.7
00	Ja'Quan Newtor				12.6	9-22	.409	0-1	.000	14-21	.667	1	7	8	0.9	8	0	11	9	0	3	32	3.6
11	Mike Fernandez		-0	2	2.0	1-1	1.000	0-0	.000	0-0	.000	0	0	0	0.0	0	0	0	0	0	0	2	2.0
02	Joe Thomas				15.2	7-12	.583	0-0	.000	2-9	.222	10	18	28	3.1	10	0	5	3	3	2	16	1.8
05	Davon Reed		-0	8	8.0	0-1	.000	0-0	.000	0-0	.000	0	0	0	0.0	2	0	0	0	0	1	0	0.0
35	Chris Stowell	1	-0	2	2.0	0-0	.000	0-0	.000	0-0	.000	0	0	0	0.0	1	0	1	0	0	0	0	0.0
	Team											12	21	33					3				
	Total		9 1	1800		240-512		78-190		106-144	.736	93	237	330		130	3			42		664	73.8
	Opponents		9 1	1800		213-543	.392	49-172	.285	74-125	.592	121	202	323	35.9	148	4	95	103	31	51	549	61.0
тг						00				Data	0-									.			
	AM STATISTICS ORING				UM 564	<u>OP</u> 54				Date		pone								Scoi			<u>Att.</u>
	pints per game				3.8	61				11-14-14 11-17-14)WAF Florid						W		84-4 69-6			544 156
	coring margin				2.8	01	-		&	11-17-14		Drexe						W		09-0 66-4			130
	LD GOALS-ATT			240-5		213-54	13			11-20-14		Akror						W		79-5			355
Fi	eld goal pct			.4	469	.39	92			11-23-14		Charl						W		77-5			532
	OINT FG-ATT			78-1		49-17				11-25-14		Charl						W		77-7	4		163
	point FG pct				411	.28				11-28-14			ALAE	SAMA				W		87-7			267
	pt FG made per				8.7		.4		%	12-02-14		INO						W		70-6			086
	EE THROWS-AT	I		106-1	144 736	74-12 .59				12-06-14	GF	REEN	BAY					L		55-6	8	4	735
	ee throw pct Throws made pe	r name			1.8		.2		0	Cildon C	harlaat	on Cl	nocio	с с									
	BOUNDS	a guine			330	32				= Gildan C Conferen			122IC,	3.0.									
	ebounds per gam	ne			6.7	35			-	Conicient	cc yan												
	ebounding margi			+	0.8		-																
	SISTS				134		95																
	ssists per game			1	4.9	10																	
	RNOVERS			1	92	1(
	urnovers per gam urnover margin	ie			0.2 1.2	11	.4																
	ssist/turnover rati	0			1.5	0	.9																
	EALS	0			53		51																
	teals per game				5.9		.7																
	оскs				42		31																
	ocks per game				4.7		.4																
	TENDANCE				532	2183																	
	ome games-Avg/			4-49	908	2-916																	
N	eutral site-Avg/G	ame			-	3-117	13																
Sco	ore by Periods	1st	2nd	То	tals																		
Mia	mi	308	356		664																		
Ор	oonents	242	307		549																		