

## 2019-20 @CANESHOOPS GAME NOTES

Miami Athletics Communications • 5821 San Amaro Drive • Coral Gables, FL 33146 • HurricaneSports.com Associate Director of Communications: Alex Schwartz • Email: alexschwartz@miami.edu • Phone: 609-802-3674/305-284-3249 Twitter: @CanesHoops | Instagram: @CanesHoops | Facebook: /CanesHoops

#### STANDING ALONE

Miami has the ACC's one (1) Senior CLASS Award candidate in men's (DJ Vasiljevic) and women's hoops (Beatrice Mompremier).

#### **CONSISTENT CANES**

Miami is the lone ACC team with the same starting five (5) in each game and only two others have had four players start every game. 5

#### **DISHING OUT DIMES**

Kameron McGusty had a career-high six (6) assists versus 6 Florida State after totaling five through his first six ACC games.

#### STREAK SNAPPED

From 2014-15 to 2017-18, Miami, Duke, North Carolina and 10 Virginia were the only teams with 10-plus ACC wins each year.

#### STRENUOUS STRETCH

Duke will be the fourth top-15 team Miami plays in a six-game, 18-day span, including the second in a row ranked top-10.

#### McGUST-KEY

17.4 Karneron McGusty is averaging 17.4 points on 49.3 percent shooting in wins and 10.6 points on a 37.5 percent clip in losses.

#### TERRIFIC TRIO

The Hurricanes are the only team with three players in the **20** top 20 in the ACC in scoring and each one is in the top 14.

#### TOP FIVE

In just his 43rd league game, Chris Lykes passed Dwayne Collins for fifth place on Miami's all-time ACC-only scoring list and his 628 points put him one shy of fourth. *More on page* 7

#### **WINNING WAYS**

With a 655-438 career record, Jim Larrañaga ranks No. 10 in victories among active DI coaches and places No. 38 all-time (min. 10 years at DI school). *More on pages 9-10* 655

## 2019-20 SCHEDULE

DATE	OPPONENT	TIME/SCORE (TV)
OCT. 30	FLAGLER (EXHIB.)	W, 86-65 (ACCNX)
NOV. 5	#5/5 LOUISVILLE*	L, 87-74 (ACCN)
NOV. 8	FLORIDA ATLANTIC	W, 74-60 (RSN)
Nov. 12	at UCF	W, 79-70 (CBSSN)
NOV. 16	QUINNIPIAC	W, 80-52 (ACCNX)
Nov. 21	vs. Missouri State <sup>^</sup>	W, 74-70 (ESPNU)
Nov. 22	vs. RV/RV Florida <sup>^</sup>	L, 78-58 (ESPN2)
Nov. 24	vs. RV/ UConn^	L, 80-55 (ESPN2)
Dec. 2	at Illinois+	W, 81-79 (ESPN2)
DEC. 14	ALABAMA A&M	W, 88-74 (ACCN)
Dec. 17	vs. Temple&	W, 78-77 (ESPNU)
DEC. 21	COPPIN STATE	W, 91-60 (ACCN)
Dec. 31	at Clemson*	W, 73-68 (OT) (ACCN)
JAN. 4	#2/2 DUKE*	L, 95-62 (ESPN)
Jan. 7	at #13/11 Louisville*	L, 74-58 (ESPN2)
JAN. 12	PITTSBURGH*	W, 66-58 (ACCN)
Jan. 15	at NC State*	L, 80-63 (RSN)
JAN. 18	#9/9 FLORIDA STATE*	L, 83-79 (OT) (ACCN)
Jan. 21	at #3 Duke*	9 p.m. (ESPN)
Jan. 25	at North Carolina*	12 p.m. (ESPN/2/U/ACCN)
JAN. 28	VIRGINIA TECH*	8 p.m. (ACCN)
Feb. 2	at Pittsburgh*	12 p.m. (ACCN)
FEB. 5	NC STATE*	8:30 p.m. (ACCN)
Feb. 8	at Florida State*	12 p.m. (ACCN)
FEB. 12	BOSTON COLLEGE*	7 p.m. (RSN)
FEB. 15	WAKE FOREST*	2 p.m. (RSN)
Feb. 19	at Virginia Tech*	9 p.m. (RSN)
Feb. 23	at Notre Dame*	6 p.m. (ACCN)
Feb. 29	at Georgia Tech*	6 p.m. / 8 p.m. (ACCN)
MARCH 4	VIRGINIA*	9 p.m. (ACCN)
MARCH 7	SYRACUSE*	2 p.m. / 4 p.m. (ACCN)
March 10-14	ACC Tournament (Green	sboro, N.C.) TBD (ESPN/2/ACCN)

BOLD CAPS - home game, played at the Watsco Center in Coral Gables, Fla.

- ACC game
- ^ Charleston Classic (Charleston, S.C.)
- Big Ten/ACC Challenge (Champaign, III.)
- & Air Force Reserve Basketball Hall of Fame Invitational (Brooklyn, N.Y.)

All times Eastern and subject to change

## GAME 18 | JAN. 21, 2020 • 9 P.M. ET • DURHAM, N.C.



## MIAMI HURRICANES (10-7, 2-5 ACC)

Head Coach: Jim Larrañaga (Providence, 1971)

Record at UM: 185-104 (ninth season), Career Record: 655-438 (36th season)



### **#3 DUKE BLUE DEVILS** (15-3, 5-2 ACC)

Head Coach: Mike Krzyzewski (Army West Point, 1969)

Record at DU: 1,074-288 (40th season), Career Record: 1,147-347 (45th season)

All-Time: 7-21 (6-21 since rebirth) | Home: 5-9 | Away: 2-10 | Neutral: 0-2 | Coach L: 5-7 (5-6 at Miami) Streak: Lost 3 | Last Meeting: 95-62 home loss (Jan. 4, 2019) | First Meeting: 71-69 home win (Dec. 21, 1969)

#### **BROADCAST INFORMATION**

ESPN • Play-by-Play: Rice Davis • Color: Dick Vitale • Reporter: Brooke Weisbrod | https://es.pn/2sJ7Gil

WQAM 560 AM • Joe Zagacki | WQAM.Radio.com

WVUM 90.5 FM • Brendan Reilly • Josh White | WVUM.org

#### **NEWS & NOTES**

#### **TOUGH TESTS**

Through Jan. 18, the Hurricanes own the fourth-hardest schedule in the country, including the toughest in the ACC, per both ESPN.com and WarrenNolan.com, with a .638 opponent winning percentage. Duke will be just Miami's eighth ACC opponent, but already its fifth ranked in the top 15 and the fourth in the top 10.

#### **DEFEATING DUKE**

Since Jim Larrañaga arrived in Coral Gables in 2011-12, Miami, at 5-6, is one of three programs with at least five wins over Duke, one of three with multiple road victories and one of two with two triumphs by 15-plus. In addition, the Hurricanes are the only team with three wins by 10-plus—only one other team even has two such decisions—and own the largest margin of victory against the Blue Devils (27). More information can be found on page five.

On Jan. 2, DJ Vasiljevic created a GoFundMe account to raise money for the New South Wales Rural Fire Service to aid its bushfire crisis relief in his home country of Australia. The senior guard is donating \$5 for every 3-pointer he hits in conference play, good for \$90 on 18 makes through seven outings thus far.

#### THE U TO THE LEAGUE

Miami is one of nine schools—just two are in the ACC—with at least one player selected in the NBA Draft each of the last three years, along with Duke, Kentucky, Michigan, Oregon, Purdue, Texas, UCLA and Villanova. Miami is also one of 11 schools with at least four total players picked in the NBA Draft over the past three years, joining Duke, Florida State, Gonzaga, Kentucky, Michigan, North Carolina, Oregon, UCLA, Villanova and Virginia. The Hurricanes are one of only seven teams on both of those lists. More information can be found on page five.

#### **HURRICANE HERO**

Jim Larrañaga ranks second at Miami with 185 victories and third with a .640 winning percentage. His six 20-win seasons at The U are the most of any coach and a third of the program's total. Coach L has also led Miami to all three of its 25-win campaigns, two of its three Sweet 16 berths and half of its eight NCAA Tournament trips.

The Blue Devils, 15-3 (5-1 ACC) so far, are led in points (17.3) and rebounds (8.4) per contest by freshman center Vernon Carey, Jr. Duke, picked first in the ACC this year, went 32-6 (14-4) and reached the Elite Eight in 2018-19.

#### PROJECTED STARTERS

**CHRIS LYKES** Jr. | G | 5-7 | 165 Mitchellville, Md.

2019-20: 16.1 ppg, 1.9 rpg, 2.7 apg **DEJAN "DJ" VASILJEVIC** 

Sr. | G | 6-3 | 190 Melbourne, Australia 2019-20: 14.7 ppg, 3.9 rpg, 1.1 apg

RODNEY MILLER, JR. RJr. | C | 7-0 | 238 Laurelton, N.Y. 2019-20: 6.2 ppg, 5.4 rpg, 0.5 apg

SAM WAARDENBURG RJr. | F | 6-10 | 215 Auckland, New Zealand 2019-20: 6.6 ppg, 6.8 rpg, 1.1 apg

KAMERON McGUSTY RJr. | G | 6-5 | 192 Katy, Texas 2019-20: 14.6 ppg, 4.5 rpg, 2.0 apg



**CAREER HIGHS** Pts: 28 Stl: 5 Reb: 6 Blk: 2 Ast: 9 Min: 42 **NOTES** ACC's second-leading returning scorer (16.2 ppg); Preseason Second Team All-ACC



**CAREER HIGHS** Pts: 25 Stl: 4 Reb: 10 Blk: 1 Ast: 5 Min: 43

NOTES Led ACC in 3P% in 2017-18 (41.1%); Sits fourth all-time at Miami in both 3PM and 3PA



**CAREER HIGHS** Pts: 16 Stl: 2 Reb: 9 Blk: 2 Ast: 2 Min: 36

**CAREER HIGHS** 

NOTES Redshirted in 2018-19; Played 109 total minutes in first two seasons at Miami



Pts: 15 Stl: 3 Reb: 11 Blk: 3 Ast: 5 Min: 41 CAREER HIGHS

Only player from New Zealand in the ACC: Career 3-point mark of 35.3% (41-of-116)



Pts: 28 Stl: 5 Reb: 10 Blk: 2 Ast: 6 Min: 44

**NOTES** 

Averaged 9.4 ppg in two years at OU; Won Co-ACC Player of the Week on 12/23/19

## ROSTER BREAKDOWN

NUMER	RICAL ROSTER					
NO.	NAME	POS	HT	WT	CL	HOMETOWN / LAST SCHOOL
0	Chris Lykes	G	5-7	165	Jr.	Mitchellville, Md. / Gonzaga College HS (D.C.)
1	Dejan "DJ" Vasiljevic	G	6-3	193	Sr.	Melbourne, Australia / Australian Institute of Sport
2	Isaiah Wong	G	6-3	170	Fr.	Piscataway, N.J. / Monsignor Bonner (Pa.)
3	Nysier Brooks	С	6-11	245	Sr.	Philadelphia, Pa. / Cincinnati / Advanced Prep International (Texas)
4	Keith Stone	F	6-8	244	RSr.	Deerfield Beach, Fla. / Florida / Zion Lutheran
5	Harlond Beverly	G	6-4	186	Fr.	Detroit, Mich. / Montverde Academy (Fla.)
11	Anthony Walker	F	6-9	208	Fr.	Baltimore, Md. / Brewster Academy (N.H.)
13	Filippos Gkogkos	G	6-3	190	Fr.	Athens, Greece / International School of Bucharest (Romania)
14	Rodney Miller, Jr.	С	7-0	238	RJr.	Laurelton, N.Y. / Oak Hill Academy (Va.)
15	Willie Herenton	G	6-1	173	Jr.	Lincolnshire, III. / Adlai Stevenson
21	Sam Waardenburg	F	6-10	215	RJr.	Auckland, New Zealand / Rangitoto College
22	Deng Gak	F	6-10	222	RSo.	Sydney, Australia / Blair Academy (N.J.)
23	Kameron McGusty	G	6-5	192	RJr.	Katy, Texas / Oklahoma / Sunrise Christian Academy (Kan.)
ALPHAI	BETICAL ROSTER					
NO.	NAME	POS	HT	WT	CL	HOMETOWN / LAST SCHOOL
5	Harlond Beverly	G	6-4	186	Fr.	Detroit, Mich. / Montverde Academy (Fla.)
3	Nysier Brooks	С	6-11	245	Sr.	Philadelphia, Pa. / Cincinnati / Advanced Prep International (Texas)
22	Deng Gak	F	6-10	222	RSo.	Sydney, Australia / Blair Academy (N.J.)
13	Filippos Gkogkos	G	6-3	193	Fr.	Athens, Greece / International School of Bucharest (Romania)
15	Willie Herenton	G	6-1	173	Jr.	Lincolnshire, III. / Adlai Stevenson
0	Chris Lykes	G	5-7	165	Jr.	Mitchellville, Md. / Gonzaga College HS (D.C.)
23	Kameron McGusty	G	6-5	192	RJr.	Katy, Texas / Oklahoma / Sunrise Christian Academy (Kan.)
14	Rodney Miller, Jr.	С	7-0	238	RJr.	Laurelton, N.Y. / Oak Hill Academy (Va.)
1	Keith Stone	F	6-8	244	RSr.	Deerfield Beach, Fla. / Florida / Zion Lutheran
4	TOTAL OTOTIC	<u> </u>				
1	Dejan "DJ" Vasiljevic	G	6-3	190	Sr.	Melbourne, Australia / Australian Institute of Sport
1 21			6-3 6-10	190 215	Sr. RJr.	Melbourne, Australia / Australian Institute of Sport Auckland, New Zealand / Rangitoto College
1 21 11	Dejan "DJ" Vasiljevic	G				,
	Dejan "DJ" Vasiljevic Sam Waardenburg	G F	6-10	215	RJr.	Auckland, New Zealand / Rangitoto College

#### COACHES & STAFF

Head Coach: Jim Larrañaga (Providence '71, ninth season)

Associate Head Coach: Chris Caputo (Westfield State [Mass.] '02, ninth season) Assistant Coach: Adam Fisher (Penn State '06, seventh season, fifth as AC)

Assistant Coach: Bill Courtney (Bucknell '92, first season)

Director of Basketball Operations: Lamont Franklin (UNC Wilmington '97, third season) Associate Director of Basketball Operations: Jeff Dyer (Delaware '14, third season)

Athletic Trainer: Cory Kaplan (Florida '14, first season)

Strength & Conditioning Coach: Phil Baier (Springfield [Mass.] '13, first season)

## RETURNERS (7)

Chris Lykes\* Dejan "DJ" Vasiljevic\* No 1 Rodney Miller, Jr.+ No. 14 Willie Herenton No 15 No. 21 Sam Waardenburg No. 22 Deng Gak Kameron McGusty+ No. 23

## **NEWCOMERS (6)**

No. 2 Isaiah Wong No. 3 Nysier Brooks<sup>^</sup> No. 4 Keith Stone No. 5 Harlond Beverly No. 11 Anthony Walker No. 13 Filippos Gkogkos

## FRESHMEN (4)

Isaiah Wong Harlond Beverly No 5 No. 11 Anthony Walker No. 13 Filippos Gkogkos

## SOPHOMORES (1)

No. 22 Deng Gak (RS)

## JUNIORS (5)

Chris Lykes Rodney Miller, Jr. (RS) No. 14 Willie Herenton Sam Waardenburg (RS) No. 21 No. 23 Kameron McGusty (RS)

## SENIORS (3)

Dejan "DJ" Vasiljevic No 1 No. 3 Nysier Brooks<sup>^</sup> No. 4 Keith Stone (RS)

## PRONUNCIATION GUIDE

Jim Larrañaga: Lare-Uh-NAY-Guh Chris Caputo: Kuh-PEW-Toe Phil Baier: BUY-er

Nysier Brooks: Nah-SEER Deng Gak: GACK Filippos Gkogkos: Fili-EEP-Ose GO-Gose

## BY STATE/COUNTRY

#### MARYLAND (2)

No. 0 Chris Lykes No. 11 Anthony Walker

AUSTRALIA (2) No. 1 Dejan "DJ" Vasiljevic No. 22 Deng Gak

#### FLORIDA (1)

No. 4 Keith Stone

#### ILLINOIS (1)

No. 15 Willie Herenton

## MICHIGAN (1)

No. 5 Harlond Beverly

#### **NEW JERSEY (1)**

No. 2 Isaiah Wong

#### **NEW YORK (1)**

No. 14 Rodney Miller, Jr.

#### PENNSYLVANIA (1)

Nysier Brooks

#### TEXAS (1)

No. 23 Kameron McGusty

#### GREECE (1)

No. 13 Filippos Gkogkos

### **NEW ZEALAND (1)**

No. 21 Sam Waardenburg

Willie Herenton: HEHR-In-Ton

Dejan Vasiljevic: DAY-On Vuh-SEE-Luh-Vitch Sam Waardenburg: WAR-Din-Berg

<sup>\*</sup> returning starter

<sup>+</sup> redshirted last season

<sup>^</sup> redshirting in 2019-20

## **PLAYER SPOTLIGHTS**



#0 CHRIS LYKES Jr. • G • 5-7 • 165 Mitchellville, Md.

	GP-GS	PPG	RPG	APG	MPG
2019-20	17-17	16.1	1.9	2.7	31.1
CAREER	81-59	13.5	1.9	2.8	28.4



#3 NYSIER BROOKS Sr. • C • 6-11 • 245 Philadelphia, Pa.

	GP-GS	PPG	RPG	APG	MPG
2019-20	-	-	-	-	-
CAREER	103-37	4.4	4.9	0.2	13.8



#11 ANTHONY WALKER
Fr. • F • 6-9 • 208
Baltimore, Md.

	GP-GS	PPG	RPG	APG	MPG
2019-20	13-0	2.6	1.6	0.2	11.4
CAREER	13-0	2.6	1.6	0.2	11.4



#15 WILLIE HERENTON
Jr. • G • 6-1 • 173
Lincolnshire, III.

	GP-GS	PPG	RPG	APG	MPG
2019-20	6-0	0.0	0.0	0.0	2.2
CAREER	22-0	0.6	0.1	0.0	2.0



#1 DEJAN "DJ" VASILJEVIC Sr. • G • 6-3 • 190 Melbourne, Australia

	GP-GS	PPG	RPG	APG	MPG
2019-20	17-17	14.7	3.9	1.1	34.6
CAREER	114-62	9.8	2.9	0.7	25.6




#4 KEITH STONE RSr. • F • 6-8 • 244 Deerfield Beach, Fla.

	GP-GS	PPG	RPG	APG	MPG
2019-20	6-0	5.5	3.8	0.7	18.0
CAREER	91-39	6.1	3.4	0.6	18.3



#13 FILIPPOS GKOGKOS
Fr. • G • 6-3 • 193
Athens, Greece

	GP-GS	PPG	RPG	APG	MPG
2019-20	3-0	0.0	1.0	0.0	1.3
CAREER	3-0	0.0	1.0	0.0	1.3



#21 SAM WAARDENBURG

RJr. • F • 6-10 • 215

Auckland, New Zealand

	GP-GS	PPG	RPG	APG	MPG
2019-20	17-17	6.6	6.8	1.1	29.3
CAREER	70-28	5.0	4.1	1.1	22.9



#22 DENG GAK RSo. • F • 6-10 • 222 Sydney, Australia

		GP-GS	PPG	RPG	APG	MPG
20	19-20	7-0	1.7	2.0	0.1	12.0
CA	REER	15-1	2.1	3.1	0.4	13.4



#2 ISAIAH WONG Fr. • G • 6-3 • 172 Piscataway, N.J.

	GP-GS	PPG	RPG	APG	MPG
2019-20	17-0	2.8	1.8	0.6	12.8
CAREER	17-0	2.8	1.8	0.6	12.8



#5 HARLOND BEVERLY Fr. • G • 6-4 • 186 Detroit, Mich.

	GP-GS	PPG	RPG	APG	MPG
2019-20	17-0	6.9	1.8	2.2	17.9
CAREER	17-0	6.9	1.8	2.2	17.9



#14 RODNEY MILLER, JR.
RJr. • C • 7-0 • 238
Laurelton, N.Y.

	GP-GS	PPG	RPG	APG	MPG
2019-20	17-17	6.2	5.4	0.5	24.1
CAREER	47-17	2.9	2.3	0.2	11.0



#23 KAMERON McGUSTY

RJr. • G • 6-5 • 192

Katy, Texas

		.,,			
	GP-GS	PPG	RPG	APG	MPG
2019-20	17-17	14.6	4.5	2.0	32.1
CAREER	80-42	10.5	2.6	0.9	23.9



Player Scored 40+ Points

Miami Darius Rice (43), vs. Connecticut, 1/20/03 Opponent Sean Singletary (41), vs. Virginia, 3/1/08

Player Scored 35+ Points

Miami Jack McClinton (35), vs. North Carolina, 3/15/09
Opponent Xavier Rathan-Mayes (35), vs. Florida State, 2/25/15

Player Scored 30+ Points

Miami Bruce Brown, Jr. (30), vs. North Carolina, 1/28/17 Opponent Coby White (33), at North Carolina, 2/9/19

Two Players Scored 20 Points

Miami Chris Lykes (28), DJ Vasiljevic (20), at Illinois, 12/2/19
Opponent Vernon Carey, Jr. (24), Cassius Stanley (20), vs. Duke, 1/4/20

Three Players Scored 20+ Points

Miami Dwayne Colins (23), Brian Asbury (21), Jack McClinton (20), vs. Virginia Tech,

1/25/09

Opponent Travis Mays (40), Alvin Heggs (22), Lance Blanks (21), Texas, 2/22/89

Five (not 5+) Players Scored in Double Figures

Miami Chris Lykes (17), Keith Stone (13), Kameron McGusty (12), Rodney Miller, Jr. (11), DJ Vasiljevic (11), vs. Temple, 12/17/19 (Note: second consecutive game

with five players in double figures)

Opponent Jordan Nwora (23), Ryan McMahon (16), Dwayne Sutton (16), Samuell

Williamson (13), Steven Enoch (11), Louisville, 11/5/19

Six (not 6+) Players Scored in Double Figures

Miami Chris Lykes (18), Ja'Quan Newton (15), Dewan Huell (14), Lonnie Walker IV

(13), Ebuka Izundu (12), DJ Vasiljevic (10), at North Carolina, 2/27/18

\*\*Opponent\*\* Phil Cofer (21), Braian Angola (18), CJ Walker (17), Terance Mann (14), MJ

Walker (13), Christ Koumadje (13), at Florida State, 1/27/18

Seven+ Players Scored in Double Figures

Miami Sheldon McClellan (18), Ja'Quan Newton (15), James Palmer (14), Ebuka Izundu (11) Angel Rodriguez (11), Ivan Cruz Uceda (10), Anthony Lawrence II

(10), vs. Mississippi State 11/19/15

Player Grabbed 15+ Rebounds

Miami Ebuka Izundu (19), vs. Stephen F. Austin, 11/13/18
Opponent Tulio Da Silva (17), vs. Missouri State, 11/21/19

Player Grabbed 20+ Rebounds

Miami Reggie Johnson (20), vs. Florida Atlantic, 3/16/11 Opponent Kelly Wise (21), vs. Memphis, 12/21/00

Two Players Grabbed 10+ Rebounds

Miami Ebuka Izundu (14) & Anthony Lawrence II (11), vs. Pittsburgh, 3/5/19
Opponent Steven Enoch (12) & Jordan Nwora (12), vs. Louisville, 11/5/19

Three Players Grabbed 10+ Rebounds

Mark Richardson (11), Eric Brown (10), Joe Wylie (10) vs. FIU, 3/6/89

Opponent Matt Harpring (12), Dion Glover (10), Michael Maddox (10), Georgia Tech,

12/27/97

Player Had 10+ Assists

Miami Bruce Brown, Jr. (10), vs. Gardner-Webb, 11/10/17

Opponent John Gillon (11), at Syracuse, 1/4/17

Player Had 10+ Blocks

Miami Anthony King (10) vs. Florida Atlantic, 11/29/04
Opponent Jarvis Varnado (10), Mississippi State, 12/13/07

Player Had a Double-Double

Miami Sam Waardenburg (15 pts, 11 reb), vs. Coppin State, 12/21/19
Opponent Devin Vassell (23 pts, 11 reb), vs. Florida State, 1/18/20

Player Had a Triple-Double

Miami Bruce Brown, Jr. (10 pts, 11 reb, 11 ast), vs. Gardner-Webb, 11/10/17 Opponent Brendan Haywood (18 pts, 14 reb, 10 blk), North Carolina, 12/4/00

Hit Last-Second Shot to Win

Miami Zach Johnson, jumper with 0.4 secs remaining vs. Clemson to win, 65-64, 2/13/19

Opponent Donte Ingram, Loyola Chicago, 3-pointer with 0.3 secs remaining to win, 64-62,

in NCAA Tournament, 3/15/18

Two Plavers Had Double-Doubles

Miami Anthony Lawrence II (27 pts, 11 reb) & Ebuka Izundu (14 pts, 14 reb),

vs. Pittsburgh, 3/5/19

**Opponent** Steven Enoch (12 pts. 10 reb) & Jordan Nwora (19 pts. 12 reb), at Louisville.

1/7/20

Team Scored 100+ Points

Miami 105, vs. Mississippi State, 11/19/15
Opponent 103. at Florida State, 1/27/18

Team Scored 90-99 Points

Miami 91, vs. Coppin State, 12/21/19

**Opponent** 95, vs. Duke, 1/4/20

Team Scored 50 Points in a Half

*Miami* 50, first half, at Illinois, 12/2/19 *Opponent* 50, first half, vs. Duke, 1/4/20

Team Shot 50 Percent in Both Halves

Miami .520 (13-25) / .538 (14-26), vs. Pittsburgh, 1/12/20 Opponent .618 (21-34) / .576 (19-33), vs. Duke, 1/4/20

Team Shot 60 Percent in a Half

Miami .667 (20-30), first half, at Illinois, 12/2/19
Opponent .643 (18-28), second half, at NC State, 1/15/20

Team Shot 70 Percent in a Half

Miami .720 (18-25), second half, vs. Middle Tennessee, 12/25/17

Team Shot 60 Percent in a Game

**Miami** .600 (30-50), vs. Middle Tennessee, 12/25/17 **Opponent** .600 (33-55), at Florida State, 1/27/18

Team Shot Less Than 30 Percent in a Game

*Miami* .279 (17-61), at Louisville, 1/7/20 *Opponent* .288 (15-52), vs. La Salle, 11/22/17

Team Won by 50+ Points

Miami 50, vs. Nova Southeastern (108-58), 11/16/09 Opponent 53, vs. Notre Dame (126-73), 2/22/86

Team won by 40-49 Points

**Miami** 49, vs. Western Carolina (92-43), 11/11/16 **Opponent** 41, at North Carolina (105-64), 1/31/07

Team Won by 30-39 Points

Miami 31, vs. Coppin State (91-60), 12/21/19

**Opponent** 33, vs. Duke (95-62), 1/4/20

Overtime

Miami won in overtime 73-68 (OT), at Clemson, 12/31/19 Miami lost in overtime 88-85 (OT), at North Carolina, 2/9/19

Rankings

Miami defeated a ranked opponent
Miami lost to a ranked opponent
Miami defeated a top-10 opponent
Miami lost to a top-10 opponent

Miami defeated a top-five opponent 64-61, vs. No. 3 Virginia, 2/22/16 Miami lost to a top-five opponent 95-62, vs. No. 2 Duke, 1/4/20

#### THE LAST TIME A MIAMI FRESHMAN...

Scored 30 Points: Bruce Brown, Jr., (30), vs. North Carolina, 1/28/17 Scored 20+ Points: Lonnie Walker IV (23), at Florida State, 1/27/18

Perfect from Field (5+ att): Reggie Johnson (RS), 8-of-8, vs. Wake Forest, 3/11/10
Perfect from 3-Pt (3+ att): Anthony Lawrence II, 4-of-4, vs. Notre Dame, 2/3/16

10+ Rebounds: Bruce Brown, Jr., 12, vs. George Washington, 12/22/16
10+ Assists: Bruce Brown, Jr., 10, vs. South Carolina State, 12/6/16

5-9 Assists: Harlond Beverly, 5, vs. Pittsburgh, 1/12/20
5+ Steals: Shane Larkin, 6, vs. North Carolina, 1/10/12
4+ Blocks: Raphael Akpejiori, 4, McNeese State, 11/24/10

Double-Double: Bruce Brown, Jr. (14 pts, 12 reb), vs. George Washington, 12/22/16

Triple-Double: Bruce Brown, Jr. (11 pts, 11 reb, 10 ast), vs. South Carolina State, 12/6/16

### **UPCOMING CAREER MILESTONES**

Chris Lykes is three points away from 1,100 and eight free-throw attempts from 300 ... Kameron McGusty is one made 3-pointer away from 100 and nine points from 850 ... Rodney Miller, Jr., is seven free-throw attempts away from 50 and 12 points from 150 ... Keith Stone is three blocks away from 50 ... DJ Vasiljevic is four made 3-pointers away from 250 ... Sam Waardenburg is 12 rebounds away from 300 .... Isaiah Wong is two points away from 50.

#### STARTING LINEUPS

Miami has used just one starting lineup thus far in 2019-20.

~ Lykes/McGusty/Miller/Vasiljevic/Waardenburg: 17x, 10-7 record, most recent: 1/18/20

## **EXCEEDING EXPECTATIONS**

In seven of Jim Larrañaga's eight seasons at Miami, the Hurricanes have finished higher in the final ACC standings than they were picked in the preseason poll.

Year	Pre	Final	Margin
2011-12	5th	t-4th	+1
2012-13	5th	1st	+4
2013-14	12th	10th	+2
2014-15	10th	t-6th	+4
2015-16	5th	t-2nd	+3
2016-17	9th	t-7th	+2
2017-18	4th	t-3rd	+1
2018-19	10th	t-11th	-1

### **BEATING THE BLUE BLOODS**

During Jim Larrañaga's eight seasons at Miami, the Hurricanes have an 11-14 combined record against Duke (5-6) and North Carolina (6-8), tied for the second-most wins—trailing only Virginia's 12—by any school against those two programs since 2011-12. They defeated at least one of the two in each of Coach L's first seven years, topping both in 2012-13 (four total wins) and 2016-17 (two). Prior to Jim Larrañaga's arrival, Miami was 4-31 all-time against the Blue Devils and Tar Heels. Miami is the only team in the country with five road wins against those two schools since 2011-12 (only other school school, Duke, has four). The Hurricanes are also the only school with at least five victories by double digits, posting six. In addition, Miami is the lone team with at least three triumphs by 15-plus, owning four, and joins Ohio State as the only schools with two decisions by 20-plus. Duke's most lopsided loss of the last eight years is to Miami (90-63 on 1/23/13) and North Carolina's second-most lopsded loss of that stretch is to the Hurricanes (87-61 on 2/9/13).

#### QUITE THE COACH

Jim Larrañaga is one of 20 active coaches with 650 career wins, including one of 11 at the DI level. He is the 64th of 66 NCAA coaches all-time to reach 650, including the 39th of 40 with DI experience and the 38th of 39 with at least 10 years at that level. Coach L ranks No. 16 all-time in ACC victories (regular season and ACC Tournament) with 91, including fifth among active coaches. He is also No. 20 all-time in total victories while serving as an ACC coach with 185, good for fifth-most among active coaches. In addition, Larrañaga is one of 17 coaches with 100-plus wins at three DI schools and one of just four such active coaches, alongside Steve Alford, John Calipari and Lon Kruger. Only one of those coaches, Calipari, also has 650-plus total triumphs.

### HEART OVER HEIGHT

Chris Lykes is one of just 13 recruited scholarship players under 6'0 at a high-major program (Power Five and BIG EAST), five of whom are in the ACC. Only 11 of them are competing in 2019-20 and just nine began college at a high-major school. Standing 5'7, Lykes is the shortest of the bunch, with 5'9 Kihei Clark of Virginia the lone other one under 5'10. At 16.2 points per game, Lykes was the second-leading scorer in 2018-19 of high-major players under 6'0, trailing only 5'11 Markus Howard of Marquette (25.0), and No. 12 among all DI players under 6'0. Of the six high-major starters under 6'0 last season, Lykes and Howard are the lone returnees.

### THE U TO THE LEAGUE (CONTINUED FROM PAGE 1)

Four Hurricanes have been selected in the NBA Draft over the past three years. In 2017, Davon Reed went No. 32 to the Suns. In 2018–the third time Miami has had two players picked (1968 and 1970)–Lonnie Walker went No. 18 to the Spurs and Bruce Brown, Jr., went No. 42 to the Pistons. Most recently, in 2019, Dewan Hernandez went No. 59 to the Raptors

### MIAMI'S RECORD WHEN...

	2019-2	0	Larrañ	aga
Record	All	ACC	At UM	ACC
All games	10-7 5-3	<b>2-5</b> 1-3	185-104 104-33	
Home Away	3-2	1-2	51-48	50-25 <b>32-42</b>
Neutral	2-2	-	31-23	_
November	4-3 5-0	0-1	44-14	0-1
December January	1-4	1-0 <b>1-4</b>	41-12 <b>32-33</b>	3-1 <b>30-33</b>
February	-	-	41-25	41-25
March	-	_	<b>27-19</b> 0-1	9-7
April	-	_	U- I	0-0
vs. Top-10 opponents	0-3	0-3	8-21	7-18
vs. Top-25 (includes Top-10) vs. RV opponents (either poll)	0-4 <b>0-2</b>	0-4	19-49 <b>15-10</b>	13-38 <b>8-4</b>
vs. Teams over .500 on gameday	5-6	1-4	114-93	59-59
vs. Teams under .500 on gameday	3-0	-	43-8	17-7
vs. Teams at .500 on gameday	2-1	1-1	24-3 <b>58-25</b>	6-1
While UM in Top 25 While UM is RV (only)	_	_	50-25 50-18	<b>29-17</b> 20-9
Leading at halftime Trailing at halftime	9 <b>-0</b> 0-7	1-0 0-5	140-21 35-75	<b>57-17</b> 20-45
Tied at halftime	1-0	1-0	10-8	4-5
In overtime games	1-1	1-1	9-9	6-5
Single overtime  Double overtime	1-1 -	1-1 -	<b>6-8</b> 3-1	<b>4-4</b> 2-1
Leading w/2:00 left in regulation	10-1	2-1	171-12	74-7
Trailing w/2:00 left in regulation	0-6	0-4	11-88	6-69
Tied w/2:00 left in regulation	-	-	3-2	1-1
UM shoots 50% or better from field	5-0	1-0	77-8	25-3
UM shoots 40-49% from field UM shoots under 40% from field	<b>5-4</b> 0-3	1-2 0-3	88-38 21-58	<b>47-30</b> 10-34
Opp. shoots 50% or better from field	2-4	0-3	16-38	9-22
Opp. shoots 40-49% from field	4-3	1-3	80-46	41-31
Opp. shoots under 40% from field	4-0	1-0	91-18	33-12
UM shoots 70% or better from line UM shoots under 70% from line	6-3 <b>4-4</b>	1-3 <b>1-2</b>	115-55 <b>70-48</b>	52-37 <b>39-28</b>
UM makes more 3-point FGs	7-3	2-3	102-41	46-32
UM makes fewer 3-point FGs	3-4	0-2	52-47	25-29
3-point FGs are even 4+ Canes in double figures	- 6-0	_	22-9 <b>98-27</b>	11-6 38-19
3 Canes in double figures	4-4	2-4	66-37	35-21
2 or fewer Canes in double figures	0-3	0-1	21-40	9-27
Outrebounding opponent	2-2	0-2	115-32	45-22
Opponent outrebounds UM Tied in rebounds	<b>7-5</b> 1-0	1-3 1-0	<b>60-71</b> 8-1	33-43 4-1
UM records 10 or more steals	_	_	25-9	9-6
UM records 15 or more assists	3-0	-	61-7	26-6
UM commits fewer than 15 turnovers UM commits 15 or more turnovers	<b>8-4</b> 2-3	1-2 1-3	155-80 27-17	68-53 11-14
UM commits fewer turnovers than opp		1-2	107-40	46-25
UM commits more turnovers than opp.		1-3	60-45	27-30
Tied in turnovers	-	-	15-18	9-12
UM scores 59 points or fewer	0-3	0-1	13-47	7-29
UM scores 60-69 points	1-2 5-2	1-2 1-2	45-30 <b>74-22</b>	26-16
UM scores 70-79 points UM scores 80-89 points	<b>3-</b> 2	1 <b>-</b> 2	7 <b>4-22</b> 38-4	<b>31-18</b> 13-3
UM scores 90-99 points	1-0	-	14-1	4-1
UM scores 100 or more points	-	-	1-0	0-0
Playing in morning Playing in afternoon (12-4:59 p.m.)	1-0 4-3	<del>-</del> 1-1	<b>4-1</b> 62-37	<del>-</del> 34-26
Playing in evening (5 p.m. or later)	5-4	1-4	117-65	48-41
Games decided by 3 points or fewer	2-0	-	26-19	15-12
Games decided by 4-10 points Games decided by 11-19 points	<b>4-1</b> 2-3	<b>2-1</b> 0-3	<b>57-40</b> 60-31	<b>30-31</b> 26-16
Games decided by 20+ points	2-3	0-1	42-13	11-7

#### HAPPY AT HOME

The Hurricanes are 104-33 (.759) at the Watsco Center in Jim Larrañaga's nine seasons at the helm, including 54-13 (.806) over their last 67 outings. As a whole, Miami is 199-77 (.721) at the Watsco Center, which opened as the BankUnited Center Jan. 4, 2003. Prior to Coach L's arrival, the Hurricanes were 95-44 (.683) there.

#### Miami at the Watsco Center under Jim Larrañaga

Year	Overall	Non-Conf	ACC
2011-12	14-4	8-2	6-2
2012-13	14-1	6-0	8-1
2013-14	8-8	5-2	3-6
2014-15	12-6	7-2	5-4
2015-16	15-1	6-1	9-0
2016-17	14-2	7-0	7-2
2017-18	11-3	5-0	6-3
2018-19	11-5	6-1	5-4
2019-20	5-3	4-0	1-3
Totals	104-33	54-8	50-25

### **CURRENT PRO CANES (23)**

#### **NBA (3)**

Name	Letter Years	Team
Bruce Brown, Jr.	2016-18	Detroit Pistons
Dewan Hernandez	2016-18	Toronto Raptors (two-way contract)
Lonnie Walker IV	2017-18	San Antonio Spurs

#### **NFL (1)**

IVAIIIC	Letter rears	I Calli
Jimmy Graham	2005-09	Green Bay Packers

#### NBA G League (4)

Name	Letter Years	Team
Anthony Lawrence II	2015-19	Northern Arizona Suns
Sheldon Mac	2014-16	Canton Charge
Davon Reed	2015-18	Sioux Falls Skyforce
Angel Rodriguez	2014-16	Rio Grande Valley Vipers

#### International (15)

international (10)			
Name	Letter Years	Team	Country
Brian Asbury	2005-09	Naturtex-SZTE-Szedeak	Hungary
Rion Brown	2010-14	Panathinaikos BC OPAP	Greece
Ivan Cruz Uceda	2014-16	RETAbet Bilbao Basket	Spain
Guillermo Diaz	2003-06	Plateados de Fresnillo	Mexico
Julian Gamble	2008-11; 12-13	Virtus Pallacanestro Bologna	Italy
Malcolm Grant	2009-12	BC Pieno Žvaigždės	Lithuania
Gary Hamilton	2002-06	Saga Ballooners	Japan
Ebuka Izundu	2015-19	Real Betis	Spain
Tonye Jekiri	2012-16	ASVEL	France
DeQuan Jones	2008-12	Pallacanestro Trieste	Italy
Kenny Kadji	2011-13	Movistar Estudiantes	Spain
Anthony King	2003-08	Keravnos Strovolou B.C.	Cyprus
Shane Larkin	2011-13	Anadolu Efes	Turkey
Trey McKinney Jones	2011-13	Telekom Baskets Bonn	Germany
Kamari Murphy	2015-17	SC Rasta Vechta	Germany

#### TOP TOTALS

On Dec. 21, Hurricanes set program records in both 3-pointers made and attempted in their 91-60 victory over Coppin State at the Watsco Center. Miami went 18-of-38 from long range in the triumph, good for a stellar 47.4 shooting percentage.

### **PRIME PROGRAM**

Through Jim Larrañaga's first eight seasons at Miami (2011-19), the Hurricanes had the fifth-most victories (175) of any team in the ACC for that full stretch. In addition, Miami matched Duke for the third-most road victories (47) and had the fourth-most wins away from home (97) of any such program. In ACC play only, the Hurricanes tied for the fourth-most victories (80) and registered the fourth-most road triumphs (31).

#### SHORT BENCH

With Deng Gak out for the remainder of the 2019-20 campaign and Keith Stone out indefinitely, Miami has just eight available scholarship players. The Hurricanes had just eight to begin the 2018-19 season and then played with only seven in the final 24 games, following Gak's previous injury. The last time Miami used double-digit scholarship players in the same game was Dec. 23, 2017, against New Mexico State in the Diamond Head Classic semifiinals in Honolulu.

#### **MAJOR MINUTES**

In Miami's 73-68 overtime victory at Clemson Dec. 31, four Hurricanes played 40-plus minutes. It marked the first time since Miami joined the ACC (2004-05) that a quartet of Hurricanes reached that mark in the same game and the first time even three did so since Jan. 3, 2015, in an 89-80 double overtime loss at third-ranked Virginia. DJ Vasiljevic played a career-high 43 minutes in the victory, Chris Lykes logged a career-high-tying 41 minutes, Kameron McGusty posted a season-best 41 minutes and Sam Waardenburg notched a career-high 40 minutes.

Vasiljevic and Waardenburg both played all 40 minutes Jan. 12 in Miami's 66-58 win over Pittsburgh. Prior to that, the last time even one Hurricane played an entire game was McClellan's aforementioned 50 minutes of action on Jan. 3, 2015.

From the final 7:51 of the first half at No. 13/11 Louisville on Jan. 7 through the full 40 minutes against the Panthers and the first 5:54 versus the Wolfpack, Vasiljevic played 73 minutes and 45 seconds of consecutive action across three games. Against Pittsburgh and NC State, he also became the first Miami player to log 79 minutes in a two-game, non-overtime stretch since Shane Larkin did so March 16 and 17, 2013, against NC State and North Carolina, respectively, in the Hurricanes' ACC Tournament semifinal and championship wins.

## **WELCOME TO THE CLUB**

Two Hurricanes have eclipsed 1,000 points during the 2019-20 season. DJ Vasiljevic did so in Miami's 78-77 triumph over Temple Dec. 17 at the Barclays Center in Brooklyn, N.Y., while Chris Lykes did so Dec. 31 in the overtime win at Clemson. They are the 40th and 41st quadruple-digit scorers in program history, including the ninth and 10th to reach 1,000 in Jim Larrañaga's nine-year tenure. In addition, Lykes is the 26th Hurricane to hit that mark in fewer than four seasons.

#### BALLIN' ABROAD

Former Miami star Shane Larkin set the EuroLeague scoring record Nov. 29, 2019, tallying 49 points in Anadolu Efes' 103-75 victory over FC Bayern Munich. The 2013 ACC Player of the Year, as voted by the league coaches, Larkin took just 19 shots to amass his total and went 10-of-12 from 3-point range in the record-setting performance. Larkin also owns the EuroLeague championship game scoring record of 29 points, which he set May 19, 2019, in Anadolu Efes' 91-83 loss to CSKA Moscow. In addition, the Orlando, Fla., native holds the EuroLeague record for most points in a Final Four with 59 in 2019, as he tallied 30 in his team's 92-73 semifinal win over Lokomotiv Kuban Krasnodar two days before posting 29 in the title game, both in Vitoria-Gasteiz, Spain. The No. 18 pick in the 2013 NBA Draft, Larkin has played four seasons in the NBA (2013-16 and 2017-18) with four franchises.

## TRACKING VASILJEVIC

Below is DJ Vasiljevic's place on several Miami career leaderboard lists, as well as the all-time record-holder and those he is closing in on catching in each category.

3-Pointers N	Made		
Rank	Name	Years	Total
1.	Jack McClinton	2006-09	286
3.	Darius Rice	2000-04	260
4.	DJ Vasiljevic	2016-pres.	246
3-Pointers A	•		
Rank	Name	Years	Total
1.	Steven Edwards	1992-96	766
3.	Jack McClinton	2006-09	650
4.	DJ Vasiljevic	2016-pres.	639
3-Point Pero	centage (min. 75 3PA)		
Rank	Name	Years	Total
1.	Jack McClinton	2006-09	.440 (286-650)
7.	Malcolm Grant	2009-12	.387 (223-576)
8.	Trey McKinney Jones	2011-13	.3852 (99-257)
9.	DJ Vasiljevic	2016-pres.	.3849 (246-639)
10.	Robert Hite	2002-06	.384 (228-593)
11.	James Jones	1999-2003	.3827 (124-324)
12.	Guillermo Diaz	2003-06	.380 (174-458)
12.	Guillettilo Blaz	2000 00	.000 (174 400)
ACC-Only 3	-Pointers Made		
Rank	Name	Years	Total
1.	Jack McClinton	2006-09	150
T2.	DJ Vasiljevic	2016-pres.	116
T2.	Davon Reed	2013-17	116
ACC-Only 3	-Pointers Attempted		
Rank	Name	Years	Total
1.	Jack McClinton	2006-09	357
2.	DJ Vasiljevic	2016-pres.	<b>333</b>
<b>-</b> .	Do vasinjevio	2010 pics.	000
ACC-Only 3	-Point Percentage (min	. 100 3PA)	
Rank	Name	Years	Total
1.	Kenny Kadji	2011-13	.437 (52-119)
9.	Malcolm Grant	2009-12	.365 (104-285)
10.	DJ Vasiljevic	2016-pres.	.3483 (116-333)
11.	Sheldon McClellan	2014-16	.3481 (55-158)
12.	Rion Brown	2010-14	.336 (91-271)
ACC-Only M	linutes Played		
Rank	Name	Years	Total (Avg.)
nank 1.	Durand Scott	2009-13	2,155 (32.7)
ı. 8.	Dwayne Collins	2009-13	, ,
	•		1,571 (25.1)
9.	DJ Vasiljevic	2016-pres.	1,499 (24.6)

### **NEW AT THE U**

The Hurricanes have three scholarship freshmen on the roster in guard Harlond Beverly (No. 54 in 247Sports' Composite rankings), forward Anthony Walker (No. 225) and guard Isaiah Wong (No. 79). The group placed No. 30 nationally in 247Sports' Composite rankings, including third among three-player classes and sixth in the ACC.

## TRACKING LYKES

Below is Chris Lykes' place on several Miami career leaderboard lists, as well as the all-time record-holder and those he is closing in on catching in each category.

each catego	ory.		
ACC-Only	Scoring		
Rank	Name	Years	Total (Avg.)
1.	Jack McClinton	2006-09	888 (18.7)
3.	Davon Reed	2013-17	752 (10.4)
4.	Guillermo Diaz	2004-06	629 (19.7)
5.	Chris Lykes	2017-pres.	628 (14.6)
•		p	020 (1.110)
ACC-Only I	Field Goals Made		
Rank	Name	Years	Total
1.	Durand Scott	2009-13	293
5.	Guillermo Diaz	2004-06	213
6.	Anthony Harris	2004-07	207
7.	Chris Lykes	2017-pres.	203
Rank	Free Throws Made	Vaara	Total
T1.	Name Jack McClinton	<b>Years</b> 2006-09	170
T1.	Durand Scott	2009-13	
3.	Chris Lykes	2009-13 2017-pres.	170 <b>143</b>
J.	Cillis Lykes	2017-pres.	143
ACC-Only I	Free Throws Attempted		
Rank	Name	Years	Total
1.	Dwayne Collins	2006-10	249
4.	Jack McClinton	2006-09	188
5.	Chris Lykes	2017-pres.	181
l			_
	Free Throw Percentage		•
Rank	Name	Years	Total
Rank 1.	Name Jack McClinton	<b>Years</b> 2006-09	<b>Total</b> .904 (170-188)
<b>Rank</b> 16.	Name Jack McClinton Brian Asbury	<b>Years</b> 2006-09 2005-09	Total .904 (170-188) .806 (112-139)
Rank 16. 7.	Name Jack McClinton Brian Asbury Davon Reed	Years 2006-09 2005-09 2013-17	<b>Total</b> .904 (170-188) .806 (112-139) .805 (128-159)
Rank 16. 7. 8.	Name Jack McClinton Brian Asbury Davon Reed Malcolm Grant	Years 2006-09 2005-09 2013-17 2009-12	Total .904 (170-188) .806 (112-139) .805 (128-159) .804 (82-102)
Rank 16. 7. 8. 9.	Name Jack McClinton Brian Asbury Davon Reed Malcolm Grant Chris Lykes	Years 2006-09 2005-09 2013-17 2009-12 <b>2017-pres</b> .	Total .904 (170-188) .806 (112-139) .805 (128-159) .804 (82-102) .790 (143-181)
Rank 16. 7. 8. 9.	Name Jack McClinton Brian Asbury Davon Reed Malcolm Grant Chris Lykes Lance Hurdle	Years 2006-09 2005-09 2013-17 2009-12 2017-pres. 2007-09	Total .904 (170-188) .806 (112-139) .805 (128-159) .804 (82-102) .790 (143-181) .786 (77-98)
Rank 16. 7. 8. 9.	Name Jack McClinton Brian Asbury Davon Reed Malcolm Grant Chris Lykes	Years 2006-09 2005-09 2013-17 2009-12 <b>2017-pres</b> .	Total .904 (170-188) .806 (112-139) .805 (128-159) .804 (82-102) .790 (143-181)
Rank 16. 7. 8. 9. 10.	Name Jack McClinton Brian Asbury Davon Reed Malcolm Grant Chris Lykes Lance Hurdle Manu Lecomte	Years 2006-09 2005-09 2013-17 2009-12 2017-pres. 2007-09	Total .904 (170-188) .806 (112-139) .805 (128-159) .804 (82-102) .790 (143-181) .786 (77-98)
Rank 16. 7. 8. 9. 10.	Name Jack McClinton Brian Asbury Davon Reed Malcolm Grant Chris Lykes Lance Hurdle	Years 2006-09 2005-09 2013-17 2009-12 2017-pres. 2007-09	Total .904 (170-188) .806 (112-139) .805 (128-159) .804 (82-102) .790 (143-181) .786 (77-98)
Rank 16. 7. 8. 9. 10. 11. ACC-Only	Name Jack McClinton Brian Asbury Davon Reed Malcolm Grant Chris Lykes Lance Hurdle Manu Lecomte	Years 2006-09 2005-09 2013-17 2009-12 2017-pres. 2007-09 2013-15	Total .904 (170-188) .806 (112-139) .805 (128-159) .804 (82-102) .790 (143-181) .786 (77-98) .784 (58-74)
Rank 16. 7. 8. 9. 10. 11.  ACC-Only 3. Rank	Name Jack McClinton Brian Asbury Davon Reed Malcolm Grant Chris Lykes Lance Hurdle Manu Lecomte  3-Pointers Made Name	Years 2006-09 2005-09 2013-17 2009-12 2017-pres. 2007-09 2013-15  Years	Total .904 (170-188) .806 (112-139) .805 (128-159) .804 (82-102) .790 (143-181) .786 (77-98) .784 (58-74)  Total
Rank 16. 7. 8. 9. 10. 11.  ACC-Only 3. Rank 1.	Name Jack McClinton Brian Asbury Davon Reed Malcolm Grant Chris Lykes Lance Hurdle Manu Lecomte  3-Pointers Made Name Jack McClinton	Years 2006-09 2005-09 2013-17 2009-12 2017-pres. 2007-09 2013-15  Years 2006-09	Total .904 (170-188) .806 (112-139) .805 (128-159) .804 (82-102) .790 (143-181) .786 (77-98) .784 (58-74)  Total 170
Rank 16. 7. 8. 9. 10. 11.  ACC-Only SRank 17. 8.	Name Jack McClinton Brian Asbury Davon Reed Malcolm Grant Chris Lykes Lance Hurdle Manu Lecomte  3-Pointers Made Name Jack McClinton Anthony Lawrence II Chris Lykes	Years 2006-09 2005-09 2013-17 2009-12 2017-pres. 2007-09 2013-15  Years 2006-09 2015-19	Total .904 (170-188) .806 (112-139) .805 (128-159) .804 (82-102) .790 (143-181) .786 (77-98) .784 (58-74)  Total 170 80
Rank 16. 7. 8. 9. 10. 11.  ACC-Only 3. Rank 17. 8.  ACC-Only 3.	Name Jack McClinton Brian Asbury Davon Reed Malcolm Grant Chris Lykes Lance Hurdle Manu Lecomte  3-Pointers Made Name Jack McClinton Anthony Lawrence II Chris Lykes  3-Pointers Attempted	Years 2006-09 2005-09 2013-17 2009-12 2017-pres. 2007-09 2013-15  Years 2006-09 2015-19 2017-pres.	Total .904 (170-188) .806 (112-139) .805 (128-159) .804 (82-102) .790 (143-181) .786 (77-98) .784 (58-74)  Total 170 80 79
Rank 16. 7. 8. 9. 10. 11.  ACC-Only 3. Rank 17. 8.  ACC-Only 3. Rank	Name Jack McClinton Brian Asbury Davon Reed Malcolm Grant Chris Lykes Lance Hurdle Manu Lecomte  3-Pointers Made Name Jack McClinton Anthony Lawrence II Chris Lykes  3-Pointers Attempted Name	Years 2006-09 2005-09 2013-17 2009-12 2017-pres. 2007-09 2013-15  Years 2006-09 2015-19 2017-pres.	Total .904 (170-188) .806 (112-139) .805 (128-159) .804 (82-102) .790 (143-181) .786 (77-98) .784 (58-74)  Total 170 80 79  Total
Rank 16. 7. 8. 9. 10. 11.  ACC-Only 3. Rank 17. 8.  ACC-Only 3. Rank 17.	Name Jack McClinton Brian Asbury Davon Reed Malcolm Grant Chris Lykes Lance Hurdle Manu Lecomte  3-Pointers Made Name Jack McClinton Anthony Lawrence II Chris Lykes  3-Pointers Attempted Name Jack McClinton	Years 2006-09 2005-09 2013-17 2009-12 2017-pres. 2007-09 2013-15  Years 2006-09 2015-19 2017-pres.  Years 2006-09	Total .904 (170-188) .806 (112-139) .805 (128-159) .804 (82-102) .790 (143-181) .786 (77-98) .784 (58-74)  Total 170 80 79  Total 357
Rank 16. 7. 8. 9. 10. 11.  ACC-Only 3. Rank 17. 8.  ACC-Only 3. Rank 16.	Name Jack McClinton Brian Asbury Davon Reed Malcolm Grant Chris Lykes Lance Hurdle Manu Lecomte  3-Pointers Made Name Jack McClinton Anthony Lawrence II Chris Lykes  3-Pointers Attempted Name Jack McClinton Adrian Thomas	Years 2006-09 2005-09 2013-17 2009-12 2017-pres. 2007-09 2013-15  Years 2006-09 2015-19 2017-pres.  Years 2006-09 2015-11	Total .904 (170-188) .806 (112-139) .805 (128-159) .804 (82-102) .790 (143-181) .786 (77-98) .784 (58-74)  Total 170 80 79  Total 357 258
Rank 16. 7. 8. 9. 10. 11.  ACC-Only 3. Rank 17. 8.  ACC-Only 3. Rank 17.	Name Jack McClinton Brian Asbury Davon Reed Malcolm Grant Chris Lykes Lance Hurdle Manu Lecomte  3-Pointers Made Name Jack McClinton Anthony Lawrence II Chris Lykes  3-Pointers Attempted Name Jack McClinton	Years 2006-09 2005-09 2013-17 2009-12 2017-pres. 2007-09 2013-15  Years 2006-09 2015-19 2017-pres.  Years 2006-09	Total .904 (170-188) .806 (112-139) .805 (128-159) .804 (82-102) .790 (143-181) .786 (77-98) .784 (58-74)  Total 170 80 79  Total 357
Rank 16. 7. 8. 9. 10. 11.  ACC-Only 3. Rank 17. 8.  ACC-Only 3. Rank 16. 7.	Name Jack McClinton Brian Asbury Davon Reed Malcolm Grant Chris Lykes Lance Hurdle Manu Lecomte  3-Pointers Made Name Jack McClinton Anthony Lawrence II Chris Lykes  3-Pointers Attempted Name Jack McClinton Adrian Thomas Chris Lykes	Years 2006-09 2005-09 2013-17 2009-12 2017-pres. 2007-09 2013-15  Years 2006-09 2015-19 2017-pres.  Years 2006-09 2015-11	Total .904 (170-188) .806 (112-139) .805 (128-159) .804 (82-102) .790 (143-181) .786 (77-98) .784 (58-74)  Total 170 80 79  Total 357 258
Rank 16. 7. 8. 9. 10. 11.  ACC-Only 3. Rank 17. 8.  ACC-Only 3. Rank 16.	Name Jack McClinton Brian Asbury Davon Reed Malcolm Grant Chris Lykes Lance Hurdle Manu Lecomte  3-Pointers Made Name Jack McClinton Anthony Lawrence II Chris Lykes  3-Pointers Attempted Name Jack McClinton Adrian Thomas Chris Lykes	Years 2006-09 2005-09 2013-17 2009-12 2017-pres. 2007-09 2013-15  Years 2006-09 2015-19 2017-pres.  Years 2006-09 2015-11	Total .904 (170-188) .806 (112-139) .805 (128-159) .804 (82-102) .790 (143-181) .786 (77-98) .784 (58-74)  Total 170 80 79  Total 357 258 243
Rank 16. 7. 8. 9. 10. 11.  ACC-Only 3. Rank 17. 8.  ACC-Only 3. Rank 16. 7.  ACC-Only 4.	Name Jack McClinton Brian Asbury Davon Reed Malcolm Grant Chris Lykes Lance Hurdle Manu Lecomte  3-Pointers Made Name Jack McClinton Anthony Lawrence II Chris Lykes  3-Pointers Attempted Name Jack McClinton Adrian Thomas Chris Lykes	Years 2006-09 2005-09 2013-17 2009-12 2017-pres. 2007-09 2013-15  Years 2006-09 2015-19 2017-pres.  Years 2006-09 2015-11 2017-pres.	Total .904 (170-188) .806 (112-139) .805 (128-159) .804 (82-102) .790 (143-181) .786 (77-98) .784 (58-74)  Total 170 80 79  Total 357 258
Rank 16. 7. 8. 9. 10. 11.  ACC-Only : Rank 17. 8.  ACC-Only : Rank 16. 7.  ACC-Only : Rank	Name Jack McClinton Brian Asbury Davon Reed Malcolm Grant Chris Lykes Lance Hurdle Manu Lecomte  3-Pointers Made Name Jack McClinton Anthony Lawrence II Chris Lykes  3-Pointers Attempted Name Jack McClinton Adrian Thomas Chris Lykes  Assists Name	Years 2006-09 2005-09 2013-17 2009-12 2017-pres. 2007-09 2013-15  Years 2006-09 2015-19 2017-pres.  Years 2006-09 2005-11 2017-pres.	Total .904 (170-188) .806 (112-139) .805 (128-159) .804 (82-102) .790 (143-181) .786 (77-98) .784 (58-74)  Total 170 80 79  Total 357 258 243

2017-pres.

6.

Chris Lykes

129 (3.0)

## 10 COMMITMENTS OF MIAMI BASKETBALL

Prior to each practice, 10 poster boards are placed on the baseline, each featuring one commitment of Miami basketball. The 10 are as follows:

- ~ We will set our defense every time.
- ~ We will pressure the man with the ball.
- ~ We will pack the lane to prevent penetration.
- ~ We will contest all shots, hands high. Without fouling.
- ~ We will block out, rebound and run.
- ~ We will run for layups and open threes.
- ~ We will share the ball.
- ~ We will penetrate the defense.
- ~ We will create good shots both inside and outside.
- ~ We will attack the offensive boards.

### **PERFECTION**

The Miami men's basketball team posted its first perfect Graduate Success Rate (GSR) in 2018 and then repeated the feat in 2019. The Hurricanes' 100 score was 12 points above the national average in 2019 (88) and 13 above it in 2018 (87). In addition, University of Miami studentathletes as a whole tallied a 92 in 2019, the top mark of any DI school in Florida and tied for No. 20 of all Football Bowl Subdivision (FBS) schools.

### **HURRICANES GO ABROAD**

Miami went on a 10-day, eight-night foreign tour to Italy this past summer. From Aug. 9-18, the Hurricanes spent time sightseeing and exploring in Rome, Florence and Como, while also stopping in cities such as Lucca and Pisa. The team went 3-0 on the court during the trip, winning by an average of 18.0 points per game. DJ Vasiljevic led Miami in scoring (16.3), while Sam Waardenburg paced Miami in rebounding (10.0), Kameron McGusty did so in assists (4.3) and Chris Lykes did so in steals (3.0).

### **COACHING CONTINUITY**

Miami's three assistant coaches are in the 35th combined season working for Jim Larrañaga. Associate head coach Chris Caputo is in his 18th year (nine at Miami, nine at George Mason), Bill Courtney is in his 10th (one at Miami, eight at George Mason, one at Bowling Green) and Adam Fisher is in his seventh (all at Miami). That is the second-highest total in the ACC, behind only the 40-year tally from North Carolina's three assistants. Florida State (31) is the lone other ACC school at the three-decade mark.

## PRESEASON PICK

Chris Lykes earned 2019-20 Preseason Second Team All-ACC accolades. He is the fourth ACC preseason honoree in program history, joining fellow guards Jack McClinton (2008-09), Malcolm Grant (2011-12) and Bruce Brown, Jr., (2017-18) on the list.

#### ATTENDANCE INCREASE

Miami has sold over 5,400 season tickets at the Watsco Center in each of the past four years, fulling selling out the season ticket allotment in three of them (noted with asterisks). The 22,962 season tickets sold over the last four years (2015-19) is good for a 95.9 percent increase over the 11,724 sold in Coach L's first four seasons (2011-15).

**2018-19:** 5,461 **2017-18:** 5,986\* **2016-17:** 5,965\* **2015-16:** 5,550\* **2014-15:** 3,427 **2013-14:** 3,674 **2012-13:** 2,372 **2011-12:** 2,251

#### **COACHING COORDINATORS**

Jim Larrañaga's assistant coaching staff is set up in a coordinator system. Associate head coach Chris Captuo, in his ninth year with the Hurricanes, is the defensive coordinator. Adam Fisher, in his seventh season at Miami (fifth as a coach) is the offensive coordinator. Bill Courtney, in his first year with the Hurricanes, handles the scout for every opponent.

## AP PRESEASON POLL

The Hurricanes will play at least seven games this year against teams in the preseason Associated Press Poll, all of which started in the top 11. Below is the full poll with the Hurricanes' 2019-20 opponents in bold.

1. Michigan State 2. Kentucky 3. Kansas 4. Duke (2x) 5. Louisville (2x) 6. Florida 7. Maryland 8. Gonzaga 9. North Carolina 10. Villanova 11. Virginia 12. Seton Hall 13. Texas Tech 14. Memphis 15. Oregon 16. Baylor 17. **Utah State** 

18. Ohio State
19. Xavier
20. St. Mary's
21. Arizona
22. LSU
23. Purdue
24. Auburn

VCU

25.

Miami has also has seven games against teams that received votes in the preseason AP Poll: Florida State (twice), Illinois, NC State (twice), Notre Dame and Syracuse.

### **FAMILIAR FACES**

Associate head coach Chris Caputo is in his 18th season as a member of Jim Larrañaga's coaching staff, dating back to the 2002-03 campaign at George Mason. Only three assistants in the ACC have worked for their current head coach longer: North Carolina's Steve Robinson (25), Florida State's Stan Jones (23) and Notre Dame's Rod Balanis (20). In addition, Caputo and Larrañaga are both New York natives and graduates of Archbishop Molloy High School, where they played for the legendary Jack Curran. The only other Division I staffs in the country with two coaches who attended the same high school are East Tennessee, Southern Illinois and St. Mary's. The Salukis, with brothers Bryan and Brendan Mullins, are the lone other team in which the head coach is a part of the duo.

### **ACC POLL**

Miami was picked to finish ninth in the ACC this year, two positions above where it finished the 2018-19 season. Below is the predicted order of finish with each team's point total and number of first-place votes.

1. Duke (1564, 51)

2. North Carolina (1493, 19)

3. Louisville (1448, 29)

4. Virginia (1405, 12)

5. Florida State (1157)

6. NC State (1038)

7. Notre Dame (915)

8. Syracuse (910)

Syracuse (91
 Miami (768)

10. Pittsburgh (577)

11. Clemson (564)

12. Georgia Tech (437)

13. Boston College (382)

14. Virginia Tech (334)

15. Wake Forest (328)

## **20-GAME SLATE**

This season, 2019-20, is the first of the 20-game ACC schedule. Miami still has the same two primary rivals (Florida State and Virginia Tech) it plays twice each year, while its other repeats are Duke, Louisville, NC State and Pittsburgh. Four of those six were picked top-six in the ACC preseason poll, including two in the top three. Next year, in 2020-21, the Hurricanes' repeat foes will be Boston College, Clemson, Florida State, North Carolina, Notre Dame and Virginia Tech.

### WELCOME TO THE U

The Hurricanes inked one recruit, Matt Cross, during the early signing period in November. A 6-foot-6, 225-pound forward from Beverly, Mass., Cross attends Brewster Academy in Wolfeboro, N.H., the alma mater of Miami freshman forward Anthony Walker. The consensus four-star, top-100 recruit checks in at No. 80 in the 247 Sports Composite rankings for the class of 2020. Cross chose Miami over schools such as Butler, Florida, Indiana, Iowa and Texas A&M.

#### HALL CALL

In 2020, Johnny Hemsley (1996-00) will become the 22nd Miami men's basketball player in the UM Sports Hall of Fame, joining a group that includes standouts such as Rick Barry, James Jones and John Salmons.

## **QUICK FACTS**

UNIVERSITY INFORMATION	
Location	Coral Gables, Fla.
Enrollment	17,840
Founded	1925
Nickname	Hurricanes
Colors	Orange (PMS 1665), Green (PMS 3435) and White
President	Dr. Julio Frenk
Director of Athletics	Blake James
Faculty Athletics Representative	Dr. Marvin Dawkins
Conference	Atlantic Coast Conference (joined in 2004)
Arena / Capacity	Watsco Center / 7,972
Ticket Office Phone	1-800-GO-CANES
Press Row Phone	305 <b>-</b> 284-2111
Website	HurricaneSports.com
Mailing Address	5821 San Amaro Drive, Coral Gables, FL 33146
COACHING STAFF	
Head Coach	Jim Larrañaga (Providence, 1971)
Record at Miami	185-104, 82-67 ACC (ninth season)
Career Record	655-438 (36th season)
Associate Head Coach	Chris Caputo (Westfield State [Mass.] '02, ninth season)
Assistant Coach	Bill Courtney (Bucknell '92, first season)
Assistant Coach	Adam Fisher (Penn State '06, seventh season, fifth as AC)
Director of Basketball Operations	Lamont Franklin (UNC Wilmington '97, third season)
Associate Director of Basketball Operat	
Athletic Trainer	Cory Kaplan (Florida '14, first season)
Strength & Conditioning Coach	Phil Baier (Springfield [Mass.] '13, first season)

## PROGRAM INFORMATION

First Year of Basketball       1926-27 (no team from 1971-72 to 1984-85)         All-Time Record       1,056-774 (.577)         All-Time ACC Record       125-136 (.479)         NCAA Tournament Appearances       10 (1960, '98, '99, 2000, '02, '08, '13, '16, '17, '18 8-10 record)         Last NCAA Tournament Opponent       Loyola Chicago, 2018 (L, 64-62, First Round)         NIT Appearances       12 (1961, '63, '64, '95, '97, 2001, '05, '06, '09, '11, '12, '15 11-12 record)         Last NIT Opponent       Stanford, 2015 (L, 66-64 [OT], Final)									
2018-19 Overall Record Home / Away / Neutral ACC Record / Finish Letter Winners Returning / Lost Starters Returning / Lost Newcomers	t		6		14-18 0-10 / 3-3 13 / T-11th 6 / 6 2 / 3 e transfer)				
RETURNING STARTERS	CL	POS	PPG	RPG	APG				
Chris Lykes Dejan "DJ" Vasiljevic	Jr. Sr.	G G	16.2 11.8	2.7 4.5	3.2 1.2				
KEY LOSSES (5.0+ PPG)		POS	PPG	RPG	APG				
Ebuka Izundu (graduation) Anthony Lawrence II (graduation) Zach Johnson (graduation)	ı	C G G	10.9 12.6 11.8	8.3 6.7 2.8	1.0 3.1 2.4				
RETURNING NUMBERS		AVG/NUM	I	PCT					
Points Rebounds (excludes team rebout Assists Blocks Steals Starts	nds)	34.3 11.8 5.7 0.7 2.6 69 of 160		.478 .387 .443 .220 .387 .431					
NEWCOMERS		POS	HT	WT	CL				
Harlond Beverly Nysier Brooks (redshirting) Filippos Gkogkos (walk-on) Kameron McGusty (redshirted las Keith Stone Anthony Walker Isaiah Wong	st year)	G C G F F G	6-4 6-11 6-3 6-5 6-8 6-9 6-3	170 240 190 192 253 210 170	Fr. Sr. Fr. RJr. RSr. Fr. Fr.				

### **ELITE EIGHT SEASONS**

In his first eight seasons, Jim Larrañaga has led Miami to 20 more wins (175) than it had in any prior eight-year stretch (155 from 1958-66). The six 20-win campaigns in Coach L's tenure are over half of the program's previous total (11) and match the full prior total since the reberth (1985-86). Miami's four NCAA Tournament trips under Larrañaga are two shy of its previous total and one short of its prior post-reberth total. The Hurricanes' six postseason trips under Coach L are one shy of their record for an eight-year stretch (seven from 1994-02 and 2010-18), the latter of which features Coach L's first seven years.

**2011-12**: 20-13 (9-7 ACC; T4th); NIT Second Round **2012-13**: 29-7 (15-3 ACC; 1st), NCAA Tournament Sweet 16 **2013-14**: 17-16 (7-11 ACC; 10th), no postseason

2014-15: 25-13 (10-8 ACC; T6th), NIT Final

2015-16: 27-8 (13-5 ACC; T2nd), NCAA Tournament Sweet 16 2016-17: 21-12 (10-8; T7th), NCAA Tournament First Round 2017-18: 22-10 (11-7; T3rd), NCAA Tournament First Round 2018-19: 14-18 (5-13 ACC; T11th), no postseason

## **WINNINGEST COACHES OF ALL-TIME**

			hing seasons in Division I areer victories are listed; Coaches in bold are still ac	tivo
ı				uve
ı		, ,	yed through Jan. 18, 2020	\A/:
ı	Rank		Schools	Wins
ı	1.		Army West Point, Duke	1,147
ı	2.		Syracuse	957
ı	3.	Jim Calhoun	Northeastern, UConn, St. Joseph (CT)	902
ı	_		Army West Point, Indiana, Texas Tech	902
ı	5.	•	Kansas, North Carolina	879
ı		Dean Smith	North Carolina	879
ı	7.		Kentucky (2x)	876
ı	8.		Walsh (OH), Akron, Cincinnati, Kansas St., West Virginia	
ı	9.	Jim Phelan	Mount St. Mary's	830
ı	10.		Stony Brook, Villanova, UNLV, Cleveland St., Keiser (FL)	
ı	11.	Eddie Sutton	Creighton, Arkansas, Kentucky, Oklahoma St., San Francisco	806
ı	12.	Rick Byrd	Maryville (TN), Lincoln Memorial, Belmont	805
ı	13.	Lefty Driesell	Davidson, Maryland, James Madison, Georgia State	786
	14.	Lute Olson	Long Beach State, Iowa, Arizona	781
	15.	Lou Henson	Hardin-Simmons (TX), New Mexico St. (2x), Illinois	779
	16.	Cliff Ellis	South Alabama, Clemson, Auburn, Coastal Carolina	775
	17.	Bo Ryan	Wisconsin-Platteville, Milwaukee, Wisconsin	762
ı	18.	Ed Diddle	Western Kentucky	759
ı	19.	Henry Iba	Northwest Missouri State, Colorado, Oklahoma State	755
ı	20.	John Beilein	six schools	753
ı	21.	Phog Allen	Baker (KS) (2x), Kansas (3x), Haskell (KS), Central Missouri	746
ı	22.	John Chaney	Cheyney (PA), Temple	741
ı	23.	Norm Stewart	Northern Iowa, Missouri	729
ı		Jerry Tarkanian	Long Beach State, UNLV, Fresno State	729
ı	25.	Ray Meyer	DePaul	724
ı	26.	Jerry Slocum	Nyack (NY), Geneva (PA), Gannon (PA), Youngstown St.	723
ı	27.	John Calipari	UMass, Memphis, Kentucky	721
ı	28.	Don Haskins	UTEP	719
ı	29.	Rick Barnes	George Mason, Providence, Clemson, Texas, Tennessee	703
ı		Larry Hunter	Wittenberg, Ohio, Western Carolina	702
ı	31.	Bill Self	Oral Roberts, Tulsa, Illinois, Kansas	694
ı	32.	Mike Montgomery	Montana, Stanford, California	677
ı	33.	Denny Crum	Louisville	675
ı	34.	Gary Williams	American, Boston College, Ohio State, Maryland	668
	35.	John Wooden	Indiana State, UCLA	664
	36.	Dana Altman	Marshall, Kansas State, Creighton, Oregon	660
	37.		Wichita State, Iowa, Oregon State	657
	38.	•	American Int'l (MA), Bowling Green, George Mason, Miami	
	39.	Lon Kruger	six schools (currently at Oklahoma)	651
	40.	Tom Penders	seven schools	649
	41.	Gene Bartow	six schools	647
		Rick Pitino	Hawai'i, Boston U., Providence, Kentucky, Louisville	
	43.	Billy Tubbs	Southwestern (TX), Lamar (2x), Oklahoma, TCU	641
	44	Homer Drew	Bethel (IN), Indiana-South Bend, Valparaiso	640
	45.		Pacific Lutheran (WA), Washington St., Washington	
	46.	Hugh Durham	Florida State, Georgia, Jacksonville	633
	47.		Montana Tech, Washington St. Oklahoma, Indiana, Houston	
	48.	Norm Sloan	Presbyterian, The Citadel, Florida (2x), NC State	624
	49.	Greg Kampe	Oakland	623
	50.	Tom Izzo	Michigan State	621
	51.	Stew Morrill	Montana, Colorado State, Utah State	620
	52.	Tubby Smith	seven schools (currently at High Point)	617
	53.	Ben Braun	Siena Heights (MI), Eastern Michigan, California, Rice	615
L				

### ATHLETICS COMMUNICATIONS

Associate Director of Communications (MBB Primary)
Phone
Email
Twitter
Communications Assistant (MBB Co-Secondary)
Phone / Email

Phone / Email
Communications Assistant (MBB Co-Secondary)

Phone / Email Twitter

Instagram Facebook

Coach Larrañaga & Blake James Twitter

y) Alex Schwartz
C: 609-802-3674 / O: 305-284-3249
alexschwartz@miami.edu
@AlexJSchwartz
Ashleigh Young
C: 786-423-1320 / ashleigh young@miami.edu
Kevin Ivany
C: 305-389-6612 / ksi9@miami.edu
@CanesHoops | @MiamiHurricanes
@CanesHoops | Miami Hurricanes
/CanesHoops | //MiamiHurricanes
@CanesCoachL | @CanesAllAccess



## HEAD COACH JIM LARRAÑAGA

NINTH SEASON AT MIAMI | 36TH SEASON OVERALL

## Alma Mater: Providence, 1971 | Hometown: Bronx, N.Y.

#### LARRAÑAGA'S CAREER

1971-76	Davidson Assistant Coach
1976-77	Geronemo BC Player/Coach
1977-79	American Int'l Head Coach
1979-86	Virginia Assistant Coach
1986-97	Bowling Green Head Coach
1997-2011	George Mason Head Coach
2011-pres.	

#### **EDUCATION**

Archbishop Molloy High School, 1967 Providence College, 1971 (B.A. Economics)

#### **NCAA APPEARANCES**

1999 - George Mason - First Round 2001 - George Mason - First Round 2006 - George Mason - Final Four 2008 - George Mason - First Round 2011 - George Mason - Second Round 2013 - Miami - Sweet 16 2016 - Miami - Sweet 16

2016 - Miami - Sweet 16 2017 - Miami - First Round 2018 - Miami - First Round

#### **NIT APPEARANCES**

1990 - Bowling Green - First Round 1991 - Bowling Green - First Round 1997 - Bowling Green - First Round 2002 - George Mason - Opening Round 2004 - George Mason - Round of 16 2009 - George Mason - First Round 2012 - Miami - Round of 16 2015 - Miami - Final

#### **CIT APPEARANCES**

2010 - George Mason - First Round

#### PLAYING CAREER

Archbishop Molloy High School, 1963-67 Providence College, 1968-71 1971 NBA Draft sixth-round pick (Detroit) Geronemo BC (Belgium), 1976-77

#### NATIONAL COACHING HONORS

Associated Press - 2013 Naismith - 2013 Rupp - 2013 USBWA Henry Iba - 2013 Clair Bee - 2006

#### **REGION COACHING HONORS**

USBWA District IV - 2016, 2013 (2x) NABC All-District II - 2013

#### **CONFERENCE COACHING HONORS**

ACC - 2016, 2013 (2x) CAA - 2011, 1999 (2x) MAC - 1997

#### **TEAM SUCCESS**

18 postseason appearances (six at Miami) Nine NCAA Tournament beths (four at Miami) Eight NIT appearances (two at Miami) 12 20-win campaigns (six at Miami) 21 10-win conference seasons (six at Miami) In his eight seasons at the University of Miami, head coach Jim Larrañaga has led the Hurricanes to four NCAA Tournament appearances, including two trips to the Sweet 16, and won the 2013 ACC regular-season and tournament titles. He has been named the Associated Press, Naismith, USBWA and Henry Iba National Coach of the Year, twice was both the ACC and USBWA District Coach of the Year and was the 2013 NABC District Coach of the Year.

School	S CAREER   Years	Overall	Conf.
American International	1977-79 (2)	27-26	n/a
Bowling Green	1986-97 (11)	170-144	101-85
George Mason	1997-2011 (14)	273-164	165-79
Miami	2011-pres. (9)	185-104	82-67
Overall	36	655-438	348-231

Larrañaga has posted three 25-win seasons at UM – the only Miami coach to do so – and five in his career. He also has recorded six 20-win campaigns at Miami and 12 in his career. In conference action, the Canes have won nine or more league games in six of eight seasons, while prior to Larrañaga's arrival, Miami had never won more than eight ACC games in a season. Larrañaga has helped the Canes to 18 postseason victories, including four in the NCAA Tournament (three appearances), nine in the ACC Tournament (eight) and five in the NIT (two).

Miami's 47 total road wins in the past seven seasons are tied for the third-most among league teams and in that time the Canes are tied for fourth in conference wins (80), fourth in ACC road victories (31) and fifth in ACC home victories (49). In the six years prior to Larrañaga's arrival, when the ACC had only 12 teams, Miami was tied for ninth in ACC victories (36) and won just 10 total ACC road games.

Miami has seen unprecedented fan interest in the program under Larrañaga. For the third straight season in 2017-18, Miami sold out its season-ticket allotment at the Watsco Center. The 2015-16 season marked the first time in Miami Hurricanes' history that any team sold out of season tickets.

Miami played in its fourth NCAA Tournament in the past six years in 2017-18, claiming a No. 6 seed in the South Region. The Hurricanes tied for third in the ACC and finished the season with a 22-10 mark, including an 11-7 record in conference play. The Canes were nationally ranked for 15 weeks, reaching as high as No. 6 in the polls.

Freshman Lonnie Walker IV was named Honorable Mention All-ACC, becoming the first freshman all-conference honoree in program history. He also was named to the ACC All-Freshman Team. Miami earned road wins over then-No. 12 Minnesota and then-No. 9 North Carolina, the fourth straight year and the sixth time in Larrañaga's seven seasons that the Canes defeated two or more top-15 teams.

The 2015-16 Hurricanes played their way into the NCAA Tournament's Sweet 16 for the second time in four seasons, and just the third time in school history.

In 2012-13, Larrañaga helped Miami to a No. 2 national ranking by both the AP and USA TODAY and a No. 2 seed in the NCAA tournament. At the time, he was the 10th coach in the last 10 years to lead two top-10 programs, as Miami was No. 2 on Feb. 18, 2013, and George Mason was No. 8 in the final Top 25 poll in 2006.

Individually, Shane Larkin earned the ACC Player of the Year and Lute Olson National Player of the Year

awards, as well as All-American status and finalist nods for the Bob Cousy, John Wooden and James Naismith player of the year honors before declaring early for the 2013 NBA Draft. Larkin was also the ACC Tournament MVP, on the ACC All-Defensive Team and a Defensive All-American. Durand Scott was the ACC Defensive Player of the Year.

Larrañaga came to Miami after serving as the head coach at George Mason for 14 seasons. He guided the program to five NCAA Tournament appearances (1999, 2001, 2006, 2008, 2011), including an unprecedented run to the 2006 Final Four that captured the nation's attention, as the Patriots defeated Michigan State, North Carolina, Wichita State and UConn along the way. Following that run, Larrañaga was selected the 2006 Clair Bee National Coach of the Year.

Larrañaga built the George Mason program into a perennial contender in the highly-regarded

## WINNINGEST ACTIVE COACHES AT MAJOR SCHOOLS (600+ VICTORIES)

Rank	Name	School	Wins
1.	Mike Krzyzewski	Duke	1,147
2.	Jim Boeheim	Syracuse	957
3.	Roy Williams	North Carolina	879
4.	Bob Huggins	West Virginia	874
5.	Cliff Ellis	Coastal Carolina	775
6.	John Calipari	Kentucky	721
7.	Rick Barnes	Tennessee	703
8.	Bill Self	Kansas	694
9.	Dana Altman	Oregon	660
10.	Jim Larrañaga	Miami	655
11.	Lon Kruger	Oklahoma	651
12.	Kelvin Sampson	Houston	630
13.	Greg Kampe	Oakland	623
14.	Tom Izzo	Michigan State	621
15.	Tubby Smith	High Point	617
List inclu	udes games plaved th	rough Jan. 18, 2020	

Colonial Athletic Association, winning more games than any other coach in program and conference history (273) en route to three conference titles (1999, 2001, 2008).

In 2006, Larrañaga became the first coach at a mid-major school to take his team to the Final Four in 27 years and earned the CAA's first NCAA tournament at-large berth in 20 years. Along the way, he led Mason to a school record in wins, its first-ever national ranking, its first-ever appearance in the Top 10 and its first wins over Top 10 teams.

Larrañaga served as the head coach at Bowling Green for 11 seasons (1986-1997) and at Division II American International for two seasons (1977-79).

At Bowling Green, he made an immediate impact in his first season. In 1986-87, the Falcons were the nation's most improved team under a first-year head coach that took over a program with a losing record, posting a 15-14 record for an eight-game improvement over the previous season. Larrañaga went on to record a 170-144 mark in 11 years at Bowling Green, earning 1997 Mid-American Conference Coach of the Year honors after leading Bowling Green to a 22-10 record, a conference regular season co-championship and a berth in the NIT. The 22 victories were the most by a Bowling Green team in 47 years and the 13 conference wins were the second- highest total in BGSU history.

Larrañaga's 170 victories at Bowling Green ranked second all-time on the Falcons' coaching list and he was only the second coach to record consecutive postseason appearances. Larrañaga led his squad to NIT berths in 1990 (18-11) and again in 1991 (17-13), the first time the Falcons enjoyed back-to-back postseason appearances since the early '60s. Bowling Green won better than 60 percent of its games in Larrañaga's last four years, recording a 70-44 mark during that stretch. The Falcons finished fourth or better in the MAC in five of Larrañaga's 11 seasons and he is among the winningest coaches in MAC history.

Larrañaga received his first head coaching position in 1977 when he was named to the post at American International, a Division II program in Springfield, Mass. Taking over a team that had suffered through five consecutive losing seasons prior to his arrival, Larrañaga turned AIC into a winning program in his first year and compiled a 28-25 mark in two seasons.

Larrañaga's first coaching opportunity came at Davidson College from 1971-76, serving as an assistant coach to Terry Holland. Davidson captured three Southern Conference regular-season championships and an NIT berth in his five years there, and he compiled a 47-12 record doubling as the freshman team coach. In 1976, he left Davidson and spent one season as player-coach for the Geronemo Basketball Club in Belgium.

After his two-year stint at American International, Larrañaga was reunited with Holland at the University of Virginia in April 1979. An assistant coach under Holland at UVA for seven seasons from 1979-86, he helped the Cavaliers reach the NCAA

Final Four on two occasions (1981 and 1984), finish in the top five of the AP and UPI polls and average more than 24 victories per season. The Cavaliers were 169-62, won three regular-season Atlantic Coast Conference championships and made four NCAA Tournament appearances in that span. Virginia also made a pair of NIT

NOTARI	FNRA	DI AYERS	COACHED

School Name Lee Blanks Virginia Frank Booker **Bowling Green** Bruce Brown, Jr. Miami Rick Carlisle Virginia Antonio Daniels **Bowling Green** Dewan Hernandez Miami DeQuan Jones Miami Jeff Jones Virginia Virginia Andrew Kennedy Jeff Lamp Virginia Shane Larkin Miami Lewis Latimore Virginia Sheldon Mac Miami Trey McKinney Jones Miami Jason Miskiri George Mason Olden Polynice Virginia Lee Raker Virginia Davon Reed Miami Ralph Sampson Virginia Tom Sheehey Virginia **Bowling Green** Clinton Venable Lonnie Walker IV Miami Othell Wilson Virginia

appearances, winning the NIT Championship in 1980. Larrañaga was on the staff during the careers of three-time National Player of the Year Ralph Sampson and NBA first-round draft choice Olden Polynice.

A 1971 graduate of Providence College with a degree in economics, Larrañaga was a four-year letterman for the Friars. As the team captain in his senior season, he led Providence to a 20-8 record and an NIT appearance. He graduated as the school's fifth all-time leading scorer with 1,258 points and was selected in the sixth round of the draft by the Detroit Pistons of the National Basketball Association. He was the team's top scorer as a sophomore and junior and was named New England's Division I Sophomore of the Year in 1969. He was inducted into the Providence College Hall of Fame in 1991.

Larrañaga and his wife, Liz, have two sons and four grandchildren. Their son, Jay, played for his father at Bowling Green, was the head coach of the NBDL's Erie Bayhawks and is now an assistant coach with the Boston Celtics. Jon was a member of his father's George Mason teams from 1999-2003, earning first team Academic All-America honors for NCAA Division I-AAA schools.

		Overall	Conf.		Post-
Year	School	W-L	W-L	Finish	Season
1977-78	American Int'l	14-13			
1978-79	American Int'l	13-13			
1986-87	Bowling Green	15-14	10-6	3	
1987-88	Bowling Green	12-16	7-9	t-5	
1988-89	Bowling Green	13-15	6-10	t-6	
1989-90	Bowling Green	18-11	9-7	t-3	NIT 0-1
1990-91	Bowling Green	17-13	9-7	t-4	NIT 0-1
1991-92	Bowling Green	14-15	8-8	5	
1992-93	Bowling Green	11-16	8-10	t-6	
1993-94	Bowling Green	18-10	12-6	t-2	
1994-95	Bowling Green	16-11	10-8	t-5	
1995-96	Bowling Green	14-13	9-9	t-6	
1996-97	Bowling Green	22-10	13-5	t-1	NIT 0-1
1997-98	George Mason	9-18	6-10	6	
1998-99	George Mason	19-11	13-3	1	NCAA 0-1
1999-2000	George Mason	19-11	12-4	t-1	
2000-01	George Mason	18-12	11-5	3	NCAA 0-1
2001-02	George Mason	19-10	13-5	2	NIT 0-1
2002-03	George Mason	16-12	11-7	4	
2003-04	George Mason	23-10	12-6	3	NIT 2-1
2004-05	George Mason	16-13	10-8	6	
2005-06	George Mason	27-8	15-3	t-1	NCAA 4-1
2006-07	George Mason	18-15	9-9	5	
2007-08	George Mason	23-11	12-6	2	NCAA 0-1
2008-09	George Mason	22-11	13-5	2	NIT 0-1
2009-10	George Mason	17-15	12-6	4	CIT 0-1
2010-11	George Mason	27-7	16-2	1	NCAA 1-1
2011-12	Miami	20-13	9-7	t-4	NIT 1-1
2012-13	Miami	29-7	15-3	1	NCAA 2-1
2013-14	Miami	17-16	7-11	10	
2014-15	Miami	25-13	10-8	t-6	NIT 4-1
2015-16	Miami	27-8	13-5	t-2	NCAA 2-1
2016-17	Miami	21-12	10-8	t-7	NCAA 0-1
2017-18	Miami	22-10	11-7	t-3	NCAA 0-1
2018-19	Miami	14-18	5-13	t-11	
2019-20	Miami	10-7	2-5		
	Overall	655-438	348-2	31	16-18

#### STUDENT-ATHLETE HONORS

#### AT MIAMI

One All-American One USBWA District IV selection One Basketball Times All-District honoree One ACC Player of the Year One ACC Defensive Player of the Year One ACC Skip Prosser Award winner One ACC Tournament MVP Two ACC All-Rookie Team selections Three NABC Honors Court designees Four Preseason All-ACC Team choices Five ACC All-Defensive Team honorees Five ACC Rookies of the Week Six ACC All-Tournament picks Seven ACC Players of the Week Eight NBA players (five drafted) 15 All-ACC Team selections

#### PRIOR TO MIAMI

Two All-Americans
Two MAC Freshman of the Year honorees
Three Dean Ehlers Award winners
Four MAC All-Freshman Team picks
Eight CAA All-Rookie Team choices
Nine CAA All-Defensive Team picks
12 All-MAC Team selections
28 All-CAA Team designees





## HARLOND BEVERLY

Freshman | Guard | 6-4 | 186

### Detroit, Mich. | Montverde Academy (Fla.)

- 10-Point Games: Four (all in 2019-20)
- Five-Assist Games: Two (both in 2019-20)
- Size, skill and versatility give Miami the flexibility to play him at multiple positions on both offense and defense
- Brings a genuine, youthful enthusiam to the team and is fun for everyone to be around and play basketball with
- Logged 15 points on 6-of-11 shooting at UCF (11/12) in the first road game of his college career
- One of two players at the Charleston Classic to attempt six-plus free throws and make all of them, along with UConn's Christian Vital
- With six assists against Coppin State (12/21), became the first Miami freshman to tally at least five in a game since Chris Lykes did so against Pittsburgh on 1/31/18
- Limited to three minutes at No. 13/11 Louisville (1/7) due to upper back spasms

High School: Graduated from Montverde Academy (Fla.) ... Consensus four-star recruit ... Tabbed as the No. 42 recruit nationally by Rivals, including ninth among shooting guards ... Ranked No. 69 in the country by 247Sports and No. 55 by ESPN ... Averaged 14.0 points per game in his lone year at Montverde, aiding the team to a 22-3 record and a No. 4 spot in the USA TODAY Super 25 Expert Rankings ... Scored a team-high 23 points in the GEICO Nationals semifinals against national champion IMG Academy ... Led Southfield Christian (Mich.) to the Class D state championship during his junior season, tallying 23 points, seven rebounds, four assists, eight blocks and six steals in the title game ... Earned Associated Press Class D Player of the Year honors after averaging 16 points, six rebounds, six assists and three steals per game ... Helped his team to the Class D semifinals as a sophomore ... Attended University of Detroit Jesuit as a freshman and scored 51 points in a junior varsity game... Former Montverde basketball players include RJ Barrett, Jordan Caroline, Joel Embiid, Dakari Johnson, Luc Richard Mbah a Moute, D'Angelo Russell and Ben Simmons.

Opposition 2019-20	Р	R	Λ
Louisville	9	1	_ <u>A</u>
Florida Atlantic	14	3	4
at UCF	15	1	4
Quinnipiac	10	3	3
vs. Missouri State	6	1	1
vs. Florida	2	2	1
vs. UConn	7	3	3
at Illinois	2	0	0
Alahama A&M	12	4	3
vs. Temple	6	0	1
Coppin State	3	4	6
at Clemson	3	3	1
Duke	6	1	1
at Louisville	2	0	0
Pittsburgh	6	1	5
at NC State	6	0	0
at NC State Florida State	8	3	3
	ŏ	3	3
at Duke	-	-	-
at North Carolina	-	-	-
Virginia Tech	-	-	-
at Pittsburgh	-	-	-
NC State	-	-	-
at Florida State	-	-	-
Boston College	-	-	-
Wake Forest	-	-	-
at Virginia Tech	-	-	-
at Notre Dame	-	-	-
at Georgia Tech	-	-	-
Virginia	-	-	-
Syracuse	-	-	-

BEVERLY CAREER / SEASON HIGHS
Points
Career: 15, at UCF, 11/12/19
Season: 15, at UCF, 11/12/19
ACC: 9, vs. Louisville, 11/5/19
Rebounds
Career: 4*, vs. Coppin State, 12/21/19
Season: 4*, vs. Coppin State, 12/21/19
ACC: 5, vs. Florida State, 1/12/20
Assists
Career: 6, vs. Coppin State, 12/21/19
Season: 6, vs. Coppin State, 12/21/19
ACC: 5, vs. Pittsburgh, 1/12/20
Steals

Career: 3, at Clemson, 12/31/19 Season: 3, at Clemson, 12/31/19 3, at Clemson, 12/31/19 Blocked Shots

Career: 2, vs. Pittsburgh, 1/12/20 Season: 2, vs. Pittsburgh, 1/12/20 ACC: 2, vs. Pittsburgh, 1/12/20 Field Goals Made

Career: 6\*, at UCF, 11/12/19 Season: 6\*, at UCF, 11/12/19 ACC: 4, vs. Louisville, 11/5/19 Field Goal Attempts

Career: 13, vs. Quinnipiac, 11/16/19 Season: 13, vs. Quinnipiac, 11/16/19 ACC: 11, vs. Louisville, 11/5/19 Free Throws Made

Career: 6, vs. Alabama A&M, 12/14/19 Season: 6, vs. Alabama A&M, 12/14/19 ACC: N/A

Free Throw Attempts Career: 8, vs. Alabama A&M, 12/14/19 Season: 8, vs. Alabama A&M, 12/14/19 N/A

3-Point Field Goals Made

Career: 2\*, vs. Quinnipiac, 11/16/19 Season: 2\*, vs. Quinnipiac, 11/16/19 ACC: 1\*, vs. Florida State, 1/18/20
3-Point Field Goal Attempts

Career: 4\*, vs. Quinnipiac, 11/16/19 Season: 4\*, vs. Quinnipiac, 11/16/19 4, vs. Louisville, 11/5/19 Minutes

Career: 28, vs. Florida Atlantic, 11/8/19 Season: 28, vs. Florida Atlantic, 11/8/19 26, vs. Florida State, 1/18/20

\* Recorded more than once with most recent listed

Personal: Full name is Harlond Terrill Beverly ... Goes by "H" ... Born May 31, 2001 ... Parents are Clayton and Rebecca Holmes ... Father works for an energy company and mother works in a senior citizen community ... Has a younger sister, Madison ... Majoring in finance ... Favorite athlete is CJ McCollum ... Best sports memory is playing in the 2019 GEICO Nationals ... Committed to Miami over Georgia, Indiana, Kansas and Michigan State.

CAREE	R STAT	ISTI	cs		Tota			3-Po	int		Free	Throws	5		Rebo	ounds							Scor	ring	
Year	GP	GS	Min	Avg	FG	FGA	Pct	FG	FGA	Pct	FT	FTA	Pct	Off	Def	Tot	Avg	PF	FO	Ast	TO	Blk	StI	Pts	Avg
2019-20	17	0	305	17.9	46	106	.434	10	31	.323	15	23	.652	5	25	30	1.8	31	0	38	40	5	12	117	6.9
TOTAL	17	0	305	17.9	46	106	.434	10	31	.323	15	23	.652	5	25	30	1.8	31	0	38	40	5	12	117	6.9





## Nysier Brooks

SENIOR | CENTER | 6-11 | 245



### Philadelphia, Pa. | Cincinnati | Advanced Prep International (Texas)

2017-18 (at Cincinnati)

- 10-Point Games: 14 (13 in 2018-19 at Cincinnati)
- 10-Rebound Games: Six (six in 2018-19 at Cincinnati)
- As big and strong as he is, his greatest attribute is his ability to communicate and make teammates/team better
- Expected to help elevate the Hurricanes on a national level once eligible
- Played against current Miami teammate Keith Stone on 12/9/18 when Brooks was at Cincinnati and Stone was at Florida

As a Junior at Cincinnati (2018-19): Started all 35 games, averaging 8.1 points, 6.3 rebounds and 1.5 blocks in 22.9 minutes ... Ranked among the AAC leaders in blocks (third at 1.5), offensive rebounds (fourth at 2.7) and rebounds (11th at 6.3) ... Posted three double-doubles ... Led the Bearcats in rebounds in 15 games ... Recorded at least two blocks in 17 games ... Scored 17 points on 5-of-8 shooting from the field and 7-of-8 shooting from the free throw line with eight rebounds against South Carolina State (12/22) ... Matched a career high, scoring 17 points on 6-of-8 shooting against UConn (1/12) ... Matched a career high with five blocks against Wichita State (2/17) ... Grabbed a careerhigh 12 rebounds against SMU (2/27) and Memphis (3/2) ... Tallied 16 points on 6-of-8 shooting with six rebounds and two blocks against Houston (3/10) ... Scored a team-high 13 points to go with a game-high nine rebounds against Wichita State (3/16) in the semifinals of the AAC Tournament ... Aided the Bearcats to a 28-7 (14-4 AAC) finish, including

winning the AAC Tournament and reaching the NCAA Tournament.

2018-19 (at Cinc		ti) R	Α
Ohio State	7	6	0
North Carolina Central		7	1
Milwaukee	12	10	0
Western Michigan	15	10	1
vs. George Mason	3	3	0
vs. Ole Miss	4	4	1
Arkansas-Pine Bluff	6	3	0
at UNI V	9	4	0
Northern Kentucky	10	2	0
Xavier	4	4	0
at Mississippi State	9	8	0
UCLA	14	6	3
South Carolina State	17	8	0
Tulane	0	2	1
at East Carolina	15	5	0
at Tulsa	2	4	1
UConn	17	6	1
USF	10	6	1
at Wichita State	8	10	0
Tulsa	8	7	0
at Temple	2	6	0
SMU	10	5	1
at Memphis	0	5	1
at Houston	7	10	0
Wichita State	3	6	0
UCF	9	7	0
at UConn	4	5	0
at SMU	8	12	0
Memphis	13	12	0
at UCF	2	3	0
Houston	16	6	1
vs. SMU	7	8	1
vs. Wichita State	13	9	0
vs. Houston	2	7	0
vs. lowa	11	5	0

Opposition `	Р	Ŕ	A	Opposition `	Ρ	<sup>'</sup> R	<u>A</u>
Savannah State	3	7	0	Brown	1	1	0
Western Carolina	4	8	2	Albany	1	1	1
Coppin State	2	2	1	vs. Rhode Island	1	0	0
vs. Buffalo	2	2	0	vs. Penn State	0	1	0
vs. Richmond	2	1	0	Samford	10	4	0
vs. Wyoming	2	2	0	Lipscomb	5	0	0
Alabama State	9	1	0	at Iowa State	2	4	0
at Xavier	0	0	0	Bowling Green	6	1	0
vs. Florida	2	2	0	at Butler	0	0	0
Mississippi State	0	1	0	Texas Southern	6	2	0
at UCLA	2	1	0	Farleigh Dickinson	8	3	0
Arkansas-Pine Bluff	7	1	0	Marshall	2	0	0
Cleveland State	8	2	1	at Temple	0	2	0
Memphis	6	3	0	Tulane	5	1	0
at Temple	2	7	0	at Houston	0	1	0
SMU	0	2	0	SMU	0	0	0
at USF	6	2	0	at East Carolina	2	4	0
at UCF	2	0	0	Temple	2	1	0
East Carolina	8	5	1	at Tulane	0	3	1
Temple	0	2	0	Xavier	4	3	0
at Memphis	0	2	0	USF	-	-	-
Houston	6	0	0	at Tulsa	-	-	-
at UConn	0	0	0	UConn	-	-	-
UCF	3	6	0	UCF	8	1	0
at SMU	4	5	1	at SMU	0	0	0
at Houston	0	5	0	at USF	1	1	0
Wichita State	0	0	0	Tulsa	3	2	0
UConn	2	3	1	Memphis	4	2	0
Tulsa	0	0	0	at UCF	2	1	0
at Tulane	4	3	0	Houston	0	2	0
at Wichita State	0	3	0	at UConn	0	0	0
vs. SMU	6	1	0	vs. Tulsa	0	3	0
vs. Memphis	0	0	0	at UConn	3	5	0
vs. Houston	0	1	0	vs. SMU	0	2	0
vs. Georgia State	0	1	1	vs. Kansas State	1	1	0
vs. Nevada	-	-	-	vs. UCLA	2	1	0

0
1
0
0
0
0
0
0
0
0
0
0
0
0
0
0
0
0
1
0
-
-
-
0
0
0
0
0
0
0
0
0
0
0
0
0

2016-17 (at Cincinnati)

**BROOKS CAREER / SEASON HIGHS** (Recorded at University of Cincinnati)

Career: 17\*, vs. UConn, 1/13/19

Season: N/A N/A Rebounds

Career: 12\*, vs. Memphis, 3/3/19

Season: N/A Assists

3, vs. UCLA, 12/20/18 Career:

Season: N/A ACC: N/A Steals

Career: 3, at Tulsa, 1/10/19

Season: N/A ACC: **Blocked Shots** 

Career: 5, vs. Wichita State, 2/17/19

Season: N/A N/A ACC: Field Goals Made

Career: 6\*, vs. Houston, 3/10/19

Season: N/A N/A Field Goal Attempts

Career: 12, at SMU, 2/27/19

Season: N/A ACC: N/A
Free Throws Made

Career: 7, vs. South Carolina State, 12/22/18

Season: N/A ACC: N/A

Free Throw Attempts

Career: 9, at East Carolina, 1/5/19 Season: N/A

3-Point Field Goals Made

Career: N/A Season: N/A

3-Point Field Goal Attempts

Career: N/A Season: N/A ACC:

Minutes Career: 36<sup>^</sup>, vs. Houston, 3/17/19

Season: N/A ACC:

\* Recorded more than once with most recent listed ^ AAC Tournament

season-high 16 minutes against USF (1/29) ... Grabbed a season-high five rebounds at UConn (3/5) ... Earned the Legion of Excellence award for the highest GPA (3.5) on the men's basketball team ... Cincinnati finished 30-6 (16-2 AAC) and advanced to the second round of the NCAA Tournament High School: Graduated from Advanced Prep International (API) in Dallas ... Tabbed as a three-star prospect by 247Sports. ESPN and Rivals

As a Sophomore at Cincinnati (2017-18): Started two of 35 games played, averaging 2.6 points, 2.3 rebounds and 0.6 blocks in 9.7 minutes .

Pulled down three or more rebounds in 11 games ... Recorded at least one block in 10 conference games ... Blocked two shots each at No. 21

Xavier (12/2), at USF (1/13) and at Wichita State (3/4) ... Scored a season-high nine points on 3-of-3 shooting from the field in 13 minutes against

Alabama State (11/27) ... Netted eight points on 4-of-5 shooting with two rebounds, a block and a steal in 12 minutes against Cleveland State (12/21) ... Tallied eight points with five rebounds in 11 minutes against ECU (1/20) ... Made his first collegiate start, pulling down a season-best

eight rebounds with four points and two assists in 12 minutes against Western Carolina (11/13) ... Grabbed a team-high seven rebounds at Temple

As a Freshman at Cincinnati (2016-17): Played in 33 games as a reserve, averaging 2.4 points, 1.6 rebounds and 0.7 blocks in 8.5 minutes

... Scored 10 points on 4-of-5 shooting with four rebounds and three blocks against Samford (11/23) ... Had eight points with three rebounds

against Fairleigh Dickinson (12/17) ... Recorded a season-best five blocks with four rebounds at East Carolina (1/15) ... Tallied eight points in a

(1/4) ... Helped the Bearcats go 31-5 (16-2 AAC), sweep the AAC championships and make the NCAA Tournament Round of 32.

... Considered the No. 207 recruit nationally by 247Sports, as well as No. 213 on its composite list ... Averaged eight points, eight rebounds and two blocks in his lone year at API, helping the team go 34-7 and win the league title ... Helped the team finish No. 24 in the USA TODAY Super 25 Expert Rankings, alongside teammate Terrance Ferguson, the No. 21 pick in the 2017 NBA Draft ... Attended Life Center Academy (N.J.) as a

junior, tallying 12 points and eight rebounds per game while playing for the No. 1 pick in the 1989 NBA Draft, Pervis Ellison ... Went to Archbishop Carroll (Pa.) as a sophomore and Imhotep Charter (Pa.) as a freshman, claiming the Class AAA state title at the latter.

Personal: Full name is Nysier Ta-Jhon Brooks ... Goes by Nas ... First name is pronounced Nah-SEER... Born Dec. 5, 1996 ... Parents are John Walter Mitchell and Monique Brooks ... Guardian is James Johns ... Has 10 siblings (two older sisters, three younger sisters and five younger brothers) ... Majoring in criminology with a minor in sociology ... Career goal is to be a children's psychologist ... Enjoys giving back to the youth in his community ... Made the Dean's List in two of his three years at Cincinnati ... Favorite athlete is Russell Westbrook because of his activity on the court and determination to be the best ... Best sports memory is getting a late-game stop at Wichita State in 2018 to clinch the AAC regular season title with the Bearcats ... Chose Miami because he felt it would help him get better on and off the court, as well as allow him to build a resume and gain the tools he needs for the workplace when he is done with basketball ... Committed to Miami over Baylor, Georgia, LSU, Texas Tech, UCLA, Virginia Tech and West Virginia.

CAREER	STAT	ISTIC	cs		Total			3-Po	int		Free	Throws	5		Rebo	ounds							Scor	ring	
Year	GP	GS	Min	Avg	FG	FGA	Pct	FG	FGA	Pct	FT	FTA	Pct	Off	Def	Tot	Avg	PF	FO	Ast	TO	Blk	StI	Pts	Avg
2016-17*	33	0	279	8.5	28	53	.528	0	0	.000	23	40	.575	20	33	53	1.6	55	1	2	19	22	4	79	2.4
2017-18*	35	2	340	9.7	38	77	.494	0	0	.000	16	29	.552	32	49	81	2.3	54	0	8	22	20	12	92	2.6
2018-19*	35	35	802	22.9	99	185	.535	0	0	.000	84	133	.632	94	127	221	6.3	114	6	14	31	51	13	282	8.1
2019-20																									
TOTAL	103	37	1421	13.8	165	315	.524	0	0	.000	123	202	.609	146	355	501	4.9	223	7	24	72	93	29	453	4.4
* - at Univ	/ersit	y of C	Cincinn	ati																					



## DENG GAK

REDSHIRT SOPHOMORE | FORWARD | 6-10 | 222

Sydney, Australia | Blair Academy (N.J.)

- Suffered a season-ending injury to his right knee in practice the week before the Illinois (12/2) game and will miss the remainder of the 2019-20 season
- Missed the final 24 games of the 2018-19 season due to a serious left knee injury that needed surgery
- Height and length are exactly what Miami needs to protect the rim when the defense breaks down
- Offensive game is steadily improving
- Played against his brother, Gorjok, a redshirt junior center, in a competitive game for the first time in his life when Miami met Florida (11/22) in the Charleston Classic

As a Redshirt Freshman (2018-19): Played in eight games, including making one start ... Suffered season-

ending left knee injury on Dec. 1 against Yale ... Played at least 11 minutes

off the bench in each of his eight games ... Recorded six rebounds and three blocks in 14 minutes of action in his Miami debut against Lehigh (11/9) ... Scored first college points in win over Stephen F. Austin (11/13) ... Made first college start against Yale (12/1), scored five points in season-high 19 minutes.

As a Freshman (2017-18): Redshirted and did not compete.

High School: 2017 Jordan Brand Classic Regional Team ... Ranked No. 91 nationally by ESPN, including No. 16 among power forwards and first in New Jersey ... Joined current Hurricane Dejan Vasilievic on the Australian U19 team, averaging 4.0 points, 4.1 rebounds and 0.7 blocks for the Emus at the 2015 FIBA World Championship ... Played high school basketball at Australia's Centre of Excellence before attending Blair Academy in New Jersey ... Other Blair grads include NBA players Luol Deng, Charlie Villanueva and Royal Ivey ... Played on the AAU circuit for the PSA Cardinals ... Pangos All-American Camp Top 30 Cream of the Crop Game ... A long shot blocker who protects the rim with his

7-foot-5-inch wingspan ... A versatile big man who can run the floor and hit the mid-range jump shot ... Chose Miami over Connecticut, Florida and Kansas.

**Personal:** Born in Cairo and moved to Australia at three months old ... Of Dinka descent ... Older brother, Gorjok, plays basketball at Florida ... Moved to New Jersey in the fall of 2015 to begin his career at Blair Academy ... Majoring in sociology with a minor in sport administration.

CAREER	STAT	TISTI	cs		Tota			3-Pc	int		Free	Throws	;		Rebo	ounds							Sco	ring	
Year	GP	GS	Min	Avg	FG	FGA	Pct	FG	FGA	Pct	FT	FTA	Pct	Off	Def	Tot	Avg	PF	FO	Ast	TO	Blk	Stl	Pts	Avg
2017-18	DN	P																							
2018-19	8	1	117	14.6	8	24	.333	0	1	.000	4	10	.400	16	17	33	4.1	15	0	5	3	9	1	20	2.5
2019-20	7	0	84	12.0	5	8	.625	0	0	.000	2	6	.333	4	10	14	2.0	7	0	1	2	4	4	12	1.7
TOTAL	15	1	201	13.4	13	32	.406	0	1	.000	6	16	.375	20	27	47	3.1	22	0	6	5	13	5	32	2.1

2019-20 2018-19 Opposition Louisville Florida Atlantic at UCF Opposition Bethune-Cookman vs. La Salle
vs. Fresno State
vs. Seton Hall
Rutgers
vs. Yale
at Penn
Houston Bantist Quinnipiac vs. Missouri State vs. Florida vs. UConn at Illinois Alabama A&M Houston Baptist vs. Temple Coppin State at Clemson Duke Florida Atlantic Campbell NC State at Louisville at Louisville Pittsburgh at NC State at Florida State Wake Forest North Carolina Florida State at Duke at Syracuse at North Carolina Virginia Tech Florida State Virginia Tech at Pittsburgh at Virginia NC State at Florida State Boston College Notre Dame at North Carolina Clemson at Boston College Wake Forest at Virginia Tech at Notre Dame at Georgia Tech Georgia Tech at Wake Forest at Duke Pittsburgh at Virginia Tech vs. Wake Forest vs. Virginia Tech

**GAK CAREER / SEASON HIGHS** Career: 5~, vs. Yale, 12/1/18 Season: 4~\*, vs. Florida, 11/22/19 ACC: 2, vs. Louisville, 11/5/19 Rebounds Career: 7~, vs. La Salle, 11/25/18 Season: 4, vs. Quinnipiac, 11/16/19 2, vs. Louisville, 11/5/19 Assists Career: 1~\*, vs. UConn, 11/24/19 Season: 1~, vs. UConn, 11/24/19 N/Á

Steals Career: 2, vs. Louisville, 11/5/19 Season: 2, vs. Louisville, 11/5/19 2, vs. Louisville, 11/5/19 Blocked Shots

Career: 3, vs. Lehigh, 11/9/18 Season: 2\*, vs. Quinnipiac, 11/16/19 ACC: 2, vs. Louisville, 11/5/19

Field Goals Made Career: 2~\*, vs. Florida, 11/22/19 Season: 2~\*, vs. Florida, 11/22/19 N/A ACC:

Field Goal Attempts Career: 6, vs. Stephen F. Austin, 1/13/18 Season: 3, vs. Quinnipiac, 11/16/19

ACC: N/A Free Throws Made

Career: 3~, vs. Yale, 12/1/18 Season: 2, at UCF, 11/12/19 ACC: N/A

Free Throw Attempts Career: 4~, vs. Yale, 12/1/18 Season: 3, at UCF, 11/12/19 1, vs. Louisville, 11/5/19 3-Point Field Goals Made

Career: N/A Season: N/A

3-Point Field Goal Attempts Career: 1, vs. Lehigh, 11/9/18

Season: N/A ACC: N/A Minutes

Career: 20~, vs. UConn, 11/24/19 Season: 20~, vs. UConn, 11/24/19 12, vs. Louisville, 11/5/19

<sup>\*</sup> Recorded more than once with most recent listed

<sup>~</sup> Regular season game at neutral site





## FILIPPOS GKOGKOS

#13

FRESHMAN | GUARD | 6-3 | 193

## Athens, Greece | International School of Bucharest (Romania)

- A brilliant student who has added an energetic personality to the team
- Solid shooter and ball-handler

High School: Graduated from the International School of Bucharest in Romania ... Played for Ka Sam Basketball Club ... Aided his team to a third-place finish in the Romanian Basketball Federation tournament in 2019 ... Ranked as a top-five player in the league after averaging 23 points, 12 rebounds and four assists per game ... Helped his team finish second in 2018 after tallying 20 points, 11 boards and five assists per contest ... Finished in fourth place in Romania in 2017 and took second in 2016 ... Competed in national and international fencing tournaments, including winning the Romanian U16 title in 2017 and U17 crown in 2018, as well as the Greek U20 championship in 2018 ... High school prefect and high honors receipt for his academic success.

2019-20			
Opposition	Ρ	R	Α
Louisville	-	-	-
Florida Atlantic	-	-	-
at UCF	-	-	-
Quinnipiac	0	0	0
vs. Missouri State	-	-	-
vs. Florida	-	-	-
vs. UConn	-	-	-
at Illinois	-	-	-
Alabama A&M	-	-	-
vs. Temple	-	-	-
Coppin State	0	2	0
at Clemson	-	-	-
Duke	-	-	-
at Louisville	-	-	-
Pittsburgh	-	-	-
at NC State	0	0	0
Florida State	-	-	-
at Duke	-	-	-
at North Carolina	-	-	-
Virginia Tech	-	-	-
at Pittsburgh	-	-	-
NC State	-	-	-
at Florida State	-	-	-
Boston College	-	-	-
Wake Forest	-	-	-
at Virginia Tech	-	-	-
at Notre Dame	-	-	-
at Georgia Tech	-	-	-
Virginia	-	-	-
Syracuse	-	-	-

**Personal:** Full name is Filippos Gkogkos ... Name is pronounced Fill-EEP-Ose GO-Gose ... Goes by Filip ... Born June 16, 2001 ... Parents are Anargyros Gkogkos and Theano Milla ... Father is a business executive and mother owns a company ... Has an older brother, Alexandros ... Intends to major in finance ... Favorite athlete is LeBron James because of his athletic ability, accomplishments, community involvement and personality ... Best sports memory is winning the Romanian national title in 2015, the year before starting high school ... Chose Miami because of its great business school, receiving an academic scholarship and the opportunities the University provides ... Also considered attending Drexel, Hofstra, North Carolina and San Diego.

CKUCK	OS CADEED / SEASON LUCUS
Points	OS CAREER / SEASON HIGHS
Career:	N/A
Season:	
ACC:	N/A
Reboun	
Career:	
	2, vs. Coppin State, 12/21/19
ACC:	N/A
Assists	
Career:	
Season:	
ACC:	N/A
Steals	
Career:	N/A
Season:	N/A
ACC:	N/A
Blocked	Shots
Career:	N/A
Season:	N/A
ACC:	N/A
Field Go	oals Made
Career:	N/A
Season:	N/A
ACC:	N/A
	oal Attempts
Career:	N/A
Season:	
ACC:	N/A
	rows Made
Career:	
Season:	
ACC:	N/A
	row Attempts
Career:	
Season:	
ACC:	N/A
	Field Goals Made
Career:	
Season:	
ACC:	N/A N/A
	Field Goal Attempts
Career:	
Career. Season:	
ACC:	N/A
Minutes	
Career:	3, vs. Coppin State, 12/21/19
	3, vs. Coppin State, 12/21/19
ACC:	0+, at NC State, 1/15/20

CAF	REER	STAT	ISTIC	CS		Total			3-Po	int		Free	Throws	S		Rebo	ounds							Sco	ring	
Yea	r	GP	GS	Min	Avg	FG	FGA	Pct	FG	FGA	Pct	FT	FTA	Pct	Off	Def	Tot	Avg	PF	FO	Ast	TO	Blk	Stl	Pts	Avg
2019	9-20	3	0	4	1.3	0	0	.000	0	0	.000	0	0	.000	0	2	2	0.7	1	0	0	0	0	0	0	0.0
TOT	AL	3	0	4	1.3	0	0	.000	0	0	.000	0	0	.000	0	2	2	0.7	1	0	0	0	0	0	0	0.0





## WILLIE HERENTON

#15

JUNIOR | GUARD | 6-1 | 173

### Lincolnshire, III. | Adlai Stevenson

- Has created a solid role within the program
- Terrific practice player who may earn some playing time because of his tenacious defense and 3-point shooting ability
- Wore No. 2 as a sophomore in 2018-19

As a Sophomore (2018-19): Joined team as walk-on, but was awarded scholarship for remainder of season on Jan. 18 ... Played in 16 games, including 11 in conference action ... Hit 3-pointers in ACC play at Syracuse (1/24), Boston College (2/17) and Duke (3/2) ... Saw his first playing time in final minute of season opener against Lehigh (11/9) ... Scored first five Miami points against La Salle (11/22) ... Played two minutes, including final minute of first half, at Louisville (1/6) ... Played season-high four minutes at Boston College (2/17).

2019-20 Opposition	P	R	Α	2018-19 Opposition	Р	R	А
Louisville				Lehigh	0	0	0
Florida Atlantic			-	Stephen F. Austin	0	0	0
at UCF				Bethune-Cookman	-	-	_
Quinnipiac	0	0	0	vs. La Salle	5	0	0
vs. Missouri State	-	-	-	vs. Fresno State	-	-	_
vs. Florida	0	0	0	vs. Seton Hall	_	_	
vs. UConn	0	0	0	Rutgers	_	_	
at Illinois	-	-	-	vs. Yale		_	-
Alabama A&M	_	_	_	at Penn		_	-
vs. Temple	_	_	-	Houston Baptist	_	_	
Coppin State	0	0	0	Florida Atlantic	0	0	0
at Clemson	-	-	-	Campbell	-	-	-
Duke	_	-	-	NC State	-	-	-
at Louisville	0	0	0	at Louisville	0	0	0
Pittsburgh	-	-	-	at Florida State	0	0	0
at NC State	0	0	0	Wake Forest	-	-	-
Florida State	-	-	-	North Carolina	-	-	-
at Duke	-	-	-	at Syracuse	3	0	0
at North Carolina	-	-	-	Florida State	0	0	0
Virginia Tech	-	-	-	Virginia Tech	-	-	-
at Pittsburgh	-	-	-	at Virginia	-	-	-
NC State	-	-	-	Notre Dame	-	-	-
at Florida State	-	-	-	at North Carolina	0	0	0
Boston College	-	-	-	Clemson	-	-	-
Wake Forest	-	-	-	at Boston College	3	0	0
at Virginia Tech	-	-	-	Georgia Tech	0	1	0
at Notre Dame	-	-	-	at Wake Forest	0	0	0
at Georgia Tech	-	-	-	at Duke	3	0	0
Virginia	-	-	-	Pittsburgh	0	0	0
Syracuse	-	-	-	at Virginia Tech	0	0	0
				vs. Wake Forest	-	-	-
				vs. Virginia Tech	0	1	0

HERENTON CAREER / SEASON HIGHS Career: 5~, vs. La Salle, 11/22/18 Season: N/A ACC: 3, at Duke, 3/2/19 Rebounds Career: 1+\*, vs. Virginia Tech, 3/13/19 Season: N/A 1, vs. Georgia Tech, 2/23/19 Assists Career: N/A Season: N/A Steals Career: 1, vs. Quinnipiac, 11/16/19 Season: 1, vs. Quinnipiac, 11/16/19 N/A **Blocked Shots** Career: N/A Season: N/A N/A Field Goals Made Career: 1\*, at Duke, 3/2/19 Season: N/A ACC: 1\*, at Duke, 3/2/19 Field Goal Attempts
Career: 3+\*, vs. Virginia Tech, 3/13/19 Season: 2, vs. Coppin State, 12/21/19 ACC: 2, at Boston College, 2/17/19 Free Throws Made Career: 2~, vs. La Salle, 11/22/18 Season: N/A ACC: N/A Free Throw Attempts Career: 2~, vs. La Salle, 11/22/18 Season: N/A ACC: N/A 3-Point Field Goals Made Career: 1\*, at Duke, 3/2/19 Season: N/A ACC: 1\*, at Duke, 3/2/19
3-Point Field Goal Attempts

**High School:** Graduated from Adlai Stevenson High School ... Named First Team All-Area and First Team All-Conference by the *Daily Herald* in 2017 ... Finished as one of the top 10 scorers in Stevenson history despite only playing one year as a full-time starter (2016-17) ... Averaged 17.2 ppg during his senior season, including 19.8 ppg during conference play ... Also averaged 1.8 spg ... Shot 51.0 percent from the field and 80.0 percent at the charity stripe during his senior campaign ... Went to Whitney Young Magnet High School in Chicago his first two years of high school ... Once named Prep Hoops Player of the Week for Illinois ... Played in every AAU Basketball National since the second grade ... Was home schooled up until high school.

**Personal:** Parents are Rodney and Andrea Herenton, both of whom attended Harvard University ... Has two brothers, Rodney and Samuel ... Rodney is a senior on the Stanford basketball team ... Named after his grandfather, Dr. Willie Herenton, who was a five-time Golden Glove Boxing Champion and whose jersey is retired at Lemoyne-Owen College

Minutes
Career: 6, vs. Coppin State, 12/21/19
Season: 6, vs. Coppin State, 12/21/19
ACC: 4, at Boston College, 2/17/19
\* Recorded more than once with most recent listed + ACC Tournament
~ Regular season game at neutral site

Career: 2, vs. Coppin State, 12/21/19

Season: 2, vs. Coppin State, 12/21/19

1\*, at Virginia Tech, 3/8/19

... His grandfather was also a five-term mayor of Memphis and the first African-American mayor in the state of Tennessee ... Enjoys international travel and entrepreneurialism ... Chose Miami because it was his dream school ... Majoring in economics with a minor in marketing.

CAREER	STAT	ISTIC	cs		Total			3-Po	int		Free	Throws	5		Rebo	ounds							Scor	ring	
Year	GP	GS	Min	Avg	FG	FGA	Pct	FG	FGA	Pct	FT	FTA	Pct	Off	Def	Tot	Avg	PF	FO	Ast	TO	Blk	StI	Pts	Avg
2018-19	16	0	30	1.9	4	11	.364	4	8	.500	2	2	1.000	1	1	2	0.1	2	0	0	0	0	0	14	0.9
2019-20	6	0	13	2.2	0	2	.000	0	2	.000	0	0	.000	0	0	0	0.0	1	0	0	1	0	1	0	0.0
TOTAL	22	0	43	2.0	4	13	.308	4	10	.400	2	2	1.000	1	1	2	0.1	3	0	0	1	0	1	14	0.6



# CHRIS LYKES

Opposition

Louisville Florida Atlantic

at UCF Quinnipiac vs. Missouri State vs. Florida vs. UConn at Illinois Alabama A&M

vs. Temple Coppin State at Clemson Duke

at Louisville

Pittsburgh at NC State Florida State

at Duke at North Carolina Virginia Tech at Pittsburgh

NC State at Florida State Boston College

Wake Forest

at Virginia Tech at Notre Dame at Georgia Tech

at UCF

JUNIOR | GUARD | 5-7 | 165



## Mitchellville, Md. | Gonzaga College HS (D.C.)

- 20-Point Games: 14 (four in 2019-20)
- 10-Point Games: 58 (15 in 2019-20)
- Five-Assist Games: 15 (three in 2019-20)
- An offensive dynamo with the ability to get in the paint repeatedly against anybody
- Expected to be one of the top scorers in the ACC, but for the Hurricanes to excel, needs to distribute and make others better
- Wore No. 2 as a freshman in 2017-18
- Fourth player in Miami history to garner Preseason All-ACC honors, joining Jack McClinton (2008-09), Malcolm Grant (2011-12) and Bruce Brown, Jr. (2017-18)
- Second-leading returning scorer in the ACC (16.2 ppg)
- Placed No. 12 nationally in 2018-19 among players under
- 6-foot, including second among players in a high-major league (ACC, Big 12, BIG EAST, Big Ten, Pac-
- Shortest of the 13 recruited scholarship players at a high-major program this season
- Tied a career high with 28 points in Miami's win at Illinois (12/2), as well as set career bests in made field goals (11) and steals (four), finishing 11-of-15 from the floor after starting 9-of-11
- Scored 18 points on 7-of-9 shooting in the first half at Illinois, good for a career-best before the break the third-most of his career in any half, one shy of the 19 he posted twice in the second stanza against both Bethune-Cookman (11/17/18) and Wake Forest (1/12/19) last season
- Named MVP in Miami's victory over Temple (12/17) in the Air Force Reserve Basketball HOF Invitational at the Barclays Center after posting 17 points, a season-high six assists and a career-best five steals, as well as making the game-winning free throws with 4.4 seconds left
- Scored 27 points, one shy of his career best, in the overtime victory at Clemson (12/31), to eclipse 1,000 in his career, becoming the 41st Hurricane to reach quadruple digits, including the 26th in fewer than four years and the 10th under Jim Larrañaga
- Needed just 43 games to enter the top five on Miami's all-time ACC-only scoring list, doing so against Florida State (1/18) when he passed Dwayne Collins
- Tallied 24 points and set career highs in minutes (42) and blocks (two), plus tied his career high in made 3-pointers (six), in the Hurricanes' overtime setback versus ninth-ranked Florida State (1/18)

	2018-19				2017-18			
	Opposition	P	R	Α	Opposition	Р	R	Α
	Lehigh	22	5	4	Gardner-Webb	3	1	1
	Stephen F. Austin	20	2	6	Navy	8	1	2
	Bethune-Cookman	21	2	6	Florida A&M	13	1	4
	vs. La Salle	18	1	0	vs. La Salle	0	1	0
	vs. Fresno State	17	5	2	North Florida	10	0	4
	vs. Seton Hall	18	4	2	at Minnesota	10	1	0
	Rutgers	8	2	4	vs. Princeton	5	1	2
	vs. Yale	12	0	3	Boston University	8	0	0
	at Penn	16	4	5	at George Washington	3	0	1
	Houston Baptist	14	5	4	at Hawai'i	7	5	0
	Florida Atlantic	12	1	7	vs. New Mexico State	1	1	0
	Campbell	21	2	2	vs. Middle Tennessee	8	0	2
	NC State	28	0	2	at Pittsburgh	10	1	0
	at Louisville	18	4	4	at Georgia Tech	8	0	5
	at Florida State	17	3	2	Florida State	18	1	2
	Wake Forest	25	2	4	at Clemson	13	1	1
	North Carolina	20	3	6	Duke	13	1	2
	at Syracuse	8	3	2	at NC State	6	2	5
	Florida State	1	2	2	Louisville	9	0	4
	Virginia Tech	19	0	4	at Florida State	0	0	5
	at Virginia	16	4	1	Pittsburgh	13	3	5
	Notre Dame	11	3	1	at Virginia Tech	6	2	0
	at North Carolina	27	2	4	Wake Forest	13	2	5
	Clemson	21	4	2	at Boston College	16	3	2
	at Boston College	10	2	4	Virginia	19	1	1
	Georgia Tech	11	2	0	Syracuse	14	0	4
	at Wake Forest	26	4	1	at Notre Dame	9	1	1
	at Duke	4	3	2	Boston College	15	0	3
	Pittsburgh	8	2	3	at North Carolina	18	1	4
	at Virginia Tech	16	3	9	Virginia Tech	15	1	7
	vs. Wake Forest	13	5	4	vs. North Carolina	6	1	1
	vs Virginia Tech	19	2	1	vs. Lovola Chicago	10	6	2

2017-18			
<u>Opposition</u>	Р		
Gardner-Webb	3	1	1
Navy	8		2
Florida A&M	13		4
vs. La Salle	0		0
	10		4
at Minnesota	10		0
	5		2
Boston University		0	0
at George Washington	3	0	1
at Hawai'i	7	5	0
vs. New Mexico State		1	0
vs. Middle Tennessee		0	2
at Pittsburgh	10		0
	8		5
Florida State	18	1	2
at Clemson	13	1	1
Duke	13	1	2
at NC State	6		5
Louisville	9	0	4
at Florida State	0	0	5
Pittsburgh	13		5
at Virginia Tech	6		0
Wake Forest	13		5
at Boston College	16		2
Virginia	19	1	1
Syracuse	14		4
at Notre Dame	9	1	1
Poston College	45	0	2

#### LYKES CAREER / SEASON HIGHS

**Points** 

Career: 28\*, at Illinois, 12/2/19 Season: 28, at Illinois, 12/2/19 ACC: 28, vs. NC State, 1/3/19

Rebounds

Career: 6!, vs. Loyola Chicago, 3/15/18 Season: 4\*, at NC State, 1/15/20 4\*, at NC State, 1/15/20

Assists

Career: 9, at Virginia Tech, 3/8/19 Season: 6~, vs. Temple, 12/17/19 9, at Virginia Tech, 3/8/19

Steals

Career: 5~, vs. Temple, 12/17/19 Season: 5~, vs. Temple, 12/17/19 3, at Virginia Tech, 3/8/19

Blocked Shots

Career: 2, vs. Florida State, 1/18/20 Season: 2, vs. Florida State, 1/18/20 ACC: 2, vs. Florida State, 1/18/20

Field Goals Made

Career: 11, at Illinois, 12/2/19 Season: 11, at Illinois, 12/2/19 ACC: 10\*, at Clemson, 12/31/19

Field Goal Attempts

Career: 23, at North Carolina, 2/9/19 Season: 18, vs. Florida State, 1/18/20 ACC: 23, at North Carolina, 2/9/19

Free Throws Made

Career: 14, vs. Wake Forest, 1/12/19 Season: 8, at Louisville, 1/7/20 ACC: 14, vs. Wake Forest, 1/12/19

Free Throw Attempts

Career: 14, vs. Wake Forest, 1/12/19 Season: 9, at Illinois, 12/2/19

14, vs. Wake Forest, 1/12/19 3-Point Field Goals Made

Career: 6\*, vs. Florida State, 1/18/20 Season: 6, vs. Florida State, 1/18/20 6\*, vs. Florida State, 1/18/20

3-Point Field Goal Attempts Career: 11, at North Carolina, 2/9/19 Season: 10, vs. Florida State, 1/18/20 11, at North Carolina, 2/9/19

Minutes

Career: 42, vs. Florida State, 1/18/20 Season: 42, vs. Florida State, 1/18/20 42, vs. Florida State, 1/18/20 ACC:

Recorded more than once with most recent listed ! NCAA Tournament

~ Regular season game at neutral site

As a Junior (2019-20): Preseason Second Team All-ACC ... Air Force Reserve Basketball HOF Invitational Game MVP (12/17)

#### As a Sophomore (2018-19): All-ACC Academic Team

Played and started in all 32 games ... Ranked ninth in ACC in overall scoring (16.2) and eighth in league play (15.9) ... was fifth in conference in free-throw shooting in ACC play at 80.8 percent (63-78) ... Racked up 10 games of 20 or more points, including six in conference action ... Scored in double figures in all but five games and 16 or more points in 20 games ... Upped his scoring average by 6.6 ppg (9.6 to 16.2), which was third highest among ACC players ... Played at least 30 minutes in 26 of 32 games ... Ranked No. 14 in ACC in minutes per game (33.8) and No. 16 in league-only action (34.8) ... Ranked fifth in ACC in free-throw shooting in conference games (63-78, 80.8 percent) ... First Miami player to record three straight 20-point efforts since Shane Larkin put up 20 or more points in consecutive games in 2013 ... Scored 20 or more points in each of the first three games this season, becoming first UM player since Joe Wylie in 1989 to do so ... Scored 22 points and also played then-career-best 39 minutes in season opener against Lehigh (11/9) ... Averaged 17.7 ppg in

## CHRIS LYKES



three games at Wooden Legacy ... Scored career-high 28 points on 10-of-15 shooting in ACC opener against NC State (1/3) ... Scored 25 points against Wake Forest (1/12), including 14-of-14 from free-throw line which is second-best FT performance in program history (Jack McClinton, 16-16 vs. NC State, March 7, 2009) ... Recorded 27 points in career-high 41 minutes at North Carolina (2/9), including 19 points in second half and overtime ... Scored 21 points in win over Clemson (2/13) ... Scored 26 points and hit career-high six 3-pointers at Wake Forest (2/26) ... Had streak of 21 straight made free throws snapped against Florida State (1/27) ... Scored 16 points and dished out career-high nine assists at Virginia Tech (3/8) ... Totaled 19 points and hit 3-pointers against Virginia Tech in ACC Tournament (3/13).

#### As a Freshman (2017-18): All-ACC Academic Team ... ACC Rookie of the Week (1/8)

Played in all 32 games, with 10 starts ... Averaged 9.6 points and 2.3 assists per game ... Shot 72 percent (59-82) from free-throw line ... Averaged 11.9 points per game in ACC play (second on team) ... Scored in double figures in 12 ACC games, including eight of last 10 in regular season ... Averaged team-high 12.8 points per game in the 12 games after Bruce Brown Jr.'s injury ... Averaged 12.1 ppg in his 10 starts ... Hit at least one 3-pointer in 26 of 32 games, including two or more in 17 contests ... Hit a 3-pointer and played 18 minutes in college debut against Gardner-Webb (11/10) ... Scored 13 points and dished out four assists in win over Florida A&M (11/16) ... Scored 10 points and added three steals in win at No. 12 Minnesota (11/29) ... Recorded 10 points (2-3 3FG) in ACC opener at Pitt (12/30) ... Scored eight points and handed out five assists at Georgia Tech (1/3) ... Recorded 18 points on 6-of-10 shooting in 25 minutes in win over Florida State (1/7) ... Named ACC Rookie of Week on Jan. 8 after GT/FSU performances ... Scored 13 points (3-5 3FG) at Clemson (1/13) ... Made first college start at NC State (1/21) ... Started and played season-high 33 minutes against Pitt, scoring 13 points and dishing out five assists (1/31) ... Scored 16 points at Boston College (2/10) ... Scored career-high 19 points (17 in second half) against Virginia (2/13) ... Scored 15 points, including 11 in the game's final four minutes, in comeback win over Boston College (2/24) ... Recorded team-high 18 points, including four 3-pointers, in victory at UNC (2/27) ... Scored 15 points and dished out season-high seven assists against Virginia Tech (3/3); hit goahead free throw with three seconds remaining.

High School: 2017 Jordan Brand Classic Regional Team ... Ranked No. 45 in the ESPN Top 100, No. 12 at his position and first in Maryland ... 2017 All-Met Player of the Year ... 2017 DC State Athletic Association MVP... 2016 Washington, D.C. Gatorade Player of the Year ... 2017 American Family Insurance third team ALL-USA Boys Basketball Team ... 2017 Max Preps All-American, fifth team ... Two-time Washington Catholic Athletic Conference (WCAC) Player of the Year ... As a senior, set school's career scoring record with 2,266 points ... Won 2017 Triple Crown of WCAC Championship, DC State Athletic Association (DCSAA) Championship and Alhambra Catholic Invitational Tournament ... Also won Gonzaga D.C. Classic and took third at Les Schwab Invitational (Ore.) ... Eagles finished No. 1 in D.C. area, according to *The Washington Post final* rankings ... Averaged 17.6 points, 4.2 assists and 2.9 rebounds while leading Gonzaga to a 32-5 overall and 15-3 region record ... As a junior, averaged 22.0 points, 4.3 assists, 3.7 rebounds and 2.7 steals. Knocked down 47.3 percent of shots from three and hit 74.9 percent at the line ... Led Eagles (24-10) to the semifinals in both the WCAC and DCSAA ... As a sophomore won the WCAC Championship ... Skilled ball-handler with a dynamic combination of quickness and shooting ability who can finish in traffic with contact or hit long-range threes ... Played AAU ball for Team Takeover on the EYBL circuit ... Chose Miami over offers from Villanova, Georgetown, Notre Dame and Stanford.

**Personal:** Born July 22, 1998, in Mitchellville, Md. ... Parents are Marvin and Vanessa Lykes ... Sport administration major with a marketing minor ... Has donated his time as a youth basketball instructor, as well as volunteering both at his church and the National Foundation for Cancer Research as a peer tutor.

CAREE	R STA	TISTI(	cs		Tota			3-Po	int		Free	Throw	s		Rebo	ounds							Sco	ring	
Year	GP	GS	Min	Avg	FG	FGA	Pct	FG	FGA	Pct	FT	FTA	Pct	Off	Def	Tot	Avg	PF	FO	Ast	TO	Blk	StI	Pts	Avg
2017-18	32	10	690	21.6	100	249	.402	48	139	.345	59	82	.720	3	36	39	1.2	70	0	75	58	1	25	307	9.6
2018-19	32	32	1082	33.8	171	421	.406	61	192	.318	114	146	.781	14	72	86	2.7	72	0	103	93	1	43	517	16.2
2019-20	) 17	17	528	31.1	95	214	.444	31	83	.373	52	64	.813	4	28	32	1.9	44	1	46	39	6	20	273	16.1
TOTAL	81	59	2300	28.4	366	884	.414	140	414	.338	225	292	.771	21	136	157	1.9	186	1	224	190	8	88	1097	′ 13.5



# KAMERON McGusty

REDSHIRT JUNIOR | GUARD | 6-5 | 192

0 2

8 17

2 15

2019-20

Opposition

Florida Atlantic

Quinnipiac vs. Missouri State vs. Florida

vs. UConn at Illinois Alabama A&M

vs. Temple

Coppin State at Clemson Duke

at Louisville

Pittsburgh at NC State

Florida State

Virginia Tech at Pittsburgh

at Florida State Boston College

Wake Forest

at Virginia Tech at Notre Dame at Georgia Tech

NC State

at North Carolina

at Duke

at UCF

## Katy, Texas | Oklahoma | Sunrise Christian Academy (Kan.)

2017-18 (at Oklahoma)

Opposition

vs. Arkansas

vs. Portland vs. Oregon North Texas

vs. USC at Wichita State

Northwestern

at TCU Oklahoma State

at West Virginia

at Kansas State

at Oklahoma State

Texas Tech TCU

Kansas at Alabama

at Texas

West Virginia at Iowa State

at Texas Tech

Kansas State

lowa State vs. Oklahoma State

vs. Rhode Island

at Baylor

0 13

Northwestern State

UTSA

2016-17 (at Oklahoma) Opposition P

vs. Tulane

vs. Northern Iowa

vs. Clemson Abilene Christian

Northern Colorado

at Wisconsin

Oral Roberts

Wichita State

Memphis

Baylor at TCU

vs Auhum

at Kansas State

at West Virginia

Oklahoma State

at Texas Tech

West Virginia at Iowa State

at Baylor Kansas State

at Kansas

TCU vs. TCU

at Oklahoma State

Texas

Inwa State

at Texas Florida

13 10 17

22

16 11 13

22

- 20-Point Games: Nine (three in 2019-20)
- 10-Point Games: 42 (14 in 2019-20)
- 10-Rebound Games: Two (both in 2019-20)
- Double-Doubles: Two (both in 2019-20)
- Multi-dimensional offensive player adds experience to the
- Improved his strength, ball handling and 3-point shooting while redshirting in 2018-19
- A quality complement to Chris Lykes and DJ Vasiljevic with the ability to help bring out the best in them
- Wore No. 20 both years at Oklahoma
- Played against current Miami teammate Keith Stone on 1/28/17 when McGusty was at Oklahoma and Stone was at Florida
- Recorded the first double-digit rebounding output (10) and first double-double of his career in his first road game at Miami, a victory
- at UCF (11/12) in which he also paced the team in scoring (17) and tied his career best in assists (three) - Scored exactly 22 points for the fifth time in his career in Miami's
- win over Quinnipiac (11/16)
- Recorded three-plus assists in six of his first nine games as a Hurricane after doing so twice in two seasons at Oklahoma
- Tallied five-plus rebounds in eight of his first 17 games at Miami after doing so three times in two years as a Sooner
- Twice connected on buzzer-beating jump-shots to end the first half this season, doing so both at UCF (11/12/19) and against Florida
- Set career highs in points (28) and made 3-pointers (nine) versus
- Coppin State (12/23), tied his top career mark in made field goals (nine) and set a season high in steals (three), plus equaled his best marks of the year in free throws made (five) and attempted (six)
- Earned Co-ACC Player of the Week distinction on 12/23 after averaging 20.0 points on 58.3 percent shooting to go along with 7.5 boards in Miami's wins over Temple (12/17) and Coppin State (12/23), becoming the 10th Hurricane—13th total honor—to claim the award, including the first since Tonye Jekiri on 11/23/15
- After totaling five assists in his first six ACC games, amassed six, to go along with 15 points, in the overtime setback versus ninth-ranked Florida State (1/18)

#### As a Redshirt Junior (2019-20): Co-ACC Player of the Week (12/23)

As a Junior (2018-19): Transferred from the University of Oklahoma ... Sat out season in accordance with NCAA transfer rules.

#### As a Sophomore at the University of Oklahoma (2017-18): Preseason All-Big 12 Team Honorable Mention

Played in 32 games, making eight starts ... Averaged 8.0 points per game in 18.5 minutes per game ... Shot 42.3 percent from field, 33.3 percent from 3-point range and 75.0 percent from free-throw line ... Averaged 8.1 points and shot 40.0 percent (20-50) from 3-point range in Big 12 play ... Had nine games of double-digit scoring, including two games with 20-plus points ... Shot 4-of-6 from the field to score nine points against Omaha (11/12) ... Sunk a pair of 3-pointers and scored eight points against USC (12/8) ... Led Oklahoma reserves with a then-season-high 13 points at Wichita State (12/16), making 3-of-6 attempts from behind the arc ... Produced a career-high-tying 22 points against TCU (12/30) ... Came off bench to shoot 3-of-3 from deep and score 13 points at Texas Tech (2/13) ... Tied his career high with 22 points at Kansas (2/19) ... Scored 18 points with 4-of-7 3-point shooting against lowa State (3/2) Started and scored nine points in the NCAA Tournament Round of 64 against Rhode Island (3/15).

## As a Freshman at the University of Oklahoma (2016-17): All Big-12 Team Honorable Mention ... Big 12 All-Newcomer Team ... Big 12 Newcomer of the Week

Played in all 31 games with 17 starts ... Averaged 10.9 points and 2.2 rebounds in 24.9 minutes ... Shot 43.0 percent from the field, 35.2 percent from 3-point range and 77.8 percent from the line ... During conference play, led the Sooners with 14.4 points (No. 12 in Big 12), 2.3 rebounds and 1.0 steal in 30.7 minutes per game .. Shot 30-of-79 (38.0 percent) from 3-point range in Big 12 games (No. 11 in Big 12) ... First Oklahoma freshman to earn All-Big 12 honors and All-Newcomer status since Tommy Mason-Griffin in 2009-10 ... Finished third in conference scoring among freshmen ... Had a double-figure scoring streak of 15 consecutive outings (Jan. 3-Feb. 21), the longest streak by a Sooner freshman since Jeff Webster (22) in 1990-91 and longest by any Big 12 freshman on the season ... Shot 4-of-4 from the field to score 11 points in first true road game at Wisconsin (12/3) ... Logged 20 points, shooting 5-of-9 from the field and 2-of-3 from 3-point range while making 8-of-9 foul shots, against Kansas State (1/7) ... Made his starting debut versus Kansas (1/10), scoring a team-best 13 points ... Notched 17 points at seventh-ranked West Virginia (1/18) ... Tallied 21 points at Texas (1/23) ... Posted 19 points against lowa State (1/21) ... Recorded a career-high 22 points against Oklahoma State (1/30) ... Scored 14 points against Kansas (2/27) ... Tied a career best with 22 points versus TCU (3/4).

#### McGUSTY CAREER / SEASON HIGHS (Includes two years at University of Oklahoma)

Career: 28, vs. Coppin State, 12/21/19 Season: 28, vs. Coppin State, 12/21/19 19, vs. Pittsburgh, 1/12/20

#### Rebounds

Career: 10~\*, vs. Temple, 12/17/19 Season: 10~\*, vs. Temple, 12/17/19 8, at NC State, 1/15/20 ACC:

#### Assists

Career: 6, vs. Florida State, 1/18/20 Season: 6. vs. Florida State. 1/18/20 ACC: 6, vs. Florida State, 1/18/20

#### Steals

Career: 5, vs. Texas, 2/14/17 Season: 3, vs. Coppin State, 12/21/19 ACC: 1\*, at Louisville, 1/7/20

#### **Blocked Shots**

Career: 2, vs. Northern Colorado, 11/29/16 Season: 1, vs. Florida Atlantic, 11/8/19 N/A

## Field Goals Made

Career: 9\*, vs. Coppin State, 12/21/19 Season: 9\*, vs. Coppin State, 12/21/19 8, vs. Pittsburgh, 1/12/20

## Field Goal Attempts

Career: 18, at Clemson, 12/31/19 Season: 18, at Clemson, 12/31/19 18, at Clemson, 12/31/19

#### Free Throws Made

Career: 8, at Kansas State, 1/7/17 Season: 5\*, vs. Coppin State, 12/21/19 ACC: 3\*, vs. Florida State, 1/18/20

#### Free Throw Attempts

Career: 9, at Kansas State, 1/7/17 Season: 6\*, vs. Coppin State, 12/21/19 ACC: 5\*, vs. Florida State, 1/18/20

#### 3-Point Field Goals Made

Career: 5, vs. Coppin State, 12/21/19 Season: 5, vs. Coppin State, 12/21/19 ACC: 3, at Louisville, 1/7/20

#### 3-Point Field Goal Attempts

Career: 8, at Kansas, 2/9/18 Season: 7\*, vs. Coppin State, 12/21/19 7, at Louisville, 1/7/20

#### Minutes

Career: 44. vs. Iowa State. 1/21/17 Season: 41, at Clemson, 12/31/19 ACC: 41, at Clemson, 12/31/19

\* Recorded more than once with most recent listed

High School: Graduated from Sunrise Christian Academy (Kan.) ... Consensus four-star, top-55 recruit ... Ranked as the No. 46 prospect, including the No. 10 shooting guard, by ESPN ... Tabbed as the No. 47 overall player, including seventh among shooting guards, by 247Sports, which placed him No. 41 on its composite list ... Listed as the nation's No. 51 recruit by Rivals ... Attended Seven Lakes High School (Texas) the first three years of his high school tenure ... Averaging 22 points, five rebounds and three rebounds as a junior, winning district offensive player of the year honors and helping team reach the third round of the state playoffs ... Became the first player in his district to win MVP as a sophomore after leading Seven Lakes to a perfect 14-0 mark in district play ... NBA standout Buddy Hield and former Miami basketball player Raphael Akpjeiori also attended Sunrise Christian

Personal: Full name is Kameron Alexander McGusty ... Goes by Kam ... Born Sept. 9, 1997 ... Parents are Kerol McGusty and Julie Winn ... Father played basketball at Stephen F. Austin ... Mother is a talent acquisition manager ... Has a younger half-sister, Kylie, a younger stepsister, Jayden, and a younger stepbrother, Jackson ... Majoring in sport administration with a minor in sociology ... Favorite athlete is LeBron James because of his influence ... Chose Miami because of the opportunity to play and accomplish his goals ... Committed to Miami over Houston and Virginia Tech.

CAREE	R STA	TISTIC	cs		Tota	1		3-Po	int		Free	Throw	s		Rebo	ounds							Sco	ring	
Year	GP	GS	Min	Avg	FG	FGA	Pct	FG	FGA	Pct	FT	FTA	Pct	Off	Def	Tot	Avg	PF	FO	Ast	TO	Blk	StI	Pts	Avg
2016-17	<sup>7*</sup> 31	17	771	24.9	125	291	.430	38	108	.352	49	63	.778	12	55	67	2.2	41	0	27	48	8	24	337	10.9
2017-18	32	8	592	18.5	90	213	.423	34	102	.333	42	56	.750	12	50	62	1.9	34	0	11	26	1	11	256	8.0
2018-19	) DN	Р																							
2019-20	17	17	546	32.1	94	208	.452	27	80	.338	33	46	.717	6	71	77	4.5	20	0	34	40	2	15	248	14.6
TOTAL	80	42	1909	23.9	309	712	.434	99	290	.341	124	165	.752	30	176	206	2.6	95	0	72	114	11	50	841	10.5
* - at U	niversi	tv of (	Oklahoi	ma																					

<sup>~</sup> Regular season game at neutral site





# RODNEY MILLER, JR.

REDSHIRT JUNIOR | CENTER | 7-0 | 238

## Laurelton, N.Y. | Oak Hill Academy (Va.)

Opposition Louisville Florida Atlanti

Quinnipiac vs. Missouri State vs. Florida

vs. UConn at Illinois Alabama A&M

vs. Temple Coppin State at Clemson at Louisville

Pittsburgh

at NC State Florida State

Virginia Tech at Pittsburgh

at Virginia Tech at Notre Dame at Georgia Tech

NC State at Florida State Boston College Wake Forest

Syracuse

at Duke at North Carolina

at UCF

- 10-Point Games: Four (all in 2019-20)
- Expected to have a strong season as one of the most improved players in the ACC
- Back-to-the-basket game is extremely fundamental
- Both left and right jump hooks are very difficult to quard
- In Miami's season opener against No. 5 Louisville (11/5), earned his first collegiate start and set then-career highs in points (six), rebounds (nine) and minutes (20), as well as field goals made (three) and attempted (five)
- In the next game, against Florida Atlantic (11/8), logged his first double-digit point total, first two assists and first two steals as a Hurricane, while also setting new highs in field goals made (five) and attempted (six), plus minutes (32)
- Placed ninth in field goal percentage at the Charleston Classic with a 55.0 percent clip
- (11-of-20)
- Playing in his home state of New York, logged 11 points, a career-high-tying nine boards and a career-high-tying five made field goals in the Hurricanes' victory over Temple (12/17) at the Barclays Center
- Set career highs in points (16), made field goals (six) and made free throws (four) at NC State (1/15)

As a Junior (2018-19): Redshirted and did not compete.

As a Sophomore (2017-18): Played in 15 games off bench, including seven in ACC play ... Averaged 1.1 points and 0.5 rebounds per game ... Scored four points in five minutes of action against Navy (11/12) ... Played seasonhigh six minutes against Middle Tennessee (12/25) ... Scored two points and matched career high with three rebounds at Virginia Tech (2/3) ... Recorded three points in five minutes of action in ACC tournament against North Carolina (3/8).

As a Freshman (2016-17): Played 15 games ... Averaged 0.9 points, 0.6 rebounds, 0.1 blocks in 3.8 minutes per game ... Totaled 14 points, nine rebounds and one block in 57 minutes ... Hit 45.5 percent (5-of-11) from the field. and 44.4 percent (4-of-9) at the line ... Season highs: 5 points vs. Western Carolina (11/11); 3 rebounds at North Florida (11/16); 1 blocked shot vs. NC State (12/31); 11 minutes at North Florida (11/16) ... Played in six ACC games ... In ACC play, totaled one point in 10 minutes.

	2017-18					2016-17			
Α	Opposition	Ρ	R	Α		Opposition	Р	R	Α
0	Gardner-Webb	0	1	0		Western Carolina	5	2	0
2	Navy	4	0	0		at North Florida	4	3	0
0	Florida A&M	2	1	0		Penn	2	0	0
0	vs. La Salle	0	0	0		vs. Stanford	-	-	-
0	North Florida	-	-	-		vs. Iowa State	-	-	-
1	at Minnesota	-	-	-		vs. Florida	0	0	0
0	vs. Princeton	2	0	0		Rutgers	0	0	0
2	Boston University	-	-	-		vs. Wofford	-	-	-
1	at George Washington	-	-	-		South Carolina State	0	2	0
1	at Hawai'i	-	-	-		Florida Atlantic	0	0	0
1	vs. New Mexico State	0	1	0		George Washington	-	-	-
0	vs. Middle Tennessee	2	0	0		Columbia	-	-	-
0	at Pittsburgh	0	0	0		NC State	0	0	0
0	at Georgia Tech	0	0	0		at Syracuse	0	0	0
0	Florida State	-	-	-		Notre Dame	-	-	-
0	at Clemson	-	-	-		at Pittsburgh	0	0	0
-	Duke	-	-	-		at Wake Forest	1	0	0
-	at NC State	-	-	-		at Duke	-	-	-
-	Louisville	-	-	-		Boston College	-	-	-
-	at Florida State	-	-	-		North Carolina	-	-	-
-	Pittsburgh	-	-	-		Florida State	0	0	0
-	at Virginia Tech	2	3	0		at NC State	-	-	-
-	Wake Forest	1	0	0		Virginia Tech	-	-	-
-	at Boston College	0	0	0		at Louisville	0	0	0
-	Virginia	-	-	-		Georgia Tech	-	-	-
-	Syracuse	-	-	-		Clemson	-	-	-
-	at Notre Dame	0	0	0		at Virginia	-	-	-
-	Boston College	-	-	-		Duke	-	-	-
-	at North Carolina	-	-	-		at Virginia Tech	-	-	-
	Virginia Tech	2	0	0		at Florida State	-	-	-
	vs. North Carolina	3	1	0		vs. Syracuse	-	-	-
	vs. Loyola Chicago	-	-	-		vs. North Carolina	2	1	0
					ı	vs. Michigan State	0	1	0

2016-17			
pposition	Р	R	Α
/estern Carolina	5	2	0
North Florida	4	3	0
enn	2	0	0
s. Stanford	-	-	-
s. Iowa State	-	-	-
s. Florida	0	0	0
utgers	0	0	0
s. Wofford	-	-	-
outh Carolina State	0	2	0
lorida Atlantic	0	0	0
eorge Washington	-	-	-
olumbia	-	-	-
C State	0	0	0
Syracuse	0	0	0
otre Dame	-	-	-
: Pittsburgh	0	0	0
: Wake Forest	1	0	0
Duke	-	-	-
oston College	-	-	-
orth Carolina	-	-	-
lorida State	0	0	0
NC State	-	-	-
irginia Tech	-	-	-
Louisville	0	0	0
eorgia Tech	-	-	-
lemson	-	-	-
: Virginia	-	-	-
uke	-	-	-
Virginia Tech	-	-	-
Florida State			

MILLER, JR. CAREER / SEASON HIGHS
Points
Career: 16, at NC State, 1/15/20
Season: 16, at NC State, 1/15/20
ACC: 16, at NC State, 1/15/20
Rebounds
Career: 9~*, vs. Temple, 12/17/19 Season: 9~*, vs. Temple, 12/17/19
Season: 9~*, vs. Temple, 12/17/19
ACC: 9, vs. Louisville, 11/5/19
Assists
Career: 2*, at Illinois, 12/2/19 Season: 2*, at Illinois, 12/2/19
Season: 2*, at Illinois, 12/2/19
ACC: 1, vs. Clemson, 12/31/19
Steals
Career: 2~*, vs. Florida, 11/22/19 Season: 2~*, vs. Florida, 11/22/19
Season: 2~*, vs. Florida, 11/22/19
ACC: 1*, at NC State, 1/15/20
Blocked Shots
Career: 2*, vs. Pittsburgh, 1/12/20
Season: 2*, vs. Pittsburgh, 1/12/20
ACC: 2, vs. Pittsburgh, 1/12/20
Field Goals Made
Career: 6, at NC State, 1/15/20
Season: 6, at NC State, 1/15/20 ACC: 6, at NC State, 1/15/20
ACC: 6, at NC State, 1/15/20
Field Goal Attempts
Career: 9~, vs. Temple, 12/17/19
Season: 9~, vs. Temple, 12/17/19
Season: 9~, vs. Temple, 12/17/19 ACC: 8*, at NC State, 1/15/20
Free Throws Made
Career: 4, at NC State, 1/15/20
Season: 4, at NC State, 1/15/20
ACC: 4, at NC State, 1/15/20
Free Throw Attempts
Career: 6, vs. Western Carolina, 11/11/16
Season: 5, at NC State, 1/15/20
ACC: 5, at NC State, 1/15/20
3-Point Field Goals Made
Career: N/A
Season: N/A
ACC: N/A
3-Point Field Goal Attempts
Career: N/A
Season: N/A
ACC: N/A
Minutes
Career: 36, vs. Pittsburgh, 1/12/20
Season: 36, vs. Pittsburgh, 1/12/20
ACC: 36, vs. Pittsburgh, 1/12/20

\* Recorded more than once with most recent listed

High School: Consensus four-star recruit, ranked No. 90 overall by Scout.com and No. 96 by 247.com ... As a center, was ranked No. 15 by ESPN and No. 17 by Scout.com ... Has a 7-foot-1-inch wingspan ... In 2014 participated in the Nike Elite 100 ... Played AAU ball for the NY Lightning ... Played freshman season at St. Benedict's (N.J.) ... On Oak Hill's Honor Court, a leadership committee where student members are chosen by the administration for their citizenship and sound ethical and moral judgment.

Personal: Born Dec. 29, 1996 ... Parents are Rodney, Sr., and Maria ... Has a sister, Sasha ... Majoring in sport administration ... Started playing basketball at age 11 and first dunk was at age 12, in the Rucker League ... While attending Eaglebrook School (Mass.) in seventh and eighth grade, also competed in middle school baseball and water polo.

CAREER	STAT	ISTIC	cs		Tota			3-Po	int		Free	Throw	3		Rebo	ounds							Sco	ring	
Year	GP	GS	Min	Avg	FG	FGA	Pct	FG	FGA	Pct	FT	FTA	Pct	Off	Def	Tot	Avg	PF	F0	Ast	TO	Blk	Stl	Pts	Avg
2016-17	15	0	57	3.8	5	11	.455	0	0	.000	4	9	.444	4	5	9	0.6	6	0	0	1	1	0	14	0.9
2017-18	15	0	52	3.5	8	14	.571	0	0	.000	2	12	.167	3	4	7	0.5	7	0	0	3	1	0	18	1.2
2018-19	DNF	)																							
2019-20	17	17	410	24.1	48	84	.571	0	0	.000	10	22	.455	30	62	92	5.4	42	0	8	10	11	9	106	6.2
TOTAL	47	17	519	11.0	61	109	.560	0	0	.000	16	43	.372	37	71	108	2.3	55	0	8	14	13	9	138	2.9

<sup>~</sup> Regular season game at neutral site



## Keith Stone



REDSHIRT SENIOR | FORWARD | 6-8 | 244

### Deerfield Beach, Fla. | Florida | Zion Lutheran

Opposition
at Florida State
Charleston Southern

vs. Oklahoma
vs. Stanford
vs. Butler
North Florida
vs. West Virginia
Michigan State

vs. FGCU

at Arkansas

at Georgia

at TCU Ole Miss

at Aubum

at Tennessee Vanderbilt

at Alabama at LSU Missouri at Vanderbilt

Georgia LSU

vs. Arkansas

vs. LSU vs. Auburn vs. Nevada

vs. Michigan

Texas A&M

Tennessee at Mississippi State

La Salle

PRA

Opposition

Florida Atlantic

at UCF Quinnipiac vs. Missouri State vs. Florida vs. UConn at Illinois Alabama A&M

vs. Temple

Coppin State at Clemson Duke

at Louisville

Pittsburgh at NC State Florida State

at North Carolina

at Pittsburgh

at Florida State Boston College

Wake Forest

at Georgia Tech

NC State

at Duke

at UCF

- 20-Point Games: Three (zero in 2019-20)
- 10-Point Games: 20 (one in 2019-20)
- 10-Rebound Games: One (zero in 2019-20)
- A consistent threat from 3-point line
- Has the ability to switch all screens and quard smaller players
- Wore No. 25 his final three years at Florida after donning No. 23 during his redshirt season in 2015-16
- On 1/28/17, helped Florida to an 84-52 road win over current Miami teammate Kameron McGusty when he was at Oklahoma
- Also helped the Gators to a 66-60 victory in Newark, N.J., over current Miami teammate Nysier Brooks on 12/9/18 when Brooks was at Cincinnati
- Twice competed against Miami while at Florida, the first during his redshirt year when the Gators lost. 66-55, on 12/8/15 and the second

in a 65-56 victory on 11/27/16 in Orlando, Fla., a game in which he logged his first double-digit point total (15)

- Played 14 minutes in his Miami debut in the victory at Illinois
- (12/2/19), his first action in 317 days after missing 26 games (19 at Florida and seven at Miami) due to a right knee injury suffered on 1/19/19 while with the Gators
- In just his third game playing for Miami, scored 13 points on 4-of-5 shooting from the field and 5-of-7 shooting from the line to help the team defeat Temple (12/17) at the Barclays Center
- Logged six points, a game-high nine rebounds and two assists in 27 minutes of action-the latter three marks all season highs-at Clemson (12/31) in his first appearance in an ACC contest
- Suffered a left knee injury in advance of Miami's game at No. 13/11 Louisville (1/7) and is out indefinitely

As a Redshirt Junior at Florida (2018-19): Averaged 6.1 points and 3.9 rebounds in 17 games with 13 starts ... Suffered a season-ending right knee injury at Georgia (1/19) ... Scored in double figures three times in non-conference play ... Posted nine points and eight boards in the victory over West Virginia (12/4) in the Jimmy V Classic at Madison Square Garden ... Logged a season-high 12 points in a win at Butler (12/29) ... Scored eight points in nine minutes in the aforementioned game against Georgia ... Gators went 20-16 (9-9 SEC) and advanced to the NCAA Tournament Round of 32.

As a Redshirt Sophomore at Florida (2017-18): Averaged 8.8 points and 4.3 rebounds per game, starting 26 games and appearing in all 34 ... Scored 20-plus points three times ... Scored a then-career-high 18 points and set new career highs in made field goals (seven) and 3-pointers (four) in a win at No. 11 Texas A&M (1/2) ... Tallied a career-high 23 points at Ole Miss (1/13) and shot 13-of-18 from the line, good for the most attempts by a Gator since Joakim Noah (22) in 2006 Led the team with 22 points in the SEC Tournament game against Arkansas (3/9) ... Posted his first 10-rebound game versus Texas Tech (3/17) in the NCAA Tournament Round of 32 ... Helped the team finish 21-13 (11-7) and make the second round of the NCAA Tournament.

As a Redshirt Freshman at Florida (2016-17): Averaged 3.6 points and 2.2 rebounds in 34 appearances, all off the bench ... Tallied 15 points and eight rebounds against Miami (11/27) at the AdvoCare Invitational ... Led the team with 14 points in a win at Alabama (1/10) ... Scored 17 points in a victory at Georgia (1/14), including making a go-ahead 3-pointer in overtime to give Florida the lead for good ... Helped the Gators go 27-9 (14-4 SEC) and reach the NCAA Tournament Elite Eight.

As a Freshman at Florida (2015-16): Redshirted and did not compete ... Gators finished 21-15 (9-9 SEC) and made the NIT quarterfinals.

High School: Graduated from Zion Lutheran ... Considered a four-star recruit by both ESPN and Rivals, as well as a three-star prospect by 247Sports ... Ranked No. 82 nationally, including seventh in the state and No. 13 nationally by ESPN ... Tabbed No. 94 overall by Rivals and No. 148 by 247Sports, placing No. 82 on the latter's composite list ... Named an FACA 2A All-State honoree as a senior ... Led his team to a 20-8 mark and an appearance in the 2A regional semifinals that year.

Personal: Full name is Keith Martin Stone ... Nicknames are K-Stone and K-Smooth ... Born Aug. 25, 1997 ... Parents are William Stone and Julia Nero ... Has an older brother, Jeremy, and a older sister, Kira ... Wears No. 4 because it was his number his last year of AAU basketball and as a dedication to someone close to him ... Graduated from the University of Florida in May 2018 and pursuing a master's degree in liberal arts at Miami ... Favorite athletes are Carmelo Anthony and Jamal Mashburn ... Best sports memory is hitting a game winner against Ocala High School ... Chose Miami because it is close to home and he loved both the staff

						,	,	,	,																
CAREER	STAT	TISTI	cs		Tota	l		3-Pc	int		Free	Throw	s		Rebo	ounds							Sco	ring	
Year	GP	GS	Min	Avg	FG	FGA	Pct	FG	FGA	Pct	FT	FTA	Pct	Off	Def	Tot	Avg	PF	FO	Ast	TO	Blk	StI	Pts	Avg
2015-16*	DN	P																							
2016-17*	34	0	410	12.1	44	104	.423	15	46	.326	20	31	.645	29	45	74	2.2	46	1	18	23	7	11	123	3.6
2017-18*	34	26	817	24.0	98	224	.438	39	92	.424	65	90	.722	53	94	147	4.3	91	1	24	46	29	20	300	8.8
2018-19*	17	13	326	19.2	34	87	.391	15	37	.405	20	33	.606	21	46	67	3.9	34	0	10	24	9	14	103	6.1
2019-20	6	0	108	18.0	11	22	.500	1	6	.167	10	13	.769	12	11	23	3.8	21	2	4	3	2	6	33	5.5
TOTAL	91	39	1661	18.3	187	437	.428	70	181	.387	115	167	.689	115	196	311	3.4	192	4	56	96	47	51	559	6.1
* - at Uni	versit	ty of I	lorida																						

2018-19 (at Florida Opposition

Iner-Webb 2017-18 (at Florida) North Florida New Hampshire vs. Stanford vs. Gonzaga vs. Duke Florida State Loyola Chicago vs. Cincinnati vs. Clemson James Madison Incarnate Word Vanderbilt at Texas A&M 18 13 10 23 7 0 at Missouri Mississippi State at Ole Miss at Kentucky at Georgia Alabama LSU at South Carolina Georgia at Vanderbilt at Tennessee at Alabama Kentucky vs. Arkansas vs. St. Bonaventure 10

	2016-17 (at Fl	orida)			
<u>A</u> 3	Opposition `		R	A	
	vs. FGCU	0	2	0	
1	vs. Mercer	2	3	2	
0	vs. St. Bonaventure	0	0	0	
1	vs. Belmont	4	1	2	
2	vs. Seton Hall	0	0	0	
0	vs. Gonzaga	0	0	0	
0	vs. Miami	15	8	0	
0	at North Florida	8	1	1	
0	vs. Duke	3	1	0	
1	at Florida State	2	3	0	
0	vs. Charlotte	10	4	0	
0	Arkansas-Little Rock	5	2	0	
1	at Arkansas	5	0	0	
1	Ole Miss	0	1	1	
1	Tennessee	5	1	1	
0	at Alabama	14	2	2	
2	Georgia	17	2	1	
0	at South Carolina	1	6	0	
1	Vanderbilt	0	0	0	
1	at LSU	0	5	1	
1	at Oklahoma	0	3	0	
1	Missouri	-	-	-	
1	Kentucky	-	-	-	
0	at Georgia	0	5	1	
0	Texas A&M	0	2	0	
0	at Auburn	0	0	0	
0	at Mississippi State	0	1	0	
0	South Carolina	2	3	2	
1	at Kentucky	0	1	0	
1	Arkansas	8	3	0	
2	at Vanderbilt	6	4	3	
1	vs. Vanderbilt	6	5	0	
1	vs. East Tenn. State	0	3	0	
0	vs. Virginia	3	0	0	

vs. South Carolina

STONE CAREER / SEASON HIGHS (includes three years at University of Florida)

Career: 23, at Ole Miss, 1/13/18 Season: 13~, vs. Temple, 12/17/19 6, at Clemson, 12/31/19

Rebounds

Career: 10!, vs. Texas Tech, 3/17/18 Season: 9, at Clemson, 12/31/19 9, at Clemson, 12/31/19 Assists

Career: 3\*, vs. Gardner-Webb, 11/3/17 Season: 2, at Clemson, 12/31/19 2, at Clemson, 12/31/19 ACC:

Steals Career: 3\*, vs. Duke, 1/4/20 Season: 3, vs. Duke, 1/4/20 3, vs. Duke, 1/4/20

Blocked Shots Career: 3!\*, vs. St. Bonaventure, 3/15/18 Season: 1\*, vs. Coppin State, 12/21/19 N/A ACC:

Field Goals Made Career:  $8^{\circ}$ , vs. Arkansas, 3/9/18 Season:  $4^{\circ}$ , vs. Temple, 12/17/193, at Clemson, 12/31/19

Field Goal Attempts Career: 14, at Texas A&M, 1/2/18 Season: 6, at Clemson, 12/31/19

6, at Clemson, 12/31/19 Free Throws Made Career: 13, at Ole Miss, 1/13/18

Season: 5~, vs. Temple, 12/17/19 ACC: 2, vs. Duke, 1/4/20 Free Throw Attempts

Career: 18, at Ole Miss, 1/13/18 Season: 7~, vs. Temple, 12/17/19 2, vs. Duke, 1/4/20 3-Point Field Goals Made

Career: 8<sup>\*</sup>, vs. Arkansas, 3/9/18 Season: 1, vs. Alabama A&M, 12/14/19 3-Point Field Goal Attempts

Career: 6\*, vs. Tennessee, 2/21/18 Season: 2\*, at Clemson, 12/31/19 ACC: 2, at Clemson, 12/31/19 Minutes

Career: 35, at Ole Miss, 1/13/18 Season: 27, at Clemson, 12/31/19 27, at Clemson, 12/31/19

- \* Recorded more than once with most recent listed
- ~ Regular season game at neutral site I NCAA Tournament
- ^ SEC Tournament

and the players ... Committed to Miami over Arizona, Arkansas, Maryland, Nevada, USC and others.





# DEJAN "DJ" VASILJEVIC

Senior | Guard | 6-3 | 190

## Melbourne, Australia | Australian Institute of Sport

- 20-Point Games: Nine (three in 2019-
- 10-Point Games: 56 (14 in 2019-20)
- 10-Rebound Games:
- Five-Assist Games: One (zero in 2019-20)
- Double-Doubles:
- Two (one in 2019-20) - Considered by Jim Larrañaga to be one of the best 3-point shooters he has coached
- Long-range shooting ability is his most consistent asset, but is also very effective

Opposition Louisville Florida Atlantic at UCF 4 10 2 vs. Temple at Duke at North Carolina NC State at Florida State Boston College Wake Forest at Georgia Tech

getting in the paint and then making runners, floaters and a variety of layups

Opposition
Lehigh
Stephen F. Austin 17 10 13 Houston Baptist Florida Atlantic Campbell NC State 6 19 Florida State /irginia Tech 10 7 3 4 0 0 0 13

Opposition Gardner-Webb Navy Florida A&M vs. La Salle North Florida at Minnesota vs. Princeton
Boston University
at George Washington
at Hawai'i vs. New Mexico State vs. Middle Tennessee at Pittsburgh at Georgia Tech Florida State at Clemson Duke at NC State Louisville at Florida State Pittsburgh at Virginia Tech Wake Forest at Boston College 8 14 Virginia Syracuse at Notre Dame at North Carolina 10 16 vs. Loyola Chicago

Western Carolina at North Florida Penn vs. Stanford vs. Iowa State vs. Florida Rutgers vs. Wofford South Carolina State Florida Atlantic George Washington Columbia NC State at Syracuse Notre Dame at Pittsburgh at Wake Forest at Duke Boston College North Carolina Florida State at NC State Virginia Tech at Louisville Georgia Tech Clemson at Virginia Duke at Virginia Tech at Florida State vs. Syracuse vs. North Carolina vs. Michigan State

2016-17

Opposition

VASILJEVIC CAREER / SEASON HIGHS

25~, vs. Missouri State, 11/21/19 Season: 25~, vs. Missouri State, 11/21/19 ACC: 22, vs. Clemson, 2/13/19

Rebounds

Career: 10\*, vs. Quinnipiac, 11/16/19 Season: 10, vs. Quinnipiac, 11/16/19 10, vs. Notre Dame, 2/6/19

Career: 5~, vs. Seton Hall, 11/25/18 Season: 4, at UCF, 11/12/19 4\*, vs. Georgia Tech, 2/23/19

Steals

Career: 4, vs. Pittsburgh, 3/5/19 Season: 2\*, vs. Florida State, 1/18/20 4. vs. Pittsburgh, 3/5/19

Blocked Shots

Career: 1\*, vs. Clemson, 2/13/19

Season: N/A

1, vs. Clemson, 2/13/19

Field Goals Made

Career: 9,~ vs. Missouri State, 11/21/19 Season: 9~, vs. Missouri State, 11/21/19 ACC: 7\*, vs. Georgia Tech, 2/23/19

Field Goal Attempts

Career: 15\*, at Wake Forest, 2/26/19 Season: 13~, vs. Missouri State, 11/21/19 ACC: 15\*, at Wake Forest, 2/26/19

Free Throws Made

Career: 8, vs. Coppin State, 12/21/19 Season: 8, vs. Coppin State, 12/21/19

6, at NC State, 1/15/20 Free Throw Attempts

Career: 8, vs. Coppin State, 12/21/19 Season: 8, vs. Coppin State, 12/21/19 5, at Clemson, 12/31/19

3-Point Field Goals Made

Career: 6\*, at Illinois, 12/2/19 Season: 6, at Illinois, 12/2/19 6\*, at Florida State, 1/27/18

3-Point Field Goal Attempts Career: 12, at Syracuse, 1/4/17 Season: 11\*, at Louisville, 1/7/20 12, at Syracuse, 1/4/17

Minutes

Career: 43, at Clemson, 12/31/19 Season: 43, at Clemson, 12/31/19 43, at Clemson, 12/31/19

\* Recorded more than once with most recent listed

~ Regular season game at neutral site

at UCF Quinnipiac vs. Missouri State vs. Florida vs. UConn at Illinois Alabama A&M Two (one in 2019-20)

- Wore No. 4 as a freshman in 2016-17

Coppin State at Clemson Duke at Louisville Pittsburgh at NC State Florida State at Pittsburgh

Bethune-Cookman vs. La Salle
vs. Fresno State
vs. Seton Hall
Rutgers
vs. Yale
at Penn
Houston Bantist at Louisville at Florida State Wake Forest North Carolina at Syracuse at Virginia Notre Dame at North Carolina Clemson at Boston College Georgia Tech at Wake Forest at Duke 5 6 5 4 6 6 3 Pittsburgh at Virginia Tech vs. Wake Forest vs. Virginia Tech

league and the first since Malcolm Grant in 2010-11 - Set new career highs in points (25) and made field goals (nine) in the win over Missouri State (11/21), starting 9-of-11 from the floor before finishing 9-of-13

- Finished tied for first at the Charleston Classic in 3-point percentage (50.0, 7-of-14), as well as eighth in scoring (14.7) and No. 10 in field goal percentage (54.8, 17-of-31)

- Led the ACC with a 41.1 percent 3-point mark in 2017-18, becoming the fifth Hurricane to pace the

- In the Hurricanes' win over Temple (12/17) at the Barclays Center, became the 40th player in program history to reach 1,000 career points, including the ninth under Jim Larrañaga
- Went 8-of-8 from the line against Coppin State (12/21), setting career highs in both makes and attempts
- One of seven Hurricanes with at least 200 made 3-pointers and one of four with at least 100 makes in
- Ranks fourth all-time at Miami in both 3-pointers made (246) and attempted (639), as well as ninth in
- One of 30 Senior CLASS Award candidates in the country, including the only one from the ACC
- Started a GoFundMe page on 1/2 to raise money for the New South Wales Fire Service for its bushfire

crisis relief efforts in his home country of Australia and is donating \$5 for every 3-pointer he makes in ACC play-currently at \$90 from 18 makes in seven games-in a pledge that ESPN's Jay Bilas, Holly Rowe and Dan Shulman all matched on 1/4 before Miami's game against Duke

#### As a Senior (2019-20): Senior CLASS Award candidate

As a Junior (2018-19): Played in all 32 games, with 25 starts ... Finished sixth in ACC in 3-point field goals made (2.53/game) ... Hit three or more 3-pointers in 16 games ... Had streak of 33 consecutive games with at least one 3-pointer made snapped on Feb. 2 at Virginia (at the time, was longest active streak in ACC, third-longest in program history and 20th-longest in ACC history) ... Placed No. 21 in the ACC in minutes per game (32.0) ... Hit four 3-pointers and scored 16 points in season opener against Lehigh (11/9) ... Averaged 11.7 ppg and 5.7 rpg in three games at Wooden Legacy ... Hit season-high five 3-pointers and scored 19 points at Louisville (1/6) ... Recorded first-career double-double with 15 points and 10 rebounds against Notre Dame (2/6) ... Scored career-high 22 points in win over Clemson (2/13) and hit his first five 3-point attempts to start the second half ... Posted 21 points, including five 3-pointers, against Georgia Tech (2/23) ... Scored 21 points against Wake Forest (3/12) and 17 versus Virginia Tech (3/13) in ACC Tournament, finishing 8-of-17 overall from 3-point range ... Played all 40 minutes for



## DEJAN "DJ" VASILJEVIC



first time in career in the contest against the Hokies.

#### As a Sophomore (2017-18): All-ACC Academic Team

Played in all 32 games, with 20 starts ... Averaged 9.0 points and 2.5 rebounds per game ... Led ACC in 3-point FG percentage at 41.1 percent (67-163) ... Led team in 3-point field goals (67) ... Hit at least one 3-pointer in 29 of 32 games, including 20 games with two or more ... Hit at least one 3-pointer in 13 straight games to end season ... Connected 32-of-66 3-point attempts over last 11 games of season (.485) ... Made first college start in 2017-18 season opener against Gardner-Webb after coming off bench in all 33 games his freshman year ... After tough shooting night in opener, bounced back to score 16 points against Navy and 15 against Florida A&M ... Hit 3-of-5 from 3-point range and scored 11 points in win at No. 12 Minnesota (11/29) ... Scored career-high 20 points and hit 5-of-7 3-pointers in win over Princeton (12/2) ... Recorded 15 points and hit 3-of-6 3-pointers in win over Boston U. (12/5) ... Averaged 11.3 points and 4.3 rebounds in three games at Diamond Head Classic ... Hit six 3-pointers (five in second half) and matched career high with 20 points at Florida State (1/27) ... Scored 14 points, including nine in the first 5:26, in win at Virginia Tech (2/3) ... Scored 17 points at Boston College, including 11 of Miami's first 16 points (2/10) ... Perfect from field in win at UNC: 4-4 FG, 2-2 3FG, 10 points (2/27) ... Scored team-high 16 points, including 4-6 from 3-point range, in win over Virginia Tech (3/3) ... Hit 4-of-5 field-goal attempts and scored nine points with five rebounds in NCAA Tournament against Loyola Chicago (3/15).

#### As a Freshman (2016-17):

Miami Record Book Listings: Freshman – Season (since 2004-05): No. 1 3-point field goals made (51), No. 1 3-point field goals attempted (146), No. 5 3-point field goal percentage (34.9% / 51-146).

Freshman – Game (since 2004-05): T-No. 1 3-point field goals made (6), T-No. 1 3-point field goal attempts (12), No. 3 3-point field goal attempts (11).

Season: Played in all 33 games ... Averaged 6.0 points, 1.3 rebounds, 0.5 assists, 0.3 steals in 17.5 minutes per game ... Totaled 197 points, 44 rebounds, 15 assists, 11 steals in 577 minutes ... Hit 35.7 percent (65-182) from the field, 34.9 percent (51-146) from three and 80.0 percent (16-20) at the line ... Led or tied for team high in scoring once and steals twice ... Scored in double digits in eight games ... Notched 3-pointer in 26 outings ... Hit multiple 3-pointers in 13 games ... Multiple assists twice ... Season highs: 18 points at Syracuse, 1/4; 4 rebounds at Virginia, 2/20; 2 assists, twice; 1 steal, 10 times; 1 blocked shot vs. Stanford, 11/24; 29 minutes at Virginia, 2/20 ... Played in all 18 ACC games ... In ACC play averaged 5.3 points, 1.4 rebounds, 0.2 assists, 0.2 steals in 16.7 minutes ... In ACC play totaled 96 points, 25 rebounds, 4 assists and 4 steals in 301 minutes ... Connected on 34.4 percent (32-93) from the field, 33.3 percent (26-78) from three and 60.0 percent (6-10) at the line ... In two ACC Tournament games, averaged 9.5 points, 1.0 rebounds, 1.0 assists and 1.0 steals in 20.5 minutes per game ... Shot 6-18 from the field, 4-14 from three and 3-3 at the line ... In one NCAA Tournament game, had two points, two rebounds, one assist and one steal in 16 minutes ... Hit 1-3 from the field.

**High School:** Experience of playing in FIBA World Championships ... At 2015 FIBA U19 World Championships in Greece, averaged 13.3 points, 3.1 rebounds and 1.0 assists per game ... At 2014 FIBA U18 Oceania Championships, averaged of 12.6 points, 4.6 rebounds and 4.2 assists per game ... All-tournament team at the 2014 U17s, where he averaged 17.4 points, 6.6 rebounds and 1.3 assists per game and led team to silver medal ... Leading scorer at the 2013 FIBA Oceania U16 Championships, putting up 19.3 points, 3.7 rebounds and 1.0 assists per game ... Won national title with Victorian U18s team ... Captain of the U17 Australian team ... Played in the 2015 Basketball Without Borders Camp ... Participated in adidas Nations Tournament in Los Angeles ... Played at the Australian Institute of Sport (AIS) ... Played in U20 National Championships in Ipswich, averaging 16.3 points, 3.9 rebounds and 1.9 assists, hitting 48 percent of his shots, while notching 20-plus points in three games, with a high of 25 in his first outing.

**Personal:** Name is pronounced Day-On Vuh-SEE-Luh-Vitch ... Goes by DJ ... Born April 26, 1997 in Calgary, Alberta, Canada, but moved to Melbourne, Australia, at age six ... Of Serbian descent ... Parents are Todor and Danijela Vasiljevic ... Both parents played semi-pro handball ... Has a younger sister, Ivana ... Started playing basketball at age 12 ... Shaping his game into the mold of Croatian scoring legend, Drazen Petrovic ... Chose to attend Miami over offers from LSU, Louisville and Stanford, among others ... Graduated in May 2019 after majoring in management and minoring in economics ... Enrolled in Miami's graduate sport administration program.

CAREER	STAT	ISTIC	s		Total			3-Po	int		Free	Throws	3		Rebo	ounds							Scor	ring	
Year	GP	GS	Min	Avg	FG	FGA	Pct	FG	FGA	Pct	FT	FTA	Pct	Off	Def	Tot	Avg	PF	FO	Ast	TO	Blk	StI	Pts	Avg
2016-17	33	0	577	17.5	65	182	.357	51	146	.349	16	20	.800	5	39	44	1.3	31	0	15	13	1	11	197	6.0
2017-18	32	20	731	22.8	104	231	.450	67	163	.411	14	16	.875	15	65	80	2.5	49	0	14	16	2	13	289	9.0
2018-19	32	25	1024	32.0	125	312	.401	81	221	.367	45	49	.918	33	111	144	4.5	50	0	37	27	1	22	376	11.8
2019-20	17	17	589	34.6	83	179	.464	47	109	.431	37	38	.974	4	63	67	3.9	22	0	19	14	1	12	250	14.7
TOTAL	114	62	2921	25.6	377	904	.417	246	639	.385	112	123	.911	57	278	335	2.9	152	0	85	70	5	58	1112	9.8





## SAM WAARDENBURG

#21

REDSHIRT JUNIOR | FORWARD | 6-10 | 215

### Auckland, New Zealand | Rangitoto College

- 10-Point Games: 11 (four in 2019-20)
- 10-Rebound Games: Five (all in 2019-20)
- Has the potential to be Miami's best defender and is both bigger and stronger than he was the past two
- A quality 3-point shooter who can also drive to the rim and finish strong
- Only men's basketball player from New Zealand in the ACC
- Logged his first-career double-digit rebounding game by tallying 11 against Florida Atlantic (11/8) and finished one point shy of a double-double
- In the win over Alabama A&M (12/14), recorded a second straight double-digit scoring game for the first time in his career, as well as set career bests in both free throws made (five) and attempted (nine)
- Notched his first-career double-double in the win over Coppin State (12/23), posting a career-high 15 points and co-career-best 11 rebounds, as well as setting new top marks in made field goals (six) and 3-point attempts (five), plus matching his top total in made 3-pointers (three)

2019-20 Opposition	Р	R	
Louisville	2	4	
Florida Atlantic	9	11	
at UCF	2	2	
Quinnipiac	4	5	
vs. Missouri State	0	5	
vs. Florida	5	5	
vs. UConn	6	5	
at Illinois	12	8	
Alabama A&M	11	9	
vs. Temple	8	5	
Coppin State	15	11	
at Clemson	7	6	
Duke	11	6	
at Louisville	5	10	
Pittsburgh	7	10	
at NC State	1	3	
	7	ა 11	
Florida State	/	11	
at Duke	-	-	
at North Carolina	-	-	
Virginia Tech	-	-	
at Pittsburgh	-	-	
NC State	-	-	
at Florida State	-	-	
Boston College	-	-	
Wake Forest	-	-	
at Virginia Tech	-	-	
at Notre Dame	-	-	
at Georgia Tech	-	-	
Virginia			

2018-19	Р	R		١,
<u>Opposition</u>	11	5	<u>A</u>	(
Lehigh Stephen F. Austin	2	4	5	1
Bethune-Cookman	8	4	1	F
vs. La Salle	10	4	2	1
vs. La Salle vs. Fresno State	6	4	0	1
vs. Fresho State vs. Seton Hall	5	5	0	6
	2	3	0	
Rutgers vs. Yale	0	0	0	E
at Penn	14		0	
	6	3	1	6
Houston Baptist Florida Atlantic	4	2	1	
	2	4	1	١
Campbell NC State	0	0	0	\ a F
at Louisville	2	8	1	
at Florida State	4	0	0	Č
Wake Forest	6	9	3	
North Carolina	5	3	3	2
	0	3	1	L
at Syracuse	13		1	a L
Florida State	9	6	3	
Virginia Tech	10	3	0	F
at Virginia		5	0	
Notre Dame at North Carolina	2	3	1	١
	6	2	0	
Clemson at Boston College	10	5	2	١
	7	2	1	١
Georgia Tech at Wake Forest	4	1	3	1
at wake Forest at Duke	6	3	2	6
	0	3 1		Ŀ
Pittsburgh	0	5	2	8 8 8 8 V V
at Virginia Tech	6	5		١.\
vs. Wake Forest	2	6	1	١,
vs. Virginia Tech	2	b		IN

4	2017-18 Opposition	P	R	Α
2	Gardner-Webb	-	-	-
2	Navy	-	-	-
1	Florida A&M	-	-	-
1 2 2 2 2 2 2 2 2 2 2 2 2 2 2 2 2 2 2 2	vs. La Salle	7	2	0
)	North Florida	9	6	1
)	at Minnesota	0	1	0
)	vs. Princeton	0	4	0
)	Boston University	0	2	0
)	at George Washington	-	-	-
	at Hawai'i	-	-	-
1	vs. New Mexico State	0	0	0
1	vs. Middle Tennessee	-	-	-
)	at Pittsburgh	-	-	-
ı	at Georgia Tech	-	-	-
3	Florida State	-	-	-
3	at Clemson	-	-	-
3	Duke	-	-	-
1	at NC State	0	0	0
1	Louisville	0	7	1
)	at Florida State	5	1	0
)	Pittsburgh	4	4	1
	at Virginia Tech	3	5	0
	Wake Forest	12	3	1
)	at Boston College	6	0	0
2	Virginia	6	0	0
ı	Syracuse	2	4	0
3	at Notre Dame	6	2	0
-	Boston College	4	6	1
3	at North Carolina	3	2	4
)	Virginia Tech	0	5	1
	vs. North Carolina	2	3	3
1	vs. Loyola Chicago	0	2	4
			_	

As a Redshirt Sophomore (2018-19): Played in all 32 games, with 11 starts ... Scored 10 points on perfect shooting (3-3 FG, 2-2 3FG, 2-2 FT) at Boston College (2/17) ... Scored 10 points in 36 minutes at Virginia (2/2) ... Recorded nine points in 30 minutes against Virginia Tech (1/30) ... Scored 13 points on 4-for-4 shooting against Florida State (1/27) ... Grabbed career-high nine rebounds and added six points and three assists in 26 minutes against Wake Forest (1/12) ... Recorded eight rebounds at Louisville (1/6) ... Scored career-high 14 points in 37 minutes at Penn (12/4) ... Averaged 7.0 ppg and 4.3 rpg in three games at Wooden Legacy ... Made first-career start and scored 11 points with career-high five rebounds in career-high 28 minutes in season opener against Lehigh (11/9).

As a Redshirt Freshman (2017-18): Played in 21 games off bench, including each of last 15 contests ... Averaged 3.3 points and 2.8 rebounds per game ... Shot 43.8 percent (14-32) from 3-point range ... Averaged 16.7 minutes per game in conference play .. Did not play in first three games of season (back) ... Made solid Miami debut with seven points and two rebounds in 12 minutes of action vs. La Salle (11/22) ... Scored nine points and added six rebounds against North Florida (11/25) ... Saw first action in ACC play in final minute of first half at NC State (1/21) ... Played 13 minutes off bench against Louisville and recorded career-high seven rebounds (1/24) ... Hit three straight 3-pointers in second half and scored career-high 12 points in win over Wake Forest (2/7) ... Nailed pair of 3-pointers and racked up three steals at Boston College (2/10) ... Played season-high 23 minutes and pulled down six rebounds in comeback win over Boston College (2/24).

As a Freshman (2016-17): Enrolled at Miami at the semester break ... Did not compete and redshirted.

High School: Won tournament MVP honors when he helped Rangitoto College win the SAS Secondary Schools National Championship. In the final game, he had 18 points, eight rebounds and four blocks ... Internationally, has represented New Zealand in the FIBA 3x3 U18 World Championship in Kazakhstan ... On the U17 team that won silver at the age-groups FIBA Oceania Championships ... Member of the U16 team that won bronze at the Australian State Championships ... Played in adidas Nations Tournament in Los Angeles, averaging 13.4 points and 6.4 rebounds in five outings, finishing 7-of-11 from long range in the event and to be named one of the top 10 players of the camp ... Played in the National Basketball Players Association (NBPA) Top 100 High School Basketball Camp in Charlottesville, Va. ... Named the most outstanding player at both the Nike All Asia Camp in Beijing and the Basketball Without Borders Camp in Australia ... Spent time with the Supercity Rangers and the Breakers Academy, which led him to a role as a development player for the SKYCITY Breakers ... Played games in the United States with Harbour Basketball.

Personal: Joins Hurricanes DJ Vasiljevic and Deng Gak, both of Australia, as the third player from the Australasia region of the South Pacific ... Majoring in geography with a Chose Miami over offers from Virginia, SMU and Utah

11111101 111 00	01010	9,	011000		0.0.0		J T g.	,		0 (0.11)															
CAREER	STA	TISTI	cs		Tota			3-Po	int		Free	Throw	5		Rebo	unds							Sco	ing	
Year	GP	GS	Min	Avg	FG	FGA	Pct	FG	FGA	Pct	FT	FTA	Pct	Off	Def	Tot	Avg	PF	FO	Ast	TO	Blk	Stl	Pts	Avg
2016-17	DN	Р																							
2017-18	21	0	310	14.8	24	58	.414	14	32	.438	7	8	.875	26	33	59	2.8	31	0	17	14	9	10	69	3.3
2018-19	32	11	798	24.9	56	134	.418	19	54	.352	39	52	.750	35	78	113	3.5	71	0	38	37	11	16	170	5.3
2019-20	17	17	498	29.3	43	96	.448	8	30	.267	18	30	.600	34	82	116	6.8	32	0	19	21	21	12	112	6.6
TOTAL	70	28	1606	22.9	123	288	.427	41	116	.353	64	90	.711	95	193	288	4.1	134	0	74	72	41	38	351	5.0

WAARDENBURG CAREER / SEASON HIGHS

15, vs. Coppin State, 12/21/19 Season: 15, vs. Coppin State, 12/21/19 13, vs. Florida State, 1/27/19

Rebounds

Career: 11\*, vs. Florida State, 1/18/20 Season: 11\*, vs. Florida State, 1/18/20 11, vs. Florida State, 1/18/20

Career: 5, vs. Stephen F. Austin, 11/13/18 Season: 2\*, at Louisville, 1/7/20 4, at North Carolina, 2/27/18

Steals

Career: 3, at Boston College, 2/10/18 Season: 2~, vs. Missouri State, 11/21/19 ACC: 3, at Boston College, 2/10/18

Blocked Shots

Career: 3~, vs. Temple, 12/17/19 Season: 3~, vs. Temple, 12/17/19 ACC: 2\*, vs. Pittsburgh, 1/12/20

Field Goals Made

Career: 6, vs. Coppin State, 12/21/19 Season: 6, vs. Coppin State, 12/21/19 ACC: 4\*, vs. Duke, 1/4/20

Field Goal Attempts

Career: 10~, vs. La Salle, 11/22/18 Season: 9\*, vs. Pittsburgh, 1/12/20 9\*, vs. Pittsburgh, 1/12/20 ACC:

Free Throws Made

Career: 5, vs. Alabama A&M, 12/14/19 Season: 5, vs. Alabama A&M, 12/14/19 4\*, vs. Virginia Tech, 1/30/19

Free Throw Attempts

Career: 9, vs. Alabama A&M, 12/14/19 Season: 9, vs. Alabama A&M, 12/14/19 ACC: 4\*, vs. Duke, 1/4/20

3-Point Field Goals Made

Career: 3\*, vs. Coppin State, 12/21/19 Season: 3, vs. Coppin State, 12/21/19 3, vs. Wake Forest, 2/7/18

3-Point Field Goal Attempts

Career: 5\*, at Clemson, 12/31/19 Season: 5\*, at Clemson, 12/31/19 5, at Clemson, 12/31/19

Minutes

Career: 41, vs. Florida State, 1/18/20 Season: 41, vs. Florida State, 1/18/20 41, vs. Florida State, 1/18/20

<sup>\*</sup> Recorded more than once with most recent listed

<sup>~</sup> Regular season game at neutral site





## ANTHONY WALKER

Freshman | Forward | 6-9 | 208

#11

## Baltimore, Md. | Brewster Academy (N.H.)

- Possesses tremendous long-term potential
- Expected to make an impact as a freshman, but will improve as he gains valuable experience
- Logged nine points and five rebounds versus fifth-ranked Louisville (11/5) in the first game of his career
- After playing 11 total minutes and logging three "DNPs" in the prior five games, saw 13 minutes of action in the game against Florida State (1/18)

**High School:** Graduated from Brewster Academy (N.H.) ... Listed as a four-star prospect by ESPN, as well as a three-star recruit by 247Sports and Rivals ... Tabbed as the No. 33 power forward in the country by both 247Sports and Rivals ... McDonald's All-American Game nominee ... Helped Brewster win the National Prep Championships and a region championship, as well as reach the NEPSAC AAA title game, during his lone year with the team ... Led Perry Hall (Md.) to 4A state crowns, the

minee
Boston College
Wake Forest
at Virginia Tech
at Notre Dame
at Georgia Tech
Virginia
s, the

Hope Academy (Ga.)

first two in school history, as a junior and sophomore ... Attended Hope Academy (Ga.) as a freshman and did not play basketball ... Member of multiple high schools honor rolls ... Numerous NBA players have attended Brewster, including Will Barton, Donovan Mitchell, Thomas Robinson and TJ Warren.

**Personal:** Full name is Anthony Edward Walker III ... Born Feb. 9, 2001 ... Parents are Anthony Walker, Jr., and Towanda Hayes ... Has a younger brother, Darius ... Majoring in sociology ... Started playing competitive basketball as a 15-year-old sophomore ... Favorite athlete is Giannis Antetokounmpo ... Best sports memory is making a game-winning shot in the state playoffs as a junior ... Chose Miami because he felt was a great fit both basketballwise and academically ... Committed to Miami over Kansas, Maryland, Pittsburgh, Seton Hall and VCU.

2019-20			
Opposition	Р	R	A
Louisville	9	5	
Florida Atlantic	4	2	1
at UCF	6	2	1
Quinnipiac	4	3	1
vs. Missouri State	0	1	0
vs. Florida	4	1	0
vs. UConn	2	2	0
at Illinois	0	0	0
Alabama A&M	0	0	0
vs. Temple	-	-	- 0
Coppin State	3	2	0
at Clemson	-	-	0
Duke	0	0	
at Louisville	0	0	0
Pittsburgh	-	-	-
at NC State	-	-	0
Florida State	2	3	0
at Duke	-	-	-
at North Carolina	-	-	-
Virginia Tech	-	-	-
at Pittsburgh	-	-	-
NC State	-	-	-
at Florida State	-	-	-
Boston College	-	-	-
Wake Forest	-	-	-
at Virginia Tech	-	-	-
at Notre Dame	-	-	-
at Georgia Tech	-	-	-
Virginia	-	-	-
Syracuse			

Points
Career: 9, vs. Louisville, 11/5/19
Season: 9, vs. Louisville, 11/5/19
ACC: 9, vs. Louisville, 11/5/19
Rebounds
Career: 5, vs. Louisville, 11/5/19
Season: 5, vs. Louisville, 11/5/19
ACC: 5, vs. Louisville, 11/5/19
Assists
Career: 1*, vs. Quinnipiac, 11/16/19
Season: 1*, vs. Quinnipiac, 11/16/19
ACC: N/A
Steals
Career: 2, at UCF, 11/12/19 Season: 2, at UCF, 11/12/19
Season: 2, at UCF, 11/12/19
ACC: 1, vs. Duke, 1/4/20
Blocked Shots
Career: 3~, vs. UConn, 11/24/19
Season: 3~, vs. UConn, 11/24/19
ACC: 1, vs. Florida State, 1/18/20
Field Goals Made
Career: 3*, at UCF, 11/12/19
Season: 3*, at UCF, 11/12/19
ACC: 3, vs. Louisville, 11/5/19
Field Goal Attempts
Career: 6*, at UCF, 11/12/19 Season: 6*, at UCF, 11/12/19
ACC: 6, vs. Louisville, 11/5/19 Free Throws Made
Career: 2*,vs. Florida State, 1/18/20
Season: 2*,vs. Florida State, 1/10/20
ACC: 2*, vs. Florida State, 1/16/20
Free Throw Attempts
Career: 4*, vs. Florida Atlantic, 11/8/19
Season: 4*, vs. Florida Atlantic, 11/8/19
1000 4 I::  - 44/5/40

WALKER CAREER / SEASON HIGHS

ACC: 4, vs. Louisville, 11/5/19 **3-Point Field Goals Made**Career: 1, vs. Louisville, 11/5/19

Season: 1, vs. Louisville, 11/5/19

ACC: 1, vs. Louisville, 11/5/19

3-Point Field Goal Attempts

Career: 2\*, vs. Florida State, 1/18/2

Career: 2\*, vs. Florida State, 1/18/20 Season: 2\*, vs. Florida State, 1/18/20 ACC: 2\*, vs. Florida State, 1/18/20 Minutes

Career: 19~, vs. Florida, 11/22/19 Season: 19~, vs. Florida, 11/22/19 ACC: 18, vs. Louisville, 11/5/19

- \* Recorded more than once with most recent listed
- ~ Regular season game at neutral site

C	AREER	STAT	ISTIC	cs		Tota			3-Po	int		Free	Throws	5		Rebo	ounds							Sco	ring	
Y	'ear	GP	GS	Min	Avg	FG	FGA	Pct	FG	FGA	Pct	FT	FTA	Pct	Off	Def	Tot	Avg	PF	FO	Ast	TO	Blk	StI	Pts	Avg
2	019-20	13	0	148	11.4	13	35	.371	2	10	.200	6	11	.545	10	11	21	1.6	11	0	3	9	10	8	34	2.6
T	OTAL	13	0	148	11.4	13	35	.371	2	10	.200	6	11	.545	10	11	21	1.6	11	0	3	9	10	8	34	2.6





## ISAIAH WONG

Freshman | Guard | 6-3 | 172



## Piscataway, N.J. | Monsignor Bonner (Pa.)

- High-octane scorer who is consistently in attack mode
- Aggressive player at both ends of the court

High School: Graduated from Monsignor Bonner (Pa.) ... Consensus top-90, four-star recruit ... Ranked No. 78 nationally, including No. 12 among point guards, by Rivals ... Tabbed No. 83 in the country and No. 16 among shooting guards by ESPN ... Listed No. 87 overall, including No. 13 among combo guards, by 247Sports, as well as No. 79 nationally in its composite rankings ... McDonald's All-American Game nominee ... Helped Bonner go 22-6 and reach the 4A state finals his senior season, logging 29 points and eight rebounds in the title game ... Averaged 22.0 points and 7.4 rebounds per game, claiming a second straight Philadelphia Catholic League MVP distinction ... Posted 22.3 points and 6.9 boards per game as a junior, winning his first PCL MVP award ... Attended Notre Dame (N.J.) the first two years of his high school tenure ... Won the

Mercer County Tournament title as a freshman ... Notable Bonner alums include former NBA general managers John Nash and Ed Stafanski, La Salle head men's basketball coach Ashley Howard, Villanova head women's basketball coach Harry Perretta, 1973 Heisman Trophy winner John Cappelletti and 12-year NFL veteran Anthony Becht.

Personal: Full name is Isaiah Robert-Johan Wong ... Nickname is Zay ... Born Jan. 28, 2001 ... Parents are Terrence and Lachelle Wong ... Has two older brothers, Brian and Tyler, and a younger brother, Elijah ... Majoring in sport administration ... Favorite athlete is Kobe Bryant ... Best sports memory is making a game-winning shot against Roman Catholic in a league game as a senior ... Chose Miami because he felt it was a great opportunity and he could have a big role ... Committed to Miami over Clemson, Connecticut, Pittsburgh and Villanova.

2019-20			
Opposition	Р	R	<u>A</u>
Louisville	2	2	0
Florida Atlantic	4	1	0
at UCF	0	1	0
Quinnipiac	7	1	2
vs. Missouri State	5	0	2
vs. Florida	5	3	1
vs. UConn	7	1	3
at Illinois	2	2	0
Alabama A&M	4	2	1
vs. Temple	0	0	0
Coppin State	3	2	2
at Clemson	0	1	0
Duke	2	1	0
at Louisville	3	2	0
Pittsburgh	2	3	0
at NC State	2	6	0
Florida State	0	0	0
at Duke	-	-	-
at North Carolina	-	-	-
Virginia Tech	-	-	-
at Pittsburgh	-	-	-
NC State	-	-	-
at Florida State	-	-	-
Boston College	-	-	-
Wake Forest	-	-	-
at Virginia Tech	-	-	-
at Notre Dame	-	-	-
at Georgia Tech	-	-	-
Virginia	-	-	-

#### WONG CAREER / SEASON HIGHS

Career: 7~\*, vs. UConn, 11/24/19 Season: 7~\*, vs. UConn, 11/24/19 ACC: 2\*, at NC State, 1/15/20

Rebounds

Career: 6, at NC State, 1/15/20 Season: 6, at NC State, 1/15/20 6, at NC State, 1/15/20

Career: 3~, vs. UConn, 11/24/19 Season: 3~, vs. UConn, 11/24/19

Steals

Career: 1\*, at NC State, 1/15/20 Season: 1\*, at NC State, 1/15/20 1, at NC State, 1/15/20

Blocked Shots

Career: 1\*, vs. Coppin State, 12/21/19 Season: 1\*, vs. Coppin State, 12/21/19 N/A

Field Goals Made

Career: 3~, vs. UConn, 11/24/19 Season: 3~, vs. UConn, 11/24/19 ACC: 1\*, vs. Pittsburgh, 1/12/20

Field Goal Attempts

Career: 8, vs. Quinnipiac, 11/16/19 Season: 8, vs. Quinnipiac, 11/16/19 ACC: 6\*, at NC State, 1/15/20

Free Throws Made

Career: 2\*, at NC State, 1/15/20 Season: 2\*, at NC State, 1/15/20 ACC: 2, at NC State
Free Throw Attempts 2, at NC State, 1/15/20

Career: 4, at NC State, 1/15/20 Season: 4, at NC State, 1/15/20 ACC: 4, at NC State, 1/15/20

3-Point Field Goals Made

Career: 1~\*, at Louisville, 1/7/20 Season: 1~\*, at Louisville, 1/7/20 1\*, at Louisville, 1/7/20

3-Point Field Goal Attempts Career: 2~\*, vs. UConn, 11/24/19 Season: 2~\*, vs. UConn, 11/24/19 2\*, at Louisville, 1/7/20

Minutes

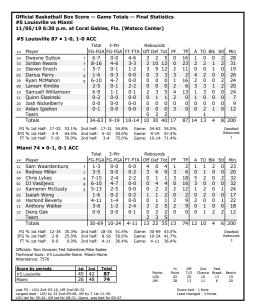
Career: 26, at Louisville, 1/7/20 Season: 26, at Louisville, 1/7/20 26, at Louisville, 1/7/20

~ Regular season game at neutral site

CAREER	STAT	risti	cs		Tota	I		3-Pc	oint		Free	Throw	s		Rebo	ounds							Sco	ring	
Year	GP	GS	Min	Avg	FG	FGA	Pct	FG	FGA	Pct	FT	FTA	Pct	Off	Def	Tot	Avg	PF	FΟ	Ast	TO	Blk	StI	Pts	Avg
2019-20	17	0	217	12.8	17	57	.298	4	13	.308	10	17	.588	12	18	30	1.8	14	0	11	17	3	2	48	2.8
TOTAL	17	0	217	12.8	17	57	.298	4	13	.308	10	17	.588	12	18	30	1.8	14	0	11	17	3	2	48	2.8

<sup>\*</sup> Recorded more than once with most recent listed

## **BOX SCORES**



.1/08/19 7:00 p.m. at 0				Watso	o Ce	nter	7)							
Florida Atlantic 60 • 1-1	l <b>, 0</b> -													
		Total	3-Ptr FG-FGA	l		Def :		PF	ТР		то		SH	
Player  Madiaw Niang		2-7	0-2	3-4	4	Det 8	12	2	7	A 0	10	3	Sti 1	Mir 23
	f	1-10	0-2		1	3	4	0	3	1	0	1	0	24
3 Jaylen Sebree	f	4-8	2-4	1-2 2-2	2	3	5	4	12	0	1	0	0	14
	- 1	1-4	1-3	0-0	2	0	2	1	3	2	3	0	1	21
Michael Forrest     Richardson Maitre	9	1-4	0-0	0-0	0	2	2	0	2	3	1	1	1	11
O Cornelius Taylor	9	4-9	2-4	0-0	1	1	2	1	10	1	2	0	0	21
2 Everett Winchester		1-4	0-1	1-2	0	0	0	0	3	1	1	0	1	1
A D.1. Robertson		0-2	0-0	0-0	0	1	1	1	0	2	1	1	0	1
5 Carrington McCaskill		2-2	0-0	1-2	0	0	0	0	5	0	0	0	0	
Aleksandar Zecevic		3-5	0-0	0-0	1	3	4	1	6	1	1	1	0	19
3 Kenan Blackshear		1-3	0-0	0-0	1	1	2	1	2	0	2	0	0	13
s Jailyn Ingram		3-7	1-1	0-0	2	4	6	1	7	0	1	0	0	12
s Dardan Kapiti		0-1	0-0	0-0	ı î	0	1	2	ó	0	Ô	0	0	-
Team		0.2			2	1	3	-	_		1		ď	
Totals		23-66	6-22	8-12	17	27	44	14	60	11	15	7	4	20
	:	Total	3-Ptr			ooun								
Player		FG-FGA	FG-FGA		Off	Def	Tot	PF	TP		TO 1			
Player     Sam Waardenburg	r			FT-FTA 1-2 2-2				PF 4 2	TP 9	A 2 2	TO 1 1	Blk 1 0	Sti 1 2	2
Player  Sam Waardenburg Rodney Miller	r	FG-FGA 4-9	FG-FGA 0-1	1-2	Off 5	Def	Tot 11	4	9	2	1	1	1	21
Player Sam Waardenburg Rodney Miller Chris Lykes	f c	FG-FGA 4-9 5-6	0-1 0-0	1-2 2-2	Off 5	Def 6 4	Tot 11 5	4 2	9 12	2	1	1	1 2	2: 3: 2:
Player Sam Waardenburg Rodney Miller Chris Lykes DJ Vasiljevic	f	FG-FGA 4-9 5-6 6-14 3-8 4-12	0-1 0-0 1-6	1-2 2-2 2-2	0 0 0 0	6 4 3 3	Tot 11 5 3 3	4 2 3 0 0	9 12 15 8	2 2 2 1	1 0	1 0 0 0	1 2 2 0 1	2: 3: 2: 2: 2:
Player 1 Sam Waardenburg 4 Rodney Miller 0 Chris Lykes 1 DJ Vasiljevic 3 Kameron McGusty	f c g	FG-FGA 4-9 5-6 6-14 3-8 4-12 1-3	FG-FGA 0-1 0-0 1-6 2-4 0-4 0-0	1-2 2-2 2-2 0-0 0-0 2-2	0ff 5 1 0 0 0	Def 6 4 3 3 3 0	Tot 11 5 3 3 3	4 2 3 0 0	9 12 15 8 8 4	2 2 2 1 1	1 1 0 0 0	1 0 0 0 1	1 2 2 0 1	2: 3: 2: 2: 2: 1:
Player Sam Waardenburg Rodney Miller Chris Lykes Di Vasiljevic Kameron McGusty Isaiah Wong	f c g	FG-FGA 4-9 5-6 6-14 3-8 4-12	0-1 0-0 1-6 2-4 0-4	1-2 2-2 2-2 0-0 0-0 2-2 0-2	0 0 0 0	Def 6 4 3 3 3 0 3	Tot 11 5 3 3 1	4 2 3 0 0 0	9 12 15 8	2 2 2 1	1 0 0 0	1 0 0 0	1 2 2 0 1 0	2: 3: 2: 2: 2: 2: 2:
Player  Sam Waardenburg Rodney Miller Chris Lykes Di Vasiljevic Kameron McGusty Isalah Wong Harlond Beverly Anthony Walker	f c g	FG-FGA 4-9 5-6 6-14 3-8 4-12 1-3 6-9 1-5	FG-FGA 0-1 0-0 1-6 2-4 0-4 0-0 2-3 0-0	1-2 2-2 2-2 0-0 0-0 2-2 0-2 2-4	0 0 0 0 1 0 1	Def 6 4 3 3 3 0 3 1	Tot 11 5 3 3 1 3	4 2 3 0 0 0 1	9 12 15 8 8 4 14 4	2 2 2 1 1 0 4	1 1 0 0 0 1 2	1 0 0 0 1 0 0	1 2 2 0 1 0 1	2: 3: 2: 2: 2: 1: 2:
Player  Sam Waardenburq Rodney Miller Orbris Lykes DI Wasiljevic Kameron McGusty Slasiah Wong Harlond Beverly Anthony Walker Deng Galker	f c g	FG-FGA 4-9 5-6 6-14 3-8 4-12 1-3 6-9	FG-FGA 0-1 0-0 1-6 2-4 0-4 0-0 2-3	1-2 2-2 2-2 0-0 0-0 2-2 0-2	0 0 0 0 1 0 0 1 0 0 0 0 0 0 0 0 0 0 0 0	Def 6 4 3 3 3 0 3 1 0	Tot 11 5 3 3 3 1 3	4 2 3 0 0 0	9 12 15 8 8 4 14	2 2 2 1 1 0 4	1 1 0 0 0 1 2 0	1 0 0 0 1 0	1 2 2 0 1 0	2: 3: 2: 2: 2: 1: 2:
Player     Sam Waardenburq     Rodney Miller     Chris Lykes     DJ Vasiljevic     Sameron McGusty     Isalah Wong     Harlond Beverly     Anthony Walker     Deng Gak     Team	f c g	FG-FGA 4-9 5-6 6-14 3-8 4-12 1-3 6-9 1-5 0-0	FG-FGA 0-1 0-0 1-6 2-4 0-4 0-0 2-3 0-0 0-0	1-2 2-2 2-2 0-0 0-0 2-2 0-2 2-4 0-0	0 0 0 0 1 0 0 3	Def 6 4 3 3 3 0 3 1 0 5	Tot 11 5 3 3 3 1 3 2 0 8	4 2 3 0 0 0 1 0	9 12 15 8 8 4 14 4 0	2 2 2 1 1 0 4 1	1 1 0 0 0 1 2 0 0	1 0 0 0 1 0 0	1 2 2 0 1 0 1 1	2 3 2 2 2 1 2 1
Player  Sam Waardenburq  Rodney Miller  Othris Lykes  Di Vasiljevic  Isaih Wong  Hardon Walker  Hardon Walker  Arbony Walker  Deng Gak  Team  Totals  F6 % 1st Half: 14-33 42.4%  F6 % 1st Half: 1-8 12.5%	f c g g g q	FG-FGA 4-9 5-6 6-14 3-8 4-12 1-3 6-9 1-5 0-0 30-66	FG-FGA 0-1 0-0 1-6 2-4 0-0 2-3 0-0 0-0 5-18	1-2 2-2 2-2 0-0 0-0 2-2 0-2 2-4 0-0 9-14	Off 5 1 0 0 0 1 0 1 0 3 11 me: 3 ne: 3	Def 6 4 3 3 3 0 3 1 0 5 28	Tot 111 5 3 3 3 1 3 2 0 8 39	4 2 3 0 0 0 1 0 0 1 0 0	9 12 15 8 8 4 14 4	2 2 2 1 1 0 4 1	1 1 0 0 0 1 2 0	1 0 0 0 1 0 0	1 2 2 0 1 0 1 1 0	29 32 28 27 28 13 28 12 20 200 200 200
Ja Pilayer  11 Sam Waardenburg  4 Rodney Miller  10 Chris Lykes  10 Di Vasilijen  3 Kameron McGusty  3 Kameron McGusty  13 Hartond Beverly  14 Anthony Walker  20 Deng Gak  Team  70 Valler  15 Pf % 1st Half: 14-33 42-4%  16 % 1st Half: 14-31 61-0%  17 Half Half: 16-10 60.0%  17 Martin Half: 16-10 60.0%  18 H	r c g g g q 2nc 2nc 2nc Caffrillone.	FG-FGA 4-9 5-6 6-14 3-8 4-12 1-3 6-9 1-5 0-0 30-66 I half: 16 I half: 4 I half: 4	FG-FGA 0-1 0-0 1-6 2-4 0-0 2-3 0-0 0-0 5-18 i-33 48.5 i-33 48.5 i-34 i-4 i-6 i-75.6 Henderson	1-2 2-2 2-2 0-0 0-0 2-2 0-2 2-4 0-0 9-14 6% Gar 1% Gar	Off 5 1 0 0 0 1 0 1 0 3 11 me: 3	Def 6 4 3 3 3 0 3 1 0 5 28	Tot 111 5 3 3 3 1 3 2 0 8 39	4 2 3 0 0 0 1 0 0	9 12 15 8 8 4 14 4 0	2 2 2 1 1 0 4 1 0	1 1 0 0 0 1 2 0 0	1 0 0 0 1 0 0 1 0 3	1 2 2 0 1 0 1 1 0 8	29 31 28 21 28 13 28 12
Jay Player  11 Sam Waardenburg  12 Rodney Miller  13 Christykes  15 Vasilyes  15 Vasilyes  15 Vasilyes  15 Harlond Beverly  15 Anthony Walker  15 Deno Gak  16 Totals  16 Totals  16 Totals  17 Stat Half: 1-3 1 22-56, 56  17 Stat Half: 1-6 1 60.06  18 Grand Half Half: 1-7 1 60.06  18 Grand Half Half: 1-7 1 60.06  18 Grand Half Half: 1-7 1 60.06  18 Grand Half Half Half Half Half Half Half Half	r c g g g g q 2ncc 2ncc 2nc Gaffi None.	FG-FGA 4-9 5-6 6-14 3-8 4-12 1-3 6-9 1-5 0-0 30-66 d half: 16 d half: 3 rey, Tony Miami-No	FG-FGA 0-1 0-0 1-6 2-4 0-4 0-0 2-3 0-0 0-0 5-18 i-33 48.5 i-33 48.5 i-4 75.0 Hendersoone.	1-2 2-2 2-2 0-0 0-0 2-2 0-2 2-4 0-0 9-14 6% Gar 1% Gar	Off 5 1 0 0 0 1 0 1 0 3 11 me: 3 ne: 3	Def 6 4 3 3 3 3 0 0 3 1 0 5 28 10-66 5-18 9-14	Tot 111 5 3 3 1 3 2 0 8 39 45 27 64	4 2 3 0 0 0 1 0 0 1 0 .5% .8% .3%	9 12 15 8 8 4 14 4 0	2 2 2 1 1 0 4 1 0	1 1 0 0 0 1 2 0 0 1 1 6	1 0 0 0 1 0 0 1 0 3	1 2 2 0 1 0 1 1 1 0 8	
Ja Player  Jan Waardenburg  Rodney Miller  Rodney Miller  Rodney Miller  Jan Wasiljevic  Jan Wasiljevic  Jan Wasiljevic  Jan Harbon McGusty  Janih Wong  Janih Won	r c g g g g q 2nc 2nc 2nc Gaffillone.	FG-FGA 4-9 5-6 6-14 3-8 4-12 1-3 6-9 1-5 0-0 30-66 6 half: 16 6 half: 16 6 half: 3 ney,Tony Miami-No	FG-FGA 0-1 0-0 1-6 2-4 0-4 0-0 2-3 0-0 0-0 5-18 i-0 40:6 i-4 75:0 Hendersoone.	1-2 2-2 2-2 0-0 0-0 2-2 0-2 2-4 0-0 9-14 6% Gar 1% Gar	Off 5 1 0 0 0 1 0 1 0 3 11 me: 3 ne: 3	Def 6 4 3 3 3 0 3 1 0 5 28	Tot 111 5 3 3 1 3 2 0 8 39 45 27 64	4 2 3 0 0 0 1 0 0 1 0 0 .5% .8% .3%	9 12 15 8 8 4 14 4 0	2 2 2 1 1 0 4 1 0	1 1 0 0 0 1 2 0 0 1 1 6	1 0 0 0 1 0 0 1 0 3	1 2 2 0 1 0 0 1 1 1 0 0 8 R	29 32 28 27 28 13 28 13 28 13 20 20 20 20 20 20 20 20 20 20 20 20 20
13 Sam Waardenburg 48 Rodney Miller 40 Christ Lykes 51 DJ Vasiljewic 52 Sameron McGusty 53 Kameron McGusty 54 Sameron McGusty 54 Sameron McGusty 55 Harfond Beverly 56 Harfond Beverly 56 Sameron McGust 66 Team 70 Totals 67 Sameron Harfond 67 Sameron Harfond 67 Sameron Harfond 67 Sameron Harfond 68 Sameron Harfond 68 Sameron Harfond 68 Sameron 68 Samer	r c g g g g q 2ncc 2ncc 2nc Gaffi None.	FG-FGA 4-9 5-6 6-14 3-8 4-12 1-3 6-9 1-5 0-0 30-66 6 half: 16 6 half: 16 6 half: 3 ney,Tony Miami-No	FG-FGA 0-1 0-0 1-6 2-4 0-4 0-0 2-3 0-0 0-0 5-18 i-33 48.5 i-33 48.5 i-4 75.0 Hendersoone.	1-2 2-2 2-2 0-0 0-0 2-2 0-2 2-4 0-0 9-14 6% Gar 1% Gar	Off 5 1 0 0 0 1 0 1 0 3 11 me: 3 ne: 3	Def 6 4 3 3 3 3 0 0 5 28 10-66 5-18 9-14	Tot 111 5 3 3 1 3 2 0 8 39 45 27 64	4 2 3 0 0 0 0 1 1 0 0 0 1 1 0 .5% .8% .3%	9 12 15 8 8 4 4 4 0	2 2 2 2 1 1 0 4 4 1 0	1 1 0 0 0 1 2 0 0 1 1 6	1 0 0 0 0 1 0 0 1 0 0	1 2 2 0 1 1 0 0 1 1 1 0 8 R	21 21 21 21 21 21 21 21 21 21 21 21 21 2

	icial Basketball Box S	cor	e Gai	ne Tota	ıls Fi	nal S	Stat	isti	cs						
	ımi vs UCF /12/19 9:00 p.m. at (	<b></b>	-d- El		Man Fi				\						
			iluo, i ii	. (Auu	icioni i i	iiaiic	iai i	AI C	iia,						
Mia	ami 79 • 2-1, 0-1 ACC	2													
	Player		Total	3-Ptr	FT-FTA		oun		PF	TP	А	то	DII.	Stl	Min
21	Sam Waardenburg	f	1-4	0-1	0-1	1	1	2	3	2	1	1	OIK O	0	18
14	Rodnev Miller		4-5	0-0	0-0	3	3	6	4	8	0	0	0	0	21
00	Chris Lykes	c	2-6	1-2	6-7	0	1	1	4	11	3	5	0	1	30
01	DJ Vasilievic		6-12	2-7	2-2	1	3	4	2	16	4	1	0	2	34
23	Kameron McGustv	9	6-17	1-7	4-5	1	9	10	0	17	3	0	0	1	35
02	Isaiah Wong	9	0-17	0-0	0-0	1	0	1	0	0	0	0	0	0	7
02	Harlond Beverly		6-11	1-2	2-4	0	1	1	0	15	4	2	0	0	25
			3-6	0-1	0-0	1	1	2	1	6	1	0	2	2	18
11	Anthony Walker		1-1	0-0	2-3	1	1	2	2	4	0	0	0	1	12
22	Deng Gak Team		1-1	0-0	2-3	3	1	4	- 2	4	U	U	U	1	12
_	Totals		29-62	5-20	16-22		21	33	16	79	16	9	2	7	200
		_								1		_	-		
	% 1st Half: 12-32 37.5% % 1st Half: 2-13 15.4%		half: 17	-30 56.7 -7 42.9		ne: 2			.8%						Deadball ebounds
	1% 1st Half: 2-13 15.4% 1% 1st Half: 4-6 66.7%		i half: 3			ne: :								К	3.1
	70 ISCHIGHT. 4*0 00.770	2110	iliali. 12	-10 /5.0	770 Gail	ile. I	0-22	. /2	. / 70						-,-
UC	F 70 • 1-1, 0-0 AAC		Total	3. Dtr		Dah	nun	de							
	Player			EC ECA	FT-FTA				PF	TP		то	Blk	C+I	Min
35	Collin Smith	f	4-6	0-0	0-2	1	2	3	5	8	1	7	U	0	22
02	Matt Milon		2-10	1-7	1-2	3	2	5	0	6	0	1	0	3	23
02	Ceasar Delesus	9	4-12	0-3	3-4	0	3	3	3	11	2	4	0	0	31
12	Dazon Ingram	9	4-12	0-0	1-3	2	4	6	4	11	4	4	1	0	30
20	Frank Bertz		5-7	3-5	0-0	3	2	5	0	13	4	0	0	0	30
03	Dre Fuller Jr.	9	0-0	0-0	0-0	0	1	1	0	13	1	0	0	0	4
	Avery Diggs		3-5	0-0	0-0	1	4	5	2	6	1	3	0	0	23
05	Brandon Mahan		1-4	0-0	0-0	1	0	1	0	2	0	1	1	0	8
14	Thrahim Famo Doumbi		1-3	0-2	0-0	3	4	7	2	5	1	2	1	0	9
22	Darin Green 1r.	a	5-9	3-7	0-0	1	2	3	2	13	0	0	0	1	20
22	Darin Green Jr. Team		5-9	3-/	0-1	1	0	1	- 2	13	U	U	U	1	20
_	Totals		29-62	7-24	5-12				18	70	14	17	3	4	200
										701	14	1/	3		
	% 1st Half: 11-26 42.3%		half: 18			ne: 2									Deadball
	% 1st Half: 4-10 40.0%		f half: 3			ne: 7			.2%					R	ebounds 2
F	% 1st Half: 3-5 60.0%	2nd	nalf: 2	-7 28.6	on Gar	ne: 5	-12	41	.7%						4
	ials: William Covington,Chu			ams											
	inical fouls: Miami-Chris Lyk infance: 7514	es. U	CF-None.												
	re by periods	1st		otal					In	0		2nd	Fa		
Miar		30		79			Point	s	Paint 38	T/		hano 8	Bro		Bench 25
UCF		29	41	70			UCF		42	1		17	1		23
_				_											
	FG - UM 2nd-03:15, UCF 2nd-0 est lead - UM by 15 2nd-06:06.		2 1-4 02							core ti					
	ed for 34:33. UCF led for 04:36								ь	eau Ch	ange	- 8	umies		

Qι	innipiac 52 • 0-2, 0-0	MA	AC												
			Total	3-Ptr			oun								
	Player		FG-FGA	FG-FGA	FT-FTA	Off	Def	Tot	PF	TP	Α	TO	Blk	Stl	Min
13	Aaron Falzon	f	1-6	1-6	0-0	0	0	0	2	3	1	3	0	1	25
25	Jacob Rigoni	f	5-12	3-8	0-0	0	3	3	1	13	1	1	0	0	27
45	Kevin Marfo	f	2-6	0-0	5-8	3	10	13	1	9	1	1	3	1	30
05	Tyrese Williams	g	2-7	0-4	0-0	1	4	5	3	4	2	2	1	1	26
22	Rich Kelly	9	2-12	1-8	2-2	1	3	4	1	7	0	3	0	0	32
02	Matt Balanc		0-6	0-4	0-0	0	4	4	1	0	2	1	0	0	24
03	Savion Lewis		8-13	0-0	0-0	0	3	3	2	16	1	1	0	0	26
04	Seth Pinkney		0-1	0-0	0-0	2	4	6	1	0	1	0	0	0	10
	Team	_				1	2	3		_				_	
	Totals		20-63	5-30	7-10	8	33	41	12	52	9	12	4	3	200
MI	ami 80 • 3-1, 0-1 ACC		Total	3-Ptr			oun	ds							
	Ami 80 • 3-1, 0-1 ACC	ı			FT-FTA		oun Def		PF	TP	А	то	Blk	Sti	Min
		f	FG-FGA 2-6	FG-FGA 0-0	FT-FTA 0-0	Off 5	Def 0	Tot 5	0	4	1	1	1	1	21
## 21 14	Player	f	FG-FGA 2-6 2-5	FG-FGA 0-0 0-0	0-0	Off 5	Def 0 4	Tot 5 7	0	4	1	1	1	1	21 21
## 21	Player Sam Waardenburg Rodney Miller Chris Lykes		FG-FGA 2-6 2-5 5-12	FG-FGA 0-0 0-0 2-6	0-0 0-0 0-0	Off 5 3 0	0 4 4	Tot 5 7 4	0 3 2	4 4 12	1 0 1	1 1 0	1 1 1	1 0	21 28
## 21 14 00 01	Player Sam Waardenburg Rodney Miller Chris Lykes DJ Vasiljevic	q 9	2-6 2-5 5-12 4-11	FG-FGA 0-0 0-0 2-6 3-9	0-0 0-0 0-0 2-2	Off 5 3 0	0 4 4 10	Tot 5 7 4 10	0 3 2 1	4 4 12 13	1 0 1	1 1 0 1	1 1 1 0	1 0 1 0	21 21 28 28
## 21 14 00 01 23	Player Sam Waardenburg Rodney Miller Chris Lykes DJ Vasiljevic Kameron McGusty	c q	2-6 2-5 5-12 4-11 7-11	0-0 0-0 2-6 3-9 4-6	0-0 0-0 0-0 2-2 4-4	Off 5 3 0 0	0 4 4 10 3	Tot 5 7 4 10 3	0 3 2 1	4 4 12 13 22	1 0 1 1 3	1 0 1 2	1 1 0 0	1 0 1 0	21 21 28 28 33
## 21 14 00 01 23 02	Player Sam Waardenburg Rodney Miller Chris Lykes DJ Vasiljevic Kameron McGusty Isaiah Wong	q 9	FG-FGA 2-6 2-5 5-12 4-11 7-11 2-8	FG-FGA 0-0 0-0 2-6 3-9 4-6 1-1	0-0 0-0 0-0 2-2 4-4 2-2	Off 5 3 0 0 0 1	0 4 4 10 3	Tot 5 7 4 10 3	0 3 2 1 0	4 4 12 13 22 7	1 0 1 1 3 2	1 1 0 1 2 0	1 1 0 0 0	1 0 1 0 1	21 21 28 28 33 15
21 14 00 01 23 02 05	Player Sam Waardenburg Rodney Miller Chris Lykes DJ Vasiljevic Kameron McGusty Isaiah Wong Harlond Beverly	q 9	FG-FGA 2-6 2-5 5-12 4-11 7-11 2-8 4-13	FG-FGA 0-0 0-0 2-6 3-9 4-6 1-1 2-4	0-0 0-0 0-0 2-2 4-4 2-2 0-1	Off 5 3 0 0 0 1 0 0	0 4 4 10 3 0 3	Tot 5 7 4 10 3 1	0 3 2 1 0 0	4 4 12 13 22 7 10	1 0 1 1 3 2 3	1 0 1 2 0 2	1 1 0 0 0 0	1 0 1 0 1 0 2	21 28 28 33 15 21
21 14 00 01 23 02 05	Player Sam Waardenburg Rodney Miller Chris Lykes DJ Vasiljevic Kameron McGusty Isaiah Wong Harlond Beverly Anthony Walker	q 9	FG-FGA 2-6 2-5 5-12 4-11 7-11 2-8 4-13 2-3	FG-FGA 0-0 0-0 2-6 3-9 4-6 1-1 2-4 0-0	0-0 0-0 0-0 2-2 4-4 2-2 0-1 0-0	Off 5 3 0 0 0 1 0	Def 0 4 4 10 3 0 3	Tot 5 7 4 10 3 1 3 3	0 3 2 1 0 0 3 1	4 4 12 13 22 7 10 4	1 0 1 1 3 2 3	1 0 1 2 0 2	1 1 0 0 0 0	1 0 1 0 1 0 2	21 28 28 33 15 21
## 21 14 00 01 23 02 05 11	Player Sam Waardenburg Rodney Miller Chris Lykes DJ Vasiljevic Kameron McGusty Isaiah Wong Harlond Beverly Anthony Walker Filippos Gkogkos	q 9	FG-FGA 2-6 2-5 5-12 4-11 7-11 2-8 4-13 2-3 0-0	FG-FGA 0-0 0-0 2-6 3-9 4-6 1-1 2-4 0-0 0-0	0-0 0-0 0-0 2-2 4-4 2-2 0-1 0-0	Off 5 3 0 0 0 1 0	Def 0 4 4 10 3 0 3 2	Tot 5 7 4 10 3 1 3 0	0 3 2 1 0 0 3 1	4 4 12 13 22 7 10 4 0	1 0 1 1 3 2 3 1 0	1 0 1 2 0 2 0 0	1 1 0 0 0 0 0	1 0 1 0 1 0 2 0	21 28 28 33 15 21 15
21 14 00 01 23 02 05 11 13	Player Sam Waardenburg Rodney Miller Chris Lykes DJ Vasiljevic Kameron McGusty Isaiah Wong Harlond Beverly Anthony Walker Filippos Gkogkos Willie Herenton	q 9	FG-FGA 2-6 2-5 5-12 4-11 7-11 2-8 4-13 2-3	FG-FGA 0-0 0-0 2-6 3-9 4-6 1-1 2-4 0-0	0-0 0-0 0-0 2-2 4-4 2-2 0-1 0-0	Off 5 3 0 0 0 1 0	Def 0 4 4 10 3 0 3	Tot 5 7 4 10 3 1 3 3	0 3 2 1 0 0 3 1	4 4 12 13 22 7 10 4	1 0 1 1 3 2 3	1 0 1 2 0 2	1 1 0 0 0 0	1 0 1 0 1 0 2	21 28 28 33 15 21
21 14 00 01 23 02 05 11 13	Player Sam Waardenburg Rodney Miller Chris Lykes DJ Vasiljevic Kameron McGusty Isaiah Wong Harlond Beverly Anthony Walker Filippos Gkogkos	q 9	FG-FGA 2-6 2-5 5-12 4-11 7-11 2-8 4-13 2-3 0-0 0-0	FG-FGA 0-0 0-0 2-6 3-9 4-6 1-1 2-4 0-0 0-0	0-0 0-0 0-0 2-2 4-4 2-2 0-1 0-0 0-0	Off 5 3 0 0 0 1 0 1 0	Def 0 4 4 10 3 0 3 2 0	Tot 5 7 4 10 3 1 3 0 0	0 3 2 1 0 0 3 1 0	4 4 12 13 22 7 10 4 0	1 0 1 1 3 2 3 1 0	1 0 1 2 0 2 0 0 1	1 1 0 0 0 0 0 0	1 0 1 0 1 0 2 0 0	21 28 28 33 15 21 15 1
21 14 00 01 23 02 05 11	Player Sam Waardenburg Rodney Miller Chris Lykes DJ Vasiljevic Kameron McGusty Isaiah Wong Harlond Beverly Anthony Walker Filippos Gkogkos Willie Herenton Deng Gak	q 9	FG-FGA 2-6 2-5 5-12 4-11 7-11 2-8 4-13 2-3 0-0 0-0 2-3	FG-FGA 0-0 0-0 2-6 3-9 4-6 1-1 2-4 0-0 0-0	0-0 0-0 0-0 2-2 4-4 2-2 0-1 0-0 0-0	Off 5 3 0 0 0 1 0 1 0 0	Def 0 4 4 10 3 0 3 2 0 4	Tot 5 7 4 10 3 1 3 3 0 0 4 5	0 3 2 1 0 0 3 1 0	4 4 12 13 22 7 10 4 0	1 0 1 1 3 2 3 1 0 0	1 1 0 1 2 0 2 0 0 1	1 1 0 0 0 0 0 0	1 0 1 0 1 0 2 0 0 1	21 28 28 33 15 21 15 1
21 14 00 01 23 02 05 11 13 15 22 F( 3F( F	Player Sam Waardenburg Rodney Miller Chris Lykes DJ Vasiljevic Kameron McGusty Isaiah Wong Harlond Beverty Harlond Beverty Harlond Beverty Harlond Beverty Totals % 1st Haff: 12-37 32.4% % 1st Haff: 11-9.1% % 1st Haff: 44 100.0	g g g g 2nd 2nd 2nd ger,	FG-FGA 2-6 2-5 5-12 4-11 7-11 2-8 4-13 2-3 0-0 0-0 2-3 30-72   half: 18   half: 14   Brian Doi	FG-FGA 0-0 0-0 2-6 3-9 4-6 1-1 2-4 0-0 0-0 0-0 12-26 -35 51.4 -15 73.3 -5 80.0	0-0 0-0 0-0 2-2 4-4 2-2 0-1 0-0 0-0 0-0 0-0	Off 5 3 0 0 1 0 1 0 0 0	Def 0 4 4 10 3 0 3 2 0 0 4 5 35 10-72 2-26	Tot 5 7 4 10 3 1 3 3 0 0 4 5 45 45	0 3 2 1 0 0 3 1 0 1 1	4 4 12 13 22 7 10 4 0 0 4	1 0 1 1 3 2 3 1 0 0	1 0 1 2 0 2 0 0 1 0 1	1 1 0 0 0 0 0 0 0	1 0 1 0 1 0 1 0 2 0 0 0 1 0 0 0 0	21 28 28 33 15 21 15 1 2 15
21 14 00 01 23 02 05 11 13 15 22 F(3F) Fe Offii Tec Atte	Player Sam Waardenburg Rodney Miller Chris Lykes DJ Vasiljevic Kameron McGusty Isalah Wong Harlond Bwalker Filippos (Rookos Wille Herenton Deng Gak Team % 1st Haff: 12-37 32.4% % 1st Haff: 11-9.1% % 1st Haff: 44-100.0	g g g g g 2nd 2nd 2nd ger, Miar	FG-FGA 2-6 2-5 5-12 4-11 7-11 2-8 4-13 2-3 0-0 0-0 2-3 30-72 8 half: 18 half: 18 half: 48 Brian Doi mi-None.	FG-FGA 0-0 0-0 2-6 3-9 4-6 1-1 2-4 0-0 0-0 0-0 0-0 12-26 -35 51.4 -15 73.3 -5 80.0	0-0 0-0 0-0 2-2 4-4 2-2 0-1 0-0 0-0 0-0 0-0	Off 5 3 0 0 0 0 1 0 0 0 0 0 10 10 10 10 10 10 1	Def 0 4 4 10 3 0 3 2 0 0 4 5 35 10-72 2-26	Tot 5 7 4 10 3 1 3 3 0 0 4 5 45 45	0 3 2 1 0 0 3 1 0 1 1 1 1 1 2,7%	4 4 4 12 13 22 7 10 4 0 0 4	1 0 1 1 3 2 3 1 0 0 0	1 1 0 1 2 0 2 0 0 1 0 1 0 1 9	1 1 0 0 0 0 0 0 0 2	1 0 1 0 1 0 2 0 0 1 0 0 1 0	21 28 28 33 15 21 15 1 2 15
21 14 00 01 23 02 05 11 13 15 22 FO Offi Tecc Atte	Player Sam Waardenburg Rodney Miller Chris Lykes Dy Vasiljevic Lisaiah Wong Harfond Beverly Anthony Walker Filippos (Kogkos Wille Herenton Deng Gak Totals Totals 11 11 11 11 11 11 11 11 11 11 11 11 11	g g g g 2nd 2nd 2nd ger, Mian	FG-FGA 2-6 2-5 5-12 4-11 7-11 2-8 4-13 2-3 0-0 2-3 30-72 I half: 18 balf: 11 balf: 4 Brian Doi mi-None.	FG-FGA 0-0 0-0 2-6 3-9 4-6 1-1 2-4 0-0 0-0 0-0 12-26 -35 51.4 -15 73.3 -5 80.0	0-0 0-0 0-0 2-2 4-4 2-2 0-1 0-0 0-0 0-0 0-0	Off 5 3 0 0 0 0 1 0 0 0 0 0 10 10 10 10 10 10 1	Def 0 4 4 10 3 0 3 2 0 0 4 5 35 10-72 2-26	Tot 5 7 4 10 3 1 3 3 0 0 4 5 45 45 88	0 3 2 1 0 0 3 1 0 1 1 1	4 4 12 13 22 7 10 4 0 0 4	1 0 1 1 3 2 3 1 0 0 0	1 0 1 2 0 2 0 0 1 0 1	1 1 1 0 0 0 0 0 0 0 2	1 0 1 0 1 0 2 0 0 1 0 1 0 1 0 1 0 1 0 1	21 28 28 33 15 21 15 1 2 15

мі	ssouri State 70 • 2-3	s n-r	MVC												
		,	Total	3-Ptr		Rel	hour	ds							
	Player			FG-FGA	FT-FTA	Off	Def	Tot	PF	TP	Α	то	RIV	Stil	Min
15	Lamont West	- 1	4-9	1-5	4-4	3	4	7	1	13	1	1	0	0	27
23	Kabir Mohammed	f	2-3	0-0	0-1	3	0	3	2	4	3	1	0	1	17
30	Tulio Da Silva	-	5-15	0-2	2-2	7	10	17	ō	12	1	5	0	ô	38
00	Tyrik Dixon		2-4	0-0	0-0	2	2	4	3	4	4	2	0	0	30
01	Keandre Cook	9	4-13	2-6	2-3	î	6	7	3	12	1	3	0	1	38
na	la'Monta Black	9	0-0	0-0	0-0	Ô	0	Ó	0	0	Ô	0	0	Ô	2
11	Isiaih Moslev		1-1	0-0	0-0	ō	0	Ö	0	2	ō	0	0	ől	2
24			1-1	1-1	0-0	0	0	0	2	3	0	2	0	0	q
33	Josh Hall		1-4	0-1	0-0	1	ő	1	2	2	1	õ	ő	ő	14
44	Gaige Prim		8-15	0-0	2-3	1	2	3	3	18	2	2	2	ol	23
	Team					2	1	3	-			_	_	- 1	
	Totals		28-65	4-15	10-13	20	25	45	16	70	13	16	2	2	200
	ami 74 • 4-1, 0-1 AC	c	Total	3-Ptr			bour								
	Player			FG-FGA						TP	Α	TO		Stl	Min
21	Sam Waardenburg	f	0-1	0-0	0-0	1	4	5	4	0	1	2	2	2	29
14		c	4-8	0-0	0-0	3	5	8	3	8	0	1	1	1	31
00	Chris Lykes	9	3-14	2-6	3-4	0	1	1	3	11	1	0	0	1	30
01	DJ Vasiljevic	9	9-13	4-7	3-3	0	2	2	3	25	1	1	0	1	36
23		q	6-14	2-7	5-6	0	5	5	1	19	1	1	0	1	32
02			2-3	1-1	0-0	0	0	0	1	5	2	1	0	0	11
05	Harlond Beverly		1-4	0-1	4-4	0	1	1	1	6	1	2	0	0	13
	Anthony Walker		0-0	0-0	0-0	0	0	1	1	0	0	1	0	0	11
22	Deng Gak		0-0	0-0	0-0	2	0	2	1	U	U	U	U	۷	11
	Team Totals		25-57	9-22	15-17		18	25	18	74	7	9	4	6	200
										/4	,	9	4	ы	200
3F0 F Offic Tecl	6 % 1st Half: 12-25 48.05 6 % 1st Half: 5-10 50.05 7 % 1st Half: 9-9 100. 7 % 1st Half: 9-9 100. 1 % Natili, Jeffrey And 1 hnical fouls: Missouri State- 1 and 1 % 1 % 1 % 1 % 1 % 1 % 1 % 1 % 1 % 1	6 2ni 0 2ni lerson,	d half: 4 d half: 6 Antinio F	i-8 75.0 etty	1% Gan 1% Gan	ne: 2 ne: 1	9-22	40	.9%						leadbi eboun 0
	rleston Classic Game 1	1et	2nd T	otal					In	01		2nd	Fa		
	souri State	30		70			Poin		Paint	T/	0 0	hance	Bre	ak	Bench
Mia		38		74			MSU		36 24	2		24 12	5		25
200	FG - MSU 2nd-00:02, UM 2nd est lead - MSU by 2 1st-10:40	01:40.					001		Si	core ti	ed - :	3 time	s		

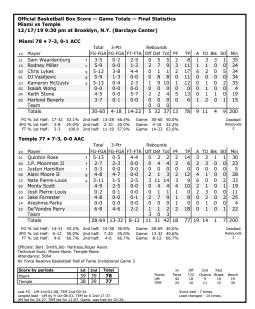
Official Basketball Box So Miami vs Florida 11/22/19 12:00 p.m. at					tati	stics					
Miami 58 • 4-2, 0-1 ACC	Total	3-Ptr			nunc						
21 Sam Waardenburg 21 Sam Waardenburg 41 Rodney Miller 52 Chris Lykes 53 D J Vasiljevic 52 Kameron McGusty 53 Isaiah Wong 55 Harlond Beverly 56 Lykes 57 Lykes 58 Player 59 Player 50 Play		FG-FGA 1-2 0-0 2-4 2-5 2-3 0-2 0-2 0-1	FT-FTA 0-0 0-4 0-0 0-0 2-2 1-1 2-2 0-0				TP 5 4 16 8 10 5 2	1 1 2 1 3 1 1	TO 1 1 6 1 1 1 2	1 2 0 0 0 0 0	Sti Min 0 22 2 28 1 30 0 34 1 30 0 11 0 13 1 19
15 Willie Herenton 22 Deng Gak Team Totals	0-0 2-2 23-55	0-0 0-0 7-19	0-0 0-2 5-11	0 2 1	0 1 3	0 0 3 1 4 28 13	0 4 58	0 0	1 14	0 0	0 2 1 11 6 200
FG % 1st Half: 14-28 50.0% 3FG % 1st Half: 5-10 50.0% FT % 1st Half: 0-2 0.0% Florida 78 • 4-2, 0-0 SEC	2nd half: 2 2nd half:	1-27 33.3 2-9 22.2 5-9 55.6 3-Ptr	2% Gan	ne: 7 ne: 5	-19	45.5%					Deadball Rebounds 3
## Player  1 Johnson, Keyontae  28 Blackshear, Kerry  20 Nembhard, Andrew  10 Locke, Noah  21 Lewis, Scottie  30 Glover, Ques  50 Payne, Omar  21 Bassett, Dontay  31 Jikbobn, Jason  Team  Totals	f 5-8 f 6-12 g 3-8 g 2-4 q 5-10 5-6 3-6 0-0 1-2		1-1 5-6 0-1 0-0 2-2 0-0 0-1 0-0 0-2	1 3 0 0 4 0 1 0 0 0	6 8 3 2 4 1 4 0 0	7 4 11 1 3 2 2 0 8 1 1 2 5 2 0 2 0 0 0 37 14	TP 12 20 8 6 13 11 6 0 2	A 2 5 9 0 0 2 0 0	TO 2 2 4 0 0 3 0 0 0 1 12	Blk : 0 1 0 0 3 0 1 0 0 0 5	Sti Min 1 29 1 35 4 32 0 29 2 36 0 17 0 14 0 3 0 5
Miami	2nd half: 7 er, John Gaff da-None.  st 2nd T 83 25 88 40 33.	3-7 42.9 -12 58.3 ney	9% Gan	ne: 10 ne: 8	)-19	In Pain 26 30	O: T// 1 2	0 0 1 led -	10 11 3 time		

Pla 21 Sa 24 Ro 20 Ch 21 DJ 23 Ka	ayer am Waardenburg odney Miller	f	Total	3-Ptr		D - I									
14 Ro 14 Ro 10 Ch 11 DJ 13 Ka	am Waardenburg odney Miller		EC ECA				ound:								
14 Ro 00 Ch 01 DJ 23 Ka	odney Miller			FG-FGA	FT-FTA	Off	Def T	ot	PF	TP	Α	TO	Blk	StI	Min
00 Ch 01 DJ 23 Ka			3-6	0-0	0-0	2	3	5	1	6	0	2	0	1	23
1 DJ 23 Ka		c	5-8	0-0	0-0	0	1	1	2	10	0	1	0	0	17
23 Ka	nris Lykes	9	3-6	0-2	1-1	0	1	1	3	7	1	1	0	0	22
	) Vasiljevic	9	5-9	1-2	0-0	0	3	3	1	11	1	0	0	0	32
	ameron McGusty	9	2-8	1-2	0-0	0	3	3	0	5	4	0	0	2	28
	aiah Wong		3-5	1-2	0-0	0	1	1	1	7	3	1	1	0	20
	arlond Beverly		3-6	1-1	0-0	0	3	3	4	- 7	3	3	0	0	17
	nthony Walker		1-4	0-1	0-1	1	1	2	0	2	0	3	3	1	20
	illie Herenton		0-0	0-0	0-0	0	0	0	0	0	0	0	0	0	1
	eng Gak		0-2	0-0	0-0	1	2	3	2	0	1	0	0	0	20
	eam	_	25.5		4.0	3	1	4			4.0	1	_	_	20.5
To	otals		25-54	4-10	1-2	7	19 2	26	14	55	13	12	4	4	200
	ayer			3-Ptr FG-FGA		Off	ound: Def T	ot	PF	TP		то		Stl	
	/ler Polley	f	2-4	0-2	0-0	0	1	1	2						
	kok Akok	f								4	1	1	0	0	15
			2-6	1-2	0-0	1	6	7	0	5	0	1	6	0	25
	sh Carlton	с	7-8	1-2 0-0	0-0 2-4	1	6	7	0	5 16	0	1	6	0	25 29
ı Ch	hristian Vital	c 9	7-8 5-10	1-2 0-0 2-4	0-0 2-4 2-2	3 0	6 2 5	7 5 5	0 1 1	5 16 14	0 3 0	0 0	0	2	25 29 24
1 Ch	hristian Vital terique Gilbert	с	7-8 5-10 2-5	1-2 0-0 2-4 0-3	0-0 2-4 2-2 0-1	1 3 0 0	6 2 5 3	7 5 5 3	0 1 1	5 16 14 4	0 3 0 7	0 0 2	0 0	0 2 1 0	25 29 24 27
01 Ch 03 Alt	hristian Vital terique Gilbert ilen Gaffney	c 9	7-8 5-10 2-5 1-4	1-2 0-0 2-4 0-3 1-2	0-0 2-4 2-2 0-1 0-0	1 3 0 0	6 2 5 3	7 5 5 3	0 1 1 1 0	5 16 14 4 3	0 3 0 7	0 0 2 0	0 0 0	0 2 1 0	25 29 24 27 13
01 Ch 03 Alt 00 Ja 02 Ja	hristian Vital terique Gilbert ilen Gaffney imes Bouknight	c 9	7-8 5-10 2-5 1-4 6-7	1-2 0-0 2-4 0-3 1-2 1-1	0-0 2-4 2-2 0-1 0-0 0-0	1 3 0 0 0	6 2 5 3 1 2	7 5 5 3 1 3	0 1 1 1 0 1	5 16 14 4 3 13	0 3 0 7 1 2	1 0 0 2 0	0 0 0	0 2 1 0 0	25 29 24 27 13 19
01 Ch 03 Alt 00 Ja 02 Ja 05 Is	nristian Vital terique Gilbert ilen Gaffney imes Bouknight aiah Whaley	c 9	7-8 5-10 2-5 1-4 6-7 2-5	1-2 0-0 2-4 0-3 1-2 1-1 0-0	0-0 2-4 2-2 0-1 0-0 0-0	1 3 0 0 0 1 2	6 2 5 3 1 2	7 5 5 3 1 3	0 1 1 1 0 1 2	5 16 14 4 3 13	0 3 0 7 1 2	1 0 0 2 0 1	6 0 0 0 0 0	0 2 1 0 0 1	25 29 24 27 13 19
01 Ch 03 Alt 00 Ja 02 Ja 05 Isi 10 Br	hristian Vital terique Gilbert Ilen Gaffney Imes Bouknight aiah Whaley rendan Adams	c 9	7-8 5-10 2-5 1-4 6-7 2-5 4-9	1-2 0-0 2-4 0-3 1-2 1-1 0-0 2-5	0-0 2-4 2-2 0-1 0-0 0-0 0-0 3-3	1 3 0 0 0 1 2	6 2 5 3 1 2 1	7 5 5 3 1 3 1	0 1 1 1 0 1 2	5 16 14 4 3 13 4 13	0 3 0 7 1 2 0 2	1 0 0 2 0 1 0 0	6 0 0 0 0 0 1	0 2 1 0 0 1 0	25 29 24 27 13 19 11 21
01 Ch 03 Alt 00 Ja 02 Ja 05 Isi 10 Br 15 Si	hristian Vital terique Gilbert ilen Gaffney mes Bouknight aiah Whaley rendan Adams dney Wilson	c 9	7-8 5-10 2-5 1-4 6-7 2-5 4-9 1-2	1-2 0-0 2-4 0-3 1-2 1-1 0-0 2-5 0-0	0-0 2-4 2-2 0-1 0-0 0-0 0-0 3-3 2-2	1 3 0 0 0 1 2 1 2	6 2 5 3 1 2 1 0 2	7 5 5 3 1 3 1 4	0 1 1 1 0 1 2 1	5 16 14 4 3 13 4 13 4	0 3 0 7 1 2 0 2	1 0 0 2 0 1 0 0	6 0 0 0 0 0 1 0 2	0 2 1 0 0 1 0 0	25 29 24 27 13 19 11 21
01 Ch 03 Alt 00 Ja 02 Ja 05 Isi 10 Br 15 Si 11 Ma	hristian Vital terique Gilbert illen Gaffney imes Bouknight aiah Whaley rendan Adams dney Wilson att Garry	c 9	7-8 5-10 2-5 1-4 6-7 2-5 4-9	1-2 0-0 2-4 0-3 1-2 1-1 0-0 2-5	0-0 2-4 2-2 0-1 0-0 0-0 0-0 3-3	1 3 0 0 0 1 2	6 2 5 3 1 2 1	7 5 5 3 1 3 1	0 1 1 1 0 1 2	5 16 14 4 3 13 4 13	0 3 0 7 1 2 0 2	1 0 0 2 0 1 0 0	6 0 0 0 0 0 1	0 2 1 0 0 1 0	25 29 24 27 13 19 11 21
01 Ch 03 Alt 00 Ja 02 Ja 05 Isi 10 Br 15 Si 11 Ma 15 Te	hristian Vital terique Gilbert ilen Gaffney mes Bouknight aiah Whaley rendan Adams dney Wilson	c 9	7-8 5-10 2-5 1-4 6-7 2-5 4-9 1-2 0-0	1-2 0-0 2-4 0-3 1-2 1-1 0-0 2-5 0-0	0-0 2-4 2-2 0-1 0-0 0-0 0-0 3-3 2-2 0-0	1 3 0 0 0 1 2 1 2	6 2 5 3 1 2 1 0 2	7 5 5 3 1 3 1 4 0	0 1 1 0 1 2 1 1 0	5 16 14 4 3 13 4 13 4	0 3 0 7 1 2 0 2 1	1 0 0 2 0 1 0 0 1	6 0 0 0 0 0 1 0 2	0 2 1 0 0 1 0 0	25 29 24 27 13 19 11 21 14

Official Basketball Box Score	e Gai	ne Tota	ıls Fi	nal :	Stati	isti	cs						
12/02/19 7:00 p.m. at Char	npaign	, III. (S	tate Fa	rm C	ente	er)							
Miami 81 • 5-3, 0-1 ACC													
	Total	3-Ptr		Ret	nounc	ds							
## Player		FG-FGA	CT.CTA				PF	TP	٨	то	Blk	CHI	Min
21 Sam Waardenburg f	4-7	2-4	2-2	1	7	8	2	12	1	1	0	1	34
14 Rodney Miller c	1-2	0-0	0-0	1	1	2	3	2	2	0	1	0	25
AL	11-17	1-3	5-9	0	0	0	4	28	2	0	0	4	27
00 Chris Lykes g 01 DJ Vasiljevic g	7-11	6-9	0-0	0	3	3	2	20	0	1	0	0	37
23 Kameron McGusty a	6-13	1-2	0-0	1	2	3	1	13	3	3	0	0	35
oz Isaiah Wong	1-2	0-0	0-0	0	2	2	3	2	0	2	1	0	18
04 Keith Stone	1-1	0-0	0-0	1	2	3	3	2	1	ñ	Ô	1	15
os Harlond Beverly	1-1	0-0	0-0	0	0	0	3	2	0	3	0	0	5
11 Anthony Walker	0-0	0-0	0-0	0	0	0	0	0	0	0	0	1	4
Team				0	2	2		ĭ		1		-	
Totals	32-54	10-18	7-13	4		23	21	81	9	11	2	7	200
FG % 1st Half: 20-30 66.7% 2nd	1 half: 12	-24 50.0		ne: 3		59.	201						Deadball
		-24 50.U		ne: 1			.5%						ebounds
		-6 50.0		ne:			.8%						2
TIII													
Illinois 79 • 6-2, 0-0 B1G		3-Ptr											
	Total				ound			1					
** Player		FG-FGA					PF	TP			Blk		
15 Giorgi Bezhanishvili f	3-5	0-0	0-2	4	4	8	3	6	5	1	2	0	32
21 Kofi Cockburn c	8-8	0-0	7-8	2	2	4	3	23	0	3	0	0	23
01 Trent Frazier q	4-7	4-5	2-2	0	2	2	2	14	2	2	0	0	34
10 Andres Feliz g	4-8	0-1	3-5	0	6	6	1	11	3	3	0	0	25
11 Ayo Dosunmu g	5-14	0-4	2-2	0	0	0	3	12	4	2	2	2	36 15
00 Alan Griffin	2-4	2-4	2-2	1				8					
02 Kipper Nichols	0-1	0-1	0-0	0	0	0	1	0	0	1	0	0	4
13 Benjamin Bosmans-Ver	0-0	0-0	0-0	0	0	0	0	0	0	0	0	0	4
20 Da'Monte Williams	2-6	0-2	1-2	1 2	6	7	1	5	2	0	0	2	27
Team	20.52	6.17	17.22			2		70			_		200
Totals	28-53	6-17	17-23					79	16	13	4	4	200
		-28 60.7			8-53								Deadball
		-9 33.3 -15 73.3		ne:	6-17 7-23		.3%					R	ebounds 2
F1 % 15t Hair: 6-8 /5.0% Zno	nam: 11	-15 /3.2	17% Gan	ne: 1	./-23	/3.	.9%						-
Officials: Chris Beaver, Larry Scirotto, E													
Technical fouls: Miami-Chris Lykes. Ill	inois-Alan	Griffin.											
Attendance: 11819													
Score by periods 1st	2nd To	otal					In	Of		2nd	Fa		
Miami 50		31			Point	s	Paint 28	T/0		hance 5	Bre 7		Bench
Illinois 31	48 7	79			ILLIN	IOI	28 36	15		10	1		13
												-	
Last FG - UM 2nd-03:17, ILLINOIS 2nd-00 Largest lead - UM by 27 1st-04:33, ILLINO		+-10-22						core ti					
UM led for 38:08. ILLINOIS led for 01:05.			0:47.				L	oau Ch	ange	u - 11	ume.		

2/14/19 2:00 p.m. at	Cora													
labama A&M 74 • 2-6	, 0-0													
		Total	3-Ptr			ound								
# Player				FT-FTA				PF	TP	A	TO		Stl	Min
TJ Parham	f	4-13	1-6	2-2	1	4	5	4	11	4	0	0	1	27
s EJ Williams	c	4-6	0-0	1-2	0	4	4	1	9	0	0	0	2	18
3 Cameron Tucker	9	3-6	1-3	0-0	1	4	5	3	7	5	3	0	0	33
Garrett Hicks	9	5-12	2-6	0-0	0	5	5	4	12	2	1	0	1	28
3 Cameron Alford	9	4-8	2-4	0-0	0	2	2	4	10	4	3	0	0	26
2 Brandon Miller		1-3	1-2	0-0	0	1	1	2	3	4	1	0	1	18
5 Jalen Johnson		7-9	0-0	0-2	1	0	1	1	14	0	0	0	0	24
2 Gerron Scisssum 4 Evan Wiley		1-1 0-0	0-0	0-0	1 0	1	2	2	2	0	2	2	0	6
Brandon Houston		1-1	0-0	0-0	0	0	0	1	2	0	1	0	0	6
4 Walter lones Ir.		1-1	0-0	2-2	0	1	1	1	4	1	0	0	0	11
Team		1-1	0-0	2-2	3	0	3	1	**	1	U	U	U	11
Totals		31-60	7-21	5-8				23	74	20	11	2	5	200
FG % 1st Half: 3-9 33.39 FT % 1st Half: 2-4 50.09	6 2nd	i half: 16 i half: 4- i half: 3		8% Gan			33. 62.	.7% .3% .5%						Deadball ebounds 2
FG % 1st Half: 3-9 33.3% FT % 1st Half: 2-4 50.0% Hiami 88 • 6-3, 0-1 AC	6 2nd	half: 4- half: 3 Total FG-FGA	-12 33.3 I-4 75.0 3-Ptr FG-FGA	6% Gan 0% Gan	Reb	7-21 5-8 ound	33. 62. ds Tot	.3% .5% PF	TP	A	то		Sti	ebounds 2 Min
FG % 1st Half: 3-9 33.39 FT % 1st Half: 2-4 50.09 <b>4iami 88 • 6-3, 0-1 AC</b> # Player 1 Sam Waardenburg	6 2nd 6 2nd	thalf: 4- thalf: 3 Total FG-FGA 3-5	-12 33.3  -4 75.0  -4 75.0  -4 75.0  -4 75.0  -4 75.0	6% Gar 1% Gar FT-FTA 5-9	Reb	7-21 5-8 ound	33. 62. ds Tot	.3% .5% PF 0	11	A 1	<u>TO</u>	2	Sti 0	Min 29
FG % 1st Half: 3-9 33.39 FT % 1st Half: 2-4 50.00 Alami 88 • 6-3, 0-1 AC Player  1 Sam Waardenburg  4 Rodney Miller	6 2nd 6 2nd	Total FG-FGA 3-5 2-2	3-Ptr FG-FGA 0-0 0-0	6% Gar 6% Gar 5-9 2-2	Reb Off I	7-21 5-8 ound Def 1	33. 62. ds Tot 9	.3% .5% PF 0 1	11	A 1 1	TO 0 0	2	Sti 0	Min 29 16
FG % 1st Half: 3-9 33.3° FT % 1st Half: 2-4 50.0° 4liami 88 • 6-3, 0-1 AC # Player 1 Sam Waardenburq 4 Rodney Miller 0 Chris Lykes	6 2nd 6 2nd CC	Total FG-FGA 3-5 2-2 5-12	3-Ptr FG-FGA 0-0 0-0 1-3	FT-FTA 5-9 2-2 2-2	Reb Off I	7-21 5-8 sound Def 1 3	33. 62. ds Tot 9	PF 0 1 2	11 6 13	A 1 1 5	TO 0 0 1	2 2 1	Sti 0 1 1	Min 29 16 33
## 33.3 %	6 2nd 6 2nd CC	Total FG-FGA 3-5 2-2 5-12 5-6	3-Ptr FG-FGA 0-0 0-0 1-3 5-6	FT-FTA 5-9 2-2 2-2 2-2	Reb Off I 2 0	7-21 5-8 sound Def 1 3	33. 62. ds Tot 9 3 3	PF 0 1 2 3	11 6 13 17	A 1 1 5	TO 0 0 1 1 1	2 2 1	Stl 0 1 1 0	Min 29 16 33 34
## 33.3 FT % 1st Half: 3-9 33.3 FT % 1st Half: 2-4 50.09 ### 50.09 ### 50.09 ### 6-3, 0-1 AC ### Player ### 1 Sam Waardenburg ### Rodney Miller ### Chris Lykes ### 1 DJ Vasiljevic ### 33.3 Kameron McGusty	6 2nd 6 2nd CC	Total FG-FGA 3-5 2-2 5-12 5-6 9-15	3-Ptr FG-FGA 0-0 0-0 1-3 5-6 1-6	FT-FTA 5-9 2-2 2-2 2-2 2-3	Reb Off I 2 0 0	7-21 5-8 sound Def 8 1 3 1	33. 62. ds Tot 9 3 3 1 6	9F 0 1 2 3	11 6 13 17 21	A 1 1 5 1 3	TO 0 0 1 1 5	2 2 1 1	Sti 0 1 1 0 0 0	Min 29 16 33 34 30
ifG % lat Half: 3-9 33.3 %  fT % lat Half: 2-4 50.0%  fiami 88 • 6-3, 0-1 AC  # Player  I Sam Waardenburq  4 Rodney Miller  0 Chris Lykes  1 DJ Vasiljevic  3 Kameron McGusty 2 Isaiah Wong	6 2nd 6 2nd CC	Total FG-FGA 3-5 2-2 5-12 5-6	3-Ptr FG-FGA 0-0 0-0 1-3 5-6	FT-FTA 5-9 2-2 2-2 2-2	Reb Off I 2 0	7-21 5-8 sound Def 1 3 1 5	33. 62. ds Tot 9 3 3 1 6 2	PF 0 1 2 3	11 6 13 17	A 1 1 5	TO 0 0 1 1 1	2 2 1	Stl 0 1 1 0	Min 29 16 33 34
ifG % ist Half: 3-9 33.3% Ff % ist Half: 2-4 50.0%  flami 88 • 6-3, 0-1 AC  Player  Sam Waardenburq  Rodney Miller  Othris Lykes  Di Vasiljevic  S Kameron McGusty  Isaiah Wong  Keith Stone	6 2nd 6 2nd CC	Total FG-FGA 3-5 2-2 5-12 5-6 9-15 1-7	3-Ptr FG-FGA 0-0 0-0 1-3 5-6 1-6 0-1	FT-FTA 5-9 2-2 2-2 2-2 2-3 2-2	Reb Off I 2 0 0 1	7-21 5-8 sound Def 1 3 1	33. 62. ds Tot 9 3 3 1 6	9F 0 1 2 3 2 0	11 6 13 17 21 4	A 1 1 5 1 3	TO 0 0 1 1 5	2 2 1 1 0 0	Stl 0 1 1 0 0 1 1	Min 29 16 33 34 30 16
ifG % lat Half: 3-9 33.3 %  fi % lat Half: 2-4 50.0 %  fiami 88 • 6-3, 0-1 AC  # Player    Sam Waardenburq  4 Rodney Miller  0 Chris Lykes  1 DJ Vasiljevic  3 Kameron McGusty  2 Isaiah Wong  4 Keith Stone  5 Harlond Beverly	6 2nd 6 2nd CC	Total FG-FGA 3-5 2-2 5-12 5-6 9-15 1-7 1-3	3-Ptr FG-FGA 0-0 0-0 1-3 5-6 1-6 0-1 1-2	FT-FTA 5-9 2-2 2-2 2-3 2-2 1-2	Reb Off I 2 0 0 1 1	7-21 5-8 sound Def 8 1 3 1 5	33. 62. ds Tot 9 3 3 1 6 2	PF 0 1 2 3 2 0 2	11 6 13 17 21 4	A 1 5 1 3 1	TO 0 0 1 1 5 0 2	2 2 1 1 0 0	Stl 0 1 1 0 0 1 0 0	Min 29 16 33 34 30 16 13
FG % 1st Half: 3-9 33.3%  FT % 1st Half: 2-4 50.0%  fliami 88 • 6-3, 0-1 AC  # Player    Sam Waardenburq   Rodney Miller   Ochris Lykes   DJ Vasiljevic   Kameron McGusty   Isaiah Wong   Keith Stone   Harlond Beverly	6 2nd 6 2nd CC	Total FG-FGA 3-5 2-2 5-12 5-6 9-15 1-7 1-3 3-6	3-Ptr FG-FGA 0-0 0-0 1-3 5-6 1-6 0-1 1-2 0-1	FT-FTA 5-9 2-2 2-2 2-2 2-3 2-2 1-2 6-8	Reb Off I 2 0 0 1 1 1 2	7-21 5-8 sound Def 8 1 3 1 5 1 2	33. 62. ds Tot 9 3 3 1 6 2 3 4	2 3 2 0 2 2 2	11 6 13 17 21 4 4 12	A 1 1 5 1 3 1 1 3	TO 0 0 1 1 5 0 2 1	2 2 1 1 0 0 0	Stil 0 1 1 1 0 0 0 1 0 0 0	Min 29 16 33 34 30 16 13 26
FG % ist Haif: 3-9 33;4-4 50.00  tliami 88 • 6-3, 0-1 AC  # Player  1 Sam Waardenburg  4 Rodney Miller  5 Chris Lykeis  1 O Vasiljevic  2 Isaiah Wong  4 Keith Stone  5 Harlond Beverly  1 Anthony Walker	6 2nd 6 2nd CC	Total FG-FGA 3-5 2-2 5-12 5-6 9-15 1-7 1-3 3-6	3-Ptr FG-FGA 0-0 0-0 1-3 5-6 1-6 0-1 1-2 0-1	FT-FTA 5-9 2-2 2-2 2-2 2-3 2-2 1-2 6-8	Reb Off I 2 0 0 1 1 1 2 0 2	7-21 5-8 sound Def '	33, 62, ds Tot 9 3 3 1 6 2 3 4 0	PF 0 1 2 3 2 0 2 2 0	11 6 13 17 21 4 4 12 0	A 1 1 5 1 3 1 1 3	TO 0 0 1 1 5 0 2 1 0	2 2 1 1 0 0 0	Stil 0 1 1 0 0 0 0 0 0	Min 29 16 33 34 30 16 13 26
FG % ist hair: 3-9 33;76 % ist hair: 3-9 33;76 % ist hair: 3-9 33;76 % ist hair: 88 • 6-3, 0-1 AC player    Sam Waardenburg	f c g g g	Total FG-FGA 3-5 2-2 5-12 5-6 9-15 1-7 1-3 3-6 0-0	3-Ptr FG-FGA 0-0 0-0 1-3 5-6 1-6 0-1 1-2 0-1 0-0	FT-FTA 5-9 2-2 2-2 2-3 2-2 1-2 6-8 0-0	Reb Off I 2 0 0 1 1 1 2 0 2	7-21 5-8 sound Def ' 8 1 3 1 5 1 2 2 0 0	33. 62. ds Tot 9 3 3 1 6 2 3 4 0 2	PF 0 1 2 3 2 0 2 2 0 0 12	11 6 13 17 21 4 4 12 0	A 1 1 5 1 3 1 1 3 0	TO 0 0 1 1 5 0 2 1 0	2 2 1 1 0 0 0 1	Stil 0 0 1 1 0 0 0 0 0 0 3	Min 29 16 33 34 30 16 13 26 3
FG %, iz te hair. 3-9 31,37,37  titiami 88 • 6-3, 0-1 AC  Player  Sam Waardenburg  Rodney Miller  Rodney Miller  Rodney Miller  Sam Waardenburg  D I Vasiligevic  Lasinah Wong  Keith Stone  Harlond Beverly  Anthony Walker  Team  Totals  FG %, iz the last. 16-31 51,67	6 2nd 6 2nd CC	Total FG-FGA 3-5 2-2 5-6 9-15 1-7 1-3 3-6 0-0 29-56 1 half: 13	3-Ptr FG-FGA 0-0 0-0 1-3 5-6 1-6 0-1 1-2 0-1 0-0 8-19	FT-FTA 5-9 2-2 2-2 2-3 2-2 1-2 6-8 0-0 22-30 9% Gar	Reb Off I 2 0 0 1 1 1 2 0 2 10	7-21 5-8 sound Def ' 8 1 3 1 5 1 2 2 0 0 0 23	33. 62. ds Tot 9 3 3 1 6 2 3 4 0 0 2 3 3 51. 42.	PF 0 1 2 3 2 0 2 2 0 0 12 8% 1%	11 6 13 17 21 4 4 12 0	A 1 1 5 1 3 1 1 3 0	TO 0 0 1 1 5 0 2 1 0	2 2 1 1 0 0 0 1	Stil 0 1 1 1 0 0 0 0 0 0 0 0 0 0 0 0 0 0 0	Min 29 16 33 34 30 16 13 26 3 200 Deadball ebounds
FG %, iz te hair. 3-9 31,37,37  titiami 88 • 6-3, 0-1 AC  Player  Sam Waardenburg  Rodney Miller  Rodney Miller  Rodney Miller  Sam Waardenburg  D I Vasiligevic  Lasinah Wong  Keith Stone  Harlond Beverly  Anthony Walker  Team  Totals  FG %, iz the last. 16-31 51,67	6 2nd 6 2nd CC	Total FG-FGA 3-5 2-5 5-12 5-6 9-15 1-7 1-3 3-6 0-0	3-Ptr FG-FGA 0-0 0-0 1-3 5-6 1-6 0-1 1-2 0-1 0-0 8-19	FT-FTA 5-9 2-2 2-2 2-3 2-2 1-2 6-8 0-0 22-30 9% Gar	Reb Off I 2 0 0 1 1 1 2 0 2	7-21 5-8 sound Def ' 8 1 3 1 5 1 2 2 0 0 0 23	33. 62. ds Tot 9 3 3 1 6 2 3 4 0 0 2 3 3 51. 42.	PF 0 1 2 3 2 0 2 2 0 0 12 8% 1%	11 6 13 17 21 4 4 12 0	A 1 1 5 1 3 1 1 3 0	TO 0 0 1 1 5 0 2 1 0	2 2 1 1 0 0 0 1	Stil 0 1 1 1 0 0 0 0 0 0 0 0 0 0 0 0 0 0 0	Min 29 16 33 34 30 16 13 26 3
FG % izt half: 1-90 313/6 14 Sam Waardenburg  Rodney Miller  Sam Waardenburg  Rodney Miller  J DY Assiljevic  Sam Waardenburg  Rodney Miller  J DY Assiljevic  Kameron McGusty  Sam Waardenburg  Keith Stone  Keith	f c g g g q d 66 2ncdersor	Total FG-FGA 3-5 2-2 5-12 5-6 0-0 29-56 d half: 14 d half: 4 d half: 14 d half: 17 ed Valed	3-Ptr FG-FGA 0-0 0-0 1-3 5-6 0-1 1-2 0-1 1-2 0-1 1-2 0-1 1-9 44.4 1-19 73.2	FT-FTA 5-9 2-2 2-2 2-3 2-2 1-2 6-8 0-0 22-30 9% Gar	Reb Off I 2 0 0 1 1 1 2 0 2 10	7-21 5-8 sound Def ' 8 1 3 1 5 1 2 2 0 0 0 23	33. 62. ds Tot 9 3 3 1 6 2 3 4 0 0 2 3 3 51. 42.	PF 0 1 2 3 2 0 2 2 0 0 12 8% 1%	11 6 13 17 21 4 4 12 0	A 1 1 5 1 3 1 1 3 0	TO 0 0 1 1 5 0 2 1 0	2 2 1 1 0 0 0 1	Stil 0 1 1 1 0 0 0 0 0 0 0 0 0 0 0 0 0 0 0	Min 29 16 33 34 30 16 13 26 3 200 Deadball ebounds
76 % starkari. 5-9 3.00 / 1 / 1 / 1 / 1 / 1 / 1 / 1 / 1 / 1 /	f c 9 9 9 9 9 9 166 6 2nd dersor None.	Total FG-FGA 3-5 2-2 5-12 5-6 9-15 1-7 1-3 3-6 0-0 29-56 in half: 14 half:	33.3 -4 75.0 3-Ptr FG-FGA 0-0 0-0 1-3 5-6 1-6 0-1 1-2 0-1 0-0 8-19 8-19 44.6 1-19 73.7	FT-FTA 5-9 2-2 2-2 2-3 2-2 1-2 6-8 0-0 22-30 9% Gar	Reb Off I 2 0 0 1 1 1 2 0 2 10	7-21 5-8 sound Def ' 8 1 3 1 5 1 2 2 0 0 0 23	33. 62. ds Tot 9 3 3 1 6 2 3 4 0 0 2 3 3 51. 42.	PF 0 1 2 3 2 0 2 2 0 0 12 8% 1% 3%	111 6 13 17 21 4 4 12 0	A 1 1 5 1 3 1 1 3 0	TO 0 0 1 1 5 0 2 1 0 10	2 2 1 1 0 0 0 1 0	Stil 0 1 1 0 0 0 0 0 0 3	Min 29 16 33 34 30 16 13 26 3 200 Deadball ebounds
FG % is thelf: 3-9 33,34	f c g g g q d 66 2ncdersor	Total FG-FGA 3-5 2-2 5-6 9-15 1-7 1-3 3-6 0-1 1-8 11-1 11-1 11-1 11-1 11-1 11-1 1	3-Ptr FG-FGA 0-0 0-0 1-3 5-6 0-1 1-2 0-1 1-2 0-1 1-2 0-1 1-9 44.4 1-19 73.2	FT-FTA 5-9 2-2 2-2 2-3 2-2 1-2 6-8 0-0 22-30 9% Gar	Reb Off I 1 2 0 0 1 1 1 1 2 0 2 10 ne: 2	7-21 5-8 sound Def ' 8 1 3 1 5 1 2 2 0 0 0 23	33. 62. ds Tot 9 3 3 3 1 6 2 2 3 3 4 4 0 2 2 3 3 5 1. 4 2 2 7 3 . 5 1 .	PF 0 1 2 3 2 0 2 2 0 0 12 8% 1%	111 6 13 17 21 4 4 12 0	A 1 1 5 1 3 1 1 3 0 0 16	TO 0 0 1 1 5 0 2 1 0	2 2 1 1 0 0 0 1 0 7	Stil 0 1 1 0 0 0 0 0 0 R	Min 29 16 33 34 30 16 13 26 3 200 Deadball ebounds

## **BOX SCORES**



Official Basketball Box Se Coppin State vs Miami 12/21/19 2:00 p.m. at C								•					
Coppin State 60 • 4-9, 0			-,				,						
	-	Total	3-Ptr		Dal	nounc	te						
* Player			FG-FGA	ET ETA				PF TP	۱ ۵	то	DII.	Stil	Min
10 Koby Thomas	ŕ	4-10	0-1	4-6	3		10	3 12	1	1	0	0	33
s Brendan Medlev-Bacon		1-3	0-0	0-0	1	2	3	2 2	1	1	1	0	15
n Aaron Robinson	g	0-6	0-5	0-0	5	0	2	1 0	1	1	Ô	1	23
3 Deiuan Clayton	g	5-13	0-5	0-0	0	5	5	3 10	4	5	0	3	33
Andrew Robinson	q	1-12	1-6	4-5	3	2	5	1 7	0	3	0	ő	25
1 Ibn Williams	,	4-10	3-7	0-1	0	1	1	3 11	2	1	0	1	23
3 Gir Ring		3-7	3-6	4-6	1	î	2	1 13	ñ	Ô	0	1	20
s Reggie James		1-2	0-0	1-1	1	1	2	0 3	2	1	0	2	17
20 Jordan Hardwick		1-3	0-0	0-0	1	1	2	0 2	ō	1	0	0	11
Team		_			3	5	8	_	1	-		Ť	
Totals		20-66	7-30	13-19	15	25 -	40 1	14 60	11	14	1	8	200
Miami 91 • 8-3, 0-1 ACC		Total	3-Ptr			ounc						اا	
# Player			FG-FGA					PF TP		TO		Stl	Min
1 Sam Waardenburg	f	6-8 0-1	3-5 0-0	0-0	4	7	11	1 15	1	0	1	0	29
4 Rodney Miller 10 Chris Lykes	c	5-8	4-7	0-0 2-4	0	4	4	1 16	3	4	0	0	21
10 Chris Lykes 11 DJ Vasilievic	9	5-15	3-11	8-8	0	1	1	1 21	1	1	0	2	26
33 Kameron McGusty	9	9-11	5-7	5-6	0	5	5	2 28	2	4	0	3	29
2 Isaiah Wong	9	1-3	1-2	0-0	0	2	2	1 3	2	2	1	0	14
4 Keith Stone		0-2	0-1	2-2	0	1	1	2 2	0	0	1	1	17
s Harlond Beverly		1-3	1-1	0-0	0	4	4	1 3	6	1	Ô	1	20
11 Anthony Walker		1-2	1-2	0-0	0	2	2	1 3	ō	3	1	0	8
13 Filippos Gkogkos		0-0	0-0	0-0	0	2	2	1 0	O	0	0	0	3
5 Willie Herenton		0-2	0-2	0-0	0	0	0	0 0	0	0	0	0	6
Team					0	1	1						
Tetals													
echnical fouls: Coppin State-Kob ttendance: 4963				ımi-D3 Va	siljevi	ic.							
	st 20		otal			Points			/O (	2nd bance	Fas		Bench
	34		50 91			CSUM		24 1	4	14	6		29
Miami	54	5/ 5	11			UM		16 2	!3	4	11		11

Official Basketball Box So Miami vs Clemson	or	e Gar	ne Tota	ıls Fi	nal s	Stat	isti	cs						
12/31/19 4:00 p.m. at Cl	lem	ison, S.	C. (Litt	lejohn	Coli	seu	m)							
Miami 73 • 9-3, 1-1 ACC														
		Total	3-Ptr		Ret	oun	ds							
## Player		FG-FGA	FG-FGA	FT-FTA	Off	Def	Tot	PF	TP	A	TO	Blk	Stil	Min
21 Sam Waardenburg	f	3-8	1-5	0-0	1	5	6	0	7	2	1	1	1	40
14 Rodney Miller	c	0-0	0-0	0-0	0	2	2	1	0	0	0	0	0	12
00 Chris Lykes	a	10-16	3-6	4-5	0	2	2	2	27	2	1	1	1	41
01 DJ Vasilievic	a	4-11	2-5	5-5	1	6	7	3	15	1	1	0	1	43
23 Kameron McGusty	a	7-18	1-4	0-0	0	3	3	1	15	1	2	0	0	41
oz Isaiah Wong	9	0-0	0-0	0-0	0	1	1	2	0	0	2	0	0	5
na Keith Stone		3-6	0-2	0-0	6	3	9	5	6	2	0	0	1	27
os Harlond Beverly		1-5	1-3	0-0	0	3	3	2	3	1	5	0	3	16
Team		1.5	1.5	0.0	0	3	3	-		-	-		~	20
Totals		28-64	8-25	9-10	8	28	36	16	73	9	12	2	7	225
3FG % 1st Half: 3-12 25.0% FT % 1st Half: 1-1 100.0 Clemson 68 • 6-7, 0-3 AC	2nc	i half: 4- i half: 4	-12 33.3 -4 100		4-5		0.09			8-2 9-1		2.0%		ebounc 0
•		Total	3-Ptr		Ret	oun	ds							
## Plaver		FG-FGA	FG-FGA	FT-FTA	Off	Def	Tot	PF	TP	A	TO	Blk	stil	Min
25 Aamir Simms	f	8-14	1-2	4-5	4	4	8	0	21	4	1	2	2	41
00 Clyde Trapp	q	4-8	3-5	2-3	0	5	5	3	13	1	2	0	1	35
10 Curran Scott	g	5-9	0-3	0-0	1	2	3	3	10	2	2	0	2	42
13 Tevin Mack	a	4-11	0-3	0-0	0	4	4	2	8	1	1	0	0	26
15 John Newman III	a	3-9	0-2	1-1	1	6	7	0	7	2	2	0	1	29
nz Al-Amir Dawes		2-7	2-4	0-0	0	1	1	4	6	4	4	0	1	32
os Hunter Tyson		1-4	0-3	1-1	0	3	3	0	3	1	0	0	0	16
55 Trey Jemison		0-0	0-0	0-2	2	0	2	2	0	0	0	0	0	4
Team					2	3	5		-		1		-	
Totals		27-62	6-22	8-12	10	28	38	14	68	15	13	2	7	225
3FG % 1st Half: 4-11 36.4%	2nd 2nd	half: 6	-7 28.6 -8 75.0	% OT:	2-8 0-4 2-2		5.09 0.09 100.0	6 G	ame:	27-6 6-2 8-1	2 2	13.5% 17.3% 16.7%	, R	Deadba ebound 1,1
Score by periods 1	st	2nd OT	Total	7				In	0	ff	2nd	Far		
	26	36 11	73			Poin	ts	Paint				Bre		Bench
	26	36 6	68			CU		28 40	1		10 11	6		9
Last FG - UM 0T-00:59, CU 0T-01:56. Largest lead - UM by 5 0T-00:01, Cu I UM led for 05:45. CU led for 32:01. Gr	by 11								core t	ied - 7 anged	time			

Matthew Hurt	#2 Duke vs Miami 01/04/20 8:00 p.m. at	t Cora	ıl Gable	s, Fla. (	(Watsc	o Ce	nter	)							
	#2 Duke 95 • 13-1, 3-	O AC	2												
Matthew Hurt															
1 Vernor Carey	# Player		FG-FGA	FG-FGA	FT-FTA	Off	Def 1	Tot	PF	TP	Α	TO	Blk	Stl	Mi
22 Cassius Stanley 0 6-11 2-2 2-4 2 3 5 2 20 2 1 0 1 2 3 Tree Jones 9 4-7 0-1 1-2 0 2 2 3 9 5 2 20 2 1 0 1 2 3 Tree Jones 9 4-7 0-1 1-2 0 2 2 3 9 5 3 0 5 3 0 2 2 5 Alex O'Connell 9 2-6 0 0 0 2 2 1 4 0 0 0 0 1 1 2 3 0 0 1 2 2 3 Alex O'Connell 9 2-6 0 0 0 0 2 2 1 4 0 0 0 0 1 1 2 3 0 0 1 2 2 3 Alex O'Connell 9 2-6 0 0 0 0 2 2 1 3 0 1 0 0 0 1 1 0 0 0 1 1 0 0 0 1 1 0 0 0 1 1 0 0 0 1 1 0 0 0 1 1 0 0 0 1 1 0 0 0 1 1 0 0 0 1 1 0 0 0 1 1 0 0 0 1 1 0 0 1 1 0 0 1 1 0 0 1 1 0 0 1 1 0 0 1 1 0 0 1 1 0 0 0 1 1 0 0 0 1 1 0 0 0 1 1 0 0 0 1 1 0 0 0 1 1 0 0 0 1 1 0 0 0 1 1 0 0 0 1 1 0 0 1 1 0 0 0 1 1 0 0 1 1 0 0 1 1 0 0 1 1 0 0 0 1 1 0 0 1 1 0 0 0 1 1 0 0 0 1 1 0 0 0 1 1 0 0 1 1 0 0 0 1 1 0 0 0 1 1 0 0 1 1 0 0 1 1 0 0 0 1 1 0 0 1 1 0 0 1 1 0 0 0 1 1 0 0 0 1 1 0 0 1 1 0 1 1 0 0 0 1 1 0 0 1 1 0 1 1 1 0 0 0 1 1 0 0 1 1 0 0 0 1 1 0 0 1 1 0 0 0 1 1 0 0 1 1 0 0 0 1 1 0 0 1 1 0 0 0 1 1 0 0 0 1 1 0 0 0 1 1 0 0 0 1 1 0 0 1 1 0 0 0 1 1 0 0 1 1 0 0 0 1 0 0 1 1 0 0 1 1 0 0 0 1 1 0 0 1 1 0 0 0 1 1 0 0 1 1 0 0 0 1 1 0 0 1 1 0 0 0 1 1 0 0 1 1 0 0 0 1 1 0 0 1 1 0 0 0 1 1 0 0 1 1 0 0 0 1 1 0 0 1 1 0 0 1 1 0 0 0 1 1 0 0 1 1 0 0 0 1 1 0 0 1 1 0 0 1 1 0 0 0 1 1 0 0 1 1 0 0 0 1 1 0 0 1 1 0 0 0 1 1 0 0 0 1 1 0 0 1 1 0 0 0 1 1 0 0 1 1 0 0 0 1 1 0 0 1 1 0 0 0 1 1 0 0 0 1 1 0 0 1 0 0 1 1 0 0 0 1 1 0 0 0 1 1 0 0 0 1 0 0 1 0	1 Matthew Hurt	f	6-8	1-2	0-0	2	4	6	0	13	4	2	2	3	2
22 Cassius Stanley 0 8-11 2-2 2-4 2 3 5 2 20 2 1 0 1 2 3 1 re Jones 0 4-7 0-1 1-2 0 2 2 3 4 5 2 0 2 1 0 1 2 3 1 re Jones 0 4-7 0-1 1-2 0 2 2 3 4 5 2 0 2 2 3 3 9 5 3 0 2 2 3 4 5 2 0 3 2 2 3 0 5 3 0 2 2 3 4 5 0 2 0 2 2 3 4 5 0 2 0 2 2 3 4 5 0 2 0 2 2 3 4 5 0 2 0 2 2 3 4 5 0 2 0 2 2 3 4 5 2 0 0 2 2 3 4 5 2 0 0 2 2 3 4 5 2 0 0 0 2 3 1 4 1 0 0 0 0 1 1 0 0 0 1 2 3 2 3 4 0 1 0 0 0 0 1 1 0 0 0 1 0	1 Vernon Carey		11-14	0-0	2-4	2	7	9	2	24	2	2	1	1	2
13 Trea Dones   9 4-7   0-1   1-2   0 2 2   3 3 9   5 3 0 2 1 2 1			8-11	2-2	2-4	2	3	5	2	20	2	1	0	1	2
3 Alex O'Connell         0         2-6         0-2         0-0         0         2         2         1         4         0         0         1         1         0         0         1         1         0         0         1         1         0         0         1         1         0         0         1         1         0         0         1         1         0         0         1         1         0         0         1         1         0         0         0         2         2         3         4         3         2         1         0         0         0         2         1         3         3         3         0         1         0         0         2         1         3         4         0         1         1         0         0         0         1         1         0         0         0         1         0			4-7	0-1	1-2	0	2	2	3	9	5	3	0	2	2
60 Wendell Moore         3-7         0-0         0-0         3 1 4 1 6 2 3 0 0 2 2 3 0 0 1 2 3 0 0 0 1 2 3 0 0 0 1 2 3 0 0 0 1 0 0 0 1 0 0 0 0 1 0 0 0 0 0 0													0		1
2 Javín DeLaurier  1-2 0-0 4-4 2 1 3 2 6 1 0 0 0 0 1 0 1 3 0 0 0 1 0 1 0 1 0 1 0	o Wendell Moore	,	3-7	0-0	0-0	3	1		1	6	2	3	0	0	2
3 Joey Baker 2-5 0-2 0-0 0 2 2 3 4 3 2 1 0 1 2 1 3 2 4 3 2 1 0 1 1 2 1 3 2 4 3 2 1 0 1 1 2 1 3 2 4 3 2 1 0 1 1 2 1 3 2 4 3 2 1 0 1 1 2 1 3 2 4 3 2 1 0 1 1 2 1 3 2 4 3 2 1 0 1 1 2 1 3 2 4 3 2 1 0 1 1 2 1 3 2 4 3 2 1 0 1 1 2 1 3 2 4 3 2 1 0 1 0 1 1 2 1 3 2 4 3 2 1 0 1 0 1 1 2 1 2 1 3 2 2 3 2 3 2 3 2 3 2 3 2 3				0.0	4-4							0	0	ñ	1
3   Jordan Goldwire   1-3   1-2   0-0   0   1   1   0   3   4   0   1   1   2   1   2   1   2   1   2   1   2   1   2   1   2   3   0   1   0   0   1   2   3   2   3   0   1   0   0   0   1   2   3   2   3   0   1   0   0   0   0   0   0   0   0	2 loev Baker		2-5	0-2	0-0	0	2		3		3	2	1	0	1
13 Jack White															2
a Justin Robinson															1
Team 1 2 3 1 2 3 1 5 9 20 1 7 1 7 1 7 1 7 1 7 1 7 1 7 1 7 1 7 1															1
Totals			1-1	1-1	0-0				0	- 7	0	0	0		
Fig.   1			40.67	6 14	0.14				16	OF	22	1.4	-	0	20
13. Sam Waardenburg         r         4-6         0-1         3-4         1         5         6         0         1         1         1         1         2           A Rodney Miller         c         4-8         0-0         0-0         1         2         13         8         0         1         1         2         8         4         1         1         2         8         4         1         0         1         2         1         0         0         3         1         3         2         1         3         4         4         0         1         1         2         8         4         1         0         0         3         1         3         2         2         1         3         4         1         1         2         8         4         1         0         1         2         2         2         3         3         4         1         1         3         2         2         3         4         1         1         3         4         1         1         3         4         1         1         3         4         1         3         4         1         3<	3FG % 1st Half: 4-9 44.4 FT % 1st Half: 4-8 50.0	% 2nd	d half: 2 d half: 5	i-5 40.0 i-6 83.3	0% Gan	ne: 6	5-14 9-14	42.9 64.3	9%						ebou
4 Rodney Miller         c         4-88         0-0         0-0         1         2         3         3         8         0         1         1         0         2           0 Christ Lykes         0         21-55         0-3         4-4         0         1         2         8         4         1         0         2           31 D JVasijievic         3-9         1-3         2-2         1         3         4         1         9         1         2         0         0         0         2         1         2         1         1         0         0         0         0         2         1         3         4         1         9         1         2         0         1         2         0 </th <th>3FG % 1st Half: 4-9 44.4 FT % 1st Half: 4-8 50.0 Miami 62 • 9-4, 1-2 A</th> <th>% 2nd</th> <th>d half: 2 d half: 5</th> <th>-5 40.0 i-6 83.3 3-Ptr</th> <th>0% Gan 8% Gan</th> <th>ne: 6</th> <th>5-14 9-14 iound</th> <th>42.9 64.3</th> <th>9% 3%</th> <th>трІ</th> <th>A</th> <th>то</th> <th>Blk</th> <th>R</th> <th>ebou 3</th>	3FG % 1st Half: 4-9 44.4 FT % 1st Half: 4-8 50.0 Miami 62 • 9-4, 1-2 A	% 2nd	d half: 2 d half: 5	-5 40.0 i-6 83.3 3-Ptr	0% Gan 8% Gan	ne: 6	5-14 9-14 iound	42.9 64.3	9% 3%	трІ	A	то	Blk	R	ebou 3
00 Christ-Lykes         01 Christ-Lykes         02 Christ-Lykes         03 - 03         04 - 04         01 1 1 2 8 4 1 0 0 0 3         03 - 04         00 1 1 1 2 8 4 1 0 0 0 3         04 0 2 2 2 2 1 3 4 0 9 1 2 0 2 3         04 0 0 2 2 2 2 2 2 2 1 3 4 0 9 1 2 2 2 2 2 3         04 0 0 2 2 2 2 2 2 2 2 2 2 2 2 2 2 2 3 2 3	3FG % 1st Half: 4-9 44.4 FT % 1st Half: 4-8 50.0 Miami 62 ◆ 9-4, 1-2 A	% 2nd % 2nd CC	half: 2 half: 5 Total FG-FGA	9-5 40.0 1-6 83.3 3-Ptr FG-FGA	9% Gan 8% Gan	Reb Off	5-14 9-14 iound	42.9 64.3 ds Tot	9% 3% PF					Sti	ebou 3
10 DV assifievic     9     3-9     1-3     2-2     1     3     4     1     9     1     2     0     2     1       3a Sameron McGusty     9     4-7     1-3     3-5     0     0     0     1     2     0     6     0     1     2     0     0     0     1     1     0     0     0     1     0     0     0     1     0     0     0     1     0     0     0     1     0     0     0     1     0     0     0     1     0     0     0     0     1     0     0     0     0     3     1     0     0     0     0     3     1     0     0     0     0     3     1     0     0     0     0     3     1     0     0     0     0     0     3     1     0     0     0     0     0     0     3     1     0 <td>BFG % 1st Half: 4-9 44.4 FT % 1st Half: 4-8 50.0 Miami 62 • 9-4, 1-2 Ad Player  1 Sam Waardenburg</td> <td>% 2nd % 2nd CC</td> <td>half: 2 half: 5 Total FG-FGA 4-6</td> <td>-5 40.0 i-6 83.3 3-Ptr FG-FGA 0-1</td> <td>9% Gan 8% Gan FT-FTA 3-4</td> <td>Reb Off</td> <td>5-14 9-14 ound Def 3</td> <td>42.9 64.3 ds Tot</td> <td>9% 3% PF 0</td> <td>11</td> <td>0</td> <td>1</td> <td>1</td> <td>Stl</td> <td>Mi 2</td>	BFG % 1st Half: 4-9 44.4 FT % 1st Half: 4-8 50.0 Miami 62 • 9-4, 1-2 Ad Player  1 Sam Waardenburg	% 2nd % 2nd CC	half: 2 half: 5 Total FG-FGA 4-6	-5 40.0 i-6 83.3 3-Ptr FG-FGA 0-1	9% Gan 8% Gan FT-FTA 3-4	Reb Off	5-14 9-14 ound Def 3	42.9 64.3 ds Tot	9% 3% PF 0	11	0	1	1	Stl	Mi 2
13 Kameron McGusty     9     4-7     1-3     3-5     0     0     2     12     0     6     0     0     2       21 Isaiah Wong     1-2     0-0     0-1     0     1     1     0     2     0     1     0     0     0     0     0       14 Keith Stone     2-5     0-1     2-2     2     1     3     4     6     0     0     0     3     1	3FG % 1st Half: 4-9 44.4 FT % 1st Half: 4-8 50.0 Miami 62 ● 9-4, 1-2 A0 Player 11 Sam Waardenburg 14 Rodney Miller	% 2nd % 2nd CC	Total FG-FGA 4-6 4-8	3-Ptr FG-FGA 0-1 0-0	FT-FTA 3-4 0-0	Reb Off	5-14 9-14 sound Def 5	42.9 64.3 is Tot 6	9% 3% PF 0 3	11 8	0	1	1	Sti 1	Mi 2:
12 Isaiah Wong 1-2 0-0 0-1 0 1 1 0 2 0 1 0 0 0 1 1 Keith Stone 2-5 0-1 2-2 2 1 3 4 6 0 0 0 3 1	3FG % 1st Half: 4-9 44.4 FT % 1st Half: 4-8 50.0 Miami 62 • 9-4, 1-2 Ad ## Player 21 Sam Waardenburg 24 Rodney Miller 25 Chris Lykes	% 2nd % 2nd CC	Total FG-FGA 4-6 4-8 2-15	3-Ptr FG-FGA 0-1 0-0 0-3	FT-FTA 3-4 0-0 4-4	Reb Off	5-14 9-14 sound Def 5 2	42.9 64.3 1s Tot 6 3	9% 3% PF 0 3 2	11 8 8	0 0 4	1 1 1	1 0	Sti 1 0	Mi 2: 2:
4 Keith Stone 2-5 0-1 2-2 2 1 3 4 6 0 0 0 3 1	3FG % 1st Half: 4-9 44.4 FT % 1st Half: 4-8 50.0 Miami 62 ● 9-4, 1-2 At *** Player 1st Sam Waardenburg 14 Rodney Miller 10 Chris Lykes 10 DJ Vasiljevic	% 2nd % 2nd CC	Total FG-FGA 4-6 4-8 2-15 3-9	3-Ptr FG-FGA 0-1 0-0 0-3 1-3	FT-FTA 3-4 0-0 4-4 2-2	Reb Off 1 1 0	5-14 9-14 sound Def 5 2 1	42.5 64.3 1s Tot 6 3 1 4	PF 0 3 2 1	11 8 8 9	0 0 4 1	1 1 1 2	1 0 0	Stl 1 0 0 2	Mi 2: 3: 3: 3:
	3FG % 1st Helf: 4-9 44.4 FT % 1st Helf: 4-8 50.0 Miami 62 • 9-4, 1-2 Ad	% 2nd % 2nd CC	Total FG-FGA 4-6 4-8 2-15 3-9 4-7	3-Ptr FG-FGA 0-1 0-0 0-3 1-3 1-3	FT-FTA 3-4 0-0 4-4 2-2 3-5	Reb Off 1 1 0 1	5-14 9-14 sound Def 5 2 1 3	42.9 64.3 1s Tot 6 3 1 4 0	PF 0 3 2 1 2	11 8 8 9 12	0 4 1 0	1 1 1 2 6	1 0 0 0	Stl 1 0 0 2 0	Mi 2: 2: 3: 3:
	3FG % 12t Half: 4-9 44.4 FT % 12t Half: 4-8 50.0 Miami 62 ● 9-4, 1-2 At ## Player 12 Sam Waardenburg 14 Rodney Miller 16 Chris Lykes 17 DJ Vasiljevic 18 Kameron McGusty 18 Lykes 19 DJ Vasiljevic 18 Kameron McGusty 19 Z Isaiah Wong	% 2nd % 2nd CC	Total FG-FGA 4-6 4-8 2-15 3-9 4-7 1-2	3-Ptr FG-FGA 0-1 0-0 0-3 1-3 1-3 0-0	FT-FTA 3-4 0-0 4-4 2-2 3-5 0-1	Reb Off 1 1 0 1 0	5-14 9-14 sound Def 5 2 1 3 0	42.9 64.3 fs Tot 6 3 1 4 0	PF 0 3 2 1 2 0	11 8 8 9 12 2	0 0 4 1 0	1 1 1 2 6	1 0 0 0	Stl 1 0 0 2 0 0 0	Mi 2: 2: 3: 3: 2:
1 Anthony Walker 0-0 0-0 0-0 0 0 0 0 0 0 1	3FG % 1st Helf: 4-9 44.4 FT % 1st Helf: 4-8 50.0 Miami 62 • 9-4, 1-2 AV	% 2nd % 2nd CC	Total FG-FGA 4-6 4-8 2-15 3-9 4-7 1-2 2-5	3-Ptr FG-FGA 0-1 0-0 0-3 1-3 1-3 0-0 0-1	FT-FTA 3-4 0-0 4-4 2-2 3-5 0-1 2-2	Reb Off 1 1 0 1 0 2	5-14 9-14 sound Def 1 5 2 1 3 0 1	42.9 64.3 1s Tot 6 3 1 4 0 1 3	PF 0 3 2 1 2 0 4	11 8 8 9 12 2 6	0 0 4 1 0 0	1 1 2 6 1	1 0 0 0 0	Sti 1 0 0 2 0 0 3	Mi 2: 3: 3: 3: 2:
	3FG % 1st Half: 4-9 44.4 FT % 1st Half: 4-8 50.0 Miami 62 ● 9-4, 1-2 At ### Player  13 Sam Waardenburg  14 Rodney Miller  15 Chris Lykes  10 DJ Vasiljevic  15 Kameron McGusty  15 Isaiah Wong  16 Keith Stone  17 Starth	% 2nd % 2nd CC	Total FG-FGA 4-6 4-8 2-15 3-9 4-7 1-2 2-5 3-6	3-Ptr FG-FGA 0-1 0-0 0-3 1-3 1-3 0-0 0-1 0-1	FT-FTA 3-4 0-0 4-4 2-2 3-5 0-1 2-2 0-0	Reb Off 1 1 0 1 0 2	5-14 3-14 sound Def 1 5 2 1 3 0 1 1	42.6 64.3 fs Tot 6 3 1 4 0 1 3 1	PF 0 3 2 1 2 0 4 1	11 8 8 9 12 2 6 6	0 0 4 1 0 0 0	1 1 2 6 1 0 3	1 0 0 0 0 0	Sti 1 0 0 2 0 0 3 0	Mi 2: 3: 3: 3: 2: 1:
Team 3 2 5	376 % iz helf: 4-9 44.4 4-8 50.0 Miami 62 • 9-4, 1-2 At 14-8 50.0 Miami 62 • 9-4, 1-2 At 14-8 Player 12 Sam Waardenburg 14 Rodney Miller 15 Chris Lykes 15 Di Vasiljevic 15 Kameron McGusty 12 Isaiah Wong 14 Keith Stone 15 Harlond Beverly 15 Anthony Walker	% 2nd % 2nd CC	Total FG-FGA 4-6 4-8 2-15 3-9 4-7 1-2 2-5 3-6	3-Ptr FG-FGA 0-1 0-0 0-3 1-3 1-3 0-0 0-1 0-1	FT-FTA 3-4 0-0 4-4 2-2 3-5 0-1 2-2 0-0	Reb Off 1 1 0 0 2 1	5-14 3-14 sound Def 5 2 1 3 0 1 1 0	42.6 64.3 fs Tot 6 3 1 4 0 1 3 1	PF 0 3 2 1 2 0 4 1	11 8 8 9 12 2 6 6	0 0 4 1 0 0 0	1 1 2 6 1 0 3	1 0 0 0 0 0	Sti 1 0 0 2 0 0 3 0	Mi 2: 3: 3: 3: 2: 1:
	BFG % 1st Half: 4-9 44.4 FT % 1st Half: 4-8 50.0 Miami 62 • 9-4, 1-2 Ad Player  1 Sam Waardenburg	% 2nd % 2nd CC	half: 2 half: 5 Total FG-FGA 4-6	-5 40.0 i-6 83.3 3-Ptr FG-FGA 0-1	9% Gan 8% Gan FT-FTA 3-4	Reb Off	5-14 9-14 ound Def 3	42.9 64.3 ds Tot	9% 3% PF 0	11	0	1	1	Stl	et
	376 % iz helf: 4-9 44.4 4-8 50.0 Miami 62 • 9-4, 1-2 At 14-8 50.0 Miami 62 • 9-4, 1-2 At 14-8 Player 12 Sam Waardenburg 14 Rodney Miller 15 Chris Lykes 15 Di Vasiljevic 15 Kameron McGusty 12 Isaiah Wong 14 Keith Stone 15 Harlond Beverly 15 Anthony Walker	% 2nd % 2nd CC	Total FG-FGA 4-6 4-8 2-15 3-9 4-7 1-2 2-5 3-6	3-Ptr FG-FGA 0-1 0-0 0-3 1-3 1-3 0-0 0-1 0-1	FT-FTA 3-4 0-0 4-4 2-2 3-5 0-1 2-2 0-0	Reb Off 1 1 0 0 2 1	5-14 3-14 sound Def 5 2 1 3 0 1 1 0	42.6 64.3 1s Tot 6 3 1 4 0 1 3 1 0	PF 0 3 2 1 2 0 4 1	11 8 8 9 12 2 6 6	0 0 4 1 0 0 0	1 1 2 6 1 0 3	1 0 0 0 0 0	Sti 1 0 0 2 0 0 3 0	Mi 2 2 3 3 2 1
	3G % iz Half: 4-9 44.4  Miami 62 • 9-4, 1-2 At  Player  11 Sam Waardenburg  14 Rodney Miller  10 Chris Lykes  13 I D J Vasiljevic  13 Kameron McGusty  12 Isaiah Wong  14 Keth Stone  15 Harlond Beverly  11 Anthony Walker  Team	% 2nd % 2nd CC	Total FG-FGA 4-6 4-8 2-15 3-9 4-7 1-2 2-2 3-6 0-0	3-Ptr FG-FGA 0-1 0-0 0-3 1-3 1-3 0-0 0-1 0-1	FT-FTA 3-4 0-0 4-4 2-2 3-5 0-1 2-2 0-0 0-0	Reb Off 1 1 0 1 0 2 1 0 3	5-14 9-14 0 Def 1 5 2 1 3 0 1 1 0 0 2	42.9 64.3 1s Tot 6 3 1 4 0 1 3 1 0 5	PF 0 3 2 1 2 0 4 1 0	11 8 8 9 12 2 6 6 0	0 0 4 1 0 0 0 1	1 1 2 6 1 0 3	1 0 0 0 0 0 0	Sti 1 0 0 2 0 0 3 0 1	Mi 2 2 3 3 2 1
	profession and the second and the second and	% 2nd % 2nd CC	Total FG-FGA 4-6 4-8 2-15 3-9 4-7 1-2 2-2 3-6 0-0	3-Ptr FG-FGA 0-1 0-0 0-3 1-3 1-3 0-0 0-1 0-1	FT-FTA 3-4 0-0 4-4 2-2 3-5 0-1 2-2 0-0 0-0	Reb Off 1 1 0 1 0 2 1 0 3	5-14 9-14 0 Def 1 5 2 1 3 0 1 1 0 0 2	42.9 64.3 1s Tot 6 3 1 4 0 1 3 1 0 5	PF 0 3 2 1 2 0 4 1 0	11 8 8 9 12 2 6 6 0	0 0 4 1 0 0 0 1	1 1 2 6 1 0 3	1 0 0 0 0 0 0	Sti 1 0 0 2 0 0 3 0 1	Mi 2 2 3 3 2 1
Totals 23-58 2-12 14-18 9 15 24 13 62 6 15 3 7 20 FG % 1st Half: 14-33 42.4% 2nd half: 9-25 36.0% Game: 23-58 39.7% Dead	prof % is theif: 4-9 44.4  4iami 62 • 9-4, 1-2 At  Player  Rodney Miller  Rodney Miller  Chris Lykes  Di Vasiljevic  Kameron McGusty  Slasiah Woog  Kameron McGusty	96 2mm	Total FG-FGA 4-6 4-8 2-15 3-9 4-7 1-2 2-5 3-6 0-0 23-58	3-Ptr FG-FGA 0-1 0-0 1-3 1-3 0-0 0-1 0-1 0-0 2-12	9% Gan 8% Gan 8% Gan 8% Gan 8% Gan 8% Gan 8% Gan 8% Gan 14-18 14-18 19% Gan	Reb Off 1 1 0 0 2 1 0 0 3	5-14 3-14 sound Def : 5 2 1 3 0 1 1 0 0 2 2 15 3-58	42.9 64.3 is Tot 6 3 1 4 0 1 3 1 0 5 24	9% 3% PFF 0 3 2 1 2 0 4 1 0	11 8 8 9 12 2 6 6 0	0 0 4 1 0 0 0 1	1 1 2 6 1 0 3	1 0 0 0 0 0 0	Stil 1 0 0 2 0 0 3 0 1 7	Mi 2 2 3 3 3 2 1 1
Totals 23-58 2-12 14-18 9 15 24 13 62 6 15 3 7 20 FG % 1st Half: 14-33 42-4% 2nd half: 9-25 36.0% Game: 23-58 39.7% Dead FG % 1st Half: 2-8 25.0% 2nd half: 0-4 0.0% Game: 2-12 16.7% Rebox	### ### ### ### ### ### ### ### ### ##	96 2mi CC f c q g g	Total FG-FGA 4-6 4-8 2-15 3-9 4-7 1-2 2-5 3-6 0-0 23-58	3-Ptr FG-FGA 0-1 0-0 0-3 1-3 1-3 0-0 0-1 0-1 0-0 2-12 2-12	FT-FTA 3-4 0-0 4-4 2-2 3-5 0-1 2-2 0-0 0-0 14-18	Reb Off 1 1 0 0 2 1 0 0 3	5-14 3-14 sound Def 1 5 2 1 3 0 1 1 1 0 0 2 15 3 3-58 2-12	42.9 64.3 Is Tot 6 3 1 4 0 0 1 3 1 0 5 24 39.1 16.3	PF 0 3 2 1 2 0 4 1 0 0 113 7% 7%	11 8 8 9 12 2 6 6 0	0 0 4 1 0 0 0 1	1 1 2 6 1 0 3	1 0 0 0 0 0 0	Stil 1 0 0 2 0 0 3 0 1 7	Mi 2 2 3 3 2 1 1
Totals 23-58 2-12 14-18 9 15 24 13 62 6 15 3 7 20 F6% 1st Half: 14-33 42.4% 2nd half: 9-25 36.0% Game: 23-58 39.7% Rebook 156% 1st Half: 2-8 25.0% 2nd half: 0-4 0.0% Game: 21-2 16.7% Rebook	### ### ### ### ### ### ### ### ### ##	96 2mi CC f c q g g	Total FG-FGA 4-6 4-8 2-15 3-9 4-7 1-2 2-5 3-6 0-0 23-58	3-Ptr FG-FGA 0-1 0-0 0-3 1-3 1-3 0-0 0-1 0-1 0-0 2-12 2-12	FT-FTA 3-4 0-0 4-4 2-2 3-5 0-1 2-2 0-0 0-0 14-18	Reb Off 1 1 0 0 2 1 0 0 3	5-14 3-14 sound Def 1 5 2 1 3 0 1 1 1 0 0 2 15 3 3-58 2-12	42.9 64.3 Is Tot 6 3 1 4 0 0 1 3 1 0 5 24 39.1 16.3	PF 0 3 2 1 2 0 4 1 0 0 113 7% 7%	11 8 8 9 12 2 6 6 0	0 0 4 1 0 0 0 1	1 1 2 6 1 0 3	1 0 0 0 0 0 0	Stil 1 0 0 2 0 0 3 0 1 7	Mi 2 2 3 3 2 1 1
Totals   23-58   2-12   14-18   9 15 24   13 62   6 15 3 7   20   F6 % 1st Half: 14-33 42-4% 2nd half: 9-25 36.0% Game: 23-58 93-7%   Dead  F6 % 1st Half: 2-8 25.0% 2nd half: 0-4 0.0% Game: 24-15 16.7%   Red  F7 % 1st Half: 6-9 66.7% 2nd half: 8-9 88.9% Game: 14-18 77.8%   2.1   F6 % 1st Half: 6-9 66.7% 2nd half: 8-9 88.9% Game: 14-18 77.8%   2.1   F6 % 1st Half: 6-9 66.7% 2nd half: 8-9 88.9% Game: 14-18 77.8%   2.1   F6 % 1st Half: 6-9 66.7% 2nd half: 8-9 88.9% Game: 14-18 77.8%   2.1   F7 % 1st Half: 6-9 66.7% 2nd half: 8-9 88.9% Game: 14-18 77.8%   2.1   F7 % 1st Half: 6-9 66.7% 2nd half: 8-9 88.9% Game: 14-18 77.8%   2.1   F7 % 1st Half: 6-9 66.7% 2nd half: 8-9 88.9% Game: 14-18 77.8%   2.1   F7 % 1st Half: 6-9 66.7% 2nd half: 8-9 88.9% Game: 14-18 77.8%   2.1   F7 % 1st Half: 6-9 66.7% 2nd half: 8-9 88.9% Game: 14-18 77.8%   2.1   F7 % 1st Half: 6-9 66.7% 2nd half: 8-9 88.9% Game: 14-18 77.8%   2.1   F7 % 1st Half: 6-9 66.7% 2nd half: 8-9 88.9% Game: 14-18 77.8%   2.1   F7 % 1st Half: 6-9 66.7% 2nd half: 8-9 88.9% Game: 14-18 77.8%   2.1   F7 % 1st Half: 6-9 66.7% 2nd half: 8-9 88.9% Game: 14-18 77.8%   2.1   F7 % 1st Half: 6-9 66.7% 2nd half: 8-9 88.9% Game: 14-18 77.8%   2.1   F7 % 1st Half: 6-9 66.7% 2nd half: 8-9 88.9% Game: 14-18 77.8%   2.1   F7 % 1st Half: 6-9 66.7% 2nd half: 8-9 88.9% Game: 14-18 77.8%   2.1   F7 % 1st Half: 6-9 66.7% 2nd half: 8-9 88.9% Game: 14-18 77.8%   2.1   F7 % 1st Half: 6-9 66.7% 2nd half: 8-9 88.9% Game: 14-18 77.8%   2.1   F7 % 1st Half: 6-9 88.9% Game: 14-18 77.8%   2.1   F7 % 1st Half: 6-9 88.9% Game: 14-18 77.8%   2.1   F7 % 1st Half: 6-9 88.9% Game: 14-18 77.8%   2.1   F7 % 1st Half: 6-9 88.9% Game: 14-18 77.8%   2.1   F7 % 1st Half: 6-9 88.9% Game: 14-18 77.8%   2.1   F7 % 1st Half: 6-9 88.9% Game: 14-18 77.8%   2.1   F7 % 1st Half: 6-9 88.9% Game: 14-18 77.8%   2.1   F7 % 1st Half: 6-9 88.9% Game: 14-18 77.8%   2.1   F7 % 1st Half: 6-9 88.9% Game: 14-18 77.8%   2.1   F7 % 1st Half: 6-9 88.9% Game: 14-18 77.8%   2.1   F7 % 1st Half: 6-9 88.9% Game: 14-18 77.8%   2.1	arG % iz Half: 4-9 4-4, 4-8 50.0 Miami 62 • 9-4, 1-2 Al Miami 64 •	96 2nd CC	Total FG-FGA 4-6 4-8 2-15 3-9 4-7 1-2 2-5 3-6 0-0 23-58 d half: 9 d half: 0 d half: 6	3-Ptr FG-FGA 0-1 0-0 0-3 1-3 0-0 0-1 0-0 2-12 2-12 1-3 8.5	FT-FTA 3-4 0-0 4-4 2-2 3-5 0-1 2-2 0-0 0-0 14-18	Reb Off 1 1 0 0 2 1 0 0 3	5-14 3-14 sound Def 1 5 2 1 3 0 1 1 1 0 0 2 15 3 3-58 2-12	42.9 64.3 Is Tot 6 3 1 4 0 0 1 3 1 0 5 24 39.1 16.3	PF 0 3 2 1 2 0 4 1 0 0 113 7% 7%	11 8 8 9 12 2 6 6 0	0 0 4 1 0 0 0 1	1 1 2 6 1 0 3	1 0 0 0 0 0 0	Stil 1 0 0 2 0 0 3 0 1 7	Mil 2: 2: 3 3 3 2: 1 1: 1: 200 Dead!
Totals 23-58 2-12 14-18 9 15 2-4 13 62 6 15 3 7 20 15 6 15 14 18 9 15 2-4 13 62 6 15 3 7 20 15 6 15 14 18 14 14-13 8 15 15 2-4 13 62 6 15 3 7 20 15 6 15 14 18 14 18 12 6 15 15 14 18 15 14 18 15 14 18 15 14 18 15 14 18 15 14 18 15 14 18 15 14 18 15 14 18 15 14 18 15 14 18 15 14 18 15 14 18 18 18 18 18 18 18 18 18 18 18 18 18	arc with tell: 4-9 4-4 4-8 50.0 Miami 62 • 9-4, 1-2 AV  Miami 62 • 9-4, 1-2 AV  Player  Sam Waardenburg  Rodrey Miller  Born Sam Waardenburg  Rodrey Miller  D JV assiljevic  Kameron McGusty  Laisah Wong  Keth Stone  Keth Stone  Team  Totals  FG % 14 Haff: 14-33 42-4  FG % 14 Haff: 2-8 2-5.0  FG % 14 Haff: 2-8 2-5.0  FG % 14 Haff: 14-33 42-4  FG % 14 Haff: 14-33 42-4  FG % 14 Haff: 14-35 42-5  FG % 14 Haff	96 2nd CC	Total FG-FGA 4-6 4-8 2-15 3-9 4-7 1-2 2-5 3-6 0-0 23-58 d half: 9 d half: 0 d half: 6	3-Ptr FG-FGA 0-1 0-0 0-3 1-3 0-0 0-1 0-0 2-12 2-12 1-3 8.5	FT-FTA 3-4 0-0 4-4 2-2 3-5 0-1 2-2 0-0 0-0 14-18	Reb Off 1 1 0 0 2 1 0 0 3	5-14 3-14 sound Def 1 5 2 1 3 0 1 1 1 0 0 2 15 3 3-58 2-12	42.9 64.3 Is Tot 6 3 1 4 0 0 1 3 1 0 5 24 39.1 16.3	PF 0 3 2 1 2 0 4 1 0 0 113 7% 7%	11 8 8 9 12 2 6 6 0	0 0 4 1 0 0 0 1	1 1 2 6 1 0 3	1 0 0 0 0 0 0	Stil 1 0 0 2 0 0 3 0 1 7	Mil 2: 2: 3 3 3 2: 1 1: 1: 200 Dead!
Totals 23-58 2-12 14-18 9 15 2-4 13 62 6 15 3 7 20 15 6 15 14 18 9 15 2-4 13 62 6 15 3 7 20 15 6 15 14 18 14 14-13 8 15 15 2-4 13 62 6 15 3 7 20 15 6 15 14 18 14 18 12 6 15 15 14 18 15 14 18 15 14 18 15 14 18 15 14 18 15 14 18 15 14 18 15 14 18 15 14 18 15 14 18 15 14 18 15 14 18 15 14 18 18 18 18 18 18 18 18 18 18 18 18 18	arc with tell: 4-9 4-4 4-8 50.0 Miami 62 • 9-4, 1-2 AV  Miami 62 • 9-4, 1-2 AV  Player  Sam Waardenburg  Rodrey Miller  Born Sam Waardenburg  Rodrey Miller  D JV assiljevic  Kameron McGusty  Laisah Wong  Keth Stone  Keth Stone  Team  Totals  FG % 14 Haff: 14-33 42-4  FG % 14 Haff: 2-8 2-5.0  FG % 14 Haff: 2-8 2-5.0  FG % 14 Haff: 14-33 42-4  FG % 14 Haff: 14-33 42-4  FG % 14 Haff: 14-35 42-5  FG % 14 Haff	96 2nd CC	Total FG-FGA 4-6 4-8 2-15 3-9 4-7 1-2 2-5 3-6 0-0 23-58 d half: 9 d half: 0 d half: 6	3-Ptr FG-FGA 0-1 0-0 0-3 1-3 0-0 0-1 0-0 2-12 2-12 1-3 8.5	FT-FTA 3-4 0-0 4-4 2-2 3-5 0-1 2-2 0-0 0-0 14-18	Reb Off 1 1 0 0 2 1 0 0 3	5-14 3-14 sound Def 1 5 2 1 3 0 1 1 1 0 0 2 15 3 3-58 2-12	42.9 64.3 Is Tot 6 3 1 4 0 0 1 3 1 0 5 24 39.1 16.3	PF 0 3 2 1 2 0 4 1 0 0 113 7% 7%	11 8 8 9 12 2 6 6 0	0 0 4 1 0 0 0 1	1 1 2 6 1 0 3	1 0 0 0 0 0 0	Stil 1 0 0 2 0 0 3 0 1 7	Mil 2: 2: 3 3 3 2: 1 1: 1: 200 Dead!
Totals 23-58 2-12 14-18 9 15 24 13 62 6 15 3 7 20 16 45 18 14 18 9 15 24 13 62 6 15 3 7 20 16 45 18 14 18 14 13 2 2 4 13 62 6 15 3 7 20 16 45 18 14 18 14 14 14 14 14 14 14 14 14 14 14 14 14	Age of the state o	% 2nm CCC  f c q g g g 9% 2nm	Total FG-FGA 4-6 4-8 2-15 3-9 4-7 1-2 2-5 3-6 0-0 23-58 i half: 6 i half: 8 Mike Step i-None.	3-Ptr FG-FGA 0-1 0-0 0-3 1-3 1-3 0-0 0-1 0-1 0-1 0-1 0-0 2-12 1-9 88.9	FT-FTA 3-4 0-0 4-4 2-2 3-5 0-1 2-2 0-0 0-0 14-18	Reb Off 1 1 0 0 2 1 0 0 3	5-14 3-14 sound Def 1 5 2 1 3 0 1 1 1 0 0 2 15 3 3-58 2-12	42.9 64.3 Is Tot 6 3 1 4 0 0 1 3 1 0 5 24 39.1 16.3	9% 33% PFF 0 3 2 1 2 0 4 1 0	11 8 8 9 12 2 6 6 0	0 0 4 1 0 0 0 1 0	1 1 2 6 1 0 3 0	1 0 0 0 0 0 0 1 0	Stl 1 0 0 2 0 0 3 0 1 1 R	Mil 2: 2: 3 3 3 2: 1 1: 1: 200 Dead!
Totals   23-58   2-12   14-18   9   15   24   13   62   6   15   3   7   20   10   6   15   3   7   20   10   6   15   3   7   20   10   6   15   3   7   20   10   6   15   3   7   20   6   15   3   7   20   6   15   3   7   20   6   15   3   7   20   6   15   3   7   20   6   15   3   7   20   6   15   3   7   20   6   15   3   7   20   6   15   3   7   20   6   15   3   7   20   6   15   3   7   20   6   15   3   7   20   6   15   3   7   20   6   15   3   7   20   6   15   3   7   20   6   15   3   20   7   20   6   15   3   7   20   6   15   3   7   20   6   15   3   7   20   6   15   3   7   20   6   15   3   7   20   6   15   3   7   20   6   15   3   7   20   6   15   3   7   20   6   15   3   7   20   6   15   3   7   20   6   15   3   7   20   20   7   20   20   20   20	96 % ist left. 48 94. 49 94. 12 AV 9	% 2nm % 2nm CCC f c q g g g g % 2nm % 2nm % 2nm % 2nm % 2nm % 2nm % 2nm % 2nm % 2nm % 3nm % 3nm	Total FG-FGA 4-6 4-8 2-15 3-9 4-7 1-2 2-5 3-6 0-0 23-58 d half: 9 d half: 8 Mike Step i-None.	3-Ptr FG-FGA 0-1 0-0 1-3 1-3 1-3 1-3 0-0 0-1 0-1 0-0 2-12 2-5 36.0 1-9 88.9	FT-FTA 3-4 0-0 4-4 2-2 3-5 0-1 2-2 0-0 0-0 14-18	Reb Off 1 1 0 1 0 0 2 1 0 3 9	5-14 9-14 sound Def : 5 2 1 3 0 1 1 0 0 2 15 3 3-58 2-12 4-18	42.9 64.3 ds Tot 6 3 1 4 0 1 3 1 0 5 24 39.3 77.8	9% 33% PFF 0 3 2 1 2 0 4 1 0	11 8 8 9 12 2 6 6 0	0 0 4 1 0 0 0 1 0	1 1 1 2 6 1 0 3 0	1 1 0 0 0 0 0 0 1 0	Stil 1 0 0 2 0 0 3 0 1 7 R	Min 21 29 33 34 26 8 11 19 6 0000000000000000000000000000000
Totals   23-58   2-12   14-18   9 15 24   13 62   6 15 3 7   20	arc with tell 1-9 and	% 2nm CCC  f c g g g g 9% 2nm Mam Mam Mam Mam Mam Mam Mam Mam Mam Ma	Total FG-FGA 4-6 4-8 2-15 3-9 4-7 1-2 2-5 3-6 0-0 23-58 d half: 9 d half: 6	3-Ptr FG-FGA 0-1 0-0 0-3 1-3 1-3 1-3 1-3 0-0 0-1 0-1 0-0 2-12 2-12 2-5 36.0 1-9 88.9	FT-FTA 3-4 0-0 4-4 2-2 3-5 0-1 2-2 0-0 0-0 14-18	Reb Off 1 1 0 0 1 1 0 0 2 1 0 0 3 9	5-14 3-14 sound Def 1 5 2 1 3 0 0 1 1 1 0 0 2 15 3 3-58 2-12 4-18	42.9 64.3 ds Tot 6 3 1 4 0 1 3 1 0 5 24 39.3 77.8	9% 33% 0 3 2 1 2 0 4 1 0 13 7% 88%	11 8 8 9 12 2 6 6 0 0	0 0 4 1 0 0 0 0 1 0	1 1 1 2 6 1 0 3 0	1 1 0 0 0 0 0 0 1 0 0 3	Stil 1 0 0 2 0 0 3 0 1 1 7 R	Min 21 29 3: 34 26 8 11 9 6 19 19 19 19 19 19 19 19 19 19 19 19 19

Official Basketball Box Miami vs #13/11 Louis 01/07/20 7:00 p.m. at	ville							cs						
Miami 58 • 9-5, 1-3 AC	С													
		Total	3-Ptr			oun								
## Player		FG-FGA	FG-FGA	FT-FTA	Off	Def	Tot	PF	TP	Α	TO	Blk	Stl	Min
21 Sam Waardenburg	f	1-4	1-3	2-2	2	8	10	4	5	2	2	1	1	30
14 Rodney Miller	c	0-3	0-0	0-1	0	6	6	3	0	0	0	0	1	21
00 Chris Lykes	g	4-16	2-6	8-8	1	3	4	2	18	2	1	1	0	38
01 DJ Vasilievic		4-16	2-11	2-2	0	5	5	1	12	0	0	0	1	38
23 Kameron McGusty		6-13	3-7	3-5	2	5	7	2	18	1	1	0	1	37
02 Isaiah Wong		1-6	0-2	1-1	1	1	2	3	3	0	0	0	0	26
os Harlond Beverly		1-2	0-1	0-0	0	0	0	0	2	0	1	0	0	3
11 Anthony Walker		0-1	0-1	0-0	0	0	0	1	0	0	0	0	1	5
15 Willie Herenton		0-0	0-0	0-0	0	0	0	0	0	0	0	0	0	2
Team					1	2	3							
Totals		17-61	8-31	16-19	7	30	37	16	58	5	5	2	5	200
#13/11 Louisville 74 •	12-3	3, 3-1 A	CC 3-Ptr		Ret	ooun	ıds							
## Plaver		FG-FGA	FG-FGA	FT-FTA	Off	Def	Tot	PF	TP	Α	то	Blk	Stil	Min
24 Dwavne Sutton	f	4-9	0-2	1-2	0	13	13	2	9	3	2	2	1	35
33 Jordan Nwora	- 1	6-12	3-5	4-4	1	11	12	3	19	4	1	0	1	37
23 Steven Enoch		4-12	0-1	4-6	3	7	10	1	12	1	0	1	0	22
oo Lamarr Kimble	q	0-4	0-0	0-0	1	1	2	1	0	0	0	0	0	21
02 Darius Perry	9	4-7	1-2	1-1	0	2	2	3	10	3	0	0	0	25
os Malik Williams		4-8	0-1	2-4	2	4	6	2	10	1	0	2	0	18
10 Samuell Williamson		3-3	0-0	0-1	1	0	1	3	6	0	2	0	0	9
13 David Johnson		1-2	0-0	0-0	0	0	0	0	2	0	2	1	0	11
30 Ryan McMahon		2-5	2-4	0-0	0	1	1	1	6	1	0	0	0	22
Team					1	0	1							
Totals FG % 1st Half: 16-33 48.59 3FG % 1st Half: 5-10 50.09 FT % 1st Half: 6-9 66.79	6 2nd	28-62 I half: 12 I half: 1 I half: 6	-29 41.4 -5 20.0	% Gan	9 ne: 2 ne: 1	6-15	40	.2%	74	13	7	6		200 eadbi eboun
Officials: Matt Potter,Brent Han Fechnical fouls: Miami-None. #: Attendance: 14980	13/11	Louisville	None.											
Score by periods	1st		otal			Point		In Paint	Off T/C		2nd bance	Fa		Bench
Miami	32		74			UM		12	7		12	2		5
#13/11 Louisville	43	31 7	74			UL		42	6		11	6		24
											) time			

Official Basketball Box Score Game Totals Final Statistics Pittsburgh vs Miami 01/12/20 6:00 p.m. at Coral Gables, Fla. (Watsco Center)														
Pittsburgh 58 • 11-5, 2	-3 AC													
		Total	3-Ptr			oun								
## Player	$\overline{}$			FT-FTA					TP		TO			Min
00 Eric Hamilton	f	0-2	0-0	0-0	1	5	11	1	0	0	0	0	0	14 38
11 Justin Champagnie 01 Xavier Johnson	f	3-16 1-5	0-4	2-2	1	1	2	3	4	3	4	0	1	24
01 Xavier Johnson 02 Trev McGowens	9	6-16	1-3	5-5	0	3	3	2	18	7	3	0	1	39
24 Rvan Murphy	9	4-12	1-5	0-0	1	3	4	2	9	0	1	0	0	36
os Au'Diese Tonev	9	4-7	1-2	0-2	3	2	5	0	9	1	0	0	0	23
21 Terrell Brown		5-6	0-0	0-0	2	2	4	3	10	Ô	0	1	0	26
Team					2	0	2	-		Ť	2	-	Ť	
Totals		23-64	3-16	9-11	16	18	34	13	58	11	11	2	5	200
FG % 1st Half: 8-27 29.6% 3FG % 1st Half: 1-8 12.5% FT % 1st Half: 5-5 100.0 Miami 66 • 10-5, 2-3 A	2nd 2nd		-37 40.5 -8 25.0 -6 66.7	0% Gan	ne: 2 ne: :	3-16	18	.9% .8% .8%						Deadball ebounds 2
		Total	3-Ptr			oun								
## Player	_			FT-FTA					TP		TO			Min
21 Sam Waardenburg	f	3-9	0-4	1-1	2		10	1	7	3	2	2	0	40
14 Rodney Miller	с	3-6	0-0	1-3	1	6	7	0	.7	0	0	2	1	36
00 Chris Lykes	9	5-7 4-10	0-2 3-9	2-2	0	2	2	5	12	4	4	0	0	19 40
01 DJ Vasiljevic 23 Kameron McGustv	9	8-12	3-9	0-0	0	3	3	1	19	1	3	1	0	37
02 Isaiah Wong	9	1-2	0-0	0-0	2	1	3	1	19	U	1	0	0	10
os Harlond Beverly		3-5	0-0	0-2	0	1	1	3	6	5	3	2	1	18
Team		5 5	0.2	0.0	4	3	7	,	۳	,	2	-	-	10
Totals	$\neg$	27-51	6-24	6-10	9	25	34	12	66	14	16	7	3	200
FG % 1st Half: 13-25 52.0% 3FG % 1st Half: 4-12 33.3% FT % 1st Half: 1-3 33.3%	2nd	half: 14 half: 2- half: 5		% Gan	ne: 2 ne: 1	5-24	25	.0%						Deadball ebounds 1
Officials: Jeffrey Anderson,Pat D Technical fouls: Pittsburgh-None Attendance: 6387			ckie											
Score by periods			otal					In	0		2nd	Fa		
Pittsburgh			58			Point	s	Paint 28	T/		hano 10	e Bre		Bench 19
Miami	31	35 6	6			UM		32	11		7	- 2		8
Last FG - UP 2nd-00:06, UM 2nd-01 Largest lead - UP None, UM by 20 2 UP led for 00:00. UM led for 39:18.	nd-13:5		nr 00:42						ore ti					

Mi	ami 63 • 10-6, 2-4 AC	C													
			Total	3-Ptr		Reb	oun	ds .							
	Player		FG-FGA	FG-FGA	FT-FTA	Off	Def '	Tot	PF	TP	Α	TO	Blk	Stl	Min
21	Sam Waardenburg	f	0-2	0-0	1-2	1	2	3	3	1	0	0	1	1	27
14	Rodney Miller	c	6-8	0-0	4-5	4	3	7	4	16	0	1	0	1	31
00	Chris Lykes	g	6-14	1-5	7-7	3	1	4	3	20	1	5	0	0	35
01	DJ Vasiljevic	9	4-9	2-5	6-7	1	6	7	2	16	1	1	0	0	39
23	Kameron McGusty	g	1-9	0-4	0-0	0	8	8	0	2	1	5	0	0	30
02	Isaiah Wong	-	0-6	0-0	2-4	4	2	6	2	2	0	0	0	1	20
05	Harlond Beverly		3-7	0-2	0-0	0	0	0	2	6	0	3	1	0	18
13	Filippos Gkogkos		0-0	0-0	0-0	0	0	0	0	0	0	0	0	0	0+
15	Willie Herenton		0-0	0-0	0-0	0	0	0	0	0	0	0	0	0	0+
	Team					4	1	5		- 1				-	
_	Totals		20-55	3-16	20-25	17	23	40	16	63	3	15	7	3	200
											-	-	-		
	3 % 1st Half: 8-27 29.6% 3 % 1st Half: 2-10 20.0%		half: 12 half: 1			ne: 2 ne: 3									Deadba
	3 % 15t Half: 2-10 20.0% F % 1st Half: 7-9 77.8%		half: 13			ne: .								- "	2.1
	Player		Total FG-FGA	3-Ptr FG-FGA	FT-FTA		ouni Def		PF	те	А	то	Blk	Sti	Min
		,	FG-FGA	FG-FGA		Off	Def '	Tot							
00	D3 Funderburk	f	FG-FGA 5-12	FG-FGA 1-2	8-11	Off 4	Def '	Tot 8	3	19	1	2	1	0	32
00 15	DJ Funderburk Manny Bates	f	FG-FGA 5-12 1-1	FG-FGA 1-2 0-0	8-11 2-2	Off 4 1	Def '	Tot 8 3	3	19	1	0	1 3	0	32 21
00 15 10	DJ Funderburk Manny Bates Braxton Beverly	f g	FG-FGA 5-12 1-1 2-10	FG-FGA 1-2 0-0 2-8	8-11 2-2 0-0	0ff 4 1 0	Def '	8 3 2	3 1 1	19 4 6	1 0 1	0	1 3 0	0	32 21 29
00 15 10 11	DJ Funderburk Manny Bates Braxton Beverly Markell Johnson	f 9	5-12 1-1 2-10 4-10	1-2 0-0 2-8 1-1	8-11 2-2 0-0 1-1	Off 4 1 0	Def '	8 3 2 4	3 1 1	19 4 6 10	1 0 1 4	2 0 0	1 3 0 1	0 0 0 4	32 21 29 35
11 24	DJ Funderburk Manny Bates Braxton Beverly Markell Johnson Devon Daniels	f g	5-12 1-1 2-10 4-10 7-11	1-2 0-0 2-8 1-1 1-2	8-11 2-2 0-0 1-1 0-0	Off 4 1 0 0	Def '	8 3 2 4 2	3 1 1 1 4	19 4 6 10 15	1 0 1 4	2 0 0 1 1	1 3 0 1	0 0 4 2	32 21 29 35 29
00 15 10 11 24 02	DJ Funderburk Manny Bates Braxton Beverly Markell Johnson Devon Daniels Chase Graham	f 9	FG-FGA 5-12 1-1 2-10 4-10 7-11 0-0	FG-FGA 1-2 0-0 2-8 1-1 1-2 0-0	8-11 2-2 0-0 1-1 0-0 0-0	Off 4 1 0 0 0	Def '	8 3 2 4 2	3 1 1 1 4 0	19 4 6 10 15	1 0 1 4 1 0	2 0 0 1 1	1 3 0 1 0 0	0 0 0 4 2	32 21 29 35 29 0+
00 15 10 11 24 02 04	DJ Funderburk Manny Bates Braxton Beverly Markell Johnson Devon Daniels Chase Graham Jericole Hellems	f 9	FG-FGA 5-12 1-1 2-10 4-10 7-11 0-0 4-7	FG-FGA 1-2 0-0 2-8 1-1 1-2 0-0 2-3	8-11 2-2 0-0 1-1 0-0 0-0 1-3	0 0 0 0 1	Def 2 2 2 4 2 0 2	8 3 2 4 2 0 3	3 1 1 1 4 0 4	19 4 6 10 15 0	1 0 1 4 1 0 2	2 0 0 1 1 0 2	1 3 0 1 0 0	0 0 0 4 2 0	32 21 29 35 29 0+ 22
00 15 10 11 24 02 04 13	DJ Funderburk Manny Bates Braxton Beverly Markell Johnson Devon Daniels Chase Graham Jericole Hellems C.J. Bryce	f 9	FG-FGA 5-12 1-1 2-10 4-10 7-11 0-0 4-7 3-5	FG-FGA 1-2 0-0 2-8 1-1 1-2 0-0 2-3 0-2	8-11 2-2 0-0 1-1 0-0 0-0 1-3 0-0	0 0 0 0 0 1 1 1	Def '4 2 2 4 2 0 2 1	Tot 8 3 2 4 2 0 3	3 1 1 1 4 0 4 3	19 4 6 10 15 0 11 6	1 0 1 4 1 0 2 5	2 0 0 1 1 0 2	1 3 0 1 0 0 1 1	0 0 4 2 0 0 2	32 21 29 35 29 0+ 22 21
00 15 10 11 24 02 04 13 21	DJ Funderburk Manny Bates Braxton Beverly Markell Johnson Devon Daniels Chase Graham Jericole Hellems C.J. Bryce Danny Dixon	f 9	FG-FGA 5-12 1-1 2-10 4-10 7-11 0-0 4-7 3-5 1-1	FG-FGA 1-2 0-0 2-8 1-1 1-2 0-0 2-3 0-2 0-0	8-11 2-2 0-0 1-1 0-0 0-0 1-3 0-0 0-0	Off 4 1 0 0 0 0 1 1 1	Def '4 2 2 4 2 0 2 1 0	Tot 8 3 2 4 2 0 3 2	3 1 1 1 4 0 4 3 3	19 4 6 10 15 0 11 6 2	1 0 1 4 1 0 2 5	2 0 0 1 1 0 2 1 0	1 3 0 1 0 0 1 1 1	0 0 4 2 0 0 2	32 21 29 35 29 0+ 22 21 4
00 15 10 11 24 02 04 13 21 22	DJ Funderburk Manny Bates Braxton Beverly Markell Johnson Devon Daniels Chase Graham Jericole Hellems C.J. Bryce Danny Dixon Max Farthing	f 9	FG-FGA 5-12 1-1 2-10 4-10 7-11 0-0 4-7 3-5	FG-FGA 1-2 0-0 2-8 1-1 1-2 0-0 2-3 0-2	8-11 2-2 0-0 1-1 0-0 0-0 1-3 0-0	0 0 0 0 0 1 1 1	Def '4 2 2 4 2 0 2 1	Tot 8 3 2 4 2 0 3	3 1 1 1 4 0 4 3	19 4 6 10 15 0 11 6	1 0 1 4 1 0 2 5	2 0 0 1 1 0 2	1 3 0 1 0 0 1 1	0 0 4 2 0 0 2	32 21 29 35 29 0+ 22 21
00 15 10 11 24 02 04 13 21 22	DJ Funderburk Manny Bates Braxton Beverly Markell Johnson Devon Daniels Chase Graham Jericole Hellems C.J. Bryce Danny Dixon Max Farthing	f 9	FG-FGA 5-12 1-1 2-10 4-10 7-11 0-0 4-7 3-5 1-1 1-1	FG-FGA 1-2 0-0 2-8 1-1 1-2 0-0 2-3 0-2 0-0 1-1	8-11 2-2 0-0 1-1 0-0 0-0 1-3 0-0 0-0 0-0	Off 4 1 0 0 0 0 1 1 1	Def ' 4 2 2 4 2 0 2 1 0 0 0	Tot 8 3 2 4 2 0 3 2 1 0	3 1 1 1 4 0 4 3 3	19 4 6 10 15 0 11 6 2	1 0 1 4 1 0 2 5 0	2 0 0 1 1 0 2 1 0 0	1 3 0 1 0 0 1 1 1 0	0 0 4 2 0 0 2 0	32 21 29 35 29 0+ 22 21 4 0+
00 15 10 11 24 02 04 13 21 22	DJ Funderburk Manny Bates Braxton Beverly Markell Johnson Devon Daniels Chase Graham Jericole Hellems C.J. Bryce Danny Dixon Max Farthing Pat Andree Team	f 9	FG-FGA 5-12 1-1 2-10 4-10 7-11 0-0 4-7 3-5 1-1 1-3	FG-FGA 1-2 0-0 2-8 1-1 1-2 0-0 2-3 0-2 0-0 1-1 1-1	8-11 2-2 0-0 1-1 0-0 0-0 1-3 0-0 0-0 0-0 1-2	Off 4 1 0 0 0 0 1 1 1 1 4	Def ' 4 2 2 4 2 0 2 1 0 0 2 2 2	Tot 8 3 2 4 2 0 3 2 1 0 3 6	3 1 1 1 4 0 4 3 3 0 0	19 4 6 10 15 0 11 6 2 3 4	1 0 1 4 1 0 2 5 0 0	2 0 0 1 1 0 2 1 0 0 0	1 3 0 1 0 0 1 1 0 0	0 0 4 2 0 0 2 0 1	32 21 29 35 29 0+ 22 21 4 0+ 7
00 15 10 11 24 02 04 13 21 22 31	DJ Funderburk Manny Bates Braxton Beverly Markell Johnson Devon Daniels Chase Graham Jericole Hellems C.J. Bryce Danny Dixon Max Farthing Pat Andree Team Totals	f 9 9	FG-FGA 5-12 1-1 2-10 4-10 7-11 0-0 4-7 3-5 1-1 1-3 29-61	FG-FGA 1-2 0-0 2-8 1-1 1-2 0-0 2-3 0-2 0-0 1-1 1-1	8-11 2-2 0-0 1-1 0-0 0-0 1-3 0-0 0-0 0-0 1-2	Off 4 1 0 0 0 0 1 1 1 0 1 4	Def '4 2 2 4 2 0 2 1 0 0 2 2 2 2 2 1	Tot 8 3 2 4 2 0 3 2 1 0 3 6	3 1 1 1 4 0 4 3 3 0 0	19 4 6 10 15 0 11 6 2	1 0 1 4 1 0 2 5 0 0	2 0 0 1 1 0 2 1 0 0	1 3 0 1 0 0 1 1 1 0	0 0 0 4 2 0 0 2 0 1	32 21 29 35 29 0+ 22 21 4 0+ 7
00 15 10 11 24 02 04 13 21 22 31	DJ Funderburk Manny Bates Braxton Beverly Markell Johnson Devon Daniels Chase Graham Jericole Hellems C.J. Bryce Danny Dixon Max Farthing Pat Andree Team Totals % 1st Half: 11-33 33.3% %	f 9 9 9	FG-FGA 5-12 1-1 2-10 4-10 7-11 0-0 4-7 3-5 1-1 1-1 1-3 29-61	FG-FGA 1-2 0-0 2-8 1-1 1-2 0-0 2-3 0-2 0-0 1-1 1-1 9-20	8-11 2-2 0-0 1-1 0-0 0-0 1-3 0-0 0-0 0-0 1-2 13-19	Off 4 1 0 0 0 0 1 1 1 1 0 1 4 13	Def 4 2 2 4 2 0 2 1 0 0 2 2 2 1	Tot 8 3 2 4 2 0 3 2 1 0 3 6 34 4 7	3 1 1 4 0 4 3 3 0 0	19 4 6 10 15 0 11 6 2 3 4	1 0 1 4 1 0 2 5 0 0	2 0 0 1 1 0 2 1 0 0 0	1 3 0 1 0 0 1 1 0 0	0 0 0 4 2 0 0 2 0 1	32 21 29 35 29 0+ 22 21 4 0+ 7
00 15 10 11 24 02 04 13 21 22 31	DJ Funderburk Manny Bates Braxton Beverly Markell Johnson Devon Daniels Chase Graham Jericole Hellems C.J. Bryce Danny Dixon Max Farthing Pat Andree Team Totals % 1st Half: 11-33 33.3% % 1st Half: 11-30 30.0%	9 9 9	FG-FGA 5-12 1-1 2-10 4-10 7-11 0-0 4-7 3-5 1-1 1-1 1-3	FG-FGA 1-2 0-0 2-8 1-1 1-2 0-0 2-3 0-2 0-0 1-1 1-1 9-20	8-11 2-2 0-0 1-1 0-0 0-0 1-3 0-0 0-0 0-0 1-2 13-19	Off 4 1 0 0 0 0 1 1 1 1 0 1 4 13	Def 4 2 2 4 2 0 2 1 0 0 2 2 1 0 0 2 2 2 1 9 9 9 9 9 9 9 9 9 9 9 9 9 9 9 9	Tot 8 3 2 4 2 0 3 2 1 0 3 6 34 4 4 7 4 4 7 4 7 8 7 8 7 8 7 8 7 8 7 8	3 1 1 1 4 0 4 3 3 0 0	19 4 6 10 15 0 11 6 2 3 4	1 0 1 4 1 0 2 5 0 0	2 0 0 1 1 0 2 1 0 0 0	1 3 0 1 0 0 1 1 0 0	0 0 0 4 2 0 0 2 0 1	32 21 29 35 29 0+ 22 21 4 0+ 7
00 15 10 11 24 02 04 13 21 22 31	DJ Funderburk Manny Bates Braxton Beverly Markell Johnson Devon Daniels Chase Graham Jericole Hellems C.J. Bryce Danny Dixon Max Farthing Pat Andree Team Totals % 1st Haff: 11-33 33.3% % 1st Haff: 31-3 30.3% % 1st Haff: 31-1 22.7%	9 9 9 2no	FG-FGA 5-12 1-1 2-10 4-10 7-11 0-0 4-7 3-5 1-1 1-3 29-61 half: 18 half: 6-6-1 half: 5	FG-FGA 1-2 0-0 2-8 1-1 1-2 0-0 2-3 0-2 0-0 1-1 1-1 9-20 -28 64.3 -8 62.5	8-11 2-2 0-0 1-1 0-0 0-0 1-3 0-0 0-0 0-0 1-2 13-19	Off 4 1 0 0 0 0 1 1 1 1 0 1 4 13	Def 4 2 2 4 2 0 2 1 0 0 2 2 1 0 0 2 2 2 1 9 9 9 9 9 9 9 9 9 9 9 9 9 9 9 9	Tot 8 3 2 4 2 0 3 2 1 0 3 6 34 4 4 7 4 4 7 4 7 8 7 8 7 8 7 8 7 8 7 8	3 1 1 1 4 0 4 3 3 0 0	19 4 6 10 15 0 11 6 2 3 4	1 0 1 4 1 0 2 5 0 0	2 0 0 1 1 0 2 1 0 0 0	1 3 0 1 0 0 1 1 0 0	0 0 0 4 2 0 0 2 0 1	32 21 29 35 29 0+ 22 21 4 0+ 7
00 15 10 11 24 02 04 13 21 22 31	D) Funderburk Manny Bates Braxton Beverly Markell Johnson Devon Daniels Chase Graham Jericole Hellems Jericole Hellems CJ., Bryce Max Farthing Pat Andree Team Totals % 1st Half: 11-33 33.3% % 1st Half: 13-13 30.0% % 1st Half: 18-11 27.7%	f g g g g	FG-FGA 5-12 1-1 2-10 4-10 7-11 0-0 4-7 3-5 1-1 1-1 1-3 29-61 half: 18 half: 6-6 half: 6-7 Mike Ead	FG-FGA 1-2 0-0 2-8 1-1 1-2 0-0 2-3 0-2 0-0 1-1 1-1 9-20 -28 64.3 -8 62.5	8-11 2-2 0-0 1-1 0-0 0-0 1-3 0-0 0-0 0-0 1-2 13-19	Off 4 1 0 0 0 0 1 1 1 1 0 1 4 13	Def 4 2 2 4 2 0 2 1 0 0 2 2 1 0 0 2 2 2 1 9 9 9 9 9 9 9 9 9 9 9 9 9 9 9 9	Tot 8 3 2 4 2 0 3 2 1 0 3 6 34 4 4 7 4 4 7 4 7 8 7 8 7 8 7 8 7 8 7 8	3 1 1 1 4 0 4 3 3 0 0	19 4 6 10 15 0 11 6 2 3 4	1 0 1 4 1 0 2 5 0 0	2 0 0 1 1 0 2 1 0 0 0	1 3 0 1 0 0 1 1 0 0	0 0 0 4 2 0 0 2 0 1	32 21 29 35 29 0+ 22 21 4 0+ 7
00 15 10 11 24 02 04 13 21 22 31 FC 3FC FI	DJ Funderburk Manny Bates Braxton Beverly Markell Johnson Devon Daniels Chase Graham Jericole Hellems C.J. Bryce Danny Dixon Max Farthing Pat Andree Team Totals % 1st Haff: 11-33 33.3% % 1st Haff: 31-0 30.0% % 1st Haff: 11-127.7% Liaks: Jeffery Clark, Tim Clough	f g g g g	FG-FGA 5-12 1-1 2-10 4-10 7-11 0-0 4-7 3-5 1-1 1-1 1-3 29-61 half: 18 half: 6-6 half: 6-7 Mike Ead	FG-FGA 1-2 0-0 2-8 1-1 1-2 0-0 2-3 0-2 0-0 1-1 1-1 9-20 -28 64.3 -8 62.5	8-11 2-2 0-0 1-1 0-0 0-0 1-3 0-0 0-0 0-0 1-2 13-19	Off 4 1 0 0 0 0 1 1 1 1 0 1 4 13	Def 4 2 2 4 2 0 2 1 0 0 2 2 1 0 0 2 2 2 1 9 9 9 9 9 9 9 9 9 9 9 9 9 9 9 9	Tot 8 3 2 4 2 0 3 2 1 0 3 6 34 4 4 7 4 4 7 4 7 8 7 8 7 8 7 8 7 8 7 8	3 1 1 1 4 0 4 3 3 0 0	19 4 6 10 15 0 11 6 2 3 4	1 0 1 4 1 0 2 5 0 0	2 0 0 1 1 0 2 1 0 0 0	1 3 0 1 0 0 1 1 0 0	0 0 0 4 2 0 0 2 0 1	32 21 29 35 29 0+ 22 21 4 0+ 7
00 15 10 11 24 02 04 13 21 22 31 FC 3FC FI	D) Funderburk Manny Bates Braxton Beverly Markell Johnson Devon Daniels Chase Graham Jericole Hellems Jericole Hellems CJ., Bryce Max Farthing Pat Andree Team Totals % 1st Half: 11-33 33.3% % 1st Half: 13-13 30.0% % 1st Half: 18-11 27.7%	f g g g g	FG-FGA 5-12 1-1 2-10 4-10 7-11 0-0 4-7 3-5 1-1 1-1 1-3 29-61 half: 18 half: 6-6 half: 6-7 Mike Ead	FG-FGA 1-2 0-0 2-8 1-1 1-2 0-0 2-3 0-2 0-0 1-1 1-1 9-20 -28 64.3 -8 62.5	8-11 2-2 0-0 1-1 0-0 0-0 1-3 0-0 0-0 0-0 1-2 13-19	Off 4 1 0 0 0 0 1 1 1 1 0 1 4 13	Def 4 2 2 4 2 0 2 1 0 0 2 2 1 0 0 2 2 2 1 9 9 9 9 9 9 9 9 9 9 9 9 9 9 9 9	Tot 8 3 2 4 2 0 3 2 1 0 3 6 34 4 4 7 4 4 7 4 7 8 7 8 7 8 7 8 7 8 7 8	3 1 1 1 4 0 4 3 3 0 0	19 4 6 10 15 0 11 6 2 3 4	1 0 1 4 1 0 2 5 0 0	2 0 0 1 1 0 2 1 0 0 0	1 3 0 1 0 0 1 1 0 0	0 0 0 4 2 0 0 2 0 1	32 21 29 35 29 0+ 22 21 4 0+ 7
00 15 10 11 24 02 04 13 21 22 31 FC 3FC FT Offic Tecl	D) Funderburk Manny Bates Braxton Beverly Markell Johnson Devon Daniels Chase Graham Jericole Hellems Jericole Jer	f g g g g	FG-FGA 5-12 1-1 2-10 4-10 7-11 0-0 4-7 3-5 1-1 1-1 1-3 29-61 Half: 18 half: 6 half: 6 half: 6 half: 6 half: 6	FG-FGA 1-2 0-0 2-8 1-1 1-2 0-0 2-3 0-2 0-0 1-1 1-1 9-20 -28 64.3 -8 62.5	8-11 2-2 0-0 1-1 0-0 0-0 1-3 0-0 0-0 0-0 1-2 13-19	Off 4 1 0 0 0 0 1 1 1 1 0 1 4 13	Def 4 2 2 4 2 0 0 2 1 0 0 2 2 21 29-61 99-20 33-19	Tot 8 3 2 4 2 0 3 2 1 0 3 6 3 4 4 7 4 8 8 8 8 8 8 8 8 8 8 8 8 8 8 8 8	3 1 1 1 4 0 4 3 3 3 0 0 0	19 4 6 10 15 0 11 6 2 3 4	1 0 1 4 1 0 2 5 0 0 0	2 0 0 1 1 0 2 1 0 0 0 7	1 3 0 1 0 0 1 1 1 0 0 0 7	0 0 0 4 2 0 0 2 0 0 1	32 21 29 35 29 0+ 22 21 4 0+ 7 200 Deadbaseboune
00 15 10 11 24 02 04 13 21 22 31 FC 3FC FT Offic Tecl	DJ Funderburk Manny Bates Braxton Beverly Markell Johnson Devon Daniels Jericole Hellems C.J. Bryce Danny Dixon Max Farthing Pat Andree Team Totals Totals 11 133 33.3% 18 11 148" 11 13 33.3% 18 11 188" 13 10 310.0% 18 18 181" 13 10 310.0% 18 18 181" 18 11 72.7% 18 18 181" 18 10 72.7% 18 18 181" 18 18 18 18 18 18 18 18 18 18 18 18 18	f g g g g	FG-FGA 5-12 1-1 2-10 4-10 7-11 0-0 4-7 3-5 1-1 1-3 29-61 Half: 18 half: 6 half: 5 half: 5 half: 5 half: 5 half: 5 half: 5	FG-FGA 1-2 0-0 2-8 1-1 1-2 0-0 2-3 0-2 0-0 1-1 1-1 9-20 28 64.3 8 62.5 les	8-11 2-2 0-0 1-1 0-0 0-0 1-3 0-0 0-0 0-0 1-2 13-19	Off 4 1 0 0 0 0 1 1 1 1 0 1 4 13	Def 4 2 2 4 2 0 2 1 0 0 2 2 1 0 0 2 2 2 1 9 9 9 9 9 9 9 9 9 9 9 9 9 9 9 9	Tot 8 3 2 4 2 0 3 2 1 0 3 6 3 4 4 7 4 8 8 8 8 8 8 8 8 8 8 8 8 8 8 8 8	3 1 1 1 4 0 4 3 3 0 0 0	19 4 6 10 15 0 11 6 2 3 4	1 0 1 4 1 0 0 2 5 0 0 0 0 14	2 0 0 1 1 0 2 1 0 0 0 7	1 3 0 1 0 0 1 1 1 0 0 0 7	0 0 0 4 2 0 0 2 0 0 1	32 21 29 35 29 0+ 22 21 4 0+ 7

#9	icial Basketball Box S Florida State vs Miar /18/20 12:00 p.m. at	ni							cs						
#9	Florida State 83 • 1	6-2.	6-1 AC	c											- 1
		,	Total	3-Ptr		Dah	oun	de							- 1
	Player			FG-FGA	FT-FTA				PF	TP	А	TO	Blk	Stl	Min
01	RaiOuan Grav	f	1-2	0-0	0-0	1	2	3	4	2	0	2	0	2	14
10	Malik Oshorne	ť	2-4	0-1	2-3	1	4	5	3	6	0	0	1	1	31
03	Trent Forrest	9	4-9	0-0	4-4	2	1	3	1	12	5	3	1	2	39
23	M.1. Walker		6-15	4-9	3-3	0	0	0	3	19	2	1	1	1	23
24	Devin Vassell		9-16	2-5	3-4	3	8	11	1	23	5	4	2	3	37
00	RavOuan Evans	_	1-4	1-2	1-2	1	0	1	2	4	4	0	0	0	12
02	Anthony Polite		4-9	2-6	0-0	2	3	5	1	10	3	2	0	5	31
04	Patrick Williams		0-4	0-2	2-2	0	2	2	3	2	1	2	4	1	17
11	Nathanael Jack		0-0	0-0	0-0	0	0	0	1	0	0	1	0	0	1
15	Dominik Olejniczak		1-2	0-0	0-0	0	0	0	0	2	0	0	1	0	9
31	Wyatt Wilkes		1-4	1-3	0-0	0	1	1	1	3	1	0	0	0	11
_	Team					3	2	5				1			
	Totals		29-69	10-28	15-18	13	23	36	20	83	21	16	10	15	225
FI	6 % 1st Half: 4-11 36.4% 7 % 1st Half: 3-6 50.0% ami 79 • 10-7, 2-5 A	2ni		-7 100		1-3 5-5	1	3.3%					35.79 33.39		ebounds 3
			Total	3-Ptr			oun								
	Player		FG-FGA	FG-FGA	FT-FTA	Off I	Def '	Tot	PF	TP	Α	TO	Blk	Stl	Min
21	Sam Waardenburg	f	3-9	0-2	1-2	3		11	4	7	1	0	1	1	41
14	Rodney Miller	c	2-4	0-0	0-0	3	5	8	4	4	0	1	0	0	25
00	Chris Lykes	g	9-18	6-10	0-3	0	0	0	1	24	2	6	2	1	42
01	DJ Vasiljevic	g	6-11	4-6	3-3	0	3	3	1	19	1	2	0	2	40
23	Kameron McGusty	q	6-10	0-2	3-5	0	1	1	2	15	6	4	0	1	36
	Isaiah Wong		0-0	0-0	0-0	0	2	2	0	0	0	2	0	0	2
05	Harlond Beverly		3-7	1-2	1-2	1	2	3	4	8	3	5	0	2	26
11	Anthony Walker		0-3	0-2	2-2	2	5	3 10	2	2	0	1	1	0	13
_	Team		20.62	44.34	40.47				40	70	4.5		_	-	225
Totals 29-62 11-24 10-17 14 27 41 18 79 13 24 4 7 225 16 % 1st Half: 11-29 37.9% 2nd half: 14-27 51.9% 01: 4-6 65.7% Game: 29-92 46.8% Decetals 176 % 1st Half: 4-11 36.4% 2nd half: 5-10 50.0% 01: 2-3 66.7% Game: 11-24 45.9% Rebounds 17 % 1st Half: 4-8 50.0% 2nd half: 6-9 66.7% 01: 0-0 0.0% Game: 10-17 58.8% 3															
Atte	nnical fouls: #9 Florida State ndance: 6212				_					0					
	re by periods Florida State	1st 31	2nd OT 38 14		-1		Point		In Paint	T/		2nd hano	Fa e Bro		Bench
#9 Mia		30	39 10		-1		FSU		30	ż	1	7	1	5	21
Last	FG - FSU OT-00:13, UM OT-00: est lead - FSU by 5 OT-01:27, U	10.					UM		28 Sc	ore t		9 Etimi	1	1	10



## Miami Player High/Low Analysis (as of Jan 18, 2020) All games

### **Miami - INDIVIDUAL GAME HIGHS**

28	Points	28		Kameron McGusty vs Coppin State (12/21/19)
27	Follics			
25				• • • •
Chris Lykes at Illinois (12/02/19)				
Field Goals Made         11         Chris Lykes at Illinois (12/02/19)           Field Goal Att.         18         Chris Lykes at Clemson (12/31/19)           Field Goal Att.         18         Chris Lykes vs #9 Florida State (01/18/20)           FG Pct (min 5 made)         ,833         (5-6)         DJ Vasiljevic vs Alabama A&M (12/14/19)           3-Point FG Made         6         Chris Lykes vs #9 Florida State (01/18/20)           3-Point FG Att.         11         DJ Vasiljevic at Illinois (12/02/19)           3-Pt FG Pct (min 2 made)         ,833         (5-6)         DJ Vasiljevic vs Coppin State (12/21/19)           3-Pt FG Pct (min 2 made)         ,833         (5-6)         DJ Vasiljevic vs Coppin State (12/21/19)           Free Throws Made         8         DJ Vasiljevic vs Coppin State (12/21/19)           Free Throw Att.         9         Sam Waardenburg vs Alabama A&M (12/14/19)           Free Throw Att.         9         Sam Waardenburg vs Alabama A&M (12/14/19)           FT Pct (min 3 made)         1.000         (8-8)         Chris Lykes at #13/11 Louisville (01/07/20)           FT Pct (min 3 made)         1.000         (8-8)         Chris Lykes at #13/11 Louisville (01/07/20)           FT Pct (min 3 made)         1.000         (8-8)         Chris Lykes at #13/11 Louisville (01/07/20)           FT Pct (min 3 made) </td <td></td> <td></td> <td></td> <td>•</td>				•
Teled Goal Att.	Field Goals Made			
Field Goal Att.	Held Goals Made			• • • •
18	Field Goal Att			
FG Pct (min 5 made)	i leiu Goal Att.			
1.000   3-Point FG Made	EC Pct (min 5 made)		(5-6)	
3-Point FG Made 6	10 FCC (IIIII 5 IIIaue)			· , , ,
3-Point FG Att. 11 D1 Vasiljevic at Illinois (12/02/19) 3-Pt FG Pct (min 2 made) 833 (5-6) D1 Vasiljevic vs Coppin State (12/21/19) 3-Pt FG Pct (min 2 made) 833 (5-6) D1 Vasiljevic vs Alabama A&M (12/14/19) 5-Free Throws Made 8 Chris Lykes at #13/11 Louisville (01/07/20) 8-Free Throw Att. 9 Sam Waardenburg vs Alabama A&M (12/14/19) 9-Free Throw Att. 9 Sam Waardenburg vs Alabama A&M (12/14/19) 9-Free Throw Att. 9 Sam Waardenburg vs Alabama A&M (12/14/19) 9-Free Throw Att. 1.000 (8-8) D1 Vasiljevic vs Coppin State (12/21/19) 9-Free Throw Att. 1.000 (8-8) Chris Lykes at #13/11 Louisville (01/07/20) 1.000 (8-8) D1 Vasiljevic vs Coppin State (12/21/19) 1.000 (7-7) Chris Lykes at #13/11 Louisville (01/07/20) 1.000 (7-7) Chris Lykes at NC State (01/15/20) 1.000 (4-4) Chris Lykes at Pusk (01/04/20) 1.000 (4-4) Chris Lykes vs 2 Duke (01/04/20) 1.000 (4-4) Chris Lykes vs 2 Duke (01/04/20) 1.000 (4-4) Harlond Beverly vs Missouri State (11/21/19) 1.000 (3-3) D1 Vasiljevic vs #9 Florida State (01/18/20) 1.000 (3-3) D1 Vasiljevic vs #9 Florida State (01/18/20) 1.000 (3-3) D1 Vasiljevic vs Missouri State (11/21/19)  Rebounds 11 Sam Waardenburg vs Forpinda State (01/18/20) 11 Sam Waardenburg vs Forpin State (11/21/19)  Rebounds 11 Sam Waardenburg vs Florida State (01/18/20) 11 Sam Waardenburg vs Florida State (01/18/20) 11 Sam Waardenburg vs Florida State (11/21/19)  Rebounds 5 Chris Lykes vs Temple (12/17/19)  Steals 5 Chris Lykes vs Temple (12/17/19)  Steals 6 Kameron McGusty vs #9 Florida State (01/18/20) 11 Anthony Walker vs UConn (11/24/19)  Turnovers 6 Chris Lykes vs Temple (12/17/19)  Fouls 5 Chris Lykes vs Florida (11/22/19)  Fouls 5 Chris Lykes vs Florida (11/22/19)  Fouls 5 Chris Lykes vs Pilorida State (01/18/20)  6 Chris Lykes vs Pilorida State (01/18/20)  7 Keith Stone vs Temple (12/17/19)  8 Keith Stone vs Temple (12/17/19)  8 Keith Stone vs Temple (12/17/19)  8 Keith Stone vs Temple (12/17/19)	3-Point FC Made		(3-0)	
3-Point FG Att. 11 DJ Vasiljevic at #13/11 Louisville (01/07/20) 3-Pt FG Pct (min 2 made) 833 (5-6) DJ Vasiljevic vs Alabama A&M (12/14/19) 7.14 (5-7) Kameron McGusty vs Coppin State (12/21/19) Free Throws Made 8 Chris Lykes at #13/11 Louisville (01/07/20) BF DJ Vasiljevic vs Coppin State (12/21/19) Free Throw Att. 9 Sam Waardenburg vs Alabama A&M (12/14/19) Free Throw Att. 9 Sam Waardenburg vs Alabama A&M (12/14/19) FT Pct (min 3 made) 1.000 (8-8) Chris Lykes at #13/11 Louisville (01/07/20) 1.000 (7-7) Chris Lykes at #13/11 Louisville (01/07/20) 1.000 (7-5) DJ Vasiljevic vs Coppin State (12/21/19) 1.000 (4-4) Chris Lykes at W. State (01/15/20) 1.000 (4-4) Chris Lykes at NC State (01/15/20) 1.000 (4-4) Chris Lykes vs Temple (12/17/19) 1.000 (4-4) Chris Lykes vs *2 Duke (01/04/20) 1.000 (4-4) Harlond Beverly vs Missouri State (11/21/19) 1.000 (3-3) DJ Vasiljevic vs Missouri State (11/21/19) 1.000 (3-3) DJ Vasiljevic vs #9 Florida State (01/18/20) 1.000 (3-3) DJ Vasiljevic vs #9 Florida State (01/18/20) 1.000 (3-3) DJ Vasiljevic vs #9 Florida State (01/18/20) 1.000 (3-3) DJ Vasiljevic vs #9 Florida State (01/18/20) 1.000 (3-3) DJ Vasiljevic vs #9 Florida State (01/18/20) 1.000 (3-3) DJ Vasiljevic vs Missouri State (11/21/19) 1.000 (4-4) Sam Waardenburg vs *9 Florida State (01/18/20) 1.000 (3-3) DJ Vasiljevic vs Missouri State (11/21/19) 1.000 (3-3) DJ Vasiljevic vs Missouri State (11/21/19) 1.000 (3-3) DJ Vasiljevic vs #9 Florida State (01/18/20) 1.000 (3-3) DJ Vasiljevic vs #9 Florida State (01/18/20) 1.000 (3-3) DJ Vasiljevic vs #9 Florida State (01/18/20) 1.000 (3-3) DJ Vasiljevic vs #9 Florida State (01/18/20) 1.000 (3-3) DJ Vasiljevic vs #9 Florida State (01/18/20) 1.000 (3-3) DJ Vasiljevic vs #9 Florida State (01/18/20) 1.000 (3-3) DJ Vasiljevic vs #9 Florida State (01/18/20) 1.000 (3-3) DJ Vasiljevic vs #9 Florida State (01/18/20) 1.000 (3-3) DJ Vasiljevic vs #9 Florida State (01/18/20) 1.000 (3-3) DJ Vasiljevic vs #9 Florida State (01/18/20) 1.000 (3-3) DJ Vasiljevic vs #9 Florida State (01/18/20) 1.000 (	3-Follic Folliade			
3-Pt FG Pct (min 2 made)	3-Point FC Att			
3-Pt FG Pct (min 2 made)	5-FOILLE ALL.			• • • • • • • • • • • • • • • • • • • •
Free Throws Made 8 Chris Lykes at #13/11 Louisville (01/07/20) 8 DJ Vasiljevic vs Coppin State (12/21/19) 8 DJ Vasiljevic vs Coppin State (12/21/19) 8 DJ Vasiljevic vs Coppin State (12/21/19) 8 Pree Throw Att. 9 Sam Waardenburg vs Alabama A&M (12/14/19) 9 Chris Lykes at Illinois (12/02/19) 8 DJ Vasiljevic vs Coppin State (12/21/19) 8 DJ Vasiljevic vs Cotate (10/15/20) 9 DJ Vasiljevic vs Cotate (12/31/19) 9 DJ Vasiljevic vs Cotate (12/31/19) 9 DJ Vasiljevic vs Premple (12/17/19) 9 DJ Vasiljevic vs Temple (12/17/19) 9 DJ Vasiljevic vs Premple (12/17/19) 9 DJ Vasiljevic vs Premple (12/17/19) 9 DJ Vasiljevic vs Premple (11/16/19) 9 DJ Vasiljevic vs Premple (12/17/19) 9 DJ Vasiljevic vs DJ Vasiljevic vs Clemson (12/31/19) 9 DJ Vasiljevic vs Clemson (12/31/19)	3-Dt FG Dct (min 2 made)		(5-6)	
Free Throws Made         8         Chris Lykes at #13/11 Louisville (01/07/20)           8         DJ Vasiljevic vs Coppin State (12/21/19)           9         Sam Waardenburg vs Alabama A&M (12/14/19)           Free Throw Att.         9         Sam Waardenburg vs Alabama A&M (12/14/19)           9         Chris Lykes at Illinois (12/02/19)           FT Pct (min 3 made)         1.000         (8-8)         DJ Vasiljevic vs Coppin State (12/21/19)           1.000         (8-8)         DJ Vasiljevic st Clemson (12/31/19)           1.000         (7-7)         Chris Lykes at #13/11 Louisville (01/07/20)           1.000         (4-4)         Lykes at #13/11 Louisville (01/07/20)           1.000         (4-4)         Chris Lykes at MC Catte (01/18/20)           1.000         (4-4)         Chris Lykes vs #9 Flow (01/07/19)           1.000         (4-4)         Chris Lykes vs #9 Florida State (01/18/20)           1.000         (3-3)         DJ Vasiljevic vs #9 Florida State (01/18/20)           2.000         1.000         (3-3)         DJ Vasiljevic vs #10	3-Ft 1 G Fct (IIIII 2 IIIaue)			
Free Throw Att.	Fron Throws Mado		(3-7)	
Free Throw Att.         9         Sam Waardenburg vs Alabama A&M (12/14/19)           FT Pct (min 3 made)         1.000         (8-8)         Chris Lykes at Illinois (12/02/19)           1.000         (8-8)         DJ Vasiljevic vs Coppin State (12/21/19)           1.000         (7-7)         Chris Lykes at NC State (01/15/20)           1.000         (5-5)         DJ Vasiljevic at Clemson (12/31/19)           1.000         (4-4)         Chris Lykes vs #2 Duke (01/04/20)           1.000         (4-4)         Chris Lykes vs Temple (12/17/19)           1.000         (4-4)         Harlond Beverly vs Missouri State (11/21/19)           1.000         (4-4)         Harlond Beverly vs Missouri State (11/21/19)           1.000         (3-3)         DJ Vasiljevic vs Missouri State (01/18/20)           1.000         (3-3)         DJ Vasiljevic vs Missouri State (11/21/19)           Rebounds         11         Sam Waardenburg vs Eoppin State (12/21/19)           11         Sam Waardenburg vs Coppin State (12/21/19)           12         Sam Waardenburg vs Florida Atlantic (11/08/19)           Assists         6         Kameron McGusty vs #9 Florida State (01/18/20)           6         Harlond Beverly vs Coppin State (12/21/19)           6         Chris Lykes vs Temple (12/17/19)           Steals	Tree Tillows Made			• • • • • • •
PT Pct (min 3 made)	Froe Throw Att			
FT Pct (min 3 made) 1.000 (8-8) Chris Lykes at #13/11 Louisville (01/07/20) 1.000 (8-8) DJ Vasiljevic vs Coppin State (12/21/19) 1.000 (7-7) Chris Lykes at NC State (01/15/20) 1.000 (5-5) DJ Vasiljevic at Clemson (12/31/19) 1.000 (4-4) Chris Lykes vs #2 Duke (01/04/20) 1.000 (4-4) Chris Lykes vs Temple (12/17/19) 1.000 (4-4) Harlond Beverly vs Missouri State (11/21/19) 1.000 (3-3) DJ Vasiljevic vs #9 Florida State (01/18/20) 1.000 (3-3) DJ Vasiljevic vs #9 Florida State (01/18/20) 1.000 (3-3) DJ Vasiljevic vs Missouri State (11/21/19) 1.000 (3-3) DJ Vasiljevic vs #9 Florida State (01/18/20) 1.000 (3-3) DJ Vasiljevic vs #9 Florida State (01/18/20) 1.000 (3-3) DJ Vasiljevic vs Missouri State (11/21/19) 1.000 (3-3) DJ Vasiljevic vs Missouri State (11/21/19) 1.000 (3-3) DJ Vasiljevic vs Missouri State (11/21/19) 1.000 (3-3) DJ Vasiljevic vs Missouri State (01/18/20) 1.000 (3-3) DJ Vasiljevic vs Missouri State (12/21/19) 1.000 (3-3) DJ Vasiljevic at Clemson (12/31/19) 1.000 (3-3)	Tree Tillow Att.			• • • • • •
1.000	ET Det (min 3 made)		(0_0)	
1.000	Fi PCt (IIIII 3 IIIaue)			
1.000 (5-5) DJ Vasiljevic at Clemson (12/31/19)				
1.000				· · · · · · · · · · · · · · · · · · ·
1.000 (4-4)   Chris Lykes vs Temple (12/17/19)				
1.000				
1.000				
1.000				
1.000 (3-3) DJ Vasiljevic vs Missouri State (11/21/19)   Rebounds				
Rebounds       11       Sam Waardenburg vs #9 Florida State (01/18/20)         11       Sam Waardenburg vs Coppin State (12/21/19)         11       Sam Waardenburg vs Florida Atlantic (11/08/19)         Assists       6       Kameron McGusty vs #9 Florida State (01/18/20)         6       Harlond Beverly vs Coppin State (12/21/19)         6       Chris Lykes vs Temple (12/17/19)         5       Chris Lykes vs Temple (12/17/19)         6       Chris Lykes vs Temple (12/17/19)         8       5       Chris Lykes vs Temple (12/17/19)         9       3       Anthony Walker vs UConn (11/24/19)         1       Turnovers       6       Chris Lykes vs #9 Florida State (01/18/20)         6       Kameron McGusty vs #2 Duke (01/04/20)       Chris Lykes vs Florida (11/22/19)         Fouls       5       Chris Lykes vs Pittsburgh (01/12/20)         5       Keith Stone at Clemson (12/31/19)         6       Keith Stone vs Temple (12/17/19)         Minutes       43       DJ Vasiljevic at Clemson (12/31/19)         42       Chris Lykes vs #9 Florida State (01/18/20)         41       Sam Waardenburg vs #9 Florida State (01/18/20)         41       Kameron McGusty at Clemson (12/31/19)				
11       Sam Waardenburg vs Coppin State (12/21/19)         11       Sam Waardenburg vs Florida Atlantic (11/08/19)         Assists       6       Kameron McGusty vs #9 Florida State (01/18/20)         6       Harlond Beverly vs Coppin State (12/21/19)         6       Chris Lykes vs Temple (12/17/19)         5       Chris Lykes vs Temple (12/17/19)         6       Chris Lykes at Illinois (12/02/19)         8       Blocked Shots       3         3       Sam Waardenburg vs Temple (12/17/19)         4       Chris Lykes at Illinois (12/02/19)         8       Anthony Walker vs UConn (11/24/19)         7       Turnovers       6         6       Chris Lykes vs #9 Florida State (01/18/20)         6       Kameron McGusty vs #2 Duke (01/04/20)         6       Chris Lykes vs Florida (11/22/19)         Fouls       5       Chris Lykes vs Pittsburgh (01/12/20)         6       Chris Lykes vs Pittsburgh (01/12/20)         5       Keith Stone at Clemson (12/31/19)         6       Keith Stone at Clemson (12/31/19)         7       Keith Stone at Clemson (12/31/19)         8       Keith Stone at Clemson (12/31/19)         9       Chris Lykes vs #9 Florida State (01/18/20)         40       Chris Lykes vs	Dahaunda		(3-3)	
11       Sam Waardenburg vs Florida Atlantic (11/08/19)         Assists       6       Kameron McGusty vs #9 Florida State (01/18/20)         6       Harlond Beverly vs Coppin State (12/21/19)         6       Chris Lykes vs Temple (12/17/19)         5       Chris Lykes vs Temple (12/17/19)         6       Chris Lykes vs Temple (12/17/19)         8       Sam Waardenburg vs Temple (12/17/19)         9       Anthony Walker vs UConn (11/24/19)         1       Chris Lykes vs #9 Florida State (01/18/20)         6       Kameron McGusty vs #2 Duke (01/04/20)         6       Chris Lykes vs Florida (11/22/19)         Fouls       5       Chris Lykes vs Pittsburgh (01/12/20)         5       Keith Stone at Clemson (12/31/19)         6       Keith Stone vs Temple (12/17/19)         Minutes       43       DJ Vasiljevic at Clemson (12/31/19)         6       Chris Lykes vs #9 Florida State (01/18/20)         41       Sam Waardenburg vs #9 Florida State (01/18/20)         41       Kameron McGusty at Clemson (12/31/19)	Rebounds			
Assists 6 Kameron McGusty vs #9 Florida State (01/18/20) 6 Harlond Beverly vs Coppin State (12/21/19) 6 Chris Lykes vs Temple (12/17/19) Steals 5 Chris Lykes vs Temple (12/17/19)  4 Chris Lykes at Illinois (12/02/19) Blocked Shots 3 Sam Waardenburg vs Temple (12/17/19) 5 Anthony Walker vs UConn (11/24/19) Turnovers 6 Chris Lykes vs #9 Florida State (01/18/20) 6 Kameron McGusty vs #2 Duke (01/04/20) 6 Chris Lykes vs Florida (11/22/19) Fouls 5 Chris Lykes vs Pittsburgh (01/12/20) 5 Keith Stone at Clemson (12/31/19) Minutes 43 DJ Vasiljevic at Clemson (12/31/19) 42 Chris Lykes vs #9 Florida State (01/18/20) 43 Sam Waardenburg vs #9 Florida State (01/18/20) 44 Sam Waardenburg vs #9 Florida State (01/18/20) 45 Kameron McGusty at Clemson (12/31/19)				
6 Harlond Beverly vs Coppin State (12/21/19) 6 Chris Lykes vs Temple (12/17/19) Steals 5 Chris Lykes vs Temple (12/17/19) 8 Chris Lykes at Illinois (12/02/19) 8 Blocked Shots 3 Sam Waardenburg vs Temple (12/17/19) 8 Anthony Walker vs UConn (11/24/19) 8 Turnovers 6 Chris Lykes vs #9 Florida State (01/18/20) 8 6 Kameron McGusty vs #2 Duke (01/04/20) 8 6 Chris Lykes vs Florida (11/22/19) 8 7 Fouls 5 Chris Lykes vs Pittsburgh (01/12/20) 8 5 Keith Stone at Clemson (12/31/19) 8 6 Keith Stone vs Temple (12/17/19) 9 Minutes 43 DJ Vasiljevic at Clemson (12/31/19) 9 42 Chris Lykes vs #9 Florida State (01/18/20) 9 41 Sam Waardenburg vs #9 Florida State (01/18/20) 9 41 Kameron McGusty at Clemson (12/31/19)	Acciete			
Steals       6       Chris Lykes vs Temple (12/17/19)         Steals       5       Chris Lykes vs Temple (12/17/19)         Blocked Shots       3       Sam Waardenburg vs Temple (12/17/19)         3       Anthony Walker vs UConn (11/24/19)         Turnovers       6       Chris Lykes vs #9 Florida State (01/18/20)         6       Kameron McGusty vs #2 Duke (01/04/20)         6       Chris Lykes vs Florida (11/22/19)         Fouls       5       Chris Lykes vs Pittsburgh (01/12/20)         5       Keith Stone at Clemson (12/31/19)         Minutes       43       DJ Vasiljevic at Clemson (12/31/19)         Minutes       43       DJ Vasiljevic at Clemson (12/31/19)         42       Chris Lykes vs #9 Florida State (01/18/20)         41       Sam Waardenburg vs #9 Florida State (01/18/20)         41       Kameron McGusty at Clemson (12/31/19)	ASSISTS			· · · · · ·
Steals       5       Chris Lykes vs Temple (12/17/19)         Blocked Shots       3       Sam Waardenburg vs Temple (12/17/19)         3       Anthony Walker vs UConn (11/24/19)         Turnovers       6       Chris Lykes vs #9 Florida State (01/18/20)         6       Kameron McGusty vs #2 Duke (01/04/20)         6       Chris Lykes vs Florida (11/22/19)         Fouls       5       Chris Lykes vs Pittsburgh (01/12/20)         5       Keith Stone at Clemson (12/31/19)         Minutes       43       DJ Vasiljevic at Clemson (12/31/19)         Minutes       43       DJ Vasiljevic at Clemson (12/31/19)         6       Chris Lykes vs #9 Florida State (01/18/20)       Chris Lykes vs #9 Florida State (01/18/20)         6       Kameron McGusty at Clemson (12/31/19)       Chris Lykes vs #9 Florida State (01/18/20)				
A	Charle			
Blocked Shots   3	Steals			
Turnovers 6 Chris Lykes vs #9 Florida State (01/18/20) 6 Kameron McGusty vs #2 Duke (01/04/20) 6 Chris Lykes vs Florida (11/22/19) Fouls 5 Chris Lykes vs Pittsburgh (01/12/20) 5 Keith Stone at Clemson (12/31/19) 5 Keith Stone vs Temple (12/17/19) Minutes 43 DJ Vasiljevic at Clemson (12/31/19) 6 Chris Lykes vs Pittsburgh (01/18/20) 7 Keith Stone vs Temple (12/17/19) 8 Ghris Lykes vs #9 Florida State (01/18/20) 8 Ghris Lykes vs #9 Florida State (01/18/20) 8 Ghris Lykes vs #9 Florida State (01/18/20) 9 Ghris Lykes vs #9 Florida State (01/18/20)	Display Chata			
Turnovers       6       Chris Lykes vs #9 Florida State (01/18/20)         6       Kameron McGusty vs #2 Duke (01/04/20)         6       Chris Lykes vs Florida (11/22/19)         Fouls       5       Chris Lykes vs Pittsburgh (01/12/20)         5       Keith Stone at Clemson (12/31/19)         6       Chris Lykes vs Temple (12/17/19)         7       Keith Stone at Clemson (12/31/19)         8       DJ Vasiljevic at Clemson (12/31/19)         9       Chris Lykes vs #9 Florida State (01/18/20)         41       Sam Waardenburg vs #9 Florida State (01/18/20)         41       Kameron McGusty at Clemson (12/31/19)	Blocked Shots			
6 Kameron McGusty vs #2 Duke (01/04/20) 6 Chris Lykes vs Florida (11/22/19) Fouls 5 Chris Lykes vs Pittsburgh (01/12/20) 5 Keith Stone at Clemson (12/31/19) 5 Keith Stone vs Temple (12/17/19) Minutes 43 DJ Vasiljevic at Clemson (12/31/19) 42 Chris Lykes vs #9 Florida State (01/18/20) 41 Sam Waardenburg vs #9 Florida State (01/18/20) 41 Kameron McGusty at Clemson (12/31/19)	T			
6 Chris Lykes vs Florida (11/22/19)  Fouls 5 Chris Lykes vs Pittsburgh (01/12/20)  5 Keith Stone at Clemson (12/31/19)  5 Keith Stone vs Temple (12/17/19)  Minutes 43 DJ Vasiljevic at Clemson (12/31/19)  42 Chris Lykes vs #9 Florida State (01/18/20)  41 Sam Waardenburg vs #9 Florida State (01/18/20)  41 Kameron McGusty at Clemson (12/31/19)	Turnovers			· · · · · · · · · · · · · · · · · · ·
Fouls 5 Chris Lykes vs Pittsburgh (01/12/20) 5 Keith Stone at Clemson (12/31/19) 5 Keith Stone vs Temple (12/17/19) Minutes 43 DJ Vasiljevic at Clemson (12/31/19) 42 Chris Lykes vs #9 Florida State (01/18/20) 41 Sam Waardenburg vs #9 Florida State (01/18/20) 41 Kameron McGusty at Clemson (12/31/19)				· · · · · · · · · · · · · · · · · · ·
5 Keith Stone at Clemson (12/31/19) 5 Keith Stone vs Temple (12/17/19) Minutes 43 DJ Vasiljevic at Clemson (12/31/19) 42 Chris Lykes vs #9 Florida State (01/18/20) 41 Sam Waardenburg vs #9 Florida State (01/18/20) 41 Kameron McGusty at Clemson (12/31/19)	Esta			
Minutes  5 Keith Stone vs Temple (12/17/19)  43 DJ Vasiljevic at Clemson (12/31/19)  42 Chris Lykes vs #9 Florida State (01/18/20)  41 Sam Waardenburg vs #9 Florida State (01/18/20)  41 Kameron McGusty at Clemson (12/31/19)	rouis			· · · · · · · · · · · · · · · · · · ·
Minutes 43 DJ Vasiljevic at Clemson (12/31/19) 42 Chris Lykes vs #9 Florida State (01/18/20) 41 Sam Waardenburg vs #9 Florida State (01/18/20) 41 Kameron McGusty at Clemson (12/31/19)				·
42 Chris Lykes vs #9 Florida State (01/18/20) 41 Sam Waardenburg vs #9 Florida State (01/18/20) 41 Kameron McGusty at Clemson (12/31/19)	Minutes			
Sam Waardenburg vs #9 Florida State (01/18/20) 41 Kameron McGusty at Clemson (12/31/19)	MINUTES			
41 Kameron McGusty at Clemson (12/31/19)				
, , ,				
41 Chris Lykes at Clemson (12/31/19)				
		41		Chris Lykes at Ciemson (12/31/19)



## Miami Team High/Low Analysis (as of Jan 18, 2020) All games

#### **Miami - TEAM GAME HIGHS**

POINTS	91		COPPIN STATE (12/21/19)
	88		ALABAMA A&M (12/14/19)
	81		at Illinois (12/02/19)
	80		QUINNIPIAC (11/16/19)
	79		#9 FLORIDA STATE (01/18/20)
	79		at UCF (11/12/19)
FIELD GOALS MADE	32		at Illinois (12/02/19)
	30		vs Temple (12/17/19)
	30		QUINNIPIAC (11/16/19)
	30		FLORIDA ATLANTIC (11/08/19)
	30		#5 LOUISVILLE (11/05/19)
FIELD GOAL ATTEMPTS	72		QUINNIPIAC (11/16/19)
	69		#5 LOUISVILLE (11/05/19)
FIELD GOAL PERCENTAGE	.593	(32-54)	at Illinois (12/02/19)
	.529	(27-51)	PITTSBURGH (01/12/20)
3 PT FIELD GOALS MADE	18	` ,	COPPIN STATE (12/21/19)
	12		QUINNIPIAC (11/16/19)
3 PT FG ATTEMPTS	38		COPPIN STATE (12/21/19)
	31		at #13/11 Louisville (01/07/20)
3 PT FG PERCENTAGE	.556	(10-18)	at Illinois (12/02/19)
	.474	(18-38)	COPPIN STATE (12/21/19)
FREE THROWS MADE	22		ALABAMA A&M (12/14/19)
	20		at NC State (01/15/20)
FREE THROW ATTEMPTS	30		ALABAMA A&M (12/14/19)
	25		at NC State (01/15/20)
FREE THROW PERCENTAGE	.900	(9-10)	at Clemson (12/31/19)
	.889	(8-9)	QUINNIPIAC (11/16/19)
REBOUNDS	45		QUINNIPIAC (11/16/19)
	41		#9 FLORIDA STATE (01/18/20)
ASSISTS	16		COPPIN STATE (12/21/19)
	16		ALABAMA A&M (12/14/19)
	16		at UCF (11/12/19)
STEALS	9		vs Temple (12/17/19)
	8		FLORIDA ATLANTIC (11/08/19)
BLOCKED SHOTS	7		PITTSBURGH (01/12/20)
	7		ALABAMA A&M (12/14/19)
TURNOVERS	24		#9 FLORIDA STATE (01/18/20)
	17		COPPIN STATE (12/21/19)
FOULS	21		at Illinois (12/02/19)
	18		#9 FLORIDA STATE (01/18/20)
	18		vs Missouri State (11/21/19)

## Miami Individual Double-Doubles (as of Jan 18, 2020) All games

Kameron McGusty
Kameron McGusty
UCF, 11/12/19
La pts, 10 reb; vs Temple, 12/17/19
La pts, 10 reb; vs Temple, 12/17/19
La pts, 10 reb; QUINNIPIAC, 11/16/19
La pts, 11 reb; COPPIN STATE, 12/21/19



#### Miami Season Schedule/Results & Leaders (as of Jan 18, 2020) All games

RECORD:	OVERALL	HOME	AWAY	NEUTRAL
ALL GAMES	10-7	5-3	3-2	2-2
CONFERENCE	2-5	1-3	1-2	0-0
NON-CONFERENCE	8-2	4-0	2-0	2-2

Date	Opponent		Score		Att.	High Points	High Rebounds
11/05/19	*#5 LOUISVILLE		74-87	L	7576	(18)Chris Lykes	(9)Rodney Miller
11/08/19	FLORIDA ATLANTIC	W	74-60		5168	(15)Chris Lykes	(11)Sam Waardenburg
11/12/19	at UCF	W	79-70		7514	(17)Kameron McGusty	(10)Kameron McGusty
11/16/19	QUINNIPIAC	W	80-52		4882	(22)Kameron McGusty	(10)DJ Vasiljevic
11/21/19	#vs Missouri State	W	74-70		2914	(25)DJ Vasiljevic	(8)Rodney Miller
11/22/19	#vs Florida		58-78	L	3245	(16)Chris Lykes	(5)Sam Waardenburg
							(5)Kameron McGusty
11/24/19	#vs UConn		55-80	L	3122	(11)DJ Vasiljevic	(5)Sam Waardenburg
12/02/19	+at Illinois	W	81-79		11819	(28)Chris Lykes	(8)Sam Waardenburg
12/14/19	ALABAMA A&M	W	88-74		4649	(21)Kameron McGusty	(9)Sam Waardenburg
12/17/19	&vs Temple	W	78-77		5064	(17)Chris Lykes	(10)Kameron McGusty
12/21/19	COPPIN STATE	W	91-60		4963	(28)Kameron McGusty	(11)Sam Waardenburg
12/31/19	*at Clemson	Wot	73-68		5549	(27)Chris Lykes	(9)Keith Stone
01/04/20	*#2 DUKE		62-95	L	7049	(12)Kameron McGusty	(6)Sam Waardenburg
01/07/20	*at #13/11 Louisville		58-74	L	14980	(18)Kameron McGusty	(10)Sam Waardenburg
						(18)Chris Lykes	
01/12/20	*PITTSBURGH	W	66-58		6387	(19)Kameron McGusty	(10)Sam Waardenburg
01/15/20	*at NC State		63-80	L	15801	(20)Chris Lykes	(8)Kameron McGusty
01/18/20	*#9 FLORIDA STATE		79-83	Lot	6212	(24)Chris Lykes	(11)Sam Waardenburg

<sup>\* =</sup> Conference game # = Charleston Classic (Charleston, S.C.) + = Big Ten/ACC Challenge (Champaign, Ill.) & = Air Force Reserve Basketball Hall of Fame Invitational (Brooklyn, N.Y.)

<b>Attendance Summary</b>	Games	Attend	Avg/Game
Home	8	46886	5861
Away	5	55663	11133
Neutral	4	14345	3586
Total	17	116894	6876



## Miami Team Game-by-Game (as of Jan 18, 2020) All games

#### TEAM STATISTICS

				Total		3-Point	ers	Free thr	ows		Rebou	nds								
Opponent	Date	Score		fg-fga	pct	3fg-fga	pct	ft-fta	pct	off	def	tot	avg	pf	а	t/o	blk	stl	pts	avg
#5 LOUISVILLE	11/05/19	74-87	L	30-69	.435	10-24	.417	4-11	.364	13	22	35	35.0	13	12	10	4	6	74	74.0
FLORIDA ATLANTIC	11/08/19	74-60	W	30-66	.455	5-18	.278	9-14	.643	11	28	39	37.0	10	13	6	3	8	74	74.0
at UCF	11/12/19	79-70	W	29-62	.468	5-20	.250	16-22	.727	12	21	33	35.7	16	16	9	2	7	79	75.7
QUINNIPIAC	11/16/19	80-52	W	30-72	.417	12-26	.462	8-9	.889	10	35	45	38.0	12	12	9	5	6	80	76.8
vs Missouri State	11/21/19	74-70	W	25-57	.439	9-22	.409	15-17	.882	7	18	25	35.4	18	7	9	4	6	74	76.2
vs Florida	11/22/19	58-78	L	23-55	.418	7-19	.368	5-11	.455	7	21	28	34.2	13	10	14	4	6	58	73.2
vs UConn	11/24/19	55-80	L	25-54	.463	4-10	.400	1-2	.500	7	19	26	33.0	14	13	12	4	4	55	70.6
at Illinois	12/02/19	81-79	W	32-54	.593	10-18	.556	7-13	.538	4	19	23	31.8	21	9	11	2	7	81	71.9
ALABAMA A&M	12/14/19	88-74	W	29-56	.518	8-19	.421	22-30	.733	10	23	33	31.9	12	16	10	7	3	88	73.7
vs Temple	12/17/19	78-77	W	30-60	.500	4-18	.222	14-22	.636	5	32	37	32.4	13	9	11	4	9	78	74.1
COPPIN STATE	12/21/19	91-60	W	28-55	.509	18-38	.474	17-20	.850	4	34	38	32.9	13	16	17	6	7	91	75.6
at Clemson	12/31/19	73-68	Wot	28-64	.438	8-25	.320	9-10	.900	8	28	36	33.2	16	9	12	2	7	73	75.4
#2 DUKE	01/04/20	62-95	L	23-58	.397	2-12	.167	14-18	.778	9	15	24	32.5	13	6	15	3	7	62	74.4
at #13/11 Louisville	01/07/20	58-74	L	17-61	.279	8-31	.258	16-19	.842	7	30	37	32.8	16	5	5	2	5	58	73.2
PITTSBURGH	01/12/20	66-58	W	27-51	.529	6-24	.250	6-10	.600	9	25	34	32.9	12	14	16	7	3	66	72.7
at NC State	01/15/20	63-80	L	20-55	.364	3-16	.188	20-25	.800	17	23	40	33.3	16	3	15	2	3	63	72.1
#9 FLORIDA STATE	01/18/20	79-83	Lot	29-62	.468	11-24	.458	10-17	.588	14	27	41	33.8	18	13	24	4	7	79	72.5
Miami		1233		455-1011	.450	130-364	.357	193-270	.715	154	420	574	33.8	246	183	205	65	101	1233	72.5
Opponents		1245		479-1068	.449	121-363	.333	166-240	.692	208	447	655	38.5	272	259	211	74	105	1245	73.2

Games played: 17 Points/game: 72.5 FG Pct: 45.0 3FG Pct: 35.7 FT Pct: 71.5 Rebounds/game: 33.8 Assists/game: 10.8 Turnovers/game: 12.1 Assist/turnover ratio: 0.9 Steals/game: 5.9 Blocks/game: 3.8



## Miami Combined Team Statistics (as of Jan 18, 2020) Conference games only

RECORD:	OVERALL	HOME	AWAY	NEUTRAL
ALL GAMES	2-5	1-3	1-2	0-0
CONFERENCE	2-5	1-3	1-2	0-0
NON-CONFERENCE	0-0	0-0	0-0	0-0

					Total		3-Poi	nt	F-Thro	OW		Rebou	ınds									
##	Player	gp-gs	min	avg	fg-fga	fg%	3fg-fga	3fg%	ft-fta	ft%	off	def	tot	avg	pf	dq	а	to	blk	stl	pts	avg
00	Chris Lykes	7-7	240	34.3	43-101	.426	14-36	.389	27-31	.871	4	10	14	2.0	18	1	20	20	4	4	127	18.1
01	DJ Vasiljevic	7-7	266	38.0	31-76	.408	18-46	.391	20-21	.952	3	28	31	4.4	9	0	8	7	0	7	100	14.3
23	Kameron McGusty	7-7	231	33.0	37-82	.451	10-32	.313	9-15	.600	2	22	24	3.4	10	0	11	23	1	3	93	13.3
04	Keith Stone	2-0	44	22.0	5-11	.455	0-3	.000	2-2	1.000	8	4	12	6.0	9	1	2	0	0	4	12	6.0
14	Rodney Miller	7-7	174	24.9	18-34	.529	0-0	.000	5-11	.455	12	30	42	6.0	18	0	0	4	3	3	41	5.9
05	Harlond Beverly	7-0	122	17.4	18-43	.419	3-15	.200	1-2	.500	2	7	9	1.3	14	0	12	20	4	7	40	5.7
21	Sam Waardenburg	7-7	229	32.7	15-41	.366	2-15	.133	8-11	.727	14	36	50	7.1	13	0	9	7	9	5	40	5.7
11	Anthony Walker	4-0	42	10.5	3-10	.300	1-5	.200	4-6	.667	5	3	8	2.0	5	0	0	2	1	2	11	2.8
02	Isaiah Wong	7-0	88	12.6	4-22	.182	0-4	.000	3-10	.300	8	9	17	2.4	8	0	0	8	0	1	11	1.6
15	Willie Herenton	2-0	2	1.0	0-0	.000	0-0	.000	0-0	.000	0	0	0	0.0	0	0	0	0	0	0	0	0.0
13	Filippos Gkogkos	1-0	0	0.0	0-0	.000	0-0	.000	0-0	.000	0	0	0	0.0	0	0	0	0	0	0	0	0.0
22	Deng Gak	1-0	12	12.0	0-0	.000	0-0	.000	0-1	.000	0	2	2	2.0	0	0	0	1	2	2	0	0.0
	Team										19	19	38					5				
	Total	7	1450		174-420	.414	48-156	.308	79-110	.718	77	170	247	35.3	104	2	62	97	24	38	475	67.9
	Opponents	7	1450		210-448	.469	49-134	.366	76-106	.717	84	187	271	38.7	116	0	111	81	36	55	545	77.9

TEAM STATISTICS	UM	OPP
SCORING	475	545
Points per game	67.9	77.9
Scoring margin	-10.0	-
FIELD GOALS-ATT	174-420	210-448
Field goal pct	.414	.469
3 POINT FG-ATT	48-156	49-134
3-point FG pct	.308	.366
3-pt FG made per game	6.9	7.0
FREE THROWS-ATT	79-110	76-106
Free throw pct	.718	.717
F-Throws made per game	11.3	10.9
REBOUNDS	247	271
Rebounds per game	35.3	38.7
Rebounding margin	-3.4	-
ASSISTS	62	111
Assists per game	8.9	15.9
TURNOVERS	97	81
Turnovers per game	13.9	11.6
Turnover margin	-2.3	-
Assist/turnover ratio	0.6	1.4
STEALS	38	55
Steals per game	5.4	7.9
BLOCKS	24	36
Blocks per game	3.4	5.1
ATTENDANCE	27224	36330
Home games-Avg/Game	4-6806	3-12110
Neutral site-Avg/Game	-	0-0

Score by Periods	1st	2nd	OT	Totals
Miami	206	248	21	475
Opponents	250	275	20	545

	Date	Opponent		Score	Att.
*	11/05/19	#5 LOUISVILLE	L	74-87	7576
*	12/31/19	at Clemson	Wot	73-68	5549
*	01/04/20	#2 DUKE	L	62-95	7049
*	01/07/20	at #13/11 Louisville	L	58-74	14980
*	01/12/20	PITTSBURGH	W	66-58	6387
*	01/15/20	at NC State	L	63-80	15801
*	01/18/20	#9 FLORIDA STATE	Lot	79-83	6212

<sup>\* -</sup> Conference game



### Miami Combined Team Statistics (as of Jan 18, 2020) All games

RECORD:	OVERALL	HOME	AWAY	NEUTRAL
ALL GAMES	10-7	5-3	3-2	2-2
CONFERENCE	2-5	1-3	1-2	0-0
NON-CONFERENCE	8-2	4-0	2-0	2-2

					Total		3-Poir	nt	F-Thro	W		Rebou	ınds									
##	Player	gp-gs	min	avg	fg-fga	fg%	3fg-fga	3fg%	ft-fta	ft%	off	def	tot	avg	pf	dq	а	to	blk	stl	pts	avg
00	Chris Lykes	17-17	528	31.1	95-214	.444	31-83	.373	52-64	.813	4	28	32	1.9	44	1	46	39	6	20	273	16.1
01	DJ Vasiljevic	17-17	589	34.6	83-179	.464	47-109	.431	37-38	.974	4	63	67	3.9	22	0	19	14	1	12	250	14.7
23	Kameron McGusty	17-17	546	32.1	94-208	.452	27-80	.338	33-46	.717	6	71	77	4.5	20	0	34	40	2	15	248	14.6
05	Harlond Beverly	17-0	305	17.9	46-106	.434	10-31	.323	15-23	.652	5	25	30	1.8	31	0	38	40	5	12	117	6.9
21	Sam Waardenburg	17-17	498	29.3	43-96	.448	8-30	.267	18-30	.600	34	82	116	6.8	32	0	19	21	21	12	112	6.6
14	Rodney Miller	17-17	410	24.1	48-84	.571	0-0	.000	10-22	.455	30	62	92	5.4	42	0	8	10	11	9	106	6.2
04	Keith Stone	6-0	108	18.0	11-22	.500	1-6	.167	10-13	.769	12	11	23	3.8	21	2	4	3	2	6	33	5.5
02	Isaiah Wong	17-0	217	12.8	17-57	.298	4-13	.308	10-17	.588	12	18	30	1.8	14	0	11	17	3	2	48	2.8
11	Anthony Walker	13-0	148	11.4	13-35	.371	2-10	.200	6-11	.545	10	11	21	1.6	11	0	3	9	10	8	34	2.6
22	Deng Gak	7-0	84	12.0	5-8	.625	0-0	.000	2-6	.333	4	10	14	2.0	7	0	1	2	4	4	12	1.7
15	Willie Herenton	6-0	13	2.2	0-2	.000	0-2	.000	0-0	.000	0	0	0	0.0	1	0	0	1	0	1	0	0.0
13	Filippos Gkogkos	3-0	4	1.3	0-0	.000	0-0	.000	0-0	.000	0	2	2	0.7	1	0	0	0	0	0	0	0.0
	Team										33	37	70					9				
	Total	17	3450		455-1011	.450	130-364	.357	193-270	.715	154	420	574	33.8	246	3	183	205	65	101	1233	72.5
	Opponents	17	3450		479-1068	.449	121-363	.333	166-240	.692	208	447	655	38.5	272	1	259	211	74	105	1245	73.2

TEAM STATISTICS	UM	OPP
SCORING	1233	1245
Points per game	72.5	73.2
Scoring margin	-0.7	-
FIELD GOALS-ATT	455-1011	479-1068
Field goal pct	.450	.449
3 POINT FG-ATT	130-364	121-363
3-point FG pct	.357	.333
3-pt FG made per game	7.6	7.1
FREE THROWS-ATT	193-270	166-240
Free throw pct	.715	.692
F-Throws made per game	11.4	9.8
REBOUNDS	574	655
Rebounds per game	33.8	38.5
Rebounding margin	-4.8	-
ASSISTS	183	259
Assists per game	10.8	15.2
TURNOVERS	205	211
Turnovers per game	12.1	12.4
Turnover margin	+0.4	-
Assist/turnover ratio	0.9	1.2
STEALS	101	105
Steals per game	5.9	6.2
BLOCKS	65	74
Blocks per game	3.8	4.4
ATTENDANCE	46886	70008
Home games-Avg/Game	8-5861	5-11133
Neutral site-Avg/Game	-	4-3586

Score by Periods	1st	2nd	OT	Totals
Miami	565	647	21	1233
Opponents	557	668	20	1245

	Date	Opponent		Score	Att.
*	11/05/19	#5 LOUISVILLE	L	74-87	7576
	11/08/19	FLORIDA ATLANTIC	W	74-60	5168
	11/12/19	at UCF	W	79-70	7514
	11/16/19	QUINNIPIAC	W	80-52	4882
#	11/21/19	vs Missouri State	W	74-70	2914
#	11/22/19	vs Florida	L	58-78	3245
#	11/24/19	vs UConn	L	55-80	3122
+	12/02/19	at Illinois	W	81-79	11819
	12/14/19	ALABAMA A&M	W	88-74	4649
&	12/17/19	vs Temple	W	78-77	5064
	12/21/19	COPPIN STATE	W	91-60	4963
*	12/31/19	at Clemson	Wot	73-68	5549
*	01/04/20	#2 DUKE	L	62-95	7049
*	01/07/20	at #13/11 Louisville	L	58-74	14980
*	01/12/20	PITTSBURGH	W	66-58	6387
*	01/15/20	at NC State	L	63-80	15801
*	01/18/20	#9 FLORIDA STATE	Lot	79-83	6212

<sup>\* =</sup> Conference game

<sup># =</sup> Charleston Classic (Charleston, S.C.)
+ = Big Ten/ACC Challenge (Champaign, Ill.)
& = Air Force Reserve Basketball Hall of Fame Invitational (Brooklyn, N.Y.)