

# 2016 MIAMI BASEBALL GAME NOTES

Miami Athletic Communications • 5821 San Amaro Drive • Coral Gables, FL 33146

HurricaneSports.com • Twitter & Instagram: @CanesBaseball • Facebook: Facebook.com/TheUBaseball
Home to Four National Championships (1982, 1985, 1999, 2001) and 43 Consecutive NCAA Postseason Appearances

### **SERIES INFORMATION**

Date: Friday, March 13, 2016 - Sunday, March 15, 2016 Game Times: 5:30 p.m. | 1 p.m. | 1 p.m.

Site: Blacksburg, Va. | English Field

Student Radio: WVUM 90.5 FM | WVUM.org (all games)

Live Stats: HokieSports.com

Twitter Updates: @CanesBaseball / @MiamiHurricanes

Postgame Recap: HurricaneSports.com

Series History: Miami leads, 26-7 Coral Gables: Miami leads, 13-2 Blacksburg: Miami leads, 13-5

First Meeting: April 8, 2005 - Miami won, 7-3 Last Meeting: April 12, 2015 - Miami won, 9-1

Streak: Miami, six wins

### #6 MIAMI

11-2, 0-0 ACC

2015: 50-17, 22-8 ACC (first place, Coastal)
Last Game: March 9, 2016 (Coral Gables, Fla.)

4-2 win, Stetson

 Head Coach:
 Jim Morris (Elon, 1973)

 DI Career:
 1,496-651-4 (35th season)

 at UM:
 992-407-3 (23rd season)

vs VT: 26-7-0

Friday: SR LHP Thomas Woodrey (2-1, 3.00 ERA)
Saturday: SOPH LHP Michael Mediavilla (3-0, 1.06 ERA)
Sunday: JR LHP Danny Garcia (2-1, 1.47 ERA)

### **VIRGINIA TECH**

9-5, 0-0 ACC

2015: 27-27, 13-16 ACC (fourth place, Coastal)
Last Game: March 9, 2016 (Blacksburg, Va.)

11-8 win, Campbell

Head Coach: Patrick Mason (Northeastern, 2007)

DI Career: 57-63-1 (third season) at VT: 57-63-1 (third season)

Twitter: @VT\_Baseball

Friday: SO LHP Packy Naughton (1-1, 3.86 ERA)
Saturday: R-JR LHP Kit Scheetz (3-0, 0.96 ERA)

Sunday: TBA

### **MIAMI ATHLETICS COMMUNICATIONS**

Camron Ghorbi (Miami, 2011) c.ghorbi@miami.edu | @CamronGhorbi (305) 284-3230 (office) (786-877-7329 (cell)



### **GAMES 14-16**

### BLACKSBURG, Va. (English Field)



#6 MIAMI HURRICANES (11-2, 0-0 ACC)

Head Coach: Jim Morris (Elon, 1973)

Career Division | Record: 1,496-651-4 (35th season) | Record at Miami: 992-407-3 (23rd season)

at

VIRGINIA TECH HOKIES (9-5, 0-0 ACC)

Manager: Patrick Mason (Northeastern, 2007)

Career Division I Record: 57-63-1 (third season) | Record at VT: 57-63-1 (third season)


### **ACC OPENING WEEKEND STORY LINES & NEWS**

- No. 6 Miami travels to Blacksburg, Va., to open its ACC schedule against host Virginia Tech for a series from March 11-13.
- The Hurricanes lead the all-time series against the Hokies 26-7, including a 13-5 mark in games played at English Field.
- Miami is ranked in the top 10 of every major college baseball poll. The Hurricanes check in at No. 5 in Collegiate
   Baseball Newspaper, No. 6 in NCBWA and Baseball America, No. 7 in USA Today Coaches Poll & No. 10 by D1Baseball.com.
- The Hurricanes are on a season-long six-game winning streak, including midweek wins over Maine and Stetson this week.
- Closer Bryan Garcia moved into a tie with Danny Graves for fourth place in all-time saves at Miami (29) last time out.
- In a preseason poll of ACC head coaches, the Hurricanes were picked to win the ACC Coastal Division in 2016.
- Head coach Jim Morris entered 2016 with the sixth-most wins in Division I history (1,485) and the fourth-most among
  active skippers. With 13 more wins in 2016, Morris will move into fifth place in all-time Division I wins (Larry Hays, 1,508).
- The Hurricanes made their 24th trip to the College World Series in 2015, finishing with a 50-17 record and a 22-8 mark
  in ACC play. Miami was the No. 5 national seed for the postseason, and won its second straight ACC Coastal Division title.
- Miami returned several hitters from an offense that ranked No. 1 nationwide in runs scored in 2015, including Preseason
  All-America Zack Collins, two-time All-ACC outfielder Willie Abreu and CWS All-Tournament selection Jacob Heyward.

### **PROJECTED STARTERS**



Game 1: Thomas Woodrey 2-1, 3.00 ERA



Game 2: Michael Mediavilla 3-0, 1.06 ERA



Game 3: Danny Garcia 2-1, 1.47 ERA

	POTENTIAL STARTING LINEUP										
Pos.	#	Player	AVG	AB	R	Н	2B	3B	HR	RBI	SB-SBA
C	0	<b>Zack Collins</b>	.378	37	8	14	0	0	3	13	0-1
1B	17	Christopher Barr	.304	36	8	14	1	1	0	6	4-4
2B	4	Johnny Ruiz	.362	47	5	17	4	0	0	14	1-2
SS	51	<b>Brandon Lopez</b>	.409	22	6	9	3	0	0	3	0-1
3B	16	Edgar Michelangeli	.333	42	8	14	1	0	0	5	0-1
LF	24	<b>Jacob Heyward</b>	.214	42	9	9	2	0	0	3	2-3
CF	9	Carl Chester	.340	47	12	16	4	0	0	5	2-5
RF	13	Willie Abreu	.273	44	8	12	1	0	2	10	0-2
DH	10	Romy Gonzalez	.146	41	7	6	4	0	0	2	0-0



### 2016 SCHEDULE (11-2, 0-0 ACC) DATE OPPONENT TIME / RESULT DAY eb. 13 Saturday FanFest & Alumni Game\*\* W. 17-4 Feb. 19 Friday **RUTGERS** W, 4-1 Feb. 20 Saturday RUTGERS W 2-N Feb. 21 Sunday RUTGERS W, 8-1 ST. THOMAS (FL) Feb. 24 Wednesday W, 7-6 (10) Feb. 26 Friday #1 FLORIDA L. 0-5 Feh. 27 Saturday #1 FLORIDA W. 5-3 Feb. 28 Sunday #1 FLORIDA L. 3-7 March 1 Tuesday at Miami Marlins (exhibition) L, 1-5 March 2 Wednesday **FGCU** W. 6-2 March 4 Friday MANHATTAN W. 10-0 March 5 Saturday MANHATTAN W, 14-4 March 6 MANHATTAN W 7-4 Sunday March 8 Tuesday MAINE W, 6-2 March 9 Wednesday STETSON W. 4-2 March 11 5:30 p.m. Friday at Virginia Tech\* March 12 at Virginia Tech\* Saturday 1:00 p.m. March 13 Sunday at Virginia Tech\* 1:00 p.m. March 16 at UCF 6:30 p.m. Wednesday March 18 LOUISVILLE\* 7:00 p.m. Friday LOUISVILLE\* 8:00 p.m. March 19 Saturday March 20 LOUISVILLE\* 2:30 p.m. Sunday March 23 Wednesday BETHUNE-COOKMAN 6:00 p.m. March 25 7:00 p.m. CLEMSON\* Friday March 26 Saturday **CLEMSON\*** 7:00 p.m. March 27 Sunday **CLEMSON\*** 1:00 p.m. March 30 Wednesday at FAU 6:30 p.m. April 1 **NORTH CAROLINA\*** 7:00 p.m. Friday April 2 **NORTH CAROLINA\*** 7:00 p.m. Saturday April 3 Sunday **NORTH CAROLINA\*** 1:00 p.m. April 5 Tuesday at FGCU 6:30 p.m. April 8 at Notre Dame\* 6:05 p.m. Friday April 9 Saturday at Notre Dame\* 4:05 p.m. April 10 at Notre Dame<sup>\*</sup> 1:05 p.m. Sunday April 13 Wednesday UCF 6:00 p.m. April 15 Friday at Duke\* 6:00 p.m. April 16 at Duke\* 1:00 p.m. Saturday April 17 at Duke\* 1:00 p.m. Sunday April 20 6:00 p.m. Wednesday FAU April 22 VIRGINIA\* 7:00 p.m. Friday April 23 Saturday **VIRGINIA\*** 7:00 p.m. April 24 Sunday VIRGINIA\* 1:00 p.m. April 29 Friday FLORIDA A&M 7:00 p.m. April 30 Saturday FLORIDA A&M 7:00 p.m. FLORIDA A&M May 1 Sunday 1:00 p.m. May 4 Wednesday FAU 7:00 p.m. May 7 7:00 p.m. Saturday at Georgia Tech\* May 8 Sunday at Georgia Tech\* 4:00 p.m. May 9 Monday at Georgia Tech\* 7:00 p.m. May 10 Tuesday BETHUNE-COOKMAN 7:00 p.m. May 13 PITTSBURGH\* 7:00 p.m. Friday May 14 PITTSRIIRGH\* 7:00 p.m. Saturday May 15 PITTSBURGH\* 1:00 p.m. Sunday May 17 Tuesday **FGCU** 7:00 p.m. at Florida State\* May 19 Thursday 6:00 p.m. May 20 Friday at Florida State\* 6:00 p.m. May 21 Saturday at Florida State\* 1:00 p.m. May 24-29 Tues.-Sun. 2016 ACC Championship (Durham, N.C)

Home games in CAPS, played at Mark Light Field in Coral Gables, Fla. \* indicates Atlantic Coast Conference game

# **UNIVERSITY INFORMATION**

Location	Coral Gables, Fla.
Enrollment	15,629
Founded	1925
Nickname	Hurricanes
Colors	Orange (PMS 1665), Green (PMS 3435) and White
President	Dr. Julio Frenk
Athletics Director	Blake James
Conference	Atlantic Coast Conference
Stadium / Capacity	Alex Rodriguez Park at Mark Light Field / 4,999
Ticket Office Phone	305-284-2263

# **BASEBALL COACHING / SUPPORT STAFF**

Head Coach	Jim Morris
Record at Miami / Seasons	992-407-3 (.719) / 22+
Career Division I Record / Seasons	1,496-651-4 (.695) / 34+
Career Coaching Record / Seasons	1,626-690-4 (.700) / 38+
-	

Associate Head Coach / Hitting / Recruiting Coor. Gino DiMare (Miami, 1998)
Assistant Coach / Pitching J.D. Arteaga (Miami, 2002)
Assistant Coach / Catchers Norberto Lopez (Nova Southeastern, 1999)

Strength & Conditioning Coach
Athletic Trainer

Brian Gabriel (Incarnate Word, 1996)
H.R. Powell (Montclair State, 2013)

Director of Baseball Operations / Camps Robert "G.M." McDaniel (FIU, 2003)

### PROGRAM HISTORY

First Year of Baseball	1940
All-Time Program Record	2,463-992-18 (.708)
College World Series Appearances / Last	24 / 2015
College World Series Record	48-40 (.545)
NCAA Regional Appearances/ Last	44 / 2015
NCAA Regional Record	122-44 (.735)
NCAA Super Regional Appearances / Last	11 / 2015
NCAA Super Regional Record	16-10 (.615)
Last Postseason Opponent	Florida / 2015
	College World Series (Omaha, Neb.)
Result	Lost, 2-10

### **POSTSEASON HISTORY**

National Championships: 4 (1982, 1985, 1999, 2001)

**College World Series Appearances: 24** (1974, 1978, 1979, 1980, 1981, 1982, 1984, 1985, 1986, 1988, 1989, 1992, 1994, 1995, 1996, 1997, 1998, 1999, 2001, 2003, 2004, 2006, 2008, 2015)

**Super Regional Appearances: 11** (1999, 2000, 2001, 2002, 2003, 2004, 2005, 2006, 2008, 2010, 2015)

Super Regional Titles: 7 (1999, 2001, 2003, 2004, 2006, 2008, 2015)

**NCAA Regional Appearances: 44** (1971, 1973, 1974, 1975, 1976, 1977, 1978, 1979, 1980, 1981, 1982, 1983, 1984, 1985, 1986, 1987, 1988, 1989, 1990, 1991, 1992, 1993, 1994, 1995, 1996, 1997, 1998, 1999, 2000, 2001, 2002, 2003, 2004, 2005, 2006, 2007, 2008, 2009, 2010, 2011, 2012, 2013, 2014, 2015)

**NCAA Regional Titles: 28** (1974, 1978, 1979, 1980, 1981, 1982, 1984, 1985, 1986, 1988, 1989, 1992, 1994, 1995, 1996, 1997, 1998, 1999, 2001, 2002, 2003, 2004, 2005, 2006, 2008, 2010, 2015)







<sup>\*</sup> indicates Atlantic Coast Conference game



# JBaseBall

No.	Name	Pos.	B/T	HT.	WT.	Year	Hometown / High School / Previous School
0	Zack Collins	C	L/R	6-3	220	Jr.	Pembroke Pines, Fla. / American Heritage
2	Randy Batista	INF	S/R	6-0	185	Jr.	Kissimmee, Fla. / Gateway / Indian River St.
4	Johnny Ruiz	INF	L/R	5-11	195	Jr.	Coral Gables, Fla. / Westminster Christian
9	Carl Chester	OF	R/R	6-0	200	Soph.	Longwood, Fla. / Lake Brantley
10	Romy Gonzalez	INF	R/R	6-2	200	Fr.	Miami, Fla. / American Senior
13	Willie Abreu	OF	L/L	6-4	225	Jr.	Hialeah, Fla. / Mater Academy
14	Danny Garcia	LHP	L/L	6-1	195	Jr.	Miami, Fla. / Westwood Christian
16	Edgar Michelangeli	INF	R/R	6-1	210	R-Jr.	Miami, Fla. / Florida Christian
17	Christopher Barr	1B	L/L	6-1	200	R-Jr.	Royal Palm Beach, Fla. / Royal Palm Beach
18	Michael Mediavilla	LHP	L/L	6-5	225	Soph.	Hialeah, Fla. / Mater Academy
19	Bryan Garcia	RHP	R/R	6-1	205	Jr.	Miami, Fla. / Christopher Columbus
21	Isaiah Musa	RHP	R/R	6-0	170	Fr.	Miami, Fla. / Westminster Christian
24	Jacob Heyward	OF	R/R	6-3	210	Jr.	McDonough, Ga. / Eagle's Landing Christian
27	Daniel Epstein	LHP	L/L	6-0	160	R-Fr.	Weston, Fla. / University School
31	Barry Buchowski	OF	R/R	6-3	215	Jr.	Moorestown, N.J. / St. Augustine / Indian River St.
35	Devin Meyer	RHP	L/R	6-3	190	R-Fr.	Coral Springs, Fla. / Coral Springs Christian
36	Ryan Alvarez	OF	L/R	6-1	185	Fr.	Miami, Fla. / Christopher Columbus
37	Keven Pimentel	RHP	R/R	6-3	225	R-Fr.	Huntington Station, N.Y. / Montverde Academy
39	Cooper Hammond	RHP	R/R	6-3	205	Jr.	Venice, Fla. / Venice Senior
40	Joe Gomez	C	S/R	6-0	190	Jr.	Wellington, Fla. / King / Indian River St.
41	Alex MacDonagh	C	R/R	6-0	177	Fr.	Milton, Mass. / Milton Academy
43	Thomas Woodrey	LHP	L/L	6-3	205	Sr.	Lighthouse Point, Fla. / Cardinal Gibbons
44	Peter Crocitto	C/1B	R/R	6-0	205	Soph.	Palm City, Fla. / South Fork
45	Ryan Guerra	RHP	R/R	6-1	220	R-Jr.	Miami, Fla. / Christopher Columbus
47	Enrique Sosa	RHP	R/R	5-10	180	Sr.	Panama City, Panama / Academia Interamericana
51	Brandon Lopez	SS	R/R	6-1	190	Sr.	Miramar, Fla. / American Heritage
52	Frankie Bartow	RHP	R/R	6-3	180	Fr.	Miami, Fla / TERRA
53	Andrew Cabezas	RHP	R/R	6-0	180	Fr.	Miami, Fla. / Coral Gables Senior
55	Jesse Lepore	RHP	R/R	6-4	210	Soph.	Beverly Hills, Fla. / Trinity Catholic

Head Coach: Jim Morris, Elon (1973), 23rd season

Assistant Coaches: Gino DiMare, Miami (1998), 17th season

J.D. Arteaga, Miami (2002), 14th season

Norberto Lopez, Nova Southeastern (1999), first season

**Strength & Conditioning Coach:** Brian Gabriel, Incarnate Word (1996), third season **Director of Baseball Operations & Camps:** Robert McDaniel, FIU (2003), 14th season

Athletic Trainer: H.R. Powell, Montclair State (2013), first season Communications: Camron Ghorbi, Miami (2011), fifth season

### **PRONUNCIATION GUIDE**

uh-BRAY-oo Willie Abreu Barry **Buchowski** buh-KOW-skee Frankie Bartow bar-TOE Andrew Cabezas kuh-BAY-suss Peter Crocitto cruh-SHEE-toe leh-POR-ee Jesse Lepore Michael Mediavilla med-EE-uh-VEE-uh my-cuh-LANJ-uh-lee Edgar Michelangeli MOOSE-uh Isaiah Musa Keven Pimentel PIM-in-tell J.D. Arteaga are-tee-AH-gah









### **JIM MORRIS**

### **HEAD COACH**

### THE HURRICANES SKIPPER

1999 & 2001 National Coach of the Year (*Collegiate Baseball*)
1999 & 2001 National Coach of the year (*ABCA*)
1994 Coach of the Year (*Baseball America*)
2008 ACC Coach of the Year

It doesn't matter if his roster is full of rookies or veterans, University of Miami head coach Jim Morris continues to produce some of college baseball's most consistent and dominant teams in his 23rd season in Coral Gables. With a talented staff around him, Morris' Hurricanes are continually the class of collegiate baseball, having won national titles in 1999 and 2001 and the ACC Baseball Regular Season Championship in both 2008 and 2014.

In his 22-plus season tenure at Miami, no program has qualified for the College World Series as much as Morris and his Hurricanes. Miami, which has qualified for the NCAA Tournament a college baseball-record 43 consecutive years, has made it to Omaha in 12 of Morris' 22 seasons in Coral Gables - including most recently in 2015, when Miami was awarded the No. 5 national seed heading into the NCAA postseason.

Morris set an NCAA record for guiding a program to the CWS in each of his first six years at UM. In addition, Morris has won 16 of 22 NCAA Regional appearances at UM, including a record 13-straight to start his tenure in Coral Gables. His teams have qualified for NCAA Regionals for the last 31 years - 22 at Miami and nine at Georgia Tech.

A three-time national coach of the year and 2008 Atlantic Coast Conference Coach of the Year, Morris has directed the Hurricanes to a 992-407-3 (.706) mark since arriving in 1994. Including his 12 seasons at Georgia Tech (1982-93), Morris has forged a 1,496-651-4 (.694) Division I record in 33 years as a head coach. Overall, Morris has been the head coach at the collegiate level for 37 seasons, spending the first four at DeKalb (Ga.) C.C. from 1976-79, and has recorded a 1,626-692-4 (.698) mark.


In addition to carrying on Miami's great baseball reputation in the last 22 years, Morris personally led the charge in the construction of Alex Rodriguez Park, and logged hundreds of hours raising funds for the stadium's renovation prior to its reopening in 2009.

In 2015, Morris led the Hurricanes to their second straight ACC Coastal Division title, the 24th College World Series appearance in program history, and reached the 50-win mark for the 12th time in his 22 seasons.

Morris entered 2015 as among the winningest active coaches in Division I baseball with 1,435 wins. He wasted little time in moving up the record books, moving into sole possession of eighth place in all-time wins (1,439) on Feb. 15 with a 25-4 win over Rutgers and then seventh place with a 9-5 win over Louisville on March 7 (1,445).

Miami captured the 2014 ACC Regular Season Championship under his watch, recording 24 wins in conference play for the first time in program history. The conference win total set a new record for the program and tied the ACC's all-time single-season win total.

Morris reached two coaching milestones in the first half of the 2014 season. He became just the eighth Division I coach to reach 1,400 wins in a 5-2 win over Boston College on March 8, and won his 900th game at Miami in a 7-1 upset of No. 3 Virginia on March 22. The Hurricanes, who have never missed the Atlantic Coast Conference Championship since joining the ACC in 2004, qualified for their 10th straight conference tournament under Morris and earned a Regional host spot for their 42nd consecutive postseason trip.



Morris has reached a number of other coaching milestones in his time in Coral Gables. His 1,000th Division-I game on April 4, 2004, at his old stomping grounds at Georgia Tech. He also achieved another milestone during the 2004 season, winning his 500th game at the helm of the Miami program. Morris' 500th win came just a few weeks following his 1,000th overall win as a Division-I head coach by beating Florida State 7-3 on April 17.

Over 150 professional baseball players have played under Morris during their college careers at Miami, Georgia Tech and DeKalb.

Among the players Morris coached at Miami that went on to play in the Major Leagues were Ryan Braun (Milwaukee), Pat Burrell (Tampa Bay), Alex Cora (New York Mets), Bobby Hill (San Diego), Aubrey Huff (Detroit), Chris Perez (Cleveland), Cesar Carrillo (San Diego), Brian Barton (St. Louis), Gaby Sanchez (Florida), Charlton Jimerson (Houston), Jay Tessmer (New York Yankees), and Danny Graves (Cincinnati) and Jason Michaels (Houston). Several more Hurricanes during the Morris tenure are right on the cusp of making the show, including Mike Rodriguez (Houston), David Gil (Cincinnati) and Jon Jay (St. Louis). Standout players under Morris from his days at Georgia Tech were Nomar Garciaparra (Los Angeles Dodgers), Jay Payton (Oakland A's) and Jason Varitek (Boston Red Sox).

Morris has also enjoyed success on the International scene. From 1989-90, Morris served as head coach of the USA Baseball team that won a Silver Medal in the 1989 Presidential Cup (Taiwan), Bronze Medal at the Goodwill Games and the 1990 International Baseball Association (IBA) World All-Star Game in Atlanta.

### **FAMILY MAN**

Coach Morris and his wife Nhan live in Miami with their four-year old son, James W. Morris IV (Will).







# L U

### **ACC OPENING WEEKEND NEWS & NOTES**

### CANES IN BLACKSBURG FOR ACC OPENER

- After wrapping up a season-opening, 13-game homestand with six straight wins, #6 Miami travels to English Field in Blacksburg, Va., for its first ACC series of the year against host Virginia Tech.
- The Hurricanes carry a **26-7 lead** in the all-time series against the Hokies, including a **13-5 mark in Blacksburg**. Miami has won **six straight games** against Virginia Tech, including series sweeps in 2014 in Blacksburg and in 2015 at Mark Light Field.
- Miami has a **24-9 all-time mark in ACC opening series** since joining the conference prior to the 2005 season, and have opened against Virginia Tech **twice** (2006, 2011) both times at home.

### **MILESTONES IN SIGHT FOR MORRIS**

- With four more victories in 2016, head coach Jim Morris will become just the **sixth coach in the history of Division I baseball** to reach the **1,500-win milestone** (1,496).
- Morris, who has won **992 games** during his illustrious 22-year-plus tenure, is **eight** wins away from becoming the second coach in Miami history to reach **1,000 wins** at the helm (Ron Fraser 1,267).
- With 13 more wins, Morris will move past Larry Hays (1,508) as the fifth-winningest coach in Division I baseball history by victories.
  - Since his arrival in 1994, Miami's 992 wins are sixth-most in D1.

### **CANES SWEEP JASPERS**

- Miami cruised to a **weekend sweep of Manhattan** at Mark Light Field from March 4-6; the Hurricanes **outscored** the Jaspers **31-8** in the three-game series, while the staff recorded a collective **2.33 ERA**.
- Among Miami's top performers **at the plate** against the Jaspers were **Edgar Michelangeli** (.750, 9-for-12, 3 RBI), junior **Zack Collins** (.625, 5-for-8, 1 HR, 5 RBI) & sophomore **Carl Chester** (.400, 4-for 10, 5 runs, 3 RBI); UM hit .371 as a team and recorded 39 hits vs. MC.
- Senior lefthander **Thomas Woodrey** delivered a brilliant start against the Jaspers in the series opener, tossing eight shutout innings, allowing two hits, one walk and striking out a career-best 10 batters.
- In 20 combined innings against Manhattan, Miami's **starting pitchers** went 3-0, allowed 11 hits, surrendered one earned run and totaled 18 strikeouts and just five walks (**0.45 combined ERA**).

### **USA TODAY TABS MIAMI #3 PROGRAM**

- In a ranking of Division I baseball programs by athletic competitiveness, academic quality, return on investment and leadership, Miami was ranked the No. 3 program in America by USA Today.
  - Miami trailed only Vanderbilt & LSU in the list released on March 4.

### **LOOKING FOR A THREE-PEAT**

- Miami won its **second straight ACC Coastal Division title** in 2015, posting a **22-8 record in ACC play** to earn the division crown.
- The Hurricanes, who were picked to win the ACC Coastal Division once again in 2016, have won 46 ACC games over the past two seasons - the second-best two-year stretch by any program since ACC expanded to a 30-game conference schedule prior to 2005.
- Miami has won the ACC Regular Season Championship twice, most recently in 2014 when the Canes finished 24-6; the Hurricanes won the ACC regular season crown & ACC Tournament in 2008.

### **SERIES HISTORY: LAST 10**

# Canes / Hokies (UM leads 8-2)

2015	4/12	Coral Gables, Fla.	9-1 W
2015	4/11	Coral Gables, Fla.	14-4 W
2015	4/10	Coral Gables, Fla.	11-1 W
2014	4/6	Blacksburg, Va.	9-2 W
2014	4/5	Blacksburg, Va.	4-3 W
2014	4/4	Blacksburg, Va.	8-7 W
2013	3/24	Coral Gables, Fla.	5-8 L
2013	3/23	Coral Gables, Fla.	2-0 W
2013	3/22	Coral Gables, Fla.	11-9 W
2012	4/15	Blacksburg, Va.	2-3 L

# **TEAM COMPARISON**

HURRICAN	HOKIES	
.298	AVG	.285
5	<u>HR</u>	7
76	RUNS	109
.400	<u>OBP</u>	.401
2.67	<u>ERA</u>	3.10
89	<u>so</u>	120
.217	B/AVG	.216

# IN THE POLLS: WEEK 3 (March 7)

- Collegiate Baseball Newspaper: #5
- NCBWA: #6
- Baseball America: #6
- USA Today Coaches Poll: #7
- D1Baseball.com: #10
- Perfect Game: #12

### **WINNINGEST ACTIVE COACHES**

- 1) Augie Garrido (Texas) 1,956
- 2) Mike Martin (Florida State) 1,867
- 3) Mark Marguess (Stanford) 1,561
- 4) JIM MORRIS (Miami) 1,495
- 5) Jim Gilligan (Lamar) 1,327
- 6) Mike Fox (North Carolina) 1,313
- 7) Pete Dunn (Stetson) 1,290
- 8) Paul Mainieri (LSU) 1,289
- 9) John Anderson (Minnesota) 1,179
- 10) Keith Guttin (Missouri State) 1,147

### **BASEBALL AMERICA TOP 25**

- 1) Florida\*
- 2) Texas A&M
- 3) Oregon State
- 4) Louisville\*
- 5) Vanderbilt
- 6) MIAMI
- 7) Louisiana State
- 8) Texas Christian
- 9) California
- 10) Virginia\*
- 11) Oregon
- 12) North Carolina\*
- 13) Mississippi
- 14) UCLA
- 15) Florida State\*
- 16) Louisiana-Lafayette
- 17) North Carolina State
- 18) Arkansas
- 19) Michigan
- |20) Georgia Tech\*
- 21) Houston
- 22) Oklahoma State
- 23) Alabama
- 24) Mississippi State
- 25) East Carolina

### ACC PRESEASON POLL

### **Atlantic Division**

- 1) Louisville (14) 98
- 2) Florida State 74
- 3) NC State 72
- 4) Notre Dame 50
- 5) Clemson 46
- 6) Wake Forest 35
- 7) Boston College 17

### **Coastal Division**

### 1) MIAMI (13) - 97

- 2) Virginia (1) 80
- 3) North Carolina 71
- 4) Georgia Tech 58
  - 5) Duke 38
- 6) Virginia Tech 30
- 7) Pittsburgh 18

### **Overall Champion:**

Louisville (14)







<sup>\*</sup> indicates 2016 opponent

### **ACC OPENING WEEKEND NEWS & NOTES**

### CLIMBING UP THE RECORD BOOKS

- Closer Bryan Garcia entered the year with the fifth-most saves in Miami history (25), and recorded back-to-back saves against Rutgers (Feb. 19-20); his fourth save of the year came vs. Stetson on March 9.
- Garcia is chasing the all-time record for saves in a career, which is 39 - held by George Huguet (2001-2004). Garcia's 15 saves as a freshman in 2014 tied for the seventh-most in a single season.
- Garcia moved into a tie with Danny Graves (1992-94) for fourth last time out (29), and needs five more to tie Robbie Morrison (1996 -98) for third (34), eight more to tie Rick Raether (1984-86) for second (37) and is 10 behind **Huguet** for first.

### **HEATING UP**

- Miami went 4-0 last week, and got strong offensive performances from Edgar Michelangeli (10-for-16, six runs), Zack Collins (.636, 3 HR, 8 RBI) and **Brandon Lopez** (.429, 6-for-14).
- On the hill, Thomas Woodrey (8.0 IP, O R, 10 Ks), Danny Garcia (6.0 IP, 5 H, 0 R, 3 SO) and **Cooper Hammond** (2.0 IP, 0 R) impressed.

### MIAMI HANDS #1 FLORIDA FIRST LOSS

- Miami dropped two of three in its weekend series with No. 1 Florida at Mark Light Field from Feb. 26-28; the Hurricanes won **Game 2** by a final score of **5-3**, but dropped Games 1 and 3.
- The Hurricanes got five strong innings from lefthander Michael Mediavilla (2-0) Saturday and four RBI from sluger Zack Collins.
- Saturday's 5-3 win was played in front of a sellout crowd of 4,999; over 13,000 fans made their way through the gates to see the annual rivalry between the Hurricanes and Gators.

### OPENING WEEKEND SWEEP

- Led by dominant performances from the starting rotation, Miami opened its 2016 season with a sweep of visiting Rutgers Feb. 19-21.
- Lefthanders Thomas Woodrey (5 IP, 1 ER), Michael Mediavilla (6 IP. O R. 7 K) and Danny Garcia (7 IP. O R. 4 K) combined for a 0.50 ERA with two walks and 15 strikeouts in 18 innings of work.
- Junior **Johnny Ruiz** led the offense with a .667 (6-for-9) average against the Scarlet Knights.

### HIGH EXPECTATIONS

- Miami was ranked in the top 10 in preseason polls from nearly every major college baseball outlet, including a No. 4 ranking from Collegiate Baseball Newspaper and a No. 6 ranking from several outlets.
- Miami's preseason ranking of No. 4 from Collegiate Baseball Newspaper was its highest from the publication since 2005; its No. 6 ranking from Baseball America was its highest from BA since 2007.

### **DESTINATION: OMAHA**

- Miami made its return to the College World Series in 2015, marking the program's first trip to Omaha, Neb., since 2008. Miami's 24 College World Series trips are the second-most of any program.
- The Hurricanes have won 48 games in the College World Series, the fourth-most of any program nationwide; Miami's four national championships (1982, 1985, 1999, 2001) rank fifth-most.

# **2015 TEAM LEADERS: RETURNERS**

### **OFFENSE**

Average: Jacob Heyward (.327) Games Played: Z. Collins / W. Abreu (66) Games Started: Z. Collins / W. Abreu (66)

At Bats: Zack Collins (242) Runs: Zack Collins (61) Hits: Zack Collins (73) **Doubles:** Zack Collins (14) Triples: Z. Collins/C. Barr (5) Home Runs: Zack Collins (15) Runs Batted In: Zack Collins (70) Total Bases: Zack Collins (142) SLG Percent.: Zack Collins (.587) Walks: Zack Collins (57)

OB Percent.: Zack Collins (.445) Stolen Bases: Christopher Barr (14)

### **PITCHING**

ERA: Thomas Woodrey (2.88)

Wins: T Woodrey / D Garcia / E Sosa (7)

Losses: Enrique Sosa (5)

APP: C. Hammond / M. Mediavilla (37) Starts: T. Woodrey / E. Sosa (17) Complete Games: Thomas Woodrey (1)

Saves: Bryan Garcia (10) Innings: Thomas Woodrey (103.0) **Hits Allowed:** Thomas Woodrey (90) **Runs Allowed:** Thomas Woodrey (50) E. Runs Allowed: Enrique Sosa (39)

Walks: Enrique Sosa (31) Strikeouts: Danny Garcia (80) Wild Pitches: Enrique Sosa (8) B/AVG: Thomas Woodrey (.234)

### THE LAST TIME A HURRICANE...

Led Off Game with HR....

Back-to-Back Games with Leadoff HR ... Had Six Hits in a Game...

Five Hits...

Two Hits in One Inning...

Hit Three HR's in a Game...

Two HR's...

Hit Two HR's in One Inning...

Hit Pinch Hit HR...

Hit Inside the Park HR...

Hit Grand Slam...

Hit for the Cycle...

Recorded 10 RBI in One Game...

Nine RBI... Eight RBI... Seven RBI... Six RBI...

Threw Complete Game Shutout... Recorded Back-to-Back CG's... Recorded CG 1-Hit S/O...

Recorded a Perfect Game... Recorded a No-Hitter (non-PG)...

Struck Out 10 Batters...

Recorded Three-Pitch Inning...

Carl Chester (3/21/2015 vs. Wake Forest) Charlton Jimerson (6/09/2001, 6/11/2001) Mark Sobolewski (3/18/2008 vs. Cornell) George Iskenderian (6/12/2015 vs. FAU) Zack Collins (3/6/2016 vs. Manhattan) David Thompson (5/15/2015 vs. Georgia Tech) Zack Collins (3/2/2016 vs. FGCU) Kevin Brown (3/16/1999 vs. Ohio State) Sebastian Diaz (5/2/2014 vs. Alabama St.) Paco Figueroa (5/8/2005 vs. Jacksonville) David Thompson (5/15/2015 vs. Georgia Tech) Gaby Sanchez (5/2/2003 vs. Pace)

Kevin Brown (5/27/2001 vs. Stetson) David Thompson (5/15/2015 vs. Georgia Tech) Danny Valencia (4/9/2005 vs. Virginia) David Thompson (3/20/2015 vs. Wake Forest) Jacob Heyward (5/16/2015 vs. Georgia Tech)

Thomas Woodrey (5/14/2015 vs. Georgia Tech) David Gil (5/12/2000, 5/27/2000) Thomas Woodrey (5/14/2015 vs. Georgia Tech) Javi Salas (3/4/2014 vs. Villanova) Alex Fernandez (3/18/1989 vs. Maine)

Andrew Suarez (4/4/2015 vs. Duke) Chris Hernandez (6/2/2010 vs. Florida) Recorded Three Pickoffs in a Game... Brian Walker (3/16/2001 vs. East Carolina)





# ı U

### **ACC OPENING WEEKEND NEWS & NOTES**

### **ONES TO WATCH**

- Two Hurricanes picked up 2016 Preseason All-America honors: junior catcher **Zack Collins** and junior closer **Bryan Garcia**.
- Collins, a unanimous Preseason All-America candidate, was among the 50 players named to the initial watch list for the Golden Spikes Award by USA Baseball. He was also named to last year's list.
- Garcia, who was recognized by Louisville Slugger and Perfect Game, was named to the watch list for the Stopper of the Year Award by NCBWA for the second straight year.
- Both players have earned All-America recognition in their two-year Hurricane careers; Collins was a third-team ABCA/Rawlings All America choice last season, while Garcia was a NCBWA third-team All American after his freshman year in 2014.
- UM had three All-Americans in 2015: **David Thompson** (unanimous), **George Iskenderian** (NCBWA) & **Collins** (ABCA).

### MIAMI ADDS ANOTHER MAJOR LEAGUER

- Arizona Diamondbacks slugger **Peter O'Brien** became the **53rd** former University of Miami player to play in Major League Baseball when he was called up late in 2015.
- O'Brien joined a 2015 group that included now Oakland A's teammates Yonder Alonso and Danny Valencia, new San Diego Padres outfielder Jon Jay, Dodgers All-Star catcher Yasmani Grandal, new D-Backs catcher/outfielder Chris Herrmann, infielders Ryan Jackson and Jemile Weeks and Milwaukee All-Star Ryan Braun.
- Miami had five players selected in the 2015 MLB Draft: lefthander Andrew Suarez, third baseman David Thompson, infielder George Iskenderian, catcher Garrett Kennedy and outfielder Ricky Eusebio.

### **ESPN NETWORK TO CARRY HOME SCHEDULE**

- All 37 of Miami's home games will be carried on the ESPN Networks in 2016; 35 games will be broadcast on ESPN3, while a pair of games against Louisville are tentatively slated for ESPNU.
- In total, 46 of Miami's 55 games are tentatively slated for broadcast on ESPN Networks.
- 560 WQAM, the flagship radio station for Miami Athletics, is tentatively slated to carry 15 regular season games throughout the 2016 season. WVUM 90.5 FM carries every game, home and away.

### **HURRICANES TOP ALUMNI IN EXHIBITION**

- In its annual exhibition against the program's alumni, the 2016 Hurricanes won 17-4 on Saturday, Feb 13.
- Roughly 2,000 fans made their way thorugh the gates for Fan Fest and the Alumni Game, which featured a number of Hurricane greats taking part in pregame ceremonies.
- MLB All-Star Yasmani Grandal, former Marlins first-round Draft pick and retired number honoree Charles "CJ" Johnson and 2015 Miami staff ace Andy Suarez, with about 50 others, were introduced.
- Alumni taking part in the game included "Downtown" Kevin Brown, former MLB outfielder Brian Barton, fan favorite Jose Trujillo and sidewinder Sam Abrams, who was a key member of Miami's 2015 CWS team.
- Sophomore Carl Chester finished the Alumni game 3-for-6 with four RBI, while junior Johnny Ruiz went 3-for-4 with four runs scored.

# **MORRIS ERA: YEAR-BY-YEAR**

2016		11-2
2015	College World Series	50-17
2014	NCAA Regional	44-19
2013	NCAA Regional	37-25
2012	NCAA Regional	36-23
2011	NCAA Regional	38-23
2010	NCAA Super Regional	43-20
2009	NCAA Regional	38-22
2008	College World Series	53-11
2007	NCAA Regional	37-24
2006	College World Series	42-24
2005	NCAA Super Regional	41-19-1
2004	College World Series	50-13
2003	College World Series	45-17-
2002	NCAA Super Regional	34-29
2001	<b>National Champions</b>	53-12
2000	NCAA Super Regional	41-19-1
1999	<b>National Champions</b>	50-13
1998	College World Series	51-12
1997	College World Series	51-18
1996	College World Series	40-14
1995	College World Series	48-17
1994	College World Series	49-14

### **ACC YEAR-BY-YEAR RECORDS**

2016	0-0	<b>Coastal Division</b>
2015	22-8	First Place, Coastal
2014	24-6	First Place, Coastal
2013	14-16	Fifth Place, Coastal
2012	16-14	Third Place, Coastal
2011	19-10	Fourth Place, Coasta
2010	20-10	Third Place, Coasta
2009	18-12	Third Place, Coasta
2008	23-5	First Place, Coasta
2007	17-13	Third Place, Coasta
2006	17-13	Fourth Place, Coasta
2005	19-10-1	Third Place, ACC

### **D1BASEBALL TOP 25**

- 1) Florida\*
- 2) Vanderbilt
- 3) Texas A&M
- 4) Oregon State
- 5) Louisville\*
- 6) North Carolina\*
- 7) Louisiana State
- 8) North Carolina State
- 9) Oregon
- 10) **MIAMI**
- 11) Texas Christian
- l12) California
- 13) Mississippi
- 14) Arkansas
- 15) Florida State\*
- 16) East Carolina
- 17) South Carolina
- 18) Virginia\*
- 19) UCLA
- 20) Mississippi State
- 21) Georgia Tech\*
- 22) Clemson\*
- l23) Cal State Fullerton
- 24) Louisiana-Lafayette
- l25) Oklahoma State

### **GAMEWINNING HITS / RBI**

2/19	Rutgers	Abreu HR (4th)
2/20	Rutgers	Chester 1B (5th)
2/21 2/24	Rutgers	Ruiz 1B (1st)
2/24	St. Thomas	Heyward E-1 (10th
2/27	Florida	Collins 1B (3rd)
2 27 3 2	FGCU	Collins 2-R HR (5th
3/4	Manhattan	Ruiz 1B (1st)
3/5 3/6	Manhattan	N/A (E-1, 3rd)
	Manhattan	Ruiz 1B (3rd)
3/8 3/9	Maine	Batista 1B (6th)
3/9	Stetson	Abreu 1B (2nd)

### **HOME RUN TRACKER**

Date		Player	RBI	INN.
2/19	Rutgers	Abreu	solo	4th
3/2	FGCU	Collins	solo	1st
3/2	FGCU	Collins	2-R	5th
3/5	Manhattan	Collins	2-R	3rd
3/9	Stetson	Abreu	3-R	4th







<sup>\*</sup> indicates 2016 opponent



# 2016 MIAMI HURRICANES BASEBALL

RHP

# PITCHER PROFILES

### **52 • FRANKIE BARTOW**

6-3 • 180 • FR • Miami, FL • TERRA

- · Has served as one of team's primary relievers in first season
- Pitched one scoreless inning last time out vs. Maine (3/8)
- Earned 1st win of career vs. St. Thomas 2.0 scoreless innings
- Made first two appearances of career vs. Rutgers 3.0 IP. 0 R
- Pitching coach JD Arteaga says freshman has "no fear on mound"
- · Was second-team All-Dade honoree by Miami Herald in final year
- Finished final season with 6-3 record and 3.05 ERA on the mound
- · Sisters Ashley & Brittany are UM grads; sis Chelsey is UM student

### CARFER STATISTICS

Walks: 1, vs. Rutgers, 2/19/2016

YEAR 2016	ERA	W-L	APP	ΙP	Н	R	ER	BB	SO	SV
2016	3.38	1-0	7	10.2	10	4	4	1	3	0

### CAREER HIGHS

nnings: 2.1, vs. Florida, 2/27/2016 Hits: 4, vs. Manhattan, 3/6/2016 Runs: 3, vs. Manhattan, 3/6/2016 Earned Runs: 3, vs. Manhattan, 3/6/2016 Strikeouts: 1, three times (last vs. Maine, 3/8/2016)

### 53 • ANDREW CABEZAS RHP

6-0 • 180 • FR • Miami Gardens, FL • Coral Gables Sr.

- Has made 5 appearances; gave up 2 ER last time vs. Stetson (3/9)
- Made debut against Rutgers in G3 and tossed one scoreless IP
- Drafted in 34th round of 2015 MLB Draft by Cleveland Indians
- Earned All-Dade recognition from Miami Herald in final three years
- Einished senior season at Gables with 84 strikenuts and 0.39 FRA

### CAREER STATISTICS

YEAR	ERA	W-L	APP	IP	Н	R	ER	BB	SO	SV
2016	11.42	0-0	5	8.2	12	11	11	6	8	0

### CAREER HIGHS

Inninus: 3.2, vs. St. Thomas, 2/24/2016 **Hits:** 4, vs. St. Thomas, 2/24/2016 Runs: 4, vs. St. Thomas, 2/24/2016 **Earned Runs:** 4, vs. St. Thomas, 2/24/2016 Strikeouts: 3, vs. Stetson, 3/9/2016 Walks: 2, vs. Manhattan, 3/5/2016

### 27 • DANIEL EPSTEIN

6-0 • 175 • R-FR • Weston, FL • University School

- Made career debut vs. Manhattan (3/4) and allowed just one 1B
- Four-year letterwinner at University School in Weston
- Finished senior season with 1.40 FRA and .321 hatting average

# CAREER STATISTICS

YEAR	ERA	W-L	APP	IΡ	Н	R	ER	BB	SO	SV
2016	0.00	0-0	1	1.0	1	0	0	0	0	0

### 19 • BRYAN GARCIA RHP

6-1 • 205 • JR • Miami, FL • Christopher Columbus

- . Recorded six-out save last time out vs. Stetson (3/9) with 4 Ks
- Tied with Danny Graves for fourth at Miami with 29 all-time saves
- Allowed solo HR in ninth vs. Manhattan (3/6) first run of 2016
- Preseason All-America pick by Perfect Game & Louisville Slugger
- Preseason Watch List for Stopper of the Year Award (top closer)
- Pitched in all three UM games at CWS in 2015: 2.2 IP, 0 R, 4 K's
- Refined his changeup in offseason, coaches call it "out" pitch
- 3rd-team All-ACC relief pitcher in back-to-back years (2014/2015) Two-year team captain, two-time ACC All-Academic Team pick
- Named 2013 Class 6A-8A Pitcher of the Year by Miami Herald

### CAREER STATISTICS

YEAR	ERA	W-L	APP	IP	Н	R	ER	BB	SO	SV
2016	1.42	0-0	6	6.1	3	1	1	3	11	4
2015	2.50	6-2	35	39.2	29	12	11	20	38	10
YEAR 2016 2015 2014	1.75	7-4	31	51.1	40	12	10	19	56	15
CAREER	2.03	13-6	72	97.1	72	25	22	42	105	29

### BRYAN GARCIA CAREER HIGHS

Innings: 3.0, three times (last vs. Texas Tech, 6/1/2014) Hits: 3, 10 times (last vs. Virginia, 4/18/2015) Runs: 4, vs. Virginia, 4/18/2015 Earned Runs: 4, vs. Virginia, 4/18/2015

Strikeouts: 4, four times (last vs. Stetson, 3/9/2016) Walks: 3, four times (last vs. NC State, 5/22/2015)

### 45 • RYAN GUERRA

6-1 • 220 • JR • Miami, FL • Christopher Columbus

- Made career debut in exhibition vs. Marlins, allowed 1R in 9th
- Played at Broward College in 2014-15, led team to state tourney
- Older brother Rene played at Miami in 2008-2009
- Described by coaches as having "great makeup" locker room guy

### 39 • COOPER HAMMOND RHP

6-3 • 205 • JR • Venice, FL • Venice

- Was pulled from game last time out vs. Maine with arm injury (3/8)
- Pitched scoreless eighth inning last time out vs. Manhattan (3/6)
- Struck out three but allowed first run against Florida (2/27)
- Has served as Miami's top righthanded reliever for both years
- Tied for team lead with 37 total annearances in 2015
- Added changeup in offseason that should be tough on lefties
- Named 2013 Sarasota-Herald Tribune 7A Player of the Year
- Registered 9-0 record with 0.13 ERA in 56 innings as HS senior

### CAREER STATISTICS

YEAR	ERA	W-L	APP	IP	Н	R	ER	BB	SO	SV
2016	3.18	0.0	7	5.2	2	2	2	0	6	0
2015	2.25	5-1	37	40.0	40	12	10	9	30	2
2014	2.29	5-2	35	35.1	32	14	9	11	37	2
CARFER	2 33	10-3	79	81 N	74	28	21	20	73	4

### CARFER HIGHS

Innings: 2.1, vs. Texas Tech, 6/2/2014 Hits: 4, twice (last at Wake Forest, 3/21/2015) Runs: 3, vs. Florida, 6/13/2015 Earned Runs: 2, four times (last vs. Florida. 6/13/2015)

Strikeouts: 4, at Pittsburgh, 5/3/2015

Walks: 2, vs. Florida State, 4/24/2015

### 35 • DEVIN MEYER

6-3 • 190 • R-FR • Coral Springs, FL • Cor. Sp. Christian

- One scoreless inning vs. Manhattan (3/5), allowed one hit, one BB
- Made career debut in opener vs. Florida, tossed scoreless inning
- Was progressing well in spring 2015 before suffering nerve injury
- Coaching staff has worked on regaining arm strength & velo
- All-County first-team recognition by Miami Herald junior season

### CARFER STATISTICS

OMILE			-							
YEAR	ERA	W-L	APP	IP	Н	R	ER	BB	SO	SV
2016	0.00	0-0	2	2.0	1	0	0	1	0	0

# 21 • ISAIAH MUSA

6-0 • 170 • FR • Miami, FL • Westminster Christian

- . Tossed two scoreless innings last time out vs. Maine (3/8)
- Tossed scoreless inning (1K, 1 BB) vs. Manhttan (3/5)
- Ranked No. 255 nationally in Perfect Game's senior rankings
- Four-year letterwinner at nearby Westminster Christian
- Sister Kaitlyn plays softball at FIU, also has sister Katrina

### CAREER STATISTICS

YEAR	ERA	W-L	APP	IP	Н	R	ER	BB	SO	SV
2016	0.00	0-0	3	4.0	2	0	0	3	3	0

### 37 • KEVEN PIMENTEL

6-3 • 225 • R-FR • Huntington Station, N.Y. • Montverde

- Delivered impressive first career start vs. Stetson: 5.2 IP, 2 H, 0 R
- Started vs. Marlins in exhibition, held his own: 4 IP. 6 H. 3 ER
- Made career debut vs. Rutgers, allowed one run but K'd the side Ranked No. 105 national high school prospect by Perfect Game
- Broke arm in high school that caused loss of velocity; missed 2015

### CAREER STATISTICS

YEAR	ERA	W-L	APP	IP	Н	R	ER	BB	SO	SV
2016	1.17	1-0	3	7.2	6	1	1	2	5	0

# **HITTER PROFILES**

# 13 • WILLIE ABREU

0F

6-4 • 225 • JR • Hialeah, FL • Mater Academy

- Drove in all 4 of Miami's runs (1B, 3-R HR) in W over Stetson (3/9)
- Had two-RBI single that helped seal win over Maine on Tuesday
- . HR against Rutgers in G1 was GWH; went 3-for-9 (.333) in series
- Two-year team captain, described as "heart & soul" of Hurricanes
  - Toolset stacks up among nation's best; rocket arm & big LH power
- Ranked No. 70 Draft-eligible college prospect by D1Baseball.com
- Drafted in 14th round of 2013 MLB Draft by Cincinnati Reds

### CAREER STATISTICS

YEAR	AVG	GP-GS	AB	R	Н	2B	3B	HR	RBI	SB-A
2016	.273	13-13	44	8	12	1	0	2	10	0-2
2015	.288	66-66	229	44	66	10	1	6	47	4-4
2014	.277	61-59	220	29	61	8	1	1	28	4-5

**CAREER HIGHS** At Bats: 7, vs. North Carolina, 5/16/2014 Runs: 3, three times (last vs. Columbia, 6/1/2015) Hits: 4, twice (last at Virginia, 4/19/2015)

CAREER .282 140-138 493 81 139 19

RBI: 5, vs. Columbia, 6/1/2015 Walks: 2, nine times (last vs. Bethune-Cookman, 4/1/2015)

Steals: 1, eight times (last vs. Virginia Tech, 4/11/2015) Hitting Streak: 13 games (2015)

# 36 • RYAN ALVAREZ

8-11

6-1 • 185 • FR • Miami, FL • Christopher Columbus

- Four-year letterman and two-time Miami Herald All-Dade honoree
- Known for his bat, hit .392 with four HR and 46 RBI senior year

### CAREER STATISTICS

UNITE	0 1 7	1110110	·							
YEAR	AVG	GP-GS	AB	R	Н	2B	3B	HR	RBI	SB-A
2016	nnn	3.0	3	n	n	n	n	n	n	n.n

### 17 • CHRISTOPHER BARR

1B

- 6-1 200 R-JR Royal Palm Beach, FL R. Palm Beach
- Made 100th start of career on Wednesday vs. Stetson (3/9)
- Tied career high with three hits on Tuesday vs. Maine (3/8) Batted .429 against Manhattan (3-for-7), 3 HBPs, 4 runs scored
- Single in ninth inning in finale broke up no-hitter by Florida (2/28)
- Rated No. 37 first baseman in country by D1Baseball.com
- Father Jim won college championship w/Florida Southern in 1985 Returned in 2015 after one-year hiatus due to shoulder injury

CARE	ER ST <i>i</i>	ATISTIC	S							
YEAR	AVG	GP-GS	AB	R	Н	2B	3B	HR	RBI	SB-A
2016	.304	13-13	46	8	14	1	1	0	6	4-4
2015	.306	61-58	206	44	63	7	5	1	32	14-14
2013	.217	55-29	115	27	25	1	1	0	6	7-10

# CAREER .278 129-100 367 79 102 9 7 1 44 25-28

Hitting Streak: 11 (2015-2016)

**BARR CAREER HIGHS** At Bats: 6, vs. Florida State, 4/24/2015 Runs: 3, twice (last vs. NYIT, 5/10/2015) Hits: 3, three times (last vs. Maine, 3/8/2016) RBI: 3, three times (last vs. Columbia, 6/1/2015) Walks: 2. three times (last vs. UCF, 4/1/2015) Steals: 2, twice (last vs. Maine, 3/8/2016)

# 2 • RANDY BATISTA

INF

5-11 • 170 • JR • Kissimmee, FL • Indian River State

- · Had game-tying and game-winning hits last time out vs. Maine
- Went 2-for-3 in taem's series with Manhattan and scored 1 run
- Had first career hit in last start vs. St. Thomas 1-for-5, 1 BB Coaches say he is a "spray" hitter: battled light elbow ini. in spring Brother Roman Jr. played four years college and some pro baseball

CARE	EK S 1 /	ATISTIC	S							
YEAR	AVG	GP-GS	AB	R	Н	2B	3B	HR	RBI	SB-A
2016	.278	9.4	14	1	5	0	0	0	2	0-1







# PLAYER PROFILES

### 31 • BARRY BUCHOWSKI

0F

6-3 • 215 • JR • Moorestown, NJ • Indian River State

- Had first career RBI sacrifice fly in team's series vs. Manhattan
- Made Miami debut in finale vs. Rutgers as replacement leftfielder
- Four-year high school letterman started college career at Tulane

### CAREER STATISTICS

R H 2B 3B HR RBI SB-A 0 0 0 3-0 1 0

### 9 • CARL CHESTER

CF

6-0 • 200 • SO • Longwood, FL • Lake Brantley

- Reached base three times (2-for-3, HBP) in win over Stetson (3/9)
- Batted .400 (4-for-10) with five runs scored vs. Manhattan
- Hit .333 against Gators (one double) and scored three runs
- Showed power with five HRs in '15; also is fastest player on team
- Ranked No. 59 college prospect for 2017 Draft by D1Baseball.com
- Scored game-winning run as pinch runner vs. Arkansas at CWS
- Selected in 38th round of 2014 MLB Draft by Milwaukee Brewers
- Ranked No. 69 high school prospect by Baseball America in 2014

### CAREER STATISTICS

YEAR	AVG	GP-GS	AB	R	Н	2B	3B	HR	RBI	SB-A
2016	.340	13-13	47	12	16	4	0	0	5	2-5
2015	.267	64-47	191	37	51	10	1	5	25	11-14
CAREER	.281	77-60	238	49	67	14	1	5	30	13-19

### CAREER HIGHS

At Bats: 6, vs. Wake Forest, 3/21/2015

Runs: 2, nine times (last vs. Bethune-Cookman, 5/6/2015)

Hits: 3, three times (last vs. FGCU, 3/2/2016) RBI: 2, twice (last vs. Virginia Tech, 4/11/2015) Walks: 2, twice (last at Wake Forest, 3/20/2015)

Hitting Streak: 7 (2015)

### 0 • ZACK COLLINS

6-3 • 220 • JR • Pembroke Pines, Fla. • Amer Heritage

- Has reached base in eight straight games; .566 OBP is team-high
- Hit .636 last week (7-for-11) with three home runs and 8 RBI
- Had fourth career multi-HR game last week vs FGCU (solo, 2R)
- Returning leader in H, 2B, 3B, HR, RBI, OBP, SLG, BB, TB, runs
- 1 of just 50 on Golden Spikes Award Watch List by USA Baseball
- Rawlings 3T All-America in 2015; tied for sixth in nation w/70 RBI
- Rated No. 2 catcher in country entering 2016 by D1Baseball.com
- Ranked No. 17 Draft-eligible college prospect by D1Baseball.com
- Became 1st Cane since Y. Alonso (2006) w/HR as career-first hit
- Drafted by Cincinnati Reds in 27th round of 2013 MLB Draft

### CAREER STATISTICS

YEAR	AVG	GP-GS	AB	K	н	2B	3B	HK	KBI	SR-A
2016	.378	13-13	37	8	14	0	0	3	13	0-1
2015	.302	66-66	242	61	73	14	5	15	70	7-8
2014	.298	61-58	205	32	61	14	3	11	54	0-1 7-8 0-0
										7-9
CAREER	3.306	140-137	484	101	148	28	8	29	137	7-9

### CAREER HIGHS

At Bats: 8, vs. Florida State, 4/24/2015 Runs: 4. vs. NYIT. 5/8/2015

Hits: 4, twice (last vs. NYIT, 5/8/2015)

RBI: 6, at NC State, 3/30/2014

Walks: 3, five times (last at Wake Forest, 3/20/2015)

Hitting Streak: 15 games (2015)

### **44 • PETER CROCITTO**

1B/3B

6-0 • 205 • SO • Palm City, FL • South Fork

- Had one double and one run scored in last start vs. Florida (2/27)
- Will see increased role in 2016 after hitting .389 in 2015
- Swung bat well in fall and spring, impressed in practices
- Four-year letterman at South Fork; named team MVP in final year

### CAREER STATISTICS

YEAR	AVG	GP-GS	AB	R	Н	2B	3B	HR	RBI	SB-A
2016	.200	7-4	15	1	3	1	0	0	0	0-0
2015	.389	<b>GP-GS</b> 7-4 14-0	18	4	7	4	0	0	4	0-0
CAREER	.303	21-4	33	5	10	5	0	0	4	0-0

### **CROCITTO CAREER HIGHS**

At Bats: 4, vs. Rutgers, 2/19/2016 Runs: 1, three times (last vs. Florida State, 4/25/2015)

Hits: 2, vs. Rutgers, 2/19/2016 RBI: 1, four times (last at Pittsburgh, 5/2/2015)

Hitting Streak: 3 games

### 40 • JOE GOMEZ

C

6-0 • 190 • JR • Wellington, FL • Indian River State

- Saw action in all three games vs. Manahttan went went 3-for-4
- Played two seasons at Indian River State before moving to Miami
- Will serve as primary backup catcher to Zack Collins in 2016
- Helped lead team to back-to-back district title at King's Academy

### CAREER STATISTICS

OAIILL	0 . /	1110110	u .							
YEAR	AVG	GP-GS	AB	R	Н	2B	3B	HR	RBI	SB-A
2016	.750	3-0	4	3	3	1	0	0	2	0-0

### **10 • ROMY GONZALEZ**

3B

9-13

6-2 • 200 • FR • Miami, FL • American Senior

- Had opened career on four-game hitting streak in 1st four starts
- Scored five runs and had two RBI in team's series with Manhattan
- Only freshman in Opening Day lineup starter at third base
- Heralded recruit w/RH power Miami Herald All-Dade (2013-15)
- Checked in at No. 44 in D1Baseball's college freshman rankings
- Batted .420 with four HRs and 36 RBI senior season at American

### CARFER STATISTICS

OMILE			•							
YEAR	AVG	GP-GS	AB	R	Н	2B	3B	HR	RBI	SB-A
2016	.146	12-12	41	7	6	4	0	0	2	0-0

# 24 • JACOB HEYWARD

- 6-3 210 JR McDonough, GA Eagle's Landing Christian Tied career high with three hits vs. Maine, reached in all 4 PAs
- Highlight reel catch was #2 on SportsCenter Top 10 on March 5
- Had breakout season in second year, emerging as starting LF
- Coaches think his toolset stacks up against nation's best
- Ranked No. 65 Draft-eligible college prospect by D1Baseball.com
- 2015 CWS All-Tourney pick; hero w/walkoff hit & HR vs. Arkansas Had 5 hits in 3 games in Omaha, including two multi-hit games
- Older brother is new Chicago Cubs outfielder Jason Heyward

### CAREER STATISTICS

OAIIL	0 . 7	1110110								
YEAR	AVG	GP-GS	AB	R	Н	2B	3B	HR	RBI	SB-A
2016	.214	13-13	42	9	9	2	0	0	3	2-3
2015	.327	56-22	110	37	36	4	0	4	24	7-9
2014	.205	24-11	44	8	9	2	0	0	4	0-1

CAREER 278 93-46 194 54 54 8 0 4 29

Hitting Streak: 8 games (2015)

CARFER HIGHS At Bats: 5, three times (last vs. Columbia, 6/1/2015) Runs: 3, four times (last vs. Maine, 3/8/2016) Hits: 3 four times (last vs. Maine 3/8/2016) RBI: 6, vs. Georgia Tech, 5/16/2015 Walks: 2, three times (last vs. Georgia Tech, 5/15/2015) Steals: 2, twice (last vs. Maine, 3/8/2016)

### 51 • BRANDON LOPEZ

- 6-3 210 JR McDonough, GA Eagle's Landing Christian Went 2-for-3 with two doubles, two runs scored vs. Stetson (3/9)
- Batted .429 in 4 G (6-for-14) with two RBI, two runs
- One of just 3 seniors on team (Woodrey, Sosa) four-year starter
- Had big season for Miami in CWS run in 2015, hitting .303 Has started 169 games at SS since freshman season in 2013
- Ranked No. 37 shortston nationwide by D1Baseball.com
- Finished 3-for-3 at the plate in CWS debut against Florida in 2015
- Known for highlight-reel plays in infield and powerful arm at SS Started 2016 season on bench to suspension - missed 6 games

### **LOPEZ CAREER STATISTICS**

YEAR	AVG	GP-GS	AB	R	Н	2B	3B	HR	RBI	SB-A
2016	.409	7-7	22	6	9	3	0	0	3	0-1
2015	.303	49-47	165	29	50	9	2	0	23	1-2
2014	.233	56-56	189	23	44	6	1	0	29	6-11
2013	.243	59-58	181	17	44	1	0	1	15	5-7

### LOPEZ CAREER HIGHS

At Bats: 7, vs. North Carolina, 5/16/2014 Runs: 2, eight times (last at Pittsburgh, 5/3/2015) Hits: 3, four times (last vs. Florida, 6/13/2015) RBI: 4, twice (last vs. Boston College, 3/7/2014) Walks: 3, twice (last at Clemson, 4/27/2014) Steals: 2, at Clemson, 4/27/2014 Hitting Streak: 7 games (2013)

### 41 • ALEX MACDONAGH

6-0 • 177 • FR • Milton, MA • Milton Academy

- Two-year letterwinner in baseball at Milton Academy
  - Joined team in spring as walk-on will add to catcher depth
- Intends to major in biochemistry

# **16 • EDGAR MICHELANGELI**

6-1 • 210 • R-JR • Miami, FL • Florida Christian

- Led UM with .667 AVG last week (10-for-15) with 3 3-hit games
- Had one hit in team's series with Florida, started all three games
- Started all three games vs. Rutgers (2 DH, 1 2B) hit .182 (2-11)
- Saw action in 36 games in 2015 has played in 11 of 12 games
- Can play both third base and second base will be factor in INF
- Hit .231 with four doubles and six RBI in 65 at bats in 2015 Saw action in two postseason games, including CWS debut vs. UF
- Sat out 2013 season due to NCAA transfer rules (Miami-Dade Coll)

### CARFER STATISTICS

YEAR	AVG	GP-GS	AB	R	Н	2B	3B	HR	RBI	SB-A
2016	.333	12-12	42	8	14	1	0	0	5	0.0
2015	.231	36-10	65	10	15	4	0	0	6	1-1
2014	.196	18-10	46	4	9	3	0	0	9	0-1

CAREER .248 66-32 153 22 38 8 0 0 20

### **CAREER HIGHS**

At Bats: 5, at FGCU, 3/10/2015 Runs: 2, twice (last vs. NYIT, 5/10/2015) Hits: 2. vs. FAU. 2/17/2015 RBI: 2, twice (last vs. Rutgers, 2/14/2015) Walks: 2, vs. Wright State, 2/26/2015

Hitting Streak: 4 games (2015)

# 4 • JOHNNY RUIZ

INF

3-6

1-2

C

INE

5-11 • 195 • JR • Coral Gables, FL • Westminster Chr.

- · Tied for team lead with five multi-hit games; 14 RBI is team-high
- Batted .250 (4-for-16) with three RBI in series with Manhattan
- Moved to cleanup before FGCU (3/2), went 1-for-3 with 2B & BB
- Posted team-high .400 average vs. Gators (4-for-10) with four RBI Bases-clearing double in finale in ninth cut UF lead from 7-0 to 7-3
- Led UM with .667 AVG vs. Rutgers, including 4 hits in Sunday G3 Started at SS on Opening Day, has seen most time at second
- Hit .315 sophomore year in 21 starts had 19 RBI and 16 runs
- Named 2013 4A-2A Player of the Year by Miami Herald Hit .564 with five home runs and 40 RBI during senior season

### CAREER STATISTICS

UMILL	.11 3 1 7	1113110	J							
YEAR	AVG	GP-GS	AB	R	Н	2B	3B	HR	RBI	SB-A
2016	.362	13-13	47	5	17	4	0	0	14	1-2
2015	.315	47-21	108	16	34	3	1	0	19	0-0
2014	.229	45-38	131	22	30	7	0	0	11	2-4

CAREER .283 105-72 286 43 81 14 1 0 44

**CAREER HIGHS** At Bats: 5. vs. Rutgers, 2/15/2015 Runs: 2, five times (last vs. Duke, 5/10/2014) Hits: 4, vs. Rutgers, 2/21/2016


RBI: 3, vs. Rutgers, 2/13/2015 Walks: 2, eight times (last vs. Duke, 4/5/2015) Steals: 1 twice (last at Virginia Tech, 4/6/2014) Hitting Streak: 6 games (2014)

YEAR	AVG	GP-GS	AB	R	Н	2B	3B	HR	RBI	SB-A
2016	.409	7-7	22	6	9	3	0	0	3	0-1
2015	.303	49-47	165	29	50	9	2	0	23	1-2
2014	.233	56-56	189	23	44	6	1	0	29	6-11
2013	.243	59-58	181	17	44	1	0	1	15	5-7
CAREER	.259	172-169	567	75	147	19	3	1	70	12-20





# STARTING PITCHER PROFILES



### Senior (2016)...

Made first career start on Opening Day and struck out four batters over five innings to earn a victory over Rutgers (Feb. 19)...Tied career high with five earned runs allowed vs. Florida (Feb. 26), suffered loss...Struck out career high 10 batters over eight shutout innings last time out vs. Manhattan (March 4).

### Junior (2015)...

Stepped up in first season as starting pitcher, tossed at least 6.0 innings in every regular season start but one and earned second-team All-ACC recognition... Second among all pitchers with seven wins and first with 103.0 innings...2.88 ERA was lowest among weekend starters...Tossed first completegame, one-hit shutout by Miami pitcher since J.D. Cockroft in 2003...Moved up to Friday night role after Florida series, beginning vs Wright State (Feb. 20).

### Sophomore (2014)...

Served as one of team's most reliable relievers, finishing with 31 appearances totaling 49.2 innings...Recorded 2.54 ERA — third-lowest among bullpen regulars...19 of 31 appearances were of more than one inning...Made six postseason appearances: three in ACC Championship (May 21-24), and three in Coral Gables Regional (May 31-June 2).

### Freshman (2013)...

Saw action in 19 games including three starts...Totaled 40.1 innings, fifth-most of any pitcher on staff...Ended season with 4-0 record and 3.12 ERA...Opened season as midweek starter before shifting to bullpen.

### **CAREER HIGHS**

Innings: 9.0, vs. Georgia Tech, 5/14/2015
Hits Allowed: 11, vs. Louisville, 3/7/2015
Runs Allowed: 7, twice (last vs. Louisville, 3/7/2015)
Earned Runs Allowed: 5, twice (last vs. Florida, 2/26/2016)
Strikeouts: 10, vs. Manhattan (3/4/2016)
Walks: 5, vs. FAU, 2/20/2013

### CAREER STATISTICS

10,,,,,,,										
YEAR				IP						B/AVG
2016	3.00	2-1	3	18.0	13	6	6	4	14	.206
	2.88	7-2	17	103.0	90	50	33	24	62	.234
				49.2						
2013	3.12	4-0	19	40.1	35	18	14	14	30	.230
CAREER	2.86	17-3	70	211.0	176	88	67	53	142	



### Sophomore (2016)...

Dazzled in first career start, striking out seven batters over six shutout innings to earn a win over Rutgers (Feb. 20)...Earned second straight victory with five solid innings vs. No. 1 Florida (Feb. 27), allowing just one earned run...Struck out five batters in 106-pitch outing, allowing four hits, one earned run and four walks to earn third win of season over Manhattan (March 5).

### True Freshman (2015)...

Served as team's top lefthanded reliever in first season and turned in dominant campaign...Recognized with Louisville Slugger Freshman All-America honors from *Collegiate Baseball Newspaper*...Recorded 1.94 ERA in team-leading 37 appearances (lowest among qualifying relievers), totaling 53 strikeouts in 41.2 innings...Held opponents to paltry .182 batting average and finished with 3-2 record...53 strikeouts were most among all relievers and fifth-most on staff... Totaled four strikeouts in ACC Baseball Championship outing vs. Notre Dame (May 23), where he pitched 2.1 innings...Tossed 2.0 innings in back-to-back NCAA Coral Gables Super Regional games vs. VCU (June 5-6) and combined to strike out five batters...Saw action in all three games of team's run at College World Series, tossing 3.2 combined innings with three combined strikeouts.

### High School/Prep...

Selected by Cincinnati Reds in 40th Round of 2014 MLB First-Year Player Draft...Ranked No. 240 national high school prospect by Perfect Game...Helped lead Mater to 2014 state championship...Finished pitching career with 25-4 record and 237 strikeouts...Hit seven home runs with 143 RBI over four seasons, including three home runs and 41 RBI in final year...

### **CAREER HIGHS**

Innings: 6.0, vs. Rutgers, 2/20/2016
Hits Allowed: 4, vs. Manahttan, 3/5/2016
Runs Allowed: 2, four times (last v. Manhattan, 3/6/2016)
Earned Runs Allowed: 2, twice (last vs. Virginia, 5/20/2015)
Strikeouts: 6, vs. Rutgers, 2/20/2016
Walks: 4, twice (last vs. Manhattan, 3/5/2016)

### CAREER STATISTICS

YEAR	ERA	W-L	APP	IP	Н	R	ER	BB	SO	B/AVG
2016	1.06	3-0	3	17.0	9	3	2	8	16	.135
2015	1.94	3-2	37	41.2	26	13	9	19	53	.182
040550	4 74	0.0	40	F0.0	0.5	10	44	0.7	00	
CAREER	1./1	6-2	40	58.2	35	16	11	27	69	







# STARTING PITCHER PROFILES



### Junior (2016)...

Made first start as member of rotation against Rutgers (Feb. 21) and tossed seven shutout innings...Allowed four runs in loss vs. No. 1 Florida (Feb. 28)... Rebounded with strong start in win over Manhattan - 6.0 IP, 5 H, 0 R, 0 BB, 3 Ks (March 6).

### Sophomore (2015)...

Served as one of team's top pitchers in second season, ending year as No. 4 starter and primary left-handed long reliever...Made 23 appearances with 11 starts...Recorded 3.69 ERA and led all pitchers with 80 strikeouts...83.0 innings were third-most among all pitchers...Walked 17 batters...Tied for second on team with seven wins (7-1)...Tossed 7.2 innings with one earned run and nine strikeouts vs. Barry to pick up first win of his season (Feb. 25)...Struck out career-best 11 batters in 7.0 scoreless innings against Stetson (March 11)... Helped clinch NCAA Coral Gables Regional with 6.0 innings in finale vs. Columbia (June 1)... Made three relief appearances in College World Series (June 13-17), including 2.0 innings in CWS finale vs. Florida (June 17).

### Freshman (2014)...

Saw action in 11 games, including three starts...Finished with 18 strikeouts... Recorded career-first start against Villanova (March 5), allowing two runs while striking out career-high eight...Struck out 11 batters in three starts.

### High School/Prep...

Earned first-team All-Dade recognition from *Miami Herald* for final two seasons at Westwood Christian...Recorded 5-2 record with 1.85 ERA as senior, guiding WC to first state championship history...Program's all-time record in strikeouts.

### **CAREER HIGHS**

Innings: 7.2, vs. Barry, 2/25/2015 Hits Allowed: 11, vs. FGCU, 3/25/2015 Runs Allowed: 7, vs. FGCU, 3/25/2015 Earned Runs Allowed: 5, vs. FGCU, 3/25/2015 Strikeouts: 11, vs. Stetson, 3/11/2015

Walks: 2, three times

### CAREER STATISTICS

YEAR	ERA	W-L	APP	IP	Н	R	ER	BB	SO	B/AVG
2016 2015 2014	1.47	2-1	3	18.1	14	4	3	3	8	.230
2015	3.69	7-1	23	83.0	88	37	34	17	80	.275
2014	6.30	0-1	11	20.0	22	16	14	10	18	.282
CAREER	3.98	9-3	37	121.1	124	57	51	30	106	



### Sophomore (2016)...

Made first career start vs. St. Thomas (Feb. 24) and allowed six hits over four innings, exited with no-decision...Pitched three scoreless innings of relief vs. Florida (Feb. 26)...Tossed career-best 5.2 innings and had career-high seven strikeouts in second start vs. FGCU (March 2), picking up first win of career... Earnd win with line of 6.0 innings, 6 H, 1 R, 1 BB, 6 Ks vs. Maine (March 8).

### Freshman (2015)...

Saw action in 10 games in first season and recorded 1.93 ERA...Struck out 10 batters in 14.0 innings...Made career debut vs. Rutgers (Feb. 14)...Tossed 2.0 innings at Florida (Feb. 20)...Struck out two batters in 2.0 scoreless innings vs. Florida State (April 24)...Made final appearance of season vs. NYIT (May 8), striking out career-high four batters and surrendering just one hit.

### High School/Prep

Ranked No. 210 national high school prospect by Perfect Game...Four-year letterwinner at Trinity Catholic...Led team to state championship in final season... Named 2014 FACA 4A Player of the Year and 2014 Florida Dairy Farmers 4A Player of the Year..Earned Pitcher of the Year recognition from Ocala Star-Banner in 2014...Finished final season with 8-1 record...Struck out 97 batters in 55.1 innings, allowing just five earned runs with 0.63 ERA...Struck out 111 batters junior season, finishing with 1.2 ERA.

### High School/Prep...

Son of John and Linda...Has two brothers, Jon (25) and Joe (23)...Won English Award and Student-Athlete Award in final year at Trinity Catholic...Boasted 4.4 cumulative GPA...Member of Spanish Honor Society...Intends to major in sports administration.

### **CAREER HIGHS**

Innings: 6.0, vs. Maine, 3/8/2016

Hits Allowed: 6, three times (last vs. Maine, 3/8/2016)

Runs Allowed: 3, vs. Rutgers, 2/14/2015 (G2)

Earned Runs Allowed: 2, three times (last vs. FGCU, 3/2/2016)

**Strikeouts:** 7, 5.2, vs. FGCU, 3/2/2016 **Walks:** 3 vs. Florida, 2/26/2016

### CAREER STATISTICS

YEAR	ERA	W-L	APP	IP	Н	R	ER	BB	SO	B/AVG
2016	2.41	2-0	4	18.2	19	5	5	5	15	.283
YEAR 2016 2015	1.93	0-0	10	14.0	13	5	3	7	10	.236
CAREER	2.36	2-0	14	32.2	32	10	8	12	25	











# 2016 Miami Hurricanes Baseball Overall Statistics for Miami (FL) (as of Mar 09, 2016) (All games Sorted by Batting avg)



Record: 11-2 Home: 11-2 Away: 0-0 ACC: 0-0

Player	avg	gp-gs	ab	r	h	2b	3b	hr	rbi	tb	slg%	bb	hp	so :	gdp	ob%	sf	sh	sb-att	ро	а	e i	fld%
Brandon Lopez	.409	7-7	22	6	9	3	0	0	3	12	.545	2	2	6	0	.500	0	1	0-1	15	20	1	.972
Zack Collins	.378	13-13	37	8	14	0	0	3	13	23	.622	15	1	8	2	.566	0	0	0-1	79	5	3	.966
Johnny Ruiz	.362	13-13	47	5	17	4	0	0	14	21	.447	5	1	5	0	.418	2	0	1-2	34	36	0	1.000
Carl Chester	.340	13-13	47	12	16	4	0	0	5	20	.426	3	5	7	0	.429	1	4	2-5	30	0	0	1.000
Edgar Michelangeli	.333	12-12	42	8	14	1	0	0	5	15	.357	4	0	8	2	.391	0	1	0-1	6	14	0	1.000
Christopher Barr	.304	13-13	46	8	14	1	1	0	6	17	.370	4	5	8	0	.404	2	1	4-4	113	10	0	1.000
Randy Batista	.278	9-4	18	1	5	0	0	0	2	5	.278	2	1	4	1	.381	0	1	0-1	6	14	0	1.000
Willie Abreu	.273	13-13	44	8	12	1	0	2	10	19	.432	5	0	17	0	.347	0	3	0-2	29	0	0	1.000
Jacob Heyward	.214	13-13	42	9	9	2	0	0	3	11	.262	11	1	13	0	.389	0	1	2-3	18	1	1	.950
Peter Crocitto	.200	7-4	15	1	3	1	0	0	0	4	.267	1	1	3	0	.294	0	1	0-0	4	0	0	1.000
Romy Gonzalez	.146	12-12	41	7	6	4	0	0	2	10	.244	2	1	12	1	.205	0	3	0-0	6	14	3	.870
Joe Gomez	.750	3-0	4	3	3	1	0	0	2	4	1.000	0	1	1	0	.800	0	0	0-0	7	1	0	1.000
Ryan Alvarez	.000	3-0	3	0	0	0	0	0	0	0	.000	0	0	1	0	.000	0	0	0-0	1	0	0	1.000
Barry Buchowski	.000	3-0	1	0	0	0	0	0	1	0	.000	0	0	1	0	.000	1	0	0-0	1	0	0	1.000
Totals	.298	13	409	76	122	22	1	5	66	161	.394	54	19	94	6	.400	6	16	9-20	354	152	9	.983
Opponents	.217	13	424	37	92	11	1	8	35	129	.304	36	5	89	8	.285	1	6	6-11	323	117	18	.961

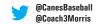
LOB - Team (105), Opp (81). DPs turned - Team (8), Opp (10).

# (All games Sorted by Earned run avg)

Player	era	w-l	app gs	cg	sho	sv	ip	h	r	er	bb	so	2b	3b	hr	b/avg	wp	hp	bk s	sfa s	sha
Michael Mediavilla	1.06	3-0	3 3	0	0/1	0	17.0	9	3	2	8	16	1	0	0	.155	1	1	0	1	0
Danny Garcia	1.47	2-1	3 3	0	0/0	0	18.1	14	4	3	3	8	0	0	0	.230	0	1	0	0	2
Jesse Lepore	2.41	2-0	4 3	0	0/0	0	18.2	19	5	5	5	15	2	0	3	.275	1	1	0	0	1
Thomas Woodrey	3.00	2-1	3 3	0	0/1	0	18.0	13	6	6	4	14	1	0	3	.206	0	1	0	0	2
Isaiah Musa	0.00	0-0	3 0	0	0/0	0	4.0	2	0	0	3	3	0	0	0	.143	0	0	0	0	0
Devin Meyer	0.00	0-0	2 0	0	0/0	0	2.0	1	0	0	1	0	0	0	0	.167	0	0	0	0	0
Daniel Epstein	0.00	0-0	1 0	0	0/1	0	1.0	1	0	0	0	0	0	0	0	.250	0	0	0	0	0
Keven Pimentel	1.17	1-0	3 1	0	0/0	0	7.2	6	1	1	2	5	1	0	0	.200	1	0	0	0	0
Bryan Garcia	1.42	0-0	6 0	0	0/1	4	6.1	3	1	1	3	11	0	0	1	.136	1	0	0	0	0
Cooper Hammond	3.18	0-0	7 0	0	0/1	0	5.2	2	2	2	0	6	1	0	0	.100	0	0	0	0	0
Frankie Bartow	3.38	1-0	7 0	0	0/1	0	10.2	10	4	4	1	3	4	0	0	.250	0	0	0	0	1
Andrew Cabezas	11.42	0-0	5 0	0	0/0	0	8.2	12	11	11	6	8	1	1	1	.324	1	1	0	0	0
Totals	2.67	11-2	13 13	0	2/2	4	118.0	92	37	35	36	89	11	1	8	.217	5	5	0	1	6
Opponents	4.60	2-11	13 13	1	1/0	0	107.2	122	76	55	54	94	22	1	5	.298	10	19	2	6	16

PB - Team (0), Opp (1). Pickoffs - Team (7), Lepore, J. 3, Garcia, D. 2, Woodrey, T. 1, Mediavilla 1, Opp (3).









# 2016 Miami Hurricanes Baseball Overall Statistics for Miami (FL) (as of Mar 09, 2016) (All games Sorted by Fielding pct)



Player	с	ро	а	е	fld%	dp	sba	csb	sba%	pb	ci
Christopher Barr	123	113	10	0	1.000	7	0	0		0	0
Johnny Ruiz	70	34	36	0	1.000	8	0	0		0	0
Carl Chester	30	30	0	0	1.000	0	0	0		0	0
Willie Abreu	29	29	0	0	1.000	0	0	0		0	0
Randy Batista	20	6	14	0	1.000	2	0	0		0	0
Edgar Michelangeli	20	6	14	0	1.000	2	0	0		0	0
Michael Mediavilla	10	2	8	0	1.000	0	4	0	1.000	0	0
Joe Gomez	8	7	1	0	1.000	0	0	0		0	0
Jesse Lepore	7	0	7	0	1.000	1	0	2	.000	0	0
Frankie Bartow	6	1	5	0	1.000	0	0	0		0	0
Thomas Woodrey	5	1	4	0	1.000	0	0	2	.000	0	0
Peter Crocitto	4	4	0	0	1.000	1	0	0		0	0
Andrew Cabezas	3	1	2	0	1.000	0	0	0		0	0
Cooper Hammond	2	0	2	0	1.000	0	1	0	1.000	0	0
Ryan Alvarez	1	1	0	0	1.000	0	0	0		0	0
Barry Buchowski	1	1	0	0	1.000	0	0	0		0	0
Keven Pimentel	1	0	1	0	1.000	0	0	0		0	0
Brandon Lopez	36	15	20	1	.972	3	0	0		0	0
Zack Collins	87	79	5	3	.966	0	6	2	.750	0	0
Jacob Heyward	20	18	1	1	.950	0	0	0		0	0
Danny Garcia	9	0	8	1	.889	1	0	1	.000	0	0
Romy Gonzalez	23	6	14	3	.870	0	0	0		0	0
Daniel Epstein	0	0	0	0	.000	0	0	0		0	0
Devin Meyer	0	0	0	0	.000	0	0	0		0	0
Isaiah Musa	0	0	0	0	.000	0	1	0	1.000	0	0
Bryan Garcia	0	0	0	0	.000	0	0	0		0	0
Totals	515	354	152	9	.983	8	6	5	.545	0	0
Opponents	458	323	117	18	.961	10	9	11	.450	1	0

Hitting minimums - 7 Games 3 AB
Pitching minimums - 1 Games 1.0 IP/Game









# **2016 Miami Hurricanes Baseball** Games Summary for Miami (FL) (as of Mar 09, 2016) (All games)



Score by innings	1	2	3	4	5	6	7	8	9	EX	Total
Miami (FL)	7	7	9	17	5	6	11	9	4	1	76
Opponents	4	2	6	2	0	5	8	7	3	0	37

Opponer			4	2	6	2 0	5 8	3 7	3	Ō	37
	•	Non-Co Hon Awa Ne Da Nig vs Le	Overonferen onferen onferen on gam ay gam outral si ay gam outral si ay gam outral start	all ce ce es es es es er	11-2 0-0 11-2 11-2 0-0 0-0 2-1 9-1 5-0 6-2			After  After	6 lead trail t 7 lead trail trail trail	ling ling ling ling ling ling	11-0 0-2 0-0 11-0 0-2 0-0 10-0 1-2 0-0
		1-Ri 2-Ri 5+Ri	ht start un gam un gam un gam a innin	es es es	1-0 3-0 3-1 1-0			Hit 0 h 1 2+ h	home	run	7-2 3-0 1-0
		Scoring	Shutou	ts ns	2-1 1-1 3-1			nent 0 h 1		run	6-1 4-0 1-1
	Or		6-9 ru 10+ ru	ns ns	5-0 2-0 7-0				e 0 err 1 er 2+ err	ror	6-1 2-1 3-0
	O,	·	3-5 ru 6-9 ru 10+ ru	ns ns	3-1 1-1 0-0		Ор	p. mad 	1 er	ror	1-1 6-0 4-1
		ored in 1 pp. sco So Opp. so	red in 1 cores fir	st st	5-0 1-2 10-0 1-2			Out-hit :-hit by Hit		ent	10-0 1-2 0-0
<b>Record</b> Runs W-L	<b>when</b> 0 0-1	1 0-0	scores 2 1-0	3 0-1	4 2-0	5 1-0	6 2-0	7 2-0	8 1-0	9 0-0	10+ 2-0
<b>Record</b> Runs W-L	<b>when</b> 0 2-0	oppon 1 2-0	ent sc 2 3-0	ores: 3 1-0	4 2-0	5 0-1	6 1-0	7 0-1	8 0-0	9 0-0	10+ 0-0
<b>Record</b> Inn. W-L	<b>when</b> 1 5-0	leadin 2 7-0	<b>g afte</b> i 3 6-0	4 8-0	5 10-0	6 11-0	7 11-0	8 10-0			
<b>Record</b> Inn. W-L	<b>when</b> 1 1-2	trailin 2 0-2	<b>g afte</b> r 3 1-2	* 4 1-2	5 0-2	6 0-2	7 0-2	8 1-2			
Record Inn. W-I	1	tied at	3	4 2-0	5 1-0	6 0-0	7 0-0	8 0-0			

Ir W-L 5-0 4-0 4-0 2-0 1-0 0-0 0-0 0-0

Current winning streak: 6 Longest winning streak: 6 Longest losing streak: 1

Home attendance : 40728 ( 13 dates avg = 3132 ) Away attendance : 0 ( 0 dates avg = 0 ) Total attendance: 40728 ( 13 dates avg = 3132 )











# 2016 Miami Hurricanes Baseball Miscellaneous Stats for Miami (FL) (as of Mar 09, 2016) (All games)



<b>Multiple Hit Games</b>	2	3	4	5+	Total
Johnny Ruiz	3	1	1	-	5
Carl Chester	3	2	-	-	5
Zack Collins	5	-	-	-	5
Edgar Michelangeli	1	3	-	-	4
Willie Abreu	4	-	-	-	4
Christopher Barr	3	1	-	-	4
Brandon Lopez	2	1	-	-	3
Peter Crocitto	1	-	-	-	1
Randy Batista	1	-	-	-	1
Joe Gomez	1	-	-	-	1
Jacob Heyward	-	1	-	-	1
TEAM	24	9	1	0	34

2	3	4	5+	Total
1	2	1	-	4
1	2	-	-	3
2	-	1	-	3
2	-	-	-	2
1	-	-	-	1
1	-	-	-	1
1	-	-	-	1
1	-	-	-	1
1	-	-	-	1
11	4	2	0	17
	1 1 2	1 2 1 2 2 -	1 2 1 1 2 - 2 - 1	1 2 1 - 1 2 2 - 1 -

Hitting Streaks	Longest	Current
Christopher Barr	5	-
Romy Gonzalez	4	-
Carl Chester	4	1
Zack Collins	4	1
Johnny Ruiz	4	1
Edgar Michelangeli	4	1
Brandon Lopez	3	2
Jacob Heyward	2	-
Joe Gomez	2	2
Randy Batista	2	1
Willie Abreu	2	2
Peter Crocitto	1	-

<b>Reached Base Streaks</b>	Longest	Current
Zack Collins	8	8
Jacob Heyward	7	-
Christopher Barr	7	5
Carl Chester	6	1
Edgar Michelangeli	6	1
Brandon Lopez	6	6
Romy Gonzalez	4	-
Johnny Ruiz	4	3
Willie Abreu	4	2
Joe Gomez	2	2
Randy Batista	2	1
Peter Crocitto	2	_









## 2015 Miami Hurricanes Baseball Overall Statistics for Miami (FL) (as of Mar 10, 2016) (2015 vs. Virginia Tech Sorted by Batting avg)



Record: 3-0 Home: 3-0 Away: 0-0 ACC: 3-0

Player	avg	gp-gs	ab	r	h	2b	3b	hr	rbi	tb	slg%	bb	hp	so	gdp	ob%	sf	sh	sb-att	ро	а	e fld%
Brandon Lopez	.500	3-3	10	3	5	0	0	0	4	5	.500	4	0	0	0	.643	0	0	0-0	4	9	0 1.000
David Thompson	.455	3-3	11	5	5	3	0	1	4	11	1.000	1	0	0	1	.500	0	0	0-0	5	2	1 .875
Garrett Kennedy	.455	3-3	11	5	5	1	0	1	4	9	.818	2	2	2	0	.600	0	0	0-0	19	3	0 1.000
Willie Abreu	.429	3-3	7	4	3	0	0	0	1	3	.429	1	2	2	0	.600	0	1	1-1	4	0	0 1.000
George Iskenderian	.364	3-3	11	5	4	1	0	0	3	5	.455	2	0	1	0	.462	0	0	1-1	7	7	1 .933
Zack Collins	.364	3-3	11	4	4	0	0	1	2	7	.636	2	0	2	0	.462	0	0	0-0	8	2	0 1.000
Jacob Heyward	.333	3-0	3	1	1	0	0	0	0	1	.333	0	0	1	0	.333	0	0	0-0	1	0	0 1.000
Carl Chester	.250	3-3	12	1	3	0	0	0	2	3	.250	1	1	3	1	.357	0	0	0-0	1	0	0 1.000
Christopher Barr	.250	3-3	8	2	2	0	0	0	2	2	.250	2	0	2	0	.400	0	1	0-0	23	1	1 .960
Johnny Ruiz	.250	3-0	4	1	1	1	0	0	0	2	.500	0	0	1	0	.250	0	0	0-0	1	2	0 1.000
Ricky Eusebio	.231	3-3	13	3	3	0	0	0	5	3	.231	1	0	1	0	.286	0	0	1-1	6	0	0 1.000
			i																	ı		
Peter Crocitto	.500	2-0	2	0	1	1	0	0	1	2	1.000	0	0	0	0	.500	0	0	0-0	0	0	0 .000
Edgar Michelangeli	.000	2-0	2	0	0	0	0	0	0	0	.000	0	0	0	0	.000	0	0	0-0	1	2	0 1.000
Justin Smith	.000	1-0	1	0	0	0	0	0	0	0	.000	0	0	0	0	.000	0	0	0-0	0	0	0 .000
Malik Rosier	.000	1-0	1	0	0	0	0	0	0	0	.000	0	0	1	0	.000	0	0	0-0	0	0	0 .000
Totals	.346	3	107	34	37	7	0	3	28	53	.495	16	5	16	2	.453	0	2	3-3	81	29	3 .973
Opponents	.173	3	98	6	17	2	1	0	5	21	.214	3	2	30	2	.212	1	0	0-0	72	28	6 .943

LOB - Team (24), Opp (17). DPs turned - Team (2), Opp (3).

# (2015 vs. Virginia Tech Sorted by Earned run avg)

Player	era	w-l	арр д	5 (	cg	sho	sv	ip	h	r	er	bb	so	2b	3b	hr	b/avg	wp	hp	bk s	sfa s	sha
Enrique Sosa	1.29	1-0	1 :	L	0	0/0	0	7.0	3	1	1	0	6	1	0	0	.115	0	0	0	0	0
Thomas Woodrey	1.50	1-0	1	L	0	0/0	0	6.0	4	1	1	1	7	0	1	0	.182	0	1	0	0	0
Andrew Suarez	4.50	1-0	1	L	0	0/0	0	6.0	6	4	3	1	6	1	0	0	.273	0	0	0	1	0
Sam Abrams	0.00	0-0	1 (	)	0	0/0	0	2.0	1	0	0	1	5	0	0	0	.143	0	0	0	0	0
Cooper Hammond	0.00	0-0	1 (	)	0	0/0	0	1.0	0	0	0	0	0	0	0	0	.000	0	0	0	0	0
Derik Beauprez	0.00	0-0	1 (	)	0	0/0	0	1.0	0	0	0	0	2	0	0	0	.000	0	0	0	0	0
Jesse Lepore	0.00	0-0	1 (	)	0	0/0	0	1.0	2	0	0	0	0	0	0	0	.400	0	0	0	0	0
Daniel Briggi	0.00	0-0	1 (	)	0	0/0	0	1.0	0	0	0	0	2	0	0	0	.000	0	0	0	0	0
Ryan Otero	0.00	0-0	1 (	)	0	0/0	0	1.0	1	0	0	0	1	0	0	0	.250	0	1	0	0	0
Michael Mediavilla	0.00	0-0	1 (	)	0	0/0	0	1.0	0	0	0	0	1	0	0	0	.000	0	0	0	0	0
Totals	1.67	3-0	3	3	0	0/0	0	27.0	17	6	5	3	30	2	1	0	.173	0	2	0	1	0
Opponents	9.38	0-3	3	3	0	0/0	0	24.0	37	34	25	16	16	7	0	3	.346	8	5	0	0	2

PB - Team (0), Opp (2). Pickoffs - Team (1), Kennedy, G. 1.









### **2014 Miami Hurricanes Baseball**

Overall Statistics for Miami Hurricanes (as of Mar 10, 2016)





Record: 3-0 Home: 0-0 Away: 3-0 ACC: 3-0

Player	avg	gp-gs	ab	r	h	2b	3b	hr	rbi	tb	slg%	bb	hp	so	gdp	ob%	sf	sh	sb-att	ро	а	e fld%
Alex Hernandez	.500	3-1	2	1	1	0	0	0	2	1	.500	0	0	0	0	.500	0	0	0-0	3	4	1 .875
Brad Fieger	.444	3-3	9	1	4	0	0	0	2	4	.444	1	0	0	0	.500	0	1	0-0	25	1	0 1.000
Zack Collins	.385	3-3	13	3	5	0	1	0	5	7	.538	0	1	1	0	.429	0	0	0-0	5	1	0 1.000
Tyler Palmer	.273	3-3	11	4	3	1	0	0	1	4	.364	0	1	1	0	.333	0	2	1-1	9	1	0 1.000
Willie Abreu	.250	3-3	12	2	3	0	0	0	1	3	.250	2	0	2	0	.357	0	0	1-1	4	2	0 1.000
Brandon Lopez	.250	3-3	8	0	2	0	0	0	3	2	.250	3	0	1	2	.417	1	1	0-0	9	9	0 1.000
Dale Carey	.231	3-3	13	3	3	1	0	0	0	4	.308	2	0	3	0	.333	0	0	1-1	0	0	0 .000
Sebastian Diaz	.200	3-2	10	3	2	2	0	0	0	4	.400	1	0	1	0	.273	0	0	0-0	3	10	0 1.000
Johnny Ruiz	.111	3-3	9	2	1	0	0	0	2	1	.111	3	0	1	0	.308	1	1	1-1	1	4	0 1.000
Ricky Eusebio	.000	3-0	1	1	0	0	0	0	0	0	.000	0	0	0	0	.000	0	0	0-0	1	0	0 1.000
John Lawroski	.000	3-0	0	1	0	0	0	0	0	0	.000	0	0	0	0	.000	0	0	0-1	0	0	0 .000
Brad Zunica	.200	2-1	5	0	1	0	0	0	2	1	.200	1	0	0	0	.333	0	0	0-0	1	0	0 1.000
Garrett Kennedy	.167	2-2	6	0	1	0	0	0	1	1	.167	1	0	1	0	.286	0	0	0-0	13	0	1 .929
Carlos Diaz	.000	1-0	2	0	0	0	0	0	0	0	.000	0	0	0	0	.000	0	0	0-0	6	0	0 1.000
Totals	.257	3	101	21	26	4	1	0	19	32	.317	14	2	11	2	.353	2	5	4-5	81	37	2 .983
Opponents	.277	3	101	12	28	4	1	1	11	37	.366	9	4	24	3	.360	0	5	2-2	81	39	10 .923

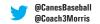
LOB - Team (22), Opp (26). DPs turned - Team (3), Opp (2). IBB - Team (1), Abreu, W. 1. Picked off - Carey, D. 1.

# (2014 vs. Virginia Tech Sorted by Earned run avg)

Player	era	w-l	арр с	gs	cg	sho	sv	ip	h	r	er	bb	so	2b	3b	hr	b/avg	wp	hp	bk s	sfa s	sha
Bryan Radziewski	2.57	1-0	1	1	0	0/0	0	7.0	8	2	2	1	7	0	0	0	.308	0	2	0	0	1
Andrew Suarez	3.52	1-0	1	1	0	0/0	0	7.2	8	3	3	2	3	2	0	1	.276	0	0	0	0	1
Chris Diaz	4.50	0-0	1	1	0	0/0	0	4.0	5	4	2	4	5	1	0	0	.278	2	2	0	0	1
Enrique Sosa	0.00	0-0	1	0	0	0/0	0	2.0	0	0	0	0	1	0	0	0	.000	0	0	0	0	0
Bryan Garcia	0.00	0-0	2	0	0	0/0	2	2.0	1	0	0	1	3	0	0	0	.167	0	0	0	0	1
Cooper Hammond	0.00	1-0	3	0	0	0/0	0	1.2	1	0	0	0	1	0	0	0	.200	0	0	0	0	0
AJ Salcines	0.00	0-0	1	0	0	0/0	0	1.0	2	0	0	0	2	1	0	0	.400	0	0	0	0	0
Thomas Woodrey	0.00	0-0	1	0	0	0/0	0	1.0	1	0	0	0	1	0	0	0	.333	0	0	0	0	0
Sam Abrams	27.00	0-0	1	0	0	0/0	0	0.1	1	1	1	0	0	0	1	0	1.000	0	0	0	0	1
Danny Garcia	54.00	0-0	1	0	0	0/0	0	0.1	1	2	2	1	1	0	0	0	.500	0	0	0	0	0
Totals	3.33	3-0	3	3	0	0/0	2	27.0	28	12	10	9	24	4	1	1	.277	2	4	0	0	5
Opponents	5.00	0-3	3	3	0	0/0	0	27.0	26	21	15	14	11	4	1	0	.257	2	2	0	2	5

PB - Team (0), Opp (1). Pickoffs - Team (0), Opp (1). SBA/ATT - Z. Collins (1-1), Kennedy, G. (1-1), Suarez, A. (1-1), Radziewski (1-1).











# 2016 Miami Hurricanes Baseball Maine at #6 Miami (FL)



Mar 08, 2016 at Coral Gables, Fla. (Alex Rodriguez Park)

### Maine 2 (3-8)

### Miami (FL) 6 (10-2)

Player	ab	r	h	rbi	bb	so	ро	а	lob
Pena, Jeremy ss	5	1	2	1	0	2	2	0	0
Geary, Brenden 1b	4	0	0	0	0	0	5	1	1
Casals, Danny 3b	3	1	1	0	1	0	1	0	1
Schwanz, Tyler rf	4	0	1	0	0	2	2	0	1
Chappel, Brett If	4	0	0	0	0	0	2	0	0
Stypulkowski, Kevin c	3	0	1	0	1	1	6	0	0
Ridley, Colin dh	4	0	3	1	0	1	0	0	0
Cabrera, Alex 2b	4	0	0	0	0	3	1	3	3
Bussey, Shane cf	4	0	1	0	0	0	4	0	3
Courtney, Justin p	0	0	0	0	0	0	1	1	0
Silva, Nick p	0	0	0	0	0	0	0	0	0
Johnson, Connor p	0	0	0	0	0	0	0	1	0
Totals	35	2	9	2	2	9	24	6	9

Player	ab	r	h	rbi	bb	so	ро	а	lob
Carl Chester cf	5	0	0	0	0	0	2	0	5
Christopher Barr 1b	5	0	3	0	0	1	7	1	0
Zack Collins c	4	1	0	0	1	1	9	1	0
Johnny Ruiz 2b	4	1	0	0	1	0	2	4	2
Jacob Heyward If	3	3	3	1	1	0	0	0	0
Edgar Michelangeli 3b	4	0	0	0	0	2	2	1	2
Willie Abreu rf	4	1	1	2	0	1	2	0	0
Brandon Lopez ss	2	0	1	1	1	0	3	3	0
Randy Batista dh	3	0	2	2	1	0	0	0	1
Jesse Lepore p	0	0	0	0	0	0	0	2	0
Frankie Bartow p	0	0	0	0	0	0	0	1	0
Cooper Hammond p	0	0	0	0	0	0	0	0	0
Isaiah Musa p	0	0	0	0	0	0	0	0	0
Totals	34	6	10	6	5	5	27	13	10

Score by Innings	1	2	3	4	5	6	7	8	9	R	Н	<u> </u>
Maine	1	0	0	0	0	0	0	1	0	2	9	1
Miami (FL)	0	1	0	0	0	1	4	0	Χ	6	10	0

E - Casals, D.(3). LOB - Maine 9; Miami (FL) 10. 2B - Schwanz, T.(5); Barr, C.(1); Heyward, J.(2); Lopez, B.(1). HR - Pena, J.(1). HBP - Geary, B.; Lopez, B.. SB - Casals, D.(3); Stypulkowski(2); Barr, C. 2(4); Heyward, J. 2(2). CS - Pena, J.(2); Ridley, C.(1).

Maine	ip	h	r	er	bb	so	ab	bf	np
Courtney, Justin	6.0	6	2	1	3	3	24	28	96
Silva, Nick	0.2	1	3	3	2	2	3	5	27
Johnson, Connor	1.1	3	1	1	0	0	7	7	30

Miami (FL)	ip	h	r	er	bb	so	ab	bf	np
Jesse Lepore	6.0	6	1	1	1	6	23	25	84
Frankie Bartow	1.0	1	0	0	0	1	4	4	15
Cooper Hammond	0.0	1	1	1	0	0	1	1	2
Isaiah Musa	2.0	1	0	0	1	2	7	8	35

Win - Lepore, J. (2-0). Loss - Courtney, J. (1-1). Save - None.
WP - Johnson, C.(1). HBP - by Courtney, J. (Lopez, B.); by Lepore, J. (Geary, B.). Pitches/strikes: Courtney, J. 96/55; Silva, N. 27/13; Johnson, C. 30/21; Lepore, J. 84/56; Bartow, F. 15/10; Hammond, C. 2/1; Musa, I. 35/20.

Umpires - HP: Cory Gottsegen 1B: AJ Lostaglio 3B: Jessi Pereira

Start: 6:02 p.m Time: 2:38 Attendance: 2411

Hammond, C. faced 1 batter in the 8th.









# 2016 Miami Hurricanes Baseball Stetson at #6 Miami (FL)



Mar 09, 2016 at Coral Gables, Fla. (Alex Rodriguez Park)

### **Stetson 2 (7-7)**

### Miami (FL) 4 (11-2)

Player	ab	r	h	rbi	bb	so	ро	а	lob
Jacob Koos If	5	1	2	0	0	1	0	0	0
Matt Morales ss	4	1	1	0	1	2	6	2	0
Cory Reid dh	5	0	1	0	0	1	0	0	1
John Fussell rf	4	0	2	1	0	0	1	0	1
Will Mackenzie 1b	3	0	1	0	1	0	9	1	2
Jack Machonis 2b	2	0	0	0	0	0	0	0	0
Mike Spooner ph	1	0	0	0	0	1	0	0	0
Dean Garabedian 3b	0	0	0	0	0	0	0	0	0
Jorge Flores ph	1	0	0	0	0	1	0	0	0
Sage Bruhl 2b	0	0	0	0	0	0	0	0	0
Vance Vizcaino cf	3	0	1	1	1	0	1	0	0
Austin Hale c	4	0	0	0	0	1	6	2	4
Colton Lightner 3b/2b	3	0	0	0	0	1	0	1	2
Kirk Sidwell ph	1	0	0	0	0	1	0	0	0
Erik Wiebke p	0	0	0	0	0	0	0	1	0
Logan Gilbert p	0	0	0	0	0	0	1	2	0
Totals	36	2	8	2	3	9	24	9	10

Player	ab	r	h	rbi	bb	so	ро	а	lob
Carl Chester cf	3	0	2	0	0	0	2	0	0
Christopher Barr 1b	3	0	0	0	1	1	9	0	1
Zack Collins c	3	0	1	0	1	1	9	0	0
Jacob Heyward If	4	0	0	0	0	0	0	0	2
Johnny Ruiz 2b	4	1	2	0	0	1	4	6	0
Brandon Lopez ss	3	2	2	0	0	1	2	4	1
Willie Abreu rf	3	1	2	4	0	0	1	0	0
Edgar Michelangeli dh	3	0	1	0	0	0	0	0	0
Romy Gonzalez 3b	2	0	0	0	0	2	0	0	1
Keven Pimentel p	0	0	0	0	0	0	0	0	0
Andrew Cabezas p	0	0	0	0	0	0	0	0	0
Bryan Garcia p	0	0	0	0	0	0	0	0	0
Totals	28	4	10	4	2	6	27	10	5

Score by Innings	1	2	3	4	5	6	7	8	9	R	<u>H</u>	<u>E</u>
Stetson	0	0	0	0	0	0	0	2	0	2	8	1
Miami (FL)	0	1	0	3	0	0	0	0	Χ	4	10	2

E - MORALES, M.(10); Lopez, B.(1); Gonzalez, R.(3). DP - Stetson 2; Miami (FL) 1. LOB - Stetson 10; Miami (FL) 5. 2B - Lopez, B. 2(3). HR - Abreu, W.(2). HBP - Chester, C.. SH - Lopez, B.(1); Gonzalez, R.(3). CS - Chester, C. 2(3); Michelangeli(1).

Stetson	ip	h	r	er	bb	so	ab	bf	np	Miami (FL)	ip	h	r	er	bb	so	ab	bf	np
Erik Wiebke	3.1	6	4	4	2	3	13	16	66	Keven Pimentel	5.2	4	0	0	0	2	22	22	81
Logan Gilbert	4.2	4	0	0	0	3	15	17	56	Andrew Cabezas	1.1	3	2	2	1	3	7	8	35
										Bryan Garcia	2.0	1	0	0	2	4	7	9	40

Win - Pimentel, K. (1-0). Loss - WIEBKE, Erik (1-2). Save - Garcia, B. (4). WP - WIEBKE, Erik(2); GILBERT, L.(1); Garcia, B.(1). HBP - by WIEBKE, Erik (Chester, C.). Pitches/strikes: WIEBKE, Erik 66/39; GILBERT, L. 56/36; Pimentel, K. 81/47; Cabezas, A. 35/19; Garcia, B. 40/28.

Umpires - HP: Manny Salazar 1B: Derek Mollica 3B: Olinda Mattia

Start: 6:02 p.m Time: 2:37 Attendance: 2393

Cabezas, A. faced 3 batters in the 8th.





