

# 2017 MIAMI BASEBALL GAME NOTES

Contact: Camron Ghorbi • Miami Athletic Communications • 5821 San Amaro Drive • Coral Gables, FL 33146

HurricaneSports.com • Facebook • Twitter • Instagram: @CanesBaseball

Home to Four National Championships (1982, 1985, 1999, 2001) and 44 Consecutive NCAA Postseason Appearances

### **SERIES INFORMATION**

**Dates:** Friday, May 12, 2017 - Sunday, May 14, 2017

Game Times: 6 p.m. | 4 p.m. | 1 p.m.

Site: Charlottesville, Va. | Davenport Field (5,074)

TV: ACC Network Extra (all three games)

Student Radio: WVUM 90.5 FM | WVUM.org (all games)

Twitter Updates: @CanesBaseball / @MiamiHurricanes

Live Stats: VirginiaSports.com

Postgame Recap: HurricaneSports.com

Series History: Virginia leads, 26-24 Coral Gables: Virginia leads, 13-12 Charlottesville: Virginia leads, 11-10 Neutral Site: Series tied, 2-2

First Meeting: May 26, 1985 - Miami won, 11-6 Last Meeting: April 24, 2016 - Miami lost, 3-7

Streak: Virginia, one win

# MIAMI 24-24, 12-11 ACC

**2016:** 50-14, 21-7 ACC (first place, Coastal) **Last Game:** May 10, 2017 (Coral Gables, Fla.)

2-5 loss, UCF

 Head Coach:
 Jim Morris (Elon, 1973)

 DI Career:
 1,557-687-4 (36th season)

 at UM:
 1,053-443-3 (24th season)

**vs. UVA:** 23-26-0

Friday: JR LHP Jeb Bargfeldt (5-3, 2.45 ERA)
Saturday: FR RHP Greg Veliz (4-3, 2.74 ERA)
Sunday: JR RHP Jesse Lepore (1-5, 4.98 ERA)

# #10 VIRGINIA 36-11, 14-10 ACC

**2016:** 38-22, 19-11 ACC (second place, Coastal) **Last Game:** May 2, 2017 (Charlottesville, Va.)

8-7 win, Liberty

 Head Coach:
 Brian O'Connor (Creighton, 1993)

 DI Career:
 632-234-2 (14th season)

 at UVA:
 632-234-2 (14th season)

Twitter: @UVABaseball

Friday: SO LHP Daniel Lynch (6-2, 5.11 ERA)
Saturday: FR RHP Noah Murdock (3-1, 2.50 ERA)
Sunday: JR LHP Adam Haseley (7-1, 3.58 ERA)



#### **GAMES 49-51**

#### CHARLOTTESVILLE, Va. (Davenport Field)



# MIAMI HURRICANES (24-24, 12-11 ACC)

**Head Coach:** Jim Morris (Elon. 1973)

Career Division I Record: 1,559-687-4 (36th season) | Record at Miami: 1,055-443-3 (24th season)



# VIRGINIA CAVALIERS (36-11, 14-10 ACC)


**Head Coach:** Brian O'Connor (Creighton, 1993)

Career Division | Record: 632-234-2 (14th season) | Record at Virginia: 632-234-2 (14th season)


### **WEEKEND STORY LINES & NEWS**

- · Miami will make its final true road trip of the season from May 12-14 in Charlottesville, Va., for a series with host Virginia.
- The Canes trail the all-time series by a slight 24-26 margin, with Virginia carrying an 11-10 series lead in Charlotesville.
- Junior lefthander Jeb Bargfeldt (5-3, 2.45 ERA) will start Friday opposite Virginia southpaw Daniel Lynch (6-2, 5.11 ERA).
- UM wraps up the regular season with four home games before traveling to the ACC Baseball Championship in Louisville.
- Sophomore Romy Gonzalez leads the Hurricanes with 13 multi-hit games, 10 multi-RBI games, 10 home runs and 31 RBI.
- The Hurricanes have not lost a weekend series since March 30, having won four of their last five with one series split.
- Head coach Jim Morris has the fifth-most wins in Division I history (1,559), the third-most wins among active coaches, a
   .695 winning percentage (sixth among active coaches), and 184 more wins than the next active coach Mike Fox of UNC.
- The Hurricanes had four different players earn Preseason All-America recognition; Michael Mediavilla, Jesse Lepore and Johnny Ruiz were recognized by Collegiate Baseball Newspaper while Carl Chester was honored by Baseball America.
- The Hurricanes made their 25th trip to the College World Series in 2016, finishing with a 50-14 record and a 21-9 mark in ACC play. Miami was the No. 3 national seed for the postseason, and won the 2016 ACC Regular Season Championship.
- The Canes had **seven** players selected in the 2016 MLB Draft, including Chicago White Sox' first-round pick **Zack Collins.**


#### **PROJECTED STARTERS**



Game 1: LHP **Jeb Bargfeldt** 5-3, 2.45 ERA



Game 2: RHP **Greg Veliz** 4-3, 2.74 ERA



Game 3: RHP **Jesse Lepore** 1-5, 4.98 ERA

	POTENTIAL STARTING LINEUP										
Pos.	#	Player	AVG	AB	R	Н	2B	3B	HR	RBI	SB-SBA
С	40	Joe Gomez	.171	117	17	20	2	0	2	13	1-1
1B	17	<b>Christopher Barr</b>	.204	113	18	23	7	0	0	13	0-1
2B	10	<b>Romy Gonzalez</b>	.271	181	33	49	8	1	10	32	11-12
SS	4	Johnny Ruiz	.220	118	17	26	6	1	3	13	2-3
3B	16	<b>Edgar Michelange</b>	<b>li</b> .187	134	18	25	1	0	3	15	2-3
LF	51	<b>James Davison</b>	.242	132	23	32	2	2	0	11	13-17
CF	9	Carl Chester	.257	183	28	47	8	0	3	26	8-13
RF	43	Nico Baldor	.258	62	3	16	3	0	0	3	0-0
DH	21	Hunter Tackett	.254	67	11	17	2	0	2	10	1-3



2017	<b>2CHEDULE</b>	(24-24, 12-11 ACC)	
DATE	DAY	OPPONENT	TIME / RESULT
Feb. 13	Saturday	FanFest & Alumni Game**	W, 9-2
Feb. 17	Friday	RUTGERS	W, 3-0
Feb. 18	Saturday	RUTGERS	W, 8-4
Feb. 19	Sunday	RUTGERS%	L, 6-17
Feb. 22	Wednesday	at FIU	postponed
Feb. 24	Friday	at #2 Florida	L, 0-
Feb. 25	Saturday	at #2 Florida	L, 0-2
Feb. 26	Sunday	at #2 Florida	L, 2-6
March 1	Wednesday	at FAU	W, 5-2
March 3	Friday	DARTMOUTH	L, 0-1
March 4	Saturday	DARTMOUTH	W, 3-2
March 5	Sunday	DARTMOUTH%	L, 0-5
March 7	Tuesday	FIU	L, 1-12
March 8	Wednesday	at FIU	Ĺ, 2-3
March 10	Friday	#23 GEORGIA TECH*	W, 10-8
March 11	Saturday	#23 GEORGIA TECH*	L, 5-7 (11)
March 12	Sunday	#23 GEORGIA TECH*%	W, 17-7
March 14	Tuesday	MAINE	W, 4-3
March 15	Wednesday	MAINE	W, 7-2
March 17	Friday	at NC State*	L, 3-5
March 18	Saturday	at NC State*	L, 2-5
March 19	Sunday	at NC State*	W, 7-5
March 22	Wednesday	FAU	W, 7-5
March 24	Friday	at #8 North Carolina*	L, 2-7
March 25	Saturday	at #8 North Carolina*	L, 3-6
March 26	Sunday	at #8 North Carolina*	W, 6-2
March 29	Wednesday	at #12 FGCU	L, 0-3
March 31	Friday	WAKE FOREST*	L, 1-2
April 1	Saturday	WAKE FOREST*%	W, 5-0
April 2	Sunday	WAKE FOREST*%	L, 0-9
April 5	Wednesday	ST. THOMAS (FL)	W, 14-2
April 8	Saturday	DUKE*	W, 9-7
April 9	Sunday	DUKE*%	W, 7-0
April 10	Monday	DUKE*	L, 2-5 (10)
April 12	Wednesday	FGCU	L, 4-5
April 14	Friday	at Pittsburgh* (Game 1)	L, 3-10
April 14	Friday	at Pittsburgh* (Game 2)	W, 1-0
April 15	Saturday	at Pittsburgh*	W, 5-3
April 19	Wednesday	FAU	W, 8-2
April 21	Friday	FLORIDA STATE*%	L, 3-6
April 22	Saturday	FLORIDA STATE*%	W, 5-4 (10)
April 23	Sunday	FLORIDA STATE*%	cancelled
April 25	Tuesday	at FIU	W, 8-7
April 26	Wednesday	FIU	L, 4-5
April 28	Friday	at Boston College*	W, 3-0
April 29	Saturday	at Boston College*	W, 14-5
April 30	Sunday	at Boston College*	L, 2-9
May 5	Friday	BETHUNE-COOKMAN%	W, 6-5
May 6	Saturday	BETHUNE-COOKMAN%	L, 3-7
May 7	Sunday	BETHUNE-COOKMAN%	W, 7-1
	Wednesday	UCF	L, 2-5
May 10	Friday	at #10 Virginia*	6:00 p.m
May 12	C 1 1	at #10 Virginia*	4:00 p.m
May 12	Saturday		
May 12 May 13	Sunday	at #10 Virginia*	1:00 p.m
May 12 May 13 May 14	•	at #10 Virginia* <b>FGCU</b>	
May 12 May 13 May 14 <b>May 16</b> <b>May 18</b>	Sunday Tuesday Thursday	_	7:00 p.m
May 12 May 13 May 14 <b>May 16</b>	Sunday <b>Tuesday</b>	FGCU	1:00 p.m 7:00 p.m 7:00 p.m 7:00 p.m 1:00 p.m

May 23-28 Tues.-Sun. 2017 ACC Championship (Louisville, Ky.)

Home games in CAPS, played at Mark Light Field in Coral Gables, Fla.

indicates Atlantic Coast Conference game

% indicates game will be carried on 560 WQAM  $\mid$  all games carried on WVUM 90.5 FM



Location	Coral Gables, Fla.
Enrollment	15,629
Founded	1925
Nickname	Hurricanes
Colors	Orange (PMS 1665), Green (PMS 3435) and White
President	Dr. Julio Frenk
Athletics Director	Blake James
Conference	Atlantic Coast Conference
Stadium / Capacity	Alex Rodriguez Park at Mark Light Field / 4,999
Ticket Office Phone	305-284-2263

# **BASEBALL COACHING / SUPPORT STAFF**

Head Coach	Jim Morris
Record at Miami / Seasons	1,055-443-3 (.710) / 23
Career Division I Record / Seasons	1,559-687-4 (.697) / 35
Career Coaching Record / Seasons	1,688-725-4 (.702) / 39

Associate Head Coach / Recruiting Coor. / Hitting Gino DiMare (Miami, 1998)
Assistant Coach / Pitching J.D. Arteaga (Miami, 2002)
Assistant Coach / Catchers Norberto Lopez (Nova Southeastern, 1999)

Strength & Conditioning CoachBrian Gabriel (Incarnate Word, 1996)Athletic TrainerH.R. Powell (Montclair State, 2013)

**Director of Baseball Operations / Camps** Robert "G.M." McDaniel (FIU, 2003)

# **PROGRAM HISTORY**

First Year of Baseball	1940
All-Time Program Record	2,529-1,028-18 (.710)
College World Series Appearances / Last	25 / 2016
College World Series Record	48-42 (.533)
NCAA Regional Appearances/ Last	45 / 2016
NCAA Regional Record	125-44 (.740)
NCAA Super Regional Appearances / Last	12 / 2016
NCAA Super Regional Record	18-11 (.621)
Last Postseason Opponent	UC Santa Barbara / 2016
	College World Series (Omaha, Neb.)
Pacult	Lost 3-5

### **POSTSEASON HISTORY**

**National Championships: 4** (1982, 1985, 1999, 2001)

**College World Series Appearances: 25** (1974, 1978, 1979, 1980, 1981, 1982, 1984, 1985, 1986, 1988, 1989, 1992, 1994, 1995, 1996, 1997, 1998, 1999, 2001, 2003, 2004, 2006, 2008, 2015, 2016)

**Super Regional Appearances: 12** (1999, 2000, 2001, 2002, 2003, 2004, 2005, 2006, 2008, 2010, 2015, 2016)

**Super Regional Titles: 8** (1999, 2001, 2003, 2004, 2006, 2008, 2015, 2016)

**NCAA Regional Appearances: 45** (1971, 1973, 1974, 1975, 1976, 1977, 1978, 1979, 1980, 1981, 1982, 1983, 1984, 1985, 1986, 1987, 1988, 1989, 1990, 1991, 1992, 1993, 1994, 1995, 1996, 1997, 1998, 1999, 2000, 2001, 2002, 2003, 2004, 2005, 2006, 2007, 2008, 2009, 2010, 2011, 2012, 2013, 2014, 2015, 2016)

**NCAA Regional Titles: 29** (1974, 1978, 1979, 1980, 1981, 1982, 1984, 1985, 1986, 1988, 1989, 1992, 1994, 1995, 1996, 1997, 1998, 1999, 2001, 2002, 2003, 2004, 2005, 2006, 2008, 2010, 2015, 2016)







# 3256B2

# **2017 UNIVERSITY OF MIAMI BASEBALL ROSTER**

No.	Name	B/T	POS.	HT.	WT.	Year	Hometown / High School / Previous School
0	Gregory Veliz	L/R	RHP	6-2	205	Fr.	Key West, Fla. (North Broward Prep)
2	Randy Batista	S/R	INF	5-11	195	Sr.	Kissimmee, Fla. (Indian River) (Gateway)
4	Johnny Ruiz	L/R	INF	5-11	195	Sr.	Coral Gables, Fla. (Westminster Christian)
9	Carl Chester	R/R	OF	6-0	205	Jr.	Longwood, Fla. (Lake Brantley)
10	Romy Gonzalez	R/R	INF	6-2	200	So.	Miami, Fla. (American Senior)
14	Mason Studstill	R/R	RHP	6-2	205	Fr.	Titusville, Fla. (Rockledge Senior)
16	Edgar Michelangeli	R/R	INF	6-1	210	RSr.	Miami, Fla. (Florida Christian)
17	Christopher Barr	L/L	1B	6-1	200	RSr.	Royal Palm Beach, Fla. (Royal Palm Beach)
18	Michael Mediavilla	R/L	LHP	6-5	225	Jr.	Hialeah, Fla. (Mater Academy)
19	Jeb Bargfeldt	L/L	LHP	6-0	175	Jr.	Owasso, Okla. (Cisco College) (Wichita St.) (Owasso)
21	<b>Hunter Tackett</b>	R/R	OF	6-3	186	Jr.	Knoxville, Tenn. (NW Fla. St.) (Auburn) (Anderson County)
22	Albert Maury, Jr.	R/R	RHP	6-2	205	Fr.	Miami, Fla. (Belen Jesuit)
24	Michael Amditis	R/R	C	5-11	190	Fr.	Boca Raton, Fla. (Boca Raton Community)
27	Daniel Epstein	L/L	LHP	6-0	175	RSo.	Weston, Fla. (University School)
28	Alex Sanchez	R/R	C	5-9	198	RSo.	Harlem, N.Y. (Galveston) (MCSM)
30	Michael Perez	R/R	RHP	6-1	210	RJr.	Miami, Fla. (Miami Dade College) (FIU) (Killian)
31	Barry Buchowski	R/R	OF	6-3	230	Sr.	Moorestown, N.J. (Indian River) (St. Augustine Prep)
32	Evan McKendry	R/R	RHP	6-3	210	Fr.	Pembroke Pines, Fla. (North Broward Prep)
34	Daniel Rivero	R/R	RHP	6-3	200	Fr.	Davie, Fla. (Pembroke Pines Charter)
35	Andrew Cabezas	R/R	RHP	6-0	180	So.	Miami Gardens, Fla. (Coral Gables Senior)
37	Keven Pimentel	R/R	RHP	6-3	225	So.	Huntington Station, N.Y. (Montverde Academy)
39	Cooper Hammond	R/R	RHP	6-3	205	RJr.	Venice, Fla. (Venice Senior)
40	Joe Gomez	S/R	C	6-0	190	Sr.	Wellington, Fla. (Indian River) (King Academy)
43	Nico Baldor	L/R	OF	6-1	190	Fr.	Tampa, Fla. (Jesuit)
44	Michael Burns	R/R	OF	5-9	180	RJr.	Littleton, Colo. (Cisco College) (Wichita St.) (Columbine)
45	Ryan Guerra	R/R	RHP	6-1	220	Sr.	Miami, Fla. (Broward) (Christopher Columbus)
51	James Davison	L/R	OF	5-7	150	Jr.	Dolton, III. (Howard College) (Morgan Park)
52	Frankie Bartow	R/R	RHP	6-3	200	So.	Miami, Fla. (TERRA)
53	Anthony Masiello	L/L	LHP	6-2	180	Fr.	Parkland, Fla. (North Broward Prep)
55	Jesse Lepore	R/R	RHP	6-4	215	Jr.	Beverly Hills, Fla. (Trinity Catholic)

**Head Coach:** Jim Morris, Elon (1973), 24th season

**Assistant Coaches:** Gino DiMare, Miami (1998), 18th season

J.D. Arteaga, Miami (2002), 15th season

Norberto Lopez, Nova Southeastern (1999), second season

Student Coach: Blake Tekotte, Miami

**Strength & Conditioning Coach:** Brian Gabriel, Incarnate Word (1996), fourth season **Director of Baseball Operations & Camps:** Robert McDaniel, FIU (2003), 15th season

Athletic Trainer: H.R. Powell, Montclair State (2013), second season **Communications**: Camron Ghorbi, Miami (2011), sixth season

# **PRONUNCIATION GUIDE**

Michael Amditis am-DEE-tiss J.D. Arteaga ar-tee-AH-gah Jeb Bargfeldt barg-feld Barry **Buchowski** buh-KOW-skee Frankie **Bartow** bar-TOE Andrew Cabezas kuh-BAY-suss Gino **DiMare** duh-MAWR-ee Jesse Lepore leh-POR-ee Anthony Masiello mawh-see-EHL-oh Michael **Mediavilla** med-EE-uh-VEE-uh Edgar Michelangeli my-cuh-LANJ-uh-lee Keven **Pimentel** PIM-in-tell

Gregory **Veliz** 







vuh-LEEZ

# **JIM MORRIS**

# **HEAD COACH**

#### THE HURRICANES SKIPPER

1999 & 2001 National Coach of the Year (*Collegiate Baseball*) 1999 & 2001 National Coach of the year (*ABCA*) 1994 Coach of the Year (*Baseball America*) 2008 ACC Coach of the Year

It doesn't matter if his roster is full of rookies or veterans, University of Miami head coach Jim Morris continues to produce some of college baseball's most consistent and dominant teams entering his 24th season in Coral Gables. With a talented staff around him, Morris' Hurricanes are continually the class of collegiate baseball, having won national titles in 1999 and 2001 and the ACC Baseball Regular Season Championship in 2008, 2014 and 2016.

In his 23-season tenure at Miami, no program has qualified for the College World Series as much as Morris and his Hurricanes. Miami, which has qualified for the NCAA Tournament a college baseball-record 44 consecutive years, has made it to Omaha in 13 of Morris' 23 seasons in Coral Gables - including most recently in 2016, when Miami was awarded the No. 3 national seed for the NCAA postseason.

Morris set an NCAA record for guiding a program to the CWS in each of his first six years at UM. In addition, Morris has won 17 of 23 NCAA Regional appearances at UM, including a record 13 straight to start his tenure in Coral Gables. His teams have qualified for NCAA Regionals for the last 32 years - all 23 at Miami and his final nine at Georgia Tech.

A three-time national coach of the year and 2008 Atlantic Coast Conference Coach of the Year, Morris has directed the Hurricanes to a 1,055-442-3 (.707) mark since arriving in 1994. Including his 12 seasons at Georgia Tech (1982-93), Morris has forged a 1,559-686-4 (.695) Division I record in 35 years as a head coach. Overall, Morris has been the head coach at the collegiate level for 39 seasons, spending the first four at DeKalb (Ga.) C.C. from 1976-79, and has recorded a 1,690-725-4 (.701) mark.

In addition to carrying on Miami's great baseball reputation in the last 23 years, Morris personally led the charge in the construction of Alex Rodriguez Park, and logged hundreds of hours raising funds for the stadium's renovation prior to its reopening in 2009.

Morris reached two coaching milestones in 2016, as he led the program to its 25th College World Series appearance in history, its third straight ACC Coastal Division title and the program's second ACC Regular Season Championship in a three-year span.

Morris became just the sixth coach in the history of Division I baseball to reach the 1,500-win plateau when Miami topped Louisville 8-4 in dramatic fashion on March 18, 2016. Eight days later, Miami topped Clemson 5-4 in 11 innings - also in walk-off fashion - to send Morris to his 1,000th win at the helm of the Hurricanes.

Under his direction, the Hurricanes set the program record for fielding percentage with a sparkling .983 mark in 2016, a figure that ranked best nationwide. Seven Hurricanes were selected in the 2016 Major League Baseball First-Year Player Draft, including the program's first first-round selection since 2010 in catcher Zack Collins (No. 10, Chicago White Sox). Morris also helped guide two Hurricanes to a pair of major awards: Collins became the first Hurricane to win the Johnny Bench Award as the nation's top collegiate catcher in 2016, while Bryan Garcia set the program saves record and became the first Hurricane to win the NCBWA Stopper of the Year Award.

Morris entered 2015 as among the winningest active coaches in Division I baseball with 1,435 wins. He wasted little time in moving up the record books, moving into sole



possession of eighth place in all-time wins (1,439) on Feb. 15 with a 25-4 win over Rutgers and then seventh place with a 9-5 win over Louisville on March 7 (1,445).

Miami captured the 2014 ACC Regular Season Championship under his watch, recording 24 wins in conference play for the first time in program history.

Morris reached two coaching milestones in the first half of the 2014 season. He became just the eighth Division I coach to reach 1,400 wins in a 5-2 win over Boston College on March 8, and won his 900th game at Miami in a 7-1 upset of No. 3 Virginia on March 22.

Among the players Morris coached at Miami that have gone on to play in the Major Leagues are Peter O'Brien (Kansas City), Chris Hermann (Arizona), Yasmani Grandal (Los Angeles Dodgers), Jemile Weeks (Boston), Danny Valencia (Oakland), Jon Jay (Chicago), Yonder Alonso (Oakland), Ryan Braun (Milwaukee), Ryan Jackson (St. Louis), Pat Burrell (Philadelphia), Alex Cora (New York Mets), Bobby Hill (San Diego), Aubrey Huff (Detroit), Chris Perez (Cleveland), Cesar Carrillo (San Diego), Brian Barton (St. Louis), Gaby Sanchez (Florida), Charlton Jimerson (Houston), Jay Tessmer (New York Yankees), Danny Graves (Cincinnati) and Jason Michaels (Houston), among many others. From his days at Georgia Tech include Nomar Garciaparra (Los Angeles), Jay Payton (Oakland) and Jason Varitek (Boston).

Morris has also enjoyed success on the international scene. From 1989-90, Morris served as head coach of the USA Baseball team that won a Silver Medal in the 1989 Presidential Cup (Taiwan), Bronze Medal at the Goodwill Games and the 1990 International Baseball Association (IBA) World All-Star Game in Atlanta.

#### **FAMILY MAN**

Coach Morris and his wife Nhan live in Miami with their five-year old son, James W. Morris IV (Will).







### **WEEKEND NEWS & NOTES**

# **CANES SET FOR TRIP TO CHARLOTTESVILLE**

- After dropping a midweek game with **UCF** to cap a four-game homestand, Miami travels to Davenport Field for a weekend series with **Virginia** beginning Friday, May 12 (6 p.m., ACC Network Extra).
- Virginia leads the all-time head-to-head series by a slight 26-24 margin, including an 11-10 lead in games played at Davenport Field. Miami dropped two of three in Coral Gables in the 2016 series.
- The game is a matchup of two of the top three teams in the ACC **Coastal Division**; Virginia enters in second place with a 14-10 record in conference play, while Miami is third with a 12-11 ACC record.
- Junior LHP **Jeb Bargfeldt** (5-3, 2.45 ERA) will oppose Virginia lefthander **Daniel Lynch** (6-2, 5.11 ERA) in the series opener Friday.

#### SECOND-HALF SUCCESS

- Miami has not lost a series since March 30, winning four of its **last five** and splitting a weather-shortened two-game set vs. FSU.
- After going 12-16 through the first half of the season, the Hurricanes have since posted a 12-8 record and are 9-5 in their last 14 games. Miami is 12-11 in ACC play, good for the sixth-best record in the ACC and third in the ACC Coastal.

#### **WEEKEND REWIND: MIAMI TOPS WILDCATS**

- The Hurricanes won their fourth series in the last five tries last weekend (May 5-7) at Mark Light Field, taking two of three games from visiting **Bethune-Cookman** in a nonconference series.
- Miami scored two runs in the seventh and plated the go-ahead run in the eighth to **come back for a 6-5 win** in Game 1. Sophomore Romy Gonzalez homered twice and sophomore closer Frankie **Bartow** recorded his **11th save of the year** in the win.
- Making his second start on the weekend staff, freshman **Greg Veliz** tossed six dominant innings to win the rubber match.

# **HEATING UP: CABEZAS SHINING IN BULLPEN**

- Sophomore **Andrew Cabezas** has been Miami's top reliever. In the last 20 games, he has made 12 appearances, is **4-0** and totaled 31 strikeouts compared to six walks in 21.0 innings with a 0.86 ERA.
- Miami lefthander **Jeb Bargfeldt** has been the most consistent weekend starter for the Canes. In eight ACC starts. Bargfeldt is 4-2 with a **1.81 ERA**. He is holding ACC opponents to a .**188 average**.
- Junior **Hunter Tackett** broke out for a big weekend on the road at Boston College (April 28-30). Tackett batted a team-best .545 (6-for 11) for the weekend and hit his first two homers as a Hurricane. He had one double, six RBI and a .615 on-base percentage.

#### THREE-TIME DEFENDING COASTAL CHAMPS

- Miami won its third straight ACC Coastal Division title in 2016, posting a **21-7 record in ACC play** to earn the division crown.
- The Hurricanes have won 67 ACC games in the prior three seasons - the most wins in a three-year stretch by any program since ACC expanded to a 30-game conference schedule in 2005.
- Miami has won the ACC Regular Season Championship three times, most recently in 2016 when the Canes finished 21-7.
- Since the beginning of the 2014 season, Miami has won 28 of its past 38 ACC series. The Hurricanes went 8-2 in ACC series in 2014, 7-3 in 2015. 9-1 in 2016 and are 4-3-1 in 2017.

# **SERIES RESULTS: LAST 10**

#### Miami / Virginia (Cavaliers lead, 6-4)

2016	4/24	Coral Gables, Fla.	L	3-7
2016	4/23	Coral Gables, Fla.	W	9-2
2016	4/22	Coral Gables, Fla.	L	5-6
2015	5/20%	Durham, N.C.	W	9-5
2015	4/19	Charlottesville, Va.	W	8-6
2015	4/18	Charlottesville, Va.	L	2-5
2015	4/17	Charlotesville, Va.	L	4-5
2014	3/24	Coral Gables, Fla.	L	3-5
2014	3/23	Coral Gables, Fla.	L	3-8 (11)
2014	3/22	Coral Gables, Fla.	W	7-1

% indicates 2015 ACC Championship Pool game

#### **TEAM COMPARISON**

MIAMI		Virginia
.223	AVG	.327
27	HR	48
219	RUNS	369
.341	OBP	.410
3.81	ERA	3.92
379	K	395
.239	B/AVG	.228

### **UM IN THE POLLS: PRESEASON**

- Collegiate Baseball: #8
- USA Today Coaches Poll: #17
- D1Baseball.com: #21

#### **LAST 5 OPENING DAY STARTERS**

2017	Jesse Lepore vs. Rutgers (W)
2016	Thomas Woodrey vs. Rutgers (W)
2015	Jesse Lepore vs. Rutgers (W) Thomas Woodrey vs. Rutgers (W) Andrew Suarez vs. Rutgers (ND)
2014	Chris Diaz vs. Maine (W)
2013	Chris Diaz vs. Rutgers (ND)

#### **WINNINGEST ACTIVE COACHES (5/11)**

- 1) Mike Martin (Florida State) 1,931
- 2) Mark Marguess (Stanford) 1,616
- 3) **JIM MORRIS (Miami) 1,559**
- 4) Mike Fox (North Carolina) 1,375
- 5) Paul Mainieri (LSU) 1,356
- 6) John Anderson (Minnesota) 1,237 7) Keith Guttin (Missouri St.) - 1,209
- 8) Danny Hall (Georgia Tech) 1,193
- 9) Wayne Graham (Rice) 1,136
- 10) Mike Gillespie (UC Irvine) 1,118

# **USA TODAY: MAY 8 POLL**

- Oregon State
- 2) Louisville
- 3) North Carolina\*
- 4) Texas Tech
- Florida\*
- 6) Texas Christian
- Clemson
- 8) Kentucky
- 9) Mississippi State
- 10) Virginia\*
- 11) Louisiana State
- 12) Long Beach State
- 13) Stanford
- 14) Auburn
- 15) Cal State Fulleton
- 16) Arkansas
- 17) Michigan
- 18) Arizona
- 19) Texas A&M
- 20) Wake Forest\*
- 21) Southern Mississippi
- 22) St. John's
- 23) South Florida
- 24) Missouri State
- 25) Florida State\*

# **ACC PRESEASON POLL**

# Atlantic Division

- 1) Florida State (10) 93
  - 2) Louisville (2) 79
  - 3) Clemson (1) 66
  - 4) NC State (1) 64 5) Wake Forest - 38
- T-6) Boston College 26
- T-6) Notre Dame 26

#### **Coastal Division**

- 1) North Carolina (6) 86
  - 2) Virginia (4) 84
  - 3) MIAMI (3) 77
- 4) Georgia Tech (1) 59
  - 5) Duke 40
  - 6) Virginia Tech 26
  - 7) Pittsburgh 20

#### **Overall Champion:**

Florida State (10)

Tie - four teams (1)







<sup>\*</sup> indicates 2017 opponent

### **WEEKEND NEWS & NOTES**

#### SHUT IT DOWN

• In his first season serving as closer, sophomore **Frankie Bartow** ranks **fourth** in the ACC with **11 saves**, including two vs. Pitt.

### **ROMY POWERING OFFENSE**

• Sophomore infielder **Romy Gonzalez** leads Miami in **doubles** (8). home runs (10), RBI (31), slugging percentage (.492) and steals (11).

#### **JEB! SHINING IN YEAR 1 AT MIAMI**

- Junior **Jeb Bargfeldt** has been among Miami's top performers this season in his first year as a Hurricane. He transferred to UM after spending 2015 at Wichita State and 2016 at Cisco College (TX).
- Bargfeldt has a **team-best 2.45 ERA** and has made 12 starts, all as a member of the weekend rotation. He is holding opponents to a .207 average, allowing just 18 earned runs in 66.0 innings.
- Bargfeldt has been particularly impressive in ACC play; he has compiled a **1.81 ERA** and a **4-2 record** in eight conference starts, surrendering just nine earned runs in 44.2 innings.
- The Owasso, Okla., native, whose father is the head softball coach at Tulsa, has the fifth-lowest ERA in the ACC (2.45) and the fifth**lowest ERA** in conference play (1.81).

## **MIAMI IS #MLBU**

 No school in the ACC has had more players drafted than Miami. which has seen 280 players picked into the professional ranks including seven in 2016. Since 1990, UM has produced 179 draft picks - 25 more than the next-highest ACC total (154, Clemson).

#### ONE OF THE GAME'S TOP SKIPPERS

- Jim Morris' 1,559 wins at the Division I level are fifth-most in the history of college baseball and **third-most** among active skippers.
- Morris reached two major milestones in 2016 he became the **fifth coach** to reach **1,500** wins on March 18 against Louisville and won his **1,000th game at Miami** on March 26 vs. Clemson.

#### **WELCOME TO THE LIGHT!**

- Miami has made College World Series trips in back-to-back seasons (2015 and 2016) thanks in large part to its dominant play inside the confines of Alex Rodriguez Park at Mark Light Field.
- Since the start of the 2015 season, Miami is a whopping **85-21** in its last **106 home games**. Miami finished **36-5** at home in 2015 and **34-6** at home in 2016. The Hurricanes went **13-2 in ACC play** at The Light in 2015 and **12-3 at home in ACC** play in 2016.

#### **OFFENSE SPARKS SERIES WIN VS. JACKETS**

- Miami had 37 hits against the Yellow Jackets in its first ACC series win. The Hurricanes totaled 23 walks, reached base at a .486 clip as a team, and slugged .532 to win their third straight series against Georgia Tech dating to 2015.
- Miami's 37 hits agains Georgia Tech were more than its combined total in the **previous seven games** (36). The Hurricanes **have won** three straight series against Tech dating back to 2014.

# **2016 TEAM LEADERS: RETURNERS**

# **OFFENSE**

### **PITCHING**

Average: J. Ruiz (.342) **ERA**: J. Lepore (2.20) **Games Played**: J. Ruiz / C. Chester (64) **Wins**: M. Mediavilla (11) **Games Started**: J. Ruiz / C. Chester (64) **Losses**: M. Mediavilla (2) At Bats: C. Chester (253) **Appearances**: F. Bartow (43) Runs: C. Chester (56) Starts: M. Mediavilla (18) Hits: C. Chester (85) Complete Games: N/A (0) **Doubles**: J. Ruiz (17) Saves: K. Pimentel (2) **Triples**: J. Ruiz / C. Barr (3) Innings: M. Mediavilla (103.1) **Home Runs:** E. Michelangeli (5) Hits Allowed: M. Mediavilla (88) Runs Batted In: J. Ruiz (57) Runs Allowed: M. Mediavilla (42) Total Bases: J. Ruiz (115) Earned Runs Allowed: M. Mediavilla (39) SLG Percent: J. Ruiz (.491) Walks: M. Mediavilla (43)

**Walks:** J. Ruiz (38) Strikeouts: M. Mediavilla (85) On Base Percentage: J. Ruiz (.431) Wild Pitches: A. Cabezas (5) Stolen Bases: C. Chester (16) **B/AVG**: J. Lepore (.221)

# THE LAST TIME A HURRICANE...

Led Off Game with HR.... **Back-to-Back Games with Leadoff HR...** Charlton Jimerson (6/09/2001, 6/11/2001) Had Six Hits in a Game... Five Hits... Two Hits in One Inning...

Hit Three HR's in a Game... Two HR's... Hit Two HR's in One Inning... Hit Pinch Hit HR...

Hit Inside the Park HR... Hit Grand Slam...

Hit for the Cycle...

Mark Sobolewski (3/18/2008 vs. Cornell) George Iskenderian (6/12/2015 vs. FAU) Zack Collins (3/6/2016 vs. Manhattan) David Thompson (5/15/2015 vs. Georgia Tech) Romy Gonzalez (5/5/2017 vs. Bethune-Cookman) Kevin Brown (3/16/1999 vs. Ohio State) Johnny Ruiz (4/8/2017 vs. Duke) Paco Figueroa (5/8/2005 vs. Jacksonville) Michael Burns (3/12/2017 vs. Georgia Tech) Gaby Sanchez (5/2/2003 vs. Pace)

Carl Chester (3/21/2015 vs. Wake Forest)

Recorded 10 RBI in One Game... Nine RBI... Eight RBI... Seven RBI... Six RBI...

Kevin Brown (5/27/2001 vs. Stetson) David Thompson (5/15/2015 vs. Georgia Tech) Danny Valencia (4/9/2005 vs. Virginia) Michael Burns (3/12/2017 vs. Georgia Tech) Jacob Heyward (5/16/2015 vs. Georgia Tech)

Recorded Back-to-Back CG's... Recorded CG 1-Hit S/O... Recorded a Perfect Game... Recorded a No-Hitter (non-PG)...

**Threw Complete Game Shutout...** Thomas Woodrey (5/14/2015 vs. Georgia Tech) David Gil (5/12/2000, 5/27/2000) Thomas Woodrey (5/14/2015 vs. Georgia Tech) Javi Salas (3/4/2014 vs. Villanova) Alex Fernandez (3/18/1989 vs. Maine)

Struck Out 10 Batters... Recorded Three-Pitch Inning... Recorded Three Pickoffs in a Game...

Jeb Bargfeldt (4/1/2017 vs. Wake Forest) Chris Hernandez (6/2/2010 vs. Florida) Brian Walker (3/16/2001 vs. East Carolina)









# **WEEKEND NEWS AND NOTES**

#### **HIGH EXPECTATIONS**

• UM was ranked in the **top 25 in three preseason polls**: **#8** by Collegiate Baseball, **#17** in the Coaches Poll and **#21** from D1Baseball.

#### **DESTINATION: OMAHA**

- Miami made its second straight trip to the **College World Series** in **2016**. marking the program's 25th all-time trip to Omaha. Neb.
- Miami's 25 College World Series trips are the second-most of any program in the country. The Hurricanes have won 48 games in the College World Series, the fourth-most of any program; Miami's four national championships rank fifth-most.
- Since the NCAA began award national seeds prior to 1999, Miami has been **among the top eight seven seasons: 1999** (#1), **2001** (#2), **2003** (#8), **2004** (#3), **2008** (#1), **2015** (#5) and **2016** (#3).

#### **FOUR TO WATCH**

- Four Hurricanes picked up 2017 Preseason All-America honors: junior outfielder **Carl Chester**. junior righthander **Jesse Lepore**, junior lefthander **Michael Mediavilla** and senior infielder **Johnny Ruiz**.
- Chester, a *Baseball America* Preseason All-America third-team selection, was among 55 players named to the initial watch list for the **2017 Golden Spikes Award** by USA Baseball on Feb. 15.
- Sophomore reliever **Frankie Bartow**, who was recognized as a Louisville Slugger Freshman All America last season, was named to the watch list for the **2017 Stopper of the Year Award** by NCBWA; former closer Bryan Garcia won the prestigious award in 2016.
- UM had three All-Americans in 2016: **Zack Collins** (several publications), **Garcia** (NCBWA) & **Mediavilla** (ABCA/Rawlings).

# **DEATH. TAXES & THE NCAA POSTSEASON**

- The Miami Hurricanes extended their own college baseball record with a **44th consecutive trip to the NCAA postseason** in 2016. Miami has made the postseason each year since 1973.
- The Hurricanes' 44 straight trips to the NCAA postseason are the **longest active postseason streak of any Division I program** in any sport nationwide.
- Miami's **25 College World Series trips** are the second-most of any program all-time, trailing only Texas.
- Jim Morris has led teams to the NCAA postseason in **32 straight** years all **23 years at Miami** & final nine years at Georgia Tech.
- Miami is the **only school in the state of Florida** to have won a **national championship**; UM won titles in **1982**, **1985**, **1999** & **2001**.

#### adidas RELEASES HERITAGE COLLECTION

- To gear up for the 2017 season, adidas Baseball partnered with Arizona State, Louisville, Miami, Mississippi State, Nebraska, N.C. State and Texas A&M to create the **adidas Baseball Heritage Collection**.
- Working with each school, adidas designers dove into the **archives, vaults** and **libraries** to research logos, word marks, styling and materials to create the retro looks.
- Retro Jersey dates for Miami's jersey: **1970s and '80s era Miami teams**. The jersey features iconic old English blocking with a classic fit and design lines along with modern moisture wicking materials. The cap features an old English gray "M" logo to complete the look.

# **MORRIS ERA: YEAR-BY-YEAR**

2017		24-24
2016	College World Series	50-14
2015	College World Series	50-17
2014	NCAA Regional	44-19
2013	NCAA Regional	37-25
2012	NCAA Regional	36-23
2011	NCAA Regional	38-23
2010	NCAA Super Regional	43-20
2009	NCAA Regional	38-22
2008	College World Series	53-11
2007	NCAA Regional	37-24
2006	College World Series	42-24
2005	NCAA Super Regional	41-19-1
2004	College World Series	50-13
2003	College World Series	45-17-1
2002	NCAA Super Regional	34-29
2001	<b>National Champions</b>	53-12
2000	NCAA Super Regional	41-19-1
1999	<b>National Champions</b>	50-13
1998	College World Series	51-12
1997	College World Series	51-18
1996	College World Series	40-14
1995	College World Series	48-17
1994	College World Series	49-14

## **ACC YEAR-BY-YEAR RECORDS**

2017	12-11	Third Place, Coastal
2016	21-7	First Place, Coastal
2015	22-8	First Place, Coastal
2014	24-6	First Place, Coastal
2013	14-16	Fifth Place, Coastal
2012	16-14	Third Place, Coastal
2011	19-10	Fourth Place, Coastal
2010	20-10	Third Place, Coastal
2009	18-12	Third Place, Coastal
2008	23-5	First Place, Coastal
2007	17-13	Third Place, Coastal
2006	17-13	Fourth Place, Coastal
2005	19-10-1	Third Place, ACC*

<sup>\*</sup> no Atlantic / Coastal division split

# **GAMEWINNING HITS / RBI**

5/7 Bethune Ruiz 2-R HR B-3	2/17 2/18 3/1 3/40 33/13 3/15 3/15 3/15 3/16 4/15 4/16 4/19 4/22 4/24 4/28 4/29 5/5	Ga. Tech Maine Maine @NCST FAU @UNC Wake St. Thomas Duke Pitt (2) Pitt FAU FIOrida St. @FIU @BC @BC Bethune	Ruiz Chester Michelangeli Gonzalez Michelangeli N/A N/A Tackett Gonzalez Gomez	3-R HR 3-R HR solo HR single sac fly E-6 pass. ball solo HR	B-1 T-1 B-2 B-2 B-9 B-1 T-5 T-1 B-1 B-10 T-9
-----------------------------	---	---	---	--	--

# **HOME RUN TRACKER (27)**

DATE         OPP.         PLAYER         RUNS         INNING           2/19         Rutgers         Gonzalez         2-R         B-2           2/26         @Florida         Gonzalez         solo         T-4           3/1         @FAU         Chester         solo         T-8           3/11         Ga Tech         Gomez         solo         B-4           3/12         Ga. Tech         Michelangeli         2-R         B-3           3/12         Ga. Tech         Burns         slam         B-7           3/17         @NCST         Ruiz         solo         B-8           3/17         @NCST         Ruiz         solo         B-8           3/17         @NCST         Gonzalez         solo         B-8           3/12         FAU					
	2/19 2/26 2/26 3/1 3/11 3/12 3/12 3/17 3/17 3/17 3/17 3/22 4/5 4/8 4/9 4/15 4/21 4/22 4/29 4/29 4/29 4/29 4/29 5/5 5/5	Rutgers @Florida @Florida @Florida @Florida Ga. Tech Ga. Tech Ga. Tech Maine @NCST FAU FAU St. Thomas Duke @Pitt (2) @Pitt Florida St. Florida St. Florida St. @BC @BC @BC @BC BBC BBC BBC BBC BBC BBC	Gonzalez Gonzalez Gonzalez Chester Gomez Michelangeli Burns Gonzalez Ruiz Gonzalez Gomez Chester Michelangeli Michelangeli Michelangeli Michelangeli Tackett Tackett Gonzalez Burns Gonzalez Gonzalez Gonzalez Gonzalez Gonzalez Gonzalez Gonzalez	2-R solo solo solo 2-R solo solo 2-R solo solo 2-R 2-R 3-R solo 2-R 3-R solo 2-R solo solo 2-R solo solo solo 2-R solo solo solo solo solo solo solo sol	B-2 T-4 T-8 B-4 B-3 B-8 B-8 B-8 B-2 B-6 B-9 B-1 T-5 T-8 B-3 T-9 T-9 T-9 B-1





# **2017 MIAMI HURRICANES BASEBALL**

# PITCHER PROFILES

#### 52 • FRANKIE BARTOW

6-3 • 200 • SO • Miami, Fla. • TERRA

- 4th in ACC with 11 saves; had one against B-CU in Game 1 (5/5)
- Blew first save of career against FIU (4/26), charged with loss
- 3 straight saves vs. Pitt (4/14, 4/15) and Game 1 vs. FIU (4/25)
- Charged with loss in finale vs. Duke (4/10): 1.2 IP, 5 H, 3 ER
- Pitched final 1.1 innings to earn 6th save Game 3 vs. UNC (3/27)
- Picked up 1st loss of career (walkoff) in ninth inning at FIU (3/8)
- Earned 1st save of career with 1-2-3 9th in G1 vs. Rutgers (2/18)
- NCBWA Stopper of the Year watch list for nation's top reliever • Earned Louisville Slugger Freshman All-America honors in 2016
- Led nation in appearances as a freshman with 43, all in relief
- Sisters Ashley & Brittany are UM grads; sis Chelsey is UM student

#### BARTOW CAREER STATISTICS

YEAR	ERA	W-L	APP	IΡ	Н	R	ER	BB	SO.	SV	B/AVG
2017	3.38	1-3	22	24.0	27	11	9	7	15	11	.290
YEAR 2017 2016	2.72	6-0	43	56.1	56	21	17	10	29	0	.268

CAREER 2.91 7-3 65 80.1 83 32 26 17 44 11 .275

#### BARTOW CAREER HIGHS

Innings: 3.1, vs. Boston College, 6/12/2016

Hits: 5. vs. Duke. 4/10/2017

Runs: 3, three times (last vs. Duke, 4/10/2017)

Earned Runs: 3, three times (last vs. Duke, 4/10/2017)

Strikeouts: 4, vs. Duke, 4/10/2017

Walks: 2, twice (last vs. Georgia Tech, 3/10/2017)

#### BARTOW GAME-BY-GAME

#### SOPHOMORE (2017)

DATE	OPPO.	W-L	GS	ΙP	Н	R	ER	BB	SO	SV	NP
2/17	Rutgers			1.0	0	0	0	0	0	1	13
2/26	@Florida			1.0	1	0	0	2	1		16
3/1	@FAU			1.0	1	0	0	0	0	2	28
3/4 D	artmouth	W		1.0	0	0	0	0	0		7
3/8	@FIU	L		0.2	1	1	1	1	0		12
3/10	Ga Tech			1.0	2	1	1	2	1	3	25
3/15	Maine			1.1	2	0	0	0	1	4	14
3/19	@NC ST			1.0	0	0	0	0	0	5	11
3/22	FAU			0.1	1	1	1	0	0		11
3/26	@UNC			1.1	1	0	0	0	0	6	16
3/29	@FGCU			1.1	0	0	0	0	2		19
4/1	Wake			1.0	2	0	0	0	0		11
4/10	Duke	L		1.2	5	3	3	0	4		41
4/12	FGCU			1.2	0	0	0	0	0		15
4/14	@Pitt (2)			1.0	0	0	0	0	0	7	16
4/15	@Pitt			2.0	3	1	1	0	0	8	20
4/25	FIU			1.0	0	0	0	0	1	9	13
4/26	FIU	L		0.2	3	2	0	1	1		25
4/28	@BC			1.0	1	0	0	0	1	10	19
5/5	Bethune			1.0	1	0	0	1	0	11	19
5/10	UCF			1.0	3	2	2	0	1		22

FRESHMAN (2016)	
-----------------	--

FRES	HMAN (201	16)									
DATE	OPPO.	W-L	GS	IP	Н	R	ER	BB	SO	SV	NP
2/19	Rutgers			2.0	1	0	0	1	0		16
2/20	Rutgers			1.0	1	0	0	0	1		14
2/24	STU	W		2.0	0	0	0	0	0		18
2/27	Florida			2.1	3	1	1	0	1		36
3/2	FGCU			1.1	0	0	0	0	0		11
	Manhattan			1.0	4	3	3	0	0		20
3/8	Maine			1.0	1	0	0	0	1		15
3/12	@Va Tech			0.0	3	1	1	0	0		10
3/13	@Va Tech			1.0	0	0	0	0	0		6
3/16	@UCF			1.0	1	0	0	0	0		10
3/19	Louisville			0.2	2	1	1	0	1		17
3/20	Louisville			1.0	0	0	0	1	0		11
3/23	Bethune			1.0	0	0	0	0	0		9
3/25	Clemson			1.0	0	0	0	1	0		21
3/26	Clemson	W		2.0	3	0	0	0	1		30
4/2	Carolina			0.2	0	0	0	0	1		6
4/3	Carolina			1.1	2	1	1	0	1		20
4/5	@FGCU			1.0	1	0	0	0	0		15
4/10	@ND			1.2	0	0	0	1	0		23
4/13	UCF			0.1	4	3	3	0	0		18
4/17	@Duke			1.0	0	0	0	1	0		12
4/20	FAU			1.2	2	0	0	0	2		22
4/22	Virginia			1.0	1	1	1	0	1		19
4/23	Virginia			2.0	2	0	0	0	3		22
5/1	FAMU			1.1	1	0	0	0	2		19

#### BARTOW GAME-BY-GAME (cont'd)

#### TRUE FRESHMAN (2016)

DAIL	OPPO.	W-L	GS 1	<u>Р Н</u>	K	EK	RR	30	21	NP.	
5/5	FAU		1.0	0 1	0	0	0	1		12	
5/8	@GTech		1.0	0 0	0	0	0	1		9	
5/9	@GTech		2.0	0 1	0	0	1	2		23	
5/13	Pitt	W	1.0	0 1	0	0	0	1		7	
5/14	Pitt		1	.1 3	0	0	0	0		17	
5/15	Pitt		1.0	0 0	0	0	0	1		10	
5/19	@FSU		2.0	0 2	0	0	0	0		19	
5/21	@FSU (1)		2.0	0 3	2	0	0	3		36	
5/25	GT%		2.0	0 0	0	0	1	0		19	
5/26	NCST%	W	1.0	0 2	2	2	0	0		10	
5/28	FSU%		1.0	0 1	2	2	1	0		23	
6/3	Stetson +	W	0	.1 1	0	0	0	0		9	
6/4	LBSU +		1.0	0 0	0	0	0	1		12	
6/5	LBSU +		2.0	0 2	1	0	0	2		29	
6/10	BC\$		0	.1 0	0	0	0	0		3	
6/12	BC\$	W	3.	1 4	1	1	1	1		51	
6/18	Arizona#		1.0	0 1	0	0	0	1		16	
6/20	UCSB#		2.	2 2	2	1	1	0		31	

#### 35 • ANDREW CABEZAS

6-0 • 180 • SO • Miami Gardens, Fla. • Coral Gables Sr.

RHP

- Ranks alone in 1st for appearances of any pitcher in the ACC (28)
- Has multiple K's in 17/29 appearances this year and in 7 straight
- In 2 appearances vs. B-CU: 3.0 IP, 1 H, 6 Ks; leads UM w/63 Ks
- Impressive in ACC play: 1.82 ERA, 14 APP, 33 K's, 4 BB in 24.2 IP
- Electric fastball and wipeout slider make him a key asset in pen
- Two appearances vs Pitt: 3.1 combined IP, 4 H, 1 R, 0 BB, 3 K
- Tied career high w/5 Ks in just 2.1 innings vs. Duke (4/10)
- Started G3 of Super Regional vs. BC to help send UM to Omaha
- Coaches considered him best pitcher in Dade County senior year
- Drafted in 34th round of 2015 MLB Draft by Cleveland Indians

#### **CABEZAS CAREER STATISTICS**

YEAR	ERA	W-L	APP	IP	Н	R	ER	BB	S0	SV	B/AVG
2017	2.14	4-2	28	46.1	39	16	11	14	63	1	.223
2016	5.07	3-1	28	55.0	45	31	31	24	54	0	.217
CAREER	3.73	7-3	56	101.1	84	47	42	38	117	1	.225

#### **CABEZAS CAREER HIGHS**

Innings: 4.2, twice (last vs. Florida State, 5/19/2016) **Hits**: 4, five times (last at Pittsburgh, 4/15/2017) Runs: 4, twice (last vs. Pittsburgh, 5/13/2016) Earned Runs: 4, twice (last vs. Pittsburgh, 5/13/2016) Strikeouts: 5, five times (last vs. Duke. 4/10/2017) Walks: 3, twice (last vs. Florida State, 5/19/2016)

#### CABEZAS GAME-BY-GAME

#### SOPHOMORE (2017)

DATE	OPPO.	W-L	GS	IP	Н	R	ER	BB	SO	SV	NP
2/17	Rutgers			2.0	1	0	0	1	2		33
2/19	Rutgers			1.1	4	3	3	1	1		26
2/25	@Florida			2.0	0	0	0	1	3		33
3/1	@FAU			2.0	0	0	0	0	1		22
3/3 D	artmouth			1.0	1	0	0	1	1		24
3/8	@FIU			2.0	2	1	1	0	3		23
3/10	Ga Tech			1.0	1	0	0	0	3		14
3/11	Ga Tech	L		3.0	1	2	0	1	5		38
3/14	Maine			2.0	1	0	0	0	3	1	22
3/17	@NC ST	L		1.0	2	2	2	2	1		26
3/19	@NC ST			3.0	2	1	1	0	3		34
3/25	@UNC			1.0	0	0	0	0	0		7
3/26	@UNC			1.1	4	0	0	0	1		35
3/29	@FGCU			0.1	3	2	2	1	0		22
3/31	Wake			2.0	0	0	0	0	5		28
4/1	Wake			0.1	0	0	0	0	0		4
4/9	Duke			1.0	1	0	0	0	1		11
4/10	Duke			2.1	1	0	0	1	5		43
4/12	FGCU			1.0	2	3	0	2	2		35
4/15	@Pitt			1.1	4	1	1	0	1		23
4/22	FSU	W		3.1	2	1	1	0	4		43
4/25	@FIU	W		2.0	1	0	0	0	2		21
4/26	FIU			2.0	0	0	0	1	4		25
4/29	@BC	W		2.0	3	0	0	0	2		30
5/5	Bethune	W		1.0	0	0	0	0	2		14
5/7	Bethune			2.0	2	0	0	1	4		47
5/10	UCF			1.0	1	0	0	1	2		25

#### TRUE FRESHMAN (2016)

DATE	OPPO.	W-L	GS	IP	Н	R	ER	BB	SO	SV	NI
2/21	Rutgers			1.0	0	0	0	1	0		16
2/24	STU			3.2	4	4	4	1	2		4
2/28	Florida			1.2	3	3	1	1	1		36
3/5 M	anhattan			10	2	2	2	2	2		34

#### CABEZAS GAME-BY-GAME (cont'd)

#### TRUE FRESHMAN (2016)

DATE OPPO.	W-L	GS	IP	Н	R	ER	BB	SO	SV	NP
3/9 Stetson			1.1	3	2	2	1	3		35
3/12 @Va Tech	W		3.0	1	0	0	1	5		42
3/16 @UCF			2.0	0	0	0	1	2		36
3/18 Louisville			2.1	1	0	0	1	3		34
3/20 Louisville			3.0	1	0	0	0	2		31
3/25 Clemson			0.2	2	3	3	1	1		22
3/26 Clemson			3.0	2	0	0	0	3		42
4/3 Carolina			2.1	2	0	0	0	4		38
4/10 @ND			0.1	2	1	1	1	0		16
4/13 UCF			1.0	1	0	0	1	2		18
4/15 @Duke			2.0	0	0	0	0	3		23
4/20 FAU	L		1.0	0	2	2	1	1		25
4/22 Virginia			3.1	1	0	0	0	3		43
4/24 Virginia			1.1	3	1	1	1	1		25
5/1 FAMU			0.1	2	0	0	0	0		9
5/9 @Ga Tech			1.0	1	1	1	0	2		14
5/13 Pitt		Χ	4.2	4	4	4	3	5		68
5/19 @FSU		Χ	4.2	3	2	2	3	3		99
5/26 NCST %			1.2	1	0	0	0	0		28
6/4 LBSU +	W		1.2	0	0	0	0	1		23
5/5 LBSU +			0.0	1	3	3	2	0		11
6/11 BC \$			2.1	2	1	1	0	2		37
6/12 BC \$		Χ	2.2	2	2	2	2	1		47
6/18 Arizona #			2.0	0	0	0	0	2		31

#### 27 • DANIEL EPSTEIN

I HP

6-0 • 175 • R-SO • Weston, Fla. • University School

- Tossed one scoreless inning in Game 1 of DH at Pitt (4/14)
- Went career-long 2.0 scoreless innings in Game 1 at UNC (3/24)
- Pitched scoreless inning against FIU (3/7) in season debut
- Four-year letterwinner at University School in Weston

#### **EPSTEIN CAREER STATISTICS**

YEAR	ERA	W-L	APP	IΡ	Н	R	ER	BB	SO.	SV	B/AVG
2017	2.08	0-0	4	4.1	3	1	1	2	2	0	.176
2016	5.40	0-0	5	3.1	6	2	2	1	1	0	.400
CAREER	3.52	0-0	9	7.2	9	3	3	3	3	0	.281

#### **EPSTEIN CAREER HIGHS**

Innings: 2.0, at North Carolina, 3/24/2017 Hits: 2, twice (last vs. Florida A&M, 4/30/2016) Runs: 1, three times (last vs. Wake Forest, 4/2/2017 Earned Runs: 1, three times (last vs. Wake Forest, 4/2/2017 Strikeouts: 1, three times (last at Pittsburgh, 4/14/2017 [1]) Walks: 1, three times (last at Pittsburgh, 4/14/2017 [1])

#### **EPSTEIN GAME-BY-GAME**

#### REDSHIRT SOPHOMORE (2017)

DATE	OPPO.	W-L	GS	IP	Н	R	ER	BB	SO	SV	NP
3/7	FIU			1.0	1	0	0	0	1		17
3/24	@UNC			2.0	0	0	0	1	0		36
4/2	Wake			0.1	1	1	1	0	0		7
4/14	@Pitt			1.0	1	0	0	1	1		24

#### REDSHIRT FRESHMAN (2016)

DATE OPPO.	W-L	GS	IP	Н	R	ER	BB	SO	SV	NP
3/4 Manhattan			1.0	1	0	0	0	0		12
3/11 @Va Tech			0.1	2	1	1	1	0		17
4/16 @Duke			0.2	1	0	0	0	0		10
4/23 Virginia			0.1	0	0	0	0	0		4
4/30 FAMU			1.0	2	1	1	0	1		21

#### 45 • RYAN GUERRA


RHP

6-1 • 220 • SR • Miami, Fla. • Broward • Columbus

- Needed one pitch to get inning-ending double play at BC (4/30)
- Named team captain prior to 2017 team along with Johnny Ruiz
- Went season-long 3.0 IP in G1 at UNC (3/24), allowing 1 R, 2 Ks
- NCAA Regional Champ. vs. Long Beach: struck out side, got W
- Played at Broward College in 2014-15, led team to state tourney
- Older brother Rene Guerra played at Miami in 2008-2009

#### CHERRA CAREER CTATICTICS

GUERRA	GUERKA CAREER STATISTICS														
YEAR	ERA	W-L	APP	IP	Н	R	ER	BB	SO	SV	B/AVG				
2017	6.00	0-0	8	9.0	11	6	6	3	3	0	.314				
2016	7.36	2-1	10	11.0	12	9	9	6	9	0	.267				
CAREER	6.75	2-1	18	20.0	23	15	15	9	12	0	.288				







# **PLAYER PROFILES**

#### IGUERRA CAREER HIGHS

Innings: 3.2, at Virginia Tech, 3/11/2016

**Hits:** 3, three times (last at North Carolina, 3/24/2017)

Runs: 4, twice (last vs. FIU, 3/7/2017) Earned Runs: 4, twice (last vs. FIU, 3/7/2017)

Strikeouts: 3. twice (last vs. Long Beach State, 6/5/2016)

/alks: 3, vs. Boston College, 6/10/2016

#### GUFRRA GAMF-RY-GAMF

#### SENIOR (2017)

DATE	OPPO.	W-L	GS	IP	Н	R	ER	BB	SO	SV	NF
2/19	Rutgers			1.2	2	0	0	0	0		13
3/5 D	artmouth			1.0	0	0	0	1	0		17
3/7	FIU			0.0	3	4	4	0	0		12
3/12	Ga Tech			1.0	2	1	1	2	1		25
3/18	@NC ST			1.0	1	0	0	0	1		14
3/24	@UNC			3.0	3	1	1	2	2		46
4/2	Wake			0.2	1	0	0	0	0		6
4/30	@BC			0.2	0	0	0	0	0		1

ומטען	UK (2016)										
DATE	OPPO.	W-L	GS	IP	Н	R	ER	BB	SO	SV	NP
3/11	@Va Tech			3.2	1	1	1	2	3		58
4/16	@Duke			1.0	1	1	1	0	0		14
5/1	FAMU			1.0	3	1	1	0	0		21
5/7	@GTech			1.1	1	1	1	0	1		11
5/8	@GTech			1.0	1	0	0	0	1		11
5/10	Bethune			1.0	2	0	0	0	1		14
5/14	Pitt	W		0.1	0	0	0	0	0		1
5/21	@FSU (2)	L		0.1	1	1	1	0	0		3
6/5	LBSU +	W		1.0	0	0	0	1	3		18
6/10	BC\$			0.1	2	4	4	3	0		33

### 22 • ALBERT MAURY, JR.

#### 6-2• 205 • FR • Miami, Fla. • Belen Jesuit

- Made two appearances vs. BC (4/29 + 30): totaled 0.2 IP, 1 H, 0R
- Pitched scoreless ninth inning last midweek vs. FAU (4/20)
- · Ranks second in appearances in relief (24), totaled 27.0 innings
- Charged with first career loss vs. FGCU (4/12): 0.2 IP, 1 R, 1 BB
- Made 2 appearances vs. Wake, allowed 2 H, 1 R, 2 BB in G2 (4/1)
- Pitched 1.0 scoreless inning in Game 2 at North Carolina (3/25)
- Made two appearances at NC State (Game 1 & 2), 1 ER in 2.0 IP
- 7th inning go-to pitcher joined the Hurricanes in January 2017 Finished senior year with Wolverines with 7-3 record & 2.02 ERA
- Earned All-Dade recognition from Miami Herald in final season

#### MAURY, JR. CAREER STATISTICS

YEAR	ERA	W-L	APP	IP	Н	R	ER	BB	SO	SV	B/AVG
YEAR 2017	3.67	2-1	24	27.0	26	12	11	15	16	0	.277

#### MAURY JR. CAREER HIGHS

Innings: 2.2, vs. Georgia Tech, 3/10/2017 Hits: 4, vs. Georgia Tech, 3/11/2017 Runs: 4, vs. Georgia Tech, 3/11/2017 Earned Runs: 4, vs. Georgia Tech, 3/11/2017 Strikeouts: 2, three times (last at NC State. 3/17/2017) Walks: 2, twice (last vs. Wake Forest, 4/1/2017)

#### MAURY JR. GAME-BY-GAME

#### FRESHMAN (2017)

DATE	OPPO.	W-L	GS	IP	Н	R	ER	BB	SO.	SV	NP
2/19	Rutgers			2.1	3	0	0	0	0		25
2/24	@Florida			2.0	2	0	0	1	2		36
2/26	@Florida			1.0	1	1	1	0	0		15
3/1	@FAU			1.0	0	0	0	1	0		21
3/4 C	artmouth			2.0	0	0	0	2	2		30
3/8	@FIU			1.0	0	1	0	1	0		18
3/10	Ga Tech	W		2.2	1	0	0	0	4		35
3/11	Ga Tech			0.2	4	4	4	1	0		24
3/14	Maine			0.0	2	0	0	0	0		11
3/17	@NC ST			1.1	0	0	0	1	2		20
3/17	@NC ST			0.2	2	1	1	0	0		10
3/25	@UNC			1.0	0	0	0	0	0		12
3/31	Wake			1.0	1	0	0	1	1		23
4/1	Wake			0.2	2	1	1	2	0		19
	t. Thomas			0.2	0	0	0	1	0		12
4/8	Duke	W		2.0	0	0	0	0	2		33
4/10	Duke			0.1	1	0	0	0	0		9
4/12	FGCU	L		0.2	1	1	1	1	0		14
4/20	FAU			1.0	0	0	0	0	0		22
4/21	FSU			1.2	1	0	0	1	2		24
4/25	@FIU			1.2	2	2	2	1	0		30
4/25	FIU			1.0	2	1	1	1	1		27
4/29	@BC			0.1	0	0	0	0	0		4
4/30	@BC			0.1	1	0	0	0	0		7

### 32 • EVAN McKENDRY

6-3 • 210 • FR • Pembroke Pines, Fla. • North Broward Prep

- Started vs. UCF (5/10): 6.0 IP, 5 H, 3 R, career-high 7 Ks, 108 NP
- Tossed 3.1 innings of relief vs. Bethune (5/5): 2 H, 1 R, 2 BB, 3 Ks
- Moved to rotation as midweek in place of Greg Veliz (Sunday)
- Tossed one inning of relief at Pitt (4/14-G2): 1 H, 0 R, 2 BB 1 K
- Struggled in finale vs. Wake: 4.1 IP, 3 H, 3 R but had 6 strikeouts
- Allowed 2 H, 2 R in relief outing in Game 2 at Carolina (3/25) Tossed 7.0 strong innings in 1st home start vs. Maine (3/14)
- Dominant 1st career start at FIU (3/8): 5.0 IP, 3 H, 0 R, 6 K (ND)
- Ranked No. 236 high school player in class by Perfect Game
- Finished senior year of high school w/1.50 ERA and 74 strikeouts
- Named to 2016 All-Broward First Team by Herald & Sun Sentinel

#### McKENDRY CAREER STATISTICS

YEAR	ERA	W-L	APP	IΡ	Н	R	ER	BB	SO	SV	B/AVG
2017	3.68	3-2	15	51.1	46	29	21	20	47	0	.236

#### McKENDRY CAREER HIGHS

Innings: 7.0. vs. Maine, 3/14/2017 Hits: 7, at FIU, 4/25/2017 Runs: 5, at FIU, 4/25/2017 Earned Runs: 4, at NC State, 3/18/2017 **Walks:** 3, twice (last at FIU, 4/25/2017) Strikeouts: 7, vs. UCF, 5/10/2017

#### McKENDRY GAME-BY-GAME

#### FRESHMAN (2017)

DATE	OPPO.	W-L	GS	IP	Н	R	ER	BB	SO	SV	NP
2/19	Rutgers			1.2	3	3	3	3	0		39
2/26	@Florida			2.0	2	2	0	1	0		34
3/1	@FAU	W		1.0	1	0	0	1	0		17
3/8	@FIU		Χ	5.0	3	0	0	1	6		82
3/14	Maine	W	Х	7.0	5	3	2	2	6		99
3/18	@NC ST	L		4.0	4	4	4	1	3		60
3/25	@UNC			1.0	2	2	1	1	0		25
4/2	Wake			4.1	3	3	3	0	6		63
4/8	Duke			2.1	2	0	0	0	3		29
4/14	@Pitt (2)			1.0	1	0	0	2	1		22
4/19	FAU	W	Χ	6.0	4	2	2	1	6		78
4/25	@FIU		Χ	4.1	7	5	2	3	3		91
4/29	@BC			2.1	1	1	0	1	3		42
5/5	Bethune			3.1	2	1	1	2	3		56
5/10	UCF	L	Χ	6.0	5	3	3	1	7		108

#### **37 • KEVEN PIMENTEL** RHP

6-3 • 225 • R-SO • Huntington Station, N.Y. • Montverde

- Allowed one hit, two runs in only appearance at BC (4/30)
- Allowed 2 H, 1 ER in 1.0 inning of relief against Florida St. (4/21) 5 H, 3 ER, 2 BB in relief outing at Pitt (3.1 IP) (4/14 DH, Game 1)
- 2.1 scoreless innings of relief in W vs. FAU (3/22), just 23 pitches
- Key outing in Game 3 vs. Ga Tech: 2.0 IP w/depleted bullpen
- Served as team's primary long relief pitcher in first year in 2016

#### PIMENTEL CAREER STATISTICS

YEAR	ERA	W-L	APP	IP	Н	R	ER	BB	SO	SV	B/AVG
2017	5.01	0-0	14	23.1	22	14	13	12	20	0	.247
2016	3.67	2-0	18	34.1	45	18	14	13	20	2	.315
CAREER	4.21	2-0	32	57.2	67	32	27	25	40	2	.289

#### PIMENTEL CAREER HIGHS

Innings: 5.2. vs. Stetson, 3/9/2016

Hits: 5, four times (last at Pittsburgh, 4/14/2017 [1]) Runs: 5, vs. Georgia Tech, 5/7/2016

**Earned Runs:** 4, vs. Georgia Tech, 5/7/2016 **Strikeouts:** 3, three times (last vs. Dartmouth, 3/5/2017) Walks: 2, five imes (last vs. Georgia Tech, 3/12/2017)

#### PIMENTEL GAME-RY-GAME

4/26

#### REDSHIRT SOPHOMORE (2017)

FILI

DATE	OPPO.	W-L	GS	IP	Н	R	ER	BB	SO	SV	NP	
3/5 D	artmouth			3.0	0	0	0	1	3		34	
3/7	FIU			1.2	3	2	2	2	1		33	
3/11	Ga Tech			1.1	1	0	0	0	1		16	
3/12	Ga Tech			2.0	2	2	2	2	4		39	
3/15	Maine			2.2	4	2	2	0	3		46	
3/22	FAU			2.1	1	0	0	0	1		23	
4/5 S	t. Thomas			1.0	0	0	0	0	1		16	
4/9	Duke			2.0	1	0	0	2	1		31	
4/14	@Pitt (1)			3.1	5	3	3	2	3		55	
4/19	FAU			2.0	1	0	0	2	1		35	
4/21	FSU			1.0	2	1	1	0	1		24	

01 0 0 0 0 0

#### PIMENTEL GAME-BY-GAME (cont'd)

**RHP** 

#### REDSHIRT FRESHMAN (2016)

DATE	OPPO.	W-L	GS	IP_	<u>H</u>	R	ER	BB	SO	SV	<u>NP</u>
4/30	@BC			0.2	1	2	1	0	0		19
2/21	Rutgers			1.0	1	1	1	2	3		28
2/28	Florida			1.0	1	0	0	0	0		18
3/9	Stetson	W	Χ	5.2	4	0	0	0	2		81
3/23	Bethune	W		3.0	4	2	2	0	2		42
3/26	Clemson			2.0	3	2	2	0	2		33
3/27	Clemson			1.2	5	2	2	1	0		32
4/1	Carolina			2.0	3	1	1	2	3		38
4/3	Carolina			0.1	0	0	0	0	0		2
4/12	Nova			3.2	3	3	0	1	1		59
4/16	@Duke			1.1	3	2	2	2	2		35
4/24	Virginia			0.1	0	0	0	0	0		3
4/29	FAMU			3.0	5	0	0	1	1	1	52
5/1	FAMU			0.1	2	0	0	0	0		13
5/7 (	@Ga Tech			1.2	5	5	4	1	2		41
5/10	Bethune			0.1	0	0	0	0	0		3
5/17	FGCU			3.0	3	0	0	0	1	2	31
	@FSU (2)			3.0	3	0	0	2	1		46
6/5	LBSU +			1.0	0	0	0	1	0		15

# 34 • DANIEL RIVERO

6-3 • 200 • FR • Davie, Fla. • Pembroke Pines Charter

- Allowed 3 H, 2 R in last relief outing in Game 1 at Pitt (4/14)
- Immaculate inning vs. St. Thomas (8th): K'd the side / 9 pitches
- 1st UM immaculate inn. since Cesar Carrillo in '05 vs. Oral Roberts
- Totaled five strikeouts vs. Bobcats, has nine strikeouts this year
- Allowed 3 ER in 0.2 innings in appearance against FAU (3/22)
- Struck out 171 batters and recorded 12 career wins on the mound
- All-Broward by Herald and Sun Sentinel final year: 7-3, 2.00 ERA
- Father David Rivero is Chief of Police at University of Miami

#### RIVERO CAREER STATISTICS

YEAR	ERA	W-L	APP	IΡ	Н	R	ER	BB	SO	SV	B/AVG
2017	10.57	0-0	6	7.2	9	9	9	5	12	0	.290

#### **RIVERO CAREER HIGHS**

Innings: 1.0, twice (last vs. FIU, 3/7/2017) Hits: 2 vs. Rutgers, 2/19/2017 **Runs**: 3, twice (last vs. FAU, 3/22/2017) **Earned Runs**: 3, twice (last vs. FAU, 3/22/2017) Strikeouts: 2, vs. FIU, 3/7/2017 Walks: 2, twice (last vs. FAU, 3/22/2017)

# RIVERO GAME-BY-GAME

#### FRESHMAN (2017)

DATE	OPPO.	W-L	GS	IP	Н	R	ER	BB	SO	SV	NP	
2/19	Rutgers			1.0	2	3	3	2	1		28	
3/7	FIU			1.0	1	0	0	0	2		14	
3/22	FAU			0.2	1	3	3	2	1		19	
4/5 St	. Thomas			2.0	0	0	0	0	5		19	
4/10	Duke			1.0	2	1	1	0	1		17	
4/14	@Pitt (1)			2.0	3	2	2	1	2		37	

#### 14 • MASON STUDSTILL

**RHP** 

6-2 • 205 • FR • Titusville, Fla. • Rockledge Senior

- Selected in 22nd round of 2016 MLB Draft by Cleveland Indians
- Ranked No. 455 Draft-eligible prospect by Baseball America Ranked No. 234 player in high school class by Perfect Game

# STUDSTILL CAREER STATISTICS

YEAR	ERA	W-L	APP	IΡ	Н	R	ER	BB	SO.	SV	B/AVG
2017	18.00	0-0	1	1.2	3	3	3	3	0	0	.429

#### STUDSTILL CAREER HIGHS

Hits: 1, vs. Rutgers, 2/18/2017 Runs: 2, vs. Rutgers, 2/18/2017 Earned Runs: 2, vs. Rutgers, 2/18/2017 Strikeouts: 2, vs. Rutgers, 2/18/2017 Walks: 1, vs. Rutgers, 2/18/2017

#### STUDSTILL GAME-BY-GAME

#### FRESHMAN (2017)

DATE	OPPO.	W-L	GS	IP	Н	R	ER	BB	SO	SV	NF
2/19	Rutgers			1.0	1	2	2	1	2		17





# **2017 MIAMI HURRICANES BASEBALL**

# HITTER PROFILES

#### 24 • MICHAEL AMDITIS

5-11 • 190 • FR • Boca Raton, Fla.• Boca Raton

- · Hurt lower leg (3/1) at FAU, expected to miss rest of season
- Ranked 1st on UM with .357 AVG, 2nd w/5 hits at time of injury
- Selected in 37th round of 2016 MLB Draft by Cleveland Indians
- Ranked No. 295 Draft-eligible player by Perfect Game
- Under Armour All-America Game selection during junior season
- Led Palm Beach County with 8 HR and 33 RBI junior year in 2015

#### AMDITIS CAREER STATISTICS

YEAR	AVG	GP-GS	AB	R	Н	2B	3B	HR	RBI	SB-A	
2017	.357	6-5	14	1	5	1	0	0	3	<b>SB-A</b> 0-0	

#### AMDITIS CAREER HIGHS

**At Bats:** 4, vs. Rutgers, 2/19/2017 Runs: 1, vs. Rutgers, 2/19/2017 Hits: 3, vs. Rutgers, 2/19/2017 RBI: 3, vs. Rutgers, 2/19/2017

#### 43 • NICO BALDOR

OF

C

- 6-1 190 FR Tampa, Fla.• Jesuit
- · Went 0-for-5 in loss to UCF Wednesday with two strikeouts
- Has been among team's more impressive off, contributors lately
- Led team with .429 average (3-for-7) in 2 games vs. Florida St. Had first career RBI in Game 3 win at Carolina (3/26), sac fly
- Made first start at FAU (3/1) in RF; went 1-for-3 w/key 2B in rally
- Had first career hit on infield single in Game 3 vs. Rutgers (2/19)
- Four-year letterwinner at Jesuit; known for big arm & good bat
- Batted .350 with 25 RBI in final year at Jesuit in Tampa

#### BALDOR CAREER STATISTICS

YEAR	AVG	GP-GS	AB	R	Н	2B	3B	HR	RBI	SB-A	
2017	.258	31-14	62	3	16	3	0	0	3	<b>SB-A</b> 0-0	

#### BALDOR CAREER HIGHS

At Bats: 5. twice (last vs. UCF. 5/10/2017) Hits: 2, twice (last at FIU, 4/25/2017) RBI: 1, three times (last at FIU, 4/25/2017) Walks: 2. vs. FILL 4/26/2017 uns: 1, three times (last at FIU, 4/25/2017)

#### 17 • CHRISTOPHER BARR

- 6-1 200 R-SR Royal Palm Beach, Fla.• Royal Palm Beach
- Has reached base in 20 straight games entering Friday's opener
- Batted 300 (3-for-10) with 417 on-base in series win vs. Pitt. Led team with four RBI in team's series win over Duke (4/8-10)
- First multi-hit game of season vs. Wake (4/2) 2-for-3, 2 2Bs
- Standout defensive player at first has been starter since 2013
- Among team's most veteran contributors & key team leaders
- Missed most of fall w/ back surgery, regaining strength & timing
- Father Iim Barr won college title w/Florida Southern in 1985
- Returned in 2015 after one-year hiatus due to shoulder injury

#### BARR CAREER STATISTICS

										SB-A
2017										
2016	.256	61-61	234	44	60	6	3	0	25	14-15
2015	.306	61-58	206	44	63	7	5	1	32	14-14
2014	.217	55-29	115	27	25	1	1	0	6	7-10
CAREER	.256	219-183	668	133	171	21	9	1	77	35-39

#### BARR CAREER HIGHS

At Bats: 6, vs. Florida State, 4/24/2015

Runs: 3, three times (last vs. Florida A&M, 4/30/2016) Hits: 3, four times (last vs. Florida A&M, 4/30/2016) RBI: 3, four times (last vs. Pittsburgh, 5/15/2016) Walks: 2, four times (last at Georgia Tech, 5/8/2016) Steals: 2, three times (last vs. FGCU, 5/17/2016)

Hitting Streak: 11 (2015-2016)

# 2 • RANDY BATISTA

INF 5-11 • 195 • SR • Kissimmee, Fla. • Indian River • Gateway

- Streak of 20 straight games reaching base ended vs. BC Game 1
- Did not play in team's 3-game series against Bethune-Cookman
- First home run of season was 3-R shot in ninth at BC G2 (4/29)
- Set career high w/ three runs, 3rd multi-hit game vs. FAU (4/19)
- Batted .300 with three runs, four RBI in team's series vs. Duke
- Came up with clutch 2-out, 2-RBI double in G1 vs. Duke in 9th
- Had pinch hit at bats in all 3 games vs. UF; drew walk in Game 3
- Saw action in Game 3 vs. Rutgers, had one pinch hit at bat
- Will challenge for starting spot in infield; can play second or SS
- First Cane since Frank Fleizach ('98) w/1st HR to be a grand slam
- Batted .333 at College World Series (3-for-9) with 12B, 1RBI

#### **BATISTA CAREER STATISTICS**

YEAR	AVG	GP-GS	AB	R	Н	2B	3B	HR	RBI	SB-A
2017	.215	34-25	93	18	20	3	0	1	15	0-2
2016	.272	54-42	147	29	40	3	2	2	26	7-10
CAREER	.250	88-67	240	47	60	6	2	3	41	7-12

#### **BATISTA CAREER HIGHS**

At Bats: 6, at Georgia Tech, 5/9/2016

Runs: 2, eight times (last vs. Bethune-Cookman, 5/10/2016)

Hits: 4, twice (last at Georgia Tech, 5/9/2016) RBI: 4, vs. Florida A&M, 5/1/2016

Walks: 3, vs. Bethune-Cookman, 5/10/2016

# 31 • BARRY BUCHOWSKI

6-3 • 230 • SR • Moorestown, NJ • Indian River • Tulane • St. Augustine

- Started Game 2 vs. Florida State in LF; went 0-for-2 at plate
- One pinch hit appearance, drew BB in road win at UNC (3/26)
- Made first start of career at C vs. Maine (3/15), went 1-for-4, 1 R
- Started both games vs. FIU at DH, had RBI 2B in 3-2 loss (3/8)
- Saw action in 11 games in first season and totaled nine at bats.
- Totaled two hits and three RBI and scored one run
- Has as much raw player as any player on team; puts on BP show

#### **BUCHOWSKI CAREER STATISTICS**

YEAR	AVG	GP-GS	AB	R	Н	2B	3B	HR	RBI	SB-A	
2017	.125	18-9	30	3	4	1	0	0	1	1-1	
2016	.222	11-0	9	1	2	1	0	0	3	0-0	
CAREER	.154	29-9	39	4	6	2	0	0	4	1-1	

#### **BUCHOWSKI CAREER HIGHS**

At Bats: 4, vs. Maine, 3/15/2017

Runs: 1, three times (last at North Carolina, 3/26/2017) Hits: 1, five times (last vs. Maine, 3/15/2017) **RBI:** 1, four times (last at FIU, 3/8/2017)

44 • MICHAEL BURNS

- 5-9 180 JR Littleton, Colo. Cisco JC Wichita State Columbine • Had big series at BC: .455 (5-for-11), 2 2B, 1 HR, 2 RBI, .600 OBP
- Eight multi-hit games (4th most), five multi-RBI games (t-third)
- Second grand slam & groundball led to GW E-6 in 10th vs. FSU
- Hard-hit grounder at SS Taylor Walls bad throw scored GW run
- Had three hits and two RBI in team's series at North Carolina
- Career-best 7 RBI including grand slam in finale vs. GTech (3/12)
- Said after game that grand slam was first at any level for him
- Infield single in G1 vs. UF was one of just two hits by Miami
- Spent freshman year at Wichita St. wih teammate Jeb Bargfeldt Diagnosed w/sarcoma in 2016 at Cisco College, now cancer-free
- Missed Junior College World Series while undergoing treatment
- Played in 41 games freshman year at Wichita St. with 21 starts

#### BURNS CAREER STATISTICS

YEAR	AVG	GP-GS	AB	R	Н	2B	3B	HR	RBI	SB-A
2017	.239	44-38	142	17	34	5	1	3	26	3-7

# **BURNS CAREER HIGHS**

At Bats: 5, twice (last vs. Florida State, 4/22/2017)

Hits: 3, vs. Georgia Tech. 3/11/2017 **RBI:** 7, vs. Georgia Tech, 3/12/2017 Walks: 2, vs. Georgia Tech, 3/10/2017 Steals: 1, three times (last vs. Florida, 2/24/2017)

# 9 • CARL CHESTER

6-0 • 205 • JR • Longwood, Fla. • Lake Brantley

- Had 11th multi-hit game of season (2-for-3) last time out vs. UCF
- Batted 286 (4-for-14) with two doubles two RBI in series at BC
- HR-robbing grab vs FSU on 4/26 was #1 play on SportsCenter
- Batted .400 (4-for-10) with .500 OBP in series win at Pittsburgh
- Streak of 15 straight games reaching base ended vs. NCST (3/19)
- Named Preseason All-America Third Team by Baseball America 1 of 55 players on 2017 Golden Spikes watch list by USA Baseball
- Took big leap from Year 1 to Year 2; started all 64 games in CF
- Led team with 15 sacrifice hits, 16 steals, 19 HBPs as sophomore
- Dealt with nagging foot injury during fall, early parts of spring
- Fastest player on team will start in CF, hit leadoff for Miami
- Selected in 38th round of 2014 MLB Draft by Milwaukee Brewers

#### **CHESTER CAREER STATISTICS**

YEAR	AVG	GP-GS	AB	R	Н	2B	3B	HR	RBI	SB-A
2017	.257	48-48	183	28	47	8	0	3	26	8-13
2016	.336	64-64	253	56	85	9	0	2	29	16-26
2015	.267	64-47	191	37	51	10	1	5	25	11-14
CAREER	.292	176-159	627	121	183	27	1	10	80	35-53

#### **CHESTER CAREER HIGHS**

Hitting Streak: 9 (2017)

OF

0F

At Bats: 6, vs. Wake Forest, 3/21/2015 Runs: 3, twice (last vs. Georgia Tech, 3/10/2017) Hits: 4, vs. Georgia Tech, 3/10/2017

RBI: 3, seven times (last vs. Pittsburgh, 5/13/2016) Walks: 3, vs. Clemson, 3/26/2016 Steals: 3, vs. Pittsburgh, 5/15/2016

# 51 • JAMES DAVISON

0F

0F

5-7 • 150 • JR • Chicago, Ill. • Howard Coll.• Morgan Park

- Tied career high with 3 hits in finale vs. Bethune (3-for-4) (5/7)
- Led UM with .500 average (4-for-8) against vs FIU (4/25-26)
- Big diving catch in 9th inning helped seal win vs. NCST (3/19)
- Reached base all six plate appearances in finale vs. GTech (3/12)
- 1st multi-hit game of career in G2 vs. Florida (2-for-3) w/2 SBs Spent two seasons at Howard College in Big Spring, Texas
- Ended career at Howard w/.419 AVG, 14 HR, 36 SB, 69 RBI, 86 RS
- Named Chicago Public Schools' Player of the Year senior year
- Selected in 39th round of 2014 MLB Draft by Chicago White Sox

DAVIS	DAVISON CAREER STATISTICS													
YEAR	AVG	GP-GS	AB	R	Н	2B	3B	HR	RBI	SB-A				
2017	.242	45-35	132	23	32	2	2	0	11	13-17				

**DAVISON CAREER HIGHS** At Bats: 5, four times (last vs. Florida State, 4/21/2017) Hits: 3, three times (last vs. Bethune-Cookman, 5/7/2017)

Runs: 5, vs. Georgia Tech. 3/12/2017 RBI: 2, vs. Maine, 3/15/2017

# Walks: 2, twice (last at Pittsburgh, 4/14/2017 [1]) Steals: 2, twice (last vs. Georgia Tech, 3/12/2017)

# 40 • JOE GOMEZ

6-0 • 190 • SR • Wellington, Fla. • Indian River • King's

- Has started 41 games at catcher; hit first HR vs. Ga Tech (3/11)
- Has reached base in 12 straight games entering Friday's opener
- Hit second home run of career in win over FAU (3/22), solo to LF
- 2-RBI single in finale vs. NC State proved to be game-winning H
- Has seen the majority of time at catcher w/Mike Amditis injury Was team's primary backup catcher behind Zack Collins in '16
- Helped lead high school to back-to-back district titles in '12/'13

#### **GOMEZ CAREER STATISTICS**

YEAR	AVG	GP-GS	AB	R	Н	2B	3B	HR	RBI	SB-A		
2017	.171	44-41	117	17	20	2	0	2	13	1-1		
2016	.308	16-5	26	12	8	4	1	0	6	0-0		
CAREER	.196	60-46	143	29	28	6	1	2	19	1-1		

**GOMEZ CAREER HIGHS** At Bats: 5, Georgia Tech, 3/12/2017 Runs: 3, vs. Georgia Tech, 3/11/2017 Hits: 2, twice (last Georgia Tech, 3/11/2017) RBI: 3, at NC State, 3/19/2017

Walks: 1, twice (last vs. Florida A&M, 4/30/2016)







# PLAYER PROFILES

### 10 • ROMY GONZALEZ

#### INF

#### 6-2 • 200 • SO • Miami, Fla. • American Senior

- Made 6 starts at 1B, 26 starts at 2B, 5 starts at 3B, 11 starts at SS
- Team-leading 13th multi-hit game last time vs. UCF (2-for-5)
- Second multi-HR game of season in win over Bethune G1 (5/5)
- Riding four-game hitting streak into Friday's series opener
- Had three hits, one home run, 2 RBI in series at Boston College
- Two-run home run in ninth at BC was game-winning hit (4/30)
- Leads team with 10 home runs and 32 RBI through 48 games
- Had three hits (3-for-11) with .385 on-base in series at Pittsburgh
- Drove in six RBI in team's series win over Georgia Tech (3/10-12)
- Had first multi-HR game (2 solo) of career in Game 3 at Florida
- Crushed 3rd pitch he saw of year over fence for 2-R HR vs. Ruto.
- Known for power bat, had 5 doubles, one HR. 10 RBI in 2016
- Full name is Roman, goes by "Romy"; played 2 seasons of HS FB

#### GONZALEZ CAREER STATISTICS

YEAR	AVG	GP-GS	AB	R	Н	2B	3B	HR	RBI	SB-A
2017	.271	48-48	181	33	49	8	1	10	32	11-12
										<b>SB-A</b> 11-12 0-0
CAREER	.242	75-66	256	44	62	13	1	11	42	11-12

#### GONZALEZ CAREER HIGHS

At Bats: 5. several times (last vs. UCF. 5/10/2017) tuns: 3, vs. Manhattan, 3/5/2016 Hits: 3, twice (last vs. Wake Forest, 3/31/2017) RBI: 3. vs. Maine. 3/14/2017

Walks: 3, vs. Georgia Tech, 3/12/2017

#### 16 • EDGAR MICHELANGELI

#### 6-1 • 210 • R-SR • Miami, Fla • Florida Christian

- Played two of three games at BC and batted .429 (3-for-7)
- Missed series opener at BC (4/29) due to academic obligation
- Entered as defensive replacement in Game 2 vs. FIU (4/26)
- Led team with 417 average in series win at Pitt: 2 HR 4 RBI Solo HR led team to 1-0 win in G2: 2-R HR 8th insurance in G3
- Hit first home run of season in Game 3 win over GTech (3/12)
- Had one of Miami's two hits in Game 1 loss at Florida (2/24)
- Started all 3 games at 3B vs. Rutgers, led UM w/4 runs scored
- Key member of nation's #1 defense in 2016; just 3 errors at 3B
- .269 w/5 HR & 40 RBI in '16; epic 2-HR, 7 RBI G3 vs. BC in Supers

#### MICHELANGELI CAREER STATISTICS

YEAR	AVG	GP-GS	AB	R	Н	2B	3B	HR	RBI	SB-A
2017 2016	.187	43-42	134	18	25	1	0	3	15	2-3
2016	.269	62-61	219	35	59	8	1	5	40	1-3
2015 2014	.231	36-10	65	10	15	4	0	0	6	1-1
2014	.196	18-10	46	4	9	3	0	0	9	0-1
CAREER	.233	159-123	464	67	108	16	1	8	70	4-8

#### MICHELANGELI CAREER HIGHS

At Bats: 6, vs. Clemson, 3/26/2016 Runs: 3, vs. Manhattan, 3/5/2016 Hits: 4, vs. Clemson, 3/26/2016 RBI: 7, vs. Boston College, 6/12/2016 Walks: 2, vs. Wright State, 2/26/2015

### 4 • JOHNNY RUIZ

#### 5-11 • 195 • JR • Coral Gables, FL • Westminster Chr.

- Named team captain prior to 2017 season with Ryan Guerra
- Had fourth multi-hit game of season last time vs. UCF (2-for-4)
- Returned after three-week hiatus vs. Bethune-Cookman (5/5-7)
- Two-run home run in finale vs. Wildcats was gamewinner (5/7)
- Third multi-hit game of year vs. FGCU (4/12): 2-for-4, 1 R, 1 RBI
- Hit game-winning, walk-off HR in Game 1 vs. Duke in 9th inning
- Made first two starts of season at shortstop in final 2 vs. Duke
- Streak of 21 straight games reaching base ended in G3 vs. Wake
- Slow start at plate in senior season but will be top contributor
- Could be starting shortstop but began yr at DH with elbow nag
- Key hit in 7th inning rally a FAU: two-RBI 1B to deep left field
- 28th round pick in MLB Draft by Houston, returned for senior yr
- Second-team All-ACC 2B batted .342 with 4 HR. 57 RBI in 2016
- Senior leader will be relied upon as Miami's top returning player

#### **RUIZ CAREER STATISTICS**

YEAR	AVG	GP-GS	AB	R	Н	2B	3B	HR	RBI	SB-A
2017	.220	36-35	118	17	26	6	1	3	13	2-3
2016	.342	64-64	234	46	80	17	3	4	57	3-7
2015	.315	47-21	108	16	34	3	1	0	19	0-0
2014	.229	45-38	131	22	30	7	0	0	11	2-4
CAREER	.288	192-158	591	101	170	33	5	7	100	7-14

#### **RUIZ CAREER HIGHS**

At Bats: 5, seven times (last at Duke, 4/17/2016)

Runs: 3, at Duke, 4/15/2016 Hits: 4, vs. Rutgers, 2/21/2016 RBI: 4, at Virginia Tech, 3/12/2016 Walks: 4, at Duke, 4/15/2016 Steals: 1. five times Hitting Streak: 10 games (2016)

### 0 • GREGORY VELIZ

#### 1B/RHP

#### 6-2 • 205 • FR • Key West, Fla. • North Broward Prep

- Moved to weekend rotation after serving as midweek starter
- Pitching against Florida State, game cancelled due to rain in 3rd
- Took no-hit bid into sixth inning, no-decision last time vs. FGCU
- Tied career high with seven strikeouts in win over FAU (3/22)
- Went career-long 6.1 innings in last start on the hill at FGCU
- First career triple and first career RBI in win over Carolina (3/26) Picked up first career win on hil in midweek W vs. Maine (3/15)
- Had first career hit on single against UF in series finale (2/27)
- Nearly had first home run of career in G2 at UF; warning track F8
- Started Game 1 and 2 vs. Rutgers at 1B; also midweek starter
- Was slated to make debut on mound vs. FIU on 3/22, postponed
- Did not record any hits in six at bats agains Scarlet Knights
- Ranked No. 304 '16 Draft-eligible prospect by Baseball America
- · Ranked No. 127 high school player in class by Perfect Game
- Ranked No. 19 HS player in state of Florida by Perfect Game

#### **VELIZ CAREER STATISTICS**

YEAR	AVG	GP-GS	AB	R	Н	2B	3B	HR	RBI	SB-A
2017	.108	15-11	37	1	4	0	1	0	1	0-0

#### **VELIZ CARFER HIGHS**

At Bats: 3, four times (last vs. Dartmouth, 3/3/2017) Hits: 1, four times (last at North Carolina, 3/26/2017)

RBI: 1. at North Carolina, 3/26/2017

# 28 • ALEX SANCHEZ

INF

### 5-9 • 198 • JR • Harlem, N.Y. • Galveston • MCSM

- · Started first game of career at catcher in Game 2 vs. Bethune
- Has made three starts at DH; career-high 4 walks vs. St. Thomas
- Sacrifice fly against Wake (4/1) was game-winning RBI Struck out in first at bat of career in Game 1 at Carolina (3/24)
- Spent two seasons at Galveston College in Galveston, Texas Four-year player at Manhattan Center for Science & Mathematics
- 2014 batting champ as senior in Public Schools Athletic League

#### SANCHEZ CAREER STATISTICS

YEAR	AVG	GP-GS	AB	R	Н	2B	3B	HR	RBI	SB-A
2017	.000	13-4	13	3	0	0	0	0	2	1-1

# 21 • HUNTER TACKETT

6-3 • 186 • JR • Knoxville, Tenn. • NW Fla. St. • Auburn

- Leads UM with .417 AVG since being reinserted into lineup 4/28
- Breakout weekend vs. BC: .545 (6-for-11), 5 R, 2 HR, 6 RBI, 1 2B Slugged 1.182 for the weekend, had a .615 on-base percentage
- Recorded first career RBI on sac fly to right vs. St. Thomas (4/5)
- Streak of six straight games reaching base ended vs. Maine G1
- Started Game 1 & 3 vs. UF; had one walk in series finale (2/27)
- Started first two games of career in left vs. Rutgers (2/17-18) Had pinch hit at bat in Game 3 and drew a walk in 9th inning
- Named 2016 Florida Junior College Player of the Year at NWFSC
- Batted .434 with 10 home runs, 59 RBI and 21 stolen bases in '16
- Spent 2015 at Auburn; drafted in 36th round by MIL out of HS Expected to compete for starting spot in outfield; big-time bat

#### TACKETT CAREER STATISTICS

YEAR	AVG	GP-GS	AB	R	Н	2B	3B	HR	RBI	SB-A
2017	.254	25-20	67	11	17	2	0	2	10	1-3


#### **TACKETT CAREER HIGHS**

At Bats: 4, three times (last vs. UCF. 5/10/2017) Runs: 3, at Boston College, 4/29/2017

Hits: 4, at Boston College, 4/29/2017 Walks: 1, nine times (last at Boston College, 4/29/2017)

Steals: 1, vs. Rutgers, 2/18/2017












# 19 JEB BARGFELDT JR LHP

Career Record: 5-3

# OWASSO, OKLA.

6-0, 175 LB.



<u>The Bargfeldt Profile</u> Favorite Pitch: Changeup

B/T: L/L Favorite Sport (non-baseball): Football

 High School: Owasso
 Favorite Movie: Lone Survior

 Junior College: Cisco (TX)
 Favorite Actor: Matt Damon

 Other College: Wichita State
 Favorite Music Type: Country

Career ERA: 2.45 Favorite Baseball Player: Madison Bumgarner

Major: Criminology / Minors: Communications, History

#### Junior (2017)...

Made first start of Miami career against Rutgers (2/18), tossing 5.2 impressive innings...Scattered five hits and two runs (one earned) with five strike-outs... Father John, head coach of Tulsa softball team, and members of Golden Hurricanes softball were in town for tournament at nearby FAU and watched Jeb make Miami debut...Picked up hard-luck loss at Florida (2/25), tossing six innings and allowing just two runs in 2-0 shutout... Exited with no-decision but pitched six strong innings in eventual 3-2 win over Dartmouth (3/4)...Struck out career-best eight batters against Big Green... Has been teammate and roommate of fellow Hurricane Michael Burns for three years - first at Wichita State, then at Cisco College, now at Miami...Had start at NC State (3/18) cut short due to lightning and weather delay that listed over 90 minutes...Tossed 2.1 scoreless innings before delay hit in third inning... Gave up career-high four runs (three earned) on career-high five walks in 75-pitch performance at No. 8 North Carolina (3/25)....One of best starts of career in win over Wake Forest (4/1), striking out career-best 10 batters over career-long 7.0 innings...Allowed just one runner to reach as far as second base in victory...Tossed five shutout innings in win over Duke (April 9)...On four days' rest, extended shutout streak to 18.1 innings with five more shutout innings in the second game of a doubleheader at Pittsburgh (April 14)...Tossed career-long eight shutout innings in sparkling performance at Boston College (4/28)...Struggled vs. Bethune-Cookman (5/5), allowing five hits and four runs in just 3.2 innings.

Favorite Athlete (non-baseball): Russell Wilson

#### Before Miami...

Helped lead Cisco College to Junior College World Series in 2016...Finished only season with Wranglers with 12-1 record...Pitched at Wichita State in 2015 and finished 3-4 in 12 starts...Recorded 4.45 ERA in 58.2 innings with Shockers.

#### High School/Prep...

Four-year letterwinner at Owasso...Helped lead team to 2013 state championship and perfect 36-0 record...Earned 2014 Rawlings Gold Glove...Named 2013 Louisville Slugger All-American.

#### Personal...

Parents are John and Barbara...Has one brother and one sister...Father played professional baseball in Chicago Cubs organization and is current head softball coach at Tulsa...Mother works for Oklahoma Heart Institute

#### BARGFELDT CAREER STATISTICS

YEAR	<b>ERA</b>	W-L	APP	IP	Н	R	ER	BB	SO	SV	B/AVG
2017	2.45	5-3	12	66.0	49	20	18	26	52	0	.207
CAREER	2.45	5-3	12	66.0	49	20	18	26	52	0	.207

#### BARGFELDT CAREER HIGHS


Innings: 8.0, at Boston College, 4/28/2017 Hits: 7, vs. Florida State, 4/21/2017 Runs: 5, vs. Florida State, 4/21/2017 Earned Runs: 5, vs. Florida State, 4/21/2017 Strikeouts: 10, vs. Wake Forest, 4/1/2017 Walks: 5, at North Carolina, 3/25/2017

		Ba	rgfe	ldt I	n 20	<u> </u>			
DATE	OPPON.	W/L	IP	Н	R	ER	ВВ	K	NP
2/18	Rutgers	W	5.2	5	2	1	2	5	86
2/25	@Florida	L	6.0	3	2	2	3	3	89
3/4	Dartmouth	ND	6.0	6	2	2	2	8	95
3/11	Ga Tech	MD	6.0	6	1	1	3	6	106
3/18	@NC State	ND	2.1	3	0	0	1	0	28
3/25	@UNC	L	5.0	2	4	3	5	2	75
4/1	Wake	W	7.0	3	0	0	1	10	101
4/9	Duke	W	5.0	6	0	0	2	3	101
4/14	@Pitt (2)	W	5.0	1	0	0	2	6	83
4/21	FSU	L	7.1	7	5	5	1	3	95
4/28	@BC	W	8.0	2	0	0	2	6	109
5/5	Bethune	ND	3.2	5	4	4	2	0	68





O GREG VELIZ FR RHP KEY WEST, FLA. 6-2, 205 LB.



The Veliz Profile Favorite Pitch: Fastball

**B/T:** L/R **Favorite Sport (non-baseball):** Basketball

High School: Key West / North Broward

Career Record: 4-3

Career ERA: 2.74

Favorite Actor: Will Ferrell

Favorite Music: Rap

\*2015 UNDER ARMOUR ALL-AMERICA Favorite Athlete (non-baseball): Johnny Manziel

Favorite Baseball Player: Yordano Ventura

Major: Pre-Medicine Track / Minors: Sports Admin

#### True Freshman (2017)...

Making first start as member of weekend rotation against Florida State...Has served as team's midweek starter...Has lowest opponent batting average (.152) of any pitcher in ACC...Made career debut at FAU (3/1), striking out five batters across four innings...Picked up first loss of career in seven-strikeout performance against FIU (3/7)...Earned first win of career with five shutout innings against Maine, striking out six batters...Won against FAU (3/22), striking out seven across 5.2 innings...Went career-long 6.1 innings despite picking up loss at FGCU (3/29)...Struck out six across 5.1 innings in win over St. Thomas (4/5)...No decision against FGCU (4/12), striking out four in 5.2 innings...Pltched 2.2 innings against Florida State before game was cancelled due to rain (4/23)...Tossed six solid innings in first official start as member of weekend rotation at Boston College (4/30), allowing four runs...Delivered dominant outing vs. Bethune-Cookman (5/7), striking out six batters and allowing just two hits in 6.0 innings...Surrendered one walk to pick up win vs. Wildcats.

#### High School/Prep...

Four-year baseball letterwinner...Ranked No. 304 Draft-eligible prospect by Baseball America...Ranked No. 127 player in high school class and No. 19 player in state of Florida by Perfect Game...2015 Under Armour All-America Game selection.

#### Personal...

Parents are Greg and Teri...Has two brothers, Eddie and Matthew, and two sisters, Ashley and Jordan...Undecided on intended major.

#### **VELIZ CAREER STATISTICS**

YEAR	<b>ERA</b>	W-L	APP	ΙP	Н	R	ER	BB	SO	SV	B/AVG
2017	2.74	4-3	9	49.1	26	15	15	23	48	0	.150
CAREER	2.74	4-3	9	49.1	26	15	15	23	48	0	.150

# VELIZ CAREER HIGHS

**Innings**: 6.1, at FGCU, 3/29/2017

**Hits**: 5, twice (last vs. St. Thomas, 4/5/2017) **Runs**: 4, at Boston College, 4/30/2017 **Earned Runs**: 4, at Boston College, 4/30/2017 **Strikeouts**: 7, twice (last vs. FAU, 3/22/2017)

**Walks**: 4, vs. Maine, 3/15/2017


DATE	OPPON.	W/L	IP	н	R	ER	BB	K	NP
3/1	@FAU	ND	4.0	5	2	2	2	5	79
3/7	FIU	L	5.1	2	3	3	3	7	83
3/15	Maine	W	5.0	1	0	0	4	6	99
3/22	FAU	W	5.2	3	1	1	2	7	91
3/29	@FGCU	L	6.1	3	1	1	3	4	101
4/5	St. Thomas	W	5.1	5	2	2	1	6	93
4/12	FGCU	ND	5.2	1	1	1	3	4	87
4/30	@BC	L	6.0	4	4	4	3	3	107
5/7	Bethune	W	6.0	2	1	1	2	6	96







# 55 JESSE LEPORE JR RHP BEVERLY HILLS, FLA. 6-4, 220 LB



The Lepore Profile Favorite Pitch: Fastball

B/T: R/R Favorite Sport (non-baseball): Golf

**High School:** Trinity Catholic **Favorite Movie:** Forgetting Sarah Marshall

Career Record: 10-2 Favorite Actor: Will Ferrell

Career ERA: 2.84 Favorite Music Type: Country

\*2017 PRESEASON ALL-AMERICAN Favorite Athlete (non-baseball): Tom Brady

\*2016 ACADEMIC ALL-ACC Favorite Baseball Player: Noah Syndergaard

Major: Business Management / Minor: Sports Administration

#### Junior (2017)...

Made first weekend start of career against Rutgers (2/17), earning Opening Day nod from head coach Jim Morris...Struck out seven batters and allowed just two his in six shutout innings to earn the victory against Scarlet Knights...Picked up first loss of career at Florida (2/24) despite tossing six innings and allowing just one run...Struck out six Gators batters and walked two in 94 pitches... Suffered another hard-luck loss in series opener vs. Dartmouth (3/3), falling 1-0 for second straight start...Pitched career-long eight innings, allowing just one run with six strikeouts and three walks...Tagged for career-high totals of eight hits and seven earned runs against Georgia Tech (3/10), but exited with no decision...Pitched 4.1 innings against Yellow Jackets...Allowed three earned runs in 5.2 innings at NC State (3/17)...Struck out six batters and walked one across 88 pitches, ended with no decision...Struggled with command in start at No. 8 North Carolina (3/24), setting a career mark wih five walks and zero strikeouts...Allowed seven hits and six runs (five earned) in 3.0+ innings against Tar Heels, throwing 87 pitches...Hard-luck loss in 6.0 innings vs. Wake Forest (3/31), allowing just one hit with five walks and four strikeouts...Made midweek start vs. FIU (4/26), allowing two runs in 5.0 innings...Tossed 6.1 innings of relief vs. Bethune-Cookman (5/6).

#### Sophomore (2016)...

Served as team's midweek starter and finished with 9-0 record and 2.20 ERA...Made 14 appearances, including 13 starts...Struck out 57 batters in 73.2 innings and held opponents to .221 average...Earned first win of career with seven-strikeout performance in 5.2 innings against FGCU (March 2)...Struck out six batters in win over Maine (March 8)...Earned back-to-back road wins at UCF (March 16) and at FGCU (April 5), combining for 10 strikeouts and two earned runs over 12 innings...Struck out careerhigh eight batters in win over FGCU (May 17) in final regular season start...Earned first win over ACC opponent with six innings against Georgia Tech (May 25) at ACC Championship in Durham, N.C...Started Coral Gables Regional finale vs. Long Beach State (June 5) but was removed after three innings due to injury...Did not pitch in NCAA Super Regional or College World Series.

#### True Freshman (2015)...

Saw action in 10 games in first season and recorded 1.93 ERA...Struck out 10 batters in 14.0 innings...Made career debut vs. Rutgers (Feb. 14)...Tossed 2.0 innings at Florida (Feb. 20)...Recorded first career strikeout at FGCU (March 10)...Tossed 1.0 scoreless inning at Wake Forest (March 20)...Struck out two batters in 2.0 scoreless innings vs. Florida State (April 24)...Made final appearance of season vs. NYIT (May 8), striking out career-high four batters and surrendering just one hit.

#### High School/Prep...

Ranked No. 210 national high school prospect by Perfect Game...Four-year letterwinner at Trinity Catholic...Led team to state championship in final season...Named 2014 FACA 4A Player of the Year of the Year and 2014 Florida Dairy Farmers 4A Player of the Year..Earned Pitcher of the Year recognition from Ocala Star-Banner in 2014...Finished final season with 8-1 record...Struck out 97 batters in 55.1 innings, allowing just five earned runs with 0.63 ERA...Struck out 111 batters junior season, finishing with 1.2 ERA.

#### Personal..

Son of John and Linda...Has two brothers, Jon (28) and Joe (25)...Won English Award and Student-Athlete Award in final year at Trinity Catholic...Boasted 4.4 cumulative GPA...Member of Spanish Honor Society...Intends to major in sports administration.

#### LEPORE CAREER STATISTICS

YEAR	ERA	W-L	APP	IP	Н	R	ER	BB	SO	SV	B/AVG
2017	4.98	1-5	12	56.0	55	38	31	24	44	0	.264
2016	2.20	9-0	14	73.2	59	21	18	28	57	0	.221
2015	1.93	0-0	10	14.0	13	5	3	7	10	0	.236
CAREE	<b>R</b> 326	10-5	36	143 2	127	64	52	59	111		240

#### **LEPORE CAREER HIGHS**

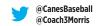
Innings: 8.0, vs. Dartmouth, 3/3/2017 Hits: 8, vs. Georgia Tech, 3/10/2017 Runs: 7, vs. Georgia Tech, 3/10/2017 Earned Runs: 7, vs. Georgia Tech, 3/10/2017


**Strikeouts**: 8, vs. FGCU, 5/17/2016

**Walks**: 5, twice (last vs. Wake Forest, 3/31/2017)

DATE	OPPON.	W/L	IP	н	R	ER	BB	К	NP
2/17	Rutgers*	W	6.0	2	0	0	0	7	84
2/24	@Florida*	L	6.0	6	1	1	2	6	94
3/3	Dartmouth*	L	8.0	4	1	1	3	6	100
3/10	Ga Tech*	ND	4.1	8	7	7	1	2	83
3/17	@NC State*	ND	5.2	7	3	3	1	6	88
3/24	@UNC*	L	3.0+	7	6	5	5	0	87
3/31	Wake*	L	6.0	1	2	2	5	4	103
4/8	Duke*	ND	3.2	4	6	6	2	2	55
4/14	@Pitt (1)*	L	1.2	3	5	0	2	1	50
4/26	FIU*	ND	5.0	3	2	1	1	4	81
4/30	@BC	ND	0.1	3	3	3	1	0	20
5/6	Bethune	ND	6.1	7	2	2	1	6	87








# 18 MICHAEL MEDIAVILLA JR LHP HIALEAH, FLA. 6-5, 225 LB.

Favorite Band: Zac Brown Band



The Mediavilla Profile Favorite Pitch: Fastball

Career ERA: 3.38

B/T: R/L Favorite Sport (non-baseball): Football

 High School: Mater Academy
 Favorite Movie: Benchwarmers

 Career Record: 18-9
 Favorite Actor: The Rock

\*2017 PRESEASON ALL-AMERICA Favorite Athlete (non-baseball): Tom Brady

\*2016 RAWLINGS ALL-AMERICA Favorite Baseball Player: Derek Jeter

\*2016 ALL-ACC SECOND TEAM Major: Sports Administration / Minors: Education

#### Junior (2017)...

Started series finale against Rutgers (2/19) and allowed six runs (three earned) in 3.1 innings...Made second start of season at Florida (2/26) and allowed three runs in 4.0 innings...Struck out six batters but walked four in 82-pitch outing... Allowed two earned runs in 5.0+ innings vs. Darmouth (3/5)...Picked up first win of season with six strong innings vs. Georgia Tech (3/12)...Set career mark with 11 strikeouts, all swinging, vs. Yellow Jackets...Earned second straight win with five effective innings at NC State (3/19)...Struck out three batters and allowed four runs (two earned) across 86 pitches against Wolfpack... Delivered best performance of season in win at No. 8 North Carolina (3/26), allowing just two runs in 6.1 innings across 97 pitches...Picked up win for third straight start in victory over Tar Heels...Struggled in last start vs. Wake Forest (4/2), lasted just 3.2 innings and allowed three runs...Threw 83 pitches and allowed three walks and scattered five hits...Tossed 5.2 innings allowing two runs and five walks against Duke (4/10), exiting with no decision...Picked up win to clinch series at Pittsburgh in finale (4/15), allowing one run in 5.2 innings...Struck out four baters and walked two across 76 pitches against Panthers...Threw 118 pitches across season-high 6.2 innings against Florida State (4/22), striking out 10 batters and allowing just three earned runs...Exited with no decision against Seminoles...Allowed four runs in 3.1 innings in start at Boston College (4/29).

#### Sophomore (2016)...

Recognized with second-team All-America honors from ABCA/Rawlings after shining in first season as membe of weekend rotation...Earned third-team All-ACC honors...Recorded 11-2 record and 3.40 ERA in 18 starts...Led all pitchers with 85 strikeouts in team-high 103.1 innings...Walked 43 batters...Held opponents to .233 average, lowest among weekend starters...Became Miami's first 11-game winner since 2008...Finished home regular season schedule with 7-0 record and 1.70 ERA in regular season...Tossed at least six innings in 12 of 18 starts, and went seven innings in five starts...Earned wins over six ranked teams in regular season...Struck out career-high nine batters in start at Virginia Tech (March 12)...Helped clinch first series victory over Florida State in Tallahassee since 2008 with six innings in Game 1 of doubleheader (May 21)...Allowed just two runs in six innings in start against Seminoles at ACC Championship in Durham, N.C. (May 28)...Exited with nodecision but tossed seven strong innings with six strikeouts against Long Beach State (June 4) in NCAA Coral Gables Regional start...Struck out seven batters in career-long 7.2 innings in NCAA Super Regional start vs. Boston College (June 10)...Started College World Series opener vs. Arizona (June 18), pitched five innings

#### True Freshman (2015)...

Served as team's top lefthanded reliever in first season and turned in dominant campaign...Recognized with Louisville Slugger Freshman All-America honors from Collegiate Baseball Newspaper...Recorded 1.94 ERA in team-leading 37 appearances (lowest among qualifying relievers), totaling 53 strikeouts in 41.2 innings...Held opponents to paltry .182 batting average and finished with 3-2 record...53 strikeouts were most among all relievers and fifth-most on staff...Struck out more than one batter in 13 of 37 appearances...Made career debut on Opening Day vs. Rutgers (Feb. 13), tossing 0.2 innings with one strikeout...Made two relief appearances in team's series at Florida (Feb. 20-22) with three strikeouts...Set career high with four strikeouts in 2.0 clean innings of relief at North Carolina (March 28)... Tossed 2.0 innings in back-to-back NCAA Coral Gables Super Regional games vs. VCU (June 5-6) and combined to strike out five batters...Saw action in all three games of team's run at College World Series, tossing 3.2 combined innings with three combined strikeouts.

#### High School/Prep...

Selected by Cincinnati Reds in 40th Round of 2014 MLB First-Year Player Draft...Ranked No. 240 national high school prospect by Perfect Game...Four-year letterwinner at Mater Academy...Helped lead Mater to 2014 state championship and back-to-back district championships...Finished career with 25-4 record and 237 strikeouts.

MEDIAV	ILLA C	<u>areer</u>	STATIS	STICS
VEAD	ΕDΛ	W_I	ADD	ID

YEAR	ERA	W-L	APP	IP	Н	R	ER	BB	SO	SV	B/AVG
2017	4.32	4-5	12	58.1	61	42	28	34	54	0	.266
2016	3.40	11-2	18	103.1	88	42	39	43	85	0	.233
2015	1.94	3-2	37	41.2	26	13	9	19	53	0	.182
CAREE	<b>R</b> 3.38	18-9	67	202.1	175	97	76	96	192	0	.233

#### MEDIAVILLA CAREER HIGHS

Innings: 7.2, vs. Boston College, 6/10/2016 Hits: 9, vs. Georgia Tech, 3/12/2017 Runs: 8, at Duke, 4/16/2016 Earned Runs: 8, at Duke, 4/16/2016

**Strikeouts**: 11, vs. Georgia Tech, 3/12/2017 **Walks**: 5, twice (last vs. Duke, 4/10/2017)

		Me	diav	illa I	n 2	<u>017</u>			
DATE	OPPON.	W/L	IP	Н	R	ER	ВВ	K	NP
2/19	Rutgers	L	3.1	4	6	3	2	2	88
2/26	@Florida	L	4.0	5	3	3	4	6	82
3/5	Dartmouth	L	5.0+	7	5	2	2	3	90
3/12	Ga Tech	W	6.0	9	4	4	0	11	106
3/19	@NC State	W	5.0	3	4	2	4	3	86
3/26	@UNC	W	6.1	6	2	2	2	2	97
4/2	Wake	L	3.2	5	3	2	3	3	83
4/10	Duke	ND	5.2	4	2	2	5	3	97
4/15	@Pitt	W	5.2	5	1	1	2	4	76
4/22	FSU	ND	6.2	3	3	3	4	10	118
4/29	@BC	ND	3.1	5	4	3	3	2	65
5/6	Bethune	L	2.2	5	5	1	3	3	71











# 2017 Miami Hurricanes Baseball Overall Statistics for Miami (FL) (as of May 10, 2017) (All games Sorted by Batting avg)



Record: 24-24 Home: 16-13 Away: 8-11 ACC: 12-11

Player	avg	gp-gs	ab	r	h	2b	3b	hr	rbi	tb	slg%	bb	hp	so	gdp	ob%	sf	sh	sb-att	ро	а	е	fld%
Romy Gonzalez	.271	48-48	181	33	49	8	1	10	32	89	.492	23	1	46	2	.353	2	1	11-12	97	111	8	.963
Nico Baldor	.258	31-14	62	3	16	3	0	0	3	19	.306	7	1	15	2	.338	1	2	0-0	21	0	1	.955
Carl Chester	.257	48-48	183	28	47	8	0	3	26	64	.350	19	6	17	3	.344	1	3	8-13	115	2	1	.992
Hunter Tackett	.254	25-20	67	11	17	2	0	2	10	25	.373	12	3	18	0	.386	1	1	1-3	16	1	0	1.000
James Davison	.242	45-35	132	23	32	2	2	0	11	38	.288	16	9	41	2	.363	0	11	13-17	89	1	1	.989
Michael Burns	.239	44-38	142	17	34	5	1	3	26	50	.352	15	3	24	0	.323	1	2	3-7	69	1	4	.946
Brandon Gali	.229	29-20	70	8	16	2	1	0	10	20	.286	4	1	16	1	.280	0	2	4-5	38	50	5	.946
Johnny Ruiz	.220	36-35	118	17	26	6	1	3	13	43	.364	30	0	48	2	.378	0	3	2-3	46	72	4	.967
Randy Batista	.215	34-25	93	18	20	3	0	1	15	26	.280	18	2	28	2	.354	0	4	0-2	23	21	3	.936
Christopher Barr	.204	42-35	113	18	23	7	0	0	13	30	.265	24	5	24	5	.366	0	5	0-1	304	19	4	.988
Edgar Michelangeli	.187	43-42	134	18	25	1	0	3	15	35	.261	25	3	45	2	.323	2	2	2-3	22	60	8	.911
Joe Gomez	.171	44-41	117	17	20	2	0	2	13	28	.239	17	10	30	3	.326	0	6	1-1	316	38	4	.989
Michael Amditis	.357	6-5	14	1	5	1	0	0	3	6	.429	2	0	2	0	.438	0	0	0-0	33	1	2	.944
Barry Buchowski	.125	18-9	32	3	4	1	0	0	1	5	.156	3	5	15	0	.300	0	0	1-1	8	1	0	1.000
Gregory Veliz	.108	15-11	37	1	4	0	1	0	1	6	.162	3	3	14	0	.233	0	0	0-0	39	9	4	.923
Michael Perez	.091	7-2	11	0	1	0	0	0	1	1	.091	1	0	1	0	.167	0	0	0-0	2	0	4	.333
Alex Sanchez	.000	13-4	13	3	0	0	0	0	2	0	.000	5	0	7	0	.263	1	0	1-1	23	1	0	1.000
Totals	.223	48	1519	219	339	51	7	27	195	485	.319	224	52	391	24	.341	9	42	47-69	1277	463	59	.967
Opponents	.239	48	1591	220	381	68	6	37	200	572	.360	188	40	379	28	.331	21	30	44-51	1264	509	55	.970

LOB - Team (364), Opp (374). DPs turned - Team (32), Opp (33). CI - Team (1), Gomez, J. 1, Opp (1).


# (All games Sorted by Earned run avg)

Player	era	w-l	app gs	cg	sho	sv	ip	h	r	er	bb	so	2b	3b	hr l	b/avg	wp	hp	bk s	fa s	sha
Jeb Bargfeldt	2.45	5-3	12 12	0	0/3	0	66.0	49	20	18	26	52	7	1	8	.207	1	3	0	1	2
Gregory Veliz	2.74	4-3	9 9	0	0/0	0	49.1	26	15	15	23	48	6	1	2	.150	3	10	0	1	1
Evan McKendry	3.68	3-2	15 5	0	0/1	0	51.1	46	29	21	20	47	9	0	9	.236	1	5	1	3	6
Michael Mediavilla	4.32	4-5	13 12	0	0/0	0	58.1	61	42	28	34	54	13	0	6	.266	5	2	3	3	7
Jesse Lepore	4.98	1-5	12 10	0	0/1	0	56.0	55	38	31	24	44	11	2	4	.264	6	8	1	3	4
																i					
Cooper Hammond	0.00	0-0	2 0	0	0/0	0	2.0	3	0	0	0	1	1	0	0	.375	0	0	0	0	0
Daniel Epstein	2.08	0-0	4 0	0	0/0	0	4.1	3	1	1	2	2	0	0	1	.176	0	1	0	0	0
Andrew Cabezas	2.14	4-2	28 0	0	0/3	1	46.1	39	16	11	14	63	5	1	1	.223	4	4	0	0	4
Frankie Bartow	3.38	1-3	22 0	0	0/4	11	24.0	27	11	9	7	15	3	0	1	.290	2	1	0	3	1
Albert Maury Jr.	3.67	2-1	24 0	0	0/0	0	27.0	26	12	11	15	16	3	1	0	.277	3	3	0	6	4
Keven Pimentel	5.01	0-0	14 0	0	0/1	0	23.1	22	14	13	12	20	5	0	1	.247	4	2	0	0	1
Ryan Guerra	6.00	0-0	8 0	0	0/0	0	9.0	11	6	6	3	3	1	0	2	.314	0	1	0	1	0
Daniel Rivero	10.57	0-0	6 0	0	0/0	0	7.2	9	9	9	5	12	2	0	1	.290	3	0	0	0	0
Mason Studstill	18.00	0-0	1 0	0	0/0	0	1.0	1	2	2	1	2	0	0	1	.250	0	0	0	0	0
Michael Perez	99.00	0-0	2 0	0	0/0	0	0.0	3	5	5	2	0	2	0	0	1.000	0	0	0	0	0
Totals	3.81	24-24	48 48	0	4/4	12	425.2	381	220	180	188	379	68	6	37	.239	32	40	5	21	30
Opponents	4.02	24-24	48 48	1	6/5	10	421.1	339	219	188	224	391	51	7	27	.223	39	52	5	9	42

PB - Team (10), Gomez, J. 5, Sanchez, A. 2, Buchowski, B 2, Amditis, M. 1, Opp (7). Pickoffs - Team (7), Bargfeldt, J 3, Mediavilla 2, Cabezas, A. 1, Lepore, J. 1, Opp (3).









# 2017 Miami Hurricanes Baseball Conference statistics for Miami (FL) (as of Apr 30, 2017) (ACC games only Sorted by Batting avg)



Record: 12-11 Home: 6-5 Away: 6-6 ACC: 12-11

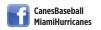
Player	avg	gp-gs	ab	r	h	2b	3b	hr	rbi	tb	slg%	bb	hp	so	gdp	ob%	sf	sh	sb-att	ро	а	e	fld%
Carl Chester	.297	23-23	91	15	27	8	0	1	17	38	.418	7	2	7	2	.356	1	3	5-6	53	0	0	1.000
Nico Baldor	.290	15-7	31	1	9	1	0	0	2	10	.323	2	0	6	2	.324	1	2	0-0	15	0	1	.938
Michael Burns	.286	21-19	70	10	20	2	1	3	19	33	.471	8	2	10	0	.375	0	2	0-2	41	0	2	.953
Romy Gonzalez	.275	23-23	91	12	25	2	1	3	12	38	.418	9	0	21	0	.333	2	0	4-5	46	46	6	.939
James Davison	.257	23-18	70	15	18	2	1	0	3	22	.314	8	5	19	0	.373	0	6	6-10	49	0	1	.980
Brandon Gali	.243	15-10	37	5	9	1	1	0	5	12	.324	2	1	11	0	.300	0	1	2-2	19	28	3	.940
Christopher Barr	.241	20-17	58	11	14	7	0	0	8	21	.362	9	2	12	4	.362	0	4	0-1	141	15	2	.987
Johnny Ruiz	.234	15-14	47	10	11	2	0	2	7	19	.404	15	0	21	1	.419	0	2	0-0	29	41	2	.972
Edgar Michelangeli	.226	18-18	62	7	14	0	0	3	10	23	.371	10	1	19	1	.338	1	0	0-0	15	19	4	.895
Randy Batista	.203	18-16	59	11	12	1	0	1	7	16	.271	8	2	18	1	.319	0	2	0-0	9	6	2	.882
Joe Gomez	.183	23-23	60	7	11	1	0	1	6	15	.250	8	8	16	1	.355	0	5	1-1	169	16	1	.995
Hunter Tackett	.391	9-6	23	9	9	1	0	2	7	16	.696	2	2	5	0	.481	0	1	0-1	2	0	0	1.000
Gregory Veliz	.158	8-5	19	1	3	0	1	0	1	5	.263	1	2	6	0	.273	0	0	0-0	4	2	2	.750
Barry Buchowski	.056	12-5	18	1	1	0	0	0	0	1	.056	2	4	11	0	.292	0	0	1-1	0	0	0	.000
Alex Sanchez	.000	8-2	11	0	0	0	0	0	1	0	.000	1	0	5	0	.077	1	0	0-0	12	0	0	1.000
Michael Perez	.000	5-1	7	0	0	0	0	0	0	0	.000	1	0	1	0	.125	0	0	0-0	0	0	2	.000
Totals	.243	23	754	115	183	28	5	16	105	269	.357	93	31	188	12	.347	6	28	19-29	615	208	29	.966
Opponents	.249	23	787	113	196	37	3	17	105	290	.368	89	17	178	12	.334	11	13	22-26	618	244	27	.970

LOB - Team (179), Opp (190). DPs turned - Team (13), Opp (16). CI - Team (1), Gomez, J. 1.

# (ACC games only Sorted by Earned run avg)

Player	era	w-l	app gs	cg	sho	sv	ip	h	r	er	bb	so	2b	3b	hr	b/avg	wp	hp	bk:	sfa	sha_
Jeb Bargfeldt	1.81	4-2	8 8	0	0/3	0	44.2	30	10	9	17	36	5	1	2	.188	1	1	0	1	2
Andrew Cabezas	1.82	2-2	14 0	0	0/2	0	24.2	21	7	5	4	33	3	0	1	.228	2	2	0	0	3
Michael Mediavilla	4.04	4-1	8 8	0	0/0	0	42.1	40	23	19	23	38	8	0	5	.248	2	2	1	1	6
Jesse Lepore	9.49	0-3	7 6	0	0/0	0	24.2	33	32	26	17	15	9	1	2	.320	6	5	1	2	0
Cooper Hammond	0.00	0-0	1 0	0	0/0	0	1.0	1	0	0	0	1	1	0	0	.250	0	0	0	0	0
Daniel Epstein	2.70	0-0	3 0	0	0/0	0	3.1	2	1	1	2	1	0	0	1	.154	0	1	0	0	0
Ryan Guerra	2.84	0-0	5 0	0	0/0	0	6.1	6	2	2	2	3	1	0	1	.261	0	0	0	1	0
Frankie Bartow	4.09	0-1	9 0	0	0/3	6	11.0	14	5	5	2	8	1	0	0	.311	1	1	0	2	0
Albert Maury Jr.	4.26	2-0	12 0	0	0/0	0	12.2	13	6	6	6	11	1	1	0	.283	1	1	0	4	0
Evan McKendry	4.80	0-1	6 0	0	0/1	0	15.0	14	10	8	5	16	4	0	3	.233	1	2	0	0	1
Gregory Veliz	6.00	0-1	1 1	0	0/0	0	6.0	4	4	4	3	3	0	0	1	.182	0	0	0	0	0
Keven Pimentel	7.84	0-0	7 0	0	0/1	0	10.1	13	10	9	7	10	3	0	1	.289	3	2	0	0	1
Daniel Rivero	9.00	0-0	2 0	0	0/0	0	3.0	5	3	3	1	3	1	0	0	.385	3	0	0	0	0
Totals	4.26	12-11	23 23	0	3/3	6	205.0	196	113	97	89	178	37	3	17	.249	20	17	2	11	13
Opponents	4.37	11-12	23 23	1	1/0	5	206.0	183	115	100	93	188	28	5	16	.243	16	31	1	6	28

PB - Team (2), Sanchez, A. 1, Gomez, J. 1, Opp (3). Pickoffs - Team (2), Lepore, J. 1, Mediavilla 1, Opp (1).











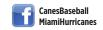
# 2017 Miami Hurricanes Baseball Game Results for Miami (FL) (as of May 11, 2017) (All games)

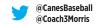


Date	Opponent	Score	Inns	Overall	ACC	Pitcher of record	Attend	Time
Feb 17, 2017	RUTGERS w	3-0	9	1-0-0	0-0-0	Lepore, J. (W 1-0)	3135	2:29
Feb 18, 2017	RUTGERS w	8-4	9	2-0-0	0-0-0	Bargfeldt, J (W 1-0)	3109	3:01
Feb 19, 2017	RUTGERS L	6-17	9	2-1-0	0-0-0	Mediavilla (L 0-1)	2614	4:00
Feb 24, 2017	at #2 Florida	0-1	9	2-2-0	0-0-0	Lepore, J. (L 1-1)	5385	2:36
Feb 25, 2017	at #2 Florida	0-2	9	2-3-0	0-0-0	Bargfeldt, J (L 1-1)	6160	2:28
Feb 26, 2017	at #2 Florida	2-6	9	2-4-0	0-0-0	Mediavilla (L 0-2)	5262	2:43
03/01/17	at Florida Atlantic w	5-2	9	3-4-0	0-0-0	McKendry, E. (W 1-0)	1729	3:31
Mar 03, 2017	DARTMOUTH L	0-1	9	3-5-0	0-0-0	Lepore, J. (L 1-2)	2113	2:14
Mar 04, 2017	DARTMOUTH w	3-2	9	4-5-0	0-0-0	Bartow, F. (W 1-0)	3088	2:50
Mar 05, 2017	DARTMOUTH L	0-5	9	4-6-0	0-0-0	Mediavilla (L 0-3)	2627	2:41
Mar 07, 2017	FIU	1-12	9	4-7-0	0-0-0	Veliz, G. (L 0-1)	2440	2:58
Mar 08, 2017	at FIU	2-3	9	4-8-0	0-0-0	Bartow, F. (L 1-1)	1564	2:50
* Mar 10, 2017	#23 GEORGIA TECH w	10-8	9	5-8-0	1-0-0	Maury Jr., A (W 1-0)	2546	3:18
* Mar 11, 2017	#23 GEORGIA TECH	5-7	(11)	5-9-0	1-1-0	Cabezas, A. (L 0-1)	2577	4:17
* Mar 12, 2017	#23 GEORGIA TECH w	17-7	9	6-9-0	2-1-0	Mediavilla (W 1-3)	2957	3:23
Mar 14, 2017	MAINE w	4-3	9	7-9-0	2-1-0	McKendry, E. (W 2-0)	2327	2:16
Mar 15, 2017	MAINE w	7-2	9	8-9-0	2-1-0	Veliz, G. (W 1-1)	2431	3:02
* Mar 17, 2017	at NC State	3-5	9	8-10-0	2-2-0	Cabezas, A. (L 0-2)	2463	2:47
* Mar 18, 2017	at NC State		9	8-11-0	2-3-0	McKendry, E. (L 2-1)	2511	4:24
* Mar 19, 2017	at NC State w		9	9-11-0	3-3-0	Mediavilla (W 2-3)	2897	2:50
Mar 22, 2017	FLORIDA ATLANTIC w	7-5	9	10-11-0	3-3-0	Veliz, G. (W 2-1)	2375	2:50
* Mar 24, 2017	at #8 North Carolina		9	10-12-0	3-4-0	Lepore, J. (L 1-3)	1063	3:08
* Mar 25, 2017	at #8 North Carolina	3-6	9	10-13-0	3-5-0	Bargfeldt, J (L 1-2)	2476	3:05
* Mar 26, 2017	at #8 North Carolina w		9	11-13-0	4-5-0	Mediavilla (W 3-3)	1110	3:05
Mar 29, 2017	at #9 FGCU Eagles		9	11-14-0	4-5-0	Veliz, G. (L 2-2)	2074	2:26
* Mar 31, 2017	WAKE FOREST		9	11-15-0	4-6-0	Lepore, J. (L 1-4)	2844	2:56
* Apr 01, 2017	WAKE FOREST w		9	12-15-0	5-6-0	Bargfeldt, J (W 2-2)	2880	2:52
* Apr 02, 2017	WAKE FOREST		9	12-16-0	5-7-0	Mediavilla (L 3-4)	2431	2:31
Apr 05, 2017	ST. THOMAS w	14-2	9	13-16-0	5-7-0	Veliz, G. (W 3-2)	2446	3:24
* Apr 08, 2017	DUKE w	9-7	9	14-16-0	6-7-0	Maury Jr., A (W 2-0)	2839	2:53
* Apr 09, 2017	DUKE w	7-0	9	15-16-0	7-7-0	Bargfeldt, J (W 3-2)	2772	3:20
* Apr 10, 2017	DUKE L		(10)	15-17-0	7-8-0	Bartow, F. (L 1-2)	2458	3:19
Apr 12, 2017	FGCU EAGLES		9	15-18-0	7-8-0	Maury Jr., A (L 2-1)	2474	4:35
* Apr 14, 2017	at Pittsburgh-1		9	15-19-0	7-9-0	Lepore, J. (L 1-5)	338	3:21
* Apr 14, 2017	at Pittsburgh-2 w	1-0	9	16-19-0	8-9-0	Bargfeldt, J (W 4-2)	737	2:50
* Apr 15, 2017	at Pittsburgh w		9	17-19-0	9-9-0	Mediavilla (W 4-4)	817	2:57
Apr 19, 2017	FLORIDA ATLANTIC W	8-2	9	18-19-0	9-9-0	McKendry, E. (W 3-1)	2335	2:46
* Apr 21, 2017	FLORIDA STATE	3-6	9	18-20-0	9-10-0	Bargfeldt, J (L 4-3)	3523	3:20
* Apr 22, 2017	FLORIDA STATE w		(10)	19-20-0	10-10-0	Cabezas, A. (W 1-2)	4999	3:19
Apr 25, 2017	at FIU w		9	20-20-0	10-10-0	Cabezas, A. (W 2-2)	1658	3:47
Apr 26, 2017	FIU		9	20-21-0	10-10-0	Bartow, F. (L 1-3)	2493	3:27
* Apr 28, 2017	at Boston College w		9	21-21-0	11-10-0	Bargfeldt, J (W 5-3)	652	2:40
* Apr 29, 2017	at Boston College w		9	22-21-0	12-10-0	Cabezas, A. (W 3-2)	1061	3:31
* Apr 30, 2017	at Boston College		9	22-22-0	12-11-0	Veliz, G. (L 3-3)	527	2:49
May 05, 2017	BETHUNE-COOKMAN W		9	23-22-0	12-11-0	Cabezas, A. (W 4-2)	2372	3:05
May 06, 2017	BETHUNE-COOKMAN L		9	23-23-0	12-11-0	Mediavilla (L 4-5)	2587	3:15
May 07, 2017	BETHUNE-COOKMAN W		9	24-23-0	12-11-0	Veliz, G. (W 4-3)	2433	3:23
May 10, 2017	UCF L		9	24-24-0	12-11-0	McKendry, E. (L 3-2)	2416	3:24
1.10, 2017			,	5	0		2.110	5.2.

<sup>\* =</sup> Conference game

<sup>()</sup> extra inning game









#### 2017 Miami Hurricanes Baseball Games Summary for Miami (FL) (as of May 11, 2017) (All games)



Score by innings	1	2	3	4	5	6	7	8	9	EX	Total
Miami (FL)	23	24	33	20	26	14	29	29	20	1	219
Opponènts	15	27	19	31	25	28	29	20	21	5	220

Record when			
Overall	24-24	After 6 leading	18-4
Conference	12-11	trailing	5-19
Non-Conference	12-13	tied	1-1
Home games	16-13	After 7 leading	19-1
Away games	8-11	trailing	2-21
Neutral site	0-0	tied	3-2
Day games	9-9	After 8 leading	19-1
Night games	15-15	trailing	1-20
vs Left starter	7-3	tied	4-3
vs Right starter	17-21		
1-Run games	6-6	Hit 0 home runs	9-20
2-Run games	5-3	1 home run	11-2
5+Run games	7-7	2+ home runs	4-2
Extra innings	1-2		
Shutouts	4-6	Opponent 0 home runs	13-13
		1 home run	5-6
Scoring 0-2 runs	1-15	2+ HRs	6-5
3-5 runs	8-8		44.0
6-9 runs	11-1	Made 0 errors	11-8
10+ runs	4-0	1 error	8-3
Oppopant 0 3 mins	12.4	2+ errors	5-13
Opponent 0-2 runs 3-5 runs	12-4 8-9	Onn made O errere	6 12
6-9 runs	4-8	Opp. made 0 errors 1 error	6-12 6-6
10+ runs	0-3	2+ errors	12-6
10+ Tulis	0-3	2+ 61013	12-0
Scored in 1st inning	9-3	Out-hit opponent	15-5
Opp. scored in 1st	3-7	Out-hit by opponent	5-17
Scores first	16-7	Hits are tied	4-2
Opp. scores first	8-17		

#### **Record when team scores:**

	Runs W-L											
--	-------------	--	--	--	--	--	--	--	--	--	--	--

# **Record when opponent scores:**

Runs			4	5	6	7	8	9	10+
W-L									

### Record when leading after:

Inn.	1	2	3	4	5	6	7	8
W-L	9-3	14-4	16-4	18-5	18-4	18-4	19-1	19-1

#### Record when trailing after:


Inn.	1	2	3	4	5	6	7	8
W-L	2-7	3-14	2-15	3-16	4-18	5-19	2-21	1-20

# Record when tied after:

Inn.	1	2	3	4	5	6	7	8
W-I	13-14	7-6	6-5	3-3	2-2	1-1	3-2	4-3

Current losing streak: 1 Longest winning streak: 3 Longest losing streak: 4

Home attendance : 78641 ( 29 dates avg = 2711 ) Away attendance : 40484 ( 19 dates avg = 2130 ) Total attendance: 119125 ( 48 dates avg = 2481 )











# 2017 Miami Hurricanes Baseball Miscellaneous Stats for Miami (FL) (as of May 11, 2017) (All games)



2	3	4	5+	<b>Total</b>
12	1	-	-	13
10	-	1	-	11
6	3	-	-	9
6	2	-	-	8
6	-	-	-	6
3	1	-	-	4
3	-	1	-	4
3	-	-	-	3
3	-	-	-	3
3	-	-	-	3
3	-	-	-	3
2	-	-	-	2
-	1	-	-	1
60	8	2	0	70
	12 10 6 6 6 3 3 3 3 3	12 1 10 - 6 3 6 2 6 - 3 1 3 - 3 - 3 - 3 - 2 - 1	12 1 - 10 - 1 6 3 - 6 2 - 6 3 1 - 3 - 1 3 3 3 3 1 - 1 - 1 -	12

<b>Multiple RBI Games</b>	2	3	4	5+	Total
Romy Gonzalez	8	2	-	-	10
Carl Chester	6	-	1	-	7
Michael Burns	1	2	1	1	5
Randy Batista	4	1	-	-	5
Johnny Ruiz	3	1	-	-	4
Joe Gomez	2	1	-	-	3
Edgar Michelangeli	3	-	-	-	3
Christopher Barr	-	2	-	-	2
Hunter Tackett	1	1	-	-	2
Brandon Gali	1	-	-	-	1
Michael Amditis	-	1	-	-	1
James Davison	1	-	-	-	1
TEAM	30	11	2	1	44

Hitting Streaks	Longest	Current
Carl Chester	9	2
Christopher Barr	8	1
Romy Gonzalez	8	4
Randy Batista	7	-
Johnny Ruiz	5	2
Edgar Michelangeli	5	-
Michael Burns	4	1
James Davison	4	-
Brandon Gali	4	1
Joe Gomez	3	-
Nico Baldor	3	-
Hunter Tackett	2	2
Michael Amditis	2	2
Gregory Veliz	1	-
Michael Perez	1	-
Barry Buchowski	1	-

Reached Base Streaks	Longest	Current
Johnny Ruiz	21	5
Christopher Barr	20	20
Randy Batista	20	-
Carl Chester	15	7
Joe Gomez	12	12
Romy Gonzalez	12	4
Hunter Tackett	8	8
James Davison	8	-
Michael Burns	7	7
Nico Baldor	7	-
Edgar Michelangeli	6	6
Brandon Gali	6	1
Barry Buchowski	5	-
Gregory Veliz	5	-
Michael Perez	2	2
Alex Sanchez	2	-
Michael Amditis	2	2





# 2017 Miami Hurricanes Baseball Team Game-by-Game for Miami (FL) (as of May 11, 2017) Batting (All games)

Date	Opponent	ab	r	h	rbi	2b	3b	hr	tb	bb	ibb	sb	CS	hbp :	sac	sf	gdp	k	po	а	е	lob	avg
Feb 17	RUTGERS	30	3	4	2	1	0	1	8	3	0	0	0	0	0	0	1	9	27	8	0	6	.133
Feb 18	RUTGERS	31	8	8	8	3	0	0	11	4	0	3	0	0	0	0	0	5	27	10	1	3	.197
Feb 19	RUTGERS	34	6	8	6	2	0	0	10	10	0	3	1	2	0	0	0	9	27	14	6	13	.211
Feb 24	at Florida	30	0	2	0	1	0	0	3	1	0	1	0	0	0	0	0	9	24	6	0	4	.176
Feb 25	at Florida	30	0	5	0	0	0	0	5	3	0	2	1	0	0	0	1	13	24	8	1	6	.174
Feb 26	at Florida	30	2	5	2	0	0	2	11	5	0	0	0	1	1	0	1	11	24	15	3	8	.173
03/01/17	at Florida Atlantic	31	5	7	5	1	0	1	11	5	0	1	1	1	1	0	0	11	27	10	1	6	.181
Mar 03	DARTMOUTH	28	0	2	0	1	0	0	3	1	0	0	0	0	0	0	0	12	27	14	0	2	.168
Mar 04	DARTMOUTH	30	3	8	2	1	0	0	9	2	1	1	0	1	0	0	1	5	27	11	0	5	.179
Mar 05	DARTMOUTH	35	0	8	0	0	0	0	8	1	0	0	0	1	0	0	0	8	27	12	3	10	.184
Mar 07	FIU	29	1	3	1	1	0	0	4	4	0	0	1	0	0	0	0	11	27	14	2	5	.178
Mar 08	at FIU	29	2	3	2	1	0	0	4	5	0	0	1	1	1	0	0	12	26	12	0	7	.172
*Mar 10	GEORGIA TECH	30	10	10	9	2	3	0	18	7	0	2	0	2	3	1	0	11	27	5	1	9	.184
*Mar 11	GEORGIA TECH	42	5	12	5	2	0	1	17	7	3	1	2	4	1	1	0	10	33	11	3	17	.194
*Mar 12	GEORGIA TECH	37	17	15	15	2	0	2	23	9	1	3	0	4	2	0	1	7	27	3	2	11	.210
Mar 14	MAINE	24	4	3	3	1	0	1	7	5	0	1	2	1	1	0	0	6	27	16	1	3	.206
Mar 15	MAINE	30	7	8	6	1	0	0	9	13	0	1	0	1	0	0	2	5	27	10	1	13	.209
*Mar 17	at NC State	28	3	5	3	0	0	2	11	5	0	0	1	0	2	1	1	13	24	9	0	6	.208
*Mar 18	at NC State	29	2	6	2	1	1	0	9	5	0	1	0	0	2	0	2	6	24	11	0	7	.208
*Mar 19	at NC State	35	7	6	5	0	0	0	6	6	0	1	0	1	0	0	0	9	27	11	2	8	.206
Mar 22	FLORIDA ATLANTIC	31	7	9	7	0	1	2	17	5	0	1	1	1	0	0	0	5	27	7	0	6	.210
*Mar 24	at North Carolina	30	2	5	1	0	0	0	5	5	0	0	0	0	0	0	2	11	24	7	2	6	.208
*Mar 25	at North Carolina	35	3	10	3	0	0	0	10	2	0	0	0	1	1	0	1	7	24	8	4	9	.212
*Mar 26	at North Carolina	35	6	7	5	0	1	0	9	2	0	1	0	1	1	1	0	5	27	8	0	7	.211
Mar 29	at FGCU Eagles	29	0	2	0	0	0	0	2	1	0	0	0	0	0	0	1	10	24	6	0	3	.206
*Mar 31	WAKE FOREST	32	1	7	1	2	0	0	9	1	0	2	0	2	2	0	0	12	27	10	3	9	.206
*Apr 01	WAKE FOREST	30	5	8	4	2	0	0	10	1	0	4	0	2	2	1	0	8	27	11	0	7	.209
*Apr 02	WAKE FOREST	30	0	3	0	2	0	0	5	0	0	0	0	0	0	0	0	5	27	11	2	3	.205
Apr 05	ST. THOMAS	33	14	8	12	1	0	1	12	16	0	5	0	1	0	0	0	4	27	4	0	12	.206
*Apr 08	DUKE	35	9	9	8	3	0	1	15	3	0	0	0	0	0	0	0	10	27	11	1	3	.208
*Apr 09	DUKE	32	7	9	7	1	0	1	13	6	0	0	0	1	3	0	0	3	27	8	0	11	.210
*Apr 10	DUKE	33	2	5	2	1	0	0	6	1	0	0	0	1	1	0	1	9	30	12	1	4	.209
Apr 12	FGCU EAGLES	33	4	9	3	1	0	0	10	5	0	4	0	0	3	0	0	11	27	11	2	10	.211
*Apr 14	at Pittsburgh	32	3	9	3	1	0	0	10	5	0	1	2	4	1	0	1	8	24	8	2	12	.213
*Apr 14	at Pittsburgh	27	1	4	1	0	0	1	7	5	0	0	1	2	1	0	1	8	27	5	0	7	.211
*Apr 15	at Pittsburgh	33	5	10	5	1	0	1	14	4	0	0	1	0	2	0	0	7	27	14	0	7	.214
Apr 19	FLORIDA ATLANTIC	28	8	6	7	2	0	0	8	7	0	0	1	2	0	2	0	5	27	8	1	7	.214
*Apr 21	FLORIDA STATE	32	3	7	3	1	0	1	11	5	0	0	0	0	1	0	1	12	27	8	0	8	.214
*Apr 22	FLORIDA STATE	33	5	5	4	1	0	1	9	3	0	1	0	1	1	0	0	9	30	9	2	5	.212
Apr 25	at FIU	34	8	10	6	1	0	0	11	7	0	2	1	1	3	0	0	10	27	12	2	10	.214
Apr 26	FIU	31	4	6	4	0	1	0	8	6	0	0	0	0	2	0	1	7	27	7	4	9	.214
*Apr 28	at Boston College	30	3	8	3	0	0	1	11	5	0	1	2	1	2	0	0	7	27	6	1	8	.215
*Apr 29	at Boston College	44	14	18	14	4	0	4	34	2	1	1	0	2	0	1	1	6	27	15	2	8	.221
*Apr 30	at Boston College	30	2	5	2	2	0	0	7	4	0	0	1	2	0	0	0	5	24	7	1	7	.220
May 05	BETHUNE-COOKMAN	32	6	8	4	1	0	2	15	4	1	1	1	1	0	0	0	5	27	9	0	7	.221
May 06	BETHUNE-COOKMAN	28	3	4	2	0	0	0	4	7	0	0	1	1	0	0	2	6	27	13	2	6	.219
May 07	BETHUNE-COOKMAN	31	7	11	6	1	0	1	15	5	0	2	0	4	2	1	1	1	27	7	0	12	.222
May 10	UCF	34	2	9	2	2	0	0	11	6	0	0	0	1	0	0	1	13	27	11	0	12	.223
Totals		1519	219	339	195	51	7	27	485	224	7	47	22	52	42	9	24	391	1277	463	59	364	.223







# 2017 Miami Hurricanes Baseball Team Game-by-Game for Miami (FL) (as of May 11, 2017) Pitching (All games)

Date	Opponent	ip	h	r	er	bb	SO	2b	3b	hr	wp	bk	hbp	dp	ibb	score	W-	SV	era
Feb 17	RUTGERS	9.0	3	0	0	1	9	0	0	0	1	0	0	1	0	3-0	1-0	1	0.00
Feb 18	RUTGERS	9.0	9	4	3	3	7	0	0	2	0	0	1	2	0	8-4	2-0	1	1.50
Feb 19	RUTGERS	9.0	16	17	14	9	4	5	0	1	0	1	0	2	1	6-17	2-1	1	5.67
Feb 24	at Florida	8.0	8	1	1	3	8	0	1	0	0	0	1	1	0	0-1	2-2	1	4.63
Feb 25	at Florida	8.0	3	2	2	4	6	1	0	2	0	0	0	1	0	0-2	2-3	1	4.19
Feb 26	at Florida	8.0	9	6	4	7	7	3	0	0	1	0	0	1	0	2-6	2-4	1	4.24
03/01/17	at Florida Atlantic	9.0	7	2	2	4	6	2	0	0	0	0	2	1	0	5-2	3-4	2	3.90
Mar 03	DARTMOUTH	9.0	5	1	1	4	7	2	1	0	0	0	1	2	1	0-1	3-5	2	3.52
Mar 04	DARTMOUTH	9.0	6	2	2	4	10	0	0	2	0	0	1	2	0	3-2	4-5	2	3.35
Mar 05	DARTMOUTH	9.0	7	5	2	4	6	0	0	1	2	1	0	0	0	0-5	4-6	2	3.21
Mar 07	FIU	9.0	12	12	12	6	11	3	0	2	0	0	3	0	0	1-12	4-0	2	4.03
															1				
Mar 08	at FIU	8.2	6	3	2	3	9	1	0	0	0	0	0	0	•	2-3	4-8	2	3.87
*Mar 10	GEORGIA TECH	9.0	12	8	8	3	10	3	0	1	1	1	1	0	0	10-8	5-8	3	4.20
*Mar 11	GEORGIA TECH	11.0	12	7	5	5	12	4	0	0	0	0	1	0	1	5-7	5-9	3	4.19
*Mar 12	GEORGIA TECH	9.0	12	7	7	2	15	4	0	4	1	0	0	0	0	17-7	6-9	3	4.38
Mar 14	MAINE	9.0	8	3	2	2	9	1	0	1	0	0	2	0	0	4-3	7-9	4	4.23
Mar 15	MAINE	9.0	7	2	2	4	10	1	0	0	1	0	2	0	0	7-2	8-9	5	4.09
*Mar 17	at NC State	8.0	9	5	5	4	9	4	0	0	3	0	0	0	0	3-5	8-10	5	4.17
*Mar 18	at NC State	8.0	10	5	5	2	4	2	1	0	1	0	0	1	0	2-5	8-11	5	4.24
*Mar 19	at NC State	9.0	5	5	3	4	6	1	0	1	0	0	1	1	0	7-5	9-11	6	4.18
Mar 22	FLORIDA ATLANTIC	9.0	6	5	5	4	9	1	0	2	0	0	3	0	0	7-5	10-11	6	4.22
*Mar 24	at North Carolina	8.0	10	7	6	8	2	0	0	0	0	0	2	0	0	2-7	10-12	6	4.32
*Mar 25	at North Carolina	8.0	4	6	4	6	2	1	1	2	0	0	1	0	0	3-6	10-13	6	4.33
*Mar 26	at North Carolina	9.0	11	2	2	2	3	0	0	0	0	0	1	1	0	6-2	11-13	7	4.23
Mar 29	at FGCU Eagles	8.0	6	3	3	4	6	1	0	0	0	0	0	0	0	0-3	11-14	7	4.20
*Mar 31	WAKE FOREST	9.0	2	2	2	6	10	0	0	0	1	0	1	2	0	1-2	11-15	7	4.11
*Apr 01	WAKE FOREST	9.0	7	1	1	3	10	1	0	0	1	0	0	1	0	5-1	12-15	7	3.99
*Apr 02	WAKE FOREST	9.0	11	9	8	4	9	1	0	4	2	0	1	0	0	0-9	12-16	7	4.14
Apr 05	ST. THOMAS	9.0	5	2	2	2	12	2	1	0	0	0	0	0	0	14-2	13-16	7	4.06
*Apr 08	DUKE	9.0	8	7	7	2	8	4	0	1	4	0	2	0	0	9-7	14-16	7	4.16
*Apr 09	DUKE	9.0	8	0	0	4	7	0	0	0	0	0	0	1	0	7-0	15-16	7	4.03
*Apr 10	DUKE	10.0	11	5	5	6	12	2	0	0	0	0	1	0	0	2-5	15-17	7	4.04
Apr 12	FGCU EAGLES	9.0	4	5	2	6	6	0	0	0	1	0	1	1	0	4-5	15-18	7	3.98
*Apr 14	at Pittsburgh	8.0	12	10	5	6	7	2	1	0	2	0	1	1	0	3-10	15-19	7	4.02
*Apr 14	at Pittsburgh	9.0	2	0	0	4	9	0	0	0	1	0	0	0	0	1-0	16-19	8	3.91
*Apr 15	at Pittsburgh	9.0	12	3	3	2	5	2	0	0	0	1	1	2	0	5-3	17-19	9	3.88
Apr 19	FLORIDA ATLANTIC	9.0	5	2	2	3	7	0	0	1	1	0	0	1	0	8-2	18-19	9	3.83
*Apr 21	FLORIDA STATE	9.0	10	6	6	2	6	2	0	1	0	0	2	1	0	3-6	18-20	9	3.89
*Apr 22	FLORIDA STATE	10.0	5	4	4	4	14	0	0	2	1	0	0	1	0	5-4	19-20	9	3.88
Apr 25	at FIU	9.0	10	7	4	4	6	2	0	0	0	1	2	0	0	8-7	20-20	10	3.88
Apr 26	FIU	9.0	8	5	2	4	10	1	0	1	1	0	1	1	0	4-5	20-20	10	3.84
*Apr 28	at Boston College	9.0	3	0	0	2	7	0	0	0	0	0	0	0	0	3-0	21-21	11	3.74
•	-											0					22-21		
*Apr 29	at Boston College	9.0	11	5 9	3	4	8	3 1	0	0	1		0	0	0	14-5	22-21	11 11	3.73
*Apr 30	at Boston College	8.0	9		8	4		•	0	-	•	0	1	•	0	2-9			3.83
May 05	BETHUNE-COOKMAN	9.0	8	5	5	5	5	1	0	2	0	0	0	0	0	6-5	23-22	12	3.86
May 06	BETHUNE-COOKMAN	9.0	12	7	3	4	9	1	0	1	1	0	0	1	0	3-7	23-23	12	3.84
May 07	BETHUNE-COOKMAN	9.0	6	1	1	3	10	1	0	0	2	0	2	2	0	7-1	24-23	12	3.78
May 10	UCF	9.0	9	5	5	2	12	2	0	2	1	0	1	0	0	2-5	24-24	12	3.81
Totals		425.2	381	220	180	188	379	68	6	37	32	5	40	32	4	219-220	24-24	12	3.81







# 2016 Miami Hurricanes Baseball Virginia at #1 Miami (FL)



Apr 22, 2016 at Coral Gables, Fla. (Alex Rodriguez Park)

# Virginia 6 (25-16,10-9 ACC)

### Miami (FL) 5 (29-7,13-4 ACC)

ab	r	h	rbi	bb	so	ро	а	lob	Playe
5	0	0	0	0	1	3	0	2	Carl (
5	1	1	0	0	0	3	3	1	Johnr
4	0	0	0	0	0	5	0	0	Zack
4	1	2	1	0	0	12	1	0	Brand
4	1	1	0	0	1	1	7	0	Jacob
4	1	2	3	0	0	0	0	1	Willie
4	1	1	0	0	2	1	0	1	Chris
0	0	0	0	0	0	0	0	0	Edga
3	0	1	0	0	1	1	0	0	Rand
1	1	1	1	0	0	0	0	0	Thom
3	0	1	1	1	0	0	2	0	And
0	0	0	0	0	0	1	2	0	_ Fran
0	0	0	0	0	0	0	0	0	Total
37	6	10	6	1	5	27	15	5	
	5 5 4 4 4 4 4 0 3 1 3 0	5 0 5 1 4 0 4 1 4 1 4 1 0 0 3 0 1 1 3 0 0 0 0 0	5 0 0 5 1 1 4 0 0 4 1 2 4 1 1 4 1 2 4 1 1 0 0 0 3 0 1 1 1 1 3 0 1 0 0 0	5 0 0 0 5 1 1 0 4 0 0 0 4 1 2 1 4 1 1 0 4 1 2 3 4 1 1 0 0 0 0 0 3 0 1 0 1 1 1 1 3 0 1 1 0 0 0 0	5       0       0       0         5       1       1       0       0         4       0       0       0       0         4       1       2       1       0         4       1       1       0       0         4       1       1       0       0         0       0       0       0       0         3       0       1       1       1         0       0       0       0       0         0       0       0       0       0         0       0       0       0       0	5       0       0       0       1         5       1       1       0       0       0         4       0       0       0       0       0         4       1       2       1       0       0       1         4       1       1       0       0       1       1       4       1       2       3       0	5       0       0       0       0       1       3         5       1       1       0       0       0       3         4       0       0       0       0       0       5         4       1       2       1       0       0       12         4       1       1       0       0       1       1         4       1       2       3       0       0       0         4       1       1       0       0       2       1         0       0       0       0       0       0       0         3       0       1       0       0       0       0         3       0       1       1       1       0       0       0         3       0       1       1       1       0       0       0       0       0         3       0       1       1       1       0       0       0       0       0       0         4       1       1       1       1       0       0       0       0       0       0       0       0       0	5       0       0       0       0       1       3       0         5       1       1       0       0       0       3       3         4       0       0       0       0       0       5       0         4       1       2       1       0       0       12       1         4       1       1       0       0       1       1       7         4       1       2       3       0       0       0       0       0         4       1       1       0       0       2       1       0       0         4       1       1       0       0       0       0       0       0       0         4       1       1       0       0       0       0       0       0       0       0         4       1       1       0	5       0       0       0       0       1       3       0       2         5       1       1       0       0       0       3       3       1         4       0       0       0       0       0       5       0       0         4       1       2       1       0       0       12       1       0         4       1       1       0       0       1       1       7       0         4       1       1       0       0       1       1       7       0         4       1       1       0       0       0       0       0       1         4       1       1       0       0       2       1       0       1         4       1       1       0       0       0       0       0       0         3       0       1       0       0       0       0       0       0         3       0       1       1       1       0       0       0       0       0         3       0       1       1       1       0       0 </td

Player	ab	r	h	rbi	bb	so	ро	а	lob
Carl Chester cf	4	0	1	0	0	0	3	0	0
Johnny Ruiz 2b	5	0	2	0	0	0	0	5	1
Zack Collins c	3	0	2	0	2	0	5	0	0
Brandon Lopez ss	4	1	0	0	1	0	1	0	3
Jacob Heyward If	5	2	1	1	0	2	5	0	3
Willie Abreu rf	4	1	0	1	0	0	1	0	0
Christopher Barr 1b	4	0	2	2	0	1	11	1	0
Edgar Michelangeli 3b	4	1	1	1	0	1	0	2	2
Randy Batista dh	2	0	0	0	2	1	0	0	0
Thomas Woodrey p	0	0	0	0	0	0	0	2	0
Andrew Cabezas p	0	0	0	0	0	0	1	1	0
Frankie Bartow p	0	0	0	0	0	0	0	0	0
Totals	35	5	9	5	5	5	27	11	9

Score by Innings	1	2	3	4	5	6	7	8	9	R	<u>H</u>	<u>E</u>
Virginia	5	0	0	0	0	0	0	0	1	6	10	2
Miami (FL)	0	0	0	2	0	2	0	0	1	5	9	1

E - Novak, J. 2(10); Cabezas, A.(1). DP - Virginia 2. LOB - Virginia 5; Miami (FL) 9. 2B - Clement, E.(8); Ruiz, J. 2(9); Collins, Z.(7). HR - Eikhoff, N.(1); Simmons, C.(3); Heyward, J.(3); Michelangeli(1). SH -Chester, C.(8). SB - Eikhoff, N.(1).


Virginia	ip	h	r	er	bb	so	ab	bf	np	Miami (FL)	ip	h	r	er	bb	so	ab	bf
Connor Jones	7.0	8	4	1	2	3	29	31	113	Thomas Woodrey	4.2	8	5	5	1	1	22	23
Tommy Doyle	2.0	1	1	1	3	2	6	10	37	Andrew Cabezas	3.1	1	0	0	0	3	11	11
										Frankie Bartow	1.0	1	1	1	0	1	4	4

Win - Jones, C. (8-1). Loss - Woodrey, T. (4-3). Save - Doyle, T. (2).

Pitches/strikes: Jones, C. 113/73; Doyle, T. 37/17; Woodrey, T. 84/45; Cabezas, A. 43/24; Bartow, F. 19/11.

Umpires - HP: David Savage 1B: Timothy Carey 2B: Gregory Street 3B: Darren Spagnardi

Start: 7:03 p.m Time: 4:37 Attendance: 3015







43





# 2016 Miami Hurricanes Baseball Virginia at #1 Miami (FL)



Apr 23, 2016 at Coral Gables, Fla. (Alex Rodriguez Park)

# Virginia 2 (25-17,10-10 ACC)

# Miami (FL) 9 (30-7,14-4 ACC)

Player	ab	r	h	rbi	bb	so	ро	а	lob
Adam Haseley p/dh	5	0	1	0	0	0	0	0	2
Ernie Clement cf	3	0	0	0	1	0	3	0	0
Matt Thaiss c	3	0	1	0	1	0	5	0	1
Pavin Smith 1b	3	1	0	0	1	0	7	0	3
Daniel Pinero ss	2	0	0	0	2	0	2	2	0
Jack Gerstenmaier 2b	2	0	0	0	0	1	2	3	0
Nate Eikhoff ph/3b	2	0	0	0	0	1	0	1	0
Ryan Karstetter If	2	0	0	0	0	2	1	0	0
Doak Dozier ph/rf	1	0	0	0	0	1	0	0	0
Andy Weber ph	1	1	1	1	0	0	0	0	0
Cameron Simmons rf/lf	3	0	0	0	0	2	2	0	2
Justin Novak 3b/2b	3	0	2	1	1	0	2	3	0
David Rosenberger p	0	0	0	0	0	0	0	0	0
Chesdin Harrington p	0	0	0	0	0	0	0	0	0
Totals	30	2	5	2	6	7	24	9	8

Player	ab	r	h	rbi	bb	so	ро	а	lob
Carl Chester cf	4	1	0	0	0	2	2	0	0
Barry Buchowski ph/lf	1	0	0	0	0	1	1	0	1
Christopher Barr 1b	3	1	1	0	1	1	10	0	0
Zack Collins c	2	2	0	0	2	0	6	1	0
Joe Gomez c	0	0	0	0	0	0	0	0	0
Brandon Lopez ss	4	1	3	1	0	0	0	2	0
Johnny Ruiz 2b	3	1	1	2	0	1	3	4	1
Jacob Heyward If/cf	4	1	1	3	0	0	2	1	1
Willie Abreu rf	4	1	1	1	0	0	3	0	1
Edgar Michelangeli 3b	3	1	2	1	0	0	0	2	0
Romy Gonzalez ph/3b	1	0	0	0	0	0	0	0	0
Randy Batista dh	3	0	0	0	0	0	0	0	0
Ryan Alvarez ph	0	0	0	0	0	0	0	0	0
Michael Mediavilla p	0	0	0	0	0	0	0	1	0
Frankie Bartow p	0	0	0	0	0	0	0	0	0
Isaiah Musa p	0	0	0	0	0	0	0	0	0
Daniel Epstein p	0	0	0	0	0	0	0	0	0
Totals	32	9	9	8	3	5	27	11	4

Score by Innings	1	2	3	4	5	6	7	8	9	R	н	E
Virginia	0	0	0	0	0	0	0	0	2	2	5	2
Miami (FL)	0	0	0	0	0	3	1	5	Χ	9	9	0

E - Smith, P. 2(7). DP - Virginia 1; Miami (FL) 1. LOB - Virginia 8; Miami (FL) 4. 2B - Haseley, A.(14); Barr, C.(2); Lopez, B.(9). HR - Heyward, J.(4); Abreu, W.(7); Michelangeli(2). HBP - Simmons, C.; Alvarez, R.. SF - Ruiz, J.(4). SB - Pinero, D.(4).

<u>Virginia</u>	ip	h	r	er	bb	so	ab	bf	np
Adam Haseley	7.0	5	4	1	2	3	25	28	101
David Rosenberger	0.1	4	5	5	1	1	5	6	21
Chesdin Harrington	0.2	0	0	0	0	1	2	3	8

Miami (FL)	ip	h	r	er	bb	so	ab	bf	np
Michael Mediavilla	6.0	1	0	0	5	4	18	23	91
Frankie Bartow	2.0	2	0	0	0	3	7	7	22
Isaiah Musa	0.2	2	2	2	1	0	4	6	25
Daniel Enstein	0.1	Ω	0	0	0	0	1	1	4

Win - Mediavilla (7-1). Loss - Haseley, A. (6-2). Save - None.

HBP - by Harrington (Alvarez, R.); by Musa, I. (Simmons, C.). Pitches/strikes: Haseley, A. 101/65; Rosenberger 21/16; Harrington 8/6; Mediavilla 91/47; Bartow, F. 22/17; Musa, I. 25/11; Epstein, D. 4/3.

Umpires - HP: Timothy Carey 1B: Gregory Street 2B: Darren Spagnardi 3B: David Savage

Start: 7:02 p.m Time: 3:02 Attendance: 4099

Mediavilla faced 1 batter in the 7th.









# 2016 Miami Hurricanes Baseball Virginia at #1 Miami (FL)



Apr 24, 2016 at Coral Gables, Fla. (Alex Rodriguez Park)

# Virginia 7 (26-17,11-10 ACC)

# Miami (FL) 3 (30-8,14-5 ACC)

Player	ab	r	h	rbi	bb	so	ро	а	lob	Player	ab	r	h	rbi	bb	so	ро	а	lob
Ernie Clement 2b	3	1	1	1	2	0	2	2	0	Carl Chester cf	4	0	1	0	0	0	1	0	0
Justin Novak 3b	3	1	1	0	0	1	1	1	0	Christopher Barr 1b	3	2	1	0	1	2	11	0	2
Matt Thaiss c	4	1	1	2	1	1	9	2	0	Zack Collins c	4	1	3	2	0	0	4	0	0
Pavin Smith 1b	5	0	0	1	0	1	7	1	3	Brandon Lopez ss	3	0	2	0	0	0	1	1	0
Daniel Pinero ss	4	2	3	2	1	0	1	3	0	Johnny Ruiz 2b	2	0	0	1	1	1	1	4	0
Adam Haseley cf	3	0	1	0	1	0	3	0	0	Jacob Heyward If	2	0	0	0	2	1	3	0	1
Charlie Cody If	4	1	2	1	0	0	2	0	0	Willie Abreu rf	4	0	0	0	0	2	4	0	2
Ryan Karstetter If	1	0	0	0	0	0	0	0	3	Edgar Michelangeli 3b	4	0	0	0	0	2	2	1	0
Nate Eikhoff dh	3	0	1	0	1	1	0	0	1	Romy Gonzalez dh	4	0	1	0	0	1	0	0	0
Cameron Simmons rf	4	1	1	0	0	0	2	0	1	Danny Garcia p	0	0	0	0	0	0	0	5	0
Alec Bettinger p	0	0	0	0	0	0	0	1	0	Andrew Cabezas p	0	0	0	0	0	0	0	2	0
Tyler Shambora p	0	0	0	0	0	0	0	0	0	Bryan Garcia p	0	0	0	0	0	0	0	0	0
Kevin Doherty p	0	0	0	0	0	0	0	0	0	Keven Pimentel p	0	0	0	0	0	0	0	0	0
Tommy Doyle p	0	0	0	0	0	0	0	0	0	Totals	30	3	8	3	4	9	27	13	6
Totals	34	7	11	7	6	4	27	10	9										

Score by Innings	1	2	3	4	5	6	7	8	9	R	Н	<u>E</u>
Virginia	0	1	0	2	0	0	2	0	2	7	11	0
Miami (FL)	0	0	0	2	0	1	0	0	0	3	8	1

E - Lopez, B.(5). DP - Virginia 1. LOB - Virginia 9; Miami (FL) 6. 2B - Pinero, D.(12). HR - Pinero, D.; Collins, Z.(9). SH - Novak, J. 2(8); Haseley, A.(3); Lopez, B.(6); Ruiz, J.(2). SB - Clement, E.(5). CS - Pinero, D.(4); Collins, Z.(2).

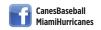
<u>Virginia</u>	ip	h	r	er	bb	so	ab	bf	np	Miami (FL)	ip	h	r	er	bb	so	ab	bf	np
Alec Bettinger	6.0	4	3	3	4	2	18	24	100	Danny Garcia	6.0	6	4	4	3	2	20	26	94
Tyler Shambora	0.2	2	0	0	0	2	4	4	23	Andrew Cabezas	1.1	3	1	1	1	1	6	7	25
Kevin Doherty	1.0	2	0	0	0	2	4	4	18	Bryan Garcia	1.1	2	2	0	2	1	7	9	37
Tommy Doyle	1.1	0	0	0	0	3	4	4	15	Keven Pimentel	0.1	0	0	0	0	0	1	1	3

Win - Bettinger, A (1-4). Loss - Garcia, D. (6-3). Save - Doyle, T. (2). WP - Bettinger, A(3). Pitches/strikes: Bettinger, A 100/57; Shambora, T. 23/13; Doherty, K. 18/13; Doyle, T. 15/13; Garcia, D. 94/58; Cabezas, A. 25/14; Garcia, B. 37/21; Pimentel, K. 3/2.

Umpires - HP: Gregory Street 1B: Darren Spagnardi 2B: David Savage 3B: Timothy Carey

Start: 1:02 pm Time: 3:33 Attendance: 2837

Garcia, D. faced 1 batter in the 7th.











# 2017 Miami Hurricanes Baseball Overall Statistics for Miami (FL) (as of May 11, 2017) (2016 Virginia Series Sorted by Batting avg)



Record: 1-2 Home: 1-2 Away: 0-0 ACC: 1-2

Player	avg	gp-gs	ab	r	h	2b	3b	hr	rbi	tb	slg%	bb	hp	so g	jdp	ob%	sf	sh	sb-att	ро	а	e fld%
Zack Collins	.556	3-3	9	3	5	1	0	1	2	9	1.000	4	0	0	0	.692	0	0	0-1	15	1	0 1.000
Brandon Lopez	.455	3-3	11	2	5	1	0	0	1	6	.545	1	0	0	2	.500	0	1	0-0	2	3	1 .833
Christopher Barr	.400	3-3	10	3	4	1	0	0	2	5	.500	2	0	4	0	.500	0	0	0-0	32	1	0 1.000
Johnny Ruiz	.300	3-3	10	1	3	2	0	0	3	5	.500	1	0	2	0	.333	1	1	0-0	4	13	0 1.000
Edgar Michelangeli	.273	3-3	11	2	3	0	0	2	2	9	.818	0	0	3	0	.273	0	0	0-0	2	5	0 1.000
Jacob Heyward	.182	3-3	11	3	2	0	0	2	4	8	.727	2	0	3	0	.308	0	0	0-0	10	1	0 1.000
Carl Chester	.167	3-3	12	1	2	0	0	0	0	2	.167	0	0	2	1	.167	0	1	0-0	6	0	0 1.000
Willie Abreu	.083	3-3	12	2	1	0	0	1	2	4	.333	0	0	2	1	.083	0	0	0-0	8	0	0 1.000
Romy Gonzalez	.200	2-1	5	0	1	0	0	0	0	1	.200	0	0	1	0	.200	0	0	0-0	0	0	0 .000
Randy Batista	.000	2-2	5	0	0	0	0	0	0	0	.000	2	0	1	0	.286	0	0	0-0	0	0	0 .000
Barry Buchowski	.000	1-0	1	0	0	0	0	0	0	0	.000	0	0	1	0	.000	0	0	0-0	1	0	0 1.000
Ryan Alvarez	.000	1-0	0	0	0	0	0	0	0	0	.000	0	1	0	0	1.000	0	0	0-0	0	0	0 .000
Joe Gomez	.000	1-0	0	0	0	0	0	0	0	0	.000	0	0	0	0	.000	0	0	0-0	0	0	0 .000
Totals	.268	3	97	17	26	5	0	6	16	49	.505	12	1	19	4	.351	1	3	0-1	81	35	2 .983
Opponents	.257	3	101	15	26	3	0	3	15	38	.376	13	1	16	1	.348	0	3	3-4	78	34	4 .966

LOB - Team (19), Opp (22). DPs turned - Team (1), Opp (4).

# (2016 Virginia Series Sorted by Earned run avg)

Player	era	w-l	app gs	сg	sho	sv	ip	h	r	er	bb	so	2b	3b	hr	b/avg	wp	hp	bk s	sfa s	sha_
Michael Mediavilla	0.00	1-0	1 1	0	0/0	0	6.0	1	0	0	5	4	0	0	0	.056	0	0	0	0	0
Andrew Cabezas	1.93	0-0	2 0	0	0/0	0	4.2	4	1	1	1	4	0	0	0	.235	0	0	0	0	0
Frankie Bartow	3.00	0-0	2 0	0	0/0	0	3.0	3	1	1	0	4	1	0	1	.273	0	0	0	0	0
Danny Garcia	6.00	0-1	1 1	0	0/0	0	6.0	6	4	4	3	2	1	0	1	.300	0	0	0	0	3
Thomas Woodrey	9.64	0-1	1 1	0	0/0	0	4.2	8	5	5	1	1	1	0	1	.364	0	0	0	0	0
	-																				
Bryan Garcia	0.00	0-0	1 0	0	0/0	0	1.1	2	2	0	2	1	0	0	0	.286	0	0	0	0	0
Keven Pimentel	0.00	0-0	1 0	0	0/0	0	0.1	0	0	0	0	0	0	0	0	.000	0	0	0	0	0
Daniel Epstein	0.00	0-0	1 0	0	0/0	0	0.1	0	0	0	0	0	0	0	0	.000	0	0	0	0	0
Isaiah Musa	27.00	0-0	1 0	0	0/0	0	0.2	2	2	2	1	0	0	0	0	.500	0	1	0	0	0
Totals	4.33	1-2	3 3	0	0/0	0	27.0	26	15	13	13	16	3	0	3	.257	0	1	0	0	3
Opponents	3.81	2-1	3 3	0	0/0	2	26.0	26	17	11	12	19	5	0	6	.268	1	1	0	1	3

Pickoffs - Team (1), Garcia, D. 1, Opp (1).





