

## THE BASICS

Date/Time: Sunday, January 21, 2018/Noon ET Location: Raleigh, N.C./PNC Arena (19,700) Television: ACC Network; Online: WatchESPN Wes Durham (PxP), Dan Bonner (analyst) Radio: WQAM 560-AM (Joe Zagacki - PxP) Satellite Radio: Sirius 84/XM 84 (Internet 84) Series vs. NC State: Miami trails, 12-10 Road: 2-7 | Home: 5-4 | Neutral: 2-1

# 2017-18 SCHEDULE/RESULTS

	OPPONENT	TV	TIME/SCORE
NO	VEMBER (6-0)		
1	NEWBERRY <sup>^</sup>	<b>ACCN Extra</b>	
10		ACCN Extra	W, 77-45
12		ACCN Extra	W, 89-55
16	[11/12] FLORIDA A&M	ACCN Extra	,
22			W, 57-46
25		RSN	W, 86-65
29	[10/13] at No. 12/12 Minnesota <sup>2</sup>	ESPN2	W, 86-81
DEC	CEMBER (6-1)		
2	[10/13] vs. Princeton <sup>3</sup>	ESPNU	W, 80-52
5	[10/11] BOSTON UNIVERSITY	RSN	W, 69-54
16	[6/8] at George Washington	CBSSN	W, 59-50
23		ESPNU	W, 75-57
23	[6/7] vs. New Mexico State <sup>4</sup>	ESPN2	L, 54-63
25	[15/16] vs. Middle Tennessee <sup>4</sup>	ESPNU	W, 84-81
30	[15/16] at Pittsburgh*	ACCN	W, 67-53
JAN	IUARY (1-3)		
3	[15/17] at Georgia Tech*	RSN	L, 54-64
7	[15/17] No. 24/RV FLORIDA ST.*	ESPNU	W, 80-74
13	[18/19] at No. 19/17 Clemson*	ESPNU	L, 63-72
15	[25/23] No. 5/5 DUKE*	ESPN	L, 75-83
21	2 , 3	ACCN	Noon
24		ESPN2	8 p.m.
27	at Florida State*	ACCN	4 p.m.
31	PITTSBURGH*	RSN	7 p.m.
FEB	RUARY		
3	at Virginia Tech*	ESPN2	2 p.m.
7	WAKE FOREST*	ESPN2	7 p.m.
10	at Boston College*	RSN	2 p.m.
13	VIRGINIA*	ESPN2	9 p.m.
17	SYRACUSE*	CBS	Noon
19	at Notre Dame*	ESPN	7 p.m.
	BOSTON COLLEGE*	RSN	2 p.m.
27	at North Carolina*	ESPN	9 p.m.
MA	RCH		
3	VIRGINIA TECH*	ESPN2	Noon
6-10	) ACC Tournament <sup>5</sup>	ESPN/ESPN2	2/ACCN

**BOLD CAPS** denotes home games at Watsco Center, Coral Gables, Fla.; [#/#] denotes Miami's AP/USA TODAY ranking ^Exhibition; \* ACC game

- <sup>1</sup> Reading, Pa.: <sup>2</sup> ACC/Big Ten Challenge
- <sup>3</sup> Hoophall Miami Invitational, American Airlines Arena (Miami, Fla.)
- <sup>4</sup> Hawaiian Airlines Diamond Head Classic (Honolulu, Hawai'i)
- <sup>5</sup> Barclays Center, Brooklyn, N.Y.

All times Eastern and subject to change

# **MIAMI ATHLETICS COMMUNICATIONS**

**Assistant AD for Communications & Content:** 

Andy Fledderjohann (MBB Contact) Email: afledderjohann@miami.edu Cell Phone: 434-906-0075

Twitter/Instagram/Facebook: @CanesHoops

# **GAME 18 • JAN. 21, 2018 • NOON ET • RALEIGH, N.C.**



# 25/23 MIAMI HURRICANES (13-4, 2-3 ACC)

Head Coach: Jim Larrañaga (Providence, 1971 [B.A.])

Record at UM: 152-73 (7th season), Career Record: 622-407 (34th season)



# NC STATE WOLFPACK (13-6, 3-3 ACC)

Head Coach: Kevin Keatts (Marshall, 2011)

Record at NCSU: 13-6 (1st season), Career Record: 85-34 (4th season)

# **THINGS TO KNOW**

- Miami freshmen Chris Lykes (12.4 ppg) and Lonnie Walker IV (10.8 ppg) have combined to score more than a third of the Hurricanes' points in ACC play.
- Walker averaged 17.5 ppg in his two starts last week.
- The Hurricanes are ranked No. 7 nationally in adjusted defensive efficiency by KenPom.
- Miami is 4-2 on the road and 7-3 away from home this season (seven home games, fewest of any ACC team this season).
- Dewan Huell has scored in double figures in all but three of UM's games.

# **MIAMI-NC STATE SERIES**

NC State holds a 12-10 lead in the series, including a 7-3 mark in Raleigh.

Miami won both meetings last season, taking an 81-63 victory on New Year's Eve in Coral Gables before earning an 84-79 triumph in Raleigh on Feb. 4.

Jim Larrañaga is 6-6 against NC State in his career, including a 6-5 mark at Miami.

# LIFE ON THE ROAD

Miami is 44-34 in true road games in seven years under Jim Larrañaga, including 27-29 in ACC action.

Miami's 27 road wins in conference play since the 2011-12 season ranks fourth behind North Carolina (35). Duke (34) and Virginia (31).

UM is 4-2 on the road this year, including an 86-81 win at then-No. 12 Minnesota on Nov. 29 in the Big Ten/ ACC Challenge. UM's total of four road wins is tied for the most by any Power 5 school this season.

The Hurricanes already have matched their road win total from all of last season (4-6 last year).

# **NOTING THE ACC GAUNTLET**

Seven of UM's upcoming opponents, totaling eight of the Hurricanes' remaining 13 games (four home/ four road), feature teams in the current KenPom top 50: Virginia (3), North Carolina (9), Notre Dame (25), Florida State (27), Louisville (36), Syracuse (47), Virginia Tech (49).

Miami is No. 30 in the latest KenPom ratings.

# **HUELL CONTINUES BREAKOUT SOPHOMORE SEASON**

Sophomore center Dewan Huell is having a standout season, more than doubling his numbers in scoring and rebounding from his freshman campaign.

The Miami native leads the team in scoring at 13.9 points per game (5.6 last year) and is averaging 6.9 boards per game (3.1 last year).

He leads the ACC and ranks 13th nationally in field-goal percentage (.627). He also stands 17th in the conference in rebounding.

Huell has scored in double figures in 14 of Miami's 17 games, while recording the first three double-doubles of his career, including an 18-point, 13-rebound effort Monday against Duke.

# LYKES STEPS UP IN ACC PLAY

Freshman guard Chris Lykes is averaging 12.3 points per game in ACC play - second on the team. He has scored in double figures in four of five ACC games.

He averaged 6.3 points per game in non-conference action, including just one double-figure scoring game.

His minutes have gone up of late as well - 25 against Florida State, 26 at Clemson and a season-high 27 in the Duke game.

Lykes was named the ACC Rookie of the Week on Jan. 8 after averaging 13.0 points and 3.5 assists in ACC outings against Georgia Tech and Florida State. He scored a career-high 18 points in the win over FSU.

# PROJECTED STARTING LINEUP

No.	Name	Yr.	Ht.	Wt.	PPG	RPG	APG	Of Note
0	Ja'Quan Newton	Sr.	6-3	191	8.5	2.1	2.8	Scored 1,000th career point on Jan. 3 at GT
3	Anthony Lawrence II	Jr.	6-7	210	8.5	6.7	2.2	13 points, 7 rebounds, 5 steals vs. Duke
4	Lonnie Walker IV	Fr.	6-5	204	9.2	2.8	1.2	Scored 16 and 19 points in last two games
11	Bruce Brown Jr.	So.	6-5	205	11.0	7.1	3.8	Second in rebounding among ACC guards
20	Dewan Huell	So.	6-11	236	13.9	6.9	0.6	Leads ACC in FG pct (.627), 17th in rebounding
RVE	S							
1	Dejan (DJ) Vasiljevic	So.	6-3	203	8.9	2.6	0.5	Owns team-high 33 3-point FG this season
2	Chris Lykes	Fr.	5-7	161	8.1	0.9	1.5	Averaging 12.4 ppg in ACC games (2nd on team)
5	Mike Robinson	Sr.	5-10	170	0.6	0.0	0.2	Walk-on; played in 23 career games
14	Rodney Miller Jr.	So.	7-0	255	1.1	0.3	0.0	Played season-high 6 mins against MTSU
15	Ebuka Izundu	Jr.	6-10	235	4.1	3.8	0.3	7 points, 3 rebounds, 2 blocks vs. Hawai'i
21	Sam Waardenburg	R-Fr.	6-10	217	2.7	2.5	0.2	Played in six games off bench
35	Chris Stowell	Sr.	6-6	208	0.0	0.2	0.0	Walk-on; played in 24 career games
	0 3 4 11 20 <b>ERVE</b> : 1 2 5 14 15 21	3 Anthony Lawrence II 4 Lonnie Walker IV 11 Bruce Brown Jr. 20 Dewan Huell ERVES 1 Dejan (DJ) Vasiljevic 2 Chris Lykes 5 Mike Robinson 14 Rodney Miller Jr. 15 Ebuka Izundu 21 Sam Waardenburg	0 Ja'Quan Newton Sr. 3 Anthony Lawrence II Jr. 4 Lonnie Walker IV Fr. 11 Bruce Brown Jr. So. 20 Dewan Huell So. ERVES 1 Dejan (DJ) Vasiljevic So. 2 Chris Lykes Fr. 5 Mike Robinson Sr. 14 Rodney Miller Jr. So. 15 Ebuka Izundu Jr. 21 Sam Waardenburg R-Fr.	0         Ja'Quan Newton         Sr.         6-3           3         Anthony Lawrence II         Jr.         6-7           4         Lonnie Walker IV         Fr.         6-5           11         Bruce Brown Jr.         So.         6-5           20         Dewan Huell         So.         6-11           SERVES           1         Dejan (DJ) Vasiljevic         So.         6-3           2         Chris Lykes         Fr.         5-7           5         Mike Robinson         Sr.         5-10           14         Rodney Miller Jr.         So.         7-0           15         Ebuka Izundu         Jr.         6-10           21         Sam Waardenburg         R-Fr.         6-10	0         Ja'Quan Newton         Sr.         6-3         191           3         Anthony Lawrence II         Jr.         6-7         210           4         Lonnie Walker IV         Fr.         6-5         204           11         Bruce Brown Jr.         So.         6-5         205           20         Dewan Huell         So.         6-11         236           ERVES         I         Dejan (DJ) Vasiljevic         So.         6-3         203           2         Chris Lykes         Fr.         5-7         161           5         Mike Robinson         Sr.         5-10         170           14         Rodney Miller Jr.         So.         7-0         255           15         Ebuka Izundu         Jr.         6-10         235           21         Sam Waardenburg         R-Fr.         6-10         217	0         Ja'Quan Newton         Sr.         6-3         191         8.5           3         Anthony Lawrence II         Jr.         6-7         210         8.5           4         Lonnie Walker IV         Fr.         6-5         204         9.2           11         Bruce Brown Jr.         So.         6-5         205         11.0           20         Dewan Huell         So.         6-11         236         13.9           ERVES         1         Dejan (DJ) Vasiljevic         So.         6-3         203         8.9           2         Chris Lykes         Fr.         5-7         161         8.1           5         Mike Robinson         Sr.         5-10         170         0.6           14         Rodney Miller Jr.         So.         7-0         255         1.1           15         Ebuka Izundu         Jr.         6-10         235         4.1           21         Sam Waardenburg         R-Fr.         6-10         217         2.7	0         Ja'Quan Newton         Sr.         6-3         191         8.5         2.1           3         Anthony Lawrence II         Jr.         6-7         210         8.5         6.7           4         Lonnie Walker IV         Fr.         6-5         204         9.2         2.8           11         Bruce Brown Jr.         So.         6-5         205         11.0         7.1           20         Dewan Huell         So.         6-11         236         13.9         6.9           ERVES           1         Dejan (DJ) Vasiljevic         So.         6-3         203         8.9         2.6           2         Chris Lykes         Fr.         5-7         161         8.1         0.9           5         Mike Robinson         Sr.         5-10         170         0.6         0.0           14         Rodney Miller Jr.         So.         7-0         255         1.1         0.3           15         Ebuka Izundu         Jr.         6-10         235         4.1         3.8           21         Sam Waardenburg         R-Fr.         6-10         217         2.7         2.5	0         Ja'Quan Newton         Sr.         6-3         191         8.5         2.1         2.8           3         Anthony Lawrence II         Jr.         6-7         210         8.5         6.7         2.2           4         Lonnie Walker IV         Fr.         6-5         204         9.2         2.8         1.2           11         Bruce Brown Jr.         So.         6-5         205         11.0         7.1         3.8           20         Dewan Huell         So.         6-11         236         13.9         6.9         0.6           ERVES         1         Dejan (DJ) Vasiljevic         So.         6-3         203         8.9         2.6         0.5           2         Chris Lykes         Fr.         5-7         161         8.1         0.9         1.5           5         Mike Robinson         Sr.         5-10         170         0.6         0.0         0.2           14         Rodney Miller Jr.         So.         7-0         255         1.1         0.3         0.0           15         Ebuka Izundu         Jr.         6-10         235         4.1         3.8         0.3           21         Sa

# **MEDIA INFORMATION**

## **COVERING THE CANES**

All interview requests for coaches or studentathletes must be approved and cleared by Andy Fledderjohann in the UM Communications office. Please provide at least one day to coordinate interviews.

Any misuse of credentials will result in removal from the Watsco Center and the permanent voiding of the credential.

The Miami locker room is closed at all times. For home games, head coach Jim Larrañaga and at least one UM player will report to the media room for interviews following the opposing team's press conference.

# **PRESS CREDENTIALS**

Media members interested in obtaining season or game credentials should apply online at www.sportssystems.com/miami/basketball.

Credential requests should be submitted no later than seven days prior to the game. Credentials that cannot be mailed will be held for pickup at the will call window at Watsco Center. You must have a press pass to be admitted to the media area and the press room.

# **PHOTO CREDENTIALS**

All photographers and camera operators must wear a visible credential issued by the Miami Athletics Communications Department. Photographers work from the baselines at both ends of the court at Watsco Center. Live television is given top priority for courtside space.

# **ACC TELECONFERENCE SCHEDULE**

The 2018 ACC Men's Basketball Weekly Teleconference continues each Monday through Feb. 26. Each coach will have 10 minutes to make an opening statement and answer questions.

There will be an instant replay of each teleconference on TheACC.com each Monday afternoon. Coaches whose teams play on Monday evening will not participate in that day's teleconference.

Date	Time	Opposing Coach
1/22	Larrañaga 12:10 p.m.	Padgett 11:50 a.m.
		Hamilton 11:40 a.m.
1/29	Larrañaga 12:10 p.m.	Stallings 11 a.m.
		Williams 12:30 p.m.
2/5	Larrañaga 12:10 p.m.	Manning 11:20 a.m.
		Christian 11:30 a.m.
2/12	Larrañaga 12:10 p.m.	Bennett 11:10 a.m.
		Boeheim Noon
2/19	Not on call (ND game)	Christian 11:30 a.m.
2/26	Larrañaga 12:10 p.m.	R. Williams 12:20 p.m.

# FEB. 4, 2017: MIAMI 84, NC STATE 79

Miami rallied from a 12-point deficit late in the first half to edge NC State, 84-79, on Feb. 4, 2017, in Raleigh.

NC State led 45-36 at the half, but Bruce Brown made a 3-pointer with 6:49 remaining to snap a 64-64 tie, and Miami led the rest of the way.

NC State shot 56.3 percent (27-for-48) while Miami finished at 50 percent (31-for-62). The Hurricanes outscored the Wolfpack 48-34 in the second half.

Four Hurricanes scored in double figures: Reed (26), Anthony Lawrence (19), Ebuka Izundu (16) and Ja'Quan Newton (13). Reed, Lawrence and Izundu all recorded career highs in scoring.

# LAST TIME OUT: DUKE 83, MIAMI 75

Miami squandered a 13-point second-half lead in an 83-75 home loss to No. 5 Duke on Monday.

Lonnie Walker IV led Miami with 19 points and four steals, while Dewan Huell added 18 points and 13 rebounds.

Miami built a 66-53 lead with eight minutes remaining before Duke went on an 18-0 run and outscored UM 30-9 over the final eight minutes.

The Blue Devils shot 55.4 percent, a season-high for a Miami opponent, and went 11-for-21 from 3-point range. Miami shot just 37.2 percent from the field.

Duke freshman guard Gary Trent Jr. poured in a game-high 30 points on 9-of-14 shooting, including 6-of-9 from 3-point range.

# **AS A RANKED TEAM**

The Hurricanes are ranked No. 25 in the latest Associated Press Poll and No. 23 in the USA Today Coaches Poll. As a ranked team under Jim Larrañaga, Miami is 55-20.

When ranked, Miami is 26-15 against ACC opponents under Larrañaga, including a 17-3 mark at home and 9-12 on the road.

UM reached No. 6 in the AP ranking for two weeks in December, its highest since a No. 5 AP ranking on March 18, 2013.

Miami has been ranked in five of Larrañaga's seven seasons at The U, topping out at No. 2 in both polls on Feb. 18, 2013.

# WALKER COMES OFF SOLID WEEKEND

Freshman guard Lonnie Walker IV moved into the starting lineup for the Clemson game and has led Miami in scoring in each of the last two games.

He scored 16 points at Clemson and followed it up with a 19-point effort Monday against Duke.

Walker scored 19 points in the first three ACC games combined before bouncing back against Clemson and Duke.

# STINGY DEFENSE

Miami's defense has been strong this season, with UM limiting its opponents to 62.0 points per game. UM is ranked No. 7 nationally in adjusted defensive efficiency by KenPom.

Miami's defensive numbers and rankings:

Category	Total	ACC Rank	<b>NCAA Rank</b>
Scoring Defense	62.0	2	8
Opp FG %	38.3	3	10
Opp 3FG %	30.0	2	15

# **CAREER STATISTICS VS. NC STATE**

	GP-S	PPG	RPG	APG	BPG	SPG
Brown	2-2	12.0	5.0	5.0	0.5	2.0
Huell	2-2	1.5	1.0	0.5	0.0	0.5
Izundu	2-0	9.5	6.5	0.5	0.0	0.5
Lawrence	3-0	8.3	3.0	1.0	0.7	0.7
Miller	1-0	0.0	0.0	0.0	1.0	0.0
Newton	4-2	11.0	2.3	2.5	0.0	1.8
Vasiljevic	2-0	1.5	1.5	0.0	0.0	0.0

# **HOLDING OPPONENTS UNDER 60**

Miami has held nine of its 17 opponents to fewer than 60 points.

UM is 77-9 in seven seasons under Larrañaga, including 9-0 this year, when limiting its opponent to fewer than 60 points.

Miami limited four straight opponents to fewer than 60 points to open the season. That marked the second time that has happened in the Jim Larrañaga era.

The other was a six-game stretch from Dec. 25, 2012 to Jan. 16, 2013.

# **BROWN IS A STAT SHEET STUFFER**

Bruce Brown Jr. is averaging 11.0 points (second on team) and a team-high 7.1 rebounds and 3.8 assists this season.

He is the second-leading rebounder among ACC guards (14th overall) and has grabbed at least six rebounds in 12 of his 16 games this year.

He ranks just outside the ACC's top 10 in assists.

# **NEWTON CRACKS 1,000-POINT BARRIER**

Senior Ja'Quan Newton eclipsed the 1,000-point plateau in his Miami career on Jan. 3 at Georgia Tech and now has scored 1,008 career points.

He is the 38th Hurricane to crack the 1,000-point barrier and one of nine active ACC players to achieve the milestone.

Newton has played in 112 career games with 49 starts, averaging 9.0 points per game.

He needs 21 points to match Rick Jones (1964-67) for 37th place on the all-time scoring ledger (1,029 points).

# **BALANCE ON OFFENSE**

Miami has no one in the ACC's top 20 in scoring, but seven Canes are averaging at least 8.1 points per game. UM is shooting 47 percent as a team.

Dewan Huell (13.9 ppg) has hit for 10-plus points in 14 of the 17 contests and leads the team in scoring.

Miami put at least five players in double figures in scoring in five games. UM had three such games in 33 contests in the entire 2016-17 season.

# **REED MAKES NBA DEBUT**

Former Miami standout guard Davon Reed made his NBA debut with the Phoenix Suns on Jan. 14 against the Indiana Pacers.

He played five minutes and went 0-for-2 from the field.

Selected 32nd overall in the 2017 NBA Draft, Reed averaged 14.9 points, 4.8 rebounds, 2.4 assists and 1.3 steals in 33 games for the Hurricanes as a senior. He was selected to the Third-Team All-ACC and to the ACC's All-Defensive Team in 2017.

He played at Miami from 2013-17 and finished 16th in scoring at UM with 1,343 career points.

# **QUICK FACTS**

Location Enrollment	
Founded	1925
Nickname	Hurricanes
ColorsOrange (PMS 1665), G	Green (3435) and White
President	Dr. Julio Frenk
Director of Athletics	Blake James
Conference	Atlantic Coast
Arena/Capacity	Watsco Center/7,972
Press Row	305-284-2111

# **COACHING STAFF**

Head Coach	Jim Larrañaga (Providence, '71)
Record at Miami	152-73 (7th season)
Career Record	
Assoc. Head Coach Chris C	Caputo (Westfield [Mass.] State, '02)
Assistant Coach	Jamal Brunt (Randolph Macon, '03)
Assistant Coach	. Adam Fisher (Penn State, '06, '09)
Dir of Basketball OpsLam	ont Franklin (UNC Wilmington, '97)
Associate Director of Ops	Jeff Dyer (Delaware, '14)
Player Development Asst	Chaisson Allen (Northeastern, '11)
Strength & Conditioning Co	oach Steve Felde (Concordia, '03)
Assistant Athletic Trainer	Javier Jimenez (Temple, '06)

# **PROGRAM HISTORY**

First Year of Basketball	1926
All-Time Record	1,023-743 (.580)
Under Jim Larrañaga	152-73 (.679; 7 years)
All-Time ACC Record	109-114 (.491)
Under Jim Larrañaga	66-45 (.600)
ACC Regular-Season Championships	1 (2013)
ACC Tournament Championships	1 (2013)
NCAA Tournament Appearances	9
1960, 1998, 1999, 2000, 2002,	2008, 2013, 2016, 2017
All-Time Record in NCAA Tournament	8-9
Last NCAA Postseason Finish	2017 First Round
NIT Appearances	12
1961, '63, '64, '95, '97, 2001,	'05, '06, '09, '11, '12, '15
All-Time Record in NIT	11-12
Last NIT Finish	2015 Runner-Up

# CANES IN PRO BASKETBALL/FOOTBALL Years at Miami in parentheses

# NBA

Shane Larkin (2011-13)Sheldon Mac (formerly McClellan) Davon Reed (2013-17)	(2014-16). Washington Wizards
Jimmy Graham (2005-09)	Seattle Seahawks
Erik Swoope (2010-14)	Indianapolis Colts
G-League	
DeQuan Jones (2008-12)	Fort Wayne Mad Ants
Kamari Murphy (2015-17)	
Durand Scott (2009-13)	Memphis Hustle
Trey McKinney Jones (2011-13)	
International	
Garrius Adams (2009-14)	Bashkimi (Kosovo)
Rion Brown (2010-14)	Dijon (France)
Ivan Cruz Uceda (2014-16) R	Real Betis Energia Plus (Spain)
Guillermo Diaz (2003-06) San L	orenzo de Almagra (Argentina)
Julian Gamble (2008-13)Tele	kom Baskets Bonn (Germany)
Malcolm Grant (2009-12)	. Nevėžis Kėdainiai (Lithuania)
Tonye Jekiri (2012-16)	Oostende (Belgium)
Reggie Johnson (2009-13)Mor	o Vampire Bangkok (Thailand)
Kenny Kadji (2011-13)	
Angel Rodriguez (2014-16)	Maccabi Haifa (Israel)

# **NOTING THE ROAD STRETCH**

Miami went 4-2 on its recent six-game road swing, which concluded Jan. 3 at Georgia Tech.

Dewan Huell averaged team highs in points (13.8), rebounds (7.5) and blocks (1.5) during the trip.

Bruce Brown Jr. averaged 10.0 points and 5.8 boards per contest.

Miami shot 45.5 percent from the field, but just 27.2 percent (28-103) from 3-point range. The Canes hit on 71.6 percent of their free-throw chances.

Miami limited its opponents to 39.3 percent shooting, including 29 percent from long range.

UM scored 65.5 points per game, while its foes averaged 61.3.

# YOUTH MOVEMENT

Miami features a young group this season. Seven of the Hurricanes' 10 active scholarship players are underclassmen.

Ja'Quan Newton is the lone scholarship senior. Miami's primary starting lineup this year has featured Newton, Anthony Lawrence (junior) and sophomores Bruce Brown, Dewan Huell and DJ Vasiljevic.

# **CANES IN 2017 DIAMOND HEAD CLASSIC**

Dewan Huell led Miami in scoring (15.7), rebounding (6.0) and blocks (1.7) in the 2017 Diamond Head Classic and was named to the all-tournament team.

Bruce Brown Jr. averaged 12.3 points, 6.0 rebounds and 4.0 assists.

The Hurricanes shot 48.8 percent from the field, but were just 14-for-49 (28.6 percent) from 3-point range. Miami also hit on 72 percent of its free-throw attempts.

Their opponents shot 42.6 percent, including 34.9 percent from behind the arc.

Miami trailed in the second half in each of its three games in Honolulu – the first time the Canes trailed in any second half this season.

# **BEST START IN 10 YEARS**

With a 10-0 start to the season, Miami earned its best start to a season since the 2007-08 team opened with 12 straight wins.

It was the best start in the Jim Larrañaga tenure, topping an 8-0 start in 2014-15, and the third best in program history.

This is the fourth straight year the Hurricanes have started at least 4-0 and the fifth time in seven years under Larrañaga.

# **SELLING OUT THE WATSCO CENTER**

Miami has sold out its season ticket allotment for all home games at the Watsco Center for the third straight year.

Fans have bought over 5,500 season tickets for each of the last three years, more than doubling the total number of season tickets sold in Jim Larrañaga's first season in Coral Gables.

# Season Tickets Per Year (Under Larrañaga)

2017-18: 5,986 2016-17: 5,965 2015-16: 5,500 2014-15: 3,427 2013-14: 3,674 2012-13: 2,372 2011-12: 2,251

# THE WATSCO ADVANTAGE

Miami has defended its home turf well in recent years, winning 33 of its last 36 games at the Watsco Center. The Hurricanes are 83-23 (.783) at home under Jim Larrañaga.

In the first 16 years at the Watsco Center (formerly BankUnited Center), Miami is 178-67 (.736).

In seven seasons under Larrañaga, Miami is 39-16 in ACC action at home and 44-7 in non-conference play. In both 2012-13 and 2015-16, the Canes had just one loss at Watsco Center.

Miami also owns 16 straight home non-conference wins, dating to a 78-77 loss to Northeastern on Nov. 27, 2015.

# Miami at Watsco Center Under Jim Larrañaga Year Overall N-C ACC 2011-12 14-4 8-2 6-2 2012 17 14.1 6-0 9.1

Totals	83-23	44-7 .	39-1
2017-18	6-1	5-0	1-1
2016-17	14-2	7-0	7-2
2015-16	15-1	6-1	9-0
2014-15	12-6	7-2	5-4
2013-14	8-8	5-2	3-6
2012-13	14-1	6-0	8-1
ZUII-IZ	14-4	8-Z	b-Z

# **BROWN JOINS ELITE TRIPLE-DOUBLE COMPANY**

Bruce Brown Jr. started off his sophomore season with a great all-around performance against Gardner-Webb, recording his second career triple-double, the third in school history and the 31st in ACC history.

Brown became just the sixth player in the league's storied history to earn a pair of triple-doubles.

He reached the status at the 5:36 mark of the second half with a field goal for his ninth and 10th points.

As part of the opener, Brown matched his career high in assists and fell one shy of his high in rebounds.

# Players with Two Triple-Doubles in ACC History

Tree Rollins, Clemson (1977, 1979)
Ralph Sampson, Virginia (1979)
Derrick Lewis, Maryland (1987)
Sharone Wright, Clemson (1992, 1993)
Dennis Smith Jr., NC State (2017)

Bruce Brown Jr., Miami (2016, 2017)

# **Triple-Doubles in Program History**

- 1. Anthony King vs. Florida Atlantic, 11/29/04 11 points, 10 rebounds, 13 blocks
- 2. **Bruce Brown Jr.** vs. South Carolina State, 12/6/15 11 points, 11 rebounds, 10 assists
- 3. **Bruce Brown Jr.** vs. Gardner-Webb, 11/10/17 10 points, 11 rebounds, 10 assists

# MORE HONORS FOR BROWN

Bruce Brown Jr. added a pair of early-season honors in the recently, as he was named to the watch list John L. Wooden Award as well as the Citizen Naismith Trophy Top 50.

In the preseason, Brown was named to the Preseason All-ACC Second Team. He also was lauded nationally on the watch lists for the Citizen Naismith Trophy, Julius Erving Small Forward of the Year Award, Lute Olson National Player of the Year Award and the Oscar Robertson Trophy.

# **WAARDENBURG MAKES MIAMI DEBUT**

After redshirting last season and missing the first three games this year with a back injury, forward Sam Waardenburg made his college debut Nov. 22 against La Salle

He scored seven points in 13 minutes against La Salle and followed it up by scoring nine points and grabbing six boards in 16 minutes against North Florida.

The 6-foot-10 New Zealand native has added about 15 pounds to his frame since arriving at UM.

# IN THE POLLS (JAN. 15)

### **ASSOCIATED PRESS Points** Team Record Rk Villanova (63) 16-1 1.623 2 Virginia (1) 16-1 1,527 3 1,411 Purdue (1) 17-2 4 Oklahoma 14-2 1,371 5 1,319 Duke 15-2 West Virginia 15-2 1,304 6 7 Wichita State 15-2 1,283 8 Texas Tech 15-2 1,276 1,062 9 Michigan State 16-3 10 Kansas 14-3 1.032 928 11 Xavier 16-3 12 Cincinnati 15-2 858 13 Gonzaga 16-3 829 14 14-4 723 Arizona 15 North Carolina 14-4 666 16 Arizona State 14-3 639 17 Auburn 16-1 523 18 487 Kentucky 14-3 19 Seton Hall 15-3 455 20 Clemson 15-2 444 21 12-4 358 Tennessee 276 22 Ohio State 15-4 23 233 Michigan 15-4 24 TCU 13-4 196

**Others receiving votes:** Creighton 56, Rhode Island 39, *Florida State 25*, Nevada 23, Saint Mary's 19, *New Mexico State 4, Louisville 2*, Florida 1

13-3

143

# **USA TODAY COACHES**

Miami

25

Rk	Team	Record	Points
1	Villanova (31)	16-1	798
2	Virginia	16-1	757
3		17-2	678
	Purdue (1)		
4	Wichita State	15-2	664
5	Duke	15-2	638
6	Oklahoma	14-2	632
7	West Virginia	15-2	624
8	Texas Tech	15-2	607
9	Michigan State	16-3	513
10	Kansas	14-3	501
11	Cincinnati	15-2	446
12	Xavier	16-3	442
13	Gonzaga	16-3	414
14	North Carolina	14-4	298
14	Arizona State	14-3	298
16	Kentucky	14-3	272
17	Arizona	14-4	271
18	Clemson	15-2	242
19	Seton Hall	15-3	239
20	Auburn	16-1	213
21	Tennessee	12-4	187
22	Ohio State	15-4	109
23	Miami	13-3	108
24	Michigan	15-4	107
25	TCU	13-4	103

**Others receiving votes:** Creighton 77, Saint Mary's 43, *Florida State 34*, Nevada 23, *Notre Dame 18*, Rhode Island 16, Boise State 7, UCLA 5, Florida 5, Baylor 4, *New Mexico State 2*, Oklahoma State 2, *Middle Tennessee 2*, Louisiana 1

# LARRAÑAGA TOPS ACC EXPECTATIONS

In each of Jim Larrañaga's first six seasons, Miami finished the year in a standing that exceeded its preseason ACC ranking.

Miami was picked fourth in the preseason coaches' poll behind Duke, UNC and Notre Dame. The Hurricanes' preseason ACC rankings, followed by their finishes. under Larrañaga:

2016-17 - 9th - t-7th 2015-16 - 5th - t-2nd 2014-15 - 10th - t-6th 2012-13 - 5th - 1st 2011-12 - 5th - t-4th

# **WHO'S BACK**

The Hurricanes welcome back 10 players from their 2017 NCAA Tournament squad, including starters Bruce Brown Jr., Anthony Lawrence II and Ja'Quan Newton. In all, Miami returns six players who averaged double-figure minutes.

Newton averaged 13.5 points and 31.4 minutes per game last year. After a standout rookie season, Brown (11.8 ppg, 5.6 rpg, 31.9 mpg) is back, as is Lawrence (6.8 ppg, 3.8 rpg, 26 mpg).

Miami also returns DJ Vasiljevic, Ebuka Izundu and Dewan Huell, each of whom averaged at least 13 minutes per game last year. Izundu and Huell are the Canes' top returning post threats, while Vasiljevic averaged six points in 17 minutes per game off the bench.

# **CANES WELCOME STRONG CLASS OF ROOKIES**

Miami added three high-touted newcomers this year in Deng Gak, Chris Lykes and Lonnie Walker IV. Each was an ESPN Top 100 recruit last season.

A 2017 McDonald's All-American and consensus top-20 recruit, Walker IV was among 20 players named to the preseason watch list for the 2018 Jerry West Shooting Guard of the Year Award.

Walker recently was tabbed the "most exciting freshman in America" by ESPN.com's Myron Medcalf.

Lykes was ESPN's No. 45 recruit, while Gak was rated No. 91. Gak is redshirting this season.

# **BEST PRESEASON RANKING IN PROGRAM HISTORY**

Ranked in the preseason polls for the first time since 2008-09, Miami was No. 13 in the preseason Associated Press poll. It marked the highest preseason AP ranking in program history. Miami also was No. 12 in the USA Today Coaches poll.

It is the third time Miami is among the top 25 teams to start the season. The Canes were ranked No. 25 prior to the 1999-2000 campaign and No. 17 heading into the 2008-09 season.

# **ACC PRESEASON POLL**

Miami was picked fourth in the 2017-18 ACC Coaches Preseason Poll, the Hurricanes' highest standing in the poll in Jim Larrañaga's seven years at the helm and matching their highest at any point during their 14 years in the ACC (fourth in 2008-09).

In each of Larrañaga's first six seasons, Miami finished the year in a standing that exceeded their preseason rank.

Miami followed Duke, North Carolina and Notre Dame in the preseason poll.

# ACC OPERATION BASKETBALL 2017-18 PRESEASON POLL (First-place votes in parentheses)

(First-place votes in parentheses)
Team & Points

1. Duke (57) - 1020

2. North Carolina (7) - 921

3. Notre Dame (4) - 852

# 4. Miami (1) - 809

5. Louisville - 733

6. Virginia - 690

7. Virginia Tech - 549

8. Florida State - 519

9. Georgia Tech - 468

9. Georgia Tech - 46

10. Syracuse - 420 11. Wake Forest - 378

12. NC State - 310

12. NC State - 310

13. Clemson - 289

14. Boston College - 181

15. Pittsburgh - 141

# 2017-18 Preseason All-ACC Team (votes in parentheses) First Team

Bonzie Colson, Notre Dame (64) Grayson Allen, Duke (60) Joel Berry II, North Carolina (58)

Marvin Bagley III, Duke (26) Ben Lammers, Georgia Tech (25)

# **Second Team**

# Bruce Brown Jr., Miami (22)

Quentin Snider, Louisville (12) Deng Adel, Louisville (12) Josh Okogie, Georgia Tech (11) Jerome Robinson, Boston College (11)

# **ACC Preseason Player of the Year**

Bonzie Colson, Notre Dame (49) Grayson Allen, Duke (9) Joel Berry II. North Carolina (9)

Bruce Brown Jr., Miami (1)

Jerome Robinson, Boston College (1)

# ACC Preseason Rookie of the Year

# Marvin Bagley III, Duke (58)

# Lonnie Walker IV, Miami (3)

Lavar Batts Jr., NC State (2)

M.J. Walker, Florida State (2) Jalek Felton, North Carolina (1)

Aamir Simms, Clemson (1)

Oshae Brissett, Syracuse (1)

De'Andre Hunter, Virginia (1)

# **MIAMI IN THE POLLS**

Date	AP	<b>USA Today</b>	RPI	KenPom
Pre	13	12	-	-
Nov. 13	11	12	-	-
Nov. 20	11	11	-	-
Nov. 27	10	13	_	-
Dec. 4	10	11	46	14
Dec. 11	6	8	51	15
Dec. 18	6	7	39	14
Dec. 25	15	16	30	17
Jan. 1	15	17	22	18
Jan. 8	17	19	22	26
Jan. 15	25	23	20	30

# 2017-18 ROSTER HAS SIX TOP-100 RECRUITS

Miami signed three ESPN Top 100 recruits for the class of 2017, including No. 18 Lonnie Walker from Reading, Pa., No. 46 Chris Lykes from Mitchellville, Md., and No. 92 Deng Gak from Blairstown, N.J.

The trio joins former ESPN Top 100 Hurricanes Bruce Brown (No. 26 in 2016), Dewan Huell (No. 28 in 2016) and Ja'Quan Newton (No. 58 in 2014) in the fall of 2017. In just seven seasons at The U, Larrañaga has recruited six of Miami's 11 ESPN Top 100 players since 2007.

# ESPN Top 100 Players on 2017-18 Roster

18 Lonnie Walker - 2017 26 Bruce Brown - 2016 46 Chris Lykes - 2017 28 Dewan Huell - 2016 92 Deng Gak -2017 58 Ja'Quan Newton - 2014

# Miami's ESPN Top 100 Players Since 2007

 18 Lonnie Walker - 2017
 53 Edwin Rios - 2007

 26 Bruce Brown - 2016
 58 Ja'Quan Newton - 2014

 28 Dewan Huell - 2016
 83 Garrius Adams - 2009

 28 DeQuan Jones - 2008
 88 Donnavan Kirk - 2009

 43 Durand Scott - 2009
 92 Deng Gak -2017

 46 Chris Lykes - 2017

Recruits under Larrañaga are in italics

# **MIAMI EARNS HIGH GSR NUMBERS**

Miami's men's basketball team posted an exemplary Graduation Success Rate (GSR), in the latest numbers released on Nov. 8 by the NCAA. Miami recorded a 92 percent GSR, which is based on the four entering classes from 2007-08 through 2010-11.

In addition, the UM football (83 percent), women's basketball (92 percent) and baseball (83 percent) programs all posted GSR totals above the NCAA average.

The NCAA Graduation Success Rate (GSR) was developed in response to college and university presidents suggesting that graduation data more accurately reflect the mobility among college students today. The GSR measures graduation rates at Division I institutions and includes students transferring into the institutions. The GSR also allows institutions to subtract student-athletes who leave their institutions prior to graduation as long as they would have been academically eligible to compete had they remained.

# **BIG SHOES TO FILL**

Miami lost a pair of 2016-17 starters to graduation – quard Davon Reed and forward Kamari Murphy.

A 2017 Third-Team All-ACC honoree, Reed led the Hurricanes in scoring at 14.9 points per game while averaging a team-high 35.3 minutes per game. Reed was selected No. 32 overall by the Phoenix Suns in the second round of the 2017 NBA Draft, the 20th player in program history to be drafted.

Playing in 131 career games (99 starts), Reed scored 1,343 points, good for No. 16 on the Hurricanes' all-time scoring list.

The 6-foot-8, 220-pound Murphy was a force in the middle, averaging 7.1 points and 7.3 rebounds per game.

# **BROWN, WALKER EARN PLAUDITS FROM ESPN.COM**

In October, ESPN.com listed Bruce Brown as the best college shooting guard draft prospect for the 2018 NBA Draft. Lonnie Walker was tabbed second best.

They were the lone teammates on the 10-man list. Brown and Walker were listed 12th and 13th, respectively on ESPN's top 100 draft prospects for 2018, as Miami was one of 13 college teams to have multiple players on the list.

# **VASILJEVIC LOOKS TO BUILD ON BIG SUMMER**

Sophomore G Dejan Vasiljevic had a strong summer playing internationally with Australia's Emerging Boomers at the World University Games in Taipei.

The Melbourne native averaged 21.5 points a game on 45.3 percent shooting from the field in eight games in the tournament

Vasiljevic scored 20-plus points and led the team in scoring in five of the eight games as the Emerging Boomers finished ninth in the field.

He closed out play with a 28-point performance in a 101-96 win over Canada.

# **COACHING COORDINATORS**

Miami's assistant coaching staff is set up in a coordinator system. Jamal Brunt serves as the offensive coordinator, while Chris Caputo handles the defense. Adam Fisher manages the scout for every opponent.

# MILES WILSON JOINS MIAMI PROGRAM

Jim Larrañaga added Miles Wilson to the Hurricanes' incoming class of 2017. A 6-foot-5-inch transfer from Mount St. Mary's, Wilson will sit out the 2017-18 season because of NCAA transfer rules, then have three years of eligibility with the Hurricanes.

Wilson averaged 11.8 points per game and 3.9 rebounds in 28.9 minutes per game and was named to the Northeast Conference All-Rookie Team.

In the NCAA Tournament's First Four, Wilson scored 17 points and grabbed 11 rebounds in a 67-66 win over New Orleans before recording a game-high 22 points with seven rebounds against top-seeded Villanova.

# **CANES SEEK ANOTHER 20-WIN CAMPAIGN**

Jim Larrañaga posted five 20-win seasons in his first six years at The U and 11 career 20-win seasons. The 21-win campaign in 2016-17 was Miami's eighth 20-win season since joining the ACC (2004-05). Larrañaga is just the second coach in Miami history with five 20-win seasons, joining Bruce Hale (1954-67).

The Canes won seven or more ACC games in each of Larrañaga's first six seasons and have had 10 or more league victories in four years. Prior to Larrañaga's arrival, Miami had never won 10 ACC games in a season.

# SUCCESS FOR BOTH MIAMI BASKETBALL TEAMS

The Miami men's and women's basketball teams both landed in the NCAA Tournament for the second straight season in 2017, the first time both Miami basketball teams played in The Dance in consecutive years.

Miami was one of seven schools, four of which are in the ACC, with both its men's and women's basketball teams ranked in the preseason USA TODAY Coaches Poll. The others on the list were Baylor, Duke, Louisville, Notre Dame, UCLA and West Virginia.

# LARRAÑAGA 12TH IN WINS AMONG ACTIVE DIVISION I NCAA COACHES

Entering the 2017-18 season, Jim Larrañaga ranks 12th in career wins among active Division I coaches with 609. Of those 12, five are in the Naismith Memorial Basketball Hall of Fame, including four from the Atlantic Coast Conference.

Now in his 34th season as a head coach, Larrañaga ranks 47th in all-time NCAA victories.

In his career, Larrañaga won 27 games at American International, 170 at Bowling Green, 273 at George Mason and 139 at Miami. He is one of 15 coaches all-time with 100 or more wins at three D-I schools, four of whom are actively coaching.

# MIAMI'S RECORD WHEN ...

MIAMI'S RECORD WHEN	201	7-18	Larrar	200
Record All games Home Away Neutral November December January February March April	AII 13-4 6-1 4-2 3-1 6-0 6-1 1-3 -	ACC 2-3 1-1 1-2 - - 1-0 1-3 - -	At UM 152-73 82-23 44-34 26-16 35-9 33-10 27-21 33-18 24-14	ACC 66-45 39-16 27-29 - 2-1 25-21 33-18 7-5 0-1
vs. Top-10 opponents vs. Top-25 (includes Top-10) vs. RV opponents (either poll) vs. Teams over .500 on game day vs. Teams under .500 on game day vs. Teams at .500 on game day While UM in Top 25 While UM is RV (only)	0-1 2-2 - 7-3 3-1 3-0 13-4	0-1 1-2 - 2-2 0-1 - 2-3 -	7-14 18-33 11-4 96-65 34-7 18-1 55-21 39-13	6-10 12-24 4-1 49-39 13-6 4-0 26-15 14-7
Leading at halftime Trailing at halftime Tied at halftime In overtime games Single overtime Double overtime Leading w/2:00 left in regulation Trailing w/2:00 left in regulation Tied w/2:00 left in regulation	9-0 0-3 4-1 0-0 0-0 0-0 13-0 0-4 0-0	2-0 0-2 0-1 - - 2-0 0-3 -	115-16 28-53 9-4 7-7 4-6 3-1 141-8 9-62 2-1	47-13 15-29 3-3 4-3 2-2 2-1 61-4 4-40 0-1
UM shoots 50% or better from field UM shoots 40-49% from field UM shoots under 40% from field Opp. shoots 50% or better from field Opp. shoots 40-49% from field Opp. shoots under 40% from field UM shoots 70% or better from line UM shoots less than 70% from line UM makes more 3-point FGs UM makes fewer 3-point FGs 3-point FGs are even 4+ Canes in double figures 2 or fewer Canes in double figures	10-0 2-0 1-4 1-1 4-1 8-2 4-3 9-1 9-1 2-3 2-0 6-2 5-1 2-1	1-0 1-0 0-3 0-1 1-1 1-1 2-2 0-1 1-1 0-2 1-0 1-2 1-0 0-1	62-5 73-24 18-44 10-25 64-30 80-17 93-38 59-35 81-29 45-32 17-5 75-15 57-27 20-31	20-2 38-20 8-23 5-15 32-18 30-11 41-23 34-21 35-23 22-19 9-3 29-11 29-12 8-22
Outrebounding opponent Opp. outrebounds UM Tied in rebounds UM records 10 or more steals UM records 15 or more assists UM commits fewer than 15 turnovers UM commits 15 or more turnovers UM commits fewer turnovers than opp. UM commits more turnovers than opp. Tied in turnovers	9-2 4-2 0-0 0-2 7-0 10-3 3-1 9-2 3-2 1-0	1-2 1-1 - 0-2 - 0-2 2-1 1-2 0-1	101-26 44-47 6-0 21-6 49-4 128-59 22-8 82-28 52-32 15-12	38-18 25-27 3-0 7-3 20-3 55-38 9-7 36-16 21-21 9-8
UM scores 59 points or fewer UM scores 60-69 points UM scores 70-79 points UM scores 80-89 points UM scores 90-99 points UM scores 100 or more points Playing during moring (11 a.m.) Playing during afternoon Playing in evening (5 p.m. or later) Games decided by 3 points or fewer Games decided by 4-10 points Games decided by 11-19 points Games decided by 20+ points	2-2 2-1 2-1 6-0 1-0 0-0 - 4-1 9-3 1-0 3-4 4-0 5-0	0-1 1-1 0-1 1-0 - - 1-1 1-2 - 1-3 1-0	13-36 40-24 59-12 28-1 11-0 1-0 1-1 48-25 101-46 17-13 47-30 52-21 36-8	7-22 21-12 25-10 9-1 3-0 0-0 - 27-18 39-27 9-9 25-22 21-9 11-4

# WINNINGEST ACTIVE COACHES (minimum five years as Division I head coach)

(,,,,,,,,,,,,,,,,,,,,,,,,,,,,,,,,,,,,,,	(IIIIIIIIIIIIIIIIIIIIIIIIIIIIIIIIIIIII						
Rank	c Coach	Wins*					
1.	Mike Krzyzewski, Duke	1,071					
2.	Jim Boeheim, Syracuse	903					
3.	Bob Huggins, West Virginia	819					
4.	Roy Williams, North Carolina	816					
5.	Rick Byrd, Belmont	754					
6.	Cliff Ellis, Coastal Carolina	733					
7.	John Beilein, Michigan	691					
8.	Larry Hunter, Western Carolina	689					
9.	John Calipari, Kentucky	652					
10.	Rick Barnes, Tennessee	635					
11.	Bill Self, Kansas	623					
12.	Jim Larrañaga, Miami	609					
13.	Lon Kruger, Oklahoma	601					
14.	Dana Altman, Oregon	597					
*Tota	*Totals listed are at end of 2016-17 regular season						

# LARRAÑAGA AND CAPUTO IN 16TH YEAR TOGETHER

Head coach Jim Larrañaga and associate head coach Chris Caputo are beginning their 16th season together, dating back to their time at George Mason.

Caputo started on Larranaga's staff as the video coordinator for the 2002-03 season, and along the way, the native of Elmhurst, N.Y., was an assistant coach and is now the associate head coach for the Hurricanes. Caputo helped the 2006 GMU team to the NCAA Final Four and has made five total NCAA Tournament appearances with Larrañaga.

Both Caputo and Larrañaga attended Archbishop Molloy (N.Y.) High School and played for legendary head coach Jack Curran.

# INDIVIDUAL HIGHS/LOWS MIAMI INDIVIDUAL GAME HIGHS 26 Loppie Walker vs Boston U. (12/05/17)

Points	26, Lonnie Walker vs Boston U. (12/U5/17)
Field Goals Made	10, Dewan Huell at Minnesota (11/29/17)
Field Goal Att.	17, Lonnie Walker vs. Duke (1/15/18)
3-Point FG Made	5, Lonnie Walker vs Boston University (12/05/17)
	5, DJ Vasiljevic vs Princeton (12/2/17)
	5, Lonnie Walker vs. Duke (1/15/18)
3-Point FG Att.	10, DJ Vasiljevic vs Gardner-Webb (11/10/17)
Free Throws Made	12, Bruce Brown Jr. vs. Florida State (1/7/18)
Free Throw Att.	14, Bruce Brown Jr. vs. Florida State (1/7/18)
Rebounds	13, Dewan Huell vs. Duke (1/15/18)
Assists	10, Bruce Brown vs Gardner-Webb (11/10/17)
Steals	5, Anthony Lawrence vs. Duke (1/15/18)
Blocked Shots	4, Bruce Brown at Georgia Tech (1/3/18)
Turnovers	5, Anthony Lawrence vs. Florida State (1/7/18)
Minutes	38, Bruce Brown at GW (12/16/17)

# **OPPONENT INDIVIDUAL GAME HIGHS**

н	OI I OILLII IIIDIVIDOAL GAILL IIIGIIS						
l	Points	30, Josh Okogie, Georgia Tech (1/3/18)					
l		30, Gary Trent Jr., Duke (1/15/18)					
l	Field Goals Made	10, Josh Okogie, Georgia Tech (1/3/18)					
l	Field Goal Att.	23, Josh Okogie, Georgia Tech (1/3/18)					
l	3-Point FG Made	6, Gary Trent Jr., Duke (1/15/18)					
l	3-Point FG Att.	9, Four times					
l	Free Throws Made	9, Josh Okogie, Georgia Tech (1/3/18)					
l	Free Throw Att.	12, Josh Okogie, Georgia Tech (1/3/18)					
l	Rebounds	16, B.J. Johnson, La Salle (11/22/17)					
l	Assists	8, Trevon Duval, Duke (1/15/18)					
l	Steals	5, Braian Angola, Florida State (1/7/18)					
l		5, Grayson Allen, Duke (1/15/18)					
l	Blocked Shots	7, Reggie Lynch, Minnesota (11/29/17)					
l	Turnovers	7, Jose Alvarado, Georgia Tech (1/3/18)					
l		7, Ivan Gandia-Rosa, North Florida (11/25/17)					

# **2017-18 STARTERS BY GAME**

Opp.	Guard	Guard	Guard	Guard	Center
GWebb	Newton	Brown	Vasiljevic	Lawrence	Huell
Navy	Newton	Brown	Vasiljevic	Lawrence	Huell
FAMU	Newton	Brown	Vasiljevic	Lawrence	Huell
La Salle	Newton	Brown	Vasiljevic	Lawrence	Huell
UNF	Newton	Brown	Vasiljevic	Lawrence	Huell
MINN	Newton	Brown	Vasiljevic	Lawrence	Huell
PRIN	Newton	Brown	Vasiljevic	Lawrence	Huell
BU	Newton	Walker	Vasiljevic	Lawrence	Huell (1; 1-0)
at GW	Newton	Brown	Vasiljevic	Lawrence	Huell
at Hawaii	Newton	Brown	Vasiljevic	Lawrence	Huell
vs NMSU	Newton	Brown	Vasiljevic	Lawrence	Huell
vs MTSU	Newton	Brown	Vasiljevic	Lawrence	Huell
at Pitt	Newton	Brown	Vasiljevic	Lawrence	Huell
at GT	Newton	Brown	Vasiljevic	Lawrence	Huell (13; 11-2)
vs FSU	Newton	Brown	Walker	Lawrence	Huell
at CLEM	Newton	Brown	Walker	Lawrence	Huell
Duke	Newton	Brown	Walker	Lawrence	Huell (3; 1-2)

# **MIAMI'S LARGEST IN 2017-18**

THATH 3 LANGEST IN 2017 TO	
Lead	37, vs. Gardner-Webb, 11/10
Deficit	13 (2H), at Clemson, 1/13
13 (1H	), vs. Middle Tennessee, 12/25
Halftime Lead	24, vs. Florida A&M, 11/16
Halftime Deficit4, at Clemson, 1/13,	& vs New Mexico State, 12/23
Margin of Victory	34, vs. Navy, 11/12
Margin of Defeat	
Deficit in Win13 (1H	), vs. Middle Tennessee, 12/25
Halftime Deficit in Win	
Lead in Loss	
Halftime Lead in Loss	
Most Points in First Half	46, vs. Florida A&M, 11/16
Fewest Points in First Half	19, vs. La Salle, 11/22
Opponent Most Points in 1st Half	
Opponent Fewest Points in 1st Half	15, at GW, 12/16
Most Points in 2nd Half 50, 3x, la	
Fewest Points in 2nd Half	26, at Georgia Tech, 1/3
Opponent Most Points in 2nd Half	52, vs. Middle Tenn., 12/25
Opponent Fewest Points in 2nd Half	15, at GW, 12/16
• •	

# HIGHS/LOWS Miami - GAME HIGHS

Points	90	Florida A&M (11/16)
Field Goals Made	35	at Minnesota (11/29)
	35	Navy (11/12)
Field Goal Att.	78	Duke (1/15)
Field Goal Pct.	.600 (30-50)	
3 Pt FG Made	14	vs Princeton (12/2)
3 Pt FG Att.	26	Florida A&M (11/16)
	26	Gardner-Webb (11/10)
3 Pt FG Pct.	.560 (14-25)	vs Princeton (12/2)
Free Throws Made	23	Florida State (1/7)
Free Throw Att.	32	Florida State (1/7)
Free Throw Pct.	.889 (8-9)	at Pitt (12/30)
Rebounds	48	Gardner-Webb (11/10)
Assists	21	Gardner-Webb (11/10)
Steals	13	Duke (1/15)
Blocks	8	at Pitt (12/30/17)
Turnovers	18	at Georgia Tech (1/3)
Fouls	20	Florida State (1/7)
	20	vs Middle Tennessee (12/25)
	20	at Minnesota (11/29)

# Opponent - GAME HIGHS

- pp		
Points	83	Duke (1/15)
Field Goals Made	31	Duke (1/15)
Field Goal Att.	65	Boston U. (12/5)
Field Goal Pct.	.554 (31-56)	Duke (1/15)
3 Pt FG Made	12	at Clemson (1/13)
3 Pt FG Att.	32	vs Princeton (12/2)
3 Pt FG Pct.	.571 (12-21)	at Clemson (1/13)
Free Throws Made	20	at Minnesota (11/29)
Free Throw Att.	26	Florida State (1/7/)
	26	at Minnesota (11/29)
Free Throw Pct.	1.000 (6-6)	Florida A&M (11/16)
Rebounds	44	Florida State (1/7)
	44	at GW (12/16)
Assists	18	Duke (1/15)
Steals	13	at Georgia Tech (1/3)
Blocks	12	at Minnesota (11/29)
Turnovers	20	North Florida (11/25)
Fouls	26	vs Middle Tennessee (12/25)

# Miami - GAME LOWS

Filaliii GAFIE EOWS					
Points	54	at Georgia Tech (1/3)			
	54	vs New Mexico State (12/23)			
FG Made	18	vs New Mexico State (12/23)			
FG Att.	48	Boston U. (12/5)			
FG Pct.	.340 (18-53)	vs New Mexico State (12/23)			
3 Pt FG Made	2	vs New Mexico State (12/23)			
3 Pt FG Att.	13	at Hawai'i (12/23)			
3 Pt FG Pct	.111 (2-18)	vs New Mexico State (12/23)			
Free Throws Made	4	at GW (12/16)			
Free Throw Att.	8	at GW (12/16)			
Free Throw Pct.	.455 (10-22)	Florida A&M (11/16)			
Rebounds	25	vs Middle Tennessee (12/25)			
Assists	4	vs New Mexico State (12/23)			
Steals	1	vs New Mexico State (12/23)			
Blocks	1	North Florida (11/25)			
Turnovers	8	at Minnesota (11/29)			
	8	at GW (12/16)			
	8	at Clemson (1/13)			
Fouls	12	at Pitt (12/30)			
	12	Florida A&M (11/16)			
	12	Navy (11/12)			

# Oppopent - GAME LOW

Opponent - GAME LOWS					
Points	45	Gardner-Webb (11/10)			
FG Made	15	vs La Salle (11/22)			
FG Att.	47	at Pitt (12/30)			
FG Pct.	.288 (15-52)	vs La Salle (11/22)			
3 Pt FG Made	0	vs La Salle (11/22)			
3 Pt FG Att.	15	vs Middle Tennessee (12/25)			
	15	vs La Salle (11/22)			
3 Pt FG Pct.	.000 (0-15)	vs La Salle (11/22)			
Free Throws Made	1	Gardner-Webb (11/10)			
Free Throw Att.	6	Gardner-Webb (11/10)			
	6	Florida A&M (11/16)			
Free Throw Pct.	.167 (1-6)	Gardner-Webb (11/10)			
Rebounds	23	at PItt (12/30)			
Assists	3	vs La Salle (11/22)			
Steals	2	vs Middle Tennessee (12/25)			
Blocks	0	4 times, last vs MTSU (12/25)			
Turnovers	8	at Georgia Tech (1/3)			
	8	vs New Mexico State (12/23)			
Fouls	12	at GW (12/16)			

MCANESHOOPS HURRICANESPORTS.COM

# THE LAST TIME ...

# **Player Scored 30 Points**

Miami Bruce Brown (30), vs. North Carolina, 1/28/17 Opponent Gary Trent Jr. (30), vs. Duke, 1/15/18

# **Player Scored 35 Points**

Miami Jack McClinton (35) vs. North Carolina, 3/15/09 Opponent Xavier Rathan-Mayes (35) Florida State, 2/25/15

# **Player Scored 40 Points**

Miami Darius Rice (43) vs. Connecticut, 1/20/03 Opponent Sean Singletary (41), Virginia, 3/1/08

# **Two Players Scored 20 Points**

Miami Bruce Brown Jr. (23), Dewan Huell (20), vs. Florida State, 1/7/18 Opponent Dennis Smith Jr. (31), Terry Henderson (21), at NC State, 2/4/17

# **Three Players Scored 20 Points**

Miami Dwayne Colins (23), Brian Asbury (21), Jack McClinton (20) vs. Virginia Tech,

1/25/09

Opponent Travis Mays (40), Alvin Heggs (22), Lance Blanks (21), Texas, 2/22/89

# Five (not 5+) Players Scored in Double Figures

Miami Dewan Huell (23), Bruce Brown (16), Ja'Quan Newton (12), DJ Vasiljevic (11) and

Chris Lykes (10) at Minnesota

Opponent Justin Robinson (15), Chris Clarke (13), Ahmed Hill (12), Seth Allen (10),

Zach LeDay (10) vs. Virginia Tech 2/9/17

# Six (not 6+) Players Scored in Double Figures

Miami Bruce Brown (15), Ja'Quan Newton (15), DJ Vasiljevic (15), Chris Lykes (13), Anthony Lawrence (11) and Dewan Huell (10) vs. Florida A&M, 11/16/17

# Seven+ Players Scored in Double Figures

Miami Sheldon McClellan (18), Ja'Quan Newton (15), James Palmer (14), Ebuka Izundu

(11) Angel Rodriguez (11), Ivan Cruz Uceda (10), Anthony Lawrence Jr. (10) vs. Mississippi State 11/19/15

# Player Grabbed 15 Rebounds

Miami Kamari Murphy (15), at Duke, 1/21/17

Opponent Brice Johnson (15) vs. North Carolina, 2/20/16

# **Two Players Grabbed 10 Rebounds**

Miami Bruce Brown (11) and Anthony Lawrence (10), vs. La Salle, 11/22/17 Opponent Jordan Murphy (14) and Reggie Lynch (10), Minnesota, 11/29/17

# Three Players Grabbed 10 Rebounds

Miami Mark Richardson (11), Eric Brown (10), Joe Wylie (10) vs. FIU, 3/6/89

Opponent Matt Harpring (12), Dion Glover (10), Michael Maddox (10), Georgia Tech, 12/27/97

# Player Had 10 Assists

Miami Bruce Brown (10), vs. Gardner-Webb, 11/10/17

Opponent John Gillon (11), at Syracuse, 1/4/17

# **Player Had 10 Blocks**

Miami Anthony King (10) vs. Florida Atlantic, 11/29/04 Opponent Jarvis Varnado (10), Mississippi State, 12/13/07

# Player Had a Double-Double

Miami Dewan Huell (18 pts, 13 reb), vs. Duke, 1/15/18

Opponent Marvin Bagley III (13 pts, 12 reb) and Wendell Carter (15 pts, 14 reb), vs. Duke,

1/15/18

# Player Had a Triple-Double

Miami Bruce Brown (10 pts, 11 reb, 11 ast), vs. Gardner-Webb, 11/10/17 Opponent Brendan Haywood (18 pts, 14 reb, 10 blks), North Carolina, 12/4/00

# Two Players Had Double-Doubles

Miami Kamari Murphy (11 pts, 13 reb) and Davon Reed (10 pts, 12 reb) vs. Buffalo, 3/17/16

Opponent Marvin Bagley III (13 pts, 12 reb) and Wendell Carter (15 pts, 14 reb), vs. Duke,

1/15/18

## Team Scored 100 Points

Miami 105, vs. Mississippi State, 11/19/15 Opponent 105, North Carolina, 1/31/07

# Team Scored 90-99 Points

Miami 90, vs. Florida A&M, 11/16/17 Opponent 96, at Wake Forest, 1/18/17

# Team Scored 50 Points in a Half

Miami 50 (2nd half) vs. Middle Tennessee, 12/25/17 Opponent 55 (2nd half) vs. Boston College, 1/25/17

# **Team Shot 50 Percent in Both Halves**

Miami .500 (15-30) / .500 (18-36), vs. North Florida, 11/25/17

Opponent .552 (16-29) / .556 (15-27), vs. Duke, 1/15/18

# Team Shot 60 Percent in a Half

Miami .654 (17-26), first half, vs. Florida State, 1/7/18 Opponent .640 (16-25), second half, vs. Michigan State, 3/17/17

# Team Shot 70 Percent in a Half

Miami .720 (18-25), second half, vs. Middle Tennessee, 12/25/17

# Team Shot 60 Percent in a Game

Miami .600 (30-50), vs. Middle Tennessee, 12/25/17

Opponent .627 (32-51), Villanova, 3/24/16

# Team Shot Less Than 30 Percent in a Game

Miami .293 (12-41), vs. Eastern Kentucky, 12/19/14 Opponent .290 (18-62), vs. South Carolina State, 12/6/16

# Team Won by 50+ Points

Miami 50, vs. Nova Southeastern, 11/16/09 Opponent 53, by Notre Dame, 2/22/86

# Team won by 40-49 Points

Miami 49, vs. Western Carolina, 11/11/16 Opponent 41, at North Carolina, 1/31/07

# Team Won by 30-39 Points

Miami 31, vs. Florida A&M, 11/16/17 Opponent 32, at Charlotte, 11/28/00

# Overtime

Miami won in overtime 54-48 (OT) at No. 18/19 Virginia, 2/20/17

Miami lost in overtime 66-64 (OT) vs. Stanford, 4/2/15, NIT Championship

# Rankings

Miami defeated a ranked opponent
Miami lost to a ranked opponent
Miami defeated a top 5 opponent
Miami lost to a top 5 opponent

# THE LAST TIME A MIAMI FRESHMAN ...

Scored 30 Points: Bruce Brown (30), vs. North Carolina, 1/28/17

Scored 20+ Points: Lonnie Walker IV (26), vs. Boston University, 12/5/17

Perfect from Field (5+ att): Reggie Johnson (RS), 8-of-8, vs. Wake Forest, 3/11/10 Perfect from 3-Pt (3+ att): Anthony Lawrence, 4-of-4, vs. Notre Dame, 2/3/16

**10+ Rebounds:** Bruce Brown, 12, vs. George Washington, 12/22/16 **10+ Assists:** Bruce Brown, 10, vs. South Carolina State, 12/6/16

**10+ Assists:** Bruce Brown, 10, vs. South Carolina State, **5-9 Assists:** Chris Lykes, 5, at Georgia Tech, 1/3/18

**5+ Steals:** Shane Larkin, 6, vs. North Carolina, 1/10/12 **4+ Blocks:** Raphael Akpejiori, 4, McNeese State, 11/24/10

**Double-Double:** Bruce Brown (14 pts, 12 reb), vs. George Washington, 12/22/16 **Triple-Double:** Bruce Brown (11 pts, 11 reb, 10 ast), vs. South Carolina State, 12/6/16

# JIM LARRAÑAGA 7TH SEASON AT MIAMI, 34TH SEASON AS HEAD COACH

# **COACHING EXPERIENCE**

Head Coach2011-Miami1979-86Virginia1997-2011George Mason1971-76Davidson1986-97Bowling GreenPlayer/Coach

1977-79 American International 1977 Geronemo Basketball Club (Belgium)

# **PLAYING CAREER**

Geronemo Basketball Club (Belgium) 1976-77 Providence College, 1967-71 Archbishop Molloy, 1963-67

# **COACHING HONORS**

AP, Naismith, Iba, Rupp Coach of the Year, 2013 NABC All-District II, 2013 USBWA District IV Coach of the Year, 2013, 2016 Clair Bee National Coach of the Year, 2006 ACC Coach of the Year, 2013, 2016 CAA Coach of the Year, 1999, 2011 MAC Coach of the Year, 1997

# **TEAM HONORS**

Eight NCAA tournament appearances 1999, 2001, 2006, 2008, 2011, 2013, 2016, 2017 Eight postseason NIT appearances 1990, 1991, 1997, 2002, 2004, 2009, 2012, 2015 11 20-win seasons

# **PERSONAL**

**Hometown** Bronx, N.Y. Oct. 2, 1949

**Family** Wife: Liz, Sons: Jay and Jon

Grandchildren: Tia, James, Jon Temple, Henry **Education** Providence College, 1971, B.A. Economics

Archbishop Molloy High School, 1967

# **NOTABLE COLLEGE PLAYERS COACHED**

Shane Larkin (Miami) - Currently with Boston Celtics; 2013 NBA first-round draft pick (18th overall), 2013 ACC Player of the Year, ACC Tournament MVP, finalist for Cousy, Naismith & Wooden awards, All-ACC First Team and All-ACC Defensive Team, Lute Olson National Player of the Year, AP and NABC All-American (Second team) Sheldon Mac (formerly McClellan) (Miami) - Currently with Washington Wizards; 2016 All-ACC Second Team, ACC Tournament Second Team

**Davon Reed** (*Miami*) - Currently with Phoenix Suns; 32nd pick in 2017 NBA Draft, 2017 All-ACC Third Team

**Durand Scott** (Miami) - 2013 ACC Defensive Player of the Year, 2013 All-ACC Third Team, 2013 ACC Tournament First Team

**George Evans** (George Mason) - Three-time CAA Player of the Year, CAA Rookie of the Year, three-time CAA Defensive Player of the Year, three-time CAA All-Defensive Team

**Antonio Daniels** (Bowling Green) - Played 13 seasons in NBA; 1997 MAC Player of the Year, 1994 MAC Freshman of Year

# **NOTABLE NBA PLAYERS COACHED**

Lance Blanks (UVA) Frank Booker (BGSU) Rick Carlisle (UVA) Antonio Daniels (BGSU) Jeff Jones (UVA) Andrew Kennedy (UVA) Jeff Lamp (UVA) Shane Larkin (UM) Lewis Latimore (UVA) Sheldon Mac (UM) Jason Miskiri (GMU) Olden Polynice (UVA) Davon Reed (UM) Ralph Sampson (UVA) Lee Raker (UVA) Tom Sheehey (UVA) Clinton Venable (BGSU) Othell Wilson (UVA)

# **STUDENT-ATHLETE HONORS**

# At Miami

- One All-American
- One USBWA All-District IV selection
- One Basketball Times All-District
- One ACC Player of the Year
- One ACC Defensive Player of the Year
- One ACC Tournament MVP
- 14 All-ACC postseason selections
- Five ACC-All-Defensive Team selections
- One ACC All-Rookie Team selection
- Four ACC Academic Honor Roll picks
- Seven ACC Players of the Week
- One ACC Rookie of the Week
- Six ACC All-Tournament team selections.

Overall

- Two NIT All-Tournament Team picks
- Two NABC Honors Court selections

# Prior to Miami

- Two All-Americans
- 28 All-CAA selections
- Nine CAA All-Defensive Team picks
- Eight CAA All-Rookie Team picks
- Three Dean Ehlers Award winners (given to CAA player who best meets criteria of academic achievement, leadership and community service)
- 12 All-MAC selections

Conference

- Two MAC Freshman of Year selections
- Four MAC All-Freshman Team picks

## YEAR-BY-YEAR

		Overali	Contere	ence	
Year	School	W-L	W-L	Finish	Postseason
1977-78	American International	14-13			
1978-79	American International	13-13			
1986-87	Bowling Green	15-14	10-6	3	
1987-88	Bowling Green	12-16	7-9	t-5	
1988-89	Bowling Green	13-15	6-10	t-6	
1989-90	Bowling Green	18-11	9-7	t-3	NIT First Round (0-1)
1990-91	Bowling Green	17-13	9-7	t-4	NIT First Round (0-1)
1991-92	Bowling Green	14-15	8-8	5	
1992-93	Bowling Green	11-16	8-10	t-6	
1993-94	Bowling Green	18-10	12-6	t-2	
1994-95	Bowling Green	16-11	10-8	t-5	
1995-96	Bowling Green	14-13	9-9	t-6	
1996-97	Bowling Green	22-10	13-5	t-1	NIT First Round (0-1)
1997-98	George Mason	9-18	6-10	6	
1998-99	George Mason	19-11	13-3	1	NCAA First Round (0-1)
1999-00	George Mason	19-11	12-4	t-1	-
2000-01	George Mason	18-12	11-5	3	NCAA First Round (0-1)
2001-02	George Mason	19-10	13-5	2	NIT First Round (0-1)
2002-03	George Mason	16-12	11-7	4	
	George Mason	23-10	12-6	3	NIT Third Round (2-1)
2004-05	George Mason	16-13	10-8	6	
2005-06	George Mason	27-8	15-3	t-1	NCAA Final Four (4-1)
2006-07	George Mason	18-15	9-9	5	
2007-08	George Mason	23-11	12-6	2	NCAA First Round (0-1)
2008-09	George Mason	22-11	13-5	2	NIT First Round (0-1)
2009-10	George Mason	17-15	12-6	4	CIT First Round (0-1)
2010-11	George Mason	27-7	16-2	1	NCAA Second Round (1-1)
2011-12	Miami	20-13	9-7	t-4	NIT Second Round (1-1)
2012-13	Miami	29-7	15-3	1	NCAA Sweet 16 (2-1)
2013-14	Miami	17-16	7-11	10	
2014-15	Miami	25-13	10-8	6	NIT Championship Game (4-1)
2015-16	Miami	27-8	13-5	t-2	NCAA Sweet 16 (2-1)
2016-17	Miami	21-12	10-8	t-7	NCAA First Round (0-1)
2017-18	Miami	13-4	2-3	-	-
	Overall	622-407	332-209		
2 years	American International	27-26 (.5	09)		
11 years	Bowling Green	170-144 (	.541)		
14 years	George Mason	273-164 (	.625)		
7 years	Miami	152-73 (.6	575)		

622-407 (.604)

MCANESHOOPS HURRICANESPORTS.COM

34 years

# 2017-18 Miami Men's Basketball Miami Combined Team Statistics (as of Jan 15, 2018) All games

RECORD:	OVERALL	HOME	AWAY	NEUTRAL
ALL GAMES	13-4	6-1	4-2	3-1
CONFERENCE	2-3	1-1	1-2	0-0
NON-CONFERENCE	11-1	5-0	3-0	3-1

					Total		3-Poir	nt	F-Thro	W		Rebou	ınds									
##	Player	gp-gs	min	avg	fg-fga	fg%	3fg-fga	3fg%	ft-fta	ft%	off	def	tot	avg	pf	dq	а	to	blk	stl	pts	avg
20	Dewan Huell	17-17	445	26.2	96-153	.627	0-3	.000	44-63	.698	38	80	118	6.9	34	0	10	19	21	9	236	13.9
11	Bruce Brown	16-16	538	33.6	64-156	.410	12-48	.250	36-57	.632	21	92	113	7.1	36	1	60	35	11	21	176	11.0
04	Lonnie Walker	17-4	376	22.1	56-137	.409	22-65	.338	22-32	.688	9	38	47	2.8	21	0	21	18	6	18	156	9.2
01	DJ Vasiljevic	17-14	409	24.1	54-131	.412	33-91	.363	11-12	.917	6	38	44	2.6	27	0	9	8	2	10	152	8.9
00	Ja'Quan Newton	17-17	464	27.3	60-132	.455	2-15	.133	23-38	.605	3	33	36	2.1	24	0	48	34	3	20	145	8.5
03	Anthony Lawrence	17-17	502	29.5	51-101	.505	20-44	.455	22-34	.647	26	88	114	6.7	45	1	37	33	18	20	144	8.5
02	Chris Lykes	17-0	307	18.1	49-116	.422	27-69	.391	13-20	.650	2	14	16	0.9	33	0	26	27	0	13	138	8.1
15	Ebuka Izundu	17-0	249	14.6	31-50	.620	0-0	.000	7-18	.389	30	35	65	3.8	39	0	5	19	13	6	69	4.1
21	Sam Waardenburg	6-0	59	9.8	7-21	.333	2-6	.333	0-0	.000	9	6	15	2.5	5	0	1	5	1	1	16	2.7
14	Rodney Miller	9-0	32	3.6	5-9	.556	0-0	.000	0-5	.000	0	3	3	0.3	4	0	0	2	0	0	10	1.1
05	Mike Robinson	5-0	10	2.0	1-2	.500	1-1	1.000	0-0	.000	0	0	0	0.0	0	0	1	0	0	0	3	0.6
35	Chris Stowell	5-0	9	1.8	0-1	.000	0-1	.000	0-0	.000	0	1	1	0.2	0	0	0	0	0	0	0	0.0
	Team										23	28	51		1			6				
	Total	17	3400		474-1009	.470	119-343	.347	178-279	.638	167	456	623	36.6	269	2	218	206	75	118	1245	73.2
	Opponents	17	3400		382-998	.383	102-340	.300	186-252	.738	180	414	594	34.9	279	5	184	242	51	104	1054	62.0

TEAM STATISTICS	UM	OPP
SCORING	1245	1054
Points per game	73.2	62.0
Scoring margin	+11.2	-
FIELD GOALS-ATT	474-1009	382-998
Field goal pct	.470	.383
3 POINT FG-ATT	119-343	102-340
3-point FG pct	.347	.300
3-pt FG made per game	7.0	6.0
FREE THROWS-ATT	178-279	186-252
Free throw pct	.638	.738
F-Throws made per game	10.5	10.9
REBOUNDS	623	594
Rebounds per game	36.6	34.9
Rebounding margin	+1.7	-
ASSISTS	218	184
Assists per game	12.8	10.8
TURNOVERS	206	242
Turnovers per game	12.1	14.2
Turnover margin	+2.1	-
Assist/turnover ratio	1.1	0.8
STEALS	118	104
Steals per game	6.9	6.1
BLOCKS	75	51
Blocks per game	4.4	3.0
ATTENDANCE	50120	73200
Home games-Avg/Game	7-7160	6-7672
Neutral site-Avg/Game	-	4-6792

Score by Periods	1st	2nd	Totals
Miami	572	673	1245
Opponents	460	594	1054

	Date	Opponent		Score	Att.
	11/10/17	GARDNER-WEBB	W	77-45	7073
	11/12/17	NAVY	W	89-55	6611
	11/16/17	FLORIDA A&M	W	90-59	6735
	11/22/17	vs La Salle	W	57-46	6735
	11/25/17	NORTH FLORIDA	W	86-65	7189
	11/29/17	at Minnesota	W	86-81	14625
	12/2/17	vs Princeton	W	80-52	8426
	12/05/17	BOSTON UNIVERSITY	W	69-54	6893
	12/16/17	at George Washington	W	59-50	3862
	12/22/17	at Hawai'i	W	75-57	7669
	12/23/17	vs New Mexico State	L	54-63	5946
	12/25/17	vs Middle Tennessee	W	84-81	6062
*	12/30/17	at Pitt	W	67-53	5307
*	1/3/18	at Georgia Tech	L	54-64	5568
*	01/07/18	FLORIDA STATE	W	80-74	7647
*	01/13/18	at Clemson	L	63-72	9000
*	01/15/18	DUKE	L	75-83	7972

<sup>\* -</sup> Conference game

# 2017-18 Miami Men's Basketball Miami Combined Team Statistics (as of Jan 15, 2018) Conference games

RECORD:	OVERALL	HOME	AWAY	NEUTRAL
ALL GAMES	2-3	1-1	1-2	0-0
CONFERENCE	2-3	1-1	1-2	0-0
NON-CONFERENCE	0-0	0-0	0-0	0-0

					Total		3-Poi	nt	F-Thro	w		Rebou	nds									
##	Player	gp-gs	min	avg	fg-fga	fg%	3fg-fga	3fg%	ft-fta	ft%	off	def	tot	avg	pf	dq	а	to	blk	stl	pts	avg
20	Dewan Huell	5-5	149	29.8	28-51	.549	0-2	.000	13-19	.684	18	25	43	8.6	10	0	5	6	6	3	69	13.8
02	Chris Lykes	5-0	115	23.0	21-46	.457	10-26	.385	10-14	.714	1	3	4	0.8	9	0	10	11	0	2	62	12.4
04	Lonnie Walker	5-3	129	25.8	19-53	.358	7-22	.318	9-12	.750	3	11	14	2.8	8	0	4	6	3	9	54	10.8
11	Bruce Brown	5-5	171	34.2	18-49	.367	2-12	.167	16-21	.762	9	23	32	6.4	16	1	10	14	7	9	54	10.8
03	Anthony Lawrence	5-5	161	32.2	20-38	.526	7-14	.500	5-8	.625	7	34	41	8.2	13	0	6	13	6	10	52	10.4
00	Ja'Quan Newton	5-5	118	23.6	11-27	.407	0-1	.000	2-3	.667	1	4	5	1.0	9	0	13	11	0	6	24	4.8
01	Dj Vasiljevic	5-2	91	18.2	5-26	.192	3-20	.150	1-1	1.000	2	6	8	1.6	6	0	4	2	0	4	14	2.8
15	Ebuka Izundu	5-0	62	12.4	5-11	.455	0-0	.000	0-2	.000	5	8	13	2.6	12	0	1	3	2	1	10	2.0
14	Rodney Miller	2-0	4	2.0	0-2	.000	0-0	.000	0-0	.000	0	0	0	0.0	0	0	0	0	0	0	0	0.0
	Team										8	9	17		1			1				
	Total	5	1000		127-303	.419	29-97	.299	56-80	.700	54	123	177	35.4	84	1	53	67	24	44	339	67.8
	Opponents	5	1000		120-281	.427	33-92	.359	71-100	.710	51	133	184	36.8	75	2	59	76	25	39	346	69.2

UM	OPP
339	346
67.8	69.2
-1.4	-
127-303	120-281
.419	.427
29-97	33-92
.299	.359
5.8	6.6
56-80	71-100
.700	.710
11.2	14.2
177	184
35.4	36.8
-1.4	-
53	59
10.6	11.8
67	76
13.4	15.2
+1.8	-
0.8	8.0
44	39
8.8	7.8
24	25
4.8	5.0
15619	19875
2-7810	3-6625
-	0-0
	339 67.8 -1.4 127-303 .419 29-97 .299 5.8 56-80 .700 11.2 177 35.4 -1.4 53 10.6 67 13.4 +1.8 0.8 44 8.8 24 4.8

Score by Periods	1st	2nd	Totals
Miami	173	166	339
Opponents	155	191	346

_	Date	Opponent		Score	Att.
*	12/30/17	at Pitt	W	67-53	5307
*	1/3/18	at Georgia Tech	L	54-64	5568
*	01/07/18	FLORIDA STATE	W	80-74	7647
*	01/13/18	at Clemson	L	63-72	9000
*	01/15/18	DUKE	L	75-83	7972

<sup>\* -</sup> Conference game

# 2017-18 Miami Men's Basketball Miami Game-by-Game Highs (as of Jan 15, 2018) All games

Opponent	Date	Score	Points	Rebounds	Assists	Steals	Blocked shots
GARDNER-WEBB	11/10/17	77-45	14-Dewan Huell Ebuka Izundu	11-Bruce Brown	10-Bruce Brown	2-Anthony Lawrence	2-Dewan Huell
NAVY	11/12/17	89-55	16-DJ Vasiljevic	10-Dewan Huell	6-Bruce Brown	2-DJ Vasiljevic Chris Lykes	2-Anthony Lawrence Ebuka Izundu
FLORIDA A&M	11/16/17	90-59	15-Ja'Quan Newton DJ Vasiljevic Bruce Brown	8-Bruce Brown	4-Bruce Brown Chris Lykes Ja'Quan Newton	2-Dewan Huell Bruce Brown	3-Ebuka Izundu
vs La Salle	11/22/17	57-46	16-Dewan Huell	11-Bruce Brown	5-Anthony Lawrence	2-Ja'Quan Newton Lonnie Walker	3-Anthony Lawrence
NORTH FLORIDA	11/25/17	86-65	14-Anthony Lawrence Bruce Brown	7-Bruce Brown Ebuka Izundu	4-Chris Lykes Bruce Brown	3-Anthony Lawrence Bruce Brown	1-Sam Waardenburg
at Minnesota	11/29/17	86-81	23-Dewan Huell	9-Bruce Brown	9-Ja'Quan Newton	3-Chris Lykes	2-Ebuka Izundu
vs Princeton	12/2/17	80-52	20-DJ Vasiljevic	10-Anthony Lawrence	5-Ja'Quan Newton	3-Ja'Quan Newton	2-Anthony Lawrence
BOSTON UNIVERSITY	12/05/17	69-54	26-Lonnie Walker	7-Lonnie Walker	6-Anthony Lawrence	3-Ja'Quan Newton	3-Dewan Huell
at George Washington	12/16/17	59-50	15-Dewan Huell	12-Dewan Huell	3-Lonnie Walker Ja'Quan Newton Anthony Lawrence Bruce Brown	3-Bruce Brown	1-Lonnie Walker Ebuka Izundu Anthony Lawrence Dewan Huell
at Hawai'i	12/22/17	75-57	16-Ja'Quan Newton Dewan Huell	6-Dewan Huell	8-Bruce Brown	2-Lonnie Walker	2-Dewan Huell Ebuka Izundu
vs New Mexico State	12/23/17	54-63	15-Dj Vasiljevic	9-Dewan Huell	1-Dj Vasiljevic Dewan Huell Anthony Lawrence Bruce Brown	1-Ebuka Izundu	2-Dewan Huell Anthony Lawrence
vs Middle Tennessee	12/25/17	84-81	21-Dewan Huell	6-Bruce Brown	6-Ja'Quan Newton	2-Bruce Brown	1-Bruce Brown Dewan Huell Anthony Lawrence
at Pitt	12/30/17	67-53	12-Anthony Lawrence	7-Dewan Huell	4-Ja'Quan Newton	2-Dj Vasiljevic Ja'Quan Newton	3-Anthony Lawrence
at Georgia Tech	1/3/18	54-64	13-Dewan Huell	12-Anthony Lawrence	5-Chris Lykes	3-Bruce Brown	4-Bruce Brown
FLORIDA STATE	01/07/18	80-74	23-Bruce Brown	12-Anthony Lawrence	4-Ja'Quan Newton Dj Vasiljevic	2-Dj Vasiljevic	2-Dewan Huell
at Clemson	01/13/18	63-72	16-Lonnie Walker Anthony Lawrence	7-Dewan Huell Bruce Brown Lonnie Walker	2-Dewan Huell	2-Bruce Brown Anthony Lawrence Dewan Huell	2-Bruce Brown
DUKE	01/15/18	75-83	19-Lonnie Walker	13-Dewan Huell	2-Bruce Brown Ja'Quan Newton Lonnie Walker Chris Lykes	5-Anthony Lawrence	2-Anthony Lawrence



Opponent	1st	2nd	Score	Mar	Total FG	FG Pct	3-Pointers	3FG Pct	Free Throws	FT Pct	Reboi	unds	Assist	T/Over	Block	Steal	Fouls
GARDNER-WEBB	27/23	50/22	77-45	+32	30-60/20-63	.500/.317	7-26/4-16	.269/.250	10-21/1-6	.476/.167	48/36	+12	21/10	12/14	3/0	5/5	15/19
NAVY	41/24	48/31	89-55	+34	35-64/21-63	.547/.333	9-23/6-21	.391/.286	10-16/7-9	.625/.778	42/33	+9	15/14	12/16	7/2	9/7	12/15
FLORIDA A&M	46/22	44/37	90-59	+31	34-58/24-59	.586/.407	12-26/5-16	.462/.313	10-22/6-6	.455/1000	36/28	+8	15/12	12/19	5/2	8/6	12/18
La Salle	19/19	38/27	57-46	+11	22-60/15-52	.367/.288	5-15/0-15	.333/.000	8-14/16-17	.571/.941	40/38	+2	10/3	10/15	5/3	6/4	16/18
NORTH FLORIDA	38/25	48/40	86-65	+21	33-66/23-59	.500/.390	3-15/8-26	.200/.308	17-23/11-12	.739/.917	39/32	+7	16/10	14/20	1/1	9/8	16/18
Minnesota	36/36	50/45	86-81	+5	35-69/28-63	.507/.444	10-25/5-16	.400/.313	6-11/20-26	.545/.769	34/41	(7)	20/12	8/12	4/12	8/4	20/13
Princeton	38/20	42/32	80-52	+28	30-60/19-61	.500/.311	14-25/8-32	.560/.250	6-9/6-9	.667/.667	39/31	+8	16/10	12/11	4/2	5/5	15/13
BOSTON UNIVERSITY	30/30	39/24	69-54	+15	25-48/21-65	.521/.323	11-21/7-25	.524/.280	8-15/5-8	.533/.625	35/32	+3	10/11	15/13	6/0	6/9	13/16
George Washington	32/15	27/35	59-50	+9	25-61/19-63	.410/.302	5-21/4-18	.238/.222	4-8/8-12	.500/.667	39/44	(5)	13/8	8/11	4/3	6/6	14/12
Hawai'i	33/33	42/24	75-57	+18	30-57/21-50	.526/.420	5-13/8-23	.385/.348	10-13/7-10	.769/.700	31/26	+5	11/13	9/16	5/0	6/3	15/17
New Mexico State	25/29	29/34	54-63	(9)	18-53/24-67	.340/.358	2-18/7-25	.111/.280	16-22/8-13	.727/.615	38/43	(5)	4/7	14/8	4/1	1/6	17/19
Middle Tennessee	34/29	50/52	84-81	+3	30-50/27-52	.600/.519	7-18/7-15	.389/.467	17-25/20-24	.680/.833	25/26	(1)	14/15	13/11	3/0	5/2	20/26
Pitt	30/19	37/34	67-53	+14	27-55/19-47	.491/.404	5-14/4-16	.357/.250	8-9/11-13	.889/.846	31/23	+8	11/10	15/19	8/3	8/5	12/14
Georgia Tech	28/28	26/36	54-64	(10)	21-56/23-59	.375/.390	4-19/1-10	.211/.100	8-11/17-23	.727/.739	39/38	+1	12/8	18/11	7/5	7/13	18/13
FLORIDA STATE	45/32	35/42	80-74	+6	26-51/25-69	.510/.362	5-16/5-24	.313/.208	23-32/17-26	.719/.654	32/44	(12)	15/10	15/15	2/5	6/11	20/22
Clemson	30/34	33/38	63-72	(9)	24-63/22-50	.381/.440	6-23/12-21	.261/.571	9-18/16-17	.500/.941	37/36	+1	5/13	8/12	5/7	10/2	18/16
DUKE	40/42	35/41	75-83	(8)	29-78/31-56	.372/.554	9-25/11-21	.360/.524	8-10/10-21	.800/.476	38/43	(5)	10/18	11/19	2/5	13/8	16/10

Note: Game totals are displayed in the format TEAM/OPPONENT for each category



# Miami Points-Rebounds-Assists (as of Jan 15, 2018) All games

				00	01	02	03	04	05	11
Opponent	Date	Score		NEWTON,JA'	VASILJEVIC	LYKES,CHRI	LAWRENCE,A	WALKER,LON	ROBINSON,M	BROWN,BRUC
GARDNER-WEBB	11/10/17	77-45	W	13-0-1	7-2-0	3-1-1	3-7-1	10-2-5	3-0-0	10-11-10
NAVY	11/12/17	89-55	W	14-3-1	16-3-0	8-1-2	10-7-2	8-2-1	0-0-0	3-6-6
FLORIDA A&M	11/16/17	90-59	W	15-3-4	15-4-2	13-1-4	11-4-1	5-2-0	0-0-0	15-8-4
vs La Salle	11/22/17	57-46	W	4-3-0	8-1-0	0-1-0	7-10-5	5-2-2	DNP	7-11-3
NORTH FLORIDA	11/25/17	86-65	W	12-1-3	2-2-0	10-0-4	14-4-3	7-1-1	0-0-0	14-7-4
at Minnesota	11/29/17	86-81	W	12-3-9	11-2-0	10-1-0	8-7-4	6-2-1	DNP	16-9-5
vs Princeton	12/2/17	80-52	W	4-2-5	20-3-1	5-1-2	5-10-3	12-5-1	0-0-1	17-8-3
BOSTON UNIVERSITY	12/05/17	69-54	W	9-6-1	15-5-0	8-0-0	5-2-6	26-7-2	DNP	DNP
at George Washington	12/16/17	59-50	W	8-4-3	10-1-0	3-0-1	5-9-3	13-5-3	DNP	3-3-3
at Hawai'i	12/22/17	75-57	W	16-2-2	6-3-0	7-5-0	11-4-0	8-1-1	DNP	4-5-8
vs New Mexico State	12/23/17	54-63	L	5-3-0	15-5-1	1-1-0	4-4-1	2-4-0	DNP	13-7-1
vs Middle Tennessee	12/25/17	84-81	W	9-1-6	13-5-1	8-0-2	9-5-2	0-0-0	DNP	20-6-3
at Pitt	12/30/17	67-53	W	11-3-4	3-2-0	10-1-0	12-6-2	8-0-1	DNP	11-5-3
at Georgia Tech	1/3/18	54-64	L	6-1-3	3-1-0	8-0-5	9-12-1	6-5-0	DNP	9-9-2
FLORIDA STATE	01/07/18	80-74	W	0-0-4	8-3-4	18-1-2	2-12-2	5-0-0	DNP	23-4-2
at Clemson	01/13/18	63-72	L	4-0-0	0-0-0	13-1-1	16-4-0	16-7-1	DNP	4-7-1
DUKE	01/15/18	75-83	L	3-1-2	0-2-0	13-1-2	13-7-1	19-2-2	DNP	7-7-2

				14	15	20	21	35
Opponent	Date	Score		MILLER,ROD	IZUNDU,EBU	HUELL,DEWA	WAARDENBU	STOWELL,CH
GARDNER-WEBB	11/10/17	77-45	W	0-1-0	14-10-1	14-8-2	DNP	0-0-0
NAVY	11/12/17	89-55	W	4-0-0	12-4-2	14-10-1	DNP	0-1-0
FLORIDA A&M	11/16/17	90-59	W	2-1-0	4-6-0	10-5-0	DNP	0-0-0
vs La Salle	11/22/17	57-46	W	0-0-0	3-2-0	16-7-0	7-2-0	DNP
NORTH FLORIDA	11/25/17	86-65	W	DNP	5-7-0	13-6-0	9-6-1	0-0-0
at Minnesota	11/29/17	86-81	W	DNP	0-3-1	23-2-0	0-1-0	DNP
vs Princeton	12/2/17	80-52	W	2-0-0	6-4-0	9-1-0	0-4-0	0-0-0
BOSTON UNIVERSITY	12/05/17	69-54	W	DNP	0-5-0	6-6-1	0-2-0	DNP
at George Washington	12/16/17	59-50	W	DNP	2-3-0	15-12-0	DNP	DNP
at Hawai'i	12/22/17	75-57	W	DNP	7-3-0	16-6-0	DNP	DNP
vs New Mexico State	12/23/17	54-63	L	0-1-0	4-3-0	10-9-1	0-0-0	DNP
vs Middle Tennessee	12/25/17	84-81	W	2-0-0	2-2-0	21-3-0	DNP	DNP
at Pitt	12/30/17	67-53	W	0-0-0	4-5-1	8-7-0	DNP	DNP
at Georgia Tech	1/3/18	54-64	L	0-0-0	0-1-0	13-8-1	DNP	DNP
FLORIDA STATE	01/07/18	80-74	W	DNP	4-1-0	20-8-1	DNP	DNP
at Clemson	01/13/18	63-72	L	DNP	0-3-0	10-7-2	DNP	DNP
DUKE	01/15/18	75-83	L	DNP	2-3-0	18-13-1	DNP	DNP

## Official Basketball Box Score -- Game Totals -- Final Statistics Gardner-Webb vs Miami (FL)

11/10/17 8:00 pm at Coral Gables, Fla. (Watsco Center)

## Gardner-Webb 45 · 0-1

			Total	3-Ptr		Re	boun	ds							
40	Player		FG-FGA	FG-FGA	FT-FTA	Off	Def	Tot	PF	TP	Α	TO	Blk	StI	Min
25	Dj Laster	f	5-13	0-1	0-0	3	5	8	3	10	- 1	4	0	2	25
31	L'Hassane Niangane	С	0-2	0-0	0-1	2	4	6	5	0	0	1	0	0	13
00	Jamaal Robateau	g	1-6	1-3	0-0	0	4	4	0	3	- 1	0	0	0	25
04	Christian Turner	g	1-2	0-0	0-0	0	0	0	1	2	1	2	0	- 1	16
11	David Efianayi	g	4-14	1-4	0-1	0	4	4	4	9	0	4	0	- 1	29
01	Jaheam Cornwall		0-3	0-1	0-2	0	0	0	1	0	4	0	0	0	18
02	Eric Jamison		3-5	0-0	0-0	1	2	3	1	6	0	0	0	0	16
05	Liam O'Reilly		3-8	2-3	1-1	1	3	4	0	9	1	- 1	0	0	25
10	Nate Johnson		2-6	0-4	0-1	0	3	3	0	4	2	0	0	1	16
14	Brandon Miller		1-4	0-0	0-0	- 1	0	- 1	4	2	0	2	0	0	17
	Team					2	- 1	3							
	Totals		20-63	4-16	1-6	10	26	36	19	45	10	14	0	5	200
	EG % 1et Half: 10-31 32.3%	21	nd half: 10	-32 31	39/ Gar	ma.	20-63	3	1 7%						Doadhall

FG % 1st Half: 10-31 3FG % 1st Half: 2-5 FT % 1st Half: 1-2 Game: 20-63 Game: 4-16 Game: 1-6 2nd half: 2-11 0-4

Total 3-Ptr

Deadball Rebounds

# Miami (FL) 77 · 1-0

		· I Otal	. 011			oouii	uo .							
##	Player	FG-FGA	FG-FGA	FT-FTA	Off	Def	Tot	PF	TP	Α	TO	Blk	Stl	Min
20	Dewan Huell f	6-9	0-0	2-3	2	6	8	1	14	2	3	2	1	18
00	Ja'Quan Newton g	4-6	1-2	4-8	0	0	0	- 1	13	- 1	0	0	0	28
01	DJ Vasiljevic g	2-12	1-10	2-2	0	2	2	- 1	7	0	0	0	0	30
03	Anthony Lawrence g	1-4	1-3	0-0	3	4	7	3	3	- 1	0	0	2	22
11	Bruce Brown g	5-9	0-2	0-3	- 1	10	11	2	10	10	1	0	- 1	31
02	Chris Lykes	1-6	1-5	0-0	0	1	- 1	3	3	- 1	4	0	- 1	18
04	Lonnie Walker	4-5	2-3	0-0	1	1	2	0	10	5	2	0	0	25
05	Mike Robinson	1-1	1-1	0-0	0	0	0	0	3	0	0	0	0	1
14	Rodney Miller	0-1	0-0	0-1	0	1	- 1	0	0	0	0	0	0	4
15	Ebuka Izundu	6-7	0-0	2-4	2	8	10	4	14	- 1	- 1	1	0	22
35	Chris Stowell	0-0	0-0	0-0	0	0	0	0	0	0	0	0	0	1
	Team				3	3	6				1			
	Totals	30-60	7-26	10-21	12	36	48	15	77	21	12	3	5	200
_		30-60	7-26	10-21		_	_	15	77	21	12	3	5	

Rehounde

Officials: Brian Dorsey, Raymond Styons Jr., William Humes Technical fouls: Gardner-Webb-None. Miami (FL)-None. Attendance: 7073

Score by periods	1st	2nd	Total
Gardner-Webb	23	22	45
Miami (FL)	27	50	77

Last FG - GWU 2nd-00:15, UM 2nd-00:30. Largest lead - GWU by 7 1st-16:59, UM by 37 2nd-04:34. GWU led for 05:42. UM led for 30:55. Game was tied for 03:23.

# Official Basketball Box Score -- Game Totals -- Final Statistics Navy vs Miami (FL) 11/12/17 4:39 pm at Coral Gables, Fla. (Watsco Center)

# Navy 55 · 1-1

		· I Otal	0111		110	oouii	uo .							
##	Player	FG-FGA	FG-FGA	FT-FTA	Off	Def	Tot	PF	TP	Α	TO	Blk	Stl	Min
01	Lacey, Tom *	5-7	0-0	0-0	- 1	4	5	0	10	2	1	2	0	24
02	Abdullah, Hasan *	5-13	3-7	0-0	- 1	0	- 1	- 1	13	- 1	4	0	3	26
14	Dulin, Bryce *	0-5	0-1	0-0	3	5	8	- 1	0	4	- 1	0	- 1	26
20	Anderson, Shawn *	2-9	0-0	2-2	- 1	4	5	2	6	2	3	0	- 1	23
40	Wieck, Evan *	1-3	0-0	0-0	2	1	3	2	2	2	0	0	- 1	19
00	Fox, Nourse	1-3	0-1	0-0	0	0	0	2	2	0	2	0	- 1	12
03	Cullen, Matt	0-1	0-1	0-0	0	0	0	0	0	- 1	0	0	0	4
05	Pearson, Ryan	0-3	0-2	0-0	0	- 1	- 1	0	0	- 1	0	0	0	7
15	Antonelli, Dominick	1-2	1-2	0-0	0	0	0	0	3	0	1	0	0	4
21	Kiernan, George	3-8	2-6	3-3	0	1	1	4	11	0	- 1	0	0	13
22	Davis, Cam	0-2	0-0	0-0	0	0	0	1	0	0	1	0	0	14
23	Lewis, Mo	2-4	0-0	0-0	0	0	0	2	4	0	- 1	0	0	9
34	Ogele, Danny	0-1	0-0	0-0	1	0	1	0	0	- 1	0	0	0	4
41	Riemersma, Tyler	1-2	0-1	2-4	1	3	4	0	4	0	0	0	0	15
	Team				2	2	4				- 1			
	Totals	21-63	6-21	7-9	12	21	33	15	55	14	16	2	7	200
	Totals	21-63	6-21	7-9	12	21	33	15	55	14	16		2	2 7

Rebounds

Rehounds

Total 3-Ptr

Total 3-Ptr

FG % 1st Half: 9-33 27.3% 3FG % 1st Half: 4-13 30.8% FT % 1st Half: 2-2 100.0% 2nd half: 12-30 40.0% 2nd half: 2-8 25.0% 2nd half: 5-7 71.4% Game: 21-63 Game: 6-21 Game: 7-9

## Miami (FL) 89 · 2-0

##	Player	FG-FGA	FG-FGA	FT-FTA	Off	Def	Tot	PF	TP	Α	TO	Blk	Stl	Min
00	Ja'Quan Newton *	6-10	1-3	1-1	0	3	3	1	14	- 1	4	0	1	26
01	DJ Vasiljevic *	5-10	4-8	2-2	0	3	3	2	16	0	0	0	2	20
03	Anthony Lawrence *	4-5	1-2	1-2	0	7	7	1	10	2	2	2	- 1	30
11	Bruce Brown *	1-10	0-3	1-2	- 1	5	6	1	3	6	3	1	0	31
20	Dewan Huell *	6-8	0-0	2-3	3	7	10	2	14	- 1	- 1	- 1	- 1	22
02	Chris Lykes	3-5	2-2	0-0	0	- 1	- 1	2	8	2	0	0	2	17
04	Lonnie Walker	3-7	1-5	1-1	0	2	2	0	8	- 1	0	- 1	- 1	24
05	Mike Robinson	0-0	0-0	0-0	0	0	0	0	0	0	0	0	0	3
14	Rodney Miller	2-3	0-0	0-2	0	0	0	- 1	4	0	0	0	0	5
15	Ebuka Izundu	5-6	0-0	2-3	3	- 1	4	2	12	2	2	2	- 1	19
35	Chris Stowell	0-0	0-0	0-0	0	1	- 1	0	0	0	0	0	0	3
	Team				4	- 1	5							
	Totals	35-64	9-23	10-16	11	31	42	12	89	15	12	7	9	200

Officials: Tim Nestor, Bert Smith, Tim Clougherty Technical fouls: Navy-None. Miami (FL)-None. Attendance: 6611

Score by periods	1st	2nd	Total
Navy	24	31	55
Miami (FL)	41	48	89

Last FG - NAVY 2nd-00:35, UM 2nd-00:23. Largest lead - NAVY None, UM by 35 2nd-01:39. NAVY led for 00:00. UM led for 39:31. Game was tied for 00:29.

Score tied - 0 times. Lead changed - 0 times.

# Official Basketball Box Score -- Game Totals -- Final Statistics Florida A&M vs Miami (FL) 11/16/17 7:02 pm at Coral Gables, Fla. (Watsco Center)

# Florida A&M 59 · 0-3

			Total	3-Ptr		Re	boun	ds							
##	Player		FG-FGA	FG-FGA	FT-FTA	Off	Def	Tot	PF	TP	Α	TO	Blk	Stl	Min
00	WILLIAMS, Desmond	*	4-13	0-3	0-0	1	2	3	2	8	3	0	1	0	37
04	MAYES, Elijah	*	1-1	0-0	0-0	0	0	0	1	2	1	0	0	0	7
20	MYLES,Brendon	*	2-4	0-0	0-0	0	0	0	2	4	0	3	0	1	12
22	BARHAM, Marcus	*	7-15	4-9	4-4	0	- 1	- 1	2	22	1	2	0	0	35
34	MARTIN, Isaiah	*	3-7	0-0	2-2	2	2	4	3	8	0	2	1	0	30
02	REAVES,Kamron		0-3	0-1	0-0	0	3	3	2	0	1	3	0	- 1	18
03	BOWMAN, Craig		4-6	1-2	0-0	0	6	6	1	9	2	4	0	2	20
05	CORE,Nasir		2-3	0-0	0-0	0	- 1	- 1	2	4	2	1	0	0	17
11	HARRELL, Javonni		1-4	0-0	0-0	2	3	5	2	2	1	0	0	1	13
21	RAVENEL, Justin		0-3	0-1	0-0	0	- 1	- 1	1	0	1	0	0	- 1	11
	Team					1	3	4				4			
	Totals		24-59	5-16	6-6	6	22	28	18	59	12	19	2	6	200
	FG % 1st Half: 8-26 30.8%	2r	id half: 16	i-33 48.	5% Gai	ne:	24-59	4	0.7%						Deadbal

# Miami (FL) 90 · 3-0

		Total	3-Ptr		Re	boun	ds							
##	Player	FG-FGA	FG-FGA	FT-FTA	Off	Def	Tot	PF	TP	Α	TO	Blk	Stl	Min
00	Ja'Quan Newton	5-9	0-2	5-7	- 1	2	3	2	15	4	4	0	1	26
01	DJ Vasiljevic	6-10	3-6	0-0	0	4	4	2	15	2	0	1	1	31
03	Anthony Lawrence	4-6	3-5	0-4	0	4	4	3	11	1	2	0	0	25
11	Bruce Brown	6-10	2-4	1-4	- 1	7	8	2	15	4	2	0	2	32
20	Dewan Huell -	4-6	0-0	2-2	- 1	4	5	- 1	10	0	1	1	2	24
02	Chris Lykes	4-7	3-6	2-3	0	- 1	- 1	2	13	4	1	0	1	21
04	Lonnie Walker	2-4	1-2	0-0	0	2	2	0	5	0	0	0	1	10
05	Mike Robinson	0-0	0-0	0-0	0	0	0	0	0	0	0	0	0	2
14	Rodney Miller	1-1	0-0	0-0	0	- 1	- 1	0	2	0	0	0	0	6
15	Ebuka Izundu	2-4	0-0	0-2	4	2	6	0	4	0	1	3	0	21
35	Chris Stowell	0-1	0-1	0-0	0	0	0	0	0	0	0	0	0	2
	Team				- 1	_ 1	2				1			
	Totals	34-58	12-26	10-22	8	28	36	12	90	15	12	5	8	200

1st 2nd Total 22 37 59 46 44 90

# Official Basketball Box Score -- Game Totals -- Final Statistics La Salle vs Miami (FL) 11/22/17 6:00 PM at Reading, Pa. (Santander Arena)

# La Salle 46 · 3-3

			Total	3-Ptr		Re	boun	ds .							
##	Player		FG-FGA	FG-FGA	FT-FTA	Off	Def	Tot	PF	TP	Α	TO	Blk	Stl	Min
05	WASHINGTON, Tony	С	1-3	0-0	3-4	2	7	9	3	5	1	3	1	1	29
00	POWELL, Pookie	g	5-15	0-4	7-7	0	0	0	3	17	0	2	0	1	39
02	STUKES, Amar	g	2-7	0-3	0-0	0	3	3	4	4	1	4	0	1	38
13	PHIRI, Saul	g	0-1	0-1	0-0	0	5	5	1	0	1	0	0	0	27
20	JOHNSON, B.J.	g	6-20	0-5	4-4	5	11	16	0	16	0	3	1	0	40
01	SHULER, Johnnie		0-1	0-1	0-0	0	0	0	0	0	0	0	0	0	3
03	MOULTRIE, Jamir		0-1	0-1	0-0	0	0	0	0	0	0	0	0	0	0+
04	BROOKINS, Miles		0-1	0-0	0-0	0	- 1	- 1	2	0	0	0	1	1	10
10	DEAS, Isiah		1-3	0-0	2-2	0	2	2	5	4	0	1	0	0	14
	Team					1	- 1	2				2			
	Totals		15-52	0-15	16-17	8	30	38	18	46	3	15	3	4	200
	FG % 1st Half: 5-21 23.8% FG % 1st Half: 0-6 0.0% FT % 1st Half: 9-10 90.0%	2r	id half: 0	)-31 32.; )-9 0.( '-7 100.(	0% Gai	ne:	15-52 0-15 16-17		8.8% 0.0% 4.1%						Deadball ebounds 2,2

# Miami (FL) 57 · 4-0

		· IOIAI	. อ-คแ		. ne	Douil	us							
##	Player	FG-FGA	FG-FGA	FT-FTA	Off	Def	Tot	PF	TP	Α	ТО	Blk	Stl	Min
20	Dewan Huell f	8-10	0-1	0-0	2	5	7	3	16	0	1	1	0	26
00	Ja'Quan Newton g	1-9	0-1	2-3	0	3	3	1	4	0	1	0	2	30
01	DJ Vasiljevic g	3-9	2-4	0-0	1	0	- 1	0	8	0	1	0	0	25
03	Anthony Lawrence g	2-6	1-2	2-3	5	5	10	4	7	5	1	3	1	27
11	Bruce Brown g	2-9	1-2	2-4	0	11	11	2	7	3	3	1	0	33
02	Chris Lykes	0-2	0-0	0-0	0	- 1	- 1	2	0	0	1	0	0	6
04	Lonnie Walker	2-8	0-4	1-2	1	1	2	0	5	2	0	0	2	27
14	Rodney Miller	0-0	0-0	0-1	0	0	0	0	0	0	0	0	0	1
15	Ebuka Izundu	1-1	0-0	1-1	1	- 1	2	4	3	0	2	0	1	12
21	Sam Waardenburg	3-6	1-1	0-0	1	- 1	2	0	7	0	0	0	0	13
	Team				0	- 1	- 1							
	Totals	22-60	5-15	8-14	11	29	40	16	57	10	10	5	6	200

23.5% 2nd half: 14-26 53.8% 25.0% 2nd half: 3-7 42.9% 33.3% 2nd half: 7-11 63.6%

Officials: Pat Driscoll, Jerry Heater, Earl Walton Technical fouls: La Salle-None. Miami (FL)-None. Attendance: 6735

Score by periods	1st	2nd	Total
La Salle	19	27	46
Miami (FL)	19	38	57

Last FG - LAS 2nd-01:11, UM 2nd-01:19. Largest lead - LAS by 3 1st-14:56, UM by 12 2nd-02:57. LAS led for 12:21. UM led for 20:56. Game was tied for 06:43.

Score tied - 7 times. Lead changed - 9 times.

Last FG - FAMUM 2nd-00:01, UM 2nd-00:37. Largest lead - FAMUM None, UM by 36 2nd-01:45. FAMUM led for 00:00. UM led for 39:36. Game was tied for 00:21.

Officials: Roger Ayers, Mike Eades, Sean Hull Technical fouls: Florida A&M-None. Miami (FL)-None.

@CANESHOOPS .

Attendance: 6735

Score by periods

Miami (FL)

# Official Basketball Box Score -- Game Totals -- Final Statistics North Florida vs Miami (FL)

11/25/17 4:05 pm at Coral Gables, Fla. (Watsco Center)

North Florida 65 · 1-7

			Total	3-Ptr		Re	boun	ds							
##	Player		FG-FGA	FG-FGA	FT-FTA	Off	Def	Tot	PF	TP	Α	TO	Blk	Stl	Min
00	HORCHLER, Noah	f	2-6	0-3	0-0	1	1	2	4	4	1	0	1	0	19
02	AMINU, Wajid	f	3-6	0-1	1-2	- 1	2	3	3	7	- 1	5	0	0	20
03	ESCOBAR, JT	g	6-9	4-7	0-0	- 1	2	3	2	16	0	0	0	0	32
11	SAMS, Garrett	g	2-8	1-2	4-4	1	4	5	2	9	2	2	0	4	24
21	GANDIA-ROSA, Ivan	g	3-9	2-3	0-0	1	2	3	2	8	3	7	0	0	33
01	LAMBRIGHT, Emmanuel		0-0	0-0	0-0	- 1	0	- 1	0	0	0	1	0	0	3
10	BLOUNT, Osborn		2-8	1-5	2-2	0	3	3	0	7	1	1	0	3	20
12	BURKHARDT, Ryan		0-2	0-2	0-0	0	1	- 1	1	0	0	2	0	0	10
20	COFFEY II, Brian		1-2	0-0	2-2	1	0	- 1	0	4	2	0	0	0	11
22	DAY, Trip		4-8	0-2	2-2	0	3	3	3	10	0	1	0	- 1	26
50	HAID, Benedikt		0-1	0-1	0-0	0	0	0	1	0	0	0	0	0	2
	Team					3	4	7				1			
	Totals		23-59	8-26	11-12	10	22	32	18	65	10	20	1	8	200

FG % 1st Half: 10-26 3FG % 1st Half: 5-12 FT % 1st Half: 0-0 38.5% 41.7% 0.0% 2nd half: 13-33 39.4% 2nd half: 3-14 21.4% 2nd half: 11-12 91.7% Game: 23-59 Game: 8-26 Game: 11-12

Miami (FL) 86 · 5-0

	(- =,														
			Total	3-Ptr		Rel	ooun	ds							
##	Player		FG-FGA	FG-FGA	FT-FTA	Off	Def	Tot	PF	TP	Α	TO	Blk	StI	Min
20	Dewan Huell	f	4-6	0-0	5-7	1	5	6	2	13	0	3	0	0	23
00	Ja'Quan Newton	g	5-8	0-0	2-2	0	1	- 1	1	12	3	4	0	0	26
01	DJ Vasiljevic	g	1-6	0-4	0-0	0	2	2	0	2	0	0	0	0	22
03	Anthony Lawrence	g	4-7	0-1	6-7	3	1	4	3	14	3	- 1	0	3	27
11	Bruce Brown	g	7-14	0-2	0-0	- 1	6	7	2	14	4	1	0	3	32
02	Chris Lykes		4-9	2-5	0-1	0	0	0	2	10	4	1	0	- 1	19
04	Lonnie Walker		2-5	0-1	3-4	0	1	- 1	3	7	1	0	0	1	22
05	Mike Robinson		0-0	0-0	0-0	0	0	0	0	0	0	0	0	0	1
15	Ebuka Izundu		2-2	0-0	1-2	2	5	7	0	5	0	3	0	0	11
21	Sam Waardenburg		4-9	1-2	0-0	4	2	6	3	9	1	1	1	- 1	16
35	Chris Stowell		0-0	0-0	0-0	0	0	0	0	0	0	0	0	0	1
	Team					1	4	5							
	Totals		33-66	3-15	17-23	12	27	39	16	86	16	14	1	9	200
	FG % 1st Half: 15-30 50.0%	21	d half: 18	-36 50.0	0% Gar	ne: 3	33-66	5	0.0%						Deadhall
3	FG % 1st Half: 2-8 25.0%	21	id half: 1	-7 14.3			3-15		0.0%					F	lebounds
	FT % 1st Half: 6-11 54.5%	2r	d half: 11	-12 91.	7% Gar	ne: 1	7-23	7	3.9%						4

Officials: Jamie Luckie, Raymond Styons Jr, Doug Sirmon Technical fouls: North Florida-None. Miami (FL)-None. Attendance: 7189

Score by periods	1st	2nd	Total
North Florida	25	40	65
Miami (FL)	38	48	86

Last FG - UNF 2nd-01:04, UM 2nd-00:34. Largest lead - UNF by 3 1st-19:43, UM by 22 2nd-11:54. UNF led for 01:10. UM led for 37:54. Game was tied for 00:42.

Points	In Paint	Off T/O	2nd Chance	Fast Break	Bench
UNF	22	7	10	2	21
UM	54	21	7	21	31

## Official Basketball Box Score -- Game Totals -- Final Statistics Miami (FL) vs Minnesota

11/29/17 8:15 PM at Minneapolis, Minn. (Williams Arena)

Miami (FL) 86 · 6-0

			Total	3-Ptr		Re	boun	ds							
##	Player		FG-FGA	FG-FGA	FT-FTA	Off	Def	Tot	PF	TP	Α	TO	Blk	Stl	Min
20	Dewan Huell	f	10-16	0-0	3-5	1	1	2	3	23	0	0	1	0	27
00	Ja'Quan Newton	g	6-12	0-1	0-2	0	3	3	0	12	9	1	1	2	32
01	DJ Vasiljevic	g	4-6	3-5	0-0	0	2	2	3	11	0	0	0	0	18
03	Anthony Lawrence	g	3-6	2-3	0-0	0	7	7	5	8	4	2	0	1	25
11	Bruce Brown	g	6-11	2-4	2-2	3	6	9	- 1	16	5	0	0	1	37
02	Chris Lykes		4-8	2-6	0-0	0	- 1	- 1	3	10	0	1	0	3	19
04	Lonnie Walker		2-8	1-5	1-2	0	2	2	- 1	6	1	0	0	1	19
15	Ebuka Izundu		0-0	0-0	0-0	2	- 1	3	3	0	1	1	2	0	13
21	Sam Waardenburg		0-2	0-1	0-0	1	0	- 1	- 1	0	0	2	0	0	10
	Team					3	1	4				- 1			
	Totals		35-69	10-25	6-11	10	24	34	20	86	20	8	4	8	200
	FG % 1st Half: 16-35 45.7% 3FG % 1st Half: 4-13 30.8% FT % 1st Half: 0-2 0.0%	2r	nd half: 6	1-34 55.9 -12 50.0 i-9 66.3	0% Gai	ne:	35-69 10-25 6-11	4	0.7% 0.0% 4.5%						Deadball Rebound: 2

Minnesota 81 · 7-1

			Total	3-Ptr		Re	boun	ds							
##	Player		FG-FGA	FG-FGA	FT-FTA	Off	Def	Tot	PF	TP	Α	TO	Blk	Stl	Min
03	Murphy, Jordan	f	5-11	0-1	7-9	6	8	14	2	17	0	3	3	1	36
22	Lynch, Reggie	С	5-8	0-0	2-4	3	7	10	1	12	2	0	7	0	32
02	Mason, Nate	g	5-13	3-7	2-4	0	3	3	3	15	5	1	1	0	34
05	Coffey, Amir	g	7-13	2-4	7-7	2	3	5	2	23	2	2	0	2	36
11	Washington, Isaiah	g	6-17	0-3	2-2	3	2	5	4	14	3	5	1	1	27
04	Harris, Jamir		0-1	0-1	0-0	0	2	2	0	0	0	0	0	0	10
20	Fitzgerald, Davonte		0-0	0-0	0-0	0	0	0	0	0	0	0	0	0	4
21	Konate, Bakary		0-0	0-0	0-0	0	0	0	1	0	0	1	0	0	6
42	Hurt, Michael		0-0	0-0	0-0	0	0	0	0	0	0	0	0	0	15
	Team					0	2	2							
	Totals		28-63	5-16	20-26	14	27	41	13	81	12	12	12	4	200
	FG % 1st Half: 13-34 38.2%	2r	nd half: 15	-29 51	7% Gai	me:	28-63	4	4 4%						Deadhall

FG % 1st Half: 13-34 38.2% 2nd half: 15-29 51.7% 3FG % 1st Half: 3-10 30.0% 2nd half: 2-6 33.3% FT % 1st Half: 7-9 77.8% 2nd half: 13-17 76.5%

Officials: Keith Kimble, Larry Scirotto, Rob Riley Technical fouls: Miami (FL)-None. Minnesota-None. Attendance: 14625 Sellout

Score by periods	1st	2nd	Total
Miami (FL)	36	50	86
Minnesota	36	45	81

Last FG - UM 2nd-01:29, MINN 2nd-00:02. Largest lead - UM by 12 2nd-09:08, MINN by 6 1st-02:39. UM led for 33:02. MINN led for 02:01. Game was tied for 04:57.

Score tied - 6 times. Lead changed - 2 times

# Official Basketball Box Score -- Game Totals -- Final Statistics Princeton vs Miami (FL) 12/2/17 8:04 pm at American Airlines Arena

Princeton 52 · 2-5

Pri	nceton 52 · 2-5														
			Total	3-Ptr		Re	boun	ds							
##	Player		FG-FGA	FG-FGA	FT-FTA	Off	Def	Tot	PF	TP	Α	TO	Blk	Stl	Min
03	Cannady, Devin	*	5-16	0-6	1-1	0	2	2	0	11	- 1	0	0	2	31
05	Bell, Amir	*	5-7	2-3	1-2	0	6	6	2	13	2	- 1	0	- 1	32
12	Stephens, Myles	*	4-9	3-5	0-0	2	3	5	2	11	- 1	2	- 1	0	26
13	Gladson, Will	*	1-2	0-0	0-0	0	0	0	2	2	- 1	0	0	- 1	7
33	Much, Sebastian	*	0-10	0-9	0-0	0	2	2	3	0	- 1	4	0	0	26
00	Young, Aaron		0-2	0-2	0-0	0	0	0	0	0	- 1	0	0	0	6
01	Reynoso-Avila, V.		0-0	0-0	2-4	0	0	0	- 1	2	0	0	0	0	5
10	Bagin, Charlie		0-1	0-1	0-0	0	0	0	0	0	0	0	- 1	0	3
15	Schwieger, Ryan		1-4	0-1	0-0	0	3	3	- 1	2	- 1	0	0	- 1	19
22	Desrosiers, Jerome		1-5	1-3	0-0	3	2	5	- 1	3	- 1	2	0	0	25
31	Bramlage, Noah		1-3	1-1	0-0	0	1	- 1	0	3	0	0	0	0	3
34	Aririguzoh, Richmond		0-0	0-0	0-0	0	1	1	0	0	- 1	1	0	0	6
35	Brennan, Alec		1-2	1-1	2-2	3	1	4	- 1	5	0	- 1	0	0	11
	Team					2	0	2							
	Totals		19-61	8-32	6-9	10	21	31	13	52	10	11	2	5	200
	FG % 1st Half: 8-30 26.7% FG % 1st Half: 3-14 21.4% FT % 1st Half: 1-1 100.0%	2r	d half: 5	1-31 35.5 -18 27.6 5-8 62.5	3% Gai	ne:	19-61 8-32 6-9	2	1.1% 5.0% 6.7%						Deadball Rebounds 3,1

Miami (FL) 80 · 7-0

			Total	3-Ptr		Rebounds A Off Def Tot PF									
##	Player		FG-FGA	FG-FGA	FT-FTA	Off	Def	Tot	PF	TP	Α	TO	Blk	Stl	Min
00	Ja'Quan Newton		2-9	0-2	0-0	0	2	2	1	4	5	0	0	3	26
01	DJ Vasiljevic	*	7-9	5-7	1-1	0	3	3	4	20	1	- 1	0	0	29
03	Anthony Lawrence	*	2-6	1-3	0-0	- 1	9	10	0	5	3	3	2	0	31
11	Bruce Brown	*	6-8	4-5	1-1	2	6	8	- 1	17	3	2	- 1	0	30
20	Dewan Huell	*	3-7	0-0	3-4	- 1	0	- 1	3	9	0	2	0	- 1	15
02	Chris Lykes		2-6	1-3	0-0	0	- 1	- 1	2	5	2	- 1	0	- 1	13
04	Lonnie Walker		4-7	3-4	1-2	0	5	5	0	12	- 1	2	- 1	0	20
05	Mike Robinson		0-1	0-0	0-0	0	0	0	0	0	- 1	0	0	0	3
14	Rodney Miller		1-1	0-0	0-1	0	0	0	0	2	0	0	0	0	3
15	Ebuka Izundu		3-4	0-0	0-0	2	2	4	3	6	0	- 1	0	0	20
21	Sam Waardenburg		0-2	0-1	0-0	- 1	3	4	- 1	0	0	0	0	0	8
35	Chris Stowell		0-0	0-0	0-0	0	0	0	0	0	0	0	0	0	2
	Team					- 1	0	- 1							
	Totals		30-60	14-25	6-9	8	31	39	15	80	16	12	4	5	200
	EO 0/ 4-4   1-15   4E 04   40 40/	۰.		. 00 - 54 -	70/ 0		20.00	-	0.00/						S 11

FG % 1st Half: 15-31 48.4% 2nd half: 15-29 51.7% Game: 30-60 50.0% 3FG % 1st Half: 6-11 54.5% 2nd half: 8-14 57.1% Game: 14-25 56.0% FT % 1st Half: 2-2 100.0% 2nd half: 4-7 57.1% Game: 6-9 66.7% Officials: Kip Kissinger, Ron Tyburski, Joe DeRosa Technical fouls: Princeton-None. Miami (FL)-DJ Vasiljevic Attendance: 8426

Score by periods	1st	2nd	Total
Princeton	20	32	52
Miami (FL)	38	42	80

Last FG - PRIN 2nd-01:00, UM 2nd-01:17. Largest lead - PRIN by 2 1st-15:21, UM by 31 2nd-01:17. PRIN led for 03:46. UM led for 32:02. Game was tied for 03:32.

Off 2nd Fast T/O Chance Break Bench 9 5 0 15 15 10 10 25

Score tied - 4 times. Lead changed - 6 times.

# Official Basketball Box Score -- Game Totals -- Final Statistics Boston University vs Miami (FL) 12/05/17 7:05 p.m. at Watsco Center (Coral Gables, Fla.)

Total 3-Ptr

Boston University 54 · 3-4

		· IOIAI	. 0 1 11		. 1101	Journ	uo .							
##	Player	FG-FGA	FG-FGA	FT-FTA	Off	Def	Tot	PF	TP	Α	то	Blk	Stl	Min
01	HAVENER,NICK	2-6	0-0	0-0	1	1	2	4	4	2	2	0	3	20
02	SCANLON,TYLER	3-9	3-9	0-0	0	6	6	2	9	0	2	0	3	29
05	WHYTE,WALTER	1-5	0-1	1-2	- 1	5	6	2	3	1	0	0	0	23
21	HANKERSON,CEDRIC	4-17	1-8	1-1	2	2	4	0	10	3	2	0	2	33
30	MCCOY,JAVANTE	1-9	1-3	3-4	2	2	4	3	6	0	1	0	1	24
00	JOHNSON,ERIC	1-1	1-1	0-0	0	0	0	2	3	2	0	0	0	22
13	GOFF,WILL	1-3	1-3	0-0	- 1	0	- 1	0	3	1	0	0	0	12
14	PETCASH, ANDREW	0-0	0-0	0-0	0	0	0	0	0	0	0	0	0	1
24	CHAMBERS, KAMALI	0-1	0-0	0-0	0	0	0	0	0	0	0	0	0	4
41	MATHON, SUKHMAIL	2-4	0-0	0-0	2	0	2	2	4	2	1	0	0	13
51	MAHONEY,MAX	6-10	0-0	0-1	3	- 1	4	1	12	0	3	0	0	19
	Team				2	1	3				2			
	Totals	21-65	7-25	5-8	14	18	32	16	54	11	13	0	9	200

Rehounds

FG % 1st Half: 12-34 3FG % 1st Half: 5-15 FT % 1st Half: 1-2 35.3% 33.3% 50.0% 2nd half: 9-31 2nd half: 2-10 2nd half: 4-6 29.0% 20.0% 66.7% Game: 21-65 Game: 7-25 Game: 5-8

Miami (FL) 69 · 8-0

			Total	3-Ptr		Re	boun	ds							
##	Player		FG-FGA	FG-FGA	FT-FTA	Off	Def	Tot	PF	TP	Α	TO	Blk	Stl	Min
00	Ja'Quan Newton		4-7	0-0	1-2	0	6	6	1	9	1	3	2	3	36
01	DJ Vasiljevic	٠	6-10	3-6	0-1	0	5	5	2	15	0	1	1	1	35
03	Anthony Lawrence	٠	1-5	1-4	2-3	0	2	2	2	5	6	3	0	1	33
04	Lonnie Walker	٠	9-15	5-7	3-3	0	7	7	2	26	2	4	0	0	28
20	Dewan Huell	٠	2-4	0-0	2-4	2	4	6	- 1	6	1	0	3	0	20
02	Chris Lykes		3-5	2-3	0-0	0	0	0	- 1	8	0	2	0	0	20
15	Ebuka Izundu		0-1	0-0	0-2	3	2	5	4	0	0	1	0	1	19
21	Sam Waardenburg		0-1	0-1	0-0	2	0	2	0	0	0	1	0	0	9
	Team					0	2	2							
	Totals		25-48	11-21	8-15	7	28	35	13	69	10	15	6	6	200

FG % 1st Half: 11-23 47.8% 2nd half: 14-25 56.0% 3FG % 1st Half: 4-9 44.4% 2nd half: 7-12 58.3% FT % 1st Half: 4-7 57.1% 2nd half: 4-8 50.0% Game: 25-48 Deadball Rebounds 3,1 Game: Game:

Officials: Tony Greene, Les Jones, Mike Stuart Technical fouls: Boston University-MAHONEY,MAX. Miami (FL)-None. Attendance: 6893

Score by periods	1st	2nd	Total
Boston University	30	24	54
Miami (FL)	30	39	69

Last FG - BOSTONU 2nd-05:06, UM 2nd-01:33. Largest lead - BOSTONU None, UM by 17 2nd-12:38. BOSTONU led for 00:00. UM led for 38:13. Game was tied for 01:47.

Chance 11 7

Score tied - 2 times. Lead changed - 0 times

# Official Basketball Box Score -- Game Totals -- Final Statistics Miami vs George Washington 12/16/17 12:06 p.m. at Charles E. Smith Center, Washington, DC

## Miami 59 • (9-0)

			Total	3-Ptr		Rel	ooun	ıds į							
##	Player		FG-FGA	FG-FGA	FT-FTA	Off	Def	Tot	PF	TP	Α	TO	Blk	Stl	Min
20	Dewan Huell	f	7-12	0-0	1-2	3	9	12	1	15	0	1	1	0	31
00	Ja'Quan Newton	g	4-9	0-0	0-0	0	4	4	2	8	3	1	0	1	30
01	DJ Vasiljevic	g	3-8	2-6	2-2	0	1	1	0	10	0	1	0	0	17
03	Anthony Lawrence	g	2-5	1-2	0-0	1	8	9	3	5	3	1	1	0	31
11	Bruce Brown	g	1-6	0-3	1-2	1	2	3	2	3	3	1	0	3	38
02	Chris Lykes		1-5	1-3	0-0	0	0	0	2	3	1	1	0	0	12
04	Lonnie Walker		6-14	1-7	0-2	2	3	5	3	13	3	1	1	1	27
15	Ebuka Izundu		1-2	0-0	0-0	3	0	3	1	2	0	0	1	1	14
	Team					0	2	2				1			
	Totals		25-61	5-21	4-8	10	29	39	14	59	13	8	4	6	200
3FC	6 % 1st Half: 13-32 40.6% 6 % 1st Half: 5-13 38.5% 7 % 1st Half: 1-4 25.0%	2nd		-29 41.4 -8 0.0 -4 75.0	% Gan		25-61 5-21 4-8	23	.0% .8% .0%						Deadball ebounds 3

# George Washington 50 • (5-6)

			Total	. 3-Ptr		Ret	oun	as .							
##	Player		FG-FGA	FG-FGA	FT-FTA	Off	Def	Tot	PF	TP	Α	TO	Blk	Stl	Min
10	## Player   FG-FGA   FG-FGA   FT-FTA   Off Def Tot   PF   TP   A   TO   Blk   Stl   Min														
11	Player														
01	## Player   FG-FGA   FG-FGA   FT-FTA   Off Def Tot   PF   TP   A TO   Blk   Stl   Min   10 STEEVES, Patrick   f   3-11   0-0   0-0   3   3   6   2   6   1   2   1   0   28   11 TORO, Arnaldo   f   3-12   0-3   0-0   4   9   13   2   6   6   1   2   1   0   28   12 NOLAN JR, Terry   g   3-6   2-5   2-2   3   3   6   2   10   2   4   0   4   35   13 BOLDEN, Jair   g   5-16   2-8   1-2   2   3   5   2   13   3   2   0   0   2   37   12 WATANABE, Yuta   g   3-12   0-2   3-6   3   5   8   0   9   2   0   2   0   37   10 MAZZULLA, Justin   0-1   0-0   0-0   2   1   3   0   0   0   1   0   0   8   14 WILLIAMS, Justin   0-2   0-0   0-0   0   1   1   0   0   0   0   0   0														
03	## Player   FG-FGA   FG-FGA   FT-FTA   Off Def Tot   PF   TP   A TO   Blk   Stl   Min   10   STEEVES, Patrick   f   3-11   0-0   0-0   3   3   6   2   6   1   2   1   0   0   32   11   TORO, Arnaldo   f   3-12   0-3   0-0   4   9   13   2   6   6   1   2   1   0   28   12   NOLAN JR, Terry   g   3-6   2-5   2-2   3   3   6   2   10   2   4   0   4   35   13   BOLDEN, Jair   g   5-16   2-8   1-2   2   3   5   2   13   3   2   0   2   37   12   WATANABE, Yuta   g   3-12   0-2   3-6   3   5   8   0   9   2   2   0   2   0   37   10   MAZZULLA, Justin   0-1   0-0   0-0   2   1   3   0   0   0   1   0   0   8   10   WILLIAMS, Justin   0-2   0-0   0-0   0   1   1   0   0   0   0   0   0														
12	## Player														
00	MAZZULLA, Justin		0-1	0-0	0-0	2	1	3	0	0	0	1	0	0	8
04	WILLIAMS, Justin		0-2	0-0	0-0	0	1	1	0	0	0	0	0	0	6
35	ZEIGLER, Bo		2-3	0-0	2-2	0	0	0	4	6	0	1	0	0	17
	Team					0	2	2							
	Totals		19-63	4-18	8-12	17	27	44	12	50	8	11	3	6	200
3FC	6 % 1st Half: 1-6 16.7%	2nc	half: 3	-12 25.0	% Gan	ne: 4	1-18	22	.2%						

Officials: Ted Valentine, Raymond Styons, Lamar Simpson Technical fouls: Miami-None. George Washington-None. Attendance: 3862

Score by periods	1st	2nd	Total
Miami	32	27	59
George Washington	15	35	50

Last FG - UM 2nd-00:40, GW 2nd-00:33. Largest lead - UM by 21 1st-02:52, GW None. UM led for 38:45. GW led for 00:00. Game was tied for 01:15.

ls								
ot	PF	TP	Α	TO	Blk	Stl	Min	
6	2	6	1	2	1	0	28	
13	2	6	0	1	0	0	32	
6	2	10	2	4	0	4	35	
5	2	13	3	2	0	2	37	
Ω	Λ	a	2	Λ	2	n	37	

	In	Off	2nd	Fast	
Points	Paint	T/O	Chance	Break	Bench
UM	40	8	8	12	18
GW	20	10	13	2	6

Score tied - 1 time. Lead changed - 0 times.

# Official Basketball Box Score -- Game Totals -- Final Statistics Miami vs Hawai'i 12/22/17 8:00 p.m. at Stan Sheriff Center - Honolulu, HI

### Miami 75 • 10-0

		Lotal	3-Ptr		Re	bour	ıds							
##	Player	FG-FGA	FG-FGA	FT-FTA	Off	Def	Tot	PF	TP	Α	TO	Blk	Stl	Min
00	Ja'Quan Newton *	6-11	0-1	4-5	0	2	2	1	16	2	2	0	0	31
01	Dj Vasiljevic *	2-7	2-3	0-0	1	2	3	1	6	0	0	0	1	27
03	Anthony Lawrence *	5-7	0-1	1-1	2	2	4	4	11	0	1	1	1	27
11	Bruce Brown *	1-4	1-2	1-2	0	5	5	4	4	8	2	0	0	32
20	Dewan Huell *	7-10	0-0	2-2	1	5	6	2	16	0	1	2	1	31
02	Chris Lykes	3-7	1-3	0-0	1	4	5	1	7	0	1	0	1	19
04	Lonnie Walker	3-5	1-3	1-1	0	1	1	1	8	1	2	0	2	22
15	Ebuka Izundu	3-6	0-0	1-2	2	1	3	1	7	0	0	2	0	11
	Team				2	0	2							
	Totals	30-57	5-13	10-13	9	22	31	15	75	11	9	5	6	200

FG % 1st Half: 14-34 41.2% 2nd half: 16-23 69.6% Game: 30-57 52.6% 3FG % 1st Half: 1-7 14.3% 2nd half: 4-6 66.7% Game: 5-13 38.5% FT% 1st Half: 4-4 10.00 2nd half: 6-9 66.7% Game: 10-13 76.2%

Rehounds

### Hawai'i 57 • 7-3

		· I Ocui				Jour	ius .							
##	Player	FG-FGA	FG-FGA	FT-FTA	Off	Def	Tot	PF	TP	Α	TO	Blk	Stl	Min
00	Green, Leland *	4-8	2-3	0-0	0	1	1	1	10	1	3	0	0	33
01	Buggs, Drew *	1-6	1-3	2-3	0	0	0	2	5	4	1	0	2	23
13	Thomas, Mike *	0-3	0-0	1-2	1	1	2	3	1	0	4	0	0	12
21	Johnson, Gibson *	3-5	0-1	0-0	1	1	2	4	6	0	0	0	0	23
23	Drammeh, Sheriff *	6-10	1-5	4-5	0	3	3	0	17	4	2	0	1	36
02	Stepteau, Brocke	2-3	1-1	0-0	0	0	0	4	5	1	2	0	0	17
04	Thomas, Brandon	0-0	0-0	0-0	0	0	0	0	0	0	0	0	0	1
12	Purchase, Jack	3-7	3-7	0-0	0	12	12	2	9	3	1	0	0	30
14	Raimo, Zigmars	0-0	0-0	0-0	0	0	0	0	0	0	0	0	0	1
15	Flaisher, Ido	1-3	0-0	0-0	0	0	0	0	2	0	2	0	0	14
24	Buscher, Zach	0-0	0-0	0-0	0	0	0	0	0	0	0	0	0	1
32	Avea, Samuta	1-5	0-3	0-0	2	1	3	1	2	0	1	0	0	9
	Team				2	1	3							
	Totals	21-50	8-23	7-10	6	20	26	17	57	13	16	0	3	200

FG % 1st Half: 11-24 45.8% 2nd half: 10-26 38.5% Game: 21-50 42.0% 3FG % 1st Half: 5-13 38.5% 2nd half: 3-10 30.0% Game: 8-23 34.8% FT% 1st Half: 6-8 75.0% 2nd half: 1-2 50.0% Game: 7-10 70.0% Deadball Rebounds 1,1

Officials: Keith Kimble, Chris Beaver, Nate Harris Technical fouls: Miami-Lonnie Walker. Hawai'i-None. Attendance: 7669

Hawaiian Airlines Diamond Head Classic 1st Round

 
 Score by periods
 1st
 2nd
 Total

 Miami
 33
 42
 75

 Hawai'i
 33
 24
 57
 Last FG - UM 2nd-00:44, UH 2nd-00:26. Largest lead - UM by 20 2nd-04:38, UH by 4 1st-10:33. UM led for 26:32. UH led for 05:13. Game was tied for 07:50.

# Official Basketball Box Score -- Game Totals -- Final Statistics New Mexico State vs Miami 12/23/17 5:00 p.m. at Stan Sheriff Center - Honolulu, HI

# New Mexico State 63 • 11-2

		Total	3-Ptr		Rel	ooun	ıds							
##	Player	FG-FGA	FG-FGA	FT-FTA	Off	Def	Tot	PF	TP	Α	TO	Blk	Stl	Min
10	Jones, Jemerrio *	3-10	0-2	0-0	3	5	8	4	6	2	1	0	0	20
11	Wilkins, Johnathon *	3-6	1-1	0-0	2	1	3	3	7	0	1	0	1	17
12	Harris, AJ *	5-8	0-1	0-1	0	1	1	2	10	0	0	1	1	31
13	N'Dir, Sidy *	4-9	2-5	0-0	3	2	5	2	10	1	2	0	1	31
23	Lofton, Zach *	4-15	1-6	6-6	1	8	9	1	15	3	0	0	3	33
00	Jones, Keyon	1-3	1-3	0-0	0	1	1	0	3	0	1	0	0	17
01	Buchanan, Shunn	1-2	1-1	0-0	0	0	0	0	3	0	0	0	0	11
22	Chuha, Eli	3-14	1-6	1-2	1	7	8	4	8	0	2	0	0	30
35	McCants, Johnny	0-0	0-0	1-4	2	2	4	3	1	1	0	0	0	10
	Team				2	2	4				1			
	Totals	24-67	7-25	8-13	14	29	43	19	63	7	8	1	6	200

FG % 1st Half: 11-38 28.9% 2nd half: 13-29 44.8% Game: 24-67 35.8% 3FG % 1st Half: 2-14 14.3% 2nd half: 5-11 45.5% Game: 7-25 28.0% FT % 1st Half: 5-8 62.5% 2nd half: 3-5 60.0% Game: 8-13 61.5% Deadball Rebounds 4

# Miami 54 • 10-1

			TOLAI	. 3-PU		Rei	Journ	ius							
##	Player		FG-FGA	FG-FGA	FT-FTA	Off	Def	Tot	PF	TP	Α	TO	Blk	Stl	Min
00	Ja'Quan Newton	*	2-8	0-1	1-1	1	2	3	1	5	0	2	0	0	27
01	Dj Vasiljevic	*	6-11	2-6	1-1	0	5	5	2	15	1	1	0	0	33
03	Anthony Lawrence	*	1-3	0-2	2-2	1	3	4	2	4	1	2	2	0	29
11	Bruce Brown	*	3-10	0-4	7-9	2	5	7	1	13	1	2	0	0	32
20	Dewan Huell	*	4-6	0-0	2-4	3	6	9	3	10	1	0	2	0	27
02	Chris Lykes		0-5	0-4	1-2	0	1	1	2	1	0	2	0	0	11
04	Lonnie Walker		0-5	0-1	2-3	2	2	4	3	2	0	0	0	0	18
14	Rodney Miller		0-0	0-0	0-0	0	1	1	1	0	0	1	0	0	3
15	Ebuka Izundu		2-4	0-0	0-0	0	3	3	2	4	0	2	0	1	17
21	Sam Waardenburg		0-1	0-0	0-0	0	0	0	0	0	0	1	0	0	3
	Team					0	1	1				1			
	Totals		18-53	2-18	16-22	9	29	38	17	54	4	14	4	1	200

FG % 1st Half: 9-29 31.0% 2nd half: 9-24 37.5% Game: 18-53 34.0% 3FG % 1st Half: 1-10 10.0% 2nd half: 1-8 12.5% Game: 2-18 11.1% FT% 1st Half: 6-9 66.7% 2nd half: 10-13 76.9% Game: 16-22 72.7% Deadball Rebounds 3,1

Officials: Chris Rastatter, Larry Spaulding, Todd Apo Technical fouls: New Mexico State-None. Miami-None. Attendance: Hawaiian Airlines Diamond Head Classic Semifinal

 Score by periods
 1st
 2nd
 Total

 New Mexico State
 29
 34
 63

 Miami
 25
 29
 54

Last FG - NMSU 2nd-00:03, UM 2nd-02:08. Largest lead - NMSU by 9 2nd-05:57, UM by 7 1st-13:47. NMSU led for 24:29. UM led for 13:18. Game was tied for 02:13.

Off 2nd Fast T/O Chance Break Bench 14 12 8 15 4 10 0 7

Score tied - 2 times. Lead changed - 3 times.

# Official Basketball Box Score -- Game Totals -- Final Statistics Middle Tennessee vs Miami 12/25/17 3:30 p.m. at Stan Sheriff Center - Honolulu, HI

# Middle Tennessee 81 • 8-4

			Total	3-Ptr		Reb	ooun	ds								
##	Player		FG-FGA	FG-FGA	FT-FTA	Off	Def	Tot	PF	TP	Α	TO	Blk	Stl	Min	
00	DIXON, Tyrik	*	0-1	0-0	0-0	0	1	1	4	0	2	1	0	1	11	
05	KING, Nick	*	9-15	2-3	8-10	3	5	8	4	28	3	3	0	0	38	
11	SIMPSON, Edward	*	1-4	0-2	0-0	0	4	4	4	2	3	1	0	0	31	
20	POTTS, Giddy	*	4-10	4-5	0-0	1	3	4	3	12	1	3	0	0	36	
25	GAMBLE, Karl	*	3-4	0-1	3-5	1	1	2	0	9	0	0	0	0	23	
01	WALTERS, Brandon		5-6	0-0	2-2	1	1	2	5	12	0	1	0	1	17	
02	JOHNSON, Antwain		5-10	1-2	5-5	0	1	1	4	16	4	1	0	0	23	
03	SIMS, Donovan		0-0	0-0	0-0	0	1	1	0	0	1	0	0	0	5	
12	SHELTON-SZMIDT, Th.		0-0	0-0	0-0	0	0	0	0	0	0	0	0	0	1	
21	SIMMONS, David		0-1	0-1	2-2	0	0	0	2	2	1	1	0	0	14	
35	THOMAS, Davion		0-1	0-1	0-0	0	0	0	0	0	0	0	0	0	1	
	Team					2	1	3								
	Totals		27-52	7-15	20-24	R	18	26	26	81	15	11	Ω	2	200	

FG % 1st Half: 11-26 42.3% 2nd half: 16-26 61.5% Game: 27-52 51.9% 3FG % 1st Half: 3-6 50.0% 2nd half: 4-9 44.4% Game: 7-15 46.7% Game: 7-15 46.7% Game: 20-24 83.3%

# Miami 84 • 11-1

1.116	aiiii 04 • 11-1														
			Total	3-Ptr		Rel	ooun	ıds							
##	Player		FG-FGA	FG-FGA	FT-FTA	Off	Def	Tot	PF	TP	Α	TO	Blk	Stl	Min
00	Ja'Quan Newton	*	4-7	0-1	1-4	0	1	1	3	9	6	1	0	1	28
01	Dj Vasiljevic	*	4-7	3-6	2-2	2	3	5	4	13	1	1	0	1	31
03	Anthony Lawrence	*	2-3	2-2	3-4	3	2	5	2	9	2	2	1	0	34
11	Bruce Brown	*	8-16	0-5	4-7	0	6	6	2	20	3	4	1	2	39
20	Dewan Huell	*	7-8	0-0	7-8	0	3	3	2	21	0	0	1	0	32
02	Chris Lykes		3-5	2-3	0-0	0	0	0	2	8	2	1	0	1	17
04	Lonnie Walker		0-1	0-1	0-0	0	0	0	0	0	0	1	0	0	5
14	Rodney Miller		1-1	0-0	0-0	0	0	0	2	2	0	1	0	0	6
15	Ebuka Izundu		1-2	0-0	0-0	1	1	2	3	2	0	2	0	0	8
	Team					0	3	3							
	Totals		30-50	7-18	17-25	6	19	25	20	84	14	13	3	- 5	200

FG % 1st Half: 12-25 48.0% 2nd half: 18-25 72.0% Game: 30-50 60.0% 3F6 % 1st Half: 4-10 40.0% 2nd half: 3-8 37.5% Game: 7-18 38.9% FT% 1st Half: 6-10 60.0% 2nd half: 11-15 73.3% Game: 17-25 68.0%

Deadball Rebounds 4,1

Officials: Chris Rastatter, Darron George, Larry Spaulding Technical fouls: Middle Tennessee-None. Miami-None. Attendance: 6062 Hawaiian Airlines Diamond Head Classic 3rd Place

Score by periods	1st	2nd	Total
Middle Tennessee	29	52	81
Miami	34	50	84

Last FG - MT 2nd-00:02, UM 2nd-00:05. Largest lead - MT by 13 1st-13:35, UM by 7 1st-02:02. MT led for 18:55. UM led for 17:51. Game was tied for 03:14.

Off 2nd Fast T/O Chance Break 15 15 0 9 10 2

# Official Basketball Box Score -- Game Totals -- Final Statistics

## 12/30/17 4:00 PM at Petersen Events Center (Pittsburgh, Pa.)

## Miami 67 • (12-1, 1-0 ACC)

		,	Total	3-Ptr		Rel	ooun	ds							
##	Player		FG-FGA	FG-FGA	FT-FTA	Off	Def	Tot	PF	TP	Α	то	Blk	Stl	Min
20	Dewan Huell	С	4-7	0-0	0-0	2	5	7	0	8	0	1	1	1	21
00	Ja'Quan Newton	g	5-7	0-0	1-1	0	3	3	1	11	4	3	0	2	27
01	Dj Vasiljevic	g	1-7	1-5	0-0	1	1	2	3	3	0	0	0	2	25
03	Anthony Lawrence	g	5-7	2-2	0-0	1	5	6	2	12	2	4	3	1	28
11	Bruce Brown	g	5-9	0-2	1-2	2	3	5	2	11	3	2	1	1	33
02	Chris Lykes		3-5	2-3	2-2	0	1	1	2	10	0	3	0	0	17
04	Lonnie Walker		2-7	0-2	4-4	0	0	0	1	8	1	1	1	1	29
14	Rodney Miller		0-2	0-0	0-0	0	0	0	0	0	0	0	0	0	3
15	Ebuka Izundu		2-4	0-0	0-0	2	3	5	1	4	1	0	2	0	17
	Team					1	1	2				1			
	Totals		27-55	5-14	8-9	9	22	31	12	67	11	15	8	8	200

FG % 1st Half: 10-23 43.5% 2nd half: 17-32 53.1% Game: 27-55 49.1% 3FG % 1st Half: 3-6 50.0% 2nd half: 2-8 25.0% Game: 5-14 35.7% FT% 1st Half: 7-8 87.5% 2nd half: 1-1 01.00 Game 8-9 88.9% Deadball Rebounds

# Pitt 53 • (8-6, 0-1 ACC)

		lotai	3-Ptr		Ket	ooun	ıas į							
##	Player	FG-FGA	FG-FGA	FT-FTA	Off	Def	Tot	PF	TP	Α	TO	Blk	Stl	Min
00	Jared Wilson-Frame f	5-13	0-3	3-3	0	2	2	1	13	1	2	0	2	28
21	Terrell Brown c	2-6	0-0	0-0	2	2	4	1	4	2	2	1	0	24
01	Parker Stewart g	4-7	2-5	2-2	0	2	2	1	12	0	2	1	1	29
05	Marcus Carr g	0-4	0-1	0-0	0	3	3	4	0	5	2	0	0	22
13	Khameron Davis g	2-5	1-2	2-2	0	2	2	0	7	1	0	1	1	36
02	Jonathan Milligan	0-0	0-0	1-2	0	2	2	2	1	1	4	0	0	15
15	Kene Chukwuka	0-2	0-2	0-0	0	1	1	4	0	0	3	0	1	11
23	Shamiel Stevenson	6-9	1-2	3-4	0	4	4	1	16	0	2	0	0	25
24	Samson George	0-0	0-0	0-0	0	1	1	0	0	0	0	0	0	1
33	Monty Boykins	0-1	0-1	0-0	0	0	0	0	0	0	0	0	0	3
35	Zach Smith	0-0	0-0	0-0	0	0	0	0	0	0	0	0	0	1
42	Peace Ilegomah	0-0	0-0	0-0	0	0	0	0	0	0	0	0	0	5
	Team				2	0	2				2			
	Totals	19-47	4-16	11-13	4	19	23	14	53	10	19	3	5	200

FG % 1st Half: 8-26 30.8% 2nd half: 11-21 52.4% Game: 19-47 40.4% 3FG % 1st Half: 1-8 12.5% 2nd half: 3-8 37.5% Game: 4-16 25.0% FT % 1st Half: 2-3 66.7% 2nd half: 9-10 99.0% Game: 11-13 84.6% Deadball Rebounds

Officials: Les Jones (R), Bert Smith, Jeffrey Anderson Technical fouls: Miami-None. Pitt-None. Attendance: 5307

Score by periods	1st	2nd	Total
Miami	30	37	67
Pitt	19	34	53

Last FG - UM 2nd-01:04, UP 2nd-01:38. Largest lead - UM by 21 2nd-06:33, UP by 5 1st-13:55. UM led for 30:31. UP led for 05:54. Game was tied for 03:33.

Off 2nd Fast T/O Chance Break Bench 16 6 11 22 5 2 7 17

Score tied - 4 times. Lead changed - 3 times.

# Official Basketball Box Score -- Game Totals -- Final Statistics Miami vs Georgia Tech 1/3/18 9 p.m. at McCamish Pavilion, Atlanta, Ga.

### Miami 54 • 12-2, 1-1 ACC

		Total	3-Ptr		Rel	ooun	ds							
##	Player	FG-FGA	FG-FGA	FT-FTA	Off	Def	Tot	PF	TP	Α	TO	Blk	Stl	Min
20	Dewan Huell f	4-7	0-0	5-6	4	4	8	1	13	1	1	2	0	32
00	Ja'Quan Newton g	3-7	0-0	0-0	1	0	1	1	6	3	4	0	1	26
01	Dj Vasiljevic g	1-4	1-4	0-0	0	1	1	1	3	0	2	0	0	23
03	Anthony Lawrence g	4-8	0-1	1-2	3	9	12	3	9	1	1	0	1	32
11	Bruce Brown g	4-12	1-3	0-0	2	7	9	3	9	2	4	4	3	37
02	Chris Lykes	2-10	2-8	2-2	0	0	0	2	8	5	3	0	0	20
04	Lonnie Walker	3-8	0-3	0-1	0	5	5	2	6	0	2	1	2	23
14	Rodney Miller	0-0	0-0	0-0	0	0	0	0	0	0	0	0	0	1
15	Ebuka Izundu	0-0	0-0	0-0	0	1	1	4	0	0	1	0	0	6
	Team				0	2	2	1						i
	Totals	21-56	4-19	8-11	10	29	39	18	54	12	18	7	7	200

FG % 1st Half: 13-28 46.4% 2nd half: 8-28 28.6% Game: 21-56 37.5% 3FG % 1st Half: 2-8 25.0% 2nd half: 2-11 18.2% Game: 4-19 21.1% FT % 1st Half: 0-0 0.0% 2nd half: 8-11 72.7% Game: 8-11 72.1%

# Georgia Tech 64 ● 7-7, 1-1 ACC

		Total	3-Ptr		. ĸe	oour	ius .							
##	Player	FG-FGA	FG-FGA	FT-FTA	Off	Def	Tot	PF	TP	Α	TO	Blk	Stl	Min
34	Gueye, Abdoulaye f	2-5	0-0	1-2	2	5	7	5	5	1	1	0	1	24
44	Lammers, Ben c	3-11	0-1	2-3	0	8	8	2	8	2	0	2	3	39
04	Alston, Brandon g	2-5	0-2	1-2	1	0	1	1	5	2	1	0	1	29
05	Okogie, Josh g	10-23	1-5	9-12	3	6	9	0	30	1	1	1	3	39
10	Alvarado, Jose g	5-9	0-1	2-2	0	3	3	3	12	0	7	2	2	39
01	Jackson, Tadric	1-6	0-1	2-2	1	5	6	1	4	2	1	0	3	28
12	Wright, Moses	0-0	0-0	0-0	0	0	0	1	0	0	0	0	0	2
	Team				3	1	4							
	Totals	23-59	1-10	17-23	10	28	38	13	64	8	11	5	13	200

FG % 1st Half: 11-30 36.7% 2nd half: 12-29 41.4% Game: 23-59 39.0% 3FG % 1st Half: 0-4 0.0% 2nd half: 1-6 16.7% Game: 1-10 10.0% FT% 1st Half: 6-8 75.0% 2nd half: 11-15 73.3% Game: 17-23 73.9%

Officials: Jamie Luckie, Pat Driscoll, Jerry Heater Technical fouls: Miami-TEAM. Georgia Tech-None. Attendance: 5568 Coach's Box Warning: Miami (FL) at 13:06 2nd Half

Score by periods	1st	2nd	Total
Miami	28	26	54
Georgia Tech	28	36	64

Last FG - UM 2nd-00:35, GT 2nd-00:48. Largest lead - UM by 8 1st-08:49, GT by 12 2nd-09:18. UM led for 14:58. GT led for 18:03. Game was tied for 06:59.

Score tied - 6 times. Lead changed - 5 times.

## Official Basketball Box Score -- Game Totals -- Final Statistics Florida State vs Miami 01/07/18 6:00 pm at Coral Gables, Fla. (Watsco Center)

# Florida State 74 • 12-3 (1-2 ACC) Total 3-Ptr

		lotai	3-Ptr		. Kei	ooun	ıas į							
##	Player	FG-FGA	FG-FGA	FT-FTA	Off	Def	Tot	PF	TP	Α	TO	Blk	Stl	Min
00	Cofer, Phil	5-13	1-5	0-0	1	3	4	3	11	0	2	0	1	32
12	Obiagu, Ike	1-1	0-0	0-2	0	1	1	2	2	0	0	1	0	9
02	Walker, CJ	0-5	0-3	0-0	1	4	5	1	0	2	1	0	1	15
11	Angola, Braian	6-16	1-6	3-3	2	3	5	3	16	4	4	0	5	35
14	Mann, Terance	3-7	1-2	3-4	1	3	4	3	10	1	1	0	0	25
03	Forrest, Trent	2-7	0-3	8-10	2	3	5	0	12	3	1	0	2	30
05	Savoy, PJ	1-2	1-2	0-0	0	0	0	0	3	0	0	0	0	2
21	Koumadje, Christ	2-6	0-0	1-2	6	2	8	4	5	0	2	1	0	13
23	Walker, MJ	3-8	1-3	0-0	0	0	0	5	7	0	0	0	1	19
25	Kabengele, Mfiondu	2-4	0-0	2-5	8	4	12	1	6	0	4	3	1	18
40	Allen, Brandon	0-0	0-0	0-0	0	0	0	0	0	0	0	0	0	2
	Team				0	0	0		*2					
	Totals	25-69	5-24	17-26	21	23	44	22	74	10	15	5	11	200

FG % 1st Half: 11-33 33.3% 2nd half: 14-36 38.9% Game: 25-69 36.2% 3FG % 1st Half: 3-13 23.1% 2nd half: 2-11 18.2% Game: 5-24 20.8% FT % 1st Half: 5-6 83.3% 2nd half: 12-20 60.0% Game: 17-26 65.4%

Deadball Rebounds

# Miami 80 • 13-2 (2-1 ACC)

		Total	3-Ptr		Re	boun	ds							
##	Player	FG-FGA	FG-FGA	FT-FTA	Off	Def	Tot	PF	TP	Α	TO	Blk	Stl	Min
20	Dewan Huell f	8-12	0-1	4-7	2	6	8	3	20	1	1	2	0	34
00	Ja'Quan Newton	0-1	0-0	0-0	0	0	0	2	0	4	1	0	0	17
03	Anthony Lawrence	0-2	0-0	2-2	0	12	12	4	2	2	5	0	1	32
04	Lonnie Walker	2-5	1-3	0-0	0	0	0	1	5	0	3	0	1	15
11	Bruce Brown	5-8	1-2	12-14	0	4	4	2	23	2	3	0	1	36
01	Dj Vasiljevic	3-10	1-6	1-1	1	2	3	1	8	4	0	0	2	27
02	Chris Lykes	6-10	2-4	4-8	1	0	1	3	18	2	1	0	1	25
15	Ebuka Izundu	2-3	0-0	0-0	0	1	1	4	4	0	1	0	0	14
	Team				1	2	3							
	Totals	26-51	5-16	23-32	5	27	32	20	80	15	15	2	6	200

FG % 1st Half: 17-26 65.4% 2nd half: 9-25 36.0% Game: 26-51 51.0% 3FG % 1st Half: 3-7 42.9% 2nd half: 2-9 22.2% Game: 5-16 31.3% FT % 1st Half: 8-12 65.7% 2nd half: 15-20 75.0% Game: 23-32 71.9%

Deadball Rebounds 6

Officials: Mike Eades (R), Tim Nestor, Les Jones Technical fouls: Florida State-None. Miami-None. Attendance: 7647 \* - points scored by the other team (wrong basket)

 Score by periods
 1st
 2nd
 Total

 Florida State
 32
 42
 74

 Miami
 45
 35
 80

Last FG - FS 2nd-00:25, UM 2nd-01:28. Largest lead - FS by 2 1st-16:42, UM by 16 2nd-16:01. FS led for 02:17. UM led for 36:00. Game was tied for 01:43.

| In Off 2nd Fast | Points | Paint | T/O | Chance | Break | Bench | S | 38 | 19 | 13 | 21 | 33 | UM | 36 | 15 | 2 | 11 | 30 |

Score tied - 4 times. Lead changed - 6 times.

# Official Basketball Box Score -- Game Totals -- Final Statistics 01/13/18 3:05 PM at Clemson, S.C. (Littlejohn Coliseum)

# Miami 63 • 13-3 (2-2 ACC)

		Total	3-Ptr		Rel	ooun	ds							
##	Player	FG-FGA	FG-FGA	FT-FTA	Off	Def	Tot	PF	TP	Α	TO	Blk	Stl	Min
20	Dewan Huell f	4-9	0-0	2-3	3	4	7	3	10	2	0	1	2	30
00	Ja'Quan Newton g	2-8	0-1	0-0	0	0	0	3	4	0	2	0	1	26
03	Anthony Lawrence g	6-12	2-6	2-4	3	1	4	2	16	0	1	1	2	33
04	Lonnie Walker g	6-16	1-6	3-5	3	4	7	2	16	1	0	1	1	29
11	Bruce Brown g	1-8	0-3	2-4	3	4	7	5	4	1	2	2	2	33
01	Dj Vasiljevic	0-2	0-2	0-0	0	0	0	0	0	0	0	0	0	10
02	Chris Lykes	5-8	3-5	0-0	0	1	1	1	13	1	3	0	1	26
15	Ebuka Izundu	0-0	0-0	0-2	1	2	3	2	0	0	0	0	1	13
	Team				4	4	8							
	Totals	24-63	6-23	9-18	17	20	37	18	63	5	8	5	10	200

FG % 1st Half: 11-25 44.0% 2nd half: 13-38 34.2% Game: 24-63 38.1% 3FG % 1st Half: 3-9 33.3% 2nd half: 3-14 21.4% Game: 6-23 26.1% FT% 1st Half: 5-8 62.5% 2nd half: 4-10 40.0% Game: 9-18 50.0%

# Clemson 72 • 15-2 (4-1 ACC) Total 3-Ptr

		lotai	3-Ptr		. ĸe	ooun	ıas į							
##	Player	FG-FGA	FG-FGA	FT-FTA	Off	Def	Tot	PF	TP	Α	TO	Blk	Stl	Min
14	THOMAS, Elijah f	3-5	0-0	0-1	0	6	6	4	6	0	3	2	0	19
32	GRANTHAM, Donte f	7-11	4-4	0-0	2	4	6	2	18	1	0	2	1	32
02	REED, Marcquise g	3-9	2-4	8-8	1	6	7	2	16	3	5	0	1	36
04	MITCHELL, Shelton g	3-8	1-3	4-4	1	3	4	2	11	7	2	0	0	36
10	DEVOE, Gabe g	3-10	3-6	0-0	2	0	2	2	9	2	2	1	0	32
00	TRAPP, Clyde	0-0	0-0	0-0	0	0	0	0	0	0	0	0	0	4
05	DONNAL, Mark	3-5	2-3	4-4	1	4	5	1	12	0	0	1	0	15
24	SKARA, David	0-1	0-0	0-0	1	3	4	3	0	0	0	1	0	20
25	SIMMS, Aamir	0-1	0-1	0-0	0	0	0	0	0	0	0	0	0	6
	Team				1	1	2							
	Totals	22-50	12-21	16-17	9	27	36	16	72	13	12	7	2	200

FG % 1st Half: 11-28 39.3% 2nd half: 11-22 50.0% Game: 22-50 44.0% 3FG % 1st Half: 6-12 50.0% 2nd half: 6-9 66.7% Game: 12-21 57.1% FT % 1st Half: 6-6 10.00 2nd half: 10-11 90.9% Game: 16-17 94.1%

Officials: Ron Groover, Raymond Styons, Bert Smith Technical fouls: Miami-None. Clemson-None. Attendance: 9000

Score by periods	1st	2nd	Total
Miami	30	33	63
Clemson	34	38	72

Last FG - UM 2nd-00:16, CU 2nd-01:05. Largest lead - UM by 7 1st-10:33, CU by 13 2nd-00:35. UM led for 09:04. CU led for 27:01. Game was tied for 03:55.

Points	In Paint	Off T/O	2nd Chance	Fast Break	Bench
UM	30	13	18	6	13
CU	18	4	12	2	12

# Official Basketball Box Score -- Game Totals -- Final Statistics Duke vs Miami 01/15/18 7:02 pm at Coral Gables, Fla. (Watsco Center)

# Duke 83 • 16-2 (4-2 ACC)

			Total	3-Ptr											
##	Player		FG-FGA	FG-FGA	FT-FTA	Off	Def	Tot	PF	TP	Α	TO	Blk	Stl	Min
01	Duval,Trevon	*	7-11	2-2	1-4	3	2	5	3	17	8	5	0	1	30
02	Trent,Gary	*	9-14	6-9	6-8	0	5	5	2	30	1	4	1	0	39
03	Allen, Grayson	*	2-9	1-6	0-0	0	4	4	1	5	3	4	0	5	38
34	Carter, Wendell	*	7-11	1-3	0-2	2	12	14	3	15	3	3	4	2	34
35	Bagley, Marvin	*	5-10	0-0	3-7	1	11	12	1	13	3	1	0	0	37
14	Goldwire, Jordan		1-1	1-1	0-0	0	0	0	0	3	0	0	0	0	3
15	O'Connell, Alex		0-0	0-0	0-0	0	1	1	0	0	0	0	0	0	9
41	White, Jack		0-0	0-0	0-0	0	0	0	0	0	0	0	0	0	1
50	Robinson, Justin		0-0	0-0	0-0	0	0	0	0	0	0	1	0	0	9
	Team					1	1	2				1			
	Totals	П	31-56	11-21	10-21	7	36	43	10	83	18	19	5	8	200

FG % 1st Half: 16-29 55.2% 2nd half: 15-27 55.6% Game: 31-56 55.4% 3FG % 1st Half: 6-12 50.0% 2nd half: 5-9 55.6% Game: 11-21 52.4% FT % 1st Half: 4-6 66.7% 2nd half: 6-15 40.0% Game: 10-21 47.6%

	11 % 13c Hall. 4 0 00.7 % 2 Ha Hall. 0 13 40.0 % Gallie. 10 21 47.0 %														
Mi	ami 75 • 13-4 (2-3 A	CC)													
			Total	3-Ptr		Rel	ooun	ds							
##	Player		FG-FGA	FG-FGA	FT-FTA	Off	Def	Tot	PF	TP	Α	TO	Blk	Stl	Min
00	Ja'Quan Newton	*	1-4	0-0	1-2	0	1	1	2	3	2	1	0	2	22
03	Anthony Lawrence	*	5-9	3-5	0-0	0	7	7	2	13	1	2	2	5	36
04	Lonnie Walker	*	6-17	5-8	2-2	0	2	2	2	19	2	0	0	4	33
11	Bruce Brown	*	3-12	0-2	1-1	2	5	7	4	7	2	3	0	2	32
20	Dewan Huell	*	8-16	0-1	2-3	7	6	13	3	18	1	3	0	0	32
01	Dj Vasiljevic		0-3	0-3	0-0	0	2	2	1	0	0	0	0	0	6
02	Chris Lykes		5-13	1-6	2-2	0	1	1	1	13	2	1	0	0	27
15	Ebuka İzundu		1-4	0-0	0-0	2	1	3	1	2	0	1	0	0	12
	Team					2	0	2							
	Totals		29-78	9-25	8-10	13	25	38	16	75	10	11	2	13	200

Officials: Michael Stephens, Jeffrey Anderson, Michael Roberts Technical fouls: Duke-None. Miami-None. Attendance: 7972

Score by periods	1st	2nd	Total
Duke	42	41	83
Miami	40	35	75

Last FG - DU 2nd-00:47, UM 2nd-00:15. Largest lead - DU by 10 2nd-00:38, UM by 13 2nd-11:25. DU led for 18:21. UM led for 18:19. Game was tied for 03:20.

Score tied - 6 times. Lead changed - 12 times.



# 11 BRUCE BROWN JR.

So. • 6-5 • 205 • Guard Boston, Mass. **Vermont Academy** 

# **PRESEASON HONORS**

- Preseason All-ACC Second Team
- Preseason ESPN Third-Team All-American
- Wooden Award Preseason Top 50
- Citizen Naismith Trophy Watch List
- · Julius Erving Small Forward of Year Award Watch List
- Lute Olson National Player of Year Award Watch List
- Oscar Robertson Trophy Watch List

# 2017-18 HIGHLIGHTS

- Ranks 14th in ACC in rebounds at 7.1 per game (second among guards)
- Recorded second career triple-double in season opener vs. Gardner-Webb (10 points, 11 rebounds, 10 assists) - one of 15 triple-doubles in D-1 this year
- Triple-double was third in program history and 31st in ACC history (sixth player in league history with two career tripledoubles)
- Had 14 points, seven rebounds, four assists, three steals in win over North Florida (11/25)
- Posted 16 points, nine rebounds, five assists and no turnovers in win at No. 12 Minnesota (11/29)

- Scored 14 of his 17 points in the first half in win against Princeton (12/2)
- Missed Boston U. game with left hand injury; returned for GW game
- Averaged 12.3 points, 6.0 rebounds and 4.0 assists in Diamond Head Classic; scored season-high 20 points against Middle Tennessee
- Had 11 points and five boards in ACC opener at Pitt (12/30)
- · Recorded nine points, nine rebounds, career-high four blocks and three steals at Georgia Tech (1/3)
- •Tallied 23 points, including career-best 12of-14 effort at free-throw line, in win over Florida State (1/7)

# **2017-18 GAME-BY-GAME**

GS	Min	FG	Pct	3FG	Pct	FT	Pct	O-D-T	Avg	PF	FO	Α	TO	BIK	StI	Pts	Avg
*	31	5-9	.556	0-2	.000	0-3	.000	1-10-11	11.0	2	0	10	1	0	1	10	10.0
*	31	1-10	.100	0-3	.000	1-2	.500	1-5-6	8.5	1	0	6	3	1	0	3	6.5
*	32	6-10	.600	2-4	.500	1-4	.250	1-7-8	8.3	2	0	4	2	0	2	15	9.3
*	33	2-9	.222	1-2	.500	2-4	.500	0-11-11	9.0	2	0	3	3	1	0	7	8.8
*	32	7-14	.500	0-2	.000	0-0	.000	1-6-7	8.6	2	0	4	1	0	3	14	9.8
*	37	6-11	.545	2-4	.500	2-2	1.000	3-6-9	8.7	1	0	5	0	0	1	16	10.8
*	30	6-8	.750	4-5	.800	1-1	1.000	2-6-8	8.6	1	0	3	2	1	0	17	11.7
	DNP	(hand	)														
*	38	1-6	.167	0-3	.000	1-2	.500	1-2-3	7.9	2	0	3	1	0	3	3	10.6
*	32	1-4	.250	1-2	.500	1-2	.500	0-5-5	7.6	4	0	8	2	0	0	4	9.9
*	32	3-10	.300	0-4	.000	7-9	.778	2-5-7	7.5	1	0	1	2	0	0	13	10.2
*	39	8-16	.500	0-5	.000	4-7	.571	0-6-6	7.4	2	0	3	4	1	2	20	11.1
*	33	5-9	.556	0-2	.000	1-2	.500	2-3-5	7.2	2	0	3	2	1	1	11	11.1
*	37	4-12	.333	1-3	.333	0-0	.000	2-7-9	7.3	3	0	2	4	4	3	9	10.9
*	36	5-8	.625	1-2	.500	12-14	.857	0-4-4	7.1	2	0	2	3	0	1	23	11.8
*	33	1-8	.125	0-3	.000	2-4	.500	3-4-7	7.1	5	1	1	2	2	2	4	11.3
*	32	3-12	.250	0-2	.000	1-1	1.000	2-5-7	7.1	4	0	2	3	0	2	7	11.0
	* * * * * * * * * * * * * * * * * * * *	* 31 * 31 * 32 * 33 * 32 * 37 * 30 DNP * 38 * 32 * 32 * 37 * 36 * 33	* 31 5-9 * 31 1-10 * 32 6-10 * 33 2-9 * 32 7-14 * 37 6-11 * 30 6-8 DNP (hand * 38 1-6 * 32 1-4 * 32 3-10 * 39 8-16 * 33 5-9 * 37 4-12 * 36 5-8 * 33 1-8	* 31 5-9 .556 * 31 1-10 .100 * 32 6-10 .600 * 33 2-9 .222 * 32 7-14 .500 * 37 6-11 .545 * 30 6-8 .750 DNP (hand) * 38 1-6 .167 * 32 1-4 .250 * 32 3-10 .300 * 39 8-16 .500 * 33 5-9 .556 * 37 4-12 .333 * 36 5-8 .625 * 33 1-8 .125	* 31 5-9 .556 0-2 * 31 1-10 .100 0-3 * 32 6-10 .600 2-4 * 33 2-9 .222 1-2 * 32 7-14 .500 0-2 * 37 6-11 .545 2-4 * 30 6-8 .750 4-5 DNP (hand) * 38 1-6 .167 0-3 * 32 1-4 .250 1-2 * 32 3-10 .300 0-4 * 39 8-16 .500 0-5 * 33 5-9 .556 0-2 * 37 4-12 .333 1-3 * 36 5-8 .625 1-2 * 33 1-8 .125 0-3	* 31 5-9 .556 0-2 .000 * 31 1-10 .100 0-3 .000 * 32 6-10 .600 2-4 .500 * 32 7-14 .500 0-2 .000 * 37 6-11 .545 2-4 .500 * 30 6-8 .750 4-5 .800  DNP (hand) * 32 1-4 .250 1-2 .500 * 32 3-10 .300 0-4 .000 * 33 8-16 .500 0-5 .000 * 33 5-9 .556 0-2 .000 * 37 4-12 .333 1-3 .333 * 36 5-8 .625 1-2 .500 * 33 1-8 .125 0-3 .000	* 31 5-9 .556 0-2 .000 0-3 * 31 1-10 .100 0-3 .000 1-2 * 32 6-10 .600 2-4 .500 1-4 * 33 2-9 .222 1-2 .500 2-4 * 32 7-14 .500 0-2 .000 0-0 * 37 6-11 .545 2-4 .500 2-2 * 30 6-8 .750 4-5 .800 1-1 DNP (hand) * 38 1-6 .167 0-3 .000 1-2 * 32 1-4 .250 1-2 .500 1-2 * 32 3-10 .300 0-4 .000 7-9 * 39 8-16 .500 0-5 .000 4-7 * 33 5-9 .556 0-2 .000 1-2 * 37 4-12 .333 1-3 .333 0-0 * 36 5-8 .625 1-2 .500 12-14 * 33 1-8 .125 0-3 .000 2-4	* 31 5-9 .556 0-2 .000 0-3 .000 * 31 1-10 .100 0-3 .000 1-2 .500 * 32 6-10 .600 2-4 .500 1-4 .250 * 33 2-9 .222 1-2 .500 2-4 .500 * 32 7-14 .500 0-2 .000 0-0 .000 * 37 6-11 .545 2-4 .500 2-2 1.000 * 30 6-8 .750 4-5 .800 1-1 1.000 DNP (hand) * 38 1-6 .167 0-3 .000 1-2 .500 * 32 1-4 .250 1-2 .500 1-2 .500 * 32 3-10 .300 0-4 .000 7-9 .778 * 39 8-16 .500 0-5 .000 4-7 .571 * 33 5-9 .556 0-2 .000 1-2 .500 * 37 4-12 .333 1-3 .333 0-0 .000 * 36 5-8 .625 1-2 .500 12-14 .857 * 33 1-8 .125 0-3 .000 2-4 .500	* 31 5-9 .556 0-2 .000 0-3 .000 1-10-11 * 31 1-10 .100 0-3 .000 1-2 .500 1-5-6 * 32 6-10 .600 2-4 .500 1-4 .250 1-7-8 * 33 2-9 .222 1-2 .500 2-4 .500 0-11-11 * 32 7-14 .500 0-2 .000 0-0 .000 1-6-7 * 37 6-11 .545 2-4 .500 2-2 1.000 3-6-9 * 30 6-8 .750 4-5 .800 1-1 1.000 2-6-8 DNP (hand) * 38 1-6 .167 0-3 .000 1-2 .500 1-2-3 * 32 3-10 .300 0-4 .000 7-9 .778 2-5-7 * 39 8-16 .500 0-5 .000 4-7 .571 0-6-6 * 33 5-9 .556 0-2 .000 1-2 .500 2-3-5 * 37 4-12 .333 1-3 .333 0-0 .000 2-7-9 * 36 5-8 .625 1-2 .500 12-14 .857 0-4-4 * 33 1-8 .125 0-3 .000 2-4 .500 3-4-7	* 31 5-9 556 0-2 0.00 0-3 0.00 1-10-11 11.0  * 31 1-10 1.00 0-3 0.00 1-2 5.00 1-5-6 8.5  * 32 6-10 6.00 2-4 5.00 1-4 2.50 1-7-8 8.3  * 33 2-9 222 1-2 5.00 2-4 5.00 0-11-11 9.0  * 32 7-14 5.00 0-2 0.00 0-0 0.00 1-6-7 8.6  * 37 6-11 5.45 2-4 5.00 2-2 1.000 3-6-9 8.7  * 30 6-8 750 4-5 8.00 1-1 1.000 2-6-8 8.6  DNP (hand)  * 38 1-6 1.67 0-3 0.00 1-2 5.00 1-2-3 7.9  * 32 3-10 3.00 0-4 0.00 7-9 7.78 2-5-7 7.5  * 39 8-16 5.00 0-5 0.00 4-7 5.71 0-6-6 7.4  * 33 5-9 5.56 0-2 0.00 1-2 5.00 2-3-5 7.2  * 37 4-12 3.33 1-3 3.33 0-0 0.00 2-7-9 7.3  * 36 5-8 6.25 1-2 5.00 12-14 8.57 0-4-4 7.1  * 33 1-8 1.25 0-3 0.00 2-4 5.00 3-4-7 7.1	* 31 5-9 556 0-2 0.00 0-3 0.00 1-10-11 11.0 2 * 31 1-10 1.00 0-3 0.00 1-2 5.00 1-5-6 8.5 1 * 32 6-10 6.00 2-4 5.00 1-4 2.50 1-7-8 8.3 2 * 33 2-9 2.22 1-2 5.00 2-4 5.00 0-11-11 9.0 2 * 32 7-14 5.00 0-2 0.00 0-0 0.00 1-6-7 8.6 2 * 37 6-11 5.45 2-4 5.00 2-2 1.000 3-6-9 8.7 1 * 30 6-8 7.50 4-5 8.00 1-1 1.000 2-6-8 8.6 1 DNP (hand) * 38 1-6 1.67 0-3 0.00 1-2 5.00 1-2-3 7.9 2 * 32 3-10 3.00 0-4 0.00 7-9 7.78 2-5-7 7.5 1 * 39 8-16 5.00 0-5 0.00 4-7 5.71 0-6-6 7.4 2 * 33 5-9 5.56 0-2 0.00 1-2 5.00 2-3-5 7.2 2 * 37 4-12 3.33 1-3 3.33 0-0 0.00 2-7-9 7.3 3 * 36 5-8 6.25 1-2 5.00 12-14 8.57 0-4-4 7.1 2 * 33 1-8 1.25 0-3 0.00 2-4 5.00 3-4-7 7.1 5	* 31 5-9 .556 0-2 .000 0-3 .000 1-10-11 11.0 2 0  * 31 1-10 .100 0-3 .000 1-2 .500 1-5-6 8.5 1 0  * 32 6-10 .600 2-4 .500 1-4 .250 1-7-8 8.3 2 0  * 33 2-9 .222 1-2 .500 2-4 .500 0-11-11 9.0 2 0  * 32 7-14 .500 0-2 .000 0-0 .000 1-6-7 8.6 2 0  * 37 6-11 .545 2-4 .500 2-2 1.000 3-6-9 8.7 1 0  * 30 6-8 .750 4-5 .800 1-1 1.000 2-6-8 8.6 1 0  DNP (hand)  * 38 1-6 .167 0-3 .000 1-2 .500 1-2-3 7.9 2 0  * 32 3-10 .300 0-4 .000 7-9 .778 2-5-7 7.5 1 0  * 39 8-16 .500 0-5 .000 4-7 .571 0-6-6 7.4 2 0  * 33 5-9 .556 0-2 .000 1-2 .500 2-3-5 7.2 2 0  * 37 4-12 .333 1-3 .333 0-0 .000 2-7-9 7.3 3 0  * 36 5-8 .625 1-2 .500 12-14 .857 0-4-4 7.1 2 0  * 33 1-8 .125 0-3 .000 2-4 .500 3-4-7 7.1 5 1	* 31 5-9 .556 0-2 .000 0-3 .000 1-10-11 11.0 2 0 10 * 31 1-10 .100 0-3 .000 1-2 .500 1-5-6 8.5 1 0 6 * 32 6-10 .600 2-4 .500 1-4 .250 1-7-8 8.3 2 0 4 * 33 2-9 .222 1-2 .500 2-4 .500 0-11-11 9.0 2 0 3 * 32 7-14 .500 0-2 .000 0-0 .000 1-6-7 8.6 2 0 4 * 37 6-11 .545 2-4 .500 2-2 1.000 3-6-9 8.7 1 0 5 * 30 6-8 .750 4-5 .800 1-1 1.000 2-6-8 8.6 1 0 5 DNP (hand) * 38 1-6 .167 0-3 .000 1-2 .500 1-2-3 7.9 2 0 3 * 32 3-10 .300 0-4 .000 7-9 .778 2-5-7 7.5 1 0 8 * 39 8-16 .500 0-5 .000 4-7 .571 0-6-6 7.4 2 0 3 * 33 5-9 .556 0-2 .000 1-2 .500 2-3-5 7.2 2 0 3 * 37 4-12 .333 1-3 .333 0-0 .000 2-7-9 7.3 3 0 2 * 36 5-8 .625 1-2 .500 12-14 .857 0-4-4 7.1 2 0 2 * 36 5-8 .625 1-2 .500 12-14 .857 0-4-4 7.1 2 0 2 * 33 1-8 .125 0-3 .000 2-4 .500 3-4-7 7.1 5 1 1	* 31 5-9 .556 0-2 .000 0-3 .000 1-10-11 11.0 2 0 10 1 * 31 1-10 .100 0-3 .000 1-2 .500 1-5-6 8.5 1 0 6 3 * 32 6-10 .600 2-4 .500 1-4 .250 1-7-8 8.3 2 0 4 2 * 33 2-9 .222 1-2 .500 2-4 .500 0-11-11 9.0 2 0 3 3 * 32 7-14 .500 0-2 .000 0-0 .000 1-6-7 8.6 2 0 4 1 * 37 6-11 .545 2-4 .500 2-2 1.000 3-6-9 8.7 1 0 5 0 * 30 6-8 .750 4-5 .800 1-1 1.000 2-6-8 8.6 1 0 3 2  DNP (hand) * 38 1-6 .167 0-3 .000 1-2 .500 1-2-3 7.9 2 0 3 1 * 32 3-10 .300 0-4 .000 7-9 .778 2-5-7 7.5 1 0 1 2 1 * 39 8-16 .500 0-5 .000 4-7 .571 0-6-6 7.4 2 0 3 4 * 33 5-9 .556 0-2 .000 1-2 .500 2-3-5 7.2 2 0 3 2 * 37 4-12 .333 1-3 .333 0-0 .000 2-7-9 7.3 3 0 2 4 * 36 5-8 .625 1-2 .500 12-14 .857 0-4-4 7.1 2 0 2 3 * 33 1-8 .125 0-3 .000 2-4 .500 3-4-7 7.1 5 1 1 2	* 31 5-9 .556 0-2 .000 0-3 .000 1-10-11 11.0 2 0 10 1 0 * 31 1-10 .100 0-3 .000 1-2 .500 1-5-6 8.5 1 0 6 3 1 * 32 6-10 .600 2-4 .500 1-4 .250 1-7-8 8.3 2 0 0 4 2 0 * 33 2-9 .222 1-2 .500 2-4 .500 0-11-11 9.0 2 0 3 3 1 * 32 7-14 .500 0-2 .000 0-0 .000 1-6-7 8.6 2 0 4 1 0 * 37 6-11 .545 2-4 .500 2-2 1.000 3-6-9 8.7 1 0 5 0 0 * 30 6-8 .750 4-5 .800 1-1 1.000 2-6-8 8.6 1 0 5 0 0 * 30 6-8 .750 4-5 .800 1-1 1.000 2-6-8 8.6 1 0 3 2 1  DNP (hand) * 32 1-4 .250 1-2 .500 1-2 .500 1-2-3 7.9 2 0 3 1 0 * 32 3-10 .300 0-4 .000 7-9 .778 2-5-7 7.5 1 0 1 2 0 * 39 8-16 .500 0-5 .000 4-7 .571 0-6-6 7.4 2 0 3 4 1 * 33 5-9 .556 0-2 .000 1-2 .500 2-3-5 7.2 2 0 3 2 1 * 37 4-12 .333 1-3 .333 0-0 .000 2-7-9 7.3 3 0 2 4 4 * 36 5-8 .625 1-2 .500 12-1 .550 3-4-7 7.1 5 1 1 2 2	* 31 5-9 .556 0-2 .000 0-3 .000 1-10-11 11.0 2 0 1 0 1 0 1 * 31 1-10 .100 0-3 .000 1-2 .500 1-5-6 8.5 1 0 6 3 1 0 * 32 6-10 .600 2-4 .500 1-4 .250 1-7-8 8.3 2 0 0 4 2 0 2 * 33 2-9 .222 1-2 .500 2-4 .500 0-11-11 9.0 2 0 3 3 1 0 * 32 7-14 .500 0-2 .000 0-0 .000 1-6-7 8.6 2 0 4 1 0 3 * 37 6-11 .545 2-4 .500 2-2 1.000 3-6-9 8.7 1 0 5 0 0 1 * 30 6-8 .750 4-5 .800 1-1 1.000 2-6-8 8.6 1 0 3 2 1 0  DNP (hand) * 38 1-6 .167 0-3 .000 1-2 .500 1-2-3 7.9 2 0 3 1 0 3 * 37 32 1-4 .250 1-2 .500 1-2 .500 0-5-5 7.6 4 0 8 2 0 0 0 * 38 3-6 .50 0-5 .000 4-7 .571 0-6-6 7.4 2 0 3 4 1 0 2 * 39 8-16 .500 0-5 .000 4-7 .571 0-6-6 7.4 2 0 3 4 1 2 * 33 5-9 .556 0-2 .000 1-2 .500 2-3-5 7.2 2 0 3 2 1 1 * 37 4-12 .333 1-3 .333 0-0 .000 2-7-9 7.3 3 0 2 4 4 3 3 * 36 5-8 .625 1-2 .500 12-1 .550 3-4-7 7.1 5 1 1 2 2 2	* 31 5-9 .556 0-2 .000 0-3 .000 1-10-11 11.0 2 0 1 10 1 0 1 0 3 * 31 1-10 .100 0-3 .000 1-2 .500 1-5-6 8.5 1 0 6 3 1 0 3 * 32 6-10 .600 2-4 .500 1-4 .250 1-7-8 8.3 2 0 0 4 2 0 2 15 * 33 2-9 .222 1-2 .500 2-4 .500 0-11-11 9.0 2 0 3 3 3 1 0 0 7 * 32 7-14 .500 0-2 .000 0-0 .000 1-6-7 8.6 2 0 4 1 0 3 14 * 37 6-11 .545 2-4 .500 2-2 1.000 3-6-9 8.7 1 0 5 0 0 1 16 * 30 6-8 .750 4-5 .800 1-1 1.000 2-6-8 8.6 1 0 3 2 1 0 1 16 * 38 1-6 .167 0-3 .000 1-2 .500 1-2-3 7.9 2 0 3 1 0 3 3 * 38 1-6 .10 .500 0-4 .000 7-9 .778 2-5-7 7.5 1 0 1 0 1 2 0 0 13 * 39 8-16 .500 0-5 .000 4-7 .571 0-6-6 7.4 2 0 3 4 1 2 20 * 33 5-9 .556 0-2 .000 1-2 .500 2-3-5 7.2 2 0 3 4 1 2 20 * 33 5-8 .625 1-2 .500 12-1 .550 3-4-7 7.1 5 1 1 2 2 2 4 4 3 9 * 36 5-8 .625 1-2 .500 12-1 .500 3-4-7 7.1 5 1 1 2 2 2 2 4 4 3 3 9 * 36 5-8 .625 1-2 .500 12-1 .500 3-4-7 7.1 5 1 1 1 2 2 2 4 4

# 2016-17

Opponent	P	R	Α
WCU	7	8	5 2 1 2 2 1
at N. Florida	7	6	2
Penn	15	5 6 7	1
vs Stanford	10	6	2
vs Iowa State	2	7	2
vs Florida	15	4	1
Rutgers	11	9 5	2 1 10
vs Wofford	12	5	1
SC State	11	11	10
FAU	14	8	6
GW	14	12	2
Columbia	8	6	5
NC State	17	8	4
at Syracuse	9 7	7	6 2 5 4 2 1 3 1
Notre Dame	/	9 6	1
at Pittsburgh	17	6	3
at Wake Forest	9	3	I
at Duke	15	5	6 4
Boston Coll.	12	6 4 5 2 5 7	4
North Carolina	30	4	5 1 6 4 4
Florida State	17	5	ı
at NC State	7 2 12	2	6
Virginia Tech	12	5	4
at Louisville		7	4
Georgia Tech	8 9	3 5	5 5 0
Clemson	14	3	0
at Virginia	25	4	U
Duke at Va Tech	8	3	4
vs Florida St.	10	0	1
vs Syracuse	5	5	4 5 1
vs UNC	21	5 7	1
vs Michigan St.	11	2	4
vs i iiciligali st.	11		+

# **SEASON/CAREER HIGHS**

**Points** 

Season: 23 Florida State, 1/7/18 Career: 30 North Carolina, 1/28/17 ACC: 30 North Carolina, 1/28/17

Rebounds

2x, last vs. La Salle, 11/22/17 Season: 11 Career: 12 George Washington, 12/22/16 Notre Dame, 1/12/17 ACC:

**Assists** 

Season: 10 Gardner-Webb. 11/10/17 Career: 10 2x, last vs. Gard.-Webb, 11/10/17 ACC: 2x, last at NC State, 2/4/17

Steals

Season: 3 3x, last at Ga. Tech, 1/3/18 Career: 3 8x, last at Ga. Tech, 1/3/18 NC State, 12/31/16 ACC:

**Blocked Shots** 

Season: 4 at Georgia Tech, 1/3/18 Career: 4 at Georgia Tech, 1/3/18 at Georgia Tech, 1/3/18 ACC:

**Field Goals** 

Middle Tennessee, 12/25/17 Season: 8

Duke, 2/25/17 Career: 11 ACC: 11 Duke, 2/25/17 **Field-Goal Attempts** 

Season: 16 Middle Tennessee, 12/25/17

Career: 18 Duke, 2/25/17 ACC: 18 Duke, 2/25/17

**Free Throws** 

Season: 12 Florida State, 1/7/18 Career: 12 Florida State, 1/7/18 12 Florida State, 1/7/18 ACC:

Free-Throw Attempts

Season: 14 Florida State, 1/7/18 Career: 14 Florida State, 1/7/18 ACC: 14 Florida State, 1/7/18

**3-Point Field Goals** 

Princeton, 12/2/17 Season: 4 North Carolina, 1/28/17 Career: 4 North Carolina, 1/28/17 ACC:

3-Point Field-Goal Attempts

Season: 5 2x. last vs. MTSU. 12/25/17 Career: 6 North Carolina, 1/28/17 North Carolina, 1/28/17 ACC: 6

**Minutes** 

Season: 39 Middle Tennessee, 12/25/17 Career: 44 at Virginia, 2/20/17 ACC: 44 at Virginia, 2/20/17

# **CAREER TRIPLE-DOUBLES**

10p, 11r, 10a vs. Gardner-Webb, 11/10/17 11p, 11r, 10a vs. South Carolina State, 12/6/16

# **CAREER DOUBLE-DOUBLES**

10p, 11r, 10a vs. Gardner-Webb, 11/10/17 14p, 12r vs. George Washington, 12/22/16 11p, 11r, 10a vs. South Carolina State, 12/6/16

CAREER	STA	TISTI	CS					3-P	oint		Free	e Thro	ws	Rebo	unds									Scori	ng
Season	GP	GS	Min.	Avg.	FG	FGA	Pct.	FG	FGA	Pct.	FT	FTA	Pct.	Off.	Def.	Tot.	Avg.	PF	FO	Ast.	TO	Blk	Stl	Pts.	Avg.
2016-17	33	29	1053	31.9	134	292	.459	33	95	.347	90	121	.744	48	138	186	5.6	83	2	106	67	18	49	391	11.8
2017-18	16	16	538	33.6	64	156	.410	12	48	.250	36	57	.632	21	92	113	7.1	36	1	60	35	11	21	176	11.0
TOTAL	49	45	1591	32.5	198	448	.442	45	143	.315	126	178	.708	69	230	299	6.1	119	3	166	102	29	70	567	11.6

Pittsburgh at Va. Tech Wake Forest at BC Virginia Syracuse at ND BC at UNC Va. Tech



# **20 DEWAN HUELL**

So. • 6-11 • 236 • Forward Miami, Fla. **Miami Norland HS** 

# 2017-18 HIGHLIGHTS

- Leads ACC, 13th nationally in field-goal percentage (.627)
- •Ranks 17th in ACC in rebounding (6.9), 22nd in scoring (13.9)
- Scored in double figures in 14 of 17 games, including three 20-plus point efforts
- Has led Miami in scoring six times
- Tied for team lead with 14 points in season opener
- · Recorded first career double-double against Navy (11/12) with 14 points and 10 rebounds
- Recorded 16 points (8-10 FG) in win vs. La Salle (11/22)
- Had huge game at No. 12 Minnesota, with career-high 23 points (15 in second half) (11/29)
- Recorded second double-double with 15 points, 12 rebounds at GW (12/16)
- · Named to Diamond Head Classic All-Tournament Team; averaged 15.7 points, 6.0 rebounds and 1.7 blocks in tournament

- Scored 21 points against Middle Tennessee, hitting 7-of-8 from field and 7-of-8 from free-throw line (12/25)
- Recorded team-high 13 points as well as seven rebounds at Georgia Tech (1/3)
- Scored 20 points with eight boards against Florida State (1/7)
- Picked up third career double-double with 18 points, career-high 13 rebounds vs. Duke (1/15)

# **2017-18 GAME-BY-GAME**

3 2	1 14 14.0
1 1	1 14 14.0
1 1	2 10 12.7
1 1	0 16 13.5
3 0	0 13 13.4
0 1	0 23 15.0
2 0	1 9 14.1
0 3	0 6 13.1
1 1	0 15 13.3
1 2	1 16 13.6
0 2	0 10 13.3
0 1	0 21 13.9
1 1	1 8 13.5
1 2	0 13 13.4
1 2	0 20 13.9
0 1	2 10 13.6
3 0	0 18 13.9
	1 1 1 1 1 1 3 0 0 1 2 0 0 3 1 1 1 2 0 2 0 1 1 1 2 0 2

GS Min FG Pct 3FG Pct FT Pct O-D-T Avg PF FO A TO Blk Stl Pts Avg

# 2016-17

Opponent	P	R	Α
WCU	13	7	1
at N. Florida	15	8 5	0 0 0
Penn	11	5	0
vs Stanford	3	3 6	0
vs Iowa State	5	6	0
vs Florida	10	6	1
Rutgers	14	7	0
vs Wofford SC State	2	1	0
SC State	2 5 9 2 4 0 6 2 4	3	0
FAU	9	10	0
GW	2	1	0
Columbia	4	1	0
NC State	0	0	1
at Syracuse	6	3 0	I
Notre Dame	2	0	0
at Pittsburgh	4	3 8	0
at Wake Forest at Duke	9 7	3	1 0 0 0 0
Boston Coll.		7	1
North Carolina	8 5 7	3 1 1	0
Florida State	7	1	0
at NC State	7	2	0 0
Virginia Tech	7	5	0
at Louisville	3 3 4	7	1
Georgia Tech	13	2 5 3 2	0
Clemson	6	1	0
at Virginia	1	i	0
Duke	2	i	0 0
at Va Tech	0	i	n
vs Florida St.	5	2	0
vs Syracuse		Z NC	
vs UNC	1	1	0
vs Michigan St.	8	0	0

# **SEASON/CAREER HIGHS**

## **Points**

Season: 23 at Minnesota, 11/29/17 Career: 23 at Minnesota, 11/29/17 ACC: 20 Florida State, 1/7/18

## Rebounds

Season: 13 Duke, 1/15/18 Career: 13 Duke, 1/15/18 ACC.13 Duke, 1/15/18

# **Assists**

Season: 2 2x, last at Clemson, 1/13/18 Career: 2 2x, last at Clemson, 1/13/18 ACC: at Clemson, 1/13/18

## Steals

Season: 2 2x, last at Clemson, 1/13/18 3x, last at Clemson, 1/13/18 Career: 2 at Clemson, 1/13/18 ACC:

# **Blocked Shots**

Season: 3 2x, last vs. Boston U., 12/5/17 Career: 3 2x, last vs. Boston U., 12/5/17 ACC: 3 Virginia Tech, 2/8/17

# **Field Goals**

Season: 10 at Minnesota, 11/29/17 Career: 10 at Minnesota, 11/29/17 8 2x, last vs. Duke, 1/15/18

# **Field-Goal Attempts**

Season: 16 2x, last vs. Duke, 1/15/18 Career: 16 2x, last vs. Duke, 1/15/18 16 Duke, 1/15/18 ACC:

# **Free Throws**

Season: 7 Middle Tennessee, 12/25/17 Middle Tennessee, 12/25/17 Career: 7 ACC: 5 2x, last at Georgia Tech, 1/3/18

# Free-Throw Attempts

Season: 8 Middle Tennessee, 12/25/17 Career: 8 Middle Tennessee, 12/25/17

### ACC: Florida State, 1/7/18 **3-Point Field Goals**

Season: -Career: -ACC:

# 3-Point Field-Goal Attempts

Season: 1 3x, last vs. Duke, 1/15/18 Career: 1 5x, last vs. Duke, 1/15/18 ACC: 4x, last vs. Duke, 1/15/18

# Minutes

Season: 34 Florida State, 1/7/18 Career: 34 Florida State, 1/7/18 34 Florida State, 1/7/18 ACC.

# **CAREER DOUBLE-DOUBLES**

15p, 12r at George Washington, 12/16/17 14p, 10r vs. Navy, 11/12/17 18p, 13r vs. Duke, 1/15/18

<b>CAREER</b>	STA	TISTI	CS					3-P	oint		Free	e Thro	)WS		Rebo	unds								Sco	ring
Season	GP	GS	Min.	Avg.	FG	FGA	Pct.	FG	FGA	Pct.	FT	FTA	Pct.	Off.	Def.	Tot.	Avg.	PF	FO	Ast.	TO	Blk	Stl	Pts.	Avg.
2016-17	32	15	557	17.4	77	145	.531	0	2	.000	33	51	.647	45	54	99	3.1	61	0	6	30	25	13	187	5.8
2017-18	17	17	445	26.2	96	153	.627	0	3	.000	44	63	.698	38	80	118	6.9	34	0	10	19	21	9	236	13.9
TOTAL	49	32	1002	20.4	173	298	.581	0	5	.000	77	114	.675	83	134	217	4.4	95	0	16	49	46	22	423	8.6

at Va. Tech Wake Forest at BC Virginia Syracuse at ND BC at UNC Va. Tech



# **15 EBUKA IZUNDU**

Jr. • 6-10 • 235 • Center Charlotte, N.C. / Lagos, Nigeria **Victory Christian Center** 

# 2017-18 HIGHLIGHTS

- Recorded first college double-double in season opener, scoring 14 points and grabbing career-high 10 boards
- Scored seven points and added a pair of blocks in win at Hawai'i (12/23)
- Scored four points, with five rebounds and two blocks at Pitt (12/30)

2017-18	GAMF-	RV-G	ΔMF

Gard-Webb	22	6-7	.857	0-0	.000	2-4	.500	2-8-10	10.0	4	0	1	1	1	0	14	14.0
Navy	19	5-6	.833	0-0	.000	2-3	.667	3-1-4	7.0	2	0	2	2	2	1	12	13.0
Florida A&M	21	2-4	.500	0-0	.000	0-2	.000	4-2-6	6.7	0	0	0	1	3	0	4	10.0
vs. La Salle	12	1-1	1.000	0-0	.000	1-1	1.000	1-1-2	5.5	4	0	0	2	0	1	3	8.3
N. Florida	11	2-2	1.000	0-0	.000	1-2	.500	2-5-7	5.8	0	0	0	3	0	0	5	7.6
at Minnesota	13	0-0	.000	0-0	.000	0-0	.000	2-1-3	5.3	3	0	1	1	2	0	0	6.3
vs. Princeton	20	3-4	.750	0-0	.000	0-0	.000	2-2-4	5.1	3	0	0	1	0	0	6	6.3
Boston U.	19	0-1	.000	0-0	.000	0-2	.000	3-2-5	5.1	4	0	0	1	0	1	0	5.5
at GW	14	1-2	.500	0-0	.000	0-0	.000	3-0-3	4.9	1	0	0	0	1	1	2	5.1
at Hawai'i	11	3-6	.500	0-0	.000	1-2	.500	2-1-3	4.7	1	0	0	0	2	0	7	5.3
vs NMSU	17	2-4	.500	0-0	.000	0-0	.000	0-3-3	4.5	2	0	0	2	0	1	4	5.2
vs MTSU	8	1-2	.500	0-0	.000	0-0	.000	1-1-2	4.3	3	0	0	2	0	0	2	4.9
at Pitt	17	2-4	.500	0-0	.000	0-0	.000	2-3-5	4.4	1	0	1	0	2	0	4	4.8
at Ga. Tech	6	0-0	.000	0-0	.000	0-0	.000	0-1-1	4.1	4	0	0	1	0	0	0	4.5
FSU	14	2-3	.667	0-0	.000	0-0	.000	0-1-1	3.9	4	0	0	1	0	0	4	4.5
at Clemson	13	0-0	.000	0-0	.000	0-2	.000	1-2-3	3.9	2	0	0	0	0	1	0	4.2
Duke	12	1-4	.250	0-0	.000	0-0	.000	2-1-3	3.8	1	0	0	1	0	0	2	4.1
at NC State																	
Louisville																	

GS Min FG Pct 3FG Pct FT Pct O-D-T Avg PF FO A TO Blk Stl Pts Avg

	/CAF	REER HIGHS
Points		
Season:	14	Gardner-Webb, 11/10/17
Career:	16	at NC State, 2/4/17
ACC:	16	at NC State, 2/4/17
Rebound		6 1 14 11 44 40 47
Season:	10	Gardner-Webb, 11/10/17
Career:	10	Gardner-Webb, 11/10/17
ACC:	7	NC State, 12/31/16
Assists	_	
Season:	2	Navy, 11/12/17
Career:	2	Navy, 11/12/17
ACC:	1	6x, last at Pitt, 12/30/17
Steals		
Season:	1	4x, last at GW, 12/16/17
Career:	1	14x, last at GW, 12/16/17
ACC:	1	5x, last vs. Duke, 2/25/17
Blocked S		
Season:	3	Florida A&M, 11/16/17
Career:	3	4x, last vs. Florida A&M, 11/16/17
ACC:	3	Notre Dame, 1/12/17
Field Goa		
Season:	6	Gardner-Webb, 11/10/17
Career:	6	2x, last vs. Gardner-Webb, 11/10/17
ACC:	6	at NC State, 2/4/17
Field-Goa		
Season:	7	Gardner-Webb, 11/10/17
Career:	10	Clemson, 2/18/17
ACC:	10	Clemson, 2/18/17
Free Thro		
Season:	2	2x, last vs. Navy, 11/12/17
Career:	5	vs. Mississippi State, 11/19/15
ACC:	4	2x, last at NC State, 2/4/17
Free-Thro		
Season:	4	Gardner-Webb, 11/10/17
Career:	7	vs. Mississippi State, 11/19/15
ACC.	-	-+ NI+- C 1: 2/20/10

at North Carolina, 2/20/16

22 Gardner-Webb, 11/10/17 27 at NC State, 2/4/17 27 at NC State, 2/4/17

# CAREER DOUBLE-DOUBLES

14p, 10r vs. Gardner-Webb, 11/10/17

2016-1	7			
Opponent	P	R	Α	
WCU	13	7	1	
at North Florida		8	0	
vs Stanford	0	3	0	
vs Iowa State	0	3	0	
vs Florida	0	0	0	
Rutgers	4	2	0	
vs Wofford	9	5	0	
SC State	9 9 2 12	3	0	
FAU	2	2	0	
GW	12	4	0	
Columbia	6	3	1	
NC State	3	7	0	
at Syracuse	0	2	0	
Notre Dame	2	4	0	
at Pittsburgh	2	2	0	
at Wake Forest	6 3 0 2 2 6 0	$\begin{array}{cccccccccccccccccccccccccccccccccccc$	0	
at Duke	0	2	1	
Boston College	0	2	0	
UNC	0	3	0	
Florida State	0	1	0 0 1	
at NC State	16	6	0	
Virginia Tech	8	1		
at Louisville	8	5	0	
Georgia Tech	2 12	3	0	
Clemson	12	2	1	
at Virginia	6	3	1	
Duke	3	5	0	
at Virginia Tech	0	2	0	
vs Florida State	0	2	0	
vs Syracuse	3 0 0 0 2 5	5 3 2 3 5 2 1 2	0 0 0	
vs UNC	2	2	0	
vs Michigan St.	5	3	0	

ACC: Minutes

Season: Career: ACC:

2015-10	0		
Opponent	Ρ	R	Α
UTRGV	0	0	0
Louisiana	0	0	0
vs. Miss. St.	11	7	0
vs. Utah	4	3	1
Charlotte	0	0	1
Florida	0	1	0
Charleston	1	0	0
at La Salle	6	4	0
at Clemson	0	0	0
Pittsburgh	2	0	0
at Florida St.	0	0	0
Virginia Tech	0	0	0
at UNC	6	2	1
at Virginia Tech	2	0	0
vs. Villanova	0	2	0

CAREE	R STA	TIST	ICS					3-P	oint		Fre	e Thro	)WS		Rebo	unds								Scor	ring
Season	GP	GS	Min.	Avg.	FG	FGA	Pct.	FG	FGA	Pct.	FT	FTA	Pct.	Off.	Def.	Tot.	Avg.	PF	FO	Ast.	TO	Blk	Stl	Pts.	Avg.
2015-16	15	0	79	5.3	10	16	.625	0	0	.000	12	19	.632	13	6	19	1.3	17	0	3	5	3	2	32	2.1
2016-17	32	9	417	13.0	53	98	.541	0	0	.000	29	42	.690	47	50	97	3.0	75	2	6	27	25	7	135	4.2
2017-18	17	0	249	14.6	31	50	.620	0	0	.000	7	18	.389	30	35	65	3.8	39	0	5	19	13	6	69	4.1
TOTAL	64	9	745	11.6	94	164	.573	0	0	.000	48	79	.608	90	91	181	2.8	131	2	14	51	41	15	236	3.7

at FSU Pittsburgh at Va. Tech Wake Forest at BC Virginia Syracuse at ND BC at UNC Va. Tech



# **ANTHONY LAWRENCE II**

Jr. • 6-7 • 210 • Guard St. Petersburg, Fla. **Lakewood Senior HS** 

# 2017-18 HIGHLIGHTS

- · Owns nine games with seven or more rebounds
- Scored 10 points on 4-for-5 shooting and grabbed seven boards in win over Navy (11/12)
- Had a stat sheet stuffer game against La Salle (11/22): set career high with 10 rebounds and tied his career highs in assists (5) and blocks (3)
- Scored season-high 14 points and added three steals against North Florida
- Recorded eight points and seven boards while fouling out in win at No. 12 Minnesota (11/29)
- Matched career high with 10 rebounds against Princeton (12/2)
- Dished out career-high six assists while playing 33 minutes against Boston U. (12/5)
- Scored team-high 12 points (10 in first half), with six boards, three blocks at Pitt (12/30)

- Pulled down career-high 12 rebounds in back-to-back games at Georgia Tech (1/3) and vs. Florida State (1/7); first UM player to record two straight 12-plus rebound games since Tonye Jikiri in January 2016
- Scored season-high 16 points at Clemson (1/13)
- Had strong game against Duke with 13 points, seven rebounds, career-high five steals (1/15)

O-D-T Ava DE EO A TO DIK SHI Dtc Ava

### **2017-18 GAME-BY-GAME** GC Min EG

Louisville at FSU Pittsburgh at Va. Tech Wake Forest at BC Virginia Syracuse at ND BCat UNC Va. Tech

	65	MIII	FG	PCT	316	PCT	FI	PCT	ו-ע-ט	Avg	PF	FU	Α	10	RIK	Sti	Pts	Avg
Gard-Webb	*	22	1-4	.250	1-3	.333	0-0	.000	3-4-7	7.0	3	0	1	0	0	2	3	3.0
Navy	*	30	4-5	.800	1-2	.500	1-2	.500	0-7-7	7.0	1	0	2	2	2	1	10	6.5
Florida A&M	*	25	4-6	.667	3-5	.600	0-4	.000	0-4-4	6.0	3	0	1	2	0	0	11	8.0
vs. La Salle	*	27	2-6	.333	1-2	.500	2-3	.667	5-5-10	7.0	4	0	5	1	3	1	7	7.8
N. Florida	*	27	4-7	.571	0-1	.000	6-7	.857	3-1-4	6.4	3	0	3	1	0	3	14	9.0
at Minnesota	*	25	3-6	.500	2-3	.667	0-0	.000	0-7-7	6.5	5	1	4	2	0	1	8	8.8
vs. Princeton	*	31	2-6	.333	1-3	.333	0-0	.000	1-9-10	7.0	0	0	3	3	2	0	5	8.3
Boston U.	*	33	1-5	.200	1-4	.250	2-3	.667	0-2-2	6.4	2	0	6	3	0	1	5	7.9
at GW	*	31	2-5	.400	1-2	.500	0-0	.000	1-8-9	6.7	3	0	3	1	1	0	5	7.6
at Hawai'i	*	27	5-7	.714	0-1	.000	1-1	1.000	2-2-4	6.4	4	0	0	1	1	1	11	7.9
vs NMSU	*	29	1-3	.333	0-2	.000	2-2	1.000	1-3-4	6.2	2	0	1	2	2	0	4	7.5
vs MTSU	*	34	2-3	.667	2-2	1.000	3-4	.750	3-2-5	6.1	2	0	2	2	1	0	9	7.7
at Pittsburgh	*	28	5-7	.714	2-2	1.000	0-0	.000	1-5-6	6.1	2	0	2	4	3	1	12	8.0
at Ga. Tech	*	32	4-8	.500	0-1	.000	1-2	.500	3-9-12	6.5	3	0	1	1	0	1	9	8.1
FSU	*	32	0-2	.000	0-0	.000	2-2	1.000	0-12-12	6.9	4	0	2	5	0	1	2	7.7
at Clemson	*	33	6-12	.500	2-6	.333	2-4	.500	3-1-4	6.7	2	0	0	1	1	2	16	8.2
Duke	*	36	5-9	.556	3-5	.600	0-0	.000	0-7-7	6.7	2	0	1	2	2	5	13	8.5
at NC State																		

ZEG Det

### Points at Clemson, 1/13/18 Season: at NC State, 2/4/17 Career: 18 at NC State, 2/4/17 Rebounds 2x, last vs. Florida State, 1/7/18 Season: Career: 2x, last vs. Florida State, 1/7/18 2x, last vs. Florida State, 1/7/18 ACC. Assists Season: Career: Boston University, 12/5/17 Boston University, 12/5/17 2x, last at Virginia, 2/20/17 Steals Duke, 1/15/18 Season: Career: Duke, 1/15/18 Duke, 1/15/18 ACC. **Blocked Shots** 2x, last at Pitt, 12/30/17 3x, last at Pitt, 12/30/17 at Pitt, 12/30/17 Season: Career: ACC: **Field Goals** at Clemson, 1/13/18 at NC State, 2/4/17 Career: ACC: 7 at NC Field-Goal Attempts at NC State, 2/4/17 at Clemson, 1/13/18 Season: at Clemson, 1/13/18 at Clemson, 1/13/18 12 Career: 12 ACC: Free Throws Season: North Florida, 11/25/17 North Florida, 11/25/17 6 Career: 5x, last at Virginia, 2/20/17 Free-Throw Attempts Season: 7 North Florida, 11/25/17 Career: North Florida, 11/25/17 ACC: 5 2x, vs. Georgia Tech, 2/15/17 **3-Point Field Goals** Season: 2x, last vs. Duke, 1/15/18 Career: 2x, at Wake Forest, 1/18/17 2x, at Wake Forest, 1/18/17 3-Point Field-Goal Attempts 2x, last vs. Duke, 1/15/18 5x, at Virginia Tech, 2/27/17 Season: Career: ACC: 4x, at Virginia Tech, 2/27/17 Minutes 36 Duke, 1/15/18

at Virginia, 2/20/17

at Virginia, 2/20/17

SEASON/CAREER HIGHS

2016-				2015-16
Opponent		R	<u>A</u>	Opponent P R A
WCU at N.Florida Penn vs Stanford vs Iowa State vs Florida Rutgers vs Wofford SC State FAU GW Columbia NC State at Syracuse Notre Dame at Pittsburgh at Wake at Duke Boston Coll. North Carolina Florida State at NC State Virginia Tech at Louisville Georgia Tech Clemson at Virginia Duke at Virginia Duke at Va Tech vs Florida St vs Syracuse	14 4 0 18 6 2 8 3 5 13 10 6 0 0 7 3 2 19 10 4 10 4 10 4 10 4 10 10 10 10 10 10 10 10 10 10	<b>R</b> 54332345762550950064244344635123	100210201110211112201412332255211141	Virginia   Virginia   Virginia   Virginia   Vis Virginia   Virginia
vs UNC vs Mich. State	6	3		10. 544.0

Season:

Career:

ACC:

CAREER	STA	TISTI	CS					3-P	oint		Free	: Thro	ws		Rebo	unds								Scor	ring
Season	GP	GS	Min.	Avg.	FG	FGA	Pct.	FG	FGA	Pct.	FT	FTA	Pct.	Off.	Def.	Tot.	Avg.	PF	F0	Ast.	TO	Blk	Stl	Pts.	Avg.
2015-16	33	0	397	12.0	47	92	.511	18	42	.429	24	40	.600	29	34	63	1.9	39	0	27	13	11	17	136	4.1
2016-17	33	18	857	26.0	72	173	.416	35	99	.354	45	62	.726	27	97	124	3.8	78	1	57	47	15	42	224	6.8
2017-18	17	17	502	29.5	51	101	.505	20	44	.455	22	34	.647	26	88	114	6.7	45	1	37	33	18	20	144	8.5
TOTAL	83	35	1756	21.2	170	366	.464	73	185	.395	91	136	.669	82	219	301	3.6	162	2	121	93	44	79	504	6.1



# 2 CHRIS LYKES

Fr. • 5-7 • 161 • Guard Mitchellville, Md. Gonzaga College HS

# 2017-18 HIGHLIGHTS

- Has hit at least one 3-pointer in 15 of 17 games, including two in five of last six contests
- Averaging 12.8 points per game in ACC play (2nd on team); scored in double figures in four of five ACC games
- Hit a 3-pointer and played 18 minutes in college debut against Gardner-Webb (11/10)
- Scored 13 points and dished out four assists in win over Florida A&M (11/16)
- Scored 10 points and added three steals in win at No. 12 Minnesota (11/29)
- Recorded 10 points (2-3 3FG) in ACC opener at Pitt (12/30)
- •Scored eight points and handed out five assists at Georgia Tech (1/3)
- Recorded 18 points on 6-of-10 shooting in season-high 25 minutes in win over Florida State (1/7)
- Named ACC Rookie of Week on Jan. 8 after GT/FSU performances
- Scored 13 points (3-5 3FG) at Clemson (1/13)

# 2017-18 GAME-BY-GAME

	GS Min	FG	Pct 3FG	Pct	FT	Pct	O-D-T	Avg	PF	F0	Α	TO	Blk	Stl	Pts	Avg
Gardner-Webb	18	1-6	.167 1-5	.200	0-0	.000	0-1-1	1.0	3	0	1	4	0	1	3	3.0
Navy	17	3-5	.600 2-2	1.000	0-0	.000	0-1-1	1.0	2	0	2	0	0	2	8	5.5
Florida A&M	21	4-7	.571 3-6	.500	2-3	.667	0-1-1	1.0	2	0	4	1	0	1	13	8.0
vs. La Salle	6	0-2	.000 0-0	.000	0-0	.000	0-1-1	1.0	2	0	0	1	0	0	0	6.0
North Florida	19	4-9	.444 2-5	.400	0-1	.000	0-0-0	8.0	2	0	4	1	0	1	10	6.8
at Minnesota	19	4-8	.500 2-6	.333	0-0	.000	0-1-1	8.0	3	0	0	1	0	3	10	7.3
vs. Princeton	13	2-6	.333 1-3	.333	0-0	.000	0-1-1	0.9	2	0	2	1	0	1	5	7.0
Boston University	20	3-5	.600 2-3	.667	0-0	.000	0-0-0	8.0	1	0	0	2	0	0	8	7.1
at George Washington	12	1-5	.200 1-3	.333	0-0	.000	0-0-0	0.7	2	0	1	1	0	0	3	6.7
at Hawai'i	19	3-7	.429 1-3	.333	0-0	.000	1-4-5	1.1	1	0	0	1	0	1	7	6.7
vs New Mexico State	11	0-5	.000 0-4	.000	1-2	.500	0-1-1	1.1	2	0	0	2	0	0	1	6.2
vs Middle Tennessee	17	3-5	.600 2-3	.667	0-0	.000	0-0-0	1.0	2	0	2	1	0	1	8	6.3
at Pittsburgh	17	3-5	.600 2-3	.667	2-2	1.000	0-1-1	1.0	2	0	0	3	0	0	10	6.6
at Georgia Tech	20	2-10	.200 2-8	.250	2-2	1.000	0-0-0	0.9	2	0	5	3	0	0	8	6.7
Florida State	25	6-10	.600 2-4	.500	4-8	.500	1-0-1	0.9	3	0	2	1	0	1	18	7.5
at Clemson	26	5-8	.625 3-5	.600	0-0	.000	0-1-1	0.9	1	0	1	3	0	1	13	7.8
Duke	27	5-13	.385 1-6	.167	2-2	1.000	0-1-1	0.9	1	0	2	1	0	0	13	8.1
at NC State																
Louisville																
at Florida State																
Pittsburgh																
at Virginia Tech																

# **CAREER HIGHS**

**Points** 

Career: 18 Florida State, 1/7/18 ACC: 18 Florida State, 1/7/18

Rebounds

Career: 5 at Hawai'i, 12/23/17 ACC: 1 4x, last vs. Duke, 1/15/18

**Assists** 

Career: 5 at Georgia Tech, 1/3/18 ACC: 5 at Georgia Tech, 1/3/18

Steals

Career: 3 at Minnesota, 11/29/17 ACC: 1 2x, last at Clemson, 1/13/18

Blocked Shots Career: – ACC: – Field Goals

Career: 6 Florida State, 1/7/18 ACC: 6 Florida State, 1/7/18

Field-Goal Attempts
Career: 13 Duke, 1/15/18
ACC: 13 Duke, 1/15/18

**Free Throws** 

Career: 4 Florida State, 1/7/18 ACC: 4 Florida State, 1/7/18

Free-Throw Attempts

Career: 8 Florida State, 1/7/18 ACC: 8 Florida State, 1/7/18

**3-Point Field Goals** 

Career: 3 2x, last at Clemson, 1/13/18
ACC: 3 at Clemson, 1/13/18 **3-Point Field-Goal Attempts**Career: 8 at Georgia Tech, 1/3/18
ACC: 8 at Georgia Tech, 1/3/18

Minutes

Career: 27 Duke, 1/15/18 ACC: 27 Duke, 1/15/18

CAREER	STA	TISTI	CS					3-P	oint		Fre	e Thro	ws		Rebo	unds								Sco	oring
Season	GP	GS	Min.	Avg.	FG	FGA	Pct.	FG	FGA	Pct.	FT	FTA	Pct.	Off.	Def.	Tot.	Avg.	PF	FO	Ast.	TO	Blk	Stl	Pts.	Avg.
2017-18	17	0	307	18.1	49	116	.422	27	69	.391	13	20	.650	2	14	16	0.9	33	0	26	27	0	13	138	8.1

Wake Forest at Boston College Virginia Syracuse at Notre Dame Boston College at North Carolina Virginia Tech



# 14 RODNEY MILLER JR.

So. • 7-0 • 255 • Center Laurelton, N.Y. Oak HIII Academy

# 2017-18 HIGHLIGHTS

- Has played in nine games off bench
- Scored four points in five minutes of action against Navy (11/12)
- Played season-high six minutes against Middle Tennessee (12/25)

# **2017-18 GAME-BY-GAME**

	,,																
	GS Min	FG	Pct	3FG	Pct	FT	Pct	O-D-T	Avg	PF	F0	Α	TO	Blk	Stl	Pts	Avg
Gardner-Webb	4	0-1	.000	0-0	.000	0-1	.000	0-1-1	1.0	0	0	0	0	0	0	0	0.0
Navy	5	2-3	.667	0-0	.000	0-2	.000	0-0-0	0.5	1	0	0	0	0	0	4	2.0
Florida A&M	6	1-1	1.000	0-0	.000	0-0	.000	0-1-1	0.7	0	0	0	0	0	0	2	2.0
vs. La Salle	1	0-0	.000	0-0	.000	0-1	.000	0-0-0	0.5	0	0	0	0	0	0	0	1.5
North Florida	DNP																
at Minnesota	DNP																
vs. Princeton	3	1-1	1.000	0-0	.000	0-1	.000	0-0-0	0.4	0	0	0	0	0	0	2	1.6
Boston University	DNP																
at George Washington	DNP																
at Hawai'i	DNP																
vs. New Mexico State	3	0-0	.000	0-0	.000	0-0	.000	0-1-1	0.5	1	0	0	1	0	0	0	1.3
vs Middle Tennessee	6	1-1	1.000	0-0	.000	0-0	.000	0-0-0	0.4	2	0	0	1	0	0	2	1.4
at Pittsburgh	3	0-2	.000	0-0	.000	0-0	.000	0-0-0	0.4	0	0	0	0	0	0	0	1.3
at Georgia Tech	1	0-0	.000	0-0	.000	0-0	.000	0-0-0	0.3	0	0	0	0	0	0	0	1.1
Florida State	DNP																
at Clemson	DNP																
Duke	DNP																
at NC State																	
Louisville																	

# SEASON/CAREER HIGHS

# **Points**

Season: 4 Navy, 11/12/17

Career: 5 Western Carolina, 11/11/16 ACC: 2 vs. North Carolina, 3/9/17

# Rebounds

Season: 1 3x, last vs. New Mexico State, 12/23/17

Career: 3 at North Florida, 11/16/17 ACC: 1 vs. North Carolina, 3/9/17

# Assists

Season: -Career: -ACC: -

Steals

Season: -Career: -ACC: -

# **Blocked Shots**

Season: -Career: -ACC: -

**Field Goals** Season: 2 Navy, 11/12/17

Career: 2 at North Florida, 11/16/16 ACC: 1 vs. North Carolina, 3/9/17

# Field-Goal Attempts

Season: 3 Navy, 11/12/17

Career: 4 Western Carolina, 11/11/16 ACC: 3 Western Carolina, 3/9/17

# **Free Throws**

Season: -

Career: 3 Western Carolina, 11/11/16 ACC: 1 at Wake Forest, 1/18/17

# **Free-Throw Attempts**

Season: 1 2x, last vs. Princeton, 12/2/17 Career: 6 Western Carolina, 11/11/16 ACC: 2 at Wake Forest, 1/18/17

# **3-Point Field Goals**

Season: -Career: -ACC: -

# **3-Point Field-Goal Attempts**

Season: -Career: -ACC: -**Minutes** 

Season: 6 2x, last vs. New Mexico State, 12/23/17

Career: 11 at North Florida, 11/16/16 ACC: 8 vs. North Carolina, 3/9/17

2016-17

2010 17			
Opponent	P	R	Α
WCU	5	2	0
at North Florida	4	3	0
Penn	2	0	0
vs Florida	0	0	0
Rutgers	0	0	0
SC State	0	2	0
FAU	0	0	0
NC State	0	0	0
at Syracuse	0	0	0
at Pittsburgh	0	0	0
at Wake Forest	1	0	0
Florida State	0	0	0
at Louisville	0	0	0
vs North Carolina	2	1	0
vs Michigan St.	0	1	0

CAREE	R STA	TIST	ICS						3-Pc	oint	Fre	e Thro	ows		Rebo	unds								Sco	ring
Season	GP	GS	Min.	Avg.	FG	FGA	Pct.	FG	FGA	Pct.	FT	FTA	Pct.	Off.	Def.	Tot.	Avg.	PF	FO	Ast.	TO	Blk	Stl	Pts.	Avg.
2016-17	15	0	57	3.8	5	11	.455	0	0	.000	4	9	.444	4	5	9	0.6	6	0	0	1	1	0	14	0.9
2017-18	9	0	32	3.6	5	9	.556	0	0	.000	0	5	.000	0	3	3	0.3	4	0	0	2	0	0	10	1.1
TOTAL	24	0	89	3.7	10	20	.500	0	0	.000	4	14	.286	4	8	12	0.5	10	0	0	3	1	0	24	1.0

at Florida State Pittsburgh at Virginia Tech Wake Forest at Boston College Virginia Syracuse at Notre Dame Boston College at North Carolina Virginia Tech



# O JA'QUAN NEWTON

Sr. • 6-3 • 191 • Guard Philadelphia, Pa. **Neumann-Goretti HS** 

- Leads team with 112 career games played (49 starts)
- Became 38th Hurricane to reach 1,000 career points on Jan. 3 at Georgia Tech (1,008 career points)
- One of nine active 1,000-point scorers in the ACC

# **2017-18 HIGHLIGHTS**

- Scored in double figures in each of Miami's first three contests and seven overall
- Recorded 15 points and four assists in win over FAMU (11/16)
- Scored a dozen points and matched a career high with nine assists in win at No. 12 Minnesota (11/29)
- Scored season-high 16 points in win at Hawai'i (12/23)
- Averaged 10.0 points per game in three games at Diamond Head Classic
- Recorded nine points and six assists against Middle Tennessee (12/25)

Pct 3FG Pct FT Pct O-D-T Avg PF FO A TO Blk Stl Pts Avg

• Scored 11 points and had four assists in ACC opener at Pitt (12/30)

# **SEASON/CAREER HIGHS**

**Points** 

Season: 16 at Hawai'i, 12/23/17 Boston College, 1/25/17 Career: 23 ACC: Boston College, 1/25/17

Rebounds

Season: 6 Boston University, 12/5/17 Columbia, 12/28/16 Career: North Carolina, 1/28/17 ACC: **Assists** at Minnesota, 11/29/17

Season:

9 2x, last at Minnesota, 11/29/17 Career: 2x, last at Wake, 1/18/17 ACC:

Steals

Season: 2x, last vs. Boston U., 12/5/17 Career: 4 2x, last at NC State, 1/30/16 at NC State, 1/30/16 ACC:

**Blocked Shots** 

Season:

Career: 9x, last vs. Va Tech, 3/10/16 3x, last vs. Virginia, 2/22/16 ACC:

**Field Goals** 

3x, last at Hawai'i, 12/23/17 Season: 6 Career: 9 vs. Iowa State, 11/25/16 Boston College, 1/25/17

**Field-Goal Attempts** 

Season: 12 at Minnesota, 11/29/17 2x, last vs. Notre Dame, 1/12/17 Career: 16 ACC: 16 Notre Dame, 1/12/17

Free Throws

Season: 5 Florida A&M, 11/16//17 2x, last vs. Virginia, 3/11/16 Career: 2x, last vs. BC, 1/25/17 ACC:

Free-Throw Attempts

Gardner-Webb, 11/10/17 Season: 8 Career: 11 vs. Virginia, 3/11/16 2x, last vs. NC State, 12/31/16 ACC: 10

**3-Point Field Goals** 

Season: 1 2x, last vs. Navy, 11/12/17 Columbia, 12/28/16 Career: 3 ACC. 2x, last at Louisville, 2/11/17

**3-Point Field-Goal Attempts** 

Season: 3 Navy, 11/12/17 Career: Columbia, 12/28/16

ACC: 3x, last at Louisville, 2/11/17

**Minutes** 

Season: 36 Boston University, 12/5/17 Career: 2x, last vs. Florida, 11/27/16 Notre Dame, 1/12/17 ACC:

# **2017-18 GAME-BY-GAME**

at FSU Pittsburgh at Va. Tech Wake Forest at BC Virginia Syracuse at ND BC at UNC Va. Tech

Gard-Webb	*	28	4-6	.667	1-2	.500	4-8	.500	0-0-0	0.0	1	0	1	0	0	0	13	13.0
Navy	*	26	6-10	.600	1-3	.333	1-1	1.000	0-3-3	1.5	1	0	1	4	0	1	14	13.5
Florida A&M	*	26	5-9	.556	0-2	.000	5-7	.714	1-2-3	2.0	2	0	4	4	0	1	15	14.0
vs. La Salle	*	30	1-9	.111	0-1	.000	2-3	.667	0-3-3	2.3	1	0	0	1	0	2	4	11.5
N. Florida	*	26	5-8	.625	0-0	.000	2-2	1.000	0-1-1	2.0	1	0	3	4	0	0	12	11.6
at Minnesota	*	32	6-12	.500	0-1	.000	0-2	.000	0-3-3	2.2	0	0	9	1	1	2	12	11.7
vs. Princeton	*	26	2-9	.222	0-2	.000	0-0	.000	0-2-2	2.1	1	0	5	0	0	3	4	10.6
Boston U.	*	36	4-7	.571	0-0	.000	1-2	.500	0-6-6	2.6	1	0	1	3	2	3	9	10.4
at GW	*	30	4-9	.444	0-0	.000	0-0	.000	0-4-4	2.8	2	0	3	1	0	1	8	10.1
at Hawai'i	*	31	6-11	.545	0-1	.000	4-5	.800	0-2-2	2.7	1	0	2	2	0	0	16	10.7
vs NMSU	*	27	2-8	.250	0-1	.000	1-1	1.000	1-2-3	2.7	1	0	0	2	0	0	5	10.2
vs MTSU	*	28	4-7	.571	0-1	.000	1-4	.250	0-1-1	2.6	3	0	6	1	0	1	9	10.1
at Pitt	*	27	5-7	.714	0-0	.000	1-1	1.000	0-3-3	2.6	1	0	4	3	0	2	11	10.2
at Ga. Tech	*	26	3-7	.429	0-0	.000	0-0	.000	1-0-1	2.5	1	0	3	4	0	1	6	9.9
FSU	*	17	0-1	.000	0-0	.000	0-0	.000	0-0-0	2.3	2	0	4	1	0	0	0	9.2
at Clemson	*	26	2-8	.250	0-1	.000	0-0	.000	0-0-0	2.2	3	0	0	2	0	1	4	8.9
Duke	*	22	1-4	.250	0-0	.000	1-2	.500	0-1-1	2.1	2	0	2	1	0	2	3	8.5
at NC State																		
Louisville																		

2016-1	7			2015-	16			2014-1	5		
Opponent	Р	R	Α	Opponent	Р	R	Α	Opponent	Р	R	Α
WCU	13	4	2	UTRGV	11	2	1	Howard	8	0	0
at N. Florida	16	3	7	Louisiana	11	0	5	at Florida	5	1	3
Penn	18	4	3	Mississippi St.	15	2	5	vs Drexel	7	1	3
vs Stanford	20	2	2	vs Utah	5	1	1	vs Akron	4	0	1
vs Iowa State	21	2	3	vs Butler	17	1	3	vs Charlotte	3	3	3
vs Florida	15	3	1	Northeastern	13	2	1	at Charlotte	0	0	0
Rutgers	11	6	3	at Nebraska	10	2	2	S. Alabama	5	1	0
vs Wofford	15	2	9	Charlotte	14	4	6	Illinois Croop Pay	0	0	0
SC State	11	1	5	Florida	3	1	3	Green Bay Savannah St.	0	0	0
FAU	8	6	6	Charleston	20	7	2	E. Kentucky	2	2	3
GW	14	2	5	at La Salle	10	2	3	vs Providence	3	0	1
Columbia	22	9	4	Princeton	13	4	4	Charleston	6	0	Ó
NC State	21	4	1	Syracuse	14	4	2	Virginia	0	1	1
at Syracuse	8	4	7	Florida State	13	1	4	at Duke	4	2	3
Notre Dame	14	3	1	at Virginia	6	5	1	at Notre Dame	16	2	5
at Pittsburgh	14	3	5	at Clemson	8	4	1	NC State	0	0	1
at Wake Forest	9	3	7	at BC	12	4	2	at Syracuse	3	0	0
at Duke	13	3	1	Wake Forest	18	1	1	Georgia Tech	3	0	0
Boston College		5	2	Duke	15	5	5	at Florida State	2	0	1
North Carolina	18	7	3	at NC State	10	2	2	Louisville	3	1	1
Florida State	12	3	2	Notre Dame	12	1	2	Clemson	1	1	1
at NC State	13	3	5	at Ga Tech	14	4	2	at Wake Forest	5	0	2
Virginia Tech	16	4	1	Pittsburgh	3	1	1	at BC	0	0	0
at Louisville	15	5	2	at Florida St.	7	4	2	Virginia Tech	8	4	3
Duke	7	5	0	at UNC	3	1	1	North Carolina	0	3	0
at Va Tech	2	0	4	Virginia	6	1	2	at Pittsburgh	4	3	1
vs Florida St.	5	2	1	vs Va Tech	10	2	4	at Va. Tech	8	4	3
vs Syracuse	11	4	6	vs Virginia	19	1	3	vs Va. Tech	0	3	0
vs UNC	3	1	1	at Buffalo	10	2	2	vs Notre Dame	0	0	0
vs Michigan St.	16	2	2	vs Wichita St.	2	0	1	Alabama at Richmond	11	5	2
				vs Villanova	0	0	2	vs Temple	9	4	2
								vs Stanford	10	5	2
II.								งง วเลเแบเน	IU	J	4

CAREER	CAREER STATISTICS 3-Point Free Throws Season GP GS Min. Avg. FG FGA Pct. FG FGA Pct. FT FTA P.												ws		Rebo	unds								Scor	ing
Season	GP	GS	Min.	Avg.	FG	FGA	Pct.	FG	FGA	Pct.	FT	FTA	Pct.	Off.	Def.	Tot.	Avg.	PF	F0	Ast.	TO	Blk	Stl	Pts.	Avg.
2014-15	34	3	459	13.5	45	111	.405	4	10	.400	41	64	.641	8	35	43	1.3	34	0	47	39	4	8	135	4.0
2015-16	31	1	703	22.7	105	228	.461	9	26	.346	105	143	.734	16	55	71	2.3	48	0	76	66	5	27	324	10.5
2016-17	30	28	942	31.4	150	332	.452	11	40	.275	93	133	.699	18	87	105	3.5	49	0	101	98	1	34	404	13.5
2017-18	17	17	464	27.3	60	132	.455	2	15	.133	23	38	.605	3	33	36	2.1	24	0	48	34	3	20	145	8.5
TOTAL	112	49	2568	22.9	360	803	.448	26	91	.286	262	378	.693	45	210	255	2.3	155	0	272	237	13	89	1008	9.0



# **5 MIKE ROBINSON**

Sr. • 5-10 • 170 • Guard **New Britain, Conn. New Britain HS** 

# 2017-18 HIGHLIGHTS

- Has played in five games
- Scored first field goal since 2015-16 season with his 3-pointer in season opener against Gardner-Webb (11/10)

# **2017-18 GAME-BY-GAME**

ZOIT IO GAITE DI GAIT									_			_					_
GS Gardner-Webb	Min 1	<b>FG</b> 1-1	<b>Pct</b> 1.00		<b>Pct</b> 1.000	FT 0.0	<b>Pct</b> .000	<b>O-D-T</b>	<b>Avg</b> 0.0	<b>PF</b> 0	<b>FO</b>	<b>A</b>	<b>TO</b>	Blk O	StI O	<b>Pts</b> 3	<b>Avg</b> 3.0
	•									-	-	•	•	•	•	-	
Navy	3	0-0	.000		.000	0-0	.000	0-0-0	0.0	0	0	0	0	0	0	0	1.5
Florida A&M	2	0-0	.000	0-0	.000	0-0	.000	0-0-0	0.0	0	0	0	0	0	0	0	1.0
vs. La Salle	DNP									_	_	_	_		_	_	
North Florida	1	0-0	.000	0-0	.000	0-0	.000	0-0-0	0.0	0	0	0	0	0	0	0	8.0
at Minnesota	DNP																
vs. Princeton	3	0-1	.000	0-0	.000	0-0	.000	0-0-0	0.0	0	0	1	0	0	0	0	0.6
Boston University	DNP																
at George Washington	DNP																
at Hawai'i	DNP																
vs. New Mexico State	DNP																
vs. Middle Tennessee	DNP																
at Pittsburgh	DNP																
at Georgia Tech	DNP																
Florida State	DNP																
at Clemson	DNP																
Duke	DNP																
at NC State																	
Louisville																	
at Florida State																	
Pittsburgh																	
at Virginia Tech																	
Wake Forest																	
at Boston College																	
Virginia																	
Syracuse																	
Syrucusc																	

# **SEASON/CAREER HIGHS**

Points

Gardner-Webb, 11/10/17 Season: 3 Career: 6 vs. Utah, 11/20/15 ACC: 2 at North Carolina, 2/20/16

Rebounds

Season: -

Career: 1 2x, last vs. S. Carolina St., 12/6/16

ACC:

Assists

Season: 1 Princeton, 12/2/17 Career: 1 Princeton, 12/2/17

ACC: Steals Season: -

Career: 1 Western Carolina, 11/11/16

ACC:

**Blocked Shots** 

Season: -Career: -ACC: **Field Goals** 

Season: 1 Gardner-Webb, 11/10/17 Career: 2 vs. Utah, 11/20/15 ACC: 1 at North Carolina, 2/20/16

**Field-Goal Attempts** 

Season: 1 2x, last vs. Princeton, 12/2/17 Career: 2 5x, last vs. S. Carolina St., 12/6/16 ACC: 1 2x, last vs. North Carolina, 3/9/17

**Free Throws** 

Season: -

Career: 1 vs. South Carolina St., 12/6/16

ACC:

**Free-Throw Attempts** 

Season: -

Career: 2 vs. South Carolina St., 12/6/16

ACC:

**3-Point Field Goals** 

Season: 1 Gardner-Webb, 11/10/17 Career: 2 vs. Utah, 11/20/15

ACC:

**3-Point Field-Goal Attempts** 

Season: 1 Florida A&M, 11/10/17

Career: 2 4x, last at North Florida, 11/16/16 ACC: 1 2x, last vs. North Carolina, 3/9/17

Minutes

Season: 3 2x, last vs. Princeton, 12/2/17 Career: 5 vs. Western Carolina, 11/11/16 ACC: 2 3x, last vs. North Carolina, 3/9/17

CAREER	STA	TISTI	cs					3-P	oint		Fre	e Thro	)WS		Rebo	unds								Sco	ring
Season	GP	GS	Min.	Avg.	FG	FGA	Pct.	FG	FGA	Pct.	FT	FTA	Pct.	Off.	Def.	Tot.	Avg.	PF	FO	Ast.	TO	Blk	Stl	Pts.	Avg.
2015-16	9	0	14	1.6	5	9	.556	4	7	.571	0	0	.000	0	1	1	0.1	3	0	0	0	0	0	14	1.6
2016-17	9	0	19	2.1	0	5	.000	0	4	.000	1	2	.500	1	0	1	0.1	2	0	0	1	0	1	1	0.1
2017-18	5	0	10	2.0	1	2	.500	1	1	1.000	0	0	.000	0	0	0	0.0	0	0	1	0	0	0	3	0.6
TOTAL	23	0	43	1.9	6	16	.375	5	12	.417	1	2	.500	1	1	2	0.1	5	0	1	1	0	1	18	8.0

at Notre Dame **Boston College** at North Carolina Virginia Tech



# **35 CHRIS STOWELL**

Sr. • 6-6 • 208 • Forward Exeter, N.H. Exeter

# 2017-18 HIGHLIGHTS

- Has played in five games
- Already has accepted job after graduation with Citi in New York City, doing Treasury and Trade Solutions
- Was named to Omicron Delta Kappa (ODK) National Leadership Society in Spring 2017

# 2017-18 GAME-RY-GAME

2017-18 GAME-BY-0	AME															
	GS Min	FG	Pct 3FG	Pct	FT	Pct	O-D-T	_		F0	Α	TO		Stl	Pts	Avg
Gardner-Webb	1	0-0	.000 0-0	.000	0-0	.000	0-0-0		0	0	0	0	0	0	0	0.0
Navy	3	0-0	.000 0-0	.000		.000	0-1-1	0.5	0	0	0	0	0	0	0	0.0
Florida A&M	2	0-1	.000 0-1	.000	0-0	.000	0-0-0	0.3	0	0	0	0	0	0	0	0.0
vs. La Salle	DNP															
North Florida	1	0-0	.000 0-0	.000	0-0	.000	0-0-0	0.3	0	0	0	0	0	0	0	0.0
at Minnesota	DNF								_	_	_		_	_	_	
vs. Princeton	2	0-0	.000 0-0	.000	0-0	.000	0-0-0	0.2	0	0	0	0	0	0	0	0.0
Boston University	DNF															
at George Washington	DNF															
at Hawai'i	DNF															
vs. New Mexico State	DNF															
vs. Middle Tennessee	DNF															
at Pittsburgh	DNF															
at Georgia Tech	DNP															
Florida State	DNF															
at Clemson	DNF															
Duke	DNP	'														
at NC State Louisville																
at Florida State																
Pittsburgh																
at Virginia Tech																
Wake Forest																
at Boston College																
Virginia																
Syracuse																
at Notre Dame																
at Notic Dalle																

# **SEASON/CAREER HIGHS**

**Points** 

Season: -

Career: -

Rebounds

Season:

Career: 2 South Carolina State, 12/6/16

ACC: -

Season: -Career: 1 Howard, 11/14/14

ACC: - **Steals** Season: -Career: -

ACC: - Blocked Shots

Season: -

Career: 1 at North Carolina, 2/20/16 ACC: 1 at North Carolina, 2/20/16

Field Goals
Season: Career: ACC: -

**Field-Goal Attempts** 

Season: 1 Florida A&M, 11/16/17

Career: 1 4x, last vs. Florida A&M, 11/16/17

ACC: - **Free Throws** Season: -

Career: -ACC: -

Free-Throw Attempts

Season: -Career: -ACC: -

**3-Point Field Goals** 

Season: -Career: -ACC: -

3-Point Field-Goal Attempts

Season: 1 Florida A&M, 11/16/17 Career: 1 3x, last vs. Florida A&M, 11/16/16

ACC: -

Minutes

Season: 3 Navy, 11/12/17

Career: 3 4x, last vs. Navy, 11/12/17 ACC: 1 4x, last at Virginia Tech, 3/5/16

CAREE	R STA	TISTI	cs					3-P	oint		Fre	e Thro	ows		Rebo	unds								Sco	oring
Season	GP	GS	Min.	Avg.	FG	FGA	Pct.	FG	FGA	Pct.	FT	FTA	Pct.	Off.	Def.	Tot.	Avg.	PF	FO	Ast.	TO	Blk	Stl	Pts.	Avg.
2014-15	4	0	6	1.5	0	1	.000	0	0	.000	0	0	.000	0	0	0	0.0	1	0	1	0	0	0	0	0.0
2015-16	9	0	13	1.4	0	1	.000	0	1	.000	0	0	.000	0	3	3	0.3	1	0	0	1	1	0	0	0.0
2016-17	6	0	10	1.7	0	1	.000	0	1	.000	0	0	.000	0	2	2	0.3	0	0	0	0	0	0	0	0.0
2017-18	5	0	9	1.8	0	1	.000	0	1	.000	0	0	.000	0	1	1	0.2	0	0	0	0	0	0	0	0.0
TOTAL	24	0	38	1.6	0	4	.000	0	3	.000	0	0	.000	0	6	6	0.3	2	0	1	1	1	0	0	0.0

Boston College at North Carolina Virginia Tech



# 1 DEJAN (DJ) VASILJEVIC

So. • 6-3 • 203 • Guard Melbourne, Australia **Australian Institute of Sport** 

# 2017-18 HIGHLIGHTS

- Leads team in 3-point field goals (33)
- Has hit at least one 3-pointer in 14 of 17 games, including 10 games with two or more
- Made first college start in 2017-18 season opener against Gardner-Webb after coming off bench in all 33 games last year
- After tough shooting night in opener, bounced back to score 16 points against Navy and 15 against Florida A&M
- Hit 3-of-5 from 3-point range and scored 11 points in win at No. 12 Minnesota (11/29)
- Scored career-high 20 points and hit 5-of-7 3-pointers in win over Princeton (12/2)
- Recorded 15 points and hit 3-of-6
- 3-pointers in win over Boston U. (12/5)
- Averaged 11.3 points and 4.3 rebounds in three games at Diamond Head Classic

2017-18 GAI	ME-I	3Y-G	AME																2016-1	7		
	GS	Min	FG	Pct	3FG	Pct	FT	Pct	0-D-T	Avg	PF	F0	Α	TO	Blk	Stl	Pts	Avg	Opponent	P	R	Α
Gard-Webb	*	30	2-12	.167	1-10	.100	2-2	1.000	0-2-2	2.0	1	0	0	0	0	0	7	7.0	WCU	11	2	2
Navy	*	20	5-10	.500	4-8	.500	2-2	1.000	0-3-3	2.5	2	0	0	0	0	2	16	11.5	at North Florida	13	1	0
Florida A&M	*	31	6-10	.600	3-6	.500	0-0	.000	0-4-4	3.0	2	0	2	0	1	1	15	12.7	Penn	11	0	1
vs. La Salle	*	25	3-9	.333	2-4	.500	0-0	.000	1-0-1	2.5	0	0	0	1	0	0	8	11.5	vs Stanford	3	1	1
N. Florida	*	22	1-6	.167	0-4	.000	0-0	.000	0-2-2	2.4	0	0	0	0	0	0	2	9.6	vs Iowa State	5	0	0
at Minnesota	*	18	4-6	.667	3-5	.600	0-0	.000	0-2-2	2.3	3	0	0	0	0	0	11	9.8	vs Florida	0	0	0
vs. Princeton	*	29	7-9	.778	5-7	.714	1-1	1.000	0-3-3	2.4	4	0	1	1	0	0	20	11.3	Rutgers	3	1	١
Boston U.	*	35	6-10	.600	3-6	.500	0-1	.000	0-5-5	2.8	2	0	0	1	1	1	15	11.8	vs Wofford SC State	6 17	2	0 2
at GW	*	17	3-8	.375	2-6	.333	2-2	1.000	0-1-1	2.6	0	0	0	1	0	0	10	11.6	FAU	2	2	0
at Hawai'i	*	27	2-7	.286	2-3	.667	0-0	.000	1-2-3	2.6	1	0	0	0	0	1	6	11.0	GW	6	3	0
vs NMSU	*	33	6-11	.545	2-6	.333	1-1	1.000	0-5-5	2.8	2	0	1	1	0	0	15	11.4	Columbia	3	1	1
vs MTSU	*	31	4-7	.571	3-6	.500	2-2	1.000	2-3-5	3.0	4	0	1	1	0	1	13	11.5	NC State	3	2	0
at Pittsburgh	*	25	1-7	.143	1-5	.200	0-0	.000	1-1-2	2.9	3	0	0	0	0	2	3	10.8	at Syracuse	18	0	Ö
at Ga Tech	*	23	1-4	.250	1-4	.250	0-0	.000	0-1-1	2.8	1	0	0	2	0	0	3	10.3	Notre Dame	3	0	1
FSU		27	3-10	.300	1-6	.167	1-1	1.000	1-2-3	2.8	1	0	4	0	0	2	8	10.1	at Pittsburgh	6	2	1
at Clemson		10	0-2	.000	0-2	.000	0-0	.000	0-0-0	2.6	0	0	0	0	0	0	0	9.5	at Wake Forest	3	0	0
Duke		6	0-3	.000	0-3	.000	0-0	.000	0-2-2	2.6	1	0	0	0	0	0	0	8.9	at Duke	0	1	0
at NC State																			Boston College	3	1	0
Louisville																			North Carolina	3	1	0
at FSU																			Florida State	3	1	0
Pittsburgh																			at NC State	0	1	0
at Va Tech																			Virginia Tech	5	1	0
Wake Forest																			at Louisville	3	0	0
at BC																			Georgia Tech	13	2	1
Virginia																			Clemson	5	3	1
Syracuse																			at Virginia	10	4	0
at ND																			Duke at Virginia Tech	0 9	2	0
BC																			vs Florida State	9	3	0
at UNC																			vs Syracuse	13	ე 1	1
1/ T																			vs syracuse	13	- 1	- 1

Points		
Season:	20	Princeton, 12/2/17
Career:	20	Princeton, 12/2/17
ACC:	18	at Syracuse, 1/4/17
Rebound		
Season:	5	3x, last vs. MTSU, 12/25/17
Career:	5	3x, last vs. MTSU, 12/25/17
ACC:	4	at Virginia, 2/20/17
Assists	,	FI : 1 Ct 1 1/7/10
Season:	4	Florida State, 1/7/18
Career:	4	Florida State, 1/7/18
ACC:	4	Florida State, 1/7/18
Steals	2	7v last va Flavida State 1/7/10
Season:	2	3x, last vs. Florida State, 1/7/18
Career:	2	3x, last vs. Florida State, 1/7/18
ACC:	2 Sha	2x, last vs. Florida State, 1/7/18
Blocked	1	
Season:	1	2x, last vs. Boston U., 12/5/17 3x, last vs. Boston U., 12/5/17
Career: ACC:	-	3x, last vs. boston o., 12/3/1/
Field Go	alc	
Season:	7	Princeton, 12/2/17
Career:	7	Princeton, 12/2/17
ACC:	6	at Syracuse, 1/4/17
Field-Go		
Season:	12	Gardner-Webb, 11/10/17
Career:	13	vs. South Carolina State, 12/6/16
ACC:	12	at Syracuse, 1/4/17
Free Thr	ows	, , ,
Season:	2	4x, last vs. MTSU, 12/25/17
Career:	3	Rutgers, 11/30/16
ACC:	2	2x, last at Virginia, 2/20/17
F 71		Attempts
Free-Ini	OW I	
Season:	2	4x, last vs. MTSU, 12/25/17
		4x, last vs. MTSU, 12/25/17 Rutgers, 11/30/16
Season: Career: ACC:	2 3 2	Rutgers, 11/30/16 5x, last at Florida State, 3/4/17
Season: Career:	2 3 2	Rutgers, 11/30/16 5x, last at Florida State, 3/4/17 I Goals
Season: Career: ACC: <b>3-Point</b> Season:	2 3 2 <b>Field</b> 5	Rutgers, 11/30/16 5x, last at Florida State, 3/4/17 I Goals Princeton, 12/2/17
Season: Career: ACC: <b>3-Point</b>	2 3 2 <b>Field</b> 5 6	Rutgers, 11/30/16 5x, last at Florida State, 3/4/17 I Goals Princeton, 12/2/17 at Syrcause, 1/4/17
Season: Career: ACC: <b>3-Point</b> Season: Career: ACC:	2 2 <b>Field</b> 5 6 6	Rutgers, 11/30/16 5x, last at Florida State, 3/4/17 I Goals Princeton, 12/2/17 at Syrcause, 1/4/17 at Syracuse, 1/4/17
Season: Career: ACC: <b>3-Point</b> Season: Career: ACC: <b>3-Point</b>	2 3 2 <b>Field</b> 5 6 6 <b>Field</b>	Rutgers, 11/30/16 5x, last at Florida State, 3/4/17 I Goals Princeton, 12/2/17 at Syrcause, 1/4/17 at Syracuse, 1/4/17 I-Goal Attempts
Season: Career: ACC: <b>3-Point</b> Season: Career: ACC: <b>3-Point</b> Season:	2 3 2 <b>Field</b> 5 6 6 <b>Field</b>	Rutgers, 11/30/16 5x, last at Florida State, 3/4/17 I Goals Princeton, 12/2/17 at Syrcause, 1/4/17 at Syracuse, 1/4/17 I-Goal Attempts Florida A&M, 11/10/17
Season: Career: ACC: <b>3-Point</b> Season: Career: ACC: <b>3-Point</b> Season: Career:	2 3 2 <b>Field</b> 5 6 6 <b>Field</b> 10 12	Rutgers, 11/30/16 5x, last at Florida State, 3/4/17 I Goals Princeton, 12/2/17 at Syrcause, 1/4/17 I-Goal Attempts Florida A&M, 11/10/17 at Syracuse, 1/4/17
Season: Career: ACC: <b>3-Point</b> Season: Career: ACC: <b>3-Point</b> Season: Career: ACC:	2 3 2 <b>Field</b> 5 6 6 <b>Field</b>	Rutgers, 11/30/16 5x, last at Florida State, 3/4/17 I Goals Princeton, 12/2/17 at Syrcause, 1/4/17 at Syracuse, 1/4/17 I-Goal Attempts Florida A&M, 11/10/17
Season: Career: ACC: <b>3-Point</b> Season: Career: ACC: <b>3-Point</b> Season: Career: ACC: <b>Minutes</b>	2 3 2 <b>Field</b> 5 6 6 <b>Field</b> 12 12	Rutgers, 11/30/16 5x, last at Florida State, 3/4/17 I Goals Princeton, 12/2/17 at Syrcause, 1/4/17 I-Goal Attempts Florida A&M, 11/10/17 at Syracuse, 1/4/17 at Syracuse, 1/4/17 at Syracuse, 1/4/17
Season: Career: ACC: <b>3-Point</b> Season: Career: ACC: <b>3-Point</b> Season: Career: ACC: <b>3-Point</b> Season: Career: ACC: <b>Minutes</b> Season:	2 3 2 <b>Field</b> 5 6 6 <b>Field</b> 10 12 12	Rutgers, 11/30/16 5x, last at Florida State, 3/4/17 I Goals Princeton, 12/2/17 at Syrcause, 1/4/17 at Syracuse, 1/4/17 I-Goal Attempts Florida A&M, 11/10/17 at Syracuse, 1/4/17 at Syracuse, 1/4/17 Boston University, 12/5/17
Season: Career: ACC: 3-Point Season: Career: ACC: 3-Point Season: Career: ACC: Minutes Season: Career:	2 3 2 <b>Field</b> 5 6 6 <b>Field</b> 10 12 12 35 35	Rutgers, 11/30/16 5x, last at Florida State, 3/4/17 I Goals Princeton, 12/2/17 at Syrcause, 1/4/17 at Syracuse, 1/4/17 I-Goal Attempts Florida A&M, 11/10/17 at Syracuse, 1/4/17 Boston University, 12/5/17 Boston University, 12/5/17
Season: Career: ACC: <b>3-Point</b> Season: Career: ACC: <b>3-Point</b> Season: Career: ACC: <b>3-Point</b> Season: Career: ACC: <b>Minutes</b> Season:	2 3 2 <b>Field</b> 5 6 6 <b>Field</b> 10 12 12	Rutgers, 11/30/16 5x, last at Florida State, 3/4/17 I Goals Princeton, 12/2/17 at Syrcause, 1/4/17 at Syracuse, 1/4/17 I-Goal Attempts Florida A&M, 11/10/17 at Syracuse, 1/4/17 at Syracuse, 1/4/17 Boston University, 12/5/17
Season: Career: ACC: 3-Point Season: Career: ACC: 3-Point Season: Career: ACC: Minutes Season: Career:	2 3 2 <b>Field</b> 5 6 6 <b>Field</b> 10 12 12 35 35	Rutgers, 11/30/16 5x, last at Florida State, 3/4/17 I Goals Princeton, 12/2/17 at Syrcause, 1/4/17 at Syracuse, 1/4/17 I-Goal Attempts Florida A&M, 11/10/17 at Syracuse, 1/4/17 Boston University, 12/5/17 Boston University, 12/5/17
Season: Career: ACC: 3-Point Season: Career: ACC: 3-Point Season: Career: ACC: Minutes Season: Career:	2 3 2 <b>Field</b> 5 6 6 <b>Field</b> 10 12 12 35 35	Rutgers, 11/30/16 5x, last at Florida State, 3/4/17 I Goals Princeton, 12/2/17 at Syrcause, 1/4/17 at Syracuse, 1/4/17 I-Goal Attempts Florida A&M, 11/10/17 at Syracuse, 1/4/17 Boston University, 12/5/17 Boston University, 12/5/17
Season: Career: ACC: 3-Point Season: Career: ACC: 3-Point Season: Career: ACC: Minutes Season: Career:	2 3 2 <b>Field</b> 5 6 6 <b>Field</b> 10 12 12 35 35	Rutgers, 11/30/16 5x, last at Florida State, 3/4/17 I Goals Princeton, 12/2/17 at Syrcause, 1/4/17 at Syracuse, 1/4/17 I-Goal Attempts Florida A&M, 11/10/17 at Syracuse, 1/4/17 Boston University, 12/5/17 Boston University, 12/5/17
Season: Career: ACC: 3-Point Season: Career: ACC: 3-Point Season: Career: ACC: Minutes Season: Career:	2 3 2 <b>Field</b> 5 6 6 <b>Field</b> 10 12 12 35 35	Rutgers, 11/30/16 5x, last at Florida State, 3/4/17 I Goals Princeton, 12/2/17 at Syrcause, 1/4/17 at Syracuse, 1/4/17 I-Goal Attempts Florida A&M, 11/10/17 at Syracuse, 1/4/17 Boston University, 12/5/17 Boston University, 12/5/17
Season: Career: ACC: 3-Point Season: Career: ACC: 3-Point Season: Career: ACC: Minutes Season: Career:	2 3 2 <b>Field</b> 5 6 6 <b>Field</b> 10 12 12 35 35	Rutgers, 11/30/16 5x, last at Florida State, 3/4/17 I Goals Princeton, 12/2/17 at Syrcause, 1/4/17 at Syracuse, 1/4/17 I-Goal Attempts Florida A&M, 11/10/17 at Syracuse, 1/4/17 Boston University, 12/5/17 Boston University, 12/5/17
Season: Career: ACC: 3-Point Season: Career: ACC: 3-Point Season: Career: ACC: Minutes Season: Career:	2 3 2 <b>Field</b> 5 6 6 <b>Field</b> 10 12 12 35 35	Rutgers, 11/30/16 5x, last at Florida State, 3/4/17 I Goals Princeton, 12/2/17 at Syrcause, 1/4/17 at Syracuse, 1/4/17 I-Goal Attempts Florida A&M, 11/10/17 at Syracuse, 1/4/17 Boston University, 12/5/17 Boston University, 12/5/17
Season: Career: ACC: 3-Point Season: Career: ACC: 3-Point Season: Career: ACC: Minutes Season: Career:	2 3 2 <b>Field</b> 5 6 6 <b>Field</b> 10 12 12 35 35	Rutgers, 11/30/16 5x, last at Florida State, 3/4/17 I Goals Princeton, 12/2/17 at Syrcause, 1/4/17 at Syracuse, 1/4/17 I-Goal Attempts Florida A&M, 11/10/17 at Syracuse, 1/4/17 Boston University, 12/5/17 Boston University, 12/5/17
Season: Career: ACC: 3-Point Season: Career: ACC: 3-Point Season: Career: ACC: Minutes Season: Career:	2 3 2 <b>Field</b> 5 6 6 <b>Field</b> 10 12 12 35 35	Rutgers, 11/30/16 5x, last at Florida State, 3/4/17 I Goals Princeton, 12/2/17 at Syrcause, 1/4/17 at Syracuse, 1/4/17 I-Goal Attempts Florida A&M, 11/10/17 at Syracuse, 1/4/17 Boston University, 12/5/17 Boston University, 12/5/17

**SEASON/CAREER HIGHS** 

CAREER	STA	TISTI	CS					3-P	oint		Fre	e Thr	ows	Rebo	unds									Sco	ring
Season	GP	GS	Min.	Avg.	FG	FGA	Pct.	FG	FGA	Pct.	FT	FTA	Pct.	Off.	Def.	Tot.	Avg.	PF	FO	Ast.	TO	Blk	Stl	Pts.	Avg.
2016-17	33	0	577	17.5	65	182	.357	51	146	.349	16	20	.800	5	39	44	1.3	31	0	15	13	1	11	197	6.0
2017-18	17	14	409	24.1	54	131	.412	33	91	.363	11	12	.917	6	38	44	2.6	27	0	9	8	2	10	152	8.9
TOTAL	50	14	986	19.7	119	313	.380	84	237	.354	27	32	.844	11	77	88	1.8	58	0	24	21	3	21	349	7.0

vs North Carolina

vs Michigan St.

6 1 2

Va Tech



# 21 SAM WAARDENBURG

R-Fr. • 6-10 • 217 • Forward **Henderson, New Zealand Rangitoto College** 

# 2017-18 HIGHLIGHTS

- Has played in six games off bench
- Did not play in first three games (back)
- Made solid Miami debut with seven points and two rebounds in 12 minutes of action vs. La Salle (11/22)
- Scored nine points and added six rebounds against North Florida (11/25)

# **2017-18 GAME-BY-GAME**

2017-18 GAME-BY-G	IAM																	
	GS	Min	FG	Pct	3FG	Pct	FT	Pct	O-D-T	Avg	PF	F0	Α	TO	Blk	Stl	Pts	Avg
Gardner-Webb		DNP	(back)	)														
Navy		DNP	(back)	)														
Florida A&M		DNP	(back)	)														
vs. La Salle		13		.500		1.000		.000	1-1-2	2.0	0	0	0	0	0	0	7	7.0
North Florida		16	4-9	.444	. –	.500	0-0	.000	4-2-6	4.0	3	0	1	1	1	1	9	8.0
at Minnesota		10	0-2	.000		.000	0-0	.000	1-0-1	3.0	1	0	0	2	0	0	0	5.3
vs. Princeton		8	0-2	.000			0-0	.000	1-3-4	3.3	1	0	0	0	0	0	0	4.0
Boston University		9	0-1	.000	0-1	.000	0-0	.000	2-0-2	3.0	0	0	0	1	0	0	0	3.2
at George Washington		DNP																
at Hawai'i		DNP																
vs. New Mexico State		3	0-1	.000	0-0	.000	0-0	.000	0-0-0	2.5	0	0	0	1	0	0	0	2.7
vs. Middle Tennessee		DNP																
at Pittsburgh		DNP																
at Georgia Tech		DNP																
Florida State		DNP																
at Clemson		DNP																
Duke																		
at NC State																		
Louisville																		
at Florida State																		
Pittsburgh																		
at Virginia Tech																		
Wake Forest																		
at Boston College																		
Virginia																		
Syracuse																		
at Notre Dame																		
Boston College																		
at North Carolina																		
Virginia Tech																		

# **CAREER HIGHS**

**Points** 

Career: 9 North Florida, 11/25/17

ACC:

Rebounds

Career: 6 North Florida, 11/25/17

ACC: **Assists** 

Career: 1 North Florida, 11/25/17

ACC: Steals

Career: 1 North Florida, 11/25/17

ACC:

**Blocked Shots** 

Career: 1 North Florida, 11/25/17

ACC:

**Field Goals** 

Career: 4 North Florida, 11/25/17

ACC:

**Field-Goal Attempts** 

Career: 9 North Florida, 11/25/17 ACC:

**Free Throws** 

Career: 1 North Florida, 11/25/17

ACC:

Free-Throw Attempts

Career: 2 North Florida, 11/25/17

ACC:

**3-Point Field Goals** 

Career: 1 2x, last vs. North Florida, 11/25/17

ACC:

**3-Point Field-Goal Attempts** Career: 2 North Florida, 11/25/17

ACC: **Minutes** 

Career: 16 North Florida, 11/25/17

CAREER	STA	TIST	CS					3-P	oint		Fre	e Thro	ows	Rebo	unds									Sco	ring
Season	GP	GS	Min.	Avg.	FG	FGA	Pct.	FG	FGA	Pct.	FT	FTA	Pct.	Off.	Def.	Tot.	Avg.	PF	FO	Ast.	TO	Blk	Stl	Pts.	Avg.
2017-18	6	0	59	9.8	7	21	.333	2	6	.333	0	0	.000	9	6	15	2.5	5	0	1	5	1	1	16	2.7



# **4 LONNIE WALKER IV**

Fr. • 6-5 • 204 • Guard Reading, Pa. Reading HS

# 2017 McDonald's All-American

# 2017-18 HIGHLIGHTS

- Averaging 16.5 points and 4.0 rebounds per game in his four starts
- Scored 10 points and added five assists in college debut (11/10/17)
- Left Florida A&M game in first half with left ankle injury
- Scored five points in homecoming game in Reading, Pa., against La Salle (11/22)
- Recorded 12 points and five rebounds against Princeton (12/2)
- Made first start against Boston U. (12/5) and had big game, recording career highs in points (26) and rebounds (7); was 9-for-15 from field, including 5-for-7 from 3-point range
- Named ACC Rookie of Week after BU performance (12/11)
- Scored 13 points and grabbed five rebounds at GW (12/16)
- Left Middle Tennessee game in first half with injury (held out in second half for precautionary reasons)

- Scored 16 points and pulled down seven rebounds at Clemson (1/13)
- Hit 5-of-8 3-pointers and scored 19 points with four steals against Duke (1/15)

# 2017-18 GAME-BY-GAME

	GS.	Min	FG	Pct	3FG	Pct	FT	Pct	O-D-T	Avg	PF	FO	Α	то	Blk	Stl	Pts	Avg
Gardner-Webb	-	25	4-5	.800		.667	0-0	.000	1-1-2	2.0	0	0	5	2	0	0	10	10.0
Navy		24	3-7	.429		.200	1-1	1.000	0-2-2	2.0	0	0	1	0	1	1	8	9.0
Florida A&M		10	2-4	.500		.500	0-0	.000	0-2-2	2.0	0	0	0	0	0	1	5	7.7
vs. La Salle		27	2-8	.250		.000	1-2	.500	1-1-2	2.0	0	0	2	0	0	2	5	7.0
North Florida		22	2-5	.400	0-1	.000	3-4	.750	0-1-1	1.8	3	0	1	0	0	1	7	7.0
at Minnesota		19	2-8	.250	1-5	.200	1-2	.500	0-2-2	1.8	1	0	1	0	0	1	6	6.8
vs. Princeton		20	4-7	.571	3-4	.750	1-2	.500	0-5-5	2.3	0	0	1	2	1	0	12	7.6
Boston University	*	28	9-15	.600	5-7	.714	3-3	1.000	0-7-7	2.9	2	0	2	4	0	0	26	9.9
at George Washington		27	6-14	.429	1-7	.143	0-2	.000	2-3-5	3.1	3	0	3	1	1	1	13	10.2
at Hawai'i		22	3-5	.600	1-3	.333	1-1	1.000	0-1-1	2.9	1	0	1	2	0	2	8	10.0
vs New Mexico State		18	0-5	.000	0-1	.000	2-3	.667	2-2-4	3.0	3	0	0	0	0	0	2	9.3
vs Middle Tennessee		5	0-1	.000	0-1	.000	0-0	.000	0-0-0	2.8	0	0	0	1	0	0	0	8.5
at Pittsburgh		29	2-7	.286	0-2	.000	4-4	1.000	0-0-0	2.5	1	0	1	1	1	1	8	8.5
at Georgia Tech		23	3-8	.375	0-3	.000	0-1	.000	0-5-5	2.7	2	0	0	2	1	2	6	8.3
Florida State	*	15	2-5	.400	1-3	.333	0-0	.000	0-0-0	2.5	1	0	0	3	0	1	5	8.1
at Clemson	*	29	6-16	.375	1-6	.167	3-5	.600	3-4-7	2.8	2	0	1	0	1	1	16	8.6
Duke '	*	33	6-17	.353	5-8	.625	2-2	1.000	0-2-2	2.8	2	0	2	0	0	4	19	9.2
at NC State																		
Louisville																		
at Florida State																		
Pittsburgh																		

# **CAREER HIGHS**

**Points** 

Career: 26 Boston University, 12/5/17

ACC: 19 Duke. 1/15/18

Rebounds

Career: 7 2x, last at Clemson, 1/13/18

ACC: 7 at Clemson, 1/13/18

Assists

Career: 5 Gardner-Webb, 11/10/17

ACC: 2 Duke, 1/15/18

Steals

Career: 4 Duke, 1/15/18 ACC: 4 Duke, 1/15/18

**Blocked Shots** 

Career: 1 6x, last at Clemson, 1/13/18 ACC: 1 3x, last at Clemson, 1/13/18

Field Goals

Career: 9 Boston University, 12/5/17 ACC: 6 2x, last vs. Duke, 1/15/18

**Field-Goal Attempts** 

Career: 17 Duke, 1/15/18 ACC: 17 Duke, 1/15/18

Free Throws

Career: 4 at Pitt, 12/30/17 ACC: 4 at Pitt, 12/30/17 **Free-Throw Attempts** 

Career: 5 at Clemson, 1/13/18 ACC: 5 at Clemson, 1/13/18

**3-Point Field Goals** 

Career: 5 2x, last vs. Duke, 1/15/18

Duke, 1/15/18

ACC: 5 Duke, 1/15/18 **3-Point Field-Goal Attempts**Career: 8 Duke, 1/15/18

ACC: 8 **Minutes** 

Career: 33 Duke, 1/15/18 ACC: 33 Duke, 1/15/18

CAREE	ST/	ATIST	ICS					3-F	oint		Fre	e Thro	ows	Rebo	unds									Sco	ring
Season	GP	GS	Min.	Avg.	FG	FGA	Pct.	FG	FGA	Pct.	FT	FTA	Pct.	Off.	Def.	Tot.	Avg.	PF	FO	Ast.	TO	Blk	Stl	Pts.	Avg.
2017-18	17	4	376	22.1	56	137	.409	22	65	.338	22	32	.688	9	38	47	2.8	21	0	21	18	6	18	156	9.2

at Virginia Tech Wake Forest at Boston College Virginia Syracuse at Notre Dame Boston College at North Carolina Virginia Tech

# 2017-18 MIAMI BASKETBALL ROSTER

# **NUMERICAL ROSTER**

No.	Name	Yr.	Pos.	Ht.	Wt.	Hometown/Previous School
0	Ja'Quan Newton	Sr.	G	6-3	191	Philadelphia, Pa. / Neumann-Goretti HS
1	Dejan Vasiljevic	So.	G	6-3	203	Melbourne, Australia / Australian Institute of Sport
2	Chris Lykes	Fr.	G	5-7	161	Mitchellville, Md. / Gonzaga College HS
3	Anthony Lawrence II	Jr.	G	6-7	210	St. Petersburg, Fla. / Lakewood Senior HS
4	Lonnie Walker IV	Fr.	G	6-5	204	Reading, Pa. / Reading HS
5	Mike Robinson	Sr.	G	5-10	170	New Britain, Conn. / New Britain HS
10	Miles Wilson <sup>^</sup>	So.	G	6-5	198	Baltimore, Md. / Mount St. Mary's
11	Bruce Brown Jr.	So.	G	6-5	205	Boston, Mass. / Vermont Academy
14	Rodney Miller Jr.	So.	С	7-0	255	Laurelton, N.Y. / Oak Hill Academy
15	Ebuka Izundu	Jr.	С	6-10	235	Charlotte, N.C. / Victory Christian Center / Nigeria
20	Dewan Huell	So.	F	6-11	236	Miami, Fla. / Miami Norland HS
21	Sam Waardenburg	R-Fr.	F	6-10	217	Henderson, New Zealand / Rangitoto College
22	Deng Gak#	Fr.	F	6-10	195	Sydney, Australia / Blair Academy (N.J.)
35	Chris Stowell	Sr.	F	6-6	208	Exeter, N.H. / Tilton School (N.H.) / Exeter HS

# **ALPHABETICAL ROSTER**

NO.	Name	Yr.	POS.	Ht.	wt.	Hometown/Previous School
11	Bruce Brown Jr.	So.	G	6-5	205	Boston, Mass. / Vermont Academy
22	Deng Gak <sup>#</sup>	Fr.	F	6-10	195	Sydney, Australia / Blair Academy (N.J.)
20	Dewan Huell	So.	F	6-11	236	Miami, Fla. / Miami Norland HS
15	Ebuka Izundu	Jr.	C	6-10	235	Charlotte, N.C. / Victory Christian Center / Nigeria
3	Anthony Lawrence II	Jr.	G	6-7	210	St. Petersburg, Fla. / Lakewood Senior HS
2	Chris Lykes	Fr.	G	5-7	161	Mitchellville, Md. / Gonzaga College HS
14	Rodney Miller Jr.	So.	С	7-0	255	Laurelton, N.Y. / Oak Hill Academy
0	Ja'Quan Newton	Sr.	G	6-3	191	Philadelphia, Pa. / Neumann-Goretti HS
5	Mike Robinson	Sr.	G	5-10	170	New Britain, Conn. / New Britain HS
35	Chris Stowell	Sr.	F	6-6	208	Exeter, N.H. / Tilton School (N.H.) / Exeter HS
1	Dejan Vasiljevic	So.	G	6-3	203	Melbourne, Australia / Australian Institute of Sport
21	Sam Waardenburg	R-Fr.	F	6-10	217	Henderson, New Zealand / Rangitoto College
4	Lonnie Walker IV	Fr.	G	6-5	204	Reading, Pa. / Reading HS
10	Miles Wilson <sup>^</sup>	So.	G	6-5	198	Baltimore, Md. / Mount St. Mary's
A		N 1 4	C A A I	,	1	

<sup>^</sup> sitting out 2017-18 season per NCAA transfer regulations

**Head Coach:** Jim Larrañaga, Providence '71, seventh season

**Associate Head Coach:** Chris Caputo, Westfield State (Mass.) '02, seventh season

**Assistant Coach:** Jamal Brunt, Randolph-Macon '03, third season **Assistant Coach:** Adam Fisher, Penn State '06, '09, third season

**Director of Operations:** Lamont Franklin, UNC Wilmington '97, first season **Strength & Conditioning Coach:** Steve Felde, Concordia University (Wis.) '03

Associate Athletic Trainer: Javier Jimenez, Temple '06 Associate Director of Operations: Jeff Dyer, Delaware '14 Player Development Assistant: Chaisson Allen, Northeastern '11

# **PRONUNCIATION GUIDE**

Dewan Huell	Duh-WAHN HUE-ull
Ebuka Izundu	ee-BOO-kuh ee-ZOON-du
Ja'Quan Newton	Juh-QUAN
Chris Stowell	Stole
Dejan Vasiljevic	DAY-on Vass-EE-luh-vitch
HC Jim Larrañaga	LARE-uh-NAY-guh
AC Chris Caputo	Cuh-POO-toe
SC Steve Felde	FELL-dee
AT Javier Jimenez	Hah-VFF-air Him-FN-ez

# **CLASS BREAKDOWN**

FRESHMEN (4)
Deng Gak
Chris Lykes
Sam Waardenburg

Sam Waardenburg\* Lonnie Walker IV \* - Redshirt

JUNIORS (2) Ebuka Izundu Anthony Lawrence II

# SOPHOMORES (5)

Bruce Brown Jr. Dewan Huell Rodney Miller Jr. Dejan "DJ" Vasiljevic Miles Wilson

**SENIORS (3)**Ja'Quan Newton
Mike Robinson
Chris Stowell

# GEOGRAPHIC BREAKDOWN UNITED STATES Connecticut

Mike Robinson

# **Florida**

Dewan Huell Anthony Lawrence II

# Maryland

Chris Lykes Miles Wilson

# Massachusetts

Bruce Brown Jr.

# **New Hampshire**

Chris Stowell

# **New York**

Rodney Miller Jr.

# Pennsylvania

Ja'Quan Newton Lonnie Walker IV

# INTERNATIONAL

# Australia

Dejan Vasiljevic Deng Gak

# New Zealand

Sam Waardenburg

# Nigeria

Ebuka Izundu

<sup>#</sup>redshirting 2017-18 season

# TV/RADIO ROSTER




O JA'QUAN NEWTON Senior • G • 6-3 • 191 Philadelphia, Pa.



1 DEJAN VASILJEVIC Soph. • G • 6-3 • 203 Melbourne, Australia



2 CHRIS LYKES Freshman • G • 5-7 • 161 Mitchellville, Md.



3 ANTHONY LAWRENCE II

Junior • G • 6-7 • 210


St. Petersburg, Fla.



4 LONNIE WALKER IV Freshman • G • 6-4 • 204 Reading, Pa.



5 MIKE ROBINSON Senior • G • 5-10 • New Britain, Conn.



10 MILES WILSON Soph. • G • 6-5 • 198 Baltimore, Md.



11 BRUCE BROWN JR. Soph. • G • 6-5 • 205 Boston, Mass.



14 RODNEY MILLER JR. Soph. • C • 7-0 • 255 Laurelton, N.Y.



15 EBUKA IZUNDU Junior • C • 6-10 • 235 Charlotte, N.C.




20 DEWAN HUELL Soph. • C • 6-11 • 236 Miami, Fla.



21 SAM WAARDENBURG R-Freshman • F • 6-10 • 217 Henderson, New Zealand



22 DENG GAK
Freshman • F • 6-10 • 195
Sydney, Australia



35 CHRIS STOWELL Senior • F • 6-6 • 208 Exeter, N.H.



JIM LARRAÑAGA Head Coach



CHRIS CAPUTO
Associate Head Coach



JAMAL BRUNT Assistant Coach



ADAM FISHER Assistant Coach