

2018 MIAMI BASEBALL GAME NOTES

Contact: Camron Ghorbi • Miami Athletic Communications • 5821 San Amaro Drive • Coral Gables, FL 33146

Website: HurricaneSports.com • Facebook • Twitter • Instagram: @CanesBaseball

Home to Four National Championships (1982, 1985, 1999, 2001) and 45 NCAA Postseason Appearances

GAME INFORMATION

Date: Wednesday, April 25, 2018

Game Time (ET): 6 p.m.

Site: Coral Gables, Fla. | Alex Rodriguez Park (4,999)

TV: ACC Network Extra (all home games)

Student Radio: WVUM 90.5 FM | WVUM.org (all games)

Twitter Updates: @CanesBaseball / @MiamiHurricanes

Live Stats: HurricaneSports.com **Postgame Recap:** HurricaneSports.com

Series History: Miami leads, 93-28 Coral Gables: Miami leads, 60-18 Miami: Miami leads, 27-9 Neutral Site: Miami leads, 6-1

First Meeting: March 14, 1973 - Miami lost, 1-3 Last Meeting: March 7, 2018 - Miami lost, 3-5

Streak: FIU, two wins

MIAMI 17-22, 9-9 ACC

2017: 31-27, 16-13 ACC (third place, Coastal) **Last Game:** April 21, 2018 (Coral Gables, Fla.)
3-0 win, Pittsburgh (Game 2)

Head Coach: Jim Morris (Elon, 1973)
DI Career: 1,583-712-4 (37th season)
at Miami: 1,079-468-3 (25th season)

vs. FIU: 33-17-0

Projected Starter: FR RHP Chris McMahon (1-0, 3.00 ERA)

FIU 18-21, 8-10 C-USA

2017: 31-27, 15-15 C-USA

Last Game: April 22, 2018 (San Antonio, Texas)

4-5 loss, at UTSA

Head Coach: Mervyl Melendez (Bethune-Cookman, 1996)

DI Career: 586-475 (19th season) **at FIU:** 49-48 (second season)

Twitter: @FIUBaseball

Projected Starter: FR RHP Chandler Raiden (0-1, 4.80 ERA)



GAME 40

CORAL GABLES, Fla. (Alex Rodriguez Park at Mark Light Field)



MIAMI HURRICANES (17-22, 10-11 ACC)

Head Coach: Jim Morris (Elon. 1973)

Career Division I Record: 1,583-712-4 (37th season) | **Record at Miami:** 1,079-468-3 (25th season)



FIU PANTHERS (18-21, 8-10 C-USA)


Head Coach: Mervyl Melendez (Bethune-Cookman, 1996)

Career Division | Record: 586-475 (19th season) | Record at FIU: 49-48 (second season)

MIDWEEK STORYLINES & NEWS

- Miami's 25th and final season under the direction of Jim Morris continues with a midweek game against FIU (April 25).
- The Hurricanes lead the all-time series with the Panthers, 93-28, but dropped the first matchup in 2018 on March 7 (3-5).
- UM carries an impressive 60-18 all-time record against FIU in games played at Mark Light Field heading into Wednesday.
- Entering the week, Miami had the No. 1 strength of schedule nationwide according to WarrenNolan.com (from April 23).
- Morris, the fifth-winningest coach in the history of college baseball, has compiled 1,583 wins as a Division I head coach.
- Freshman RHP Chris McMahon (1-0, 3.00 ERA) will make his third straight midweek start Wednesday against FIU.
- Last time, McMahon had the best start of his career 8.0 strong innings with eight strikeouts in a win vs. FGCU (April 18).
- Freshman **Freddy Zamora** leads all Hurricanes with 14 multi-hit games and ranks second with a .306 batting average.
- The Canes were ranked No. 24 in the preseason USA TODAY coaches' poll released in late January. Miami also picked up a No. 9 preseason ranking from Perfect Game and a No. 20 preseason ranking from Collegiate Baseball Newspaper.
- UM added a recruiting class ranked as the eighth-best nationwide by Baseball America to a group of 15 returning players.
- Miami has qualified for the College World Series 25 times the second-most of any program nationwide, trailing only Texas (35). The Hurricanes' four national championships (1982, 1985, 1999, 2001) are tied for fifth-most all-time.

PROJECTED STARTING PITCHERS



Miami: RHP **Chris McMahon** 1-0, 3.00 ERA



FIU: RHP **Chandler Raiden** 0-1, 4.80 ERA

	POSSIBLE STARTING LINEUP										
Pos.	#	Player	AVG	AB	R	Н	2B	3B	HR	RBI	SB-SBA
С	31	Isaac Quinones	.315	108	14	34	8	0	0	14	1-1
1B	30	Alex Toral	.169	89	9	15	4	0	1	10	3-4
2B	9	Willy Escala	.299	137	18	41	4	0	1	8	6-11
3B	10	Romy Gonzalez	.237	139	19	33	2	2	3	18	10-12
SS	16	Freddy Zamora	.306	147	21	45	8	3	1	20	13-16
LF	21	Hunter Tackett	.244	90	13	22	2	1	0	11	1-3
CF	4	Michael Burns	.234	145	18	34	7	2	0	18	6-8
RF	43	Gabe Rivera	.260	50	6	13	2	1	2	9	0-1
DH	2	Danny Reyes	.302	43	6	13	5	0	2	6	0-0

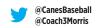


2018 SCHEDULE (17-22, 10-11 ACC) FEBRUARY (3-5) DATE **OPPONENT** TIME / RESULT Feb. 13 Saturday FanFest & Alumni Game** W. 2-0 Feb. 16 Friday **RUTGERS %** W. 7-1 Feb. 17 Feb. 18 Saturday RUTGERS W, 8-5 **RUTGERS %** L, 5-7 Sunday Wednesday MISSOURI L. 0-9 Feb. 21 Feb. 23 Friday FLORIDA L, 3-7 Feb. 24 Saturday **FLORIDA** L, 2-8 Feb. 25 Sunday FLORIDA % W. 2-0 Feb. 28 Wednesday at FAU % L. 4-5 MARCH (9-9) DATE DAY **OPPONENT** TIME / RESULT March 2 Friday MAINE % L. 1-6 March 3 Saturday MAINE W, 7-6 (16) March 4 Sunday MAINE % W, 7-1 March 7 at FIU % Wednesday 1.3-5 March 9 Friday **NOTRE DAME*** % W, 3-0 March 10 Saturday NOTRE DAME* (Game 1) W. 9-0 March 10 Saturday NOTRE DAME* (Game 2) L, 5-9 (10) March 14 Wednesday at UCF W, 4-3 March 16 at Duke* 1.3-4 Friday March 17 at Duke* L, 1-4 Saturday March 18 at Duke* W. 8-2 Sunday March 21 Wednesday FAU L, 9-11 March 23 **Friday VIRGINIA*** W, 3-2 (11) March 24 **VIRGINIA*** % Saturday W. 1-0 March 25 **VIRGINIA*** W. 8-1 Sunday at Miami Marlins (exhibition) March 27 Tuesday 1.2-22 L, 0-1 March 28 Wednesday at FGCU March 30 Friday at Georgia Tech* L. 1-6 March 31 Saturday at Georgia Tech* L. 4-13 APRIL (5-8) TIME / RESULT DATE DAY **OPPONENT** Sunday at Georgia Tech* April 1 1.1-4 Wednesday April 4 FΔII L, 4-7 April 6 **NORTH CAROLINA* Friday** L, 4-8 (12) April 7 Saturday **NORTH CAROLINA*** L. 6-9 April 8 Sunday **NORTH CAROLINA* %** W, 7-5 (5) April 11 Wednesday UCF L, 0-4 April 13 Friday at Clemson* W, 12-11 (12) at Clemson* (Game 1) April 14 Saturday W, 6-1 April 14 Saturday at Clemson* (Game 2) 1 3-8 April 18 Wednesday **FGCU** W, 8-1 April 20 PITTSBURGH* % L. 1-2 Friday April 21 PITTSBURGH* (Game 1) Saturday L, 0-3 PITTSBURGH* (Game 1) April 21 Saturday W, 3-0 April 25 Wednesday FIU 6 p.m. at Florida State* April 27 Friday 6 p.m. April 28 at Florida State* Saturday 6 n.m. April 29 Sunday at Florida State* 1 p.m. MAY (0-0) DATE May 4 DAY OPPONENT TIME / RESULT BETHUNE-COOKMAN Friday 7 p.m. May 5 Saturday **BETHUNE-COOKMAN** 7 p.m. May 6 May 9 Sunday **BETHUNE-COOKMAN** 1 p.m. Wednesday **FGCU** 7 p.m. May 11 Friday at Virginia Tech* 6 p.m. at Virginia Tech* May 12 Saturday 3 p.m. May 13 Sunday at Virginia Tech* 1 p.m. May 15 STETSON Tuesday 7 p.m. May 17 **BOSTON COLLEGE*** Thursday 7 p.m. May 18 May 19 **Friday BOSTON COLLEGE*** 7 p.m. **BOSTON COLLEGE*** Saturday 1 p.m. Tuesday - Sunday 2018 ACC Baseball Championship (Durham, N.C.) Mav 22-27 Home games in CAPS, played at Mark Light Field in Coral Gables, Fla.

indicates Atlantic Coast Conference game

% indicates game will be carried on 790 The Ticket | all games carried on WVUM 90.5 FM All home games carried on ACC Network Extra





UNIVERSITY INFORMATION

Location	Coral Gables, Fla.
Enrollment	15.629
Founded	1925
Nickname	Hurricanes
Colors	Orange (PMS 1665), Green (PMS 3435) and White
President	Dr. Julio Frenk
Athletics Director	Blake James
Conference	Atlantic Coast Conference
Stadium / Capacity	Alex Rodriguez Park at Mark Light Field / 4,999
Ticket Office Phone	305-284-2263

BASEBALL COACHING / SUPPORT STAFF

Head Coach	Jim Morris
Record at Miami / Seasons	1,079-468-3 (.710) / 24+
Career Division I Record / Seasons	1,583-712-4 (.697) / 36+
Career Coaching Record / Seasons	1,714-751-4 (.702) / 40+

Associate Head Coach / Recruiting Coor. / Hitting Gino DiMare (Miami, 1998)
Assistant Coach / Pitching J.D. Arteaga (Miami, 2002)
Assistant Coach / Catchers Norberto Lopez (Nova Southeastern, 1999)

Strength & Conditioning Coach
Athletic Trainer

Brian Gabriel (Incarnate Word, 1996)
H.R. Powell (Montclair State, 2013)

Director of Baseball Operations / Camps Robert "G.M." McDaniel (FIU, 2003)

PROGRAM HISTORY

First Year of Baseball	1940
All-Time Program Record	2,553-1,052-18 (.707)
College World Series Appearances / Last	25 / 2016
College World Series Record	48-42 (.533)
NCAA Regional Appearances/ Last	45 / 2016
NCAA Regional Record	125-44 (.740)
NCAA Super Regional Appearances / Last	12 / 2016
NCAA Super Regional Record	18-11 (.621)
Last Postseason Opponent	UC Santa Barbara / 2016
	College World Series (Omaha, Neb.)
Docult	Loct 7-5

POSTSEASON HISTORY

National Championships: 4 (1982, 1985, 1999, 2001)

College World Series Appearances: 25 (1974, 1978, 1979, 1980, 1981, 1982, 1984, 1985, 1986, 1988, 1989, 1992, 1994, 1995, 1996, 1997, 1998, 1999, 2001, 2003, 2004, 2006, 2008, 2015, 2016)

Super Regional Appearances: 12 (1999, 2000, 2001, 2002, 2003, 2004, 2005, 2006, 2008, 2010, 2015, 2016)

Super Regional Titles: 8 (1999, 2001, 2003, 2004, 2006, 2008, 2015, 2016)

NCAA Regional Appearances: 45 (1971, 1973, 1974, 1975, 1976, 1977, 1978, 1979, 1980, 1981, 1982, 1983, 1984, 1985, 1986, 1987, 1988, 1989, 1990, 1991, 1992, 1993, 1994, 1995, 1996, 1997, 1998, 1999, 2000, 2001, 2002, 2003, 2004, 2005, 2006, 2007, 2008, 2009, 2010, 2011, 2012, 2013, 2014, 2015, 2016)

NCAA Regional Titles: 29 (1974, 1978, 1979, 1980, 1981, 1982, 1984, 1985, 1986, 1988, 1989, 1992, 1994, 1995, 1996, 1997, 1998, 1999, 2001, 2002, 2003, 2004, 2005, 2006, 2008, 2010, 2015, 2016)

JB35EB3LL

No.	Name	B/T	POS.	HT.	WT.	Year	Hometown / High School / Previous School
0	Gregory Veliz	L/R	RHP	6-2	205	So.	Key West, Fla. (North Broward Prep)
2	Danny Reyes	R/R	OF	6-2	215	Jr.	Miami Springs, Fla. (Broward) (Florida) (Mater Academy)
4	Michael Burns	R/R	OF	5-9	180	RSr.	Littleton, Colo. (Cisco College) (Wichita St.) (Columbine)
7	Chris McMahon	R/R	RHP	6-2	190	Fr.	West Chester, Pa. (West Chester Bayard Rustin)
9	Willy Escala	R/R	INF	5-10	180	Fr.	Miami, Fla. (South Dade)
10	Romy Gonzalez	R/R	INF	6-2	200	Jr.	Miami, Fla. (American Senior)
13	Tyler Paige	R/R	INF	5-10	185	Fr.	Miami, Fla. (Westminster Christian)
14	Evan McKendry	R/R	RHP	6-3	210	So.	Pembroke Pines, Fla. (North Broward Prep)
16	Freddy Zamora	R/R	INF	6-1	180	Fr.	Miami, Fla. (Miami Killian Senior)
18	Michael Mediavilla	R/L	LHP	6-5	225	Sr.	Hialeah, Fla. (Mater Academy)
19	Jeb Bargfeldt	L/L	LHP	6-0	175	Sr.	Owasso, Okla. (Cisco College) (Wichita St.) (Owasso)
21	Hunter Tackett	R/R	OF	6-3	186	Sr.	Knoxville, Tenn. (NW Fla. St.) (Auburn) (Anderson County)
22	Albert Maury, Jr.	R/R	RHP	6-2	205	Sp.	Miami, Fla. (Belen Jesuit)
24	Michael Amditis	R/R	C	5-11	190	RFr	Boca Raton, Fla. (Boca Raton Community)
27	Daniel Epstein	L/L	LHP	6-0	175	RJr.	Weston, Fla. (University School)
28	Raymond Gil	R/R	INF	6-0	215	Fr.	Miami, Fla. (Gulliver Prep)
30	Alex Toral	L/L	1B	6-1	225	Fr.	Davie, Fla. (Archbishop McCarthy)
31	Isaac Quinones	R/R	C	5-9	189	Fr.	Pembroke Pines, Fla. (West Broward)
32	Alex Ruiz	R/R	RHP	6-1	195	Fr.	Miami, Fla. (Westminster Christian)
34	Daniel Rivero	R/R	RHP	6-3	200	So.	Davie, Fla. (Pembroke Pines Charter)
35	Andrew Cabezas	R/R	RHP	6-0	180	Jr.	Miami Gardens, Fla. (Coral Gables Senior)
36	Jeremy Cook	L/L	LHP	6-1	205	Fr.	Weston, Fla. (Flanagan)
37	Kam Lane	R/R	OF	6-2	195	Jr.	Eagle, Idaho (Salt Lake Community College) (Eagle)
38	Connor Allen	L/L	1B	6-4	210	Fr.	Merritt Island, Fla. (Merritt Island)
39	Cooper Hammond	R/R	RHP	6-3	205	RSr.	Venice, Fla. (Venice Senior)
43	Gabe Rivera	R/R	OF	5-11	210	Fr.	Miami, Fla. (Miami Killian Senior)
44	Dylan Cloonan	L/L	LHP/OF	6-2	194	Fr.	Cutler Bay, Fla. (Westminster Christian)
45	Joe Sparber	R/R	C	6-1	205	Fr.	Lincroft, N.J. (Christian Brothers Academy)
47	Michael Perez	R/R	RHP	6-1	210	RSr.	Miami, Fla. (Miami Dade College) (FIU) (Killian)
51	Tony Jenkins	R/R	OF	6-0	190	Fr.	Rockledge, Fla. (Holy Trinity Episcopal)
52	Frankie Bartow	R/R	RHP	6-3	200	Jr.	Miami, Fla. (TERRA)
99	Daniel Federman	L/R	RHP	6-0	195	Fr.	Pembroke Pines, Fla. (Archbishop McCarthy)

Head Coach: Jim Morris, Elon (1973), 25th season

Assistant Coaches: Gino DiMare, Miami (1998), 19th season

J.D. Arteaga, Miami (2002), 16th season

Norberto Lopez, Nova Southeastern (1999), third season

Student Coach: Chris Diaz, Miami (first season)

Strength & Conditioning Coach: Brian Gabriel, Incarnate Word (1996), fifth season **Director of Baseball Operations & Camps:** Robert McDaniel, FIU (2003), 16th season


Athletic Trainer: H.R. Powell, Montclair State (2013), third season **Communications**: Camron Ghorbi, Miami (2011), seventh season

PRONUNCIATION GUIDE

Michael Amditis am-DEE-tiss J.D. Arteaga ar-tee-AH-gah Jeb Bargfeldt BARG-feld bar-TOE Frankie **Bartow** Andrew Cabezas kuh-BAY-suss duh-MAWR-ee Gino **DiMare** Michael Mediavilla med-EE-uh-VEE-uh Isaac Quinones keh-NYO-nez Danny **Reyes** RAY-iss Gregory Veliz vuh-LEEZ









JIM MORRIS

HEAD COACH

THE HURRICANES' SKIPPER

1999 & 2001 National Coach of the Year (*CBN*) 1999 & 2001 National Coach of the year (*ABCA*) 1994 Coach of the Year (*Baseball America*) 2008 ACC Coach of the Year



It doesn't matter if his roster is full of rookies or veterans, University of Miami head coach Jim Morris continues to produce some of college baseball's most consistent and dominant teams entering his 25th and final season in Coral Gables. With a talented staff around him, Morris' Hurricanes are continually the class of collegiate baseball, having won national titles in 1999 and 2001 and the ACC Baseball Regular Season Championship in 2008, 2014 and 2016.

In his 24-season tenure at Miami, no program has qualified for the College World Series as much as Morris and his Hurricanes. Miami, which has qualified for the NCAA Tournament on 45 occasions, has made it to Omaha in 13 of Morris' 24 seasons in Coral Gables - including most recently in 2016, when Miami was awarded the No. 3 national seed for the NCAA postseason.

Morris set an NCAA record for guiding a program to the CWS in each of his first six years at UM. In addition, Morris has won 17 of 23 NCAA Regional appearances at UM, including a record 13 straight to start his tenure in Coral Gables. His teams qualified for NCAA Regionals for a streak of 32 straight years, beginning with his final nine seasons (1985-1993) at Georgia Tech and his first 23 seasons at Miami (1994-2016).

A three-time national coach of the year and 2008 Atlantic Coast Conference Coach of the Year, Morris has directed the Hurricanes to a 1,079-467-3 (.703) mark since arriving in 1994. Including his 12 seasons at Georgia Tech (1982-93), Morris has forged a 1,583-712-4 (.693) Division I record in 36 years as a head coach. Overall, Morris has been the head coach at the collegiate level for 40-plus seasons, spending the first four at DeKalb (Ga.) C.C. from 1976-79, and has recorded a 1,714-750-4 (.698) mark.

In addition to carrying on Miami's great baseball reputation in the last 24 years, Morris personally led the charge in the construction of Alex Rodriguez Park, and logged hundreds of hours raising funds for the stadium's renovation prior to its reopening in 2009.

Two Hurricanes were selected in the 2017 Major League Baseball First-Year Player Draft; junior outfielder Carl Chester was selected in the 12th round by Tampa Bay and junior righhander Jesse Lepore was drafted in the 24th round by Colorado. The Hurricanes finished sixth in the overall ACC standings in 2017 and advanced to the semifinals of the ACC Championship in Louisville, Ky.

Morris reached two coaching milestones in 2016, as he led the program to its 25th College World Series appearance in history, its third straight ACC Coastal Division title and the program's second ACC Regular Season Championship in a three-year span.

Morris became just the sixth coach in the history of Division I baseball to reach the 1,500-win plateau when Miami topped Louisville 8-4 in dramatic fashion on March 18, 2016. Eight days later, Miami topped Clemson 5-4 in 11 innings - also in walk-off fashion - to send Morris to his 1,000th win at the helm of the Hurricanes.

Under his direction, the Hurricanes set the program record for fielding percentage with a sparkling .983 mark in 2016, a figure that ranked best nationwide. Seven Hurricanes were selected in the 2016 Major League Baseball First-Year Player Draft, including the program's first first-round selection since 2010 in catcher Zack Collins (No. 10, Chicago



White Sox). Morris also helped guide two Hurricanes to a pair of major awards: Collins became the first Hurricane to win the Johnny Bench Award as the nation's top collegiate catcher in 2016, while Bryan Garcia set the program saves record and became the first Hurricane to win the NCBWA Stopper of the Year Award.

Morris entered 2015 as among the winningest active coaches in Division I baseball with 1,435 wins. He wasted little time in moving up the record books, moving into sole possession of eighth place in all-time wins (1,439) on Feb. 15 with a 25-4 win over Rutgers and then seventh place with a 9-5 win over Louisville on March 7 (1,445).

Miami captured the 2014 ACC Regular Season Championship under his watch, recording 24 wins in conference play for the first time in program history. Morris reached two coaching milestones in the first half of the 2014 season. He became just the eighth Division I coach to reach 1,400 wins in a 5-2 win over Boston College on March 8, and won his 900th game at Miami in a 7-1 upset of No. 3 Virginia on March 22.

Among the players Morris coached at Miami that have gone on to play in the Major Leagues are Peter O'Brien (Kansas City), Chris Hermann (Arizona), Yasmani Grandal (Los Angeles Dodgers), Jemile Weeks (Boston), Danny Valencia (Oakland), Jon Jay (Chicago), Yonder Alonso (Oakland), Ryan Braun (Milwaukee), Ryan Jackson (St. Louis), Pat Burrell (Philadelphia), Alex Cora (New York Mets), Bobby Hill (San Diego), Aubrey Huff (Detroit), Chris Perez (Cleveland), Cesar Carrillo (San Diego), Brian Barton (St. Louis), Gaby Sanchez (Florida), Charlton Jimerson (Houston), Jay Tessmer (New York Yankees), Danny Graves (Cincinnati) and Jason Michaels (Houston), among many others. From his days at Georgia Tech include Nomar Garciaparra (Los Angeles), Jay Payton (Oakland) and Jason Varitek (Boston).

FAMILY MAN

Coach Morris and his wife Nhan live in Miami with their six-year old son, James W. Morris IV (Will).







UM ENDS HOMESTAND WEDNESDAY WITH FIU

- The University of Miami will continue its 25th and final season under the direction of head coach **Jim Morris** with a midweek game against visiting FIU on Wednesday, April 25 at Mark Light Field.
- The Hurricanes lead the all-time series with the Panthers by a commanding 93-28 margin, including a 60-18 mark in games played at Mark Light Field. Wednesday's game ends a five-game homestand.
- Miami lost the first of two matchups this season, on March 7, at FIU Baseball Stadium, where the Canes fell, 3-5, to the Panthers.
- Freshman righthander **Chris McMahon** (1-0, 3.00 ERA) will oppose FIU's RHP **Chandler Raiden** (0-1, 4.80 ERA) on Wednesday. McMahon is coming off the best start of his career eight impressive innings with eight strikeouts in an 8-1 win over FGCU on April 18.

MORRIS TO CAP LEGENDARY COACHING CAREER

- Head coach **Jim Morris** the fifth-winningest coach in the history of Division I baseball and second-winningest active coach is in his 25th and final season at the helm in Coral Gables in 2018.
- The "Jim Morris Final Season" logo will be painted behind home plate for all home games at The Light, and a jersey patch with the logo will adorn every one of the Hurricanes' uniform combos.

WEEKEND REWIND: CABEZAS WOWS IN FINALE

- The Miami Hurricanes received the best performance of junior **Andrew Cabezas**' career in the series finale vs. Pittsburgh on April 21.
- Pitching the nightcap of a day-night doubleheader, Cabezas threw the first complete game shutout by a Miami pitcher since May 14, 2015 in an 11-strikeout gem against the Panthers. Cabezas was named ACC Pitcher of the Week for his dominant outing.
- Miami fell in two close games in the first two matchups of the weekend; the Hurricanes dropped Game 1, 2-1, after a ninth-inning solo homer from Pitt, and fell in the first game of the doubleheader, 3-0, despite an impressive start from sophomore **Evan McKendry**.

LAST TIME FOR McMAHON: 8 STRONG INNINGS

- The Miami Hurricanes captured a key midweek win over FGCU on Wednesday, April 18, topping the Eagles, 8-1, at Mark Light Field.
- Freshman **Chris McMahon** delivered the best performance of his career in only his second collegiate start. The Pennsylvania native struck out eight across a career-long eight innings, allowing just two hits with one earned run in a dominant effort.
- In the outing, McMahon set a career mark for innings (8.0), strikeouts (8) and tied his mark for fewest walks allowed (0).
- Drafted in the 33rd round of the 2017 MLB Draft, McMahon was ranked the No. 76 overall draft prospect by *Baseball America*.

HEATING UP: ZAMORA IMPRESSING IN 1ST YEAR

- Freshman shortstop **Freddy Zamora** has been impressive in his first season at Miami, and ranks second on the Hurricanes with a .306 batting average; he is one of two players to start all 39 games.
 - Zamora batted a team-best .400 (6-for-15) against Clemson.
- The Miami native has 45 hits most on the team and also leads the Canes in doubles (8), triples (3), RBI (20) and steals (13).
- Zamora and double play partner **Willy Escala** have combined for 86 hits and are hitting a combined .303 in their first seasons at The U.

MORRIS ERA: YEAR BY YEAR

MU	KKIS EKA. TEAK DI	TEAR
2018		17-22
2017		31-27
2016	College World Series	50-14
2015	College World Series	50-17
2014	NCAA Regional	44-19
2013	NCAA Regional	37-25
2012	NCAA Regional	36-23
2011	NCAA Regional	38-23
2010	NCAA Super Regional	43-20
2009	NCAA Regional	38-22
2008	College World Series	53-11
2007	NCAA Regional	37-24
2006	College World Series	42-24
2005	NCAA Super Regional	41-19-
2004	College World Series	50-13
2003	College World Series	45-17-
2002	NCAA Super Regional	34-29
2001	National Champions	53-12
2000	NCAA Super Regional	41-19-
1999	National Champions	50-13
1998	College World Series	51-12
1997	College World Series	51-18
1996	College World Series	40-14
1995	College World Series	48-17
1994	College World Series	49-14

McMAHON: LAST FIVE OUTINGS

4/25	vs. FIU	(6 p.m.)
------	---------	----------

4/18	8.0 IP, 2 H, 1 R, 0 BB, 8 K vs. FGCL
4/11	4.2 IP, 4 H, 0 R, 4 BB, 2 K vs. UCF 3.0 IP, 5 H, 3 ER, 0 BB 2 K vs. FAL
4/4	3.0 IP, 5 H, 3 ER, 0 BB 2 K vs. FAL

3/31 2.1 IP, 1 H, 2 ER, 1 BB, 2 SO at GT

WINNINGEST ACTIVE COACHES (4/23)

- 1) Mike Martin (Florida State) 1,972
- 2) JIM MORRIS (Miami) 1,583
- 3) Mike Fox (North Carolina) 1,414
- 4) Paul Mainieri (LSU) 1,402
- 5) John Anderson (Minnesota) 1,270

USA TODAY POLL (4/23)

- 1) Florida*
- 2) Stanford
- 3) North Carolina State
- 4) Texas Tech
- 5) Oregon State
- 6) Mississippi
- 7) Arkansas
- 8) East Carolina
- 9) UCLA
- 10) Clemson*
- 11) Duke*
- 12) North Carolina*
- 13) Southern Mississippi
- 14) Florida State*
- 15) Kentucky
- 16) Indiana
- 17) Vanderbilt
- 18) Texas A&M
- 19) Coastal Carolina
- 20) Georgia
- 21) Texas
- 22) Auburn
- 23) Oklahoma
- 24) Connecticut
- 25) Tennessee Tech

2018 ACC PRESEASON POLL

Atlantic Division

- 1) Florida State (13) 95
 - 2) Louisville 78
 - 3) Clemson 70
 - 4) NC State 53
- 5) Wake Forest (1) 52
- 6) Boston College 25
- 7) Notre Dame 19

Coastal Division

- 1) North Carolina (12) 96
 - 2) Virginia (2) 83
 - 3) Duke 62
 - 4) **MIAMI 60**
 - 5) Georgia Tech 46
 - 6) Virginia Tech 27
 - 7) Pittsburgh 18

Overall Champion:

Florida State (10)

North Carolina - 3

Wake Forest - 1







^{*} indicates 2018 opponent

ROTATION PUTS TOGETHER DOMINANT STRETCH

- Miami's four-man starting rotation put together its best stretch of the season last time through (April 18-21), compiling a group 1.17 ERA with 34 strikeouts and five walks in 30.2 combined innings.
 - UM starters recoreded a group 9.98 K/9 and an 0.58 group WHIP.

YOUNGSTERS PRODUCING IN SECOND HALF

- Miami has started 10 different true freshman and one redshirt freshman this season and the results have been impressive. The Hurricanes also battled early injuries to some top contributors.
- Freshman **Isaac Quinones** leads the Hurricanes with a .315 average. Freshman Willy Escala has at least one hit in 26 of his past 30 games, while freshman **Daniel Federman** has one of the lowest ERAs on the team at 2.45. He has totaled 47.2 innings this year.
 - Freshman 1B Alex Toral leads Miami with 20 walks this season.

FEDERMAN DOING IT ALL IN FIRST SEASON

- Freshman **Daniel Federman** has been impressive in many roles. including a midweek starter, despite picking up a loss in his last start.
- Federman's 2.45 ERA is lowest among all qualifying pitchers and the third-lowest mark among any Miami pitcher on staff.
- On March 28 against FGCU, Federman was a hard-luck loser in a 1-0 loss vs. the Eagles (March 28). Federman allowed just four hits and had a career-high seven strikeouts against the Eagles. The one run he allowed was unearned, as Miami fell in a pitchers' duel.
 - Federman is holding opponents to a paltry .201 batting average this season. He has made four starts and totaled 17 appearances.

UM RECOVERING FROM MIDYEAR INJURY BUG

- Freshman Chris McMahon (meniscus), junior Danny Reyes (torn ligament in thumb) and redshirt freshman catcher **Michael Amditis** (bone bruise) were among the Canes battling early injuries.
- Amditis made his return with a start behind the plate on March 30 and McMahon returned the same day. McMahon has made four appearances this season, including Wednesday vs. FGCU (April 18).
- Reyes, who was hurt sliding on Feb. 25 against Florida, missed 25 games this season before returning in Game 1 at Clemson (April 13).
- The Hurricanes have already lost relievers **Albert Maury. Jr..** and **Alex Ruiz** to season-ending Tommy John surgeries.

CABEZAS ENJOYING MOVE TO THE ROTATION

- In the series finale against Duke on March 18, junior righthander Andrew Cabezas made his first start since a 2016 NCAA Super Regional game against Boston College.
- The results were impressive Cabezas tossed six shutout innings for Miami and struck out five batters. Since that game, Cabezas has been Miami's No. 3 starter and has been impressive in the
- He matched his outing with another six innings against No. 24 Virginia to finish off a sweep on March 25. In an April 1 start at Georgia Tech, Cabezas struck out a career-high 11.
- Most recently, Cabezas earned the first ACC Pitcher of the Week honors of his career for a dominant performance vs. Pitt on April 21. Cabezas threw the first complete game shutout by a Miami hurler since May 14, 2015 and matched a career high with 11 strikeouts.

2017 RETURNING TEAM LEADERS

OFFENSE

Average: Amditis (.357) Games Plaved: Gonzalez (58) Games Started: Gonzalez (58)

At Bats: Gonzalez (223) Runs: Gonzalez (37)

Hits: Gonzalez (59) **Doubles**: Gonzalez (9)

Triples: Burns (3) Home Runs: Gonzalez (11)

Runs Batted In: Gonzalez (38) Total Bases: Gonzalez (103)

Slugging: Gonzalez (.462) Walks: Gonzalez (27) On-Base: Amditis (.438)

Steals: Gonzalez (13)

PITCHING

ERA: Cabezas (2.15) Wins: Bargfeldt (7) Losses: Mediavilla (5) **Appearances**: Cabezas (35) **Starts:** Bargfeldt (15) Complete Games: Bargfeldt (1) Saves: Bartow (12) **Innings**: Barqfeldt (87.0) Hits Allowed: Bargfeldt/Mediavilla (62) Runs Allowed: Mediavilla (45) Earned Runs Allowed: Mediavilla (37)

> Walks: Mediavilla (40) Strikeouts: Cabezas (80) Wild Pitches: Mediavilla (9) **B/AVG**: Veliz (.166)

THE LAST TIME A HURRICANE...

Led Off Game with HR.... Had Six Hits in a Game... Five Hits...

Two Hits in One Inning...

Hit Three HR's in a Game... Two HR's...

Hit Two HR's in One Inning...

Hit Pinch Hit HR... Hit Inside the Park HR...

Hit Grand Slam... Hit for the Cycle...

Recorded 10 RBI in One Game...

Nine RBI... Eight RBI... Seven RBI... Six RBI...

Carl Chester (3/21/2015 vs. Wake Forest) Back-to-Back Games with Leadoff HR ... Charlton Jimerson (6/09/2001, 6/11/2001) Mark Sobolewski (3/18/2008 vs. Cornell) George Iskenderian (6/12/2015 vs. FAU) Zack Collins (3/6/2016 vs. Manhattan) David Thompson (5/15/2015 vs. Georgia Tech) Romy Gonzalez (5/5/2017 vs. Bethune-Cookman) Kevin Brown (3/16/1999 vs. Ohio State) Johnny Ruiz (4/8/2017 vs. Duke) Paco Figueroa (5/8/2005 vs. Jacksonville) Michael Burns (4/22/2017 vs. Florida State) Gaby Sanchez (5/2/2003 vs. Pace)

> Kevin Brown (5/27/2001 vs. Stetson) David Thompson (5/15/2015 vs. Georgia Tech) Danny Valencia (4/9/2005 vs. Virginia) Michael Burns (3/12/2017 vs. Georgia Tech) Jacob Heyward (5/16/2015 vs. Georgia Tech)

Threw Complete Game Shutout... Andrew Cabezas (4/21/2018 vs. Pitt (2)) Recorded Back-to-Back CG's... David Gil (5/12/2000, 5/27/2000) Recorded CG 1-Hit S/O... Thomas Woodrey (5/14/2015 vs. Georgia Tech) Recorded a Perfect Game... Javi Salas (3/4/2014 vs. Villanova) Recorded a No-Hitter (non-PG)... Alex Fernandez (3/18/1989 vs. Maine)

Struck Out 10 Batters... Recorded Three-Pitch Inning... Recorded Three Pickoffs in a Game... Recorded Three-Pitch Inning...

Andrew Cabezas (4/21/2018 vs. Pitt (2)) Chris Hernandez (6/2/2010 vs. Florida) Brian Walker (3/16/2001 vs. East Carolina) Chris Hernandez (6/2/2010 vs. Florida)







HIGH EXPECTATIONS

• The Hurricanes were ranked in the **top 25 in three preseason** polls: #9 by Perfect Game, #20 by Collegiate Baseball Newspaper and #24 in the USA TODAY preseason coaches poll.

McKENDRY SHINING IN SOPHOMORE SEASON

- Sophomore RHP **Evan McKendry** was named ACC Co-Pitcher of the Week on March 26, earning his third honor of the season and fourth by a Hurricane this year. He tossed seven shutout innings, striking out a career high-tying 12 batters in a 1-0 win over Virginia.
- McKendry was also named ACC Pitcher of the Week Feb. 26 after helping Miami hand No. 1 Florida its first loss of the season on Feb. 25.
- Two weeks ago, McKendry tossed the first complete game of his career in a dominant effort at #8 Clemson, McKendry followed that up with a nine-strikeout performance in 6.2 innings vs. Pitt on April 21.

'FAB-5' A BIG PART OF MIAMI INFIELD IN 2018

- Four true freshmen and one redshirt freshman comprised the University of Miami's starting infield during the opening weekend against Rutgers, marking the first time in Jim Morris' 25 years that such a young group started in the field. That group got even younger when an all-true freshman infield started in Miami's series at Duke.
- 1B Alex Toral, 2B Willy Escala, SS Freddy Zamora, 3B Raymond Gil and C Michael Amditis all started in each of the three games against Rutgers. C Isaac Quinones has joined in on the fun, starting 26 of 27 games since Amditis incurred a hand injury on Feb. 28.

FRESHMEN SEEING KEY ROLES IN FIRST YEARS

- Miami has started 10 different true freshman and one redshirt freshman early this year. Miami's top three hitters - Isaac Quinones (.315), Freddy Zamora (.306) and Willy Escala (.299) are all true freshmen.
- Of Miami's 14 players who have started 12 or more games, eight are freshmen - players above, as well as **Dylan Cloonan** (13), **Tony** Jenkins (18), Raymond Gil (20), Alex Toral (27) & Gabe Rivera (12).

JEB! SOUTHPAW DELIVERING ON FRIDAYS

- Senior lefthander **Jeb Bargfeldt**, an All-ACC Second Team selection a season ago, picked up where he left off in his first start of the season, tossing five innings to pick up a win against Rutgers on Opening Day.
- In 25 career starts, Bargfeldt has allowed two or fewer total runs in 17, including vs. Rutgers, Maine, Notre Dame, Virginia and Pittsburgh this year.

TORAL, RIVERA IN ELITE COMPANY WITH HRS

- Freshman 1B **Alex Toral** joined elite company when he swatted his first hit as a Hurricane over the fence for a three-run home run in a 7-5 win over Rutgers on Sat., Feb. 17.
- Toral became the first Hurricane to connect on a home run for his first collegiate hit since Chicago White Sox' first-round draft pick **Zack Collins** did so in 2014. The last player before Collins did it was Cleveland Indians' All-Star slugger Yonder Alonso in 2006.
- Freshman Gabe Rivera managed the same feat in a game against Georgia Tech on March 30, crushing a two-run homer.

MORRIS ERA: OPENING DAY

Jim Morris Era (22-3)

2018	Rutgers	W, 7-1
2017	Rutgers	W, 3-0
2016	Rutgers	W, 4-1
2015	Rutgers	W, 5-2
2014	Maine	W, 6-3
2013	Rutgers	W, 5-4
2012	Rutgers	W, 6-2
2011	Rutgers	W, 2-1 (11)
2010	Rutgers	W, 12-1
2009	Rutgers	W, 6-1
2008	Cincinnati	W, 3-1
2007	Mercer	L, 5-6
2006	FIU	W, 17-3
2005	FIU	W, 7-0
2004	Florida	L, 0-3
2003	FIU	W, 12-7
2002	Tennessee	W, 5-4
2001	FAU	W, 9-3
2000	Lynn	W, 5-4
1999	Barry	W, 8-3
1998	Barry	W, 9-0
1997	Hawai'i	L, 2-3
1996	Barry	W, 25-0
1995	FAU	W, 5-2
1994	Barry	W, 8-0

ACC YEAR-BY-YEAR RECORDS

2018	10-11	T-Third Place, Coastal			
2017	16-13	Third Place, Coastal			
2016	21-7	First Place, Coastal			
2015	22-8	First Place, Coastal			
2014	24-6	First Place, Coastal			
2013	14-16	Fifth Place, Coastal			
2012	16-14	Third Place, Coastal			
2011	19-10	Fourth Place, Coastal			
2010	20-10	Third Place, Coastal			
2009	18-12	Third Place, Coastal			
2008	23-5	First Place, Coastal			
2007	17-13	Third Place, Coastal			
2006	17-13	Fourth Place, Coastal			
2005	19-10-1	Third Place, ACC*			
* no Atlantic / Coastal division split					

PERFECT GAME POLL (4/23)

- 1) Florida*
- North Carolina State
- 2) 3) Stanford
- 4) Texas Tech
- 5) Oregon State
- 6) Mississippi
- East Carolina
- Clemson*
- Arkansas
- 10) UCLA
- 11) Southern Mississippi
- 12) Indiana
- 13) Vanderbilt
- 14) Kentucky
- 15) Duke*
- 16) Florida Atlantic*
- 17) Florida State*
- 18) North Carolina*
- 19) Auburn
- 20) Texas A&M
- 21) Texas
- 22) Oklahoma
- 23) South Florida
- 24) Coastal Carolina
- 25) Jacksonville

COLLEGIATE BASEBALL POLL (4/23)

- Stanford
- 2) Florida*
- 3) North Carolina State
- 4) UCI A
- 5) Oregon State
- North Carolina*
- Michigan
- 8) Mississippi
- 9) Duke*
- 10) Arkansas
- Texas Tech 11)
- 12) Vanderbilt
- 13) Georgia
- 14) Clemson*
- 15) Fast Carolina
- 16) St. John's
- 17) Oklahoma State
- 18) Oklahoma
- 19) Florida State
- 20) Tennessee Tech
- 21) Auburn
- 22) Texas A&M
- 23) Texas
- 24) Louisville
- 25) South Carolina



^{*} indicates 2018 opponent

^{*} indicates 2018 opponent

SUAREZ CALLED UP BY SAN FRANCISCO

• Lefthander **Andrew Suarez** (2012-2015) became the 54th Hurricane to make it to MLB when he made his San Francisco debut in a start on April 11. He struck out seven in 5.1 innings vs. Arizona.

REYES ANOTHER IMPACT NEWCOMER

- Junior outfielder **Danny Reyes** was another key addition to the Hurricanes this offseason after transferring in from Broward College.
- A power bat from Mater Academy and a native of Miami Springs, Fla., Reves missed every game since Feb. 25 with a torn ligament in his thumb before returning for the opener at Clemson (April 13).

THE DESTINATION IS THE SAME: OMAHA

- Miami made its second straight trip to the College World Series in 2016, marking the program's 25th all-time trip to Omaha, Neb.
- Miami's 25 College World Series trips are the second-most of any program in the country. The Hurricanes have won 48 games in the College World Series, the **fourth-most** of any program; Miami's four national championships rank fifth-most.
- Since the NCAA began award national seeds prior to 1999, Miami has been among the top eight seven times.

GIL. McMAHON PICK 'THE U' OVER 'THE SHOW'

- Freshmen Raymond Gil (37th round, Oakland) and Chris **McMahon** (33rd round, Atlanta) both spurned professional overtures for a career at Miami after being selected in the 2017 MLB Draft.
- McMahon was ranked No. 76 overall in Baseball America's list of the top 500 MLB Draft-eligible prospects. Fellow freshmen **Alex** Toral (No. 199), Gabe Rivera (No. 329) and Connor Allen (No. 440) also cracked Baseball America rankings.
- Miami's class was ranked as the eighth-best group nationwide by both Baseball America and D1Baseball in their yearly rankings.

MIAMI IS #MLBU

• No school in the ACC has had more players drafted than Miami, which has seen 282 players picked into the professional ranks including seven in 2016. Since 1990, UM has produced 181 draft picks - 18 more than the next-highest ACC total (163, Clemson).

"FROM THE CORNER OF PONCE & SAN AMARO"

- For the third consecutive season, every single one of the Miami Hurricanes' home baseball games at Mark Light Field will be broadcast and carried live on ACC Network Extra.
- 790 The Ticket (WAXY-AM) will be carrying 15 regular season games as well as all postseason baseball, including the ACC Championship and NCAA tournament. Joe Zagacki, the Voice of the Hurricanes, will be carrying those games on 790 The Ticket.
- WVUM 90.5 FM, the student radio station at Miami, carries every Hurricanes Baseball game, home and away. They are live on local airwaves and also at WVUM.org.

D1 Baseball Poll (4/23)

- Florida* 2) Stanford
- 3) North Carolina State
- 4) Texas Tech
- 5) Oregon State
- 6) Mississippi
- Arkansas
- 8) East Carolina
- 9) UCI A
- 10) North Carolina*
- 11) Southern Mississippi
- 12) Clemson*
- 13) Duke*
- 14) Kentucky
- 15) Indiana
- 16) Florida State*
- 17) Vanderbilt
- 18) Coastal Carolina
- 19) Texas
- 20) Connecticut
- 21) Minnesota
- 22) Texas A&M
- 23) Oklahoma State
- 24) South Florida
- 25) Tennessee Tech

GAME-WINNING HITS / RBI

DATE	OPP.	PLAYER	HIT/RBI	INNING
2/16	Rutgers	Amditis	FC RBI	B-2
2/17	Rutgers	Burns	2-RBI 1B	B-3
2/25	Florida	Burns	RBI 2B	B-5
3/3	Maine	Toral	RBI 1B	B-15
3/4	Maine	Jenkins	2-RBI 3B	B-4
3/9	ND	Tackett	2-RBI 2B	B-2
3/10	ND (1)	Escala	solo HR	B-3
3/14	at UCF	Quinones	6-3 g/o	T-6
3/18	at Duke	Perez	RBI 2B	T-1
3/23	Virginia	Gil	RBI 1B	B-11
3/24	Virginia	Gonzalez	RBI 3B	B-2
3/25	Virginia	Quinones	2-RBI 2B	B-1
4/8	UNC	Zamora	2-RBI 2B	B-5
4/13	Clemson	Zamora	RBI 1B	T-12
4/14	Clemson (1)	Gonzalez	2-RBI 2B	T-4
4/18	FGCU	Gonzalez	RBI 5-3	B-1
4/21	Pitt (2)	Burns	RBI 1B	B-2

BASEBALL AMERICA POLL (4/23)

- Florida*
- North Carolina State
- Stanford
- 2) 3) 4) Texas Tech
- 5) Mississippi
- 6) Oregon State
- 7) East Carolina
- 8) **Arkansas**
- 9) **UCLA**
- 10) North Carolina*
- 11) Vanderbilt
- 12) Duke*
- 13) Kentucky
- 14) Clemson*
- 15) Southern Mississippi
- 16) Coastal Carolina
- 17) Florida State*
- 18) Indiana
- 19) Texas
- 20) South Florida
- 21) Tennessee Tech
- 22) Oklahoma
- 23) Minnesota
- 24) Georgia
- 25) Jacksonville

HOME RUN TRACKER (13)

DATE	OPP.	PLAYER	RUNS	INNING
2/16	Rutgers	Reyes	2-R	B-3
2/17	Rutgers	Toral	3-R	B-3
2/23	Florida	Perez	2-R	B-1
2/28	at FAU	Perez	2-R	T-3
3/2	Maine	Gonzalez	solo	B-6
3/10	ND (1)	Escala	solo	B-3
3/21	FAU	Gil	solo	B-2
3/31	at GT	Rivera	2-R	T-7
4/1	at GT	Gonzalez	solo	T-3
4/7	UNC	Rivera	3-R	B-1
4/7	UNC	Zamora	solo	B-7
4/13	Clemson	Gonzalez	solo	T-2
4/21	Pitt (2)	Reyes	solo	B-4





^{*} indicates 2018 opponent

^{*} indicates 2018 opponent



2018 Miami Hurricanes Baseball Game Results for Miami (FL) (as of Apr 21, 2018) (All games)



Date	Opponent		Score	Inns	Overall	ACC	Pitcher of record	Attend	Time
Feb 16, 2018	RUTGERS	W	7-1	9	1-0-0	0-0-0	Bargfeldt, J (W 1-0)	3001	3:14
Feb 17, 2018	RUTGERS	W	8-5	9	2-0-0	0-0-0	Hammond, C. (W 1-0)	2750	3:56
Feb 18, 2018	RUTGERS	L	5-7	9	2-1-0	0-0-0	McKendry, E. (L 0-1)	2257	3:22
Feb 21, 2018	MIZZOU	L	0-9	9	2-2-0	0-0-0	Mediavilla (L 0-1)	2202	3:20
Feb 23, 2018	#1 FLORIDA	L	3-7	9	2-3-0	0-0-0	Bargfeldt, J (L 1-1)	3596	2:43
Feb 24, 2018	#1 FLORIDA	L	2-8	9	2-4-0	0-0-0	Veliz, G. (L 0-1)	4156	2:56
Feb 25, 2018	#1 FLORIDA	W	2-0	9	3-4-0	0-0-0	McKendry, E. (W 1-1)	3388	2:48
Feb 28, 2018	at FAU	L	4-5	9	3-5-0	0-0-0	Mediavilla (L 0-2)	1844	3:23
Mar 02, 2018	MAINE	L	1-6	9	3-6-0	0-0-0	Cabezas, A. (L 0-1)	2290	3:05
Mar 03, 2018	MAINE	W	7-6	(15)	4-6-0	0-0-0	Epstein, D. (W 1-0)	2593	6:00
Mar 04, 2018	MAINE	W	7-1	9	5-6-0	0-0-0	McKendry, E. (W 2-1)	2368	3:03
Mar 07, 2018	at FIU	L	3-5	9	5-7-0	0-0-0	Federman, D. (L 0-1)	1715	3:05
* Mar 09, 2018	NOTRE DAME	W	3-0	9	6-7-0	1-0-0	Bargfeldt, J (W 2-1)	2650	2:58
* Mar 10, 2018	NOTRE DAME-1	W	9-0	9	7-7-0	2-0-0	McKendry, E. (W 3-1)	-	2:53
* Mar 10, 2018	NOTRE DAME-2	L	5-9	(10)	7-8-0	2-1-0	Cabezas, A. (L 0-2)	2573	3:31
Mar 14, 2018	at #19 UCF	W	4-3	9	8-8-0	2-1-0	Federman, D. (W 2-0)	2188	2:51
* Mar 16, 2018	at #21 Duke	L	3-4	9	8-9-0	2-2-0	Bargfeldt, J (L 2-2)	531	2:58
* Mar 17, 2018	at #21 Duke	L	1-4	9	8-10-0	2-3-0	McKendry, E. (L 3-2)	1006	2:23
* Mar 18, 2018	at #21 Duke	W	8-2	9	9-10-0	3-3-0	Cabezas, A. (W 1-2)	1126	3:04
Mar 21, 2018	FAU	L	9-11	9	9-11-0	3-3-0	Hammond, C. (L 1-1)	2831	3:20
* Mar 23, 2018	#24 VIRGINIA	W	3-2	(11)	10-11-0	4-3-0	Bartow, F. (W 1-0)	2347	3:41
* Mar 24, 2018	#24 VIRGINIA	W	1-0	9	11-11-0	5-3-0	McKendry, E. (W 4-2)	2962	3:00
* Mar 25, 2018	#24 VIRGINIA	W	8-1	9	12-11-0	6-3-0	Cabezas, A. (W 2-2)	2273	3:19
Mar 28, 2018	at Florida Gulf Coast	L	0-1	9	12-12-0	6-3-0	Federman, D. (L 1-2)	1982	2:21
* Mar 30, 2018	at Georgia Tech	L	1-6	9	12-13-0	6-4-0	Bargfeldt, J (L 2-3)	1191	2:45
* Mar 31, 2018	at Georgia Tech	L	4-13	9	12-14-0	6-5-0	McKendry, E. (L 4-3)	1648	3:00
* Apr 01, 2018	at Georgia Tech	L	1-4	9	12-15-0	6-6-0	Cabezas, A. (L 2-3)	1137	2:28
Apr 04, 2018	FAU	L	4-7	9	12-16-0	6-6-0	Federman, D. (L 1-3)	2253	3:10
* Apr 06, 2018	NORTH CAROLINA	L	4-8	(12)	12-17-0	6-7-0	Mediavilla (L 0-3)	2599	4:40
* Apr 07, 2018	NORTH CAROLINA	L	6-9	9	12-18-0	6-8-0	McKendry, E. (L 4-4)	3175	3:23
* Apr 08, 2018	NORTH CAROLINA	W	7-5	6	13-18-0	7-8-0	Cabezas, A. (W 3-3)	2346	2:53
Apr 11, 2018	UCF	L	0-4	9	13-19-0	7-8-0	Hammond, C. (L 1-2)	2366	3:22
* Apr 13, 2018	at #3 Clemson	W	12-11	(12)	14-19-0	8-8-0	Bartow, F. (W 2-0)	5350	4:35
* Apr 14, 2018	at #3 Clemson-1	W	6-1	9	15-19-0	9-8-0	McKendry, E. (W 5-4)	-	2:59
* Apr 14, 2018	at #3 Clemson-2	L	3-8	9	15-20-0	9-9-0	Cabezas, A. (L 3-4)	6513	2:50
Apr 18, 2018	FLORIDA GULF COAST	W	8-1	9	16-20-0	9-9-0	McMahon, C. (W 1-0)	2197	2:55
* Apr 20, 2018	PITTSBURGH	L	1-2	9	16-21-0	9-10-0	Federman, D. (L 1-4)	2478	2:37
* Apr 21, 2018	PITTSBURGH-1	L	0-3	9	16-22-0	9-11-0	McKendry, E. (L 5-5)	2066	3:05
* Apr 21, 2018	PITTSBURGH-2	W	3-0	9	17-22-0	10-11-0	Cabezas, A. (W 4-4)	3123	2:26

() extra inning game



2018 Miami Hurricanes Baseball Overall Statistics for Miami (FL) (as of Apr 21, 2018) (All games Sorted by Batting avg)



Record: 17-22 Home: 13-13 Away: 4-9 ACC: 10-11

Player	avg	gp-gs	ab	r	h	2b	3b	hr	rbi	tb	slg%	bb	hp	SO 9	gdp	ob%	sf	sh	sb-att	ро	а	е	fld%
Isaac Quinones	.315	30-29	108	14	34	8	0	0	14	42	.389	10	5	32	5	.392	2	0	1-1	225	17	1	.996
Freddy Zamora	.306	39-39	147	21	45	8	3	1	20	62	.422	17	5	12	2	.394	1	4	13-16	52	86	11	.926
Willy Escala	.299	38-38	137	18	41	4	0	1	8	48	.350	13	4	46	1	.377	0	3	6-11	75	108	4	.979
Hunter Tackett	.244	28-26	90	13	22	2	1	0	11	26	.289	10	3	32	1	.337	1	3	1-3	43	1	1	.978
Romy Gonzalez	.237	37-37	139	19	33	2	2	3	18	48	.345	11	3	44	2	.305	1	2	10-12	42	36	2	.975
Michael Burns	.234	39-39	145	18	34	7	2	0	18	45	.310	18	5	32	1	.339	0	0	6-8	77	3	1	.988
Dylan Cloonan	.228	21-13	57	5	13	5	0	0	5	18	.316	6	1	19	2	.313	0	1	0-2	23	1	2	.923
Michael Perez	.200	25-21	75	6	15	1	2	2	9	26	.347	11	2	24	3	.315	1	0	1-1	1	10	3	.786
Tony Jenkins	.194	24-18	72	8	14	2	1	0	6	18	.250	12	1	27	2	.318	0	0	2-7	33	0	1	.971
Raymond Gil	.184	31-20	76	9	14	4	0	1	8	21	.276	8	1	35	0	.267	1	2	3-4	86	22	6	.947
Alex Toral	.169	30-27	89	9	15	4	0	1	10	22	.247	20	3	37	Ο	.333	2	0	3-4	220	13	3	.987
	Ī		ı								1												
Kam Lane	.333	15-0	3	2	1	0	0	0	0	1	.333	0	0	1	0	.333	0	0	1-1	1	0	0	1.000
Danny Reyes	.302	12-12	43	6	13	5	0	2	6	24	.558	1	1	8	0	.326	1	0	0-0	6	0	0	1.000
Gabe Rivera	.260	17-12	50	6	13	2	1	2	9	23	.460	4	4	16	1	.356	1	0	0-1	20	2	3	.880
Michael Amditis	.232	17-15	56	7	13	2	0	0	5	15	.268	3	1	12	1	.279	1	1	0-0	119	6	2	.984
Tyler Paige	.091	12-4	11	2	1	0	0	0	1	1	.091	7	0	4	0	.444	0	1	0-1	11	12	1	.958
Connor Allen	.000	4-1	6	0	0	0	0	0	0	0	.000	0	1	5	0	.143	0	0	0-0	8	0	0	1.000
Joe Sparber	.000	4-0	1	0	0	0	0	0	0	0	.000	0	0	1	0	.000	0	0	0-0	2	1	0	1.000
Totals	.246	39	1305	163	321	56	12	13	148	440	.337	151	40	387	21	.340	12	17	47-72	1059	383	52	.965
Opponents	.231	39	1322	179	306	50	8	20	157	432	.327	149	36	349	21	.323	14	11	26-38	1050	354	37	.974

LOB - Team (312), Opp (294). DPs turned - Team (29), Opp (29).

(All games Sorted by Earned run avg)

	l					ı						1				ĺ					
Player	era	w-I	app gs	cg	sho	SV	ip	h	r	er	bb	SO	2b	3b	hr	b/avg	wp	hp	bk:	sfa s	<u>sha</u>
Daniel Federman	2.45	1-4	17 4	1	0/0	0	47.2	35	20	13	16	44	4	1	3	.201	2	0	0	4	2
Evan McKendry	3.52	5-5	10 10	1	0/3	0	61.1	49	28	24	23	80	8	2	1	.211	7	7	0	1	1
Jeb Bargfeldt	3.94	2-3	10 10	0	0/1	О	64.0	61	28	28	19	39	11	2	5	.254	1	6	1	0	2
Andrew Cabezas	4.30	4-4	15 6	2	1/1	2	52.1	36	27	25	29	63	9	0	1	.194	6	8	1	2	2
Cooper Hammond	2.21	1-2	19 0	0	0/1	3	20.1	29	13	5	2	15	5	0	2	.341	0	1	0	2	1
Frankie Bartow	2.25	2-0	15 0	0	0/2	2	24.0	19	7	6	7	22	0	0	1	.211	3	2	0	0	0
Chris McMahon	3.00	1-0	4 2	0	0/0	Ο	18.0	12	6	6	5	14	4	1	1	.190	2	1	0	0	0
Greg Veliz	3.31	0-1	4 4	0	0/0	О	16.1	12	11	6	14	26	0	1	1	.197	4	3	1	1	1
Jeremy Cook	3.31	0-0	17 0	0	0/0	0	16.1	15	6	6	14	14	1	0	1	.254	4	6	0	3	Ο
Dylan Cloonan	6.23	0-0	4 0	0	0/0	0	4.1	6	7	3	5	2	1	0	0	.316	0	0	0	0	0
Michael Mediavilla	6.57	0-3	12 3	0	0/0	0	24.2	27	22	18	12	29	4	1	4	.276	4	1	0	1	2
Daniel Epstein	8.10	1-0	6 0	0	0/0	О	3.1	5	3	3	1	0	3	0	0	.357	1	0	0	0	0
Daniel Rivero	27.00	0-0	1 0	0	0/0	0	0.1	0	1	1	2	1	0	0	0	.000	0	1	0	0	0
Totals	3.67	17-22	39 39	4	5/4	7	353.0	306	179	144	149	349	50	8	20	.231	34	36	3	14	11
Opponents	3.55	22-17	39 39	0	4/4	12	350.0	321	163	138	151	387	56	12	13	.246	36	40	2	12	17

PB - Team (9), Amditis, M. 5, Quinones, I. 4, Opp (8). Pickoffs - Team (7), Bargfeldt, J 3, McKendry, E. 2, Veliz, G. 1, Hammond, C. 1, Opp (4).



2018 Miami Hurricanes Baseball Overall Statistics for Miami (FL) (as of Apr 21, 2018) (All games Sorted by Fielding pct)



Player	С	ро	а	е	fld%	dp	sba	csb	sba%	pb	ci
Cooper Hammond	12	2	10	0	1.000	0	4	2	.667	0	0
Connor Allen	8	8	0	0	1.000	2	0	0		0	0
Frankie Bartow	6	2	4	0	1.000	0	0	1	.000	0	0
Chris McMahon	6	2	4	0	1.000	0	1	0	1.000	0	0
Danny Reyes	6	6	0	0	1.000	0	0	0		0	0
Joe Sparber	3	2	1	0	1.000	0	0	0		0	0
Kam Lane	1	1	0	0	1.000	0	0	0		0	0
Isaac Quinones	243	225	17	1	.996	2	12	6	.667	4	0
Michael Burns	81	77	3	1	.988	0	0	0		0	0
Alex Toral	236	220	13	3	.987	14	0	0		0	0
Michael Amditis	127	119	6	2	.984	0	8	3	.727	5	0
Willy Escala	187	75	108	4	.979	23	0	0		0	0
Hunter Tackett	45	43	1	1	.978	1	0	0		0	0
Romy Gonzalez	80	42	36	2	.975	6	0	0		0	0
Tony Jenkins	34	33	0	1	.971	0	0	0		0	0
Tyler Paige	24	11	12	1	.958	1	0	0		0	0
Jeb Bargfeldt	20	2	17	1	.950	1	2	4	.333	0	0
Raymond Gil	114	86	22	6	.947	8	0	0		0	0
Freddy Zamora	149	52	86	11	.926	17	0	0		0	0
Dylan Cloonan	26	23	1	2	.923	0	0	0		0	0
Andrew Cabezas	10	3	6	1	.900	0	2	0	1.000	0	0
Gabe Rivera	25	20	2	3	.880	0	0	0		0	0
Michael Mediavilla	5	1	3	1	.800	0	0	1	.000	0	0
Michael Perez	14	1	10	3	.786	0	0	0		0	0
Evan McKendry	9	0	7	2	.778	0	3	1	.750	0	0
Greg Veliz	4	0	3	1	.750	0	4	0	1.000	0	0
Jeremy Cook	4	1	2	1	.750	0	1	2	.333	0	0
Daniel Federman	15	2	9	4	.733	0	2	1	.667	0	0
Daniel Rivero	0	0	0	0	.000	0	0	0		0	0
Daniel Epstein	0	0	0	0	.000	0	1	0	1.000	0	0
Totals	1494	1059	383	52	.965	29	26	12	.684	9	0
Opponents	1441	1050	354	37	.974	29	47	25	.653	8	0

Hitting minimums - 20 Games 5 AB
Pitching minimums - 1 Games 1.0 IP/Game



2018 Miami Hurricanes Baseball Conference statistics for Miami (FL) (as of Apr 21, 2018) (ACC games only Sorted by Batting avg)



Record: 10-11 Home: 7-5 Away: 3-6 ACC: 10-11

Player	avg	gp-gs	ab	r	h	2b	3b	hr	rbi	tb	slg%	bb	hp	so g	gdp	ob%	sf	sh	sb-att	ро	а	е	fld%
Isaac Quinones	.333	21-21	81	10	27	5	0	0	7	32	.395	4	3	24	5	.382	1	0	1-1	150	14	0	1.000
Willy Escala	.325	21-21	80	12	26	2	0	1	3	31	.388	6	3	21	1	.393	0	3	2-6	36	59	2	.979
Hunter Tackett	.308	19-19	65	11	20	2	1	0	11	24	.369	7	2	22	0	.387	1	2	1-3	30	1	0	1.000
Freddy Zamora	.280	21-21	82	9	23	3	1	1	12	31	.378	11	2	9	1	.379	0	1	8-11	30	44	4	.949
Romy Gonzalez	.260	20-20	73	11	19	2	2	2	9	31	.425	4	2	20	1	.313	1	1	3-4	18	30	2	.960
Michael Burns	.259	21-21	81	10	21	3	2	0	11	28	.346	7	0	13	1	.318	0	0	4-4	43	2	1	.978
Alex Toral	.216	14-12	37	4	8	2	0	0	3	10	.270	10	1	13	0	.388	1	0	0-0	97	4	0	1.000
Gabe Rivera	.211	13-10	38	5	8	2	0	2	8	16	.421	4	3	12	1	.326	1	0	0-0	18	2	3	.870
Raymond Gil	.167	15-9	36	5	6	3	0	0	5	9	.250	1	0	15	0	.189	0	2	2-2	59	9	2	.971
Michael Perez	.125	12-9	32	1	4	1	0	0	2	5	.156	5	0	13	2	.243	0	0	0-0	0	2	2	.500
Kam Lane	.333	10-0	3	1	1	0	0	0	0	1	.333	0	0	1	0	.333	0	0	1-1	0	0	0	.000
Dylan Cloonan	.276	11-6	29	3	8	4	0	0	4	12	.414	2	0	7	2	.323	0	0	0-1	8	0	0	1.000
Tyler Paige	.250	7-2	4	1	1	0	0	0	0	1	.250	4	0	1	0	.625	0	1	0-0	4	7	0	1.000
Michael Amditis	.200	7-5	20	2	4	1	0	0	1	5	.250	2	0	4	1	.273	0	0	0-0	32	1	1	.971
Tony Jenkins	.161	11-8	31	3	5	1	0	0	3	6	.194	5	0	13	2	.278	0	0	1-2	16	0	1	.941
Danny Reyes	.143	4-4	14	1	2	0	0	1	1	5	.357	0	0	3	0	.143	0	0	0-0	4	0	0	1.000
Connor Allen	.000	2-1	5	0	0	0	0	0	0	0	.000	0	0	4	0	.000	0	0	0-0	8	0	0	1.000
Joe Sparber	.000	3-0	1	0	0	0	0	0	0	0	.000	0	0	1	0	.000	0	0	0-0	2	1	0	1.000
Totals	.257	21	712	89	183	31	6	7	80	247	.347	72	16	196	17	.337	5	10	23-35	564	205	23	.971
Opponents	.230	21	699	92	161	29	4	11	82	231	.330	69	26	187	12	.320	5	5	13-20	564	206	22	.972

LOB - Team (162), Opp (148). DPs turned - Team (19), Opp (20).

(ACC games only Sorted by Earned run avg)

	l					ı						1									
Player	era	w-I	app gs	cg	sho	SV	ip	h	r	er	bb	SO	2b	3b	hr	b/avg	wp	hp	bk s	sfa s	<u>sha</u>
Evan McKendry	3.72	3-4	7 7	1	0/2	Ο	46.0	38	20	19	16	54	6	1	1	.221	6	5	0	1	1
Jeb Bargfeldt	4.14	1-2	7 7	0	0/1	0	45.2	40	21	21	16	28	9	2	3	.237	1	6	1	0	2
Andrew Cabezas	4.19	4-3	7 6	2	1/0	0	43.0	30	22	20	18	52	8	0	1	.197	5	7	1	2	1
	-																				
Daniel Epstein	0.00	0-0	3 0	0	0/0	0	1.1	2	0	0	0	0	1	0	0	.400	0	0	0	0	0
Dylan Cloonan	0.00	0-0	1 0	0	0/0	0	0.1	1	3	0	2	1	0	0	0	.500	0	0	0	0	0
Frankie Bartow	1.59	2-0	10 0	0	0/2	2	17.0	12	3	3	5	15	0	0	1	.197	3	2	0	0	0
Daniel Federman	3.00	0-1	4 0	0	0/0	0	9.0	8	3	3	3	9	2	0	1	.242	0	0	0	1	0
Cooper Hammond	3.60	0-0	6 0	0	0/1	2	5.0	6	3	2	1	4	1	0	1	.273	0	0	0	0	0
Jeremy Cook	4.15	0-0	9 0	0	0/0	0	8.2	11	4	4	4	8	1	0	1	.314	2	5	0	0	0
Greg Veliz	4.50	0-0	1 1	0	0/0	0	4.0	3	4	2	1	8	0	0	1	.200	0	1	0	1	0
Chris McMahon	7.71	0-0	1 0	0	0/0	0	2.1	1	2	2	1	2	0	0	0	.125	2	0	0	0	0
Michael Mediavilla	9.53	0-1	4 0	0	0/0	0	5.2	9	7	6	2	6	1	1	1	.360	1	0	0	0	1
Totals	3.93	10-11	21 21	3	4/3	4	188.0	161	92	82	69	187	29	4	11	.230	20	26	2	5	5
Opponents	3.45	11-10	21 21	0	1/1	5	188.0	183	89	72	72	196	31	6	7	.257	16	16	0	5	10

PB - Team (2), Amditis, M. 1, Quinones, I. 1, Opp (4). Pickoffs - Team (4), McKendry, E. 2, Bargfeldt, J 2, Opp (1).



2018 Miami Hurricanes Baseball Conference statistics for Miami (FL) (as of Apr 21, 2018) (ACC games only Sorted by Fielding pct)



Player	С	ро	а	е	fld%	dp	sba	csb	sba%	pb	ci
Isaac Quinones	164	150	14	0	1.000	2	9	5	.643	1	0
Alex Toral	101	97	4	0	1.000	7	0	0		0	0
Hunter Tackett	31	30	1	0	1.000	1	0	0		0	0
Tyler Paige	11	4	7	0	1.000	1	0	0		0	0
Dylan Cloonan	8	8	0	0	1.000	0	0	0		0	0
Connor Allen	8	8	0	0	1.000	2	0	0		0	0
Danny Reyes	4	4	0	0	1.000	0	0	0		0	0
Frankie Bartow	4	1	3	0	1.000	0	0	1	.000	0	0
Cooper Hammond	3	1	2	0	1.000	0	3	0	1.000	0	0
Joe Sparber	3	2	1	0	1.000	0	0	0		0	0
Michael Mediavilla	1	1	0	0	1.000	0	0	1	.000	0	0
Willy Escala	97	36	59	2	.979	14	0	0		0	0
Michael Burns	46	43	2	1	.978	0	0	0		0	0
Raymond Gil	70	59	9	2	.971	6	0	0		0	0
Michael Amditis	34	32	1	1	.971	0	3	1	.750	1	0
Romy Gonzalez	50	18	30	2	.960	5	0	0		0	0
Freddy Zamora	78	30	44	4	.949	10	0	0		0	0
Tony Jenkins	17	16	0	1	.941	0	0	0		0	0
Jeb Bargfeldt	14	2	11	1	.929	0	2	3	.400	0	0
Andrew Cabezas	10	3	6	1	.900	0	2	0	1.000	0	0
Gabe Rivera	23	18	2	3	.870	0	0	0		0	0
Daniel Federman	4	1	2	1	.750	0	0	0		0	0
Evan McKendry	7	0	5	2	.714	0	2	1	.667	0	0
Michael Perez	4	0	2	2	.500	0	0	0		0	0
Greg Veliz	0	0	0	0	.000	0	2	0	1.000	0	0
Chris McMahon	0	0	0	0	.000	0	1	0	1.000	0	0
Jeremy Cook	0	0	0	0	.000	0	0	1	.000	0	0
Kam Lane	0	0	0	0	.000	0	0	0		0	0
Daniel Epstein	0	0	0	0	.000	0	0	0		0	0
Totals	792	564	205	23	.971	19	13	7	.650	2	0
Opponents	792	564	206	22	.972	20	23	12	.657	4	0

Hitting minimums - 12 Games 5 AB
Pitching minimums - 1 Games 1.0 IP/Game



2018 Miami Hurricanes Baseball Games Summary for Miami (FL) (as of Apr 21, 2018) (All games)



Score by ir Miami (FL) Opponents	inings	1 19 26	2 22 19	3 25 11	4 27 23	5 17 16	6 8 15	7 11 10	8 18 25	9 10 23	EX 6 11	Т	otal 163 179
	Non-Cor Home Away Neu Day Nigh vs Lef	Overanterence game y game tral sit game t game t starte	ill se se se se se se se se se se se se se	17-2 10-1 7-1 13-1 4- 0- 7- 10-1	1 1 3 9 0 6 6 5				After	t t t t	eadir railir tie eadir railir tie eadir railir tie	ng ed ng ng ed ng	14-4 1-15 1-3 14-2 1-16 1-4 14-1 1-18
	2-Rur 5+Rur	n game n game n game n game	es es es	11-1 5- 2- 7- 3-	4 3 6 2				Hit 0 1 2+	hon	ne ru	ın	12-15 5-6 0-1
	Scoring (Shutout D-2 rur	1S	5- 2-1	0		Opp		ent 0 1	hor		ın	14-12 2-5 1-5
		3-5 rur 6-9 rur 0+ rur	IS	4-1 10- 1-	2					1	erroi I erroi erroi	or	4-4 9-9 4-9
	Opponent (; 1	3-5 rur 5-9 rur	IS IS	12- 3- 1-1 1-	7 1				o. mad	1	l erro	or	6-12 6-2 5-8
S	cored in 1s Opp. score Sco Opp. sco	ed in 1s ores firs	st st	6- 4- 13- 4-1	9 6		(C Out-	Out-hit Hit by Hi	opp	ooner ooner re tie	nt	16-4 0-17 1-1
Record wh Runs 0 W-L 0-4	1	cores: 2 1-1	3 3-4		1 - 4	5 0-2	6 1-		7 4-0		8 -0	9 1-1	10+ 1-0
Record wh Runs 0 W-L 5-0	1	ent sco 2 2-1	ores: 3 1-1	0-	1 - 4	5 2-2	6 1-		7 0-3		8 -3	9 0-3	10+ 3 1-2
Record wh Inn. 1 W-L 4-5	2	after 3 9-3	: 4 12-3		5 2	6 14-4	7 14		8 14-1				
Record wh Inn. 1 W-L 3-8	2	after: 3 4-9	4 2-10		5 11	6 1-15	7 1-1		8 1-18				
Record wh Inn. 1 W-L 10-	2	er: 3 4-10	4 3-9		5 -9	6 1-3	7 1-		8 1-3				
Current win Longest win Longest losi	ning streak	: 3											

Home attendance : 66840 (25 dates avg = 2673) Away attendance : 26231 (12 dates avg = 2185) Total attendance: 93071 (37 dates avg = 2515)



2018 Miami Hurricanes Baseball Miscellaneous Stats for Miami (FL) (as of Apr 21, 2018) (All games)



Multiple Hit Games	2	3	4	5+	Total
Freddy Zamora	10	2	2	-	14
Willy Escala	11	1	-	-	12
Isaac Quinones	8	2	-	-	10
Hunter Tackett	5	1	-	-	6
Romy Gonzalez	4	1	1	-	6
Michael Burns	5	-	-	-	5
Danny Reyes	2	2	-	-	4
Raymond Gil	3	1	-	-	4
Alex Toral	2	1	-	-	3
Michael Perez	2	1	-	-	3
Michael Amditis	3	-	-	-	3
Gabe Rivera	1	2	-	-	3
Tony Jenkins	2	-	-	-	2
Dylan Cloonan	1	1	-	-	2
TEAM	59	15	3	0	77

Multiple RBI Games	2	3	4	5+	Total
Michael Burns	3	1	-	-	4
Isaac Quinones	3	-	1	-	4
Michael Perez	3	-	-	-	3
Freddy Zamora	2	1	-	-	3
Romy Gonzalez	3	-	-	-	3
Willy Escala	3	-	-	-	3
Gabe Rivera	2	1	-	-	3
Hunter Tackett	2	-	-	-	2
Raymond Gil	2	-	-	-	2
Tony Jenkins	2	-	-	-	2
Dylan Cloonan	1	-	-	-	1
Alex Toral	-	1	-	-	1
Danny Reyes	-	1	-	-	1
TEAM	26	5	1	0	32

Hitting Streaks	Longest	Current
Isaac Quinones	14	2
Willy Escala	9	1
Michael Burns	7	2
Freddy Zamora	7	1
Michael Amditis	6	-
Romy Gonzalez	6	-
Tony Jenkins	5	-
Hunter Tackett	5	1
Dylan Cloonan	4	1
Michael Perez	3	-
Danny Reyes	3	2
Alex Toral	3	-
Gabe Rivera	3	-
Raymond Gil	2	-
Tyler Paige	1	-
Kam Lane	1	-

Reached Base Streaks	Longest	Current
Willy Escala	17	1
Isaac Quinones	15	2
Michael Perez	13	-
Michael Burns	13	13
Hunter Tackett	8	1
Tony Jenkins	8	-
Freddy Zamora	8	7
Romy Gonzalez	8	-
Gabe Rivera	7	-
Alex Toral	7	2
Michael Amditis	6	1
Danny Reyes	5	2
Dylan Cloonan	5	1
Raymond Gil	4	-
Tyler Paige	4	1
Connor Allen	1	-
Kam Lane	1	-



2018 Miami Hurricanes Baseball Miscellaneous Stats for Miami (FL) (as of Apr 21, 2018) (All games)



Starting Lir	neup By	Positi	on
(Team W-L			

`		,
PITCHER: Evan McKendry Jeb Bargfeldt Andrew Cabezas Daniel Federman Greg Veliz Michael Mediavilla Chris McMahon CATCHER:	10 10 6 4 4 3 2	
Isaac Quinones Michael Amditis	25 14	(12-13) (5-9)
FIRST BASE: Alex Toral Raymond Gil Romy Gonzalez Connor Allen SECOND BASE:	27 8 3 1	(11-16) (3-5) (2-1) (1-0)
Willy Escala Tyler Paige THIRD BASE:	37 2	(16-21) (1-1)
Romy Gonzalez Raymond Gil Michael Perez Tyler Paige SHORTSTOP:	16 12 9 2	
Freddy Zamora Willy Escala LEFT FIELD:	38 1	(17-21) (0-1)
Michael Burns Hunter Tackett Dylan Cloonan Danny Reyes Tony Jenkins CENTER FIELD:	14 10 9 3	(6-8) (5-5) (4-5) (1-2) (1-2)
Michael Burns Tony Jenkins RIGHT FIELD:	25 14	(11-14) (6-8)
Hunter Tackett Gabe Rivera Romy Gonzalez Dylan Cloonan DESIGNATED HITTER:	16 12 9 2	(5-7)
Michael Perez Romy Gonzalez Danny Reyes Isaac Quinones Dylan Cloonan Freddy Zamora Tony Jenkins Michael Amditis	12 9 4 2 1 1	(3-9) (5-4) (5-4) (1-3) (2-0) (0-1) (1-0) (0-1)

Starting Lineup By Lineup Spot (Team W-L record when starter)

(10411111 = 100014 11111		,
LEADOFF:		
Freddy Zamora	22	(9-13)
Tony Jenkins	10	(5-5)
Michael Burns	7	(5-5) (3-4)
2ND SPOT:		
Willy Escala	16	(6-10)
Dylán Cloonan	10	(6-4)
Michael Burns	8	(3-5)
Michael Perez	3	(1-2)
Tyler Paige	1	(1-0)
Tony Jenkins	1	(0-1)
3RD ŠPOT:		` ,
Romy Gonzalez	12	(6-6)
Hunter Tackett	10	(5-5)
Gabe Rivera	8	(4-4)
Isaac Quinones	5	(0-5)
Freddy Zamora	3	(2-1)
Danny Reyes	3	(0-1)
CLEANUP:	•	(0 .)
Michael Perez	14	(6-8)
Romy Gonzalez	 7	(2-5)
Danny Reyes		(3-3)
Isaac Quinones	6 5 3 3	(3-2)
Hunter Tackett	3	(1-2)
Michael Burns	3	(2-1)
Gabe Rivera	1	(0-1)
5TH SPOT:	'	(0-1)
Michael Burns	12	(5-7)
Romy Gonzalez	6	(3.3)
Freddy Zamora	5	(3-3) (2-3)
	7	(2-3)
Isaac Quinones Alex Toral	4 3 3 2 2 1	(2-2) $(0-3)$
Hunter Tackett	ა ე	(0-3) $(2-1)$
	ა ე	(2-1) $(1-1)$
Michael Amditis	2	(1-1)
Danny Reyes Gabe Rivera	1	(1-1)
Raymond Gil	1	(0-1)
6TH SPOT:	ı	(0-1)
Isaac Quinones	0	(4-4)
Alex Toral	8 7	(3-4)
	6	(3-4) $(2-4)$
Romy Gonzalez	6	(2-4)
Michael Burns		(3-3)
Michael Amditis	ა ე	(0-3) (1-1)
Danny Reyes	3 2 2 1	(1-1)
Raymond Gil	2	(2-0)
Dylan Cloonan	1	(0-1)
Willy Escala	1 1	(0-1)
Hunter Tackett		(0-1)
Freddy Zamora	1	(1-0)
Michael Perez	1	(1-0)
7TH SPOT:	10	(/ 1)
Willy Escala	10	(6-4)
Hunter Tackett	0	(3-3)
Tony Jenkins	5	(1-4)
Raymond Gil	3	(1-2)
Romy Gonzalez	3	(1-2)
Michael Burns	<u>პ</u>	(1-2)
Isaac Quinones	<u>ა</u>	(2-1)
Michael Amditis	2	(0-2)
Alex Toral	6 5 3 3 3 2 2 1	(2-0)
Dylan Cloonan		(0-1)
Michael Perez	1	(0-1)
8TH SPOT:	_	(4 0)
Michael Amditis		(1-3)



2018 Miami Hurricanes Baseball Miscellaneous Stats for Miami (FL) (as of Apr 21, 2018) (All games)



STARTERS SUMMARY

		Position													Batting Order									
Player	GS	р	С	1b	2b	3b	SS	lf	cf	rf	of	dh	1st	2nd	3rd	4th	5th	6th	7th	8th	9th			
Michael Burns	39							14	25				7	8		3	12	6	3					
Freddy Zamora	39						38					1	22		3		5	1		4	4			
Willy Escala	38				37		1							16				1	10	5	6			
Romy Gonzalez	37			3		16				9		9			12	7	6	6	3	2	1			
Isaac Quinones	29		25									4			5	5	4	8	3	2	2			
Alex Toral	27			27													3	7	2	3	12			
Hunter Tackett	26							10		16					10	3	3	1	6	3				
Michael Perez	21					9						12		3		14		1	1	2				
Raymond Gil	20			8		12											1	2	3	7	7			
Tony Jenkins	18							3	14			1	10	1					5		2			
Michael Amditis	15		14									1					2	3	2	7	1			
Dylan Cloonan	13							9		2		2		10				1	1	1				
Danny Reyes	12							3				9			1	6	2	2		1				
Gabe Rivera	12									12					8	1	1			2				
Jeb Bargfeldt	10	10																						
Evan McKendry	10	10																						
Andrew Cabezas	6	6																						
Tyler Paige	4				2	2								1							3			
Daniel Federman	4	4																						
Greg Veliz	4	4																						
Michael Mediavilla	3	3																						
Chris McMahon	2	2																						
Connor Allen	1			1										•							1			

2018 Miami Hurricanes Baseball Team Game-by-Game for Miami (FL) (as of Apr 21, 2018) Batting (All games)

Date	Opponent	ab	r	h	rbi	2b	3b	hr	tb	bb	ibb	sb	CS	hbp	sac	sf	gdp	k	ро	a	е	lob	avg
Feb 16	RUTGERS	27	7	6	7	1	0	1	10	6	0	1	1	1	0	2	0	9	27	9	1	5	.222
Feb 17	RUTGERS	33	8	10	8	4	0	1	17	5	0	2	1	2	0	0	0	8	27	10	0	8	.267
Feb 18	RUTGERS	36	5	11	3	2	0	0	13	2	0	2	2	0	0	1	0	11	27	10	3	7	.281
Feb 21	MIZZOU	32	0	6	0	0	1	0	8	1	0	0	0	1	0	0	0	15	27	12	1	7	.258
Feb 23	FLORIDA	38	3	9	3	2	0	1	14	1	0	0	0	0	0	0	0	7	27	6	1	9	.253
Feb 24	FLORIDA	31	2	5	2	0	0	0	5	3	0	0	0	2	0	0	1	9	27	6	3	7	.239
Feb 25	FLORIDA	30	2	7	2	2	0	0	9	1	0	2	1	1	0	0	0	11	27	7	1	6	.238
Feb 28	at FAU	33	4	7	4	1	0	1	11	6	0	2	0	4	0	1	0	10	24	8	1	13	.235
Mar 02	MAINE	32	1	4	1	1	0	1	8	5	0	0	0	0	0	0	0	14	27	10	3	9	.223
Mar 03	MAINE	49	7	15	6	4	1	0	21	13	1	2	2	4	3	1	1	19	45	18	2	21	.235
Mar 04	MAINE	32	7	10	7	1	1	0	13	8	0	5	1	4	1	0	0	8	27	9	1	14	.241
Mar 07	at FIU	31	3	5	2	3	0	0	8	5	0	2	1	0	0	0	0	14	24	8	0	6	.235
*Mar 09	NOTRE DAME	30	3	6	2	3	0	0	9	7	0	1	0	3	0	0	0	11	27	12	1	13	.233
*Mar 10	NOTRE DAME	32	9	11	8	2	0	1	16	5	0	1	1	0	1	0	2	4	27	14	1	5	.240
*Mar 10	NOTRE DAME	34	5	6	5	1	0	0	7	7	0	4	0	1	1	1	1	12	30	11	3	9	.236
Mar 14	at UCF	32	4	7	4	1	1	0	10	4	0	1	1	0	0	0	1	10	27	11	2	5	.235
*Mar 16	at Duke	37	3	10	2	0	1	0	12	0	0	5	1	0	0	0	1	9	24	10	0	7	.237
*Mar 17	at Duke	30	1	6	1	0	0	0	6	3	0	0	1	0	0	0	2	10	24	9	2	5	.235
*Mar 18	at Duke	39	8	15	8	5	0	0	20	4	0	0	1	1	1	0	1	10	27	7	1	10	.245
Mar 21	FAU	34	9	10	9	1	0	1	14	4	0	0	1	0	1	1	0	10	27	12	5	4	.247
*Mar 23	VIRGINIA	39	3	14	3	1	0	0	15	3	0	0	1	0	2	0	3	10	33	9	1	11	.253
*Mar 24	VIRGINIA	30	1	10	1	1	1	0	13	1	0	1	1	0	0	0	0	11	27	9	1	6	.256
*Mar 25	VIRGINIA	33	8	9	7	2	2	0	15	4	0	0	1	2	1	0	0	5	27	12	0	8	.257
Mar 28	at Florida Gulf Coast	27	0	3	0	0	0	0	3	2	0	1	0	1	1	0	1	12	24	5	1	4	.252
*Mar 30	at Georgia Tech	33	1	7	1	0	0	0	7	1	0	0	0	1	0	0	1	12	24	12	0	7	.251
*Mar 31	at Georgia Tech	33	4	6	4	2	0	1	11	3	0	0	0	0	0	0	0	14	24	12	1	5	.248
*Apr 01	at Georgia Tech	31	1	6	1	0	0	1	9	2	0	0	0	0	1	0	1	9	24	6	2	6	.246
Apr 04	FAU	39	4	13	4	0	1	0	15	1	0	2	0	0	0	0	0	6	27	14	3	9	.250
*Apr 06	NORTH CAROLINA	43	4	9	3	2	1	0	13	5	1	2	2	1	1	0	0	17	36	13	1	10	.248
*Apr 07	NORTH CAROLINA	36	6	10	5	0	0	2	16	3	0	1	0	0	0	0	1	14	27	11	1	6	.249
*Apr 08	NORTH CAROLINA	21	7	7	6	3	1	0	12	5	0	1	0	2	0	1	1	5	15	8	0	7	.251
Apr 11	UCF	28	0	2	0	0	0	0	2	6	0	1	0	2	0	0	0	14	27	14	1	9	.246
*Apr 13	at Clemson	52	12	19	12	2	0	1	24	3	0	2	0	0	0	2	1	12	36	13	2	9	.252
*Apr 14	at Clemson	35	6	8	6	4	0	0	12	4	0	0	0	2	0	1	0	2	27	12	2	9	.251
*Apr 14	at Clemson	33	3	8	3	2	0	0	10	5	0	1	1	0	0	0	1	8	24	4	1	8	.251
Apr 18	FLORIDA GULF COAST	29	8	8	6	2	1	0	12	6	0	1	2	2	1	1	0	4	27	9	0	7	.251
*Apr 20	PITTSBURGH	28	1	3	0	0	0	0	3	2	0	2	1	3	2	0	0	4	27	8	0	7	.248
*Apr 21	PITTSBURGH	33	0	7	0	1	0	0	8	4	0	1	0	0	0	0	1	8	27	4	2	10	.247
*Apr 21	PITTSBURGH	30	3	6	2	0	0	1	9	1	0	1	1	0	0	0	0	9	27	9	1	4	.246
Totals		1305	163	321	148	56	12	13	440	151	2	47	25	40	17	12	21	387	1059	383	52	312	.246

2018 Miami Hurricanes Baseball Team Game-by-Game for Miami (FL) (as of Apr 21, 2018) Pitching (All games)

Date	Opponent	ip	h	r	er	bb	S0	2b	3b	hr	wp	bk	hbp	dp	ibb	score	w-I	SV	era
Feb 16	RUTGERS	9.0	6	1	1	4	9	0	0	0	0	0	0	1	0	7-1	1-0	0	1.00
Feb 17	RUTGERS	9.0	8	5	5	9	11	2	0	0	3	0	1	0	0	8-5	2-0	1	3.00
Feb 18	RUTGERS	9.0	6	7	4	5	11	1	1	0	1	0	0	0	0	5-7	2-1	1	3.33
Feb 21	MIZZOU	9.0	9	9	6	9	9	2	0	0	1	0	1	1	0	0-9	2-2	1	4.00
Feb 23	FLORIDA	9.0	11	7	6	3	4	2	0	2	0	0	0	1	0	3-7	2-3	1	4.40
Feb 24	FLORIDA	9.0	7	8	3	6	7	1	1	0	1	0	2	0	0	2-8	2-4	1	4.17
Feb 25	FLORIDA	9.0	3	0	0	5	13	1	0	0	1	0	0	0	0	2-0	3-4	2	3.57
Feb 28	at FAU	8.0	8	5	5	4	9	2	0	0	1	0	1	1	0	4-5	3-5	2	3.80
Mar 02	MAINE	9.0	9	6	4	4	4	0	0	0	0	0	1	1	0	1-6	3-6	2	3.83
Mar 03	MAINE	15.0	13	6	5	11	16	1	0	0	3	1	0	1	0	7-6	4-6	2	3.69
Mar 04	MAINE	9.0	8	1	1	4	12	1	1	0	0	0	2	0	0	7-1	5-6	2	3.46
Mar 07	at FIU	8.0	8	5	5	2	10	2	0	2	0	0	0	0	0	3-5	5-7	2	3.62
*Mar 09	NOTRE DAME	9.0	5	0	0	2	6	2	0	0	0	0	1	2	0	3-0	6-7	3	3.35
*Mar 10	NOTRE DAME	9.0	6	0	0	3	14	1	0	0	1	0	0	1	0	9-0	7-7	4	3.12
*Mar 10	NOTRE DAME	10.0	8	9	5	4	15	3	0	1	1	0	2	0	0	5-9	7-8	4	3.21
Mar 14	at UCF	9.0	5	3	1	3	10	0	0	1	0	0	0	0	1	4-3	8-8	5	3.08
*Mar 16	at Duke	8.0	6	4	4	2	6	3	0	0	0	0	1	0	0	3-4	8-9	5	3.15
*Mar 17	at Duke	8.0	8	4	4	1	7	1	0	2	0	0	0	0	0	1-4	8-10	5	3.22
*Mar 18	at Duke	9.0	7	2	2	2	8	1	0	1	0	0	0	1	0	8-2	9-10	5	3.16
Mar 21	FAU	9.0	13	11	4	2	8	1	0	2	1	0	1	1	0	9-11	9-11	5	3.20
*Mar 23	VIRGINIA	11.0	6	2	2	3	6	1	0	0	1	1	1	0	0	3-2	10-11	5	3.11
*Mar 24	VIRGINIA	9.0	3	0	0	3	13	0	0	0	1	0	2	0	0	1-0	11-11	6	2.97
*Mar 25	VIRGINIA	9.0	6	1	1	3	10	0	0	0	0	0	4	2	0	8-1	12-11	7	2.89
Mar 28	at Florida Gulf Coast	8.0	4	1	0	0	7	0	0	0	0	0	0	0	0	0-1	12-12	7	2.78
*Mar 30	at Georgia Tech	8.0	15	6	6	2	5	3	1	1	0	0	2	2	0	1-6	12-13	7	2.92
*Mar 31	at Georgia Tech	8.0	14	13	12	6	7	0	0	1	5	0	1	2	0	4-13	12-14	7	3.28
*Apr 01	at Georgia Tech	8.0	9	4	4	3	11	3	0	0	2	0	0	0	0	1-4	12-15	7	3.32
Apr 04	FAU	9.0	12	7	7	2	9	3	0	2	1	0	0	2	0	4-7	12-16	7	3.45
*Apr 06	NORTH CAROLINA	12.0	12	8	7	6	9	2	1	0	1	0	2	0	0	4-8	12-17	7	3.53
*Apr 07	NORTH CAROLINA	9.0	11	9	9	5	10	3	1	0	4	0	1	1	0	6-9	12-18	7	3.71
*Apr 08	NORTH CAROLINA	5.0	6	5	5	4	4	3	0	0	0	1	0	1	0	7-5	13-18	7	3.81
Apr 11	UCF	9.0	12	4	4	6	3	1	0	0	1	0	0	1	1	0-4	13-19	7	3.81
*Apr 13	at Clemson	12.0	10	11	8	9	10	0	0	3	1	0	1	1	0	12-11	14-19	7	3.90
*Apr 14	at Clemson	9.0	6	1	1	2	5	2	0	0	0	0	1	3	0	6-1	15-19	7	3.82
*Apr 14	at Clemson	8.0	8	8	7	4	11	1	0	1	1	0	3	0	0	3-8	15-20	7	3.92
Apr 18	FLORIDA GULF COAST	9.0	3	1	1	1	10	1	1	0	0	0	1	0	0	8-1	16-20	7	3.84
*Apr 20	PITTSBURGH	9.0	6	2	2	0	9	0	1	1	0	0	2	1	0	1-2	16-21	7	3.79
*Apr 21	PITTSBURGH	9.0	6	3	3	2	10	0	0	0	1	0	2	0	0	0-3	16-22	7	3.77
*Apr 21	PITTSBURGH	9.0	3	0	0	3	11	0	0	0	1	0	0	2	0	3-0	17-22	7	3.67
Totals		353.0	306	179	144	149	349	50	8	20	34	3	36	29	2	163-179	17-22	7	3.67