# GAME 26 | at NORTH CAROLINA

CONTACT: Amy (Woodruff) LaBrie, Associate Communications Director 0: (305) 284-3241 | C: (813) 410-1194 LaBrie@miami.edu | @CanesHoops

#### 2015-16 SCHEDULE

DATE	OPPONENT RADI	0	TV	TIME
Nov. 13	UT Rio Grande Valley	\$	ESPN3	W, 86-59
Nov. 16	Louisiana	Λ	RSN	W, 93-77
Puerto I	Rico Tip-Off			
Nov. 19	vs. Mississippi State	Λ	ESPN2	W, 105-79
Nov. 20		\$	ESPNU	W, 90-66
Nov. 22	vs. No. 22/20 Butler	\$	ESPN2	W, 85-75
Nov. 27	[15/19] Northeastern	Λ	ESPN3	L, 77-78
Dec. 1		Λ	espnu W	l, 77-720T
Dec. 5	[21] Charlotte	\$	ESPN3	W, 88-60
Dec. 8	[17/20] RV Florida	Λ	ESPN2	W, 66-55
Dec. 19	[15/19] Co. of Charleston	Λ	FS South	W, 85-63
Dec. 22	[13/16] at La Salle	Λ	CBS SN	W, 95-49
Dec. 29	[13/15] Princeton	Λ	ESPN3	W, 76-64
Jan. 2	[13/15] Syracuse	\$	ACCN	W, 64-51
Jan. 9	[12/11] Florida State	\$	ESPN2	W, 72-59
Jan. 12	[8/9] at#13/11 Virginia	\$	ESPNU	L, 58-66
Jan. 16		\$	ACCN	L, 65-76
Jan. 20	[15/14] at Boston College		RSN	W, 67-53
Jan. 23	[15/14] Wake Forest	\$	ACCN	W, 77-63
Jan. 25	[15/13] No. 24/20 Duke	\$	ESPN	W, 80-69
Jan. 30	[15/13] at RV NC State	\$	ACCN	L, 69-85
Feb. 3	[17/15] RV Notre Dame		ESPN2	W, 79-70
Feb. 7	[17/15] at Georgia Tech		ESPNU	W, 75-68
Feb. 9	[12/11] -/RV Pittsburgh	Λ	ESPNU	W, 65-63
Feb. 14	[	\$	ESPNU	W, 67-65
Feb. 17		\$	RSN	W, 65-49
Feb. 20		\$	CBS	1 p.m.
Feb. 22	2	\$	ESPN	7 p.m.
Feb. 27	No. 10/ Eouisvine	Λ	ACCN	2 p.m.
March 2	at No. 19/18 Notre Dame	•	ESPN2	7 p.m.
March 5	, j	\$	ACCN	4 p.m.
	rnament, Washingtor	1, I		
March 8-	12		ESPN/E	2/EU

Game times listed in ET and subject to change. Home games played in the BankUnited Center [] Miami's AP / USA TODAY ranking RSN - Regional Sports Network ACCN - ACC Network ^ WHIM 1080 Radio \$ 560 WOAM Radio All ACC games on ESPN will also be available on WatchESPN All ACC games on ACCN or RSN will also be available on ESPN3

#### **MIAMI HISTORY & RECORDS**

The Canes' stats, notes and almanac are online at: http://gocan.es/mbbnotes.



11/10 MIAMI HURRICANES 21-4 (10-3)

## LEADERS

**Points per Game** Sheldon McClellan, 16.1 Angel Rodriguez, 11.5

**Rebounds per Game** Tonye Jekiri, 9.6

**Assists per Game** Angel Rodriguez, 4.4

5/4NORTH CAROLINA TAR HEELS 21-5 (10-3) LEADERS **Points per Game** Brice Johnson, 16.9 Marcus Paige, 12.7 **Rebounds per Game** Brice Johnson, 10.4

**Assists per Game** Joel Berry II, 4.0

# SETTING THE SCENE

Feb. 20, 2016 | 1 p.m. Dean Smith Center | Chapel Hill, N.C.

TV: CBS Radio: 560 WQAM | Sirius 83 | XM 193 | ESPN Radio

Coach Jim Larrañaga ranks in the top 60 on the list of winningest coaches all-time, and top 15 amongst active coaches vs. major schools. After leading Miami to the 2013 NCAA Sweet 16 and winning the school's first ACC regular season and tournament championships, Larrañaga was honored as the AP, Naismith, USBWA Henry Iba, Adolph Rupp Cup and ACC Coach of the Year.

#### THE GAME

No. 11/10 Miami travels to Chapel Hill to face No. 5/4 North Carolina Saturday, Feb. 20 at 1 p.m., in the battle for sole possession of first place in the ACC.

#### THE BROADCASTS

Catch the game on CBS with Ian Eagle and Bill Raftery on the call. Also check out the game on 560 WQAM radio with Joe Zagacki, the Voice of the Hurricanes, and on ESPN Radio with Marc Kestecher and Bob Valvano.

#### THE COACH

Head coach Jim Larrañaga has a 582-387 overall record in his 32nd season as a head coach. He is 112-53 in his fifth season at the University of Miami, with a 51-32 mark in ACC play.

#### THE POLLS (as of Feb. 15)

AP: Miami -11, North Carolina - 5

USA TODAY: Miami - 10, North Carolina - 4 KenPom.com: Miami - 13, North Carolina - 9 NCAA RPI: Miami -9, North Carolina - 8

Miami's 13-consecutive weeks in the polls top the school record of 12 from 2001-02.

UM has been ranked in the AP's top 15 for 10 weeks this season, tying the school record 1959-60 season, and topping the 2012-13 season. The Canes are ranked 12-or-better in the AP for the fourth time this season, 11th time under Coach L, 15th time since 1985-86 and 22nd time since 1959-60.

#### THE WEATHER

Game day temperatures: Coral Gables - 74/64; Chapel Hill, N.C., - 66/44.

#### THE SERIES

Miami is 6-19 in the all-time series against North Carolina, which dates back to the 1949-50 season. The Canes are 2-8 at home against the Tar Heels, 3-9 on the road and 1-2 at neutral sites. UM is 4-3 under Coach L against UNC. Miami lost the last matchup with North Carolina, falling to the then-No. 15/18 Tar Heels, 73-64, on Feb. 28, 2015 at the BankUnited Center in Coral Gables. Miami won four-straight games against North Carolina in 2013 and 2014.

#### THE NOTE

Senior guard Sheldon McClellan is the most efficient offensive player in the country among players used in 20 percent of possessions, and 12th overall, according to KenPom.com on Feb. 18. McClellan has posted the eighth-best shooting percentage (51.9%) in the country among guards, and has the top shooting percentage among guards in the ACC, according to stats on NCAA.org on Feb. 18. McClellan's 2-point shooting percentage is 60.4 percent this season.

	AP	USA TODAY	NCAA RPI
Preseason	RV (48)	RV (11)	
11/16	RV (37)	RV (2)	
11/23	15	19	
11/30	21	21	
12/7	17	20	36
12/14	15	19	33
12/21	13	16	16
12/28	13	15	16
1/4	12	11	15
1/11	8	9	15
1/18	15	14	17
1/25	15	13	14
2/1	17	15	16
2/8	12	11	14
2/15	11	10	9

#### MIAMI IN THE AP POLL

Current streak All-Time Top 15 Top 25 13 weeks\* 35 66 \*previous school record was 12-straight weeks in 2001-02

Players

PRESEASON

PRONUNCIATIONS

#### 2015-16 ROSTER

NAME	YR.	POS.	HT.	WT.	HOMETOWN   PREVIOUS SCHOOL (S)
0 Ja'Quan Newton	So.	G	6-2	180	Philadelphia, Pa. / Neumann-Goretti HS
Knack for getting into the lar	e off the dr	ibble I	mproved de	efensively	over the summer Reserve point guard.
3 Anthony Lawrence, Jr	. Fr.	G	6-7	210	St. Petersburg, Fla. / Lakewood Senior
Athletic and can attack the ba	asket with a	authority	Son of a	high scho	ol coach PG in high school, small forward at Miami.
5 Davon Reed	Jr.	G	6-6	210	Ewing, N.J. / Princeton Day School (N.J.)
2015 NIT All-Tournament Tea	m Can kr	ock dow	n a three or	take it to	the rim with authority Guards multiple positions.
10 Sheldon McClellan	RSr.	G	6-5	200	Houston, Texas / Texas / Bellaire
Jerry West Award, Naismith Tr	ophy and Ro	bertson <sup>•</sup>	Trophy wate	h lists 20	015 NIT All-Tournament Team 2015 ACSMA All-ACC H.M.
12 James Palmer	So.	G	6-5	202	Washington, D.C. / St. John's College HS
Can play positions 1-4 Goo	d pull-up jı	imper an	d can make	3-pointer	s Knocked down 5-of-5 3-point attempts at Virginia Tech in 2015.
13 Angel Rodriguez	RSr.	G	5-11	185	Cupey, P.R. / Kansas State / Dr. Krop HS
Puerto Rico Tip-Off MVP 20	15 ACSMA	All-ACC F	I.M Floo	r general .	Vocal and physical leader.
15 Ebuka Izundu	Fr.	C	6-10	210	Charlotte, N.C. / Victory Christian Center / Nigeria
6-foot-10-inches tall, with 7-	-3 wingspar	n Great	touch arou	ind the ba	sket Moved to U.S. in 2013 to pursue basketball career.
20 Mike Robinson	Fr.	G	5-10	170	New Britain, Conn. / New Britain HS
Team's student manager turn	ied walk on	Playe	d basketbal	l, football	and was on track team in high school Good quickness.
21 Kamari Murphy	RJr.	F	6-8	220	Brooklyn, N.Y. / Oklahoma State / IMG / Lincoln HS
Explosive athlete with pogo-	stick type h	ops Tal	kes pride in	defense	. Can guard positions 1-5 Great straight-line driver.
23 Tonye Jekiri	Sr.	C	7-0	248	Hialeah, Fla. / Champagnat Catholic School / Nigeria
ACC Player of the Week, Nov.	23 Led le	ague wit	h 10.9 rebo	unds in AC	C games and 9.9 rpg in all games, 2015 ACC All-Defensive Team.
33 Ivan Cruz Uceda	Sr.	F	6-10	217	Madrid, Spain / Harcum College (Pa.)
Transformed body losing 20 p	Transformed body losing 20 pounds and dropping body fat from 24% to 9% in summer of 2015 Inside-outside player Great shooter.				
35 Chris Stowell	So.	F	6-6	190	Exeter, N.H. / Tilton School (N.H.) / Exeter HS
Walk on with good athleticisn	n Continu	ously imp	proving his s	trength	Speaks English, Spanish, some Italian, Russian, Chinese & Hebrew.

**REDSHIRT** (Will sit 2015-16 season after transferring from San Jose State)

Las Vegas, Nev. / San Jose State / Bishop Gorman HS 1 Rashad Muhammad\* Ir. G 6-6 160 Big-time scorer with deep range ... Led SJSU in scoring two-straight seasons, 13.9 ppg as a sophomore and 13.2 ppg as a rookie.

#### LARRAÑAGA BY THE NUMBERS

5 - Coach Jim Larrañaga is one of five ACC coaches with a Final Four appearance to his credit. In 2006, Larrañaga became the first coach at a mid-major school to take his team to the NCAA Final Four in 27 years.

6 - In 31 years of coaching, Jim Larrañaga has a winning record in the NCAA Tournament, a 7-5 mark in six appearances.

7 - Larrañaga is no stranger to the ACC. In his seven seasons as an assistant coach at Virginia, the Cavaliers participated in the NCAA Final Four in 1981 and 1984, won three ACC Championships and finished in the Top 5 of the rankings.

10 - The 2015-16 marks the 10th anniversary of Larrañaga's Cinderella run to the 2006 NCAA Final Four with George Mason. Both associate head coach Chris Caputo and director of operations James Johnson were on that GMU staff.

15 - Larrañaga has made 15 postseason appearances in the past 26 years, including six NCAA tournaments.

32 - Larrañaga is in his 32nd year as a head coach and has successfully transitioned three institutions into successful programs: Miami, Bowling Green and George Mason.

500 - Coach L is one of five ACC coaches with 500 or more wins.

#### LARRAÑAGA - WHY MIAMI?

Along with returning to the best basketball conference in the country, Coach L had a few personal reasons for accepting the head coaching job at Miami. Coach's grandfather was from Cuba, where he produced the Larrañaga [lare-en-YAH-ga] cigar. Coach's father was raised in Key West before moving to The Bronx, N.Y., getting married and raising six children. Coach L was raised in The Bronx, but vacationed to Florida as a boy. He also has owned a house in Sarasota - which he bought from Dick Vitale's daughter and three of his siblings have retired to Florida.

#### LAST TIME OUT - #11/10 MIAMI 65, VIRGINIA TECH 49

(AP) - No. 11 Miami overcame a seven-point first-half deficit and held Virginia Tech to a season-low 29.6 percent shooting in the Hurricanes' 65-49 victory Wednesday night. A 14-2 surge to start the second half put the Hurricanes ahead 35-24. Virginia Tech went without a field goal for the first seven minutes of the half and finished 16 for 54. Angel Rodriguez scored 14 points for the Hurricanes (21-4, 10-3 ACC), who will take a five-game winning streak into its toughest stretch of the season. Miami plays four consecutive games against ranked teams beginning Saturday at No. 5 North Carolina. Virginia Tech (13-13, 5-8) lost to Miami for the fifth time in a row. Their point total tied a season low. They were outscored 44-27 in the second half. Sheldon McClellan, Miami's leading scorer this season, played only 24 minutes because of foul trouble. His first field goal came more than three minutes into the second half, and he finished with 11 points. Tech's leading scorers this season, Zach LeDay and Seth Allen, also had foul problems. LeDay scored six points and Allen five, and they shot a combined 3 for 15. Hurricanes reserve guard Ja'Quan Newton missed the game because of an unspecified medical condition. Miami shot 30 percent in the first half but trailed only 22-21 because Tech shot 29 percent.

#### **FIVE IN A ROW FOR THE CANES**

Miami has won five league games in a row, its longest winning streak in ACC play since the 2012-13 season. UM is outscoring opponents by just 7.2 ppg in those five games, including a pair of two-point victories. The Canes won their first five ACC games by 13.0 points per game, with the closest margin an 11-point win over Duke.

#### **MIAMI POSTS 20-WIN SEASON**

Coach Jim Larrañaga has posted his fourth 20-win season in five years at The U, and his 10th career 20-win season. This is Miami's seventh 20-win season since joining the ACC for the 2004-05 campaign. Larrañaga is just the second coach in Miami history with four 20-win seasons, joining Bruce Hale (1954-67).

#### TEN ACC WINS FOR THE THIRD TIME UNDER COACH L,

Just 13 games into the league schedule, Miami has won 10 games in ACC play. In five seasons under Coach Jim Larrañaga, the Canes have won seven-or-more ACC games each season. Prior to the arrival of Coach L, Miami had never won 10 ACC games in a season.

15 23		E-boo-kuh E-zoon-do Tahn-yay Jah-kEEr-EE		
21	Kamari Murphy	Kuh-mar-EE		
0	Ja'Quan Newton	Juh-Quan		
5	Davon Reed	Day-von		
35	Chris Stowell	Stole		
Coa	aches			
Jim	ı Larrañaga	LARE-uh-NAY-guh		
Chr	ris Caputo	Ca-poo-toe		
Lo	cations			
Cup	bey, P.R.	kew-pay		
Cha	ampagnat School	schomp-un-yaht		
CL	ASS BREAKDOWI	N		
Sei	niors Ivan C	Truz Uceda, Tonye Jekiri,		
	Sheldon McClellan, Angel Rodriguez			
Jui	Juniors Kamari Murphy, Davon Reed			
	Rashad Muhammad (RS			
So	Sophomores Ja'Quan Newton			
_	Jam	es Palmer, Chris Stowell		
Fre	Freshmen Ebuka Izundu			
	Anthony Lawrence, Mike Robinsor			

33 Ivan Cruz Uceda E-von Cruise Ew-say-duh

#### **GEOGRAPHIC BREAKDOWN**

Nigeria	Tonye Jekiri
	Ebuka Izundu
Puerto Rico	Angel Rodriguez
Spain	Ivan Cruz Uceda
United States	
Connecticut	Mike Robinson
Florida	Anthony Lawrence, Jr.
Nevada	Rashad Muhammad
New Hampshire	Chris Stowell
New Jersey	Davon Reed
New York	Kamari Murphy
Pennsylvania	Ja'Quan Newton
Texas	Sheldon McClellan
Washington, D.C.	James Palmer

#### ACC RANKINGS

October 2015	Feb. 18, 2016		
1. North Carolina	Miami	10-3	21-4
2. Virginia	North Carolina	10-3	21-5
3. Duke	Virginia	10-4	21-5
4. Notre Dame	Duke	9-4	20-6
5. Miami	Louisville	9-4	20-6
6. Florida State	Notre Dame	9-4	18-7
7. Louisville	Clemson	9-5	16-10
8. NC State	Syracuse	8-6	18-9
9. Syracuse	Pitt	7-6	18-7
10. Pitt	Florida State	6-8	16-10
11. Wake Forest	Virginia Tech	5-8	13-13
12. Clemson	Georgia Tech	4-9	14-12
13. Georgia Tech	NC State	3-10	13-13
14. Virginia Tech	Wake Forest	1-13	10-16
15. Boston College	Boston College	0-13	7-19

#### **SERIES VS. NORTH CAROLINA**

5EIIIE5 151 IIOIIIII (	
Overall	North Carolina leads 19-6
Games at Miami	2-8
Games at Chapel Hill	3-9
Games on neutral cour	rts 1-2
Current streak	North Carolina won 1
Last meeting	Feb. 28, 2015. L, 64-73
Last Miami win	Jan 8, 2014. 63-57
Last North Carolina wi	n Feb. 28, 2015. 73-64
Larrañaga at UM vs. No	orth Carolina 4-3
Larrañaga all-time vs.	North Carolina 5-4

# MIAMI AS A RANKED TEAM VS. OPPONENTS

Ranked by either or both polls

#### WHILE RANKED IN TOP 25 ALL-TIME

Overall	95-39
Overtime + 20T	5-1
Single Overtime	4-1
Double Overtime	1-0

#### WHILE RANKED SINCE REBIRTH (1985-86)

Overall	77-33
Overtime + 20T	3-1
Single Overtime	2-1
Double Overtime	1-0

WHILE RANKED SINCE JOINING	ACC ('04-05)
Overall	47-19
Overtime + 20T	1-1
Single Overtime	1-1
Double Overtime	0-0
In top 5	12-4
In top 15 (in at least one poll)	28-9

#### WHILE RANKED UNDER COACH L

Overall	36-12
Overtime + 20T	1-0
Single Overtime	1-0
Double Overtime	0-0
In top 5	12-4
In top 15 (in at least one poll)	28-9

#### EYEING MILESTONES - UM RECORD BOOK

Career Blocks	
1. Contantin Popa, 1991-95	263
7. Dennis Burns, 1985-89	123
8. Tonye Jekiri, 2012-p	121

Career Rebounds
-----------------

6. Eric Brown, 1985-89	855
7. Reggie Johnson, 2009-13	842
8. Tonye Jekiri, 2012-p	841

#### 20-POINT GAMES IN 2015-16

- 27 Sheldon McClellan vs. #16 Utah, 11-20-15
- 24 Sheldon McClellan vs. Florida, 12-8-15 22 - Sheldon McClellan at Georgia Tech, 2-7-16
- 22 Sheldon McClellan vs. Syracuse, 1-2-16
- 21 Sheldon McClellan vs. #24/20 Duke, 1-25-16
- 21 Sheldon McClellan vs. Florida State, 1-9-16
- 20 Sheldon McClellan at Florida State, 2-15-16
- 20 Tonye Jekiri vs. #16 Utah, 11-20-15
- 20 Ja'Quan Newton vs. Charleston, 12-19-15 20 - Ivan Cruz Uceda at La Salle, 12-22-15

DOUBLE-DOUBLES IN 20	15-16

 Tonye Jekiri

 20p, 12r - vs #16 Utah, 11-20-15

 12p, 12r - vs. #22/20 Butler, 11-22-15

 10p, 14r - at La Salle, 12-22-15

 10p, 10r - vs. Pittsburgh, 2-9-16

 Angel Rodriguez

 13p, 11a - vs. Duke, 1-25-16

#### **CANES FACE FOUR-STRAIGHT TOP 20 TEAMS**

Miami will face four top 20 teams in the next 12 days, including two top-10 teams within 72 hours. The Canes open the stretch at No. 11/10 North Carolina Saturday then turn around to host No. 7/8 Virginia for ESPN Big Monday. Miami will then play No. 18 Louisville a week from Saturday, and travel to Indiana to play No. 19/18 Notre Dame on March 2.

#### **CANES AGAINST RANKED TEAMS**

In four games against ranked teams, Miami is 3-1 with wins over No. 16 Utah, No. 20/22 Butler, and No. 24/20 Duke, and a loss to No. 13/11 Virginia. In those games, Sheldon McClellan averages 17.3 points per game, hitting 57.1 percent from the field. Angel Rodriguez averages 15.0 points and 5.3 assists while Tonye Jekiri records 11.0 points and 10.0 rebounds per game. Complete stats against ranked teams are on page eight.

#### McCLELLAN MOST EFFICIENT PLAYER IN THE NATION

Sheldon McClellan is the most efficient offensive player in the nation, among players with 20 percent-or-more possessions used, according to KenPom.com. He is also the most efficient player in the ACC overall, and No. 12 in the nation. McClellan is fifth in the ACC in 2-point field goal percentage (61.3), third in true shooting percentage (64.3) and 10th in free throw percentage (86.7). He is also eighth in the ACC in turnover rate (11.1).

The Houston native is currently on three national player of the year midseason watch lists: Naismith Trophy Men's College Player of the Year, Oscar Robertson Trophy for Men's National Player of the Year and Jerry West Shooting Guard of the Year Award.

#### **CANES 12TH IN NATION IN FT PERCENTAGE**

Miami ranks 12th in the nation in free throw percentage, connecting on 426-of-561 (75.9%) shots at the free throw line. UM averages 17.0 points per game at the line, and has posted a +11.7 scoring margin overall this season. The Canes have drawn 485 fouls, while committing only 419, which ranks UM No. 13 in the country in fewest fouls. Opponents have just 410 attempts at the charity stripe.

#### **RODRIGUEZ IMPROVES OVER THE PAST SEVEN GAMES**

In the past seven games, point guard Angel Rodriguez has recorded 6.6 assists per game with just 1.9 turnovers per outing for a 3.5 assist-to-turnover ratio. Against Duke, he tallied 11 assists with just one miscue, and against Pitt, he recorded eight dimes. In those seven games, he has also averaged 11.7 points and 3.1 rebounds in 31.1 minutes, while hitting 45.5 percent from the field, 34.2 percent from three and 81.8 percent at the line. In his first six ACC outings, he posted a 1.2 assist to turnover ratio and averaged 3.0 assists, 9.2 points, 1.7 rebounds in 30.2 minutes, shooting 32.7 percent FG, 13.3 percent 3FG and 75.0 percent FT.

#### NEWTON BEST SIXTH MAN IN THE COUNTRY

Dick Vitale has lauded Miami sophomore Ja'Quan Newton as the "best sixth man in the country." Newton has immensely improved his stats from last year, and has scored in double digits 18 times this season.

		GP	PPG	FG%	3FG	FT%	10+Pts	Reb	Ast	MPG	Stl	
2015-	16	24	11.4	48.4	9/24	73.9	18	64	61	22.5	22	
2014-	15	34	4.0	40.5	4/10	64.1	4	43	47	13.5	8	
1		NCC:	et e ui e e M				4		ام م م م م	12 0	-	L L

In nine ACC victories Newton has played in (not vs. VT), he has averaged 12.0 points and 2.3 assists per game, hitting 51.4 percent from the field. In the Canes' three losses he has put up 8.0 points and 1.3 assists per outing, knocking down 30.8 percent of his shots.

a 4.						
Tonye		MEC	1	iah lahini	With and Jakini	Difference
Jekiri	ALL GA		Lineup w	ith Jekiri	Without Jekiri	Difference
	Plus/M	inus		217	49	168
	Points /	Allowed, Pe	er 40 Minut	es 61	76.7	-15.7
msm						
537	ACC GA	MES	Lineup w	ith Jekiri	Without Jekiri	Difference
	Plus/M	inus		52	-12	64
	Points /	Allowed, Pe	er 40 Minut	es 60.1	76.1	-16
		3FG	FT	180 play	er	200
Sheldon McClellan		39.8	87.4	179.3	Sheldon	
Grayson Allen		41.7	84.3	174.4	McClellan	
Malcolm Brogdon	46.5	40.0	87.6	174.1	meetenan	
KenPom.com Efficie	ency (Rank)	True Shoo	ot% ORati	ng 2FG%	TO Rate	
Sheldon McClellan	13	64.3	125.	4 61.3	11.1	
Grayson Allen	17	64.0	125.8	3 55.1	13.4	
Malcolm Brogdon	31	61.9	117.9	55.9	12.1	<b>NIGUI</b>
Delinte D	er Possessio		onal Rank*			
Sheldon McClellan	<u>1.20</u>		major cor			
Buddy Hield	1.1		n major conf		100	
Brice Johnson	1.1		n ACC			
* minimum 320 possessio						197
, , _ , p						COMPANY A LOT LINE LA

# GAME 26 | at NORTH CAROLINA - Page 3

E JOININ				
Overall				T Post Season
•••••				
16-13	7-9	t6/6	0-1	NIT 0-1
18-16	7-9	t7/8	1-1	NIT 2-1
12-20	4-12	12/12	1-1	
23-11	8-8	t5/5	1-1	NCAA 1-1
19-13	7-9	t7/9	0-1	NIT 1-1
20-13	4-12	12/12	2-1	
21-15	6-10	9/9	1-1	NIT 2-1
20-13	9-7	t4/6	1-1	NIT 1-1
29-7	15-3	1/1	3-0	NCAA 2-1
17-16	7-11	10/10	1-1	
25-13	10-8	6/6	1-1	NIT 4-1
21-4	10-3			
	<b>Overall</b> 16-13 18-16 12-20 23-11 19-13 20-13 21-15 20-13 29-7 17-16 25-13	ACC           Overall         W-L           16-13         7-9           18-16         7-9           12-20         4-12           23-11         8-8           19-13         7-9           20-13         4-12           21-15         6-10           20-13         9-7           29-7         15-3           17-16         7-11           25-13         10-8	ACC         ACC           Overall         W-L         Rank/Sr           16-13         7-9         16/6           18-16         7-9         17/8           12-20         4-12         12/12           23-11         8-         5/5           19-13         7-9         t7/9           20-13         4-12         12/12           21-15         6-10         9/9           20-13         9-7         t4/6           29-7         15-3         1/1           17-16         7-11         10/10           25-13         10-8         6/6	Overail         W-L         Rank/Seed           16-13         7-9         t6/6         0-1           18-16         7-9         t7/8         1-1           12-20         4-12         12/12         1-1           23-11         8-8         t5/5         1-1           19-13         7-9         t7/9         0-1           20-13         4-12         12/12         2-1           21-15         6-10         9/9         1-1           20-13         9-7         t4/6         1-1           29-7         15-3         1/1         3-0           17-16         7-11         10/10         1-1           25-13         10-8         6/6         1-1

#### SINCE THE ARRIVAL OF COACH L IN 2011-12 ...

(only includes teams while in the ACC, not with previous conference affiliations) (AS OF 2014-15 STATS)

# Miami won ACC regular season and ACC tournament championships in 2013.

 Miami has 29 overall road wins, the most in the conference, leading 28 from North Carolina and Virginia and 26 from Duke.

• Miami has posted a 7-5 combined record against Duke (3-2) and North Carolina (4-3).

• Miami has the fourth-most ACC wins (41) in league play, behind Duke (55), Virginia (52) and North Carolina (50).

• Miami has the fourth-most ACC road wins (19) in league play, behind Duke (24), North Carolina (23) and Virginia (21).

• Miami is tied for the fourth-most ACC home wins (22), behind Duke and Virginia (31), North Carolina (27) and tied with Florida State and NC State (22).

 Miami is one of four schools with six or more wins in the ACC Tournament: North Carolina 7, NC State 7, Miami 6, Florida State 6.

• Miami is one of six ACC schools with a winning record in the NCAA tournament: Duke, Louisville, Miami, North Carolina, NC State, Notre Dame.

• Miami's seeds in the ACC Tournament have been No. 1, No. 6 (2x) and No. 10.

• Miami is one of 10 ACC teams to make an NCAA tournament appearance.

• Miami played in the championship game of the NIT in 2015.

 One ACC Coach of the Year, one ACC Player of the Year, ACC Defensive Player of the Year, one ACC Tournament MVP, four ACC All-Tournament, one first-team All-ACC, one second-team All-ACC, three third-team All-ACC, five honorable mention All-ACC, one ACC All-Rookie Team and four ACC All-Defensive Team selections.

• Miami has the most lopsided win over Duke (27 points) and second-most lopsided wins over Boston College (27 points), North Carolina (26 points) and Florida State (24 points) of any ACC team.

• Miami has won eight ACC games by 20 or more points: Boston College (27, 22, 22 and 21), Duke (27), North Carolina (26), Florida State (24) and Virginia Tech (24).

#### IN THE FOUR YEARS PRIOR TO THE ARRIVAL OF COACH L (2007-11) ...

• Miami posted the ninth-most ACC wins (25) in the league, ahead of NC State (20), Virginia (21) and Georgia Tech (21).

- Miami recorded 83 overall wins, tied for sixthmost in the ACC.
- Miami's seeds in the ACC Tournament were No. 5, No. 9 (2x) and No. 12.
- Miami was 1-12 combined against Duke and UNC.
   Miami had one first-team All-ACC, one third-team All-ACC, one honorable mention All-ACC, one ACC All-Rookie Team and one ACC Tournament Team selection.

#### UM COMMUNICATIONS

MBB Conta	ct Amy (Wo	Amy (Woodruff) LaBrie		
	Associate Director of	Communications		
Work/Cell	(305) 284-3241	(305) 284-3241 / (813) 410-1194		
E-mail	La	LaBrie@miami.edu		
Ass't AD for Communications Tom Symone				
Website	www.Hurr	icaneSports.com		

#### 2015-16 UM QUICK FACTS

Location	Coral Gables, Fla.		
Stadium	BankUnited Center		
Press Row	305-284-2111		
Capacity	7,972		
Enrollment	16,188		
Founded	1925		
Colors	Orange, Green, White		
Nickname	Hurricanes		
Mascot	Sebastian the Ibis		
Conference	Atlantic Coast		
President	Dr. Julio Frenk		
Director of Athletics	Blake James		
Address	5821 San Amaro Drive		
	Coral Gables, FL 33146		

2014-15 Overall Record	25-13
Home/Away/Neutral	12-6/8-4/5-3
2014-15 ACC Record / Finish	10-8 / t-6th
<b>Scholarship Players Returning</b>	/Lost 7/3
Newcomers	3

Head Coach	Jim Larrañaga
Alma Mater	Providence, 1971
Record at UM	112-53 / 5th season
Overall Record	582-387 / 32nd season
Chuis Canada	W

Chris Caputo	Westfield (Mass.) State, '02
Jamal Brunt	Randolph-Macon, '03
Adam Fisher	Penn State, '06, '09
James Johnson	Director of Operations
Jaime Vathielil	Assoc. Director of Operations
Jason Robey	Athletic Trainer
Steve Felde	Strength & Conditioning Coach

#### HISTORY

First Season of Basketball	1926
Overall All-Time Record	984-723
Year UM Joined ACC	2004-05
NCAA Appearances	Seven (6-7)
1960, 1998, 1999, 2000, 2003	2, 2008, 2013
Last NCAA Appearance	L, 71-61
Sweet 16 vs. Ma	rquette, 2013
NIT Appearances	12 (11-12)
1961, 1963, 1964	, 1995, 1997 <u>,</u>
2001, 2005, 2006, 2009	9, 2011, 2015
Last NIT Appearance (2011)	L, 66-64 (ot)
Championship vs. St	tanford, 2015

#### **COMMUNICATIONS POLICIES**

All interview requests for assistant coaches or athletics department staff members must be approved and cleared by Amy (Woodruff) LaBrie in the UM Communications office. Credential requests are taken via e-mail to LaBrie (LaBrie@miami.edu). Any misuse of credentials will result in removal from the BankUnited Center and the permanent voiding of the credential. The UM locker room is closed at all times. For home games, Coach L and at least one Hurricane player will report to the media room for interviews following the opposing team's press conference.

#### **OUICK HITS - ACC GAMES ONLY**

- The Canes have scored 30.9 points per game in the paint, including 42 paint points against both Duke and Boston College.

- Four Hurricanes are averaging at least 10.0 points per game.
- Five Canes pull down at least 3.0 rebounds per game.
- Six players are averaging at least 23.0 minutes per game.

#### IN ACC GAMES

- Ja'Quan Newton has scored in double digits in eight of the 12 games he has played. He has an assist in every game, and multiple assists in eight games. He has grabbed four-plus rebounds in seven games.

- Anthony Lawrence, Jr. has recorded at least one block in five of the last six games. He has scored in five-straight games after scoring only four total points over two games the first eight ACC outings.

- Davon Reed has scored in double digits in nine outings. He has hit a 3-pointer in nine games, and multiple threes in six contests. He has grabbed four-or-more rebounds in 11 outings. He has a steal in 10 of the last 12 games.

- Sheldon McClellan has scored 10+ points in all 13 ACC outings. He has drained at least two shots from long range in five of the last six games. He has an assist in nine games and multiple handouts in seven outings. He has a steal in right games, with three in three outings. McClellan has hit four-or-more free throws in nine games.

- Angel Rodriguez has 46 assists combined in the past seven games. He has threeor-more assists in 11 outings. He has scored in double digits nine times. Rodriguez has five-plus steals three times. He has hit multiple threes in seven outings. - Kamari Murphy has grabbed five-or-more rebounds in nine games.

- Tonye Jekiri grabbed double-digit rebounds seven times. Jekiri has played at least

25 minutes in all 13 league games. He has a steal in four-straight games.

#### INDIVIDUAL QUICK HITS IN ALL GAMES

- Ja'Quan Newton has scored double-digit points in 18 games after only scoring 10+ in four games as a rookie. He has already scored 274 points as a sophomore, after tallying 135 points in 34 games a season ago.

- After scoring four points in seven ACC appearances (39 total minutes), Anthony Lawrence, Jr. notched 18 points vs. Notre Dame in 21 minutes.

- Sheldon McClellan has scored 20+ points in seven outings and 14+ points in 18 games. He has scored 10+ in every ACC game, and 20+ in five league outings. - Tonye Jekiri has pulled down at least 10 rebounds in 15 games, including eight games with 12-or-more.

#### MIAMI MEN'S AND WOMEN'S HOOPS ARE NATIONALLY RANKED

Both Canes basketball teams are currently ranked in the top 25 polls as the men are No. 11/10 and the women are No. 18/17. Miami is one of three schools in the top 18 in both men's and women's basketball: Kentucky, Maryland and Miami.

#### DOUBLE-DOUBLES Tonye Jekiri

12p, 10r - vs Providence, 12-22-14 13p, 15r - Boston College, 01-10-15 10p, 10r - at #4/4 Duke, 01-13-15 13p, 15r - at Syracuse, 01-24-15 10p, 10r - #9/8 Louisville 02-03-15 12p, 15r - at Boston College, 02-16-15 24 - Angel Rodriguez at #4 Duke, 1-13-15 15p, 15r - Virginia Tech, 02-18-15 13p, 15r - at #12 Louisville, 02-21-15 12p, 11r - Florida State, 02-25-15 10p, 11r - at Pittsburgh, 03-04-15 11p, 11r - vs. Notre Dame, 03-12-15 20p, 12r - vs #16 Utah, 11-20-15 12p, 12r - vs. #22/20 Butler, 11-22-15 20 - Tonye Jekiri vs. #16 Utah, 11-20-15 10p, 14r - at La Salle, 12-22-15 10p, 10r - vs. Pittsburgh, 2-9-16 Sheldon McClellan 31p, 11r - at Charlotte, 11-25-14 16p, 10r - NC State, 01-22-15 16p, 11 r - vs. Temple, 03-31-15 Davon Reed 10p, 12r - at Richmond, 03-24-15 Angel Rodriguez 13p, 11a - vs. #24/20 Duke, 1-25-16

#### 20-POINT GAMES BY CURRENT PLAYERS

- 31 Sheldon McClellan at Charlotte, 11-25-14 27 - Sheldon McClellan vs. #16 Utah, 11-20-15
- 25 Angel Rodriguez vs Florida State, 2-25-15
- 25 Angel Rodriguez vs #3 Virginia, 1-3-15
- 24 Sheldon McClellan vs. Florida, 12-15-15
- 24 Sheldon McClellan at Boston College, 2-16-15
- 24 Angel Rodriguez at #8/7 Florida, 11-17-14
- 22 Sheldon McClellan at Georgia Tech, 2-7-16
- 22 Sheldon McClellan vs. Syracuse, 1-2-16
- 21 Sheldon McClellan vs. #24/20 Duke, 1-25-16
- 21 Sheldon McClellan vs. Florida State, 1-9-16
- 21 Sheldon McClellan vs Virginia Tech, 2-18-15
- 20 Sheldon McClellan at Pittsburgh, 3-4-15
- 20- Ja'Quan Newton vs. Co. of Charleston, 12-19-15
- 20- Ivan Cruz Uceda at La Salle, 12-22-15
- 20 Sheldon McClellan at Florida State, 2-15-16

FIRSTS UNDER JIM LARRAÑAGA AT MIAMI

First game: Nov. 11, 2011 vs. Tennessee Tech. W, 69-58. First starting lineup: Malcolm Grant, Durand Scott, Garrius Adams, Erik Swoope, Kenny Kadji. First opening tip: Miami – Kenny Kadji. First UM FG: 18:38, Durand Scott, 3-pointer. First lead: 18:38, 3-0. First halftime score: Tennessee Tech 32, Miami 27. First win: Nov. 11, 2011. Miami 69, Tennessee Tech 58. Attendance at first game: 3,600. First loss: Nov. 25, 2011 at Ole Miss, 64-61 (OT). First road win: Dec. 22, 2011 at Charlotte, 76-61.

First ACC game: Jan. 7, 2012 at Virginia, L, 52-51. First ACC win: Jan. 18, 2012 vs. Clemson, 76-73. First ACC regular season title: 2012-13. First NIT championship game appearance: April 2, 2015.

#### JIM LARRAÑAGA = PROGRAM CHANGER In Coach I's Four Seasons at Miami ...

- ACC Regular Season and Tournament Championships
- .650 winning percentage
- Three 20-win seasons in four years
- · Three postseason appearances with seven victories
- 15 ACC wins in 2013
- One All-American

#### Seven Seasons before Coach L at UM ...

- .561 winning percentage
- Best conference finish was fifth place
- One NCAA Tournament appearance
- Most ACC wins in a season was eight

#### In Coach L's 14 Seasons at George Mason ...

- .626 winning percentage
- 13-straight winning seasons
- A Final Four appearance
- Five trips to the NCAA Tournament
- Nine postseason appearances
- First national ranking
- First appearance in top 10
- First wins over top 10 teams
- · Winningest coach in league history

#### Seven Seasons before Coach L at GMU...

- .340 winning percentage
- Seven-straight losing seasons
- Zero postseason appearances
- Worst team in the CAA

#### **PRO CANES**

James Jones	Cleveland Cavaliers (NBA)
Shane Larkin	Brooklyn Nets (NBA)
Jimmy Graham	Seattle Seahawks (NFL)
Erik Swoope	Indianapolis Colts (NFL)
Adrian Thomas	Bakersfield Jam (D-League)

Garrius Adams	STB Le Havre (France)
Brian Asbury	JL Bourg (France)
Rion Brown	Basic-Fit Brussels (Belgium)
Guillermo Diaz	Capitanes de Arecibo (Puerto Rico)
Julian Gamble	Basic-Fit Brussels (Belgium)
Lawrence Gilbert	CSU Atlassib Sibiu (Romania)
Malcolm Grant	Island Storm (Canada)
Gary Hamilton	Bohemios Montevideo (Uruguay)
Dequan Jones	Chiba Jets (Japan)
Kenny Kadji	New Basket Enel Brindisi (Italy)
Anthony King	Royal Hali Gaziantep (Turkey)
Donnavan Kirk	Fukuoka Rising (Japan)
Trey McKinney Jones	Kormend (Hungary)
Darius Rice	Al Ahli (Qatar)
Durand Scott	Enel Brindisi (Italy)

# GAME 26 | at NORTH CAROLINA - Page 4

#### HIGHEST RANKED OPPONENT DEF. AT HOME #1/1 Duke, 90-63, Jan. 23, 2013

HIGHEST RANKED OPPONENT DEF. ON ROAD #2/2 Connecticut, 73-71, Feb. 20, 1999

#### **VS. RANKED TEAMS ALL-TIME**

Overall	52-142
Home	33-55
at BankUnited Center	14-23
Away	15-66
Neutral	4-21
Overtime + 20T	1-6
Single Overtime	1-2
Double Overtime	0-4

#### VS. RANKED TEAMS SINCE REBIRTH (1985-86)

Overall	49-128
Home	30-48
Away	15-59
Neutral	4-21

VS. RANKED	TEAMS SINCE JOINING ACC	('04-05
Overall		24-53

Overall	24-53
Home	13-21
Away	8-22
Neutral	3-10
Conference Games	17-38
ACC Tournament	1-5
NCAA Tournament	0-2
Reg. Season, Non-Conf.	6-6

#### **OVERALL NON-CONFERENCE GAMES**

(includes conference tourname	ent & postseason games)
Overall	14-57
Home	8-18
Away	2-20
Neutral	4-19

#### **UNDER COACH JIM LARRAÑAGA**

10-21
4-8
4-9
2-4
5-16
5-1
0-2
0-1

#### MIAMI VS. NORTH CAROLINA (6-19)

Home: 2-8 Awav: 3-9 Neutral: 1-2 Under Coach L: 4-3 Since rebirth in 1985: 6-17

	UM ran	UM rank UNC						
1/13/50			L, 55-53	Н				
1/14/50			L, 66-51	Н				
12/6/86		1	L, 122-77	А				
2/5/90		25	L, 87-74	А				
12/18/99		7/9	L, 78-68	Ν				
12/4/00		14/12	L, 67-45	А				
1/4/03			W, 64-61 0	ΤH				
1/7/04		12/13	L, 89-64	Α				
1/22/05		6/6	L, 87-67	Α				
1/14/06		20/20	W, 81-70	А				
2/12/06		23/24	L, 80-70	Н				
1/31/07		3/3	L, 105-64	Α				
1/23/08		5/4	L, 98-82	Н				
1/17/09		5/6	L, 82-65	Α				
2/15/09		3/3	L, 69-65	Н				
3/2/10			L, 69-62	А				
1/26/11			L, 74-71	Н				
3/11/11		6/7	L, 61-59	Ν				
1/10/12		3/3	L, 73-56	А				
2/15/12		8/7	L, 73-64	Н				
1/10/13			W, 68-59	А				
2/9/13	8/11		W, 87-61	Н				
3/17/13	9/10		W, 87-77	Ν				
1/8/14			W, 63-57	А				
2/28/15		15/18	L, 64-73	Н				

#### McCLELLAN CLOSING IN ON 1,000 POINTS AT MIAMI

Sheldon McClellan has tallied 952 points in 63 games at Miami. Added to his 843 points at Texas, he is also closing in on 2,000 career points.

#### MIAMI AND ACC TEAMS IN KENPOM RANKINGS

As of Feb. 18, Miami is one of five ACC teams that rank in the KenPom top 13. Nine ACC teams are in the KenPom top 50.

Five ACC teams are in the top 21 of KenPom.com's offensive efficiency ratings: 1 Notre Dame, 2 Duke, 10 North Carolina, 12 Virginia and 21 Miami.

Three ACC teams are in the top 20 of KenPom.com's defensive efficiency ratings: 3 Louisville, 7 Virginia, 20 Miami.

The Canes are one of three teams in the country - Villanova, Virginia and Miami - to rank in the top 21 in both offensive and defensive efficiency.

#### **JEKIRI ON THE BOARDS**

In 129 games at Miami senior Tonye Jekiri has grabbed 841 rebounds, eighth-most in Miami history. He has improved his rebounds per game from 1.6 as a rookie to 9.6 as a senior. He also has grabbed double-digit rebounds in 37 games over the past two seasons (62 games played), after doing so just three times in his first 67 outings.

Year	GP	RPG	High	10+	12+	15+	Year	GP	RPG	High	10+	12+
2015-16	25	9.6	17	15x	8x	1x	2013-14	33	5.5	13	3x	2x
2014-15	37	9.9	17	21x	12x	7x	2012-13	34	1.6	5		

#### McCLELLAN IN THE SECOND HALF

In both his junior and senior campaigns at Miami, Sheldon McClellan has picked up his scoring in the second half of games.

<u>2015-16</u>	PPG	FG%	3FG%	FT%	ACC: PPG FG% 3FG% F	<b>T</b> %
1st	6.7	48.8	33.3	84.6	6.3 47.5 32.0 8	0.0
2nd	9.4	55.4	46.0	88.6	10.4 51.4 36.4 8	9.1
<u>2014-15</u>					2014-15 ACC	
1st	5.7	43.1	27.6	78.0	5.6 40.5 31.0 8	6.4
2nd	8.6	53.7	44.3	83.9	8.1 52.1 38.2 8	1.4

#### THE BUC IS SOLD OUT

In just his fifth season in Coral Gables, Jim Larrañaga and Miami have SOLD OUT the season ticket allotment for all home games this year at the BankUnited Center. This is the first time in Miami athletics history a team has sold out their season. Due to the season ticket sales, seats are not available on a single-game basis. In Coach Larrañaga's fifth season at The U, fans have bought 5,500 season tickets, more than doubling the total number of season tickets sold in his first season in Coral Gables. When Coach L began his reign in Miami, fans bought 2,251 season tickets for the 2011-12 campaign. After a record-breaking season on the court in 2012-13, season tickets peaked at 3,674 for 2013-14.

Season Tickets per Year

2015-16: 5.500 2014-15: 3.427 2013-14: 3.674 2012-13: 2.372 2011-12: 2.251

#### DEWAN HUELL NAMED 2016 MCDONALD'S ALL-AMERICAN

Miami signee Dewan Huell has been named a 2016 McDonald's All-American, as announced on ESPNU Jan. 17. Huell will become the fourth McDonald's All-American to play at Miami, joining Darius Rice (2000 McDonald's All-American), Steve Edwards (1992) and Tito Horford (1985). Since the inception of the McDonald's All American Game in 1977, only 38 players have hailed from the state of Florida, 11 of which were from 'The State of Miami' - Broward, Dade and Palm Beach counties. Just six of those players have been from Dade County, the most recent before Huell being Corey Louis in 1994.

#### McCLELLAN POSTING CAREER SHOOTING PERCENTAGES

Senior guard Sheldon McClellan drastically improved his shooting percentages since arriving at Miami for the 2014-15 season, after spending two years at Texas.

	FG%	3FG%	FT%	PPG
McClellan 2015-16	52.1	39.8	87.4	16.1
McClellan 2014-15	48.4	35.8	82.4	14.5
McClellan 2012-13	38.2	27.3	83.3	13.5
McClellan 2011-12	44.8	31.0	75.6	11.3

#### MIAMI'S STARTERS SHOW EXPERIENCE

Miami starts two redshirt seniors, one true senior, a redshirt junior and a true junior. Those players combine for 369 starts and 557 games played. Sheldon McClellan has started 86 games playing in 131, Tonye Jekiri has 78 starts in 129 games, Angel Rodriguez is at 94/122, Davon Reed 56/88 and Kamari Murphy 55/88.

Those five players have been on a Division I team a combined 21 seasons, as McClellan and Rodriguez are both in their fifth year on the court, Jekiri and Murphy are each in their fourth season, and Reed is a true junior. The average age of that starting five is 21.8 years old: Rodriguez - 23; McClellan - 23; Murphy - 22; Jekiri - 21; Reed - 20.

# GAME 26 | at NORTH CAROLINA - Page 5

#### MIAMI VS. RANKED TEAMS UNDER COACH L

[] Miami rank () Opponent rank AP/USA TODAY

2011-12			
12/06/11	Memphis (21/20)	L	71-54
1/07/12	at Virginia * (21/23)	L	52-51
1/10/12	at North Carolina * (3/3)	L	73-56
2/05/12	[RV/-] at Duke * (7/5) OT	W	78-74
2/11/12	at Florida State * (15/17)	L	64-59
2/15/12	North Carolina * (8/7)	L	73-64
2/26/12	Florida State * (15/16)	W	78-62
3/09/12	vs. Florida State (17/17)	L	82-71
2012-13			
11/28/12	Michigan State (13/14)	W	67-59
12/23/12	vs. Arizona (4/5)	L	69-50
1/23/13	[25/RV] Duke * (1/1)	W	90-63
2/2/13	[14/15] at NC State * (19/19)	W	79-78
3/2/13	[5/7] at Duke * (3/3)	L	79-76
3/28/13	[5/4] vs. Marquette (15/16)	L	71-61
2013-14	× (2 (2)	-	
1/04/14	at Syracuse * (2/2)	L	49-44
1/22/14	Duke * (18/18)	L	67-46
1/25/14	Syracuse * (2/2)	L	49-44
2/05/14	Pittsburgh * (25/22) OT	L	59-55
2/26/14	at Virginia * (12/11)	L	65-40
2014-15			
11/17/14	[RV] at Florida (8/7)	W	69-67
12/2/14	[15] Illinois ! (24/25)	W	70-61
1/3/15	Virginia * (3/3) 20T	L	80-89
1/13/15	at Duke * (4/4)	W	90-74
1/17/15	at Notre Dame * (12/12)	L	70-75
2/3/15	Louisville * (9/8)	L	55-63
2/21/15	at Louisville (12/12)	L	53-55
2/28/15	North Carolina (15/18)	L	64-73
3/12/15	Notre Dame (11/9)	L	63-70
2015-16			
11/20/15	[RV/RV] vs. Utah (16)	W	90-66
11/22/15	[RV/RV] vs. Butler (22/20)	W	85-75
01/12/16	[8/9] at Virginia (11/13)	L	58-66
01/25/16	[15/13] vs. Duke (24/20)	W	80-69
02/20/16	[11/10] vs. North Carolina (5/4	4)	

#### SEBASTIAN THE IBIS



In 1926, the University of Miami adopted the Ibis as the official mascot for the University's athletic teams. Representing the

leadership, courage, knowledge, strength and speed characteristics that our student-athletes portray. As the clouds become dark and a hurricane approaches, folklore maintains that other birds look to the Ibis for leadership. The Ibis uses its instinct to detect danger. It is the last sign of wildlife to take shelter before a hurricane hits, giving warning that danger is imminent. As the storm passes the lbis is the first to reappear, a sign that clear skies are approaching.

#### MIAMI'S LARGEST IN 2015-16

Lead	46, at La Salle, 12/22
Deficit	18, at NC State, 1/30/16
Margin of Victory	46, at La Salle, 12/22
Margin of Defeat	16, at NC State, 1/30/16
Halftime Lead	25, vs. Charlotte, 12/5
Halftime Deficit	8, vs. Syracuse, 1/2
Deficit in Win	12, vs. Syracuse, 1/2
Halftime Deficit in Win	8, vs. Syracuse, 1/2
Lead in Loss	7, vs. Northeastern, 11/27
Halftime Lead in Loss	2, at Clemson, 1/16

CURRE	NT C	ANE	SVS.	NORT	I CAF	ROLIN	A	3-Po	oint		Free	Throws			Rebo	unds								Sco	ring
	GP	GS	Min.	Avg.	FG	FGA	Pct.	FG	FGA	Pct.	FT	FTA	Pct.	Off.	Def.	Tot.	Avg.	PF	FO	Ast.	T0	Blk	Stl		Avg.
Cruz Uceda	3																								
2014-15	1	0	25	25.0	3	7	.429	3	7	.429	2	2	1.000	1	1	2	2.0	1	0	0	0	0	1	11	11.0
Jekiri																									
2012-13	3	0	14	4.7	1	2	.500	0	0	.000	1	2	.500	3	1	4	1.3	1	0	0	1	0	0	3	1.0
2013-14	1	0	27	27.0	1	4	.250	0	0	.000	0	0	.000	3	7	10	10.0	4	0	1	3	3	2	2	2.0
2014-15	1	1	35	35.0	2	6	.333	0	0	.000	2	4	.500	1	6	7	7.0	2	0	0	1	3	0	6	6.0
TOTAL	5	1	76	15.2	4	12	.333	0	0	.000	3	6	.500	7	14	21	4.2	7	0	1	5	6	2	11	2.2
McClellan																									
2014-15	1	1	25	25.0	4	10	.400	2	6	.333	1	2	.500	0	1	1	1.0	4	0	0	2	0	1	11	11.0
Newton																									
2014-15	1	0	21	21.0	5	7	.714	0	1	.000	0	0	.000	0	1	1	1.0	3	0	4	3	0	1	10	10.0
Palmer																									
2014-15	1	0	5	5.0	0	0	.000	0	0	.000	0	0	.000	0	0	0	0.0	0	0	0	0	0	0	0	0.0
Reed																									
2013-14	1	1	10	10.0	0	3	.000	0	1	.000	0	0	.000	0	2	2	2.0	0	0	0	2	0	0	0	0.0
2014-15	1	1	26	26.0	1	8	.125	0	4	.000	0	1	.000	0	3	3	3.0	2	0	2	1	0	0	2	2.0
TOTAL	2	2	36	18.0	1	11	.091	0	5	.000	0	1	.000	0	5	5	2.5	2	0	2	3	0	0	2	1.0
Rodriguez																									
2014-15	1	0	3	3.0	0	0	.000	0	0	.000	0	0	.000	0	0	0	0.0	1	0	1	2	0	0	0	0.0

#### COACHING COORDINATORS FOR MIAMI

Miami's assistant coaching staff is set up in a coordinator system, with Jamal Brunt as the offensive coordinator, Chris Caputo manning the defense and Adam Fisher handling the scout for every opponent. James Johnson is the Dean of Discipline.

#### LARRAÑAGA AMONG THE BEST IN COLLEGE BASKETBALL

Entering the 2015-16 season, Coach Larrañaga was tied for 12th on the list of Winningest Active Coaches at Major Schools and is tied for 57th on the NCAA's list of All-Time Winningest Coaches. See page 10 of the notes for a complete listing.

#### BODY CHANGES FOR CRUZ UCEDA AND JEKIRI

Seniors Ivan Cruz Uceda and Tonye Jekiri spent the summer in the weight room. Cruz Uceda dropped 20 pounds from 237 to 217, and his body fat has slimmed down from 24 percent to nine percent in just a year in Miami. Jekiri added 20 pounds to his 7-foot frame, now weighing 250 pounds.

#### COACH L TIES TO THE ACC

Coach Jim Larrañaga was an assistant coach at Virginia from 1979-1986, under the leadership of Terry Holland. In those seven

Category	Rank	Actual	Nat'l Leader	Actual
Free-Throw Percentage	12	75.8	St. Bonaventure	78.3
Won-Lost Percentage	13	83.3	3 Teams	88.0
Fewest Turnovers	13	255.0	Temple	222.0
Fewest Fouls	14	403.0	UCF	358.0
Turnovers Per Game	24	10.6	Notre Dame	9.0
Personal Fouls Per Game	25	16.8	Saint Joseph's	15.3
Scoring Margin	31	11.5	Louisville	17.1
Field-Goal Percentage	36	47.5	St. Mary's (CA)	51.0
Scoring Defense	48	66.0	Little Rock	58.6
Assist Turnover Ratio	62	1.26	St. Mary's (CA)	1.8
Scoring Offense	84	77.5	The Citadel	88.1
Turnover Margin	84	1.6	Stephen F. Austin	6.1
Rebound Margin	87	3.3	Michigan St.	11.8
Free Throws Made	100	414.0	Howard	577.0

UM RECORDS	GAME	ACC GAME
POINTS SCORED	59 - Rick Barry vs. Rollins, 1965	35 - Jack McClinton vs. North Carolina 02/15/09
FIELD GOAL %	1.000 (7-7) - Raymond Hicks vs. NC A&T, 2008	.900 (9-10) - Reggie Johnson at Duke 01/02/11
3-POINT FG	9 - Johnny Hemsley vs. Lafayette, 1999	7 (3x) last - Jack McClinton vs. North Carolina 02/15/09
3-POINT FG%	1.000 (5-5) (5x) last - Malcolm Grant vs. NC State, 2011	1.000 (5-5) - James Palmer at Virginia Tech 03/07/15
		1.000 (5-5) - Malcolm Grant at NC State 01/23/11
FT MADE	22 (2x) last - Rick Barry vs. Florida Southern, 1965	16 - Jack McClinton vs. NC State 03/07/09
FT %	1.000 (16-16) - Jack McClinton vs. NC State, 2009	1.000 (16-16) - Jack McClinton vs. NC State 03/07/09
REBOUNDS	29 - Rick Barry vs. Oklahoma City, 1965	17 - Tonye Jekiri vs. Clemson 02/08/15
ASSISTS	14 - Michael Gardner vs. Pittsburgh, 1993	9 (3x) last - Shane Larkin vs. North Carolina 02/09/13
STEALS	9 - Jerome Scott vs. FIU, 1991	6 - Shane Larkin at North Carolina 01/10/12
BLOCKED SHOTS	13 - Anthony King vs. Florida Atlantic, 2004	6 - Anthony King vs. Florida State 01/15/05

seasons, Larrañaga helped the Cavaliers to five NCAA appearances: Final Four twice, Elite Eight once, Sweet 16 once and Round of 64 once, as well as two NIT appearances, including the Championship and Quarterfinal round.

#### HOMECOMING FOR RODRIGUEZ, EARNS MVP

Senior guard Angel Rodriguez was named the Puerto Rico Tip-Off Most Valuable Player. He averaged 13.7 points and 4.0 assists, including 19 points in the championship game. The native of Cupey, P.R., just 20 minutes from San Juan, was greeted by friends and family at each game.

#### FOUR PLAYERS BOAST NCAA TOURNAMENT EXPERIENCE

Senior Tonye Jekiri returns from Miami's 2012-13 ACC Championship and NCAA Sweet 16 team. Sheldon McClellan (Texas), Kamari Murphy (Oklahoma State) and Angel Rodriguez (Kansas State) also have played in the NCAA Tournament, each with their previous schools.

#### MIAMI LANDS HUELL, BROWN AND MILLER

The Miami men's basketball team landed a pair of top-30 players in Dewan Huell and Bruce Brown, and top 100 player Rodney Miller.

With the addition of these three players, Miami would have six top 100 players next season: Huell (25), Brown (44), Ja'Quan Newton (52), Miller (90), James Palmer (98).

Huell, at 6-10 and 218 pounds, is a five-star, top-25 power forward from Miami Norland

Tonye Jekiri	Rank	Actua
Rebounds Per Game	27	9.8
Total Rebounds	33	235.0
Defensive Reb per Game	32	6.88
Offensive Reb per Game	82	2.92
Sheldon McClellan	Rank	Actua
Free Throw Percentage	21	87.0
Field-Goal Percentage	77	51.9

High School. Nationally, he is ranked the No. 21 player by ESPN, No. 23 by Rivals and No. 25 by Scout. ESPN and Scout rank him fifth at his position, and Scout says he's the top player in the state of Florida, while ESPN and Rivals have him second in the state. Brown, from Wakefield, Mass., is a four-star shooting guard at Vermont Academy in Saxton's River, Vt. At 6-4 and 205 pounds, Brown is ranked No. 30 by ESPN, No. 44 per Scout and No. 49 by Rivals. Miller is a 6-foot-11-inch, 245-pound center playing prep ball at Oak Hill Academy in Virginia. A native of Laurelton, N.Y., Miller is a consensus four-star recruit, ranked No. 90 overall by Scout.com and No. 114 by Rivals. com. As a center, he is ranked No. 17 by Scout.com and No. 15 by ESPN.

#### **CANES SIGN TOP 10 RECRUITING CLASS**

The 2016 recruiting class of Dewan Huell, Bruce Brown and Rodney Miller is being named a top-10 recruiting class in the country, with 247Sports ranking the class No. 7, Scout at No. 8, ESPN at No. 9 and Rivals at No. 10. The 2016 class rankings top Miami's best mark from 2005, when the Canes signed four four-star recruits - Jimmy Graham, Brian Asbury, Adrian Thomas and Denis Clemente - in a class that was ranked No. 12 in the nation by Scout. In 2009, Miami's signing class was nationally ranked No. 19 by Scout and No. 24 by ESPN. That Hurricanes' heralded 2009 class was comprised of ESPNU 100 picks Durand Scott, Garrius Adams and Donnavan Kirk, in addition to May signee Antoine Allen. Since 2002, Miami has signed 16 Scout.com top 100 players, including three five-star, top-25 players in DeQuan Jones (22, 2008), Huell (25) and Durand Scott (25, 2009). Since Larrañaga's arrival, his staff has signed five top-100 players in Huell (25), Brown (44), Ja'Quan Newton (52, 2014), Rodney Miller (90) and James Palmer (98, 2014). Huell is the most lauded signee for Miami since Scott in 2009, Jones in 2008, No. 32 Guillermo Diaz in 2003 and McDonald's All-American Darius Rice in 2000

#### ACC LEGEND - JOHN SALMONS

The ACC and Miami Director of Athletics Blake James are proud to announce Miami's John Salmons as a member of the 2016 ACC Men's Basketball Legends Class. Salmons was a two-time All-BIG EAST player, and was a 2002 NABC All-District 6 player for the Canes. He also won the 2002 BIG EAST Sportsmanship Award. From 1998 to 2002, Salmons played in four-straight postseason tournaments, including three NCAA Tournament appearances. Salmons is listed No. 19 on the all-time scoring list at Miami, and is third in career assists, third in steals and tied for fifth in games started.

#### **RECORD BY STARTING LINEUP**

Rodriguez, McClellan, Reed, Murphy, Jekiri	15-3
Rodriguez, McClellan, Reed, Cruz Uceda, Jekiri	.5-1
Rodriguez, Newton, Reed, Murphy, Jekiri	.1-0

#### AMONG UNIVERSITY OF MIAMI COACHES, LARRAÑAGA ...

- has the highest winning percentage of a Miami coach in the NCAA Tournament, a .667 mark with a 2-1 record.

- is one of two Miami coaches to post three 20-win seasons. Larrañaga has recorded three 20-win seasons in four years at Miami.

 - .647 winning percentage is the best mark since Bruce Hale posted a .663 mark from 1955-67, including three seasons led by Rick Barry.

- has led the Canes to 41 ACC wins in just four seasons. Miami won 43 ACC games the previous seven seasons.

- Under Coach L, Miami has posted three of the Canes' top five finishes in ACC play, including the 2013 championship, tied for fourth in 2012 and tied for sixth in 2015. In 2008, Miami tied for fifth in league play, and in 2005, tied for sixth.

- In four seasons under Coach L, Miami has tallied six wins in the ACC Tournament. In the previous seven seasons, Miami went 6-7.

- In two NIT appearances under Coach L, Miami is 5-2 for a .714 winning percentage. In Miami's other 10 NIT appearances combined, the Canes went 6-10 for a .375 winning percentage.

#### DID YOU KNOW ...

Coach L became the first Miami coach to win 20+ games in his first two seasons at UM and only the third of 12 UM coaches to post three 20-win seasons.

Former Cane Rick Barry was named one of the Greatest Players in NBA History.

Miami native and former Cane James Jones won the 2010-2011 NBA All-Star Weekend 3-Point Contest and the NBA Championship in the 2011-2012 and 2012-13 seasons.

Six-time NBA All Star Amar'e Stoudemire enrolled at UM in 2013 and took classes to earn his bachelor's degree.

UM is in its 12th season in the ACC.

Coach L led the George Mason Patriots to the 2006 Final Four with big wins over some of basketball's elite teams such as Michigan State, UNC and UConn. He was the first coach to take a mid-major to a Final Four in 27 years (Penn '79) when his team advanced in 2006.

In 14 years at George Mason, Larrañaga led the Patriots to five NCAA Tournament appearances (2011, 2008, 2006, 2001, 1999), including the 2006 Final Four.

Miami basketball received APR (Academic Progress Rate) Public Recognition Awards for being among the top 10 percent in APR in its sport. Miami ranks in the top 10 percent NCAA men's basketball with a 990 APR.

The Miami Department of Athletics recorded a Graduation Success Rate (GSR) of 89 percent. Miami's department-wide GSR is 16th overall among FBS programs. UM has exceeded the NCAA average GSR in each of the last 10 years.

The Canes have averaged 20.0 wins over the last 11 seasons.

The Hurricanes have made at least one trey in 928 of 934 games since the NCAA adopted the 3-point shot in 1986. The last time Miami was held without a 3-pointer was Feb. 26, 2014 at Virginia.

Miami has held 787 of its last 788 opponents to less than 100 points. North Carolina was the last team to score 100+, defeating UM 105-64 on Jan. 31, 2007.

#### MIAMI BASKETBALL – THE EARLY YEARS

The University of Miami basketball program was dormant for 14 years from 1971-1985. In 1983 Director of Athletics Sam Jankovich announced the resurrection of men's basketball at Miami, with the reinstatement vote by the UM Board of Trustees on Oct. 12, 1983. Head coach Bill Foster was hired March 21, 1984, adding assistants Clint Bryant, Seth Greenberg and Cesar Odio by July 1. Tim Harvey was the staff's first recruit, a 6-10, 240-pound center from Plainfield, N.J., who transferred from Gergia Tech. On Oct. 15, 1984 the first men's basketball practice in 12 years was held on the patio in the center of campus, viewed by more than 200 students. Miami defeated The Citadel, 85-77, on Nov. 22, 1985, in the first game of the new era of UM basketball.

#### **COACH L REUNITED WITH JAMES JOHNSON**

James Johnson is the team's director of basketball operations. Johnson, who was on Larrañaga's staff for two seasons at George Mason University, including the historic NCAA Final Four run in 2006, came to Miami after seven seasons on staff at fellow ACC school Virginia Tech, where he was the head coach for two seasons after five years as an assistant coach.

#### LARRAÑAGA CONTRACT EXTENDED THROUGH 2022

The University of Miami extended Coach Jim Larrañaga's contract through May 31, 2022, Director of Athletics Blake James announced in September 2014. Larrañaga first signed a five-year contract in April 2011, then was granted a three-year extension in 2012.

#### MIAMI PREDICTED TO FINISH FIFTH IN ACC

Miami was predicted to finish fifth out of 15 teams in the Atlantic Coast Conference this season, as announced by the league during Operation ACC Basketball in Charlotte, N.C., Oct. 28. North Carolina was picked to win the league, followed by Virginia, Duke and Notre Dame.

In 2012-13, the Canes were picked to finish fifth, then won the league's regular season and tournament championship. In all four of Larrañaga's seasons at Miami, the Canes have finished the season better than predicted at ACC media day.

Miami's ACC preseason poll br	reakdowns (votes) and finishes:
2014-15 - 10th (442) - t-6th	2008-09 - 4th (344) - t-7th
2013-14 - 12th (224) - 10th	2007-08 - 12th (153) - t-5th
2012-13 - 5th (436) - 1st	2006-07 - 11th (173) - 12th
2011-12 - 5th (455) — t-4th	2005-06 - 7th (540) - t-7th
2010-11 - 8th (305) - 9th	2004-05 - 11th (146) - t-6th
2009-10 - 10th (135) - 12th	

#### **PROCANES REPORT**

Former Hurricanes James Jones and Shane Larkin are on NBA rosters this season, as Jones is in Cleveland with the Cavaliers and Larkin joined a new team, the Brooklyn Nets, after playing across town with the Knicks last season. Miami has 17 former players in professional basketball at this time. A complete list is on page four of the notes.

#### LARRAÑAGA MEMBER OF UM FACULTY

Coach Jim Larrañaga is an Adjunct Assistant Professor of Kinesiology and Sport Sciences at the University of Miami.

Due to his head coaching responsibilities, Larrañaga is a guest lecturer at several different classes in the School of Education and Human Development throughout the semester.

#### **COACHING CHANGES FOR THE HURRICANES**

After having the same assistant coaching staff his first four years in Miami, Larrañaga has two new assistant coaches in 2015-16 in Jamal Brunt and Adam Fisher, following the departure of Eric Konkol (Louisiana Tech) and Michael Huger (Bowling Green). Konkol had been an assistant with Coach L 11 seasons and Huger was an assistant coach for eight years and player for four seasons.

Due to the lack of turnover, Coach L has only had nine assistant coaches in the last 14 seasons. Five of his assistants left for a D-I head coaching job, and two others who have worked their way into head coaching jobs. In those 14 seasons, only twice two assistants left at the same time, 1996 (Stan Heath and Steve Merfeld) and 1989 (Jeff Snyder and Ricky Stokes).

Chris Caputo, in his 14th season on Larrañaga's staff and fifth in Coral Gables, was promoted to associate head coach in the summer of 2015.

#### SIGNATURE WINS IN THE COACH L ERA

Since the arrival of Coach Jim Larrañaga, Miami has recorded numerous signature wins during the regular season, both at home and on the road.

#### Home

Feb. 26, 2012 — No. 17 Florida State, 78-62 Nov. 28, 2012 — No. 13/14 Michigan State, 67-59 Jan. 23, 2013 — No. 1 Duke, 90-63 Feb. 9, 2013 — North Carolina, 87-61 Dec. 2, 2014 — No. 24/25 Illinois, W, 70-61 **Road** Feb. 5, 2012 — No. 7/5 Duke, 78-74 0T Feb. 2, 2013 — No. 19 NC State, 79-78

Nov. 17, 2014 – No. 8/7 Florida, W, 69-67 Jan. 13, 2015 – No. 4 Duke, W, 90-74

#### ATTITUDE, COMMITMENT AND CLASS

Attitude, commitment and class are the cornerstone values of the Miami basketball program. Attitude: Be positive. Life is 10% what happens to you and 90% how you react to it. Commitment: Make a total and unconditional commitment to our program. Be passionate about what you do. Class: Show pride and respect in yourself and our program. Be the best you can be in thought, word and deed.

#### **CORAL GABLES AND MIAMI FACTS**

The Florida city of Coral Gables, situated just a few miles southwest of Miami, is part of Miami-Dade County. Incorporated in 1925, Coral Gables was created as a fully-planned community by George Merrick, who envisioned an upscale Miami suburb with large elements of Mediterranean-style architecture to highlight the region's Spanish influence. In 1925, roughly simultaneous to the founding of Coral Gables, the city was selected as the home to the University of Miami, which was constructed that year on 240 acres of land just west of U.S. Route 1, approximately two miles south of downtown Coral Gables.

The average temperature in Coral Gables is 75 degrees.

Coral Gables averages 300 days of sunshine per year.

The Venetian Pool, located in Coral Gables, is acclaimed as "the world's most beautiful public swimming pool."

Miami has 84 miles of beaches.

Miami is the most southerly major city in the continental United States. Miami is the consistently ranked by Dr. Beach's top 10 beaches in the U.S.

	<b>TOP 25</b>			USA TODAY COACHES POLL Feb. 15, 2016									
1	Villanova (44)	22-3	1.601	1	Villanova (25)	22-3	785						
2	Kansas (21)	22-5	1,578	2	Kansas (7)	22-5	764						
2	Oklahoma	20-4	1,378	2	Oklahoma	21-4	680						
4	lowa	20-4	1,349	4	North Carolina	20-4	674						
4 5	North Carolina	20-3 21-4	1,349	4 5	Maryland	21-4	636						
-				-	,								
6	Maryland	22-4	1,248	6	lowa	20-5	624						
7	Virginia	20-5	1,188	7	Xavier	22-3	615						
8	Xavier	22-3	1,174	8	Virginia	20-5	579						
8	Michigan State	21-5	1,174	9	Michigan State	21-5	560						
10	West Virginia	20-5	1,094	10	Miami (FL)	20-4	558						
11	Miami (FL)	20-4	1,036	11	West Virginia	20-5	488						
12	Arizona	21-5	823	12	Arizona	21-5	425						
13	Iowa State	18-7	742	13	Dayton	21-3	382						
14	Kentucky	19-6	692	14	Kentucky	19-6	346						
15	Dayton	21-3	681	15	lowa State	18-7	319						
16	Oregon	20-6	529	16	Purdue	20-6	298						
17	Purdue	20-6	497	17	Oregon	20-6	259						
18	Louisville	19-6	494	18	Notre Dame	18-7	203						
19	Notre Dame	18-7	489	19	Duke	19-6	183						
20	Duke	19-6	462	20	Providence	19-7	161						
21	SMU	21-3	441	21	Indiana	20-6	154						
22	Indiana	20-6	232	22	Baylor	18-7	109						
23	Providence	19-7	125	23	South Carolina	21-4	108						
24	Texas	16-9	123	24	Texas A&M	18-7	106						
25	Baylor	18-7	97	25	Texas	16-9	73						

# GAME 26 | at NORTH CAROLINA - Page 7

### LAST 5 GAMES (5-0)

					Total		3-Poir	nt	F-Thr	WC		Rebou	nds									
##	Player	gp-gs	min	avg	fg-fga	fg%	3fg-fga	3fg%	ft-fta	ft%	off	def	tot	avg	pf	dq	а	to	blk	stl	pts	avg
10	Sheldon McClellan	5-5	160	32.0	22-41	.537	10-20	.500	21-24	.875	1	13	14	2.8	10	0	5	3	2	2	75	15.0
05	Davon Reed	5-5	157	31.4	23-49	.469	6-20	.300	9-12	.750	4	15	19	3.8	7	0	10	3	3	5	61	12.2
13	Angel Rodriguez	5-5	159	31.8	21-47	.447	7-23	.304	5-7	.714	7	7	14	2.8	11	1	29	10	1	6	54	10.8
00	Ja'Quan Newton	4-0	97	24.3	13-29	.448	1-3	.333	9-14	.643	1	9	10	2.5	5	0	7	11	1	3	36	9.0
23	Tonye Jekiri	5-5	144	28.8	20-39	.513	0-0	.000	3-7	.429	13	32	45	9.0	17	0	3	5	3	5	43	8.6
21	Kamari Murphy	5-5	120	24.0	12-20	.600	0-0	.000	11-14	.786	8	24	32	6.4	6	0	0	7	2	3	35	7.0
03	Anthony Lawrence	5-0	78	15.6	11-18	.611	6-9	.667	5-7	.714	5	4	9	1.8	6	0	4	4	6	2	33	6.6
12	James Palmer	5-0	55	11.0	4-17	.235	0-6	.000	4-5	.800	2	2	4	0.8	4	0	1	3	1	3	12	2.4
15	Ebuka Izundu	3-0	14	4.7	1-1	1.000	0-0	.000	0-0	.000	0	0	0	0.0	4	0	0	0	1	1	2	0.7
33	Ivan CruzUceda	3-0	16	5.3	0-5	.000	0-5	.000	0-0	.000	0	3	3	1.0	2	0	0	2	0	0	0	0.0
	Team										4	5	9					1				
	Total	5	1000		127-266	.477	30-86	.349	67-90	.744	45	114	159	31.8	72	1	59	49	20	30	351	70.2
	Opponents	5	1000		124-287	.432	29-83	.349	38-57	.667	59	105	164	32.8	88	0	57	62	19	28	315	63.0

# VS. RANKED TEAMS ---- #16 UTAH, #20/22 BUTLER, #13/11 VIRGINIA, #24/20 DUKE

					Total		3-Point		F-Throw		Rebounds											
##	Player	gp-gs	min	avg	fg-fga	fg%	3fg-fga	3fg%	ft-fta	ft%	off	def	tot	avg	pf	dq	а	to	blk	stl	pts	avg
10	Sheldon McClellan	4-4	123	30.8	24-42	.571	7-18	.389	14-17	.824	1	8	9	2.3	9	0	6	4	1	3	69	17.3
13	Angel Rodriguez	4-4	119	29.8	19-40	.475	9-22	.409	13-15	.867	1	8	9	2.3	10	0	21	6	0	8	60	15.0
23	Tonye Jekiri	4-4	131	32.8	17-27	.630	0-0	.000	10-12	.833	17	23	40	10.0	11	0	5	5	5	2	44	11.0
00	Ja'Quan Newton	4-0	87	21.8	14-36	.389	0-2	.000	15-19	.789	3	9	12	3.0	3	0	10	6	1	3	43	10.8
05	Davon Reed	4-4	110	27.5	14-27	.519	4-11	.364	6-8	.750	2	16	18	4.5	9	0	5	4	1	3	38	9.5
20	Mike Robinson	1-0	1	1.0	2-2	1.000	2-2	1.000	0-0	.000	0	0	0	0.0	1	0	0	0	0	0	6	6.0
33	Ivan CruzUceda	4-2	71	17.8	6-14	.429	5-12	.417	0-0	.000	3	7	10	2.5	7	0	1	2	2	0	17	4.3
15	Ebuka Izundu	1-0	3	3.0	1-1	1.000	0-0	.000	2-4	.500	1	2	3	3.0	0	0	1	0	0	0	4	4.0
12	James Palmer	4-0	45	11.3	4-10	.400	3-7	.429	3-4	.750	0	2	2	0.5	3	0	6	1	1	1	14	3.5
21	Kamari Murphy	4-2	75	18.8	5-13	.385	0-1	.000	1-2	.500	4	9	13	3.3	13	0	1	3	3	2	11	2.8
03	Anthony Lawrence	3-0	34	11.3	3-7	.429	1-4	.250	0-2	.000	1	1	2	0.7	5	0	3	1	0	2	7	2.3
35	Chris Stowell	1-0	1	1.0	0-0	.000	0-0	.000	0-0	.000	0	0	0	0.0	0	0	0	0	0	0	0	0.0
	Team										7	2	9					2				
	Total	4	800		109-219	.498	31-79	.392	64-83	.771	40	87	127	31.8	71	0	59	34	14	24	313	78.2
	Opponents	4	800		99-214	.463	24-66	.364	54-74	.730	43	84	127	31.8	72	1	42	51	5	10	276	69.0

## 2012-13 STATS THROUGH 13 ACC GAMES

					Total		3-Point		F-Throw		Rebounds											
##	Player	gp-gs	min	avg	fg-fga	fg%	3fg-fga	3fg%	ft-fta	ft%	off	def	tot	avg	pf	dq	а	to	blk	stl	pts	avg
35	Kenny Kadji	13-13	364	28.0	67-127	.528	19-45	.422	23-41	.561	15	62	77	5.9	31	1	8	24	16	3	176	13.5
00	Shane Larkin	13-13	468	36.0	61-125	.488	24-59	.407	19-30	.633	5	54	59	4.5	17	0	64	29	3	24	165	12.7
01	Durand Scott	13-13	434	33.4	55-127	.433	11-39	.282	24-32	.750	9	38	47	3.6	34	2	39	25	0	23	145	11.2
15	Rion Brown	13-0	271	20.8	35-75	.467	19-49	.388	14-17	.824	8	11	19	1.5	13	0	9	6	0	6	103	7.9
04	Trey McKinney Jones	13-13	374	28.8	34-95	.358	17-54	.315	18-23	.783	3	36	39	3.0	16	0	27	14	0	9	103	7.9
45	Julian Gamble	13-13	310	23.8	45-80	.563	0-0	.000	11-25	.440	34	48	82	6.3	35	1	4	11	37	8	101	7.8
42	Reggie Johnson	9-0	189	21.0	23-55	.418	0-4	.000	16-25	.640	16	45	61	6.8	22	0	6	21	9	4	62	6.9
23	Tonye Jekiri	13-0	92	7.1	9-16	.563	0-0	.000	2-5	.400	13	10	23	1.8	10	0	2	7	4	3	20	1.5
21	Erik Swoope	9-0	42	4.7	3-7	.429	0-0	.000	1-5	.200	3	8	11	1.2	4	0	0	1	0	0	7	0.8
10	Raphael Akpejiori	8-0	46	5.8	3-9	.333	0-0	.000	0-0	.000	3	8	11	1.4	6	0	1	1	1	3	6	0.8
03	Steve Sorenson	4-0	5	1.3	0-0	.000	0-0	.000	1-2	.500	0	0	0	0.0	0	0	0	3	0	0	1	0.3
12	Justin Heller	4-0	5	1.3	0-2	.000	0-1	.000	0-0	.000	0	1	1	0.3	1	0	1	2	0	0	0	0.0
	Team										18	31	49									
	Total	13	2600		335-718	.467	90-251	.359	129-205	.629	127	352	479	36.8	189	4	161	144	70	83	889	68.4
	Opponents	13	2600		275-725	.379	67-229	.293	121-189	.640	129	299	428	32.9	210	3	130	151	39	76	738	56.8

MIAMI'S RECORD WHEN	2015-	16	CO/	CH L
RECORD	ALL	ACC	AT UM	ACC
All games	21-4	10-3	112-53	51-32
Home	13-1	6-0	61-20	29-13
Away	5-3	3-3	35-24	22-19
Neutral	3-0	55	16-9	22 17
November	5-1		24-7	
December	6-0		21-9	0-1
January	5-3	5-3	23-14	21-14
February	5-0	5-0	25-14	24-14
March	J-0	J-0	19-8	6-3
			0-1	0-3
April			0-1	0-2
Va Tan 10 ann an anta			4.0	
Vs. Top 10 opponents		1 1	4-8	3-7
Vs. Top 25 opponents (includes Top 10)	3-1	1-1	11-21	6-16
Vs. RV opponents (either or both polls)	1-0	0.0	9-2	3-0
Vs. teams over .500 on game day	16-4	9-3	70-46	35-27
Vs. teams under .500 on game day	2-0	1-0	27-6	12-5
Vs. teams at .500 on game day	3-0		14-1	4-0
While UM is in the Top 25	16-4	10-3	36-12	22-8
While UM is RV (only)	5-0		19-4	4-1
Leading at halftime	19-1	7-1	82-13	34-10
Trailing at halftime	4-3	3-2	25-38	13-21
Tied at halftime			5-2	3-1
Single overtime	1-0		3-6	1-2
Double overtime			3-1	2-1
In overtime games (single+double)	1-0		6-7	3-3
Leading with 2:00 left in regulation	20-1	10-0	102-7	47-3
Trailing with 2:00 left in regulation	1-3	0-3	8-43	3-28
Tied with 2:00 left in regulation		0.5	2-1	0-1
nea with 2.00 fert in regulation			21	01
UM shoots 50% or better from field	11-1	3-0	39-3	13-2
UM shoots 40-49% from field	6-2	4-2	58-15	32-12
		3-1		
UM shoots under 40% from field	4-1		15-35	6-18
Opp. shoots 50% or better from field	2-2	1-2	7-15	3-9
Opp. shoots 40-49% from field	9-2	4-1	49-25	25-15
Opp. shoots under 40% from field	10-0	5-0	57-13	23-8
UM shoots 70% or better from the line	19-3	9-2	73-27	31-17
UM shoots less than 70% from the line	2-1	1-1	39-26	20-14
UM makes more 3-point FGs	13-2	5-2	57-23	27-18
UM makes fewer 3-point FGs	6-1	4-0	36-20	18-11
3-point FGs are even	2-1	1-1	10-3	6-3
Four or more Canes in double figures	13-2	5-1	54-11	23-8
Three Canes score in double figures	6-1	4-1	42-22	22-9
Two or less Canes score in double figures	2-1	1-1	16-20	6-15
UM outrebounds opponent	13-1	3-1	74-18	28-12
Opp. outrebounds UM	7-3	6-2	33-35	21-20
Tied in rebounds	1-0	1-0	5-0	2-0
UM records 10 or more steals	4-0	3-0	17-4	7-1
UM records 15 or more assists	5-1	1-0	33-2	15-1
		10-3	100-46	46-28
	/11-4		100 10	
UM commits less than 15 turnovers	20-4		10_2	2.1
UM commits less than 15 turnovers UM commits 15 or more turnovers	1-0		10-2	
UM commits less than 15 turnovers UM commits 15 or more turnovers UM commits less turnovers than opp.	1-0 13-3	8-2	65-23	31-12
UM commits less than 15 turnovers UM commits 15 or more turnovers UM commits less turnovers than opp. UM commits more turnovers than opp.	1-0 13-3 4-1	8-2 0-1	65-23 36-19	31-12 15-14
UM commits less than 15 turnovers UM commits 15 or more turnovers UM commits less turnovers than opp.	1-0 13-3	8-2	65-23	31-12 15-14
UM commits less than 15 turnovers UM commits 15 or more turnovers UM commits less turnovers than opp. UM commits more turnovers than opp. Tied in turnovers	1-0 13-3 4-1 4-0	8-2 0-1 2-0	65-23 36-19 11-10	31-12 15-14 5-6
UM commits less than 15 turnovers UM commits 15 or more turnovers UM commits less turnovers than opp. UM commits more turnovers than opp. Tied in turnovers UM scores 59 points or less	1-0 13-3 4-1 4-0 0-1	8-2 0-1 2-0 0-1	65-23 36-19 11-10 9-26	31-12 15-14 5-6 5-17
UM commits less than 15 turnovers UM commits 15 or more turnovers UM commits less turnovers than opp. UM commits more turnovers than opp. Tied in turnovers UM scores 59 points or less UM scores between 60-69 points	1-0 13-3 4-1 4-0 0-1 6-2	8-2 0-1 2-0 0-1 5-2	65-23 36-19 11-10 9-26 33-17	31-12 15-14 5-6 5-17 18-7
UM commits less than 15 turnovers UM commits 15 or more turnovers UM commits less turnovers than opp. UM commits more turnovers than opp. Tied in turnovers UM scores 59 points or less UM scores between 60-69 points UM scores between 70-79 points	1-0 13-3 4-1 4-0 0-1 6-2 6-1	8-2 0-1 2-0 0-1 5-2 4-0	65-23 36-19 11-10 9-26 33-17 43-9	3-4 31-12 15-14 5-6 5-17 18-7 18-7
UM commits less than 15 turnovers UM commits 15 or more turnovers UM commits less turnovers than opp. UM commits more turnovers than opp. Tied in turnovers UM scores 59 points or less UM scores between 60-69 points UM scores between 70-79 points UM scores between 80-89 points	1-0 13-3 4-1 4-0 0-1 6-2 6-1 5-0	8-2 0-1 2-0 0-1 5-2	65-23 36-19 11-10 9-26 33-17 43-9 18-1	31-12 15-14 5-6 5-17 18-7 18-7 6-1
UM commits less than 15 turnovers UM commits 15 or more turnovers UM commits less turnovers than opp. UM commits more turnovers than opp. Tied in turnovers UM scores 59 points or less UM scores between 60-69 points UM scores between 70-79 points	1-0 13-3 4-1 4-0 0-1 6-2 6-1	8-2 0-1 2-0 0-1 5-2 4-0	65-23 36-19 11-10 9-26 33-17 43-9	31-12 15-14 5-6 5-17 18-7 18-7 6-1
UM commits less than 15 turnovers UM commits 15 or more turnovers UM commits less turnovers than opp. UM commits more turnovers than opp. Tied in turnovers UM scores 59 points or less UM scores between 60-69 points UM scores between 70-79 points UM scores between 80-89 points	1-0 13-3 4-1 4-0 0-1 6-2 6-1 5-0	8-2 0-1 2-0 0-1 5-2 4-0	65-23 36-19 11-10 9-26 33-17 43-9 18-1	31-12 15-14 5-6 5-17 18-7 18-7 18-7 6-1 3-0
UM commits less than 15 turnovers UM commits 15 or more turnovers UM commits less turnovers than opp. UM commits more turnovers than opp. Tied in turnovers UM scores 59 points or less UM scores between 60-69 points UM scores between 70-79 points UM scores between 80-89 points UM scores between 90-99 points	1-0 13-3 4-1 4-0 0-1 6-2 6-1 5-0 3-0	8-2 0-1 2-0 0-1 5-2 4-0	65-23 36-19 11-10 9-26 33-17 43-9 18-1 8-0	31-12 15-14 5-6 5-17 18-7 18-7 18-7 6-1 3-0
UM commits less than 15 turnovers UM commits 15 or more turnovers UM commits less turnovers than opp. UM commits more turnovers than opp. Tied in turnovers UM scores 59 points or less UM scores between 60-69 points UM scores between 70-79 points UM scores between 80-89 points UM scores between 90-99 points UM scores 100 or more points Playing during the morning (11 a.m.)	1-0 13-3 4-1 4-0 0-1 6-2 6-1 5-0 3-0	8-2 0-1 2-0 0-1 5-2 4-0	65-23 36-19 11-10 9-26 33-17 43-9 18-1 8-0 1-0	31-12 15-14 5-6 5-17 18-7 18-7 6-1 3-0 0-0
UM commits less than 15 turnovers UM commits 15 or more turnovers UM commits less turnovers than opp. UM commits more turnovers than opp. Tied in turnovers UM scores 59 points or less UM scores between 60-69 points UM scores between 70-79 points UM scores between 80-89 points UM scores between 90-99 points UM scores 100 or more points Playing during the morning (11 a.m.) Playing during the afternoon	1-0 13-3 4-1 4-0 0-1 6-2 6-1 5-0 3-0 1-0  5-3	8-2 0-1 2-0 0-1 5-2 4-0 1-0 3-2	65-23 36-19 11-10 9-26 33-17 43-9 18-1 8-0 1-0 1-0 34-18	31-12 15-14 5-6 5-17 18-7 18-7 6-1 3-0 0-0 0-0 19-13
UM commits less than 15 turnovers UM commits 15 or more turnovers UM commits less turnovers than opp. UM commits more turnovers than opp. Tied in turnovers UM scores 59 points or less UM scores between 60-69 points UM scores between 70-79 points UM scores between 80-89 points UM scores between 90-99 points UM scores 100 or more points Playing during the morning (11 a.m.) Playing during the afternoon Playing in the evening (5 p.m. or later)	1-0 13-3 4-1 4-0 0-1 6-2 6-1 5-0 3-0 1-0  5-3 16-1	8-2 0-1 2-0 0-1 5-2 4-0 1-0 3-2 7-1	65-23 36-19 11-10 9-26 33-17 43-9 18-1 8-0 1-0 1-0 1-0 34-18 76-34	31-12 15-14 5-6 5-17 18-7 18-7 6-1 3-0 0-0 19-13 32-19
UM commits less than 15 turnovers UM commits 15 or more turnovers UM commits less turnovers than opp. UM commits more turnovers than opp. Tied in turnovers UM scores 59 points or less UM scores between 60-69 points UM scores between 70-79 points UM scores between 80-89 points UM scores between 90-99 points UM scores 100 or more points Playing during the morning (11 a.m.) Playing during the afternoon Playing in the evening (5 p.m. or later) Games decided by three points or less	1-0 13-3 4-1 4-0 0-1 6-2 6-1 5-0 3-0 1-0  5-3 16-1 2-1	8-2 0-1 2-0 0-1 5-2 4-0 1-0 3-2 7-1 2-0	65-23 36-19 11-10 9-26 33-17 43-9 18-1 8-0 1-0 1-0 34-18 76-34 14-13	31-12 15-14 5-6 5-17 18-7 18-7 6-1 3-0 0-0 0-0 19-13 32-19 7-9
UM commits less than 15 turnovers UM commits 15 or more turnovers UM commits less turnovers than opp. UM commits more turnovers than opp. Tied in turnovers UM scores 59 points or less UM scores between 60-69 points UM scores between 70-79 points UM scores between 80-89 points UM scores between 90-99 points UM scores 100 or more points Playing during the morning (11 a.m.) Playing during the afternoon Playing in the evening (5 p.m. or later)	1-0 13-3 4-1 4-0 0-1 6-2 6-1 5-0 3-0 1-0  5-3 16-1	8-2 0-1 2-0 0-1 5-2 4-0 1-0 3-2 7-1	65-23 36-19 11-10 9-26 33-17 43-9 18-1 8-0 1-0 1-0 1-0 34-18 76-34	31-12 15-14 5-6 5-17 18-7

## UM SINCE THE ARRIVAL OF JIM LARRAÑAGA IN 2011

- 2013 ACC Regular Season Champions
- 2013 ACC Tournament Champions
- Ranked No. 2/2 Miami's program high Feb. 18, 2013
- No. 1 seed at 2013 ACC Tournament
- No. 2 seed in 2013 NCAA Tournament • Won school record 29 games in 2013
- Won school record 29 games in 2
   Won 15 ACC games in 2013
- WOIT IS ACC VALUES III 2015
- 14-game win streak (tied 1946-47 and 2001-02) from Jan. 2 Feb. 19, 2013
- 13-0 start in 2013 conference play, topping school-best nine ACC victories, which was set in 2011-12
- Sophomore Shane Larkin selected No. 18 in the 2013 NBA Draft by Atlanta Hawks, then traded to Dallas Mavericks
- All six seniors from 2012-13 championship season earned academic degree from UM: Garrius Adams, Julian Gamble, Reggie Johnson, Kenny Kadji, Trey McKinney Jones, Durand Scott
- Defeated No. 1 Duke, 90-63, on Jan. 23, 2013 in Coral Gables
- Defeated Duke twice within 12 months, at both Cameron Indoor Stadium and the BankUnited Center
- First team to beat Duke and UNC by 20+ points in the same season since Maryland in '74-75 season
- $\bullet$  First team to be at Duke and UNC by 25+ points since the start of ACC play in 1953
- Defeated three teams in The Triangle in the same season: UNC, Duke & NC State
- In 2012-13 defeated three teams in the Top 20 for the first time since joining the ACC the last time was in 1999-00
- Five home sellouts of 7,972 fans vs. Duke, Florida State, North Carolina, Virginia and Clemson
- Played in championship game of the NIT, against Stanford, in Madison Square Garden
- Only team to defeat 2015 National Champion Duke on their home court
- Snapped Duke's 19-game ACC home game winning streak at Cameron Indoor Stadium
- Ended Duke's 41-game home winning streak, the longest active streak in Division I

• Snapped Florida's 33-game home winning streak at the Stephen C. O'Connell Center, which was the third-longest in the country, behind 34 from both Duke and Stephen F. Austin

• Ended Florida's 25-game home non-conference winning streak at the Stephen C. O'Connell Center

• Miami's 90 points scored against Duke in 2015 were the most points scored by an unranked opponent in a regulation win in Cameron Indoor Stadium since NC State's 96 points on Feb. 23, 1983.

• Dealt Duke its last two regular-season losses by 16-or-more points: 27 (90-63) on Jan. 23, 2013 at Miami and 16 (90-74) on Jan. 13, 2015 at Duke

Handed Duke the most lopsided loss (16 points) an unranked visitor has handed to a ranked Blue Devil team in the ACC era
 Dealt Duke two of its five overall, and three ACC, losses by 16-plus points

- Scored 90 points against Duke twice
- In 2014-15, defeated 500-win coaches Mike Krzyzewski, Jim Boeheim and Billy Donovan
- Won at Cameron Indoor Stadium twice
- Defeated a pair of top-8 teams in the same season, both on the road: No. 6/7 Florida and No. 4 Duke
- Won two true road games against ranked opponents for the first time since 1998-99: No. 6/7 Florida and No. 4 Duke • First team to defeated Duke and Syracuse on the road in the same season since the 1983-84 season (UNC).

#### **AWARDS**

- 2013 Coach of the Year Jim Larrañaga
- 2013 Naismith Coach of the Year Jim Larrañaga
- 2013 ACC Coach of the Year Jim Larrañaga
- 2013 Henry Iba National Coach of the Year Jim Larrañaga
- 2013 Adolph Rupp Cup Coach of the Year Jim Larrañaga
- 2013 ACC Player of the Year (Coaches) Shane Larkin
- 2013 ACC Defensive Player of the Year Durand Scott

Nine All-ACC selections: Shane Larkin 1st team, Kenny Kadji 2nd team & 3rd team, Scott H.M. (twice), Rion Brown 3rd team, Tonye Jekiri H.M., Sheldon McClellan H.M., Angel Rodriguez H.M.

Victory Date

02/10/88

50

- Four All-ACC Defensive Team players: Shane Larkin, Durand Scott, Julian Gamble, Tonye Jekiri
- 2012 ACC All-Rookie Team Shane Larkin
- ACC All-Academic Team Raphael Akpejiori (2013), Davon Reed (2014, 2015)
- 2013 ACC Tournament MVP Shane Larkin
- Four ACC All-Tournament team nods:
- Shane Larkin (1st), Durand Scott (1st), Julian

Gamble (2nd), Trey McKinney Jones (2nd) • Seven ACC Player of the Week awards: Reggie Johnson (2012), Durand Scott (2012 & 2013), Shane Larkin (2013),

- Angel Rodriguez (2014) and Sheldon McClellan (2014).
- One ACC Rookie of the Week: Shane Larkin (2012)
- Two NIT All-Tournament Team selections: Sheldon McClellan, Davon Reed
- NABC Honors Court: Raphael Akpejiori
- ACC Academic Honor Roll: Raphael Akpejiori, Justin Heller, Donnavan Kirk

100	02/23/91	Kent State	84-57	Bowling Green
150	12/22/94	at Ohio State	59-50	Bowling Green
200	12/27/97	Northeastern	66-60	George Mason
250	12/20/00	Coastal Carolina	81-65	George Mason
300	12/02/03	East Carolina	76-65	George Mason
350	01/26/06	William & Mary	81-58	George Mason
400	02/27/08	William & Mary	68-59	George Mason
450	12/08/10	Loyola (Md.)	66-52	George Mason
500	01/05/12	at Georgia Tech	62-49	Miami
550	01/24/15	at Syracuse	66-62	Miami
100th wi	n at Miami	Co. of Charleston, 12/	/19/15	85-63

**COACH LARRAÑAGA'S MILESTONE VICTORIES** 

Opponent

Miami (Ohio)

School

**Bowling Green** 

Score

65-59

# **COACH JIM LARRAÑAGA**

# **COACHING HONORS**

2013 AP Coach of the Year
2013 Naismith Coach of the Year
2013 Henry Iba Coach of the Year
2006 Clair Bee Coach of the Year
2013 Adolph Rupp Cup Coach of the Year
2013 NABC All-District II Coach
2013 USBWA District IV Coach of the Year
2013 ACC Coach of the Year
2001 & 1999 CAA Coach of the Year
1997 MAC Coach of the Year
Six NCAA tournament appearances: 2013, 2011, 2008, 2006, 2001, 1999
Eight postseason NIT appearances: 2015, 2012, 2009, 2004, 2002, 1997,
1991, 1990
Nine 20-win seasons

# NOTABLE COLLEGE PLAYERS COACHED

- Shane Larkin (Miami) ACC Player of the Year, ACC Tournament MVP, USBWA All-District, Sporting News All-American, finalist for Cousy, Naismith & Wooden awards, All-ACC First Team and All-ACC Defensive Team
- Durand Scott (Miami) ACC Defensive Player of the Year, ACC Tournament First Team, All-ACC Third Team
- George Evans (George Mason) Three-time CAA Player of the Year, CAA Rookie of the Year, three-time CAA Defensive Player of the Year, three-time CAA All-Defensive Team
- Antonio Daniels (Bowling Green) MAC Player of the Year, MAC Freshman of the Year

# **STUDENT-ATHLETE HONORS**

Three All-America players

- Nine All-Atlantic Coast Conference selections
- Four ACC All-Tournament team selections
- Four coaches and three media ACC All-Defensive Team selections
- 28 All-Colonial Athletic Association conference selections
- Nine CAA All-Defensive Team selections
- **Eight CAA All-Rookie Team selections**
- Three Dean Ehlers Award winners given to the CAA player who best meets the criteria of academic achievement, leadership and community service.
- 12 All-MAC Conference selections

Two MAC Freshman of the Year selections

- Four MAC All-Freshman Team selections
- Two NIT All-Tournament Team selections

One NABC Honors Court selection Three ACC Academic Honor Roll student-athletes

#### **NBA PLAYERS COACHED**

Lance Blanks	Frank Booker	Rick Carlisle
Antonio Daniels	Jeff Jones	Andrew Kennedy
Jeff Lamp	Shane Larkin	Lewis Latimore
Jason Miskiri	Olden Polynice	Lee Raker
Ralph Sampson	Tom Sheehey	<b>Clinton Venable</b>
Othell Wilson	Ricky Wilson	

#### WINNINGEST ACTIVE COACHES VS. MAJOR SCHOOLS

-as of	Nov. 2015	
Rank		vs. Major Schools
1	Mike Krzyzewski, Duke	1,018
2	Jim Boeheim, Syracuse	966
3	Roy Williams, North Carolina	750
4	Rick Pitino, Louisville	720
5	Cliff Ellis, Coastal Carolina	694
6	Bob Huggins, West Virginia	693
7	John Calipari, Kentucky	635
8	Rick Barnes, Tennessee	604
9	Lon Kruger, Oklahoma	561
10	Bill Self, Kansas	559
11	Tubby Smith, Texas Tech	538
<u>12 Tie</u>	Jim Larrañaga, Miami	533
12 Tie	Dana Altman, Oregon	533
14	John Beilein, Michigan	459
15	Kelvin Sampson, Houston	438

## LARRAÑAGA YEAR-BY-YEAR

		Overall	I Conference		Post
Year	School	W-L	W-L Fini		sh Season
1977-78	American International	14-13			
1978-79	American International	13-13			
1986-87	Bowling Green	15-14	10-6	3	
1987-88	Bowling Green	12-16	7-9	t-5	
1988-89	Bowling Green	13-15	6-10	t-6	
1989-90	Bowling Green	18-11	9-7	t-3	NIT 0-1
1990-91	Bowling Green	17-13	9-7	t-4	NIT 0-1
1991-92	Bowling Green	14-15	8-8	5	
1992-93	Bowling Green	11-16	8-10	t-6	
1993-94	Bowling Green	18-10	12-6	t-2	
1994-95	Bowling Green	16-11	10-8	t-5	
1995-96	Bowling Green	14-13	9-9	t-6	
1996-97	Bowling Green	22-10	13-5	t-1	NIT 0-1
1997-98	George Mason	9-18	6-10	6	
1998-99	George Mason	19-11	13-3	1	NCAA 0-1
1999-00	George Mason	19-11	12-4	t-1	
2000-01	George Mason	18-12	11-5	3	NCAA 0-1
2001-02	George Mason	19-10	13-5	2	NIT 0-1
2002-03	George Mason	16-12	11-7	4	
2003-04	George Mason	23-10	12-6	3	NIT 2-1
2004-05	George Mason	16-13	10-8	6	
2005-06	George Mason	27-8	15-3	t-1	NCAA 4-1
2006-07	George Mason	18-15	9-9	5	
2007-08	George Mason	23-11	12-6	2	NCAA 0-1
2008-09	George Mason	22-11	13-5	2	NIT 0-1
2009-10	George Mason	17-15	12-6	4	CIT 0-1
2010-11	George Mason	27-7	16-2	1	NCAA 1-1
2011-12	Miami	20-13	9-7	t-4	NIT 1-1
2012-13	Miami	29-7	15-3	1	NCAA 2-1
2013-14	Miami	17-16	7-11	10	
2014-15	Miami	25-13	10-8	6	NIT 4-1
2015-16	Miami	21-4	10-3		
	Overall	582-387	317-19	96	14-15

# WINNINGEST COACHES

AII-1	Time	-as	of	No	v.	20	1	5	
					_				

All-i	<b>Time</b> -as of Nov. 20	
		al Wins
1	Mike Krzyzewski	1018
2	Jim Boeheim	966
3	Bob Knight	902
4	Dean Smith	879
5	Adolph Rupp	876
6	Jim Calhoun	873
7	Jim Phelan	830
8	Eddie Sutton	806
9	Lefty Driesell	786
10	Lute Olson	780
11	Lou Henson	779
12	Cliff Ellis	770
13	Bob Huggins	765
14	Ed Diddle	759
15	Henry Iba	755
16	Roy Williams	750
17	Phog Allen	746
18	Rollie Massimino	745
19	John Chaney	741
20	Bo Ryan	740
21	Jerry Tarkanian	729
22	Norm Stewart	729
23	Ray Meyer	724
24	Rick Pitino	722
25	Don Haskins	719
26	Rick Byrd	711
27	Jerry Slocum	699
28	Mike Montgomery	677
29	Denny Crum	675
30	Gary Williams	668
31	John Wooden	664
32	Larry Hunter	664
33	Ralph Miller	657
34	Tom Penders	649
35	Gene Bartow	647
36	John Beilein	642
37	Billy Tubbs	641
38	Homer Drew	640
39 40	Marv Harshman Hugh Durham	637 633
40 41	Norm Sloan	624
41	Stew Morrill	624 620
		615
43 44	Ben Braun Rick Barnes	604
44	Slats Gill	599
45 46	Tom Davis	598
47	Abe Lemons	597
48	John Thompson	596
49	John Calipari	593
50	Guy Lewis	592
51	Bobby Cremins	579
52	Pat Douglass	573
53	Eldon Miller	568
54	Davey Whitney	566
55	Gale Catlett	565
56	Gary Colson	563
<u>T57</u>	Jim Larrañaga	561
T57	Lon Kruger	561
59	John Kresse	560
60	Bill Self	559
61	Tony Hinkle	558
62	Glenn Wilkes	551

# GAME 26 | at NORTH CAROLINA - Page 11

MIAMI HIGHS		<b>OPPONENT HIGHS</b>	
Points	105, vs. Mississippi State 11/19	Points	85, at NC State, 1/30
Points/Half	59 (1st), vs. Mississippi State 11/19	Points/Half	50, vs. Louisiana 11/16
Field Goals Made	34 (2x) last at La Salle, 12/22	Field Goals Made	31, vs. Notre Dame, 2/3
Field Goal Att.	64 (2x) last vs. Wake Forest, 1/23	Field Goal Att.	67 (2x) last vs. Notre Dame, 2/3
Field Goal Pct.	56.7, vs. Mississippi State 11/19	Field Goal Pct.	50.9, at NC State, 1/30
3-Point FG Made	12, vs. Louisiana 11/16	3-Point FG Made	12, vs. Northeastern, 11/27
3-Point FG Att.	31, vs. UTRGV 11/13	3-Point FG Att.	24, at La Salle, 12/22
Free Throws Made	28, vs. Mississippi State 11/19	Free Throws Made	26, at NC State, 1/30
Free Throw Att.	38, vs. Mississippi State 11/19	Free Throw Att.	31, at NC State, 1/30
Rebounds	51, at La Salle, 12/22	Rebounds	41 (2x) last at NC State, 1/30
Assists	24, vs. Duke, 1/25	Assists	15, at Clemson, 1/16
Steals	12 (2x) last vs. Wake Forest, 1/23	Steals	13, vs. College of Charleston, 12/19
Blocks	7 (5x) last vs. Virginia Tech, 2/17	Blocks	6, at Florida State, 2/15
Turnovers	17, vs. College of Charleston, 12/19	Turnovers	19, vs. Syracuse, 1/2
Bench Points	50, vs. Mississippi State 11/19	Bench Points	30, at Florida State, 2/15
Victory Margin	46, at La Salle, 12/22	Victory Margin	16, at NC State, 1/30

MIAMI LOWS		OPPONENT LOWS	
Points	58, at Virginia, 1/12	Points	49 (2x) last vs. Virginia Tech, 2/17
Points/Half	17 (1st), vs. Syracuse, 1/2	Points/Half	21 (1st), vs. Charlotte, 12/5
Field Goals Made	18, vs. Syracuse, 1/2	Field Goals Made	16, vs. Virginia Tech, 2/17
Field Goal Att.	48, vs. Virginia Tech, 2/17	Field Goal Att.	47, at Virginia, 1/12
Field Goal Pct.	34.6, vs. Syracuse, 1/2	Field Goal Pct.	29.6, vs. Virginia Tech, 2/17
3-Point FG Made	2, at Boston College, 1/20	3-Point FG Made	1, vs. Florida, 12/8
3-Point FG Att.	10, at Boston College, 1/20	3-Point FG Att.	7, at Virginia, 1/12
Free Throws Made	7, vs. Northeastern, 11/27	Free Throws Made	4 (2x) last at Florida State, 2/15
Free Throw Att.	9, vs. Northeastern, 11/27	Free Throw Att.	8, vs. Notre Dame, 2/3
Rebounds	23, at NC State, 1/30	Rebounds	24, at La Salle, 12/22
Assists	8 (3x) last vs. Virginia Tech, 2/17	Assists	5, vs. Princeton, 12/29
Steals	2, vs. Princeton, 12/29	Steals	1 (2x) last at Virginia, 1/12
Blocks	0, vs UTRGV 11/13	Blocks	0 (2x) last vs. Duke, 1/25
Turnovers	6, at Georgia Tech, 2/7	Turnovers	5, vs. Charlotte, 12/5
Bench Points	3, vs. Florida, 12/8	Bench Points	7 (2x) last vs. Duke, 1/25
Victory Margin	2 (2x) last at Florida State, 2/15	Victory Margin	1, vs. Northeastern, 11/27

#### 

Points	27, Sheldon McClellan, vs. Utah 11/20	P
Field Goals Made	10, Sheldon McClellan, vs. Utah 11/20	F
Field Goal Attempts	14 (3x) last Davon Reed & Sheldon McClellan, at Florida State, 2/15	F
3-Point FG Made	4 (4x), last Anthony Lawrence, Jr., vs. Notre Dame, 2/3	3
3-Point FG Attempts	9 (2x), Sheldon McClellan, last at Florida State, 2/15	3
Free Throws Made	12, Sheldon McClellan, vs. Syracuse, 1/2	F
Free Throw Attempts	14, Sheldon McClellan, vs. Syracuse, 1/2	F
Rebounds	17, Tonye Jekiri, at Boston College, 1/20	F
Assists	11, Angel Rodriguez, vs. Duke, 1/25	A
Blocks	5, Tonye Jekiri, vs. Northeastern, 11/27	B

#### OPPONENT INDIVIDUAL HIGHS

	OFF ONLIGE INDIVIDUAL INGIN	
0	Points	30, Cat Barber, at NC State, 1/30
0	Field Goals Made	11, Shavon Shields, at Nebraska, 12/1
5	Field Goal Attempts	25, Shavon Shields, at Nebraska, 12/1
3	3-Point FG Made	5 (3x) last Malachi Richardson, Syracuse, 1/2
5	3-Point FG Attempts	10 Quincy Ford, vs. Northeastern, 11/27
0 0 5 3 5 2 2 0 5 7	Free Throws Made	11, David Walker, vs. Northeastern, 11/27
2	Free Throw Attempts	12, David Walker, vs. Northeastern, 11/27
0	Rebounds	13, Shawn Long, vs. Louisiana, 11/16
5	Assists	8 (2x) last Eli Carter, at Boston College, 1/20
7	Blocks	4, Jake Hammond, at Nebraska, 12/1

### THE LAST TIME ....

#### Player Had a Double-Double

Tonye Jekiri (10 pts, 10 reb) vs. Pittsburgh, 2/9/16 Miami Opponent Brandon Ingram (19 pts, 10 reb) vs. Duke, 1/25/16

#### **Player Had a Triple-Double**

Miami Anthony King (11 pts, 10 reb, 13 blks) vs. Florida Atlantic, 11/29/04 Opponent Brendan Haywood (18 pts, 14 reb, 10 blks), North Carolina, 12/4/00

#### Two Players Had Double-Doubles

Reggie Johnson (22 pts, 11 rebs) & Kenny Kadji (12 pts, 12 rebs), vs. Stetson, 11/9/12 Miami Brice Johnson (22 pts, 11 rebs) & J.P. Tokoto (10 pts, 10 rebs), North Carolina, 2/28/15 Opponent

#### Team Scored 100 Points

105 vs. Mississippi State, 11/19/15 Miami 105, North Carolina, 1/31/07 Opponent

#### Team Scored 50 Points in a Half

55 (2nd half) at La Salle, 12/22/15 Miami Opponent 50 (2nd half) vs. Louisiana, 11/16/15

#### Team Shot 50 Percent in Both Halves

```
.630 (17-27) / .500 (31-55) vs. Notre Dame, 2/3/16
   Miami
             .563 (9-16) / .520 (13-25) at Florida State, 2/1/15
Opponent
```

#### Team Shot 60 Percent in a Half

Miami .680 (17-25), second half, vs. Virginia Tech, 2/17/16 .611 (11-18), second half, at Virginia, 1/12/16 Opponent

#### Team Shot 70 Percent in a Half

Miami .739 (17-23), first half, at Florida State, 2/13/13

Team Shot 60 Percent in a Game .638 (30-47), at Florida State, 2/13/13 Miami Opponent .622 (23-37), Clemson, 12/21/08

#### Team Shot Less Than 30 Percent in a Game

.293 (12-41), vs. Eastern Kentucky, 12/19/14 Miami Opponent .296 (16-54), vs. Virginia Tech, 2/17/16

#### THE LAST TIME A MIAMI FRESHMAN ...

Scored 26+ Points:	Durand Scott, 29, vs. North Carolina, 3/02/10
Scored 20-25 Points:	Deandre Burnett, 21, vs. Green Bay, 12/6/14
Perfect from Field (5+ att):	Reggie Johnson (RS), 8-of-8, vs. Wake Forest, 3/11/10
Perfect from 3-Point (3+ att)	: Anthony Lawrence, 4-of-4, vs. Notre Dame, 2/3/16
10+ Rebounds:	Reggie Johnson (RS), 12, vs. Virginia Tech, 03/12/10
10+ Assists:	Durand Scott, 10, vs. North Carolina Central, 11/14/09
5-9 Assists:	Ja'Quan Newton, 5, at Notre Dame, 1/17/15
5+ Steals:	Shane Larkin, 6, vs. North Carolina, 01/10/12
4+ Blocks:	Raphael Akpejiori, 4, McNeese State, 11/24/10
Double-Double:	Julian Gamble (RS), 13 points, 13 rebounds, North Florida, 12/31/08

#### **Player Scored 30 Points**

Miami Sheldon McClellan (31), at Charlotte, 11/25/14 Opponent Cat Barber (30), at NC State, 1/30/16

#### **Player Scored 35 Points**

Miami	Jack McClinton (35) vs. North Carolina, 3/15/09
Opponent	Xavier Rathan-Mayes (35) Florida State, 2/25/15

#### Player Scored 40 Points

Miami	Darius Rice (43) vs. Connecticut, 1/20/03
Opponent	Sean Singletary (41), Virginia, 3/1/08

#### Two Players Scored 20 Points

Miami	Sheldon McClellan (27), Tonye Jekiri (20), Utah, 11/20/15
Opponent	David Walker (21), Quincy Ford (24), Northeastern, 11/27/15

#### **Three Players Scored 20 Points**

Miami	Dwayne Colins (23), Brian Asbury (21), Jack McClinton (20) vs. Virginia Tech, 1/25/09
Opponent	Travis Mays (40), Alvin Heggs (22), Lance Blanks (21), Texas, 2/22/89

#### Five (not 5+) Players Scored in Double Figures

Miami	Anthony Lawrence, Jr. (18), Sheldon McClellan (12), Angel Rodriguez (12),
	Ja'Quan Newton (12), Kamari Murphy (11) vs. Notre Dame, 2/3/16
Opponent	Shawn Long (21), Jay Wright (13), Kasey Shepherd (12),
••	Bryce Washington (11), Devonta Walker (11) vs. Louisiana 11/16/15

#### Six (not 6+) Players Scored in Double Figures

Davon Reed (19), Angel Rodriguez (18), Sheldon McClellan (16), Ivan Cruz Uceda (13), Anthony Lawrence (12), Ja'Quan Newton (11) Miami vs. Louisiana 11/16/15

#### Seven+ Players Scored in Double Figures

Sheldon McClellan (18), Ja'Quan Newton (15), James Palmer (14), Ebuka Izundu (11) Miami Angel Rodriguez (11), Ivan Cruz Uceda (10), Anthony Lawrence Jr. (10) vs. Mississippi State 11/19/15

#### **Player Grabbed 15 Rebounds**

Miami	Tonye Jekiri (15) at Louisville, 2/21/15
Opponent	Jahlil Okafor (15), at Duke, 1/13/15

#### **Two Players Grabbed 10 Rebounds**

Miami	Tonye Jekiri (14), Kamari Murphy (10), at La Salle, 12/22/15	
Opponent	Tyler Roberson (11), Tyler Lydon (10), Syracuse, 1/2/16	

#### Three Players Grabbed 10 Rebounds

Miami Mark Richardson (11), Eric Brown (10), Joe Wylie (10) vs. FIU, 3/6/89 Opponent Matt Harpring (12), Dion Glover (10), Michael Maddox (10), Georgia Tech, 12/2/7/97

#### **Player Had 10 Assists**

Miami	Angel Rodriguez (11), vs. Duke, 1/25/16
Opponent	Kris Dunn (13), Providence, 12/22/14

#### **Player Had 10 Blocks**

Miami	Anthony King (10) vs. Florida Atlantic, 11/29/04
Opponent	Jarvis Varnado (10), Mississippi State, 12/13/07

# GAME 26 | at NORTH CAROLINA - Page 12

	Official	UTF 02 n m at Ban		er i Gorai Gable				
UTRGV 59 • 0-1	11-13-18 /:	02 p.m. at Ban						Louisiana 77 • 1-1
Player           3         Thompson,JJ           20         Dixon,Nick           23         Kimasa,Dan           24         Hines,Shaquille           25         Slaughter,Dakota           01         Osborne,Everett           03         Jones,Walter           28         Rwabigwi,Adonis           41         Ikuenobe,Chistop!           26         Green,Antonio           Team         Totals           FG % 1st Half.         8-27           3FG % 1st Half.         3-10           FT % 1st Half.         1-2           Miami 86 • 1-0         10	29.6% 2 30.0% 2	nd half: 4-9	GA         FT-FTA         C           i         2-2         i           i         1-2         i           i         0-0         i           i         1-1         i           i         0-0         i           i         2-2         i           i         0-0         i           i         2-2         i           i         0-0         i           i         2-3         i           i         0-0         i	7-19 36.8%	TP         A TO           5         5         4           1         1         1           10         1         1           18         0         1           15         1         3           7         0         1           2         0         0           0         0         2           2         0         1           9         1         0           59         9         15	0 1 0 1 0 0 0 0 0 0 0 1 0 0 1 0 0 0 1 0 0 0 1 1 4 2 Reb	Min 30 19 25 24 28 17 8 15 4 30 200 200 1	Player     Player     Long, Shawn     Washington, Bryce     Wright, Jay     Register, Hayward     Stove, Johnathan     Walker, Devonta     Wooten, Tyrone     Wronkoski, Steven     Shepherd, Kasey     Totals     FG % 1st Half. 10-24     3FG % 1st Half. 2-9     FT % 1st Half. 2-9
## Player		Total 3-Pt		Rebounds	тр а то	Bik Sti	Min	Miami 93 • 2-0
05     Davon Reed       05     Davon Reed       10     Sheldon McClellar       11     Angel Rodriguez       12     Tonye Jekiri       13     Ivan CruzUceda       14     JaqQuan Newton       15     Ebuka Izundu       16     Ebuka Izundu       17     Totals       FG % 1st Haff:     8-29       3FG % 1st Haff:     1-12       FT % 1st Haff:     11-12	• • • • • • • • • • • • • • • • • • •	4-11         0-4           6-10         2-4           2-10         1-7           2-5         0-1           5-9         4-7           3-6         0-1           0-1         0-0           3-7         2-4           0-0         0-0           1-2         1-2           0-1         0-1           0-2         0-1           0-3         7           0-4         0-0           1-2         1-2           0-1         0-1           0-1         0-1           0-3         0-1           0-4         0-1           0-5         10-3           0-6         10-3           0-1         0-1           0-1         0-1           0-2         0-1           0-3         0-1           0-4         1-3           0-5         10-3           0-6         10-3           0-1         10-3           0-4         18-33           0-5         10-3           0-4         18-3           0-5         10-3 <td< td=""><td>6-9 4-4 0-1 3-4 2-2 5-7 1-2 3-4 0-0 0-0 0-0</td><td><math display="block"> \begin{array}{cccccccccccccccccccccccccccccccccccc</math></td><td>14         0         0           18         1         1           5         7         1           16         1         1           11         1         3           1         0         1           11         1         3           0         0         0           3         0         0           0         0         0           3         0         0           0         0         0           86         14         8</td><td>0 1 0 2 0 0 0 1 0 1 0 1 0 0 0 0 0 0 0 0 0 0 0 0</td><td>24 29 32 28 26 23 6 6 23 4 3 2 200 adball 200</td><td>Player           33         Ivan CruzUceda           23         Tonye Jekiri           05         Davon Reed           10         Sheldon McClellan           13         Angel Rodriguez           00         Ja'Quan Newton           03         Anthony Lawrence           12         James Palmer           15         Ebuka Izundu           Team         Totals           FG % Ist Half         16-30           3FG % Ist Half         5-6</td></td<>	6-9 4-4 0-1 3-4 2-2 5-7 1-2 3-4 0-0 0-0 0-0	$ \begin{array}{cccccccccccccccccccccccccccccccccccc$	14         0         0           18         1         1           5         7         1           16         1         1           11         1         3           1         0         1           11         1         3           0         0         0           3         0         0           0         0         0           3         0         0           0         0         0           86         14         8	0 1 0 2 0 0 0 1 0 1 0 1 0 0 0 0 0 0 0 0 0 0 0 0	24 29 32 28 26 23 6 6 23 4 3 2 200 adball 200	Player           33         Ivan CruzUceda           23         Tonye Jekiri           05         Davon Reed           10         Sheldon McClellan           13         Angel Rodriguez           00         Ja'Quan Newton           03         Anthony Lawrence           12         James Palmer           15         Ebuka Izundu           Team         Totals           FG % Ist Half         16-30           3FG % Ist Half         5-6
Officials: Clarence Armstron Technical fouls: UTRGV-No Attendance: 6607								Officials: Tim Nestor, Raymo Technical fouls: Louisiana-Ne Attendance: 5965
Score by periods	1st	2nd Total			Off 2nd	Fast		Score by periods
UTRGV		2nd Total		In				
Miami Last FG - UTRGV 2nd-01:25, U	20 28 JM 2nd-02:58. -18:22, UM by 32	39 <b>59</b> 58 <b>86</b>		Points Pain UTRGV 14 UM 28	t T/O Chanc 3 4 14 17 Score tied - 3 times.	e Break Be 5 2 11 2		Largest lead - UL-L by 3 1st-19:
Miami Last FG - UTRGV 2nd-01:25, U Largest lead - UTRGV by 3 1st-	28 JM 2nd-02:58. -18:22, UM by 32 or 33:25. Game Official	39         59           58         86           2 2nd-02:02.         was tied for 01:36.           Basketball Box S         Miami vs	Mississippi	Points Pain UTRGV 14 UM 28 L	t T/O Chano 3 4 14 17 Score tied - 3 times. Lead changed - 3 times ics	e Break Be 5 2 11 2	20 26	Miami Last EG - UL-L 2nd 01:17, UM 2 Largest lead - UL-L by 3 1st-19: UL-L led for 01:21. UM led for 3:
Miami Last FG - UTRGV 2nd-01.25, U Largest lead - UTRGV by 3 1st- UTRGV led for 04:59. UM led for Miami 105 • 3-0	28 JM 2nd-02:58. -18:22, UM by 32 or 33:25. Game Official	39         59           58         86           2 2nd-02:02.         was tied for 01:36.           Basketball Box S         Miami vs	Mississippi iseo Roberto Cle	Points Pain UTRGV 14 UM 28 L L Lals Final Statist	t T/O Chano 3 4 14 17 Score tied - 3 times. Lead changed - 3 times ics	e Break Be 5 2 11 2	20 26	Miami Last FG - UL-L 2nd-01:17, UM 2 Last FG - UL-L 2nd-01:17, UM 2 Largest lead - VL-L by 31=16-18 UL-L led for 01:21. UM led for 37 UL-L led for 01:21. UM led for 37 Miami 90 • 4-0
Miami Last FG - UTRGV 2nd-0125. U Last FG - UTRGV 2nd-0125. U Larged Isida - UTRGV 2nd-0125. U Larged Isida - UTRGV 2nd-0125. U Miami 105 • 3-0  ## Player 33 Ivan CruzUceda 23 Tonye Jekiri 05 Davon Reed 10 Sheldon McCiellar 13 Angel Rodriguez 00 Ja'Quan Newton 01 Shuthon McLawrence 12 James Palmer 15 Ebuka Izundu 20 Mike Robinson 31 Chris Stowell 1 Team 1 Totals 15 FG % 1st Half: 20-32 13 FG % 1st Half: 20-32 13 FG % 1st Half: 20-32 13 FT % 1st Half: 12-17	28 M 2nd-02-58 1622 UM 19 20 1622 UM 19 20 or 33:25. Game Official 11/19/15 f c g n g f c c g g n g g g g g g g g g g g g g g g	39         59           58         86           2:0:0-02:02: was bed for 01:36.           Basketball Box S Miami vs           6:00 PM AT at Col           FG-FGA FG-Fc           4-6           5-10           5-10           2:3-7           0:2           3-5           0:0           3-7           0:2           3-5           0:0           3-7           0:2           3-5           0:0           3-7           0:2           3-6           0:0           3-6           0:0           3-6           0:0	iseo Roberto Cle           r         I           GA         FT-FTA         Cle           i         0-0         2-2           5-5         6         6-6           i         1-2         5-5           i         6-6         1-2           :         5-8         -           :         4-6         0-2           :         5-7         0           :         0-0         -	Points UTRGV UTRGV         Paints 14 28           utracy UTRGV         14 28           tais - Final Statist         5           State         5           emente (San Juan, To 0         6           Gebounds         6           To 10         3           3         7           10         6           3         3           3         3           2         2           2         2           2         2           2         2           3         28           2         2           3         28           4         3           0         0           1         2           2         2           2         4           3         28           3         28           3         28           3         38           4         10           3         28           3         34           3         34           4         20           3         34           9         752.9%	t T/O Chano 3 4 14 17 Score tied - 3 times. ead changed - 3 tim ics PR)	Direction         Bit         Still         1           5         3         11         2           11         2         2         1           nes.         3         1         1           1         0         1         1           1         0         2         2           0         0         2         2           0         0         0         2           0         0         0         0           0         0         0         0           1         7         2         Rebeins           Rebeins         Rebeins         Rebeins         Rebeins	20 26	Miami Last FG - UL-L 2xd-01:17, UN 2 Largest lead - VL-L by 31 et-15 UL-L led for 01:21. UM led for 37 UL-L
Miami Last FG - UTRGV 2nd-0.125. U Last FG - UTRGV 2nd-0.125. U Largest lead - UTRGV 2nd-0.125. U Largest lead - UTRGV 2nd-0.125. U Miami 105 • 3-0  # Player 3 Ivan CruzUceda 3 Tonye Jekiri 0 Sheldon McClellar 3 Angel Rodriguez 0 Ja'Quan Newton 0 Anthony Lawrence 1 James Palmer 16 Ebuka Izundu 20 Mike Robinson 35 Chris Stowell Team Totals FG % 1st Haif: 20-32 3FG % 1st Haif: 7-13 FT % 1st Haif: 12-17 Mississippi State 79 •	28 M 2nd-02-58 1622 UM 19 20 1622 UM 19 20 or 33:25. Game Official 11/19/15 f c g n g f c c g g n g g g g g g g g g g g g g g g	39         59           58         86           224-02:02.         was lied for 01:36.           Basketball Box S         Miami vs           6:00 PM AT at Col         7           FG-FGA FG-F(         4-6           4-6         2-3           5-10         2-3           4-6         2-3           5-10         0-2           3-7         0-2           3-5         0-0           0-0         0-0           0-0         0-0           3-4-60         9-11           af-60         9-11           af-60         9-11           af-60         9-11           af-60         9-11           af-61         2-3           3-5         0-0           0-0         0-0           0-1         3-4           1-1         1-1           1-2         3-5           1-3         3-5           1-4         1-1           1-5         1-1           3-5         0-0           1-1         1-1           1-1         1-1           1-1         1-1	iseo Roberto Cle           r         I           GA         FT-FTA         C           i         0-0         i           i         2-2         i           i         5-5         i           i         1-2         i           i         5-7         i           i         0-0         i           i         0-2         i           i         5-7         i           i         0-0         i           j         0-0         i      j         0-0         i	Points UTRGV UTRGV         Paint 14 28           UTRGV         14 28           UTRGV         14 28           itals - Final Statist         2           State         1           mente (San Juan, Top Def Tot PF 0 6 6 3 3 7 10 3 3 7 10 3 3 7 10 3 3 3 4 0 0 0 0 1 1 2 3 3 3 4 0 0 2 2 2 2 2 4 3 28 41 20         3 3 2 2 2 4 3 28 41 20           Sebounds         1         2         3 3 28 40         5 2 7 0 0 0 0 0 0           Sebounds         2         2 3 28 41         20         5 2 8460         56.7%           Sebounds         34-60         56.7%         917         52.9%         28-38         73.7%	t T/O Chance 3 4 17 Score tide - 3 times. ead changed - 3 times. ead changed - 3 times. ead changed - 3 times. PR) TP A TO 10 0 1 8 2 3 8 1 2 18 4 0 11 5 2 15 5 2 10 2 0 11 0 0 0 1 10 0 1 15 2 15 5 2 10 0 1 10 0 1 10 2 0 11 0 10 0 1 10 2 0 11 0 10 0 1 10 2 0 11 0 10 0 1 10 0 1 10 0 0 1 10 0 0 11 0 0 10 0 1 10 0 0 11 0 0 10 0 1 10 0 0 10 0 1 10 0 0 10 0 1 10 0 0 10 0 1 10 0 0 10 0 0 0 10 0 0 0 10 0 0 0 10 0 0 0	Bitk         Sti         I           0         1         1           0         1         1           1         0         0           0         2         0           0         2         0           0         2         0           0         2         0           0         0         0           0         0         0           0         0         0           0         0         0           0         0         0           0         0         0           0         0         0           0         0         0           0         0         0           0         0         0           0         0         0           0         0         0           0         0         0           0         0         0           0         0         0           0         0         0           0         0         0           0         0         0           0         0         0 <td>Min 22 18 32 24 22 21 15 2 2 21 15 2 2 200 addaall sounds 5</td> <td>Miami Last EG - UL-L 2nd-01:17, UM 2 Largest lasd - UL-L by 31:41:54 UL-L led for 01:21. UM led for 37 UL-L led for 01:21. UM led for 37 Player 33 Ivan CruzUceda 33 Tonye Jekiri 05 Davon Reed 10 Sheldon McClella 13 Angel Rodriguez 00 Ja'Quan Newton 03 Anthony Lawrenc 14 James Palmer 15 Ebuka Izundu 20 Mike Robinson 21 Kamari Murphy 35 Chris Stowell Team Totals F6% ist Half: 16:27 3F6 % ist Half: 4.7 FT % ist Half: 10:13 Utah 66 • 3-1</td>	Min 22 18 32 24 22 21 15 2 2 21 15 2 2 200 addaall sounds 5	Miami Last EG - UL-L 2nd-01:17, UM 2 Largest lasd - UL-L by 31:41:54 UL-L led for 01:21. UM led for 37 UL-L led for 01:21. UM led for 37 Player 33 Ivan CruzUceda 33 Tonye Jekiri 05 Davon Reed 10 Sheldon McClella 13 Angel Rodriguez 00 Ja'Quan Newton 03 Anthony Lawrenc 14 James Palmer 15 Ebuka Izundu 20 Mike Robinson 21 Kamari Murphy 35 Chris Stowell Team Totals F6% ist Half: 16:27 3F6 % ist Half: 4.7 FT % ist Half: 10:13 Utah 66 • 3-1
Miami           Last FG - UTRGV 2nd-0125, UL Last FG - UTRGV 2nd-0125, UL Largest lead - UL Davon Reed           milder         Player           33         Ivan CruzUceda           23         Tonye Jekiri           05         Davon Reed           10         Sheldon McCiellar           3         Angel Rodriguez           03         Anthony Lawrence           12         James Palmer           15         Ebuka Izundu           Mike Robinson         35           Gris Stowell         Team           Totals         FG % 1st Half: 12-17           Mississippi State 79 - me         Player           20         Gavin Ware           15         Flayer           20         Gavin Ware           15         Fallou Ndoye           24         Johnny Zuppardo           14         Quetherspoon           14         Malk Newman           25         Fallou Ndoye           24         Jett Jobe           Team         Totals	28 M1 2nd 02-58 18-22, UM by 32 18-22, UM by 32 Official 11/19/15 f c 9 9 9 9 e 62.5% 2 53.8% 2 70.6% 2 • 1-2 f 9 9 9	39         59         58         86           201         0202         was lied for 01:36.         Was lied for 01:36.           Basketball Box S           Miami vs         6:00 PM AT at Col           Total         3-PI           FG-FGA         FG-F           4-6         2-3           3-5         0-0           1-2         1-1           5-10         0-2           3-5         0-0           0-0         0-0           0-0         0-0           0-0         0-0           3-5         0-0           0-0         0-0           0-0         0-0           0-0         0-0           0-0         0-0           0-10         0-5           0-10         0-5           0-10         0-5           0-10         0-5           0-10         0-6           0-10         0-7           0-10         0-7           0-10         0-8           0-10         0-7           0-10         0-8           0-10         0-0      0-10         0-0	Mississippi           isee Roberto Cle           r         I           GA         FT-FTA         Cle           i         0-0         i           i         2-2         i           i         5-5         i         6-6           i         1-2         i         i           i         0-2         i         i         1-2           i         5-5         i         6-6         i           i         0-2         i         1-2         i           i         0-2         i         0-0         i           i         0-0         i         i         0-0           i         0-0         i         i         i           i         2-8-38         1         i         i           i         0-0         i         i         i         i           i         2-2%         Game:         i         i         i           i         2-4         i         0-0         i         i           i         1-2         i         0-0         i         i           i         1-2         i	Points UTRSV UTRSV UTRSV         Paint 14 28           UTRSV UTRSV         14 28           UTRSV         14 28           itals - Final Statist           State           mente (San Juan,           Rebounds           Mf Def Tot 0 6 6 3 3 7 10 3 3 7 10 3 3 7 10 3 1 2 3 3 0 2 2 2 2 2 2 4 3 3 0 2 2 2 2 2 2 4 3 3 0 0 0 0 1 0 0 0 0 1 0 0 0 0 0 2 2 8 41 20           State         3 3 0 2 2 2 2 2 2 4 3 3 2 7 0 0 0 0 0 1 0 0 0 0 2 2 8 41 20           State         5 6,7% 9-17 52,9% 28-503           State         5 4 0 4 4 4 1 0 1 1 3 1 2 3 3 1 2 2 3 3 1 2 2 3 3 1 1 2 2 3 3 1 1 2 2 0 1 1 1 2 0 1 1 1 9 18 27 29	t         T/O         Chance           3         4         17           Score tide - 3 times.	Bits         Stil         I           0         1         2           11         0         1           0         1         1           1         0         0           0         2         0           0         2         0           0         2         0           0         0         0           0         0         0           0         0         0           0         0         0           0         0         0           0         0         0           1         7         2           Dec         Reb           Blk         Stil         1           0         0         0           1         0         1           1         0         0           0         0         0           0         0         0           0         0         0           0         0         0           0         0         0           0         0         0           0         0         0     <	Min 22 22 23 24 24 24 24 24 24 24 22 21 15 2 2 20 20 20 20 20 20 20 20 20 20 20 20	Miami           Last FG - UL_ 2xi-01:17, UM 2           Last FG - UL_ 2xi-01:17, UM 2           Largest lead - UL_ by 31:e1:32           UL_ Led for 01:21. UM led for 33           UL led for 01:21. UM led for 34           10. Sheldkon McClellal           31. Van Chuz led kard           03. Anthony Lawrenc           103. Anthony Lawrenc           104. Adva lzundu           104. Mike Robinson           114. Kamaram Murphy           114. Kamaram Murphy           114. Totals           FG % 1st Half: 16:27           114. Totals           FG % 1st Half: 16:27           125. CVERIDGE, Jor           135. CHIS Stowell           11           141           141           142           143           144           144
Miami           Last FG - UTRGV 2nd-0125, ULast FG - UTRGV 2nd-0125, ULargett lead - UTRGV 2nd-0125, ULargett lead - UTRGV 2nd-0125, UM led for           Miami 105 • 3-0           ##         Player           33         Ivan CruzUceda           23         Tonye Jekiri           05         Davon Reed           10         Sheldon McCiellar           3         Angel Rodriguez           03         Alquan Newton           3         Angel Rodriguez           04         Jaires Palmer           15         Ebuka Izundu           Mike Robinson         Schris Stowell           Team         Totals           FG % 1st Half: 12-17         Mississippi State 79 •           ##         Player           20         Gavin Ware           15         Fred Thomas           15         Johnny Zuppardo           14         Johnny Zuppardo           15         Vath Newman           26         Fallou Ndoye           24         Jett Jobe	28           M1 2nd 02-58           1622, UM by 32           1622, UM by 32           Official           11/19/15           f           c           9           62.5%           25.8%           70.6%           70.6%           • 1-2           f           9           • 1-2           41.9%           41.9%           40.0%	39         59         58         86           2ad.0202.         was lied for 01:36.         Was lied for 01:36.           Basketball Box S         Miami vs         Miami vs           6:00 PM AT at Col         3-Pit         FG-FGA           FG-FGA         FG-F         FG-F           4-6         2-3         3-5           0-10         1-2         1-1           5-10         0-2         3-7           0-2         3-5         0-0           0-0         0-0         0-0           0-0         0-0         0-0           0-0         0-0         0-0           3-5         0-0         0-0           0-0         0-0         0-0           0-0         0-0         0-0           0-0         0-0         0-0           0-10         0-5         0-4           0-10         0-5         0-4           0-10         0-6         9-2           3-6         1-2         2-2           2-6         1-2         1-2           2-3         2-2         2-6         0-1           5-10         4-8         0-1         0-0	Mississippi           isee Roberto Cle           r         I           GA         FT-FTA         Cle           i         0-0         i           i         2-2         i           i         5-5         i         6-6           i         1-2         i         i           i         0-2         i         i         1-2           i         5-5         i         6-6         i           i         0-2         i         1-2         i           i         0-2         i         0-0         i           i         0-2         i         5-7         i           i         0-0         i         i         6-6           i         0-0         i         6-6         i           i         0-0         i         6-6         i           i         2-8-38         1         1         1           j         0-0         i         2-4         i           i         0-0         i         1-2         i           i         1-2         i         0-0         i      i         1-2 <td>Points UTRSV UTRSV UTRSV         Paint 14 28           UTRSV UTRSV         14 28           UTRSV         14 28           Itals - Final Statist           State           mente (San Juan,           Rebounds           TO           G         6           3         7           0         6           3         7           0         0           1         2           2         2           2         2           2         2           2         2           2         2           2         2           2         2           2         2           2         2           2         2           2         2           2         4           0         0           2         2           2         3           1         2           2         3           0         4           3         3           1         2           3         3           1         2&lt;</td> <td>t         T.O         Chance           3         14         17           Score tide - 3 times.        </td> <td>Bits         Stil         I           0         1         2           11         0         1           0         1         1           0         0         0           0         2         0           0         0         2           0         0         0           0         0         0           0         0         0           0         0         0           0         0         0           0         0         0           0         0         0           0         0         0           0         0         0           1         7         2           0         0         0           0         0         0           1         1         1           1         0         0           1         1         1           0         0         0           1         1         1           0         0         0           0         0         0      1         1         1     <td>Min 22 22 23 22 21 18 18 22 21 22 21 22 21 22 22 20 20 20 20 20 20 20 20 20 20 21 22 22 21 22 22 21 22 22 22 22 22 22</td><td>Miami Last FG - UL-L 2x4-01:17, UH 2 Last FG - UL-L 2x4-01:17, UH 2 Largest lead - VL-L by 31 st-152 UL-L led for 01:21. UM led for 33 UL-L led for 01:21. UM led for 34 UM UM led</td></td>	Points UTRSV UTRSV UTRSV         Paint 14 28           UTRSV UTRSV         14 28           UTRSV         14 28           Itals - Final Statist           State           mente (San Juan,           Rebounds           TO           G         6           3         7           0         6           3         7           0         0           1         2           2         2           2         2           2         2           2         2           2         2           2         2           2         2           2         2           2         2           2         2           2         2           2         4           0         0           2         2           2         3           1         2           2         3           0         4           3         3           1         2           3         3           1         2<	t         T.O         Chance           3         14         17           Score tide - 3 times.	Bits         Stil         I           0         1         2           11         0         1           0         1         1           0         0         0           0         2         0           0         0         2           0         0         0           0         0         0           0         0         0           0         0         0           0         0         0           0         0         0           0         0         0           0         0         0           0         0         0           1         7         2           0         0         0           0         0         0           1         1         1           1         0         0           1         1         1           0         0         0           1         1         1           0         0         0           0         0         0      1         1         1 <td>Min 22 22 23 22 21 18 18 22 21 22 21 22 21 22 22 20 20 20 20 20 20 20 20 20 20 21 22 22 21 22 22 21 22 22 22 22 22 22</td> <td>Miami Last FG - UL-L 2x4-01:17, UH 2 Last FG - UL-L 2x4-01:17, UH 2 Largest lead - VL-L by 31 st-152 UL-L led for 01:21. UM led for 33 UL-L led for 01:21. UM led for 34 UM UM led</td>	Min 22 22 23 22 21 18 18 22 21 22 21 22 21 22 22 20 20 20 20 20 20 20 20 20 20 21 22 22 21 22 22 21 22 22 22 22 22 22	Miami Last FG - UL-L 2x4-01:17, UH 2 Last FG - UL-L 2x4-01:17, UH 2 Largest lead - VL-L by 31 st-152 UL-L led for 01:21. UM led for 33 UL-L led for 01:21. UM led for 34 UM UM led
Miami           Last F6 - UTRGV 2nd-0125, ULast F6 - UTRGV 2nd-0125, ULargest lead - UTRGV 2nd-0125, ULargest lead - UTRGV 2nd-0125, UM led for           Miami 105 - 3-0           ##         Player           33         Ivan CruzUceda           23         Tonye Jekin           05         Davon Reed           10         Sheldon McClellar           2         JarQau Newton           2         JarQau Newton           2         Jardan Newton           3         Anthony Lawrence           12         Jares Palmer           5         Ebuka Izundu           20         Mike Robinson           3         Chris Stowell           Team         Totals           FG % 1st Half: 7:13           FG % 1st Half: 20:32           3FG % 1st Half: 20:32           3FG % 1st Half: 20:32           32         Craig Sword           33         Johnny Zuppardo           34         Jalu Ndoye           35         LJ, Ready           37         Gavin Ware           13         Fred Thomas           15         LJ, Ready           20         Gavin Ware           36         Johnny Zuppa	28           M 2nd.02.58           1622.UM 19:32           1622.UM 19:32           Gamma State           Official           11/19/15           r           c           9           9           25.8%           270.6%           2           70.6%           11/19/15 <tr< td=""><td>39         59         58         86           2ad.02.02.         was tied for 01.36.         Miami vs           Basketball Box S           Miami vs           6:00 PM AT at Col           Total         3-PF           7-FG-FGA         FG-FCA           FG-FGA         FG-FC           4-6         2-3           3-5         0-0           1-2         1-1           5-10         2-3           3-5         0-0           0-0         0-0           0-0         0-0           0-0         0-0           0-0         0-0           0-0         0-0           0-0         0-0           0-0         0-0           0-0         0-0           0-1         0-0           0-5         0-4           0-1         0-0           0-1         0-0           0-1         0-0           0-1         0-0           30-66         9-22           10-1         0-0           0-1         0-0           0-1         0-0           0-1         0-0</td><td>Mississippi           isee Roberto Cle           r         I           GA         FT-FTA         Cle           i         0-0         i           i         2-2         i           5-5         i         1-2           :         5-5         i           i         0-0         i           :         5-7         0           :         0-0         i           :         5-7         i           :         0-0         i           <td:< td="">         0-0         i      <tr< td=""><td>Points UTRSV UTRSV UTRSV         Paint 14 28           UTRSV UTRSV         14 28           UTRSV         14 28           Itals - Final Statist           State           mente (San Juan,           Rebounds           TO           G         6           3         7           0         6           3         7           0         0           1         2           2         2           2         2           2         2           2         2           2         2           2         2           2         2           2         2           2         2           2         2           2         2           2         4           0         0           2         2           2         3           1         2           2         3           0         4           3         3           1         2           3         3           1         2&lt;</td><td>t         T.O         Chance           3         14         17           Score tide - 3 times.        </td><td>Bits         Stil         I           0         1         2           11         0         1           0         1         1           0         0         0           0         2         0           0         0         2           0         0         0           0         0         0           0         0         0           0         0         0           0         0         0           0         0         0           0         0         0           0         0         0           0         0         0           1         7         2           0         0         0           0         0         0           1         1         1           1         0         0           1         1         1           0         0         0           1         1         1           0         0         0           0         0         0      1         1         1     </td></tr<><td>Min 22 18 18 22 21 8 18 32 24 24 24 24 24 24 24 24 24 22 21 15 2 2 200 adball 200 3 26 25 28 9 16 27 11 2 2 26 27 11 2 20 26 27 20 27 20 27 20 27 20 27 20 27 20 27 20 27 20 27 20 27 20 27 20 27 20 27 20 27 20 20 20 20 20 20 20 20 20 20 20 20 20</td><td>Miami Last FG - UL-L 2nd-01:17, UM 2 Last FG - UL-L 2nd-01:17, UM 2 Largest lead - VL-L by 316:14:3 UL-L led for 01:21. UM led for 33 UL-L led for 01:21. UM led for 34 UM Led for 35 UL-L led for 34 UM Led for 35 UL-L led for 34 UM led for 34 UM Led for 35 UL-L led for 34 UM Led for 35 UL-L led for 34 UM Led for 35 UL-L led for 34 UM led for 34 UM</td></td:<></td></tr<>	39         59         58         86           2ad.02.02.         was tied for 01.36.         Miami vs           Basketball Box S           Miami vs           6:00 PM AT at Col           Total         3-PF           7-FG-FGA         FG-FCA           FG-FGA         FG-FC           4-6         2-3           3-5         0-0           1-2         1-1           5-10         2-3           3-5         0-0           0-0         0-0           0-0         0-0           0-0         0-0           0-0         0-0           0-0         0-0           0-0         0-0           0-0         0-0           0-0         0-0           0-1         0-0           0-5         0-4           0-1         0-0           0-1         0-0           0-1         0-0           0-1         0-0           30-66         9-22           10-1         0-0           0-1         0-0           0-1         0-0           0-1         0-0	Mississippi           isee Roberto Cle           r         I           GA         FT-FTA         Cle           i         0-0         i           i         2-2         i           5-5         i         1-2           :         5-5         i           i         0-0         i           :         5-7         0           :         0-0         i           :         5-7         i           :         0-0         i <td:< td="">         0-0         i      <tr< td=""><td>Points UTRSV UTRSV UTRSV         Paint 14 28           UTRSV UTRSV         14 28           UTRSV         14 28           Itals - Final Statist           State           mente (San Juan,           Rebounds           TO           G         6           3         7           0         6           3         7           0         0           1         2           2         2           2         2           2         2           2         2           2         2           2         2           2         2           2         2           2         2           2         2           2         2           2         4           0         0           2         2           2         3           1         2           2         3           0         4           3         3           1         2           3         3           1         2&lt;</td><td>t         T.O         Chance           3         14         17           Score tide - 3 times.        </td><td>Bits         Stil         I           0         1         2           11         0         1           0         1         1           0         0         0           0         2         0           0         0         2           0         0         0           0         0         0           0         0         0           0         0         0           0         0         0           0         0         0           0         0         0           0         0         0           0         0         0           1         7         2           0         0         0           0         0         0           1         1         1           1         0         0           1         1         1           0         0         0           1         1         1           0         0         0           0         0         0      1         1         1     </td></tr<><td>Min 22 18 18 22 21 8 18 32 24 24 24 24 24 24 24 24 24 22 21 15 2 2 200 adball 200 3 26 25 28 9 16 27 11 2 2 26 27 11 2 20 26 27 20 27 20 27 20 27 20 27 20 27 20 27 20 27 20 27 20 27 20 27 20 27 20 27 20 27 20 20 20 20 20 20 20 20 20 20 20 20 20</td><td>Miami Last FG - UL-L 2nd-01:17, UM 2 Last FG - UL-L 2nd-01:17, UM 2 Largest lead - VL-L by 316:14:3 UL-L led for 01:21. UM led for 33 UL-L led for 01:21. UM led for 34 UM Led for 35 UL-L led for 34 UM Led for 35 UL-L led for 34 UM led for 34 UM Led for 35 UL-L led for 34 UM Led for 35 UL-L led for 34 UM Led for 35 UL-L led for 34 UM led for 34 UM</td></td:<>	Points UTRSV UTRSV UTRSV         Paint 14 28           UTRSV UTRSV         14 28           UTRSV         14 28           Itals - Final Statist           State           mente (San Juan,           Rebounds           TO           G         6           3         7           0         6           3         7           0         0           1         2           2         2           2         2           2         2           2         2           2         2           2         2           2         2           2         2           2         2           2         2           2         2           2         4           0         0           2         2           2         3           1         2           2         3           0         4           3         3           1         2           3         3           1         2<	t         T.O         Chance           3         14         17           Score tide - 3 times.	Bits         Stil         I           0         1         2           11         0         1           0         1         1           0         0         0           0         2         0           0         0         2           0         0         0           0         0         0           0         0         0           0         0         0           0         0         0           0         0         0           0         0         0           0         0         0           0         0         0           1         7         2           0         0         0           0         0         0           1         1         1           1         0         0           1         1         1           0         0         0           1         1         1           0         0         0           0         0         0      1         1         1	Min 22 18 18 22 21 8 18 32 24 24 24 24 24 24 24 24 24 22 21 15 2 2 200 adball 200 3 26 25 28 9 16 27 11 2 2 26 27 11 2 20 26 27 20 27 20 27 20 27 20 27 20 27 20 27 20 27 20 27 20 27 20 27 20 27 20 27 20 27 20 20 20 20 20 20 20 20 20 20 20 20 20	Miami Last FG - UL-L 2nd-01:17, UM 2 Last FG - UL-L 2nd-01:17, UM 2 Largest lead - VL-L by 316:14:3 UL-L led for 01:21. UM led for 33 UL-L led for 01:21. UM led for 34 UM Led for 35 UL-L led for 34 UM Led for 35 UL-L led for 34 UM led for 34 UM Led for 35 UL-L led for 34 UM Led for 35 UL-L led for 34 UM Led for 35 UL-L led for 34 UM
Miami           Last FG - UTRGV 2nd-0125, ULast FG - UTRGV 2nd-0125, ULargest lead - UTRGV 2nd-0125, ULTRGV 1ed for 04:59. UM led for 04:59. UM	28           M1 2nd 0.258, 1=152, UM 3y 325, Game           11 112, UM 19, 121, 122, UM 19, 123, 123, 123, 123, 123, 123, 123, 123	39         59           58         86           22,04,022, was lied for 01:36.           Basketball Box S Miami vs 6:00 PM AT at Col           Total         3-Pf FG-FGA           FG-FGA         FG-F           4-6         2-3           3-5         0-0           0-12         1-1           5-10         0-2           3-5         0-0           0-0         0-0           0-0         0-0           0-0         0-0           0-0         0-0           3-5         0-0           0-0         0-0           3-5         0-0           0-0         0-0           3-5         0-0           0-0         0-0           0-0         0-0           3-5         0-0           0-0         0-0           3-5         0-0           0-0         0-0           3-5         0-0           0-1         0-1           0-5         0-4           3-2-6         1-2           2-3         2-2           2-6         0-1           5-10         4-8	Mississippi           isee Roberto Cle           r         I           GA         FT-FTA         Cle           i         0-0         i           i         2-2         i           5-5         i         1-2           :         5-5         i           i         0-0         i           :         5-7         0           :         0-0         i           :         5-7         i           :         0-0         i <td:< td="">         0-0         i      <tr< td=""><td>Points UTRSV UTRSV UTRSV         Paint 14 28           UTRSV UTRSV         14 28           UTRSV         14 28           Itals - Final Statist           State           mente (San Juan,           Rebounds           TO           G         6           3         7           0         6           3         7           0         0           1         2           2         2           2         2           2         2           2         2           2         2           2         2           2         2           2         2           2         2           2         2           2         2           2         4           0         0           2         2           2         3           1         2           2         3           0         4           3         3           1         2           3         3           1         2&lt;</td><td>t         T.O         Chance           3         14         17           Score tide - 3 times.        </td><td>Bits         Stil         I           0         1         2           11         0         1           0         1         1           0         0         0           0         2         0           0         0         2           0         0         0           0         0         0           0         0         0           0         0         0           0         0         0           0         0         0           0         0         0           0         0         0           0         0         0           1         7         2           0         0         0           0         0         0           1         1         1           1         0         0           1         1         1           0         0         0           1         1         1           0         0         0           0         0         0      1         1         1     </td></tr<><td>Min 22 18 18 22 21 8 18 32 24 24 24 24 24 24 24 24 24 22 21 15 2 2 200 adball 200 3 26 25 28 9 16 27 11 2 2 26 27 11 2 20 26 27 20 27 20 27 20 27 20 27 20 27 20 27 20 27 20 27 20 27 20 27 20 27 20 27 20 27 20 20 20 20 20 20 20 20 20 20 20 20 20</td><td>Miami           Last FG - ULL 2x:401:17, UN 2           Largest lead - ULL by 31:81-81           Engrest lead - ULL by 31:81-81           ULL led for 01:21. UM led for 33           UM led for 01:21. UM led for 33           Ud an Quan Newton           Anthony Lawrenc           12. James Palmer           15. Ebuka Izundu           20. Mike Robinson           14. Kamari Murphy           21. Chris Stowell           Team           Totals           F6 % 1st Hait: 16-27           26 % 1st Hait: 16-27           26 % 1st Hait: 11:20           20 CH2FL, Jakob           11. TAYLOR, Breadd           14. TUCKER, Dakara           20 CH2FL, Lakob           14. TUCKER, Dakara           20 GE, Kenneth           35. C</td></td:<>	Points UTRSV UTRSV UTRSV         Paint 14 28           UTRSV UTRSV         14 28           UTRSV         14 28           Itals - Final Statist           State           mente (San Juan,           Rebounds           TO           G         6           3         7           0         6           3         7           0         0           1         2           2         2           2         2           2         2           2         2           2         2           2         2           2         2           2         2           2         2           2         2           2         2           2         4           0         0           2         2           2         3           1         2           2         3           0         4           3         3           1         2           3         3           1         2<	t         T.O         Chance           3         14         17           Score tide - 3 times.	Bits         Stil         I           0         1         2           11         0         1           0         1         1           0         0         0           0         2         0           0         0         2           0         0         0           0         0         0           0         0         0           0         0         0           0         0         0           0         0         0           0         0         0           0         0         0           0         0         0           1         7         2           0         0         0           0         0         0           1         1         1           1         0         0           1         1         1           0         0         0           1         1         1           0         0         0           0         0         0      1         1         1	Min 22 18 18 22 21 8 18 32 24 24 24 24 24 24 24 24 24 22 21 15 2 2 200 adball 200 3 26 25 28 9 16 27 11 2 2 26 27 11 2 20 26 27 20 27 20 27 20 27 20 27 20 27 20 27 20 27 20 27 20 27 20 27 20 27 20 27 20 27 20 20 20 20 20 20 20 20 20 20 20 20 20	Miami           Last FG - ULL 2x:401:17, UN 2           Largest lead - ULL by 31:81-81           Engrest lead - ULL by 31:81-81           ULL led for 01:21. UM led for 33           UM led for 01:21. UM led for 33           Ud an Quan Newton           Anthony Lawrenc           12. James Palmer           15. Ebuka Izundu           20. Mike Robinson           14. Kamari Murphy           21. Chris Stowell           Team           Totals           F6 % 1st Hait: 16-27           26 % 1st Hait: 16-27           26 % 1st Hait: 11:20           20 CH2FL, Jakob           11. TAYLOR, Breadd           14. TUCKER, Dakara           20 CH2FL, Lakob           14. TUCKER, Dakara           20 GE, Kenneth           35. C
Miami           Last F6 - UTRGV 2nd-0125, ULarget lead - UTRGV 2nd-0125, ULarget lead - UTRGV 2nd-0125, ULarget lead - UTRGV 2nd-0125, UM led for           Miami 105 • 3-0           ##         Player           33         Ivan CruzUceda           23         Tonye Jekin           05         Davon Reed           10         Sheldon McClellar           13         Angel Rodriguez           0         Ja'Quan Newton           2         James Palmer           15         Ebuka Izundu           20         Mike Robinson           35         Chris Stowell           Totals         FG % 1st Half: 20-32           FG % 1st Half: 20-32         3FG % 1st Half: 217           Mississippi State 79 •         ##           20         Gavin Ware           01         Fred Thomas           15         I.J. Ready           20         Gavin Ware           21         Travis Daniels           22         Craig Sword           34         Johnny Zuppardo           3FG % 1st Half: 13-31           3FG % 1st Half: 13-31           3FG % 1st Half: 5-6           Officials: Joe DeRosa, Kipp           Technical foults: Miami-Ivan <td>28           M1 2nd 0.258, 1=152, UM 3y 325, Game           11 112, UM 19, 121, 122, UM 19, 123, 123, 123, 123, 123, 123, 123, 123</td> <td>39         59           58         86           22,04,022, was lied for 01:36.           Basketball Box S Miami vs 6:00 PM AT at Col           Total         3-Pf FG-FGA           FG-FGA         FG-F           4-6         2-3           3-5         0-0           0-12         1-1           5-10         0-2           3-5         0-0           0-0         0-0           0-0         0-0           0-0         0-0           0-0         0-0           3-5         0-0           0-0         0-0           3-5         0-0           0-0         0-0           3-5         0-0           0-0         0-0           0-0         0-0           3-5         0-0           0-0         0-0           3-5         0-0           0-0         0-0           3-5         0-0           0-1         0-1           0-5         0-4           3-2-6         1-2           2-3         2-2           2-6         0-1           5-10         4-8</td> <td>Image: Second constraints         Image: Second constraints           r         Image: Second constraints         Image: Second constraints           GA         FT-FTA         C           image: Second constraints         Second constraints         Second constraints           image: Second constraints         Image: Second constraints         Second constraints           image: Second constraints         Second constraints         Second constraints</td> <td>Points UTRSV UTRSV UTRSV         Paint 14 28           UTRSV UTRSV         14 28           UTRSV         14 28           Itals - Final Statist           State           mente (San Juan,           Rebounds           TO           G         6           3         7           0         6           3         7           0         0           1         2           2         2           2         2           2         2           2         2           2         2           2         2           2         2           2         2           2         2           2         2           2         2           2         4           0         0           2         2           2         3           1         2           2         3           0         4           3         3           1         2           3         3           1         2&lt;</td> <td>t         T.O         Chance           3         14         17           Score tide - 3 times.        </td> <td>Bits         Stil         I           Bitk         Stil         I           0         1         1           0         1         1           0         1         1           0         2         0           0         2         0           0         2         0           0         0         0           0         0         0           0         0         0           0         0         0           0         0         0           0         0         0           0         0         0           0         0         0           1         1         1           0         0         0           1         1         1           0         0         0           1         1         1           0         0         0           0         0         0           0         0         0           0         0         0           0         0         0           0         0         &lt;</td> <td>Min 22 18 18 22 21 8 18 32 24 24 24 24 24 24 24 24 24 22 21 15 2 2 200 adball 200 3 26 25 28 9 16 27 11 2 2 26 27 11 2 20 26 27 20 27 20 27 20 27 20 27 20 27 20 27 20 27 20 27 20 27 20 27 20 27 20 27 20 27 20 20 20 20 20 20 20 20 20 20 20 20 20</td> <td>Miami           Last FG - UL-L 2nd-01:17, UM 2 Largest lead - VL-L by 31 et-12; UL-L led for 01:21. UM led for 37           Will - UL-by 31 et-12; UL-L led for 01:21. UM led for 37           Wan CruzUceda           23 Ivan CruzUceda           23 Ivan CruzUceda           23 Ivan CruzUceda           23 Ivan CruzUceda           24 Janger Barling           25 Jack Our Reed           26 Sheldon McClella           29 Jarger Barling           20 Jack Robinson           21 Kamari Murphy           25 Chris Stowell           Totals           FG % 1st Half: 16-27           36 % 1st Half: 16-31           Wtar 66 - 3-1           ## Player           21 LOVERIDGE, Jor           35 KUZMA, Kyle           29 DOELT, Jakob           11 TAYLOR, Brando           14 TOVERIDGE, Jor           35 KUZMA, Kyle           20 REYES, Chris           20 REYES, Chris           20 GE, Kenneth           20 BELER, Gabee           41 MONTGOMERY, Team           Totals           FG % 1st Half: 11-20           26 Kist Half: 5-7           Officials: Pat Adams, Rob C           26 Otist: Mami-Monic Markow  </td>	28           M1 2nd 0.258, 1=152, UM 3y 325, Game           11 112, UM 19, 121, 122, UM 19, 123, 123, 123, 123, 123, 123, 123, 123	39         59           58         86           22,04,022, was lied for 01:36.           Basketball Box S Miami vs 6:00 PM AT at Col           Total         3-Pf FG-FGA           FG-FGA         FG-F           4-6         2-3           3-5         0-0           0-12         1-1           5-10         0-2           3-5         0-0           0-0         0-0           0-0         0-0           0-0         0-0           0-0         0-0           3-5         0-0           0-0         0-0           3-5         0-0           0-0         0-0           3-5         0-0           0-0         0-0           0-0         0-0           3-5         0-0           0-0         0-0           3-5         0-0           0-0         0-0           3-5         0-0           0-1         0-1           0-5         0-4           3-2-6         1-2           2-3         2-2           2-6         0-1           5-10         4-8	Image: Second constraints         Image: Second constraints           r         Image: Second constraints         Image: Second constraints           GA         FT-FTA         C           image: Second constraints         Second constraints         Second constraints           image: Second constraints         Image: Second constraints         Second constraints           image: Second constraints         Second constraints         Second constraints	Points UTRSV UTRSV UTRSV         Paint 14 28           UTRSV UTRSV         14 28           UTRSV         14 28           Itals - Final Statist           State           mente (San Juan,           Rebounds           TO           G         6           3         7           0         6           3         7           0         0           1         2           2         2           2         2           2         2           2         2           2         2           2         2           2         2           2         2           2         2           2         2           2         2           2         4           0         0           2         2           2         3           1         2           2         3           0         4           3         3           1         2           3         3           1         2<	t         T.O         Chance           3         14         17           Score tide - 3 times.	Bits         Stil         I           Bitk         Stil         I           0         1         1           0         1         1           0         1         1           0         2         0           0         2         0           0         2         0           0         0         0           0         0         0           0         0         0           0         0         0           0         0         0           0         0         0           0         0         0           0         0         0           1         1         1           0         0         0           1         1         1           0         0         0           1         1         1           0         0         0           0         0         0           0         0         0           0         0         0           0         0         0           0         0         <	Min 22 18 18 22 21 8 18 32 24 24 24 24 24 24 24 24 24 22 21 15 2 2 200 adball 200 3 26 25 28 9 16 27 11 2 2 26 27 11 2 20 26 27 20 27 20 27 20 27 20 27 20 27 20 27 20 27 20 27 20 27 20 27 20 27 20 27 20 27 20 20 20 20 20 20 20 20 20 20 20 20 20	Miami           Last FG - UL-L 2nd-01:17, UM 2 Largest lead - VL-L by 31 et-12; UL-L led for 01:21. UM led for 37           Will - UL-by 31 et-12; UL-L led for 01:21. UM led for 37           Wan CruzUceda           23 Ivan CruzUceda           23 Ivan CruzUceda           23 Ivan CruzUceda           23 Ivan CruzUceda           24 Janger Barling           25 Jack Our Reed           26 Sheldon McClella           29 Jarger Barling           20 Jack Robinson           21 Kamari Murphy           25 Chris Stowell           Totals           FG % 1st Half: 16-27           36 % 1st Half: 16-31           Wtar 66 - 3-1           ## Player           21 LOVERIDGE, Jor           35 KUZMA, Kyle           29 DOELT, Jakob           11 TAYLOR, Brando           14 TOVERIDGE, Jor           35 KUZMA, Kyle           20 REYES, Chris           20 REYES, Chris           20 GE, Kenneth           20 BELER, Gabee           41 MONTGOMERY, Team           Totals           FG % 1st Half: 11-20           26 Kist Half: 5-7           Officials: Pat Adams, Rob C           26 Otist: Mami-Monic Markow

#### Official Basketball Box Score -- Game Totals -- Final Statistics Louisiana vs Miami 11-16-15 7 p.m. at BankUnited Center | Coral Gables, Fla.

Lou	iisiana 77 • 1-1														
			Total	3-Ptr		Re	bound	ds							
##	Player		FG-FGA	FG-FGA	FT-FTA	Off	Def	Tot	PF	TP	Α	то	Blk	Stl	Min
21	Long, Shawn	f	9-17	0-2	3-8	6	7	13	4	21	1	4	2	1	33
32	Washington, Bryce	f	5-10	1-5	0-0	2	0	2	2	11	2	2	0	0	25
01	Wright, Jay	g	4-9	1-2	4-7	0	0	0	2	13	8	1	0	2	30
13	Register, Hayward	g	1-2	1-2	2-3	0	1	1	1	5	0	1	0	0	11
22	Stove, Johnathan	g	0-1	0-0	2-2	0	3	3	3	2	1	2	0	1	22
00	Walker, Devonta		5-7	0-0	1-2	3	2	5	4	11	0	1	1	0	15
03	Wooten, Tyrone		0-3	0-1	0-0	1	2	3	1	0	0	0	0	0	7
04	Wronkoski, Steven		1-3	0-2	0-0	1	1	2	2	2	0	1	0	0	17
05	Shepherd, Kasey		4-9	2-5	2-2	1	2	3	2	12	2	1	0	3	22
15	Edgman, Jay		0-2	0-1	0-0	0	1	1	1	0	0	0	0	0	14
23	Williams, Tiremone		0-0	0-0	0-0	0	0	0	1	0	0	0	0	0	4
	Team					4	1	5							
	Totals		29-63	5-20	14-24	18	20	38	23	77	14	13	3	7	200
F	G % 1st Half: 10-24 41.7	% 2r	nd half: 19	-39 48.	7% Gai	me: 2	29-63	4	6.0%						Deadball
	G % 1st Half: 2-9 22.2	% 2r		11 27.			5-20		5.0%						Rebounds
1	FT % 1st Half: 5-9 55.6	% 2r	nd half: 9-	15 60.0	0% Gai	me:	14-24	5	B.3%						5
Mie	mi 93 • 2-0														
wiia	m 93 • 2-0		Total	3-Ptr		Del	bound								
	8			FG-FGA						TO		<b>T</b> 0		~~I	
##	Player					-	Def	Tot	PF	TP	A	TO	Blk	Stl	Min
33	Ivan CruzUceda	f	5-7	3-5	0-0	0	3	3	3	13	0	0	0	0	29
23	Tonye Jekiri	С	2-6	0-1	0-1	1	3	4	4	4	1	2	0	0	23
05	Davon Reed	g	6-8	4-5	3-4	0	4	4	3	19	1	2	1	1	32
10	Sheldon McClellan	g	6-9	2-4	2-3	2	3	5	2	16	2	1	1	3	34
13	Angel Rodriguez	g	4-11	2-6	8-11	3	2	5	3	18	4	2	1	0	31
00	Ja'Quan Newton		5-6	0-0 1-2	1-2	0	0	0	1	11	5 4	2	0	0	15 25
03	Anthony Lawrence		3-6 0-2	0-0	5-6 0-0	2	4	6 2	3	12 0	4	0	0	2	25
12	James Palmer Ebuka Izundu		0-2	0-0	0-0	0	0	2	0	0	0	0	0	0	0+
15	Team		0-0	0-0	0-0	1	1	2	0	0	0	0	0	0	0+
	Totals		31-55	12-23	19-27	10	21	2 31	20	93	17	10	4	6	200
	TOLAIS		31-55	12-23	19-27	10	21	51	20	921	17	10	4	0	200
	G % 1st Half: 16-30 53.3			-25 60.0			31-55		6.4%						Deadball
	G % 1st Half: 6-14 42.9 FT % 1st Half: 5-6 83.3			-9 66. -21 66.		me: ' me: '			2.2% D.4%					F	Rebounds 2
	-1 % 1St Halt: 5-6 83.3	% 2ľ	id nait: 14	-21 66.	/% Gai	me:	19-27	/	J.4%						2
	als: Tim Nestor, Raymond Sty														
	nical fouls: Louisiana-None. N	liami-No	ne.												
Atten	dance: 5965														
Sco	re by periods	1st	2nd Te	otal					In	01	f	2nd	Fa	st	
Loui	siana	27	50	77			Point	s	Paint	Т/0		Chance			Bench
Miar	ni	43	50 9	93			UL-L UM		42 22	7 18		21 6	6		25 23
												-			
	G - UL-L 2nd-01:17, UM 2nd-02: st lead - UL-L by 3 1st-19:35, UM		02:21							ore tie		times. - 1 tim			
	st lead - UL-L by 3 1st-19:35, UM led for 01:21. UM led for 37:33. G			)6.					Lei	au cha	niged	- i un	ie.		
-															

#### Official Basketball Box Score -- Game Totals -- Final Statistics Miami vs Utah Juan, PR)

Mia	ami 90 • 4-0														
			Total	3-Ptr		Re	boun	ds							
##	Player		FG-FGA	FG-FGA	FT-FTA	Off	Def	Tot	PF	TP	Α	то	Blk	Stl	Min
33	Ivan CruzUceda	f	1-4	1-3	0-0	1	1	2	2	3	0	1	0	0	18
23	Tonye Jekiri	с	8-10	0-0	4-5	5	7	12	2	20	1	1	1	1	32
05	Davon Reed	g	2-6	0-1	2-4	0	4	4	2	6	1	1	0	1	23
10	Sheldon McClellan	g	10-12	3-5	4-4	0	4	4	2	27	0	1	0	1	29
13	Angel Rodriguez	g	3-8	1-3	4-4	0	2	2	2	11	4	1	0	3	25
00	Ja'Quan Newton		1-8	0-0	3-4	0	1	1	1	5	1	1	0	1	22
03	Anthony Lawrence		0-1	0-1	0-0	0	0	0	2	0	2	0	0	0	14
12	James Palmer		2-2	2-2	0-0	0	1	1	1	6	2	1	0	0	15
15	Ebuka Izundu		1-1	0-0	2-4	1	2	3	0	4	1	0	0	0	3
20	Mike Robinson		2-2	2-2	0-0	0	0	0	1	6	0	0	0	0	1
21	Kamari Murphy		1-4	0-0	0-0	1	0	1	2	2	1	0	0	1	17
35	Chris Stowell		0-0	0-0	0-0	0	0	0	0	0	0	0	0	0	1
	Team					2	2	4							
	Totals		31-58	9-17	19-25	10	24	34	17	90	13	7	1	8	200
	FG % 1st Half:         16-27         59.3%           FG % 1st Half:         4-7         57.1%           FT % 1st Half:         10-13         76.9%	20	nd half: 5	5-31 48 -10 50.1 -12 75.1	0% Ga	me:	31-58 9-17 19-25	5	3.4% 2.9% 6.0%						Deadball tebounds 2

Total 3-Ptr Rebounds TP A TO Blk Stl Min 
 FG-FGA
 FG-FGA
 FG-FGA

 6-8
 4-6
 0-3
 0-3

 7-11
 0-0
 2-8
 1-5

 4-6
 1-1
 0-3
 0-2

 3-3
 2-2
 0-1
 2-3

 3-3
 2-2
 0-1
 2-3

 0-1
 0-1
 0-1
 0-1

 0-0
 0-0
 0-0
 0-0
 ordan on kott ai , Austin 
 1
 3
 4
 1

 24-48
 8-21
 10-15
 4
 21
 25
 21
 66 11 16 1 200 1 
 55.0%
 2nd half:
 13-28
 46.4%

 45.5%
 2nd half:
 3-10
 30.0%

 71.4%
 2nd half:
 5-8
 62.5%
 Game: 24-48 50.0% Game: 8-21 38.1% Game: 10-15 66.7% Deadball Rebounds Groover, Olandis Poole one. Utah-TEAM. al Puerto Rico Tip-Off

 1st
 2nd
 Total

 46
 44
 90

 32
 34
 66

Points UM UTAH	In Paint 32 26	Off T/O 23 4	2nd Chance 10 5	Fast Break 6 4	Bench 23 18
			0 times. jed - 0 time	s.	

Last FG - UM 2nd-00:29, UTAH 2nd-00:17. Largest lead - UM by 27 2nd-00:29, UTAH None. UM led for 39:23. UTAH led for 00:00. Game was tied for 00:37

Butler 75 • 3-1

# GAME 26 | at NORTH CAROLINA - Page 13

Official Basketball Box Score -- Game Totals -- Final Statistics Butler vs Miami 11-22-15 7:30 PM AT at Coliseo Roberto Clemente (San Juan, PR)

Bullet / 5 • 5-1		Tetel	3-Ptr			boun									
## Player		Total	FG-FGA			Def		PF	TP	A	то	Blk	Stl	Min	Northeastern 78 • 4-1
04 WIDEMAN, Tyler	f	3-6	0-0	2-2	4	6	10	4	8	0	0	0	2	31	
45 CHRABASCZ, Andrew	f	3-7	0-0	0-0	2	0	2	4	6	2	0	1	0	27	## Player
01 LEWIS, Tyler	g	1-5	1-4	0-0	0	ŏ	0	1	3	1	2	0	0	25	04 Walker, David
21 JONES, Roosevelt	g	7-13	0-0	5-11	3	2	5	2	19	5	3	0	1	36	10 Williams, T.J.
24 DUNHAM, Kellen	g	6-17	5-8	6-6	0	0	0	3	23	1	4	0	0	28	12 Ford, Quincy
00 ETHERINGTON, Austin	9	0-1	0-1	0-0	0	1	1	0	0	1	0	0	0	8	33 Stahl, Zach
05 GATHERS, Jordan		2-3	2-3	0-0	0	0	0	1	6	1	1	Ő	2	12	34 Abakah, Kwesi
13 DAVIS, Jackson		1-2	0-0	0-0	0	0	0	1	2	0	0	0	0	5	11 Miller, Jeremy
30 MARTIN, Kelan		3-5	0-1	2-2	0	5	5	3	8	0	3	0	0	28	15 Donnelly, Caleb
Team		00	01	22	4	3	7	0	0		0	0	0	20	20 Begley, Devon
Totals	_	26-59	8-18	15-21	13	17	30	19	75	11	13	1	5	200	Team Totals
FG % 1st Half: 11-27 40.7% 3FG % 1st Half: 3-9 33.3% FT % 1st Half: 4-6 66.7% Miami 85 • 5-0	2n	id half: 15 id half: 5 id half: 11	-9 55.	6% Ga	me: me: me:	8-18	4	4.1% 4.4% 1.4%						Deadball Rebounds 2	FG % 1st Half: 11-26 3FG % 1st Half: 7-12 FT % 1st Half: 6-8
Mianii 65 • 5-0		Total	3-Ptr		Ro	boun	nde								Miami 77 • 5-0
## Player			FG-FGA	ET-ETA			Tot	PF	TP	A	то	Blk	Stl	Min	
33 Ivan CruzUceda	f	3-4	2-3	0-0	1	3	4	1	8	0	0	2	0	20	## Player
23 Tonye Jekiri	с	4-6	0-0	4-4	4	8	12	4	12	1	3	2	0	34	05 Davon Reed
05 Davon Reed	g	1-3	1-1	4-4	1	4	5	3	7	3	2	0	0	30	10 Sheldon McClellan
10 Sheldon McClellan	g	2-6	2-5	2-2	0	2	2	2	8	2	1	0	1	29	13 Angel Rodriguez
13 Angel Rodriguez	g	6-10	3-6	4-4	0	1	1	3	19	3	4	Ő	3	29	23 Tonye Jekiri
00 Ja'Quan Newton	9	5-12	0-1	7-8	0	1	1	1	17	3	1	1	2	23	33 Ivan CruzUceda
03 Anthony Lawrence		3-6	1-3	0-0	0	1	1	1	7	1	0	0	2	12	00 Ja'Quan Newton
12 James Palmer		1-2	0-1	0-0	0	1	1	2	2	1	0	0	0	11	03 Anthony Lawrence
21 Kamari Murphy		2-3	0-0	1-2	1	3	4	4	5	0	0	0	0	12	12 James Palmer
Team		20	00	12	2	0	2	-			0	0	0	12	21 Kamari Murphy
Totals		27-52	9-20	22-24	9	24	33	21	85	14	11	5	8	200	Team
FG % 1st Half: 18-34 52.9% 3FG % 1st Half: 4-11 36.4% FT % 1st Half: 2-2 100.0% Officials: Joe DeRosa, Patrick Adams, P	2n 2n Kipp	id half: 9- id half: 5 id half: 20 Kissinger	-18 50.0 i-9 55.0 i-22 90.9	' 0% Ga 6% Ga	me:	27-52 9-20	2 5 4	1.9% 5.0% 1.7%				U	-	Deadball Rebounds 1	Totals FG % 1st Half: 13-29 3FG % 1st Half: 1-8 FT % 1st Half: 3-4 Officials: Brian Dorsey, Les Jo
Technical fouls: Butler-None. Miami-Kar Attendance: 5309 Game 12 of the Ninth Annual Puerto Rid			rnament												Technical fouls: Northeastern Attendance: 6635
Championship Game															Score by periods
Score by periods 1s		2nd To	otal					In	0		2nd		ast		Northeastern
Butler 2			75			Poin	ts	Paint			2nd Chance		ast eak	Bench	Miami
Miami 4			35			BUT	LER	28	1		15		2	16	-
Last FG - BUTLER 2nd-03:31, UM 2nd-06:15 Largest lead - BUTLER None, UM by 19 1st- BUTLER led for 00:00. UM led for 37:47. Ga	5.	11.				UM			1 core tie ead ch	ed - 2 1			3	31	Last FG - NU 2nd-00:00, UM 2nd Largest lead - NU by 13 1st-07:06 NU led for 31:54. UM led for 06:0

#### Official Basketball Box Score -- Game Totals -- Final Statistics Miami vs Nebraska 12/01/15 8:05 p.m. at Pinnacle Bank Arena (Lincoln, Neb.)

Miami 77 • 6-1 Total 3-Ptr Rebounds FG-FGA FG-FGA FT-FTA Off Def Tot PF TP A TO Blk Stl Min ## Player 
 A
 TO
 Blk
 Stil

 0
 2
 1
 0

 2
 2
 2
 0

 0
 1
 0
 0

 0
 2
 0
 1

 4
 4
 1
 3

 2
 2
 0
 0

 0
 0
 0
 0

 0
 0
 0
 0
 0-0 3-3 5-6 7-9 3-4 4-5 21 23 f 5-6 c 2-8 Kamari Murphy 0-0 29 Tonye Jekiri Davon Reed 0-1 39 05 10 1-10 1-6 32 1-6 1-2 2-5 0-2 2-3 0-0 Sheldon McClellan 3-8 5-11 43 Angel Rodriguez 36 13 g 3-6 5-7 00 Ja'Quan Newton 20 0 0 0 1 C 2 0 0 0 20 14 3 9 Anthony Lawrence 1-1 0-0 03 0-0 12 James Palmer 33 Ivan CruzUceda 0-2 0-2 0-0 0 Team Totals 3 12 0 4 225 24-58 6-21 23-28 41 16 77 8 14 4 29 
 2nd half:
 9-21
 42.9%

 2nd half:
 2-9
 22.2%

 2nd half:
 11-14
 78.6%

 FG % 1st Half:
 13-30
 43.3%

 3FG % 1st Half:
 3-8
 37.5%

 FT % 1st Half:
 8-8
 100.0%
 OT: OT: OT: 2-7 1-4 4-6 28.6% 25.0% 66.7% Game: 24-58 Game: 6-21 Game: 23-28 41.4% 28.6% 82.1% Deadball Rebounds Nebraska 72 • 5-3

Total 3-Ptr Rebounds FG-FGA FG-FGA FT-FTA Off Def Tot PF TP A TO Blk Stil Min Plaver ## 
 Off
 Def
 Tot

 1
 2
 3

 2
 3
 5

 0
 5
 5

 2
 4
 6

 0
 4
 4

 1
 3
 4

 0
 2
 2

 0
 0
 0

 2
 2
 4

 1
 0
 1

 2
 2
 4

 1
 0
 1

 2
 2
 4

 1
 0
 1

 2
 2
 4

 PF
 IP

 4
 0

 4
 28

 5
 9

 2
 13

 1
 6
 Hammond, Jake Shields, Shavon 0-3 0-0 2-5 0-0 4-6 1 1 4 0 2 4 0 2 22 40-2-3 1-2 1-4 2-3 2-3 1-1 4-11 4-8 2-5 0-0 4-4 0-0 4 2 0 1 0 2 0 2 1 1 0 1 Webster, Tai White III, Andrew 00 30 g g 03 39 32 05 Parker, Benny Watson Jr., Glynn McVeigh, Jack 6 11 34 4-9 1-1 1-2 0-0 2 1 0 0 0 20 17 3 0 2 0 10 1 1 1 12 Jacobson, Michael 30 Morrow Jr., Ed 0-1 1-1 0-0 0-0 0 3 3 0-0 0-0 20 Team Totals 27-64 9-18 9-12 9 34 22 72 10 12 4 7 225 25 
 FG % 1st Half:
 14-28
 50.0%

 3FG % 1st Half:
 6-9
 66.7%

 FT % 1st Half:
 2-2
 100.0%
 2nd half: 13-30 2nd half: 3-6 2nd half: 3-4 43.3% OT: 50.0% OT: 75.0% OT: 0-6 0-3 4-6 42.2% 50.0% 75.0% Game: 27-64 0.0% Deadball Rebounds 2 9-18 9-12 0.0% 66.7% Game: Game: Officials: Bo Boroski, John Higgins, Terry Oglesby Technical fouls: Miami-None. Nebraska-None. Attendance: 15646 ACC / Big Ten Challenge

Score by periods	1st	2nd	OT	Total		In	Off	2nd	Fast	
Miami	37	31	9	77	Points	Paint	T/O	Chance	Break	В
Nebraska	36	32	4	72	UM NEB	26 28	11 19	10 11	4	

Largest lead - UM by 9 1st-14:45, NEB by 3 1st-10:35. UM led for 34:22. NEB led for 03:59. Game was tied for 06:39.

# Official Basketball Box Score -- Game Totals -- Final Statistics Northeastern vs Miami 11-27-15 4 p.m. at BankUnited Center | Coral Gables, Fla.

Nor														
##	Player		G-FGA	FG-FGA	FT-FTA	Off De		PF	TP	A	TO	Blk	Stl	Min
04	Walker, David	*	4-10	2-4	11-12	0 2		1	21	3	2	0	1	38
10	Williams, T.J.	*	1-4	0-2	1-3	0 0	-	0	3	3	0	0	0	28
2	Ford, Quincy		9-17	5-10	1-3	1 5		3	24	2	4	0	4	29
3	Stahl, Zach	•	3-6	0-0	0-0	1 4	-	4	6	0	4	1	0	32
4	Abakah, Kwesi		1-4	0-0	0-0	2 3		3	2	1	0	0	0	24
1	Miller, Jeremy		3-5	2-2	1-1	2 3		1	9	0	0	0	0	17
5	Donnelly, Caleb		2-2	1-1 2-3	0-1	0 0		0	5 8	0	0	0	0	8
0	Begley, Devon		2-6	2-3	2-2	4 3		2	0	2	2	0	0	24
	Team Totals		25-54	12-22	16-22	11 22		14	78	11	12	1	5	200
ЗF	FG % 1st Half: 11-26 42.3% FG % 1st Half: 7-12 58.3%	2nd 2nd	half: 14 half: 5	-28 50.0 -10 50.0	' 0% Gai 0% Gai	' me: 25-5 me: 12-2	4 46 2 54	i.3% .5%	. • 1					Deadba
	FT % 1st Half: 6-8 75.0%	2nd	half: 10	-14 71.4	4% Gai	me: 16-2	2 72	2.7%						0
ma			Total	3-Ptr	ı	Rebou								
#	Player	F	G-FGA	FG-FGA		Off De		PF	TP	Α	TO	Blk	Stl	Min
15	Davon Reed	*	7-10	2-5	3-3	1 6		3	19	4	2	1	1	34
0	Sheldon McClellan		8-12	1-3	1-1	0 1		3	18	1	0	0	1	32
3	Angel Rodriguez	*	5-11	1-4	1-1	0 0		4	12	6	3	0	1	32
3	Tonye Jekiri	*	4-8	0-0	0-1	2 10		2	8	2	2	5	0	37
13	Ivan CruzUceda	*	1-3	1-3	0-0	0 0		1	3	1	0	0	0	14
0	Ja'Quan Newton		5-7	1-1	2-3	1 1		4	13	1	2	0	1	20
03	Anthony Lawrence		0-1	0-0	0-0	1 0		1	0	0	0	0	0	5
12	James Palmer		1-5	0-1	0-0	0 0		0	2	1	0	0	0	9
21	Kamari Murphy		1-2	0-0	0-0	1 5		3	2	0	2	1	0	17
	Team Totals	-	32-59	6-17	7-9	0 1		21	77	16	11	7	4	200
		1.				0 24	501	21	11	10		'	41	200
ЗF	FG % 1st Half: 13-29 44.8% FG % 1st Half: 1-8 12.5% FT % 1st Half: 3-4 75.0%	2nd 2nd 2nd	half: 5	-30 63.3 -9 55.0 -5 80.0	6% Gai	me: 32-5 me: 6-13 me: 7-9	7 35	.2% .3% .8%						Deadb ebour 1
ech	ials: Brian Dorsey, Les Jones, Bill nical fouls: Northeastern-None. Mi idance: 6635													
		st 2	nd Te	otal				In	Of	f	2nd	Fa		
	heastern 3	35 4	43 7	78		Poi NU	nts	Paint 18	T/0 15	) (	hance 9		ak	Bench 22
<i>liar</i>	ni 3	30 4	17 7	77		UM		50	10		7	1		17
	G - NU 2nd-00:00, UM 2nd-00:18.													
.ast F	G - 140 2110-00.00, 0141 2110-00.10.								core tie					
arge	st lead - NU by 13 1st-07:09, UM by 7	2nd-04	1:23.						core tie ead cha			nes.		
arge	est lead - NU by 13 1st-07:09, UM by 7 d for 31:54. UM led for 06:00. Game v	2nd-04 was tied	1:23. d for 02:06	i.								ies.		
arge	st lead - NU by 13 1st-07:09, UM by 7	2nd-04 was tied	1:23. d for 02:06	i.								ies.		
arge	st lead - NU by 13 1st-07:09, UM by 7	2nd-04 was tied	1:23. d for 02:06	i.								ies.		
arge	st lead - NU by 13 1st-07:09, UM by 7 d for 31:54. UM led for 06:00. Game v	was tied	d for 02:06					L	ead cha			ies.		
arge	st lead - NU by 13 1st-07:09, UM by 7 d for 31:54. UM led for 06:00. Game v	was tied	d for 02:06	Box Score	e Game i <b>te vs Mi</b> a		inal Si	L	ead cha			ies.		
arge	st lead - NU by 13 1st-07:09, UM by 7 d for 31:54. UM led for 06:00. Game v	cial Ba	a for 02:06	Box Score Charlot		ami		Latistic	ead cha			nes.		
arge IU le	st lead - NU by 13 1st-07:09, UM by 7 d for 31:54. UM led for 06:00. Game v	cial Ba	asketball	Box Score Charlot BankUn	te vs Mia	ami ter   Co	ral Ga	Latistic	ead cha			nes.		
arge IU le	st lead - NU by 13 1st-07:00, UM by 7 d for 31:54. UM led for 08:00. Game v Offic 12-05-1 arlotte 60 • 1-7	cial Ba	asketball p.m. at	Box Scor Charlot BankUn 3-Ptr	te vs Mia ited Cen	ami ter   Co Rebou	ral Ga	atistic bles	cs , Fla.	inged	- 4 tin			
arge IU le	st lead - NU by 13 1st-07:09, UM by 7 d for 31:54. UM led for 06:00. Game v Offic 12-05-7	cial Ba	asketball p.m. at	Box Score Charlot BankUn	te vs Mia ited Cen	ami ter   Co	ral Ga	Latistic	ead cha			Blk	Stl	Min
Cha	st lead - NU by 13 1st-07:00, UM by 7 d for 31:54. UM led for 08:00. Game v Offic 12-05-1 arlotte 60 • 1-7	cial Ba	asketball p.m. at	Box Scor Charlot BankUn 3-Ptr	te vs Mia ited Cen	ami ter   Co Rebou	ral Ga nds f Tot	atistic bles	cs , Fla.	inged	- 4 tin		Stl 0	<u>Min</u> 19
Cha	st lead - NU by 13 1st-07:09, UM by 7 d for 31:54. UM led for 06:00. Game v Offic 12-05-1 arlotte 60 • 1-7 Player	cial Ba 15 4 p	asketball p.m. at Total :G-FGA	Box Scor Charlot BankUn 3-Ptr FG-FGA	te vs Mia ited Cen	ami ter   Co Rebou Off De	nds f Tot 3 3	atistic bles	cs , Fla.	A	- 4 tim	Blk		19
Cha ## )2 )3	st lead - NU by 13 1st-07:09, UM by 7 d for 31:54. UM led for 08:00. Game v Offic 12-05-1 arlotte 60 • 1-7 Player WHITE, Andrien	cial Ba 15 4 p	asketball p.m. at Total <u>CG-FGA</u> 2-9	Box Scorr Charlot BankUn 3-Ptr FG-FGA 1-4	te vs Mia ited Cen FT-FTA 1-2	ami ter   Co Rebou Off De 0 3	nds f Tot 3 3	tatistic bles	cs , Fla.	A 1	<u>- 4 tim</u>	Blk 0	0	19 22
Cha ## 12 13 15	st lead - NU by 13 1st-07:00, UM by 7 d for 31:54. UM led for 08:00. Game v Offic 12-05-7 arlotte 60 • 1-7 Player WHITE, Andrien DAVIS, Jon	cial Ba 15 4 p	asketball p.m. at Total C-FGA 2-9 1-4	Box Scorr Charlot BankUn 3-Ptr FG-FGA 1-4 0-2	FT-FTA 1-2 0-0	Rebou Off De 0 3	ral Ga nds f Tot 3 3 2 2	bles PF 4	cs , <b>Fla</b> . TP 6 2	A 1 5	TO 1 0	Blk 0 0	0 1	19 22 27
arge IU le Cha # 12 13 15 22	st lead - NU by 13 1st-07:09, UM by 7 d for 31:54. UM led for 06:00. Game v Offic 12-05-1 arlotte 60 • 1-7 Player WHITE, Andrien DAVIS, Jon VANHOOK, Anthony	cial Ba 15 4 p	asketball p.m. at Total C-FGA 2-9 1-4 5-10	Box Scorr Charlot BankUn 3-Ptr FG-FGA 1-4 0-2 0-1	FT-FTA 1-2 0-0 0-0 3-4 0-1	Rebou Off De 0 3 1 1 5 7 2 7	ral Ga nds f Tot 3 3 2 2 7 12 7 9	bles PF 4 1	CS TP 6 2 10 5 12	A 1 5 0	TO 1 0 0 1	Blk 0 0 1 0	0 1 1 0 3	19 22 27 24
2012 2013 2013 2013 2013 2015 2015 2015 2015 2015 2015 2015 2015	st lead - NU by 13 1st-07:09, UM by 7 d for 31:54. UM led for 06:00. Game v Offic 12-05-1 arlotte 60 • 1-7 Player WHITE, Andrien DAVIS, Jon VANHOCK, Anthony SULLIVAN, Bernard	cial Ba 15 4 p	t for 02:06 asketball p.m. at Total <u>-G-FGA</u> 2-9 1-4 5-10 1-8	Box Scorr Charlot BankUn 3-Ptr FG-FGA 1-4 0-2 0-1 0-0	FT-FTA 1-2 0-0 0-0 3-4	ami ter   Col Rebou Off De 0 3 1 1 1 1 5 7	ral Ga nds f Tot 3 3 2 2 2 7 12 7 9	PF 4 1 4 3	CS <b>TP</b> 6 2 10 5 12 0	A 1 5 0 2	TO 1 0 0	Blk 0 0 0	0 1 1 0	19 22 27 24 25
2012 2013 2013 2013 2015 2023 2010	st lead - NU by 13 1st-07:09, UM by 7 d for 31:54. UM led for 08:00. Game v Offic 12-05-7 arlotte 60 • 1-7 Player WHITE, Andrien DAVIS, Jon VANHOOK, Anthony SULLIVAN, Bernard UCHEBO, Joseph	cial Ba 15 4 p	asketball p.m. at Total G-FGA 2-9 1-4 5-10 1-8 6-13	Box Scorr Charlot BankUn 3-Ptr FG-FGA 1-4 0-2 0-1 0-1 0-0 0-0	FT-FTA 1-2 0-0 0-0 3-4 0-1	Rebou Off De 0 3 1 1 5 7 2 7	ral Ga nds f Tot 3 3 2 2 7 12 7 9 0 0	PF 4 1 3 3	CS TP 6 2 10 5 12	A 1 5 0 2 1	TO 1 0 0 1	Blk 0 0 1 0	0 1 1 0 3	19 22 27 24 25 18
2012 213 25 22 30 10 11	st lead - NU by 13 1st-0709, UM by 7 d for 31:54. UM led for 06:00. Game v Offic 12-05-7 arlotte 60 • 1-7 Player WHITE, Andrien DAVIS, Jon VANHOOK, Anthony SULLIVAN, Bernard UCHEBO, Joseph CAMIDGE, Ridell	cial Ba 15 4 p	asketball p.m. at Total <u>CG-FGA</u> 2-9 1-4 5-10 5-10 5-13 0-3	Box Scorr Charlot BankUn 3-Ptr FG-FGA 1-4 0-2 0-1 0-0 0-0 0-0 0-2	FT-FTA 1-2 0-0 0-0 3-4 0-1 0-0	ami           ter   Con           Off De           0           1           1           5           7           0           0	nds f Tot 3 3 2 2 7 12 7 9 0 0	PF 4 1 4 3 3 1	CS <b>TP</b> 6 2 10 5 12 0	A 1 5 0 2 1 2	TO 1 0 0 1 2	Blk 0 0 1 0 0	0 1 1 0 3 0	19 22 27 24 25 18 24
2012 2012 2013 2013 2013 2013 2013 2013 2013 2013 2013 2014	st lead - NU by 13 1st-07:09, UM by 7 d for 31:54. UM led for 08:00. Game v Offic 12-05-1 arlotte 60 • 1-7 Player WHITE, Andrien DAVIS, Jon VANHOOK, Anthony SULLIVAN, Bernard UCHEBO, Joseph CAMIDGE, Ridell OGBUEZE, Braxton	cial Ba 15 4 p	asketball p.m. at Total <u>G-FGA</u> 2-9 1-4 5-10 1-8 6-13 0-3 2-9	Box Scorr Charlot BankUn 3-Ptr FG-FGA 1-4 0-2 0-1 0-0 0-0 0-0 0-2 1-6 0-2 0-0	te vs Mia ited Cen 1-2 0-0 0-0 3-4 0-1 0-0 0-0 0-0	ami           ter   Col           Off De           0           1           1           5           7           0           0	ral Ga nds <u>f Tot</u> 3 3 2 2 7 12 7 9 0 0 1 1	PF 4 1 4 3 3 1 1	CS <b>Fla.</b> TP 6 2 10 5 12 0 5	A 1 5 0 2 1 2 0	TO 1 0 0 1 2 0	Blk 0 0 1 0 0 0	0 1 1 0 3 0 0	19 22 27 24 25 18 24 24 27
rge J le 2 3 5 2 0 1 0 0 0 0	st lead - NU by 13 1st-07:09, UM by 7 d for 31:54. UM led for 06:00. Game v 12-05-1 arlotte 60 • 1-7 Player WHITE, Andrien DAVIS, Jon VANHOOK, Anthony SULLIVAN, Bernard UCHEBO, Joseph CAMIDGE, Ridell OGBUEZE, Braxton SCOTT, Curran	cial Ba 15 4 p	asketball p.m. at Total G-FGA 2-9 1-4 5-10 1-8 6-13 0-3 2-9 2-5	Box Scorr Charlot BankUn 3-Ptr FG-FGA 1-4 0-2 0-1 0-0 0-0 0-2 1-6 0-2	FT-FTA 1-2 0-0 0-0 3-4 0-1 0-0 0-0 5-8	ami           ter   Con           Off De           0           1           1           5           7           0           0           0           1           1           0           0           0           0           0           0           0           0           0           0           0           0           0           0	ral Ga nds <u>f Tot</u> 3 3 2 2 7 12 7 9 0 0 1 1 0 0 0 0 0 0	PF 4 1 4 3 3 1 1 1	TP 6 2 10 5 12 0 5 9	A 1 5 0 2 1 2 0 2	TO 1 0 0 1 2 0 1	Blk 0 0 1 0 0 0 0 0 0	0 1 0 3 0 0 0	19 22 27 24 25 18 24 27 27 2
rge J le 2 3 5 2 0 1 0 0 0 0	st lead - NU by 13 1st-07:09, UM by 7 d for 31:54. UM led for 08:00. Game v 0ffic 12-05-1 arlotte 60 • 1-7 Player WHITE, Andrien DAVIS, Jon VANHOOK, Anthony SULLIVAN, Bernard UCHEBO, Joseph CAMIDGE, Ridell OGBUEZE, Braxton SCOTT, Curran BLAKLEY, Cameron	cial Ba 15 4 p	asketball p.m. at Total CG-FGA 2-9 1-4 5-10 1-8 6-13 0-3 2-9 2-5 0-0	Box Scorr Charlot BankUn 3-Ptr FG-FGA 1-4 0-2 0-1 0-0 0-0 0-0 0-2 1-6 0-2 0-0	ET-FTA 1-2 0-0 0-0 3-4 0-1 0-0 0-0 5-8 0-0	Rebou           Off De           0           1           1           5           7           0           0           1	ral Ga nds <u>f Tot</u> 3 3 2 2 7 12 7 9 0 0 1 1 0 0 0 0 0 0	PF 4 1 4 3 3 1 1 1 0	TP 6 2 10 5 12 0 5 9 0	A 1 5 0 2 1 2 0 2 0 2 0	TO 1 0 0 1 2 0 1 0	Blk 0 0 0 1 0 0 0 0 0 0 0	0 1 0 3 0 0 0 0 0	19 22 27 24 25 18 24 27 27
Cha ## 12 13 55 12 10 10 10 10 10 10 10 10 10 10 10 10 10	st lead - NU by 13 1st-0709, UM by 7 d for 31:54. UM led for 06:00. Game v 12-05-7 arlotte 60 • 1-7 Player WHITE, Andrien DAVIS, Jon VANHOOK, Anthony SULLIVAN, Bernard UCHEBO, Joseph CAMIDGE, Ridell OGBUEZE, Braxton SCOTT, Curran BLAKLEY, Cameron GRICIUNAS, Benas Team Totals	cial Ba	Total I for 02:06 p.m. at Total I-G-FGA 2-9 1-4 5-10 1-8 6-13 0-3 2-9 2-5 0-0 4-6 23-67	Box Scorr Charlot BankUn FG-FGA 1-4 0-2 0-1 0-0 0-0 0-2 0-0 1-6 0-2 0-0 1-1 3-18	te vs Mia ited Cen 1-2 0-0 0-0 3-4 0-1 0-0 0-0 5-8 0-0 2-2 11-17	ami           ter   Con           Off De           0           1           1           5           7           0           0           1           1           1           0	ral Ga f Tot 3 3 2 7 12 7 9 0 0 1 1 0 0 0 0 2 3 32	PF 4 1 4 3 3 1 1 1 0 1 1 9	TP 6 2 10 5 12 0 5 9 0	A 1 5 0 2 1 2 0 2 0 2 0	TO 1 0 0 1 2 0 1 0	Blk 0 0 0 1 0 0 0 0 0 0 0	0 1 1 0 3 0 0 0 0 0 0 5	19 22 27 24 25 18 24 27 27 212 200
Cha ## 102 103 15 15 122 100 101 100 101 100 101 100 101 100 101 100 101 100 101 100 101 100 101 100 101 100 1	at lead - NU by 13 1st-0709, UM by 7 d for 31:54. UM led for 08:00. Game v 12-05-7 arlotte 60 • 1-7 Player WHITE, Andrien DAVIS, Jon VANHOOK, Anthony SULLIVAN, Bernard UCHEBO, Joseph CAMIDGE, Ridell OGBUEZE, Braxton SCOTT, Curran BLAKLEY, Cameron GRICIUNAS, Benas Team Totals G% 1st Half: 7-35 20.0%	cial Ba	tor 02:06 bisketball p.m. at Total G-FGA 2-9 1-4 5-10 1-8 6-13 0-3 2-9 2-5 0-0 4-6 23-67 half: 16 half: 2	Box Scorr Charlot BankUn 3-Ptr FG-FGA 1-4 0-2 0-1 0-0 0-2 1-6 0-2 0-0 1-1 3-18 -32 50.1 -8 25.1	te vs Mia ited Cen 1-2 0-0 0-0 3-4 0-1 0-0 0-0 5-8 0-0 2-2 11-17 0% Gau % Gau	Amiliani         Rebou           Off         De           0         3           1         1           5         7           2         7           0         0           0         1           1         1           5         7           0         0           0         1           0         0           0         1           0         0           0         1           0         0           0         1           0         0           0         2           7         2           0         2           0         2           1         2           1         1           0         0           0         2           9         2           1         3           1         2           1         1           1         1           1         1           1         1           1         2           1	ral Ga f Tot 3 3 2 2 7 12 9 0 0 0 1 1 1 1 0 0 0 0 2 2 3 32 7 34 3 16	PF 4 5 1 4 3 3 1 1 1 1 1 0 1 1 1 9 .3%	TP 6 2 10 5 12 0 5 9 0 11	A 1 5 0 2 1 2 0 2 0 0 0	TO 1 0 0 1 2 0 1 0 0	Blk 0 0 0 1 0 0 0 0 0 0 0 0	0 1 1 0 3 0 0 0 0 0 0 5	19 22 27 24 25 18 24 27 2 12 200 200
Cha # 2 3 5 2 3 0 0 1 1 0 0 1 1 0 0 1 1 0 0 1 1 0 0 1 1 0 1 1 0 1 1 1 0 1	at lead - NU by 13 1st-07:09, UM by 7 d for 31:54. UM led for 08:00. Game v 12-05-7 arlotte 60 • 1-7 Player WHITE, Andrien DAVIS, Jon VANHOCK, Anthony SULLIVAN, Bernard UCHEBO, Joseph CAMIDGE, Ridell OGBUEZE, Braxton SCOTT, Curran BLAKLEY, Cameron GRICIUNAS, Benas Team Totals G % 1st Half: 7-35 20.0%	cial Ba	tor 02:06 bisketball p.m. at Total G-FGA 2-9 1-4 5-10 1-8 6-13 0-3 2-9 2-5 0-0 4-6 23-67 half: 16 half: 2	Box Score Charlot BankUn 3-Ptr FG-FGA 1-4 0-2 0-1 0-0 0-0 0-2 1-6 0-2 0-0 1-1 3-18 -32 50.0	te vs Mia ited Cen 1-2 0-0 0-0 3-4 0-1 0-0 0-0 5-8 0-0 2-2 11-17 0% Gau % Gau	Amilian         Rebou           Off         De           0         3           1         1           1         1           5         7           0         0           0         1           0         1           0         0           0         1           0         0           0         1           0         2           9         23           me:         23-6	ral Ga f Tot 3 3 2 2 7 12 9 0 0 0 1 1 1 1 0 0 0 0 2 2 3 32 7 34 3 16	PF 4 1 4 3 3 1 1 1 0 1 1 1 0 1 1 9 .3%	TP 6 2 10 5 12 0 5 9 0 11	A 1 5 0 2 1 2 0 2 0 0 0	TO 1 0 0 1 2 0 1 0 0	Blk 0 0 0 1 0 0 0 0 0 0 0 0	0 1 1 0 3 0 0 0 0 0 0 5	19 22 27 24 25 18 24 27 27 27 27 200 200
Cha (U le (U l	offic arlotte 60 • 1.7 Player WHITE, Andrien DAVIS, Jon VANHOOK, Anthony SULLIVAN, Bernard UCHEBO, Joseph CAMIDGE, Ridell OGBUEZE, Braxton SCOTT, Curran BLAKLEY, Cameron GRICIUNAS, Benas Team Totals 5% 1st Haff: 7-35 20.0% 6% 1st Haff: 1-10 10.0% FT% 1st Haff: 6-9 66.7% mi 88 • 7-1	F F F F Cial Ba 15 4 p F Cial Ba 15 4 p Cial Ba Cial Ba Cia	I for 02 06 hisketball p.m. at Total G-FGA 2-9 1-4 5-10 1-8 5-10 1-8 5-10 1-8 5-10 1-8 5-10 1-8 5-10 1-8 2-9 1-4 5-10 1-8 2-9 1-4 5-10 1-8 2-9 1-4 5-10 1-8 5-10 1-9 5-10 1-10 1-8 5-10-10 1-8 5-10 1-8 1-8 5-10 100-10 100-100 1000000000000000000	Box Scorr Charlott BankUn 1-4 0-2 0-0 0-0 0-2 0-0 0-2 1-6 0-2 0-0 0-2 1-6 0-2 0-0 1-1 1-1 3-18 3-2 50.6 8 62.3 3-Ptr	te vs Mia ited Cen 1-2 0-0 0-0 3-4 0-1 0-0 5-8 0-0 2-2 11-17 0% Gau 5% Gau	ami           ter   Col           0ff De           0           1           0	ral Ga f Tot 3 3 2 2 7 12 9 0 0 1 1 1 1 0 0 0 0 2 2 3 32 7 34 6 4 7 64 nds	PF 4 1 4 3 3 1 1 1 1 1 1 1 1 1 1 1 1 1 1 1	TP 6 2 10 5 12 0 5 9 0 11 60	A 1 5 0 2 1 2 0 2 0 0 1 3	TO 1 0 0 1 2 0 1 2 0 5	Blk 0 0 0 0 0 0 0 0 0 0 0 1	0 1 1 0 3 0 0 0 0 0 0 5	19 22 27 24 25 18 24 27 2 212 200 Deadbar 4
Cha (U le Cha (U le (U le	st lead - NU by 13 1st-0709, UM by 7 d for 31:54. UM led for 08:00. Game v 12-05-7 arlotte 60 • 1-7 Player WHITE, Andrien DAVIS, Jon VANHOOK, Anthony SULLIVAN, Bernard UCHEBO, Joseph CAMIDGE, Ridell OGBUEZE, Braxton SCOTT, Curran BLAKLEY, Cameron GRICIUNAS, Benas Team Totals G % 1st Half: 7-35 20.0% G % 1st Half: 6-9 66.7% mi 88 • 7-1 Player	F F	A for 02:06 Asketball p.m. at Total G-FGA 2-9 2-9 2-9 2-9 2-9 2-9 2-9 2-9	Box Score Charlot BankUn 3-Ptr FG-FGA 1-4 0-2 0-0 1-1 3-18 -32 500. 3-78 -32 500. 3-78 -3200. 3-78 -3200. 3-78 -3200. 3-78 -3200. 3-780	te vs Mia ited Cen 1-2 0-0 3-4 0-1 0-0 3-4 0-0 5-8 0-0 2-2 11-17 0% Gat 0% Gat 5% Gat FT-FTA	ami           ter   Co           Off De           0           1           1           5           7           0           2           7           0	ral Ga f Tot 3 3 2 2 7 12 9 0 0 1 1 1 1 0 0 2 2 3 32 7 34 64 nds f Tot	PF 4 3 3 1 1 1 1 1 0 1 1 1 1 1 1 1 1 1 1 1 1	TP 6 2 10 5 12 0 5 12 0 5 60	A 1 5 0 2 1 2 0 0 0 1 3 1 3	TO 1 0 0 1 2 0 1 2 0 1 0 0 5 5	Blk 0 0 0 0 0 0 0 0 0 0 0 0 1 1 8 Ik	0 1 1 0 3 0 0 0 0 0 0 5	19 22 27 24 25 18 24 27 2 12 200 Deadba 4
Cha 2 2 2 2 2 2 2 2 2 2 2 2 2	offic arlotte 60 • 1.7 Player WHITE, Andrien DAVIS, Jon VANHOOK, Anthony SULLIVAN, Bernard UCHEBO, Joseph CAMIDGE, Ridell OGBUEZE, Braxton SCOTT, Curran BLAKLEY, Cameron GRICIUNAS, Benas Team Totals G% 1st Half: 7-35 20.0% G% 1st Half: 7-10 10.0% F% 1st Half: 5-9 66.7% mi 88 • 7-1 Player Ja'Quan Newton	F F F F Cial Ba 15 4 p F Cial Ba 15 4 p Cial Ba Cial Ba Cia	for 02:06           hsketball           p.m. at           Total           G-FGA           2:9           1-4           5:10           1-8           6:13           0:3           2:5           0:0           4:6           23:67           half: 12           half: 12           half: 12           half: 12           7.5           Total           G-FGA           2-5	Box Scorr Charlot BankUn -FG-FGA 0-1 -1-4 -0-2 -1-6 -0-2 -1-6 -0-2 -1-1 -1-1 -1-1 -1-1 -1-1 -1-1 -1-1	te vs Mia ited Cen 1-2 0-0 0-0 3-4 0-1 0-0 0-0 5-8 0-0 2-2 11-17 0% Gaa 5% Gaa FT-FTA 9-10	ami           ter   Co           Off De           0 3           1           1           5           7           0           1           1           5           7           0           0           1           1           5           7           0	nds f Tot 3 3 2 7 12 7 9 0 0 1 1 0 0 0 0 2 2 3 32 7 34 3 16 7 64 mds f Tot 4 4	PF 4 1 4 3 3 1 1 1 1 1 1 1 1 1 1 1 1 1 1 1	TP 6 2 5 12 0 5 12 0 5 12 0 0 5 12 0 0 5 12 0 0 5 12 0 0 11 60 11 12 12 10 11 12 12 12 12 12 12 12 12 12	A 1 5 0 2 1 2 0 2 0 0 1 3 4 6	TO 1 0 0 1 2 0 1 0 0 5 5	Blk 0 0 0 0 0 0 0 0 0 0 0 0 0 0 0 0 0 0 0	0 1 1 0 3 0 0 0 0 0 0 0 0 0 0 0 0 0 0 0	19 22 27 24 26 24 27 2 24 27 2 212 200 200 200 200 200 200 200 200 2
Cha ## 12 13 15 12 10 10 10 10 10 10 10 10 10 10	at lead - NU by 13 1st-0709, UM by 7 d for 31:54. UM led for 06:00. Game v 12-05-1 arlotte 60 • 1-7 Player WHITE, Andrien DAVIS, Jon VANHOOK, Anthony SULLIVAN, Bernard UCHEBO, Joseph CAMIDGE, Ridell OGBUEZE, Braxton SCOTT, Curran BLAKLEY, Cameron GRICIUNAS, Benas Team Totals 76 % 1st Half: 7-35 20.0% 6% 1st Half: 6-9 66.7% mi 88 • 7-1 Player Ja'Quan Newton Davon Reed	cial Ba	Total G-FGA 2-9 1-4 2-9 1-4 2-9 1-4 0-3 2-9 2-5 0-0 4-6 23-67 Total G-FGA 2-9 1-4 4-5	Box Scorr Charlot BankUn 3-Ptr (FG-FGA 0-1 0-0 0-2 0-0 0-2 1-1 1-1 3-18 3-25 (0-2 0-2 0-0 0-2 1-1 1-1 3-18 3-Ptr (FG-FGA 3-Ptr (FG-FGA 3-Ptr (FG-FGA 3-Ptr) 1-1 1-1 1-1 1-1 1-1 1-1 0-2 0-2 0-2 0-2 1-1 1-1 1-1 1-1 0-2 0-2 0-2 1-1 1-1 1-1 1-1 0-2 0-2 0-2 0-2 1-1 1-1 1-1 1-1 0-2 0-2 0-2 0-2 0-2 1-1 1-1 1-1 1-1 1-1 1-1 1-1 1-1 1-1 1	FT-FTA           1-2           0-0           3-4           0-1           0-0           3-4           0-1           0-0           2-2           11-17           0%           Gai           5%           Gai           FT-FTA           9-10	amile         Rebou           Off De         0         3           1         1         1         1           5         7         7         7           0         1         1         1         1           1         1         1         1         1           0         2         7         7         0         0         1           0         1         0         1         0         1         0         1	nds f Tot 3 3 2 2 7 9 0 0 1 1 1 1 1 1 1 1 1 0 0 0 0 0	PF 4 1 4 3 3 1 1 1 1 1 1 1 1 1 1 1 1 1 1 1	TP 6 2 10 5 12 0 0 111 60 111 60 111 60 111 112 112 112 112 112 112 112 112 11	A 1 5 0 2 1 2 0 2 0 0 1 3 1 3	TO 1 0 0 1 2 0 0 1 2 0 1 0 5 5	Blk 0 0 0 0 0 0 0 0 0 0 0 0 0 0 0 0 0 0 0	0 1 1 0 0 0 0 0 0 0 0 0 5 5 5 5 5 5	19 22 27 24 25 18 24 27 2 21 2 200 200 200 200 200 200 200 200
Cha ## 12 13 15 15 15 15 10 10 11 10 10 10 11 10 10 11 10 10 11 10 10	st lead-NU by 13 1st-0709, UM by 7 d for 31:54. UM led for 08:00. Game v 12-05-1 arlotte 60 • 1-7 Player WHITE, Andrien DAVIS, Jon VANHOOK, Anthony SULLIVAN, Bernard UCHEBO, Joseph CAMIDGE, Ridell OGBUEZE, Braxton SCOTT, Curran BLAKLEY, Cameron GRICIUNAS, Benas Team Totals G % 1st Haff: 7-35 20.0% G % 1st Haff: 1-10 10.0% FT % 1st Haff: 6-9 66.7% mi 88 • 7-1 Player Ja'Quan Newton Davon Reed Angel Rodriguez	F Cial Ba F Cial Ba F Cial Ba F Cial Ba Cial Ba F Cial Ba Cial B	there is a second secon	Box Scorr Charlot BankUn 3-Ptr 1-4 0-2 0-1 1-4 0-2 0-2 0-2 0-2 0-2 0-2 0-2 0-2 1-1 3-18 	FT-FTA           1-2           0-0           3-4           0-1           0-0           3-4           0-1           0-0           3-4           0-1           0-0           3-4           0-0           3-5%           Gat           5%           Gat           9-10           4-3	amile         amile           Rebou         Gff Decomposition           Off Decomposition         Gff Decomposition           1         1           5         7           0         0           1         1           5         7           0         0           0         1           0         0           0         0           0         0           0         0           0         0           0         0           0         2           9         23           me:         3-11           0         0           0         0           0         1           0         0           0         1           0         1           0         1           0         1	nds f Tot 3 3 2 2 7 12 7 9 0 0 1 1 1 1 0 0 0 0 0 0 2 32 7 344 6 Tot 4 4 5 1 1 1 1 1 1 1 1 1 1 1 1 1 1 1	PF 4 1 4 3 3 1 1 1 0 1 1 1 9 5.7% PF 1 3 0	TP 6 2 10 5 12 0 5 9 9 0 11 11 60 7 7 P	A 1 5 0 2 1 2 0 0 2 0 0 0 1 3 1 3	TO 1 0 0 1 2 0 1 0 0 1 2 0 1 0 0 1 2 0 1 0 0 1 2 0 1 0 0 1 2 0 1 0 1 0 0 1 0 0 1 0 0 0 1 0 1 0 0 0 1 0 1 0 0 0 1 0 1 0 0 0 1 0 1 0 0 0 1 0 1 0 0 0 1 0 1 0 0 0 1 0 0 0 1 0 0 0 0 1 0 0 0 0 0 0 0 0 0 0 0 0 0	Blk 0 0 0 0 0 0 0 0 0 0 0 0 0 0 0 0 0 0 0	0 1 1 0 3 0 0 0 0 0 0 0 5 5 5 5 5 5 5 1 7 7 7 7 7 7 7 7 7 7 7 7	19 22 27 24 25 24 25 24 27 2 2 12 200 Deadba 4 Mir 200 Deadba 4 Mir 200 200 200 200 200 200 200 200 200 20
Cha # 22 35 22 30 11 35 22 30 10 11 31 10 10 11 10 10 11 10 15 3	St lead - NU by 13 1st-0709, UM by 7 d for 31:54. UM led for 06:00. Game v 12-05-0 arlotte 60 • 1-7 Player WHITE, Andrien DAVIS, Jon VANHOOK, Anthony SULLIVAN, Bernard UCHEBO, Joseph CAMIDGE, Ridell OGBUEZE, Braxton SCOTT, Curran BLAKLEY, Cameron GRICIUNAS, Benas Team Totals G% 1st Haff: 1-10 IO3% G% 1st Haff: 7-35 IO4% G% 1st Haff: 7-35 IO4% G% 1st Haff: 6-9 G% 1st Haff: 7-35 IO40% G% 1st Haff: 6-9 G% 1st Haff: 7-35 IO3% G% 1	Eial Ba	I for 02 06 hsketball p.m. at Total G-FGA 2-9 1-4 5-10 0-3 2-5 1-4 5-10 0-0 4-6 23-67 half: 5 Total G-FGA 2-9 2-5 4-5 2-6 4-8	Box Scoro Charlot BankUn FG-FGA 1-4 0-2 0-1 1-6 0-2 0-0 1-6 0-2 1-1 3-18 	tte vs Mii ited Cen FT-FTA 1-2 0-0 0-0 3-4 0-1 0-0 0-0 5-8 0-0 0-5-8 0-0 0-5-8 0-0 0-5-8 0-0 2-2 11-17 0% Gar 0% G	amil           Rebout           Off De           0         3           1         1           5         7           0         2           7         7           0         0           0         1           1         1           5         7           0         0           0         1           0         0           0         0           0         1           0         0           0         2           9         23           me:         3-11           Rebout         0           0         4           0         4           0         5           1         6	nds f Tot 3 3 2 2 2 7 12 7 9 0 0 1 1 1 1 0 0 0 0 2 2 3 32 7 34 3 16 7 64 nds f Tot 4 4 5 5 1 1 3 7	PF 4 1 4 3 3 1 1 1 1 1 1 1 1 1 1 1 1 1 1 1	TP 6 2 10 5 12 0 5 9 9 0 11 11 60 11 12 12 12 0 5 9 11 11 12 12 12 12 12 12 12 12 12 12 12	A 1 5 0 2 1 2 0 2 0 0 1 3 1 3 1 3	TO 1 0 0 1 2 0 1 0 0 1 2 0 1 1 2 2 0	Blk 0 0 0 1 0 0 0 0 0 0 0 0 0 0 0 0 0 2	0 1 1 0 3 0 0 0 0 0 0 0 5 5 5 5 5 5 5 1 1 1 1 1 1	19 222 27 24 26 18 24 27 22 12 200 Deadb be ebour 4 Min 20 7 21 20 20 20 20 20 20 20 20 20 20 20 20 20
Cha ## 12 13 15 15 15 15 15 15 15 10 10 10 10 10 10 10 10 10 10 10 10 10	st lead - NU by 13 1st-0709, UM by 7 d for 31:54. UM led for 08:00. Game v 12-05-7 arlotte 60 • 1-7 Player WHITE, Andrien DAVIS, Jon VANHOOK, Anthony SULLIVAN, Bernard UCHEBO, Joseph CAMIDGE, Ridell OGBUEZE, Braxton SCOTT, Curran BLAKLEY, Cameron GRICIUNAS, Benas Team Totals G % 1st Half: 1-10 G % 1st Half: 6-9 G % 1st Half: 7-35 Davon Reed Angel Rodriguez Kamari Murphy Tonye Jekiri	F Cial Ba F Cial Ba F Cial Ba F Cial Ba Cial Ba F Cial Ba Cial B	there are a set of the	Box Scorr Charlot BankUn 3-Ptr FG-FGA 1-4 0-2 0-0 1-1 3-18 8-25.4 8-25.4 8-25.4 8-25.4 8-25.4 8-25.4 8-25.4 8-25.4 9-Ptr FG-FGA 1-2 0-0 1-4 0-0 0-0 1-4 0-0 1-2 0-1 1-2 0-1 1-2 0-1 1-2 0-1 1-2 0-2 0-2 0-2 0-1 1-2 0-2 0-2 0-1 1-4 0-2 0-2 0-2 0-2 0-2 0-2 0-1 1-4 0-2 0-2 0-2 0-2 0-2 0-2 0-2 0-2 0-2 0-2	FT-FTA         1-2           1-2         0-0           0-0         0-0           3-4         0-0           0-0         0-1           0-0         0-2           11-17         5-8           0%         Gar	amil         amil           Rebou         Off De-           0         3           1         1           5         7           2         7           2         7           0         2           0         1           0         1           1         1           5         7           0         0           0         1           0         1           0         1           0         2           me:         3-11           0         2           0         2           0         2           0         2           0         2           0         2           0         2           0         2           0         2           0         2           0         4           0         4           0         1           1         6           0         1	ral Ga nds f Tot 3 3 2 2 7 9 0 0 1 1 1 0 0 0 2 2 3 32 7 34 3 16 7 64 nds f Tot 4 4 5 5 1 7 6 7 0 7 0 7 0 7 0 1 1 1 0 0 0 0 0 0 0 2 2 2 1 2 1 2 1 2 1 2 1 2 1 2 1	PF 4 1 4 3 3 1 1 1 1 1 1 1 1 1 1 1 1 1 1 1	TP 6 2 10 5 2 10 5 12 0 0 5 12 0 0 0 11 11 60 11 11 8	A 15 02 11 20 20 00 13 4 6 21 11 0	TO 1 0 0 1 2 0 0 1 2 0 0 1 2 0 0 0	Blk 0 0 0 0 0 0 0 0 0 0 0 0 0 0 0 0 0 0 0	0 1 1 0 0 0 0 0 0 0 0 0 0 0 0 0 0 0 0 0	19 222 27 24 26 18 24 27 22 12 200 Deadbbr 4 Mir 200 200 Deadbbr 4 Mir 201 200 200 200 200 200 200 200 200 200
Cha # 22 30 5 5 5 5 5 5 5 5 5 5 5 5 5	st lead-NU by 13 1st-07:09, UM by 7 d for 31:54. UM led for 08:00. Game v 12-05-1 arlotte 60 • 1-7 Player WHITE, Andrien DAVIS, Jon VANHOOK, Anthony SULLIVAN, Bernard UCHEBO, Joseph CAMIDGE, Ridell OGBUEZE, Braxton SCOTT, Curran BLAKLEY, Cameron GRICIUNAS, Benas Team Totals G% 1st Half: 7-35 20.0% G% 1st Half: 1-10 10.0% FT % 1st Half: 6-9 66.7% mi 88 • 7-1 Player Ja'Quan Newton Davon Reed Angel Rodriguez Kamari Murphy Tonye Jekiri Anthony Lawrence	Eial Ba	ther of 206 there are a set of the area o	Box Scoro Charlot BankUn FG-FGA 1-4 0-2 0-1 1-6 0-2 0-0 1-6 0-2 1-1 3-18 	tte vs Mii ited Cen FT-FTA 1-2 0-0 0-0 3-4 0-1 0-0 0-0 5-8 0-0 0-5-8 0-0 0-5-8 0-0 0-5-8 0-0 2-2 11-17 0% Gar 0% G	amil           Rebout           Off De           0         3           1         1           5         7           0         2           7         7           0         0           0         1           1         1           5         7           0         0           0         1           0         0           0         0           0         1           0         0           0         2           9         23           me:         3-11           Rebout         0           0         4           0         4           0         5           1         6	ral Ga nds f Tot 3 3 2 2 7 12 7 12 7 12 9 0 0 1 1 1 1 1 0 0 0 2 2 3 32 1 2 7 34 6 7 64 nds f Tot 5 1 1 1 5 1 1 2 1 2 1 2 7 12 9 0 0 0 0 0 0 1 1 1 1 1 1 1 1 1 1	PF 4 1 4 3 3 1 1 1 1 1 1 1 1 1 1 1 1 1 1 1	TP 6 2 5 9 0 11 60 7 7 7 9 0 0 11 60 7 7 9 0 0 11 11 60 7 7 9 9 0 0 11 11 8 9 9 0 0 11 11 8 9 9 9 9 9 9 9 9 9 9 9 9 9 9 9 9	A 1 5 0 2 1 2 0 2 0 0 1 3 1 3 1 3	TO 1 0 0 1 2 0 1 0 0 1 2 0 1 1 2 2 0	Blk 0 0 0 1 0 0 0 0 0 0 0 0 0 0 0 0 0 2	0 1 1 0 3 0 0 0 0 0 0 0 5 5 5 5 5 5 1 7 7 7 7 7 7 7 7 7 7 7 7 7	19 2227 24 25 24 26 27 22 12 200 Deadb beebour 4 Mir 200 200 Deadb 17 21 22 18
#         2           3         5           2         3           5         2           0         0           1         1           F         F           3         F           1         1           5         3           1         1           5         3           1         1           5         3           1         3	St lead - NU by 13 1st-0709, UM by 7 d for 31:54. UM led for 06:00. Game v 12-05-1 arlotte 60 • 1-7 Player WHITE, Andrien DAVIS, Jon VANHOOK, Anthony SULLIVAN, Bernard UCHEBO, Joseph CAMIDGE, Ridell OGBUEZE, Braxton SCOTT, Curran BLAKLEY, Cameron GRICIUNAS, Benas Team Totals C% 1st Half: 7-35 20.0% G% 1st Half: 7-35 20.0% G% 1st Half: 6-9 66.7% mi 88 • 7-1 Player Ja'Quan Newton Davon Reed Angel Rodriguez Kamari Murphy Tonye Jekiri Anthony Lawrence Sheldon McClellan	Eial Ba	there are a constrained and a constraint of the	Box Scorr Charlot BankUn 3-Ptr (FG-FGA 0-0 0-2 0-0 0-2 1-1 1-1 3-18 3-Ptr (FG-FGA 1-2 0-0 1-1 1-1 1-1 1-1 1-1 1-1 1-1 1-1 1-1	FT-FTA           1-2           0-0           0-0           0-0           0-0           0-1           0-0           0-1           0-0           1-2           111-17           0%           Gara           9-10           4.4           3-3           4.4           0-1           0-0           3-4	amil         amil           Rebou         Off De           0         1           1         1           1         1           5         7           0         2           7         0           0         1           1         1           0         1           0         1           0         1           0         1           0         1           0         2           9         23           me:         3-16           0         4           0         6           0         1           1         6           0         1           1         1           0         1	ral Ga nds f Tot 3 3 2 2 2 7 12 7 3 3 12 7 3 4 10 7 54 7 64 7 64 7 10 1 1 1 1 1 1 1 1 1 1 1 1 1 1	PF 4 1 4 3 3 1 1 1 0 1 1 9 .7% .7% PF 1 3 0 1 2 1 2	TP 6 20 5 12 0 5 12 0 5 9 0 0 11 1 60 11 14 12 8 9 9 8	A 1 5 0 2 1 2 0 0 2 1 2 0 0 1 3 1 3 1 3	TO 1 0 0 1 2 0 0 1 2 0 0 1 2 0 0 1 2 0 0 0 3	Blk 0 0 0 0 0 0 0 0 0 0 0 0 0 0 0 0 0 0 0	0 1 1 0 3 0 0 0 0 0 0 0 0 5 5 5 5 5 5 5 5 5 5	19 22 27 24 25 24 26 27 2 20 20 20 20 20 20 20 20 20 20 20 20 2
Cha ## 02 03 05 00 01 00 05 03 01 00 05 03 00 05 03 00 05 03 00 05 03 00 05 03 00 05 03 00 00 00 00 00 00 00 00 00 00 00 00	st lead-NU by 13 1st-07:09, UM by 7 d for 31:54. UM led for 08:00. Game v 12-05-1 arlotte 60 • 1-7 Player WHITE, Andrien DAVIS, Jon VANHOOK, Anthony SULLIVAN, Bernard UCHEBO, Joseph CAMIDGE, Ridell OGBUEZE, Braxton SCOTT, Curran BLAKLEY, Cameron GRICIUNAS, Benas Team Totals G% 1st Half: 7-35 20.0% G% 1st Half: 1-10 10.0% FT % 1st Half: 6-9 66.7% mi 88 • 7-1 Player Ja'Quan Newton Davon Reed Angel Rodriguez Kamari Murphy Tonye Jekiri Anthony Lawrence	Eial Ba	ther of 206 there are a set of the area o	Box Scorr Charlot BankUn 3-Ptr FG-FGA 1-4 0-0 0-0 0-2 1-6 0-2 0-0 1-1 3-18 	FT-FTA         1-2           1-2         0-0           0-0         0-3           3-4         0-0           0-0         0-0           2-2         11-17           11-17         0%           Gata         -0           9-10         -4           4-3         -3           3-4         0-1           0-0         -1	amil         amil           Rebou         Off De           0         1           1         1           5         7           2         7           0         0           0         1           1         1           5         7           0         0           0         0           0         0           0         0           0         0           0         0           0         0           0         0           0         0           0         0           0         0           0         0           0         0           0         0           0         1           0         1	ral Ga nds f Tot 3 3 2 2 2 7 12 7 3 3 12 7 3 4 10 7 54 7 64 7 64 7 10 1 1 1 1 1 1 1 1 1 1 1 1 1 1	PF 4 3 3 1 1 4 3 3 1 1 1 1 1 1 1 1 1 1 1 1	TP 6 2 5 9 0 11 60 7 7 7 9 0 0 11 60 7 7 9 0 0 11 11 60 7 7 9 9 0 0 11 11 8 9 9 0 0 11 11 8 9 9 9 9 9 9 9 9 9 9 9 9 9 9 9 9	A 1 5 0 2 1 2 0 2 0 0 1 3 1 3 1 3	TO 1 0 0 1 0 0 1 2 0 0 1 2 0 0 0 1 2 0 0 0 0 0 0 0 0 0 0 0 0 0	Blk 0 0 0 0 0 0 0 0 0 0 0 0 0 0 0 0 0 0 0	0 1 1 0 0 0 0 0 0 0 0 0 0 0 0 0 0 0 0 0	19 2227 24 25 24 26 24 27 22 12 200 00eadbia 4 Mirr 4 Mirr 200 00eadbia 4 17 21 21 21 21 21 21 21 200 00eadbia 4 18 21 21 20 21 21 21 21 21 21 21 21 21 21 21 21 21
Cha ## 22 33 15 22 30 10 20 31 F 3F 1 00 53 13 21 23 13 21 23 13 13 21 23 13 13 21 23 13 13 13 13 13 13 13 13 13 1	St lead - NU by 13 1st-0709, UM by 7 d for 31:54. UM led for 06:00. Game v 12-05-1 arlotte 60 • 1-7 Player WHITE, Andrien DAVIS, Jon VANHOOK, Anthony SULLIVAN, Bernard UCHEBO, Joseph CAMIDGE, Ridell OGBUEZE, Braxton SCOTT, Curran BLAKLEY, Cameron GRICIUNAS, Benas Team Totals C% 1st Half: 7-35 20.0% G% 1st Half: 7-35 20.0% G% 1st Half: 6-9 66.7% mi 88 • 7-1 Player Ja'Quan Newton Davon Reed Angel Rodriguez Kamari Murphy Tonye Jekiri Anthony Lawrence Sheldon McClellan	Eial Ba	there are a constrained and a constraint of the	Box Scorr Charlot BankUn 3-Ptr (FG-FGA 0-0 0-2 0-0 0-2 1-1 1-1 3-18 3-Ptr (FG-FGA 1-2 0-0 1-1 1-1 1-1 1-1 1-1 1-1 1-1 1-1 1-1	FT-FTA           1-2           0-0           0-0           0-0           0-0           0-1           0-0           0-1           0-0           1-2           111-17           0%           Gara           9-10           4.4           3-3           4.4           0-1           0-0           3-4	amil         amil           Rebou         Off De           0         1           1         1           1         1           5         7           0         2           7         0           0         1           1         1           0         1           0         1           0         1           0         1           0         1           0         2           9         23           me:         3-16           0         4           0         6           0         1           1         6           0         1           1         1           0         1	ral Ga rds ( Tot ) 3 3 2 2 2 7 9 0 0 1 1 2 2 7 9 0 0 0 0 2 2 7 3 4 3 1 (1) 0 0 0 0 2 2 7 3 4 (1) 0 0 0 0 2 2 7 3 4 (1) 0 0 0 0 0 0 0 0 0 0 0 0 0 0 0	PF 4 1 4 3 3 1 1 1 0 1 1 9 .7% .7% PF 1 3 0 1 2 1 2	TP 6 20 5 12 0 5 12 0 5 9 0 0 11 1 60 11 14 12 8 9 9 8	A 1 5 0 2 1 2 0 0 2 1 2 0 0 1 3 1 3 1 3	TO 1 0 0 1 2 0 0 1 2 0 0 1 2 0 0 1 2 0 0 0 3	Blk 0 0 0 0 0 0 0 0 0 0 0 0 0 0 0 0 0 0 0	0 1 1 0 3 0 0 0 0 0 0 0 0 5 5 5 5 5 5 5 5 5 5	19 22 27 24 25 18 24 27 22 12 200 Deadbbr 4 Mir 200 Deadbbr 4 Mir 200 Deadbbr 4 17 21 21 200 Deadbbr 4 200 Deadbbr 4 200 Deadbbr 4 200 Deadbbr 200 Dea
Cha ## 02 03 15 22 50 00 01 15 22 50 00 01 15 22 50 00 01 15 15 15 15 10 10 10 10 10 10 10 10 10 10 10 10 10	st lead - NU by 13 1st-0709, UM by 7 d for 31:54. UM led for 08:00. Game v 12-05-7 arlotte 60 • 1-7 Player WHITE, Andrien DAVIS, Jon VANHOOK, Anthony SULLIVAN, Bernard UCHEBO, Joseph CAMIDGE, Ridell OGBUEZE, Braxton SCOTT, Curran BLAKLEY, Cameron GRICIUNAS, Benas Team Totals G% 1st Half: 7-35 20.0% G% 1st Half: 1-10 10.0% FT % 1st Half: 6-9 66.7% mi 88 • 7-1 Player Ja'Quan Newton Davon Reed Angel Rodriguez Kamari Murphy Tonye Jekiri Anthony Lawrence Sheldon McClellan James Palmer	Eial Ba	ther of 2 of 6 hsketball p.m. at Total G-FGA 2-9 1-4 5-10 	Box Scorr Charlot BankUn 3-Ptr FG-FGA 1-4 0-2 0-0 1-1 3-18 -32 500. 1-4 0-0 1-1 3-18 -32 500. 1-4 0-0 1-4 0-0 0-0 1-4 0-0 0-0 1-4 0-0 0-0 1-4 0-0 0-0 1-4 1-2 0-0 1-4 0-2 0-0 1-4 0-2 0-2 0-0 1-1 1-4 0-2 0-2 0-0 1-4 0-2 0-2 0-0 1-4 0-2 0-2 0-2 0-0 1-4 0-2 0-2 0-0 1-4 0-2 0-2 0-0 1-4 0-2 0-2 0-2 0-0 1-4 0-2 0-2 0-2 1-4 0-2 0-2 0-2 1-4 0-2 0-2 1-4 0-2 0-2 1-4 0-2 0-2 1-4 0-2 0-0 1-4 0-2 0-2 1-4 0-2 0-0 1-4 0-2 0-2 1-4 0-2 0-0 1-4 0-2 0-2 1-4 0-2 0-2 1-4 0-2 0-2 1-4 0-2 0-2 0-2 1-4 0-2 0-2 1-4 0-2 0-2 1-4 0-2 2 0-2 1-4 0-2 0-2 1-4 0-2 1-4 0-2 1-4 0-2 2 0-2 1-4 0-2 1-4 0-2 1-4 0-2 1-4 0-2 1-4 0-2 1-4 0-2 1-1 1-4 0-2 1-2 0-2 0-2 1-4 1-4 0-2 1-2 0-2 1-2 0-2 1-4 1-2 0-2 1-2 0-2 1-4 1-2 0-2 1-2 0-2 1-4 1-2 1-2 0-2 1-4 1-2 1-4 1-2 1-2 0-2 1-4 1-2 1-2 0-2 1-4 1-2 1-2 0-2 1-4 1-2 1-2 1-2 1-2 1-4 1-2 1-2 1-2 1-2 1-4 1-2 1-2 1-2 1-2 1-2 1-2 1-2 1-2 1-2 1-2	FT-FTA           1-2           0-0           0-0           0-0           0-0           0-0           0-1           0-0           0-1           0-0           0-1           0-0           0-1           0-0           0-1           0-0           0-1           0-0           0-2           2-2           11-17           0% Gat           64           3-4           3-3           3-4           1-1	amil         amil           Rebou         Off De           0         1           1         1           1         1           1         1           5         7           0         2           0         1           1         1           5         7           0         0           0         1           0         0           0         1           0         0           0         1           0         0           0         2           9         23           mme:         11-1           Rebou         6           0         1           1         6           0         1           1         6           0         1           1         1           0         1           1         1           0         1           1         0           1         0	ral Ga nds f Tot 3 3 2 2 2 2 7 9 0 0 1 1 1 1 0 0 2 2 3 32 7 34 6 7 7 4 7 64 7 64 1 1 5 5 1 1 3 7 64 1 2 2 0 2 12 7 9 0 0 0 0 0 0 0 0 0 0 0 0 0 0 0	PF 4 1 4 3 3 1 1 1 1 1 1 1 1 1 1 1 1 1 1 1	TP 6 2 10 5 12 0 5 12 0 5 9 9 0 1 11 60 7 7 7	A 1 5 0 2 1 2 0 2 0 0 1 3 4 6 2 1 1 0 1 5 1 1 5	TO 1 0 0 1 2 0 0 1 2 0 0 1 2 0 0 1 2 0 0 1 2 0 0 0 0	Blk 0 0 0 0 0 0 0 0 0 0 0 0 0 0 0 0 0 0 0	0 1 1 0 3 0 0 0 0 0 0 0 0 5 5 5 5 5 5 5 5 5 5	199 222 277 24 28 24 27 200 200 200 200 200 200 200 200 4 4 8 200 200 200 200 200 200 200 200 200 2
Cha ## 22 33 15 22 30 00 10 20 31 F 31 10 23 31 10 23 10 12 13 21 23 33 10 12 15 22 10 10 10 10 10 10 10 10 10 10	st lead - NU by 13 1st-0706, UM by 7 d for 31:54. UM led for 06:00. Game v 12-05-7 arlotte 60 • 1-7 Player WHITE, Andrien DAVIS, Jon VANHOOK, Anthony SULLIVAN, Bernard UCHEBO, Joseph CAMIDGE, Ridell OGBUEZE, Braxton SCOTT, Curran BLAKLEY, Cameron GRICIUNAS, Benas Team Totals G% 1st Haff: 1-10 BLAKLEY, Cameron GRICIUNAS, Benas Team Totals G% 1st Haff: 6-9 G% 1st	Eial Ba	I for 02 06 isketball p.m. at Total G-FGA 2-9 1-4 5-10 0-3 2-5 1-4 5-10 0-0 4-6 23-67 	Box Scorr Charlot BankUn 3-Ptr 1-4 0-2 0-1 1-1 3-18 	FT-FTA         1-2           1-2         0-0           0-0         0-0           3-4         0-1           0-0         0-0           2-2         11-17           11-17         %           Gata         -0-0           0-0         -0-0           2-2         11-17           11-17         %           Gata         -0-0           5-8         -0-0           3-4         -0-1           0-0         -0-3           -1         -0-0           3-4         0-1           0-0         -0-0	amil         amil           Rebou         Off De           Off De         0           0         1           1         1           1         1           5         7           0         2           7         0           0         1           1         1           0         0           0         0           0         0           0         0           0         0           0         0           0         0           0         0           0         0           0         0           0         0           0         0           0         1           0         4           0         5           1         1           0         1           0         0	ral Ga nds f Tot f Tot	PF 4 1 4 3 3 1 1 1 0 1 1 9 5.7% 1 3.0% 1 1 2 0 1 2 0 3	TP 6 2 7 6 2 10 5 12 0 0 5 12 0 0 5 12 0 0 5 12 0 0 11 11 60 7 12 9 9 0 0 11 10 5 5 9 9 0 0 10 5 5 12 0 0 5 5 12 10 10 5 5 12 10 10 5 5 12 10 10 5 5 12 10 10 5 5 12 10 10 5 5 12 10 10 5 5 12 10 10 5 5 12 10 10 10 10 10 10 10 10 10 10	A 1 5 0 2 1 2 0 0 2 0 0 1 3 1 4 6 2 1 1 0 1 5 1 1 5 1 1 5 1 1 5 1 1 1 1 5 1	TO 1 0 0 1 2 0 0 1 2 2 0 0 0 3 2 1 1 2 2 0 0 0 1 1 2 2 1 0 0 1 1 0 0 1 1 0 0 0 1 0 0 0 1 0 0 0 1 1 0 0 0 0 0 0 1 0 0 0 0 0 0 0 0 0 0 0 0 0	Bik 0 0 0 0 0 0 0 0 0 0 0 0 0 0 0 0 0 0 0	0 1 1 0 3 0 0 0 0 0 0 0 0 5 1 F Stt 0 0 0 1 1 0 0 0 1 1 5	199 222 277 24 26 24 27 200 200 200 200 200 200 200 200 200
arge arge arge arge arge arge arge arge	st lead-NU by 13 1st-0709, UM by 7 d for 31:54. UM led for 08:00. Game v 12-05-7 arlotte 60 • 1-7 Player WHITE, Andrien DAVIS, Jon VANHOOK, Anthony SULLIVAN, Bernard UCHEBO, Joseph CAMIDGE, Ridell OGBUEZE, Braxton SCOTT, Curran BLAKLEY, Cameron GRICIUNAS, Benas Team Totals 56 % 1st Half: 7-35 20.0% 6% 1st Half: 6-9 66.7% mi 88 • 7-1 Player Ja'Quan Newton Davon Reed Angel Rodriguez Kamai Murphy Tonye Jekiri Anthony Lawrence Sheldon McClellan James Palmer Ebuka Izundu	Eial Ba	there is a second secon	Box Scorr Charlot BankUn 3-Ptr FG-FGA 1-4 0-2 0-0 0-2 0-0 1-1 3-18 3-25 0-0 1-4 1-2 3-18 50.0 1-4 1-2 0-0 1-4 1-3 1-8 50.0 1-4 0-0 1-4 1-4 0-2 0-0 1-1 1-1 1-4 0-2 0-0 1-1 1-1 1-4 0-2 0-0 1-1 1-1 1-4 0-2 0-0 1-1 1-1 1-4 0-2 0-0 1-1 1-1 1-1 1-1 0-0 1-1 0-0 0-0 1-1 1-1	FT-FTA         1-2           1-1         0-0         0-0           0-0         0-0         0-0           0-0         0-0         0-0           0-1         0-0         0-0           0-2         2-2         11-17           0%         Gar         Gar           9-10         4-4         3-3           3-4         4-1         0-1           0-1         0-3         4-1           0-1         0-0         0-0	amil         amil           Rebou         Off De           Off DI         0           0         1           1         1           1         1           5         7           0         2           0         1           0         1           1         1           0         0           0         1           0         1           0         1           0         1           0         1           0         1           0         1           0         1           0         1           1         1           0         1           1         1           0         1           0         1           0         2	ral Ga nds f Tot 3 3 3 2 2 7 9 0 0 1 1 1 1 0 0 2 2 3 32 7 346 7 64 7 64 7 64 7 64 7 5 1 7 64 7 0 1 0 0 0 2 2 3 32 1 2 1 2 7 9 0 0 0 0 0 0 2 2 3 32 1 2 1 2 1 2 1 2 1 2 1 2 1 2 1	PF 4 1 4 3 3 1 1 1 1 1 1 1 1 1 1 1 1 2 0 1 2 0 3 0	TP 6 2 10 5 12 0 5 9 0 0 11 60 0 5 12 10 5 9 0 0 11 1 60 0 7 14 12 8 11 8 9 8 7 7 0 0	A 1 5 0 2 1 2 0 0 0 1 3 1 4 6 2 1 1 1 0 1 5 1 1 0 0	TO 1 0 0 1 2 0 1 0 0 1 2 0 0 1 2 0 0 1 2 0 0 0 1 2 0 0 0 0	Blk 0 0 0 0 0 0 0 0 0 0 0 0 0 0 0 0 0 0 0	0 1 1 0 3 0 0 0 0 0 0 0 0 5 1 5 5 5 5 5 5 5 5 5 5	199 222 277 24 25 18 24 27 2 12 200 0 eadbid eboun 4 Mirr 200 200 200 200 21 200 200 200 21 200 200
arge arge arge arge arge arge arge arge	st lead-NU by 13 1st-07:09, UM by 7 d for 31:54. UM led for 08:00. Game v 12-05-1 arlotte 60 • 1-7 Player WHITE, Andrien DAVIS, Jon VANHOOK, Anthony SULLIVAN, Bernard UCHEBO, Joseph CAMIDGE, Ridell OGBUEZE, Braxton SCOTT, Curran BLAKLEY, Cameron GRICIUNAS, Benas Team Totals G% 1st Haff: 7-35 20.0% G% 1st Haff: 1-10 10.0% FT % 1st Haff: 6-9 66.7% mi 88 • 7-1 Player Ja'Quan Newton Davon Reed Angel Rodriguez Kamari Murphy Tonye Jekiri Anthony Lawrence Sheldon McClellan James Palmer Ebuka Izundu Mike Robinson Ivan CruzUceda	Eial Ba	there is a set of the	Box Scorr Charlot BankUn 3-Ptr FG-FGA 1-4 0-0 0-0 -2 1-6 0-2 0-0 1-1 	FT-FTA         1-2           1-2         0-0           0-0         0-0           3-4         0-0           0-0         0-0           2-2         11-17           11-17         0%           6-2-2         6           11-17         6           9%         Gat           9%         Gat           9%         Gat           9-10         4-4           4-3         3-4           0-1         0-0           0-0         3-4           0-1         0-0           0-0         0-0	amil         amil           Rebou         Off De           0 ff De         0           0 ff De         1           1         1           5         7           0         2           7         0           0         1           1         1           5         7           0         0           0         0           0         0           0         0           0         0           0         0           0         4           0         0           0         0           0         1           0         0           0         1           1         1           0         0           0         0	ral Ga nds f Tot 3 3 2 2 7 12 7 9 0 1 1 1 1 0 0 0 2 2 7 34 3 32 7 34 6 7 7 34 6 32 7 34 6 1 7 34 6 1 7 0 0 0 0 0 2 2 7 12 7 9 0 0 1 1 1 1 1 1 1 1 1 1 1 1 1	PF 4 1 4 3 3 1 1 1 0 1 1 9 7% PF 1 3 0 1 2 1 2 0 3 0 3 0 3	TP 6 2 3 5 9 0 12 0 5 5 9 0 12 0 5 9 0 12 0 5 9 0 12 0 5 9 0 12 0 5 9 0 12 0 5 9 0 12 0 5 9 0 12 0 12 0 0 12 0 12 0 0 12 0 12 0 0 12 0 12 0 0 12 0 12 0 12 0 12 0 12 0 12 0 12 0 12 0 12 0 12 12 12 12 12 12 12 12 12 12 12 12 12	A 1 5 0 2 1 2 0 0 0 1 3 4 6 2 1 1 0 1 5 1 1 0 1 5	TO 1 0 0 1 2 0 0 1 2 0 0 1 2 2 0 0 0 0 1 2 2 0 0 0 1 2 0 0 1 0 0 0 1 0 0 0 1 0 0 0 0 1 0 0 0 0 1 0 0 0 0 0 0 1 0 0 0 0 0 0 0 0 0 0 0 0 0	Blk 0 0 0 0 0 0 0 0 0 0 0 0 0 0 0 0 0 0 0	0 1 1 0 3 0 0 0 0 0 0 0 0 0 0 0 5 5 5 5 5 5 5	199 222 277 24 25 18 24 27 2 12 200 0 eadbid eboun 4 Mirr 200 200 200 200 21 200 200 200 21 200 200
Cha ## 02 03 15 22 50 00 01 10 20 31 F F 3F 3F	at lead - NU by 13 1st-0709, UM by 7 d for 31:54. UM led for 06:00. Game v 12-05-7 arlotte 60 • 1-7 Player WHITE, Andrien DAVIS, Jon VANHOOK, Anthony SULLIVAN, Bernard UCHEBO, Joseph CAMIDGE, Ridell OGBUEZE, Braxton SCOTT, Curran BLAKLEY, Cameron GRICIUNAS, Benas Team Totals 5% 1st Half: 7-35 20.0% G% 1st Half: 7-35 20.0% G% 1st Half: 1-10 10.0% G% 1st Half: 1-10 10.0% G% 1st Half: 1-10 10.0% G% 1st Half: 1-10 10.0% G% 1st Half: 1-10 10.0% Totals G% 1st Half: 1-10 10.0% Sheldon McClellan Janes Palmer Ebuka Izundu Mike Robinson Ivan CruzUceda Chris Stowell	cial Ba F F Cial Ba F Cial Ba F Cial Ba F Cial Ba F Cial Ba Cial Ba F Cial Ba Cial Ba Cial Ba F Cial Ba Cial B	there is a set of the	Box Scorr Charlot BankUn 3-Ptr FG-FGA 1-4 0-0 0-0 -2 1-6 0-2 0-0 1-1 	FT-FTA         1-2           1-2         0-0           0-0         0-0           3-4         0-0           0-0         0-0           2-2         11-17           11-17         0%           6-2-2         6           11-17         6           9%         Gat           9%         Gat           9%         Gat           9-10         4-4           4-3         3-4           0-1         0-0           0-0         3-4           0-1         0-0           0-0         0-0	amil         amil           Rebou         Off De           Off De         0           1         1           1         1           5         7           0         2           7         0           0         1           1         1           5         7           0         0           0         1           0         0           0         0           0         1           0         0           0         4           0         5           0         1           1         6           0         1           0         1           0         1           0         1           0         0           0         0           0         0           0         1           0         0           0         0           0         0           0         0           0         0	ral Ga nds f Tot 3 3 2 2 7 12 7 9 0 0 1 1 1 1 0 0 2 2 3 32 7 3 4 7 64 nds f Tot 4 4 5 5 7 64 nds 1 2 1 2 1 2 1 2 3 3 1 2 1 2 1 2 1 2 1 2 1 2 1 3 1 1 1 1 0 0 0 0 2 2 3 32 1 2 1 2 1 2 1 2 1 2 1 2 1 2 1	PF 4 1 4 3 3 1 1 1 0 1 1 9 7% PF 1 3 0 1 2 1 2 0 3 0 3 0 3	TP 6 2 3 5 9 0 12 0 5 5 9 0 12 0 5 9 0 12 0 5 9 0 12 0 5 9 0 12 0 5 9 0 12 0 5 9 0 12 0 5 9 0 12 0 12 0 0 12 0 12 0 0 12 0 12 0 0 12 0 12 0 0 12 0 12 0 12 0 12 0 12 0 12 0 12 0 12 0 12 0 12 12 12 12 12 12 12 12 12 12 12 12 12	A 1 5 0 2 1 2 0 0 0 1 3 4 6 2 1 1 0 1 5 1 1 0 1 5	TO 1 0 0 1 2 0 0 1 2 0 0 1 2 2 0 0 0 0 1 2 2 0 0 0 1 2 0 0 1 0 0 0 1 0 0 0 1 0 0 0 0 1 0 0 0 0 1 0 0 0 0 0 0 1 0 0 0 0 0 0 0 0 0 0 0 0 0	Blk 0 0 0 0 0 0 0 0 0 0 0 0 0 0 0 0 0 0 0	0 1 1 0 3 0 0 0 0 0 0 0 0 0 0 0 5 5 5 5 5 5 5	19 22 27 24 25 18 24 27 27 27 27 20 200 Deadba
## Chained State ## Chained State ## ## 10 10 10 10 10 10 10 10 10 10	St lead - NU by 13 1st-0706, UM by 7 d for 31:54. UM led for 06:00. Game v 12-05-7 arlotte 60 • 1-7 Player WHITE, Andrien DAVIS, Jon VANHOOK, Anthony SULLIVAN, Bernard UCHEBO, Joseph CAMIDGE, Ridell OGBUEZE, Braxton SCOTT, Curran BLAKLEY, Cameron GRICIUNAS, Benas Team Totals G % 1st Half: 7-35 20.0% G % 1st Half: 1-10 10.0% FT % 1st Half: 6-9 66.7% mi 88 • 7-1 Player Ja'Quan Newton Davon Reed Angel Rodriguez Kamari Murphy Tonye Jekiri Anthony Lawrence Sheldon McClellan James Palmer Ebuka Izundu Mike Robinson Ivan CruzUceda Chris Stowell Team Totals	Eial Ba	there are a set of the	Box Score Charlot BankUn 3-Ptr FG-FGA 1-4 0-0 0-0 1-1 3-18 	FT-FTA         1-2           0-0         0-0           0-0         0-0           0-0         0-0           0-0         0-0           0-0         0-0           0-0         0-0           0-0         0-0           0-0         0-0           0-0         0-0           0-0         0-0           0-0         0-0           0-0         0-0           3-4         1-1           0-0         0-0           0-0         0-0           23-27         2-3-27	amil         amil           Rebou         Off De           Off De         0           1         1           5         7           0         2           0         1           1         1           5         7           0         0           0         1           1         1           5         7           0         0           0         1           0         1           0         1           0         1           0         1           0         1           0         1           1         1           0         1           0         1           1         1           0         1           0         1           0         1           0         1           0         1           0         1	ral Ga nds f Tot 3 3 2 2 7 12 7 12 9 0 0 0 1 1 1 0 0 0 0 0 2 2 3 32 7 34 3 16 7 34 5 5 1 1 5 5 7 10 0 0 0 0 0 0 0 0 0 0 0 0 0 0	PF 4 3 3 1 1 4 3 3 1 1 0 1 1 9 3 3 0 1 1 2 0 3 0 1 2 1 2 0 3 1 1 2 0 3 1 1 2 1 2 1 2 1 1 2 1 1 2 1 1 2 1 1 1 2 1 1 1 1 2 1	TP 6 2 5 7 7 6 2 10 5 12 0 0 5 12 0 0 5 12 0 0 5 12 0 0 5 12 0 0 5 12 0 0 5 12 0 0 11 11 0 11 0 0 11 11 0 0 11 11	A 15 02 12 00 20 0 0 13 13 13 10 11 5 11 0 10 10	TO 1 0 0 1 2 0 0 1 2 0 0 1 2 2 0 0 0 1 2 2 0 0 0 1 2 2 0 0 0 1 2 2 0 0 0 1 2 2 0 0 0 0 1 1 0 0 0 0 1 1 0 0 0 0 0 1 1 0 0 0 0 0 0 0 0 0 0 0 0 0	Blk 0 0 0 0 0 0 0 0 0 0 0 0 0 0 0 0 0 0 0	0 1 1 0 0 0 0 0 0 0 0 0 0 0 0 0	199 222 277 24 26 24 27 27 21 200 200 200 200 200 200 200
PFF FF FF	st lead - NU by 13 1st-0709, UM by 7 d for 31:54. UM led for 08:00. Game v 12-05-7 arlotte 60 • 1-7 Player WHITE, Andrien DAVIS, Jon VANHOOK, Anthony SULLIVAN, Bernard UCHEBO, Joseph CAMIDGE, Ridell OGBUEZE, Braxton SCOTT, Curran BLAKLEY, Cameron GRICIUNAS, Benas Team Totals G% 1st Half: 7-35 20.0% G% 1st Half: 1-10 10.0% FT % 1st Half: 6-9 66.7% mi 88 • 7-1 Player Ja'Quan Newton Davon Reed Angel Rodriguez Kamari Murphy Tonye Jekiri Anthony Lawrence Sheldon McClellan James Palmer Ebuka Izundu Mike Robinson Ivan CruzUceda Chris Stowell Team	Eial Ba	I for 02 06 isketball p.m. at Total G-FGA 2-9 1-4 5-10 0-3 2-3 2-9 2-5 0-0 4-6 23-67 Total G-FGA 2-9 2-9 2-9 2-9 2-9 2-9 2-9 -0-0 4-6 2-3 -1-4 5-10 0-3 -2-9 2-9 -2-5 4-5 2-6 4-5 2-6 4-5 2-6 4-5 2-6 4-5 2-7 2-7 -2-5 4-5 2-6 4-5 2-6 4-5 2-7 2-7 -2-5 4-5 2-6 4-5 2-7 2-7 -2-5 4-5 2-6 4-5 2-7 2-7 2-7 2-7 2-7 2-7 2-7 2-7	Box Score Charlot BankUn 3-Ptr FG-FGA 1-4 0-0 0-0 1-1 3-18 	FT-FTA         1-2           1-2         0-0           0-0         0-0           3-4         0-0           0-2         11-17           11-17         0-0           0-2         2-2           11-17         0-0           0-5-8         0-0           0-0         2-2           11-17         0-0           3-4         3-4           0-1         0-0           0-2         3-4           1-1         0-0           0-0         0-0           0-0         0-0           23-27         7%           Gala	amil         amil           Rebou         Off De           Off De         0           1         1           1         1           5         7           0         2           0         1           1         1           5         7           0         0           0         1           0         1           0         0           0         2           9         23           0         1           0         1           0         1           0         1           0         1           1         1           0         1           0         1           0         1           0         1           0         0           0         1           0         1	ral Ga nds f Tot 3 3 2 2 7 12 7 12 7 12 7 12 7 12 7 12 7 12 7 3 4 1 1 1 7 64 1 1 2 2 3 3 0 0 0 0 0 0 0 0 0 0 0 0 0	PF 4 3 1 1 4 3 3 1 1 1 0 1 1 1 9 .3% PF 1 3 0 0 1 2 0 3 0 1 2 0 3 1 1 2 0 3 1 1 2 0 3 1 1 2 0 3 1 1 1 2 1 2 1 1 2 1 1 2 1 1 2 1 1 2 1 1 2 1 1 2 1 1 2 1 1 2 1 1 2 1 1 2 1 1 2 1 1 2 1	TP 6 2 5 7 7 6 2 10 5 12 0 0 5 12 0 0 5 12 0 0 5 12 0 0 5 12 0 0 5 12 0 0 5 12 0 0 11 11 0 11 0 0 11 11 0 0 11 11	A 15 02 12 00 20 0 0 13 13 13 10 11 5 11 0 10 10	TO 1 0 0 1 2 0 0 1 2 0 0 1 2 2 0 0 0 1 2 2 0 0 0 1 2 2 0 0 0 1 2 2 0 0 0 1 2 2 0 0 0 0 1 1 0 0 0 0 1 1 0 0 0 0 0 1 1 0 0 0 0 0 0 0 0 0 0 0 0 0	Blk 0 0 0 0 0 0 0 0 0 0 0 0 0 0 0 0 0 0 0	0 1 1 1 0 3 0 0 0 0 0 0 0 0 0 0 0 0 0 0	199 222 219 24 225 225 24 24 225 219 200 00eadbb eebour 4 200 00eadbb eebour 4 201 201 201 201 201 201 201 201 201 201

Technical fouls: Charlotte-None. Miami-None. Attendance: 6735

Score by periods	1st	2nd	Total
Charlotte	21	39	60
Miami	46	42	88

 
 Off
 2nd
 Fast

 T/O
 Chance
 Break

 10
 5
 6

 8
 7
 8
 Points CHA UM Paint 34 24 Bench 25 Score tied - 0 times. Lead changed - 0 times.

# GAME 26 | at NORTH CAROLINA - Page 14

Official Basketball Box Score -- Game Totals -- Final Statistics Co. of Charleston vs Miami 12-19-15 2 p.m. at BankUnited Center | Coral Gables, Fla.

Official Basketball Box Score -- Game Totals -- Final Statistics Florida vs Miami 12-08-15 7:02 p.m. at BankUnited Center | Coral Gables, Fla.

Flo	rida 55 • 6-2														
		Тс	otal	3-Ptr		Re	boun	ds							
##	Player	FG-	FGA	FG-FGA	FT-FTA	Off	Def	Tot	PF	TP	А	то	Blk	Stl	Min
00		• 1	-7	0-3	2-3	0	0	0	5	4	1	3	0	1	21
03		• 5-	10	0-1	1-1	1	5	6	3	11	2	0	0	0	30
04		• 2	-7	0-1	0-0	0	2	2	1	4	0	0	0	0	21
10		• 4	-7	1-2	3-8	1	5	6	2	12	0	2	0	0	34
15		• 5-	10	0-0	4-4	2	3	5	4	14	0	2	0	1	30
01	Walker, DeVon	0	-0	0-0	0-0	1	0	1	0	0	0	1	0	1	8
02	Francis-Ramirez, B.	2	-7	0-2	0-0	0	1	1	2	4	1	0	0	0	18
11	Chiozza, Chris	1	-4	0-2	0-0	0	2	2	5	2	3	2	0	1	20
13	Hayes, Kevarrius	1	-2	0-0	0-0	1	1	2	0	2	0	0	1	0	10
24	Leon, Justin	1	-3	0-1	0-0	2	1	3	1	2	0	0	0	1	7
32	Rimmer, Schuyler	0	-0	0-0	0-0	0	1	1	0	0	0	0	0	0	1
	Team					1	1	2							
	Totals	22	-57	1-12	10-16	9	22	31	23	55	7	10	1	5	200
3	FG % 1st Half: 1-6 16.7%	2nd hal 2nd hal 2nd hal	f: 0	8-32 40.0 9-6 0.0 5-9 55.0	0% Ga	me: me: me:	1-12		8.6% 8.3% 2.5%						Deadball Rebounds 1
		Тс	otal	3-Ptr		Ro	boun	de							
##	Player			FG-FGA	FT-FTA		Def		PF	TP	А	то	Blk	Stl	Min
05		-	-8	1-4	0-0	0	4	4	2	5	0	2	2	3	27
10			12	3-4	7-8	1	4	5	0	24	1	1	0	1	37
13			-8	3-5	4-4	0	3	3	3	17	2	2	0	3	29
21	7 angoi i to anguoz		-7	0-1	2-4	2	4	6	4	8	1	1	1	0	34
23	raman marphy	0	-4	0-0	3-4	5	4	9	3	9	1	3	3	0	27
00	Ja'Quan Newton	0	-2	0-0	3-4	0	1	1	1	3	3	3	0	0	19
12	James Palmer		-2	0-0	0-0	1	0	1	0	0	1	0	0	0	10
12	Ebuka Izundu		-3	0-0	0-0	1	0	1	1	0	0	0	0	0	4
33	Ivan CruzUceda		-4	0-2	0-0	0	3	3	3	ő	0	1	0	0	13
55	Team		-	02	00	1	8	9	0		0	1	0	Ŭ	10
_	Totals	20	-51	7-17	19-24	11	31	42	17	66	9	14	6	7	200
3	FG % 1st Half: 13-34 38.2% FG % 1st Half: 4-11 36.4%	2nd hal 2nd hal 2nd hal	f: 7 f: 3 f: 16	-17 41.: 8-6 50.0 8-20 80.0	2% Ga 0% Ga	me: :	20-51 7-17	3 4	9.2% 1.2% 9.2%	0.01	Ū		Ū		Deadball Rebounds 3
Tech Atter	nical fouls: Florida-None. Miami-Non ndance: 7972	ne.													
	re by periods 1st			otal			Poin	e	In Paint	Off T/O		2nd Chance		ist Pak	Bench
Flor		31		55			UF	~	32	11		9		2	10
Mia	mi 33	33	1 (	66			ŪМ		22	10		11	ē		3
Large	FG - UF 2nd-00:16, UM 2nd-06:37. est lead - UF by 1 1st-16:45, UM by 15 2r ed for 00:13. UM led for 39:29. Game wa									core tied ad char			nes.		

# Official Basketball Box Score -- Game Totals -- Final Statistics Miami vs La Salle 12-22-15 5:06 pm at Philadelphia, Pa. (The Palestra)

Miami 95 • 10-1

INI19	imi 95 • 10-1														
			Total	3-Ptr		Re	boun	ds							
<b>8</b> #	Player		FG-FGA	FG-FGA	FT-FTA	Off	Def	Tot	PF	TP	Α	то	Blk	Stl	Min
21	Kamari Murphy	1	3-6	0-0	0-0	2	8	10	2	6	1	0	1	0	25
23	Tonye Jekiri	0	4-4	0-0	2-3	3	11	14	3	10	0	2	1	0	21
15	Davon Reed	ç	2-5	0-2	3-4	0	6	6	2	7	2	0	1	0	21
0	Sheldon McClellan	ç	5-8	2-3	2-2	1	1	2	1	14	6	0	0	1	26
3	Angel Rodriguez	g	2-8	0-3	7-8	1	0	1	2	11	1	1	0	0	19
0	Ja'Quan Newton		5-10	0-0	0-1	0	2	2	0	10	3	1	0	1	21
3	Anthony Lawrence		1-4	0-2	0-0	1	1	2	1	2	3	0	0	0	14
2	James Palmer		1-6	1-3	3-4	1	1	2	3	6	1	2	0	1	22
5	Ebuka Izundu		3-3	0-0	0-0	2	2	4	1	6	0	1	0	0	9
0	Mike Robinson		1-2	1-2	0-0	0	0	0	0	3	0	0	0	0	2
3	Ivan CruzUceda		7-8	4-5	2-2	1	5	6	3	20	0	1	0	0	18
5	Chris Stowell		0-0	0-0	0-0	0	1	1	0	0	0	0	0	0	2
	Team					0	1	1							
	Totals		34-64	8-20	19-24	12	39	51	18	95	17	8	3	3	200
31	FG % 1st Half: 4-11 36	4% 2	nd half: 4	9-34 55.9 1-9 44.4 8-15 86.	1% Gar	ne:	34-64 8-20 19-24	4	3.1% 0.0% 9.2%						Deadba Rebouni 3

#### La Salle 49 • 4-5

La	Salle 49 • 4-5														
			Total	3-Ptr		Re	boun	ds .							
##	Player		FG-FGA	FG-FGA	FT-FTA	Off	Def	Tot	PF	TP	Α	TO	Blk	Stl	Min
05	WASHINGTON, Tony	f	4-6	0-0	0-0	1	9	10	4	8	0	0	1	0	37
01	SHULER, Johnnie	g	2-15	1-8	4-5	0	5	5	3	9	5	1	0	1	40
02	STUKES, Amar	g	2-5	0-0	0-2	0	0	0	4	4	2	1	0	0	18
03	ROBERTS, Cleon	g	1-7	1-4	3-5	1	0	1	4	6	1	2	0	1	36
21	PRICE, Jordan	g	2-11	1-4	1-4	0	4	4	1	6	2	2	0	0	30
12	SAKHNIUK, Yevgen		3-5	1-2	1-3	0	0	0	1	8	1	1	0	0	15
14	HARRIS, Karl		0-1	0-1	0-0	0	0	0	0	0	0	0	0	0	4
23	MAJSTOROVIC, Dusan		0-1	0-1	0-0	0	1	1	0	0	0	0	0	0	4
35	BROWN, Rohan		3-6	2-4	0-0	0	0	0	3	8	0	0	1	0	16
	Team					2	1	3				1			
	Totals		17-57	6-24	9-19	4	20	24	20	49	11	8	2	2	200
	FG % 1st Half: 7-23 30.4%	2r	id half: 10	-34 29.4	4% Gar	ne:	17-57	2	9.8%					1	Deadball
	FG % 1st Half: 2-10 20.0%			-14 28.			6-24		5.0%					F	Rebounds
	FT % 1st Half: 6-11 54.5%	2r	id half: 3	3-8 37.	5% Gar	ne:	9-19	4	7.4%						/
Offic	ials: Tim Kelly, Ray Perone, Ron T	ybu	rski												
Tech	nnical fouls: Miami-None. La Salle- ndance: 3582														

			Total	3-Ptr		Re	boun	ds							
##	Player		FG-FGA	FG-FGA	FT-FTA	Off	Def	Tot	PF	TP	Α	то	Blk	Stl	Min
05	Brantley, Jarrell	f	4-10	0-2	5-7	4	7	11	4	13	1	2	0	1	30
23	Harris, Nick	f	2-4	0-0	1-2	0	2	2	5	5	1	1	0	1	18
03	Hulsey, Payton	g	2-2	0-0	0-0	3	2	5	4	4	3	2	0	0	20
12	Johnson, Cameron	g	0-4	0-1	0-0	1	2	3	3	0	1	4	0	1	21
24	Barry, Canyon	g	8-20	2-6	2-4	0	1	1	1	20	0	2	0	3	38
00	Gilmore, Donovan		1-3	0-0	0-0	1	2	3	1	2	0	0	0	0	e
11	Bailey, Evan		0-2	0-0	0-0	0	0	0	2	0	0	1	0	1	13
15	O'Donohue, Terrance		0-2	0-0	0-0	0	1	1	1	0	0	1	0	0	10
21	Pointer, Marquise		4-10	2-4	1-1	0	1	1	0	11	6	3	0	5	29
44	Bourne, James		3-4	0-0	2-3	1	0	1	4	8	0	1	0	1	15
	Team					0	4	4							
	Totals		24-61	4-13	11-17	10	22	32	25	63	12	17	0	13	200
3FI F	G % 1st Half: 11-27 40.7% G % 1st Half: 3-7 42.9% T % 1st Half: 7-10 70.0% mi 85 • 9-1	5 2n	id half: 1	3-34 38.3 1-6 16.7 1-7 57.7	7% Gar	me: 2 me: me:	4-13	30	9.3% 0.8% 4.7%						Deadba Reboun 1
			Total	3-Ptr		Re	boun	ds							
##	Player		FG-FGA	FG-FGA	FT-FTA	Off	Def	Tot	PF	TP	Α	то	Blk	Stl	Mir
	Kamari Murphy	f	2-6	0-1	0-0	0	6	6	2	4	0	2	3	0	22
	Tonve Jekiri	c	5-6	0-0	0-0	3	5	8	3	10	2	1	0	1	25
	Davon Reed	g	2-5	2-4	3-4	0	0	Ő	2	.0	1	0	õ	0	21
	Sheldon McClellan	g	4-9	0-3	6-7	0	3	3	1	14	1	1	0	1	28
	Angel Rodriguez	g	3-8	1-4	2-4	0	2	2	2	9	5	5	0	0	25
	Ja'Quan Newton	9	6-8	1-2	7-9	1	6	7	1	20	2	3	0	4	23
	Anthony Lawrence		4-4	3-3	0-0	0	2	2	4	11	1	1	0	2	16
	James Palmer		2-4	0-2	0-2	0	2	2	0	4	1	2	0	1	19
	Ebuka Izundu		0-0	0-0	1-2	0	0	0	1	1	0	0	0	0	3
	Mike Robinson		0-0	0-0	0-0	0	Ő	Ő	0	0	Ő	0	Ő	Ő	1
33	Ivan CruzUceda		1-2	1-2	0-0	1	2	3	4	3	1	2	0	2	16
	Chris Stowell		0-0	0-0	0-0	0	1	1	0	0	0	0	0	0	1
	Team					0	3	3	-	-	-	-	-	-	
	Totals		29-52	8-21	19-28	5	32	37	20	85	14	17	3	11	200
3F F Officia	G % 1st Half: 14-28 50.0% G % 1st Half: 3-11 27.3% T % 1st Half: 10-14 71.4% als: Tim Comer, Tim Ebersole, nical fouls: Co. of Charleston-N	6 2r 6 2r Jerry⊦	id half: 9	-10 50.0 -14 64.3	0% Gar	me: 2 me: me:	8-21	31	5.8% 3.1% 7.9%						Deadb Rebou 5
	dance: 6956										"		_		
Attend Score	e by periods	1st		otal			Point		In Paint	0		2nd	Fa		Renal
Attend Score	of Charleston	1st 32 41	31 (	otal 63 85			Point COF		Paint 34	T/	0 0	2nd Chance 10	e Br	ast eak 2	Bench 21

Largest lead - COFC by 1 1st-19:18, UM by 28 2nd-03:55. COFC led for 00:39. UM led for 38:54. Game was tied for 00:27.

#### Official Basketball Box Score -- Game Totals -- Final Statistics Princeton vs Miami 12-29-15 7:02 p.m. at BankUnited Center | Coral Gables, Fla.

Pri	nceton 64 • 7-4		<b>.</b>			_									
			Total	3-Ptr		- i	boun								
##	Player		FG-FGA	FG-FGA	FT-FTA	Off	Def	Tot	PF	TP	A	TO	Blk	Stl	Min
10	Weisz, Spencer	f	4-9	1-6	1-1	1	5	6	4	10	2	0	0	0	37
21	Caruso, Henry	f	4-8	0-3	6-8	2	2	4	0	14	1	1	0	3	37
25	Cook, Steven	f	2-7	0-2	2-2	1	1	2	2	6	1	1	1	2	30
31	Miller, Pete	f	1-8	0-0	0-2	2	2	4	0	2	0	0	2	0	20
05	Bell, Amir	g	7-14	3-5	0-0	2	3	5	3	17	0	1	0	0	33
03	Cannady, Devin		4-6	2-3	3-4	0	0	0	3	13	1	2	0	2	20
12	Stephens, Myles		0-2	0-0	0-0	0	1	1	0	0	0	0	0	0	5
20	Forbes, Jackson		0-1	0-1	0-0	0	0	0	1	0	0	1	0	0	2
35	Brennan, Alec		1-4	0-0	0-0	0	2	2	2	2	0	1	0	1	16
	Team					2	1	3				1			
	Totals		23-59	6-20	12-17	10	17	27	15	64	5	8	3	8	200
3	FG % 1st Half: 11-28 FG % 1st Half: 2-6 FT % 1st Half: 6-8	33.3% 21	nd half: 4	2-31 38. -14 28.0 -9 66.	6% Gai	me:	23-59 6-20 12-17	3	9.0% 0.0% 0.6%						Deadball ebounds 3

Miami 76 • 11-1

			Total	3-Ptr		Re	boun	ds							
##	Player		FG-FGA	FG-FGA	FT-FTA	Off	Def	Tot	PF	TP	Α	то	Blk	Stl	Min
21	Kamari Murphy	f	5-7	0-1	0-0	1	4	5	0	10	1	1	2	0	30
23	Tonye Jekiri	с	3-5	0-0	1-2	4	4	8	2	7	0	0	2	0	30
05	Davon Reed	g	5-11	0-2	3-5	1	8	9	0	13	0	2	0	1	30
10	Sheldon McClellan	g	2-9	0-3	2-2	0	2	2	1	6	0	2	1	0	29
13	Angel Rodriguez	g	5-7	2-3	2-2	0	2	2	3	14	5	3	0	1	28
00	Ja'Quan Newton		5-8	0-0	3-3	1	3	4	1	13	4	1	1	0	22
03	Anthony Lawrence		0-1	0-1	0-0	0	1	1	1	0	0	0	0	0	10
12	James Palmer		2-4	1-3	0-0	1	3	4	1	5	1	1	0	0	9
33	Ivan CruzUceda		3-3	2-2	0-0	0	1	1	4	8	0	1	1	0	12
	Team					1	0	1							
	Totals		30-55	5-15	11-14	9	28	37	13	76	11	11	7	2	200
	FG % 1st Half: 12-26 46.2% 3FG % 1st Half: 2-9 22.2% FT % 1st Half: 1-2 50.0%	2r	id half: 3	-29 62. -6 50.0	0% Gai	ne:	30-55 5-15 11-14	3	4.5% 3.3% 8.6%						Deadball ebounds 2

Officials: James Luckie, Clarence Armstrong, Trey Styons Technical fouls: Princeton-None. Miami-None. Attendance: 6927

Score by periods	1st	2nd	Total
Princeton	30	34	64
Miami	27	49	76
st FG - PRIN 2nd-01:07, UM Irgest lead - PRIN by 7 2nd-10		2nd-00:	37.

Largest lead - PRIN by 7 2nd-10:44, UM by 12 2nd-00:37. PRIN led for 12:00. UM led for 22:27. Game was tied for 05:33.

# Official Basketball Box Score -- Game Totals -- Final Statistics Syracuse vs Miami 01-02-16 2:30 p.m. at BankUnited Center | Coral Gables, Fla.

Syracuso 51 + 10-5 (0-2)

	racuse 51 • 10-5 (0-2)	)														
				Total	3-Ptr		Rel	ooun	ds							
##	Player			FG-FGA	FG-FGA	FT-FTA	Off	Def	Tot	PF	TP	Α	то	Blk	Stl	Min
21	Tyler Roberson		f	2-9	0-0	1-1	5	6	11	3	5	1	2	0	0	32
00	Michael Gbinije		g	3-14	0-7	4-9	2	4	6	4	10	4	8	0	3	38
10	Trevor Cooney		g	2-7	1-5	0-0	0	0	0	3	5	0	1	0	1	35
23	Malachi Richardson		g	7-15	5-6	1-2	0	6	6	2	20	1	2	0	1	34
32	DaJuan Coleman		*	2-4	0-0	0-0	1	3	4	5	4	0	2	0	0	15
14	Kaleb Joseph			0-3	0-1	0-0	1	1	2	2	0	0	1	0	0	6
20	Tyler Lydon			2-4	1-3	2-2	1	9	10	4	7	1	0	1	2	30
35	Chinonso Obokoh			0-0	0-0	0-0	2	0	2	2	0	0	0	0	0	10
	Team						0	0	0				3			
	Totals			18-56	7-22	8-14	12	29	41	25	51	7	19	1	7	200
		32.1% 41.7%			-28 32.			18-56		2.1% 1.8%						Deadbal Rebound
		40.0%			-10 20. 6-9 66.			7-22 8-14		7.1%						3
Mia	ami 64 • 12-1 (1-0)															
				Total	3-Ptr		Rel	ooun	ds .							
##	Player			FG-FGA	FG-FGA	FT-FTA	Off	Def	Tot	PF	TP	Α	TO	Blk	Stl	Min
21	Kamari Murphy		f	4-5	0-0	0-0	2	6	8	2	8	1	1	2	1	25
23	Tonye Jekiri		с	2-5	0-0	0-1	1	2	3	3	4	0	1	1	0	33
05	Davon Reed		g	1-7	0-4	2-3	1	4	5	1	4	1	2	0	0	21
10	Sheldon McClellan		g	5-11	0-6	12-14	1	4	5	1	22	0	1	2	3	38
13	Angel Rodriguez		g	1-9	0-7	1-1	1	2	3	4	3	4	5	2	6	28
00	Ja'Quan Newton			3-5	2-2	6-10	1	3	4	3	14	2	2	0	2	24
03	Anthony Lawrence			0-1	0-0	1-2	1	1	2	0	1	0	0	0	0	5
12	James Palmer			1-3	0-1	1-1	1	1	2	0	3	1	0	0	0	8
33	Ivan CruzUceda			1-6	1-5	2-2	2	4	6	0	5	0	0	0	0	18
	Team Totals			18-52	3-25	25-34	12	29	41	14	64	9	12	7	12	200
											041	3	12	'		
		19.2%			3-26 50.			18-52		4.6% 2.0%						Deadbal Rebound
	FG % 1st Half: 0-11				-14 21.			3-25								
		0.0% 53.8%		nd half: 3 nd half: 18			me: 2 me: 2			2.0% 3.5%						2
Tech	cials: Louie Andrakakos, Bi nnical fouls: Syracuse-Non				elly											
Atter	ndance: 7041															
Scc	ore by periods		1st		otal			Del		In	Off		2nd		ist	Derect
_	acuse		25	26	51			Point	S	Paint 16	T/O		Chano			Bench 7
_	80030		17	47	64			SU			10		11		3	

Last FG - SU 2nd-02:14, UM 2nd-00:37. Largest lead - SU by 12 1st-02:55, UM by 14 2nd-00:37. SU led for 19:49. UM led for 14:13. Game was tied for 05:30.

#### Official Basketball Box Score -- Game Totals -- Final Statistics Miami vs Virginia

#### 01-12-16 7:00 p.m. at Charlottesville, Va. (JPJ)

		·/													
			Total	3-Ptr		Re	boun	ds							
##	Player		FG-FGA	FG-FGA	FT-FTA	Off	Def	Tot	PF	TP	Α	то	Blk	Stl	Min
21	Kamari Murphy		f 0-2	0-1	0-0	1	2	3	4	0	0	2	1	1	17
23	Tonye Jekiri		c 2-4	0-0	1-2	2	4	6	2	5	0	1	0	1	31
05	Davon Reed		5-8	1-4	0-0	0	5	5	1	11	0	1	0	1	30
10	Sheldon McClellan		4-12	1-5	4-5	1	0	1	3	13	1	1	0	1	32
13	Angel Rodriguez		6-13	2-6	3-5	1	0	1	3	17	3	0	0	1	33
00	Ja'Quan Newton		2-5	0-1	2-3	1	4	5	0	6	1	2	0	0	19
03	Anthony Lawrence		0-0	0-0	0-2	1	0	1	2	0	0	1	0	0	8
12	James Palmer		0-1	0-0	0-0	0	0	0	0	0	3	0	0	0	8
33	Ivan CruzUceda		2-5	2-5	0-0	0	2	2	2	6	0	0	0	0	22
	Team					3	0	3				1			
	Totals		21-50	6-22	10-17	10	17	27	17	58	8	9	1	5	200
	FG % 1st Half: 2-7 2	8.6%	2nd half: 4	3-29 44. I-15 26.	7% Ga	me:	21-50 6-22	2	2.0% 7.3%						Deadball Rebounds
	FT % 1st Half: 5-9 5	5.6%	2nd half:	5-8 62.	5% Ga	me:	10-17	5	8.8%						1

Total 3-Ptr

#### Virginia 66 • 13-3 (2-2 ACC)

Miami 58 • 13-2 (2-1 ACC)

##	Player		FG-FGA	FG-FGA	FT-FTA	Off	Def	Tot	PF	TP	Α	то	Blk	Stl	Min
13	Anthony Gill	f	6-10	0-0	3-8	3	5	8	4	15	3	1	1	1	36
33	Jack Salt	с	0-1	0-0	0-0	1	2	3	1	0	0	1	1	0	8
04	Marial Shayok	g	0-1	0-1	0-0	0	1	1	2	0	0	1	0	0	9
15	Malcolm Brogdon	g	7-15	1-3	5-5	0	2	2	4	20	2	2	0	0	34
32	London Perrantes	g	3-5	1-2	6-6	0	4	4	2	13	2	3	0	0	33
00	Devon Hall		1-2	0-0	0-0	0	1	1	3	2	1	0	0	0	16
10	Mike Tobey		6-10	0-0	0-0	3	4	7	1	12	0	0	1	0	18
11	Evan Nolte		0-1	0-1	0-0	0	0	0	1	0	0	0	0	0	8
21	Isaiah Wilkins		0-1	0-0	0-0	0	1	1	0	0	1	1	0	0	19
51	Darius Thompson		1-1	0-0	2-2	1	1	2	1	4	3	0	0	0	19
	Team					2	4	6				2			
	Totals		24-47	2-7	16-21	10	25	35	19	66	12	11	3	1	200
3	FG % 1st Half: 13-29 FG % 1st Half: 0-4 FT % 1st Half: 1-4	0.0% 2	nd half: 2	-18 61. 2-3 66. 5-17 88.	7% Ga	ne:	24-47 2-7 16-21	2	1.1% 8.6% 6.2%						Deadball Rebounds 1

Rebounds

Officials: Tim Nestor, Jeffrey Anderson, Tim Clougherty Technical fouls: Miami-None. Virginia-None. Attendance: 13495

Score by periods	1st	2nd	Total
Miami	23	35	58
Virginia	27	39	66
ast FG - UM 2nd-02:22, VA 2 argest lead - UM by 3 2nd-16		00:43.	

Largest lead - UM by 3 2nd-16:46, VA by 8 2nd-00:43. UM led for 06:17. VA led for 28:38. Game was tied for 05:00.

#### Official Basketball Box Score -- Game Totals -- Final Statistics Florida State vs Miami 01-09-16 5 p.m. at BankUnited Center | Coral Gables, Fla.

FIO	orida State 59 • 10-5 (0-3)					_									
			Total	3-Ptr			boun								
##	Player			FG-FGA		_	Def			TP	Α	-	Blk	Stl	Min
04	Bacon, Dwayne	*	4-12	1-4	1-1	1	4	5	4	10	2	1	0	0	25
05	Beasley, Malik	*	5-16	0-4	3-3	2	7	9	3	13	0	3	0	1	36
15	Bojanovsky, Boris	*	4-7	0-1	0-0	3	1	4	2	8	0	3	2	0	18
22	Rathan-Mayes, Xavier	*	3-8	0-3	4-4	0	2	2	2	10	4	2	0	1	31
32	Brandon, Montay	*	0-1	0-1	0-4	1	3	4	0	0	1	3	0	0	22
01	Bookert, Devon		2-7	1-3	2-2	1	2	3	2	7	2	1	0	1	25
03	Bell, Benji		1-1	0-0	0-0	0	0	0	1	2	2	1	0	1	7
14	Mann, Terance		0-3	0-1	1-2	1	3	4	1	1	0	0	0	0	14
21	Koumadje, Chris		0-1	0-0	0-0	0	0	0	0	0	0	0	1	0	3
23	Smith, Jarquez		4-9	0-2	0-0	2	2	4	2	8	0	0	1	1	19
	Team					3	1	4							
	Totals		23-65	2-19	11-16	14	25	39	17	59	11	14	4	5	200
	FG % 1st Half: 10-32 31.3%	2n	id half: 13	3-33 39.4	4% Gai	me: 3	23-65	3	5.4%					1	Deadball
3	FG % 1st Half: 1-8 12.5%	2n	d half: 1		1% Gai	me:	2-19	1	0.5%					F	tebounds
	FT % 1st Half: 3-5 60.0%	2n	id half: 8	-11 72.	7% Gai	me:	11-16	6	8.8%						2
IVIIa	ami 72 • 13-1 (2-0)		<b>.</b>												
			Total	3-Ptr			boun			1				1	
##	Player			FG-FGA			Def	_		TP	A		Blk	Stl	Min
05	Davon Reed	*	3-6	3-5	3-4	0	4	4	1	12	2	5	0	1	26
10	Sheldon McClellan	*	7-11	2-5	5-6	0	5	5	2	21	2	1	0	1	34
13	Angel Rodriguez	*	2-8	0-6	2-3	0	0	0	5	6	2	2	0	0	31
21	Kamari Murphy	*	2-6	0-1	1-2	1	5	6	2	5	1	1	0	0	27
23	Tonve Jekiri	*	4-7	0-1	0-0	2	8	10	2	8	0	0	0	0	33

10	oncidon medicidan			20			0	~	~	21	~		0	- 11	04
13	Angel Rodriguez		2-8	0-6	2-3	0	0	0	5	6	2	2	0	0	31
21	Kamari Murphy		2-6	0-1	1-2	1	5	6	2	5	1	1	0	0	27
23	Tonye Jekiri		4-7	0-1	0-0	2	8	10	2	8	0	0	0	0	33
00	Ja'Quan Newton		6-10	0-1	1-1	0	1	1	2	13	4	2	0	1	21
03	Anthony Lawrence		0-2	0-1	0-0	0	0	0	0	0	0	0	0	0	6
12	James Palmer		0-1	0-0	0-0	0	1	1	0	0	0	1	0	1	4
33	Ivan CruzUceda		3-6	1-4	0-0	0	3	3	2	7	1	1	1	0	18
	Team					4	4	8							
	Totals		27-57	6-24	12-16	7	31	38	16	72	12	13	1	4	200
3	FG % 1st Half: 13-28 FG % 1st Half: 4-12 FT % 1st Half: 2-4	33.3% 2r	nd half: 2	I-29 48.: -12 16. )-12 83.:	7% Gai		27-57 6-24 12-16	2	7.4% 5.0% 5.0%						Deadball tebounds 2

Officials: Brian Dorsey, Les Jones, James Luckie Technical fouls: Florida State-None. Miami-None. Attendance: 7972

# Score by per

core by periods	1st	2nd	Total
Florida State	24	35	59
Miami	32	40	72
ist FG - FS 2nd-00:28, UM 2nd-01:1 irgest lead - FS None, UM by 17 2nd S led for 00:00. UM led for 39:05. Ga	1-10:26.	tied for	00:55.

#### Official Basketball Box Score -- Game Totals -- Final Statistics Miami vs Clemson 01-16-16 2:00 PM at Greenville, S.C.

#### Miami 65 • 13-3, 2-2 ACC Total 3-Ptr Rehounds FG-FGA FG-FGA FT-FTA Off Def Tot PF TP A TO Blk Stl Min ## Player 05 Davon Reed 10 Sheldon McClellan 3-5 2-4 2-2 2-2 0 2 2 1 17 1 4 5 3 14 2 3 0 1 36 2 4 0 1 39 6-12 5-8 2 4 0 24 3 1 0 0 24 1 0 0 0 23 2 2 3 1 31 3 7 8 8 3 0 13 Angel Rodriguez Kamari Murphy 1-7 0-3 1-2 1 0 1 2 0-0 0-0 1-1 0-0 3 3 6 2 6 5 11 4 21 3-7 1-2 4-10 0-0 23 Tonve Jekiri Ja'Quan Newton Anthony Lawrence 2-8 1-1 0-0 3-4 1-2 0-0 00 Anthony Lawrer James Palmer 0-0 Ebuka Izundu Ivan CruzUceda 0-0 2-2 0-0 1-1 0-0 0-0 15 33 0 Team Totals 7-14 10-14 13 2 19 2 32 12 \_\_\_\_ 24-55 65 9 13 3 4 200 2nd half: 11-24 45.8% 2nd half: 2-8 25.0% 2nd half: 7-10 70.0% FG % 1st Half: 13-31 41.9% Game: 24-55 43.6% Deadbal 3FG % 1st Half: 5-6 83.3% FT % 1st Half: 3-4 75.0% Game: Game: 7-14 10-14 50.0% 71.4% Rebounds 2

#### Clemson 76 • 12-6, 5-1 ACC

010	11301170 - 12-0, 3-1 ACC														
			Total	3-Ptr		Re	boun	ds							
##	Player		FG-FGA	FG-FGA	FT-FTA	Off	Def	Tot	PF	TP	Α	то	Blk	Stl	Min
05	Blossomgame, Jaron	*	9-15	2-3	5-5	3	4	7	1	25	2	1	2	0	39
12	Holmes, Avry	*	1-7	0-4	2-2	0	1	1	0	4	3	0	0	1	28
15	Grantham,Donte	*	5-9	2-4	2-2	1	2	3	1	14	2	1	0	1	37
20	Roper, Jordan	*	6-11	2-3	4-4	0	1	1	0	18	6	1	0	5	39
35	Nnoko,Landry	*	2-6	0-0	2-2	1	5	6	4	6	0	1	1	0	19
10	DeVOE,Gabe		2-4	1-2	0-0	0	0	0	1	5	1	0	0	0	17
50	Djitte,Sidy		2-4	0-0	0-0	5	5	10	4	4	1	2	0	1	21
	Team					0	2	2	1			2			
	Totals		27-56	7-16	15-15	10	20	30	12	76	15	8	3	8	200
	FG % 1st Half: 12-26 46.2% FG % 1st Half: 4-8 50.0% FT % 1st Half: 4-4 100.0%	2r	nd half: 3	5-30 50.0 8-8 37.9	5% Gai	me:	27-56 7-16 15-15	4	8.2% 3.8% 0.0%						Deadball Rebounds 0

Officials: Roger Ayers, Bill Covington Jr., Tim Kelly Technical fouls: Miami-None, Clemson-TEAM.

Attendance: 12575

1st	2nd	Total		In	Off	2nd	Fast	
34	31	65	Points	Paint	T/O	Chance	Break	1
32	44	76	CU	26	13	10 19	2	
	34	34 31	34 31 65	34 31 65 Points UM	34 31 65 Points Paint UM 26	34 31 65 Points Paint T/O UM 26 13	34         31         65         Points         Paint         T/O         Chance           UM         26         13         10	34         31         65         Points         Paint         T/O         Chance         Break           32         44         70         UM         26         13         10         2

UM led for 21:39. CU led for 09:29. Game was tied for 08:52.

Official Basketball Box Score -- Game Totals -- Final Statistics Wake Forest vs Miami 01-23-16 12 p.m. at BankUnited Center | Coral Gables, Fla.

	01-20	-16 9:	06 PM at	SINOU	Conte P	-orum	, cnes	thut F	IIII, IV	A						
Mia	ami 67 • 14-3; 3-2 ACC														Wa	ake Forest 63
			Total	3-Ptr	I	1	ounds	1			_					
##	Player			FG-FGA			Def Tot		TP	A		Blk	Stl	Min	##	Player
21	Kamari Murphy	f	3-4	0-0	0-3	1	5 6		6	0	0	1	1	20	00	Codi Miller-M
23	Tonye Jekiri	с	2-8	0-0	2-4		13 17	-	6	0	3	3	1	34	02	Devin Thoma
05	Davon Reed	g	2-5	0-0	3-4	1	3 4		7	1	1	0	1	28	10	Mitchell Wilbe
10	Sheldon McClellan	g	7-14	2-3	3-4	1	4 5		19	1	2	0	3	37	13	Bryant Crawf
13	Angel Rodriguez	g	4-9	0-3	4-5	0	1 1		12	4	3	0	2	34	44	Dinos Mitoglo
00	Ja'Quan Newton		4-7	0-2	4-4	0	4 4		12	2	3	0	0	21	04	Doral Moore
03	Anthony Lawrence		0-3	0-1	0-2	0	0 0		0	1	0	0	1	4 10	20	John Collins
12	James Palmer			0-1	. –	2			3		-	-	- 1		23	Rondale Wat
33	Ivan CruzUceda		1-2	0-0	0-0		2 4		2	0	1	0	0	12	25	Cornelius Hu
	Team		04.55	0.40	47.00	1	1 2		07	40	40	4		000	43	Trent VanHo
	Totals		24-55	2-10	17-28	10	33 43	15	67	10	13	4	11	200	I —	Team Totals
Во	FT % 1st Half: 5-10 50.0 ston College 53 • 7-11; (		nd half: 12		7% Ga	me: 1	7-28 6	60.7%						2		FG % 1st Half: 1 FG % 1st Half: FT % 1st Half:
			Total	3-Ptr		1	ounds								Mi	ami 77 • 15-3, -
##	Player			FG-FGA					TP		TO		Stl	Min		
05	Garland Owens	f	1-6	0-1	0-0	1	4 5		2	0	0	0	0	29	##	Player
11	A.J. Turner	f	2-4	1-2	0-0	0	4 4		5	1	1	1	2	33	05	Davon Reed
24	Dennis Clifford	с	1-4	0-0	2-4	3	58		4	1	1	2	0	26	10	Sheldon McC
01	Jerome Robinson	g	9-14	0-1	2-3	0	3 3		20	1	5	1	1	34	13	Angel Rodrig
03	Eli Carter	g	4-18	1-7	3-4	0	5 5		12	8	4	0	1	35	21	Kamari Murpl
02	Darryl Hicks		1-2	1-1	1-2	0	2 2 2		4	0	3	0	1	11	23	Tonye Jekiri
04	Idy Diallo		3-4	0-0	0-0	1	2 3		6	0	0	1	0	14	00	Ja'Quan New
10 22	Ervins Meznieks Matt Milon		0-2	0-1	0-1	1	3 3		0	0	0	0	0	11 6	03	Anthony Law
			0-1	0-0	0-0	0	0 0		0	0	0	0	0	1	12	James Palme
55	S. Barnes-Thompkins Team		0-1	0-1	0-0	1	1 2		0	0	0	0	0	1	33	Ivan CruzUce Team
	Totals		21-56	3-14	8-14		30 37		53	12	15	5	5	200		Totals
3	FG % 1st Half: 13-25 52.0 FG % 1st Half: 2-4 50.0 FT % 1st Half: 0-0 0.0 ials: Mike Eades, Sean Hull, R nnical fouls: Miami-None. Bosto ndance: 3286	1% 21 1% 21 Raymond on Colle	nd half: 1 nd half: 8 d Styons, Jr ge-None.		0% Ga		3-14 2	37.5% 21.4% 57.1%				_	F	Deadball Rebounds 1	Offic Tec Atte	FG % 1st Half: 1 FG % 1st Half: 5 FT % 1st Half: 8 cials: Les Jones, E hnical fouls: Wake ndance: 6928
Tecl Atte	re by periods	1st 29		otal 67			Points	In Paint	0		2nd bance	Fa		Bench		ke Forest
Tecl Atte		29		53		i	UM	42	12	2	6 4	8	3	17 10	Mia	
Tecl Atte Sco Mia	ton College	28	20													

#### Official Basketball Box Score -- Game Totals -- Final Statistics Duke vs Miami

01-25-16 7 p.m. at BankUnited Center | Coral Gables, Fla.

Duke 69 • 15-6, 4-4 ACC

				Total	3-Ptr		Re	boun	ds							
##	Player			FG-FGA	FG-FGA	FT-FTA	Off	Def	Tot	PF	TP	Α	то	Blk	Stl	Min
03	Grayson Allen		*	6-17	1-5	4-6	3	1	4	3	17	2	3	0	1	39
05	Luke Kennard		٠	3-8	1-3	2-3	0	5	5	1	9	2	0	0	1	32
13	Matt Jones		٠	4-11	2-5	0-0	3	1	4	5	10	0	2	0	0	33
14	Brandon Ingram		*	8-13	1-3	2-2	3	7	10	2	19	2	4	0	1	39
40	Marshall Plumlee		٠	1-4	0-0	5-6	4	5	9	1	7	1	1	0	0	36
02	Chase Jeter			0-1	0-0	0-0	0	0	0	1	0	0	0	0	0	2
12	Derryck Thornton			3-6	1-4	0-0	0	0	0	0	7	1	0	0	0	19
	Team						3	2	5				1			
	Totals			25-60	6-20	13-17	16	21	37	13	69	8	11	0	3	200
3	FG % 1st Half: 12-28 FG % 1st Half: 3-11 FT % 1st Half: 4-5	42.9% 27.3% 80.0%	2n	d half: 3	9-32 40.6 9-9 33.3 -12 75.0	3% Gar	ne:	25-60 6-20 13-17	3	1.7% 0.0% 6.5%						Deadball Rebounds 1

Rebounds

Total 3-Ptr

Miami 80 • 16-3, 5-2 ACC

##	Player		FG-FGA	FG-FGA	FT-FTA	Off	Def	Tot	PF	TP	Α	то	Blk	Stl	Min
21	Kamari Murphy	f	2-4	0-0	0-0	1	4	5	3	4	0	1	2	0	29
23	Tonye Jekiri	с	3-7	0-0	1-1	6	4	10	3	7	3	0	2	0	34
05	Davon Reed	g	6-10	2-5	0-0	1	3	4	3	14	1	0	1	1	27
10	Sheldon McClellan	g	8-12	1-3	4-6	0	2	2	2	21	3	1	1	0	33
13	Angel Rodriguez	g	4-9	3-7	2-2	0	5	5	2	13	11	1	0	1	32
00	Ja'Quan Newton		6-11	0-0	3-4	2	3	5	1	15	5	2	0	0	23
12	James Palmer		1-5	1-4	3-4	0	0	0	0	6	0	0	1	1	11
33	Ivan CruzUceda		0-1	0-1	0-0	1	1	2	2	0	1	1	0	0	11
_	Team					0	0	0				1			
	Totals		30-59	7-20	13-17	11	22	33	16	80	24	7	7	3	200
3 Offic Tech	FG% 1st Half:         13-29         44.8%         2nd half:         17-30         56.7%         Game:         30-59         50.8%         Deadball           3FG% 1st Half:         6-12         50.0%         2nd half:         1-8         12.5%         Game:         7-20         35.0%         Rebounds           FT% 1st Half:         3-4         75.0%         2nd half:         1-13         76.9%         Game:         13-17         76.5%         1           Officials:         Michael Stephenes, John Gaffney, Pat Driscoll         Technical flust:         Duke-None.         1           Officials:         Duke-None.         Mami-None.         Attendance: 7972         3         3         3         3														
Sco	re by periods	1st		otal			_		In	0		2nd		ist	
Duk	e	31		69			Point	s	Paint 34	T/ 9		Chance 11	e Bre		Bench 7
Mia	mi	35	45 8	B0			UM		42	1		12	1		21
	Last FG - DU 2nd-01:12, UM 2nd-00:02. Largest lead - DU by 5 1st-14/46, UM by 14 2nd-09:03. Leagest lead - DU by 5 1st-14/46, UM by 14 2nd-09:03.														

Last FG - DU 2nd-01:12, UM 2nd-00:02. Largest lead - DU by 5 1st-14:46, UM by 14 2nd-09:03. DU led for 03:37. UM led for 32:53. Game was tied for 03:30.

ore tied - 5 times.	
ad changed - 6 times.	
a changea o ames.	

3. UM 2nd-01:09	9				
1st-19:45. UM b		-01:56.			
d for 33:23. Gar	ne was	tied for 0	04:28.		

Official Basketball Box Score Game Totals Final Statistics
Miami vs NC State
01-30-16 3 p.m. at PNC Arena - Raleigh, N.C.

Miami 69 • 16-4, 5-3 Total 3-Ptr Rebounds ## Player FG-FGA FG-FGA FT-FTA Off Def Tot PF TP 
 A
 TO
 Blk
 Stil
 Ivens.

 1
 0
 1
 0
 30

 2
 1
 1
 0
 31

 6
 2
 0
 1
 27

 0
 1
 0
 0
 24

 2
 1
 0
 0
 35
 A TO Blk Stl Min 
 05
 Davon Reed
 \*

 10
 Sheldon McClellan
 \*
 3-7 5-14 2-3 2-9 4-4 6-6 13 Angel Rodriguez 21 Kamari Murphy 5-10 3-8 2-2 . 2-6 0-1 0-0 23 Tonye Jekiri Ja'Quan Newton 3-4 0-0 0-0 1-2 0-0 1-2 0-0 00 4-13 03 Anthony Lawrence 0-0 12 James Palmer 33 Ivan CruzUceda 1-1 0-3 2-2 0-0 0-0 0-3 Team 0 1 1 8-26 15-16 23-58 Totals 4 19 23 25 69 14 8 3 5 200 
 FG % 1st Half:
 13-31
 41.9%
 2nd half:
 10-27
 37.0%

 3FG % 1st Half:
 6-14
 42.9%
 2nd half:
 2-12
 16.7%

 FT % 1st Half:
 0-0
 0.0%
 2nd half:
 15-16
 93.8%
 Game: 23-58 39.7% Game: 8-26 30.8% Game: 15-16 93.8% Deadball Rebounds

#### NC State 85 • 12-10, 2-7

				Total	3-Ptr		Re	boun	ds							
##	Player			FG-FGA	FG-FGA	FT-FTA	Off	Def	Tot	PF	TP	Α	то	Blk	Stl	Min
00	Abu, Abdul-Malik		*	7-12	0-0	5-5	1	6	7	1	19	0	1	0	0	36
01	Freeman, Lennard		*	2-3	0-0	0-0	1	3	4	1	4	2	0	1	1	21
12	Barber, Anthony		*	10-18	0-2	10-10	0	3	3	1	30	4	4	0	0	40
15	Martin, Cody		*	3-4	0-0	2-2	1	0	1	4	8	4	1	0	1	21
24	Rowan, Maverick		*	1-6	1-3	6-8	2	5	7	3	9	2	3	0	1	35
14	Martin, Caleb			4-6	4-6	1-2	0	7	7	0	13	1	1	0	0	24
21	Anya, BeeJay			0-4	0-0	2-4	3	4	7	4	2	0	1	1	0	23
	Team						2	3	5							
	Totals			27-53	5-11	26-31	10	31	41	14	85	13	11	2	3	200
3	FG % 1st Half: 2-7	28.6%	2n	d half: 3	-24 58.3 -4 75.0 -18 94.4	0% Gar	me:	27-53 5-11 26-31	4	0.9% 5.5% 3.9%						Deadball tebounds 2

Officials: Jamie Luckie, Tim Comer, Jeff Anderson Technical fouls: Miami-None. NC State-None. Attendance: 18103

1st	2nd	Total		In	Off	2nd	Fast	
32	37	69	Points	Paint	T/O	Chance	Break	
37	48	85	ST	20	б 14	2	17	
	32	32 37	32 37 69	32 37 69 Points UM	32 37 69 Points Paint UM 20	32 37 69 Points Paint T/O UM 20 6	32 37 69 Points Paint T/O Chance UM 20 6 2	32         37         69         Points         Paint         T/O         Chance         Break           0.7         4.0         0.5         UM         20         6         2         17

Last FG - UM 2nd-00:20, ST 2nd-00:27. Largest lead - UM by 2 1st-12:46, ST by 18 2nd-00:27. UM led for 02:55. ST led for 31:31. Game was tied for 05:34.

\A/-	Wake Forest 63 • 10-9. 1-6														
444	ike Porest 63 • 10-9, 1-6		<b>T</b>												
			Total	3-Ptr			ooun			1					
##	Player		FG-FGA	FG-FGA	FT-FTA	Off	Def	Tot	PF	TP	Α	TO	Blk	Stl	Min
00	Codi Miller-McIntyre	*	0-4	0-1	0-0	2	2	4	4	0	1	1	0	1	23
02	Devin Thomas	*	5-13	0-0	2-4	2	7	9	2	12	1	4	2	1	36
10	Mitchell Wilbekin	*	3-9	2-6	2-2	0	2	2	3	10	1	0	0	1	25
13	Bryant Crawford	*	4-15	3-6	1-4	1	4	5	2	12	6	6	0	2	38
44	Dinos Mitoglou	*	3-6	1-4	0-0	2	2	4	5	7	1	1	0	1	24
04	Doral Moore		2-2	0-0	0-0	3	0	3	2	4	0	1	2	0	5
20	John Collins		3-5	0-0	4-4	3	1	4	3	10	0	1	0	0	15
23	Rondale Watson		2-3	0-0	2-4	1	2	3	0	6	0	0	0	0	16
25	Cornelius Hudson		1-2	0-1	0-0	0	2	2	1	2	3	2	0	0	17
43	Trent VanHorn		0-0	0-0	0-0	0	0	0	0	0	0	0	0	0	1
	Team					0	1	1							
	Totals		23-59	6-18	11-18	14	23	37	22	63	13	16	4	6	200
	FG % 1st Half: 13-27 48.1%			)-32 31.:	3% Gai			_	0.00/						
	FG % 1st Half: 13-27 48.1% FG % 1st Half: 2-5 40.0%			)-32 31. -13 30.			23-59 6-18		9.0% 3.3%						Deadball ebounds
3	FT % 1st Half: 5-7 71.4%			-13 30.0			0-10 11-18		3.3% 1.1%						2
	FI % ISL Hall. 5-7 /1.4%	21	iu nait: 6	-11 54.	5% Gal	ne. 1	1-18	ь	1.1%						-
Mia	ami 77 • 15-3, 4-2														
			Total	3-Ptr		Rel	ooun	ds							

			Total	3-Ptr											
##	Player		FG-FGA	FG-FGA	FT-FTA	Off	Def	Tot	PF	TP	Α	то	Blk	Stl	Min
05	Davon Reed	*	1-10	0-4	2-2	3	2	5	1	4	1	0	1	1	27
10	Sheldon McClellan	*	3-10	0-3	8-8	1	5	6	2	14	5	3	0	3	33
13	Angel Rodriguez	*	4-9	2-5	4-4	1	3	4	2	14	2	4	0	5	31
21	Kamari Murphy	*	2-9	0-0	0-0	4	3	7	3	4	2	0	0	1	24
23	Tonye Jekiri	*	4-6	0-0	0-1	4	8	12	2	8	1	0	1	0	34
00	Ja'Quan Newton		5-10	1-1	7-9	1	0	1	3	18	1	2	0	0	25
03	Anthony Lawrence		0-1	0-1	0-0	0	0	0	0	0	0	0	0	0	1
12	James Palmer		2-3	2-2	1-2	0	0	0	0	7	0	1	0	2	10
33	Ivan CruzUceda		2-6	2-4	2-2	2	4	6	3	8	0	0	2	0	15
	Team					4	2	6							
	Totals		23-64	7-20	24-28	20	27	47	16	77	12	10	4	12	200
	FG % 1st Half: 11-32 34.4% FG % 1st Half: 5-13 38.5% FT % 1st Half: 8-11 72.7%	2r	nd half: 2	-32 37.9 -7 28.0 -17 94.1	6% Gai	me:	23-64 7-20 24-28	3	5.9% 5.0% 5.7%						Deadball tebounds 2

fficials: Les Jones, Brian Dorsey, William Humes echnical fouls: Wake Forest-None. Miami-Kamari Murphy. ttendance: 6928

core by periods

T

Porest-mone.	wiam	I-Nallia	n wurpny.						
	1st	2nd	Total		In	Off	2nd	Fast	
	33	30	63	Poi	Paint	T/O	Chance	Break	Bench
	35	42	77	WF	30 24	13 12	17 13	6 8	22 33
UM 2nd-01:09. st-19:45, UM by for 33:23. Gam	17 2nd						5 times. ed - 3 time	s.	

23

32

30

35

24 27

21

6 2

29 28

30

33 14

22

8 13

6 17

3 200

Deadball Rebounds 3,1

Benc 20 15

Min

23

29

33

33

31

26

13 7

5

Deadball Rebounds 4,1

19

27

21

29 30

29

15 17

9

7 200

Deadball Rebounds 2,1

Bench 10 30

Official Basketball Box Score -- Game Totals -- Final Statistics Official Basketball Box Score -- Game Totals -- Final Statistics Notre Dame vs Miami Miami vs Georgia Tech 02-07-16 1 p.m. at McCamish Pavilion, Atlanta, Ga. 02-03-16 7:10 P.M. at BankUnited Center | Coral Gables, Fla. Notre Dame 70 • 15-7, 6-4 Miami 75 • 18-4, 7-3 ACC 3-Pti Total Rebounds Total 3-Ptr Rebounds Player FG-FGA FG-FGA FT-FTA Off Def Tot PF TP A TO Blk Stl Min ## FG-FGA FG-FGA FT-FTA Off Def Tot PF TP A TO Blk Stl Min Player Beachem.VJ ## 03 6-13 2-7 0-0 2 1 14 0 1 2 35 0 Kamari Murphy 2 3 1 8 9 1 0 2 1 1 0 0 0 1 21 23 4-5 0-0 2-2 10 1 11 Jackson, Demetrius 3-11 0-4 0-0 2 3 5 2 9 3 2 1 6 7 1 0 2 36 14 Tonye Jekiri 4-8 0-0 0-0 1 8 2-3 0 0 20 Burgett,AJ 1-2 0-0 2 3 1 1 5 12 1 0 4 05 Davon Reed 6-11 1-3 2-4 3 1 15 2 0 0 0-0 1-1 0-0 0 2 2 Auguste,Zach 4 2 0 30 6-13 0-2 6 3 2 24 2 2 1 3 3 4 10 Sheldon McClellan 7-9 0-6 2-2 6-8 0 3 22 0 0 1 002 4-8 0-0 0-0 Vasturia, Steve 2 2 0 33 11 32 Angel Rodriguez 0-2 0-0 5 2 0 0 0 13 2 6 1 2 2 Pflueger,Rex 00 1 00 Ja'Quan Newton 5-11 1-1 3-3 14 0 Torres Austin 0-1 2-3 0-0 0-1 0-0 2 0 2 2 0 0 0 01 04 0 1 0 0 03 12 Anthony Lawrence 2-4 0-2 0-2 0-1 1-2 1-2 3 1 2 0 0 3 0 0 0 5 1 0-0 0 2 0 0 10 2 1 1 0 Ryan,Matt 1 James Palmer 0 0 05 23 Farrell Matt 0-1 0-1 0-0 0 0 0 0 2 0 0 0 0 5 2 33 Ivan CruzUceda 0-1 0-1 0-0 0 0 0 0 0 0 0 0 0 1-1 7-13 Geben, Martinas 0-0 0-0 0 0 1 0 0 Team 26 35 Colson,Bonzie 0-0 3-4 2 3 5 3 17 0 0 1 28-57 15-21 10 20 30 15 4 200 Totals 4-12 75 14 6 2 Team 0 
 FG % 1st Half:
 15-32
 46.9%

 3FG % 1st Half:
 0-4
 0.0%

 FT % 1st Half:
 3-7
 42.9%
 2nd half: 13-25 2nd half: 4-8 2nd half: 12-14 Game: Game: Game: 28-57 4-12 15-21 14 200 52.0% 50.0% 85.7% 31-67 4-16 4-8 16 70 10 5 18 FG % 1st Half: 14-28 3FG % 1st Half: 2-8 FT % 1st Half: 3-4 2nd half: 17-39 2nd half: 2-8 2nd half: 1-4 Game: 31-67 Game: 4-16 Game: 4-8 43.6% 46.3% 50.0% Deadball Rebounds 25.0% 75.0% 25.0% 25.0% 25.0% 50.0% Georgia Tech 68 • 12-11, 2-8 ACC Total 3-Ptr Rebounds Miami 79 • 17-4, 6-3 FG-FGA FG-FGA FT-FTA Off Def Tot PF TP A TO Blk Stl Min Player 3-Ptr Rebounds Total Mitchell, Charles Jacobs, Nick 4-6 4-9 0-0 0-0 0-0 0-0 0 2 0 0 00 32 2 4 4 8 8 0 0 0 1 Player 2 4 FG-FGA FG-FGA FT-FTA Off Def Tot PF TP A TO Blk Stl Min ## 0 1 Tonve Jekiri 23 3-6 0-0 0-0 3 9 12 4 6 1 0 0 0 27 Smith, Adam 5-12 2-5 2-2 3 4 2 4 2 14 5 1 4 2 0 02 03 1 0 Davon Reed Sheldon McClellan 4-8 5-6 0-1 0-0 0 2 2 0 8 1 0 0 2 27 05 2 5 3 2 1 3-5 0-0 4-7 2-2 Georges-Hunt, Marcus 6-14 2 19 0 0 0 33 0-0 5 12 0 2-2 0-4 0 3 5 1 1-1 0 11 Heath, Josh 0 1 4 2 0 2 0 0 13 Angel Rodriguez 5-10 2-3 2 1 12 0 1 30 2 3 2 1 1 2 Jackson, Tadric 01 5-9 2-4 1-4 1 1 13 2 1 0 0-4 0-0 0-1 4-4 3-4 5-5 11 12 17 21 Kamari Murphy 0 2 0 2 2 0 1 0 0-0 Jorgenson, Travis Stephens, Quinton 0-0 0-0 10 0 2 0 2 1 0 1 1 0 0 6-10 0-1 0 00 Ja'Quan Newton 1 26 0 12 0-0 0-0 0-0 0 1 0 Anthony Lawrence 5-6 4-5 2 3 18 0 2 21 03 12 White, James 0 0 0 2 0 1 0-0 0-0 0-0 0 1 1 6 0 33 0-3 0-2 0-0 0 0 10 James Palmer 0 0 0 0 44 Lammers, Ben 1-1 0-0 0-1 3 3 3 0 Ivan CruzUceda 0-2 0-2 0-0 0 2 2 2 0 0 2 0 0 9 33 Team Totals 5 10 6 31 20 Team 26-52 7-14 9-16 21 68 13 14 3 6 200 31-55 6-16 11-14 79 12 Totals 8 22 30 13 8 3 2nd half: 13-24 2nd half: 4-6 2nd half: 6-13 54.2% 66.7% 46.2% 26-52 7-14 9-16 FG % 1st Half: 13-28 46.4% Game: FG % 1st Half: 17-27 3FG % 1st Half: 4-11 FT % 1st Half: 7-8 63.0% 36.4% 87.5% 2nd half: 14-28 2nd half: 2-5 2nd half: 4-6 50.0% 40.0% 66.7% Game: Game: Game: 31-55 6-16 11-14 56.4% 37.5% 78.6% 50.0% Deadball Rebounds 1 3FG % 1st Half: 3-8 37.5% FT % 1st Half: 3-3 100.0% Game 50.0% 56.3% Officials: Brian Dorsey, Tim Comer, Joe Lindsay Technical fouls: Miami-None. Georgia Tech-None Attendance: 5569 Officials: Mike Eades, Lamar Simpson, Bill Covington, Jr Technical fouls: Notre Dame-Colson, Bonzie. Miami-Tonye Jekiri. Attendance: 6819 Score by periods 2nd Chance 3 15 Fast Break 6 10 
 1st
 2nd
 Total

 33
 42
 75
 Off T/O 18 7 In Paint 36 26 Score by periods 1st 2nd Total Off T/O 13 11 2nd Points UM GT 2nu Chance 8 10 Miami 
 33
 37
 70

 45
 34
 79
 Points ND UM Paint 46 30 Break 6 Notre Dame 32 36 68 Georgia Tech Last FG - UM 2nd-01:49, GT 2nd-00:22. Largest lead - UM by 7 2nd-10:19, GT by 6 1st-08:13. UM led for 21:52. GT led for 15:57. Game was tied for Score tied - 3 times. Lead changed - 3 times Last FG - ND 2nd-00:02, UM 2nd-01:48. Largest lead - ND by 2 1st-12:01, UM by 20 2nd-08:06. ND led for 00:41. UM led for 35:20. Game was tied for 03:59. Score tied - 3 times. Lead changed - 4 times s tied for 02.11 Official Basketball Box Score -- Game Totals -- Final Statistics Pittsburgh vs Miami Official Basketball Box Score -- Game Totals -- Final Statistics Miami vs Florida State 02-14-16 6:30 pm at the Tucker Center - Tallahassee, FL 02-09-16 7 p.m. at BankUnited Center | Coral Gables, Fla. Pittsburgh 63 • 17-6. 6-5 Miami 67 • 20-4 (9-3 ACC) 3-Ptr Total Rebounds Total 3-Ptr Rebounds A TO Blk Stl Min FG-FGA FG-FGA FT-FTA Off Def Tot PF TP Player Player FG-FGA FG-FGA FT-FTA Off Def Tot PF трl A TO Blk Stl Young,Michae 12 8 30 02 4-9 4-5 4-4 0-0 1 2 1 0 0 0 4 1 Kamari Murphy 2-3 3-8 0 21 0-0 0-0 2 9 1 4 1 1 0 21 Jeter.Sheldon 0-0 1 1 3 1 16 23 2 Tonye Jekiri 0-0 2-4 7 9 4 8 0 3 1 Robinson, James 3-9 2-3 1-6 0-0 0-0 3 2 1 4 2 2 1 0 0 33 33 00 2 4 3 4 0-0 9-10 g Davon Reed 6-14 2-7 0 1 1 0 0 05 2 2 14 2 1 1 2 0 0 01 Artis.Jamel 2-10 6 5 0 Sheldon McClellan 10 4-14 3-9 1 20 Smith,Sterling 0-3 2-6 0-2 0-1 2-2 0-0 2 0 0 2 0 1 0 1 0 11 17 0 1 2 0 0 15 03 g 13 Angel Rodriguez 4-9 3-6 0-0 0-0 5-8 2 0 2 4 4 2 2 11 6 2 2 4 0 Wilson, Damon 00 Ja'Quan Newton 1-3 1 04 05 Luther,Ryan Maia,Rafael 5-6 1-2 0-0 0-0 2-2 2-2 2 0 5 0 7 0 2 3 12 4 0 2 0 26 9 12 Anthony Lawrence James Palmer 0-0 0-0 1-1 0-1 0 0 1 0 0 1 2 0 03 12 1-3 0 0-1 0 0 0 0 0 8 12 Jones.Chris 4-5 0-0 0-0 0 1 1 2 2 1 0 2 15 Ebuka Izundu 0-0 0-0 0-0 0 0 0 3 0 0 0 0 0-1 0-0 0 23 Johnson Cameron 0-2 0-0 2 3 0 1 0 0 0 0 11 Team 0 0 Nelson-Ododa, Alonzo 0 0-0 33 0-0 0 1 0 0 2 21-55 16-22 11 17 67 13 13 5 200 9-24 27 5 Totals 38 Team 5 FG % 1st Half: 13-30 3FG % 1st Half: 5-12 FT % 1st Half: 6-8 2nd half: 2nd half: 2nd half: 32.0% 33.3% 71.4% 21-55 9-24 16-22 25-57 3-13 10-10 12 23 35 16 63 11 9 3 5 200 43.3% 41.7% 75.0% 8-25 4-12 10-14 Game: Game: Game: 38.2% 37.5% 72.7% 2nd half: 14-29 FG % 1st Half: 11-28 39.3% 48.3% Game: 25-57 43.9% Deadball Rebounds 3FG % 1st Half: 1-7 14.3% FT % 1st Half: 10-10 100.0% 2nd half: 2nd half: 2-6 0-0 33.3% 0.0% Game: Game: 3-13 10-10 23.1% 100.0% Florida State 65 • 16-9 (6-7 ACC) Total 3-Ptr Rebounds Miami 65 • 19-4, 8-3 Player G-FGA FG-FGA FT-FTA Off Def Tot PF TP A TO Blk Stl Min Total 3-Ptr Rebounds ## Brandon Monta 32 0-0 0-0 0-0 0 0 1 0 0 3 0 5 0 1 2 2 5 1 Player TP A TO Blk Stl Min FG-FGA FG-FGA FT-FTA Off Def Tot PF 15 Bojanovsky, Boris 4-6 0-0 0-0 0 5 Davon Reed 36 05 4-10 2-6 2-2 2-3 1 3 4 8 10 1 12 3 1 0 1 0 1 0 1 0 1 0 1 0 1 0 3 04 Bacon, Dwavne 3-7 2-3 1-1 5 6 3 9 1 21 Kamari Murphy 1-5 0-0 2 6 2 4 28 05 Beasley, Malik Rathan-Mayes, Xavier 2-10 5-11 0-4 2-4 2-4 0-0 1 2 3 0 2 1 6 2 1 5-7 3-7 0-0 0-0 2-5 0-2 2-2 25 35 Tonye Jekiri Sheldon McClellan 4 . 10 0 0 0 4 0 6 23 22 0 0 12 3 4 14 2 1 10 10 a 1 1 1 0 01 Bookert, Devon 5-8 3-5 1-3 1 1 3 Angel Rodriguez Ja'Quan Newton 6-12 1-5 2-6 0-1 3-4 1-2 2 0 1 17 8 1 35 18 1 0 g 03 14 Bell, Benji 2-7 2-4 2-4 0-0 0-0 0-1 0 0 1 4 2 0 0 0 0 1 0 1 1 0 3 3 0 00 Mann, Terance 4 0 Anthony Lawrence James Palmer Ebuka Izundu 03 12 1-2 0-1 0-0 0 2 5 2 0 0 8 7 Koumadje, Chris Smith, Jarquez 0 0 2 1 6 0 0 0-1 0-0 0-0 0 1 3 2 0 21 23 1-2 0-1 3-3 0 0 0 0 0 0 2 3-3 0-0 0-0 0-0 8 15 1-1 0-0 0 0 1 2 Team Totals Team 26-57 9-20 4-9 24 6 30 21 65 11 13 6 23-51 12 9 200 6-20 13-18 65 20 Totals 6 FG % 1st Half: 10-22 3FG % 1st Half: 4-7 FT % 1st Half: 2-6 45.5% 2nd half: 16-35 45.7% Game 26-57 45.6% FG % 1st Half: 9-24 3FG % 1st Half: 2-7 37.5% 28.6% 2nd half: 14-27 2nd half: 4-13 51.9% 30.8% Game: Game: 23-51 6-20 45.1% 30.0% Deadball Rebounds 2 57.1% 2nd half: 33.3% 2nd half: 5-13 2-3 38.5% 66.7% Game: Game: 9-20 4-9 45.0% 44.4% FT % 1st Half: 9-9 100.0% 2nd half: 4-9 44.4% Game 13-18 72.2% Officials: Michael Stephens, Brian O'Connell, Lamont Simpson Technical fouls: Miami-None. Florida State-None. Attendance: 9492 Officials: Roger Ayers, Tim Nestor, Les Jones Technical fouls: Pittsburgh-None. Miami-None Attendance: 6609 2nd Chance 10 9 Fast Break 2 8 Score by periods 1st 2nd Tota Off T/O 15 13 Score by periods 2nd hance 15 12 
 1st
 2nd
 Total

 33
 30
 63
 Off T/O 14 10 Fast Break 0 6 Points UM Paint 22 26 Points UP UM Paint 30 34 Bench 28 12 Miami 37 30 67 26 39 65 Pittsburgh Elorida State 65 Miami 29 36 Last FG - UM 2nd-04:24, FS 2nd-00:47. Largest lead - UM by 13 2nd-18:35, FS by 1 1st-10:13. UM led for 36:54. FS led for 01:16. Game was tied for 01:48. Score tied - 3 times. Lead changed - 2 times Last FG - UP 2nd-00:31, UM 2nd-00:01. Largest lead - UP by 8 1st-03:19, UM by 7 2nd-13:19 UP led for 15:50. UM led for 16:54. Game was tied for Score tied - 8 times. I ead changed - 9 times

d for 07.16

Official Basketball Box Score -- Game Totals -- Final Statistics Virginia Tech vs Miami 02-17-16 9 p.m. at BankUnited Center | Coral Gables, Fia.

#### Virginia Tech 49 • 13-13 (5-8)

	•	•		Total	3-Ptr		Re	boun	ds							
##	Player			FG-FGA	FG-FGA	FT-FTA	Off	Def	Tot	PF	TP	А	то	Blk	Stl	Min
24	Kerry Blackshear Jr.		f	2-6	0-1	1-2	1	7	8	4	5	0	0	0	1	23
32	Zach LeDay		f	2-9	0-3	2-2	2	1	3	3	6	0	0	0	0	22
04	Seth Allen		g	1-6	1-2	2-2	0	0	0	3	5	1	5	0	0	19
10	Justin Bibbs		g	2-9	2-6	2-2	0	2	2	0	8	1	2	0	0	36
11	Devin Wilson		g	0-3	0-1	0-1	1	4	5	0	0	2	1	0	2	25
00	Shane Henry			0-0	0-0	0-0	0	1	1	1	0	0	0	2	0	4
05	Justin Robinson			5-9	1-4	1-1	1	0	1	2	12	3	3	0	4	29
15	Chris Clarke			2-7	0-1	3-4	5	2	7	0	7	1	2	0	1	24
23	Jalen Hudson			2-5	2-2	0-0	1	0	1	2	6	0	2	0	0	18
	Team						3	2	5				1			
	Totals			16-54	6-20	11-14	14	19	33	15	49	8	16	2	8	200
31	FG % 1st Half:         8-28         28.6%         2nd half:         8-26         30.8%         Game:         16-54         29.6%         Deadball           3FG % 1st Half:         3-10         30.0%         2nd half:         3-10         30.0%         Game:         6-20         30.0%         Rebounds           FT % 1st Half:         3-5         60.0%         2nd half:         8-9         88.9%         Game:         11-14         78.6%         2           Miami 65 • 21-4 (10-3)         5         65 </td															
				Total	3-Ptr		Re	boun	eh							
##	Player				FG-FGA	FT-FTA		Def		PF	TP	А	то	Blk	Stil	Min
21	Kamari Murphy		f	2-3	0-0	2-4	2	8	10	2	6	0	1	1	1	29
23	Tonye Jekiri		c	5-10	0-0	1-1	3	2	5	4	11	1	1	2	1	31
23	Davon Reed		g	3-6	1-3	5-6	0	5	5	1	12	2	1	2	1	31
10	Sheldon McClellan		g	3-5	1-3	4-4	0	2	2	4	11	0	1	0	1	24
13	Angel Rodriguez		g	6-10	2-5	0-0	0	2	2	2	14	4	5	0	3	39
03	Anthony Lawrence		y	2-3	1-1	0-0	1	1	2	0	5	0	0	2	1	15
12	James Palmer			3-9	0-1	0-0	1	2	3	3	6	1	3	0	1	25
15	Ebuka Izundu			0-0	0-0	0-0	0	0	0	0	0	0	0	0	0	1
33	Ivan CruzUceda			0-2	0-2	0-0	0	1	1	0	õ	0	0	0	0	5
55	Team			02	02	00	0	2	2	0	Ŭ	0	1	0	Ŭ	Ŭ
_	Totals			24-48	5-14	12-15	7	25	32	16	65	8	13	7	9	200
3I Offic Tech	FG % 1st Half: 2-9		2r 2r Jeffre	id half: 3 id half: 7 y Andersor	7-25 68. 3-5 60. 7-9 77.3	0% Gar	me: 2 me: me:	5-14	51	D.0% 5.7% D.0%	1	-		-		Deadball lebounds 1
Sco	re by periods	- 1	1st	2nd T	otal					In	01	¥	2nd	F	ist	
	inia Tech	-	22		49			Point	s	Paint	T/0	o c	Chanc	e Bre	ak	Bench
Miar			21		65			VT UM		20 34	10		10 6	2		25 11
Large	FG - VT 2nd-00:06, UM 2nd-0 est lead - VT by 7 1st-03:30, U d for 13:59. UM led for 21:18	UM by 2								S	core tie ad cha	d - 5	- times.		-	



# Senior Forward 6-10 217

2015-16 UNIVERSITY OF MIAMI BASKETBALI



# Madrid, Spain | Harcum College (Pa.)

#### • First name Ivan is pronounced E-von. Last name is Cruise Ew-say-duh. Born in Madrid, Spain. First language is Spanish.

- European style game; Vlade Divac type of player.
- Inside-outside threat. Great shooter for his size.
- Clever player. Will beat guys with his intelligence and skill.
- Very good passer. Good instincts for offensive situations.
- Transformed his body losing 20 pounds and gaining muscle in summer 2015. Now is much quicker and more athletic. Never consistently lifted weights before coming to Miami.
- Did not speak English before attending Harcum College.
- All-American (H.M.) and All-National Tournament Team at Harcum.
- Set school record for rebounds in game (29) and career (635) at Harcum.
- Averaged 14.6 points, 9.6 rebounds, 2.0 assists, 1.1 steals and 1.1 blocks per game at Harcum.
- Helped lead Harcum to the junior college national semifinals.
- Holds season record for 3-point percentage (45.5%).

• Favorites: Food: Cocido (chickpea-based stew from Madrid, Spain). Athlete: Drazen Petrovic. Pro Sports Team: Real

Madrid. Music: 80s Music, Otis Redding, Marvin Gaye. Movie: Scarface. TV Show: Spartacus. Book: Drazen Petrovic books. Pro athlete: Larry Bird. Cuban dish: Rice and beans with fried plantains. Ice cream: Mint chip. Favorite place on campus: Weight room.

• Biggest fear: Insects. Best advice received: Believe in yourself. Why UM: Coaches and location. Started playing basketball: 12 years old.

As a Junior (2014-15): Started 6 of 21 games played after missing first 16 due to NCAA transfer rules ... Scored in double digits four times ... Hit multiple 3-pointers six times ... Notched 3-pointer in 12 outings ... In two ACC Tournament games, averaged 7.0 points and 3.5 rebounds in 19.0 minutes ... In five NIT games averaged 5.2 points and 4.8 rebounds in 25.6 minutes per game ...

Harcum College: Ranked No. 55 overall by ESPN ... All-American (H.M.) ... All-National Tournament Team ... Averaged 14.6 points, 9.6 rebounds, 2.0 assists, 1.1 steals and 1.1 blocks in 23.3 minutes per game in second season ... Hit 62.5 percent from field, 45.5 percent from long range and 72.4 percent at line ... Advanced to NJCAA Division I National Semifinals in Hutchinson, Kan., marking first final four appearance in school history ... In NJCAA Region XV Championship, hit 15 of team-best 21 points from behind 3-point line, making five of 10 tries, and grabbed 12 rebounds ... Set school record for rebounds in game (29) and career (635) ... Fourth-highest scorer in Harcum history with 957 points, sixth in blocked shots (76) ... Holds season record for 3-point percentage (45.5%) ... Honors Society.

Personal: First name Ivan is pronounced E-von ... Last name is Cruise Ew-say-duh ... Born Oct. 24, 1991 in Madrid, Spain ... Son of Jose Gabriel Cruz and Pilar Uceda ... Brother to Maria ... Father played pro basketball for Club Deportivo Cajamadrid in Spain ... Will graduate in May 2016 with B.S. Ed.

in sports administration ... Attended Giner de los Rios High School ... Played basketball for Estudiantes in Spain where he averaged 12 points and seven rebounds per game ... Also played for Club Baloncesto Alcobendas, Colegio Brains, Club Baloncesto Las Rozas ... Also recruited by Marquette, Ohio State, Penn State and Villanova.

CRUZ U	CED/	A CA	REER	STATI	STICS	5		3-Po	int		Free	Throws	;		Rebo	unds								Scoring
Season	GP	GS	Min.	Avg.	FG	FGA	Pct.	FG	FGA	Pct.	FT	FTA	Pct.	Off.	Def.	Tot.	Avg.	PF	FO	Ast.	T0	Blk	Stl	Pts. Avg.
2014-15	21	6	360	17.1	37	99	.374	21	62	.339	14	17	.824	18	56	74	3.5	19	0	4	13	5	8	109 5.2
2015-16	23	6	353	15.3	45	93	.484	30	69	.435	8	8	1.000	13	56	69	3.0	45	0	6	16	6	4	128 5.6
TOTAL	44	12	713	16.2	82	192	.427	51	131	.389	22	25	.880	31	112	143	3.3	64	0	10	29	11	12	237 5.4

CRUZ UCEDA 201	5-16			TOTAI	L		3-PTS			FRE	E THRO	ws	REB	OUNDS	5									
Opponent	Date	GS	Min	FG	FGA	Pct	3FG	FGA	Pct	FT	FTA	Pct	Off	Def	Tot	Avg	PF	FO	Α	TO	Blk	Stl	Pts	Avg
UŤŘGV	11-13-15	*	26	5	9	.556	4	7	.571	2	2	1.000	1	6	7	7.0	2	0	1	1	0	1	16	16.0
LOUISIANA	11-16-15	*	29	5	7	.714	3	5	.600	0	0	.000	0	3	3	5.0	3	0	0	0	0	0	13	14.5
vs Mississippi State	11-19-15	*	22	4	6	.667	2	3	.667	0	0	.000	0	6	6	5.3	3	0	0	1	0	1	10	13.0
vs Utah	11-20-15	*	18	1	4	.250	1	3	.333	0	0	.000	1	1	2	4.5	2	0	0	1	0	0	3	10.5
vs Butler	11-22-15	*	20	3	4	.750	2	3	.667	0	0	.000	1	3	4	4.4	1	0	0	0	2	0	8	10.0
NORTHEASTERN	11-27-15	*	14	1	3	.333	1	3	.333	0	0	.000	0	0	0	3.7	1	0	1	0	0	0	3	8.8
at Nebraska	12-01-15		9	0	2	.000	0	2	.000	0	0	.000	1	1	2	3.4	1	0	0	1	0	0	0	7.6
CHARLOTTE	12-05-15		24	4	5	.800	3	4	.750	0	0	.000	0	6	6	3.8	3	0	1	1	0	0	11	8.0
FLORIDA	12-08-15		13	0	4	.000	0	2	.000	0	0	.000	0	3	3	3.7	3	0	0	1	0	0	0	7.1
CO. OF CHARLESTO			16	1	2	.500	1	2	.500	0	0	.000	1	2	3	3.6	4	0	1	2	0	2	3	6.7
at La Salle	12-22-15		18	7	8	.875	4	5	.800	2	2	1.000	1	5	6	3.8	3	0	0	1	0	0	20	7.9
PRINCETON	12-29-15		12	3	3	1.000	2	2	1.000	0	0	.000	0	1	1	3.6	4	0	0	1	1	0	8	7.9
SYRACUSE	01-02-16		18	1	6	.167	1	5	.200	2	2	1.000	2	4	6	3.8	0	0	0	0	0	0	5	7.7
FLORIDA STATE	01-09-16		18	3	6	.500	1	4	.250	0	0	.000	0	3	3	3.7	2	0	1	1	1	0	7	7.6
at Virginia	01-12-16		22	2	5	.400	2	5	.400	0	0	.000	0	2	2	3.6	2	0	0	0	0	0	6	7.5
at Clemson	01-16-16		10	2	2	1.000	1	1	1.000	0	0	.000	0	0	0	3.4	0	0	0	0	0	0	5	7.4
at Boston College	01-20-16		12	1	2	.500	0	0	.000	0	0	.000	2	2	4	3.4	1	0	0	1	0	0	2	7.1
WAKE FOREST	01-23-16		15	2	6	.333	2	4	.500	2	2	1.000	2	4	6	3.6	3	0	0	0	2	0	8	7.1
DUKE	01-25-16		11	0	1	.000	0	1	.000	0	0	.000	1	1	2	3.5	2	0	1	1	0	0	0	6.7
at NC State	01-30-16		10	0	3	.000	0	3	.000	0	0	.000	0	0	0	3.3	3	0	0	1	0	0	0	6.4
NOTRE DAME	02-03-16		9	0	2	.000	0	2	.000	0	0	.000	0	2	2	3.2	2	0	0	2	0	0	0	6.1
<u>at Georgia Tech</u>	02-07-16		2	0	1	.000	0	1	.000	0	0	.000	0	0	0	3.1	0	0	0	0	0	0	0	5.8
Pittsburgh	02-09-16			Illness																				
at Florida State	02-14-16		DNP -	Illness																				
VIRGINIA TECH	02-17-16		5	0	2	.000	0	2	.000	0	0	.000	0	1	1	3.0	0	0	0	0	0	0	0	5.6

2014-15         AC           Opposition         P         R         A           At Notre Dame         2         0         AC           At Notre Dame         2         0         AC           At Notre Dame         2         0         AC           Accuse         3         5         1           Georgia Tech         5         4         1         Cacuse           Justisulle         4         4         0         AC           Clemson         10         5         0         BI           At Louisville         0         5         1         Ge           Virginia Tech         1         0         AC         AC           Virginia Tech         3         0         AC         AC           Virsviria         Ccan         1         0         AC           Virginia         Tech         3         0         AC           Virginia         Ac         0         Can         AC           Virginia         Ac         0         Can         AC           Virginia         Ac         0         Ga         AL           Virginia         Ac         0	20144					
	af Notre Dame NC State deorgia Tech at Syracuse Georgia Tech at Florida State Louisville Clemson at Wake Forest at Louisville Florida State North Carolina at Pittsburgh at Virginia Tech vs Virginia Tech vs Virginia Tech vs Virginia Tech vs Notre Dame NC Central Alabama at Richmond	<b>5</b> <b>P</b> <b>2</b> <b>2</b> <b>3</b> <b>5</b> <b>2</b> <b>4</b> <b>10</b> <b>2</b> <b>0</b> <b>0</b> <b>5</b> <b>11</b> <b>5</b> <b>18</b> <b>4</b> <b>10</b> <b>8</b> <b>9</b> <b>0</b> <b>6</b> <b>3</b>	<b>R</b> 025414531532353457345	<b>A</b> 0 1 1 0 0 0 0 0 0 0 0 0 0 0 0 0 0 0 0	S A B C C A F F C C C A F F S C C C C C A F F S C C C A A S C C C A A S C C C A A S C C C C	


## \_\_\_\_

Cruz Uceda Season/Career/ACC Highs

Season: 20, at La Salle, 12/22/15

Points

20, at La Salle, 12/22/15 20, at La Salle, 12/22/15
18, at Virginia Tech, 3/7/15
ds
7, vs. UTRGV, 11/13/15
7 (2x) last vs. UTRGV, 11/13/15
6 (2x) last vs. Wake Forest, 1/23/16
0 (2X) last vs. Wake Forest, 1/25/10
1 (6x) last vs. Duke, 1/25/16
1 (10x) last vs. Duke, 1/25/16
1 (5x) last vs. Duke, 1/25/16
1 (JA) 1031 VS. DURE, 1/2J/10
2 vs Charleston 12/10/15
2, vs. Charleston, 12/19/15
2 (2x) last vs. Charleston, 12/19/15
2, vs. Louisville, 2/3/15
Shots
2 (2x) last vs. Wake Forest, 1/23/16
2 (4x) last vs. Wake Forest, 1/23/16
2, vs. Wake Forest, 1/23/16
pals
7, at La Salle, 12/22/15
7 (2x) last at La Salle, 12/22/15
7, at Virginia Tech, 3/7/15
oal Attempts
9, vs. UTRGV, 11/13/15
11, at Virginia Tech, 3/7/15
11, at Virginia Tech, 3/7/15
rows
2 (4x) last vs. Wake Forest, 1/23/16
5, vs. Florida State, 2/25/15
5, vs. Florida State, 2/25/15
row Attempts
2 (4x) last vs. Wake Forest, 1/23/16
6, vs. Florida State, 2/25/15
6, vs. Florida State, 2/25/15
Field Goals
4 (2x) last at La Salle, 12/22/15
4 (2x) last at La Salle, 12/22/15
3 (3x) last at Virginia Tech, 3/7/15
Field Goal Attempts
7, vs. UTRGV, 11/13/15
7 (2x) last vs. UTRGV, 11/13/15
7, vs. North Carolina, 2/28/15
<b>S</b>
32, vs. Alabama, 3/21/15 25, vs. North Carolina, 2/28/15



# **E**BUKA **I**ZUNDU Freshman | Center | 6-10 | 210



# Charlotte, N.C. | Victory Christian Center | Lagos, Nigeria

- First name Ebuka is pronounced E-boo-kuh. Last name is E-zoon-du.
- Born in Lagos, Nigeria. Speaks African language of Igbo.
- Moved to the United States in 2013.
- · Long and athletic body.
- Great touch around the basket.
- Potential to develop into a great ACC post scorer.

• Favorites: Food: Rice and Chicken. Athlete: Kevin Durant. Pro Sports Team: Oklahoma City Thunder. Midnight Snack: Doritos. Ice Cream: Vanilla. Cereal: Cocoa Puffs. Movie: 2 Fast 2 Furious. Musical Artist: Meek Mill. Place on Campus: Locker Room.

#### Prep

Averaged 21 points, 15 rebounds and six blocks for Victory Christian Center School as a senior ... Averaged 18 points, 12 rebounds and six blocks in junior season ... First-team All Charlotte Observer ... No. 134 player and No. 19 center in 2015 class by Rivals.com ... No. 70 player, No. 20 power forward and No. 5 North Carolina player in 2015 class by 247Sports.

#### Personal

Born June 28, 1996 in Lagos, Nigeria ... First name Ebuka is pronounced E-boo-kuh. Last name is E-zoon-du ... Moved to the United States in 2013 ... Son of Emma and Ifeoma Izundu ... One brother: Okwy; Four sisters: Chioma Ojo, Vivian, Chingo and Ifunaya ... Speaks African language of Igbo ... Majoring in business management ... Chose Miami over Arkansas, Cincinnati and Charlotte ... Played AAU for Charlotte ACES ... Originally signed with Charlotte, then was released from commitment after 49ers coach was let go.

Izundu Season Highs
Points
Season: 15, vs. Mississippi State, 11/19
ACC: 2, vs. Pittsburgh, 2/9/16
Rebounds
Season: 7, vs. Mississippi State, 11/19
ACC:
Assists
Season: 1 (2x) last vs. Charlotte, 12/5/15
ACC:
Steals
Season: 1, at Florida State, 2/14/16
ACC: 1, at Florida State, 2/14/16
Blocked Shots
Season: 1, vs. Pittsburgh, 2/9/16
ACC: 1, vs. Pittsburgh, $2/9/16$
Field Goals
Season: 3 (2x), last at La Salle, 12/22/15
ACC: 1, vs. Pittsburgh, 2/9/16
Field Goal Attempts
Season: 5, vs. Mississippi State, 11/19
····· · · · · · · · · · · · · · · · ·
Free Throws
Season: 5, vs. Mississippi State, 11/19
ACC:
Free Throw Attempts
Season: 7, vs. Mississippi State, 11/19
ACC:
3-Point Field Goals
Season:
ACC:
3-Point Field Goal Attempts
Season:
ACC:
Minutes
Season: 15, vs. Mississippi State, 11/19
ACC: 8, vs. Pittsburgh, 2/9/16

IZUNDU CAF	REER STA	TISTICS				3-Po	int		Fre	ee Thi	rows				Rebo	unds							So	oring
Season GP	GS Min.	Avg.	FG	FGA	Pct.	FG	FGA	Pct.	- FT	F	TA	Pct.	0	)ff.	Def.	Tot.	Avg.	PF	FO	Ast.	T0	Blk S	tl Pts	s. Avg.
2015-16 12	0 59	4.9	8	14	.571	0	0	.000	8	1	3	.615	9	1	6	15	1.3	12	0	2	2	1 1	24	2.0
							-																	
IZUNDU 2015-1			T01			3-PT				ETHR				OŬNI		-								
<b>Opponent</b>	Date	GS Min		FGA	Pct	<u>3FG</u>	FGA	<u>Pct</u>	<u></u>	FTA	<u>Pct</u>		Off	Def		Avg	<u>PF</u>	<u>F0</u>	<u>A</u>	<u>T0</u>	Blk	Stl	<u>Pts</u>	Avg
UŤŔĠV	11-13-15	4	0	0	.000	0	0	.000	0	0	.000		0	0	0	0.0	2	0	0	0	0	0	0	0.0
LOUISIANA	11-16-15	0	0	0	.000	0	0	.000	0	0	.000		0	0	0	0.0	0	0	0	0	0	0	0	0.0
vs Mississippi Stat		15	3	5	.600	0	0	.000	5		.714		5	2	_/	2.3	0	0	0	0	0	0		3.7
<u>vs Utah</u>	11-20-15	3	1_		1.000	0	0	.000	2	4	.500		1	2	3	2.5	0	0	1	0	0	0	4	3.8
vs. Butler	11-22-15	DNF																						
NORTHEASTERN	11-27-15	DNF																						
at Nebraska	12-01-15	DNF		1	000			000			000		0	0		2.0	2		1	1	0			2.0
CHARLOTTE	12-05-15	6	0		.000	0	0	.000	0	0	.000		0	0	0	2.0	3	0			0	0	0	3.0
FLORIDA	12-08-15	4	0	3	.000	0	0	.000	0	0	.000		<u> </u>	0		1.8		0	0	0	0	0	0	2.5
CO. OF CHARLEST		<u> </u>	0	0	.000	0	0	.000	<u> </u>	2	.500		0	0	0	1.6	1	0	0	0	0	0		2.3
at La Salle	12-22-15		5	3	1.000	0	0	.000	0	0	.000		2	2	4	1.9		0	0		0	0	6	2.8
PRINCETON	12-29-15	DNF																						
SYRACUSE FLORIDA STATE	01-02-16	DNF DNF																						
		DNP																						
at Virginia	01-12-16 01-16-16		0	0	.000	0	0	.000	0	0	.000		0	0	0	17	0	0	0	0	0	0	0	2.4
at Clemson at Boston College		DNF		0	.000	0	0	.000	0	0	.000		0	0	0	1.7	0	0	0	0	0	0	0	2.4
WAKE FOREST	01-20-10	DNF																						
DUKE	01-25-16	DNF																						
at NC State	01-23-10	DNF	)																					
NOTRE DAME	02-03-16	DNF																						
at Georgia Tech	02-03-10	DNF																						
Pittsburgh	02-07-10	Divr 8	1	1	1.000	0	0	.000	0	0	.000	1	0	0	0	1.5	1	0	0	0	1	0	2	2.4
at Florida State	02-09-10	5	0	0	.000	0	0	.000	0	0	.000		0	0	0	1.5	3	0	0	0	0	1	- 2	2.4
VIRGINIA TECH	02-17-16	1	0	0	.000	0	0	.000	0	0	.000		0	0	0	1.3	0	0	0	0	0	0	0	2.0

Puerto Rico Tip-Off All-Tournament Team, 2015

ACSMA & Coaches 2015 All-ACC Defensive Team

Gildan Charleston Classic All-Tournament Team

2014-15 All-ACC Basketball Team, H.M.

2014-15 Led ACC in rebounds - 9.9 rpg all games, 10.9 ACC games

# Tonye Jekiri Senior | Center | 7-0 | 248



2014-15

 $\begin{array}{c} 6 \\ 10 \\ 8 \\ 12 \\ 15 \\ 10 \\ 13 \\ 10 \\ 15 \\ 9 \\ 5 \\ 10 \\ 17 \\ 3 \\ 15 \\ 15 \\ 11 \\ 7 \\ 11 \end{array}$ 

4 13 1

6

2 12 02

6 10 0 1

0 8 11

8 2

ż

0

0 2 1

ò

Opposition Howard at Florida

vs Charlotte

at Charlotte

Green Bay

South Alabama Illinois

Savannah State

Eastern Kentucky vs Providence Charleston

Virginia Boston College at Duke

at Notre Dame

Georgia Tech at Florida State

at Wake Forest

Florida State

North Carolina at Pittsburgh at Virginia Tech

at Boston College Virginia Tech at Louisville

NC State at Syracuse

Louisville Clemson

vs Drexel vs Akron

0

0000

000

0

Ò

2

0

0

0 0

0

Õ

0

0 0

1

#### Jekiri Season / Career Highs

Points

Season: 20, vs. Utah, 11/21/15 Career: 20, vs. Utah, 11/21/15 15 (2x) last vs. Virginia Tech, 2/18/15 ACC: Rebounds Season: 17, at Boston College, 1/20/16 17 (2x) last at Boston College, 1/20/16 Career: 17(2x) last at Boston College, 1/20/16 ACC: Assists Season: 3, vs. Duke, 1/25/16 Career: 8, vs. South Alabama, 11/28/14 4, vs. Syracuse, 1/25/14 ACC: Steals Season: 2, at Florida State, 2/14/16 Career: 4, at Duke, 1/13/15 ACC: 4, at Duke, 1/13/15 Blocked Shots Season: 5, vs. Northeastern, 11/28/15 Career: 5 (3x) last vs. Northeastern, 11/28/15 ACC: 5, vs. Clemson, 2/8/15 Field Goals Season: 8, vs. Utah, 11/21/15 Career: 8, vs. Utah, 11/21/15 6, (2x) last at Louisville, 2/21/15 ACC: **Field Goal Attempts** Season: 10 (3x) last vs. Virginia Tech, 2/17/16 Career: 14, vs. Louisville, 2/3/15 14, vs. Louisville, 2/3/15 ACC: **Free Throws** Season: 4 (2x) last vs. Butler, 11/22/15 Career: 8, at Boston College, 2/16/15 8, at Boston College, 2/16/15 ACC: **Free Throw Attempts** Season: 5, vs. Utah, 11/21/15 Career: 10, at Boston College, 2/16/15 10, at Boston College, 2/16/15 ACC: **3-Point Field Goals** Career: 1, vs. Alabama, 3/21/15 **3-Point Field Goal Attempts** Season: 1 (3x) last at Nebraska, 12/1/15 Career: 1 (2x) vs. UTRGV, 11/13/15 1, vs. Florida State ,1/9/16 Season: 39, at Nebraska, 12/1/15

Career: 47, at Boston College, 2/16/15

ACC: 47, at Boston College, 2/16/15

Personal: Born July 23, 1994 in Nigeria ... Given name is Tonye Frank Jekiri (TAHN-yay Ja-KEER-EE) ... Son of Emilinia and Frank ... Brother to Tammie, Omiebi and

JEKIRI								3-Po	int		Free	Throws	5		Rebo									Scoring
Season	GP	GS	Min.	Avg.	FG	FGA	Pct.	FG	FGA	Pct.	FT	FTA	Pct.	Off.	Def.	Tot.	Avg.	PF	FO	Ast.	TO	Blk	Stl	Pts. Avg.
2012-13	34	0	235	6.9	18	35	.514	0	0	.000	11	20	.550	28	27	55	1.6	35	0	4	11	11	7	47 1.4
2013-14	33	16	705	21.4	57	125	.456	0	0	.000	25	43	.581	67	113	180	5.5	87	5	22	31	29	21	139 4.2
2014-15	37	37	1120	30.3	123	246	.500	1	1	1.000	70	96	.729	118	248	366	9.9	114	5	42	51	51	21	317 8.6
2015-16	25	25	741	29.6	88	163	.540	0	4	.000	29	46	.630	73	167	240	9.6	74	0	22	33	30	10	205 8.2
TOTAL	129	78	2801	21.7	286	569	.503	1	5	.200	135	205	.659	286	555	841	6.5	310	10	90	126	121	59	708 5.5

	127 70 20	01	21./	200				<u> </u>	.200	155	<u> </u>	.00.	, 	200	,,,,	071	0.5	510	10	<u> </u>	120	121 37	700	<u> </u>
JEKIRI 2015	5-16		T	OTAL		3-PTS			FRFF T	HROW	S RFR	OUNDS												
Opponent	Date	G		lin FG	i FGA	Pct	3FG	FGA	Pct	FT	FTA	Pct	0ff	Def	Tot	Avg	PF	FO	Α	TO	Blk	Stl	Pts	Avg
UŤŘGV	11-13-1	5 *	28	82	5	.400	0	1	.000	3	4	.750	2	10	12	12.0	3	0	1	1	0	0	7	7.0
LOUISIANA	11-16-1	5 *	2	32	6	.333	0	1	.000	0	1	.000	1	3	4	8.0	4	0	1	2	0	0	4	5.5
vs Mississipp	oi State 11-19-	5 *	18	8 3	5	.600	0	0	.000	2	2	1.000	3	7	10	8.7	3	0	2	3	1	0	8	6.3
vs Utah	11-20-1	5 *	32	28	10	.800	0	0	.000	4	5	.800	5	7	12	9.5	2	0	1	1	1	1	20	9.8
vs Butler	11-22-1	5 *	34	4 4	6	.667	0	0	.000	4	4	1.000	4	8	12	10.0	4	0	1	3	2	0	12	10.2
NORTHEAST	ERN 11-27-	5 *	37	74	8	.500	0	0	.000	0	1	.000	2	10	12	10.3	2	0	2	2	5	0	8	9.8
at Nebraska					8	.250	0	1	.000	3	3	1.000	2	8	10	10.3	3	0	2	2	2	0	7	9.4
CHARLOTTE	12-05-1	5 *	18	84	6	.667	0	0	.000	0	1	.000	0	10	10	10.3	2	0	0	0	0	0	8	9.3
FLORIDA	12-08-1		27	73	4	.750	0	0	.000	3	4	.750	5	4	9	10.1	3	0	1	3	3	0	9	9.2
	LESTON 12-19-		Ζ.		6	.833	0	0	.000	0	0	.000	3	5	8	9.9	3	0	2	1	0	1	10	9.3
at La Salle	12-22-1				4	1.000	0	0	.000	2	3	.667	3	11	14	10.3	3	0	0	2	1	0	10	9.4
PRINCETON	12-29-1	5 *	30	03	5	.600	0	0	.000	1	2	.500	4	4	8	10.1	2	0	0	0	2	0	7	9.2
SYRACUSE	01-02-1		2.		5	.400	0	0	.000	0	1	.000	1	2	3	9.5	3	0	0	1	1	0	4	8.8
FLORIDA STA	ATE 01-09-1	6 *	33	34	7	.571	0	1	.000	0	0	.000	2	8	10	9.6	2	0	0	0	0	0	8	8.7
at Virginia	01-12-1	6 *	3	1 2	4	.500	0	0	.000	1	2	.500	2	4	6	9.3	2	0	0	1	0	1	5	8.5
at Clemson	01-16-1		2		10	.400	0	0	.000	0	0	.000	6	5	11	9.4	4	0	0	2	3	1	8	8.4
at Boston Co			<u> </u>		8	.250	0	0	.000	2	4	.500	4	13	17	9.9	3	0	0	3	3	1	6	8.3
WAKE FORES			34		6	.667	0	0	.000	0	1	.000	4	8	12	10.0	2	0	1	0	1	0	8	8.3
DUKE	01-25-1		34		7	.429	0	0	.000	1	1	1.000	6	4	10	10.0	3	0	3	0	2	0	7	8.2
at NC State	01-30-1		J.		4	.750	0	0	.000	0	0	.000	1	4	5	9.8	4	0	2	1	0	0	6	8.1
NOTRE DAMI					6	.500	0	0	.000	0	0	.000	3	9	12	9.9	4	0	1	0	0	0	6	8.0
<u>at Georgia Te</u>			<u>د</u>		8	.500	0	0	.000	0	0	.000	1	8	9	9.8	1	0	1	1	0	1	8	8.0
Pittsburgh	02-09-1		Ζ.		7	.714	0	0	.000	0	2	.000	4	6	10	9.8	4	0	0	0	0	1	10	8.1
<u>at Florida Sta</u>					8	.375	0	0	.000	2	4	.500	2	7	9	9.8	4	0	0	3	1	2	8	8.1
VIRGINIA TEO	CH 02-17-	6 *	3	1 5	10	.500	0	0	.000	1	1	1.000	3	2	5	9.6	4	0	1	1	2	1	11	8.2

# Hialeah, Fla. | Champagnat Catholic School (Fla.) | Port Harcourt, Nigeria

ŏ

2013-14

Opposition St. Francis (NY)

Ga. Southern Texas Southern

at C of Charleston UCF

2012-13

**Opposition** at FGCU

Jacksonville

at UCF

Michigan State at Massachusetts Charlotte

2015-16 UNIVERSITY OF MIAMI BASKETBALL @CANESHOOPS

UCF vs Geo. Wash. at CS Fullerton vs Arizona State at Nebraska Virginia Tech at Savannah St. La Salle Lavola · Lone remaining player from the 2013 ACC Championship and NCAA 2 0 2 at Hawai`i vs. Arizona Sweet 16 team Only played basketball for five years after moving from Nigeria to South vs. Indiana State 0 La Salle 1 2 1 Florida in September 2010 to begin hoops career. Previously played at Georgia Tech at North Carolina Maryland at Boston College soccer in Africa, but height led him to hoops. Loyola at Syracuse at North Carolina Florida State 10 5 2 0 • Terrific learner who picks up concepts quickly. 41221242200 0 4 3 10 7 3 õ At Boston Colleg Duke Florida State at Virginia Tech at NC State Boston College North Carolina At Elorida State • Good passer for his size. • Very good position defender on and off ball. Alforida State at Georgia Tech Duke Syracuse at Maryland Norfolk State 0 0 • Rebounder and shot blocker, developing his offensive game. 9 5 6 2 4 4 Can play with back to basket or step out for a 15-17-foot jumper. 0 · Runs the floor like a guard and has unstoppable motor. Exceptionally at Florida State 0 at Clemson Virginia at Wake Forest Pittsburgh NC State õ fast and athletically gifted for a big man. 0 15 • Second Florida recruit in Larrañaga era, following Shane Larkin. at Florida State 3 2 0 0 3 1 6 3 6 7 at Virginia Tech Notre Dame Boston College • First time he saw snow was on a road trip to UMass on Dec. 1, 2012, Virginia Tech at Duke 0254 during freshman season. Georgia Tech Clemson 0 at Virginia at NC State at Clemson Wake Forest Acclimated himself well from Nigeria to U.S. culture. vs. Boston College vs. NC State 14 2 õ 13 2 9 12 9 Chose jersey number 23 because July 23 is birthday. • Favorites: Food: Rice & chicken. Basketball movie: Love & Basketball. vs. North Carolina 6 5 0 1 5 2 3 vs. Pacific vs. Illinois vs. Marquette vs Virginia Tech vs NC State 6 0 Sport besides basketball: Soccer. 4 0 6 • Why UM: The coaching staff. As a Junior (2014-15): Final 2015 NCAA rankings: No. 5 total

rebounds (3.2); No. 5 blocked shots (1.4) ... Among ACC players in league games only: No. 1 rebounds (10.9) ... No. 1 defensive rebounds (7.3); No. 2 offensive rebounds (3.6); No. 6 blocked shots (1.3).

High School: Rated the 17th-best center in the country by ESPN.com and No. 13 by Scout.com ... Averaged 20 points, 12 rebounds and 5 blocks per game as a senior ... Notched 45 points and 20 rebounds in regional semifinals and 18 points, 14 rebounds and six blocks in regional finals ... Led his team to the 2A state title game ... First team 2011-12 Boys Class 2A All-State Team ... First Team All-FHSAA Tournament at state championships ... Orlando Sentinel's 2011-12 All-Florida boys basketball team ... Averaged 14 points and 10 rebounds per game as a junior with Champagnat, his first year of organized hoops ... Team MVP ... Team captain ... On the AAU circuit, played for Team Breakdown ... Dominated at the Source Hoops Elite Camp and led Team Breakdown to championships in the Breakdown Hoops Festival and the Big Shots Myrtle Beach I ... Can play with his back to the basket or step out for a 10-12-foot shot ... Runs the floor like a guard and has an unstoppable motor.

from the state of Florida, joining former Canes PG Shane Larkin from Orlando, Fla.

3 8 11 6 12 10 2 4 9 11 11 vs Virginia Tech vs Notre Dame NC Central 0 2 0 1 9 8 4 Alabama Season: at Richmond vs Temple ò ACC: ACC: Minutes

Boma ... Expecting to graduate in May 2016 with B.S. Ed. in sports administration ... Chose his jersey number 23 because July 23 is his birthday ... Originally from Nigeria, Jekiri moved to South Florida in September 2010 to begin his basketball career ... Previously played soccer ... Chose Miami over considerations from Virginia Tech, Clemson, Florida State, Auburn, Vanderbilt and Alabama ... Jekiri was Larrañaga's second recruit

rebounds; No. 20 defensive rebounds per game; No. 21 rebounds per game; No. 43 double doubles; No. 44 offensive rebounds per game; No. 91 total blocks. *Among ACC players in all games:* No. 1 rebounds (9.9); No. 1 defensive rebounds (6.7); No. 4 offensive



#### 2015-16 UNIVERSITY OF MIAMI BASKETBALL www.HURRICANESPORTS.com

# ANTHONY LAWRENCE, JR. Freshman | Guard | 6-7 | 210



# St. Petersburg, Fla. | Lakewood Senior HS

Can play multiple positions. Was point guard in high school and will play small forward at Miami.

• Athletic and can attack the basket with authority.

Son of a high school coach.

• Favorites: Athlete: LeBron James. Sports Team: Cleveland Cavaliers. Video Game: 2K. Class at UM: Acting. Movie: Friday. TV Show: Martin. Musical Artist: Future. Place on campus: BUC.

#### Prep

Led Lakewood Senior High School team to the Class 5A state championship game as a junior ... Scored 18 points in the championship game and totaled 25 rebounds in two state tournament games ... Averaged 20 points and 13 rebounds as a junior at Lakewood, and in sophomore campaign, averaged 21 points, eight rebounds and four steals ... Listed as a three-star recruit by ESPN.

#### Personal

Born Sept. 6, 1996 in St. Petersburg, Fla. ... Son of Anthony Sr. and Zelia ... One sister, Taylor ... Majoring in sports administration ... Played AAU ball for Each 1 Teach 1 Elite ... Chose Miami over offers from USC, Clemson and Texas, among others ... Anthony's father, Anthony Lawrence Sr., was a two-year letterman at Miami from 1991-93. After college, he played overseas in Portugal, Mexico and the Dominican Republic ... Lawrence Jr.'s uncle, Patrick, also played at Miami from 1991-94.

	ce, Jr. Season Highs
Points	10 via Natura Dama 2/2/16
	18, vs. Notre Dame, 2/3/16
ACC:	18, vs. Notre Dame, 2/3/16
Rebour	
	7, at Nebraska, 12/1/15
ACC:	3, at Georgia Tech, 2/7/16
Assists	4 1 44/46/45
	4, vs. Louisiana, 11/16/15
ACC:	3, at Georgia Tech, 2/7/16
Steals	
	2 (4x) last vs. Charleston, 12/19/15
ACC:	1 (4x) last vs. Virginia Tech, 2/17/16
Blocked	
	2 (2x) last vs. Virginia Tech, 2/17/16
ACC:	2 (2x) last vs. Virginia Tech, 2/17/16
Field G	
	5 (2x) last vs. Notre Dame, 2/3/16
ACC:	5, vs. Notre Dame, 2/3/16
	oal Attempts
	7 (2x) last at Nebraska, 12/1/15
ACC:	6, vs. Notre Dame, 2/3/16
Free Th	
Season:	5, vs. Louisiana, 11/16/15
ACC:	4, vs. Notre Dame, 2/3/16
	row Attempts
	6, vs. Louisiana, 11/16/15
ACC:	5, vs. Notre Dame, 2/3/16
	Field Goals
Season:	4, vs. Notre Dame, 2/3/16
ACC:	4, vs. Notre Dame, 2/3/16
	Field Goal Attempts
Season:	4, vs. Notre Dame, 2/3/16
ACC:	4, vs. Notre Dame, 2/3/16
Minute	S
Season:	25, vs. Louisiana, 11/16/15
ACC:	21 (2x) last at Georgia Tech. 2/7/16

LAWRENCE	CAREER	STATIST	CS			3-Po	int		Fre	ee Thr	ows			Rebo	unds								Sco	ring
Season GP	GS Min	. Avg.	FG	FGA	Pct.	FG	FGA	Pct.	FT	F	ra 🛛	Pct.	Off.	Def.	Tot.	Avg.	PF	FO	Ast.	T0	Blk	Stl	Pts.	Avg.
2015-16 23	0 270	11.7	35	69	.507	14	31	.452	18	3(	)	.600	18	22	40	1.7	29	0	19	8	8	12	102	4.4
LAWRENCE 2015			тот			3-PT				E THRO			REBOUN											
Opponent	Date	GS Min	FG	FGA	Pct	3FG	FGA	Pct	FT	FTA	Pct		Off De	<u>f Tot</u>	Avg	PF	FO	A	T0	Blk	Stl		Pts	Avg
UŤŘGV	11-13-15	6	0	1	.000	0	0	.000	1	2	.500		20	2	2.0	1	0	0	1	0	0		1	1.0
LOUISIANA	11-16-15	25	3	6	.500	1	2	.500	5	6	.833		2 4	6	4.0	3	0	4	1	1	2		12	6.5
vs Mississippi Stat		22	3	7	.429	0	2	.000	4	6	.667		2 2	4	4.0	3	0	2	0	0	2		10	7.7
<u>vs Utah</u>	11-20-15	14	0		.000	0	1	.000	0	0	.000		0 0	0	3.0	2	0	2	0	0	0		0	5.8
vs Butler	11-22-15	12	3	6	.500	1	3	.333	0	0	.000		0 1	1	2.6	1	0	1	0	0	2		/	6.0
NORTHEASTERN	11-27-15	5	0	<u> </u>	.000	0	0	.000	0	0	.000		1 0	<u> </u>	2.3		0	0	0	0	0		0	5.0
at Nebraska	12-01-15	14	5	_/	.714	2	3	.667			1.000	)	2 5	/	3.0		0	0	0	0	0		<u>13</u>	6.1
CHARLOTTE	12-05-15	15	4	5	.800		2	.500	0	0	.000		1 0		2.8		0		0	0	0		9	6.5
FLORIDA	12-08-15		<u>- illnes</u>	S	1 0 0 0	2	2	1 0 0 0		_			<u> </u>		2 7			- 4	4		2			
CO. OF CHARLESTO		16	4	4	1.000	3	3	1.000	0	0	.000		0 2	2	2.7	4	0			0	2		11	7.0
at La Salle	12-22-15	14	1	4	.250	0	2	.000	0	0	.000			2	2.6		0		0	0	0		2	6.5
PRINCETON	12-29-15	10	0		.000	0		.000	0	0	.000		0 1	1	2.5	<u> </u>	0	0	0	0	0		0	5.9
SYRACUSE	01-02-16	5	0		.000	0	0	.000		2	.500				2.4	0	0	0	0	0	0		<u> </u>	5.5
FLORIDA STATE	01-09-16	6	0	2	.000	0		.000	0	0	.000		0 0	0	2.2	0	0	0	0	0	0		0	5.1
at Virginia	01-12-16	8	0	0	.000	0	0	.000	0	2	.000		0 1	1	2.1		0	0	<u> </u>	0	0		0	4.7
at Clemson	01-16-16	<u>12</u> 4		<u> </u>	1.000	0	0	.000		-2	.500		0 1		2.1	0	0	1	0	0	1		3	4.6
at Boston College	01-20-16	4	0	1	.000	0	1	.000	0	2	.000		0 0	0	1.9	<u> </u>	0		0	0	0		0	4.3
WAKE FOREST	01-23-16		0		.000	0	1	.000	0	0	.000		0 0	0	1.8	0	0	0	0	0	0		0	4.1
DUKE at NC State	01-25-16 01-30-16	DNP	0	0	.000	0	0	.000	0	0	.000		0 0	0	1.7	2	0	0	0	1	0		0	3.8
NOTRE DAME	01-30-16	21	0	6	.833	4	4	1.000	4	0	.800		0 0	2	1./	2	0	0	0	1	1		18	<u> </u>
at Georgia Tech	02-03-16	21	2	0	.500	0	2	.000	4	2	.500		<u>   </u> 1	2	1.7	<u> </u>	0	2	0	<u> </u>	0		10	4.0
<u>at Georgia iech</u> Pittsburgh	02-07-16	8	<u></u>	4	.500	0	<u> </u>	.000	0	0	.000		$\frac{2}{0}$ 1	<u> </u>	1.8	<u></u>	0	<u> </u>	2	0	0		2	4.6
			1	2		1	1		0	<u> </u>			<u>U I</u> 1 0	1	1.8	0	0	1	2	0	0		2	
at Florida State	02-14-16	13	1	2	.333	1	1	1.000	0	0	.000		<u>I U</u> 1 1	1	1./	0	0		2	1	1		2	4.4
VIRGINIA TECH	02-17-16	15	2	3	.667			1.000	U	0	.000			2	1./	0	0	0	0	2			2	4.4

# SHELDON MCCLELLAN Graduate | Guard | 6-5 | 200



#### McClellan Season / Career Highs Points

Season: 27, vs. Utah, 11/21/15 Career: 31, at Charlotte, 11/25/14 24, at Boston College, 2/16/15 ACC: Rebounds Season: 6, vs. Wake Forest, 1/23/16 Career: 11 (2x) last vs. Temple, 3/31/15 10, vs. NC State, 1/22/15 ACC: Assists 6, at La Salle, 12/22/15 6, at La Salle, 12/22/15 5 (3x) last vs. Wake Forest, 1/23/16 3 (4x) last vs. Wake Forest, 1/23/16 4 (2x) last vs. Notre Dame, 3/12/15 3 (4x) last vs. Wake Forest, 1/23/16 d Shots 2, vs. Syracuse, 1/2/16 2, vs. Syracuse, 1/2/16 2, vs. Syracuse, 1/2/16 ioals 10, vs. Utah, 11/21/15 11, at Charlotte, 11/25/14 8 (2x) last vs. Duke, 1/25/16 ioal Attempts 14 (3x) last at Florida State, 2/14/16 20, at Oklahoma, 1/21/13 16, at Pittsburgh, 3/4/15 hrows 12, vs. Syracuse, 1/2/16 14, vs. Fresno State, 11/9/12 12, vs. Syracuse, 1/2/16 nrow Attempts 14, vs. Syracuse, 1/2/16 14 (2x) last vs. Syracuse, 1/2/16 14, vs. Syracuse, 1/2/16 t Field Goals 3 (3x), last at Florida State, 2/14/16 Career: 5, at Charlotte, 11/25/14 ACC: 4, at Boston College, 2/16/15 **3-Point Field Goal Attempts** Season: 9 (2x) last at Florida State, 2/14/16 Career: 9 (3x) last at Florida State, 2/14/16 9 (2x) last at Florida State, 2/14/16 ACC: Minutes Season: 43, at Nebraska, 12/1/15 Career: 50, vs. Virginia, 01/03/15 50, vs. Virginia, 01/03/15 ACC:

## Houston, Texas | Texas | Bellaire HS

		1					11551505
							Season:
Oscar Robertson Trophy MidSeason Watch List, 2015-16	2012-		2011-1		2014-1		Career:
Jerry West Shooting Guard of the Year Award Finalist, 2015-16	Opposition	PRA	Opposition	PRA	Opposition	PRA	ACC:
Naismith Trophy Early-Season Watch List, 2015-16	Fresno State	20 2 0	Boston Univ.	6 1 2	Howard	19 4 2	
	Coppin State	25 2 1	Rhode Island	10 2 0	at Florida	975	Steals
Puerto Rico Tip-Off All-Tournament Team, 2015	vs Chaminade	$     \begin{array}{ccccccccccccccccccccccccccccccccc$	vs Oregon State	12 5 1	vs Drexel	5 5 3	Season:
NIT All-Tournament Team, 2015	vs USC	11 7 1	vs NC State	16 3 0	vs Akron	17 6 3	Career:
Riley Wallace Award Finalist, 2015	vs Mississippi St.	19 5 0 16 8 0	Sam Houston St.	12 6 0	vs Charlotte	19 8 3	
	Sam Houston St.	16 8 0	North Texas	8 1 0	at Charlotte	31 11 3	ACC:
Jerry West Award Midseason Watch List, 2015	UT Arlington	14 5 1	at UCLA	8 2 0	South Alabama	17 2 2	Blocked
ACSMA AII-ACC Team, H.M., 2015	vs Georgetown	12 4 0	UT Arlington	23 6 0	Illinois	14 9 2	Season:
adidas Nations: Top NCAA Prospects Camp, Summer 2015	vs UCLA Texas State	12 2 3 10 8 2	Texas State Nichols State	13 6 1 12 3 1	Green Bay Savannah State	16 8 1 15 4 3	Career:
ACC Player of the Week - Dec. 1, 2014	North Carolina	10 6 2	Temple		Eastern Kentucky	13 4 5	
TicketCity Legends Classic All-Tournament Team, 2011	at Michigan St.	13 2 0	at North Carolina	6 8 0 16 2 0	vs Providence	17 4 1	ACC:
, ,	Rice	18 6 3 13 2 0 14 9 0	Rice	19 2 0	Charleston		Field Go
Nickname is Mac.	at Baylor	21 5 2	at Iowa State	14 4 0	Virginia	16 8 0	Season:
• Explosive scorer that can get on a roll. High-level athlete.	West Virginia	9 5 0	Oklahoma State	6 4 1	Boston College	11 6 2	Career:
Good in transition, making a wide assortment of layups, both left ar		ÓŐŐ	Texas A&M	7 0 1	at Duke	14 3 2	
• dood in transition, making a wide assortment of layups, both left af handed. A slasher.	Kansas	18 1 1	at Missouri	6 3 2	at Notre Dame	17 2 1	ACC:
	at Oklahoma	18 1 1 25 4 2	at Kansas State	19 3 2	NC State	16 10 3	Field Go
<ul> <li>Great lateral quickness and ability to defend perimeter.</li> </ul>	Texas Tech	10 3 0	Kansas	11 5 1	at Syracuse	7 5 1	Season:
<ul> <li>Proficient 3-point shooter, and worked on perimeter jump shot.</li> </ul>	at Kansas State	15 4 1	Iowa State	5 2 1	Georgia Tech	6 0 0	
<ul> <li>Strength numbers are at highest levels of his career.</li> </ul>	TCU	15 3 0	at Baylor	2 0 1	at Florida State	13 2 3	Career:
<ul> <li>Ability to get fouled a lot due to his attack mentality.</li> </ul>	at West Virginia	14 8 1	Missouri	2 3 0 17 3 1	Louisville	6 2 0	ACC:
<ul> <li>Entertaining personality with a quick wit.</li> </ul>	Oklahoma State	4 2 0	Texas Tech	17 3 1	Clemson	19 3 1	Free Thr
<ul> <li>Coaches want him to be the Carmelo Anthony of the team.</li> </ul>	lowa State	18 8 0	at Texas A&M	15 3 0	at Wake Forest	11 8 5	Season:
Grew up working on his game with John Lucas.	at Kansas	7 4 0	Kansas State	11 7 0	at Boston College	24 4 3	
Tremendous redshirt year in 2013-14, making himself more of an of	foncivo at TCU	0 0 0 15 5 1	at Oklahoma	13 5 0 15 2 0	Virginia Tech	21 3 3	Career:
threat. A volume scorer.		15 5 1	at Oklahoma St.	15 2 0	at Eouisville	17 4 2	ACC:
	0klahoma 14 due at Oklahoma St.	18 8 3 0 2 0	Baylor at Texas Tech	13 5 0 7 3 1	Florida State North Carolina	19 2 2 11 1 0	Free Thr
<ul> <li>Transferred from University of Texas in fall of 2013, sitting out 2013-</li> </ul>	Bavlor	0 2 0 23 1 0	Oklahoma	24 3 0	at Pittsburgh	20 4 4	Season:
to NCAA transfer rules.	at Texas Tech	27 4 2	at Kansas	6 2 2	at Virginia Tech	6 4 5	
	vs TC11	12 1 1	vs Iowa State	9 2 0	vs Virginia Tech	16 6 0	Career:
<ul> <li>Favorites: Food: Sloppy Joe. Sports Team: Lakers. Movie: Straight</li> </ul>	OUT OT vs Kansas State	5 1 1	vs Missouri	10 4 0	vs Notre Dame	10 5 1	ACC:
Compton. Pro athlete: Kyrie Irving. Quote: Elite. Ice cream flavor: Vanill	a. Class at Houston	6 2 2	vs Cincinnati	10 2 3	NC Central	15 1 0	3-Point
at UM: Communications, Cereal: Frosted Flakes, TV Show: Fresh Prince of			15 circumuti	2 5	Alabama	2 3 4	Season:
Why UM: Coach L. Started playing basketball: Age 3.					at Richmond	16 6 0	
McClellan after watching Miami play in the 2013 NCAA Tournament	names in Austin Texas•"II	iked the nlavs	they ran the onen-	court stuff	vs Temple	16 11 1	Career:
and the way they all seemed to be playing for each other. They seemed	to be having fun and the	neu ne piays	d nositivo on the be	anch Lwich	vs Stanford	17 4 2	ACC:

McClellan after watching Miami play in the 2013 NCAA Tournament games in Austin, Texas: "I liked the plays they ran, the open-court stuff, and the way they all seemed to be playing for each other. They seemed to be having fun, and the coaches seemed positive on the bench. I wish vs Temple vs Stanford I had come here as a freshman.

I had come here as a freshman." "At UM, everything is positive, never any negative energy. Coach L is like a father on the court. I love him to death. I like how positive he is, whether after a bad shot or reminding us to move on to the next play. That's how I liked to be pushed, not by negative reinforcement." — Sheldon McClellan As a Redshirt Senior (2015-16): Participated in adidas Nations Top NCAA Prospects camp. As a Redshirt Junior (2015-16): Participated in adidas Nations Top NCAA Prospects camp. As a Redshirt Junior (2014-15): *Final 2015 NCAA rankings*: No. 21 total minutes, No. 82 total field goals made, No. 86 total points, No. 90 field goal percentage, No. 90 free throw percentage. Second-best shooting percentage in the nation by a guard in the Big 5 conferences, 18th-best shooting percentage by a guard in the nation, 90 th-best shooting percentage in the nation (all positions), top shooting percentage by a guard in the ACC. *Among ACC players in all games*: No. 12 in scoring (14.5), No. 6 in field goal percentage (.484), No. 6 free throw percentage (.824) ... Among ACC players in league games only: No. 16 in scoring (14.1), No. 4 free throw percentage (.836). *Season*: Only player to start all 38 games... Only Cane to score 30+ points - 31 at Charlottet, 11/25 ... Trio of double-doubles. **High School:** No. 47 prospect nationally in the ESPNU 100 and No. 60 prospect by Rivals.com following senior season ... Averaged a team-best 25.6 points, 7.2 rebounds, 5.0 assists and 2.0 steals per game while helping Bellaire to a 20-9 mark and the first round of the Class 5A state playoffs ... Career-high 56 points in the season-opening win against Booker I Washington ... Mercaged 20 points per came while helping Bellaire to a 35-2 rerord and a trin to the Class 5A state playoffs ... Career-high 56 points in the season-opening win against

Booker I. Washington ... Averaged 20 points per game while leading Bellaire to a 35-2 record and a trip to the Class of subject in this junior season ... Coached by Bruce Glover.
Personal: Born Dec. 21, 1992 in Houston ... Full name is Sheldon Reeves McClellan ... Son of Angel Johnson (mother) ... Brother to Justin Jones ... Graduated in May 2015 with B.L.A. (bachelor's in liberal arts). Now pursuing second degree ... Played AAU for Houston Select ... Cousin Jawaan McClellan played basketball for Arizona and professionally overseas ... Favorite food is a homemade sloppy joe.

	5								, 				,											
McCLEL Texas	LAN GP	CAF GS	REER S Min.	TATIS Avg.	TICS FG	FGA	Pct.	3-Po FG	int FGA	Pct.	Free FT	Throw: FTA	s Pct.	Off.	Rebo Def.	unds Tot.	Avg.	PF	FO	Ast.	TO	Blk	Stl	Scoring Pts. Avg.
2011-12	34	9	879	25.9	129	288	.448	35	113	.310	90	119	.756	39	73	112	3.3	34	0	21	30	3	35	383 11.3
2012-13	34	15	929	27.3	136	356	.382	33	121	.273	155	186	.833	36	96	132	3.9	28	0	29	57	3	28	460 13.5
TOTAL	68	24	1808	26.6	265	644	.411	68	234	.291	245	305	.803	75	169	244	3.6	62	0	50	87	6	63	843 12.4
Miami	GP	GS	Min.	Avg.	FG	FGA	Pct.	FG	FGA	Pct.	FT	FTA	Pct.	Off.	Def.	Tot.	Avg.	PF	FO	Ast.	TO	Blk	Stl	Pts. Avg.
2014-15	38	38	1278	33.6	192	397	.484	54	151	.358	112	136	.824	32	146	178	4.7	59	0	74	49	7	34	550 14.5
2015-16	25	24	806	32.2	126	242	.521	39	98	.398	111	127	.874	14	67	81	3.2	49	0	44	30	8	27	402 16.1
TOTAL	63	62	2084	33.1	318	639	.498	93	249	.373	223	263	.848	46	213	259	4.1	108	0	118	79	15	61	952 15.1

McCLELLAN 2015	-16			TOTA	L		3-PTS	;		FRE	E THRO	ows	REB	OUND	5									
Opponent	Date	GS	Min	FG	FGA	Pct	3FG	FGA	Pct	FT	FTA	Pct	0ff	Def	Tot	Avg	PF	FO	Α	TO	Blk	Stl	Pts	Avg
UTRGV	11-13-15	*	29	6	10	.600	2	4	.500	4	4	1.000	1	3	4	4.0	3	0	1	1	0	1	18	18.0
LOUISIANA	11-16-15	*	34	6	9	.667	2	4	.500	2	3	.667	2	3	5	4.5	2	0	2	1	1	3	16	17.0
vs Mississippi State	2 11-19-15	*	32	5	10	.500	2	3	.667	6	6	1.000	0	0	0	3.0	1	0	4	0	0	2	18	17.3
vs Utah	11-20-15	*	29	10	12	.833	3	5	.600	4	4	1.000	0	4	4	3.3	2	0	0	1	0	1	27	19.8
vs Butler	11-22-15	*	29	2	6	.333	2	5	.400	2	2	1.000	0	2	2	3.0	2	0	2	1	0	1	8	17.4
NORTHEASTERN	11-27-15	*	32	8	12	.667	1	3	.333	1	1	1.000	0	1	1	2.7	3	0	1	0	0	1	18	17.5
at Nebraska	12-01-15	*	43	3	8	.375	1	2	.500	7	9	.778	2	2	4	2.9	2	0	0	2	0	1	14	17.0
CHARLOTTE	12-05-15		21	2	4	.500	1	1	1.000	3	4	.750	1	1	2	2.8	2	0	5	3	0	0	8	15.9
FLORIDA	12-08-15	*	37	7	12	.583	3	4	.750	7	8	.875	1	4	5	3.0	0	0	1	1	0	1	24	16.8
CO. OF CHARLESTO	N 12-19-15	*	28	4	9	.444	0	3	.000	6	7	.857	0	3	3	3.0	1	0	1	1	0	1	14	16.5
at La Salle	12-22-15	*	26	5	8	.625	2	3	.667	2	2	1.000	1	1	2	2.9	1	0	6	0	0	1	14	16.3
PRINCETON	12-29-15	*	29	2	9	.222	0	3	.000	2	2	1.000	0	2	2	2.8	1	0	0	2	1	0	6	15.4
SYRACUSE	01-02-16	*	38	5	11	.455	0	6	.000	12	14	.857	1	4	5	3.0	1	0	0	1	2	3	22	15.9
FLORIDA STATE	01-09-16	*	34	7	11	.636	2	5	.400	5	6	.833	0	5	5	3.1	2	0	2	1	0	1	21	16.3
at Virginia	01-12-16	*	32	4	12	.333	1	5	.200	4	5	.800	1	0	1	3.0	3	0	1	1	0	1	13	16.1
at Clemson	01-16-16	*	39	5	8	.625	2	4	.500	2	2	1.000	1	4	5	3.1	3	0	2	4	0	1	14	15.9
at Boston College	01-20-16	*	37	7	14	.500	2	3	.667	3	4	.750	1	4	5	3.2	2	0	1	2	0	3	19	16.1
WAKE FOREST	01-23-16	*	33	3	10	.300	0	3	.000	8	8	1.000	1	5	6	3.4	2	0	5	3	0	3	14	16.0
DUKE	01-25-16	*	33	8	12	.667	1	3	.333	4	6	.667	0	2	2	3.3	2	0	3	1	1	0	21	16.3
at NC State	01-30-16	*	31	5	14	.357	2	9	.222	6	6	1.000	0	4	4	3.4	4	0	2	1	1	0	18	16.4
NOTRE DAME	02-03-16	*	33	5	6	.833	2	2	1.000	0	0	.000	0	5	5	3.4	0	0	3	1	0	0	12	16.1
at Georgia Tech	02-07-16	*	35	7	9	.778	2	2	1.000	6	8	.750	0	2	2	3.4	3	0	0	0	1	0	22	16.4
Pittsburgh	02-09-16	*	35	3	7	.429	2	5	.400	2	2	1.000	0	1	1	3.3	1	0	0	1	1	0	10	16.1
at Florida State	02-14-16	*	33	4	14	.286	3	9	.333	9	10	.900	1	3	4	3.3	2	0	2	0	0	1	20	16.3
VIRGINIA TECH	02-17-16	*	24	3	5	.600	1	2	.500	4	4	1.000	0	2	2	3.2	4	0	0	1	0	1	11	16.1

#### 2015-16 UNIVERSITY OF MIAMI BASKETBALL @CANESHOOPS



#### 2015-16 UNIVERSITY OF MIAMI BASKETBALL www.HURRICANESPORTS.com

# RASHAD MUHAMMAD



# Las Vegas, Nev. | San Jose State | Bishop Gorman HS

• Big time scorer with deep range.

• Using redshirt season at Miami to gain strength.

• From an athletic family: Brother is Minnesota Timberwolves player Shabazz Muhammad; Mother was PG and track star at Long Beach State; Father was PG for USC; Sister is professional tennis player; Uncle played in NFL; Aunt played basketball for Cal State Fullerton.

• Favorites: Food: Surf and turf. Athlete: Kobe Bryant. Professional teams: Lakers, Timberwolves, Raiders. Midnight snack: Cereal. Ice Cream: Chocolate. Cereal: Cinnamon Toast Crunch. Movie: More than a Game. TV Show: Fresh Prince of Bel Air. Musical Artist: Lil Wayne. Place on Campus: The gym.

#### As a Junior at Miami (2015-16)

Will sit out the 2015-16 season after transferring from San Jose State in August, 2015.

#### As a Sophomore at San Jose State (2014-15)

Led Spartans in scoring for second-straight season at 13.9 points per game ... Averaged 3.3 rebounds, 1.1 assists and 32.3 minutes over 27 games ... Scored in double-figures 21 times ... Led team in scoring in 15 games ... Five 20-point performances ... Season-high 27 points versus San Diego State (1/21) ... Season-high 10 rebounds to go along with 23 points at Wyoming (2/14) ... Splashed in 59 three-point baskets moving him into third all-time at San

2012.1				2014.1	-		
2013-14 Opposition	4 P	R	A	2014-1	P	R	Δ
Opposition at Santa Clara vs. Milwaukee at Northern Illinois vs. James Madison at Pepperdine Cal State Fullerton at Portland at Weber State at Houston UC Davis Westminster Pacifica Nevada at Utah State Colorado State New Mexico at Air Force at Wyoming at New Mexico at Air Force at Boise State UNLV at New Mexico at Fresno State Air Force at Nevada at San Diego State ta Colorado State Fresno State vs. Boise State	<b>P</b> 15 17 11 18 14 17 23 17 12 8 19 5 20 28 16 12 2 5 0 13 15 13 5 0 11 14 5 6 17 13	<b>K</b> 2633143113271253263033620521155	<b>A</b> 1011220100001101120013100102011	Opposition Bethesda Portland Repperdine at Cal State Fullerton vs. Washington vs. Western Michigan vs. Princeton at UC Davis Santa Clara Saint Katherine Wyoming at Air Force at Air Force at Air Force at New Mexico at Fresno State Colorado State Air Force at New Mexico at Fresno State Nevada at Frono State San Diego State at Colorado State at Colorado State at Colorado State at Colorado State at Colorado State at Colorado State boise State UNLV	17 5 9 11 15	<b>K</b> 32222220116542331132310643368	<b>A</b> 2222000001022000011204105011222

Muhammad Career Highs
Points
Career: 28 (2x) last vs. Colorado State, 1/8/14
Rebounds
Career: 10, at Wyoming, 2/14/15
Assists
Career: 5, San Diego State, 2/21/15
Steals
Career: 2 (7x) last at Wyoming, 2/14/15
Blocked Shots
Career: 1 (4x) last at Wyoming, 2/14/15
Field Goals
Career: 10, at Air Force, 1/7/15
Field Goal Attempts
Career: 21, Fresno State, 3/8/14
Free Throws
Career: 9, Colorado State, 1/8/14
Free Throw Attempts
Career: 12, Colorado State, 1/8/14
3-Point Field Goals
Career: 6 (3x), last at Air Force, 1/7/15
3-Point Field Goal Attempts
Career: 13, UC Davis, 12/18/13
Foul Disqualifications
Career: 0
Minutes
Career: 42, UC Davis, 12/18/13

José State with 134 ... Multiple threes in 19 games ... Scored 26 points and matched a career-high for made threes in a game with six at Air Force (1/7) ... Third in the conference during Mountain West play at 2.5 made threes per game ... Career-high five assists versus Utah State (2/14) ... Shot free throws at 79.6 percent ... 20 points at UC Davis (12/3) ... 22 points versus Saint Katherine (12/9) ... Recorded two steals in three different games.

#### As a Freshman at San Jose State (2013-14)

Played in all 31 games and started three - at Weber State and against Fresno State and Boise State ... One of first players off bench ... Averaged team-best 13.2 points per game and 2.9 rebounds per game ... Set Mountain West freshman record for three pointers made in season at 75 ... Second-highest single-season three-pointers made and fourth-high three-pointers attempted at San José State ... Scored in double figures in 22 games ... 408 points on the season ... 20+ points in five games ... Scored a season-high 28 points in three-overtime win against UC Davis and 28 points against Colorado State ... Hit season-best six three-pointers against UC Davis and at Utah State ... Added 23 points at Portland, 21 points at Houston and 20 at Utah State ... Led team in scoring in 16 games ... Attempted at least 10 shots in 20 games ... Made at least one three-pointer in 12 straight games and 28 of 31 games ... Made 75 of 190 three-point attempts ... Shot 81.3 percent from free throw line ... Grabbed seven rebounds against Pacific and six rebounds against Milwaukee and at Wyoming and Fresno State ... Dished out at least one assist in 17 games ... Three assists at New Mexico ... Two steals at Northern Illinois, against James Madison and at Utah State and Air Force.

#### **High School**

Played at Bishop Gorman High School in Las Vegas ... Averaged 19 points senior year and led team to 29-3 record ... Team finished No. 15 in USA Today and ESPN polls ... Team won back-to-back Division I state championships ... Averaged 4.2 rebounds and 2.3 assists senior year.

#### Personal

Born January 6, 1994, in Las Vegas ... Son of Faye Muhammad, former point guard and track star at Long Beach State, and Ronald Muhammad, former point guard for USC ... Younger brother of Shabazz Muhammad, former UCLA player who is currently with Minnesota Timberwolves ... Sister, Asia, is a professional tennis player ... Uncle, Stephone Paige, played nine seasons in the NFL ... Aunt, Robin Paige, was four-year starter for Cal State Fullerton ... Majoring in sociology.

MUHAN	лма	D SA	N JOS	SE STA	TE ST	ATIST	ICS	3-Po	int		Free	Throw	s	Reb	ounds									Scoring
Season	GP	GS	Min.	Avg.	FG	FGA	Pct.	FG	FGA	Pct.	FT	FTA	Pct.	Off.	Def.	Tot.	Avg.	PF	FO	Ast.	T0	Blk	Stl	Pts. Avg.
2013-14	31	3	873	28.2	121	332	.364	75	190	.395	91	112	.813	20	71	91	2.9	53	0	24	52	1	14	408 13.2
2014-15	27	22	871	32.3	119	312	.381	59	164	.360	78	98	.796	17	71	88	3.3	48	0	31	38	3	18	375 13.9
Totals	58	25	1744	30.1	240	644	.373	134	354	.379	169	210	.805	37	142	179	3.1	101	0	55	90	4	32	783 13.5



# Kamari Mur

2015-16 UNIVERSITY OF MIAMI BASKETBALL @CANESHOOPS

2013-14

012020011

03 5 8

2 0 0

01221

675

68

6

5

68

6

2956610 1396114691

Opposition Arkansas-Pine-Bluff Memphis at USF

vs Purdue vs Butler vs Memphis South Carolina

vs Louisiana Tech Delaware State vs Colorado Robert Morris

at Kansas State Texas at West Virginia TCU

at Kansas West Virginia at Oklahoma

Baylor lowa State at Texas Tech

at Texas oklahoma at Baylor Texas Tech at TCU Kansas

Kansas State

at Iowa State vs Texas Tech vs Kansas

vs. Gonzaga

#### Murphy Season / Career Highs

Points Season: 11 (2x) last vs. Notre Dame, 2/3/16 Career: 13 at Virginia Tech, 12/1/12 ACC 11, vs. Notre Dame, 2/3/16 Rebounds Season: 10 (2x) last vs. Virginia Tech, 2/17/16 Career: 13 vs. Oklahoma, 2/15/14 10, vs. Virginia Tech, 2/17/16 ACC: Assists Season: 2, vs. Wake Forest, 1/23/16 3 (2x) last vs. Robert Morris, 12/30/13 Career: ACC: 2, vs. Wake Forest, 1/23/16 Steals Season: 1 (9x) last vs. Virginia Tech, 2/17/16 Career: 3 vs. Texas, 1/8/14 ACC 1 (7x) last vs. Virginia Tech, 2/17/16 **Blocked Shots** Season: 3, vs. Charleston, 12/19/15 Career: 4 (3x) last vs. Texas, 1/8/14 2 (2x) last vs. Duke, 1/25/16 ACC: **Field Goals** Season: 5 (2x) last vs. Princeton, 12/29/15 Career: 6 at Virginia Tech, 12/1/12 4 (2x) last at Georgia Tech, 2/7/16 **Field Goal Attempts** Season: 9, vs. Wake Forest, 1/23/16 Career: 11 vs. Gonzaga, 3/21/14 ACC: 9, vs. Wake Forest, 1/23/16 **Free Throws** Season: 5, vs. Notre Dame, 2/3/16 Career: 5, vs. Notre Dame, 2/3/16 5, vs. Notre Dame, 2/3/16 ACC: Free Throw Attempts Season: 5, vs. Notre Dame, 2/3/16 Career: 6 vs. Texas Tech. 1/19/13 5, vs. Notre Dame, 2/3/16 ACC: 3-Point Field Goals Season: Career: 1 (2x) last vs. Central Ark., 12/16/12 ACC: 3-Point Field Goal Attempts Season: 1 (6x) last at NC State, 1/30/16 Career: 1 (10x) last at NC State, 1/30/16 ACC 1 (3x) last at NC State, 1/30/16 Minutes Season: 34, vs. Florida, 12/8/15 Career: 41, at Iowa State, 3/8/14 29 (2x) last vs. Virginia Tech, 2/17/16 ACC:

R-Junior | Forward | 6-8 | 220

# Brooklyn, N.Y. | Oklahoma State | IMG

• First name pronounced Kuh-mar-EE.

- Explosive athlete with pogo-stick type hops.
- Versatile defender who can guard positions 1-5.
- Excellent rebounder at both ends of the court.
- Great straight-line driver.
- Treats practice like games, competing hard and wanting to win drills.

• Focused on increasing skill level to become a consistent perimeter shooter and gain a proficient inside-outside game.

• Transferred from Oklahoma State in fall of 2014. Sat out 2014-15 season due to NCAA transfer rules.

- · Led Cowboys in total rebounds and total blocks as a sophomore.
- Spent post-graduate year at IMG Academy in Bradenton, Fla.

 Graduated from Lincoln High School in Brooklyn, N.Y., same school that produced Stephon Marbury, Sebastian Telfair and Lance Stephenson.

• Also played football for two seasons in high school.

• Favorites: Food: Soul food and baked mac & cheese. Movies: Gone in 60 Seconds. TV Show: Family Feud. Pro athlete: LeBron James. Pro Teams: Patriots, Jets, Rockets. Advice received: Life is not a sprint, it is a marathon. Ice cream flavor: Butter pecan. Midnight snack: Peanut butter sandwich. Class at UM: Sign language.

• Biggest fear: Bugs. Why UM: Coach L. Started playing basketball: Age 10.

#### As a Junior at Miami (2014-15): Sat out due to NCAA transfer rules.

As a Sophomore at Oklahoma State (2013-14): Led Cowboys in total rebounds

pulling down 199 for the season, as well as blocks with total of 40, despite missing the season opener vs MVSU ... Eighth in blocks per game (1.3 bpg) and 15th in rebounding in Big 12.

High School: Ranked No. 10 on HoopScoop.com's list of top fifth-year players in 2012 ... Spent post-graduate year at IMG Academy in Bradenton, Fla., and was starting forward for IMG ... Averaged 20 points, 10 rebounds and three assists for team that finished 28-2 against prep schools and was ranked among the top-five nationally ... Graduated from Lincoln High School in Brooklyn, N.Y. -- same school that produced Stephon Marbury, Sebastian Telfair and Lance Stephenson ... Team captain junior and senior seasons under head coach Dwayne Morton ... Averaged 17 points and more than 10 rebounds per game as senior ... Helped lead Railsplitters to PSAL Class-AA title game as senior and Brooklyn regular-season crown and borough title ... Ranked as No. 6 player in state of New York in 2011 according to HoopScoop ... Listed as one of four "standout players" at Super 16 Showcase in Hartford, Conn., in July of 2011 ... Also played football for two seasons in high school ... Recruited by UConn, Miami, Missouri, Louisville, Virginia, Virginia Tech, St. Johns, Rutgers, Florida and Florida State.

Personal: Born Kamari Michael Murphy on Dec. 14, 1993 ... First name pronounced Kuh-mar-EE ... Son of Michael Murphy and Kemel and Kaheem Draper ... Second oldest of six boys: Jacori, Kusamae, Maalik, Mikwan and Kieron ... Will graduate in May with B.A. in sociology ... Enjoys swimming, playing volleyball and football, and playing video games in his spare time.

MURPH	Y CA	REE	R STA	TISTIC	CS			3-Po	int		Free	Throw	s	Reb	ounds									Scoring
OSU	GP	GS	Min.	Avg.	FG	FGA	Pct.	FG	FGA	Pct.	FT	FTA	Pct.	Off.	Def.	Tot.	Avg.	PF	FO	Ast.	T0	Blk	Stl	Pts. Avg.
2012-13	33	15	596	18.1	53	115	.461	2	4	.500	18	35	.514	52	78	130	3.9	73	2	21	35	20	8	126 3.8
2013-14	33	21	855	25.9	82	153	.536	0	0	.000	36	63	.571	63	144	207	6.3	113	10	23	38	41	17	200 6.1
Totals	66	36	1451	22.0	135	268	.504	2	4	.500	54	98	.551	115	222	337	5.1	186	12	44	73	61	25	326 4.9
Miami	GP	GS	Min.	Avg.	FG	FGA	Pct.	FG	FGA	Pct.	FT	FTA	Pct.	Off.	Def.	Tot.	Avg.	PF	FO	Ast.	T0	Blk	Stl	Pts. Avg.
2015-16	22	19	517	23.5	56	112	.500	0	6	.000	19	31	.613	31	96	127	5.8	46	0	10	21	19	9	131 6.0

MURPHY 2015-1	6			TOTA			3-PTS			FRF	E THR	าพร	RER	OUND	ç									
Opponent	Date	GS	Min	FG	FGA	Pct	3FG	FGA	Pct	FT	FTA	Pct	Off	Def	Tot	Ava	PF	FO	Α	TO	Blk	Stl	Pts	Avg
vs Utah	11-20-15		17	1	4	.250	0	0	.000	0	0	.000	1	0	1	1.0	2	0	1	0	0	1	2	2.0
vs Butler	11-22-15		12	2	3	.667	0	0	.000	1	2	.500	1	3	4	2.5	4	0	0	0	0	0	5	3.5
NORTHEASTERN	11-27-15		17	1	2	.500	0	0	.000	0	0	.000	1	5	6	3.7	3	0	0	2	1	0	2	3.0
at Nebraska	12-01-15	*	29	5	6	.833	0	0	.000	0	0	.000	1	4	5	4.0	4	0	0	2	1	0	10	4.8
CHARLOTTE	12-05-15	*	22	4	8	.500	0	0	.000	3	4	.750	1	6	7	4.6	1	0	1	0	2	1	11	6.0
FLORIDA	12-08-15	*	34	3	7	.429	0	1	.000	2	4	.500	2	4	6	4.8	4	0	1	1	1	0	8	6.3
CO. OF CHARLESTC		*	22	2	6	.333	0	1	.000	0	0	.000	0	6	6	5.0	2	0	0	2	3	0	4	6.0
<u>at La Salle</u>	12-22-15	*	25	3	6	.500	0	0	.000	0	0	.000	2	8	10	5.6	2	0	1	0	1	0	6	6.0
PRINCETON	12-29-15	*	30	5	7	.714	0	1	.000	0	0	.000	1	4	5	5.6	0	0	1	1	2	0	10	6.4
SYRACUSE	01-02-16	*	25	4	5	.800	0	0	.000	0	0	.000	2	6	8	5.8	2	0	1	1	2	1	8	6.6
FLORIDA STATE	01-09-16	*	27	2	6	.333	0	1	.000	1	2	.500	1	5	6	5.8	2	0	1	1	0	0	5	6.5
at Virginia	01-12-16	*	17	0	2	.000	0	1	.000	0	0	.000	1	2	3	5.6	4	0	0	2	1	1	0	5.9
at Clemson	01-16-16	*	23	3	7	.429	0	0	.000	1	2	.500	3	3	6	5.6	2	0	1	0	0	0	7	6.0
at Boston College		*	20	3	4	.750	0	0	.000	0	3	.000	1	5	6	5.6	1	0	0	0	1	1	6	6.0
WAKE FOREST	01-23-16	*	24	2	9	.222	0	0	.000	0	0	.000	4	3	7	5.7	3	0	2	0	0	1	4	5.9
DUKE	01-25-16	*	29	2	4	.500	0	0	.000	0	0	.000	1	4	5	5.7	3	0	0	1	2	0	4	5.8
at NC State	01-30-16	*	24	2	6	.333	0	1	.000	0	0	.000	0	4	4	5.6	1	0	0	1	0	0	4	5.6
NOTRE DAME	02-03-16	*	17	3	4	.750	0	0	.000	5	5	1.000	1	1	2	5.4	0	0	0	2	0	1	11	5.9
at Georgia Tech	02-07-16	*	23	4	5	.800	0	0	.000	2	2	1.000	1	2	3	5.3	1	0	0	2	0	0	10	6.2
Pittsburgh	02-09-16	*	28	1	5	.200	0	0	.000	2	3	.667	2	6	8	5.4	2	0	0	1	0	1	4	6.1
at Florida State	02-14-16	*	23	2	3	.667	0	0	.000	0	0	.000	2	7	9	5.6	1	0	0	1	1	0	4	6.0
VIRGINIA TECH	02-17-16	*	29	2	3	.667	0	0	.000	2	4	.500	2	8	10	5.8	2	0	0	1	1	1	6	6.0

PHY	
Lincoln HS	

671055797 7

õ

63500154644021

0 0 0

0

066 224

000 0000


2012-13

Opposition UC Davis vs Akron vs Tennessee

vs Tennessee vs NC State Portland State at Virginia Tech USF Missouri State Central Arkansas UT Arlington Tennessee Tech Conzara

ar Kansas State TCU at Oklahoma Texas Tech at Baylor at Baylor at Kansas Baylor at Texas Texas Tech owa State Kansas Baylor at Texas at Te

vs Baylor vs Kansas State Oregon



#### 2015-16 UNIVERSITY OF MIAMI BASKETBALL www.HURRICANESPORTS.con

JA'QUAN NEWTON Sophomore | Guard | 6-2 | 180

## Philadelphia, Pa. | Neumann-Goretti HS

• First name pronounced Juh-Quan.

Competitor with a real feel for the game. Fearless and relentless. Passionate and energetic.

• Knack for getting in the lane off the dribble, then makes good decisions in the lane: floater, pass, dribble,

- Improved defensively and can play multiple positions, on and off of the ball.
- Getting stronger daily.

• Tremendous ability to finish 8-feet and in. Working to become a better 3-point shooter.

• Ranked No. 58 in ESPN's Top 100.

• Ranked No. 1 in the state and is the 12th-best PG in the country by ESPN.

Scored 1,972 career points in high school.

 Leading scorer in both the history of the Catholic School League in Philadelphia and in Neumann-Goretti history. Owns three PIAA state titles.

 Mother passed away March 2014 after three-year battle with breast cancer, one day prior to state championship game in which Newton scored 33 points.

• Played on Cherashore Playground basketball court at 10th and Olney in Philadelphia. Played in the Chosen League.

• Father, Joe Newton, was NABC Division II national player of the year out of the University of Central Oklahoma.

• Favorites: Food: Fried chicken. Movie: Friday. Pro athlete: LeBron James. Subject in school: Math. Ice cream flavor: Vanilla. Cartoon: Tom and Jerry. Player when I was a kid: Allen Iverson.

• Why UM: Style of play and city of Miami. Ideal job after hoops: Coach.

As a Freshman (2014-15): Started three games, playing in 34, as a true freshman ... Scored in double digits four times ... Dished at least three assists eight times ... Grabbed 14 rebounds in last three games after just 29 boards the first 31 outings ... In ACC play averaged 3.9 points, 1.6 assists, 1.0 rebounds in 13.5 minutes per game ... In four NIT games, averaged 7.8 points, 3.8 rebounds, 2.0 assists in 22.3 minutes ... Missed game vs. NC Central due to injury ... Against Stanford in NIT championship game, knocked down two of four total 3-pointers for season.

High School: Ranked No. 58 in ESPN's Top 100 ... Ranked No. 1 in the state and is the 12th-best PG in the country

by ESPN ... Catholic League MVP ... All-Catholic League First Team ... Led team with 21.7 points per game ... Scored 1,972 career points in high school ... Guided the Saints to 22-4 record and sixth-straight Catholic League Championship ... Scored 15 of his 23 points in second half to seal the victory ... Started four-straight years in Catholic League Championship game ... Leading scorer in both the history of the Catholic School League in Philadelphia and in Neumann-Goretti history ... Secured a double-double with 14 points and 10 rebounds in first round of the Pennsylvania Interscholastic Athletic Association playoffs ... Scored 33 points and go-ahead bucket in overtime to win PIAA Class AAA Championship ... Consensus Top 60 player ... Averaged 18.0 points as a junior.

Personal: Born Ja Quan Naasir Newton on August 23, 1995 in Philadelphia ... First name pronounced Juh-Quan ... Son of the late Lisa Brown, and Joe Newton, the NABC Division II national player of the year out of the University of Central Oklahoma ... Brother to Cary Rudd and Miing Newton ... Mother passed away March 2014 after three-year battle with breast cancer, one day prior to state championship game in which Newton scored 33 points ... NBPA Top 100 Camp ... LeBron James Skills Academy ... Played AAU ball for Team Final, the same squad as Miami teammate Davon Reed ... Also recruited by UCLA, Texas A&M and Minnesota ... Undeclared arts and sciences major.

2014-15 Opposition Howard at Florida vs Drexel vs Akron vs Charlotte 3 at Charlotte South Alabama Illinois Green Bay Savannah State 0 0 1 2 0 0 2 0 Ŏ 1 0 0 3 1 0 1 0 Eastern Kentucky vs Providence Charleston 6 0 1 2 2 0 0 0 Virginia at Duke 4 16 0 3 5 1 at Notre Dame at Syracuse Georgia Tech at Florida State 0 0 0 1 Louisville Louisville Clemson at Wake Forest at Boston College Virginia Tech North Carolina at Pitteburgh 201 0 0 1 3 4 3 0 5 0 0 10 4 4 at Pittsburgh at Virginia Tech vs Virginia Tech vs Notre Dame Alabama 4 3 1 8 4 3 0 3 0 0 0 0 1 1 2 11 5 2 9 4 2 10 5 2 at Richmond vs Temple vs Stanford

Career: 20, vs. Charleston, 12/19/15 18, vs. Wake Forest, 1/23/16 ACC: Rebounds Season: 7, vs. Charleston, 12/19/15 Career: 7, vs. Charleston, 12/19/15 ACC: 5 (2x) last vs. Duke, 1/25/16 Assists Season: 6, vs. Charlotte, 12/5/15 Career: 6, vs. Charlotte, 12/5/15 ACC: 5 (2x) last vs. Duke, 1/25/16 Steals Season: 4 (2x) last at NC State, 1/30/16 Career: 4 (2x) last at NC State, 1/30/16 4, at NC State, 1/30/16 ACC: **Blocked Shots** Season: 1 (3x) last at Florida State, 2/14/16 Career: 1 (7x) last at Florida State, 2/14/16 ACC 1 (2x) last at Florida State, 2/14/16 Field Goals Season: 6 (4x) last vs. Notre Dame, 2/3/16 Career: 6 (5x) last vs. Notre Dame, 2/3/16 6 (4x) last vs. Notre Dame, 2/3/16 ACC: **Field Goal Attempts** Season: 13, at NC State, 1/30/16 Career: 13, at NC State, 1/30/16 ACC: 13, at NC State, 1/30/16 **Free Throws** Season: 9, vs. Charlotte, 12/5/15 Career: 9, vs. Charlotte, 12/5/15 7, vs. Wake Forest, 1/23/16 ACC: **Free Throw Attempts** Season: 10 (2x) last vs. Syracuse, 1/2/16 Career: 10, vs. Syracuse, 1/2/16 10, vs. Syracuse, 1/2/16 ACC: **3-Point Field Goals** Season: 2, vs. Syracuse, 1/2/16 Career: 2 (2x) last vs. Syracuse, 1/2/16 ACC: 2, vs. Syracuse, 1/2/16 **3-Point Field Goal Attempts** Season: 2 (6x) last at NC State, 1/30/16 Career: 2 (9x) last at NC State, 1/30/16 2 (5x) last at NC State, 1/30/16 ACC: Minutes Season: 27 (2x) last at Georgia Tech, 2/7/16

- ACC:
  - 33, at Pittsburgh, 3/4/15

NEWTO	N CA	REE	R STA	TISTI	cs			3-Po	int		Free	Throw	s		Rebo	unds								Scoring	3
Season	GP	GS	Min.	Avg.	FG	FGA	Pct.	FG	FGA	Pct.	FT	FTA	Pct.	Off.	Def.	Tot.	Avg.	PF	FO	Ast.	T0	Blk	Stl	Pts. Av	g.
2014-15	34	3	459	13.5	45	111	.405	4	10	.400	41	64	.641	8	35	43	1.3	34	0	47	39	4	8	135 4.0	)
2015-16	24	1	539	22.5	90	186	.484	9	24	.375	85	115	.739	12	52	64	2.7	35	0	61	51	3	22	274 11.	.4
TOTAL	58	4	998	17.2	135	297	.455	13	34	.382	126	179	.704	20	87	107	1.8	69	0	108	90	7	30	409 7.1	1

NEWTON 2015-1	6			TOTA	1		3-PTS			FRF	E THR	าพร	RFR	OUNDS										
Opponent	Date	GS	Min	FG	FGA	Pct	3FG	FGA	Pct	FT	FTA	Pct	Off	Def	Tot	Ava	PF	FO	Α	TO	Blk	Stl	Pts	Avg
UTRGV	11-13-15		23	3	6	.500	0	1	.000	5	7	.714	0	2	2	2.0	0	0	1	3	0	1	11	11.0
LOUISIANA	11-16-15		15	5	6	.833	0	0	.000	1	2	.500	0	0	0	1.0	1	0	5	2	0	0	11	11.0
vs Mississippi State	e 11-19-15		24	5	10	.500	0	2	.000	5	8	.625	0	2	2	1.3	2	0	5	2	0	2	15	12.3
vs Utah	11-20-15		22	1	8	.125	0	0	.000	3	4	.750	0	1	1	1.3	1	0	1	1	0	1	5	10.5
vs Butler	11-22-15		23	5	12	.417	0	1	.000	7	8	.875	0	1	1	1.2	1	0	3	1	1	2	17	11.8
NORTHEASTERN	11-27-15		20	5	7	.714	1	1	1.000	2	3	.667	1	1	2	1.3	4	0	1	2	0	1	13	12.0
at Nebraska	12-01-15		20	3	6	.500	0	2	.000	4	5	.800	0	2	2	1.4	1	0	2	2	0	0	10	11.7
CHARLOTTE	12-05-15	*	26	2	5	.400	1	2	.500	9	10	.900	0	4	4	1.8	1	0	6	1	0	0	14	12.0
FLORIDA	12-08-15		19	0	2	.000	0	0	.000	3	4	.750	0	1	1	1.7	1	0	3	3	0	0	3	11.0
CO. OF CHARLESTO			23	6	8	.750	1	2	.500	7	9	.778	1	6	7	2.2	1	0	2	3	0	4	20	11.9
at La Salle	12-22-15		21	5	10	.500	0	0	.000	0	1	.000	0	2	2	2.2	0	0	3	1	0	1	10	11.7
PRINCETON	12-29-15		22	5	8	.625	0	0	.000	3	3	1.000	1	3	4	2.3	1	0	4	1	1	0	13	11.8
SYRACUSE	01-02-16		24	3	5	.600	2	2	1.000	6	10	.600	1	3	4	2.5	3	0	2	2	0	2	14	12.0
FLORIDA STATE	01-09-16		21	6	10	.600	0	1	.000	1	1	1.000	0	1	1	2.4	2	0	4	2	0	1	13	12.1
<u>at Virginia</u>	01-12-16		19	2	5	.400	0	1	.000	2	3	.667	1	4	5	2.5	0	0	1	2	0	0	6	11.7
at Clemson	01-16-16		24	2	8	.250	1	1	1.000	3	4	.750	2	2	4	2.6	0	0	1	3	0	0	8	11.4
at Boston College	01-20-16		21	4	7	.571	0	2	.000	4	4	1.000	0	4	4	2.7	3	0	2	3	0	0	12	11.5
WAKE FOREST	01-23-16		25	5	10	.500	1	1	1.000	7	9	.778	1	0	1	2.6	3	0	1	2	0	0	18	11.8
DUKE	01-25-16		23	6	11	.545	0	0	.000	3	4	.750	2	3	5	2.7	1	0	5	2	0	0	15	12.0
at NC State	01-30-16		27	4	13	.308	1	2	.500	1	2	.500	1	1	2	2.7	4	0	2	2	0	4	10	11.9
NOTRE DAME	02-03-16		26	6	10	.600	0	1	.000	0	1	.000	0	1	1	2.6	0	0	2	2	0	1	12	11.9
<u>at Georgia Tech</u>	02-07-16		27	5	11	.455	1	1	1.000	3	3	1.000	1	3	4	2.7	2	0	2	2	0	2	14	12.0
Pittsburgh	02-09-16		18	1	5	.200	0	1	.000	1	2	.500	0	1	1	2.6	1	0	1	3	0	0	3	11.6
at Florida State	02-14-16		26	1	3	.333	0	0	.000	5	8	.625	0	4	4	2.7	2	0	2	4	1	0	7	11.4
VIRGINIA TECH	02-17-16		DNP																					



Career: 33, at Pittsburgh, 3/4/15



• Can play positions 1-4.

to 11.5 ppg.

• Makes tough left- and right-handed layups. • Good pull-up jumper and can make 3-pointers.

• Enjoys life and has a good sense of humor.

• Ranked No. 1 player in the D.C. region, by ESPN.

# **JAMES PALMER** Sophomore | Guard | 6-5 | 202

@CANESHOOPS



• Intelligent with a high basketball IQ after playing at a high level in high school and AAU due to good coaching.

• Good body size and is maturing physically and growing into his long limbs.



0

0 20

0

00

0231

0

0 1 0

> 0 0

> 001

0 0 4 1

2014-15

6 10

3 0

Opposition

vs Drexel vs Akron vs Charlotte

at Charlotte

at Charlotte South Alabama Illinois Green Bay Savannah State Eastern Kentucky vs Providence Charleston Virginia

Virginia Boston College at Duke

at Notre Dame

NC State at Syracuse Georgia Tech at Florida State

Clemson at Wake Forest

at Wake Forest at Boston College Virginia Techege at Louisville Florida State North Carolina at Pittsburgh at Virginia Tech vs Notre Dame NC Central Alabama at Bichmond

at Richmond vs Temple vs Stanford

Louisville

at Florida

#### Palmer Season / Career Highs

14, vs. Mississippi State, 11/19
17, at Virginia Tech, 3/7/15
17, at Virginia Tech, 3/7/15
ıds
6, vs. UTRGV, 11/13/15 6, vs. UTRGV, 11/13/15
6, vs. UTRGV, 11/13/15
4, at Virginia Tech, 3/7/15
3 (2x) last at Virginia, 1/12/16
3 (5x) last at Virginia, 1/12/16
3 (2x) last at Virginia, 1/12/16
2 (3x) last vs. Pittsburgh, 2/9/16
2 (3x) last vs. Pittsburgh, 2/9/16
2 (3x) last vs. Pittsburgh, 2/9/16
Shots
1 (2x) last vs. Duke, 1/25/16
1 (11x) last vs. Duke, 1/25/16
1 (3x) last vs. Duke, 1/25/16
pals
6, vs. Mississippi State, 11/19
5 (2x) last at Virginia Tech, 3/7/15
5, at Virginia Tech, 3/7/15
5, at Virginia Tech, 3/7/15 oal Attempts
5, at Virginia Tech, 3/7/15 <b>cal Attempts</b> 9 (2x) last vs. Virginia Tech, 2/17/16
5, at Virginia Tech, 3/7/15 bal Attempts 9 (2x) last vs. Virginia Tech, 2/17/16 10, at Virginia Tech, 3/7/15
5, at Virginia Tech, 3/7/15 bal Attempts 9 (2x) last vs. Virginia Tech, 2/17/16 10, at Virginia Tech, 3/7/15 10, at Virginia Tech, 3/7/15
5, at Virginia Tech, 3/7/15 <b>val Attempts</b> 9 (2x) last vs. Virginia Tech, 2/17/16 10, at Virginia Tech, 3/7/15 10, at Virginia Tech, 3/7/15 <b>rows</b>
5, at Virginia Tech, 3/7/15 <b>bal Attempts</b> 9 (2x) last vs. Virginia Tech, 2/17/16 10, at Virginia Tech, 3/7/15 10, at Virginia Tech, 3/7/15 <b>rows</b> 3 (4x) last vs. Pittsburgh, 2/9/16
5, at Virginia Tech, 3/7/15 bal Attempts 9 (2x) last vs. Virginia Tech, 2/17/16 10, at Virginia Tech, 3/7/15 10, at Virginia Tech, 3/7/15 rows 3 (4x) last vs. Pittsburgh, 2/9/16 3 (5x) last vs. Pittsburgh, 2/9/16
5, at Virginia Tech, 3/7/15 <b>val Attempts</b> 9 (2x) last vs. Virginia Tech, 2/17/16 10, at Virginia Tech, 3/7/15 10, at Virginia Tech, 3/7/15 <b>rows</b> 3 (4x) last vs. Pittsburgh, 2/9/16 3 (3x) last vs. Pittsburgh, 2/9/16
5, at Virginia Tech, 3/7/15 <b>val Attempts</b> 9 (2x) last vs. Virginia Tech, 2/17/16 10, at Virginia Tech, 3/7/15 10, at Virginia Tech, 3/7/15 <b>rows</b> 3 (4x) last vs. Pittsburgh, 2/9/16 3 (3x) last vs. Pittsburgh, 2/9/16 3 (3x) last vs. Pittsburgh, 2/9/16 <b>row Attempts</b>
5, at Virginia Tech, 3/7/15 <b>val Attempts</b> 9 (2x) last vs. Virginia Tech, 2/17/16 10, at Virginia Tech, 3/7/15 10, at Virginia Tech, 3/7/15 <b>rows</b> 3 (4x) last vs. Pittsburgh, 2/9/16 3 (3x) last vs. Pittsburgh, 2/9/16 <b>row Attempts</b> 4 (3x) last vs. Duke, 1/25/16
5, at Virginia Tech, 3/7/15 <b>bal Attempts</b> 9 (2x) last vs. Virginia Tech, 2/17/16 10, at Virginia Tech, 3/7/15 10, at Virginia Tech, 3/7/15 <b>rows</b> 3 (4x) last vs. Pittsburgh, 2/9/16 3 (3x) last vs. Pittsburgh, 2/9/16 3 (3x) last vs. Pittsburgh, 2/9/16 <b>row Attempts</b> 4 (3x) last vs. Duke, 1/25/16 4 (4x) last vs. Duke, 1/25/16
5, at Virginia Tech, 3/7/15 <b>val Attempts</b> 9 (2x) last vs. Virginia Tech, 2/17/16 10, at Virginia Tech, 3/7/15 10, at Virginia Tech, 3/7/15 <b>rows</b> 3 (4x) last vs. Pittsburgh, 2/9/16 3 (3x) last vs. Pittsburgh, 2/9/16 <b>row Attempts</b> 4 (3x) last vs. Duke, 1/25/16 4 (2x) last vs. Duke, 1/25/16 4 (2x) last vs. Duke, 1/25/16 4 (2x) last vs. Duke, 1/25/16
5, at Virginia Tech, 3/7/15 <b>val Attempts</b> 9 (2x) last vs. Virginia Tech, 2/17/16 10, at Virginia Tech, 3/7/15 10, at Virginia Tech, 3/7/15 <b>rows</b> 3 (4x) last vs. Pittsburgh, 2/9/16 3 (3x) last vs. Pittsburgh, 2/9/16 <b>row Attempts</b> 4 (3x) last vs. Duke, 1/25/16 4 (4x) last vs. Duke, 1/25/16 4 (2x) last vs. Duke, 1/25/16 <b>Field Goals</b>
5, at Virginia Tech, 3/7/15 <b>val Attempts</b> 9 (2x) last vs. Virginia Tech, 2/17/16 10, at Virginia Tech, 3/7/15 10, at Virginia Tech, 3/7/15 <b>rows</b> 3 (4x) last vs. Pittsburgh, 2/9/16 3 (3x) last vs. Pittsburgh, 2/9/16 3 (3x) last vs. Pittsburgh, 2/9/16 3 (3x) last vs. Pittsburgh, 2/9/16 4 (3x) last vs. Duke, 1/25/16 4 (4x) last vs. Duke, 1/25/16 4 (2x) last vs. Duke, 1/25/16 <b>Field Goals</b> 2 (4x) last vs. Wake Forest, 1/23/16
5, at Virginia Tech, 3/7/15 <b>val Attempts</b> 9 (2x) last vs. Virginia Tech, 2/17/16 10, at Virginia Tech, 3/7/15 10, at Virginia Tech, 3/7/15 <b>rows</b> 3 (4x) last vs. Pittsburgh, 2/9/16 3 (3x) last vs. Pittsburgh, 2/9/16 3 (3x) last vs. Pittsburgh, 2/9/16 3 (3x) last vs. Pittsburgh, 2/9/16 4 (4x) last vs. Duke, 1/25/16 4 (4x) last vs. Duke, 1/25/16 4 (2x) last vs. Duke, 1/25/16 <b>Field Goals</b> 2 (4x) last vs. Wake Forest, 1/23/16 5, at Virginia Tech, 3/7/15
5, at Virginia Tech, 3/7/15 <b>val Attempts</b> 9 (2x) last vs. Virginia Tech, 2/17/16 10, at Virginia Tech, 3/7/15 <b>rows</b> 3 (4x) last vs. Pittsburgh, 2/9/16 3 (3x) last vs. Pittsburgh, 2/9/16 3 (3x) last vs. Pittsburgh, 2/9/16 <b>row Attempts</b> 4 (3x) last vs. Duke, 1/25/16 4 (4x) last vs. Duke, 1/25/16 4 (2x) last vs. Duke, 1/25/16 <b>Field Goals</b> 2 (4x) last vs. Wake Forest, 1/23/16 5, at Virginia Tech, 3/7/15 5, at Virginia Tech, 3/7/15
5, at Virginia Tech, 3/7/15 <b>val Attempts</b> 9 (2x) last vs. Virginia Tech, 2/17/16 10, at Virginia Tech, 3/7/15 10, at Virginia Tech, 3/7/15 <b>rows</b> 3 (4x) last vs. Pittsburgh, 2/9/16 3 (3x) last vs. Pittsburgh, 2/9/16 <b>row Attempts</b> 4 (3x) last vs. Duke, 1/25/16 4 (4x) last vs. Duke, 1/25/16 <b>Field Goals</b> 2 (4x) last vs. Wake Forest, 1/23/16 5, at Virginia Tech, 3/7/15 <b>Field Goal Attempts</b>
5, at Virginia Tech, 3/7/15 <b>val Attempts</b> 9 (2x) last vs. Virginia Tech, 2/17/16 10, at Virginia Tech, 3/7/15 10, at Virginia Tech, 3/7/15 <b>rows</b> 3 (4x) last vs. Pittsburgh, 2/9/16 3 (3x) last vs. Pittsburgh, 2/9/16 <b>row Attempts</b> 4 (3x) last vs. Pittsburgh, 2/9/16 4 (4x) last vs. Duke, 1/25/16 <b>4 (4x) last vs. Duke</b> , 1/25/16 <b>7 Field Goals</b> 2 (4x) last vs. Wake Forest, 1/23/16 5, at Virginia Tech, 3/7/15 <b>Field Goal Attempts</b> 4 (2x) last vs. Duke, 1/25/16 <b>5</b> , at Virginia Tech, 3/7/15 <b>5</b> , at Virginia
5, at Virginia Tech, 3/7/15 <b>bal Attempts</b> 9 (2x) last vs. Virginia Tech, 2/17/16 10, at Virginia Tech, 3/7/15 <b>rows</b> 3 (4x) last vs. Pittsburgh, 2/9/16 3 (3x) last vs. Pittsburgh, 2/9/16 3 (3x) last vs. Pittsburgh, 2/9/16 3 (3x) last vs. Pittsburgh, 2/9/16 4 (3x) last vs. Pittsburgh, 2/9/16 4 (4x) last vs. Duke, 1/25/16 4 (4x) last vs. Duke, 1/25/16 4 (4x) last vs. Duke, 1/25/16 <b>Field Goals</b> 2 (4x) last vs. Wake Forest, 1/23/16 5, at Virginia Tech, 3/7/15 <b>Field Goal Attempts</b> 4 (2x) last vs. Duke, 1/25/16 5 (3x) last at Virginia Tech, 3/7/15
5, at Virginia Tech, 3/7/15 <b>val Attempts</b> 9 (2x) last vs. Virginia Tech, 2/17/16 10, at Virginia Tech, 3/7/15 10, at Virginia Tech, 3/7/15 <b>rows</b> 3 (4x) last vs. Pittsburgh, 2/9/16 3 (3x) last vs. Pittsburgh, 2/9/16 3 (3x) last vs. Pittsburgh, 2/9/16 3 (3x) last vs. Pittsburgh, 2/9/16 4 (4x) last vs. Duke, 1/25/16 4 (4x) last vs. Duke, 1/25/16 4 (4x) last vs. Duke, 1/25/16 <b>Field Goals</b> 2 (4x) last vs. Wake Forest, 1/23/16 5, at Virginia Tech, 3/7/15 <b>Field Goal Attempts</b> 4 (2x) last at Virginia Tech, 3/7/15 5 (3x) last at Virginia Tech, 3/7/15
5, at Virginia Tech, 3/7/15 <b>val Attempts</b> 9 (2x) last vs. Virginia Tech, 2/17/16 10, at Virginia Tech, 3/7/15 10, at Virginia Tech, 3/7/15 <b>vows</b> 3 (4x) last vs. Pittsburgh, 2/9/16 3 (3x) last vs. Pittsburgh, 2/9/16 <b>vow Attempts</b> 4 (3x) last vs. Duke, 1/25/16 4 (4x) last vs. Duke, 1/25/16 <b>4 (2x)</b> last vs. Duke, 1/25/16 <b>Field Goals</b> 2 (4x) last vs. Wake Forest, 1/23/16 5, at Virginia Tech, 3/7/15 <b>Field Goal Attempts</b> 4 (2x) last vs. Duke, 1/25/16 5 (3x) last at Virginia Tech, 3/7/15 5 (2x) last at Virginia Tech, 3/7/15
5, at Virginia Tech, 3/7/15 <b>val Attempts</b> 9 (2x) last vs. Virginia Tech, 2/17/16 10, at Virginia Tech, 3/7/15 10, at Virginia Tech, 3/7/15 <b>rows</b> 3 (4x) last vs. Pittsburgh, 2/9/16 3 (3x) last vs. Pittsburgh, 2/9/16 <b>row Attempts</b> 4 (3x) last vs. Duke, 1/25/16 4 (4x) last vs. Duke, 1/25/16 <b>Field Goals</b> 2 (4x) last vs. Duke, 1/25/16 <b>Field Goal Attempts</b> 4 (2x) last vs. Duke, 1/25/16 <b>Field Goal Attempts</b> 4 (2x) last vs. Duke, 1/25/16 5 (3x) last vs. Duke, 1/25/15 5 (3x) last vs. Duke, 1/25/15
5, at Virginia Tech, 3/7/15 <b>val Attempts</b> 9 (2x) last vs. Virginia Tech, 2/17/16 10, at Virginia Tech, 3/7/15 10, at Virginia Tech, 3/7/15 <b>vows</b> 3 (4x) last vs. Pittsburgh, 2/9/16 3 (3x) last vs. Pittsburgh, 2/9/16 <b>vow Attempts</b> 4 (3x) last vs. Duke, 1/25/16 4 (4x) last vs. Duke, 1/25/16 <b>4 (2x)</b> last vs. Duke, 1/25/16 <b>Field Goals</b> 2 (4x) last vs. Wake Forest, 1/23/16 5, at Virginia Tech, 3/7/15 <b>Field Goal Attempts</b> 4 (2x) last vs. Duke, 1/25/16 5 (3x) last at Virginia Tech, 3/7/15 5 (2x) last at Virginia Tech, 3/7/15

• Played AAU ball for Team Takeover. Favorites: Food: Shrimp. Movie: Next Friday. TV Show: Martin. Pro athlete: Jamal Crawford. Pro Sports Team: Cowboys.

• In Spain in August 2014, shot team best 68 percent from the floor and hit 57 percent (8-15) from distance en route

Midnight snack: Honey Bun, fruit snacks. Class at UM: Acting. Ice cream: Cookies and cream. • Best advice received: Stay humble, stay hungry. Why UM: Great coaches, playing style and weather. Started playing basketball: Age 7.

As a Freshman (2014-15): Season: Started five of 38 games played ... One of only three Canes to play all 38 games ... Knocked down 5-of-5 from 3-point range at Virginia Tech on his way to season-high 17 points ... Scored in double digits four times ... Hit multiple 3-pointers nine times, including the first five games ... Notched 3-pointer in 11 outings.

High School: Ranked No. 1 player in the D.C. region, by ESPN ... Senior year averaged team-high 15.7 points per game ... Played in D.C. State Athletic Association semifinal ... Led Cadets to 27-4 record ... Helped squad to a 20-win season by averaging 12 points, five rebounds and two assists as a junior ... First team all-conference ... Team captain ... Coached by Sean McAloon at St. John's College HS.

Personal: Born James Alfred Palmer, Jr., on July 31, 1996 in Washington, D.C. ... Son of Diane McFadden and the late James Palmer, Sr. ... Brother to Tijree and Tijisha ... Played AAU ball for Team Takeover ... Also recruited by Memphis, Wake Forest, Rutgers, Cincinnati and Maryland ... Undeclared arts and sciences major.

PALME	R CA	REEI	R STAT	ISTIC	S			3-P	oint		Free	Throw	s		Rebo	unds								Scoring
Season	GP	GS	Min.	Avg.	FG	FGA	Pct.	FG	FGA	Pct.	FT	FTA	Pct.	Off.	Def.	Tot.	Avg.	PF	FO	Ast.	T0	Blk	Stl	Pts. Avg.
2014-15	38	5	504	13.3	52	126	.413	23	63	.365	15	23	.652	14	40	54	1.4	28	0	25	28	9	5	142 3.7
2015-16	25	0	298	11.9	31	86	.360	11	35	.314	19	29	.655	8	23	31	1.2	14	0	20	13	3	12	92 3.7
TOTAL	63	5	802	12.7	83	212	.392	34	98	.347	34	52	.654	22	63	85	1.3	42	0	45	41	12	17	234 3.7

PALMER 2015-16	5			TOTA	L		3-PTS			FRE	E THRO	ows	REB	OUND	s									
Opponent	Date	GS	Min	FG	FGA	Pct	3FG	FGA	Pct	FT	FTA	Pct	0ff	Def	Tot	Avg	PF	FO	Α	T0	Blk	Stl	Pts	Avg
UTRGV	11-13-15		23	3	7	.429	2	4	.500	3	4	.750	1	5	6	6.0	0	0	3	0	0	0	11	11.0
LOUISIANA	11-16-15		11	0	2	.000	0	0	.000	0	0	.000	1	1	2	4.0	1	0	0	0	0	0	0	5.5
vs Mississippi Stat	e 11-19-15		21	6	9	.667	2	3	.667	0	2	.000	0	2	2	3.3	0	0	1	0	0	0	14	8.3
vs Utah	11-20-15		15	2	2	1.000	2	2	1.000	0	0	.000	0	1	1	2.8	1	0	2	1	0	0	6	7.8
vs Butler	11-22-15		11	1	2	.500	0	1	.000	0	0	.000	0	1	1	2.4	2	0	1	0	0	0	2	6.6
NORTHEASTERN	11-27-15		9	1	5	.200	0	1	.000	0	0	.000	0	0	0	2.0	0	0	1	0	0	0	2	5.8
at Nebraska	12-01-15		3	0	0	.000	0	0	.000	0	0	.000	0	0	0	1.7	1	0	0	0	0	0	0	5.0
CHARLOTTE	12-05-15		26	3	8	.375	0	1	.000	1	1	1.000	0	3	3	1.9	0	0	1	2	1	1	7	5.3
FLORIDA	12-08-15		10	0	3	.000	0	1	.000	0	0	.000	1	0	1	1.8	0	0	1	0	0	0	0	4.7
CO. OF CHARLESTO	N12-19-15		19	2	4	.500	0	2	.000	0	2	.000	0	2	2	1.8	0	0	1	2	0	1	4	4.6
at La Salle	12-22-15		22	1	6	.167	1	3	.333	3	4	.750	1	1	2	1.8	3	0	1	2	0	1	6	4.7
PRINCETON	12-29-15		9	2	4	.500	1	3	.333	0	0	.000	1	3	4	2.0	1	0	1	1	0	0	5	4.8
SYRACUSE	01-02-16		8	1	3	.333	0	1	.000	1	1	1.000	1	1	2	2.0	0	0	1	0	0	0	3	4.6
FLORIDA STATE	01-09-16		4	0	1	.000	0	0	.000	0	0	.000	0	1	1	1.9	0	0	0	1	0	1	0	4.3
at Virginia	01-12-16		8	0	1	.000	0	0	.000	0	0	.000	0	0	0	1.8	0	0	3	0	0	0	0	4.0
at Clemson	01-16-16		0	0	0	.000	0	0	.000	0	0	.000	0	0	0	1.7	0	0	0	0	0	0	0	3.8
at Boston College			10	1	3	.333	0	1	.000	1	2	.500	0	0	0	1.6	1	0	1	0	0	2	3	3.7
WAKE FOREST	01-23-16		10	2	3	.667	2	2	1.000	1	2	.500	0	0	0	1.5	0	0	0	1	0	2	7	3.9
DUKE	01-25-16		11	1	5	.200	1	4	.250	3	4	.750	0	0	0	1.4	0	0	0	0	1	1	6	4.0
at NC State	01-30-16		13	1	1	1.000	0	0	.000	2	2	1.000	0	0	0	1.4	0	0	1	0	0	0	4	4.0
NOTRE DAME	02-03-16		10	0	3	.000	0	2	.000	0	0	.000	0	0	0	1.3	0	0	0	0	1	0	0	3.8
at Georgia Tech	02-07-16		6	0	2	.000	0	1	.000	1	2	.500	1	0	1	1.3	0	0	0	0	0	0	1	3.7
Pittsburgh	02-09-16		7	1	2	.500	0	1	.000	3	3	1.000	0	0	0	1.2	0	0	0	0	0	2	5	3.7
at Florida State	02-14-16		7	0	1	.000	0	1	.000	0	0	.000	0	0	0	1.2	1	0	0	0	0	0	0	3.6
VIRGINIA TECH	02-17-16		25	3	9	.333	0	1	.000	0	0	.000	1	2	3	1.2	3	0	1	3	0	1	6	3.7

2013-14

2

43

2

õ

4

0

ō

0

0 0

8

0 0

16 6 4

Opposition St. Francis (NY)

Ga. Southern Texas Southern at C of Charleston UCF

vs Geo. Wash. at CS Fullerton vs Arizona State

Virginia Tech at Savannah State La Salle

La Salle Loyola at Syracuse at North Carolina Florida State at Georgia Tech Duke Suracuso

Syracuse at Maryland Norfolk State Pittsburgh

**Boston College** 

at Clemson Wake Forest vs Virginia Tech vs NC State

at Virginia at NC State

NC State at Florida State at Virginia Tech Notre Dame

at Nebraska



# **DAVON REED**

Junior | Guard | 6-6 | 210

## Ewing, N.J. | Princeton Day School

#### NIT All-Tournament Team, 2015 All-ACC Academic Men's Basketball Team, 2015

• Focused. Structured. Determined. Competitive. Student of the game. Will do whatever it takes to win.

- A 3 guard who played out of position at the point his freshman season for Miami.
- Can guard multiple positions, has long arms and a fierce tenacity.
- Mostly a catch-and-shoot guy. Working on game off the bounce.
- · Improved both his ability to attack the basket and his layup-making skills.
- · Good student. Professional approach to life and everything he does. Mature for his age.
- Missed only eight games as a sophomore after quickly rehabbing knee injury that could have sidelined him for season.
- Improved bench 175 to 250 pounds in four months as a freshman.
- Four-star swingman listed as a Top 100 player (No. 97) by Rivals.com and No. 78 in Class of 2013 by ESPN.
- Third-best talent in New Jersey and 18th best nationally at shooting guard, according to ESPN.com.
- Kevin Durant Skills Academy. McDonald's All-American candidate.
- 2,000 point scorer. Averaged 24 points and 10 rebounds as a senior.

• Youth Role Model Award from Join-Effort Princeton for both dedication to his community and excellence in his personal life.

• Favorites: Food: Chicken marsala. Movie: 1 am Legend. Book: Great Gatsby. Pro athlete: LeBron James. Quote: Dreams don't work unless you do. Subject in school: Science. Class at UM: Marketing & professional selling. Ice cream flavor: Chocolate chip cookie dough. Cereal: Captain Crunch with crunch berries. TV Show: Game of Thrones. Musical Artist: J. Cole. Best advice received: Do what makes you happy. Why UM: ACC basketball, Coach L and sunny south Florida. Started playing basketball: Age 5.

As a Sophomore (2014-15): Started 21-straight games after missing the first eight with injury then coming off the bench his first eight outings ... Improved from 2.4 ppg and 2.4 rpg in five non-conference games to 9.2 ppg and 3.6 rpg in ACC play ... Improved shooting from 27.3 FG percent and

16.7 3FG percent in non-conference games to 54.8 FG percent and 52.7 3FG percent in ACC action ... Scored in double digits 12 times ... Hit multiple 3-pointers in 11 games ... Notched 3-pointer in 19 games, including nine-straight outings Jan. 17-Feb. 16 ... In two ACC Tournament games, averaged 8.0 points, 5.0 rebounds, 1.0 assists, 1.0 steals in 33.0 minutes ... In five NIT games averaged 10.8 points, 7.0 rebounds, 3.8 assists, 1.0 blocks in 34.6 minutes.

As a Freshman (2013-14): Started 10 of 33 games ... Started four of 18 ACC games ... In ACC play averaged 4.8 points and 1.5 rebounds in 15.9 minutes ... Notched 3-pointer in 13-straight games from 11/11 to 1/4.

High School: Four-star swingman listed as a Top 100 player (No. 97) by Rivals.com and No. 78 in the Class of 2013 by ESPN ... Third-best talent in New Jersey and 18th best nationally at the shooting guard position, according to ESPN.com ... Rivals ranked him as 24th among shooting guards ... Kevin Durant Skills Academy .. 2,000 point scorer ... Averaged 24 points and 10 rebounds as a senior ... McDonald's All-American candidate ... Prep B Player of the Year in New Jersey ... All-area player of the year twice ... Averaged 27 points and nine rebounds per game for Princeton Day School junior season ... Coached by Paris McClean ... Youth Role Model Award from Join-Effort Princeton for both dedication to his community and excellence in personal life.

Personal: Name is pronounced Day-von ... Born Davon Malcolm Reed on June 11, 1995 ... Son of David and Rose Reed ... Brother to Miles ... Majoring in sports administration ... Played AAU ball with Team Final ... Chose Miami over offers from Wake Forest, Cincinnati, Xavier and Memphis ... Student-Athlete Advisory Committee representative at UM ... Book Buster (3.0 semester GPA) ... Athletic Director's Honor Roll (3.2 semester GPA) ... Dean's List (3.5 semester GPA) ... ACC Honor Roll.

<b>REED</b> C	AREI	ER SI	<b>FATIS</b> 1	ICS				3-Po	int		Free	Throws	5		Rebo	unds								Scoring
Season	GP	GS	Min.	Avg.	FG	FGA	Pct.	FG	FGA	Pct.	FT	FTA	Pct.	Off.	Def.	Tot.	Avg.	PF	FO	Ast.	TO	Blk	Stl	Pts. Avg.
2013-14	33	10	683	20.7	71	207	.343	40	112	.357	35	53	.660	12	43	55	1.7	55	0	38	44	4	16	217 6.6
2014-15	30	21	824	27.5	77	164	.470	37	81	.457	56	77	.727	25	96	121	4.0	68	1	57	32	13	27	247 8.2
2015-16	25	25	691	27.6	87	198	.439	29	85	.341	66	83	.795	16	90	106	4.2	48	0	34	31	11	19	269 10.8
TOTAL	88	56	2198	25.0	235	569	.413	106	278	.381	157	213	.737	53	229	282	3.2	171	1	129	107	28	62	733 8.3

REED 2015-16				TOTA	L		3-PTS			FRE	E THRO	ws	REB	OUND	s									
Opponent	Date	GS	Min	FG	FGA	Pct	3FG	FGA	Pct	FT	FTA	Pct	Off	Def	Tot	Ava	PF	FO	Α	TO	Blk	Stl	Pts	Avg
UŤŘGV	11-13-15	*	24	4	11	.364	0	4	.000	6	9	.667	1	2	3	3.0	3	0	0	0	0	1	14	14.0
LOUISIANA	11-16-15	*	32	6	8	.750	4	5	.800	3	4	.750	0	4	4	3.5	3	0	1	2	1	1	19	16.5
vs Mississippi State	2 11-19-15	*	18	1	2	.500	1	1	1.000	5	5	1.000	0	3	3	3.3	4	0	1	2	0	0	8	13.7
vs Utah	11-20-15	*	23	2	6	.333	0	1	.000	2	4	.500	0	4	4	3.5	2	0	1	1	0	1	6	11.8
vs Butler	11-22-15	*	30	1	3	.333	1	1	1.000	4	4	1.000	1	4	5	3.8	3	0	3	2	0	0	7	10.8
NORTHEASTERN	11-27-15	*	34	7	10	.700	2	5	.400	3	3	1.000	1	6	7	4.3	3	0	4	2	1	1	19	12.2
at Nebraska	12-01-15	*	32	1	10	.100	1	6	.167	5	6	.833	1	3	4	4.3	2	0	0	1	0	0	8	11.6
CHARLOTTE	12-05-15	*	17	4	5	.800	0	0	.000	4	4	1.000	0	5	5	4.4	3	0	2	2	0	0	12	11.6
FLORIDA	12-08-15	*	27	2	8	.250	1	4	.250	0	0	.000	0	4	4	4.3	2	0	0	2	2	3	5	10.9
CO. OF CHARLESTO		*	21	2	5	.400	2	4	.500	3	4	.750	0	0	0	3.9	2	0	1	0	0	0	9	10.7
at La Salle	12-22-15	*	21	2	5	.400	0	2	.000	3	4	.750	0	6	6	4.1	2	0	2	0	1	0	7	10.4
PRINCETON	12-29-15	*	30	5	11	.455	0	2	.000	3	5	.600	1	8	9	4.5	0	0	0	2	0	1	13	10.6
SYRACUSE	01-02-16	*	21	1	7	.143	0	4	.000	2	3	.667	1	4	5	4.5	1	0	1	2	0	0	4	10.1
FLORIDA STATE	01-09-16	*	26	3	6	.500	3	5	.600	3	4	.750	0	4	4	4.5	1	0	2	5	0	1	12	10.2
at Virginia	01-12-16	*	30	5	8	.625	1	4	.250	0	0	.000	0	5	5	4.5	1	0	0	1	0	1	11	10.3
at Clemson	01-16-16	*	36	6	12	.500	3	5	.600	2	2	1.000	0	2	2	4.4	1	0	2	3	0	1	17	10.7
<u>at Boston College</u>	01-20-16	*	28	2	5	.400	0	0	.000	3	4	.750	1	3	4	4.4	1	0	1	1	0	1	7	10.5
WAKE FOREST	01-23-16	*	27	1	10	.100	0	4	.000	2	2	1.000	3	2	5	4.4	1	0	1	0	1	1	4	10.1
DUKE	01-25-16	*	27	6	10	.600	2	5	.400	0	0	.000	1	3	4	4.4	3	0	1	0	1	1	14	10.3
at NC State	01-30-16	*	30	3	7	.429	2	3	.667	4	4	1.000	1	3	4	4.4	3	0	1	0	1	0	12	10.4
NOTRE DAME	02-03-16	*	27	4	8	.500	0	1	.000	0	0	.000	0	2	2	4.2	2	0	1	0	0	2	8	10.3
<u>at Georgia Tech</u>	02-07-16	*	30	6	11	.545	1	3	.333	2	4	.500	1	3	4	4.2	1	0	2	0	0	1	15	10.5
Pittsburgh	02-09-16	*	36	4	10	.400	2	6	.333	2	2	1.000	1	3	4	4.2	1	0	3	1	0	1	12	10.6
<u>at Florida State</u>	02-14-16	*	33	6	14	.429	2	7	.286	0	0	.000	2	2	4	4.2	2	0	2	1	1	0	14	10.7
VIRGINIA TECH	02-17-16	*	31	3	6	.500	1	3	.333	5	6	.833	0	5	5	4.2	1	0	2	1	2	1	12	10.8



2014-15

A 0

2

421

6

24

63283354

2512

3

Opposition Green Bay Savannah State

Eastern Kentucky

vs Providence Charleston

Virginia Boston College

at Notre Dame NC State

Georgia Tech at Florida State Louisville Clemson

at Wake Forest

Florida State

Horida State North Carolina at Pittsburgh at Virginia Tech vs Notre Dame NC Central

Alabama

at Richmond vs Temple vs Stanford

at Boston College Virginia Tech at Louisville

at Syracuse

at Duke

#### Reed Season / Career Highs Points

i vints	
Season:	19 (2x) last vs. Northeastern, 11/28/15
Career:	19 (6x) last vs. Northeastern, 11/28/15
ACC:	19 (4x) last vs. Louisiana, 11/16/15
Reboun	
	9, vs. Princeton, 12/29/15
	12, at Richmond, 3/24/15
	8, vs. Florida State, 2/25/15
	0, VS. FIUTING State, 2/23/13
Assists	4 North contains 11/20/15
	4, vs. Northeastern, 11/28/15
	7, vs. Loyola, 12/30/13
	5, vs. Virginia Tech, 2/18/15
Steals	
Season:	3, vs. Florida, 12/8/15
	5, at Wake Forest, 2/11/15
ACC:	5, at Wake Forest, 2/11/15
Blocked	
Season:	2 (2x) last vs. Virginia Tech, 2/17/16
	3, vs. Temple, 3/31/15
	2 (2x) last vs. Virginia Tech, 2/17/16
Field Go	
	7, vs. Northeastern, 11/28/15
	7 (4x) last vs. Northeastern, 11/28/15
	7 (2x) last at Pittsburgh, 3/4/15
	al Attempts
	14, at Florida State, 2/14/16
	14, at Florida State, 2/14/16
	14, at Florida State, 2/14/16
Free Thr	
	6, vs. UTRGV, 11/13/15
Career:	9, vs. Alabama, 3/21/15
ACC:	6, vs. Florida State, 2/25/15
Free Thr	row Attempts
Season:	9, vs. UTRGV, 11/13/15
	14, vs. Alabama, 3/21/15
	6 (3x) last vs. Virginia Tech, 2/17/16
	Field Goals
Season.	Field Goals
	4, vs. Louisiana, 11/16/15
Career:	4, vs. Louisiana, 11/16/15 5 (2x) last vs. Louisville, 2/3/15
Career: ACC:	4, vs. Louisiana, 11/16/15 5 (2x) last vs. Louisville, 2/3/15 5, vs. Louisville, 2/3/15
Career: ACC: <b>3-Point</b>	4, vs. Louisiana, 11/16/15 5 (2x) last vs. Louisville, 2/3/15 5, vs. Louisville, 2/3/15 Field Goal Attempts
Career: ACC: <b>3-Point</b> Season:	4, vs. Louisiana, 11/16/15 5 (2x) last vs. Louisville, 2/3/15 5, vs. Louisville, 2/3/15 Field Goal Attempts 7, at Florida State, 2/14/16
Career: ACC: <b>3-Point</b> Season: Career:	4, vs. Louisiana, 11/16/15 5 (2x) last vs. Louisville, 2/3/15 5, vs. Louisville, 2/3/15 Field Goal Attempts 7, at Florida State, 2/14/16 8, vs. Arizona State, 12/1/13
Career: ACC: <b>3-Point</b> Season: Career: ACC:	4, vs. Louisiana, 11/16/15 5 (2x) last vs. Louisville, 2/3/15 5, vs. Louisville, 2/3/15 Field Goal Attempts 7, at Florida State, 2/14/16 8, vs. Arizona State, 12/1/13 8, at Wake Forest, 2/11/15
Career: ACC: <b>3-Point</b> Season: Career: ACC: <b>Minutes</b>	4, vs. Louisiana, 11/16/15 5 (2x) last vs. Louisville, 2/3/15 5, vs. Louisville, 2/3/15 <b>Field Goal Attempts</b> 7, at Florida State, 2/14/16 8, vs. Arizona State, 12/1/13 8, at Wake Forest, 2/11/15
Career: ACC: <b>3-Point</b> Season: Career: ACC: <b>Minutes</b> Season:	4, vs. Louisiana, 11/16/15 5 (2x) last vs. Louisville, 2/3/15 5, vs. Louisville, 2/3/15 <b>Field Goal Attempts</b> 7, at Florida State, 2/14/16 8, vs. Arizona State, 12/1/13 8, at Wake Forest, 2/11/15 5 36 (2x) last vs. Pittsburgh, 2/9/16
Career: ACC: <b>3-Point</b> Season: Career: ACC: <b>Minutes</b> Season: Career:	4, vs. Louisiana, 11/16/15 5 (2x) last vs. Louisville, 2/3/15 5, vs. Louisville, 2/3/15 <b>Field Goal Attempts</b> 7, at Florida State, 2/14/16 8, vs. Arizona State, 12/1/13 8, at Wake Forest, 2/11/15 5 36 (2x) last vs. Pittsburgh, 2/9/16 45, at Boston College, 2/16/15
Career: ACC: <b>3-Point</b> Season: Career: ACC: <b>Minutes</b> Season: Career:	4, vs. Louisiana, 11/16/15 5 (2x) last vs. Louisville, 2/3/15 5, vs. Louisville, 2/3/15 <b>Field Goal Attempts</b> 7, at Florida State, 2/14/16 8, vs. Arizona State, 12/1/13 8, at Wake Forest, 2/11/15 5 36 (2x) last vs. Pittsburgh, 2/9/16



**ANGEL RODRIGUEZ** Redshirt Senior | Guard | 5-11 | 185

2015-16 UNIVERSITY OF MIAMI BASKETBALL @CANESHOOPS



R A 53495

6

6

ž

4 2

3 4

Ò

0 8

2

4 0 2

0 1

#### Rodriguez Season / Career Highs Points

Season: 19, vs. Butler, 11/22/15 Career: 25 (2x) last vs. Florida State, 2/25/15 25 (2x) last vs. Florida State, 2/25/15 ACC: Rebounds Season: 5, vs. Louisiana, 11/16/15 Career: 8, vs. Akron, 11/21/14 ACC: 5, vs. Duke, 1/25/16 Assists Season: 11, vs. Duke, 1/25/16 Career: 11, vs. Duke, 1/25/16 ACC: 11, vs. Duke, 1/25/16 Steals Season: 6, vs. Syracuse, 1/2/16 Career: 6, vs. Syracuse, 1/2/16 ACC: 6, vs. Syracuse, 1/2/16 **Blocked Shots** Season: 2, vs. Syracuse, 1/2/16 Career: 2 (3x) last vs. Syracuse, 1/2/16 ACC 2, vs. Syracuse, 1/2/16 **Field Goals** Season: 6 (4x) last vs. Virginia Tech, 2/17/16 Career: 8 (3x) last vs. Florida State, 2/25/15 8 (2x) last vs. Florida State, 2/25/15 ACC Field Goal Attempts Season: 13, at Virginia, 1/12/16 Career: 22, vs. Virginia, 01/03/15 ACC: 22, vs. Virginia, 01/03/15 **Free Throws** Season: 8, vs. Louisiana, 11/16/15 Career: 10, vs. Virginia, 01/03/15 10, vs. Virginia, 01/03/15 ACC: **Free Throw Attempts** Season: 11, vs. Louisiana, 11/16/15 Career: 12 (2x) last vs. Florida State, 2/25/15 12 (2x) last vs. Florida State, 2/25/15 ACC: **3-Point Field Goals** Season: 3 (5x) last at Florida State, 2/14/16 Career: 5, (3x) last at Florida, 11/17/14 ACC: 4, at Duke, 1/13/15 **3-Point Field Goal Attempts** Season: 8, at NC State, 1/30/16 Career: 10, vs. TCU, 3/5/13 9, at Syracuse, 1/24/15 ACC: Minutes Season: 39, vs. Virginia Tech, 2/17/16 Career: 44, vs. Virginia, 01/03/15 ACC: 44, vs. Virginia, 01/03/15

Cupey, P.R. | Kansas State | Dr. Krop HS (Miami, Fla.)

Puerto Rico Tip-Off Most Valuable Player, 2015 ACSMA All-ACC Team, H.M., 2015 Bob Cousy Collegiate PG of the Year Award Preseason Watch List, 2015 Oscar Robertson Trophy Preseason Watch List, 2015 ACC Player of the Week - Nov. 24, 2014 Gildan Charleston Classic Most Valuable Player, 2014 NABC District 8 Second Team All-Big 12 Second Team Big 12 All-Defensive Team Phillips 66 All-Championship Team Big 12 Co-Champions Phillips 66 Co-Big 12 Player of the Week (Feb. 18)	2011-12           Opposition         P         R           Idarleston So.         5         2           Loyola Chicago         7         2           UMES         5         2           George Washington         0         0           at Virginia Tech         1         2           vs West Virginia         7         4           North Florida         6         4           Alabama         13         3           vs UIEP         16         2           vs Long Beach State         0         1           Howard         13         2           at Kansas         0         1           Missuri         3         2	2012-13           Opposition         P         R           North Dakota         13         2         2           Lamar         19         2         4           Ala. Huntsville         10         5         6           North Florida         2         2         5           vs Delaware         12         4         5           vs Michigan         10         3         6           USC Upstate         1         0         2           at George Washington 7         5         vs Gonzaga         14         0         3           Texas Southern         9         1         5         1         1         3         0         4         3         0         Alahoma State         3         8         at West Virginia         9         0         2         3         4         14         14         14         14         14         14         14         14         14         15         16         16         12         2         3         14         14         14         15         16         16         16         16         16         16         16         16         16         16	2014-15 Opposition P Howard 16 at Florida 24 vs Drexel 15 vs Kharlotte 13 at Charlotte 14 South Alabama 7 Illinois 9 Green Bay 12 Savannah State 17 Eastern Kentucky 1 vs Providence 19 Charleston 15 Virginia 25
NABC District 8 Second Team All-Big 12 Second Team Big 12 All-Defensive Team Phillips 66 All-Championship Team Big 12 Co-Champions Phillips 66 Co-Big 12 Player of the Week (Feb. 18) • Floor general. Vocal & physical leader. High energy. Quick side-to-side. • Ultra competitive. A bulldog. Very physical. Will use his strength on defense and to go to the rim. • Wants ball in hands at end of game. Big shot maker. • Defensive mindset. Takes pride in his D. • Makes an array of layups, floaters and pull-up jumpers. • Gets the best out of others. Creates for teammates, scores off dribble. • Transferred from Kansas State in fall of 2013, sitting out 2013-14 due	North Florida         6         4         2           Alabama         13         3         7           Vs So. Illinois         17         3         1           vs UTEP         16         2         4           vs UTEP         0         1         3           vs UTEP         13         2         4           Howard         1         3         2           at Kansas         0         1         2           at Kansas         4         1         2           at Oklahoma State         14         6         3           otklahoma State         8         3         3           otklahoma State         8         3         3           otklahoma State         8         3         3           otklahoma State         8         5         4           rexas Fech         7         2         3           at Texas         15         2         3           at Texas         5         2         3           at Texas         5         2         3           at Texas         5         2         3           at Texas         5	at George Washington 17       0       5         vs Gonzaga       1       0       3         Texas Southern       9       1       5         FLORIDA       4       1       3         oklahoma State       3       8       4         at West Virginia       9       0       2         at RCU       3       2       3         Oklahoma       12       2       9         Kansas       12       5       8         at lowa State       9       1       6         Texas       11       2       8         at Oklahoma       4       0       3         at Oklahoma       4       0       2         Jowa State       20       2       3         at Kansas       17       2       6         Baylor       22       5       10         West Virginia       10       7       7         Texas       16       2       6         Baylor       22       5       10         Divest Virginia       10       7       7         Texas       16       2       6 <th>South Alabama     7       Illinois     9       Green Bay     12       Savannah State     17       Eastern Kentcky     1       vs Providence     19       Charleston     15       Wirginia     25       Boston College     17       at Duke     24       at Notre Dame     4       NC State     14       at Syracuse     12       Georgia Tech     0       at Florida State     8       Louisville     6       Clemson     9       at Wake Forest     15       at Boston College     15       at Boston College     15</th>	South Alabama     7       Illinois     9       Green Bay     12       Savannah State     17       Eastern Kentcky     1       vs Providence     19       Charleston     15       Wirginia     25       Boston College     17       at Duke     24       at Notre Dame     4       NC State     14       at Syracuse     12       Georgia Tech     0       at Florida State     8       Louisville     6       Clemson     9       at Wake Forest     15       at Boston College     15       at Boston College     15
to NCAA transfer rules. • As a sophomore at K-State (2012-13): NABC District 8 second team. All-Big 12 Second Team. Big 12 All-Defensive Team. Phillips 66 All- Championship Team. Big 12 Co-Champions. • Ranked third in Big 12 in assists, fourth in steals and fifth in assist-to- turnover ratio during his sophomore season in 2012-13.	lowa State         11         2         8           at Texas A&M         13         2         5           Oklahoma State         5         5         5           vs Baylor         12         1         2           vs Southern Miss         13         3         4           vs Syracuse         12         4         1	at Baylor     13     3     8       TCU     21     0     10       at Oklahoma State     10     5     6       vs Texas     13     3     5       vs Oklahoma State     17     6     4       vs Kansas     10     1     1       vs La Salle     2     1     4	at Louisville 5 Florida State 25 North Carolina 0 vs Virginia Tech 5 vs Notre Dame 15 NC Central 4

• Ranked third in Big 12 in assists, fourth in steals and fifth in assist-toturnover ratio during his sophomore season in 2012-13.

 Born in San Juan, Puerto Rico. First language is Spanish. Left Puerto Rico at age 15 to come to U.S. to play basketball. Transferred to Miami to be closer to home so his mother can watch his games.

Despite baseball being a pastime in Puerto Rico, never played because action was too slow.

High School: No. 4 prospect in state of Florida by FloridaHoops.com... A three-year letterman at Dr. Michael Krop High School in Miami, Fla. ... Averaged 23 points and six assists as a senior ... Named first team All-Class 6A by Florida Association of Basketball Coaches (FABC) ... All-Dade County team by Miami Herald ... Had steal and game-winning basket in a 57-55 win over Hialeah-Miami Lakes and future Kansas State teammate Adrian Diaz to capture District 13-6A title ... Posted 32 points against Carol City (2/10/11) in District 13-6A semifinals ... Helped Lightning to a 26-6 record and its first trip to Class 6A state final four as a junior in 2009-10 .. Averaged 20.9 points, seven assists and 3.9 rebounds as a junior... Miami Herald's 2009-10 Class 6A Player of the Year ... First team all-state... Second team All-Florida (all classifications) ... First team All-Class 6A by FloridaHoops.com as a junior ... Collected a team-high 23 points and eight rebounds in loss to Orlando Dr. Phillips in state semifinals ... Posted 39 points in Regional Final win over Columbus ... Scored 38 points in a win over Arlington Country Day ... Led team in scoring and assists as a sophomore en route to guiding Lightning to district title ... First team All-Dade County by Miami Herald ... Injured knee during summer after senior year of high school ... Coached by Marcos "Shakey" Rodriguez.

Personal: Angel Daniel Rodriguez Tricoche was born Dec. 5, 1992, in San Juan, Puerto Rico ... Left Puerto Rico at age 15 to come to U.S. to play basketball ... Mother is Jacqueline Tricoche ... Has two younger brothers, Luis Rivera and Yaniel Rivera... Cousin, Javi Gonzalez, played four seasons (2007-11) at NC State ... Received scholarship offers from Louisville, Florida and N.C. State ... Will graduate in DEcember 2015 with B.S. Ed in sports administration Enjoys singing and watching reality TV

					)j.	. <b>j</b>		,																	
RODRIC K-State	GUEZ GP	CAI GS	REER S Min.	STATIS Avg.	STICS	FGA	Pct.	3-Po FG	oint FGA	Pct.	Free FT	Throws FTA	Pct.	Rebo Off.	ounds Def.	Tot.	Avg.	PF	FO	Ast.	T0	Blk	Scoi Stl	ring Pts.	Avg.
2011-12	32	7	694	21.7	80	222	.360	32	101	.317	73	106	.689	18	61	79	2.5	89	4	101	85	1	41	265	8.3
2012-13	33	33	930	28.2	115	319	.361	55	160	.344	90	109	.826	18	51	69	2.1	70	1	173	78	0	50	375	11.4
Totals	65	40	1,624	25.0	195	541	.360	87	261	.333	163	215	.758	36	112	148	2.3	159	5	274	163	1	91	640	9.8
Miami	GP	GS	Min.	Avg.	FG	FGA	Pct.	FG	FGA	Pct.	FT	FTA	Pct.	Off.	Def.	Tot.	Avg.	PF	FO	Ast.	TO	Blk	Stl	Pts.	Avg.
2014-15	32	29	906	28.3	110	326	.337	48	158	.304	114	153	.745	14	61	75	2.3	89	6	126	74	9	59	382	11.9
2015-16	25	25	730	29.2	94	225	.418	36	121	.298	63	79	.797	18	40	58	2.3	63	2	111	57	5	39	287	11.5
TOTAL	57	54	1636	28.7	204	551	.370	84	279	.301	177	232	.763	32	101	133	2.3	152	8	237	131	14	98	669	11.7

RODRIGUEZ 2015	5-16			TOTA	L		3-PTS			FRE	E THRO	ows	REB	OUND	5									
Opponent	Date	GS	Min	FG	FGA	Pct	3FG	FGA	Pct	FT	FTA	Pct	Off	Def	Tot	Avg	PF	FO	Α	TO	Blk	Stl	Pts	Avg
UŤŘGV	11-13-15	*	32	2	10	.200	1	7	.143	0	1	.000	1	1	2	2.0	1	0	7	0	0	2	5	5.0
LOUISIANA	11-16-15	*	31	4	11	.364	2	6	.333	8	11	.727	3	2	5	3.5	3	0	4	2	1	0	18	11.5
vs Mississippi State	2 11-19-15	*	24	4	6	.667	2	3	.667	1	2	.500	1	2	3	3.3	3	0	5	2	0	0	11	11.3
vs Utah	11-20-15	*	25	3	8	.375	1	3	.333	4	4	1.000	0	2	2	3.0	2	0	4	1	0	3	11	11.3
vs Butler	11-22-15	*	29	6	10	.600	3	6	.500	4	4	1.000	0	1	1	2.6	3	0	3	4	0	3	19	12.8
NORTHEASTERN	11-27-15	*	32	5	11	.455	1	4	.250	1	1	1.000	0	0	0	2.2	4	0	6	3	0	1	12	12.7
at Nebraska	12-01-15	*	36	5	11	.455	2	5	.400	3	4	.750	0	4	4	2.4	1	0	4	4	1	3	15	13.0
CHARLOTTE	12-05-15	*	21	2	6	.333	1	4	.250	3	3	1.000	0	1	1	2.3	0	0	1	2	0	1	8	12.4
FLORIDA	12-08-15	*	29	5	8	.625	3	5	.600	4	4	1.000	0	3	3	2.3	3	0	2	2	0	3	17	12.9
CO. OF CHARLESTO		*	25	3	8	.375	1	4	.250	2	4	.500	0	2	2	2.3	2	0	5	5	0	0	9	12.5
at La Salle	12-22-15	*	19	2	8	.250	0	3	.000	7	8	.875	1	0	1	2.2	2	0	1	1	0	0	11	12.4
PRINCETON	12-29-15	*	28	5	7	.714	2	3	.667	2	2	1.000	0	2	2	2.2	3	0	5	3	0	1	14	12.5
SYRACUSE	01-02-16	*	28	1	9	.111	0	7	.000	1	1	1.000	1	2	3	2.2	4	0	4	5	2	6	3	11.8
FLORIDA STATE	01-09-16	*	31	2	8	.250	0	6	.000	2	3	.667	0	0	0	2.1	5	1	2	2	0	0	6	11.4
at Virginia	01-12-16	*	33	6	13	.462	2	6	.333	3	5	.600	1	0	1	2.0	3	0	3	0	0	1	17	11.7
at Clemson	01-16-16	*	24	1	7	.143	0	3	.000	1	2	.500	1	0	1	1.9	2	0	3	1	0	0	3	11.2
at Boston College	01-20-16	*	34	4	9	.444	0	3	.000	4	5	.800	0	1	1	1.9	3	0	4	3	0	2	12	11.2
WAKE FOREST	01-23-16	*	31	4	9	.444	2	5	.400	4	4	1.000	1	3	4	2.0	2	0	2	4	0	5	14	11.4
DUKE	01-25-16	*	32	4	9	.444	3	7	.429	2	2	1.000	0	5	5	2.2	2	0	11	1	0	1	13	11.5
at NC State	01-30-16	*	27	5	10	.500	3	8	.375	2	2	1.000	1	2	3	2.2	4	0	6	2	0	1	15	11.7
NOTRE DAME	02-03-16	*	30	5	10	.500	0	4	.000	2	3	.667	2	1	3	2.2	2	0	5	1	0	1	12	11.7
at Georgia Tech	02-07-16	*	24	0	6	.000	0	2	.000	0	0	.000	2	1	3	2.3	5	1	6	1	0	0	0	11.1
Pittsburgh	02-09-16	*	35	6	12	.500	2	6	.333	3	4	.750	1	1	2	2.3	0	0	8	1	1	1	17	11.4
at Florida State	02-14-16	*	31	4	9	.444	3	6	.500	0	0	.000	2	2	4	2.3	2	0	6	2	0	1	11	11.4
VIRGINIA TECH	02-17-16	*	39	6	10	.600	2	5	.400	0	0	.000	0	2	2	2.3	2	0	4	5	0	3	14	11.5

# MIKE ROBINSON Freshman | Guard | 5-10 | 170

# New Britain, Conn. | New Britain HS

Manager turned walk on.

Good athlete who played basketball, football and was on track team in high school.

Nicknames are Mike Rob and Springs.

	2015- Opposition	16 P	R
lce Cream: Strawberry.	UT RGV Mississippi State Utah Charlotte Co. of Charleston La Salle	3 0 6 0 3	1 0 0 0 0

 Favorites: Meal: Chicken, candied yams, mashed potatoes. Athlete: Kobe Bryant. Pro Team: Lakers. Midnight snack: Cinnamon Toast Crunch. I Move: Love & Basketball. TV Show: Martin. Musical Artist: Styles P. Place on Campus: The BUC.

#### **High School**

Also played wide receiver on the football team and in track participated in the high jump, long jump, triple jump and 4x100 relay team ... Mascot was the Golden Hurricanes ... William F. Burns Memorial Award and Scholarship ... Harry L. Stromquist Memorial Scholarship ... 2014 Connecticut Association of Schools Scholar-Athlete ... Academic allconference in basketball four seasons ... Two-year varsity basketball captain ... One-year football and track captain.

#### Personal

Born May 2, 1996 in New Britain, Conn. ... Son of Eugene and Veronica Robinson ... Brother to Eugene ... Majoring in finance ... Good quickness and a high motor ... Competes hard on both ends, pressures basketball, attacks defense with his dribble.





# Exeter, N.H. | Tilton School (N.H.) | Exeter HS

• Last name is pronounced stole.

- Walk on from New Hampshire who played postgraduate year at Tilton School.
- Foote Fellow at UM a program that is offered to a select number of incoming freshmen who have a record of curricular and co-
- curricular distinction in high school and exhibit an interest in and capacity for independent and self-motivated learning.
- Good athleticism and is improving his strength.
- Looking to expand his offensive game to shoot 3-pointers.
- Brother, Bill, played basketball at Plymouth State University.
- Speaks English, Spanish, some Italian, a little Russian, and is learning Chinese and Hebrew.

 Favorites: Food: Tacos. Movie: Oceans 11. Book: Mind Gym by Gary Mack. Pro athlete: Alex Rodriguez. Quote: Winners never guit and guitters never win. Actor: Mark Harmon. Class at UM: Chinese 101. Ice cream: Peanut butter. Cuban dish: Dulce de leche and Cuban coffee. Pro Team: New York Yankees. Midnight Snack: Orange creamsicles. TV Show: Game of Thrones. Biggest fear: Clowns, Ideal profession: Entrepreneur, Why UM: Best combination of academics and athletics, Started playing basketball: Age 4.

#### As a Freshman (2014-15)

Played in four games as a true freshman ... One assist vs. Howard, in first collegiate game ... One shot attempt, vs. College of Charleston ... Totaled six minutes ... Spring 2015 - President's Honor Roll (4.0 GPA), Provost's Honor Roll (3.75+ GPA), Dean's List (3.5+ GPA), Athletic Director's Honor Roll (3.2+ GPA) and Book Buster (3.0+ GPA) ... Fall 2014 - Provost's Honor Roll (3.75+ GPA), Dean's List (3.5+ GPA), Athletic Director's Honor Roll (3.2+ GPA) and Book Buster (3.0+ GPA).

#### **Tilton School**

During post graduate year in 2013-14, won postseason coaches award ... Coached by Marcus O'Neil ... Honor roll.

#### **Exeter High School**

Helped Blue Hawks to state playoffs in both the 2011-12 and 2012-13 seasons ... Reached guarterfinals senior year ... In 2012-13 assisted team to championship game of the 50th Annual Queen City Invitational by scoring 10 points and going 6-for-6 from line in semi-final game ... Coached by Jeff Holmes at Exeter ... Twice earned scholar-athlete award ... Honor roll.

#### Personal

Born Christopher Michael Stowell on Dec. 29, 1994 in Exeter, N.H. ... Last name is pronounced stole ... Son of Bill and Maria ... Brother to Bill, Jr., who played basketball at Plymouth State University ... One of 560 students (out of 10,000 undergrads) to be named a Foote Fellow at UM - a program that is offered to select incoming freshmen who have a record of curricular and co-curricular distinction in high school and exhibit an interest in and capacity for independent and self-motivated learning ... Student-Athlete Advisory Committee representative at UM ... Majoring in entrepreneurship.





2014-	15			2015-	16		
Opposition	P	R	Α	Opposition	Р	R	A
Howard	0	0	1	UTRGV	0	0	0
Charleston	0	0	0	Mississippi State	0	0	0
Virginia Tech	0	0	0	Utah	0	0	0
at Virginia Tech	0	0	0	Charlotte	0	1	0
j			-	Co. of Charleston	Ō	1	Ō
				La Salle	Ō	1	Ō




#### 2015-16 UNIVERSITY OF MIAMI BASKETBALL @CANESHOOPS



33

**IVAN CRUZ UCEDA** Sr. | F | 6-10 | 217 Madrid, Spain Harcum College (Pa.)




**EBUKA IZUNDU** Fr. | C | 6-10 | 210 Charlotte, N.C. | Nigeria Victory Christian




**TONYE JEKIRI** Sr. | C | 7-0 | 248 Hialeah, Fla. | Nigeria Champagnat Catholic



**ANTHONY LAWRENCE, JR.** Fr. | G | 6-7 | 210 St. Petersburg, Fla. Lakewood Senior



SHELDON McCLELLAN Gr. |G|6-5|200 Houston, Texas Texas | Bellaire



**JA'QUAN NEWTON** So. | G | 6-2 | 180 Philadelphia, Pa. Neumann-Goretti



MIKE ROBINSON Fr. | G | 5-10 | 170 New Britain, Conn. New Britain



20


JIM LARRAÑAGA Head Coach



**CHRIS CAPUTO** Assistant Coach



**RASHAD MUHAMMAD** Jr. | G | 6-6 | 160 Las Vegas, Nev. San Jose State | Bishop Gorman







ANGEL RODRIGUEZ RSr. | G | 5-11 | 185 San Juan, P.R. Kansas State | Dr. Krop



**JAMAL BRUNT** Assistant Coach



**KAMARI MURPHY** RJr. | F | 6-8 | 220 Brooklyn, N.Y. Oklahoma State | IMG | Lincoln



**DAVON REED** Jr. | G | 6-6 | 210 Ewing, N.J. Princeton Day School



CHRIS STOWELL So. | F | 6-6 | 190 Exeter, N.H. Tilton School | Exeter



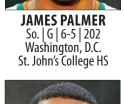
**ADAM FISHER** Assistant Coach



**JAMES JOHNSON Director of Operations** 











## 2015-16 Miami Men's Basketball Miami Team Game-by-Game Comparison (as of Feb 18, 2016) All games

Opponent	1st	2nd	Score	Mar	Total FG	FG Pct	3-Pointers	3FG Pct	Free Throws	FT Pct	Rebo	unds	Assist	T/Over	Block	Steal	Fouls
UTRGV	28/20	58/39	86-59	+27	26-62/22-55	.419/.400	10-31/7-19	.323/.368	24-33/8-12	.727/.667	45/34	+11	14/9	8/15	0/1	6/4	16/26
LOUISIANA	43/27	50/50	93-77	+16	31-55/29-63	.564/.460	12-23/5-20	.522/.250	19-27/14-24	.704/.583	31/38	(7)	17/14	10/13	4/3	6/7	20/23
Mississippi State	59/35	46/44	105-79	+26	34-60/30-66	.567/.455	9-17/9-22	.529/.409	28-38/10-15	.737/.667	41/27	+14	20/14	11/13	1/5	7/3	20/29
Utah	46/32	44/34	90-66	+24	31-58/24-48	.534/.500	9-17/8-21	.529/.381	19-25/10-15	.760/.667	34/25	+9	13/11	7/16	1/1	8/1	17/21
Butler	42/29	43/46	85-75	+10	27-52/26-59	.519/.441	9-20/8-18	.450/.444	22-24/15-21	.917/.714	33/30	+3	14/11	11/13	5/1	8/5	21/19
NORTHEASTERN	30/35	47/43	77-78	(1)	32-59/25-54	.542/.463	6-17/12-22	.353/.545	7-9/16-22	.778/.727	30/33	(3)	16/11	11/12	7/1	4/5	21/14
Nebraska	37/36	31/32	77-72	+5	24-58/27-64	.414/.422	6-21/9-18	.286/.500	23-28/9-12	.821/.750	41/34	+7	8/10	14/12	4/4	4/7	16/22
CHARLOTTE	46/21	42/39	88-60	+28	29-54/23-67	.537/.343	7-14/3-18	.500/.167	23-27/11-17	.852/.647	41/32	+9	19/13	12/5	3/1	3/5	17/19
FLORIDA	33/24	33/31	66-55	+11	20-51/22-57	.392/.386	7-17/1-12	.412/.083	19-24/10-16	.792/.625	42/31	+11	9/7	14/10	6/1	7/5	17/23
CO. OF CHARLESTON	41/32	44/31	85-63	+22	29-52/24-61	.558/.393	8-21/4-13	.381/.308	19-28/11-17	.679/.647	37/32	+5	14/12	17/17	3/0	11/13	20/25
La Salle	40/22	55/27	95-49	+46	34-64/17-57	.531/.298	8-20/6-24	.400/.250	19-24/9-19	.792/.474	51/24	+27	17/11	8/8	3/2	3/2	18/20
PRINCETON	27/30	49/34	76-64	+12	30-55/23-59	.545/.390	5-15/6-20	.333/.300	11-14/12-17	.786/.706	37/27	+10	11/5	11/8	7/3	2/8	13/15
SYRACUSE	17/25	47/26	64-51	+13	18-52/18-56	.346/.321	3-25/7-22	.120/.318	25-34/8-14	.735/.571	41/41	-	9/7	12/19	7/1	12/7	14/25
FLORIDA STATE	32/24	40/35	72-59	+13	27-57/23-65	.474/.354	6-24/2-19	.250/.105	12-16/11-16	.750/.688	38/39	(1)	12/11	13/14	1/4	4/5	16/17
Virginia	23/27	35/39	58-66	(8)	21-50/24-47	.420/.511	6-22/2-7	.273/.286	10-17/16-21	.588/.762	27/35	(8)	8/12	9/11	1/3	5/1	17/19
Clemson	34/32	31/44	65-76	(11)	24-55/27-56	.436/.482	7-14/7-16	.500/.438	10-14/15-15	.714/1000	32/30	+2	9/15	13/8	3/3	4/8	12/12
Boston College	29/28	38/25	67-53	+14	24-55/21-56	.436/.375	2-10/3-14	.200/.214	17-28/8-14	.607/.571	43/37	+6	10/12	13/15	4/5	11/5	15/19
WAKE FOREST	35/33	42/30	77-63	+14	23-64/23-59	.359/.390	7-20/6-18	.350/.333	24-28/11-18	.857/.611	47/37	+10	12/13	10/16	4/4	12/6	16/22
DUKE	35/31	45/38	80-69	+11	30-59/25-60	.508/.417	7-20/6-20	.350/.300	13-17/13-17	.765/.765	33/37	(4)	24/8	7/11	7/0	3/3	16/13
NC State	32/37	37/48	69-85	(16)	23-58/27-53	.397/.509	8-26/5-11	.308/.455	15-16/26-31	.938/.839	23/41	(18)	14/13	8/11	3/2	5/3	25/14
NOTRE DAME	45/33	34/37	79-70	+9	31-55/31-67	.564/.463	6-16/4-16	.375/.250	11-14/4-8	.786/.500	30/35	(5)	12/14	8/10	3/5	6/5	13/16
Georgia Tech	33/32	42/36	75-68	+7	28-57/26-52	.491/.500	4-12/7-14	.333/.500	15-21/9-16	.714/.563	30/31	(1)	14/13	6/14	2/3	4/3	15/20
PITTSBURGH	29/33	36/30	65-63	+2	23-51/25-57	.451/.439	6-20/3-13	.300/.231	13-18/10-10	.722/1000	29/35	(6)	12/11	9/9	3/3	6/5	11/16
Florida State	37/26	30/39	67-65	+2	21-55/26-57	.382/.456	9-24/9-20	.375/.450	16-22/4-9	.727/.444	38/30	+8	13/11	13/13	5/6	5/7	17/21
VIRGINIA TECH	21/22	44/27	65-49	+16	24-48/16-54	.500/.296	5-14/6-20	.357/.300	12-15/11-14	.800/.786	32/33	(1)	8/8	13/16	7/2	9/8	16/15

Note: Game totals are displayed in the format TEAM/OPPONENT for each category

# 2015-16 Miami Men's Basketball Miami Combined Team Statistics (as of Feb 17, 2016) Conference games

	RECORD: ALL GAMES					/ERAL	L	н	OME		Α	WAY			NEU		L	_				
			_			10-3			7-0			3-3			-	-0						
		ERENC		-		10-3			7-0			3-3				-0						
	NON-	CONFE	RENC	E		0-0			0-0			0-0			0	-0						
					Tota		3-Poi	nt	F-Thro	W		Rebou	inds									
##	Player	gp-gs	min	avg	fg-fga	fg%	3fg-fga	3fg%	ft-fta	ft%	off	def	tot	avg	pf	dq	а	to	blk	stl	pts	avg
10	Sheldon McClellan	13-13	437	33.6	66-133	.496	20-58	.345	65-75	.867	6	41	47	3.6	29	0	21	17	6	14	217	16.7
00	Ja'Quan Newton	12-0	281	23.4	45-98	.459	6-13	.462	36-51	.706	9	27	36	3.0	21	0	25	29	1	10	132	11.0
05	Davon Reed	13-13	382	29.4	50-114	.439	17-50	.340	25-31	.806	11	41	52	4.0	19	0	19	15	6	11	142	10.9
13	Angel Rodriguez	13-13	399	30.7	48-121	.397	17-68	.250	24-31	.774	12	20	32	2.5	36	2	64	28	3	22	137	10.5
23	Tonye Jekiri	13-13	409	31.5	44-90	.489	0-1	.000	7-16	.438	39	80	119	9.2	40	0	9	13	13	8	95	7.3
21	Kamari Murphy	13-13	309	23.8	30-63	.476	0-3	.000	13-21	.619	21	56	77	5.9	24	0	5	13	8	7	73	5.6
03	Anthony Lawrence	12-0	117	9.8	12-26	.462	6-12	.500	7-15	.467	7	6	13	1.1	10	0	5	5	7	4	37	3.1
33	Ivan CruzUceda	11-0		12.0	11-36	.306	7-28	.250	4-4	1.000	7	19	26	2.4	15	0	2	6	3	0	33	3.0
12	James Palmer	13-0	119		10-34	.294	3-14	.214	12-16	.750	3	4	7	0.5	5	0	7	5	2	9	35	2.7
15	Ebuka Izundu	4-0	15		1-1	1.000	0-0	.000	0-0	.000	0	0	0	0.0	4	0	0	0	1	1	2	0.5
	Team			0.0	•••		00				17	17	34	0.0		•	U	3	•		-	0.0
	Total	13	2600		317-716	.443	76-247	.308	193-260	.742	132	311		34.1	203	2	157	134	50	86	903	69.5
	Opponents	13	2600		312-739		67-210		146-203	.719	152			35.5	229		148	167			837	64.4
	oppononts	10	2000		012 /0/	. 122	07 210	.017	110 200	., .,	102	007	101	00.0	227	U	110	107		00	007	01.1
TE	AM STATISTICS			UM	OF				Date	0	ppone	ent							Scor	е		Att.
	CORING			903		37		*	01-02-16	S	YRAC	USE					W		64-5		7	041
	oints per game			59.5	64	.4		*	01-09-16			DA ST/	ATE				W		72-5			972
	coring margin			⊦5.1	212.7	-			01-12-16		Virgir						L		58-6			495
	ELD GOALS-ATT		317-	716 443	312-7	39 22			01-16-16		Clem						L		65-7			575
	ield goal pct POINT FG-ATT			443 247	.4. 67-2				01-20-16			on Coll					W		67-5 77-6			286 928
	-point FG pct			308		19			01-23-16 01-25-16		UKE I	FORE	51				W W		77-0 80-6			928 972
	-pt FG made per game			5.8		i.2			01-20-16		NC S	tate					L		69-8			103
	EE THROWS-ATT		193-		146-2				02-03-16			DAM	E				Ŵ		79-7			819
	ree throw pct			742		19			02-07-16			gia Te					W		75-6			569
	-Throws made per gam	е		14.8	11			*	02-09-16			ŬRGŀ					W		65-6		6	609
	BOUNDS			443		61			02-14-16			la Stat					W		67-6			492
	lebounds per game			34.1	35	5.5		*	02-17-16	V	RGIN	IA TE	СН				W		65-4	9	6	614
	tebounding margin SSISTS			-1.4 157	1	- 48					011											
	ssists per game			12.1	11				EPuerto R Big Ten /													
	IRNOVERS			134		. <del>-</del> 67			Conferen			iye										
	urnovers per game			10.3	12			_	CONICIEN	ce yan	IC											
	urnover margin			+2.5		-																
	ssist/turnover ratio			1.2		).9																
	EALS			86		66																
	teals per game			6.6		5.1																
	OCKS			50		41																
	locks per game TENDANCE		40	3.8 955	625	3.2																
	lome games-Avg/Game			136	6-104																	
	leutral site-Avg/Game		, ,	-		-0																
Sci	ore by Periods	1st 2n	d To	otals																		
Mia		402 50		903																		
Ор		383 45		837																		

## 2015-16 Miami Men's Basketball Miami Combined Team Statistics (as of Feb 17, 2016) All games

RECORD:					٥١	/ERAI	L		IOME			WAY			NEU		L	_				
						21-4			13-1			5-3				-0						
	CONFE			_		10-3			7-0			3-3				-0						
	NON-C	ONFEI	RENC	E		11-1			6-1			2-0			3	-0						
					Total		3-Poi	nt	F-Thro	W		Rebou	inds									
##	Player	gp-gs	min	avg	fg-fga	fg%	3fg-fga	3fg%	ft-fta	ft%	off	def	tot	avg	pf	dq	а	to	blk	stl	pts	avg
10	Sheldon McClellan	25-24	806	32.2	126-242	.521	39-98	.398	111-127	.874	14	67	81	3.2	49	0	44	30	8	27	402	16.1
13	Angel Rodriguez	25-25	730	29.2	94-225	.418	36-121	.298	63-79	.797	18	40	58	2.3	63	2	111	57	5	39	287	11.5
00	Ja'Quan Newton	24-1	539	22.5	90-186	.484	9-24	.375	85-115	.739	12	52	64	2.7	35	0	61	51	3	22	274	11.4
05	Davon Reed	25-25	691	27.6	87-198	.439	29-85	.341	66-83	.795	16	90	106	4.2	48	0	34	31	11	19	269	10.8
23	Tonye Jekiri	25-25	741	29.6	88-163	.540	0-4	.000	29-46	.630	73	167	240	9.6	74	0	22	33	30	10	205	8.2
21	Kamari Murphy	22-19	517	23.5	56-112	.500	0-6	.000	19-31	.613	31	96	127	5.8	46	0	10	21	19	9	131	6.0
33	Ivan CruzUceda	23-6		15.3	45-93	.484	30-69	.435	8-8	1.000	13	56	69	3.0	45	0	6	16	6	4	128	5.6
03	Anthony Lawrence	23-0		11.7	35-69	.507	14-31	.452	18-30	.600	18	22	40	1.7	29	0	19	8	8	12	102	4.4
12	James Palmer	25-0		11.9	31-86	.360	11-35	.314	19-29	.655	8	23	31	1.2	14	0	20	13	3	12	92	3.7
20	Mike Robinson	6-0	11	1.8	4-7	.571	4-6	.667	0-0	.000	0	1	1	0.2	3	0	0	0	0	0	12	2.0
15	Ebuka Izundu	12-0	59	4.9	8-14	.571	0-0	.000	8-13	.615	9	6	15	1.3	12	0	2	2	1	1	24	2.0
35	Chris Stowell	6-0	10	1.7	0-1	.000	0-1	.000	0-0	.000	0	3	3	0.5	1	0	0	1	0	0	0	0.0
55	Team	00	10	1.7	01	.000	01	.000	00	.000	36	35	71	0.5	1	0	U	5	0	0	0	0.0
	Total	25	5025		664-1396	176	172-480	328	426-561	.759	248	658		36.2	419	2	329	268	0/	155	1926	77.0
		25	5025		604-1390		145-437		281-410	.685	240	564	828		417		276	309			1634	65.4
	Opponents	20	0020		004-1449	.417	140-437	.332	201-410	.000	204	504	020	33.1	400	1	270	309	04	131	1034	05.4
TE.	AM STATISTICS			UM	OF	P			Date	0	opone	ent							Scoi	re		Att.
	ORING			926	163				11-13-15	U	TRGV						W		86-5	;9	6	607
	oints per game			7.0	65	.4			11-16-15	LC	DUISI	ANA					W		93-7	7	5	965
	coring margin			1.7	(01.11	-			11-19-15			issippi	State				W		105-			947
	LD GOALS-ATT		664-1		604-14				11-20-15		Utah						W		90-6			001
	eld goal pct POINT FG-ATT		-172	476 480	.4 <sup>*</sup> 145-43				11-22-15		Butle						W		85-7			309
	point FG pct			358	.3				11-27-15 12-01-15		Nebra	IEAST	ERN				L Wo		77-7 77-7			635 646
	pt FG made per game			6.9		.8			12-01-15			OTTE					W		88-6			735
	EE THROWS-ATT		426-		281-4				12-08-15								W		66-5			972
	ree throw pct			759	.68	35			12-19-15			CHAF	RLEST	ΓΟΝ			W		85-6			956
	Throws made per game			7.0	11				12-22-15	at	La Sa	alle					W		95-4	9	3	582
	BOUNDS			906	82				12-29-15			ETON					W		76-6			927
	ebounds per game			6.2	33	.1			01-02-16		(RAC						W		64-5			041
	ebounding margin SISTS			·3.1 329	2	- 76			01-09-16			DA ST	AIE				W		72-5			972
	ssists per game			3.2	11				01-12-16 01-16-16		Virgir Clem						L		58-6 65-7			495 575
TU	RNOVERS			268		.0 )9			01-20-16			on Coll	ene				W		67-5			286
	urnovers per game			0.7	12				01-23-16			FORE					Ŵ		77-6			928
Τι	urnover margin		+	1.6		-			01-25-16		JKE						W		80-6			972
	ssist/turnover ratio			1.2		.9		*	01-30-16	at	NC S	tate					L		69-8	35	18	103
	EALS			155		31			02-03-16			DAM					W		79-7			819
	teals per game			6.2		.2			02-07-16			gia Te					W		75-6			569
	OCKS locks per game			94 3.8		54 6			02-09-16			URGH					W		65-6			609
	TENDANCE		97	3.8 752	2 910				02-14-16			la Stat					W		67-6			492
	ome games-Avg/Game		14-6		8-102			î	02-17-16	VI	RGIN	IA TE	ЪН				W		65-4	9	0	614
	eutral site-Avg/Game			-	3-308			& =	= Puerto R	ico Tin	-Off											
	-								Big Ten /			nge										
	core by Periods 1st 2nd OT				otals				Conferen			5										
	iami 874 1043 9				1926					5												
Op	ponents 72	26 90	4 4	4 1	1634																	