

# 2016 @CANESFOOTBALL GAME NOTES

University of Miami Athletic Communications • 5821 San Amaro Drive • Coral Gables, FL 33146 • HurricaneSports.com

Assistant AD - Athletics Communications: Tom Symonds • E: symonds@miami.edu • 0: 305-284-3248 • C: 305-240-9142 • @Tom\_Symonds

Assistant Director: Camron Ghorbi • E: c.ghorbi@miami.edu • 0: 305-284-3230 • C: 786-877-7329 • @CamronGhorbi

Assistant Director: David Villavicencio • E: davidv@miami.edu • 0: 305-284-3244 • C: 305-726-6739 • @dvillavicencio6

# #5THINGS

- Miami enters Saturday afternoon's matchup with Virginia in the hopes of becoming bowl eligible.
   The Hurricanes have played in 39 bowls all-time.
- 2 The Hurricanes are ranked in the top 30 nationally in four different defensive categories: Scoring defense (No. 19/19.9), team sacks (No. 28/2.67), tackles for loss (No. 2/9.0) and total defense (No. 28/361.1).
- 3 Quarterback Brad Kaaya ranks in the all-time top five of five passing categories at Miami, including passing yards, passing touchdowns, completions, attempts and total yards.
- 4 Miami has totaled 81.0 tackles for loss this season and has surpassed its entire 2015 tackle for loss total (66.0).
- 5 Sophomore running back Mark Walton has scored 20 touchdowns in 22 career games. He currently leads the team with 10 touchdowns this season.

# **QUICK FACTS**

Location Coral Gables, Fla. **Enrollment** 15,629 **Founded** 1925 **Nickname** Hurricanes Colors Orange (PMS 1665) Green (PMS 3435) and White President Dr. Julio Frenk **Athletics Director** Blake James All-Time Record 614-357-19 Conference/Division ACC / Coastal Stadium Hard Rock Stadium (65,285) Website www.HurricaneSports.com Twitter/Instagram @CanesFootball

# **Mailing Address**

5821 San Amaro Drive, Coral Gables, FL 33146

# **COACHES: ON THE FIELD**

Head Coach: Mark Richt
Offensive Coordinator: Thomas Brown
Defensive Coordinator: Manny Diaz
Wide Receivers: Ron Dugans
Offensive Line: Stacy Searels
Defensive Line: Craig Kuligowski
Safeties: Ephraim Banda

**COACHES: IN THE BOOTH** 

Cornerbacks: Mike Rumph Quarterbacks: Jon Richt

Special Teams / Tight Ends: Todd Hartley

# **GAME 10**



# NR/NR MIAMI HURRICANES (5-4; 2-3 ACC)

**Head Coach:** Mark Richt (Miami, 1982)

**Record at Miami:** 5-4 (first season) | **Career Record:** 150-55 (16th season)



# NR/NR VIRGINIA CAVALIERS (2-7; 1-4 ACC)

**Head Coach:** Bronco Mendenhall (Oregon State, 1988) **Record at Virginia:** 2-7 (first season) | **Career Record:** 101-50

# Nov. 12, 2016 • 2:00 p.m. ET • Charlottesville, Va. • Scott Stadium (61,500)

**Series History:** Miami leads, 7-6 **In Charlottesville:** Virginia leads, 4-2

Last Meeting: Miami defeated Virginia, 27-21 (2015) in Miami

RSN • Wes Durham, PxP • James Bates, Analyst • Jenn Hildreth, Sideline

WQAM 560 AM • Joe Zagacki, PxP • Don Bailey Jr., Analyst • Josh Darrow, Sideline

RADIO ACTUALIDAD 1020 AM • Jose 'Chamby' Campos, PxP • Daniel Ramirez, Analyst

# **2016 STATISTICAL LEADERS**

RUSHING	GP-GS	ATT	GAII	N LOS	S NET	AVG	TD	LG	YPG	
Mark Walton	9-9	144	798		774	5.4	10	80	86.0	
Joe Yearby	9-0	87	539		522	6.0	6	64	58.0	
Gus Edwards	7-0	22	143	7	136	6.2	1	74	19.4	
PASSING	GP-GS	EFF	C- <i>I</i>	<b>A-</b> I	PCT	YDS	TD	LG	AVG/0	ì
Brad Kaaya	9-9	147.25	179-2	85-6	62.8	2,340	17	62	260.0	
RECEIVING	GP-GS	NO	YDS	AVG	TD	LG	A	VG/G		
Stacy Coley	9-9	45	492	10.9	8	55		54.7		
Ahmmon Richards	9-8	31	632	20.4	1	62		70.2		
David Njoku	9-3	27	432	16.0	4	54		48.0		
Christopher Herndon IV	9-8	21	277	13.2	2	48		30.8		
Mark Walton	9-9	19	166	8.7	0	27		18.4		
TACKLES	GP-GS	UT	AT	TT TF	L-YDS	SACKS-Y	'DS	NT-YDS	PBU	FF-FR
Shaguille Quarterman	9-9	28	28	56 7	7.5-27	1.5-6		_	_	0-1
onaquine Quarternan				<u> </u>						<u> </u>

IACKLES	GP-GS	UI	Al		IFL-YDS	SACKS-YDS	INI-YDS	PRO	FF-FR	
Shaquille Quarterman	9-9	28	28	56	7.5-27	1.5-6	-	-	0-1	
Corn Elder	9-9	42	14	56	3.5-27	2.0-22	1-2	9	-	
Rayshawn Jenkins	9-8	38	12	50	2.0-6	0.5-4	2-0	3	-	
Jamal Carter, Sr.	9-8	33	14	47	0.5-0	-	-	2	-	

# 2016 SCHEDULE

DATE	OPPONENT	TIME/RESULT	OF NOTE
Sept. 3	FLORIDA A&M	W, 70-3	Canes score a program-best 42 points in third qtr.
Sept. 10	FAU	W, 38-10	Walton posts career day in yards (155) and TDs (4)
Sept. 17	at Appalachian State	W, 45-10	Canes score 24 points to open the game; cruise to win
Oct. 1	at Georgia Tech*	W, 35-21	Defense scores two touchdowns in less than one minute
Oct. 8	FLORIDA STATE*	L, 19-20	Coley hauls in a pair of receiving touchdowns
Oct. 15	NORTH CAROLINA*	L, 13-20	Canes shut out Tar Heels in the second half
Oct. 20	at Virginia Tech*	L, 16-37	Kaaya throws for over 300 yards in a losing effort
Oct. 29	at Notre Dame	L, 27-30	Canes second-half rally falls short
Nov. 5	PITTSBURGH*	W, 51-28	Miami posted a season-high 534 yards of total offense
Nov. 12	at Virginia*	2 p.m. (RSN)	Canes have not won in Charlottesville since 2008
Nov. 19	at NC State*	12:30 p.m. (RSI	N) Miami's first trip to Raleigh since 2008
Nov. 26	DUKE*	TBA	UM won "Miracle in Durham" in 2015, is 11-2 vs Duke

Home games in CAPS

<sup>\* -</sup> ACC Game



MIAMI FOOTBALL WEEKLY MEDIA SCHEDULE							
SUNDAY	MONDAY	TUESDAY	WEDNESDAY	THURSDAY	FRIDAY	SATURDAY	
No media availability at practice	7:20 a.m.: Mark Richt goes on the Joe Rose Show on 560 WQAM 6 p.m.: Richt goes on Hurricane Hotline on 560 WQAM	9:10-11:30 a.m.: Practice 9:33 a.m.: Media viewing begins  OC Thomas Brown and requested players will be available to members of the media after practice  Noon: Mark Richt's press conference will begin in the Mann Auditorium of the Schwartz Center	9:10-11:30 a.m.: Practice 9:33 a.m.: Media viewing begins  HC Mark Richt, DC Manny Diaz and requested players will be available to members of the media after practice  12:50: Mark Richt's weekly ACC teleconference	No media availability at practice	No media availability at practice	Gameday vs. Virginia Kickoff is set for 2 p.m.	

# **#BYTHENUMBERS**

1

Brad Kaaya leads all active ACC quarterbacks with 8,776 career passing yards.

2

Miami ranks second in the nation in tackles for loss this season, averaging 9.0 TFLs per game.

5

Miami has blocked five kicks this season, which leads the country.

9

Head coach Mark Richt has won 10-or-more games in nine seasons throughout his career.

# 80

Mark Walton's 80-yard touchdown on the first offensive play of the Hurricanes' game against Appalachian State is tied for the second longest rush this season in the ACC.

# 91

Miami's coaching staff has combined to coach in 91 bowl games.

# 130

Miami features one of the most experienced offensive lines in the ACC. Miami offensive linemen have combined for 130 career starts.

# 150

Head coach Mark Richt has totaled 150 career victories, which ranks 10th among active head coaches at the FBS level.

# 300

Junior quarterback Brad Kaaya has thrown for over 300 yards 10 times in his career.

# 876

Junior quarterback Brad Kaaya has thrown just 13 interceptions in his last 876 attempts, dating back to 2014.

# MIAMI HEADS TO VIRGINIA IN SEARCH OF BOWL ELIGIBILITY

- Miami travels to Virginia on Saturday for an ACC Coastal Division matchup at Scott Stadium. Kickoff is set for 2 p.m. and will air on the RSN.
- Miami is 7-6 all-time against Virginia. The Hurricanes have won two of the last three matchups against the Cavaliers.
- The series opened in 1996, with Miami defeating Virginia, 31-21 in the Carquest Bowl in Orlando, Fla.

# A LOOK BACK AT PITTSBURGH: CANES OFFENSE SOARS

- Miami's matchup with Pittsburgh marked the Hurricanes' annual Homecoming game.
- Miami owns a 25-10-1 all-time series record against Pittsburgh. The Canes are 13-5-1 against the Panthers in South Florida.
- Head coach Mark Richt captured his 150th career win.
- · Miami Starters:

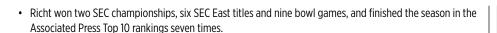
**Offense:** LT #73 Trevor Darling, LG #52 Kc McDermott, C #68 Nick Linder, RG #63 Danny Isidora, RT #78 Tyree St. Louis, QB #15 Brad Kaaya, RB #1 Mark Walton, WR #3 Stacy Coley, WR #8 Braxton Berrios, WR #82 Ahmmon Richards, TE #23 Christopher Herndon IV

**Defense:** DL #33 Trent Harris, DL 37 Kendrick Norton, DL #80 RJ McIntosh, DL #9 Chad Thomas, LB #56 Michael Pinckney, LB #55 Shaquille Quarterman, LB #53 Zach McCloud, DB #4 Jaquan Johnson, DB #26 Rayshawn Jenkins, DB #6 Jamal Carter, DB #29 Corn Elder

- Senior defensive back Jamal Carter, senior defensive back Corn Elder, junior tight end Chris Herndon IV
  and freshman running back Travis Homer represented the Hurricanes as captains during the coin toss
  against Pittsburgh.
- Miami outgained Pittsburgh 326-191 in total yards during the first half, and 534-417 for the game.
- The Hurricanes' 534 yards of total offense were a season-best.
- The Hurricanes opened the game with a six-play, 75-yard drive, which spanned 2:14. Miami's touchdown
  on its opening drive was its first to open a game since the Hurricanes' matchup with Georgia Tech (Oct. 1).
- The Hurricanes held a 16:40-13:20 advantage in time of possession in the first half.
- Junior quarterback Brad Kaaya accounted for a career-best five touchdowns (four passing, one rushing).
- Senior Corn Elder led the Hurricanes with nine total tackles (six solo).
- Freshman Malek Young posted a career-best six total tackles (three solo).
- Sophomore Kendrick Norton's forced his first career fumble.
- Junior Chad Thomas recorded his first fumble recovery of the year.
- Junior kicker Michael Badgley drilled a pair of field goals, connecting from 46 and 48 yards out, in the first half. He also had a 25-yard field goal in the fourth guarter.
- Senior punter Justin Vogel had just one punt of 45 yards in the first half. He finished the game with five punts for 227 yards.

# **MEET THE NEW GUY IN TOWN - MARK RICHT**

- University of Miami Director of Athletics Blake James announced on Dec. 4, 2015 the hiring of Hurricane alumnus Mark Richt as the 24th head football coach at The U.
- Richt was officially introduced to the public at a news conference at the Shalala Student Center.
- Richt, born in Omaha, Neb., and raised in Boca Raton, Fla., returned to his alma mater after leading the
  University of Georgia football program for the previous 15 years. During that time he compiled a 145-51
  overall record and an 83-37 mark in Southeastern Conference play.



# **Career Victories - Active Coaches**

1. Brian Kelly, Notre Dame	229
2. Nick Saban, Alabama	200
3. Bill Snyder, Kansas State	198
4. Bob Stoops, Oklahoma	186
5. Paul Johnson, Georgia Tech	173
6. Terry Bowden, Akron	164
7. Urban Meyer, Ohio State	162
8. Tommy Tuberville, Cincinnati	159
9. Rich Rodriguez, Arizona	155
10. Mark Richt, Miami	150

# WHAT TO WATCH FOR

- Miami will be in search of its second straight win against Virginia and its third in the last four years.
- The Hurricanes will look to become bowl eligible for the ninth consecutive season.
- A win over the Cavaliers this Saturday would hand the Hurricanes their first win over Virginia on the road since 2008.
- Kaaya will look to throw for 200-or-more yards for the 27th time his career. In 26 of his 34 career games, Kaaya has thrown for over 200 yards. He also has at least one touchdown in 30 career outings.
- Kaaya needs just 51 yards passing to move past former Miami quarterback Jacory Harris for 16th on the ACC's all-time career passing list.
- With 160 yards passing this weekend, Kaaya will become just the second Miami quarterback to throw for over 2,500 yards in three straight seasons. Ken Dorsey is the only other Miami signal caller to do so.
- Senior wide receiver Stacy Coley needs just one more receiving touchdown to move into a four-way tie for seventh on Miami's all-time single season receiving list for touchdowns.
- Coley needs just 44 receiving yards to become just the eighth Miami wide receiver to record 2,000-ormore career receiving yards.
- If running back Joe Yearby surpasses 100 yards rushing, it would mark the eighth time in his career in which he has passed the century mark and would tie him for eighth all-time at Miami with Frank Gore.
- Senior offensive lineman Danny Isidora will look to make his 36th consecutive start. Isidora's current consecutive start streak of 35 games is the team's longest.
- The Hurricanes are just two sacks away from surpassing last year's 2015 sack total of 26.

# SO CLOSE

- Miami's four losses this season have come by a combined total of 32 points (8.0 points per game average).
- · Two of Miami's four losses have come by three points or less.
- Miami's loss at home against Florida State came by one point after the Hurricanes had their extra point blocked late in the fourth quarter.

# YIPPEE KAAYA

- QB Brad Kaaya is in the midst of a junior season at Miami in which he has already posted career numbers that rank among the most prolific in program history.
- Kaaya was on the preseason watch lists for eight major honors: The Lombardi Award, the Manning Award, the Johnny Unitas Golden Arm. College Football Performance, the Davey O'Brien Award, American Football Coaches Association Good Works Team, the Wuerffel Trophy and the Maxwell Award.
- Kaaya's 8,776 career-passing yards are already the third-most in Miami history. His 3,238 passing yards as a sophomore in 2015 are tied for the sixth-most in a single season, while his 3,198 yards in 2014 are the eighth-most. He is the only QB with two individual seasons ranking in the top 10.
- His 8,776 passing yards rank 17th on the ACC all-time career list.
- With his three touchdown passes at Appalachian State, Kaaya passed legendary Hurricane quarterbacks Craig Erickson, Gino Torretta, Steve Walsh and Vinny Testaverde on the all-time touchdown pass list.
- Kaaya's 59 career touchdown passes rank third all-time in Miami history.
- Kaaya has thrown for 200 or more yards in 26 of his 34 career games and has 10 career 300-yard performances. His career high of 405 yards came at Florida State on Oct. 10, 2015. His 25 career 200-yard passing games are the most among active ACC quarterbacks.
- Kaaya's 10 career 300 yard passing games are ranked second behind Clemson's Deshaun Watson among active ACC players.
- Kaaya was one of just three players nationally to throw for 3,000-or-more yards, 10-or-more touchdowns

# **#LIFEINTHEACC**

# 2016 STANDINGS

ATLANTIC DIVISION				
Team	Co	onf.	Ove	rall
Clemson	6-0	1.00	9-0	1.00
Louisville	6-1	.857	8-1	.889
Wake Forest	3-2	.600	6-3	.667
Florida State	3-3	.500	6-3	.667
Syracuse	2-3	.400	4-5	.444
NC State	1-4	.200	4-5	.444
Boston College	1-5	.167	4-5	.444

#### **COASTAL DIVISION**

Team	(	Conf.	0	verall
North Carolina	5-1	.833	7-2	.778
Virginia Tech	5-1	.833	7-2	.778
Miami	2-3	.400	5-4	.556
Pittsburgh	2-3	.400	5-4	.556
Georgia Tech	2-4	.333	5-4	.556
Virginia	1-4	.200	2-7	.222
Duke	0-5	.000	3-6	.333

# **WEEK 11 SCHEDULE**

Nov. 10 - North Carolina at Duke	7:30 p.m.
Nov. 11 - Boston College at Florida State	7:30 p.m.
Nov. 12 - NC State at Syracuse	12:30 p.m.
Nov. 12 - Miami at Virgina	3 p.m.
Nov. 12 - Pittsburgh at Clemson	3:30 p.m.
Nov. 12 - Georgia Tech at Virginia Tech	3:30 p.m.
Nov. 12 - Wake Forest at Louisville	7:00 p.m.

# 2016 ACC WEEKLY HONORS

Date	Player	Honor
Sept. 19	Ahmmon Richards	Co-Rookie
Oct. 3	Trent Harris	Defensive Line
Oct. 10	Stacy Coley	Receiver
Nov. 7	Ahmmon Richards	Tri-Rookie

# 2016 PRESEASON STANDINGS

# **ACC Championship Votes**

- Clemson 144
- Florida State 39
- 3. North Carolina - 7 Louisville - 1

# Atlantic Division

# (First place votes in parenthesis)

- Clemson (148) 1 293
- Florida State (42) 1,176
- 3. Louisville (1) - 961
- NC State 704
- Boston College 441 5.
- Syracuse 426 Wake Forest - 347

# **Coastal Division**

# (First place votes in parenthesis)

- North Carolina (121) 1,238
- Miami (7) 1,108
- Pittsburgh (14) 859 Virginia Tech (3) - 697
- Duke (2) 597
- Georgia Tech (1) 588
- Virginia 261

- ACC Player of the Year Voting Deshaun Watson, QB, Clemson - 164
- Dalvin Cook, RB, Florida State 18
- Elijah Hood, RB, North Carolina 4

## T-4. Brad Kaaya, QB, Miami - 2

- T-4. Lamar Jackson, QB, Louisville 2
- Devon Edwards, CB/KR, Duke 1

# **RECORD BREAKDOWN**

Current Streak	Won 1
Current Home Streak	Won 1
Current Road Streak	Lost 2
Last Win	51-28 vs. Pittsburgh (11/5/16)
Last Home Win	51-28 vs. Pittsburgh (11/5/16)
Last Road Win	35-21 at Georgia Tech (10/1/16)
Last Home Loss	20-13 vs. North Carolina (10/15/16)
Last Road Loss	30-27 at Notre Dame (10/29/16)

Last Road Loss	30-27 at Notre Dame (10/29/16)
	2016
	3-2
	2-2
	4-2
	1-1
	0-2
	5-1
	0-3
	0-0
	5-1
	0-3
	0-3
	5-1
	5-0
	3-0
	Points3-0
	oints2-4
	oints0-2
	Points0-0
Gain <20 First Downs	2-2
	3-2
Opponent Gains < 20 F	irst Downs3-0
Opponent Gains 20+ Fi	rst Downs2-4
More Rushing Yards Th	an Opponent 4-0
Fewer Rushing Yards TI	nan Opponent1-4
	0-3
	5-1
Opponent Rushes For <	: 100 Yards2-0
Opponent Rushes For 1	00+ Yards3-4
	ın Opponent4-2
Fewer Passing Yards Th	an Opponent1-2
Equal Passing Yards	0-0
	2-0
	3-4
	200 Yards 4-0
	00+ Yards1-4
More Total Yards Than (	Opponent4-0
	Opponent1-4
	0-1
	5-3
	Total Yards3-0
	Total Yards2-4
	2-0
	5-3
	0-1
	3-4
	2-0
	1-1
	4-3
	1-2
	1-2
	3-0
	< 252-1
	25-493-0
	50+0-3
I and Time of Possession	1
Lead Time of Possessio	n2-1

- and five-or-fewer interceptions in 2015.
- As a freshman in 2014, Kaaya was named the ACC Offensive and ACC Overall Rookie of the Year after a stellar first campaign with the Hurricanes.

# **CAN OF CORN**

- Through nine games in 2016, Elder has totaled 56.0 tackles (42.0 solo), 3.5 tackle for loss, 2.0 sacks, one interception and nine pass breakups.
- His nine pass breakups are a team best. He also leads the team with 42.0 solo tackles.
- In the Hurricanes' home opener against FAMU, Elder picked off a pass and tallied a pair of tackles.
- In Miami's first road game of the year at Appalachian State, Elder tied a then career high with 7.0 tackles. He also tallied a sack, a tackle for loss, one pass breakup and one quarterback hurry.
- Against Florida State, Elder registered 6.0 tackles and one pass breakup.
- In the Hurricanes' matchup against North Carolina, Elder posted career highs in tackles (14.0) and solo tackles (11.0). He also tallied a pass breakup and a sack.
- Against Virginia Tech, Elder made six stops and had two pass breakups.
- This past weekend against Pittsburgh, Elder recorded a team-best 9.0 solo tackles and had a pass breakup.
- Elder emerged as one of Miami's top playmakers in 2015.
- Elder took the final lateral of "The Return" 91 yards to give Miami a 30-27 win over Duke in 2015.
- Elder tied for fifth in the ACC with 13 passes defended (1.0 per game).
- Elder led all UM cornerbacks in sacks with 2.0 in 2015.

# **KOOL CANES**

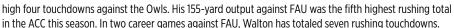
- Craig Kuligowski, who is widely regarded as one of the top defensive line coaches in the country, has already made an immediate impact in his first season at Miami. The Hurricanes currently rank second in the nation in tackles for loss per game (9.0) and rank 28th in sacks per game (2.67).
- Through nine games, Miami has totaled 81 tackles for loss and 25 sacks. In 2015, the Hurricanes recorded 66 tackles for loss and 26 sacks for the entire season.
- Prior to arriving at Miami, Kuligowski spent 15 years at Missouri, where his defensive line units frequently ranked among the nation's best in tackles for loss and sacks.

# **GETTING DEFENSIVE**

- Under first year defensive coordinator and Miami native Manny Diaz, the Hurricanes rank in the top 30 nationally in four different defensive categories: Scoring defense (No. 19/19.9), team sacks (No. 28/2.67), tackles for loss (No. 2/9.0) and total defense (No. 28/361.1).
- Miami has allowed just 20 touchdowns in its last 38 quarters dating back to last season.
- Miami has held seven of its nine opponents under their 2016 scoring average.
- Miami has started and finished games strong, outscoring its opponents by a combined 122-64 in the first and fourth quarters of games.
- In its ACC opener against Georgia Tech, Miami's defense accounted for 12 points as freshmen Shaquille Quarterman and Joe Jackson each returned a fumble for a touchdown.
- In 2016, through just nine games, nine players already have at least 5.0 tackles for loss. In 2015, just four players finished the season (13 games) with at least 5.0 tackles for loss.
- Against Appalachian State, Miami held the Mountaineers to just 2.6 yards per carry on the ground.
- Miami dominated FAU in the first half, as it held the Owls to just one yard rushing on 17 attempts. The
  Hurricanes also did not allow the Owls to convert one third-down conversion as they went 0-for-11. FAU
  finished the game with just 46 yards.
- The Hurricanes opened the year on a high note, as they held Florida A&M to just 43 second-half yards.

# **MAKING HIS MARK**

- Running back Mark Walton has rushed for over 100 yards in four games this season.
- This past weekend against Pittsburgh, Walton rushed for 125 yards and a touchdown.
- Against North Carolina on Oct. 15, Walton rushed for 82 yards on a career-high 24 carries.
- Walton has already surpassed his 2015 rushing total of 461 yards. He currently leads the team with 774 yards on the ground.
- Walton scored a touchdown on the first play of the game at Appalachian State, as he raced 80 yards for the score. His 80-yard run was the longest of his young career.
- Walton's 80-yard touchdown run against Appalachian State is tied for the second-longest rush in the ACC this season.
- In 22 career games, Walton has scored 20 touchdowns (19 rushing, one receiving).
- On Sept. 10 against Florida Atlantic, Walton rushed for a career-high 155 yards. He also scored a career-



- Walton got off to an impressive start to the 2016 season, as he rushed for a then-career-high 116 yards and had one touchdown against Florida A&M.
- Walton delivered an impressive first season with the Hurricanes as a freshman in 2015, ranking second on the team with 1,054 all-purpose yards and first with 10 total touchdowns.
- Walton's 10 touchdowns nine rushing and one receiving were tied with Stacy Coley (2013) for secondmost by a Miami freshman since 2000.
- Walton, who had 461 rushing yards and 293 receiving yards, was one of just 11 freshman running backs nationally with eight-or-more rushing touchdowns in 2015.

# FRESHMAN PHENOMS

- Miami freshman linebackers Michael Pinckney, Shaquille Quarterman and Zach McCloud have made an immediate impact in their first seasons at The U.
- The three rookie linebackers have combined for 117.0 tackles, 15.5 tackles for loss and 4.0 sacks. They have combined for nearly 19 percent of the team's tackles this season.
- The Miami freshman trio has started at linebacker in the Hurricanes' last seven games. UM is the only school in the nation that has started three true freshman linebackers.
- Quarterman and Pinckney are ranked second (56.0) and fifth (40.0) on the team in tackles, while McCloud ranks 11th on the team in tackles (21.0).

# AHMMON RICHARDS AMONG THE BEST UM FRESHMAN WRS ... EVER

- Freshman wide receiver Ahmmon Richards currently leads the Hurricanes with 632 yards receiving. His 632 yards currently rank fourth on the all-time freshman receiving yards list.
- · Michael Irvin holds the all-time freshman receiving yards record.
- His 20.39 yards per reception ranks are tops among all FBS freshman nationally. Richards' 20.39 yards per reception are ranked 11th nationally overall.
- Richards' 632 yards receiving lead all FBS freshman nationally.
- Richards has been honored as the ACC Rookie of the Week twice this season.

# Most Receiving Yards By A Freshman

1.	Michael Irvin, 1985	840
2.	Reggie Wayne, 1997*	640
3.	Ryan Moore, 2003	637
4.	Ahmmon Richards, 2016*	632
5.	Stacy Coley, 2013*	591
6.	Sam Shields, 2006*	501
7.	Melvin Bratton, 1984	391
8.	David Njoku, 2015	362
9.	Lance Leggett, 2004*	349
10.	Roscoe Parrish, 2002	340

<sup>\* -</sup> True Freshman

# THE SPECIALIST

- Through nine games this season, punter Justin Vogel has lived up to his preseason all-conference honor.
   The Tampa, Fla., native has 47 punts for 2,084 yards. His 44.3 yards per punt average ranks second in the ACC and 22nd nationally.
- Vogel has 16 punts that have landed inside the 20-yard line and has 13 that have gone over 50 yards.
- Vogel earned Preseason All-ACC honors after a stellar junior season in which he was recognized with All-ACC Third-Team honors by the media and All-ACC honorable mention from the league's coaches.
- Vogel averaged 42.5 yards per punt in 2015, while his 73-yarder against Clemson on Oct. 24 was the longest of any ACC punter in 2015. He totaled 13 punts of 50 yards or more last season.
- Vogel was one of 28 punters to be named to the watch list for the 2016 Ray Guy Award. Vogel is a threetime Ray Guy Award nominee and was a semifinalist for the award in 2014.
- After spending the 2013 season at Florida, Vogel averaged 42.8 yards per punt and 62.1 yards on kickoffs in 2014. He was named Third-Team All-ACC by Atlantic Coast Sports Media Association.

# **WHO'S BACK**

# 2016 RETURNING STARTERS

Starters Returning/Lost: 14/9

Offensive Starters Returing/Lost: 9/2 Defensive Starters Returing/Lost: 3/8 Specialists Starters R/L: 2/0

### LETTERMEN RETURNING/LOST

Lettermen Returning: 41 Lettermen Lost: 30

Offensive Lettermen Returning/Lost: 22/12 Defensive Lettermen Returning/Lost: 14/16 Specialists Lettermen Returning/Lost: 3/2

# **CAREER STARTS**

CAREER STARTS		
OFFENSE		
Pos. Name	2016 Starts	Career
WR Malcolm Lewis, R-Sr.	1	12
WR Stacy Coley, Sr.	9	29
WR Braxton Berrios, Jr.	3	8
WR Lawrence Cager, Soph.	0	1
WR Ahmmon Richards, Fr.	8	8
WR Dayall Harris, R-Soph.	1	1
TE Standish Dobard, Sr.	0	11
TE Chris Herndon, Jr.	8	12
TE David Njoku, R-Soph.	3	6
C Nick Linder, Jr.	9	27
G KC McDermott, Jr.	9	16
G Alex Gall, Sr.	0	7
T Trevor Darling, Jr.	9	27
T Sunny Odogwu, R-Jr.	5	14
T Tyree St. Louis, Soph.	4	4
G Daniel Isidora, R-Sr.	9	35
FB Gage Batten, Sr.	0	1
FB Marquez Williams, Sr.	3	3
RB Mark Walton, Soph.	9	9
RB Joe Yearby, Jr.	0	13
RB Gus Edwards, R-Jr.	1	1
QB Brad Kaaya, Jr.	9	34
QB Malik Rosier, R-Soph.	0	1

DEFENSE		
Pos. Name	2016 Starts	Career
DE Trent Harris, Jr.	4	14
DE Chad Thomas, Jr.	8	16
DE Demetrius Jackson, R-Soph.	5	5
DE Joe Jackson, Fr.	1	1
DT Courtel Jenkins, Jr.	0	6
DT R.J. McIntosh, Soph.	9	9
DT Kendrick Norton, Soph.	9	9
LB Darrion Owens, R-Soph.	1	1
LB Shaquille Quarterman, Fr.	9	9
LB Michael Pinckney, Fr.	9	9
LB Zach McCloud, Fr.	8	8
LB Jaquan Johnson, Soph.	4	4
CB Adrian Colbert, Sr.	3	3
CB Corn Elder, Sr.	9	19
CB Sheldrick Redwine, Soph.	5	5
S Rayshawn Jenkins, Sr.	8	30
S Jamal Carter, Sr.	8	8

# **HURRICANES IN THE NFL**

Baltimore Ravens Devin Hester (W	/R)
Cincinnati BengalsEric Winston (C	OL)
Cleveland BrownsTracy Howard (D	•
Pittsburgh SteelersArtie Burns (D	
Buffalo BillsSeantrel Henderson (C	OL)
Miami DolphinsRashawn Scott (WR) (practice squa	ad)
Chicago Bears Deon Bush (D	
Detroit LionsThurston Armbrister (L	
Green Bay PackersLadarius Gunter (DSam Shields (DShields (WR) (practice square)	B)
New York Giants Ereck Flowers (C	
Houston TexansLamar Miller (R Vince Wilfork (I Ufomba Kamalu (DL) (practice squa	DL)
Indianapolis Colts	RB) IB)
Jacksonville JaguarsAllen Hurns (W	
Tennessee TitansAndre Johnson (W	
Kansas City ChiefsAllen Bailey (D	)L)
Oakland Raiders	•
San Diego Chargers	TE) DL)
Atlanta Falcons	
Carolina Panthers	
Arizona CardinalsCalais Campbell (EOlsen Pierre (E.	
San Francisco 49ersRay-Ray Armstrong (L	.B)
Seattle SeahawksJimmy Graham (1	

# THE COLEY CONNECTION

- Wide receiver Stacy Coley has established himself as one of the Hurricanes' top pass catchers of all-time.
   In 45 career games, Coley has hauled in 148 receptions (second all-time) for 1,956 yards (eighth) and 19 touchdowns (tied for seventh).
- Coley's eight receiving touchdowns rank 21st in the NCAA and first in the ACC.
- He currently stands as the team's leading pass catcher with 45 receptions.
- Coley has caught a pass in 18 straight games.
- On Oct. 10, Coley was named ACC Receiver of the Week after he hauled in seven catches for 80 yards and two touchdowns against Florida State.
- Coley had a dominant freshman season in 2013, earning Freshman All-America honors and All-ACC recognition after leading the team with 1,461 all-purpose yards.
- After a quiet 2014, he returned to form in 2015. Despite missing two games with a hamstring injury, Coley finished second on the team in catches (47) and receiving yards (689).
- Coley's 79.2 yards-per-game average in conference play ranked second in the ACC last season.
- He caught at least three passes in each of his final nine games in 2015, and had 678 yards over that span.
- Following the 2015 campaign, he earned All-ACC Second Team (Coaches) and All-ACC Third Team (ACSMA) recognition.

# **BADG-O-MATIC**

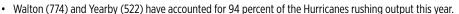
- Junior Michael Badgley enjoyed a prolific season in 2015, setting the Miami single-season record for made field goals (25) and besting the previous school record held by Jon Peattie (22, 2003). He entered 2016 on the watch list for the Lou Groza Award, which honors the nation's best kicker.
- Badgley has connected on 38 extra points this season. His consecutive streak for PAT kicks made ended
  against Florida State at 72. He has now 112 PAT kicks made for his career. He is 12-for-15 in field goal
  attempts this season.
- This past weekend at home versus Pittsburgh, Badgley was 3-for-3, connecting from 46, 48 and 25 yards out.
- Against Notre Dame, Badgley was 2-for-2 in field goal attempts as he connected on attempts from 43 and 38 yards out.
- On Oct. 15 against North Carolina, Badgley hit a pair of field goals from 47 and 22 yards out.
- Against Florida State, Badgley drilled two field goals, including a season-long 51-yarder. His 51-yard field goal against FSU is tied for the third longest field goal in the ACC this year.
- Against Appalachian State, Badgley connected on six extra points and a 44-yard field goal.
- He is a perfect 17-of-17 in field goal attempts from between 40-49 yards during his UM career.
- Badgley tied a UM record when he hit a 57-yard field goal against Georgia Tech in 2015.
- The Summit, N.J., native set a school record when he hit five field goals against Nebraska in 2015, and would tie that mark later in the season with five field goals made against Pittsburgh.
- Badgley's 2.08 field goals per game average ranked first in Division I last season, while his 25 made field
  goals were tied for fourth-most in the nation. He ranked 16th in scoring (9.6 points per game).

# THE SOUTH FLORIDA DUO

- Miami running backs Mark Walton and Joe Yearby have combined to rush for 1,296 yards this season.
- Louisville's rushing duo of Lamar Jackson and Brandon Radcliff are the only other rushing tandem in the ACC that have more combined yards than Walton and Yearby.

# **SCOUT TEAM PLAYERS OF THE WEEK**

Date	Offense	Defense	Special Teams
Sept. 3: Florida A&M	Cory Giordano	Teddy Stavetski	Justin Goldberg
Sept. 10: FAU	Crispian Atkins	Malik Curry	Dewayne Washington II
Sept. 17: at Appalachian State	Jack Allison	Sam York	Jared Hardie
Oct. 1: at Georgia Tech	Malik Mayweather	Cedrick Wright	Jovani Haskins/Dewayne Washington II
Oct. 8: Florida State	Travis Homer	Teddy Stavetski	Danny Dominguez
Oct. 15: North Carolina	Jake Romp	Shawn Walker	Sam York
Oct. 20: at Virginia Tech	Chad Allen	Michael Jackson	Malik Mayweather
Oct. 29: at Notre Dame	Brendan Loftus	Tyreic Martin	Eddie Dunn
Nov. 5: Pittsburgh	Austin Pfenniger	Tyler Murphy	Tyler Murphy
Nov. 12: at Virginia			
Nov. 19: at NC State			
Nov. 26: Duke			



- In addition, Walton (60) and Yearby (36) have combined for 96 points.
- Both Walton (Booker T. Washington) and Yearby (Miami Central) attended Miami-area high schools before
  joining the Hurricanes.

# **CONSISTENT CANES**

- Offensive lineman Danny Isidora leads all Hurricanes with 35 straight starts.
- Fellow offensive linemen Nick Linder and Trevor Darling also have proven to be mainstays on the Hurricanes' offensive line as they have both started 27 straight games.
- Isidora, Linder, Darling and running back Joe Yearby were the only Hurricanes to start every game last season.
- Miami's active all-time start leaders include offensive lineman Danny Isidora (35), quarterback Brad Kaaya (34), defensive back Rayshawn Jenkins (30) and wide receiver Stacy Coley (29).

# **TAKE THREE**

Miami is 17-1 since 2011 when forcing three-or-more turnovers, plus the Canes have won 62 of their last 66 games when recording at least three takeaways.

# The list of three-takeaway games since 2011:

Date	Opponent	<b>Turnovers Forced</b>
Oct. 22, 2011:	Miami 24, Georgia Tech 7	3 turnovers forced
Sept. 1, 2012:	Miami 41, Boston College 32	3 turnovers forced
Sept. 29, 2012:	Miami 44, N.C. State 37	6 turnovers forced
Nov. 1, 2012:	Miami 30, Virginia Tech 12	3 turnovers forced
Nov. 17, 2012:	Miami 40, USF 9	3 turnovers forced
Sept. 7, 2013:	Miami 21, Florida 16	5 turnovers forced
Sept. 21, 2013:	Miami 77, Savannah State 7	4 turnovers forced
Sept. 28, 2013:	Miami 49, USF 21	3 turnovers forced
Oct. 5, 2013:	Miami 45, Georgia Tech 30	3 turnovers forced
Nov. 23, 2013:	Miami 45, Virginia 26	4 turnovers forced
Sept. 27, 2014:	Miami 22, Duke 10	3 turnovers forced
Oct. 11, 2014:	Miami 55, Cincinnati 34	3 turnovers forced
Oct. 23, 2014:	Miami 30, Virginia Tech 6	3 turnovers forced
Nov. 15, 2014:	Florida State 30, Miami 26	3 turnovers forced
Sept. 11, 2015:	Miami 44, Florida Atlantic 20	5 turnovers forced
Sept. 19, 2015:	Miami 36, Nebraska 33 (OT)	3 turnovers forced
Oct. 17, 2015:	Miami 30, Virginia Tech 20	4 turnovers forced
Oct. 1, 2016:	Miami 35, Georgia Tech 21	3 turnovers forced

# **ALMOST PERFECT 10**

- Teams rarely beat Miami when scoring 10-or-fewer points.
- The Hurricanes are now 161-2 in their last 163 games when holding opponents to 10 points-or-fewer, after winning 45-10 at Appalachian State. That run goes back to Oct. 1, 1977, ironically, a season that began with Miami holding its first two opponents to exactly 10 points apiece and still losing both of those games.
- The only 10 points allowed-or-fewer losses since: Nov. 8, 2003 to Tennessee (10-6) and Sept. 5, 2005 to Florida State (10-7).

# **#TIGHTENDU TRADITION ALIVE AND WELL**

- Junior Christopher Herndon IV and redshirt sophomore David Njoku have played significant roles in the
  offense this season.
- Njoku (27) and Herndon IV (21) rank third and fourth on the team in receptions, respectively. Njoku (432) and Herndon IV (277) have combined for 709 yards receiving.
- Njoku's 21 receptions this season rank third among ACC tight ends.
- Njoku and Herndon IV have combined for 26 percent of the team's receptions this year.
- Miami added two tight end signees in 2016: Jovani Haskins and Michael Irvin II.

# MIAMI VS. VIRGINIA SERIES HISTORY

MIAMI LEADS, 7-6								
YEAR	UM	OPP	SITE	W/L	SCORE			
1996	19	-	Orlando, Fla.	W	31-21			
2004	18	12	Charlottesville, Va.	W	31-21			
2005	10	-	Miami	W	25-17			
2006	-	_	Charlottesville, Va.	L	7-17			
2007	-	19	Miami	L	0-48			
2008	-	_	Charlottesville, Va.	W	24-17			
2009	16	-	Miami Gardens	W	52-17			
2010	22	_	Charlottesville, Va.	L	19-24			
2011	-	_	Miami Gardens	L	21-28			
2012	-	_	Charlottesville, Va.	L	40-41			
2013	-	_	Miami Gardens	W	45-26			
2014	-	_	Charlottesville, Va.	L	13-30			
2015	-	-	Miami Gardens	W	27-21			

Miami: Miami leads, 4-2
Charlottesville: Virginia leads, 4-2
Neutral Site: Miami leads, 1-0



# THE CANES ON THE RADIO

# 2016 MIAMI HURRICANE FOOTBALL AFFILIATES Miami's Sports Radio 560 WQAM:

Miami- Fort Lauderdale-West Palm Beach

# WKWF AM Sports Radio1600:

Key West- Marathon-Key Largo

# ESPN West Palm 106.3FM:

West Palm Beach

# WPSL 1590 The Talk of the Treasure Coast:

Stuart-Ft Pierce-Port St Lucie

# WSTU AM 1450 Martin County's Heritage Station:

Stuart-Jupiter

# WFWN 97.3 The Fan:

FT Myers-Naples

# WHOO 1080 SPORTS TALK 1080:

Orlando-Kissimmee

# WHBO 1040 Sports Talk 1040:

Tampa-St Petersburg

# **WXIC 1060 AM:**

Melbourne-Titusville

# 1010XL-92.5FM:

Jacksonville Sports Radio -Jacksonville - St. Augustine

# 1490 WTKE:

Fox Sports Radio Northwest Florida's New Home for Sports-Pensacola

## TOP RECEIVING TIGHT ENDS IN THE ACC

Pl.Player, School	Rec.	Yds.	TDs
1. Cole Hikutini, Louisville	35	500	5
2. Bucky Hodges, Virginia Tec	:h33	492	5
3. David Njoku, Miami	27	432	4
4. Jordan Leggett, Clemson	22	385	4
5. Scott Orndoff, Pittsburgh	21	354	2

# **BLOCK PARTY**

- The Miami Hurricanes have proven to be a force when it comes to blocking kicks and punts this season.
   Through nine games in 2016, Miami has combined for eight blocks on special teams with three coming on punts attempts and five coming on field goal attempts.
- Miami leads the nation in both blocked punts and blocked kicks.
- Sophomore RJ McIntosh blocked his first career punt against FAU on Sept. 10. It marked the second straight week in which a Miami player had blocked a punt. Pat Bethel blocked a punt in the Hurricanes' season opener against FAMU.
- McIntosh also has blocked two kicks this season. His two blocked kicks are ranked third in the NCAA and
  first in the ACC.
- On Oct. 29 at Notre Dame, Miami freshman Zach McCloud blocked his first career punt.
- The Hurricanes are one of just 12 teams nationally that have blocked punts this season and one of just 43 teams that have blocked kicks this year.

# **BRINGIN' IT BACK WITH BERRIOS**

- Miami's punt return attack ranks 13th in the country (13.5 avg.) in large part to the play of junior Braxton Berrios, who has played a key role in the Hurricanes punt return game this season.
- The North Carolina native ranks 13th in the country and fourth in the ACC in punt return average (13.3 avg.). He also is one of just six players this season that have returned a punt for a touchdown.
- His 41-yard punt return for a touchdown in Miami's season opener against FAMU was the first of his career.
   It also marked the first time a Hurricane had scored on a punt return since Corn Elder did so against
   Bethune-Cookman in 2015.
- Berrios also had a career-best 43-yard punt return, which set up the Hurricanes second touchdown of the night against Florida State.
- Berrios' punt returns of 43 (vs. FSU) and 41 (vs. FAMU) are ranked as the eighth and ninth longest punt returns in the ACC this year.
- Off the field, Berrios excels in the classroom with a team-best 3.986 grade point average in finance/ entrepreneurship. He also has never received a grade lower than an A- since coming to college.

# MIAMI IN THE RANKINGS

- Following the Hurricanes' 20-13 loss against North Carolina, Miami dropped out of the top 25 for the first time since Sept. 4.
- Miami was ranked as high as No. 10 in both polls and was the highest-ranked FBS team in the state of Florida.
- Miami opened the season receiving votes in both polls.

Poll	PS	W2	W3	W4	W5	W6	W7	W8	W9	W10	W11
AP	RV	25	25	15	14	10	16	RV	-	-	-
Coaches	RV	RV	25	19	14	10	17	RV	_	-	-

# **ZAGACKI AND BAILEY RETURN TO THE BOOTH FOR YEAR 15**

- "Voice of the Hurricanes" Joe Zagacki and color commentator Don Bailey, Jr. are in the booth for their 15th year of Miami football on the radio.
- The radio team has broadcast 223 straight games together.

# CREATING A TRUE HOME FIELD ADVANTAGE

- Through four home games this season, Miami has seen 294,038 fans pass into the newly renovated Hard Rock Stadium - a figure that ranks as the 29th in the nation.
- The Hurricanes have averaged 58,808 fans per game this season good for 29th in the nation.
- Miami has seen more than 50,000 fans attend each of its first five games this season.
- The Hurricanes have never posted single game attendance marks of 50,000-or-more in each of their first five games.
- Miami sold out its home game against Florida State on Oct. 8.



- The Hurricanes currently have over 42,000 football season ticket holders.
- Since the hiring of head coach Mark Richt on Dec. 4, 2015, Miami has added 15,000 new season ticket holders.

# **#PROCANES CONTINUING TRADITION**

- Miami currently has 43 #ProCanes on NFL rosters; 22 of 32 NFL teams had at least one former Cane on their roster, while the Indianapolis Colts lead all teams with four.
- Miami had two players selected in the 2016 NFL Draft: DB Artie Burns (1st round, PIT) and DB Deon Bush (4th, CHI).
- Miami had eight former student-athletes sign free agent contracts following the 2015 season: Rashawn Scott (MIA), Tracy Howard (CLE), Ufomba Kamalu (DEN), Calvin Heurtelou (HOU), Herb Waters (GB), Tyriq McCord (PIT) and Raphael Kirby (DET).
- The Hurricanes have had five or more players taken in the NFL Draft on 24 separate occasions since 1980.
- Ninety-five Hurricanes have been picked in the NFL Draft since the start of the 2000 season, a figure that is tied for second-most among all NCAA programs.
- Miami's 29 NFL first-round draft picks since 2000, including Artie Burns (No. 25 overall) in 2016, are the
  most among all NCAA programs.

# WISE GUYS

- University of Miami football juniors Braxton Berrios and Brad Kaaya were named to the 2016 College Sports Information Directors of America (CoSIDA) Academic All-District™ Football First Team in District Four.
- Berrios, who sports a 3.98 grade point average majoring in finance and entrepreneurship was selected to
  the team for the second consecutive season. Kaaya was earned a spot on the team with a 3.33 grade point
  average in public relations.
- Both are now eligible for CoSIDA Academic All-America honors. The CoSIDA Academic All-America Teams
  will be selected later this month.

# CANES RECEIVE LEAD GIFT FOR INDOOR FACILITY

- The University of Miami announced earlier this fall the largest donation in the history of the Department of Athletics as the lead gift for a state-of-the-art football indoor practice facility.
- In honor of their mother, Carol, Jeffrey Soffer and Carol's other children, have made a \$14 million commitment towards the Carol Soffer Football Indoor Practice Facility.
- The 81,800-square-foot facility will feature two field-turf fields one 80 yards long and an additional 40yard field directly connecting to the Squillante Strength and Conditioning Center.
- The project includes a 20,000-square-foot football operations center with a mezzanine level that will
  house all of the football coaches' office space.
- Head coach Mark Richt also made \$1 million commitment towards the project.

# THE CAPTAINS

- This season Miami is selecting its captains on a game-by-game basis.
- In game 10, junior kicker Michael Badgley, junior defensive lineman Trent Harris, junior quarterback Brad Kaaya and sophomore running back Mark Walton will represent the Hurricanes during the coin toss against Virginia.

# **UP NEXT**

 The University of Miami football team travels to NC State on Nov. 19 to take on the Wolfpack. Kickoff has been set for 12:30 p.m.

# **2016 MIAMI CAPTAINS**

### Game 1: FAMU

Jamal Carter, Danny Isidora, Brad Kaaya and Justin Vogel

### Game 2: FAU

Braxton Berrios, Corn Elder, Nick Linder, Rayshawn Jenkins

### Game 3: Appalachian State

Braxton Berrios, Shaquille Quarterman, Sheldrick Redwine, Marquez Williams

# Game 4: Georgia Tech

Michael Badgley, Danny Isidora, Kendrick Norton, Chad Thomas

### Game 5: Florida State

Michael Badgley, Jamal Carter, Corn Elder, Brad Kaaya

### **Game 6: North Carolina**

Corn Elder, Danny Isidora, R.J. McIntosh, Shaquille Quarterman

### Game 7: Virginia Tech

Jamal Carter, Corn Elder, Danny Isidora, Justin Vogel

### **Game 8: Notre Dame**

Jamal Carter, Corn Elder, Chris Herndon IV, Travis Homer

# Game 9: Pittsburgh

Michael Badgley, David Njoku, Chris Herndon, Kendrick Norton

# Game 10: Virginia

Michael Badgley, Trent Harris, Brad Kaaya, Mark Walton



# ASSOCIATED PRESS TOP 25 POLL - NOV. 6 -

Rk	Team	Pts.	Prev.	Record
1	Alabama	1524	9-0	1
2	Michigan	1432	9-0	2
3	Clemson	1408	9-0	3
4	Washington	1364	9-0	4
5	Louisville	1255	8-1	5
6	Ohio State	1245	8-1	6
7	Wisconsin	1159	7-2	8
8	Auburn	1081	7-2	11
9	Oklahoma	996	7-2	12
10	Texas A&M	820	7-2	7
11	West Virginia	805	7-1	14
12	Penn State	752	7-2	20
13	Utah	686	7-2	16
14	Western Michigan	583	9-0	17
15	North Carolina	559	7-2	18
16	Colorado	550	7-2	21
17	Oklahoma State	516	7-2	22
18	Virginia Tech	479	7-2	23
19	LSU	454	5-3	15
20	Florida State	450	6-3	19
21	Nebraska	434	7-2	9
22	Florida	390	6-2	10
23	Washington State	305	7-2	25
24	Boise State	226	8-1	24
25	Baylor	90	6-2	13

Others receiving votes: USC 76, Arkansas 74, San Diego State 38, Troy 28, Houston 25, Tennessee 9, Tulsa 3, South Florida 3, Minnesota 2, Navy 2, Wyoming 2.

# AMWAY COACHES TOP 25 POLL - NOV. 6 -

	Team	Pts.	Prev.	Record
1	Alabama (62)	9-0	1598	1
2	Clemson (2)	9-0	1497	3
3	Michigan	9-0	1493	2
4	Washington	9-0	1422	4
5	Ohio State	8-1	1316	6
6	Louisville	8-1	1307	5
7	Wisconsin	7-2	1191	8
8	Auburn	7-2	1075	12
9	Oklahoma	7-2	1068	11
10	West Virginia	7-1	877	15
11	Texas A&M	7-2	801	7
12	Utah	7-2	788	16
13	North Carolina	7-2	695	17
14	Penn State	7-2	667	23
15	Colorado	7-2	627	20
16	Florida	6-2	486	9
17	Oklahoma State	7-2	483	22
18	Florida State	6-3	482	19
19	Louisiana State	5-3	479	14
20	Nebraska	7-2	476	10
21	Western Michigan	9-0	467	18
22	Virginia Tech	7-2	466	21
23	Washington State	7-2	331	25
24	Boise State	8-1	211	24
25	Baylor	6-2	161	13

**Others receiving votes:** Southern California 79; San Diego State 58; Arkansas 53; Houston 49; South Florida 28; Wyoming 20; Navy 12; Tennessee 12; Tulsa 9; Troy 6; Appalachian State 5; Minnesota 2; Stanford 2; Louisiana Tech 1.

# **CAREER WATCH LIST**

# PASSING YARDS

CAR	REER LEADERS					
	PLAYER	SEASONS	ATT	COMP	PCT	YDS
1.	Ken Dorsey	1999-2002	1,153	668	57.9	9,565
2.	Jacory Harris	2008-11	1,170	703	60.1	8,826
3.	Brad Kaaya	2014-present	1,052	638	60.6	8,776
4.	Stephen Morris	2010-13	955	551	57.7	7,896
5.	Gino Torretta	1989-92	991	555	56.0	7,690
6.	Vinny Testavero	le1982, 1984-86	674	413	61.3	6,058
7.	Craig Erickson	1987-90	752	420	55.9	6,056
8.	Ryan Clement	1994-97	747	443	59.3	6,004
9.	Bernie Kosar	1983-84	743	463	62.3	5,971
10.	Kyle Wright	2004-07	807	478	59.2	5,805

# **ATTEMPTS**

CAR	CAREER LEADERS								
	PLAYER	SEASONS	COMP	YDS	ATT				
1.	Jacory Harris	2008-11	703	8,826	1,170				
2.	Ken Dorsey	1999-2002	668	9,565	1,153				
3.	Brad Kaaya	2014-present	638	8,776	1,052				
4.	Gino Torretta	1989-92	555	7,690	991				
5.	Stephen Morris	2010-13	551	7,896	955				
6.	Kyle Wright	2004-07	478	5,805	807				
7.	Craig Erickson	1987-90	420	6,056	752				
8.	Ryan Clement	1994-97	443	6,004	747				
9.	George Mira	1961-63	368	5,048	745				
10.	Bernie Kosar	1983-84	463	5,971	743				

# COMPLETIONS

CAR	EER LEADERS				
	PLAYER	SEASONS	ATT	YDS	COMP
1.	Jacory Harris	2008-11	1,170	8,826	703
2.	Ken Dorsey	1999-2002	1,153	9,565	668
3.	Brad Kaaya	2014-present	1,052	8,776	638
4.	Gino Torretta	1989-92	991	7,690	555
5.	Stephen Morris	2010-13	955	7,896	551
6.	Kyle Wright	2004-07	807	5,805	478
7.	Bernie Kosar	1983-84	743	5,971	463
8.	Ryan Clement	1994-97	747	6,004	443
9.	Craig Erickson	1987-90	752	6,056	420
10.	Vinny Testaver	de 1982,1984-86	674	6,058	413

# **TOUCHDOWNS**

CAREER LEADERS				
	PLAYER	SEASONS	TD	
1.	Ken Dorsey	1999-2002	86	
2.	Jacory Harris	2008-11	70	
3.	Brad Kaaya	2014-present	59	
4.	Stephen Morris	2010-13	49	
5.	Vinny Testaverde	1982, 1984-86	48	
	Steve Walsh	1986-88	48	
7.	Gino Torretta	1989-92	47	
8.	Craig Erickson	1987-90	46	
9.	Ryan Clement	1994-97	43	
10.	Bernie Kosar	1983-84	40	

# RECEIVING TOUCHDOWNS

CAREER LEADERS				
	PLAYER	SEASONS	TD	
1.	Michael Irvin	1985-87	26	
2.	Lamar Thomas	1989-92	23	
3.	Leonard Hankerson	2007-10	22	
4.	Reggie Wayne	1997-2000	20	
	Andre Johnson	2000-02	20	
6.	Stacy Coley	2013-present	19	
	Santana Moss	1997-2000	19	

# TOTAL YARDS

8. Phillip Dorsett

9. Brian Blades

10. Clive Walford

Eddie Brown

Allen Hurns

CAREER LEADERS						
	PLAYER	SEASONS	RUSH	PASS	TOTAL	
1.	Ken Dorsey	1999-2002	-79	9,565	9,486	
2.	Jacory Harris	2008-11	-3	8,826	8,823	
3.	Brad Kaaya	2014-present	t -367	8,776	8,409	
4.	Stephen Morris	2010-13	54	7,896	7,950	
5.	Gino Torretta	1989-92	32	7,690	7,722	
6.	Craig Erickson	1987-90	-35	6,056	6,021	
7.	Vinny Testaverd	e1982, 1984-86	-320	6,058	5,738	
8.	Kyle Wright	2004-07	-99	5,805	5,706	
9.	Ryan Clement	1994-97	-345	6,004	5,659	
10.	Bernie Kosar	1983-84	-386	5,971	5,585	

2011-14

1984-87

2011-14

1983-84

2010-13

17

15

14

14

14

# RECEPTIONS

CARI	CAREER LEADERS						
	PLAYER	SEASONS	YDS	AVG	REC		
1.	Reggie Wayne	1997-2000	2,510	14.51	173		
2.	Stacy Coley	2013-presen	t 1,956	13.21	148		
3.	Lamar Thomas	1989-92	2,271	15.77	144		
4.	Michael Irvin	1985-87	2,423	16.94	143		
	Santana Moss	1997-2000	2,546	17.80	143		
6.	Leonard Hankers	son 2007-10	2,160	16.12	134		
7.	Travis Benjamin	2008-11	2,146	16.38	131		
8.	Phillip Dorsett	2011-14	2,132	17.61	121		
	Allen Hurns	2010-13	1,891	15.63	121		
10.	Kellen Winslow	2001-03	1,365	11.47	119		

# RECEIVING YARDS

CAR	EER LEADERS				
	PLAYER	SEASONS	REC	AVG	YDS
1.	Santana Moss	1997-2000	143	17.80	2,546
2.	Reggie Wayne	1997-2000	173	14.51	2,510
3.	Michael Irvin	1985-87	143	16.94	2,423
4.	Lamar Thomas	1989-92	144	15.77	2,271
5.	Leonard Hankerso	n 2007-10	134	16.12	2,160
6.	Travis Benjamin	2008-11	131	16.38	2,146
7.	Phillip Dorsett	2011-14	121	17.61	2,132
8.	Stacy Coley	2013-presen	t 148	13.21	1,956
9.	Allen Hurns	2010-13	121	15.63	1,891
10.	Andre Johnson	2000-02	92	19.90	1,831



# **CONSECUTIVE PAT KICKS MADE**

TOTAL YARDS					
CAREER LEADERS					
PLAYER	SEASONS	RUSH	REC	RET	TOTAL
1. Duke Johnson	2012-14	3,519	719	1,288	5,526
2. Santana Moss	1997-2000	277	2,546	1,196	4,394
3. Ottis Anderson	1975-78	3,331	539	395	4,265
4. Travis Benjamin	2008-11	126	2,148	1,602	3,876
5. Graig Cooper	2007-10	2,383	402	1,079	3,864
6. Edgerrin James	1996-98	960	595	35	3,590
7. Stacy Coley 2	013-presen	t 109	1,956	1,467	3,532
8. Eddie Dunn	1936-38	1,778	32	1,666	3,476
9. Chuck Foreman	1970-72	1,631	732	992	3,355
10. James Jackson	1996-2000	2,953	278	0	3,231

CAREER LEADERS					
PLAYER	SEASONS	RUSH	REC	RET	TOTAL
1. Duke Johnson	2012-14	3,519	719	1,288	5,526
2. Santana Moss	1997-2000	277	2,546	1,196	4,394
3. Ottis Anderson	1975-78	3,331	539	395	4,265
4. Travis Benjamin	2008-11	126	2,148	1,602	3,876
5. Graig Cooper	2007-10	2,383	402	1,079	3,864
6. Edgerrin James	1996-98	960	595	35	3,590
7. Stacy Coley 2	013-presen	t 109	1,956	1,467	3,532
8. Eddie Dunn	1936-38	1,778	32	1,666	3,476
9. Chuck Foreman	1970-72	1,631	732	992	3,355
10. James Jackson	1996-2000	2,953	278	0	3,231
DOINTC CCODED IV	CVINC				

POINT:	POINTS SCORED, KICKING					
CAREER LEADERS						
	PLAYER	SEASONS	PTS			
1.	Carlos Huerta	1988-91	397			
2.	Jon Peattie	2003-06	337			
3.	Todd Sievers	1998, 2000-02	310			
4.	Greg Cox	1984-87	302			
5.	Andy Crosland	1996-99	292			
6.	Dane Prewitt	1992-95	272			
7.	Michael Badgley	2014-present	263			
8.	Matt Bosher	2008-10	248			
9.	Danny Miller	1978-81	244			
10.	Chris Dennis	1974-77	156			

FIELD (	FIELD GOALS MADE				
CAREE	R LEADERS				
	PLAYER	SEASONS	FGM		
1.	Carlos Huerta	1988-91	73		
2.	Jon Peattie	2003-06	64		
3.	Danny Miller	1978-81	56		
4.	Michael Badgley	2014-present	50		
5.	Greg Cox	1984-87	47		
6.	Todd Sievers	1998, 2000-02	45		
	Matt Bosher	2008-10	45		
8.	Andy Crosland	1996-99	44		
	Dane Prewitt	1992-95	41		
10.	Chris Dennis	1974-77	31		

ΡΔΤ	KICKS	MADE
	IVI CIVO	IIAPE

CAREER LEADERS					
	PLAYER	SEASONS	PAT		
1.	Carlos Huerta	1988-91	178		
2.	Todd Sievers	1998, 2000-02	175		
3.	Andy Crosland	1996-99	163		
4.	Greg Cox	1984-87	161		
5.	Dane Prewitt	1992-95	149		
6.	Jon Peattie	2003-06	145		
7.	Matt Bosher	2008-10	127		
8.	Michael Badgley	2014-present	111		
9.	Jake Wieclaw	2011-12	81		
10.	Danny Miller	1978-81	76		

CAREER LEADERS							
	PLAYER	SEASONS	PAT				
1.	Carlos Huerta	1988-91	157				
2.	Matt Bosher	2008-10	113				
3.	Jon Peattie	2003-05	99				
4.	Jake Wieclaw	2011-12	81				
5.	Greg Cox	1984-85	78				
6.	Michael Badgley	2014-16	72				
7.	Matt Goudis	2013-14	57				
8.	Jeff Davis	1982-83	54				
9.	Dane Prewitt	1992-93	51				
10.	Greg Cox	1986-87	44				

# KICK RETURN YARDS

CAREER LEADERS								
	PLAYER	SEASONS	KR	YDS				
1.	Duke Johnson	2012-14	41	1,288				
2.	Randal Hill	1987-90	54	1,169				
3.	Stacy Coley	2013-present	46	1,142				
4.	Travis Benjamin	2008-11	49	1,137				
5.	Tom Sullivan	1969-71	49	1,121				
6.	J.C. Penny	1984-86	52	1,088				
7.	Mark Rush	1979-82	49	1,066				
8.	Tim Morgan	1973-76	43	1,036				
9.	Devin Hester	2003-05	40	1,019				
10.	Chuck Foreman	1970-72	42	882				

<u>00-Y</u>	'ARD GAMES		
	PLAYER	SEASONS	G
1.	Duke Johnson	2012-2014	14
	Clinton Portis	1999-2001	14
	Edgerrin James	1996-98	14
4.	Ottis Anderson	1975-78	13
5.	James Jackson	1997-2000	11
6.	Willis McGahee	2001-02	10
7.	Lamar Miller	2010-11	9
8.	Frank Gore	2001-04	8
9.	Joseph Yearby	2014-present	7
	Tyrone Moss	2003-06	7

# **MIAMI VS. VIRGINIA TALE OF THE TAPE**

Miami	Statistics	Virginia
34.9	Scoring Per Game	25.4
173	First Downs	185
152.1	Rushing Per Game	109.3
263.6	Passing Per Game	256.2
415.7	Total Offense Per Game	365.6
27:08	Time of Possession	28:02
37.0%	3rd Down Conversions	33.0%
44.0%	4th Down Conversions	56.0%
82.0%	Redzone Scores	90.0%

# WHO TO WATCH IN 2016

# MICHAEL BADGLEY, K

Lou Groza Award

# DANNY ISIDORA, OL

Outland Trophy

# BRAD KAAYA, QB

College Football Performance Award Davey O'Brien Award Johnny Unitas Golden Arm Award Lombardi Award Manning Award Maxwell Award Wuerffel Trophy AFCA Good Works Team

# NICK LINDER, OL

Lombardi Award Outland Trophy Rimington Trophy

# CHAD THOMAS, DE

Lombardi Award

# JUSTIN VOGEL, P


Ray Guy Award

JOE YEARBY, RB Maxwell Award





# HARD ROCK STADIUM | HOME OF THE HURRICANES A GLOBAL ENTERTAINMENT DESTINATION



STADIUM FACTS		
Broke ground:		Dec. 1, 1985
Opened		Aug. 16, 1987
Renovated:		2015-16
2016 Capacity:		65,285
Surface:		Grass
Location:		Miami Gardens, Fla.
UM's First Game in Mia	mi Gardens:	Aug. 28, 2008
Opponent:	(	Charleston Southern
Score:	Miami 52, Ch	arleston Southern 7
UM's All-time record in	n Miami Garde	ns: 39-17
Website:	Har	rdRockStadium.com

# **NOTABLE EVENTS AT HARD ROCK STADIUM**

Super Bowl XXIII Super Bowl XXIX 1997 World Series Super Bowl XXXIII 2009 BCS National Championship Super Bowl XLI 2013 BCS Nation Championship College Football Playoff Semifinal The Orange Bowl (Dec. 1996–98, 2000–present)

# **FUTURE EVENTS AT HARD ROCK STADIUM**

Super Bowl XLIV



"It's going to be a wonderful privilege and opportunity for our guys to play in an NFL stadium and a place that we'll call home. We're thankful for that."

# -Mark Richt, Miami Football Head Coach

"Credit to Stephen Ross, Tom Garfinkel and the Dolphins organization for really making this, in my opinion, the best stadium in the world."

# -Blake James, Miami Director of Athletics

- -Hard Rock Stadium is in phase two of a three part renovation process that has totaled over \$450 million.
- -Hard Rock Stadium's four video boards feature 22,400 square feet.
- -The stadium features 92 percent of fans in the shade.
- -The field is just 56 feet away from the sideline seats.



RESULTS	RA	NK					
DATE	UM	OPP	OPPONENT	W/L	SCORE	ATT	
Sept. 3, 2016	RV/RV		Florida A&M	W	70-3	60,703	
Sept. 10, 2016	25/RV		FAU	W	38-10	57,123	
Sept. 17, 2016	25/25		at Appalachian State	W	45-10	34,658	
Oct. 1, 2016	14/14		at Georgia Tech	W	35-21	53,047	
Oct. 8, 2016	10/10	23/21	Florida State	L	20-19	65,685	
Oct. 15, 2016	16/17		North Carolina	L	20-13	58,731	
Oct. 20, 2016			at Virginia Tech	L	37-16	63,507	
Oct. 29, 2016			at Notre Dame	L	30-27	80,795	
Nov. 5, 2016			Pittsburgh	W	51-28	51,796	
Nov. 12, 2016			at Virginia				
Nov. 19, 2016			at NC State				
Nov. 26, 2016			Duke				

TEAM S	TAT	STI	CS
--------	-----	-----	----

	UM	OPP	
SCORING	314	179	
Points Per Game	34.9	19.9	
Points Off Turnovers	63	24	
FIRST DOWNS	173	180	<del></del>
Rushing	60	82	
Passing	103	84	
		14	
Penalty	10	1320	
RUSHING YARDAGE	1369		
Yards gained rushing	1574	1687	
Yards lost rushing	205	367	
Rushing Attempts	297	371	
Average Per Rush	4.6	3.6	
Average Per Game	152.1	146.7	
TDs Rushing	19	6	
PASSING YARDAGE	2372	1912	
Comp-Att-Int	181-290-6	172-292-7	
Average Per Pass	8.2	6.5	
Average Per Catch	13.1	11.1	
Average Per Game	263.6	212.4	
TDs Passing	17	13	
TOTAL OFFENSE	3741	3232	
Total Plays	587	663	
Average Per Play	6.4	4.9	
Average Per Game	415.7	359.1	
KICK RETURNS: #-Yards	13-267	21-498	<del></del>
PUNT RETURNS: #-Yards	17-227	17-128	
INT RETURNS: #-Yards	7-58	6-80	
KICK RETURN AVERAGE	20.5	23.7	
PUNT RETURN AVERAGE	13.4	7.5	
INT RETURN AVERAGE	8.3	13.3	
FUMBLES-LOST	4-2	14-5	
PENALTIES-Yards	66-628	60-478	
Average Per Game	69.8	53.1	
PUNTS-Yards	48-2101	55-2246	
Average Per Punt	43.8	40.8	
Net punt average	40.7	34.2	
KICKOFFS-Yards	60-3852	42-2615	
Average Per Kick	64.2	62.3	
Net kick average	40.5	39.8	
TIME OF POSSESSION/Game	27:08	32:52	
3RD-DOWN Conversions	44/118	54/144	
3rd-Down Pct	37%	38%	
4TH-DOWN Conversions	4/9	4/15	
4th-Down Pct	44%	27%	
SACKS BY-Yards	25-156	21-144	
MISC YARDS	25-130	-8	<del>.</del>
TOUCHDOWNS SCORED	40	20	
FIELD GOALS-ATTEMPTS	12-15	13-17	
ON-SIDE KICKS	1-1	0-0	
RED-ZONE SCORES	(33-40) 82%	(21-26) 81%	
RED-ZONE TOUCHDOWNS	(25-40) 63%	(12-26) 46%	
PAT-ATTEMPTS PAT-ATTEMPTS	(38-40) 95%	(20-20) 100%	
ATTENDANCE	294038	232007	
Games/Avg Per Game	5/58808	4/58002	
Neutral Site Games		0/0	
		,	

SCORE BY QUARTERS	1st	2nd	3rd	4th	Total	
Miami (FL)	65	88	104	57	314	
Opponents	37	66	49	27	179	

RUSHING	GP	ATT	GAIN	LOSS	NET	AVG	TD	LONG	AVG/G	
Walton,M.	9	144	798	24	774	5.4	10	80	86.0	
Yearby, J.	9	87	539	17	522	6.0	6	64	58.0	
Edwards,G.	7	22	143	7	136	6.2	1	74	19.4	
Homer,T.	8	5	35	0	35	7.0	0	17	4.4	
Rosier,M.	4	1	19	0	19	19.0	1	19	4.8	
Richards,A.	9	2	8	0	8	4.0	0	4	0.9	
Williams,M.	9	1	1	0	1	1.0	0	1	0.1	
Team	8	6	0	9	-9	-1.5	0	0	-1.1	
Kaaya,B.	9	29	31	148	-117	-4.0	1	12	-13.0	
Total	9	297	1574	205	1369	4.6	19	80	152.1	
Opponents	9	371	1687	367	1320	3.6	6	54	146.7	
PASSING	G	EFFIC	CMP-ATT-	INT	PCT	YDS	TD	LNG	AVG/G	
Kaaya,B.	9	147.25	179-285-6		62.8	2340	17	62	260.0	
Rosier,M.	4	117.20	2-4-0		50.0	32	0	17	8.0	
Team	8	0.00	0-1-0		0.0	0	0	0	0.0	
Total	9	146.33	181-290-6	i	62.4	2372	17	62	263.6	
Opponents	9	123.80	172-292-7		58.9	1912	13	75	212.4	
	-						-			
RECEIVING	G	NO.	YDS	AVG	TD	LONG	AVG/G			
Coley,S.	9	45	492	10.9	8	55	54.7			
Richards,A.	9	31	632	20.4	1	62	70.2			
Njoku,D.	9	27	432	16.0	4	54	48.0			
Herndon IV,C.	9	21	277	13.2	2	48	30.8			
Walton,M.	9	19	166	8.7	0	27	18.4			
Yearby, J.	9	10	65	6.5	0	14	7.2			
Harris,D.	9	9	90	10.0	0	14	10.0			
Lewis,M.	9	8	91	11.4	0	16	10.1			
Berrios,B.	9	7	76	10.9	1	25	8.4			
Dobard,S.	8	2	32	16.0	0	17	4.0			
Williams,M.	9	2	19	9.5	1	15	2.1			
Total	9	181	2372	13.1	17	62	263.6			
Opponents	9	172	1912	11.1	13	75	212.4			
TOTAL OFFENCE	-	DI AVE	DUCH	DACC	TOTAL	NIC /C				
TOTAL OFFENSE	G	PLAYS	RUSH	PASS	TOTAL	AVG/G				
Kaaya,B.	9	314	-117	2340	2223	247.0				
Walton,M. Yearby,J.	9	144 87	774 522	0	774 522	86.0				
	<u>9</u> 	22		0		58.0				
Edwards,G. Rosier,M.	4	5	136 19	32	136	19.4 12.8				
Homer,T.	4 8	<u>5</u>	35	0	<u>51</u> 35	4.4				
Richards,A.	9	2	8	0	8	0.9				
Williams,M.	9	1	1	0	o 1	0.9				
Team	<u>9</u> 8	<u></u>	<u> </u>	0	<u>-</u> 9	-1.1				
Total	 9	587	1369	2372	<u>-9</u> 3741	415.7				
Opponents	9	663	1320	1912	3232	359.1				
SCORING	TD	FGs	PAT	RUSH	RCV	PASS	DXP	SAF	PTS	
Badgley,M.	0	12-15	38-40	0-0	0	0-0	0	0	74	
Walton,M.	10	0-0	0-0	0-0	0	0-0	0	0	60	
Coley,S.	8	0-0	0-0	0-0	0	0-0	0	0	48	
Yearby, J.	6	0-0	0-0	0-0	0	0-0	0	0	36	
Njoku,D.	4	0-0	0-0	0-0	0	0-0	0	0	24	
Herndon IV,C.	2	0-0	0-0	0-0	0	0-0	0	0	12	
Berrios,B.	2	0-0	0-0	0-0	0	0-0	0	0	12	
Kaaya,B.	1	0-0	0-0	0-0	0	0-0	0	0	6	
Richards,A.	1	0-0	0-0	0-0	0	0-0	0	0	6	
Williams,M.	1	0-0	0-0	0-0	0	0-0	0	0	6	
Jackson, J.	1	0-0	0-0	0-0	0	0-0	0	0	6	
Edwards,G.	1	0-0	0-0	0-0	0	0-0	0	0	6	
Jackson,M.	1	0-0	0-0	0-0	0	0-0	0	0	6	
Quarterman,S.	1	0-0	0-0	0-0	0	0-0	0	0	6	
	1	0-0	0-0	0-0	0	0-0	0	0	6	
Rosier,M.										
Rosier,M. Total	40	12-15	38-40	0-0 0-0	0	0-0 0-0	0	0	314 179	



SCO	RING	DRI	VES
-----	------	-----	-----

SCONING DA	IVLJ			
	Plays	Yards	Time	Result
FAMU	3	28	1:15	TD
FAMU	6	20	2:17	TD
FAMU	6	61	2:34	TD
FAMU	3	73	1:03	TD
FAMU	8	69	2:30	TD
FAMU	2	36	0:34	TD
FAMU	4	15	1:29	TD
FAMU	5	40	1:40	TD
FAMU	1	74	0:07	TD
FAU	5	39	2:06	TD
FAU	8	75	2:53	TD
FAU	12	65	5:00!	FG
FAU	6	45	2:27	TD
FAU	3	31	1:56	TD
FAU	6	46	3:35	TD
APPALACHIAN ST.	1	80	0:12	TD
APPALACHIAN ST.	10	69	3:06	TD
APPALACHIAN ST.	5	67	1:34	TD
APPALACHIAN ST.	7	13	2:20	FG
APPALACHIAN ST.	4	75	1:51	TD
APPALACHIAN ST.	5	75	1:48	TD
APPALACHIAN ST.	5	53	2:50	TD
GEORGIA TECH	8	85	2:53	TD
GEORGIA TECH	9	90^	3:11	TD
GEORGIA TECH	4	75	1:33	TD
FLORIDA STATE	8	39	2:20	FG
FLORIDA STATE	10	76	3:42	TD
FLORIDA STATE	5	46	2:05	FG
FLORIDA STATE	4	16	1:41	TD
NORTH CAROLINA	10	46	2:55	FG
NORTH CAROLINA	4	61	2.33 1:15	TD
NORTH CAROLINA	13*	69	4:50	FG
VIRGINIA TECH	8	<u>69</u>	2:59	FG FG
VIRGINIA TECH	6	75	1:09	TD
VIRGINIA TECH	7	75	2:04	<u>TD</u>
NOTRE DAME	4	38	2:01	TD
NOTRE DAME	13*	76	6:19	TD
NOTRE DAME	9	42	2:50	FG
NOTRE DAME	11	48	4:23	FG
PITT	6	75	2:14	TD
PITT	11	77	4:57	TD
PITT	10	23	3:18	FG
PITT	7	35	2:26	FG
PITT	10	71	2:40	TD
PITT	3	8	0:43	TD
PITT	10	75	3:49	TD
PITT	8	41	4:54	FG
PITT	3	62	0:28	TD
		JL	0.20	10

<sup>\* -</sup> Most Plays | ^ - Most Yards | ! - Most Time

INTERCEPTIONS	NO	YDS	- 1	AVG	TD	LG				
Jenkins,R.	2	0		0.0	0	0				
Pinckney,M.	1	2		2.0	0	22				
Smith,M.		-3		-3.0	0	0				
Johnson, Ja.		11		11.0	0	11				
Colbert,A.	<u> </u>	46		46.0	0	46				
Elder,C.		2		2.0	0	2				
Total		58		8.3	0	46				
Opponents	6	80		13.3	0	60				
KICK RETURNS	NO	YDS		AVG	TD	LG				
Lewis,M.	11	227		20.6	0	34				
Berrios,B.	2	40	2	20.0	0	32				
Total	13	267		20.5	0	34				
Opponents	21	498		23.7	1	100				
PUNT RETURNS	NO	YDS		AVG	TD	LG				
Berrios,B.	15	199		13.3	1	43				
McIntosh,R.	1	6		5.0	0	0				
Bethel,P.	1	13		13.0	0	0				
Mayes,R.	0	9		0.0	0	9				
Total	17	227	1	13.4	1	43				
Opponents	17	128		7.5	0	26				
FUMBLE BETUBNIC	NO	V-1-		A	TD	10				
FUMBLE RETURNS Thomas C	NO 1	<b>Yds</b> 9		<b>Avg</b> 9.0	<b>TD</b> 0	<u>LG</u> 9				
Thomas,C. Quarterman,S.	1	9 17		9.0 17.0	1	<u>9</u> 17				
Jackson,J.	1	18		17.0 18.0	1	18				
Jackson,M.	0	0		0.0	1	0				
Total	3	44		14.7	3	18				
Opponents	1	3		3.0	Ö	5				
								_		
ALL PURPOSE	<u> </u>	RUSI		REC	PR	KOR		<u>R</u>	TOT	AVG/
Walton,M.	9	774		166	0	0	(		940	104.
Richards,A.	9	8		<u>632</u>	0	0	(		640	71.
<u>Yearby,J.</u> Coley,S.	9	522 0		65 492	0	0	(		<u>587</u> 492	65. 54.
Njoku,D.	9	0		432	0	0		)	432	48.0
Lewis,M.	9	0		<del>432</del> 91	0	227			318	35.
Berrios,B.	9	0		76	199	40	(		315	35.0
Herndon IV,C.	9	0		277	0	0		)	277	30.
Edwards,G.	7	136		0	0	0	(		136	19.4
Harris,D.	9	0	(	90	Ō	Ō	(	)	90	10.0
Colbert,A.	7	0	(	0	0	0		16	46	6.0
Homer,T.	8	35		0	0	0	(		35	4.
Dobard,S.	8	0		32	0	0	(		32	4.
Williams,M.	9	10		<u>19</u>	0	0		)	20	2.
Rosier,M. Bethel,P.	<u>4</u> 8	19 0		0 0	0 13	0	(		19 13	<u>4.</u> 1.
Johnson,Ja.	9	0		0	0	0		1	11	1.
Mayes,R.	9	0		0	9	0	(		9	1.0
McIntosh,R.	9	0		0	6	0	(		6	0.
Pinckney,M.	9	0		0	0	0			2	0.
Elder,C.	9	0		0	0	0			2	0.
Smith,M.	9	0	(	0	0	0		.3	-3	-0.
Team	8	-9		0	0	0		)	-9	-1.
Kaaya,B.	9	-117		0	0	0		)	-117	-13.0
Total	9	1369		2372	227	267		58	4293	477.0
Opponents	9	1320		1912	128	498		30	3938	437.
PUNTING	NO.	YDS	AVG	LONG	TB	FC	120	50+	BLKD	
Vogel,J.	47	2084	44.3	63	1	22	16	13	1	
Team	1	17	17.0	17	0	0	0	0	0	
Total	48	2101	43.8	63	1	22	16	13	11	
Opponents	55	2246	40.8	63		19	12	10	3	
KICKOFFS	NO.	YDS	AVG	TB	ОВ	RETN	NET	YDLN		
Badgley,M.	60	3852	64.2	37	1	KEIN	NEI	IDLN		
Total	60	3852	64.2	37 37	1	498	40.5	24		
Opponents	42	2615	62.3	27	i	267	39.8	25		
FIELD GOALS	FGM-F0		01-19	20-29	30-39	40-49	50-99	LG	BLK	
Badgley,M.	12-15	80.0	0-0	4-5	2-4	5-5	1-1	51	2	
FG SEQUENCE	MIAMI (	(FL)	OPPON	ENTS						
FAMU	33		(31)							
FAU	24,(27)		(38)							
Appalachian State	(44)		(31),41							
Georgia Tech	-		-							
Florida State	(37),(51		(31),(32							
North Carolina	35,(47),	(22)	(42),(52							
Virginia Tech	(29)	20		7),(38),42						
		J 1	(77) (26	1 (37)						
Notre Dame Pittsburgh	(43),(38 (46),(48		(37),(26 43	0),(23)						

Numbers in (parentheses) indicate field goal was made.

	GP-GS	UA	AT	TT	TFL-YDS	SACK-YDS	INT-YDS	PBU	QBH	FR-YDS	FF	BLK S
9 Elder.C.	9	42	14	56	3.5-27	2.0-22	1-2	9	1			
Quarterman,S.	9	28	28	56	7.5-27	1.5-6			5	1-17		
Jenkins,R.	9	38	12	50	2.0-6	0.5-4	2-0	3				
Carter Sr.,J.	9	33	14	47	0.5-0			2				
Pinckney,M.	9	24	16	40	6.5-26	2.5-19	1-2	2	2			
McIntosh,R.	9	20	15	35	8.0-29	1.5-6	12	2		<del>.</del>	<u> </u>	2
Norton,K.	9	19	13	32	8.5-17	1.0-1	<del> </del>		1			
Johnson,Ja.	9	17	9	26	2.5-6	1.5-5	1-11	2	1	·		1
			9				1-11		1	1.0	<u> </u>	
A Thomas,C.	8	15		24	8.0-39	3.5-24	· · · · · · · · · · · · · · · · · · ·	2	1	1-9	· ·	
Jackson,D.		14	8	22	5.5-26	2.0-19	· · · · · · · · · · · · · · · · · · ·	3	<u> </u>	<del> </del>	<del> </del>	:-
McCloud,Z.	9	13	8	21	1.5-1		<u> </u>	1	4			
Harris,T.	9	16	4	20	7.5-29	3.0-19		1	1		1	
Jackson,J.	9	10	10	20	6.5-29	4.5-23			1	1-18	1	
Redwine,S.	8	12	7	19				2				
Colbert,A.	7	11	7	18	1.5-4		1-46	3				
Owens,D.	8	7	6	13	1.5-1			1				
Willis,G.	6	11	2	13	5.0-17	1.5-8			1			
Perry,C.	9	4	7	11							1	
Young,M.	8	7	3	10		· · · · · · · · · · · · · · · · · · ·	· · · · · · · · · · · · · · · · · · ·	•	•			
Smith,M.	9	4	5	9	· · ·	· · · · · · · · · · · · · · · · · · ·	13	•	•			
	7	4	4	8	3.5-9	<del> </del>		· · · · · · · · · · · · · · · · · · ·	<u> </u>	<u> </u>	<del> </del>	
Jenkins,C.	8	4	2	8 6	<u> </u>	· · · · · · · · · · · · · · · · · · ·	•	•	•	1.0	<u> </u>	
Homer,T.					·		•			1-0	<u> </u>	· ·
Jackson,M.	9	2	4	6	<u> </u>	· · · · · · · · · · · · · · · · · · ·	· · · · · · · · · · · · · · · · · · ·	•		1-0	·	<del>_ ;</del>
Bethel,P.	8	4	2	6	<u> </u>				1	<u> </u>		I
Knowles,R.	8	4	1	5		<u> </u>		•				
Wright,C.	8	4	1	5								
Finley,R.	8	3	1	4								
Herndon IV,C.	9	2	2	4								
Fines,R.	3	2	1	3	0.5-1							
Coley,S.	9	2	1	3			· · · · · · · · · · · · · · · · · · ·	-				
Badgley,M.	9	3		3	· ·	· ·	•	•	•		<u> </u>	
	9	1	2	3		<del></del>		•	•			
Mayes,R.		<u> </u>	<u>Z</u>		·	· · · · · · · · · · · · · · · · · · ·	· · · · · ·	•	•	<u> </u>	·	
McCray,T.	2	2		3	<u>.</u>	·	· · · · · · · · · · · · · · · · · · ·		•	<u> </u>	·	
Moten,A.		1	2	3	0.5-1	·	<u> </u>			<u> </u>		
Edwards,G.	7	1_	1	2								
Gordinier,J.	3	1	11	2								
Walton,M.	9	1	1	2								
Henley,T.	3	1		1								
Mullins,D.	2	1		1								
Dobard,S.	8	1		1								
Williams,M.	9		1		0.5-1	· · · · · · · · · · · · · · · · · · ·		•	•			
Vogel, J.	9	1		<del>-</del>	0.5 1	<del></del>	<del></del>	•	•	<del></del>	·	
	9		· ·	1	<u>.</u>	·	· · · · · · · · · · · · · · · · · · ·	•	•	<u> </u>	<u> </u>	<u> </u>
Njoku,D.					· · · · · ·	· · · · · · · · · · · · · · · · · · ·	· · · · · · · · · · · · · · · · · · ·	•	•	·_	·	
Butler, J.	9		1		<u> </u>	·	· · · · · · · · · · · · · · · · · · ·			·	<u> </u>	
Isidora,D.	9	l l	<u> </u>		<u> </u>	<u> </u>	· · · · · · · · · · · · · · · · · · ·	<u>:</u>	•	<u> </u>	<u> </u>	
Lewis,M.	9							1				
tal	9	391	227	618	81-296	25-156	7-58	34	20	5-44	4	5
ponents			156	519	49.0-206	21-144	6-80		15		7	4
	9	363		213	43.0-200	21 177		23		2-3	3	
	9	363			49.0-200			23				
ARTERS												
ense	LT		LG	C		RG RT	WR/TE	WR/TE/FB	WR	WR	RB	QB
ense							WR/TE					Kaaya
<b>ense</b> rida A&M J	LT	McI McI	<b>LG</b> Dermott	C	der Is	RG RT sidora Odogw sidora Odogw	<b>WR/TE</b> yu Njoku yu Herndon IV	WR/TE/FB	WR	WR Coley Coley	RB	<b>QB</b> Kaaya Kaaya
ense ida A&M J	<b>LT</b> Darling	McI McI	<b>LG</b> Dermott	<b>C</b> Line	der Is	RG RT sidora Odogw sidora Odogw	<b>WR/TE</b> yu Njoku yu Herndon IV	WR/TE/FB Herndon IV	WR Richards Richards	WR Coley Coley	<b>RB</b> Walton	Kaaya Kaaya
ense ida A&M J uppalachian State	<b>LT</b> Darling  Darling  Darling	McI McI McI	<b>LG</b> Dermott Dermott	Lino Lino Lino	der Is der Is der Is	RG RT sidora Odogy sidora Odogy sidora Odogy	WR/TE yu Njoku yu Herndon IV yu Herndon IV	WR/TE/FB Herndon IV M. Williams M. Williams	<b>WR</b> Richards	WR Coley Coley Coley	RB Walton Walton Walton	Kaaya Kaaya Kaaya
ense ida A&M ppalachian State eorgia Tech	LT Darling Darling Darling Darling Darling	McI McI McI	LG Dermott Dermott Dermott	Ling Ling Ling Ling	der Is der Is der Is der Is	RG RT sidora Odogy sidora Odogy sidora Odogy sidora Odogy	WR/TE YU Njoku YU Herndon IV YU Herndon IV YU Njoku	WR/TE/FB Herndon IV M. Williams M. Williams Herndon IV	WR Richards Richards Harris Richards	WR Coley Coley Coley Coley	RB Walton Walton Walton Walton	Kaaya Kaaya Kaaya Kaaya
ense ida A&M J Appalachian State Georgia Tech ida State	LT Darling Darling Darling Darling Darling	McI McI McI McI McI	LG Dermott Dermott Dermott Dermott	Lino Lino Lino Lino Lino	der Is der Is der Is der Is der Is	RG RT sidora Odogw sidora Odogw sidora Odogw sidora Odogw sidora Odogw sidora Odogw	WR/TE YU Njoku YU Herndon IV YU Herndon IV YU Njoku YU Njoku	WR/TE/FB Herndon IV M. Williams M. Williams Herndon IV Herndon IV	WR Richards Richards Harris Richards Richards	WR Coley Coley Coley Coley Coley Coley	RB Walton Walton Walton Walton	Kaaya Kaaya Kaaya Kaaya Kaaya
ense ida A&M J Appalachian State Georgia Tech rida State th Carolina	LT Darling Darling Darling Darling Darling Darling Darling Darling	McC McC McC McC McC	LG Dermott Dermott Dermott Dermott Dermott Dermott Dermott Dermott	Lino Lino Lino Lino Lino Lino	der is der is der is der is der is der is	RG RT sidora Odogw sidora Odogw sidora Odogw sidora Odogw sidora Odogw sidora Odogw sidora St. Lou	WR/TE  YU Njoku  YU Herndon IV  YU Hyou  Njoku  YU Njoku  YU Njoku  Herndon IV	WR/TE/FB Herndon IV M. Williams M. Williams Herndon IV Herndon IV M. Williams	WR Richards Richards Harris Richards Richards Richards	WR Coley Coley Coley Coley Coley Coley Coley	RB Walton Walton Walton Walton Walton	Kaaya Kaaya Kaaya Kaaya Kaaya Kaaya
ense  rida A&M  J  Appalachian State  Georgia Tech  rida State  th Carolina  /irginia Tech	LT Darling Darling Darling Darling Darling Darling Darling Darling Darling	McC McC McC McC McC McC	LG Dermott Dermott Dermott Dermott Dermott Dermott Dermott Dermott Dermott	Linc Linc Linc Linc Linc Linc Linc	der is der is der is der is der is der is der is	RG RT sidora Odogy sidora Odogy sidora Odogy sidora Odogy sidora Odogy sidora St. Lou sidora St. Lou	WR/TE yu Njoku yu Herndon IV yu Herndon IV yu Njoku yu Njoku yu Njoku yiis Herndon IV	WR/TE/FB Herndon IV M. Williams M. Williams Herndon IV Herndon IV M. Williams Berrios	WR Richards Richards Harris Richards Richards Richards Richards Richards	WR Coley Coley Coley Coley Coley Coley Coley Coley Coley	RB Walton Walton Walton Walton Walton Walton Walton Walton	Kaaya Kaaya Kaaya Kaaya Kaaya Kaaya Kaaya
ida A&M J.,ppalachian State ieorgia Tech ida State th Carolina (Irginia Tech lotre Dame	LT  Darling	McI McI McI McI McI McI McI	Dermott	Linc Linc Linc Linc Linc Linc Linc Linc	der Is der Is der Is der Is der Is der Is der Is	RG RT sidora Odogy sidora Odogy sidora Odogy sidora Odogy sidora Odogy sidora Odogy sidora St. Lou sidora St. Lou sidora St. Lou	WR/TE YU Njoku YU Herndon IV YU Herndon IV YU Njoku YU Njoku YU Njoku JIS Herndon IV JIS Berrios	WR/TE/FB Herndon IV M. Williams M. Williams Herndon IV Herndon IV M. Williams Berrios Edwards	WR Richards Richards Harris Richards Richards Richards Richards Richards Richards	WR Coley	RB Walton Walton Walton Walton Walton Walton Walton Walton Walton	Kaaya Kaaya Kaaya Kaaya Kaaya Kaaya Kaaya
ida A&M Inppalachian State popalachian State peorgia Tech popalachian State peorgia Tech popalachian State peopalachian State peopalachian State peopalachian State peopalachian State peopalachian State peopalachian State	LT Darling Darling Darling Darling Darling Darling Darling Darling Darling	McI McI McI McI McI McI McI	LG Dermott Dermott Dermott Dermott Dermott Dermott Dermott Dermott Dermott	Linc Linc Linc Linc Linc Linc Linc	der Is der Is der Is der Is der Is der Is der Is	RG RT sidora Odogy sidora Odogy sidora Odogy sidora Odogy sidora Odogy sidora St. Lou sidora St. Lou	WR/TE YU Njoku YU Herndon IV YU Herndon IV YU Njoku YU Njoku YU Njoku JIS Herndon IV JIS Herndon IV JIS Berrios	WR/TE/FB Herndon IV M. Williams M. Williams Herndon IV Herndon IV M. Williams Berrios	WR Richards Richards Harris Richards Richards Richards Richards Richards	WR Coley Coley Coley Coley Coley Coley Coley Coley Coley	RB Walton Walton Walton Walton Walton Walton Walton Walton	Kaaya Kaaya Kaaya Kaaya Kaaya Kaaya Kaaya
pense ida A&M	LT  Darling	McI McI McI McI McI McI McI	Dermott	Linc Linc Linc Linc Linc Linc Linc Linc	der Is der Is der Is der Is der Is der Is der Is	RG RT sidora Odogy sidora Odogy sidora Odogy sidora Odogy sidora Odogy sidora Odogy sidora St. Lou sidora St. Lou sidora St. Lou	WR/TE YU Njoku YU Herndon IV YU Herndon IV YU Njoku YU Njoku YU Njoku JIS Herndon IV JIS Berrios	WR/TE/FB Herndon IV M. Williams M. Williams Herndon IV Herndon IV M. Williams Berrios Edwards	WR Richards Richards Harris Richards Richards Richards Richards Richards Richards	WR Coley	RB Walton Walton Walton Walton Walton Walton Walton Walton Walton	Kaaya Kaaya Kaaya Kaaya Kaaya Kaaya Kaaya
pense ida A&M	LT  Darling	McI McI McI McI McI McI McI	Dermott	Linc Linc Linc Linc Linc Linc Linc Linc	der Is der Is der Is der Is der Is der Is der Is	RG RT sidora Odogy sidora Odogy sidora Odogy sidora Odogy sidora Odogy sidora Odogy sidora St. Lou sidora St. Lou sidora St. Lou	WR/TE YU Njoku YU Herndon IV YU Herndon IV YU Njoku YU Njoku YU Njoku JIS Herndon IV JIS Berrios	WR/TE/FB Herndon IV M. Williams M. Williams Herndon IV Herndon IV M. Williams Berrios Edwards	WR Richards Richards Harris Richards Richards Richards Richards Richards Richards	WR Coley	RB Walton Walton Walton Walton Walton Walton Walton Walton Walton	Kaaya Kaaya Kaaya Kaaya Kaaya Kaaya Kaaya
ense rida A&M J Appalachian State Seorgia Tech rida State tth Carolina //riginia Tech Notre Dame ssburgh //riginia	LT  Darling	McI McI McI McI McI McI McI	Dermott	Linc Linc Linc Linc Linc Linc Linc Linc	der Is der Is der Is der Is der Is der Is der Is	RG RT sidora Odogy sidora Odogy sidora Odogy sidora Odogy sidora Odogy sidora Odogy sidora St. Lou sidora St. Lou sidora St. Lou	WR/TE YU Njoku YU Herndon IV YU Herndon IV YU Njoku YU Njoku YU Njoku JIS Herndon IV JIS Berrios	WR/TE/FB Herndon IV M. Williams M. Williams Herndon IV Herndon IV M. Williams Berrios Edwards	WR Richards Richards Harris Richards Richards Richards Richards Richards Richards	WR Coley	RB Walton Walton Walton Walton Walton Walton Walton Walton Walton	Kaaya Kaaya Kaaya Kaaya Kaaya Kaaya Kaaya
ense ida A&M  ppalachian State eorgia Tech ida State th Carolina irginia Tech otre Dame sburgh irginia C State	LT  Darling	McC McC McC McC McC McC McC	LG Dermott	Linc Linc Linc Linc Linc Linc Linc	der Is	RG RT sidora Odogy sidora Odogy sidora Odogy sidora Odogy sidora Odogy sidora Odogy sidora St. Lou	WR/TE YU Njoku YU Herndon IV YU Herndon IV YU Njoku YU Njoku YU Njoku YU Njoku JIS Herndon IV JIS Berrios JIS Herndon IV	WR/TE/FB Herndon IV M. Williams M. Williams Herndon IV Herndon IV M. Williams Berrios Edwards Berrios	WR Richards Richards Harris Richards Richards Richards Richards Richards Richards Richards	WR Coley	RB Walton	Kaaya Kaaya Kaaya Kaaya Kaaya Kaaya Kaaya Kaaya
ense ida A&M J Appalachian State eieorgia Tech ida State th Carolina firiginia Tech lotre Dame sburgh firiginia IC State ense	LT  Darling	McC McC McC McC McC McC McC	LG Dermott	C Linc Linc Linc Linc Linc Linc	der Is	RG RT sidora Odogy sidora Odogy sidora Odogy sidora Odogy sidora Odogy sidora Odogy sidora St. Lou	WR/TE YU Njoku YU Herndon IV YU Herndon IV YU Njoku	WR/TE/FB Herndon IV M. Williams M. Williams Herndon IV Herndon IV M. Williams Berrios Edwards Berrios OLB	WR Richards Richards Harris Richards Richards Richards Richards Richards Richards Richards Richards	WR Coley	RB Walton	Kaaya Kaaya Kaaya Kaaya Kaaya Kaaya Kaaya Kaaya
ense  rida A&M  J Appalachian State seorgia Tech rida State th Carolina //irginia Tech Jotre Dame sburgh //irginia IC State  ke  rense rida A&M	LT Darling	McC	LG Dermott	Linc Linc Linc Linc Linc Linc Linc Dinc Linc Linc	der is de	RG RT sidora Odogy sidora Odogy sidora Odogy sidora Odogy sidora Odogy sidora St. Lou	WR/TE  YU Njoku  YU Herndon IV  YU Njoku  YU Njoku  YU Njoku  YU Njoku  YU Njoku  YU Njoku  IIS Herndon IV  IIS Herndon IV  IIS Herndon IV  IIS Berrios  IIS Berrios  IIS Herndon IV	WR/TE/FB Herndon IV M. Williams M. Williams Herndon IV Herndon IV M. Williams Berrios Edwards Berrios  OLB Pinckney	WR Richards CB COBert	WR Coley	RB Walton	Kaaya Kaaya Kaaya Kaaya Kaaya Kaaya Kaaya Kaaya
ense ida A&M	LT Darling	McC McC McC McC McC McC McC	LG Dermott	C Linc Linc Linc Linc Linc Linc Linc Linc	der is de	RG RT Sidora Odogy Sidora Odogy Sidora Odogy Sidora Odogy Sidora Odogy Sidora Odogy Sidora St. Lou	WR/TE  YU Njoku  YU Herndon IV  YU Njoku  YU N	WR/TE/FB Herndon IV M. Williams M. Williams Herndon IV Herndon IV M. Williams Berrios Edwards Berrios  OLB Pinckney Pinckney	WR Richards	WR Coley	RB Walton  Carter Carter	Kaaya Kaaya Kaaya Kaaya Kaaya Kaaya Kaaya Kaaya Saaya
ense  ida A&M  )  pppalachian State eorgia Tech rida State th Carolina firginia Tech lotre Dame sburgh firginia IC State (e  ense ida A&M  ) ppalachian State	LT  Darling	McI McE McE McE McE McE McE McE McE	LIG Dermott	C Linc Linc Linc Linc Linc Linc Linc Linc	der Is	RG RT sidora Odogy sidora Odogy sidora Odogy sidora Odogy sidora Odogy sidora Odogy sidora St. Lou	WR/TE  YU Njoku  Herndon IV  YU Herndon IV  YU Njoku  Jis Herndon IV  LB ILB  Quarterman  Guarterman  Jud Quarterman	WR/TE/FB Herndon IV M. Williams M. Williams Herndon IV Herndon IV M. Williams Berrios Edwards Berrios  OLB Pinckney Pinckney Pinckney	WR Richards Richards Harris Richards	CB Elder Elder Elder Elder Elder Elder Elder Elder Coley	RB Walton S Carter Carter Carter	Kaaya Kaaya Kaaya Kaaya Kaaya Kaaya Kaaya Kaaya Saya S
ense rida A&M J J J Appalachian State seorgia Tech rida State th Carolina //irginia Tech votre Dame ssburgh //irginia NC State  //ense rida A&M J J Appalachian State Seorgia Tech	LT  Darling	McI McE McE McE McE McE McE McE McE	LG Dermott	Linc Linc Linc Linc Linc Linc Linc Linc	der Is for Is der Is for Is fo	RG RT sidora Odogy sidora Odogy sidora Odogy sidora Odogy sidora Odogy sidora Odogy sidora St. Lou sidora St. L	WR/TE YU Njoku YU Herndon IV YU Herndon IV YU Njoku YU Nj	WR/TE/FB Herndon IV M. Williams M. Williams Herndon IV Herndon IV M. Williams Berrios Edwards Berrios  OLB Pinckney Pinckney	WR Richards Richards Harris Richards	CB Elder	RB Walton Carter Carter Carter Carter	Kaaya Saya S
ense  ida A&M  J Appalachian State Seorgia Tech rida State th Carolina //iriginia Tech otore Dame sburgh //iriginia JC State (Se  ida A&M  J Appalachian State Seorgia Tech	LT  Darling	McC McC McC McC McC McC McC	LIG Dermott	C Linc Linc Linc Linc Linc Linc Linc Linc	der Is de	RG RT sidora Odogy sidora Odogy sidora Odogy sidora Odogy sidora Odogy sidora Odogy sidora St. Lou sidora St. L	WR/TE YU Njoku YU Herndon IV YU Herndon IV YU Njoku YU Nj	WR/TE/FB Herndon IV M. Williams M. Williams Herndon IV Herndon IV M. Williams Berrios Edwards Berrios  OLB Pinckney Pinckney Pinckney	WR Richards Richards Harris Richards	CB Elder Elder Elder Elder Elder Elder Elder Elder Coley	RB Walton S Carter Carter Carter	Kaaya Saya S
ense rida A&M J Appalachian State Seorgia Tech rida State rth Carolina //riginia Tech Notre Dame ssburgh //riginia NC State Ke  fense rida A&M J Appalachian State	LT  Darling	MCE	LG Dermott	Linc Linc Linc Linc Linc Linc Linc Linc	der Is de	RG RT sidora Odogy sidora Odogy sidora Odogy sidora Odogy sidora Odogy sidora Odogy sidora St. Lou sidora St. L	WR/TE YU Njoku YU Herndon IV YU Herndon IV YU Njoku YU Nj	WR/TE/FB Herndon IV M. Williams M. Williams Herndon IV Herndon IV M. Williams Berrios Edwards Berrios  OLB Pinckney Pinckney Pinckney Pinckney	WR Richards Richards Harris Richards	CB Elder	RB Walton Carter Carter Carter Carter	Kaaya Kaaya Kaaya Kaaya Kaaya Kaaya Kaaya Saaya Saaya Saya S
ense ida A&M	LT Darling	McC McC McC McC McC McC McC McC McC	LG Dermott Der	C Linco Linc	der is de	RG RT sidora Odogy sidora Odogy sidora Odogy sidora Odogy sidora Odogy sidora Odogy sidora St. Lou sidora St. L	WR/TE  YU Njoku  YU Herndon IV  YU Njoku  YU Njoku	WR/TE/FB Herndon IV M. Williams M. Williams Herndon IV Herndon IV M. Williams Berrios Edwards Berrios  OLB Pinckney Pinckney Pinckney Pinckney Pinckney Pinckney Pinckney	WR Richards	CB Elder	RB Walton Carter Carter Carter Carter Carter Carter Ja. Johnson	Kaaya Kaaya Kaaya Kaaya Kaaya Kaaya Kaaya S Jenkin Jenkin Jenkin Jenkin
ense ida A&M	LT Darling	MCI MCI MCI MCI MCI MCI MCI MCI NCI NCI N N N N N N	LIG Dermott De	Linc Linc Linc Linc Linc Linc Linc Linc	der Is de	RG RT sidora Odogy sidora Odogy sidora Odogy sidora Odogy sidora Odogy sidora Odogy sidora St. Lou sidora St. L	WR/TE  YU Njoku  YU Herndon IV  YU Herndon IV  YU Njoku  Jis Herndon IV  Jis H	WR/TE/FB Herndon IV M. Williams M. Williams Herndon IV Herndon IV M. Williams Berrios Edwards Berrios  OLB Pinckney	WR Richards	CB Elder	RB Walton Carter Carter Carter Carter Carter Ja. Johnson Carter	Kaaya Kaaya Kaaya Kaaya Kaaya Kaaya Kaaya Saaya Saaya Saaya Jenkin Jenkin Jenkin Jenkin
ida A&M	LT Darling	McC McC McC McC McC McC McC McC	LG Dermott Der	C Lince Linc	der Is	RG RT sidora Odogy sidora Odogy sidora Odogy sidora Odogy sidora Odogy sidora Odogy sidora St. Lou sidora St. L	WR/TE YU Njoku Herndon IV YU Herndon IV YU Njoku YU Njoku YU Njoku YU Njoku JIS Herndon IV JIS JUSTINIA GUARTERMAN J	WR/TE/FB Herndon IV M. Williams M. Williams Herndon IV Herndon IV M. Williams Berrios Edwards Berrios  OLB Pinckney	Richards Colbert Redwine Redwine Redwine Redwine Redwine Redwine Redwine Robert Colbert	CB Elder	RB Walton Carter	Kaaya Jenkin
nse da A&M  ppalachian State eorgia Tech da State th Carolina riginia Tech otre Dame burgh irginia C State e e ense da A&M  ppalachian State eorgia Tech da State th Carolina riginia C State e e ense da A&M	LT Darling	McC McC McC McC McC McC McC McC	LIG Dermott De	Linc Linc Linc Linc Linc Linc Linc Linc	der Is	RG RT sidora Odogy sidora Odogy sidora Odogy sidora Odogy sidora Odogy sidora Odogy sidora St. Lou sidora St. L	WR/TE YU Njoku Herndon IV YU Herndon IV YU Njoku YU Njoku YU Njoku YU Njoku JIS Herndon IV JIS JUSTINIA GUARTERMAN J	WR/TE/FB Herndon IV M. Williams M. Williams Herndon IV Herndon IV M. Williams Berrios Edwards Berrios  OLB Pinckney	WR Richards	CB Elder	RB Walton Carter Carter Carter Carter Carter Ja. Johnson Carter	Kaaya Kaaya Kaaya Kaaya Kaaya Kaaya Kaaya Kaaya Kaaya S Jenkir Jenkir Jenkir Jenkir Jenkir



PASSING													
#15 KAAYA,B.	ATT	COMP		PCT	YARDS	TD		ONG	SACK	YDS	EF		
FAMU	18	12		66.7	135	4		26	1	88		3.0	
FAU	31	17	2	54.8	191	0		46	0	0	93	3.7	
Appalachian State	27	21	1	77.8	368	3		62	1	8	22	1.5	
Georgia Tech	19	13	0	58.4	241	1		48	0	0	192	2.3	
Florida State	32	19	1	59.4	214	2		38	3	14	129	9.9	
North Carolina	31	16	0	51.6	224	0		33	2	13	112	2.3	
Virginia Tech	38	23	1	50.5	323	2		48	8	57	144	4.0	
Notre Dame	42	26		61.9	288	1		24	5	41	122	2.6	
Pittsburgh	47	32	0	68.1	356	4		41	1	3	159	9.8	
TOTALS	285	179		62.8	2340	17		62	21	144	14		
#12 ROSIER,M.	ATT	COMP	INT	PCT	YARDS	TD	10	ONG	SACK	YDS	EF	FIC	
FAMU	3	1		33.3	15	0		15	0	0	75		
Appalachian State		1		00.0	17	0		17	0	0		2.8	
TOTALS	4	2		5 <b>0.0</b>	32	0		17	0	0	117		
IUIALS				JU.U	JZ			1/	U			1.2	
RUSHING	NO-YDS/TD	FAMU	FAU	APP STATE	GT	FSU	UNC	VT	NOTRE DAME	PITT	UVA	NCST	DUKE
Walton,M. RB	144-774/10	15-116/1	17-155/4	16-130/2	15-44/1	14-39/0	24-82/0	11-38/0	18-45/1	14-125/1	-	-	
Yearby, J. RB	87-522/6	7-105/2	20-121/1	8-30/1	9-65/1	10-39/0	10-74/1	9-59/0	6-1/0	8-28/0	-	-	
Edwards,G. RB	22-136/1	7-106/1	-	4-14/0	2-7/0	DNP	-	DNP	31/0	6-10/0	-	-	
Homer,T. RB	5-35/0	5-35/0	-	DNP	-	-	-	-	=	-	-	-	
Rosier,M. QB	1-19/1	1-19/1	DNP	-	-	-	DNP	DNP	DNP	DNP	-	-	
Richards, A. WR	2-8/0	-	-	-	-	-	-	-	2-8/0	-	-	-	
Williams, M. FB	1-1/0	-	-	-	-		-	-	=	1-1/0	-	-	
<u>Team</u>	69/0	<del>-</del>	DNP	22/0	12/0	12/0	-	-	<u> </u>	23/0	-	-	
Kaaya,B. QB	29117/1	18/0	2-3/0	18/0	-	314/0	217/0	955/0	635/0	5-17/1	-	-	
RECEIVING	NO-YDS/TD	FAMU	FAU	APP STATE	GT	FSU	UNC	VT	NOTRE DAME	PITT	UVA	NCST	DUKE
Richards, A. WR	31-632/1	2-31/1	3-30/0	4-142/0	2-43/0	4-58/0	2-55/0	3-78/0	3-51/0	8-144/0	-	-	
Coley,S. WR	45-492/8	2-13/1	4-38/0	5-85/2	4-75/1	7-80/2	2-12/0	5-49/0	7-81/0	9-59/2	-	-	
Njoku,D. TE	27-432/4	2-15/0	2-49/0	3-69/1	-	3-17/0	4-82/0	3-69/0	4-45/1	6-86/2	-	-	
Herndon IV,C. TE	21-277/2	2-42/1	2-21/0	1-6/0	2-59/0	1-11/0	2-48/0	4-53/1	5-30/0	2-7/0	_	-	
Walton,M. RB	19-166/0	-											
Lewis,M. WR			-	11/0	3-29/0	3-42/0	3-23/0	3-11/0	3-38/0	3-24/0	-	-	
Harris.D. WR	8-91/0	1-11/0	1-11/0	-	3-29/0 -			2-25/0	3-38/0 2-22/0	3-24/0 2-22/0		-	
	9-90/0	-		5-48/0	-	3-42/0 - -	3-23/0	2-25/0 1-13/0	3-38/0	3-24/0 2-22/0 1-9/0	-		<u>-</u> -
Berrios,B. WR			1-11/0	-	-	3-42/0 -	3-23/0 - - -	2-25/0	3-38/0 2-22/0	3-24/0 2-22/0	-	-	
	9-90/0	-	1-11/0 1-6/0	5-48/0	-	3-42/0 - -	3-23/0 - -	2-25/0 1-13/0	3-38/0 2-22/0 1-14/0	3-24/0 2-22/0 1-9/0	- - -	-	
Berrios,B. WR	9-90/0 7-76/1	1-5/0	1-11/0 1-6/0 -	- 5-48/0 1-13/0	- - 1-22/0	3-42/0 - - 1-6/0	3-23/0 - - -	2-25/0 1-13/0 2-25/1	3-38/0 2-22/0 1-14/0	3-24/0 2-22/0 1-9/0 1-5/0	- - -	- - -	
Berrios,B. WR Yearby,J. RB	9-90/0 7-76/1 10-65/0	- 1-5/0 1-14/0	1-11/0 1-6/0 -	5-48/0 1-13/0 1-6/0	- 1-22/0 1-13/0	3-42/0 - - 1-6/0 -	3-23/0 - - - - 3-4/0	2-25/0 1-13/0 2-25/1	3-38/0 2-22/0 1-14/0	3-24/0 2-22/0 1-9/0 1-5/0	- - -	- - -	<u>-</u>
Berrios,B. WR Yearby,J. RB Dobard,S. TE Williams,M. FB	9-90/0 7-76/1 10-65/0 2-32/0 2-19/1	1-5/0 1-14/0 1-15/0 1-4/1	1-11/0 1-6/0 - 3-21/0 - 1-15/0	- 5-48/0 1-13/0 1-6/0 1-17/0	- 1-22/0 1-13/0 DNP	3-42/0 - - 1-6/0 - -	3-23/0 - - - 3-4/0 -	2-25/0 1-13/0 2-25/1 -	3-38/0 2-22/0 1-14/0 - 1-7/0 -	3-24/0 2-22/0 1-9/0 1-5/0 - -	- - - - -	- - - -	
Berrios,B. WR Yearby,J. RB Dobard,S. TE	9-90/0 7-76/1 10-65/0 2-32/0	1-5/0 1-14/0 1-15/0	1-11/0 1-6/0 - 3-21/0	5-48/0 1-13/0 1-6/0 1-17/0	- 1-22/0 1-13/0 DNP	3-42/0 - - - 1-6/0 - -	3-23/0 - - - - 3-4/0 -	2-25/0 1-13/0 2-25/1 - -	3-38/0 2-22/0 1-14/0 - 1-7/0	3-24/0 2-22/0 1-9/0 1-5/0 -		- - - -	
Berrios,B. WR Yearby,J. RB Dobard,S. TE Williams,M. FB  ALL-PURPOSE YARDS Walton,M.	9-90/0 7-76/1 10-65/0 2-32/0 2-19/1 <b>TOTAL</b> 940	1-5/0 1-14/0 1-15/0 1-4/1 FAMU 116	1-11/0 1-6/0 - 3-21/0 - 1-15/0 FAU 155	5-48/0 1-13/0 1-6/0 1-17/0 	- 1-22/0 1-13/0 DNP - <b>GT</b> 73	3-42/0 - - 1-6/0 - - - FSU 81	3-23/0 - - - 3-4/0 - - - UNC	2-25/0 1-13/0 2-25/1 - - - VT 49	3-38/0 2-22/0 1-14/0 - 1-7/0 - - NOTRE DAME 83	3-24/0 2-22/0 1-9/0 1-5/0 - - - - - PITT 149	- - - - - - - -	- - - - - - - NCST	DUKE
Berrios,B. WR Yearby,J. RB Dobard,S. TE Williams,M. FB ALL-PURPOSE YARDS Walton,M. Richards,A.	9-90/0 7-76/1 10-65/0 2-32/0 2-19/1 <b>TOTAL</b> 940 640	1-5/0 1-14/0 1-15/0 1-4/1 FAMU 116 31	1-11/0 1-6/0 - 3-21/0 - 1-15/0 <b>FAU</b> 155 30	5-48/0 1-13/0 1-6/0 1-17/0 - APP STATE 129 142	- 1-22/0 1-13/0 DNP - <b>GT</b> 73	3-42/0 1-6/0 FSU 81 58	3-23/0 - - - 3-4/0 - - - UNC 105 55	2-25/0 1-13/0 2-25/1 - - - - <b>VT</b> 49 78	3-38/0 2-22/0 1-14/0 - 1-7/0 - - NOTRE DAME 83 59	3-24/0 2-22/0 1-9/0 1-5/0 - - - - - PITT 149 144	- - - - - - - - UVA	- - - - - - NCST	DUKE
Berrios,B. WR Yearby,J. RB Dobard,S. TE Williams,M. FB  ALL-PURPOSE YARDS Walton,M. Richards,A. Yearby,J.	9-90/0 7-76/1 10-65/0 2-32/0 2-19/1 <b>TOTAL</b> 940 640 587	- 1-5/0 1-14/0 1-15/0 1-4/1 <b>FAMU</b> 116 31	1-11/0 1-6/0 - 3-21/0 - 1-15/0 FAU 155 30 142	5-48/0 1-13/0 1-6/0 1-17/0 - - <b>APP STATE</b> 129 142 36	- 1-22/0 1-13/0 DNP - <b>GT</b> 73 43 78	3-42/0 1-6/0	3-23/0 3-4/0 UNC 105 55 78	2-25/0 1-13/0 2-25/1 - - - VT 49	3-38/0 2-22/0 1-14/0 - - 1-7/0 - - - NOTRE DAME 83 59 8	3-24/0 2-22/0 1-9/0 1-5/0 - - - - PITT 149 144 28	- - - - - - - - - UVA		
Berrios,B. WR Yearby,J. RB Dobard,S. TE Williams,M. FB  ALL-PURPOSE YARDS Walton,M. Richard,A. Yearby,J. Coley,S.	9-90/0 7-76/1 10-65/0 2-32/0 2-19/1 <b>TOTAL</b> 940 640 587 492	- 1-5/0 1-14/0 1-15/0 1-4/1 FAMU 116 31 119	1-11/0 1-6/0 - 3-21/0 - 1-15/0 <b>FAU</b> 155 30 142 38	5-48/0 1-13/0 1-6/0 1-17/0 - - APP STATE 129 142 36 85	- 1-22/0 1-13/0 DNP - <b>GT</b> 73	3-42/0 1-6/0 FSU 81 58 39 80	3-23/0 3-4/0 UNC 105 55 78 12	2-25/0 1-13/0 2-25/1	3-38/0 2-22/0 1-14/0 - 1-7/0 - - NOTRE DAME 83 59 8	3-24/0 2-22/0 1-9/0 1-5/0 - - - - - - - - - - 149 144 28 59	- - - - - - - - - - - - -		DUKE
Berrios, B. WR Yearby, J. RB Dobard, S. TE Williams, M. FB  ALL-PURPOSE YARDS Walton, M. Richards, A. Yearby, J. Coley, S. Njoku, D.	9-90/0 7-76/1 10-65/0 2-32/0 2-19/1 <b>TOTAL</b> 940 640 587 492 432	- 1-5/0 1-14/0 1-15/0 1-4/1 FAMU 116 31 119 13	1-11/0 1-6/0 - 3-21/0 - 1-15/0 FAU 155 30 142 38 49	5-48/0 1-13/0 1-6/0 1-17/0 - - <b>APP STATE</b> 129 142 36 85 69	- 1-22/0 1-13/0 DNP - - <b>GT</b> 73 43 78 75	3-42/0 1-6/0	3-23/0 3-4/0 UNC 105 55 78 12 82	2-25/0 1-13/0 2-25/1 VT 49 78 59 49 69	3-58/0 2-22/0 1-14/0 - 1-7/0 - - NOTRE DAME 83 59 8 8 81	3-24/0 2-22/0 1-9/0 1-5/0 - - - - - - - - 149 144 28 59 86	- - - - - - - - - - - - - - - - - - -		DUKE
Berrios, B. WR Yearby, J. RB Dobard, S. TE Williams, M. FB  ALL-PURPOSE YARDS Walton, M. Richards, A. Yearby, J. Coley, S. Njoku, D. Lewis, M.	9-90/0 7-76/1 10-65/0 2-32/0 2-19/1  TOTAL 940 640 587 492 432 318	1-5/0 1-14/0 1-15/0 1-4/1 FAMU 116 31 119 13 15	1-11/0 1-6/0 - 3-21/0 - 1-15/0 <b>FAU</b> 155 30 142 38	5-48/0 1-13/0 1-6/0 1-17/0  APP STATE 129 142 36 85 69 28	- 1-22/0 1-13/0 DNP	3-42/0 1-6/0 81 58 39 80 17	3-23/0 3-4/0 UNC 105 55 78 12	2-25/0 1-13/0 2-25/1	3-38/0 2-22/0 1-14/0 - 1-7/0 - - - NOTRE DAME 83 59 8 8 81 45 78	3-24/0 2-22/0 1-9/0 1-5/0 - - - - - - - 149 144 28 59 86 105	- - - - - - - - - - - - -		DUKE
Berrios, B. WR Yearby, J. RB Dobard, S. TE Williams, M. FB  ALL-PURPOSE YARDS Walton, M. Richards, A. Yearby, J. Coley, S. Njoku, D.	9-90/0 7-76/1 10-65/0 2-32/0 2-19/1 <b>TOTAL</b> 940 640 587 492 432 318 315	- 1-5/0 1-14/0 1-15/0 1-4/1 FAMU 116 31 119 13	1-11/0 1-6/0 - 3-21/0 - 1-15/0 FAU 155 30 142 38 49 11	5-48/0 1-13/0 1-6/0 1-17/0 - - <b>APP STATE</b> 129 142 36 85 69	- 1-22/0 1-13/0 DNP	3-42/0 1-6/0	3-23/0 - - 3-4/0 - - - - - - - - - - - - -	2-25/0 1-13/0 2-25/1 - - - VT 49 78 59 49 69 25 25	3-38/0 2-22/0 1-14/0 - 1-7/0 - - - NOTRE DAME 83 59 8 81 45 78 30	3-24/0 2-22/0 1-9/0 1-5/0 - - - - - - - - 149 144 28 59 86	- - - - - - - - - - - - -		DUKE
Berrios, B. WR Yearby, J. RB Dobard, S. TE Williams, M. FB  ALL-PURPOSE YARDS Walton, M. Richards, A. Yearby, J. Coley, S. Njoku, D. Lewis, M. Berrios, B. Herndon IV, C.	9-90/0 7-76/1 10-65/0 2-32/0 2-19/1 TOTAL 940 640 587 492 432 318 315 277	1-5/0 1-14/0 1-15/0 1-4/1 FAMU 116 31 119 13 15 11 60 42	1-11/0 1-6/0 - 3-21/0 - 1-15/0 FAU 155 30 142 38 49	5-48/0 1-13/0 1-6/0 1-17/0 - APP STATE 129 142 36 85 69 28 57 6	- 1-22/0 1-13/0 DNP	3-42/0 1-6/0	3-23/0 3-4/0 105 55 78 12 82 60	2-25/0 1-13/0 2-25/1 - - - - - - - - - - - - -	3-38/0 2-22/0 1-14/0 - - 1-7/0 - - - - NOTRE DAME 83 59 8 81 45 78 30 30	3-24/0 2-22/0 1-9/0 1-5/0 - - - - - - - - 149 144 28 59 86 105 27	- - - - - - - - - - - - - - - - - - -		DUKE
Berrios, B. WR Yearby, J. RB Dobard, S. TE Williams, M. FB  ALL-PURPOSE YARDS Walton, M. Richards, A. Yearby, J. Coley, S. Njoku, D. Lewis, M. Berrios, B. Herndon IV.C. Edwards, G.	9-90/0 7-76/1 10-65/0 2-32/0 2-19/1  TOTAL 940 640 587 492 432 318 315 277	1-5/0 1-14/0 1-15/0 1-4/1 FAMU 116 31 119 13 15 11 10 60	1-11/0 1-6/0 - 3-21/0 - 1-15/0 FAU 155 30 142 38 49 11 17	5-48/0 1-13/0 1-6/0 1-17/0 - APP STATE 129 142 36 85 69 28 57 6	- 1-22/0 1-13/0 DNP	3-42/0 1-6/0 81 58 39 80 17 72	3-23/0 - - 3-4/0 - - - - - - - - - - - - -	2-25/0 1-13/0 2-25/1 - - - - - - - - - - - - -	3-58/0 2-22/0 1-14/0 - 1-7/0 - - - NOTRE DAME 83 59 8 81 45 78 30 30 -1	3-24/0 2-22/0 1-9/0 1-5/0 - - - - - - - - - 149 144 28 59 86 105 27	- - - - - - - - - - - - - - - - - - -		DUKE
Berrios, B. WR Yearby, J. RB Dobard, S. TE Williams, M. FB  ALL-PURPOSE YARDS Walton, M. Richards, A. Yearby, J. Coley, S. Njoku, D. Lewis, M. Berrios, B. Herndon IV, C. Edwards, G. Harris, D.	9-90/0 7-76/1 10-65/0 2-32/0 2-19/1  TOTAL 940 640 587 492 432 318 315 277 136 90	1-5/0 1-14/0 1-15/0 1-15/0 1-4/1  FAMU 116 31 119 13 15 11 60 42 106 -	1-11/0 1-6/0 - 3-21/0 - 1-15/0 FAU 155 30 142 38 49 11 17 21 -	5-48/0 1-13/0 1-16/0 1-17/0 	- 1-22/0 1-13/0 DNP GT 73 43 78 75 27 59	3-42/0 1-6/0	3-23/0 - - 3-4/0 - - - 105 55 78 12 82 60 - 48	2-25/0 1-13/0 2-25/1 - - - - - - - - - - - - -	3-38/0 2-22/0 1-14/0 - - 1-7/0 - - - - NOTRE DAME 83 59 8 81 45 78 30 30	3-24/0 2-22/0 1-9/0 1-5/0 - - - - - - - - 149 144 28 59 86 105 27 7			DUKE
Berrios, B. WR Yearby, J. RB Dobard, S. TE Williams, M. FB  ALL-PURPOSE YARDS Walton, M. Richards, A. Yearby, J. Coley, S. Njoku, D. Lewis, M. Berrios, B. Herndon IV, C. Edwards, G. Harris, D. Colbert, A.	9-90/0 7-76/1 10-65/0 2-32/0 2-19/1  TOTAL 940 640 587 492 432 318 315 277 136 90	1-5/0 1-14/0 1-15/0 1-4/1 FAMU 116 31 119 13 15 11 60 42 106	1-11/0 1-6/0 - 3-21/0 - 1-15/0 FAU 155 30 142 38 49 11 17	5-48/0 1-13/0 1-6/0 1-17/0  APP STATE 129 142 36 85 69 28 57 6 14 48 DNP	- 1-22/0 1-13/0 DNP	3-42/0 1-6/0	3-23/0 3-4/0 - 105 55 78 82 60	2-25/0 1-13/0 2-25/1 - - - - - - - - - - - - - - - - - - -	3-58/0 2-22/0 1-14/0 - 1-7/0 - - - NOTRE DAME 83 59 8 81 45 78 30 30 - 1	3-24/0 2-22/0 1-9/0 1-5/0 - - - - - - - 149 144 28 59 86 105 27 7 10		NCST	DUKE
Berrios,B. WR Yearby,J. RB Dobard,S. TE Williams,M. FB  ALL-PURPOSE YARDS Walton,M. Richards,A. Yearby,J. Coley,S. Njoku,D. Levis,M. Berrios,B. Herndon IV,C. Edwards,G. Harris,D. Colbert,A. Homer,T.	9-90/0 7-76/1 10-65/0 2-32/0 2-19/1  TOTAL 940 640 587 492 432 318 315 277 136 90 46 35	1-5/0 1-14/0 1-15/0 1-15/0 1-4/1  FAMU 116 31 119 13 15 11 60 42 106 - 46 35	1-11/0 1-6/0 - 3-21/0 - 1-15/0  FAU 155 30 142 38 49 11 17 21 - 6 DNP	5-48/0 1-13/0 1-16/0 1-17/0 	- 1-22/0 1-13/0 DNP	3-42/0 1-6/0 81 58 39 80 17 72 11 DNP	3-23/0 3-4/0 105 - 55 - 78 12 82 - 60 - 48	2-25/0 1-13/0 2-25/1 - - - VT 49 78 59 49 69 25 25 53 DNP 13	3-38/0 2-22/0 1-14/0 - 1-7/0 - - - - NOTRE DAME 83 59 8 8 81 45 78 30 30 - 1	3-24/0 2-22/0 1-9/0 1-5/0 - - - - - - - - - - - - - - - - - - -			DUKE
Berrios, B. WR Yearby, J. RB Dobard, S. TE Williams, M. FB  ALL-PURPOSE YARDS Walton, M. Richards, A. Yearby, J. Coley, S. Njoku, D. Lewis, M. Berrios, B. Herndon IV, C. Edwards, G. Harris, D. Colbert, A.	9-90/0 7-76/1 10-65/0 2-32/0 2-19/1  TOTAL 940 640 587 492 432 318 315 277 136 90	1-5/0 1-14/0 1-15/0 1-4/1 FAMU 116 31 119 13 15 11 60 42 106	1-11/0 1-6/0 - 3-21/0 - 1-15/0  FAU 155 30 142 38 49 11 17 21 - 6 DNP	5-48/0 1-13/0 1-6/0 1-17/0 	- 1-22/0 1-13/0 DNP	3-42/0	3-23/0 3-4/0 105 55 78 12 82 60 - 48	2-25/0 1-13/0 2-25/1 - - - VT 49 78 59 49 69 25 25 25 33 DNP 13 -	3-38/0 2-22/0 1-14/0 - 1-7/0 - - - NOTRE DAME 83 59 8 81 45 78 30 30 -1 14	3-24/0 2-22/0 1-9/0 1-5/0 - - - - - - - - - - - - - - - - - - -			DUKE

DNP

11

DNP

DNP

DNP

DNP

Rosier,M.

Bethel,P.

Johnson, Ja.

McIntosh,R.

Elder,C. Pinckney,M. Smith,M. <u>Team</u> Kaaya,B.

19

13

9

19

13

11

9

6

DNP

6

# U

# **2016 STATISTICS** (OVERALL: 5-4, ACC: 2-3, HOME: 3-2, AWAY: 2-2, NEUTRAL: 0-0)

TOTAL TACKLES	UA-A	TOT	FAMU	FAÚ	APP STATE	GT	FSU	UNC	VT	NOTRE DAME	PITT	UVA	NCST	DUKE
Elder,C. DB Quarterman,S. LB	42-14 28-28	<u>56</u> 56	2-0 5-2	3-0 2-1	6-1 0-2	3-0 5-3	6-0 3-1	11-3 6-5	1-5 2-6	<u>4-2</u> 5-3	6-3 0-5	-	-	<del></del>
Jenkins,R. DB	38-12	50	4-1	3-2	3-1	6-0	6-0	9-5	2-1	2-1	3-1	-	-	
Carter Sr., J. DB	33-14	47	1-0	4-0	3-3	9-0	2-1	3-2	6-5	3-1	2-2	-	-	
Pinckney,M. LB McIntosh,R. DL	24-16 20-15	<u>40</u> 35	2-1 6-2	6-3 2-1	1-3 0-3	3-1 0-1	<u>4-1</u> 2-2	2-4 3-3	3-1 1-2	3-0 5-0	0-2 1-1	-	-	
Norton.K. DL	19-13	32	2-1	2-0	2-3	2-1	3-0	1-2	4-2	1-1	2-3	-	-	
Johnson, Ja. DB	17-9	26	4-1	2-1	2-2	4-0	2-0	0-2	1-2	0-1	2-0	-	-	
Thomas,C. DL	15-9	24 22	2-1	3-0	3-6 2-4	1-0	4-0	0-2	DNP	2-0 DND	-	-	-	
<u>Jackson,D. DL</u> McCloud,Z. LB	14-8 13-8	21	4-1 1-0	<u>4-1</u> 3-0	0-3	1-1 -	3-0 3-0	<u>0-1</u> 2-0	<u>DNP</u> 2-3	<u>DNP</u> 1-0	1-2	-		<del></del>
Jackson, J. DL	10-10	20	0-1	3-0	0-2	1-0	1-1	2-1	2-4	1-1	-	-	-	
Harris,T. DL	16-4	20	-	-	-	6-1	1-0	1-1	2-0	4-0	2-2	-	-	
Redwine,S. DB Colbert,A. DB	12-7 11-7	19 18	2-0	1-0 DNP	2-1 DNP	<u>1-1</u>	4-2 1-0	1-1 1-4	<u>DNP</u> 3-3	6-0	1-2 -	-		
Willis,G. DL	11-2	13	DNP	2-0	2-1	4-0	1-1	DNP	DNP	1-0	1-0	-	-	
Owens,D. LB	7-6	13	DNP	2-0	-	-	2-0	0-1	1-2	2-1	0-2	-	-	
Perry,C. LB	4-7	11	0-1	-	1-1 2-0	1-0	-	0-2	0-1	<u>2-1</u>	0-1	-	-	
Young,M. DB Smith,M. LB	7-3 4-5	<u>10</u> 9	1-0 1-2		1-2	DNP -	2-0	1-0 -	0-1	-	3-3			<u>-</u>
Jenkins, C. DL	4-4	8	3-0	DNP	DNP	1-1	-	0-3	-	-	-	-	-	
Jackson,M. DB	2-4	6	2-1	-	0-1	0-1	-	0-1		-	-	-	-	_
Bethel, P. DL	4-2 4-2	<u>6</u>	1-0	1-0	1-0 DNP	-	1-1 1-0	0-1	2-1 1-1	DNP	-	-	-	
Homer,T. Wright,C. DB	4-2 4-1	<u> </u>	1-0	1-0	1-0	DNP	1-0	U-I -	<u> - </u>	0-1	1-0	-	-	
Knowles,R. DB	4-1	5	1-1	1-0	-	DNP	-	1-0	-	-	1-0	-	-	
Herndon IV,C.	2-2	4	1-2	1-0	-	-	-	-	-	- 0.1	=	-	-	
Finley,R. DB Badgley,M.	3-1 3-0	3	3-0 -	2-0	DNP -	-	-	-	-	0-1 1-0	-	-	-	<del></del>
Mayes,R. DB	1-2	3	-	<u> </u>	0-1	-		-	0-1	1-0	-	-	-	
Moten,A. DL	1-2	3	DNP	DNP	0-1	-	-	0-1	-	-	1-0	-	-	
Fines,R. DL	2-1	3	1-1	-	DNP	DNP	DNP	DNP	1-0	DNP	DNP	-	-	
TACKLES FOR LOSS	UA-A	тот	FAMU	FAU	APP STATE	GT	FSU	UNC	VT	NOTRE DAME	PITT	UVA	NCST	DUKE
Norton,K. DL	7-3	8.5	1.5-3	1.0-1	2.0-6	-	1.0-1	-	2.0-2	-	1.0-4	-	-	
Thomas, C. DL	5-6	8.0	1.0-8	1.0-1	3.0-14	- 0.5.1	2.0-14	1.0-2	DNP	-	-	-	-	
McIntosh,R. DL Quarterman,S. LB	6-4 6-3	8.0 7.5	2.0-8 2.5-2	1.5-5 0.5-2	0.5-1	0.5-1 1.0-3	-	1.5-5 1.0-3	1.0-3 1.0-11	1.0-5	1.5-7	-	-	
Harris,T. DL	6-3	7.5	-	- 0.3-2	- 0.5-1	3.0-8	1.0-2	0.5-1	- 1.0-11	1.0-2	2.0-16	-	-	
Jackson, J. DL	5-3	6.5	-	2.0-10	1.0-2	1.0-4	0.5-5	-	2.0-8	-	-	-	-	
Pinckney,M. LB	4-5	6.5	70.20	1.5-11	0.5-0	1.0-8	1.0-3	1.0-2	- DND	1.0-1	0.5-1	-	-	
<u>Jackson,D. DL</u> Willis,G. DL	5-1 4-2	5.5 5.0	3.0-20 DNP	1.0-2 2.0-7	1.0-3 1.5-3	1.0-2	0.5-5	0.5-1 DNP	DNP DNP	DNP -		-	-	<del></del>
Elder,C. DB	3-1	3.5	-	-	1.0-10	-	-	2.5-17	-	-	-	-	-	_
Jenkins,C. DL	3-1	3.5	3.0-8	DNP	DNP	0.5-1	-	-	-	-	-	-	-	
Johnson, Ja. DB	2-1 0-4	2.5	1.0-2	0.5-3 1.0-6	1.0-1	-	-	- 10.0	-	<u>-</u>	-	-	-	
Jenkins,R. DB McCloud,Z. LB	1-1	2.0 1.5	-	1.0-6	-	-	-	1.0-0		<u> </u>	0.5-0			
Owens,D. LB	1-1	1.5	DNP	-	-	-	-	-	1.5-1	-	-	-	-	-
Colbert, A. DB					DND			-	0.5-1	1.0-3	-	-		
	1-1	1.5		DNP	DNP	-	-						-	
Williams,M.	1-1 0-1	0.5	0.5-1	-	-	-	-	-	-	-	- DND	-	-	
Williams,M. Fines,R. DL	1-1 0-1 0-1	0.5 0.5	0.5-1 0.5-1	-	- DNP		- DNP			- DNP	DNP		-	
Williams,M.	1-1 0-1	0.5	0.5-1	-	-	- DNP	-	- DNP	-	-	DNP	-		
Williams,M. Fines,R. DL Moten,A. DL Carter Sr.,J. DB	1-1 0-1 0-1 0-1 0-1	0.5 0.5 0.5 0.5	0.5-1 0.5-1 DNP -	- DNP -	- DNP 0.5-1 -	DNP - -	DNP - -	DNP - -	- - -	DNP - -	DNP - 0.5-0	- - -	-	-
Williams,M. Fines,R. DL Moten,A. DL Carter Sr.,J. DB	1-1 0-1 0-1 0-1 0-1 <b>UA-A</b>	0.5 0.5 0.5 0.5 <b>TOT</b>	0.5-1 0.5-1 DNP -	- DNP -	DNP 0.5-1	DNP - - GT	DNP - - -	DNP UNC	- - - - VT	DNP -	DNP - 0.5-0 <b>PITT</b>	- - - - UVA	- - - NCST	DUKE
Williams,M. Fines,R. DL Moten,A. DL Carter Sr.,J. DB  SACKS Jackson,J. DL	1-1 0-1 0-1 0-1 0-1 0-1 <b>UA-A</b> 4-1	0.5 0.5 0.5 0.5 0.5 <b>TOT</b> 4.5	0.5-1 0.5-1 DNP -	- DNP - <b>FAU</b> 2.0-10	- DNP 0.5-1 - APP STATE	DNP - -	- DNP - - - <b>FSU</b> 0.5-5	DNP - -	- - - - <b>VT</b> 1.0-4	DNP - -	DNP - 0.5-0	- - -	-	
Williams,M. Fines,R. DL Moten,A. DL Carter Sr.,J. DB  SACKS Jackson,J. DL Thomas,C. DL Harris,T. DL	1-1 0-1 0-1 0-1 0-1 0-1 <b>UA-A</b> 4-1 3-1 3-0	0.5 0.5 0.5 0.5 <b>TOT</b> 4.5 3.5 3.0	0.5-1 0.5-1 DNP - FAMU	- DNP - <b>FAU</b> 2.0-10 1.0-1	DNP 0.5-1 - - APP STATE - 1.5-12	- DNP - - - - - 1.0-4 - - 2.0-7	DNP - - -	DNP UNC -	- - - - VT	DNP NOTRE DAME	DNP - 0.5-0 <b>PITT</b> -	- - - - - UVA	- - - NCST	DUKE
Williams,M. Fines,R. DL Moten,A. DL Carter Sr.,J. DB  SACKS Jackson,J. DL Thomas,C. DL Harris,T. DL Pinckney,M. LB	1-1 0-1 0-1 0-1 0-1 0-1 <b>UA-A</b> 4-1 3-1 3-0 1-3	0.5 0.5 0.5 0.5 <b>TOT</b> 4.5 3.5 3.0 2.5	0.5-1 0.5-1 DNP - - FAMU - - -	- DNP - FAU 2.0-10 1.0-1 - 1.5-11	DNP 0.5-1 - APP STATE - 1.5-12	- DNP	- DNP - - - - 0.5-5 1.0-11 -	- DNP - - - - - - -	- - - - VT 1.0-4 DNP -	DNP NOTRE DAME	DNP - 0.5-0 PITT - - 1.0-12	- - - - - - - - -	- - - NCST - - -	DUKE
Williams,M. Fines,R. DL Moten,A. DL Carter Sr.,J. DB  SACKS  Jackson,J. DL Thomas,C. DL Harris,T. DL Pinckney,M. LB Elder,C. DB	1-1 0-1 0-1 0-1 0-1 0-1 <b>UA-A</b> 4-1 3-1 3-0 1-3 2-0	0.5 0.5 0.5 0.5 10T 4.5 3.5 3.0 2.5	0.5-1 0.5-1 DNP - FAMU - - - -	- DNP - <b>FAU</b> 2.0-10 1.0-1	DNP 0.5-1 - - APP STATE - 1.5-12	- DNP - - - - - 1.0-4 - - 2.0-7	- DNP - - - <b>FSU</b> 0.5-5 1.0-11	- DNP - - - - UNC - -	- - - - VT 1.0-4 DNP - -	DNP NOTRE DAME	DNP - 0.5-0 <b>PITT</b> - - 1.0-12	- - - - - - - -	- - - NCST - -	DUKE
Williams,M. Fines,R. DL Moten,A. DL Carter Sr.,J. DB  SACKS Jackson,J. DL Thomas,C. DL Harris,T. DL Pinckney,M. LB Elder,C. DB Jackson,D. DL Johnson, Ja. DB	1-1 0-1 0-1 0-1 0-1 0-1 <b>UA-A</b> 4-1 3-1 3-0 1-3 2-0 2-0	0.5 0.5 0.5 0.5 10T 4.5 3.5 3.0 2.5 2.0 2.0	0.5-1 0.5-1 DNP - - FAMU - - -	- DNP - FAU 2.0-10 1.0-1 - 1.5-11	DNP 0.5-1 	- DNP	- DNP - - - - - - 0.5-5 1.0-11 - -	- DNP - - - - - - - - 1.0-12	- - - - VT 1.0-4 DNP -	DNP NOTRE DAME	DNP - 0.5-0 PITT 1.0-12	- - - - - - - - -	- - - NCST - - -	DUKE
Williams,M. Fines,R. DL Moten,A. DL Carter Sr.,J. DB  SACKS Jackson,J. DL Thomas,C. DL Harris,T. DL Pinckney,M. LB Elder,C. DB Jackson,D. DL Johnson,Ja. DB Quarterman,S. LB	1-1 0-1 0-1 0-1 0-1 0-1 <b>UA-A</b> 4-1 3-1 3-0 1-3 2-0 2-0 1-1	0.5 0.5 0.5 0.5 10T 4.5 3.5 3.0 2.5 2.0 2.0 1.5	0.5-1 0.5-1 DNP - - - - - - - 2.0-19 1.0-2	- DNP - 2.0-10 1.0-1 - 1.5-11 - 0.5-3	DNP 0.5-1 - - APP STATE - 1.5-12 - - - 1.0-10 - - 0.5-1	- DNP	- DNP	- DNP	- - - VT 1.0-4 DNP - - - DNP	- DNP	DNP - 0.5-0  PITT - 1.0-12	- - - - - - - - - - - - -	- - - NCST - - - - - - - -	DUKE
Williams,M. Fines,R. DL Moten,A. DL Carter Sr.,J. DB  SACKS  Jackson,J. DL Thomas,C. DL Harris,T. DL Pinckney,M. LB Elder,C. DB Jackson,D. DL Johnson,Ja. DB Quarterman,S. LB Willis,G. DL	1-1 0-1 0-1 0-1 0-1 0-1 <b>UA-A</b> 4-1 3-1 3-0 1-3 2-0 2-0 1-1 1-1	0.5 0.5 0.5 0.5 10T 4.5 3.5 3.0 2.5 2.0 2.0 1.5 1.5	0.5-1 0.5-1 DNP - FAMU - - - - - 2.0-19 1.0-2 - DNP	- DNP - PAU 2.0-10 1.0-1 - 1.5-11 0.5-3 - 1.0-3	DNP 0.5-1 - - APP STATE - 1.5-12 - - 1.0-10 - - 0.5-1	- DNP	- DNP	- DNP	- - - - 1.0-4 DNP - - - DNP - - -	DNP NOTRE DAME	DNP - 0.5-0  PITT 1.0-12	- - - - - - - - - - - - -	- - - NCST - - - - - - - - -	DUKE
Williams,M. Fines,R. DL Moten,A. DL Carter Sr.,J. DB  SACKS Jackson,J. DL Thomas,C. DL Harris,T. DL Pinckney,M. LB Elder,C. DB Jackson,D. DL Johnson,Ja. DB Quarterman,S. LB Willis,G. DL Michtosh,R. DL	1-1 0-1 0-1 0-1 0-1 0-1 <b>UA-A</b> 4-1 3-1 3-0 1-3 2-0 2-0 1-1 1-1 1-1	0.5 0.5 0.5 0.5 10T 4.5 3.5 3.0 2.5 2.0 1.5 1.5	0.5-1 0.5-1 DNP - - - - - - - 2.0-19 1.0-2	- DNP - 2.0-10 1.0-1 - 1.5-11 - 0.5-3	DNP 0.5-1 - - APP STATE - 1.5-12 - - - 1.0-10 - - 0.5-1	- DNP	- DNP	- DNP		- DNP	DNP - 0.5-0  PITT - 1.0-12	- - - - - - - - - - - - -	- - - NCST - - - - - - - -	DUKE
Williams,M. Fines,R. DL Moten,A. DL Carter Sr.,J. DB  SACKS  Jackson,J. DL Thomas,C. DL Harris,T. DL Pinckney,M. LB Elder,C. DB Jackson,D. DL Johnson,Ja. DB Quarterman,S. LB Willis,G. DL	1-1 0-1 0-1 0-1 0-1 0-1 <b>UA-A</b> 4-1 3-1 3-0 1-3 2-0 2-0 1-1 1-1	0.5 0.5 0.5 0.5 10T 4.5 3.5 3.0 2.5 2.0 2.0 1.5 1.5	0.5-1 0.5-1 DNP - - - - - - 2.0-19 1.0-2 - DNP	- DNP - PAU 2.0-10 1.0-1 - 1.5-11 - 0.5-3 - 1.0-3 0.5-3	DNP 0.5-1 	- DNP	- DNP	- DNP	- - - - 1.0-4 DNP - - - DNP - - -	- DNP	DNP - 0.5-0  PITT 1.0-12	- - - - - - - - - - - - - - - -	- - - - - - - - - - - - - - - -	DUKE
Williams,M. Fines,R. DL Moten,A. DL Carter Sr.,J. DB  SACKS Jackson,J. DL Thomas,C. DL Harris,T. DL Pinckney,M. LB Elder,C. DB Jackson,D. DL Johnson,Ja. DB Quarterman,S. LB Willis,G. DL McIntosh,R. DL Norton,K. DL Jenkins,R. DB	1-1 0-1 0-1 0-1 0-1 0-1 0-1 UA-A 4-1 3-1 3-0 1-3 2-0 2-0 1-1 1-1 1-1 1-0 0-1	0.5 0.5 0.5 0.5 10T 4.5 3.5 3.0 2.5 2.0 2.0 1.5 1.5	0.5-1 0.5-1 DNP 2.0-19 1.0-2	- DNP - 2.0-10 1.0-1 1.5-11 - 0.5-3 - 1.0-3 0.5-3 - 0.5-4	DNP 0.5-1 	- DNP	PNP	- DNP		- DNP	DNP - 0.5-0  PITT 1.0-12	- UVA		
Williams,M. Fines,R. DL. Moten,A. DL. Carter Sr.,J. DB  SACKS Jackson,J. DL. Thomas,C. DL. Harris,T. DL. Pinckney,M. LB. Elder,C. DB. Jackson,D. DL. Johnson,Ja. DB. Quarterman,S. LB. Willis,G. DL. McIntosh.R. DL. Norton,K. DL. Jenkins,R. DB.	1-1 0-1 0-1 0-1 0-1 0-1 0-1 UA-A 4-1 3-1 3-0 1-3 2-0 2-0 1-1 1-1 1-1 1-1 1-0 0-1	0.5 0.5 0.5 0.5 10T 4.5 3.5 3.0 2.5 2.0 2.0 1.5 1.5	0.5-1 0.5-1 DNP - - - - - - - 2.0-19 1.0-2 - - DNP - - - - - - - - - - - - - - - - - - -	- DNP - 2.0-10 1.0-1 1.5-11 - 1.0-3 0.5-3 - 3 0.5-4	DNP 0.5-1 1.5-12 1.0-10 0.5-1 0.5-1 APP STATE	- DNP	- DNP	- DNP		- DNP	DNP 0.5-0  PITT 1.0-12 PITT	- UVA		- - - - - - - - - - - - - - - - - - -
Williams,M. Fines,R. DL Moten,A. DL Carter Sr.,J. DB  SACKS Jackson,J. DL Thomas,C. DL Harris,T. DL Pinckney,M. LB Elder,C. DB Jackson,D. DL Johnson,Ja. DB Quarterman,S. LB Willis,G. DL McIntosh,R. DL Norton,K. DL Jenkins,R. DB  PUNT RETURNS Berrios,B.	1-1 0-1 0-1 0-1 0-1 0-1 0-1 0-1  UA-A 4-1 3-1 3-0 1-3 2-0 2-0 1-1 1-1 1-1 1-0 0-1  NO-YDS 15-199	0.5 0.5 0.5 0.5 10T 4.5 3.5 3.0 2.5 2.0 2.0 1.5 1.5	0.5-1 0.5-1 DNP	- DNP - 2.0-10 1.0-1 1.5-11 - 0.5-3 - 1.0-3 0.5-3 - 0.5-4	DNP 0.5-1 	- DNP	PNP	- DNP		- DNP	DNP - 0.5-0  PITT 1.0-12	- UVA		
Williams,M. Fines,R. DL. Moten,A. DL. Carter Sr.,J. DB  SACKS Jackson,J. DL. Thomas,C. DL. Harris,T. DL. Pinckney,M. LB. Elder,C. DB. Jackson,D. DL. Johnson,Ja. DB. Quarterman,S. LB. Willis,G. DL. McIntosh.R. DL. Norton,K. DL. Jenkins,R. DB.	1-1 0-1 0-1 0-1 0-1 0-1 0-1 UA-A 4-1 3-1 3-0 1-3 2-0 2-0 1-1 1-1 1-1 1-1 1-0 0-1	0.5 0.5 0.5 0.5 10T 4.5 3.5 3.0 2.5 2.0 2.0 1.5 1.5	0.5-1 0.5-1 DNP - - - - - - - 2.0-19 1.0-2 - - DNP - - - - - - - - - - - - - - - - - - -	- DNP - 2.0-10 1.0-1 - 1.5-11 - 1.0-3 0.5-3 - 0.5-4 FAU 3-17	DNP 0.5-1 1.5-12 - 1.0-10 - 0.5-1 0.5-1 0.5-1	- DNP	- DNP	- DNP DNP		- DNP	DNP 0.5-0  PITT 1.0-12	- UVA	- NCST	
Williams,M. Fines,R. DL Moten,A. DL Carter Sr.,J. DB  SACKS Jackson,J. DL Thomas,C. DL Harris,T. DL Pinckney,M. LB Elder,C. DB Jackson,D. DL Johnson,Ja. DB Quarterman,S. LB Willis,G. DL McIntosh,R. DL Norton,K. DL Jenkins,R. DB  PUNT RETURNS Berrios,B. Bethel,P. McIntosh,R.	1-1 0-1 0-1 0-1 0-1 0-1 0-1 0-1  UA-A 4-1 3-1 3-0 1-3 2-0 2-0 1-1 1-1 1-1 1-0 0-1  NO-YDS 15-199 1-13 1-6	0.5 0.5 0.5 0.5 10T 4.5 3.5 3.0 2.5 2.0 2.0 1.5 1.5	0.5-1 0.5-1 DNP	- DNP - 2.0-10 1.0-1 - 1.5-11 - 1.0-3 0.5-3 - 2.0-5-4 FAU 3-17 - 1-6	DNP 0.5-1 1.5-12 - 1.0-10 - 0.5-1 0.5-1	- DNP	- DNP	- DNP		- DNP	DNP	- UVA		
Williams,M. Fines,R. DL Moten,A. DL Carter Sr.,J. DB  SACKS Jackson,J. DL Thomas,C. DL Harris,T. DL Pinckney,M. LB Elder,C. DB Jackson,D. DL Johnson,Ja. DB Quarterman,S. LB Willis,G. DL McIntosh,R. DL Norton,K. DL Jenkins,R. DB  PUNT RETURNS Bertios,B. Bethel,P. McIntosh,R. KICK RETURNS	1-1 0-1 0-1 0-1 0-1 0-1 0-1 0-1  UA-A 4-1 3-1 3-0 1-3 2-0 2-0 1-1 1-1 1-1 1-0 0-1  NO-YDS 15-199 1-13 1-6  NO-YDS	0.5 0.5 0.5 0.5 10T 4.5 3.5 3.0 2.5 2.0 2.0 1.5 1.5 1.5	0.5-1 0.5-1 0.5-1 DNP -  FAMU 2.0-19 1.0-2 DNP	- DNP - PAU 2.0-10 1.0-1 - 1.5-11 - 0.5-3 - 0.5-3 - 0.5-4 PAU 3-17 - 1-6 FAU		GT 1.0-4	PSU 0.5-5 1.0-11	- DNP			DNP 0.5-0  PITT 1.0-12	- UVA		
Williams,M. Fines,R. DL Moten,A. DL Carter Sr.,J. DB  SACKS Jackson,J. DL Thomas,C. DL Harris,T. DL Pinckney,M. LB Elder,C. DB Jackson,D. DL Johnson,Ja. DB Quarterman,S. LB Willis,G. DL McIntosh,R. DL Norton,K. DL Jenkins,R. DB  PUNT RETURNS Berrios,B. Bethel,P. McIntosh,R.	1-1 0-1 0-1 0-1 0-1 0-1 0-1 0-1  UA-A 4-1 3-1 3-0 1-3 2-0 2-0 1-1 1-1 1-1 1-0 0-1  NO-YDS 15-199 1-13 1-6	0.5 0.5 0.5 0.5 10T 4.5 3.5 3.0 2.5 2.0 2.0 1.5 1.5 1.5	0.5-1 0.5-1 0.5-1 DNP -  FAMU 1.0-2 - DNP	- DNP - 2.0-10 1.0-1 - 1.5-11 - 1.0-3 0.5-3 - 2.0-5-4 FAU 3-17 - 1-6	DNP 0.5-1 1.5-12 - 1.0-10 - 0.5-1 0.5-1	- DNP	PSU 0.5-5 1.0-11	- DNP		- DNP	DNP 0.5-0  PITT 1.0-12	- UVA UVA UVA UVA UVA		
Williams,M. Fines,R. DL Moten,A. DL Carter Sr.,J. DB  SACKS Jackson,J. DL Thomas,C. DL Harris,T. DL Pinckney,M. LB Elder,C. DB Jackson,D. DL Johnson,Ja. DB Quarterman,S. LB Willis,G. DL McIntosh,R. DL Norton,K. DL Jenkins,R. DB  PUNT RETURNS Berrios,B. Bethel,P. McIntosh,R. KICK RETURNS Lewis,M. Berrios,B.	1-1 0-1 0-1 0-1 0-1 0-1 0-1 0-1  UA-A 4-1 3-1 3-0 1-3 2-0 2-0 1-1 1-1 1-1 1-0 0-1  NO-YDS 15-199 1-13 1-6  NO-YDS 5-88 2-40	0.5 0.5 0.5 0.5 10T 4.5 3.5 3.0 2.5 2.0 2.0 1.5 1.5 1.5	0.5-1 0.5-1 0.5-1 DNP -  FAMU 2.0-19 1.0-2 - DNP	- DNP - 2.0-10 1.0-1 1.5-11 - 2.0-5-3 - 3.0-5-3 - 0.5-4 FAU 3-17 - 1-6 FAU		GT 1.0-4	PSU 0.5-5 1.0-11	- DNP			DNP			DUKE
Williams,M. Fines,R. DL Moten,A. DL Carter Sr.,J. DB  SACKS Jackson,J. DL Thomas,C. DL Harris,T. DL Pinckney,M. LB Elder,C. DB Jackson,D. DL Johnson,Ja. DB Quarterman,S. LB Willis,G. DL Millis,G. DL Norton,K. DL Jenkins,R. DB  PUNT RETURNS Berrios,B. Bethel,P. McIntosh,R. KICK RETURNS Lewis,M. Berrios,B.	1-1 0-1 0-1 0-1 0-1 0-1 0-1 0-1  UA-A 4-1 3-1 3-0 1-3 2-0 2-0 1-1 1-1 1-1 1-0 0-1  NO-YDS 15-199 1-13 1-6  NO-YDS 5-88 2-40  NO-YDS	0.5 0.5 0.5 0.5 10T 4.5 3.5 3.0 2.5 2.0 2.0 1.5 1.5 1.5	0.5-1 0.5-1 0.5-1 DNP -  FAMU 2.0-19 1.0-2 DNP TAMU 3-55 1-13 - FAMU FAMU	- DNP - PAU 2.0-10 1.0-1 1.5-11 - 0.5-3 - 0.5-4 PAU 3-17 - 1-6 FAU - FAU - FAU		- DNP	FSU 3-58	- DNP			DNP		- NCST	DUKE
Williams,M. Fines,R. DL Moten,A. DL Carter Sr.,J. DB  SACKS Jackson,J. DL Thomas,C. DL Harris,T. DL Pinckney,M. LB Elder,C. DB Jackson,D. DL Johnson,Ja. DB Quarterman,S. LB Willis,G. DL McIntosh,R. DL Norton,K. DL Jenkins,R. DB  PUNT RETURNS Berrios,B. Bethel,P. McIntosh,R. KICK RETURNS Lewis,M. Berrios,B.  INT. RETURNS Smith,M.	1-1 0-1 0-1 0-1 0-1 0-1 0-1 0-1  UA-A 4-1 3-1 3-0 1-3 2-0 2-0 1-1 1-1 1-1 1-0 0-1  NO-YDS 15-199 1-13 1-6  NO-YDS 5-88 2-40  NO-YDS 1-3	0.5 0.5 0.5 0.5 10T 4.5 3.5 3.0 2.5 2.0 2.0 1.5 1.5 1.5	0.5-1 0.5-1 0.5-1 DNP -  FAMU 2.0-19 1.0-2 - DNP	- DNP - 2.0-10 1.0-1 1.5-11 - 2.0-5-3 - 3.0-5-3 - 0.5-4 FAU 3-17 - 1-6 FAU	DNP 0.5-1	- DNP	PSU 0.5-5 1.0-11	- DNP			DNP			DUKE
Williams,M. Fines,R. DL Moten,A. DL Carter Sr.,J. DB  SACKS Jackson,J. DL Thomas,C. DL Harris,T. DL Pinckney,M. LB Elder,C. DB Jackson,D. DL Johnson,Ja. DB Quarterman,S. LB Willis,G. DL Millis,G. DL Norton,K. DL Jenkins,R. DB  PUNT RETURNS Berrios,B. Bethel,P. McIntosh,R. KICK RETURNS Lewis,M. Berrios,B.	1-1 0-1 0-1 0-1 0-1 0-1 0-1 0-1 0-1 0-1	0.5 0.5 0.5 0.5 10T 4.5 3.5 3.0 2.5 2.0 2.0 1.5 1.5 1.5	0.5-1 0.5-1 0.5-1 DNP -  FAMU 2.0-19 1.0-2 - DNP FAMU 3-55 1-13 - FAMU - FAMU -	- DNP		- DNP	FSU	- DNP			DNP 0.5-0  PITT 1.0-12			DUKE
Williams,M. Fines,R. DL Moten,A. DL Carter Sr.,J. DB  SACKS Jackson,J. DL Thomas,C. DL Harris,T. DL Pinckney,M. LB Elder,C. DB Jackson,D. DL Johnson,Ja. DB Quarterman,S. LB Willis,G. DL McIntosh,R. DL Norton,K. DL Jenkins,R. DB  PUNT RETURNS Berrios,B. Bethel,P. McIntosh,R. KICK RETURNS Lewis,M. Berrios,B.  INT. RETURNS Smith,M. Pinckney,M. Elder,C. Johnson,Ja.	1-1 0-1 0-1 0-1 0-1 0-1 0-1 0-1 0-1 0-1	0.5 0.5 0.5 0.5 10T 4.5 3.5 3.0 2.5 2.0 2.0 1.5 1.5 1.5	0.5-1 0.5-1 0.5-1 DNP -  FAMU 2.0-19 1.0-2 DNP FAMU 3-55 1-13 - FAMU	- DNP	DNP 0.5-1 1.5-12 - 1.0-10 0.5-1	GT 1.0-4 - 2.0-7 1.0-8	FSU 0.5-5 1.0-11 0.5-5	- DNP			DNP 0.5-0  PITT 1.0-12			DUKE
Williams,M. Fines,R. DL Moten,A. DL Carter Sr.,J. DB  SACKS Jackson,J. DL Thomas,C. DL Harris,T. DL Pinckney,M. LB Elder,C. DB Jackson,D. DL Johnson,Ja, DB Quarterman,S. LB Willis,G. DL McIntosh,R. DL Norton,K. DL Jenkins,R. DB  PUNT RETURNS Berrios,B. Bethel,P. McIntosh,R. KICK RETURNS Lewis,M. Berrios,B. Brinckney,M. Berrios,B. Brinckney,M. Elder,C. Johnson,Ja, Jenkins,R.	1-1 0-1 0-1 0-1 0-1 0-1 0-1 0-1 0-1 0-1	0.5 0.5 0.5 0.5 10T 4.5 3.5 3.0 2.5 2.0 2.0 1.5 1.5 1.5	0.5-1 0.5-1	- DNP - PAU 2.0-10 1.0-1 - 1.5-11 - 0.5-3 - 0.5-3 - 0.5-4  FAU 3-17 - 1-6  FAU		GT 1-5	FSU	- DNP			DNP 0.5-0  PITT 1.0-12	UVA	NCST	DUKE
Williams,M. Fines,R. DL Moten,A. DL Carter Sr.,J. DB  SACKS Jackson,J. DL Thomas,C. DL Harris,T. DL Pinckney,M. LB Elder,C. DB Jackson,D. DL Johnson,Ja. DB Quarterman,S. LB Willis,G. DL McIntosh,R. DL Norton,K. DL Jenkins,R. DB  PUNT RETURNS Berrios,B. Bethel,P. McIntosh,R. KICK RETURNS Lewis,M. Berrios,B.  INT. RETURNS Smith,M. Pinckney,M. Elder,C. Johnson,Ja.	1-1 0-1 0-1 0-1 0-1 0-1 0-1 0-1 0-1 0-1	0.5 0.5 0.5 0.5 10T 4.5 3.5 3.0 2.5 2.0 2.0 1.5 1.5 1.5	0.5-1 0.5-1 0.5-1 DNP -  FAMU 2.0-19 1.0-2 DNP FAMU 3-55 1-13 - FAMU	- DNP	DNP 0.5-1 1.5-12 - 1.0-10 0.5-1	GT 1.0-4 - 2.0-7 1.0-8	FSU 0.5-5 1.0-11 0.5-5	- DNP			DNP 0.5-0  PITT 1.0-12			DUKE
Williams,M. Fines,R. DL Moten,A. DL Carter Sr.,J. DB  SACKS Jackson,J. DL Thomas,C. DL Harris,T. DL Pinckney,M. LB Elder,C. DB Jackson,D. DL Johnson,Ja. DB Quarterman,S. LB Willis,G. DL McIntosh,R. DL Norton,K. DL Jenkins,R. DB  PUNT RETURNS Berrios,B. Bethel,P. McIntosh,R. KICK RETURNS Lewis,M. Berrios,B. Bothel,P. McIntosh,R. Lewis,M. Berrios,B. Bothel,P. McIntosh,R. Lewis,M. Berrios,B. Bothel,P. McIntosh,R. Lewis,M. Berrios,B. Johnson,Ja. Jenkins,R. Colbert,A.	1-1 0-1 0-1 0-1 0-1 0-1 0-1 0-1 0-1 0-1	0.5 0.5 0.5 0.5 10T 4.5 3.5 3.0 2.5 2.0 2.0 1.5 1.5 1.5	0.5-1 0.5-1	- DNP - PAU 2.0-10 1.0-1 - 1.5-11 - 0.5-3 - 0.5-3 - 0.5-4  FAU 3-17 - 1-6  FAU		GT 1-2 - GT	FSU	- DNP			DNP 0.5-0  PITT 1.0-12	UVA	NCST	DUKE
Williams,M. Fines,R. DL Moten,A. DL Carter Sr.,J. DB  SACKS Jackson,J. DL Thomas,C. DL Harris,T. DL Pinckney,M. LB Elder,C. DB Jackson,D. DL Johnson,Ja. DB Quarterman,S. LB Willis,G. DL Morton,K. DL Jenkins,R. DB  PUNT RETURNS Berrios,B. Berrios,B. Bethel,P. McIntosh,R. KICK RETURNS Lewis,M. Berrios,B. Berrios,B. Bethel,P. McIntosh,R. KICK RETURNS Lewis,M. Berrios,B. Berrios,B. Lewis,M. Berrios,B.	1-1 0-1 0-1 0-1 0-1 0-1 0-1 0-1 0-1 0-1	0.5 0.5 0.5 0.5 10T 4.5 3.5 3.0 2.5 2.0 2.0 1.5 1.5 1.5	0.5-1 0.5-1	- DNP		GT 1-18	FSU	- DNP			DNP 0.5-0  PITT			DUKE
Williams,M. Fines,R. DL Moten,A. DL Carter Sr.,J. DB  SACKS Jackson,J. DL Thomas,C. DL Harris,T. DL Pinckney,M. LB Elder,C. DB Jackson,D. DL Johnson,Ja. DB Quarterman,S. LB Willis,G. DL McIntosh,R. DL Norton,K. DL Jenkins,R. DB  PUNT RETURNS Berrios,B. Bethel,P. McIntosh,R. KICK RETURNS Lewis,M. Berrios,B. Bothel,P. McIntosh,R. Lewis,M. Berrios,B. Bothel,P. McIntosh,R. Lewis,M. Berrios,B. Bothel,P. McIntosh,R. Lewis,M. Berrios,B. Johnson,Ja. Jenkins,R. Colbert,A.	1-1 0-1 0-1 0-1 0-1 0-1 0-1 0-1 0-1 0-1	0.5 0.5 0.5 0.5 10T 4.5 3.5 3.0 2.5 2.0 2.0 1.5 1.5 1.5	0.5-1 0.5-1	- DNP - PAU 2.0-10 1.0-1 - 1.5-11 - 2.0-5-3 - 3.0-5-3 - 3.0-5-4 - 3.17 - 16 - 3.17 - 16 - 3.17 - 16 - 3.17 - 11 - 3.17 -		GT 1-2 - GT	FSU	- DNP			DNP	UVA		DUKE



TEAM OFFENSE |---RUSHING---| |--RECEIVING--| |-----PASSING-----| |--KICK RET--| |--PUNT RET--| TOT DATE OPPONENT NO. YDS TD YDS TD CMP-ATT-INT YDS NO YDS TD NO YDS TD LG OFF FAMU 13-21-0 9/3 9/10 FAU 17-31-2 9/17 at Appalachian State 31 22-28-1 at Georgia Tech 13-19-0 FLORIDA STATE 19-32-1 10/15 NORTH CAROLINA 36 16-32-0 10/20 at Virginia Tech 23-38-1 26-42-1 <u>306</u> 10/29 at Notre Dame PITTSBURGH 32-47-0 11/5 2372 17 181-290-6 Totals 1912 13 172-292-7 

Games: 9 Avg/rush: 4.6 Avg/catch: 13.1 Pass effic: 146.33 KR avg: 20.5 PR avg: 13.4

Opponent

INDIVIDUAL GAME-HIGHS

All purpose avg/game: 477.0 Total offense avg/gm: 415.7

			-TACKLES			-SACKS-	-FUMBLE	-	Pass Blkd			-Kicks	XPTS-				
DATE OPPON	ENT	SOLO	AST	TOTAL	TFL-YDS	NO-YDS	FF	FR-YDS	INT-YDS	QBH	BRK	KICK	ATT-MAD	RUN	RCV	SAF	PTS
9/3 FAMU		52	20	72	15.0-53	3.0-21	0	0-0	2-48	2	2	1	10-10	0	0	0	70
9/10 FAU		48	9	57	13.0-49	7.0-35	0	0-0	1-0	2	4	1	5-5	0	0	0	38
9/17 at Appa	lachian State	35	42	77	12.0-41	3.0-23	0	0-0	13	2	3	0	6-6	0	0	0	45
10/1 at Georg	gia Tech	49	12	61	8.0-27	4.0-19	2	2-35	1-2	0	5	0	5-5	0	0	0	35
10/8 FLORIDA	A STATE	53	10	63	6.0-30	2.0-21	0	0-0	1-11	1	7	0	2-1	0	0	0	19
10/15 NORTH	CAROLINA	46	46	92	9.0-31	1.0-12	0	0-0	0-0	2	2	1	1-1	0	0	0	13
10/20 at Virgin	nia Tech	34	42	76	8.0-26	3.0-8	0	0-0	0-0	3	2	1	2-1	0	0	0	16
10/29 at Notre	Dame	46	14	60	4.0-11	1.0-5	1	2-0	0-0	1	4	1	3-3	0	0	0	27
11/5 PITTSBU	JRGH	28	32	60	6.0-28	1.0-12	1	1-9	1-0	7	5	0	6-6	0	0	0	51
Totals		391	227	618	81.0-296	25.0-156	4	5-44	7-58	20	34	5	40-38	0	0	0	314
Oppone	nt	363	156	519	49.0-206	21.0-144	3	2-3	6-80	15	23	4	20-20	0	0	0	179

INDIVIDUAL GAME-H	IIGHS	
Rushes	24	Walton, M. vs North Carolina (Oct 15, 2016)
Yards Rushing	155	Walton,M. vs FAU (Sep 10, 2016)
TD Rushes	4	Walton,M. vs FAU (Sep 10, 2016)
Long Rush	80	Walton, M. at Appalachian State (Sep 17, 2016)
Pass attempts	47	Kaaya,B. vs Pittsburgh (Nov 05, 2016)
Pass completions	32	Kaaya,B. vs Pittsburgh (Nov 05, 2016)
Yards Passing	368	Kaaya,B. at Appalachian State (Sep 17, 2016)
TD Passes	4	Kaaya,B. vs FAMU (Sep 03, 2016)
		Kaaya, B. vs Pittsburgh (Nov 05, 2016)
Long Pass	62	Kaaya,B. at Appalachian State (Sep 17, 2016)
Receptions	9	Coley,S. vs Pittsburgh (Nov 05, 2016)
Yards Receiving	144	Richards, A. vs Pittsburgh (Nov 05, 2016)
TD Receptions	2	Coley,S. at Appalachian State (Sep 17, 2016)
		Coley, S. vs Florida State (Oct 08, 2016)
		Coley,S. vs Pittsburgh (Nov 05, 2016)
		Njoku,D. vs Pittsburgh (Nov 05, 2016)
Long Reception	62	Richards, A. at Appalachian State (Sep 17, 2016)
Field Goals	3	Badgley, M. vs Pittsburgh (Nov 05, 2016)
Long Field Goal	51	Badgley, M. vs Florida State (Oct 08, 2016)
Punts	8	Vogel, J. at Virginia Tech (Oct 20, 2016)
Punting Avg	47.8	Vogel, J. vs North Carolina (Oct 15, 2016)
Long Punt	63	Vogel, J. vs Florida State (Oct 08, 2016)
Punts inside 20	3	Vogel, J. vs FAU (Sep 10, 2016)
		Vogel, J. at Virginia Tech (Oct 20, 2016)
Long Punt Return	43	Berrios,B. vs Florida State (Oct 08, 2016)
Long Kickoff Return	34	Lewis,M. vs Pittsburgh (Nov 05, 2016)
Tackles	14	Jenkins,R. vs North Carolina (Oct 15, 2016)
0.1		Elder,C. vs North Carolina (Oct 15, 2016)
Sacks	2.0	Jackson,D. vs FAMU (Sep 03, 2016)
		Jackson, J. vs FAU (Sep 10, 2016)
<del></del>		Harris,T. at Georgia Tech (Oct 01, 2016)
Tackles For Loss	3.0	Jackson, D. vs FAMU (Sep 03, 2016)
		Jenkins, C. vs FAMU (Sep 03, 2016)
		Thomas, C. at Appalachian State (Sep 17, 2016)
		Harris,T. at Georgia Tech (Oct 01, 2016)
Interceptions	1_	Colbert, A. vs FAMU (Sep 03, 2016)
		Elder,C. vs FAMU (Sep 03, 2016)
		Jenkins,R. vs FAU (Sep 10, 2016)
		Smith,M. at Appalachian State (Sep 17, 2016)
		Pinckney, M. at Georgia Tech (Oct 01, 2016)
		Johnson, Ja. vs Florida State (Oct 08, 2016)
		Jenkins,R. vs Pittsburgh (Nov 05, 2016)

TEAM GAME-HIGHS	S	
Rushes	39	vs FAU (Sep 10, 2016)
Yards Rushing	373	vs FAMU (Sep 03, 2016)
Yards Per Rush	10.4	vs FAMU (Sep 03, 2016)
TD Rushes	5	vs FAMU (Sep 03, 2016)
		vs FAU (Sep 10, 2016)
Pass attempts	47	vs Pittsburgh (Nov 05, 2016)
Pass completions	32	vs Pittsburgh (Nov 05, 2016)
Yards Passing	385	at Appalachian State (Sep 17, 2016)
Yards Per Pass	13.8	at Appalachian State (Sep 17, 2016)
TD Passes	4	vs FAMU (Sep 03, 2016)
		vs Pittsburgh (Nov 05, 2016)
Total Plays	83	vs Pittsburgh (Nov 05, 2016)
Total Offense	549	at Appalachian State (Sep 17, 2016)
Yards Per Play	9.3	at Appalachian State (Sep 17, 2016)
Points	70	vs FAMU (Sep 03, 2016)
Sacks By	7	vs FAU (Sep 10, 2016)
First Downs	22	vs FAMU (Sep 03, 2016)
		vs Pittsburgh (Nov 05, 2016)
Penalties	10	vs Florida State (Oct 08, 2016)
		at Notre Dame (Oct 29, 2016)
Penalty Yards	110	vs Florida State (Oct 08, 2016)
Turnovers	2	vs FAU (Sep 10, 2016)
Interceptions By	2	vs FAMU (Sep 03, 2016)
Punts	8	at Virginia Tech (Oct 20, 2016)
Punting Avg	47.8	vs North Carolina (Oct 15, 2016)
Long Punt	63	vs Florida State (Oct 08, 2016)
Punts inside 20	3	vs FAU (Sep 10, 2016)
		at Virginia Tech (Oct 20, 2016)
Long Punt Return	43	vs Florida State (Oct 08, 2016)

Name	GP/GS	FAMU	FAU	APP STATE	GT	FSU	UNC	VT	NOTRE DAME	PITT	UVA	NCST	DUKE
5A Badgley,M.	9/-	XXX	XXX										
8 Berrios,B.	9/3	XXX	XXX	XXX	XXX	XXX	XXX	START	START	START			
93 Bethel,P. 39 Butler,J.	<u>8/-</u> 9/-	XXX	XXX										
6 Carter Sr.,J.	9/8	START	START	START	START	START	XXX	START	START	START			
41 Chickillo,W.	2/-	XXX		XXX	31711(1				31741(1				
25 Colbert,A.	7/3	START			XXX	XXX	XXX	START	START	XXX			
3 Coley,S.	9/9	START	START										
88 Curry,M.	1/-								XXX				
73 Darling,T.	9/9	START	START										
5 Dobard,S.	8/-	XXX	XXX	XXX		XXX	XXX	XXX	XXX	XXX			
7 Edwards,G. 29 Elder,C.	<u>7/1</u> 9/9	XXX START	XXX START	XXX START	XXX START	START	XXX START	START	START START	XXX START			
94 Fines,R.	3/-	XXX	XXX	SIARI	SIAKI	SIAKI	SIAKI	XXX	SIARI	SIARI			
30 Finley,R.	8/-	XXX	XXX		XXX	XXX	XXX	XXX	XXX	XXX			
5D Gabriel,F.	8/-	XXX	XXX	XXX		XXX	XXX	XXX	XXX	XXX			
67 Gall,A.	7/-	XXX	XXX	XXX			XXX	XXX	XXX	XXX			
74 Gauthier,T.	4/-	XXX		XXX					XXX	XXX			
52 Gordinier, J.	3/2	START			START					XXX			
OA Harris,D.	9/1	XXX	XXX	START	XXX	XXX	XXX	XXX	XXX	XXX			
33 Harris,T. 21 Henley,T.	9/4 3/-	XXX	XXX	XXX	START	XXX	XXX	START	START	START			
23 Herndon IV,C.	9/8	START	XXX	START									
24 Homer,T.	8/-	XXX	XXX	JIAIN	XXX	XXX	XXX	XXX	XXX	XXX			
87 Irvin II,M.	5/-	XXX				XXX		XXX	XXX	XXX			
63 Isidora,D.	9/8	XXX	START	START									
31 Jackson,D.	7/5	START	START	START	XXX	START	START			XXX			
99 Jackson, J.	9/1	XXX	XXX	XXX	XXX	XXX	XXX	START	XXX	XXX			
28 Jackson,M.	9/-	XXX	XXX										
37 James Jr.,J.	<u>1/-</u> 7/-	XXX			 VVV	 VVV	 VVV	 VVV		 VVV			
92 Jenkins,C. 26 Jenkins,R.	9/8	XXX START	START	START	XXX START	XXX START	XXX START	XXX	XXX START	XXX START			
4 Johnson, Ja.	9/4	XXX	START	XXX	XXX	XXX	START	START	XXX	START			
77 Jones.J.	1/-	XXX					31711(1						
15 Kaaya,B.	9/9	START	START										
54 Knighton,H.	3/-	XXX		XXX			XXX						
20 Knowles,R.	8/-	XXX	XXX	XXX		XXX	XXX	XXX	XXX	XXX			
81 Langham,D.	3/-	XXX		XXX						XXX			
9 Lewis,M.	9/- 9/9	XXX START	XXX START										
68 Linder,N. 75 Loftus,B.	1/-	XXX	SIARI	SIARI	SIARI	SIAKI	SIARI	SIAKI	SIAKI	SIARI			
62 Mahoney,H.	2/-	XXX		XXX									
27 Mayes,R.	9/-	XXX	XXX										
1A Mayweather, M.	1/-	XXX											
53 McCloud,Z.	9/8	START	XXX	START	START	START	START	START	START	START			
3A McCray,T.	2/-	XXX		XXX									
2B McDermott,K.	8/7	XXX	START	START		START	START	START	START	START			
80 McIntosh,R. 79 Milo,B.	9/9 1/-	START XXX	START	START									
95 Moten,A.	7/-			XXX	XXX	XXX	XXX	XXX	XXX	XXX			
84 Mullins.D.	2/-	XXX		XXX		7007							
86 Njoku,D.	9/3	START	XXX	XXX	START	START	XXX	XXX	XXX	XXX			
7A Norton,K.	9/9	START	START										
66 Odogwu,S.	5/5	START	START	START	START	START							
58 Owens,D.	8/-		XXX	XXX									
19 Patchan,S.	<u>1/-</u> 9/-	 VVV	 VVV	 VVV	 VVV	XXX	 VVV	 VVV	 VVV	 VVV			
34 Perry,C. 56 Pinckney,M.	9/-	XXX START	XXX START										
55Quarterman.S.	9/9	START	START										
22 Redwine.S.	8/5	XXX	START	START	START	START	START		XXX	XXX			
82 Richards, A.	9/8	START	START	XXX	START	START	START	START	START	START			
12 Rosier,M.	4/-	XXX		XXX	XXX	XXX							
57 Smith,M.	9/-	XXX	XXX										
78 St. Louis,T.	9/4	XXX	XXX	XXX	XXX	XXX	START	START	START	START			
9A Thomas,C.	8/7	XXX	START	START	START	START	START	 VVV	START	START			
16 Vogel,J. 1 Walton,M.	9/- 9/9	XXX START	XXX START										
36 Williams,M.	9/3	XXX	START	START	XXX	XXX	START	XXX	XXX	XXX			
9 Willis,G.	6/-		XXX	XXX	XXX	XXX			XXX	XXX			
38 Wright,C.	8/-	XXX	XXX	XXX		XXX	XXX	XXX	XXX	XXX			
2 Yearby, J.	9/-	XXX	XXX										
2A Young,M.	8/-	XXX	XXX	XXX		XXX	XXX	XXX	XXX	XXX			



# 2016 MIAMI HURRICANES FOOTBALL PLAYER PROFILES

# **OFFENSIVE PROFILES**

#### 1 • MARK WALTON RB

5-9 • 205 • SO • Miami, Fla. • Booker T. Washington

- Totaled 125 vards on 14 carries, inc. 55-vard TD run, vs. Pitt
- 100-yard game vs. Panthers was first since Week 3, 4th of year
- Leads team with 10 touchdowns; 20 TDs in 22 career games
- Rushed career-high 24 times against North Carolina in Week 7
- 130 yards vs. App. St (Wk 3) includ. 80-yard TD on 1st offen, play
- Ran for career-best 155 yards and four rushing TDs against FAU
- First four-rush TD game by Miami RB since Tyrone Moss in 2005
- Rushed for 116 yds in opener vs. Florida A&M in first career start
- Earned four-star rating from ESPN, Rivals & Scout out of HS
- Rushed for 1.472 vards & 22 TD in senior year of high school

•	Chose UM over offers from Auburn, FSU, Tennessee & S. Carolina

KUSHIN	GSIAI	1211C2						
GP-GS	ATT	GAIN	LOSS	NET	TD	LG	AVG/G	
9-9	144	798	24	774	10	80T	86.0	
13-0	130	496	35	461	9	27	35.5	
22-9	274	1,294	59	1,235	19	80T	56.1	
	<b>GP-GS</b> 9-9 13-0	<b>GP-GS ATT</b> 9-9 144 13-0 130	9-9 144 798 13-0 130 496	GP-GS         ATT         GAIN         LOSS           9-9         144         798         24           13-0         130         496         35	GP-GS         ATT         GAIN         LOSS         NET           9-9         144         798         24         774           13-0         130         496         35         461	GP-GS         ATT         GAIN         LOSS         NET         TD           9-9         144         798         24         774         10           13-0         130         496         35         461         9	GP-GS         ATT         GAIN         LOSS         NET         TD         LG           9-9         144         798         24         774         10         80T           13-0         130         496         35         461         9         27	GP-GS         ATT         GAIN         LOSS         NET         TD         LG         AVG/G           9-9         144         798         24         774         10         80T         86.0           13-0         130         496         35         461         9         27         35.5

#### 2 • JOE YEARBY RB

5-9 • 200 • JR • Miami, Fla. • Miami Central

- Saw limited action vs. Pitt; totaled 28 yards on eight carries
- Led team with 59 rushing yards, incl. long of 41, against Va. Tech
- 6th career 100-yard rush game (2nd of 2016) vs. FAU (121 yards)
- Totaled 106 yards on just 7 carries vs. FAMU, incl. 64-yard TD
- Scored two rushing TDs vs. Rattlers first multi-rush TD game
- 2015 All-ACC 3rd-team by coaches, honorable mention by media
- Became just 9th Cane to top 1,000 rushing yards w/1,002 in '15
- Rushed for 1,700 yards & 19 TD senior year 2x FL state champ
- Four-star picked UM over Auburn, Florida, FSU, Louisville & WVU

# CAREER STATISTICS

YEAR	GP-GS	ATT	GAIN	LOSS	NET	TD	LG	AVG/G	
2016	9-0	87	539	17	522	6	64T	58.0	
2015	13-13	205	1,042	40	1,002	6	41	77.1	
2014	12-0	86	520	11	509	1	62	42.4	
CAREER	34-13	378	2,101	68	2,033	13	64T	59.8	

# 3 · STACY COLEY

6-1 • 195 • SR • Pompano Beach, Fla. • Northeast

- Ranks 2nd in career catches at UM (148); career-high 9 vs. Pitt
- Multi-TD game vs. Panthers (2) was 5th of career, 3rd of season Passed Santana Moss & Michael Irvin in career receptions vs. Pitt
- Ranks 8th all-time w/1,956 receiving yards, T-6th w/19 rec. TDs
- 7 rec. vs. Notre Dame was team-high leads UM w/45 catches 5-catch, 2-TD, 85-yard game vs App St. included 55-yard score
- 2015 All-ACC Second Team pick by coaches, third team by media
- Led all ACC pass catchers in '15 w/634 receiv, vards in ACC play
- Named Freshman All-America by 247Sports, FWAA in 2013
- 4-star, #4 WR by ESPN, #7 by 247Sports and #8 by Scout in HS

## CAREER STATISTICS

YEAR	GP-GS	NO	YDS	AVG	TD	LG	AVG/G
2016	9-9	45	492	10.9	8	55T	54.7
2015	11-9	47	689	14.7	4	67T	62.6
2014	12-5	23	184	8.0	0	22	15.3
2013	13-7	33	591	17.9	7	81	45.5
CAREER	45-30	148	1.956	13.2	19	81	43.5

#### 7 • GUS EDWARDS RB

6-1 • 230 • R-JR • Staten Island, N.Y. • Tottenville

- Made first career start vs. Notre Dame; had six carries vs. Pitt
- Has served as team's third running back for majority of season
- Totaled 106 yards on just seven carries w/1 TD in season opener
- Returned to team after missing all of 2015 with foot injury
- Nicknamed "Gus the Bus" due to powerful, downhill running

# **EDWARDS CAREER STATISTICS**

YEAR	GP-GS	ATT	GAIN	LOSS	NET	TD	LG	AVG/G
2016	7-1	22	143	7	136	1	74T	19.4
2014	12-0	61	358	9	349	6	40	29.1
2013	12-0	66	346	8	338	5	29	28.2
CADEED	71 1	140	0.47	24	027	12	74	26 5

# 8 • BRAXTON BERRIOS

- 5-9 185 JR Raleigh, N.C. Leesville Road Made 3rd straight start at WR vs. Pitt; had one reception
  - Started and hauled in 25-yard TD pass in Week 8 at Va. Tech
  - 43-yard 40 punt return set up potential tying TD vs. Florida St.
- Had first career punt return for TD in season opener vs. FAMU
- 41-vard TD return marked first touchdown since freshman year
- Suffered knee injury in 2015 opener, missed nearly 3 full games
- Wore #83 in 2014, switched to #8 in 2015 his number since HS
- Dad played at nearby Southridge High; lifelong Hurricanes fan
- 4-star chose UM over offers from Clemson, Oregon, Ohio State
- 2014 Under Armour All-American; tore ACL in the UA AA game

# CAPEED STATISTICS

CALL	K SIKIISI	163					
YEAR	GP-GS	NO	YDS	AVG	TD	LG	AVG/G
2016	9-3	7	76	10.9	1	25T	8.4
2015	11-0	12	86	7.2	0	14	7.8
2014	13-4	21	232	11.0	3	33	17.8
CAREER	33-7	40	394	9.9	4	33	11.9

# 9 · MALCOLM LEWIS

WR

- 5-10 190 R-SR Miramar, Fla Miramar
- Caught two passes against Pittsburgh totaling 22 yards
- Had 2 catches against Va. Tech, including season-long 16 yarder
- Returned 4 kickoffs against North Carolina, including long of 25
- Caught one pass for 11 yards in season opener vs. Florida A&M
- Was praised by Coaches Richt & Dugans for consistency in camp
- Has been hampered by injuries for most of career with Canes
- Caught 25 passes for 248 yards with 1 TD in during 2014 season
- Dislocated left ankle freshman year (2012), costing him season
- 4-star recruit according to Rivals and ESPN; No. 18 WR by ESPN
- Chose Miami over offer from Florida State, among others

# **CAREER STATISTICS**

YEAR	GP-GS	NO	YDS	AVG	TD	LG	AVG/G
2016	9-0	8	91	11.4	0	16	10.1
2015	9-1	5	47	9.4	0	17	5.2
2014	13-7	25	248	9.9	1	48	19.1
2013	11-2	7	71	10.1	0	25	6.5
2012	4-1	8	73	9.1	1	18	9.1
CAREER	46-11	53	530	10.0	2	48	11.5

# 15 • BRAD KAAYA

QB

6-4 • 215 • JR • Los Angeles, Calif. • Chaminade

- Dominant in W vs. Pitt: career-high 32 completions, 5 total TDs
- Tied career high with 4 TD passes & had 4th rushing TD of career
- Moved into 3rd place in all-time yards vs. Va. Tech 8,776 career
- Sole possession of 3rd at UM with 59 career touchdown passes
- Ranks 3rd in all-time completions (638), 5th in attempts (1,052)
- Has already surpassed 2015 touchdown pass total w/17 this year
- Four TD passes in season opener tied a career-high mark
- Ranked #2 in ACC in passing yards per game in 2015 (274.5) Threw for over 3,000 yards for 2nd straight year (3,238), 16 TDs
- All-ACC third-team honors from both coaches and media in '15
- Was named 2014 ACC Offensive and Overall Rookie of the Year
- Ranked second in ACC in passing yards (3,198) as freshman
- Led ACC in efficiency (145.9) and passing touchdowns (26) in '14
- Consensus four-star QB, 2014 Los Angeles Daily News Area POY

# CAREER STATISTICS

YEAR	GP-GS	C-A-I	YDS	TD	PCT	LG	AVG/G
2016	9-9	179-285-6	2,340	17	62.8	62	260.0
2015	12-12	238-389-5	3,238	16	61.2	67T	269.8
2014	13-13	221-378-12	3,198	26	58.5	79	246.0
CAREER	34-34	638-1,052-23	8,776	59	60.6	79	258.1

# 23 • CHRISTOPHER HERNDON IV

6-4 • 259 • JR • Norcross, Ga. • Norcross

- · Hauled in career-high five passes for 30 yards vs. Notre Dame
- Ranks fourth on Miami with both 21 receptions and 277 yards
- Caught 3rd TD of career and totaled four catches at Va. Tech
- Totaled 48 yards on two catches, including long of 26, vs. UNC
- Credited by coaches for blocking ability at multiple positions
- Made career-long 48-yard catch in Week 5 against Georgia Tech
- Emerged as offensive threat in 2015, with 18 catches and 237 yards Was 2nd among tight ends in yards & receptions (Njoku) in '15
- Had 33 catches for 543 yards with 6 TDs senior year at Norcross 3-star TE by Rivals, 247 & ESPN chose UM over Miss St, Auburn

# CAPEED STATISTICS

WR

CALLE	JIMIIJI	163					
YEAR	GP-GS	NO	YDS	AVG	TD	LG	AVG/G
2016	9-9	21	277	13.2	2	48	30.8
2015	13-3	18	237	13.2	1	46	18.2
2014	3-0	0	0	0.0	0	0	0.0
CAREER	25-12	39	514	13.2	3	48	20.6

#### 80 • DAYALL HARRIS WR

6-3 • 200 • R-SO • Jackson, Miss. • Callaway

- Caught one 9-yard pass against Pittsburgh; catch in 3 straight
- Made one 14-vard catch and saw significant time at Notre Dame
- Caught 13-yard pass in Week 8 at Va. Tech; has nine catches
- Tied for game-high with 5 catches vs. App. State, had 48 yards
- Spent 2015 season at Copiah-Lincoln Junior College before UM
- Redshirted 2014 season as a freshman wideout at Ole Miss
- Rated a four-star recruit and No. 53 wide receiver by ESPN in '14 Had 42 catches for 564 yards as a senior in high school

# CADEED STATISTICS

CAREER STATISTICS									
YEAR	GP-GS	NO	YDS	AVG	TD	LG	AVG/G		
2016	0.1		00	10.0	^	1.4	10.0		

# 82 • AHMMON RICHARDS

6-1 • 192 • FR • Wellington, Fla. • Wellington

- #1 among all true freshman nationwide in receiving yards (632)
- Bested own UM true freshman record with 144 yards vs. Pitt
- Career-high 8 receptions vs. Panthers; 2nd 100-yd game of year
- 51 yards on 3 rec. in start at Notre Dame; 31 rec. is 2nd on UM
- Impressive playmaking ability, has emerged as UM's deep threat
- Led team with 78 yards on three catches (long of 39) at Va. Tech 142 yards vs. App State set UM true freshman single-game mark
- Earned consensus four-star ranking by ESPN, Rivals and 247Sports
- One of 3 Canes to play in '16 U.S. Army All-American Bowl Game Rated as No. 148 player nationwide and No. 28 WR by 247Sports
- Finished high school with 2,722 yards, 39 TDs and 144 catches Chose Miami over offers from Auburn, Tennessee and Alabama

CAREE	<u>R STATIST</u>	ICS					
YEAR	GP-GS	NO	YDS	AVG	TD	LG	AVG/G
2016	0.0		C72	20.4		60	70.2

# 86 • DAVID NJOKU

WR

6-4 • 245 • R-SO • Cedar Grove, N.J. • Cedar Grove

- 1st multi-TD game of career vs. Pitt career-high 6 catches
- 45-yard game at Notre Dame included athletic 2-yard TD grab
- 69 yards on 3 catches at Va. Tech; 432 receiving yds is 3rd on UM
- Emerged among UM's biggest weapons as redshirt freshman
- Among team's most freakish athletes at chiseled 6'4, 245 lbs. Dominant game vs. UNC: 4 catches and career-high 82 yards
- Totaled 69 yards on three catches with one TD vs. App. State
- Was dual sport at UM early (track & field), 2015 All-ACC Indoor Won nat'l championship in high jump at 2014 Outdoor Nationals
- Chose Miami over offers from Ohio State, Bos, College, Rutgers Caught 40 passes for 981 yards and 11 TDs senior year of HS

## CARFER STATISTICS

YEAR	GP-GS	NO	YDS	AVG	TD	LG	AVG/G
2016	9-4	27	432	16.0	4	54	48.0
2015	13-4	21	362	17.2	1	58	27.8
CADEED	22-0	18	70/	16.5	5	50	761



# 2016 MIAMI HURRICANES FOOTBALL PLAYER PROFILES

# **DEFENSIVE PROFILES**

5-11 • 190 • SO • Miami, Fla. • Miami Killian

4 · JAQUAN JOHNSON

- Had two tackles in start at DB vs. Pitt; 8th on UM with 26 tackles
- Talented younger player playing bigger role in second season
- Started & had 3 tackles, first blocked kick of career at Va. Tech
- Made second career start vs. UNC and totaled 2 tackles & 1 PBU
- Recorded two tackles and registered second career INT vs. FSU
- Had five tackles (four solo) and one sack in opener vs. FAMU
- Ended season with career-high five tackles in Sun Bowl vs. WSU
- Rated consensus four-star prospect by 247, ESPN, Scout
- U.S. Army All-American chose UM over Florida, FSU, Alabama

REE		

YEAR	GP-GS	UT	ΑT	TT	TFL	FF	PBU	INT	
2016	9-4	17	9	26	2.5-6	0	1	1-11	
2015	13-0	17	9	26	0.0-0	1	0	1-0	
CAREER	22-4	34	18	52	2.5-6	1	1	2-11	

# 6 · JAMAL CARTER, SR.

DB

- 6-1 215 SR Naranja, Fla. Miami Southridge
- Posted four tackles (two solo) and one PBU in start vs. Pitt
- Totaled four tackles vs. Notre Dame: 4th on UM with 47 tackles
- One of UM's hardest hitters has played a bigger role in 2016 Tied career high with 11 tackles (six solo) in start at Va. Tech
- Had three tackles but ejected for targeting in 2nd half vs. FSU
- Set career solo tackle mark with nine in win over Georgia Tech
- Ranked fifth on team with 48 tackles despite making just 1 start
- Rated as a four-star prospect by ESPN, 247Sports, Rivals & Scout
- Chose Miami over LSU, Oklahoma, Clemson, Florida and FSU

## CAREER STATISTICS

YEAR	GP-GS	UT	ΑT	TT	TFL	FF	PBU	INT	
2016	9-8	33	14	47	0.5-0	0	1	0-0	
2015	12-1	23	25	48	0.5-1	1	2	1-48	
2014	13-2	15	11	26	0.0-0	0	5	1-0	
2013	12-0	5	1	6	0.0-0	0	0	0-0	
CAREER	47-11	76	51	127	1.0-1	1	8	2-48	

#### 7 • KENDRICK NORTON DL

• 305 • SO • Jacksonville, Fla. • Trinity Christian

- Dominant vs. Pitt: Five tackles, one TFL (4 yards), forced fumble
- Totaled 5 tackles in start at Notre Dame: 7th on UM w/32 tackles
- Among group of younger players stepping up to anchor defense
- In seventh straight start, had 6 tackles, 2.0 TFL, sack at Va Tech
- Recorded five tackles and 2.0 TFLs in win over App. State
- 1st career start in opener and had 3 tackles, 1.5 TFLs vs. FAMU
- Rated a four-star defensive tackle prospect by ESPN.com
- 2015 Under Armour All-America Bowl pick: No. 168 on ESPN300
- Playd both offensive line and defensive line in high school
- Chose Miami over Ole Miss, Auburn, North Carolina and Florida

# CAREER STATISTICS

YEAR	GP-GS	UT	ΑT	TT	TFL	FF	PBU	INT	
2016	9-9	19	13	32	8.5-17	1	0	0-0	
2015	12-0	10	9	19	1.5-8	0	0	0-0	
CAREER	21-9	29	22	51	10.0-25	1	0	0-0	

# 9 · CHAD THOMAS

6-6 • 265 • JR • Miami, Fla. • Booker T. Washington

- Had fumble recovery and one quarterback hurry in start vs. Pitt Returned vs. ND & had 2 tackles: missed Va. Tech due to injury
- Missed most of second half vs. UNC due to injury; 2 tackles, 1 TFL
- Four tackles, 2.0 TFLs, one sack in dominant game vs. FSU
- Strong vs. App. State: career-high 9 tackles, 3.0 TFL, 1.5 sacks
- Also has budding music career, gifted DJ and musician
- Led Booker T. Wash. to Class 4A HS state titles in 2012 & 2013 5-star by Rivals & 247Sports; #1-ranked DE, #22 overall by Rivals
- Under Armour All-American chose UM over Alabama and FSU

# THOMAS CAREER STATISTICS

YEAR	GP-GS	UT	AT	TT	TFL	FF	PBU	INT	
2016	8-8	15	9	24	8.0-39	0	2	0-0	
2015	13-8	7	11	18	1.5-8	1	4	0-0	
2014	12-0	3	4	7	1.0-3	0	0	0-0	
CAREER	33-16	25	24	49	10.5-50	1	6	0-0	

# 25 • ADRIAN COLBERT

6-2 • 205 • R-SR • Mineral Wells, Texas • Mineral Wells

- Missed game against Pitt due to injury has missed 3 games
- Best game of career in start vs. Irish: 6 tackles, 1.0 TFL, 2 PBUs
- Totaled career-high six tackles (three solo), 0.5 TFLs at Va. Tech
- Made return to field against Georgia Tech and had one PBU
- Missed games against FAU & App. State after knee procedure
- Started season opener vs. Florida A&M and had first career INT Transferred to UM for final year of eligibility after 4 yrs at Texas
- Familiar with Manny Diaz & Ephraim Banda, former Texas staff
- Ranked as the 20th-best safety by ESPN out of high school ('12)

#### CAPEED STATISTICS

YEAR	GP-GS	UT	AT	TT	TFL	FF	PBU	INT	
2016	6-2	11	7	18	1.5-4	0	3	1-46	

# 26 • RAYSHAWN JENKINS

6-2 • 210 • R-SR • St. Petersburg, Fla. • Adm. Farragut

- · Totaled four tackles and second interception of year vs. Pitt
- One interception away from cracking LIM's top-10 all-time record
- Totaled three tackles at Notre Dame: 3rd on UM with 50 tackles
- One of team's most experienced veterans and defensive leaders
- Tied for team lead and set career high with 14 tackles vs. UNC
- Five tackles (three solo), 1.0 TFL, interception in start vs. FAU
- Returned in 2015 after missing 2014 with injury, started 7 games
- Rated as No. 27 safety by Rivals com. No. 40 according to ESPN
- Chose Miami over offers from Alabama and Florida State

# CAREER STATISTICS

ILAK	ur-us	U I	A1		III	FF	FBU	1141	
2016	9-8	38	12	50	2.0-6	0	2	2-0	
2015	13-7	30	22	52	2.5-3	1	4	3-40	
2013	13-12	30	16	46	1.0-2	0	5	3-22	
2012	10-2	19	8	27	0.0-0	0	3	1-0	
CAREER	45-29	117	58	175	5.5-11	1	14	9-62	

# 29 · CORN ELDER

DB

DL

5-10 • 180 • SR • Nashville, Tenn. • Ensworth School

- Totaled nine tackles (six solo) and one PBU in start vs. Pitt
- Had 6 tackles & 1 PBU vs. ND; tied for first on UM w/56 tackles
- Has served as one of Miami's top defensive playmakers in 2016
- Career high with 14 tackles (11 solo) & had 1 sack, 1 PBU vs. UNC
- Dominant vs. App State: 7 tackles (6 solo), 1 sack, 1 PBU, 1 QBH
- Needed just 3 plays to record first INT during start vs. FAMU
- Totaled career-best 41 tackles, had team-high 11 PBUs w/2 INTs Returned "Miracle in Durham" kickoff for final 75 yards at Duke
- Four-star ATH recruit was also nationally rated in basketball

## **CAREER STATISTICS**

YEAR	GP-GS	UT	ΑT	TT	TFL	FF	PBU	INT	
2016	9-9	42	14	56	3.5-27	0	9	1-2	
2015	13-7	31	10	41	4.0-26	0	11	2-47	
2014	13-1	25	9	34	3.0-9	0	4	0-0	
2013	10-0	6	1	7	0.0-0	0	0	0-0	
CAREER	45-17	104	34	138	10.5-62	0	24	3-49	

# 33 • TRENT HARRIS

6-2 • 250 • JR • Winter Park, Fla. • Winter Park

- Dominant vs. Pitt: four tackles, 2.0 TFLs (16 yards), one sack (12)
- Started & had four tackles, 1.0 TFL and one PBU vs. Notre Dame
- Battled injury early in year but has come on strong last 6 games
- Started and totaled two tackles (both solo) against Va. Tech Top performance of year vs. GT: 7 tackles, 2 sacks, forced fumble
- Finished with 3.0 TFLs vs. Jackets fumble led to return TD
- Four-star recruit by 247Sports and ESPN; #133 in ESPN300

#### HADDIC CADEED STATISTICS

HAVVI	CANLLI	JIMIII	,,,,						
YEAR	GP-GS	UT	AT	TT	TFL	FF	PBU	INT	
2016	9-4	16	4	20	7.5-29	1	1	0-0	
2015	13-10	28	21	49	5.0-43	0	1	0-0	
2014	12-1	9	6	15	1.0-2	0	0	0-0	
CARFFR	34-15	53	31	84	12 5-74	1	2	0-0	

# 53 • ZACH McCLOUD

6-2 • 230 • FR • Lantana, Fla. • Santaluces

- Three tackles, one PBU and three quarterback hurries vs. Pitt
- · Among group of younger players stepping up to anchor defense

LB

- · Four-star LB prospect by ESPN and 247Sports; 3-star by Rivals
- Ranked No. 172 player on ESPN300 and No. 11 outside linebacker
- Chose Miami over Alabama, Florida, FSU, Georgia and others

CAREER STATISTICS									
YEAR	GP-GS	UT	AT	TT	TFL	FF	PBU	INT	
2016	9-8	13	8	21	1.5-1	0	1	0-0	

#### 55 • SHAQUILLE QUARTERMAN LB

6-1 • 240 • FR • Orange Park, Fla. • Oakleaf

- Tied for 3rd on Miami with 5 tackles vs. Pitt; also had two hurries
- Led team w/8 tackles vs. Notre Dame; tied for UM lead w/56 tkls
- Among group of younger players stepping up to anchor defense Ranked 2nd on team with eight tackles, had 1.0 TFL at Va. Tech
- Set career high with 11 tackles (six solo) against North Carolina
- Eight tackles & 1st career TD on scoop & score fumble vs. GT
- Started opener at MLB, ranked 2nd w/7 tackles and 2.5 TFLs
- Consensus four-star prospect by ESPN, Rivals and 247Sports
- One of three 2016 U.S. Army All-America Bowl selections for UM
- One of five-member early enrollee group who began in January
- Rated as top-10 inside linebacker nationwide by every service Totaled 412 tackles, 23.5 TFLs, six sacks during varsity career
- Chose Miami over Alabama, Auburn, Florida, Ohio State, others

YEAR	GP-GS	UT	ΑT	TT	TFL	FF	PBU	INT	
2016	9-9	28	28	56	75-27	Λ	Λ	0-0	

# 56 • MICHAEL PINCKNEY

- 6-1 220 FR Jacksonville, Fla. Raines
- Had two tackles and 0.5 TFLs in start versus Pittsburgh
- Three tackles in start vs. Notre Dame; 5th on UM with 40 tackles
- Among group of younger players stepping up to anchor defense Had six tackles (two solo), 1.0 TFL and 1 QB hurry vs. Carolina
- 4 tackles, 1.0 sack and first career interception vs. Georgia Tech
- Dominant start vs. FAU: team-high 9 tackles (6 solo), 1.5 sacks Consensus three-star prospect by ESPN, Rivals and 247Sports
- One of five-member early enrollee group who began in January
- Had 85 tackles, 10 TFLs, eight sacks and one INT in senior season Chose Miami over Arkansas, Florida, LSU, Nebraska and others

CAREE	R STATIST	ICS						
YEAR	GP-GS	UT	AT	TT	TFL	FF	PBU	INT
2016	9-9	24	16	40	6.5-26	0	2	1-2

# 80 • R.J. MCINTOSH

DL

LB

6-4 • 290 • SO • Ft Lauderdale, Fla. • Cardinal Gibbons

- Two tackles and 1.5 TFLs vs. Pitt; 6th on UM with 35 tackles
- 7th straight start vs. Va Tech: had three tackles and one sack
- Among group of younger players stepping up to anchor defense Had three tackles, 1.5 TFLs and one blocked punt in start vs. FAU
- Made 1st career start in opener, totaled team-best eight tackles
- Athletic defensive lineman took snaps at QB, played hoops in HS
- Tallied 70 tackles, 12 sacks, two forced fumbles in senior year Chose Miami over offers from Clemson, Florida and Georgia Tech

# **CAREER STATISTICS**

YEAR	GP-GS	UT	AT	TT	TFL	FF	PBU	INT
2016	9-9	20	15	35	8.0-29	0	2	0-0
2015	5-0	2	2	4	1.0-2	0	0	0-0
CARFER	14-9	22	17	39	9.0-31	0	2	0-0

# SINGLE GAME CAREER-HIGHS

# **#1 MARK WALTON**

Carries: 24 vs UNC (Oct. 15, 2016) Rushing Yards: 155 vs FAU (Sept. 10, 2016) Rushing Touchdowns: 4 vs FAU (Sept. 10, 2016) Long Rush: 80 at App. St. (Sept. 17, 2016) Receptions: 4 (2x), last at North Carolina (Nov. 14, 2015)

Receiving Yards: 80 at Pittsburgh (Nov. 27, 2015) Long Reception: 41 at Pittsburgh (Nov. 27, 2015)

# **#2 JOSEPH YEARBY**

Carries: 22 (2x), last at Pittsburgh (Nov. 27, 2015)

Rushing Yards: 146 at FAU (Sept. 11, 2015) Rushing TDs: 2 vs FAMU (Sept. 3, 2016) Long Rush: 64 vs FAMU (Sept. 3, 2016) Receptions: 4 at North Carolina (Nov. 14, 2015) Receiving Yards: 97 at FAU (Sept. 11, 2015) Receiving Touchdowns: 1 (2x), last at FAU (Sept. 11, 2015)

Long Reception: 52 yards at FAU (Sept. 11, 2015)

# **#3 STACY COLEY**

Receptions: 9 vs. Pittsburgh (Nov. 5, 2016) Receiving Yards: 139 at Florida State (Oct. 10, 2015)

Long Reception: 81 vs Virginia Tech (Nov. 9,2014) Receiving Touchdowns: 2 (5x), last vs. Pittsburgh (Nov. 5, 2016)

Rush TD: 73 at Pittsburgh (Nov. 29, 2013)
Punt Return Yards: 79 at Duke (Nov. 16, 2013)
Long Punt Return: 79 at Duke (Nov. 16, 2013)
Punt Return TDs: 1 at Duke (Nov. 16, 2013)
Kick Return Yards: 172 vs Louisville (Dec. 28.2013)

Long Kick Return: 88 vs Savannah State (Sept. 21, 2013)

Kick Return TD: 1 vs Savannah State (Sept. 21, 2013)

# #4 JAQUAN JOHNSON

Solo Tackles: 4 (2x) at Ga. Tech (Oct. 1, 2016) Asst Tackles: 2 (5x), last at Virginia Tech (Oct. 20, 2016)

Total Tackles: 5 vs FAMU (Sept. 3, 2016) Sacks: 1 vs FAMU (Sept. 3, 2016) TFL: 1.0 (2x), last at App. St. (Sept. 17, 2016)

Interceptions: 1 (2x), last at App. St. (Sept. 17, 2016) Interceptions: 1 (2x), last vs. Florida St. (Oct. 8, 2016)

# **#5 STANDISH DOBARD**

Receptions: 3 vs. Pittsburgh (Nov. 29, 2014) Receiving Yards: 44 vs. Pittsburgh (Nov. 29, 2014)

Long Reception: 33 vs. Florida State (Nov. 15, 2014)

Receiving Touchdowns: 1 vs. Bethune-Cookman (Sept. 5, 2015)

# **#6 JAMAL CARTER**

Solo Tackles: 9 at Ga. Tech (Oct. 1, 2016) Asst. Tackles: 6 vs. Clemson (Oct. 24, 2015) Total Tackles: 11 (2x), last at Virginia Tech (Oct. 20, 2016)

Forced Fumble: 1 at FAU (Sept. 11, 2015) Interceptions: 1 (2x), last vs. Ga. Tech (Nov. 21, 2015)

PBUs: 1 (4x) last vs. Pittsburgh (Nov. 5, 2016)

# **#7 KENDRICK NORTON**

Solo Tackles: 4 at Virginia Tech (Oct. 20, 2016) Asst Tackles: 3 (2x), last vs. Pittsburgh (Nov. 5, 2016)

Total Tackles: 6 at Virginia Tech (Oct. 20, 2016) TFL: 2.0 (2x), last at Virginia Tech (Oct. 20, 2016) Sacks: 1.0 (2x), last at Virginia Tech (Oct. 20, 2016)

Forced Fumble: 1 vs. Pittsburgh (Nov. 5, 2016)

# **#8 BRAXTON BERRIOS**

Receptions: 6 vs FAMU (Sept. 6, 2014) Receiving Yards: 63 vs FAMU (Sept. 6, 2014) Long Reception: 33 vs Arkansas State (Sept. 13, 2014)

Receiving Touchdowns: 1 (3x), last at Virginia Tech (Oct. 20, 2016)

Punt Return Yards: 41 vs FAMU (Sept. 3, 2016) Long Return: 41 vs FAMU (Sept. 3, 2016) Punt Return TDs: 1 vs FAMU (Sept. 3, 2016) Kick Return Yards: 32 at App. St. (Sept. 17, 2016)

Long Kick Return: 32 at App. St. (Sept. 17, 2016)

# **#9 MALCOLM LEWIS**

Receptions: 5 at Nebraska (Sept. 20, 2014) Receiving Yards: 56 vs. South Carolina (Dec. 27, 2014)

Long Reception: 48 vs. South Carolina (Dec. 27, 2014)

Receiving Touchdowns: 1 (2x), last vs. Nebraska (Sept. 20, 2014)

Kick Return Yards: 83 vs. Pittsburgh (Nov. 5, 2016)

Long Kick Return: 34 vs. Pittsburgh (Nov. 5, 2016)

# **#9 CHAD THOMAS**

Solo Tackles: 4, vs. Florida St. (Oct. 8, 2016) Asst. Tackles: 6 at App. St. (Sept. 17, 2016) Total Tackles: 9 at App. St. (Sept. 17, 2016) TFL: 3.0 at App. St. (Sept. 17, 2016) Sacks: 1.5 at App. St. (Sept. 17, 2016) Forced Fumbles: 1 at FAU (Sept. 11, 2015) Fumble Recovery: 1 (9 yards) vs. Pittsburgh (Nov. 5, 2016)

PBU: 1 vs FAU (Sept. 10, 2016)

# **#12 MALIK ROSIER**

Pass Attempts: 29 at Duke (Oct. 31, 2015)
Pass Completions: 20 at Duke (Oct. 31, 2015)
Passing Yards: 272 at Duke (Oct. 31, 2015)
Long Pass: 33 at Duke (Oct. 31, 2015)
Passing Touchdowns: 2 at Duke (Oct. 31, 2015)
Carries: 6 vs. Clemson (Oct. 24, 2015)
Rush Yards: 19 vs FAMU (Sept. 3, 2016)
Rushing TDs: 1 vs FAMU (Sept. 3, 2016)

# **#15 BRAD KAAYA**

Pass Attempts: 49 vs. Florida State (Oct. 10, 2015)

Pass Completions: 32 vs. Pittsburgh (Nov. 5, 2016)

Passing Yards: 405 at Florida State (Oct. 10, 2015)

Long Pass: 79 vs. Cincinnati (Oct. 18, 2014) Passing Touchdowns: 4 (2x), last vs FAMU (Sept. 3, 2016)

Carries: 9 at Virginia Tech (Oct. 20, 2016) Rushing Touchdowns: 1 (3x), last vs. Pittsburgh (Nov. 5, 2016)

# **#15 MICHAEL BADGLEY**

Field Goal Attempts: 5 (3x), last at Pittsburgh (Nov. 27, 2015)
Field Goal Made: 5 (2x), last at Pittsburgh (Nov. 27, 2015)
Long: 57 vs. Ga. Tech (Nov. 21, 2015)

Long: 57 vs. Ga. Tech (Nov. 21, 2015)
PAT Attempts: 10 vs FAMU (Sept. 3, 2016)
PAT Made: 10 vs FAMU (Sept. 3, 2016)
Kickoff Attempts: 11 vs FAMU (Sept. 3, 2016)
Kickoff Yards: 701 vs FAMU (Sept. 3, 2016)
Average Per Kick: 65.8 vs. Florida St. (Oct. 8, 2016)

# **#16 JUSTIN VOGEL**

Punts: 8 (2x), last at Virginia Tech (Oct. 20, 2016) Punting Yards: 347 vs Duke (Sept. 27, 2014) Punting Average: 50.4 vs. North Carolina (Nov. 1, 2014)

Longest Punt: 73 vs. Clemson (Oct. 24, 2015)

# **#22 SHELDRICK REDWINE**

Solo Tackles: 4 (2x), last vs. Florida St. (Oct. 8, 2016)

Asst. Tackles: 2 (3x), last vs. Pittsburgh (Nov. 5, 2016)

Total Tackles: 6 vs. Florida St. (Oct. 8, 2016) Interceptions: N/A

PBUs: 1 at App. St. (Sept. 17, 2016)

# **#23 CHRISTOPHER HERNDON IV**

Receptions: 5, at Notre Dame (Oct. 29, 2016) Receiving Yards: 66 vs. Ga. Tech (Nov. 21, 2015) Long Reception: 48 at Ga. Tech (Oct. 1, 2016) Receiving Touchdowns: 1 (3x), last at Virginia Tech (Oct. 20, 2016)

# **SINGLE GAME CAREER-HIGHS**

# **#23 TERRY McCRAY**

Solo Tackles: 2 (2x), last at App. St. (Sept. 17, 2016)

Asst. Tackles: 2 vs. Bethune-Cookman (Sept. 5, 2015)

Total Tackles: 4 vs. Bethune-Cookman (Sept. 5, 2015)

# **#25 ADRIAN COLBERT**

Solo Tackles: 6 at Notre Dame (Oct. 29, 2016) Asst. Tackles: 4 vs UNC (Oct. 15, 2016) Total Tackles: 6 (2x), last at Notre Dame (Oct. 29, 2016)

TFL: 1.0 at Notre Dame (Oct. 29, 2016) Interceptions: 1 (2x), last vs. FAMU (Sept. 3, 2016)

PBUs: 2 at Notre Dame (Oct. 29, 2016)

## **#26 RAYSHAWN JENKINS**

Solo Tackles: 9, vs UNC (Oct. 15, 2016)
Asst. Tackles: 5 vs UNC (Oct. 15, 2016)
Total Tackles: 14 vs UNC (Oct. 15, 2016)
Sacks: 0.5 vs FAU (Sept. 10, 2016)
TFL: 1.0 (4x), last vs UNC (Oct. 15, 2016)
Interceptions: 1 (8x), last vs. Pittsburgh (Nov. 5, 2016)

PBUs: 3 at Duke (Nov. 24, 2012)

# **#28 MICHAEL JACKSON**

Solo Tackles: 2 vs FAMU (Sept. 3, 2016) Asst. Tackles: 1 (4x), last at Ga. Tech (Oct. 1, 2016)

Total Tackles: 3 vs FAMU (Sept. 3, 2016) Fumble Recovery: 1, at Notre Dame (Oct. 29, 2016)

Touchdown: 1, at Notre Dame (Oct. 29, 2016)

# **#29 CORN ELDER**

Solo Tackles: 11 vs UNC (Oct. 15, 2016)
Asst. Tackles: 5 at Virginia Tech (Oct. 20, 2016)
Total Tackles: 14 vs UNC (Oct. 15, 2016)
Sacks: 1.0 (5x), last vs UNC (Oct. 15, 2016)
TFL: 2.5 vs UNC (Oct. 15, 2016)
Fumble Recovery: 1 (3x), last at FAU (Sept. 11, 2015)

Interceptions: 1 (3x), last vs FAMU (Sept. 3, 2016)

PBUs: 4 vs. Nebraska (Sept. 19, 2015)

## **#31 DEMETRIUS JACKSON**

Solo Tackles: 4 (2x), last vs FAU (Sept. 10, 2016) Asst. Tackles: 4 at App. St. (Sept. 17, 2016) Total Tackles: 6 at App. St. (Sept. 17, 2016) Sacks: 2.0 vs FAMU (Sept. 3, 2016) TFL: 3.0 vs FAMU (Sept. 3, 2016) PBU: 2 vs. Florida St. (Oct. 8, 2016)

# **#33 TRENT HARRIS**

Solo Tackles: 6 at Ga. Tech (Oct. 1, 2016)

Asst. Tackles: 4 at FAU (Sept. 11, 2015) Total Tackles: 7 (2x), last at Ga. Tech (Oct. 1, 2016)

TFL: 3.0 at Ga. Tech (Oct. 1, 2016) Sacks: 2.0 at Ga. Tech (Oct. 1, 2016) Forced Fumbles: 1 at Ga. Tech (Oct. 1, 2016) Fumble Recovery:N/A

### #53 ZACH McCLOUD

Solo Tackles: 3 (2x), last vs. Florida St. (Oct. 8, 2016)

Asst Tackles: 3 (2x), last at Virginia Tech (Oct. 20, 2016)

Total Tackles: 5 at Virginia Tech (Oct. 20, 2016) Sacks: 1 vs. Pittsburgh (Nov. 5, 2016) TFL: 1.0 vs FAU (Sept. 10, 2016)

# **#55 SHAQ QUARTERMAN**

Solo Tackles: 6 vs UNC (Oct. 15, 2016)
Asst Tackles: 6 at Virginia Tech (Oct. 20, 2016)
Total Tackles: 11 vs UNC (Oct. 15, 2016)
Sacks: 1.0 at Notre Dame (Oct. 29, 2016)
TFL: 2.5 vs FAMU (Sept. 3, 2016)
Fumble Recovery: 1 at Ga. Tech (Oct. 1, 2016)
Touchdown: 1 at Ga. Tech (Oct. 1, 2016)

### **#56 MICHAEL PINCKNEY**

Solo Tackles: 6 vs FAU (Sept. 10, 2016) Asst Tackles: 3 (2x), last at App. St. (Sept. 17, 2016)

Total Tackles: 9 vs FAU (Sept. 10, 2016) Sacks: 1.5 vs FAU (Sept. 10, 2016) TFL: 1.5 vs FAU (Sept. 10, 2016) Interceptions: 1 at Ga. Tech (Oct. 1, 2016)

# **#57 MICHAEL SMITH**

Solo Tackles: 2 (2x), last vs. Florida St. (Oct. 8, 2016)

Asst Tackles: 2 (2x), last at App. St. (Sept. 17, 2016)

Total Tackles: 3 (2x), last at App. St. (Sept. 17, 2016)

Interceptions: 1 at App. St. (Sept. 17, 2016)

# #80 RJ McINTOSH

Solo Tackles: 6 vs. FAMU (Sept. 3, 2016)
Asst. Tackles: 3 (2x), last vs UNC (Oct. 15, 2016)
Total Tackles: 8 vs. FAMU (Sept. 3, 2016
TFL: 2.0 vs. FAMU (Sept. 3, 2016
Sacks: 1.0 at Virginia Tech (Oct. 20, 2016)
Blocked Kick: 1 (2x) last vs UNC (Oct. 15, 2016)

# **#82 AHMMON RICHARDS**

Receptions: 8 vs. Pittsburgh (Nov. 5, 2016) Receiving Yards: 144 vs. Pittsburgh (Nov. 5, 2016)

Long Reception: 62 at App. St. (Sept. 17, 2016) Receiving Touchdowns: 1 vs FAMU (Sept. 3, 2016)

# **#86 DAVID NJOKU**

Receptions: 6 vs. Pittsburgh (Nov. 5, 2016) Receiving Yards: 86 vs. Pittsburgh (Nov. 5, 2016) Long Reception: 58 vs. Virginia (Nov. 7, 2015) Receiving Touchdowns: 1 (3x), last at Notre Dame (Oct. 29, 2016)

# **#91 GERALD WILLIS**

Solo Tackles: 4 at Georgia Tech (Oct. 1, 2016) Asst. Tackles: 3, vs Eastern Kentucky (Nov. 22, 2014)

Total Tackles: 4 at Georgia Tech (Oct. 1, 2016) TFL: 2.0 vs FAU (Sept. 10, 2016) Sacks: 1.0 vs FAU (Sept. 10, 2016) Fumble Recovery: 1, vs. Eastern Kentucky (Nov. 22, 2014)

Forced Fumble: 1, vs East Carolina (Jan. 3, 2014)

# **#92 COURTEL JENKINS**

Solo Tackles: 2 vs FAMU (Sept. 3, 2016) Asst. Tackles: 5 vs. Clemson (Oct. 24, 2015) Total Tackles: 6 vs. Clemson (Oct. 24, 2015) TFL: 3.0 - 8 yards vs FAMU (Sept. 3, 2016) Sacks: 1.0 - 10 yards at FAU (Sept. 11, 2015)

# **#95 ANTHONY MOTEN**

Solo Tackles: 2 vs. Nebraska (Sept. 19, 2015) Asst. Tackles: 3 (2x), last at North Carolina (Nov. 14, 2015)

Total Tackles: 3 (2x), last at North Carolina (Nov. 14, 2015)

TFL: 1.0 - 2 yards vs. Nebraska (Sept. 19, 2015) Sacks: 1.0 - 2 yards vs. Nebraska (Sept. 19, 2015)

# **#99 JOSEPH JACKSON**

Solo Tackles: 3 vs. FAU (Sept. 10, 2016) Asst. Tackles: 4 at Virginia Tech (Oct. 20, 2016) Total Tackles: 6 at Virginia Tech (Oct. 20, 2016) TFL: 2.0 (2x), last at Virginia Tech (Oct. 20, 2016) Sacks: 2.0 vs. FAU (Sept. 10, 2016) Forced Fumbles: 1 at Ga. Tech (Oct. 1, 2016) Fumble Recovery: 1 at Ga. Tech (Oct. 1, 2016) Touchdowns: 1 at Ga. Tech (Oct. 1, 2016)



# GAME 1 | SEPT. 3 | MIAMI GARDENS, FLA.

MIAMI	70
FAMU	3

Score by Quarters	1	2	3	4	Score
Florida A&M (0-1)	0	3	0	0	3
Miami (1-0)	14	14	42	0	70

Scori	ng Sumn	nary	
1st	12:33	UM	Williams, M. 4 yd pass from Kaaya, B. (Badgley, M. kick) 3-28 1:15. FAMU 0 - UM 7
	06:03	UM	Yearby, J. 1 yd run (Badgley, M. kick) 6-20 2:17, FAMU 0 - UM 14
2nd	10:57	UM	Herndon, C. 16 yd pass from Kaaya, B. (Badgley, M. kick) 6-61 2:34. FAMU 0 - UM 21
	08:02	UM	Yearby, J. 64 yd run (Badgley, M. kick) 3-73 1:03, FAMU 0 - UM 28
	04:47	FAMU	
3rd	12:30	UM	Walton,M. 37 yd run (Badgley,M. kick) 8-69 2:30, FAMU 3 - UM 35
	10:20	UM	Richards, A. 15 yd pass from Kaaya, B. (Badgley, M. kick) 2-36 0:34, FAMU 3 - UM 42
	06:32	UM	Coley, S. 4 yd pass from Kaaya, B. (Badgley, M. kick) 4-15 1:29. FAMU 3 - UM 49
	04:47	UM	Berrios,B. 41 yd punt return (Badgley,M. kick) FAMU 3 - UM 56
	02:24	UM	Rosier,M. 19 yd run (Badgley,M. kick) 5-40 1:40, FAMU 3 - UM 63
	00:00	UM	Edwards,G. 74 yd run (Badgley,M. kick) 1-74 0:07, FAMU 3 - UM 70

	FAMU	UM
FIRST DOWNS	13	22
RUSHES-YARDS (NET)	42-22	36-373
PASSING YDS (NET)	175	150
Passes Att-Comp-Int	27-15-2	21-13-0
TOTAL OFFENSE PLAYS-YARDS	69-197	57-523
Fumble Returns-Yards	0-0	0-0
Punt Returns-Yards	1-6	4-77
Kickoff Returns-Yards	9-136	0-0
Interception Returns-Yards	0-0	2-48
Punts (Number-Avg)	9-35.3	2-28.5
Fumbles-Lost	2-0	1-1
Penalties-Yards	9-84	6-54
Possession Time	37:33	22:27
Third-Down Conversions	4 of 16	7 of 11
Fourth-Down Conversions	0 of 1	1 of 1
Red-Zone Scores-Chances	1-1	6-8
Sacks By: Number-Yards	1-8	3-21

RUSHING: Miami: Walton, M. 15-116; Edwards, G. 7-106; Yearby, J. 7-105; Homer, T. 5-35; Rosier, M. 1-19; Kaaya, B. 1-minus 8. FAMU: Supre,H. 14-32; Coleman,K. 8-13; Gaskin,M. 2-6; Spells,T. 6-0; Ricci,R. 3-minus 1; Stanley,R. 6-minus 1; Smith,K. 1-minus 1; TEAM 2-minus 26.

**PASSING:** Miami: Kaaya,B. 12-18-0-135; Rosier,M. 1-3-0-15. FAMU: Coleman, K. 9-16-1-135; Stanley, R. 6-11-1-40.

# GAME 2 | SEPT. 10 | MIAMI GARDENS, FLA.

MIAMI	38
FAU	10

Score by Quarters	1	2	3	4	Score
FAU (1-1)	0	3	7	0	10
Miami (2-0)	0	14	10	14	38

2nd	07:53	UM	Walton, M. 7 yd run (Badgley, M. kick),
			5-39 2:06, FAU 0 - UM 7
	04:30	FAU	JOSEPH, Greg I 38 yd field goal,
			4-5 0:44, FAU 3 - UM 7
	01:37	UM	Walton,M. 3 yd run (Badgley,M. kick),
			8-75 2:53, FAU 3 - UM 14
3rd	10:00	UM	Badgley,M. 27 yd field goal,
			12-65 5:00, FAU 3 - UM 17
	06:43	UM	Walton, M. 16 yd run (Badgley, M. kick),
			6-45 2:27, FAU 3 - UM 24
	03:50	FAU	HOWELL, Greg 38 yd run (JOSEPH, Greg I kick),
			7-81 2:53, FAU 10 - UM 24
4th	11:44	UM	Walton, M. 30 yd run (Badgley, M. kick),
			3-31 1:56, FAU 10 - UM 31
	01:00	UM	Yearby, J. 2 yd run (Badgley, M. kick),
			6-46 3:35. FAU 10 - UM 38

	FAU	UM
FIRST DOWNS	13	21
RUSHES-YARDS (NET)	34-47	39-279
PASSING YDS (NET)	167	191
Passes Att-Comp-Int	37-18-1	31-17-2
TOTAL OFFENSE PLAYS-YARDS	71-214	70-470
Fumble Returns-Yards	0-0	0-0
Punt Returns-Yards	0-0	4-23
Kickoff Returns-Yards	5-149	0-0
Interception Returns-Yards	2-6	1-0
Punts (Number-Avg)	9-36.6	5-47.4
Fumbles-Lost	0-0	1-0
Penalties-Yards	6-45	9-90
Possession Time	29:58	30:02
Third-Down Conversions	4 of 20	4 of 11
Fourth-Down Conversions	1 of 3	0 of 0
Red-Zone Scores-Chances	0-0	5-6
Sacks By: Number-Yards	0-0	7-35

RUSHING: FAU-HOWELL, Greg 19-75; WHYTE, Kerrith 4-3; SINGLE-TARY, D 2-minus 4; PARR, Daniel 1-minus 4; DRISKEL, Jason 8-minus 23. Miami (FL)-Walton, M. 17-155; Yearby, J. 20-121; Kaaya, B. 2-3.

PASSING: FAU-DRISKEL, Jason 18-36-1-167; PARR, Daniel 0-1-0-0. Miami (FL)-Kaaya, B. 17-31-2-191.

RECEIVING: FAU-WOODS, Kalib 9-121; HARRISON, T 2-5; CAMERON, Tyler 1-17; BUSSEY, Henry 1-8; TERRY, Nate 1-8; HOWELL, Greg 1-4; WHYTE, Kerrith 1-4; MITCHELL, John 1-4; SINGLETARY, D 1-minus 4. Miami (FL)-Coley, S. 4-38; Richards, A. 3-30; Yearby, J. 3-21; Njoku, D. 2-49; Herndon IV,C. 2-21; Williams,M. 1-15; Lewis,M. 1-11; Harris,D. 1-6.

# **GAME 3 | SEPT. 17 | BOONE, N.C.**

MIAMI	45
APPALACHIAN STATE	10

Score by Quarters	1	2	3	4	Score
Miami (3-0)	21	3	14	7	45
Appalachian State (1-2)	0	3	7	0	10

Scori	ing Sumn	nary	
1st	11:48	UM	Walton,M. 80 yd run (Badgley,M. kick)
			1-80 0:12, UM 7 - APP 0
	05:46	UM	Njoku,D. 9 yd pass from Kaaya,B. (Badgley,M. kick) 10-69 3:06, UM 14 - APP 0
	01:21	UM	Coley, S. 55 yd pass from Kaaya, B. (Badgley, M. kick)
			5-67 1:34, UM 21 - APP 0
2nd	11:53	UM	Badgley,M. 44 yd field goal
			7-13 2:20, UM 24 - APP 0
	02:02	APP	Rubino, Michael 31 yd field goal
			11-74 5:01, UM 24 - APP 3
3rd	08:41	APP	Burns, Barrett 24 yd pass from Lamb, Taylor
			(Rubino, Michael kick), 6-38 3:01, UM 24 - APP 10
	06:50	UM	Yearby, J. 12 yd run (Badgley, M. kick)
			4-75 1:51, UM 31 - APP 10
	01:38	UM	Coley, S. 8 yd pass from Kaaya, B. (Badgley, M. kick)
			5-75 1:48, UM 38 - APP 10
4th	10:41	UM	Walton,M. 10 yd run (Badgley,M. kick)
			5-53 2:50, UM 45 - APP 10

	UM	APP
FIRST DOWNS	18	17
RUSHES-YARDS (NET)	31-164	48-126
PASSING YDS (NET)	385	115
Passes Att-Comp-Int	28-22-1	22-10-1
TOTAL OFFENSE PLAYS-YARDS	59-549	70-241
Fumble Returns-Yards	0-0	0-0
Punt Returns-Yards	1-12	1-0
Kickoff Returns-Yards	2-60	1-21
Interception Returns-Yards	13	1-60
Punts (Number-Avg)	4-44.0	8-38.8
Fumbles-Lost	0-0	2-0
Penalties-Yards	9-73	8-58
Possession Time	25:36	34:24
Third-Down Conversions	6 of 11	2 of 13
Fourth-Down Conversions	0 of 1	1 of 2
Red-Zone Scores-Chances	4-5	1-1
Sacks By: Number-Yards	3-23	1-8

RUSHING: Miami (FL)-Walton, M. 16-130; Yearby, J. 8-30; Edwards, G. 4-14; Team 2-minus 2; Kaaya, B. 1-minus 8. Appalachian State-Moore, Jalin 23-89; Cox, Marcus 7-30; Evans, D. 5-18; Barbour, Jaylan 1-8; Caruso, J.P. 1-4; Lamb, Taylor 9-minus 6; TEAM 2-minus 17.

PASSING: Miami (FL)-Kaaya, B. 21-27-1-368; Rosier, M. 1-1-0-17. Appalachian State-Lamb, Taylor 10-21-1-115; TEAM 0-1-0-0.

RECEIVING: Miami (FL)-Coley, S. 5-85; Harris, D. 5-48; Richards, A. 4-142; Njoku, D. 3-69; Dobard, S. 1-17; Berrios, B. 1-13; Herndon IV, C. 1-6; Yearby, J. 1-6; Walton, M. 1-minus 1. Appalachian State-Burns, Barrett 4-61; Hopkins, D. 2-2; Letman, Zy 1-22; Capel, Jaquil 1-13; Meadors, S. 1-9; Jones, Dante 1-8.

# GAME 4 | OCT. 1 | ATLANTA, GA.

MIAMI	35
GEORGIA TECH	21

Score by Quarters	1	2	3	4	Score
Miami (4-0, 1-0 ACC)	7	21	7	0	35
Georgia Tech (3-2, 1-2)	0	14	7	0	21

Scori	ing Sumn	nary	
1st	06:17	UM	Yearby, J. 27 yd run (Badgley, M. kick),
			8-85 2:53, UM 7 - GT 0
2nd	14:54	GT	Mills, D. 7 yd run (Butker, H. kick),
			11-75 6:23, UM 7 - GT 7
	06:42	UM	Walton, M. 14 yd run (Badgley, M. kick),
			9-90 3:11, UM 14 - GT 7
	05:50	UM	Quarterman,S. 17 yd fumble recovery
			(Badgley,M. kick), , UM 21 - GT 7
	05:04	UM	Jackson, J. 18 yd fumble recovery
			(Badgley, M. kick), , UM 28 - GT 7
	00:47	GT	Mills, D. 9 yd pass from Thomas, J. (Butker, H. kick),
			9-75 4:17, UM 28 - GT 14
3rd	05:01	GT	Mills, D. 1 yd run (Butker, H. kick),
			9-65 5:20, UM 28 - GT 21
	03:28	UM	Coley,S. 31 yd pass from Kaaya,B. (Badgley,M. kick),
			4-75 1:33, UM 35 - GT 21

	UM	GT
FIRST DOWNS	18	22
RUSHES-YARDS (NET)	27-114	54-267
PASSING YDS (NET)	241	94
Passes Att-Comp-Int	19-13-0	19-11-1
TOTAL OFFENSE PLAYS-YARDS	46-355	73-361
Fumble Returns-Yards	2-35	0-0
Punt Returns-Yards	1-5	2-43
Kickoff Returns-Yards	0-0	0-0
Interception Returns-Yards	1-2	0-0
Punts (Number-Avg)	6-39.8	5-41.6
Fumbles-Lost	0-0	3-2
Penalties-Yards	4-39	4-41
Possession Time	20:06	39:54
Third-Down Conversions	1 of 7	3 of 12
Fourth-Down Conversions	0 of 0	2 of 4
Red-Zone Scores-Chances	1-1	3-3
Sacks By: Number-Yards	4-19	0-0

**RUSHING:** Miami (FL)-Yearby,J. 9-65; Walton,M. 15-44; Edwards,G. 2-7; Team 1-minus 2. Georgia Tech-Mills, D. 19-99; Lynch, C. 4-58; Green, J. 5-40; Marshall, M. 4-34; Griffin, L. 3-18; Searcy, Q. 3-8; Thomas, J. 15-7; Willis, I. 1-3.

**PASSING:** Miami (FL)-Kaaya,B. 13-19-0-241. Georgia Tech-Thomas, J. 11-19-1-94.

**RECEIVING:** Miami (FL)-Coley,S. 4-75; Walton,M. 3-29; Herndon IV,C. 2-59; Richards,A. 2-43; Berrios,B. 1-22; Yearby,J. 1-13. Georgia Tech-Stewart, B. 2-22; Lynch, C. 2-21; Jeune, R. 2-13; Green, J. 1-11; Griffin, L. 1-10; Mills, D. 1-9; Searcy, Q. 1-5; Lands-Davis, M. 1-3.

# GAME 5 | OCT. 8 | MIAMI GARDENS, FLA.

MIAMI	19
FLORIDA STATE	20

Score by Quarters	1	2	3	4	Score
Florida St. (4-2, 1-2 ACC)	0	3	14	3	20
Miami (4-1, 1-1)	3	10	0	6	19

Scori	ng Sumn	nary	
1st	01:16	UM	Badgley,M. 37 yd field goal,
			8-39 2:20, FS 0 - UM 3
2nd	05:40	UM	Coley,S. 21 yd pass from Kaaya,B. (Badgley,M. kick),
			10-76 3:42, FS 0 - UM 10
	01:16	UM	Badgley,M. 51 yd field goal,
			5-46 2:05, FS 0 - UM 13
	00:06	FS	R. Aguayo 31 yd field goal,
			9-62 1:10, FS 3 - UM 13
3rd	08:06	FS	D. Cook 59 yd pass from D. Francois (R. Aguayo kick),
			6-80 3:12, FS 10 - UM 13
	03:32	FS	K. Whitfield 20 yd pass from D. Francois (R. Aguayo
			kick), 7-60 3:34, FS 17 - UM 13
4th	09:02	FS	R. Aguayo 32 yd field goal,
			13-73 7:25, FS 20 - UM 13
	01:38	UM	Coley, S. 11 yd pass from Kaaya, B. (Badgley, M. kick
			blockd), 4-16 1:41, FS 20 - UM 19

	FSU	UM
FIRST DOWNS	22	20
RUSHES-YARDS (NET)	43-167	28-62
PASSING YDS (NET)	240	214
Passes Att-Comp-Int	33-21-1	32-19-1
TOTAL OFFENSE PLAYS-YARDS	76-407	60-276
Fumble Returns-Yards	02	0-0
Punt Returns-Yards	2-12	3-58
Kickoff Returns-Yards	2-26	1-8
Interception Returns-Yards	1-0	1-11
Punts (Number-Avg)	5-45.6	6-45.8
Fumbles-Lost	2-0	0-0
Penalties-Yards	8-77	10-110
Possession Time	36:57	23:03
Third-Down Conversions	9 of 17	4 of 13
Fourth-Down Conversions	0 of 1	1 of 1
Red-Zone Scores-Chances	3-4	3-4
Sacks By: Number-Yards	3-14	2-21

**RUSHING:** Florida State-D. Cook 27-150; D. Francois 10-21; J. Patrick 3-11; TEAM 2-minus 5; S. Maguire 1-minus 10. Miami (FL)-Yearby,J. 10-39; Walton,M. 14-39; Team 1-minus 2; Kaaya,B. 3-minus 14.

**PASSING:** Florida State-D. Francois 20-31-0-234; S. Maguire 1-2-1-6. Miami (FL)-Kaaya,B. 19-32-1-214.

RECEIVING: Florida State-K. Whitfield 7-83; J. Wilson 7-48; T. Rudolph 2-17; R. Izzo 2-8; D. Cook 1-59; A. Tate 1-14; M. Saunders 1-11. Miami (FL)-Coley,S. 7-80; Richards,A. 4-58; Walton,M. 3-42; Njoku,D. 3-17; Herndon IV,C. 1-11; Berrios,B. 1-6.

# GAME 6 | OCT. 15 | MIAMI GARDENS, FLA.

MIAMI	13
NORTH CAROLINA	20

Score by Quarters	1	2	3	4	Score
UNC (5-2, 3-1 ACC)	10	10	0	0	20
Miami (4-2, 1-2)	0	3	7	3	13

Scori	ng Sumn	nary	
1st	11:32	NC	Weiler, N 42 yd field goal,
			7-33 1:30, NC 3 - UM 0
	01:34	NC	Proehl, A 5 yd pass from Trubisky, M (Weiler, N kick),
			12-80 4:05, NC 10 - UM 0
2nd	13:39	UM	Badgley,M. 47 yd field goal,
			10-46 2:55, NC 10 - UM 3
	03:56	NC	Weiler, N 52 yd field goal,
			11-40 3:34, NC 13 - UM 3
	00:18	NC	Switzer, R1 yd pass from Trubisky, M (Weiler, N kick),
			6-59 2:09, NC 20 - UM 3
3rd	03:38	UM	Yearby, J. 2 yd run (Badgley, M. kick),
			4-61 1:15, NC 20 - UM 10
4th	06:54	UM	Badgley,M. 22 yd field goal,
			13-69 4:50, NC 20 - UM 13

	UNC	UM
FIRST DOWNS	23	17
RUSHES-YARDS (NET)	43-162	36-139
PASSING YDS (NET)	299	224
Passes Att-Comp-Int	46-33-0	32-16-0
TOTAL OFFENSE PLAYS-YARDS	89-461	68-363
Fumble Returns-Yards	1-5	0-0
Punt Returns-Yards	2-0	0-0
Kickoff Returns-Yards	0-0	4-60
Interception Returns-Yards	0-0	0-0
Punts (Number-Avg)	5-47.8	5-47.8
Fumbles-Lost	0-0	1-1
Penalties-Yards	11-70	4-43
Possession Time	32:59	27:01
Third-Down Conversions	14 of 23	4 of 15
Fourth-Down Conversions	0 of 1	2 of 3
Red-Zone Scores-Chances	3-5	3-4
Sacks By: Number-Yards	2-13	1-12

RUSHING: North Carolina-Logan, T 15-84; Trubisky, M 13-47; Hood, E 13-31; Francis, K 1-2; TEAM 1-minus 2. Miami (FL)-Walton,M. 24-82; Yearby,J. 10-74; Kaaya,B. 2-minus 17.

**PASSING:** North Carolina-Trubisky, M 33-46-0-299. Miami (FL)-Kaaya,B. 16-31-0-224; Team 0-1-0-0.

**RECEIVING:** North Carolina-Howard, B 10-156; Switzer, R 9-17; Hood, E 4-28; Proehl, A 4-26; Logan, T 3-2; Hollins, M 1-49; Tucker, C 1-15; Jackson, T 1-6. Miami (FL)-Njoku,D. 4-82; Walton,M. 3-23; Yearby,J. 3-4; Richards,A. 2-55; Herndon IV,C. 2-48; Coley,S. 2-12.

# GAME 7 | OCT. 20 | BLACKSBURG, VA.

MIAMI	16
VIRGINIA TECH	37

Score by Quarters	1	2	3	4	Score
Miami (4-3, 1-3 ACC)	3	6	7	0	16
Virginia Tech (5-2, 3-1 ACC)	3	13	14	7	37

Scori	ing Sumn	nary	
1st	10:45	VT	Slye, Joey 47 yd field goal, 8-35 2:40. UM 0 - VT 3
	01:42	UM	Badgley,M. 29 yd field goal, 8-78 2:59, UM 3 - VT 3
2nd	08:35	VT	Slye, Joey 27 yd field goal, 6-35 2:15. UM 3 - VT 6
	05:51	VT	Hodges, B 7 yd pass from Evans, J (Slye, Joey kick), 3-83 0:51, UM 3 - VT 13
	01:28	VT	Slye, Joey 38 yd field goal, 10-51 2:44, UM 3 - VT 16
	00:19	UM	Berrios,B. 25 yd pass from Kaaya,B. (Badgley,M. kick failed), 6-75 1:09, UM 9 - VT 16
3rd	10:01	VT	Hodges, B 12 yd pass from Evans, J (Slve. Joev kick), 4-70 1:34, UM 9 - VT 23
	07:57	UM	Herndon IV,C. 35 yd pass from Kaaya,B. (Badgley,M. kick), 7-75 2:04, UM 16 - VT 23
	04:01	VT	Peoples, S 13 yd pass from Rogers, S (Slye, Joey kick), 9-75 3:56, UM 16 - VT 30
4th	02:45	VT	Evans, J 34 yd run (Slye, Joey kick), 6-75 3:06, UM 16 - VT 37

	UM	VT
FIRST DOWNS	15	28
RUSHES-YARDS (NET)	29-42	44-251
PASSING YDS (NET)	323	272
Passes Att-Comp-Int	38-23-1	34-22-0
TOTAL OFFENSE PLAYS-YARDS	67-365	78-523
Fumble Returns-Yards	0-0	0-0
Punt Returns-Yards	1-0	3-5
Kickoff Returns-Yards	0-0	0-0
Interception Returns-Yards	0-0	1-0
Punts (Number-Avg)	8-42.1	5-47.6
Fumbles-Lost	1-0	0-0
Penalties-Yards	6-62	2-25
Possession Time	29:28	30:32
Third-Down Conversions	3 of 15	4 of 13
Fourth-Down Conversions	0 of 2	0 of 0
Red-Zone Scores-Chances	1-2	4-4
Sacks By: Number-Yards	3-8	8-57

RUSHING: Miami (FL)-Yearby, J. 9-59; Walton, M. 11-38; Kaaya, B. 9-minus 55. Virginia Tech-McMillian, T 18-131; Evans, J 13-98; Williams, M 6-28; Carroll, C.J. 1-9; Rogers, S1-0; Phillips, C1-minus 1; TEAM 3-minus 3; Ford, I1-minus 11.

**PASSING:** Miami (FL)-Kaaya,B. 23-38-1-323. Virginia Tech-Evans, J 21-33-0-259; Rogers, S 1-1-0-13.

**RECEIVING:** Miami (FL)-Coley,S. 5-49; Herndon IV,C. 4-53; Richards,A. 3-78; Njoku,D. 3-69; Walton,M. 3-11; Berrios,B. 2-25; Lewis,M. 2-25; Harris,D. 1-13. Virginia Tech-Hodges, B 7-66; Phillips, C 7-64; Ford, I 4-46; Rogers, S 2-72; Peoples, S 1-13; Cunningham, C 1-11.

# GAME 8 | OCT. 29 | SOUTH BEND, IND.

MIAMI	27
NOTRE DAME	30

Score by Quarters	1_	2	3	4	Score
Miami (4-4, 1-3 ACC)	0	7	10	10	27
Notre Dame (3-5)	17	3	0	10	30

Scori	ing Sumn	nary	
1st	11:32	ND	HUNTER, T. 5 yd pass from KIZER (YOON kick),
			9-75 3:28, UM 0 - ND 7
	06:34	ND	YOON 37 yd field goal,
			8-36 2:55, UM 0 - ND 10
	04:23	ND	ST. BROWN 14 yd pass from KIZER (YOON kick),
			3-13 1:12, UM 0 - ND 17
2nd	10:31	ND	YOON 26 yd field goal,
			5-53 0:34, UM 0 - ND 20
	06:50	UM	Njoku, D. 2 yd pass from Kaaya, B. (Badgley, M. kick),
			4-38 2:01, UM 7 - ND 20
3rd	08:36	UM	Walton, M. 1 yd run (Badgley, M. kick),
			13-76 6:19, UM 14 - ND 20
	04:41	UM	Badgley,M. 43 yd field goal,
			9-42 2:50, UM 17 - ND 20
4th	12:30	UM	Badgley, M. 38 yd field goal,
			11-48 4:23, UM 20 - ND 20
	06:49	UM	Jackson, M. O yd fumble recovery (Badgley, M. kick),
			UM 27 - ND 20
	05:53	ND	ADAMS, Josh 41 yd run (YOON kick),
			4-75 0:56, UM 27 - ND 27
	00:30	ND	YOON 23 yd field goal,
			10 74 4:17 LIM 27 ND 70

	UM	<u>ND</u>
FIRST DOWNS	20	20
RUSHES-YARDS (NET)	35-18	29-148
PASSING YDS (NET)	288	263
Passes Att-Comp-Int	42-26-1	38-25-0
TOTAL OFFENSE PLAYS-YARDS	77-306	67-411
Fumble Returns-Yards	0-0	0-0
Punt Returns-Yards	1-30	5-45
Kickoff Returns-Yards	3-56	2-55
Interception Returns-Yards	0-0	1-14
Punts (Number-Avg)	7-44.9	4-38.2
Fumbles-Lost	0-0	3-2
Penalties-Yards	10-86	7-53
Possession Time	33:25	26:35
Third-Down Conversions	7 of 19	8 of 16
Fourth-Down Conversions	0 of 1	0 of 1
Red-Zone Scores-Chances	3-3	5-5
Sacks By: Number-Yards	1-5	5-41

RUSHING: Miami (FL)-Walton,M. 18-45; Richards,A. 2-8; Yearby,J. 6-1; Edwards,G. 3-minus 1; Kaaya,B. 6-minus 35. Notre Dame-ADAMS, Josh 12-94; KIZER 8-31; SANDERS 1-12; FOLSTON 4-7; WILLIAMS, D. 3-6; TEAM 1-minus 2.

**PASSING:** Miami (FL)-Kaaya,B. 26-42-1-288. Notre Dame-KIZER 25-38-0-263.

**RECEIVING:** Miami (FL)-Coley,S. 7-81; Herndon IV,C. 5-30; Njoku,D. 4-45; Richards,A. 3-51; Walton,M. 3-38; Lewis,M. 2-22; Harris,D. 1-14; Yearby,J. 1-7. Notre Dame-ST. BROWN 6-72; HUNTER, T. 5-57; FOLSTON 4-24; STEPHERSON 2-78; WILLIAMS, D. 2-9; SANDERS 2-2; FINKE 1-15; SMYTHE 1-5; BOYKIN 1-1; ADAMS, Josh 1-0.

# GAME 9 | NOV. 5 | MIAMI GARDENS, FLA.

MIAMI	51
PITTSBURGH	28

Score by Quarters	1	2	3	4	Score
Pitt (5-4, 2-3 ACC)	7	14	0	7	28
Mlami (5-4. 2-3 ACC)	17	10	7	17	30

Scori	ng Sumr	nary	
1st	12:46	UM	Njoku,D. 12 yd pass from Kaaya,B. (Badgley,M. kick),
			6-75 2:14, UP 0 - UM 7
	12:30	UP	Henderson, Q. 100 yd kickoff return (Blewitt, C. kick), , UP 7 - UM 7
	07:33	UM	Coley,S. 1 yd pass from Kaaya,B. (Badgley,M. kick), 11-77 4:57, UP 7 - UM 14
	02:26	UM	Badgley, M. 46 yd field goal,
			10-23 3:18, UP 7 - UM 17
2nd	13:44	UP	Conner, J. 12 yd run (Blewitt, C. kick),
			10-75 3:42, UP 14 - UM 17
	11:18	UM	Badgley,M. 48 yd field goal,
			7-35 2:26, UP 14 - UM 20
	08:45	UP	Aston, G. 23 yd pass from Peterman, N. (Blewitt, C.
kick),			6-75 2:33, UP 21 - UM 20
	06:05	UM	Kaaya,B. 1 yd run (Badgley,M. kick), 10-71 2:40, UP 21 - UM 27
3rd	13:33	UM	Coley,S. 3 yd pass from Kaaya,B. (Badgley,M. kick), 3-8 0:43, UP 21 - UM 34
4th	13:38	UM	Njoku,D. 5 yd pass from Kaaya,B. (Badgley,M. kick), 10-75 3:49, UP 21 - UM 41
kick),	13:27	UP	Weah, J. 75 yd pass from Peterman, N. (Blewitt, C. 1-75 0:11. UP 28 - UM 41
nich),	03:21	UM	Badgley,M. 25 yd field goal,
			8-41 4:54, UP 28 - UM 44
	02:12	UM	Walton,M. 55 yd run (Badgley,M. kick),
			3-62 0:28, UP 28 - UM 51

	UP	UM
FIRST DOWNS	22	22
RUSHES-YARDS (NET)	34-130	36-178
PASSING YDS (NET)	287	356
Passes Att-Comp-Int	36-17-1	47-32-0
TOTAL OFFENSE PLAYS-YARDS	70-417	83-534
Fumble Returns-Yards	0-0	1-9
Punt Returns-Yards	1-17	2-22
Kickoff Returns-Yards	2-111	3-83
Interception Returns-Yards	0-0	1-0
Punts (Number-Avg)	5-44.6	5-45.4
Fumbles-Lost	2-1	0-0
Penalties-Yards	5-25	8-71
Possession Time	26:53	33:07
Third-Down Conversions	6 of 14	8 of 16
Fourth-Down Conversions	0 of 2	0 of 0
Red-Zone Scores-Chances	1-3	7-7
Sacks By: Number-Yards	1-3	1-12

**RUSHING:** Pittsburgh-Conner, J. 12-40; Henderson, Q. 5-38; Hall, D. 2-27; Peterman, N. 8-25; Ollison, Q. 1-2; Ffrench, M. 1-1; Aston, G. 2-0; TEAM 1-minus 1; Moss, C. 2-minus 2. Miami (FL)-Walton,M. 14-125; Yearby,J. 8-28; Kaaya,B. 5-17; Edwards,G. 6-10; Williams,M. 1-1; Team 2-minus 3.

**PASSING:** Pittsburgh-Peterman, N. 17-35-1-287; Winslow, R. 0-1-0-0. Miami (FL)-Kaaya,B. 32-47-0-356.

**RECEIVING:** Pittsburgh-Aston, G. 5-56; Weah, J. 3-115; Ford, D. 3-20; Orndoff, S. 2-30; Tipton, T. 1-25; Araujo-Lopes, R 1-22; Henderson, Q. 1-10; Mathews, A. 1-9. Miami (FL)-Coley,S. 9-59; Richards,A. 8-144; Njoku,D. 6-86; Walton,M. 3-24; Lewis,M. 2-22; Herndon IV,C. 2-7; Harris,D. 1-9; Berrios,B. 1-5.

# THE LAST TIME

Score 40+ Points: 51 vs Pittsburgh, 11/5/16, UM 51-28 **Score 50+ Points:** 51 vs Pittsburgh, 11/5/16, UM 51-28 Score 60+ Points: 70 vs. Florida A&M, 9/3/16, UM 70-3 Score 70+ Points: 70 vs. Florida A&M, 9/3/16, UM 70-3 **200+ Rushing Yards:** 279 vs. FAU, 9/10/16, UM 38-10 400+ Passing Yards: 405 at Florida State, 10/10/15, FS 29-24 **500+ Total Yards:** 534 vs Pittsburgh, 11/5/16, UM 51-28 Force Five Turnovers: at Florida Atlantic, 9/11/15, UM 44-20 Force Three Lost Fumbles: at Florida Atlantic, 9/11/15, UM 44-20 **Hold Opponent Under 100 Yards Rushing:** 47 vs. FAU, 9/10/16, UM 38-10 Hold Opponent Under 100 Passing Yards: 94 at Georgia Tech, 10/1/16, UM 35-21 Hold Opponent Under 100 Total Yards: 79 vs. Bethune-Cookman, 9/5/15, UM 45-0

Play An Overtime Game: vs. Nebraska, 9/19/15, UM 36-33 (OT) Win On Final Play Of Game: at Duke, 10/31/15, UM 30-27

#### SPECIAL TEAMS

Kickoff Return For TD By Hurricane: Corn Elder at Duke, 10/31/15, 91 yards, eight laterals, UM 30-27

By Opponent: Quadree Henderson, vs. Pittsburgh, 11/6/16, 100 yards, UM 51-28

Punt Return For TD By Hurricane: Braxton Berrios vs. Florida A&M, 9/3/16, 41 yards, UM 70-3

By Opponent: Ryan Switzer, North Carolina, 11/14/15, 78 yards, NC 59-21

Missed Extra Point By Hurricane: Michael Badgley, at Virginia Tech, 10/20/16, VT 37-16

By Opponent: Greg Huegel, Clemson, 10/24/15, CU 58-0

Blocked Punt Return For TD By Hurricane: Hugo Delapenha, Jr. at Virginia, 11/22/14, recovered in end zone, blocked by Garrett Kidd, VA 30-13

By Opponent: Bill Schautz, Virginia, 11/07/09, 20-yard return, blocked by Trey Womack, UM 52-17 Blocked Field Goal By Hurricane: Jaquan Johnson, at Virginia Tech, 10/20/16, VT 37-16

By Opponent: Jalen Daltom, North Carolina, vs North Carolina, 10/15/16, UNC 20-13 Blocked Punt By Hurricane: Zach McCloud at Notre Dame, 10/29/16, ND 30-27

By Opponent: Loucheiz Purifoy, Florida, 9/7/13, UM 21-16

60+ Yard Punt By Hurricane: Justin Vogel vs. Floirda State, 10/8/16, 63 yards, FSU 20-19

By Opponent: Mitchell Ludwig, Virginia Tech, 10/20/16, 61 yards, VT 37-16 70+Yard Punt By Hurricane: Justin Vogel vs. Clemson, 10/24/15, 73 yards, CU 58-0

By Opponent: Ben Arndt, Georgia Tech, 11/19/05, 78 yards, GT 14-10

**50+Yard Field Goal By Hurricane:** Michael Badgley vs. Florida State, 10/8/16, 51 yards, FSU 20-19

By Opponent: Nick Weiler, North Carolina, 10/15/16, 52 yards, UNC 20-13

Four Field Goals-Game By Hurricane: (5) Michael Badgley vs. Nebraska, 9/19/15, (23, 27, 41, 28, 28), UM 36-33 (OT) (Last with Exactly Four: Jake Wieclaw vs. USF, 11/17/12, [39, 22, 37, 33], UM 40-9)

**By Opponent:** Ian Frye, Virginia, 11/7/15, (25, 48, 36, 47), UM 27-21

Five Field Goals-Game By Hurricane: Michael Badgley at Pittsburgh, 11/27/15, (33, 48, 23, 45, 29), UM 29-24

By Opponent: Devin Barclay, Ohio State, 9/11/10, (24, 41, 21, 24, 24), OS 36-24

## **DEFENSE**

Interception Return For TD By Hurricane: Tyriq McCord vs. Cincinnati, 10/11/14, 46 yards, UM 55-34

By Opponent: Cordrea Tankersley, Clemson, 10/24/15, 36 yards, CU 58-0

Fumble Return For TD By Hurricane: Michael Jackson, at Notre Dame, 10/29/16, 0 yards, ND 30-27

By Opponent: Cayson Collins, North Carolina, 11/1/14, 39 yards, UM 47-20 Safety Recorded By Hurricanes: vs. North Carolina, 11/11/14, UM 47-20 By Opponent: vs. Virginia, 11/7/15, UM 27-21

Shutout at Home By Hurricanes: vs. Bethune-Cookman, 9/6/15, UM 45-0 By Opponent: vs. Clemson, 10/24/15, CU 58-0

Shutout On Road By Hurricanes: at Syracuse, 11/18/00, UM 26-0

By Opponent: at Florida State, 10/4/97, FSU 47-0

100-Yard Rushing-Game By Hurricane: Mark Walton (125, 14 carries), vs Pittsburgh, 11/5/16, UM 51-28

By Opponent: Travon McMillian, Virginia Tech, 10/20/16, 131 yards, 18 carries, VT 37-16

200-Yard Rushing-Game By Hurricane: Duke Johnson vs. Virginia Tech, 10/23/14, 249 yards, 29 carries, UM 30-6

By Opponent: Dalvin Cook, Florida State, 10/10/15, 228 vards, 22 carries, FS 29-24 300-Yard Passing-Game By Hurricane: Brad Kaaya vs Pittsburgh, 11/5/16, 356 yards. 32-of-47, UM 51-28

By Opponent: Jameis Winston, Florida State, 11/15/14, 304 yards, 25-of-42, FSU 30-26

400-Yard Passing-Game By Hurricane: Brad Kaaya at Florida State, 10/10/15, 405 yards, 29-of-49, FS 29-24

By Opponent: Teddy Bridgewater, Louisville, 12/28/13 (Russell Athletic Bowl in Orlando, Fla.), 447 yards, 35-of-45, UL 36-9

**500-Yard Passing-Game By Hurricane:** Stephen Morris vs. NC State, 9/29/12, 26-of-49, UM 44-37 **By Opponent:** Cade McNown, UCLA, 12/5/98, 513 yards, 26-of-35, UM 49-45

100-Yard Receiving-Game By Hurricane: Ahmmon Richards, vs Pittsburgh, 11/5/16, 8 catches, 144 yards, UM 51-28

By Opponent: Jester Weah, Pittsburgh, 11/5/16, 115 yards, 3 receptions, UM 51-28

200-Yard Receiving-Game By Hurricane: Phillip Dorsett vs. Arkansas State, 9/13/14, 201 yards, 4 receptions, UM 41-20

By Opponent: Jamison Crowder, Duke, 11/24/12, 203 yards, 8 receptions, UM 52-45

Three TDs-Game By Hurricane: Mark Walton vs Florida Atlantic, 9/10/16, (7, 3, 16, 30), UM 38-10

By Opponent: Marquise Williams, North Carolina, 11/14/15, (10, 14, 3), NC 59-21

Three Rushing TDs-Game By Hurricane: Mark Walton vs Florida Atlantic, 9/10/16, (7, 3, 16, 30), UM 38-10

By Opponent: (4) Brandon Connette, Duke, 11/16/13, (2, 3, 1, 4), DU 48-30 (Last with Exactly Three: Tevin Washington, Georgia Tech, 9/22/12, [2, 10, 2], UM 42-36 [OT])

Four Rushing TDs-Game By Hurricane: Mark Walton vs Florida Atlantic, 9/10/16, (7, 3, 16, 30), UM 38-10

By Opponent: Brandon Connette, Duke, 11/16/13, (2, 3, 1, 4), DU 48-30

Three Passing TDs-Game By Hurricane: Brad Kaayavs Pittsburgh, (12, 1, 3, 5), 11/5/16, UM 51-28 By Opponent: (4) Tommy Armstrong, Jr., Nebraska, 9/19/15, (22, 10, 21, 8), UM 36-33 (OT)

Five Passing TDs-Game By Hurricane: Stephen Morris vs. NC State, 9/29/12, (14, 24, 76, 13, 62), UM 44-37

By Opponent: Sam Bradford, Oklahoma, 9/8/07, (23, 24, 6, 30, 9), OU 51-13

Three Receiving TDs-Game By Hurricane: Leonard Hankerson at Clemson, 10/2/10, (22, 65, 7), UM 30-21

By Opponent: Malcolm Kelly, Oklahoma, 9/8/07, (23, 24, 30), OU 51-13

# **BIG PLAYS**

NO.	II BIG PLAYS (20+ YAF OPPONENT	PLAYER(S)	PLAY	DOWN-DIST	YARDS
1	FAMU	Mark Walton	Rush	1-10	25
2	FAMU	Kaaya to Herndon IV	Pass	1-10	26
3	FAMU	Joe Yearby	Rush	1-10	64*
4	FAMU	Mark Walton	Rush	2-7	37*
5	FAMU	Joe Yearby	Rush	1-10	21
6	FAMU	Braxton Berrios	Punt Ret.		41*
7	FAMU	Adrian Colbert	Int. Ret.		46
8	FAMU	Gus Edwards	Rush	1-10	74*
9	FAU	Kaaya to Njoku	Pass	2-26	46
10	FAU	Kaaya to Herndon IV	Pass	1-10	20
11	FAU	Mark Walton	Rush	1-10	29
12	FAU	Mark Walton	Rush	3-9	30
13	FAU	Joe Yearby	Rush	2-2	23
14	Appalachian State	Mark Walton	Rush	1-10	80*
15	Appalachian State	Kaaya to Coley	Pass	3-9	55*
16	Appalachian State	Braxton Berrios	KO Ret.		32
17	Appalachian State	Kaaya to Njoku	Pass	1-10	54
18	Appalachian State	Kaaya to Richards	Pass	3-10	61
19	Appalachian State	Kaaya to Richards	Pass	2-7	62
20	Georgia Tech	Kaaya to Coley	Pass	1-10	25
21	Georgia Tech	Joe Yearby	Rush	1-10	27*
22	Georgia Tech	Kaaya to Richards	Pass	1-10	31
23	Georgia Tech	Kaaya to Coley	Pass	1-10	31*
24	Georgia Tech	Kaaya to Berrios	Pass	1-10	22
25	Georgia Tech	Kaaya to Herndon IV	Pass	1-10	48
<u>25</u>	Florida State	Kaaya to Walton	Pass	3-8	27
<u>20</u> 27	Florida State	Kaaya to Volley	Pass	3-19	21*
28	Florida State	Kaaya to Richards	Pass	1-10	38
<u>20</u>	Florida State	Braxton Berrios	Punt Ret.	1-10	43
<u>30</u>	North Carolina	Kaaya to Herndon IV	Pass Pass	1-10	22
		•			
<u>31</u>	North Carolina	Kaaya to Njoku	Pass	2-10 2-9	33
<u>32</u>	North Carolina	Kaaya to Njoku	Pass VO Dot	2-9	22
<u>33</u>	North Carolina	Malcolm Lewis	KO Ret.	1 10	22
<u>34</u>	North Carolina	Kaaya to Richards	Pass	1-10	30
<u>35</u>	North Carolina	Kaaya to Herndon IV	Pass	1-10	<u>26</u>
<u>36</u>	North Carolina	Kaaya to Richards	Pass	3-6	<u>25</u>
<u>37</u>	North Carolina	Joe Yearby	Rush	3-2	42
<u>38</u>	Virginia Tech	Kaaya to Njoku	Pass	1-10	48
<u>39</u>	Virginia Tech	Kaaya to Richards	Pass	2-10	39
40	Virginia Tech	Kaaya to Berrios	Pass	1-10	25*
41	Virginia Tech	Kaaya to Richards	Pass	3-10	28
42	Virginia Tech	Kaaya to Herndon IV	Pass	2-10	35*
43	Virginia Tech	Joe Yearby	Rush	2-2	41
44	Notre Dame	Malcolm Lewis	KO Ret.	1.10	21
<u>45</u>	Notre Dame	Kaaya to Richards	Pass	1-10	24
46	Notre Dame	Kaaya to Njoku	Pass	3-5	21
47	Notre Dame	Kaaya to Coley	Pass	2-16	21
48	Notre Dame	Kaaya to Coley	Pass	1-10	20
49	Pittsburgh	Kaaya to Richards	Pass	2-6	41
<u>50</u>	Pittsburgh	Malcolm Lewis	KO Ret.	2.7	20
<u>51</u>	Pittsburgh	Kaaya to Njoku	Pass	2-7	30
52	Pittsburgh	Kaaya to Njoku	Pass	1-10	23
<u>53</u>	Pittsburgh	Malcolm Lewis	KO Ret.		34
<u>54</u>	Pittsburgh	Malcolm Lewis	KO Ret.		29
55	Pittsburgh	Mark Walton	Rush	1-10	29
56	Pittsburgh	Kaaya to Richards	Pass	1-10	38
57	Pittsburgh	Mark Walton	Rush	3-3	<u>55*</u>

<sup>\* -</sup> Resulted in a touchdown

<b>NO.</b> 1 2	OPPONENT	PLAYER(S)	PLAY	DOWN-DIST	
		Kareem Smith	KO Ret.	201111 2101	YARDS 20
	FAMU FAMU	Coleman to Noird	Pass	2-9	31
3	FAMU	Coleman to Troutman	Pass	3-16	30
<u></u>	FAMU	Stanley to Noird	Pass	2-10	22
<del></del> 5	FAMU	Marcus Gaskin	KO Ret.	2 10	20
<u>5</u> 6	FAMU	Hans Supre	Rush	2-8	20
<u>5                                    </u>	FAU	Kerrith Whyte	KO Ret.	2 0	38
, 8	FAU	Driskel to Woods	Pass	1-10	23
9	FAU	Kerrith Whyte	KO Ret.	1 10	34
<u>.                                    </u>	FAU	Kerrith Whyte	KO Ret.		28
11	FAU	Driskel to Woods	Pass	1-10	21
12	FAU	Greg Howell	Rush	1-10	38*
13	FAU	Driskel to Woods	Pass	3-5	20
14	Appalachian State	Jaguil Capel	KO Ret.		21
15	Appalachian State	Jalin Moore	Rush	1-10	30
16	Appalachian State	John Law	INT Ret.	110	60
17	Appalachian State	Lamb to Burns	Pass	2-10	24*
17 18	Appalachian State	Lamb to Letman	Pass	2-12	22
19	Georgia Tech	Clinton Lynch	Rush	3-1	23
20	Georgia Tech	Thomas to Green	Pass	1-10	30
<u>20                                    </u>	Georgia Tech	Clinton Lynch	Rush	2-8	33
22	Georgia Tech	Marcus Marshall	Rush	1-10	27
<u>22</u> 23	Georgia Tech	Brad Stewart	Punt Ret.	4-14	26
<u>23                                    </u>	Florida State	Dalvin Cook	Rush	2-5	54
<del>24</del> 25	Florida State	Francois to Cook	Pass	1-10	<u>59</u> *
<u>25                                    </u>	Florida State	Francois to Whitfield	Pass	1-10	20*
<u>20                                    </u>	North Carolina	Trubisky to Howard	Pass	3-9	40
<del>27</del> 28	North Carolina	TJ Logan	Rush	2-9	30
<del>20</del> 29	North Carolina	Trubisky to Hollins	Pass	3-7	49
<del>23</del> 30	North Carolina	Elijah Hood	Rush	3-15	20
31	North Carolina	Trubisky to Howard	Pass	3-7	22
<del>31</del> 32	North Carolina	Trubisky to Howard	Pass	1-10	27
<u>33</u>	Virginia Tech	Jerod Evans	Rush	2-11	20
<u>34</u>	Virginia Tech	Travon McMillian	Rush	1-10	34
<del>35</del>	Virginia Tech	Evans to Rogers	Pass	1-10	52
36	Virginia Tech	Evans to Rogers	Pass	1-10	20
<u>37</u>	Virginia Tech	Travon McMillian	Rush	1-10	20
38	Virginia Tech	Evans to Phillips	Pass	2-6	20
<u>39</u>	Virginia Tech	Travon McMillian	Rush	1-10	22
40	Virginia Tech	Jerod Evans	Rush	3-6	34*
41	Notre Dame	Kizer to Hunter	Pass	3-8	24
<del></del> 42	Notre Dame	Kizer to Stepherson	Pass	1-10	53
43	Notre Dame	CJ Sanders	KO Ret.	110	36
44	Notre Dame	Kizer to St. Brown	Pass	1-10	24
<u></u> 45	Notre Dame	Kizer to Stepherson	Pass	1-10	25
<del>5</del>	Notre Dame	Josh Adams	Rush	3-1	41*
<del>40</del> 47	Notre Dame	Chris Finke	Punt Ret.	<u> </u>	23
48	Pittsburgh	Quadree Henderson	KO Ret.		100*
<del>40</del> 49	Pittsburgh	Peterman to Tipton	Pass	3-14	25
<del>4</del> 5 50	Pittsburgh	Quadree Henderson	Rush	1-10	22
<u>50</u> 51	Pittsburgh	Peterman to Aston	Pass	1-10	23*
51 52	Pittsburgh	Nathan Peterman	Rush	3-9	20
<u>52</u> 53	Pittsburgh	Peterman to Araujo-Lopes	Pass	1-10	22
<i></i>	Pittsburgh	Peterman to Weah	Pass	3-9	33
54					

<sup>\* -</sup> Resulted in a touchdown



# **MIAMI IN THE ACC STATS**

# Team

Top 3 in <b>BOLD</b>	
Category	Rank/Value/Avg.
Scoring Offense	T-4th/34.9
Scoring Defense	3rd/19.9
Total Offense	8th/415.7
Total Defense	6th/359.1
Rushing Offense	11th/152.1
Rushing Defense	8th/146.7
Passing Offense	6th/263.6
Passing Defense	5th/212.4
Pass Efficiency	6th/146.3
Pass Defense Efficiency	4th/123.8
Kickoff Returns	11th/20.5
Punt Return Average	5th/13.4
Interceptions	8th/7
Punting	2nd/40.7
Kickoff Coverage	8th/40.5
Field Goals	2nd/.800
PAT Kicking	T-11th/.950
Sacks By	7th/25
Sacks Against	T-9th/21
First Downs	11th/173
Opponent First Downs	8th/180
3rd-Down Conversions	12th/37.3
Opponent 3rd-Down Conversions	10th/37.5
4th Down Conversions	11th/44.4
Opponent 4th Down Conversions	2nd/26.7
Penalties	11th/69.8
Opponent Penalties	7th/53.1
Time of Possession	13th/27:08
Turnover Margin	3rd/+4
Redzone Offense	8th/82.5
Redzone Defense	8th/80.8

# Individual

Top 3 in **BOLD** 

Category - Player	Rank/Value/Avg.
Rushing - Mark Walton	4th/86.0
Passing Avg/Game - Brad Kaaya	6th/260.0
Pass Efficiency - Brad Kaaya	6th/147.2
Receptions/Game - Stacy Coley	6th/5.0
Receiving Yards/Game - Ahmmon Richard	ds 6th/70.2
Total Offense - Brad Kaaya	8th/247.0
Scoring (Overall) - Michael Badgley	8th/8.2
Scoring (TDs) - Mark Walton	T-5th/6.7
Scoring (TDs) - Stacy Coley	T-8th/5.3
Scoring (Kick) - Michael Badgley	4th/8.2
Punt Return Avg - Braxton Berrios	4th/13.3
All Purpose - Mark Walton	10th/104.4
Punting - Justin Vogel	2nd/44.3
Field Goals - Michael Badgley	5th/1.33
Field Goal Percentage - Michael Badgley	/ 3rd/80.0
PAT Kicking - Michael Badgley	10th/95.0
Passes Defended - Corn Elder	T-4th/1.11

MIAMI IN THE NCAA STATS (TEAM)	<b>) -</b> Top 10 in <b>BOLD</b>	
Category	Rank/Value	National Leader/Value
3rd Down Conversion Pct (128 ranked)	91/.373	Texas Tech/.551
3rd Down Conversion Pct Defense (128 ranked)	53/.375	Michigan/.190
4th Down Conversion Pct (128 ranked)	90/.444	Western Mich./.923
4th Down Conversion Pct Defense (128 ranked)	4/.267	Duke/.182
Blocked Kicks (53 ranked)	1/5	6 teams tied/5
Blocked Kicks Allowed (120 ranked)	120/4	43 teams tied/0
Blocked Punts (15 ranked)	1/3	Three teams tied/3
Blocked Punts Allowed (126 ranked)	85/1	84 teams tied/0
Completion Percentage (128 ranked)	30/.624	Washington St./.745
Defensive TDs (24 ranked)	9/3	Alabama/9
Fewest Penalties (128 ranked)	100/66	Navy/17
Fewest Penalties Per Game (128 ranked)	100/7.33	Navy/2.13
Fewest Penalty Yards (128 ranked)	115/628	Navy/131
Fewest Penalty Yards Per Game (128 ranked)	116/69.78	Navy/16.38
First Downs Defense (128 ranked)	46/180	Michigan/116
First Downs Offense (128 ranked)	103/173	Texas Tech/284
Fumbles Lost (128 ranked)	3/2	Nevada & Iowa/1
Fumbles Recovered (126 ranked)	66/5	Minnesota/13
Kickoff Return Defense (128 ranked)	108/23.71	Memphis/14.89
Kickoff Returns (128 ranked)	67/20.54	Pittsburgh/30.68
Net Punting (128 ranked)	21/40.69	Utah/45.05
Passes Had Intercepted (128 ranked)	29/6	Western Michigan/1
Passes Intercepted (121 ranked)	66/7	San Diego St. & Appapalchian St./16
Passing Offense (128 ranked)	35/263.6	Texas Tech/485.8
Passing Yards Allowed (128 ranked)	45/212.4	Michigan/138.9
Passing Yards per Completion (128 ranked)	42/13.10	Air Force/27.27
Punt Return Defense (128 ranked)	63/7.53	Auburn/-1.50
Punt Returns (128 ranked)	13/13.35	Texas A&M/33.70
Red Zone Defense (128 ranked)	45/.808	Michigan/.571
Red Zone Offense (128 ranked)	71/.825	BYU/.971
Rushing Defense (128 ranked)	47/148.7	Alabama/66.0
Rushing Offense (128 ranked)	94/152.1	New Mexico/358.8
Sacks Allowed (128 ranked)	81/2.33	Troy/0.25
Scoring Defense (128 ranked)	17/19.9	Michigan/10.7
Scoring Offense (128 ranked)	33/34.9	Louisville/50.2
Tackles for Loss Allowed (128 ranked)	49/5.44	Missouri/2.56
Team Passing Efficiency (128 ranked)	31/146.33	Washington/205.70
Team Passing Efficiency Defense (128 ranked)	45/123.80	Ohio St./88.10
Team Sacks (127 ranked)	28/2.67	Alabama/4.11
Team Tackles for Loss (127 ranked)	2/9.0	Michigan/9.3
Time of Possession (128 ranked)	105/27:08	Arkansas/35:45
Total Defense (128 ranked)	28/361.1	Michigan/246.3
Total Offense (128 ranked)	57/415.7	Louisville/593.4
Turnover Margin (128 ranked)	31/0.44	Washington & Western Mich./1.67
Turnovers Gained (128 ranked)	82/12	Utah & Memphis/23
Turnovers Lost (128 ranked)	8/8	Western Michigan/3
Winning Percentage (128 ranked)	50/.556	5 teams tied/1.000

# MIAMI IN THE NCAA STATS (INDIVIDUAL) - Top 50 only (top 10 in BOLD)

MINITE IN THE INCAM STATS (INDI-	VIDUAL) - 10	p so only (top to iti <b>bolb</b> )
Category - Miami Individual	Rank/Value	National Leader- School/Value
Blocked Kicks (3 ranked) – RJ McIntosh	3/2	Two players tied/3
Completion Percentage (113 ranked) - Brad Kaaya	29/0.628	Luke Falk, Washington St./0.741
Completions Per Game (100 ranked) - Brad Kaaya	31/19.89	Luke Falk, Washington St./35.33
Field Goal Percentage (107 ranked) - Michael Badgley	33/.800	Zane Gonzalez, Arizona St./1.000
Field Goals Per Game (131 ranked) - Michael Badgley	32/1.33	Austin Rehkow, Idaho/2.33
Passing Efficiency (113 ranked) - Brad Kaaya	32/147.2	Jake Browning, Washington/202.8
Passing TDs (143 ranked) - Brad Kaaya	37/17	Two players tied/34
Passing Yards (130 ranked) - Brad Kaaya	27/2,340	Patrick Mahomes, Texas Tech/3,886
Passing Yards per Game (130 ranked) - Brad Kaaya	29/260.0	Patrick Mahomes, Texas Tech/431.8
Passing Yards per Completion (113 ranked) - Brad Kaaya	39/13.07	Lamar Jackson, Louiville/16.19
Points Responsible For (188 ranked) - Brad Kaaya	50/108	Lamar Jackson, Louisville/272
Punt Return TDs (6 ranked) - Braxton Berrios	6/1	Christian Kirk, Texas A&M/3
Punt Returns (64 ranked) - Braxton Berrios	13/13.3	Eddie Jackson, Alabama/23.0
Punting (112 ranked) - Justin Vogel	22/44.3	Mitch Wishnowsky, Utah/48.8
Receiving TDs (172 ranked) - Stacy Coley	21/8	Carlos Henderson, La. Tech/15
Rushing TDs (167 ranked) - Mark Walton	22/10	Lamar Jackson, Louisville/19
Rushing Yards (200 ranked) - Mark Walton	49/774	Donnel Pumphrey, San Diego St./1,581
Total Offense (200 ranked) - Brad Kaaya	50/247.0	Patrick Mahomes, Texas Tech/457.9
Total Points Scored (138 ranked) - Michael Badgley	50/74	Jeremy McNichols, Boise St./120
Total Touchdowns (114 ranked) - Mark Walton	38/10	Jeremy McNichols, Boise St./20
Yards per Pass Attempt (113 ranked) - Brad Kaaya	31/8.21	Baker Mayfield, Oklahoma/10.75
Yards per Reception (200 ranked) - Ahmmon Richards	11/20.39	Jalen Robinette, Air Force/26.89

# **2016 DEPTH CHART**

# **OFFENSE - PRO**

3 Stacy Coley
31 Malik Mayweather

LT 73 Trevor Darling 79 Bar Milo

LG 52 Kc McDermott

WR-Y

62 Hayden Mahoney

68 Nick Linder 67 Alex Gall

RG 63 Danny Isidora 74 Tyler Gauthier

78 Tyree St. Louis 54 Hunter Knighton

23 Chris Herndon IV 86 David Njoku

5 Standish Dobard

15 Brad Kaaya 12 Malik Rosier

1 Mark Walton 2 Joe Yearby

7 Gus Edwards 36 Marguez Williams

41 Wyatt Chickillo WR-Z

8 Braxton Berrios 9 Malcolm Lewis

WR-X

82 Ahmmon Richards 80 Davall Harris 81 Darrell Langham

(6-1, 195 lb.) Sr. (6-0, 185 lb.) R-So.

(6-4, 320 lb.) Jr. (6-6, 300 lb.

(6-7, 308 lb.) Jr. (6-5, 295 lb.) R-Fr.

> (6-3, 305 lb.) Jr. (6-5, 305 lb.) Sr.

(6-5, 300 lb.) So. (6-5, 305 lb.) So.

(6-4, 305 lb.) Sr.

(6-5, 300 lb.) R-Jr. (6-4, 253 lb.) Jr.

(6-4, 245 lb.) R-So. (6-4, 252 lb.) Sr.

(6-4, 215 lb.) Jr. (6-1, 215 lb.) R-So.

(5-9, 205 lb.) So. (5-9, 200 lb.) Jr.

(6-1, 230 lb.) R-Jr.

(6-1, 280 lb.) R-Sr. (6-1, 235 lb.) R-Jr.

(5-9, 185 lb.) Jr. (5-10, 190 lb.) R-Sr.

(6-1, 192 lb.) Fr. (6-3, 200 lb.) R-So. (6-4, 230 lb.) R-So.

**DEFENSE - 4-3** 

**END** 

9 Chad Thomas 95 Anthony Moten (6-6, 265 lb.) Jr. (6-4, 315 lb.) Jr.

TACKLE

7 Kendrick Norton 91 Gerald Willis

(6-3, 305 lb.) So. (6-4, 285 lb.) R-So.

(6-4, 290 lb.) So.

(6-2, 320 lb.) Jr.

(6-2, 250 lb.) Jr.

(6-1. 230 lb.) So.

(6-1, 220) Fr.

(6-3, 245 lb.) R-So.

(5-10, 180 lb.) Sr.

(6-1, 200 lb.) So.

(6-2, 210 lb.) R-Sr.

(6-1, 205 lb.) Fr.

TACKLE

80 R.J. McIntosh 92 Courtel Jenkins 95 Anthony Moten

(6-4, 315 lb.) Jr.

VIPER

33 Trent Harris 99 Joe Jackson

(6-5, 250 lb.) Fr. 53 Zach McCloud (6-2, 230 lb.) Fr.

34 CJ Perry

55 Shaq Quarterman 57 Mike Smith

(6-1, 240 lb.) Fr. (6-1, 230 lb.) R-So.

WILL 56 Michael Pinckney

58 Darrion Owens

29 Corn Elder 28 Michael Jackson

26 Rayshawn Jenkins 30 Romeo Finley

ROVER

4 Jaquan Johnson 6 Jamal Carter, Sr.

(5-11, 190 lb.) So. (6-1, 215 lb.) Sr.

22 Sheldrick Redwine 27 Ryan Mayes

(6-1, 195 lb.) So. (6-1, 195 lb.) R-So.

# **SPECIALISTS**

**PUNTER** 16 Justin Vogel

43 Jack Spicer FG'S

98 Diego Marquez

**KICKOFFS** 15 Michael Badgley 98 Diego Marquez

15 Michael Badgley

**HOLDER** 

16 Justin Vogel 12 Malik Rosier

LONG SNAPPER 39 Jordan Butler 55 Frank Gabriel

(6-4, 215 lb.) Sr. (6-3, 225 lb.) R-Fr.

(5-10, 180 lb.) Jr. (6-1, 200 lb.) R-Jr.

(5-10, 180 lb.) Jr. (6-1, 200 lb.) R-Jr.

(6-4, 215 lb.) Sr. (6-1, 215 lb.) R-So.

(5-9, 190 lb.) So. (6-3, 218 lb.) R-Sr. SHORT SNAPPER

55 Frank Gabriel 39 Jordan Butler

**PUNT RETURNS** 8 Braxton Berrios

29 Corn Elder 3 Stacy Coley

KICKOFF RETURNS 9 Malcolm Lewis

8 Braxton Berrios 3 Stacy Coley

(6-3, 218 lb.) R-Sr. (5-9, 190 lb.) So.

(5-9, 185 lb.) Jr. (5-10, 180 lb.) Sr.

(6-1, 195 lb.) Sr.

(5-10, 190 lb.) R-Sr.

(5-9, 185 lb.) Jr.

(6-1, 195 lb.) Sr.

# **2016 ROSTER**

20	IO KOSIL	
ALP	HABETICAL ROSTER	
	NAME	POS
45	Chad Allen	WR
11 28	Jack Allison	QB RB
15	Crispian Atkins Michael Badglev	K/P
		K
40	Marco Baeza Gage Batten	FB
19	Tucker Beirne	QB
8	Braxton Berrios	WR
93	Pat Bethel	DE
39	Jordan Butler	LS
18	Lawrence Cager	WR
43	TJ Callan	RB
46 30	O'Juan Carney Kevin Carroll	WR FB
6	Jamal Carter	DB
37	Cesar Castillo	FB
41	Wyatt Chickillo	LB
25	Adrian Colbert	DB
3	Stacy Coley	WR
88		LB
73	Trevor Darling	OL
33	Mitch Davis	WR
5	Standish Dobard	DL
44 7	Eddie Dunn Gus Edwards	LB
	Corn Elder	RB DB
94	Rvan Fines	DL
30	Romeo Finley	DB
55	Frank Gabriel	LB
67	Alex Gall	OL
74	Tyler Gauthier	OL
44	Cory Giordano	FB
59	Justin Goldberg	OL
52	Jamie Gordinier	LB
32 59	Trayone Gray Jared Hardie	RB LB
80	Dayall Harris	WR
33	Trent Harris	DL
85	Jovani Haskins	TE
21	Terrance Henley	СВ
23	Christopher Herndon IV	TE
24	Travis Homer	RB
87	Michael Irvin II	TE
	Danny Isidora	OL
31	Demetrius Jackson	DL
99 28	Joe Jackson Michael Jackson	DL
37	Jeff James Jr.	DB DB
92	Courtel Jenkins	DL
26	Rayshawn Jenkins	DB
4	Jaquan Johnson	DB
24	Josh Johnson	DB
76	Tre Johnson	OL
77	Jahair Jones	OL
15	Brad Kaaya	QB
54	Hunter Knighton	OL
20 34	Robert Knowles Zackary Lawler	DB FB
81	Darrell Langham	WR
9	Malcolm Lewis	WR
68	Nick Linder**	OL
75	Brendan Loftus	OL
54	Colton Lynn	DL
62	Hayden Mahoney	OL
98	Diego Marquez	K
90	Tyreic Martin	DL
27 31	Ryan Mayes Malik Mayweather	DB WR
וכ	Halik Hayweathel	VV IX

NO	UMERICAL ROS	POS	UT	WT	CI	HOMETOWN (HIGH SCHOOL / PREVIOUS)
<b>NU</b> 1	Mark Walton	RB	<b>HT</b> 5-9	<b>WT</b> 205	<b>CL.</b> So.	HOMETOWN (HIGH SCHOOL / PREVIOUS)  Miami, Fla. (Booker T. Washington)
2	Joseph Yearby	RB	5-9	200	Jr.	Miami, Fla. (Miami Central HS)
3	Stacy Coley	WR	6-1	195	Sr.	Pompano Beach, Fla. (Northeast HS)
4	Jaquan Johnson	DB	5-11	190	So.	Miami, Fla. (Miami Killian)
5	Standish Dobard	DL	6-4	252	Sr.	New Orleans, La. (Edna Karr HS)
6	Jamal Carter, Sr.	DB	6-1	215	Sr.	Naranja, Fla. (Miami Southridge HS)
7	Gus Edwards	RB	6-1	230	RJr.	Staten Island, N.Y. (Tottenville HS)
7 8	Kendrick Norton Braxton Berrios	DL WR	6-3 5-9	305 185	So. Jr.	Jacksonville, Fla. (Trinity Christian) Raleigh, N.C. (Leesville Road HS)
9	Malcolm Lewis	WR	5-10	190	RSr.	Miramar, Fla. (Miramar HS)
9	Chad Thomas	DL	6-6	265	Jr.	Miami, Fla. (Booker T. Washington HS)
11	Jack Allison	QB	6-5	200	Fr.	Parrish, Fla. (Palmetto)
12	Malik Rosier	QB	6-1	215	RSo.	Mobile, Ala. (Faith Academy)
12	Malek Young	DB	5-9	180	Fr.	Ft. Lauderdale, Fla. (Coconut Creek)
14	Vincent Testaverde	QB	6-2	200	RSo.	Tampa, Fla. (Jesuit)
15 15	Michael Badgley Brad Kaaya	K/P QB	5-10 6-4	180 215	Jr. Jr.	Summit, N.J. (Fork Union Military Academy) (Summit Senior HS) Los Angeles, Calif. (Chaminade College Prep)
16	Evan Shirreffs	QB	6-5	210	RFr.	Jefferson, Ga. (Jefferson)
16	Justin Vogel	P/K	6-4	215	Sr.	Tampa, Fla. (Florida) (Berkeley Prep)
18	Lawrence Cager	WR	6-5	215	So.	Towson, Md. (Calvert Hall)
19	Tucker Beirne	QB	6-2	245	RFr.	Miami, Fla. (Columbus)
19	Scott Patchan	DL	6-6	245	RFr.	Bradenton, Fla. (IMG Academy)
20	Robert Knowles	DB	6-1	195	RFr.	Miami, Fla. (Miami Edison HS)
20 21	Michael Welch	QB DB	6-2 5-11	205 180	RSo.	Winnetka, III. (New Trier)
22	Terrance Henley Sheldrick Redwine	DB	5-11 6-1	195	So. So.	Pompano Beach, Fla. (Blanche Ely) Miami, Fla. (Miami Killian HS)
23	Christopher Herndon IV	TE	6-4	253	Jr.	Norcross, Ga. (Norcross HS)
23	Terry McCray	LB	6-3	230	RSo.	Pompano Beach, Fla. (Blanche Ely HS)
24	Travis Homer	RB	5-11	200	Fr.	West Palm Beach, Fla. (Oxbridge Academy)
24	Josh Johnson	DB	5-5	155	RJr.	Jacksonville, Fla. (The Bolles School)
25	Adrian Colbert	DB	6-2	205	RSr.	Mineral Wells, Texas (Texas) (Mineral Wells)
26	Rayshawn Jenkins	DB	6-2	210	RSr.	St. Petersburg, Fla. (Admiral Farragut Academy)
27 28	Ryan Mayes Crispian Atkins	DB RB	6-1 5-9	195 195	RSo. So.	Miami, Fla. (Miami Northwestern HS) Plant City, Fla. (ASA College) (Durant)
28	Michael Jackson	DB	6-1	200	So.	Birmingham, Ala. (Spain Park)
29	Corn Elder	DB	5-10	180	Sr.	Nashville, Tenn. (The Ensworth School)
30	Kevin Carroll	FB	5-11	222	Sr.	Mission Viejo, Calif. (Orange Coast College) (Mission Viejo HS)
30	Romeo Finley	DB	6-1	205	Fr.	Fort Walton Beach, Fla. (Niceville)
31	Demetrius Jackson	DL	6-3	265	RSo.	Miami, Fla. (Booker T. Washington HS)
31	Malik Mayweather	WR	6-1	185	RSo.	Olive Branch, Miss. (East Miss. CC) (Olive Branch)
32 32	Trayone Gray Tyler Murphy	RB DB	6-2 5-8	225 180	Jr. So.	Miami, Fla. (Carol City High School) Lawrenceville, Ga. (Peachtree Ridge HS)
33	Mitch Davis	WR	5-6	150	Jr.	Miami, Fla. (Gulliver Prep)
33	Trent Harris	DL	6-2	250	Jr.	Winter Park, Fla. (Winter Park HS)
34	Zackary Lawler	FB	5-10	225	So.	Denver, Colo. (Los Angles Valley College) (Pomona)
34	Charles Perry	LB	6-1	230	So.	West Palm Beach, Fla. (Royal Palm Beach)
35	Austin Pfenninger	WR	5-6	170	RJr.	Carmel, Ind. (Carmel HS)
36	Teddy Stavetski	DB	6-3	205	RSo.	Haddonfield, N.J. (Haddonfield HS)
36 37	Marquez Williams Cesar Castillo	FB FB	6-1 6-2	280 245	RSr. So.	Athens, Ga. (Mars Hill) (Clarke Central) Jupiter, Fla. (Jupiter)
37	Jeff James Jr.	DB	6-1	185	Fr.	Orlando, Fla. (Olympia)
38	Cedrick Wright	DB	5-9	180	Fr.	Homestead, Fla. (Gulliver Prep)
39	Jordan Butler	LS	5-9	190	So.	Scottsdale, Ariz. (Saguaro HS)
40	Gage Batten	LB	6-1	240	Sr.	Palm Beach Gardens, Fla. (Auburn) (Dwyer HS)
41	Wyatt Chickillo	FB	6-1	235	RJr.	Miami, Fla. (Miami Palmetto HS)
43	TJ Callan	RB	6-1	215	So.	Doral, Fla. (Ronald Reagan HS)
43	Jack Spicer	Р	6-3	225	RFr.	Estero, Fla. (Florida) (Estero) Tavernier, Fla. (Coral Shores)
44 44	Eddie Dunn Cory Giordano	LB FB	5-11 6-1	205 232	So. RFr.	Rye, N.Y. (Fordham Prep)
45	Chad Allen	WR	5-10	180	RFr.	Menlo Park, Calif. (Menlo-Atherton)
46	O'Juan Carney	WR	5-10	180	Fr.	Miramar, Fla. (Miramar)
47	Jake Romp	WR	5-8	170	So.	Tampa, Fla. (Tampa Catholic)
47	Dewayne Washington II	LB/FB	6-1	220	Fr.	Raleigh, N.C. (Ravenscroft)
49	Shawn Walker	LB	6-2	230	Fr.	Ft. Lauderdale, Fla. (Cardinal Gibbons)
52	Jamie Gordinier	LB	6-4	235	RFr.	Monmouth Beach, N.J. (Red Bank Catholic)
52 57	Kc McDermott	OL LD	6-7	308	Jr. Er	Wellington, Fla. (Palm Beach Central HS)
53 54	Zach McCloud Hunter Knighton	LB OL	6-2 6-5	230 300	Fr. RJr.	Lantana, Fla. (Santaluces) Pottstown, Pa. (The Hun School of Princeton)
55	Frank Gabriel	LS	6-3	218	RSr.	Monmouth Beach, N.J. (Red Bank Catholic HS)
55	Shaquille Quarterman	LB	6-1	240	Fr.	Orange Park, Fla. (Oakleaf)
						= : :

# **2016 ROSTER**

**NUMERICAL ROSTER** 

NO	NAME	POS	НТ	WT	CL.	HOMETOWN (HIGH SCHOOL / PREVIOUS)
56	Michael Pinckney	LB	6-1	220	Fr.	Jacksonville, Fla. (Raines)
57	Mike Smith	LB	6-1	230	RSo.	Miami, Fla. (Miami Northwestern HS)
57	Sam York	LS	6-1	200	So.	Marblehead, Mass. (Ohio State) (Marblehead HS)
58	Darrion Owens	LB	6-3	245	RSo.	Orange Park, Fla. (Oakleaf HS)
59	Justin Goldberg	OL	6-2	220	RSo.	Weston, Fla. (Cypress Bay HS)
59	Jared Hardie	LB	5-11	215	So.	Lansdowne, Va. (Our Lady of Good Counsel)
61	Jacob Munoz	LS	5-11	210	Fr.	Atlanta, Ga. (Mount Vernon)
62	Hayden Mahoney	OL	6-5	295	RFr.	Malvern, Pa. (Malvern Prep)
63	Danny Isidora	OL	6-4	305	Sr.	Weston, Fla. (Cypress Bay HS)
66	Sunny Odogwu	OL	6-8	325	RJr.	Ezeagu, Nigeria (Hargrave Military Academy)
67	Alex Gall	OL	6-5	305	Sr.	Mason, Ohio (Archbishop Moeller HS)
68	Nick Linder	OL	6-3	305	Jr.	Ft. Lauderdale, Fla. (St. Thomas Aquinas HS)
70	George Brown Jr.	OL	6-7	283	RFr.	Cincinnati, Ohio (Winton Woods/LSU)
73	Trevor Darling	OL	6-4	320	Jr.	Miami, Fla. (Miami Central HS)
74	Tyler Gauthier	OL	6-5	300	So.	Venice, Fla. (Venice HS)
75	Brendan Loftus	OL	6-7	300	RFr.	Tallahassee, Fla. (Godby)
76	Tre Johnson	OL	6-7	300	Fr.	Orlando, Fla. (First Academy)
77	Jahair Jones	OL	6-4	315	RSo.	Brooklyn N.Y. (ASA College (NY))
78	Tyree St. Louis	OL	6-5	305	So.	Bradenton, Fla. (IMG Academy)
79	Bar Milo	OL	6-6	300	RFr.	West Hills, Calif. (Chaminade College Prep)
80	Dayall Harris	WR	6-3	200	RSo.	Jackson, Miss. (Callaway/Copiah-Lincoln)
80	RJ McIntosh	DL	6-4	290	So.	Fort Lauderdale, Fla. (Cardinal Gibbons)
81	Darrell Langham	WR	6-4	230	RSo.	Lantana, Fla. (Santaluces HS)
82	Ahmmon Richards	WR	6-1	192	Fr.	Wellington, Fla. (Wellington)
84	Dionte Mullins	WR	5-10	180	Fr.	Homestead, Fla. (Gulliver Prep)
85	Marco Baeza	K	6-3	210	So.	Charlotte, N.C. (Charlotte Catholic)
85	Jovani Haskins	TE	6-4	245	Fr.	Bergenfield, N.J. (Bergenfield)
86	David Njoku	TE	6-4	245	Jr.	Cedar Grove, N.J. (Cedar Grove HS)
87	Michael Irvin II	TE	6-3	230	Fr.	Ft. Lauderdale, Fla. (St. Thomas Aguinas)
88	Malik Curry	TE	6-3	230	RFr.	Albuquerque, N.M. (La Cueva HS)
90	Tyreic Martin	DL	6-3	280	Fr.	Lanett, Fla. (Valley)
91	Gerald Willis	DL	6-4	285	RSo.	New Orleans, La. (Edna Kerr/Florida)
92	Courtel Jenkins	DL	6-2	320	Jr.	Jersey City, N.J. (DePaul Catholic HS)
0.7	D-+ D-+lI	D.I.	c 7	260	_	V 5 15 0 5 1

ALF	PHABETICAL ROSTER	ì
NO	NAME	POS
53	Zach McCloud	LB
23	Terry McCray	LB
52	KC McDermott	OL
80	RJ McIntosh	DL
79	Bar Milo	OL
95	Anthony Moten	DL
84	Dionte Mullins	WR
61	Jacob Munoz	OL
32	Tyler Murphy	DB
86	David Njoku	TE
7	Kendrick Norton	DL
-		
66	Sunny Odogwu	OL.
58	Darrion Owens	LB
19	Scott Patchan	DL
34	Charles Perry	LB
35	Austin Pfenninger	WR
56	Michael Pinckney	LB
55	Shaquille Quarterma	
22	Sheldrick Redwine	DB
82	Ahmmon Richards	WR
47	Jake Romp	WR
12	Malik Rosier	QB
16	Evan Shirreffs	QB
57	Mike Smith	LB
43	Jack Spicer	Р
78	Tyree St. Louis	OL
36	Teddy Stavetski	LB
48	John Tauber	LB
14	Vincent Testaverde	QB
9	Chad Thomas	DL
16	Justin Vogel	P/K
49	Shawn Walker	LB
1	Mark Walton	RB
47	Dewayne Washingto	on IIFB
20	Michael Welch	QB
36	Marquez Williams	FB
91	Gerald Willis	DL
38	Cedric Wright	DB
2	Joseph Yearby	RB
57	Sam York	LS
12	Malek Young	DB

# **PRONUNCIATION GUIDE**

Pat Bethel

Ryan Fines

Anthony Moten

Diego Marquez

loe lackson

#2 Joseph Yearby #5 Standish Dobard #12 Malik Rosier #15 Brad Kaaya #32 Trayone Gray #36 Marquez Williams #52 Jamie Gordinier #63 Danny Isidora

93

94

95

98

99

YEER-bee DOE-bahrd ROH-zher Kai-Ya tray-ON MAR-QWES GOR-din-near Is-A-Door-a

6-3

6-2

6-4

260

295

315

200

250

DL

DL

DI

DL

#66 Sunny Odogwu #74 Tyler Gauthier #78 Tyree St. Louis #79 Bar Milo #80 Dayall Harris #85 Marco Baeza #86 David Njoku #98 Diego Marquez

Fr.

lr

RJr.

Fr

RFr.

Oh-Dog-Woo go-THEE-ay [like the city] MEE-low Day-ALL By-A-Zah nah-JOE-koo MAR-QWES

Vero Beach, Fla. (Vero Beach)

Bradenton, Fla. (IMG Academy)

Homestead, Fla. (Gulliver Prep)

Ft. Lauderdale, Fla. (St. Thomas Aguinas HS)

Loma Linda, Calif. (Cal Lutheran) (Redlands)

# **COACHING STAFF**

Mark Richt Head Coach Defensive Coordinator / Linebackers Offensive Coordinator / Running Backs Manny Diaz Thomas Brown Assistant Coach / Defensive Line Craig Kuligowski Assistant Coach / Passing Game Coordinator / Wide Receivers Ron Dugans Assistant Coach / Offensive Line Stacy Searels Assistant Coach / Special Teams Coordinator Tight Ends Assistant Coach / Cornerbacks Assistant Coach / Safeties Todd Hartley Mike Rumph Ephraim Banda Assistant Coach / Quarterbacks Jon Richt Graduate Assistant / Defensive Line Graduate Assistant / Safeties Alex Devine Michael Zuckerman Graduate Assistant / Wide Receivers Graduate Assistant / Offensive Line Jake Flaherty Grea Nosal Quality Control Analyst / Offense Brandon Lumish Quality Control Analyst / Defense Matthew Gazzillo Quality Control Analyst / Defense Jonathan Patke

# **SUPPORT STAFF**

Director of Football Operations
Director of Player Personnel
Director of Player Development / Offense
Director of Player Development / Defense
Assistant Director of Player Personnel / Recruiting Operations
Jorge Baez

Assistant Director of Player Personnel Chip Francoforte Assistant Director of Player Personnel / Recruiting Relations Brooke Wilson Administrative Assistant to Head Coach Sebrina Beyer Football Operations Assistant Justin Wells Director of Strength and Conditioning Coach Gus Felder Associate Strength and Conditioning Coach John Thomas Assistant Director of Strength and Conditioning Assistant Director of Strength and Conditioning Migual Rivera Jeremy Roberts Assistant Director of Strength and Conditioning Victor Ishmael Head Equipment Manager David Case Assistant Equipment Manager Mike Salemi Assistant Equipment Manager Brad Anderson Daniel Bogenschutz Andrew Rossetti Assistant Equipment Manager Video Coordinator Assistant Video Coordinator Jared Myers Associate AD for Athletic Training Vinny Scavo Team Medical Director Dr. Lee Kaplan Primary Care Sports Medicine Specialist Dr. Clifton L. Page Assistant Athletic Trainer Dustin West Assistant Athletic Trainer Karl Rennalls Team Chaplains Steve DeBardelaben, Steve Caldwell Assist. AD / Academic Services & Dir. of Football Academics Demetrius Darden Academics Learning Specialist Dr. Barbara Stratton Academic Advisor / Tutor Coordinator Michael Imeokparia





# MARK RICHT

HEAD COACH | FIRST SEASON AT MIAMI (16TH OVERALL) | 150-55 (.731)

Hurricane alumnus Mark Richt was named the 24th head football coach at the University of Miami on Dec. 4, 2015, by Director of Athletics Blake James.

The 2016 season marks Richt's first season in Coral Gables.

Richt, born in Omaha, Neb., and raised in Boca Raton, Fla., returned to his alma mater after leading the University of Georgia football program for the past 15 years, compiling a 145-51 overall record and an 85-40 mark in Southeastern Conference play, winning two SEC championships, six SEC East titles and nine bowl games, and finishing the season in the Associated Press Top 10 rankings seven times.

Richt's .745 winning percentage prior to the 2016 season, ranked eighth-best among active FBS head coaches.

Richt is one of only seven head coaches in SEC history to record four straight 10-win seasons (2002-05).

During his tenure on the sidelines in Athens, Ga., 77 of Richt's players were selected in the NFL Draft over the last 14 years, including eight chosen in the 2002 and 2013 NFL Drafts – the most Georgia players ever selected in a single year.

Off the field, Richt places a strong emphasis on academics and 292 Georgia players earned their degrees during his tenure.

Richt was the 2013 recipient of the Stallings Award given for commitment to humanitarian and community service efforts, and in 2010, he was named to the American

Football Coaches Association Board of Trustees.

Before his arrival at Georgia, Richt spent seven seasons as the offensive coordinator at Florida State. In his time in Tallahassee, the Seminoles finished in the nation's top five in scoring offense on five occasions, top 12 in total offense five times, and top 12 in passing offense five times.

The 2000 team, which played in the National Championship game against Oklahoma, finished the regular season ranked first nationally in total offense (549.0 ypg), first in passing offense (384.0 ypg) and third in scoring offense (42.4 ppg).

Richt sent six FSU quarterbacks into the NFL between 1987 and 2000. In 2000, Richt coached Chris Weinke to the Heisman Trophy, and in 1991, he coached Casey Weldon to the runner-up for the Heisman. Brad Johnson (now Richt's brother-in-law), was a Pro Bowl selection for Washington in 2000 and led the Tampa Bay Bucs to the Super Bowl title in 2003. Other Richt pro protégés include Danny Kanell (New York Giants), Danny McManus (Kansas City Chiefs) and Peter Tom Willis (Chicago Bears).

Richt played quarterback for the Miami Hurricanes under legendary head coach Howard Schnellenberger (1979-82).

He spent most of his career at Miami as a backup to former Pro Football Hall of Famer Buffalo Bills star Jim Kelly. In one of Richt's years at Miami, his teammates included Kelly, Vinny Testaverde and Bernie Kosar and quarterbacks coach Earl Morrall.

Richt is married to the former Katharyn Francis of Tallahassee, Fla. The couple has four children – Jonathan, David, Zach and Anya. Jon was married to the former Anna Cearley, in May 2010.

# THE RICHT FILE

Hometown: Boca Raton, Fla. College: University of Miami, '82 Birthdate: Feb. 18, 1960 Wife: Katharyn Francis

Children: Jon, David, Zach, Anya

Florida State (Graduate Assistant), 1985-88
East Carolina (Offensive Coordinator), 1989
Florida State (QBs), 1990-93
Florida State (Offensive Coordinator/QBs), 1994-2000
Georgia (Head Coach), 2001-2015
Miami (Head Coach), 2016-

- -One of only four men in NCAA Division I-A history to record 135-or-more wins in his first 14 seasons.
- -Has coached in four national championship games.
- -Has coached two Heisman Trophy winners.
- -In 103 games as a head coach, Richt's offenses have recorded 400 yards-or-more of total offense.
- -Has coached 41 All-Americans and two Heisman Trophy winning quarterbacks.
- -Has coached 100 players that have been selected in the NFL Draft, including eight quarterbacks.
- -Has coached 15 NFL First Round Draft picks and one Hall of Famer.
- -292 student-athletes have earned their degrees since becoming a head coach.
- -Ten of Richt's players have been honored by the AllState AFCA Good Works Team.



# RICHT'S YEAR-BY-YEAR HEAD COACHING RECORD

	0\	/ERALL		C	ONFEREN	CE		
Year	W	L	PCT.	W	L	.PCT	Finish	BOWL
2001	8	4	.667	5	3	.625	T3rd/East	Music City (L)
2002	13	1	.929	7	1	.875	1st/Champs	Sugar (W)
2003	11	3	.786	6	2	.750	T1st/East	Capital One (W)
2004	10	2	.833	6	2	.750	2nd/East	Outback (W)
2005	10	3	.769	6	2	.750	1st/Champs	Sugar (L)
2006	9	4	.692	4	4	.500	T3rd/East	Chick-fil-A (W)
2007	11	2	.846	6	2	.750	T1st/East	Sugar (W)
2008	10	3	.769	6	2	.750	2nd/East	Capital One (W)
2009	8	5	.615	4	4	.500	T2nd/East	Independence (W)
2010	6	7	.462	3	5	.375	3rd/East	Liberty (L)
2011	10	4	.714	7	1	.875	1st/East	Outback (L)
2012	12	2	.857	7	1	.875	T1st/East	Capital One (W)
2013	8	5	.615	5	3	.625	3rd/East	Gator (L)
2014	10	3	.769	6	2	.750	2nd/East	Belk (W)
2015	9	3	.750	5	3	.625	2nd/East	<del></del>
2016	5	4	.500	2	3	.400	-	
Total	150	55	.731	85	40	.680		

Includes a 2-3 record in SEC Championship games

# **RICHT'S YEAR-BY-YEAR RECORD**

2001 (8-4	; 5-3 SEC)			S 30	at Ole Miss	W	14-9	N 19	Kentucky	W	19-10
DATE	OPPONENT	W/L	SCORE	07	Tennessee	r	33-51	N 26	at Georgia Tech	W	31-17
S1	Arkansas State	W	45-17	0 14	Vanderbilt	Ē	22-24	D 3	vs. LSU	· · L	10-42
S 8	South Carolina	L	9-14	0 21	Mississippi State	W	27-24	J2	vs. Michigan State	Ĺ	30-33
S 29	Arkansas	W	34-23	0 28	vs. Florida	L	14-21	3 2	vs. i nemgan state	-	30 33
0 6	at Tennessee	W	26-24	N 4	at Kentucky	L	20-24	2012 (12-	·2. 7-1 SEC)		
0 13	at Vanderbilt	W	30-14	N 11	at Auburn	W	37-15	DATE	OPPONENT	W/L	SCORE
0 20	Kentucky	W	43-29	N 25	Georgia Tech	W	15-12	S 1	vs. Buffalo	W	45-23
0 27	vs. Florida	L	10-24	D 30	vs. Virginia Tech	W	31-24	\$8	at Missouri	W	41-20
N 10	Auburn	L	17-24					S 15	FAU	W	56-20
N 17	at Ole Miss	W	35-15		·2, 6-2 SEC)			S 22	Vanderbilt	W	48-3
N 24	at Georgia Tech	W	31-17	DATE	OPPONENT	W/L	SCORE	S 29	Tennessee	W	51-44
D 1	Houston	W	35-7	S1	Oklahoma State	W	35-14	0 6	at South Carolina	L	7-35
D 28	vs. Boston College	L	16-20	S 8	South Carolina	L	12-16	0 20	at Kentucky	W	29-24
2002 (17	1 7 1000)			S 15	West Carolina	W	45-16	0 27	vs. Florida	W	17-9
2002 (13-1 DATE	OPPONENT	W/L	SCORE	S 22	at Alabama		3 (OT)	N 3	Ole Miss	W	37-10
A 31	Clemson	W	31-28	S 29	Ole Miss	W	45-17	N 10	at Auburn	W	38-0
S 14	at South Carolina	W	13-7	06	at Tennessee	L W	14-35	N 17	Georgia Southern	W	45-14
S 21	Northwestern State	W	45-7	0 13 0 27	at Vanderbilt	W	20-17	N 24	Georgia Tech	W .	42-10
S 28	New Mexico State	W	41-10	N 3	vs. Florida	W	42-30 44-34	D1	vs. Alabama	L L	28-32
05	at Alabama	W	27-25	N 10	Troy Auburn	W	45-20	J1	vs. Nebraska	W	45-31
0 12	Tennessee	W	18-13	N 17	Kentucky	W	24-13	2017 (0			
0 19	Vanderbilt	W	48-17	N 24	at Georgia Tech	W	31-17		5, 5-3 SEC) OPPONENT	w/i	SCORE
0 26	at Kentucky	W	52-24	J1	Hawai'i	W	41-10	DATE A 31	at Clemson	W/L	35-38
N 2	vs. Florida	L	13-20	31	i iawai i	**	41 10	S 7	South Carolina	W L	35-38 41-30
N 9	Ole Miss	W	31-17	2008 (10	-3, 6-2 SEC)			S 21	North Texas	W	45-21
N 16	at Auburn	W	24-21	DATE	OPPONENT	W/L	SCORE	S 28	LSU	W	44-41
N 30	Georgia Tech	W	51-7	A 30	Georgia Southern	W	45-21	05	at Tennessee	W	34-31(OT)
D 7	vs. Arkansas	W	30-3	S 6	Central Michigan	W	56-17	0 12	Missouri	vv L	26-41
J1	vs. Florida State	W	26-13	S 13	at South Carolina	W	14-7	0 12	at Vanderbilt	L	27-31
				S 20	at Arizona State	W	27-10	N 2	vs. Florida	W	23-20
2003 (11-3	3, 6-2 SEC)			S 27	Alabama	L	30-41	N 9	Appalachian State	W	45-6
DATE	OPPONENT	W/L	SCORE	0 11	Tennessee	W	26-14	N 16	at Auburn	,, r	38-43
A 30	at Clemson	W	30-0	0 18	Vanderbilt	W	24-14	N 23	Kentucky	W	59-17
S 6	Middle Tennessee St.	W	29-10	0 25	at LSU	W	52-38	N 30	at Georgia Tech	W	41-34 (OT)
S 13	South Carolina	W	31-7	N 1	vs. Florida	L	10-49	J1	vs. Nebraska	,, r	19-24
S 20	at LSU	L	10-17	N 8	at Kentucky	W	42-38	3 1	V3. IVEDIUSIU	-	13 21
0 4	Alabama	W	37-23	N 15	at Auburn	W	17-13	2014 (10	-3, 6-2 SEC)		
0 11	at Tennessee	W	41-14	N 29	Georgia Tech	L	42-45	DATE	OPPONENT	W/L	SCORE
0 18	at Vanderbilt	W	27-8	J1	vs. Michigan State	W	24-12	A 30	Clemson	W	45-21
0 25	UAB	W	16-13					S 13	at South Carolina	L	35-38
N 1	vs. Florida	L	13-16		5, 4-4 SEC)			S 20	Troy	W	66-0
N 15	Auburn	W	26-7	DATE	OPPONENT	W/L	SCORE	S 27	Tennessee	W	35-32
N 22	Kentucky	W	30-10	S 5	at Oklahoma State	L	10-24	0 4	Vanderbilt	W	44-17
N 29	at Georgia Tech	W .	34-17	S 12	South Carolina	W	41-37	0 11	at Missouri	W	34-0
D 6	vs. LSU	L	13-34	S 19	at Arkansas	W	52-41	0 18	at Arkansas	W	45-32
J1	vs. Purdue	W	34-27	S 26	Arizona State	W	20-17	N 1	vs. Florida	L	20-38
2004/10	0.6.0656			0 3	LSU	L	13-20	N 8	at Kentucky	W	63-31
	2, 6-2 SEC)	14//1	CCODE	0 10	at Tennessee	L	19-45	N 15	Auburn	W	34-7
DATE	OPPONENT Ca. Courthorn	W/L	SCORE	0 17	at Vanderbilt	W .	34-10	N 22	Charleston	W	55-9
S 4 S 11	Ga. Southern at South Carolina	W	48-28 20-16	0 31	vs. Florida	L L	17-41	N 29	Georgia Tech	L	24-30 (OT)
S 18	Marshall	W	13-3	N 7	Tennessee Tech	W	38-0	D 30	vs. Louisville	W	37-14
02	LSU	W	45-16	N 14	Auburn	W	31-24				
09	Tennessee	VV L	14-19	N 21	Kentucky	L	27-34		3, 5-3 SEC)		
0 16	Vanderbilt	W	33-3	N 28 D 28	at Georgia Tech	W	30-24 44-20	DATE	OPPONENT	W/L	SCORE
0 23	at Arkansas	W	20-14	D 20	vs. Texas A&M	VV	44-20	S 5	ULM	W	51-14
0 30	vs. Florida	W	31-24	2010 (6-	7, 3-5 SEC)			S 12	at Vanderbilt	W	31-14
N 6	at Kentucky	W	62-17	DATE	OPPONENT	W/L	SCORE	S 19 S 26	South Carolina	W W	52-20 48-6
N 13	at Auburn	L	6-24	S 4	LaLafayette	W	55-7	03	Southern University Alabama	vv L	10-38
N 27	Georgia Tech	W	19-13	S 11	at South Carolina	r	6-16	0 10	at Tennessee	Ĺ	31-38
J1	vs. Wisconsin	W	24-21	S 18	Arkansas	Ĺ	24-31	0 10	Missouri	W	9-6
				S 25	at Mississippi State	Ĺ	12-24	0 31	vs. Florida	vv L	3-27
2005 (10-	3, 6-2 SEC)			02	at Colorado	Ĺ	27-29	N 7	Kentucky	W	27-3
DATE	OPPONENT	W/L	SCORE	0 9	Tennessee	W	41-14	N 14	at Auburn	W	20-13
S 3	Boise State	W	48-13	0 16	Vanderbilt	W	43-0	N 21	Georgia Southern	W	23-17
S 10	South Carolina	W	17-15	0 23	at Kentucky	W	44-31	N 28	at Georgia Tech	W	13-7
S 17	ULM	W	44-7	0 30	vs. Florida	L	31-34	20	at ocongia real	• • • • • • • • • • • • • • • • • • • •	.5 /
S 24	at Mississippi State	W	23-10	N 6	Idaho State	W	55-7	2016 (5-	4, 2-3 ACC)		
0 8	at Tennessee	W	27-14	N 13	at Auburn	L	31-49	DATE	OPPONENT	W/L	SCORE
0 15	at Vanderbilt	W	34-17	N 27	Georgia Tech	W	42-34	\$3	FAMU	W	70-3
0 22	Arkansas	W .	23-20	D 28	UCF	L	6-10	S 10	FAU	W	38-10
0 29 N 12	vs. Florida	L	10-14					S 17	at Appalachian State	W	45-10
N 12	Auburn	L L	30-31		4, 7-1 SEC)			01	at Georgia Tech	W	35-10
N 19	Kentucky	W	45-13 14.7	DATE	OPPONENT	W/L	SCORE	0.8	Florida State	L	19-20
N 26	at Georgia Tech	W W	14-7 74-14	S 3	vs. Boise State	L	21-34	0 15	North Carolina	L	13-20
D 3 J 2	vs. LSU vs. West Virginia	vv L	34-14 35-38	S 10	South Carolina	L	42-45	0 20	at Virginia Tech	L	16-37
JZ	vs. vvcst viigiilia	L	22-20	S 17	Coastal Carolina	W	59-0	0 29	at Notre Dame	L	27-30
2006 (9-/	I, 4-4 SEC)			S 24	at Ole Miss	W	27-13	N 5	Pittsburgh	W	51-28
DATE	OPPONENT	W/L	SCORE	01	Mississippi State	W W	24-10				
S 2	Western Kentucky	W	48-12	0 8 0 15	at Tennessee	W	24-12 33-28				
S 9	at South Carolina	W	18-0	0 29	at Vanderbilt vs. Florida	W	35-28 24-20				
S 16	UAB	W	34-0	N 5	New Mexico State	W	24-20 63-16				
S 23	Colorado	W	14-13	N 12	Auburn	W	45-7				
				1114	, labarri	**	13 /				

# **COACHING STAFF**



**MANNY DIAZ** 

# DEFENSIVE COORDINATOR/LINEBACKERS FLORIDA STATE, 1995

Manny Diaz is in his first season as the Hurricanes' defensive coordinator in 2016. In addition to his duties as Miami's defensive coordinator, Diaz also will coach the linebackers.

Diaz, the son of the former mayor of Miami, Manny Diaz, returns home to South Florida after 18 years of defensive experience. During his 18-year coaching career, Diaz has coached in 15 bowl games and has coached numerous all-conference and NFL players at six collegiate institutions.

In 2015, Diaz's defensive unit helped Mississippi State to a 9-4 record and a victory over NC State in the Belk Bowl. His defensive unit held opponents to just 23.2 points per game and ranked in the nation's top 10 in red zone defense and tackles for loss.

# **DIAZ FILE**

Hometown: Miami, Fla. College: Florida State University, '95 Birthdate: March 13, 1974 Wife: Stephanie

Children: Colin, Gavin and Manny

# Coaching Career

2016-present	Miami Defensive Coordinator
2015	Mississippi State Defensive Coordinator
2014	Louisiana Tech Defensive Coordinator/Linebackers
2011-2013	Texas Defensive Coordinator/Linebackers
2010	Mississippi State Defensive Coordinator/Linebackers
2008-2009	Middle Tennessee State Defensive Coordinator/Linebackers
2006-2007	Middle Tennessee State Defensive Coordinator/Safeties
2004-2005	NC State Safeties/Special Teams
2002-2003	NC State Linebackers
2000-2001	NC State Graduate Assistant
1998-1999	Florida State





**THOMAS BROWN** 

# OFFENSIVE COORDINATOR/RUNNING BACKS GEORGIA, 2007

Thomas Brown is in his first season as the Hurricanes' offensive coordinator in 2016. In addition to his duties as Miami's offensive coordinator, Brown also will coach the running backs.

Brown begins his tenure at The U after he spent the 2015 campaign on Richt's staff at Georgia where he coached the Bulldog running backs. During Brown's time with the Bulldogs, Georgia rushed for 2,513 yards (194.3 yards per game).

This past season, he oversaw sophomore running back Sony Michel as he rushed for 1,076 yards. Michel became the 13th Bulldog in school history to rush for at least 1,000 yards in a season.

# **BROWN FILE**

Hometown: Atlanta, Ga. College: University of Georgia, '07 Birthdate: May 15, 1986 Wife: Jessica

Children: Orlando and Tyson

# **Coaching Career**

2016-present	Miami Offensive Coordinator
2015	Georgia Running Backs
2014	Wisconsin Running Backs
2013	Marshall Running Backs
2012	UT Chattanooga Running Backs
2011	Georgia Assistant Strength and Conditioning



**CRAIG KULIGOWSKI** 

# DEFENSIVE LINE TOLEDO, 1991

Craig Kuligowski is in his first season at the Hurricanes' defensive line coach in 2016.

Kuligowski arrives in Coral Gables, Fla., after spending the past 15 years as the defensive line coach at the University of Missouri.

During his 15-year tenure with the Tigers, for whom he was the longest-tenured position coach in the SEC, Kuligowski coached 24 players to all-conference honors. In addition, Kuligowski produced four first round NFL Draft picks since 2009.

This past season at Missouri, Kuligowski's defensive line helped the Tigers rank second in the nation in team tackles for loss. The Tigers also ranked ninth in the nation in total defense

# **KULIGOWSKI FILE**

Hometown: Southgate, Mich. College: University of Toledo, '91 Birthdate: Nov. 5, 1968 Wife: Mary

Children: Peyton, Madeline and Max

# **Coaching Career**

2016-present	Miami Defensive Line
2001-2015	Missouri Defensive Line
1996-2000	Toledo Defensive Line
1993-1995	Toledo Offensive Line/Tight Ends
1992	Toledo Recruiting Coordinator

Graduate Assistant

# **COACHING STAFF**



**RON DUGANS** 

# PASSING GAME COORDINATOR/WIDE RECEIVERS FLORIDA STATE, 1999

Ron Dugans is in his first season as the Hurricanes' wide receiver coach in 2016. In addition to his duties as Miami's wide receiver coach, Dugans also will serve as the passing game coordinator.

Dugans, a former wide receiver with the Cincinnati Bengals, brings 11 years of coaching experience to Coral Gables, making stops at Florida State, Georgia Southern, Louisville and USF.

The Tallahassee native spent the past two seasons at USF, where he helped the Bulls to an 8-5 record and an appearance in the 2015 Miami Beach Bowl. Under Dugans' direction in 2015, junior wide receiver Rodney Adams posted a careerhigh 822 yards and hauled in a school-record nine receiving touchdowns.

# **DUGANS FILE**

Hometown: Tallahassee, Fla. College: Florida State University, '99 Birthdate: April 27, 1977 Wife: Yasheka

Children: Yasmin, Y'Allana and Yanni

# **Coaching Career** 2016-present

Passing Game Coordinator/Wide Receivers

2014-2015 South Florida Wide Receivers

2010-2013 Louisville Wide Receivers

2007-2009 Georgia Southern Wide Receivers

2007 Cincinnati Bengals Coaching Assistant

2005-2007 Florida State



**STACY SEARELS** 

# OFFENSIVE LINE AUBURN, 1990

Stacy Searels is in his first season as the Hurricanes' offensive line coach in 2016.

Searels, the former offensive line coach at Virginia Tech, Texas, Georgia and LSU, and an All-America offensive lineman as a player at Auburn, reunites with Richt for the second time his career. Searels spent the 2007-10 seasons on Georgia's staff.

The Georgia native arrives in Coral Gables after he spent the past two seasons at Virginia Tech, where his offensive line helped guide the Hokies to a pair of bowl victories.

# **SEARELS FILE**

Hometown: Trion, Ga. College: Auburn University, '90 Birthdate: May 19, 1965 Wife: Patricia Hale

Children: Taylor and Savannah

## Coaching Caree

Miami

Graduate Assistant

	OF	Coaching Care
Miam Offensive Line	ei	2016-present
Virginia Tech Offensive Line		2014-2015
Texa: Offensive Line		2011-2013
Georgia Offensive Line/Run Game Coordinato	Offensive	2009-2010
Georgia Offensive Line		2007-2008
LSU Offensive Line		2003-2006
Cincinnat Offensive Line		2001-2002
Appalachian State Offensive Line		1994-2000
Auburr		1992-1993

**Graduate Assistant** 



**TODD HARTLEY** 

# SPECIAL TEAMS COORDINATOR/TIGHT ENDS GEORGIA, 2008

Todd Hartley is in his first year as the Hurricanes' special teams coordinator and tight ends coach in 2016.

Hartley comes to Miami after serving as the director of recruiting at Georgia in 2015.

Before his return to Georgia, Hartley spent four years at Marshall serving as the tight ends coach and recruiting coordinator from 2013-14. He began his tenure at Marshall as the team's defensive assistant and safeties coach.

# HARTLEY FILE

Hometown: Gary, Ga.

College: University of Georgia, '08

Birthdate: Sept. 9, 1985 Wife: Jessica

Children: Tucker, Tenley and Teagan

# **Coaching Career**

2016-present	Miami Special Teams Coordinator/Tight Ends
2015	Georgia Director of Recruiting
2013-2014	Marshall Tight Ends and Recruiting Coordinator
2011-2012	Marshall Defensive Assistant/Safeties
2009-10	Georgia Graduate Assistant
2008	West Virginia Offensive Quality Control

# **COACHING STAFF**



**MIKE RUMPH** 

# CORNERBACKS MIAMI, 2002

Mike Rumph is in his first season as the Hurricanes' cornerbacks coach in 2016.

Rumph, a member of the Hurricanes' 2001 national championship team, returns to his alma mater after spending the past three seasons as the head coach at American Heritage High School in Plantation, Fla.

During his three seasons as head coach, Rumph guided the Patriots to three straight Florida High School Athletic Association (FHSAA) state playoff appearances and compiled an overall record of 39-6 in one of Florida's most competitive districts

# **RUMPH FILE**

Hometown: Boynton Beach, Fla. College: University of Miami, '02 Birthdate: Nov. 8, 1979 Wife: Veronica Children: Jalen and Sienna

## **Coaching Career**

2016-present Miami Cornerbacks

2013-2015 American Heritage Head Coach

Hedu Codcii

2011-2012 American Heritage Defensive Coordinator





# **EPHRAIM BANDA**

# SAFETIES INCARNATE WORD, 2004

Ephraim Banda is in his first season as the Hurricanes' safeties coach in 2016.

Banda spent the 2015 season at Mississippi State, where he served as a defensive assistant under current Hurricanes defensive coordinator Manny Diaz.

In 2015, Mississippi State posted a 9-4 record, including a victory over NC State in the Belk Bowl. The Bulldogs' defensive unit held opponents to just 23.2 points per game and ranked in the nation's top 10 in red zone defense.

# **BANDA FILE**

Hometown: San Antonio, Texas College: Univ. of the Incarnate Word, '04 Birthdate: Nov. 1, 1981 Wife: Crystal Children: Darian

# **Coaching Career**

2016-present Miami Safeties

2015 Mississippi State

2012-2015 Texas Graduate Assistant (Defense/ST)

**Defensive Assistant** 

2010-2011 Incarnate Word Graduate Assistant



# **JON RICHT**

# QUARTERBACKS MARS HILLS, 2012

Jon Richt is in his first season as the Hurricanes' quarterbacks coach heading into the 2016 season.

Richt joins his father's staff for the second time in his coaching career after he spent the 2015 campaign with the Buffalo Bills as an offensive assistant.

During his lone season in Buffalo, the Bills posted an 8-8 record under first-year head coach Rex Ryan.

He spent the 2014 season serving on Georgia's staff as a quality control assistant.

# **RICHT FILE**

Hometown: Watkinsville, Ga. College: Mars Hill College, '12 Birthdate: March 11, 1990 Wife: Anna Children: Jadyn

# **Coaching Career**

2016-present Miami Quarterbacks

2015 Buffalo Bills Offensive Assistant

2014 Georgia Quality Control