

2014-15 @MIAMIWBB GAME NOTES

Miami Athletic Communications • 5821 San Amaro Drive • Coral Gables, FL 33146 • HurricaneSports.com Assistant Director of Communications: Alex Schwartz • Email: alexschwartz@miami.edu • Phone: 609-802-3674/305-284-3249 Twitter: @MiamiWBB | Instagram: @MiamiWBB | Facebook: /MiamiWBB | Tumblr: uwomenshoops.tumblr.com

RECEIVING VOTES

Miami has received votes in the USA Today Coaches Poll each of the last three (3) weeks.

The Hurricanes are one of just five (5) teams in the ACC with fewer than three losses in conference play so far.

TURNOVER MARGIN

+6.0 Miami has a turnover margin of +6.0, tied for second in the ACC as well as tied for No. 16 in the NCAA (through 1/30).

STEALS

10.9 The Hurricanes are second in the ACC with 10.9 steals a game, which is No. 34 in the NCAA (through 1/30). Miami has double digit steals 11 times, with 17-plus five times.

Miami's next victory will be its **16**th of the season, matching its total from 2013-14, when the Hurricanes finished 16-15. 16

MARGIN OF VICTORY

The Hurricanes have not only won 15 of their first 20 games, 20.5 The Hurricanes have not unly won 13 of the hour but the 15 wins have come by an average of 20.5 points per game, with 12 victories by 12-plus points and six by over 20.

ONE HOME GAME

Miami is currently in the midst of a stretch of **24** days (Jan. 22 to Feb. 14), during which it will play just one home game.

SCORING DEFENSE

The Hurricanes are holding opponents to just **56.0** points per game. That is good for the best mark in the ACC as well as No. 26 in the NCAA (through 1/30).

2014-15 SCHEDULE

DATE	OPPONENT	TIME/SCORE (TV)
Nov. 6	NOVA SOUTHEASTERN (exh.)	W, 69-42
Nov. 14	OAKLAND	W, 66-53
Nov. 17	at Middle Tennessee	L, 53-48 (ASN)
Nov. 21	UNF	W, 81-53
Nov. 25	ARIZONA STATE (RV/RV)	L, 65-61
Nov. 28	ILLINOIS STATE #	W, 95-44
Nov. 29	TULSA #	W, 69-57
Dec. 4	WISCONSIN!	W, 66-54
Dec. 6	JACKSONVILLE	W, 65-36
Dec. 13	COPPIN STATE	W, 70-54
Dec. 18	vs. UCLA ^	W, 74-67
Dec. 19	at Tulane ^ (/RV)	L, 70-65
Dec. 28	FLORIDA A&M ~	W, 83-47
Dec. 29	LSU ~	W, 76-71
Jan. 4	BOSTON COLLEGE *	W, 74-53
Jan. 8	NOTRE DAME * (4/4)	W, 78-63 (ESPN3)
Jan. 11	at Virginia Tech *	W, 62-45
Jan. 15	CLEMSON *	W, 79-42 (ESPN3)
Jan. 18	at Duke * (16/14)	L, 68-53 <i>(RSN)</i>
Jan. 21	VIRGINIA *	W, 67-58 (ESPN3)
Jan. 25	at Louisville * (4/4)	L, 68-55 (RSN)
Feb. 1	at Pittsburgh *	1:00 p.m. <i>(ESPN3)</i>
Feb. 5	VIRGINIA TECH *	7:00 p.m.
Feb. 8	at Florida State *	2:00 p.m. (ESPN3)
Feb. 12	at Syracuse	7:00 p.m.
Feb. 15	GEORGIA TECH *	3:00 p.m. (RSN)
Feb. 19	at NC State *	7:00 p.m.
Feb. 22	NORTH CAROLINA *	3:00 p.m. (RSN)
Feb. 26	at Wake Forest *	7:00 p.m.
March 1	FLORIDA STATE *	3:00 p.m. (RSN)
March 4	ACC Tournament (Greensboro, N.C	

BOLD CAPS denotes home game, played at the BankUnited Center in Coral Gables, Fla. # denotes Miami Thanksgiving Tournament (Coral Gables, Fla.) ! denotes ACC/Big Ten Challenge

^ denotes Tulane/DoubleTree Classic (New Orleans, La.)

denotes Miami Holiday Tournament (Coral Gables, Fla.)

* denotes ACC game

All Times Eastern and Subject to Change

GAME 21 FEB. 1, 2015 • 1 PM ET • PITTSBURGH, PA.



JRV MIAMI HURRICANES (15-5, 5-2 ACC)

Head Coach: Katie Meier (Duke, 1990)

Record at UM: 178-126 (10th season), Career Record: 254-171 (14th season)



PITTSBURGH PANTHERS (13-7, 3-4 ACC)

Head Coach: Suzie McConnell-Serio (Penn State, 1988)

Record at Pitt: 24-27 (second season), Career Record: 147-95 (eighth season)

SERIES HISTORY

Miami leads Pittsburgh 17-8 in the all-time series, including a 12-4 advantage in the last 16 meetings, with five straight victories. The most recent matchup was last season on March 2, 2014, when Miami won 67-54 at home.

BROADCAST INFORMATION

ESPN3 • Play-by-Play: Jeff Hatthorn • Color: Jen Tuscano | http://es.pn/1Ji4ZBX WVUM 90.5 FM • Oliver Redsten | WVUM.org

#6THINGS

The Panthers are 13-7 (3-4 ACC), with five losses to ranked teams, including all four ACC defeats. Senior guard Brianna Kiesel is fifth in the ACC at 17.9 points per game. Pittsburgh was 11.20 last year, its first in the ACC.

BACK IN THE GROOVE

After missing the whole 2013-14 season due to injury, Michelle Woods averaged 4.6 points and 1.4 assists in the first nine games this season. Over the last 11, she is averaging 8.6 points and 3.0 assists. In the last four games, Woods has scored in double figures three times, matching the amount of times she did so in the first 16.

MIAMI 78, #4/4 NOTRE DAME 63

On Jan. 8, Miami beat fourth-ranked Notre Dame 78-63 for the program's first victory over a team in the top four of the AP Poll. The Hurricanes ended Notre Dame's 61-game winning streak over unranked opponents and its NCAA record-tying 30-game road winning streak. Miami is the only team to defeat Notre Dame in ACC play. Adrienne Motley had a career-high 32 points in the win and Jassany Williams set a UM record with nine blocks.

In 17 of 20 games, Adrienne Motley has scored double digits, with 15-plus points in 15. Six times, she has topped 20 points while shooting over 52 percent from the floor and making seven-plus field goals. Motley has shot below 43 percent just four times. She is No. 6 in the ACC in PPG, No. 11 in FG% and No. 11 in FT%.

STRONG PLAY VS. OLD FOES

Pittsburgh joins Boston College, Notre Dame, Syracuse, and Virginia Tech as current ACC schools that were in the Big East during Miami's time as a member. The Hurricanes are 75-52 (.591) all-time against the guintet and have a wining record against four. Miami is 21-15 (.583) against the five in ACC play and the ACC Tournament.

ACC SUCCESS

Since the start of the 2010-11 season, Miami has a record of 50-21 (.704) in Atlantic Coast Conference play.

PROJECTED STARTERS

0	Jessica Thomas				
3	5-6	G	So.		
	Gainesville, Fla.				



Assists: 6

CAREER HIGHS Points: 18 Steals: 5 Blocks: 1 Rebounds: 5 Minutes: 35

Necole Sterling 15 5-10 | F | Sr. Los Angeles, Calif.



CAREER HIGHS Points: 20 Rebounds: 9 Assists: 5

Steals: 3 Blocks: 1 Minutes: 31

Jassany Williams

6-2 | F | RSr. Davie, Fla.

CAREER HIGHS Points: 13 Rebounds: 16 Assists: 3

Steals: 4 Blocks: 9 Minutes: 33

Adrienne Motley 23 5-9 | G | So. Newport News, Va.

33

CAREER HIGHS Points: 32 Rebounds: 8 Assists: 8

Steals: 5 Blocks: 1 Minutes: 36

Suriya McGuire 5-11 | G | Sr. Minneapolis, Minn.



CAREER HIGHS

Points: 23 Rebounds: 13 Assists: 6

Steals: 5 Blocks: 3 Minutes: 35

ROSTER BREAKDOWN

Numeri	CAL ROSTER				
NO.	NAME	POS	HT	CL	HOMETOWN / LAST SCHOOL
0	Keyanna Harris	F	6-0	Fr.	Riviera Beach, Fla. / William T. Dwyer
3	Jessica Thomas	G	5-6	So.	Gainesville, Fla. / Buchholz
5	Nigia Greene	G	5-10	RFr.	Atlanta, Ga. / St. Francis
10	Michelle Woods	G	5-8	RJr.	Naples, Fla. / Community
14	Aisha Edwards	G	5-8	Fr.	Boca Raton, Fla. / West Boca Raton
15	Necole Sterling	F	5-10	Sr.	Los Angeles, Calif. / Gulf Coast State College (Fla.) / Stonewall Jackson (Va.)
20	Keyona Hayes	F	6-1	Jr.	Marietta, Ga. / St. Francis
21	Jassany Williams	F	6-2	RSr.	Davie, Fla. / Auburn / Nova
23	Adrienne Motley	G	5-9	So.	Newport News, Va. / Woodside
25	Khaila Prather	F	6-1	Fr.	Upper Marlboro, Md. / Riverdale Baptist
30	Erykah Davenport	F	6-2	Fr.	Tucker, Ga. / Tucker
33	Suriya McGuire	G	5-11	Sr.	Minneapolis, Minn. / Roosevelt
ALPHAB	ETICAL ROSTER				
NO.	NAME	POS	HT	CL	HOMETOWN / LAST SCHOOL
30	Erykah Davenport	F	6-2	Fr.	Tucker, Ga. / Tucker
14	Aisha Edwards	G	5-8	Fr.	Boca Raton, Fla. / West Boca Raton
5	Nigia Greene	G	5-10	RFr.	Atlanta, Ga. / St. Francis
0	Keyanna Harris	F	6-0	Fr.	Riviera Beach, Fla. / William T. Dwyer
20	Keyona Hayes	F	6-1	Jr.	Marietta, Ga. / St. Francis
33	Suriya McGuire	G	5-11	Sr.	Minneapolis, Minn. / Roosevelt
23	Adrienne Motley	G	5-9	So.	Newport News, Va. / Woodside
25	Khaila Prather	F	6-1	Fr.	Upper Marlboro, Md. / Riverdale Baptist
15	Necole Sterling	F	5-10	Sr.	Los Angeles, Calif. / Gulf Coast State College (Fla.) / Stonewall Jackson (Va.)
3	Jessica Thomas	G	5-6	So.	Gainesville, Fla. / Buchholz
21	Jassany Williams	F	6-2	RSr.	Davie, Fla. / Auburn / Nova
10	Michelle Woods	G	5-8	RJr.	Naples, Fla. / Community

RETURNING PLAYERS

No. 3 Jessica Thomas

No. 5 Nigia Greene

No. 10 Michelle Woods

No. 15 Necole Sterling

No. 20 Keyona Hayes

No. 21 Jassany Williams

No. 23 Adrienne Motley

No. 33 Suriya McGuire

FRESHMEN

No. O Keyanna Harris

No. 5 Nigia Greene (redshirt)

No. 14 Aisha Edwards

No. 25 Khaila Prather

No. 30 Erykah Davenport

JUNIORS

No. 10 Michelle Woods (redshirt)

No. 20 Keyona Hayes

NEWCOMERS

No. O Keyanna Harris

No. 14 Aisha Edwards

No. 25 Khaila Prather

No. 30 Erykah Davenport

SOPHOMORES

No. 3 Jessica Thomas

No. 23 Adrienne Motley

SENIORS

No. 15 Necole Sterling

No. 21 Jassany Williams (redshirt)

No. 33 Suriya McGuire

GEOGRAPHIC BREAKDOWN

FLORIDA

No. O Keyanna Harris

No. 3 Jessica Thomas

No. 10 Michelle Woods

No. 14 Aisha Edwards

No. 21 Jassany Williams

GEORGIA

No. 5 Nigia Greene

No. 20 Keyona Hayes

No. 30 Erykah Davenport

CALIFORNIA

No. 15 Necole Sterling

MARYLAND

No. 25 Khaila Prather

MINNESOTA

No. 33 Suriya McGuire

VIRGINIA

No. 23 Adrienne Motley

PRONUNCIATION GUIDE

Coach Katie Meier: Meyer No. O Keyanna Harris: Key-AH-nuh No. 5 Nigia Greene: Nye-ZHEE-uh No. 14 Aisha Edwards: Eye-EE-Shuh No. 20 **Keyona** Hayes: Key-AH-nuh No. 21 **Jassany** Williams: JASS-uh-nee No. 25 **Khaila Prather**: KAY-luh PRAY-thur No. 33 **Suriya** McGuire: Sir-RAY-uh

PLAYER SPOTLIGHTS



0 • KEYANNA HARRIS• FR • F

YEAR	GP-GS	PPG	RPG	MIN
2014-15	15-0	1.0	0.7	6.7



3 • JESSICA THOMAS • SO • G

YEAR	GP-GS	PPG	RPG	MIN
2014-15	20-20	9.1	2.1	24.7



5 • NIGIA GREENE • RFR • G

YEAR	GP-GS	PPG	RPG	MIN
2014-15	20-4	6.6	1.5	16.9



10 • MICHELLE WOODS • RJR • G

YEAR	GP-GS	PPG	RPG	MIN
2014-15	20-3	6.8	3.8	23.0



14 • AISHA EDWARDS • FR • G

YEAR	GP-GS	PPG	RPG	MIN
2014-15	0-0	0.0	0.0	0.0



15 • NECOLE STERLING • SR • F

YEAR	GP-GS	PPG	RPG	MIN
2014-15	20-5	6.9	2.5	18.7



20 • KEYONA HAYES • JR • F

YEAR	GP-GS	PPG	RPG	MIN
2014-15	0-0	0.0	0.0	0.0



21 • JASSANY WILLIAMS • RSR • F

Y	EAR	GP-GS	PPG	RPG	MIN
2	014-15	20-20	5.3	6.5	21.5



23 • ADRIENNE MOTLEY • SO • G

YEAR	GP-GS	PPG	RPG	MIN
2014-15	20-20	16.6	4.2	29.1



25 • KHAILA PRATHER • FR • F

YEAR	GP-GS	PPG	RPG	MIN
2014-15	20-0	2.4	3.5	12.4



30 • ERYKAH DAVENPORT • FR • F

YEAR	GP-GS	PPG	RPG	MIN
2014-15	20-0	2.9	3.2	11.0



33 • SURIYA McGUIRE • SR • G

YEAR	GP-GS	PPG	RPG	MIN
2014-15	20-15	7.8	4.9	21.4

QUICK FACTS

UNIVERSITY INFORMATION Coral Gables, Fla. Location **Enrollment** 15,629 Founded 1925 Nickname Hurricanes Colors Orange (PMS 1665), Green (PMS 3435) and White Donna E. Shalala President **Athletics Director** Blake James Conference **Atlantic Coast Conference**

 Arena / Capacity
 BankUnited Center/ 7,900

 Ticket Office Phone
 305-284-2263

 Press Row
 305-284-2111

COACHING STAFF

Katie Meier (Duke, 1990) **Head Coach** 178-126 (10th season) **Record at Miami Career Record** 254-171 (14th season) Darrick Gibbs (Wofford, 2000) **Assistant Coach Assistant Coach** Octavia Blue (Miami, 1998) **Assistant Coach** Zach Kancher (George Washington, 2003) Director of Operations / Assistant to HC Margie Gill **Director of Operations / Recruiting** Lonnette Hall Strength Coach Jasman Marks **Athletic Trainer** Alana Brown **Video Coordinator** Yoni Dagan

PROGRAM INFORMATION

Coordinator of Player Development

 2013-14 Overall Record
 16-15

 Home | Away | Neutral
 10-9 | 6-5 | 0-1

 ACC Record | Finish
 8-8 | 8th

Letterwinners Returning / Lost: 7/3

RETURNING STARTERS	YEAK	PUS	PPG	KPG
Adrienne Motley	So.	G	11.1	3.9
Keyona Hayes	Jr.	F	10.5	6.5
Suriya McGuire	Sr.	G	9.2	4.5
KEN I UGGEG	PNS	PPG	RPG	

 Krystal Saunders
 G
 9.0
 2.9

 Maria Brown
 F
 5.8
 5.0

PROGRAM HISTORY

 First Year of Basketball
 1972

 All-Time Record
 684-500

 All-Time ACC Record
 66-83

 NCAA Tourn. Appearances
 Nine (1989, '92, '93, '98, 2003, '04, '11, '12, '13)

 Last NCAA Tourn. Opponent
 lowa (2013)

ATHLETIC COMMUNICATIONS

Assistant Director of Communications (Women's Basketball) Alex Schwartz Cell 609-802-3674 **Email** alexschwartz@miami.edu @AlexJSchwartz Twitter Website www.HurricaneSports.com www.MiamiWBB.com Bloa @MiamiWBB Twitter **Coach Meier Twitter** @CoachKatieMeier Facebook Facebook.com/MiamiWBB Instagram.com/MiamiWBB Instagram **Mailing Address** 5821 San Amaro Drive, Coral Gables, FL 3314

THE LAST TIME IT HAPPENED

TEAM SCORING

Miami scored 100 + points 103 vs. UL-Monroe (12/16/11)
An opponent scored 100 + points 111 by (1/1) Maryland (1/10/07)
Miami scored 90-99 points 95 vs. Illinois State (11/28/14)
An opponent scored 90-99 points 93 by (19/20) Florida State (2/10/13)
Miami scored 80-89 points 83 vs. Florida A&M (12/28/14)
An opponent scored 80-89 points 89 by Georgia Tech (2/9/14)

MARGIN OF VICTORY

Miami won by 50 + points
An opponent won by 50 + points
An opponent won by 40-49 points
An opponent won by 40-49 points
Miami won by 30-39 points
An opponent won by 30-39 points
An opponent won by 30-39 points
An opponent won by 30-39 points

51 vs. Illinois State (11/28/14)
58 by Maryland (1/10/07)
40 vs. North Florida (11/8/13)
40 by Maryland (1/31/08)
37 vs. Clemson (1/25/15)
39 by (5/4) Duke (1/31/13)

OVERTIME

Miami won in overtime 91-82 (20T) vs. (11/11) Rutgers (12/5/11)
Miami lost in overtime 66-65 (0T) vs. Wake Forest (3/4/10)

RANKINGS

Krystal Saunders

 Miami defeated a ranked opponent
 78-63 vs. (4/4) Notre Dame (1/8/15)

 Miami lost to a ranked opponent
 68-55 at (4/4) Louisville (1/25/15)

 Miami defeated a top 11-15 opponent
 92-81 vs. (11/11) Rutgers (12/15/11)

 Miami lost to a top 6-10 opponent
 68-53 at (16/14) Duke (1/18/15)

 Miami lost to a top 6-10 opponent
 83-80 at (6/6) North Carolina (2/2/14)

 Miami defeated a top 5 opponent
 78-63 vs. (4/4) Notre Dame (1/8/15)

 Miami lost to a top 5 opponent
 78-63 vs. (4/4) Louisville (1/25/15)

POINTS

A UM player scored 40 + points 42 by Renee Taylor at Houston (12/19/05)

An opponent scored 40 + points 43 by Monique Currie of Duke (2/19/06)

A UM player scored 30-39 points 32 by Adrienne Motley vs. (4/4) Notre Dame (1/8/15)

An opponent scored 30-39 points 37 by Ty Marshall of Georgia Tech (2/24/13)

REBOUNDS

A UM player had 20+ rebounds 21 by Tamara James vs. USF (11/22/02)
An opponent had 20+ rebounds 22 by Crystal Langhorne of Maryland (2/17/05)
A UM player had 15-19 rebounds 15 by Keyona Hayes vs. Stetson (3/20/14)
An opponent 15-19 rebounds 18 by Natasha Howard of FSU (1/9/14)

ASSISTS

A UM player had 10+ assists 10 by Riquna Williams at Cornell (12/21/09)

An opponent had 10+ assists 11 by Emily Pollock of Austin Peay (11/28/08)

STEALS

A UM player had 5+ steals 5 by Adrienne Motley vs. Boston College (1/4/15) An opponent had 5+ steals 5 by Kristina King of Richmond (11/10/13)

BLOCKED SHOTS

A UM player had 5+ blocks 8 by Jassany Williams at Virginia Tech (1/11/15) An opponent had 5+ blocks 5 by Jacki Mann of Quinnipiac (12/28/09)

FIVE STRAIGHT YEARS OF POSTSEASON PLAY

Miami has been selected for a postseason tournament each of the last five seasons. Below are the results from each of those tournaments and the team's season records.

2009-10: WNIT Finals (22-14)

2010-11: NCAA Tournament Second Round (28-5) 2011-12: NCAA Tournament Second Round (26-6) 2012-13: NCAA Tournament First Round (21-11)

2013-14: WNIT First Round (16-15)

RECORD AGAINST 2014-15 OPPONENTS

Prior to the start of the season, the Hurricanes were 152-171 all-time against their 2014-15 opponents. Below are Miami's all-time records against those teams, as well as the result of their last meetings. Games this season are not included in records.

Oakland: 2-0 (1/9/13, W 86-68, away)

Middle Tennessee: 1-1 (11/15/13, L 61-55, home) North Florida: 3-0 (11/8/13, W 79-39, home) Arizona State: 0-2 (12/21/13, L 75-73, away) Illinois State: 1-0 (3/22/90, W 85-83, neutral site)

Tulsa: no prior meetings

Wisconsin: 1-0 (12/29/12, W 67-44, home) **Jacksonville: 0-1 (11/13/07, L 72-64, home)** Coppin State: 1-0 (12/15/13, W 63-58, home)

UCLA: no prior meetings

Tulane: 1-2 (11/28/99, L 75-66, home) Florda A&M: 11-9 (12/1/09, W 83-69, home) LSU: 0-3 (12/19/07, L 63-52, neutral)

Boston College: 23-17 (1/16/14, L 63-62, away) Notre Dame: 3-14 (1/23/14, L 79-52, away) Virginia Tech: 12-6 (1/12/14, W 64-62, away) Clemson: 7-6 (1/26/14, L 60-52, away)

Duke: 1-11 (1/30/14, L 76-75, home) Virginia: 5-8 (2/27/14, W 83-63, away) Louisville: 1-0 (1/11/89, W 59-58, away) Pittsburgh: 17-8 (3/2/14, W 67-54, away)

Florida State: 12-35 (3/06/14, L 67-62 (OT), neutral site)

Syracuse: 17-7 (2/20/14, L 69-48, home) Georgia Tech: 11-13 (2/9/14, L 89-87, home) NC State: 8-9 (1/9/14, W 80-71, home) North Carolina: 6-12 (2/2/14, W 83-80, away) Wake Forest: 8-7 (1/24/13, W 79-78, away)

MIAMI 2013-2014 SEASON RESULTS

IVIIAIVII 20	TO ZOTT OEROOM HEODE	
DATE Nov. 8	OPPONENT North Florida	RESULT W, 79-39
Nov. 10	RICHMOND	u, 75-35 L. 57-50
Nov. 15	MIDDLE TENNESSEE	L, 61-55
Nov. 19	at Oakland	W, 86-68
Nov. 25	YALE	W. 91-67
Nov. 29	ST. FRANCIS BROOKLYN	W. 78-56
Nov. 30	MISSOURI	W, 74-68
Dec. 5	at Minnesota (ACC/Big Ten Challenge)	L, 74-67
Dec. 15	COPPIN STATE	W. 63-58
Dec. 21	at Arizona State	L. 75-73
Dec. 28	MORGAN STATE	W, 80-42
Dec. 29	NEW MEXICO	W, 67-50
Jan. 1	PENN	L. 67-66
Jan. 4	at Wake Forest*	W. 84-53
Jan. 9	18/17 FLORIDA STATE*	L. 68-63
Jan. 12	at Virginia Tech*	W, 64-62
Jan. 16	at Boston College*	L, 63-62
Jan. 19	20/21 NC STATE*	W, 80-71
Jan. 23	at 2/2 Notre Dame*	L, 79-52
Jan. 26	at Clemson*	L, 60-52
Jan. 30	3/3 DUKE*	L, 76-75
Feb. 2	at 6/6 North Carolina*	W, 83-80
Feb. 9	GEORGIA TECH*	L, 89-87
Feb. 13	9/9 MARYLAND*	L, 67-52
Feb. 16	at RV/RV Florida State*	W, 76-73
Feb. 20	SYRACUSE*	L, 69-48
Feb. 23	WAKE FOREST*	W, 72-64
Feb. 27	at Virginia*	W, 83-63
Mar. 2	PITTŠBURGH*	W, 67-54
Mar. 6	Florida State (ACC Tournament Second Round)	L, 72-67 (OT)
Mar. 20	STETSON (WNIT First Round)	L, 70-63

^{*} denotes ACC game

PRESEASON AP TOP 25

Six of Miami's 2014-15 opponents were in the AP's preseason Top 25 poll. The Hurricanes' appear opponents are in bold.

- 1. Connecticut
- 2. South Carolina
- 3. **Notre Dame**
- 4. Tennessee
- 5.
- Texas A&M
- 6. Stanford
- 7. Duke
- 8. Baylor
- 9. Texas
- 10. Maryland
- 11. Kentucky
- 12. Louisville
- 13. **North Carolina**
- 14. Michigan State
- 15. California
- 16. Nebraska
- 17. West Virginia
- 18. DePaul
- 19. lowa
- 20. Oregon State
- 21. Oklahoma State
- 22. Dayton
- 23. **UCLA**
- 24. Rutgers
- 25. **Syracuse**

Additionally, the Hurricanes have five other teams that received votes in the preseason AP Poll on their 2014-15 schedule: Middle Tennessee, Arizona State, LSU, Florida State, and NC State.

EXTENSION, DONATION, **CHALLENGE**

On Oct. 13, 2014, Katie Meier received a contract extention from the University of Miami that runs through the 2021 season.

Upon signing the deal, Meier announced plans to contribute \$75,000 back to the school, to go towards women's athletics. Meier also issued a challenge to the UM and South Florida communities to donate as well.

#WELCOMETOTHEU

On Nov. 12, the first day of the early signing period, Miami inked 6-2 forward Zada Williams of Lake Wales (Fla.) High School to a National Letter of Intent. A Babson Park, Fla. native, Williams was a PolkPreps.com First Team All-County pick as a junior, averaging 16.2 points, 10 rebounds and four assists per game.

CAREER MILESTONES

Jessica Thomas is one rebound away from 100, three assists from 100 and 11 points from 350.

Jassany Williams needs one start for 50, two field goals made for 200 and three points for 500.

Suriya McGuire is three made field goals away from 300 in her college career.

Adrienne Motley needs 11 more minutes played to reach 1,500 as a collegian.

PRESEASON ACC POLL

Miami was picked eighth in the ACC preseason poll by both the conference's 15 head coaches and the Blue Ribbon Panel.

COACHES

- 1. Notre Dame (223 points, 14 first place votes)
- 2. Duke (196, 1 first place vote)
- 3. Louisville (194)
- 4. North Carolina (193)
- 5. Florida State (152)
- 6. Syracuse (149)
- 7. Georgia Tech (136)
- 8. Miami (117)
- 9. Virginia (98)
- 10. NC State (87)
- 11. Wake Forest (82) 12. Virginia Tech (54)
- 13. Clemson (44)
- 14. Pittsburgh (43)
- 15. Boston College (32)

BLUE RIBBON PANEL

- 1. Notre Dame (835 points, 38 first place votes)
- 2. Duke (733, 1 first place vote)
- 3. Louisville (724, 2 first place votes)
- 4. North Carolina (707)
- 5. Florida State (545)
- 6. Syracuse (536)
- 7. Georgia Tech (508)
- 8. Miami (421)
- 9. NC State (407)
- 10 Virninia (334)
- 11. Wake Forest (295) 12. Virginia Tech (184)
- 13. Boston College (178)
- 14. Clemson (169)
- 15. Pittsburgh (144)

2013-2014 ACC **STANDINGS**

The Hurricanes finished the 2013-14 season in eighth place in the ACC with an 8-8 record. It was the fourth consecutive vear that Miami finished at least .500 in confernece play and in the top eight of the standings.

- 1. Notre Dame (16-0)
- 2. Duke (12-4)
- 3. Maryland* (12-4)
- 4. NC State (11-5)
- 5. Syracuse (10-6)
- 6. North Carolina (10-6)
- 7.Georgia Tech (9-7)
- 8. Miami (8-8)
- 9. Florida State (7-9)
- 10. Virginia (6-10)
- 11. Wake Forest (5-11)
- 12. Virginia Tech (4-12)
- 13. Clemson (4-12)
- 14. Pittsburgh (3-13)
- 15. Boston College (3-13)

^{*} no longer in the ACC



HEAD COACH KATIE MEIER

10th Season | Duke, 1990

Hometown: Wheaton, III. | Head Coach: Charlotte, 2001-05 | Miami, 2005-present

MEIER'S CAREER

Assistant

1994-99 Tulane

1993-94 **UNC** Asheville

Associate Head Coach

1999-2001 Tulane

Head Coach

2005-pres. Miami

Charlotte 2001-05

EDUCATION

Wheaton High School, 1985 Duke University, 1990

M.A. English (Teaching English) Duke University, 1989

B.A. English (Literature)

NCAA APPEARANCES

2003 - Charlotte

2011 - Miami

2012 - Miami

2013 - Miami

WNIT APPEARANCES

2004 - Charlotte

2005 - Charlotte

2006 - Miami

2010 - Miami

2014 - Miami

PLAYING CAREER

Wheaton High School, 1981-85 Duke University, 1985-90 BBC Mini-Flat Waregem (Belgium), 1990-93

MISCELLANEOUS

ACC Rookie of the Year, 1986 GTE Academic All-American, 1988 First Team All-ACC, 1990 Kodak/WBCA District All-American, 1990 Duke Hall of Honor Inductee, 2002 ACC Tournament Legend, 2006 ACC Coach of the Year, 2011 AP National Coach of the Year, 2011

PERSONAL

Hometown: Wheaton, III.

Katie Meier completed her ninth season as the head coach of the Hurricanes' women's basketball program in 2013-14. A well known and respected figure in women's basketball, Meier has worked tirelessly to put her mark on Miami's program and to build a winning tradition.

In 2013-14, Meier guided her team to a fifth-consecutive postseason, earning an automatic bid to the WNIT.

In January 2014, Meier was named a co-recipient of the 2013 USA Basketball National Coach of the Year award after leading the USA U19 team to a gold medal and perfect 9-0 record at the 2013 FIBA U19 World Championships.

All of her hard work was rewarded after the 2010-11 season when she was named the Associated Press National Coach of the Year - sharing the award with Connecticut's Geno Auriemma and Stanford's Tara VanDerveer.

Meier led the Hurricanes into the NCAA tournament for the first time since 2004 and its win over Gardner-Webb in the first round was the first tournament win for the 'Canes since 1993. Miami entered the 2010-11 season with high internal expectations, but was picked eighth in the Preseason ACC Poll and coming off a season in which it was the No. 12 seed in the ACC Tournament.

However, the Hurricanes exceeded all of the outside expectations and, at one point, won 17 straight games. They were a perfect 20-0 inside the BankUnited Center and finished 12-2 in ACC play - earning their first regular season conference title since joining the league in 2004. As a reward, Meier was named the ACC Coach of the Year and later would be selected as the WBCA/RUSSELL ATHLETIC Region 2 Coach of the Year, as voted on by her peers.

Meier continued that success into the 2011-12 season, a year in which the Canes accomplished many firsts for the program.

Miami defeated Maryland - the eventual ACC Tournament champ - twice during the regular season, the first when they were ranked No. 5 in the nation. It was the first time in program history that the Hurricanes had defeated a Top 5 team. Later in the year, UM ascended to its highest ranking ever, also at No. 5.

The Hurricanes have proved to be formidable on the court inside the BankUnited Center, as the 2011-12 season saw Miami go undefeated at home for the second consecutive season. Their 16-0 mark on the year pushed the Canes record home win streak to 40 consecutive games. Only Stanford ended the season with a longer active streak.

For her dedication to the University of Miami and the athletic department, Meier was signed to a two-year contract extension, securing the Wheaton, III., native through the 2017-18 season.

A New Era

Hired April 19, 2005, Meier was appointed by then Miami AD Paul Dee in front of national and local media, fans, alumni and support staff, signifying the beginning of a new era.

Following an unprecedented career as one of the greatest athletes to ever play in the Atlantic Coast Conference, Meier quickly established herself in the coaching ranks. Following an impressive four-year tenure as the head coach at Charlotte where she helped bring the 49er program into national prominence, Meier made it clear that her goal was to make Miami one of the premier women's basketball programs in the country.

MEIER'S CAREER RECORDS										
School Years Overall Conference										
Charlotte	2001-05	76-45	36-20							
Miami	2005-pres.	178-126	66-75							
Overall	14	254-171	102-95							

Creating a Winning Program

In her first season, Meier wasted little time in making the first steps towards those goals. After receiving little attention in the ACC preseason polls, the Hurricanes posted an impressive overall record of 17-13. Fighting through a conference that would send nine teams to the postseason, including three to the NCAA Final Four. Miami finished with a sixth-place, 6-8 record in ACC play en route to earning a berth into the second round of the 2006 Women's National Invitation Tournament.

Throughout the season Miami posted wins over ranked teams such as Mississippi (No. 25), Boston College (No. 21) and Virginia Tech (No. 25) and nearly knocked off then No. 1 Duke in double-overtime. The Hurricanes also recorded wins over two eventual conference champions in Hartford (America East) and Oakland (Mid-Continent). Under her direction, standout Tamara James produced one of the greatest seasons ever seen by a UM player in 2005-06 becoming the Miami's all-time leading scorer and selected as the No. 8 overall pick in the 2006 WNBA Draft by the Washington Mystics.

In Meier's second season in 2006-07, the Hurricanes got off to a strong start, winning seven of their first eight games-including a 79-70 win over Indiana to claim the UM Thanksgiving Tournament title. On Dec. 1, Meier picked up her 100th career victory as the Hurricanes defeated Jackson State, 77-50. However, with only eight healthy players to call upon by the start of the ACC schedule, Miami faced challenge after challenge competing in a league that ranked among the top-three strongest women's basketball conferences nationally and produced two of the NCAA Tournament's four No. 1 seeds in 2006-07.

Renee Taylor emerged as the ACC's leading scorer-upholding Miami's streak of producing the league's leading scorer in all three years it had been a member. The All-ACC Second Team selection set school records in single-game scoring with 42 points at Houston and becoming the 19th Hurricane to score at least 1,000 points-and just the sixth to do so in her first two seasons. In addition,

transfer Maurita Reid emerged as a defensive threat, tying the school record with 10 steals versus Wake Forest and finishing among the ACC's leaders and NCAA's top 10 in steals per game.

The 2007-08 season, Meier's third with the Hurricanes, saw Maurita Reid continue her rise among the ACC elite. The senior was nothing short of impressive shooting beyond the arc and picking opponent's pockets. She hit four or more three-pointers on 10 different occasions and finished the season with 110 steals, good for second in the conference and fifth in the NCAA.

The Queens, N.Y. native led the team in points (15.3 ppg) and rebounding (5.6 rpg) and was also named to the ACC All-Defensive Team.

With a No. 21 incoming recruiting class, Meier and the Hurricanes saw significant improvement during the 2008-09 season. The freshman class was highlighted by McDonald's All-American Shenise Johnson - out of Henrietta, N.Y. - and Riguna Williams - from nearby Pahokee, Fla.

Johnson lived up to the hype as she was the team leader on the season in points, rebounds, assists and steals. Under Meier's guidance, Johnson was named the ACC Rookie of the Week on three occasions and was named to the ACC All-Freshmen team as well as ACC Honorable Mention. The versatile guard/forward also led the U19 USA team to a gold medal finish in the 2009 World Championships in Bangkok, Thailand.

The 2009-10 season was one of the most successful in program history. Under Meier's vision, the Hurricanes advanced to the WNIT Championship game. Miami posted a 22-14 overall record - the first 20-win campaign since the 2002-03 season and just the eighth all-time in history.

In her sophomore season, Johnson was joined by a healthy Riquna Williams and the duo racked up accolades throughout the season. Johnson was named first team All-ACC, while Williams garnered second-

team honors. The tandem led Miami to a 5-1 WNIT record - the deepest postseason run in team history - with both earning all-tournament honors along the way.

Following the 2009-10 campaign, then University of Miami Director of Athletics Kirby Hocutt announced that Meier signed a contract extension through 2015.

"We are excited about the tremendous progress our women's basketball team achieved this past season," said Hocutt. "Coach Meier continues to assemble a special group of talented young women at the University of Miami and we look forward to the future success of our program."

Miami's success proved to be immediate, as it earned a conference regular season title in 2010-11 and returned to the NCAA Tournament for the first time in seven seasons.

Johnson and Williams proved to be the All-America candidates that they were expect to come. In fact, Johnson was named to four different All-America squads, including the prestigious WBCA/State Farm Coaches' All-America Team. She also earned AP, USBWA and Full Court Press honors and became the second player in program history to be named the conference player of the year (Frances Savage - BIG EAST - 1992). Johnson also garnered All-ACC Defensive Team honors for the second straight season and was named to the ACC Tournament Team. Williams, along with Johnson, was named first team All-ACC and was the conference scoring champion, pouring in 21.7 points per game.

The duo combined for seven ACC Player of the Week accolades on the season as Williams took home the award on four occasions. No other team in the league was recognized more than twice for the weekly honor.

The season also saw the emergence of sophomore forward Morgan Stroman. The 6-1, 2009 McDonald's All-American matched Johnson for the team lead with 11 double-doubles on the season, as she scored 13.6 points and grabbed 8.2 rebounds per game. For her efforts she was named third team All-ACC.

Miami's success continued into the 2011-12 season. The Canes finished second in the conference standings with a record of 14-2 and were 26-6 overall. UM also defeated the eventual conference tournament champion - Maryland - both times they battled in the regular season.

Seniors Shenise Johnson and Riquna Williams continued to live up to the hype of being the nation's top backcourt duo as they were second and third in the league in scoring and each were again named first team All-ACC. The accolade was the third straight honor for Johnson and the second for Williams. Johnson was also named to the All-ACC Defensive Team for the third consecutive season. Johnson earned a place on five different All-America teams, including the WBCA squad for the second straight year. Williams earned AP All-America third team recognition in her final collegiate campaign as well.

Unfortunately, Morgan Stroman suffered a season-ending injury midway through the conference schedule, leaving a seemingly insurmountable void in the lineup. However, junior guard Stefanie Yderstrom stepped up to the occasion. The native of Sweden ended the season with more three-pointers than any other player in the league as was rewarded with a Third Team All-ACC selection.

Miami once again advanced to the NCAA tournament as a No. 3 seed. The Canes traveled to Spokane, Wash., and defeated the No. 14 seed, Idaho State in the first round but fell to host Gonzaga in the second.

Establishing Her Legacy as a Player

Meier's success as a coach is a direct reflection of her playing career as a standout at Duke University. A four-year letterwinner for the Blue Devils under head coach Debbie Leonard from 1986-90, Meier's name is scattered throughout the Duke record books.

She currently ranks among the school's all-time career leaders in scoring average (16.2 points per game), steals (232), free throws made (447) and free throws attempted (624). She is also listed among Duke's leaders in career points (1,761), field goals made (653), field goals attempted (1,283), assists (409) and rebounding average (6.1 rebounds per game).

Meier wasted no time making her mark at Duke, earning ACC Rookie of the Year and Basketball Yearbook Freshman All-America honors 1986. Meier injured her knee in 1988 during her junior season and ultimately missed the entire 1989 campaign while recovering.

Meier returned to Duke for her senior season in 1990 without missing a beat, earning Kodak/WBCA District 2 All-America and All-ACC first team accolades while being named the Blue Devils' most valuable player.

In 2002, Meier was honored by Duke for her efforts as a player when she was named to the inaugural induction class in the Blue Devils' Hall of Honor. That same year Meier was named to the Atlantic Coast Conference's 50th Anniversary Team. In 2006, she was once again honored by the conference when she was named one of 12 ACC Tournament Legends at the 2006 ACC Women's Basketball Tournament.

Meier's success on the court was only outdone by her accomplishments in the classroom. She was named to the Dean's List from 1986-88. In 1988 she also earned GTE Academic All-America Second Team honors.

After earning a bachelor's degree in English literature with cum laude honors in 1989, Meier went on to earn a master's in Teaching English from Duke in 1990.

Following her playing career at Duke, Meier moved overseas to play three seasons with BBC Mini-Flat Waregem in Belgium from 1990-93. There, she helped lead her team to three First Division regular season titles and one Belgian Cup Championship.

While in Belgium, Meier also spent time teaching classes of conversational English while coaching teams of 15- to 17-year-olds.

A native of Wheaton, III., Meier graduated from Wheaton High School in 1985 and in October 2009 was inducted into her high school hall of fame.

MEIER Y	EAR-BY-YEAR				
		Overall	Confe	rence	Post-
Year	School	W-L	W-L	Finish	Season
2001-02	Charlotte	16-13	7-7	t-7	
2002-03	Charlotte	21-9	12-2	1	NCAA 0-1
2003-04	Charlotte	17-14	8-6	7	WNIT 1-1
2004-05	Charlotte	22-9	9-5	t-5	WNIT 0-1
2005-06	Miami	17-13	6-8	6	WNIT 1-1
2006-07	Miami	11-19	2-12	11	
2007-08	Miami	9-21	2-12	12	
2008-09	Miami	13-17	2-12	t-10	
2009-10	Miami	22-14	4-10	t-10	WNIT 5-1
2010-11	Miami	28-5	12-2	t-1	NCAA 1-1
2011-12	Miami	26-6	14-2	2	NCAA 1-1
2012-13	Miami	21-11	11-7	t-4	NCAA 0-1
2013-14	Miami	16-15	8-8	8	WNIT 0-1
2014-15	Miami	15-5	5-2		
	Overall	254-171	102-9	15	



KEYANNA HARRIS



Freshman | Forward | 6-0

Riviera Beach, Fla. | William T. Dwyer

2014-15 (Freshman): Made her Hurricane debut against Oakland (11/14), recording two steals . . . Posted the first points, rebound and assist of her career in the win over UNF (11/21) . . Set several career highs against Illinois State (11/28), including minutes (17), points (nine), assists (three), field goals (four), and field goal attempts (five), as well recorded her first block and made three-pointer.

High School: Graduated from William T. Dwyer High School in 2014 . . . Averaged 20.4 points, 9.3 rebounds, 4.1 assists, and 5.3 steals as a senior . . . McDonald's All-American Game nominee . . . Named the Palm Beach Post Large Schools Player of the Year as a junior, as well as the Sun Sentinel 8A Player of the Year . . . Palm Beach County Athletic Association First Team selection as a junior . . . Won a district title and finished as the state runner-up her junior year . . . First team all-conference as a sophomore . . . Second team all-county and Outstanding Rookie of the Year as a freshman . . . Member of the track & field team . . . Set the school record in the high jump and made Regionals . . . Named to the Honor Roll . . . Notable Dwyer alumni in athletics include Alonzo Gee of the Denver Nuggets and Matt Elam of the Baltimore Ravens.

Personal: Full name is Keyanna Renika Harris . . . Nickname is Keke . . . Born Feb. 14, 1995 . . . Parents are Lamar and Beverly Harris . . . Has an older sister, Shamar, and an older brother, Chris . . . Sister plays basketball at Lynn University . . . Intends to major in journalism and broadcasting . . . Loves to dance . . . Lists former Miami All-American Shenise Johnson as her role model and favorite athlete . . . Cousin, Jumaine Jones, played in the NBA.

2014-15			
Opposition	Р	R	
Oakland	0	0	
at Middle Tennessee	0	0	
UNF	2	1	
Arizona State			
Illinois State	9	2	
Tulsa	0	1	
Wisconsin	0	0	
Jacksonville	2	2	
Coppin State	2	0	
vs. UCLA			
at Tulane	0	0	
Florida A&M	0	2	
LSU			
Boston College	0	0	
Notre Dame			
at Virginia Tech	0	0	
Clemson	0	1	
at Duke	0	1	
Virginia	0	0	
at Louisville			
at Pittsburgh			
Virginia Tech			
at Florida State			
at Syracuse			
Georgia Tech			
at NC State			
North Carolina			
at Wake Forest			
Florida State			

Harris Season / Career Highs

Points

Season: 9, vs. Illinois State, 11/28/14 Career: 9, vs. Illinois State, 11/28/14

Rebounds

Season: 2*, vs. Florida A&M, 12/28/14 Career: 2*, vs. Florida A&M, 12/28/14

Season: 3, vs. Illinois State, 11/28/14 Career: 3, vs. Illinois State, 11/28/14

Season: 2*, vs. Wisconsin, 12/4/14 Career: 2*, vs. Wisconsin, 12/4/14

Blocked Shots

Season: 1*, vs. Florida A&M, 12/28/14 Career: 1*, vs. Florida A&M, 12/28/14

Field Goals

Season: 4, vs. Illinois State, 11/28/14 Career: 4, vs. Illinois State, 11/28/14

Field Goal Attempts

Season: 5, vs. Illinois State, 11/28/14 Career: 5, vs. Illinois State, 11/28/14

Free Throws

Season: 2*, vs. Jacksonville, 12/6/14 Career: 2*, vs. Jacksonville, 12/6/14

Free Throw Attempts

Season: 2*, vs. Jacksonville, 12/6/14 Career: 2*, vs. Jacksonville, 12/6/14

3-Point Field Goals

Season: 1, vs. Illinois State, 11/28/14 Career: 1, vs. Illinois State, 11/28/14

3-Point Field Goal Attempts

Season: 2, vs. Illinois State, 11/28/14 Career: 2, vs. Illinois State, 11/28/14

Minutes

Season: 17, vs. Illinois State, 11/28/14 Career: 17, vs. Illinois State, 11/28/14

CAREE				Total			3-Point			Free Throws			Rebounds			t. TO BIk Stl Pts.			D4-	Scoring	
2014-15	15	0	101	6./	5	12	.41/	<u>1</u>	4	.250	4	5	.800	<u>11</u>	0.8	5	12	2	88	<u> 15 </u>	1.0
CAREER	15	0	101	6.7	5	12	.417	1	4	.250	4	5	.800	11	8.0	5	12	2	8	15	1.0

^{*}Recorded more than once with most recent



Jessica Thomas



Sophomore | Guard | 5-6

Gainesville, Fla. | Buchholz

As a Sophomore (2014-15): Recorded seven points and a game-high four assists in the season opener against Oakland (11/14) . . . Led the team with a career-high 17 points and three made three-pointers at Middle Tennessee (11/17) . . . Scored 11 points and had a game-high five assists in the win over UNF (11/21) . . . Had 14 points on 6-of-10 shooting and a game-high five assists against Illinois State (11/28) . . . Posted 10 points and and tied for a game-high three assists in the Miami Thanksgiving Tournament championship win over Tulsa (11/29) . . . Scored 13 points, hit three shots from three-point range and tied for a game-high five rebounds against Jacksonville (12/6) . . . Had eight points in the win over Coppin State (12/13) and tied game highs with five assists, matching her season best, and three steals, equaling her career high . . . Set a career high with four steals at Tulane (12/19) . . . Scored 11 points in the win over Florida A&M (12/28) and set another new career high in steals with five . . . Scored nine points in a career-high 31 minutes in the Miami Holiday Tournament championship game win over LSU (12/29), tying for a game-high three steals . . . Finished with 12 points, four rebounds and three assists against Boston College (1/4) . . . Scored nine points in Miami's win at Virginia Tech (1/11) . .. Posted nine points against Clemson (1/15) ... Netted a career-high 18 points and matched her career best with six made field goals in the victory over Virginia (1/21), while also committing just one turnover in 25 minutes and making all four of her free throw attempts . . . Scored eight points and had zero turnovers in a career-high 35 minutes at fourth-ranked Louisville (1/25), while tying for the team lead in assists and steals with three each.

2013-14				2014-15
Opposition	Р	R	Α	Opposition P R
UNF	13	2	_ <u>A</u>	Oakland 7 2
Richmond	10	4	1	at Middle Tennessee 17 2
Middle Tennessee	11	4	2	UNF 11 3
at Oakland	15	5	6	Arizona State 5 0
Yale	10	2	3	Illinois State 14 1
St. Francis Brooklyn	9	4	2	Tulsa 10 4
Missouri	3	1	0	Wisconsin 5 1
at Minnesota	0	1	0	Jacksonville 13 5
Coppin State	4	2	0	Coppin State 8 2
at Arizona State	10	2	1	vs. UCLA 0 2
Morgan State	2	4	3	at Tulane 5 3
New Mexico	2	1	2	Florida A&M 11 0
Penn	3	1	2	LSU 9 1
at Wake Forest	4	4	0	Boston College 12 4
Florida State	0	1	1	Notre Dame 2 2
at Virginia Tech	9	3	2	at Virginia Tech 9 1
at Boston College	4	0	1	Clemson 9 2
NC State	5	0	1	at Duke 8 2
at Notre Dame	7	2	3	Virginia 18 0
at Clemson	11	3	2	at Louisville 8 3
Duke	0	2	2	at Pittsburgh
at North Carolina	4	3	5	Virginia Tech
Georgia Tech	11	3	4	at Florida State
Maryland	0	0	0	at Syracuse
at Florida State	0	1	0	Georgia Tech
Syracuse	2	0	0	at NC State
Wake Forest	0	0	0	North Carolina
at Virginia	3	2	0	at Wake Forest
Pittsburgh	0	0	1	Florida State
vs. Florida State	6	1	2	
Stetson	2	2	3	

As a Freshman (2013-14): Played in all 31 games, starting two ... Averaged 5.1 points, 1.9 rebounds and 1.6 assists in 17.2 minutes per game ... Totaled 158 points, 58 rebounds and 50 assists in 533 minutes ... Hit 34.2 percent (52-152) of shots from field, 26.1 percent (24-92) from free and 73.2 percent (30-41) at free throw line ... Appeared in every ACC game where she averaged 3.8 points and 1.5 rebounds in 14.7 minutes ... Totaled 60 points, 22 assists and 24 rebounds... Hit 29.9 percent (20-67) shots from field, 17.5 percent (7-40) from three and 92.9 percent (13-14) at free throw line ... Scored in double-figures in first five games of career ... Finished the year with eight double-figure scoring games ... Season highs: 15 points at Oakland, 11/19/13; 5 rebounds at Oakland, 11/19/13; 6 assists at Oakland, 11/19/13; 3 steals vs. Yale, 11/25/13; 29 minutes played vs. UNF, 11/8/13.

High School: Graduated from Buchholz HS in 2013 ... Named 2013 Florida Miss Basketball ... Was named all-state, first team all-area, 7A MVP, and Father Lopez Christmas Tournament MVP ... Was named team captain and Queen of the Court ... Averaged 32 points, six assists and three steals in senior season ... Team won class 7A State Championship ... Was also member of women's golf team ... Member of National Honor Society and was named Scholar Athlete of the Year.

Personal: Full name is Jessica Lauren Thomas ... Goes by JT ... Born on Oct. 27, 1994, in Gainesville, Fla... Majoring in communications ... Daughter of Tara and Larone Thomas.

Thomas Season / Career Highs

Points

Season: 18, vs. Virginia, 1/21/15 Career: 18, vs. Virginia, 1/21/15

Rebounds

Season: 5*, vs. Jacksonville, 12/6/14 Career: 5*, vs. Jacksonville, 12/6/14

Assists

Season: 5*, vs. Coppin State, 12/13/14

Career: 6, at Oakland, 11/19/13
Steals

Season: 5, vs. Florida A&M, 12/28/14

Career: 5, vs. Florida A&M, 12/28/14

Blocked Shots

Season: 1*, vs. Tulsa, 11/29/14

Career: 1*, vs.Tulsa, 11/29/14

Field Goals

Season: 6*, vs. Virginia, 1/21/15

Career: 6*, vs. Virginia, 1/21/15

Field Goal Attempts

Season: 16, at Middle Tenn., 11/17/14 Career: 16, at Middle Tenn., 11/17/14

Free Throws

Season: 5, vs. LSU, 12/29/14 Career: 5, vs. LSU, 12/29/14

Free Throw Attempts

Season: 6, vs. LSU, 12/29/14

Career: 7, at Oakland, 11/19/13

3-Point Field Goals

Season: 3*, vs. Florida A&M, 12/28/14 Career: 4, at Oakland, 11/19/13

3-Point Field Goal Attempts Season: 9, at Duke, 1/18/15

Career: 9, at Duke, 1/18/15

Minutes

Season: 35, at Louisville, 1/25/15 Career: 35, at Louisville, 1/25/15

*Recorded more than once with most recent

CAREER STATISTICS					Total 3-Point				Free Throws Rebounds			S					Scoring				
Season	GP	GS	Min.	Avg.	FG	FGA	Pct.	FG	FGA	Pct.	FT	FTA	Pct.	REB	Avg.	Ast.	TO	Blk	Stl	Pts.	Avg.
2013-14	31	2	533	17.2	52	152	.342	24	92	.261	30	41	.732	58	1.9	50	57	3	27	158	5.1
2014-15	20	20	493	24.7	62	182	.341	27	96	.281	30	40	.750	41	2.1	47	42	1	31	181	9.1
TOTAL	51	22	1026	20.1	114	334	.341	51	188	.271	60	81	.741	99	1.9	97	99	4	58	339	6.6



NIGIA GREENE



RS Freshman | Guard | 5-10

Atlanta, Ga. | St. Francis

As a Redshirt Freshman (2014-15): Scored eight points and shot 2-of-3 from three-point range in her Miami debut against Oakland (11/14) . . . Scored 10 points in her first career road game at Middle Tennessee (11/17) Posted seven points in the first start of her career in Miami's win over UNF (11/21)... Tied for the team lead with a career-high 16 points against Illinois State (11/28) and also posted multiple steals for third straight game, at least tying for the team lead each time . . . Had 12 points in the Hurricanes' win over Jacksonville (12/6) . . . Scored a game-high 11 points against Coppin State (12/13), giving her double digits for the fourth time in her first nine career games . . . Had eight points and hit two three-pointers in Miami's win over UCLA (12/18) . . . Posted 14 points and set career highs in made three-pointers (three) and minutes played (27) against Florida A&M (12/28) ... Recorded 12 points, the second most on the team, in a victory at Virginia Tech (1/11).

As a Freshman (2013-14): Redshirted due to knee injury.

High School: Graduated from St. Francis High School in 2013 ... Was ranked No. 41 overall in the nation and eighth at position according to ESPN HoopGurlz ... Averaged 18 points per game while leading St. Francis to a 25-6 record ... Played for Peak Performance National ... Named to North Fulton All-Metro Honorable Mention ... As a sophomore was named Georgia All-State Class A Second Team.

Personal: Full name is Nigia Greene ... Goes by Gia ... Born on Oct. 5, 1994, in Chesapeake, Va. ... Majoring in computer science ... Hobbies include shopping and listening to music ... Daughter of Shikena Greene.

2014-15			
Opposition	Р	R	ı
Oakland	8	1	- (
at Middle Tennessee	10	3	- (
UNF	7	2	1
Arizona State	0	1	- (
Illinois State	16	2	- (
Tulsa	3	2	- (
Wisconsin	3	0	- (
Jacksonville	12	1	
Coppin State	11	3	- (
vs. UCLA	8	1	
at Tulane	0	0	- (
Florida A&M	14	3	1
LSU	7	1	- (
Boston College	2	3	- (
Notre Dame	2	0	- (
at Virginia Tech	12	2	- (
Clemson	4	3	
at Duke	6	0	- (
Virginia	7	0	
at Louisville	0	1	
at Pittsburgh			
Virginia Tech			
at Florida State			
at Syracuse			
Georgia Tech			
at NC State			
North Carolina			
at Wake Forest			
Florida State			
			-

Greene Season / Career Highs

Points

Season: 16, vs. Illinois State, 11/28/14 Career: 16, vs. Illinois State, 11/28/14

Rebounds

Season: 3*, vs. Clemson, 1/15/15 Career: 3*, vs. Clemson, 1/15/15

Assists

Season: 2*, vs. Florida A&M, 12/28/14 Career: 2*, vs. Florida A&M, 12/28/14

Season: 3*, vs. Florida A&M, 12/28/14 Career: 3*, vs. Florida A&M, 12/28/14

Blocked Shots

Season: N/A Career: N/A

Field Goals

Season: 6, vs. Illinois State, 11/28/14 Career: 6, vs. Illinois State, 11/28/14

Field Goal Attempts

Season: 15, vs. Illinois State, 11/28/14 Career: 15, vs. Illinois State, 11/28/14 Free Throws Season: 2*, vs. Jacksonville, 12/6/14

Career: 2*, vs. Jacksonville, 12/6/14

Free Throw Attempts Season: 2*, vs. Florida A&M, 12/28/14

Career: 2*, vs. Florida A&M, 12/28/14 3-Point Field Goals

Season: 3, vs. Florida A&M, 12/28/14

Career: 3, vs. Florida A&M, 12/28/14

3-Point Field Goal Attempts

Season: 8, vs. Coppin State, 12/13/14 Career: 8, vs. Coppin State, 12/13/14

Minutes

Season: 27, vs. Florida A&M, 12/28/14 Career: 27, vs. Florida A&M, 12/28/14

*Recorded more than once with most recent listed

CAREE						Total			3-Point			ree Thr			unds						Scoring
Season	GP	GS	Min.	Avg.	FG	FGA	Pct.	FG	FGA	Pct.	FT	FTA	Pct.	REB	Avg.	Ast.	TO	Blk	Stl	Pts.	Avg.
2014-15	20	4	338	16.9	47	120	.392	24	78	.308	14	16	.875	29	1.5	9	17	0	26	132	6.6
CAREER	20	4	338	16.9	47	120	.392	24	78	.308	14	16	.875	29	1.5	9	17	0	26	132	6.6



MICHELLE WOODS



RS Junior | Guard | 5-8

Naples, Fla. | Community

As a Redshirt Junior (2014-15): Started the season opener against Oakland (11/14) in her return to the court, posting five points, four rebounds and two assists . . . Scored 11 points in the road opener at Middle Tennessee (11/17), setting career highs in free throws made (seven) and attempted (13) . . . Had nine points against Arizona State (11/25) . . . Recorded eight points and six rebounds in the win over Illinois State (11/25) . . . Recorded eight points and six rebounds in the win over Illinois State (11/28) . . . Scored a season-high 17 points against UCLA (12/18), connecting on three shots from three-point range to also set a new season best and dishing out three assists to tie her then season high . . . Led all scorers by tying her season best with 17 points in Miami's victory over Florida A&M (12/28) and also set new season bests in assists (four) and made field goals six) . . . Matched her season high with a game-high four assists in the Miami Holiday Tournament championship game win over LSU (12/29) . . . Recorded a season high four assists for the third straight game and also set a season best with seven rebounds against Boston College (1/4) . . . Scored nine points in the victory over fourth-ranked Notre Dame (1/8) . . . Netted 12 points and grabbed four rebounds against Clemson (1/15) . . .

2011-12					2012-1	3			2014-15		
Opposition	Р	R	Α		Opposition	P	R	Α	Opposition	Р	R
Texas Pan-American	7	1	0		UNF	19	4	0	Oakland	5	4
at Tennessee	0	1	0		at Richmond	20	2	-1	at Middle Tennessee	11	4
Prairie View A&M	5	1	3		Tennessee	17	4	2	UNF	2	3
at Alaska-Anchorage	4	0	-1		Florida Atlantic	4	4	4	Arizona State	9	3
vs. USF	7	2	2		Radford	4	1	2	Illinois State	8	6
Longwood	2	3	-1		Penn State	11	5	- 1	Tulsa	3	5
at Michigan State	5	2	0		Alcorn State	9	3	6	Wisconsin	0	4
Rutgers	0	2	0		Davidson	5	4	- 1	Jacksonville	3	4
Ole Miss	3	2	0		at Rutgers	- 1	1	0	Coppin State	0	2
Lousiana-Monroe	13	3	5		NC State	15	5	4	vs. UCLA	17	5
at Georgetown	9	1	0		Central Conn. State	0	2	4	at Tulane	5	2
Holy Cross	2	4	0		Wisconsin	6	3	4	Florida A&M	17	5
VCU	0	0	3		Clemson	8	2	4	LSU	5	4
at North Carolina	0	0	-1		Virginia	2	3	2	Boston College	3	7
NC State	0	0	0		at Maryland	- 1	2	2	Notre Dame	9	2
at Georgia Tech	2	0	-1		at Florida State	0	0	- 1	at Virginia Tech	3	3
Maryland		-			Georgia Tech				Clemson	12	4
at Florida State	0	0	0		at Virginia	0	0	0	at Duke	2	3
at Virginia	0	0	-1		at Wake Forest	7	1	- 1	Virginia	12	1
Virginia Tech	-1	2	-1		North Carolina	4	1	0	at Louisville	10	4
Wake Forest	9	3	0		at Duke	6	3	4	at Pittsburgh		
at Boston College	0	0	4		Virginia Tech	15	5	6	Virginia Tech		
Clemson	8	4	3		at Clemson	0	2	- 1	at Florida State		
North Carolina	-1	5	2		Florida State	9	2	2	at Syracuse		
at Maryland	-1	2	0		Boston College	3	4	4	Georgia Tech		
at NC State	3	1	-1		at NC State	2	1	- 1	at NC State		
Florida State	0	0	0		at Georgia Tech	3	3	- 1	North Carolina		
at Duke	2	0	-1		Duke	2	3	2	at Wake Forest		
Boston College	2	2	0		at Virginia Tech	3	1	4	Florida State		
vs. Wake Forest	2	1	0		vs. Virginia Tech	4	8	- 1			
vs. Idaho State	7	1	0		vs.Florida State	2	2	0			
at Gonzaga	2	1	0		at lowa	2	7	-1			
				٠.							_

Scored 12 points and dished out a game-high five assists, good for a new season best, in Miami's win against Virginia (1/21)... Posted 10 points in a season-high 30 minutes at fourth-ranked Louisville (1/25) and also tied for the team lead in assists (three) and steals (three).

As a Junior (2013-14): Redshirted due to injury.

As a Sophomore (2012-13): Grabbed a career-best eight rebounds vs. Virginia Tech in the first round of the ACC Tournament (3/7)... Scored nine points vs. Florida State (2/10)... Poured in 15 points, grabbed five rebounds and dished out six assists vs. Virginia Tech (2/3)... Scored 15 points to go with five rebounds and four assists vs. NC State (12/20)... Dished out a career-best six assists to go with nine points vs. Alcorn State (12/3)... Scored 11 points and grabbed five rebounds in Miami's win over No. 6 Penn State (11/29)... For second straight game, scored a new career best, pouring in 20 at Richmond (11/12)... Scored career-best 19 points while hitting 5-of-7 3-pointers, also added four rebounds vs. UNF (11/9).

As a Freshman (2011-12): Grabbed season-best five rebounds vs. North Carolina (2/8)... Scored eight points to go with three assists vs. Clemson (2/5)... Dished out team-high four assists at Boston College (1/29)... Scored nine rebounds and grabbed three rebounds vs. Wake Forest (1/26)... Grabbed season-best four rebounds vs. Holy Cross (12/28)... In only 11 minutes at Georgetown (12/21), hit three 3-pointers in seven attempts, for all nine points... Scored freshman season-high 13 points vs. ULM (12/16) to go along with five assists and three steals... Scored seven points with pair of assists vs. USF (11/24).. Had hand in on six steals to go with five points and three assists against Prairie View A&M (11/17)... In collegiate debut against Texas-Pan American (11/11), scored seven points and hit one of three UM 3-pointers, to go along with three steals.

Woods Season / Career Highs

Points

Season: 17*, vs. Florida A&M, 12/28/14 Career: 20, at Richmond, 11/12/12

Rebounds

Season: 7, vs. Boston College, 1/4/15 Career: 8, vs. Virginia Tech, 3/7/13

Assists

Season: 5, vs. Virginia, 1/21/15 Career: 6*, vs. Virginia Tech, 2/3/13

Steals

Season: 3, at Tulane, 12/19/14

Career: 6, vs. Prairie View A&M, 11/17/11

Blocked Shots

Season: 1*, vs. Clemson, 1/15/15

Career: 2, vs. Penn State, 11/29/12

Field Goals

Season: 6, vs. Florida A&M, 12/28/14

Career: 7, vs. North Florida, 11/9/12

Field Goal Attempts

Season: 12, at Louisville, 1/25/15 Career: 13, vs. Tennessee, 11/12/12

Free Throws

Season: 7, at Middle Tenn., 11/17/14

Career: 7, at Middle Tenn., 11/17/14

Free Throw Attempts

Season: 13, at Middle Tenn., 11/17/14 Career: 13, at Middle Tenn., 11/17/14

3-Point Field Goals

Season: 4, vs. Florida A&M, 12/28/14

Career: 5, vs. North Florida, 11/9/12

3-Point Field Goal Attempts

Season: 5*, at Duke, 1/18/15

Career: 8, vs. Virginia Tech, 2/3/13

Vinutes

Season: 30, at Louisville, 1/25/15 Career: 33, at Richmond, 11/12/12

*Recorded more than once with most recent

High School: Ranked as high as No. 44 overall prospect by ESPN HoopGurlz.com and No. 10 best shooting guard by AllStarGirlsReport.com...
Finished high school with 2,365 career points... Averaged 18 points, 5.5 rebounds, and 4.0 assists per game at Naples Community School... Named 2A State Player of the Year during sophomore and senior years... Led team to two state championships and five district championships.

CAREER						Total			3-Point		F	ree Thr			ounds						Scoring
Season	GP	GS	Min.	Avg.	FG	FGA	Pct.	FG	FGA	Pct.	FT	FTA	Pct.	REB	Avg.	Ast.	TO	Blk	Stl	Pts.	Avg.
2011-12	31	0	350	11.3	29	92	.315	15	58	.259	24	33	.727	44	1.4	30	31	0	31	97	3.1
2012-13	31	15	698	22.5	62	183	.339	24	83	.289	36	62	.581	88	2.8	67	85	7	35	184	5.9
2013-14	0	0	0	0.0	0	0	.000	0	0	.000	0	0	.000	0	0.0	0	0	0	0	0	0.0
2014-15	20	3	460	23.0	42	129	.326	16	60	.267	36	56	.643	75	3.8	46	36	3	22	136	6.8
TOTAL	82	18	1508	18.4	133	404	.329	55	201	.274	96	151	.636	207	2.5	143	152	10	88	417	5.1



AISHA EDWARDS

#14

Freshman | Guard | 5-8

Boca Raton, Fla. | West Boca Raton

As a Freshman (2014-15): Redshirting due to knee injury.

High School: Graduated from West Boca Raton High School . . . Ranked as the No. 54 player in the class of 2014 by ESPN Hoop Gurlz . . . Also listed as the 10th best player at her position . . . McDonald's All-American Game nominee . . . Named to the 2012 Fab Five by the *Sun Sentinel* . . . As a sophmore at Coral Springs Charter, helped lead the school to its first ever state tournament appearance . . . Named First Team All-County by the *Sun Sentinel* as a sophomore.

Personal: Full name is Aisha Ivorna Edwards . . . Born June 4, 1996 . . . Mother is Juliette Anthony . . . Has two brothers, Fitzroy Anthony and IJ Edwards, as well as a sister, Ivorlyn Edwards . . . Intends to major in psychology and minor in business . . . Favorite athlete is LeBron James . . . Chose Miami in part because it has been her dream school since her freshman year of high school.

2014-15			
Opposition	Р	R	Α
Oakland			
at Middle Tennessee			
UNF			
Arizona State			
Illinois State			
Tulsa			
Wisconsin			
Jacksonville			
Coppin State			
vs. UCLA			
at Tulane			
Florida A&M			
LSU			
Boston College			
Notre Dame			
at Virginia Tech			
Clemson			
at Duke			
Virginia		-	
at Louisville		-	
at Pittsburgh		-	
Virginia Tech	٠		
at Florida State	٠		
at Syracuse		-	
Georgia Tech		-	
at NC State		-	
North Carolina			
at Wake Forest		-	
Florida State			

Points	
Season: N/A	
Career: N/A	
Rebounds	
Season: N/A	
Career: N/A	
Assists	
Season: N/A	
Career: N/A	
Steals	
Season: N/A	
Career: N/A	
Blocked Shots	
Season: N/A	
Career: N/A	
Field Goals	
Season: N/A	
Career: N/A	
Field Goal Attempts	
Season: N/A	
Career: N/A	
Free Throws	
Season: N/A	
Career: N/A	
Free Throw Attempts	
Season: N/A	
Career: N/A	
3-Point Field Goals	
Season: N/A	
Career: N/A	
3-Point Field Goal Attempts	
Season: N/A	
Career: N/A	
Minutes	
Season: N/A	

CAREE						Total			3-Point			ree Thro			unds						Scoring
Season	GP	GS	Min.	Avg.	FG	FGA	Pct.	FG	FGA	Pct.	FT	FTA	Pct.	REB	Avg.	Ast.	TO	Blk	Stl	Pts.	Avg.
2014-15	0	0	0	0.0	0	0	.000	0	0	.000	0	0	.000	0	0.0	0	0	0	0	0	0.0
CAREER	0	0	0	0.0	0	0	.000	0	0	.000	0	0	.000	0	0.0	0	0	0	0	0	0.0



Necole Sterling

#15

Senior | Forward | 5-10

Los Angeles, Calif. | Gulf Coast State College (Fla.) | Stonewall Jackson (Va.)

As a Senior (2014-15): Scored five points and grabbed five rebounds against UNF (11/21) . . . Recorded seven points, three rebounds and tied for a game-high with a career best three steals in the win over Illinois State (11/28) . . . Posted 10 points and tied for a team-high two steals in the Miami Thanksgiving Tournament championship game win against Tulsa (11/29) . . . Recorded eight points and made two three-pointers for the second time in her Miami career against Coppin State (12/13) . . . Set career highs in points (20), field goals made (eight), field goal attempts (13), and three-point field goals made (four) in the game at Tulane (12/19) and also had season highs in rebounds (six) and minutes played 27) . . . Scored 15 points and shot 3-of-4 from three-point range in the Miami Holiday Tournament championship game against LSU (12/29) . . . Named to the Miami Holiday Tournament all-tournament team . . . Scored eight points and shot 2-of-2 from three-point range in the win over fourth-ranked Notre Dame (1/8) . . . Poured in a game-high 17 points and matched a career high with four made three-pointers against Clemson (1/15) \dots Scored a teamhigh 17 points and set a new career best with five made three-pointers at No. 16/14 Duke (1/18), also matching her season high with six rebounds . . . Had eight points and equaled her season high with six rebounds at fourth-ranked Louisville (1/25).

As a Junior (2013-14): Appeared in 27 games ... Averaged 5.3 points, 3.0 rebounds and 1.1 assists in 14.6 minutes per game ... Totaled 142 points, 80 rebounds and 29 assists in 394 minutes ... Hit 36.9 percent (52-141) of shots from field, 35.6 percent (16-45) from three and 68.8 percent (22-32) at free throw line ... Played in 13 ACC games ... In ACC play averaged 5.2 points and 2.6 rebounds in 11.5 minutes ... Totaled 67 points, 10 assists and 34 rebounds ... Hit 41.5 percent (22-53) of shots

from field, 37.5 percent (6-16) from three and 77.3 percent (17-22) at free throw line ... Provided huge offensive spark down stretch, averaging 9.4 ppg over final seven games ... Reached double-figures in scoring in five games ... Season highs: 16 points vs. Pittsburgh, 3/2/14; 9 rebounds at Oakland, 11/19/13; 5 assists vs. Pittsburgh, 3/2/14; 28 minutes vs. Richmond, 11/10/13.

Junior College: Sterling comes to Miami by way of Gulf Coast State College ... Was named all-conference and to the All-National Tournament

High School: Graduated from Stonewall Jackson High School in 2011 ... Earned four varsity letters ... Played for AAU team Horizon Sandstorms.

Personal: Born on Aug. 21, 1993 in Los Angeles, Calif. ... Majoring in liberal arts ... Hobbies include watching movies and watching basketball ... Daughter of Zenelta Looper-Scott ... Has one brother, Nicholie Scott.

2040.44				204445	
2013-14 Opposition	Р	R	۸	2014-15 Opposition P R	Α
IINF	3	7	_A 1		1
Richmond	14	4	2	outilitie o i	'n
Middle Tennessee	9	2	2		1
at Oakland	6	9	4		i
Yale	5	2	1		3
St. Francis Brooklyn	Ō	1	1	Tulsa 10 3	1
Missouri				Wisconsin 3 0	0
at Minnesota	2	2	3	Jacksonville 3 0	0
Coppin State	2	2	0	Coppin State 8 2	0
at Arizona State	7	3	0	vs. UCLA 0 0	1
Morgan State	3	5	1	at Tulane 20 6	1
New Mexico	0	1	0	Florida A&M 3 0	1
Penn	10	3	0	LSU 15 3	1
at Wake Forest	15	2	4	Boston College 4 1	1
Florida State	2	0	0	Notre Dame 8 2	1
at Virginia Tech	0	0	0	at virginia roon	1
at Boston College	0	0	0	0101110011	1
NC State	0	1	0	at band	1
at Notre Dame	6	4	1	*"g""" - '	0
at Clemson	4	6	1	at Louisville 8 6	1
Duke				at Pittsburgh	
at North Carolina				Virginia Tech	
Georgia Tech				at Florida State	
Maryland	0	2	0	at Syracuse	
at Florida State	14	7	0	Georgia Tech	-
Syracuse	8	1	0	at NC State	-
Wake Forest	9	2	0	North Carolina	
at Virginia	5	3	2	at Wake Forest	
Pittsburgh	16	5	5	Florida State	
vs. Florida State	14	3	2		
Stetson	0	2	2		

Sterling Season / Career Highs

Points

Season: 20, at Tulane, 12/19/14 Career: 20, at Tulane, 12/19/14

Rebounds

Season: 6*, at Louisville, 1/25/15 Career: 9, at Oakland, 11/19/13

Acciete

Season: 3, vs. Illinois State, 11/28/14

Career: 5, vs. Pittsburgh, 3/2/14

Steals

Season: 3, vs. Illinois State, 11/28/14

Career: 3, vs. Illinois State, 11/28/14

Blocked Shots

Season: 1*, at Tulane, 12/19/14

Career: 1*, at Tulane, 12/19/14

Field Goals

Season: 8, at Tulane, 12/19/14

Career: 8, at Tulane, 12/19/14

Field Goal Attempts

Season: 13*, at Duke, 1/18/15

Career: 14, vs. Richmond, 11/10/13

Free Throws

Season: 4, vs. Tulsa, 11/29/14

Career: 4, vs. Tulsa, 11/29/14

Free Throw Attempts

Season: 5, vs. Tulsa, 11/29/14

Career: 5, vs. Tulsa, 11/29/14

3-Point Field Goals

Season: 5, at Duke, 1/18/15

Career: 5, at Duke, 1/18/15

3-Point Field Goal Attempts Season: 11, at Duke, 1/18/15

Career: 11, at Duke, 1/18/15

Minutes

Season: 31, at Duke, 1/18/15

Career: 31, at Duke, 1/18/15

*Recorded more than once with most recent listed

CAREEF	RSTA	TIST	rics			Total			3-Point		F	ree Thr	ows	Rebo	ounds						Scoring
Season	GP	GS	Min.	Avg.	FG	FGA	Pct.	FG	FGA	Pct.	FT	FTA	Pct.	REB	Avg.	Ast.	TO	Blk	Stl	Pts.	Avg.
2013-14	27	2	394	14.6	52	141	.369	16	45	.356	22	32	.688	80	3.0	29	40	3	13	142	5.3
2014-15	20	5	373	18.7	50	136	.368	28	74	.378	9	15	.600	50	2.5	17	18	2	15	137	6.9
TOTAL	47	7	767	16.3	102	277	.368	44	119	.370	31	47	.660	130	2.8	46	58	5	28	279	5.9



Keyona Hayes

#20

Junior | Forward | 6-1

Marietta, Ga. | St. Francis

As a Sophomore (2013-14): Started 28 of 31 games ... Averaged 10.5 points, 6.5 rebounds, 1.1 assists in 23.7 minutes per game ... Totaled 327 points, 203 rebounds, 34 assists and 734 minutes ... Hit 50.6 percent (127-251) shots from field, 27.3 (38-115) shots from three and 67.3 (70-104) of shots at free throw line ... Started 11 of 16 ACC games ... In ACC play averaged 9.7 points and 6.1 rebounds in 22.1 minutes ... Totaled 155 points, 12 assists and 97 rebounds ... Connected on 51.7 percent (60-116) from field, 33.3 percent (33-46) from three and 71.7 percent (33-46) at free throw line ... Scored in double-figures in 19 games ... Led Canes in scoring in seven games ... Averaged team-high 14 ppg over last three games while shooting team-best 58 percent ... Finished season with team-high three double-doubles (12/28/13 vs Morgan State, 1/16/14 at Boston College, 3/20/14 vs. Stetson) ... Season highs: 22 points at Virginia, 02/27/14; 13 rebounds at Boston College, 01/16/14; 4 assists vs. Morgan State, 12/28/13; 32 minutes vs. Wake Forest, 02/23/14.

As a Freshman (2012-13): ACC Rookie of the Week. 1/11/13

11 at Richmond Florida Atlantic Penn State Alcorn State at Rutgers NC State Central Conn. State Clemson at Maryland at Florida State Georgia Tech at Virginia at Wake Forest North Carolina at Duke Virginia Tech at Clemson Florida State 10 Roston College at NC State at Georgia Tech at Virginia Tech 0 at lowa

2013-14			
Opposition	Р	R	A
UNF	13	9	2
Richmond	2	6	0
Middle Tennessee	12	1	0
at Oakland	15		2
Yale	17	7	0
St. Francis Brooklyn	15	5	0
Missouri	0	8	2
at Minnesota	20	6	2
Coppin State	8	12	0
at Arizona State	15	6	2
Morgan State	17	10	4
New Mexico	12	8	2
Penn	3	1	1
at Wake Forest	8	4	0
Florida State	2	3	1
at Virginia Tech	6	12	0
at Boston College	11	13	1
NC State	4	3	1
at Notre Dame	0	7	0
at Clemson	11	7	0
Duke	2	2	0
at North Carolina	14	3	0
Georgia Tech	14	7	2
Maryland	2	1	0
at Florida State	22	8	3
Syracuse	6	7	1
Wake Forest	12	4	0
at Virginia	22	9	2
Pittsburgh	19	7	1
vs. Florida State	10	7	4
Stetson	13	15	1

est, 02/23/14.

Recorded her fifth double-double of the season with 14 points and 11 rebounds at Georgia Tech (2/24)... Pulled down nine rebounds and scored seven points vs. Boston College (2/17)... Netted fourth double-double of season with 12 points and 10 rebounds at Clemson (2/7)... Led Miami with 11 rebounds vs. Virginia Tech (2/3), also scored eight points... Scored seven points at Florida State (1/13)... Named to the UM Holiday All-Tournament Team... Third double-double came with 11 points and 15 rebounds vs. Central Connecticut State (12/28)... Poured in 10 points in ACC opener against NC State (12/20)... Scored 12 points to go with four rebounds and a season-best four block vs. Davidson (12/8)... Pulled down six rebounds in win over No. 6 Penn State (11/29)... Second double-double came vs. FAU, scored new career-high 14 points and grabbed 14 boards (11/123)... Recorded first double-double of collegiate career with 10 points and 11 rebounds at Richmond (11/12)... Scored four points and grabbed two rebounds in collegiate debut vs. UNF (11/9).

High School: Ranked as high as No. 31 overall prospect by Blue Star Basketball... ESPN HoopGurlz ranked as No. 11 forward in nation... Named to 2012 GSWA Class A All-State First Team and 2012 *Atlanta Journal-Constitution* Class A All-State First Team averaging 16 points and 6 rebounds as a senior... Averaged 18 points, 12 rebounds, six assists and five blocks per game as junior and 19 points and 13 rebounds as sophomore.

Hayes Season / Career Highs

Points Season: N/A

Career: 22*, at Virginia, 2/27/14

Rebounds Season: N/A

Career: 15, vs. Central Conn. St., 12/28/12

Assists

Season: N/A Career: 4, vs. Morgan State, 12/28/13

Steals Season: N/A

Career: 3*, at Florida State, 2/16/14

Blocked Shots

Season: N/A Career: 4, vs. Davidson, 12/8/12

Field Goals
Season: N/A

Season: N/A Career: 10, at Virginia, 2/27/14

Field Goal Attempts

Season: N/A

Career: 16, at Florida State, 2/16/14 Free Throws Season: N/A

Career: 7, vs. Yale, 11/25/13

Free Throw Attempts

Season: N/A

Career: 13, vs. Yale, 11/25/13

3-Point Field Goals

Season: N/A

Career: 1, at Oakland, 11/19/13

3-Point Field Goal Attempts

Season: N/A

Career: 1*, vs. St. Francis BKN, 11/29/13

Minutes Season: n/a

Career: 32*, vs. Wake Forest, 2/23/14

*Recorded more than once with most recent listed

CAREER						Total			3-Point		Fi	ree Thr	ows	Rebo	unds						Scoring
Season	GP	GS	Min.	Avg.	FG	FGA	Pct.	FG	FGA	Pct.	FT	FTA	Pct.	REB	Avg.	Ast.	TO	Blk	Stl	Pts.	Avg.
2012-13	32	0	458	14.3	67	154	.435	0	1	.000	40	59	.678	166	5.2	12	41	18	25	174	5.4
2013-14	31	23	734	23.7	127	251	.506	3	11	.273	70	104	.673	203	6.5	34	68	18	39	327	10.5
2014-15	0	0	0	0.0	0	0	.000	0	0	.000	0	0	.000	0	0.0	0	0	0	0	0	0.0
CAREER	63	23	1192	18.9	194	405	.479	3	12	.250	110	163	.675	369	5.9	46	109	36	64	501	8.0



JASSANY WILLIAMS

Williams Season / Career Highs

RS Senior | Forward | 6-2

Davie, Fla. | Auburn | Nova

As a Redshirt Senior (2014-15): Lone player on either team to block multiple shots in the season opener against Oakland (11/14) . . . Had a game-high three steals at Middle Tennessee (11/17) to match a then career high and also tied for a game best two blocks, while leading co-leading the team with six rebounds . . . Recorded eight rebounds against Arizona State (11/25) . . . Tied for a team-best seven rebounds in the win over Illinois State (11/28) . . . Posted the second double-double of her career with 12 points and a game-high 12 rebounds in the Miami Thanksgiving Tournament championship game victory over Tulsa (11/29) . . . Named to the Miami Thanksgiving Tournament all-tournament team . . . Led all players with two blocks and a careerhigh four steals against Jacksonville (12/6) . . . Tied for a game-high nine rebounds and set a season best with three blocks while also recording the 150th block of her career in the win over UCLA (12/18) . . . Recorded 10 points and a game-high nine rebounds at Tulane (12/19) . . . Named to the Tulane/DoubleTree Classic all-tournament team . . . Recorded 10 points and tied for a team-high six rebounds against Florida A&M (12/28) . . . Had a season-high and four blocks as well as seven rebounds in the win over Boston College (1/4)... Set a school record and a career high with nine blocks, including six in the final six minutes, in Miami's victory against fourth-ranked Notre Dame (1/8) and also tied for the team high with eight rebounds . . . Led all players with eight blocks, including seven in the first half, and 12 rebounds, tying a season high, at Virginia Tech (1/11) . . . Recorded her second double-double of the season and her third as a Hurricane with 10 points and 10 rebounds in the win over Clemson (1/15) . . . Grabbed nine rebounds against Virginia (1/21).

2013-14				2014-15			
Opposition	Р	R	Α	Opposition	Р	R	Α
UNF	8	7	0	Oakland	0	5	0
Richmond	4	7	0	at Middle Tennessee	4	6	0
Middle Tennessee	9	16	1	UNF	6	1	0
at Oakland	9	9	0	Arizona State	3	8	0
Yale	12	4	2	Illinois State	4	7	0
St. Francis Brooklyn	0	1	0	Tulsa	12	12	0
Missouri	4	3	0	Wisconsin	8	4	0
at Minnesota	11	3	3	Jacksonville	2	3	0
Coppin State	2	4	2	Coppin State	4	5	0
at Arizona State	7	7	2	vs. UCLA	5	9	0
Morgan State	10	13	1	at Tulane	10	9	1
New Mexico	8	9	2	Florida A&M	10	6	0
Penn	8	8	2	LSU	0	3	0
at Wake Forest	4	10	2	Boston College	3	7	0
Florida State	12	11	1	Notre Dame	6	8	0
at Virginia Tech	2	3	1	at Virginia Tech	3	12	0
at Boston College	4	0	0	Clemson	10	10	1
NC State	2	4	0	at Duke	5	3	0
at Notre Dame	10	6	0	Virginia	4	9	0
at Clemson	1	5	0	at Louisville	6	2	0
Duke	2	0	0	at Pittsburgh			
at North Carolina	5	4	0	Virginia Tech			
Georgia Tech	2	1	1	at Florida State			
Maryland	9	4	1	at Syracuse			
at Florida State	4	2	2	Georgia Tech			٠
Syracuse	2	5	0	at NC State			
Wake Forest	6	2	0	North Carolina			٠
at Virginia	2	8	1	at Wake Forest			
Pittsburgh	8	1	1	Florida State			
vs. Florida State	0	2	1				
Stetson	2	8	0				

As a Redshirt Junior (2013-14): Started 11 of 31 games ... Averaged 5.5 points, 5.4 rebounds and 0.8 assists in 19.1 minutes per game ... Totaled 169 points, 167 rebounds, 26 assists in 592 minutes ... Finished fourth in ACC with 57 blocked shots (1.4 per game) ... Hit 45.5 percent (71-156) of shots from field and 55.1 percent (27-49) at free throw line ... Started 4 of 16 ACC games ... In ACC play averaged 4.7 points and 4.1 rebounds ... Totaled 75 points, 10 assists and 66 rebounds ... Hit 49.3 percent (35-71) of shots from field and 33.3 percent (5-15) at free throw line ... Recorded two double-doubles (12/28/13 vs. Morgan State, 1/9/14 vs. Florida State) ... Led team in rebounding in 10 games ... Season highs: 12 points vs. Florida State, 1/9/14; 16 rebounds vs. Middle Tennessee, 11/15/13; 6 blocked shots vs. New Mexico, 12/29/13; 33 minutes played vs. Florida State 1/9/14.

As a Junior (2012-13): Transferred from Auburn University . . . Sat out season due to NCAA transfer rules.

As a Sophomore at Auburn (2011-12): Played in all 30 games, starting nine... Scored 105 points, averaging 3.5 per game... Had season high of 12 points and neared double-double with eight rebounds against Troy... Started and logged nine points, five rebounds, and two blocks in season opener at Mercer... Tied season-high of eight rebounds at FIU... Pulled down 111 rebounds averaging 3.7... Blocked career-high seven shots at Duke, tying for 13th all-time at Auburn in single-game blocks... 57 blocks rank in tie for third all-time among Auburn sophomores in single-season blocks... Finished season ranked fourth in SEC, 47th in country, in blocks with 1.9 per game... Had five games with four or more blocks during 2011-12 season... Transferred from Auburn to Miami (Fla.) following season.

As a Freshman at Auburn (2010-11): Played in all 32 games, starting nine... All nine starts came in the final nine games of the season... Scored 118 points, averaging 3.7 per game; also pulled down 120 rebounds for 3.8 per game... Blocked 23 shots on season, ranking 10th all-time at Auburn in single-season blocks by freshman... Made collegiate debut in season-opener against Mercer, scoring nine points with six rebounds, two blocks and two steals... Earned first collegiate start at LSU, scoring six points with two rebounds and two blocks in 19 minutes... Came off bench to score season-high 13 points against South Alabama... Pulled down season-high 12 rebounds against Alabama... Dished out season-high

two assists at Tennessee Tech in WNIT... Blocked two shots in eight different games and tallied three steals each against Florida State, Ole Miss and South Carolina... Named to SEC First-Year Academic Honor Roll and Auburn Academic Top Tiger.

(Career includes two years at Auburn University) Season: 12*, at Virginia Tech, 1/11/15 Career: 13, vs. South Alabama, 12/2/10 Rebounds Season: 12, vs. Tulsa, 11/29/14 Career: 16, vs. Middle Tenn., 11/15/13 Assists Season: 1*, vs. Clemson, 1/15/15 Career: 3, at Minnesota, 12/5/13 Steals Season: 4, vs. Jacksonville, 12/6/14 Career: 4, vs. Jacksonville, 12/6/14 **Blocked Shots** Season: 9[^], vs. Notre Dame, 1/8/15 Career: 9[^], vs. Notre Dame, 1/8/15 Season: 5*, vs. Florida A&M, 12/28/14 Career: 6, vs. Florida State, 1/9/14 Field Goal Attempts Season: 9, vs. Tulsa, 11/29/14 Career: 13, vs. Mercer, 11/12/10 Free Throws Season: 4*, vs. Clemson, 1/15/15 Career: 4*, vs. Clemson, 1/15/15 Free Throw Attempts Season: 6*, vs. Clemson, 1/15/15 Career: 9, vs. Florida State, 2/26/12 3-Point Field Goals Season: N/A Career: N/A 3-Point Field Goal Attempts Season: N/A Career: N/A

Season: 30, vs. Tulsa, 11/29/14

Career: 33, vs. Florida State, 1/9/14

*Recorded more than once with most recent

Minutes

^School record

High School: Ranked as No. 59 overall prospect in the country by ESPN.com's HoopGurlz and is seventh-best post prospect in nation... Also received top-100 ranking from All-Star Girls Report, coming in at 83rd... Recognized as ESPN Rise Magazine Player to Watch, led team to state runner up finish as junior... The state championship appearance was first for any team, boys or girls. at high school... Named All-Sun-Sentine/ First Team and Miami Herald First Team... Also been recognized as part of FAB 5 of Broward County... Averaged 18.9 points, 10.0 rebounds and 3.0 blocks per game as senior... Was runner-up for Florida Class 5A Player of the Year... All-State first team selection... Three-time All-Big 8 Tournament Team selection... Played for South Florida Lady Jaguars club team... Led team to a runner-up finish at the 2005 USSA Girls National Invitational Tournament and was MVP the next year at USSA Treasure Coast State Qualifier... Named MVP of South Florida Lady Jaguar Tournament and Big Orange Classic in 2009.

CAREER	STA	TIST	rics		Tota			3-Po	int		Free	Throws		Rebo	unds					Scori	
Season	GP	GS	Min.	Avg.	FG	FGA	Pct.	FG	FGA	Pct.	FT	FTA	Pct.	REB	Avg.	Ast.	TO	Blk	Stl	Pts.	Avg.
At Auburn																					
2010-11	32	9	481	15.0	45	113	.398	0	0	.000	28	52	.538	120	3.8	7	39	23	26	118	3.7
2011-12	30	9	451	15.0	42	106	.396	0	0	.000	21	34	.618	111	3.7	7	29	57	20	105	3.5
At Miami																					
2013-14	31	11	592	19.3	71	156	.455	0	0	.000	27	49	.551	167	5.4	26	26	57	13	169	5.5
2014-15	20	20	429	21.5	40	100	.400	0	0	.000	25	33	.742	129	6.5	2	22	46	26	105	5.3
CAREER	113	49	1953	17.3	198	475	.417	0	0	.000	101	168	.601	527	4.7	42	116	183	85	497	4.4



Adrienne Motley

Motley Season / Career Highs

Sophomore | Guard | 5-9

Newport News, Va. | Woodside

As a Sophomore (2014-15): espnW National Player of the Week, 1/12/14 ACC Player of the Week, 1/12/14

Scored a team-high 21 points on 9-of-15 shooting, grabbed six rebounds, had three assists, and tied for a game-best three steals in the season opening win over Oakland (11/14) . . . Led all players with 21 points in just 22 minutes on 8-of-10 shooting, including 2-of-2 from three-point range, against UNF (11/21) . . . Scored a game-high 21 points on 9-of-16 shooting against Arizona State (11/25) . . . Tied for the game lead with 16 points in only 18 minutes on 7-of-9 shooting in Miami's victory over Illinois State (11/28) . . . Tied for a game-high 17 points and pulled down five rebounds in the Miami Thanksgiving Tournament championship game win against Tulsa (11/29) . . . Named the MVP of the Miami Thanksgiving Tournament . . . Shot 9-of-18 and led all players in points (21), rebounds (seven) and assists (six) in the ACC/Big Ten Challenge win over Wisconsin (12/4) . . . Posted game highs in points (17) and assists (three) against Jacksonville (12/6) . . . Scored in double digits for the eighth straight game with 10 points in the win over Coppin State (12/13) and also tied for game highs with five assists and three steals . . . Set season highs in points (23), made free throws (seven) and free throw attempts (seven), the last of which was also a career best, in Miami's victory against UCLA (12/18) ... Posted 17 points at Tulane (12/19), scoring in double digits for the 10th straight game . . . Named MVP of the Tulane/DoubleTree Classic . . . Had 12 points, five assists and four rebounds in the win over Florida A&M (12/28) . . . Posted a team-high 16 points and grabbed five rebounds in a season-high

2013-1	4				
Opposition	Р	R	Α		ļ
UNF	9	8	2		
Richmond	0	3	3		i
Middle Tennessee	2	3	4		ı
at Oakland	8	3	3		1
Yale	4	4	2		ı
St. Francis Brooklyn	9	4	2		ŀ
Missouri	12	4	3		1
at Minnesota	2	0	1		١,
Coppin State	8	1	5		1
at Arizona State	6	1	2		,
Morgan State	10	4	2		i
New Mexico	18	3	1		ı
Penn	17	6	2		ı
at Wake Forest	10	6	1		ı
Florida State	8	4	5		ı
at Virginia Tech	11	3	3		i
at Boston College	11	5	0		ı
NC State	14	2	3		1
at Notre Dame	10	5	1		1
at Clemson	14	3	1		ı
Duke	15	7	6		ı
at North Carolina	27	8	2		1
Georgia Tech	26	3	8		ı
Maryland	12	2	0		
at Florida State	10	3	0		ı
Syracuse	5	1	3		ı
Wake Forest	15	3	4		ı
at Virginia	21	7	4		ı
Pittsburgh	2	6	2		ı
vs. Florida State	11	5	3	ı	
Stetson	16	5	3		

2014-15		_
Opposition	P 04	R
Oakland	21	6
at Middle Tennessee	0	3
UNF	21	4
Arizona State	21	3
Illinois State	16	4
Tulsa	17	5
Wisconsin	21	7
Jacksonville	17	1
Coppin State	10	3
vs. UCLA	23	3
at Tulane	17	3
Florida A&M	12	4
LSU	16	5
Boston College	16	4
Notre Dame	32	7
at Virginia Tech	22	8
Clemson	15	4
at Duke	8	3
Virginia	8	3
at Louisville	18	4
at Pittsburgh		
Virginia Tech		
at Florida State		
at Syracuse		
Georgia Tech		
at NC State		
North Carolina		
at Wake Forest		
Florida State		

34 minutes in the Miami Holiday Tournament championship game win over LSU (12/29) . . . Named MVP of the Miami Holiday Tournament, her third tournament MVP honor of the season . . . Recorded 16 points on 6-of-9 shooting along with a career-high five steals against Boston College (1/4) . . . Set career highs in points (32), field goals made (13), field goals attempted (19), and free throws attempted (10) in Miami's win over fourth-ranked Notre Dame (1/8) and also matched her career high in minutes (36) and season high in rebounds (seven) as well as led the team with four assists . . . Scored a game-high 22 points and equaled a career high with eight rebounds at Virginia Tech (1/11) . . . Named espnW National Player of the Week and ACC Player of the Week after averaging 27 points, 7.5 rebounds, 35.5 minutes, and shooting 57.1 percent in the wins over Notre Dame and Virginia Tech... Scored 15 points in Miami's win over Clemson (1/15), her fifth straight game with 15-plus points... Led the team with 18 points on 8-of-12 shooting at fourth-ranked Louisville (1/25) and equaled her season high with 36 minutes played.

As a Freshman (2013-14): 2013-14 ACC All-Rookie Team 2013-14 ACC All-Academic Team ACC Rookie of the Week, 2/3/14

Started 28 of 31 games played ... Averaged team-leading 11.1 points, 3.9 rebounds, 2.6 assists in 29.3 minutes per game ... Totaled 343 points, 122 rebounds, 82 assists and 908 minutes ... Hit 44.4 percent of shots from field, 30.0 percent (21-70) of shots from three and 72.5 percent (66-91) of shots at free throw line ... Started all 16 ACC games ... In ACC play averaged team-best 13.2 points and 4.3 rebounds in 31.1 minutes ... Totaled 211 points, team-high 43 assists and 68 rebounds ... Connected on 48.5 percent (79-163) from field, 38.9 percent (14-36) from three and 0.9 percent (39-55) at free throw line ... Reached double-figures in 10-straight ACC games from 1/9/14 to 1/16/14 ... Reached

Points Season: 32, vs. Notre Dame, 1/8/15 Career: 32, vs. Notre Dame, 1/8/15 Season: 8 at Virginia Tech 1/11/15 Career: 8*, at Virginia Tech, 1/11/15 Season: 6. vs. Wisconsin, 12/4/14 Career: 8, vs. Georgia Tech, 2/09/14 Steals Season: 5, vs. Boston College, 1/4/15 Career: 5, vs. Boston College, 1/4/15 **Blocked Shots** Season: 1*, vs. UCLA, 12/18/14 Career: 1*, vs. UCLA, 12/18/14 **Field Goals** Season: 13, vs. Notre Dame, 1/8/15 Career: 13, vs. Notre Dame, 1/8/15 Field Goal Attempts Season: 19 vs. Notre Dame 1/8/15 Career: 19, vs. Notre Dame, 1/8/15 Free Throws Season: 8, at Virginia Tech, 1/11/15 Career: 8, at Virginia Tech, 1/11/15 Free Throw Attempts Season: 10, vs. Notre Dame, 1/8/15 Career: 10. vs. Notre Dame, 1/8/15 3-Point Field Goals Season: 3, at Tulane, 12/19/14

> Minutes Season: 36*, at Louisville, 1/25/15 Career: 36*, at Louisville, 1/25/15

Career: 3*, at Tulane, 12/19/14 3-Point Field Goal Attempts

Season: 6 at Tulane 12/19/14

Career: 6, at Tulane, 12/19/14

*Recorded more than once with most recent

double-figures scoring in all but three ACC games ... Led the team in scoring in nine games ... Finished fifth among freshman in ACC play with 13.2 ppg ... Averaged impressive 15.8 ppg against Top-10 opponents (Notre Dame, Duke, UNC, Maryland) ... Season highs: 26 points at No. 6 North Carolina, 2/2/14; 8 rebounds at No. 6 North Carolina, 2/2/14; 4 steals vs. Wake Forest 2/23/14; 36 minutes vs. Georgia Tech. 2/9/14.

High School: Graduated from Woodside HS in 2013 ... TCIS Player of the Year ... Named TCIS first-team All-Conference ... Named 2011, 2012, and 2013 Peninsula District Player of the Year ... 2012 and 2013 Gatorade Player of the Year Finalist ... 2012 and 2013 first team all-state ... Nominee for 2013 McDonalds All-American Game ... Rated No. 27 overall and No. 7 guard in 2013 ESPN HoopGurlz Recruiting Rankings ... Recipient of 2013 Peninsula Sports Club Award, Outstanding High School Female Athlete of the Year ... 2012 Virginia Co-Player of the Year ... 2011-12 Eastern Region Player of the Year.

Personal: Born on Sept. 27, 1995, in Amsterdam, Netherlands ... Hobbies include listening to music ... Majoring in communications/broadcast journalism ... Held summer jobs at Hampton University communications program and as youth league coach ... Names Rajon Rondo as athletic role model ... Her uncle, Kenny Harris, played basketball at VCU ... Daughter of Adrian and Norma Motley ... Has two sisters, Nikesha Williams and Dominique Mason.

CAREER	STA	TIST	ICS			Total			3-Point		Fi	ree Thr	ows	Rebo	unds						Scoring
Season	GP	GS	Min.	Avg.	FG	FGA	Pct.	FG	FGA	Pct.	FT	FTA	Pct.	REB	Avg.	Ast.	TO	Blk	Stl	Pts.	Avg.
2013-14	31	28	908	29.3	128	288	.444	21	70	.300	66	91	.725	122	3.9	82	64	5	39	343	11.1
2014-15	20	20	581	29.1	126	242	.521	17	51	.333	62	77	.805	84	4.2	42	30	2	30	331	16.6
TOTAL	51	48	1489	29.2	254	530	.479	38	121	.314	128	168	.762	206	4.0	124	94	7	69	674	13.2



KHAILA PRATHER

#25

Freshman | Forward | 6-1

Upper Marlboro, Md. | Riverdale Baptist

As a Freshman (2014-15): Made her Miami debut against Oakland (11/14), scoring four points in the game . . . Had a career-best six rebounds in 13 minutes in the win over UNF (11/21) to tie for the game high . . . Grabbed five rebounds against Illinois State (11/28) . . . Her five rebounds in 11 minutes against Jacksonville (12/6) tied for the game high . . . Set a career high with five points in the win over Coppin State (12/13) in 12 minutes of action . . . Set new career highs with six points, three made field goals and 21 minutes played against Florida A&M (12/28), also grabbing five rebounds in the game . . . Matched career highs with six points, a team-high six rebounds, three made field goals, and two steals in the Miami Holiday Tournament championship game against LSU (12/29) . . . Blocked multiple shots for the first time in her career in the win over Boston College (1/4) . . . Matched a career high with six rebounds in 20 minutes of action at Virginia Tech (1/11) . . . Set a new career high with 23 minutes played against Virginia (1/21) and also equaled her career best with six six rebounds . . . Blocked two shots at fourth-ranked Louisville (1/25), tying her career best.

High School: Graduated from Riverdale Baptist School . . . Won the Dick's Sporting Goods High School National Tournament at Madison Square Garden as a senior and the National Association of Christian Athletes championship . . . Averaged 12 points, 12 rebounds and 2.5 blocks as a senior and her team was ranked No. 10 by ESPN . . . McDonald's All-American Game nominee and MVP of the 2014 Roundball Classic . . . Selected to the All-Gazette Second Team as a senior . . . As a junior at North Point High School, helped the team to a 4A state title and the first undefeated season in school history at 27-0, finishing No. 25 in the ESPN rankings . . . Started every game of her high school basketball career . . . Received two varisty letters in cross country and two in track & field . . . Won the Minds in Motion Scholar Award and the Scholar Athlete Award at North Point . . Riverdale Baptist Distinguished Honor Roll as a senior, North Point Highest Honors and Honor Roll the prior three years . . . Member of the National Honor Society . . . Tianna Hawkins of the Washington Mystics also attended Riverdale Baptist.

Personal: Full name is Khaila Alese Prather . . . Nicknames are KP and KK . . . Born June 21, 1996 . . . Parents are Craig and Susan Prather . . . Has an older brother, Craig, Jr. . . . Father is a captain in the US Navy and played basketball at the US Naval Academy, where he was a teammate of eventual NBA Hall of Famer David Robinson on the 1986-87 team that went 30-5 . . . Intends to take a pre-med track academically . . Career goal is to be a pediatrician . . . Enjoys writing poetry and reading . . . Athletic role models are Elena Delle Donne of the Chicago Sky and Candace Parker of the Los Angeles Sparks.

2014-15			
Opposition	Р	R	Α
Oakland	4	1	0
at Middle Tennessee	0	3	0
UNF	3	6	0
Arizona State	0	0	0
Illinois State	2	5	0
Tulsa	2	4	1
Wisconsin	0	2	0
Jacksonville	2	5	0
Coppin State	5	4	1
vs. UCLA	0	0	0
at Tulane	0	0	0
Florida A&M	6	5	1
LSU	6	6	0
Boston College	4	2	0
Notre Dame	2	3	0
at Virginia Tech	4	6	1
Clemson	2	5	0
at Duke	2	3	0
Virginia	2	6	1
at Louisville	2	3	0
at Pittsburgh			٠
Virginia Tech			
at Florida State			
at Syracuse			
Georgia Tech			
at NC State			
North Carolina			
at Wake Forest			
Florida State			

Prather Season / Career Highs

Points

Season: 6*, vs. LSU, 12/29/14 Career: 6*, vs. LSU, 12/29/14

Rebounds

Season: 6*, vs. Virginia, 1/21/15 Career: 6*, vs. Virginia, 1/21/15

Assists

Season: 1*, at Virginia Tech, 1/11/15 Career: 1*, at Virginia Tech, 1/11/15

Steals

Season: 2*, vs. LSU, 12/29/14 Career: 2*, vs. LSU, 12/29/14

Blocked Shots

Season: 2*, at Louisville, 1/25/15 Career: 2*, at Louisville, 1/25/15

Field Goals

Season: 3*, vs. LSU, 12/29/14 Career: 3*, vs. LSU, 12/29/14

Field Goal Attempts

Season: 6, vs. Florida A&M, 12/28/14 Career: 6, vs. Florida A&M, 12/28/14

Free Throws

Season: 3, vs. UNF, 11/21/14 Career: 3, vs. UNF, 11/21/14

Free Throw Attempts

Season: 4*, vs. Tulsa, 11/29/14 Career: 4*, vs. Tulsa, 11/29/14

3-Point Field Goals

Season: N/A Career: N/A

3-Point Field Goal Attempts

Season: N/A Career: N/A Minutes

Season: 23, vs. Virginia, 1/21/15 Career: 23, vs. Virginia, 1/21/15

*Recorded more than once with most recent

listed

CAREER STATISTICS						Total			3-Point		F	ree Thr	ows	Rebo	ounds						Scoring
Season	GP	GS	Min.	Avg.	FG	FGA	Pct.	FG	FGA	Pct.	FT	FTA	Pct.	REB	Avg.	Ast.	TO	Blk	Stl	Pts.	Avg.
2014-15	20	0	247	12.4	19	53	.358	0	0	.000	10	20	.500	69	3.5	5	19	9	8	48	2.4
CAREER	20	0	247	12.4	19	53	.358	0	0	.000	10	20	.500	69	3.5	5	19	9	8	48	2.4



ERYKAH DAVENPORT



Freshman | Forward | 6-2

Tucker, Ga. | Tucker

As a Freshman (2014-15): Had six points, two rebounds and one block in her Hurricane debut against Oakland (11/14) . . . Had five points, two rebounds, one block, and shot 3-of-4 at the line against Illinois State (11/28) . . . Recorded a block in each of the first five games of her career . . . Set career bests in points (nine), rebounds (five), field goals (four), and field goal attempts (six) in the win over Jacksonville (12/6), with her five boards tying for the team lead . . . Matched her career top mark with five rebounds against Coppin Sate (12/13) and also set a new career best with 16 minutes played . . . Scored seven points, pulled down four rebounds and recorded multiple blocks for the first time in her career in Miami's win over Boston College (1/4) . . . Set a career high with three steals at Virginia Tech (1/11) and also equaled her then career best with five rebounds . . . Set a new career best with a team-high seven rebounds and also played a career-high 24 minutes at fourth-ranked Duke (1/18) . . . Set a new career high in rebounds for the second straight game, this time grabbing nine to tie for the game's top mark in the win over Virginia (1/21).

High School: Graduated from Tucker High School . . . Selected as the 5A Georgia Player of the Year as a senior . . . Team captain and team MVP as both a junior and senior . . . Averaged 15 points, 10 rebounds, six assists and four steals as senior, leading her team in scoring, rebounding and steals . . . Won the first state title in school history as a senior, finishing the season with a 27-4 record . . . Averaged 16 points and nine rebounds as a junior . . . Named all-state as a sophomore and junior . . Received a varsity letter in basketball all four years of high school . . . Played on the volleyball team as a junior and senior . . . Junior class president . . . Graduated with honors distinction . . . Member of the beta club . . . Part of the Cupcake Kids, a volunteer organization . . . High school prom queen . . . Notable Tucker alumni in athletics include Dwayne Harris of the Dallas Cowboys and former NBA player MarShon Brooks, who now plays in Italy.

Personal: Full name is Erykah Joyn'e Davenport . . . Nickname is "E" . . . Born July 24, 1996 . . . Mother is Quovadis Davenport . . . Has an older brother, Erus . . . Intends to major in public health . . . Enjoys singing and taking pictures . . . Favorite athlete is Érika de Souza of the Atlanta Dream.

2014-15			
Opposition	Р	R	Α
Oakland	6	2	0
at Middle Tennessee	0	2	0
UNF	2	4	0
Arizona State	4	2	0
Illinois State	5	2	0
Tulsa	0	0	0
Wisconsin	0	2	0
Jacksonville	9	5	-1
Coppin State	5	5	0
vs. UCLA	4	4	0
at Tulane	4	0	0
Florida A&M	1	5	0
LSU	0	1	0
Boston College	7	4	0
Notre Dame	0	0	0
at Virginia Tech	2	5	0
Clemson	2	2	0
at Duke	4	7	-1
Virginia	3	9	0
at Louisville	0	2	0
at Pittsburgh	-	-	
Virginia Tech	-	-	
at Florida State	-	-	
at Syracuse	-	-	
Georgia Tech	-	-	
at NC State	-	-	
North Carolina	-	-	
at Wake Forest			
Florida State			

Davenport Season / Career Highs

Points

Season: 9, vs. Jacksonville, 12/6/14 Career: 9, vs. Jacksonville, 12/6/14

Rebounds

Season: 9, vs. Virginia, 1/21/15 Career: 9, vs. Virginia, 1/21/15

Assists

Season: 1*, at Duke, 1/18/15 Career: 1*, at Duke, 1/18/15

oleat?

Season: 3, at Virginia Tech, 1/11/15 Career: 3, at Virginia Tech, 1/11/15

Blocked Shots

Season: 2, vs. Boston College, 1/4/15 Career: 2, vs. Boston College, 1/4/15

Field Goals

Season: 4, vs. Jacksonville, 12/6/14 Career: 4, vs. Jacksonville, 12/6/14

Field Goal Attempts

Season: 6*, vs. Boston College, 1/4/15 Career: 6*, vs. Boston College, 1/4/15

Free Throws

Season: 3, vs. Illinois State, 11/28/14 Career: 3, vs. Illinois State, 11/28/14

Free Throw Attempts

Season: 4*, vs. Coppin State, 12/13/14 Career: 4*, vs. Coppin State, 12/13/14

3-Point Field Goals Season: N/A

Career: N/A

3-Point Field Goal Attempts

Season: N/A Career: N/A

Minutes

Season: 24, at Duke, 1/18/15 Career: 24, at Duke, 1/18/15

listed

CAREER	CAREER STATISTICS					Total			3-Point		F	ree Thr	ows	Rebo	unds						Scoring
Season	GP	GS	Min.	Avg.	FG	FGA	Pct.	FG	FGA	Pct.	FT	FTA	Pct.	REB	Avg.	Ast.	T0	Blk	Stl	Pts.	Avg.
2014-15	20	0	220	11.0	25	58	.431	0	0	.000	8	22	.364	63	3.2	2	25	10	12	58	2.9
CAREER	20	0	220	11.0	25	58	.431	0	0	.000	8	22	.364	63	3.2	2	25	10	12	58	2.9

^{*}Recorded more than once with most recent



SURIYA McGuire

#33

Senior | Guard | 5-11

Minneapolis, Minn. | Roosevelt

willineapons, willin. | noos

As a Senior (2014-15): Recorded the second double-double of her career with 12 points a gamehigh 10 rebounds in the season opening win over Oakland (11/14), also tying for a game-high three steals . . . Led the team in assists (three), tied for the team lead in rebounds (six) and tied for a game-high in blocks (two) at Middle Tennessee (11/17) . . . Had 10 points and five rebounds in the Miami Thanksgiving Tournament championship game win against Tulsa (11/29) . . . Scored 19 points and matched a career high with a game-high five steals in Miami's ACC/Big Ten Challenge victory over Wisconsin (12/4) . . . Had

2011-12 Opposition	Р	R	Α
Texas Pan-American	4	5	- 2
at Tennessee	4	0	0
Prairie View A&M	9	0	0
at Alaska-Anchorage	0	0	2
vs. USF	7	5	0
Longwood	5	4	1
at Michigan State	2	2	2
Rutaers	0	0	0
Ole Miss	4	1	1
Louisiana-Monroe	1	4	6
at Georgetown	3	3	0
Holy Cross	6	2	0
VCÚ	10	3	0
at North Carolina	5	3	1
NC State	1	0	1
at Georgia Tech	0	1	1
Maryland	0	0	0
at Florida State	0	0	0
at Virginia	0	1	0
Virginia Tech	0	0	1
Wake Forest	0	0	1
at Boston College	9	2	-1
Clemson	4	4	0
North Carolina	0	2	0
at Maryland			
at NC State	6	0	0
Florida State	2	2	- 1
at Duke	0	3	- 1
Boston College	3	1	1
vs. Wake Forest	0	2	0
vs. Idaho State	9	1	0
at Gonzaga	6	2	1

2012-13			
Opposition	Р	R	A
UNF	4	4	5
at Richmond	6	1	-1
Tennessee	2	5	-1
Florida Atlantic	6	4	4
Radford	8	5	-1
Penn State	8	1	2
Alcorn State	13	0	-1
Davidson	5	2	-1
at Rutgers	2	3	-1
NC State	5	4	3
Central Conn. State	5	4	2
Wisconsin	2	6	2
Clemson	5	4	3
Virginia	9	4	2
at Maryland	13	5	-1
at Florida State	4	1	4
Georgia Tech	11	4	4
at Virginia	6	5	3
at Wake Forest	17	2	2
North Carolina	8	3	2
at Duke	3	1	-1
Virginia Tech	10	3	4
at Clemson	4	2	4
Florida State	10	5	4
Boston College	12	4	2
at NC State	8	6	-1
at Georgia Tech	4	4	2
Duke	7	3	3
at Virginia Tech	12	4	2
vs. Virginia Tech	0	4	0
vs. Florida State	13	7	-1
at lowa	8	6	3

2013-14					
Opposition	Р	R	Α		Opposition
UNF	15	0	0		Oakland
Richmond	11	5	4		at Middle Tenne
Middle Tennessee	10	3	0		UNF
at Oakland	3	3	3		Arizona State
Yale	12	4	1		Illinois State
St. Francis Brooklyn	5	3	2		Tulsa
Missouri	16	8	3		Wisconsin
at Minnesota	11	9	5		Jacksonville
Coppin State	6	8	3		Coppin State
at Arizona State	17	5	1		vs. UCLA
Morgan State	8	2	3		at Tulane
New Mexico	13	2	1		Florida A&M
Penn	8	5	0		LSU
at Wake Forest	22	4	0		Boston College
Florida State	4	5	1		Notre Dame
at Virginia Tech	7	4	0		at Virginia Tech
at Boston College	0	2	1		Clemson
NC State	12	10	5		at Duke
at Notre Dame	6	2	1		Virginia
at Clemson	8	5	0		at Louisville
Duke	23	3	0		at Pittsburgh
at North Carolina	5	4	3		Virginia Tech
Georgia Tech	2	2	1		at Florida State
Maryland	8	2	1		at Syracuse
at Florida State	8	13	2		Georgia Tech
Syracuse	6	7	0		at NC State
Wake Forest	11	4	0		North Carolina
at Virginia	13		4		at Wake Forest
Pittsburgh	4	2	3		Florida State
vs. Florida State	10	3	1		
Stetson	2	4	3		
				1	

	2014-15			
	Opposition	Р	R	<u>A</u>
l	Oakland	12	10	0
l	at Middle Tennessee	6	6	3
l	UNF	7	3	2
l	Arizona State	8	2	0
l	Illinois State	7	4	1
l	Tulsa	10	5	2
l	Wisconsin	19	2	0
l	Jacksonville	0	-1	2
	Coppin State	10	5	0
l	vs. UCLA	13	4	2
	at Tulane	4	8	5
	Florida A&M	0	-1	1
	LSU	10	3	3
	Boston College	10	7	1
	Notre Dame	11	8	2
	at Virginia Tech	5	3	0
	Clemson	8	6	5
	at Duke	1	4	1
	Virginia	11	7	1
	at Louisville	3	8	1
	at Pittsburgh			
	Virginia Tech			
	at Florida State			
	at Syracuse			
	Georgia Tech			
	at NC State			
	North Carolina			
l	at Wake Forest		-	
l	Florida State		-	
ı				

Notes that the second and tied a game high with three steals against Coppin State (12/13), while also matching a career best with eight made free throws... Scored 13 points in the win over UCLA (12/18) and also attempted 10 free throws for the second straight game, making seven... Had a team-high five assists at Tulane (12/19), setting a new season best, and also pulled down eight rebounds... Scored 10 points and had three assists in the Miami Holiday Tournament championship game victory over LSU (12/29)... Posted 10 points and seven rebounds against Boston College (1/4)... Scored 11 points and tied for the team lead with eight rebounds in the win over fourth-ranked Notre Dame (1/8)... Recorded eight points, six rebounds and a game-high five assists to equal her season best in Miami's victory against Clemson (1/15)... Posted 11 points and seven rebounds against Virginia (1/21)... Had eight rebounds at fourth-ranked Louisville (1/25) to tie for the game lead.

As a Junior (2013-14): Started 21 of 31 games ... Averaged 9.2 points, 4.5 rebounds, 1.6 assists in 24.8 minutes per game ... Totaled 286 points, 140 rebounds, 51 assists and 768 minutes ... Hit 42.8 percent (115-269) shots from field, 14.8 percent (4-27) from three and 56.5 percent (52-92) at free throw line ... Started 9 of 16 ACC games ... In ACC play averaged 8.7 points and 4.6 rebounds in 25.0 minutes ... Totaled 139 points, 22 assists and 73 rebounds ... Hit 39.9 percent (57-145) from field, 11.8 percent (2-17) from three and 54.8 percent (23-42) at free throw line ... Notched 14 double-figure scoring games ... Started season with three straight double-figure scoring games and four of first five ... Led the Canes in scoring in two games ... Season highs: 23 points vs. Duke, 01/30/14; 13 rebounds at Florida State, 2/16/14; 5 assists vs. NC State, 1/19/14; 4 steals vs. UNF, 11/8/13; 35 minutes vs. Richmond, 11/10/13.

As a Sophomore (2012-13): Scored 13 points and pulled down a career-best seven rebounds vs. Florida State (3/8)... Scored 12 points and grabbed four rebounds at Virginia Tech (3/3)... Tied a career-best with six rebounds at NC State (2/21), also added eight points... Scored 12

points and grabbed five rebounds vs. Boston College (2/17)... Scored 10 points vs. Florida State (2/10) to go with five rebounds and four assists... Scored 10 first-half points and had four assists vs. Virginia Tech (2/3)... Scored a career best of 17 points at Wake Forest (1/24), for the second time this season, made game-winning basket in final seconds... Scored 11 points, including reaching a career-best with five made free throws vs. Georgia Tech (1/17), added team-best four assists and four rebounds... Matched a career-high 13 points at No. 10 Maryland (1/10), also added five rebounds... Grabbed a career-best six rebounds vs. Wisconsin (12/29)... Poured in a new career-best 13 points to go with five steals vs. Alcorn State (12/3)... Scored eight points, including the game-winner on a layup agaisnt No. 6 Penn State (11/29)... Matched a career-best with five rebounds vs. Radford, also scored eight points (11/24)... Dished out five assists and scored four points to go with three steals vs. UNF (11/9).

As a Freshman (2011-12): Scored nine points at Boston College (1/29)... In just 11 minutes, scored season-best 10 points, to go with three rebounds and three blocks (12/29)... Scored six points with two boards vs. Holy Cross (12/28)... Dished out six assists to go with four rebounds vs. ULM (12/16)... Had four steals in just 11 minutes vs. Ole Miss (12/10)... Recorded career-first block vs. Longwood (11/27), while scoring five points and pulling down four rebounds... Had seven points with five rebounds vs. USF (11/24)... Scored nine points to go with four steals in 13 minutes vs. Prairie View A&M... Was defensive catalyst for Canes at No. 3 Tennessee (11/15), recording pair of steals to go with four points... Scored four points, grabbed five boards and handed out pair of assists in collegiate debut, win over Texas-Pan American (11/11).

High School: Was ranked as No. 7 overall player in nation by Collegiate Girls Basketball Report and fifth-best point guard by Hoopgurlz.com... Scored 13 points per game season ago and was one of five players to be named to Nike Nationals All-Tournament Team while playing for North Tartan AAU squad.

C	AREEI	R STA	TIST	ICS			Total			3-Point	:	F	ree Thr	ows	Rebo	unds						Scoring	
Se	eason	GP	GS	Min.	Avg.	FG	FGA	Pct.	FG	FGA	Pct.	FT	FTA	Pct.	REB	Avg.	Ast.	TO	Blk	Stl	Pts.	Avg.	
20)11-12	31	0	321	10.4	39	92	.424	3	8	.375	19	32	.594	53	1.7	24	43	11	26	100	3.2	
20)12-13	32	21	772	24.1	92	250	.368	6	29	.207	40	72	.556	116	3.6	72	84	22	44	230	7.2	
20)13-14	31	21	768	24.8	115	269	.428	4	27	.148	52	92	.565	140	4.5	51	69	31	43	286	9.2	
20)14-15	20	15	428	21.4	51	135	.378	7	28	.250	46	82	.561	97	4.9	32	32	7	26	155	7.8	
TC	TAL	114	57	2289	20.1	297	746	.398	20	92	.217	157	278	.565	406	3.6	179	228	71	139	771	6.8	

McGuire Season / Career Highs

Points

Season: 19, vs. Wisconsin, 12/4/14

Career: 23, vs. Duke, 1/30/14

Rebounds

Season: 10, vs. Oakland, 11/14/14 Career: 13, at Florida State, 2/16/14

Assists

Season: 5*, vs. Clemson, 1/15/15

Career: 6, vs. Louisiana-Monroe, 2/16/11

Steals

Season: 5, vs. Wisconsin, 12/4/14 Career: 5*, vs. Wisconsin, 12/4/14

Blocked Shots

Season: 2, vs. Middle Tenn., 11/17/14 Career: 3*, vs. NC State, 1/19/14

Field Goals

Season: 7, vs. Wisconsin, 12/4/14

Career: 10, at Wake Forest, 1/4/14

Field Goal Attempts

Season: 16, vs. Wisconsin, 12/4/14 Career: 16*, vs. Wisconsin, 12/4/14

Free Throws

Season: 8, vs. Coppin State, 12/13/14

Career: 8*, vs. Coppin State, 12/13/14

Free Throw Attempts

Season: 10*, vs. UCLA, 12/18/14 Career: 13, vs. Missouri, 11/30/13

3-Point Field Goals

Season: 2, vs. Wisconsin, 12/4/14

Career: 2*, vs. Wisconsin, 12/4/14

3-Point Field Goal Attempts Season: 4, vs. Wisconsin, 12/4/14

Career: 4, vs. Wisconsin, 12/4/14

Minutes

Season: 34, at Middle Tenn., 11/17/14 Career: 35, vs. Richmond, 11/10/13

*Recorded more than once with most recent

BOX SCORES

OAKLAND vs MIAMI 11/14/14 1:45 at BankU	Inite	ed Cent	ter Co	ral Gab	les,	Fla								
OAKLAND 53 • 0-1														
P.1		Total	3-Ptr			boun								
## Player	_			FT-FTA					TP			Blk		
35 RUSSELL, Sinclair	f	2-9	0-1	0-1	2	3	5	3	4	1	4	1	0	16
44 NASH, Olivia	f	10-17	3-8	1-1	10	4	14	1	24	1	1	0	2	34
03 POPKEY, Elena	g	2-11	1-4	2-2	1	6	3 6	1	7	2	5	0	2	30
21 ANDERSON, Nola 22 APSEY, Peyton	g	1-9 2-4	0-1 2-4	4-5 0-0	0	3	4	1	6	2	1		3	35
	g	0-4	0-0	1-2	0	0	0	1	1	1	3	0	0	15
02 TAYLOR, Korrin 11 MINIFEE, Zakiva		0-4	0-0	1-2	2	1	3	1	1	2	- 3	0	3	16
23 SOMERFIELD, Leah		2-5	0-0	0-1	0	4	4	5	4	1	2	0	0	13
32 CARLTON, Amy		0-1	0-0	0-0	0	2	2	0	0	0	0	0	0	13
Team		5.1	0-1	J -0	1	2	3	3					U	,
Totals		19-62	6-19	9-14	17	27	44	16	53	12	19	1	11	200
3FG % 1st Half: 2-7 28.6% FT % 1st Half: 6-9 66.7% MIAMI 66 • 1-0			-5 60.0		ne:	9-14	64	.6% .3%					F	ebound: 0
		Total	3-Ptr		Ret	boun								
		FG-FGA	FG-FGA	FT-FTA	Off	Def		PF	TP	Α	TO	Blk	Stl	Min
21 Jassany Williams	f	0-5	0-0	0-0	2	3	5	0	0	0	0	2	0	14
21 Jassany Williams 03 Jessica Thomas		0-5 3-9	0-0 1-6	0-0	2 0	3 2	5	0	7	0	0	2	0	14 29
21 Jassany Williams 03 Jessica Thomas 10 Michelle Woods	f g q	0-5 3-9 1-5	0-0 1-6 1-3	0-0 0-0 2-2	2 0 1	3 2 3	5 2 4	0 3 3	0 7 5	0 4 2	2 2	2 0 0	0 1	14 29 29
21 Jassany Williams 03 Jessica Thomas 10 Michelle Woods 23 Adrienne Motley	f g q	0-5 3-9 1-5 9-15	0-0 1-6 1-3 1-2	0-0 0-0 2-2 2-3	2 0 1	3 2 3 5	5 2 4 6	0 3 3	0 7 5 21	0 4 2 3	0 2 2 0	0 0 0	0 1 1 3	14 29 29 33
21 Jassany Williams 03 Jessica Thomas 10 Michelle Woods 23 Adrienne Motley 33 Suriya McGuire	f g q	0-5 3-9 1-5 9-15 4-10	0-0 1-6 1-3 1-2 1-2	0-0 0-0 2-2 2-3 3-7	2 0 1 1 4	3 2 3 5 6	5 2 4 6	0 3 3 3 0	0 7 5 21 12	0 4 2 3 0	0 2 2 0 2	0 0 0 1	0 1 1 3 3	14 29 29 33 29
Jassany Williams Jessica Thomas Michelle Woods Adrienne Motley Suriya McGuire Keyanna Harris	f g q	0-5 3-9 1-5 9-15 4-10 0-1	0-0 1-6 1-3 1-2 1-2 0-1	0-0 0-0 2-2 2-3 3-7 0-0	2 0 1 1 4 0	3 2 3 5 6 0	5 2 4 6 10	0 3 3 3 0 1	0 7 5 21 12 0	0 4 2 3 0	0 2 2 0 2	2 0 0 0 1	0 1 1 3 3 2	14 29 29 33 29 3
21 Jassany Williams 23 Jessica Thomas 24 Michelle Woods 25 Adrienne Motley 26 Suriya McGuire 27 Keyanna Harris 28 Niqia Greene	f g q	0-5 3-9 1-5 9-15 4-10 0-1 2-3	0-0 1-6 1-3 1-2 1-2 0-1 2-3	0-0 0-0 2-2 2-3 3-7 0-0 2-2	2 0 1 1 4 0	3 2 3 5 6 0	5 2 4 6 10 0	0 3 3 3 0 1	0 7 5 21 12 0 8	0 4 2 3 0 0	0 2 2 0 2 1	2 0 0 0 1 0	0 1 1 3 3 2	14 29 29 33 29 3 15
Jassany Williams Jessica Thomas Michelle Woods Adrienne Motley McGuire Keyanna Harris Nigia Greene Laura Quevedo	f g q	0-5 3-9 1-5 9-15 4-10 0-1 2-3 1-4	0-0 1-6 1-3 1-2 1-2 0-1 2-3 1-3	0-0 0-0 2-2 2-3 3-7 0-0 2-2 0-0	2 0 1 1 4 0 1 2	3 2 3 5 6 0 0 5	5 2 4 6 10 0 1	0 3 3 3 0 1 1	0 7 5 21 12 0 8	0 4 2 3 0 0 0	0 2 2 0 2 1 1 2	2 0 0 0 1 0 0	0 1 1 3 3 2 1 0	14 29 29 33 29 3 15 20
21 Jassany Williams 03 Jessica Thomas 04 Michelle Woods 23 Adrienne Motley 24 Adrienne Motley 25 Keyanna Harris 26 Niqia Greene 26 Laura Quevedo 27 Necole Sterling	f g q	0-5 3-9 1-5 9-15 4-10 0-1 2-3 1-4 0-1	0-0 1-6 1-3 1-2 1-2 0-1 2-3 1-3 0-1	0-0 0-0 2-2 2-3 3-7 0-0 2-2 0-0 0-0	2 0 1 1 4 0 1 2	3 2 3 5 6 0 0 5	5 2 4 6 10 0 1 7	0 3 3 3 0 1 1 1 2	0 7 5 21 12 0 8 3	0 4 2 3 0 0 0	0 2 2 0 2 1 1 2 0	2 0 0 0 1 0 0 0	0 1 1 3 3 2 1 0	14 29 29 33 29 3 15 20 9
21 Jassany Williams 30 Jessica Thomas 10 Michelle Woods 23 Adrienne Motley 30 Suriya McGuire 00 Keyanna Harris 01 Niqia Greene 12 Laura Quevedo 15 Necole Sterling 16 Khaila Prather	f g q	0-5 3-9 1-5 9-15 4-10 0-1 2-3 1-4 0-1 1-1	0-0 1-6 1-3 1-2 1-2 0-1 2-3 1-3 0-1 0-0	0-0 0-0 2-2 2-3 3-7 0-0 2-2 0-0 0-0 2-2	2 0 1 1 4 0 1 2 0	3 2 3 5 6 0 0 5 1	5 2 4 6 10 0 1 7 1	0 3 3 3 0 1 1 1 2 4	0 7 5 21 12 0 8 3 0 4	0 4 2 3 0 0 0 1 1	0 2 2 0 2 1 1 2 0 2	2 0 0 0 1 0 0 0	0 1 1 3 3 2 1 0 0	14 29 29 33 29 3 15 20 9
21 Jassany Williams 3 Jessica Thomas 3 Jessica Thomas 4 Michelle Woods 23 Adrienne Motley 6 Keyanna Harris 6 Niqia Greene 1 Laura Quevedo 15 Necole Sterling 6 Krykana Tather 7 Erykah Davenport	f g q	0-5 3-9 1-5 9-15 4-10 0-1 2-3 1-4 0-1	0-0 1-6 1-3 1-2 1-2 0-1 2-3 1-3 0-1	0-0 0-0 2-2 2-3 3-7 0-0 2-2 0-0 0-0	2 0 1 1 4 0 1 2	3 2 3 5 6 0 0 5	5 2 4 6 10 0 1 7	0 3 3 3 0 1 1 1 2	0 7 5 21 12 0 8 3	0 4 2 3 0 0 0	0 2 2 0 2 1 1 2 0	2 0 0 0 1 0 0 0	0 1 1 3 3 2 1 0	14 29 29 33 29 3 15 20 9
21 Jassany Williams 22 Jassica Thomas 23 Michelle Woods 23 Adrienne Motley 23 Suriya McGuire 26 Keyanna Harris 27 Niqia Greene 28 Laura Quevedo 29 Khaila Prather	f g q	0-5 3-9 1-5 9-15 4-10 0-1 2-3 1-4 0-1 1-1	0-0 1-6 1-3 1-2 1-2 0-1 2-3 1-3 0-1 0-0 0-0	0-0 0-0 2-2 2-3 3-7 0-0 2-2 0-0 0-0 2-2	2 0 1 1 4 0 1 2 0 0	3 2 3 5 6 0 0 5 1 1	5 2 4 6 10 0 1 7 1	0 3 3 3 0 1 1 1 2 4 2	0 7 5 21 12 0 8 3 0 4 6	0 4 2 3 0 0 0 1 1	0 2 2 0 2 1 1 2 0 2 4	2 0 0 0 1 0 0 0	0 1 3 3 2 1 0 0	14 29 29 33 29 3 15 20 9
22 Jassary Williams 20 Jassica Thomas 20 Michelle Woods 21 Adrienne Motley 21 Suriya McGuire 21 Suriya McGuire 22 Laura Quevedo 22 Laura Quevedo 23 King Greene 24 Laura Quevedo 25 Necole Sterling 26 Khalia Prather 26 Totals 27 Williams 27 Williams 27 Williams 27 Williams 28 Khalia Prather 27 Williams 27 Williams 28 Totals 28 Khalia Prather 27 Williams 29 January 20 January 20 January 21 Williams 21 January 22 Williams 23 January 24 January 25 Williams 26 January 26 Williams 27 Williams 27 Williams 27 Williams 28 Williams 29 Williams 20 Will	f g q g g g	0-5 3-9 1-5 9-15 4-10 0-1 2-3 1-4 0-1 1-1 3-5 24-59 half: 10 half: 8- ey, Puala	0-0 1-6 1-3 1-2 1-2 0-1 2-3 1-3 0-1 0-0 0-0 7-21	0-0 0-0 2-2 2-3 3-7 0-0 2-2 0-0 0-0 2-2 0-0 11-16	2 0 1 1 4 0 1 2 0 0	3 2 3 5 6 0 0 5 1 1 1 4 31 24-59 7-21	5 2 4 6 10 0 1 7 1 1 2 5 44	0 3 3 3 0 1 1 1 2 4 2	0 7 5 21 12 0 8 3 0 4 6	0 4 2 3 0 0 0 1 1 0	0 2 2 0 2 1 1 2 0 2 4	2 0 0 0 1 0 0 0 0	0 1 1 3 3 2 1 0 0 0 1	14 29 29 33 29 3 15 20 9 11 8
03 Jessica Thomas 10 Michelle Woods 21 Adrienne Motley 22 Adrienne Motley 30 Suriya McGuire 20 Keyanna Harris 21 Laura Quevedo 21 Necole Sterling 25 Khaila Prather 26 Erykah Davenport 27 Team 28 Totals 28 G % 12 Helf: 14-35 40.0% 37 6% 12 Helf: 7-17 41.2%	f g q g g g	0-5 3-9 1-5 9-15 4-10 0-1 2-3 1-4 0-1 1-1 3-5 24-59 half: 10 half: 8- ey, Puala	0-0 1-6 1-3 1-2 1-2 0-1 2-3 1-3 0-1 0-0 0-0 7-21	0-0 0-0 2-2 2-3 3-7 0-0 2-2 0-0 0-0 2-2 0-0 11-16	2 0 1 1 4 0 1 2 0 0 1 1 1 1 1 2	3 2 3 5 6 0 0 5 1 1 1 4 31 24-59 7-21	5 2 4 6 10 0 1 7 1 1 2 5 44	0 3 3 3 0 1 1 1 2 4 2	0 7 5 21 12 0 8 3 0 4 6	0 4 2 3 0 0 0 1 1 0	0 2 2 0 2 1 1 2 0 2 4	2 0 0 0 1 0 0 0 0	0 1 1 3 3 2 1 0 0 0 1	14 29 29 33 29 3 15 20 9 11 8
22 Jassany Williams 20 Jassica Thomas 21 Michelle Woods 22 Adrienne Mödey 23 Surlya McGuire 23 Surlya McGuire 24 Carrya McGuire 25 Nigla Greene 26 Laura Quevedo 26 Necole Sterling 26 Khalla Prather 27 Carrya McGuire 27 Carrya Mc	g g g g g g and 2nd 2nd 2nd 2nd 2nd 2nd 2nd 2nd 2nd 2	0-5 3-9 1-5 9-15 4-10 0-1 2-3 1-4 0-1 1-1 3-5 24-59 half: 10 half: 8- ey, Puala 4I-None.	0-0 1-6 1-3 1-2 1-2 0-1 2-3 0-1 0-0 0-0 7-21 1-24 41 1-24 41 1-3 61 1-3 61	0-0 0-0 2-2 2-3 3-7 0-0 2-2 0-0 0-0 2-2 0-0 11-16	2 0 1 1 4 0 1 2 0 0 1 1 1 1 1 2	3 2 3 5 6 0 0 5 1 1 4 31 24-59 7-21 11-16	5 2 4 6 10 0 1 7 1 1 2 5 44 40 33 68	0 3 3 3 0 1 1 1 2 4 2 2 20 .7% .8%	0 7 5 21 12 0 8 3 0 4 6	0 4 2 3 0 0 0 1 1 1 0 0	0 2 2 0 2 1 1 2 0 2 4	2 0 0 0 1 0 0 0 0 1 1 5	0 1 1 3 3 2 1 0 0 0 0 1	14 29 29 33 29 3 15 20 9 11 8 200 Deadball
22 Jassany Williams 20 Jassica Thomas 10 Michelle Woods 10 Michelle Woods 21 Adrienne Mödley 22 Adrienne Mödley 23 Adrienne Mödley 24 Karpanna Harris 25 Nicia Greene 26 Laura Quevedo 26 Parker 26 Parker 27 Team 26 Team 27 Totals 26 Team 27 Totals 27 Team 27 Totals 27 Team 28 Team 29 Team 20 Totals 20 Team 20	f g q g g g	0-5 3-9 1-5 9-15 4-10 0-1 2-3 1-4 0-1 1-1 3-5 24-59 half: 10 half: 8 ey, Puala 41-None.	0-0 1-6 1-3 1-2 1-2 0-1 2-3 1-3 0-1 0-0 0-0 7-21 7-21 1-24 41 1-4 0 1-3 61	0-0 0-0 2-2 2-3 3-7 0-0 2-2 0-0 0-0 2-2 0-0 11-16	2 0 1 1 4 0 1 2 0 0 1 1 1 1 1 2	3 2 3 5 6 0 0 5 1 1 1 4 31 24-59 7-21	5 2 4 6 10 0 1 7 7 1 1 2 5 44 4 40 3 3 3 3 6 8 8 8 8 8 8 8 8 8 8 8 8 8 8 8	0 3 3 3 0 1 1 1 2 4 2 20 .7% .8%	0 7 5 21 12 0 8 3 0 4 6	0 4 2 3 0 0 0 0 1 1 1 0 0	0 2 2 0 2 1 1 2 0 2 4	2 0 0 0 1 0 0 0 0 1 1 1	0 1 1 3 3 2 1 0 0 0 0 1	14 29 29 33 29 3 15 20 9 11 8

Arizona State vs MIAMI		e Gar						_						
11/25/14 7:04 p.m. at I	Bank	United	Center	r Cora	l Ga	bles,	, Fla	э.						
Arizona State 65 • 3-0														
		Total	3-Ptr		Reb	ound	s							
## Plaver		FG-FGA	FG-FGA	FT-FTA	Off	Def T	ot	PF	TP	Α	TO	Blk	Stil	Min
21 Brunner, Sophie	f	2-2	0-0	0-0	2	4	6	3	4	2	4	0	0	35
24 Moos, Kelsev	f	3-5	2-3	2-2	2	2	4	3	10	1	2	0	0	28
oo Hempen, Katie	q	6-13	3-8	2-2	1	1	2	4	17	2	2	0	1	24
10 Amukamara, Promise	a	4-9	1-1	4-8	2	1	3	4	13	2	1	0	0	22
23 Davis, Elisha	q	4-11	2-5	1-2	1	1	2	1	11	2	1	0	1	38
1 Hawkins, Arnecia		1-5	1-2	1-2	0	3	3	1	4	0	2	0	0	22
11 Amukamara, Peace		0-3	0-0	0-0	0	0	0	1	0	2	1	0	0	8
22 Dornstauder, Ouinn		2-3	0-0	0-0	1	3	4	1	4	0	2	2	0	14
3 Normen, Eliza		0-1	0-0	2-4	ô	2	2	ô	2	0	ō	ō	o	9
Team					3	2	5		i	ú	2			_
Totals		22-52	9-19	12-20	12			18	65	11	17	2	2	200
FT % 1st Half: 5-10 50.0% MIAMI 61 • 2-2	2nd	half: 7-		1% Gan		2-20		0%						1
		Total	3-Ptr			ound								
## Player			FG-FGA						TP		TO		Stl	Min
1 Jassany Williams	f	1-2	0-0	1-1	3	5	8	3	3	0	4	1	1	25
3 Jessica Thomas	g	2-4	0-1	1-2	0	0	0	3	5	2	5	0	1	18
s Nigia Greene	g	0-3	0-1	0-0	0	1	1	0	0	0	0	0	2	16
12 Laura Quevedo	g	1-3	1-2	3-4	2	7	9	3	6	1	1	1	0	27
23 Adrienne Motley	g	9-16	1-3	2-2	1	2	3		21	0	1	1	0	31
10 Michelle Woods		3-7	0-0	3-3	0	3	3	3	9	2	0	0	0	23
15 Necole Sterling		2-6	1-4	0-0	0	2	2	1	5	1	1	0	1	21
25 Khaila Prather		0-2	0-0	0-0	0	0	0	1	0	0	1	0	1	9
30 Erykah Davenport		2-2	0-0	0-1	1	1	2	2	4	0	1	1	1	7
33 Suriya McGuire		4-7	0-0	0-0	1	1	2	1	8	0	0	0	0	23
Team					2	3	5			_	1			
Totals		24-52	3-11	10-13	10	25 3	35 2	21	61	6	15	4	7	200
														eadba
FT % 1st Half: 6-8 75.0%	2nd 2nd	half: 1 half: 4	-28 57.1 -6 16.7 -5 80.0	% Gan	ne: :	4-52 3-11 0-13	27.3	3%					R	eboun 2
3FG % 1st Half: 2-5 40.0% FT % 1st Half: 6-8 75.0% Officials: Mark McClenney, Roy C rechnical fouls: Arizona State-Nuttendance: 584	2nd 2nd Sulbey one. N	half: 1 half: 4 an, Kevin	-6 16.7 -5 80.0 Dillard ne.	% Gan	ne: :	3-11	27.3	3% 9%						
3FG % 1st Half: 2-5 40.0% FT % 1st Half: 6-8 75.0% Officials: Mark McClenney, Roy G rechnical fouls: Arizona State-Ni Attendance: 584	2nd 2nd Sulbey one. N	half: 1 half: 4 an, Kevin IIAMI-Nor	-6 16.7 -5 80.0 Dillard ne.	% Gan	ne: :	8-11 0-13	27.3 76.9	3% 9% In	Off		2nd	Fac	st	2
3FG % 1st Half: 2-5 40.0% FT % 1st Half: 6-8 75.0% Officials: Mark McClenney , Roy G rechnical fouls: Arizona State-No Attendance: 584 Score by periods Arizona State	2nd 2nd Sulbey one. N	half: 1 half: 4 ran, Kevin IIAMI-Nor 2nd To 42 6	-6 16.7 -5 80.0 Dillard ne.	% Gan	ne: :	3-11	27.3 76.9	3% 9%	Off T/0 14	, c	2nd hance		st ak	Bench
3FG % 1st Half: 2-5 40.0%	2nd 2nd Sulbey one. N	half: 1 half: 4 ran, Kevin IIAMI-Nor 2nd To 42 6	-6 16.7 -5 80.0 Dillard ne.	% Gan	ne: 1	8-11 0-13 Points	27.3 76.9	In Paint	T/C	, c	hance	Bre	st ak	2 Bench

Fr 1, 11 13 70 70 70 70 70 70 70 7	ast FG - ASU 2nd-02:39, UM 2nd-00 argest lead - ASU by 6 2nd-14:04, U		10 1st-11	:24.					Score t Lead ch					
Vision V														
Total 3-Pt		cor	e Gai	me Tota	als Fi	nal	Statis	ics						
### Player		Banl	c United	Cente	r Cora	ıl Ga	bles,	Fla.						
September Sept	Wisconsin 54 • 1-5													
23 Johnson, Michala f 0-0 0-0 0-0 1 1 2 1 0 0 1 0 0														
35 Guizynski, Jacki f 6-7 2-2 4-4 0 2 2 1 18 1 3 0 1	# Player		FG-FGA	FG-FGA	FT-FTA	Off	Def To	PF	TP	Α	TO	Blk	Stl	Min
01 Whyte, Dakota g 2.5 0.0 0.0 0.0 0.3 3 3 4 1 6 1 1 0.0														9
ab Bauman, Nicole 6 -13 2-6 4-4 0 2 2 1.8 4 0 3 2 2 1.8 4 0 3 2 2 1.8 4 0 0 3 1 4 0 0 1 3 4 0 0 1 3 4 0 0 1 0 0 0 1 3 4 0 0 1 0 0 0 1 0 0 1 0 0 0 1 0 0 0 1 0 0 0 1 0 0 0 0 0 1 0 0 0 0 0 0 0 0 0 0 0 0 0 0 0 0 1 0 0 0 0 0 1 0 0 0 0 0 0 0 0 0 <t< td=""><td></td><td></td><td></td><td></td><td></td><td></td><td></td><td></td><td></td><td></td><td></td><td></td><td></td><td>31</td></t<>														31
22 Cichy, Tessa 2 -2 0 -0 3 -4 1 4 5 4 7 3 3 0 1														29
203 Brown, AnnMarie 0-0 0-0 0-0 0-0 1 3 4 0 0 1 1 0 0 2														40
222 McMorris, Cayla 22 0.1 0.0 0.4 4 2 0 1 2 1 0 0 0 0 4 4 2 0 1 2 1 0 0 0 0 4 4 3 7 0 6 1 0 0 0 0 0 0 0 0 0		g												26
282 Johnson, Malayna 25-5 0-0 1-2 0-4 4 3 7 0 6 1 0 1 1 0 1 1 0 1 1														14
Team														23
Totals			3-5	0-0	1-2				/	U		1	U	28
FG % 114 Half: 11-19 \$7.57%. 2ach buff: 8-16 \$5.07%. Came: 19-35 \$5.43 % FT % 114 Half: 12-19 \$7.57%. 2ach buff: 8-16 \$5.07%. Came: 19-35 \$5.43 % FT % 114 Half: 22 \$100.0 2nd half: 10-12 \$8.31 % Came: 12-14 \$8.7 % PT % 114 Half: 22 \$100.0 2nd half: 10-12 \$8.31 % Came: 12-14 \$8.7 % PT % 114 Half: 22 \$100.0 2nd half: 10-12 \$8.7 % PT % PT \$1.0 \$1.0 \$1.0 \$1.0 \$1.0 \$1.0 \$1.0 \$1.0			40.35	4.0	12.11							_	_	200
### ST ##	lotais		19-35	4-9	12-14	3	2/ 30	110	54	11	28	5	ы	200
Tf % 1st Haff: 22 100.0 2nd half: 10-12 81.3 % Game: 12-14 85.7 %														Deadba
MIAMI 66 • 5-2 Total 3-Ptr Rebounds Responded													R	eboun 2
221 Jassany Williams	MIAMI 66 • 5-2													
201 Section Thomas 9 1-11 1-6 2-2 1 0 1 2 5 1 2 0 2					l			Lee			***		اسم	
212 Laura Quevedo	# Player	•	FG-FGA	FG-FGA		Off	Def To							
232 Addrenne Motley	# Player 1 Jassany Williams		FG-FGA 4-8	FG-FGA 0-0	0-0	Off 3	Def To	2	8	0	1	1	2	29
33 Sur/va McGuire	Player Jassany Williams Jessica Thomas	g	FG-FGA 4-8 1-11	FG-FGA 0-0 1-6	0-0 2-2	Off 3	Def To 1 4 0 1	2	8 5	0	1	1	2	29 26
one Keyanna Harris 0-0 0-0 0-0 0 <td>Player Jassany Williams Jessica Thomas Laura Quevedo</td> <td>9</td> <td>FG-FGA 4-8 1-11 2-5</td> <td>FG-FGA 0-0 1-6 1-3</td> <td>0-0 2-2 2-2</td> <td>Off 3 1 4</td> <td>Def To 1 4 0 1 0 4</td> <td>2 2 1</td> <td>8 5 7</td> <td>0 1 2</td> <td>1 2 1</td> <td>1 0 0</td> <td>2 2 2</td> <td>29 26 25</td>	Player Jassany Williams Jessica Thomas Laura Quevedo	9	FG-FGA 4-8 1-11 2-5	FG-FGA 0-0 1-6 1-3	0-0 2-2 2-2	Off 3 1 4	Def To 1 4 0 1 0 4	2 2 1	8 5 7	0 1 2	1 2 1	1 0 0	2 2 2	29 26 25
os Nioja Greene 1-2 1-3 1-3 0-0 0 0 0 1 3 3 0 0 0 0 1 1 3 0 0 0 0 1 1 3 0 0 0 0	Player Plassany Williams Sessica Thomas Laura Quevedo Adrienne Motley	g g	FG-FGA 4-8 1-11 2-5 9-17	FG-FGA 0-0 1-6 1-3 1-3	0-0 2-2 2-2 2-2	Off 3 1 4 4	Def To 1 4 0 1 0 4 3 7	2 2 1	8 5 7 21	0 1 2 6	1 2 1 3	1 0 0	2 2 2 2	29 26 25 31
100 Michelle Woods 0-5 0-6 0-1 0-1 2 2 4 5 0 0 2 2 4 5 0 0 0 2 2 1 2 0 </td <td>Player Plassany Williams Plassica Thomas Laura Quevedo Adrienne Motley Suriya McGuire</td> <td>g g</td> <td>FG-FGA 4-8 1-11 2-5 9-17 7-16</td> <td>FG-FGA 0-0 1-6 1-3 1-3 2-4</td> <td>0-0 2-2 2-2 2-2 3-6</td> <td>Off 3 1 4 4</td> <td>Def To 1 4 0 1 0 4 3 7 1 2</td> <td>2 2 1 1</td> <td>8 5 7 21 19</td> <td>0 1 2 6 0</td> <td>1 2 1 3 0</td> <td>1 0 0 0</td> <td>2 2 2 2 5</td> <td>29 26 25 31 27</td>	Player Plassany Williams Plassica Thomas Laura Quevedo Adrienne Motley Suriya McGuire	g g	FG-FGA 4-8 1-11 2-5 9-17 7-16	FG-FGA 0-0 1-6 1-3 1-3 2-4	0-0 2-2 2-2 2-2 3-6	Off 3 1 4 4	Def To 1 4 0 1 0 4 3 7 1 2	2 2 1 1	8 5 7 21 19	0 1 2 6 0	1 2 1 3 0	1 0 0 0	2 2 2 2 5	29 26 25 31 27
25 Khalla Prather 0-1 0-0 0-0 1 1 2 0 0 0 0 0 De Frykah Davenport 0-0 0-0 0-0 0-0 0	Player Jassany Williams Jessica Thomas Laura Quevedo Adrienne Motley Suriya McGuire Keyanna Harris	g g	FG-FGA 4-8 1-11 2-5 9-17 7-16 0-0	FG-FGA 0-0 1-6 1-3 1-3 2-4 0-0	0-0 2-2 2-2 2-2 3-6 0-0	Off 3 1 4 4 1 0	Def To 1 4 0 1 0 4 3 7 1 2 0 0	2 2 1 1 1 0	8 5 7 21 19 0	0 1 2 6 0	1 2 1 3 0 1	1 0 0 0 0	2 2 2 2 5	29 26 25 31
200 En/kah Dawenport 0-0 0-0 0-0 0 2 2 0 0 0 0 0 0	Player Jassany Williams Jessica Thomas Laura Quevedo Adrienne Motley Suriya McGuire Keyanna Harris Nigia Greene	g g	FG-FGA 4-8 1-11 2-5 9-17 7-16 0-0 1-3	FG-FGA 0-0 1-6 1-3 1-3 2-4 0-0 1-3	0-0 2-2 2-2 2-2 3-6 0-0 0-0	Off 3 1 4 4 1 0 0	Def To 1 4 0 1 0 4 3 7 1 2 0 0	2 2 1 1 1 0	8 5 7 21 19 0 3	0 1 2 6 0 0	1 2 1 3 0 1	1 0 0 0 0 0	2 2 2 2 5 2	29 26 25 31 27 6
Team	Player Jassany Williams Jessica Thomas Laura Quevedo Adrienne Motley Wigner Keguire Keyanna Harris Niqia Greene Michelle Woods	g g	FG-FGA 4-8 1-11 2-5 9-17 7-16 0-0 1-3 0-5	FG-FGA 0-0 1-6 1-3 1-3 2-4 0-0 1-3 0-3	0-0 2-2 2-2 2-2 3-6 0-0 0-0	Off 3 1 4 4 1 0 0	Def To 1 4 0 1 0 4 3 7 1 2 0 0 0 0 2 4 0 0	2 2 1 1 1 1 0 1 5	8 5 7 21 19 0 3	0 1 2 6 0 0 0	1 2 1 3 0 1 0 2	1 0 0 0 0 0 0	2 2 2 2 5 2 0 2	29 26 25 31 27 6
Totals 25-72 7-27 9-12 21 13 34 17 66 9 11 2 18 76 41 418 15-41 36 36 32 34 37 66 9 11 2 18 376 41 418 15-51 35.69, 32 54 54 54 54 54 54 54 5	Player 1 Jassany Williams 13 Jessica Thomas 14 Jessica Thomas 15 Jessica Thomas 16 Jessica Thomas 17 Jessica Thomas 18 Jessica Thomas 18 Jessica Thomas 18 Jessica Thomas 18 Jessica Thomas 19	g g	FG-FGA 4-8 1-11 2-5 9-17 7-16 0-0 1-3 0-5 1-6	FG-FGA 0-0 1-6 1-3 1-3 2-4 0-0 1-3 0-3 1-5	0-0 2-2 2-2 2-2 3-6 0-0 0-0 0-0	Off 3 1 4 4 1 0 0 2	Def To 1 4 0 1 0 4 3 7 1 2 0 0 0 0 2 4 0 0	2 2 1 1 1 1 0 1 5	8 5 7 21 19 0 3 0 3	0 1 2 6 0 0 0	1 2 1 3 0 1 0 2	1 0 0 0 0 0 0 0	2 2 2 2 5 2 0 2	29 26 25 31 27 6 11
FG % 1st Half: 15-41 36.6% 2nd half: 10-31 32.3% Game: 25-72 34.7% If SG % 1st Half: 5-15 33.3% 2nd half: 2-12 16.7% Game: 7-27 25.9% R FT % 1st Half: 1-11 10.00. 2nd half: 8-11 22.7% Game: 9-12 75.0% Game: 9-12 75.0% Officials: Kathleen Lynch, Denise Brooks, Joseph Vaszuly exchical folia: Wisconsin-Hone. MIAMT-More.	rz Player 1 Jassany Williams 13 Jessica Thomas 13 Jessica Thomas 14 Jessica Thomas 15 Adrienne Motley 16 Suriya McGuire 16 Keyanna Harris 17 Niqia Greene 18 Michelle Woods 18 Necole Sterling 18 Khalla Prather	g g	FG-FGA 4-8 1-11 2-5 9-17 7-16 0-0 1-3 0-5 1-6 0-1	FG-FGA 0-0 1-6 1-3 1-3 2-4 0-0 1-3 0-3 1-5 0-0	0-0 2-2 2-2 2-2 3-6 0-0 0-0 0-0 0-0	Off 3 1 4 4 1 0 0 2 0 1	Def To 1 4 0 1 0 4 3 7 1 2 0 0 0 0 2 4 0 0 1 2 2 2	2 2 1 1 1 0 1 5 2 2	8 5 7 21 19 0 3 0 3	0 1 2 6 0 0 0 0	1 2 1 3 0 1 0 2 1	1 0 0 0 0 0 0 0	2 2 2 5 2 0 2 0	29 26 25 31 27 6 11 16
3FG % 1st Half: 5-15 33.3% 2nd half: 2-12 16.7% Game: 7-27 25.9% R FT % 1st Half: 1-1 100.0 2nd half: 8-11 72.7% Game: 9-12 75.0% Miclals: Kathleen Lynch, Denise Brooks, Joseph Vaszily échnical fouls: Wicconsin-None. MIAMI-None.	rz Player 1 Jassany Williams 13 Jessica Thomas 13 Jessica Thomas 14 Jessica Thomas 15 Jessica Thomas 16 Jessica Thomas 17 Jessica Thomas 18 Suriya McGuire 18 Keyanna Harris 18 Niqia Greene 18 Michelle Woods 18 Necole Sterling 18 Khalla Prather 19 Erykah Davenport Team	g g	FG-FGA 4-8 1-11 2-5 9-17 7-16 0-0 1-3 0-5 1-6 0-1 0-0	FG-FGA 0-0 1-6 1-3 1-3 2-4 0-0 1-3 0-3 1-5 0-0 0-0	0-0 2-2 2-2 2-2 3-6 0-0 0-0 0-0 0-0 0-0	Off 3 1 4 4 1 0 0 2 0 1 0 5	Def To 1 4 0 1 0 4 3 7 1 2 0 0 0 0 2 4 0 0 1 2 2 2 3 8	2 2 1 1 1 0 1 5 2 2	8 7 21 19 0 3 0 3 0	0 1 2 6 0 0 0 0 0	1 2 1 3 0 1 0 2 1 0 0	1 0 0 0 0 0 0 1 0 0	2 2 2 5 2 0 2 0 1	29 26 25 31 27 6 11 16 16 8 5
3FG % 1st Half: 5-15 33.3% 2nd half: 2-12 16.7% Game: 7-27 25.9% FT % 1st Half: 1-1 10.0 2nd half: 8-11 72.7% Game: 9-12 75.0% DTRiclals: Kathleen Lynch, Denise Brooks, Joseph Vaszily Fethnical fouls: Wisconsin-None. MIAMI-None.	rz Player 1 Jassany Williams 13 Jessica Thomas 13 Jessica Thomas 14 Jessica Thomas 15 Jessica Thomas 16 Jessica Thomas 17 Jessica Thomas 18 Suriya McGuire 18 Keyanna Harris 18 Niqia Greene 18 Michelle Woods 18 Necole Sterling 18 Khalla Prather 19 Erykah Davenport Team	g g	FG-FGA 4-8 1-11 2-5 9-17 7-16 0-0 1-3 0-5 1-6 0-1 0-0	FG-FGA 0-0 1-6 1-3 1-3 2-4 0-0 1-3 0-3 1-5 0-0 0-0	0-0 2-2 2-2 2-2 3-6 0-0 0-0 0-0 0-0 0-0	Off 3 1 4 4 1 0 0 2 0 1 0 5	Def To 1 4 0 1 0 4 3 7 1 2 0 0 0 0 2 4 0 0 1 2 2 2 3 8	2 2 1 1 1 0 1 5 2 2	8 7 21 19 0 3 0 3 0	0 1 2 6 0 0 0 0 0	1 2 1 3 0 1 0 2 1 0 0	1 0 0 0 0 0 0 1 0 0	2 2 2 5 2 0 2 0 1	29 26 25 31 27 6 11 16 16 8
Officials: Kathleen Lynch, Denise Brooks, Joseph Vaszily Technical fouls: Wisconsin-None. MIAMI-None.	12 Player 13 Jassany Williams 13 Jessica Thomas 24 Laura Quevedo 25 Adrienne Modey 26 McGuire 26 Keyanna Harris 27 Nicio Greene 28 Michelle Woods 28 Necole Sterling 38 Khalia Prather 29 Frykah Davenport Team Totals	g g g	FG-FGA 4-8 1-11 2-5 9-17 7-16 0-0 1-3 0-5 1-6 0-1 0-0	FG-FGA 0-0 1-6 1-3 1-3 2-4 0-0 1-3 0-3 1-5 0-0 0-0	0-0 2-2 2-2 2-2 3-6 0-0 0-0 0-0 0-0 0-0 0-0	Off 3 1 4 4 1 0 0 2 0 1 0 5	Def To 1 4 0 1 0 4 3 7 1 2 0 0 0 0 2 4 0 0 1 2 2 2 3 8 13 34	2 2 1 1 1 0 1 5 2 2 0	8 7 21 19 0 3 0 3 0	0 1 2 6 0 0 0 0 0	1 2 1 3 0 1 0 2 1 0 0	1 0 0 0 0 0 0 1 0 0	2 2 2 2 5 2 0 0 1	29 26 25 31 27 6 11 16 16 8 5
Fechnical fouls: Wisconsin-None. MIAMI-None.	Is Player Is Jassany Williams Jassica Thomas Laura Quevedo Ja Adrienne Modley Surviya McGuire Keyanna Harris Nicida Greene Michelle Woods Neconde Berthin Econdo Berthin Cerylah Davenport Team Totals Totals Totals 15-43 366% Surviya Harris 1-43 366% Surviya Harris 1-43 366% Surviya Harris 1-43 366% Surviya Harris 1-54 366% Surviya Harris 1-54 366%	g g g q	FG-FGA 4-8 1-11 2-5 9-17 7-16 0-0 1-3 0-5 1-6 0-1 0-0 25-72	FG-FGA 0-0 1-6 1-3 1-3 2-4 0-0 1-3 0-3 1-5 0-0 0-0 7-27	0-0 2-2 2-2 2-2 3-6 0-0 0-0 0-0 0-0 0-0 0-0 9-12	Off 3 1 4 4 4 1 0 0 2 0 1 1 0 5 2 2 1 1 1 1 1 1 1 1 1 1 1 1 1 1 1 1 1	Def To 1 4 0 1 0 4 3 7 1 2 0 0 0 0 2 4 0 0 1 2 2 2 3 8 13 34	2 2 1 1 1 0 1 5 2 2 0	8 7 21 19 0 3 0 3 0	0 1 2 6 0 0 0 0 0	1 2 1 3 0 1 0 2 1 0 0	1 0 0 0 0 0 0 1 0 0	2 2 2 2 5 2 0 0 0 1	29 26 25 31 27 6 11 16 16 8 5
echnical fouls: Wisconsin-None. MIAMI-None.	Is Player Is Jassany Williams Jassica Thomas Laura Quevedo Ja Adrienne Modley Surviya McGuire Keyanna Harris Nicida Greene Michelle Woods Neconde Berthin Econdo Berthin Cerylah Davenport Team Totals Totals Totals 15-43 366% Surviya Harris 1-43 366% Surviya Harris 1-43 366% Surviya Harris 1-43 366% Surviya Harris 1-54 366% Surviya Harris 1-54 366%	g g g q	FG-FGA 4-8 1-11 2-5 9-17 7-16 0-0 1-3 0-5 1-6 0-1 0-0 25-72	FG-FGA 0-0 1-6 1-3 1-3 2-4 0-0 1-3 0-3 1-5 0-0 0-0 7-27	0-0 2-2 2-2 2-2 3-6 0-0 0-0 0-0 0-0 0-0 0-0 9-12	Off 3 1 4 4 4 1 0 0 2 0 1 1 0 5 2 2 1 1 1 1 1 1 1 1 1 1 1 1 1 1 1 1 1	Def To 1 4 0 1 0 4 3 7 1 2 0 0 0 0 2 4 0 0 1 2 2 2 3 8 13 34	2 2 1 1 1 0 1 5 2 2 0	8 7 21 19 0 3 0 3 0	0 1 2 6 0 0 0 0 0	1 2 1 3 0 1 0 2 1 0 0	1 0 0 0 0 0 0 1 0 0	2 2 2 2 5 2 0 0 0 1	29 26 25 31 27 6 11 16 16 8 5
	Is Player II Jassany Williams Jassica Thomas Laura Quevedo Ja Adrienne Motley Surva McGuire Keyanna Harris Niqia Greene Michelle Woods Necole Sterling Shalia Pratie Erikah Davenport Team Totalis Gw 1st Half: 15-41 36.6%	g g g g q	FG-FGA 4-8 1-11 2-5 9-17 7-16 0-0 1-3 0-5 1-6 0-1 0-0 25-72 Half: 10 Half: 2-1 Half: 8-1	FG-FGA 0-0 1-6 1-3 1-3 2-4 0-0 1-3 0-3 1-5 0-0 0-0 7-27 1-3 1-5 1-3 1-5 1-5 1-7 1-7 1-7 1-7 1-7 1-7 1-7 1-7	0-0 2-2 2-2 2-2 3-6 0-0 0-0 0-0 0-0 0-0 0-0 9-12	Off 3 1 4 4 4 1 0 0 2 0 1 1 0 5 2 2 1 1 1 1 1 1 1 1 1 1 1 1 1 1 1 1 1	Def To 1 4 0 1 0 4 3 7 1 2 0 0 0 0 2 4 0 0 1 2 2 2 3 8 13 34	2 2 1 1 1 0 1 5 2 2 0	8 7 21 19 0 3 0 3 0	0 1 2 6 0 0 0 0 0	1 2 1 3 0 1 0 2 1 0 0	1 0 0 0 0 0 0 1 0 0	2 2 2 2 5 2 0 0 0 1	29 26 25 31 27 6 11 16 16 8 5
Attendance: 593	Iz Player 13. Jassany Williams 3 Jessica Thomas 2 Laura Quevedo 3 Suriva McGuire 3 Suriva McGuire 3 Suriva McGuire 5 Niqia Greene 6 Michelle Woods 5 Necole Sterling 5 Khalia Prather 6 Frykah Davenport Team 7 Totals 7 Ki Halth 12-41 36.6% 17 Ki Halth 11-1 100.0 Michalic Kattleen Lyrch, Denise 6 Linding Lindi	g g g g q	FG-FGA 4-8 1-11 2-5 9-17 7-16 0-0 1-3 0-5 1-6 0-1 0-0 25-72 Half: 10 Half: 2-1 Half: 2-2 Half: 2-3 Half: 2-3 Half: 3-3 Half:	FG-FGA 0-0 1-6 1-3 1-3 2-4 0-0 1-3 0-3 1-5 0-0 0-0 7-27 1-3 1-5 1-3 1-5 1-5 1-7 1-7 1-7 1-7 1-7 1-7 1-7 1-7	0-0 2-2 2-2 2-2 3-6 0-0 0-0 0-0 0-0 0-0 0-0 9-12	Off 3 1 4 4 4 1 0 0 2 0 1 1 0 5 2 2 1 1 1 1 1 1 1 1 1 1 1 1 1 1 1 1 1	Def To 1 4 0 1 0 4 3 7 1 2 0 0 0 0 2 4 0 0 1 2 2 2 3 8 13 34	2 2 1 1 1 0 1 5 2 2 0	8 7 21 19 0 3 0 3 0	0 1 2 6 0 0 0 0 0	1 2 1 3 0 1 0 2 1 0 0	1 0 0 0 0 0 0 1 0 0	2 2 2 2 5 2 0 0 0 1	29 26 25 31 27 6 11 16 16 8 5
Score by periods 1st 2nd Total In Off 2nd Fast	Is Player 13 Jassany Williams 13 Jessica Thomas 2 Laura Quevedo 13 Adrienne Modley 13 Suriya McGuire 16 Keyanna Harris 18 Nidal Greene 18 Nidal Greene 19 Nidal Greene 19 Nidal Brather 19 Khalia Prather 10 Khal	g g g g q	FG-FGA 4-8 1-11 2-5 9-17 7-16 0-0 1-3 0-5 1-6 0-1 0-0 25-72 Half: 10 Half: 2-1 Half: 2-2 Half: 2-3 Half: 2-3 Half: 3-3 Half:	FG-FGA 0-0 1-6 1-3 1-3 2-4 0-0 1-3 0-3 1-5 0-0 0-0 7-27 1-3 1-5 1-3 1-5 1-5 1-7 1-7 1-7 1-7 1-7 1-7 1-7 1-7	0-0 2-2 2-2 2-2 3-6 0-0 0-0 0-0 0-0 0-0 0-0 9-12	Off 3 1 4 4 4 1 0 0 2 0 1 1 0 5 2 2 1 1 1 1 1 1 1 1 1 1 1 1 1 1 1 1 1	Def To 1 4 0 1 0 4 3 7 1 2 0 0 0 0 2 4 0 0 1 2 2 2 3 8 13 34	2 2 1 1 1 0 1 5 2 2 0	8 7 21 19 0 3 0 3 0	0 1 2 6 0 0 0 0 0	1 2 1 3 0 1 0 2 1 0 0	1 0 0 0 0 0 0 1 0 0	2 2 2 2 5 2 0 0 0 1	29 26 25 31 27 6 11 16 16 8 5
Wisconein 27 27 54 Points Paint T/O Chance Break	Iz Player 13 Jassany Williams 2 Jaurs Quevedo 23 Jarria Quevedo 33 Adrienne Modey 13 Suriva McGuire 6 Keyanna Harris 6 Midale Harris 6 Midale Harris 6 Midale Pather 6 Midale Pather 6 Totals 7 Totals 7 Totals 7 Totals 7 Totals 7 The Half: 15-41 36.6% 7 Half Half: 15-11 10.00. 7 The Half: 15-11 1	g g g g q	FG-FGA 4-8 1-11 2-5 9-17 7-16 0-0 1-3 0-5 1-6 0-1 0-0 25-72 I half: 10 half: 2- thalf: 10 half: 2- thalf: 10 half: 2- thalf: 2- thalf: 2- thalf: 2- thalf: 2- thalf: 2- thalf: 2- thalf: 3- thalf: 3	FG-FGA 0-0 1-6 1-3 2-4 0-0 1-3 0-3 1-5 0-0 0-0 7-27 7-27 12 16.7 11 72.7 h Vaszily	0-0 2-2 2-2 2-2 3-6 0-0 0-0 0-0 0-0 0-0 0-0 9-12	Off 3 1 4 4 4 1 0 0 2 0 1 1 0 5 2 2 1 1 1 1 1 1 1 1 1 1 1 1 1 1 1 1 1	Def To 1 4 0 1 0 4 3 7 1 2 0 0 0 0 2 4 0 0 1 2 2 2 3 8 13 34	2 2 1 1 1 0 1 5 2 2 0 17 4.7%	8 5 7 7 21 19 0 3 0 3 0 0 0 666	0 1 2 6 0 0 0 0 0 0 0	1 2 1 3 0 1 0 2 1 0 0 0	1 0 0 0 0 0 0 0 0 0 0 0 0 0 0 0 0 2 0 0 0 0 0 0 0 0 0 0 0 0 0	2 2 2 2 5 2 0 0 1 18	29 26 25 31 27 6 11 16 16 8 5
MIAMI 36 30 66 WIS 24 11 3 6 UM 28 28 19 7	Iz Player 13. Jassany Williams 13. Jessica Thomas 2 Laura Quevedo 13. Adrisems Motley 14. Adrisems Motley 15. Niqia Greene 16. Michael Woods 16. Niqia Greene 16. Michael Woods 16. Kryanna Harris 16. Niqia Greene 16. Michael Woods 16. Kryanna Harris 16. Michael Woods 16. Kryanna Harris 16. Niqia Greene 16. Michael Woods 16. Niqia Greene 16. Michael Woods 16. Niqia Greene 16. Niqia Greene 16. Niqia Michael Woods	g g g g g q	FG-FGA 4-8 1-11 2-5 9-17 7-16 0-0 1-3 0-5 1-6 0-1 0-0 25-72 I half: 10 half: 2-1 half: 8-0 kks, Josep MI-None.	FG-FGA 0-0 1-6 1-3 2-4 0-0 1-3 0-3 1-5 0-0 0-0 7-27 1-31 32.3 1-5 1-7 1-7 1-7 1-7 1-7 1-7 1-7 1-7	0-0 2-2 2-2 2-2 3-6 0-0 0-0 0-0 0-0 0-0 0-0 9-12	Off 3 1 4 4 4 1 0 0 2 0 1 1 0 5 2 2 1 1 1 1 1 1 1 1 1 1 1 1 1 1 1 1 1	Def To 1 4 0 1 0 4 3 7 1 2 0 0 0 0 2 4 0 1 2 2 3 8 13 34 15-72 3 9-12 7	2 2 1 1 1 0 1 5 2 2 0 17 4.7%	8 5 7 7 21 19 0 3 3 0 0 0 0 666	0 1 2 6 0 0 0 0 0 0 0 0	1 2 1 3 0 1 0 2 1 0 0 111	1 0 0 0 0 0 0 0 0 0 0 0 0 0 0 0 0 0	2 2 2 2 5 2 0 0 1 1 18	29 26 25 31 27 6 11 16 16 8 5

MTAMT 48 • 1-1														
MIAMI 48 • 1-1		Total	3-Ptr		Dah	nun	de							
## Plaver			FG-FGA	ET-ETA				PF	TP		то	RIL	StI	Min
21 Jassany Williams	f	1-4	0-0	2-2	2	4	6	2	4	0	1	2	3	25
03 Jessica Thomas	q	6-16	3-6	2-3	0	2	2	2	17	0	3	0	0	29
10 Michelle Woods	q	2-8	0-2	7-13	1	3	4	4	11	0	3	0	1	28
23 Adrienne Motley	a	0-5	0-0	0-0	2	1	3	2	0	0	1	0	1	20
33 Suriva McGuire	a	2-7	0-2	2-2	1	5	6	2	6	3	1	2	1	34
00 Keyanna Harris	_	0-0	0-0	0-0	0	0	0	1	0	0	1	0	0	2
os Nigia Greene		3-7	2-5	2-2	0	3	3	2	10	0	2	0	1	19
12 Laura Quevedo		0-3	0-2	0-0	2	1	3	3	0	2	4	0	0	16
15 Necole Sterling		0-3	0-2	0-0	1	3	4	4	0	0	0	0	2	15
25 Khaila Prather		0-0	0-0	0-0	0	3	3	1	0	0	0	0	0	6
30 Erykah Davenport		0-0	0-0	0-0	0	2	2	1	0	0	2	1	0	6
Team					0	1	1				2			
Totals		14-53	5-19	15-22	9	28	37	24	48	5	20	5	9	200
3FG % 1st Half: 0-8 0.0% FT % 1st Half: 6-11 54.5%		half: 5-			ne: 5			.3%					R	ebound 4
Middle Tennessee 53 - 1			11 01.0	770 Gui	ne: 1	5-22	- 68	.2%						
Middle Tennessee 53 • 1				7.0 Gui				.2%						
		Total	3-Ptr		Reb	oun	ds .		трІ		TO	Rik	Stil	Min
## Player		Total			Reb	oun	ds .	.2% PF	TP 5	A 1	TO 3	Blk 0	Stl 1	Min 19
## Player 22 REUTER, Rebecca	1-1	Total FG-FGA	3-Ptr FG-FGA	FT-FTA	Reb	oun	ds Tot	PF						
## Player 22 REUTER, Rebecca	1-1	Total FG-FGA 2-6	3-Ptr FG-FGA 1-3	FT-FTA 0-0 0-2 0-0	Reb Off	Def 3 1	ds Tot 4 1	PF 4 4 2	5	1	3	0	1 0 0	19
## Player 22 REUTER, Rebecca 05 CASON, Shanice 10 SELLS, MacKenzie	1-1 f	Total FG-FGA 2-6 0-3	3-Ptr FG-FGA 1-3 0-2	FT-FTA 0-0 0-2	Reb Off	oun Def 3	ds Tot 4	PF 4 4	5	1	3	0	1	19 19
## Player 22 REUTER, Rebecca CASON, Shanice 10 SELLS, MacKenzie 24 DOW, China	f g	Total FG-FGA 2-6 0-3 1-2	3-Ptr FG-FGA 1-3 0-2 1-2	FT-FTA 0-0 0-2 0-0	Reb Off 1 0 1 2	Def 3 1	ds Tot 4 1 3 7	PF 4 4 2 2 2 2	5 0 3 18 17	1 3 0 1	2 2	0 0 0	1 0 0 2	19 19 15
## Player 22 REUTER, Rebecca 05 CASON, Shanice 10 SELLS, MacKenzie DOW, China 34 JONES, Olivia	f g g	Total FG-FGA 2-6 0-3 1-2 5-13 5-7 0-1	3-Ptr FG-FGA 1-3 0-2 1-2 1-6 2-4 0-1	FT-FTA 0-0 0-2 0-0 7-12	Reb Off 1 0 1 2	Def 3 1 2	ds Tot 4 1 3 7	PF 4 4 2 2 2 0	5 0 3 18 17 0	1 3 0 1 1	3 2 2 1 4	0 0 0 0	1 0 0 2 1	19 19 15 24 40 8
## Player 22 REUTER, Rebecca 55 CASON, Shanice 10 SELLS, MacKenzie 24 DOW, China 34 JONES, Olivia 55 SSOM, Abbey 12 EDWARDS, Brea	f g g	Total FG-FGA 2-6 0-3 1-2 5-13 5-7 0-1 2-6	3-Ptr FG-FGA 1-3 0-2 1-2 1-6 2-4 0-1 2-6	FT-FTA 0-0 0-2 0-0 7-12 5-6 0-0 0-0	Ret Off 1 0 1 2 1 0 0	3 1 2 5 10 0	ds Tot 4 1 3 7 11 0 4	PF 4 4 2 2 2 0 2	5 0 3 18 17 0 6	1 3 0 1 1 0 0	3 2 2 1 4 1 0	0 0 0 0 0	1 0 0 2 1 1	19 19 15 24 40 8 20
### Player 22 REUTER, Rebecca 05 CASON, Shanice 05 SELIS, MacKenzie 24 DOW, China 34 JONES, Olivia 05 SISSOM, Abbey 12 EDWARDS, Brea PETTY, Ty	f g g	Total FG-FGA 2-6 0-3 1-2 5-13 5-7 0-1 2-6 0-3	3-Ptr FG-FGA 1-3 0-2 1-2 1-6 2-4 0-1 2-6 0-2	FT-FTA 0-0 0-2 0-0 7-12 5-6 0-0 0-0 0-0	Reb Off 1 0 1 2 1 0 0 0	3 1 2 5 10 0 4	ds Tot 4 1 3 7 11 0 4 1	PF 4 4 2 2 2 0 2 1	5 0 3 18 17 0 6	1 3 0 1 1 0 0 4	3 2 2 1 4 1 0 2	0 0 0 0 0 0	1 0 0 2 1 1 0 0	19 19 15 24 40 8 20 17
zz Player REUTER, Rebecca SCASON, Shanice SELLS, MacKenzie DOW, China JONES, Olivia SISSOM, Abbey EDWARDS, Brea PETTY, Ty LYON, Gabby	f g g	Total FG-FGA 2-6 0-3 1-2 5-13 5-7 0-1 2-6 0-3 0-1	3-Ptr FG-FGA 1-3 0-2 1-2 1-6 2-4 0-1 2-6 0-2 0-0	FT-FTA 0-0 0-2 0-0 7-12 5-6 0-0 0-0 0-0 2-2	Ret Off 1 0 1 2 1 0 0 0	3 1 2 5 10 0 4 1	ds Tot 4 1 3 7 11 0 4 1	PF 4 4 2 2 2 2 0 2 1 1	5 0 3 18 17 0 6 0 2	1 3 0 1 1 0 0 4	3 2 2 1 4 1 0 2	0 0 0 0 0 0 0 0	1 0 0 2 1 1 0 0	19 19 15 24 40 8 20 17
## Player REUTER, Rebecca CASON, Shanice SELLS, MACKENZIE JONES, Olivia SISSOM, Abbey SISSOM, Abbey PETTY, Ty UNICAN, Gabby WILLIAMS, Caya WILLIAMS, Caya	f g g	Total FG-FGA 2-6 0-3 1-2 5-13 5-7 0-1 2-6 0-3 0-1 0-1	3-Ptr FG-FGA 1-3 0-2 1-2 1-6 2-4 0-1 2-6 0-2 0-0 0-0	FT-FTA 0-0 0-2 0-0 7-12 5-6 0-0 0-0 0-0 2-2 0-0	Ret Off 1 0 1 2 1 0 0 0 1	3 1 2 5 10 0 4 1 0	ds Tot 4 1 3 7 11 0 4 1 1	PF 4 4 2 2 2 2 0 2 1 1 3	5 0 3 18 17 0 6 0 2	1 3 0 1 1 0 0 4 0	3 2 2 1 4 1 0 2 1	0 0 0 0 0 0 0 0	1 0 0 2 1 1 0 0 1	19 19 15 24 40 8 20 17 15 6
zz Player REUTER, Rebecca CASON, Shanice SELLS, MacKenzle DOW, China JONES, Olivia SISSOM, Abbey EDWARDS, Brea PETTY, Ty LYON, Gabby WILLIAMS, Caya PORTER, Tianna	f g g	Total FG-FGA 2-6 0-3 1-2 5-13 5-7 0-1 2-6 0-3 0-1 0-1 1-1	3-Ptr FG-FGA 1-3 0-2 1-2 1-6 2-4 0-1 2-6 0-2 0-0 0-0	FT-FTA 0-0 0-2 0-0 7-12 5-6 0-0 0-0 0-0 2-2 0-0 0-1	Ret Off 1 0 1 2 1 0 0 0 0 1	3 1 2 5 10 0 4 1 0	ds Tot 4 1 3 7 11 0 4 1 1 1 1 2	PF 4 4 2 2 2 2 0 2 1 1 3 2	5 0 3 18 17 0 6 0 2 0 2	1 3 0 1 1 0 0 4 0 0	3 2 2 1 4 1 0 2 1 2	0 0 0 0 0 0 0 0	1 0 0 2 1 1 0 0 1	19 19 15 24 40 8 20 17 15 6
22 Player 23 REUTER, Rebecca 25 CASON, Shanice 10 SELLS, MacKenzie 24 DOW, Chia 24 DOW, Chia 25 JONES, Olivia 26 JONES, Olivia 27 JONES, Olivia 27 JONES, Olivia 28 JONES, Brea 29 PETTY, 21 LYON, Gabby 20 WILLIAMS, Caya 21 PORTER, Tianna 21 WARDEN, Caroline	f g g	Total FG-FGA 2-6 0-3 1-2 5-13 5-7 0-1 2-6 0-3 0-1 0-1	3-Ptr FG-FGA 1-3 0-2 1-2 1-6 2-4 0-1 2-6 0-2 0-0 0-0	FT-FTA 0-0 0-2 0-0 7-12 5-6 0-0 0-0 0-0 2-2 0-0	Ret Off 1 0 1 2 1 0 0 0 1 0 1 0	3 1 2 5 10 0 4 1 0 1 1	ds Tot 4 1 3 7 11 0 4 1 1 1 1 2	PF 4 4 2 2 2 2 0 2 1 1 3 2 1	5 0 3 18 17 0 6 0 2	1 3 0 1 1 0 0 4 0	3 2 2 1 4 1 0 2 1 2	0 0 0 0 0 0 0 0	1 0 0 2 1 1 0 0 1	19 19 15 24 40 8 20 17 15 6
Player Player Player Rebecca CASON, Shanice SELLS, MacKenzie DOW, China JONES, Olivia SISSOM, Abbey Player Player Rebecca SISSOM, Gabby WILLIAMS, Caya PORTER, Tianna WARDEN, Caroline Team	f g g	Total FG-FGA 2-6 0-3 1-2 5-13 5-7 0-1 2-6 0-3 0-1 0-1 1-1 0-1	3-Ptr FG-FGA 1-3 0-2 1-2 1-6 2-4 0-1 2-6 0-2 0-0 0-0 0-0	FT-FTA 0-0 0-2 0-0 7-12 5-6 0-0 0-0 0-0 2-2 0-0 0-1 0-0	Reb Off 1 0 1 2 1 0 0 0 0 1 0 0	3 1 2 5 10 0 4 1 1 0 1 1 1	ds Tot 4 1 3 7 11 0 4 1 1 1 1 2 1	PF 4 4 2 2 2 0 2 1 1 3 2 1 1	5 0 3 18 17 0 6 0 2 0 2	1 3 0 1 1 0 0 4 0 0 0	3 2 2 1 4 1 0 2 1 2 1 2 4	0 0 0 0 0 0 0 0 0	1 0 0 2 1 1 0 0 1 1	19 19 15 24 40 8 20 17 15 6 12 5
## Player 22 REUIFER, Rebecca CASON, Shanice CASON, Shanice 10 SELLS, MacKenzie DOW, China 34 JONES, Olivia 55 ISSON, Abbey 12 EDWARDS, Brea PETTY, TY 12 LVON, Gabby WILLIAMS, Caya 13 PORTER, Tianna Team Team Totalia	f g g g g	Total FG-FGA 2-6 0-3 1-2 5-13 5-7 0-1 2-6 0-3 0-1 0-1 1-1 0-1	3-Ptr FG-FGA 1-3 0-2 1-2 1-6 2-4 0-1 2-6 0-2 0-0 0-0 0-0 7-26	FT-FTA 0-0 0-2 0-0 7-12 5-6 0-0 0-0 0-0 2-2 0-0 0-1 0-0	Reb Off 1 0 1 2 1 0 0 0 0 1 1 0 0 0 7	Def 3 1 2 5 10 0 4 1 0 1 1 1 4 3 3	ds Tot 4 1 3 7 11 0 4 1 1 1 1 2 1 4	PF 4 4 4 2 2 2 0 0 2 1 1 3 3 2 1 1 25	5 0 3 18 17 0 6 0 2 0 2	1 3 0 1 1 0 0 4 0 0	3 2 2 1 4 1 0 2 1 2	0 0 0 0 0 0 0 0	1 0 0 2 1 1 0 0 1 1 0 1	19 19 15 24 40 8 20 17 15 6 12 5
22 REUTER, Rebecca CASON, Shanice 10 SELLS, MacKenzie 10 SELLS, MacKenzie 10 DOW, China 10 JONES, Olivia 10 JONES, Olivia 10 JONES, Olivia 12 EDWANDS, Brea 12 LVON, Gabby 10 WILLIAMS, Caya 13 WILLIAMS, Caya 13 WARDEN, Caroline Team 10 Totals 17 Was Half: 4-12 313,49 18 Was Half: 4-12 31,49 18 Wa	1-1 f g g g g	Total FG-FGA 2-6 0-3 1-2 5-13 5-7 0-1 2-6 0-3 0-1 0-1 1-1 0-1 16-45 lhalf: 8-half: 8-h	3-Ptr FG-FGA 1-3 0-2 1-2 1-6 2-4 0-1 2-6 0-2 0-0 0-0 0-0 0-0 7-26	FT-FTA 0-0 0-2 0-0 7-12 5-6 0-0 0-0 2-2 0-0 0-1 14-23 8% Gar	Reb Off 1 0 1 2 1 0 0 0 0 1 0 0	Def 3 1 2 5 10 0 4 1 1 1 4 33 6-45 7-26	ds Tot 4 1 3 7 11 0 4 1 1 1 1 2 1 4 4 4 0 1 1 1 1 1 1 1 1 1 1 1 1 1 1 1	PF 4 4 4 2 2 2 0 0 2 1 1 3 2 1 1 25 66% 99%	5 0 3 18 17 0 6 0 2 0 2	1 3 0 1 1 0 0 4 0 0 0	3 2 2 1 4 1 0 2 1 2 1 2 4	0 0 0 0 0 0 0 0 0	1 0 0 2 1 1 0 0 1 1 1 1 8	19 19 15 24 40 8 20 17 15 6 12 5
## Player 22 REUTER, Rebecca CASON, Shamice CASON, Shamice 24 DOW, China- 25 DOW, China- 26 DOW, China- 27 DOWN, China- 28 DOWN, China- 29 DOWN, China- 29 DOWN, China- 29 DOWN, China- 20 DO	f g g g g g g g g	Total FG-FGA 2-6 0-3 1-2 5-13 5-7 0-1 2-6 0-3 0-1 0-1 1-1 0-1 16-45 half: 8-half: 8-half: 7-s, Kevin Pennessee	3-Ptr FG-FGA 1-3 0-2 1-2 1-6 2-4 0-1 2-6 0-2 0-0 0-0 0-0 0-0 7-26 23 34.8 14 21.4 15 46.7	FT-FTA 0-0 0-2 0-0 7-12 5-6 0-0 0-0 2-2 0-0 0-1 14-23 8% Gar	Reb Off 1 0 1 2 1 0 0 0 1 0 1 0 0 7	Def 3 1 2 5 10 0 4 1 1 1 4 33 6-45 7-26	ds Tot 4 1 3 7 11 0 4 1 1 1 1 2 1 4 4 4 0 1 1 1 1 1 1 1 1 1 1 1 1 1 1 1	PF 4 4 4 2 2 2 0 0 2 1 1 3 2 1 1 25 66% 99%	5 0 3 18 17 0 6 0 2 0 2	1 3 0 1 1 1 0 0 4 0 0 0 0 0	3 2 2 1 4 1 0 2 1 2 1 2 4	0 0 0 0 0 0 0 0 0	1 0 0 2 1 1 0 0 1 1 1 1 1 8	19 19 15 24 40 8 20 17 15 6 12 5
## Player 22 REUTER, Rebecca CASON, Shanice 10 SELLS, MacKenzie 10 SELLS, MacKenzie 10 SELLS, MacKenzie 10 SELLS, MacKenzie 10 SELSON, Abbey 11 OMES, Oriola 10 SISSOM, Abbey 12 EDWARDS, Brea 12 EDWARDS, Brea 12 EDWARDS, Brea 13 PORTER, Tianna 14 PORTER, Tianna 15 PORTER, Tianna 16 PORTER, Tianna 17 Totals 18 Totals	f g g g g g g g g	Total FG-FGA 2-6 0-3 1-2 5-7 0-1 2-6 0-3 0-1 0-1 1-1 0-1 16-45 half: 3- half: 3- hal	3-Ptr FG-FGA 1-3 0-2 1-2 1-6 2-4 0-1 2-6 0-2 0-0 0-0 0-0 7-26 2-3 34.8 14 21.4 15 46.7 ethtel	FT-FTA 0-0 0-2 0-0 7-12 5-6 0-0 0-0 2-2 0-0 0-1 14-23 8% Gar	Reb Off 1 0 1 2 1 0 0 0 1 0 0 0 1 0 0 7 res 1 1 1 1 1 1 1 1 1 1 1 1 1 1 1 1 1 1 1	Def 3 1 2 5 10 0 4 1 1 1 4 33 6-45 7-26	ds Tot 4 1 3 7 11 0 4 1 1 1 2 1 4 4 4 4 0 6 6 6 6 6 6 6 6 6 6 6 6 6 6 6	PF 4 4 2 2 2 0 2 1 1 3 2 1 1 25 .6%,9%	5 0 3 18 17 0 6 0 2 0 2 0	1 3 0 1 1 1 0 0 4 0 0 0 0	3 2 2 1 4 1 0 2 1 2 1 2 4 2 2 5	0 0 0 0 0 0 0 0 0 0 0 0 0 0 1	1 0 0 0 1 1 1 8 8 st	19 19 15 24 40 8 20 17 15 6 12 5

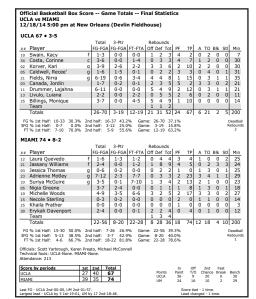
Official Basketball Box Score	e Gar	ne Tota	ıls Fi	nal	Statis	tics						
11/28/14 1:00 p.m. at Bank	United	Center	· I Cora	ıl Ga	bles,	Fla.						
, , ,			,		,							
Illinois State 44 • 0-5	Total	3-Ptr			nounds							
Dieves		FG-FGA				Lac	wal	٠.	***			
## Player							TP		TO			
03 CRUMP, Octavia f	3-6	0-0	0-3 6-8	1 2	2 3		10	0	3	3	0	25 24
11 HALL, Stekara g	2-12	0-3	0-0	0	3 5		6	0	7	0	0	31
24 WINGE, Katy g 32 STEWART, Taylor q	6-11	0-2	4-5	2	6 8		16	0	5	0	2	30
32 STEWART, Taylor g 45 FREEMAN, Mackenzie q	0-6	0-2	0-2	0	1 1		0	2	2	0	0	35
oi SMITH, Colleene	0-4	0-0	2-4	1	3 4		2	1	2	0	2	23
21 BESS, Zenobia	1-1	0-0	0-0	2	0 2		2	1	2	1	0	13
31 TOLAR, Kelli	1-3	0-1	0-0	0	1 1		2	0	2	0	0	19
Team	1-3	0-1	0-0	2	6 8			- 0	1	U	0	19
Totals	16-52	0-11	12-22	10			44	5	27	4	5	200
FG % 1st Half: 8-22 36.4% 2nd	half: 8-	30 26.7		ne: 1	6-52 3	0.8%						Deadball
	half: 0					0.0%					F	lebounds 6
FT % 1st Half: 8-11 72.7% 2nd	half: 4-	11 36.4	% Gan	ne: 1	2-22 5	4.5%						ь
MIAMI 95 • 3-2												
112A112 35 4 5 2	Total	3-Ptr		D of	oounds							
## Player		FG-FGA	CT.CTA			l ne	TP		то	DIIL	CHI	Min
21 Jassany Williams f	2-7	0-0	0-0	5	2 7		4	0	2	1	2	18
03 Jessica Thomas q	6-10	2-6	0-0	0	1 1		14	5	3	Ô	1	23
os Nigia Greene g	6-15	2-7	2-2	1	1 2		16	0		0	3	23
12 Laura Quevedo q	2-5	1-4	2-2	1	6		7	1	1	0	2	21
23 Adrienne Motlev q	7-9	1-1	1-3	2	2 4		16	2	Ô	0	1	18
00 Keyanna Harris	4-5	1-2	0-1	ō	2 2		9	3		1	2	17
10 Michelle Woods	4-11	0-3	0-0	2	4 6		8	1	2	0	1	20
15 Necole Sterling	3-4	1-2	0-0	2	1 3	0	7	3	1	0	3	19
25 Khaila Prather	1-5	0-0	0-1	2	3 5	2	2	0	2	1	0	15
30 Erykah Davenport	1-3	0-0	3-4	0	2 2	5	5	0	1	1	0	15
33 Suriya McGuire	3-6	1-2	0-0	2	2 4	2	7	1	0	0	2	11
Team				4	4 8	3						
Totals	39-80	9-27	8-13	21	30 5:	21	95	16	16	4	17	200
FG % 1st Half: 19-43 44.2% 2nd	half: 20	-37 54.1	% Gar	ne :	9-80 4	8 8%						Deadball
3FG % 1st Half: 4-12 33.3% 2nd	half: 5-					3.3%						lebounds
FT % 1st Half: 2-5 40.0% 2nd	half: 6	-8 75.0	% Gan	ne:	8-13 6	1.5%						1
Officials: Mark Hardcastle, Mark Behre	ns Frika	Herriman										
Technical fouls: Illinois State-None. M												
Attendance: 600												
Score by periods 1st	2nd Tr	otal				In	n	**	2nd	Fa		
		14			Points	Paint	T/	o c	Chance	Bre	aak	Bench
MIAMI 44		95			ILS	22 50	3		5 13	2)	6 38
PROFILE TT					UM	50	3:	/	13	2	1	38
Last FG - ILS 2nd-00:03, UM 2nd-00:23.	-22								0 time			

orth Florida vs MIAMI		e Gai												
1/21/14 8:00 p.m. at	Bani	kUnited	l Cente	r Cora	ıl Ga	ble	s, F	la.						
lorth Florida 53 • 1-2		Total	3-Ptr		D - 1	noun								
= Player				FT-FTA		oun Def		PF		١.	то			
	f	4-7	n-n	7-4	2	Der 3	1ot	2	TP 10	A 0	0	BIK 1	Sti	Min 31
ZAVECKAITE, Paulina RUMPH, Maiva	f	0-0	0-0	0-0	0	1	1	1	10	0	3	1	0	11
ROBINSON, Amber	f	0-3	0-0	2-4	0	4	4	1	2	1	1	0	3	27
WRIGHT, Brittney	a	3-8	0-0	0-0	0	1	1	3	6	3	1	0	0	32
SMITH, Destinee	9	3-13	1-4	6-6	1	ô	î	2	13	2	2	Ö	1	27
SHEPHERD, Sierra		1-2	0-0	0-0	0	0	0	1	2	3	1	0	0	12
FLORIN, Bailey		3-7	2-5	1-3	0	3	3	2	9	2	3	0	0	27
WARD, Flo		0-0	0-0	0-0	0	1	1	1	0	1	1	0	0	3
LEVINGS, Lindsey		3-5	1-3	0-0	0	1	1	1	7	0	0	0	0	8
WILLIAMS, Janea		1-3	0-0	0-0	0	2	2	1	2	0	1	1	0	9
3 JOHNSON, Kadesia		0-0	0-0	2-2	0	1	1	2	2	0	2	0	0	6 7
SPANE, Caitlyn		0-0	0-0	0-0	3	2	1 5	0	0	0		0	0	7
Team Totals		18-48	4-12	13-19	6	20	26	17	53	12	17	3	4	200
IAMI 81 • 2-1														
		Total	3-Ptr			oun								
		FG-FGA	FG-FGA		Off	Def	Tot	PF	TP		то		Sti	
Jassany Williams	f	FG-FGA 2-5	FG-FGA 0-0	2-2	Off 1	Def 0	Tot	2	6	0	3	0	2	19
Jassany Williams Jessica Thomas	f g	FG-FGA 2-5 4-7	FG-FGA 0-0 2-3	2-2 1-1	Off 1 0	Def 0 3	Tot 1	2	6	0	3	0	2	19
Jassany Williams Jessica Thomas Nigia Greene	f g g	FG-FGA 2-5 4-7 2-6	FG-FGA 0-0 2-3 1-5	2-2 1-1 2-2	0 0 0	0 3 2	Tot 1 3 2	1 0	6 11 7	0 5 2	3 0	0	2 1 2	19 20 22
Jassany Williams Jessica Thomas Nigia Greene Laura Quevedo	f g g	2-5 4-7 2-6 6-9	0-0 2-3 1-5 3-6	2-2 1-1 2-2 0-0	Off 1 0 0 2	Def 0 3 2 4	Tot 1 3 2 6	2 1 0 3	6 11 7 15	0 5 2	3 3 0 2	0 0 0	2 1 2 0	19 20 22 25
Jassany Williams Jessica Thomas Nigia Greene Laura Quevedo Adrienne Motley	f g g	FG-FGA 2-5 4-7 2-6 6-9 8-10	FG-FGA 0-0 2-3 1-5	2-2 1-1 2-2 0-0 3-3	0 0 0	0 3 2 4	Tot 1 3 2 6 4	2 1 0 3 0	6 11 7 15 21	0 5 2 1	3 0 2 0	0 0 0 0	2 1 2 0	19 20 22 25 22
Jassany Williams Jessica Thomas Jessica Thomas Ligia Greene Laura Quevedo Adrienne Motley Keyanna Harris	f g g	2-5 4-7 2-6 6-9	FG-FGA 0-0 2-3 1-5 3-6 2-2	2-2 1-1 2-2 0-0	Off 1 0 0 2 3	Def 0 3 2 4	Tot 1 3 2 6	2 1 0 3	6 11 7 15 21 2	0 5 2	3 3 0 2	0 0 0	2 1 2 0	19 20 22 25
Jassany Williams Jessica Thomas Nigia Greene Laura Quevedo Adrienne Motley Keyanna Harris Michelle Woods	f g g	FG-FGA 2-5 4-7 2-6 6-9 8-10 0-2	FG-FGA 0-0 2-3 1-5 3-6 2-2 0-0	2-2 1-1 2-2 0-0 3-3 2-2	Off 1 0 0 2 3 1	Def 0 3 2 4 1	Tot 1 3 2 6 4	2 1 0 3 0 3	6 11 7 15 21	0 5 2 1 1	3 0 2 0	0 0 0 0	2 1 2 0 0	19 20 22 25 22 15
1 Jassany Williams 3 Jessica Thomas 5 Nigia Greene 2 Laura Quevedo 3 Adrienne Motley 5 Keyanna Harris 6 Michelle Woods 5 Necole Sterling	f g g	FG-FGA 2-5 4-7 2-6 6-9 8-10 0-2 1-2	FG-FGA 0-0 2-3 1-5 3-6 2-2 0-0 0-1	2-2 1-1 2-2 0-0 3-3 2-2 0-0	0 0 0 2 3 1 1	Def 0 3 2 4 1 0 2 4 2	Tot 1 3 2 6 4 1 3	2 1 0 3 0 3 2	6 11 7 15 21 2 2 5	0 5 2 1 1 1 3	3 0 2 0 0	0 0 0 0 0 0	2 1 2 0 0 0	19 20 22 25 22 15 21
Jassany Williams 3 Jessica Thomas 5 Nigia Greene 6 Laura Quevedo 6 Adrienne Motley 6 Keyanna Harris 7 Michelle Woods 7 Necole Sterling 7 Khaila Prather 6 Erykah Davenport	f g g	FG-FGA 2-5 4-7 2-6 6-9 8-10 0-2 1-2 2-8 0-5 1-5	FG-FGA 0-0 2-3 1-5 3-6 2-2 0-0 0-1 1-3 0-0 0-0	2-2 1-1 2-2 0-0 3-3 2-2 0-0 0-0 3-4 0-0	Off 1 0 0 2 3 1 1 1 4	Def 0 3 2 4 1 0 2 4 2 3	Tot 1 3 2 6 4 1 3 5 6	2 1 0 3 0 3 2 1 3 3	6 11 7 15 21 2 2 2 5 3	0 5 2 1 1 1 3 1 0	3 3 0 2 0 0 0 3 1	0 0 0 0 0 0 0 0 0	2 1 2 0 0 0 0 0	19 20 22 25 22 15 21 14 13
Jassany Williams Jessica Thomas Singia Greene Laura Quevedo Adrienne Motley Keyanna Harris Michelle Woods Necole Sterling Khaila Prather Eryklah Davenport Suriya McGuire	f g g	FG-FGA 2-5 4-7 2-6 6-9 8-10 0-2 1-2 2-8 0-5	FG-FGA 0-0 2-3 1-5 3-6 2-2 0-0 0-1 1-3 0-0	2-2 1-1 2-2 0-0 3-3 2-2 0-0 0-0 3-4	Off 1 0 0 2 3 1 1 1 4 1 0	Def 0 3 2 4 1 0 2 4 2 3 3	Tot 1 3 2 6 4 1 3 5 6 4 3	2 1 0 3 0 3 2 1 3	6 11 7 15 21 2 2 5	0 5 2 1 1 1 3 1 0	3 0 2 0 0 0 3	0 0 0 0 0 0 0	2 1 2 0 0 0 0 0	19 20 22 25 22 15 21 14 13
Jassany Williams Jessica Thomas Nigia Greene Laura Quevedo Adrienne Motley Keyanna Harris Michelle Woods Necole Sterling Khalla Prather Erykah Davenport Suriya McGuire Team	f g g	FG-FGA 2-5 4-7 2-6 6-9 8-10 0-2 1-2 2-8 0-5 1-5 2-6	FG-FGA 0-0 2-3 1-5 3-6 2-2 0-0 0-1 1-3 0-0 0-0 1-3	2-2 1-1 2-2 0-0 3-3 2-2 0-0 0-0 3-4 0-0 2-4	Off 1 0 0 2 3 1 1 1 4 1 0 5	0 3 2 4 1 0 2 4 2 3 3	Tot 1 3 2 6 4 1 3 5 6 4 1 3 8	2 1 0 3 0 3 2 1 3 3 3	6 11 7 15 21 2 2 5 3 2 7	0 5 2 1 1 1 3 1 0 0	3 3 0 2 0 0 0 3 1 2	0 0 0 0 0 0 0 0 1 1	2 1 2 0 0 0 0 0 0	19 20 22 25 22 15 21 14 13 11 18
1 Jassany Williams 2 Jassica Thomas 5 Nigla Greene 5 Nigla Greene 6 Jaura Quevedo 6 Adrienne Motley 6 Keyanna Harris 7 Keyanna Harris 8 Necole Sterling 8 Necole Sterling 8 Necole Sterling 8 Necole Sterling 8 Totalis 8 Cole Stat Halt 8 15-31 48.4% 8 Totalis 8 Totalis 8 Totalis 9 Totalis 9 Totalis 9 Totalis 1 Finance Harris 1 Harris	f g g g g g g g g g	FG-FGA 2-5 4-7 2-6 6-9 8-10 0-2 1-2 2-8 0-5 1-5 2-6 d half: 13 d half: 13 d half: 9-eck, Will S	FG-FGA 0-0 2-3 1-5 3-6 2-2 0-0 0-1 1-3 0-0 1-3 10-23 13-4 38.2 12-3 38.2 12-3 13-6 1	2-2 1-1 2-2 0-0 3-3 2-2 0-0 0-0 3-4 0-0 2-4 15-18	Off 1 0 0 2 3 1 1 1 4 1 0	Def 0 3 2 4 1 0 2 4 2 3 3 3 2 7 8-65 0-23	Tot 1 3 2 6 4 1 3 5 6 4 1 3 8 4 4 4 3 8 4 4 4 4 3 4 4 4 4 4 4 4 4	2 1 0 3 0 3 2 1 3 3 3 3 3	6 11 7 15 21 2 2 2 5 3	0 5 2 1 1 1 3 1 0 0	3 3 0 2 0 0 0 3 1	0 0 0 0 0 0 0 0 0	2 1 2 0 0 0 0 0 0 0 0 1	19 20 22 25 22 15 21 14 13 11 18
1 Jassany Williams Jessica Thomas 5 Nigla Greene 5 Nigla Greene 6 Jaura Quevedo 3 Adrienne Motley 6 Keyanna Harris 6 Michelle Woods 7 Necole Stenling 7 Necole Stenling 7 Necole Stenling 7 Necole Stenling 8 Necole Stenling 9 Neco	f g g g g g g g g g	FG-FGA 2-5 4-7 2-6 6-9 8-10 0-2 1-2 2-8 0-5 1-5 2-6 d half: 13 d half: 13 d half: 9-eck, Will S	FG-FGA 0-0 2-3 1-5 3-6 2-2 0-0 0-1 1-3 0-0 1-3 10-23 13-4 38.2 12-3 38.2 12-3 13-6 1	2-2 1-1 2-2 0-0 3-3 2-2 0-0 0-0 3-4 0-0 2-4 15-18	Off 1 0 0 2 3 1 1 1 4 1 0 5	Def 0 3 2 4 1 0 2 4 2 3 3 3 2 7 8-65 0-23	Tot 1 3 2 6 4 1 3 5 6 4 1 3 8 4 4 4 3 8 4 4 4 4 3 4 4 4 4 4 4 4 4	2 1 0 3 0 3 2 1 3 3 3 3 3	6 11 7 15 21 2 2 5 3 2 7	0 5 2 1 1 1 3 1 0 0	3 3 0 2 0 0 0 3 1 2	0 0 0 0 0 0 0 0 1 1	2 1 2 0 0 0 0 0 0 0 0 1	19 20 22 25 22 15 21 14 13 11 18
1 Jassary Williams 2 Jessica Thomas 5 Nigla Greene 5 Nigla Greene 6 Jaura Quevedo 6 Adrienne Mottey 6 Mottey 6 Mottey 7	f g g g g g g g g s 2nn s 2nn Feone. N	FG-FGA 2-5 4-7 2-6 6-9 8-10 0-2 1-2 2-8 0-5 1-5 2-6 28-65 d half: 13 d half: 9 sck, Will S KIAMI-Nor	FG-FGA 0-0 2-3 1-5 3-6 2-2 0-0 0-1 1-3 0-0 1-3 10-23 10-23 38.2 10 90.0 ichreiber	2-2 1-1 2-2 0-0 3-3 2-2 0-0 0-0 3-4 0-0 2-4 15-18	Off 1 0 0 2 3 1 1 1 4 1 0 5	Def 0 3 2 4 1 0 2 4 2 3 3 3 27 28-65 0-23 5-18	Tot 1 3 2 6 4 1 3 5 6 4 4 3 8 4 4 8 3 8 3 8 3 8 4 8 8 8 8 8 8	2 1 0 3 0 3 2 1 3 3 3 3 3 3 2 1 1.3 3 3 3 3 1 1.5 1.5 1.5 1.5 1.5 1.5 1.5 1.5 1.5 1	6 11 7 15 21 2 2 2 5 3 2 7	0 5 2 1 1 1 3 1 0 0 2	3 3 0 2 0 0 0 3 1 2 1	0 0 0 0 0 0 0 0 0 1 1 0	2 1 2 0 0 0 0 0 0 0 0 1	19 20 22 25 22 15 21 14 13 11 18 200 Deadball ebounds
1 Jassany Williams Jessica Thomas Nigla Greene Laura Quevedo Adrienne Motley Keyanna Harris Michelle Woods Michelle Woods Khalla Parther Erykah Davenport Totals F6 % 1st Half: 15-31 48.4% F6 % 1st Half: 16-31 55.7% Totals Laura Greene Half Service S	g g g g g g g g g g g g g g g g g g g	FG-FGA 2-5 4-7 2-6 6-9 8-10 0-2 1-2 2-8 0-5 1-5 2-6 28-65 d half: 13 d half: 4-d half: 9-ck, Will S KIAMI-Nor	FG-FGA 0-0 2-3 1-5 3-6 2-2 0-0 0-1 1-3 0-0 0-0 1-3 10-23 1-34 38.2 1-2 33.3 1-34 38.2 1-2 33.3 1-34 38.2	2-2 1-1 2-2 0-0 3-3 2-2 0-0 0-0 3-4 0-0 2-4 15-18	Off 1 0 0 2 3 1 1 1 4 1 0 5	Def 0 3 2 4 1 0 2 4 2 3 3 3 2 7 8-65 0-23	Tot 1 3 2 6 4 1 3 5 6 4 4 3 8 4 4 8 3 8 3 8 3 8 4 8 8 8 8 8 8	2 1 0 3 0 3 2 1 3 3 3 3 3 3 2 1 1.3 3 3 3 3 3 3 3 3 3 3 3 3 3 3 3 3 3	6 11 7 15 21 2 2 2 5 3 2 7	0 5 2 1 1 1 3 1 0 0 2	3 3 0 2 0 0 0 3 1 2 1	0 0 0 0 0 0 0 0 0 1 1 0	2 1 2 0 0 0 0 0 0 0 0 1 1 8 8 8 8 8 8 8 8 8 8	19 20 22 25 22 15 21 14 13 11 18

Tulsa vs MIAMI L1/29/14 1:04 p.m. at E	Banl			als Fi r Cora										
Tulsa 57 • 3-3														
		Total	3-Ptr		Rel	boun	ds							
## Plaver		FG-FGA	FG-FGA	FT-FTA	Off	Def	Tot	PF	TP	Α	то	Blk	Sti	Min
3 WAKEFIELD, Erika	*	3-12	0-1	2-3	1	0	1	1	8	1	0	0	2	28
s WEBSTER, Antoinet	*	0-2	0-2	0-0	0	1	1	0	0	1	0	0	0	9
3 CLARK, Ashley	*	6-9	0-1	5-5	2	6	8	4	17	2	7	0	0	28
2 TURNER, Mariah	*	2-5	0-0	6-6	0	1	1	3	10	0	3	0	0	26
s BRADY, Kadan	*	1-6	1-2	0-2	0	5	5	3	3	3	1	0	3	37
o GROVEY, Kelsee		4-6	3-5	0-0	1	2	3	5	11	2	1	0	2	26
1 HOLMES, Jordyn		2-3	0-1	2-3	0	2	2	3	6	0	1	0	0	11
4 REID, Teanna		0-3	0-1	2-3	0	2	2	1	2	2	0	0	2	23
ı JINKS, Rickae		0-1	0-0	0-1	0	0	0	1	0	0	0	0	0	4
3 HUGHES, Ashley		0-0	0-0	0-0	0	0	0	0	0	0	0	0	0	1
4 CAMPBELL, Autura		0-0	0-0	0-2	0	1	1	3	0	0	1	0	0	7
Team					1	3	4		_					
Totals		18-47	4-13	17-25	5	23	28	24	57	11	14	0	9	200
FT % 1st Half: 11-15 73.3% 4IAMI 69 • 4-2	2ni	d half: 6		ı‰ Gar	ne: 1		-	1.0%						2
		Total	3-Ptr			boun								
# Player				FT-FTA					TP		TO		Stl	Min
3 Jessica Thomas	*	4-11	2-6	0-2	0	4	4	1	10	3	4	1	1	24
5 Nigia Greene	*	1-2	1-2	0-0	1	1	2	0	3	0	0	0	1	11
2 Laura Quevedo	*	1-2	0-0	0-0	0	2	12	2	12	1	1	0	0	16
Jassany Williams	*	5-9 6-13	0-0	2-2 5-6	6	6	12	3	17	0	0	1	0	30
3 Adrienne Motley	_	0-0	0-3		1	0	1	2	0	0	0	0	0	5
Keyanna Harris Michelle Woods		1-4	0-0	0-0	2	3	5	0	3	2	3	1	2	21
5 Necole Sterling		3-10	0-1	4-5	2	1	3	4	10	1	1	0	2	26
s Khaila Prather		0-0	0-3	2-4	1	3	4	2	2	1	1	0	0	10
Erykah Davenport		0-0	0-0	0-1	0	0	0	1	0	0	0	0	0	3
3 Suriva McGuire		4-9	0-0	2-6	3	2	5	3	10	2	1	0	0	24
Team		4-5	0-1	2-0	4	3	7	,	10	-	-	0		24
Totals		25-60	3-16	16-28	20	30	50	20	69	10	13	3	6	200
FG % 1st Half: 14-31 45.2% BFG % 1st Half: 2-9 22.2% FT % 1st Half: 11-18 61.1%	2nd 2nd	half: 11 half: 1 half: 5	-7 14.1 10 50.0	3% Gar	ne: 2 ne: ne: 1	3-16	18	.8%						Deadball sebounds 4
fficials: Maj Forsberg, Bob Ente echnical fouls: Tulsa-None. MIA ttendance: 558 ulsa - Grovey (Fouled out)	MI-N	one.												
			otal			Point		In Paint	O T/		2nd hanc	Fa		Rench
	30		57			TLS	ille .	18	1	1	4	-	3	19
IMAII	41	28 €	59			UM		36	9		25	- 7		25
										ied - I				

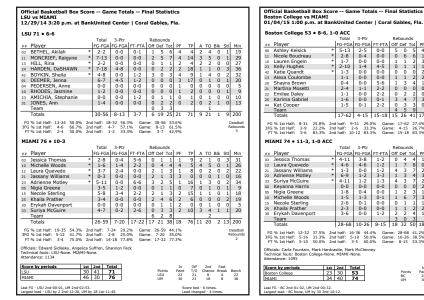
Coppin State vs MIAMI 12/13/14 1:00 p.m. at E	Bank	kUnited	Cente	r Cora	ıl Ga	bles	s, F	la.						
Coppin State 54 • 1-8														
oppin state 54 • 1-6		Total	3-Ptr		Dal	oun	de							
# Plaver			FG-FGA	FT-FTA				PF	TP	А	то	Blk	Stil	Min
3 HENDERSON, Tanaysa	*	3-7	0-2	1-4	1	5	6	1	7	3	3	0	0	31
o GRIFFIN.Amber	*	3-10	1-3	2-2	0	3	3	2	9	5	6	0	1	37
1 SAMUELS, Keena	*	4-9	1-1	2-3	1	3	4	2	11	3	7	0	3	33
3 SWAILS, Jordan	*	3-7	1-2	0-0	1	2	3	3	7	3	5	0	1	27
4 HARRIS,Bria	*	5-9	0-0	2-2	0	2	2	4	12	1	3	0	0	20
4 SMITH,D'Ajahnae		0-1	0-1	0-0	1	1	2	3	0	0	1	0	0	9
1 BEVERLY, Candice		1-4	0-1	0-0	0	2	2	1	2	0	1	0	0	21
z TAYONG,Omaah		3-4	0-0	0-1	0	3	3	4	6	0	0	0	0	19
4 ADEJINI,Oluwaseun		0-0	0-0	0-0	0	0	0	0	0	0	0	0	0	3
Team					4		10					_	_	
Totals		22-51	3-10	7-12	8	27	35	20	54	15	26	0	5	200
FG % 1st Half: 1-3 33.3% FT % 1st Half: 1-4 25.0%			!-7 28.6 i-8 75.0		ne:			.0% .3%					R	ebounds 0
IIAMI 70 • 7-2		Total	3-Ptr		Rel	noun	ds							
		Total FG-FGA	3-Ptr	FT-FTA		oun Def		PF	те	A	то	Blk	Stil	Min
# Player	*			FT-FTA 2-2				PF 1	TP 8	A 5	TO 1	Blk 0	Sti 3	Min 24
# Player 3 Jessica Thomas	*	FG-FGA	FG-FGA		Off	Def	Tot							
Player Jessica Thomas Laura Quevedo Jassany Williams	*	FG-FGA 2-8 2-8 2-3	FG-FGA 2-6 1-5 0-0	2-2 2-2 0-1	0ff 3 3	Def 2 4 2	Tot 2 7 5	1 1 3	8 7 4	5 0 0	1 1 1	0 2	3 0 2	24 25 16
Player Jessica Thomas Laura Quevedo Jassany Williams Adrienne Motley	*	2-8 2-8 2-8 2-3 4-7	FG-FGA 2-6 1-5 0-0 0-1	2-2 2-2 0-1 2-2	Off 0 3 3	Def 2 4 2 2	Tot 2 7 5	1 1 3 0	8 7 4 10	5 0 0 5	1 1 1	0 0 2 0	3 0 2 3	24 25 16 30
Player Jessica Thomas Laura Quevedo Jassany Williams Adrienne Motley Suriya McGuire	*	2-8 2-8 2-8 2-3 4-7 1-3	2-6 1-5 0-0 0-1 0-0	2-2 2-2 0-1 2-2 8-10	Off 0 3 3 1 2	Def 2 4 2 2 2	Tot 2 7 5 3 5	1 3 0 0	8 7 4 10 10	5 0 0 5 0	1 1 1 1 2	0 2 0 0	3 0 2 3 3	24 25 16 30 22
Player Jessica Thomas Laura Quevedo Jassany Williams Adrienne Motley Suriya McGuire Keyanna Harris	*	FG-FGA 2-8 2-8 2-3 4-7 1-3 1-2	FG-FGA 2-6 1-5 0-0 0-1 0-0 0-1	2-2 2-2 0-1 2-2 8-10 0-0	Off 0 3 3 1 2	Def 2 4 2 2 2 3 0	Tot 2 7 5 3 5	1 1 3 0 0	8 7 4 10 10	5 0 0 5 0	1 1 1 2 1	0 0 2 0 0	3 0 2 3 3	24 25 16 30 22 6
Player Jessica Thomas Laura Quevedo Jassany Williams Adrienne Motley Suriya McGuire Keyanna Harris Nigia Greene	*	FG-FGA 2-8 2-8 2-3 4-7 1-3 1-2 5-12	FG-FGA 2-6 1-5 0-0 0-1 0-0 0-1 1-8	2-2 2-2 0-1 2-2 8-10 0-0 0-0	Off 0 3 3 1 2 1 0	Def 2 4 2 2 2 3 0 3	Tot 2 7 5 3 5 1	1 1 3 0 0 0	8 7 4 10 10 2 11	5 0 0 5 0 1	1 1 1 2 1 2	0 0 2 0 0 0	3 0 2 3 3 1	24 25 16 30 22 6 17
Player Jassica Thomas Laura Quevedo Jassany Williams Adrienne Motley Suriya McGuire Keyanna Harris Nigia Greene Michelle Woods	*	FG-FGA 2-8 2-8 2-3 4-7 1-3 1-2 5-12 0-2	FG-FGA 2-6 1-5 0-0 0-1 0-0 0-1 1-8 0-1	2-2 2-2 0-1 2-2 8-10 0-0 0-0	Off 0 3 3 1 2 1 0	Def 2 4 2 2 3 0 3	Tot 2 7 5 3 5 1 3	1 1 3 0 0 0 1 3	8 7 4 10 10 2 11 0	5 0 0 5 0 1 0	1 1 1 1 2 1 2 0	0 0 2 0 0 0	3 0 2 3 3 1 3 2	24 25 16 30 22 6 17
# Player 3 Jessica Thomas 2 Laura Quevedo 1 Jassany Williams 3 Adrienne Motley 3 Suriya McGuire 6 Keyanna Harris 5 Nigia Greene 6 Michelle Woods 5 Necole Sterling	*	FG-FGA 2-8 2-8 2-3 4-7 1-3 1-2 5-12 0-2 2-7	FG-FGA 2-6 1-5 0-0 0-1 0-0 0-1 1-8 0-1 2-6	2-2 2-2 0-1 2-2 8-10 0-0 0-0 0-2 2-2	Off 0 3 3 1 2 1 0 1	Def 2 4 2 2 3 0 3 1 2	Tot 2 7 5 3 5 1 3 2 2	1 1 3 0 0 0 1 3 2	8 7 4 10 10 2 11 0 8	5 0 0 5 0 1 0	1 1 1 2 1 2 0	0 0 2 0 0 0 0 0	3 0 2 3 3 1 3 2	24 25 16 30 22 6 17 18 14
# Player Jessica Thomas Laura Quevedo Jassany Williams Adrienne Motley Suriya McGuire Keyanna Harris Nigia Greene Michelle Woods Necole Sterling Khalia Prather	*	FG-FGA 2-8 2-8 2-3 4-7 1-3 1-2 5-12 0-2 2-7 2-4	FG-FGA 2-6 1-5 0-0 0-1 0-0 0-1 1-8 0-1 2-6 0-0	2-2 2-2 0-1 2-2 8-10 0-0 0-0 0-2 2-2 1-2	Off 0 3 3 1 2 1 0 1 0 1	Def 2 4 2 2 3 0 3 1 2 3	Tot 2 7 5 3 5 1 3 2 2 4	1 1 3 0 0 0 1 3 2	8 7 4 10 10 2 11 0 8 5	5 0 0 5 0 1 0 1 0	1 1 1 1 2 1 2 0 1 4	0 0 2 0 0 0 0 0	3 0 2 3 3 1 3 2 1 0	24 25 16 30 22 6 17 18 14
2 Player 3 Jessica Thomas 2 Laura Quevedo 1 Jassany Williams 3 Adrienne Motley 3 Suriya McGuire 6 Keyanna Harris 5 Nigia Greene 6 Michelle Woods 5 Necole Sterling 5 Khaila Prather 6 Erykah Davenport	*	FG-FGA 2-8 2-8 2-3 4-7 1-3 1-2 5-12 0-2 2-7	FG-FGA 2-6 1-5 0-0 0-1 0-0 0-1 1-8 0-1 2-6	2-2 2-2 0-1 2-2 8-10 0-0 0-0 0-2 2-2	Off 0 3 3 1 2 1 0 1 0 1	Def 2 4 2 2 3 0 3 1 2 3 4	Tot 2 7 5 3 5 1 3 2 2 4 5	1 1 3 0 0 0 1 3 2	8 7 4 10 10 2 11 0 8	5 0 0 5 0 1 0	1 1 1 2 1 2 0	0 0 2 0 0 0 0 0	3 0 2 3 3 1 3 2	24 25 16 30 22 6 17 18 14
# Player Jessica Thomas Laura Quevedo Jassany Williams Adrienne Motley Suriya McGuire Keyanna Harris Nigia Greene Michelle Woods Necole Sterling Khalia Prather	*	FG-FGA 2-8 2-8 2-3 4-7 1-3 1-2 5-12 0-2 2-7 2-4	FG-FGA 2-6 1-5 0-0 0-1 0-0 0-1 1-8 0-1 2-6 0-0 0-0	2-2 2-2 0-1 2-2 8-10 0-0 0-0 0-2 2-2 1-2	Off 0 3 3 1 2 1 0 1 0 1 1 2	Def 2 4 2 2 3 0 3 1 2 3 4 0	Tot 2 7 5 3 5 1 3 2 2 4	1 1 3 0 0 0 1 3 2	8 7 4 10 10 2 11 0 8 5	5 0 0 5 0 1 0 1 0	1 1 1 2 1 2 0 1 4 2	0 0 2 0 0 0 0 0 1 1	3 0 2 3 3 1 3 2 1 0	24 25 16 30 22 6 17 18 14
z Player 3 Jessica Thomas 3 Jessica Thomas 2 Laura Quevedo 1 Jassany Williams 3 Adrienne Motley 3 Suriya McGuire Keyanna Harris 5 Necole Sterling 5 Michelle Woods 5 Necole Sterling 5 Khaila Prather 6 Erykah Davenport Team 7 Totalis 6 % 1st Half: 13-36 32-6% 6 % 1st Half: 13-36 6-7% 6 fivial their: 812 66-7% 6 fivial their: 812 66-7% 6 fixial their: 812 66-7%	* * * * * * * * *	FG-FGA 2-8 2-8 2-8 4-7 1-3 1-2 5-12 0-2 2-7 2-4 2-4 2-4 23-60 d half: 12 d half: 12 d half: 10 uye, John	FG-FGA 2-6 1-5 0-0 0-1 1-8 0-1 2-6 0-0 0-0 6-28 1-2-26 1-2-25 1-2 Akins	2-2 2-2 0-1 2-2 8-10 0-0 0-0 0-2 2-2 1-2 1-4 18-27	Off 0 3 3 1 2 1 0 1 1 1 2 1 1 0 1 1 2 1 1 2 1 1 1 1	Def 2 4 2 2 3 0 3 1 2 3 4 0 26:3-606	Tot 2 7 5 3 5 1 3 2 2 4 5 5 2 41 38 21	1 3 0 0 0 1 3 2 0 3 14 .3%	8 7 4 10 10 2 11 0 8 5	5 0 0 5 0 1 0 1 0	1 1 1 2 1 2 0 1 4 2	0 0 2 0 0 0 0 0 1 1	3 0 2 3 3 3 1 1 3 2 1 0 1	24 25 16 30 22 6 17 18 14 12 16
# Player 3 Jessica Thomas 3 Jessica Thomas 1 Jessica Thomas 1 Jessica Thomas 1 Jessica Thomas 3 Jeriya McGuire 6 Keyanna Harris 7 Nija Greene 7 Nija Greene 8 Nija Greene 8 Nija Greene 8 Nija Greene 8 Nija Greene 1 Nija Greene 1 Nija Jessica Thomas 1 Nija Jessica Thomas 1 Totals	* * * * * * * * * * * * * * * * * * *	FG-FGA 2-8 2-8 2-3 4-7 1-3 1-2 5-12 0-2 2-7 2-4 2-4 2-4 1 half: 12 3 half: 10 uye, John	FG-FGA 2-6 1-5 0-0 0-1 0-0 0-1 1-8 0-1 2-6 0-0 0-0 6-28 1-26 46.2 12 25.6 1-15 Akins on.	2-2 2-2 0-1 2-2 8-10 0-0 0-0 0-2 2-2 1-2 1-4 18-27	Off 0 3 3 1 2 1 0 1 1 1 2 1 1 0 1 1 2 1 1 2 1 1 1 1	Def 2 4 2 2 3 0 3 1 2 3 4 0 26:3-606	Tot 2 7 5 3 5 1 3 2 2 4 5 5 2 41 38 21	1 3 0 0 0 1 3 2 0 3 14 .3%	8 7 4 10 10 2 11 0 8 5 5	5 0 0 5 0 1 0 1 0 1 0	1 1 1 2 1 2 0 1 4 2	0 0 2 0 0 0 0 0 1 1	3 0 2 3 3 3 1 1 3 2 1 0 1	24 25 16 30 22 6 17 18 14 12 16
30 Jessica Thomas 21 Laura Quevedo 11 Jassany Williams 3 Adrisense Modley 13 Adrisense Modley 14 Modern 15 Migla Greene 16 Michelle Woods 16 Necole Sterling 16 Michaelle Woods 16 Necole Sterling 16 Michaelle Woods 16 Necole Sterling 16 Michaelle Woods 16 Micha	* * * * * * * * * * * * * * * * * * *	FG-FGA 2-8 2-8 2-8 2-3 4-7 1-3 1-2 5-12 0-2 2-7 2-4 2-4 23-60 d half: 12 d half: 3-3 d half: 10 uye, John IIAMI-Nor	FG-FGA 2-6 1-5 0-0 0-1 1-8 0-1 2-6 0-0 0-0 6-28 1-2-26 1-2-25 1-2 Akins	2-2 2-2 0-1 2-2 8-10 0-0 0-0 0-2 2-2 1-2 1-4 18-27	Off 0 3 3 1 2 1 0 1 1 1 2 1 1 0 1 1 2 1 1 2 1 1 1 1	Def 2 4 2 2 3 0 3 1 2 3 4 0 26:3-606	Tot 2 7 5 3 5 1 3 2 2 4 5 5 2 4 4 1 8 2 1 6 6 6 6	1 3 0 0 0 1 3 2 0 3 14 .3%	8 7 4 10 10 2 11 0 8 5 5	5 0 0 5 0 1 0 1 0 1 0	1 1 1 2 1 2 0 1 4 2	0 0 2 0 0 0 0 0 0 1 1 1	3 0 2 3 3 1 1 3 2 1 0 1 1 1 1 1 1 1 1 1 1 1 1 1 1 1 1 1	24 25 16 30 22 6 17 18 14 12 16

BOX SCORES



Official Basketball Box S	cor	e Gar	ne Tota	ıls Fi	nal S	Statis	tics						
MIAMI vs Tulane													
12/19/14 7:00 pm at Ne	3W C)rieans	(Devin	1 Fleiui	nous	e)							
MIAMI 65 • 8-3													
		Total	3-Ptr			ounds	1	1					
## Player	_		FG-FGA					TP		TO			
3 Jessica Thomas	*	2-6	0-3	1-3	1		3 2	5	1	5	0	4	24
2 Laura Quevedo	*	0-1	0-0	0-0	0		0 3	0	0	1	0	1	13
Jassany Williams	*	3-6	0-0	4-6	5		9 3	10	1	2	2	2	29
3 Adrienne Motley	*	6-13	3-6	2-2	1		3 1	17	1	0	0	2	33
3 Suriya McGuire	*	1-6	0-0	2-4	1		8 3	4	5	5	0	1	29
o Keyanna Harris		0-0	0-0	0-0	0		0 1	0	0	1	0	0	2
s Nigia Greene		0-5	0-4	0-0	0		0 2	0	0	1	0	0	10
Michelle Woods		1-3	0-1	3-6	0		2 5	5	1	2	0	3	21
5 Necole Sterling		8-13	4-5	0-2	4	2	6 4	20	1	2	1	2	27
s Khaila Prather		0-0	0-0	0-0	0		0 1	0	0	1	0	0	1
Erykah Davenport		2-4	0-0	0-2	0		0 1	4	0	2	0	2	11
Team					2		2						
Totals	_	23-57	7-19	12-25	14	19 3	3 26	65	10	22	3	17	200
FT % 1st Half: 4-12 33.3% Fulane 70 • 9-1	2nc		13 61.5	% Gan		2-25 ·							teboun 8
Γulane 70 • 9-1	2nc	Total	3-Ptr		Reb	ounds		теІ		70	עום		8
Fulane 70 • 9-1 ### Player	2nd	Total FG-FGA	3-Ptr FG-FGA	FT-FTA	Reb Off I	ounds	t PF	TP 18		TO 4		StI	8 Min
Fulane 70 • 9-1 ## Player MORGAN, Kolby		Total FG-FGA 5-7	3-Ptr		Reb	ounds Def To	t PF	18	4	TO 4	Blk 0	Sti 4	Min 30
Fulane 70 • 9-1 ## Player ## MORGAN, Kolby ## BLAGG, Danielle	*	Total FG-FGA 5-7 2-9	3-Ptr FG-FGA 0-1 2-4	FT-FTA 8-8 1-2	Reb Off I	ounds Def To 4	t PF 7 1 3 1	18 7	4	4	0	Stl 4	Min 30 23
Fulane 70 • 9-1 ## Player ## MORGAN, Kolby ## BLAGG, Danielle ## DALE, Tiffany	*	Total FG-FGA 5-7 2-9 3-4	3-Ptr FG-FGA 0-1 2-4 0-0	FT-FTA 8-8 1-2 3-4	Reb Off I	Def To	pF 7 1 3 1 2 4	18 7 9	4 1 0	1 3	0	Stl 4 1 2	Min 30 23 23
Fulane 70 • 9-1 ## Player ## MORGAN, Kolby ## BLAGG, Danielle ## DALE, Tiffany ## KAPLAN, Jamie	*	Total FG-FGA 5-7 2-9 3-4 2-7	3-Ptr FG-FGA 0-1 2-4 0-0 2-4	FT-FTA 8-8 1-2 3-4 1-2	Reb Off I 3 1 0	Def To 4 2 2	pt PF 7 1 3 1 2 4 5 0	18 7 9 7	4 1 0 1	4 1 3 4	0 0 2 0	Stl 4 1 2 2	Min 30 23 23 26
Fulane 70 • 9-1 ## Player ## Morgan, Kolby ## BLAGG, Danielle ## DALE, Tiffany ## JANES, Tierra	* * *	Total FG-FGA 5-7 2-9 3-4	3-Ptr FG-FGA 0-1 2-4 0-0	FT-FTA 8-8 1-2 3-4 1-2 2-8	Reb Off I	Def To	pr PF 1 3 1 2 4 5 0 6 4	18 7 9	4 1 0	1 3	0	Stl 4 1 2	8 Min 30 23 23 26 21
Fulane 70 • 9-1 ### Player ### MORGAN, Kolby ### BLAGG, Danielle ### DALE, Tiffrany ### KAPLAN, Jamie ### JONES, Tierra ### JONES, Tierra #### JONES, Tierra #### JONES, Tierra #### JONES, Tierra #### JONES, Tierra ##### JONES, Tierra ##################################	* * *	Total FG-FGA 5-7 2-9 3-4 2-7 2-7	3-Ptr FG-FGA 0-1 2-4 0-0 2-4 0-0 0-0	FT-FTA 8-8 1-2 3-4 1-2	Reb Off I 3 1 0 1 2	Def To	pt PF 7 1 3 1 2 4 5 0 6 4 2 3	18 7 9 7 6 4	4 1 0 1 2	4 1 3 4 2	0 0 2 0	Stl 4 1 2 2 3	Min 30 23 23 26 21 16
Fulane 70 ● 9-1 ### Player MORGAN, Kolby BLAGG, Danielle LE, Tiffany KAPLAN, Jamie JONES, Tierra VORPAHL, Leslie S EBOMWONT, Adesuwa	* * *	Total FG-FGA 5-7 2-9 3-4 2-7 2-7 1-1	3-Ptr FG-FGA 0-1 2-4 0-0 2-4 0-0 0-0 2-2	8-8 1-2 3-4 1-2 2-8 2-4 0-0	Reb Off I 3 1 0 1 2	Def To 4 2 2 2 4 4 2 3	7 1 3 1 2 4 5 0 6 4 2 3	18 7 9 7 6 4 8	4 1 0 1 2 2	4 1 3 4 2 4	0 0 2 0 0	Stl 4 1 2 2 3 0	8 Min 30 23 23 26 21 16
Tulane 70 • 9-1 zz Player 33 MORGAN, Kolby 26 BLAGG, Danielle 27 DALE, Tiffany 28 KAPLAN, Jamie 30 JONES, Tierra 11 VORPAHL, Leslie 55 EBOMWONYI, Adesuwa 31 LATHAM, Courtnie	* * *	Total FG-FGA 5-7 2-9 3-4 2-7 2-7 1-1 3-5	3-Ptr FG-FGA 0-1 2-4 0-0 2-4 0-0 0-0	8-8 1-2 3-4 1-2 2-8 2-4	Reb Off I 3 1 0 1 2 0 0	Def To 4 2 2 4 4 4 2 3	7 1 3 1 2 4 5 0 6 4 2 3 3 1	18 7 9 7 6 4	4 1 0 1 2 2	4 1 3 4 2 4 1	0 0 2 0 0 0	Stl 4 1 2 2 3 0 1	Min 30 23 26 21 16 15 26
Fulane 70 • 9-1 Flayer MRGAN, Kolby BLAGG, Danielle DALE, Tiffany KAPLAN, Jamie JONES, Tierra TORPAHL, Leslie EBOMWONTI, Adesuwa LATHAM, Courtnie ROGERS, Morqan	* * *	Total FG-FGA 5-7 2-9 3-4 2-7 2-7 1-1 3-5 2-4	3-Ptr FG-FGA 0-1 2-4 0-0 2-4 0-0 0-0 2-2 0-1	FT-FTA 8-8 1-2 3-4 1-2 2-8 2-4 0-0 2-3	Reb Off I 3 1 0 1 2 0 0 0	Def To 4 2 2 4 4 2 3 1	pr 7 1 3 1 2 4 5 0 6 4 2 3 3 1 1 2	18 7 9 7 6 4 8 6	4 1 0 1 2 2 0 6	4 1 3 4 2 4 1 4	0 0 2 0 0 0 0	Stl 4 1 2 2 3 0 1 0	8 30 23 26 21 16 15 26
rulane 70 • 9-1 *** Player 3 MORGAN, Kolby BLAGG, Danielle 2 DALE, Tiffany 3 KAPLAN, Jamie 2 JONES, Tierra 1 VORPAHL, Leslie 5 EBOMWONTI, Adesuwa LATHAM, Courtnie 2 ROGERS, Morqan	* * *	Total FG-FGA 5-7 2-9 3-4 2-7 2-7 1-1 3-5 2-4 1-1	3-Ptr FG-FGA 0-1 2-4 0-0 2-4 0-0 0-0 2-2 0-1 0-0	8-8 1-2 3-4 1-2 2-8 2-4 0-0 2-3 0-0	Reb Off I 3 1 0 1 2 0 0 0 0	Def To 4 2 2 4 4 2 3 1 0	pr pr pr pr pr pr pr pr pr pr	18 7 9 7 6 4 8 6 2	4 1 0 1 2 2 0 6 0	4 1 3 4 2 4 1 4 0	0 0 2 0 0 0 0	Stl 4 1 2 2 3 0 1 0 0	8 30 23 26 21 16 15 26
Fulane 70 • 9-1 22 Player 23 MORGAN, Kolby 24 BLAGG, Danielle 25 DALE, Tiffany 26 KAPLAN, Jamie 27 JONES, Tierra 27 VORPAHL, Leslie 28 EDGWWONYI, Adesuwa 28 LATHAM, Courtnie 29 ROGERS, Morgan 20 DURU, Chinwe	* * *	Total FG-FGA 5-7 2-9 3-4 2-7 2-7 1-1 3-5 2-4 1-1	3-Ptr FG-FGA 0-1 2-4 0-0 2-4 0-0 0-0 2-2 0-1 0-0	8-8 1-2 3-4 1-2 2-8 2-4 0-0 2-3 0-0	Reb Off I 3 1 0 1 2 0 0 0 1 0 4	Def To 4 2 2 4 4 2 3 1 0 1 2	tt PF 7 1 3 1 2 4 5 0 6 4 2 3 3 1 1 2 1 2 1 1	18 7 9 7 6 4 8 6 2 3	4 1 0 1 2 2 0 6 0	4 1 3 4 2 4 1 4 0 3	0 0 2 0 0 0 0 0	Stl 4 1 2 2 3 0 1 0 0 0	8 Min 30 23 26 21 16 15 26 7
Tulane 70 • 9-1 zz Player 33 MORGAN, Kolby 38 BLAGG, Danielle 20 DALE, Tiffany 21 KAPLAN, Jamie 30 JONES, Tierra 30 JONES, Tierra 31 VORPAHL, Lessle 35 EBOWWONYI, Adesuwa 32 KATHAM, Courthie 28 ROGERS, Morqan Team Totals Totals	* * * *	Total FG-FGA 5-7 2-9 3-4 2-7 2-7 1-1 3-5 2-4 1-1 0-2	3-Ptr FG-FGA 0-1 2-4 0-0 2-4 0-0 0-0 2-2 0-1 0-0 0-0	8-8 1-2 3-4 1-2 2-8 2-4 0-0 2-3 0-0 3-4	Reb Off I 3 1 0 1 2 0 0 0 1 0 4 12	Def To 4 2 2 4 4 2 3 1 0 1 2 25 3	7 1 3 1 2 4 5 0 6 4 2 3 3 1 1 2 1 2 1 2 1 1 6	18 7 9 7 6 4 8 6 2 3	4 1 0 1 2 2 0 6 0	4 1 3 4 2 4 1 4 0 3	0 0 2 0 0 0 0 0	Sti 4 1 2 2 3 0 0 0 0 0 13	8 Min 30 23 23 26 21 16 15 26 7 13
Tulane 70 • 9-1 zz Player MORGAN, Kolby MORGAN, Kolby MORGAN, Danielle ZO JALE, Tiffany zz KAPLAN, Jamie JONES, Tiffany ZKAPLAN, Jamie JORPAHI, Leslie LOROPAHI, Leslie ZE ROGERS, Morgan DIRU, Chinwe Totals G% sta Haif- 10-27 37.0% Ski Haif- 47 57.1%	* * * * * * * * * * * * * * * * * * *	Total FG-FGA 5-7 2-9 3-4 2-7 2-7 1-1 3-5 2-4 1-1 0-2 21-47	3-Ptr FG-FGA 0-1 2-4 0-0 2-4 0-0 0-0 2-2 0-1 0-0 0-0 6-12	FT-FTA 8-8 1-2 3-4 1-2 2-8 2-4 0-0 2-3 0-0 3-4 22-35	Reb Off I 3 1 0 1 2 0 0 0 1 0 4 12	Def To 4 2 2 4 4 2 3 1 0 1 2 25 3 1 0 1 2 1 2 3 1	bt PF 7 1 3 1 2 4 5 0 6 4 2 3 3 1 1 2 1 2 1 2 1 1 6 7 19	18 7 9 7 6 4 8 6 2 3	4 1 0 1 2 2 0 6 0	4 1 3 4 2 4 1 4 0 3	0 0 2 0 0 0 0 0	Sti 4 1 2 2 3 0 1 0 0 0 0 13	8 Min 30 23 26 21 166 15 266 7 13 200 Deadb.
Tulane 70 • 9-1 ### Player MORGAN, Kolby	* * * * * * * * * * * * * * * * * * *	Total FG-FGA 5-7 2-9 3-4 2-7 2-7 1-1 3-5 2-4 1-1 0-2 21-47	3-Ptr FG-FGA 0-1 2-4 0-0 2-4 0-0 0-0 2-2 0-1 0-0 0-0	FT-FTA 8-8 1-2 3-4 1-2 2-8 2-4 0-0 2-3 0-0 3-4 22-35	Reb Off I 3 1 0 1 2 0 0 0 1 0 4 12	Def To 4 2 2 4 4 2 3 1 0 1 2 25 3	tt PF 7 1 3 1 2 4 5 0 6 4 2 3 3 1 1 2 1 2 1 2 1 1 6 7 19	18 7 9 7 6 4 8 6 2 3	4 1 0 1 2 2 0 6 0	4 1 3 4 2 4 1 4 0 3	0 0 2 0 0 0 0 0	Sti 4 1 2 2 3 0 1 0 0 0 0 13	8 Min 30 23 26 21 16 15 26 7 13 200 Decado
Tulane 70 • 9-1 ### Player MORGAN, Kolby BLAGG, Danielle DALE, Iffany DALE, Iffany DALE, Iffany JONES, Jene JONE	* * * * * * * * * * * * * * * * * * *	Total FG-FGA 5-7 2-9 3-4 2-7 2-7 1-1 3-5 2-4 1-1 0-2 21-47 half: 11 half: 2 half: 17	3-Ptr FG-FGA 0-1 2-4 0-0 2-4 0-0 0-0 2-2 0-1 0-0 0-0 6-12 -20 55.0 -5 40.0 -29 58.6	FT-FTA 8-8 1-2 3-4 1-2 2-8 2-4 0-0 2-3 0-0 3-4 22-35	Reb Off I 3 1 0 1 2 0 0 0 1 0 4 12	Def To 4 2 2 4 4 2 3 1 0 1 2 25 3 1 0 1 2 1 2 3 1	tt PF 7 1 3 1 2 4 5 0 6 4 2 3 3 1 1 2 1 2 1 2 1 1 6 7 19	18 7 9 7 6 4 8 6 2 3	4 1 0 1 2 2 0 6 0	4 1 3 4 2 4 1 4 0 3	0 0 2 0 0 0 0 0	Sti 4 1 2 2 3 0 1 0 0 0 0 13	Min 300 233 266 211 166 155 266 7 133
Tulane 70 • 9-1 zz. Player zz. Player zi Morgan, Kolby 88 Acade, Danielle 29 DALE, Trifany 28 KAPLAN, Jamie 19 JONES, Tierra 11 VORPAHI, Leslie 12 VORPAHI, Leslie 12 KORPAHI, Leslie 28 COGERS, Morgan 56 San Harri 10-27 37,0% 57 San Harri 10-27 37,0% 57 San Harri 10-27 37,0% 58 Harri 10-7 57,1% 59 San Harri 10-27 37,0% 50 San Harri 10-27	* * * * * * * * * * * * * * * * * * *	Total FG-FGA 5-7 2-9 3-4 2-7 2-7 1-1 0-2 21-47 half: 11 half: 12 bennifer &	3-Ptr FG-FGA 0-1 2-4 0-0 2-4 0-0 0-0 2-2 0-1 0-0 0-0 6-12 -20 55.0 -5 40.0 -29 58.6	FT-FTA 8-8 1-2 3-4 1-2 2-8 2-4 0-0 2-3 0-0 3-4 22-35	Reb Off I 3 1 0 1 2 0 0 0 1 0 4 12	Def To 4 2 2 4 4 2 3 1 0 1 2 25 3 1 0 1 2 1 2 3 1	tt PF 7 1 3 1 2 4 5 0 6 4 2 3 3 1 1 2 1 2 1 2 1 1 6 7 19	18 7 9 7 6 4 8 6 2 3	4 1 0 1 2 2 0 6 0	4 1 3 4 2 4 1 4 0 3	0 0 2 0 0 0 0 0	Sti 4 1 2 2 3 0 1 0 0 0 0 13	8 Min 30 23 26 21 166 15 266 7 13 200 Deadb.
Tulane 70 • 9-1 22 Player 23 Player 25 MORGAN, Kolby 26 BLAGG, Danielle 25 DALE, Hiffany 26 KAPLAN, Jamiel 20 JONES, Tiesria 15 VORPAHL, Lesria 15 VORPAHL, Lesria 16 CORES, Morgan 16 Winster Hiffany 17 Vost Half 10-27 37,0% 17 Vis 18 Half 10-27 37,0%	* * * * * * * * * * * * * * * * * * *	Total FG-FGA 5-7 2-9 3-4 2-7 2-7 1-1 0-2 21-47 half: 11 half: 12 bennifer &	3-Ptr FG-FGA 0-1 2-4 0-0 2-4 0-0 0-0 2-2 0-1 0-0 0-0 6-12 -20 55.0 -5 40.0 -29 58.6	FT-FTA 8-8 1-2 3-4 1-2 2-8 2-4 0-0 2-3 0-0 3-4 22-35	Reb Off I 3 1 0 1 2 0 0 0 1 0 4 12	Def To 4 2 2 4 4 2 3 1 0 1 2 25 3 1 0 1 2 1 2 3 1	tt PF 7 1 3 1 2 4 5 0 6 4 2 3 3 1 1 2 1 2 1 2 1 1 6 7 19	18 7 9 7 6 4 8 6 2 3	4 1 0 1 2 2 0 6 0	4 1 3 4 2 4 1 4 0 3	0 0 2 0 0 0 0 0	Sti 4 1 2 2 3 0 1 0 0 0 0 13	Min 300 233 266 211 166 155 266 7 133
Tulane 70 • 9-1 ### Player #### Player ##### Player ###### Player ###### Player ######### ############## #########	* * * * * * * * * * * * * * * * * * *	Total FG-FGA 5-7 2-9 3-4 2-7 1-1 3-5 2-4 1-1 0-2 21-47 thalf: 11 half: 2 half: 17 None.	3-Ptr FG-FGA 0-1 2-4 0-0 2-4 0-0 0-0 2-2 0-1 0-0 0-0 6-12 -20 55.0 58.6 ezsc	FT-FTA 8-8 1-2 3-4 1-2 2-8 2-4 0-0 2-3 0-0 3-4 22-35	Reb Off I 3 1 0 1 2 0 0 0 1 0 4 12	Def To 4 2 2 4 4 2 3 1 0 1 2 25 3 1 0 1 2 1 2 3 1	st PF 7 1 3 1 2 4 5 0 6 4 2 3 3 1 1 2 1 2 1 1 6 7 19 44.7% 552.9%	18 7 9 7 6 4 8 6 2 3	4 1 0 1 2 2 0 6 0 0	4 1 3 4 2 4 1 4 0 3	0 0 2 0 0 0 0 0 0 0	Sti 4 1 2 2 3 0 1 0 0 0 13	Min 300 233 266 211 166 155 266 7 133
Tulane 70 • 9-1 22 Player 23 Player 25 MoRGAN, Kolby 26 BLAGG, Danielle 25 DALE, Hiffany 26 KALAG, Danielle 20 JONES, Tiessie 16 VORPAHL, Lessie 17 VORPAHL, Lessie 17 VORPAHL, Lessie 17 VORPAHL, Lessie 18 VORPAHL,	* * * * * * * * * * * * * * * * * * *	Total FG-FGA 5-7 2-9 3-4 2-7 1-1 3-5 2-4 1-1 0-2 21-47 lhalf: 11 lhalf: 12 lhalf: 17 lennifer Roone.	3-Ptr FG-FGA 0-1 2-4 0-0 2-4 0-0 0-0 2-2 0-1 0-0 0-0 6-12 -20 55.0 -29 58.6 ezac	FT-FTA 8-8 1-2 3-4 1-2 2-8 2-4 0-0 2-3 0-0 3-4 22-35	Reb Off 1 3 1 0 1 2 0 0 0 1 1 0 4 12 ne: 2	Def To 4 2 2 4 4 2 3 1 0 1 2 25 3 1-47 6-12 2-35	st PF 7 1 3 1 2 4 0 6 6 4 2 2 3 3 1 1 2 2 1 1 2 2 1 1 2 2 1 1 1 2 1 1 1 1 6 1 Paint	18 7 9 7 6 4 8 6 2 3	4 1 0 1 2 2 0 6 0 0 0	4 1 3 4 2 4 1 4 0 3	0 0 2 0 0 0 0 0 0 0	Stl 4 1 2 2 3 0 0 0 0 13 R	Min 30 23 23 26 21 166 7 13 200 Deadba
Tulane 70 • 9-1 ### Player #### Player ##### Player ##### Player ##### Player ###### ######### ########### ######	* * * * 2nd 2nd 2nd 2nd 2nd 2nd 1st	Total FG-FGA 5-7 2-9 3-4 2-7 1-1 3-5 2-4 1-1 0-2 21-47 lhalf: 11 half: 12 half: 17 lhalf: 2 half: 17 lhalf: 2 7 lhalf: 17 lhal	3-Ptr FG-FGA 0-1 2-4 0-0 2-4 0-0 0-0 2-2 0-1 0-0 0-0 6-12 -20 55.0 58.6 ezsc	FT-FTA 8-8 1-2 3-4 1-2 2-8 2-4 0-0 2-3 0-0 3-4 22-35	Reb Off I 3 1 0 1 2 0 0 0 1 1 0 4 12 ne: 2	Def To 4 2 2 4 4 2 3 1 0 1 2 25 3 1-67 2-12 2-35	tt PF 7 1 3 1 2 4 5 0 6 0 6 0 2 3 3 1 1 2 2 1 1 2 1 1 2 1 1 1 5 5 5 0 9 6 6 7 1 9 7 1 9 1 1 1 1 1 1 1 1 1 1 1 1 1 1 1 1 1 1	18 7 9 7 6 4 8 6 6 2 3	4 1 0 1 2 2 0 6 0 0 0	4 1 3 4 2 4 1 4 0 3	0 0 2 0 0 0 0 0 0 0 2	Sti 4 1 2 2 3 0 0 0 0 13 I R	Mirr 300 23 26 21 16 15 26 7 13 200 Deadb

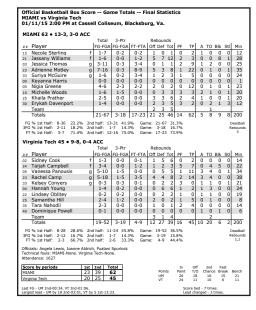
Official Basketball Box Scor Florida A&M vs MIAMI 12/28/14 1:00 p.m. at Ban													
Florida A&M 47 • 3-7													
Horida Adri 47 + 5 7	Total	3-Ptr		Dol	noune	de							
## Plaver			FT-FTA		Def :		PF	TP		то	nu.	این	Min
	0-5	n-2	0-1	011	1	1	2	0	2	4	0	5u	24
	1-5	0-2	5-7	1	3	4	2	7	2	5	0	2	38
	4-11	2-2	4-4	0	3	3	2	14	3	4	0	2	30
32 RUDIN, I dileka	0-0	0-0	0-0	1	1	2	3	0	0	1	0	0	17
33 HODDARD, LOI EII a	2-3			3	1	4	3	4	0	2	0	0	14
	2-3	0-0	0-0	0	1	1	0	5	0	0	0	0	7
1 JONES, Alicia	0-2	0-0		0	2	2	2	0	0	0	0	0	
22 BLUE, Jaleesa			0-0										12
24 McGRAW, Brooksie	2-4	0-0	1-4	3	4	7	2	5	0	0	1	0	22
31 ANTILLA,Olivia	3-13	3-9	3-6	2	1	3	3	12	0	5	0	0	33
33 DAWODU,Adenike	0-1	0-0	0-0	0	0	0	0	0	0	0	0	0	3
Team Totals	14-46	6-14	13-22	13	21	7	19	47	7	22	1	5	200
3FG % 1st Half: 3-7 42.9% 2n FT % 1st Half: 6-9 66.7% 2n		25 28.0 -7 42.9 -13 53.8	9% Gar	ne: 1 ne: 1	6-14	42							Deadball ebounds 4
MIAMI 83 • 9-3	_												
	Total	3-Ptr			oun			1					
## Player			FT-FTA		Def '		PF	TP		TO		Stl	Min
3 Jessica Thomas *	3-6	3-6	2-2	0	0	0	1	11	3	1	0	5	22
z Laura Queveuo	1-4	1-4	6-6	2	4	6	3	9	3	4	0	1	20
ti Jassatty Williams	5-8	0-0	0-0	3	3	6	1	10	0	0	1	0	17
Adrienne Motley *	4-9	1-5	3-4	0	4	4	0	12	5	1	0	1	22
3 Suriya McGuire	0-2	0-0	0-0	1	0	1	0	0	1	1	0	1	3
no Keyanna Harris	0-1	0-0	0-0	0	2	2	3	0	0	1	1	0	13
s Nigia Greene	5-7	3-5	1-2	1	2	3	2	14	2	0	0	3	27
o Michelle Woods	6-9	4-5	1-1	1	4	5	2	17	4	2	0	1	23
s Necole Sterling	1-6	1-4	0-0	0	0	0	5	3	1	0	0	0	14
25 Khaila Prather	3-6	0-0	0-3	4	1	5	2	6	1	0	1	1	21
30 Erykah Davenport	0-4	0-0	1-2	3	2	5	4	1	0	1	0	1	18
Team Totals		13-29	14-20	17	24	41	23	83		12	3	14	200
FG % 1st Half: 14-34 41.2% 2n 3FG % 1st Half: 6-16 37.5% 2n	d half: 14 d half: 7 d half: 7 iber. Tim I	-28 50.0 13 53.8 10 70.0	1% Gar 3% Gar	ne: 2 ne: 1 ne: 1	8-62	45 44	.2%	051			,		Deadball ebounds 2
Attendance: 1167		otal					In	Of	r	2nd	Fa	st	
Florida A&M 23	24	17			Point		Paint	T/0		hance			Bench
MIAMI 41	42 1	33			FAMU	w	12 26	12		9	3		22 41
ast FG - FAMUW 2nd-03:39, UM 2nd-02: aroest lead - FAMUW by 5 1st-12:24, UN		-03:48.					Si	ore ti	ed - 2	2 time	s		



Boston College 53 • 8-6,	, 1-													
DI		Total	3-Ptr			oun								
## Player	-		FG-FGA					PF	TP			Blk	Stl	Min
oo Ashley Kelsick	*	5-13	2-5	0-0	5	0	5	4	12	1	6	0	0	22
11 Nicole Boudreau	*	2-8	0-4	0-0	0	6	6	1	4	3	0	0	1	30
15 Lauren Engeln	*	1-7	0-0	0-0	1	1	2	3	2	1	2	0	0	17
23 Kelly Hughes	*	2-10	1-4	4-5										
42 Katie Quandt	*	1-3	0-0	0-0	0	0	0	2	2	0	1	0	0	12
13 Alexa Coulombe		1-1	0-0	0-0	1	1		2		1	1	0	1	10
20 Shayra Brown		0-4	0-0	5-6	1	3	4	1	5	0	1	0	1	15
21 Martina Mosetti		2-4	1-1	2-2	0	0	0	0	7	0	4	0	1	19
22 Emilee Daley		1-1	0-0	2-2	0	2	2	0	4	0	1	0	0	16
25 Karima Gabriel		1-6	0-0	0-1	3	4	7	3	2	0	0	3	2	18
44 Kat Cooper Team		1-5	0-1	2-2	0	5	3	0	4	2	0	0	1	12
Totals		17-62	4-15	15-18	15	26	41	17	53	8	17	3	9	200
MIAMI 74 • 11-3, 1-0 AC	CC													
		Total	3-Ptr		Ret	oun	ds							
			3-Ptr FG-FGA	FT-FTA				PF	тр	A	то	Blk	StI	Min
## Player	*			FT-FTA				PF 1	TP 12	A 3	то 1	Blk 0	Sti 0	Min 25
## Player 03 Jessica Thomas		FG-FGA	FG-FGA		Off	Def	Tot							
## Player 13 Jessica Thomas 12 Laura Quevedo	*	FG-FGA 4-11 4-6 1-3	75-FGA 3-8 4-6 0-0	1-2 1-2 1-2	0 1 4	Def 4 7 3	Tot 4 8 7	1 0 2	12 13 3	3 2 0	2 2	0 4	0 1 2	25 16 15
## Player 33 Jessica Thomas 12 Laura Quevedo 21 Jassany Williams	* * *	FG-FGA 4-11 4-6 1-3 6-9	3-8 4-6 0-0 1-2	1-2 1-2 1-2 3-3	0 1 4 1	Def 4 7 3	Tot 4 8 7 4	1 0 2 3	12 13 3 16	3 2 0 3	1 2 2 2	0 0 4 0	0 1 2 5	25 16 15 24
Player Jessica Thomas Laura Quevedo Jassany Williams Adrienne Motley Suriya McGuire	*	FG-FGA 4-11 4-6 1-3	FG-FGA 3-8 4-6 0-0 1-2 1-2	1-2 1-2 1-2 3-3 1-3	0 1 4 1 4	Def 4 7 3 3	Tot 4 8 7 4 7	1 0 2 3 2	12 13 3 16 10	3 2 0 3 1	1 2 2 2 2	0 0 4 0 0	0 1 2 5	25 16 15 24 16
Player Dissica Thomas Laura Quevedo Dissisary Williams Adrienne Motley Suriya McGuire	* * *	FG-FGA 4-11 4-6 1-3 6-9	3-8 4-6 0-0 1-2	1-2 1-2 1-2 3-3 1-3 0-0	0 1 4 1	Def 4 7 3 3 3	Tot 4 8 7 4 7	1 0 2 3 2 2	12 13 3 16 10 0	3 2 0 3	1 2 2 2	0 0 4 0	0 1 2 5 0	25 16 15 24 16 5
Player Jessica Thomas Laura Quevedo Jassany Williams Adrienne Motley Suriya McGuire Keyanna Harris Niga Greene	* * *	FG-FGA 4-11 4-6 1-3 6-9 4-11 0-0 1-8	FG-FGA 3-8 4-6 0-0 1-2 1-2 0-0 0-4	1-2 1-2 1-2 3-3 1-3 0-0 0-0	Off 0 1 4 1 4 0	Def 7 3 3 3 0 2	Tot 4 8 7 4 7 0 3	1 0 2 3 2 2	12 13 3 16 10 0 2	3 2 0 3 1 0 0	1 2 2 2 2 1 0	0 0 4 0 0 0	0 1 2 5 0 0	25 16 15 24 16 5 22
Player Jessica Thomas La Laura Quevedo Jassany Williams Arrienne Motley Keyanna Harris Keyanna Harris Kigia Greene Michelle Woods	* * *	FG-FGA 4-11 4-6 1-3 6-9 4-11 0-0 1-8 1-5	FG-FGA 3-8 4-6 0-0 1-2 1-2 0-0 0-4 1-3	1-2 1-2 1-2 3-3 1-3 0-0 0-0	Off 0 1 4 1 4 0 1	Def 4 7 3 3 3 0 2 6	Tot 4 8 7 4 7 0 3	1 0 2 3 2 2 1 3	12 13 3 16 10 0 2	3 2 0 3 1 0 0 4	1 2 2 2 1	0 0 4 0 0 0	0 1 2 5 0 0 1	25 16 15 24 16 5 22 25
Player Jessica Thomas Laura Quevedo Jassany Williams Adrienne Motley Keyanna Harris Kigia Greene Michelle Woods	* * *	FG-FGA 4-11 4-6 1-3 6-9 4-11 0-0 1-8 1-5 2-6	FG-FGA 3-8 4-6 0-0 1-2 1-2 0-0 0-4	1-2 1-2 1-2 3-3 1-3 0-0 0-0	Off 0 1 4 1 4 0 1 1 0	Def 4 7 3 3 3 0 2 6	Tot 4 8 7 4 7 0 3 7	1 0 2 3 2 2 2 1 3	12 13 3 16 10 0 2 3 4	3 2 0 3 1 0 0 4 1	1 2 2 2 1 0 0 3 1	0 0 4 0 0 0 0	0 1 2 5 0 0 1	25 16 15 24 16 5 22 25 26
22 Player 23 Jessica Thomas 24 Laura Quevedo 25 Jassany Williams 25 Adrienne Motley 26 Keyanna Harris 26 Michelle Woods 27 Woods Pather	* * *	FG-FGA 4-11 4-6 1-3 6-9 4-11 0-0 1-8 1-5 2-6 2-3	FG-FGA 3-8 4-6 0-0 1-2 1-2 0-0 0-4 1-3 0-1 0-0	1-2 1-2 1-2 3-3 1-3 0-0 0-0 0-1 0-0	Off 0 1 4 1 4 0 1 1 0	Def 4 7 3 3 3 0 2 6 1	Tot 4 8 7 4 7 0 3 7 1	1 0 2 3 2 2 1 3 1 2	12 13 3 16 10 0 2 3 4 4	3 2 0 3 1 0 0 4 1	1 2 2 2 1 0 0 3 1	0 0 4 0 0 0 0 0	0 1 2 5 0 0 1 0	25 16 15 24 16 5 22 25 26 18
player Jasan Villams Jessica Thomas Jessica Thomas Jessica Thomas Jessica Williams Jessica Williams Jessica Williams Jessica Williams Keyanna Harris Kilja Greene Jessica Williams Jessica Willia	* * *	FG-FGA 4-11 4-6 1-3 6-9 4-11 0-0 1-8 1-5 2-6	FG-FGA 3-8 4-6 0-0 1-2 1-2 0-0 0-4 1-3 0-1	1-2 1-2 1-2 3-3 1-3 0-0 0-0 0-1	Off 0 1 4 1 4 0 1 1 0 1 2	Def 4 7 3 3 3 0 2 6 1 1 2	Tot 4 8 7 4 7 0 3 7 1 2 4	1 0 2 3 2 2 2 1 3	12 13 3 16 10 0 2 3 4	3 2 0 3 1 0 0 4 1	1 2 2 2 1 0 0 3 1 0 3	0 0 4 0 0 0 0	0 1 2 5 0 0 1	25 16 15 24 16 5 22 25 26
Player Player	* * *	FG-FGA 4-11 4-6 1-3 6-9 4-11 0-0 1-8 1-5 2-6 2-3 3-6	FG-FGA 3-8 4-6 0-0 1-2 1-2 0-0 0-4 1-3 0-1 0-0 0-0	1-2 1-2 1-2 3-3 1-3 0-0 0-0 0-1 0-0 1-2	Off 0 1 4 1 4 0 1 1 0 1 2 3	9 Def 4 7 3 3 3 0 2 6 1 1 2 0	Tot 4 8 7 4 7 0 3 7 1 2 4 3	1 0 2 3 2 2 1 3 1 2	12 13 3 16 10 0 2 3 4 4 7	3 2 0 3 1 0 0 4 1 0	1 2 2 2 1 0 0 3 1 0 3 1	0 4 0 0 0 0 0 0 2 2	0 1 2 5 0 0 1 0 1	25 16 15 24 16 5 22 25 26 18 8
player 30 Jessica Thomas 31 Jessica Thomas 32 Laura Quevedo 12 Jassany Williams 32 Adrienne Modley 33 Surlya McGuire 50 Neyanna Harris 50 Nigla Greene 50 Michelle Woods 50 Necole Sterling 50 Khalia Prather 60 Erykah Davenport Team Totalis Totals 70 Nat Helf: 12-22 37.5%	* * * * * * * * * * * * * * * * * * *	FG-FGA 4-11 4-6 1-3 6-9 4-11 0-0 1-8 1-5 2-6 2-3 3-6	FG-FGA 3-8 4-6 0-0 1-2 1-2 0-0 0-4 1-3 0-1 0-0 0-0 10-26	1-2 1-2 1-2 3-3 1-3 0-0 0-0 0-1 0-0 0-1 0-0 1-2 8-15	Off 0 1 4 1 4 0 1 1 0 1 2	Def 4 7 3 3 3 3 0 2 6 1 1 2 0 32 8-68 0-26	Tot 4 8 7 4 7 0 3 7 1 2 4 3 50 41 38	1 0 2 3 2 2 1 3 1 2 1	12 13 3 16 10 0 2 3 4 4	3 2 0 3 1 0 0 4 1 0	1 2 2 2 1 0 0 3 1 0 3	0 0 4 0 0 0 0 0	0 1 2 5 0 0 1 0 1 0 0	25 16 15 24 16 5 22 25 26 18 8
sz Player 33 Jessica Thomas 34 Laura Quevedo 13 Jassary Williams 25 Adrisens Modely 35 Adrisens Modely 35 Unya McGuire 35 Nigla Greene 36 Michelle Woods 35 Necole Sterling 36 Necole Sterling 36 Nigla Greene 36 Nigla Greene 36 Nigla Greene 36 Michelle Woods 36 Necole Sterling 37 Nigla Greene 36 Nigla Greene 37 Nigla Greene 37 Nigla Greene 38	* * * * * * * * * * * * * * * * * * *	FG-FGA 4-11 4-6 1-3 6-9 4-11 0-0 1-8 1-5 2-6 2-3 3-6 28-68 8 half: 16 8 half: 3 stie, Mark	FG-FGA 3-8 4-6 0-0 1-2 1-2 0-0 0-4 1-3 0-1 0-0 0-0 10-26 36 44.4 10 50.0 -5 60.0	1-2 1-2 1-2 3-3 1-3 0-0 0-0 0-1 0-0 1-2 8-15 % Gan	Off 0 1 4 1 4 0 0 1 1 2 3 18 ne: 2 ne: 1	Def 4 7 3 3 3 3 0 2 6 1 1 2 0 32 8-68 0-26	Tot 4 8 7 4 7 0 3 7 1 2 4 3 50 41 38	1 0 2 3 2 2 1 3 1 2 1 1 8 .2%	12 13 3 16 10 0 2 3 4 4 7	3 2 0 3 1 0 0 4 1 0	1 2 2 2 1 0 0 3 1 0 3 1	0 4 0 0 0 0 0 0 2 2	0 1 2 5 0 0 1 0 1 0 0	25 16 15 24 16 5 22 25 26 18 8
22 Player 23 Jessica Thomas 23 Jessica Thomas 23 Jessica Quevedo 24 Jessica Quevedo 25 Jessica Quevedo 26 Jessica Quevedo 26 Jessica Quevedo 26 Jessica Quevedo 27 Jessica Quevedo 27 Jessica Quevedo 28 Je	* * * * * * * * * * * * * * * * * * *	FG-FGA 4-11 4-6 1-3 6-9 4-11 0-0 1-8 1-5 2-6 2-3 3-6 28-68 d half: 16 d half: 5- d half: 6- d half:	FG-FGA 3-8 4-6 0-0 1-2 1-2 0-0 0-4 1-3 0-1 0-0 0-0 10-26 36 44.4 10 50.0 -5 60.0	1-2 1-2 1-2 3-3 1-3 0-0 0-0 0-1 0-0 1-2 8-15 % Gan	Off 0 1 4 1 4 0 0 1 1 2 3 18 ne: 2 ne: 1	Def 4 7 7 3 3 3 3 0 2 6 1 1 2 0 32 8-68 0-26 8-15	Tot 4 8 7 4 7 0 3 7 1 2 4 3 50 50 53	1 0 2 3 2 2 1 3 1 2 1 1 2 1 1 8 8 8 8 8 8 8 8 8 8 8 8 8	12 13 3 16 10 0 2 3 4 4 7 7	3 2 0 3 1 0 0 4 1 0 0	1 2 2 2 1 0 0 3 1 0 3 1 16	0 0 4 0 0 0 0 0 0 2 2 2	0 1 2 5 0 0 1 0 0 1 0 0	25 16 15 24 16 5 22 25 26 18 8 200 Deadbal abbunca 3
22 Player 23 Jessica Thomas 23 Jessica Quevedo 25 Jessica Quevedo 26 Jessica Quevedo 26 Jessica Quevedo 26 Jessica Quevedo 27 Jessica Quevedo 28 J	* * * * * * 2nd 2nd 2nd 2nd andca	FG-FGA 4-11 4-6 1-3 6-9 4-11 0-0 1-8 1-5 2-6 2-3 3-6 28-68 i half: 16 i half: 3 stle, Mark MIAMI-N	FG-FGA 3-8 4-6 0-0 1-2 1-2 1-2 0-0 0-4 1-3 0-1 0-0 0-0 10-26 -36 44.4 10 50.0 -5 60.0 McClennione.	1-2 1-2 1-2 3-3 1-3 0-0 0-0 0-1 0-0 1-2 8-15 % Gan	Off 0 1 4 1 4 0 0 1 1 2 3 18 ne: 2 ne: 1	Def 4 7 3 3 3 3 0 2 6 1 1 2 0 32 8-68 0-26	Tot 4 8 7 4 7 0 3 7 1 2 4 3 50 50 53	1 0 2 3 2 2 1 3 1 2 1 1 2 1 1 8 2,5% 6 3,5%	12 13 3 16 10 0 2 3 4 4 7	3 2 0 3 1 0 0 4 1 0 0	1 2 2 2 1 0 0 3 1 0 3 1 16	0 0 4 0 0 0 0 0 0 0 2 2	0 1 2 5 0 0 1 0 0 1 0 0	25 16 15 24 16 5 22 25 26 18 8

Official Basketball Box Score Game Totals Final Statistics														
#4/4 Notre Dame vs MIA			ne Tota	als Fi	nal	Stat	isti	cs						
01/08/15 7:00 p.m. at B			Cente	r I Cora	l Ga	ble	s. F	la.						
				,			., .							
#4/4 Notre Dame 63 • 1	4-2													
		Total	3-Ptr			oun								
## Player	_			FT-FTA				PF	TP 17	A 0		Blk		
11 Brianna Turner	f	7-12	0-0	3-7 4-4	4	6	10	4	1/	6	2	0	0	26 33
15 Lindsay Allen 22 Madison Cable	g	2-5	0-1	0-0	2	3	5	4	4	0	1	0	0	33
23 Michaela Mabrev	q	0-5	0-1	0-0	0	0	0	3	0	0	0	0	0	18
32 Jewell Lovd	a	9-20	1-4	8-10	0	7	7	4	27	1	3	0	2	35
14 Mychal Johnson	9	1-4	0-2	0-0	0	1	1	3	2	0	0	0	0	16
24 Hannah Huffman		0-1	0-0	0-0	0	0	0	2	0	0	0	0	0	9
33 Kathryn Westbeld		2-10	0-1	1-1	3	5	8	3	5	4	3	0	1	24
34 Markisha Wright		0-0	0-0	0-0	0	1	1	0	0	0	0	0	1	7
Team					5	3	8							
Totals		23-64	1-12	16-22	14	28	42	25	63	11	13	2	4	200
FG % 1st Half: 6-25 24.0%	2nd	half: 17	-39 43.6	5% Gan	ne: 2	3-64	35	.9%						Deadball
3FG % 1st Half: 0-6 0.0%			-6 16.7		ne:			.3%					R	ebounds
FT % 1st Half: 8-11 72.7%	2nc	half: 8	11 72.7	7% Gan	ne: 1	6-22	72	.7%						2
MIAMI 78 • 12-3, 2-0 AC	c													
	-	Total	3-Ptr		Ret	oun	ds							
## Player		FG-FGA	FG-FGA	FT-FTA	Off	Def	Tot	PF	TP	Α	TO	Blk	Stl	Min
12 Laura Ouevedo	f	2-4	1-3	1-3	0	2	2	2	6	2	0	0	1	36
21 Jassany Williams	f	2-4	0-0	2-2	1	7	8	4	6	0	2	9	0	27
03 Jessica Thomas	g	1-4	0-0	0-0	0	2	2	3	2	0	3	0	0	14
23 Adrienne Motley	g	13-19	0-0	6-10	0	7	7	0	32	4	- 1	0	- 1	36
33 Suriya McGuire	g	4-7	0-1	3-7										
os Nigia Greene					3	5	8	3	11	2	1	1	1	23
		1-2	0-1	0-0	0	0	0	2	2	0	1 2	0	1	12
10 Michelle Woods		2-7	0-1 1-5	0-0 4-5	0	0	0	2	2	0	2	0	1 0	12 25
10 Michelle Woods 15 Necole Sterling		2-7	0-1 1-5 2-2	0-0 4-5 0-1	0 0	0 2	0 2 2	2 4 0	9	0 2	1 2 1 0	0	1 0 0	12 25 14
10 Michelle Woods 15 Necole Sterling 25 Khaila Prather		2-7 3-7 1-1	0-1 1-5 2-2 0-0	0-0 4-5 0-1 0-0	0 0 1 1	0 2 1 2	2 2 3	2 4 0 4	2 9 8 2	0 2 1 0	1 2 1 0 0	0 0 0	1 0 0	12 25 14 6
10 Michelle Woods 15 Necole Sterling 25 Khaila Prather 30 Erykah Davenport		2-7	0-1 1-5 2-2	0-0 4-5 0-1	0 0 1 1	0 2 1 2 0	0 2 2 3 0	2 4 0	9	0 2	1 2 1 0	0	1 0 0	12 25 14
10 Michelle Woods 15 Necole Sterling 25 Khaila Prather		2-7 3-7 1-1 0-0	0-1 1-5 2-2 0-0 0-0	0-0 4-5 0-1 0-0 0-0	0 0 1 1	0 2 1 2 0 3	0 2 2 3 0 5	2 4 0 4 2	2 9 8 2 0	0 2 1 0	1 2 1 0 0	0 0 0	1 0 0	12 25 14 6 7
10 Michelle Woods 15 Necole Sterling 25 Khaila Prather 30 Erykah Davenport Team Totals		2-7 3-7 1-1 0-0	0-1 1-5 2-2 0-0 0-0	0-0 4-5 0-1 0-0 0-0	0 0 1 1 0 2	0 2 1 2 0 3	0 2 2 3 0 5	2 4 0 4 2	2 9 8 2 0	0 2 1 0	1 2 1 0 0	0 0 0	1 0 0 0 0	12 25 14 6 7
10 Michelle Woods 15 Necole Sterling 25 Khaila Prather 30 Erykah Davenport Team Totals FG % 1st Half: 15-29 51.7%		2-7 3-7 1-1 0-0 29-55	0-1 1-5 2-2 0-0 0-0 4-12	0-0 4-5 0-1 0-0 0-0 16-28	0 0 1 1 0 2 8	0 2 1 2 0 3 31	0 2 2 3 0 5	2 4 0 4 2	2 9 8 2 0	0 2 1 0	1 2 1 0 0	0 0 0	1 0 0 0 0	12 25 14 6 7
10 Michelle Woods 15 Necole Sterling 25 Khaila Prather 30 Erykah Davenport Team Totals	2nd	2-7 3-7 1-1 0-0 29-55	0-1 1-5 2-2 0-0 0-0 4-12 -26 53.8 -2 50.0	0-0 4-5 0-1 0-0 0-0 16-28	0 0 1 1 0 2	0 2 1 2 0 3 31 9-55	0 2 3 0 5 39	2 4 0 4 2 24 .7% .3%	2 9 8 2 0	0 2 1 0	1 2 1 0 0	0 0 0	1 0 0 0 0	12 25 14 6 7 200
10 Michelle Woods 15 Necole Sterling 15 Necole Sterling 16 Khalia Prather 17 Fam Totals 17 FG % 1st Half: 15-29 51.7% 18 FG % 1st Half: 3-10 30.0% 18 FT % 1st Half: 7-12 58.3%	2nd	2-7 3-7 1-1 0-0 29-55 half: 14 half: 9	0-1 1-5 2-2 0-0 0-0 4-12 -26 53.8 -2 50.0 -16 56.3	0-0 4-5 0-1 0-0 0-0 16-28	0 0 1 1 0 2 8	0 2 1 2 0 3 31 9-55	0 2 3 0 5 39	2 4 0 4 2 24 .7% .3%	2 9 8 2 0	0 2 1 0	1 2 1 0 0	0 0 0	1 0 0 0 0	12 25 14 6 7 200 Deadball
10 Michelle Woods 15 Necole Sterling 25 Khaila Prather 30 Erykah Davenport Team Totals FG % 1st Half: 15-29 51.7% 3FG % 1st Half: 3-10 30.0% FT % 1st Half: 7-12 58.3% Officials: Eric Brewton, Dan Outlan	2nd 2nd w, K	2-7 3-7 1-1 0-0 29-55 I half: 14 I half: 1 I half: 9- evin Spar	0-1 1-5 2-2 0-0 0-0 4-12 -26 53.8 -2 50.6 -16 56.3	0-0 4-5 0-1 0-0 0-0 16-28	0 0 1 1 0 2 8	0 2 1 2 0 3 31 9-55	0 2 3 0 5 39	2 4 0 4 2 24 .7% .3%	2 9 8 2 0	0 2 1 0	1 2 1 0 0	0 0 0	1 0 0 0 0	12 25 14 6 7 200 Deadball
10 Michelle Woods 15 Necole Sterling 15 Necole Sterling 16 Khalia Prather 17 Fam Totals 17 FG % 1st Half: 15-29 51.7% 18 FG % 1st Half: 3-10 30.0% 18 FT % 1st Half: 7-12 58.3%	2nd 2nd w, K	2-7 3-7 1-1 0-0 29-55 I half: 14 I half: 1 I half: 9- evin Spar	0-1 1-5 2-2 0-0 0-0 4-12 -26 53.8 -2 50.6 -16 56.3	0-0 4-5 0-1 0-0 0-0 16-28	0 0 1 1 0 2 8	0 2 1 2 0 3 31 9-55	0 2 3 0 5 39	2 4 0 4 2 24 .7% .3%	2 9 8 2 0	0 2 1 0	1 2 1 0 0	0 0 0	1 0 0 0 0	12 25 14 6 7 200 Deadball
10 Michelle Woods 15 Necole Sterling 15 Khalia Prather 16 Erykah Davenport Team Totals 16 % 1st Half: 15-29 51.7% 3FG % 1st Half: 3-10 30.0% 1FF % 1st Half: 7-12 58.3% Officials: Fire Brewton, Dan Outlat Technical Folis: 46/4 Notre Dame Attendance: 1836	2nd 2nd w, K	2-7 3-7 1-1 0-0 29-55 I half: 14 I half: 9- evin Spar ne. MIAMI	0-1 1-5 2-2 0-0 0-0 4-12 -26 53.8 -2 50.0 16 56.3 rock	0-0 4-5 0-1 0-0 0-0 16-28	0 0 1 1 0 2 8	0 2 1 2 0 3 31 9-55	0 2 3 0 5 39	2 4 0 4 2 24 .7% .3% .1%	2 9 8 2 0	0 2 1 0 0	1 2 1 0 0 0 0	0 0 0 0 0 0	1 1 0 0 0 0 0	12 25 14 6 7 200 Deadball
10 Michelle Woods 15 Necole Sterling 25 Khalia Prather 26 Erykah Davenport Team Totals 16 % 14 Half: 15-70 51-7%, 315 % 14 Half: 3-10 30.0% Officials: Eric Brewton, Dan Outlar Technical fouts: #4/4 Notro Dama Altendance: 1836 Score by periods 1	2nd 2nd w, K -No	2-7 3-7 1-1 0-0 29-55 I half: 14 I half: 9 evin Sparne. MIAMI	0-1 1-5 2-2 0-0 0-0 4-12 -26 53.8 -2 50.0 16 56.3 rock i-None.	0-0 4-5 0-1 0-0 0-0 16-28	0 0 1 1 0 2 8	0 2 1 2 0 3 31 9-55	0 2 2 3 0 5 39 52 33 57	2 4 0 4 2 24 .7% .3%	2 9 8 2 0	0 2 1 0 0	1 2 1 0 0 0 0	0 0 0 0 0 0	1 1 0 0 0 0 0 4	12 25 14 6 7 200 Deadball
10 Michelle Woods 15 Necole Sterling 15 Necole Sterling 15 Netwisterling 16 Net	2nd 2nd w, K -No	2-7 3-7 1-1 0-0 29-55 I half: 14 I half: 9 evin Sparne. MIAMI	0-1 1-5 2-2 0-0 0-0 4-12 -26 53.8 -2 50.0 16 56.3 rock 1-None.	0-0 4-5 0-1 0-0 0-0 16-28	0 0 1 1 0 2 8	0 2 1 2 0 3 31 9-55 4-12 6-28	0 2 2 3 0 5 39 52 33 57	2 4 0 4 2 24 .7% .3% .1%	2 9 8 2 0	0 2 1 0 0 0	1 2 1 0 0 0 0 10	0 0 0 0 0 0	1 1 0 0 0 0 0 4	12 25 14 6 7 200 Deadball ebounds 2
10 Michelle Woods 15 Necole Sterling 25 Khalia Prather 26 Erykah Davenport Team Totals 70 Kmill 70 Kmill	2nd 2nd w, K -No	2-7 3-7 1-1 0-0 29-55 I half: 14 I half: 9 evin Sparne. MIAMI	0-1 1-5 2-2 0-0 0-0 4-12 -26 53.8 -2 50.0 16 56.3 rock i-None.	0-0 4-5 0-1 0-0 0-0 16-28	0 0 1 1 0 2 8	0 2 1 2 0 3 31 9-55 4-12 6-28	0 2 2 3 0 5 39 52 33 57	2 4 0 4 2 24 .7% .3% .1%	2 9 8 2 0 78	0 2 1 0 0 0	1 2 1 0 0 0 0	0 0 0 0 0 0	1 1 0 0 0 0 0 0	12 25 14 6 7 200 Deadball ebounds 2
10 Michelle Woods 15 Necole Sterling 25 Khalia Prather 26 Erykah Davenport Team Totals 70 Feb 15 Feb 15 Feb 15 Feb 16 Feb 1	2nd 2nd w, K -No 20 10	2-7 3-7 1-1 0-0 29-55 6 half: 14 6 half: 9- evin Sparne. MIAMI 2nd To 43 (38)	0-1 1-5 2-2 0-0 0-0 4-12 -26 53.8 -2 50.0 16 56.3 rock i-None.	0-0 4-5 0-1 0-0 0-0 16-28	0 0 1 1 0 2 8	0 2 1 2 0 3 31 9-55 4-12 6-28	0 2 2 3 0 5 39 52 33 57	2 4 0 4 2 24 7% 3% 1.1%	2 9 8 2 0	0 2 1 0 0 11	1 2 1 0 0 0 0 10	0 0 0 0 0 0 10	1 1 0 0 0 0 0 0 4 1 8	12 25 14 6 7 200 Deadball ebounds 2

BOX SCORES



Official Basketball Box Score Game Totals Final Statistics Clemson vs MIAMI 01-15-15 7:02 p.m. at BankUnited Center Coral Gables, Fia.													
Clemson 42 • 9-9, 1-4													
		Total	3-Ptr		Ret	nounds							
## Plaver		FG-FGA	FG-FGA	FT-FTA	Off	Def To	t PF	TP	Ι Δ	TO	Blk	Stl	Min
01 LEWIS,TIFFANY	*	0-5	0-3	2-3	0		0 2	2	1	1	0	1	26
02 LINDSAY,CHELSEA	*	3-5	3-3	0-0	0		2 0	9	0	2	0	Ô	31
10 TAGLIAPIETRA.FRAN	*	1-4	0-1	3-4	0		0 2	5	0	1	0	1	20
21 DIXON.NIKKI	*	3-12	0-5	4-6	2		6 2	10	1	2	3	1	34
24 ATKISM.IVY	*	1-1	0-0	0-0	1		2 0	2	Ô	4	1	Ô	-
00 DAVENPORT.SHELBIE		1-1	0-0	0-0	0		1 4	2	0	- 1	0	0	17
03 CARDACI.VICTORIA		1-1	1-1	0-0	0		0 0	3	0	ô	0	0	- 1
05 CARTER ALEXIS		1-3	0-2	0-0	0		0 0	2	1	0	0	0	13
14 MOSLEY,PAIGE		1-2	0-0	0-2	0		0 3	2	Ô	1	0	1	15
25 PERRY,CHA'NELLE		1-4	0-0	1-2	1		5 2	3	0	3	0	0	2:
WRIGHT.JUSTICE		1-4	0-0	0-0	ô		0 2	2	0	0	0	0	-
Team					1	5	6	-	-	2	-	Ť	
Totals		14-42	4-15	10-17	5	17 2	2 17	42	3	17	4	4	200
3FG % 1st Half: 2-7 28.6% FT % 1st Half: 6-9 66.7%	2nd		-8 25.0 -8 50.0		ne: 4	0-17	26.7% 58.8%						4
MIAMI /9 • 14-3, 4-0 A	·cc	Total	3-Ptr		Reh	nounds							
	icc			FT-FTA				TP	A	то	Blk	StI	l Mir
## Player	*			FT-FTA		Def To		TP 9	A 2	то	Blk 0	Stl 0	Mir 26
## Player 3 Jessica Thomas		FG-FGA	FG-FGA		Off	Def To	t PF						26
## Player 13 Jessica Thomas 15 Necole Sterling	*	FG-FGA 3-8	FG-FGA 1-3	2-2	Off 1	Def To	pr 2 1 4 3	9	2	0	0	0	20
## Player	*	FG-FGA 3-8 6-9	FG-FGA 1-3 4-6	2-2 1-1	Off 1 2	Def To 1 2 5 1	pr 2 1 4 3	9 17	2	0	0	0	20
Player Sessica Thomas Necole Sterling Jassany Williams Adrienne Motley	*	FG-FGA 3-8 6-9 3-6	FG-FGA 1-3 4-6 0-0	2-2 1-1 4-6	Off 1 2 5	Def To 1 2 5 1 1	pF 2 1 4 3 0 2	9 17 10	1 1	0 1 0	0 2	0	20 20 20 20
## Player Player		3-8 6-9 3-6 5-8	1-3 4-6 0-0 2-3	2-2 1-1 4-6 3-5	Off 1 2 5 3	Def To 1 2 5 1 1 5	pr 2 1 4 3 0 2 4 2	9 17 10 15	2 1 1 0	0 1 0	0 0 2 0	0 0 1	26 23 22 26 20
Player Jessica Thomas Necole Sterling Jassany Williams Adrienne Motley Surva McGuire Keyanna Harris		3-8 6-9 3-6 5-8 3-8	1-3 4-6 0-0 2-3 0-1	2-2 1-1 4-6 3-5 2-2	Off 1 2 5 3	Def To 1 2 5 1 1 5	pr 2 1 4 3 0 2 4 2 6 1	9 17 10 15 8	1 1 0 5	0 1 0 1	0 0 2 0	0 0 1 1	26 22 26 20 11 21
Player Jessica Thomas Necole Sterling Jessany Williams Adrienne Motley Jesson Wegana Harris Kigana Harris		FG-FGA 3-8 6-9 3-6 5-8 3-8 0-1	FG-FGA 1-3 4-6 0-0 2-3 0-1 0-0	2-2 1-1 4-6 3-5 2-2 0-0	Off 1 2 5 3 1	Def To 1 2 5 1 1 5 1 3	pt PF 2 1 4 3 0 2 4 2 6 1 1 2	9 17 10 15 8 0	2 1 1 0 5	0 1 0 1 1	0 0 2 0 0	0 0 1 1 2	
Player Jessica Thomas Necole Sterling Jassany Williams Adrienne Motley Keyanna Harris Kiqia Greene Michelle Woods		FG-FGA 3-8 6-9 3-6 5-8 3-8 0-1 1-6	FG-FGA 1-3 4-6 0-0 2-3 0-1 0-0 1-5	2-2 1-1 4-6 3-5 2-2 0-0 1-2	Off 1 2 5 3 1 0	Def To 1 2 5 1 1 5 1 3 3	pr 2 1 4 3 0 2 4 2 6 1 1 2 3 0	9 17 10 15 8 0 4	2 1 1 0 5 0	0 1 0 1 1 1	0 0 2 0 0 0	0 0 1 1 2 1 2	20 20 20 20 1: 2: 2:
Player Jessica Thomas Secole Sterling Jassany Williams Adrienne Motley McGuire Keyanna Harris Michelle Woods Khaila Prather		FG-FGA 3-8 6-9 3-6 5-8 3-8 0-1 1-6 4-6	FG-FGA 1-3 4-6 0-0 2-3 0-1 0-0 1-5 2-3	2-2 1-1 4-6 3-5 2-2 0-0 1-2 2-2	Off 1 2 5 3 1 0 0	Def To 1 2 5 1 1 5 1 3 3	PF 2 1 4 3 0 2 4 2 6 1 1 2 3 0 4 2	9 17 10 15 8 0 4 12	2 1 1 0 5 0 1 2	0 1 0 1 1 1 1 2	0 0 2 0 0 0 0	0 0 1 1 2 1 2 0	26 22 26 20 1: 2: 2:
Player Jessica Thomas Secole Sterling Jassany Williams Adrienne Motley Suriya McGuire Keyanna Harris Niqia Greene Michelle Woods Khalla Präther		FG-FGA 3-8 6-9 3-6 5-8 3-8 0-1 1-6 4-6 1-5	FG-FGA 1-3 4-6 0-0 2-3 0-1 0-0 1-5 2-3 0-0	2-2 1-1 4-6 3-5 2-2 0-0 1-2 2-2 0-2	Off 1 2 5 3 1 0 0 1 3	Def To 1 2 5 1 1 5 1 3 3 2	PF 2 1 4 3 0 2 4 2 6 1 1 2 3 0 4 2 5 1	9 17 10 15 8 0 4 12 2	2 1 1 0 5 0 1 2	0 1 0 1 1 1 1 2	0 0 2 0 0 0 0	0 0 1 1 2 1 2 0 0	26 22 26 20 1: 2: 2:
Player Jessica Thomas Jessica Thomas Necole Sterling Jassany Williams Adrienne Motley Suriya McGuire Keyanna Harris Niqia Greene Michalle Woods Khalla Prather Erykah Davenport		FG-FGA 3-8 6-9 3-6 5-8 3-8 0-1 1-6 4-6 1-5 1-2	FG-FGA 1-3 4-6 0-0 2-3 0-1 0-0 1-5 2-3 0-0 0-0	2-2 1-1 4-6 3-5 2-2 0-0 1-2 2-2 0-2	Off 1 2 5 3 1 0 0 1 3 1 1	Def To 1 2 5 1 1 5 1 3 3 2 1 2	pr PF 2 1 4 3 0 2 4 2 6 1 1 2 3 0 4 2 5 1 2 3	9 17 10 15 8 0 4 12 2	2 1 1 0 5 0 1 2	0 1 0 1 1 1 1 2 1 0 3	0 0 2 0 0 0 0	0 0 1 1 2 1 2 0 0	2 2 2 2 1 2 2 1
se Player 30 Jessica Thomas 31 Secole Sterling 32 Jassica Sterling 32 Jassany Williams 33 Suriya McGuire 33 Suriya McGuire 30 Keyanna Harris 50 Niqia Greene 50 Michael Woods 51 Khalia Prather 70 Jassica Prather 70 Jassica Sterling 70 % 1st Half 15-35 42 9% 71 % 1st Half 15-31 45 5% 71 % 1st Half 15-31 43 5%	* * * * * * * * * * * * * * * * * * *	FG-FGA 3-8 6-9 3-6 5-8 3-8 0-1 1-6 4-6 1-5 1-2 27-59 half: 12 half: 5 half: 5	FG-FGA 1-3 4-6 0-0 2-3 0-1 10-0 1-5 2-3 0-0 0-0 10-21 10-21 10-24 50.6 10-5 10-5 10-6	2-2 1-1 4-6 3-5 2-2 0-0 1-2 2-2 0-0 15-22 0-0 15-22	Off 1 2 5 3 1 0 0 1 3 1 1 1 1 18	Def To 1 2 5 1 1 5 1 3 3 2 1 2	tt PF 2 1 4 3 0 2 4 2 6 1 1 2 3 0 4 2 5 1 2 3 4 17 45.8% 47.6%	9 17 10 15 8 0 4 12 2	2 1 0 5 0 1 2 0	0 1 0 1 1 1 1 2 1 0 3	0 0 2 0 0 0 0 0	0 0 1 1 2 1 2 0 0 0	20 2: 2: 2: 2: 1: 2: 2: 1: 2: 2: 2: 2: 2: 2: 2: 2: 2: 2: 2: 2: 2:
sy Player 30 Jessica Thomas 31 Secole Sterling 21 Jassany Williams 22 Jassany Williams 23 Adrienne Modey 45 Milliams 50 Keyanna Harris 50 Keyanna Harris 50 Kipia Greene 10 Michelle Woods 50 Khalla Prather 10 Erykah Davenport 17 Otals 70 % 1st Haif 1-53 5 20 % 71 Ff % 1st Haif 1-51 4 2.4 % 71 Ff % 1st Haif 1-51 4 2.4 % 71 Ff % 1st Haif 1-51 4 2.4 % 71 Ff % 1st Haif 1-51 4 2.4 % 71 Ff % 1st Haif 1-51 4 2.4 % 72 Kipia K	* * * * * * * * * * * * * * * * * * *	FG-FGA 3-8 6-9 3-6 5-8 3-8 0-1 1-6 4-6 1-5 1-2 27-59 half: 52 half: 55 half: 55 half: 55 half: 55	FG-FGA 1-3 4-6 0-0 2-3 0-1 0-0 1-5 2-3 0-0 0-0 10-21 10-21 10-21 10-21 10-21 10-3 10-	2-2 1-1 4-6 3-5 2-2 0-0 1-2 2-2 0-0 15-22 0-0 15-22	Off 1 2 5 3 1 0 0 1 3 1 1 1 1 18	Def To 1 2 5 1 1 5 1 3 3 2 1 2 26 4	tt PF 2 1 4 3 0 2 4 2 6 1 1 2 3 0 4 2 5 1 2 3 3 0 4 1 7 455.8% 658.2%	9 17 10 15 8 0 4 12 2 2	2 1 0 5 0 1 2 0 0	0 1 0 1 1 1 1 2 1 0 3 11	0 0 2 0 0 0 0 0 1 0 0	0 0 1 1 2 1 2 0 0 0	26 21 26 20 1: 2: 2: 14 14 200 Deadle sebour
se Player 30 Jessica Thomas 31 Necole Sterling 31 Necole Sterling 32 Adrienne Motiey 32 Adrienne Motiey 32 Adrienne Motiey 33 Suriya McGuire 50 Keyanna Harris 50 Mich Gened 50 Erykah Davenport Team Totals 50 Totals 50 14 18 15 51 45 59 50 Totals 50 Jessica Harris 50 Jessica Harris	* * * * * * * * * * * * * * * * * * *	FG-FGA 3-8 6-9 3-6 5-8 3-8 0-1 1-6 4-6 1-5 1-2 27-59 half: 12 half: 5 half: 5 half: 5	FG-FGA 1-3 4-6 0-0 2-3 0-1 0-0 1-5 2-3 0-0 0-0 10-21 10-21 10-21 10-21 10-21 10-21 10-21 10-21	2-2 1-1 4-6 3-5 2-2 0-0 1-2 2-2 0-0 15-22 0-0 15-22	Off 1 2 5 3 1 0 0 1 3 1 1 1 1 18	Def To 1 2 5 1 5 1 3 3 2 1 2 26 4 7-59 0-21 5-22	tt PF 2 1 4 3 0 2 4 2 6 1 1 2 3 0 4 2 5 1 2 3 4 17 45.8% 47.6% 58.2%	9 17 10 15 8 0 4 12 2 2 79	2 1 1 0 5 0 1 2 0 0	0 1 0 1 1 1 1 2 1 0 3 11	0 0 2 0 0 0 0 0 1 0 0	0 0 1 1 2 1 2 0 0 0	26 22 26 20 11 22 23 14 14 200 Deadth
so Jessica Thomas is Necole Sterling is Adriente Mottley is Adriente is Nicial Greene is Michelle Woods is Nicial Greene is Michelle Woods is Khalle Prather Team Totals Team Totals Team Totals Totals Team Totals Team Team Totals Team Team Totals Team Team Totals Team Team Team Team Team Team Team Team	* * * * * * * * * * * * * * * * * * *	FG-FGA 3-8 6-9 3-6 5-8 3-8 0-1 1-6 4-6 1-5 1-2 27-59 half: 55 half: 55 half: 55 half: 57 Linding 50	FG-FGA 1-3 4-6 0-0 2-3 0-1 0-0 1-5 2-3 0-0 0-0 10-21 10-21 10-21 10-21 10-21 10-21 10-21	2-2 1-1 4-6 3-5 2-2 0-0 1-2 2-2 0-0 15-22 0-0 15-22	Off 1 2 5 3 1 0 0 1 3 1 1 1 1 18	Def To 1 2 5 1 1 5 1 3 3 2 1 2 26 4 4 7-59 0-21 5-22	tt PF 2 1 4 3 0 2 4 2 6 1 1 2 3 0 4 2 5 1 2 3 3 0 4 17 45.8% 47.6% 58.2%	9 17 10 15 8 0 4 12 2 2	2 1 1 0 5 0 1 2 0 0	0 1 0 1 1 1 1 1 2 1 0 3 11	0 0 2 0 0 0 0 0 1 0 0	0 0 1 1 2 1 2 0 0 0	26 23 26 20 11 21 21 23 14 14 200 Deadb
se Player 30 Jessica Thomas 31 Necole Sterling 31 Necole Sterling 32 Adrienne Motiey 32 Adrienne Motiey 32 Adrienne Motiey 33 Suriya McGuire 50 Keyanna Harris 50 Mich Gened 50 Erykah Davenport Team Totals 50 Totals 50 14 18 15 51 45 59 50 Totals 50 Jessica Harris 50 Jessica Harris	* * * * * * * * * * * * * * * * * * *	FG-FGA 3-8 6-9 3-6 5-8 3-8 0-1 1-6 4-6 1-5 1-2 27-59 half: 55 half: 55 half: 55 half: 57 Linding 50	FG-FGA 1-3 4-6 0-0 2-3 0-1 0-0 1-5 2-3 0-0 0-0 10-21 10-21 10-21 10-21 10-21 10-21 10-21 10-21	2-2 1-1 4-6 3-5 2-2 0-0 1-2 2-2 0-0 15-22 0-0 15-22	Off 1 2 5 3 1 0 0 1 3 1 1 1 1 18	Def To 1 2 5 1 5 1 3 3 2 1 2 26 4 7-59 0-21 5-22	tt PF 2 1 4 3 0 2 4 2 6 1 1 2 3 0 4 2 5 1 2 3 4 17 45.8% 47.6% 58.2%	9 17 10 15 8 0 4 12 2 2 79	2 1 1 0 5 0 1 2 0 0	0 1 0 1 1 1 1 2 1 0 3 11	0 0 2 0 0 0 0 0 0 1 0 0	0 0 1 1 2 1 2 0 0 0	20 22 26 20 11 22 21 4 14 200 Deadth sebour 4

Official Basketball Box Score Game Totals Final Statistics MIAMI vs #16/14 Duke 01/18/15 1:00 PM at Durham, N.C. (Cameron Indoor Stadium)														
MIAMI 53 • 14-4, 4-1 A	сс													
		Total	3-Ptr		Rel	boun	ds							
## Plaver		FG-FGA	FG-FGA	FT-FTA				PF	TP	A	то	Blk	Stl	Min
15 Necole Sterling	f	6-13	5-11	0-0	0	6	6	3	17	1	2	0	1	31
21 Jassany Williams	f	2-3	0-0	1-1	1	2	3	4	5	0	1	2	1	12
03 Jessica Thomas	q	3-12	1-9	1-1	1	1	2	1	8	3	1	0	0	24
23 Adrienne Motley	g	3-16	0-5	2-2	2	1	3	0	8	1	2	0	3	36
33 Suriya McGuire	q	0-4	0-1	1-2	2	2	4	1	1	1	2	0	1	24
oo Keyanna Harris		0-0	0-0	0-0	0	1	1	0	0	0	0	0	0	1
os Nigia Greene		2-6	2-6	0-0	0	0	0	0	6	0	0	0	0	18
10 Michelle Woods		0-8	0-5	2-4	2	1	3	2	2	3	1	0	0	19
25 Khaila Prather 30 Erykah Davenport		0-2 2-5	0-0	2-2 0-0	3	0	7	3	2	0	0	0	0	11 24
30 Erykah Davenport Team		2-5	0-0	0-0	1	0	1	4	4	1	1	U	1	24
Totals		18-69	8-37	9-12	16	17	33	18	53	10	11	2	7	200
									ادد	10		-	-	
FG % 1st Half: 8-34 23.5% 3FG % 1st Half: 5-22 22.7% FT % 1st Half: 4-5 80.0% #16/14 Duke 68 • 13-5	2nd	half: 10 half: 3- half: 5	15 20.0 -7 71.4	9% Gan	ne:	18-69 8-37 9-12	21	.1% .6% .0%						Deadball lebounds 3
		Total	3-Ptr			boun								
## Player				FT-FTA					TP		TO			Min
11 Azura Stevens	f	9-13	0-0	2-5	2	5	7	1	20	3	4	1	1	35
30 Amber Henson	f	1-3	0-1	1-2 0-1	6	9	10	2	3 24	2	5	3	0	32 36
01 Elizabeth Williams 14 Ka'lia Johnson	c	12-18 4-6	1-2	0-1	1	6	7	3	9	4	1	0	2	29
14 Ka'lia Johnson 23 Rebecca Greenwell	g	2-9	1-2	0-0	2	0	2	3	5	0	4	0	0	29
12 Mercedes Riggs	g	0-1	0-1	0-0	0	2	2	0	0	0	1	0	0	18
21 Kendall Cooper		2-5	0-0	3-4	1	2	3	4	7	1	Ô	2	0	15
32 Frin Mathias		0-0	0-0	0-0	0	3	3	0	0	1	0	0	0	8
35 Jenna Frush		0-0	0-0	0-0	0	0	0	0	0	Ô	0	0	0	0+
Team					0	2	2				1			
Totals		30-55	2-8	6-13	13	34	47	16	68	13	19	7	4	200
10 talls 30 tall 13 tall 13 tall 13 tall 13 tall 14 tall 13 tall 14 tall 13 tall 14 tall 13														
Attendance: 4564														
	1st		otal			Poin		In Paint	O T/		2nd hann	Fa Bro		Rench
						UM	_	6	1	2	9	- 2		14

	721/15 7:00 p.m. at I			Conte	1 2018	. 30		-, •							
Vir	ginia 58 • 13-6, 3-3	ACC	Total	3-Ptr		Dah	noun	de							
	Player				FT-FTA				PF	TP		то	DII	сы	Min
21	Lauren Moses	f	7:4	0-0	0-1	1	4	5	5	4	0	2	0	0	20
	Sarah Imovhioh	c	3-5	0-0	8-12	3	5	8	2	14	2	1	1	1	35
01	Mikavla Venson	q	4-8	2-4	1-2	ő	1	1	4	11	2	2	Ô	ô	29
12	Breyana Mason	q	4-11	1-2	2-3	1	3	4	1	11	4	2	0	1	39
20	Faith Randolph	q	5-15	2-4	2-2	0	3	3	4	14	3	4	0	2	36
	Sarah Beth Barnette	,	0-1	0-1	2-3	0	0	0	1	2	0	0	0	0	3
13	Tiffany Suarez		0-2	0-0	0-0	0	2	2	1	0	ō	1	0	0	9
23	Alivah Huland El		0-1	0-0	0-0	0	1	1	2	0	0	1	0	0	7
44	Sydney Umeri		1-2	0-0	0-0	1	4	5	3	2	0	2	0	0	22
	Team					2	4	6				1			
	Totals		19-49	5-11	15-23	8	27	35	23	58	11	16	1	4	200
MI	AMI 67 • 15-4, 5-1 A	cc	Total	3-Ptr			oun								
::	Player			FG-FGA	FT-FTA	Off	Def '	Tot	PF	TP	Α	TO	Blk	Stl	Min
	Necole Sterling	f	1-7	0-2	0-0	1	0	1	4	2	0	1	0	0	18
15															
	Jassany Williams	f	1-7	0-0	2-2	3	6	9	5	4	0	0	1	0	23
21	Jassany Williams Jessica Thomas	q	6-10	2-4	4-4	0	0	0	2	18	2	1	0	4	25
21 03 23	Jassany Williams Jessica Thomas Adrienne Motley	q	6-10 4-11	2-4 0-3	4-4 0-0	0	0	0	2	18	2	1	0	4	25 31
21 03 23 33	Jassany Williams Jessica Thomas Adrienne Motley Suriya McGuire	q	6-10 4-11 3-8	2-4 0-3 1-2	4-4 0-0 4-7	2 2	0 1 5	0 3 7	2 2 4	18 8 11	2	1 1 3	0	4 0 1	25 31 19
21 03 23 33 00	Jassany Williams Jessica Thomas Adrienne Motley Suriya McGuire Keyanna Harris	q	6-10 4-11 3-8 0-0	2-4 0-3 1-2 0-0	4-4 0-0 4-7 0-0	0 2 2 0	0 1 5 0	0 3 7 0	2 2 4 0	18 8 11 0	2 2 1 0	1 3 0	0 0 1 0	4 0 1 0	25 31 19 1
21 03 23 33 00 05	Jassany Williams Jessica Thomas Adrienne Motley Suriya McGuire Keyanna Harris Nigia Greene	q	6-10 4-11 3-8 0-0 3-7	2-4 0-3 1-2 0-0 1-5	4-4 0-0 4-7 0-0 0-0	0 2 2 0 0	0 1 5 0	0 3 7 0	2 2 4 0	18 8 11 0 7	2 2 1 0 1	1 1 3 0 0	0 0 1 0 0	4 0 1 0	25 31 19 1
21 03 23 33 00 05	Jassany Williams Jessica Thomas Adrienne Motley Suriya McGuire Keyanna Harris Nigia Greene Michelle Woods	q	6-10 4-11 3-8 0-0 3-7 5-9	2-4 0-3 1-2 0-0 1-5 0-3	4-4 0-0 4-7 0-0 0-0 2-4	0 2 2 0 0	0 1 5 0 0	0 3 7 0 0	2 4 0 0	18 8 11 0 7	2 2 1 0 1 5	1 1 3 0 0	0 0 1 0 0	4 0 1 0 1 0	25 31 19 1 18 25
21 03 23 33 00 05 10 25	Jassany Williams Jessica Thomas Adrienne Motley Suriya McGuire Keyanna Harris Nigia Greene Michelle Woods Khaila Prather	q	6-10 4-11 3-8 0-0 3-7 5-9 1-2	2-4 0-3 1-2 0-0 1-5 0-3 0-0	4-4 0-0 4-7 0-0 0-0 2-4 0-0	0 2 2 0 0 0	0 1 5 0 0 1 5	0 3 7 0 0 1 6	2 4 0 0 2	18 8 11 0 7 12 2	2 2 1 0 1 5	1 1 3 0 0 1 2	0 0 1 0 0 0	4 0 1 0 1 0 0	25 31 19 1 18 25 23
21 03 23 33 00 05 10 25	Jassany Williams Jessica Thomas Adrienne Motley Suriya McGuire Keyanna Harris Nigia Greene Michelle Woods Khaila Prather Erykah Davenport	q	6-10 4-11 3-8 0-0 3-7 5-9	2-4 0-3 1-2 0-0 1-5 0-3	4-4 0-0 4-7 0-0 0-0 2-4	0 2 2 0 0 0 1 3	0 1 5 0 0 1 5 6	0 3 7 0 0 1 6 9	2 4 0 0	18 8 11 0 7	2 2 1 0 1 5	1 1 3 0 0 1 2	0 0 1 0 0	4 0 1 0 1 0	25 31 19 1 18 25
21 03 23 33 00 05 10 25	Jassany Williams Jessica Thomas Adrienne Motley Suriya McGuire Keyanna Harris Nigia Greene Michelle Woods Khaila Prather Erykah Davenport Team	q	6-10 4-11 3-8 0-0 3-7 5-9 1-2 1-3	2-4 0-3 1-2 0-0 1-5 0-3 0-0 0-0	4-4 0-0 4-7 0-0 0-0 2-4 0-0 1-2	0 2 2 0 0 0 1 3	0 1 5 0 0 1 5 6	0 3 7 0 0 1 6 9	2 2 4 0 0 2 1 3	18 8 11 0 7 12 2	2 2 1 0 1 5 1	1 1 3 0 0 1 2 1	0 0 1 0 0 0 0	4 0 1 0 1 0 0 0	25 31 19 1 18 25 23 17
21 03 23 33 00 05 10 25 30	Jassary Williams Jessica Thomas Adrienne Motley Suriya McGuire Keyanna Harris Nigia Greene Michelle Woods Khaila Prather Erykah Davenport Team Totals	g g	6-10 4-11 3-8 0-0 3-7 5-9 1-2 1-3	2-4 0-3 1-2 0-0 1-5 0-3 0-0 0-0	4-4 0-0 4-7 0-0 0-0 2-4 0-0 1-2	0 2 2 0 0 0 1 3 4	0 1 5 0 0 1 5 6 0	0 3 7 0 0 1 6 9 4	2 2 4 0 0 2 1 3	18 8 11 0 7 12 2	2 2 1 0 1 5 1	1 1 3 0 0 1 2 1	0 0 1 0 0 0	4 0 1 0 1 0 0 0	25 31 19 1 18 25 23 17
21 03 23 33 00 05 10 25 30	Jassany Williams Jessica Thomas Adrienne Motley Suriya McGuire Keyanna Harris Nigia Greene Michelle Woods Khaila Prather Erykah Davenport Team Totals	g g g	6-10 4-11 3-8 0-0 3-7 5-9 1-2 1-3	2-4 0-3 1-2 0-0 1-5 0-3 0-0 0-0 4-19	4-4 0-0 4-7 0-0 0-0 2-4 0-0 1-2 13-19	0 2 2 0 0 0 1 3 4 16	0 1 5 0 0 1 5 6 0	0 3 7 0 0 1 6 9 4 40	2 4 0 0 2 1 3	18 8 11 0 7 12 2	2 2 1 0 1 5 1	1 1 3 0 0 1 2 1	0 0 1 0 0 0 0	4 0 1 0 1 0 0 0	25 31 19 1 18 25 23 17
21 03 23 33 00 05 10 25 30	Jassary Williams Jessica Thomas Adrienne Motley Suriya McGuire Keyanna Harris Nigia Greene Michelle Woods Khaila Prather Erykah Davenport Team Totals	g g g	6-10 4-11 3-8 0-0 3-7 5-9 1-2 1-3	2-4 0-3 1-2 0-0 1-5 0-3 0-0 0-0 4-19	4-4 0-0 4-7 0-0 0-0 2-4 0-0 1-2 13-19 % Gan	0 2 2 0 0 0 1 3 4	0 1 5 0 0 1 5 6 0 24	0 3 7 0 0 1 6 9 4 40	2 4 0 0 2 1 3 23	18 8 11 0 7 12 2	2 2 1 0 1 5 1	1 1 3 0 0 1 2 1	0 0 1 0 0 0 0	4 0 1 0 1 0 0 0	25 31 19 1 18 25 23 17
21 03 23 33 00 05 10 25 30 FG 3FG FT	Jassany Williams Jassica Thomas Adrienne Motley Suriya McGuire Keyanna Harris Nigia Greene Michelle Woods Khaila Prather Erykah Davenport Team Totals % 1st Half: 10-30 33.3% % 1st Half: 11-12 8.3% % 1st Half: 4-7 57.1%	2nc 2nc 2nc	6-10 4-11 3-8 0-0 3-7 5-9 1-2 1-3 25-64 half: 15 half: 3	2-4 0-3 1-2 0-0 1-5 0-3 0-0 0-0 4-19 -34 44.:	4-4 0-0 4-7 0-0 0-0 2-4 0-0 1-2 13-19 % Gan	0 2 2 0 0 0 1 3 4 16	0 1 5 0 0 1 5 6 0 24	0 3 7 0 0 1 6 9 4 40	2 4 0 0 2 1 3 23	18 8 11 0 7 12 2	2 2 1 0 1 5 1	1 1 3 0 0 1 2 1	0 0 1 0 0 0 0	4 0 1 0 1 0 0 0	25 31 19 1 18 25 23 17 200 Deadball ebounds
21 03 23 33 00 05 10 25 30 FG FT Offic	Jassany Williams Jessica Thomas Adrienne Motley Suriya McGuire Keyanna Harris Nigia Greene Michelle Woods Khaila Prather Erykah Davenport Team Totals % 1st Haff: 10-30 33.3% % 1st Haff: 47 57.1% % 1st Haff: 47 57.1%	g g g	6-10 4-11 3-8 0-0 3-7 5-9 1-2 1-3 25-64 4 half: 15 6 half: 3 1 half: 9-	2-4 0-3 1-2 0-0 1-5 0-3 0-0 0-0 4-19 -34 44.:	4-4 0-0 4-7 0-0 0-0 2-4 0-0 1-2 13-19 % Gan	0 2 2 0 0 0 1 3 4 16	0 1 5 0 0 1 5 6 0 24	0 3 7 0 0 1 6 9 4 40	2 4 0 0 2 1 3 23	18 8 11 0 7 12 2	2 2 1 0 1 5 1	1 1 3 0 0 1 2 1	0 0 1 0 0 0 0	4 0 1 0 1 0 0 0	25 31 19 1 18 25 23 17 200 Deadball ebounds
21 03 23 33 00 05 10 25 30 FG 3FG FT Offic	Jassany Williams Jessica Thomas Adrienne Motley Surrya McGuire Keyanna Harris Nigita Greene Michelle Woods Khalia Prather Erykah Davenport Team 5 11 12 3 3 3 4 15 11 11 11 11 11 11 11 11 11 11 11 11	g g g g	6-10 4-11 3-8 0-0 3-7 5-9 1-2 1-3 25-64 8 half: 15 8 half: 3 9 half: 9	2-4 0-3 1-2 0-0 1-5 0-3 0-0 0-0 4-19 i-34 44.: i-7 42.9 i-12 75.0	4-4 0-0 4-7 0-0 0-0 2-4 0-0 1-2 13-19 % Gan	0 2 2 0 0 0 1 3 4 16	0 1 5 0 0 1 5 6 0 24	0 3 7 0 0 1 6 9 4 40	2 4 0 0 2 1 3 23	18 8 11 0 7 12 2	2 2 1 0 1 5 1	1 1 3 0 0 1 2 1	0 0 1 0 0 0 0	4 0 1 0 1 0 0 0	25 31 19 1 18 25 23 17 200 Deadball ebounds
21 03 23 33 00 05 10 25 30 FG FT Offic Tech	Jassany Williams Jessica Thomas Adrienne Motley Suriya McGuire Keyanna Harris Nigia Greene Michelle Woods Khaila Prather Erykah Davenport Team Totals % 1st Haff: 1-12 8.3% % 1st Haff: 1-17 57.1% kisk: Suann Blauch, Mark Ze	g g g g	6-10 4-11 3-8 0-0 3-7 5-9 1-2 1-3 25-64 8 half: 3 8 half: 9 elicia Grir-None.	2-4 0-3 1-2 0-0 1-5 0-3 0-0 0-0 4-19 6-34 44.: 6-7 42.9 12 75.0 eter	4-4 0-0 4-7 0-0 0-0 2-4 0-0 1-2 13-19 % Gan	0 2 2 0 0 0 1 3 4 16	0 1 5 0 0 1 5 6 0 24	0 3 7 0 0 1 6 9 4 40	2 4 0 0 2 1 3 23	18 8 11 0 7 12 2	2 2 1 0 1 5 1	1 1 3 0 0 1 2 1	0 0 1 0 0 0 0	4 0 1 0 1 0 0 0	25 31 19 1 18 25 23 17 200 Deadball ebounds
21 03 23 33 00 05 10 25 37 37 FG FT Offic Teche Virgi	Jassany Williams Jessica Thomas Adrienne Motley Suriya McGuire Keyanna Harris Nigia Greene Michelle Woods Michelle Woods Khalia Prather Erykah Davenport Totals % 1st Haff: 14-30 33.3% % 1st Haff: 14-2 8.3% % 1st Haff: 14-7 57.1% mich South Mark Zore mickel foots: Virginia-None. M ndance: 1406 mid's Lauren Moses Touls out	g g g g	6-10 4-11 3-8 0-0 3-7 5-9 1-2 1-3 25-64 8 half: 15 8 half: 9 elicia Grir-None.	2-4 0-3 1-2 0-0 1-5 0-3 0-0 0-0 4-19 6-34 44.: 6-7 42.9 12 75.0 eter	4-4 0-0 4-7 0-0 0-0 2-4 0-0 1-2 13-19 % Gan	0 2 2 0 0 0 1 3 4 16	0 1 5 0 0 1 5 6 0 24	0 3 7 0 0 1 6 9 4 40	2 4 0 0 2 1 3 23	18 8 11 0 7 12 2	2 2 1 0 1 5 1 0	1 1 3 0 0 1 2 1	0 0 1 0 0 0 0	4 0 1 0 0 0 0 0 0 0	25 31 19 1 18 25 23 17 200 Deadball ebounds
21 03 23 33 00 05 10 25 37 37 FG FT Offic Teche Virgi	Jassany Williams Jassica Thomas Adrienne Motley Suriya McGuire Keyanna Harris Keyanna Harris Michelle Woods Khaila Prather Erykah Davenport Team 7 totals % 1st Haff: 10-30 33.3% % 1st Haff: 1-12 8.3% % 1st Haff: 47 57.1% % 1st Haff: 47 57.1% initials: Suranisas Verginia-None. M initials. Suranisas Verginias Ver	g g g g	6-10 4-11 3-8 0-0 3-7 5-9 1-2 1-3 25-64 I half: 15 I half: 9- elicia Grir None.	2-4 0-3 1-2 0-0 1-5 0-3 0-0 0-0 4-19 i-34 44.: i-7 42.9 i-ter d half	4-4 0-0 4-7 0-0 0-0 2-4 0-0 1-2 13-19 % Gan	0 2 2 0 0 0 1 3 4 16	0 1 5 0 0 1 5 6 0 24	0 3 7 0 0 1 6 9 4 40 39 21 68	2 2 4 0 0 2 1 3 23 23 24 4 0 0 2 1 1 3	18 8 11 0 7 12 2 3 67	2 2 1 0 1 5 1 0	1 1 3 0 0 1 2 1 1 1	0 0 1 0 0 0 0 0 1	4 0 1 1 0 0 0 0 0 6 R	25 31 19 1 18 25 23 17 200 Deadball ebounds

01/25/15 5:04PM at KFC														
MIAMI 55 • 15-5, 5-2 AC	СС													
•		Total	3-Ptr		Ret	oounc	İs							
## Player		FG-FGA	FG-FGA	FT-FTA	Off	Def 1	Tot	PF	TP	Α	TO	Blk	StI	Min
15 Necole Sterling	f	3-8	2-6	0-0	0	6	6	2	8	1	1	0	1	23
21 Jassany Williams	f	2-4	0-0	2-2	1	1	2	4	6	0	1	1	0	22
03 Jessica Thomas	g	3-14	1-7	1-2	1	3	4	4	8	3	0	0	3	35
23 Adrienne Motley	g	8-12	1-3	1-4	1	3	4	3	18	2	4	0	2	36
33 Suriya McGuire	g	1-3	0-0	1-2	2	6	8	2	3	1	6	1	1	22
os Nigia Greene		0-2	0-1	0-0	0	1	1	1	0	1	1	0	0	7
10 Michelle Woods		4-12	2-4	0-1	1	3	4	3	10	3	2	0	3	30
25 Khaila Prather		1-3	0-0	0-0	1	2	3	2	2	0	0	2	1	16
30 Erykah Davenport		0-1	0-0	0-1	1	1	2	2	0	0	0	0	0	9
Team			-		0	0	0				2			
Totals		22-59	6-21	5-12	8	26	34	23	55	11	17	4	11	200
FG % 1st Half: 13-28 46.4%	2nd	half: 9	-31 29.0	0% Gam	ne: 2	2-59	37.	3%						eadball
3FG % 1st Half: 2-9 22.2%	2nd	half: 4	-12 33.3		ne: I									
													R	ebound:
FT % 1st Half: 3-8 37.5%	2nd	half:				5-12							R	abound:
		half:	2-4 50.0										R	
FT % 1st Half: 3-8 37.5% #4/4 Louisville 68 • 18-		half:	2-4 50.0 C		ne:	5-12	41.						R	
#4/4 Louisville 68 • 18-		half: 2 5-1 ACC Total	2-4 50.0 C 3-Ptr	9% Gam	ne:	5-12 5ound	41.	7%	тоІ		TO	DIL		3
#4/4 Louisville 68 • 18-	-2, (5-1 ACC Total FG-FGA	2-4 50.0 3-Ptr FG-FGA	% Gan	Ret	5-12 bound Def 1	41. Is Tot	7% PF	TP		TO 3		StI	3 Min
#4/4 Louisville 68 • 18- ## Player 00 HAMMOND, Sara	2, c	Total FG-FGA	3-Ptr FG-FGA	FT-FTA 0-2	Ret Off	5-12 bound Def 1	41.	7% PF 2	0	0	3	1	Stl 2	3 Min 21
#4/4 Louisville 68 • 18- ## Player OHAMMOND, Sara MOORE, Mariya	-2, (Total FG-FGA 0-3 3-10	3-Ptr FG-FGA 0-1 1-5	FT-FTA 0-2 6-7	Ret Off 0	5-12 bound Def 1 4 4	41.	7% PF 2 3	0 13	7	3	1	Stl 2	Min 21 36
#4/4 Louisville 68 • 18- ###################################	f f	Total FG-FGA 0-3 3-10 3-6	3-Ptr FG-FGA 0-1 1-5 0-0	FT-FTA 0-2 6-7 4-6	Ret Off 0 0	5-12 bound Def 1 4 4 5	41. Is Fot 4 4 8	7% PF 2 3	0 13 10	0 7 0	3 3	0	Stl 2 1	Min 21 36 23
#4/4 Louisville 68 • 18- ## Player ## HAMMOND, Sara MOORE, Mariya DYER, Shawnta' CARTER, Arica	f f f g	FG-FGA 0-3 3-10 3-6 0-2	3-Ptr FG-FGA 0-1 1-5 0-0 0-0	FT-FTA 0-2 6-7 4-6 0-0	Ret Off 0 0 3	5-12 Dound Def 1 4 4 5	41. fs Tot 4 4 8 0	7% PF 2 3 1 2	0 13 10 0	7	3 3 1	1 0 1 0	Stl 2 1 1 1 1	Min 21 36 23 15
#4/4 Louisville 68 • 18- ###################################	f f	Total FG-FGA 0-3 3-10 3-6 0-2 1-4	3-Ptr FG-FGA 0-1 1-5 0-0 0-0 1-2	FT-FTA 0-2 6-7 4-6 0-0 0-0	Ret Off 0 0 3 0	5-12 Dound Def 1 4 4 5 0 2	41. Is Tot 4 4 8 0	PF 2 3 1 2 0	0 13 10 0 3	0 7 0 1 4	3 3 1 3	1 0 1 0 0	Stl 2 1 1 1 0	Min 21 36 23 15 31
#4/4 Louisville 68 • 18- ### Player ### MOORE, Mariya DYER, Shawnta' CARTER, Arica SCHIMMEL, Jude HINES-ALLEN, Myisha	f f f g	FG-FGA 0-3 3-10 3-6 0-2	3-Ptr FG-FGA 0-1 1-5 0-0 0-0	FT-FTA 0-2 6-7 4-6 0-0	Ret Off 0 0 3	5-12 Dound Def 1 4 4 5	41. fs Tot 4 4 8 0	7% PF 2 3 1 2	0 13 10 0	0 7 0 1	3 3 1	1 0 1 0	Stl 2 1 1 1 1	Min 21 36 23 15
#4/4 Louisville 68 • 18- ### Player ### HAMMOND, Sara ### MOORE, Mariya #### HOORE, Mariya ###################################	f f f g	FG-FGA 0-3 3-10 3-6 0-2 1-4 10-11 0-1	3-Ptr FG-FGA 0-1 1-5 0-0 0-0 1-2 0-0 0-0	FT-FTA 0-2 6-7 4-6 0-0 0-0 3-5 0-0	Ret Off 0 0 3 0 1 0	5-12 bound Def 1 4 4 5 0 2 8 0	41. fot 4 4 8 0 3 8	PF 2 3 1 2 0 1 0	0 13 10 0 3 23	0 7 0 1 4 1	3 3 1 3 1 0	1 0 1 0 0 0	Stl 2 1 1 1 0 0 0 0	Min 21 36 23 15 31 29 2
#4/4 Louisville 68 • 18- ### Player ### Player ### Monore, Mariya ### DYER, Shawnta ### CARTER, Arica ### SCHIMMEL, Jude ### HINES-ALLEN, Myisha ### DEINES, Megan ### SMITH, Bria #### SMITH, Bria	f f g g	Total FG-FGA 0-3 3-10 3-6 0-2 1-4 10-11	3-Ptr FG-FGA 0-1 1-5 0-0 0-0 1-2 0-0	FT-FTA 0-2 6-7 4-6 0-0 0-0 3-5	Ret Off 0 0 3 0 1	5-12 bound Def 1 4 4 5 0 2 8	41. fot 4 4 8 0 3 8	PF 2 3 1 2 0 1	0 13 10 0 3 23	0 7 0 1 4	3 3 1 3	1 0 1 0 0	Stl 2 1 1 1 0 0 0	Min 21 36 23 15 31 29
#4/4 Louisville 68 • 18- ### Player ### Player ### Monore, Mariya ### DYER, Shawita ### CARTER, Arica ### CARTER, Arica ### CHINES, Megan ### DEINES, Megan #### SMITH, Bria #### SMITH, Bria	f f g g	Total FG-FGA 0-3 3-10 3-6 0-2 1-4 10-11 0-1 4-10	3-Ptr FG-FGA 0-1 1-5 0-0 0-0 1-2 0-0 0-0	FT-FTA 0-2 6-7 4-6 0-0 0-0 3-5 0-0 5-8	Ret Off 0 0 3 0 1 0 0	5-12 bound Def 1 4 4 5 0 2 8 0 5	41. fot 4 4 8 0 3 8 0 7	PF 2 3 1 2 0 1 0 2	0 13 10 0 3 23 0	0 7 0 1 4 1 0 6	3 3 1 3 1 0	1 0 1 0 0 0 0	Stl 2 1 1 1 0 0 0 4	Min 21 36 23 15 31 29 2
#4/4 Louisville 68 • 18- *** Player *** HAMMOND, Sara *** MOORE, Mariya *** DYER, Shawnta* *** CARTER, Arica *** SCHIMMEL, Jude *** HINES-ALLEN, Myisha *** DEINES, Megan *** SMITH, Bria *** HENDERSON, Emmonn	f f g g	Total FG-FGA 0-3 3-10 3-6 0-2 1-4 10-11 0-1 4-10	3-Ptr FG-FGA 0-1 1-5 0-0 0-0 1-2 0-0 0-0	FT-FTA 0-2 6-7 4-6 0-0 0-0 3-5 0-0 5-8	Ret Off 0 0 3 0 1 0 0 2 1 2	5-12 Def 1 4 4 5 0 2 8 0 5	41. ds Tot 4 4 8 0 3 8 0 7 6 2	PF 2 3 1 2 0 1 0 2 1	0 13 10 0 3 23 0	0 7 0 1 4 1 0 6	3 3 1 3 1 0 1 0	1 0 1 0 0 0 0	Stl 2 1 1 1 0 0 0 4	Min 21 36 23 15 31 29 2 36 7
#4/4 Louisville 68 * 18- ## Player OHAMMOND, Sara MOORE, Mariya 12 DYER, Shawnta' 12 DYER, Shawnta' 12 CARTER, Arica 25 CHIMMEL, Jude WHINES-AILEN, Myisha DEILNES, Megan 25 METH, Bria 25 HENDERSON, Emmonn Team Totals	f f f g g	Total FG-FGA 0-3 3-10 3-6 0-2 1-4 10-11 0-1 4-10 3-7	3-Ptr FG-FGA 0-1 1-5 0-0 0-0 1-2 0-0 0-0 0-0 0-0	FT-FTA 0-2 6-7 4-6 0-0 0-0 3-5 0-0 5-8 0-0	Ret Off 0 0 3 0 1 0 0 2 1 2 9	5-12 Dounce Def 1 4 4 5 0 2 8 0 5 5 0 5	41. ds Tot 4 4 8 0 3 8 0 7 6 2	PF 2 3 1 2 0 1 0 2 1 1 1 1 3	0 13 10 0 3 23 0 13 6	0 7 0 1 4 1 0 6	3 3 1 3 1 0 1 0	1 0 1 0 0 0 0 0	Sti 2 1 1 1 0 0 0 4 0 9	Min 21 36 23 15 31 29 2 36 7
#4/4 Louisville 68 * 18- *** Player *** HAMMOND, Sara *** MOORE, Marrya *** DYER, Shawnta' *** CARTER, Arica *** CARTER, Arica *** SCHIMMEL, Jude *** HINES-ALLEN, Myisha *** DEINES, Megan *** SMITH, Bris *** HENDERSON, Emmonn Toatla Totals Totals	f f f g g	FG-FGA 0-3 3-10 3-6 0-2 1-4 10-11 0-1 4-10 3-7 24-54	3-Ptr FG-FGA 0-1 1-5 0-0 0-0 1-2 0-0 0-0 0-0 2-8	FT-FTA 0-2 6-7 4-6 0-0 0-0 3-5 0-0 5-8 0-0 18-28	Ret Off 0 0 3 0 1 0 0 2 1 2 9 me: 2	5-12 5-12 5-12 00 00 00 00 00 00 00 00 00 0	41. ds Tot 4 4 8 0 3 8 0 7 6 2 42	PF 2 3 1 2 0 1 0 2 1 1 1 1 3 4%	0 13 10 0 3 23 0 13 6	0 7 0 1 4 1 0 6	3 3 1 3 1 0 1 0	1 0 1 0 0 0 0 0	Sti 2 1 1 1 0 0 0 4 0 0 9	Min 21 36 23 15 31 29 2 36 7
#4/4 Louisville 68 * 18- zz Player OHAMMOND, Sara HMORE, Mariya 12 DYER, Shawnta' 12 DYER, Shawnta' 12 CARTER, Albud 12 SCHIPMEL LM, Myisha 13 SMITH, Bria 13 EMENGERSON, Emmonn Team Team Totals FG % 1st Haif: 13-34 38.7% FG % 1st Haif: 15-320 58.7%	f f f g g g	Total FG-FGA 0-3 3-10 3-6 0-2 1-4 10-11 0-1 4-10 3-7 24-54 half: 11 half: 11	3-Ptr FG-FGA 0-1 1-5 0-0 0-0 1-2 0-0 0-0 0-0 2-8	FT-FTA 0-2 6-7 4-6 0-0 0-0 3-5 0-0 5-8 0-0 18-28	Ret Off 0 0 3 0 1 0 0 2 1 2 9 me: 2 me: 2	5-12 5-12 5-12 00 00 00 00 00 00 00 00 00 0	41. ds Tot 4 4 8 0 3 8 0 7 6 2 42 44. 25.	PF 2 3 1 2 0 1 0 2 1 1 1 1 3 4% 0%	0 13 10 0 3 23 0 13 6	0 7 0 1 4 1 0 6	3 3 1 3 1 0 1 0	1 0 1 0 0 0 0 0	Sti 2 1 1 1 0 0 0 4 0 0 9	Min 21 36 23 15 31 29 2 36 7
#4/4 Louisville 68 * 18- 22 Player 0 HAMMOND, Sara 08 MOORE, Mariya 20 DYER, Shawta' 11 CARTER, Arica 22 SCHIMMEL, Mydsha 12 CARTER, Arica 23 HINDERSALLEN, Mydsha 24 HENDERSON, Emmonn Totals 76 % 1st Hair 1.13-4 38-2%, 376 % 1st Hair 1.13-4 03-2%, 376 % 1st Hair 1.13-4 00-0 0.0%	-2, (f f f g g	Total FG-FGA 0-3 3-10 3-6 0-2 1-4 10-11 0-1 4-10 3-7 24-54 half: 11 half: 18	3-Ptr FG-FGA 0-1 1-5 0-0 0-0 1-2 0-0 0-0 0-0 0-0 2-8	FT-FTA 0-2 6-7 4-6 0-0 0-0 3-5 0-0 5-8 0-0 18-28	Ret Off 0 0 3 0 1 0 0 2 1 2 9 me: 2 me: 2	5-12 boounce Def 1 4 4 5 0 2 8 0 5 5 0 33 	41. ds Tot 4 4 8 0 3 8 0 7 6 2 42 44. 25.	PF 2 3 1 2 0 1 0 2 1 1 1 1 3 4% 0%	0 13 10 0 3 23 0 13 6	0 7 0 1 4 1 0 6	3 3 1 3 1 0 1 0	1 0 1 0 0 0 0 0	Sti 2 1 1 1 0 0 0 4 0 0 9	3 Min 21 36 23 15 31 29 2 36 7
#4/4 Louisville 68 * 18- ## Player OHAMMOND, Sara MODRE, Mariya 12 DYER, Shawnta' 12 DYER, Shawnta' 12 CRITEN, Mariya 12 DYER, Shawnta' 13 DEINES, Marida OHINES-ALLEN, Myisha 15 DEINES, MORES-ALLEN, Myisha 15 DEINES, MORES-ALLEN, Myisha 15 DEINES, MORES-ALLEN, Myisha 16 DEINES, MORES-ALLEN, MYISha 16 DEINES, MORES-ALLEN, MYISha 17 Otals 16 This 11 13 -34 38 2% 17 Otals 17 Sight Half: 10 -30 00 00 00 00 00 00 00 00 00 00 00 00 0	f f f g g	FG-FGA 0-3 3-10 3-6 0-2 1-4 10-11 0-1 4-10 3-7 24-54 half: 11 half: 18 gham, Di	3-Ptr FG-FGA 0-1 1-5 0-0 0-0 1-2 0-0 0-0 0-0 2-8 1-20 55.0 1-3 33.3 3-28 64.3	FT-FTA 0-2 6-7 4-6 0-0 0-0 3-5 0-0 5-8 0-0 18-28	Ret Off 0 0 3 0 1 0 0 2 1 2 9 me: 2 me: 2	5-12 boounce Def 1 4 4 5 0 2 8 0 5 5 0 33 	41. ds Tot 4 4 8 0 3 8 0 7 6 2 42 44. 25.	PF 2 3 1 2 0 1 0 2 1 1 1 1 3 4% 0%	0 13 10 0 3 23 0 13 6	0 7 0 1 4 1 0 6	3 3 1 3 1 0 1 0	1 0 1 0 0 0 0 0	Sti 2 1 1 1 0 0 0 4 0 0 9	3 Min 21 36 23 15 31 29 2 36 7
#4/4 Louisville 68 * 18- ### Player UHAMMOND, Sara MOORE, Mariya MOORE, Mariya SCHIMMEL, Jude LICARTER, Arica SCHIMMEL, Jude HINES-ALLEN, Myisha DEINES, MES-ALLEN, Myisha DEINES, MES-ALLEN, Myisha Team Totals	f f f g g	FG-FGA 0-3 3-10 3-6 0-2 1-4 10-11 0-1 4-10 3-7 24-54 half: 11 half: 18 gham, Di	3-Ptr FG-FGA 0-1 1-5 0-0 0-0 1-2 0-0 0-0 0-0 2-8 1-20 55.0 1-3 33.3 3-28 64.3	FT-FTA 0-2 6-7 4-6 0-0 0-0 3-5 0-0 5-8 0-0 18-28	Ret Off 0 0 3 0 1 0 0 2 1 2 9 me: 2	5-12 boounce Def 1 4 4 5 0 2 8 0 5 5 0 33 	41. ds Tot 4 4 8 0 3 8 0 7 6 2 42 44. 25.	PF 2 3 1 2 0 1 0 2 1 1 1 1 3 4% 0%	0 13 10 0 3 23 0 13 6	0 7 0 1 4 1 0 6	3 3 1 3 1 0 1 0	1 0 1 0 0 0 0 0	Sti 2 1 1 1 0 0 0 4 0 0 9	3 Min 21 36 23 15 31 29 2 36 7
#4/4 Louisville 68 • 18- ### Player ### HAMOND, Sara ### LAMOND ###	f f f f g g g	Total FG-FGA 0-3 3-10 3-6 0-2 1-4 10-11 4-10 3-7 24-54 half: 18 gham, Duisville-T	3-Ptr FG-FGA 0-1 1-5 0-0 0-0 1-2 0-0 0-0 0-0 0-0 2-8 1-20 55.0 1-3 33.3 3-28 64.3	FT-FTA 0-2 6-7 4-6 0-0 0-0 3-5 0-0 5-8 0-0 18-28	Ret Off 0 0 3 0 1 0 0 2 1 2 9 me: 2	5-12 bounce Def 1 4 4 5 0 2 8 0 5 5 0 33 	41. ds Tot 4 4 8 0 3 8 0 7 6 2 42 42 44. 25. 64.	PF 2 3 1 2 0 1 0 2 1 1 1 1 3 4 % 0 % 3 % In	0 13 10 0 3 23 0 13 6	0 7 0 1 4 1 0 6 0	3 3 1 3 1 0 1 0 1 1 16	1 0 1 0 0 0 0 0 0 2	Stil 2 1 1 1 0 0 0 4 0 0 9 E R	Min 21 36 23 15 31 29 2 36 7 200 2000 Decadounds 5
#4/4 Louisville 68 * 18- ### Player O HAMMOND, Sara O H	f f f g g g	Total FG-FGA 0-3 3-10 3-6 0-2 1-4 10-11 4-10 3-7 24-54 half: 18 gham, Duisville-T	3-Ptr FG-FGA 0-1 1-5 0-0 0-0 1-2 0-0 0-0 0-0 2-8 1-20 55.0 1-3 33.3 3-28 64.3 an Outlaw	FT-FTA 0-2 6-7 4-6 0-0 0-0 3-5 0-0 5-8 0-0 18-28	Ret Off 0 0 3 0 1 0 0 2 1 2 9 me: 2	5-12 boounce Def 1 4 4 5 0 2 8 0 5 5 0 33 	41. ds Tot 4 4 8 0 3 8 0 7 6 2 42 42 44. 25. 64.	PF 2 3 1 2 0 1 1 1 3 4% 0% 3%	0 13 10 0 3 23 0 13 6	0 7 0 1 4 1 0 6 0	3 3 3 1 3 1 0 0 1 1 16	1 0 1 0 0 0 0 0 0 2	Sti 2 1 1 1 1 0 0 0 4 0 0 9 E R	3 Min 21 36 23 15 31 29 2 36 7

MIAMI Combined Team Statistics (as of Jan 26, 2015) All games

RECORD:	OVERALL	HOME	AWAY	NEUTRAL
ALL GAMES	15-5	13-1	1-4	1-0
CONFERENCE	5-2	4-0	1-2	0-0
NON-CONFERENCE	10-3	9-1	0-2	1-0

					Total		3-Poir	nt	F-Thro	W		Rebou	ınds									
##	Player	gp-gs	min	avg	fg-fga	fg%	3fg-fga	3fg%	ft-fta	ft%	off	def	tot	avg	pf	dq	а	to	blk	stl	pts	avg
23	Adrienne Motley	20-20	581	29.1	126-242	.521	17-51	.333	62-77	.805	33	51	84	4.2	30	0	42	30	2	30	331	16.6
03	Jessica Thomas	20-20	493	24.7	62-182	.341	27-96	.281	30-40	.750	6	35	41	2.1	34	0	47	42	1	31	181	9.1
33	Suriya McGuire	20-15	428	21.4	51-135	.378	7-28	.250	46-82	.561	32	65	97	4.9	35	0	32	32	7	26	155	7.8
15	Necole Sterling	20-5	373	18.7	50-136	.368	28-74	.378	9-15	.600	17	33	50	2.5	44	1	17	18	2	15	137	6.9
10	Michelle Woods	20-3	460	23.0	42-129	.326	16-60	.267	36-56	.643	20	55	75	3.8	58	2	46	36	3	22	136	6.8
05	Nigia Greene	20-4	338	16.9	47-120	.392	24-78	.308	14-16	.875	7	22	29	1.5	17	0	9	17	0	26	132	6.6
12	Laura Quevedo	15-13	330	22.0	27-73	.370	17-50	.340	18-23	.783	23	49	72	4.8	30	0	19	23	1	14	89	5.9
21	Jassany Williams	20-20	429	21.5	40-100	.400	0-0	.000	25-33	.758	59	70	129	6.5	51	1	2	22	46	26	105	5.3
30	Erykah Davenport	20-0	220	11.0	25-58	.431	0-0	.000	8-22	.364	23	40	63	3.2	44	1	2	25	10	12	58	2.9
25	Khaila Prather	20-0	247	12.4	19-53	.358	0-0	.000	10-20	.500	31	38	69	3.5	37	0	5	19	9	8	48	2.4
00	Keyanna Harris	15-0	101	6.7	5-12	.417	1-4	.250	4-5	.800	5	6	11	0.7	18	0	5	12	2	8	15	1.0
	Team										50	38	88					16				
	Total	20	4000		494-1240	.398	137-441	.311	262-389	.674	306	502	808	40.4	398	5	226	292	83	218	1387	69.3
	Opponents	20	4000		396-1031	.384	84-274	.307	245-379	.646	210	513	723	36.2	374	-	206	412	47	122	1121	56.0

TEAM STATISTICS	UM	OPP
SCORING	1387	1121
Points per game	69.3	56.0
Scoring margin	+13.3	-
FIELD ĞOALS-ATT	494-1240	396-1031
Field goal pct	.398	.384
3 POINT FG-ATT	137-441	84-274
3-point FG pct	.311	.307
3-pt FG made per game	6.9	4.2
FREE THROWS-ATT	262-389	245-379
Free throw pct	.674	.646
F-Throws made per game	13.1	12.3
REBOUNDS	808	723
Rebounds per game	40.4	36.2
Rebounding margin	+4.3	-
ASSISTS	226	206
Assists per game	11.3	10.3
TURNOVERS	292	412
Turnovers per game	14.6	20.6
Turnover margin	+6.0	-
Assist/turnover ratio	0.8	0.5
STEALS	218	122
Steals per game	10.9	6.1
BLOCKS	83	47
Blocks per game	4.2	2.4
ATTENDANCE	15805	21119
Home games-Avg/Game	14-1129	5-4181
Neutral site-Avg/Game	-	1-213

Score by Periods	1st	2nd	Totals
MIAMI	675	712	1387
Opponents	487	634	1121

	Date	Opponent		Score	Att.
	11/14/14	OAKLAND	W	66-53	2726
	11/17/14	at Middle Tennessee	L	48-53	3806
	11/21/14	NORTH FLORIDA	W	81-53	674
	11/25/14	ARIZONA STATE	L	61-65	584
	11/28/14	ILLINOIS STATE	W	95-44	600
	11/29/14	TULSA	W	69-57	558
	12/04/14	WISCONSIN	W	66-54	593
	12/06/14	JACKSONVILLE	W	65-36	638
	12/13/14	COPPIN STATE	W	70-54	1546
	12/18/14	vs UCLA	W	74-67	213
	12/19/14	at Tulane	L	65-70	1022
	12/28/14	FLORIDA A&M	W	83-47	1167
	12/29/14	LSU	W	76-71	1134
*	01/04/15	BOSTON COLLEGE	W	74-53	1095
*	01/08/15	#4/4 NOTRE DAME	W	78-63	1836
*	01/11/15	at Virginia Tech	W	62-45	1627
*	01/15/15	CLEMSON	W	79-42	1248
×	01/18/15	at #16/14 Duke	L	53-68	4564
*	01/21/15	VIRGINIA	W	67-58	1406
k	1/25/15	at #4/4 Louisville	L	55-68	9887

^{* =} Conference game

MIAMI Combined Team Statistics (as of Jan 26, 2015) Conference games

RECORD:	OVERALL	HOME	AWAY	NEUTRAL
ALL GAMES	5-2	4-0	1-2	0-0
CONFERENCE	5-2	4-0	1-2	0-0
NON-CONFERENCE	0-0	0-0	0-0	0-0

					Total		3-Poi	nt	F-Thr	WC		Rebou	ınds									
##	Player	gp-gs	min	avg	fg-fga	fg%	3fg-fga	3fg%	ft-fta	ft%	off	def	tot	avg	pf	dq	а	to	blk	stl	pts	avg
23	Adrienne Motley	7-7	224	32.0	46-91	.505	4-19	.211	23-33	.697	14	19	33	4.7	11	0	12	12	0	13	119	17.0
12	Laura Quevedo	2-2	52	26.0	6-10	.600	5-9	.556	2-5	.400	1	9	10	5.0	2	0	4	2	0	2	19	9.5
03	Jessica Thomas	7-7	174	24.9	23-70	.329	8-34	.235	12-15	.800	3	12	15	2.1	14	0	14	8	0	7	66	9.4
15	Necole Sterling	7-5	147	21.0	22-57	.386	13-30	.433	1-4	.250	5	16	21	3.0	13	0	6	6	0	3	58	8.3
10	Michelle Woods	7-0	167	23.9	17-53	.321	7-28	.250	10-17	.588	5	19	24	3.4	19	0	21	11	1	4	51	7.3
33	Suriya McGuire	7-7	148	21.1	16-47	.340	2-9	.222	15-27	.556	15	28	43	6.1	14	0	11	14	3	6	49	7.0
21	Jassany Williams	7-7	149	21.3	12-33	.364	0-0	.000	13-17	.765	20	31	51	7.3	23	1	1	6	27	5	37	5.3
05	Nigia Greene	7-0	121	17.3	12-37	.324	6-25	.240	3-4	.750	3	6	9	1.3	4	0	3	5	0	6	33	4.7
30	Erykah Davenport	7-0	91	13.0	8-21	.381	0-0	.000	2-5	.400	13	16	29	4.1	18	0	1	6	4	4	18	2.6
25	Khaila Prather	7-0	108	15.4	8-21	.381	0-0	.000	2-4	.500	13	15	28	4.0	15	0	2	4	4	2	18	2.6
00	Keyanna Harris	5-0	19	3.8	0-1	.000	0-0	.000	0-0	.000	0	2	2	0.4	4	0	0	1	0	1	0	0.0
	Team										13	8	21					9				
	Total	7	1400		170-441	.385	45-154	.292	83-131	.634	105	181	286	40.9	137	1	75	84	39	53	468	66.9
	Opponents	7	1400		146-378	.386	21-88	.239	84-130	.646	76	192	268	38.3	127	-	75	118	25	36	397	56.7

TEAM STATISTICS	UM	OPP
SCORING	468	397
Points per game	66.9	56.7
Scoring margin	+10.1	-
FIELD GOALS-ATT	170-441	146-378
Field goal pct	.385	.386
3 POINT FG-ATT	45-154	21-88
3-point FG pct	.292	.239
3-pt FG made per game	6.4	3.0
FREE THROWS-ATT	83-131	84-130
Free throw pct	.634	.646
F-Throws made per game	11.9	12.0
REBOUNDS	286	268
Rebounds per game	40.9	38.3
Rebounding margin	+2.6	-
ASSISTS	75	75
Assists per game	10.7	10.7
TURNOVERS	84	118
Turnovers per game	12.0	16.9
Turnover margin	+4.9	-
Assist/turnover ratio	0.9	0.6
STEALS	53	36
Steals per game	7.6	5.1
BLOCKS	39	25
Blocks per game	5.6	3.6
ATTENDANCE	5585	16078
Home games-Avg/Game	4-1396	3-5359
Neutral site-Avg/Game	-	0-0

Score by Periods	ISt	2nd	lotals
MIAMI	223	245	468
Opponents	169	228	397

_	Date	Opponent		Score	Att.
*	01/04/15	BOSTON COLLEGE	W	74-53	1095
*	01/08/15	#4/4 NOTRE DAME	W	78-63	1836
*	01/11/15	at Virginia Tech	W	62-45	1627
*	01/15/15	CLEMSON	W	79-42	1248
*	01/18/15	at #16/14 Duke	L	53-68	4564
*	01/21/15	VIRGINIA	W	67-58	1406
*	1/25/15	at #4/4 Louisville	L	55-68	9887

^{* =} Conference game

MIAMI Team Game-by-Game (as of Jan 26, 2015) All games

TEAM STATISTICS

				Total		3-Point	ers	Free thr	OWS		Rebou	nds								
Opponent	Date	Score		fg-fga	pct	3fg-fga	pct	ft-fta	pct	off	def	tot	avg	pf	а	t/o	blk	stl	pts	avg
OAKLAND	11/14/14	66-53	W	24-59	.407	7-21	.333	11-16	.688	13	31	44	44.0	20	11	16	5	12	66	66.0
at Middle Tennessee	11/17/14	48-53	L	14-53	.264	5-19	.263	15-22	.682	9	28	37	40.5	24	5	20	5	9	48	57.0
NORTH FLORIDA	11/21/14	81-53	W	28-65	.431	10-23	.435	15-18	.833	19	27	46	42.3	21	16	15	2	6	81	65.0
ARIZONA STATE	11/25/14	61-65	L	24-52	.462	3-11	.273	10-13	.769	10	25	35	40.5	21	6	15	4	7	61	64.0
ILLINOIS STATE	11/28/14	95-44	W	39-80	.488	9-27	.333	8-13	.615	21	30	51	42.6	21	16	16	4	17	95	70.2
TULSA	11/29/14	69-57	W	25-60	.417	3-16	.188	16-28	.571	20	30	50	43.8	20	10	13	3	6	69	70.0
WISCONSIN	12/04/14	66-54	W	25-72	.347	7-27	.259	9-12	.750	21	13	34	42.4	17	9	11	2	18	66	69.4
JACKSONVILLE	12/06/14	65-36	W	23-64	.359	7-27	.259	12-14	.857	17	19	36	41.6	18	12	14	2	17	65	68.9
COPPIN STATE	12/13/14	70-54	W	23-60	.383	6-28	.214	18-27	.667	15	26	41	41.6	14	13	16	5	19	70	69.0
vs UCLA	12/18/14	74-67	W	22-56	.393	8-20	.400	22-28	.786	8	28	36	41.0	18	12	18	4	10	74	69.5
at Tulane	12/19/14	65-70	L	23-57	.404	7-19	.368	12-25	.480	14	19	33	40.3	26	10	22	3	17	65	69.1
FLORIDA A&M	12/28/14	83-47	W	28-62	.452	13-29	.448	14-20	.700	17	24	41	40.3	23	20	12	3	14	83	70.2
LSU	12/29/14	76-71	W	26-59	.441	7-20	.350	17-22	.773	17	21	38	40.2	18	11	20	2	13	76	70.7
BOSTON COLLEGE	01/04/15	74-53	W	28-68	.412	10-26	.385	8-15	.533	18	32	50	40.9	18	14	16	8	10	74	70.9
#4/4 NOTRE DAME	01/08/15	78-63	W	29-55	.527	4-12	.333	16-28	.571	8	31	39	40.7	24	11	10	10	4	78	71.4
at Virginia Tech	01/11/15	62-45	W	21-67	.313	3-18	.167	17-23	.739	21	25	46	41.1	14	5	8	9	8	62	70.8
CLEMSON	01/15/15	79-42	W	27-59	.458	10-21	.476	15-22	.682	18	26	44	41.2	17	12	11	3	7	79	71.3
at #16/14 Duke	01/18/15	53-68	L	18-69	.261	8-37	.216	9-12	.750	16	17	33	40.8	18	10	11	2	7	53	70.3
VIRGINIA	01/21/15	67-58	W	25-64	.391	4-19	.211	13-19	.684	16	24	40	40.7	23	12	11	3	6	67	70.1
at #4/4 Louisville	1/25/15	55-68	L	22-59	.373	6-21	.286	5-12	.417	8	26	34	40.4	23	11	17	4	11	55	69.3
MIAMI		1387		494-1240	.398	137-441	.311	262-389	.674	306	502	808	40.4	398	226	292	83	218	1387	69.3
Opponents		1121		396-1031	.384	84-274	.307	245-379	.646	210	513	723	36.2	374	206	412	47	122	1121	56.0

Games played: 20 Points/game: 69.3 FG Pct: 39.8 3FG Pct: 31.1 FT Pct: 67.4 Rebounds/game: 40.4 Assists/game: 11.3 Turnovers/game: 14.6 Assist/turnover ratio: 0.8 Steals/game: 10.9 Blocks/game: 4.2

MIAMI Team High/Low Analysis (as of Jan 26, 2015) All games

MIAMI - TEAM GAME HIGHS

POINTS	95		ILLINOIS STATE (11/28/14)
	83		FLORIDA A&M (12/28/14)
	81		NORTH FLORIDA (11/21/14)
	79		CLEMSON (01/15/15)
	78		#4/4 NOTRE DAME (01/08/15)
FIELD GOALS MADE	39		ILLINOIS STATE (11/28/14)
	29		#4/4 NOTRE DAME (01/08/15)
FIELD GOAL ATTEMPTS	80		ILLINOIS STATE (11/28/14)
	72		WISCONSIN (12/04/14)
FIELD GOAL PERCENTAGE	.527	(29-55)	#4/4 NOTRE DAME (01/08/15)
	.488	(39-80)	ILLINOIS STATE (11/28/14)
3 PT FIELD GOALS MADE	13		FLORIDA A&M (12/28/14)
	10		CLEMSON (01/15/15)
	10		BOSTON COLLEGE (01/04/15)
	10		NORTH FLORIDA (11/21/14)
3 PT FG ATTEMPTS	37		at #16/14 Duke (01/18/15)
	29		FLORIDA A&M (12/28/14)
3 PT FG PERCENTAGE	.476	(10-21)	CLEMSON (01/15/15)
	.448	(13-29)	FLORIDA A&M (12/28/14)
FREE THROWS MADE	22		vs UCLA (12/18/14)
	18		COPPIN STATE (12/13/14)
FREE THROW ATTEMPTS	28		#4/4 NOTRE DAME (01/08/15)
	28		vs UCLA (12/18/14)
	28		TULSA (11/29/14)
FREE THROW PERCENTAGE	.857	(12-14)	JACKSONVILLE (12/06/14)
	.833	(15-18)	NORTH FLORIDA (11/21/14)
REBOUNDS	51		ILLINOIS STATE (11/28/14)
	50		BOSTON COLLEGE (01/04/15)
	50		TULSA (11/29/14)
ASSISTS	20		FLORIDA A&M (12/28/14)
	16		ILLINOIS STATE (11/28/14)
	16		NORTH FLORIDA (11/21/14)
STEALS	19		COPPIN STATE (12/13/14)
	18		WISCONSIN (12/04/14)
BLOCKED SHOTS	10		#4/4 NOTRE DAME (01/08/15)
	9		at Virginia Tech (01/11/15)
TURNOVERS	22		at Tulane (12/19/14)
	20		LSU (12/29/14)
	20		at Middle Tennessee (11/17/14)
FOULS	26		at Tulane (12/19/14)
	24		#4/4 NOTRE DAME (01/08/15)
	24		at Middle Tennessee (11/17/14)

MIAMI Category Leaders (as of Jan 26, 2015) All games

Points	G	Pts	Pts/G	Scoring Average	G	Pts	Avg/G
Adrienne Motley	20	331	16.6	Adrienne Motley	20	331	16.6
Jessica Thomas	20	181	9.1	Jessica Thomas	20	181	9.1
Suriya McGuire	20	155	7.8	Suriya McGuire	20	155	7.8
Necole Sterling	20	137	6.9	Necole Sterling	20	137	6.9
Michelle Woods	20	136	6.8	Michelle Woods	20	136	6.8
Nigia Greene	20	132	6.6	Nigia Greene	20	132	6.6
Jassany Williams	20	105	5.3	Laura Quevedo	15	89	5.9
Laura Quevedo	15	89	5.9	Jassany Williams	20	105	5.3
Erykah Davenport	20	58	2.9	Erykah Davenport	20	58	2.9
Khaila Prather	20	48	2.4	Khaila Prather	20	48	2.4
Keyanna Harris	15	15	1.0	Keyanna Harris	15	15	1.0
•				,			
FG Percentage	FG	Att	Pct	Field Goal Attempts	G	Att	Att/G
Adrienne Motley	126	242	.521	Adrienne Motley	20	242	12.1
Erykah Davenport	25	58	.431	Jessica Thomas	20	182	9.1
Keyanna Harris	5	12	.417	Necole Sterling	20	136	6.8
Jassany Williams	40	100	.400	Suriya McGuire	20	135	6.8
Nigia Greene	47	120	.392	Michelle Woods	20	129	6.5
Suriya McGuire	51	135	.378				
Laura Quevedo	27	73	.370	Field Goals Made	G	Made	Made/G
Necole Sterling	50	136	.368	Adrienne Motley	20	126	6.3
Khaila Prather	19	53	.358	Jessica Thomas	20	62	3.1
Jessica Thomas	62	182	.341	Suriya McGuire	20	51	2.6
Michelle Woods	42	129	.326	Necole Sterling	20	50	2.5
				Nigia Greene	20	47	2.4
3-Point Percentage	3FG	Att	Pct	3-Point FG Attempts	G	Att	Att/G
Necole Sterling	28	74	.378	Jessica Thomas	20	96	4.8
Laura Quevedo	17	50	.340	Nigia Greene	20	78	3.9
Adrienne Motley	17	51	.333	Necole Sterling	20	74	3.7
Nigia Greene	24	78	.308	Michelle Woods	20	60	3.0
Jessica Thomas	27	96	.281	Adrienne Motley	20	51	2.6
Michelle Woods	16	60	.267		_		
Keyanna Harris	1	4	.250	3-Point FG Made	G		Made/G
Suriya McGuire	7	28	.250	Necole Sterling	20	28	1.4
				Jessica Thomas	20	27	1.4
				Nigia Greene	20	24	1.2
				Adrienne Motley	20	17	0.9
				Laura Quevedo	15	17	1.1
Free Throw Percent	FG	A++	Det	Free Throw Attempts	G	A++	Att/G
Nigia Greene	14	Att 16	.875	Suriya McGuire	G 20	Att 82	4.1
Adrienne Motley	62	77	.805	Adrienne Motley	20	77	3.9
Keyanna Harris	4	5	.800	Michelle Woods	20	56	2.8
Laura Quevedo		23	.783	Jessica Thomas	20	40	2.0
_	18						
Jassany Williams	25	33	.758	Jassany Williams	20	33	1.7
Jessica Thomas	30	40	.750	Fue a Thurston Made	_	Mada	Mada (C
Michelle Woods	36	56	.643	Free Throws Made	G		Made/G
Necole Sterling	9 46	15	.600	Adrienne Motley	20	62 46	3.1
Suriya McGuire	46 10	82	.561	Suriya McGuire	20	46	2.3
Khaila Prather	10	20	.500	Michelle Woods	20	36	1.8
Erykah Davenport	8	22	.364	Jessica Thomas	20	30	1.5
				Jassany Williams	20	25	1.3

MIAMI Category Leaders (as of Jan 26, 2015) All games

Rebounds	G	Reb	Reb/G	Assists	G	No.	Ast/G
Jassany Williams	20	129	6.5	Jessica Thomas	20	47	2.4
Suriya McGuire	20	97	4.9	Michelle Woods	20	46	2.3
Adrienne Motley	20	84	4.2	Adrienne Motley	20	42	2.1
Michelle Woods	20	75	3.8	Suriya McGuire	20	32	1.6
Laura Quevedo	15	72	4.8	Laura Quevedo	15	19	1.3
Rebound Average	G	Reb	Avg/G	Steals	G	No.	StI/G
Jassany Williams	20	129	6.5	Jessica Thomas	20	31	1.6
Suriya McGuire	20	97	4.9	Adrienne Motley	20	30	1.5
Laura Quevedo	15	72	4.8	Suriya McGuire	20	26	1.3
Adrienne Motley	20	84	4.2	Jassany Williams	20	26	1.3
Michelle Woods	20	75	3.8	Nigia Greene	20	26	1.3
Offensive Rebounds	G	No.	Avg/G	Blocked Shots	G	No.	Blk/G
Jassany Williams	20	59	3.0	Jassany Williams	20	46	2.3
Adrienne Motley	20	33	1.7	Erykah Davenport	20	10	0.5
Suriya McGuire	20	32	1.6	Khaila Prather	20	9	0.5
Khaila Prather	20	31	1.6			7	0.4
Laura Quevedo	15	23	1.5	Michelle Woods	20	3	0.2
Erykah Davenport	20	22	1.2				
crykan Davenport	20	23	1.2				
Erykalı Daveliport	20	23	1.2	Minutes	G	No.	Min/G
Defensive Rebounds	20 G	No.	Avg/G	Minutes Adrienne Motley	G 20	No. 581	Min/G 29.1
,							
Defensive Rebounds	G	No.	Avg/G	Adrienne Motley	20	581	29.1
Defensive Rebounds Jassany Williams	G 20	No. 70	Avg/G 3.5	Adrienne Motley Jessica Thomas	20 20	581 493	29.1 24.7
Defensive Rebounds Jassany Williams Suriya McGuire	G 20 20	No. 70 65	Avg/G 3.5 3.3	Adrienne Motley Jessica Thomas Michelle Woods	20 20 20	581 493 460	29.1 24.7 23.0
Defensive Rebounds Jassany Williams Suriya McGuire Michelle Woods	20 20 20 20	No. 70 65 55	Avg/G 3.5 3.3 2.8	Adrienne Motley Jessica Thomas Michelle Woods Jassany Williams	20 20 20 20	581 493 460 429	29.1 24.7 23.0 21.5
Defensive Rebounds Jassany Williams Suriya McGuire Michelle Woods Adrienne Motley	20 20 20 20 20	No. 70 65 55 51 49	3.5 3.3 2.8 2.6 3.3	Adrienne Motley Jessica Thomas Michelle Woods Jassany Williams	20 20 20 20	581 493 460 429 428	29.1 24.7 23.0 21.5 21.4
Defensive Rebounds Jassany Williams Suriya McGuire Michelle Woods Adrienne Motley Laura Quevedo	20 20 20 20 20 15	No. 70 65 55 51	3.5 3.3 2.8 2.6	Adrienne Motley Jessica Thomas Michelle Woods Jassany Williams Suriya McGuire	20 20 20 20 20 20	581 493 460 429	29.1 24.7 23.0 21.5
Defensive Rebounds Jassany Williams Suriya McGuire Michelle Woods Adrienne Motley Laura Quevedo Fouls Michelle Woods	20 20 20 20 20 15	No. 70 65 55 51 49	3.5 3.3 2.8 2.6 3.3 Per/G	Adrienne Motley Jessica Thomas Michelle Woods Jassany Williams Suriya McGuire Turnovers	20 20 20 20 20 20	581 493 460 429 428	29.1 24.7 23.0 21.5 21.4
Defensive Rebounds Jassany Williams Suriya McGuire Michelle Woods Adrienne Motley Laura Quevedo Fouls Michelle Woods Jassany Williams	20 20 20 20 15 G 20 20	No. 70 65 55 51 49 No. 58	3.5 3.3 2.8 2.6 3.3 Per/G 2.9 2.6	Adrienne Motley Jessica Thomas Michelle Woods Jassany Williams Suriya McGuire Turnovers Jessica Thomas Michelle Woods	20 20 20 20 20 20 20	581 493 460 429 428 No. 42 36	29.1 24.7 23.0 21.5 21.4 TO/G 2.1 1.8
Defensive Rebounds Jassany Williams Suriya McGuire Michelle Woods Adrienne Motley Laura Quevedo Fouls Michelle Woods Jassany Williams Necole Sterling	20 20 20 20 20 15 G	No. 70 65 55 51 49 No. 58 51 44	3.5 3.3 2.8 2.6 3.3 Per/G	Adrienne Motley Jessica Thomas Michelle Woods Jassany Williams Suriya McGuire Turnovers Jessica Thomas Michelle Woods Suriya McGuire	20 20 20 20 20 20	581 493 460 429 428 No.	29.1 24.7 23.0 21.5 21.4 TO/G
Defensive Rebounds Jassany Williams Suriya McGuire Michelle Woods Adrienne Motley Laura Quevedo Fouls Michelle Woods Jassany Williams	20 20 20 20 15 G 20 20	No. 70 65 55 51 49 No. 58 51	Avg/G 3.5 3.3 2.8 2.6 3.3 Per/G 2.9 2.6 2.2	Adrienne Motley Jessica Thomas Michelle Woods Jassany Williams Suriya McGuire Turnovers Jessica Thomas Michelle Woods	20 20 20 20 20 20 20 20 20	581 493 460 429 428 No. 42 36 32	29.1 24.7 23.0 21.5 21.4 TO/G 2.1 1.8 1.6
Defensive Rebounds Jassany Williams Suriya McGuire Michelle Woods Adrienne Motley Laura Quevedo Fouls Michelle Woods Jassany Williams Necole Sterling Erykah Davenport Khaila Prather	20 20 20 20 15 G 20 20 20 20	No. 70 65 55 51 49 No. 58 51 44 44 37	Avg/G 3.5 3.3 2.8 2.6 3.3 Per/G 2.9 2.6 2.2 2.2	Adrienne Motley Jessica Thomas Michelle Woods Jassany Williams Suriya McGuire Turnovers Jessica Thomas Michelle Woods Suriya McGuire Adrienne Motley	20 20 20 20 20 20 20 20 20 20	581 493 460 429 428 No. 42 36 32 30	29.1 24.7 23.0 21.5 21.4 TO/G 2.1 1.8 1.6 1.5
Defensive Rebounds Jassany Williams Suriya McGuire Michelle Woods Adrienne Motley Laura Quevedo Fouls Michelle Woods Jassany Williams Necole Sterling Erykah Davenport Khaila Prather	20 20 20 20 15 G 20 20 20 20	No. 70 65 55 51 49 No. 58 51 44 44 37	Avg/G 3.5 3.3 2.8 2.6 3.3 Per/G 2.9 2.6 2.2 2.2	Adrienne Motley Jessica Thomas Michelle Woods Jassany Williams Suriya McGuire Turnovers Jessica Thomas Michelle Woods Suriya McGuire Adrienne Motley	20 20 20 20 20 20 20 20 20 20	581 493 460 429 428 No. 42 36 32 30	29.1 24.7 23.0 21.5 21.4 TO/G 2.1 1.8 1.6 1.5
Defensive Rebounds Jassany Williams Suriya McGuire Michelle Woods Adrienne Motley Laura Quevedo Fouls Michelle Woods Jassany Williams Necole Sterling Erykah Davenport Khaila Prather Foulouts Michelle Woods	20 20 20 20 15 G 20 20 20 20 20	No. 70 65 55 51 49 No. 58 51 44 44 37 No. 2	Avg/G 3.5 3.3 2.8 2.6 3.3 Per/G 2.9 2.6 2.2 2.2	Adrienne Motley Jessica Thomas Michelle Woods Jassany Williams Suriya McGuire Turnovers Jessica Thomas Michelle Woods Suriya McGuire Adrienne Motley	20 20 20 20 20 20 20 20 20 20	581 493 460 429 428 No. 42 36 32 30	29.1 24.7 23.0 21.5 21.4 TO/G 2.1 1.8 1.6 1.5
Defensive Rebounds Jassany Williams Suriya McGuire Michelle Woods Adrienne Motley Laura Quevedo Fouls Michelle Woods Jassany Williams Necole Sterling Erykah Davenport Khaila Prather Foulouts Michelle Woods Necole Sterling	20 20 20 20 15 G 20 20 20 20 20	No. 70 65 55 51 49 No. 58 51 44 44 37 No. 2 1	Avg/G 3.5 3.3 2.8 2.6 3.3 Per/G 2.9 2.6 2.2 2.2	Adrienne Motley Jessica Thomas Michelle Woods Jassany Williams Suriya McGuire Turnovers Jessica Thomas Michelle Woods Suriya McGuire Adrienne Motley	20 20 20 20 20 20 20 20 20 20	581 493 460 429 428 No. 42 36 32 30	29.1 24.7 23.0 21.5 21.4 TO/G 2.1 1.8 1.6 1.5
Defensive Rebounds Jassany Williams Suriya McGuire Michelle Woods Adrienne Motley Laura Quevedo Fouls Michelle Woods Jassany Williams Necole Sterling Erykah Davenport Khaila Prather Foulouts Michelle Woods	20 20 20 20 15 G 20 20 20 20 20	No. 70 65 55 51 49 No. 58 51 44 44 37 No. 2	Avg/G 3.5 3.3 2.8 2.6 3.3 Per/G 2.9 2.6 2.2 2.2	Adrienne Motley Jessica Thomas Michelle Woods Jassany Williams Suriya McGuire Turnovers Jessica Thomas Michelle Woods Suriya McGuire Adrienne Motley	20 20 20 20 20 20 20 20 20 20	581 493 460 429 428 No. 42 36 32 30	29.1 24.7 23.0 21.5 21.4 TO/G 2.1 1.8 1.6 1.5

MIAMI Player High/Low Analysis (as of Jan 26, 2015) All games

MIAMI - INDIVIDUAL GAME HIGHS

Points	32		Adrienne Motley vs #4/4 Notre Dame (01/08/15)
	23		Adrienne Motley vs UCLA (12/18/14)
	22		Adrienne Motley at Virginia Tech (01/11/15)
	21		Adrienne Motley vs Wisconsin (12/04/14)
	21		Adrienne Motley vs Arizona State (11/25/14)
	21		Adrienne Motley vs North Florida (11/21/14)
	21		Adrienne Motley vs Oakland (11/14/14)
Field Goals Made	13		Adrienne Motley vs #4/4 Notre Dame (01/08/15)
	9		Adrienne Motley vs Wisconsin (12/04/14)
	9		Adrienne Motley vs Arizona State (11/25/14)
	9		Adrienne Motley vs Oakland (11/14/14)
Field Goal Att.	19		Adrienne Motley vs #4/4 Notre Dame (01/08/15)
	17		Adrienne Motley vs Wisconsin (12/04/14)
FG Pct (min 5 made)	.800	(8-10)	Adrienne Motley vs North Florida (11/21/14)
	.778	(7-9)	Adrienne Motley vs Illinois State (11/28/14)
3-Point FG Made	5		Necole Sterling at #16/14 Duke (01/18/15)
	4		Necole Sterling vs Clemson (01/15/15)
	4		Laura Quevedo vs Boston College (01/04/15)
	4		Michelle Woods vs Florida A&M (12/28/14)
	4		Necole Sterling at Tulane (12/19/14)
3-Point FG Att.	11		Necole Sterling at #16/14 Duke (01/18/15)
	9		Jessica Thomas at #16/14 Duke (01/18/15)
3-Pt FG Pct (min 2 made)	1.000	(2-2)	Necole Sterling vs #4/4 Notre Dame (01/08/15)
	1.000	(2-2)	Adrienne Motley vs North Florida (11/21/14)
Free Throws Made	8		Adrienne Motley at Virginia Tech (01/11/15)
	8		Suriya McGuire vs Coppin State (12/13/14)
Free Throw Att.	13		Michelle Woods at Middle Tennessee (11/17/14)
	10		Adrienne Motley vs #4/4 Notre Dame (01/08/15)
	10		Suriya McGuire vs UCLA (12/18/14)
	10		Suriya McGuire vs Coppin State (12/13/14)
FT Pct (min 3 made)	1.000	(7-7)	Adrienne Motley vs UCLA (12/18/14)
	1.000	(6-6)	Adrienne Motley vs LSU (12/29/14)
	1.000	(6-6)	Laura Quevedo vs Florida A&M (12/28/14)
	1.000	(6-6)	Michelle Woods vs UCLA (12/18/14)
	1.000	(4-4)	Jessica Thomas vs Virginia (01/21/15)
	1.000	(4-4)	Adrienne Motley vs Jacksonville (12/06/14)
	1.000	(3-3)	Adrienne Motley vs Boston College (01/04/15)
	1.000	(3-3)	Michelle Woods vs Arizona State (11/25/14)
	1.000	(3-3)	Adrienne Motley vs North Florida (11/21/14)
Rebounds	12		Jassany Williams at Virginia Tech (01/11/15)
	12		Jassany Williams vs Tulsa (11/29/14)
Assists	6		Adrienne Motley vs Wisconsin (12/04/14)
	5		Michelle Woods vs Virginia (01/21/15)
	5		Suriya McGuire vs Clemson (01/15/15)
	5		Adrienne Motley vs Florida A&M (12/28/14)
	5		Suriya McGuire at Tulane (12/19/14)
	5		Jessica Thomas vs Coppin State (12/13/14)
	5		Adrienne Motley vs Coppin State (12/13/14)
	5		Jessica Thomas vs Illinois State (11/28/14)
	5		Jessica Thomas vs North Florida (11/21/14)
Steals	5		Adrienne Motley vs Boston College (01/04/15)
	5		Jessica Thomas vs Florida A&M (12/28/14)
	5		Suriya McGuire vs Wisconsin (12/04/14)

Blocked Shots	9	Jassany Williams vs #4/4 Notre Dame (01/08/15)
	8	Jassany Williams at Virginia Tech (01/11/15)
Turnovers	6	Suriya McGuire at #4/4 Louisville (1/25/15)
	5	Michelle Woods vs LSU (12/29/14)
	5	Jessica Thomas at Tulane (12/19/14)
	5	Suriya McGuire at Tulane (12/19/14)
	5	Jessica Thomas vs Arizona State (11/25/14)
Fouls	5	Jassany Williams vs Virginia (01/21/15)
	5	Necole Sterling vs Florida A&M (12/28/14)
	5	Michelle Woods at Tulane (12/19/14)
	5	Michelle Woods vs Wisconsin (12/04/14)
	5	Erykah Davenport vs Illinois State (11/28/14)

MIAMI Season Schedule/Results & Leaders (as of Jan 26, 2015) All games

RECORD:	OVERALL	HOME	AWAY	NEUTRAL
ALL GAMES	15-5	13-1	1-4	1-0
CONFERENCE	5-2	4-0	1-2	0-0
NON-CONFERENCE	10-3	9-1	0-2	1-0

Date	Opponent		Score		Att.	High Points	High Rebounds
11/14/14	OAKLAND	W	66-53		2726	(21)Adrienne Motley	(10)Suriya McGuire
11/17/14	at Middle Tennessee		48-53	L	3806	(17)Jessica Thomas	(6)Jassany Williams
							(6)Suriya McGuire
11/21/14	NORTH FLORIDA	W	81-53		674	(21)Adrienne Motley	(6)Laura Quevedo
							(6)Khaila Prather
11/25/14	ARIZONA STATE		61-65	L	584	(21)Adrienne Motley	(9)Laura Quevedo
11/28/14	ILLINOIS STATE	W	95-44		600	(16)Adrienne Motley	(7)Jassany Williams
						(16)Nigia Greene	(7)Laura Quevedo
11/29/14	TULSA	W	69-57		558	(17)Adrienne Motley	(12)Jassany Williams
12/04/14	WISCONSIN	W	66-54		593	(21)Adrienne Motley	(7)Adrienne Motley
12/06/14	JACKSONVILLE	W	65-36		638	(17)Adrienne Motley	(5)Khaila Prather
							(5)Erykah Davenport
							(5)Jessica Thomas
12/13/14	COPPIN STATE	W	70-54		1546	(11)Nigia Greene	(7)Laura Quevedo
12/18/14	vs UCLA	W	74-67		213	(23)Adrienne Motley	(9)Jassany Williams
12/19/14	at Tulane		65-70	L	1022	(20)Necole Sterling	(9)Jassany Williams
12/28/14	FLORIDA A&M	W	83-47		1167	(17)Michelle Woods	(6)Jassany Williams
							(6)Laura Quevedo
12/29/14	LSU	W	76-71		1134	(16)Adrienne Motley	(6)Khaila Prather
01/04/15	*BOSTON COLLEGE	W	74-53		1095	(16)Adrienne Motley	(8)Laura Quevedo
01/08/15	*#4/4 NOTRE DAME	W	78-63		1836	(32)Adrienne Motley	(8)Jassany Williams
							(8)Suriya McGuire
01/11/15	*at Virginia Tech	W	62-45			(22)Adrienne Motley	(12)Jassany Williams
01/15/15	*CLEMSON	W	79-42			(17)Necole Sterling	(10)Jassany Williams
01/18/15	*at #16/14 Duke		53-68	L	4564	(17)Necole Sterling	(7)Erykah Davenport
01/21/15	*VIRGINIA	W	67-58		1406	(18)Jessica Thomas	(9)Erykah Davenport
							(9)Jassany Williams
1/25/15	*at #4/4 Louisville		55-68	L	9887	(18)Adrienne Motley	(8)Suriya McGuire

^{* =} Conference game

Attendance Summary	Games	Attend	Avg/Game
Home	14	15805	1129
Away	5	20906	4181
Neutral	1	213	213
Total	20	36924	1846