

	CH 1	HEHREN	777 *—		
<u>Day</u>	Date	Opponent	Time/Result		
Mon.	Oct. 29	FLAGLER (ex.)	W, 79-71		
Fri.	Nov. 9	at Miami (ESPN3)	5:30 p.m.		
Tue.	Nov. 13	FLORIDA A&M	7:00 p.m.		
Mon.	Nov. 19	SOUTHEASTERN	7:00 p.m.		
Mon.	Nov. 26	USF	7:00 p.m.		
Wed.	Nov. 28	at VCU	7:30 p.m.		
Mon.	Dec. 3	at Bethune-Cookman	7:00 p.m.		
Thu.	Dec. 6	FAU	7:00 p.m.		
Sun.	Dec. 9	FIU	2:00 p.m.		
Sat.	Dec. 15	at Richmond	7:00 p.m.		
Tue.	Dec. 18	at FAU	7:00 p.m.		
Fri.	Dec. 21	at UCF (CSS)	7:00 p.m.		
Mon.	Dec. 31	at Mercer *	4:30 p.m.		
Wed.	Jan. 2	at Kennesaw State *	5:00 p.m.		
Sat.	Jan. 5	NORTH FLORIDA *	3:15 p.m.		
Mon.	Jan. 7	JACKSONVILLE *	5:15 p.m.		
Thu.	Jan. 10	at ETSU *	7:00 p.m.		
Sat.	Jan. 12	at USC Upstate *	5:00 p.m.		
Thu.	Jan. 17	NORTHERN KENTUCKY*	7:00 p.m.		
Sat.	Jan. 19	LIPSCOMB * (ESPN3)	3:15 p.m.		
Fri.	Jan. 25	at FGCU * (CSS)	7:00 p.m.		
Thu.	Jan. 31	at Jacksonville *	7:00 p.m.		
Sat.	Feb. 2	at North Florida *	4:30 p.m.		
Thu.	Feb. 7	USC UPSTATE *	7:00 p.m.		
Sat.	Feb. 9	ETSU *	3:15 p.m.		
Thu.	Feb. 14	at Lipscomb *	7:30 p.m.		
Sat.	Feb. 16	at Northern Kentucky *	7:00 p.m.		
Fri.	Feb. 22	FGCU * (CSS)	7:00 p.m.		
Thu.	Feb. 28	KENNESAW STATE *	7:15 p.m.		
Sat.		MERCER *	3:15 p.m.		
W-S	Mar. 6-9	A-Sun Tournament	TBA		
* Atlaı	ntic Sun Con	ference Contest			
Home Games in ALL CAPS					
All tim	ies Eastern				
All times Eastern					

Schedule subject to change

Stetson Athletic Communications

Dan Forcella - Assistant Director Email: dforcell@stetson.edu Office: (386) 822-8718 Cell: (207) 650-6790 Web: www.GoHatters.com

Twitter: @StetsonHatters, @StetsonMBB Facebook: Facebook.com/StetsonHatters



STETSON HATTERS Overall: 0-0 A-Sun: 0-0 Last: n/a Streak: n/a Coach: Casey Alexander Overall: 9-20 (2nd) at Stetson: 9-20 (2nd)

Game One

Date: Nov. 9, 2012 Time: 5:30 p.m. ET Location: Coral Gables, Fla. Arena: BankUnited Center (7,200) TV: ESPN3

Drew Fellios (play-by-play) Daymeon Fishback (color) Series: 33-48 Streak: L8 Last: 12/12/10 at Coral Gables, Fla. L, 54-68

Alexander vs. Miami: 0-0



MIAMI HURRICANES Overall: 0-0

> ACC: 0-0 Last: n/a Streak: n/a

Coach: Jim Larranaga Overall: 490-347 (29th) at Miami: 21-15 (2nd)

STETSON SNAPSHOT

- Stetson returns all five starters from last season. Aaron Graham (29), Liam McInerney (29), Adam Pegg (29), Chris Perez (28), and Joel Nab urgs (27) left only three starts for the rest of the team in 2011-12.
- The Hatters also return over 90 percent of their point production from last season. Led by Pegg's 14.9 points per game, Stetson's eight players who saw time last year averaged a combined 67.0 ppg of SU's 72.0 average on the season.
- Head Coach Casey Alexander and his staff are now in their second year together. The coaches and players have become much more comfortable with each other over the course of their first season, and are prepped to gain on last year's improvements.
- Stetson excelled in a number of statistical categories last season, record ing five totals that ranked in the top three in the Atlantic Sun Conference. The Hatters led the league in defensive rebounds, were second in total rebounds, assists, and three-pointers, and were third in free throw percentage.

STETSON PROBABLE STARTERS

Pos.	No.	Name	Ht.	Wt.	CI.	Hometown	PPG	RPG
G	11	Aaron Graham	6-3	180	Jr.	Ft. Lauderdale, Fla.	12.7	4.3
G	12	Joel Naburgs	6-3	210	Sr.	Ringwood, Australia	9.2	5.0
G	23	Chris Perez	6-3	210	Jr.	Santiago, D.R.	13.5	4.5
F	24	Liam McInerney	6-8	230	Sr.	Port Campbell, Australia	4.3	4.1
C	41	Adam Pegg	6-9	260	Sr.	Clearwater, Fla.	14.9	5.5
G	1	Dennis Diaz	6-3	185	So.	Deltona, Fla.	2.7	1.4
F	2	Leke Solanke	6-5	215	Fr.	Abeokuta, Nigeria	-	-
F	3	Willie Green	6-6	200	Jr.	Orlando, Fla.	7.3	4.6
G	4	Logan Irwin	5-10	170	Fr.	South Whitley, Ind.	-	-
G	10	Hunter Miller	6-1	180	Jr.	Nashville, Tenn.	-	-
G	14	Brian Pegg	6-7	205	Fr.	Clearwater, Fla.	-	-
G	22	Tanner Plemmons	6-1	190	Fr.	Franklin, N.C.	-	-
G	33	J.R. Weston	6-4	205	Sr.	Morral, Ohio	2.4	0.9
C	40	Kyle Sikora	7-0	245	So.	Key Largo, Fla.	-	-



ALL-TIME VS. MIAMI

ALL-T	IME	vs. Mian	11
Overall: 33	-48 Home	: 20-19 Away: 13-2	.9
Largest SU	Win: 52 pts,	1954 Largest UM 1 170 Least SU Points	Nin: 36 pts, 2007
Most UM Po	ints: 110, 17 ints: 103, 1	958 Least UM Poin	ts: 13, 1929
1927-28	1/20	at Miami	L, 25-33
1928-29	1/25 1/26	Miami at Miami	W, 32-26 L, 13-31
	2/6	Miami	W. 20-13
1930-31	1/30 2/12	Miami at Miami Miami at Miami at Miami	W, 36-16 W 37-15
1939-40	1/12	at Miami	W, 37-15 W, 33-29
	1/13 2/16	at Miami Miami	W, 39-27 W, 46-37
	2/17	Miami	W, 48-43
1940-41	1/10 1/11	at Miami	W, 46-29 W, 51-41
	2/8	at Miami Miami	W. 45-40
1941-42	2/9 2/12	Miami Miami	L, 35-40 W, 47-42
1741-42	2/12	Miami	W, 47-42 W, 42-34
	3/5	at Miami at Miami	W, 44-37
1946-47	3/5 1/24	at Miami	L, 36-46 W, 53-46
	1/25	at Miami at Miami	L, 50-74
	2/21 2/22	Miami Miami	L, 41-42 L, 38-44
1947-48	1/16	Miami	W, 49-46
	1/17 2/13	Miami at Miami	L, 39-59 W, 41-36
1948-49	2/5	at Miami	L, 42-53
	2/11 2/12	Miami Miami	L, 58-70 L, 46-81
1949-50	1/7	at Miami	L, 58-65
	2/8 2/9	Miami Miami Aliami at Miami Miami Miami at Miami Miami Miami at Miami	L, 61-88 L, 62-82
1950-51	1/25	at Miami	L, 55-82
1951-52	2/14 1/14	Miami at Miami	L, 66-78 L, 57-88
1731-32	2/9	Miami	L, 74-80
1952-53	1/12 2/4	at Miami Miami at Miami Miami at Miami Miami	L, 70-71 W, 80-77
1953-54	1/18		W. 85-63
1954-55	2/11 2/14	at Miami Miami Miami at Miami at Miami Miami at Miami at Miami Miami Miami At Miami Miami Miami Miami Miami Miami Miami Miami	W, 108-56 W, 89-85
	2/22	at Miami	L, 77-79
1955-56	1/16 2/8	at Miami Miami	L, 79-85 W, 91-84
1956-57	1/7	at Miami	L, 81-89
1957-58	2/6 1/8	Miami at Miami	W, 95-93 L, 80-103
1050 50	2/15	Miami	Ĺ, 85-92 W, 110-97
1958-59	2/5 2/19	at Miami	w, 110-97 L, 81-99
1959-60	2/5	mium	L, 86-94
1960-61	2/11 2/3	at Miami Miami	W, 73-72 W, 76-68
10/1 /0	2/15	at Miami	L, 84-91
1961-62	2/2 2/13	Miami at Miami	L, 70-79 L, 78-86
1962-63	2/1	Miami	L, 78-86 W, 66-64
1963-64	2/26 1/31	at Miami Miami	L, 60-75 L, 75-81
1964-65	2/22 2/4	at Miami Miami	L, 70-87 L, 84-86
1704-03	2/17	at Miami	L, 84-95
1965-66	1/27 2/24	Miami at Miami	L, 78-89 L, 77-86
1966-67	1/26	Miami	W, 56-53
1967-68	2/14 1/26	at Miami Miami	L, 81-85 L, 67-72
	2/20	at Miami	L, 71-88
1968-69	1/29 2/4	Miami at Miami	L, 90-98 W, 87-83
1969-70	1/24	Miami	W, 116-88
1970-71	2/21 1/30	at Miami Miami	W, 95-86 W, 80-74
	2/8	at Miami	W, 91-76
2003-04 2004-05	12/2 12/18	at Miami at Miami	L, 70-91 L, 50-81
2005-06	12/27	at Miami	L, 56-65
2006-07 2007-08	12/16 12/17	at Miami at Miami	L, 64-89 L, 53-89
2008-09	11/29	at Miami	L, 65-79
2009-10 2010-11	12/16 12/12	Miami at Miami	L, 49-69 L, 54-68
20.011	,	uuiii	_, 5 . 50

SERIES HISTORY

Miami leads Stetson 48-33 in the all-time series between the two teams, and has won the last eight contests from 2003 to 2010. The last time the Hatters defeated the Hurricanes was February 8, 1971, when Stetson won 91-76 in Coral Gables. The two teams didn't play each other again until the 2003-04 season when the Canes' eight-game win streak began. Stetson and Miami played twice per season from 1950-51 to 1970-71, and before that would play as many as four times in a single season. The first recorded game between the two programs was a 33-25 Canes victory on January 20, 1928. In the most recent meeting the Hatters fell by a score of 68-54 on the road on December 12, 2010.

SCOUTING THE HURRICANES

Miami returns 10 of 12 lettermen from last season's 20-13 team. The Hurricanes finished the 2011-12 season tied for fourth in the prestigious ACC, eventually falling to No. 17 Florida State in the second round of the conference tournament. The Canes then earned their 11th NIT appearance, defeating Valparaiso and falling to Minnesota to end the season. Miami lost its third leading scorer in 10.8 point per game Malcolm Grant, but returns four starters, including its top two scorers from last year Durand Scott (12.9) and Kenny Kadji (11.7). Head Coach Jim Larranaga, formerly of cinderella sweet heart George Mason, will turn to a bevy of upperclassmen (nine) to lead the Canes in 2012-13.

COMING UP NEXT

After the Hatters' season-opener at Miami, Stetson will enjoy a three-game homestand before traveling to Richmond to take on VCU on November 28. Florida A&M comes to the Edmunds Center on Tuesday, Nov. 13, Southeastern is in town on Monday, Nov. 19, and USF will pay a visit to Stetson on Monday, November 26. All three home contests will tip off at 7:00 p.m.

HATTERS HOLD OFF FLAGLER IN EXHIBITION

Leading by as many as 21 points, the Stetson men's basketball team defeated NCAA Division II Flagler by a score of 79-71 in its only exhibition of the 2012-13 season on Oct. 29. The Hatters benefited from a 22/9 assist-to-turnover ratio and a run of eight straight baskets from beyond the three-point arc. Adam Pegg and Aaron Graham led Stetson

with 16 points each, while Willie Green added 12 points and a team-high nine rebounds in the victory.

STARTERS RETURN

Stetson returns all five starters from a year ago. Seniors Adam Pegg (29 starts), Liam McInerney (29 starts), and Joel Naburgs (27 start), as well as junior Aaron Graham (29 starts) and Chris Perez (28 starts) were responsible for all but three starts on the season for Stetson in 2011-12.

STATISTICAL COMPARISON

		<u>Category</u>	U
	72.0	Scoring Offense	70.7
	78.4	Scoring Defense	66.1
	-6.4	Scoring Margin	+4.6
•	44.1	Field Goal Percentage	43.1
	46.3	FG Percentage Defense	42.1
	34.3	3-Pt FG Percentage	35.0
	36.1	3-Pt FG Percentage Defense	32.6
	69.5	Free Throw Percentage	72.1
	36.5	Rebound Average	34.8
	36.1	Opp. Rebound Average	34.9
	+0.3	Rebound Margin	-0.2
	15.0	Assists per game	11.9
5	17.7	Turnovers per game	11.6
	13.8	Opp. Turnovers per game	13.2
	-4.0	Turnover Margin	+1.6
	0.8	Assist/Turnover Ratio	1.0
	6.5	Steals per game	6.4
	2.9	Blocks per game	3.6

WE ARE THE "HATTERS"

The unlikely combination of a famous hat manufacturer and a university getting together produced a novel nickname for Stetson University. The athletic teams are called "Hatters," reflecting the University's association with John B. Stetson, maker of the well-known Stetson hats. It all started back in 1883 when Henry DeLand founded the DeLand Academy. Three years later, after a disastrous freeze affected the citrus industry and left Mr. DeLand in financial trouble, Mr. Stetson, who had a winter home in DeLand, became interested in the school. When, at Mr. DeLand's request, Mr. Stetson was made chairman of the Board of Trustees in 1889, the school was renamed in his honor. Stetson University fielded the first football team in Florida in 1901, and the nickname "Hatter" was used then and is still used today.



FOLLOW THE HATTERS

GoHatters.com

For all the latest Stetson Men's Basket-ball news, scores, statistics, and records, visit the official website of Stetson Athletics at www.GoHatters.com. Find links to live stats, game broadcasts, postgame stories and video all at the click of a mouse.

Twitter

For up-to-the-minute Stetson Men's Basketball team news, including in-game updates, game notes, postgame stories, and video, follow @StetsonMBB on Twitter. For all Stetson Athletics news, follow @Stetson Hatters.

Facebook

Like us on Facebook, the official fan page of Stetson Athletics. Share your excitement for anything and everything Stetson Athletics with other Hatter fans. Comment on stories, photos, and more!

YouTube

Visit the StetsonHatters channel on YouTube for all of the latest video from Stetson Men's Basketball and Stetson Athletics.

Hat-Alerts

The Stetson University Department of Athletics has teamed up with TextCaster to launch a new text messaging communications service for its fans called "Hat-Alerts." It's a free service that sends text messages right to your phone. Hat-Alerts will broadcast score updates, athletics news, ticket information, promotions, and even weather delays.

HATTERVISION AND WSBB

All of Stetson's home contests for the 2012-13 season will be streamed for free on HatterVision and ASun.TV. Simply go to the basketball schedule page or click on live events at GoHatters.com. Every game, home and away, other than the season-opener at Miami, will feature live audio on HatterVision, as well as WSBB 1230 AM in New Smyrna and 1490 AM in DeLand. Robbie Aaron will be on play-by-play for all games, while Ryan Rouse will join him on color for home contests this season.

PLENTY OF POINT PRODUCTION

The Hatters return over 90 percent of their point production from last season. The eight Stetson players who saw action last year combined for 67.0 out of the team's 72.0 points per game in 2011-12. The Hatters' six leading scorers (Adam Pegg, Chris Perez, Aaron Graham, Joel Naburgs, Willie Green, and Liam McInerney) all return to the fold for Stetson in 2012-13.

YEAR UNDER THE BELTS

Head Coach Casey Alexander and his staff are entering their second season with the Hatters in 2012-13. While the team saw many improvements in the group's first year in DeLand, the experience gained through 2011-12 can only help everyone involved to become more comfortable and better equipped to succeed in this second season under Coach Alexander.

LOOKING FOR SUCCESS IN-STATE

The Hatters will face 11 in-state schools in a total of 15 games during the 2012-13 season, not counting the exhibition against Flagler. Stetson has an all-time record of 149-172 against those in-state foes, with the Hatters biggest advantages being a 6-1 mark over Florida A&M and a 19-6 record against Bethune-Cookman. The only opponent within the state of Florida this season that Stetson has never played is Southeastern.

ON THE ROAD AGAIN

Stetson plays eight of its first 13 games on the road, beginning with the November 9 season-opener at Miami. Amidst the first run of games away from home is a span of five straight road contests through the middle of December and into the new year. Stetson will play Richmond, FAU, UCF, Mercer, and Kennesaw State during that span.

RICHES OF RICHMOND

As one of the Hatters' longest trips of the season, Stetson will make its way to Richmond, Virginia not once but twice this season. Only 18 days apart, the Hatters play at Virginia Commonwealth on November 28 and then head back to the "Mother of Presidents" to challenge Richmond on December 15.

NEW LOOK LEAGUE

With Belmont departing the Atlantic Sun Conference for the OVC, there will be a number of teams hopeful to take the top

AT THE EDMUNDS CENTER

The Stetson men's basketball team has called the J. Ollie Edmunds Center home since 1974, but the Hatters have been anything but gracious hosts to their opponents. For the past 38 years, the Hatters have won 65.3 percent of their home games, posting a 340-181 all-time record.

<u>Year</u>	W-L	Pct.
1974-75	16-0	1.000
1975-76	12-3	.800
1976-77	8-7	.533
1977-78	12-4	.750
1978-79	10-4	.714
1979-80	13-5	.722
1980-81	14-1	.933
1981-82	9-6	.600
1982-83	15-3	.833
1983-84	13-3	.813
1984-85	8-6	.571
1985-86	8-6	.571
1986-87	9-1	.900
1987-88	11-3	.786
1988-89	10-3	.769
1989-90	7-6	.538
1990-91	7-6	.538
1991-92	10-7	.588
1992-93	10-4	.714
1993-94	8-4	.667
1994-95	7-6	.538
1995-96	7-7	.500
1996-97	7-7	.500
1997-98	7-5	.583
1998-99	9-4	.692
1999-2000	6-5	.545
2000-01	10-3	.769
2001-02	7-5	.583
2002-03	4-7	.364
2003-04	8-6	.571
2004-05	6-5	.545
2005-06	7-5	.583
2006-07	8-5	.615
2007-08	11-2	.846
2008-09	10-4	.714
2009-10	5-9	.357
2010-11	5-8	.384
2011-12	6-6	.500
2012-13	0-0	_
Total	340-181	.653



at Miami | Nov. 9 | 5:30 p.m. | BankUnited Center (Coral Gables, Fla.)

ATLANTIC SUN STANDINGS

Team	A-Sun	Overall
ETSU	0-0	0-0
FGCU	0-0	0-0
Jacksonville	0-0	0-0
Kennesaw State	0-0	0-0
Lipscomb	0-0	0-0
Mercer	0-0	0-0
North Florida	0-0	0-0
Northern Kentucky [^]	V/-0-0>	0-07
Stetson	\\\\\\\\\\\\\\\\\\\\\\\\\\\\\\\\\\\\\\	0-0
USC Upstate	0-0	0-0
^ ineligible for postseas	son play	

A	TLANTIC SUN	PRESE	ASON
F	reseason Coaches Poll		
1	. Mercer (6)	95	
2	. USC Upstate (3)	89	
3	. Florida Gulf Coast	75	
	. North Florida (1)	70	
5	S. ETSU	54	
ť	. Stetson	48	
7	. Jacksonville	42	
8	. Lipscomb	35	
9	. Kennesaw State	22	
	O. Northern Kentucky	16	
	ournament Champion: Me		
F	reaseason Media Poll		
	. Mercer (18)	260	
2	. USC Upstate (4)	228	
3	3. Florida Gulf Coast (3)	198	
4	. ETSU (1)	180	
5	5. North Florida (1)	167	
	. Stetson	113	
7	'. Jacksonville	111	
8	3. Lipscomb	108	
9	. Kennesaw State	61	
1	O. Northern Kentucky	59	
1	ournament Champion: Me	rcer (15)	
	reseason All-Conference		
(Sr.	Florida Gulf Coast
F	/ 3	Jr.	USC Upstate
(Sr.	Kennesaw State
F		Jr.	Mercer
(Sr.	North Florida
(, , , , , , , , , , , , , , , , , , ,	So.	USC Upstate
(<u> </u>	Jr.	Mercer
(0.0	Sr.	Stetson
F	Glenn Powell	Sr.	Jacksonville

Sr.

Player of the Year: Torrey Craig, USC Upstate

Defensive Player of the Year: Daniel Coursey, Mercer

North Florida

Parker Smith

spot in the league, which the Bruins held for the past two seasons and five out of the last seven. Northern Kentucky, formerly an NCAA Division II institution, takes Belmont's place for the 2012-13 season.

OH BROTHER

Of all the 347 schools with NCAA Division I men's basketball programs, only 19 have a pair of brothers playing for their team. Senior Adam Pegg and freshman Brian Pegg are among those lucky tandems to play intercollegiate basketball with their brother. The Peggs are joined in the Atlantic Sun by NKU's freshmen twins Jacob and Justin Rossi. There are six pairs of twins of the 19, and Adam and Brian are the only brothers playing on a team in the state of Florida.

THREE POINT RANGE

Joel Naburgs is climbing the charts within the Stetson record books. He is currently ninth all-time in career three-pointers made with 125, and eighth in Hatter history for career three-pointers attempted with 370. Aaron Graham, meanwhile, made the second most threes ever in a season at Stetson last season (68).

HATTERS ON TELEVISION

Stetson is scheduled to appear on television five times in the 2012-13 regular season, beginning with the season-opener at Miami on November 9. The Hatters will take on the Hurricanes on ESPN3 at 5:30 pm. SU will also play a pair of games against Florida Gulf Coast and a road tilt at UCF on CSS. Stetson's men's and women's teams will also be part of a televised (ESPN3) doubleheader against Lipscomb on January 19.

INTERNATIONAL FLAVOR

This year's Stetson squad features a quartet of players who hail from overseas. The senior class duo of Joel Naburgs and Liam McInerney are both natives of Australia, junior Chris Perez calls the Dominican Republic home, and freshman Leke Solanke comes to Florida from Nigeria.

NEW ADDITIONS

While the Hatters have plenty of experience on this year's roster, there are also a number of new faces on the roster. Four freshmen are on the 2012-13 roster looking to help Stetson improve on last year's 9-20 campaign. Logan Irwin of South Whitley, Indiana, Brian Pegg of Clearwater, Florida, Tanner Plemmons of Franklin, North Carolina, and Leke Solanke of Abeokuta, Nigeria are all true freshmen this season. Also new, but unable to compete due to transfer rules, is sophomore Kyle Sikora. The 7-0 center transferred from Oakland. Hunter Miller had to sit out last season after transferring to Stetson from FGCU, and will be able to compete as a junior in 2012-13.

STETSON SELECTED SIXTH IN A-SUN POLL

After just missing out on the conference tournament last season, the Atlantic Sun Conference coaches picked the Hatters to make the tournament in its annual preseason poll this fall. Stetson was selected sixth out of the 10 teams in the conference, placing ahead of Jacksonville, Lipscomb, Kennesaw State, and Northern Kentucky in both the coaches and media poll.

PEGG PICKED AS PRESEASON ALL-CONFERENCE

Adam Pegg was one of just 10 players in the Atlantic Sun Conference to earn Preseason All-Conference honors this fall. He was one of six senior on the list, but the only center among six guards and three forwards.

SECOND TEAM ALL-CONFERENCE FOR ADAM PEGG IN 2011-12

In just his first season of competition with the Hatters, Adam Pegg was rewarded for his play with a Second Team All-Atlantic Sun nod at the end of the 2011-12 season. The Stetson center led the Hatters with 14.9 points and 5.5 rebounds per



CAREER RECORDS WATCH

3-POIN	NT FIELD GOALS	
3-FG N	<u>Nade</u>	
170	Kerry Blackshear	1992-96
167	AJ Smith	2006-10
153	Derrick DeWitt	
143	Anthony Register	2002-06
143	Garrett Davis	
136	Mark Brisker	1990-92
127	Kris Thomas	2005-09
126	Ravii Givens	1999-03
125	JOEL NABURGS 20	09-PRESENT
122	Ehren Wallhoff	
3-FG A	Attempted	
490	A J Smith	2006-10
473	Kerry Blackshear	1992-96
442	Derrick DeWitt	
422	Ravii Givens	1999-03
416	Kris Thomas	
412	Anthony Register	
379	Mark Brisker	
370	JOEL NABURGS 20	
342	Garrett Davis	1995-99
304	Ehren Wallhoff	
304	Kennith Johnson	1995-99
BLOCK	ED SHOTS	
234	Lorenzo Williams	1989-91
168	Randy Anderson	1985-89
134	Derrall Dumas	1988-91
126	Mike Reddick	1980-84
107	Chad Lambert	1994-98
87	Sebastian Singletary	
81	Tim Lang	2006-09
55	Graeme Radford	2007-10
49	E.J. Gordon	
49	Ricky McConnell	1998-02
39	WILLIE GREEN 20	

game as a junior.

TRIO OF TOP TEN SCORERS

Stetson was the only team in the Atlantic Sun Conference with a trio of players in the top 10 in the league in scoring. Adam Pegg was tied for third with 14.9 points per game, Chris Perez was seventh with 13.5 points per game, and Aaron Graham was 10th with 12.7 points per game. Those three only improved on their marks in league games, increasing their conference ranks to third, sixth, and ninth, respectively.

NEWCOMERS OF THE WEEK IN 2011-12

With a healthy crop of new players last season, Stetson's Adam Pegg and Chris Perez combined for three A-Sun Newcomer of the Weeks honors in 2011-12. Pegg earned the accolades twice, while Perez was honored by the league once in his first season of competition with the Hatters.



THE LAST TIME...

<u>Team</u>
Scored 90 points
93 vs. Belmont, 2/13/12 (L, 93-106) Scored 100 points
103 at Lipscomb, 1/16/12 (L, 103- 104)
Scored 110 points
*143 vs. Saint Leo, 11/30/91 (W, 143-125)
Scored less than 50 points 45 at Savannah State, 1/23/12 (L,
45-75) Scored less than 40 points
38 at Florida State, 11/18/09 (L,
38-80) Scored less than 20 points in a half
19 at ETSU, 2/23/12 (L, 56-72) Scored less than 15 points in a half
13 at Savannah State, 1/23/12 (L,
45-75) Allowed 90 points
90 at USC Upstate, 2/25/12 (L,
72-90) Allowed 100 points
106 vs. Belmont, 2/13/12 (L, 93- 106)
Allowed 110 points 111 vs. FGCU, 1/25/11 (L, 103-111
[3ot])
Allowed 120 points 125 vs. Saint Leo, 11/30/91 (W,
143-125) Allowed less than 50 points
39 vs. Kennesaw State, 2/14/09 (W
59-39) Allowed less than 20 points in a
half 19 vs. Jacksonville, 2/26/11 (W,
70-62)
Won by 20 points 20 vs. Kennesaw State, 2/14/09 (W.
59-39) Won by 30 points
45 vs. Webber International, 12/17/08 (W, 80-35)
Won by 40 points
45 vs. Webber International, 12/17/08 (W, 80-35)
Lost by 20 points 30 at Savannah State, 1/23/12 (L,
45-75) Lost by 30 points
30 at Savannah State, 1/23/12 (L,
45-75) Lost by 40 points
42 at Florida State, 11/18/09 (L, 38-80)
Shot 50% from floor
56.3 at FGCU, 2/17/12 (W, 86-80) Shot 60% from floor
60.0 at USC Upstate, 1/8/11 (W, 74-71)
Allowed 50% shooting from floor 57.8 vs. Belmont, 2/13/12 (L, 93-
106)
Allowed 60% shooting from floor 60.7 at North Florida, 2/4/12 (L,
96-99) Shot 90% from FT line
90.5 at Florida A&M, 11/14/11 (W
78-60) Shot less than 50% from FT line
44.4 vs. Belmont, 2/13/12 (L, 93-

106)

Shot less than 40% from FT line 25.0 vs. USC Upstate, 2/4/11 (L,

59-72) Λαde 20 FT s
24 vs. Lipscomb, 2/11/12 (L, 91-99 ot])
Λαde 30 FTs
32 vs. Florida Atlantic, 11/16/07 (L,
2-68)
Nade 15 3PFGs
5 vs. Belmont, 2/13/12 (L, 93-106)
Did not hit a 3PFG
ıt Colorado State, 12/28/04
Did not hit a 3PFG in a half
ıt Savannah State, 1/23/12
lad 50 rebounds
54 vs. Florida A&M, 11/14/11 (W,
(8-60)
lad 20 assists
22 at FGCU, 2/17/12 (W, 86-80)
lad 10 steals
0 vs. Mercer, 1/28/12 (L, 64-75) lad 15 steals
8 vs. Palm Beach Atlantic, 11/20/06
W, 80-63)
lad 8 blocks
3 vs. Campbell, 2/17/11 (L, 61-64)
Von nine in a row
2/6/06-3/2/06
ost ten in a row
ost ten in a row 1/18/05-12/27/05
Defeated ranked opponent
‡17 New Mexico, 2/2/74 (W, 67-
55)
ost to Division II or lower
alm Beach Atlantic, 11/26/10 (L,
55-61)
Von an overtime game
s. Lipscomb, 1/31/09 (W, 85-81
ot])
ost an overtime game
s. Lipscomb, 2/11/12 (L, 91-99 [ot])
Played two overtimes
s. FGCU, 1/25/11 (L, 103-111 3ot])
Played three overtimes
s. FGCU, 1/25/11 (L, 103-111
301])
lad two Hatters with 20 points
Aaron Graham (24) and Chris Perez
22) at North Florida, 2/4/12
lad three Hatters with 20 points
Adam Pegg (28), Aaron Graham (24),
ınd Chris Perez (23) at Lipscomb,
/16/12
lad five Hatters in double figures
Villie Green (10), Aaron Graham
19), Joel Naburgs (15), Chris Perez
12), and Adam Pegg (23) at FGCU,
2/17/12
lad two Hatters record double-dou- ples
vies
ndividual

Scored 25 points
Adam Pegg (31) vs. Belmont,
2/13/12
Scored 30 points
Adam Pegg (31) vs. Belmont,
2/13/12
Scored 35 points
Jason Alexander (36) vs. FIU,
2/24/96
Scored 40 points
Scored 20 points in two straight
Adam Pegg vs. Belmont (31),
2/13/12, at FGCU (23), 2/17/12
Scored 20 points in three straight

Adam Pegg at Belmont (20), 1/14/12, at Lipscomb (28), 1/16/12, vs. FGCU (24), 1/20/12 Scored 20 points in four straight (5) Garfield Blair vs. Savannah State (20), 2/12/09, vs. Kennesaw State (22), 2/14/09, vs. Mercer (24), 2/16/09, at North Florida (26), 2/21/09, at Jacksonville (23), 2/23/09 Made 5 three-pointers Adam Pegg (5) vs. Belmont, 2/13/12 Made 6 three-pointers
Brandon Williams (6) at Lipscomb, 1/2/10 Made 10 FTs Joel Naburgs (10) vs. Lipscomb,
1/3/11 Recorded 10 rebounds Chris Perez (11) vs. Lipscomb, 2/11/12
Recorded 15 rebounds Garfield Blair (16) vs. Mercer, 2/16/09
Recorded 20 rebounds Randy Anderson (20) vs. Centenary, 1/15/87
Was perfect from field (min. 5 att.) Kris Thomas (7-7) vs. FGCU, 2/23/08 Was perfect from FT line (min. 10 att.)
Joel Naburgs (10-10) vs. Lipscomb, 1/3/11 Recorded 10 assists
Alexis McMillan (13) vs. Florida Atlantic, 2/23/02 Recorded 5 steals
Liam McInerney (5) vs. North Florida, 1/9/12 Recorded 5 blocks Chad Lambert (5) vs. College of
Charleston, 2/10/96 Had a double-double (pts/reb) Adam Pegg (24 pts/10 reb) vs.
FGCU, 1/20/12 Had a double-double (pts/ast) Alexis McMillan (17 pts/13 ast) vs. Florida Atlantic, 2/23/02
Had a 20-10 game Adam Pegg (24 pts/10 reb) vs. FGCU, 1/20/12 Had a 20-15 game
Garfield Blair (24 pts/16 reb) vs. Mercer, 2/16/09 Had a 30-10 game
E.J. Gordon (30 pts/15 reb) vs. Florida Atlantic, 2/12/05 Had a 30-15 game
E.J. Gordon (30 pts/15 reb) vs. Florida Atlantic, 2/12/05 Had a triple-double never
Played a complete game Luis Jacobo (40) vs. Jacksonville, 2/26/11

2012-12 TRENDS

ZUIZ-13 IRENDS
Winning opening tip0-0
Losing opening tip0-0
SU scores first
Opponent scores first 0-0
Leading at halftime0-0
Trailing at halftime0-0
Tied at halftime0-0
Leading with five minutes left 0-0
Trailing with five minutes left 0-0
Tied with five minutes left0-0
Leading with two minutes left 0-0
Trailing with two minutes left 0-0
Tied with two minutes left0-0
Overtime0-0
Games decided by three or less 0-0
Games decided by 4-10 points 0-0
Games decided by 11-20 points 0-0
Games decided by 21+0-0
SU shoots 50% or better0-0
SU shoots lower than 40% 0-0
Opponent shoots 50% or better 0-0
Opponent shoots lower than 40% 0-0
SU outshoots opponent 0-0
SU outshot by opponent 0-0
SU scores 70 or more 0-0
SU scores less than 700-0
SU scores 80 or more 0-0
SU scores 90 or more 0-0
Opponent scores 70 or more 0-0
Opponent scores less than 70 0-0
Opponent scores 80 or more 0-0
Opponent scores 90 or more 0-0
Makes more 3PFG than opponent 0-0
Makes less 3PFG than opponent 0-0
3PFG are equal
Outrebounds opponent 0-0
Outrebounded by opponent0-0
Rebounds are equal0-0
Playing on TV 0-0
Playing on weekday0-0
Playing on weekend
Tip before 6 p.m. (afternoon) 0-0
Tip after 6 p.m. (evening)0-0
In November 0-0
In December0-0
In January 0-0
In February 0-0
In March 0-0
Home
Neutral 0-0
Away 0-0

* Stetson record





DENNIS DIAZ

Guard • Sophomore • 6-3 • 185 Deltona, Florida Deland High School

NEWS AND NOTES

- Appeared in all 29 games as a freshman in 2011-12.
- Scored a season-high nine points against Florida (11/28).
- First career start came against ETSU (12/01).

GAME-BY-GAME

				Tota		3-Poin	iters	Free th	rows		Rebou	nds								
Opponent	Date	gs	min	fg-fga	pct	3fg-fga	pct	ft-fta	pct	off	def	tot	avg	pf	а	t/o	blk	stl	pts	avg
BETHUNE-COOKMAN	11/11/11		16	3-4	.750	0-1	.000	0-0	.000	0	3	3	3.0	1	2	2	0	0	6	6.0
at Florida A&M	11/14/11		12	2-4	.500	1-2	.500	0-0	.000	0	3	3	3.0	1	0	2	0	1	5	5.5
at Florida State	11/16/11		11	1-2	.500	1-2	.500	0-0	.000	0	0	0	2.0	1	0	1	0	1	3	4.7
SAINT LEO	11/19/11		19	2-5	.400	1-3	.333	0-0	.000	2	3	5	2.8	2	4	1	1	0	5	4.8
at Charleston Southern	11/21/11		9	1-2	.500	1-2	.500	0-0	.000	0	2	2	2.6	0	0	1	0	0	3	4.4
vs Florida	11/28/11		17	3-5	.600	1-3	.333	2-2	1.000	1	2	3	2.7	1	1	4	0	0	9	5.2
ETSU	12/01/11	*	11	0-2	.000	0-2	.000	0-0	.000	0	1	1	2.4	0	3	2	0	0	0	4.4
at Indiana	12/04/11		3	0-0	.000	0-0	.000	0-0	.000	0	0	0	2.1	0	0	0	0	0	0	3.9
USC UPSTATE	12/17/11		14	1-3	.333	0-2	.000	0-0	.000	0	1	1	2.0	2	0	2	0	1	2	3.7
CHARLESTON SOUTHER	12/21/11		10	1-6	.167	1-4	.250	2-2	1.000	2	0	2	2.0	1	0	1	0	0	5	3.8
at UCF	12/29/11		8	0-2	.000	0-0	.000	0-0	.000	0	1	1	1.9	0	1	1	0	0	0	3.5
vs James Madison	12/30/11		13	1-2	.500	0-1	.000	0-0	.000	1	0	1	1.8	2	0	2	0	0	2	3.3
at Kennesaw State	01/02/12		4	1-3	.333	1-2	.500	0-0	.000	1	0	1	1.8	0	0	2	0	0	3	3.3
at Mercer	01/04/12		8	1-2	.500	1-2	.500	0-0	.000	0	0	0	1.6	2	1	0	0	0	3	3.3
JACKSONVILLE	01/07/12		6	0-0	.000	0-0	.000	0-0	.000	0	0	0	1.5	1	0	0	0	0	0	3.1
NORTH FLORIDA	01/09/12		5	0-0	.000	0-0	.000	0-0	.000	0	0	0	1.4	0	0	1	0	0	0	2.9
at Belmont	01/14/12		11	1-4	.250	1-3	.333	0-0	.000	0	0	0	1.4	0	0	0	0	0	3	2.9
at Lipscomb	01/16/12		12	2-4	.500	1-3	.333	0-0	.000	1	1	2	1.4	2	1	1	0	0	5	3.0
FGCU	01/20/12		8	0-2	.000	0-2	.000	1-2	.500	0	0	0	1.3	1	1	2	0	1	1	2.9
at Savannah State	01/23/12		11	0-2	.000	0-1	.000	2-4	.500	1	2	3	1.4	2	0	1	0	1	2	2.9
MERCER	01/28/12		10	0-2	.000	0-2	.000	0-0	.000	0	0	0	1.3	4	1	2	0	2	0	2.7
KENNESAW STATE	01/30/12		11	2-3	.667	2-3	.667	0-0	.000	1	2	3	1.4	0	0	0	0	1	6	2.9
at North Florida	02/04/12		5	0-1	.000	0-1	.000	0-0	.000	0	0	0	1.3	1	0	0	0	0	0	2.7
at Jacksonville	02/06/12		6	0-1	.000	0-1	.000	0-0	.000	0	0	0	1.3	5	1	2	0	0	0	2.6
LIPSCOMB	02/11/12		21	3-7	.429	1-4	.250	0-0	.000	1	3	4	1.4	5	3	1	0	1	7	2.8
BELMONT	02/13/12		7	1-2	.500	1-1	1.000	0-0	.000	1	1	2	1.4	1	1	2	0	0	3	2.8
at FGCU	02/17/12		9	0-0	.000	0-0	.000	0-0	.000	0	0	0	1.4	1	0	1	0	0	0	2.7
at ETSU	2/23/12		11	1-2	.500	1-2	.500	0-0	.000	0	2	2	1.4	1	0	0	0	0	3	2.7
at USC Upstate	02/25/12		14	1-4	.250	0-3	.000	1-1	1.000	1	1	2	1.4	1	0	2	0	1	3	2.7
Totals		1	302	28-76	.368	15-52	.288	8-11	.727	13	28	41	1.4	38	20	36	1	10	79	2.7

CAREER HIGHS

Pts	9	Florida	11/28/11
FG	3 (3x)	last: Lipscomb	2/11/12
FGA	7	Lipscomb	2/11/12
3FG	2	Kennesaw State	1/30/12
3FGA	4 (2x)	last: Lipscomb	2/11/12
FT	2 (3x)	last: Savannah State	1/23/12
FTA	4	Savannah State	1/23/12
Reb	5	Saint Leo	11/19/11
Ast	4	Saint Leo	11/19/11
TO	4	Florida	11/28/11
Blk	1	Saint Leo	11/19/11
Stl	2	Mercer	1/28/12

SEASON HIGHS

Pts	
FG	
FGA	
3FG	
3FGA	
FT	
FTA	
Reb	
Ast	
TO	
Blk	
Stl	

MISCELLANEOUS

	Season	Career
D 11 5: D:	3003011	Curou
Double Figure Pts	-	-
Double Figure Rebs	-	-
20+ Pts	-	-
Double-Doubles	-	-
5+ Asts	-	-
3+ 3PFG	-	-
3+ Blks	-	-
Starts	-	1

		Total		3-Point		F-Throw	/S		Rebou	unds							- 1	Scorii	ng
Season gp-g	s min/avg	fg-fga	pct	fg-fga	pct	ft-fta	pct	off	def	tot	avg	pf	fo	ast	to	blk	stl	pts	avg
2011-12 29- TOTAL 29-			.368 .368	15-52 15-52	.288 .288	8-11 8-11	.727 .727	13 13	28 28	41 41	1.4 1.4	38 38	2 2	20 20	36 36	1	10 10		2.7 2.7





LEKE SOLANKE

FORWARD • FRESHMAN • 6-5 • 215 ABEOKUTA, NIGERIA MARQUETTE CATHOLIC HS

NEWS AND NOTES

- Has a measured vertical leap of 40 inches.
- Did not start playing basketball until the age of 12.
- Older brother Olumide is a center at Detroit.

GAME-BY-GAME

CAREER HIGHS

Pts
FG
FGA
3FG
3FGA
FT
FTA
Reb
Ast
то
Blk
Stl

SEASON HIGHS

Pts
FG
FGA
3FG
3FGA
FT
FTA
Reb
Ast
то
Blk
Stl

MISCELLANEOUS

	Season	Career	
Double Figure Pts	-	-	
Double Figure Rebs	-	-	
20+ Pts	-	-	
Double-Doubles	-	-	
5+ Asts	-	-	
3+ 3PFG	-	-	
3+ Blks	-	-	
Starts	-	-	





WILLIE

FORWARD • JUNIOR • 6-6 • 200 ORLANDO, FLORIDA DAYTONA STATE/WKU/OLYMPIA HS

NEWS AND NOTES

- Appeared in all 29 game, scoring 7.3 points per game in first year at Stetson.
- Recorded a 17 point, 10 rebound double-double against North Florida (1/9/12)
- Led the Hatters with 39 blocks in 2011-12.

GAME-BY-GAME

				Total		3-Poin	ters	Free th	rows		Rebou	ınds								
Opponent	Date	gs	min	fg-fga	pct	3fg-fga	pct	ft-fta	pct	off	def	tot	avg	pf	а		blk	stl	pts	avg
BETHUNE-COOKMAN	11/11/11		17	1-3	.333	0-0	.000	1-2	.500	1	0	1	1.0	0	2	3	2	1	3	3.0
at Florida A&M	11/14/11		21	2-7	.286	0-1	.000	0-0	.000	1	3	4	2.5	2	2	3	1	0	4	3.5
at Florida State	11/16/11		17	1-3	.333	0-1	.000	1-2	.500	1	7	8	4.3	1	2	3	0	1	3	3.3
SAINT LEO	11/19/11		17	3-4	.750	0-0	.000	1-2	.500	1	1	2	3.8	2	2	3	2	0	7	4.3
at Charleston Southern	11/21/11		20	3-7	.429	0-0	.000	0-0	.000	2	0	2	3.4	3	1	2	2	1	6	4.6
vs Florida	11/28/11		23	5-7	.714	0-0	.000	1-3	.333	0	5	5	3.7	1	0	2	1	0	11	5.7
ETSU	12/01/11		23	2-5	.400	0-0	.000	1-4	.250	2	3	5	3.9	1	1	1	1	0	5	5.6
at Indiana	12/04/11		23	2-5	.400	0-0	.000	1-2	.500	1	1	2	3.6	2	0	0	0	0	5	5.5
USC UPSTATE	12/17/11		16	1-4	.250	0-0	.000	4-4	1.000	2	1	3	3.6	1	1	3	2	0	6	5.6
CHARLESTON SOUTHER	12/21/11		30	4-7	.571	1-1	1.000	1-1	1.000	1	4	5	3.7	1	2	2	2	1	10	6.0
at UCF	12/29/11		23	3-6	.500	1-2	.500	0-0	.000	1	3	4	3.7	3	3	2	3	0	7	6.1
vs James Madison	12/30/11		20	2-3	.667	0-1	.000	0-0	.000	1	1	2	3.6	1	0	2	2	0	4	5.9
at Kennesaw State	01/02/12		19	0-1	.000	0-0	.000	0-0	.000	1	3	4	3.6	2	0	0	2	0	0	5.5
at Mercer	01/04/12		17	2-6	.333	0-2	.000	0-0	.000	3	3	6	3.8	3	0	0	1	0	4	5.4
JACKSONVILLE	01/07/12		23	2-4	.500	1-2	.500	2-2	1.000	0	5	5	3.9	0	3	2	1	1	7	5.5
NORTH FLORIDA	01/09/12		24	7-9	.778	0-1	.000	3-4	.750	4	6	10	4.3	1	3	1	2	0	17	6.2
at Belmont	01/14/12		23	3-5	.600	0-1	.000	2-2	1.000	2	5	7	4.4	2	1	1	1	1	8	6.3
at Lipscomb	01/16/12		29	2-3	.667	0-0	.000	0-0	.000	0	2	2	4.3	3	3	0	1	1	4	6.2
FGCU	01/20/12		23	4-9	.444	0-1	.000	2-4	.500	4	0	4	4.3	1	2	1	0	0	10	6.4
at Savannah State	01/23/12		18	4-7	.571	0-0	.000	2-6	.333	4	3	7	4.4	1	0	0	2	0	10	6.6
MERCER	01/28/12		27	0-2	.000	0-1	.000	2-3	.667	2	4	6	4.5	0	1	1	2	0	2	6.3
KENNESAW STATE	01/30/12		16	4-7	.571	0-0	.000	2-2	1.000	2	1	3	4.4	1	1	1	3	1	10	6.5
at North Florida	02/04/12		29	6-9	.667	0-1	.000	2-4	.500	3	3	6	4.5	3	0	0	0	1	14	6.8
at Jacksonville	02/06/12		23	3-5	.600	0-0	.000	0-1	.000	2	3	5	4.5	0	1	3	2	0	6	6.8
LIPSCOMB	02/11/12		26	5-9	.556	0-1	.000	7-9	.778	1	4	5	4.5	4	2	0	0	1	17	7.2
BELMONT	02/13/12		22	4-5	.800	0-0	.000	1-2	.500	3	4	7	4.6	1	2	1	1	0	9	7.3
at FGCU	02/17/12		24	2-4	.500	0-0	.000	6-7	.857	3	2	5	4.6	1	2	1	0	0	10	7.4
at ETSU	2/23/12		25	3-7	.429	0-0	.000	3-4	.750	1	4	5	4.6	3	1	1	2	0	9	7.4
at USC Upstate	02/25/12		23	1-4	.250	0-0	.000	2-2	1.000	1	3	4	4.6	2	0	2	1	0	4	7.3
Totals		0	641	81-157	.516	3-16	.188	47-72	.653	50	84	134	4.6	46	38	41	39	10	212	7.3

CAREER HIGHS

Pts	17 (2x)	last: Lipscomb	2/11/12
FG	7	North Florida	1/9/12
FGA	9 (4x)	last: Lipscomb	2/11/12
3FG	1 (3x)	last: Jacksonville	1/7/12
3FGA	2 (3x)	last: Jacksonville	1/7/12
FT	7	Lipscomb	2/11/12
FTA	9	Lipscomb	2/11/12
Reb	10	North Florida	1/9/12
Ast	3 (4x)	last: Lipscomb	1/16/12
TO	3 (6x)	last: Jacksonville	2/6/12
Blk	3 (2x)	last: Kennesaw State	1/30/12
Stl	1 (10x)	last: Lipscomb	2/11/12

SEASON HIGHS

Pts	
FG	
FGA	
3FG	
3FGA	
FT	
FTA	
Reb	
Ast	
TO	
Blk	
Stl	

MISCELLANEOUS

	Season	Career	
Double Figure Pts	-	9	
Double Figure Rebs	-	1	
20+ Pts	-	-	
Double-Doubles	-	1	
5+ Asts	-	-	
3+ 3PFG	-	-	
3+ Blks	-	2	
Starts	-	-	

			Total		3-Point	İ	F-Throw	'S		Rebo	unds								Scorir	ng	ı
Season	gp-gs	min/avg	fg-fga	pct	fg-fga	pct	ft-fta	pct	off	def	tot	avg	pf	fo	ast	to	blk	stl	pts	avg	l
2011-12	29-0	641/22.1	81-157	.516	3-16	.188	47-72	.653	50	84	134	4.6	46	0	38	41	39	10	212	7.3	ı
TOTAL	29-0	641/22.1	81-157	.516	3-16	.188	47-72	.653	50	84	134	4.6	46	0	38	41	39	10	212	7.3	l
																					ı





Logan Irwin

Guard • Freshman • 5-10 • 170 South Whitley, Indiana Whitko High School

NEWS AND NOTES

- All-time leading scorer in Whitko High School history.
- Named First Team All-State in Indiana.
- Averaged 29.3 points, 7.3 rebounds, and 5.1 assists per game as a senior.

GAME-BY-GAME

CAREER HIGHS

Pts
FG
FGA
3FG
3FGA
FT
FTA
Reb
Ast
TO
Blk
Stl


SEASON HIGHS

Pts
FG
FGA
3FG
3FGA
FT
FTA
Reb
Ast
ТО
Blk
Stl

MISCELLANEOUS

	Season	Career
Double Figure Pts	-	-
Double Figure Rebs	-	-
20+ Pts	-	-
Double-Doubles	-	-
5+ Asts	-	-
3+ 3PFG	-	-
3+ Blks	-	-
Starts	-	-





HUNTER MILLER

Guard • Junior • 6-1 • 180 Nashville, Tennessee FGCU/CPA

NEWS AND NOTES

- Sat out last season after transferring from Atlantic Sun Conference opponent Florida Gulf Coast.
- Played 59 games in two seasons at FGCU, starting eight contests for the Eagles.
- Recorded a career-best 10 assists at Kennesaw State (1/30/10).

GAME-BY-GAME

STETSON CAREER HIGHS

Pts
FG
FGA
3FG
3FGA
FT
FTA
Reb
Ast
то
Blk
Stl

SEASON HIGHS

Pts
FG
FGA
3FG
3FGA
FT
FTA
Reb
Ast
TO
Blk
Stl

MISCELLANEOUS (AT SU)

	Season	Career	
Double Figure Pts	-	-	
Double Figure Rebs	-	-	
20+ Pts	-	-	
Double-Doubles	-	-	
5+ Asts	-	-	
3+ 3PFG	-	-	
3+ Blks	-	-	
Starts	-	-	





AARON GRAHAM

Guard • Junior • 6-3 • 180 Ft. Lauderdale, Florida Westminster Academy

NEWS AND NOTES

- Second all-time in Stetson history with 68 three-pointers made as a sophomore in 2011-12.
- Named to the UCF Holdiay Classic All-Tournament Team last season.
- Scored career high 26 points against James Madison (12/30/11).

GAME-BY-GAME

				Total		3-Point	ers	Free th	rows		Rebou	ınds								
Opponent	Date	gs	min	fg-fga	pct	3fg-fga	pct	ft-fta	pct	off	def	tot	avg	pf	а	t/o	blk	stl	pts	avg
BETHUNE-COOKMAN	11/11/11	*	25	4-6	.667	3-4	.750	1-2	.500	0	10	10	10.0	3	0	4	0	2	12	12.0
at Florida A&M	11/14/11	*	22	4-11	.364	0-2	.000	1-1	1.000	2	6	8	9.0	3	3	2	0	1	9	10.5
at Florida State	11/16/11	*	27	4-17	.235	2-8	.250	0-0	.000	3	2	5	7.7	0	4	3	0	2	10	10.3
SAINT LEO	11/19/11	*	18	0-5	.000	0-4	.000	8-8	1.000	1	2	3	6.5	2	2	2	0	1	8	9.8
at Charleston Southern	11/21/11	*	26	6-11	.545	5-8	.625	0-1	.000	0	5	5	6.2	5	2	7	0	0	17	11.2
vs Florida	11/28/11	*	26	1-7	.143	0-4	.000	2-2	1.000	0	2	2	5.5	4	4	3	2	0	4	10.0
ETSU	12/01/11	*	35	6-10	.600	5-7	.714	3-5	.600	0	4	4	5.3	3	7	3	0	2	20	11.4
at Indiana	12/04/11	*	27	3-8	.375	2-5	.400	0-0	.000	2	4	6	5.4	2	3	5	0	2	8	11.0
USC UPSTATE	12/17/11	*	34	3-8	.375	2-6	.333	2-3	.667	0	4	4	5.2	4	3	1	0	1	10	10.9
CHARLESTON SOUTHER	12/21/11	*	29	3-6	.500	3-6	.500	0-0	.000	2	4	6	5.3	5	6	1	0	3	9	10.7
at UCF	12/29/11	*	24	3-9	.333	2-6	.333	6-7	.857	2	0	2	5.0	3	2	1	0	2	14	11.0
vs James Madison	12/30/11	*	36	9-14	.643	5-10	.500	3-5	.600	0	9	9	5.3	2	1	2	0	2	26	12.3
at Kennesaw State	01/02/12	*	31	5-11	.455	4-8	.500	1-2	.500	0	3	3	5.2	1	0	2	0	0	15	12.5
at Mercer	01/04/12	*	32	1-10	.100	0-6	.000	1-1	1.000	1	1	2	4.9	4	0	2	0	0	3	11.8
JACKSONVILLE	01/07/12	*	24	5-7	.714	1-3	.333	3-4	.750	2	0	2	4.7	5	0	5	0	1	14	11.9
NORTH FLORIDA	01/09/12	*	32	3-7	.429	2-5	.400	1-3	.333	0	2	2	4.6	0	2	0	0	0	9	11.8
at Belmont	01/14/12	*	31	5-12	.417	4-11	.364	1-2	.500	1	3	4	4.5	2	4	3	1	3	15	11.9
at Lipscomb	01/16/12	*	35	7-17	.412	4-12	.333	6-6	1.000	1	3	4	4.5	2	2	3	2	3	24	12.6
FGCU	01/20/12	*	21	4-14	.286	2-10	.200	9-11	.818	0	2	2	4.4	3	3	0	0	1	19	12.9
at Savannah State	01/23/12	*	29	0-4	.000	0-3	.000	0-0	.000	0	6	6	4.5	1	2	4	0	0	0	12.3
MERCER	01/28/12	*	33	4-12	.333	2-8	.250	2-2	1.000	0	3	3	4.4	5	1	4	0	4	12	12.3
KENNESAW STATE	01/30/12	*	30	3-9	.333	3-7	.429	2-2	1.000	2	2	4	4.4	2	3	5	0	2	11	12.2
at North Florida	02/04/12	*	31	8-14	.571	4-8	.500	4-5	.800	1	5	6	4.4	4	1	3	0	1	24	12.7
at Jacksonville	02/06/12	*	30	5-12	.417	3-7	.429	9-11	.818	0	7	7	4.5	0	5	2	0	1	22	13.1
LIPSCOMB	02/11/12	*	21	3-7	.429	3-4	.750	2-2	1.000	1	3	4	4.5	5	2	4	1	0	11	13.0
BELMONT	02/13/12	*	27	5-13	.385	3-9	.333	0-0	.000	0	3	3	4.5	3	3	0	0	2	13	13.0
at FGCU	02/17/12	*	28	4-7	.571	2-5	.400	9-13	.692	0	2	2	4.4	1	6	4	0	0	19	13.3
at ETSU	2/23/12	*	37	2-11	.182	1-9	.111	1-1	1.000	0	1	1	4.3	4	1	3	0	1	6	13.0
at USC Upstate	02/25/12	*	29	2-9	.222	1-5	.200	0-0	.000	2	3	5	4.3	4	1	1	0	2	5	12.7
Totals		29	830	112-288	.389	68-190	.358	77-99	.778	23	101	124	4.3	82	73	79	6	39	369	12.7

CAREER HIGHS

Pts	26	James Madison	12/30/11
FG	9	James Madison	12/30/11
FGA	17 (2x)	last: Lipscomb	1/16/12
3FG	5 (5x)	last: James Madison	12/30/11
3FGA	12	Lipscomb	1/16/12
FT	9 (3x)	last: FGCU	2/17/12
FTA	13	FGCU	2/17/12
Reb	10	Bethune-Cookman	11/11/11
Ast	7	ETSU	12/1/11
TO	7	Charleston Southern	11/21/11
Blk	2 (2x)	last: Lipscomb	1/16/12
Stl	4	Mercer	1/28/12

SEASON HIGHS

Pts
FG
FGA
3FG
3FGA
FT
FTA
Reb
Ast
TO
Blk
Stl

MISCELLANEOUS

	Season	Career
	Jenzon	Cultti
Double Figure Pts	-	26
Double Figure Rebs	-	1
20+ Pts	-	6
Double-Doubles	-	1
5+ Asts	-	4
3+ 3PFG	-	16
3+ Blks	-	-
Starts	-	45

			Total		3-Point		F-Throw	'S		Rebo	unds								Scori	ng
Season	gp-gs	min/avg	fg-fga	pct	fg-fga	pct	ft-fta	pct	off	def	tot	avg	pf	fo	ast	to	blk	stl	pts	avg
2010-11	30-16	597/19.9	58-157	.369	32-89	.360	36-46	.783	21	48	69	2.3	53	3	35	52	5	29	184	6.1
2011-12	29-29	830/28.6	112-288	.389	68-190	.358	77-99	.778	23	101	124	4.3	82	5	73	79	6	39	369	12.7
TOTAL	59-45	1427/24.2	170-445	.382	100-279	.358	113-145	.779	44	149	193	3.3	135	8	108	131	11	68	553	9.4





Joel Naburgs

Guard • Senior • 6-3 • 210 Ringwood, Australia Box Hill Senior College

NEWS AND NOTES

- Ninth in Stetson history with 125 career three-pointers made.
- Led the Hatters with 2.6 assists per game in 2011-12, but upped the average to 3.2 in Atlantic Sun contests, which ranked fourth in the league.
- Has 18 games of three or more three-pointers.

GAME-BY-GAME

				Total		3-Point	ers	Free th	rows		Rebou	nds								
Opponent	Date	gs	min	fg-fga	pct	3fg-fga	pct	ft-fta	pct	off	def	tot	avg	pf	а	t/o	blk	stl	pts	avg
BETHUNE-COOKMAN	11/11/11	*	24	3-7	.429	3-5	.600	0-0	.000	0	1	1	1.0	3	2	2	0	1	9	9.0
at Florida A&M	11/14/11	*	28	2-4	.500	2-4	.500	0-0	.000	2	9	11	6.0	1	0	3	0	0	6	7.5
at Florida State	11/16/11	*	33	6-16	.375	2-10	.200	0-0	.000	4	1	5	5.7	1	4	4	0	2	14	9.7
SAINT LEO	11/19/11	*	26	2-8	.250	2-7	.286	2-2	1.000	2	5	7	6.0	1	1	1	0	0	8	9.3
at Charleston Southern	11/21/11	*	33	4-8	.500	3-6	.500	1-3	.333	1	6	7	6.2	2	2	3	0	1	12	9.8
vs Florida	11/28/11	*	19	1-6	.167	0-3	.000	0-0	.000	0	8	8	6.5	0	0	1	0	1	2	8.5
ETSU	12/01/11		26	5-11	.455	5-11	.455	0-0	.000	2	7	9	6.9	2	5	3	0	1	15	9.4
at Indiana	12/04/11	*	29	3-11	.273	2-6	.333	0-0	.000	1	2	3	6.4	1	0	7	0	0	8	9.3
USC UPSTATE	12/17/11	*	35	2-7	.286	2-4	.500	4-7	.571	1	4	5	6.2	3	4	5	1	0	10	9.3
CHARLESTON SOUTHER	12/21/11	*	31	5-12	.417	3-8	.375	1-2	.500	2	7	9	6.5	2	3	2	0	1	14	9.8
at UCF	12/29/11	*	25	4-8	.500	2-6	.333	0-0	.000	2	2	4	6.3	4	2	1	0	0	10	9.8
vs James Madison	12/30/11	*	25	3-5	.600	2-4	.500	3-5	.600	0	5	5	6.2	2	5	1	0	1	11	9.9
at Kennesaw State	01/02/12	*	29	1-5	.200	1-4	.250	0-1	.000	0	5	5	6.1	1	6	0	0	0	3	9.4
at Mercer	01/04/12	*	23	3-8	.375	1-6	.167	5-7	.714	0	3	3	5.9	3	0	1	0	2	12	9.6
JACKSONVILLE	01/07/12	*	32	3-6	.500	2-4	.500	2-2	1.000	0	2	2	5.6	1	4	2	0	2	10	9.6
NORTH FLORIDA	01/09/12	*	26	1-6	.167	1-5	.200	2-2	1.000	1	3	4	5.5	1	1	0	0	1	5	9.3
at Belmont	01/14/12	*	25	0-2	.000	0-1	.000	0-0	.000	0	1	1	5.2	1	4	2	0	0	0	8.8
at Lipscomb	01/16/12	*	32	2-8	.250	2-7	.286	0-0	.000	0	7	7	5.3	1	3	1	0	1	6	8.6
FGCU	01/20/12	*	37	2-9	.222	2-8	.250	2-2	1.000	2	4	6	5.4	2	5	3	0	1	8	8.6
MERCER	01/28/12	*	35	4-8	.500	1-5	.200	5-5	1.000	1	4	5	5.4	1	5	1	0	1	14	8.9
KENNESAW STATE	01/30/12	*	28	2-7	.286	1-4	.250	0-0	.000	2	3	5	5.3	2	1	3	0	1	5	8.7
at North Florida	02/04/12	*	32	7-10	.700	1-4	.250	1-1	1.000	0	3	3	5.2	2	0	1	0	2	16	9.0
at Jacksonville	02/06/12	*	32	5-8	.625	1-3	.333	0-0	.000	2	5	7	5.3	1	1	3	0	1	11	9.1
LIPSCOMB	02/11/12	*	32	4-6	.667	3-4	.750	5-5	1.000	0	3	3	5.2	5	3	4	0	0	16	9.4
BELMONT	02/13/12	*	29	2-6	.333	1-5	.200	0-0	.000	1	1	2	5.1	2	5	1	0	0	5	9.2
at FGCU	02/17/12	*	32	5-11	.455	3-7	.429	2-2	1.000	0	3	3	5.0	2	5	0	0	3	15	9.4
at ETSU	2/23/12	*	31	2-5	.400	2-5	.400	0-0	.000	0	6	6	5.0	2	1	2	1	2	6	9.3
at USC Upstate	02/25/12	*	28	2-6	.333	1-3	.333	1-1	1.000	0	5	5	5.0	1	2	3	0	0	6	9.2
Totals		27	817	85-214	.397	51-149	.342	36-47	.766	26	115	141	5.0	50	74	60	2	25	257	9.2

CAREER HIGHS

Pts	20	Florida Gulf Coast	1/25/11
FG	7	North Florida	2/4/12
FGA	16	Florida State	11/16/11
3FG	5	ETSU	12/1/11
3FGA	12	Florida Gulf Coast	1/25/11
FT	10	Lipscomb	1/3/11
FTA	10	Lipscomb	1/3/11
Reb	11	Florida A&M	11/14/11
Ast	6	Kennesaw State	1/2/12
TO	7	Indiana	12/4/11
Blk	1 (8x)	last: ETSU	2/23/12
Stl	4	Lipscomb	1/3/11

SEASON HIGHS

Pts
FG
FGA
3FG
3FGA
FT
FTA
Reb
Ast
то
Blk
Stl

MISCELLANEOUS

	Season	Career	
Double Figure Pts	-	32	
Double Figure Rebs	-	1	
20+ Pts	-	1	
Double-Doubles	-	-	
5+ Asts	-	9	
3+ 3PFG	-	18	
3+ Stls	-	2	
Starts	-	49	

			Total		3-Point		F-Throw	'S		Rebo	unds								Scori	ng
Season	gp-gs	min/avg	fg-fga	pct	fg-fga	pct	ft-fta	pct	off	def	tot	avg	pf	fo	ast	to	blk	stl	pts	avg
2009-10	28-6	561/20.0	46-126	.365	32-91	.352	26-36	.722	9	64	73	2.6	45	1	48	32	2	8	150	5.4
2010-11	31-16	871/28.1	70-203	.345	42-130	.323	60-76	.789	13	87	100	3.2	32	0	46	51	4	25	242	7.8
2011-12	28-27	817/29.2	85-214	.397	51-149	.342	36-47	.766	26	115	141	5.0	50	1	74	60	2	25	257	9.2
TOTAL	87-49	2249/25.9	201-543	.370	125-370	.338	122-159	.767	48	266	314	3.6	127	2	168	143	8	58	649	7.5





BRIAN PEGG

Guard • Freshman • 6-7 • 205 Clearwater, Florida Faith Baptist Christian School

NEWS AND NOTES

- Younger brother of Stetson senior Adam Pegg.
- Earned Florida All-State honors by multiple publications as a senior.

GAME-BY-GAME

CAREER HIGHS

Pts			
FG			
FGA			
3FG			
3FGA			
FT			
FTA			
Reb			
Ast			
TO			
Blk			
Stl			

SEASON HIGHS

Pts
FG
FGA
3FG
3FGA
FT
FTA
Reb
Ast
то
Blk
Stl

MISCELLANEOUS

	Season	Career	
Double Figure Pts	-	-	
Double Figure Rebs	-	-	
20+ Pts	-	-	
Double-Doubles	-		
5+ Asts	-	-	
3+ 3PFG	-	-	
3+ Blks	-	-	
Starts	-	-	





TANNER PLEMMONS

Guard • Freshman • 6-1 • 190 Franklin, North Carolina Rabun County High School

NEWS AND NOTES

- Finished high school career as Georgia's fourth all-time leadering scorer with 2,473 career points.
- Holds the Georgia state record for most three-point field goals made in a career with 406.
- Named 2011 Wendy's High School Heisman Winner for Georgia.

GAME-BY-GAME

CAREER HIGHS

Pts
FG
FGA
3FG
3FGA
FT
FTA
Reb
Ast
ТО
Blk
Stl


SEASON HIGHS

Pts
FG
FGA
3FG
3FGA
FT
FTA
Reb
Ast
TO
Blk
Stl

MISCELLANEOUS

	Season	Career	
Double Figure Pts	-	-	
Double Figure Rebs	-	-	
20+ Pts	-	-	
Double-Doubles	-	-	
5+ Asts	-	-	
3+ 3PFG	-	-	
3+ Blks	-	-	
Starts	-	-	





CHRIS PEREZ

Guard • Junior • 6-3 • 210
Santiago, Dominican Republic
Liberty/Oldsmar Christian

NEWS AND NOTES

- Second on the team and seventh in the Atlantic Sun with 13.5 points per game in first season at Stetson.
- Scored in double-figures a team-high 24 times in 2011-12.
- Recorded a career high 24 points against Kennesaw State (1/2/12).

GAME-BY-GAME

				Total		3-Poin	ers	Free th	rows		Rebou	nds								
Opponent	Date	gs	min	fg-fga	pct	3fg-fga	pct	ft-fta	pct	off	def	tot	avg	pf	а	t/o	blk	stl	pts	
BETHUNE-COOKMAN	11/11/11	*	35	5-11	.455	0-2	.000	4-7	.571	1	1	2	2.0	2	2	4	0	4	14	14.0
at Florida A&M	11/14/11	*	27	4-9	.444	1-1	1.000	3-4	.750	2	5	7	4.5	3	1	2	0	1	12	13.0
at Florida State	11/16/11	*	27	3-7	.429	0-2	.000	5-7	.714	5	0	5	4.7	2	0	1	0	0	11	12.3
SAINT LEO	11/19/11	*	29	4-7	.571	2-4	.500	0-0	.000	4	4	8	5.5	1	2	2	0	1	10	11.8
at Charleston Southern	11/21/11	*	35	1-6	.167	0-1	.000	1-3	.333	4	2	6	5.6	3	1	3	0	1	3	10.0
vs Florida	11/28/11	±	30	8-14	.571	0-2	.000	4-5	.800	1	2	3	5.2	4	1	2	0	0	20	11.7
ETSU	12/01/11	*	35	5-11	.455	1-2	.500	3-5	.600	0	1	1	4.6	4	3	4	0	2	14	12.0
at Indiana	12/04/11	*	32	4-10	.400	2-3	.667	3-4	.750	1	2	3	4.4	1	1	1	0	1	13	12.
USC UPSTATE	12/17/11	*	21	6-10	.600	0-1	.000	0-1	.000	2	1	3	4.2	5	0	0	0	2	12	12.
CHARLESTON SOUTHER	12/21/11	*	34	10-18	.556	3-7	.429	0-0	.000	1	2	3	4.1	1	1	3	0	1	23	13.2
at UCF	12/29/11	*	35	6-17	.353	1-5	.200	2-3	.667	2	0	2	3.9	4	2	2	0	3	15	13.4
vs James Madison	12/30/11	×	22	0-9	.000	0-4	.000	0-1	.000	1	2	3	3.8	4	3	6	0	1	0	12.3
at Kennesaw State	01/02/12	*	34	8-11	.727	3-5	.600	5-7	.714	1	6	7	4.1	2	3	1	0	1	24	13.2
at Mercer	01/04/12	*	33	3-8	.375	2-3	.667	3-6	.500	1	0	1	3.9	1	2	2	0	2	11	13.0
JACKSONVILLE	01/07/12	*	33	5-10	.500	0-4	.000	6-8	.750	0	2	2	3.7	2	3	0	0	1	16	13.2
NORTH FLORIDA	01/09/12	*	34	6-13	.462	0-2	.000	1-2	.500	0	3	3	3.7	1	0	1	0	2	13	13.2
at Belmont	01/14/12	×	30	3-10	.300	1-3	.333	3-5	.600	2	1	3	3.6	4	2	5	0	1	10	13.0
at Lipscomb	01/16/12	*	32	9-13	.692	5-7	.714	0-1	.000	4	3	7	3.8	5	0	1	0	0	23	13.6
FGCU	01/20/12		19	4-11	.364	0-2	.000	0-0	.000	2	4	6	3.9	2	0	0	0	3	8	13.3
at Savannah State	01/23/12	*	32	6-16	.375	0-3	.000	0-4	.000	2	2	4	4.0	3	0	1	0	0	12	13.:
MERCER	01/28/12	*	24	5-13	.385	1-4	.250	3-4	.750	1	4	5	4.0	4	0	3	0	0	14	13.2
KENNESAW STATE	01/30/12	×	30	8-13	.615	2-4	.500	4-4	1.000	3	5	8	4.2	1	4	2	0	0	22	13.
at North Florida	02/04/12	*	34	8-13	.615	1-4	.250	5-5	1.000	2	1	3	4.1	1	2	0	0	1	22	14.
at Jacksonville	02/06/12	×	36	3-15	.200	1-7	.143	3-6	.500	0	2	2	4.0	2	2	0	0	2	10	13.
LIPSCOMB	02/11/12	*	37	1-7	.143	0-3	.000	3-4	.750	2	9	11	4.3	1	5	4	0	3	5	13.
BELMONT	02/13/12	*	30	5-13	.385	1-3	.333	0-0	.000	3	1	4	4.3	2	4	1	0	0	11	13.4
at FGCU	02/17/12	×	35	4-6	.667	2-3	.667	2-2	1.000	1	4	5	4.3	3	4	0	1	0	12	13.
at ETSU	2/23/12	×	34	4-11	.364	0-3	.000	1-4	.250	6	3	9	4.5	3	1	3	0	0	9	13.:
at USC Upstate	02/25/12	*	34	10-13	.769	3-5	.600	0-0	.000	1	4	5	4.5	3	1	3	0	0	23	13.
Totals		28	903	148-325	.455	32-99	.323	64-102	.627	55	76	131	4.5	74	50	57	1	33	392	13.5

STETSON CAREER HIGHS

Pts	24	Kennesaw State	1/2/12
FG	10 (2x)	last: USC Upstate	2/25/12
FGA	18	Charleston Southern	12/21/11
3FG	5	Lipscomb	1/16/12
3FGA	7 (3x)	last: Jacksonville	2/6/12
FT	6	Jacksonville	1/7/12
FTA	8	Jacksonville	1/7/12
Reb	11	Lipscomb	2/11/12
Ast	5	Lipscomb	2/11/12
TO	6	James Madison	12/30/11
Blk	1	FGCU	2/17/12
Stl	4	Bethune-Cookman	11/11/11

SEASON HIGHS

Pts
FG
FGA
3FG
3FGA
FT
FTA
Reb
Ast
то
Blk
Stl

MISCELLANEOUS (AT SU)

	Season	Career
Double Figure Pts	-	24
Double Figure Rebs	-	1
20+ Pts	-	7
Double-Doubles	-	-
5+ Asts	-	1
3+ 3PFG	-	4
3+ Stls	-	4
Starts		28

			Total		3-Point		F-Throw	'S		Rebo	unds								Scori	ng
Season	gp-gs	min/avg	fg-fga	pct	fg-fga	pct	ft-fta	pct	off	def	tot	avg	pf	fo	ast	to	blk	stl	pts	avg
2009-10* 2011-12 TOTAL	31-3 29-28 29-28	470/15.2 903/31.1 903/31.1	66-128 148-325 148-325	.516 .455 .455	10-20 32-99 32-99	.500 .323 .323	27-44 64-102 64-102	.614 .627 .627	16 55 55	35 76 76	51 131 131	1.6 4.5 4.5	41 74 74	0 2 2	22 50 50	30 57 57	1 1 1	23 33 33		13.5
All*	60-31	1373/22.9	214-453	.472	42-119	.353	91-146	.623	71	111	182	3.0	115	2	72	87	2	56	561	9.4





LIAM MCINERNEY

FORWARD • SENIOR • 6-8 • 230
PORT CAMPBELL, AUSTRALIA
BALLARAT & CLARENDON COLLEGE

NEWS AND NOTES

- Three-time Atlantic Sun Conference All-Academic honoree, and added <u>Conference Scholar</u> accolades last season.
- Played in and started all 29 games as a junior in 2011-12.
- Recorded a career high five steals against North Florida (1/9/12).

GAME-BY-GAME

				Tot	al	3-Poir	iters	Free th	rows		Rebou	ınds								
Opponent	Date	gs	min	fg-fga	pct	3fg-fga	pct	ft-fta	pct	off	def	tot	avg	pf	а	t/o	blk	stl	pts	avç
BETHUNE-COOKMAN	11/11/11	*	21	2-3	.667	0-0	.000	1-3	.333	1	7	8	8.0	5	2	1	0	0	5	5.0
at Florida A&M	11/14/11	*	17	5-6	.833	2-3	.667	1-2	.500	1	3	4	6.0	4	0	1	0	0	13	9.0
at Florida State	11/16/11	*	22	1-4	.250	0-1	.000	0-0	.000	2	1	3	5.0	3	0	2	0	0	2	6.7
SAINT LEO	11/19/11	*	25	4-5	.800	2-2	1.000	3-3	1.000	2	1	3	4.5	1	0	2	1	0	13	8.3
at Charleston Southern	11/21/11	*	25	2-5	.400	1-3	.333	0-0	.000	2	4	6	4.8	2	1	5	0	2	5	7.6
vs Florida	11/28/11	*	29	0-5	.000	0-2	.000	5-6	.833	3	2	5	4.8	1	2	1	0	0	5	7.2
ETSU	12/01/11	*	32	2-3	.667	0-0	.000	0-0	.000	1	6	7	5.1	3	0	4	2	0	4	6.7
at Indiana	12/04/11	*	22	0-3	.000	0-0	.000	2-2	1.000	3	5	8	5.5	4	0	2	0	1	2	6.1
USC UPSTATE	12/17/11	*	26	2-3	.667	1-1	1.000	0-0	.000	0	3	3	5.2	0	2	4	0	1	5	6.0
CHARLESTON SOUTHER	12/21/11	*	16	0-1	.000	0-1	.000	0-2	.000	1	0	1	4.8	3	4	1	0	2	0	5.4
at UCF	12/29/11	*	27	0-4	.000	0-1	.000	2-2	1.000	3	2	5	4.8	4	2	0	2	0	2	5.1
vs James Madison	12/30/11	*	30	0-2	.000	0-1	.000	0-0	.000	2	8	10	5.3	4	1	1	0	1	0	4.7
at Kennesaw State	01/02/12	*	14	1-1	1.000	0-0	.000	0-0	.000	1	0	1	4.9	2	2	1	0	0	2	4.5
at Mercer	01/04/12	*	20	1-2	.500	0-0	.000	0-0	.000	0	2	2	4.7	5	1	1	0	1	2	4.3
JACKSONVILLE	01/07/12	*	25	0-1	.000	0-1	.000	2-3	.667	1	5	6	4.8	2	2	3	0	1	2	4.1
NORTH FLORIDA	01/09/12	*	27	2-3	.667	1-1	1.000	0-1	.000	4	0	4	4.8	2	2	0	0	5	5	4.2
at Belmont	01/14/12	*	25	3-6	.500	3-6	.500	0-0	.000	1	3	4	4.7	2	3	3	1	0	9	4.5
at Lipscomb	01/16/12	*	14	1-3	.333	1-3	.333	0-0	.000	0	2	2	4.6	1	0	1	0	1	3	4.4
FGCU	01/20/12	*	12	1-1	1.000	1-1	1.000	0-0	.000	3	0	3	4.5	5	1	0	0	1	3	4.3
at Savannah State	01/23/12	*	27	0-2	.000	0-1	.000	0-0	.000	2	0	2	4.4	3	2	2	1	1	0	4.1
MERCER	01/28/12	*	24	2-3	.667	2-3	.667	0-0	.000	2	0	2	4.2	3	1	1	2	1	6	4.2
KENNESAW STATE	01/30/12	*	28	1-5	.200	0-2	.000	2-2	1.000	4	5	9	4.5	1	5	0	0	0	4	4.2
at North Florida	02/04/12	*	31	4-7	.571	2-3	.667	0-0	.000	2	0	2	4.3	3	2	0	1	2	10	4.4
at Jacksonville	02/06/12	*	20	0-1	.000	0-0	.000	0-0	.000	1	1	2	4.3	4	1	2	0	0	0	4.3
LIPSCOMB	02/11/12	*	28	4-7	.571	0-2	.000	0-0	.000	2	1	3	4.2	4	0	0	2	0	8	4.4
BELMONT	02/13/12	*	18	2-3	.667	2-3	.667	0-0	.000	0	1	1	4.1	3	3	1	2	1	6	4.5
at FGCU	02/17/12	*	21	1-1	1.000	1-1	1.000	2-2	1.000	2	3	5	4.1	2	2	0	0	1	5	4.5
at ETSU	2/23/12	*	11	0-0	.000	0-0	.000	0-0	.000	0	3	3	4.1	4	0	1	0	0	0	4.3
at USC Upstate	02/25/12	*	19	1-1	1.000	1-1	1.000	0-2	.000	1	3	4	4.1	3	0	1	0	1	3	4.3
Totals		29	656	42-91	.462	20-43	.465	20-30	.667	47	71	118	4.1	83	41	41	14	23	124	4.3

CAREER HIGHS

Pts	13 (2x)	last: Saint Leo	11/19/11
FG	5	Florida A&M	11/14/11
FGA	7 (3x)	last: Lipscomb	2/11/12
3FG	3	Belmont	1/14/12
3FGA	6	Belmont	1/14/12
FT	5	Florida	11/28/11
FTA	6 (2x)	last: Florida	11/28/11
Reb	10	James Madison	12/30/11
Ast	5	Kennesaw State	1/30/12
TO	5	Charleston Southern	11/21/11
Blk	2 (8x)	last: Belmont	2/13/12
Stl	5	North Florida	1/9/12

SEASON HIGHS

Pts
FG
FGA
3FG
3FGA
FT
FTA
Reb
Ast
TO
Blk
Stl

MISCELLANEOUS

	Season	Career	
Double Figure Pts	-	3	
Double Figure Rebs	-	1	
20+ Pts	-	-	
Double-Doubles	-	-	
5+ Asts	-	1	
3+ 3PFG	-	1	
3+ Stls	-	1	
Starts	-	38	

			Total		3-Point		F-Throw	/S		Rebo	ounds								Scori	ng
Season	gp-gs	min/avg	fg-fga	pct	fg-fga	pct	ft-fta	pct	off	def	tot	avg	pf	fo	ast	to	blk	stl	pts	avg
2009-10	28-9	434/15.5	37-75	.493	0-2	.000	14-26	.538	40	56	96	3.4	45	0	12	13	9	8	88	3.1
2010-11	31-0	386/12.5	10-50	.200	1-22	.045	6-12	.500	24	36	60	1.9	49	2	12	18	7	11	27	0.9
2011-12	29-29	656/22.6	42-91	.462	20-43	.465	20-30	.667	47	71	118	4.1	83	3	41	41	14	23	124	4.3
TOTAL	88-38	1476/16.8	89-216	.412	21-67	.313	40-68	.588	111	163	274	3.1	177	5	65	72	30	42	239	2.7





J.R. Weston

Guard • Senior • 6-4 • 205 Morral, Ohio Ridgedale High School

NEWS AND NOTES

- A four-time Atlantic Sun Conference All-Academic honoree, adding Conference and President's Scholar honors last season.
- Played in 10 games, averaging 2.4 points per game as a junior in 2011-
- Was 6-for-13 (.421) from beyond the arc last season.

GAME-BY-GAME

				Tot	al	3-Poin	ters	Free th	rows		Rebou	nds								
Opponent	Date	gs	min	fg-fga	pct	3fg-fga	pct	ft-fta	pct	off	def	tot	avg	pf	а	t/o	blk	stl	pts	avg
BETHUNE-COOKMAN	11/11/11		7	0-0	.000	0-0	.000	0-0	.000	0	0	0	0.0	1	1	1	1	0	0	0.0
at Florida A&M	11/14/11		9	1-1	1.000	0-0	.000	0-0	.000	0	0	0	0.0	1	0	0	0	0	2	1.0
at Florida State	11/16/11		10	4-5	.800	3-4	.750	0-0	.000	1	0	1	0.3	0	0	0	0	0	11	4.3
SAINT LEO	11/19/11		11	1-2	.500	1-2	.500	0-0	.000	0	1	1	0.5	0	1	1	0	0	3	4.0
at Charleston Southern	11/21/11		4	0-1	.000	0-1	.000	0-0	.000	0	1	1	0.6	2	1	1	0	0	0	3.2
vs Florida	11/28/11		11	0-2	.000	0-1	.000	0-0	.000	0	0	0	0.5	3	1	0	0	0	0	2.7
ETSU	12/01/11		8	0-1	.000	0-1	.000	1-2	.500	0	2	2	0.7	1	0	0	0	0	1	2.4
at Indiana	12/04/11		12	0-4	.000	0-1	.000	1-3	.333	2	2	4	1.1	1	1	0	0	0	1	2.3
at ETSU	2/23/12		4	1-2	.500	1-2	.500	0-0	.000	0	0	0	1.0	0	0	1	0	0	3	2.3
at USC Upstate	02/25/12		4	1-1	1.000	1-1	1.000	0-0	.000	0	0	0	0.9	2	0	0	0	0	3	2.4
Totals		0	80	8-19	.421	6-13	.462	2-5	.400	3	6	9	0.9	11	5	4	1	0	24	2.4

CAREER HIGHS

Pts	11	Florida State	11/16/11
FG	4	Florida State	11/16/11
FGA	6 (3x)	last: Kennesaw State	2/1/10
3FG	3	Florida State	11/16/11
3FGA	4	Florida State	11/16/11
FT	3	Campbell	1/16/10
FTA	5	Palm Beach Atlantic	11/25/09
Reb	4 (3x)	last: Indiana	12/04/11
Ast	2 (2x)	last: Kennesaw State	2/1/10
TO	2 (2x)	last: UCF	11/23/10
Blk	1 (2x)	last: Bethune-Cookman	11/11/11
Stl	1 (5x)	last: UCF	11/23/10

SEASON HIGHS

Pts
FG
FGA
3FG
3FGA
FT
FTA
Reb
Ast
то
Blk
Stl

MISCELLANEOUS

	Season	Career
Double Figure Pts	-	1
Double Figure Rebs	-	-
20+ Pts	-	-
Double-Doubles	-	-
5+ Asts	-	-
3+ 3PFG	-	1
3+ Stls	-	-
Starts	-	1

			Total		3-Point		F-Throw	/S		Rebo	unds								Scori	ng
Season	gp-gs	min/avg	fg-fga	pct	fg-fga	pct	ft-fta	pct	off	def	tot	avg	pf	fo	ast	to	blk	stl	pts	avg
2009-10	22-1	200/9.1	17-51	.333	8-33	.242	8-13	.615	11	14	25	1.1	27	0	10	11	1	4	50	2.3
2010-11	6-0	34/5.7	0-4	.000	0-4	.000	0-3	.000	2	4	6	1.0	3	0	2	5	0	1	0	0.0
2011-12	10-0	80/8.0	8-19	.421	6-13	.462	2-5	.400	3	6	9	0.9	11	0	5	4	1	0	24	2.4
TOTAL	38-1	314/8.3	25-74	.338	14-50	.280	10-21	.476	16	24	40	1.1	41	0	17	20	2	5	74	1.9





KYLE SIKORA

CENTER • SOPHOMORE • 7-0 • 245 KEY LARGO, FLORIDA OAKLAND/FLORIDA CHRISTIAN HS

NEWS AND NOTES

- Sitting out the 2012-13 season due to NCAA transfer rules.
- Redshirted his freshman year at Oakland.
- Played in 33 games, starting 16 as a redshirt freshman at Oakland in 2011-12.

STETSON CAREER HIGHS

Pts
FG
FGA
3FG
3FGA
FT
FTA
Reb
Ast
ТО
Blk
Stl

SEASON HIGHS

Pts
FG
FGA
3FG
3FGA
FT
FTA
Reb
Ast
TO
Blk
Stl

MISCELLANEOUS (AT SU)

	Season	Career	
Double Figure Pts	-	-	
Double Figure Rebs	-	-	
20+ Pts	-	-	
Double-Doubles	-	-	
5+ Asts	-	-	
3+ 3PFG	-	-	
3+ Blks	-	-	
Starts	-	-	





ADAM PEGG

CENTER • SENIOR • 6-9 • 260 CLEARWATER, FLORIDA DELAWARE/CLEARWATER HS

NEWS AND NOTES

- Earned Second Team All-Atlantic Sun honors after leading Stetson with 14.9 points and 5.5 rebounds per game in 2011-12.
- Named to the A-Sun Preseason All-Conference Team in 2012-13.
- Recorded a career high 31 points on five three-pointers against Belmont (2/13/12).

GAME-BY-GAME

				Total		3-Poin	ters	Free th	rows		Rebou	nds								
Opponent	Date	gs	min	fg-fga	pct	3fg-fga	pct	ft-fta	pct	off	def	tot	avg	pf	а	t/o	blk	stl	pts	avo
BETHUNE-COOKMAN	11/11/11	*	29	4-7	.571	0-0	.000	6-8	.750	1	4	5	5.0	4	1	5	0	0	14	14.0
at Florida A&M	11/14/11	*	32	4-9	.444	1-1	1.000	6-6	1.000	2	4	6	5.5	5	1	6	0	1	15	14.5
at Florida State	11/16/11	*	29	3-8	.375	1-3	.333	0-0	.000	0	2	2	4.3	4	1	0	0	0	7	12.0
SAINT LEO	11/19/11	*	29	7-9	.778	1-2	.500	2-4	.500	2	6	8	5.3	2	6	2	0	0	17	13.3
at Charleston Southern	11/21/11	*	26	3-5	.600	2-2	1.000	2-4	.500	0	1	1	4.4	2	0	1	2	1	10	12.6
vs Florida	11/28/11	±	25	6-11	.545	0-1	.000	7-9	.778	1	3	4	4.3	4	3	2	0	1	19	13.7
ETSU	12/01/11	*	20	5-9	.556	0-0	.000	2-3	.667	3	6	9	5.0	3	1	3	0	0	12	13.4
at Indiana	12/04/11	±	30	3-8	.375	0-2	.000	1-2	.500	0	4	4	4.9	1	2	3	0	1	7	12.6
USC UPSTATE	12/17/11	*	30	5-10	.500	0-1	.000	0-0	.000	2	2	4	4.8	2	2	2	0	1	10	12.3
CHARLESTON SOUTHER	12/21/11	*	20	4-11	.364	1-2	.500	0-0	.000	2	4	6	4.9	3	1	3	1	0	9	12.0
at UCF	12/29/11	*	28	6-13	.462	1-3	.333	4-4	1.000	1	2	3	4.7	1	1	2	0	1	17	12.5
vs James Madison	12/30/11	*	30	6-11	.545	0-2	.000	7-9	.778	1	5	6	4.8	1	1	6	0	0	19	13.0
at Kennesaw State	01/02/12	*	32	5-14	.357	0-1	.000	0-0	.000	5	4	9	5.2	4	2	3	1	0	10	12.8
at Mercer	01/04/12	*	29	8-12	.667	0-1	.000	4-4	1.000	3	2	5	5.1	4	0	0	0	0	20	13.3
JACKSONVILLE	01/07/12	*	30	7-11	.636	0-0	.000	5-9	.556	3	4	7	5.3	3	1	3	0	1	19	13.7
NORTH FLORIDA	01/09/12	*	19	4-11	.364	0-2	.000	1-2	.500	1	0	1	5.0	5	2	3	1	0	9	13.4
at Belmont	01/14/12	*	27	7-11	.636	4-5	.800	2-2	1.000	0	3	3	4.9	2	3	1	0	1	20	13.8
at Lipscomb	01/16/12	*	38	10-19	.526	0-3	.000	8-11	.727	5	9	14	5.4	4	4	1	0	1	28	14.6
FGCU	01/20/12	*	35	9-19	.474	1-2	.500	5-6	.833	9	1	10	5.6	2	0	1	0	0	24	15.1
at Savannah State	01/23/12	×	25	4-10	.400	0-0	.000	1-3	.333	2	4	6	5.7	1	0	1	1	1	9	14.8
MERCER	01/28/12	*	27	4-8	.500	1-3	.333	5-5	1.000	1	3	4	5.6	4	0	3	1	0	14	14.7
KENNESAW STATE	01/30/12	×	27	4-14	.286	0-1	.000	1-2	.500	5	7	12	5.9	5	1	6	2	3	9	14.5
at North Florida	02/04/12	*	18	3-8	.375	0-2	.000	0-0	.000	0	1	1	5.7	4	1	0	1	0	6	14.1
at Jacksonville	02/06/12	±	32	3-8	.375	0-1	.000	2-2	1.000	4	3	7	5.7	2	0	2	1	1	8	13.8
LIPSCOMB	02/11/12	*	26	6-10	.600	0-0	.000	6-9	.667	1	1	2	5.6	3	1	1	0	0	18	14.0
BELMONT	02/13/12	*	30	13-18	.722	5-10	.500	0-1	.000	1	4	5	5.5	2	3	1	0	1	31	14.7
at FGCU	02/17/12	*	33	10-15	.667	0-0	.000	3-4	.750	1	4	5	5.5	1	2	1	0	1	23	15.0
at ETSU	2/23/12	±	24	6-11	.545	0-0	.000	0-0	.000	1	4	5	5.5	2	0	2	0	0	12	14.9
at USC Upstate	02/25/12	*	28	6-10	.600	0-1	.000	5-8	.625	2	3	5	5.5	4	2	4	0	0	17	14.9
Totals		29	808	165-320	.516	18-51	.353	85-117	.726	59	100	159	5.5	84	42	68	11	16	433	14.9

STETSON CAREER HIGHS

Pts	31	Belmont	2/13/12
FG	13	Belmont	2/13/12
FGA	19 (2x)	last: FGCU	1/20/12
3FG	5	Belmont	2/13/12
3FGA	10	Belmont	2/13/12
FT	8	Lipscomb	1/16/12
FTA	11	Lipscomb	1/16/12
Reb	14	Lipscomb	1/16/12
Ast	6	Saint Leo	11/19/11
TO	6 (3x)	last: Kennesaw State	1/30/12
Blk	2 (2x)	last: Kennesaw State	1/30/12
Stl	3	Kennesaw State	1/30/12

SEASON HIGHS

Pts	
FG	
FGA	
3FG	
3FGA	
FT	
FTA	
Reb	
Ast	
TO	
Blk	
Stl	

MISCELLANEOUS (AT SU)

	Season	Career
Double Figure Pts	-	21
Double Figure Rebs	-	3
20+ Pts	-	6
Double-Doubles	-	2
5+ Asts	-	1
3+ 3PFG	-	2
3+ Stls	-	1
Starts	-	29

			Total		3-Point		F-Throw	/S		Rebo	ounds								Scori	ng
Season	gp-gs	min/avg	fg-fga	pct	fg-fga	pct	ft-fta	pct	off	def	tot	avg	pf	fo	ast	to	blk	stl	pts	avg
2008-09*	32-0	318/9.9	21-52	.404	0-0	.000	9-13	.692	14	37	51	1.6	47	0	7	18	6	2	51	1.6
2009-10*	30-14	542/18.1	62-133	.466	0-1	.000	27-35	.771	26	53	79	2.6	67	0	14	28	9	4	151	5.0
2011-12	29-29	808/27.9	165-320	.516	18-51	.353	85-117	.726	59	100	159	5.5	84	3	42	68	11	16	433	14.9
TOTAL	29-29	808/27.9	165-320	.516	18-51	.353	85-117	.726	59	100	159	5.5	84	3	42	68	11	16	433	14.9
All*	91-43	1668/18.3	248-505	.491	18-52	.346	121-165	.733	99	190	289	3.2	198	3	63	114	26	22	635	7.0





CASEY ALEXANDER

HEAD COACH
SECOND YEAR
BELMONT, 1995

Casey Alexander is entering his second season as head coach of the Stetson men's basketball program in for 2012-13. He is the 20th head coach in the Hatters' 103-year history.

Last season Alexander led the Hatters to their best record since 2008-09, while the team narrowly missed out on the Atlantic Sun Conference Tournament due to tie-breaker rules. Stetson's 6-12 league mark was also the best since 08-09, when the Hatters went 9-11 and were the seven seed in the A-Sun Tournament.

The 2011-12 Hatters improved their scoring output by 7.9 points, their shooting percentage by 14 percentage points, and three-point shooting by a staggering 46 percentage points from the previous season. Stetson also made improvements in free throw percentage (.620 to .695), assists per game (9.5 to 15), and rebounds (33.1 to 36.5).

There were also individual accomplishments during Alexander's first year at the helm. Junior center Adam Pegg (Clearwater, Fla.) was named to the All-Atlantic Sun Conference First Team, the first to do so since Garfield Blair in 2009. Pegg led the Hatters with 14.9 points and 5.5 rebounds per game. Pegg (twice) and sophomore Chris Perez were also both named A-Sun Newcomer of the Week during the 2011-12 campaign.

Alexander came to Stetson from then fellow A-Sun Conference member Belmont University in Nashville, Tenn., where he spent 16 years working under head coach Rick Byrd. He was an assistant coach for the first seven years before being elevated to associate head coach prior to the 2002-03 season.

While at Belmont, Alexander helped the Bruins to four Atlantic Sun Conference Tournament Championships, four NCAA Tournament appearances, one NIT appearance and a spot in the NAIA Final Four (1996). During his tenure, the Bruins produced two A-Sun Players of the Year, five CoSIDA Academic All-Americans and more than 86 A-Sun Academic All-Conference student athletes.

Alexander had long been known as one of the top assistant coaches in college basketball. He was ranked by FoxSports.com senior college

basketball writer Jeff Goodman as the No. 5 'Mid-Major Assistant Coach' in the nation and was rated sixth in the same category by Jason Belzer of CollegeInsider.com.

Prior to his coaching stint at Belmont, Alexander was a member of the Bruins' basketball team. He had a standout four-year career (1992-95), establishing himself among the top 10 in several of the school's career statistical categories. As the team's captain, he earned a spot on the All-Tennessee Collegiate Athletic Conference team in 1995 when Belmont posted a 37-2 overall record and an 18-0 TCAC mark.

Belmont played to a record of 119-25 during Alexander's career. For his contributions both as a player and coach, Alexander was inducted into the Belmont University Athletic Hall of Fame on October 7, 2005.

Alexander, a 1995 Belmont graduate with a degree in physical education, earned his Master of Science degree in Sport Management from Austin Peay in 1996. He was born on June 8, 1972, in Chattanooga, Tenn., and raised in Nashville. He and his wife, Sunni, have three children: Allie, Reed and Mason.

COACH ALEXANDER

Overall Record: 9-20 (6-12 A-Sun) Stetson Record: Same

Prior Experience
Belmont University
Associate Head Coach (2002-11)
Assistant Coach (1995-02)
Player (1992-95)

<u>Education</u> Bachelor's: Belmont, 1995 Master's: Austin Peay, 1996

MILESTONES

Note	Date	Opponent	<u>Score</u>
First Career Win	Nov. 11, 2011	Bethune-Cookman	65-60
First Home Win	Nov. 11, 2011	Bethune-Cookman	65-60
First Road Win	Nov. 14, 2011	Florida A&M	78-60
First A-Sun Win	Dec. 1, 2011	ETSU	73-65

COACHING STAFF

Casey Alexande	r Belmont, '95
Roger Idstrom	Mars Hill College, '89
Dwight Evans	Birmingham Southern, '84
Steve Drabyn	Belmont, '04
Adam Jones	Arkansas, '10
	Dwight Evans Steve Drabyn



2011-12 Stetson Men's Basketball

Stetson Season Schedule/Results & Leaders (as of Oct 25, 2012) All games



RECORD:	OVERALL	HOME	AWAY	NEUTRAL
ALL GAMES	9-20	6-6	3-12	0-2
CONFERENCE	6-12	4-5	2-7	0-0
NON-CONFERENCE	3-8	2-1	1-5	0-2

11/14/11 a 11/16/11 a 11/19/11 S	BETHUNE-COOKMAN at Florida A&M at Florida State SAINT LEO	W	65-60		1241	(14)Adam Pegg	(10)Aaron Graham
11/16/11 a 11/19/11 S 11/21/11 a	at Florida State	W					(), iai oii oi anain
11/16/11 a 11/19/11 S 11/21/11 a	at Florida State	W				(14)Chris Perez	
11/19/11 S			78-60		1116	(15)Adam Pegg	(11)Joel Naburgs
11/21/11 8	SAINTIFO		66-79	L	6424	(14)Joel Naburgs	(8)Willie Green
	S/ (IIIVI EEO	W	74-69		1051	(17)Adam Pegg	(8)Chris Perez
							(8)Adam Pegg
44 100 144	at Charleston Southern		64-73	L	891	(17)Aaron Graham	(7)Joel Naburgs
11/28/11 \	vs Florida		70-96	L	5843	(20)Chris Perez	(8)Joel Naburgs
12/01/11 *E	ETSU	W	73-65		1046	(20)Aaron Graham	(9)Joel Naburgs
							(9)Adam Pegg
12/04/11	at Indiana		50-84	L	16821	(13)Chris Perez	(8)Liam McInerney
12/17/11 *L	USC UPSTATE		63-79	L	625	(12)Chris Perez	(5)Joel Naburgs
12/21/11	CHARLESTON SOUTHERN		81-88	L	1035	(23)Chris Perez	(9)Joel Naburgs
12/29/11	at UCF		70-80	L	4894	(17)Adam Pegg	(5)Liam McInerney
12/30/11 \	vs James Madison		69-71	Lot		(26) Aaron Graham	(10)Liam McInerney
01/02/12 *a	at Kennesaw State	W	66-62		884	(24)Chris Perez	(9)Adam Pegg
01/04/12 *a	at Mercer		59-75	L		(20)Adam Pegg	(6)Willie Green
01/07/12 *J	JACKSONVILLE	W	73-61		1267	(19)Adam Pegg	(7)Adam Pegg
01/09/12 *1	NORTH FLORIDA	W	68-64		873	(17)Willie Green	(10)Willie Green
01/14/12 *a	at Belmont		71-84	L		(20)Adam Pegg	(7)Willie Green
01/16/12 *a	at Lipscomb		103-104	Lot		(28)Adam Pegg	(14)Adam Pegg
01/20/12 *F	FGCÜ		85-92	L		(24)Adam Pegg	(10)Adam Pegg
01/23/12	at Savannah State		45-75	L	1510	(12)Chris Perez	(7)Willie Green
01/28/12 *M	MERCER		64-75	L		(14)Chris Perez	(6)Willie Green
						(14)Adam Pegg	,
						(14) Joel Naburgs	
01/30/12 *k	KENNESAW STATE	W	75-59		1589	(22)Chris Perez	(12)Adam Pegg
02/04/12 *a	at North Florida		96-99	L		(24)Aaron Graham	(6)Aaron Graham
						· ,	(6)Willie Green
02/06/12 *a	at Jacksonville		63-74	L	1078	(22)Aaron Graham	(7)Aaron Graham
						· ´	(7)Adam Pegg
							(7) Joel Naburgs
02/11/12 *L	LIPSCOMB		91-99	Lot	1542	(18)Adam Pegg	(11)Chris Perez
02/13/12 *E	BELMONT		93-106	L		(31)Adam Pegg	(7)Willie Green
02/17/12 *a	at FGCU	W	86-80			(23)Adam Pegg	(5)Adam Pegg
						· , - aa	(5)Willie Green
							(5)Liam McInerney
2/23/12 *a	at ETSU		56-72	L	3057	(12)Adam Pegg	(9)Chris Perez
	at USC Upstate		72-90	L		(23)Chris Perez	(5)Chris Perez
						. ,	(5)Adam Pegg
							(5)Aaron Graham

* - Conference game

Attendance Summary	Games	Attend	Avg/Game
Home	12	16348	1362
Away	15	46751	3117
Neutral	2	11073	5536
Total	29	74172	2558



01 Dennis Diaz

33 J.R. Weston

2011-12 Stetson Men's Basketball Stetson Season Box Score (as of Oct 25, 2012) All games



2.7

2.4

RECORD: ALL GAMES			(ERALL 9-20	=		HON 6-6)			3-12				(<u>JTR</u> 0-2	<u>AL</u>		-		
CONFERENCE				6-12			4-5				2-7					0-0					
NON-CONFERENCE				3-8			2-1				1-5				,	0-2					
				Total		3-Poi	nt	F-Thro	OW		Rebou	ınds									
## Player g	ıp-gs	min	avg	fg-fga	fg%	3fg-fga	3fg%	ft-fta	ft%	off	def	tot	avg	pf	dq	а	to	blk	stl	pts	avg
41 Adam Pegg 2	9-29	808	27.9	165-320	.516	18-51	.353	85-117	.726	59	100	159	5.5	84	3	42	68	11	16	433	14.9
23 Chris Perez 2	9-28	903	31.1	148-325	.455	32-99	.323	64-102	.627	55	76	131	4.5	74	2	50	57	1	33	392	13.5
11 Aaron Graham 2	9-29	830	28.6	112-288	.389	68-190	.358	77-99	.778	23	101	124	4.3	82	5	73	79	6	39	369	12.7
12 Joel Naburgs 2	8-27	817	29.2	85-214	.397	51-149	.342	36-47	.766	26	115	141	5.0	50	1	74	60	2	25	257	9.2
03 Willie Green 2	29-0	641	22.1	81-157	.516	3-16	.188	47-72	.653	50	84	134	4.6	46	0	38	41	39	10	212	7.3
24 Liam McInerney 2	9-29	656	22.6	42-91	.462	20-43	.465	20-30	.667	47	71	118	4.1	83	3	41	41	14	23	124	4.3
22 Tyshawn Patterson 2	29-0	379	13.1	32-93	.344	10-36	.278	26-36	.722	9	37	46	1.6	37	0	44	52	3	21	100	3.4
02 Amara Thompson 1	17-2	261	15.4	19-46	.413	2-6	.333	15-31	.484	10	29	39	2.3	26	0	37	49	3	8	55	3.2

21	Jermol Paul	27-0	166	6.1	11-28	.393	3-10	.300	16-20	.800	11	18	29	1.1	25	0	5	18	2	3	41	1.5
04	Diego Morales	8-0	32	4.0	1-3	.333	1-2	.500	0-0	.000	0	2	2	0.3	4	0	5	3	0	0	3	0.4
	Team										35	50	85					6				
	Total	29	5875		732-1660	.441	229-667	.343	396-570	.695	341	717 1	058	36.5	560	16	434	514	83	188 2	089	72.0
	Opponents	29	5875		844-1821	.463	202-560	.361	385-584	.659	371	677 1	048	36.1	493	-	453	399	80 2	267 2	275	78.4

.288 8-11

.462 2-5 .400 3 6 9 0.9 11 0 5 4 1 0 24

.368 15-52

Score by Periods	1st	2nd	OT	Totals
Stetson	962	1085	42	2089
Opponents	1006	1216	53	2275

29-1 302 10.4 28-76

10-0 80 8.0 8-19 .421 6-13



Total.....

Opponents.....

2011-12 Stetson Men's Basketball Stetson Season Box Score (as of Oct 25, 2012) Conference games



- 288 243 42 140 1440

	ECORD: L GAMES				<u>ERALL</u> 5-12			HOM 4-5				WA 2-7	Υ]		<u>JTR</u> 0-0	AL		-		
	ONFERENCE				5-12 5-12			4-5				2- <i>1</i> 2-7					0-0 0-0					
		`F																				
INC	ON-CONFERENC	∠ ⊑			0-0			O-C	•			0-0				,	O-C					
					Total		3-Poi	nt	F-Thro	WC	1	Rebou	ınds									
##	Player	gp-gs	min	avg	fg-fga	fg%	3fg-fga	3fg%	ft-fta	ft%	off	def	tot	avg	pf	dq	а	to	blk	stl	pts	avg
41	Adam Pegg	18-18	505	28.1	115-218	.528	11-33	.333	49-68	.721	47	61	108	6.0	56	2	25	37	7	10	290	16.1
23	Chris Perez	18-17	565	31.4	97-201	.483	23-65	.354	42-64	.656	31	54	85	4.7	46	2	36	30	1	20	259	14.4
11	Aaron Graham	18-18	541	30.1	75-190	.395	46-130	.354	56-73	.767	11	51	62	3.4	52	3	44	45	4	24	252	14.0
12	Joel Naburgs	18-17	544	30.2	52-129	.403	30-90	.333	29-35	.829	12	69	81	4.5	33	1	55	35	2	18	163	9.1
03	Willie Green	18-0	412	22.9	51-98	.520	1-10	.100	39-54	.722	36	56	92	5.1	29	0	24	19	22	6	142	7.9
24	Liam McInerney	18-18	395	21.9	28-51	.549	15-28	.536	6-10	.600	25	38	63	3.5	49	2	27	23	10	16	77	4.3
22	Tyshawn Patterson	18-0	222	12.3	25-67	.373	5-24	.208	15-20	.750	8	22	30	1.7	24	0	22	31	0	12	70	3.9
02	Amara Thompson	13-1	190	14.6	12-27	.444	2-4	.500	10-23	.435	8	22	30	2.3	20	0	30	37	3	5	36	2.8
33	J.R. Weston	3-0	16	5.3	2-4	.500	2-4	.500	1-2	.500	0	2	2	0.7	3	0	0	1	0	0	7	2.3
01	Dennis Diaz	18-1	173	9.6	14-42	.333	9-33	.273	2-3	.667	6	12	18	1.0	27	2	12	20	0	7	39	2.2
21	Jermol Paul	16-0	74	4.6	5-17	.294	1-5	.200	8-10	.800	9	8	17	1.1	10	0	3	6	0	1	19	1.2
04	Diego Morales	3-0	13	4.3	1-2	.500	1-2	.500	0-0	.000	0	0	0	0.0	2	0	2	2	0	0	3	1.0
	Team										18	31	49					4				

532-1107 .481 120-346 .347 256-380 .674 217 413 630 35.0 311

477-1046 .456 146-428 .341 257-362 .710 211 426 637 35.4 351 12 280 290 49 119 1357

Score by Periods	1st	2nd	OT	<u>Totals</u>
Stetson	635	690	32	1357
Opponents	637	762	41	1440

18

18

3650

3650



2011-12 Stetson Men's Basketball Stetson Team Game-by-Game (as of Oct 25, 2012) All games



TEAM STATISTICS

				Total		3-Point	ers	Free thr	ows		Rebou	unds								
Opponent	Date	Score		fg-fga	pct	3fg-fga	pct	ft-fta	pct	off	def	tot	avg	pf	а	t/o	blk	stl	pts	avg
BETHUNE-COOKMAN	11/11/11	65-60	W	23-42	.548	6-12	.500	13-24	.542	6	30	36	36.0	23	15	29	4	8	65	65.0
at Florida A&M	11/14/11	78-60	W	26-55	.473	7-14	.500	19-21	.905	12	42	54	45.0	25	14	26	2	7	78	71.5
at Florida State	11/16/11	66-79	L	25-67	.373	10-33	.303	6-9	.667	19	15	34	41.3	14	14	17	0	8	66	69.7
SAINT LEO	11/19/11	74-69	W	24-53	.453	10-29	.345	16-19	.842	15	26	41	41.2	13	19	16	4	3	74	70.8
at Charleston Southern	11/21/11	64-73	L	22-51	.431	13-26	.500	7-15	.467	9	25	34	39.8	21	10	26	5	6	64	69.4
vs Florida	11/28/11	70-96	L	24-58	.414	1-17	.059	21-29	.724	10	27	37	39.3	19	14	18	3	4	70	69.5
ETSU	12/01/11	73-65	W	25-54	.463	11-24	.458	12-23	.522	13	32	45	40.1	20	20	23	3	5	73	70.0
at Indiana	12/04/11	50-84	L	17-53	.321	8-20	.400	8-13	.615	12	24	36	39.6	14	8	23	1	6	50	67.5
USC UPSTATE	12/17/11	63-79	L	23-50	.460	5-15	.333	12-17	.706	11	20	31	38.7	20	14	20	3	6	63	67.0
CHARLESTON SOUTHER	12/21/11	81-88	L	30-68	.441	13-31	.419	8-13	.615	13	26	39	38.7	22	23	20	4	9	81	68.4
at UCF	12/29/11	70-80	L	24-64	.375	7-23	.304	15-18	.833	14	19	33	38.2	23	14	13	5	6	70	68.5
vs James Madison	12/30/11	69-71	Lot	23-52	.442	7-24	.292	16-24	.667	8	35	43	38.6	17	16	21	2	6	69	68.6
at Kennesaw State	01/02/12	66-62	W	24-51	.471	10-21	.476	8-14	.571	9	28	37	38.5	15	18	13	3	4	66	68.4
at Mercer	01/04/12	59-75	L	21-56	.375	4-23	.174	13-18	.722	11	18	29	37.8	22	7	13	2	8	59	67.7
JACKSONVILLE	01/07/12	73-61	W	24-44	.545	4-16	.250	21-30	.700	8	25	33	37.5	22	14	21	1	7	73	68.1
NORTH FLORIDA	01/09/12	68-64	W	26-55	.473	4-16	.250	12-18	.667	11	22	33	37.2	13	13	10	4	8	68	68.1
at Belmont	01/14/12	71-84	L	24-54	.444	15-33	.455	8-11	.727	9	17	26	36.5	18	18	19	3	8	71	68.2
at Lipscomb	01/16/12	103-104	Lot	34-74	.459	13-37	.351	22-30	.733	14	32	46	37.1	25	20	16	3	8	103	70.2
FGCU	01/20/12	85-92	L	29-73	.397	8-28	.286	19-26	.731	25	18	43	37.4	20	17	14	0	7	85	70.9
at Savannah State	01/23/12	45-75	L	17-51	.333	1-10	.100	10-23	.435	12	22	34	37.2	18	7	15	4	6	45	69.7
MERCER	01/28/12	64-75	L	20-51	.392	7-27	.259	17-19	.895	8	21	29	36.8	22	12	21	6	10	64	69.4
KENNESAW STATE	01/30/12	75-59	W	27-68	.397	9-25	.360	12-16	.750	22	27	49	37.4	14	22	18	5	9	75	69.6
at North Florida	02/04/12	96-99	L	36-68	.529	8-24	.333	16-19	.842	11	15	26	36.9	22	7	8	2	8	96	70.8
at Jacksonville	02/06/12	63-74	L	21-54	.389	5-19	.263	16-22	.727	12	28	40	37.0	14	14	18	3	5	63	70.5
LIPSCOMB	02/11/12	91-99	Lot	30-63	.476	7-22	.318	24-32	.750	9	27	36	37.0	31	21	18	3	8	91	71.3
BELMONT	02/13/12	93-106	L	37-71	.521	15-35	.429	4-9	.444	12	17	29	36.7	16	24	11	3	4	93	72.1
at FGCU	02/17/12	86-80	W	27-48	.563	8-18	.444	24-31	.774	7	25	32	36.5	13	22	14	1	6	86	72.6
at ETSU	2/23/12	56-72	L	23-58	.397	5-23	.217	5-9	.556	9	27	36	36.5	22	8	13	3	4	56	72.0
at USC Upstate	02/25/12	72-90	L	26-54	.481	8-22	.364	12-18	.667	10	27	37	36.5	22	9	20	1	4	72	72.0
Stetson		2089		732-1660	.441	229-667	.343	396-570	.695	341	717	1058	36.5	560	434	514	83	188	2089	72.0
Opponents		2275		844-1821	.463	202-560	.361	385-584	.659	371	677	1048	36.1	493	453	399	80	267	2275	78.4

Games played: 29 Points/game: 72.0 FG Pct: 44.1 3FG Pct: 34.3 FT Pct: 69.5 Rebounds/game: 36.5 Assists/game: 15.0 Turnovers/game: 17.7 Assist/turnover ratio: 0.8 Steals/game: 6.5 Blocks/game: 2.9



2011-12 Stetson Men's Basketball

Stetson Team Game-by-Game Comparison (as of Oct 25, 2012) All games





Opponent	1st	2nd	Score	Mar	Total FG	FG Pct	3-Pointers	3FG Pct	Free Throws	FT Pct	Rebo	unds	Assist	T/Over	Block	Steal	Fouls
BETHUNE-COOKMAN	30/31	35/29	65-60	+5	23-42/19-73	.548/.260	6-12/4-19	.500/.211	13-24/18-25	.542/.720	36/47	(11)	15/6	29/19	4/2	8/16	23/23
Florida A&M	35/27	43/33	78-60	+18	26-55/24-74	.473/.324	7-14/2-16	.500/.125	19-21/10-19	.905/.526	54/31	+23	14/11	26/19	2/2	7/12	25/20
Florida State	34/42	32/37	66-79	(13)	25-67/32-56	.373/.571	10-33/4-10	.303/.400	6-9/11-17	.667/.647	34/36	(2)	14/15	17/17	0/5	8/9	14/12
SAINT LEO	34/30	40/39	74-69	+5	24-53/26-59	.453/.441	10-29/12-23	.345/.522	16-19/5-10	.842/.500	41/24	+17	19/14	16/10	4/0	3/12	13/19
Charleston Southern	26/22	38/51	64-73	(9)	22-51/26-56	.431/.464	13-26/8-19	.500/.421	7-15/13-21	.467/.619	34/34	-	10/17	26/18	5/1	6/17	21/14
Florida	31/47	39/49	70-96	(26)	24-58/34-73	.414/.466	1-17/14-35	.059/.400	21-29/14-20	.724/.700	37/43	(6)	14/22	18/10	3/6	4/14	19/21
ETSU	28/25	45/40	73-65	+8	25-54/25-58	.463/.431	11-24/2-12	.458/.167	12-23/13-24	.522/.542	45/28	+17	20/14	23/16	3/4	5/11	20/16
Indiana	29/33	21/51	50-84	(34)	17-53/34-66	.321/.515	8-20/5-13	.400/.385	8-13/11-14	.615/.786	36/36	-	8/20	23/9	1/7	6/13	14/10
USC UPSTATE	35/32	28/47	63-79	(16)	23-50/27-60	.460/.450	5-15/8-18	.333/.444	12-17/17-21	.706/.810	31/32	(1)	14/12	20/11	3/3	6/14	20/17
CHARLESTON SOUTHERN	40/37	41/51	81-88	(7)	30-68/34-66	.441/.515	13-31/9-19	.419/.474	8-13/11-19	.615/.579	39/37	+2	23/22	20/16	4/5	9/11	22/15
UCF	29/40	41/40	70-80	(10)	24-64/29-56	.375/.518	7-23/7-19	.304/.368	15-18/15-26	.833/.577	33/43	(10)	14/12	13/15	5/5	6/6	23/14
James Madison	26/25	33/34	69-71	(2)	23-52/27-72	.442/.375	7-24/6-21	.292/.286	16-24/11-14	.667/.786	43/37	+6	16/13	21/11	2/2	6/8	17/17
Kennesaw State	32/21	34/41	66-62	+4	24-51/24-55	.471/.436	10-21/5-21	.476/.238	8-14/9-15	.571/.600	37/29	+8	18/15	13/10	3/4	4/5	15/14
Mercer	28/36	31/39	59-75	(16)	21-56/24-51	.375/.471	4-23/3-16	.174/.188	13-18/24-30	.722/.800	29/38	(9)	7/15	13/14	2/2	8/5	22/12
JACKSONVILLE	34/27	39/34	73-61	+12	24-44/21-58	.545/.362	4-16/4-14	.250/.286	21-30/15-22	.700/.682	33/31	+2	14/13	21/16	1/1	7/10	22/24
NORTH FLORIDA	36/32	32/32	68-64	+4	26-55/27-57	.473/.474	4-16/6-19	.250/.316	12-18/4-12	.667/.333	33/35	(2)	13/18	10/13	4/3	8/2	13/16
Belmont	31/29	40/55	71-84	(13)	24-54/32-59	.444/.542	15-33/5-22	.455/.227	8-11/15-18	.727/.833	26/35	(9)	18/22	19/16	3/2	8/10	18/14
Lipscomb	39/41	49/47	103-104	(1)	34-74/41-74	.459/.554	13-37/8-21	.351/.381	22-30/14-28	.733/.500	46/41	+5	20/17	16/15	3/2	8/5	25/24
FGCU	38/40	47/52	85-92	(7)	29-73/33-51	.397/.647	8-28/9-22	.286/.409	19-26/17-22	.731/.773	43/25	+18	17/18	14/15	0/2	7/9	20/19
Savannah State	13/35	32/40	45-75	(30)	17-51/27-63	.333/.429	1-10/11-20	.100/.550	10-23/10-19	.435/.526	34/50	(16)	7/13	15/12	4/3	6/9	18/17
MERCER	30/43	34/32	64-75	(11)	20-51/28-48	.392/.583	7-27/7-15	.259/.467	17-19/12-24	.895/.500	29/28	+1	12/23	21/19	6/2	10/9	22/19
KENNESAW STATE	42/22	33/37	75-59	+16	27-68/24-62	.397/.387	9-25/4-17	.360/.235	12-16/7-11	.750/.636	49/32	+17	22/16	18/17	5/4	9/10	14/14
North Florida	54/47	42/52	96-99	(3)	36-68/37-61	.529/.607	8-24/11-22	.333/.500	16-19/14-21	.842/.667	26/38	(12)	7/12	8/16	2/1	8/3	22/20
Jacksonville	31/38	32/36	63-74	(11)	21-54/26-64	.389/.406	5-19/9-22	.263/.409	16-22/13-19	.727/.684	40/37	+3	14/15	18/10	3/4	5/9	14/16
LIPSCOMB	37/43	37/31	91-99	(8)	30-63/33-69	.476/.478	7-22/3-15	.318/.200	24-32/30-42	.750/.714	36/42	(6)	21/14	18/14	3/2	8/8	31/23
BELMONT	47/56	46/50	93-106	(13)	37-71/37-64	.521/.578	15-35/12-20	.429/.600	4-9/20-21	.444/.952	29/35	(6)	24/22	11/12	3/1	4/6	16/13
FGCU	44/34	42/46	86-80	+6	27-48/30-79	.563/.380	8-18/14-40	.444/.350	24-31/6-9	.774/.667	32/43	(11)	22/17	14/12	1/1	6/7	13/22
ETSU	19/29	37/43	56-72	(16)	23-58/27-60	.397/.450	5-23/1-8	.217/.125	5-9/17-25	.556/.680	36/39	(3)	8/6	13/7	3/1	4/6	22/13
USC Upstate	30/42	42/48	72-90	(18)	26-54/36-77	.481/.468	8-22/9-22	.364/.409	12-18/9-16	.667/.563	37/42	(5)	9/19	20/10	1/3	4/11	22/15

Note: Game totals are displayed in the format TEAM/OPPONENT for each category



2011-12 Stetson Men's Basketball Stetson Category Leaders (as of Oct 25, 2012) All games



Points	G	Pts	Pts/G	Scoring Average	G	Pts	Avg/G
Adam Pegg	29	433	14.9	Adam Pegg	29	433	14.9
Chris Perez	29	392	13.5	Chris Perez	29	392	13.5
Aaron Graham	29	369	12.7	Aaron Graham	29	369	12.7
Joel Naburgs	28	257	9.2	Joel Naburgs	28	257	9.2
Willie Green	29	212	7.3	Willie Green	29	212	7.3
Liam McInerney	29	124	4.3	Liam McInerney	29	124	4.3
Tyshawn Patterson	29	100	3.4	Tyshawn Patterson	29	100	3.4
Dennis Diaz	29	79	2.7	Amara Thompson	17	55	3.2
Amara Thompson	17	55	3.2	Dennis Diaz	29	79	2.7
Jermol Paul	27	41	1.5	J.R. Weston	10	24	2.4
J.R. Weston	10	24	2.4	Jermol Paul	27	41	1.5
Diego Morales	8	3	0.4	Diego Morales	8	3	0.4
FG Percentage	FG	Att	Pct	Field Goal Attempts	G	Att	Att/G
Willie Green	81	157	.516	Chris Perez	29	325	11.2
Adam Pegg	165	320	.516	Adam Pegg	29	320	11.0
Liam McInerney	42	91	.462	Aaron Graham	29	288	9.9
Chris Perez	148	325	.455	Joel Naburgs	28	214	7.6
J.R. Weston	8	19	.421	Willie Green	29	157	5.4
Amara Thompson	19	46	.413	Willie Green	2,	107	3. 1
Joel Naburgs	85	214	.397	Field Goals Made	G	Made	Made/G
Jermol Paul	11	28	.393	Adam Pegg	29	165	5.7
Aaron Graham	112	288	.389	Chris Perez	29	148	5.1
Dennis Diaz	28	76	.368	Aaron Graham	29	112	3.9
Tyshawn Patterson	32	93	.344	Joel Naburgs	28	85	3.0
Diego Morales	1	3	.333	Willie Green	29	81	2.8
3-Point Percentage	3FG	Att	Pct	3-Point FG Attempts	G	Att	Att/G
3-Point Percentage Diego Morales	3FG 1	Att 2	<u>Pct</u> .500	3-Point FG Attempts Aaron Graham	<u>G</u> 29	Att 190	Att/G
Diego Morales	1	2	.500	Aaron Graham	29	190	6.6
Diego Morales Liam McInerney	1 20	2 43	.500 .465	Aaron Graham Joel Naburgs	29 28	190 149	6.6 5.3
Diego Morales Liam McInerney J.R. Weston	1 20 6	2 43 13	.500 .465 .462	Aaron Graham Joel Naburgs Chris Perez	29 28 29	190 149 99	6.6 5.3 3.4
Diego Morales Liam McInerney J.R. Weston Aaron Graham	1 20 6 68	2 43 13 190	.500 .465 .462 .358	Aaron Graham Joel Naburgs Chris Perez Dennis Diaz	29 28 29 29	190 149 99 52	6.6 5.3 3.4 1.8
Diego Morales Liam McInerney J.R. Weston Aaron Graham Adam Pegg	1 20 6 68 18	2 43 13 190 51	.500 .465 .462 .358 .353	Aaron Graham Joel Naburgs Chris Perez	29 28 29	190 149 99	6.6 5.3 3.4
Diego Morales Liam McInerney J.R. Weston Aaron Graham Adam Pegg Joel Naburgs	1 20 6 68 18 51	2 43 13 190 51 149	.500 .465 .462 .358 .353 .342	Aaron Graham Joel Naburgs Chris Perez Dennis Diaz Adam Pegg	29 28 29 29 29	190 149 99 52 51	6.6 5.3 3.4 1.8 1.8
Diego Morales Liam McInerney J.R. Weston Aaron Graham Adam Pegg Joel Naburgs Amara Thompson	1 20 6 68 18 51 2	2 43 13 190 51	.500 .465 .462 .358 .353 .342 .333	Aaron Graham Joel Naburgs Chris Perez Dennis Diaz Adam Pegg 3-Point FG Made	29 28 29 29	190 149 99 52 51 Made	6.6 5.3 3.4 1.8 1.8
Diego Morales Liam McInerney J.R. Weston Aaron Graham Adam Pegg Joel Naburgs Amara Thompson Chris Perez	1 20 6 68 18 51 2 32	2 43 13 190 51 149 6 99	.500 .465 .462 .358 .353 .342 .333 .323	Aaron Graham Joel Naburgs Chris Perez Dennis Diaz Adam Pegg 3-Point FG Made Aaron Graham	29 28 29 29 29 G	190 149 99 52 51 Made 68	6.6 5.3 3.4 1.8 1.8 Made/G 2.3
Diego Morales Liam McInerney J.R. Weston Aaron Graham Adam Pegg Joel Naburgs Amara Thompson Chris Perez Jermol Paul	1 20 6 68 18 51 2 32 3	2 43 13 190 51 149 6 99	.500 .465 .462 .358 .353 .342 .333 .323 .300	Aaron Graham Joel Naburgs Chris Perez Dennis Diaz Adam Pegg 3-Point FG Made Aaron Graham Joel Naburgs	29 28 29 29 29 29 G	190 149 99 52 51 <u>Made</u> 68 51	6.6 5.3 3.4 1.8 1.8 Made/G 2.3 1.8
Diego Morales Liam McInerney J.R. Weston Aaron Graham Adam Pegg Joel Naburgs Amara Thompson Chris Perez Jermol Paul Dennis Diaz	1 20 6 68 18 51 2 32 3	2 43 13 190 51 149 6 99 10	.500 .465 .462 .358 .353 .342 .333 .323 .300 .288	Aaron Graham Joel Naburgs Chris Perez Dennis Diaz Adam Pegg 3-Point FG Made Aaron Graham Joel Naburgs Chris Perez	29 28 29 29 29 G 29 28 29	190 149 99 52 51 Made 68 51 32	6.6 5.3 3.4 1.8 1.8 Made/G 2.3 1.8 1.1
Diego Morales Liam McInerney J.R. Weston Aaron Graham Adam Pegg Joel Naburgs Amara Thompson Chris Perez Jermol Paul	1 20 6 68 18 51 2 32 3	2 43 13 190 51 149 6 99	.500 .465 .462 .358 .353 .342 .333 .323 .300	Aaron Graham Joel Naburgs Chris Perez Dennis Diaz Adam Pegg 3-Point FG Made Aaron Graham Joel Naburgs	29 28 29 29 29 29 G	190 149 99 52 51 <u>Made</u> 68 51	6.6 5.3 3.4 1.8 1.8 Made/G 2.3 1.8
Diego Morales Liam McInerney J.R. Weston Aaron Graham Adam Pegg Joel Naburgs Amara Thompson Chris Perez Jermol Paul Dennis Diaz Tyshawn Patterson Willie Green	1 20 6 68 18 51 2 32 3 15 10 3	2 43 13 190 51 149 6 99 10 52 36 16	.500 .465 .462 .358 .353 .342 .333 .323 .300 .288 .278	Aaron Graham Joel Naburgs Chris Perez Dennis Diaz Adam Pegg 3-Point FG Made Aaron Graham Joel Naburgs Chris Perez Liam McInerney Adam Pegg	29 28 29 29 29 6 29 28 29 29	190 149 99 52 51 <u>Made</u> 68 51 32 20 18	6.6 5.3 3.4 1.8 1.8 Made/G 2.3 1.8 1.1 0.7 0.6
Diego Morales Liam McInerney J.R. Weston Aaron Graham Adam Pegg Joel Naburgs Amara Thompson Chris Perez Jermol Paul Dennis Diaz Tyshawn Patterson Willie Green	1 20 6 68 18 51 2 32 3 15 10 3	2 43 13 190 51 149 6 99 10 52 36 16	.500 .465 .462 .358 .353 .342 .333 .323 .300 .288 .278 .188	Aaron Graham Joel Naburgs Chris Perez Dennis Diaz Adam Pegg 3-Point FG Made Aaron Graham Joel Naburgs Chris Perez Liam McInerney Adam Pegg Free Throw Attempts	29 28 29 29 29 29 28 29 29 29	190 149 99 52 51 <u>Made</u> 68 51 32 20 18	6.6 5.3 3.4 1.8 1.8 Made/G 2.3 1.8 1.1 0.7 0.6
Diego Morales Liam McInerney J.R. Weston Aaron Graham Adam Pegg Joel Naburgs Amara Thompson Chris Perez Jermol Paul Dennis Diaz Tyshawn Patterson Willie Green Free Throw Percent Jermol Paul	1 20 6 68 18 51 2 32 3 15 10 3	2 43 13 190 51 149 6 99 10 52 36 16 Att	.500 .465 .462 .358 .353 .342 .333 .323 .300 .288 .278 .188	Aaron Graham Joel Naburgs Chris Perez Dennis Diaz Adam Pegg 3-Point FG Made Aaron Graham Joel Naburgs Chris Perez Liam McInerney Adam Pegg Free Throw Attempts Adam Pegg	29 28 29 29 29 29 28 29 29 29	190 149 99 52 51 Made 68 51 32 20 18 Att	6.6 5.3 3.4 1.8 1.8 Made/G 2.3 1.8 1.1 0.7 0.6 Att/G 4.0
Diego Morales Liam McInerney J.R. Weston Aaron Graham Adam Pegg Joel Naburgs Amara Thompson Chris Perez Jermol Paul Dennis Diaz Tyshawn Patterson Willie Green Free Throw Percent Jermol Paul Aaron Graham	1 20 6 68 18 51 2 32 3 15 10 3 FG	2 43 13 190 51 149 6 99 10 52 36 16 Att 20	.500 .465 .462 .358 .353 .342 .333 .323 .300 .288 .278 .188 Pct .800 .778	Aaron Graham Joel Naburgs Chris Perez Dennis Diaz Adam Pegg 3-Point FG Made Aaron Graham Joel Naburgs Chris Perez Liam McInerney Adam Pegg Free Throw Attempts Adam Pegg Chris Perez	29 28 29 29 29 29 28 29 29 29 29	190 149 99 52 51 Made 68 51 32 20 18 Att 117 102	6.6 5.3 3.4 1.8 1.8 Made/G 2.3 1.8 1.1 0.7 0.6 Att/G 4.0 3.5
Diego Morales Liam McInerney J.R. Weston Aaron Graham Adam Pegg Joel Naburgs Amara Thompson Chris Perez Jermol Paul Dennis Diaz Tyshawn Patterson Willie Green Free Throw Percent Jermol Paul Aaron Graham Joel Naburgs	1 20 6 68 18 51 2 32 3 15 10 3 FG 16 77 36	2 43 13 190 51 149 6 99 10 52 36 16 Att 20 99 47	.500 .465 .462 .358 .353 .342 .333 .323 .300 .288 .278 .188 Pct .800 .778 .766	Aaron Graham Joel Naburgs Chris Perez Dennis Diaz Adam Pegg 3-Point FG Made Aaron Graham Joel Naburgs Chris Perez Liam McInerney Adam Pegg Free Throw Attempts Adam Pegg Chris Perez Aaron Graham	29 28 29 29 29 29 28 29 29 29 29 29	190 149 99 52 51 Made 68 51 32 20 18 Att 117 102 99	6.6 5.3 3.4 1.8 1.8 Made/G 2.3 1.8 1.1 0.7 0.6 Att/G 4.0 3.5 3.4
Diego Morales Liam McInerney J.R. Weston Aaron Graham Adam Pegg Joel Naburgs Amara Thompson Chris Perez Jermol Paul Dennis Diaz Tyshawn Patterson Willie Green Free Throw Percent Jermol Paul Aaron Graham Joel Naburgs Dennis Diaz	1 20 6 68 18 51 2 32 3 15 10 3 FG 77 36 8	2 43 13 190 51 149 6 99 10 52 36 16 Att 20 99 47 11	.500 .465 .462 .358 .353 .342 .333 .323 .300 .288 .278 .188 Pct .800 .778 .766 .727	Aaron Graham Joel Naburgs Chris Perez Dennis Diaz Adam Pegg 3-Point FG Made Aaron Graham Joel Naburgs Chris Perez Liam McInerney Adam Pegg Free Throw Attempts Adam Pegg Chris Perez Aaron Graham Willie Green	29 28 29 29 29 28 29 29 29 29 29 29	190 149 99 52 51 Made 68 51 32 20 18 Att 117 102 99 72	6.6 5.3 3.4 1.8 1.8 Made/G 2.3 1.8 1.1 0.7 0.6 Att/G 4.0 3.5 3.4 2.5
Diego Morales Liam McInerney J.R. Weston Aaron Graham Adam Pegg Joel Naburgs Amara Thompson Chris Perez Jermol Paul Dennis Diaz Tyshawn Patterson Willie Green Free Throw Percent Jermol Paul Aaron Graham Joel Naburgs Dennis Diaz Adam Pegg	1 20 6 68 18 51 2 32 3 15 10 3 FG 77 36 8 85	2 43 13 190 51 149 6 99 10 52 36 16 Att 20 99 47 11 117	.500 .465 .462 .358 .353 .342 .333 .323 .300 .288 .278 .188 Pct .800 .778 .766 .727	Aaron Graham Joel Naburgs Chris Perez Dennis Diaz Adam Pegg 3-Point FG Made Aaron Graham Joel Naburgs Chris Perez Liam McInerney Adam Pegg Free Throw Attempts Adam Pegg Chris Perez Aaron Graham	29 28 29 29 29 29 28 29 29 29 29 29	190 149 99 52 51 Made 68 51 32 20 18 Att 117 102 99	6.6 5.3 3.4 1.8 1.8 Made/G 2.3 1.8 1.1 0.7 0.6 Att/G 4.0 3.5 3.4
Diego Morales Liam McInerney J.R. Weston Aaron Graham Adam Pegg Joel Naburgs Amara Thompson Chris Perez Jermol Paul Dennis Diaz Tyshawn Patterson Willie Green Free Throw Percent Jermol Paul Aaron Graham Joel Naburgs Dennis Diaz Adam Pegg Tyshawn Patterson	1 20 6 68 18 51 2 32 3 15 10 3 FG 16 77 36 8 85 26	2 43 13 190 51 149 6 99 10 52 36 16 Att 20 99 47 11 117 36	.500 .465 .462 .358 .353 .342 .333 .300 .288 .278 .188 Pct .800 .778 .766 .727 .726 .722	Aaron Graham Joel Naburgs Chris Perez Dennis Diaz Adam Pegg 3-Point FG Made Aaron Graham Joel Naburgs Chris Perez Liam McInerney Adam Pegg Free Throw Attempts Adam Pegg Chris Perez Aaron Graham Willie Green Joel Naburgs	29 28 29 29 29 29 28 29 29 29 29 29 29 29 29	190 149 99 52 51 Made 68 51 32 20 18 Att 117 102 99 72 47	6.6 5.3 3.4 1.8 1.8 Made/G 2.3 1.8 1.1 0.7 0.6 Att/G 4.0 3.5 3.4 2.5 1.7
Diego Morales Liam McInerney J.R. Weston Aaron Graham Adam Pegg Joel Naburgs Amara Thompson Chris Perez Jermol Paul Dennis Diaz Tyshawn Patterson Willie Green Free Throw Percent Jermol Paul Aaron Graham Joel Naburgs Dennis Diaz Adam Pegg Tyshawn Patterson Liam McInerney	1 20 6 68 18 51 2 32 3 15 10 3 FG 16 77 36 8 85 26 20	2 43 13 190 51 149 6 99 10 52 36 16 Att 20 99 47 11 117 36 30	.500 .465 .462 .358 .353 .342 .333 .300 .288 .278 .188 Pct .800 .778 .766 .727 .726 .722 .667	Aaron Graham Joel Naburgs Chris Perez Dennis Diaz Adam Pegg 3-Point FG Made Aaron Graham Joel Naburgs Chris Perez Liam McInerney Adam Pegg Free Throw Attempts Adam Pegg Chris Perez Aaron Graham Willie Green Joel Naburgs	29 28 29 29 29 29 29 29 29 29 29 29 29 29	190 149 99 52 51 Made 68 51 32 20 18 Att 117 102 99 72 47 Made	6.6 5.3 3.4 1.8 1.8 Made/G 2.3 1.8 1.1 0.7 0.6 Att/G 4.0 3.5 3.4 2.5 1.7
Diego Morales Liam McInerney J.R. Weston Aaron Graham Adam Pegg Joel Naburgs Amara Thompson Chris Perez Jermol Paul Dennis Diaz Tyshawn Patterson Willie Green Free Throw Percent Jermol Paul Aaron Graham Joel Naburgs Dennis Diaz Adam Pegg Tyshawn Patterson Liam McInerney Willie Green	1 20 6 68 18 51 2 32 3 15 10 3 FG 16 77 36 8 85 26 20 47	2 43 13 190 51 149 6 99 10 52 36 16 Att 20 99 47 11 117 36 30 72	.500 .465 .462 .358 .353 .342 .333 .300 .288 .278 .188 Pct .800 .778 .766 .727 .726 .722 .667 .653	Aaron Graham Joel Naburgs Chris Perez Dennis Diaz Adam Pegg 3-Point FG Made Aaron Graham Joel Naburgs Chris Perez Liam McInerney Adam Pegg Free Throw Attempts Adam Pegg Chris Perez Aaron Graham Willie Green Joel Naburgs	29 28 29 29 29 28 29 29 29 29 29 29 29 29 29	190 149 99 52 51 Made 68 51 32 20 18 Att 117 102 99 72 47 Made	6.6 5.3 3.4 1.8 1.8 Made/G 2.3 1.8 1.1 0.7 0.6 Att/G 4.0 3.5 3.4 2.5 1.7 Made/G 2.9
Diego Morales Liam McInerney J.R. Weston Aaron Graham Adam Pegg Joel Naburgs Amara Thompson Chris Perez Jermol Paul Dennis Diaz Tyshawn Patterson Willie Green Free Throw Percent Jermol Paul Aaron Graham Joel Naburgs Dennis Diaz Adam Pegg Tyshawn Patterson Liam McInerney Willie Green Chris Perez	1 20 6 68 18 51 2 32 3 15 10 3 FG 16 77 36 8 85 26 20 47 64	2 43 13 190 51 149 6 99 10 52 36 16 Att 20 99 47 11 117 36 30 72 102	.500 .465 .462 .358 .353 .342 .333 .300 .288 .278 .188 Pct .800 .778 .766 .727 .726 .722 .667 .653 .627	Aaron Graham Joel Naburgs Chris Perez Dennis Diaz Adam Pegg 3-Point FG Made Aaron Graham Joel Naburgs Chris Perez Liam McInerney Adam Pegg Free Throw Attempts Adam Pegg Chris Perez Aaron Graham Willie Green Joel Naburgs	29 28 29 29 29 28 29 29 29 29 29 29 29 29 29 29 29	190 149 99 52 51 Made 68 51 32 20 18 Att 117 102 99 72 47 Made 85 77	6.6 5.3 3.4 1.8 1.8 Made/G 2.3 1.8 1.1 0.7 0.6 Att/G 4.0 3.5 3.4 2.5 1.7 Made/G 2.9 2.7
Diego Morales Liam McInerney J.R. Weston Aaron Graham Adam Pegg Joel Naburgs Amara Thompson Chris Perez Jermol Paul Dennis Diaz Tyshawn Patterson Willie Green Free Throw Percent Jermol Paul Aaron Graham Joel Naburgs Dennis Diaz Adam Pegg Tyshawn Patterson Liam McInerney Willie Green Chris Perez Amara Thompson	1 20 6 68 18 51 2 32 3 15 10 3 FG 16 77 36 8 85 26 20 47 64 15	2 43 13 190 51 149 6 99 10 52 36 16 Att 20 99 47 11 117 36 30 72 102 31	.500 .465 .462 .358 .353 .342 .333 .323 .300 .288 .278 .188 Pct .800 .778 .766 .727 .726 .722 .667 .653 .627 .484	Aaron Graham Joel Naburgs Chris Perez Dennis Diaz Adam Pegg 3-Point FG Made Aaron Graham Joel Naburgs Chris Perez Liam McInerney Adam Pegg Free Throw Attempts Adam Pegg Chris Perez Aaron Graham Willie Green Joel Naburgs	29 28 29 29 29 28 29 29 29 29 29 29 29 29 29 29 29	190 149 99 52 51 Made 68 51 32 20 18 Att 117 102 99 72 47 Made 85 77 64	6.6 5.3 3.4 1.8 1.8 Made/G 2.3 1.8 1.1 0.7 0.6 Att/G 4.0 3.5 3.4 2.5 1.7 Made/G 2.9 2.7 2.2
Diego Morales Liam McInerney J.R. Weston Aaron Graham Adam Pegg Joel Naburgs Amara Thompson Chris Perez Jermol Paul Dennis Diaz Tyshawn Patterson Willie Green Free Throw Percent Jermol Paul Aaron Graham Joel Naburgs Dennis Diaz Adam Pegg Tyshawn Patterson Liam McInerney Willie Green Chris Perez	1 20 6 68 18 51 2 32 3 15 10 3 FG 16 77 36 8 85 26 20 47 64	2 43 13 190 51 149 6 99 10 52 36 16 Att 20 99 47 11 117 36 30 72 102	.500 .465 .462 .358 .353 .342 .333 .300 .288 .278 .188 Pct .800 .778 .766 .727 .726 .722 .667 .653 .627	Aaron Graham Joel Naburgs Chris Perez Dennis Diaz Adam Pegg 3-Point FG Made Aaron Graham Joel Naburgs Chris Perez Liam McInerney Adam Pegg Free Throw Attempts Adam Pegg Chris Perez Aaron Graham Willie Green Joel Naburgs	29 28 29 29 29 28 29 29 29 29 29 29 29 29 29 29 29	190 149 99 52 51 Made 68 51 32 20 18 Att 117 102 99 72 47 Made 85 77	6.6 5.3 3.4 1.8 1.8 Made/G 2.3 1.8 1.1 0.7 0.6 Att/G 4.0 3.5 3.4 2.5 1.7 Made/G 2.9 2.7



2011-12 Stetson Men's Basketball Stetson Category Leaders (as of Oct 25, 2012) All games



Rebounds	G	Reb	Reb/G	<u>Assists</u>	G	No.	Ast/G
Adam Pegg	29	159	5.5	Joel Naburgs	28	74	2.6
Joel Naburgs	28	141	5.0	Aaron Graham	29	73	2.5
Willie Green	29	134	4.6	Chris Perez	29	50	1.7
Chris Perez	29	131	4.5	Tyshawn Patterson	29	44	1.5
Aaron Graham	29	124	4.3	Adam Pegg	29	42	1.4
Rebound Average	G	Reb	Avg/G	Steals	G	No.	StI/G
Adam Pegg	29	159	5.5	Aaron Graham	29	39	1.3
Joel Naburgs	28	141	5.0	Chris Perez	29	33	1.1
Willie Green	29	134	4.6	Joel Naburgs	28	25	0.9
Chris Perez	29	131	4.5	Liam McInerney	29	23	0.8
Aaron Graham	29	124	4.3	Tyshawn Patterson	29	21	0.7
Offensive Rebounds	G	No.	Avg/G	Blocked Shots	G	No.	Blk/G
Adam Pegg	29	59	2.0	Willie Green	29	39	1.3
Chris Perez	29	55	1.9	Liam McInerney	29	14	0.5
Willie Green	29	50	1.7	Adam Pegg	29	11	0.4
Liam McInerney	29	47	1.6	Aaron Graham	29	6	0.2
Joel Naburgs	28	26	0.9	Tyshawn Patterson	29	3	0.1
G				Amara Thompson	17	3	0.2
Defensive Rebounds	G	No.	Avg/G				
Joel Naburgs	28	115	4.1	<u>Minutes</u>	G	No.	Min/G
Aaron Graham	29	101	3.5	Chris Perez	29	903	31.1
Adam Pegg	29	100	3.4	Aaron Graham	29	830	28.6
Willie Green	29	84	2.9	Joel Naburgs	28	817	29.2
Chris Perez	29	76	2.6	Adam Pegg	29	808	27.9
				Liam McInerney	29	656	22.6
Fouls	G	No.	Per/G	Turnovers	G	No.	TO/G
Adam Pegg	29	84	2.9	Aaron Graham	29	79	2.7
Liam McInerney	29	83	2.9	Adam Pegg	29	68	2.3
Aaron Graham	29	82	2.8	Joel Naburgs	28	60	2.1
Chris Perez	29	74	2.6	Chris Perez	29	57	2.0
Joel Naburgs	28	50	1.8	Tyshawn Patterson	29	52	1.8
Foulouts	G	No.					
Aaron Graham	29	5					
Adam Pegg	29	3					
Liam McInerney	29	3					
Chris Perez	29	2					
Dennis Diaz	29	2					



2011-12 Stetson Men's Basketball Stetson Team High/Low Analysis (as of Oct 25, 2012) All games



Stetson - TEAM GAME HIGHS

POINTS	103		at Lipscomb (01/16/12)
	96		at North Florida (02/04/12)
	93		BELMONT (02/13/12)
	91		LIPSCOMB (02/11/12)
	86		at FGCU (02/17/12)
FIELD GOALS MADE	37		BELMONT (02/13/12)
	36		at North Florida (02/04/12)
FIELD GOAL ATTEMPTS	74		at Lipscomb (01/16/12)
	73		FGCU (01/20/12)
FIELD GOAL PERCENTAGE	.563	(27-48)	at FGCU (02/17/12)
	.548	(23-42)	BETHUNE-COOKMAN (11/11/11)
3 PT FIELD GOALS MADE	15		BELMONT (02/13/12)
	15		at Belmont (01/14/12)
3 PT FG ATTEMPTS	37		at Lipscomb (01/16/12)
	35		BELMONT (02/13/12)
3 PT FG PERCENTAGE	.500	(13-26)	at Charleston Southern (11/21/11)
	.500	(7-14)	at Florida A&M (11/14/11)
	.500	(6-12)	BETHUNE-COOKMAN (11/11/11)
FREE THROWS MADE	24		at FGCU (02/17/12)
	24		LIPSCOMB (02/11/12)
FREE THROW ATTEMPTS	32		LIPSCOMB (02/11/12)
	31		at FGCU (02/17/12)
FREE THROW PERCENTAGE	.905	(19-21)	at Florida A&M (11/14/11)
	.895	(17-19)	MERCER (01/28/12)
REBOUNDS	54		at Florida A&M (11/14/11)
	49		KENNESAW STATE (01/30/12)
ASSISTS	24		BELMONT (02/13/12)
	23		CHARLESTON SOUTHERN (12/21/11)
STEALS	10		MERCER (01/28/12)
	9		KENNESAW STATE (01/30/12)
	9		CHARLESTON SOUTHERN (12/21/11)
BLOCKED SHOTS	6		MERCER (01/28/12)
	5		KENNESAW STATE (01/30/12)
	5		at UCF (12/29/11)
	5		at Charleston Southern (11/21/11)
TURNOVERS	29		BETHUNE-COOKMAN (11/11/11)
	26		at Charleston Southern (11/21/11)
	26		at Florida A&M (11/14/11)
FOULS	31		LIPSCOMB (02/11/12)
	25		at Lipscomb (01/16/12)
	25		at Florida A&M (11/14/11)



2011-12 Stetson Men's Basketball Stetson High/Low Analysis (as of Oct 25, 2012) All games



Opponent - GAME HIGHS

POINTS	106		BELMONT (02/13/12)
	104		at Lipscomb (01/16/12)
	99		LIPSCOMB (02/11/12)
	99		at North Florida (02/04/12)
	96		vs Florida (11/28/11)
FIELD GOALS MADE	41		at Lipscomb (01/16/12)
	37		BELMONT (02/13/12)
	37		at North Florida (02/04/12)
FIELD GOAL ATTEMPTS	79		at FGCU (02/17/12)
	77		at USC Upstate (02/25/12)
FIELD GOAL PERCENTAGE	.647	(33-51)	FGCU (01/20/12)
	.607	(37-61)	at North Florida (02/04/12)
3 PT FIELD GOALS MADE	14		at FGCU (02/17/12)
	14		vs Florida (11/28/11)
3 PT FG ATTEMPTS	40		at FGCU (02/17/12)
	35		vs Florida (11/28/11)
3 PT FG PERCENTAGE	.600	(12-20)	BELMONT (02/13/12)
	.550	(11-20)	at Savannah State (01/23/12)
FREE THROWS MADE	30		LIPSCOMB (02/11/12)
	24		at Mercer (01/04/12)
FREE THROW ATTEMPTS	42		LIPSCOMB (02/11/12)
	30		at Mercer (01/04/12)
FREE THROW PERCENTAGE	.952	(20-21)	BELMONT (02/13/12)
	.833	(15-18)	at Belmont (01/14/12)
REBOUNDS	50		at Savannah State (01/23/12)
	47		BETHUNE-COOKMAN (11/11/11)
ASSISTS	23		MERCER (01/28/12)
	22		BELMONT (02/13/12)
	22		at Belmont (01/14/12)
	22		CHARLESTON SOUTHERN (12/21/11)
	22		vs Florida (11/28/11)
STEALS	17		at Charleston Southern (11/21/11)
	16		BETHUNE-COOKMAN (11/11/11)
BLOCKED SHOTS	7		at Indiana (12/04/11)
	6		vs Florida (11/28/11)
TURNOVERS	19		MERCER (01/28/12)
	19		at Florida A&M (11/14/11)
	19		BETHUNE-COOKMAN (11/11/11)
FOULS	24		at Lipscomb (01/16/12)
	24		JACKSONVILLE (01/07/12)



2011-12 Stetson Men's Basketball Stetson High/Low Analysis (as of Oct 25, 2012) All games



Stetson - GAME LOWS

POINTS 45 at Savannah State (01/23/12) 50 at Indiana (12/04/11) 56 at ETSU (2/23/12) 59 at Mercer (01/04/12)	
59 at Mercer (01/04/12)	
,	
63 USC UPSTATE (12/17/11)	
at Jacksonville (02/06/12)	
FIELD GOALS MADE 17 at Indiana (12/04/11)	
17 at Savannah State (01/23/12)	
FIELD GOAL ATTEMPTS 42 BETHUNE-COOKMAN (11/11/11)	
44 JACKSONVILLE (01/07/12)	
FIELD GOAL PERCENTAGE .321 (17-53) at Indiana (12/04/11)	
.333 (17-51) at Savannah State (01/23/12)	
3 PT FIELD GOALS MADE 1 vs Florida (11/28/11)	
1 at Savannah State (01/23/12)	
3 PT FG ATTEMPTS 10 at Savannah State (01/23/12)	
12 BETHUNE-COOKMAN (11/11/11)	
3 PT FG PERCENTAGE .059 (1-17) vs Florida (11/28/11)	
.100 (1-10) at Savannah State (01/23/12)	
FREE THROWS MADE 4 BELMONT (02/13/12)	
5 at ETSU (2/23/12)	
FREE THROW ATTEMPTS 9 at Florida State (11/16/11)	
9 BELMONT (02/13/12)	
9 at ETSU (2/23/12)	
FREE THROW PERCENTAGE .435 (10-23) at Savannah State (01/23/12)	
.444 (4-9) BELMONT (02/13/12)	
REBOUNDS 26 at Belmont (01/14/12)	
26 at North Florida (02/04/12)	
ASSISTS 7 at Mercer (01/04/12)	
7 at Savannah State (01/23/12)	
7 at North Florida (02/04/12)	
STEALS 3 SAINT LEO (11/19/11)	
4 vs Florida (11/28/11)	
4 at Kennesaw State (01/02/12)	
4 BELMONT (02/13/12)	
4 at ETSU (2/23/12)	
4 at USC Upstate (02/25/12)	
BLOCKED SHOTS 0 at Florida State (11/16/11)	
0 FGCU (01/20/12)	
TURNOVERS 8 at North Florida (02/04/12)	
10 NORTH FLORIDA (01/09/12)	
FOULS 13 SAINT LEO (11/19/11)	
13 NORTH FLORIDA (01/09/12)	
13 at FGCU (02/17/12)	



2011-12 Stetson Men's Basketball Stetson High/Low Analysis (as of Oct 25, 2012) All games



Opponent - GAME LOWS

POINTS	59		KENNESAW STATE (01/30/12)
	60		BETHUNE-COOKMAN (11/11/11)
	60		at Florida A&M (11/14/11)
	61		JACKSONVILLE (01/07/12)
	62		at Kennesaw State (01/02/12)
FIELD GOALS MADE	19		BETHUNE-COOKMAN (11/11/11)
	21		JACKSONVILLE (01/07/12)
FIELD GOAL ATTEMPTS	48		MERCER (01/28/12)
	51		at Mercer (01/04/12)
	51		FGCU (01/20/12)
FIELD GOAL PERCENTAGE	.260	(19-73)	BETHUNE-COOKMAN (11/11/11)
	.324	(24-74)	at Florida A&M (11/14/11)
3 PT FIELD GOALS MADE	1		at ETSU (2/23/12)
	2		at Florida A&M (11/14/11)
	2		ETSU (12/01/11)
3 PT FG ATTEMPTS	8		at ETSU (2/23/12)
	10		at Florida State (11/16/11)
3 PT FG PERCENTAGE	.125	(1-8)	at ETSU (2/23/12)
	.125	(2-16)	at Florida A&M (11/14/11)
FREE THROWS MADE	4		NORTH FLORIDA (01/09/12)
	5		SAINT LEO (11/19/11)
FREE THROW ATTEMPTS	9		at FGCU (02/17/12)
	10		SAINT LEO (11/19/11)
FREE THROW PERCENTAGE	.333	(4-12)	NORTH FLORIDA (01/09/12)
	.500	(5-10)	SAINT LEO (11/19/11)
	.500	(12-24)	MERCER (01/28/12)
	.500	(14-28)	at Lipscomb (01/16/12)
REBOUNDS	24		SAINT LEO (11/19/11)
	25		FGCU (01/20/12)
ASSISTS	6		BETHUNE-COOKMAN (11/11/11)
	6		at ETSU (2/23/12)
STEALS	2		NORTH FLORIDA (01/09/12)
	3		at North Florida (02/04/12)
BLOCKED SHOTS	0		SAINT LEO (11/19/11)
	1		at Charleston Southern (11/21/11)
	1		JACKSONVILLE (01/07/12)
	1		at North Florida (02/04/12)
	1		BELMONT (02/13/12)
	1		at FGCU (02/17/12)
	1		at ETSU (2/23/12)
TURNOVERS	7		at ETSU (2/23/12)
	9		at Indiana (12/04/11)
FOULS	10		at Indiana (12/04/11)
	12		at Florida State (11/16/11)
	12		at Mercer (01/04/12)



2011-12 Stetson Men's Basketball Stetson Player High/Low Analysis (as of Oct 25, 2012) All games



Stetson - INDIVIDUAL GAME HIGHS

Points	31		Adam Pegg vs Belmont (02/13/12)
	28		Adam Pegg at Lipscomb (01/16/12)
	26		Aaron Graham vs James Madison (12/30/11)
	24		Aaron Graham at North Florida (02/04/12)
	24		Adam Pegg vs FGCU (01/20/12)
	24		Aaron Graham at Lipscomb (01/16/12)
	24		Chris Perez at Kennesaw State (01/02/12)
Field Goals Made	13		Adam Pegg vs Belmont (02/13/12)
. reta deale made	10		Chris Perez at USC Upstate (02/25/12)
	10		Adam Pegg at FGCU (02/17/12)
	10		Adam Pegg at Lipscomb (01/16/12)
	10		Chris Perez vs Charleston Southern (12/21/11)
Field Goal Att.	19		Adam Pegg vs FGCU (01/20/12)
	19		Adam Pegg at Lipscomb (01/16/12)
FG Pct (min 5 made)	.833	(5-6)	Liam McInerney at Florida A&M (11/14/11)
r o r ot (minr o mado)	.778	(7-9)	Willie Green vs North Florida (01/09/12)
	.778	(7-9)	Adam Pegg vs Saint Leo (11/19/11)
3-Point FG Made	5	(, ,)	Adam Pegg vs Belmont (02/13/12)
o rome ro mado	5		Chris Perez at Lipscomb (01/16/12)
	5		Aaron Graham vs James Madison (12/30/11)
	5		Aaron Graham vs ETSU (12/01/11)
	5		Joel Naburgs vs ETSU (12/01/11)
	5		Aaron Graham at Charleston Southern (11/21/11)
3-Point FG Att.	12		Aaron Graham at Lipscomb (01/16/12)
o rount ro Att.	11		Aaron Graham at Belmont (01/14/12)
	11		Joel Naburgs vs ETSU (12/01/11)
3-Pt FG Pct (min 2 made)	1.000	(2-2)	Tyshawn Patterson vs FGCU (01/20/12)
o rerore (min 2 made)	1.000	(2-2)	Adam Pegg at Charleston Southern (11/21/11)
	1.000	(2-2)	Liam McInerney vs Saint Leo (11/19/11)
Free Throws Made	9	(2 2)	Aaron Graham at FGCU (02/17/12)
. res i i i e i i a de	9		Aaron Graham at Jacksonville (02/06/12)
	9		Aaron Graham vs FGCU (01/20/12)
Free Throw Att.	13		Aaron Graham at FGCU (02/17/12)
7100 7111011 7111.	11		Aaron Graham at Jacksonville (02/06/12)
	11		Aaron Graham vs FGCU (01/20/12)
	11		Adam Pegg at Lipscomb (01/16/12)
FT Pct (min 3 made)	1.000	(8-8)	Aaron Graham vs Saint Leo (11/19/11)
Trac (min a mada)	1.000	(6-6)	Aaron Graham at Lipscomb (01/16/12)
	1.000	(6-6)	Adam Pegg at Florida A&M (11/14/11)
	1.000	(6-6)	Tyshawn Patterson at Florida A&M (11/14/11)
	1.000	(5-5)	Joel Naburgs vs Lipscomb (02/11/12)
	1.000	(5-5)	Chris Perez at North Florida (02/04/12)
	1.000	(5-5)	Adam Pegg vs Mercer (01/28/12)
	1.000	(5-5)	Joel Naburgs vs Mercer (01/28/12)
	1.000	(4-4)	Tyshawn Patterson at North Florida (02/04/12)
	1.000	(4-4)	Chris Perez vs Kennesaw State (01/30/12)
	1.000	(4-4)	Adam Pegg at Mercer (01/04/12)
	1.000	(4-4)	Adam Pegg at UCF (12/29/11)
	1.000	(4-4)	Willie Green vs USC Upstate (12/17/11)
	1.000	(3-3)	Liam McInerney vs Saint Leo (11/19/11)
Rebounds	14	(0 0)	Adam Pegg at Lipscomb (01/16/12)
	12		Adam Pegg vs Kennesaw State (01/30/12)
Assists	7		Aaron Graham vs ETSU (12/01/11)
			•

	7	Tyshawn Patterson at Florida A&M (11/14/11)
Steals	5	Liam McInerney vs North Florida (01/09/12)
	4	Aaron Graham vs Mercer (01/28/12)
	4	Chris Perez vs Bethune-Cookman (11/11/11)
Blocked Shots	3	Willie Green vs Kennesaw State (01/30/12)
	3	Willie Green at UCF (12/29/11)
Turnovers	7	Joel Naburgs at Indiana (12/04/11)
	7	Aaron Graham at Charleston Southern (11/21/11)
Fouls	5	Joel Naburgs vs Lipscomb (02/11/12)
	5	Aaron Graham vs Lipscomb (02/11/12)
	5	Dennis Diaz vs Lipscomb (02/11/12)
	5	Dennis Diaz at Jacksonville (02/06/12)
	5	Adam Pegg vs Kennesaw State (01/30/12)
	5	Aaron Graham vs Mercer (01/28/12)
	5	Liam McInerney vs FGCU (01/20/12)
	5	Chris Perez at Lipscomb (01/16/12)
	5	Adam Pegg vs North Florida (01/09/12)
	5	Aaron Graham vs Jacksonville (01/07/12)
	5	Liam McInerney at Mercer (01/04/12)
	5	Aaron Graham vs Charleston Southern (12/21/11)
	5	Chris Perez vs USC Upstate (12/17/11)
	5	Aaron Graham at Charleston Southern (11/21/11)
	5	Adam Pegg at Florida A&M (11/14/11)
	5	Liam McInerney vs Bethune-Cookman (11/11/11)
		•



2011-12 Stetson Men's Basketball

Stetson Opponent High/Low Analysis (as of Oct 25, 2012)

All games



OPPONENT INDIVIDUAL GAME HIGHS

Points	28		CABELL, Aloys at Jacksonville (02/06/12)
	27		ALEXANDER, Deonte vs Lipscomb (02/11/12)
	26		Hitchens, Humpty vs James Madison (12/30/11)
	26		JORDAN, Marcus at UCF (12/29/11)
	25		GRANBERRY, Jerron at North Florida (02/04/12)
Field Goals Made	11		HEDGEPETH, Mick at Belmont (01/14/12)
	10		Hitchens, Humpty vs James Madison (12/30/11)
Field Goal Att.	21		Hitchens, Humpty vs James Madison (12/30/11)
	19		Dixon, Spencer at Kennesaw State (01/02/12)
FG Pct (min 5 made)	1.000	(6-6)	Dulkys, Deividas at Florida State (11/16/11)
,	.917	(11-12)	HEDGEPETH, Mick at Belmont (01/14/12)
3-Point FG Made	6		GRANBERRY, Jerron at North Florida (02/04/12)
	6		RUDOLPH, Deric at Savannah State (01/23/12)
	6		Hitchens, Humpty vs James Madison (12/30/11)
	6		MUO, Mathiang at Charleston Southern (11/21/11)
3-Point FG Att.	14		Hitchens, Humpty vs James Madison (12/30/11)
	13		SMITH, Parker at North Florida (02/04/12)
3-Pt FG Pct (min 2 made)	1.000	(6-6)	GRANBERRY, Jerron at North Florida (02/04/12)
0 1 (1 0 1 0 (mm 2 made)	1.000	(4-4)	Dulkys, Deividas at Florida State (11/16/11)
	1.000	(3-3)	MANN, JJ vs Belmont (02/13/12)
	1.000	(2-2)	BLESSING, Mario at USC Upstate (02/25/12)
	1.000	(2-2)	HOLMES, Dante vs FGCU (01/20/12)
Free Throws Made	9	(2 2)	ALEXANDER, Deonte vs Lipscomb (02/11/12)
Tree Throws Made	9		JOHNSON, Kerron at Belmont (01/14/12)
	9		BROWN, Monty at Mercer (01/04/12)
Free Throw Att.	11		CABELL, Aloys at Jacksonville (02/06/12)
TICC THOW Att.	11		JOHNSON, Kerron at Belmont (01/14/12)
FT Pct (min 3 made)	1.000	(8-8)	COMER, Brett vs FGCU (01/20/12)
Titet (IIIII 3 IIIdde)	1.000	(6-6)	JOHNSON, Kerron vs Belmont (02/13/12)
	1.000	(5-5)	Cummings, Markeith at Kennesaw State (01/02/12)
	1.000	(4-4)	CLARK, Ian vs Belmont (02/13/12)
	1.000	(4-4)	SMITH, Martin vs Lipscomb (02/11/12)
	1.000	(4-4)	WILLIAMS, Marvin vs Lipscomb (02/11/12)
	1.000	(4-4)	GOLLON, Jakob vs Mercer (01/28/12)
	1.000	(4-4)	VARIDEL, Christophe vs FGCU (01/20/12)
	1.000	(4-4)	SMITH, Travis at Mercer (01/04/12)
	1.000	(4-4)	Davis, A.J. vs James Madison (12/30/11)
	1.000	(4-4)	GLENN, Ricardo vs USC Upstate (12/17/11)
	1.000	(4-4)	Jones III, Verdell at Indiana (12/04/11)
	1.000	(4-4)	Etherington, Austin at Indiana (12/04/11)
	1.000	(4-4)	Walker, Erving vs Florida (11/28/11)
	1.000	(3-3)	DUBOSE, Marcus at ETSU (2/23/12)
	1.000	(3-3)	THOMPSON, Bernard at FGCU (02/17/12)
	1.000	(3-3)	GREENE, Ty vs USC Upstate (12/17/11)
	1.000	(3-3)	Snaer, Michael at Florida State (11/16/11)
Rebounds	1.000	(3-3)	
Neuturius			HOLLOMAN, Garrius vs Bethune-Cookman (11/11/11) LOUIS, Arnold at Savannah State (01/23/12)
	14 14		GLENN, Ricardo vs USC Upstate (12/17/11)
Assists	12		
Assists			NIMLEY, Saah vs Charleston Southern (12/21/11)
Stools	10		COMER, Brett at FGCU (02/17/12) MARTIN Kolvin at Charleston Southern (11/21/11)
Steals	7		MARTIN, Kelvin at Charleston Southern (11/21/11)
	5		GRAHAM, Delwan at Jacksonville (02/06/12)
	5		MAXEY, Jodd vs USC Upstate (12/17/11)

Blocked Shots	4	Zeller, Cody at Indiana (12/04/11)
	3	MARTIN, Kelvin vs Charleston Southern (12/21/11)
	3	Beal, Bradley vs Florida (11/28/11)
Turnovers	6	NIMLEY, Saah vs Charleston Southern (12/21/11)
	5	GOLLON, Jakob vs Mercer (01/28/12)
	5	HALL, Langston vs Mercer (01/28/12)
	5	COMER, Brett vs FGCU (01/20/12)
	5	SEXTON, Jeremy at Charleston Southern (11/21/11)
	5	COLEMAN, Adrien vs Bethune-Cookman (11/11/11)
Fouls	5	BROWN, Sherwood at FGCU (02/17/12)
	5	HOLMES, Dante at FGCU (02/17/12)
	5	WILLIAMS, Marvin vs Lipscomb (02/11/12)
	5	GLENN, Justin vs Lipscomb (02/11/12)
	5	SMITH, Jyles at Savannah State (01/23/12)
	5	WILLIAMS, Zavion at Lipscomb (01/16/12)
	5	WILLIAMS, Jimmy vs North Florida (01/09/12)
	5	Dixon, Spencer at Kennesaw State (01/02/12)
	5	Hood, Enoch vs James Madison (12/30/11)
	5	HUBBARD, Tommy vs ETSU (12/01/11)
	5	Prather, Casey vs Florida (11/28/11)



Num	erical Roster					
<u>No.</u>	Name	Pos.	Ht.	Wt.	Class	Hometown/Previous School
1	Dennis Diaz	G	6-3	185	So.	Deltona, Fla./DeLand HS
2	Leke Solanke	F	6-5	215	Fr.	Abeokuta, Nigeria/Marquette Catholic HS
3	Willie Green	F	6-6	200	Jr.	Orlando, Fla./Olympia HS/WKU/Daytona St.
4	Logan Irwin	G	5-10	170	Fr.	South Whitley, Ind./Whitko HS
10	Hunter Miller	G	6-1	180	Jr.	Nashville, Tenn./CPA/FGCU
11	Aaron Graham	G	6-3	180	Jr.	Ft. Lauderdale, Fla./Westminster Academy
12	Joel Naburgs	G	6-3	210	Sr.	Ringwood, Australia/Box Hill Senior College
14	Brian Pegg	G	6-7	205	Fr.	Clearwater, Fla./Faith Baptist Christian School
22	Tanner Plemmons	G	6-1	190	Fr.	Franklin, N.C./Rabun County HS
23	Chris Perez	G	6-3	210	Jr.	Santiago, Dominican Republic/ Oldsmar Christian/Liberty
24	Liam McInerney	F	6-8	230	Sr.	Port Campbell, Australia/Ballarat & Clarendon College
33	JR Weston	G	6-4	205	Sr.	Morral, Ohio/Ridgedale HS
40	Kyle Sikora	C	7-0	245	So.	Key Largo, Fla./Florida Christian HS/Oakland
41	Adam Pegg	С	6-9	260	Sr.	Clearwater, Fla./Clearwater HS/Delaware
Alph	abetical Roster					
No.	Name	Pos.	Ht.	Wt.	Class	Hometown/Previous School
1	Dennis Diaz	G	6-3	185	So.	Deltona, Fla./DeLand HS
11	Aaron Graham	G	6-3	180	Jr.	Ft. Lauderdale, Fla./Westminster Academy
3	Willie Green	F	6-6	200	Jr.	Orlando, Fla./Olympia HS/WKU/Daytona State
4	Logan Irwin	G	5-10	170	Fr.	South Whitley, Ind./Whitko HS
24	Liam McInerney	F	6-8	230	Sr.	Port Campbell, Australia/Ballarat & Clarendon College
10	Hunter Miller	G	6-1	180	Jr.	Nashville, Tenn./CPA/FGCU
12	Joel Naburgs	G	6-3	210	Sr.	Ringwood, Australia/Box Hill Senior College
41	Adam Pegg	С	6-9	260	Sr.	Clearwater, Fla./Clearwater HS/Delaware
14	Brian Pegg	G	6-7	205	Fr.	Clearwater, Fla./Faith Baptist Christian School
23	Chris Perez	G	6-3	210	Jr.	Santiago, Dominican Republic/ Oldsmar Christian/Liberty
22	Tanner Plemmons	G	6-1	190	Fr.	Franklin, N.C./Rabun County HS
40	Kyle Sikora	С	7-0	245	So.	Key Largo, Fla./Florida Christian HS/Oakland
2	Leke Solanke	F	6-5	215	Fr.	Abeokuta, Nigeria/Marquette Catholic HS
		_			_	

Head Coach: Casey Alexander (Belmont, 1995) - Second season

G

Associate Head Coach: Roger Idstrom (Mars Hill College, 1989) - Second season Assistant Coach: Dwight Evans (Birmingham-Southern, 1984) - Second season

6-4

205

Sr.

Morral, Ohio/Ridgedale HS

Assistant Coach: Steve Drabyn (Belmont, 2004) - Second season Director of Operations: Adam Jones (Arkansas, 2010) - Third season

Pronunciation Guide

JR Weston

33

2 LAY - kay, so - LAWN - kay 40 Kyle, suh - KOR - uh 12 Joel, NAR - burgs Coach Roger, EED - strum

24 Liam, MAC - in - urn - ee



RADIO/TELEVSION ROSTER



Dennis Diaz G • 6-3 • 185 • So. Deltona, Fla.




Leke SolankeF • 6-5 • 215 • Fr.
Abeokuta, Nigeria



Willie Green
F • 6-6 • 200 • Jr.
Orlando, Fla.



Logan IrwinG • 5-10 • 170 • Fr.
South Whitley, Ind.



Hunter Miller G • 6-1 • 180 • Jr. Nashville, Tenn.



Aaron Graham G • 6-3 • 180 • Jr. Ft. Lauderdale, Fla.



Joel Naburgs G • 6-3 • 210 • Sr. Ringwood, Australia



Brian Pegg G • 6-7 • 205 • Fr. Clearwater, Fla.



Tanner Plemmons G • 6-1 • 190 • Fr. Franklin, N.C.



Chris Perez G • 6-3 • 210 • Jr. Santiago, Dominican Rep.



Liam McInerneyF • 6-8 • 230 • Sr.
Port Campbell, Australia



JR Weston G • 6-4 • 205 • Sr. Morral, Ohio



Kyle Sikora C • 7-0 • 245 • So. Key Largo, Fla.



Adam Pegg C • 6-9 • 260 • Sr. Clearwater, Fla.