

2017-18 @CANESWBB GAME NOTES

Miami Athletics Communications • 5821 San Amaro Drive • Coral Gables, FL 33146 • HurricaneSports.com Assistant Director of Communications: Alex Schwartz • Email: alexschwartz@miami.edu • Phone: 609-802-3674/305-284-3249 Twitter: @CanesWBB | Instagram: @CanesWBB | Facebook: /CanesWBB

BOOKS AND BALL

Three (3) Miami players earned All-ACC Academic Team honors: Endia Banks, Emese Hof and Kelsey Marshall.

RECENT SUCCESS

The Hurricanes are **6**-3 in the ACC Tournament the past four years after going 3-10 their first 10 years in the league.

DISHING OUT DIMES

Keyanna Harris had a career-high eight (8) assists versus Wake Forest, tied for the most by a Hurricane in 2017-18.

GET HOT, STAY HOT

Miami has won **10** of its last 13 games, including six of its past seven contests away from the Watsco Center. 10

DOUBLE-DIGIT W's

Miami, Duke and Florida State are the only teams with **10**-plus ACC victories in six of the past eight years. 10

DOMINANT DOWN LOW

In the paint, the Hurricanes have outscored opponents by **10.4** 312 points this year, good for a +**10.4** margin, and have led in paint scoring in 21 of their 30 outings, tying in another.

The Hurricanes have recorded **20**-plus wins in eight of the 20 past nine seasons after doing so once in the prior 16 years.

LOCKDOWN DEFENSE

The **43** points the Hurricanes allowed at Boston College are the fewest they have ever conceded in an ACC road game. 43

CONSISTENT CANES

With a 180-77 record since the start of the 2010-11 season, .**700** Miami's .**700** winning percentage is the third-best of any team that has been in the ACC for that entire stretch.

2017-18 SCHEDULE

DATE	ORRONENT	TIME (CCODE CTIV)
DATE <i>OCT. 31</i>	OPPONENT	TIME/SCORE (TV)
NOV. 10	NOVA SOUTHEASTERN (EXHIB.) [RV/24] FIU	W, 102-47 (ACCN Extra) W, 77-69 (ACCN Extra)
NOV. 10	[RV/24] FIG [RV/24] VERMONT	W, 77-69 (ACCN Extra)
Nov. 12	[RV/24] vERMON	L, 67-61 (Pac-12 Plus)
NOV. 21	[/24] NEW ORLEANS	W, 76-46 (ACCN Extra)
NOV. 24	[/RV] MAINE^	W, 80-70 (ACCN Extra)
NOV. 26	[/RV] 15/15 MARYLAND^	L, 79-71 (ACCN Extra)
NOV. 30	I/RV1 RV/RV MICHIGAN STATE!	
DEC. 3	[/RV] ST. JOHN'S	L, 74-64 (ACCN Extra)
DEC. 10	20/23 KENTUCKY	W, 65-54 (ACCN Extra)
DEC. 15	[/RV] ALABAMA STATE	W, 79-31 (ACCN Extra)
Dec. 18	[/RV] vs. Sacramento State%	W, 82-56 (<i>Facebook</i>)
Dec. 20	[/RV] vs. Southern Illinois%	W, 75-65 (<i>Facebook</i>)
DEC. 28	BETHUNE-COOKMAN	W, 85-39 (ACCN Extra)
DEC. 31	14/15 DUKE*	W, 51-48 (RSN)
Jan. 4	[RV/RV] at 2/2 Notre Dame*	L, 83-76 (ACCN Extra)
JAN. 7	[RV/RV] WAKE FOREST*	L, 61-50 (ACCN Extra)
Jan. 11	at 13/12 Florida State*	L, 105-67 (RSN)
Jan. 14 JAN. 18	at Clemson*	W, 72-60 (ACCN Extra)
Jan. 18 Jan. 21	RV/RV SYRACUSE* at Boston College*	W, 72-67 (RSN) W, 65-43 (ACCN Extra)
JAN. 25	[/RV] 4/4 LOUISVILLE*	L, 84-74 (ACCN Extra)
Jan. 28	[/RV] at Virginia Tech*	W, 82-78 (ACCN Extra)
Feb. 4	[/RV] at North Carolina*	W, 92-72 (ACCN Extra)
FEB. 8	[/RV] 23/23 NC STATE*	W, 52-48 (ACCN Extra)
FEB. 11	[/RV] 12/12 FLORIDA STATE*	L, 91-71 (ESPN2)
FEB. 15	[RV/RV] PITTSBURGH*	W, 82-58 (ACCN Extra)
Feb. 18	[RV/RV] at/RV Virginia*	W, 77-62 (RSN)
Feb. 22	[RV/RV] at Georgia Tech*	L, 70-51 (RSN)
Feb. 25	[RV/RV] VIRGINIA TECH*	W, 76-46 (ACCN Extra)
March 1	[RV/RV] vs. Wake Forest+	W, 68-60 (RSN)
March 2	[RV/RV] vs. 11/11 Florida State+	8 p.m. (RSN)
BOLD CAPS - home game, played at the Watsco Center in Coral Gables, Fla. [#/#] - Miami's Associated Press Poll/USA TODAY Coaches Poll rankings		

- * ACC game
- Miami Thanksgiving Tournament (Coral Gables, Fla.)
- ! Big Ten/ACC Challenge (Coral Gables, Fla.)
- % Puerto Rico Classic (Trujillo Alto, P.R.)
- ACC Tournament (Greensboro, N.C.)

All times Eastern and subject to change

GAME 31 | MARCH 2, 2018 • 8 P.M. ET • GREENSBORO, N.C.



RV/RV [6] MIAMI HURRICANES (21-9, 10-6 ACC)

Head Coach: Katie Meier (Duke, 1989 [B.A.], 1990 [M.A.]) **Record at UM:** 252-161 (13th season), **Career Record:** 328-206 (17th season)



11/11 [3] FLORIDA STATE SEMINOLES (24-5, 12-4 ACC)



Head Coach: Sue Semrau (UC-San Diego, 1985) Record at FSU: 403-238 (21st season), Career Record: 403-238 (21st season)

SERIES HISTORY

The Hurricanes are 14-43 all-time against the Seminoles, including 2-2 in ACC Tournament action, with their last two series wins coming in the event. Most recently, Florida State earned a 91-71 road win on Feb. 11, 2018.

REPORT AST INFORMATION

RSN/ACCN Extra • Play-by-Play: Tom Werme • Color: Debbie Antonelli | FOX Sports Sun | http://gocan.es/2FFREYI WVUM 90.5 FM • Matt Walter | WVUM.org

NEWS & NOTES

FAMILIAR FOES

This is the fifth time in six years Miami meets Florida State in the ACC Tournament to tie the Seminoles with Georgia Tech for its most common foe in the event. Florida State won the first two games, Miami the past two.

THIRD TIME HAS BEEN THE CHARM

This is the third year in a row Miami plays a top-11 Florida State team in the ACC Tournament quarterfinals after dropping both regular season meetings. The Hurricanes upset the Seminoles, 56-54, in 2017 and 74-56 in 2016.

ACC Accolades

For the third time—first since 2011-12—three Hurricanes got ACC postseason honors. Erykah Davenport was a Second Team All-ACC pick by the Blue Ribbon Panel and ACC Coaches. Mykea Gray earned All-Freshman Team distinction from both and Kelsey Marshall garnered the accolade from the former. It is the first time, in any league, two Hurricanes made the all-freshman team and they are the third and fourth to do so in the ACC.

Of the 28 games she has played at least 10 minutes this year, Erykah Davenport has led Miami in rebounding 19 times, doing so outright on 17 occasions. She has paced the Hurricanes in scoring 12 times, solely atop the list in 11 games. The senior has 10 double-doubles, tied for fifth in the ACC. Davenport has double-digit points 20 times, with 20-plus in seven outings, and 10-plus boards 11 times, the last mark tied for fourth in the ACC. She is fifth in the league with 8.5 rebounds per game and ranks second with 3.4 offensive boards per contest.

QUITE THE QUARTET

Miami's Katie Meier, Jim Larrañaga, Mark Richt and Jim Morris form the lone group of active coaches in their respective sports at the same school who have all won ACC Coach of the Year. It is the sixth such occurrence—fifth different school—in league history in those four sports and first since Florida State and Virginia in 2009.

Miami has made the postseason in eight straight seasons, far more than doubling the previous program record (2002-04) and surpassing its total (six) from the prior 16 years. Additionally, the Hurricanes have reached the NCAA Tournament six times in the last seven years after making three appearances in the previous 17 seasons.

The Seminoles, currently 24-5 (12-4 ACC), who had a double-bye, are one of three teams with two First Team All-ACC players. Senior forward Shakayla Thomas ranks seventh in the conference with 17.3 points per game.

PROJECTED STARTERS

Kevanna Harris 6-0 | F | Sr. Riviera Beach, Fla.



CAREER HIGHS Points: 17 Rebounds: 10

Steals: 6 Blocks: 2 Assists: 8 Minutes: 35

Endia Banks 5-9 | G | Fr. Duluth, Ga.

CAREER HIGHS Points: 15

Steals: 3 Rebounds: 8 Blocks: 1 Minutes: 36 Assists: 8

Mykea Gray 5-4 | G | Fr. Upper Marlboro, Md.

CAREER HIGHS Points: 27

Steals: 4 Rebounds: 7 Blocks: 0 Minutes: 35 Assists: 5

Emese Hof 6-3 | F/C | Jr. Utrecht, Netherlands

6-2 | F/C | Sr.

Decatur, Ga.

Erykah Davenport



CAREER HIGHS Points: 26

Steals: 4 Rebounds: 15 Blocks: 4 Assists: 4 Minutes: 33

CAREER HIGHS

Points: 24 Rebounds: 19 Assists: 4

Steals: 6 Blocks: 5 Minutes: 35

ROSTER BREAKDOWN

MIIMED		ROSTER
NUMER	IL.AL	KUSTEK

NO.	NAME	POS	HT	CL	HOMETOWN / LAST SCHOOL
0	Keyanna Harris	F	6-0	Sr.	Riviera Beach, Fla. / William T. Dwyer
1	Laura Cornelius	G	5-8	Jr.	Groningen, Netherlands / Caland Lyceum
3	Endia Banks	G	5-9	Fr.	Duluth, Ga. / Duluth
4	Shaneese Bailey	G/F	5-9	RSr.	Callahan, Fla. / Florida Atlantic / University Christian School
5	Mykea Gray	G	5-4	Fr.	Upper Marlboro, Md. / National Christian Academy
12	Sarah Mortensen	G/F	6-1	So.	Copenhagen, Denmark / Long Island Luthern (N.Y.)
13	Taylor Mason	G	5-9	Fr.	Decatur, Ga. / Norcross
15	Neydja Petithomme	G	5-8	Sr.	Boca Raton, Fla. / Auburn / Grandview Prep
20	Kelsey Marshall	G	5-9	Fr.	Davie, Fla. / Miami Country Day School
21	Emese Hof	F/C	6-3	Jr.	Utrecht, Netherlands / Caland Lyceum
23	Rebecca Ripley	G/F	6-0	Fr.	Stratham, N.H. / New Hampton School
25	Khaila Prather	F	6-1	Sr.	Upper Marlboro, Md. / Riverdale Baptist
30	Erykah Davenport	F/C	6-2	Sr.	Decatur, Ga. / Tucker
32	Beatrice Mompremier	F	6-4	Jr.	Miami, Fla. / Baylor / Miami Senior
51	Serena-Lynn Geldof	С	6-6	So.	Ostend, Belgium / KA Redingenhof Leuven
VIDHVBEI	ICAI DOSTED				

ALPHABETICAL ROSTER

NO.	NAME	POS	HT	CL	HOMETOWN / LAST SCHOOL
4	Shaneese Bailey	G/F	5-9	RSr.	Callahan, Fla. / Florida Atlantic / University Christian School
3	Endia Banks	G	5-9	Fr.	Duluth, Ga. / Duluth
1	Laura Cornelius	G	5-8	Jr.	Groningen, Netherlands / Caland Lycecum
30	Erykah Davenport	F/C	6-2	Sr.	Decatur, Ga. / Tucker
51	Serena-Lynn Geldof	C	6-6	So.	Ostend, Belgium / KA Redingenhof Leuven
5	Mykea Gray	G	5-4	Fr.	Upper Marlboro, Md. / National Christian Academy
0	Keyanna Harris	F	6-0	Sr.	Riviera Beach, Fla. / William T. Dwyer
21	Emese Hof	F/C	6-3	Jr.	Utrecht, Netherlands / Caland Lyceum
20	Kelsey Marshall	G	5-9	Fr.	Davie, Fla. / Miami Country Day School
13	Taylor Mason	G	5-9	Fr.	Decatur, Ga. / Norcross
32	Beatrice Mompremier	F	6-4	Jr.	Miami, Fla. / Baylor / Miami Senior
12	Sarah Mortensen	G/F	6-1	So.	Copenhagen, Denmark / Long Island Luthern (N.Y.)
15	Neydja Petithomme	G	5-8	Sr.	Boca Raton, Fla. / Auburn / Grandview Prep
25	Khaila Prather	F	6-1	Sr.	Upper Marlboro, Md. / Riverdale Baptist
23	Rebecca Ripley	G/F	6-0	Fr.	Stratham, N.H. / New Hampton School

Head Coach: Katie Meier (Duke '89 [B.A] & '90 [M.A.], 13th season)

Assistant Coach: Octavia Blue (Miami '98, sixth season) **Assistant Coach:** Tia Jackson (lowa '95, third season)

Assistant Coach: Fitzroy Anthony (Palm Beach Atlantic '08, third season))

Director of Basketball Operations & Special Projects: Margie Gill (Florida '03, fourth season)

Director of Basketball Operations / Coordinator of Recruiting: Lonnette Hall (Cal State Northridge '94, 11th season)

Coordinator of Video Operations: Michael Whalen (Ohio State '16, second season) Assistant Video Coordinator: Jay Carroll (North Carolina '16, first season) Coordinator of Program & Player Development: Sakellie Daniels (Charlotte '06, first season)

Athletic Trainer: Natalie Fontela (Miami '13, third season)

Strength & Conditioning Coach: Kristin Zdanczewicz (UW-Whitewater '03, first season)

RETURNEES (9)

No. 0	Keyanna Harris
No. 1	Laura Cornelius
No. 4	Shaneese Bailey
No. 12	Sarah Mortensen
No. 15	Neydja Petithomme
No. 21	Emese Hof
No. 25	Khaila Prather
No. 30	Erykah Davenport
No. 51	Serena-Lynn Geldof

FRESHMEN (5)

No. 3	Endia Banks
No. 5	Mykea Gray
No. 13	Taylor Mason
No. 20	Kelsey Marshall
No. 23	Rebecca Ripley

SOPHOMORES (2)

No. 12	Sarah Mortensen
No. 51	Serena-Lynn Geldof

JUNIORS (3)

No. 1	Laura Corneliu
No. 21	Emese Hof

Beatrice Mompremier (redshirting as a transfer)

SENIORS

No. 0	Keyanna Harris
No. 4	Shaneese Bailey (redsh
No. 15	Neydja Petithomme
No. 25	Khaila Prather
No. 30	Ervkah Davenport

GEOGRAPHIC BREAKDOWN

FLORIDA (5)

No. 0	Keyanna Harris
No. 4	Shaneese Bailey
No. 15	Neydja Petithomme
No. 20	Kelsey Marshall
No. 32	Beatrice Mompremie

GEORGIA (3)

OLUNO	n (3)
No. 3	Endia Banks
No. 13	Taylor Mason
No. 30	Erykah Davenport

MARYLAND (2)

No. 5	Mykea Gray
No. 25	Khaila Prather

NETHERI ANDS (2)

No. 1	Laura Cornelius
No. 21	Emese Hof

BELGIUM (1)

Serena-Lynn Geldof

DENMARK (1)

No. 12 Sarah Mortensen

NEW HAMPSHIRE (1)

No. 23 Rebecca Ripley

NEWCOMERS (6)

No. 3	Endia Banks
No. 5	Mykea Gray
No. 13	Taylor Mason
No. 20	Kelsey Marshall
No. 23	Rebecca Ripley
No. 32	Beatrice Mompremier (redshirting as a transfer)

PRONUNCIATION GUIDE

Katie **Meier**: MY-Urr **Sakellie** Daniels: Suh-KELLY Kristin **Zdanczewicz**: Zuh-DAN-Sih-Vich **Shaneese** Bailey: Shuh-NEESE

Endia Banks: IN-Dee-Uh **Erykah** Davenport: Erica Mykea Gray: My-KEY-Uh Keyanna Harris: Key-AH-Nuh Emese Hof: Uh-MASE-Uh HOFF

Neydja Petithomme: NEE-Zhuh PET-Ee-Home

Khaila Prather: KAY-Luh PRAY-Thur

Beatrice Mompremier: BEE-Uh-Triss MOM-Prih-Meer

PLAYER SPOTLIGHTS



#O KEYANNA HARRIS SR • F • 6-0 • Riviera Beach, Fla.

	GP-GS	PPG	RPG	APG	MPG
2017-18	30-16	6.9	4.3	2.4	23.8
CAREER	118-43	4.1	2.7	1.1	16.0



#1 LAURA CORNELIUS
JR • G • 5-8 • Groningen, Netherlands

			. ,		
	GP-GS	PPG	RPG	APG	MPG
2017-18	-	-	-	-	-
CAREER	64-6	6.8	2.6	2.7	24.0



#3 ENDIA BANKS FR • G • 5-9 • Duluth, Ga.

	GP-GS	PPG	RPG	APG	MPG
2017-18	30-30	7.5	4.3	2.7	25.9
CAREER	30-30	7.5	4.3	2.7	25.9



#4 SHANEESE BAILEY RSR • G/F • 5-9 • Callahan, Fla.

	GP-GS	PPG	RPG	APG	MPG
2017-18	28-19	7.7	3.7	1.0	21.9
CAREER	120-53	8.1	3.5	0.7	17.5



#5 MYKEA GRAY
FR • G • 5-4 • Upper Marlboro, Md.

	GP-GS	PPG	RPG	APG	MPG
2017-18	30-30	11.6	1.7	2.3	25.6
CAREER	30-30	11.6	1.7	2.3	25.6



#12 SARAH MORTENSEN SO • G/F • 6-1 • Copenhagen, Denmark

	GP-GS	PPG	RPG	APG	MPG
2017-18	24-5	3.9	2.3	0.3	14.0
CAREER	54-5	3.1	1.9	0.4	10.2



#13 TAYLOR MASON FR • G • 5-9 • Decatur, Ga.

	GP-GS	PPG	RPG	APG	MPG
2017-18	30-0	2.6	1.5	0.8	12.6
CAREER	30-0	2.6	1.5	0.8	12.6



#15 NEYDJA PETITHOMME SR • G • 5-8 • Boca Raton, Fla.

	GP-GS	PPG	RPG	APG	MPG
2017-18	21-0	3.2	1.5	1.7	13.4
CAREER	59-16	4.1	1.7	2.3	16.6



#20 KELSEY MARSHALL FR • G • 5-9 • Davie, Fla.

	GP-GS	PPG	RPG	APG	MPG
2017-18	29-0	8.3	2.3	1.3	19.7
CAREER	29-0	8.3	2.3	1.3	19.7



#21 EMESE HOF
JR • F/C • 6-3 • Utrecht, Netherlands

	GP-GS	PPG	RPG	APG	MPG
2017-18	27-23	8.3	5.5	1.0	21.8
CAREER	91-38	7.8	5.0	0.8	19.0



#23 REBECCA RIPLEY FR • G/F • 6-0 • Stratham, N.H.

	GP-GS	PPG	RPG	APG	MPG
2017-18	-	-	-	-	-
CAREER	-	-	-	-	-



#25 KHAILA PRATHER
SR • F • 6-1 • Upper Mariboro, Md.

	GP-GS	PPG	RPG	APG	MPG				
2017-18	2017-18 -		-	-	-				
CAREER	93-2	1.7	2.8	0.1	10.4				



#30 ERYKAH DAVENPORT SR • F/C • 6-2 • Decatur, Ga.

	GP-GS	PPG	RPG	APG	MPG			
2017-18	29-29	12.3	8.5	1.0	25.5			
CAREER	128-80	7.0	5.5	0.5	18.3			



#32 BEATRICE MOMPREMIER
JR • F • 6-4 • Miami, Fla.

	GP-GS	PPG	RPG	APG	MPG						
2017-18	-	-	-	-	-						
CAREER	70-36	7.7	6.3	0.6	14.7						



#51 SERENA-LYNN GELDOF SO • C • 6-6 • Ostend, Belgium

				RPG APG 2.2 0.2	
	GP-GS	PPG	RPG	APG	MPG
2017-18	26-0	2.8	2.2	0.2	9.0
CAREER	38-0	2.4	1.9	0.1	7.5



UPCOMING CAREER MILESTONES

Erykah Davenport is seven steals away from 150 . . . **Mykea Gray** is two points away from 350 . . . **Keyanna Harris** is five steals away from 150 and 15 points from 500 . . . **Emese Hof** is five made field goals away from 300 and 20 minutes played from 1,750 . . . **Kelsey Marshall** is one made 3-pointer away from 50 and eight points from 250.

STARTING LINEUPS

The Hurricanes have used five starting lineups thus far in 2017-18.

- ~ Banks/Davenport/Gray/Harris/Mortensen: 4-1 (most recent: 11/24/17)
- ~ Banks/Davenport/Gray/Harris/Hof: 5-3 (most recent: 3/1/18)
- ~ Bailey/Banks/Davenport/Gray/Hof: 10-4 (most recent: 2/11/18)
- ~ Bailey/Banks/Gray/Harris/Hof: 1-0 (most recent: 12/20/17)
- ~ Bailey/Banks/Davenport/Gray/Harris: 1-1 (most recent: 1/25/18)

ALL IN THE FAMILY

Four Hurricanes, three of whom are newcomers, have older brothers who play(ed) college basketball. Kelsey Marshall's brother, Khyle, was a three-year starter at Butler and made the 2011 NCAA title game. Taylor Mason's brother, Nate, is a senior at Minnesota and was a First Team All-Big Ten pick in 2016-17. Beatrice Mompremier's brother, Wadly, is a senior at Arkansas-Little Rock after playing three seasons at Ohio. Sarah Mortensen's brother, Daniel, is a junior at Barry and made the SSC All-Newcomer Team last year after transferring from Wright State. Both of Mortensen's parents also played basketball growing up. In addition. four other Miami players have direct relatives who play(ed) basketball. Keyanna Harris' sister, Shamar, played at Lynn. Emese Hof's parents both played and her sister, Roos, is a professional player in the Netherlands. Khaila Prather's father, Craig, was a teammate of David Robinson at Navy and was on the 1986-87 team that went 30-5. Rebecca Ripley's mother, Jen, played at UMass Dartmouth. Eight of the 15 Hurricanes have a sibling and/or parent who played basketball in college and/or professionally.

FROM NEAR AND FAR

Miami has four players from South Florida in Keyanna Harris (Riviera Beach), Kelsey Marshall (Davie), Beatrice Mompremier (Miami) and Neydja Petithomme (Boca Raton), plus a fifth in-state player in Shaneese Bailey (Callahan). The Hurricanes also have four players born outside the United States in Laura Cornelius (Netherlands), Serena-Lynn Geldof (Belgium), Emese Hof (Netherlands) and Sarah Mortensen (Denmark).

MAYOR JAMES

Miami's all-time leading scorer, Tamara James, is the mayor of Dania Beach, Fla. In 2006, the three-time conference scoring champion and UMSHoF member was an All-American and went No. 8 in the WNBA Draft.

TV TIME

This season, for the first time ever, all of Miami's games will be televised, with five set to be on RSN and one on ESPN2. Additionally, for the third straight year, each of the Hurricanes' home games will be broadcast live.

PRESEASON PICKS

Miami was one of seven schools—four were from the ACC—with its men's and women's basketball teams in the preseason USA TODAY Coaches Poll, along with Baylor, Duke, Louisville, Notre Dame, UCLA and West Virginia.

ERYKAH'S ACCOLADE

Erykah Davenport was one of 20 power forwards—three were from the ACC—named to the Katrina McClain Award Watch List before the season.

RECORDS AGAINST 2017-18 OPPONENTS

OPPONENT	RECORD	STREAK	LAST MEETING
FIU	35-22	W3	12/16/16, W, 69-49, away
Vermont	n/a	n/a	n/a
Colorado	n/a	n/a	n/a
New Orleans	1-0	W1	11/26/84, W, 77-57, neutral
Maine	2-2	W1	12/20/16, W, 76-51, home
Maryland	5-10	L2	2/13/14, L, 67-52, home
Michigan State	2-2	W1	12/1/11, W, 76-60, away
St. John's	19-6	W9	11/20/16, W, 62-50, away
Kentucky	1-6	L2	11/11/16, L, 82-66, away
Alabama State	n/a	n/a	n/a
Sacramento State	n/a	n/a	n/a
Southern Illinois	1-0	W1	12/20/95, W, 70-61, home
Bethune-Cookman	8-1	W6	11/15/15, W, 55-47, home
Duke	2-14	L2	3/4/17, L, 57-52, neutral (ACCT)
Notre Dame	4-18	L4	1/8/17, L, 67-55, home
Wake Forest	10-8	W2	2/2/17, W, 79-56, away
Florida State	14-41	W1	3/3/17, W, 56-54, neutral (ACCT)
Clemson	10-6	W3	2/12/17, W, 81-57, home
Syracuse	18-9	L2	1/22/17, L, 81-48, away
Boston College	26-17	W3	1/29/17, W, 58-51, home
Louisville	1-3	L3	1/15/17, L, 63-59, away
Virginia Tech	18-7	W12	2/23/17, W, 79-68, away
North Carolina	8-13	W2	1/26/17, W, 100-88, home
NC State	10-10	W2	1/5/17, W, 67-64, away
Pittsburgh	20-9	W3	1/2/17, W, 82-50, away
Virginia	8-9	W1	2/9/17, W, 63-52, home
Georgia Tech All information is as of th	15-13 e start of the 2017	W4 -18 season	3/2/17, W, 87-71, neutral (ACCT)

MEIER AT MIAMI

One of two coaches with over 200 wins at Miami, Katie Meier has led the team to a 202-91 (.689) mark since 2009-10, including 180-77 (.700) since 2010-11. Her nine postseason appearances in 12 seasons with the Hurricanes are two fewer than the program's six other coaches combined for in 33 years.

WELCOME TO THE HALL

Katie Meier was a part of the University of Miami Sports Hall of Fame's Class of 2017. The fourth Miami basketball coach, male or female, to be in inducted, Meier was joined by Ryan Braun, Jeremy Shockey and six others in the class. She is one of five female coaches in the UMSHoF, three of whom are still active at Miami. Chanivia Broussard (2000-04) will soon become the 10th former Miami women's basketball player to make the UMSHoF, as one of nine Class of 2018 honorees, along with Frank Gore, Devin Hester, John Salmons and five other greats.

MEIER'S PROCANES

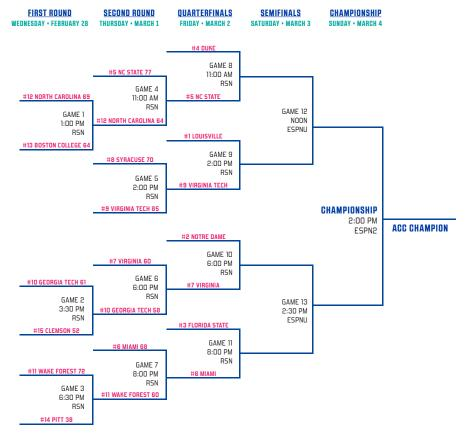
Twenty of Katie Meier's players at Miami have played professionally: Diane Barnes, Maria Brown, Charmaine Clark, LaToya Drake, Keyona Hayes, Tamara James, Shenise Johnson, Suriya McGuire, Adrienne Motley, Laura Quevedo, Maurita Reid, Necole Sterling, Morgan Stroman, Renee Taylor, Jessica Thomas, Carla Williams, Jassany Williams, Riquna Williams, Shawnice Wilson and Stefanie Yderstrom. Of those 20, James, Johnson and Williams have all played in WNBA regular season games. Motley was also a WNBA draftee, while Hayes, Thomas and Wilson signed WNBA contracts.

DIFFERENT DYNAMIC

In 2016-17, Miami returned over 90 percent of its scoring, rebounding and blocks and at least 80 percent of its assists, steals and starts. This year, it brought back under 70 percent in all those areas, including below 45 percent in half of them.



2018 ACC WOMEN'S BASKETBALL TOURNAMENT



The ACC's Regional Sports Networks for the 2017-18 season are comprised of FDX Sports South, FDX Sports Southeast, FDX Sports Florida, FDX Sports Sun, FDX Sports Midwest, FDX Sports Indiana, NESN, YES Network, CSN Mid Atlantic and ATGT Sportsnet Pittsburgh. All games will also be available via the FDX Sports Go and ESPN apps but are subject to blackout.

GREENSBORO COLISEUM | FEBRUARY 28-MARCH 4 | #ACCWBB | @ACCWBB | THEACC.COM

CAREER CONFERNCE TOURNAMENT STATS

NAME GP GS FG **3P** FT MPG PPG RPG APG Endia Banks 1 3-8 0-2 2-2 24.0 8.0 3.0 0.0 Shaneese Bailey[^] 6 1 18-26 1-2 10-12 15.3 7.8 2.8 1.2 9 7 21-47 0-0 10-18 18.7 5.8 0.2 Erykah Davenport 4.7 Serena-Lvnn Geldof 1 0 0-0 0-0 0-0 0.0 +0.0 0.0 0.0 2-5 1-2 9.0 2.0 Mykea Gray 1 1 3-8 34.0 2.0 Kevanna Harris 7 9-23 0-5 8-10 16.9 3.7 1.9 1.6 4 **Emese Hof** 7 1 33-51 0-0 8-11 21.9 10.6 3.4 0.6 Kelsey Marshall 1 0 1-2 1-2 0-0 17.0 3.0 1.0 0.0 0 0-00-00-010.0 0.0 1.0 0.0 **Taylor Mason** 1 Sarah Mortensen 0 3-4 1-1 0-0 3.8 1.8 0.5 0.0

BREAKDOWN

As a...

- ~ Higher seed: 6-4
- ~ Lower seed: 3-9
- ~ No. 6 seed: 1-1
- ~ Top-six seed: 5-5
- ~ Single-digit seed: 9-9

Against . . .

- ~ No. 3 seeds: 0-1
- ~ Florida State: 2-2
- ~ Single-digit seeds: 4-12

MIAMI IN THE ACC TOURNAMENT (9-13)

2004-05 (No. 9 seed)

W, 60-58 vs. No. 8 Georgia Tech L, 64-57 vs. No. 1 North Carolina

2005-06 (No. 6 seed)

L. 79-62 vs. No. 11 Georgia Tech

2006-07 (No. 11 seed)

L, 66-52 vs. No. 6 Georgia Tech

2007-08 (No. 12 seed)

L, 76-49 vs. No. 5 Georgia Tech

2008-09 (No. 10 seed)

L, 76-59 vs. No. 7 Boston College

2009-10 (No. 12 seed)

L, 66-65 (OT) vs. No. 5 Wake Forest

2010-11 (No. 2 seed)

W, 93-85 vs. No. 10 NC State L. 83-57 vs. No. 6 North Carolina

2011-12 (No. 2 seed)

L, 81-74 vs. No. 7 Wake Forest

2012-13 (No. 5 seed)

W, 45-39 vs. No. 12 Virginia Tech L. 70-58 vs. No. 4 Florida State

2013-14 (No. 8 seed)

L, 72-67 (OT) vs. No. 9 Florida State

2014-15 (No. 8 seed)

W, 62-52 vs. No. 9 Virginia L, 77-61 vs. No. 1 Notre Dame

2015-16 (No. 5 seed)

W, 77-55 vs. No. 12 Pittsburgh W, 74-56 vs. No. 4 Florida State L. 78-67 vs. No. 1 Notre Dame

2016-17 (No. 7 seed)

W, 87-71 vs. No. 10 Georgia Tech W, 56-54 vs. No. 2 Florida State L, 57-52 vs. No. 3 Duke

2017-18 (No. 6 seed)

W, 68-60 vs. No. 11 Wake Forest

OVERALL RECORD

Miami posted a 14-11 record in BIG EAST Tournament play from 1992-2004, winning the title in 1992 and 1993. The Hurricanes went 3-0 in the NSWAC Tournament in 1991 to win the trophy. Overall, Miami is 26-24 in 28 conference tournaments in three different leagues.

^{^ =} includes C-USA Tournament Only those playing in the 2018 ACC Tournament are listed

TREMENDOUS TRIO

Three members of Miami's 2016-17 senior class—Keyona Hayes, Adrienne Motley and Jessica Thomas—signed WNBA contracts, becoming the first graduating trio in program history to do so. They were also the second trio of active Hurricanes to all have 1,000 points, finishing their careers with a combined total of 4,266. Motley and Thomas, All-ACC honorees who went on to be teammates in Sweden, placed sixth and No. 16, respectively, on the Hurricanes' all-time scoring list. Meanwhile, Hayes ended her career at No. 21 on the Hurricanes' leaderboard. Each finished top-10 all-time at Miami in at least three statistical categories. In both 2015-16 and 2016-17, Hayes, Motley and Thomas were Miami's top three scorers, averaging a combined 36.6 points per game last year and 36.5 the prior season. The three also combined for 194 of a possible 198 starts the past two years.

TWO YEARS TO REMEMBER

During the 2015-16 and 2016-17 seasons, the Miami men's and women's basketball teams combined to go 96-38, a .716 winning percentage. The 96 victories tied with 2011-12 and 2012-13 for the most the two teams have combined to post in a two-year span. The .716 mark ranks second behind 2011-12 and 2013-13 (.722) for the best two-year winning percentage between the two. In addition, 2015-16 and 2016-17 was the first time both Miami teams reached the NCAA Tournament in back-to-back campaigns.

WATSCO CENTER

After 13-plus years as the BankUnited Center, Miami's on-campus arena is now the Watsco Center. Watsco, Inc., based in Miami, is traded on the NYSE and is the largest distributor of air conditioning, heating and refrigeration products with annual sales of more than \$4 billion, 5,000 employees and 563 locations in North America. Watsco has provided funding to Miami since the 1990s through its "Watsco's Kids" program, giving kids in the community free access to performance arts, sports and other events at UM.

FACILITY UPGRADES

The Miami basketball facility has undergone a multimillion-dollar renovation. The project featured upgrades to the locker rooms, student-athlete lounges, office spaces, weight room, practice facility hallways and concourse. The coaches' offices and hallways of the facility now showcase highlights from great moments in program history, plus photos of select stars from both the men's and women's teams. Also on display are large-scale images of UM's ProCanes, as well as the newest Miami adidas gear. The players' lounge has a gaming center with couches and televisions. The walls of the practice facility show photos of celebrity Canes fans throwing up the U. Student-athletes have custom lockers and the sound system in the locker room, film room, lounges and coaches' offices were upgraded, too. The concourse features a variety of changes and has new displays.

HERE TO STAY

On April 10, 2017, Miami Director of Athletics Blake James announced a three-year contract extension for Katie Meier through the 2023-24 season.

PRESEASON POLL

The Hurricanes have played six games this season against teams in the top 15 of the preseason USA TODAY Coaches Poll. Below is the full poll, in which Miami was No. 24, with the Hurricanes' 2017-18 opponents listed in bold.

2017-18	8 opponents listed in bold.
1.	Connecticut
2.	South Carolina
3.	Baylor
4.	Mississippi State
5.	Notre Dame
6.	Texas
7.	UCLA
8.	Ohio State
9.	Stanford
10.	Louisville
11.	Oregon
12.	Duke
13.	Maryland
14.	Florida State (two meetings)
15.	West Virginia

15. West Virginia16. Missouri

17. Oregon State18. Tennessee

19. Marquette

20. DePaul

21. Oklahoma22. USF

23. Michigan

24. Miami T- 25. California

T-25. Washington

Miami has also has eight games against teams that received votes in the preseason USA TODAY Coaches Poll: Georgia Tech, Kentucky, Michigan State, NC State, Syracuse, Virginia and Virginia Tech (two meetings).

NEW AT THE U

Miami has three newcomers on its staff this year. Jay Carroll joins the fold as the assistant video coordinator, while Sakellie Daniels, who played for Katie Meier at Charlotte, is now the coordinator of program & player development and Kristin Zdanczewicz is the strength & conditioning coach.

FINAL ACC STANDINGS

Miami tied for sixth in the ACC this season. It marked the eighth straight year the Hurricanes ended top-eight in the standings and went at least .500 in ACC play and. It was also the six time in the last eight seasons Katie Meier led Miami to 10-plus ACC wins.

Louisville	15-1
Notre Dame	15-1
Florida State	12-4
Duke	11-5
NC State	11-5
Miami	10-6
Virginia	10-6
Syracuse	10-6
Virginia Tech	6-10
Georgia Tech	6-10
Wake Forest	5-11
North Carolina	4-12
Boston College	2-14
Pittsburgh	2-14
Clemson	1-15
	Notre Dame Florida State Duke NC State Miami Virginia Syracuse Virginia Tech Georgia Tech Wake Forest North Carolina Boston College Pittsburgh

ACC PRESEASON POLL

Miami was picked to finish fifth in the ACC this year by the Blue Ribbon Panel and eighth by the ACC Coaches. It marked the second straight year the Hurricanes were voted fifth by the Blue Ribbon Panel. Below are the preseason polls from both outlets, with the number of points and first place votes received.

#	BRP	COACH
1.	ND (858, 35)	ND (212, 8)
2.	UL (809, 5)	UL (205, 1)
3.	DU (799, 10)	DU (200, 3)
4.	FS (752, 10)	FS (188, 3)
5.	UM (515)	VA (148)
6.	VA (505)	GT (141)
7.	SU (497)	SU (122)
8.	ST (463)	UM (113)
9.	GT (456)	NC (103)
10.	NC (434)	ST (97)
11.	VT (334)	WF (90)
12.	WF (316)	VT (82)
13.	UP (193)	CU (43)
14.	CU (164)	UP (37)
15.	BC (86)	BC (19)

WELCOME TO THE U

Miami inked one player in the early signing period, officially adding 6-foot forward Jamir Huston to the program. A Cleveland native who attends John Hay High School, Huston is ranked by espnW HoopGurlz as the No. 14 wing prospect in the 2018 class.

FIVE FANTASTIC FRESHMEN

Miami's 2017 signing class was one of the best in program history and includes five talented prospects. The group was ranked as a top-20 class by both ProspectsNation.com and espnW HoopGurlz. Four of Miami's signees were at least four-star, top-70 recruits according to both outlets, while all were four-star, top-125 players on at least one site.

- ~ Endia Banks, 5-9, Guard, Duluth, Ga.: ProspectsNation: 4 stars, No. 53 . . . espnW: 3 stars, unranked
- ~ Mykea Gray, 5-4, Guard, Upper Marlboro, Md.: ProspectsNation: 4 stars, No. 60 . . . espnW: 4 stars, No. 69
- ~ Kelsey Marshall, 5-9, Guard, Davie, Fla.: ProspectsNation: 4 stars, No. 90 . . . espnW: 5 stars, No. 44
- ~ Taylor Mason, 5-9, Guard, Decatur, Ga.: ProspectsNation: 4 stars, No. 82 . . . espnW: 4 stars, No. 66
- ~ Rebecca Ripley, 6-0, Guard/Forward, Stratham, N.H.: ProspectsNation: 4 stars, No. 125 . . . espnW: 3 stars, unranked

QUICK FACTS

UNIVERSITY INFORMATION Coral Gables, Fla. Location **Enrollment** 17.021 Founded 1925 Nickname Hurricanes Colors Orange (PMS 1665), Green (PMS 3435) and White President Dr. Julio Frenk **Director of Athletics** Blake James Conference Atlantic Coast Conference Arena / Capacity Watsco Center / 7.972 Ticket Office / Press Row 1-800-GO-CANES / 305-284-2111

COACHING STAFF Katie Meier (Duke, 1989 [B.A.], 1990 [M.A.]) **Head Coach** Record at Miami 252-161 (13th season) Career Record 328-206 (17th season) **Assistant Coach** Octavia Blue (Miami '98, sixth season) **Assistant Coach** Tia Jackson (Iowa '95, third season) Fitzroy Anthony (Palm Beach Atlantic '08, third season) **Assistant Coach Director of Ops / Coordinator of Recruiting** Lonnette Hall (Cal State Northridge '94, 11th season) **Director of Ops & Special Projects** Margie Gill (Florida '03, fourth season) Michael Whalen (Ohio State '16, second season) Coordinator of Video Operations **Assistant Video Coordinator** Jay Carroll (North Carolina '16, first season Coordinator of Program & Player Development Sakellie Daniels (Charlotte '06, first season) **Athletic Trainer** Natalie Fontela (Miami '13. third season) **Strength & Conditioning Coach** Kristin Zdanczewicz (UW-Whitewater '03, first season)

PROGRAM INFORMATION

First Year of Basketball All-Time Record All-Time ACC Record NCAA Tournament Appearance Last NCAA Tournament Oppon WNIT Appearances Last WNIT Opponent 2016-17 Overall Record Home / Away / Neutral ACC Record / Finish Letter Winners Returning / Los	ent		piac, 2017 (L, Six (1990,	103-10 8, '11, '12, '13, '15 85-78, Second '99, 2002, '06 (L, 70-63, Firs	d Round) (, 10, 14) t Round) 24-9 7-5 / 3-2 0-6 / 7th 9 / 5
Starters Returning / Lost Newcomers					2/3
RETURNING STARTERS	CL	POS	PPG	RPG	6 APG
Erykah Davenport	Sr.	F/C	6.8	4.9	0.4
Keyanna Harris	Sr.	F	4.8	3.5	1.0
KEY LOSSES (5.0+PPG)		POS	PPG	RPG	APG
Keyona Hayes (graduation)		F	10.3	6.1	1.2
Adrienne Motley (graduation)		G	13.3	12.9	2.7
Jessica Thomas (graduation)		G	13.0	2.4	3.9
RETURNING NUMBERS		AVG/NUN	1	PCT	
Points		32.2		.447	
Rebounds		25.5		.669	
Assists		5.8		.414	
Blocks		2.4		.661	
Steals		5.5		.586	
Starts		68 of 165		.412	
NEWCOMERS		POS	HT	CL	
Endia Banks		G	5-9	Fr.	
Mykea Gray		G	5-4	Fr.	
Kelsey Marshall		G	5-9	Fr.	
Taylor Mason		G	5-9	Fr.	
Beatrice Mompremier (redshirting	g as a trans	fer) F	6-4	Jr.	

EIGHT STRAIGHT POSTSEASON BERTHS

G/F

6-0

Fr

Miami has now made the postseason in each of the last eight years, far more than doubling the program's prior top streak of three, which was set from 2002 to 2004.

2009-10: WNIT Finals (22-14, 4-10 ACC)

2010-11: NCAA Tournament Second Round (28-5, 12-2 ACC) **2011-12:** NCAA Tournament Second Round (26-6, 14-2 ACC)

2012-13: NCAA Tournament First Round (21-11, 11-7 ACC)

2013-14: WNIT First Round (16-15, 8-8 ACC)

2014-15: NCAA Tournament Second Round (20-13, 8-8 ACC) **2015-16:** NCAA Tournament First Round (24-9, 10-6 ACC) **2016-17:** NCAA Tournament Second Round (24-9, 10-6 ACC)

THE LAST TIME IT HAPPENED...

TEAM SCORING

 Miami scored 100+ points
 100 vs. North Carolina (1/26/17)

 An opponent scored 100+ points
 105 by [13/12] Florida State (1/11/18)

 Miami scored 90-99 points
 92 at North Carolina (2/4/18)

 An opponent scored 90-99 points
 91 by [12/12] Florida State (2/11/18)

 Miami scored 80-89 points
 82 vs. Pittsburgh (2/15/18)

 An opponent scored 80-89 points
 84 by [4/4] Louisville (1/25/18)

MARGIN OF VICTORY

 Miami won by 50+ points
 51 vs. Illinois State (11/28/14)

 An opponent won by 50+ points
 58 by [1/1] Maryland (1/10/07)

 Miami won by 40-49 points
 46 vs. Bethune-Cookman (12/28/17)

 An opponent won by 40-49 points
 40 by [5/5] Maryland (1/31/08)

 Miami won by 30-39 points
 30 vs. Virginia Tech (2/25/18)

 An opponent won by 30-39 points
 38 by [13/12] Florida State (1/11/18)

OVERTIME

Miami won in overtime 94-89 (OT) at [9/10] Ohio State (12/1/16)

Miami lost in overtime 72-67 (OT) vs. Florida State (3/6/14)

RANKINGS

Miami defeated a ranked opponent 52-48 vs. [23/23] NC State (2/8/18) Miami lost to a ranked opponent 91-71 vs. [12/12] Florida State (2/211/18) Miami defeated a top 11-15 opponent 51-48 vs. [14/15] Duke (12/31/17) 91-71 vs. [12/12] Florida State (2/211/18) Miami lost to a top 11-15 opponent Miami defeated a top 6-10 opponent 56-54 vs. [8/12] Florida State (3/3/17) 63-59 at [9/8] Louisville (1/15/17) Miami lost to a top 6-10 opponent 78-63 vs. [4/4] Notre Dame (1/8/15) Miami defeated a top 5 opponent Miami lost to a top 5 opponent 84-74 vs. [4/4] Louisville (1/25/18)

POINTS

A UM player scored 40+ points
An opponent scored 40+ points
A UM player scored 30-39 points
A UM player scored 30-39 points
An opponent scored 30-39 points
30 by Adrienne Motley vs. Washington (3/20/15)
An opponent scored 30-39 points
31 by Paris Kea of North Carolina (2/4/18)

REBOUNDS

A UM player had 20+ rebounds
An opponent had 20+ rebounds
A UM player had 15-19 rebounds
A UM player had 15-19 rebounds
An opponent 15-19 rebounds

Assist

A UM player had 10+ assists 10 by Riquna Williams at Cornell (12/21/09) An opponent had 10+ assists 10 by Nausia Woolfolk of Florida State (2/11/18)

STEAL

A UM player had 5+ steals 5 by Erykah Davenport vs. Wake Forest (3/1/18) An opponent had 5+ steals 7 by Amber Campbell of Wake Forest (1/7/18)

BLOCKED SHOTS

A UM player had 5+ blocks 5 by Erykah Davenport at Loyola Chicago (11/21/15)
An opponent had 5+ blocks 6 by Brianna Turner of Notre Dame (2/14/16)

ATHLETICS COMMUNICATIONS

Assistant Director of Communications (Women's Basketball Primary) Alex Schwartz Phone C: 609-802-3674 / O: 305-284-3249 **Fmail** alexschwartz@miami.edu Twitter @AlexJSchwartz Communications Assistant (Women's Basketball Secondary) Teodor Handarov Phone / Email C: 757-332-1542 / txh480@miami.edu Athletics Website HurricaneSports.com Twitter @CanesWBB | @MiamiHurricanes **Coach Meier Twitter** @CoachKatieMeier Instagram @CanesWBB | @Miami Hurricanes /CanesWBB | /MiamiHurricanes Facebook Mailing Address 5821 San Amaro Drive, Coral Gables, FL 3314

Rebecca Ripley



HEAD COACH KATIE MEIER

13th Season | Duke, 1989 (B.A.) | Duke, 1990 (M.A.)

Hometown: Wheaton, III. | Head Coach: Charlotte, 2001-05 | Miami, 2005-present

MEIER'S CAREER

Assistant Coach

1993-94 **UNC** Asheville 1994-99 Tulane Associate Head Coach

Tulane

1999-2001

Head Coach

2001-05 Charlotte 2005-pres. Miami

EDUCATION

Wheaton Central High School, 1985 Duke University, 1989 B.A. English (Literature) Duke University, 1990 M.A. English (Teaching English)

NCAA APPEARANCES

2003 - Charlotte

2011 - Miami

2012 - Miami

2013 - Miami

2015 - Miami

2016 - Miami 2017 - Miami

WNIT APPEARANCES

2004 - Charlotte

2005 - Charlotte

2006 - Miami

2010 - Miami

2014 - Miami

PLAYING CAREER

Wheaton Central High School, 1981-85 Duke University, 1985-90 BBC Mini-Flat Waregem (Belgium), 1990-93

MISCELLANEOUS

ACC Rookie of the Year, 1986 GTE Academic All-American, 1988 First Team All-ACC, 1990 Kodak/WBCA District All-American, 1990 Duke Hall of Honor Inductee, 2002 C-USA Coach of the Year. 2003 WBCA Region 4 Coach of the Year, 2003 ACC Tournament Legend, 2006 ACC Coach of the Year, 2011 WBCA Region 2 Coach of the Year, 2011 AP National Coach of the Year, 2011 USA Basketball Coach of the Year, 2013

PERSONAL

Hometown: Wheaton, III.

Katie Meier completed her 12th season at the helm of the Hurricanes' women's basketball program in 2016-17. A well-known and respected figure in women's basketball with 16 years of head coaching experience, Meier has worked tirelessly to put her mark on Miami's program and to build a winning tradition.

In 2016-17, Meier guided her team to an eighth consecutive postseason, a sixth trip to the NCAA Tournament in the last seven years, and a seventh 20-plus win season in the last eight years, all extending program records. The Hurricanes finished with a 24-9 record, tied for the fifth-most wins in a single campaign in program history, and made the ACC Tournament semifinals for the second straight year.

Following the season, Meier was indcuted into the University of Miami Sports Hall of Fame, becoming the fourth basketball coach, male or female, to garner the prestigious honor.

In January 2014, Meier was named a co-recipient of the 2013 USA Basketball National Coach of the Year award after leading the USA U19 team to a gold medal and perfect 9-0 record at the 2013 FIBA U19 World Championship.

All of her hard work was rewarded after the 2010-11 season when she was named the Associated Press National Coach of the Year - sharing the award with Connecticut's Geno Auriemma and Stanford's Tara VanDerveer.

That season, Meier led the Hurricanes into the NCAA tournament for the first time since 2004 and their win over Gardner-Webb in the first round was the first tournament win for Miami since 1993. The Canes entered the 2010-11 season with high internal expectations, but were picked eighth in the Preseason ACC Poll after a season in which they were the No. 12 seed in the Atlantic Coast Conference Tournament.

However, the Hurricanes exceeded all of the outside expectations and, at one point, won 17 straight games. They were a perfect 20-0 inside the BankUnited Center and finished 12-2 in ACC play - earning their first regular season conference title since joining the league in 2004. As a reward, Meier was named the ACC Coach of the Year and later would be selected as the WBCA/RUSSELL ATHLETIC Region 2 Coach of the Year, as voted on by her peers.

Meier continued that success into the 2011-12 season, a year in which the Canes accomplished many firsts for the program. Miami defeated Maryland - the eventual ACC Tournament champ - twice during the regular season, the first when the Terrapins were ranked fifth in the nation. It was the first time in program history that the Hurricanes had defeated a top-five team. Later in the year, UM ascended to its highest ranking ever, also at No. 5.

The Hurricanes have proved to be formidable on the court in the BankUnited Center, as the 2011-12 season saw Miami go

undefeated at home for the second consecutive season. Their 16-0 mark on the year pushed the Canes record home win streak to 40 straight games. Only Stanford ended the season with a longer active streak.

For her dedication to the University of Miami and the athletic department, Meier was signed to a two-year contract extension, securing the Wheaton, III., native through the 2017-18 season. Prior to the 2014-15 season, Meier received another extension, through the 2020-21 campaign, and donated \$75,000 back to the school to go towards women's athletics as well as challenged to community to contribute as well.

Meier earned another well-deserved extension after a 2016-17 season that included the Hurricanes hosting NCAA Tournament play for the first time since 1993. The new deal added three years to her contract, which now runs through the 2023-24 season.

School

Miami

Overall

Charlotte

MEIER'S CAREER RECORDS

Years

2001-05

Overall

76-45

2005-pres. 252-161

Conference

36-20

99-99

328-206 135-119

Five people who have been assistants for Meier during her head coaching career have gone on to earn Division I head coaching positions: Lynn Bria (Stetson), Amanda Butler (Florida), Darrick Gibbs (North Florida), Carolyn Kieger (Marquette) and Stephanie McCormick (Western Carolina). Additionally, 20 of Meier's players at Miami have signed professional contracts after their college careers.

Through the 2016-17 campaign, Meier has a career record of 307-197, including a 231-152 mark at Miami.

A New Era

Hired April 19, 2005, Meier was appointed by then-Miami AD Paul Dee in front of national and local media, fans, alumni and support staff, signifying the beginning of

Following an unprecedented career as one of the greatest athletes to ever play in the Atlantic Coast Conference, Meier quickly established herself in the coaching ranks. Following an impressive four-year tenure as the head coach at Charlotte where she helped bring the 49er program into national prominence, Meier made it clear that her goal was to make Miami one of the premier women's basketball programs in the country.

Creating a Winning Program

In her first season, Meier wasted little time in making the first steps towards those goals. After receiving little attention in the ACC preseason polls, the Hurricanes posted an impressive overall record of 17-13. They fought through a conference that would send nine teams to the postseason, including three to the NCAA Final Four. Miami finished with a sixth-place, 6-8 record in ACC play en route to earning a berth into the second round of the 2006 Women's National Invitation Tournament.

During the season, Miami posted wins over ranked teams such as No. 25 Mississippi, No. 21 Boston College and No. 25

Virginia Tech, and nearly knocked off then-No. 1 Duke in double overtime. The Hurricanes also recorded wins over two eventual conference champions in Hartford (America East) and Oakland (Mid-Continent). Under Meier's direction, in 2005-06, standout Tamara James produced one of the greatest seasons ever seen by a UM player, becoming the Miami's all-time leading scorer. James was selected with the eighth overall pick in the 2006 WNBA Draft by the Washington Mystics.

In Meier's second season in 2006-07, the Hurricanes got off to a strong start, winning seven of their first eight games-including a 79-70 win over Indiana to claim the UM Thanksgiving Tournament title. On Dec. 1, Meier picked up her 100th career

victory as the Hurricanes defeated Jackson State, 77-50.

Renee Taylor emerged as the ACC's leading scorer, upholding Miami's streak of producing the league's leading scorer in all three years it had been a member. The All-ACC Second Team selection a set school records in single-game scoring with 42 points at Houston. In addition, transfer Maurita Reid emerged as a defensive threat, tying the school record with 10 steals versus Wake Forest and finishing among the ACC's leaders and NCAA's top 10 in steals per game.

The 2007-08 season, Meier's third with the Hurricanes, saw Maurita Reid continue her rise among the ACC elite. The senior was nothing short of impressive shooting beyond the

@CANESWBB GAME 31

arc and picking opponent's pockets. She hit four or more 3-pointers on 10 different occasions and finished the season with 110 steals, good for second in the conference and fifth in the NCAA. The Queens, N.Y. native led the team in points (15.3 ppg) and rebounding (5.6 rpg) and was named to the All-ACC Defensive Team

With the No. 21-ranked incoming recruiting class, Meier and the Hurricanes saw significant improvement during the 2008-09 season. The freshman class was highlighted by McDonald's All-American Shenise Johnson of Henrietta, N.Y., and Riquna Williams from nearby Pahokee, Fla.

Johnson lived up to the hype, as she was the team leader on the season in points, rebounds, assists and steals. Under Meier's guidance, Johnson was named the ACC Rookie of the Week on three occasions and was named to the ACC All-Freshmen team as well as ACC Honorable Mention. The versatile guard/forward also led the U19 USA team to a gold medal finish in the 2009 World Championships in Bangkok, Thailand.

The 2009-10 season was one of the most successful in program history. Under Meier's vision, the Hurricanes advanced to the WNIT Championship game. Miami posted a 22-14 overall record - the first 20-win campaign since the 2002-03 season and just the eighth all-time in history.

In her sophomore season, Johnson was joined by a healthy Riquna Williams and the duo racked up accolades throughout the season. Johnson was named first team All-ACC, while Williams garnered second-team honors. The tandem led Miami to a 5-1 WNIT record - the deepest postseason run in team history, with both earning all-tournament honors along the way.

Following the 2009-10 campaign, then-Miami AD Kirby Hocutt announced that Meier signed a contract extension through 2015.

Miami's success proved to be immediate, as it earned a conference regular season title in 2010-11 and returned to the NCAA Tournament for the first time in seven seasons.

Johnson and Williams turned out to be the All-America candidates that they were expected to become. In fact, Johnson was named to four different All-America squads and became the second player in program history to be named the conference player of the year (Frances Savage - BIG EAST - 1992). Johnson also garnered All-ACC Defensive Team honors for the second straight season and was named to the ACC All-Tournament Team. Williams, along with Johnson, was named First Team All-ACC and was the conference scoring leader, posting 21.7 points per game.

The duo combined for seven ACC Player of the Week accolades on the season as Williams took home the award on four occasions. No other team in the league was recognized more than twice for the weekly honor.

Miami's success continued into the 2011-12 season. The Canes finished second in the conference standings with a record of 14-2 and were 26-6 overall. UM also defeated the eventual conference tournament champion, Maryland, both times they played in the regular season.

Seniors Shenise Johnson and Riquna Williams continued to live up to the hype of being the nation's top backcourt duo as they were second and third in the league in scoring and each were again named First Team All-ACC. The accolade was the third straight honor for Johnson and the second for Williams. Johnson was also named to the All-ACC Defensive Team for the third consecutive season. Johnson earned a place on five different All-America teams, including the WBCA squad for the second straight year. Williams eanred AP All-America third team recognition in her final collegiate campaign as well.

Unfortunately, junior forward Morgan Stroman, a former McDonald's All-American who was a Third Team All-ACC pick in 2010-11 after posting a team-best 11 double-doubles, suffered a season-ending injury midway through the conference schedule. However, junior guard Stefanie Yderstrom stepped up and ended the season with more 3-pointers than any other player in the league and was rewarded with a Third Team All-ACC nod.

Miami once again advanced to the NCAA Tournament as a No. 3 seed. The Canes traveled to Spokane, Wash., and defeated the No. 14 seed, Idaho State in the first round, but fell to host Gonzaga in the second.

The Hurricanes went to a school record third straight NCAA Tournament in 2012-13, earning a No. 8 seed. Miami dropped its first round contest to ninth-seeded lowa, the host school, but picked up two top-10 wins during the season. Meier's Hurricanes defeated No. 6/7 Penn State and knocked off No. 5/4 Duke on senior day, marking the first win over a team in the top four of either poll in program history and the school's first win over the Blue Devils, who went 20-1 against ACC opponents that season, including winning the ACC Tournament. Stroman averaged 12.9 points and 8.8 rebounds, while Yderstrom posted 11.7 points per game, and both received First Team All-ACC honors.

After reaching the WNIT in 2014, Meier guided the Hurricanes back to the NCAA Tournament in 2015 and the 11th-seeded Hurricanes defeated No. 6 seed Washington in the first round, before dropping their second round matchup against third-seeded lowa, the host school. The victory over the Huskies made Meier the first coach in program history to win an NCAA Tournament game in three different years.

Earlier in the 2014-15 season, Meier also led the Hurricanes to the program's first win over a team in the top four of the AP Poll. They defeated No. 4/4 Notre Dame, 78-63, the Fighting Irish's only loss in their first two years in the ACC. Sophomore guard Adrienne Motley went on to be named a consensus First Team All-ACC pick after averaging 16.9 points on 49.2 percent shooting. Meier also earned her 250th career win during the season.

In 2015-16, Meier led Miami to a 24-9 record to tie for the fifth-most wins in a season in program history. The Hurricanes defeated No. 14/10 Florida State, 74-56, to reach the ACC Tournament semifinals for the second time. Miami received a No. 5 seed the NCAA Tournament and made its fifth appearance in the field in the past six years.

The 2015-16 campaign also saw the Hurricanes beat both Duke and North Carolina in the same year for the first time. The victory at North Carolina was good for the 200th of Meier's tenure at Miami. Adrienne Motley was also tabbed as a consensus First Team All-ACC honoree for the second straight year, in addition to garnering WBCA All-America Team Honorable Mention recognition.

In 2016-17, Meier guided the Hurricanes to a second straight 24-9 record. In the quarterfinals of the ACC Tournament, Miami again defeated a Florida State team ranked in the top 10, downing the No. 8/12 Seminoles, 56-54, to earn back-to-back semifinal appearances for the first time. The Hurricanes beat four top-25 teams, defeating three ranked teams – two of which were in the top 10 – away from home for the first time in the ACC era. Miami earned a No. 4 seed in the NCAA Tournament, hosting the first two rounds of play, and reached the second round for the fourth time in seven years.

Adrienne Motley and Jessica Thomas were both consensus Second Team All-ACC picks in 2016-17, with Motley becoming Miami's fifth WNBA Draft pick. In addition, Motley, Thomas and Keyona Hayes formed the second Miami teammate trio to all reach 1,000 points and each signed a WNBA contract, the first time three Hurricanes in the same class did so.

Establishing Her Legacy as a Player

Meier's success as a coach is a direct reflection of her playing career as a standout at Duke University. A four-year letter winner for the Blue Devils under head coach Debbie Leonard from 1986-90, Meier's name is scattered throughout the Duke record books.

She currently ranks among the school's all-time career leaders in scoring average (16.2 points per game), steals (232), free throws made (447) and free throws attempted (624). She is also listed among Duke's leaders in career points (1,761), field goals made (653), field goals attempted (1,283), assists (409) and rebounding average (6.1 rebounds per game). Meier wasted no time making her mark at Duke, earning ACC Rookie of the Year and Basketball Yearbook Freshman All-America honors in 1986. Meier injured her knee in 1988 during her junior season and ultimately missed the entire 1988-89 campaign while recovering.

Meier returned to Duke for her senior season in 1990 without missing a beat, earning Kodak/WBCA District 2 All-America and All-ACC first team accolades while being named the Blue Devils' most valuable player.

In 2002, Meier was honored by Duke for her efforts as a player when she was named to the inaugural induction class in the Blue Devils' Hall of Honor. That same year, Meier was named to the ACC's 50th Anniversary Team. In 2006, she was once again honored by the conference when she was named an ACC Legend at the 2006 ACC Women's Basketball Tournament.

Meier's success on the court was only outdone by her accomplishments in the classroom. She was named to the Dean's List from 1986-88. In 1988 she also earned GTE Academic All-America Second Team honors.

After receiving a bachelor's degree in English literature with cum laude honors in 1989, Meier went on to earn a master's degree in teaching English from Duke in 1990.

Following her career at Duke, Meier moved overseas to play three seasons with BBC Mini-Flat Waregem in Belgium from 1990-93. There, she helped lead her team to three First Division regular season titles and one Belgian Cup Championship. While in Belgium, Meier also spent time teaching classes of conversational English while coaching teams of 15- to 17-year-olds.

A native of Wheaton, Ill., Meier graduated from Wheaton Central High School in 1985 and in October 2009 was inducted into her high school's athletic hall of fame.

MEIER Y	EAR-BY-YEAR								
		Overall	Confe	rence	Post-				
Year	School	W-L	W-L	Finish	Season				
2001-02	Charlotte	16-13	7-7	t-7					
2002-03	Charlotte	21-9	12-2	1	NCAA 0-1				
2003-04	Charlotte	17-14	8-6	7	WNIT 1-1				
2004-05	Charlotte	22-9	9-5	t-5	WNIT 0-1				
2005-06	Miami	17-13	6-8	6	WNIT 1-1				
2006-07	Miami	11-19	2-12	11					
2007-08	Miami	9-21	2-12	12					
2008-09	Miami	13-17	2-12	t-10					
2009-10	Miami	22-14	4-10	t-10	WNIT 5-1				
2010-11	Miami	28-5	12-2	t-1	NCAA 1-1				
2011-12	Miami	26-6	14-2	2	NCAA 1-1				
2012-13	Miami	21-11	11-7	t-4	NCAA 0-1				
2013-14	Miami	16-15	8-8	8	WNIT 0-1				
2014-15	Miami	20-13	8-8	8	NCAA 1-1				
2015-16	Miami	24-9	10-6	t-5	NCAA 0-1				
2016-17	Miami	24-9	10-6	7	NCAA 1-1				
2017-18	Miami	21-9	10-6	t-6					
	Overall 328-206 135-119								



SHANEESE BAILEY

2016-17

Opposition at Kentucky vs. Albany Charlotte

at St. John's

Texas Tech

at Ohio State

Old Dominion

Loyola Chicago at FIU

Coppin State

at Pittsburgh

Notre Dame Virginia Tech

at Louisville

Boston College

at Wake Forest

at Florida State

at Virginia Tech Georgia Tech

vs. Georgia Tech

vs. Florida State

Virginia

Clemson

vs. Duke FGCU

Quinnipiac

at Duke

at NC State

5 10

REDSHIRT SENIOR | GUARD/FORWARD | 5-9

Callahan, Fla. | Florida Atlantic | University Christian School

0

0

4

2

2014-15 (at Florida Atlantic)

29 29

10

24

19

Cleveland State

Western Illinois NJIT Northeastern

Webber International

at Colorado State at Long Beach State vs. New Mexico State

UNC-Wilmington

Middle Tennessee

at Marshall

Charlotte

at UTSA

at Rice

Old Dominion

Louisiana Tech

Southern Miss at North Texas

Western Kentucky

at Middle Tennessee

vs. Louisiana Tech

at Western Kentucky

at FIU

2013-14 (at Florida Atlantic)

Florida Memorial

at Western Illinois at Cleveland State Georgia Southern

vs. Abilene Christian at Texas Tech

at UNC-Wilmington Bethune-Cookman

vs. Jacksonville

at East Carolina

at Old Dominion

at Louisiana Tech

North Texas

at Charlotte

vs. Marshall

Southern Miss

at FIU UAB

UTEP

at Tulsa

15

Rhode Island

- Did not play versus Pittsburgh (2/15/18) and Virginia (2/18/18) because of an injury to a lower extremity, ending a streak of 17 straight starts and marking the first times in two years with Miami she did not take the court
- Has scored doubledigit points in nine of her 19 starts as a Hurricane and done so twice in her other 42 outings with Miami
- Earned the first start of her Miami career against North Carolina

(1/26/17) and set a season high in points

(17), matching her total from the prior 12

games, as well as in rebounds (six), field goals made (seven) and minutes (24)

13

0

2017-18

at Colorado

New Orleans Maine Maryland

Michigan State

Kentucky Alabama State

at Notre Dame

Wake Forest at Florida State

at Boston College

at Virginia Tech at North Carolina NC State

Florida State

Pittsburgh at Virginia at Georgia Tech

Virginia Tech

vs. Wake Forest

at Clemson

Louisville

vs. Sacramento State

vs. Southern Illinois Bethune-Cookman

St. John's

Duke

- One of four Floridians from the Orlando area and above to play for Katie Meier at Miami
- Recorded the highest single-game rebounding total in each of her seasons at Florida Atlantic (15 as a freshman, 17 as a sophomore)
- Listed by Katie Meier as possibly the most athletic player she has ever coached
- Versatile defender who is explosive, can make plays in the air and has improved her 3-point range

As a Redshirt Junior (2016-17): Played in all 33 games and earned a pair of starts ... Averaged 3.3 points and 1.7 rebounds in 10.1 minutes per game ... Shot 36-of-43 from the free throw line to post a team-best (no min.) clip of 83.7 percent and rank fourth in makes ... Co-led Miami in rebounding on one occasion ... Notched a pair of rebounds in seven minutes of action her Miami debut at No. 19/19 Kentucky (11/11) ... Scored her first three points as a Hurricane and logged a co-season-high two steals versus Albany (11/13) ... Registered four points, three rebounds and her first two assists as a Hurricane in the home opener against Charlotte (11/16) ... Notched four points and the first blocked shot of her career at St. John's (11/20) ... Logged nine points on 4-of-5 shooting and a season-high-tying two steals versus Grambling State (11/25) ... Registered seven points and a season-high-tying two assists against Loyola Chicago (12/6) ... Scored six points in her first ACC road game at Pittsburgh (1/2) ... In her first start as a Hurricane versus North Carolina (1/26), set season highs in points (17), rebounds (six), minutes (24), field goals made (seven) and field goals attempted (10), plus tied her season best with two assists ... Scored Miami's first nine points against

Bailey Season / Career Highs (Career includes two seasons at Florida Atlantic) Points Season: 14, vs. New Orleans, 11/21/17 Career: 29, vs. UAB, 1/8/15 17, vs. North Carolina, 1/26/17 Rehounds Season: 10, vs. Alabama State, 12/15/17 Career: 17, vs. NJIT, 11/28/14

8, at Notre Dame, 1/4/18 Assists Season: 4, at Notre Dame, 1/4/18 Career: 4, at Notre Dame, 1/4/18

4, at Notre Dame, 1/4/18

Season: 3, vs. Virginia Tech, 2/25/18 Career: 5, at Long Beach State, 12/19/14 3, vs. Virginia Tech, 2/25/18

Blocked Shots

Season: 1*, vs. NC State, 2/8/18 Career: 1*, vs. NC State, 2/8/18 ACC: 1*, vs. NC State, 2/8/18

Field Goals Made

Season: 6*, vs. Virginia Tech, 2/25/18 Career: 12, at FIU, 1/4/15

7, vs. North Carolina, 1/26/17

Field Goal Attempts Season: 11, vs. Duke, 12/31/17

Career: 21*, vs. UAB, 1/8/15 11, vs. Duke, 12/31/17 ACC: Free Throws Made

Season: 6. vs. Louisville, 1/28/17 Career: 10, at Marshall, 1/17/15 6, vs. Louisville, 1/28/17

Free Throw Attempts

Season: 9. vs. Louisville. 1/28/17 Career: 13, at Marshall, 1/17/15 9, vs. Louisville, 1/28/17

3-Point Field Goals Made Season: 2, at Colorado, 11/18/17 Career: 2*, at Colorado, 11/18/17 1, vs. Virginia Tech, 2/25/18

3-Point Field Goal Attempts Season: 3, at Colorado, 11/18/17 Career: 4, vs. UAB, 1/8/15 2*, vs. Virginia Tech, 2/25/18

Minutes

Season: 35, at Notre Dame, 1/4/18 Career: 37*, vs. UAB, 1/8/15 35, at Notre Dame, 1/4/18

* Recorded more than once with most recent listed

the Tar Heels, matching her highest mark in any other full game all season ... Also earned the starting nod against Boston College (1/29), logging four points ... Posted six points and made all four of her free throw attempts at fifth-ranked Florida State (2/6) ... Registered eight points and went 4-of-4 from the stripe in the regular season finale against Georgia Tech (2/26) ... Totaled eight points, a co-game-high five rebounds and a season-high-tying two assists versus Georgia Tech (3/2) in the ACC Tournament opener.

As a Junior (2015-16): Transferred from Florida Atlantic University ... Sat out season due to NCAA transfer rules.

As a Sophomore at Florida Atlantic (2014-15): First Team All-C-USA ... C-USA Co-Player of the Week (12/1/14)

Played in 29 of 30 games with 28 starts and scored in double figures 25 times, including 16 games in a row ... Posted 15-plus points on 16 occasions and had a stretch of three straight games with 27-plus points ... Led the team in points per game (16.2), steals (34), field goal percentage (51.3), field goals made (175), free throws made (107) and free throws attempted (138) ... Ranked second on Florida Atlantic in rebounds per game (5.3), 3-point field goal percentage (min. 13PA per game, 35.3) and free throw percentage (77.5), as well as third in offensive rebounds (42) ... Finished fifth in Conference USA in field goal percentage, seventh in scoring and seventh in free throw percentage, one of just two players in the top seven

Continued on next page

SHANEESE BAILEY



of all three categories ... Set a career high with 37 minutes played in the season opener at UCF (11/14) and scored 10 points ... Tallied 16 points and seven rebounds in a victory at Bethune-Cookman (11/16) ... Posted a double-double with 26 points on 11-of-21 shooting and a career-high 17 rebounds, the most by an Owl all season, against NJIT (11/28), while setting a career high with three assists ... Scored 21 points and tied her career high with three assists in a win over Northeastern (11/29) ... Logged 17 points on 7-of-11 shooting in only 15 minutes in a victory over Webber International (12/6) ... Netted 16 points on 7-of-9 shooting against Long Beach State (12/19) and set a career high with five steals ... Recorded a double-double against New Mexico State (12/20) with 12 points and 12 rebounds ... Poured in a career-high 29 points on a career-best 12 made field goals (12-of-18) in a victory at FIU (1/4) ... Matched her career highs in minutes (37) and points (29) on 11-of-21 shooting in a win against UAB (1/8) and also had 11 rebounds for a double-double ... Tallied 27 points and seven rebounds against Middle Tennessee State (1/10) ... Logged 14 points and nine rebounds at Western Kentucky (1/15) ... Scored 16 points and shot 10-of-13 at the free throw line at Marshall (1/17) ... Had 25 points on 11-of-16 shooting to go along with four steals in only 18 minutes in a win over FIU (1/24) ... Netted 15 points on 7-of-11 shooting and had seven rebounds in just 18 minutes against Old Dominion (1/31) ... Recorded 24 points on 9-of-17 shooting against Louisiana Tech (2/12) ... Posted 17 points and shot 7-of-10 at the free throw line at North Texas (2/19) ... Tallied 19 points, seven rebounds in 34 minutes in a victory over Marshall (2/28) ... Scored 19 points in the C-USA Tournament opener against Louisiana Tech (3/11).

As a Freshman at Florida Atlantic (2013-14): C-USA Freshman of the Week (3/3/14)

Played in all 30 games with five starts and scored double digits seven times, including in three of the final five games of the season ... Finished second on the team in field goal percentage (48.6), third in offensive rebounds (50), fourth in rebounds per game (3.6), fourth in free throws attempted (64) and fifth in free throws made (41) ... Made her college debut at Akron (11/8), scoring two points in five minutes ... Poured in 15 points on 6-of-9 shooting in just 15 minutes in a win over Florida Memorial (11/16), also recording her first blocked shot ... Logged nine points, nine rebounds and a season-high four steals in a double overtime victory against UCF (12/13) ... Scored eight points in her first start, a win over Bethune-Cookman (1/2) ... Started and posted 11 points in a win against Rice (1/11) ... Tallied 11 points in only 13 minutes in a victory over North Texas (1/25) ... Tallied her first double-double with 14 points on 7-of-13 shooting and 10 rebounds at FIU (2/1) ... Scored a season-high 18 points on 6-of-9 shooting in just 20 minutes against Southern Miss (2/22), while also tying her season high with four steals and making the first 3-pointer of her career ... Played a season-high 24 minutes and logged a double-double with 13 points and a season-best 15 rebounds, the highest total by an Owl all season, in a win at Marshall (2/26), while also shooting 7-of-10 at the free throw line, both season highs ... Netted 11 points and pulled down seven rebounds in the first round of the C-USA Tournament against Marshall (3/11).

High School: Graduated from University Christian School ... Ranked among the top 250 prospects in her class by Collegiate Girls Basketball Report ... Listed as a three-star recruit by espnW HoopGurlz ... Scored over 1,000 points in her career ... Selected to the FABC/Source Hoops 3A All-State Team as a senior ... Named to the Florida Times-Union All-First Coast First Team as a senior, the second team as a junior and the third team as a sophomore and freshman ... Helped team to a 44-8 record over her final two seasons and won the district title both years ... Attended West Nassau High School as a freshman and led the 3A state classification in scoring ... Lettered in track and field all four years of high school and finished fourth in the 2A state high jump finals as a sophomore ... Earned a letter in volleyball as a freshman ... Member of the National Honor Society.

Personal: Full name is Shaneese Renae Bailey ... First name is pronounced Shuh-NEESE ... Born Sept. 15, 1994 ... Parents are Ken and Alma Bailey ... Mother is a physical education teacher ... Has an older sister, Shayla, and an older brother, Shannon ... Cousin of former NFL players Champ Bailey, a 12-time Pro Bowl selection, and Boss Bailey ... Majoring in communication studies ... Favorite athlete is Kobe Bryant because he will do whatever it takes to win ... Best sports memory is signing with Miami ... Chose Miami because of its atmosphere of both family and competition on the court and in the classroom ... Committed to Miami over Auburn, St. John's, USF and Temple.

CAREER STATISTICS					Total			3-Pc	3-Point			Free Throws			Rebounds							Scoring				
Year		GP	GS	Min	Avg	FG	FGA	Pct	FG	FGA	Pct	FT	FTA	Pct	Off	Def	Tot	Avg	PF	FO	Ast	TO	Blk	Stl	Pts	Avg
2013	-14*	30	5	421	14.0	70	144	.486	1	12	.083	41	64	.640	50	59	109	3.6	72	2	15	27	2	37	182	6.1
2014	l-15*	29	28	730	25.2	175	341	.513	12	34	.353	107	138	.775	42	112	154	5.3	80	2	29	59	1	34	469	16.2
2015	-16	DNF)																							
2016	5-17	33	2	333	10.1	36	86	.419	0	10	.000	36	43	.837	21	36	57	1.7	50	1	14	36	1	15	108	3.3
2017	'-18	28	18	614	21.9	71	159	.447	5	26	.192	69	93	.742	37	66	103	3.7	47	1	27	45	5	21	216	7.7
TOTA	٩L	120	53	2098	17.5	352	730	.482	18	82	.220	253	338	.749	150	273	423	3.5	249	6	85	167	9	107	975	8.1
* - a	t Flori	ida A	tlant	ic Univ	ersity																					



ENDIA BANKS

Freshman | Guard | 5-9



Duluth, Ga. | Duluth

- Joined teammate Kelsey Marshall and Syracuse's Digna Strautmane as the lone freshmen on the 2017-18 All-ACC Academic Team
- One of four Hurricanes to play in every contest this season and one of two to start each game
- In the ninth game of her career, against No. 20/23 Kentucky (12/10/17), became the first Hurricane in over a year to record eight assists in an outing
- One of three Miami players from the Atlanta area, along with fellow freshman Taylor Mason (Decatur) and senior Erykah Davenport (Decatur)
- Of Miami's five freshmen, she is one of three who are 5-foot-9
- Possesses a high basketball IQ, has great command on the court and knows where everyone should be
- Has made a very smooth transition to the college game and can be a go-to scorer when needed

As a Freshman (2017-18): All-ACC Academic Team

High School: Graduated from Duluth High School ... Listed by Prospects Nation. com as a four-star recruit and the No. 53 player in the country, including the

No. 13 guard and the eighth-best player in Georgia ... McDonald's All-American Game nominee ... As a senior, named the Region 6-7A Player of the Year by the league's coaches and a *Gwinnett Daily Post* Super Six selection ... Helped lead her team to the state Sweet 16 while serving as a captain ... Tabbed as a Second Team All- Region 7-6A pick following a junior year in which she averaged 13.6 points, 7.0 rebounds, 3.9 assists, 2.4 steals and 1.3 blocks per game ... Also chosen as a Second Team All-Region 6-7A pick as a sophomore ... George Rogers, the 1980 Heisman Trophy winner and first pick in the 1981 NFL Draft, also attended Duluth, as did Brian McCann of the Houston Astros and former MLB player Nick Green.

Personal: Full name is Endia Nakyra Banks ... First name is pronounced IN-Dee-Uh, like the country ... Born Feb. 9, 1999 in Starkville, Miss. ... Parents are Dewitt Banks and Yalunda Winters ... Has two younger sisters, Olivia and London ... Intends to major in physical therapy ... Enjoys playing the piano and drawing ... Favorite athlete is LeBron James because he is a champion and it is so rare it is to find a player with his size and athleticism ... Best sports memory is defeating her top rival, Norcross High School, as a freshman ... Chose Miami because of the way the coaches treated her and the family-oriented nature of the program ... Committed to Miami over Auburn, Cincinnati and Georgia Tech.

2017-18			
<u>Opposition</u>	P	R	<u>A</u>
FIU	15	8	4
Vermont	3	4	5 5 2 2
at Colorado	11	4	5
New Orleans	2	3	2
Maine	4	3	2
Maryland	10	3	1
Michigan State	10	2	1
St. John's	10	6	0
Kentucky	13	2	8
Alabama State	7	6	3
vs. Sacramento State	6	10	5
vs. Southern Illinois	14	6	5
Bethune-Cookman	4	3	-1
Duke	6	3	4
at Notre Dame	8	6	6
Wake Forest	8	4	- 1
at Florida State	14	6	- 1
at Clemson	8	4	0
Syracuse	5	4	3
at Boston College	6	5	2
Louisville	9	2	0
at Virginia Tech	4	5	2 0 2 6
at North Carolina	9	8	6
NC State	0	1	1
Florida State	6	2	2
Pittsburgh	5	7	4
at Virginia	6	5	1
at Georgia Tech	2	4	6
Virginia Tech	12	0	1
vs. Wake Forest	8	3	0

Banks Season / Career Highs

Points

Season: 15, vs. FIU, 11/10/17 Career: 15, vs. FIU, 11/10/17 ACC: 14, at Florida State, 1/11/18

Rebounds

Season: 10, vs. Sacramento State, 12/18/17 Career: 10, vs. Sacramento State, 12/18/17 ACC: 8, at North Carolina, 2/4/18

Assists

Season: 8, vs. Kentucky, 12/10/17 Career: 8, vs. Kentucky, 12/10/17 ACC: 6*, at Georgia Tech, 2/22/18

Steals

Season: 3*, vs. Duke, 12/31/17 Career: 3*, vs. Duke, 12/31/17 ACC: 3, vs. Duke, 12/31/17

Blocked Shots

Season: 1, at Boston College, 1/21/18 Career: 1, at Boston College, 1/21/18 ACC: 1, at Boston College, 1/21/18

Field Goals Made

Season: 7, vs. FIU, 11/10/17 Career: 7, vs. FIU, 11/10/17 ACC: 6, at Florida State, 1/11/18

Field Goal Attempts

Season: 13, vs. FIU, 11/10/17 Career: 13, vs. FIU, 11/10/17 ACC: 10, at Florida State, 1/11/18

Free Throws Made

Season: 6, vs. Michigan State, 11/30/17 Career: 6, vs. Michigan State, 11/30/17 ACC: 2*, at Clemson, 1/14/18

Free Throw Attempts

Season: 8, vs. Southern Illinois, 12/20/17 Career: 8, vs. Southern Illinois, 12/20/17

ACC: 2*, vs. Louisville, 1/28/17 **3-Point Field Goals Made**

Season: 2, vs. Virginia Tech, 2/25/18 Career: 2, vs. Virginia Tech, 2/25/18 ACC: 2, vs. Virginia Tech, 2/25/18

3-Point Field Goal Attempts

Season: 3*, vs. Sacramento State, 12/18/17 Career: 3*, vs. Sacramento State, 12/18/17 ACC: 2*, vs. Virginia Tech, 2/25/18

Minutes

Season: 36, vs. Southern Illinois, 12/20/17 Career: 36, vs. Southern Illinois, 12/20/17 ACC: 32, at North Carolina, 2/4/18

* Recorded more than once with most recent listed

CA	REE	R ST	ATIS	TICS		Tota	ıl		3-P	oint		Free	Throw	S		Rebo	ounds								Scor	ing
										FGA																
201	7-18	30	30	778	25.9	89	203	.438	10	45	.222	37	55	.673	34	95	129	4.3	51	0	82	86	2	32	225	7.5
TO	ΓAL	30	30	778	25.9	89	203	.438	10	45	.222	37	55	.673	34	95	129	4.3	51	0	82	86	2	32	225	7.5



LAURA CORNELIUS

JUNIOR | GUARD | 5-8

Groningen, Netherlands | Caland Lyceum

Opposition FIU

Vermont at Colorado New Orleans Maine

Maryland Michigan State St. John's

Duke at Notre Dame

at Florida State at Clemson

at Boston College

at Virginia Tech

at North Carolina

at Virginia at Georgia Tech Virginia Tech

vs. Wake Forest

NC State Florida State

Pittsburgh

Wake Forest

Syracuse

Kentucky Alabama State vs. Sacramento State vs. Southern Illinois

2017-18

Opposition

at Kentucky

vs. Albany Charlotte

at St. John's

Grambling State
Texas Tech
at Ohio State

Old Dominion

Loyola Chicago at FIU

Coppin State

Florida State

at Pittsburgh

at NC State

Notre Dame

Virginia Tech at Louisville

at Syracuse

North Carolina

at Wake Forest

at Florida State

at Virginia Tech Georgia Tech vs. Georgia Tech

vs. Florida State

Quinnipiac

Virginia Clemson

at Duke

Maine

- While injured this season, team cocaptain is serving phenomenally on the sidelines helping the coaches, as well as taking the other guards under her wing and aiding in the film room
- In her first 45 games at Miami, recorded three of the 18 occurrences in program history of a player making at least six 3-pointers
- Has twice shot 6-of-6 from 3-point range, something no other Hurricane has done even once, doing so against NC State (12/30/15) in her first-career ACC game and at Pittsburgh (1/2/17)
- Missed Miami's game at St. John's last season due her to participation in the 2017 FIBA EuroBasket Qualifiers with the Dutch National Team and then did not play in the next game versus Grambling State as a coach's decision
- Verbally committed to Gonzaga as a class of 2014 prospect, but reopened her recruitment after a right knee injury
- True court leader who excels in the pick and roll game and possesses both elite court vision and basketball IQ

As a Sophomore (2016-17): All-ACC Academic Team ... Miami Thanksgiving Tournament All-Tournament Team

Played in 31 of 33 games and earned six starts ... Scored in double figures 10 times, including posting 20-plus twice ... Led Miami in 3-point percentage (min. 1 3PM per game, 37.3) and placed second in assists (2.8) ... Ranked third on the team in minutes (25.8) and 3-pointers made (44) ... Finished fourth among Hurricanes in scoring (8.0), steals (1.2) and defensive rebounding (2.5), as well as tied for fifth in field goals made (87) ... Recorded the most 3-pointers made (six), 3-pointers made without a miss (six) and field goals made without a miss (eight) by a Hurricane all season ... Led or co-led Miami in scoring four times, in rebounding twice and in assists eight times ... Posted a top-10 singleseason 3-point percentage for the second year in a row, tying for No. 10 in the Miami record book ... Connected on six 3-pointers in a game without a miss for the second straight season, something no other Hurricane has done even once ... Logged the 17th and 18th occurences in program history of a Miami player making at least six 3-pointers in a game ... Lone player in the ACC all season to make eight field goals in a game without a miss and to make six 3-pointers without a miss ... Ranked No. 14

Opposition Wright State Bethune-Cookman at Old Dominion 4 at Lovola Chicago at Charlotte Milwaukee La Salle 0 Illinois Coppin State UMass Lowell vs. Baylor vs. Indiana NC State at Virginia Pittsburgh at Clemson Wake Forest 0 at North Carolina Florida State Syracuse at Boston College 0 14 10 at Notre Dame Virginia Tech Louisville at Florida State vs. Pittsburgh vs. Florida State vs. Notre Dame 2 vs. South Dakota State 18

Cornelius Season / Career Highs Points Season: N/A Career: 24, at Pittsburgh, 1/2/17 24, at Pittsburgh, 1/2/17

Rebounds Season: N/A

Career: 8, at North Carolina, 1/17/16 8. at North Carolina, 1/17/16

Assists

Season: N/A Career: 7*, at Kentucky, 11/11/16 7, at North Carolina, 1/17/16

Steals Season: N/A

Career: 3*, at Wake Forest, 2/2/17 ACC: 3*, at Wake Forest, 2/2/17

Blocked Shots Season: N/A

Career: 1, at Georgia Tech, 2/11/16 1, at Georgia Tech, 2/11/16

Field Goals Made

Season: N/A Career: 8*, at Pittsburgh, 1/2/17 8, at Pittsburgh, 1/2/17

Field Goal Attempts

Season: N/A Career: 14, vs. North Carolina, 1/26/17

Free Throws Made

Season: N/A

Career: 4!*, vs. Georgia Tech, 3/2/17 ACC: 3*, at Duke, 2/19/17

14, vs. North Carolina, 1/26/17

Free Throw Attempts

Season: N/A

Career: 6, at Ohio State, 12/1/16 4* at Duke 2/19/17

3-Point Field Goals Made

Season: N/A

Career: 6*, at Pittsburgh, 1/2/17 ACC: 6*, at Pittsburgh, 1/2/17

3-Point Field Goal Attempts

Season: N/A

Career: 10, vs. Texas Tech, 11/27/16 8*, vs. North Carolina, 1/26/17

Minutes Season: N/A

Career: 36, vs. North Carolina, 1/26/17 36, vs. North Carolina, 1/26/17

* Recorded more than once with most recent listed ! ACC Tournament game

in the conference in 3-point percentage and placed No. 10 in ACC-only play (39.1) ... In conference action only, also finished No. 11 in assist/ turnover ratio (1.26:1) and No. 13 in assists (3.1) ... Making her first start as a collegian, logged a career-high-tying seven assists, good for a game best, at No. 19/19 Kentucky (11/11) in the season opener ... Had a team-best 12 points on 5-of-7 shooting, plus a co-season-high three steals, tying for the game lead, in a team-high 27 minutes versus Albany (11/13) ... Missed Miami's game at St. John's (11/20) due to her participation in the 2017 FIBA EuroBasket Qualifiers with the Dutch National Team and then did not play in the following game versus Grambling State (11/25) due to a coach's decision ... Upon returning to the court, scored a game-high 22 points, then a career best, against Texas Tech (11/27), shooting 8-of-13 from the field, including 6-of-10 from long range, with both marks co-career-highs in makes ... Logged 11 points and three assists in the overtime triumph at No. 9/10 Ohio State (12/1) ... Scored 13 points versus Loyola Chicago (12/6) ... Pulled down a team-best six boards at FIU (12/16) ... Tallied a season- and game-high 24 points in just 21 minutes at Pittsburgh (1/2), hitting all eight of her field goal attempts, including finishing 6-of-6 from beyond the arc ... Scored nine points and dished out a co-game-high five assists, with just one turnover, in 34 minutes in the win at RV/No. 23 NC State (1/5) ... Posted eight points at No. 9/8 Louisville (1/15) ... Recorded a team-best six assists versus No. 7/6 Notre Dame (2/8) ... Finished with 13 points and six rebounds against

Continued on next page

Laura Cornelius



No. 15/16 Virginia Tech (1/11) ... Playing a career- and game-high 36 minutes, registered 19 points, shooting 5-of-8 from 3-point range, and grabbed six boards versus North Carolina (1/26) ... Notched 15 points, tying for the team lead, against Boston College (1/29), shooting 5-of-6 from the floor, including 3-of-4 from beyond the arc ... At Wake Forest (2/2), logged eight points, a co-team-best five assists and a season-high-tying three steals ... Scored 14 points against Clemson (2/12) ... Had 10 points and a game-leading five assists at No. 13/14 Duke ... Tallied six boards at Virginia Tech (2/23) ... Scored eight points, grabbed a co-game-best five boards and tied her career high in free throws made by finishing 4-of-4 at the line versus Georgia Tech (3/2) in the ACC Tournament opener ... Logged nine points and a team-high four assists in the ACC Tournament quarterfinal win over No. 8/12 Florida State (3/3) ... Pulled down a season-best seven rebounds against FGCU (3/18) in the first round of the NCAA Tournament.

As a Freshman (2015-16): Played in all 33 games, logging double-digit points in six of them ... Led the team in 3-point percentage (42.3) and finished third in 3-pointers made (47) ... Also tied for third on the team in assists (2.5) and ranked fifth in minutes (22.4) ... Posted the third-best 3-point percentage in a single season in program history ... Tied the school record with four 3-pointers made in an NCAA Tournament game ... Became the first Hurricane to make six 3-pointers in a game without a miss and was the eighth (16th occurrence) with at least a half-dozen 3-pointers in a contest ... Finished third in the ACC in 3-point percentage and also ranked third in conferenceonly games with a 43.6 percent clip ... Ranked fourth among ACC freshmen in assists ... One of two ACC players to make six 3-pointers in game without a miss and the only one to do so in an ACC contest ... Made her Hurricane debut against Wright State (11/13), finishing with six points and four assists in 24 minutes ... Scored eight points and dished out a game-high five assists at Old Dominion (11/17) ... Logged her first double-digit scoring game with 10 points against Milwaukee (11/27), shooting 4-of-4 from the floor and 2-of-2 at the stripe ... Tallied a co-game-high five assists to go along with two assists, her first-career multi-steal game, versus UMass Lowell (12/6) ... Scored 12 points in the win over Indiana (12/20) ... In the first ACC game of her career, shot 6-of-6 from 3-point range and 2-of-2 at the line to tally a season-high 20 points in the victory against NC State (12/30) ... Posted five assists and a season-high three steals versus Pittsburgh (1/7) ... Poured in 17 points and shot 5-of-8 from 3-point range at Clemson (1/10) ... Filled the stat sheet in Miami's win at North Carolina (1/17), tallying 13 points, a team-best eight rebounds and a season- and game-high seven assists in a season-high 34 minutes ... Registered co-game-high five assists versus No. 10/10 Louisville (2/25) ... Scored 18 points on 7-of-11 shooting from the floor, including 4-of-6 from beyond the arc, in the NCAA Tournament against South Dakota State (3/19).

High School/Prior to Miami: Graduated from Caland Lyceum ... Played for CTO Amsterdam in Women's First Division in the Netherlands ... Averaged 15.8 points, 6.1 rebounds, 3.3 assists and 2.7 steals per game in 2013-14 ... Listed by ProspectsNation.com as a five-star prospect and the third-best international prospect in her class, including the top point guard ... Named to the Women's First Division All-Star Team in 2014 and helped her team reach the playoff semifinals ... Set the CTO Amsterdam career records for points, assists and steals, as well as ranked third in rebounds ... Named the Rookie of the Year in the Dutch Eredivisie in 2012-13 after posting 12.0 points, 4.3 rebounds, 4.0 assists and 1.6 steals per game ... Helped her team advance to the playoff semifinals that season ... Recorded 6.7 points, 3.3 rebounds, 2.8 assists and 1.0 steal per game in 2011-12 ... In July 2015, led the FIBA U19 World Championship in assists (6.7) and ranked fifth in average efficiency rating (18.1) ... Part of the first Dutch team regardless of age or gender to win a top-flight medal at a European Championship, earning bronze at the FIBA U20 European Championship in July 2015 ... Ranked eighth in the tournament in 3-point percentage (42.9) and ninth in assists (2.9) ... Averaged 11.4 points per game at the FIBA U19 World Championship in July 2013 ... Selected to the All-Star Five at the FIBA U18 European Championship Division A in July 2013 after finishing first in free throw percentage (85.2), seventh in 3-point percentage (40.0), eighth in field goal percentage (42.7) and ninth in assists (3.0) ... Also played in four other FIBA competitions from 2010-15, for a total of eight.

Personal: Full name is Laura Cornelius ... Born Feb. 8, 1996 ... Parents are Ernst-Jan Cornelius and Marie-Louise Cornelius-DeJonge ... Father is an agriculture official and mother works at a law firm ... Has a younger brother, Stefan ... Intends to major in public health ... Favorite athletes are Stephen Curry because of his shooting ability and great skills, and LeBron James because of his strong mentality and athleticism ... Best sports memory is winning the bronze medal at the 2015 U20 FIBA European Championship Division A ... Chose Miami because of its basketball program and high-level academics ... Committed to Miami over Duke, Gonzaga, Iowa State and Kansas State.

CARE	ER ST	ATIS	STICS		Tota	ıl		3-P	oint		Free	Throw	S		Rebo	ounds								Scori	ng
Year	GP	GS	Min	Avg	FG	FGA	Pct	FG	FGA	Pct	FT	FTA	Pct	Off	Def	Tot	Avg	PF	FO	Ast	TO	Blk	Stl	Pts	Avg
2015-16	33	0	738	22.4	66	167	.395	47	111	.423	8	10	.800	14	53	67	2.0	55	1	84	56	1	23	187	5.7
2016-17	31	6	799	25.8	87	215	.405	44	118	.373	31	41	.756	25	77	102	3.3	59	1	88	77	0	38	249	8.0
2017-18	0	0	0	0.0	0	0	.000	0	0	.000	0	0	.000	0	0	0	0.0	0	0	0	0	0	0	0	0.0
TOTAL	64	6	1537	24.0	153	382	.401	91	229	.397	39	51	.765	39	130	169	2.6	114	2	172	133	1	61	436	6.8



ERYKAH DAVENPORT

SENIOR | FORWARD/CENTER | 6-2

Decatur, Ga. | Tucker

- Logged 12 doubledoubles in her career, including four against ranked teams, seven versus ACC opponents and 10 this season
- Has seven 20-point outings this year after tallying zero in her first three campaigns
- Suffered a lower extremity injury versus Sacramento State (12/18/17) and played iust three minutes
- In Miami's victory over Southern Illinois (12/20/17), did not play for the first time as a collegian, snapping a streak of 110 straight appearances

2017-18 Opposition FIU 6 8 19 New Orleans Maine Maryland Michigan State 20 11 15 6 St. John's Kentucky Alabama State 12 7 1 vs. Sacramento State vs. Southern Illinois 9 14 4 5 3 11 13 Bethune-Cookman Duke at Notre Dame 0 at Florida State at Clemson Syracuse 21 10 10 22 10 9 5 at Boston College Louisville at Virginia Tech 20 0 21 at North Carolina NC State 5 12 4 14 2 Florida State Pittsburgh at Virginia at Georgia Tech 19 7 8 16 Virginia Tech vs. Wake Forest

Opposition at Kentucky vs. Albany Charlotte at St. John's Grambling State
Texas Tech
at Ohio State 0 Old Dominion 5 9 5 4 10 1 6 Loyola Chicago at FIU Coppin State Florida State at NC State Virginia Tech at Louisville at Syracuse North Carolina Boston College at Wake Forest at Florida State Virginia Clemson at Duke at Virginia Tech Georgia Tech vs. Georgia Tech vs. Florida State 2 5 8 8 vs. Duke Quinnipiac

Opposition Wright State Bethune-Cookman at Old Dominion at Middle Tenne 0 2 0 0 1 0 0 0 North Florida at Lovola Chicago Arizona State at Charlotte Milwaukee La Salle Illinois State Tulsa Wisconsin Illinois Jacksonville Coppin State UMass Lowell Coppin State vs. UCLA vs. Baylor at Tulane vs. Indiana 0 Florida A&M LSII NC State at Virginia Boston College Notre Dame Pittsburgh at Clemson Wake Forest at Virginia Tech Clemson at Duke at North Carolina Virginia at Louisville at Pittsburgh Virginia Tech Florida State at Virginia Tech at Boston College at Florida State at Syracuse Georgia Tech at NC State 15 4 2 7 at Georgia Tech at Notre Dame Virginia Tech Louisville at Florida State North Carolina 10 at Wake Forest Florida State vs. Pittsburgh vs. Virginia vs. Florida State vs. Notre Dame vs. Notre Dame 8 vs. South Dakota State 0 vs. Washington 0 at Iowa

Davenport Season / Career Highs Season: 24, at Notre Dame, 1/4/18

Career: 24, at Notre Dame, 1/4/18 24, at Notre Dame, 1/4/18

Rebounds

Season: 19. vs. New Orleans, 11/21/17 Career: 19, vs. New Orleans, 11/21/17 15, vs. Duke, 2/7/16

Assists

Season: 4, vs. Pittsburgh, 2/18/18 Career: 4, vs. Pittsburgh, 2/18/18 4, vs. Pittsburgh, 2/18/18

Steals

Season: 6, vs. Louisville, 1/28/17 Career: 6, vs. Louisville, 1/28/17 ACC: 6, vs. Louisville, 1/28/17

Blocked Shots

Season: 3, vs. Kentucky, 12/10/17 Career: 5, at Loyola Chicago, 11/21/15 ACC: 2*, at Virginia, 2/18/18

Field Goals Made

Season: 12, at Notre Dame, 1/4/18 Career: 12, at Notre Dame, 1/4/18 12, at Notre Dame, 1/4/18

Field Goal Attempts

Season: 19, at Notre Dame, 1/4/18 Career: 19, at Notre Dame, 1/4/18 19, at Notre Dame, 1/4/18

Free Throws Made

Season: 10, at Virginia Tech, 1/28/18 Career: 10, at Virginia Tech, 1/28/18 10, at Virginia Tech, 1/28/18

Free Throw Attempts

Season: 12, at Virginia Tech, 1/28/18 Career: 12, at Virginia Tech, 1/28/18 12, at Virginia Tech, 1/28/18

3-Point Field Goals Made

Season: N/A Career: N/A

3-Point Field Goal Attempts

Season: N/A

Career: 1, vs. Virginia Tech, 2/21/16 1, vs. Virginia Tech, 2/21/16

Minutes

Season: 35, vs. Kentucky, 12/10/17 Career: 35, vs. Kentucky, 12/10/17 34. vs. Duke. 12/31/17

* Recorded more than once with most recent listed

- In Miami's victory over New Orleans

(11/21/17), had the 18th 19-rebound game in program history, tied for ninth on the single-game list and good for the most since Tamara James had 21 in 2002

- Against New Orleans (11/21/17) and Maine (11/24/17), became the first Hurricane with a double-double in consecutive games since Shawnice Wilson on 3/8/13 and 3/24/13, as well as the first with 30 rebounds in a two-game stretch since Wilson did so in the same two

- Versus New Orleans (11/21/17), Maine (11/24/17) and Maryland (11/26/17), became the first Miami player with double-digit rebounds in three straight games since Shawnice Wilson on 2/21/13, 2/24/13 and 2/28/13

- Against Clemson (1/14/18), Syracuse (1/18/18) and Boston College (1/21/18), became the first Miami player with three consecutive double-doubles since Shawnice Wilson on 2/21/13, 2/24/13 and 2/28/13

- Team co-captain represented Miami at 2017 ACC Women's Basketball Media Day

- First Hurricane freshman in the Meier era to record 13 rebounds in a game away from home (3/20/15 vs. Washington), with Shenise Johnson (FIU, 11/25/08) the only prior one with even 12

- Possesses quality composure and leadership, as well as tremendous athleticism

- Runs the floor well, has great speed and has improved her game to include pinch post play and a 10-foot jump shot

As a Senior (2017-18): Katrina McClain Award Watch List. Miami Thanksgiving Tournament All-Tournament Team ... Blue Ribbon Panel Second Team All-ACC & ACC Coaches Second Team All-ACC

As a Junior (2016-17): Miami Holiday Tournament All-Tournament Team

Played in all 33 games, starting the first 18 outings and the final 12 for a total of 30 ... Scored double-digit points nine times, including eight times in the first 12 games of the season ... Posted 10 rebounds twice and had five steals three times ... Finished with two double-doubles ... Led the Hurricanes in field goal percentage (min. 1 FGM per game, 56.5) ... Ranked second on the team in blocked shots (23), rebounding (4.9), offensive rebounding (2.0) and defensive rebounding (2.9) ... Placed third among Hurricanes in steals (1.4), fourth in field goals made (95) and fifth in both scoring (6.8) and free throws made (33) ... Paced Miami in scoring twice and led or co-led the team in rebounding seven times ... Just missed qualifying for the ACC field goal percentage leaderboard and would have finished fifth if eligible ... Had 10 points and five rebounds in the season opener at No. 19/19 Kentucky (11/11) ... Posted 10 points and a co-game-high three steals versus Albany (11/13), finishing 4-of-5 at the line ... Notched 11 points on 5-of-5 shooting to go along with a game-leading four steals and a career-high-tying two assists against Charlotte (11/16) ... Set career highs in points (team-high 16) and minutes (34) at St. John's (11/20), as well as posted co-season-highs in field goals made (six), free throws made (four) and blocks (co-game-high two), plus grabbed nine rebounds ... Marked the fourth game in a row she scored in double figures ... Shot 3-of-3 from the field and from the line to finish with nine points against Grambling State (11/25) ... Logged eight points and eight rebounds versus Texas Tech (11/27) ... Posted 10 points on 5-of-7 shooting and a co-season-high 10 rebounds, good for the team lead, in the overtime victory at No. 9/10 Ohio State (12/1), earning her first double-double in 32 minutes of action ... Recorded eight points, five rebounds, a co-season-high five steals and a co-season-high two blocks, leading all players in the

Continued on next page

ERYKAH DAVENPORT

latter two categories, versus Old Dominion (12/4) ... Finished with 10 points on 5-of-6 shooting to go along with a game-best nine rebounds against Loyola Chicago (12/6) ... Scored a co-game-high 15 points on 6-of-7 shooting from the field versus Coppin State (12/19) ... Registered her second double-double against Maine, tallying 10 points on 5-of-7 shooting and a game-best 10 boards, tying her season high ... Recorded eight points and a team-leading six rebounds to go along with a co-game-high two steals at Pittsburgh (1/2) ... Had a co-game-high three steals versus No. 7/6 Notre Dame (1/8) ... Grabbed eight rebounds in the win at RV/No. 23 NC State (1/5) ... Logged a season-high-tying five steals, tied for the game lead, against Boston College (1/29) ... At Wake Forest (2/2), had eight points and a co-season-high two blocked shots, tying for the game high ... Posted nine points, a team-high-tying five rebounds and a co-season-best two blocks, good for the game lead, at fifth-ranked Florida State (2/6) ... Against Virginia (2/9), led the team with a pair of blocks, notching two for the third game in a row ... Tallied 10 points, a co-team-high five boards and a game-best five steals, tying a season high, versus Clemson (2/12) ... Finished with eight points and a career-high-tying two steals against Georgia Tech (2/26) ... Co-led all players with five rebounds versus Georgia Tech (3/2) in the ACC Tournament opener ... Notched eight rebounds in both of Miami's NCAA Tournament games, against FGCU (3/18) and Quinnipiac (3/20), tying for the team lead in the latter.

As a Sophomore (2015-16): Played in all 33 games, starting the first 11 contests and the final 10 for a total of 21 ... Scored in double figures seven times ... Lone Hurricane to tally five blocked shots in a game and tied for the most rebounds (15) and steals (five) on the team in a game all season ... Led Miami in defensive rebounds (3.6) and finished second in blocked shots (25) ... Ranked third on the team in field goal percentage (51.2) and rebounding (5.2) ... Fourth among Hurricanes in offensive rebounding (1.6) and free throws attempted (72), as well as fifth in steals (31) ... Averaged 6.2 points, scoring a total of 203 points on the season ... Made her first-career start in the season opener against Wright State (11/13) ... Nearly recorded a double-double with 10 points on 5-of-6 shooting and a co-game-high nine rebounds at Old Dominion (11/17) ... Led the Hurricanes in rebounding for the second game in a row with nine at Loyola Chicago (11/21) ... Scored 12 points, recorded four steals and blocked two shots versus La Salle (11/29) ... Recorded double-digit points in back-to-back games for the first time in her career with 10 against both Coppin State (12/4) and UMass Lowell (12/6) ... Posted 11 points in Miami's victory over FIU (12/22) ... Tallied 12 points at Clemson (1/10) ... Finished with nine points and a co-team-high seven boards at Virginia Tech (1/28) ... Led all players with eight rebounds against eventual NCAA runner-up Syracuse (2/1) ... Scored eight points and grabbed a game-high nine rebounds versus Boston College (2/4) ... Set a career best with a game-high 15 rebounds in the Hurricanes' victory over Duke (2/7), marking her fourth straight game with at least seven boards ... Logged 12 points on 5-of-7 shooting blocked a pair of shots in her first-career game in her home state when Miami won at Georgia Tech (2/11) ... Tied for the team lead with seven rebounds against Virginia Tech (2/21) ... Registered nine points, seven rebounds, a game- and career-high five steals and two blocks at

As a Freshman (2014-15): Played in all 33 games, twice scored double figures and finished second on Miami with 18 blocks ... Ranked fifth on the team with 121 rebounds on the season and had the most boards of any Hurricane in a single game with 13 in the first round of the NCAA Tournament ... Had six points, two rebounds and one block in her Hurricane debut against Oakland (11/14) ... Recorded a block in each of the first five games of her career ... Set then-career bests in points (nine), rebounds (five), field goals (four) and field goal attempts (six) in the win over Jacksonville (12/6), with her five boards tying for the team lead ... Recorded multiple blocks for the first time in her career in Miami's win over Boston College (1/4) ... Set a season high with three steals at Virginia Tech (1/11) and also had five rebounds ... Set a then-career best with a team-high seven rebounds and also played a season-high 24 minutes at No. 16/14 Duke (1/18) ... Set a new career high in rebounds for the second consecutive game, this time grabbing nine to tie for the game's top mark in the win over Virginia (1/21) ... Recorded a season-high 13 points and pulled down eight rebounds, including a career-high six on the offensive end, at Pittsburgh (2/1), while also equaling her career best with two blocks ... Had seven rebounds in the win over Virginia Tech (2/5), the fourth time in a five-game stretch she had seven-plus boards ... Posted eight points and a season-high-tying three steals in the victory at No. 23/22 Syracuse (2/12) ... Scored in double figures for the second time in her career with 10 points against No. 17/14 North Carolina (2/22), giving her 100 points as a Hurricane ... Led all players with a season-high 13 rebounds in the win over No. 6 seed Washington (3/20) in the first round of the NCAA Tournament, with the 13 boards placing her tied for seventh in program history in NCAA Tournament action, her five offensive rebounds tied for eighth and eight defensive boards tied for sixth ... Became the eighth player

High School: Graduated from Tucker High School ... Averaged 15.0 points, 10.0 rebounds, 6.0 assists and 4.0 steals per game as a senior, leading her team in scoring, rebounding and steals ... Ranked as a three-star prospect and top-25 forward recruit by ESPN HoopGurlz ... Selected as the 5A Georgia Player of the Year as a senior ... Team captain and team MVP as both a junior and senior ... Won the first state title in school history as a senior, finishing the season with a 27-4 record ... Averaged 16 points and nine rebounds as a junior ... Named all-state as a sophomore and junior ... Received a varsity letter in basketball all four years of high school ... Played on the volleyball team as a junior and senior ... Junior class president ... Graduated with honors distinction ... Member of the beta club ... Part of the Cupcake Kids, a volunteer organization ... High school prom queen ... Notable Tucker alumni in athletics include Dwayne Harris of the New York Giants and former NBA player MarShon Brooks, who now plays in China.

Personal: Full name is Erykah Joyn'e Davenport ... First name is pronounced like Erica ... Nickname is "E" ... Born July 24, 1996 ... Mother is Quovadis Davenport ... Has an older brother, Erus ... Majoring in broadcast journalism ... Enjoys singing and taking pictures ... Favorite athlete is Érika de Souza of the Atlanta Dream.

CAREE Year			STICS Min	Avg	Tota FG	I FGA	Pct	3-Po FG	oint FGA	Pct	Free FT	Throw FTA	s Pct	Off	Rebo Def	ounds Tot	Avg	PF	F0	Ast	то	Blk	Stl	Scor Pts	
2014-15	33	0	409	12.4	50	114	.439	0	0	.000	16	37	.432	47	74	121	3.7	76	2	4	48	18	21	116	3.5
2015-16	33	21	591	17.9	83	162	.512	0	1	.000	37	72	.514	53	119	172	5.2	80	3	14	53	25	31	203	6.2
2016-17	33	30	609	18.5	95	168	.565	0	0	.000	33	60	.550	65	97	162	4.9	86	3	13	50	23	45	223	6.8
2017-18	29	29	739	25.5	140	260	.538	0	0	.000	78	119	.655	99	148	247	8.5	81	0	30	63	25	46	358	12.3
TOTAL	128	80	2348	18.3	368	704	.523	0	1	.000	164	288	.569	264	438	702	5.5	323	8	61	214	91	143	900	7.0



SERENA-LYNN GELDOF

#51

SOPHOMORE | CENTER | 6-6

Ostend, Belgium | KA Redingenhof Leuven

- After participating in just 12 of 33 games as a freshman, played in each of Miami's first 13 games this season
- Had at least eight points and seven rebounds in back-to-back games, against Alabama State (12/15/17) and Sacramento State (12/18/17), after never reaching either number once previously
- Blocked four shots in the victory over Vermont (11/12/17), matching her total from the entire 2016-17 season
- Tallest player Miami has signed out of high school under Katie Meier
- Joins fellow 6-foot-6 center Shawnice "Pepper" Wilson as the two tallest Hurricanes to play for Meier
- Highly-skilled post player with great fluidity and dexterity for her size, allowing her to play in Miami's system
- Added about 15 pounds to her frame since her freshman year and is a player whose potential and development the staff is excited about
- Gained confidence while playing with the Belgian National Team at the 2017 FIBA European Championships, as the team won a bronze medal

Daposition P R A	2017-18				2015 17		
FIU		Р	R	А		Р	
at Colorado 5 4 0 Charlotte 0 0 4 New Orleans 6 2 0 Grambling State - Maryland 5 2 1 1 Michigan State 0 1 1 0 at Ohio State - St. John's 4 5 0 Old Dominion - Centucky 0 0 0 0 0 Old Dominion - Centucky 0 0 Old Dominion - Centucky 0 Old Dominio						-	
New Orleans	Vermont	7	3	0	vs. Albany	0	
Maine 6 2 0 Grambling State - Maryland 5 2 1 Texas Tech - Kitchigan State 0 1 0 at Okio State - St. John's 4 5 0 Okopic Chicago 2 Alabama State 8 7 1 at FIU 2 Alabama State 8 7 1 at FIU 2 x. Sacramento State 8 0 Coppin State 2 2 Alabama State 8 0 Coppin State 2 0 Maine 0 Duke - - - at Plorida State - - at Plorida State - - at Notre Dame - - at Notre Dame - - - at Virginia Tech - - at Syracuse - - - at Syracuse - - - at Syracuse 4 North Carolina - - -	at Colorado	5	4	0	Charlotte	0	
Maryland 5 2 1 Texas Tech - Hichigan State 0 1 0 at Ohio State - at Ohio State - at Ohio State - at Ohio State -	New Orleans	6	3	0	at St. John's	3	
Michigan State	Maine	6	2	0	Grambling State	-	
St. John's	Maryland	5	2	1	Texas Tech	-	
Alebama State 8 7 1	Michigan State	0	1	0	at Ohio State	-	
Alabama State 8 7 1 at FIU 2 vs. Sacramento State 8 8 0 Coppin State 2 0 Maine 0 Dethune-Cookman 4 3 0 Dibre 0 4 3 0 Florida State 0 2 at PHISburgh 2 at NC State - - at NC State - Notre Dame - - at Notre Dame - - - At Notre Dame - - - At Notre Dame - - - - - At Louisville - - - - at Syracuse - - - - - - - at Syracuse - - - - - - - - - - - - - - - - - <td< td=""><td>St. John's</td><td>4</td><td>5</td><td>0</td><td>Old Dominion</td><td>-</td><td></td></td<>	St. John's	4	5	0	Old Dominion	-	
vis Sacramento State 8 8 0 Coppin State 2 vis Southern Illinois 0 3 0 Maine 0 Bethune-Cookman 4 3 0 Florida State - Duke - - - at Pittsburgh 2 at Notre Dame - - at Notre Dame - at Elorida State 0 3 0 Virginia Tech - at Boston College 3 2 1 North Carolina - at Wrignina Tech 0 0 at Whe Forest 0 at Florida State - Virginia 0 1 0 at Florida State - - Virginia 0 1 0 at Florida State - - Virginia 0 1 0 at Florida State - - Virginia 0 1 0 1 at Virginia - - Virginia 2	Kentucky	0	0	0	Loyola Chicago		
Vas Southern Illinois 0 3 0 Maine 0	Alabama State	8	7	1	at FIU	2	
Bethune-Cookman	vs. Sacramento State	8	8	0	Coppin State	2	
Duke Dame	vs. Southern Illinois	0		0	Maine	0	
at Notre Dame	Bethune-Cookman	4	3	0	Florida State	-	
Wake Forest	Duke	-	-	-	at Pittsburgh	2	
at Florida State 0 3 0 0 Virginia Tech 1 clemson 0 0 0 at Louisville - at Syracuse 4 As the state of the stat	at Notre Dame	-	-	-	at NC State	-	
at Clemson 0 0 0 0 at Vancius 4 t Louisville - at Syracuse 4 t Boston College 3 2 1 North Carolina - boston College - at Wrignia Tech 0 0 0 at Wark Forest 0 at Worth Carolina 0 1 1 0 at North Carolina 0 1 1 0 at Florida State - NC State 0 2 0 Virginia - Clemson 2 at Virginia Ech 2 0 0 Clemson 2 at Virginia 2 1 1 at Virginia 1 at Virginia 2 1 1 at Virginia Tech - at Georgia Tech 0 vs. Wake Forest 0 0 0 vs. Georgia Tech 0 vs. Wake Forest 0 0 0 vs. Georgia Tech 0 vs. Wake Forest 0 0 0 0 vs. Georgia Tech 0 vs. Wake Forest 0 0 0 0 vs. Georgia Tech 0 vs. Wake Forest 0 0 0 vs. Georgia Tech 0 vs. Wake Forest 0 0 0 0 vs. Georgia Tech 0 vs. Duke - FGCU - FGCU - Tech North Carolina 1 vs. Duke - FGCU - Sc. Georgia Tech 0 vs. Duke - FGCU - Tech Virginia Tech 1 vs. Duke - FGCU - Tech Virginia Tech 1 vs. Duke - FGCU - Tech Virginia Tech 1 vs. Duke - FGCU - Tech Virginia Tech 1 vs. Duke - FGCU - Tech Virginia Tech 1 vs. Duke - FGCU - Tech Virginia Tech 1 vs. Duke - Tech Virginia Tech Virginia Tech 1 vs. Duke - Tech Virginia Tech Virginia Tech Virginia Tech Virginia Tech Virginia Tech V	Wake Forest	0		0	Notre Dame	-	
A	at Florida State	0		0	Virginia Tech	-	
at Boston College 3 2 1 Louisville Boston College Boston College - at Wake Forest 0 0 0 at North Carolina 0 1 0 at North Carolina CS tate	at Clemson	0	0	0	at Louisville	-	
Boston College - At Wirginia Tech 0 0 0 at Horida State -	Syracuse	-	-	-	at Syracuse	4	
at Virginia Tech 0 0 0 0 at North Carolina VC State 0 2 0 0 Florida State - Virginia - Clemson 2 Plitsburgh 6 4 1 at Duke - at Ceorgia Tech 2 0 0 vs. Seorgia Tech - vs. Wake Forest 0 0 0 0 vs. Seorgia Tech - vs. Wake Forest 0 0 0 0 vs. Seorgia Tech - vs. Wake Forest 0 0 0 0 vs. Seorgia Tech - vs. Plorida State - vs. Duke - FGCU - FGCU - FGCU - FGCU - vs. Suche - FGCU - vs. Seorgia Tech - vs. Plorida State - vs. Duke - FGCU - FGCU - FGCU - vs. Seorgia Tech - vs. Duke - FGCU - FGCU - Vs. Seorgia Tech - vs. Duke - FGCU - FGCU - Vs. Seorgia Tech - vs. Duke - FGCU - FGCU - Vs. Seorgia Tech - Vs. Duke - FGCU - Vs. Seorgia Tech - Vs. Duke - FGCU - Vs. Seorgia Tech - Vs. Duke - FGCU - Vs. Seorgia Tech - Vs. Duke - FGCU - Vs. Seorgia Tech - Vs. Duke - FGCU - Vs. Seorgia Tech - Vs. Duke - FGCU - Vs. Seorgia Tech - Vs. Duke - FGCU - Vs. Seorgia Tech - Vs. Duke - FGCU - Vs. Seorgia Tech - Vs. Duke - Tech - Vs.	at Boston College	3	2	1	North Carolina	-	
at North Carolina 0 1 0 at Florida State - VC State 0 2 0 Virginia - Plotida State 2 0 0 Clemson 2 Plttsburgh 6 4 1 at Virginia Tech - at Keorgia Tech 2 0 0 vs. Georgia Tech 0 vs. Wake Forest 0 0 0 vs. Georgia Tech 0 vs. Wake Forest 0 0 0 vs. Georgia Tech 0 vs. Plorida State - FGCU -	Louisville	-		-	Boston College	-	
NC State	at Virginia Tech	0	0	0	at Wake Forest	0	
Florida State	at North Carolina	0		0	at Florida State	-	
Pittsburgh 6 4 1 at Duke - at Virginia 2 1 1 at Virginia Tech 2 1 1 at Georgia Tech 0 vs. Georgia Tech 0 vs. Wake Forest 0 0 0 vs. Florida State vs. Duke - FGCU - state of the province of th	NC State	-				-	
## A Winginia				0		2	
at Georgia Tech 2 2 0 Georgia Tech 0 Virginia Tech 2 0 0 vs. Georgia Tech - vs. Wake Forest 0 0 0 vs. Florida State - vs. Duke - FGCU -	Pittsburgh			1		-	
Virginia Tech 2 0 0 vs. Georgia Tech - vs. Georgia Tech - vs. Florida State - vs. Duke - FGCU - FGCU -	at Virginia					-	
vs. Wake Forest 0 0 0 vs. Florida State - vs. Duke - FGCU -						0	
vs. Duke - FGCU -				0		-	
FGCU -	vs. Wake Forest	0	0	0		-	
1						-	
Quinnipiac -						-	
					Quinnipiac	-	

As a Freshman (2016-17): Played in 12 games and ended the year with 17 points, 16 rebounds and four blocked shots ... Shot 53.8 percent from the floor, connecing on seven of her 13 field goal attempts ... Made all three of her free throws ... Debuted with a co-season-high three rebounds and one blocked shot against Albany (11/13) ... Notched her first three points, plus two rebounds, versus Grambling State (11/25) in her first home appearance ... Logged two points and two rebounds in a season-high eight minutes against Coppin State (12/19) ... Had two points and one rebound at Pittsburgh (1/2) in her first ACC action ... Scored a season-best four points and pulled down a pair of rebounds at RV/No. 24 Syracuse (1/22) ... Recorded two points and season-high-tying three boards against Clemson (2/12).

High School/Prior to Miami: Graduated from KA Redingenhof Leuven ... Ranked by ProspectsNation. com as a four-star recruit and the No. 18 international player in her class, including fifth among post players ... Averaged 8.1 points and 8.3 rebounds per game at the U20 FIBA European Championship Division A in July 2016 ... Tallied 10.2 points, 8.1 rebounds and 2.1 blocks per contest at the FIBA U18 European Championship Division A in August 2015 ... Led all players in the event in blocks per game and single-game blocks (five), plus ranked ninth in defensive rebounds per contest (5.9) ... Notched 8.7 points and 6.1 rebounds a game at the FIBA U19 World Championship in July 2015 ... Averaged 10.8 points, 6.8 rebounds and 3.8 blocks an outing at the FIBA U16 European Championship Division A in July 2013 ... Logged two double-doubles in the tournament, led all players in blocks per game and single-

game blocks (10), as well as finished fourth in field goal percentage (45.7) ... Also played in three other FIBA tournaments with Belgium from 2012-16 for a total of seven ... Participated in the EuroCup with the Lotto Young Cats in both 2014 and 2015 ... Soccer player Dries Mertens of the Belgian Men's National Team and former Alabama men's basketball player Retin Obasohan also attended KA Redingenhof Leuven.

Personal: Full name is Serena-Lynn Petra G Geldof ... The "G" in her middle name is for her godfather, whose name is Guy ... Goes by Serena ... Born March 2, 1997 ... Parents are Paul Covemaecker and Sandra Geldof ... Father is a mechanist and mother is a physiotherapist ... Has an older stepbrother, Vic ... Intends to major in forensic science ... Career goal is to be a forensic scientist for the police ... Enjoys swimming, lifeguarding and reading ... Favorite athletes are Ann Wauters and Emma Meesseman because they are Belgian centers who played in the WNBA ... Best sports memory is winning a tournament in Vienna ... Chose Miami because of the coaching staff, the vibe of the team and Katie Meier's familiarity with playing overseas ... Committed to Miami over Illinois.

CAREE	R ST	ATI:	STICS		Tota	ıl		3-P	oint		Free	Throw	S		Reb	ounds								Sco	ring
Year	GP	GS	Min	Avg	FG	FGA	Pct	FG	FGA	Pct	FT	FTA	Pct	Off	Def	Tot	Avg	PF	F0	Ast	TO	Blk	Stl	Pts	Avg
2016-17	12	0	52	4.3	7	13	.538	0	0	.000	3	3	1.000	7	9	16	1.3	11	0	0	4	4	3	17	1.4
2017-18	26	0	234	9.0	32	65	.492	0	0	.000	9	21	.429	24	34	58	2.2	38	1	5	19	25	11	73	2.8
TOTAL	38	0	286	7.5	39	78	.500	0	0	.000	12	24	.500	31	43	74	1.9	49	1	5	23	29	14	90	2.4

Geldof Season / Career Highs
Points
Season: 8*, vs. Sacramento State, 12/18/17
Career: 8*, vs. Sacramento State, 12/18/17
ACC: 6, vs. Pittsburgh, 2/18/18
Rebounds
Season: 8, vs. Sacramento State, 12/18/17
Career: 8, vs. Sacramento State, 12/18/17
ACC: 4, vs. Pittsburgh, 2/18/18
Assists
Season: 1*, at Virginia, 2/18/18
Career: 1*, at Virginia, 2/18/18
ACC: 1*, at Virginia, 2/18/18
Steals
Season: 2*, at Boston College, 1/21/18
Career: 2*, at Boston College, 1/21/18

Career: 2*, at Boston College, 1/21/18
ACC: 2, at Boston College, 1/21/18
Blocked Shots

Season: 4, vs. Vermont, 11/12/17 Career: 4, vs. Vermont, 11/12/17 ACC: 2, vs. Pittsburgh, 2/18/18

Field Goals Made
Season: 4*, vs. Sacramento State, 12/18/17
Career: 4*, vs. Sacramento State, 12/18/17
ACC: 2, at Syracuse, 1/22/17

ACC: 2, at Syracuse, 1/22/17

Field Goal Attempts

Season: 8, vs. Alabama State, 12/15/17

Career: 8, vs. Alabama State, 12/15/17
ACC: 2*, at Boston College, 1/21/18
Free Throws Made

Season: 3, vs. Vermont, 11/12/17 Career: 3, vs. Vermont, 11/12/17 ACC: 2, vs. Clemson, 2/12/17

Free Throw Attempts
Season: 4, vs. Vermont, 11/12/17
Career: 4, vs. Vermont, 11/12/17
ACC: 2*, at Virginia Tech, 1/28/18

3-Point Field Goals Made Season: N/A

Career: N/A ACC: N/A **3-Point Field**

3-Point Field Goal Attempts

Season: N/A Career: N/A ACC: N/A **Minutes**

Season: 20, vs. Sacramento State, 12/18/17 Career: 20, vs. Sacramento State, 12/18/17 ACC: 17. at Boston College, 1/21/18

* Recorded more than once with most recent listed



MYKEA GRAY

Freshman | Guard | 5-4



Upper Marlboro, Md. | National Christian Academy

- One of four ACC All-Freshman Team honorees in program history, along with Kelsey Marshall (2017-18), Adrienne Motley (2013-14) and Shenise Johnson (2008-09)
- One of two players in program history to win multiple ACC Rookie of the Week honors, along with Shenise Johnson (three in 2008-09)
- One of four Miami players to compete in every game this season and one of two to start each contest
- Scored double-digit points in each of her first six collegiate games, posting over 20 in three of them
- Meier's second recruit at Miami from Maryland, following teammate Khaila Prather, who is also from Upper Marlboro
- Fourth player 5-foot-4 or shorter whom Katie Meier has coached at Miami, along with 5-foot-2-inch Renee Taylor (2005-07), 5-foot-3-inch Lee Anna Osei (2009-10) and 5-foot-4-inch Tara Schwitter (2013-14)
- Electrifying point guard who reminds Katie Meier of Renee Taylor
- Plays downhill all the time offensively and is also a deceptively good, smart defender

2017-18			
Opposition	Р	R	_A
FIU	27	3	5
Vermont	21	1	0
at Colorado	10	2	3
New Orleans	13	2	4
Maine	16	1	4
Maryland	21	0	0
Michigan State	4	3	2
St. John's	5	0	2
Kentucky	12	1	- 1
Alabama State	18	3	5
vs. Sacramento State	10	3	4
vs. Southern Illinois	9	1	3
Bethune-Cookman	24	4	3
Duke	7	1	0
at Notre Dame	7	1	2
Wake Forest	2	3	0
at Florida State	11	1	- 1
at Clemson	14	0	0
Syracuse	9	2	2
at Boston College	7	1	0
Louisville	13	0	4
at Virginia Tech	5	0	3
at North Carolina	14	1	3 3 2
NC State	4	7	2
Florida State	8	1	5
Pittsburgh	17	1	5
at Virginia	8	2	
at Georgia Tech	18	1	0
Virginia Tech	5	2	2
vs. Wake Forest	9	2	2

Gray Season / Career Highs Points

Points Season: 27, vs. FIU, 11/10/17

Career: 27, vs. FIU, 11/10/17 ACC: 18, at Georgia Tech, 2/22/18

Rebounds

Season: 7, vs. NC State, 2/8/18 Career: 7, vs. NC State, 2/8/18 ACC: 7, vs. NC State, 2/8/18

Assists

Season: 5*, vs. Pittsburgh, 2/18/18 Career: 5*, vs. Pittsburgh, 2/18/18 ACC: 5*, vs. Pittsburgh, 2/18/18

Steals

Season: 4, vs. Sacramento State, 12/18/17 Career: 4, vs. Sacramento State, 12/18/17 ACC: 3*, at Georgia Tech, 2/22/18

Blocked Shots
Season: N/A
Career: N/A
ACC: N/A

ACC: N/A Field Goals Made

Season: 8*, vs. Bethune-Cookman, 12/28/17 Career: 8*, vs. Bethune-Cookman, 12/28/17 ACC: 6*, at Georgia Tech, 2/22/18

Field Goal Attempts

Season: 17, vs. Vermont, 11/12/17 Career: 17, vs. Vermont, 11/12/17 ACC: 16*, at Georgia Tech, 2/22/18

Free Throws Made Season: 8, vs. FIU, 11/10/17

Season: 8, vs. FIU, 11/10/17 Career: 8, vs. FIU, 11/10/17 ACC: 6, at Florida State, 1/11/18 **Free Throw Attempts**

Season: 11, vs. FIU, 11/10/17

Career: 11, vs. FIU, 11/10/17 ACC: 7, at Florida State, 1/11/18 **3-Point Field Goals Made**

Season: 4*, at Georgia Tech, 2/22/18 Career: 4*, at Georgia Tech, 2/22/18 ACC: 4*, at Georgia Tech, 2/22/18

3-Point Field Goal Attempts Season: 8*, vs. Vermont, 11/12/17 Career: 8*, vs. Vermont, 11/12/17 ACC: 7*, at Georgia Tech, 2/22/18

Minutes

Season: 35, vs. FIU, 11/10/17 Career: 35, vs. FIU, 11/10/17 ACC: 34, vs. Louisville, 1/28/17

* Recorded more than once with most recent listed

As a Freshman (2017-18): Two-time ACC Rookie of the Week (11/13, 11/27) ... Miami Thanksgiving Tournament All-Tournament Team ... Blue Ribbon Panel ACC All-Freshman Team & ACC Coaches ACC All-Freshman Team

High School: Graduated from SHABACH! Christian Academy Homeschool and played basketball for National Christian Academy ... Listed by ProspectsNation.com as a four-star recruit, the No. 60 overall player and the No. 16 point guard ... Ranked as a four-star prospect and the No. 69 prospect in the country by espnW HoopGurlz, as well as the No. 14 point guard and third-best player in Maryland ... Two-time *Washington Post* First Team All-Met selection and a McDonald's All-American Game nominee ... Averaged 18.9 points per game as a senior, helping her team to a 25-7 record and a No. 3 finish in the *Washington Post*'s area rankings ... Tabbed as the Maryland Gatorade Player of the Year and a *USA TODAY* First Team All-State pick as a junior ... Logged 18.1 points, 4.2 assists and 2.9 assists, as her team finished a perfect 30-0 ... Attended Capital Christian Academy as a freshman ... Member of the honor society ... Played on the AAU circuit with the Fairfax Stars and won the Nike EYBL championship in 2015 ... Dante Taylor, a 2013 McDonald's All-American, also played for National Christian Academy, as did Kevin Durant for his first two years of high school.

Personal: Full name is Mykea Denise Gray ... First name is pronounced My-KEY-Uh ... Nickname is Kea ... Born May 19, 1998 ... Parents are Michael II and Nakia Gray ... Father is a realtor and mother is a lawyer ... Has a younger brother, Michael III ... Intends to major in criminal justice ... Career goal is to be an FBI agent ... Enjoys dancing and listening to music ... Favorite athlete is Kyrie Irving because of how difficult he is to guard ... Best sports memory is hitting a game-winning shot at the buzzer while playing up in age as a seventh grader and hugging her dad afterwards ... Chose Miami because it was the best school she visited in terms of the combination of academics and basketball ... Committed to Miami over DePaul, George Washington, Georgia, Penn State, Rhode Island, Seton Hall, USF and Temple.

CAR	EER	ST	ATIS	STICS		Tota	ı		3-Pc	oint		Free	Throw	S		Rebo	ounds								Scori	ing
Year		GP	GS	Min	Avg	FG	FGA	Pct	FG	FGA	Pct	FT	FTA	Pct	Off	Def	Tot	Avg	PF	FO	Ast	TO	Blk	Stl	Pts	Avg
2017-	-18	30	30	767	25.6	113	311	.363	46	144	.319	76	101	.752	8	42	50	1.7	69	0	69	82	0	42	348	11.6
TOTA	L :	30	30	767	25.6	113	311	.363	46	144	.319	76	101	.752	8	42	50	1.7	69	0	69	82	0	42	348	11.6



KEYANNA HARRIS

SENIOR | FORWARD | 6-0



Riviera Beach, Fla. | William T. Dwyer

- In the win at Virginia Tech (1/28/18), grabbed double-digit rebounds for the first time and had her first double-double
- Has tallied five-plus steals in a game six times as a Hurricane - Started 27 of 33 games as a junior after starting none in her
- first two years as a Hurricane Went to high school with Gage Batten, a fullback on the Miami football team in 2015 and 2016
- Really active, high-energy player who makes hustle plays and excels in pressing situations Has become more of a facilitator and some one whom the ball can swing through and will make the right reads

As a Junior (2016-17): Played in all 33 games and started 27, including each of the final 12 ... Averaged 4.8 points, 3.5 rebounds, 1.0 assist and 1.8 steals in 20.1 minutes per game .. Recorded double-digit points four times ... Placed second on the team in steals, plus fourth in

rebounding and offensive rebounding (1.5) ... Ranked fifth on Miami in both assists, blocks and minutes. Led or co-led the

in the second round of the NCAA Tournament, plus tallied a co-game-high two steals.

Vermont at Colorado Maryland Michigan State St. John's Kentucky Alabama State vs. Sacramento State vs. Southern Illinois Bethune-Cookman at Notre Dame at Florida State at Boston College Louisville at Virginia Tech at North Carolina NC State Florida State Pittsburgh at Virginia at Georgia Tech Virginia Tech Virginia Tech vs. Wake Forest

2010-17			
<u>Opposition</u>	Ρ	R	1
at Kentucky	4	3	(
vs. Albany	11	4	(
Charlotte	2	9	- 3
at St. John's	2	5	
Grambling State	7	8	- 3
Texas Tech	4	5	
at Ohio State	8	6	
Old Dominion	2	3	- 3
Loyola Chicago	4	3	
at FIU	6	5	
Coppin State	6	4	- 2
Maine	9	2	(
Florida State	5	4	- 3
at Pittsburgh	2	6	
at NC State	6	3	(
Notre Dame	2	2	- 3
Virginia Tech	3	2	
at Louisville	0	0	()
at Syracuse	0	0	(
North Carolina	17	1	- 2
Boston College	0	4	- 2
at Wake Forest	10	3	
at Florida State	0	1	(
Virginia	8	5	
Clemson	6	5	
at Duke	6	2	(
at Virginia Tech	5	6	(
Georgia Tech	3	2	(
vs. Georgia Tech	3	1	(
vs. Florida State	4	3	- 2
vs. Duke	0	2	(
FGCU	4	3	
Quinniniac	10	5	(

Hurricanes in rebounding five times and co-led the team in assists once ... Became the fourth player in program history to make multiple 3-pointers in an NCAA Tournament game without a miss ... Scored 11 points on 5-of-10 shooting and grabbed four rebounds versus Albany (11/13) ... Registered a game-

and career-high nine rebounds and a co-season-high three assists in a team-best 27 minutes against Charlotte (11/16) in the home opener ... Grabbed

five rebounds and a co-game-high two steals at St. John's (11/20) in the first start of her career ... Posted seven points, a game-high eight rebounds and

a game-best four steals in 26 minutes versus Grambling State (11/25) ... Had eight points, six boards in the overtime victory at No. 9/10 Ohio State (12/1), shooting 2-of-2 from beyond the arc for her first outing with multiple made 3-pointers ... Notched six points and five rebounds ar FIU (12/16) ... Totaled six points, four rebounds and a co-game-high three steals versus Coppin State (12/19) ... Tallied nine points against Maine (12/20) ... Posted five points, four

rebounds, a season-high-tying three assists, good for the team lead, and a co-team-high two steals versus seventh-ranked Florida (12/29) ... Grabbed a

co-team-best six rebounds at Pittsburgh (1/2) ... Set career highs in points (17), field goals made (six) and free throws made (four) versus North Carolina

(1/26), finishing 6-of-9 from the field and 4-of-4 at the line in 27 minutes of court time ... Logged four rebounds and a game-high-tying five steals against

Boston College (1/29) ... Put up 10 points at Wake Forest (2/2) ... Tallied eight points, five rebounds and a game-leading five steals versus Virginia (2/9)

... Recorded six points and a co-team-high five rebounds against Clemson (2/12) ... Registered five points and six boards at Virginia Tech (2/23) ... Tied a career best with a game-high two blocked shots in a career-high 29 minutes versus FGCU (3/18) in the opening round of the NCAA Tournament, also

tying for the game lead with two steals ... Finished with 10 points on 4-of-5 shooting, including making both of her 3-pointers, against Quinnipiac (3/20)

2015-16				2014-15	
Opposition 2013-10	Р	R	Α	Opposition P R	
Wright State	4	1	0	Oakland 0 0	
Bethune-Cookman	0	1	2	at Middle Tennessee 0 0	
at Old Dominion	2	1	1	North Florida 2 1	
at Loyola Chicago	2	2	0	Arizona State	
at Charlotte	10	3	0	Illinois State 9 2	
Milwaukee	4	5	0	Tulsa 0 1	
La Salle	3	2	0	Wisconsin 0 0	
Illinois	0	0	0	Jacksonville 2 2	
Coppin State	10	5	1	Coppin State 2 1	
UMass Lowell	8	2	2	vs. UCLA	
vs. Baylor	0	0	0	at Tulane 0 0	
vs. Indiana	2	0	0	Florida A&M 0 2	
FIU	4	4	4	LSU	
NC State	2	2	1	Boston College 0 0	
at Virginia	0	2	1	Notre Dame	
Pittsburgh	5	4	0	at Virginia Tech 0 0	
at Clemson	0	3	2	Clemson 0 1	
Wake Forest	0	1	0	at Duke 0 1	
at North Carolina	5	2	0	Virginia 0 0	
Florida State	1	0	2	at Louisville	
at Virginia Tech	3	0	0	at Pittsburgh 0 1	
Syracuse	2	3	0	Virginia Tech 0 1	
at Boston College	2	2	1	at Florida State 2 1	
Duke	0	3	0	at Syracuse 5 0	
at Georgia Tech	2	1	1	Georgia Tech 0 0	
at Notre Dame	3	1	0	at NC State 0 1	
Virginia Tech	2	1	0	North Carolina	
Louisville	5	4	0	at Wake Forest 3 0	
at Florida State	-	-	-	Florida State 0 0	
vs. Pittsburgh	2	1	0	vs. Virginia	
vs. Florida State	0	2	0	vs. Notre Dame	
vs. Notre Dame	4	1	0	vs. Washington	
vs. South Dakota State	6	3	1	at Iowa	

Δ	2014-15 Opposition	Р	R	Α	
<u>A</u>	Oakland	0	0	0	
2	at Middle Tennessee	0	0	0	
1	North Florida	2	1	1	
0	Arizona State		-	-	
0	Illinois State	9	2	3	
0	Tulsa	0	1	0	
0	Wisconsin	0	0	0	
0	Jacksonville	2	2	0	
1	Coppin State	2	1	1	
2	vs. UCLA	-	-	-	
0	at Tulane	0	0	0	
0	Florida A&M	0	2	0	
4	LSU	-	-	-	
1	Boston College	0	0	0	
1	Notre Dame	-	-	-	
0	at Virginia Tech	0	0	0	
2	Clemson	0	1	0	
0	at Duke	0	1	0	
0	Virginia	0	0	0	
2	at Louisville	-	-	-	
0	at Pittsburgh	0	1	0	
0	Virginia Tech	0	1	0	
1	at Florida State	2	1	0	
0	at Syracuse	5	0	0	
1	Georgia Tech	0	0	0	
0	at NC State	0	1	0	
0	North Carolina	-	-	-	
0	at Wake Forest	3	0	3	
-	Florida State	0	0	0	
0	vs. Virginia	-	-	-	
0	vs. Notre Dame	-	-	-	
0	vs. Washington	-	-	-	
1	at Iowa	-	-	-	

Harris Season / Career Highs

Season: 17, vs. NC State, 2/8/18 Career: 17*, vs. NC State, 2/8/18 ACC: 17*, vs. NC State, 2/8/18

Rebounds

Season: 10, at Virginia Tech, 1/28/18 Career: 10, at Virginia Tech, 1/28/18 10, at Virginia Tech, 1/28/18

Assists

Season: 8!, vs. Wake Forest, 3/1/18 Career: 8!, vs. Wake Forest, 3/1/18 7, vs. Pittsburgh, 2/18/18

Steals

Season: 6, vs. Southern Illinois, 12/20/17 Career: 6, vs. Southern Illinois, 12/20/17 ACC: 5*, vs. Virginia, 2/9/17

Blocked Shots

Season: 1*, vs. Virginia Tech, 2/25/18 Career: 2+*, FGCU, 3/18/17 ACC: 1*, vs. Virginia Tech, 2/25/18

Field Goals Made

Season: 7, vs. Syracuse, 1/18/18 Career: 7, vs. Syracuse, 1/18/18 ACC: 7, vs. Syracuse, 1/18/18 Field Goal Attempts

Season: 14*, vs. Pittsburgh, 2/18/18 Career: 14*, vs. Pittsburgh, 2/18/18 ACC: 14*, vs. Pittsburgh, 2/18/18

Free Throws Made

Season: 7!, vs. Wake Forest, 3/1/18 Career: 7!, vs. Wake Forest, 3/1/18 ACC: 4, at Virginia Tech, 1/28/18

Free Throw Attempts

Season: 8!, vs. Wake Forest, 3/1/18 Career: 8!, vs. Wake Forest, 3/1/18 6, vs. Louisville, 2/25/16

3-Point Field Goals Made

Season: 2, vs. Southern Illinois, 12/20/17 Career: 2*, vs. Southern Illinois, 12/20/17 ACC: 1*, at Virginia Tech, 1/28/18

3-Point Field Goal Attempts

Season: 4, vs. Syracuse, 1/18/18 Career: 4*, vs. Syracuse, 1/18/18 4, vs. Syracuse, 1/18/18

Minutes

Season: 35, vs. Pittsburgh, 2/18/18 Career: 35, vs. Pittsburgh, 2/18/18 35. vs. Pittsburgh. 2/18/18

* Recorded more than once with most recent listed I ACC Tournament game

As a Sophomore (2015-16): Played in 32 of 33 games ... Averaged 2.9 points and 1.9 rebounds ... Tallied 22 steals ... Shot 26-of-39 at the free throw line ... Ranked fourth on the team in free throw percentage (min. 1 FTA per game, 66.7) ... Recorded her first double-digit scoring game with 10 points on a career-high five made field goals at Charlotte (11/23) ... Set a career best with five rebounds against Milwaukee (11/27) ... Posted 10 points for the second time in her career a win against Coppin State (12/4), while also matching her career best with five rebounds and shooting 4-of-5 at the stripe... Scored eight points against UMass Lowell (12/6) ... Logged a career-high and co-game-high four assists in a career-best 21 minutes the Hurricanes' victory over FIÚ (12/22) and also shot 4-of-4 at the line ... Posted three steals in a game for the first time against No. 10/10 Louisville (2/25), while also setting a career high with six free throws attempted ... Scored six points in Miami's NCAA Tournament game versus South Dakota State (3/19).

As a Freshman (2014-15): Played in 23 games and finished the season with 25 points, 15 rebounds, 14 steals and eight assists ... Connected on 8-of-11 free throws in her first season at Miami ... Made her Hurricane debut against Oakland (11/14), recording two steals ... Posted the first points, rebound and assist of her career in the win over North Florida (11/21) ... Set several season highs against Illinois State (11/28), including minutes (17), points (nine), assists (three), field goals made (four) and field goal attempts (five), as well recorded her first block and made 3-pointer ... Scored her first career points in ACC

play at No. 9/8 Florida State (2/8) ... Scored five points, the second-most of her season, to help Miami to a win at No. 23/22 Syracuse (2/12) ... Had three assists at Wake Forest (2/26), tying for the team lead and matching her season high, while also setting season bests in free throws made (three) and attempted (three).

High School: Graduated from William T. Dwyer High School ... Averaged 20.4 points, 9.3 rebounds, 4.1 assists and 5.3 steals as a senior ... Ranked as a three-star prospect and a top-25 forward recruit by ESPN HoopGurlz ... McDonald's All-American Game nominee ... Named the Palm Beach Post Large Schools Player of the Year as a junior, as well as the Sun Sentinel 8A Player of the Year ... Palm Beach County Athletic Association First Team selection as a junior ... Won a district title and finished as the state runner-up her junior year ... First team all-conference as a sophomore ... Second team all-county and Outstanding Rookie of the Year as a freshman ... Member of the track and field team ... Set the school record in the high jump and made regionals ... Named to the honor roll ... Notable Dwyer alumni in athletics include eight-year NBA veteran Alonzo Gee, four-year NFL veteran Matt Elam and Nick O'Leary of the Buffalo Bills.

Personal: Full name is Kevanna Renika Harris ... Nickname is Keke ... Born Feb. 14. 1995 ... Parents are Lamar Harris and Beverly Clayton ... Has an older sister. Shamar, and an older brother. Chris ... Sister played basketball at Lynn University ... Cousin of former NBA player Jumaine Jones ... Majoring in criminology ... Loves to dance ... Lists former Miami All-American Shenise Johnson, a current standout with the Indiana Fever, as her role model and favorite athlete.

CAREE	R ST	ATIS	TICS		Tota	ıl		3-P	oint		Free	Throw	S		Rebo	ounds								Scorin	ıg
Year	GP	GS	Min	Avg	FG	FGA	Pct	FG	FGA	Pct	FT	FTA	Pct	Off	Def	Tot	Avg	PF	FO	Ast	TO	Blk	Stl	Pts A	Avg
2014-15	23	0	148	6.4	8	23	.348	1	5	.200	8	11	.727	6	9	15	0.7	24	0	8	14	2	14	25 1.	.1
2015-16	32	0	361	11.3	33	87	.379	1	18	.056	26	39	.667	25	37	62	1.9	45	0	19	27	7	22	93 2	2.9
2016-17	33	27	662	20.1	65	153	.425	10	37	.270	19	35	.543	48	69	117	3.5	56	1	34	49	11	48	159 4	1.8
2017-18	30	16	714	23.8	84	209	.402	14	50	.280	26	39	.667	35	95	130	4.3	73	2	72	64	5	61	208 6	5.9
TOTAL	118	43	1885	16.0	190	472	.403	26	110	.236	79	124	.637	114	210	324	2.7	198	3	133	154	25	145	485 4	1.1



EMESE HOF

JUNIOR | FORWARD/CENTER | 6-3



Utrecht, Netherlands | Caland Lyceum

Duke

Louisville

NC State

Florida State

Pittsburgh at Virginia at Georgia Tech

Virginia Tech vs. Wake Forest

at Virginia Tech at North Carolina

- Serving as a team co-captain along with Laura Cornelius and Erykah Davenport
- One of two three-time All-ACC Academic Team honorees in program history, along with Stefanie Yderstrom (2011-13)
- Currently sits in sixth place on Miami's career blocks leaderboard and is one of eight Hurricanes to reach triple digits
- Has five double-doubles in her career. including three this season
- Did not play in the Hurricanes' exhibition contest (injury) or their games against Vermont (injury), New Orleans (injury) and Boston College (fever)
- Tied for the third-best field goal percentage at the 2016 ACC Tournament (71.4 percent, 15-of-21)
- Logged 15 rebounds in the fifth game of her career, the most by a Miami freshman in a game away from home during the Meier era

- Did not play in Miami's game at St. John's

last year due her to participation in the 2017 FIBA EuroBasket

Qualifiers with the Dutch National Team and then missed the following game against Grambling State due

- Played with fellow Hurricane freshman Laura Cornelius in the Netherlands, but the two made independent decisions to attend Miami
- Played through a significant ankle injury in 2016-17 and is more mobile this season
- Has tremendous touch for a post player, shares the ball as well as ant Hurricane and plays with great flow to her game
- Experienced player has extended her offensive game to 15 feet and is a high-level defender

As a Junior (2017-18): All-ACC Academic Team

As a Sophomore (2016-17): All-ACC Academic Team

Played in 31 of 33 games, making three starts ... Registered double-digit points eight times ... Led Miami in blocked shots (31) ... Placed third in field goal percentage (min. 1 FGM per game, 51.5), rebounding (4.1) and defensive rebounding (2.8) ... Also ranked fifth on the team in offensive rebounding (1.4) and free throws attempted (45), plus tied for fifth in field goals made (87) ... Topped Miami in scoring once, led or co-led the Hurricanes in rebounding seven times and tied for the lead in assists once ... Tied for No. 13 in the ACC in blocks per game (1.0) ... In ACC play only, shot 53.8 percent, good for the seventh-best mark in the conference ... Also tied for No. 13 in ACC-only acion with 1.1 blocks per outing ... Logged eight points and five rebounds in the home opener against Charlotte (11/16) ... Missed Miami's game at St. John's (11/20) due to her participation

in the 2017 FIBA EuroBasket Qualifiers with the Dutch National Team and then did not play in the following game versus Grambling State (11/25) due to injury ... Recorded a co-season-high three blocked shots, good for the game lead, against Loyola Chicago (12/6) ... Had eight points and six rebounds versus Coppin State (12/19) ... Registered 12 points on 5-of-7 shooting to go along with six rebounds and a game-best two blocks against seventh-ranked Florida State (12/29) ... Notched eight points and a career-high-tying four assists, matching the team high, at Pittsburgh (1/2) ... Posted 11 points and a team-leading six rebounds in a co-season-best 26 minutes versus No. 7/6 Notre Dame (1/8) ... Logged a co-season-best 14 points to go along with a team- and season-high seven rebounds against No. 15/16 Virginia Tech (1/11), connecing on a season-high seven field goals ... Totaled 10 points on 5-of-7 shooting, plus five rebounds, in a season-high-tying 26 minutes of action at No. 9/8 Louisville (1/15) ... Scored in double figures for the fourth straight game with a co-team-best 12 points at RV/No. 24 Syracuse (1/22) in her first start of the year ... Started against North Carolina (1/26) and finished with eight points, five rebounds and a game-high two blocked shots ... Pulled down a season-best nine rebounds at Wake Forest (2/2) to lead all Hurricanes ... Tied for the team lead with five boards at fifth-ranked Florida State (2/6) ... Posted a team-high five rebounds and season-best three steals, tied for the game lead, at No. 13/14 Duke (2/19) ... Recorded 12 points, six rebounds and a co-game-high two blocks at Virginia Tech (2/23) ... Blocked a co-season-high three shots, good for the game lead, and grabbed six boards against Georgia Tech (2/26) ... Shot 7-of-11 in the ACC Tournament opener versus Georgia Tech (3/2), tying season bests in field goals made, points (14) and blocked shots (three), leading all players in blocks ... Tallied a season-high-tying 14 points against FGCU (3/18) in the opening round of the NCAA Tournament.

Vermont at Colorado 0 New Orleans Marvland 5 9 5 7 10 Michigan State St. John's Kentucky Alabama State

Grambling State Texas Tech at Ohio State Loyola Chicago at FIU 3 0 2 1 vs. Sacramento State vs. Southern Illinois Bethune-Cookman Coppin State Maine Florida State 10 6 5 at Pittsburgh at Notre Dame at NC State Wake Forest at Florida State Virginia Tech at Clemson at Louisville Syracuse at Boston College

2

0

20

10 12 8 0 at Syracuse North Carolina Boston College at Wake Forest at Florida State Virginia at Duke at Virginia Tech Georgia Tech vs. Georgia Tech vs. Florida State vs. Duke FGCU

Quinnipiac

2016-17

Opposition at Kentucky vs. Albany Charlotte

at St. John's

at North Carolina Florida State at Virginia Tech at Georgia Tech at Notre Dame Virginia Tech at Florida State vs. Pittsburgh vs. Florida State vs. South Dakota State 17

Opposition Wright State Bethune-Cookman at Old Dominion 8 7 15 7 at Loyola Chicago at Charlotte La Salle Coppin State UMass Lowell vs Raylor NC State at Virginia Pittsburgh at Clemson Wake Forest

2015-16

Field Goals Made Season: 10. vs. Sacramento State. 12/18/17 Career: 10*, vs. Sacramento State, 12/18/17 ACC: 7*, vs. Louisville, 1/28/17 Field Goal Attempts

Season: 14, at Notre Dame, 1/4/18 Career: 14*, at Notre Dame, 1/4/18 14, at Notre Dame, 1/4/18

Hof Season / Career Highs

Career: 26, vs. Indiana, 12/20/15

Season: 12, at Virginia, 2/18/18

Career: 15, at Charlotte, 11/23/15

Career: 4*, at Pittsburgh, 1/2/17

Season: 3*, at Notre Dame, 1/4/18

Season: 4*, vs. Wake Forest, 1/7/18

Career: 4*, vs. Wake Forest, 1/7/18 ACC: 4*, vs. Wake Forest, 1/7/18

Career: 4, vs. La Salle, 11/29/15

12, at Virginia, 2/18/18

Season: 3*, at North Carolina, 2/4/18

4, at Pittsburgh, 1/2/17

3*, at Notre Dame, 1/4/18

Season: 21, vs. Sacramento State, 12/18/17

20, vs. Louisville, 1/28/17

Points

ACC:

Rebounds

Assists

Blocked Shots

Free Throws Made

Season: 6, vs. Louisville, 1/28/17 Career: 9, vs. Virginia Tech, 2/21/16 9, vs. Virginia Tech, 2/21/16

Free Throw Attempts

Season: 8, vs. Alabama State, 12/15/17 Career: 11, vs. Virginia Tech, 2/21/16 11, vs. Virginia Tech, 2/21/16

3-Point Field Goals Made

Season: N/A Career: N/A

3-Point Field Goal Attempts

Season: N/A

Career: 1+, vs. South Dakota State, 3/19/16

N/A

Minutes

Season: 33*, vs. NC State, 2/8/18 Career: 33*, vs. NC State, 2/8/18 ACC: 33*, vs. NC State, 2/8/18

* Recorded more than once with most recent listed

Continued on next page

EMESE HOF



As a Freshman (2015-16): All-ACC Academic Team

Played in 33 games, starting 12 of them ... Scored in double figures 12 times and tallied a pair of double-doubles ... Led the Hurricanes in field goal percentage (54.2), offensive rebounding (2.2) blocked shots (42) ... Ranked second on the team in rebounding (5.5), free throws made (50) and free throws attempted (81) ... Fourth on Miami in scoring (8.6) and field goals made (117) ... Scored the most points (26) and tied for the most rebounds (15) by a Hurricane all season ... Recorded the fourth-best single-season field goal percentage in program history, as well as the No. 10 single-season blocks total ... Tied the program record with four blocked shots in an NCAA Tournament game ... Became the first Hurricane in the Katie Meier era to log 15 rebounds in a game away from home ... Ranked fifth in the ACC in field goal percentage ... Also finished No. 11 in the ACC in blocked shots (1.3) and tied for No. 12 in conference-only games (1.1) ... Ranked second among ACC freshmen in both field goal percentage and blocked shots ... Also finished sixth among ACC freshmen in rebounding and No. 12 (min. 10 games played) in scoring ... Tied for the third-best field goal percentage at the 2016 ACC Tournament (71.4, 15-of-21) ... Made her Miami debut with six points and eight rebounds versus Wright State (11/13) ... Recorded eight points, the first three steals of her career and her first multi-block game at Old Dominion (11/17) ... Tallied her first double-digit scoring game with 14 points at Loyola Chicago (11/21), shooting 6-of-6 from the floor and 2-of-2 at the line, to go along with seven rebounds ... Registered her first doubledouble with 11 points and a season- and game-high 15 rebounds at Charlotte (11/23) ... Against La Salle (11/29), scored 12 points, shot 4-of-4 at the stripe and set season highs in assists (four) and steals (four) ... Logged 13 points on 6-of-10 shooting in the win over Illinois (12/2) ... Posted 11 points versus UMass Lowell (12/6) ... In the first start of her career, against Indiana (12/20), poured in a team-high 26 points and a game-high 14 rebounds for her second-career double-double, while shooting 10-of-13 from the floor and 6-of-7 from the line ... Recorded eight points, eight rebounds and a game-high four steals against Pittsburgh (1/7) ... Shot 5-of-5 in the victory at North Carolina (1/17) to finish with 10 points ... Tallied 12 points at third-ranked Notre Dame (2/14) ... Scored 15 points, pulled down a co-team-high seven boards and set season bests in free throws made (nine) and attempted (11) ... Registered 11 points in the ACC Tournament against Pittsburgh (3/3) ... Scored 15 points on 7-of-10 shooting in a season-best 32 minutes played in the ACC Tournament quarterfinal win versus No. 14/10 Florida State (3/4) ... Scored 17 points and tied her season high with four blocks in the NCAA Tournament against South Dakota State (3/19).

High School/Prior to Miami: Graduated from Caland Lyceum ... Played for CTO Amsterdam in the Women's First Division in the Netherlands ... Listed by ProspectsNation.com as a four-star recruit and the No. 14 international prospect in her class, including fifth among post players ... Named to the Women's First Division All-Star Team in 2015 and helped lead the team to the playoff semifinals ... Set the CTO Amsterdam career records for rebound and blocks, while ranking second in points and steals, as well as fourth in assists ... At the FIBA U19 World Championship in July 2015, ranked in the top five of the tournament in six different categories, finishing second in average efficiency rating (24.4) and free throw percentage (83.3), third in field goal percentage (51.8), fourth in both scoring (16.9) and rebounding (10.0) and fifth in blocks (2.1) ... Selected to the All-Star Five at the FIBA U20 European Championship Division A in July 2015 after helping the Netherlands win the bronze medal, the nation's first top-flight medal at the European Championship, regardless of age or gender ... Led all players in the tournament in field goal percentage (55.0), tied for third in double-doubles (three), ranked fourth in scoring (14.8) and finished fifth in both rebounding (7.9) and blocks (1.4) ... Finished fifth in blocks (1.1) and sixth in rebounding (7.9) at the FIBA U18 European Championship Division A in July 2014 ... Ranked fourth in field goal percentage (43.2), sixth in blocks (1.2) and seventh in offensive rebounds (3.0) at the FIBA U18 European Championship Division A in July 2013 ... Averaged a double-double with 13.7 points and 11.7 rebounds in the FIBA U16 European Championship in July 2012 ... Also participated in four other FIBA competitions from 2011-15, for a total of nine.

Personal: Full name is Emese Eva Hof ... Name is pronounced Uh-MASE-Uh HOFF ... Nickname is Mese ... Born May 29, 1996 ... Parents are Ed Hof and Lia Mourits ... Father is an ICT system analyst and mother runs a physiotherapy practice ... Has an older sister, Roos, and a younger brother, Rik ... Parents both played basketball and sister plays professionally in the Netherlands ... Major is undecided ... Favorite athlete is Elena Delle Donne of the Chicago Sky ... Best sports memory is winning the bronze medal at the 2015 U20 FIBA European Championship Division A ... Chose Miami because she felt it would help her grow on and off the court, as well as its academic quality and scenic campus ... Committed to Miami over Syracuse and Vanderbilt.

CAREE	R ST	ATIS	STICS		Tota			3-Pc	oint		Free	Throw	'S		Rebo	ounds								Scoring
Year	GP	GS	Min	Avg	FG	FGA	Pct	FG	FGA	Pct	FT	FTA	Pct	Off	Def	Tot	Avg	PF	FO	Ast	TO	Blk	Stl	Pts Avg
2015-16	33	12	631	19.1	117	216	.542	0	1	.000	50	81	.617	73	107	180	5.5	88	1	24	57	42	25	284 8.6
2016-17	31	3	510	16.5	87	169	.515	0	1	.000	27	45	.600	42	86	128	4.1	84	4	26	41	31	15	201 6.5
2017-18	27	23	589	21.8	91	175	.520	0	0	.000	42	62	.677	48	101	149	5.5	72	1	27	45	37	19	224 8.3
TOTAL	91	38	1730	19.0	295	560	.527	0	2	.000	119	188	.633	163	294	457	5.0	244	6	77	143	110	59	709 7.8





KELSEY MARSHALL

Freshman | Guard | 5-9

Davie, Fla. | Miami Country Day School

- One of four ACC All-Freshman Team honorees in program history, along with Mykea Gray (2017-18), Adrienne Motley (2013-14) and Shenise Johnson (2008-09)
- Joined teammate Endia Banks and Syracuse's Digna Strautmane as the lone freshmen on the 2017-18 All-ACC Academic Team
- Set career highs in rebounds (eight) and assists (six) in the win over Virginia Tech (2/25/18), also finishing two points shy of her top scoring total with 17
- In the victory at Clemson (1/14/18), set new then-career highs in points (19), assists (four), made field goals (five) and made free throws (five), as well as tied her top marks in made 3-pointers (four) and free-throw attempts (six)
- Did not play in the season opener due to a family matter
- One of four Hurricanes from South Florida, including the only one from **Broward County**
- Miami's first player from Broward County since fellow Davie native Jassany Williams (2013-15)
- Brings a winning pedigree, a scorer's mentality and great shooting range to the team
- A confident player who believes she is ready for any challenge and is adaptive to whatever is needed on the floor

2017-18 Vermont at Colorado New Orleans Maine Maryland Michigan State St. John's Kentucky Alabama State vs. Sacramento State vs. Southern Illinois Bethune-Cookman at Notre Dame Wake Forest at Florida State Syracuse at Boston College Louisville at Virginia Tech at North Carolina NC State Florida State Pittsburgh at Virginia Virginia Tech vs. Wake Forest

Marshall Season / Career Highs **Points**

Season: 19, at Clemson, 1/14/18 Career: 19, at Clemson, 1/14/18 19, at Clemson, 1/14/18

Rebounds

Season: 8, vs. Virginia Tech, 2/25/18 Career: 8, vs. Virginia Tech, 2/25/18 8, vs. Virginia Tech, 2/25/18

Assists

Season: 6, vs. Virginia Tech, 2/25/18 Career: 6, vs. Virginia Tech, 2/25/18 6, vs. Virginia Tech, 2/25/18

Season: 4, vs. Vermont, 11/12/17 Career: 4, vs. Vermont, 11/12/17 , vs. Virginia Tech, 2/25/18

Blocked Shots Season: N/A Career: N/A

Field Goals Made

Season: 5*, vs. NC State, 2/8/18 Career: 5*, vs. NC State, 2/8/18 ACC: 5*, vs. NC State, 2/8/18

Field Goal Attempts

Season: 11*, vs. Kentucky, 12/10/17 Career: 11*, vs. Kentucky, 12/10/17 ACC: 10*, vs. Virginia Tech, 2/25/18

Free Throws Made

Season: 5, at Clemson, 1/14/18 Career: 5, at Clemson, 1/14/18 5, at Clemson, 1/14/18

Free Throw Attempts

Season: 6*, at Clemson, 1/14/18 Career: 6*, at Clemson, 1/14/18 ACC: 6, at Clemson, 1/14/18 **3-Point Field Goals Made**

Season: 4*, at Clemson, 1/14/18

Career: 4*, at Clemson, 1/14/18 4, at Clemson, 1/14/18 **3-Point Field Goal Attempts**

Season: 9, vs. Maryland, 11/26/17 Career: 9, vs. Maryland, 11/26/17 7, vs. Louisville, 1/28/17

Minutes

Season: 28, at Virginia Tech, 1/28/18 Career: 28, at Virginia Tech, 1/28/18 28, at Virginia Tech, 1/28/18

* Recorded more than once with most recent listed

As a Freshman (2017-18): Blue Ribbon Panel ACC All-Freshman Team ... All-ACC Academic Team

High School: Graduated from Miami Country Day School ... Listed by espnW HoopGurlz as a five-star prospect and the No. 44 player in the nation, including the No. 13 guard and third-best Floridian ... Considered a four-star recruit by ProspectsNation.com, which ranked her No. 90 overall, No. 20 among guards and eighth in the state ... Four-year starter, three-time *Miami* Herald First Team All-Dade selection and a McDonald's All-American Game nominee ... Aided her team to four state titles and the DICK's Nationals crown as both a senior and sophomore ... Served as a captain as a senior and averaged 18.5 points, 7.5 rebounds and 4.5 assists ... Led her team to a 29-1 and No. 1 national ranking in the USA TODAY Super 25 Expert Rankings in 2016-17 ... Posted 17.5 points, 6.2 rebounds and 4.7 assists per outing during a 21-6 junior campaign ... Attended The Sagemont School as a freshman ... Member of the honor roll her senior year ... Manny Diaz, the defensive coordinator of the Miami football team, also attended MCDS, as did singer Emily Estefan and actresses Zoë Kravitz and Navi Rawat.

Personal: Full name is Kelsey Allysandra Marshall ... Nickname is Kels ... Born Feb. 26, 1999 ... Parents are Joseph and Myrline Marshall ... Father is a culinary arts teacher and mother is the head manager of a hospital ... Has two older brothers, Khyle and Brandon ... Khyle, a former professional basketball player, was a three-year starter at Butler and played in the 2011 national title game ... Major is undecided ... Enjoys listening to music ... Favorite athlete is LeBron James because he is so versatile and is a hard worker ... Best sports memory is winning the DICK's Nationals title at Madison Square Garden in 2015 ... Chose Miami because of how much she liked the coaches and players when she visited ... Committed to Miami over Illinois and USF.

CAR	REER	ST	ATIS	TICS		Tota	ı		3-Pc	oint		Free	Throw	S		Rebo	ounds								Scor	ing
														Pct												
2017-	-18	29	0	570	19.7	78	213	.366	49	148	.331	37	50	.740	9	57	66	2.3	48	0	37	46	1	25	242	8.3
TOTA	۱L	29	0	570	19.7	78	213	.366	49	148	.331	37	50	.740	9	57	66	2.3	48	0	37	46	1	25	242	8.3



Taylor Mason

Freshman | Guard | 5-9



Decatur, Ga. | Norcross

- The lone Miami player without a start to participate in every game this season and one of four Hurricanes to play in every outing
- One of two Decatur natives on Miami's roster, along with senior Erykah Davenport
- Attended the rival high school of fellow Miami freshman Endia Banks
- Coached at Norcross by Angie Hembree, who was an assistant under Katie Meier at Miami from 2005-07 and coached Maya Moore in high school
- Gritty, gutsy, tough and a fearless competitor
- Plays with both speed and poise

High School: Graduated from Norcross High School ... Tabbed by espnW HoopGurlz as a four-star prospect and the nation's No. 66 recruit, including No. 21 among guards and sixth in Georgia ... Ranked as a four-star player by ProspectsNation.com, which ranks her No. 82 overall, No. 18 at the guard position and No. 13 among Georgians ... McDonald's All-American Game nominee ... Aided her team to the region title every year and earned allcounty honors three times ... As a senior, selected as a 7A North All-State pick and First Team All-Region 7-7A choice by the coaches ... Also tabbed as

a Gwinnett Daily Post First Team All-County and Super Six honoree ... Served as a captain and helped her team to the 7A state championship game, while finishing 29-3 ... Posted 17 points and eight rebounds in the state final ... As a junior, chosen as a Gwinnett Daily Post Second Team All-County pick, as well as a *The Atlanta Journal Constitution* Class 6A all-state honorable mention ... Team captain as a junior and led her team to a 25-5 record ... Averaged 10.8 points. 6.4 rebounds and 2.4 assists per outing ... Gwinnett Daily Post Third Team All-County choice as a sophomore ... Reached the 6A state championship game ... Teammate of Diamond DeShields as a freshman ... Won the 2016 Nike EYBL title with Team Elite ... NBA players Al-Faroug Aminu, Jeremy Lamb, Gani Lawal and Jodie Meeks also attended Norcross, as did NFL players Jeff Backus, Brice Butler, Geremy Davis, Max Garcia, Larry Grant and Alvin Kamara.

Personal: Full name is Taylor Symone Mason ... Nickname is Taymay ... Born Sept. 8, 1998 in Baltimore ... Parents are Nate and LaTonya Mason ... Father is a car dealer and mother is a letter carrier ... Has an older brother, Nate, who plays basketball at Minnesota and was a First Team All-Big Ten pick in 2016-17 ... Intends to major in human development ... Career goal is play basketball and be an entrepreneur ... Enjoys running, writing poetry, meditating and listening to music ... Favorite athlete is Maya Moore because she is an all-around player who never quits or shows weakness ... Chose Miami because of the coaching staff, the genuine love the school is filled with and the family feeling of the basketball program ... Committed to Miami over Auburn, Georgia, Ole Miss and Virginia.

2017-18			
Opposition	Р	R	A
FIU	0	1	1
Vermont	6	4	1
at Colorado	0	2	1
New Orleans	9	1	0
Maine	4	1	1
Maryland	4	1	1
Michigan State	3	2	1
St. John's	2	1	1
Kentucky	0	1	0
Alabama State	0	4	2
vs. Sacramento State	4	0	0
vs. Southern Illinois	2	2	0
Bethune-Cookman	4	3	3
Duke	0	0	0
at Notre Dame	0	1	0
Wake Forest	0	0	1
at Florida State	2	1	1
at Clemson	4	0	0
Syracuse	0	1	1
at Boston College	2	0	0
Louisville	0	0	0
at Virginia Tech	3	2	0
at North Carolina	4	1	1
NC State	0	1	0
Florida State	6	0	2
Pittsburgh	2	5	0
at Virginia	7	1	1
at Georgia Tech	7	7	1
Virginia Tech	3	0	3
vs. Wake Forest	0	1	0

Mason Season / Career Highs

Points

Season: 9, vs. New Orleans, 11/21/17 Career: 9, vs. New Orleans, 11/21/17 7*, at Georgia Tech, 2/22/18

Rebounds

Season: 7, at Georgia Tech, 2/22/18 Career: 7, at Georgia Tech, 2/22/18 7, at Georgia Tech, 2/22/18

Assists

Season: 3*, vs. Virginia Tech, 2/25/18 Career: 3*, vs. Virginia Tech, 2/25/18 3, vs. Virginia Tech, 2/25/18

Season: 2*, vs. Southern Illinois, 12/20/17 Career: 2*, vs. Southern Illinois, 12/20/17

Blocked Shots Season: N/A Career: N/A

N/A Field Goals Made

Season: 3*, at Georgia Tech, 2/22/18 Career: 3*, at Georgia Tech, 2/22/18 3, at Georgia Tech, 2/22/18

Field Goal Attempts

Season: 5*, at Georgia Tech, 2/22/18 Career: 5*, at Georgia Tech, 2/22/18 ACC: 5*, at Georgia Tech, 2/22/18

Free Throws Made

Season: 5, at Virginia, 2/18/18 Career: 5, at Virginia, 2/18/18 5, at Virginia, 2/18/18

Free Throw Attempts

Season: 6*, at Virginia, 2/18/18 Career: 6*, at Virginia, 2/18/18 6, at Virginia, 2/18/18

3-Point Field Goals Made

Season: 1*, vs. Florida State, 2/11/18 Career: 1*, vs. Florida State, 2/11/18 ACC: 1*, vs. Florida State, 2/11/18

3-Point Field Goal Attempts

Season: 2*, at Florida State, 1/11/18 Career: 2*, at Florida State, 1/11/18 2, at Florida State, 1/11/18

Minutes

Season: 25, at Georgia Tech, 2/22/18 Career: 25, at Georgia Tech, 2/22/18 25, at Georgia Tech, 2/22/18

* Recorded more than once with most recent listed

CAREE	R ST	ATIS	STICS		Tota	ıl		3-Pc	oint		Free	Throw	s		Rebo	ounds								Scoi	ring
Year																									
2017-18																									
TOTAL	30	0	378	12.6	26	76	.342	4	15	.267	22	37	.595	15	29	44	1.5	31	0	23	26	0	13	78	2.6



BEATRICE MOMPREMIER

#32

JUNIOR | FORWARD | 6-4

Miami, Fla. | Baylor | Miami Senior

- Redshirting this season after transferring to Miami from Baylor
- Former top-20 prospect is one of the most highly-recruited players to ever attend Miami
- In her 12th game as a freshman at Baylor, earned her third collegiate start versus the Hurricanes, finishing with five points and seven rebounds in 12 minutes of action in a neutral-site contest in Winter Park. Fla.
- Great help in Miami practices while redshirting, making her fellow post players better
- Intense competitor is mobile, rangy and makes it difficult to get shots off against her

As a Junior (2017-18): Transferred from Baylor University ... Sitting out season due to NCAA transfer rules.

As a Sophomore at Baylor (2016-17): Played in 32 of 37 games and started 10, all consecutively to open the season ... Scored double-digit points 13 times, doing so in 10 of the first 16 games and tallying 15-plus three times ... Finished with double figures in the rebounding column eight times, including 15-plus twice ... Recorded six double-doubles ... Ranked second on the team in rebounds per game (6.5), as well as third in both offensive (2.2) and defensive (4.3) board

per game ... Also ranked third in blocks (47) and free throw attempts (102) ... Placed fourth in field goal percentage (55.0) and free throws made (59), plus fifth in points per game (8.3) and field goals made (104) ... Opened the year with 14 points on 7-of-11 shooting and seven rebounds against Houston Baptist (11/11) ... Pulled down 10 boards at top-ranked Connecticut (11/17) ... Notched 11 points and 15 rebounds against Mississippi Valley State (11/20), shooting 7-of-10 at the line and blocking three shots ... Scored 18 points on 8-of-9 shooting against Southeastern Louisiana (11/22) ... Registered 14 points on 6-of-9 shooting in a season-high 26 minutes versus No. 18/17 DePaul (11/26) ... Posted 13 points, 14 rebounds and a co-season-best four blocks in a win over eighth-ranked Ohio State (11/27) ... Scored

2016-17 (at Baylor) 2015-16 (at Baylor) Houston Baptist UCLA UT Arlington at Connecticut USF 0 Mississippi Valley State Southeastern Louisiana DePaul vs. Cincinnati vs. Michigan State vs. Kent State vs DePaul Rice 0 7 vs. Ohio State Abilene Christian 13 Grambling State at Tennessee McNeese State 13 Texas State Oral Roberts Winthrop Kansas State vs. Miami vs. James Madison 17 8 Kansas 15 10 at Oklahoma State 10 at West Virginia Oklahoma at Oklahoma State at Kansas TCU at Kansas West Virginia 0 Iowa State West Virginia at Texas at Iowa State at Kansas State Texas Tech Oklahoma at Iowa State at West Virginia Kansas State 15 6 12 0 at Texas Tech Texas at TCU 0 at TCU 0 6 2 at Texas Tech Oklahoma State Oklahoma Stati at Texas Iowa State Texas Tech at Oklahoma vs. Texas Tech at Oklahoma at Kansas State vs. Texas Tech vs. Kansas State vs. West Virginia Texas Southern California vs. Oklahoma 0 2 0 Idaho vs. Louisville vs. Mississippi State 13 Auburn vs. Florida State

Mompremier Season / Career Highs (Recorded at Baylor University) Points Season: 22+, vs. Texas Southern, 3/18/17

Career: 22+, vs. Texas Southern, 3/18/17 **Rebounds**

Season: 17, vs. Winthrop, 12/15/16 Career: 17*, vs. Winthrop, 12/15/16 Assists

Season: 4+, vs. Texas Southern, 3/18/17 Career: 4+*, vs. Texas Southern, 3/18/17

Season: 1!*, vs. Louisville, 3/24/17 Career: 3*, at Kansas State, 2/27/16

Blocked Shots Season: 4*, vs. Kansas, 1/1/17 Career: 5, vs. Oklahoma State, 2/17/16

Field Goals Made Season: 10+, vs. Texas Southern, 3/18/17 Career: 10+, vs. Texas Southern, 3/18/17

Career: 10+, vs. Texas Southern, 3/18/17 Field Goal Attempts Season: 14!, vs. Texas Southern, 3/18/17

Career: 15, at West Virginia, 1/30/16

Free Throws Made

Season: 9, vs. Kansas, 1/1/17 Career: 9, vs. Kansas, 1/1/17 **Free Throw Attempts**

Season: 12, vs. Kansas, 1/1/17 Career: 13, vs. TCU, 1/9/16 **3-Point Field Goals Made**

Season: N/A Career: N/A

3-Point Field Goal Attempts Season: N/A Career: N/A

MinutesSeason: 26, vs. DePaul, 11/26/16
Career: 26*, vs. DePaul, 11/26/16

* Recorded more than once with most recent listed + NCAA Tournament game

12 points against Texas State (12/6) ... Tallied nine points, a season-best 17 boards and a season-high-tying four blocks versus Winthrop (12/15) ... Had 15 points, 10 rebounds and a co-season-high four blocked shots against Kansas (1/1) and went 9-of-12 at the line, both career bests ... Recorded 12 points and eight rebounds in the victory at No. 17/16 West Virginia (1/4) ... Scored 12 points at Oklahoma State (1/7) ... Logged 11 points and 11 rebounds versus Texas Tech (2/25) ... Registered nine points and eight boards in the win at No. 19/16 Oklahoma (2/27) ... Tallied a career-high 22 points on 10-of-14 shooting, both season bests, and added 11 rebounds, a season-high four assists and three blocks in just 21 minutes versus Texas Southern (3/18) in the opening round of the NCAA Tournament ... Posted 14 points and 13 rebounds in the victory over No. 13/12 Louisville (3/24) in the Sweet 16.

As a Freshman at Baylor (2015-16): Big 12 All-Freshman Team (unanimous) ... Two-time Big 12 Freshman of the Week (12/28/15, 3/3/16)

One of five Lady Bears to play in all 38 games ... Earned 26 starts, including each of the final 22 ... Scored in double figures nine times, including 15-plus on five occasions ... Grabbed double-digit rebounds in five outings, recording 15-plus twice ... Tallied four double-doubles ... Notched three-plus blocks 10 times ... Co-led the team in rebounds (6.1) and offensive rebounds per game (2.3), as well as placed second in defensive rebounds per game (3.9) ... Also paced Baylor in blocked shots (60) ... Ranked fourth in field goal percentage (53.5), field goals made (116) and free throws attempted (101), as well as fifth in points per game (7.2) and steals (25) ... Posted eight points and six rebounds in 14 minutes in her college debut against UT Arlington (11/13) ... Notched nine points, seven boards and her first two collegiate blocks and steals versus Southern Miss (11/16) ... Tallied a co-season-best four assists versus Cincinnati (11/26) ... Registered 12 points of 6-of-7 shooting to go along with seven rebounds against Northwestern State (12/4) ... Posted co-season-highs in points and field goals made against Grambling State (12/6), finishing with 18 points on 8-of-11 shooting and adding eight rebounds ... Recorded her first double-double with 15 points and 13 boards in her opening start against McNeese State (12/13), going 7-of-9 from the floor and posting a trio of

Continued on next page

BEATRICE MOMPREMIER

both assists and blocks ... Playing against No. 23/21 Miami (12/19), had five points and seven rebounds ... In a co-season-high 26 minutes versus James Madison (12/21), tallied 14 points and a season-best 17 rebounds ... Logged 10 points and seven boards at Oklahoma State (12/30) in her first conference game ... Scored a season-high-tying 18 points on a co-season-best eight made field goals against TCU (1/9) and set a season high with 13 free throw attempts ... Registered 16 points and 15 rebounds at No. 24/RV West Virginia (1/30) and set or tied season highs in minutes (26), field goals made (eight) and field goal attempts (15) ... Notched 14 points and 12 rebounds against Kansas (2/6) and made a season-best four free throws on five attempts ... Set a season high with five blocks in the win over No. 17/24 Oklahoma State (2/17) ... Finished with nine points and nine rebounds at No. 20/21 Oklahoma (2/22) ... Against No. 6/8 Texas (2/29), notched nine points, 10 rebounds and three blocked shots ... Tied a season high with four assists in the Big 12 Tournament quarterfinals versus Texas Tech (3/5) ... Blocked four shots in the semifinals in a win over No. 24/22 Oklahoma (3/6) ... Tallied 15 points on 6-of-10 shooting and added nine boards versus seventh-ranked Texas (3/7) to help the Lady Bears win the conference title ... Started all four of Baylor's NCAA Tournament games.

High School: Graduated from Miami Senior High School ... Started in the McDonald's All-American Game and also made the Jordan Brand Classic ... Ranked as a four-star prospect and the No. 11 player in the country, including third-best post recruit and top Floridian, by ProspectsNation.com ... Tabbed by espnW HoopGurlz as a five-star recruit, the No. 20 overall prospect, third-ranked post player and second-best Floridian ... Helped the USA U18 National Team to a FIBA Americas Championship gold medal in 2014 ... Played in all five games in the tournament, averaging 9.0 points and 5.4 rebounds, shooting 58.1 percent from the field, fourth-best among all players ... Two-time Florida Gatorade Player of the Year, three-time first team all-state pick and the 2015 Miss Florida Basketball honoree ... Two-time South Florida player of the year and three-time Miami Herald First Team All-Dade selection ... Named the Miami Herald All-Dade 8A-6A Girls' Athlete of the Year as a senior, becoming the first Miami High athlete to win the award in any classification ... Also tabbed as the 8A-6A Player of the Year as a senior ... Garnered 8A state tournament MVP honors and USA TODAY Florida Player of the Year recognition as a junior ... Won back-to-back 8A state titles to conclude her career after finishing as the runner-up her sophomore season ... Averaged a double-double all four years ... Posted 25.2 points, 15.2 rebounds, 5.0 blocks, 3.5 steals and 2.6 assists per game as a senior, shooting 63.2 percent and helping the team finish 29-3 ... As a junior, logged 14.2 points and 13.6 rebounds per outing, as the team went 31-1 ... Averaged 11.9 points and 14.5 rebounds per game in a 25-7 campaign as a sophomore ... Tallied 10.5 points and 13.5 rebounds per game her freshman year ... Also competed in volleyball and cross country ... Volunteered as a youth basketball instructor and scorekeeper with the school's special education program, as well as with Key Club International and Kiwanis International ... Among the many notable Miami High alumni are former University of Miami stars Eddie Brown, Doug Edwards, Andre Johnson Gardnar Mulloy and Roscoe Parrish, basketball coaches Anthony Grant and Frank Martin, Udonis Haslem of the Miami HEAT, Atlanta Falcons defensive coordinator Marquand Manuel, 1953 American League MVP AI Rosen, Pulitzer Prize-winning poet Donald Justice and 18-year U.S. Senator George Smathers.

Personal: Full name is Beatrice Mompremier ... Name is pronounced BEE-Uh-Triss MOM-Prih-Meer ... Nickname is "Born Aug. 8, 1996 ... Parents are Madilien Mompremier and Marie Claude Edouard ... Has three older brothers, Clifford, Wadly and Claudy, a younger brother, Rodney, and a younger sister, Marilyn ... Wadly plays basketball at Arkansas-Little Rock ... Intends to major within the business school ... Enjoys singing, reading comic books and doing yoga ... Speaks Creole ... Favorite athlete is Chris Bosh because he is a great athlete and she would like to expand her game like his ... Best sports memories are winning two state titles in high school ... Chose Miami because of the environment, the proximity to home and the quality of business school ... Committed to Miami over Florida State.

	CAREE	R ST	ATIS	STICS		Tota	I		3-P	oint		Free	Throw	S		Rebo	unds								Scoring
,	Year	GP	GS	Min	Avg	FG	FGA	Pct	FG	FGA	Pct	FT	FTA	Pct	Off	Def	Tot	Avg	PF	FO	Ast	TO	Blk :	Stl	Pts Avg
	2015-16*	38	26	568	14.9	116	217	.535	0	0	.000	41	101	.406	86	147	233					69	60	25	273 7.2
	2016-17*	32	10	464	14.5	104	189	.550	0	0	.000	59	102	.578	69	139	208	6.5	52	1	17	55	47	3	267 8.3
	TOTAL	70	36	1032	14.7	220	406	.542	0	0	.000	100	203	.493	155	286	441	6.3	118	1	42	124	107	28	540 7.7
	* - at Bay	lor U	niver	sity																					



SARAH MORTENSEN

SOPHOMORE | GUARD/FORWARD | 6-1

Copenhagen, Denmark | Long Island Lutheran (N.Y.)

- Missed the final five games of non-conference play this season because
- At Boston College (1/21/18), set new career highs for ACC play in points (11), made 3-pointers (three), 3-point attempts (five) and minutes (21), as well as tied her top marks in made field goals (four) and field-goal
- Earned the first start of her career in Miami's 2017-18 season opener against FIU, beginning a stretch of five consecutive starting nods
- Made all three of her field-goal attempts in the first ACC Tournament game of her career, a win over Georgia Tech (3/2/17)
- The Denmark native and Belgian sophomore Serena-Lynn Geldof represent the eighth and ninth different nations Katie Meier has had a player from at Miami (Belgium, Canada, Denmark, England, Jamaica, Lithuania, the Netherlands, Sweden and the U.S.)
- Swing player with deep 3-point range who is also a deceptive offensive rebounder and a quality back-side rebounder on the defensive end
- Highly coachable, has strong fundamentals, does things the right way on the court and has a great nose for the ball

As a Freshman (2016-17): Played in 30 of 33 games ... Averaged 2.4 points and 1.7 rebounds per outing ... Twice scored in double figures ... Shot 40.0 percent from 3-point range, the best mark on the team (no min.) ... Ranked fifth on Miami in 3-pointers made (16) ... Led the

Hurricanes in rebounding on one occasion and tied for the lead in assists once ... Made her collegiate debut with one assist in five minutes of play at No. 19/19 Kentucky (11/11) ... Pulled

down the first four rebounds of her career versus Albany (11/13) ... Got in the scoring column for the first time by posting two points in the home opener against Charlotte (11/16) ... Recorded six points, four rebounds and the first steal of her career in a season-high 20 minutes versus Grambling State (11/25) ... Posted six points, six rebounds and a co-season-best three assists against Loyola Chicago (12/6) ... Scored a season-high 12 points in 12 minutes at FIU (12/16), shooting 4-of-5 from the field, including 3-of-3 from beyond the arc ... Notched six points and a season-best seven rebounds, good for a game high, versus Coppin State (12/19) ... Tied her season high with a co-team-leading three assists against seventhranked Florida State (12/29) ... Registered 10 points in 15 minutes against No. 15/16 Virginia Tech (1/11), tying a season high with four made field goals and recording her first blocked shot ... Grabbed four rebounds at RV/No. 24 Syracuse (1/22) ... Totaled six points at fifth-ranked Florida State (2/6), making both of her shots from 3-point range ... Scored six points, connecting on both of her long range attempts, at No. 13/14 Duke (2/19) ... Logged seven points in the ACC Tournament opener against Georgia Tech (3/2), hitting all three of her shots from the floor.

High School: Attended Long Island Lutheran (N.Y.) High School as a senior ... Went to Falkonergården in Denmark prior to coming to the United States ... Ranked by ProspectsNation.com as a four-star recruit and the No. 15 international player in her class, including third among wings ... Led Long Island Lutheran to the AA state title game as a senior in 2015-16, as the team finished 19-5 and ranked third in the MSG Varsity tri-state (CT/NJ/NY) rankings ... Named by MSG Varsity as the Long Island Plaver of the Year and an All-Metro First Team pick as a senior ... Also selected as the team MVP after averaging 22.5 points, 9.5 rebounds and 3.0 assists, while shooting 57.0 percent from the field ... Averaged 14.0 points, 8.4 rebounds and 2.6 assists at the U18 European Championship Division B in July 2015 ... Recorded two double-doubles in the tournament, including posting 26 points and 13 rebounds against the host nation of Romania ... Led all players in the tournament in free throw percentage (85.7), while ranking fourth in free throws made per game (3.6), eighth in scoring and ninth in

rebounding ... Tallied 14.3 points and 8.9 rebounds per game at the U16 European Championship Division B in July 2013 ... Averaged 13.7 points and 11.1 rebounds at the U16 European Championship Division B in July 2012 ... Led Denmark to the U-18 Nordic Championship title in May 2015 and was selected as the tournament MVP ... Played club basketball with BMS at both the senior and U-19 level in 2014-15 ... Named tournament MVP after the U-19 team won the Nordic Championship ... In the senior age group, averaged 18.1 points, 9.3 rebounds, 2.3 assists and shot 45.8 percent from the field, en route to earning the Talent of the Year award, given to the top young player ... Played in the Eastern European Basketball League with BMS at the U-18 level in 2013-14 and the U-17 level in 2012-13 ... Selected as an all-star both

Personal: Full name is Sarah Sofie Mortensen ... Nickname is Sosa ... Born May 5, 1997 ... Parents are René and Pia Mortensen ... Father is an appraiser and mother is a secretary ... Both parents played basketball growing up ... Has an older brother, Daniel, and a younger sister, Josefine ... Brother plays basketball at Barry ... Intends to major within the arts and sciences department ... Enjoys cooking and baking ... Favorite athlete is Maya Moore because of how she plays the game and how humble and likeable she is ... Best sports memories are winning Nordic Championships with both her club team and national team ... Chose Miami because of the coaching staff, family atmosphere and the hard competition in the ACC ... Committed to Miami over Boston College, George Washington and Virginia Tech.

years after leading the league in scoring ... Named to the honor roll her senior year ... Three-time NBA champion Bill Wennington also attended Long Island Lutheran.

CAREE	R ST	ATIS	STICS		Tota	ıl		3-P	oint		Free	Throw	S		Rebo	ounds								Scoi	ring
Year	GP	GS	Min	Avg	FG	FGA	Pct	FG	FGA	Pct	FT	FTA	Pct	Off	Def	Tot	Avg	PF	FO	Ast	TO	Blk	Stl	Pts	Avg
2016-17	30	0	217	7.2	26	69	.377	16	40	.400	4	9	.444	18	32	50	1.7	28	0	13	13	2	4	72	2.4
2017-18	24	5	335	14.0	34	88	.386	15	49	.306	11	17	.647	21	33	54	2.3	27	0	7	11	5	9	94	3.9
TOTAL	54	5	552	10.2	60	157	.382	31	89	.348	15	26	.577	39	65	104	1.9	55	0	20	24	7	13	166	3.1

Opposition at Kentucky vs. Albany Vermont at Colorado Charlotte New Orleans Maine at St. John's Grambling State 4 Maryland Texas Tech Michigan State St. John's Kentucky at Ohio State Old Dominio Loyola Chicago Alabama State at FIU vs. Sacramento State vs. Southern Illinois Bethune-Cookman Coppin State Maine Florida State at Pittsburgh at Notre Dame at NC State Wake Forest at Florida State Notre Dame Virginia Tech at Clemson at Louisville Syracuse at Boston College at Syracuse North Carolina Louisville Boston College at Virginia Tech at North Carolina NC State at Wake Forest 1 2 0 1 Virginia Florida State Pittsburgh at Virginia at Duke at Virginia Tech 0 4 1 0 at Georgia Tech Georgia Tech Virginia Tech vs. Wake Forest vs. Georgia Tech 1 0 0 0 vs. Florida State vs. Duke FGCU

Quinnipiac

0

Mortensen Season / Career Highs **Points**

Season: 13, at North Carolina, 2/4/18 Career: 13, at North Carolina, 2/4/18 13, at North Carolina, 2/4/18

Rebounds

Season: 4*, at North Carolina, 2/4/18 Career: 7, vs. Coppin State, 12/19/16 4*, at North Carolina, 2/4/18

Season: 2, at North Carolina, 2/4/18 Career: 3*, vs. Florida State, 12/29/16 3, vs. Florida State, 12/29/16

Season: 2, at Florida State, 1/11/18 Career: 2, at Florida State, 1/11/18 at Florida State, 1/11/18

Blocked Shots

Season: 1*, at Colorado, 11/18/17 Career: 1*, at Colorado, 11/18/17 1*, at Virginia Tech, 2/23/17

Field Goals Made

Season: 5. at North Carolina. 2/4/18 Career: 5, at North Carolina, 2/4/18 5, at North Carolina, 2/4/18

Field Goal Attempts

Season: 9. at North Carolina. 2/4/18 Career: 9, at North Carolina, 2/4/18 ACC: 9, at North Carolina, 2/4/18

Free Throws Made

Season: 3, vs. Vermont, 11/12/17 Career: 3, vs. Vermont, 11/12/17 ACC: 2*, at Virginia, 2/18/18

Free Throw Attempts

Season: 4*, vs. St. John's, 12/3/17 Career: 4*, vs. St. John's, 12/3/17 ACC: 2*, at Virginia, 2/18/18

3-Point Field Goals Made

Season: 3*, at North Carolina, 2/4/18 Career: 3*, at North Carolina, 2/4/18 ACC: 3*, at North Carolina, 2/4/18

3-Point Field Goal Attempts

Season: 6, vs. New Orleans, 11/21/17 Career: 6, vs. New Orleans, 11/21/17 5, at Boston College, 1/21/18

Season: 23, vs. New Orleans, 11/21/17 Career: 23, vs. New Orleans, 11/21/17 21, at Boston College, 1/21/18

^{*} Recorded more than once with most recent listed



NEYDJA **P**ETITHOMME

SENIOR | GUARD | 5-8

Boca Raton, Fla. | Auburn | Grandview Prep

Suffered a season-ending injury to a lower extremity prior to the Hurricanes' game at Virginia Tech (1/28/18) and had surgery later that week

- Set new then-highs for her Miami career in points (nine), assists (five) and minutes (21), plus free

 Connected on two 3-pointers in the win over Vermont (11/12/17) after not making one since March 1, 2015 as a freshman at Auburn

in accordance with NCAA transfer rules, was eligible to begin competing for the Hurricanes following the 2016 fall semester when they played at FIU (12/16/16)

- Hails from Palm Beach County and is one of four

Speedy guard who plays the game at a great

2017-18 Opposition FIU Vermont at Colorado New Orleans Maine Maryland Michigan State St. John's Kentucky Alabama State vs. Sacramento State vs. Southern Illinois at Notre Dame Wake Forest at Florida State at Clemson Syracuse at Boston College Louisville at Virginia Tech at North Carolina NC State Florida State Pittsburgh at Virginia at Georgia Tech Virginia Tech vs. Wake Forest

2016-17	7		
Opposition	Р	R	_
at Kentucky	-	-	
vs. Albany	-	-	
Charlotte	-	-	
at St. John's	-	-	
Grambling State	-	-	
Texas Tech	-	-	
at Ohio State	-	-	
Old Dominion	-	-	
Loyola Chicago	-	-	
at FIU	0	0	(
Coppin State	0	0	- 2
Maine	0	0	(
Florida State	-	-	
at Pittsburgh	- 1	1	(
at NC State	-	-	
Notre Dame	-	-	
Virginia Tech	-	-	
at Louisville	-	-	
at Syracuse	- 1	0	
North Carolina	0	1	(
Boston College	-	-	
at Wake Forest	-	-	
at Florida State	-	-	
Virginia	-	-	
Clemson	0	0	(
at Duke	-	-	
at Virginia Tech	-	-	
Georgia Tech	-	-	
vs. Georgia Tech	-	-	
vs. Florida State	-	-	
vs. Duke	-	-	
FGCU	-	-	
Ouinniniac			

2014-15 (at Auburn) Oppositio at Virginia at Winthro Marquette Southeastern Louisiana Samford at SMU at FIU vs. Hampton at South Carolina at Kentucky at Alabama Mississippi State at Arkansas at Texas A&M LSU at Missouri Arkansas Ole Miss at Georgia at Vanderbilt Alabama vs. Florida vs. Texas A&M

Petithomme Season / Career Highs

(Career includes one season at Auburn)

Season: 9*, vs. Southern Illinois, 12/20/17 Career: 12, vs. Alabama, 3/1/15 6, at Notre Dame, 1/4/18

Rebounds

Season: 5, vs. Vermont, 11/12/17 Career: 9, at Missouri, 2/8/15 4, vs. Syracuse, 1/18/18 ACC:

Assists

Season: 6, vs. Sacramento State, 12/18/17

Career: 8, at FIU, 12/29/14

3*, at Boston College, 1/21/18

Steals

Season: 3, vs. Maine, 11/24/17

Career: 4, vs. Grambling State, 11/17/14 2, vs. Wake Forest, 1/7/18

Blocked Shots

Season: N/A

Career: 1*, at Missouri, 2/8/15 N/A

Field Goals Made

Season: 3, vs. Southern Illinois, 12/20/17 Career: 5, vs. Mississippi State, 1/26/15 ACC: 2*, at Notre Dame, 1/4/18

Field Goal Attempts

Season: 6*, vs. Duke, 12/31/17 Career: 13, vs. Mississippi State, 1/26/15 6, vs. Duke, 12/31/17

Free Throws Made

Season: 4, vs. Michigan State, 11/30/17 Career: 4=, vs. Florida, 3/4/15

1*, at Syracuse, 1/22/17

Free Throw Attempts

Season: 4, vs. Michigan State, 11/30/17

Career: 7, vs. Alabama, 3/1/15 ACC: 2*, at Syracuse, 1/22/17 **3-Point Field Goals Made**

Season: 2*, at Notre Dame, 1/4/18 Career: 3, vs. SE Lousiana, 12/4/14 ACC: 2, at Notre Dame, 1/4/18

3-Point Field Goal Attempts

Season: 5, vs. Duke, 12/31/17 Career: 5*, vs. Arkansas, 2/15/15 ACC5, vs. Duke, 12/31/17

Minutes Season: 24*, vs. Syracuse, 1/18/18 Career: 30*, at Vanderbilt, 2/26/15

24, vs. Syracuse, 1/18/18 * Recorded more than once with most recent listed

= SEC Tournament game

throws made (four) and attempted (four) against Michigan State (11/30/17), all eclipsing or tying her full totals from the 2016-17 season

Joined Miami for the 2016 spring semester and,

South Florida natives on Miami's roster

- Defends with toughness and effort

As a Junior (2016-17): Sat out the first nine games of the season during the fall semester in accordance with NCAA transfer rules ... Played in seven games, finishing the year with two points,

two rebounds and three assists ... Committed just one turnover ... Made her Miami debut at FIU (12/16) ... Tallied a pair of assists in the first home outing of her career against Coppin State (12/19) ... Notched her first point and rebound as a Hurricane in a season-high five minutes at Pittsburgh (1/2) in the first ACC playing time of her career ... Registered one point at RV/No. 24 Syracuse (1/22).

As a Sophomore (2015-16): Transferred from Auburn University after the fall semester ... Sat out season due to NCAA transfer rules.

As a Freshman at Auburn (2014-15): Played in all 31 games, starting the final 16 ... Scored in double digits five times ... Led the Tigers in assists per game (3.2) and finished third in steals (38) ... Also ranked fifth on the team in points per game (5.5) ... Made her college debut against Troy (11/14), tallying six points, five assists and four rebounds in 21 minutes ... Recorded 11 points and connected on a season-high three 3-pointers against Southeastern Louisiana (12/4) ... Scored 10 points and tallied a season-best eight assists at FIU (12/29) ... Posted 10 points her first-career conference game at top-ranked South Carolina (1/2) ... Logged five assists in the first start of her career at No. 10/11 Kentucky (1/8) ... Scored 11 points against No. 18/20 Mississippi State (1/26) ... Posted eight points and pulled down a season-high nine rebounds at Missouri (2/8) Tallied nine points in a season-high-tying 30 minutes of action at Vanderbilt (2/26) ... Notched a season-high 12 points at Alabama (3/1).

High School: Graduated from Grandview Preparatory School ... Played varsity basketball at American Heritage (Delray Beach) School in eighth and ninth grade ... Rated as a three-star prospect and a top-20 guard recruit by ESPN HoopGurlz ... McDonald's All-American Game nominee ... Grandview Prep's all-time leader in points, assists and steals ... Scored over 1,800 points in her career ... Four-time team captain and four-time district champion ... As a senior year, helped team to the class 2A state title, the first in school history ... Named MVP of the state final ... Tabbed as an FABC First Team All-

State selection as a senior ... Chosen as the Palm Beach Post Small Schools Player of the Year as a junior ... Selected as the Sun Sentinel 5A-2A Player of the Year as a sophomore after leading the team to the first of three consecutive 2A state semifinal trips ... Four-time Sun Sentinel All-County selection, including as an eighth grader ... Participated in the 2011 USA U16 National Team Trials in Colorado Springs, Colo. ... Member of the Spanish National Honor Society, chess club and debate club.

Personal: Full name is Neydja D'Jenay Petithomme ... Name is pronounced NEE-Zhuh PET-Ee-Home ... Parents are Dr. Yveny Petithomme II and Junette Petithomme ... Father is a doctor and mother is a nurse ... Has a younger brother, Yveny III ... Majoring in broadcast journalism ... Career goal is to be a television anchor or broadcaster Enjoys playing the piano and volunteering at her church ... Favorite athlete is Chris Paul because of his finesse, smooth style of play ... Best sports memory is winning the state championship as a high school senior ... Chose Miami because of its great academics, quality of its conference and the coaching staff.

C	AREE	R ST	ATIS	TICS		Tota	ıl		3-Pc	oint		Free	Throw	s		Rebo	ounds								Scoi	ring
Υ	ear	GP	GS	Min	Avg	FG	FGA	Pct	FG	FGA	Pct	FT	FTA	Pct	Off	Def	Tot	Avg	PF	FO	Ast	TO	Blk	Stl	Pts	Avg
2	014-15*	31	16	683	22.0	67	206	.325	19	66	.288	18	39	.462	13	53	66	2.1	40	0	98	87	3	38	171	5.5
2	015-16	DNI)																							
2	016-17	7	0	13	1.9	0	2	.000	0	0	.000	2	4	.500	0	2	2	0.3	1	0	3	1	0	1	2	0.3
2	017-18	21	0	282	13.4	22	62	.355	12	36	.333	11	14	.786	4	28	32	1.5	15	0	36	28	0	12	67	3.2
T	OTAL	59	16	978	16.6	89	270	.330	31	102	.304	31	57	.544	17	83	100	1.7	56	0	137	116	3	51	240	4.1
*	- at Auk	burn l	Inive	ersity																						



KHAILA PRATHER

Junior | Forward | 6-1



Upper Marlboro, Md. | Riverdale Baptist

- Not playing this year due to offseason surgery and will return to Miami in 2018-19 to conclude her eligibility in a fifth year with the Hurricanes
- Member of Miami's Student-Athlete Advisory Committee (SAAC) Executive Board
- Missed the both 2017 ACC Tournament and NCAA Tournament because of a left leg injury - Katie Meier's first recruit at
- Miami from Maryland
 Possesses the length and
- energy typically seen on successful Miami teams
- A tremendous leader who is incredibly intelligent, plays with high mental energy, can defend anywhere on the floor and is relentless on the glass

As a Junior (2016-17): Allstate WBCA Good Works Team Nominee

season with a left leg injury ... Averaged 1.2 points and 2.5 rebounds ... Ranked third among Hurricanes in offensive

2017-18 **Opposition** Vermont at Colorado New Orleans Maryland Michigan State St. John's Kentucky Alabama State vs. Southern Illinois Duke at Notre Dame Wake Forest at Florida State at Clemson Syracuse at Boston College at Virginia Tech at North Carolina NC State Florida State Pittsburgh at Virginia at Georgia Tech Virginia Tech vs. Wake Forest

Opposition	Р	R
at Kentucky	0	0
vs. Albany	2	1
Charlotte	5	4
at St. John's	1	4
Grambling State	5	5
Texas Tech	0	0
at Ohio State	0	0
Old Dominion	0	0
Loyola Chicago	2	5
at FIU	0	2
Coppin State	0	5
Maine	0	0
Florida State	-	-
at Pittsburgh	0	2
at NC State	0	0
Notre Dame	2	2
Virginia Tech	2	4
at Louisville	0	6
at Syracuse	0	1
North Carolina	0	4
Boston College	2	2
at Wake Forest	2	5
at Florida State	4	2
Virginia	0	2
Clemson	2	- 1
at Duke	4	4
at Virginia Tech	0	5
Georgia Tech	0	1
vs. Georgia Tech	-	-
vs. Florida State	-	-
vs. Duke	-	-
FGCU	-	-
Quinnipiac	-	-

Wright State	4	1	0		Oakland
Bethune-Cookman	4	6	0		at Midd
at Old Dominion	2	5	0		North F
at Loyola Chicago		3			Arizona
at Charlotte	0	3			Illinois S
Milwaukee	6	2	1		Tulsa
La Salle	1	3	0		Wiscons
Illinois	0	2	0		Jackson
Coppin State	5	2	0		Coppin
UMass Lowell	3	8	0		vs. UCL
vs. Baylor	4	2	0		at Tulan
vs. Indiana	0	2	0		Florida
FIU	3	6	1		LSU
NC State	3	5	0		Boston
at Virginia	4	4	0		Notre D
Pittsburgh	1	2	0		at Virgir
at Clemson	0	1	0		Clemson
Wake Forest	4	2	0		at Duke
at North Carolina	2	7	1		Virginia
Florida State	0	0	1		at Louis
at Virginia Tech	4	2	0		at Pittsb
Syracuse	0	1	0		Virginia
at Boston College	2	2	0		at Florid
Duke	2	0	0		at Syrac
at Georgia Tech	0	2	0		Georgia
at Notre Dame	6	6	1		at NC St
Virginia Tech	2	1	0		North C
Louisville	0	5	0		at Wake
at Florida State	0	0	0		Florida
vs. Pittsburgh	0	1	0		vs. Virgi
vs. Florida State	0	1	0		vs. Notr
vs. Notre Dame	0	1	0		vs. Was
vs. South Dakota State	0	0	0		at lowa
				1	

at Middle Tennessee	0	3	0
North Florida	3	6	0
Arizona State	0	0	0
Illinois State	2	5	0
Tulsa	2	4	1
Wisconsin	0	2	0
Jacksonville	2	5	0
Coppin State	5	4	1
vs. UCLA	0	0	0
at Tulane	0	0	0
Florida A&M	6	5	1
LSU	6	6	0
Boston College	4	2	0
Notre Dame	2	3	0
at Virginia Tech	4	6	1
Clemson	2	5	0
at Duke	2	3	0
Virginia	2	6	1
at Louisville	2	3	0
at Pittsburgh	0	6	0
Virginia Tech	0	2	2
at Florida State	2	10	0
at Syracuse	2	3	0
Georgia Tech	1	1	0
at NC State	0	1	0
North Carolina	1	2	0
at Wake Forest	0	2	0
Florida State	2	2	0
vs. Virginia	0	0	0
vs. Notre Dame	2	3	0
vs. Washington	1	1	0
at Iowa	2	3	0

Prather Season / Career Highs

Season: N/A

Career: 6*, at Notre Dame, 2/14/16 6, at Notre Dame, 2/14/16

Rebounds Season: N/A

Career: 10, at Florida State, 2/8/15 10, at Florida State, 2/8/15

Assists Season: N/A

Career: 2, vs. Virginia Tech, 2/5/15 2, vs. Virginia Tech, 2/5/15

Steals

Season: N/A Career: 3, at Notre Dame, 2/14/16

at Notre Dame, 2/14/16 Blocked Shots

Season: N/A

Career: 3, at Notre Dame, 2/14/16 ACC: 3, at Notre Dame, 2/14/16 Field Goals Made

Season: N/A

Career: 3*, at Notre Dame, 2/14/16 ACC: 3, at Notre Dame, 2/14/16

Field Goal Attempts

Season: N/A Career: 7, at Old Dominion, 11/17/15 ACC: 5, at North Carolina, 1/17/16

Free Throws Made Season: N/A

Career: 3*, vs. Grambling State, 11/25/16 ACC: 3, vs. NC State, 12/30/15

Free Throw Attempts

Season: N/A

Career: 6, vs. Loyola Chicago, 12/6/16 4*, at Virginia Tech, 2/23/17

3-Point Field Goals Made Season: N/A

Career: N/A

3-Point Field Goal Attempts

Season: N/A Career: N/A N/A Minutes

Season: N/A

Career: 27, at Florida State, 2/8/15 27. at Florida State, 2/8/15

* Recorded more than once with most recent listed

Played in 27 games ... Missed the final five games of the

Charlotte (11/16) ... Posted a season-high-tying five points versus Grambling State (11/25), also pulling down five rebounds ... Notched two points and five rebounds against Loyola Chicago (12/6) ... Blocked a season-best two shots, good for a game high, and had two rebounds at FIU (12/16) ... Posted two points and four rebounds against No. 15/16 Virginia Tech (1/11) ... Tallied a season-high six rebounds, tied for the most on the team, at No. 9/8 Louisville (1/15) ... Registered two points and five boards at Wake Forest (2/2) ... Finished with four points, two rebounds and a season-high two steals, tied for the game lead, at fifth-ranked Florida State (2/6) ... Recorded four points and four rebounds in a season-high 17 minutes at No. 13/14 Duke (2/19) ... Suffered a season-ending injury in Miami's regular season finale versus Georgia Tech (2/26).

As a Sophomore (2015-16): Played in all 33 games and earned a pair of starts ... Averaged 1.9 points and 2.7 rebounds ... Finished fifth on the team in both blocked shots (nine) and offensive rebounds (38) ... Scored four points and grabbed six rebounds in 20 minutes against Bethune-Cookman (11/15) ... Tallied six points and made both of her free throw attempts versus Milwaukee (11/27) ... Led all players with eight rebounds in Miami's win over UMass Lowell (12/6) ... Recorded six boards and attempted a career-high six free throws against FIU (12/22) ... Pulled down seven rebounds in a co-season-high 21 minutes in the Hurricanes' victory at North Carolina (1/17) ... Blocked two shots at Boston College (2/4) ... Logged six points on 3-of-4 shooting to go along with a team-best six rebounds, a game- and career-high three blocked shots and a co-game-high, career-high-tying three steals at third-ranked Notre Dame (3/5) ... Made the first start of her career in an overtime win versus Virginia Tech (2/21) ... Also received the starting nod against No. 10/10 Louisville (2/25).

rebounding (1.5) ... Co-led the team in rebounding one time ... Registered a co-season-high five points to go along with four rebounds against

As a Freshman (2014-15): Played in all 33 games and ranked third on the team with 15 blocked shots ... Grabbed 105 rebounds on the season ... Made her Miami debut against Oakland (11/14), scoring four points in the game ... Had a then-career-best six rebounds in 13 minutes in the win over North Florida (11/21) to tie for the game high ... Grabbed five rebounds against Illinois State (11/28) ... Her five rebounds in 11 minutes against Jacksonville (12/6) tied for the game high ... Set career highs with six points and three made field goals against Florida A&M (12/28), also grabbing five rebounds in the game ... Matched career highs with six points, a team-high six rebounds, three made field goals and two steals in the Miami Holiday Tournament championship game against LSU (12/29) ... Blocked multiple shots for the first time in her career in the win over Boston College (1/4) ... Matched a then-career high with six rebounds in 20 minutes of action at Virginia Tech (1/1)... Set a then-career high with 23 minutes played against Virginia (1/21) and also equaled her then-career best with six rebounds ... Blocked two shots at fourth-ranked Louisville (1/25), tying her season best ... Recorded multiple assists for the first time in her career against Virginia Tech (2/5) and also equaled her season high with two blocks ... Grabbed a team-leading, career-high 10 rebounds at No. 9/8 Florida State (2/8) and also played a career-high 27 minutes in the game.

High School: Graduated from Riverdale Baptist School ... Averaged 12 points, 12 rebounds and 2.5 blocks as a senior, and her team was ranked No. 10 by ESPN ... Won the Dick's Sporting Goods High School National Tournament at Madison Square Garden as a senior and the National Association of Christian Athletes championship ... McDonald's All-American Game nominee and MVP of the 2014 Roundball Classic ... Selected to the All-Gazette Second Team as a senior ... As a junior at North Point High School, helped the team to a 4A state title and the first undefeated season in school history at 27-0, finishing No. 25 in the ESPN rankings ... Started every game of her high school basketball career ... Received two varsity letters in cross country and two in track and field ... Won the Minds in Motion Scholar Award and the Scholar Athlete Award at North Point ... Riverdale Baptist Distinguished Honor Roll as a senior, North Point Highest Honors and Honor Roll the prior three years ... Member of the National Honor Society ... Three-year WNBA veteran Tianna Hawkins also attended Riverdale Baptist.

Personal: Full name is Khaila Alese Prather ... Name is pronounced KAY-Luh PRAY-Thur ... Nicknames are "KP" and "KK" ... Born June 21, 1996 ... Parents are Craig and Susan Prather ... Has an older brother, Craig, Jr. ... Father is a captain in the U.S. Navy and played basketball at the U.S. Naval Academy, where he was a teammate of eventual NBA Hall of Famer David Robinson on the 1986-87 team that went 30-5... Career goal is to be a pediatrician ... Énjoys writing poetry and reading ... Athletic role models are Elena Delle Donne of the Washington Mystics and Candace Parker of the Los Angeles Sparks.

CAREE Year	R ST.	ATIS GS	STICS Min	Avq	Tota FG	il FGA	Pct	3-P	oint FGA	Pct	Free FT	Throw	s Pct	Off	Rebo Def	ounds Tot	Avg	PF	FO	Ast	то	Blk	Stl	Scor Pts	
2014-15	33	0	393	11.9	22	69	.319	0	0	.000	17	36	.472	41	64	105	3.2	61	0	7	30	15	11	61	1.8
2015-16	33	2	351	10.6	24	67	.358	0	0	.000	14	35	.400	38	50	88	2.7	48	0	5	40	9	16	62	1.9
2016-17	27	0	220	8.1	12	43	.279	0	0	.000	9	26	.346	41	26	67	2.5	36	1	1	19	6	11	33	1.2
2017-18	0	0	0	0.0	0	0	.000	0	0	.000	0	0	.000	0	0	0	0.0	0	0	0	0	0	0	0	0.0
TOTAL	93	2	964	10.4	58	179	.324	0	0	.000	40	97	.412	120	140	260	2.8	145	1	13	89	30	38	156	1.7





REBECCA RIPLEY

#23

Freshman | Guard/Forward | 6-0

Stratham, N.H. | New Hampton School

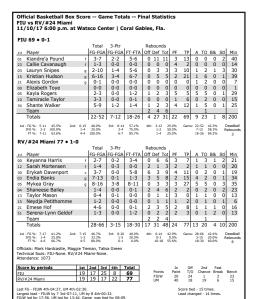
- Not playing this season after having surgery on Nov. 22, 2017 on a lower extremity injury
- The first player from New England whom Meier has signed in her tenure at Miami
- Only member of Miami's five-player freshman class who is not a pure guard and is over 5-foot-9
- Can stretch the floor with her shooting range and brings physicality to the guard/forward spot
- Relentless competitor on the glass who rebounds well

High School: Graduated from New Hampton School ... Ranked by ProspectsNation.com as a four-star recruit and the No. 125 player in the nation, including No. 21 among wings ... Four-year high school starter competed in the 2017 Rose Classic and was a McDonald's All-American Game nominee ... Averaged 20.0 points, 10.0 rebounds and 2.0 assists per game as a senior ... Garnered MVP honors and All-NEPSAC distinction for the second year in a row ... Aided her team to a 20-7 record and a berth in the NEPSAC AA championship game ... Named the New Hampshire Gatorade Player of the Year as a junior ... Posted 15.2 points, 10.5 points, 1.9 assists and 1.3 blocks per game ... Helped her team to a 21-7 mark and a NEPSAC AA semifinals appearance ... Averaged 15.0 points and 9.0 rebounds per game as a sophomore ... Logged 13.0 points and 8.0 rebounds an outing during her freshman season ... Member of the high honor roll her final three years of high school ... For her AAU basketball, played with the New York Gauchos on the Nike EYBL circuit ... Current NBA players Tyler Lydon and Noah Vonleh also attended New Hampton, as did former NBA players Rashad McCants and Darius Songaila, two-time MLB All-Star Roberto Hernandez, former U.S. Supreme Court justice Nathan Clifford and three ex-governors.

2017-18		
<u>Opposition</u>	Р	R
FIU	-	-
Vermont	-	-
at Colorado	-	-
New Orleans	-	-
Maine	-	-
Maryland	-	-
Michigan State	-	-
St. John's	-	-
Kentucky	-	-
Alabama State	-	-
vs. Sacramento State	-	-
vs. Southern Illinois	-	-
Bethune-Cookman	-	-
Duke	-	-
at Notre Dame	-	-
Wake Forest	-	-
at Florida State	-	-
at Clemson	-	-
Syracuse	-	-
at Boston College	-	-
Louisville	-	-
at Virginia Tech	-	-
at North Carolina	-	-
NC State	-	-
Florida State	-	-
Pittsburgh	-	-
at Virginia	-	-
at Georgia Tech	-	-
Virginia Tech	-	-
vs. Wake Forest	-	-

Personal: Full name is Rebecca Rae Ripley ... Goes by Becca ... Born Nov. 11, 1998 ... Parents are Jen and Bill Ripley ... Mother, a teacher, played Division III basketball at UMass Dartmouth ... Has an older brother, Neil ... Intends to major in marketing ... Career goal is to own a business or work at a large corporation ... Enjoys surfing, swimming and doing community service ... Favorite athlete is LeBron James because of his relentlessness, effort and ability ... Best sports memory is defeating the top team her league, Worcester Academy, to reach the championship game as a senior ... Chose Miami because of its location, the quality of the ACC and the coaching staff, with whom she formed a great bond ... Committed to Miami over Ohio State, St. John's and Syracuse.

CAF	REE	R ST	ATIS	STICS		Tota	ı		3-Pc	oint		Free	Throw	S		Rebo	ounds								Scor	ring
														Pct												
2017	'-18	0	0	0.0	0	0	0	.000	0	0	.000	0	0	.000	0	0	0	0.0	0	0	0	0	0	0	0	0.0
TOTA	٩L	0	0	0.0	0	0	0	.000	0	0	.000	0	0	.000	0	0	0	0.0	0	0	0	0	0	0	0	0.0



	rmont 49 • 0-2														
vei	rmont 49 • U-2		Total	3-Ptr		Dat	noun	de							
	Player				FT-FTA				PF	TP		то	RIV	StI	Min
13	Sydney Smith		1-6	0-1	0-0	0	0	0	3	2	0	4	0	0	16
10	Hanna Crymble	*	3-6	0-1	3-3	1	2	3	4	9	0	1	0	0	21
12	Katie Lavelle		1-3	0-0	4-6	2	ĩ	3	3	6	4	6	0	1	30
13	Kristina White	*	4-12	2-7	1-3	1	2	3	2	11	3	3	0	3	30
15	Cassidy Derda		0-2	0-2	0-0	0	2	2	3	0	1	2	0	1	17
02	Josie Larkins		0-2	0-2	0-0	0	0	0	2	0	0	0	1	0	10
04	Havley Robertson		0-7	0-1	0-0	1	4	5	2	0	2	3	0	1	24
05	Kianna Funderburk		2-3	0-0	1-2	0	1	1	5	5	1	4	0	1	10
11	Candice Wright		1-3	0-1	2-2	2	4	6	2	4	0	4	0	0	21
14	Lauren Handy		4-6	2-3	0-0	0	2	2	2	10	1	1	0	0	15
21	Courtney Wright		0-0	0-0	0-0	0	1	1	0	0	0	1	0	0	5
24	Carmen Handy		0-0	0-0	2-2	0	0	0	0	2	0	0	0	0	1
	Team					4	5	9				1			
	Totals		16-50	4-18	13-18	111	24		28	49					200
	FT %: 4-5 80.0%	i-14 1-6 0-2	42.9% 16.7% 0.0%	3rd: 2-9 0-3 2-2	22.2% 0.0% 100.0%		4-15 2-6 7-9	31	20 5.7% 5.3% 7.8%		12 :: 16- 4-1 13-	30 8 2 18 7	2.2%		Deadbai ebound 2
RV,	390 %: 1-3 33.3% FT %: 4-5 80.0% /#24 Miami 73 • 2-0	1-6	42.9% 16.7% 0.0% Total	0-3 2-2 3-Ptr	22.2% 0.0% 100.0%	4th:	4-15 2-6 7-9	26 31 71	5.7% 5.3% 7.8%	Game	16- 4-1 13-	50 3 8 2 18 7	2.0% 2.2% 2.2%	R	Deadba ebound 2
RV,	3FC %: 1-3 33.3% 1 FT %: 4-5 80.0% 0 /#24 Miami 73 ◆ 2-0 Player	1-6 0-2	42.9% 16.7% 0.0% Total FG-FGA	3-Ptr	22.2% 0.0% 100.0%	4th:	4-15 2-6 7-9 couni	ds Tot	5.7% 5.3% 7.8% PF	Game	16- 4-1 13-	50 3 8 2 18 7	2.0% 2.2% 2.2% Blk	Sti	Deadbai ebound 2 Min
RV,	960 %: 1-3 33.3% FT %: 4-5 80.0% 0 /#24 Miami 73 ● 2-0 Player Keyanna Harris	1-6 0-2	42.9% 16.7% 0.0% Total FG-FGA 5-9	3-Ptr FG-FGA 0-0	22.2% 0.0% 100.0% FT-FTA 0-0	Ret Off	4-15 2-6 7-9 Douni	ds Tot	5.7% 5.3% 7.8% PF	Game	16- 4-1 13- A	50 3 8 2 18 7	2.0% 2.2% 2.2% Blk	Stl	Deadbai ebound 2 Min 24
RV,	960 %: 1-3 33.3% 1 FT %: 4-5 80.0% 0 /#24 Miami 73 ● 2-0 Player Keyanna Harris Endia Banks	1-6 0-2	42.9% 16.7% 0.0% Total FG-FGA 5-9 1-2	3-Ptr FG-FGA 0-0 0-0	22.2% 0.0% 100.0% FT-FTA 0-0 1-2	Ret Off 3	4-15 2-6 7-9 Douni	ds Tot 4	5.7% 5.3% 7.8% PF 2	TP 10 3	16-14-1 13-	50 3 8 2 18 7	2.0% 2.2% 2.2% Blk 0	Stl 5	Min 24 28
RV,	3°G %: 1-3 33.5% (7°F%: 4-5 80.5% (7°F%	1-6	42.9% 16.7% 0.0% Total FG-FGA 5-9 1-2 8-17	3-Ptr FG-FGA 0-0 0-0 4-8	22.2% 0.0% 100.0% FT-FTA 0-0 1-2 1-2	Ret Off 3 0 0	00uni Def	2t 31 7 ds Tot 4 4	PF 2 2 2 2	TP 10 3 21	A 2 5 0	TO 2 2 1	2.0% 2.2% 2.2% 0 0	Sti 5	Min 24 28 25
RV,	3°G %: 1-3 33.5% 1 F*7 %: 4-5 80.5% C /#24 Miami 73 ◆ 2-0 Player Keyanna Harris Endia Banks Mykea Gray Sarah Mortensen	1-6 0-2	42.9% 16.7% 0.0% Total FG-FGA 5-9 1-2 8-17 0-4	3-Ptr FG-FGA 0-0 0-0 4-8 0-3	22.2% 0.0% 100.0% FT-FTA 0-0 1-2 1-2 3-4	8et Off 3 0 0 3	4-15 2-6 7-9 Douni	ds Tot 4 4 1	PF 2 2 2 1	TP 10 3 21 3	A 2 5 0	TO 2 2 1 4	2.0% 22.2% 22.2% 0 0 0	Stl 5 1 1 1 1	Min 24 28 25 20
RV,	950 %: 1-3 33.3% 1 F*f*%: 4-5 80.0% 2-0 Player Keyanna Harris Endia Banks Mykea Gray Sarah Mortensen Erykah Davenport	1-6 0-2	42.9% 16.7% 0.0% Total FG-FGA 5-9 1-2 8-17 0-4 4-7	3-Ptr FG-FGA 0-0 0-0 4-8	22.2% 0.0% 100.0% FT-FTA 0-0 1-2 1-2	Ret Off 3 0 0	4-15 2-6 7-9 Dound Def 1 4 1	2t 31 7 ds Tot 4 4	PF 2 2 2 2	TP 10 3 21	A 2 5 0	TO 2 2 1	2.0% 2.2% 2.2% 0 0	Sti 5	Min 24 28 25
RV, 00 03 05 12 30	3°G %: 1-3 33.5% 1 F*7 %: 4-5 80.5% C /#24 Miami 73 ◆ 2-0 Player Keyanna Harris Endia Banks Mykea Gray Sarah Mortensen	1-6 0-2	42.9% 16.7% 0.0% Total FG-FGA 5-9 1-2 8-17 0-4	3-Ptr FG-FGA 0-0 0-0 4-8 0-3 0-0	22.2% 0.0% 100.0% FT-FTA 0-0 1-2 1-2 3-4 2-5	Ret Off 3 0 0 3 2	00uni Def 1 4 1 4	ds Tot 4 4 1 4 6	PF 2 2 2 1 2	TP 10 3 21 3 10	A 2 5 0 0 0	TO 2 2 1 4 3	22.0% 22.2% 22.2% 0 0 0 1	Sti 5 1 1 1 1 1 1	Min 24 28 25 20 15
RV, 00 00 03 05 12 30 04	### 1-3 3.3.3% 1-7 1-7 1-7 1-8 2-0 Player Keyanna Harris Endia Banks Mykea Gray Sarah Mortensen Erykah Davenport Shaneese Bailey	1-6 0-2	42.9% 16.7% 0.0% Total FG-FGA 5-9 1-2 8-17 0-4 4-7 1-3	3-Ptr FG-FGA 0-0 0-0 4-8 0-3 0-0 0-0	22.2% 0.0% 100.0% FT-FTA 0-0 1-2 1-2 3-4 2-5 0-0	8 Ret Off 3 0 0 3 2 1	00uni Def 1 4 1 4 4 4	ds Tot 4 4 4 1 4 6	PF 2 2 1 2 1	TP 10 3 21 3 10 2	A 2 5 0 0 2	TO 2 2 1 4 3 1	22.0% 22.2% 22.2% 0 0 0 1 0	Sti 5 1 1 1 1 0	Min 24 28 25 20 15 23
RV, 00 00 03 05 12 30 04 13	930 %: 1-3 33.3% 1 Ff%: 4-5 80.0% 2-0 Player Keyanna Harris Endia Banks Mykea Gray Sarah Mortensen Erykah Davenport Shaneese Bailey Taylor Mason	1-6 0-2	42.9% 16.7% 0.0% Total FG-FGA 5-9 1-2 8-17 0-4 4-7 1-3 1-2	3-Ptr FG-FGA 0-0 0-0 4-8 0-3 0-0 0-0 0-0	22.2% 0.0% 100.0% FT-FTA 0-0 1-2 1-2 3-4 2-5 0-0 4-6	Ret Off 3 0 0 3 2 1 3	00uni Def 1 4 1 4 4 4 4 4	28 33 77 4 4 4 1 4 6 5 4	PF 2 2 2 1 2 1 3	TP 10 3 21 3 10 2 6	A 2 5 0 0 2 1	TO 2 2 1 4 3 1 2	Blk 0 0 0 1 0 0	Stl 5 1 1 1 1 1 0 1	Min 24 28 25 20 15 23 14
RV, 00 03 03 05 12 03 04 13 15 20	### 1-3 3.3.3% ### 1-3 3.3.3% ### 1-3 8.0.5%	1-6 0-2	42.9% 16.7% 0.0% Total FG-FGA 5-9 1-2 8-17 0-4 4-7 1-3 1-2 2-5	3-Ptr FG-FGA 0-0 0-0 4-8 0-3 0-0 0-0 0-1 2-4	22.2% 0.0% 100.0% FT-FTA 0-0 1-2 1-2 3-4 2-5 0-0 4-6 0-2	8 Ret Off 3 0 0 3 2 1 3 0 1 1 1	2-6 7-9 000uni Def 1 4 1 1 4 4 4 1 5 1 2	ds Tot 4 4 4 6 5 4 5 2 3	PF 2 2 2 1 2 1 3 0	TP 10 3 21 3 10 2 6 6	A 2 5 0 0 0 2 1 2	TO 2 2 1 4 3 1 2 0 2 4	2.0% 2.2% 2.2% 0 0 0 0 0 0	Stil 5 1 1 1 1 0 0 1 0 0	Min 24 28 25 20 15 23 14 13
RV, 00 03 03 05 12 03 04 13 15 20	Jayon Banks Banks Market Banks Market Banks Mykea Gray Sarah Mortensen Erykah Davenport Shanese Balky Taylor Mason Neydja Petithomme Kelsey Marshall Serena-Lynn Geldof Team	1-6 0-2	42.9% 16.7% 0.0% Total FG-FGA 5-9 1-2 8-17 0-4 4-7 1-3 1-2 2-5 1-9 2-2	3-Ptr FG-FGA 0-0 0-0 4-8 0-3 0-0 0-1 2-4 1-5 0-0	22.2% 0.0% 100.0% FT-FTA 0-0 1-2 1-2 3-4 2-5 0-0 4-6 0-2 2-2 3-4	Rethord 3 0 0 3 2 1 3 0 0 1 1 3	000unn Def 1 4 1 1 4 4 4 1 5 1 2 2	ds Tot 4 4 4 6 5 4 5 2 3	PF 2 2 1 2 1 3 0 3 3 3	TP 10 3 21 3 10 2 6 6 5 7	A 2 5 0 0 0 2 1 2 3 0	TO 2 2 1 4 3 1 2 0 2 4 2	2.0% 2.2% 2.2% 0 0 0 0 0 0 0	Stil 5 1 1 1 1 1 1 0 1 1 0 4 1 1	Min 24 28 25 20 15 23 14 13 20 18
RV, 00 03 03 05 12 03 04 13 15 20	30% 1-3 33.3 33.3 33.3 33.3 33.3 33.3 33.3	1-6 0-2	42.9% 16.7% 0.0% Total FG-FGA 5-9 1-2 8-17 0-4 4-7 1-3 1-2 2-5 1-9	3-Ptr FG-FGA 0-0 0-0 4-8 0-3 0-0 0-1 2-4 1-5	22.2% 0.0% 100.0% FT-FTA 0-0 1-2 1-2 3-4 2-5 0-0 4-6 0-2 2-2	Rethord 3 0 0 3 2 1 3 0 0 1 1 3	000unn Def 1 4 1 1 4 4 4 1 5 1 2 2	ds Tot 4 4 4 6 5 4 5 2 3	PF 2 2 1 2 1 3 0 3 3 3	TP 10 3 21 3 10 2 6 6 5 7	A 2 5 0 0 0 2 1 2 3 0	TO 2 2 1 4 3 1 2 0 2 4	2.0% 2.2% 2.2% 0 0 0 0 0 0 0	Stil 5 1 1 1 1 0 1 0 4	Min 24 28 25 20 15 23 14 13 20 18
RV, 000 003 005 12 300 004 13 15 200 51	### 24 Miami 73 * 2-0 Player Keyanna Harris Endia Banks Mykea Gray Sarah Mortesen Shanesse Balley Taylor Mason Neydja Petithomo Lose Sarah Lose Sar	1-6 0-2 * * * * * * * * * * * * * * * * * * *	42.9% 16.7% 0.0% Total FG-FGA 5-9 1-2 8-17 0-4 4-7 1-3 1-2 2-5 1-9 2-2 25-60 \$3.3% 50.0% 66.7% Kevin Pet	3-Ptr FG-FGA 0-0 0-0 4-8 0-3 0-0 0-1 1-5 0-0 7-21 3rd: 6-13 1-4 7-10	22.2% 0.0% 100.0% 100.0% 1-2 1-2 3-4 2-5 0-0 4-6 0-2 2-2 3-4 16-27 46-27 46-27 46-27 46-27 46-27 46-27	Ret Off 3 0 0 3 2 1 3 0 1 1 3 17	000unn Def 1 4 1 1 4 4 4 1 5 1 2 2	ds Tot 4 4 4 6 5 4 5 2 3 5 4 3	PF 2 2 1 2 1 3 0 3 3 3	TP 10 3 21 3 10 2 6 6 5 7 73	A 2 5 0 0 0 2 1 2 3 0	TO 2 2 1 4 3 1 2 0 2 4 2 23 80 4 1 3 3	2.0% 2.2% 2.2% 0 0 0 0 0 0 0 0 0 4	Stil 5 1 1 1 1 1 0 1 1 0 4 1 1 1 5	Min 24 28 25 20 15 23 14 13 20 18
RV, 00 03 05 12 30 34 13 15 20 0ffic ech	296 %. 133 312% 2-0 Player Keyanna Harris Endia Banks Mykea Gray Sarah Mortensen Erykah Davenport Sarah Mortensen Erykah Davenport Sarah Mortensen Totals Serena-Lynn Geldof Team Totals Totals Totals Serena-Lynn Geldof Team Serena-Lynn Geldof	* * * * * * * * * * * * * * * * * * *	42.9% 16.7% 0.0% 0.0% 15.7% 0.0% 5-9 1-2 8-17 0-4 4-7 1-3 1-2 2-5 1-9 2-2 25-60 53.3% 50.0% 66.7% Kevin Pet 24 Miami-	3-Ptr FG-FGA 0-0 0-0 4-8 0-3 0-0 0-1 2-4 1-5 0-0 7-21 3rd: 6-13 1-4 7-10 hell	22.2% 0.0% 100.0% 100.0% FT-FTA 0-0 1-2 1-2 3-4 2-5 0-0 4-6 0-2 2-2 3-4 4-6 0-2 2-2 3-4 4-6 0-2 2-2 3-4 7-0 9-0 1-2 1-2 3-4 3-4 3-4 3-4 3-4 3-4 3-4 3-4 3-4 3-4	Ret Off 3 0 0 3 2 1 3 0 1 1 3 17	2-6-16 3-8 3-8 3-8 3-8 3-8 3-8 3-8	ds Tot 4 4 4 6 5 4 5 2 3 5 4 3	PF 2 2 2 1 3 0 3 3 3 3 19 19 7.5%	TP 10 3 21 3 10 2 6 6 5 7 73 Game	A 2 5 0 0 0 2 1 1 2 3 0 0 15 16-	TO 2 2 1 4 3 1 2 0 2 4 2 2 3 1 3 3 1 7 5 5	2.0% 2.2% 2.2% 0 0 0 1 0 0 0 0 4 5 1.7% 3.3%	Stl 5 1 1 1 1 0 0 4 4 1 1 1 5 R	Min 24 28 25 20 15 23 14 13 20 20 20 20 20 20 20 20 20 20 20 20 20
RV 000 000 003 005 12 30 004 13 15 20 51 1st Sco	### 24 Miami 73 * 2-0 Player Keyanna Harris Endia Banks Mykea Gray Sarah Mortenen Shanesse Balley Taylor Mason Neydja Petithomne Kelsey Marshall Serena-Lynn Geldor Totals ### 15 * 20 * 20 * 20 * 20 * 20 * 20 * 20 * 2	* * * * * * * * * * * * * * * * * * *	42.9% 16.7% 0.0% Total FG-FGA 5-9 1-2 8-17 0-4 4-7 1-3 1-2 2-5 1-9 2-2 25-60 \$3.3% 50.0% 66.7% Kevin Pet	3-Ptr FG-FGA 0-0 0-0 4-8 0-3 0-0 0-1 2-4 1-5 0-0 7-21 3rd: 6-13 1-4 7-10 hell	22.2% 0.0% 100.0% 100.0% 1-2 1-2 3-4 2-5 0-0 4-6 0-2 2-2 3-4 16-27 46-27 46-27 46-27 46-27 46-27 46-27	Ret Off 3 0 0 3 2 1 3 0 1 1 3 17	2-6-16 3-8 3-8 3-8 3-8 3-8 3-8 3-8	1 4 4 6 5 4 5 2 3 5 5 4 3	PF 2 2 2 1 3 0 0 3 3 3 3 19	TP 10 3 21 3 10 2 6 6 5 7 73	A 2 5 0 0 0 2 1 1 2 3 0 15 7.2 16 16 16 16 16 16 16 16 16 16 16 16 16	TO 2 2 1 4 3 1 2 0 2 4 2 23 80 4 1 3 3	2.0% 2.2% 2.2% 2.2% 0 0 0 0 0 0 0 0 4 5	Stil 1 1 1 1 1 1 1 1 1 1 1 1 1 1 1 1 1 1 1	Min 24 28 25 20 15 23 14 13 20 200 20adbai ebound

Official Basketball Box RV/#24 Miami vs Color 11/18/17 1:02 p.m. at	ado											
RV/#24 Miami 61 • 2-1	ı											
		Total	3-Ptr		Reb	ounds						
## Player		FG-FGA	FG-FGA	FT-FTA	Off I	Def To	t PF	TP	Α	то в	lk S	tl Min
00 Kevanna Harris	f	1-4	0-0	1-2	2	1 1	3 5	3	1	4	0	0 24
12 Sarah Mortensen	f	4-6	1-2	0-0	1	2	3 3	9	0	0	1	1 18
30 Erykah Davenport	c	3-7	0-0	0-0	0	8		6	0	2		1 24
03 Endia Banks	9	4-11	0-2	3-4	3	1 .	4 3	11	5	3	0	2 25
os Mykea Gray		2-11	1-7	5-5	0	2 :	2 4	10	3	2	0	2 21
04 Shaneese Bailey	- 1	3-6	2-3	0-0	2	2 .		8	1	3		1 20
13 Taylor Mason		0-2	0-0	0-2	0		2 1	0	1	1		0 14
15 Nevdia Petithomme		0-1	0-0	0-0	1		1 0	0	1	1		0 10
20 Kelsev Marshall		1-7	0-4	1-2	Ô		2 1	3	2	î		0 17
21 Emese Hof		3-6	0-0	0-0	0		2 4	6	0	2		0 18
51 Serena-Lynn Geldof		2-6	0-0	1-2	3		4 2	5	0	ñ		1 9
Team		- "	- 0		0		3 -		_			1
Totals		23-67	4-18	11-17	12	26 3	B 27	61	14	19	3	8 200
3FG %: 0-4 0.0% FT %: 1-2 50.0%	9-16 3-6 2-2	56.3% 50.0% 100.0%	3rd: 4-18 1-3 3-4	22.2% 33.3% 75.0%	4th:	10-17 0-5 5-9	58.8% 0.0% 55.6%	Game	23-6 4-1 11-1	8 22	3% 2% 7%	Deadba Rebound 3
Colorado 67 • 3-1												
		Total	3-Ptr			ounds						
** Player		FG-FGA	FG-FGA	FT-FTA	Off I	Def To	t PF	TP	Α	TO E	lk S	tl Min
01 Janea Bunn	f	3-6	0-0	2-3	1	8 !	9 4	8	0	2	3	0 28
25 Annika Jank	f	6-14	0-2	2-2	1	11 1		14	1	4		0 36
oo Quinessa Caylao-Do	9	1-2	0-0	0-2	1		3 2	2	1	4		2 17
14 Kennedy Leonard	9	1-8	0-4	9-16	1		3 2	11	8	3		5 38
24 Aubrey Knight	9	2-5	0-1	0-0	2		7 4	4	1	1		2 28
02 Alexis Robinson		3-6	1-3	0-0	1		1 0	7	0	0		0 13
13 Brecca Thomas		7-9	0-1	2-2	0	0 1		16	1	6		1 25
15 Zoe Correal		1-1	0-0	3-7	0		3 1	5	0	2		0 11
21 Mya Hollingshed		0-1	0-1	0-0	0	1		0	0	1		0 4
23 Mathilde Diop		0-0	0-0	0-0	0	0 1	0 0	0	0	0	0	0 0+
Team					1		4			1		
Totals		24-52	1-12	18-32	8	35 4	3 18	67	12	24	5 1	0 200
1st - FG %: 3-12 25.0% 2nd: 3FG %: 0-3 0.0% FT %: 1-5 20.0%	7-12 0-3 3-5	58.3% 0.0% 60.0%	3rd: 9-15 1-4 7-12	25.0%	4th:	5-13 0-2 7-10	38.5% 0.0% 70.0%	Game	24-5 1-1 18-3	2 8	2% 3% 3%	Deadba Rebound 8
Officials: Michol Murray (R), Kin Technical fouls: RV/#24 Miami- Attendance: 1450 Miami is ranked No. 24 in the W Miami #0 fouled out with 1:45 i	None.	Colorado		e								
[a	1st	2nd 3rd	1 4th	Total			In	Of		2nd	Fast	
Score by periods	1	23 12	25	61		Points	Paint 32			nance	Break 8	
RV/#24 Miami								22		10		22
	7	17 26	17	67		COLO	34	11		8	8	28

11/	v Orleans vs/#24 21/17 11:02 a.m. at			Center	Corai	able	ъ, г							
Nev	w Orleans 46 • 1-3													
			Tota	1 3-Pt	r	Reb	oun	is						
	Player		FG-FC	A FG-F	A FT-FTA	Off	Def :	Tot F	F T	ol a	то	Blk	Sti	Mir
	Whitley Larry	×	0-2	0-0	0-0	0	1	1	3 1		0	0	0	17
22	Randi Brown	×	9-18			0	4	4	1 2		7	0	2	36
23	Mariah Wright	*	0-3			1	3	4	2 1	3	3	ō	1	30
	Shania Woods	×	2-10			3	6	9		7 0	0	1	2	24
	Kayla Mundy		4-7	2-3		0	0	0	5 1		5	0	0	29
	Halie Matthews		0-6			1	5	6		1	0	0	0	21
	Jada Duncantell		0-3	0-1	0-0	1	0	1		0	2	0	0	7
	Dionjhae Thomas		0-0			0	0	0		0	0	0	0	3
	Annalise Brisco		0-1	0-0		0	0	0		0	0	0	0	3
	Jada Swafford		0-0			0	0	0		0	2	0	0	5
	Katarina Maricic		0-1	0-0		0	0	0		0 0	0	0	0	3
	Alyssa Quixley		0-2	0-1	0-0	0	0	0		0 2		0	0	
	Asia Woods Nicole Hutchins		0-0	0-0		4	1	5		2 2	0	0	1	12
	Nicole Hutchins Team		0-0	0-0	1-2	3	4	7	1 .		1	U	U	-
	Totals		16-5	0 3 4	_									
	FG %: 3-15 20.0% 2nd: 37G %: 1-2 50.0% PT %: 1-3 33.3% #24 Miami 76 • 3-1	4-11 1-6 0-0	36.4% 16.7% 0.0%	3rd: 3	-17 41.2% 1-6 66.7% 1-2 50.0%	13 4th:	25 2-15 1-3 5-8	13.3 33.3 62.5	%	me: 16	17	7.6% 11.2% 13.8%		leadb
/	3FG %: 1-2 50.0% FT %: 1-3 33.3%	1-6	36.4% 16.7% 0.0%	3rd: 2	-17 41.2% 1-6 66.7% 1-2 50.0%	4th:	2-15 1-3 5-8	13.3 33.3 62.5	% Ga	me: 16 7 7	-58 -17	17.6% 11.2% 13.8%		200 readb ebour 4
/	3FG %: 1-2 50.0% FT %: 1-3 33.3% #24 Miami 76 ● 3-1	1-6	36.4% 16.7% 0.0%	3rd: 2	-17 41.2% 1-6 65.7% 1-2 50.0% FAMORIAN	4th:	2-15 1-3 5-8 sound	13.3 33.3 62.5 ds Tot F	% Ga	me: 16	-58 17 13 TO	17.6% 11.2% 13.8%	R	leadb ebour 4
/	37G %: 1-2 50.0% PT %: 1-3 33.3% #24 Miami 76 • 3-1 Player	1-6 0-0	36.4% 16.7% 0.0% Tota	3rd: 3	-17 41.2% 1-6 66.7% 1-2 50.0% FA FT-FTA 0-0 0-1	4th: Reb Off	2-15 1-3 5-8 sound	13.3 52.5 ds Tot F	% Ga	me: 16 7 7 7 P A 2 6 2 2 2	TO 2	87.6% 11.2% 13.8% Blk 1	Sti 5	Mir 20
/: 00 03 05	#24 Miami 76 • 3-1 Player Keyanna Harris Endia Banks Mykea Gray	1-6 0-0	36.4% 16.7% 0.0% Tota FG-FC 1-5 1-5 4-1	3rd: 2 I 3-Pt SA FG-F0 0-3 0-2 L 0-4	17 41.2% 1-6 66.7% 1-2 50.0% F GA FT-FTA 0-0 0-1 5-8	Ret Off 0 1 1	2-15 1-3 5-8 Houni Def 5 2	13.3 33.3 62.5 ds Tot F 5	% Ga	me: 167 77 P A 2 6 2 2 3 4	TO 2 3 3	Blk 0 0	Sti 5	Mir 20 22 26
/: 00 03 05 12	#24 Miami 76 • 3-1 Player Keyanna Harris Endia Banks Mykea Gray Sarah Mortensen	x x x	76.4% 16.7% 0.0% Tota FG-FC 1-5 1-5 4-1: 2-8	3rd: 2 1 3-Pt 5A FG-F0 0-3 0-2 1 0-4 2-6	-17 41.2% -6 66.7% -6 50.0% -2 50.0% -2 50.0% 	Ret Off 0 1 1 2	2-15 1-3 5-8 sound Def 5 2 1	13.3 33.3 62.5 ds Tot F 5 3 2	% Ga	me: 16 7 7 7 7 8 2 6 2 2 2 3 4 4 5 0	TO 2 3 3 0	Blk 0 0	Stl 5 1 2 0	Mir 20 22 26 23
/: 00 03 05 12 30	#24 Miami 76 • 3-1 Player Keyanna Harris Endia Banks Mykea Gray Sarah Mortensen Erykah Davenport	1-6 0-0	36.4% 16.7% 0.0% Tota FG-FC 1-5 1-5 4-1: 2-8 5-9	3rd: 3 1 3-Pt 5A FG-F0 0-3 0-2 1 0-4 2-6 0-0	-17 41.2% -6 66.7% -6 50.0% -2 50.0% -7 50.0% -7 50.0% -7 50.0% -7 50.0%	Ret Off 0 1 1 2 7	2-15 1-3 5-8 sound Def 5 2 1 1	13.3 33.3 62.5 Is Tot F 5 3 2 3 19	% Ga	Me: 16	TO 2 3 3 0 1	Blk 1 0 0 0 2	Stl 5 1 2 0 1	Mir 20 22 26 23
00 03 05 12 30 04	#24 Miami 76 • 3-1 Player Keyanna Harris Endia Banks Mykea Gray Sarah Mortensen Erykah Davenport Shaneese Balley	x x x	36.4% 16.7% 0.0% Tota FG-FC 1-5 1-5 4-1: 2-8 5-9 5-9	3rd: 3 I 3-Pt 5A FG-F0 0-3 0-2 1 0-4 2-6 0-0 0-1	-17 41.2% 1-6 66.7% 1-2 50.0% FA FT-FTA 0-0 0-1 5-8 0-0 6-9 4-5	Ret Off 0 1 1 2 7 5	2-15 1-3 5-8 Hounn Def 5 2 1 1 12 2	13.3 33.3 62.5 Is Tot F 5 3 2 3 19 7	% Ga	P A 2 6 2 2 3 4 4 5 0 5 0 4 2	TO 2 3 3 0 1 3	Blk 1 0 0 0 2	Stl 5 1 2 0 1 2	Mir 20 22 26 23 30
/: 00 03 05 12 30 04 13	#24 Miami 76 • 3-1 Player Keyanna Harris Endia Banks Mykea Gray Sarah Mortensen Erykah Davenport Shaneese Bailey Taylor Mason	x x x	36.4% 16.7% 0.0% Tota FG-FC 1-5 1-5 4-1: 2-8 5-9 5-9 3-3	3rd: 3 3-Pt SA FG-F0 0-3 0-2 1 0-4 2-6 0-0 0-1	-17 41.2% 66.7% 1-2 50.0% F GA FT-FTA 0-0 0-1 5-8 0-0 6-9 4-5 3-4	Ret Off 0 1 1 2 7 5 0	2-15 1-3 5-8 100uni Def 5 2 1 1 12 2	13.3 33.3 62.5 ds Tot F 5 3 2 3 19 7	0 Ga	P A 2 6 2 2 3 4 5 0 0 5 0 0 4 2 0 0	TO 2 3 3 0 1 3 1	Blk 1 0 0 0 2 0	Stl 5 1 2 0 1 2 0 0	Mir 20 22 26 23 30 18
00 03 05 12 30 04 13 15	#24 Miami 76 • 3-1 Player Keyanna Harris Endia Banks Mykea Gray Sarah Mortensen Erykah Davenport Shaneese Bailey Taylor Mason Neydja Petithomme	x x x	Tota FG-FC 1-5 1-5 4-1: 2-8 5-9 5-9 3-3 0-1	3rd: 3 I 3-Pt GA FG-FG 0-3 0-2 1 0-4 2-6 0-0 0-1	-17 41.2% 66.7% 66.7% 60.7%	Rek Off 0 1 1 2 7 5 0	2-15 1-3 5-8 100uni Def 5 2 1 12 2 1	13.3 33.3 62.5 ds Tot F 5 3 2 3 19 7	% Ga	P A 2 6 2 2 2 3 4 5 0 5 0 1 1 1	TO 2 3 3 0 1 3 1 0	Blk 1 0 0 0 2 0 0	Sti 5 1 2 0 1 2 0 0 0	Mir 20 22 26 23 30 18
00 03 05 12 30 04 13 15 20	Jayon 12 50.0% ##24 Miami 76 • 3-1 Player Keyanna Harris Endia Banks Mykea Gray Sarah Mortensen Erykah Davenport Shaneese Bailey Taylor Mason Neydja Petithomme Kelsey Marshall	x x x	Tota FG-FC 1-5 1-5 4-1: 2-8 5-9 5-9 3-3 0-1 1-8	3rd: 3 3-Pt 6A FG-FG 0-3 0-2 1 0-4 2-6 0-0 0-1 0-0 0-1	-17 41.2% 1-6 66.7% 1-2 50.0% 50.0% 50.0% 6-7 0.0 0-1 5-8 0-0 0.0 6-9 4-5 3-4 1-2 4-6	Rek Off 0 1 1 2 7 5 0 0	2-15 1-3 5-8 100uni Def 5 2 1 1 12 2 1 0	13.3 33.3 62.5 ds Tot F 5 3 2 3 19 7 1	DF T 0 3 3 2 1 1 1 1 4 1 2 2 0 1 1	P A 2 6 2 2 2 3 4 5 0 0 6 0 0 1 1 1 7 1	TO 2 3 3 0 1 3 1 0 1	Blk 1 0 0 0 2 0 0 0 0 0 0	Stl 5 1 2 0 1 2 0 0 3	Mir 20 22 26 23 30 18 16 7 24
00 03 05 12 30 04 13 15 20 51	JEGNE 1-2 80.0% ##24 Miami 76 • 3-1 Player Keyanna Harris Endia Banks Mykea Gray Sarah Mortensen Erykah Davenport Shaneese Balley Taylor Mason Neydja Petthomme Kelsey Marshall Serena-Lynn Geldof	x x x	Tota FG-FC 1-5 1-5 4-1: 2-8 5-9 5-9 3-3 0-1	3rd: 3 I 3-Pt GA FG-FG 0-3 0-2 1 0-4 2-6 0-0 0-1	-17 41.2% 1-6 66.7% 1-2 50.0% 50.0% 50.0% 6-7 0.0 0-1 5-8 0-0 0.0 6-9 4-5 3-4 1-2 4-6	Rek Off 0 1 1 2 7 5 0 0 0	2-15 1-3 5-8 sound Def 5 2 1 1 12 2 1 1 0 2	13.3 33.3 62.5 ds Tot F 5 3 2 3 19 7 1 1 0 3	DF T 0 3 3 2 1 1 1 1 4 1 2 2 0 1 1	P A 2 6 2 2 2 3 4 5 0 5 0 1 1 1	TO 2 3 3 0 1 3 1 0 1 1	Blk 1 0 0 0 2 0 0	Sti 5 1 2 0 1 2 0 0 0	Min 20 22 26 22 30 18
00 03 05 12 30 04 13 15 20 51	JEONE 1-2 50.0% JEONE 1-7 1% 1-3 30.0% #24 Miami 76 • 3-1 Player Keyanna Harris Endia Banks Mykea Gray Sarah Mortensen Erykah Davenport Shaneese Balley Taylor Mason Neydja Petithomme Kelsey Marshall Serena-Lynn Geldof Team	x x x	Total FG-FC 1-5 1-5 4-1: 2-8 5-9 3-3 0-1 1-8 3-5	3rd: 3 I 3-Pt SA FG-F6 0-3 0-2 L 0-4 2-6 0-0 0-1 1-8 0-0	1.17 41.2% 1.6 66.7% 1.2 50.0% FA FT-FTA 0-0 0-1 5-8 0-0 6-9 4-5 3-4 1-2 4-6 0-2	Rek Off 0 1 1 2 7 5 0 0 0 1 2 2 7	2-15 1-3 5-8 sound Def 5 2 1 1 12 2 1 1 0 2	13.3 33.3 62.5 ds Tot F 5 3 2 3 19 7 1 1 0 3 6	PF T 0 3 2 1 1 1 0 1 1 4 1 2 0 1 1 2 1 1 2 1 1 2 1 1 2 1 1 2 1 1 2 1 1 2 1 1 2 1 1 2 1 1 2 1 1 2 1 1 2 1 1 2 1 1 2 1 1 2 1 1 1 1 2 1	P A 2 6 2 2 2 3 4 5 0 5 0 0 1 1 7 1 5 0	TO 2 3 3 0 1 1 3 1 1 1 1 1 1	87.6% 11.2% 33.8% Blk 1 0 0 0 0 2 0 0 0 0 1	Sti 5 1 2 0 1 2 0 0 3 0	Mirr 20 22 26 23 30 18 16 7 24 14
/: 00 00 03 05 12 30 04 13 15 20 51	Jayon Hamil 76 • 3-1 Player Keyanna Harris Endia Banks Mykea Gray Sarah Mortensen Ervkah Davenport Shaneese Balley Taylor Mason Neydja Petithomme Kelsey Marshall Serena-Lynn Geldof Team	1-6 0-0	Total FG-FC 1-5 1-5 4-1: 2-8 5-9 3-3 0-1 1-8 3-5	3rd: 3 3-Ptc 6A FG-FG 0-3 0-2 1 0-4 2-6 0-0 0-1 1-8 0-0 4 3-2	FA FT-FTA 0-0 0-1 5-8 0-0 6-9 4-5 1-2 4-6 0-2 5-5 23-37	Ret Off 0 1 1 2 7 5 0 0 0 1 1 2 1 9	2-15 1-3 5-8 sound Def 5 2 1 1 12 2 1 1 0 2 4	13.3 33.3 62.5 15 5 3 2 3 19 7 1 1 0 3 6	OF TO 3 3 2 1 1 0 0 1 4 1 2 0 1 2 1 2 1 2 1 2 1 2 1 2 1 2 1 2 1	P A A P A A P A A P A P A P A A P A P A	TO 2 3 3 0 1 3 1 0 1 1 1 1 1 1 1 1 1 1 1 1 1	BIK 1 0 0 0 2 0 0 0 1 1	Sti 5 1 2 0 1 2 0 0 3 0 14	Min 20 22 26 22 30 18 16 24 14 200
/: 00 03 05 12 30 04 13 15 20 51	Jayon Banks #24 Miami 76 • 3-1 Player Keyanna Harris Endia Banks Mykea Gray Sarah Mortensen Erykah Davenport Shanesee Balley Taylor Mason Neydja Petithomme Kelsey Marshall Serena-Lynn Geldof Team Totals	x x x	Total FG-FC 1-5 1-5 4-1: 2-8 5-9 3-3 0-1 1-8 3-5	3rd: 3 3-Pt SA FG-FG 0-3 0-2 1 0-4 2-6 0-0 0-1 1-8 0-0	FA FT-FTA 0-0 0-1 5-8 0-0 6-9 4-5 1-2 4-6 0-2 5-5 23-37	Ret Off 0 1 1 2 7 5 0 0 0 1 1 2 1 9	2-15 1-3 5-8 sound Def 5 2 1 1 12 2 1 1 0 2	13.3 33.3 62.5 ds Tot F 5 3 2 3 19 7 1 1 0 3 6	7% Gas	me: 16 7 7 7 7 7 7 7 7 7 7 7 7 7 7 7 7 7 7	TO 2 3 3 0 1 1 3 1 1 1 1 1 1 1 1 1 1 1 1 1 1	87.6% 11.2% 33.8% Blk 1 0 0 0 0 2 0 0 0 0 1	Sti 5 1 2 0 1 2 0 0 3 0 0 14	Min 20 22 26 23 30 18 16 24 14 200 seaadb
/: 00 03 05 12 30 04 13 15 20 51	Jayon Banks #24 Miami 76 • 3-1 Player Keyanna Harris Endia Banks Mykea Gray Sarah Mortensen Erykah Davenport Shanesee Balley Taylor Mason Neydja Petithomme Kelsey Marshall Serena-Lynn Geldof Team Totals	1-6 0-0 * * * * *	Tota FG-FC 1-5 1-5 4-1: 2-8 5-9 5-9 3-3 0-1 1-8 3-5	3rd: 3 3-Pt 5A FG-F6 0-3 0-2 1 0-4 2-6 0-0 0-1 1-8 0-0 4 3-2	17 41.2% 1-6 65.7% 1-2 50.0% FA FT-FTA 0-0 0-1 5-8 0-0 4-5 3-4 1-2 4-6 0-2	Ret Off 0 1 1 2 7 5 0 0 0 1 1 2 1 9	2-15 1-3 5-8 sounn Def 5 2 1 1 1 2 2 1 1 1 0 2 4 31	13.3 33.3 62.5 ds Tot 8 5 3 2 2 3 19 7 1 1 0 3 6 5 5 0 1 1 1 1 1 1 1 1 1 1 1 1 1 1 1 1 1	DF T 0 3 3 2 1 1 1 0 0 1 1 1 2 1 1 2 1 1 2 1 1 2 1 1 1 2 1 1 1 2 1 1 1 1 2 1	P A A 22 6 6 22 2 2 3 4 4 2 0 0 1 1 1 7 7 1 5 0 0 5 16 0 0 5 16	TO 2 3 3 0 1 3 1 1 1 1 1 1 1 1 6 64 25	88k 1 0 0 0 0 0 0 1 1 4	Sti 5 1 2 0 1 2 0 0 3 0 0 14	Mir 20 22 26 23 30 18
/: 00 00 03 05 12 30 04 13 15 20 51	Jacobs 1-2 80.0% #24 Miami 76 • 3-1 Player Keyanna Harris Endia Banks Mykea Gray Sarah Mortensen Erykah Davenport Shaneese Bailey Taylor Mason Neydje Pettisham Neydje Pettisham Serena-Lynn Geldof Team Totals Company 13 820% 2006 Totals Company 13 820% 2006 Totals Company 2018 2018 Totals Totals Totals Totals Totals Totals Totals Totals	1-6 0-0 * * * * * * * * * * * * * * * * * * *	Tota FG-FC 1-5 1-5 4-1: 2-8 5-9 3-3 0-1 1-8 3-5 25-6	3rd: 3 3 - Pt 6A	17 41.2% 1-6 66.7% 1-6 66.7% 1-7 0-0 1-1 0-0 1-1 0-0 1-2 0-0 1-3 0-0 1-3 0-0 1-3 0-0 1-3 0-0 1-3 0-0 1-3 0-0 1-3 0-0 1-4 0-0 1-5 0-0	Ret Off 0 1 1 2 7 5 0 0 0 1 1 2 1 9	2-15 1-3 5-8 sound Def 5 2 1 1 1 2 2 4 31	13.3 33.3 62.5 ds Tot 8 5 3 2 2 3 19 7 1 1 0 3 6 5 5 0 1 1 1 1 1 1 1 1 1 1 1 1 1 1 1 1 1	DF T 0 3 3 2 1 1 1 0 0 1 1 1 2 1 1 2 1 1 2 1 1 2 1 1 1 2 1 1 1 2 1 1 1 1 2 1	P A A 22 6 6 22 2 2 3 4 4 2 0 0 1 1 1 7 7 1 5 0 0 5 16 0 0 5 16	TO 2 3 3 0 1 3 1 1 1 1 1 1 1 1 6 64 25	877.6% 811.2% 811.2% 811.2% 811.2% 9.1% 9.1% 9.1%	Sti 5 1 2 0 1 2 0 0 3 0 0 14	Mir 20 22 26 23 30 18 16 7 24 14
/: 00 03 05 12 30 04 13 15 20 51	To the 1.3 50.5% #24 Miami 76 • 3-1 Player Keyanna Harris Endia Banks Mykea Gray Sarah Mortennort Shannese Balley Taylor Mason Neydja Petithomne Kelsey Marshall Serena-Lynn Geldor Totals 10 50 50 50 50 50 50 50 50 50 50 50 50 50	1-6 0-0 * * * * * * * * * * * * * * * * * * *	Total FG-FC 1-5 4-1: 2-8 5-9 3-3 0-1 1-8 3-5 25-6	3rd: 2 3 - Pt	17 41.2% 1-6 66.7% 1-2 50.0% FA FT-FTA 0-0 0-1 5-8 0-0 6-9 4-5 3-4 1-2 4-6 0-2 5-3 0-8 1-2 4-6 0-2 4-5 3-4 1-2 4-6 1-2 1-2 1-2 1-2 1-2 1-2 1-2 1-2	Ret Off 0 1 1 2 7 5 0 0 0 1 1 2 1 9	2-15 1-3 5-8 sound Def 5 2 1 1 1 2 2 4 31	13.3 33.3 62.5 ds Tot 8 5 3 2 2 3 19 7 1 1 0 3 6 5 5 0 1 1 1 1 1 1 1 1 1 1 1 1 1 1 1 1 1	DF T 0 3 3 2 1 1 1 0 0 1 1 1 2 1 1 2 1 1 2 1 1 2 1 1 1 2 1 1 1 2 1 1 1 1 2 1	P A A 22 6 6 22 2 2 3 4 4 2 0 0 1 1 1 7 7 1 5 0 0 5 16 0 0 5 16	TO 2 3 3 0 1 3 1 1 1 1 1 1 1 1 6 64 25	877.6% 811.2% 811.2% 811.2% 811.2% 9.1% 9.1% 9.1%	Sti 5 1 2 0 1 2 0 0 3 0 0 14	Min 20 22 26 25 30 18 16 20 14 200 Readth
/: 00 03 05 12 30 04 13 15 20 51	276 %: 1-3 80.5% #2.4 Mamin 76 • 3-1 Player Keyanna Harris Endla Banis Mykea Gray Sarah Mortensen Erykah Davenport Shaneese Balley Neydja Petithomme Kelsey Marshall Serena-Lynn Geldof Team Totals Totals Totals Totals Totals Serial 5.05% 10 15 40.5% 10 15 40.5% 10 15 15 15 15 15 15 15 15 15 15 15 15 15	1-6 0-0 * * * * * * * * * * * * * * * * * * *	70.4% Tota FG-FC 1-5 1-5 4-1: 2-8 5-9 3-3 0-1 1-8 3-5 25-6 22.5% 25-6 22.5% 25-6 27.6% 28.6% 29.6% 29.6% 29.6% 20.7% 20	3rd: 2 3 - Pt SA FG-FC 0-3 0-2 1 0-4 2-6 0-0 0-1 1-8 0-0 4 3-2: 3rd: 2 6 6 6 6 6 6 6 6 6 6 6 6 6	17 41.2% 1-6 66.7% 1-2 50.0% FA FT-FTA 0-0 0-1 5-8 0-0 6-9 4-5 3-4 1-2 4-6 0-2 5-3 0-8 1-2 4-6 0-2 4-5 3-4 1-2 4-6 1-2 1-2 1-2 1-2 1-2 1-2 1-2 1-2	Ret Off 0 1 1 2 7 5 0 0 0 1 1 2 1 9	2-15 1-3 5-8 sound Def 5 2 1 1 1 2 2 4 31	13.3 33.3 62.5 ds Tot 8 5 3 2 2 3 19 7 1 1 0 3 6 5 5 0 1 1 1 1 1 1 1 1 1 1 1 1 1 1 1 1 1	DF T 0 3 3 2 1 1 1 0 0 1 1 1 2 1 1 2 1 1 2 1 1 2 1 1 1 2 1 1 1 2 1 1 1 1 2 1	P A A 22 6 6 22 2 2 3 4 4 2 0 0 1 1 1 7 7 1 5 0 0 5 16 0 0 5 16	TO 2 3 3 0 1 3 1 1 1 1 1 1 1 1 6 64 25	877.6% 811.2% 811.2% 811.2% 811.2% 9.1% 9.1% 9.1%	Sti 5 1 2 0 1 2 0 0 3 0 0 14	Min 20 22 26 25 30 18 16 20 14 200 Readth
/3 00 03 05 12 30 04 13 15 20 51 1st Offici	To the 1.3 50.5% #24 Miami 76 • 3-1 Player Keyanna Harris Endia Banks Mykea Gray Sarah Mortennort Shannese Balley Taylor Mason Neydja Petithomne Kelsey Marshall Serena-Lynn Geldor Totals 10 50 50 50 50 50 50 50 50 50 50 50 50 50	1-6 0-0 * * * * * * * * * * * * * * * * * * *	20.4% 16.7% 0.0% Total FG-FG-FG-FG-FG-FG-FG-FG-FG-FG-FG-FG-FG-F	3rd: 2 3 - Pt	17 41.2% 1-6 66.7% 1-2 50.0% FA FT-FTA 0-0 0-1 5-8 0-0 6-9 4-5 3-4 1-2 4-6 0-2 5-3 0-8 1-2 4-6 0-2 4-5 3-4 1-2 4-6 1-2 1-2 1-2 1-2 1-2 1-2 1-2 1-2	Ret Off 0 1 1 2 7 5 0 0 0 1 1 2 1 9	2-15 1-3 5-8 sound Def 5 2 1 1 1 2 2 4 31	13.3 33.3 62.5 dds Tot 6 5 3 2 2 3 19 7 7 1 1 1 0 3 6 6 50 1 1 57.1 6 6 50 58.3	Ca C	P A P A P A P P A P P P P P P P P P P P	TO 2 3 3 0 1 3 1 1 1 1 1 1 1 1 6 64 25	Blk 1 0 0 0 0 0 1 1 4 4 19.1% Fa	Sti 5 1 2 0 0 1 2 2 0 0 1 4 ER	Min 20 22 26 25 30 18 16 20 14 200 Readth

	/24/17 4:20 p.m. at Wa	sco Cer	iter C	oral Ga	bles	, Fla								
Ma	ine 70 • 3-2	Total	3-Ptr			hound								
	Discourse		FG-FGA	l				F.	трІ			Blk	اب	Min
**	Player Parise Ressigned		1-1	0-0	011	0	0	3	3	0	0	0	1	10
12	Parise Rossignol		2-5	1-2	0	2		0	9	5	6	0	1	29
22	Blanca Millan	6-16	4-8	5-6	0	4			21	3	0	1	6	39
22	Tanesha Sutton		0-1	1-1	4	2		5	5	4	4	0	0	20
51	Fanny Wadling	4-7	1-1	0-2	0	7	7	2	9	2	5	1	1	30
02	Sierra Tapley	0-0	0-0	0-0	0	0	ó	1	0	0	0	0	Ô	0
02	Maddy McVicar	0-0	0-0	1-2	0	0		1	1	0	2	0	0	9
05	Maeve Carroll	0-0	0-0	0-0	1	0	1	1	Ô	0	2	0	0	3
10	Tulie Brosseau	5-12	3-9	7-8	î	3	4		20	2	î	0	0	33
32	Kira Barra	0-2	0-0	0-0	Ô	2		2	0	0	Ô	0	0	9
33	Kirsten Johnson	1-2	0-0	0-0	1	1	2	3	2	0	2	0	ő	18
	Team				3	3	6		i	-	1	-	Ť	
	Totals	22-53	11-26	15-21	10	24	34 2	1	70	16	23	2	9	200
	- FG %: 4-10 40.0% 2nd: 7-11 3FG %: 3-7 42.9% 4-5 FT %: 5-6 83.3% 3-4	63.6% 80.0% 75.0%	3rd: 4-16 0-6 6-10	0.0%	4th	7-16 4-8 1-1	43.8 50.0 100.0	%	Same	11-2 15-2	53 4 26 4 21 7	2.3%		ebound 5
мі	ami 80 • 4-1	Total	3-Ptr			hound								
	Discourse		FG-FGA	l				PF .	трІ		то	DII.	Stil	Min
00	Player Kevanna Harris	4-9	0-0	2-2	3	3	6		10	3	4	O O	3	27
03	Endia Banks		0-0	0-0	1	2	3	2	4	2	1	0	0	21
05	Mykea Grav	6-11	3-6	1-3	0	1			16	4	4	0	2	28
12	Sarah Mortensen	0-11	0-3	0-0	0	4		0	0	0	0	0	0	14
30	Erykah Davenport	6-11	0-0	8-10	7		11		20	2	1	0	2	32
04	Shaneese Bailey	1-3	0-2	3-5	0	1	1	1	5	0	0	0	0	19
13	Taylor Mason	1-1	0-0	2-2	0	1	î	î	4	1	3	0	2	10
15	Nevdia Petithomme	2-3	0-1	2-2	0	1		1	6	2	1	0	3	14
20	Kelsev Marshall	1-7	1-7	2-4	0	1	1	3	5	0	1	0	0	15
21	Emese Hof	1-3	0-0	2-2	1	1	2	2	4	0	0	0	0	11
51	Serena-Lynn Geldof	3-4	0-0	0-1	1	1	2	2	6	0	0	0	1	9
	Team				0	2	2				1			
	Totals	27-58	4-19	22-31	13	22	35 1	9 1	80	14	16	0	13	200
	- FG %: 11-18 61.1% 2nd: 3-11 3FG %: 1-6 16.7% 0-4 FT %: 3-5 60.0% 5-6	27.3% 0.0% 83.3%	3rd: 8-17 1-4 12-16	25.0%	4th	5-12 2-5 2-4	41.7 40.0 50.0	%	Same	27-5 4-1 22-1	9 2	6.6% 1.1% 1.0%		ebound 3
Offi	cials: Billy Smith, Joanne Aldrich,		5											
Offic Tecl	cials: Billy Smith, Joanne Aldrich, nnical fouls: Maine-None. Miami-I ndance: 713	Vone.												
Offic Tecl	cials: Billy Smith, Joanne Aldrich, nnical fouls: Maine-None. Miami- ndance: 713 re by periods 1st	lone.	I 4th	Total 70		Points	s P	In aint 16	Of T/0 21		2nd hance 7	Fa: Bre	ak	Bench 23
Offic Tecl Atte	cials: Billy Smith, Joanne Aldrich, nnical fouls: Maine-None. Miami- ndance: 713 re by periods 1st	lone.	I 4th											

Official Basketball Box #15/15 Maryland vs Mi 11/26/17 12:02 p.m. a	iami							cs						
#15/15 Maryland 79 •	5-2													
		Total	3-Ptr		Ret	oun	ds							
** Player		FG-FGA	FG-FGA	FT-FTA	Off	Def	Tot	PF	TP	Α	TO	Blk	Sti	Min
03 Channise Lewis	*	5-11	0-2	2-2	1	4	5	0	12	3	3	2	1	40-
os Kaila Charles		9-13	0-0	0-0	4	8	12	4	18	1	7	0	3	31
12 Kristen Confroy		4-14	2-10	0-0	1	2	3	4	10	5	3	0	3	36
22 Blair Watson		1-8	1-7	0-0	2	1	3	1	3	1	2	1	0	15
24 Stephanie Jones		4-6	0-0	2-4	2	2	4	3	10	1	2	1	1	29
01 Ieshia Small		7-10	0-1	9-10	5	5	10	4	23	3	2	0	1	32
21 Sarah Myers		0-0	0-0	0-0	0	0	0	0	0	0	0	0	0	0+
34 Brianna Fraser		1-3	0-0	1-1	1	3	4	3	3	1	1	1	0	17
Team					1	2	3		_			_	_	
Totals		31-65	3-20	14-17	17	27	44	19	79	15	20	5	9	200
3FG %: 1-4 25.0% FT %: 3-4 75.0%	8-19 0-6 4-4	42.1% 0.0% 100.0%	3rd: 9-20 2-9 2-3	45.0% 22.2% 66.7%	4th:	8-14 0-1 5-6		7.1% 0.0% 3.3%	Game	31-4 3-2 14-3	0 1	7.7% 5.0% 2.4%		Deadba eboun 0,2
Miami 71 • 4-2														
		Total	3-Ptr	i		oun			1					
## Player				FT-FTA		Def		PF	TP		TO		Stl	Min
00 Keyanna Harris 03 Endia Banks		0-4 5-8	0-1	1-2 0-0	0	0	0	2	10	2	2	0	0	13
os Mykea Grav	- :	8-15	3-4	2-4	0	0	0	4	21	0	1	0	1	24
21 Emese Hof		2-7	0-0	0-0	5	0	5	2	4	0	0	0	0	20
30 Erykah Davenport		2-11	0-0	1-2	5	10	15	3	5	2	3	1	1	31
Shaneese Bailey		0-3	0-0	0-0	2	2	4	0	0	0	0	0	0	14
2 Sarah Mortensen		2-6	0-2	1-1	4	0	4	0	5	1	0	0	1	11
13 Taylor Mason		1-2	0-0	2-2	1	0	1	1	4	1	2	0	1	12
15 Nevdia Petithomme		2-5	1-2	0-0	Ô	2	2	1	5	î	1	ō	Ô	9
20 Kelsev Marshall		4-11	3-9	0-0	0	2	2	1	11	0	1	0	0	22
51 Serena-Lynn Geldof		2-3	0-0	1-2	1	1	2	2	5	1	2	1	0	14
Team					0	2	2				1			
Totals		28-75	7-21	8-13	20	20	40	19	71	9	16	2	7	200
1st - FG %: 9-18 50.0% 2nd: 3FG %: 2-6 33.3% FT %: 0-0 0.0%	6-19 2-4 1-2	31.6% 50.0% 50.0%	3rd: 8-19 3-6 3-5	42.1% 50.0% 60.0%	4th:	5-19 0-5 4-6		5.3% 0.0% 5.7%	Game	7-2 8-1	1 3	7.3% 3.3% 1.5%		Deadba eboun 3
Officials: Joseph Vaszily, Maj Fo Fechnical fouls: #15/15 Marylar uttendance: 884														
Score by periods	1st	2nd 3rd		Total				In	Off		2nd	Fas		
#15/15 Maryland	16	20 22		79		Point		Paint 38	T/C		hance 16	Bre 12		Bench 26
Miami	20	15 22	14	71		UM		36	19		19	7		30
ast FG - UMD 4th-01:01, UM 4th-0 argest lead - UMD by 11 4th-02:5 IMD led for 28:10. UM led for 04:4	2, UM 8								ore tie					

Official Basketball Box Sco	ore Ga	me Tot	als Fi	inal S	Stati	istic	s						
Michigan State vs Miami 11/30/17 7:00 p.m. at Wa	atsco Ce	nter C	oral Ga	bles	, Fla								
Michigan State 57 • 4-2													
=	Total	3-Ptr			ound								
* Player	FG-FGA	FG-FGA	FT-FTA	Off I	Def 1	Tot	PF	TP	Α	TO	Blk	Stl	Min
01 Sidney Cooks	f 3-5	2-3	1-2	1	1	2	4	9	1	1	0	0	15
02 Mardrekia Cook	f 2-5	0-0	2-4	4	0	4	3	6	1	3	0	1	18
15 Victoria Gaines	r 1-4	0-2	0-0	2	3	5	5	2	1	2	1	1	24
	g 2-11	1-5	3-7	1	3	4	3	8	6	3	2	3	34
04 Taryn McCutcheon	g 5-8	4-4	0-0	1	1	2	1	14	3	4	0	0	31
10 Branndais Agee	1-3	1-3	0-0	1	3	4	2	3	0	6	0	2	15
12 Nia Hollie	1-2	0-0	0-0	0	1	1	1	2	2	0	0	0	14
24 Lexi Gussert	1-3	1-3	0-0	0	0	0	0	3	1	1	0	0	9
32 Taya Reimer	3-9	0-0	0-1	1	6	7	3	6	1	4	1	0	24
33 Jenna Allen	2-3	0-1	0-0	0	2	2	3	4	0	3	1	0	8
ss Kennedy Johnson	0-1	0-0	0-0	1	1	2	2	0	0	0	0	1	8
Team				3	3	6				1			
Totals	21-54	9-21	6-14	15	24	39	27	57	16	28	5	8	200
3FG %: 3-10 30.0% 2- FT %: 1-1 100.0% 0-	5 40.0% 0 0.0%	3rd: 5-10 0-1 1-6	0.0% 16.7%	4th:	5-12 4-5 4-7	41.1 80.1 57.1	0%	Game	9-2 6-1	1 4	18.9% 12.9% 12.9%		
FT %: 1-1 100.0% 0-	5 40.0% 0.0% Total	0-1	0.0%		4-5	80.1 57.	0%	Game	9-2	1 4	2.9%		ebound
FT%: 1-1 100.0% 0- Miami 67 • 5-2	0 0.0% Total	0-1 1-6	0.0% 16.7%	Reb	4-5 4-7	80.1 57.	0%	Game	9-2 6-1	1 4 4	2.9%	R	ebound
FT%: 1-1 100.0% 0- Miami 67 • 5-2 → Player	0 0.0% Total	0-1 1-6 3-Ptr	0.0% 16.7%	Reb	4-5 4-7	80.1 57.	0% 1%		9-2 6-1	1 4 4	12.9% 12.9%	R	ebound 4
FT%: 1-1 100.0% 0- Miami 67 ● 5-2 ## Player 00 Keyanna Harris	Total	3-Ptr	0.0% 16.7%	Reb Off I	4-5 4-7 ound	so.i 57.i is	0% 1% PF	ТР	9-2 6-1	1 4 4 4	12.9% 12.9% Blk	Sti	ebound 4 Min
FT %: 1-1 100.0% 0- Miami 67 ◆ 5-2 ## Player 00 Keyanna Harris 21 Emese Hof	Total FG-FGA	3-Ptr FG-FGA 0-2	0.0% 16.7% FT-FTA 0-0	Reb Off I	4-5 4-7 ound Def 1	80.1 57.1 is Fot	PF 1	TP 4	9-2 6-1 A	TO 3	12.9% 12.9% Blk	Sti 3	Min 22
Ff %: 1-1 100.0% 0- Miami 67 ◆ 5-2 ** Player 00 Keyanna Harris 21 Emese Hof 30 Erykah Davenport	Total FG-FGA r 2-8 r 1-5 r 4-10	3-Ptr FG-FGA 0-2 0-0	0.0% 16.7% FT-FTA 0-0 0-0	Reb Off I	0und Def 1	80.1 57.: Is Fot 9	PF 1 4	TP 4 2	9-1 6-1 A 0 2	TO 3	Blk 0	Stl 3	Min 22 26
Ff %: 1-1 100.0% Miami 67 ◆ 5-2 Player Keyanna Harris Emese Hof So Erykah Davenport Endia Banks	Total FG-FGA r 2-8 r 1-5 r 4-10	3-Ptr FG-FGA 0-2 0-0 0-0	0.0% 16.7% FT-FTA 0-0 0-0 4-6	Reb Off I	4-5 4-7 ound Def 1 5 6 2	80.1 57.1 ds Fot 5	PF 1 4 4	TP 4 2 12	9-2 6-1 A 0 2	TO 3 1 0	Blk 0 0	Sti 3 1 0	Min 22 26 28
Player Player Weyanna Harris Emese Hof Septial Banks Mykea Gray	Total FG-FGA r 2-8 r 1-5 r 4-10 g 2-8	3-Ptr FG-FGA 0-2 0-0 0-0 0-3	0.0% 16.7% FT-FTA 0-0 0-0 4-6 6-6	Reb Off I 0 3 4	0und 0ef 1 5 6 2	57. Is Fot 9 6	PF 1 4 4 1 1	TP 4 2 12	A 0 2 0 1	TO 3 1 0 3	Blk 0 0 1	Stl 3 1 0 0	Min 22 26 28 28
Fris. 1:1 100.0% 0-Miami 67 • 5-2 ### Player ### Player ### Player ### Player ### Player #### Player #### Player #### Player #### Player ##### Player ###################################	Total FG-FGA r 2-8 r 1-5 r 4-10 g 2-8 g 1-5	0-1 1-6 3-Ptr FG-FGA 0-2 0-0 0-0 0-3 0-3	0.0% 16.7% FT-FTA 0-0 0-0 4-6 6-6 2-2	Reb Off I 0 3 4 0 2	0und 0ef 1 5 6 2 2	57. 1s Fot 9 6 2	PF 1 4 4 1 3	TP 4 2 12 10 4	A 0 2 0 1	TO 3 1 0 3 3 3	Blk 0 0 1	Stl 3 1 0 0 2	Min 22 26 28 28 17
FT %: 1:1 100.0% 0-Miami 67 • 5-2 ## Player 00 Keyanna Harris 21 Emese Hof 00 Erykah Davenport 03 Endia Banks 05 Mykea Gray 04 Shaneese Bailey 12 Sarah Mortensen	Total FG-FG0 r 2-8 r 1-5 r 4-10 9 2-8 9 1-5 1-3	3-Ptr FG-FGA 0-2 0-0 0-0 0-3 0-3 1-2	0.0% 16.7% FT-FTA 0-0 0-0 4-6 6-6 2-2 5-7	Reb 0 0 3 4 0 2 1	0 ound 0 ound 0 ound 5 6 2 2 1 0	57. 1s Fot 5 9 6 2 3	PF 1 4 4 1 3 2	TP 4 2 12 10 4 8	9-2 6-1 0 2 0 1 2	TO 3 1 0 3 3 1 1	Blk 0 0 1 0 0 0	Stl 3 1 0 0 2 0	Min 22 26 28 17 14
mami 67 • 5-2 Mami 67 • 5-2 Player New Player See Hof Service Hof Endia Banks Mykea Gray Shanesse Bailey Shanesse Bailey Shanesse Bailey Taylor Mason	Total FG-FG0 r 2-8 r 1-5 r 4-10 9 2-8 9 1-5 1-3 2-4	3-Ptr FG-FGA 0-2 0-0 0-0 0-3 0-3 1-2 0-1	0.0% 16.7% FT-FTA 0-0 0-0 4-6 6-6 2-2 5-7 0-0	Reb Off I 0 3 4 0 2 1 2	4-5 4-7 ound Def 1 5 6 2 2 1 0	57: 1s Fot 5 9 6 2 3 1 4 2 2	PF 1 4 4 1 3 2 3	TP 4 2 12 10 4 8 4	A 0 2 0 1 2 0	TO 3 1 0 3 3 1 1 1	Blk 0 0 1 0 0 0 0	Sti 3 1 0 0 2 0 0 1 1 0	Min 22 26 28 17 14 8
Mami 67 e 5-2 *** Player *** May 100 Me 10	Total FG-FG0 f 2-8 f 1-5 f 4-10 g 2-8 g 1-5 1-3 2-4 1-3 2-4 4-6	3-Ptr FG-FGA 0-2 0-0 0-0 0-3 0-3 1-2 0-1 1-1 1-3 3-5	0.0% 16.7% D-0 0-0 4-6 6-6 2-2 5-7 0-0 0-0 4-4	Reb Off I 0 3 4 0 2 1 2 0 1	4-5 4-7 ound Def 1 5 6 2 2 1 0 2 2 1	57. 1s Fot 5 9 6 2 3 1 4 2 2 2	PF 1 4 4 1 3 2 3 1 2 0	TP 4 2 12 10 4 8 4 3 9 11	A 0 2 0 1 2 0 0 1 5	TO 3 1 0 3 3 1 1 0 0 4	Bik 0 0 0 0 0 0 0 0	Sti 3 1 0 0 2 0 0 1 0 2 2	Min 22 26 28 17 14 8 9 21 22
Mami 67 e 5-2 Mami 67 e 5-2 Player OK Keyanna Harris E Emese Hof OF Keyanna Harris E Emese Hof OK Keyanna Harris OK Myles Gray OK M	Total FG-FG/6 7 2-8 7 1-5 7 4-10 9 2-8 9 1-5 1-3 2-4 1-3 2-4	0-1 1-6 3-Ptr FG-FGA 0-2 0-0 0-0 0-3 1-2 0-1 1-1	0.0% 16.7% FT-FTA 0-0 0-0 4-6 6-6 2-2 5-7 0-0 0-0 4-4	Reb Off I 0 3 4 0 2 1 2 0 1 1	4-5 4-7 ound Def 1 5 6 2 2 1 0 2 2 1 1 0	57.: Is Fot 9 6 2 3 1 4 2 2 2	PF 1 4 4 1 3 2 3 1 2	TP 4 2 12 10 4 8 4 3 9	A 0 2 0 1 2 0 1 5	TO 3 1 0 3 3 1 1 0 0 0	Blk 0 0 0 1 0 0 0 0	Sti 3 1 0 0 2 0 0 1 1 0	Min 22 26 28 17 14 8 9 21
Mami 67 • 5-2 *** Player *** May 100 ** ** May 100 ** ***	Total FG-FGA 7 2-8 9 1-5 1-3 2-4 4-6 0-1	3-Ptr FG-FGA 0-2 0-0 0-0 0-3 0-3 1-2 0-1 1-1 1-3 3-5 0-0	0.0% 16.7% 0-0 0-0 4-6 6-6 2-2 5-7 0-0 0-0 4-4 0-2 0-0	Reb Off I 0 3 4 0 2 1 2 0 1 1 1 1	0 ound 0 oef 1 5 6 2 2 1 0 2 2 1 0 0	80.1 57.3 dis Fot 5 9 6 2 3 1 4 2 2 2 1	PF 1 4 4 1 3 2 3 1 1 2 0 0 0	TP 4 2 12 10 4 8 4 3 9 11 0	A 0 2 0 1 2 0 0 1 5 0	TO 3 1 0 3 3 1 1 0 0 4 0 0	Blk 0 0 0 0 0 0 0 0	Stil 3 1 0 0 2 0 0 1 1 0 2 0 0	Min 22 26 28 17 14 8 9 21 22 5
If the 1:1 100,0% o-100,000 o-100,00	Total FG-FG0 f 2-8 f 1-5 f 4-10 g 2-8 g 1-5 1-3 2-4 1-3 2-4 4-6	3-Ptr FG-FGA 0-2 0-0 0-0 0-3 0-3 1-2 0-1 1-1 1-3 3-5 0-0	0.0% 16.7% D-0 0-0 4-6 6-6 2-2 5-7 0-0 0-0 4-4	Reb Off I 0 3 4 0 2 1 2 0 1 1	0 ound 0 oef 1 5 6 2 2 1 0 2 2 1 0 0	80.1 57.3 dis Fot 5 9 6 2 3 1 4 2 2 2 1	PF 1 4 4 1 3 2 3 1 2 0	TP 4 2 12 10 4 8 4 3 9 11	A 0 2 0 1 2 0 0 1 5	TO 3 1 0 3 3 1 1 0 0 4	Bik 0 0 0 0 0 0 0 0	Sti 3 1 0 0 2 0 0 1 0 2 2	Min 22 26 28 28 17 14 8 9 21 22 5
Mami 67 • 5-2 Miami 67 • 5-2 *** Player Discovery of the state of t	Total FG-FG# 1-5 1-3 2-4 4-6 0-1 20-57	3-Ptr FG-FGA 0-2 0-0 0-0 0-3 0-3 1-2 0-1 1-1 1-3 3-5 0-0	0.0% 16.7% 0-0 0-0 4-6 6-6 2-2 5-7 0-0 0-0 4-4 0-2 21-27	Reb Off I 0 3 4 0 2 1 2 0 1 1 1 1	0 ound 0 oef 1 5 6 2 2 1 0 2 2 1 0 0	80.1 57.3 dis Fot 5 9 6 2 3 1 4 2 2 2 1	PF 1 4 4 1 3 2 3 1 2 0 0 0 0 0 0 0 0 0 0 0 0 0 0 0 0 0 0	TP 4 2 12 10 4 8 4 3 9 11 0 67	A 0 2 0 1 2 0 0 1 5 0	TO 3 1 0 0 3 3 1 1 0 0 4 0 0 16 557 3 3 0 0 3	Blk 0 0 0 0 0 0 0 0	Stil 3 1 0 0 2 0 0 1 1 0 2 0 0 9	Min 22 26 28 28 17 14 8 9 21 22 5
If the 12 1000% o- Milami of 7 - 57 - 22 2 Player Pla	Total FG-FG9 f 2-8 f 1-5 f 4-10 g 2-8 g 1-5 1-3 2-4 1-3 2-4 4-6 0-1 20-57	3-Ptr FG-FGA 0-2 0-0 0-0 0-3 0-3 1-2 0-1 1-1 1-3 3-5 0-0 6-20 3rd: 4-14 2-5 7-16 40rris	0.0% 16.7% 0-0 0-0 4-6 6-6 2-2 5-7 0-0 0-0 4-4 0-2 21-27	Reb Off I 0 3 4 0 2 1 2 0 1 1 1 1	4-5 4-7 ound Def 1 5 6 2 2 1 0 0 2 2 1 1 0 0 2 2 1	57: dis Fot 59 6 6 2 3 1 1 4 2 2 2 1 1 2 3 3 9 :	PF 1 4 4 1 3 2 3 1 2 0 0 0 0 0 0 0 0 0 0 0 0 0 0 0 0 0 0	TP 4 2 12 10 4 8 4 3 9 11 0 67	A 0 2 0 1 2 0 0 1 5 0 0	TO 3 1 0 0 3 3 1 1 0 0 4 0 0 16 557 3 3 0 0 3	Blk 0 0 1 0 0 0 0 0 0 0 0 0 0 0 0 0 0 0 0	Stil 3 1 0 0 2 0 0 1 1 0 2 0 0 9	Min 22 26 28 17 14 8 9 21 22 5 200 Decadbal
If the 12 1000% on Minmi of 7 6-7 2 4 Piayer January 1	Total FG-FGA 7 2-8 7 1-5 7 4-10 9 2-8 9 1-5 1-3 2-4 4-6 0-1 20-57 6 37.5% atc, Bruce 1 te. Miami-N	0-1 1-6 3-Ptr FG-FGA 0-2 0-0 0-0 0-3 1-2 0-1 1-1 1-3 3-5 0-0 6-20 3rd: 4-14 2-5 7-16 dorrisone.	0.0% 16.7% FT-FTA 0-0 0-0 4-6 6-6 2-2 5-7 0-0 0-0 4-4 0-2 0-0 21-27 28.6% 40.0% 70.0%	Reb Off 1 0 3 4 0 2 1 2 0 1 1 1 1 2 17	4-5 4-7 ound Def 1 5 6 2 2 1 0 0 2 2 1 1 0 0 2 2 2 1 6 8 8 8 8 8 9 8 9 8 9 8 9 8 9 8 9 8 9 8	57: dis Fot 5 9 6 6 2 2 3 1 4 4 2 2 2 1 2 2 3 9 2 5 5 5 6	PF 1 4 4 1 1 3 2 2 3 1 1 2 0 0 0 0 0 0 0 0 0 0 0 0 0 0 0 0 0	TP 4 2 12 10 4 8 4 4 3 9 11 0 67 Game	9-2 6-1 A O O 2 O 0 1 1 2 O 0 0 0 1 1 5 0 0 0 0	TO 3 1 0 3 3 1 1 1 0 0 4 0 0 16 557 3 3 27 7	Blk 0 0 0 0 0 0 0 0 0 0 0 0 0 0 0 0 0 0 0	Sti 3 1 0 0 2 0 0 1 0 2 0 0 0 1 R	Min 22 26 28 28 17 14 8 9 21 22 5 200 Deadbal 2
If the 11 1000% Co- Minani G7 9-52 2 F Player 2 F Player 2 F Player 3 Eryckan Davenport 5 Eryckan Davenport 6 Endia Banks 6 Mykea Grayley 6 Shahenese Balley 8 Shahenese Balley 9 Shahenese Balley 10 Totals 10 Totals 10 Foreign Shahenese 10 Citicais: Eness Brooks, Kreen Perchelled folias: Minglas Sister-Noc Attendance: 1062 10 Store by periods 1 Sorre by periods 1 Sorre by periods 1 Sorre by periods	Total FG-FGA f 2-8 f 1-5 f 4-10 g 2-8 g 1-5 1-3 2-4 1-3 2-4 4-6 0-1 20-57 20-57 20-58 20-68	0-1 3-Ptr FG-FGA 0-2 0-0 0-0 0-3 0-3 1-2 0-1 1-1 1-3 3-5 0-0 6-20 3rd: 4-14 7-7-16 Morrisone.	0.0% 16.7% 0-0 0-0 4-6 6-6 6-6 2-2 5-7 0-0 4-4 0-2 0-0 21-27	Reb Off 1 0 3 4 0 2 1 1 2 0 1 1 1 1 2 1 7	4-5 4-7 ound Def 1 5 6 2 2 1 0 0 2 2 1 1 0 0 2 2 1	57: dis Fot 5 9 6 6 2 2 3 1 4 4 2 2 2 1 2 2 3 9 2 5 5 5 6	PF 1 4 4 1 3 2 2 3 1 2 0 0 0 0 0 0 0 0 0 0 0 0 0 0 0 0 0 0	TP 4 2 12 10 4 8 4 3 9 11 0 67 Game	9-2 6-1 A O O 2 O 0 1 1 2 O 0 0 0 1 1 5 0 0 0 0	TO 3 1 0 3 3 1 1 1 0 0 4 0 0 16 557 3 3 27 7	Blk 0 0 0 0 0 0 0 0 0 0 0 0 0 0 0 0 0 0 0	Sti 3 1 0 0 2 0 0 1 1 0 0 2 0 0 1 R R	Min 22 26 28 17 14 8 9 21 22 5 200 Deadbal ebound

St. John's 74 • 5-2												
		Total	3-Ptr		Reh	ounde						
## Plaver	le le	C-ECA	EC ECA	FT-FTA	Off	Def To	t PF	TP		то	DIL	Stil
34 Maya Singleton		7-15	0-0	1-2		12 1		15	4	3	3	3
35 Imani Littleton		1-3	0-0	2-3	2	1 1	3 4	4	0	1	2	0
03 Tiana England	f	5-9	0-0	3-3	0	1	1 1	13	6	3	0	1
	9		2-5		1	0		12	1	3	0	
20 Akina Wellere		5-12		0-0								1
21 Qadashah Hoppie	q	6-10	4-7	0-0	0	2	2 1	16	2	3	1	2
01 Tamesha Alexander		0-2	0-0	0-2	0		1 0	0	1	1	0	1
11 Kayla Charles		0-1	0-0	1-2	3		6 3	1	0	1	0	0
15 Andrayah Adams		4-10	2-5	3-4	0		0 2	13	2	0	0	0
Team				_	1	2	3			2		_
Totals	2	28-62	8-19	10-16	12	22 3	4 19	74	16	17	6	8
		33.3%	3rd: 8-11		4th:	6-17	35.3%	Game	: 28-6			
3FG %: 2-4 50.0% FT %: 2-2 100.0%	0-4 3-6	0.0%	5-6 1-2	83.3% 50.0%		1-5	20.0%		8-1		2.1%	Ri
## Player 00 Keyanna Harris	f	G-FGA 4-6	FG-FGA 1-2	FT-FTA 0-0	0	Def To 3	3 1	TP 9	4	TO 2	0	Stl 1
21 Emese Hof	f	2-3	0-0	2-2	1	4	5 3	6	0	2	1	1
	f	2-5	0-0	3-3	2	6	8 3	7	2	3	0	1
30 Erykah Davenport 03 Endia Banks		4-10	1-2	1-1	3	3	6 1	10		4	0	0
03 Endia Banks	9	4-10	1-2	1-1				10	0	4	0	0
03 Endia Banks 05 Mykea Gray		1-9	1-5	2-2	0	0	0 3	5	0	4	0	1
03 Endia Banks 05 Mykea Gray 04 Shaneese Bailey	9	1-9 2-4	1-5 0-0	2-2 3-4	0	0	0 3	5 7	0 2 0	2	0	1
03 Endia Banks 05 Mykea Gray 04 Shaneese Bailey 12 Sarah Mortensen	9	1-9 2-4 2-2	1-5 0-0 1-1	2-2 3-4 1-4	0 2 1	0 3 0	0 3 5 1 1 2	5 7 6	0 2 0 1	4 2 0 0	0 0 0	1 0 0
03 Endia Banks 05 Mykea Gray 04 Shaneese Bailey 12 Sarah Mortensen 13 Taylor Mason	9	1-9 2-4 2-2 0-2	1-5 0-0 1-1 0-0	2-2 3-4 1-4 2-2	0 2 1	0 3 0	0 3 5 1 1 2 1 2	5 7 6 2	0 2 0 1	4 2 0 0	0 0 0 0	1 0 0
o3 Endia Banks o5 Mykea Gray o4 Shaneese Bailey o2 Sarah Mortensen o3 Taylor Mason o5 Neydja Petithomme	g g	1-9 2-4 2-2 0-2 0-2	1-5 0-0 1-1 0-0 0-1	2-2 3-4 1-4 2-2 0-0	0 2 1 1 0	0 3 0 0	0 3 5 1 1 2 1 2 1 0	5 7 6 2 0	0 2 0 1 1	4 2 0 0 1 3	0 0 0 0 0	1 0 0 1 1
03 Endia Banks 05 Mykea Gray 04 Shaneese Bailey 12 Sarah Mortensen 13 Taylor Mason 15 Neydja Petithomme 20 Kelsey Marshall	g g	1-9 2-4 2-2 0-2 0-2 3-11	1-5 0-0 1-1 0-0 0-1 2-7	2-2 3-4 1-4 2-2 0-0 0-0	0 2 1 1 0 0	0 3 0 0 1	0 3 5 1 1 2 1 2 1 0 1 3	5 7 6 2 0 8	0 2 0 1 1 0 2	4 2 0 0 1 3 3	0 0 0 0 0 0 0 0	1 0 0 1 1 0
os Eridia Banks Mykea Gray Shaneese Bailey Sarah Mortensen Taylor Mason Neydja Petithomme Kelsey Marshall Serena-Lynn Geldof	g g	1-9 2-4 2-2 0-2 0-2	1-5 0-0 1-1 0-0 0-1	2-2 3-4 1-4 2-2 0-0	0 2 1 1 0 0 4	0 3 0 0 1 1	0 3 5 1 1 2 1 2 1 0 1 3 5 2	5 7 6 2 0	0 2 0 1 1	4 2 0 0 1 3	0 0 0 0 0	1 0 0 1 1
03 Endia Banks 05 Mykea Gray 04 Shaneese Bailey 12 Sarah Mortensen 13 Taylor Mason 15 Neydja Petithomme 20 Kelsey Marshall	9	1-9 2-4 2-2 0-2 0-2 3-11	1-5 0-0 1-1 0-0 0-1 2-7	2-2 3-4 1-4 2-2 0-0 0-0	0 2 1 1 0 0 4 4	0 3 0 0 1 1 1	0 3 5 1 1 2 1 2 1 0 1 3	5 7 6 2 0 8	0 2 0 1 1 0 2	4 2 0 0 1 3 3	0 0 0 0 0 0 0 0	1 0 0 1 1 0
03 Endia Banks 05 Mykea Gray 05 Shanesee Bailey 12 Sarah Mortensen 13 Taylor Mason Neydja Petithomme Neydja Petithomme 20 Kelsey Marshall 51 Serena-Lynn Geldof Team Totals	9 9	1-9 2-4 2-2 0-2 0-2 3-11 1-4	1-5 0-0 1-1 0-0 0-1 2-7 0-0	2-2 3-4 1-4 2-2 0-0 0-0 2-2	0 2 1 1 0 0 4 4	0 3 0 0 1 1 1	0 3 5 1 1 2 1 2 1 0 1 3 5 2	5 7 6 2 0 8 4	0 2 0 1 1 0 2 0	4 2 0 0 1 3 3 3	0 0 0 0 0 0 0	1 0 0 1 1 0 0
102	g g	1-9 2-4 2-2 0-2 0-2 3-11 1-4 21-58	1-5 0-0 1-1 0-0 0-1 2-7 0-0 6-18	2-2 3-4 1-4 2-2 0-0 0-0 2-2 16-20	0 2 1 1 0 0 4 4	0 3 0 0 1 1 1 1 1 23 4	0 3 5 1 1 2 1 2 1 0 1 3 5 2 5 1 21	5 7 6 2 0 8 4	0 2 0 1 1 0 2 0	4 2 0 0 1 3 3 3 3	0 0 0 0 0 0 0 2	1 0 0 1 1 0 0
December 2015 Control	9 9 9 2 2 2 2 2 2 2 6 0 0 0 0 0 0 0 0 0 0 0 0	1-9 2-4 2-2 0-2 0-2 3-11 1-4 21-58 41.7% 33.3% 0.0%	1-5 0-0 1-1 0-0 0-1 2-7 0-0 6-18 3rd: 6-18 1-3 5-5	2-2 3-4 1-4 2-2 0-0 0-0 2-2 16-20	0 2 1 1 0 0 4 4	0 3 0 0 1 1 1 1 23 4	0 3 5 1 1 2 1 2 1 0 1 3 5 2 5 1	5 7 6 2 0 8 4	0 2 0 1 1 0 2 0	4 2 0 0 1 3 3 3 3	0 0 0 0 0 0 0 2	1 0 0 1 1 0 0
103	g g g g g g g g g g g g g g g g g g g	1-9 2-4 2-2 0-2 0-2 3-11 1-4 21-58 41.7% 33.3% 0.0%	1-5 0-0 1-1 0-0 0-1 2-7 0-0 6-18 3rd: 6-18 1-3 5-5	2-2 3-4 1-4 2-2 0-0 0-0 2-2 16-20	0 2 1 1 0 0 4 4	0 3 0 0 1 1 1 1 1 23 4	0 3 5 1 1 2 1 2 1 0 1 3 5 2 5 1 21	5 7 6 2 0 8 4	0 2 0 1 1 0 2 0	4 2 0 0 1 3 3 3 3	0 0 0 0 0 0 0 2	1 0 0 1 1 0 0
02 Erdida Banks 50 Mykea Gray 94 Shaneese Bailey 12 Sarah Mortensen 13 Taylor Mason 15 Nevglja Petthomme 20 Kelsey Marshall 15 Serena-Lynn Geldof Team Totals 18 16 96 11 1 72 78 26 17 18 18 10 75 78 10 75 78 10 75 78 10 75 78 10 75 78 10 75 78 10 75 78 10 75	g g g g g g g g g g g g g g g g g g g	1-9 2-4 2-2 0-2 0-2 3-11 1-4 21-58 41.7% 33.3% 0.0%	1-5 0-0 1-1 0-0 0-1 2-7 0-0 6-18 3rd: 6-18 1-3 5-5	2-2 3-4 1-4 2-2 0-0 0-0 2-2 16-20	0 2 1 1 0 0 4 4	0 3 0 0 1 1 1 1 1 23 4	0 3 5 1 1 2 1 2 1 0 1 3 5 2 5 1 21	5 7 6 2 0 8 4	0 2 0 1 1 0 2 0	4 2 0 0 1 3 3 3 3	0 0 0 0 0 0 0 2	1 0 0 1 1 0 0
00 Endia Banks 00 Mykea Gray 01 Shaneese Bailey 02 Sarah Mortensen 03 Taylor Mason 05 Nevglja Petithomme 06 Kelsey Marshall 05 Serena-Lynn Geldof Team 07 Totals 08 Team 12 72 78 20 20 20 20 20 20 20 20 20 20 20 20 20	9 9 9 5-12 4 6 6 6 6 6 6 6 6 6 6 6 6 6 6 6 6 6 6	1-9 2-4 2-2 0-2 0-2 3-11 1-4 21-58 41.7% 33.3% 0.0% Filmothy None.	1-5 0-0 1-1 0-0 0-1 2-7 0-0 6-18 3rd: 6-18 1-3 5-5 Bryant	2-2 3-4 1-4 2-2 0-0 0-0 2-2 16-20	0 2 1 1 0 0 4 4	0 3 0 0 1 1 1 1 1 23 4	0 3 5 1 1 2 1 2 1 0 1 3 5 2 5 1 21	5 7 6 2 0 8 4 64	0 2 0 1 1 0 2 0	4 2 0 0 1 3 3 3 3	0 0 0 0 0 0 0 2	1 0 0 1 1 0 0
00 Endia Banks 01 Endia Banks 02 Mykea Gray 04 Shaneses Balley 05 Shan Mortensen 13 Taylor Mason 13 Taylor Mason 15 Neydja Petithomme 05 Kelsey Marshall 05 Kelsey Marshall 06 Kelsey Marshall 07 Totals 07 Totals 07 Totals 07 Totals 08 Control Control Control 08 Con	9 9 9 2 2 2 6 0 0 0 1 Jones, Te. Miami-	1-9 2-4 2-2 0-2 0-2 3-11 1-4 21-58 41.7% 33.3% 0.0% Filmothy -None.	1-5 0-0 1-1 0-0 0-1 2-7 0-0 6-18 3rd: 6-18 1-3 5-5 Bryant	2-2 3-4 1-4 2-2 0-0 0-0 2-2 16-20 16-20	0 2 1 1 0 0 4 4 4 18	0 3 0 0 1 1 1 1 1 23 4	0 3 5 1 1 2 1 2 1 0 1 3 5 2 5 1 21 41.2% 40.0%	5 7 6 2 0 8 4 64 Game	0 2 0 1 1 0 2 0	4 2 0 0 1 3 3 3 3 23	0 0 0 0 0 0 0 0 2 3 6.2%	1 0 0 1 1 0 0 0
00 Endia Banks 01 Endia Banks 01 Mykea Gray 01 Shaneese Bailey 02 Sarah Mortensen 03 Taylor Mason 03 Taylor Mason 03 Taylor Mason 04 Keskey Marshall 05 Serena-tynn Geldof Team 07 Totals 06 14 2 2 3 2 2 2 2 2 2 2 2 2 2 2 2 2 2 2 2	9 9 9 2 2 2 2 6 3 0 0 0 1 Jones, Te. Miami-	1-9 2-4 2-2 0-2 0-2 3-11 1-4 21-58 41.7% 33.3% 0.0% Filmothy None.	1-5 0-0 1-1 0-0 0-1 2-7 0-0 6-18 3rd: 6-18 1-3 5-5 Bryant	2-2 3-4 1-4 2-2 0-0 0-0 2-2 16-20	0 2 1 1 0 0 4 4 18	0 3 0 0 1 1 1 1 1 23 4	0 3 5 1 1 2 1 2 1 0 1 3 5 2 5 1 21 41.2% 40.0% 40.0%	5 7 6 2 0 8 4 64 Game	0 2 0 1 1 1 0 2 0	4 2 0 0 1 3 3 3 3 3 3 3 8 8 3 8 8 8 8 8 8 8 8 8	0 0 0 0 0 0 0 0 2 3 6.2%	1 0 0 1 1 0 0 0

		e Gai	ne Tota	als Fi	nal s	Stat	isti	cs						
#20/23 Kentucky vs Mia 12/10/17 1:02 p.m. at \		ero Con	ter I C	oral Ga	hloc	FI								
		JCO CC.		o. u. ou	0.03	,								
#20/23 Kentucky 54 • 8	8-3		3-Ptr			noun								
		Total		FT-FTA				PF	TP		то		اسم	
Player Tatyana Wyatt	f	2-8	7-4	0-0	Off 1	Der 1	10t 2	2	6	0 0	10	BIK	0	Min 20
2 Makenzie Cann	f	0-6	0-4	1-2	2	2	4	5	1	2	2	0	1	33
5 Alvssa Rice	c	4-8	0-4	3-4	4	8	12	5	11	0	2	1	0	31
4 Maci Morris	g	7-22	2-8	2-2	2	5	7	3	18	1	4	1	2	35
4 Taylor Murray	9	3-8	1-1	1-2	1	7	8	4	8	2	- 1	0	0	34
3 Keke Mckinnev		0-1	0-0	0-0	0	1	1	0	0	0	1	0	1	4
2 Amanda Paschal		1-3	0-1	2-2	1	1	2	3	4	1	0	0	1	20
5 Jessica Hardin		0-0	0-0	0-0	0	1	1	0	0	0	0	0	0	3
Dorie Harrison		1-3	0-0	0-0	0	0	0	3	2	0	0	0	0	5
3 Kameron Roach		2-4	0-1	0-0	0	0	0	0	4	0	4	0	0	15
Team					2	2	4	_	_		_		_	
Totals		20-63	5-19	9-12	13	28	41	25	54	6	15	2	5	200
1st - FG %: 8-18 44.4% 2nd: 3FG %: 2-6 33.3% FT %: 0-0 0.0%	5-16 0-3 2-4	31.3% 0.0% 50.0%	3rd: 4-12 3-5 7-8	33.3% 60.0% 87.5%	4th:	3-17 0-5 0-0	-	7.6% 0.0% 0.0%	Game	5 · 9 ·	19 3	1.7% 6.3% 5.0%		Deadball ebounds 4
4iami 65 • 6-3		Total	3-Ptr			noun								
# Plaver				FT-FTA				PF	TP	٨	то	DII	Stil	Min
Finayer Temese Hof	f	3-7	0-0	2-4	4	3	7	2	8	1	1	1	1	27
Ervkah Davenport	f	5-7	0-0	2-4	5	7	12	2	12	3	Ô	3	1	35
3 Endia Banks	9	5-9	0-1	3-6	0	ź	2	2	13	8	4	0	2	30
			1-2											
4 Shaneese Bailey	a	4-8		2-5	0	5	5	1	11	1	0	1	0	30
	9	3-12	0-4	2-5 6-8		5	5	1	11 12	1	3	0	2	30 34
s Mykea Gray					0									
Mykea Gray Keyanna Harris		3-12	0-4	6-8	0 0 0	1 1	1 1 1	3 2	12 0 0	0 0	0	0 1 0	0	34
Mykea Gray Keyanna Harris Taylor Mason Neydja Petithomme		3-12 0-1 0-4 0-1	0-4 0-0 0-1 0-1	6-8 0-0 0-0 0-0	0 0 0 0	1 1 2	1 1 2	3 3 2 0	12 0 0	0 0 0	3 0 0	0 1 0 0	2 0 1 0	34 10 10 4
Mykea Gray Keyanna Harris Taylor Mason Neydja Petithomme Kelsey Marshall		3-12 0-1 0-4 0-1 4-11	0-4 0-0 0-1 0-1 1-6	6-8 0-0 0-0 0-0 0-1	0 0 0 0	1 1 1 2 4	1 1 2 4	3 2 0 2	12 0 0 0 9	1 0 0 0	3 0 0 1 2	0 1 0 0	2 0 1 0	34 10 10 4 18
Mykea Gray Keyanna Harris Taylor Mason Neydja Petithomme Kelsey Marshall Serena-Lynn Geldof		3-12 0-1 0-4 0-1	0-4 0-0 0-1 0-1	6-8 0-0 0-0 0-0	0 0 0 0 0 0	1 1 1 2 4 0	1 1 2 4 0	3 3 2 0	12 0 0	0 0 0	3 0 0 1 2 0	0 1 0 0	2 0 1 0	34 10 10 4
Mykea Gray Keyanna Harris Taylor Mason Neydja Petithomme Kelsey Marshall Serena-Lynn Geldof Team		3-12 0-1 0-4 0-1 4-11 0-0	0-4 0-0 0-1 0-1 1-6 0-0	6-8 0-0 0-0 0-0 0-1 0-0	0 0 0 0 0 0 5	1 1 1 2 4 0 3	1 1 1 2 4 0 8	3 2 0 2 0	12 0 0 0 9	1 0 0 0 1	3 0 0 1 2 0	0 1 0 0 0	2 0 1 0 1	34 10 10 4 18 2
Mykea Gray Keyanna Harris Taylor Mason Neydja Petithomme Kelsey Marshall Serena-Lynn Geldof		3-12 0-1 0-4 0-1 4-11	0-4 0-0 0-1 0-1 1-6	6-8 0-0 0-0 0-0 0-1	0 0 0 0 0 0	1 1 1 2 4 0	1 1 2 4 0	3 2 0 2	12 0 0 0 0	1 0 0 0 1	3 0 0 1 2 0	0 1 0 0	2 0 1 0	34 10 10 4 18 2
Mykea Gray Weyanna Harris Taylor Mason Neydja Petithomme Kelsey Marshall Serena-Lynn Geldof Team Totals	9	3-12 0-1 0-4 0-1 4-11 0-0	0-4 0-0 0-1 0-1 1-6 0-0	6-8 0-0 0-0 0-0 0-1 0-0	0 0 0 0 0 0 0 5	1 1 1 2 4 0 3	1 1 2 4 0 8 43	3 2 0 2 0	12 0 0 0 9	1 0 0 0 1 0	3 0 0 1 2 0 1 12	0 1 0 0 0	2 0 1 0 1 1	34 10 10 4 18 2
is Mykea Gray Keyanna Harris Taylor Mason Neydja Petithomme Kelsey Marshall Serena-Lynn Geldof Team Totals 14: FG Ni. 6-15 40.0% 2nd: 376 Ni. 0-2 0.0%	9 4-16 0-5 1-4	3-12 0-1 0-4 0-1 4-11 0-0 24-60 25.0% 25.0%	0-4 0-0 0-1 0-1 1-6 0-0 2-15 3rd: 11-1:	6-8 0-0 0-0 0-0 0-1 0-0 15-28	0 0 0 0 0 0 0 5	1 1 2 4 0 3 29	1 1 2 4 0 8 43	3 3 2 0 2 0 17	12 0 0 0 9 0	1 0 0 0 1 0	3 0 0 1 2 0 1 12	0 1 0 0 0 0 0	2 0 1 0 1 1	34 10 10 4 18 2 200 Deadball ebounds
Mykea Gray	4-16 0-5 1-4 unett	3-12 0-1 0-4 0-1 4-11 0-0 24-60 25.0% e, Jennifer	0-4 0-0 0-1 0-1 1-6 0-0 2-15 3rd: 11-1: 1-4 5-7	6-8 0-0 0-0 0-0 0-1 0-0 15-28	0 0 0 0 0 0 0 5	1 1 2 4 0 3 29	1 1 2 4 0 8 43	3 3 2 0 2 0 17	12 0 0 0 9 0	1 0 0 0 1 0	3 0 0 1 2 0 1 12	0 1 0 0 0 0 0	2 0 1 0 1 1	34 10 10 4 18 2 200 Deadball ebounds
Mykea Gray	4-16 0-5 1-4 unett y-Nor	3-12 0-1 0-4 0-1 4-11 0-0 24-60 25.0% 25.0% e, Jenniferne. Miami-	0-4 0-0 0-1 0-1 1-6 0-0 2-15 3rd: 11-1 1-4 5-7 Rezac None.	6-8 0-0 0-0 0-0 0-1 0-0 15-28 5 73.3% 25.0% 71.4%	0 0 0 0 0 0 0 5	1 1 2 4 0 3 29	1 1 2 4 0 8 43	3 3 2 0 2 0 17 1.4% 5.0% 3.3%	12 0 0 0 9 0	1 0 0 0 1 0 15 : 24	3 0 0 1 2 0 1 12 60 4 15 1 28 5	0 1 0 0 0 0 0 0 0 0 0 0 3.3%	2 0 1 0 1 1 1	34 10 10 4 18 2 200 Deadball ebounds
ss Mykea Gray ox Keyanna Harris 3 Taylor Mason 5 Neydja Petithomme ox Kelsey Marshall 1 Serena-Lynn Geldof Team 15 Gene 20 00% 15 Serena-Lynn Geldof Team 15 Gene 20 00% 15 Serena-Lynn Geldof Team 16 Serena-Lynn Geldof Team 17 Gene 6-15 40.0% 20 0	4-16 0-5 1-4 unett	3-12 0-1 0-4 0-1 4-11 0-0 24-60 25.0% e, Jennifer	0-4 0-0 0-1 0-1 1-6 0-0 2-15 3rd: 11-1 1-4 5-7 Rezac-None.	6-8 0-0 0-0 0-0 0-1 0-0 15-28	0 0 0 0 0 0 0 5	1 1 1 2 4 0 3 29	1 1 1 2 4 0 8 43 43 2 2 2 5 5	3 3 2 0 2 0 17 1.4% 5.0% 3.3%	12 0 0 0 9 0 65 Game	1 0 0 0 1 0 15 : 24 2: 15:	3 0 0 1 2 0 1 1 12 12 60 4 15 15 12 28 5	0 0 0 0 0 0 0 0 0 0 0 6	2 0 1 0 1 1 1 R	34 10 10 4 18 2 200 Deadball ebounds 7
56 Mykea Gray 6 Keyanna Harris 5 Taylor Mason 5 Neydja Petithomme 6 Kelsey Marshall 5 Serena-Lynn Geldof Team 7 Totals 118 - 17 % 6-55 40.0% 17 % 12 5 40.0% 17 % 12 5 40.0% 17 % 12 5 40.0% 18 % 10 5	9 4-16 0-5 1-4 unett y-No	3-12 0-1 0-4 0-1 4-11 0-0 24-60 25.0% 25.0% e, Jenniferne. Miami-	0-4 0-0 0-1 0-1 1-6 0-0 2-15 3rd: 11-1 1-4 5-7 Rezac None.	6-8 0-0 0-0 0-0 0-1 0-0 15-28 5 73.3% 25.0% 71.4%	0 0 0 0 0 0 0 5	1 1 1 2 4 0 3 29	1 1 1 2 4 0 8 43 43 2 2 2 5 5	3 3 2 0 2 0 17 1.4% 5.0% 3.3%	12 0 0 0 9 0 65 Game	1 0 0 0 1 0 15 : 24- 2: 15:	3 0 0 1 2 0 1 1 12 12 60 4 15 1 28 5	0 0 0 0 0 0 0 0 0 0 0 6	2 0 1 0 1 1 1 1 8	34 10 10 4 18 2 200 Deadball ebounds 7

Official Basketba Alabama State v 12/15/17 7:04	s Miami	tsco Ce	nter C	oral Ga	bles	, Fla	а.							
Alabama State 3	31 a 1=8													
Alabama State .		Total	3-Ptr		Dah	oun	de							
** Player			A FG-FGA	FT-FTA				DF	TP	Α	то	RIV	SH	Min
22 Kavla Stepher	ns f		0-0	2-2	0	3	3	0	4	0	3	0	0	24
54 Tatvana Calho			0-0	0-2	2	2	4	5	2	0	3	1	0	13
oz Kenva Pve	9		0-2	0-0	ñ	ĩ	1	3	ō	1	4	Ô	0	14
03 Keimeshia Wa			2-9	2-2	0	1	1	3	12	0	5	0	1	29
11 Shamviah Sm			0-2	0.0	0	0	0	0	2	4	5	0	2	23
os Alivah Nelson		0-1	0-0	1-1	2	5	7	1	1	0	1	0	0	15
10 Courtney Lee		0-7	0-2	0-0	ñ	1	1	1	Ô	0	4	0	0	23
21 Nia Sapp		0-2	0-1	3-4	3	0	3	0	3	0	2	0	0	10
23 Arleatha Gips	on	1-2	0-0	2-2	ō	0	0	1	4	1	0	ō	4	15
25 Amber Hunt		1-6	1-3	0-0	0	3	3	1	3	0	2	0	0	11
34 Victoria Harve	⊇y	0-4	0-0	0-0	2	4	6	3	0	0	1	1	0	23
Team					4	4	8				1			
Totals		9-57	3-19	10-13	13	24	37	18	31	6	31	2	7	200
14F - FG %- 5-15 333		10.0%	3ed: 1.19	6.7%		2,17								
3FG %: 2-9 22.2 FT %: 0-0 0.0 Miami 79 • 7-3		33.3% 100.0%	0-2 5-7	0.0% 71.4%	401.	0-5 3-4		1.8% 0.0% 5.0%	Game	3-1 10-	9 1	5.8% 5.8% 6.9%		
FT %: 0-0 0.0			0-2 5-7 3-Ptr	0.0%			7	0.0%	Game	3-1	9 1	5.8%		eboun
FT%: 0-0 0.0 Miami 79 • 7-3		Total	5-7	0.0% 71.4%	Reb	3-4 oun	ds	0.0%	TP	3-1 10-	9 1	5.8% 6.9%		eboun 3
FT%: 0.0 0.0 Miami 79 ● 7-3		Total FG-FG	5-7 3-Ptr	0.0% 71.4%	Reb	3-4 oun	ds	0.0% 5.0%		3-1 10-	9 1	5.8% 6.9%	Ř	eboun 3 Min
FT%: 0-0 0.0 Miami 79 ◆ 7-3 ■ Player 21 Emese Hof	% 2-2	Total FG-FG. 4-8	3-Ptr	0.0% 71.4%	Reb	3-4 oun Def	ds Tot	0.0% 5.0% PF	TP	3-1 10-	9 1 13 7	5.8% 6.9% Blk	Sti	eboun 3 Min 19
## Player 21 Emese Hof 30 Erykah Daven	% 2-2	Total FG-FG 4-8 6-11	3-Ptr A FG-FGA 0-0	0.0% 71.4% FT-FTA 5-8	Ret Off	3-4 ioun Def	ds Tot	PF 3	TP 13	3-1 10-	TO 0	5.8% 6.9% Blk	Stl 2	eboun 3 Min 19
## Player Emese Hof 30 Erykah Daven 31 Endia Banks 32 Endia Banks 33 Endia Banks 34 Endia Banks 35 E	nport f	Total FG-FG 4-8 6-11 3-8	3-Ptr A FG-FGA 0-0 0-0	0.0% 71.4% FT-FTA 5-8 2-4	Ret Off 5	3-4 loun Def 5 4	ds Tot 10 7	PF 3 4	TP 13 14	A 3 3	TO 0	8.8% 6.9% Blk 2 0	Stl 2	Min 19 24 26
Miami 79 • 7-3 Nami	nport f	Total FG-FG 4-8 6-11 3-8 2-8 8-13	3-Ptr A FG-FGA 0-0 0-0 1-2	0.0% 71.4% FT-FTA 5-8 2-4 0-0	Ret Off 5 3 4 4	3.4 loun Def 5 4 2 6 3	ds Tot 10 7 6 10 3	PF 3 4 0 0 0	TP 13 14 7 5	A 3 3 3 0 5	TO 0 1 2 2 8	8.8% 6.9% Blk 2 0 0 0	Stl 2 3 3 2 2	Min 19 24 26 24 26
FT%: 0-0 0.0 Miami 79 • 7-3 Player Emese Hof Frykah Daven Frida Banks Frida Banks Mykea Gray Mykea Gray	nport f	Total FG-FG 4-8 6-11 3-8 2-8	3-Ptr A FG-FGA 0-0 0-0 1-2 0-2	0.0% 71.4% FT-FTA 5-8 2-4 0-0 1-2	Ret Off 5 3 4 4 0	3-4 foun Def 5 4 2 6 3 4	ds Tot 10 7 6 10 3 7	PF 3 4 0 0 0 3	TP 13 14 7 5 18 6	A 3 3 3 0 5	TO 0 1 2 2 8 1	Blk 2 0 0 0 0	Stl 2 3 3 2 2 3	Min 19 24 26 24 26 23
Miami 79 ● 7-3 Player I Emese Hof Erykah Daven Endia Banks Shaneese Bai Mykea Gray Keyanna Harr	nport f	Total FG-FG 4-8 6-11 3-8 2-8 8-13	3-Ptr A FG-FGA 0-0 0-0 1-2 0-2 2-6	0.0% 71.4% FT-FTA 5-8 2-4 0-0 1-2 0-0	Ret Off 5 3 4 4 0 3	3-4 Def 5 4 2 6 3 4 3	ds Tot 10 7 6 10 3 7	PF 3 4 0 0 0 3 1	TP 13 14 7 5 18 6	A 3 3 3 0 5 5	TO 0 1 2 2 8	Blk 2 0 0 0 0 0	Stl 2 3 3 2 2 3 1	Min 19 24 26 24 26 23 16
### 0-0 0.0 Miami 79 • 7-3 ### 7-3 ### Player It Emese Hof ### 30 Erykah Daven ### 55 Haneese Bai ### 55 Mykea Gray ### 64 Keyanna Harr Taylor Mason Neydja Petith Neydja Petith	rpport f	Total FG-FG 4-8 6-11 3-8 2-8 8-13 3-9 0-2 1-2	3-Ptr A FG-FGA 0-0 0-0 1-2 0-2 2-6 0-3 0-0 1-2	5-8 2-4 0-0 1-2 0-0 0-0 0-0	Ret Off 5 3 4 4 0 3 1	3-4 loun Def 5 4 2 6 3 4 3	ds Tot 10 7 6 10 3 7 4	PF 3 4 0 0 0 3 1 0	TP 13 14 7 5 18 6 0	A 3 3 3 0 5 5 2	TO 0 1 2 2 8 1 2 0	Blk 2 0 0 0 0 0 0 0 0 0	Stil 2 3 3 2 2 3 1 0	Min 19 24 26 24 26 23 16
Ff %: 0-0 0.0 Miami 79 ● 7-3 *** Player 21 Emese Hof 30 Erykah Daven 30 Endia Banks 40 Shaneese Bai 50 Mykea Gray 60 Keyanna Harr 13 Taylor Mason 7 Neydja Petith 7 Kelsey Marsh; 7 Neydja Petith 7 Kelsey Marsh;	nport f	Total FG-FG 4-8 6-11 3-8 2-8 8-13 3-9 0-2 1-2 2-8	3-Ptr A FG-FGA 0-0 0-0 1-2 0-2 2-6 0-3 0-0 1-2 1-6	5-8 2-4 0-0 1-2 0-0 0-0 0-0 0-0	Ret Off 5 3 4 4 0 3 1	3-4 10un Def 5 4 2 6 3 4 3 1 2	ds Tot 10 7 6 10 3 7 4 1	PF 3 4 0 0 0 3 1 0 2	TP 13 14 7 5 18 6 0 3 5	A 3 3 3 3 0 5 5 2	TO 0 1 2 2 8 1 2 0 2	Blk 2 0 0 0 0 0 0	Stil 2 3 3 2 2 3 1 0 0	Min 19 24 26 24 26 23 16 5
### 00 00 00 Miami 79 • 7-3 ### Player Itemese Hof Itemese Hof Itemese Hof Itemese Hof Itemese Hof Itemese Hof Itemese Bai Mykea Gray Keyanna Harr Taylor Mason Neydja Petith Kelsey Marsh Kelsey Marsh Kelsey Harsh Erena-Lynn	nport f	Total FG-FG 4-8 6-11 3-8 2-8 8-13 3-9 0-2 1-2	3-Ptr A FG-FGA 0-0 0-0 1-2 0-2 2-6 0-3 0-0 1-2	5-8 2-4 0-0 1-2 0-0 0-0 0-0	Reb Off 5 3 4 4 0 3 1 0 0	3.4 noun Def 5 4 2 6 3 4 3 1 2 3	ds Tot 10 7 6 10 3 7 4 1 2 7	PF 3 4 0 0 0 3 1 0	TP 13 14 7 5 18 6 0	A 3 3 3 0 5 5 2	TO 0 1 2 2 8 1 2 0	Blk 2 0 0 0 0 0 0 0 0 0	Stil 2 3 3 2 2 3 1 0	Min 19 24 26 24 26 23 16 5
Fif %: 0-0 0.0 Miami 79 • 7-3 ### Player 21 Emese Hof 30 Erykah Daven 31 Endia Banks 50 Shaneese Bai 50 Mykea Gray 60 Keyanna Harr 13 Taylor Mason 50 Neydja Petith 20 Kejsey Marsh 51 Serena-Lynn Team	nport f	Total FG-FG. 4-8 6-11 3-8 2-8 8-13 3-9 0-2 1-2 2-8 4-8	3-Ptr 3-Ptr 0-0 0-0 1-2 2-6 0-3 0-0 1-2 1-2 1-0	5-8 2-4 0-0 1-2 0-0 0-0 0-0 0-0 0-2	Reb Off 5 3 4 4 0 3 1 0 0 4 0	3-4 soun Def 5 4 2 6 3 4 3 1 2 3 2	ds Tot 10 7 6 10 3 7 4 1 2 7	PF 3 4 0 0 0 3 1 0 2 2	TP 13 14 7 5 18 6 0 3 5 8	A 3 3 3 0 5 5 2 1 0 0 1	TO 0 1 2 2 8 1 2 0 2 1	5.8% 6.9% Blk 2 0 0 0 0 0 0 0 0 0 3	Stl 2 3 3 2 2 3 1 0 0 1	Min 19 24 26 24 26 23 16 5 18
## Player	nport f ley g sis omme all Geldof	Total FG-FG 4-8 6-11 3-8 8-13 3-9 0-2 1-2 2-8 4-8	5-7 3-Ptr A FG-FGA 0-0 0-0 1-2 0-2 2-6 0-3 0-0 1-2 1-6 0-0 3-7 3-7 3-7 3-7 3-7 3-7 3-7 3-7 3-7 3-7	5-8 2-4 0-0 1-2 0-0 0-0 0-0 0-2 8-16	Reto Off 5 3 4 4 0 0 3 1 0 0 4 0 0 24	3.4 noun Def 5 4 2 6 3 4 3 1 2 3	ds Tot 10 7 6 10 3 7 4 1 2 7 2 59	PF 3 4 0 0 0 3 1 0 2 2 2 15	TP 13 14 7 5 18 6 0 3 5 8	A 3 3 3 3 0 5 5 2 1 0 1	TO 0 1 2 2 8 1 2 0 0 2 1 1 1 9 1 7 4 1 2 1 1 9	5.8% 6.9% Blk 2 0 0 0 0 0 0 0 0 0 3	Stil 2 3 3 2 2 3 1 0 0 1 1 17	Min 19 24 26 24 26 23 16 5 18 19
#Mami 79 • 7-3 #imami 79 • 7-3 ### Player 21 Emese Hof 22 Emese Hof 23 Erykah Daver 24 Emese Hof 25 Emese Hof 26 Endle Banks 26 Shaneses Bai 27 Mykea Gray 28 Weyanna Harr 27 Taylor Mason 28 Perna-Lynn 18 Ferna-Lynn 19 Team Totals 28 Ferna-Lynn 19 Ferna-Lynn 10 Team Totals 28 Ferna-Lynn 10 Team	poport for a popor	Total FG-FG 4-8 6-11 3-8 8-13 3-9 0-2 1-2 2-8 4-8 33-77 38.9% 0.0% Total FG-FG 1-1 - 1 - 1 - 1 - 1 - 1 - 1 - 1 - 1 -	3-Ptr A FG-FGA 0-0 0-0 1-2 2-6 0-3 0-0 1-2 1-6 0-0 1-2 1-6 0-0 1-2 1-6 0-0 1-2 1-6 0-0 1-2 1-6 0-0 1-2 1-6 0-0 1-2 1-6 0-0 1-2 1-2 1-6 0-0 1-2 1-2 1-2 1-2 1-2 1-2 1-2 1-2 1-2 1-2	0.0% 71.4% FT-FTA 5-8 2-4 0-0 1-2 0-0 0-0 0-0 0-0 0-2 8-16	Reto Off 5 3 4 4 0 0 3 1 0 0 4 0 0 24	3-4 noun Def 5 4 2 6 3 4 3 1 2 3 2 35	ds Tot 10 7 6 10 3 7 4 1 2 7 2 59	PF 3 4 0 0 0 0 3 1 0 0 2 2 2 15	TP 13 14 7 5 18 6 0 3 5 8	A 3 3 3 0 5 5 2 1 0 1 1 23	TO 0 1 2 2 8 1 2 0 0 2 1 1 1 9 1 7 4 1 2 1 1 9	5.8% 6.9% Blk 2 0 0 0 0 0 0 0 0 3	Stil 2 3 3 2 2 3 1 0 0 1 1 17	Min 19 24 26 24 26 5 18 19 200 2000 2000 2000 2000 2000 2000 20
First 0.0 0.0 Miami 79 • 7-3 First 10.0 1.0 1.0 1.0 1.0 1.0 1.0 1.0 1.0 1.	nport f nport	Total FG-FG 4-8 6-11 3-8 2-8 8-13 3-9 1-2 2-8 4-8 33-7; 38.9% 25.0% 0.0% 0.0% 25.0% 0.0% 0.0% 0.0% 0.0% 0.0% 0.0% 0.0%	3-Ptr A FG-FGA 0-0 0-0 1-2 0-2 2-6 0-3 0-0 1-2 1-6 0-0 1-2 1-6 1-2 1-7 1-2 1-7 1-7 1-7 1-7 1-7 1-7 1-7 1-7 1-7 1-7	0.0% 71.4% FT-FTA 5-8 2-4 0-0 1-2 0-0 0-0 0-0 0-0 0-2 8-16 2 50.0% 42.9% 50.0%	Reto Off 5 3 4 4 0 0 3 1 0 0 4 0 0 24	3-4 soun Def 5 4 2 6 3 4 3 1 2 3 2 35 9-17 1-5 0-0	ds Tot 10 7 6 10 3 7 4 1 2 2 7 59 59	PF 3 4 0 0 0 3 1 0 2 2 2 15 15 100%	TP 13 14 7 5 18 6 0 0 3 5 8 79 Game	A 3 3 3 3 0 5 5 2 1 0 1 1 23 8 3 8 4 1	TO 0 1 2 2 8 1 2 0 2 1 1 9 17 4 2 6 6 5	5.8% 6.9% Blk 2 0 0 0 0 0 0 0 0 3 3	Stil 2 3 3 2 2 2 3 1 1 0 0 1 1 7 R	Min 19 24 26 24 26 23 16 5 18 19 200 0eadba
## 00 00 00 Mismair 79 • 7.3 ## Player 21 Emese Hof 20 Erykah Dawer 21 Emese Hof 21 Emese Hof 22 Endia Banks 25 Shaneses Bai 25 Mykea Gray 26 Keyanna Harr 21 Taylor Mason 25 Neydja Petith 26 Kelsey Marsh 27 Edward 27 Edward 28 Edward 2	poport for a popor	Total FG-FG 4-8 6-11 3-8 2-8 8-13 3-9 0-2 1-2 2-8 4-8 33-77 38.9% 25.0% o.0% rey, Tomir. Miami-f	3-Ptr A FG-FGA 0-0 0-0 1-2 2-6 0-3 0-0 1-2 1-6 0-0 1-2 1-6 0-0 1-2 1-6 0-0 1-2 1-6 0-0 1-2 1-6 0-0 1-2 1-6 0-0 1-2 1-6 0-0 1-2 1-2 1-6 0-0 1-2 1-2 1-2 1-2 1-2 1-2 1-2 1-2 1-2 1-2	0.0% 71.4% FT-FTA 5-8 2-4 0-0 1-2 0-0 0-0 0-0 0-0 0-2 8-16	Reto Off 5 3 4 4 0 0 3 1 0 0 4 0 0 24	3-4 noun Def 5 4 2 6 3 4 3 1 2 3 2 35	ds Tot 10 7 6 10 3 7 4 1 2 7 2 59	PF 3 4 0 0 0 0 3 1 1 0 2 2 2 15 15.0%	TP 13 14 7 5 18 6 0 3 5 8	A 3 3 3 0 5 5 2 1 0 0 1 1 23 8-1	TO 0 1 2 2 8 1 2 0 0 2 1 1 1 9 17 4 1 2 2 6 6 5	5.8% 6.9% Blk 2 0 0 0 0 0 0 0 0 3 3	Sti 2 3 3 2 2 3 1 1 0 0 1 1 17 R	Min 19 24 26 24 26 23 16 5 18 19

12	/18/17 4:30 p.m. at C	Colis	eo Rub	en Zay	as Mon	tane	z, I	P.R.							
Mi	ami 82 • 8-3														
			Total	3-Ptr			oun								
::	Player		FG-FGA	FG-FGA	FT-FTA	Off	Def	Tot	PF	TP	A	TO	Blk	Stl	Min
03	Endia Banks		2-6	1-3	1-2	0	10	10	1	6	5	7	0	1	25
04	Shaneese Bailey	*	5-9	0-1	3-4	1	3	4	1	13	2	5	0	1	29
05	Mykea Gray	*	3-9	1-5	3-5	0	3	3	2	10	4	2	0	4	23
21	Emese Hof	*	10-12	0-0	1-1	1	9	10	1	21	0	1	4	0	17
30	Erykah Davenport	*	2-2	0-0	0-1	0	1	1	1	4	1	0	0	0	3
00	Keyanna Harris		1-5	0-0	0-2	3	3	6	4	2	2	2	0	2	29
13	Taylor Mason		2-4	0-0	0-0	0	0	0	0	4	0	0	0	0	13
15	Neydja Petithomme		2-4	0-1	2-2	0	2	2	2	6	6	3	0	0	20
20	Kelsey Marshall		3-7	2-6	0-0	0	2	2	0	8	0	3	0	0	21
51	Serena-Lynn Geldof		4-6	0-0	0-0	3	5	8	5	8	0	2	3	0	20
_	Team					2	5	7					_	_	
	Totals		34-64	4-16	10-17	10	43	53	17	82	20	25	7	8	200
_															2
Sa	cramento State 56 • 2	2-8	Total	3-Ptr		Ret	oun	ds							•
	cramento State 56 • 2	2-8		3-Ptr FG-FGA	FT-FTA				PF	TP	A	то	Blk	Stl	
		2-8			FT-FTA 3-4				PF 1	TP 5	A 4	TO 3	Blk 0	Stl 0	Min
##	Player		FG-FGA 1-8 1-7	FG-FGA		Off 0 0	Def 4 3	Tot 4 3	1 5	5	4	3	0	0	Mir 25
## 03 11 22	Player Tiara Scott Dana Degraffenreid Maranne Johnson	•	1-8 1-7 5-13	FG-FGA 0-3 0-0 3-7	3-4 4-4 0-2	0 0 0 3	Def 4 3 2	Tot 4 3 5	1 5 4	5 6 13	4 0 2	3 1 2	0	0 1 5	Mir 25 18 27
## 03 11 22 32	Player Tiara Scott Dana Degraffenreid Maranne Johnson Hannah Friend		1-8 1-7 5-13 4-18	FG-FGA 0-3 0-0 3-7 1-9	3-4 4-4 0-2 4-7	Off 0 0 3 3	Def 4 3 2 3	Tot 4 3 5 6	1 5 4	5 6 13 13	4 0 2 0	3 1 2 6	0 0 0	0 1 5	Min 25 18 27 27
03 11 22 32 33	Player Tiara Scott Dana Degraffenreid Maranne Johnson Hannah Friend Kennedy Nicholas		1-8 1-7 5-13 4-18 1-5	FG-FGA 0-3 0-0 3-7 1-9 0-0	3-4 4-4 0-2 4-7 0-0	Off 0 0 3 3	Def 4 3 2 3 3	Tot 4 3 5 6	1 5 4 1 5	5 6 13 13 2	4 0 2 0 1	3 1 2 6 3	0 0 0 0 3	0 1 5 3 2	Min 25 18 27 27 31
03 11 22 32 33 04	Player Tiara Scott Dana Degraffenreid Maranne Johnson Hannah Friend Kennedy Nicholas Justyce Dawson		FG-FGA 1-8 1-7 5-13 4-18 1-5 4-7	FG-FGA 0-3 0-0 3-7 1-9 0-0 3-4	3-4 4-4 0-2 4-7 0-0 0-0	Off 0 0 3 3 3	Def 4 3 2 3 3 3	Tot 4 3 5 6 6 4	1 5 4 1 5	5 6 13 13 2 11	4 0 2 0 1	3 1 2 6 3 2	0 0 0 0 3	0 1 5 3 2	Mir 25 18 27 27 31 26
88 03 11 22 32 33 04	Player Tiara Scott Dana Degraffenreid Maranne Johnson Hannah Friend Kennedy Nicholas Justyce Dawson Anna Weibel		FG-FGA 1-8 1-7 5-13 4-18 1-5 4-7 0-1	FG-FGA 0-3 0-0 3-7 1-9 0-0 3-4 0-0	3-4 4-4 0-2 4-7 0-0 0-0	0 0 3 3 3 1	Def 4 3 2 3 3 3	Tot 4 3 5 6 4 2	1 5 4 1 5 1	5 6 13 13 2 11 0	4 0 2 0 1 0	3 1 2 6 3 2	0 0 0 0 3 0	0 1 5 3 2 1 0	Min 25 18 27 27 31 26
33 11 22 32 33 04 12 14	Player Tiara Scott Dana Degraffenreid Maranne Johnson Hannah Friend Kennedy Nicholas Justyce Dawson Anna Weibel Quayonna Harris		FG-FGA 1-8 1-7 5-13 4-18 1-5 4-7 0-1 0-6	FG-FGA 0-3 0-0 3-7 1-9 0-0 3-4 0-0 0-2	3-4 4-4 0-2 4-7 0-0 0-0 0-0	Off 0 0 3 3 3 1 1	Def 4 3 2 3 3 3 1 0	Tot 4 3 5 6 6 4 2	1 5 4 1 5 1 1	5 6 13 13 2 11 0	4 0 2 0 1 0 0	3 1 2 6 3 2 1	0 0 0 0 3 0 0	0 1 5 3 2 1 0 0	Mir 25 18 27 27 31 26
33 11 22 32 33 04 12 14	Player Tiara Scott Dana Degraffenreid Maranne Johnson Hannah Friend Kennedy Nicholas Justyce Dawson Anna Weibel Quayonna Harris Raegen Rohn		FG-FGA 1-8 1-7 5-13 4-18 1-5 4-7 0-1	FG-FGA 0-3 0-0 3-7 1-9 0-0 3-4 0-0	3-4 4-4 0-2 4-7 0-0 0-0	Off 0 3 3 3 1 1 2 0	Def 4 3 2 3 3 3 1 0	Tot 4 3 5 6 4 2 2	1 5 4 1 5 1	5 6 13 13 2 11 0	4 0 2 0 1 0	3 1 2 6 3 2	0 0 0 0 3 0	0 1 5 3 2 1 0	Mir 25 18 27 27 31 26
33 11 22 32 33 04 12 14	Player Tiara Scott Dana Degraffenreid Maranne Johnson Hannah Friend Kennedy Nicholas Justyce Dawson Anna Weibel Quayonna Harris Raegen Rohn Team		FG-FGA 1-8 1-7 5-13 4-18 1-5 4-7 0-1 0-6 3-9	FG-FGA 0-3 0-0 3-7 1-9 0-0 3-4 0-0 0-2 0-5	3-4 4-4 0-2 4-7 0-0 0-0 0-0 0-0	Off 0 3 3 3 1 1 2 0	Def 4 3 2 3 3 3 1 0 1 5	Tot 4 3 5 6 6 4 2 2 1	1 5 4 1 5 1 1 0 2	5 6 13 13 2 11 0 0 6	4 0 2 0 1 0 0 1 0	3 1 2 6 3 2 1 1	0 0 0 0 3 0 0 0	0 1 5 3 2 1 0 0	Mir 25 18 27 27 31 26 9
33 11 22 32 33 04 12 14	Player Tiara Scott Dana Degraffenreid Maranne Johnson Hannah Friend Kennedy Nicholas Justyce Dawson Anna Weibel Quayonna Harris Raegen Rohn		FG-FGA 1-8 1-7 5-13 4-18 1-5 4-7 0-1 0-6	FG-FGA 0-3 0-0 3-7 1-9 0-0 3-4 0-0 0-2 0-5	3-4 4-4 0-2 4-7 0-0 0-0 0-0	Off 0 3 3 3 1 1 2 0	Def 4 3 2 3 3 3 1 0 1 5	Tot 4 3 5 6 4 2 2	1 5 4 1 5 1 1 0 2	5 6 13 13 2 11 0	4 0 2 0 1 0 0 1 0	3 1 2 6 3 2 1	0 0 0 0 3 0 0 0	0 1 5 3 2 1 0 0	Mir 25 18 27 27 31 26 9
88 03 11 22 32 33 04 12 14 20	Player Tiara Scott Dana Degraffenreid Maranne Johnson Hannah Friend Kennedy Nicholas Justyce Dawson Anna Weibel Quayonna Harris Raegen Rohn Team Totals 16.5% 1.5% 2.15% 2.06. 2.5% 2.5% 2.18 1.5% 2.06.	:	FG-FGA 1-8 1-7 5-13 4-18 1-5 4-7 0-1 0-6 3-9	FG-FGA 0-3 0-0 3-7 1-9 0-0 3-4 0-0 0-2 0-5 7-30	3-4 4-4 0-2 4-7 0-0 0-0 0-0 0-0 11-17	Off 0 0 3 3 3 1 1 2 0 2	Def 4 3 2 3 3 3 1 0 1 5	Tot 4 3 5 6 6 4 2 2 1 7 40	1 5 4 1 5 1 1 0 2	5 6 13 13 2 11 0 0 6	4 0 2 0 1 0 0 1 0 8	3 1 2 6 3 2 1 1 1	0 0 0 0 3 0 0 0 0	0 1 5 3 2 1 0 0 0	Min 25 18 27 27 31 26 9 9 28 200
98 03 11 22 32 33 04 12 14 20	Player Tlara Scott Dana Degraffenreid Maranne Johnson Hannah Friend Kennedy Nicholas Justyce Dawson Anna Weibel Quayonna Harris Raegen Rohn Team Totals 375 % 14 18 18 75 76 8 2 14 1 18 75 76 8	* * * * * * * * * * * * * * * * * * *	FG-FGA 1-8 1-7 5-13 4-18 1-5 4-7 0-1 0-6 3-9 19-74	FG-FGA 0-3 0-0 3-7 1-9 0-0 3-4 0-0 0-2 0-5 7-30	3-4 4-4 0-2 4-7 0-0 0-0 0-0 0-0 11-17	Off 0 0 3 3 3 1 1 2 0 2	Def 4 3 2 3 3 3 1 0 1 5 25	Tot 4 3 5 6 6 4 2 2 1 7 40	1 5 4 1 5 1 1 0 2	5 6 13 13 2 11 0 0 6	4 0 2 0 1 0 0 1 0 8	3 1 2 6 3 2 1 1 1 1	0 0 0 0 3 0 0 0 0	0 1 5 3 2 1 0 0 0	Mir 25 18 27 27 31 26 9 9 28
## 03 11 22 32 33 04 12 14 20	Player Tiara Scott Dana Degraffenreid Maranne Johnson Hannah Friend Kennedy Nicholas Justyce Dawson Anna Weibel Quayonna Harris Raegen Rohn Team Totals - 165 % 149 31.15 % 206: 325 % 214 13.5 % Ff % 244 72.5 %	* * * * * * * * * * * * * * * * * * *	FG-FGA 1-8 1-7 5-13 4-18 1-5 4-7 0-1 0-6 3-9 19-74 113.3% 0.0% 0.0% 0.0% 0.0% 0.0%	FG-FGA 0-3 0-0 3-7 1-9 0-0 3-4 0-0 0-2 0-5 7-30 3rd: 9-20 3-3 W	3-4 4-4 0-2 4-7 0-0 0-0 0-0 0-0 11-17	Off 0 0 3 3 3 1 1 2 0 2	Def 4 3 2 3 3 3 1 0 1 5 25	Tot 4 3 5 6 6 4 2 2 1 7 40	1 5 4 1 5 1 1 0 2	5 6 13 13 2 11 0 0 6	4 0 2 0 1 0 0 1 0 8	3 1 2 6 3 2 1 1 1 1	0 0 0 0 3 0 0 0 0	0 1 5 3 2 1 0 0 0	Min 25 18 27 27 31 26 9 9 28 200
88 03 11 22 32 33 04 12 14 20	Player Tlara Scott Dana Degraffenreid Maranne Johnson Hannah Friend Kennedy Nicholas Justyce Dawson Anna Weibel Quayonna Harris Raegen Rohn Team Totals 375 % 14 18 18 75 76 8 2 14 1 18 75 76 8	* * * * * * * * * * * * * * * * * * *	FG-FGA 1-8 1-7 5-13 4-18 1-5 4-7 0-1 0-6 3-9 19-74 113.3% 0.0% 0.0% 0.0% 0.0% 0.0%	FG-FGA 0-3 0-0 3-7 1-9 0-0 3-4 0-0 0-2 0-5 7-30 3rd: 9-20 3-3 W	3-4 4-4 0-2 4-7 0-0 0-0 0-0 0-0 11-17	Off 0 0 3 3 3 1 1 2 0 2	Def 4 3 2 3 3 3 1 0 1 5 25	Tot 4 3 5 6 6 4 2 2 1 7 40	1 5 4 1 5 1 1 0 2	5 6 13 13 2 11 0 0 6	4 0 2 0 1 0 0 1 0 8	3 1 2 6 3 2 1 1 1 1	0 0 0 0 3 0 0 0 0	0 1 5 3 2 1 0 0 0	Min 25 18 27 27 31 26 9 9 28 200
98 03 11 22 32 33 04 12 14 20 Offi Tec Atte	Plaver Tiara Scott Dana Degraffenreid Maranne Johnson Hannah Friend Kennedy Nicholas Justyce Dawson Anna Weibel Quayoma Harris Totals 150 % 149 211% 2nd: 170 % 147 720% 171 % 148 150 Torres 171 % 144 720% 171 % 171	2-15 0-6 4-6	FG-FGA 1-8 1-7 5-13 4-18 1-5 4-7 0-1 0-6 3-9 19-74 13.3% 0.0% 66.7% Deert McDo	FG-FGA 0-3 0-0 3-7 1-9 0-0 3-4 0-0 0-2 0-5 7-30 3rd: 9-20 3-3 3-3 w	3-4 4-4 0-2 4-7 0-0 0-0 0-0 0-0 0-0 11-17 45.0% 50.0%	Off 0 0 3 3 3 1 1 2 0 2	Def 4 3 2 3 3 3 1 0 1 5 25	Tot 4 3 5 6 6 4 2 2 1 7 40	1 5 4 1 5 1 1 0 2 20 20	5 6 13 13 2 11 0 0 6	4 0 2 0 1 0 0 1 0 0 8 8 19-7-3 11-1	3 1 2 6 3 2 1 1 1 1 20 74 22 100 22 17 6	0 0 0 0 3 0 0 0 0 0 0 3 3 4.7%	0 1 5 3 2 1 0 0 0	Min 25 18 27 27 31 26 9 9 28 200
98 03 11 22 32 33 04 12 14 20 Offi Tec Atte	Player Tiara Scott Dana Degraffenreid Maranne Johnson Hannah Friend Hannah Friend Kemnety Nichold Kemnety Nichold Anna Weibel Quayonna Harris Raegen Rohn Team Totals Totals 105 1116 2011 2011 2011 2011 2011 2011 2011	2-15 0-6 4-6	FG-FGA 1-8 1-7 5-13 4-18 1-5 4-7 0-1 0-6 3-9 19-74 113.3% 0.0% 0.0% 0.0% 0.0% 0.0%	FG-FGA 0-3 0-0 3-7 1-9 0-0 3-4 0-0 0-2 0-5 7-30 3rd: 9-20 3rd: 9-20 3rd: 9-20 3rd: 9-20 4th	3-4 4-4 0-2 4-7 0-0 0-0 0-0 0-0 11-17	Off 0 0 3 3 3 1 1 2 0 2	Def 4 3 2 3 3 3 1 0 1 5 25	Tot 4 3 5 6 6 4 2 2 1 7 40	1 5 4 1 5 1 1 0 2	5 6 13 13 2 11 0 0 6	4 0 2 0 1 0 0 1 0 0 8 8 19-7-3 11-	3 1 2 6 3 2 1 1 1 1	0 0 0 0 0 0 0 0 0 0 3 5.7% 4.7%	0 1 5 3 2 1 0 0 0	Min 25 18 27 27 31 26 9 9 28 200

_															
So	uthern Illinois 65 • !	5-6	Total	3-Ptr		Dok	nun	de							
	Player			Alfg-FGA	FT-FTA		Def '		PF	TP	Δ	то	RIL	sн	Min
12	Makenzie Silvev		2-10		0-0	1	4	5	1	4	0	2	0	0	32
23	Kristen Nelson		5-11		3-4	0	0	0	2	14	2	7	0	2	29
32	Kylie Giehelhausen		5-12		0-0	0	2	2	1	12	1	2	1	1	37
34	Nicole Martin		5-6	0-0	4-4	2	3	5	4	14	Ô	0	0	1	21
35	Celina VanHyfte		0-3	0-0	2-2	2	1	3	2	2	0	2	0	Ô	17
10	Brittney Patrick		0-2	0-0	0-0	0	1	1	2	0	2	4	0	0	13
22	Tiaianev Hawkins		0-1	0-0	0-0	1	Ô	1	ñ	ő	ñ	0	0	0	1
25	Abby Brockmeyer		1-4	0-1	4-6	3	6	9	2	6	1	2	0	0	26
31	Lauren Hartman		1-7	0-0	0-0	2	0	2	0	2	Ô	0	0	0	5
33	Rachel Pudlowski		0-0	0-0	2-2	0	0	0	4	2	0	1	0	2	8
42	Ashlev Hummel		3-8	1-1	2-3	2	1	3	0	9	1	2	0	0	11
74	Team		30	1		0	5	5			-	-		ŭ	
	Totals		22-5	9 4-18	17-21	13	23	36	18	65	7	22	1	6	200
	3FG %: 2-6 33.3% FT %: 5-7 71.4%	5-14 1-4 2-2	35.7% 25.0% 100.0%	3rd: 5-14 0-4 7-8	35.7% 0.0% 87.5%	4th:	6-13 1-4 3-4	25	5.2% 5.0% 5.0%	Game	22-5 4-1 17-0	59 3 18 2 21 8	7.3% 2.2% 1.0%		
	3FG %: 2-6 33.3%	1-4	25.0%	0-4 7-8	0.0%		1-4	75	5.0%	Game	4-1	8 2	2.2%		ebouni
Mia	3FG %: 2-6 33.3% FT %: 5-7 71.4%	1-4	25.0% 100.0% Total	3-Ptr	0.0% 87.5% FT-FTA	Reb	1-4 3-4 lound	ds Tot	0% 5.0% PF	TP	4-1 17-3	18 2 21 8	2.2% 1.0% Blk	Sti	ebouni 2 Min
Mia	376 %: 2-6 33.3% FT %: 5-7 71.4% ami 75 ● 9-3 Player Keyanna Harris	1-4	25.0% 100.0% Total FG-FG	3-Ptr A FG-FGA 2-2	0.0% 87.5% FT-FTA 0-0	Reb Off	1-4 3-4 iouni Def	ds Tot	0% 5.0% PF 4	TP 14	4-1 17-3 A	TO 2	2.2% 11.0% Blk 0	Sti 6	Min 32
Mia	360 %: 2-6 33.3% FT %: 5-7 71.4% ami 75 ● 9-3 Player Keyanna Harris Endia Banks	1-4 2-2	25.0% 100.0% Total FG-FG 6-8 5-9	3-Ptr A FG-FGA 2-2 0-2	0.0% 87.5% FT-FTA 0-0 4-8	Reb Off 1	1-4 3-4 nouni Def 2 6	ds Tot 3	PF 4 1	TP 14 14	A 17-3 A 2 5	TO 2	2.2% 11.0% Blk 0	Stl 6	Min 32 36
## 00 03 04	376 %: 2-6 33.3% FT %: 5-7 71.4% ami 75 ◆ 9-3 Player Keyanna Harris Endia Banks Shaneese Bailey	1-4 2-2	25.0% 100.0% Total FG-FG 6-8 5-9 2-6	3-Ptr A FG-FGA 2-2 0-2 0-2	0.0% 87.5% FT-FTA 0-0 4-8 4-4	Reb Off 1 0	1-4 3-4 nouni Def 2 6 4	ds Tot 3 6 4	PF 4 1 3	TP 14 14 8	A 2 5 1	TO 2 4 4	2.2% 11.0% Blk 0 0	Stl 6 3 0	Min 32 36 23
## 00 03 04 05	3fG %: 2-6 33.3% Ff %: 5-7 71.4% ami 75 • 9-3 Player Keyanna Harris Endia Banks Shaneese Bailey Mykea Gray	* *	Total FG-FG 6-8 5-9 2-6 3-9	3-Ptr A FG-FGA 2-2 0-2 0-2 0-3	0.0% 87.5% FT-FTA 0-0 4-8 4-4 3-3	Ret Off 1 0 0	1-4 3-4 nouni Def 2 6 4	ds Tot 3 6 4	PF 4 1 3 0	TP 14 14 8 9	A 2 5 1	TO 2 4 4 1	Blk 0 0 0	Stl 6 3 0 0	Min 32 36 23 26
## 00 03 04 05 21	3fG %: 2-6 33.3% FT %: 5-7 71.4% ami 75 ● 9-3 Player Keyanna Harris Endia Banks Shaneese Bailey Mykea Gray Ermese Hof	1-4 2-2	25.0% 100.0% Total FG-FG 6-8 5-9 2-6 3-9 3-7	3-Ptr A FG-FGA 2-2 0-2 0-2 0-3 0-0	0.0% 87.5% FT-FTA 0-0 4-8 4-4 3-3 3-4	Reb Off 1 0 0 0	1-4 3-4 louni Def 2 6 4 1 4	ds Tot 3 6 4 1 6	PF 4 1 3 0 2	TP 14 14 8 9	A 2 5 1 3 2	TO 2 4 4 1 3	Blk 0 0 0 0 2	Stl 6 3 0 0 0	Min 32 36 23 26 29
## 00 03 04 05 21 13	ard 92.26 33.3% FF 9-3 Player Keyanna Harris Endia Banks Shaneese Bailey Mykea Gray Emese Hof Taylor Mason	* *	25.0% 100.0% Total FG-FG 6-8 5-9 2-6 3-9 3-7 1-1	3-Ptr A FG-FGA 2-2 0-2 0-2 0-3 0-0 0-0	0.0% 87.5% FT-FTA 0-0 4-8 4-4 3-3 3-4 0-2	Reb Off 1 0 0 0 2	1-4 3-4 lound Def ' 2 6 4 1 4 2	ds Tot 3 6 4 1 6 2	PF 4 1 3 0 2 0	TP 14 14 8 9 9	A 2 5 1 3 2 0	TO 2 4 4 1 3 1	Blk 0 0 0 0 2	Stl 6 3 0 0 0 2	Min 32 36 23 26 29 7
## 00 03 04 05 21 13	arG %: 2-6 33.3% FT %: 5-7 72.4% ami 75 • 9-3 Player Keyanna Harris Endia Banks Shaneese Bailey Mykea Gray Ernese Hof Taylor Mason	* *	25.0% 100.0% Total FG-FG 6-8 5-9 2-6 3-9 3-7 1-1 3-5	3-Ptr A FG-FGA 2-2 0-2 0-2 0-3 0-0 0-0 1-1	0.0% 87.5% FT-FTA 0-0 4-8 4-4 3-3 3-4 0-2 2-2	Reb Off 1 0 0 0 2 0	1-4 3-4 lound Def 2 6 4 1 4 2 2	ds Tot 3 6 4 1 6 2	PF 4 1 3 0 2 0 2	TP 14 14 8 9 9	A 2 5 1 3 2 0	TO 2 4 4 1 3 1 3	Blk 0 0 0 0 2 0	Stl 6 3 0 0 0 2 0	Min 32 36 23 26 29 7
## 00 03 04 05 21 13 15 20	aro %: 2-6 33.3% ami 75 • 9-3 Player Keyanna Harris Endia Banks Shaneese Bailey Mykea Gray Ermese Hof Taylor Mason Neydja Petithomme Kelsey Marshall	* *	25.0% 100.0% Total FG-FG 6-8 5-9 2-6 3-9 3-7 1-1 3-5 3-7	3-Ptr A FG-FGA 2-2 0-2 0-3 0-0 0-0 1-1 1-4	0.0% 87.5% FT-FTA 0-0 4-8 4-4 3-3 3-4 0-2 2-2 3-3	Ret 0 0 0 0 2 0 1 2	1-4 3-4 louni Def 2 6 4 1 4 2 2 3	ds Tot 3 6 4 1 6 2 3 5	PF 4 1 3 0 2 0 2 2 2	TP 14 14 8 9 9 2 9	A 2 5 1 3 2 0 0 1	TO 2 4 4 1 3 1 3 1	Blk 0 0 0 0 0 0 0	Stl 6 3 0 0 0 2 0 1	Min 32 36 23 26 29 7 18
Mia 00 03 04 05 21 13 15 20	aro %: 26 33.3% Ff %: 57 72.4% ami 75 • 9-3 Player Keyanna Harris Endia Banks Shaneese Bailey Mykea Gray Emese Hof Taylor Mason Neydja Petithomme Kelsey Marshall Serena-Lynn Geldof	* *	25.0% 100.0% Total FG-FG 6-8 5-9 2-6 3-9 3-7 1-1 3-5	3-Ptr A FG-FGA 2-2 0-2 0-2 0-3 0-0 0-0 1-1	0.0% 87.5% FT-FTA 0-0 4-8 4-4 3-3 3-4 0-2 2-2	Ret Off 1 0 0 0 2 0 1 2	1-4 3-4 sound Def 2 6 4 1 4 2 2 3 2	25 75 ds Tot 3 6 4 1 6 2 3 5 3	PF 4 1 3 0 2 0 2	TP 14 14 8 9 9	A 2 5 1 3 2 0	TO 2 4 4 1 3 1 3	Blk 0 0 0 0 2 0	Stl 6 3 0 0 0 2 0	Min 32 36 23 26 29 7
## 00 03 04 05 21 13 15 20	370 %: 26 33.3% ami 75 • 9-3 Player Keyanna Harris Endia Banks Shaneese Balley Mykea Gray Emese Hof Taylor Mason Neydja Petithomme Kelsey Marshall Serena-Lynn Geldof Team	* *	25.0% 100.0% Total FG-FG 6-8 5-9 2-6 3-9 3-7 1-1 3-5 3-7 0-2	3-Ptr A FG-FGA 2-2 0-2 0-3 0-0 0-0 1-1 1-4 0-0	0.0% 87.5% FT-FTA 0-0 4-8 4-4 3-3 3-4 0-2 2-2 3-3 0-0	Reb Off 1 0 0 0 2 0 1 2 1	1-4 3-4 nounce Def 2 6 4 1 4 2 2 3 2 0	ds Tot 3 6 4 1 6 2 3 5 3	PF 4 1 3 0 2 0 2 2 2 2 2	TP 14 14 8 9 9 2 9 10 0	A 2 5 1 3 2 0 0 1 0	TO 2 4 4 1 3 1 3 1 1	Blk 0 0 0 0 0 0 1	Sti 6 3 0 0 0 2 0 1 2	Min 32 36 23 26 29 7 18 18
## 00 03 04 05 21 13 15 20 51	370 %: 54 33.3% mmi 75 • 9-3 Player Keyanna Harris Endia Banks Staneese Bailey Mykea Gray Ermise Hofo Neydja Petithormer Kefsey Marshall Serena-Lynn Geldof Team Totals 376 %: 51.3 33.3% 376 %: 1-3 33.3% 177 %: 16-12 33.3%	10-16 0-3 2-2	25.0% 100.0% Total FG-FG 6-8 5-9 2-6 3-9 3-7 1-1 3-5 3-7 0-2 26-5- 0.0% 100.0%	3-Ptr A FG-FGA 2-2 0-2 0-3 0-0 1-1 1-4 0-0 4 4-14 3rd: 4-11 3-5 2-6	0.0% 87.5% 0-0 4-8 4-4 0-2 2-2 3-3 0-0 19-26	Reb Off 1 0 0 0 2 0 1 2 1 1 1 8	1-4 3-4 sound Def 2 6 4 1 4 2 2 3 2	ds Tot 3 6 4 1 6 2 3 5 3 1 3 4 5 6 6	PF 4 1 3 0 2 0 2 2 2 2 2	TP 14 14 8 9 9 2 9 10 0	A 2 5 1 3 2 0 0 1 0	TO 2 4 4 1 3 1 1 1 20 54 4 4 1 4 1 1 3 1 1 1 1 1 1 1 1 1 1 1 1	Blk 0 0 0 0 0 2 0 0 1 3	Sti 6 3 0 0 0 2 0 1 1 2 14	Min 32 36 23 26 29 7 18 18 11 200 Deadba
## 00 03 04 05 21 13 15 20 51 1st Office Tech	Ji Ching J. 20 3336 Ji Ching J. 20 3376 Ji Chi	10-16 0-3 2-2 tor Tot	25.0% Total FG-FG 6-8 5-9 2-6 3-9 3-7 1-1 3-5 3-7 0-2 26-5- 0.0%	0-4 7-8 3-Ptr A FG-FGA 2-2 0-2 0-2 0-3 0-0 1-1 1-4 0-0 4 4-14 3rd: 4-13 2-6 rlos Alvarez i-None.	0.0% 87.5% FT-FTA 0-0 4-8 4-4 3-3 3-4 0-2 2-2 3-3 0-0 19-26	Reb Off 1 0 0 0 2 0 1 2 1 1 1 8	1-4 3-4 nounne Def ' 2 6 4 1 4 2 2 3 2 0 26	ds Tot 3 6 4 1 6 2 3 5 3 1 3 4 5 6 6	PF 4 1 3 0 2 2 2 2 2 2 16 3.3% 5.7%	TP 14 14 8 9 9 2 9 10 0	A 2 5 1 3 2 0 0 1 1 0 144 1 194 1 194 1	TO 2 4 4 1 3 1 1 1 20 54 4 4 1 2 2 6 7	Blk 0 0 0 0 0 0 1 3 8.1% 8.6%	Stl 6 3 0 0 0 2 0 1 2 14	Min 32 36 23 26 29 7 18 18 11
## 00 00 03 04 05 21 13 15 20 51	John J 49 333-54 John J 5 • 9-3 John	10-16 0-3 2-2 tor To s-Non	25.0% Total FG-FG 6-8 5-9 2-6 3-9 3-7 1-1 3-5 3-7 0-2 26-5 62.5% 0.0% 100.0% rres, Cae. Miam	0-4 7-8 3-Ptr A FG-FGA 2-2 0-2 0-2 0-3 0-0 1-1 1-4 0-0 4 4-14 3rd: 4-13 1-5 2-6 crios Alvarez 1-None.	0.0% 87.5% FT-FTA 0-0 4-8 4-4 3-3 3-4 0-2 2-2 3-3 0-0 19-26 30.8% 20.0% 33.3%	Reb Off 1 0 0 0 2 0 1 2 1 1 1 8	1-4 3-4 sound Def ' 2 6 4 1 4 2 2 3 2 0 26 7-12 2-3 5-6	ds Tot 3 6 4 1 6 2 3 5 3 1 34 8: 55 6 6 8:	PF 4 1 3 0 2 0 2 2 2 2 16 5.5% 5.5% In	TP 14 14 8 9 9 9 10 0 Game	A 2 5 1 3 2 0 0 1 1 0 1 4 4 1 1 1 1 1 1 1 1 1 1 1 1	TO 2 4 4 1 3 3 1 1 1 20 2nd	Blk 0 0 0 0 0 2 0 0 0 1 1 3 8.1% 8.6% (3.1%)	Stil 6 3 0 0 0 2 0 1 1 2 ER	Min 32 36 23 26 29 7 18 18 11 200 Deadba
## 00 00 03 04 05 21 13 15 20 51	JON 2.0 4 333% JON 2.0 4 335% JON 2.	10-16 0-3 2-2 tor Tot	25.0% Total FG-FG 6-8 5-9 2-66 3-9 3-7 1-1 3-5 3-7 0-2 26-5-62.5% Cabon 100.0% Trees, Ca e. Miam	0-4 7-8 3-Ptr A FG-FGA 2-2 0-2 0-2 0-3 0-0 1-1 1-4 0-0 4 4-14 3rd: 4-13 2-6 rlos Alvarez i-None.	0.0% 87.5% FT-FTA 0-0 4-8 4-4 3-3 3-4 0-2 2-2 3-3 0-0 19-26	Reb Off 1 0 0 0 2 0 1 2 1 1 1 8	1-4 3-4 nounne Def ' 2 6 4 1 4 2 2 3 2 0 26	ds Tot 3 6 4 1 6 2 3 5 3 1 34 8: 55 6 6 8:	PF 4 1 3 0 2 2 2 2 2 2 16 3.3% 5.7%	TP 14 14 8 9 9 9 10 0 Game	A 2 5 1 3 2 0 0 1 1 0 1 4 4 1 1 1 9 -0 0 7	TO 2 4 4 1 3 1 1 1 20 54 4 4 1 2 2 6 7	Blk 0 0 0 0 0 2 0 0 0 1 1 3 8.1% 8.6% (3.1%)	Stil 6 3 0 0 0 2 2 0 1 1 2 14 I R	Min 32 36 23 26 29 7 18 18 11

Bethune-Cookman v														
12/28/17 7:02 p.m	. at Wat	sco Cer	nter C	oral Ga	bles	, Fla	э.							
Bethune-Cookman	39 • 8-4													
		Total	3-Ptr			oun	ds .							
** Player		FG-FGA	FG-FGA	FT-FTA	Off	Def :	Tot	PF	TP	Α	TO	Blk	Stl	Min
11 Ashanti Hunt	f	2-4	1-2	2-4	1	3	4	2	7	2	7	0	1	28
12 Chasimmie Brown	f	3-9	0-0	1-2	1	2	3	4	7	0	1	0	2	22
22 Lyndsey Edwards	f	0-1	0-0	0-0	0	1	1	0	0	0	1	0	0	8
01 Emily Williams	g	1-5	1-4	0-0	0	0	0	1	3	4	2	0	2	28
24 Angel Golden		2-7	1-2	2-2	0	2	2	1	7	0	4	0	4	28
03 Brianna Battle		0-2	0-1	0-0	0	0	0	1	0	1	3	0	1	16
os Armani Walker		1-2	0-0	1-3	1	1	2	2	3	0	3	0	0	14
10 Briana Hardee		2-5	0-0	1-1	0	3	3	0	5	1	0	0	0	12
15 Amani Ball		0-2	0-1	0-0	0	3	3	0	0	0	0	0	0	9
21 Amaya Scott		1-3	0-0	0-2	0	3	3	2	2	0	4	0	0	16
23 Kanesha Battle		1-5	1-1	0-0	0	0	0	0	3	0	1	0	0	9
25 Jayla Powers		1-1	0-0	0-0	2	1	3	2	2	0	1	0	0	8
42 Chardanae Hamilt	on	0-1	0-0	0-0	0	0	0	0	0	0	1	0	0	2
Team					4	1	5							
Totals		14-47	4-11	7-14	9	20	29	15	39	8	28	0	10	200
3FG %: 1-3 33.3% FT %: 2-2 100.0%	0-4 0-2	0.0%	1-1 3-5	100.0% 60.0%		2-3 2-5		5.6% 5.7% 3.0%	Game	4-1 7-1	11 3	9.8% 16.4% 10.0%	R	
PT %: 2-2 100.0%					Reb		40	5.7%	Game	4-1	11 3	6.4%		eboun
PT %: 2-2 100.0% Miami 85 • 10-3		0.0% Total	3-5	60.0%		2-5 ouni	ds .	5.7%	TP	4-1 7-1	11 3	16.4%		eboun 2
PT%: 2-2 100.0% Miami 85 • 10-3 Player		0.0% Total	3-5 3-Ptr	60.0%		2-5 ouni	ds .	5.7%		4-1 7-1	11 3 14 5	16.4%	R	eboun 2
Miami 85 • 10-3 ### Player 21 Emese Hof	0-2	Total	3-5 3-Ptr FG-FGA	60.0%	Off	2-5 louni Def	ds Tot	5.7% 3.0% PF	ТР	4-1 7-1	11 3 14 5	6.4% io.0% Blk	Sti	eboun 2 Min 19
## Player 21 Emese Hof 30 Erykah Davenport	0-2	Total FG-FGA 3-4	3-5 3-Ptr FG-FGA 0-0	60.0% FT-FTA 0-0	Off 1	2-5 iouni Def	ds Tot	PF 3	TP 6	4-1 7-1	TO 1	Blk	Sti 0	eboun 2 Min 19
Miami 85 • 10-3 •• Player 21 Emese Hof 30 Erykah Davenport 31 Endia Banks	0-2 f	7otal FG-FGA 3-4 6-9	3-5 3-Ptr FG-FGA 0-0 0-0	60.0% FT-FTA 0-0 0-0	Off 1 3	Def 4	ds Tot 5	PF 3 2	TP 6 12	4-1 7-1 A 1	TO 1 5	Blk 1	Stl 0 2 1 1	Min 19 24
Miami 85 • 10-3 •• Player 21 Emese Hof 30 Erykah Davenport 31 Endia Banks 4 Shaneese Bailey	0-2 r r	Total FG-FGA 3-4 6-9 1-4	3-5 3-Ptr FG-FGA 0-0 0-0 0-2 0-2 4-6	FT-FTA 0-0 0-0 2-2	Off 1 3 2	2-5 nound Def 1 6 1 3	ds Tot 5 9 3 4	PF 3 2 1	TP 6 12 4	A 1 1 1	TO 1 5	Blk 1 0	Stl 0 2 1 1 3	Min 19 24 19 20
Miami 85 • 10-3 Player I Emese Hof Erykah Davenport Endia Banks Shaneese Bailey Mykea Gray	r r g g	Total FG-FGA 3-4 6-9 1-4 2-6	3-5 3-Ptr FG-FGA 0-0 0-0 0-2 0-2	FT-FTA 0-0 0-0 2-2 3-4	Off 1 3 2 1	2-5 round Def 4 6 1	ds Tot 5 9 3	PF 3 2 1 3	TP 6 12 4 7	A 1 1 1 3	TO 1 5 0 2	Blk 1 0 0	Stl 0 2 1 1	Min 19 24 19 20 22
Miami 85 • 10-3 Miami 85 • 10-3 Player It Emese Hof Erykah Davenport Erykah Davenport Erykah Banks Shaneese Bailey Mykea Gray Keyanna Harris Taylor Mason	r r g g g	Total FG-FGA 3-4 6-9 1-4 2-6 8-12	3-5 3-Ptr FG-FGA 0-0 0-2 0-2 4-6 0-1 0-2	60.0% FT-FTA 0-0 0-0 2-2 3-4 4-4 0-0 2-2	0ff 1 3 2 1 1 0 0	2-5 lound Def 4 6 1 3 3 5	ds Tot 5 9 3 4 4 5	PF 3 2 1 3 1 1 0	TP 6 12 4 7 24 4 4	A 1 1 1 3 3 1 3	TO 1 5 0 2 1 2 0	Blk 1 1 0 0 0 0 0 0 0	Stl 0 2 1 1 3 5	Min 19 24 19 20 22 19
Miami 85 • 10-3 Miami 85 • 10-3 Player India Banks Shales Bailey Mykea Gray Keyanna Harris Taylor Mason	r r g g g	Total FG-FGA 3-4 6-9 1-4 2-6 8-12 2-6	3-5 3-Ptr FG-FGA 0-0 0-0 0-2 0-2 4-6 0-1	FT-FTA 0-0 0-0 2-2 3-4 4-4 0-0 2-2 0-0	0ff 1 3 2 1 1 0 0	2-5 round Def 4 6 1 3 3 5 3	ds Tot 5 9 3 4 4	PF 3 2 1 3 1 1 0 0 0	TP 6 12 4 7 24 4 4 4 6	A 1 1 1 3 3 1 3 3 3	TO 1 5 0 2 1 2	Blk 1 1 0 0 0 0 0 0 0 0 0 0	Sti 0 2 1 3 5 1 2	Min 19 24 19 20 22 19 18 24
Miami 85 • 10-3 Miami 85 • 10-3 Player Player Player Player Player Finance Hof Finance H	r r g g q	Total FG-FGA 3-4 6-9 1-4 2-6 8-12 2-6 1-5 2-6 4-8	3-5 3-Ptr FG-FGA 0-0 0-0 0-2 0-2 4-6 0-1 0-2 2-4 4-8	FT-FTA 0-0 0-0 2-2 3-4 4-4 0-0 2-2 0-0 2-2	0ff 1 3 2 1 1 0 0 0	2-5 Def 4 6 1 3 3 5 3	ds Tot 5 9 3 4 4 5 3 2	PF 3 2 1 3 1 1 0 0 3	TP 6 12 4 7 24 4 4 6 14	A 1 1 1 3 3 1 3 3 3 3	TO 1 5 0 2 1 2 0 3 1	Blk 1 1 0 0 0 0 0 0 0 0 0 0 0 0 0 0 0 0 0	Sti 0 2 1 1 3 5 1 2 0	Min 19 24 19 20 22 19 18 24 21
Miami 85 • 10-3 Player Player Finese Hof Erikah Davenport Erikah Banks Shaneese Bailey Keyanna Harris To Neydja Petithomn Keysey Marshall Keyen Seyen Se	r r g g q	Total FG-FGA 3-4 6-9 1-4 2-6 8-12 2-6 1-5 2-6	3-5 3-Ptr FG-FGA 0-0 0-2 0-2 4-6 0-1 0-2 2-4	FT-FTA 0-0 0-0 2-2 3-4 4-4 0-0 2-2 0-0	0ff 1 3 2 1 1 0 0 0 1 1	2-5 Def 4 6 1 3 3 5 3 2 0	ds Tot 5 9 3 4 4 5 3 2 1	PF 3 2 1 3 1 1 0 0 0	TP 6 12 4 7 24 4 4 4 6	A 1 1 1 3 3 1 3 3 3	TO 1 5 0 2 1 2 0 3 1 0	Blk 1 1 0 0 0 0 0 0 0 0 0 0	Sti 0 2 1 3 5 1 2	Min 19 24 19 20 22 19 18 24 21
Miami 85 • 10-3 Miami 85 • 10-3 Player I Emese Hof I	r r g g q	Total FG-FGA 3-4 6-9 1-4 2-6 8-12 2-6 1-5 2-6 4-8 2-4	3-5 3-Ptr FG-FGA 0-0 0-0 0-2 4-6 0-1 0-2 2-4 4-8 0-0	60.0% FT-FTA 0-0 0-0 2-2 3-4 4-4 0-0 2-2 0-0 2-2 0-0	Off 1 3 2 1 1 0 0 0 1 1 1	2-5 louni Def 4 6 1 3 3 5 3 2 0 2	ds Tot 5 9 3 4 4 5 3 2 1 3 2	PF 3 2 1 3 1 1 0 0 3 3 3	TP 6 12 4 7 24 4 4 6 14 4	A 1 1 1 1 3 3 1 3 3 0	TO 1 5 0 2 1 2 0 3 1 0 1	Bik 1 1 1 0 0 0 0 0 0 0 0 0 0 0 0 0 0 0 0	Stil 0 2 1 1 3 5 1 2 0 2	Min 19 24 19 20 22 19 18 24 21
Miami 85 • 10-3 Player Player Finese Hof Erikah Davenport Erikah Banks Shaneese Bailey Keyanna Harris To Neydja Petithomn Keysey Marshall Keyen Seyen Se	r r g g q	Total FG-FGA 3-4 6-9 1-4 2-6 8-12 2-6 1-5 2-6 4-8 2-4	3-5 3-Ptr FG-FGA 0-0 0-0 0-2 0-2 4-6 0-1 0-2 2-4 4-8	60.0% FT-FTA 0-0 0-0 2-2 3-4 4-4 0-0 2-2 0-0 2-2 0-0	Off 1 3 2 1 1 0 0 0 1 1 1	2-5 louni Def 4 6 1 3 3 5 3 2 0 2	ds Tot 5 9 3 4 4 5 3 2 1	PF 3 2 1 3 1 1 0 0 3 3 3	TP 6 12 4 7 24 4 4 6 14 4	A 1 1 1 3 3 1 3 3 3 3	TO 1 5 0 2 1 2 0 3 1 0	Bik 1 1 1 0 0 0 0 0 0 0 0 0 0 0 0 0 0 0 0	Sti 0 2 1 1 3 5 1 2 0	Min 19 24 19 20 22 19 18 24 21
Mami 85 • 10-3 ** Player 21 Ernese Hof 20 Erykah Davenport 21 Ernese Hof 20 Erykah Davenport 20 Endla Banks 30 Shaneses Bailey 50 Mykea Gray 50 Keyanna Harris 21 Taylor Mason 21 Taylor Mason 21 Taylor Mason 22 Kelesy Marshall 23 Taylor Mason 26 Keyanna Harris 27 Espena-Lynn Geld Team 70 Totals 21 14 1-50 1-50 1-50 1-50 1-50 1-50 1-50 1-50	0-2 f f g g g q the control of	Total FG-FGA 3-4 6-9 1-4 2-6 8-12 2-6 1-5 2-6 4-8 2-4 31-64 37.5% 33.3% 100.0%	3-5 3-Ptr FG-FGA 0-0 0-0 0-2 0-2 4-6 0-1 0-2 2-4 4-8 0-0 10-25 3rd: 7-11 2-7 4-6 -4-6 -4-6 -4-6 -5-1 -6-6 -6-7 -7-7	FT-FTA 0-0 0-0 2-2 3-4 4-4 0-0 2-2 0-0 2-2 0-0	Off 1 3 2 1 1 0 0 0 1 1 1 1	2-5 louni Def 4 6 1 3 3 5 3 2 0 2	ds Tot 5 9 3 4 4 5 3 2 1 3 2 41	PF 3 2 1 3 1 1 0 0 3 3 3	TP 6 12 4 7 24 4 6 14 4 85	A 1 1 1 1 3 3 1 3 3 0	TO 1 5 0 2 1 2 0 3 1 1 16 64 4 4 65 4 66 4 4 6 6 6 6 6 6 6 6 6 6	Bik 1 1 1 0 0 0 0 0 0 0 0 0 0 0 0 0 0 0 0	Sti 0 2 1 1 3 5 1 2 0 2 17	Min 19 24 19 20 22 19 18 24 21 14
Miami 85 • 10-3 Ji Piayer Ise Finese Hof Erykah Davenport Shanesse Balley Keyanna Harris Keyanna H	0-2 f f g g g o	Total FG-FGA 3-4 6-9 1-4 2-6 8-12 2-6 1-5 2-6 4-8 2-4 31-64 37.5% 33.3% 100.0%	3-5 3-Ptr FG-FGA 0-0 0-0 0-2 4-6 0-1 0-2 2-4 4-8 0-0 10-25 3rd: ?-11 2-4 4-5 10-25	FT-FTA 0-0 0-0 2-2 3-4 4-4 0-0 2-2 0-0 2-2 0-0 13-14 41.2%	Off 1 3 2 1 1 0 0 0 1 1 1 1	2-5 100uni 1	ds Tot 5 9 3 4 4 5 3 2 1 3 2 41	PF 3 2 1 3 1 1 1 0 0 3 3 3 177 2.9%	TP 6 12 4 7 7 24 4 6 11 4 4 85 Games	A 1 1 1 3 3 3 1 3 3 3 0 1 19 10-10-113-1	TO 1 5 0 2 1 2 0 3 1 1 0 1 1 6 64 4 9	Bik 1 1 0 0 0 0 0 0 0 3 5 5 88.4% 60.0%	Stil 0 2 1 1 3 5 1 2 0 2 2 17	Min 19 24 19 20 22 19 18 24 21 14
Miami 85 • 10-3 Miami 85 • 10-3 Player 21 Ernese Hof 21 Ernese Hof 22 Ernese Hof 23 Errykah Davenport 24 Ernese Hof 25 Ernese Hof 26 Ernese Hof 27 Ernese Hof 27 Ernese Hof 28 Ernese	0-2 f f g g g o	Total FG-FGA 3-4 6-9 1-4 2-6 8-12 2-6 1-5 2-6 4-8 2-4 31-64 37.5% 33.3% 100.0%	3-5 3-Ptr FG-FGA 0-0 0-0 0-2 0-2 4-6 0-1 0-2 2-4 4-8 0-0 10-25 3rd: 7-11 2-7 4-hroeder ii-None.	FT-FTA 0-0 0-0 2-2 3-4 4-4 0-0 2-2 0-0 2-2 0-0	Off 1 3 2 1 1 0 0 0 1 1 1 1	2-5 100uni 1	ds Tot 5 9 3 4 4 5 3 2 1 3 2 41	PF 3 2 1 3 1 1 0 0 3 3 3 177 22.9%	TP 6 12 4 7 7 24 4 4 6 14 4 85 Games	A 1 1 1 3 3 1 3 3 3 3 0 0 19 19 10-13-13-1	TO 1 5 0 2 1 2 0 3 1 1 16 64 4 4 65 4 66 4 4 6 6 6 6 6 6 6 6 6 6	BIK 1 1 0 0 0 0 0 0 0 3 3 5 5 Fa	Stil 0 2 1 1 3 5 1 2 0 2 17 R	Min 19 24 19 20 22 19 18 24 21 14

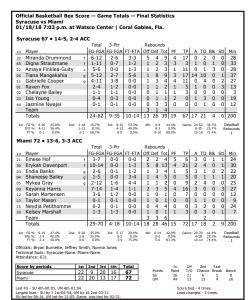
	4/15 Duke vs Miami /31/17 12:32 p.m. a		itsco Ce	enter	Coral G	able	s, F	la.							
#1	4/15 Duke 48 • 11-	3, 0-	1 ACC												
			Total	3-Ptr			oun								
22	Player			FG-FGA						TP		TO			Min
05	Leaonna Odom	f	5-10	0-0	2-2	3	4	7	1	12	0	3	1	1	35
35	Erin Mathias	f	2-6	0-0	1-2	2	5	7	3	5	2	5	0	0	30
02	Haley Gorecki	9	7-15	2-5	0-2	0	3	3	1	16	3	2	0	1	37
04	Lexie Brown	9	3-12	1-5	3-4	0	3	3	3	10	1	9	1	8	36
23	Rebecca Greenwell	9	2-8	0-5	0-0	0	6	6	3	4	1	0	0	3	32
14	Faith Suggs		0-0	0-0	0-0	1	0	1	0	0	0	1	0	0	4
21	Bego Faz Davalos		0-1	0-0	0-0	0	0	0	2	0	1	0	0	0	8
25	Jade Williams		0-2	0-0	0-0	1	1	2	3	0	0	1	1	0	8
32	Jayda Adams		0-1	0-1	1-2	0	0	0	0	1	0	0	0	0	10
	Team Totals		19-55	3-16	7-12	12	23	6	16	48	8	22	3	13	200
	- FG %: 7-15 46.7% 2nd 3FG %: 0-2 0.0% FT %: 0-2 0.0%	3-12 2-4 5-6	25.0% 50.0% 83.3%	3rd: 5-14 0-5 1-2	35.7% 0.0% 50.0%	4th:	4-14 1-5 1-2	- 2	8.6% 0.0% 0.0%	Game	: 19- 3-1 7-1	55 3 6 1	4.5% 8.8% 8.3%		
	3FG %: 0-2 0.0%	2-4 5-6	50.0%	0-5	0.0%		1-5	5	0.0%	Game	3-1	55 3 6 1	8.8%		eboun
Mia	3FG %: 0-2 0.0% FT %: 0-2 0.0%	2-4 5-6	50.0% 83.3% Total	0-5 1-2	50.0%	Ret	1-5 1-2 00un	ds .	0.0%	TP	3-1 7-1	55 3 6 1	8.8% 8.3%	StI	eboun 1,1
Mia	3FG %: 0-2 0.0% FT %: 0-2 0.0% ami 51 • 11-3, 1-0 A	2-4 5-6	Total FG-FGA 2-3	0-5 1-2 3-Ptr	50.0%	Ret	1-5 1-2 00un	ds .	0.0%		3-1 7-1	55 3 6 1 2 5	8.8% 8.3% Blk 1	R	eboun 1,1 Min
Mia	369 %: 0-2 0.0% FT %: 0-2 0.0% ami 51 ● 11-3, 1-0 A Player Ernese Hof Erykah Davenport	2-4 5-6	Total FG-FGA 2-3 5-9	3-Ptr FG-FGA 0-0 0-0	6.0% 50.0% FT-FTA 0-0 3-4	Ret Off 2	1-5 1-2 00un Def 4	ds Tot 6	PF 4 1	TP 4 13	A 0 2	55 3 6 1 2 5	8.8% 8.3% Blk 1 2	Stl 3	Min 23
## 21 30 03	3FG %: 0-2 0.0% FT %: 0-2 0.0% ami 51 ● 11-3, 1-0 A Player Ernese Hof Erykah Davenport Endia Banks	2-4 5-6 ACC	Total FG-FGA 2-3 5-9 2-6	3-Ptr FG-FGA 0-0 0-0 0-0	0.0% 50.0% FT-FTA 0-0 3-4 2-2	Ret Off 2 3	1-5 1-2 00un Def 4 11	ds Tot 6 14 3	PF 4 1 1	TP 4 13 6	A 0 2 4	TO 1 7	8.8% 8.3% Blk 1 2 0	Stl 3 0 3	Min 23 34 26
## 21 30 03 04	360 %: 0-2 0.0% Ff %: 0-2 0.0% ami 51 ● 11-3, 1-0 A Player Emese Hof Erykah Davenport Endia Banks Shaneese Bailey	2-4 5-6 ACC	Total FG-FGA 2-3 5-9 2-6 6-11	3-Ptr FG-FGA 0-0 0-0 0-0 0-2	0.0% 50.0% FT-FTA 0-0 3-4 2-2 1-2	Ret Off 2 3 1	1-5 1-2 00un Def 4 11 2	ds Tot 6 14 3 2	PF 4 1 1 1 1	TP 4 13 6 13	A 0 2 4 0	TO 1 7 3	8.8% 8.3% Blk 1 2 0 0	Stl 3 0 3 0	Min 23 34 26 31
## 21 30 03 04 05	360 %: 0-2 0.0% Ff %: 0-2 0.0% ami 51 ◆ 11-3, 1-0 A Player Emese Hof Erykah Davenport Endia Banks Shaneese Bailey Mykea Gray	2-4 5-6 ACC	Total FG-FGA 2-3 5-9 2-6 6-11 2-11	3-Ptr FG-FGA 0-0 0-0 0-0 0-2 1-7	0.0% 50.0% FT-FTA 0-0 3-4 2-2 1-2 2-2	Ret Off 2 3 1 0	00un Def 4 11 2 2	ds Tot 6 14 3 2	PF 4 1 1 1 2	TP 4 13 6 13 7	A 0 2 4 0 0	TO 1 7 3 2	8.8% 8.3% Blk 1 2 0 0	Stl 3 0 3 0 2	Min 23 34 26 31
## 21 30 03 04 05	3FG %: 0-2 0.0% FT %: 0-2 0.0% ami 51 ● 11-3, 1-0 A Player Emese Hof Erykah Davenport Endia Banks Shaneese Bailey Mykea Gray Keyanna Harris	2:4 5:6 ACC	Total FG-FGA 2-3 5-9 2-6 6-11 2-11 1-3	3-Ptr FG-FGA 0-0 0-0 0-0 0-2 1-7 0-1	0.0% 50.0% FT-FTA 0-0 3-4 2-2 1-2 2-2 1-2	Ret Off 2 3 1 0 1 3	00un Def 4 11 2 2 0 3	ds Tot 6 14 3 2 1 6	PF 4 1 1 1 2 3	TP 4 13 6 13 7 3	A 0 2 4 0 0 2	TO 1 1 7 3 2 2 2	8.8% 8.3% Blk 1 2 0 0 0	Stl 3 0 3 0 2 2	Min 23 34 26 31 19 26
## 21 30 03 04 05 00	360 %: 0-2 0.0% Ff %: 0-2 0.0% ami 51 ● 11-3, 1-0 A Player Emese Hof Erykah Davenport Endia Banks Shaneese Bailey Mykea Gray Keyanna Harris Sarah Mortensen	2:4 5:6 ACC	Total FG-FGA 2-3 5-9 2-6 6-11 2-11 1-3 0-0	3-Ptr FG-FGA 0-0 0-0 0-0 0-2 1-7 0-1 0-0	0.0% 50.0% FT-FTA 0-0 3-4 2-2 1-2 2-2 1-2 0-0	Ret Off 2 3 1 0 1 3 0	1-5 1-2 0oun Def 4 11 2 2 0 3	ds Tot 6 14 3 2 1 6	PF 4 1 1 1 2 3 0	TP 4 13 6 13 7 3 0	A 0 2 4 0 0 2 0	TO 1 1 7 3 2 2 0	8.8% 8.3% Blk 1 2 0 0 0	Stl 3 0 3 0 2 2 0	Min 23 34 26 31 19 26 3
## 21 30 03 04 05 00 12	360 %: 0-2 0.0% Ff %: 0-2 0.0% ami 51 • 11-3, 1-0 A Player Emese Hof Erykah Davenport Endia Banks Shaneese Bailey Mykea Gray Keyanna Harris Sarah Mortensen Taylor Mason	2:4 5:6 ACC	50.0% 83.3% Total FG-FGA 2-3 5-9 2-6 6-11 2-11 1-3 0-0 0-0	3-Ptr FG-FGA 0-0 0-0 0-2 1-7 0-1 0-0	0.0% 50.0% FT-FTA 0-0 3-4 2-2 1-2 2-2 1-2 0-0 0-0	Ret Off 2 3 1 0 1 3 0 0	1-5 1-2 00un Def 4 11 2 2 0 3 0	ds Tot 6 14 3 2 1 6 0	PF 4 1 1 1 2 3 0 2	TP 4 13 6 13 7 3 0 0	A 0 2 4 0 0 2 0 0	TO 1 1 7 3 2 2 0 1	8.8% 8.3% Blk 1 2 0 0 0 0 0	Stl 3 0 3 0 2 2 0 0	Min 23 34 26 31 19 26 3 8
Mia 21 30 03 04 05 00 12 13	3FG %: 0-2 0.0% Ff %: 0-2 0.0% ami 51 • 11-3, 1-0 A Player Emese Hof Erykah Davenport Endia Banks Shaneese Bailey Mykea Gray Keyanna Harris Sarah Mortensen Taylor Mason	2:4 5:6 ACC	50.0% 83.3% Total FG-FGA 2-3 5-9 2-6 6-11 2-11 1-3 0-0 0-0 2-6	3-Ptr FG-FGA 0-0 0-0 0-0 0-2 1-7 0-1 0-0 1-5	0.0% 50.0% FT-FTA 0-0 3-4 2-2 1-2 2-2 1-2 0-0 0-0	Ret Off 2 3 1 0 1 3 0 0 0	1-5 1-2 00un Def 4 11 2 2 0 3 0 0	ds Tot 6 14 3 2 1 6 0 0	PF 4 1 1 1 2 3 0 2 1	TP 4 13 6 13 7 3 0 0 5	A 0 2 4 0 0 2 0 0 3	TO 1 1 7 3 2 2 0 1 3	Blk 1 2 0 0 0 0 0 0	Stl 3 0 3 0 2 2 0 0 1	Min 23 34 26 31 19 26 3 8
## 21 30 03 04 05 00 12 13	3FG %: 0-2 0.0% ami 51 e 11-3, 1-0 A Player Ernese Hof Erykah Davenport Endla Banks Shaneese Bailey Mykea Gray Keyanna Harris Sarah Mortensen Taylor Mason Neydja Petithomme Kelsey Marshall	2:4 5:6 ACC	50.0% 83.3% Total FG-FGA 2-3 5-9 2-6 6-11 2-11 1-3 0-0 0-0	3-Ptr FG-FGA 0-0 0-0 0-2 1-7 0-1 0-0	0.0% 50.0% FT-FTA 0-0 3-4 2-2 1-2 2-2 1-2 0-0 0-0	Ret Off 2 3 1 0 1 3 0 0 0 0	1-5 1-2 00un Def 4 11 2 2 0 3 0 0 0 2	ds Tot 6 14 3 2 1 6 0 0 0	PF 4 1 1 1 2 3 0 2	TP 4 13 6 13 7 3 0 0	A 0 2 4 0 0 2 0 0	TO 1 1 7 3 2 2 0 1 3 0	8.8% 8.3% Blk 1 2 0 0 0 0 0	Stl 3 0 3 0 2 2 0 0	Min 23 34 26 31 19 26 3 8
## 21 30 03 04 05 00 12 13	3FG %: 0-2 0.0% Ff %: 0-2 0.0% ami 51 • 11-3, 1-0 A Player Emese Hof Erykah Davenport Endia Banks Shaneese Bailey Mykea Gray Keyanna Harris Sarah Mortensen Taylor Mason	2:4 5:6 ACC	50.0% 83.3% Total FG-FGA 2-3 5-9 2-6 6-11 2-11 1-3 0-0 0-0 2-6	3-Ptr FG-FGA 0-0 0-0 0-0 0-2 1-7 0-1 0-0 1-5	0.0% 50.0% FT-FTA 0-0 3-4 2-2 1-2 2-2 1-2 0-0 0-0	Ret Off 2 3 1 0 1 3 0 0 0	1-5 1-2 00un Def 4 11 2 2 0 3 0 0	ds Tot 6 14 3 2 1 6 0 0	PF 4 1 1 1 2 3 0 2 1 1	TP 4 13 6 13 7 3 0 0 5	A 0 2 4 0 0 2 0 0 0 0 0	TO 1 1 7 3 2 2 0 1 3	Blk 1 2 0 0 0 0 0 0	Stl 3 0 3 0 2 2 0 0 1	Min 23 34 26 31 19 26 3 8 17 13
Mia ## 21 30 03 04 05 00 12 13 15 20 1st	3FG %: 0-2 0.0% Ff %: 0-2 0.0% ami 51 • 11-3, 1-0 A Player Emese Hof Erykah Davenport Endia Banks Shaneese Bailey Mykea Gray Keyanna Harris Sarah Mortensen Taylor Mason Neydia Petithomme Kelsey Marshall Totals	2-4 5-6 ACC f f q q g g	50.% 83.3% Total FG-FGA 2-3 5-9 2-6 6-11 2-11 1-3 0-0 0-0 2-6 0-4 20-53 43.8% 20.0% 0.0% oith, Dan Oith,	3-Ptr FG-FGA 0-0 0-0 0-0 0-2 1-7 0-1 0-0 0-0 1-5 0-4 2-19 3rd: 6-12 1-5 2-2 Outlaw	0.0% 50.0% FT-FTA 0-0 3-4 2-2 1-2 2-2 1-2 0-0 0-0 0-0 9-12	Ret Off 2 3 1 0 0 1 3 0 0 0 0 0 0 1 1 0	1-5 1-2 00un Def 4 11 2 2 0 3 0 0 0 0 2 3	ds Tot 6 14 3 2 1 6 0 0 0 2 3 3 7	PF 4 1 1 1 2 3 0 2 1 1	TP 4 13 6 13 7 3 0 0 5 0 51	A 0 2 4 0 0 2 0 0 0 11	TO 1 1 7 7 3 2 2 0 1 3 0 0 1 21 21 553 3 9 1 1	Blk 1 2 0 0 0 0 0 0 0 0	Stl 3 0 3 0 2 2 0 0 0 1 1 0 0	Min 23 34 26 31 19 26 3 8 17 13 200 0eadbir
## 21 30 03 04 05 00 12 13 15 20 Office Tech	Seque 0.3 0.5% min 51 × 11-3, 1-0 A Blaver Eriyah Davenport. Eriyah Davenport Eriyah Davenport Eriyah Davenport Erida Banks Shaneese Balley Mykea Gray Keyama Harrien Taylor Mason Nevdia Petithorme Kelsey Marshall Totals Totals 10 0.5% 10	2-4 5-6 ICC f f q q g g g	50.0% 83.3% Total FG-FGA 2-3 5-9 2-6 6-11 2-11 1-3 0-0 0-0 2-6 0-4 20-53 43.8% 20.0% 0.0% 0.0% 0.0% 0.0% 0.0% 0.0% 0.	3-Ptr FG-FGA 0-0 0-0 0-0 0-2 1-7 0-1 0-0 0-0 1-5 0-4 2-19 3rd: 6-12 2-2 Dutlaw se.	0.0% \$0.0% \$0.0% 0-0 3-4 2-2 1-2 2-2 1-2 0-0 0-0 0-0 9-12 \$50.0% 100.0%	Ret Off 2 3 1 0 0 1 3 0 0 0 0 0 0 1 1 0	1-5 1-2 2 2 0 3 0 0 0 2 3 27	ds Tot 6 14 3 2 1 6 0 0 0 2 3 3 7	PF 4 1 1 1 2 3 0 0 2 1 1 1 1 1 1 1 1 1 1 1 1 1 1 1 1 1	TP 4 13 6 13 7 3 0 0 5 5 0	A 0 2 4 0 0 2 0 0 0 11 11	TO 1 1 7 3 2 2 0 0 1 3 0 1 21 533 39 1 7 7	8.8% 8.3% Blk 1 2 0 0 0 0 0 0 0 0 0 7.7%	Stl 3 0 3 0 2 2 0 0 1 1 0 1 1 1	Min 23 34 26 31 19 26 3 8 17 13
## 21 30 03 04 05 00 12 13 15 20 Office Tech Atte	350% o 2 0.5% mmi 51 - 11-3, 1-0 Å mmi 51 - 11-3, 1-0 Å Player Ermese Hof Errykah Davenport Errykah Davenport Errykah Davenport Errykah Davenport Errykah Mortensen Taylor Mason Nevdis Petithornne Taylor Mason Nevdis Petithornne Taylor Mason Totals Team Totals	2-4 5-6 ICC f f q q g g g	50.% 83.3% Total FG-FGA 2-3 5-9 2-6 6-11 2-11 1-3 0-0 0-0 2-6 0-4 20-53 43.8% 20.0% 0.0% oith, Dan Oith,	3-Ptr FG-FGA 0-0 0-0 0-0 0-2 1-7 0-1 0-0 0-0 1-5 0-4 2-19 3rd: 6-12 2-2 Dutlaw se.	0.0% 50.0% 0-0 3-4 2-2 1-2 2-2 1-2 0-0 0-0 0-0 9-12	Ret Off 2 3 1 0 0 1 3 0 0 0 0 0 0 1 1 0	1-5 1-2 2 2 0 3 0 0 0 2 3 27	ds Tot 6 14 3 2 1 6 0 0 0 2 3 3 3 7	PF 4 1 1 1 2 3 0 0 2 1 1 1 16 33.3%	TP 4 13 6 13 7 3 0 0 5 0 51 Game	A 0 2 4 0 0 0 2 0 0 0 3 0 11	TO 1 1 7 7 3 2 2 0 1 3 0 0 1 21 21 553 3 9 1 1	8.8% 8.3% Blk 1 2 0 0 0 0 0 0 0 0 0 0 0 0 0 0 0 0 0 0	Stl 3 0 3 0 2 2 0 0 1 1 0 1 1 1 R	Min 23 344 266 31 199 266 3 8 177 13 2000

Mia	icial Basketball Box ami vs #2/2 Notre D /04/18 7:00 p.m. at	ame							cs						
Mi	ami 76 • 11-4, 1-1 A	cc													
			Total	3-Ptr			boun								.
22	Player			FG-FGA			Def		PF	TP			Blk		
21	Emese Hof	f	6-14	0-0	2-4 0-0	1 2	5	6	2	14 24	0	5	0	3	33 23
30	Erykah Davenport Endia Banks	f	4-8	0-0	0-0	1	5	6	3	24	6	6	0	2	31
03	Shaneese Bailey	9	4-8	0-2	5-6	3	5	8	5	13	4	2	0	0	35
05	Mykea Gray	9	2-7	1-3	2-2	0	1	1	1	7	2	2	0	0	20
00	Kevanna Harris	9	1-2	0-1	0-0	0	5	5	1	2	0	2	0	0	19
13	Taylor Mason		0-0	0-0	0-0	1	0	1	0	0	0	1	0	0	6
15	Nevdia Petithomme		2-5	2-4	0-0	1	2	3	1	6	0	2	0	0	18
20	Kelsev Marshall		1-4	0-1	0-0	0	3	3	1	2	2	0	0	2	15
20	Team		1-7	0.1	0.0	2	3	5	1	-	-			-	13
_	Totals	_	32-68	3-11	9-12	11	31	42	18	76	16	21	2	8	200
			132 00	,						, 01			-	-	
1st	- FG %: 10-19 52.6% 2nd: 3FG %: 0-1 0.0% FT %: 2-3 66.7%	6-13 1-3 1-1	46.2% 33.3% 100.0%	3rd: 9-19 1-4 0-0	47.4% 25.0% 0.0%	4th:	7-17 1-3 6-8	33	1.2% 3.3% 5.0%	Gam	32- 3-1 9-1	11 2	17.1% 27.3% 75.0%		Deadball bebounds 2
#2	/2 Notre Dame 83 •	14-	1. 3-0 A	ACC											
			Total	3-Ptr											
	DI.						boun								
			FG-FGA	FG-FGA	FT-FTA				PF	тр	Α	то	Blk	SH	Min
23	Player lessica Shenard	f	FG-FGA 4-10	FG-FGA	FT-FTA		Def 5		PF 3	TP	A 1	TO 4	Blk 3	Sti 0	Min 28
	Jessica Shepard Kathryn Westbeld	f				Off	Def	Tot							
23	Jessica Shepard		4-10	0-0	4-5	Off 1	Def 5	Tot 6	3	12	1	4	3	0	28
23 33	Jessica Shepard Kathryn Westbeld	f	4-10 5-10	0-0 0-2	4-5 0-0	Off 1	Def 5 2	Tot 6 3	3 4	12 10	1	4	3	0	28 31
23 33 03	Jessica Shepard Kathryn Westbeld Marina Mabrey	f g	4-10 5-10 7-14	0-0 0-2 3-8	4-5 0-0 4-4	Off 1 1 0	Def 5 2 4	Tot 6 3 4	3 4 2	12 10 21	1 3 7	4 1 4	3 0 0	0 2 1	28 31 40-
23 33 03 05	Jessica Shepard Kathryn Westbeld Marina Mabrey Jackie Young	f g	4-10 5-10 7-14 5-10	0-0 0-2 3-8 0-1	4-5 0-0 4-4 1-2	Off 1 1 0 2	Def 5 2 4 5	Tot 6 3 4 7	3 4 2 0	12 10 21 11	1 3 7 5	4 1 4 3	0 0 0	0 2 1 3	28 31 40- 38
23 33 03 05 24	Jessica Shepard Kathryn Westbeld Marina Mabrey Jackie Young Arike Oqunbowale Kaitlin Cole Kristina Nelson	f g	4-10 5-10 7-14 5-10 4-17 0-0 2-4	0-0 0-2 3-8 0-1 0-1	4-5 0-0 4-4 1-2 12-13	Off 1 1 0 2 2 2 0	Def 5 2 4 5 4 0 2	Tot 6 3 4 7 6 0 3	3 4 2 0 3 0	12 10 21 11 20 0 4	1 3 7 5 4 0 2	4 1 4 3 3 0 1	3 0 0 0 0 0	0 2 1 3 2 0 1	28 31 40- 38 37
23 33 03 05 24 02	Jessica Shepard Kathryn Westbeld Marina Mabrey Jackie Young Arike Oqunbowale Kaitlin Cole	f g	4-10 5-10 7-14 5-10 4-17 0-0	0-0 0-2 3-8 0-1 0-1 0-0	4-5 0-0 4-4 1-2 12-13 0-0	Off 1 1 0 2 2 2	Def 5 2 4 5 4	Tot 6 3 4 7 6	3 4 2 0 3 0	12 10 21 11 20 0	1 3 7 5 4 0	4 1 4 3 3 0	3 0 0 0 0	0 2 1 3 2	28 31 40- 38 37 0+
23 33 03 05 24 02 21	Jessica Shepard Kathryn Westbeld Marina Mabrey Jackie Young Arike Oqunbowale Kaitlin Cole Kristina Nelson Danielle Patterson Team	f g	4-10 5-10 7-14 5-10 4-17 0-0 2-4 2-4	0-0 0-2 3-8 0-1 0-1 0-0 0-0	4-5 0-0 4-4 1-2 12-13 0-0 0-0 1-2	Off 1 1 0 2 2 2 0 1 3	Def 5 2 4 5 4 0 2 2	Tot 6 3 4 7 6 0 3 5 4	3 4 2 0 3 0 0	12 10 21 11 20 0 4 5	1 3 7 5 4 0 2	4 1 4 3 3 0 1 0	3 0 0 0 0 0 0	0 2 1 3 2 0 1	28 31 40- 38 37 0+ 12 14
23 33 03 05 24 02 21	Jessica Shepard Kathryn Westbeld Marina Mabrey Jackie Young Arike Ogunbowale Kaitlin Cole Kristina Nelson Danielle Patterson	f g	4-10 5-10 7-14 5-10 4-17 0-0 2-4	0-0 0-2 3-8 0-1 0-1 0-0 0-0	4-5 0-0 4-4 1-2 12-13 0-0 0-0	Off 1 1 0 2 2 0 1 3	Def 5 2 4 5 4 0 2	Tot 6 3 4 7 6 0 3 5	3 4 2 0 3 0	12 10 21 11 20 0 4	1 3 7 5 4 0 2	4 1 4 3 3 0 1	3 0 0 0 0 0	0 2 1 3 2 0 1	28 31 40- 38 37 0+ 12 14
23 33 03 05 24 02 21 32	Jessica Shepard Kathryn Westbeld Marina Mabrey Jackie Young Arike Oqunbowale Kaitlin Cole Kristina Nelson Danielle Patterson Team Totals	f g	4-10 5-10 7-14 5-10 4-17 0-0 2-4 2-4	0-0 0-2 3-8 0-1 0-1 0-0 0-0	4-5 0-0 4-4 1-2 12-13 0-0 0-0 1-2	Off 1 1 0 2 2 0 1 3 2 12	Def 5 2 4 5 4 0 2 2	Tot 6 3 4 7 6 0 3 5 4 38	3 4 2 0 3 0 0	12 10 21 11 20 0 4 5	1 3 7 5 4 0 2	4 1 4 3 3 0 1 0	3 0 0 0 0 0 0	0 2 1 3 2 0 1 0	28 31 40- 38 37 0+ 12 14
23 33 03 05 24 02 21 32 1st	Jessica Shepard Kathryn Westbeld Marina Mabrey Jackie Young Arike Oqunbowale Kaitlin Cole Kristina Nelson Danielle Patterson Team Totals -FG %: 5-15 33.3% 2nd: 376 %: 1.4 25.0% 2nd:	9-22 1-1 3-5	4-10 5-10 7-14 5-10 4-17 0-0 2-4 2-4 29-69 40.9% 60.0% s, Fatou C	0-0 0-2 3-8 0-1 0-1 0-0 0-0 3-12 3rd: 6-17 1-7 2-2	4-5 0-0 4-4 1-2 12-13 0-0 0-0 1-2 22-26	Off 1 1 0 2 2 0 1 3 2 12	Def 5 2 4 5 4 0 2 2 2 2 26	Tot 6 3 4 7 6 0 3 5 4 38	3 4 2 0 3 0 0 0	12 10 21 11 20 0 4 5	1 3 7 5 4 0 2 0	4 1 4 3 3 0 1 0	3 0 0 0 0 0 0 0 3	0 2 1 3 2 0 1 0	28 31 40- 38 37 0+ 12 14 200 Deadball ebounds
23 33 03 05 24 02 21 32 05 1st	Jessica Shepard Kathryn Westbeld Marina Mabrey Jackie Young Arike Oqunbowale Kaitlin Cole Kristina Nelson Danielle Patterson Team Totals Totals Totals Totals Jed 2 50% This 1-4 250% This 1-6 250% This 1-8 1-8 1-8 1-8 1-8 1-8 1-8 1-8 1-8 1-8	9-22 1-1 3-5 Morri 2/2 No	4-10 5-10 7-14 5-10 4-17 0-0 2-4 2-4 29-69 40.9% 60.0% s, Fatou C	0-0 0-2 3-8 0-1 0-1 0-0 0-0 0-0 3-12 3rd: 6-17 2-2 2: Cissoko-St 1-None.	4-5 0-0 4-4 1-2 12-13 0-0 0-0 1-2 22-26 35.3% 14.3% 100.0% ephens	Off 1 1 0 2 2 0 1 3 2 12	Def 5 2 4 5 4 0 2 2 2 2 26 9-15 0-0	Tot 6 3 4 7 6 0 3 5 4 38 38	3 4 2 0 3 0 0 0 0 0 12 12 12 10 19 19 19 19 19 19 19 19 19 19 19 19 19	12 10 21 11 20 0 4 5	1 3 7 5 4 0 2 0 2 0	4 1 4 3 3 0 1 0 16	3 0 0 0 0 0 0 0 0 0 3 82.0%	0 2 1 3 2 0 1 0	28 31 40- 38 37 0+ 12 14 200 Deadball lebounds
23 33 03 05 24 02 21 32 05 1st	Jessica Shepard Kathryn Westheld Marina Mabrey Jackie Young Arike Ogunbowale Kaitlin Cole Kristina Nelson Danielle Patterson Team Totals 76 %: 5-15 33.3% 2nd: 375 %: 1-4 25.0% 375 %: 1-4 25.0% 375 %: 1-8 35.0%	9-22 1-1 3-5 Morri 2/2 No	4-10 5-10 7-14 5-10 4-17 0-0 2-4 2-4 29-69 40.9% 100.0% 60.0% 50.0% 50.0% 50.0% 100.0%	0-0 0-2 3-8 0-1 0-1 0-0 0-0 0-0 3-12 3rd: 6-17 2-2 2: issoko-St-None.	4-5 0-0 4-4 1-2 12-13 0-0 0-0 1-2 22-26 22-26 100.0% ephens	Off 1 1 0 2 2 0 1 3 2 12	Def 5 2 4 5 5 4 0 0 2 2 2 2 2 6 0 10 - 1	Tot 6 3 4 7 6 0 3 5 4 38 38	3 4 2 0 3 0 0 0 0 0 12	12 10 21 11 20 0 4 5	1 3 7 5 4 0 2 0	4 1 4 3 3 0 1 0 16 69 12 226 8	3 0 0 0 0 0 0 0 0 0 0 3 3 12.0% 15.0% 14.6%	0 2 1 3 2 0 1 0 9	28 31 40- 38 37 0+ 12 14 200 Deadball lebounds
23 33 03 05 24 02 21 32 Office Teck Atte	Jessica Shepard Kathryn Westheld Marina Mabrey Jackie Young Arike Ogunbowale Kaitlin Cole Kristina Nelson Danielle Patterson Team Totals 76 %: 5-15 33.3% 2nd: 375 %: 1-4 25.0% 375 %: 1-4 25.0% 375 %: 1-8 35.0%	9-22 1-1 3-5 Morri 2/2 No	4-10 5-10 7-14 5-10 4-17 0-0 2-4 2-4 29-69 40.9% 60.0% s, Fatou C	0-0 0-2 3-8 0-1 0-1 0-0 0-0 0-0 3-12 3rd: 6-17 2-2 2: issoko-St-None.	4-5 0-0 4-4 1-2 12-13 0-0 0-0 1-2 22-26 35.3% 14.3% 100.0% ephens	Off 1 1 0 2 2 0 1 3 2 12	Def 5 2 4 5 4 0 2 2 2 2 26 9-15 0-0	Tot 6 3 4 7 6 0 3 5 4 38 38	3 4 2 0 3 0 0 0 0 0 12 12 12 10 19 19 19 19 19 19 19 19 19 19 19 19 19	12 10 21 11 20 0 4 5	1 3 7 5 4 0 2 0 2 2 0	4 1 4 3 3 0 1 0 16	3 0 0 0 0 0 0 0 0 0 0 0 0 0 0 0 0 0 0 0	0 2 1 3 2 0 1 0	28 31 40- 38 37 0+ 12 14 200 Deadball lebounds
23 33 03 05 24 02 21 32 Office Atte	Jessica Shepard Kathryn Westbeld Marina Mabrey Jackie Young Arike Ogunbowale Katitin Cole Kristina Nelson Danielle Patterson Team Totals	9-22 1-1 3-5 Morri 22 18	4-10 5-10 7-14 5-10 4-17 0-0 2-4 2-4 29-69 40.9% 100.0% 60.0% 50.0% s, Fatou C tre Dame 2nd 3rd 14 19 22 15	0-0 0-2 3-8 0-1 0-0 0-0 0-0 0-0 3-12 3rd: 6-17 2-2 2-2: issoko-StNone. d 4th 0 21 5 28	4-5 0-0 4-4 1-2 12-13 0-0 0-0 1-2 22-26 22-26 100.0% ephens	Off 1 1 0 2 2 0 1 3 2 12	Def 5 2 4 5 5 4 0 0 2 2 2 2 26 10-11	Tot 6 3 4 7 6 0 3 5 4 38 38	3 4 2 0 3 0 0 0 0 12 12 1.0% 1.0% 48 42 S	12 10 21 11 20 0 4 5	1 3 7 5 4 0 2 0 2 2 0 22 3:1 22:	4 1 4 3 3 0 1 0 16 16 10 12 2nd hance 10 12 8 times	3 0 0 0 0 0 0 0 0 0 0 0 0 0 0 0 82.0% 84.6%	0 2 1 3 2 0 1 0 9 8 8 8 8	28 31 40- 38 37 0+ 12 14 200 Deadball ebounds 1

	icial Basketball Box ke Forest vs Miami	Scor	e G	ame Tot	als Fi	inal S	Stat	isti	cs						
	/07/18 12:02 p.m. a	t Wa	tsco (Center	Coral G	able	s, F	la.							
Wa	ke Forest 61 • 10-6	, 2-1	ACC												
			Total	3-Ptr		Reb	ound	ds							
	Player		FG-FG	A FG-FGA	FT-FTA	Off I	Def '	Tot	PF	TP	Α	TO	Blk	StI	Min
02	Amber Campbell	*	8-17	0-2	6-6	7	1	8	2	22	3	2	1	7	38
14		*	3-9	1-2	2-2	3	3	6	2	9	3	5	1	1	32
25	Ariel Stephenson	*	2-8	0-3	0-0	1	1	2	4	4	3	2	0	1	23
41	Elisa Penna	*	5-16	1-8	1-7	1	6	7	1	12	3	1	0	3	38
44	Ona Udoh		0-1	0-0	0-0	1	1	2	1	0	0	0	0	0	5
05	Gina Conti		0-2	0-1	0-0	0	1	1	0	0	1	0	0	1	11
11	Ivana Raca		0-0	0-0	0-0	ő	î	1	0	0	Ô	1	0	ô	4
15	Kortni Simmons		2-4	0-1	0-0	1	Ô	1	2	4	0	Ô	0	0	12
21	Raegyn Branch		2-6	1-2	0-2	5	3	5	ō	5	1	ō	0	0	24
42	Tyra Whitehead		2-5	0-0	1-2	1	1	2	2	5	0	1	2	1	13
	Team			1 3		5	1	6	_			•	-	-	
	Totals		24-68	3-19	10-14			41	14	61	14	12	4	14	200
1st	3FG %: 0-8 0.0%	9-18 2-4	50.0%	3rd: 5-16	31.3%	4th:	7-15		5.7%	Game	- 24-	68 3	5 346		Deadbo
	FT %: 0-0 0.0%	2-4	50.0%	2-4	25.0% 50.0%		0-3 6-6		0.0%		3-1	9 1	5.8% 1.4%	R	eboun 1
Mia	ami 50 • 11-5, 1-2 A		50.0%	2-4			6-6	10			3-1	9 1		R	
	ami 50 • 11-5, 1-2 A		50.0% Total	2-4 3-Ptr	50.0%		6-6 ound	10 ds	0.0%		3-: 10-	9 1 14 7	1.4%		1
	ami 50 • 11-5, 1-2 A	cc	Total FG-FG	3-Ptr A FG-FGA	50.0% FT-FTA	Off	ound	is Tot	0.0% PF	TP	3-: 10-	9 1 14 7	1.4% Blk	Sti	1 Min
## 03	Player Endia Banks	cc	Total FG-FG 4-9	3-Ptr A FG-FGA 0-2	50.0% FT-FTA 0-0	Off I	ound	ds Tot 4	PF 3	8	3-: 10-	9 1 14 7	1.4% Blk 0	Stl 0	Min 27
## 03 04	Player Endia Banks Shaneese Bailey	cc	Total FG-FG 4-9 5-6	3-Ptr A FG-FGA 0-2 0-0	50.0% FT-FTA 0-0 0-0	Off I	ound ound ound 3	ds Tot 4	PF 3 1	8	A 1 0	9 1 14 7 TO 5 2	1.4% Blk 0 0	Stl 0	Min 27 27
03 04 05	Player Endia Banks Shaneese Bailey Mykea Gray	cc	Total FG-FG 4-9 5-6 1-4	3-Ptr A FG-FGA 0-2 0-0 0-1	50.0% FT-FTA 0-0 0-0 0-0	0ff 1 1 1	ound Def 3 3	ds Tot 4 4 3	PF 3 1 0	8 10 2	A 10 0 0	9 1 14 7 TO 5 2 4	Blk 0 0	Stl 0 0 0 0	Min 27 27 15
03 04 05	Player Endia Banks Shaneese Bailey Mykea Gray Emese Hof	cc	Total FG-FG 4-9 5-6 1-4 7-9	3-Ptr A FG-FGA 0-2 0-0 0-1 0-0	50.0% FT-FTA 0-0 0-0 0-0 0-2	0ff 1 1 1 1 0	ound Def 3 3 2 5	10 ds Tot 4 4 3	PF 3 1 0 2	8 10 2 14	A 1 0 0	9 1 14 7 TO 5 2 4 3	Blk 0 0 0 4	Stl 0 0 0	1 Min 27 27 15 28
03 04 05 21	Player Endia Banks Shaneese Bailey Mykea Gray Emese Hof Erykah Davenport	cc	Total FG-FG 4-9 5-6 1-4 7-9 2-5	3-Ptr A FG-FGA 0-2 0-0 0-1 0-0 0-0	50.0% FT-FTA 0-0 0-0 0-0 0-2 2-2	0ff 1 1 1 1 0 2	ound Def 3 3 2 5	10 ds Tot 4 4 3 5	PF 3 1 0 2 3	8 10 2 14 6	A 1 0 0 0	9 1 14 7 5 2 4 3 2	Blk 0 0 0 4	Stl 0 0 0 1	Min 27 27 15 28 22
03 04 05 21 30	ami 50 • 11-5, 1-2 A Player Endia Banks Shaneese Bailey Mykea Gray Emese Hof Erykah Davenport Keyanna Harris	cc	Total FG-FG 4-9 5-6 1-4 7-9 2-5 2-5	3-Ptr A FG-FGA 0-2 0-0 0-1 0-0 0-0 1-1	FT-FTA 0-0 0-0 0-0 0-2 2-2 0-0	Off 1 1 1 0 2	ound Def 3 3 2 5 3	10 ds Tot 4 4 3 5 5	PF 3 1 0 2 3 3 3	8 10 2 14 6 5	A 1 0 0 0 0 2	70 5 2 4 3 2 4	Blk 0 0 0 4 0	Stl 0 0 0 1 0	1 27 27 15 28 22 25
03 04 05 21 30 00	ami 50 • 11-5, 1-2 A Player Endia Banks Shaneese Bailey Mykea Gray Ermese Hof Erykah Davenport Keyanna Harris Sarah Mortensen	cc	Total FG-FG 4-9 5-6 1-4 7-9 2-5 2-5 0-1	3-Ptr A FG-FGA 0-2 0-0 0-1 0-0 0-0 1-1 0-1	50.0% FT-FTA 0-0 0-0 0-0 0-2 2-2 0-0 0-0	0ff I 1 1 0 2 1	ound Def 3 3 2 5 3 2	10 ds Tot 4 3 5 5	PF 3 1 0 2 3 3 2	8 10 2 14 6 5 0	A 1 0 0 0 0 2	70 5 2 4 3 2 4 0	Blk 0 0 0 4 0 1	Stl 0 0 0 1 0 1	1 27 27 15 28 22 25
03 04 05 21 30 00 12	ami 50 • 11-5, 1-2 A Player Endia Banks Shaneese Bailey Mykea Gray Emese Hof Erykah Davenport Keyanna Harris Sarah Mortensen Taylor Mason	cc	Total FG-FG 4-9 5-6 1-4 7-9 2-5 2-5 0-1 0-0	3-Ptr A FG-FGA 0-2 0-0 0-1 0-0 0-0 1-1 0-1 0-0	50.0% FT-FTA 0-0 0-0 0-0 0-2 2-2 0-0 0-0	0ff 1	0 ounce ounc	10 ds Tot 4 4 3 5 5 3 1	PF 3 1 0 2 3 3 2 0	8 10 2 14 6 5 0	A 1 0 0 0 0 2 0	9 1 14 7 5 2 4 3 2 4 0 0	Blk 0 0 0 4 0 1 0 0 0	Stl 0 0 0 1 0 1 0 0 0	1 27 27 15 28 22 25 3
03 04 05 21 30 00 12 13	ami 50 ● 11-5, 1-2 A Player Endia Banks Shaneese Bailey Mykea Gray Ernese Hof Erykah Davenport Keyanna Harris Sarah Mortensen Taylor Mason Neydja Petithomme	cc	Total FG-FG 4-9 5-6 1-4 7-9 2-5 2-5 0-1 0-0	3-Ptr A FG-FGA 0-2 0-0 0-1 0-0 1-1 0-0 0-2	50.0% FT-FTA 0-0 0-0 0-0 0-2 2-2 0-0 0-0 0-0	0ff 1	0 ounce ounc	10 ds Tot 4 4 3 5 5 3 1 0	PF 3 1 0 2 3 3 2 0 1	8 10 2 14 6 5 0 0	A 10 0 0 0 0 2 0 1 3	TO 5 2 4 3 2 4 0 0 1	Blk 0 0 0 4 0 1 0 0 0 0	Stl 0 0 0 1 0 1 0 0 0 2	1 27 27 15 28 22 25 3 7
03 04 05 21 30 00 12 13 15 20	ami 50 • 11-5, 1-2 A Player Endia Banks Shaneese Bailey Mykea Gray Emese Hof Erykah Davenport Keyanna Harris Sarah Mortensen Taylor Mason Neydja Petithomme Kelsey Marshall	cc	Total FG-FG 4-9 5-6 1-4 7-9 2-5 2-5 0-1 0-0 0-3 1-6	3-Ptr A FG-FGA 0-2 0-0 0-1 0-0 1-1 0-1 0-0 0-2 1-4	50.0% FT-FTA 0-0 0-0 0-0 0-2 2-2 0-0 0-0 0-0 0-0 2-2	0ff 1	0 0 0 0 0 0 0 0 0 0 0 0 0 0 0 0 0 0 0	100 ds Tot 4 4 3 5 5 3 1 0 1 3	PF 3 1 0 2 3 3 2 0 1 2	8 10 2 14 6 5 0 0 0	A 1 0 0 0 0 2 0 1 3 2	TO 5 2 4 3 2 4 0 0 1 3	Blk 0 0 0 0 1 0 0 0 0 0 0 0 0 0 0 0 0 0 0	Stl 0 0 0 1 0 1 0 0 0 2 1	Min 27 27 15 28 22 25 3 7 18 26
03 04 05 21 30 00 12 13 15 20	ami 50 • 11-5, 1-2 A Player Endia Banks Shaneese Bailey Mykea Gray Ernese Hof Erykah Davenport Keyanna Harris Sarah Mortensen Taylor Mason Neydia Petithomme Kelsey Marshall Serena-Lynn Geldof	cc	Total FG-FG 4-9 5-6 1-4 7-9 2-5 2-5 0-1 0-0	3-Ptr A FG-FGA 0-2 0-0 0-1 0-0 1-1 0-0 0-2	50.0% FT-FTA 0-0 0-0 0-0 0-2 2-2 0-0 0-0 0-0	0ff 1	6-6 Ounce Def ' 3 3 2 5 3 2 1 0 1 3 0	10 ds Tot 4 4 3 5 5 3 1 0 1 3	PF 3 1 0 2 3 3 2 0 1	8 10 2 14 6 5 0 0	A 10 0 0 0 0 2 0 1 3	TO 5 2 4 3 2 4 0 0 1	Blk 0 0 0 4 0 1 0 0 0 0	Stl 0 0 0 1 0 1 0 0 0 2	Min 27 27 15 28 22 25 3 7 18 26
03 04 05 21 30 00 12 13 15 20	ami 50 • 11-5, 1-2 A Player Endia Banks Shaneese Bailey Mykea Gray Emese Hof Erykah Davenport Keyanna Harris Sarah Mortensen Taylor Mason Neydia Petithomm Kelsey Marshall Serena-Lynn Geldof Team	cc	Total FG-FG 4-9 5-6 1-4 7-9 2-5 2-5 0-1 0-0 0-3 1-6 0-0	3-Ptr A FG-FGA 0-2 0-0 0-1 0-0 1-1 0-0 0-2 1-4 0-0	50.0% FT-FTA 0-0 0-0 0-0 0-2 2-2 0-0 0-0 0-0	0ff 1 1 1 1 0 2 1 0 0 0 0 0	6-6 Ounce Def 3 3 2 5 3 2 1 0 1 3 0 2	10 ds Tot 4 4 3 5 5 3 1 0 1 3 0 4	PF 3 1 0 2 3 3 2 0 1 2 0	8 10 2 14 6 5 0 0 0	A 1 0 0 0 0 2 0 1 3 2	TO 5 2 4 3 2 4 0 0 1 3 0	Blk 0 0 0 0 1 0 0 0 0 0 0 0 0 0	Stl 0 0 0 1 0 0 1 0 0 2 1 0 0	1 27 27 15 28 22 25 3 7 18 26
03 04 05 21 30 00 12 13 15 20	ami 50 • 11-5, 1-2 A Player Endia Banks Shaneese Bailey Mykea Gray Ernese Hof Erykah Davenport Keyanna Harris Sarah Mortensen Taylor Mason Neydia Petithomme Kelsey Marshall Serena-Lynn Geldof	cc	Total FG-FG 4-9 5-6 1-4 7-9 2-5 2-5 0-1 0-0 0-3 1-6	3-Ptr A FG-FGA 0-2 0-0 0-1 0-0 1-1 0-0 0-2 1-4 0-0	50.0% FT-FTA 0-0 0-0 0-0 0-2 2-2 0-0 0-0 0-0 0-0 2-2	0ff 1	6-6 Ounce Def 3 3 2 5 3 2 1 0 1 3 0 2	10 ds Tot 4 4 3 5 5 3 1 0 1 3	PF 3 1 0 2 3 3 2 0 1 2	8 10 2 14 6 5 0 0 0	A 1 0 0 0 0 2 0 1 3 2	TO 5 2 4 3 2 4 0 0 1 3	Blk 0 0 0 0 1 0 0 0 0 0 0 0 0 0 0 0 0 0 0	Stl 0 0 0 1 0 1 0 0 0 2 1	1 27 27 15 28 22 25 3 7 18 26
03 04 05 21 30 00 12 13 15 20	ami 50 • 11-5, 1-2 A Player Endia Banks Shaneese Bailey Mykea Gray Ermese Hof Erykah Davenport Keyanna Harris Sarah Mortensen Taylor Mason Nevdja Petithomme Kelsey Marshall Serena-Lynn Geldof Team Totals	cc	Total FG-FG 4-9 5-6 1-4 7-9 2-5 2-5 0-1 0-0 0-3 1-6 0-0	3-Ptr A FG-FGA 0-2 0-0 0-1 0-0 1-1 0-0 0-2 1-4 0-0	50.0% FT-FTA 0-0 0-0 0-0 0-2 2-2 0-0 0-0 0-0 2-2 0-0 4-6	0ff 1 1 1 1 0 2 1 0 0 0 0 0	6-6 Ounce Def 3 3 2 5 3 2 1 0 1 3 0 2	ds Tot 4 4 3 5 5 3 1 0 0 1 3 3 3 3 3 3 3 3	PF 3 1 0 2 3 3 2 0 1 2 0	8 10 2 14 6 5 0 0 0 5	A 1 0 0 0 0 2 0 1 3 2 0	TO 5 2 4 3 2 4 0 0 1 3 0 0 24	Blk 0 0 0 4 0 1 0 0 0 0 0 0 0 0 0	Sti 0 0 0 1 1 0 0 0 2 1 0 0 5	Min 27 27 15 28 22 25 3 7 18 26 2
03 04 05 21 30 00 12 13 15 20 51	ami 50 • 11-5, 1-2 A Player Endia Banks Shaneese Bailey Mykea Gray Errykah Davenport Keyanna Harris Sandh Mason Neydia Petithomme Kelsey Marshall Serena-Lynn Geldof Team Totals 16 04 14 42 9% 20di 170 18 18 18 18 18 18 18	* * * * * * * * * * * * * * * * * * *	Total FG-FG 4-9 5-6 1-4 7-9 2-5 2-5 0-1 0-0 0-3 1-6 0-0 22-48	3-Ptr A FG-FGA 0-2 0-0 0-1 0-0 1-1 0-0 0-2 1-4 0-0 3-2-11 3-3-2-2 anael Schmidt	50.0% FT-FTA 0-0 0-0 0-0 0-0 0-0 0-0 0-0 0-0 0-0 4-6 63.6% 33.3% 100.0%	Off 1 1 1 0 2 1 0 0 0 0 0	6-6 ound Def ' 3 3 2 5 3 2 1 0 1 3 0 2 2 5 4-8 1-3 1-3 1-3 1-3 1-3 1-3 1-3 1-3	ds Tot 4 4 3 5 5 3 1 0 0 1 3 3 3 3 3 3 3 3	PF 3 1 0 2 3 3 2 0 1 2 0 0 177 2.0%	8 10 2 14 6 5 0 0 0 5	A 1 0 0 0 0 2 0 1 3 2 0	TO 5 2 4 3 2 4 0 0 1 3 0 0 24	Blk 0 0 0 4 0 1 0 0 0 0 5 5 8.2%	Sti 0 0 0 1 1 0 0 0 2 1 0 0 5	Min 27 27 15 28 22 25 3 7 18 26 2
03 04 05 21 30 00 12 13 15 20 51	ami 50 • 11-5, 1-2 A Player Endia Banks Sthaneese Bailey Hykea Gray Hykea Gra	* * * * * * * * * * * * * * * * * * *	Total FG-FG 4-9 5-6 1-4 7-9 2-5 2-5 0-1 0-0 0-3 1-6 0-0 22-48	3-Ptr A FG-FGA 0-2 0-0 0-1 0-0 1-1 0-1 0-2 1-4 0-0 3 2-11 3rd: 7-11 3rd: 7-11	50.0% FT-FTA 0-0 0-0 0-0 0-0 0-0 0-0 0-0 0-0 0-0 4-6 63.6% 33.3% 100.0%	Off 1 1 1 0 2 1 0 0 0 0 0	6-6 ound Def ' 3 3 2 5 3 2 1 0 1 3 0 2 2 5 4-8 1-3 1-3 1-3 1-3 1-3 1-3 1-3 1-3	ds Tot 4 4 3 5 5 3 1 0 0 1 3 3 3 3 3 3 3 3	PF 3 1 0 2 3 3 2 0 1 2 0 0 17 2 0.0% In In	8 10 2 14 6 5 0 0 0 5 0 Games	A 1 0 0 0 0 2 0 1 3 2 0	9 1 1 7 TO 5 2 4 3 2 4 0 0 1 3 0 0 24 48 48 4 1 1 5 6	Blk 0 0 0 4 0 0 0 0 0 0 0 5 5 8.2% 6.7%	Stil 0 0 0 1 0 0 1 0 0 0 5 1 R	Min 27 27 15 28 22 25 3 7 18 26 2
03 04 05 21 30 00 12 13 15 20 51	ami 50 • 11-5, 1-2 A Pleyer Endis Banks Shaneses Balley Mykea Gray Emese Hof Ervkah Davenport Keyanna Harris Keyanna Harris Taylor Mason Nevdja Petithorme Taylor Mason Nevdja Petithorme Totals Serena-Lynn Geldof Team Totals Gray Ser	* * * * * * * * * * * * * * * * * * *	Totala FG-FG 4-9 5-6 1-4 7-9 2-5 2-5 0-1 0-0 0-3 12-48 33.3% 50.0% 50.0%	3-Ptr A FG-FGA 0-2 0-0 0-1 0-0 1-1 0-1 0-2 1-4 0-0 3 2-11 3rd: 7-11 3rd: 7-11	50.0% FT-FTA 0-0 0-0 0-0 0-2 2-2 0-0 0-0 0-0 2-2 0-0 4-6 63.6% 100.0%	0ff 1 1 1 1 0 2 1 1 0 0 0 0 0 0 0 2 8 8	6-6 ound Def ' 3 3 2 5 3 2 1 0 1 3 0 2 2 5 4-8 1-3 1-3 1-3 1-3 1-3 1-3 1-3 1-3	10 ds Tot 4 4 3 5 5 3 1 0 1 3 3 3 3 3	PF 3 1 0 2 3 3 2 0 1 1 2 0 0 177 2.0%	8 10 2 14 6 5 0 0 0 5 0 Games	A 1 0 0 0 0 2 0 1 3 2 0 9	70 5 2 4 3 2 4 0 0 1 3 0	Blk 0 0 0 4 0 0 0 0 0 0 0 5 5 8.2% 6.7%	Stl 0 0 0 1 0 0 0 2 1 0 0 FR	Min 27 27 15 28 22 25 3 7 18 26 2

Official Basketball Box Somiami vs #13/12 Florida 01/11/18 7:00 p.m. at T	St	ate						ics						
Miami 67 • 11-6, 1-3 AC	С													
		Total	3-Ptr			ound	is .							
## Player		FG-FGA	FG-FGA	FT-FTA	Off	Def '	Tot	PF	TP	Α	TO	Blk	Stl	Min
30 Erykah Davenport	f	1-7	0-0	0-2	1	2	3	2	2	1	4	0	1	23
21 Emese Hof	с	0-3	0-0	2-2	0	1	1	3	2	0	2	0	0	10
03 Endia Banks	9	6-10	1-2	1-1	2	4	6	4	14	1	3	0	1	27
04 Shaneese Bailey	9	3-6 2-7	0-0	6-7	1 0	2	3	2	10	0	4	0	1	29 21
os Mykea Gray oo Kevanna Harris	9	2-7	0-2	1-2	2	0	2	3	5	2	3	0	2	23
12 Sarah Mortensen		2-8	1-3	2-2	1	2	3	2	7	1	1	0	2	17
13 Taylor Mason		1-5	0-2	0-2	1	0	1	1	2	1	0	0	0	18
15 Nevdia Petithomme		1-1	1-1	0-0	ô	0	ó	1	3	0	1	0	1	10
20 Kelsey Marshall		3-6	2-4	3-4	0	1	1	2	11	0	1	0	1	14
51 Serena-Lynn Geldof		0-2	0-0	0-0	1	2	3	1	0	0	0	1	0	8
Team					3	1	4							
Totals		21-60	6-18	19-26	12	16	28	23	67	7	20	1	9	200
	1-4 3-3	46.2% 25.0% 100.0% 15-2,	3rd: 4-15 1-3 3-6 3-1 AC	33.3% 50.0%		3-8 7-9		7.5% 7.8%		e: 21- 6-: 19-	18 3	13.3% 13.1%		tebounds 5,2
		Total	2 Dtr		Dob	oun.	de.							
as Blavor		Total	3-Ptr	let.eta		ound		DE	тр		то	DIIL	CH	Min
ss Player		FG-FGA	FG-FGA	FT-FTA	Off	Def '	Tot		TP 12		TO 1		Stl	Min 17
20 Shakayla Thomas	f			0-0 0-1			Tot 8	PF 3	TP 12	A 1 2	TO 1 3	Blk 0	0	Min 17 23
20 Shakayla Thomas		FG-FGA 6-9	FG-FGA 0-0	0-0	Off 5	Def '	Tot	3	12	1	1	0		17
20 Shakayla Thomas 25 Ama Degbeon	f	FG-FGA 6-9 2-2	FG-FGA 0-0 0-0	0-0 0-1	Off 5 2	Def 3	Tot 8	3	12 4	1 2	1	0	0 2 2 1	17 23
20 Shakayla Thomas 25 Ama Degbeon 50 Chatrice White 04 AJ Alix 32 Imani Wright	f c	FG-FGA 6-9 2-2 6-9 3-12 6-11	FG-FGA 0-0 0-0 1-3 2-8 4-6	0-0 0-1 1-3 2-2 1-2	Off 5 2 2 0 0	Def 3 1 6 2	8 3 8 2	3 2 3 1 4	12 4 14 10 17	1 2 1 6 3	1 3 0 3 2	0 0 1 0	0 2 2 1	17 23 24 27 24
20 Shakayla Thomas 25 Ama Degbeon 50 Chatrice White 04 AJ Alix 32 Imani Wright 11 Iho Lopez	f c g	FG-FGA 6-9 2-2 6-9 3-12 6-11 0-2	FG-FGA 0-0 0-0 1-3 2-8 4-6 0-0	0-0 0-1 1-3 2-2 1-2 1-2	Off 5 2 2 0 0 0 2	Def ' 3 1 6 2 1 1	8 3 8 2 1 3	3 2 3 1 4	12 4 14 10 17	1 2 1 6 3 0	1 3 0 3 2 2	0 0 1 0 0	0 2 2 1 1	17 23 24 27 24 14
20 Shakayla Thomas 25 Ama Degbeon 50 Chatrice White 64 AJ Alix 32 Imani Wright 11 Iho Lopez 12 Nicki Ekhomu	f c g	FG-FGA 6-9 2-2 6-9 3-12 6-11 0-2 5-8	FG-FGA 0-0 0-0 1-3 2-8 4-6 0-0 1-2	0-0 0-1 1-3 2-2 1-2 1-2 6-8	Off 5 2 2 0 0 0 2 2 2	Def 3 1 6 2 1 1 5	Tot 8 3 8 2 1 3	3 2 3 1 4 1 3	12 4 14 10 17 1	1 2 1 6 3 0 5	1 3 0 3 2 2	0 0 1 0 0 1	0 2 2 1 1 1 3	17 23 24 27 24 14 31
20 Shakayla Thomas 25 Ama Degbeon 50 Chatrice White 64 AJ Alix 32 Imani Wright 11 Iho Lopez 12 Nicki Ekhomu 13 Nausia Woolfolk	f c g	FG-FGA 6-9 2-2 6-9 3-12 6-11 0-2 5-8 9-13	FG-FGA 0-0 0-0 1-3 2-8 4-6 0-0 1-2 2-4	0-0 0-1 1-3 2-2 1-2 1-2 6-8 3-4	Off 5 2 2 0 0 2 2 1	Def 3 1 6 2 1 1 5 4	Tot 8 3 8 2 1 3 7 5	3 2 3 1 4 1 3 2	12 4 14 10 17 1 17 23	1 2 1 6 3 0 5 2	1 3 0 3 2 2 1 4	0 0 1 0 0 0 1	0 2 2 1 1 1 3 1	17 23 24 27 24 14 31 27
20 Shakayla Thomas 25 Ama Degbeon 50 Chatrice White 64 AJ Alix 32 Imani Wright 11 Iho Lopez 12 Nicki Ekhomu 13 Nausia Woolfolk 31 Savannah Wilkinson	f c g	FG-FGA 6-9 2-2 6-9 3-12 6-11 0-2 5-8	FG-FGA 0-0 0-0 1-3 2-8 4-6 0-0 1-2	0-0 0-1 1-3 2-2 1-2 1-2 6-8	Off 5 2 2 0 0 2 2 1 1 1	Def 3 1 6 2 1 1 5 4	Tot 8 3 8 2 1 3 7 5	3 2 3 1 4 1 3	12 4 14 10 17 1	1 2 1 6 3 0 5	1 3 0 3 2 2	0 0 1 0 0 1	0 2 2 1 1 1 3	17 23 24 27 24 14 31
20 Shakayla Thomas 25 Ama Degbeon 50 Chatrice White 64 AJ Alix 21 Imani Wright 11 Iho Lopez 12 Nicki Ekhomu 13 Nausia Woolfolk 31 Savannah Wilkinson Team	f c g	FG-FGA 6-9 2-2 6-9 3-12 6-11 0-2 5-8 9-13 2-4	FG-FGA 0-0 1-3 2-8 4-6 0-0 1-2 2-4 2-3	0-0 0-1 1-3 2-2 1-2 1-2 6-8 3-4 1-2	Off 5 2 2 0 0 2 2 1 1 1 1	Def 3 1 6 2 1 1 5 4 2	Tot 8 3 8 2 1 3 7 5	3 2 3 1 4 1 3 2 2	12 4 14 10 17 1 17 23 7	1 2 1 6 3 0 5 2	1 3 0 3 2 2 1 4 1	0 0 1 0 0 1 0 0	0 2 2 1 1 1 3 1 0	17 23 24 27 24 14 31 27 13
20 Shakayla Thomas 25 Ama Degbeon 50 Chatrice White 64 AJ Alix 32 Imani Wright 11 Iho Lopez 2 Nickl Ekhomu 13 Nausia Woolfolk 13 Aususia Woolfolk 15 Aususia Woolfolk 15 Aususia 16 Aususia 16 Aususia 16 Aususia 17 Catal 18 Aususia 1	f c g g g 0-19 g 0-19 8 6-8 anali	FG-FGA 6-9 2-2 6-9 3-12 6-11 0-2 5-8 9-13 2-4 39-70 52.6% 40.0% 75.0% ner, Marc	FG-FGA 0-0 0-0 1-3 2-8 4-6 0-0 1-2 2-4 2-3 12-26 3rd: 10-21 3-4 Merritt	0-0 0-1 1-3 2-2 1-2 1-2 6-8 3-4 1-2 15-24	Off 5 2 2 0 0 0 2 2 1 1 1 16 4th:	Def 3 1 6 2 1 1 5 4 2	Tot 8 3 8 2 1 3 7 5 3 5 45	3 2 3 1 4 1 3 2 2	12 4 14 10 17 1 17 23 7	1 2 1 6 3 0 5 2	1 3 0 3 2 2 1 4 1	0 0 1 0 0 0 1	0 2 2 1 1 1 3 1 0	17 23 24 27 24 14 31 27 13
25 Anabedya Thomas 25 Anabedyeon 50 Chatrice White 61 AJ Alix 21 Imani Wright 21 Imani Wright 21 Mich Ekhomu 21 Nickl Ekhomu 22 Nickl Ekhomu 23 Nickl Ekhomu 24 Nickl Ekhomu 25 Nickl Ekhomu 26 Nickl Ekhomu 27 Nickl Ekhomu 2	f c g g g 0-19 g 2-5 6-8 analilarris	FG-FGA 6-9 2-2 6-9 3-12 6-11 0-2 5-8 9-13 2-4 39-70 52.6% 40.0% 75.0% er, Marcs 8-13/12	FG-FGA 0-0 0-0 1-3 2-8 4-6 0-0 1-2 2-4 2-3 12-26 3rd: 10-2 3-4 Merritt Florida S	0-0 0-1 1-3 2-2 1-2 6-8 3-4 1-2 15-24 15-24 15-24 15-24 15-24	Off 5 2 2 0 0 0 2 2 1 1 1 16 4th:	Def ' 3 1 6 2 1 1 5 4 2 4 29 7-13	Tot 8 3 8 2 1 3 7 5 3 5 45	3 2 3 1 4 1 3 2 2 2 21	12 4 14 10 17 1 17 23 7	1 2 1 6 3 0 5 2 0 20 20 8: 39 12- 15-	1 3 0 3 2 2 1 4 1 17 70 2 24 6	0 0 1 0 0 1 0 0 0 0 0 2 55.7%	0 2 2 1 1 1 3 1 0	17 23 24 27 24 14 31 27 13 200 Deadball lebounds
29 Shakayla Thomas 29 Ama Degbeon 50 Chatrice White 61 AJ Alix 21 Imani Wright 21 Imani Wright 21 Nicki Ekhomu 13 Nausia Woolfolk 21 Savannah Wilinson Team 7 Totals 61 124 647% 20t 124 67 7 12 3 457% 61 647% 20t 124 647% 20t 1	f c g g g 0-19 g 2-5 6-8 analiarris	FG-FGA 6-9 2-2 6-9 3-12 6-11 0-2 5-8 9-13 2-4 39-70 \$2.6% 40.0% 75.0% 40.0% 75.0% 413/12 2nd 3rd	FG-FGA 0-0 0-0 1-3 2-8 4-6 0-0 1-2 2-4 2-3 12-26 3rd: 10-2: 5-10 3-4 Merritt Florida S	0-0 0-1 1-3 2-2 1-2 1-2 1-2 6-8 3-4 1-2 15-24 15-24 15-24 15-24 15-24	Off 5 2 2 0 0 2 2 1 1 1 16 4th:	Def '3 1 6 2 1 1 5 4 2 4 29 7-13 2-5 4-9	Tot 8 3 8 2 1 3 7 5 3 5 45	3 2 3 1 4 1 1 3 2 2 2 21 3.8% 0.0% 4.4%	12 4 14 10 17 17 23 7	1 2 1 6 3 0 5 2 0 20 20 20	1 3 0 3 2 2 2 1 4 1 17 70 226 4 6	0 0 1 0 0 0 1 0 0 0 0 2 2 55.7%	0 2 2 1 1 1 3 1 0	17 23 24 27 24 14 31 27 13 200 Deadball lebounds 6
29 Shakayla Thomas 29 Ama Degbeon 50 Chatrice White 60 Al Alix 11 Alix 11 In Lopez 11 Nicki Ekhomu 13 Nausia Woolfolk 13 Savannah Wilkinon Team 14 Savannah Wilkinon Team 15 Savannah Wilkinon Team 16 Savannah Wilkinon Team 16 Savannah Wilkinon Team 17 Savannah Wilkinon Team 18 S	f c g g g 0-19 g 2-5 6-8 analilarris	FG-FGA 6-9 2-2 6-9 3-12 6-11 0-2 5-8 9-13 2-4 39-70 52.6% 40.0% 75.0% er, Marcs 8-13/12	FG-FGA 0-0 0-0 1-3 2-8 4-6 0-0 1-2 2-4 2-3 12-26 3rd: 10-2: 5-3: Merritt Florida S	0-0 0-1 1-3 2-2 1-2 6-8 3-4 1-2 15-24 15-24 15-24 15-24 15-24	Off 5 2 2 0 0 2 2 1 1 1 16 4th:	Def 3 1 6 2 1 1 5 4 2 4 29 7-13 2-5 4-9	Tot 8 3 8 2 1 3 7 5 3 5 45	3 2 3 1 4 1 3 2 2 2 21 3.8%	12 4 14 10 17 1 17 23 7	1 2 1 6 3 0 5 2 0 2 0 20 20 8: 39-15-15-16-16-16-16-16-16-16-16-16-16-16-16-16-	1 3 0 3 2 2 1 4 1 17 70 2 26 4 1 20 4 1 20 4 4 1 20 4 4 4 4 4 6 4 4 4 4 6 4 4 4 6 4 6 4 6	0 0 1 0 0 1 0 0 0 0 2 2 55.7% 66.2%	0 2 2 1 1 1 3 1 0	17 23 24 27 24 14 31 27 13 200 Deadball lebounds 6

Official Basketball Box	Scor	e Ga	ne Tota	als Fi	nal	Stat	isti	cs						
Miami vs Clemson 01/14/18 2:00 p.m. at	Clen	nson. S	.C. (Litt	lleiohn	Coli	seui	m)							
Miami 72 • 12-6, 2-3 A		, -		,			,							
Miami 72 • 12-6, 2-3 A	cc	Total	3-Ptr		D-1	noun								
a Player				FT-FTA				PF	TP		то	nu.	StI	Min
	-	2-7	O-O		3			3	4	- A			1	
21 Emese Hof	f	3-6	0-0	0-0 4-6	5		11	4	10	2	6	1	4	31 27
30 Erykah Davenport 33 Endia Banks	c	3-6	0-0	2-2	1	3	4	3	10	0	2	0	0	20
	9	1-3	0-0	3-4	2	0	2	2	5	1	3	0	0	14
	9	5-11	2-4	2-2	0	0	0	4	14	0	4	0	1	23
	9	2-4	0-1	0-0	0	1	1	4	4	1	1	0	1	23
Keyanna Harris		2-4	0-1	0-0	0	3	3	2	4	0	0	0	1	12
12 Sarah Mortensen 13 Taylor Mason		2-4	0-0	0-0	0	0	0	2	4	0	1	0	0	18
		0-0	0-0	0-0	0	0	0	0	0	0	0	0	0	18
		5-7	4-5	5-6	0	3	3	2	19	4	1	0	1	25
20 Kelsey Marshall 51 Serena-Lvnn Geldof		0-1	0-0	0-0	0	0	0	0	19	0	0	0	0	23
Team		0-1	0-0	0-0	1	1	2	U	U	U	U	U	U	
Totals		25-56	6-12	16-20	12		37	26	72	10	18	2	9	200
TOLAIS		25-56	0-12	10-20	12	25	3/	20	/2	10	10	- 2	9	200
1st - FG %: 9-15 60.0% 2nd: 3FG %: 1-1 100.0% FT %: 4-6 66.7%	6-14 1-4 1-2	42.9% 25.0% 50.0%	3rd: 5-13 2-4 7-8	38.5% 50.0% 87.5%	4th:	5-14 2-3 4-4	61	5.7% 5.7% 3.0%	Gam	8: 25- 6- 16-	56 4 12 5 20 8	14.6% 50.0% 50.0%		Deadball ebounds
Clemson 60 • 10-8, 0-5	AC													
		Total	3-Ptr		Ret	ooune	ds							
≠ Player		FG-FGA	FG-FGA	FT-FTA	Off	Def :	Tot	PF	TP	Α	TO	Blk	Stl	Min
24 Ivv Atkism	f	2-5	0-0	1-4	0	2	2	1	5	1	1	0	1	19
4 Kobi Thornton	f	7-9	0-0	4-6	3	6	9	1	18	1	5	3	2	35
5 Danielle Edwards	g	4-13	2-6	2-2	1	0	1	4	12	4	2	1	4	34
10 Fran. Tagliapietra	9	1-2	0-0	0-0	1	4	5	2	2	1	2	1	0	22
3 Alexis Carter	g	1-4	0-1	0-0	0	1	1	3	2	2	4	0	2	27
1 Destiny Thomas		1-2	1-1	0-0	0	1	1	1	3	0	1	0	1	19
2 Jenise Strover		0-0	0-0	0-0	0	0	0	0	0	0	0	0	0	5
15 Jaia Alexander		6-14	0-0	6-8	1	4	5	4	18	1	4	0	1	31
so Sirah Diarra		0-1	0-0	0-2	0	0	0	1	0	0	1	0	0	2
22 Keniece Purvis		0-0	0-0	0-0	0	0	0	1	0	0	0	0	0	0+
ss Tylar Bennett		0-0	0-0	0-2	2	0	2	2	0	0	0	0	0	6
Team					1	1	2							
Totals		22-50	3-8	13-24	9	19	28	20	60	10	20	5	11	200
3FG %: 0-1 0.0%	8-15 2-3	53.3% 66.7%	3rd: 6-12 1-3	33.3%	4th:	5-12 0-1		1.7%	Game	a: 22-	8 3	14.0% 37.5%		Deadball
FT %: 6-10 60.0%	0-1	0.0%	3-5	60.0%		4-8	51	3.0%		13-	24 5	pa. 2%		5
	ruse,	Talisa Gn	en											
Officials: Joseph Vaszily, Tiara (emsor	-None.												
echnical fouls: Miami-None. Cl											2nd			
Officials: Joseph Vaszily, Tiara (Technical fouls: Miami-None. Cl Attendance: 830 Score by periods		2nd 3rd		Total				In	0			Fa		
echnical fouls: Miami-None. Cl Attendance: 830	23	14 19	16	72		Point	s	Paint	T/	0 0	hance	e Bro	ak	Bench
echnical fouls: Miami-None. Cl ttendance: 830 Score by periods			16			Point UM CU	s			0 C		e Bro		Bench 31 21



01/	mi vs Boston Colleg /21/18 1:05 pm at C		Forun	ı (Chesi	tnut Hil	II, M	١)								
Mis	ami 65 • 14-6, 4-3 A	cc					•								
	05 - 14 0, 4 5 7	~~	Total	3-Ptr		Reh	oun	ds							
	Player		FG-FGA	FG-FGA	FT-FTA	Off)ef	Tot	PF	TP	A	то	Blk	Stl	Min
nn	Keyanna Harris	f	3-9	1-2	0-0	3	6	9	0	7	3	3	0	2	26
30	Erykah Davenport		4-11	0-0	2-6	5	5	10	3	10	1	2	0	2	20
03	Endia Banks		2-5	1-1	1-2	0	5	5	0	6	2	1	1	0	21
03	Shaneese Bailey	9	4-8	0-1	4-4	1	4	5	3	12	3	1	1	1	23
05	Mykea Grav	9	2-7	1-3	2-2	0	1	1	0	7	0	2	0	3	23
12	Sarah Mortensen	9	4-7	3-5	0-0	1	2	3	0	11	0	0	1	0	21
	Taylor Mason		1-2	0-0	0-0	0	0	0	0	2	0	0	0	0	15
13	Nevdia Petithomme		0-3	0-0	0-2	0	0	0	2	0	3	1	0	0	17
20	Kelsev Marshall		3-7	1-3	0-0	1	0	1	2	7	2	0	0	0	16
51	Serena-Lynn Geldof		1-2	0-0	1-2	0	2	2	2	3	1	1	1	2	17
31	Team		1-2	0-0	1-2	3	1	4	2	3	1	1	1	- 2	1/
_	Totals	_	24-61	7-16	10-18			40	12	65	15	12	4	10	200
1st		7-15	46.7%	3rd: 5-13	38.5%	4th:	4-14		3.6%	Game	e: 24- 7-:		9.3%		Deadba
	3FG %: 3-6 50.0% FT %: 0-0 0.0%	3-3	100.0%	1-3	33.3%		0.4								tehoups
Bo	ston College 43 • 6-			3-8 3-Ptr	37.5%	Reb	3-6 oun		0.0%		10-	18 5		,	3
	ston College 43 • 6-	13, 1	-5 ACC Total FG-FGA	3-Ptr FG-FGA	FT-FTA	Off	oun Def	ds Tot	PF	TP	10-	18 S	5.6% Blk	Stl	3 Min
## 02	ston College 43 • 6- Player Georgia Pineau	13, 1	Total FG-FGA	3-Ptr FG-FGA 0-0	FT-FTA	Off	oun	ds Tot	PF 2	16	10- A	18 5 TO 2	8.6% Blk 1	Sti 1	3 Min 29
88 02 11	ston College 43 • 6- Player Georgia Pineau Emma Guy	13, 1	Total FG-FGA 6-9 2-8	3-Ptr FG-FGA 0-0 0-0	FT-FTA 4-5 0-0	Off 1 3	ouni Def 7	ds Tot 8	PF 2 3	16 4	A 1 1	TO 2 2	Blk 1 3	Sti 1 0	3 Min 29 28
02 11 03	Player Georgia Pineau Emma Guy Andie Anastos	13, 1	Total FG-FGA 6-9 2-8 0-2	3-Ptr FG-FGA 0-0 0-0 0-1	FT-FTA 4-5 0-0 0-0	Off 1 3 0	ouni Def 7 5	ds Tot 8 8	PF 2 3 1	16 4 0	A 1 1 4	TO 2 2 3	Blk 1 3 0	Stl 1 0 0	Min 29 28 31
02 11 03 04	ston College 43 ● 6- Player Georgia Pineau Emma Guy Andie Anastos Taylor Ortlepp	f f g	Total FG-FGA 6-9 2-8 0-2 2-10	3-Ptr FG-FGA 0-0 0-0 0-1 0-6	FT-FTA 4-5 0-0 0-0 0-0	Off 1 3 0	ouni 7 5 3	ds Tot 8 8 3	PF 2 3 1 3	16 4 0 4	A 1 1 4 1	TO 2 2 3 5	Blk 1 3 0	Stl 1 0 0 0 0	Min 29 28 31 26
02 11 03 04 23	Player Georgia Pineau Emma Guy Andie Anastos Taylor Ortlepp Milan Bolden-Morris	13, 1	Total FG-FGA 6-9 2-8 0-2 2-10 4-12	3-Ptr FG-FGA 0-0 0-0 0-1 0-6 2-8	FT-FTA 4-5 0-0 0-0 0-0 1-2	0 Off 3 0 0 1	ound 7 5 3 2	ds Tot 8 8 3 2 4	PF 2 3 1 3 1	16 4 0 4 11	10 1 1 4 1 1	TO 2 2 3 5 2	Blk 1 3 0 0	Stl 1 0 0 0 2	Min 29 28 31 26 34
02 11 03 04 23 05	ston College 43 • 6- Player Georgia Pineau Emma Guy Andie Anastos Taylor Ortlepp Milan Bolden-Morris Rachel Gartner	f f g	Total FG-FGA 6-9 2-8 0-2 2-10 4-12 0-0	3-Ptr FG-FGA 0-0 0-0 0-1 0-6 2-8 0-0	FT-FTA 4-5 0-0 0-0 0-0 1-2 0-0	Off 1 3 0 0 1	ound 7 5 3 2 3	ds Tot 8 8 8 3 2 4	PF 2 3 1 3 1 0	16 4 0 4 11	A 1 1 4 1 1 0	TO 2 2 3 5 2 1	Blk 1 3 0 0 0	Stl 1 0 0 0 2 0 0	Min 29 28 31 26 34 3
02 11 03 04 23 05 21	ston College 43 • 6- Player Georgia Pineau Emma Guy Andie Anastos Taylor Ortlepp Milan Bolden-Morris Rachel Gartner Martina Mosetti	f f g	Total FG-FGA 6-9 2-8 0-2 2-10 4-12 0-0 1-4	3-Ptr FG-FGA 0-0 0-0 0-1 0-6 2-8 0-0 1-2	FT-FTA 4-5 0-0 0-0 0-0 1-2 0-0 0-0	Off 1 3 0 0 1 0	ound 7 5 3 2 3 1	ds Tot 8 8 3 2 4 1	PF 2 3 1 3 1 0 0 0	16 4 0 4 11 0 3	1 1 1 4 1 1 0 0	TO 2 2 3 5 2 1 1	Blk 1 3 0 0 0 0	Stl 1 0 0 0 2 0 0 0	Min 29 28 31 26 34 3 17
02 11 03 04 23 05 21 31	ston College 43 • 6- Player Georgia Pineau Emma Guy Andie Anastos Taylor Ortlepp Milan Bolden-Morris Rachel Gartner Martina Mosetti Sydney Lowery	f f g	Total FG-FGA 6-9 2-8 0-2 2-10 4-12 0-0 1-4 2-5	3-Ptr FG-FGA 0-0 0-0 0-1 0-6 2-8 0-0 1-2 1-1	FT-FTA 4-5 0-0 0-0 1-2 0-0 0-0 0-0	0 0 0 1 0 0 2	ound 7 5 3 2 3 1 1	ds Tot 8 8 3 2 4 1 1 6	PF 2 3 1 3 1 0 0 4	16 4 0 4 11 0 3 5	10 1 1 4 1 1 0 0	TO 2 2 3 5 2 1 1 2	Blk 1 3 0 0 0 0	Stl 1 0 0 0 2 0 0 0 1	Min 29 28 31 26 34 3 17 28
02 11 03 04 23 05 21	ston College 43 • 6- Player Georgia Pineau Emma Guy Andie Anastos Taylor Ortlepp Milan Bolden-Morris Rachel Gartner Martina Mosetti Sydney Lowery Katie Quandt	f f g	Total FG-FGA 6-9 2-8 0-2 2-10 4-12 0-0 1-4	3-Ptr FG-FGA 0-0 0-0 0-1 0-6 2-8 0-0 1-2	FT-FTA 4-5 0-0 0-0 0-0 1-2 0-0 0-0	Off 1 3 0 0 1 0 0 2	ound 7 5 3 2 3 1 1 4	ds Tot 8 8 3 2 4 1 1 6	PF 2 3 1 3 1 0 0 0	16 4 0 4 11 0 3	1 1 1 4 1 1 0 0	TO 2 2 3 5 2 1 1 2 0	Blk 1 3 0 0 0 0	Stl 1 0 0 0 2 0 0 0	Min 29 28 31 26 34 3 17
02 11 03 04 23 05 21 31	ston College 43 • 6- Player Georgia Pineau Emma Guy Andie Anastos Taylor Ortlepp Milan Bolden-Morris Rachel Gartner Martina Mosetti Sydney Lowery Katie Quandt Team	f f g	Total FG-FGA 6-9 2-8 0-2 2-10 4-12 0-0 1-4 2-5 0-1	3-Ptr FG-FGA 0-0 0-0 0-1 0-6 2-8 0-0 1-2 1-1 0-0	FT-FTA 4-5 0-0 0-0 0-0 1-2 0-0 0-0 0-0 0-0	Off 1 3 0 0 1 0 0 2 0 2	ound 7 5 3 2 3 1 1 4 0	ds Tot 8 8 3 2 4 1 1 6 0 3	PF 2 3 1 3 1 0 0 4 0	16 4 0 4 11 0 3 5	10 1 1 4 1 1 0 0 0	TO 2 2 3 5 2 1 1 2 0 2	Blk 1 3 0 0 0 0 0 0 0 0 0 0	Stl 1 0 0 0 2 0 0 1 0	Min 29 28 31 26 34 3 17 28 4
02 11 03 04 23 05 21 31	ston College 43 • 6- Player Georgia Pineau Emma Guy Andie Anastos Taylor Ortlepp Milan Bolden-Morris Rachel Gartner Martina Mosetti Sydney Lowery Katie Quandt	f f g	Total FG-FGA 6-9 2-8 0-2 2-10 4-12 0-0 1-4 2-5	3-Ptr FG-FGA 0-0 0-0 0-1 0-6 2-8 0-0 1-2 1-1	FT-FTA 4-5 0-0 0-0 1-2 0-0 0-0 0-0	Off 1 3 0 0 1 0 0 2	ound 7 5 3 2 3 1 1 4	ds Tot 8 8 3 2 4 1 1 6	PF 2 3 1 3 1 0 0 4 0	16 4 0 4 11 0 3 5	10 1 1 4 1 1 0 0 0	TO 2 2 3 5 2 1 1 2 0	Blk 1 3 0 0 0 0	Stl 1 0 0 0 2 0 0 0 1	Min 29 28 31 26 34 3 17 28 4
## 02 11 03 04 23 05 21 31 42	ston College 43 • 6- Player Georgia Pineau Emma Guy Andie Anastos Taylor Ortlepp Milan Bolden-Morris Rachel Gartner Martina Mosetti Sydney Lowery Katie Quandt Team Totals Totals 265 %: 513 38 5% 206	f f g g g	Total FG-FGA 6-9 2-8 0-2 2-10 4-12 0-0 1-4 2-5 0-1 17-51	3-Ptr FG-FGA 0-0 0-0 0-1 0-6 2-8 0-0 1-2 1-1 0-0	FT-FTA 4-5 0-0 0-0 0-0 1-2 0-0 0-0 0-0 0-0	Off 1 3 0 0 1 0 0 2 0 2 9	ouni 7 5 3 2 3 1 1 4 0 1 27	ds Tot 8 8 3 2 4 1 1 6 0 3 3 3 6	PF 2 3 1 3 1 0 0 4 0 0 14	16 4 0 4 11 0 3 5 0	A 1 1 1 4 1 1 1 0 0 0 2 10 10 e: 17-	TO 2 2 3 5 2 1 1 2 2 0 2 20 51 3	Blk 1 3 0 0 0 0 0 0 0 0 0 4 4 3.3%	Stl 1 0 0 0 2 0 0 1 0 0 4	Min 29 28 31 26 34 3 17 28 4 200
## 02 11 03 04 23 05 21 31 42	ston College 43 • 6- Player Georgia Pineau Emma Guy Andie Anastos Taylor Ortlepp Milan Bolden-Morris Rachel Gartna Mosetti Sydney Lowery Katie Quandt Team Totals	13, 1 f f g g	Total FG-FGA 6-9 2-8 0-2 2-10 4-12 0-0 1-4 2-5 0-1	3-Ptr FG-FGA 0-0 0-0 0-1 0-6 2-8 0-0 1-2 1-1 0-0	FT-FTA 4-5 0-0 0-0 0-0 1-2 0-0 0-0 0-0 0-0	Off 1 3 0 0 1 0 0 2 0 2 9	ound 7 5 3 2 3 1 1 4 0 1	ds Tot 8 8 3 2 4 1 1 6 0 3 3 3 3	PF 2 3 1 3 1 0 0 4 0 0 14	16 4 0 4 11 0 3 5 0	A 1 1 4 1 1 0 0 0 2 2 10	TO 2 2 3 5 2 1 1 2 2 0 2 2 0 5 1 8 8 2 2 8 8 8 2	Bik 1 3 0 0 0 0 0 0	Stl 1 0 0 0 2 0 0 1 0 0 4	3 Min 29 28 31 26 34 3 17 28 4
## 02 11 03 04 23 05 21 31 42	ston College 43 • 6- Player Georgia Pineau Emma Guy Andie Anastos Taylor Ortlepp Milan Bolden-Morris Rachel Gartner Martina Mosetti Sydney Lowery Katie Quandt Team Totals Totals 30 %: 0-2 0.0% 17 %: 0-6 0-2 0.0% 17 %: 0-6 0-2 0.0%	f f g g g	75 ACC Total FG-FGA 6-9 2-8 0-2 2-10 4-12 0-0 1-4 2-5 0-1 17-51 17-51	3-Ptr FG-FGA 0-0 0-0 0-1 0-6 2-8 0-0 1-2 1-1 0-0 4-18	FT-FTA 4-5 0-0 0-0 0-0 1-2 0-0 0-0 0-0 5-7 38.5%	Off 1 3 0 0 1 0 0 2 0 2 9	ound 7 5 3 2 3 1 1 4 0 1 27	ds Tot 8 8 3 2 4 1 1 6 0 3 3 3 3	PF 2 3 1 3 1 0 0 4 0 0 14	16 4 0 4 11 0 3 5 0	A 1 1 1 1 1 1 0 0 0 2 10 10 10 10 10 10 10 10 10 10 10 10 10	TO 2 2 3 5 2 1 1 2 2 0 2 2 0 5 1 8 8 2 2 8 8 8 2	Blk 1 3 0 0 0 0 0 0 0 0 4 4 3.3%	Stl 1 0 0 0 2 0 0 1 0 0 4	Min 29 28 31 26 34 3 17 28 4
## 02 11 03 04 23 05 21 31 42	ston College 43 • 6- Player Georgia Pineau Emma Guy Andie Anastos Taylor Ortlepp Milan Bolden-Morris Rachel Gartner Martina Mosetti Sydney Lowery Katie Quant Team Totals	f f g g g g s 3-12 1-6 3-4 Gallien,	7-5 ACC Total FG-FGA 6-9 2-8 0-2 2-10 4-12 0-0 1-4 2-5 0-1 17-51	3-Ptr FG-FGA 0-0 0-0 0-1 0-6 2-8 0-0 1-2 1-1 0-0 4-18	FT-FTA 4-5 0-0 0-0 0-0 1-2 0-0 0-0 0-0 5-7 38.5%	Off 1 3 0 0 1 0 0 2 0 2 9	ound 7 5 3 2 3 1 1 4 0 1 27	ds Tot 8 8 3 2 4 1 1 6 0 3 3 3 3	PF 2 3 1 3 1 0 0 4 0 0 14	16 4 0 4 11 0 3 5 0	A 1 1 1 1 1 1 0 0 0 2 10 10 10 10 10 10 10 10 10 10 10 10 10	TO 2 2 3 5 2 1 1 2 2 0 2 2 0 5 1 8 8 2 2 8 8 8 2	Blk 1 3 0 0 0 0 0 0 0 0 4 4 3.3%	Stl 1 0 0 0 2 0 0 1 0 0 4	3 Min 29 28 31 26 34 3 17 28 4 200
02 11 03 04 23 05 21 31 42 Office Tech	Player Georgia Pineau Emma Guy Andie Anastos Taylor Ortlepp Milan Bolden-Morris Rachel Gartner Martina Mosetti Sydney Lowery Taylor Ortlepp Taylor Ortlepp Milan Bolden-Morris Rachel Gartner Martina Mosetti Sydney Lowery Taylor Team Team Team Team Team Team Team Team	f f g g g g s 3-12 1-6 3-4 Gallien,	7-5 ACC Total FG-FGA 6-9 2-8 0-2 2-10 4-12 0-0 1-4 2-5 0-1 17-51	3-Ptr FG-FGA 0-0 0-0 0-1 0-6 2-8 0-0 1-2 1-1 0-0 4-18	FT-FTA 4-5 0-0 0-0 0-0 1-2 0-0 0-0 0-0 5-7 38.5%	Off 1 3 0 0 1 0 0 2 0 2 9	ound 7 5 3 2 3 1 1 4 0 1 27	ds Tot 8 8 3 2 4 1 1 6 0 3 3 3 3	PF 2 3 1 3 1 0 0 4 0 0 14	16 4 0 4 11 0 3 5 0	A 1 1 1 1 1 1 0 0 0 2 10 10 10 10 10 10 10 10 10 10 10 10 10	TO 2 2 3 5 2 1 1 2 2 0 2 2 0 5 1 8 8 2 2 8 8 8 2	Blk 1 3 0 0 0 0 0 0 0 0 4 4 3.3%	Stl 1 0 0 0 2 0 0 1 0 0 4	3 Min 29 28 31 26 34 3 17 28 4
98 02 11 03 04 23 05 21 31 42 Offic Tech	ston College 43 • 6- Player Georgia Pineau Emma Guy Emma Guy Emma Guy Saylor Ortlepp Milan Bolden-Morris Rachel Gartner Martina Mosetti Sydney Lowery Katie Quandt Team Totals 16 13 38.5% 206. 16 10 10 10 10 10 10 10 10 10 10 10 10 10	f f f g g g g 9 9 1-6 3-12 1-6 3-4 1-6 1-6 1-6 1-6 1-6 1-6 1-6 1-6 1-6 1-6	75 ACC Total FG-FGA 6-9 2-8 0-2 2-10 4-12 0-0 1-4 2-5 0-1 17-51 17-51 25.0% 16.7% 75.0% Mark Re College-N	3-Ptr FG-FGA 0-0 0-0 0-1 0-6 2-8 0-0 1-2 1-1 0-0 4-18 3rd: 5-11 1-3 0-1 ssch	FT-FTA 4-5 0-0 0-0 1-2 0-0 0-0 1-2 0-0 0-0 5-7 38.5% 0.0%	Off 1 3 0 0 1 0 0 2 0 2 9	ound 7 5 3 2 3 1 1 4 0 1 27 4-13 2-7 2-2	ds Tot 8 8 3 2 4 1 1 6 0 3 3 3 6	PF 2 3 1 1 3 1 1 0 0 4 4 0 0 14 14 1.8% 8.6% 1.0%	16 4 0 4 11 0 3 3 5 0	10- A 1 1 1 4 1 1 1 0 0 0 2 2	TO 2 2 3 5 2 1 1 2 0 2 2 2 0 2 2 7 7 7 7	Blk 1 3 0 0 0 0 0 0 0 4 3,3% 5,2% 6,14%	Stl 1 0 0 0 2 0 0 0 1 0 0 4 st	Min 29 28 31 26 34 3 17 28 4 200 Deadba
98 02 11 03 04 23 05 21 31 42 Offic Tech	ston College 43 • 6- Player Georgia Pineau Georgia Pineau Georgia Sury Andie Anastos Taylor Orttep Milan Bolden-Morris Rachel Gartner Martina Mosetti Sydney Lowery Kate Quantt Team Totals 10% 15 13 18 5% 200 17% 10% 15 13 18 5% 200 1840-1840-1840-1840-1840-1840-1840-1840-	13, 1 f f g g g g g	Total FG-FGA 6-9 2-8 0-2 2-10 4-12 0-0 1-4 2-5 0-1 17-51 25.0% 16.7% 75.0% Mark Recollege-N	3-Ptr FG-FGA 0-0 0-0 0-1 0-6 2-8 0-0 1-2 1-1 0-0 4-18 3rd: 5-13 1-3 0-1 esch	FT-FTA 4-5 0-0 0-0 0-0 1-2 0-0 0-0 0-0 0-0 5-7 38.5% 33.3% 0.0%	Off 1 3 0 0 1 0 0 2 0 2 9 4th:	ound Def 7 5 3 2 3 1 1 4 0 1 27 4-13 2-7 2-2	ds Tot 8 8 3 2 4 1 1 6 0 3 3 3 6	PF 2 3 1 3 1 0 0 4 0 0 14 0 0 16 16 16 16 16 16 16 16 16 16 16 16 16	16 4 0 4 11 0 3 5 0 4 3 5 0	10- A 1 1 1 4 1 1 1 0 0 0 2 10 e: 17- 5-	TO 2 2 3 5 2 1 1 2 0 2 2 2 0 2 2 7 7 7 7	Blk 1 3 0 0 0 0 0 0 0 0 0 4 4 3.3% EFB BFG 1 1.4%	Sti 1 0 0 0 2 0 0 0 1 0 4 st task	Min 29 28 31 26 34 3 177 28 4 200 Deadbal ebounce 1,1
02 11 03 04 23 05 21 31 42 Offic Tech Atte	ston College 43 • 6- Player Georgia Pineau Georgia Pineau Georgia Sury Andie Anastos Taylor Orttep Milan Bolden-Morris Rachel Gartner Martina Mosetti Sydney Lowery Kate Quantt Team Totals 10% 15 13 18 5% 200 17% 10% 15 13 18 5% 200 1840-1840-1840-1840-1840-1840-1840-1840-	f f f g g g g 9 9 1-6 3-12 1-6 3-4 1-6 1-6 1-6 1-6 1-6 1-6 1-6 1-6 1-6 1-6	75 ACC Total FG-FGA 6-9 2-8 0-2 2-10 4-12 0-0 1-4 2-5 0-1 17-51 17-51 25.0% 16.7% 75.0% Mark Re College-N	3-Ptr FG-FGA 0-0 0-0 0-1 0-6 2-8 0-0 1-2 1-1 0-0 4-18 3rd: 5-13 1-3 0-1 esch	FT-FTA 4-5 0-0 0-0 1-2 0-0 0-0 1-2 0-0 0-0 5-7 38.5% 0.0%	Off 1 3 0 0 1 0 0 2 0 2 9 4th:	ound 7 5 3 2 3 1 1 4 0 1 27 4-13 2-7 2-2	ds Tot 8 8 3 2 4 1 1 6 0 3 3 3 6	PF 2 3 1 1 3 1 1 0 0 4 4 0 0 14 14 1.8% 8.6% 1.0%	16 4 0 4 11 0 3 3 5 0	10- 11 1 4 1 1 1 1 0 0 0 2 2 10 6 5 5 5 5 5 5 5 6	TO 2 2 3 5 2 1 1 2 0 2 2 2 0 2 2 7 7 7 7	Blk 1 3 0 0 0 0 0 0 0 4 3,3% 5,2% 6,14%	Sti 1 0 0 0 0 2 0 0 0 1 0 4 4 st taak	Min 29 28 31 26 34 3 17 28 4 200 Deadbal 1,1

Off	icial Basketball Box	Scor	o Gar	ne Tot:	ale Fi	nal '	Stat	icti	re		_	_			
#4	/4 Louisville vs Mian	ni							C5						
01,	/25/18 11:02 a.m. a	t Wa	tsco Ce	nter	Coral G	able	s, F	la.							
#4	/4 Louisville 84 • 21	l-1, 7	7-1 ACC	:											
			Total	3-Ptr		Reb	ounc	ds							
	Plaver		FG-FGA	FG-FGA	FT-FTA	Off	Def 1	Tot	PF	TP	Α	то	Blk	Stil	Min
02	Mvisha Hines-Allen	*	11-13	1-1	3-4	2	9	11	4	26	1	2	1	1	32
03	Sam Fuehring	*	6-7	1-1	4-6	2	2	4	4	17	2	1	1	0	26
11	Arica Carter	*	1-4	0-1	4-4	2	2	4	3	6	7	4	0	0	33
23	Jazmine Jones	*	3-7	0-0	4-6	0	2	2	5	10	0	3	0	1	23
25	Asia Durr	*	1-7	0-3	5-7	0	1	1	3	7	1	3	0	2	31
01	Dana Evans		3-5	2-2	1-2	0	2	2	5	9	1	1	0	1	22
10	Sydney Zambrotta		1-2	1-2	2-2	2	0	2	1	5	1	0	0	0	8
21	Kylee Shook		0-3	0-2	0-0	0	2	2	1	0	1	0	0	0	6
24	Jessica Laemmle		0-0	0-0	0-0	0	0	0	1	0	0	1	0	0	3
33	Bionca Dunham		1-1	0-0	2-4	1	2	3	3	4	1	1	1	0	16
_	Team					3	3	6				2	_	_	
	Totals		27-49	5-12	25-35	12	25	37	30	84	15	18	3	5	200
1st	- FG %: 7-15 46.7% 2nd: 3FG %: 0-3 0.0% FT %: 7-10 70.0%	6-13 2-3 2-4	46.2% 66.7% 50.0%	3rd: 8-10 2-2 8-10	100.0%	4th:	6-11 1-4 8-11	25	1.5% 5.0% 2.7%	Game	5-1 25-	2 4	5.1% 1.7% 1.4%		eadball ebound: 6,1
Mia	ami 74 • 14-7, 4-4 A	CC													
			Total	3-Ptr		Reb	ounc	ds							
	Player		FG-FGA	FG-FGA	FT-FTA	Off	Def 1	Tot	PF	TP	Α	TO	Blk	Sti	Min
00	Kevanna Harris	*	1-3	1-2	0-0	0	1	1	5	3	1	0	0	0	11
03	Endia Banks	*	4-6	0-1	1-2	0	2	2	3	9	0	3	0	0	25
04	Shaneese Bailey	*	1-6	0-1	6-9	1	0	1	3	8	1	0	0	0	21
05	Mykea Gray	*	4-16	1-6	4-5	0	0	0	4	13	4	3	0	0	34
30	Erykah Davenport	*	4-7	0-0	2-5	6	3	9	4	10	0	2	0	6	30
12	Sarah Mortensen		0-2	0-1	0-0	0	3	3	2	0	0	1	0	0	18
13	Taylor Mason		0-1	0-0	0-0	0	0	0	1	0	0	0	0	0	11
15	Neydja Petithomme		0-1	0-1	0-0	0	0	0	0	0	2	1	0	1	11
20	Kelsey Marshall		3-9	3-7	2-2	0	2	2	3	11	0	1	0	0	18
21	Emese Hof		7-9	0-0	6-6	0	2	2	1	20	1	0	0	2	21
_	Team Totals		24-60	5-19	21-29	11	14	5 25	26	74	9	12	0	9	200
	- FG %: 6-15 40.0% 2nd:	6-15	40.0%	3rd: 5-10			7-20		5.0%				0.0%	-1	eadbal
191	3FG %: 1-5 20.0%	2-8	25.0%	1-2	50.0%	4th:	1-4	25	5.0%	uame	1: 24- 5-1	9 2	6.3%		eadbai ebound
	FT %: 3-6 50.0%	0-0	0.0%	10-1	71.4%		8-9	88	3.9%		21-	29 7	2.4%		7
	ials: Luis Gonzalez, Angela														
	inical fouls: #4/4 Louisville- indance: 2706	None.	Miami-No	one.											
Sco	re by periods	1 ct	2nd 3rd	4th	Total				In	Of		2nd	Far		
	4 Louisville	21	16 26		84		Points	s	Paint	T/	o c	hance	Bre	ak	Bench
Miar		16	14 21	23	74		UL		34 32	16		9	5		18
_				120			url		-	-			-		31
Large	FG - UL 4th-02:36, UM 4th-00: est lead - UL by 16 4th-08:47, d for 39:03. UM led for 00:32.	UM by	1 1st-09:2	3. nr 00:24						ore ti					

Official Basketba	U. D C	0		.1. 51								-	_	
Miami vs Virginia		e Ga	me rot	ais Fi	nai s	stat	ISTI	CS						
01/28/18 2:00 p	.m. at Cas	sell Coli	iseum,	Blacksb	urg,	Va.								
Miami 82 • 15-7	5-4 ACC													
		Total	3-Ptr			ound	ds .							
## Player		FG-FGA	FG-FGA	FT-FTA	Off I	Def '	Tot	PF	TP	Α	TO	Blk	Stl	Min
03 Endia Banks		1-8	0-2	2-2	1	4	5	1	4	2	3	0	0	22
04 Shaneese Baile	• •	1-3	0-0	4-6	2	1	3	1	6	3	2	0	1	23
os Mykea Gray		2-10	1-2	0-0	0	0	0	1	5	3	2	0	1	29
21 Emese Hof		2-3	0-0	3-4	0	4	4	4	7	0	0	2	0	16
30 Ervkah Davent	ort *	6-8	0-0	10-12	3	2	5	4	22	0	3	2	1	29
oo Keyanna Harris	5	4-5	1-1	4-5	2	8	10	2	13	1	3	0	0	25
12 Sarah Mortens	en	3-5	2-3	0-0	1	1	2	1	8	0	1	0	1	18
13 Taylor Mason		1-3	1-1	0-0	2	0	2	0	3	0	0	0	0	7
20 Kelsev Marsha	I	5-10	2-7	2-2	1	2	3	3	14	1	1	0	2	28
51 Serena-Lynn G	ieldof	0-1	0-0	0-2	0	0	0	0	0	0	0	0	0	3
Team					2	0	2							
Totals		25-56	7-16	25-33	14	22	36	17	82	10	15	4	6	200
1st - FG %: 7-17 41.29	2nd: 7:13	53.8%	3rd: 8-16	50.0%	4th:	3,10	30	1.0%	Gami	c 25-	56 4	4 6%	r	eadball
3FG %: 2-2 100.0% FT %: 4-7 57.1%	4-6	66.7%	1:4	25.0% 100.0%		0-4	- (1.0%	Callin	7-1	6 4	3.8% 5.8%		ebounds
														-
Virginia Tech 78	 14-8 3- 	6 ACC												
Virginia Tech 78	• 14-8, 3-		3.Dtr		Rah	ound	de de							
Virginia Tech 78	• 14-8, 3-	Total	3-Ptr FG-FGA	FT-FTA		ound		PF	TP	А	то	Blk	Sti	Min
•	• 14-8, 3-	Total		FT-FTA				PF 1	TP	A 1	TO 3	Blk 1	Sti 0	Min 36
## Player		Total FG-FGA	FG-FGA		Off	Def '	Tot							
## Player 01 Taylor Emery	:	Total FG-FGA 6-12	FG-FGA 1-4	1-2	Off I	Def '	Tot 8	1	14	1	3	1	0	36
## Player 01 Taylor Emery 10 Kendyl Brooks 11 Regan Magarit	:	Total FG-FGA 6-12 1-5	FG-FGA 1-4 1-5	1-2 0-0	Off I	0 ef	Tot 8 0 9	1	14 3	1	3	1	0	36 23
## Player 10 Taylor Emery 10 Kendyl Brooks	, .	Total FG-FGA 6-12 1-5 5-9	1-4 1-5 4-6	1-2 0-0 3-4	Off 1	6 0 4	Tot 8 0	1 3 3	14 3 17	1 0 1	3 0 5	1 0 1	0 0 1	36 23 34
98 Player 10 Taylor Emery 10 Kendyl Brooks 11 Regan Magarit 23 Rachel Camp	y •	Total FG-FGA 6-12 1-5 5-9 9-15	1-4 1-5 4-6 1-4	1-2 0-0 3-4 6-7	Off 1 2 0 5	6 0 4 3	Tot 8 0 9	1 3 3	14 3 17 25	1 0 1 2	3 0 5	1 0 1	0 0 1 0	36 23 34 35
player Taylor Emery Kendyl Brooks Regan Magarit Rachel Camp Alexis Jean	y •	Total FG-FGA 6-12 1-5 5-9 9-15 0-5	1-4 1-5 4-6 1-4 0-1	1-2 0-0 3-4 6-7 0-0	Off 1 2 0 5 2 0	6 0 4 3	Tot 8 0 9 5	1 3 3 2 4	14 3 17 25 0	1 0 1 2 2	3 0 5 1 2	1 0 1 0 0	0 1 0	36 23 34 35 21
28 Player O1 Taylor Emery O2 Kendyl Brooks O3 Regan Magarit O3 Rachel Camp O4 Alexis Jean O2 Alsha Sheppar	y •	Total FG-FGA 6-12 1-5 5-9 9-15 0-5 2-7	1-4 1-5 4-6 1-4 0-1 1-5	1-2 0-0 3-4 6-7 0-0 1-1	Off I	0 4 3 2	Tot 8 0 9 5 2	1 3 3 2 4 2	14 3 17 25 0 6	1 0 1 2 2	3 0 5 1 2	1 0 1 0 0	0 0 1 0 1	36 23 34 35 21 15
** Player 10 Taylor Emery 10 Kendyl Brooks 11 Regan Magarit 23 Rachel Camp 25 Alexis Jean 02 Aisha Sheppar 12 Chanette Hicks 14 Kaela Kinder	y •	Total FG-FGA 6-12 1-5 5-9 9-15 0-5 2-7 4-7	FG-FGA 1-4 1-5 4-6 1-4 0-1 1-5 0-0	1-2 0-0 3-4 6-7 0-0 1-1 5-8	Off I 2 0 5 2 0 0	0 4 3 2 1	Tot 8 0 9 5 2 1 3	1 3 3 2 4 2 5	14 3 17 25 0 6 13	1 0 1 2 2 1 4	3 0 5 1 2 1 2	1 0 1 0 0 1 1	0 0 1 0 1 0	36 23 34 35 21 15 29
28 Player O1 Taylor Emery O2 Kendyl Brooks O3 Regan Magarit O3 Rachel Camp O4 Alexis Jean O4 Aisha Sheppar O5 Chanette Hicks O4 Kaela Kinder	y •	Total FG-FGA 6-12 1-5 5-9 9-15 0-5 2-7 4-7 0-0	FG-FGA 1-4 1-5 4-6 1-4 0-1 1-5 0-0 0-0	1-2 0-0 3-4 6-7 0-0 1-1 5-8 0-0	0 5 2 0 0 2 0 0	0 4 3 2 1 1 1	Tot 8 0 9 5 2 1 3	1 3 3 2 4 2 5	14 3 17 25 0 6 13 0	1 0 1 2 2 1 4	3 0 5 1 2 1 2 2	1 0 1 0 0 1 1 1	0 0 1 0 1 0 1	36 23 34 35 21 15 29 4
ss Player 1 Taylor Emery 10 Kendyl Brooks 11 Regan Magarit 23 Rachel Camp 25 Alexis Jean 10 Aisha Sheppar 12 Chanette Hicks 4 Kaela Kinder 20 Michelle Berry	y •	Total FG-FGA 6-12 1-5 5-9 9-15 0-5 2-7 4-7 0-0	FG-FGA 1-4 1-5 4-6 1-4 0-1 1-5 0-0 0-0	1-2 0-0 3-4 6-7 0-0 1-1 5-8 0-0	Off 2	0 4 3 2 1 1 1 0	Tot 8 0 9 5 2 1 3 1	1 3 3 2 4 2 5	14 3 17 25 0 6 13 0	1 0 1 2 2 1 4	3 0 5 1 2 1 2 2	1 0 1 0 0 1 1 1	0 0 1 0 1 0 1	36 23 34 35 21 15 29 4
## Player 10 Taylor Emery 10 Kendyl Brooks 11 Regan Magarit 23 Rachel Camp 25 Alexis Jean 10 Aisha Sheppar 12 Chanette Hicks 14 Kaela Kinder 16 Michelle Berry 17 Team 18 Totals 18 FG % 647 353%	y • dd	Total FG-FGA 6-12 1-5 5-9 9-15 0-5 2-7 4-7 0-0 0-2 27-62	FG-FGA 1-4 1-5 4-6 1-4 0-1 1-5 0-0 0-0 0-1 8-26	1-2 0-0 3-4 6-7 0-0 1-1 5-8 0-0 0-0	Off 2	0 6 0 4 3 2 1 1 1 1 1 0 19 7-15	Tot 8 0 9 5 2 1 3 1 2 1 32	1 3 3 2 4 2 5 2 2 2	14 3 17 25 0 6 13 0 0	1 0 1 2 2 2 1 4 0 0	3 0 5 1 2 1 2 2 0	1 0 1 0 0 1 1 0 1 5	0 0 1 0 1 0 1 0 0	36 23 34 35 21 15 29 4 3
ss Player 10 Taylor Emery 10 Kendyl Brooks 11 Regan Magarit 23 Rachel Camp 25 Alexis Jean 02 Aisha Sheppar 12 Chanette Hicks 14 Kaela Kinder 20 Michelle Berry Team Totals	y dd :	Total FG-FGA 6-12 1-5 5-9 9-15 0-5 2-7 4-7 0-0 0-2	FG-FGA 1-4 1-5 4-6 1-4 0-1 1-5 0-0 0-0 0-1 8-26	1-2 0-0 3-4 6-7 0-0 1-1 5-8 0-0 0-0	Off 2	0 6 0 4 3 2 1 1 1 1 0 19	Tot 8 0 9 5 2 1 3 1 2 1 32	1 3 3 2 4 2 5 2 2	14 3 17 25 0 6 13 0 0	1 0 1 2 2 1 4 0 0	3 0 5 1 2 1 2 2 0	1 0 1 0 0 1 1 0 1	0 0 1 0 1 0 1 0 0	36 23 34 35 21 15 29 4 3
## Player 10 Taylor Emery 10 Kendyl Brooks 11 Regan Magarit 13 Rachel Camp 15 Alexis Jean 10 Aisha Sheppan 12 Chanette Hicks 14 Kaela Kinder 10 Michelle Berry Team Totals 14 FG %: 2-10 20.0% 17 %: 0-0 0.0%	2nd: 5-12 16 5-7	Total FG-FGA 6-12 1-5 5-9 9-15 0-5 2-7 4-7 0-0 0-2 27-62 41.7% 71.4%	FG-FGA 1-4 1-5 4-6 1-4 0-1 1-5 0-0 0-1 8-26 3rd: 9-18 3-6 6-8	1-2 0-0 3-4 6-7 0-0 1-1 5-8 0-0 0-0	Off 2	0ef '0 4 3 2 1 1 1 1 0 19 7-15 2-4	Tot 8 0 9 5 2 1 3 1 2 1 32	1 3 3 2 4 2 5 2 2 2 2	14 3 17 25 0 6 13 0 0	1 0 1 2 2 2 1 4 0 0	3 0 5 1 2 1 2 2 0	1 0 1 0 0 1 1 1 0 1	0 0 1 0 1 0 1 0 0	36 23 34 35 21 15 29 4 3 200 Deadball ebounds
## Player 11 Taylor Emery 12 Kendyl Brooks 13 Regan Magarit 13 Rachel Camp 15 Alexis Jean 10 Aisha Sheppar 12 Chanette Hick 14 Kaela Kinder 20 Michelle Berry Team Totals 1st - FG %: 6-17 35.33 376 %: 2-17 20.20	y • • • • • • • • • • • • • • • • • • •	Total FG-FGA 6-12 1-5 5-9 9-15 0-5 2-7 4-7 0-0 0-2 27-62 41.2% 16.7% 71.4% ch, Dawn	FG-FGA 1-4 1-5 4-6 1-4 0-1 1-5 0-0 0-0 0-1 8-26 3rd: 9-18 3-6 6-8	1-2 0-0 3-4 6-7 0-0 1-1 5-8 0-0 0-0	Off 2	0ef '0 4 3 2 1 1 1 1 0 19 7-15 2-4	Tot 8 0 9 5 2 1 3 1 2 1 32	1 3 3 2 4 2 5 2 2 2 2	14 3 17 25 0 6 13 0 0	1 0 1 2 2 2 1 4 0 0	3 0 5 1 2 1 2 2 0	1 0 1 0 0 1 1 1 0 1	0 0 1 0 1 0 1 0 0	36 23 34 35 21 15 29 4 3 200 Deadball ebounds
## Player 1 Taylor Emery 10 Kendyl Brooks 11 Regan Magarit 22 Rachel Camp 25 Alexis Jean 12 Chanette Hicks 4 Kaela Kinder 20 Michelle Berry Team Totals 124 F6% 647 3533 316 %: 240 2006 Officials: Karen Preato, Officials: Karen Preato,	y • • • • • • • • • • • • • • • • • • •	Total FG-FGA 6-12 1-5 5-9 9-15 0-5 2-7 4-7 0-0 0-2 27-62 41.2% 16.7% 71.4% ch, Dawn	FG-FGA 1-4 1-5 4-6 1-4 0-1 1-5 0-0 0-0 0-1 8-26 3rd: 9-18 3-6 6-8	1-2 0-0 3-4 6-7 0-0 1-1 5-8 0-0 0-0	Off 2	0ef '0 4 3 2 1 1 1 1 0 19 7-15 2-4	Tot 8 0 9 5 2 1 3 1 2 1 32	1 3 3 2 4 2 5 2 2 2 2	14 3 17 25 0 6 13 0 0	1 0 1 2 2 2 1 4 0 0	3 0 5 1 2 1 2 2 0	1 0 1 0 0 1 1 1 0 1	0 0 1 0 1 0 1 0 0	36 23 34 35 21 15 29 4 3 200 Deadball ebounds
## Player Taylor Emery	y 2nd: 5:12. 1-6: 5-7: 5-7: Kathleen Lyn None. Virginia	Total FG-FGA 6-12 1-5 5-9 9-15 0-5 2-7 4-7 0-0 0-2 27-62 41.2% 16.7% 71.4% ch, Dawn	FG-FGA 1-4 1-5 4-6 1-4 0-1 1-5 0-0 0-1 8-26 3rd: 9-18 3-6 6-8 Marsh e.	1-2 0-0 3-4 6-7 0-0 1-1 5-8 0-0 0-0	Off 2	Def '6 0 4 3 2 1 1 1 1 0 19 7-15 2-4 5-7	Tot 8 0 9 5 2 1 3 1 2 1 3 2 7	1 3 3 2 4 2 5 5 2 2 2 2 2 24 8.7% 8.0.0%	14 3 17 25 0 6 13 0 0	1 0 1 2 2 2 1 4 0 0 0	3 0 5 1 2 1 2 2 2 0	1 0 1 0 0 1 1 0 1 5 3.5% 0.8% 2.7%	0 0 1 0 1 0 0 1 0 0 0	36 23 34 35 21 15 29 4 3 200 Deadball ebounds 6,1
ss Player 01 Taylor Energy 10 Kandyl Brooks 11 Regan Magarit 23 Rachel Camp 25 Alexis Sean 24 Alexis Sean 24 Alexis Sean 25 Michelle Berry 10 Michelle Berr	y 2nd: 5:12. 1-6: 5-7: 5-7: Kathleen Lyn None. Virginia	Total FG-FGA 6-12 1-5 5-9 9-15 0-5 2-7 4-7 0-0 0-2 27-62 41.7% 16.7% 71.4% ch, Dawn 1 Tech-Non	FG-FGA 1-4 1-5 4-6 1-4 0-1 1-5 0-0 0-1 8-26 3rd: 9-18 3-6 8-8 Marsh e.	1-2 0-0 3-4 6-7 0-0 1-1 5-8 0-0 0-0 16-22 50.0% 50.0%	Off 2	Def ' 6 0 4 3 2 1 1 1 1 0 19 7-15 2-4 5-7	Tot 8 0 9 5 2 1 3 1 2 1 3 2 7	1 3 3 2 4 2 5 5 2 2 2 2 2 4 1.0%	14 3 17 25 0 6 13 0 0 78 Game	1 0 1 2 2 1 4 0 0 0	3 0 5 1 2 1 2 2 0 16 5 16 66 3 7 7	1 0 1 0 0 1 1 0 1 5 3.5% 0.8% 2.7%	0 0 1 0 1 0 0 0 3	36 23 34 35 21 15 29 4 3 200 Deadball ebounds 6,1
## Player 1. Taylor Emery 10. Taylor Emery 10. Kendyl Brooks 11. Regan Magarti 22. Rachel Camp 25. Alexis Jean 20. Alisha Sheppar 12. Chanette Hicks 4 Kaela Kinder 20. Michelle Berry Team Totals 14. FG %: 61-27 33.13 15. FG %: 61-27 35.13 15	y dd : 2nd: 5:12	Total FG-FGA 6-12 1-5 5-9 9-15 0-5 2-7 4-7 0-0 0-2 27-62 41.2% ch, Dawn Tech-Non Tech-Non 12nd 3rd 12n	FG-FGA 1-4 1-5 4-6 1-4 0-1 1-5 0-0 0-0 0-1 8-26 3rd: 9-18 3-6 8 Marsh e.	1-2 0-0 3-4 6-7 0-0 1-1 5-8 0-0 0-0 16-22 50.0%	Off 2	Def '6 0 4 3 2 1 1 1 1 0 19 7-15 2-4 5-7	Tot 8 0 9 5 2 1 3 1 2 1 3 2 7	1 3 3 2 4 2 5 5 2 2 2 2 2 24 8.7% 8.0.0%	14 3 17 25 0 6 13 0 0	1 0 1 2 2 2 1 4 0 0 0	3 0 5 1 2 1 2 2 2 0	1 0 1 0 0 1 1 0 1 5 3.5% 0.8% 2.7%	0 0 1 0 1 0 0 1 0 0 0 1 0 0 0	36 23 34 35 21 15 29 4 3 200 Deadball ebounds 6,1
28 Player 01 Taylor Enery 10 Kandyl Brooks 11 Regan Magarit 22 Rachel Camp 23 Alexis Yean 02 Alsha Shepnat 02 Alsha Shepnat 12 Chanette Hicke 14 Kaela Kinder 10 Michelle Berry 12 Totals 144 F644 647 253/3476 %: 240 2009 00 Officials: Karen Preato, 144 F644 648 648 648 648 648 648 648 648 648	y dd : 2nd: 5:12: 5:7: 5:7: 5:7: 5:7: Kathleen Lynvone. Virginia	Total FG-FGA 6-12 1-5 5-9 9-15 0-5 2-7 4-7 0-0 0-2 27-62 41.7% cth, Dawn Tech-Non 27 15	FG-FGA 1-4 1-5 4-6 1-4 0-1 1-5 0-0 0-0 0-1 8-26 3rd: 9-18 3-6 8 Marsh e.	1-2 0-0 3-4 6-7 0-0 1-1 5-8 0-0 0-0 16-22 50.0% 50.0%	Off 2	Def 6 0 4 3 2 1 1 1 1 0 19 7-15 2-4 5-7	Tot 8 0 9 5 2 1 3 1 2 1 3 2 7	1 3 3 2 4 2 5 2 2 2 2 2 2 2 4 10.0% 1.4%	14 3 17 25 0 6 13 0 0 78 Game	1 0 1 2 2 2 1 4 0 0 0	3 0 5 1 2 1 2 2 2 0 16 5 16 66 3 7 7 22 7	1 0 0 0 1 1 0 1 5 3.5% 0.8% 2.7%	0 0 1 0 1 0 0 1 0 0 0 1 0 0 0	36 23 34 35 21 15 29 4 3 200 Deadball ebounds 6,1

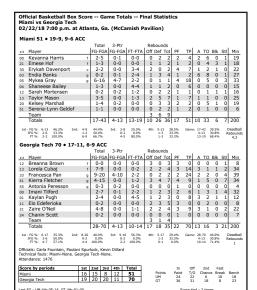
	/04/18 2:00 p.m. at		піспаеі	агепа,	Спаре										
MIG	ami 92 • 16-7, 6-4 A	CC	Total	3-Ptr		Dob	nun	de							
	Dieces			FG-FGA	l				PF	TP		то	DII.	stil	Min
21	Player Emese Hof		3-6	0-0	1-7	011	5	5	3	7	3	1	1 1	0	18
30	Ervkah Davenport	f	9-16	0-0	2-2	3	8	11	4	20	0	0	1	2	26
02	Endia Banks	-	4-7	1-1	0-0	3	5	8	2	9	6	2	0	0	32
03	Shaneese Bailey	q	4-6	0-0	3-4	2	2	4	1	11	1	0	0	1	23
05	Mykea Gray	9	4-12	2-5	4-4	0	1	1	3	14	3	1	0	1	23
00	Kevanna Harris	q	2-5	0-1	0-0	1	1	2	3	4	3	1	0	1	16
12	Sarah Mortensen		5-9	3-3	0-0	1	3	4	1	13	2	0	0	1	20
13	Taylor Mason		2-5	0-0	0-0	0	1	1	1	4	1	1	0	Ô	11
20	Kelsev Marshall		4-8	2-4	0-0	0	4	4	0	10	2	2	0	1	25
51	Serena-Lynn Geldof		0-1	0-0	0-0	1	0	1	0	0	0	0	0	Ô	6
	Team			- 0	- 0	2	2	4		Ĭ					_
	Totals		37-75	8-14	10-12	13	32	45	18	92	21	8	2		200
		9-24 3-5 1-2	37.5% 60.0% 50.0%	3rd: 12-11 3-4 1-2	66.7% 75.0% 50.0%		6-13 1-2 6-6	46	6.2% 0.0% 0.0%		a: 37-	75 4	9.3% 7.1%		Deadba
No	- FG %: 10-20 50.0% 2nd: 3FG %: 1-3 33.5% FT %: 2-2 100.0% rth Carolina 72 • 14	3-5 1-2	60.0% 50.0% -6 ACC Total	3-4 1-2 3-Ptr	75.0% 50.0%	4th:	6-13 1-2 6-6	46 50 100	6.2% 0.0% 0.0%	Game	8: 37- 8-1 10-	75 4 4 5 12 8	9.3% 7.1% 3.3%	R	Deadba eboun 2,2
No	-FG %: 10-20 50.0% 2nd: 3FG %: 1-3 33.5% FT %: 2-2 100.0% rth Carolina 72 • 14	3-5 1-2 -9, 4	60.0% 50.0% -6 ACC Total FG-FGA	3-4 1-2 3-Ptr FG-FGA	75.0% 50.0% FT-FTA	4th: Reb	6-13 1-2 6-6	ds Tot	6.2% 0.0% 0.0%	Game	a: 37- 8-1 10-	75 4 4 5 12 8	9.3% 7.1% 3.3% Blk	Sti	Deadba eboun 2,2 Min
No	-FG %: 10-20 50.0% 3FG %: 1-3 33.3% FT %: 2-2 100.0% PT W Carolina 72 ● 14 Player Jaelynn Murray	3-5 1-2 -9, 4	60.0% 50.0% FG ACC Total FG-FGA 1-6	3-4 1-2 3-Ptr	75.0% 50.0%	4th:	6-13 1-2 6-6	ds Tot	6.2% 0.0% 0.0%	Game	8: 37- 8-1 10-	75 4 4 5 12 8	9.3% 7.1% 3.3%	Sti 0	Deadba eboun 2,2 Min 25
No 30 44	-FG %: 10-20 50.0% 2nd: 3FG %: 1-3 33.5% FT %: 2-2 100.0% rth Carolina 72 • 14	3-5 1-2 -9, 4	60.0% 50.0% -6 ACC Total FG-FGA	3-4 1-2 3-Ptr FG-FGA 0-2	75.0% 50.0% FT-FTA 0-0	Reb Off	6-13 1-2 6-6 iouni Def	ds Tot	6.2% 0.0% 0.0%	Game TP 2	a: 37- 8-1 10- A	75 4 4 5 12 8	9.3% 7.1% 3.3% Blk	Sti	Deadba eboun 2,2 Min 25
No ## 30 44 01	-FG %: 10-20 50.0% 2nd: 35G %: 1-3 33.3% FF %: 2-2 100.0% rth Carolina 72 • 14 Player Jaelynn Murray Janelle Bailey	3-5 1-2 -9, 4	FG-FGA 1-6 5-10	3-4 1-2 3-Ptr FG-FGA 0-2 0-0	75.0% 50.0% FT-FTA 0-0 4-5	Reb Off	6-13 1-2 6-6 sound	ds Tot 8	6.2% 0.0% 0.0%	TP 2 14	A 1	75 4 4 5 12 8	9.3% 7.1% 3.3% Blk 4 3	Sti 0	Deadba eboun 2,2 Min 25 32
No 30 44 01 10	- FG %: 10-20 50.0% 2nd: 35G %: 1-3 33.3% 2nd: 5FG %: 1-3 00.0% 2nd: 7FG %: 2-2 100.0% 2nd: 2nd: 2nd: 2nd: 2nd: 2nd: 2nd: 2nd:	3-5 1-2 -9, 4	FG-FGA 1-6 5-10 4-13	3-4 1-2 3-Ptr FG-FGA 0-2 0-0 0-5	75.0% 50.0% FT-FTA 0-0 4-5 0-2	Reb Off	6-13 1-2 6-6 sound Def 7 5	ds Tot 8 6	PF 2 4 1	TP 2 14 8	A 1 5	75 4 4 5 12 8	9.3% 7.1% 3.3% Blk 4 3	Sti 0	Min 25 32
No ## 30 44 01 10 22	-FG %: 10-20 50.0% 2nd: 37G %: 13 33.3% 2nd: 37G %: 1-3 33.3% 2nd: 77 %: 2-2 100.0% 2nd: 2nd: 2nd: 2nd: 2nd: 2nd: 2nd: 2nd:	3-5 1-2 -9, 4	FG-FGA 1-6 5-10 4-13 2-11 11-16 1-1	3-4 1-2 3-Ptr FG-FGA 0-2 0-0 0-5 2-7	75.0% 50.0% FT-FTA 0-0 4-5 0-2 6-6	Reb Off 1 1 1 1 1 0	6-13 1-2 6-6 100uni Def 7 5 5 0 2	ds Tot 8 6 1 3	PF 2 4 1 1 3 0	TP 2 14 8 12 31 2	A 1 1 5 5 1 0	TO 0 3 1 4 2 2 2	9.3% 7.1% 3.3% Blk 4 3 3 0 1	Sti 0 1 1 0 2 0	Min 2,2 Min 25 32 32 36 39
No ## 30 44 01 10 22	- Fd %: 10-20 S0.0% 2nd: 36 %: 13-33.3% 2nd: 36 %: 13-33.3% 2nd: 37 %: 13-33.3% 2nd: 37 %: 14-33.3% 2nd: 37 %: 14-33.3% 2nd: 2nd: 37 %: 14-33.3% 2nd: 2nd: 2nd: 2nd: 2nd: 2nd: 2nd: 2nd:	3-5 1-2 -9, 4	FG-FGA 1-6 5-10 4-13 2-11 11-16 1-1 0-0	3-4 1-2 3-Ptr FG-FGA 0-2 0-0 0-5 2-7 5-5 0-0 0-0	75.0% 50.0% FT-FTA 0-0 4-5 0-2 6-6 4-5 0-0 0-0	Reb Off 1 1 1 1 0 0	6-13 1-2 6-6 10 10 10 10 10 10 10 10 10 10 10 10 10	ds Tot 8 6 6 1 3 1	PF 2 4 1 1 3 0 0 0	TP 2 14 8 12 31 2 0	A 1 1 5 5 1 0 0	TO 0 3 1 4 2 2 0	9.3% 7.1% 3.3% Blk 4 3 0 1 0	Stl 0 1 1 0 2 0 0 0	Min 25 32 32 36 39 2
No 30 44 01 10 22 04 11	- FG Ms. 10-30 Stu OND 2 and:	3-5 1-2 -9, 4	60.0% S0.0%	3-Ptr FG-FGA 0-2 0-0 0-5 2-7 5-5 0-0 0-0	75.0% 50.0% FT-FTA 0-0 4-5 0-2 6-6 4-5 0-0 0-0	Reb Off 1 1 1 1 1 0 0	6-13 1-2 6-6 sound 7 5 5 0 2 1 0 0	ds Tot 8 6 6 1 3 1 0	PF 2 4 1 1 3 0 0 0 0	TP 2 14 8 12 31 2 0 0	A 1 1 5 5 1 0 0 0	75 4 4 5 112 8 TO 0 3 1 1 4 2 2 0 0	9.3% 7.1% 3.3% Blk 4 3 3 0 1 0 0	Sti 0 1 1 0 2 0 0 0 0	Min 25 32 32 36 39 2
No 30 44 01 10 22 04 11 14 15	Player Janelle Balley Janelle Chern Jamie Chern Jamie Chern Jamie Chern Jamie Chern Jamie Chern Jamie Chern Joseph Jones Emily Sullivan Liz Roberts Olivia Smith	3-5 1-2 -9, 4	60.0% S0.0%	3-Ptr FG-FGA 0-2 0-0 0-5 2-7 5-5 0-0 0-0 0-1	75.0% 50.0% FT-FTA 0=0 4-5 0-2 6-6 4-5 0=0 0=0 0-0	Reb Off 1 1 1 1 0 0 0	6-13 1-2 6-6 sound 7 5 5 0 2 1 0	ds Tot 8 6 6 1 3 1 0 0	PF 2 4 1 1 3 0 0 0 0 0 0	TP 2 14 8 12 31 2 0 0 0 0	A 1 1 5 5 1 0 0 0 1	75 4 4 5 8 8 TO 0 3 1 4 2 2 0 0 0	9.3% 7.1% 3.3% Blk 4 3 3 0 1 0 0 0	Sti 0 1 1 1 0 2 0 0 0 0 0	Min 25 32 32 36 39 2 1
No 30 44 01 10 22 04 11 14 15 20	- FG %: 10-30 \$30.0% 2nd: 200 200 200 200 200 200 200 200 200 200 200	3-5 1-2 -9, 4	60.0% 50.0%	3-Ptr FG-FGA 0-2 0-0 0-5 2-7 5-5 0-0 0-0 0-1 1-5	75.0% 50.0% FT-FTA 0-0 4-5 0-2 6-6 4-5 0-0 0-0 0-0 0-0	Reb Off 1 1 1 1 0 0 0 0	6-13 1-2 6-6 sound Def 7 5 5 0 2 1 0 0	ds Tot 8 6 6 1 3 1 0 0 1 3	PF 2 4 1 1 3 0 0 0 0 2	TP 2 14 8 12 31 2 0 0 0 3	A 1 1 5 5 1 0 0 0 1 0	TO 0 3 1 4 2 2 0 0 0 0	9.3% 77.1% 3.3% Blk 4 3 3 0 0 0 0 0	Sti 0 1 1 0 0 0 0 0 0 0 0 0	Min 25 32 32 36 39 2 1 11
No 30 44 01 10 22 04 11 14 15 20	Politic 16-30 S00m 2nd: Prival 2-30 S00m 2nd: Prival 2-30 S00m Prival 2-30	3-5 1-2 -9, 4	60.0% S0.0%	3-Ptr FG-FGA 0-2 0-0 0-5 2-7 5-5 0-0 0-0 0-1	75.0% 50.0% FT-FTA 0=0 4-5 0-2 6-6 4-5 0=0 0=0 0-0	4th: Ret: Off 1 1 1 1 0 0 0 0 0 0	6-13 1-2 6-6 sound Def 7 5 5 0 2 1 0 0 1 3	ds Tot 8 6 6 1 3 1 0 0 1 3	PF 2 4 1 1 3 0 0 0 0 0 0	TP 2 14 8 12 31 2 0 0 0 0	A 1 1 5 5 1 0 0 0 1	75 4 4 5 8 8 TO 0 3 1 4 2 2 0 0 0	9.3% 7.1% 3.3% Blk 4 3 3 0 1 0 0 0	Sti 0 1 1 1 0 2 0 0 0 0 0	Min 25 32 32 36 39 2 1
No 30 44 01 10 22 04 11 14 15	- 16 % ± 15-30 50.0% 2 odd. 375 % ± 1-3 10.00% FT % ± 1-2 10.00% FT % ± 1-2 10.00% TH Condina 72 ◆ 14 Player Jaelynn Murray Janelle Balley Taylor Koenen Jamie Cherry Paris Kea Jocelyn Jones Emily Sullivan Liz Roberts Olivia Smith Leach Church Naomi Van Nes Team	3-5 1-2 -9, 4	60.0% S0.0%	3-4 1-2 3-Ptr FG-FGA 0-2 0-0 0-5 2-7 5-5 0-0 0-0 0-0 0-1 1-5 0-0	75.0% 50.0% FT-FTA 0+0 4-5 0-2 6-6 4-5 0+0 0-0 0-0 0-0 0-0	Reb Off 1 1 1 1 1 0 0 0 0 0	6-13 1-2 6-6 sound Def 7 5 5 0 2 1 0 0 1 3 1	ds Tot 8 6 6 1 3 1 0 0 1 3 1 1 1	PF 2 4 1 1 3 0 0 0 0 2 0 0	TP 2 14 8 12 31 2 0 0 0 3 0	A 1 1 5 5 1 0 0 0 0 0 0 0 0 0 0 0 0 0 0 0	TO 0 3 1 4 2 2 0 0 0 0 0 0	9.3% 7.1% 3.3% Blk 4 3 3 0 1 0 0 0 0 0	Sti 0 1 1 1 0 2 0 0 0 0 0 0 0 0 0	Min 25 32 36 39 2 2 1 11 15 5
No ## 30 44 01 10 22 04 11 14 15 20 34	Player Jackynn Murray Janelle Balley Taylor Koenen Jamie Cherry Joseph James Emily Sullivan Liz Roberts Olivia Smith Leah Church Naomi Van Nes Team Totals	9 9 9 9 S-14 2-6 5-5 Outlan	50.0% 50.0%	3-4 1-2 3-Ptr FG-FGA 0-2 0-0 0-5 2-7 5-5 0-0 0-0 0-1 1-5 0-0 8-25 3rd: 5-17 1-4 5-6	75.0% 50.0% FT-FTA 0-0 4-5 0-2 6-6 4-5 0-0 0-0 0-0 0-0	Reb Off 1 1 1 1 1 0 0 0 0 0 0 1 6	6-13 1-2 6-6 sound Def 7 5 5 0 2 1 0 0 1 3	ds Tot 8 6 6 1 3 1 0 0 1 3 1 1 3 1	PF 2 4 1 1 3 0 0 0 0 2	TP 2 14 8 12 31 2 0 0 0 3 3 0	A 1 1 5 5 1 0 0 0 1 0	TO 0 3 1 4 2 2 0 0 0 0 0 12 64 3 3 5 5 3 3	9.3% 7.1% 3.3% Blk 4 3 3 0 1 0 0 0 0 0	Sti 0 1 1 1 0 2 0 0 0 0 0 0 0 0 0 0 0 0 0 0	Min 25 32 32 36 39 2 2 1 11 15 5
88 30 44 01 10 22 04 11 14 15 20 34	- 15% 150 55% 20% 20% 20% 20% 20% 20% 20% 20% 20% 20	9 9 9 9 S-14 2-6 S-5 S-5 Outlan orth Co	60.0% 50.0%	3-4 1-2 3-Ptr FG-FGA 0-2 0-0 0-5 2-7 5-5 0-0 0-0 0-1 1-5 0-0 8-25 3rd: 5-17 5-6 erritt	75.0% 50.0% FT-FTA 0-0 4-5 0-2 6-6 4-5 0-0 0-0 0-0 0-0 0-0 14-18 29.4% 83.3%	Reb Off 1 1 1 1 1 0 0 0 0 0 0 1 6	6-13 1-2 6-6 6-6 7 5 5 0 2 1 0 0 1 3 1 0 25	ds Tot 8 6 6 1 3 1 0 0 1 3 1 1 3 1	PF 2 4 1 1 3 0 0 0 0 2 0 13 13 13 14 14 16 16 16 16 16 16 16 16 16 16 16 16 16	TP 2 14 8 12 31 1 2 0 0 0 3 0 0 72 Game	A 1 1 1 5 5 1 0 0 0 0 1 1 4 1 1 1 1 1 1 1 1 1 1 1 1	TO 0 3 1 4 2 2 0 0 0 0 0 0 12 64 3 18 7	9.3% 7.1% 3.3% Blk 4 3 3 0 1 1 0 0 0 0 0 0 0 0	Stl 0 1 1 0 0 0 0 0 0 0 0 0 0 0 0 0 0 0 0	Min 25 32 32 36 39 2 2 1 11 15 5 200 ceadbax eboun
88 30 44 01 10 22 04 11 14 15 20 34	16% 100 55% 20% 20% 20% 20% 20% 20% 20% 20% 20% 20	9 9 9 9 S-14 2-6 5-5 Outlan	60.0% 50.0%	3-4 1-2 3-Ptr FG-FGA 0-2 0-0 0-5 2-7 5-5 0-0 0-0 0-1 1-5 0-0 8-25 3rd: 5-17 1-4 5-6 erritt	75.0% 50.0% FT-FTA 0-0 4-5 0-2 6-6 4-5 0-0 0-0 0-0 0-0 0-0 14-18	Reb Off 1 1 1 1 1 0 0 0 0 0 0 1 6	6-13 1-2 6-6 6-6 7 5 5 0 2 1 0 0 1 3 1 0 25	ds Tot 8 6 6 1 3 1 0 0 1 3 1 1 1 3 1 4 4	PF 2 4 1 1 3 0 0 0 0 2 0 13 7.1%	TP 2 14 8 12 31 2 0 0 0 3 0 0 72 Game	A 1 1 5 5 1 0 0 0 0 1 1 4 8-1 14-1	TO 0 3 1 4 2 2 0 0 0 0 0 12 64 3 3 5 5 3 3	9.3% 7.1% 3.3% Blk 4 3 3 0 0 0 0 0 0 0 0 1 1 1 1 1 1 1 1 1 1	Stl 0 1 1 0 0 0 0 0 0 0 0 0 0 0 0 0 0 0 0	Min 25 32 32 36 39 2 2 1 11 15 5 200 ceadbax eboun

#2	icial Basketball Box 3/23 NC State vs Mia /08/18 7:02 p.m. at	mi							cs						
#2	3/23 NC State 48 •	19-6	, 8-4 A	сс											
			Total	3-Ptr		Reb	ound	ds							
**	Plaver		FG-FGA	FG-FGA	FT-FTA	Off	Def 1	Tot	PF	TP	Α	то	Blk	Stl	Min
01	Aislinn Konia		2-13	1-9	0-0	0	4	4	1	- 5	2	1	0	1	38
02	Kaila Ealev		1-11	1-4	3-4	1	4	5	2	6	2	5	0	1	36
05	Chelsea Nelson		5-9	0-0	1-4	2	3	5	5	11	1	2	0	0	28
11	Kiara Leslie		3-13	0-5	5-7	1	4	5	4	11	2	4	2	4	38
32	Akela Maize		0-8	0-0	2-2	1	5	6	2	2	1	1	2	2	27
03	Kai Crutchfield		0-0	0-0	0-0	0	0	0	0	0	0	0	0	0	0+
24	Frika Cassell		5-7	1-3	0-0	8	3	11	1	11	1	1	0	1	25
50	Armani Hawkins		1-3	0-2	0-0	0	0	0	0	2	0	0	0	0	8
-	Team					2	4	6	-		_	_	_	_	_
	Totals		17-64	3-23	11-17	15	27	42	15	48	9	14	4	9	200
1st	- FG %: 6-20 30.0% 2nd: 3FG %: 1-8 12.5% FT %: 4-5 80.0%	2-13 0-4 5-6	15.4% 0.0% 83.3%	3rd: 5-14 2-6 0-2	35.7% 33.3% 0.0%	4th:	4-17 0-5 2-4	0	1.5% 1.0% 1.0%	Game	3-2	64 2 13 1 17 6	6.6% 3.0% 4.7%		Deadball Sebounds 6
Mi	ami 52 • 17-7, 7-4 A	cc													
	52 - 27 777 - 77		Total	3-Ptr		Dob	nunn	de.							
	Plaver				FT-FTA		Def 1		PF	TP	Α	то.	Blk	Stl	Min
22	Fndia Banks	-	0-3	0-1	0-0	011	1	1	1	0	1	2	1	0	24
03	Shaneese Bailey	•	1-4	0-0	2-2	0	0	0	2	4	0	2	1	0	18
05	Mykea Grav	- :	2-7	0-0	0-0	0	7	7	3	4	2	3	0	1	29
21	Emese Hof		5-8	0-2	3-6	0	5	5	3	13	1	5	3	0	33
		- :	0-2		0-0	1	4	5	3	0	0	3	2	0	18
30	Erykah Davenport			0-0											
00	Keyanna Harris		7-11	2-3	1-3	1	6	7	1	17	1	0	0	3	31
12	Sarah Mortensen		0-2	0-1	0-0	0	2	2	1	0	0	0	0	0	12
13	Taylor Mason		0-0	0-0	0-0	0	1	1	1	0	0		0	0	5
20	Kelsey Marshall		5-9	2-5	2-2	0	2	2	0	14	0	1	0	2	25
51	Serena-Lynn Geldof		0-1	0-0	0-0	0	2	2	3	0	0	0	1	0	5
_	Team					0	2	2			_	2	_	_	
	Totals		20-47	4-12	8-13	2	32	34	18	52	5	18	8	6	200
ist	FG %: 6-14 42.9% 2nd: 3FG %: 3-5 60.0% FT %: 4-6 66.7%	4-15 0-5 0-0	26.7% 0.0% 0.0%	3rd: 5-8 1-2 0-0	62.5% 50.0% 0.0%	4th:	5-10 0-0 4-7	0	1.0% 1.0% 1.1%	Game	20- 4-1 8-1	2 3	2.6% 3.3% 1.5%		Deadball Debounds 3
Tech	ials: Maj Forsberg, Billy Sm inical fouls: #23/23 NC Stal ndance: 786				erota										
Sco	re by periods	1st	2nd 3n	d 4th	Total				In	Of		2nd	Fa		
	/23 NC State	17	9 12	2 10	48		Points ST	s	Paint 14	T/0	0 0	hance 11	Bre		Bench 13
Miar	mi	19	8 11	14	52		ST		14 28	6 18		4	6		13 31
Large	FG - ST 4th-02:26, UM 4th-00: est lead - ST by 7 3rd-06:08, U d for 11:44. UM led for 24:31.	M by 7								core ti ead ch					

	2/12 Florida State v														
02,	/11/18 4:02 p.m. at	Wat	sco Ce	nter C	oral Ga	bles	, Fla	э.							
#1	2/12 Florida State 9		21-4 0	-3 VCC											
	2/12 Horida State s		Total	3-Ptr		Dob	oun	de							
	Plaver			JEG-EGA	l				PF	TP		то	nu.	CH	Min
20	Shakavla Thomas	f	9-17	0-0	1-2	011	5	5	2	19	0	2	1	2	24
25	Ama Degbeon		4-6	0-0	1-2	2	5	7	4	9	1	1	1	1	29
50	Chatrice White		6-9	1-2	1-3	3	2	5	4	14	1	4	1	3	25
04		q	2-5	1-3	0-0	0	1	1	2	5	4	2	0	1	21
32	Imani Wright	9	7-14	4-9	3-3	0	3	3	2	21	3	2	0	1	36
11	Iho Lopez		0-0	0-0	0-0	0	2	2	2	0	1	1	0	0	3
12			1-3	0-0	3-6	3	4	7	2	5	2	2	0	0	21
13	Nausia Woolfolk		5-8	0-2	8-10	2	7	9	3	18	10	5	1	4	33
31	Savannah Wilkinson		0-0	0-0	0-0	0	1	1	1	0	0	0	0	1	8
	Team					1	2	3				1			
	Totals		34-62	6-16	17-26	11	32	43	22	91	22	20	4	13	200
	3FG %: 4-8 50.0% FT %: 2-4 50.0%	9-15 1-3 5-6	60.0% 33.3% 83.3%	3rd: 7-15 1-4 4-6	25.0%	4th:	0-1 6-10		8.3% 0.0% 0.0%	Gam	6: 34- 6:: 17-	62 5 16 3 26 6	14.8% 17.5% 15.4%		Deadbal Sebound 3
	3FG %: 4-8 50.0%	1-3 5-6	33.3%	1-4	25.0%		0-1	1 6	3.0%	Gam	6-1	16 3	7.5%		ebound
	3FG %: 4-8 50.0% FT %: 2-4 50.0% ami 71 ◆ 17-8, 7-5 A Player	1-3 5-6	33.3% 83.3% Total FG-FGA	3-Ptr	25.0% 66.7%	Reb Off	0-1 6-10 lound	ds Tot	0.0% 0.0%	TP	6-: 17-	16 3 26 6	17.5% i5.4%	Sti	ebound
Mi	3FG %: 4-8 50.0% FT %: 2-4 50.0% ami 71 ◆ 17-8, 7-5 A Player Emese Hof	1-3 5-6	33.3% 83.3% Total FG-FGA 0-2	3-Ptr FG-FGA 0-0	25.0% 66.7% FT-FTA 1-2	Reb Off	0-1 6-10 nouni Def	ds Tot	0.0% 0.0%	TP 1	6-: 17-	TO 2	17.5% is.4% Blk 0	Sti 0	Min 18
## 21 30	3rG %: 4-8 50.0% FT %: 2-4 50.0% ami 71 • 17-8, 7-5 A Player Emese Hof Erykah Davenport	1-3 5-6 ACC	33.3% 83.3% Total FG-FGA 0-2 8-13	3-Ptr FG-FGA 0-0 0-0	25.0% 66.7% FT-FTA 1-2 5-5	Reb Off 0	0-1 6-10 nouni Def	ds Tot 0	PF 3 4	TP 1 21	A 0 0	TO 2 7	Blk 0 2	Sti 0	Min 18 27
## 21 30 03	376 %: 4-8 50.0% FF %: 2-4 50.0% ami 71 ● 17-8, 7-5 A Player Emese Hof Erykah Davenport Endia Banks	1-3 5-6 ACC	33.3% 83.3% Total FG-FGA 0-2 8-13 3-4	3-Ptr FG-FGA 0-0 0-0 0-1	25.0% 66.7% FT-FTA 1-2 5-5 0-0	Ret Off 0 3	0-1 6-10 10uni Def 0 9	ds Tot 0 12 2	PF 3 4 4	TP 1 21 6	A 0 0 2	TO 2 7 1	Blk 0 2	Stl 0	Min 18 27 23
## 21 30 03 04	376 %: 4-8 50.0% FT %: 2-4 50.0% ami 71 • 17-8, 7-5 A Player Emese Hof Erykah Davenport Endia Banks Shaneese Bailey	1-3 5-6 ACC	33.3% 83.3% Total FG-FGA 0-2 8-13 3-4 1-3	3-Ptr FG-FGA 0-0 0-0 0-1 0-0	25.0% 66.7% FT-FTA 1-2 5-5 0-0 2-2	Ret Off 0 3 0	0-1 6-10 10uni Def 0 9 2	ds Tot 0 12 2	PF 3 4 4 3	TP 1 21 6 4	A 0 0 2	TO 2 7 1 0	Blk 0 2 0	Stl 0 3 0 2	Min 18 27 23
## 21 30 03 04 05	3FG %: 4-8 50.0% FT %: 2-4 50.0% ami 71 ● 17-8, 7-5 A Player Emese Hof Erykah Davenport Endia Banks Shaneese Bailey Mykea Gray	1-3 5-6 ACC	33.3% 83.3% Total FG-FGA 0-2 8-13 3-4 1-3 2-9	3-Ptr FG-FGA 0-0 0-0 0-1 0-0 1-5	25.0% 66.7% FT-FTA 1-2 5-5 0-0 2-2 3-5	Ret Off 0 3 0 0	0-1 6-10 0 0 9 2 2 1	ds Tot 0 12 2 2	PF 3 4 4 3 3 3	TP 1 21 6 4 8	A 0 0 2 0 5	TO 2 7 1 0 3	Blk 0 2 0 0	Sti 0 3 0 2 3	Min 18 27 23 30
## 21 30 03 04 05 00	3FG %: 4-8 50.0% FT %: 2-4 50.0% ami 71 ● 17-8, 7-5 A Player Emese Hof Erykah Davenport Endia Banks Shaneese Bailey Mykea Gray Keyanna Harris	1-3 5-6 ACC	33.3% 83.3% Total FG-FGA 0-2 8-13 3-4 1-3 2-9 5-12	3-Ptr FG-FGA 0-0 0-0 0-1 0-0 1-5 1-1	25.0% 66.7% FT-FTA 1-2 5-5 0-0 2-2 3-5 2-4	Reb Off 0 3 0 0 0	0-1 6-10 0 9 2 2 1 4	ds Tot 0 12 2 2 1 5	PF 3 4 4 3 3 3 3	TP 1 21 6 4 8 13	A 0 0 2 0 5	TO 2 7 1 0 3 1	Blk 0 2 0 0 0	Stl 0 3 0 2 3 2	Min 18 27 23 23 30 28
## 21 30 03 04 05 00 12	3FG % 4-8 50.0% FT %: 2-4 50.0% ami 71 ● 17-8, 7-5 A Player Emese Hof Erykah Davenport Endia Banks Shaneese Bailey Mykea Gray Keyanna Harris Sarah Mortensen	1-3 5-6 ACC	33.3% 83.3% Total FG-FGA 0-2 8-13 3-4 1-3 2-9 5-12 0-2	3-Ptr FG-FGA 0-0 0-1 0-0 1-5 1-1 0-2	25.0% 66.7% FT-FTA 1-2 5-5 0-0 2-2 3-5 2-4 0-0	Reti 0 3 0 0 0 1	0-1 6-10 0 0 9 2 2 1 4 1	ds Tot 0 12 2 2 1 5	PF 3 4 4 3 3 3 0	TP 1 21 6 4 8 13 0	A 0 0 2 0 5 2	TO 2 7 1 0 3 1 1 1	Blk 0 2 0 0 0 0	Sti 0 3 0 2 3 2 0	Min 18 27 23 23 30 28 17
## 21 30 03 04 05 00 12 13	3rd %: 48 50.0% Ff %: 24 50.0% ami 71 • 17-8, 7-5 A Player Emese Hof Erykah Davenport Endia Banks Shaneese Bailey Mykea Gray Keyanna Harris Sarah Mortensen Taylor Mason	1-3 5-6 ACC	33.3% 83.3% Total FG-FGA 0-2 8-13 3-4 1-3 2-9 5-12	3-Ptr FG-FGA 0-0 0-0 0-1 0-0 1-5 1-1	25.0% 66.7% FT-FTA 1-2 5-5 0-0 2-2 3-5 2-4	Reb Off 0 3 0 0 0	0-1 6-10 0 9 2 2 1 4	ds Tot 0 12 2 2 1 5	PF 3 4 4 3 3 3 3	TP 1 21 6 4 8 13	A 0 0 2 0 5	TO 2 7 1 0 3 1	Blk 0 2 0 0 0	Stl 0 3 0 2 3 2	Min 18 27 23 23 30 28
## 21 30 03 04 05 00 12 13 20	3fG %: 48 500% ff %: 24 500% ami 71 • 17-8, 7-5 A Player Emese Hof Erykah Davenport Endia Banks Shaneese Bailey Mykea Gray Keyanna Harris Sarah Mortensen Taylor Mason Kelsey Marshall	1-3 5-6 ACC	33.3% 83.3% Total FG-FGA 0-2 8-13 3-4 1-3 2-9 5-12 0-2 2-3	3-Ptr FG-FGA 0-0 0-1 0-0 1-5 1-1 0-2	25.0% 66.7% 1-2 5-5 0-0 2-2 3-5 2-4 0-0 1-2	Ret Off 0 3 0 0 0 1	0-1 6-10 0 0 9 2 2 1 4	ds Tot 0 12 2 2 1 5 1	PF 3 4 4 3 3 3 0 0	TP 1 21 6 4 8 13 0 6	A 0 0 2 0 5 2 0 2	TO 2 7 1 0 3 1 1 2	Blk 0 2 0 0 0 0 0 0 0	Stl 0 3 0 2 3 2 0 0	Min 18 27 23 23 30 28 17
## 21 30 03 04 05 00 12 13 20	3rd %: 48 50.0% Ff %: 24 50.0% ami 71 • 17-8, 7-5 A Player Emese Hof Erykah Davenport Endia Banks Shaneese Bailey Mykea Gray Keyanna Harris Sarah Mortensen Taylor Mason	1-3 5-6 ACC	33.3% 83.3% Total FG-FGA 0-2 8-13 3-4 1-3 2-9 5-12 0-2 2-3 3-10	3-Ptr FG-FGA 0-0 0-0 0-1 0-0 1-5 1-1 0-2 1-1 2-4	25.0% 66.7% 1-2 5-5 0-0 2-2 3-5 2-4 0-0 1-2 2-4	Ret Off 0 3 0 0 0 1 0 0	0-1 6-10 0 9 2 2 1 4 1 0	ds Tot 0 12 2 2 1 5 1 0	PF 3 4 4 3 3 3 0 0 3	TP 1 21 6 4 8 13 0 6 10	A 0 0 2 0 5 2 0 2 2	TO 2 7 1 0 3 1 1 2 3	Blk 0 2 0 0 0 0 0	Stil 0 3 0 2 3 2 0 0 0 0	Min 18 27 23 23 30 28 17 13
## 21 30 03 04 05 00 12 13 20	370 %: 44 S00% ami 71 • 17-8, 7-5 A Player Emese Hof Erykah Davenport Endia Banks Shaneese Bailey Mykea Gray Keyanna Harris Sarah Mortensen Taylor Mason Kelsey Marshall	1-3 5-6 ACC	33.3% 83.3% Total FG-FGA 0-2 8-13 3-4 1-3 2-9 5-12 0-2 2-3 3-10	3-Ptr FG-FGA 0-0 0-1 0-0 1-5 1-1 0-2 1-1 2-4 0-0	25.0% 66.7% 1-2 5-5 0-0 2-2 3-5 2-4 0-0 1-2 2-4	Ret Off 0 3 0 0 0 1 0 0 0 0	0-1 6-10 nouni Def 0 9 2 2 1 4 1 0	ds Tot 0 12 2 2 1 5 1 0 1 0	PF 3 4 4 3 3 3 0 0 3	TP 1 21 6 4 8 13 0 6 10	A 0 0 2 0 5 2 0 2 2	TO 2 7 1 0 3 1 1 2 3	Blk 0 2 0 0 0 0 0	Stil 0 3 0 2 3 2 0 0 0 0	Min 18 27 23 23 30 28 17 13 18 3
## 21 30 03 04 05 00 12 13 20 51	370 %: 44 \$ 50.0% ami 71 • 17-8, 7-5 A Player Emese Hof Erykah Davenport Endia Banks Shaneese Bailey Mykea Gray Keyanna Harris Sarah Mortensen Taylor Mason Kelsey Marshall Serena-Lynn Geldof Team	1-3 5-6 ICC	33.3% 83.3% Total FG-FGA 0-2 8-13 3-4 1-3 2-9 5-12 0-2 2-3 3-10 1-1	3-Ptr FG-FGA 0-0 0-0 0-1 0-0 1-5 1-1 0-2 1-1 2-4 0-0	55.0% 66.7% 1-2 5-5 0-0 2-2 3-5 2-4 0-0 1-2 2-4 0-0	Reto Off 0 3 0 0 0 0 1 0 0 0 0 3 7	0-1 6-10 nouni Def 0 9 2 2 1 4 1 0 1 0 2 2 2 2	ds Tot 0 12 2 2 1 5 1 0 1 0 5	PF 3 4 4 3 3 3 0 0 0 3 0	TP 1 21 6 4 8 13 0 6 10 2	A 0 0 2 0 5 2 0 2 2 0	TO 2 7 1 0 3 1 1 2 3 0 0 20	Blk 0 2 0 0 0 0 0 0 0 0 0 0 0 0 0 0 0 0 0	Sti 0 3 0 0 2 3 2 0 0 0 0 0 10	Min 18 27 23 23 30 28 17 13 18 3
## 21 30 03 04 05 00 12 13 20 51	370 %: 44 S00% ammi 71 • 17-8, 7-5 A Player Ermese Hof Erykah Davenport Endia Banks Shaneese Bailey Mykea Gray Keyanna Harris Sarah Mortensen Taylor Mason Kelsey Marshall Ecliev Marshall Ecl	1-3 5-6 LCC f f g g	33.3% 83.3% Total FG-FGA 0-2 8-13 3-4 1-3 2-9 5-12 0-2 2-3 3-10 1-1 25-59	3-Ptr FG-FGA 0-0 0-0 0-1 0-0 1-5 1-1 0-2 1-1 2-4 0-0 5-14	25.0% 66.7% 1-2 5-5 0-0 2-2 3-5 2-4 0-0 1-2 2-4 0-0	Ret Off 0 3 0 0 0 1 0 0 0 0	0-1 6-10 nouni Def 0 9 2 2 1 4 1 0 2 22 22	ds Tot 0 12 2 2 1 5 1 0 0 5 29	PF 3 4 4 3 3 3 3 0 0 0 3 0 0 23	TP 1 21 6 4 8 13 0 6 10 2	A 0 0 2 0 5 2 0 2 2 0 13	TO 2 7 1 0 3 1 1 2 3 0 20 20	Blk 0 2 0 0 0 0 0 0 2 2 2 2 4%	Sti 0 3 0 0 2 3 2 0 0 0 0 0 10	Min 18 27 23 30 28 17 13 18 3 200 Deadbal debound
## 21 30 03 04 05 00 12 13 20 51	Jacobs Led Sozone, Trivis 24 Sozone, 2009. Ammi 71 - 17-8, 7-5 Ammi 71-17-8, 7-7-8, 5-6 Ammi 71-17-8, 5-6 Ammi 71-18-8,	1-3 5-6 ICC f f g g g	33.3% 83.3% Total FG-FGA 0-2 8-13 3-4 1-3 2-9 5-12 0-2 2-3 3-10 1-1 25-59 50.0% 60.0%	3-Ptr FG-FGA 0-0 0-0 0-1 0-0 1-5 1-1 0-2 1-1 2-4 0-0 5-14 3rd: 7-16 1-3 3-5	25.0% 66.7% 1-2 5-5 0-0 2-2 3-5 2-4 0-0 1-2 2-4 0-0	Reto Off 0 3 0 0 0 0 1 0 0 0 0 3 7	0-1 6-10 nouni Def 0 9 2 2 1 4 1 0 1 0 2 2 2 2	ds Tot 0 12 2 2 1 5 1 0 0 5 29	PF 3 4 4 3 3 3 0 0 0 3 0 0 23	TP 1 21 6 4 8 13 0 6 10 2	A 0 0 2 0 5 2 0 2 2 0 13	TO 2 7 1 0 3 1 1 2 3 0 20 20	Blk 0 2 0 0 0 0 0 0 0 0 0 0 0 0 0 0 0 0 0	Sti 0 3 0 0 2 3 2 0 0 0 0 0 10	Min 18 27 23 23 30 28 17 13 18 3
## 21 30 03 04 05 00 12 13 20 51	Jidon: 44 Sozin, 17th: 24 Sozin, 17th: 25 Sozi	1-3 5-6 ACC f f f g g g g	33.3% 83.3% Total FG-FGA 0-2 8-13 3-4 1-3 2-9 5-12 0-2 2-3 3-10 1-1 25-59	3-Ptr FG-FGA 0-0 0-0 0-1 0-0 1-5 1-1 2-4 0-0 5-14 3rd: 7-16 1-3 3-5 er Rezac	55.0% 66.7% 1-2 5-5 0-0 2-2 3-5 2-4 0-0 1-2 2-4 0-0 16-24 543.8% 60.0%	Reto Off 0 3 0 0 0 0 1 0 0 0 0 3 7	0-1 6-10 nouni Def 0 9 2 2 1 4 1 0 2 22 22	ds Tot 0 12 2 2 1 5 1 0 0 5 29	PF 3 4 4 3 3 3 3 0 0 0 3 0 0 23	TP 1 21 6 4 8 13 0 6 10 2	A 0 0 2 0 5 2 0 2 2 0 13	TO 2 7 1 0 3 1 1 2 3 0 20 20	Blk 0 2 0 0 0 0 0 0 2 2 2 2 4%	Sti 0 3 0 0 2 3 2 0 0 0 0 0 10	Min 18 27 23 30 28 17 13 18 3 200 Deadbal debound
## 21 30 03 04 05 00 12 13 20 51 1st	Jacobs Led Sozone, Trivis 24 Sozone, 2009. Ammi 71 - 17-8, 7-5 Ammi 71-17-8, 7-7-8, 5-6 Ammi 71-17-8, 5-6 Ammi 71-18-8,	1-3 5-6 ACC f f f g g g g	33.3% 83.3% Total FG-FGA 0-2 8-13 3-4 1-3 2-9 5-12 0-2 2-3 3-10 1-1 25-59	3-Ptr FG-FGA 0-0 0-0 0-1 0-0 1-5 1-1 2-4 0-0 5-14 3rd: 7-16 1-3 3-5 er Rezac	55.0% 66.7% 1-2 5-5 0-0 2-2 3-5 2-4 0-0 1-2 2-4 0-0 16-24 543.8% 60.0%	Reto Off 0 3 0 0 0 0 1 0 0 0 0 3 7	0-1 6-10 nouni Def 0 9 2 2 1 4 1 0 2 22 22	ds Tot 0 12 2 2 1 5 1 0 0 5 29	PF 3 4 4 3 3 3 3 0 0 0 3 0 0 23	TP 1 21 6 4 8 13 0 6 10 2	A 0 0 2 0 5 2 0 2 2 0 13	TO 2 7 1 0 3 1 1 2 3 0 20 20	Blk 0 2 0 0 0 0 0 0 2 2 2 2 4%	Sti 0 3 0 0 2 3 2 0 0 0 0 0 10	Min 18 27 23 30 28 17 13 18 3 200 Deadbal debound
## 21 30 03 04 05 00 12 13 20 51 1st Tecl Atte	Ji Chai 4 de Sozie, Principal de Sozie, Princi	1-3 5-6 ICC f f f g g g g	33.3% 83.3% Total FG-FGA 0-2 8-13 3-4 1-3 2-9 5-12 0-2 2-3 3-10 1-1 25-59	3-Ptr FG-FGA 0-0 0-1 0-0 1-5 1-1 0-2 1-1 2-4 0-0 5-14 3rd: 7-16 3-3-5 er Rezac ami-None	55.0% 66.7% 1-2 5-5 0-0 2-2 3-5 2-4 0-0 1-2 2-4 0-0 16-24 543.8% 60.0%	Reto Off 0 3 0 0 0 0 1 0 0 0 0 0 3 7	0-1 6-10 nouni Def 0 9 2 2 1 4 1 0 2 22 22	ds Tot 0 12 2 2 1 5 1 0 0 5 29	PF 3 4 4 3 3 3 3 0 0 0 3 0 0 23	TP 1 21 6 4 8 13 0 6 10 2	A 0 0 2 0 5 2 0 2 2 2 0	TO 2 7 1 0 3 1 1 1 2 3 0 20 20 20 21 4 4 6	07.5% 15.4% 15.4% 16.5.4% 17.5%	Stil 0 3 0 2 3 3 2 0 0 0 0 10 IF	Min 18 27 23 30 28 17 13 18 3 200 Deadbal debound
## 21 30 03 04 05 00 12 13 20 51 1st Tecl Atte	Jife 17-8, 45 8029. Jimil 71 a 17-8, 7-5 A Plever Ernese Hof Erlysh Davenport Erndse Banks Shaneese Balley Mykea Gray Keyamna Harnen Taylor Mason Taylor Mason Totals Jife 18-8 818	1-3 5-6 ICC f f f g g g g	33.3% 83.3% Total FG-FGA 0-2 8-13 3-4 1-3 2-9 5-12 0-2 2-3 3-10 1-1 25-59 50.0% 60.0% h, Jennife-None. Mi	3-Ptr FG-FGA 0-0 0-1 0-0 1-5 1-1 0-2 1-1 2-4 0-0 5-14 3rd: 7-16 arr Rezac iami-None	55.0% 66.7% 1-2 5-5 0-0 2-2 3-5 2-4 0-0 1-2 2-4 0-0 16-24 41.8% 60.0%	Reto Off 0 3 0 0 0 0 1 0 0 0 0 0 3 7	0-1 6-10 nouni Def 0 9 2 2 1 4 1 0 2 22 22	ds Tot 0 12 2 2 1 5 1 0 0 5 29 6	PF 3 4 4 3 3 3 0 0 3 3 0 0 23 2.5%	TP 1 21 6 4 8 8 13 0 6 10 2 71 Gam	A 0 0 2 0 5 2 0 0 2 2 2 0 0 13 se: 25: 5: 16-	TO 2 7 1 0 3 1 1 2 3 0 20 59 4 14 3 6	81k 0 2 0 0 0 0 0 0 0 0 0 0 0 0 0 0 0 0 0	Stil 0 3 0 2 3 3 2 0 0 0 0 10 IF	Min 18 27 23 30 28 17 13 18 3 200 Deadbal debound

Official Basketball Box Score Game Totals Final Statistics Pittsburgh vs Miami 02/15/18 7:02 p.m. at Watsco Center Coral Gables, Fia.														
Pittsburgh 58 • 10-16,	2-1	LACC												
-		Total	3-Ptr		Rel	boun	ds							
## Player		FG-FG	FG-FG/	FT-FTA	Off	Def	Tot	PF	TP	l a	TO	Blk	Stl	Min
03 Jasmine Whitney	*	5-14	0-1	4-5	0	1	1	3	14	3	3	0	1	34
os Kauai Bradlev	*	0-0	0-0	2-2	0	1	1	1	2	1	1	0	1	16
12 Yacine Diop		3-16	0-3	1-2	1	3	4	4	7	7	4	0	0	31
23 Alayna Gribble	*	6-8	4-5	1-2	0	1	1	1	17	0	1	0	1	33
32 Kalista Walters	*	4-4	0-0	0-1	3	2	5	2	8	0	1	2	3	32
01 Danielle Garven		2-4	0-0	2-2	0	4	4	1	6	0	3	0	1	18
10 Cassidy Walsh		0-1	0-0	0-0	0	0	0	0	0	0	0	0	0	2
11 Cara Judkins		0-1	0-0	0-0	1	0	1	0	0	0	0	0	0	2
13 Kyla Nelson		0-3	0-1	2-2	0	0	0	0	2	0	1	0	0	13
20 Pika Rodriguez		0-0	0-0	0-0	0	0	0	0	0	0	0	0	1	2
22 Jaala Henry		1-4	0-0	0-0	1	1	2	1	2	0	0	0	1	17
Team					2	3	5							
Totals		21-55	4-10	12-16	8	16	24	13	58	11	14	2	9	200
1st - FG %: 8-17 47.1% 2nd: 3FG %: 3-6 50.0% FT %: 1-3 33.3% Miami 82 • 18-8, 8-5 AG	1-2 2-3	54.5% 50.0% 66.7%	3rd: 4-1 0- 5-	0.0%	4th:	3-12 0-1 4-4	-	5.0% 0.0% 0.0%	Gam	e: 21- 4- 12-	10 4	18.2% 10.0% 15.0%		Deadbal lebound 2,1
Midili 62 • 10-6, 6-5 A	·C	Total	3-Ptr			boun								
## Player		FG-FG	FG-FG/	FT-FTA	Off	Def	Tot	PF	TP	A	TO	Blk	Stl	Min
oo Keyanna Harris	*	5-14	1-4	2-2	3	3	6	2	13	7	1	0	3	35
03 Endia Banks	*	2-5	1-2	0-0	1	6	7	1	5	4	2	0	1	27
os Mykea Gray	*	6-10	4-6	1-2	0	1	1	4	17	5	3	0	1	27
21 Emese Hof	*	5-8	0-0	1-2	5	3	8	1	11	2	0	2	1	22
30 Erykah Davenport	*	10-12		0-1	2	2	4	3	20	4	4	1	0	25
12 Sarah Mortensen		1-4	0-3	0-0	0	1	1	1	2	0	0	1	0	11
13 Taylor Mason		1-5	0-1	0-0	2	3	5	0	2	0	2	0	1	18
20 Kelsey Marshall		2-6	2-5	0-0	0	3	3	2	6	3	1	0	0	23
51 Serena-Lynn Geldof		3-4	0-0	0-0	1	3	4	3	6	1	1	2	0	12
Team Totals		35-68	8-21	4-7	18	27	6	17	82	26	14	6	7	200
1st - FG %: 10-16 62.5% 2nd: 3FG %: 4-7 57.1% FT %: 3-5 60.0%	10-16 1-5 0-0	62.5% 20.0% 0.0%	3rd: 9-2	1 42.9%		6-19 2-6 1-2	4	0.0% 3.3% 0.0%		e: 35- 8- 4-	68 9	51.5% 18.1% 57.1%		Deadbal lebound 1,1
Officials: Jules Gallien, Mark Res Technical fouls: Pittsburgh-None Attendance: 840		ni-None												
Score by periods	1st	2nd 3		Total				In		er .	2nd	Fa		
Pittsburgh	20	15 1		58		Point	s	Paint 16	T/		hano	e Bre		Bench 10
Miami	27	21 1	9 15	82		UM		44	1		20	í		16
Last FG - UP 4th-02:17, UM 4th-01: Largest lead - UP None, UM by 26 4t UP led for 00:00. UM led for 39:27.	h-01:		for 00:33.							ied - nange				

	JPJ	Arena	, Charlo	ttesvil	le, V	a.								
Miami 77 • 19-8, 9-5 AC	cc													
		Total	3-Ptr			oun								
# Player		FG-FGA	FG-FGA	FT-FTA	Off	Def '	Tot	PF	TP	Α	TO	Blk	Stl	Min
1 Emese Hof	f	5-13	0-0	3-4	8		12	3	13	2	0	3	1	24
Erykah Davenport	f	7-16	0-0	5-8	9	5	14	1	19	2	3	2	3	28
Keyanna Harris	9	2-8	1-4	0-0	0	4	4	1	5	4	1	0	2	30
3 Endia Banks	9	2-5	1-2	1-1	0	5	5	1	6	1	1	0	0	28
s Mykea Gray	9	3-9	1-5	1-3	0	2	2	4	8	2	2	0	0	28
2 Sarah Mortensen		1-1	1-1	2-2	0	0	0	1	5	1	0	0	0	14
3 Taylor Mason		1-2	0-1	5-6	0	1	1	2	7	1	0	0	0	17
Kelsey Marshall		3-8	3-6	3-4	0	1	1	2	12	0	0	0	1	18
Serena-Lynn Geldof		1-2	0-0	0-0	0	1	1	1	2	1	1	0	0	13
Team					1	8	9		=				_	
Totals		25-64	7-19	20-28	18	31	49	16	77	14	8	5	7	200
Lst - FG %: 9-19 47.4% 2nd: 3FG %: 2-5 40.0% FT %: 4-4 100.0%	6-17 2-9 3-4	35.3% 22.2% 75.0%	3rd: 6-16 2-4 5-6	37.5% 50.0% 83.3%	4th:	4-12 1-1 8-14	100	3.3% 3.0% 7.1%	Game	7-	64 3 19 3 28 7	9.1% 6.8% 1.4%		leadball ebounds 4
'irginia 62 • 16-11, 9-5	AC													
		Total	3-Ptr			oun								
# Player			FG-FGA			Def '		PF	TP		TO		Stl	Min
3 Jocelyn Willoughby	f	2-8	2-4	0-0	5	3	8	5	6	0	1	1	1	31
Felicia Aiveotan	c	4-4	0-0	1-2	1	7	8	0	9	0				24
						- :								
Brianna Tinsley	9	4-6	4-4	1-4	0	1	1	2	13	1	1	0	0	28
Brianna Tinsley Dominique Toussaint	9	6-15	2-7	4-6	0	8	9	3	18	7	1	0	0	28 37
Brianna Tinsley Dominique Toussaint Aliyah Huland El		6-15 0-11	2-7 0-5	4-6 0-0	0 1 1	8	9	3	18	7	2 2	1	0 4 0	28 37 20
Brianna Tinsley Dominique Toussaint Aliyah Huland El Lauren Moses	9	6-15 0-11 1-5	2-7 0-5 0-0	4-6 0-0 1-2	0 1 1 2	8	9 2 4	3 4 3	18 0 3	1 7 1	1 2 2 1	0 1 1 0	0 4 0 0	28 37 20 16
Brianna Tinsley Dominique Toussaint Aliyah Huland El Lauren Moses Khyasia Caldwell	9	6-15 0-11 1-5 0-0	2-7 0-5 0-0 0-0	4-6 0-0 1-2 0-0	0 1 1 2 0	8 1 2 0	9 2 4 0	3 4 3 1	18 0 3 0	1 7 1 1 0	1 2 2 1 0	0 1 1 0 0	0 4 0 0 0	28 37 20 16 1
Brianna Tinsley Dominique Toussaint Aliyah Huland El Lauren Moses Khyasia Caldwell J'Kyra Brown	9	6-15 0-11 1-5 0-0 3-10	2-7 0-5 0-0 0-0 1-5	4-6 0-0 1-2 0-0 4-4	0 1 1 2 0	8 1 2 0 2	9 2 4 0 2	3 4 3 1 3	18 0 3 0 11	1 7 1 1 0 4	1 2 2 1 0 4	0 1 1 0 0	0 4 0 0 0	28 37 20 16 1
Brianna Tinsley Dominique Toussaint Aliyah Huland El Lauren Moses Khyasia Caldwell Tikyra Brown Lisa Jablonowski	9	6-15 0-11 1-5 0-0	2-7 0-5 0-0 0-0	4-6 0-0 1-2 0-0	0 1 1 2 0 0	8 1 2 0 2	9 2 4 0 2 1	3 4 3 1	18 0 3 0	1 7 1 1 0	1 2 2 1 0	0 1 1 0 0	0 4 0 0 0	28 37 20 16 1
Brianna Tinsley Dominique Toussaint Aliyah Huland El Lauren Moses Khyasia Caldwell J'Kyra Brown	9	6-15 0-11 1-5 0-0 3-10	2-7 0-5 0-0 0-0 1-5	4-6 0-0 1-2 0-0 4-4	0 1 1 2 0	8 1 2 0 2	9 2 4 0 2	3 4 3 1 3	18 0 3 0 11	1 7 1 1 0 4	1 2 2 1 0 4	0 1 1 0 0	0 4 0 0 0	28 37 20 16 1
1 Brianna Tinsley 4 Dominique Toussaint 3 Aliyah Huland El 3 Lauren Moses 5 Khyasia Caldwell 0 J'Kyra Brown 4 Lisa Jablonowski Team	9	6-15 0-11 1-5 0-0 3-10 1-2	2-7 0-5 0-0 0-0 1-5 0-1	4-6 0-0 1-2 0-0 4-4 0-0	0 1 1 2 0 0 0 3	8 1 2 0 2 1 0	9 2 4 0 2 1 3 38	3 4 3 1 3 2	18 0 3 0 11 2	1 7 1 0 4 0	1 2 2 1 0 4 2	0 1 1 0 0 0 0 0 4	0 4 0 0 0 0 0 0	28 37 20 16 1 28 15
Brianna Tinsley Dominique Toussaint Aliyah Huland El Lauren Moses Khyasia Caldwell J'Kyra Brown Lisa Jablonowski Team Totals 181- FG %: 5-12 41-7% 370 %: 2-5 40.0% Ff %: 12 50.0% Michial Huland Michial	g g 8-16 3-4 1-2 rris, l	6-15 0-11 1-5 0-0 3-10 1-2 21-61 50.0% 50.0% 50.0%	2-7 0-5 0-0 0-0 1-5 0-1 9-26 3rd: 3-17 1-7 3-8	4-6 0-0 1-2 0-0 4-4 0-0 11-18	0 1 1 2 0 0 0 3	8 1 2 0 2 1 0 25 5-16 3-10	9 2 4 0 2 1 3 38	3 4 3 1 3 2 23	18 0 3 0 11 2	1 7 1 0 4 0	1 2 2 1 0 4 2	0 1 1 0 0 0 0 0 4	0 4 0 0 0 0 0 0	28 37 20 16 1 28 15
18 Brianna Tinsley 4 Dominique Toussaint 3 Allyah Huland El 3 Allyah Huland El 3 Lauren Moses 5 Khyasia Caldwell 0 Tkyra Brown 4 Lisa Jablonowski Team Totals 16 76 %: 5-12 44.7% 20d: 17 %: 5-2 40.7% 20d: 17 %: 12 50.7% 20d: 18	9 9 9 8-16 3-4 1-2 rris, l'1-2	6-15 0-11 1-5 0-0 3-10 1-2 21-61 50.0% Nic Cappe None.	2-7 0-5 0-0 0-0 1-5 0-1 9-26 3rd: 3-17 1-7 3-8	4-6 0-0 1-2 0-0 4-4 0-0 11-18 17.6% 14.3% 37.5%	0 1 1 2 0 0 0 3	8 1 2 0 2 1 0 25 5-16 3-10 6-6	9 2 4 0 2 1 3 38 10	3 4 3 1 3 2 23 1.3% 1.0%	18 0 3 0 11 2 62 Game	1 7 1 1 0 4 0	1 2 2 1 0 4 2 13	0 1 1 0 0 0 0 0 4.4%	0 4 0 0 0 0 0 0	28 37 20 16 1 28 15 200 leadball ebounds 3
B Brianna Tinsley 4 Dominique Toussaint 3 Allyah Huland El 3 Allyah Huland El 3 Lauren Moses 5 Khyasia Caldwell 9 TKyra Brown 4 Lisa Jablonowski Team Totalis FT %1 52 542 44.7% 2nd. FT %1 12 50.7% FT %1 12 50.7% FT %1 12 50.7% Grosse By Bernier Broce Mo Corre By Dereidds Lister Lister Brown State State Brown State FT %1 12 50.7%	8-16 3-4 1-2 rris, l'ginia-	6-15 0-11 1-5 0-0 3-10 1-2 21-61 50.0% 75.0% 50.0% Vic Cappe None.	2-7 0-5 0-0 0-0 1-5 0-1 9-26 3rd: 3-17 3-8	4-6 0-0 1-2 0-0 4-4 0-0 11-18 17.6% 14.3% 37.5%	0 1 1 2 0 0 0 3	8 1 2 0 2 1 0 25 5-16 3-10	9 2 4 0 2 1 3 38 10	3 4 3 1 3 2 23 1.3%	18 0 3 0 11 2 62 Game	1 7 1 1 0 4 0 14 0 14	1 2 2 1 0 4 2 13	0 1 1 0 0 0 0 0 4.4%	0 4 0 0 0 0 0 0 6 R R	28 37 20 16 1 28 15



Official Basketball Box Scor Virginia Tech vs Miami	e Gar	ne Tota	ıls Fi	nal S	Stati	istic	5					
02/25/18 4:02 p.m. at Wat	sco Cen	ter C	oral Ga	bles	, Fla							
Virginia Tech 46 • 17-12, 6	-10 AC	0										
•	Total	3-Ptr			ounc							
## Player		FG-FGA					PF TF		TO			Min
11 Regan Magarity f	3-12	1-4	1-2	3	6		3 8		7	1	1	34
25 Alexis Jean f	2-10	0-5	0-0	2	6		4 4		0	0	0	26
01 Taylor Emery g	3-9	1-4	0-0	1	0		0 7	2	4	0	1	32
02 Aisha Sheppard g	3-7	2-5	0-1	1	2		3 8		2	0	0	29
23 Rachel Camp g	2-8	2-4	7-10	3	4		2 13		3	1	1	32
10 Kendyl Brooks	0-2	0-2	0-0	0	0		0 0		1	0	1	18
20 Michelle Berry	3-5	0-0	0-0	3	5		0 6		2	0	0	25
40 Erinn Brooks	0-0	0-0	0-0	0	0		0 0	0	0	0	0	4
Team				0	2	2		\perp	_1		_	
Totals	16-53	6-24	8-13	13	25	38 1	2 46	10	20	2	4	200
1st - FG %: 4-15 26.7% 2nd: 4-13	30.8%	3rd: 3-10 1-4	30.0% 25.0%	4th:	5-15	33.3		ne: 16	-53 3	0.2%		eadball
3FG %: 2-7 28.6% 2-8 FT %: 1-2 50.0% 0-1	25.0% 0.0%	1-4 5-8	62.5%		1-5 2-2	20.0 100.0				15.0% 51.5%	R	ebounds 2
				Reb		100.0					R	
FT %: 1-2 50.0% 0-1	0.0% Total	5-8	62.5%		2-2	100.0		. 8-		1.5%		
FT%: 1-2 50.0% 0-1 Miami 76 • 20-9, 10-6 ACC	0.0% Total	5-8 3-Ptr	62.5%		2-2 ounc	100.0 Is Fot F	%	A	13 6	1.5%		2
FT %: 1-2 50.0% 0-1 Miami 76 • 20-9, 10-6 ACC ss Player	0.0% Total FG-FGA	3-Ptr FG-FGA	62.5% FT-FTA	Off	2-2 ound	ion.o	% PF TF	A 1	13 6 TO	1.5% Blk	Stl	2 Min
## Player 00 Keyanna Harris f	Total FG-FGA 4-10	3-Ptr FG-FGA 1-3	62.5% FT-FTA 0-0	Off 0	2-2 sound Def 1 3 8 4	100.0 Is Fot F 3 8	% PF TF 1 9	A 1 0	TO 3	Blk 1 0 1	Stl 1 0 3	Min 28
FT %: 1-2 50.0% 0-1 Miami 76 • 20-9, 10-6 ACC ## Player 00 Keyanna Harris f 21 Emese Hof f	Total FG-FGA 4-10 1-3	3-Ptr FG-FGA 1-3 0-0	62.5% FT-FTA 0-0 4-4	Off 0 0	Def 3	100.0 Is Fot F 3 8	% PF TF 1 9 3 6	A 1 0 1	TO 3	Blk 1 0	Stl 1	Min 28 17
F1%: 1·2 50.0% 0·1 Miami 76 • 20-9, 10-6 ACC ## Player 00 Keyanna Harris f 11 Emese Hof f 30 Erykah Davenport f	Total FG-FGA 4-10 1-3 4-9	3-Ptr FG-FGA 1-3 0-0 0-0	62.5% FT-FTA 0-0 4-4 0-0	Off 0 0 2	2-2 sound Def 1 3 8 4	100.0 Is Fot F 3 8 6 0	% PF TF 1 9 3 6 2 8	A 1 0 1	TO 3 1 0	Blk 1 0 1	Stl 1 0 3 3 1	Min 28 17 28
FF%: 1-2 50.0% 0-1 Miami 76 ● 20-9, 10-6 ACC ## Player Keyanna Harris f	Total FG-FGA 4-10 1-3 4-9 5-7	3-Ptr FG-FGA 1-3 0-0 0-0 2-2	62.5% FT-FTA 0-0 4-4 0-0 0-0	Off 0 0 2	2-2 Def 1 3 8 4	100.0 Is Fot F 3 8 6 0	% F TF 1 9 3 6 2 8 1 12	A 1 0 1 1 2	TO 3 1 0 0	Blk 1 0 1 0	Stl 1 0 3 3 3	2 Min 28 17 28 22
### 1-12 50.0% 0-1 ### 1-12 50.0% 0-1 ### 1-12 50.0% 0-1 ### 1-12 50.0% 0-1 ### 1-12 50.0% 0-1 ### 1-12 50.0% 0-1 ### 1-12 50.0% 0-1 ##### 1-12 50.0% 0-1 #### 1-12 50.0% 0-1 #### 1-12 50.0% 0-1 #### 1-12 50.0%	Total FG-FGA 4-10 1-3 4-9 5-7 2-5	3-Ptr FG-FGA 1-3 0-0 0-0 2-2 1-4	62.5% FT-FTA 0-0 4-4 0-0 0-0 0-2	Off 0 0 2 0	2-2 lound Def 1 3 8 4 0	100.0 Is Fot F 3 8 6 0 2	% PF TF 1 9 3 6 2 8 1 12 1 5	A 1 0 1 1 2	TO 3 1 0 0 3	Blk 1 0 1 0 0	Stl 1 0 3 3 1	Min 28 17 28 22 26
F1%: 1:2 50.0% 0:1 Miami 76 • 20-9, 10-6 ACC ### Player 00 Keyanna Harris f 12 Emese Hof f 00 Erykah Davenport f 10 Endla Banks g 10 Mykea Gray g 10 Shaneese Balley	Total FG-FGA 4-10 1-3 4-9 5-7 2-5 6-10	3-Ptr FG-FGA 1-3 0-0 0-0 2-2 1-4 1-2	62.5% FT-FTA 0-0 4-4 0-0 0-0 0-2 0-1	Off 0 0 2 0 1	2-2 Def 1 3 8 4 0 1	100.0 Is Fot F 3 8 6 0 2 2 2	PF TF 1 9 3 6 2 8 1 12 1 5 1 13	A 1 0 1 1 2	TO 3 1 0 0 3 1 1	Blk 1 0 1 0 0	Stl 1 0 3 3 1	Min 28 17 28 22 26 23
F1%: 1:2 50.0% 0:1 Miami 76 • 20-9, 10-6 ACC zz Player State	Total FG-FGA 4-10 1-3 4-9 5-7 2-5 6-10 0-0	3-Ptr FG-FGA 1-3 0-0 0-0 2-2 1-4 1-2 0-0	62.5% FT-FTA 0-0 4-4 0-0 0-0 0-2 0-1 1-2	Off 0 0 2 0 1 1	2-2 Def 1 3 8 4 0 1	100.0 Is Fot F 3 8 6 0 2 2 2 1 0 8	PF TF 1 9 3 6 2 8 1 12 1 5 1 13	A 1 0 1 1 2 1 0 3	TO 3 1 0 0 3 1 0 0	Blk 1 0 1 0 0 0 0 0 0	Stl 1 0 3 3 1 3 0 0 2	28 17 28 22 26 23 13 16 25
F1%: 12 50.0% 0-1 Miami 76 • 20-9, 10-6 ACC *** Player O Keyanna Harris f 21 Emese Hof f 30 Erykah Davepport f 30 Endia Banks g 30 Mykea Gray g 5 Shanesse Balley 12 Sarah Mortensen 1 Taylor Mason	Total FG-FGA 4-10 1-3 4-9 5-7 2-5 6-10 0-0 1-4	3-Ptr FG-FGA 1-3 0-0 0-0 2-2 1-4 1-2 0-0 1-2	62.5% FT-FTA 0-0 4-4 0-0 0-0 0-2 0-1 1-2 0-0	Off 0 0 2 0 1 1 1	2-2 00und 00ef 1 3 8 4 0 1 1 0 0	100.0 Is Fot F 3 8 6 0 2 2 2 1 0 8	PF TF 1 9 3 6 2 8 1 12 1 13 1 1 1 1 1 1 1 1 1	A 1 0 1 1 2 1 0 3 6	TO 3 1 0 0 3 1 0 1 1	Blk 1 0 1 0 0 0 0 0 0 0	Sti 1 0 3 3 1 3 0 0	Min 28 17 28 22 26 23 13 16
FT%: 12 50.0% 0-1 Miami 76 • 20-9, 10-6 ACC ### Player #### Player ##### Player ###### Player ###################################	Total FG-FGA 4-10 1-3 4-9 5-7 2-5 6-10 0-0 1-4 6-10	3-Ptr FG-FGA 1-3 0-0 0-0 2-2 1-4 1-2 0-0 1-2 3-7	62.5% FT-FTA 0-0 4-4 0-0 0-2 0-1 1-2 0-0 2-2	Off 0 0 2 0 1 1 1 0	2-2 00und 3 8 4 0 1 1 0 0 7	100.0 Is Fot F 3 8 6 0 2 2 2 1 0 8	PF TF 1 9 3 6 2 8 1 12 1 13 1 1 1 1 1 1 1 1 1 1 1 1 1 1 1	A 1 0 1 1 2 1 0 3 6	TO 3 1 0 0 3 1 0 0 1 0 0	Blk 1 0 1 0 0 0 0 0 0 0 0	Stl 1 0 3 3 1 3 0 0 2	28 17 28 22 26 23 13 16 25
FF8: 12 50.09% 0-1 Miami 76 • 20-9, 10-6 ACC ### Player Feet	Total FG-FGA 4-10 1-3 4-9 5-7 2-5 6-10 0-0 1-4 6-10	3-Ptr FG-FGA 1-3 0-0 0-0 2-2 1-4 1-2 0-0 1-2 3-7	62.5% FT-FTA 0-0 4-4 0-0 0-2 0-1 1-2 0-0 2-2	Off 0 0 2 0 1 1 1 0 1	2-2 sound Def 1 3 8 4 0 1 1 0 0 7 0 2	100.0 Is Fot F 3 8 6 0 2 2 2 1 0 8	% PF TF 1 9 3 6 2 8 1 12 1 13 1 1 1 1 1 1 1 1 1 1 1 1 1 1 1	A 1 0 1 1 2 1 0 3 6	TO 3 1 0 0 3 1 0 0 0 0 0 0 0 0 0 0 0 0 0 0	Blk 1 0 1 0 0 0 0 0 0 0 0 0 0 0	Stl 1 0 3 3 1 3 0 0 2	Min 28 17 28 22 26 23 13 16 25 2
First 12 50.0% 0-1	Total FG-FGA 4-10 1-3 4-9 5-7 2-5 6-10 0-0 1-4 6-10 1-1	3-Ptr FG-FGA 1-3 0-0 0-0 2-2 1-4 1-2 0-0 1-2 3-7 0-0	62.5% FT-FTA 0-0 4-4 0-0 0-2 0-1 1-2 0-0 2-2 0-0	Off 0 0 2 0 1 1 1 0 1 7	2-2 sound Def 1 3 8 4 0 1 1 0 0 7 0 2	100.0 Is Fot F 3 8 6 0 2 2 1 0 8 0 3	% PF TF	A 1 1 1 1 2 1 1 0 0 3 3 6 0 0 1 15	TO 3 1 0 0 3 1 0 0 0 1 1 1 0 0 1 1 1 0 0 1 1 1 0 0 1 1 1 0 0 1 1 1 0 0 1 1 1 0 0 1 1 1 0 0 1 1 1 0 1	Blk 1 0 1 0 0 0 0 0 0 0 0 0 0 0	Stl 1 0 3 3 1 1 3 0 0 2 0 1 3	28 17 28 22 26 23 13 16 25 2

03/01/18 8:00 pm at the Greensboro Coliseum - Greensboro, NC															
W	ake Forest 60 • 14-17,	5-													
			Total	3-Ptr			ooun								
**	Player				FT-FTA			Tot	PF	TP		TO		Sti	Mit
41	Elisa Penna	f	6-19	2-11	3-3	1	4	5	3	17	2	3	1	2	31
44	Ona Udoh	f	2-3	0-0	2-2	6	1	7	1	6	0	1	0	1	1
02	Amber Campbell	9	0-4	0-0	0-0	2	1	3	2	0	3	2	1	2	3
05	Gina Conti	9	0-0	0-0	0-0	0	0	0	2	0	1	3	0	0	
14	Alex Sharp	9	7-17	1-4	2-2	5	8	13	3	17	3	5	0	0	3
11	Ivana Raca		1-3	0-2	0-0	0	2	2	1	2	1	0	0	1	1
15	Kortni Simmons		1-1	0-0	2-2	1	1	2	0	4	0	2	0	1	1
21	Raegyn Branch		1-3	1-3	0-0	0	2	2	1	3	0	0	2	0	
25	Ariel Stephenson		2-8	1-5	0-0	0	0	0	3	5	2	3	0	0	18
42	Tyra Whitehead		3-4	0-0	0-0	1	2	3	2	6	1	2	0	1	1
	Team					0	0	0							
	Totals		23-62	5-25	9-9	16	21	37	18	60	13	21	4	8	20
		2-5 3-0	60.0% 40.0% 0.0%	3rd: 4-14 1-6 2-2		4th	6-11 1-7 7-7	- 1	1.6% 4.3% 0.0%	Game	5-: 9-	25 2	87.1% 10.0% 10.0%		ebou 0,1
	aiii 00 • 21-3, 10-0 AC	-	Total	3-Ptr		Pal	noun	de							
	Player			FG-FGA	LET ETA		Def		PF	TP	А	TO	DIL	sH	Mir
00	Kevanna Harris	f	3-10	0-2	7-8	1	4	5	2	13	8	3	0	2	3
21	Emese Hof	f	6-9	0-2	1-2	1	3	4	3	13	1	3	1	0	3
30	Ervkah Davenport	c	5-8	0-0	6-7	1	7	8	2	16	0	4	2	5	3
03	Endia Banks		3-8	0-0	2-2	2	1	3	0	8	0	2	0	1	2
05	Mykea Grav	9	3-8	2-5	1-2	0	2	2	3	9	2	2	0	0	3
04	Shaneese Bailey	9	3-4	0-1	0-0	0	0	0	2	6	1	1	0	2	1
12	Sarah Mortensen		0-1	0-0	0-0	0	1	1	0	0	0	0	0	0	1
13	Taylor Mason		0-0	0-0	0-0	0	1	1	2	0	0	1	0	1	1
	Kelsev Marshall		1-2	1-2	0-0	0	1	1	1	3	0	2	0	0	1
20			0-0	0-0	0-0	0	0	0	0	0	0	0	0	0	
51	Serena-Lynn Geldof		0-0	0-0	0-0	1	2	3	U	U	U	U	U	U	0.
_	Team Totals		24-50	3-12	17-21	6	22	28	15	68	12	18	3	11	20
1st	- FG %: 8-17 47.1% 2nd: 7: 3FG %: 0-3 0.0% 2	-13 1-4 5-7	53.8% 50.0% 71.4%	3rd: 3-1: 1-5 3-4	,	4th		6	6.7% 0.0% 0.0%	Game	24-	50 4	18.0%		ebou 2,1
Atte 201 #6-	cials: Dee Kantner, Mark Resch hnical fouls: Wake Forest-None indance: 4008 8 ACC Women's Tournament - seed Miami advances to face #	Sec 3-s	iami-Noni cond Rour eed Florid	e. nd ia State -		8:00	e ET								
		st	2nd 3rd		Total		Point		In Paint	Of T/0		2nd hance	Fa e Bre		Benc
		9	20 11		60		WF	ille .	Paint 28	1/0		nance 15	e Bre		zenc 20
	mi 1	6	21 10	21	68		UM		36	22		8	8		9
Mia															



Miami - INDIVIDUAL GAME HIGHS

5			M. I. O
Points	27		Mykea Gray vs FIU (11/10/17)
	24		Erykah Davenport at #2/2 Notre Dame (01/04/18)
	24		Mykea Gray vs Bethune-Cookman (12/28/17)
	22		Erykah Davenport at Virginia Tech (01/28/18)
	21 21		Erykah Davenport vs #12/12 Florida State (02/11/18)
	21		Erykah Davenport vs Syracuse (01/18/18)
	21		Emese Hof vs Sacramento State (12/18/17)
	21		Mykea Gray vs \(\frac{15}{15}\) Maryland \((11/26/17)\)
Field Goals Made	12		Mykea Gray vs Vermont (11/12/17) Erykah Davenport at #2/2 Notre Dame (01/04/18)
i leiu Goals Maue	10		Erykah Davenport vs Pittsburgh (02/15/18)
	10		Erykah Davenport vs Syracuse (01/18/18)
	10		Emese Hof vs Sacramento State (12/18/17)
Field Goal Att.	19		Erykah Davenport at #2/2 Notre Dame (01/04/18)
ricia doar Att.	17		Mykea Gray vs Vermont (11/12/17)
FG Pct (min 5 made)	.833	(10-12)	Erykah Davenport vs Pittsburgh (02/15/18)
1 G Tec (IIIII 5 IIIdde)	.833	(10-12)	Emese Hof vs Sacramento State (12/18/17)
	.833	(5-6)	Shaneese Bailey vs Wake Forest (01/07/18)
3-Point FG Made	4	(3 0)	Mykea Gray at Georgia Tech (02/22/18)
3 Tome 1 & Flade	4		Mykea Gray vs Pittsburgh (02/15/18)
	4		Kelsey Marshall at Clemson (01/14/18)
	4		Mykea Gray vs Bethune-Cookman (12/28/17)
	4		Kelsey Marshall vs Bethune-Cookman (12/28/17)
	4		Mykea Gray vs Vermont (11/12/17)
3-Point FG Att.	9		Kelsey Marshall vs #15/15 Maryland (11/26/17)
5 Tome To Acce	8		Kelsey Marshall vs Bethune-Cookman (12/28/17)
	8		Kelsey Marshall vs New Orleans (11/21/17)
	8		Mykea Gray vs Vermont (11/12/17)
	8		Mykea Gray vs FIU (11/10/17)
3-Pt FG Pct (min 2 made)	1.000	(3-3)	Sarah Mortensen at North Carolina (02/04/18)
	1.000	(2-2)	Endia Banks vs Virginia Tech (02/25/18)
	1.000	(2-2)	Keyanna Harris vs Southern Illinois (12/20/17)
Free Throws Made	10	,	Erykah Davenport at Virginia Tech (01/28/18)
	8		Erykah Davenport vs Maine (11/24/17)
	8		Mykea Gray vs FIU (11/10/17)
Free Throw Att.	12		Erykah Davenport at Virginia Tech (01/28/18)
	11		Mykea Gray vs FIU (11/10/17)
FT Pct (min 3 made)	1.000	(6-6)	Emese Hof vs #4/4 Louisville (01/25/18)
	1.000	(6-6)	Endia Banks vs Michigan State (11/30/17)
	1.000	(5-5)	Erykah Davenport vs #12/12 Florida State (02/11/18)
	1.000	(5-5)	Mykea Gray at Colorado (11/18/17)
	1.000	(4-4)	Emese Hof vs Virginia Tech (02/25/18)
	1.000	(4-4)	Shaneese Bailey at Georgia Tech (02/22/18)
	1.000	(4-4)	Mykea Gray at North Carolina (02/04/18)
	1.000	(4-4)	Shaneese Bailey at Boston College (01/21/18)
	1.000	(4-4)	Mykea Gray vs Syracuse (01/18/18)
	1.000	(4-4)	Shaneese Bailey at #13/12 Florida State (01/11/18)
	1.000	(4-4)	Mykea Gray vs Bethune-Cookman (12/28/17)
	1.000	(4-4)	Shaneese Bailey vs Southern Illinois (12/20/17)
	1.000	(4-4)	Neydja Petithomme vs Michigan State (11/30/17)
	1.000	(3-3)	Mykea Gray vs Southern Illinois (12/20/17)
	1.000	(3-3)	Kelsey Marshall vs Southern Illinois (12/20/17)
	1.000	(3-3)	Erykah Davenport vs St. John's (12/03/17)

Rebounds	19	Erykah Davenport vs New Orleans (11/21/17)
	15	Erykah Davenport vs #15/15 Maryland (11/26/17)
Assists	8	Keyanna Harris vs Wake Forest (03/01/18)
	8	Endia Banks vs #20/23 Kentucky (12/10/17)
Steals	6	Erykah Davenport vs #4/4 Louisville (01/25/18)
	6	Keyanna Harris vs Southern Illinois (12/20/17)
Blocked Shots	4	Emese Hof vs Wake Forest (01/07/18)
	4	Emese Hof vs Sacramento State (12/18/17)
	4	Serena-Lynn Geldof vs Vermont (11/12/17)
Turnovers	8	Endia Banks at Georgia Tech (02/22/18)
	8	Mykea Gray vs Alabama State (12/15/17)
Fouls	5	Keyanna Harris vs #4/4 Louisville (01/25/18)
	5	Emese Hof vs Syracuse (01/18/18)
	5	Shaneese Bailey at #2/2 Notre Dame (01/04/18)
	5	Serena-Lynn Geldof vs Sacramento State (12/18/17)
	5	Keyanna Harris at Colorado (11/18/17)
Minutes	36	Endia Banks vs Southern Illinois (12/20/17)
	35	Keyanna Harris vs Pittsburgh (02/15/18)
	35	Shaneese Bailey at #2/2 Notre Dame (01/04/18)
	35	Erykah Davenport vs #20/23 Kentucky (12/10/17)
	35	Mykea Gray vs FIU (11/10/17)



Miami Team High/Low Analysis (as of Mar 01, 2018) All games

Miami - TEAM GAME HIGHS

POINTS	92		at North Carolina (02/04/18)
	85		BETHUNE-COOKMAN (12/28/17)
	82		PITTSBURGH (02/15/18)
	82		at Virginia Tech (01/28/18)
	82		vs Sacramento State (12/18/17)
FIELD GOALS MADE	37		at North Carolina (02/04/18)
	35		PITTSBURGH (02/15/18)
FIELD GOAL ATTEMPTS	77		ALABAMA STATE (12/15/17)
	75		at North Carolina (02/04/18)
	75		#15/15 MARYLAND (11/26/17)
FIELD GOAL PERCENTAGE	.531	(34-64)	vs Sacramento State (12/18/17)
	.515	(35-68)	PITTSBURGH (02/15/18)
3 PT FIELD GOALS MADE	10	,	BETHUNE-COOKMAN (12/28/17)
	9		VIRGINIA TECH (02/25/18)
3 PT FG ATTEMPTS	25		BETHUNE-COOKMAN (12/28/17)
	25		NEW ORLEANS (11/21/17)
3 PT FG PERCENTAGE	.571	(8-14)	at North Carolina (02/04/18)
	.500	(6-12)	at Clemson (01/14/18)
FREE THROWS MADE	25	•	at Virginia Tech (01/28/18)
	23		NEW ORLEANS (11/21/17)
FREE THROW ATTEMPTS	37		NEW ORLEANS (11/21/17)
	33		at Virginia Tech (01/28/18)
FREE THROW PERCENTAGE	.929	(13-14)	BETHUNE-COOKMAN (12/28/17)
	.833	(10-12)	at North Carolina (02/04/18)
REBOUNDS	59		ALABAMA STATE (12/15/17)
	53		vs Sacramento State (12/18/17)
ASSISTS	26		PITTSBURGH (02/15/18)
	23		ALABAMA STATE (12/15/17)
STEALS	17		BETHUNE-COOKMAN (12/28/17)
	17		ALABAMA STATE (12/15/17)
BLOCKED SHOTS	8		#23/23 NC STATE (02/08/18)
	7		vs Sacramento State (12/18/17)
TURNOVERS	33		at Georgia Tech (02/22/18)
	25		vs Sacramento State (12/18/17)
FOULS	27		at Colorado (11/18/17)
	26		#4/4 LOUISVILLE (01/25/18)
	26		at Clemson (01/14/18)



Miami Season Schedule/Results & Leaders (as of Mar 01, 2018) All games

RECORD:	OVERALL	HOME	AWAY	NEUTRAL
ALL GAMES	21-9	13-5	5-4	3-0
CONFERENCE	10-6	5-3	5-3	0-0
NON-CONFERENCE	11-3	8-2	0-1	3-0

11/10/17	Date	Opponent		Score		Att.	High Points	High Rebounds
11/18/17	11/10/17	FIU	W	77-69		1073	(27)Mykea Gray	(9)Erykah Davenport
11/21/17 NEW ORLEANS W 76-46 2005 (16) Erykah Davenport (19) Erykah Davenport (11/24/17	11/12/17	VERMONT	W	73-49		777	(21)Mykea Gray	(6)Erykah Davenport
11/24/17	11/18/17	at Colorado		61-67	L	1450	(11)Endia Banks	(8)Erykah Davenport
11/26/17	11/21/17	NEW ORLEANS	W	76-46		2005	(16)Erykah Davenport	(19)Erykah Davenport
11/30/17	11/24/17	^MAINE	W	80-70		713	(20)Erykah Davenport	(11)Erykah Davenport
12/03/17 ST. JOHN'S 64-74 L 665 (10)Endia Banks (8)Erykah Davenport 12/10/17	11/26/17	^#15/15 MARYLAND		71-79	L	884	(21)Mykea Gray	(15)Erykah Davenport
12/10/17	11/30/17	!MICHIGAN STATE	W	67-57		1062	(12)Erykah Davenport	(9)Emese Hof
12/15/17	12/03/17	ST. JOHN'S		64-74	L	665	(10)Endia Banks	(8)Erykah Davenport
12/18/17	12/10/17	#20/23 KENTUCKY	W	65-54		868	(13)Endia Banks	(12)Erykah Davenport
12/18/17	12/15/17	ALABAMA STATE	W	79-31		929	(18)Mykea Gray	(10)Emese Hof
12/20/17								(10)Shaneese Bailey
12/20/17	12/18/17	#vs Sacramento State	W	82-56		105	(21)Emese Hof	(10)Endia Banks
12/28/17 BETHUNE-COOKMAN W 85-39 793 (24)Mykea Gray (9)Erykah Davenport (12/31/17 *#14/15 DUKE W 51-48 878 (13)Erykah Davenport (14)Erykah Davenport (13)Shaneese Bailey (14)Erykah Davenport (13)Shaneese Bailey (10)4/18 *at #2/2 Notre Dame 76-83								(10)Emese Hof
12/28/17 BETHUNE-COOKMAN W 85-39 793 (24)Mykea Gray (9)Erykah Davenport 12/31/17 *#14/15 DUKE W 51-48 878 (13)Erykah Davenport (14)Erykah Davenport (13)Shaneese Bailey (14)Erykah Davenport (13)Shaneese Bailey (16)A/18 **	12/20/17	#vs Southern Illinois	W	75-65		116	(14)Keyanna Harris	(6)Endia Banks
12/31/17							(14)Endia Banks	(6)Emese Hof
12/31/17	12/28/17	BETHUNE-COOKMAN	W	85-39		793	(24)Mykea Gray	(9)Erykah Davenport
(13)Shaneese Bailey (14)Emese Hof (8)Shaneese Bailey (16)Emese Hof (5)Emese Hof (5)Emese Hof (5)Emese Hof (5)Emykah Davenport (6)Emykah Davenport (11)Emykah Davenport (11)Emykah Davenport (11)Emykah Davenport (11)Emykah Davenport (11)Emykah Davenport (12)Emykah Davenport (12)Emykah Davenport (13)Emykah Davenport (13)Em	12/31/17	*#14/15 DUKE	W	51-48		878	(13)Erykah Davenport	
01/04/18 *at #2/2 Notre Dame 76-83 L 7828 (24)Erykah Davenport (8)Shaneese Bailey 01/07/18 *WAKE FOREST 50-61 L 1138 (14)Emese Hof (5)Emese Hof 01/11/18 *at #13/12 Florida State 67-105 L 3281 (14)Endia Banks (6)Endia Banks 01/14/18 *at Clemson W 72-60 830 (19)Kelsey Marshall (11)Emese Hof 01/18/18 *SYRACUSE W 72-67 631 (21)Erykah Davenport (13)Erykah Davenport 01/21/18 *at Boston College W 65-43 1232 (12)Shaneese Bailey (10)Erykah Davenport 01/25/18 *#4/4 LOUISVILLE 74-84 L 2706 (20)Emese Hof (9)Erykah Davenport 01/28/18 *at Virginia Tech W 82-78 2878 (22)Erykah Davenport (10)Keyanna Harris 02/04/18 *at North Carolina W 92-72 3549 (20)Erykah Davenport (11)Erykah Davenport 02/08/18 *#12/12 FLORIDA STATE 71-91 L 2527 (21)Erykah Davenport (12)Erykah Davenport 02/15/18 *PITTSBURGH								
(5) Erykah Davenport	01/04/18	*at #2/2 Notre Dame		76-83	L	7828	(24)Erykah Davenport	(8)Shaneese Bailey
01/11/18 *at #13/12 Florida State 67-105 L 3281 (14)Endia Banks (6)Endia Banks 01/14/18 *at Clemson W 72-60 830 (19)Kelsey Marshall (11)Emese Hof 01/18/18 *SYRACUSE W 72-67 631 (21)Erykah Davenport (13)Erykah Davenport 01/21/18 *at Boston College W 65-43 1232 (12)Shaneese Bailey (10)Erykah Davenport 01/25/18 *#4/4 LOUISVILLE 74-84 L 2706 (20)Emese Hof (9)Erykah Davenport 01/28/18 *at Virginia Tech W 82-78 2878 (22)Erykah Davenport (10)Keyanna Harris 02/04/18 *at North Carolina W 92-72 3549 (20)Erykah Davenport (11)Erykah Davenport 02/08/18 *#23/23 NC STATE W 52-48 786 (17)Keyanna Harris (7)Mykea Gray 02/11/18 *#12/12 FLORIDA STATE 71-91 L 2527 (21)Erykah Davenport (12)Erykah Davenport 02/15/18 *PITTSBURGH W 82-58 840 (20)Erykah Davenport (14)Erykah Davenport 02/18/18 *at Georgia Tech 51-70 L 1476 (18)Mykea Gray (7)Taylor Mason </td <td>01/07/18</td> <td>*WAKE FOREST</td> <td></td> <td>50-61</td> <td>L</td> <td>1138</td> <td>(14)Emese Hof</td> <td>(5)Emese Hof</td>	01/07/18	*WAKE FOREST		50-61	L	1138	(14)Emese Hof	(5)Emese Hof
01/14/18 *at Clemson W 72-60 830 (19)Kelsey Marshall (11)Emese Hof (11)Erykah Davenport 01/18/18 *SYRACUSE W 72-67 631 (21)Erykah Davenport (13)Erykah Davenport 01/21/18 *at Boston College W 65-43 1232 (12)Shaneese Bailey (10)Erykah Davenport 01/25/18 *#4/4 LOUISVILLE 74-84 L 2706 (20)Emese Hof (9)Erykah Davenport 01/28/18 *at Virginia Tech W 82-78 2878 (22)Erykah Davenport (10)Keyanna Harris 02/04/18 *at North Carolina W 92-72 3549 (20)Erykah Davenport (11)Erykah Davenport 02/08/18 *#23/23 NC STATE W 52-48 786 (17)Keyanna Harris (7)Mykea Gray 02/11/18 *#12/12 FLORIDA STATE 71-91 L 2527 (21)Erykah Davenport (12)Erykah Davenport 02/15/18 *PITTSBURGH W 82-58 840 (20)Erykah Davenport (8)Emese Hof 02/18/18 *at Virginia W 77-62 3890 (19)Erykah Davenport (14)Erykah Davenport 02/22/18 *at Georgia Tech 51-70 L 1476 (18)Mykea Gray (7)Taylor Mason 02/25/18 *VIRGINIA TECH W 76-46 1165 (17)Kelsey Marshall (8)Kelsey Mars								(5)Erykah Davenport
11)Erykah Davenport	01/11/18	*at #13/12 Florida State		67-105	L	3281	(14)Endia Banks	(6)Endia Banks
01/18/18 *SYRACUSE W 72-67 631 (21)Erykah Davenport (13)Erykah Davenport 01/21/18 *at Boston College W 65-43 1232 (12)Shaneese Bailey (10)Erykah Davenport 01/25/18 *#4/4 LOUISVILLE 74-84 L 2706 (20)Emese Hof (9)Erykah Davenport 01/28/18 *at Virginia Tech W 82-78 2878 (22)Erykah Davenport (10)Keyanna Harris 02/04/18 *at North Carolina W 92-72 3549 (20)Erykah Davenport (11)Erykah Davenport 02/08/18 *#23/23 NC STATE W 52-48 786 (17)Keyanna Harris (7)Mykea Gray 02/11/18 *#12/12 FLORIDA STATE 71-91 L 2527 (21)Erykah Davenport (12)Erykah Davenport 02/15/18 *PITTSBURGH W 82-58 840 (20)Erykah Davenport (8)Emese Hof 02/18/18 *at Virginia W 77-62 3890 (19)Erykah Davenport (14)Erykah Davenport 02/22/18 *at Georgia Tech 51-70 L 1476 (18)Mykea Gray (7)Taylor Mason 02/25/18 *VIRGINIA TECH W 76-46 1165 (17)Kelsey Marshall (8)Kelsey Marshall <td>01/14/18</td> <td>*at Clemson</td> <td>W</td> <td>72-60</td> <td></td> <td>830</td> <td>(19)Kelsey Marshall</td> <td>(11)Emese Hof</td>	01/14/18	*at Clemson	W	72-60		830	(19)Kelsey Marshall	(11)Emese Hof
01/21/18 *at Boston College W 65-43 1232 (12)Shaneese Bailey (10)Erykah Davenport 01/25/18 *#4/4 LOUISVILLE 74-84 L 2706 (20)Emese Hof (9)Erykah Davenport 01/28/18 *at Virginia Tech W 82-78 2878 (22)Erykah Davenport (10)Keyanna Harris 02/04/18 *at North Carolina W 92-72 3549 (20)Erykah Davenport (11)Erykah Davenport 02/08/18 *#23/23 NC STATE W 52-48 786 (17)Keyanna Harris (7)Mykea Gray 02/11/18 *#12/12 FLORIDA STATE 71-91 L 2527 (21)Erykah Davenport (12)Erykah Davenport 02/15/18 *PITTSBURGH W 82-58 840 (20)Erykah Davenport (8)Emese Hof 02/18/18 *at Virginia W 77-62 3890 (19)Erykah Davenport (14)Erykah Davenport 02/22/18 *at Georgia Tech 51-70 L 1476 (18)Mykea Gray (7)Taylor Mason 02/25/18 *VIRGINIA TECH W 76-46 1165 (17)Kelsey Marshall (8)Kelsey Marshall								(11)Erykah Davenport
01/25/18 *#4/4 LOUISVILLE 74-84 L 2706 (20)Emese Hof (9)Erykah Davenport 01/28/18 *at Virginia Tech W 82-78 2878 (22)Erykah Davenport (10)Keyanna Harris 02/04/18 *at North Carolina W 92-72 3549 (20)Erykah Davenport (11)Erykah Davenport 02/08/18 *#23/23 NC STATE W 52-48 786 (17)Keyanna Harris (7)Mykea Gray 02/11/18 *#12/12 FLORIDA STATE 71-91 L 2527 (21)Erykah Davenport (12)Erykah Davenport 02/15/18 *PITTSBURGH W 82-58 840 (20)Erykah Davenport (8)Emese Hof 02/18/18 *at Virginia W 77-62 3890 (19)Erykah Davenport (14)Erykah Davenport 02/22/18 *at Georgia Tech 51-70 L 1476 (18)Mykea Gray (7)Taylor Mason 02/25/18 *VIRGINIA TECH W 76-46 1165 (17)Kelsey Marshall (8)Kelsey Marshall (8)Emese Hof	01/18/18	*SYRACUSE	W	72-67		631	(21)Erykah Davenport	(13)Erykah Davenport
01/28/18 *at Virginia Tech W 82-78 2878 (22)Erykah Davenport (10)Keyanna Harris 02/04/18 *at North Carolina W 92-72 3549 (20)Erykah Davenport (11)Erykah Davenport 02/08/18 *#23/23 NC STATE W 52-48 786 (17)Keyanna Harris (7)Mykea Gray 02/11/18 *#12/12 FLORIDA STATE 71-91 L 2527 (21)Erykah Davenport (12)Erykah Davenport 02/15/18 *PITTSBURGH W 82-58 840 (20)Erykah Davenport (8)Emese Hof 02/18/18 *at Virginia W 77-62 3890 (19)Erykah Davenport (14)Erykah Davenport 02/22/18 *at Georgia Tech 51-70 L 1476 (18)Mykea Gray (7)Taylor Mason 02/25/18 *VIRGINIA TECH W 76-46 1165 (17)Kelsey Marshall (8)Kelsey Marshall (8)Emese Hof	01/21/18	*at Boston College	W	65-43		1232	(12)Shaneese Bailey	(10)Erykah Davenport
02/04/18 *at North Carolina W 92-72 3549 (20)Erykah Davenport (11)Erykah Davenport 02/08/18 *#23/23 NC STATE W 52-48 786 (17)Keyanna Harris (7)Keyanna Harris 02/11/18 *#12/12 FLORIDA STATE 71-91 L 2527 (21)Erykah Davenport (12)Erykah Davenport 02/15/18 *PITTSBURGH W 82-58 840 (20)Erykah Davenport (8)Emese Hof 02/18/18 *at Virginia W 77-62 3890 (19)Erykah Davenport (14)Erykah Davenport 02/22/18 *at Georgia Tech 51-70 L 1476 (18)Mykea Gray (7)Taylor Mason 02/25/18 *VIRGINIA TECH W 76-46 1165 (17)Kelsey Marshall (8)Kelsey Marshall (8)Emese Hof	01/25/18	*#4/4 LOUISVILLE		74-84	L	2706	(20)Emese Hof	(9)Erykah Davenport
02/08/18 *#23/23 NC STATE W 52-48 786 (17)Keyanna Harris (7)Mykea Gray (7)Keyanna Harris 02/11/18 *#12/12 FLORIDA STATE 71-91 L 2527 (21)Erykah Davenport (12)Erykah Davenport 02/15/18 *PITTSBURGH W 82-58 840 (20)Erykah Davenport (8)Emese Hof 02/18/18 *at Virginia W 77-62 3890 (19)Erykah Davenport (14)Erykah Davenport 02/22/18 *at Georgia Tech 51-70 L 1476 (18)Mykea Gray (7)Taylor Mason 02/25/18 *VIRGINIA TECH W 76-46 1165 (17)Kelsey Marshall (8)Kelsey Marshall (8)Emese Hof	01/28/18	*at Virginia Tech	W	82-78		2878	(22)Erykah Davenport	(10)Keyanna Harris
(7)Keyanna Harris (12)Erykah Davenport (12)Erykah Davenport (12)Erykah Davenport (8)Emese Hof (8)Emese Hof (14)Erykah Davenport	02/04/18	*at North Carolina	W	92-72		3549	(20)Erykah Davenport	(11)Erykah Davenport
02/11/18 *#12/12 FLORIDA STATE 71-91 L 2527 (21)Erykah Davenport (12)Erykah Davenport 02/15/18 *PITTSBURGH W 82-58 840 (20)Erykah Davenport (8)Emese Hof 02/18/18 *at Virginia W 77-62 3890 (19)Erykah Davenport (14)Erykah Davenport 02/22/18 *at Georgia Tech 51-70 L 1476 (18)Mykea Gray (7)Taylor Mason 02/25/18 *VIRGINIA TECH W 76-46 1165 (17)Kelsey Marshall (8)Kelsey Marshall (8)Emese Hof	02/08/18	*#23/23 NC STATE	W	52-48		786	(17)Keyanna Harris	(7)Mykea Gray
02/15/18 *PITTSBURGH W 82-58 840 (20)Erykah Davenport (8)Emese Hof 02/18/18 *at Virginia W 77-62 3890 (19)Erykah Davenport (14)Erykah Davenport 02/22/18 *at Georgia Tech 51-70 L 1476 (18)Mykea Gray (7)Taylor Mason 02/25/18 *VIRGINIA TECH W 76-46 1165 (17)Kelsey Marshall (8)Kelsey Marshall (8)Emese Hof (8)Emese Hof (8)Emese Hof (8)Emese Hof								(7)Keyanna Harris
02/18/18 *at Virginia W 77-62 3890 (19)Erykah Davenport (14)Erykah Davenport 02/22/18 *at Georgia Tech 51-70 L 1476 (18)Mykea Gray (7)Taylor Mason 02/25/18 *VIRGINIA TECH W 76-46 1165 (17)Kelsey Marshall (8)Kelsey Marshall (8)Emese Hof	02/11/18	*#12/12 FLORIDA STATE		71-91	L	2527	(21)Erykah Davenport	(12)Erykah Davenport
02/22/18 *at Georgia Tech 51-70 L 1476 (18)Mykea Gray (7)Taylor Mason 02/25/18 *VIRGINIA TECH W 76-46 1165 (17)Kelsey Marshall (8)Kelsey Marshall (8)Emese Hof	02/15/18	*PITTSBURGH	W	82-58		840	(20)Erykah Davenport	(8)Emese Hof
02/25/18 *VIRGINIA TECH W 76-46 1165 (17)Kelsey Marshall (8)Kelsey Marshall (8)Emese Hof	02/18/18	*at Virginia	W	77-62		3890	(19)Erykah Davenport	(14)Erykah Davenport
(8)Emese Hof	02/22/18	*at Georgia Tech		51-70	L	1476	(18)Mykea Gray	(7)Taylor Mason
	02/25/18	*VIRGINIA TECH	W	76-46		1165	(17)Kelsey Marshall	(8)Kelsey Marshall
03/01/18 +vs Wake Forest W 68-60 4008 (16)Erykah Davenport (8)Erykah Davenport								(8)Emese Hof
	03/01/18	+vs Wake Forest	W	68-60		4008	(16)Erykah Davenport	(8)Erykah Davenport

^{* =} Conference game

Attendance Summary	Games	Attend	Avg/Game
Home	18	20440	1136
Away	9	26414	2935
Neutral	3	4229	1410
Total	30	51083	1703

^{^ =} Miami Thanksgiving Tournament (Coral Gables, Fla.)
! = Big Ten/ACC Challenge (Coral Gables, Fla.)
= Puerto Rico Classic (Trujillo Alto, P.R.)
+ = ACC Tournament (Greensboro, N.C.)



Miami Team Game-by-Game (as of Mar 01, 2018) All games

TEAM STATISTICS

				Total		3-Point	ers	Free thr	ows		Rebou	ınds								
Opponent	Date	Score		fg-fga	pct	3fg-fga	pct	ft-fta	pct	off	def	tot	avg	pf	а	t/o	blk	stl	pts	avg
FIU	11/10/17	77-69	W	28-66	.424	3-15	.200	18-30	.600	17	31	48	48.0	24	13	20	4	10	77	77.0
VERMONT	11/12/17	73-49	W	25-60	.417	7-21	.333	16-27	.593	17	26	43	45.5	19	15	23	5	15	73	75.0
at Colorado	11/18/17	61-67	L	23-67	.343	4-18	.222	11-17	.647	12	26	38	43.0	27	14	19	3	8	61	70.3
NEW ORLEANS	11/21/17	76-46	W	25-64	.391	3-25	.120	23-37	.622	19	31	50	44.8	15	16	16	4	14	76	71.8
MAINE	11/24/17	80-70	W	27-58	.466	4-19	.211	22-31	.710	13	22	35	42.8	19	14	16	0	13	80	73.4
#15/15 MARYLAND	11/26/17	71-79	L	28-75	.373	7-21	.333	8-13	.615	20	20	40	42.3	19	9	16	2	7	71	73.0
MICHIGAN STATE	11/30/17	67-57	W	20-57	.351	6-20	.300	21-27	.778	17	22	39	41.9	21	11	16	1	9	67	72.1
ST. JOHN'S	12/03/17	64-74	L	21-58	.362	6-18	.333	16-20	.800	18	23	41	41.8	21	12	23	3	6	64	71.1
#20/23 KENTUCKY	12/10/17	65-54	W	24-60	.400	2-15	.133	15-28	.536	14	29	43	41.9	17	15	12	6	9	65	70.4
ALABAMA STATE	12/15/17	79-31	W	33-77	.429	5-21	.238	8-16	.500	24	35	59	43.6	15	23	19	5	17	79	71.3
vs Sacramento State	12/18/17	82-56	W	34-64	.531	4-16	.250	10-17	.588	10	43	53	44.5	17	20	25	7	8	82	72.3
vs Southern Illinois	12/20/17	75-65	W	26-54	.481	4-14	.286	19-26	.731	8	26	34	43.6	16	14	20	3	14	75	72.5
BETHUNE-COOKMAN	12/28/17	85-39	W	31-64	.484	10-25	.400	13-14	.929	11	30	41	43.4	17	19	16	5	17	85	73.5
#14/15 DUKE	12/31/17	51-48	W	20-53	.377	2-19	.105	9-12	.750	10	27	37	42.9	16	11	21	3	11	51	71.9
at #2/2 Notre Dame	01/04/18	76-83	L	32-68	.471	3-11	.273	9-12	.750	11	31	42	42.9	18	16	21	2	8	76	72.1
WAKE FOREST	01/07/18	50-61	L	22-48	.458	2-11	.182	4-6	.667	8	25	33	42.2	17	9	24	5	5	50	70.8
at #13/12 Florida State	01/11/18	67-105	L	21-60	.350	6-18	.333	19-26	.731	12	16	28	41.4	23	7	20	1	9	67	70.5
at Clemson	01/14/18	72-60	W	25-56	.446	6-12	.500	16-20	.800	12	25	37	41.2	26	10	18	2	9	72	70.6
SYRACUSE	01/18/18	72-67	W	29-70	.414	4-18	.222	10-14	.714	18	28	46	41.4	15	17	18	2	9	72	70.7
at Boston College	01/21/18	65-43	W	24-61	.393	7-16	.438	10-18	.556	14	26	40	41.3	12	15	12	4	10	65	70.4
#4/4 LOUISVILLE	01/25/18	74-84	L	24-60	.400	5-19	.263	21-29	.724	11	14	25	40.6	26	9	12	0	9	74	70.6
at Virginia Tech	01/28/18	82-78	W	25-56	.446	7-16	.438	25-33	.758	14	22	36	40.4	17	10	15	4	6	82	71.1
at North Carolina	02/04/18	92-72	W	37-75	.493	8-14	.571	10-12	.833	13	32	45	40.6	18	21	8	2	7	92	72.0
#23/23 NC STATE	02/08/18	52-48	W	20-47	.426	4-12	.333	8-13	.615	2	32	34	40.3	18	5	18	8	6	52	71.2
#12/12 FLORIDA STATE	02/11/18	71-91	L	25-59	.424	5-14	.357	16-24	.667	7	22	29	39.8	23	13	20	2	10	71	71.2
PITTSBURGH	02/15/18	82-58	W	35-68	.515	8-21	.381	4-7	.571	18	27	45	40.0	17	26	14	6	7	82	71.6
at Virginia	02/18/18	77-62	W	25-64	.391	7-19	.368	20-28	.714	18	31	49	40.4	16	14	8	5	7	77	71.8
at Georgia Tech	02/22/18	51-70	L	17-43	.395	4-13	.308	13-19	.684	10	26	36	40.2	17	10	33	6	7	51	71.0
VIRGINIA TECH	02/25/18	76-46	W	30-59	.508	9-20	.450	7-11	.636	7	26	33	40.0	11	15	10	2	13	76	71.2
vs Wake Forest	03/01/18	68-60	W	24-50	.480	3-12	.250	17-21	.810	6	22	28	39.6	15	12	18	3	11	68	71.1
Miami		2133		780-1821	.428	155-513	.302	418-608	.688	391	796	1187	39.6	552	415	531	105	291	2133	71.1
Opponents		1892		677-1773	.382	168-576	.292	370-543	.681	370	730	1100	36.7	583	370	596	101	255	1892	63.1

Games played: 30 Points/game: 71.1 FG Pct: 42.8 3FG Pct: 30.2 FT Pct: 68.8 Rebounds/game: 39.6 Assists/game: 13.8 Turnovers/game: 17.7 Assist/turnover ratio: 0.8 Steals/game: 9.7 Blocks/game: 3.5



Miami Combined Team Statistics (as of Feb 25, 2018) Conference games only

RECORD:	OVERALL	HOME	AWAY	NEUTRAL
ALL GAMES	10-6	5-3	5-3	0-0
CONFERENCE	10-6	5-3	5-3	0-0
NON-CONFERENCE	0-0	0-0	0-0	0-0

					Tota		3-Poi	nt	F-Thro	W		Rebou	ınds									
##	Player	gp-gs	min	avg	fg-fga	fg%	3fg-fga	3fg%	ft-fta	ft%	off	def	tot	avg	pf	dq	а	to	blk	stl	pts	avg
30	Erykah Davenport	16-16	412	25.8	87-156	.558	0-0	.000	39-60	.650	54	74	128	8.0	50	0	16	38	15	27	213	13.3
05	Mykea Gray	16-16	406	25.4	47-153	.307	22-70	.314	33-42	.786	4	20	24	1.5	36	0	31	44	0	17	149	9.3
20	Kelsey Marshall	16-0	315	19.7	46-111	.414	28-71	.394	23-28	.821	4	37	41	2.6	26	0	24	22	1	14	143	8.9
04	Shaneese Bailey	14-12	325	23.2	39-83	.470	1-6	.167	41-52	.788	16	27	43	3.1	25	1	14	21	3	10	120	8.6
21	Emese Hof	15-14	336	22.4	49-98	.500	0-0	.000	26-38	.684	22	57	79	5.3	41	1	16	30	23	14	124	8.3
00	Keyanna Harris	16-6	392	24.5	50-118	.424	11-32	.344	12-19	.632	19	52	71	4.4	38	1	35	31	2	24	123	7.7
03	Endia Banks	16-16	404	25.3	44-99	.444	7-22	.318	13-18	.722	13	53	66	4.1	30	0	40	47	2	13	108	6.8
12	Sarah Mortensen	15-0	207	13.8	21-50	.420	11-28	.393	6-8	.750	6	21	27	1.8	15	0	4	5	3	6	59	3.9
13	Taylor Mason	16-0	204	12.8	15-41	.366	3-9	.333	7-15	.467	9	11	20	1.3	12	0	11	11	0	1	40	2.5
15	Neydja Petithomme	8-0	120	15.0	5-21	.238	4-15	.267	0-0	.000	1	7	8	1.0	6	0	14	11	0	5	14	1.8
51	Serena-Lynn Geldof	12-0	79	6.6	8-17	.471	0-0	.000	1-4	.250	3	12	15	1.3	11	0	3	4	5	2	17	1.4
	Team										34	39	73					8				
	Total	16	3200		411-947	.434	87-253	.344	201-284	.708	185	410	595	37.2	290	3	208	272	54	133	1110	69.4
	Opponents	16	3200		390-965	.404	90-309	.291	206-300	.687	201	381	582	36.4	290	-	220	271	63	142	1076	67.2

TEAM STATISTICS	UM	OPP
SCORING	1110	1076
Points per game	69.4	67.2
Scoring margin	+2.1	-
FIELD GOALS-ATT	411-947	390-965
Field goal pct	.434	.404
3 POINT FG-ATT	87-253	90-309
3-point FG pct	.344	.291
3-pt FG made per game	5.4	5.6
FREE THROWS-ATT	201-284	206-300
Free throw pct	.708	.687
F-Throws made per game	12.6	12.9
REBOUNDS	595	582
Rebounds per game	37.2	36.4
Rebounding margin	+0.8	-
ASSISTS	208	220
Assists per game	13.0	13.8
TURNOVERS	272	271
Turnovers per game	17.0	16.9
Turnover margin	-0.1	-
Assist/turnover ratio	0.8	0.8
STEALS	133	142
Steals per game	8.3	8.9
BLOCKS	54	63
Blocks per game	3.4	3.9
ATTENDANCE	10671	24964
Home games-Avg/Game	8-1334	8-3120
Neutral site-Avg/Game	-	0-0

Score by Periods	1st	2nd	3rd	4th	Totals
Miami	303	267	273	267	1110
Opponents	273	269	269	265	1076

	Date	Opponent		Score	Att.
*	12/31/17	#14/15 DUKE	W	51-48	878
*	01/04/18	at #2/2 Notre Dame	L	76-83	7828
*	01/07/18	WAKE FOREST	L	50-61	1138
*	01/11/18	at #13/12 Florida State	L	67-105	3281
*	01/14/18	at Clemson	W	72-60	830
*	01/18/18	SYRACUSE	W	72-67	631
*	01/21/18	at Boston College	W	65-43	1232
*	01/25/18	#4/4 LOUISVILLE	L	74-84	2706
*	01/28/18	at Virginia Tech	W	82-78	2878
*	02/04/18	at North Carolina	W	92-72	3549
*	02/08/18	#23/23 NC STATE	W	52-48	786
*	02/11/18	#12/12 FLORIDA STATE	L	71-91	2527
*	02/15/18	PITTSBURGH	W	82-58	840
*	02/18/18	at Virginia	W	77-62	3890
*	02/22/18	at Georgia Tech	L	51-70	1476
*	02/25/18	VIRGINIA TECH	W	76-46	1165

^{* =} Conference game
^ = Miami Thanksgiving Tournament (Coral Gables, Fla.)
! = Big Ten/ACC Challenge (Coral Gables, Fla.)
= Puerto Rico Classic (Trujillo Alto, P.R.)

Miami Combined Team Statistics (as of Mar 01, 2018) All games

RECORD:	OVERALL	HOME	AWAY	NEUTRAL
ALL GAMES	21-9	13-5	5-4	3-0
CONFERENCE	10-6	5-3	5-3	0-0
NON-CONFERENCE	11-3	8-2	0-1	3-0

					Total		3-Poir	nt	F-Thro	W		Rebou	ınds									
##	Player	gp-gs	min	avg	fg-fga	fg%	3fg-fga	3fg%	ft-fta	ft%	off	def	tot	avg	pf	dq	а	to	blk	stl	pts	avg
30	Erykah Davenport	29-29	739	25.5	140-260	.538	0-0	.000	78-119	.655	99	148	247	8.5	81	0	30	63	25	46	358	12.3
05	Mykea Gray	30-30	767	25.6	113-311	.363	46-144	.319	76-101	.752	8	42	50	1.7	69	0	69	82	0	42	348	11.6
20	Kelsey Marshall	29-0	570	19.7	78-213	.366	49-148	.331	37-50	.740	9	57	66	2.3	48	0	37	46	1	25	242	8.3
21	Emese Hof	27-23	589	21.8	91-175	.520	0-0	.000	42-62	.677	48	101	149	5.5	72	1	27	45	37	19	224	8.3
04	Shaneese Bailey	28-17	614	21.9	71-159	.447	5-26	.192	69-93	.742	37	66	103	3.7	47	1	27	45	5	21	216	7.7
03	Endia Banks	30-30	778	25.9	89-203	.438	10-45	.222	37-55	.673	34	95	129	4.3	51	0	82	86	2	32	225	7.5
00	Keyanna Harris	30-16	714	23.8	84-209	.402	14-50	.280	26-39	.667	35	95	130	4.3	73	2	72	64	5	61	208	6.9
12	Sarah Mortensen	24-5	335	14.0	34-88	.386	15-49	.306	11-17	.647	21	33	54	2.3	27	0	7	11	5	9	94	3.9
15	Neydja Petithomme	21-0	282	13.4	22-62	.355	12-36	.333	11-14	.786	4	28	32	1.5	15	0	36	28	0	12	67	3.2
51	Serena-Lynn Geldof	26-0	234	9.0	32-65	.492	0-0	.000	9-21	.429	24	34	58	2.2	38	1	5	19	25	11	73	2.8
13	Taylor Mason	30-0	378	12.6	26-76	.342	4-15	.267	22-37	.595	15	29	44	1.5	31	0	23	26	0	13	78	2.6
	Team										57	68	125					16				
	Total	30	6000		780-1821	.428	155-513	.302	418-608	.688	391	796	1187	39.6	552	5	415	531	105	291	2133	71.1
	Opponents	30	6000		677-1773	.382	168-576	.292	370-543	.681	370	730	1100	36.7	583	-	370	596	101	255	1892	63.1

TEAM STATISTICS	UM	OPP
SCORING	2133	1892
Points per game	71.1	63.1
Scoring margin	+8.0	-
FIELD GOALS-ATT	780-1821	677-1773
Field goal pct	.428	.382
3 POINT FG-ATT	155-513	168-576
3-point FG pct	.302	.292
3-pt FG made per game	5.2	5.6
FREE THROWS-ATT	418-608	370-543
Free throw pct	.688	.681
F-Throws made per game	13.9	12.3
REBOUNDS	1187	1100
Rebounds per game	39.6	36.7
Rebounding margin	+2.9	-
ASSISTS	415	370
Assists per game	13.8	12.3
TURNOVERS	531	596
Turnovers per game	17.7	19.9
Turnover margin	+2.2	-
Assist/turnover ratio	0.8	0.6
STEALS	291	255
Steals per game	9.7	8.5
BLOCKS	105	101
Blocks per game	3.5	3.4
ATTENDANCE	20440	30643
Home games-Avg/Game	18-1136	9-2935
Neutral site-Avg/Game	-	3-1410
-		
Score by Periods 1st	2nd 3rd 4t	h Totals

Score by Periods	1st	2nd	3rd	4th	Totals
Miami	554	504	549	526	2133
Opponents	470	451	507	464	1892

	Date	Opponent		Score	Att.
	11/10/17	FIU	W	77-69	1073
	11/12/17	VERMONT	W	73-49	777
	11/18/17	at Colorado	L	61-67	1450
	11/21/17	NEW ORLEANS	W	76-46	2005
٨	11/24/17	MAINE	W	80-70	713
٨	11/26/17	#15/15 MARYLAND	L	71-79	884
!	11/30/17	MICHIGAN STATE	W	67-57	1062
	12/03/17	ST. JOHN'S	L	64-74	665
	12/10/17	#20/23 KENTUCKY	W	65-54	868
	12/15/17	ALABAMA STATE	W	79-31	929
#	12/18/17	vs Sacramento State	W	82-56	105
#	12/20/17	vs Southern Illinois	W	75-65	116
	12/28/17	BETHUNE-COOKMAN	W	85-39	793
*	12/31/17	#14/15 DUKE	W	51-48	878
*	01/04/18	at #2/2 Notre Dame	L	76-83	7828
*	01/07/18	WAKE FOREST	L	50-61	1138
*	01/11/18	at #13/12 Florida State	L	67-105	3281
*	01/14/18	at Clemson	W	72-60	830
*	01/18/18	SYRACUSE	W	72-67	631
*	01/21/18	at Boston College	W	65-43	1232
*	01/25/18	#4/4 LOUISVILLE	L	74-84	2706
*	01/28/18	at Virginia Tech	W	82-78	2878
*	02/04/18	at North Carolina	W	92-72	3549
*	02/08/18	#23/23 NC STATE	W	52-48	786
*	02/11/18	#12/12 FLORIDA STATE	L	71-91	2527
*	02/15/18	PITTSBURGH	W	82-58	840
*	02/18/18	at Virginia	W	77-62	3890
*	02/22/18	at Georgia Tech	L	51-70	1476
*	02/25/18	VIRGINIA TECH	W	76-46	1165
+	03/01/18	vs Wake Forest	W	68-60	4008

^{* =} Conference game
^ = Miami Thanksgiving Tournament (Coral Gables, Fla.)
! = Big Ten/ACC Challenge (Coral Gables, Fla.)
= Puerto Rico Classic (Trujillo Alto, P.R.)

^{+ =} ACC Tournament (Greensboro, N.C.)