

# MIAMI BASEBALL GAME NOTES

Miami Athletic Communications • 5821 San Amaro Drive • Coral Gables, FL 33146 Web: TheUBaseball.com • Facebook: Facebook.com/TheUBaseball • Twitter: @CanesBaseball Home to four National Championships in the last 30 years (1982, 1985, 1991, 2001)

# **SERIES INFORMATION**

Date: May 3-5, 2013

Game Times: 7 p.m. | 7 p.m. | Noon

Site: Coral Gables, Fla. | Alex Rodriguez Park (4,999)

Radio: WQAM 560 (all three) | WVUM 90.5 FM (all three)

TV: Canes All-Access (\$)

Live Stats: HurricaneSports.com Twitter Updates: @CanesBaseball Postgame Recap: HurricaneSports.com

#### All-Time Series:

First meeting between two programs in history

#### MIAMI 29-18, 11-13 ACC

Last Game: April 28, 2013 (Chestnut Hill, Mass.) •2-3 loss, Boston College (11 innings)

**Head Coach:** Jim Morris (Elon, 1973) 1,383-606-4 (32nd season) D1 Career: at UM: 879-339-3 (20th season)

@CanesBaseball / @Coach3Morris Twitter:

Facebook: /TheUBaseball The UBaseball.com Blog:

#### St. John's 20-27, 7-11 BIG EAST

Last Game: May 1, 2013 (Queens, N.Y.)

6-7 loss, lona

Head Coach: Ed Blankenmeyer (Seton Hall, 1976)

D1 Career: 590-351-3 (18th season) at STJ: 590-351-3 (18th season)

Twitter: @STJ Baseball

## MIAMI COMMUNICATIONS

Camron Ghorbi **Assistant Communications Director 0**: 305-284-3230

C: 786-877-7329

e: c ahorhi@miami edu

t: @CamronGhorbi

Chris Yandle **Director of Communications 0**: 305-284-3248

e: c.vandle@miami.edu

t: @ChrisYandle

Chris Freet Associate Athletics Director **lo**: 305-284-3231 Communications & Marketing

e: c.freet@miami.edu t: @ChrisFreet

# **GAMES 48-50**

# **CORAL GABLES, FL.**

# MIAMI HURRICANES (29-18, 11-13 ACC)

Head Coach: Jim Morris (Elon, 1973)

Career Division I Record: 1,383-606-4 (32nd season) | at Miami: 879-339-3 (20th season)



ST. JOHN'S RED STORM (20-27, 7-11 BIG EAST)

Head Coach: Ed Blankenmeyer (Seton Hall, 1976)

Career Division I Record: 590-351-3 (18th season) | at STJ: 590-351-3 (18th season)

### STORY LINES

- · After their weekend series on the road in Chestnut Hill, Mass., the Hurricanes return home for a three-game series against visiting St. John's University. First pitch for Friday's series opener is set for 7 p.m. from Alex Rodriguez Park at Mark Light Field.
- . Boosted by some impressive wins in their conference schedule, the Hurricanes are ranked No. 18 in the newest WarrenNolancom Rating Percentage Index (RPI), while the team's 2013 schedule is currently ranked the third-toughest overall.
- In addition to its own impressive RPI rank, the Hurricanes have eight wins against teams rated in the top 20 RPI and 12 wins against teams ranked in the top 50 RPI - both important factors in postseason projections and consideration.
- The Hurricanes will look to their weekend rotation of southpaws Chris Diaz, Bryan Radziewski, and Andrew Suarez to continue their winning ways against the Red Storm. The weekend series marks the first-ever matchup between the two programs Radziewski has been particularly impressive for the Hurricanes, and was rewarded with a selection to the 2013 Golden Spikes Award midseason watch list. Radziewski ranks at or near the top of the conference in every pitching statistical category.
- The weekend series will pit two coaches with 50 combined years of Division I leadership: Jim Morris and Ed Blankenmeyer.
- Eric Nedeljkovic, tied for the conference lead with 10 saves, was named to the NCBWA Stopper of the Year Watch List.

## STARTING PITCHERS





3-4 1.53 FRA

40

10

Pos.

DН

POTENTIAL STARTERS

**Garrett Kennedy** 

Alex San Juan

Player



SAT: Bryan Radziewski 7-1 0.95 FRA

AVG.

247

292



SUN: LHP Andrew Suarez 3-4 3.11 FRA

AΒ

77

154

#### St. John's Projected Rotation:

FRI: RHP James Lomangino (1-3, 3.58 ERA) SAT: LHP Sean Hagan (3-5, 5.76 ERA) SUN: LHP Ryan Horstman (5-5, 1.99 ERA)

HR

1

1

RBI

8

18

SB

Π-1

4-5

1B	27	Brad Fieger	.286	133	11	38	9	0	0	22	2-4
2B	7	Alex Hernandez	.277	166	33	46	12	0	1	24	4-11
SS	51	Brandon Lopez	.242	128	14	31	1	0	0	7	4-6
3B	19	David Thompson	.248	129	8	32	9	0	3	28	1-2
LF	9	Tyler Palmer	.262	84	13	22	2	0	0	5	6-8
CF	36	Dale Carey	.200	110	19	22	5	2	1	11	10-13
RF	2	Chantz Mack	.292	161	29	47	10	1	0	24	8-11

R

9

13

19

45

2B

1

5

3B

N

1

MI	MIAMI RESERVES										
Pos.	#	Player	AVG.	AB	R	Н	2B	3B	HR	RBI	SB
0F	41	Ricky Eusebio	.210	81	10	17	3	0	0	6	6-7
0F	8	Michael Broad	.250	96	12	24	4	0	1	15	2-4
0F	24	Grant Heyman	.184	38	1	7	1	1	0	4	2-2
1B	17	Christopher Barr	.237	97	25	23	1	1	0	5	7-10
C	0	Roger Gonzalez	.333	21	2	7	2	0	0	2	0-0









# 2013 SCHEDULE (29-18, 11-13 ACC)

2013	JUILDULL (23-10	
DATE	OPPONENT	TIME/RESULT
2/15	Rutgers	W, 5-4
2/16	Rutgers	<b>W, 4-1</b> (7 inn.)
2/17	Rutgers	W, 7-0
2/20	at Florida Atlantic	W, 5-4 (11 inn.)
2/22	Milwaukee	W, 6-1
2/23	Milwaukee	W, 6-1
2/24	Milwaukee	W, 7-6
2/26	Saint Thomas	W, 5-4
2/27	Barry at Clarida	W, 5-1
3/1	at Florida	W, 3-2 L, 4-6
3/2	at Florida at Florida	L, 4-6
3/3 <b>3/5</b>	Maine	W, 6-2
3/6	Central Florida	W, 5-0
3/8	Duke*	L, 2-4
3/9	Duke*	
3/10	Duke*	L, 2-9 W 5-2
3/10	Illinois State	W, 5-3 L, 17-6
3/13	Illinois State	W, 9-2
3/15	at North Carolina*	W, 4-1
3/16	at North Carolina*	L, 2-14
3/17	at North Carolina*	L, 1-4
3/17	Columbia	W, 9-6
3/20	Columbia	W, 6-4
3/22	Virginia Tech*	W, 11-9
3/23	Virginia Tech*	W, 2-0
3/24	Virginia Tech*	L, 5-8 (10 inn.)
3/27	Florida Atlantic	L, 1-6
3/29	at Virginia*	L, 4-15
3/30	at Virginia*	L, 1-8
3/31	at Virginia*	W, 4-3
4/3	Bethune-Cookman	L, 3-5
4/5	Florida State*	L, 2-4
4/6	Florida State*	W, 6-0
4/7	Florida State*	L, 1-5
4/10	Stetson	W, 8-2
4/12	at Maryland*	W, 1-0 (13 inn.)
4/13	at Maryland*	W, 5-3
4/14	at Maryland*	L, 2-7
4/17	Bethune-Cookman	W, 6-1
4/19	Clemson*	L, 0-1
4/20	Clemson*	W, 2-1
4/21	Clemson*	W, 7-0
4/24	Florida Atlantic	W, 6-4
4/26	at Boston College*	L, 0-1
4/27	at Boston College*	W, 5-0
4/28	at Boston College*	L, 2-3 (11 inn.)
5/3	St. John's	<u>7 p.m.</u>
5/4	St. John's	7 p.m.
5/5	St. John's	Noon
5/10	at Wake Forest*	6 p.m.
5/11	at Wake Forest*	4 p.m.
5/12	at Wake Forest*	1 p.m.
5/16	Georgia Tech*	7 p.m.
5/17	Georgia Tech*	7 p.m.
5/18	Georgia Tech*	1 p.m.

All home games (**in bold**) played at Alex Rodriguez Park at Mark Light Field

# **2013 ROSTER**

#	Name	Yr.	Pos.	B/T.
0	Roger Gonzalez	Fr.	C	S/R
	Miami, Fla.   Florida Christian			
2	Chantz Mack	Sr.	0F	L/L
	Homestead, Fla.   Archbishop Carroll			
1	Alexander Fernandez	Jr.	SS	R/R
	Southwest Ranches, Fla.   Archbishop			
7	Alexander Hernandez	Jr.	SS	R/R
	West Palm Beach, Fla.   Palm Beach C			
3	Michael Broad	Sr.	0F	R/R
	Fort Lauderdale, Fla. Nova			
9	Tyler Palmer	Jr.	INF	R/R
	Pembroke Pines, Fla.   University			
10	Alex San Juan	Sr.	C	R/R
	Miami, Fla.   Christopher Columbus			
14	Esteban Tresgallo	Soph.	INF	R/R
	Guaynabo, Puerto Rico   Colegio Mari			
16	AJ Salcines	Jr.	LHP	L/L
	Miami, Fla.   Florida Christian			
17	Christopher Barr	Fr.	1B/0F	L/L
_	Royal Palm Beach, Fla.   Royal Palm B			
18	Chris Diaz	Soph.	LHP	L/L
	Florida City, Fla.   Gulliver Prep			
19	David Thompson	Fr.	1B/0F	R/R
_	Miami, Fla.   Westminster Christian		DI I	
22	Javi Salas	Jr.	RHP	R/R
	Coral Gables, Fla.   Christopher Colum		0.5	
24	Grant Heyman	Fr.	0F	L/R
_	Pittsford, N.Y. Pittsford-Sutherland			
27	Brad Fieger	Jr.	INF	R/R
_	Naples, Fla.   Naples	D. F.	DUE	D "
28	Jace Herrera	R-Fr.	RHP	R/R
_	Apopka, Fla.   Wekiva	D. F.	1115	
30	Andrew Suarez	R-Fr.	LHP	L/L
	Miami, Fla.   Christopher Columbus	D.C. '	מיום	D //
31	Sam Abrams	R-Soph.	RHP	R/R
	Miami, Fla.   Killian	I	חוים	D //
32	Adam Sargent	Jr.	RHP	R/R
	Miami, Fla.   Palmetto Senior	D. F.	מיום	D //
34	Ryan Otero	R-Fr.	RHP	R/R
_	Coral Gables, Fla.   Ransom Everglade		05	D /C
36	Dale Carey	Jr.	0F	R/R
	Marietta, Ga.   Wheeler	•	D1:-	
37	Eric Nedeljkovic	Sr.	RHP	R/R
	Folsom, Calif.   Sierra College			
10	Garrett Kennedy	Soph.	C	L/R
	Davie, Fla.   Archbishop McCarthy		0.5	
<b>‡1</b>	Ricky Eusebio	Fr.	0F	R/R
	Homestead, Fla.   Gulliver Prep			
12	Edgard Michelangeli	Fr.	INF	R/R
	Miami, Fla.   Florida Christian	_		
	Th	Fr.	LHP	L/L
13	Thomas Woodrey			
	Lighthouse Point, Fla.   Cardinal Gibbo			
	Lighthouse Point, Fla.   Cardinal Gibbo Vince Kossak	Sr.	RHP	R/R
	Lighthouse Point, Fla.   Cardinal Gibbo Vince Kossak Lake Worth, Fla.   Trinity Christian	Sr.	RHP	
15	Lighthouse Point, Fla.   Cardinal Gibbo Vince Kossak Lake Worth, Fla.   Trinity Christian John Lawroski		RHP	R/R R/R
15	Lighthouse Point, Fla.   Cardinal Gibbo Vince Kossak Lake Worth, Fla.   Trinity Christian	Sr.		
15 16	Lighthouse Point, Fla.   Cardinal Gibbs Vince Kossak Lake Worth, Fla.   Trinity Christian John Lawroski Ocala, Fla.   Birmingham Southern Enrique Sosa	Sr. R-Soph. Fr.	INF RHP	R/R
15 16	Lighthouse Point, Fla.   Cardinal Gibbs Vince Kossak Lake Worth, Fla.   Trinity Christian John Lawroski Ocala, Fla.   Birmingham Southern	Sr. R-Soph. Fr.	INF RHP	R/R
45 46 47	Lighthouse Point, Fla.   Cardinal Gibbs Vince Kossak Lake Worth, Fla.   Trinity Christian John Lawroski Ocala, Fla.   Birmingham Southern Enrique Sosa	Sr. R-Soph. Fr.	INF RHP	R/R
45 46 47	Lighthouse Point, Fla.   Cardinal Gibbs Vince Kossak Lake Worth, Fla.   Trinity Christian John Lawroski Ocala, Fla.   Birmingham Southern Enrique Sosa Panama City, Panama   Academia Inte	Sr. R-Soph. Fr. eramerican	INF RHP a de Panan	R/R R/R na
45 46 47	Lighthouse Point, Fla.   Cardinal Gibbs Vince Kossak Lake Worth, Fla.   Trinity Christian John Lawroski Ocala, Fla.   Birmingham Southern Enrique Sosa Panama City, Panama   Academia Intel Brandon Lopez Miramar, Fla.   American Heritage	Sr. R-Soph. Fr. eramerican	INF RHP a de Panan	R/R R/R na
45 46 47	Lighthouse Point, Fla.   Cardinal Gibbs Vince Kossak Lake Worth, Fla.   Trinity Christian John Lawroski Ocala, Fla.   Birmingham Southern Enrique Sosa Panama City, Panama   Academia Intel Brandon Lopez Miramar, Fla.   American Heritage Eric Whaley	Sr. R-Soph. Fr. eramerican. Fr. Sr.	INF RHP a de Panan SS	R/R R/R na R/R
45 46 47 51	Lighthouse Point, Fla.   Cardinal Gibbs Vince Kossak Lake Worth, Fla.   Trinity Christian John Lawroski Ocala, Fla.   Birmingham Southern Enrique Sosa Panama City, Panama   Academia Intel Brandon Lopez Miramar, Fla.   American Heritage	Sr. R-Soph. Fr. eramerican. Fr. Sr.	INF RHP a de Panan SS	R/R R/R na R/R
45 46 47 51	Lighthouse Point, Fla.   Cardinal Gibbo Vince Kossak Lake Worth, Fla.   Trinity Christian John Lawroski Ocala, Fla.   Birmingham Southern Enrique Sosa Panama City, Panama   Academia Inte Brandon Lopez Miramar, Fla.   American Heritage Eric Whaley Pompano Beach, Fla.   Cardinal Gibbo Frank Grandinette	Sr. R-Soph. Fr. eramerican. Fr. Sr. ons	INF RHP a de Panan SS RHP	R/R R/R na R/R R/R
43 45 46 47 51 52	Lighthouse Point, Fla.   Cardinal Gibbo Vince Kossak Lake Worth, Fla.   Trinity Christian John Lawroski Ocala, Fla.   Birmingham Southern Enrique Sosa Panama City, Panama   Academia Inte Brandon Lopez Miramar, Fla.   American Heritage Eric Whaley Pompano Beach, Fla.   Cardinal Gibbo	Sr. R-Soph. Fr. eramerican. Fr. Sr. ons	INF RHP a de Panan SS RHP	R/R R/R na R/R R/R

# **QUICK FACTS**

THE U	NIVERSITY	
Name	of School	

Coral Gables, FL, 33146 City, State, Zip Founded 1925 **Enrollment** 15,629 Nickname Hurricanes **School Colors** Orange (1665), Green (3435) & White Mascot Sebastian the Ibis **Ballpark** Alex Rodriguez Park at Mark Light Field Capacity NCAA Division I Affiliation Conference **Atlantic Coast President** Dr. Donna E. Shalala **Director of Athletics** Blake James Ticket Office (305) 284-2263 **Athletics Website** HurricaneSports.com

#### **PROGRAM HISTORY**

First Year of Baseball 1940
All-Time Record 2,390-972-18 (.709)
Years in College World Series/Last 23/2008
College World Series Record 47-38 (.553)
National Championships 4
\*1982, 1985, 1999, 2001

Years in NCAA Regional/Last
NCAA Regional Record
Years in NCAA Super Regional/Last
NCAA Super Regional Record
Last Postseason Opponent
Missouri State/2012
Coral Gables Regional

Coral Gables Regional Lost, 12-2

Broward College, '03

University of Miami

#### **TEAM INFORMATION**

Result

36-23
25-10
10-5
9-9
6-9
2-4
16-14/3rd (Coastal)
2-4
2-2
0-2

# **COACHING STAFF**

Alma Mater

Head Coach	Jim Morris
Alma Mater	Elon, '73
Overall Record (Yrs.)	1,383-606-4 (32)
Record at UM (Yrs.)	879-339-3 (20)
Assistant Coach/Hitting	Gino DiMare
Alma Mater	Miami, '98
Assistant Coach/Pitching	J.D. Arteaga
Alma Mater	Miami, '02
Volunteer Coach	Lou Palmisano


Director of Operations
Associate Athletic Trainer

Robert "G.M." McDaniel
Kenny Johnson

# ATHLETIC COMMUNICATIONS

Assistant Director of Communications / Baseball
Camron Ghorbi c.ghorbi@miami.edu
Office (305) 284-3230
Cell 786) 877-7329









<sup>\*</sup> indicates Atlantic Coast Conference game

# 3 JIM MORRIS 2001, 1999 & 1994 COACH OF THE YEAR • 2008 ACC COACH OF THE YEAR



In his 20th season at Miami, no other program nor head coach, has qualified for the College World Series as much as Morris and his Hurricanes. which has qualified for Miami, NCAA Tournament an NCAA-record consecutive years, has made it to Omaha in 11 of Morris' 19 seasons in Coral Gables. Morris set an NCAA record for guiding a program to the CWS in each of his first six years at UM. In addition, Morris won a record 13 consecutive NCAA Regionals from 1994-2006.

- Morris has directed the Hurricanes to a 879-339-3 (.724) mark since arriving in 1994. Including his 12 seasons at Georgia Tech (1982-93), Morris has forged a 1,383-606-4 (.696) Division I record in 31+ years as a head coach. Overall, Morris has been the head coach at the collegiate level for 34 seasons, spending the first four at DeKalb (Ga.) C.C. (now Georgia Perimeter College) from 1976-79, and has recorded a 1,514-647-4 (.701) mark
- In addition to carrying on Miami's great baseball reputation in the last 19 years, Morris personally led the charge in the construction of Alex Rodriguez Park, and logged hundreds of hours raising funds for the stadium project.

#### **MORRIS IS A REGIONAL REGULAR**

- Jim Morris earned his 28th consecutive NCAA regional bid in 2012 when he guided the Canes to one of 16 host sites for the first round of the postseason. He has led Miami to a regional in each of his 19 seasons (1994-2012), winning 15 of his last 19 appearances. The 13 consecutive regional championships (94-06) was an NCAA record. He also went to nine straight regionals from 1985-93 with Georgia Tech. Additionally, Miami has advanced to nine Super Regionals under Morris.
- Affectionately known as "3" by those surrounding the UM program, Morris led the 2012 Hurricanes to their 40th-straight NCAA Tournament. Five players from the 2012 team were selected in last year's Major League Baseball Draft: E.J. Encinosa, Eric Erickson, Steven Ewing, Peter O'Brien and Stephen Perez.

#### **MORRIS IN 35th SEASON AS A COLLEGE COACH**

- Morris currently has a 1.383-606-4 (.696) record at the Division I level. As a head coach overall, he has compiled a 1,514-647-4 (.701) record over 30-plus years.
- Jim Morris notched his milestone 1,000th win against his former school, Georgia Tech, with a 16-13 win on April 4, 2004. Thirteen days later, he notched win No. 500 at Miami with a 7-3 win against Florida State on April 17. Morris' 1,000th win as a head coach, including four years at DeKalb Junior 2004 Golden Key Honor Society College, came in a 5-3 win over Northeastern on March 23, 2001.
- Morris entered 2013 as the fifth-winningest active coach in Division I baseball history with 1.354 wins. His impressive win total ranks him No. 12 all-time for any coach, regardless of division.
- Including his time at DeKalb C.C., Morris won his 1,500th game as a head coach in Miami's 4-1 upset of No. 1 North Carolina on March 15, 2013 in Chapel Hill, N.C.



# JIM MORRIS MAKING HISTORY

- · The only coach in NCAA history to take a school to the College World Series in each of his first six years at a program. Morris has gone Omaha with Miami in 11 of 19 seasons and led the Canes to straight NCAA Regional Championships, an NCAA record.
- Named National Coach of the Year five times while at Miami by Baseball America in 1994 and by the ABCA and Collegiate Baseball in 1999 and 2001.

# HONORS AND AWARDS

8 Atlantic Coast Conference Coach of the Year

2006 Federal Bureau of Investigation (FBI) Citizens Academy

2005 Recipient of the Iron Arrow - The highest honor bestowed upon a

person by the University of Miami

2005 Elected to Orange Bowl Committee Board

2003 Inducted into the University of Miami Athletics Hall of Fame

2001 College World Series Champion 2001 Collegiate Baseball National Coach of the Year

2001 ABCA National and Regional Coach of the Year 1999 College World Series Champion

1999 Collegiate Baseball National Coach of the Year

1999 ABCA National and Regional Coach of the Year 1999 Inducted into Georgia Tech Athletics Hall of Fame

1998 ABCA Atlantic Region Coach of the Year 1997 ABCA Atlantic Region Coach of the Year

1996-2001 NCAA Rules Committee Member



#### HOME SWEET HOME...

- After a trip to Chestnut Hill, Mass., the Hurricanes return to Alex Rodriguez Park for a three-game series with the Red Storm of St. John's. First pitch for Friday's series opener is set for 7 p.m.
- The Hurricanes have an impressive 22-9 home record this season (.710), including a series victory over then-No. 12 Clemson last time out at The Light (April 19-21).
- The weekend series against the Red Storm serves as Miami's penultimate home series of the season. After traveling to Winston-Salem, N.C., next weekend, the Hurricanes will end their season with a weekend series against Georgia Tech.

#### BUILDING MOMENTUM...

- In the latest Ratings Percentage Index (RPI) calculations from WarrenNolan.com (May 2), Miami is ranked No. 18 in the nation.
   Additionally, the projection site ranks Miami with the third-toughest schedule of any team in Division I.
- The Hurricanes have eight wins against teams ranked in Warren-Wolan's Top 20 RPI, and have 12 wins against Top 50 RPI teams.
- Miami's weekend set with No. 12 Clemson marked the team's fourth series against a ranked foe in the previous five weeks of the regular season.

#### WATCHING CLOSELY...

- Junior Bryan Radziewski was added to the midseason watch list for the 2013 Golden Spikes Award released Thursday, annually honoring the top college baseball player in the nation.
- Having surrendered just six earned runs all season, Radziewski boasts a team-best ERA of 0.95, which is good for second-best in the conference. He has also recorded a 73:16 strikeout-to-walk ratio, and his 73 punchouts are the third-most in the conference.
- Radziewski has yielded the fewest hits (28) and fewest runs
   (10) of any pitcher in the Atlantic Coast Conference. He is holding opponents to a paltry .148 average, good for tops in the conference.

#### STARTING OFF STRONG...

- Sophomore Chris Diaz has impressed as Friday night starter, delivering a team-best nine quality starts in 11 chances this season. The Florida City, Fla., native ranks fourth in the ACC with an ERA of 1.53, and second in the conference with 76.2 innings pitched.
- Junior Bryan Radziewski and sophomore Andrew Suarez have each been recognized with ACC Pitcher of the Week honors this season for complete game-shutout performances.
- Radziewski (1.02, first), Diaz (1.87, fourth) and Suarez (2.82, No. 11) all rank in the top 15 in ERA among ACC starters in conference competition this season. Miami starters have delivered seven straight quality starts dating back to an April 17 win over Bethune-COokman.

#### CLOSING IT OUT...

- Senior closer Eric Nedeljkovic has allowed just two runs in 21.2 innings of work this season. He was named to the midseason NCBWA Stopper of the Year Watch List in late April.
- Nedeljkovic recorded back-to-back saves in Miami's two wins against Maryland, setting the Terrapins offensive down in order to close out both games. He also recorded a save in a game two win over Clemson, and another in the team's midweek win over FAU.
- The Folsom, Calif., native, who is tied for the most saves of any reliever in the conference (10), has allowed only 14 hits in 20 appearances, and has a dominant 25:2 strikeout-to-walk ratio.

# WarrenNolan.com RPI Rankings May 2, 2013

	Strength of Schedule
1) North Carolina	22
2) Vanderbilt	26
3) Virginia	24
4) Louisiana State	41
5) Oregon State	38
6) Florida State	27
7) North Carolina State	16
8) Oregon	31
9) South Carolina	14
10) Cal State Fullerton	86
11) Mississippi State	8
12) Virginia Tech	2
13) Indiana	85
14) Arizona State	18
15) South Alabama	45
16) Clemson	5
17) UCLA	13
18) Miami	3
19) Florida	1
20) Ole Miss	30

# The Hurricanes in 2013

Overall

ACC Record	10-13
Home	22-9
Away	
Neutral	0-0
Day	8-7
Night	20-11
vs. Left-hander	10-7
vs. Right-hander	19-11
In February	9-0
In March	11-11
In April	9-7
In May	0-0
In June	0-0
On Monday	0-0
On Tuesday	3-1
On Wednesday	8-2
On Thursday	0-0
On Friday	5-5
On Saturday	8-4
On Sunday	5-6
1-Run games	8-3
2-Run games	
3-Run games	3-3
4-Run games	2-1
5 + Run games	10-7
In Extra Innings	2-2
Shutouts	7-2
Game 1 of a series	6-5
Game 2 of a series	7-4
Game 3 of a series	5-7
Scoring 0-2 runs	3-11
Scoring 3-5 runs	12-5
Scoring 6-9 runs	13-1
Scoring 10+ runs	1-0
Scores first	22-7
Opp. scores first	7-11
Out-hit opponent	21-1
Out-hit by opponent	8-15

ACC STAN	DINGS		
ATLANTIC	Record	Conf	Winning %
Florida State	35-9-0	16-8	.795
Florida State	34-11-0	15-8	.756
Clemson	30-14-0	15-9	.682
Maryland	27-21-0	8-16	.562
Wake Forest	26-23-0	7-17	.531
Boston College	10-35-0	2-21	.222
COASTAL	Record	Conf	Winning %
North Carolina	42-4-0	19-3	.913
Virginia	39-8-0	17-7	.830
Georgia Tech	28-16-0	12-12	.636
Miami	29-18-0	11-13	.617
Virginia Tech	28-18-0	11-13	.609
Duke	25-22-0	9-15	.532

CALL	TU 1	HEE	BULLI	PEN			
NAME	APP.	W-L	ERA	IP	R	ER	K
Salcines	22	3-4	6.48	25.0	21	18	25
Nedeljkovic	20	2-1	0.83	21.2	2	2	25
Gradinette	14	1-0	6.00	15.0	11	10	9
Woodrey	13	4-0	2.76	32.2	12	10	20

MULTI-HIT GAMES							
Player	Number	Season Hits	Last				
Mack	15	47	4/20 (CU)				
Hernandez	12	46	4/27 (BC)				
Thompson	11	32	4/19 (CU)				
San Juan	9	45	4/24 (FAU)				
Fieger	9	38	4/26 (BC)				

LAST TEN OUDLITY STARTS

Name	Opponent	Date	Decision
Chris Diaz	Maryland	4/12	NE
Bryan Radziewski	Maryland	4/13	W
Javi Salas	Bethune-Cookman	4/17	W
Chris Diaz	Clemson	4/19	I
Bryan Radziewski	Clemson	4/20	W
Andrew Suarez	Clemson	4/21	W
Javi Salas	Fla. Atlantic	4/24	W
Chris Diaz	Boston College	4/26	I
Bryan Radziewski	Boston College	4/27	W
Andrew Suarez	Boston College	4/28	NE

GA	MEWINNIN	IG HITS	/RBI		
Date	Opponent	Player	Hit	Inn.	Final
2/16	Rutgers	Kennedy	1B	B-9	5-4
2/16	Rutgers	Carey	3B	B-1	4-1
2/17	Rutgers	Mack	G/0	B-3	7-0
2/20	FAU	Fieger	1B	T-11	5-4
2/22	Milwaukee	Thompson	2B	B-1	6-1
2/23	Milwaukee	Thompson	2B	B-1	6-1
2/24	Milwaukee	Carey	HR	B-6	7-6
2/26	St. Thomas	Hernandez	1B	B-9	5-4
2/27	Barry	Kennedy	1B	B-2	5-1
3/1	Florida	Thompson	1B	T-9	3-2
3/5	Maine	Lopez	1B	B-2	6-2
3/6	UCF	Thompson	HR	B-1	5-0
3/10	Duke	Mack	1B	B-3	5-3
3/13	Illinois State	San Juan	1B	B-1	9-2
3/15	North Carolina	Hernandez	1B	T-5	4-1
3/19	Columbia	Mack	1B	B-1	9-6
3/20	Columbia	Lopez	G/0	B-8	6-4
3/22	Virginia Tech	Mack	3B	B-3	11-9
3/23	Virginia Tech	Barr	3B	B-5	2-0
3/30	Virginia	Fieger	1B	T-1	4-3
4/6	Florida State	Mack	1B	B-1	6-0
4/10	Stetson	Mack	1B	B-3	8-2
4/12	Maryland	Lopez	1B	T-13	1-0
4/13	Maryland	Thompson	HR	T-2	5-3
4/18	B-CU	Palmer	SF	B-4	6-1
4/20	Clemson	Hernandez	1B	B-5	2-1
4/21	Clemson	Mack	2B	B-1	7-0
4/24	FAU	Lopez	1B	B-7	6-4
4/27	Boston College	Carey	2B	T-2	5-0

# PITCHER PROFILES

# 31 • SAM ABRAMS

# RHP

#### R/R • 5-9 • 160 • So. • Miami, Fla.

- Returned to the team in 2013 after a one-year hiatus
- · Provides a different look out of the pen with sidearm delivery
- · Local product, who carried a perfect 4.0 GPA at nearby Killian

#### CAREER STATISTICS

YEAR	ERA	W-L	APP	ΙP	Н	R	ER	BB	SO	B/AVG
2013	10.80	0-0	3	1.2	1	2	2	2	2	.200
										.200 .243
CAREE	<b>3</b> 4.76	0.0	10	11.1	10	7	6	6	7	

#### CAREER HIGHS

nings: 3.2 (March 4, 2011 vs. Florida) Hits: 2. four times

Earned Runs: 4 (March 26, 2011 vs. Georgia Tech)

Strikeouts: 2. twice

# **4 • ALEX FERNANDEZ**

#### R/R • 5-9 • 180 • So. • Southwest Ranches, Fla.

- · Makes the permanent move to the mound after serving as both a pitcher and infielder as a freshman in 2012
- Registered nine appearances on the hill in 2012, finishing with a 2-O record and a 2.84 FRA
- · Struck out four batters across 6.1 combined innings of relief, allowing two earned runs in 2012

#### CAREER STATISTICS

YEAR	ERA	W-L	APP	IP	Н	R	ER	BB	SO	B/AVG
2013	9.00	0.0	8	10.0	8	10	10	6	8	.222
2012	2.84	2-0	9	6.1	7	2	2	5	4	B/AVG .222 .318

CAREER 6.71 2-0 17 16.1 15 12 12 11

# CAREER HIGHS

Inninas: 3.0. twice

Hits: 3 (March 12, 2013 vs. Illinois State) Earned Runs: 5 (March 16, 2013 vs. North Carolina) Strikeouts: 3 (Feb. 27, 2013 vs. Barry)

# **55**● FRANK GRANDINETTE

RHP

- R/R 5-9 160 So. Miami, Fla.
- Three year letter winner at Boone High School (2010-12)
- His senior season he was 10-1 with 53 strikeouts, to go along with a 0.74 ERA

## CAREER STATISTICS

YEAR	ERA	W-L	APP	IP	Н	R	ER	BB	SO	B/AVG
2013	6.00	1-0	14	15.0	18	11	10	7	9	<b>B/AVG</b> .321

# CAREER HIGHS

Innings: 2.0, twice

Hits: 3 (March 20, 2013 vs. Columbia)

Earned Runs: 3 (March 22, 2013 vs. Virginia Tech)

Strikeouts: 2. three times

# 28 • JACE HERRERA

RHP

- R/R 6-4 210 R-Fr. Apopka, Fla.
- Five-year letterman at Wekiva High (2007-2011)
- Selected by the Red Sox in the 36th round of the 2011 Draft
- . Missed 2012 while recovering from Tommy John surgery

#### CAREER STATISTICS

	YEAR ERA W-L APP IP H R ER BB SO 2013 0.00 0.0 3 3.2 5 0 0 2 1											
YEAR	ERA	W-L	APP	IP	Н	R	ER	BB	SO	B/AVG		
2013	0.00	0.0	3	3.2	5	0	0	2	1	.333		

# CAREER HIGHS

Innings: 2.0 (March 16, 2013 vs. North Carolina) Hits: 3 (March 16, 2013 vs. North Carolina)

Farned Runs: N/A

Strikeouts: 1 (March 12, 2013 vs. Illinois State)

# 45 • VINCE KOSSAK

# • R/R • 6-0 • 186 • Sr. • Lake Worth, Fla.

- Transferred to Miami in 2012 from Palm Beach State College
- · Served as a primary long relievers in his first season at Miami
- Factors as one of the team's key right-handed relievers in 2013

#### VEAR-RY-VEAR STATISTICS

YEAR	ERA	W-L	APP	IP	Н	R	ER	BB	SO	B/AVG
2013	6.28	0-0	8	14.1	18	10	10	7	13	.310
2012	7.71	0-0	8	11.2	12	10	10	5	7	.255
CAREER	6.92	0-0	16	26.0	30	20	20	12	20	

#### CAREER HIGHS

Innings: 3.0. twice

Earned Runs: 5 (March 12, 2013 vs. Illinois State)

Strikeouts: 3. three times

# 37 • ERIC NEDELJKOVIC

RHP

RHP

#### R/R • 6-0 • 175 • Sr. • Folsom, Calif.

- Has allowed just two runs in 19 appearances this season
- Allowed only five runs in 2012, the fewest among bullpen regulars
- Registered the second-lowest ERA among relievers at 1.78 in '12
- Ranked second on the team with 29 appearances in 2012

#### YEAR-BY-YEAR STATISTICS

YEAR	ERA	W-L	APP	IP	Н	R	ER	BB	SO	B/AVG
2013	0.83	2-1	20	21.2	14	2	2	2	25	.187
2012	1.78	0-1	29	25.1	27	10	5	6	18	.284
CAREER	1.35	2-1	49	47.0	41	12	7	8	43	

#### CAREER HIGHS

Innings: 2.1 (Feb. 20, 2013 vs. FAU)

Hits: 3 twice

Earned Runs: 2 (April 5, 2013 vs. Florida State) Strikeouts: 4 (Feb. 24, 2013 vs. Milwaukee)

#### 34 • RYAN OTERO

RHP

- R/R 6-3 185 R-Fr. Coral Gables, Fla.
- Attended Ransom Everglades School in nearby Coconut Grove
- . During his senior season, batted .426 with four HR's & 31 RBI

#### YEAR-BY-YEAR STATISTICS

YEAR	ERA	W-L	APP	IP	Н	R	ER	BB	SO	B/AVG
2013	13.50	0.0	4	3.1	4	7	5	5	2	.267

#### CAREER HIGHS

Innings: 1.0, three times Hits: 3 (March 29, 2013 vs. Virginia)

Earned Runs: 3 (March 12, 2013 vs. Illinois State)

Strikeouts: 1. twice

# 16 • AJ SALCINES

LHP

• L/L • 6-0 • 202 • Jr. • Miami, Fla

2013 Preseason All-America Third Team (NCBWA) 2013 NCBWA Stopper of the Year Watch List

- Named 2012 Team MVP after a dominant sophomore season
- Ranked second on the team with seven saves in 2012
- Tied for the Atlantic Coast Conference lead in appearances (39)
- Registered the lowest ERA on the entire pitching staff (1.40)

# .....

CAREE	KSIA	11511	٠٥							
YEAR	ERA	W-L	APP	IP	Н	R	ER	BB	SO	B/AVG
2013	6.48	3-3	22	25.0	29	21	18	10	25	.290
2012	1.40	3-0	39	38.2	26	10	6	11	44	.193
2011	5.27	1-0	18	27.1	33	18	16	13	27	.306
CARFER	3 96	7.3	77	91 N	88	49	40	33	95	

#### CARFER HIGHS

Innings: 4.0 (March 23, 2011 vs. Florida Gulf Coast) Hits: 5 (March 30, 2013 vs. Virginia) Earned Runs: 4 (March 30, 2013 vs. Virginia)

# **47 • ENRIQUE SOSA**

5-9 • 180 • Fr. • Panama City, Panama

- Enrolled as a freshman before the start of the spring semester
- Attended Academia Interamericana de Panama in his native Panama City

#### CAREER STATISTICS

YEAR	ERA	W-L	APP	IP	Н	R	ER	BB	SO	B/AVG
2013	6.43	0-0	5	7.0	8	5	5	6	3	.296

#### **CAREER HIGHS**

Innings: 2.2 (March 12, 2013 vs. Illinois State)

Hits: 3 (March 9, 2013 vs. Duke) Earned Runs: 2, twice

Strikeouts: 2 (March 12, 2013 vs. Illinois State)

# 52• ERIC WHALEY

RHP

RHP

6-3 • 190 • Sr. • Pompano Beach, Fla.

#### 2012 All-ACC Championship Team

2012 Preseason All-America Third Team (Louisville Slugger)

- Served as a starter in the weekend rotation for the second consecutive season in 2012
- · Led all starters with a 2.68 ERA, the third-lowest figure of any member of the pitching staff
- · Delivered 12 quality starts on the year in 14 chances

#### CAREER STATISTICS

YEAR	ERA	W-L	GS	IP	Н	R	ER	BB	SO	B/AVG
2013	6.20	1-1	2	24.2	31	18	17	7	23	.301
2012	2.68	4-4	14	90.2	95	37	27	20	63	.270
2011	2.70	7-5	16	93.1	81	36	28	22	82	.233
2010	4.28	5-1	4	48.1	46	27	23	17	51	.258

CAREER 3.33 17-11 36 257.0 253 118 95 66 219

#### 43 • THOMAS WOODREY LHP

6-3 • 190 • Fr. • Lighthouse Point, Fla.

- Will factor into the team's rotation in 2013 after an impressive fall campaign
- Four-year letterman at nearby Cardinal Gibbons
- Earned First-Team All-Broward recognition as a senior in 2012
- Totaled 22 wins over his four seasons of high school

# **CAREER STATISTICS**

YEAR	ERA	W-L	APP	IP	Н	R	ER	BB	SO	B/AVG
2013	2.76	4-0	13	32.2	26	12	10	13	20	.220

# CAREER HIGHS

Innings: 8.0 (March 5, 2013 vs Maine) Hits: 7 (Feb. 20, 2013 vs. FAU) Earned Runs: 3 (Feb. 20, 2013 vs. FAU) Strikeouts: 5 (Feb. 20, 2013 vs. FAU)



# HITTER PROFILES

#### 17 • CHRISTOPHER BARR 1B/0F

- L/L 6-1 180 Fr. Royal Palm Beach, Fla.
- · Earned his first career start in the series finale against Duke (March 10) and has been a key factor ever since
- Hit .405 with 30 stolen bases his senior year of high school
- Well-known for his glove and defensive prowess, he earned First Team All-Area distinction from the Palm Beach Post in 2012

# CAREER STATISTICS

YEAR	AVG	GP-GS	AB	Н	R	2B	3B	HR	RBI	
2013	.237	42-25	97	23	25	1	1	0	5	

#### INDIVIDUAL GAME HIGHS

At-bats: 5, three times Runs: 2. three times

Hits: 3 (March 13, 2013 vs. Illinois State)

RBI: 2 (April 10, 2013 vs. Stetson)

# 8 • MICHAEL BROAD

0F

- R/R 5-10 196 Sr. Fort Lauderdale, Fla.
- · Moved from the infield to the outfield for his senior season, where he figures to start in left field
- Belted four homeruns in 2012, including two grand slams, while adding 30 RBI's, good for fourth-most on the team

#### CAREER STATISTICS

YEAR	AVG	GP-GS	AB	Н	R	2B	3B	HR	RBI	_
2013	.250	31-28	96	24	12	4	0	1	15	
2012	.243	54-48	173	42	28	10	1	4	30	
2011	.248	39-32	125	31	20	8	2	3	21	
2010	.343	51-39	143	49	33	7	3	7	28	
CAREER	.272	175-147	537	146	93	29	6	15	94	

#### INDIVIDUAL GAME HIGHS

At-bats: 7 (April 3, 2011 vs. Boston College)

Runs: 3, two times Hits: 3. five times RBI: 5, two times

# 36 • DALE CAREY

0F

0F

- R/R 6-2 184 Jr. Marietta, Ga.
- Saw action in every game but one in 2012, recording 58 starts during his sophomore season
- Recorded 214 at-bats and 58 hits as a sophomore, good for second-most on the team in both categories

#### CAREER STATISTICS

YEAR	AVG	GP-GS	AB	Н	R	2B	3B	HR	RBI	
2013	.200	43-37	110	22	19	5	2	1	11	
2012	.271	58-58	214	58	42	11	2	2	20	
YEAR 2013 2012 2011	.271	58-44	155	42	30	8	0	1	24	
CAREER	.253	159-139	479	121	91	24	4	4	55	

#### INDIVIDUAL GAME HIGHS

At-bats: 6, twice uns: 3. four times Hits: 3, five times RBI: 3. three times

# 41 • RICKY EUSEBIO

- R/R 5-10 175 Fr. Homestead, Fla.
- · Recorded his first career hit in the series finale against Rutgers
- Earned Rawlings All-American Honorable Mention recognition as a senior in 2012
- . Hit .430 with 4 homeruns, 20 RBI, and 20 stolen bases his senior season

#### CAREER STATISTICS

YEAR	AVG	GP-GS	AB	Н	R	2B	3B	HR	RBI				
2013	.210	38-20	81	17	10	3	0	0	6				

#### INDIVIDUAL HIGHS

At-bats: 5, twice

Runs: 2 (March 5, 2013 vs. Maine)

Hits: 2. twice

RBI: 3 (March 22, 2013 vs. Virginia Tech)

# 27 • BRAD FIEGER

• R/R • 6-1 • 193 • Jr. • Naples, Fla.

- Finished as the only player to start every game of the season in 2012, ranking first on the team with 59 starts
- Hit .295 as a sonh., recording the second-highest average in 2012
- Led or tied for lead w/66 H, 224 ABs, 14 2B's and 92 total bases

#### CAREER STATISTICS

YEAR	AVG	GP-GS	AB	Н	R	2B	3B	HR	RBI	
2013	.286	41-40	133	38	11	9	0	0	22	
2012	.295	59-59	224	66	29	14	0	4	39	
2011	.280	61-60	225	63	28	14	0	2	29	
				407						
CAREER								-	an	

#### INDIVIDUAL GAME HIGHS

Runs: 3 (April 29, 2011 vs. Florida Gulf Coast)

Hits: 4. twice

RBI: 5 (March 13, 2013 vs. Illinois State)

# 0 • ROGER GONZALEZ

• S/R • 5-9 • 195 • Fr. • Miami, Fla.

- Three year letterman at Florida Christian, where he helped lead the team to three district titles
- First Team All-Dade selection as a senior, batting .457 with 5 homers and 31 RBI
- Batted .456 with 5 homeruns and 35 RBI as a junior

#### CARFER STATISTICS

YEAR	AVG	GP-GS	AB	Н	R	2B	3B	HR	RBI	
2013	.333	18-1	21	7	2	2	0	0	2	

# INDIVIDUAL GAME HIGHS

At-bats: 4 (April 26, 2013 vs. Boston College) Runs: 1 (March 12, 2013 vs. Illinois State) Hits: 2 (March 12, 2013 vs. Illinois State)

RBI: 1, twice

#### 7 • ALEXANDER HERNANDEZ 2B

- R/R 5-8 170 Jr. West Palm Beach, Fla.
- . One of two Hurricanes to play in all 47 games (Chantz Mack)
- Transferred to Miami after two seasons at Palm Beach State
- Will factor as a potential starter at both shortstop and second base, having impressed both defensively and offensively this fal
- Four year letterman at Palm Beach Central, where the team was district champions in three of his four years there

#### CARFER STATISTICS

UAIILLI	UIAI	101100								
YEAR	AVG	GP-GS	AB	Н	R	2B	3B	HR	RBI	
2013	.277	47-47	166	46	33	12	0	1	24	

#### INDIVIDUAL GAME HIGHS

At-bats: 5, twice

Runs: 3 (March 13, 2013 vs. Illinois State)

RBI: 2, twice

# 24 • GRANT HEYMAN

OF

- L/R 6-4 200 Fr. Pittsford, N.Y.
- · Recorded his first career hit and RBI in the team's 7-0 shutout over Rutgers in the series finale
- Selected in the 11th round of the 2012 Draft by Toronto
- · Four-year letterman in baseball, basketball and football
- · Rawlings National High School Gold Glove Award recipient

#### CARFER STATISTICS

YEAR	AVG	GP-GS	AB	Н	R	2B	3B	HR	RBI	
2013	.184	22-8	38	7	1	1	1	0	4	

#### INDIVIDUAL GAME HIGHS

At-bats: 4, three times Runs: 1 (Feb. 27, 2013 vs. Barry)

# Hits: 2 (March 9, 2013 vs. Duke)

# **40 • GARRETT KENNEDY**

• L/R • 6-1 • 200 • So. • Davie, Fla.

- Recorded a two-run walk-off single on Opening Day in the bottom of the ninth inning, his first career walk-off hit
- · Saw increased action late in 2012 due to a midseason hand injury suffered by fellow backstop Peter O'Brien

#### CAREER STATISTICS

1B

YEAR	AVG	GP-GS	AB	Н	R	2B	3B	HR	RBI
2013	.247	30-24	77	19	9	1	0	1	8
2012	.165	40-31	85	14	6	0	0	0	4
CARFER	204	70.55	162	33	15	1	n	1	12

#### INDIVIDUAL GAME HIGHS

At-bats: 5 (March 28, 2012 vs. St. Thomas) Runs: 2 (April 21, 2013 vs. Clemson)

Hits: 2, five times

# 51 • BRANDON LOPEZ

SS

0F

C

- R/R 6-1 170 Fr. Miramar, Fla.
- Drafted in the 34th round by Toronto in the 2012 MLB Draft after a standout career at nearby American Heritage
- Has started 39 of 43 games this season at shortstop, missing just four due to an injury suffered in pregame practice at Virginia
- · Was rated the nation's 12th-best freshman by Baseball America

#### CARFER STATISTICS

YEAR	AVG	GP-GS	AB	Н	R	2B	3B	HR	RBI	
2013	.242	44-43	128	31	14	1	0	0	7	

#### **INDIVIDUAL GAME HIGHS**

At-bats: 4, eight times Runs: 2 (March 10, 2013 vs. Duke)

Hits: 3, twice

RBI: 3 (April 24, 2012 vs. FAU)

# 2 • CHANTZ MACK

• L/L • 6-0 • 205 • Sr. • Homestead, Fla.

# 2012 All-ACC Championship Team

- Saw his role dramatically increase as a junior in 2012
- Finished the year 3rd with a .289 AVG and 2nd with .399 OBP
- · Named ACC All-Championship after hitting .400 with five RBI's

# **CAREER STATISTICS**

YEAR	AVG	GP-GS	AB	Н	R	2B	3B	HR	RBI
2013	.292	47-47	161	47	28	10	1	0	24
2012	.289	55-45	166	48	24	5	2	1	33
2011	.232	58-36	138	32	21	6	0	3	16
2010	.192	19-3	26	5	5	1	0	0	0
CAREER	.269	176-128	491	132	78	22	3	4	73

#### INDIVIDUAL GAME HIGHS

At-bats: 5, 11 times Runs: 3, three times Hits: 3, three times RBI: 3. six times

# 9 • TYLER PALMER

INF/OF

- R/R 5-11 189 Jr. Pembroke Pines, Fla.
- · Started at four different positions in his first season at Miami, including first base, third base, right field and designated hitter
- · Transferred to Miami after spending his freshmen season at the University of Florida

#### CAREER STATISTICS

UMILLE	JIMI	131103							
YEAR	AVG	GP-GS	AB	Н	R	2B	3B	HR	RBI
2013	.262	33-21	84	22	13	2	0	0	5
2012	.250	46-44	152	38	30	8	0	4	20
CAREER	.254	76-62	236	60	43	10	0	4	25

# **INDIVIDUAL GAME HIGHS**

At-bats: 6 (April 7, 2012 vs. North Carolina) Runs: 3 (Feb. 26, 2012 vs. Albany) Hits: 3 (April 7, 2012 vs. North Carolina) RBI: 3 (Feb. 26, 2012 vs. Albany)









# **HITTER PROFILES**

# 10 • ALEX SAN JUAN

C

- R/R 5-11 200 Sr. Miami, Fla.
- Has served as one of the team's most important hitters in 2013
- Notched his first career RBI and multihit game vs. Rutgers (2/17)
- Cranked his first career homerun, a two-run no doubter, in Miami's 3-2 win over in-state rival Florida March 1
- · Transferred to Miami after two seasons at Miami-Dade College

#### CAREER STATISTICS

YEAR	AVG	GP-GS	AB	Н	R	2B	3B	HR	RBI
2013	.292	44-44	154	45	13	5	1	1	18
2013 2012	.167	9-6	24	4	1	1	0	0	0
CAREER	.275	53-50	178	49	14	6	1	1	18

#### INDIVIDUAL GAME HIGHS

At-bats: 5 (Feb. 20, 2013 vs. FAU)

Runs: 2, twice

Hits: 4 (April 17, 2013 vs. Bethune-Cookman)

RBI: 2, three times

# 19 • DAVID THOMPSON

3B

- R/R 6-2• 207 Fr. Miami, Fla.
- Has made the switch to third base, where he played in high school
   Entering Friday, leads the team in HR's (three) and RBI's (28)
- Four year letterman in baseball and football at nearby Westminster Christian - also a quarterback on the Hurricanes' football team
- CAREER STATISTICS

YEAR	AVG	GP-GS	AB	Н	R	2B	3B	HR	RBI
YEAR 2013	.248	37-36	129	32	8	9	0	3	28

#### INDIVIDUAL GAME HIGHS

At-bats: 5 (March 1, 2013 vs. Florida)

Runs: 1, eight times Hits: 2, 11 times RBI: 3, three times

# 14 • ESTEBAN TRESGALLO INF

- R/R 6-1• 200 So. Guavnabo, Puerto Rico
- Opened his career with a 15-game hitting streak, a season-best stretch lasting from Feb. 17 - March 13, 2012
- Hit a walkoff homerun in the bottom of the 14th inning against North Carolina, a solo shot that cleared the leftfield fence
- Drafted by the Seattle Mariners in the 50th round of the 2011 MLB Draft

## CAREER STATISTICS

YEAR	AVG	GP-GS	AB	Н	R	2B	3B	HR	RBI
2013	.000	6-0	6	0	1	0	0	0	1
YEAR 2013 2012									8
CAREER	.234	54-42	145	34	23	8	1	3	9

#### INDIVIDUAL GAME HIGHS

At-bats: 5, three times Runs: 4 (Feb. 24, 2012 vs. Albany) Hits: 2, seven times

RBI: 2, three times



# ALEX RODRIGUEZ PARK at MARK LIGHT FIELD

Renovations to Alex Rodriguez Park were thanks in large part to a \$3.9 million contribution by the New York Yankees' third baseman.The official announcement of his gift was made on Oct. 10, 2002.

Alex Rodriguez Park took form in a three-phase process:

- Phase I called for seating modifications, new dugouts, new stadium lighting and utility infrastructure and new rest rooms.
- Phase II entailed renovating below the grand stand area in addition to adding new concession areas.
- The final phase included adding a new clubhouse, weight room, training room, meeting room, video room and academic area. In addition, a new press box – along with four VIP suites – have been built atop the grandstand. This past offseason, addition seating was added down both lines while a new scoreboard was constructed in left field.

#### MAJOR DONOR LIST

Alex Rodriguez

Paul & Swanee DiMare and Family

Huizenga Family Foundation

Nelson and Tillie Lancione

Judi and Robert Newman

Thomas Adams

James Klotz

Frank Russo

Lois Kerr

Henry Burnett

Mr. & Mrs. Gino DiMare

The Herald Family


Jeronimo Esteve

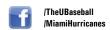
# ROOM NAMING RIGHTS

The Huizenga Family Ticket Tower and Box Office Tillie and Nelson Lancione Press Box Judi and Robert Newman Computer/Academic Room Tommy Adams Baseball Coaches Locker Room FMS Bonds, Inc. UM Players Locker Room

Frank M. Russo Weight Room

Lois Kerr Home Team Dugout











# STARTING PITCHER NOTES...



# **18 CHRIS DIAZ**

### Soph. • LHP • L/L • 6-0, 195 lbs. • Florida City, Fla.

- Combines a good fastball with arguably the best breaking ball of any pitcher on staff
- Fastball sits in upper 80's to low 90's, and also boasts an impressive knuckle-curve, change-up, and pickoff move
- Will be making his 14th career start for the Hurricanes Friday night against St. John's

## YEAR-BY-YEAR STATISTICS

YEAR	ERA	W-L	GS	IP	Н	R	ER	BB	SO	B/AVG
2013	1.53	3-4	11	76.2	74	19	13	13	51	.256
YEAR 2013 2012	4.18	2-1	2	32.1	35	17	15	13	20	.287
CARFER	2 31	5-5	13	109 N	109	36	28	26	71	

#### Sophomore (2013)...

- Ranks among conference leaders in a number of key pitching categories, including ERA (1.53, fourth) and innings pitched (76.2, second)...
- Has delivered nine quality starts in 11 chances this season...
- Fell in back-to-back 1-0 decisions against Clemson (April 19) and Boston College (April 26), matching a career-long with eight innings in each loss...
- Has matched a career-best mark of seven strikeouts in each of his last two starts...
- Made his first start of the season against Rutgers (Feb. 16), going six innings and allowing five hits and allowing one unearned run, striking out five batters...
- Delivered another quality start against Milwaukee (Feb. 23), scattering six hits in a six-inning performance, allowing only one run...
- Went a then-career high seven innings against Florida, allowing zero runs but finishing with a no decision...
- Got tagged for a career-high 11 hits against Duke (March 8)...
- Matched a then-career best performance against No. 1 UNC, going seven innings and allowing just one earned run in delivering the Tar Heels their first loss of 2013...

#### Freshman (2012)...

- Served as one of the team's key arms out of the bullpen in his first year as a Hurricane, registering 23 appearances...
- Made two starts on the year, finishing with a 4.18 ERA and a 2-1 record...
- Struck out 20 batters in 32.1 innings of work while walking 13 batters...

# High School/Prep...

- Played for Javi Rodriguez at Gulliver Prep...
- Earned Miami Herald All-Dade First Team honors after going 7-2 on the mound with a 1.82 ERA and 63 strikeouts in his sophomore year...
- Went 8-2 with 2.45 era and 66 strikeouts in his senior year, leading his team to the regional finals and earning Miami Herald All-Dade First Team...

#### Personal...

Son of Domitila Diaz... Majoring in Criminology with a minor in Sports Management... Has one sister (Jazmine) and one brother (Robert)..

#### **CAREER HIGHS**

Innings: 8.0, four times
Hits: 11, March (8, 2013 vs. Duke)
Earned Runs: 4 (March 13, 2012 vs. Illinois State)

Strikeouts: 7, three times



# 77 BRYAN RADZIEWSKI

Jr. • LHP • L/L • 5-10, 195 lbs. • Miami, Fla.

- Will be making his seventh start in the weekend rotation in 2013 against St. John's
- Named a Baseball America Freshman All-American in 2011 after serving as the team's No. 1 starter
- Missed nearly all of 2012 after season-ending shoulder surgery

#### CAREER STATISTICS

YEAR	ERA	W-L	GS	IP	Н	R	ER	BB	SO	B/AVG
2013	0.95	7-1	9	56.2	28	10	6	16	73	.148
2012	3.08	2-0	5	26.1	24	10	9	14	21	.250
2011	3.35	9-2	16	91.1	87	48	34	37	92	B/AVG .148 .250 .252

CAREER 2.53 18-3 28 174.1 139 68 49 67 187

# Junior (2013)...

- Named to Golden Spikes Award midseason watch list by USA Baseball on May 2...
- Ranks near the top of nearly every statistical category in the conference, including ERA (0.95, second), strikeouts (73, third), opponents' batting average (.148, first), complete games (two, second)...
- Struck out a then-career high 11 batters in a March 6 win over UCF...
- Earned ACC Pitcher of the Week honors for a historic start against Virginia Tech (March 23), where he struck out 16 batters in a complete game shutout...
- Boasts a team-best ERA of 1.11, good for third-best mark in the ACC. He has also recorded an eye-popping 55:10 strikeout-to-walk ratio through seven starts.
- His 55 punchouts are the fifth-most in the conference, and he has held opponents to a measley .158 batting average, the best mark of any pitcher in the ACC.

# Sophomore (2012)...

- Recorded five starts before missing the rest of the year to season-ending surgery...
- Finished with a 2-0 record and a 3.08 ERA in his limited action...

#### Freshman (2011)...

- Named to the 2011 Baseball America Freshman All-America Second Team...
- Finished the 2011 campaign with a team-leading nine wins, amassing a 9-2 record with a team third-lowest 3.35 earned run average...
- Started a team-high matching 16 games for the Hurricanes, including becoming the first freshman in more than 20 years to start a season-opener on the hill...
- Led the Atlantic Coast Conference in runners picked off (10), tied for fifth in starts (16), tied for eighth in wins (9) and was 10th in batters struck out (92)..

#### High School/Prep...

- Played under head coach Ernie Padron at Florida Christian School...
- Finished his prep career with a record of 28-6 on the mound...
- On the mound, finished the year with 107 strikeouts and an 8-2 record, holding an ERA of 0.87...

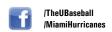
# Personal...

Parents are Lilly and Paul Radziewski...Has an older brother, Kyle...

# **CAREER HIGHS**

Innings: 9.0 (March 23, 2013 vs. Virginia Tech)
Hits: 9, twice
Earned Runs: 5, twice

Strikeouts: 16 (March 23, 2013 vs. Virginia Tech)









# STARTING PITCHER NOTES...



# **30 ANDREW SUAREZ**

Soph. • LHP • L/L • 6-0, 205 lbs. • Miami, Fla.

- Ranks as the Hurricanes' highest-drafted player, having been selected in the ninth round of the 2011 MLB Draft by the Toronto Blue Jays...
- Freshman campaign was cut short by season-ending shoulder surgery...
- Named ACC Pitcher of the Week on April 22...

#### CAREER STATISTICS

YEAR	ERA	W-L	APP	ΙP	Н	R	ER	BB	SO	B/AVG
2013	3.11	3-4	11	63.2	67	29	22	13	45	.273
										B/AVG .273 .462
LABEED	2 60	2.4	12	66.0	72	2/	27	1/1	46	

#### Sophomore (2013)...

- Will be making his 12th straight Sunday start against Boston College...
- Named ACC Pitcher of the Week for a series-clinching complete game shutout of then-No. 12 Clemson (April 21)...
- Made his first career start against Rutgers (Feb. 17), pitching five strong innings to help the team clinch a three-game sweep...
- Struck out three Scarlet Knights batters in the win, scattering five hits while allowing zero runs...
- Earned his first collegiate victory against Milwaukee (Feb. 24), striking out a career-high five batters while allowing five hits and two earned runs...
- Picked up his first loss of the season at Florida (March 3), going a season-low 2.2 innings while getting tagged for five runs...
- Delivered three consecutive quality starts against Duke, UNC and Virginia Tech, including 6.2 innings against the Hokies (March 24)...

# Freshman (2012)...

- Missed nearly the entire season rehabbing from surgery...
- Started and pitched three impressive innings against the Miami Marlins in the team's stadium-opening exhibition at Marlins Park...

#### High School/Prep...

- Played at Christopher Columbus High School under head coach Joe Weber...
- Played club league for the Florida Legends and coaches Angel Herrera and Carlos Marts...
- As a senior, helped Columbus to an 18-7 record...
- Tossed 34 complete innings, striking out 58 and collecting an ERA of 1.65 and a record of 5-3 on the campaign...
- Named All-Dade County First Team...
- First Team All-Dade and FHSAA Class 6-A Pitcher of the Year...

#### Personal...

Majoring in Criminology... Parents are Yoaris and Jose Suarez... Has three siblings -Jose, Kevin and Unisis...

#### **CAREER HIGHS**

Innings: 9.0 (April 21, 2013 vs. Clemson)
Hits: 7 (March 24, 2013 vs. Virginia Tech)
Earned Runs: 4 (March 3, 2013 vs. Florida)
Strikeouts: 7, twice

# 2013 SCHEDULE (29-18, 11-13 ACC)

DATE	OPPONENT	TIME/RESULT
2/15	Rutgers	W, 5-4
2/16	Rutgers	W, 4-1 (7 inn.)
2/17	Rutgers	W, 7-0
2/20	at Florida Atlantic	W, 5-4 (11 inn.)
2/22	Milwaukee	W, 6-1
2/23	Milwaukee	W, 6-1
2/24	Milwaukee	W, 7-6
2/26	Saint Thomas	W, 5-4
2/27	Barry	W, 5-1
3/1	at Florida	W, 3-2
3/2	at Florida	L, 4-6
3/3	at Florida	L, 3-6
3/5	Maine	W, 6-2
3/6	Central Florida	W, 5-0
3/8	Duke*	L, 2-4
3/9	Duke*	L, 2-9
3/10	Duke*	W, 5-3
3/12	Illinois State	L, 17-6
3/13	Illinois State	W, 9-2
3/15	at North Carolina*	W, 4-1
3/16	at North Carolina*	L, 2-14
3/17	at North Carolina*	L, 1-4
3/19	Columbia	W, 9-6
3/20	Columbia	W, 6-4
3/22	Virginia Tech*	W, 11-9
3/23	Virginia Tech*	W, 2-0
3/24	Virginia Tech*	<b>L, 5-8</b> (10 inn.)
3/27	Florida Atlantic	L, 1-6
3/29	at Virginia*	L, 4-15
3/30	at Virginia*	L, 1-8
3/31	at Virginia*	W, 4-3
4/3	Bethune-Cookman	L, 3-5
4/5	Florida State*	L, 2-4
4/6	Florida State*	W, 6-0
4/7	Florida State*	L, 1-5
4/10	Stetson	W, 8-2
4/12	at Maryland*	W, 1-0 (13 inn.)
4/13	at Maryland*	W, 5-3
4/14	at Maryland*	L, 2-7
4/17	Bethune-Cookman	W, 6-1
4/19	Clemson*	L, 0-1
4/20	Clemson*	W, 2-1
4/21	Clemson*	W, 7-0
4/24	Florida Atlantic	W, 6-4
4/26	at Boston College*	L, 0-1
4/27	at Boston College*	W, 5-0
4/28	at Boston College*	L, 2-3 (11 inn.)
5/3	St. John's	7 p.m.
5/4	St. John's	7 p.m.
5/5	St. John's	Noon
5/10	at Wake Forest*	6 p.m.
5/11	at Wake Forest*	4 p.m.
5/12	at Wake Forest*	1 p.m.
<u>5/16</u>	Georgia Tech*	7 p.m.
5/17	Georgia Tech*	7 p.m.
5/18	Georgia Tech*	1 p.m.









# 2013 University of Miami Baseball Game Results for Miami Hurricanes (as of May 02, 2013) (All games)



Date	Opponent		Score	Inns	Overall	ACC	Pitcher of record	Attend	Time
Feb 16, 2013	RUTGERS UNIVERSITY-1	W	5-4	9	1-0-0	0-0-0	A Salcines (W 1-0)	2787	2:52
Feb 16, 2013	RUTGERS UNIVERSITY-2	W	4-1	7	2-0-0	0-0-0	J Salas (W 1-0)	2981	2:07
Feb 17, 2013	RUTGERS UNIVERSITY	W	7-0	9	3-0-0	0-0-0	A Suarez (W 1-0)	2795	2:28
Feb 20, 2013	at Florida Atlantic	W	5-4	(11)	4-0-0	0-0-0	Nedeljkovic (W 1-0)	1074	3:53
Feb 22, 2013	MILWAUKEE PANTHERS	W	6-1	9	5-0-0	0-0-0	C Diaz (W 1-0)	2777	2:26
Feb 23, 2013	MILWAUKEE PANTHERS	W	6-1	9	6-0-0	0-0-0	J Salas (W 2-0)	2980	2:51
Feb 24, 2013	MILWAUKEE PANTHERS	W	7-6	9	7-0-0	0-0-0	Gradinette (W 1-0)	2507	2:49
Feb 26, 2013	ST. THOMAS BOBCATS	W	5-4	9	8-0-0	0-0-0	A Salcines (W 2-0)	2391	9:18
Feb 27, 2013	BARRY UNIVERSITY	W	5-1	9	9-0-0	0-0-0	T Woodrey (W 1-0)	2422	2:35
Mar 01, 2013	at Florida Gators	W	3-2	9	10-0-0	0-0-0	Nedeljkovic (W 2-0)	3412	3:08
Mar 02, 2013	at Florida Gators	L	4-6	9	10-1-0	0-0-0	A Salcines (L 2-1)	3899	3:16
Mar 03, 2013	at Florida Gators	L	3-6	9	10-2-0	0-0-0	A Suarez (L 1-1)	3786	3:01
Mar 05, 2013	MAINE BLACK BEARS	W	6-2	9	11-2-0	0-0-0	T Woodrey (W 2-0)	2294	2:45
Mar 06, 2013	UCF KNIGHTS	W	5-0	9	12-2-0	0-0-0	Radziewski (W 1-0)	2232	2:39
* Mar 08, 2013	DUKE BLUE DEVILS	L	2-4	9	12-3-0	0-1-0	C Diaz (L 1-1)	3026	3:05
* Mar 09, 2013	DUKE BLUE DEVILS	L	2-9	9	12-4-0	0-2-0	J Salas (L 2-1)	3030	3:23
* Mar 10, 2013	DUKE BLUE DEVILS	W	5-3	9	13-4-0	1-2-0	A Suarez (W 2-1)	3019	2:55
Mar 12, 2013	ILLINOIS STATE	L	6-17	9	13-5-0	1-2-0	E Whaley (L 0-1)	2242	3:48
Mar 13, 2013	ILLINOIS STATE	W	9-2	9	14-5-0	1-2-0	Radziewski (W 2-0)	2326	2:57
* Mar 15, 2013	at #1 North Carolina	W	4-1	9	15-5-0	2-2-0	C Diaz (W 2-1)	1435	2:46
* Mar 16, 2013	at #1 North Carolina	L	2-14	9	15-6-0	2-3-0	J Salas (L 2-2)	2405	3:17
* Mar 17, 2013	at #1 North Carolina	L	1-4	9	15-7-0	2-4-0	A Salcines (L 2-2)	1225	2:37
Mar 19, 2013	COLUMBIA LIONS	W	9-6	9	16-7-0	2-4-0	E Whaley (W 1-1)	2350	2:52
Mar 20, 2013	COLUMBIA LIONS	W	6-4	9	17-7-0	2-4-0	T Woodrey (W 3-0)	2300	3:05
* Mar 22, 2013	#24 VIRGINIA TECH HOKIES	W	11-9	9	18-7-0	3-4-0	C Diaz (W 3-1)	2428	2:59
* Mar 23, 2013	#24 VIRGINIA TECH HOKIES	W	2-0	9	19-7-0	4-4-0	Radziewski (W 3-0)	3315	2:24
* Mar 24, 2013	#24 VIRGINIA TECH HOKIES	L	5-8	(10)	19-8-0	4-5-0	A Salcines (L 2-3)	2576	3:26
Mar 27, 2013	FLORIDA ATLANTIC	L	1-6	9	19-9-0	4-5-0	J Salas (L 2-3)	2603	2:50
* Mar 29, 2013	at #5 Virginia Cavaliers	L	4-15	9	19-10-0	4-6-0	C Diaz (L 3-2)	3299	3:44
* Mar 30, 2013	at #5 Virginia Cavaliers	L	1-8	9	19-11-0	4-7-0	Radziewski (L 3-1)	4258	2:52
* Mar 31, 2013	at #5 Virginia Cavaliers	W	4-3	9	20-11-0	5-7-0	T Woodrey (W 4-0)	2760	3:17
Apr 03, 2013	BETHUNE-COOKMAN	L	3-5	9	20-12-0	5-7-0	J Salas (L 2-4)	2419	2:30
* Apr 05, 2013	#5 FLORIDA STATE	L	2-4	9	20-13-0	5-8-0	Nedeljkovic (L 2-1)	2739	3:08
* Apr 06, 2013	#5 FLORIDA STATE	W	6-0	9	21-13-0	6-8-0	Radziewski (W 4-1)	3642	2:55
* Apr 07, 2013	#5 FLORIDA STATE	L	1-5	9	21-14-0	6-9-0	A Suarez (L 2-2)	2567	2:32
Apr 10, 2013	STETSON HATTERS	W	8-2	9	22-14-0	6-9-0	J Salas (W 3-4)	2367	2:45
* Apr 12, 2013	at Maryland Terrapins	W	1-0	(13)	23-14-0	7-9-0	A Salcines (W 3-3)	2015	3:47
* Apr 13, 2013	at Maryland Terrapins	W	5-3	9	24-14-0	8-9-0	Radziewski (W 5-1)	705	3:16
* Apr 14, 2013	at Maryland Terrapins	L	2-7	9	24-15-0	8-10-0	A Suarez (L 2-3)	459	2:45
Apr 17, 2013	BETHUNE-COOKMAN	W	6-1	9	25-15-0	8-10-0	J Salas (W 4-4)	2266	2:47
* Apr 19, 2013	#12 CLEMSON TIGERS	L	0-1	9	25-16-0	8-11-0	C Diaz (L 3-3)	2871	2:21
* Apr 20, 2013	#12 CLEMSON TIGERS	W	2-1	9	26-16-0	9-11-0	Radziewski (W 6-1)	2588	2:38
* Apr 21, 2013	#12 CLEMSON TIGERS	W	7-0	9	27-16-0		A Suarez (W 3-3)	2793	2:22
Apr 24, 2013	FLORIDA ATLANTIC	W	6-4	9	28-16-0	10-11-0	J Salas (W 5-4)	2380	2:45
* Apr 26, 2013	at Boston College	L	0-1	9	28-17-0	10-12-0	C Diaz (L 3-4)	824	2:12
* Apr 27, 2013	at Boston College	W	5-0	9	29-17-0	11-12-0	Radziewski (W 7-1)	1776	2:14
* Apr 28, 2013	at Boston College	L	2-3	(11)	29-18-0	11-13-0	A Suarez (L 3-4)	1356	2:54
	-								

<sup>\* =</sup> Conference game

<sup>()</sup> extra inning game



# 2013 University of Miami Baseball Overall Statistics for Miami Hurricanes (as of Apr 28, 2013) (All games Sorted by Batting avg)



Record: 29-18 Home: 22-9 Away: 7-9 ACC: 11-13

Player	avg	gp-gs	ab	r	h	2b	3b	hr	rbi	tb	slg%	bb	hp	so :	gdp	ob%	sf	sh	sb-att	ро	а	е	fld%
10 Alex San Juan	.292	44-44	154	13	45	5	1	1	18	55	.357	14	2	32	4	.357	1	3	4-5	152	16	2	.988
2 Chantz Mack	.292	47-47	161	29	47	10	1	0	24	59	.366	23	10	28	0	.408	2	4	8-11	92	0	2	.979
27 Brad Fieger	.286	41-40	133	11	38	9	0	0	22	47	.353	11	2	21	2	.340	4	1	2-4	59	53	6	.949
7 Alex Hernandez	.277	47-47	166	33	46	12	0	1	24	61	.367	24	6	25	1	.386	1	6	4-11	78	143	7	.969
19 David Thompson	.248	37-36	129	8	32	9	0	3	28	50	.388	16	3	23	5	.342	1	2	1-2	163	43	6	.972
51 Brandon Lopez	.242	44-43	128	14	31	1	0	0	7	32	.250	14	2	29	4	.326	0	9	4-6	55	120	8	.956
0 Roger Gonzalez	.333	18-1	21	2	7	2	0	0	2	9	.429	2	0	5	0	.375	1	0	0-0	4	0	0	1.000
9 Tyler Palmer	.262	33-21	84	13	22	2	0	0	5	24	.286	7	2	15	2	.330	1	9	8-10	40	12	3	.945
8 Michael Broad	.250	31-28	96	12	24	4	0	1	15	31	.323	10	5	18	1	.351	0	1	2-4	19	0	0	1.000
40 Garrett Kennedy	.247	30-24	77	9	19	1	0	1	8	23	.299	18	2	15	0	.402	0	0	0-1	176	23	0	1.000
17 Chris Barr	.237	42-25	97	25	23	1	1	0	5	26	.268	20	2	19	1	.378	0	2	7-10	250	21	3	.989
41 Ricky Eusebio	.210	38-20	81	10	17	3	0	0	6	20	.247	11	1	20	2	.305	2	8	6-7	45	2	3	.940
36 Dale Carey	.200	43-37	110	19	22	5	2	1	11	34	.309	14	4	22	1	.310	1	9	10-13	89	3	2	.979
24 Grant Heyman	.184	22-8	38	1	7	1	1	0	4	10	.263	4	4	11	1	.326	0	0	2-2	9	0	0	1.000
46 John Lawroski	.000	12-2	9	1	0	0	0	0	0	0	.000	0	0	6	0	.000	0	1	2-2	6	9	0	1.000
14 Esteban Tresgallo	.000	8-0	6	1	0	0	0	0	2	0	.000	1	2	3	0	.300	1	1	0-0	0	3	1	.750
Totals	.255	47	1490	201	380	65	6	8	181	481	.323	189	47	292	24	.354	15	56	60-88	1265	540	53	.971
Opponents	.250	47	1581	188	395	69	9	15	167	527	.333	126	31	337	32	.315	16	19	23-48	1223	523	62	.966

LOB - Team (374), Opp (320). DPs turned - Team (39), Opp (37). CI - Team (0), Opp (3). IBB - Team (4), B Fieger 2, A San Juan 1, D Thompson 1, Opp (4). Picked off - B Lopez 2, T Palmer 2, C Barr 1, A San Juan 1, C Mack 1, J Lawroski 1, A Hernandez 1, D Carey 1.

# (All games Sorted by Earned run avg)

Player	era	w-I	app gs	сg	sho	sv	ip	h	r	er	bb	so	2b	3b	hr I	b/avg	wp	hp	bk s	sfa s	sha_
77 Bryan Radziewski	0.95	7-1	10 9	2	2/2	0	56.2	28	10	6	16	73	4	0	0	.148	2	6	0	1	1
18 Chris Diaz	1.53	3-4	11 11	1	0/1	0	76.2	74	19	13	13	51	8	1	0	.256	3	2	0	0	2
30 Andrew Suarez	3.11	3-4	11 11	1	1/1	0	63.2	67	29	22	13	45	14	3	3	.273	3	3	0	6	3
22 Javi Salas	3.31	5-4	11 11	1	0/0	0	65.1	64	32	24	16	37	12	1	2	.259	0	6	0	4	3
28 Jace Herrera	0.00	0-0	3 0	0	0/0	0	3.2	5	0	0	2	1	3	0	0	.333	0	0	0	0	0
32 Adam Sargent	0.00	0-0	1 0	0	0/0	0	0.1	0	0	0	1	0	0	0	0		2	0	0	0	1
37 Eric Nedeljkovic	0.83	2-1	20 0	0	0/2	10	21.2	14	2	2	2	25	3	0	0	.179	0	1	0	0	0
43 Thomas Woodrey	2.76	4-0	13 3	0	0/0	1	32.2	26	12	10	13	20	5	1	1	.220	4	1	0	0	3
55 Frank Grandinette	6.00	1-0	14 0	0	0/1	0	15.0	18	11	10	7	9	2	0	0	.321	0	1	0	1	2
52 Eric Whaley	6.20	1-1	13 2	0	0/3	0	24.2	31	18	17	7	23	6	2	3	.301	1	2	0	0	2
45 Vince Kossak	6.28	0-0	8 0	0	0/1	0	14.1	18	10	10	7	13	2	1	1	.310	1	1	0	2	0
47 Enrique Sosa	6.43	0-0	5 0	0	0/0	0	7.0	8	5	5	6	3	0	0	0	.296	3	0	0	0	0
16 Aj Salcines	6.48	3-3	22 0	0	0/2	2	25.0	29	21	18	10	25	7	0	3	.290	0	4	0	1	0
4 Alexander Fernandez	9.00	0-0	8 0	0	0/1	0	10.0	8	10	10	6	8	1	0	1	.222	1	3	0	0	2
31 Sam Abrams	10.80	0-0	3 0	0	0/0	0	1.2	1	2	2	2	2	0	0	0	.200	1	1	0	1	0
34 Ryan Otero	13.50	0-0	4 0	0	0/0	0	3.1	4	7	5	5	2	2	0	1	.267	1	0	0	0	0
Totals	3.29	29-18	47 47	5	7/4	13	421.2	395	188	154	126	337	69	9	15	.250	22	31	0	16	19
Opponents	3.79	18-29	47 47	0	2/2	5	408.1	380	201	172	189	292	65	6	8	.255	39	47	4	15	56

PB - Team (8), G Kennedy 5, A San Juan 3, Opp (6). Pickoffs - Team (15), C Diaz 4, Radziewski 4, T Woodrey 2, A Fernandez 1, Nedeljkovic 1, J Salas 1, A Salcines 1, G Kennedy 1, Opp (10). SBA/ATT - G Kennedy (12-20), A San Juan (9-17), J Salas (7-10), A Suarez (4-9), C Diaz (0-7), Radziewski (1-5), A Fernandez (3-3), E Whaley (1-3), A Salcines (2-3), T Woodrey (1-3), V Kossak (2-2), Gradinette (0-1), Nedeljkovic (1-1).



# 2013 University of Miami Baseball Conference statistics for Miami Hurricanes (as of Apr 29, 2013) (ACC games only Sorted by Batting avg)



Record: 11-13 Home: 6-6 Away: 5-7 ACC: 11-13

Player	avg	gp-gs	ab	r	h	2b	3b	hr	rbi	tb	slg%	bb	hp	so :	gdp	ob%	sf	sh	sb-att	ро	а	е	fld%
7 Alex Hernandez	.253	24-24	87	11	22	5	0	1	12	30	.345	7	1	19	0	.313	1	5	3-3	44	74	5	.959
10 Alex San Juan	.244	23-23	78	4	19	0	0	0	4	19	.244	8	1	20	2	.322	0	1	3-3	80	7	2	.978
17 Chris Barr	.230	23-19	74	13	17	0	1	0	3	19	.257	10	1	14	0	.329	0	1	4-7	175	15	2	.990
2 Chantz Mack	.228	24-24	79	9	18	4	1	0	12	24	.304	14	4	15	0	.367	1	4	6-9	53	0	2	.964
51 Brandon Lopez	.177	22-22	62	6	11	0	0	0	1	11	.177	6	1	14	2	.261	0	8	3-4	23	54	3	.963
9 Tyler Palmer	.275	16-10	40	4	11	0	0	0	3	11	.275	4	1	6	1	.356	0	3	5-5	13	4	2	.895
24 Grant Heyman	.263	9-4	19	0	5	1	1	0	2	8	.421	0	2	5	0	.333	0	0	2-2	3	0	0	1.000
19 David Thompson	.220	17-16	59	2	13	2	0	1	8	18	.305	6	2	11	3	.313	0	1	1-1	31	27	5	.921
0 Roger Gonzalez	.214	12-1	14	1	3	1	0	0	2	4	.286	1	0	4	0	.250	1	0	0-0	0	0	0	.000
40 Garrett Kennedy	.209	15-13	43	5	9	1	0	0	2	10	.233	8	0	9	0	.333	0	0	0-1	109	15	0	1.000
27 Brad Fieger	.207	19-18	58	3	12	2	0	0	5	14	.241	5	0	8	1	.262	2	0	1-1	27	17	4	.917
36 Dale Carey	.196	22-17	51	7	10	2	0	0	6	12	.235	6	2	9	1	.305	0	5	6-9	41	1	0	1.000
8 Michael Broad	.179	13-12	39	5	7	0	0	0	4	7	.179	4	3	9	0	.304	0	0	0-0	12	0	0	1.000
41 Ricky Eusebio	.167	20-11	42	5	7	2	0	0	4	9	.214	5	1	13	2	.265	1	4	3-3	18	0	0	1.000
46 John Lawroski	.000	8-2	5	0	0	0	0	0	0	0	.000	0	0	3	0	.000	0	1	2-2	3	4	0	1.000
14 Esteban Tresgallo	.000	3-0	3	1	0	0	0	0	1	0	.000	1	0	3	0	.200	1	1	0-0	0	2	1	.667
Totals	.218	24	753	76	164	20	3	2	69	196	.260	85	19	162	12	.310	7	34	39-50	650	263	26	.972
Opponents	.252	24	822	103	207	43	4	9	94	285	.347	71	17	190	10	.322	6	10	13-28	651	272	30	.969

LOB - Team (174), Opp (173). DPs turned - Team (13), Opp (19). CI - Team (0), Opp (3). IBB - Team (3), A San Juan 1, B Fieger 1, D Thompson 1, Opp (4). Picked off - A San Juan 1, B Lopez 1, C Barr 1, C Mack 1, J Lawroski 1, T Palmer 1.

# (ACC games only Sorted by Earned run avg)

Player	era	w-I	арр	gs	cg	sho	sv	ip	h	r	er	bb	so	2b	3b	hr	b/avg	wp	hp	bk s	sfa s	sha_
77 Bryan Radziewski	1.02	5-1	6	6	2	2/1	0	44.0	23	7	5	14	53	4	0	0	.156	2	6	0	1	1
18 Chris Diaz	1.87	2-4	8	8	1	0/1	0	57.2	55	17	12	8	43	7	1	0	.251	3	2	0	0	2
30 Andrew Suarez	2.82	2-3	8	8	1	1/0	o	51.0	52	21	16	9	36	10	2	3	.264	3	2	0	3	2
28 Jace Herrera	0.00	0-0	2	0	0	0/0	0	2.2	4	0	0	2	0	2	0	0	.364	0	0	0	0	0
37 Eric Nedeljkovic	1.80	0-1	10	0	0	0/1	7	10.0	6	2	2	1	13	2	0	0	.162	0	1	0	0	0
52 Eric Whaley	3.38	0-0	5	0	0	0/2	0	8.0	5	3	3	4	6	1	0	0	.167	0	2	0	0	0
43 Thomas Woodrey	4.82	1-0	5	0	0	0/0	0	9.1	11	7	5	6	6	5	0	0	.314	2	0	0	0	2
45 Vince Kossak	4.91	0-0	2	0	0	0/0	0	3.2	4	2	2	4	5	1	0	1	.267	0	1	0	0	0
34 Ryan Otero	6.00	0-0	3	0	0	0/0	0	3.0	3	4	2	3	2	1	0	1	.231	1	0	0	0	0
16 Aj Salcines	6.91	1-2	11	0	0	0/1	0	14.1	18	12	11	4	14	4	0	3	.305	0	0	0	0	0
47 Enrique Sosa	16.20	0-0	2	0	0	0/0	0	1.2	4	3	3	3	1	0	0	0	.500	1	0	0	0	0
22 Javi Salas	18.00	0-2	2	2	0	0/0	0	6.0	16	12	12	4	6	5	1	1	.500	0	0	0	1	0
55 Frank Grandinette	19.29	0-0	3	0	0	0/0	0	2.1	4	5	5	5	3	0	0	0	.444	0	0	0	0	2
4 Alexander Fernandez	23.14	0-0	4	0	0	0/0	0	2.1	2	6	6	3	2	1	0	0	.222	1	2	0	0	1
31 Sam Abrams	27.00	0-0	1_	0	0	0/0	0	0.2	0	2	2	1	0	0	0	0	.000	1	1	0	1_	0
Totals	3.57	11-13	24	24	4	5/2	7	216.2	207	103	86	71	190	43	4	9	.252	14	17	0	6	10
Opponents	2.61	13-11	24	24	0	2/2	4	217.0	164	76	63	85	162	20	3	2	.218	10	19	1	7	34

PB - Team (5), G Kennedy 3, A San Juan 2, Opp (2). Pickoffs - Team (8), Radziewski 3, C Diaz 2, A Salcines 1, G Kennedy 1, T Woodrey 1, Opp (6). SBA/ATT - G Kennedy (7-14), A San Juan (5-10), A Suarez (4-8), C Diaz (0-5), Radziewski (1-4), J Salas (1-2), A Fernandez (2-2), T Woodrey (1-2), V Kossak (2-2), E Whaley (0-1), Nedeljkovic (1-1).



# 2013 University of Miami Baseball Miscellaneous Stats for Miami Hurricanes (as of May 02, 2013) (All games)



Multiple Hit Games	2	3	4	5+	Total
2 Chantz Mack	14	1	-	-	15
7 Alex Hernandez	10	2	-	-	12
19 David Thompson	11	-	-	-	11
27 Brad Fieger	7	2	-	-	9
10 Alex San Juan	8	-	1	-	9
51 Brandon Lopez	6	2	-	-	8
17 Chris Barr	5	1	-	-	6
8 Michael Broad	3	1	-	-	4
36 Dale Carey	3	-	-	-	3
9 Tyler Palmer	3	-	-	-	3
40 Garrett Kennedy	2	-	-	-	2
41 Ricky Eusebio	2	-	-	-	2
24 Grant Heyman	1	-	-	-	1
0 Roger Gonzalez	1	-	-	-	1
TEAM	76	9	1	0	86

Multiple RBI Games	2	3	4	5+	Total
19 David Thompson	6	3	-	-	9
2 Chantz Mack	4	2	-	-	6
8 Michael Broad	5	-	-	-	5
27 Brad Fieger	3	-	-	1	4
36 Dale Carey	1	2	-	-	3
10 Alex San Juan	3	-	-	-	3
51 Brandon Lopez	1	1	-	-	2
7 Alex Hernandez	2	-	-	-	2
41 Ricky Eusebio	-	1	-	-	1
17 Chris Barr	1	-	-	-	1
TEAM	26	9	0	1	36

Hitting Streaks	Longest	Current
27 Brad Fieger	14	-
10 Alex San Juan	9	2
7 Alex Hernandez	9	-
8 Michael Broad	7	-
51 Brandon Lopez	7	-
9 Tyler Palmer	5	2
41 Ricky Eusebio	5	-
2 Chantz Mack	5	1
17 Chris Barr	4	-
40 Garrett Kennedy	4	-
19 David Thompson	4	-
36 Dale Carey	3	-
0 Roger Gonzalez	2	-
24 Grant Heyman	2	-

Reached Base Streaks	Longest	Current
27 Brad Fieger	15	-
10 Alex San Juan	14	2
17 Chris Barr	13	-
7 Alex Hernandez	13	-
2 Chantz Mack	13	6
9 Tyler Palmer	13	13
19 David Thompson	13	13
40 Garrett Kennedy	11	5
36 Dale Carey	10	-
51 Brandon Lopez	10	-
41 Ricky Eusebio	10	-
8 Michael Broad	8	1
24 Grant Heyman	3	-
0 Roger Gonzalez	2	-



# 2013 University of Miami Baseball Individual Season/Career Summary for Miami Hurricanes (as of May 02, 2013) (All games Sorted by Batting avg)



Record: 29-18 Home: 22-9 Away: 7-9 ACC: 11-13

±  _		019 - 9 8	7788388888
Sb-Att 5-7 22-31 6-9 4-11 1-2 4-6	0-0 18-23 19-31 0-2 7-10 6-7 6-7 2-2 2-2 3-4	80 186 71 46 98	449 443 443 443 443 443 443 443 443 443
SO 38 38 25 25 29	5 125 125 113 113 6 49	8B 67 26 14 14	292 298 13 143 172 171 171 171 171 172 173 173 173 173 173 173 173 173 173 173
Hbp 16 4 4 6 2 3 3 6 4 4 6 2 3 3 6 4 9 6 7 9 9 9 9 9 9 9 9 9 9 9 9 9 9 9 9 9	0627777	<b>ER</b> 49 28 27 27 59	23 7 10 10 10 12 12 12 12 13 14 15 15 15 15 15 15 15 15 15 15 16 16 17 16 17 16 17 16 17 16 17 16 17 16 17 16 17 16 17 16 17 17 16 16 16 16 16 16 16 16 16 16 16 16 16
<b>BB</b> H 14 82 46 24 16	2 30 66 36 36 36 4 4 4 4 7	89 34 80	20 1118 120 120 120 121 121 121 121 121 121 121
<b>RBI</b> 18 73 90 24 28	25 25 25 26 26 27 10 10	H 139 109 73 143	25 27 28 29 29 29 10 10 4
H - 4 9 - 1 0	0451-004008	<b>P IP</b> 174.1 109.0 66.0 142.0	3.2 56.2 47.0 32.2 15.0 257.0 26.0 7.0 63.2 16.1 11.1
88 - 8 0 0 0 0 0 0 0 0 0 0 0 0 0 0 0 0 0	0090104101	EER 17 17 16 6 6 6 6 6 6 6 6 6 6 6 6 6 6 6	
CAREER 2B 3B 6 1 6 1 22 3 37 0 12 0 9 0 0 1 1 0 0 1 0 0 1 0 0 0 0 0 0 0 0	242 10 20 10 20 10 20 10 20 10 10 10 10 10 10 10 10 10 10 10 10 10	CAREER SV 0 17 0 10 0 6	0041000600
H 49 132 167 167 332 33	7 60 146 33 23 17 122 7 7	Sho 2 2 1 0 0 0 0 0 0 0 0 0 0 0 0 0 0 0 0 0	000000000
77 79 68 33 8 8 14	243 10 10 11 23	2	000000000
<b>8</b> 6 5 7 8 <b>8</b>	F 9 F 3 F F 6 8 6 9	<b>68</b> 30 12 13 30 14 15 15 15 15 15 15 15 15 15 15 15 15 15	000000000
AB 178 491 582 166 129 129	236 236 537 162 97 479 38 38 38	App 31 34 14 51	57 49 49 113 114 173 173 170 170 170 170 170 170 170 170 170 170
G-GS 53-50 179-131 161-159 47-47 37-36 44-43	18-1 79-65 77-65 70-55 42-25 38-20 159-139 12-2 57-42	<b>W-L</b> 18-3 5-5 3-4 11-9	0-0 2-2-4 11-0 0-0 0-0 0-0 0-0 0-0
Avg .275 .269 .287 .277 .248	.333 .254 .272 .272 .237 .210 .210 .255 .255 .255 .255 .255 .255	vg) ERA 2.53 2.31 3.68 3.74	0.00 3.65 1.34 2.76 6.03 6.23 6.43 6.61 13.50
Att 55 11 11 2 2 6 6	0 10 10 10 7 7 7 2 2 2 2 88 88	SO 73 51 45 37	1 0 0 25 20 9 4 3 3 3 3 25 8 8 8 8 8 8
Sb-At 4-5 4-5 8-11 2-4 4-11 1-2 4-6	0-0 8-10 2-4 0-1 0-1 7-10 6-7 10-13 2-2 2-2 2-2 2-2 2-2 2-2 2-2 2-3 2-4 8	Earned 16 13 13 16 16	
SO 32 23 24 25 25 25 25 25 25 25 25 25 25 25 25 25	115 118 119 22 22 22 22 22 33 33 337	by Eg	<del></del>
10 10 2 2 3	0 2 2 2 2 2 2 2 2 2 2 3 4 4 4 9 7 5 1 5 1 5 1 5 1 5 1 5 1 5 1 5 1 5 1 5	ER 6 13 22 22 24	0 0 10 10 17 17 18 18 18 18 17 17 17
88 14 11 14 14	2 7 10 11 11 14 14 189 126	R 10 19 29 32 32	0 0 12 12 11 10 10 10 10 2 2 10 2 10 10 10 10 10 10 10 10 10 10 10 10 10
<b>RBI</b> 18 24 22 24 28 7	2 15 15 11 11 181 167	(All games Sorted by Earned run avg)         H       R       ER       BB       SO       EI         28       10       6       16       73       2         74       19       13       13       51       2         67       29       22       13       45       3         64       32       24       16       37       3	5 26 26 27 31 18 18 18 18 18 18 18 18 18 18 18 18 18
¥-00-80	0000-00	<b>IP</b> (6.2 6.2 83.2 83.2 15.1	3.2 0.1 21.2 32.2 15.0 14.1 14.1 12.0 10.0 10.0 11.2 3.1 121.2
SEASON 2B 3B 3B 5 1 10 1 10 1 10 1 10 1 10 1 10 1 10 1	000170000	No.	
SEA 28 28 10 10 10 12 9 1 12 1 12 1 1 1 1 1 1 1 1 1 1 1 1	22411422	SEAS 0 0	23 000 000 000 000 000 000 000 000 000 0
45 47 38 32 31 31	7 22 24 19 17 17 22 7 0 0 380	Sho 2 2 1 0 0 0 0 0 0 0 0 0 0 0 0 0 0 0 0 0	7 0000000000
<b>R</b> 113 33 33 14	25 13 12 25 10 19 11 188	2	000000000000000000000000000000000000000
		8 ====	000000000000000000000000000000000000000
AB 154 154 161 161 129 128	1 14	<b>App</b> 10 11 11 11 11 11 11 11 11 11 11 11 11	20 113 113 114 14 47 47
G-GS 44-44 47-47 41-40 47-47 37-36 44-43	18-1 33-21 30-24 42-25 38-20 43-37 22-8 112-2 8-0 47-47	<b>W-L</b> 7-1 3-4 3-4 5-4	0-0 0-0 0-0 1-0 1-1 1-1 0-0 0-0 0-0 0-0
<b>Avg</b> : 292 : 292 : 286 : 277 : 248 : 242	.333 .262 .250 .247 .237 .237 .200 .000	ERA 0.95 1.53 3.11 3.31	0.00 0.83 0.83 2.76 6.20 6.28 6.48 6.48 9.00 13.50 3.79
Player 10 Alex San Juan 2 Chantz Mack 27 Brad Fieger 7 Alex Hernandez 19 David Thompson 51 Brandon Lopez	0 Roger Gonzalez 9 Tyler Palmer 8 Michael Broad 40 Garrett Kennedy 17 Chris Barr 41 Ricky Eusebio 36 Dale Carey 44 Grant Heyman 46 John Lawroski 14 Esteban Tresgallo Totals	<b>Player</b> 77 Bryan Radziewski 18 Chris Diaz 30 Andrew Suarez 22 Javi Salas	28 Jace Herrera 32 Adam Sargent 33 Adam Sargent 37 Eric Nedeljkovic 43 Thomas Woodrey 55 Frank Grandinette 52 Eric Whaley 45 Vince Kossak 47 Ernique Sosa 16 Aj Salcines 31 Sam Abrams 31 Sam Abrams 54 Ryan Otero Totals