

# HURRICANES WOMEN'S BASKETBALL

2018-19 MEDIA GUIDE





























#### **TABLE OF CONTENTS**

#### INTRODUCTION

1	Table of Contents
2	2018-19 Schedule
3	Quick Facts

Quick Facts

4 Athletics Communications, Creative & Marketing

5 Media Policies

6 **Facilities** 

7 University Administration 8-13 Athletics Administration Roster Breakdowns

#### COACHES & STAFE

OUNU	ILO O OTALI
16-18	Head Coach Katie Meier
19	Assistant Coach Octavia Blue
20	Assistant Coach Tia Jackson
21	Assistant Coach Fitzroy Anthony
22.25	Dealiethall Ctaff

22-25 Basketball Staff 26 Support Staff

#### **HURRICANES**

28-29 Photo Roster 30-52 Student-Athlete Bios

#### 2017-18 REVIEW

54-61	Box Scores
62	Season Statistics
63	ACC Statistics
64	Non-Conference Statistics
65	Postseason Statistics
66	Win Statistics
67	Loss Statistics
68	Home Statistics
69	Away Statistics
70	Neutral Site Statistics
71	Team Game-by-Game Comparison
72	Team Game-by-Game
73	Opponent Game-by-Game
74	Team Game Highs
75	Team Game Lows
76	Opponent Game Highs
77	Opponent Game Lows
78-79	Player Game-by-Game Highs
79	Double-Doubles
80-81	Player Game Highs
82-83	Opponent Player Game Highs

Category Leaders

84-85

#### LITETODY & DECORDE

HISTOR	Y & RECORDS
88	Conference Tournament History
89	NCAA Tournament History
90	WNIT & AIAW Tournament History
91-95	NCAA Tournament Teams
96-97	WNIT Teams
98-101	Hurricane Honors
102-103	Team Game Records
104-105	Team NCAA Tournament Game Records
106-107	Team WNIT Game Records
108-109	Team ACC Tournament Game Records
110	Team Season Records & All-Time Streaks
111-112	Individual Career Records
113-114	Individual Season Records
115-116	Individual Game Records
117-118	Individual NCAA Tournament Game Records
119-120	Individual WNIT Game Records
121-122	Individual ACC Tournament Game Records
122-124	Yearly Leaders
125-128	1,000 Points Club
129-143	All-Time Results
144	Overtime Games
145	100-Point Games
145	Home Attendance Records
146-148	Series Records
149-163	Series Results
164	Year-by-Year Coaching Records

165-167 Hurricane Letter Winners UM Sports Hall of Fame, ACC Legends & Pro Canes 169-172 Retired/Honored Jerseys

#### **CREDITS**

Compilation: Alex Schwartz, previous Miami athletics communications staff members

Editors: Alex Schwartz, Camron Ghorbi, David Villavicencio, previous Miami athletics communications staff members

Design: Kyle Stopperan, Alex Schwartz

Photography: JC Ridley, Mason Kelley, Issac Baldizon,

Zach Beeker

Printing: Thomas Printworks (Coral Gables, Fla.)

#### **UNIVERSITY OF MIAMI MISSION STATEMENT**

The University of Miami's mission is to educate and nurture students, to create knowledge, and to provide service to our community and beyond. Committed to excellence and proud of the diversity of our University family, we strive to develop future leaders of our nation and the world.



Player Game-by-Game Points-Rebounds-Assists



### **2018-19 SCHEDULE**

DATE EXHIBITION	OPPONENT	TIME	TV
OCT. 29	NOVA SOUTHEASTERN	7 p.m.	ACCNE
Nov. 6	at FIU	7 p.m.	ESPN+
PRESEASON V NOV. 9 NOV. 11 NOV. 15 Nov. 18	VNIT STEPHEN F. AUSTIN TBD TBD TBD^ (if applicable – location TBD)	11 a.m. 1 p.m. 7 p.m. 4:30 p.m.	ACCNE ACCNE ACCNE CBSSN
MIAMI THAN NOV. 23 NOV. 25	KSGIVING CLASSIC NEBRASKA TEMPLE	3 p.m. 2 p.m.	ACCNE ACCNE
ACC/BIG TEN Nov. 29	CHALLENGE at Purdue	7 p.m.	BTN Plus
DEC. 2 DEC. 9 DEC. 16	COLORADO NEW ORLEANS UMES	1 p.m. 1 p.m. 1 p.m.	ACCNE ACCNE ACCNE
FLORIDA SUN Dec. 20 Dec. 21	SHINE CLASSIC (WINTER PARK, FL/ vs. Vanderbilt vs. Alabama	<mark>A.]</mark> 8:30 p.m. 6:15 p.m.	FloHoops FloHoops
MIAMI HOLII DEC. 28 DEC. 30	DAY CLASSIC FLORIDA A&M CENTRAL MICHIGAN	7 p.m. 5 p.m.	ACCNE ACCNE
JAN. 3 Jan. 6 JAN. 10 Jan. 17 JAN. 20 Jan. 23 JAN. 27 Jan. 31 FEB. 3 FEB. 7 Feb. 10 Feb. 17 Feb. 21 FEB. 24 FEB. 28 March 3 March 6-10	VIRGINIA TECH* at Wake Forest* CLEMSON* at Duke* NORTH CAROLINA* at Syracuse* BOSTON COLLEGE* at Florida State* VIRGINIA* NOTRE DAME* at Pittsburgh* at Louisville* at Virginia Tech* FLORIDA STATE* GEORGIA TECH* at NC STATE* ACC Tournament (Greensboro, N.C.)	2 p.m. 1 p.m. 11 a.m. 7 p.m. 2:30 p.m. 7 p.m. 1 p.m. 7 p.m. 1 p.m. 7 p.m. 2 p.m. 2 p.m. 3 p.m. 7 p.m. 1 p.m. 7 p.m. 2 p.m. 1 p.m. 7 p.m.	ACCNE ACCNE ACCNE RSN ACCNE ACCNE ACCNE ACCNE ACCNE ACCNE ACCNE ACCNE ACCNE ESPN2 ACCNE ESPN2/ESPNU RSN RSN RSN/ESPNU/ESPN2

**BOLD CAPS** - home game, played at the Watsco Center in Coral Gables, Fla.

All times Eastern and subject to change

<sup>^ -</sup> Preseason WNIT Championship (contingent upon winning prior three games)

<sup>\* -</sup> ACC game

# QUICK FACTS

#### UNIVERSITY INFORMATION

DIVITACKOT LA TINLOKIA	IAITUN	
Location		Coral Gables, Fla.
Enrollment		17,348
Founded		1925
Nickname		Hurricanes
Colors	Orange (PMS 1665	), Green (PMS 3435) and White
President		Dr. Julio Frenk
Director of Athletics	3	Blake James
Faculty Athletics Re	presentative	Dr. Marvin Dawkins
Conference		Atlantic Coast Conference
Arena / Capacity		Watsco Center / 7,972
Press Row Phone		305-284-2111
<b>Ticket Office Phone</b>		1-800-GO-CANES
Website		HurricaneSports.com
Mailing Address	5821 San Amaro	Drive, Coral Gables, FL 33146

#### ATHLETICS ADMINISTRATION

Director of Athletics	Blake James
Deputy AD / COO / SWA	Jennifer Strawley
Deputy AD / CFO	Jason Layton
Sr. Associate AD / Academic Services	David Wyman
Sr. Associate AD / Business Operations	Josh Boone
Sr. Associate AD / Communications & Digial S	trategy Carter Toole
Sr. Associate AD / Compliance	Craig Anderson
Sr. Associate AD / Development	Jesse Marks
Sr. Associate AD / Facilities & Event Operat	tions Tim Wise
Sr. Associate AD / Performance, Health & Welln	
Sr. Associate AD / Sales & Marketing	Brent Crank
Sr. Associate AD / Student-Athlete Developm	ent Shirelle Jackson
Associate AD / Athletic Facilities	Kortne Gosha
Associate AD / Athletic Training	Vinny Scavo
Associate AD / Development & Major Gifts	Chris Cohen
Associate AD / Premium Seating & Corp. Deve	lopment Ben Creed
Assistant AD / Academic Services	Demetreus Darden
Assistant AD / Alumni Programs	Rick Remmert
Assistant AD / Annual Giving	Emily Boone
Assistant AD / Business Operations	Matthew Smale
Assistant AD / Communications & Content	Andy Fledderjohann
Assistant AD / Compliance & Eligibility	Dan Raben
Assistant AD / Creative Services	William Probus
Assistant AD / Equipment Operations	David Case
Assistant AD / Events & Operations	Michael Turner
Assistant AD / Marketing & Event Experience	
Assistant AD / Ticket Operations	Tim Cavanaugh
Assistant AD / Ticket Sales	Mackie Feierstein

#### COACHES & STAFF

Head Coach	Katie Meier (Duke, 1989	9 [B.A.] & 1990 [M.A.])		
Record at Miami	2	252-163 (14th season)		
Career Record	3	328-208 (18th season)		
Assistant Coach	Octav	via Blue (Miami, 1998)		
Assistant Coach	Tia	Jackson (Iowa, 1995)		
Assistant Coach	Fitzroy Anthony (Palm	Beach Atlantic, 2008)		
Director of WBB Ops / Coordinator of Recruiting Lonnette Hall				
Director of WBB Ops 8	Special Projects	Margie Gill		
Assoc. Director of Video Coaching Ops & Creative Content Michael Whalen				
Coordinator of Program & Player Development Sakellie Daniels				
<b>Assistant Video Coord</b>	inator / Analytics	Jay Carroll		
Athletic Trainer		Natalie Fontela		
Strength & Conditionin	g Coach	Brandi Walker		

#### PROGRAM HISTORY

First Year of Basketball	1972-73 (47th season)
All-Time Record	758-537 (.585)
All-Time ACC Record	103-109 (.486)
NCAA Tournament Appearances	13
(1989, '92, '93, '98, 2003, '04, '11	, '12, '13, '15, '16, '17, '18)
All-Time NCAA Tournament Record	6-13
Last NCAA Tournament Opponent	Quinnipiac (2018)
	1 86-72 - Firet Pound

#### TEAM INFORMATION

TEAIN INFURINATION	
2017-18 Overall Record	21-11
Home/Away/Neutral	13-5 / 5-4 / 3-2
2017-18 ACC Record / Finish	10-6 / T-6th
Letter Winners Returning / Lost	8/5
Starters Returning / Lost	3/2
Newcomers	2 (plus an eligible transfer)

#### 2018-19 HURRICANES

RET. STARTERS	CL	POS	PPG	RPG	APG
Endia Banks	So.	G	7.7	4.4	2.7
Mykea Gray	So.	G	11.7	1.6	2.3
Emese Hof	Sr.	F/C	9.0	5.4	1.0

KEY RETURNERS	CL	POS	PPG	RPG	APG
Laura Cornelius*	RJr.	G	8.0	3.3	2.8
Kelsey Marshall	So.	G	8.0	2.2	1.3
Taylor Mason	So.	G	2.4	1.4	0.7
Sarah Mortensen	Jr.	G/F	3.6	2.2	0.3
Khaila Prather*	RSr.	F	1.2	2.5	0.0

<sup>\*</sup> Redshirted last year (numbers are from the 2016-17 season)

KEY LOSSES (5.0+ PPG)	POS	PPG	RPG	APG
Shaneese Bailey (graduation)	G/F	7.4	3.5	1.0
Erykah Davenport (graduation)	F/C	12.5	8.6	1.0
Keyanna Harris (graduation)	F	6.9	4.5	2.5

RETURNING NUMBERS	AVG/NUM	PCT
Points	40.7	.572
Rebounds (includes team rebounds)	20.4	.518
Assists	8.2	.592
Blocks	1.5	.445
Steals	4.7	.484
Starts	94 of 160	.588

NEWCOMERS	POS	HT	CL	
Destiny Harden (redshirting)	F	6-0	So.	
Jamir Huston	F	6-0	Fr.	
Beatrice Momoremier^	F	6-4	RJr.	

<sup>^</sup> Redshirted last season after transferring

#### COMMUNICATIONS

Associate Director / Communications (WBB) Alex Schwartz					
Cell: 609-802-3674	Email: alex	schwartz@miami.edu			
Sr. Associate AD / Communication	Sr. Associate AD / Communications & Digital Strategy Carter Toole				
Cell: 615-598-8540	Email: ca	rter.toole@miami.edu			
Assistant AD / Communications & Content Andy Fledderjohann					
Cell: 434-906-0075	Email: afledd	erjohann@miami.edu			
Director / Communications Camron Gho					
Cell: 786-877-7329	Email:	c.ghorbi@miami.edu			
Associate Director / Communica	itions	David Villavicencio			
Cell: 786-999-3739	Ema	il: davidv@miami.edu			
Assistant Director / Communica	tions	Kevin Ivany			
Cell: 305-389-6612	Er	nail: ksi9@miami.edu			
Assistant Director / Communications Ashleigh Young					
Cell: 786-423-1320	Email: ashleig	gh.young@miami.edu			

#### SOCIAL MEDIA ACCOUNTS

Official Women's Basketball	Twitter: @CanesWBB
	Facebook: /CanesWBB
	Instagram: @CanesWBB
Official Athletics	Twitter: @MiamiHurricanes
	Facebook: /MiamiHurricanes
	Instagram: @MiamiHurricanes
Katie Meier	Twitter: @CoachKatieMeier
Blake James	Twitter: @CanesAllAccess
Sebastian the Ibis	Twitter: @UM_Sebastian
	Instagram: @UM_Sebastian



### ATHLETICS COMM., CREATIVE & MARKETING

#### SENIOR STAFF

#### JASON LAYTON

DEPUTY AD / CFO

Alma Mater: St. Leo, 1999	Twitter: @laytonjason
Office: 305-284-3231	Cell: 786-570-2637
E-mail: ilavton@miami.edu	

#### **BRENT CRANK**

SENIOR ASSOCIATE AD / SALES & MARKETING

Alma Mater: Wisconsin-Eau Claire, 2005 Twitter: @brentcrank
Office: 305-284-8153 E-mail: b.crank@miami.edu

#### **CARTER TOOLE**

SENIOR ASSOCIATE AD / COMM. & DIGITAL STRATEGY

Alma Mater: North Carolina, 1995 Twitter: @CanesCarter
Office: 305-284-3245 Cell: 615-598-8540
E-mail: carter.toole@miami.edu

#### **COMMUNICATIONS STAFF**

#### **ANDY FLEDDERJOHANN**

**ASSISTANT AD / COMMUNICATIONS & CONTENT** 

#### MEN'S BASKETBALL

Alma Mater: Ohio State, 2002 Twitter: @afledder
Office: 305-284-3241 Cell: 434-906-0075
E-mail: afledderjohann@miami.edu

#### **CAMRON GHORBI**

DIRECTOR / COMMUNICATIONS

FOOTBALL<sup>1</sup>, SWIMMING & DIVING

Alma Mater: Miami, 2011 Twitter: @CamronGhorbi
Office: 305-284-3230 Cell: 786-877-7329
E-mail: c.ghorbi@miami.edu

#### **ALEX SCHWARTZ**

ASSOCIATE DIRECTOR / COMMUNICATIONS

WOMEN'S BASKETBALL, WOMEN'S TENNIS

Alma Mater: Miami, 2013 Twitter: @AlexJSchwartz
Office: 305-284-3249 Cell: 609-802-3674
E-mail: alexschwartz@miami.edu

#### **DAVID VILLAVICENCIO**

ASSOCIATE DIRECTOR / COMMUNICATIONS

BASEBALL, ROWING, FOOTBALL<sup>2</sup>

Alma Mater: Miami, 2009 Twitter: @dvillavicencio6
Office: 305-284-3244 Cell: 786-999-3739
E-mail: davidy@miami.edu

#### **KEVIN IVANY**

ASSISTANT DIRECTOR / COMMUNICATIONS

GOLF, SOCCER, MEN'S TENNIS

Alma Mater: Ithaca, 2016 Office: 305-284-2972 Cell: 305-389-6612 E-mail: ksi9@miami.edu

#### **ASHLEIGH YOUNG**

ASSISTANT DIRECTOR / COMMUNICATIONS

CROSS COUNTRY, TRACK & FIELD, VOLLEYBALL

Alma Mater: Oklahoma State, 2016 Twitter: @ashleighyoungg E-mail: ashleigh.young@miami.edu Cell: 786-423-1320

#### **CREATIVE SERVICES STAFF**

#### **WILLIAM PROBUS**

ASSISTANT AD / CREATIVE SERVICES

Alma Mater: Georgia Southern, 2009 Twitter: @WilliamProbus Office: 305-284-3248 E-mail: w.probus@miami.edu

#### **TIM BROGDON**

DIRECTOR / DIGITAL STRATEGY

Alma Mater: Colorado State, 2012 Twitter: @timdanbrog
Office: 305-284-1736 E-mail: tbrogdon@miami.edu

#### **AUSTIN SAPIN**

ASSISTANT DIRECTOR / DIGITAL STRATEGY

Alma Mater: Miami, 2017 Twitter: @AustinSapin E-mail: a.sapin@umiami.edu

#### **RENEE RHOADS**

ASSISTANT / DIGITAL MEDIA
Alma Mater: Florida, 2018 Twitter: @reneenrhoads
E-mail: rnr47@miami.edu

#### **KYLE STOPPERAN**

GRAPHIC DESIGNER

Alma Mater: Colorado State, 2001 Twitter: @KyleStopperan E-mail: kstopperan@miami.edu

#### **ROBERT JUDIN**

GRAPHIC DESIGNER

Alma Mater: Florida, 2015 Twitter: @RobertJudin E-mail: rpj27@miami.edu

#### SCOTT HORVITZ

ATHLETICS VIDEO PRODUCER

Alma Mater: Indiana, 2016 Twitter: @scottch\_tape
Office: 305-284-9816 E-mail: scott.horvitz@miami.edu

#### JIMMIE NELSON

VIDEO PRODUCTION SPECIALIST

Alma Mater: USF, 2013 Twitter: @KingNelsonIV
Office: 305-284-9816 E-mail: jnelson4@miami.edu

#### MARKETING & PRODUCTION SERVICES STAFF

#### **CONRAD BRADBURN**

ASSISTANT AD / MARKETING & EVENT EXPERIENCE

Alma Mater: Florida State, 2003

Office: 305-284-2678 E-mail: cbradburn@miami.edu

#### **JASON FRANKO**

ASSOCIATE DIRECTOR / MARKETING & SALES
Alma Mater: Villanova, 2007 Twitter: @Jaso

Alma Mater: Villanova, 2007 Twitter: @JasonFrankoUM
Office: 305-284-9484 E-mail: j.franko@miami.edu

#### **ALEJANDRO RENGIFO**

ASSOCIATE DIRECTOR / MARKETING
Alma Mater: Miami, 2012

Alma Mater: Miami, 2012 Twitter: @a\_rengifo1
Office: 305-284-3242 E-mail: a.rengifo@miami.edu

#### DANIELLE WHITE

ASSOCIATE DIRECTOR / MARKETING

Alma Mater: UCF, 2014 Twitter:@danielle\_whitee
Office: 305-284-3382 E-mail: dnwhite@miami.edu

#### MARY KATE RAMKER

ASSISTANT / MARKETING

Alma Mater: Purdue, 2018 Twitter: @mkramker
Office: 305-284-6008 E-mail: mxr2034@miami.edu

#### **DREW THOMAS**

DIRECTOR / PRODUCTION SERVICES

Alma Mater: Marquette, 2007

Office: 305-284-3087 E-mail: d.thomas4@miami.edu

#### **ANTHONY LESTOCHI**

MANAGER / PRODUCTION SERVICES

Alma Mater: Penn State, 2015 Twitter: @ALestochi
Office: 305-284-9822 E-mail: axl936@miami.edu

#### **BRAD CANFIELD**

VIDEO PRODUCER Alma Mater: Miami, 2017

Office: 305-284-9232 E-mail: bxc431@miami.edu

#### **MEDIA POLICIES**

#### **COVERING THE HURRICANES**

Interview requests for women's basketball student-athletes and coaches must be submitted to associate director of athletics communications Alex Schwartz (alexschwartz@ miami.edu) in all instances. Schwartz and the Miami communications staff will make every effort to schedule a time to accommodate those requests, based on time constraints and academic/meeting obligations.

#### LIVE BROADCASTS

It is not permissible for any non-rights holder to broadcast over the air, stream over the internet (audio or video), or transmit in any other way, any live event without the consent of the University of Miami athletics department. Live events include varsity contests, press conferences (including but not limited to weekly scheduled and postgame press conferences) and any other group media availability. Exceptions may be made for any major news-breaking event. Failure to follow this policy will result in having credentials revoked.

#### ARCHIVING OF EVENT AUDIO/VIDEO

It is not permissible for any non-rights holder to post, place, broadcast, or make available in any other way, audio or video event content that exceeds three (3) minutes in length. Events are defined as varsity contests, press conferences and any other group media availability. Archiving may not begin until the conclusion of the entire event. It is not permissible to reuse or post any video produced and/or owned by the University of Miami athletics department without the consent of the university.

#### **PHOTOGRAPHY**

Miami follows NCAA and ACC rules regarding media representatives photographing games. Only properly credentialed photographers will be allowed in the designated photo areas of the Watsco Center as specified by the NCAA and ACC.

NO photographers will be permitted to shoot

from the sidelines. All photographers must remain in the Watsco Center's designated photo areas along the baselines. Photo credentials are subject to revocation by the Miami athletics communications office at any time.

#### MEDIA CREDENTIALS

Requests for working media and photo credentials should be submitted to Alex Schwartz at alexschwartz@miami.edu by sports editors or sports directors of accredited media outlets. Requests should be made as early as possible and should be limited to working media only. Requests made within two days of the game may not be considered.

#### **UNAUTHORIZED CREDENTIAL USE**

Credentials will be issued to working media only. Media credentials are not transferable and use by anyone other than members of the working media is unauthorized. Media credentials used in an unauthorized manner will be revoked immediately. News organizations allowing unauthorized individuals to use credentials will have their credentials revoked for the remainder of the year.

#### **OUESTIONS?**

Please contact Alex Schwartz via email at alexschwartz@miami.edu or by phone at 305-284-3249 (office) or 609-802-3674 (cell) with any questions about the University of Miami women's basketball team.



#### **FACILITIES**



#### Watsco Center

The Watsco Center is the 200,000-square foot, 7,972-seat arena that is home to the University of Miami men's and women's basketball teams. The Hurricanes played their first game in the arena Jan. 15, 2003 against Boston College. Since then, Miami has defeated three top-five teams in the building and hosted postseason games in both the NCAA Tournament and the WNIT. The arena was called the BankUnited Center until October 2016.

Watsco, Inc., based in Miami, is traded on the New York Stock Exchange and is the largest distributor of air conditioning, heating and refrigeration products with annual sales of more than \$4 billion, 5,000 employees and 563 locations throughout North America. Watsco has provided funding to the University since the 1990s through its "Watsco's Kids" program, providing children in the community free access to performance arts, sports and other events at the University.

Since its opening, the Watsco Center has hosted a number of memorable events and sold-out shows, including Green Day, Coldplay, John Mayer, Drake, The Fray and Barry Manilow, as well as being the setting for televised events and award shows such as the 2004 Presidential Debates, Unplugged featuring Ricky Martin and Thalia, Premio Lo Nuestro, Premios Juventud, Billboard's Latin Music Awards and, most recently, The X Factor. The venue has also welcomed world-renowned figures and politicians, including His Holiness the Dalai Lama, former President Bill Clinton, current President Barack Obama, former Secretary of State Hillary Clinton and Senator John McCain.



#### Fieldhouse

The 29,000-square foot on-campus practice facility that is conveniently located adjacent to the Watsco Center opened in March of 2009. The facility houses a pair of full-sized basketball courts with 14 baskets, as well as a multi-purpose room to host a variety of events. Miami basketball players have access to the secure facility 24 hours per day, allowing the Hurricanes court time at any time all year.

The Hurricanes use the facility for both conditioning and practice sessions, as well as for individual workouts and pick-up games. The Fieldhouse was also honored for its sustainability components, earning the LEED Gold designation, established by the U.S. Green Building Council & verified by the Green Building Certification Institute.

#### **UNIVERSITY ADMINISTRATION**



DR. JULIO FRENK

UNIVERSITY PRESIDENT UNIVERSIDAD NACIONAL AUTÓNOMA DE MÉXICO, 1979

Dr. Julio Frenk, a noted leader in global public health and a renowned scholar and academic, was named the sixth president of the University of Miami in April 2015. He assumed his leadership post on August 16, 2015.

Prior to joining the University of Miami, Dr. Frenk was Dean of the Faculty at the Harvard T.H. Chan School of Public Health since January 2009. While at Harvard, he was also the T & G Angelopoulos Professor of Public Health and International Development, a joint appointment with the Harvard Kennedy School of Government.

Dr. Frenk served as the Minister of Health of Mexico from 2000 to 2006. He pursued an ambitious agenda to reform the nation's health system and introduced a program of comprehensive universal health insurance, known as Seguro Popular, which expanded access to health care for tens of millions of uninsured Mexicans.

Dr. Frenk was the founding director-general of the National Institute of Public Health in Mexico, one of the leading institutions of health education and research in the developing world. In 1998 Dr. Frenk joined the World Health Organization (WHO) as executive director in charge of Evidence and Information for Policy, WHO's first-ever unit explicitly charged with developing a scientific foundation for health policy to achieve better outcomes.

He also served as a senior fellow in the global health program of the Bill & Melinda Gates Foundation and as president of the Carso Health Institute in Mexico City. He is the founding chair of the board of the Institute for Health Metrics and Evaluation at the University of Washington. He also co-chaired the Commission on the Education of Health Professionals for the 21st Century, which published its influential report in the leading journal The Lancet in 2010, triggering a large number of follow-up initiatives throughout the world.

Dr. Frenk holds a medical degree from the National Autonomous University of Mexico, as well as a master of public health and a joint doctorate in Medical Care Organization and in Sociology from the University of Michigan, Ann Arbor. He has been awarded honorary doctorates from several institutions of higher learning. In September of 2008, Dr. Frenk received the Clinton Global Citizen Award for changing "the way practitioners and policy makers across the world think about health."

He is a member of the U.S. Institute of Medicine, American Academy of Arts and Sciences, and National Academy of Medicine of Mexico.

In addition to his scholarly works, which include more than 140 articles in academic journals, as well as many books and book chapters, he has written two best-selling novels for youngsters explaining the functions of the human body.



**DR. MARVIN DAWKINS** 

FACULTY REPRESENTATIVE EDWARD WATERS COLLEGE, 1970

Dr. Marvin Dawkins, a distinguished professor in the Department of Sociology at the University of Miami, is in his fifth year as the Faculty Athletics Representative. He was named to the post in April 2012, replacing Clyde McCoy after his 17 years of service in that role.

In his FAR post, Dawkins is responsible for ensuring the academic integrity of students participating in University athletic programs and helping to oversee institutional control of the Department of Athletics. The Faculty Athletics Representative serves as a liaison between the University and the athletic department. This individual is the University's voting delegate to the ACC and represents UM with the NCAA and ACC.

Dawkins received his doctorate from Florida State and completed his postdoctoral research fellowships at Howard University and The Johns Hopkins University. He previously served on the faculties of the University of Maryland, Old Dominion University and the University of Wisconsin-Parkside.

His research focuses on issues of race and social equity in such areas as education, career aspirations and mobility, substance abuse prevention, and sports. He has published widely in these areas, including his most recent article titled "Race and Pathways to Power in the National Football League" (with Jomills H. Braddock and Erica Smith), which appears in American Behavioral Scientist (2012). His research on golf includes book chapters, scholarly articles, on the book African American Golfers During the Jim Crow Era (Praeger 2000), coauthored with Graham C. Kinloch. Dawkins was recently appointed to the United States Golf Association Museum Committee and is currently completing a study on the media treatment of black golfers from the Jim Crow era to the present.





**BLAKE JAMES** 

DIRECTOR OF ATHLETICS MINNESOTA STATE-MANKATO. 1992

Since taking over as the University of Miami's Director of Athletics in 2013, Blake James has transformed Miami Athletics, spearheading improvement in all aspects of the department, including postseason appearances, studentablete support, facility upgrades, ticket sales and academic achievement.

Miami's recent success has garnered James and UM national recognition. In March 2017, James was selected as one of four Division I recipients of the 2016-17 Under Armour Athletic Director of the Year award, an honor given by the National Association of Collegiate Directors of Athletics (NACDA). In June 2017, James began a two-year term as Chair of the NCAA Division I Council, the group responsible for the day-to-day decision-making for all of Division I.

James has placed a strong emphasis on academics during his four-plus years at Miami. In the most recent Graduation Success Rate figures released by the NCAA, Miami student-athletes posted a GSR mark of 90%. Ten Hurricane teams posted perfect 2015-16 scores on the latest Academic Progress Report (APR). In addition, Miami's football program received the 2016 AFCA Academic Achievement Award. In 2016, Hurricane student-athletes also ranked among the nation's best in time committed towards community service.

In the department's continuing efforts to better support student-athletes and coaches, the Hurricane Club — the fundraising arm of Miami Athletics — completed a record-setting year in 2016-17. The Hurricane Club raised \$49 million, an all-time record and an increase of more than 80 percent from the previous record of \$26.5 million, set in 2010-11. The Hurricane Club's membership of more than 11,000 members represents an over 100-percent jump from its membership of 5,140 in 2010.

Prior to the 2016 football season, James led the university's football coaching search which resulted in the hiring of Hurricane alum Mark Richt as the football program's new head coach. Richt paid immediate dividends in 2016 as the Hurricanes posted a 9-4 record, won their first bowl game in 10 years and finished ranked #20 in the final Associated Press poll, their first season-ending ranking since 2009.

During the 2015-16 academic year, Miami was the only school in NCAA Division I to have its football team play in a bowl game, its men's and women's basketball teams advance to the NCAA Tournament and its baseball team advance to the College World Series. Overall, Miami had 10 sports programs advance to postseason competition to secure its highest finish in the Learfield Directors' Cup standings in 13 years, an indication of broad-based athletic department success.

During James' tenure, Miami has completed several facility enhancements, including the opening of the Schwartz Center for Athletic Excellence; the completion of the student-athlete training table, fueling station and dining hall; new artificial and natural playing surfaces and lights on the Greentree Practice Fields' and a center-hung scoreboard inside the Watsco Center.

James has also led multiple, multi-million dollar capital

renovation projects, including renovations of the Hecht Center and the men's and women's basketball offices. Over the past year, Miami Athletics has secured six leadership gifts of seven figures-or-more, including the largest donation in department history – a \$14 million gift from the Soffer Family, which will serve as the lead gift for the Hurricanes' \$34 million Carol Soffer Football Indoor Practice Facility, which broke ground this year.

Ticket sales are also at an all-time high. In 2016, Miami sold a school-record 42,000 football season tickets and ranked first among Power 5 programs in attendance percentage increase (23 percent) over 2015 attendance. The Hurricanes have also sold out their men's basketball season tickets in back-to-back seasons for the first time ever.

In addition, Miami has transformed its broadcast, communications and marketing departments into one of the nation's leaders in digital media and video production. In 2016, Miami aired more live events on ESPN3 than any other ACC institution. James was also instrumental in helping Miami strike one of the largest apparel deals in the country with adidas.

Prior to being named AD, James served Miami Athletics in the roles of Interim AD and Senior Associate AD for Development and Ticket Operations, where he oversaw the day-to-day operations of development, ticket sales and ticket operations. He also was a member of the Hurricanes' senior staff and provided sport supervision.

James came to UM after spending seven years at the University of Maine, where he first served as Senior Associate Athletic Director before serving as Director of Athletics from 2005 to 2010. During his tenure at Maine, athletics experienced tremendous success, including three trips to the Frozen Four for the men's ice hockey program and NCAA playoff berths for football, baseball (two), women's basketball and softball. James implemented a comprehensive \$17 million facility improvement plan at Maine, which included an indoor practice facility and numerous other facility upgrades and renovations. Academically, the program flourished, earning the conference academic cup twice and student-athletes maintaining a 3.0 GPA or above.

Prior to his stint at Maine, James worked in athletic development at Providence College, where he established the "Friars Forever" campaign and the Friar Athletic Fund.

James is no stranger to South Florida, beginning his athletic career with the University of Miami, working in ticket sales, corporate sales and athletic development. In 1995, he was hired as Miami's Director of Ticket Sales, serving in that capacity until 1997, when he was named an athletic development officer at the University of Nebraska. He returned to Miami in 1998 as the Director of Major Gifts and Corporate Sales and was promoted to the Director of Athletic Development at Miami in 2000 before moving on to Providence in 2002.

James graduated from Minnesota State University - Mankato with a Bachelor's degree in Marketing in 1992 and later received his Master's degree in Sports Administration from St. Thomas University in 1994. He and his wife, Kelly, have two children: daughter, Haley, and son, Ryan.



JENNIFER STRAWLEY

DEPUTY AD COO / SWA PENNSYLVANIA, 1998

Jennifer Strawley joined the University of Miami on June 18, 2012 and currently serves as Deputy Director of Athletics and Chief Operating Officer. She also serves as the departments Senior Woman Administrator.

Serving as the second-in-command, Strawley provides strategic direction for the department and assists the Director of Athletics with the day-to-day operations. She is the sport administrator for football, women's basketball and women's tennis. Strawley leads the department's strategic planning initiatives, policy development and implementation, coordination of department and coaches meetings and gender equity and inclusion initiatives. She oversees the areas of human resources, sports medicine, academic services, equipment / Adidas, video services and student-athlete development, as well as serves as a liaison to various campus groups, the ACC and the NCAA.

Strawley played a key role in the hiring of head football coach Mark Richt, serving on the selection committee. In addition, she was instrumental in the development of Miami's annual Celebration of Women's Athletics recognizing the achievements of Miami's female student-athletes while raising money to support women's athletics.

Actively engaged in intercollegiate athletics nationally, Strawley has served on various committees within the NCAA and the ACC. She currently serves on the ACC Television Committee, the ACC Women's Basketball foresight committee, the ACC Equity Committee, the ACC Infractions and Sportsmanship Review Committee, the ACC Football Schedulers Group, and the NCAA Division I Women's Basketball Oversight Committee. She also serves on the board of directors for Women's Leaders in College Sports and the Women's Basketball Coaches Association.

Prior to UM, Strawley concluded her second tour with the NCAA as the Director of Academic and Membership Affairs. In this role, Strawley was instrumental in providing leadership in the areas of academic governance and development of academic policy. Strawley served on the senior management team and was involved in a variety of other internal operations.

Strawley rejoined the NCAA after serving as the Associate Athletics Director for Intercollegiate Sport Programs and Senior Woman Administrator at Columbia University from 2007-10. While at Columbia, she oversaw numerous varsity sport programs including football and was the athletics program liaison for gender equity and diversity initiatives. Strawley was a member of the department's Executive Management Team.

Prior to her tenure at Columbia, Strawley was the Director of Membership Services and Student-Athlete Reinstatement at the NCAA. In this role, she provided oversight of the student-athlete reinstatement process and was instrumental in the implementation of the student first philosophy. Strawley served as a liaison to numerous NCAA committees and task forces, including the NCAA Divisions I, II and III Student-Athlete Reinstatement Committees and the NCAA Olympic Sports Liaison Committee

Strawley first joined the NCAA in 1998 as an enforcement services intern. She is a 1998 graduate of the University of Pennsylvania where she earned her Bachelor of Arts degree in history. During her time at Pennsylvania, she was a two-year captain for the Quakers' softball team. Strawley was inducted into the William Tennent High School Hall of Fame in of 2014.



#### **JASON LAYTON**

CFO ST. LEO. 1999

Jason Layton serves as the University of Miami Deputy Director of Athletics and Chief Financial Officer, a position he took over in August 2017. He initially joined Miami in December 2014 as the Senior Associate Athletics Director for Communications and Sales.

In his current position, Layton is responsible for managing the department's business office, marketing, digital strategies, communications, ticket sales, ticket operations, client experience, video production and broadcast departments.

Additionally, Layton has oversight of all departmental licensing matters, Hurricane Sports Properties, serves as the department ACC Network liaison and is the sport administrator for men's basketball.

Since his arrival, Miami has seen exceptional growth in ticket sales and video production services in both content and broadcast with ESPN and the newly formed ACC Network.

Under his watch, Miami has seen an increased level of season ticket sales in football and men's basketball. Under Layton's guidance, Miami saw an unprecedented growth in football attendance during the 2016 season, as the Hurricanes totaled 42,000 season ticket holders and averaged 58,572 fans per game – the 27th-highest total in the nation and leader among all Power Five schools in percentage increase on a year-to-year basis (23 percent).

In addition, Miami sold out its entire 2015-16 and 2016-17 men's basketball season ticket allotment, marking the first time in Hurricane Athletics history that a team has sold out its entire season ticket allotment in back-to-back seasons.

Layton also serves as the primary contact for ESPN with the recent launch of the ACC Network, first in digital format in August 2016 and building to the linear network in fall of 2019. Since 2015, Miami has produced over 200 live events on ESPN3/ACC Network Extra – a figure that ranks near the top of all ACC schools.

Layton, a Florida native, arrived in Miami after spending the 2013 and 2014 seasons at Colorado State University where he served as the department's Senior Associate Athletics Director for Sales and Marketing. During his time in Fort Collins, Colo., Layton's ticket sales plans drove double-digit increases in football, volleyball, men's basketball and women's basketball revenue and tickets sold.

Before his arrival at Colorado State, Layton spent 13 years with the Tampa Bay Buccaneers. In his 13 years with the club, he handled a variety of responsibilities from sales, marketing, ticketing and luxury suite operations to advertising, accounting, finance and purchasing. Layton began his career with the Buccaneers as a customer service representative in 1999 before elevating to the role of Senior Director of Business Administration in 2011. Layton received his bachelor's and master's degrees from Saint Leo University in Saint Leo, Fla.





**DAVID WYMAN** 

SR. ASSOCIATE AD ACADEMIC SERVICES FLORIDA A&M, 1984

"When you do the right things, the right things happen." David Wyman has empowered over 2,000 studentathletes with his signature creed. Now in his 23rd year, Wyman has advised and mentored a diverse population of student-athletes to become skilled professionals in many different careers.

Wyman is the Senior Associate Athletic Director for Academic Services at the University of Miami, a position he was promoted to in August 2017. Wyman is also the sport administrator for Miami's volleyball program.

He began his own career as an intern, and was quickly promoted to the full-time staff after working just two months in the academic services division. Wyman became the assistant director two years later, supervising the tutorial program and advising both the football and men's basketball teams. He was then promoted to associate director, taking on the responsibility of coordinating the NCAA eligibility certification for all 400 student-athletes.

Since 2004, Wyman has managed the Division of Athletic Academic Services, currently leading a staff of eight full-time professionals. Under his leadership, the department and sport programs have gained national recognition and honors for continued growth in both academic progress rates (APR) and graduation success.

A 2016 inductee to the Iron Arrow Society, Wyman has helped guide the football team to a pair AFCA Academic Achievement Awards for graduating 100 percent of student-athletes in the freshman classes of 2002 and 2009.

Wyman is a 1994 graduate of Florida A&M with a bachelor's degree in accounting. He earned a master's degree in sports administration from St. Thomas University in 1995. Born in Staten Island, N.Y., he is married to Jewyll, and the couple has three daughters: Rebecca, Dominique and Sarah. Wyman has been a Big Brother in the Miami-Dade Big Brother/Big Sister Organization and is also a member of Omicron Delta Kappa, The National Leadership Honor Society and the National Association of Academic Advisors for Athletics.



#### **JOSH BOONE**

SR. ASSOCIATE AD BUSINESS OPERATIONS ELON. 1995

After a pair of promotions, Joshua Boone now serves as the Senior Associate Athletic Director for Business Operations at the University of Miami. Boone was hired in July 2012 as the Assistant AD for Business Operations, was elevated to Associate AD in March 2014 and took on his new title in August 2017.

In addition to his role within the business office, Boone is also the sport administrator for Miami's swimming and diving programs.

Boone, who spent the previous nine years working for the University of North Carolina, was promoted to associate director of business operations with the Tar Heels in November 2011. In his time in Chapel Hill, Boone supervised the day-to-day operations of a \$72 million operating budget, served as the department liaison with accounting, development, disbursement, facility services and outside travel vendors, and also assisted in the athletic department's annual budget preparations. He began his time in the Tar Heels' Business Office as an accounting technician in December 2002.

Prior to working at UNC, Boone worked for the North Carolina High School Athletic Association from September 1999 to 2002. While at the NCHSAA, Boone designed, edited and published various publications, developed and maintained the organization's official website, and coordinated statewide media relations.

Boone received his bachelor's degree athletic training from Elon University in 1995 before earning his master's degree in athletic administration from East Carolina (1998) and his M.B.A from Elon in 2004. He has been an active member with the College Athletic Business Management Association since 2009, serving on the membership, publicity and program committees.

He currently lives in Coral Gables, Fla., with his wife, Emily, who is the assistant AD of annual giving for the Hurricane Club. The couple has two children, Mackenzie and Noah



#### **CARTER TOOLE**

#### SR. ASSOCIATE AD COMMUNICATIONS & DIGITAL STRATEGY NORTH CAROLINA, 1995

Carter Toole serves as the Senior Associate Athletic Director for Communications and Digital Strategy at the University of Miami. He joined the Hurricanes as an associate AD in November 2016 and was promoted to his current role in August 2017.

Toole oversees the communications, digital departments and video departments, as well as assists with publicity for the football program and head football coach Mark Richt.

Toole previously co-owned a Nashville-based marketing agency, Wheelhouse Marketing Advisors, which was acquired by a local technology firm (Atiba) at the end of 2015. Before launching Wheelhouse he served as Vice President, Digital, at another Nashville firm, January & Associates.

Prior to entering the agency business, Toole worked in the National Football League for nine seasons with four teams. After public relations stints with the Green Bay Packers, Tennessee Titans and Tampa Bay Buccaneers, he joined the Houston Texans as the club's first director of internet services & publications.

He was part of the Texans' communications staff that won the Pete Rozelle Award in 2004 as voted on by the Pro Football Writers Association of America. Toole has also worked eight Super Bowls as a member of the NFL's media relations staff.

Toole started his sports communications career in the media relations offices at Arizona State University and the University of North Carolina at Chapel Hill, where he earned his bachelor's degree.

A native of Alexandria, Va., Toole and his wife, Barbara, have two daughters.



**CRAIG ANDERSON** 

SR. ASSOCIATE AD COMPLIANCE
PITTSBURGH, 2005

Craig Anderson arrived at the University of Miami in March 2013 and was elevated to the role of Senior Associate Athletic Director for Compliance and appointed to the department's executive senior staff in July 2015.

Anderson is responsible for managing all aspects of the University's compliance program, including educating coaches, student-athletes, boosters, athletic department staff and other University officials about NCAA and Atlantic Coast Conference rules and regulations.

Anderson is also responsible for overseeing all compliance processes and procedures dealing with the University's

monitoring of recruiting, eligibility, financial and certification.

Anderson is a member of the National Association of Athletics Compliance Coordinators (NAAC) and is the sport administrator for the Miami baseball program.

Prior to his position at the University of Miami he held positions in Compliance at NC State, University of Virginia, UNLV and Marshall University.

Anderson graduated from the University of Pittsburgh in 2005 with a bachelor's degree in political science and a year later, he graduated from Marshall University with a master's degree in athletic administration.



**JESSE MARKS** 

SR. ASSOCIATE AD DEVELOPMENT MIAMI, 2005, 2008

Jesse Marks was promoted to Senior Associate Athletic Director for Development in August 2016. He was previously promoted to associate AD for development in November 2012 following two years as assistant athletics director for major qifts.

Under the guidance of Director of Athletics Blake James, Marks is responsible for all development operations for the department of athletics, including campaign oversight, major giving, annual fund, donor stewardship, event hospitality and coordination with central advancement efforts. Marks is also the sport administrator for Miami's men's tennis program.

Since Marks' arrival in 2010, the Hurricane Club has seen significant growth in major giving and annual giving participation. Following the department's restructure in 2010, the Hurricane Club's development results have increased significantly across the board. Major Giving is up more than 70 percent since 2010, increasing from \$14 million in 2010 to \$26.6 million in 2011 and to an all-time high of \$49 million in 2016-17.

Annual giving has also seen unprecedented growth through extensive marketing, philanthropic re-branding and digital strategy. Since 2010, annual Hurricane Club Membership has increased by more than 100 percent to an all-time record of 11,500 active members and over \$14 million raised for student-athlete excellence. The Hurricane Club is consistently recognized nationwide for their use of cutting edge technology and unique campaigns to drive annual support.

Marks has been a part of two major capital campaigns at the University of Miami: The Momentum Campaign, (2000-2008) which raised over \$1 billion for the University, and Momentum2. Under Marks' leadership, athletics exceeded its goal of \$68 million and raised more than \$85 million dollars towards the Momentum campaign and raised over \$118 million towards the university wide \$1.6 billion Momentum2 Campaign.

Prior to his return to UM Athletics, Marks served as assistant director of development at Wake Forest University, where he managed relationships for over 150 athletic donors

# U

#### ATHLETICS ADMINISTRATION

in the southeast, including South Carolina, Georgia, North Carolina and Florida. Prior to Wake Forest, Marks was as assistant athletics director for development at Florida International University, where he managed all fundraising operations related to the opening of their new football stadium in 2008.

Marks is an active member of the National Association of Athletic Development Directors (NAADD) and is an adjunct professor in the School of Education Sports Administration Program teaching Sport Promotions and Sales.

A two-time Miami graduate, Marks earned his bachelor's degree in 2005 and his master's degree in 2008.



**TIM WISE** 

#### SR. ASSOCIATE AD FACILITIES & EVENT OPERATIONS SOUTH CAROLINA, 1996

Tim Wise is in his seventh year as the Senior Associate Athletic Director for Facilities and Event Operations at the University of Miami. Wise joined the UM staff in June 2012.

Wise has oversight of numerous areas within the department: facilities and maintenance services, capital projects/construction, facilities master planning, event management and guest services, camps/clinics, risk management, information technology, strength & conditioning and nutrition. He is also the liaison to the Watsco Center and Hard Rock Stadium, as well as serves as the sport administrator for Miami's soccer and rowing teams.

Wise, who has more than 20 years of experience in college athletics as an event manager, facilities director and administrator, was hired by the University of Wisconsin Athletic Department as assistant athletic director for events and facilities in August, 2008. In January 2012, he was named infarim associate athletic director and elevated to the senior management team with additional oversight of the University Ridge Golf Course and \$125 million in capital projects.

Wise also had supervisory oversight of the UW Athletics event management, facilities, food and beverage and guest services units and oversaw an annual budget of approximately \$15 million. He also served in a lead role in administrative coordination of UW Athletics concerts, summer camps and event parking.

Wise served as the director of facility maintenance at the University of Connecticut from August 2005 to August 2008. He oversaw daily operations of athletic facilities, projects and event operations as the assistant athletics director for facilities and operations at Eastern Michigan University from November 2003 to June 2005.

Wise was hired as the athletics event manager at the University of Denver in August 2000 and promoted to the director of athletics events in August 2001 and served in that role until October 2003. Prior to his time at Denver, Wise was the event services manager at The Ohio State University's Schottenstein Center.



#### LUIS FEIGENBAUM

SR. ASSOCIATE AD PERFORMANCE, HEALTH & WELLNESS MIAMI, 1998, 2000

Luis Feigenbaum was named Senior Associate Athletics Director for Performance, Health and Wellness in August 2018. He was promoted after serving as the UHealth Chief of Sports Physical Therapy. He is also the program director for the University of Miami Sports Physical Therapy Residency and a clinical assistant professor in the Department of Physical Therapy at the Miller School of Medicine.

Luis is a Board Certified Sports Clinical Specialist (2008) through the American Board of Physical Therapy Specialties, Certified and Licensed Athletic Trainer (2003) by National Athletic Trainers Association, and a Certified Strength and Conditioning Specialist (2000) by the National Strength and Conditioning Association, a Certified Blood Flow Restriction Therapy (2016) provider, and has completed a FIFA Diploma in Sports Medicine (2017).

He is a two-time graduate of the University of Miami, in 1998 earning his B.S. in Health Science and 2000 with a master's degree in Physical Therapy. He earned his Doctor of Physical Therapy in 2011 from Temple University.

A native of Miami, Feigenbaum and his wife, Jessica, also a two-time alumna of the University of Miami, have two daughters, Siena and Presley.



**BRENT CRANK** 

SR. ASSOCIATE AD
SALES & MARKETING
WISCONSIN-EAU CLAIRE, 2005

Brent Crank was promoted to Senior Associate Athletic Director for Ticket Sales and Marketing at the University of Miami in August 2017. He previously served as the associate AD for ticket sales and operations for three years after initially being hired as the assistant AD for ticket operations in July 2012.

Along with his duties in ticket sales and marketing, Crank is also the sport administrator for the Hurricanes' golf team.

Prior to Miami, Crank spent the previous year as director of ticketing at University of Alabama, and possesses extensive experience across the college athletics landscape.

While a member of the Alabama administrative staff, Crank managed the daily operations of the athletics tickets office, oversaw gameday operations of the home football and basketball schedules, and coordinated season ticket renewals for Alabama teams.

Prior to his time in Tuscaloosa, Ala., Crank spent three years as the assistant athletic director for ticket operations at Marquette University. While with the Golden Eagles,



Crank managed the entire ticket operation (consisting of season tickets, single games, mini-packs, student tickets and postseason tickets), implemented a variable pricing structure for men's basketball that resulted in \$5.3 million dollars in ticket revenue for the 2010-11 season, and helped increase overall ticket sales by 10 percent.

The University of Wisconsin – Eau Claire graduate (2005) has also worked in ticket operations for Tulane University and the University of Oregon. While at UW-Eau Claire, Crank majored in kinesiology and minored in business.



SHIRELLE JACKSON

#### SR. ASSOCIATE AD STUDENT-ATHLETE DEVELOPMENT BOWLING GREEN, 1994

Shirelle Jackson is the Senior Associate Athletic Director of Student-Athlete Development at the University of Miami. Jackson initially joined Miami as the director of student-athlete development in March 2014 and was promoted to assistant AD in July 2016.

Elevated to her current title in August 2017, Jackson also oversees the Hurricanes' track and field programs.

Prior to joining the athletics department, Jackson spent the previous five years in various capacities in the College of Arts and Sciences at UM. Her initial position was a new role intended to enhance the athletic department's efforts to develop programming that will enhance the total development of our student-athletes.

Prior to arriving at UM, Shirelle was the director of athletic academic support services from 2005-08 at FIU, where she oversaw the management and operation of the school's academic support program for its 400 student-athletes. She also coordinated the academic and personal advising, class registration, tutors, study hall and study skills workshops. During her tenure at FIU, she saw her full-time staff increase to six and the student-athlete graduation rate improved by 16 percent.

She was the assistant director for student-athlete services for 11 months at Bowling Green State University in Bowling Green, Ohio. Her first athletics position was as assistant AD for student development from August 2002-July 2004 at Eastern Connecticut State.

Jackson was a four-year letter winner for the women's track and field team at Bowling Green. She received her bachelor's degree from Bowling Green in 1994 and her master's degree in counseling from Central Connecticut State in 1998. She is currently a doctoral candidate in higher education leadership at Nova Southeastern in Davie.

She is married to Jason Jackson, who is the television host and courtside reporter for Miami HEAT telecasts on Sun Sports. The couple has two children – Justin and Jordan.



#### ROSTER BREAKDOWNS

#### NUMERICAL ROSTER

NO.	NAME	POS.	HT.	CL.	HOMETOWN / LAST SCHOOL
1	Laura Cornelius	G	5-8	RJr.	Groningen, Netherlands / Caland Lyceum
3	Endia Banks	G	5-9	So.	Duluth, Ga. / Duluth
5	Mykea Gray	G	5-4	So.	Upper Marlboro, Md. / National Christian Academy
12	Sarah Mortensen	G/F	6-1	Jr.	Copenhagen, Denmark / Long Island Lutheran (N.Y.)
13	Taylor Mason	G	5-9	So.	Decatur, Ga. / Norcross
15	Jamir Huston	F	6-0	Fr.	Cleveland, Ohio / John Hay
20	Kelsey Marshall	G	5-9	So.	Davie, Fla. / Miami Country Day School
21	Emese Hof	F/C	6-3	Sr.	Utrecht, Netherlands / Caland Lyceum
23	Rebecca Ripley	G/F	6-0	RFr.	Stratham, N.H. / New Hampton School
25	Khaila Prather	F	6-1	RSr.	Upper Marlboro, Md. / Riverdale Baptist
32	Beatrice Mompremier	F	6-4	RJr.	Miami, Fla. / Baylor / Miami Senior
33	Destiny Harden*	F	6-0	So.	Chicago, III. / Morgan Park / West Virginia

#### ALPHABETICAL ROSTER

NO.	NAME	POS.	HT.	CL.	HOMETOWN / LAST SCHOOL
3	Endia Banks	G	5-9	So.	Duluth, Ga. / Duluth
1	Laura Cornelius	G	5-8	RJr.	Groningen, Netherlands / Caland Lycecum
5	Mykea Gray	G	5-4	So.	Upper Marlboro, Md. / National Christian Academy
33	Destiny Harden*	F	6-0	So.	Chicago, III. / Morgan Park / West Virginia
21	Emese Hof	F/C	6-3	Sr.	Utrecht, Netherlands / Caland Lyceum
15	Jamir Huston	F	6-0	Fr.	Cleveland, Ohio / John Hay
20	Kelsey Marshall	G	5-9	So.	Davie, Fla. / Miami Country Day School
13	Taylor Mason	G	5-9	So.	Decatur, Ga. / Norcross
32	Beatrice Mompremier	F	6-4	RJr.	Miami, Fla. / Baylor / Miami Senior
12	Sarah Mortensen	G/F	6-1	Jr.	Copenhagen, Denmark / Long Island Lutheran (N.Y.)
25	Khaila Prather	F	6-1	RSr.	Upper Marlboro, Md. / Riverdale Baptist
23	Rebecca Ripley	G/F	6-0	RFr.	Stratham, N.H. / New Hampton School

<sup>\*</sup> Sitting out the 2018-19 season in accordance with NCAA transfer rules

#### **COACHES & STAFF**

Head Coach: Katie Meier (Duke '89 [B.A] & '90 [M.A.], 14th season)
Assistant Coach: Octavia Blue (Miami '98, seventh season)
Assistant Coach: Tia Jackson (Iowa '95, fourth season)

Assistant Coach: Fitzroy Anthony (Palm Beach Atlantic '08, fourth season)

Director of Basketball Operations / Coord. of Recruiting: Lonnette Hall (Cal State Northridge '94, 12th season)

Director of Basketball Operations & Special Projects: Margie Gill (Florida '03, fifth season)

Associate Director of Video Coaching Operations & Creative Content: Michael Whalen (Ohio State '16, third season)

Coordinator of Program & Player Development: Sakellie Daniels (Charlotte '06, second season)

Assistant Video Coordinator / Analytics: Jay Carroll (North Carolina '16, second season)

Athletic Trainer: Natalie Fontela (Miami '13, fourth season)

Strength & Conditioning Coach: Brandi Walker (Towson '08, first season)

#### **ROSTER BY CLASS**

Freshmen (2)	Sophomores (5)	Juniors (3)	Seniors (2)
No. 15 Jamir Huston	No. 3 Endia Banks	No. 1 Laura Cornelius (RS)	No. 21 Emese Hof
No. 23 Rebecca Ripley (RS)	No. 5 Mykea Gray	No. 12 Sarah Mortensen	No. 25 Khaila Prather (RS)
	No. 13 Taylor Mason	No. 32 Beatrice Mompremier (R.	S)
	No. 20 Kelsey Marshall	•	
	No. 33 Dectiny Harden		

#### GEOGRAPHIC BREAKDOWN

No. 20 Kelsey Marshall No. 32 Beatrice Mompremier	Georgia (2) No. 3 Endia Banks No. 13 Taylor Mason	Maryland (2) No. 5 Mykea Gray No. 25 Khaila Prather	Netherlands (2) No. 1 Laura Cornelius No. 21 Emese Hof
<b>Denmark (1)</b>	Illinois (1)	New Hampshire (1)	Ohio (1)
No. 12 Sarah Mortensen	No. 33 Destiny Harden	No. 23 Rebecca Ripley	No. 15 Jamir Huston

#### PRONLINCTATION GLITDE

PROMOMETALION GOIDE			
HC Katie Meier	MY-Urr	No. 15 Jamir Huston	Juh-MEER HUE-Stin
CPPD Sakellie Daniels	Suh-KELL-Ee	No. 21 Emese Hof	Uh-MASE-Uh HOFF
No. 3 Endia Banks	IN-Dee-Uh (like the country)	No. 25 Khaila Prather	KAY-Luh PRAY-Thur
No. 5 Mykea Grav	Mv-KEY-Uh	No. 32 Beatrice Mompremier	BEE-Uh-Triss MOM-Prih-Meer



# **COACHES & STAFF**

Head Coach Katie Meier	16-18
Assistant Coaches	
Octavia Blue	19
Tia Jackson	20
Fitzroy Anthony	21
Basketball Staff	22-25
Support Staff	26





# CATIE MEIER

#### **HEAD COACH**

14TH SEASON AT MIAMI, 252-163 | 18TH SEASON OVERALL, 328-208

#### **MEIER'S CAREER**

1993-94 **UNC** Asheville

1994-99 Tulane ASSOCIATE HEAD COACH

1999-2001 Tulane HEAD COACH

2001-05 Charlotte 2005-pres. Miami

#### **EDUCATION**

Wheaton High School, 1985 Duke University, 1989 B.A. English (Literature) Duke University, 1990

M.A. English (Teaching English)

#### **NCAA APPEARANCES**

2003 - Charlotte - First Round

2011 - Miami - Second Round

2012 - Miami - Second Round

2013 - Miami - First Round

2015 - Miami - Second Round 2016 - Miami - First Round

2017 - Miami - Second Round

2018 - Miami - First Round

# WNIT APPEARANCES

2004 - Charlotte - Second Round

2005 - Charlotte - First Round

2006 - Miami - Second Round

2010 - Miami - Finals

2014 - Miami - First Round

#### **PLAYING CAREER**

Wheaton Central High School, 1981-85 Duke University, 1985-88; 1989-90

BBC Mini-Flat Waregem (Belgium), 1990-93

#### AWARDS/MISCELLANEOUS

ACC Rookie of the Year, 1986 GTE Academic All-American, 1988

First Team All-ACC, 1990

Kodak/WBCA District II All-American, 1990

Duke University Hall of Honor Inductee, 2002

ACC 50th Anniversary Team, 2002

C-USA Coach of the Year, 2003

WBCA Region 4 Coach of the Year, 2003

ACC Legend, 2006

Wheaton Central High School Hall of Fame Inductee, 2009

ACC Coach of the Year, 2011

Russell Athletic/WBCA Region 2 Coach of the Year, 2011

AP National Coach of the Year, 2011

USA Basketball Coach of the Year, 2013

University of Miami Sports Hall of Fame Inductee, 2017

#### **PERSONAL**

Hometown: Wheaton, III.

Katie Meier completed her 13th season at the helm of the Hurricanes' women's basketball program in 2017-18. A well-known and respected figure in women's basketball with 17 years of head coaching experience, Meier has worked tirelessly to put her mark

on Miami's program and to build a winning tradition.

In 2017-18, Meier guided her team to a ninth consecutive postseason, including a seventh trip to the NCAA Tournament in the last eight years and fourth straight trip to the NCAA Tournament for the first time ever. Miami also reached 20-plus wins for the eighth time in nine years and double-digit ACC victories

for the sixth time in eight seasons, both program firsts. Following the 2016-17 season, Meier was inducted into the University of Miami Sports Hall of Fame, becoming the fourth basketball coach, male or female, to garner the prestigious honor

In January 2014, Meier was named a co-recipient of the 2013 USA Basketball National Coach of the Year award after leading the USA U19 team to a gold medal and a perfect 9-0 record at the 2013 FIBA U19 World Championship.

All of her hard work was rewarded after the 2010-11 season when she was named the Associated Press National Coach of the Year - sharing the award with Connecticut's Geno Auriemma and Stanford's Tara

That season. Meier led the Hurricanes into the NCAA tournament for the first time since 2004 and their win over Gardner-Webb in the first round was the first tournament win for Miami since 1993. The Canes entered the 2010-11 season with high internal expectations, but were picked eighth in the Preseason ACC Poll after a season in which they were the No. 12 seed in the Atlantic Coast Conference Tournament.

However, the Hurricanes exceeded all of the outside expectations and, at one point, won 17 straight games. They were a perfect 20-0 inside the BankUnited Center and finished 12-2 in ACC play - earning their first regular season conference title since joining the league in 2004. As a reward. Meier was named the ACC Coach of the Year and later would be selected as the WBCA/RUSSELL ATHLETIC Region 2 Coach of the Year, as voted on by her peers.

Meier continued that success into the 2011-12 season, a year in which the Canes accomplished many firsts for

Miami defeated Maryland - the eventual ACC Tournament champ - twice during the regular season, the first when the Terrapins were ranked fifth in the nation. It was the first time in program history that the Hurricanes had defeated a top-five team. Later in the year, UM ascended to its highest ranking ever, also at No. 5.

The Hurricanes have proved to be formidable on the court in the BankUnited Center, as the 2011-12 season saw Miami go undefeated at home for the second consecutive season. Their 16-0 mark on the year pushed the Canes record home win streak to 40 straight games. Only Stanford ended the season with a longer active streak.

For her dedication to the University of Miami and the athletic department, Meier was signed to a two-year contract extension, securing the Wheaton, III., native through the 2017-18 season. Prior to the 2014-15 season, Meier received another extension, through the 2020-21 campaign, and donated \$75,000 back to the school to go towards women's athletics as well as challenged the community to contribute as well.



MEIER	'S YEAR-	BY-YEAR	REC	DRDS	
		OVERALL	CONF	ERENCE	POST-
YEAR	SCHOOL	W-L	W-L	FINIS	HSEASON
2001-02	Charlotte	16-13	7-7	t-7	
2002-03	Charlotte	21-9	12-2	1	NCAA 0-1
2003-04	Charlotte	17-14	8-6	7	WNIT 1-1
2004-05	Charlotte	22-9	9-5	t-5	WNIT 0-1
2005-06	Miami	17-13	6-8	6	WNIT 1-1
2006-07	Miami	11-19	2-12	11	
2007-08	Miami	9-21	2-12	12	
2008-09	Miami	13-17	2-12	t-10	
2009-10	Miami	22-14	4-10	t-10	WNIT 5-1
2010-11	Miami	28-5	12-2	t-1	NCAA 1-1
2011-12	Miami	26-6	14-2	2	NCAA 1-1
2012-13	Miami	21-11	11-7	t-4	NCAA 0-1
2013-14	Miami	16-15	8-8	8	WNIT 0-1
2014-15	Miami	20-13	8-8	8	NCAA 1-1
2015-16	Miami	24-9	10-6	t-5	NCAA 0-1
2016-17	Miami	24-9	10-6	7	NCAA 1-1
2017-18	Miami	21-11	10-6	t-6	NCAA 0-1
	Overall	328-208	135-1	19	11-12

Meier earned another well-deserved extension after a 2016-17 season that included the Hurricanes hosting NCAA Tournament play for the first time since 1993. The new deal added three years to her contract, which now runs through the 2023-24 season.

Five people who have been assistants for Meier during her head coaching career have gone on to earn Division I head coaching positions: Lynn Bria (Stetson), Amanda Butler (Florida and Clemson), Darrick Gibbs (North Florida), Carolyn Kieger (Marquette) and Stephanie McCormick (Western Carolina). Additionally, 20 of Meier's players at Miami have gone on to play professionally after their college careers.

Through the 2017-18 campaign, Meier has a career record of 321-208, including a 252-163 mark at Miami.

#### A New Era

Hired April 19, 2005, Meier was appointed by then-Miami AD Paul Dee in front of national and local media, fans, alumni and support staff, signifying the beginning of a new era.

Following an unprecedented career as one of the greatest athletes to ever play in the Atlantic Coast Conference, Meier quickly established herself in the coaching ranks. Following an impressive four-year tenure as the head coach at Charlotte where she helped bring the 49er program into national prominence, Meier made it clear that her goal was to make Miami one of the premier women's basketball programs in the country.

#### Creating a Winning Program

In her first season, Meier wasted little time in making the first steps towards those goals. After receiving little attention in the ACC preseason polls, the Hurricanes posted an impressive overall record of 17-13. They fought through a conference that would send nine teams to the postseason, including three to the NCAA Final Four. Miami finished with a sixth-place, 6-8 record in ACC play en route to earning a berth into the second round of the 2006 Women's National Invitation Tournament.

During the season, Miami posted wins over ranked teams such as No. 25 Mississippi, No. 21 Boston College and No. 25 Virginia Tech, and nearly knocked off then-No. 1 Duke in double overtime. The Hurricanes also recorded wins over two eventual conference champions in Hartford (America East) and Oakland (Mid-Continent). Under Meier's direction, in 2005-06, standout Tamara James produced one of the greatest seasons ever seen by a UM player, becoming Miami's all-time leading scorer. James was selected with the eighth overall pick in the 2006 WNBA Draft by the Washington Mystics.

In Meier's second season in 2006-07, the Hurricanes got off to a strong start, winning seven of their first eight games-including a 79-70 win over Indiana to claim the UM Thanksgiving

Tournament title. On Dec. 1, Meier picked up her 100th career victory as the Hurricanes defeated Jackson State, 77-50

Renee Taylor emerged as the ACC's leading scorer, upholding Miami's streak of producing the league's leading scorer in all three years it had been a member. The All-ACC Second Team selection set a school singlegame scoring record with 42 points at Houston. In addition, transfer Maurita Reid emerged as a defensive threat, tying the school record with 10 steals versus Wake Forest and finishing among the ACC's leaders and NCAA's top 10 in steals per game.

The 2007-08 season, Meier's third with the Hurricanes, saw Maurita Reid continue her rise among the ACC elite. The senior was nothing short of impressive shooting beyond the arc and picking opponent's pockets. She hit four or more 3-pointers on 10 different occasions and finished the season with 110 steals, good for second in the conference and fifth in the NCAA. The Queens, N.Y. native led the team in points (15.3 ppg) and rebounding (5.6 rpg) and was named to the All-ACC Defensive Team.

With the No. 21-ranked incoming recruiting class, Meier and the Hurricanes saw significant improvement during the 2008-09 season. The freshman class was highlighted by McDonald's All-American Shenise Johnson of Henrietta, N.Y., and Riquna Williams from nearby Pahokee, Fla.

Johnson lived up to the hype, as she was the team leader on the season in points, rebounds, assists and steals. Under Meier's guidance, Johnson was named the ACC Rookie of the Week on three occasions and was named to the ACC All-Freshmen team as well as ACC Honorable Mention. The versatile guard/forward also led the U19 USA team to a gold medal finish in the 2009 World Championships in Bangkok, Thailand.

The 2009-10 season was one of the most successful in program history. Under Meier's vision, the Hurricanes advanced to the WNIT Championship game. Miami posted a 22-14 overall record - the first 20-win campaign since the 2002-03 season and just the eighth all-time in history.

In her sophomore season, Johnson was joined by a healthy Riquna Williams and the duo racked up accolades throughout the season. Johnson was named first team All-ACC, while Williams garnered second-team honors. The tandem led Miami to a 5-1 WNIT record - the deepest postseason run in team history, with both earning all-tournament honors along the way.

Following the 2009-10 campaign, then-Miami AD Kirby Hocutt announced that Meier signed a contract extension through 2015.

Miami's success proved to be immediate, as it earned a conference regular season title in 2010-11 and returned to the NCAA Tournament for the first time in seven seasons.

Johnson and Williams turned out to be the All-America candidates that they were expected to become. In fact, Johnson was named to four different All-America squads and became the second player in program history to be named the conference player of the year (Frances Savage - BIG EAST - 1992). Johnson also garnered All-ACC Defensive Team honors for the second straight season and was named to the ACC All-Tournament Team. Williams, along with Johnson, was named First Team All-ACC and was the conference scoring leader, posting 21.7 points per game.

The duo combined for seven ACC Player of the Week accolades on the season as Williams took home the award on four occasions. No other team in the league was recognized more than twice for the weekly honor.

Miami's success continued into the 2011-12 season. The Canes finished second in the conference standings with a record of 14-2 and were 26-6 overall. UM also defeated the eventual conference tournament champion, Maryland, both times they played in the regular season.

Seniors Shenise Johnson and Riguna Williams



### **HEAD COACH KATIE MEIER**

MEIER'S	CAREER RE	CORDS	
SCHOOL	YEARS	OVERALL	CONF.
Charlotte	2001-05	76-45	36-20
Miami	2005-pres.	252-163	99-99
Overall	17 seasons	328-208	135-119

continued to more than live up to the hype of being the nation's top backcourt duo as they were second and third in the league in scoring and each were again named First Team All-ACC. The accolade was the third straight honor for Johnson and the second for Williams. Johnson was also named to the All-ACC Defensive Team for the third consecutive season. Johnson earned a place on five different All-America teams, including the WBCA squad for the second straight year. Williams earned AP All-America third team recognition in her final collegiate

campaign as well.

Unfortunately, junior forward Morgan Stroman, a former McDonald's All-American who was a Third Team All-ACC pick in 2010-11 after posting a team-best 11 double-doubles, suffered a season-ending injury midway through the conference schedule. However, junior guard Stefanie Yderstrom stepped up and ended the season with more 3-pointers than any other player in the league and was rewarded with a Third Team All-ACC nod.

Miami once again advanced to the NCAA Tournament as a No. 3 seed. The Canes traveled to Spokane, Wash., and defeated

the No. 14 seed, Idaho State in the first round, but fell to host Gonzaga in the second

The Hurricanes went to a school record third straight NCAA Tournament in 2012-13, earning a No. 8 seed. Miami dropped its first round contest to ninth-seeded lowa, the host school, but picked up two top-10 wins during the season. Meier's Hurricanes defeated No. 6/7 Penn State and knocked off No. 5/4 Duke on senior day, marking the first win over a team in the top four of either poll in program history and the school's first win over the Blue Devils, who went 20-1 against ACC opponents that season, including winning the ACC Tournament. Stroman averaged 12.9 points and 8.8 rebounds, while Yderstrom posted 11.7 points per game, and both received First Team All-ACC honors.

After reaching the WNIT in 2014, Meier guided the Hurricanes back to the NCAA Tournament in 2015 and the 11th-seeded Hurricanes defeated No. 6 seed Washington in the first round, before dropping their second round matchup against third-seeded lowa, the host school. The victory over the Huskies made Meier the first coach in program history to win an NCAA Tournament

game in three different years.

Earlier in the 2014-15 season, Meier also led the Hurricanes to the program's first win over a team in the top four of the AP Poll. They defeated No. 4/4 Notre Dame, 78-63, the Fighting Irish's only loss in their first two years in the ACC. Sophomore guard Adrienne Motley went on to be named a consensus First Team All-ACC pick after averaging 16.9 points on 49.2 percent shooting. Meier also earned her 250th career win during the season.

In 2015-16, Meier led Miami to a 24-9 record to tie for the fifth-most wins in a season in program history. The Hurricanes defeated No. 14/10 Florida State, 74-56, to reach the ACC Tournament semifinals for the second time. Miami received a No. 5 seed the NCAA Tournament and made its fifth appearance in the field in the past six years.

The 2015-16 campaign also saw the Hurricanes beat both Duke and North Carolina in the same year for the first time. The victory at North Carolina was good for the 200th of Meier's tenure at Miami. Adrienne Motley was also tabbed as a consensus First Team All-ACC honoree for the second straight year, in addition to garnering WBCA All-America Team Honorable Mention recognition

In 2016-17, Meier guided the Hurricanes to a second straight 24-9 record. In the quarterfinals of the ACC Tournament, Miami again defeated a Florida State team ranked in the top 10, downing the No. 8/12 Seminoles, 56-54, to earn back-to-back semifinal appearances for the first time. The Hurricanes beat four top-25 teams, defeating three ranked teams – two of which were in the top 10 – away from home for the first time in the ACC era. Miami earned a No. 4 seed in the NCAA Tournament, hosting the first two rounds of play, and reached the second round for the fourth time in seven years.

Adrienne Motley and Jessica Thomas were both Second Team All-ACC picks in 2016-17, with Motley becoming Miami's fifth WNBA Draft pick. In addition, Motley, Thomas and Keyona Hayes formed the second Miami teammate trio to all reach 1,000

points and each signed a WNBA contract, the first time three Hurricanes in the same class did so.

Despite losing so many talented players to graduation and others to injury, Meier led the Hurricanes to a 21-11 finish in 2017-18 and surpassed 250 wins in her tenure with the program. Erykah Davenport, a Second Team All-ACC honoree, and Keyanna Harris became the first Miami seniors to make four straight NCAA Tournaments. Miami had two fishama all-league honorees for the first time since 1992-93 in the BIG EAST, as Mykea Gray and Kelsey Marshall both made the cut. The Hurricanes upended three top-25 foes, including a pair that reached the Sweet 16 in No. 14/15 Duke and No. 23/23 NC State.

Establishing Her Legacy as a Player

Meier's success as a coach is a direct reflection of her playing career as a standout at Duke University. A four-year letter winner for the Blue Devils under head coach Debbie Leonard from 1986-90, Meier's name is scattered throughout the Duke record books.

She currently ranks among the school's all-time career leaders in scoring average (16.2 points per game), steals (232), free throws made (447) and free throws attempted (624). She is also listed among Duke's leaders in career points (1,761), field goals made (653), field goals attempted (1,283), assists (409) and rebounding average (6.1 rebounds per game).

Meier wasted no time making her mark at Duke, earning ACC Rookie of the Year and Basketball Yearbook Freshman All-America honors in 1986. Meier injured her knee in 1988 during her junior season and ultimately missed the entire 1988-89 campaign while recovering.

Meier returned to Duke for her senior season in 1990 without missing a beat, earning Kodak/WBCA District 2 All-America and All-ACC first team accolades while being named the Blue Devils' most valuable player.

In 2002, Meier was honored by Duke for her efforts as a player when she was named to the inaugural induction class in the Blue Devils' Hall of Honor. That same year, Meier was named to the ACC's 50th Anniversary Team. In 2006, she was once again honored by the conference when she was named an ACC Legend at the 2006 ACC Women's Basketball Tournament.

Meier's success on the court was only outdone by her accomplishments in the classroom. She was named to the Dean's List from 1986-88. In 1988 she also earned GTE Academic All-America Second Team honors.

After receiving a bachelor's degree in English literature with cum laude honors in 1989, Meier went on to earn a master's degree in teaching English from Duke in 1990.

Following her career at Duke, Meier moved overseas to play three seasons with BBC Mini-Flat Waregem in Belgium from 1990-93. There, she helped lead her team to three First Division regular season titles and one Belgian Cup Championship. While in Belgium, Meier also spent time teaching classes of conversational English while coaching teams of 15- to 17-year-olds.

A native of Wheaton, Ill., Meier graduated from Wheaton Central High School in 1985 and in October 2009 was inducted into her high school's athletic hall of fame.





#### **PERSONAL** Hometown: Deerfield Beach, Fla. Education: Miami, 1998

#### **COACHING EXPERIENCE**

ST. JOHN'S

Assistant Coach, 2008-09

#### **GEORGIA TECH**

Assistant Coach, 2009-12

#### **MIAMI**

Assistant Coach, 2012-pres.

#### **NCAA APPEARANCES**

2010 - Georgia Tech - First Round 2011 - Georgia Tech - Second Round

2012 - Georgia Tech - Round of 16

2013 - Miami - First Round

2015 - Miami - Second Round 2016 - Miami - First Round

2017 - Miami - Second Round

2018 - Miami - First Round

#### **WNIT APPEARANCES**

2009 - St. John's - Round of 16 2014 - Miami - First Round

# **OCTAVIA BLUE**

SEVENTH SEASON AT MIAMI (11TH OVERALL) | MIAMI, 1998

University of Miami welcomed back one of its own when women's basketball head coach Katie Meier named Octavia Blue a Hurricanes assistant coach May 2, 2012.

A Miami player from 1994-98, Blue now begins season seven on staff and year 11 as a college coach. She is the Hurricanes' recruiting coordinator and is responsible for the development Miami's post players.

Blue has coached five players to seven total All-ACC recognition in her six seasons at Miami, including a quartet of firstteam accolades, with guard Adrienne Motley earning WBCA All-America Honorable Mention status in 2015-16. In addition, she has guided three players to the ACC All-Freshman Team and one to the All-ACC Defensive Team.

During Blue's six-year stint at Miami, four players have signed WNBA contracts, signed including Motley. the fifth Hurricane selected in the WNBA Draft. In total, 12 Hurricanes who have benefited from Blue's tutelage have gone on to play professionally.

Along with Blue's presence on the recruiting trail and her development of post players, she has coached the Hurricanes to a postseason berth each yearthe NCAA Tournament in 2013, 2015, 2016, 2017 and 2018, as well as the WNIT in 2014.

Prior to her return to Miami, Blue spent three seasons as an assistant coach and recruiting coordinator at Georgia Tech. During her time in Atlanta, Yellow Jackets posted three 20-plus win seasons. made three NCAA tournament appearances and reeled in two top-25 recruiting classes (No. 24 in 2011 and No. 13 in 2012).

Also developing post players

at Georgia Tech, Blue coached three All-ACC players and three WNBA Draft picks. Brigitte Ardossi was drafted by the Atlanta Dream in the second round in 2010, Alex Montgomery was taken in the first round by the New York Liberty in 2011 and Sasha Goodlett was picked in the first round in 2012 by the Indiana Fever.

Blue's first season as an assistant coach was in 2008-09 at St. John's, where she helped the Red Storm advance to the WNIT. Under the guidance of Blue, post player Dashena Stevens was named the 2008-09 BIG EAST Rookie of the Year.

From 1994-98, Blue amassed 1,724 points as a Hurricane, then placing her fourth in program history and still good for eighth. She shot a school record 45.3 percent from 3-point range as a senior in 1997-98 before going on to play a nine-year professional basketball career.

After her decorated collegiate career, Blue was selected No. 15 overall in 1998 by the Los Angeles Sparks, becoming Miami's first WNBA Draft pick.

She had a lengthy professional career that lasted from 1998-2006, which included playing two **WNBA** for teams (Sparks and Houston Comets) and international clubs in Greece, Israel. France, Turkey and Poland.

Blue returned to Miami to complete her degree sociology/sport management in 2007 and, in 2008, was inducted into the UM Sports Hall of Fame and named an ACC Women's Basketball Legend.

On Feb. 21, 2016, Blue's No. 10 jersey became the fourth in program history raised to the rafters in Coral Gables, Fla.





#### **PERSONAL** Hometown: Salisbury, Md. Education: Iowa, 1995

#### **COACHING EXPERIENCE**

Assistant Coach, 1996-99

**STANFORD** 

Assistant Coach, 1999-2000

LICI A

Assistant Coach, 2000-05

Assistant Coach, 2005-07

WASHINGTON

Head Coach, 2007-11

RUTGERS

Assistant Coach, 2011-15

**MIAMI** 

Assistant Coach, 2015-pres.

#### **NCAA APPEARANCES**

2004 - UCLA - First Round

2006 - Duke - Finals

2007 - Duke - Sweet 16

2012 - Rutgers - First Round

2015 - Rutgers - Second Round

2016 - Miami - First Round

2017 - Miami - Second Round 2018 - Miami - First Round

#### **WNIT APPEARANCES**

2014 - Rutgers - Champion

#### **WBI APPEARANCES**

2010 - Washington - Quarterfinals

# TIA JACKSON

FOURTH SEASON AT MIAMI (23RD OVERALL) | IOWA, 1995

Tia Jackson was hired as an assistant coach for the University of Miami women's basketball 7, 2015. program on May

A 22-year coaching veteran with four years of head coaching experience, Jackson came to Miami after spending four seasons as an assistant under Hall of Fame coach C. Vivian Stringer at Rutgers University.

The Hurricanes have eclipsed 20 wins and reached the NCAA Tournament in all three of Jackson's seasons with the team, including advancing to the Round of 32 on their home court in 2017.

In each of her first two years, Miami ended the season at 24-9, tying for the fifth-most wins in program history, and made the ACC Tournament semifinals. It marked the first time the Hurricanes have advanced that far in the conference tournament in back-to-back years since joining the league in 2004-05.

Additionally, Jackson has aided a trio of Hurricanes, forward/center Erykah Davenport and guards Adrienne Motley and Jessica Thomas, to four All-ACC accolades. Two others, guards Endia Banks and Kelsey Marshall, have garnered ACC All-Freshman Team distinction.

Jackson, who has both played and coached in the Final Four, was the head coach at Washington from 2007-11. While there, she signed a number of talented recruiting classes, and her 2008 recruiting haul was ranked No. 11 in the nation.

Following the 2010-11 season, Jackson joined the Rutgers coaching staff and helped guide the Scarlet Knights to a trio of postseason appearances, including two trips to the NCAA Tournament. In 2014-15, her last year at Rutgers, the team advanced to the second round for the first time since 2011.

In each of Jackson's first two years at Rutgers, the Scarlet Knights signed the nation's third-ranked recruiting class.

Jackson began her coaching career as an assistant at Virginia Commonwealth University just one year after graduating from college. She worked for the Rams from 1996After her three seasons at VCU, Jackson spent one year as an assistant coach at Stanford University, working under another Hall of Fame coach, Tara VanDerveer, at one of the nation's most tradition-rich programs. The Cardinal made the second round of the NCAA Tournament in Jackson's lone season in Palo Alto, Calif. Jackson then moved south in the Golden State and joined the staff at UCLA, where she was an assistant coach and recruiting coordinator.

In five years with the Bruins, Jackson helped the program sign a pair of top-10 recruiting classes and ink four McDonald's and/or WBCA All-Americans. UCLA made the NCAA Tournament in 2004, its first appearance in four years.

After five seasons at UCLA, Jackson went to Duke University, where she worked as an assistant coach and recruiting coordinator from 2005-07. In both of her years in Durham, N.C., Jackson helped the Blue Devils sign top-five recruiting classes featuring a quartet of McDonald's All-Americans.

Duke made the NCAA Championship for the second time in program history in Jackson's first year on staff and reached the Sweet 16 the following season. Jackson then returned to the ACC eight years later when she joined Miami's staff.

Originally from Salisbury, Md., Jackson scored 3,108 points in her career at Mardela Springs High School, before moving on to play for Stringer at the University of Iowa.

The Hawkeyes finished in the top 25 four times during Jackson's career and advanced to the Final Four in 1993, ending the season with a 27-4 record. She was named to the Mideast Regional All-Tournament team that year.

Jackson averaged 10.2 points, 4.4 rebounds and 1.5 steals per game as a Hawkeye and graduated from Iowa in 1995. A two-time All-Big Ten Honorable Mention, Jackson still ranked in the top-25 all-time at lowa in scoring, as well as No. 12 steals, when hired at Miami.

Selected ninth in the 1997 WNBA Draft by the Phoenix Mercury, Jackson helped the team finish first in the Western Conference during the league's inaugural season.





#### **PERSONAL**

Hometown: Boca Raton, Fla. Education: Palm Beach Atlantic, 2008

#### **COACHING EXPERIENCE**

CORAL SPRINGS CHARTER SCHOOL Head Coach, 2010-12

FLORIDA ATLANTIC Assistant Coach, 2012-15

#### **MIAMI**

Assistant Coach, 2015-pres.

#### **NCAA APPEARANCES**

2016 - Miami - First Round 2017 - Miami - Second Round 2018 - Miami - First Round

# FITZROY ANTHONY

ASSISTANT COACH

FOURTH SEASON AT MIAMI (SEVENTH OVERALL) | PALM BEACH ATLANTIC, 2008

Fitzrov Anthony was named an assistant coach for the University of Miami women's basketball program on May 18, 2015.

In each of his first two seasons with the Hurricanes, Anthony helped lead the team to a 24-9 record, tying for the fifth-most wins in a campaign in Miami history, and the program's back-to-back ACC first Tournament semifinal berths.

A six-year veteran of college coaching, Anthony has aided Miami to over 20 wins and an NCAA Tournament appearance in all three of his seasons on the sideline. In his second year, 2016-17, the Hurricanes hosted the opening rounds of the NCAA Tournament for the first time since 1993 and earned the sixth Round of 32 berth in program history.

Anthony has worked with a trio of All-ACC performers in forward/ center Ervkah Davenport. guard Adrienne Motley and guard Jessica Thomas. Motley, a 2015-16 WBCA All-America Honorable Mention, became the fifth WNBA Draft pick in program history in 2017. He has also helped guide two players, guards Endia Banks and Kelsey Marshall, to ACC All-Freshman Team recognition.

Prior to joining the Hurricanes, Anthony was an assistant coach at Florida Atlantic University for three seasons and helped the Owls make the move from the Sun Belt to Conference USA in his second year with the program.

During his three years at FAU, Anthony primarily worked with the team's guards, and did so with great success. In his final season there, the Owls had one backcourt player named First Team All-Conference USA and another selected to the league's all-freshman team.

Anthony played a key part in the Owls' scouting, defensive game planning and academic mentoring, while also handling all of the team's scheduling.

A stellar recruiter, Anthony helped FAU sign the secondranked recruiting class in the conference in 2014. Collegiate according to Basketball Report. Girls

In Anthony's second season in Boca Raton, Fla., he aided in guiding the Owls to their second winning season since 2005-06 and their secondmost wins during that stretch.

Well-connected in South Florida, Anthony was the head coach at Coral Springs Charter School for two years, prior to making the move to FAU in August 2012. He led the Panthers to 20-wins seasons both years and was named the Broward County Athletic Association Coach of the Year in 2012.

Anthony directed the Panthers to their first regional and district championships in 2012, as well as their first berth in the Final Four of the state tournament. Four players he coached at Coral Springs Charter School went on to play Division I basketball.

Additionally, Anthony has experience coaching AAU basketball in South Florida and won over 80 percent of his games on the sidelines. Seven of his players proceeded to play collegiately in the ACC, SEC or Big 12.

Born in Antiqua, Anthony moved to Boca Raton at age 12. He played basketball at Olympic Heights High School and then at Palm Beach Atlantic University, where he graduated in 2008 with a bachelor's degree in education.





University of Miami head coach Katie Meier announced in May 2012 that Lonnette Hall had been added to her staff as the director of women's basketball operations. Hall served as an assistant coach with the Hurricanes from 2007-10 and was a driving force behind the 2008 recruiting class that included Shenise Johnson, Riguna Williams and Sylvia Bullock.

The same position was held by Hall during the 2006-07 season, before she moved into her coaching role. Hall acts as the team's liaison between the coaching staff and the academics, compliance and

# **LONNETTE HALL**

DIRECTOR OF BASKETBALL OPS. / COORDINATOR OF RECRUITING 12TH SEASON | CAL STATE NORTHRIDGE, 1994

departments. housing Amona some of her other duties are season ticket holder relations

Hall came to Miami following a one-year stint as the head girl's basketball coach at R.L. Paschal High School in Fort Worth, Texas. in 2004-05. In addition to the dayto-day coaching duties, Hall also managed the program's budget and marketing activities, and oversaw the team's booster club. She also organized HOOP Group. a youth basketball program in the Fort Worth area.

Hall spent six years at Texas Christian University, serving as an assistant coach with the Lady Frogs from 1999-2003 and as the Director of Basketball Operations during the 2003-04 season. As an assistant coach with the Lady Frogs, Hall helped guide TCU to three consecutive NCAA

Tournaments while coaching notable players such as Fort Lauderdale native and former All-American Sandora Irvin who was later selected as the third overall pick in the 2005 WNBA Draft. Along with coaching, Hall's responsibilities included recruiting. practice and game preparation efforts, in addition to preparing the team's travel arrangements.

A native of Oxnard, Calif., Hall served in the United States Navy from 1986-88. She earned an associate's degree in art from Ventura Junior College in 1991 and went on to earn a bachelor's degree in kinesiology from California State University, Northridge in 1994. Hall added a master's degree in sports administration from the University of Wisconsin-La Crosse in 1996



Head women's basketball coach Katie Meier announced the hiring of Margie Gill, the program's director of women's basketball operations & special projects, in July 2014.

# **MARGIE GILL**

DIRECTOR OF BASKETBALL OPS. & SPECIAL PROJECTS FIFTH SEASON | FLORIDA, 2003

Gill has over 15 years of women's basketball operations experience. including seven years at both the University of Mississippi and the University of Florida. Gill has also spent time on campus away from athletics, having served in an administrative capacity at Chowan University for three years.

A graduate of Florida, Gill earned a degree in exercise science with an emphasis in sport management. She served as team manager

at Florida under former Rebel coach Carol Ross for four years and was head manager her final two seasons. Upon completion of her classes, Gill moved into the director of basketball operations job at her alma mater and stayed with Ross and the Gators for seven more years.

A native of McKees Rocks, Pa., Gill is married to Steven Gill. The couple has one son, Riley.





Michael Whalen joined the University of Miami women's basketball staff in September 2016.

The Cleveland native served as the coordinator of video services in 2016-17 and was promoted to coordinator of video operations May 15, 2017, also his birthday.

# MICHAEL WHALEN

ASSOC, DIR, OF VIDEO COACHING OPS, & CREATIVE CONTENT THIRD SEASON | OHIO STATE, 2016

Whalen was elevated to his current role as the associate director of video coaching operations and creative content in advance of the 2018-19 campaign.

Miami is 45-20 in Whalen's two seasons on staff, posting a 20-12 ACC mark and reaching the NCAA Tournament both years.

Whalen spent three seasons as the head manager and video assistant for the Ohio State University women's basketball program, helping the team reach the NCAA Sweet 16 in 2016. During his final two years at Ohio

State, the Buckeyes posted a combined 50-19 record.

Prior to his time at Ohio State. Whalen played one year of basketball at John Carroll University, a Division III school in Ohio. A standout player at Lake Catholic High School, Whalen finished his career second on the all-time scoring list.

Whalen graduated from Ohio State in 2016 after majoring in biology and minoring in business.



Sakellie Daniels joined University of Miami women's basketball staff as the coordinator of program & player development in August 2017.

Daniels was a three-time team MVP as a player at the University of North Carolina at Charlotte,

# SAKELLIE DANIELS

**COORDINATOR OF PROGRAM & PLAYER DEVELOPMENT SECOND SEASON | CHARLOTTE, 2006** 

where she spent her first three years playing for Katie Meier.

Following her standout career with the 49ers. Daniels went on to play professionally for eight years in Europe, competing for teams in Germany, Switzerland, Lithuania. Finland and Romania

While in Switzerland in 2010 Daniels earned first team allleague and defensive player of the year recognition. She was named first team all-league in Lithuania in 2012 and 2014, also garnering guard of the year accolades the

latter time.

Daniels came to Miami from her alma mater, Hoke County (N.C.) High School, where she served as the head varsity basketball coach from 2015-17. She led the team to the state playoffs both of her seasons there, ending an eightvear drought.

A native of Raeford, N.C., Daniels graduated from Charlotte in 2006 after double majoring in Africana studies and communications





Jay Carroll joined the University of Miami women's basketball staff in September 2017 as the assistant video coordinator. He added the analytics role in advance of the 2018-19 season.

Prior to coming to Coral Gables,

# JAY CARROLL

ASSISTANT VIDEO COORDINATOR / ANALYTICS SECOND SEASON | NORTH CAROLINA, 2016

Fla., Carroll spent a year as the director of operations for the Ohio State women's lacrosse team.

With the Buckeyes, Carroll assisted the coaches with numerous logistical and operational needs, including managing practice and game film. He was also involved with recruiting, game planning, budgeting, camps, travel coordination and more.

A native of Upper Arlington, Ohio, Carroll graduated from the University of North Carolina in

2016 with a degree in media and

As a senior, he was the head manager for the women's lacrosse team, which won the national title. Carroll oversaw five other managers and aided the staff with film, scouting and highlight videos.

In addition, Carroll served as a manager for the Tar Heels' junior varsity men's basketball team, worked with the varsity program during all home games and staffed the Roy Williams Basketball Camp.



Natalie Fontela was promoted to associate athletic trainer at the University of Miami in May 2018. She joined the Hurricanes

# **NATALIE FONTELA**

ATHLETIC TRAINER **FOURTH SEASON | MIAMI, 2013** 

as an assistant athletic trainer in July 2015 and is in her fourth year primarily working with the Hurricane women's basketball team and spirit squads.

A Miami graduate. Fontela earned her bachelor's degree in athletic training in 2013. She spent the next two years as a graduate assistant athletic trainer at Florida State University, working with the

Seminole cross country and track & field programs from 2013-2015. Fontela is certified as a National Academy of Sports Medicine Corrective Exercise Specialist and is a Certified Active Release Technique Provider. A native of Miami. Fontela returned to her alma mater after earning a master's degree in sport management from Florida State in 2015





Brandi Walker joined the University of Miami as an assistant strength coach in July 2018. She serves as the strength & conditioning coach for the women's basketball team and came to the Hurricanes after nearly seven years at George Washington University.

Walker was as an assistant strength & conditioning coach her last six years at GW, working with women's basketball, women's gymnastics, women's volleyball, men's track and men's rowing.

Over her final five seasons at GW. Walker aided the women's basketball team to a 117-46 (.718) record with a 62-18 (.775) mark in A-10 play, including a 29-4 (15-1) ledger in 2014-15. The Colonials

# BRANDI WALKER

STRENGTH & CONDITIONING COACH FIRST SEASON | TOWSON, 2008

earned five postseason berths, three NCAA Tournament trips, four 20-wins seasons, three A-10 Tournament championships and two A-10 regular season titles during that stretch.

Walker developed basketballspecific strength training and conditioning methods for the Colonials, as well as managed the team's recovery modalities and nutrition planning.

Along with helping the women's gymnastics team to a 2015 league championships, Walker oversaw the nutrition department and supervised both interns and graduate assistants. She also served as the interim director of sports performance.

Walker began her career in August 2011 as a graduate assistant at GW. She led the strength and conditioning efforts for men's and women's swimming, women's gymnastics, women's rowing, men's and women's cross country and men's squash.

While in that role, she also assisted with the men's and women's basketball teams before being promoted in June 2012.

National Strength and Conditioning Association Certified Strength and Conditioning Specialist since September 2009 and a USA Weightlifting Level 1 Sports Performance Coach since April 2012, Walker added an American Heart Association CPR, First Aid and AED certification in June 2015.

A native of Glenarden, Md., Walker graduated from Towson University in 2008 with a bachelor's degree in kinesiology and exercise science. She earned a master's degree in exercise science and strength & conditioning from GW in 2012.

In addition, Walker is currently pursuing a doctorate in health and human performance from Concordia University Chicago.

#### **SUPPORT STAFF**



IVA EARLEY
ASSISTANT DIRECTOR
EVENTS



DR. ERIC GOLDSTEIN SPORTS PSYCHOLOGIST



RAY LOPEZ MANAGER



MEGAN McLEOD
COORDINATOR
SPORTS NUTRITION



ZACH MESCHKE
ASSISTANT DIRECTOR
TICKET OPERATIONS



JIMMIE NELSON

SPECIALIST

VIDEO PRODUCTION



CHAUNTE O'NEIL
DIRECTOR
ATHLETICS ACADEMIC
SUPPORT



RENEE RHOADS

ASSISTANT
DIGITAL MEDIA



ALEX SCHWARTZ
ASSOCIATE DIRECTOR
COMMUNICATIONS



DANIELLE WHITE ASSOCIATE DIRECTOR MARKETING



# **HURRICANES**

Photo Roster	28-29
Endia Banks	30-31
Laura Cornelius	32-33
Mykea Gray	34-35
Destiny Harden	36-37
Emese Hof	
Jamir Huston	
Kelsey Marshall	42-43
Taylor Mason	44-45
Beatrice Mompremier	46-47
Sarah Mortensen	48-49
Khaila Prather	50-51
Rebecca Ripley	52



#### PHOTO ROSTER



#3 **ENDIA BANKS** So. | G | 5-9 DULUTH, GA. DULUTH



#1 **LAURA CORNELIUS** RJr. | G | 5-8 **GRONINGEN, NETHERLANDS** CALAND LYCEUM



#5 **MYKEA GRAY** So. | G | 5-4 UPPER MARLBORO, MD. NATIONAL CHRISTIAN ACADEMY



#33 **DESTINY HARDEN** So. | F | 6-0 CHICAGO, ILL. WEST VIRGINIA | MORGAN PARK



#21 **EMESE HOF** Sr. | F/C | 6-3 **UTRECHT, NETHERLANDS** CALAND LYCEUM



#15 JAMIR HUSTON Fr. | F | 6-0 **CLEVELAND, OHIO** JOHN HAY



#20 **KELSEY MARSHALL** So. | G | 5-9 DAVIE, FLA. MIAMI COUNTRY DAY SCHOOL



#13 **TAYLOR MASON** So. | G | 5-9 DECATUR, GA. **NORCROSS** 



#32 **BEATRICE MOMPREMIER** RJr. | F | 6-4 MIAMI, FLA. BAYLOR | MIAMI SENIOR



#12 **SARAH MORTENSEN** Jr. | G/F | 6-1 COPENHAGEN, DENMARK LONG ISLAND LUTHERAN (N.Y.)



#25 **KHAILA PRATHER** RSr. | F | 6-1 UPPER MARLBORO, MD. RIVERDALE BAPTIST



#23 **REBECCA RIPLEY** RFr. | G/F | 6-0 STRATHAM, N.H. **NEW HAMPTON SCHOOL** 

#### PHOTO ROSTER



**KATIE MEIER HEAD COACH 14TH SEASON** 



**OCTAVIA BLUE** ASSISTANT COACH **SEVENTH SEASON** 



**TIA JACKSON** ASSISTANT COACH **FOURTH SEASON** 



**FITZROY ANTHONY** ASSISTANT COACH **FOURTH SEASON** 



**MARGIE GILL DIRECTOR OF** BASKETBALL OPS. & SPECIAL PROJECTS FIFTH SEASON



LONNETTE HALL DIRECTOR OF BASKETBALL ASSOCIATE DIRECTOR OF OPS./COORDINATOR OF RECRUITING 12TH SEASON



**VIDEO COACHING OPS. &** CREATIVE CONTENT THIRD SEASON



MICHAEL WHALEN SAKELLIE DANIELS **COORDINATOR OF PROGRAM & PLAYER** DEVELOPMENT SECOND SEASON



**JAY CARROLL** ASSISTANT VIDEO COORDINATOR/ANALYTICS **SECOND SEASON** 



**NATALIE FONTELA** ATHLETIC TRAINER **FOURTH SEASON** 



**BRANDI WALKER STRENGTH & CONDITIONING COACH** FIRST SEASON





## #3 ENDIA BANKS

SOPHOMORE • GUARD • 5-9

**DULUTH, GA. DULUTH** 

#### As a Freshman (2017-18): All-ACC Academic Team

One of four Hurricanes to play in all 32 games and one of two to start each of them ... Posted one double-double ... Registered double-digit points on 10 occasions, including eight times in 16 nonconference games and four in a row, logging 15 twice to bookend the season ... Grabbed five-plus rebounds on 11 occasions, with eight-plus four times and 10 twice ... Tallied five-plus assists a team-high nine times, with six-plus in four outings ... Paced the Hurricanes in assists (2.7) and minutes (26.4) ... Finished third on the team in rebounding (4.4) and field goal percentage (min. 2 FGM per game, 44.6) ... Placed fourth in made field goals (99) and steals (1.1), as well as fifth in scoring (7.7) and offensive rebounding (1.1) ... Led or co-led the Hurricanes in assists 11 times. scoring five times, steals five times and rebounding three times ... Tied for the team lead in most assists (eight) and minutes (36) in a single game ... One of two Hurricanes to make six free throws in a game without a miss and one of three to connect on multiple 3-pointers in an outing without a miss ... Posted the fourth-best field goal percentage (70.0, 7-of-10) in an NCAA Tournament game in program history ... Ranked third among ACC freshmen in assists, fourth in field goal percentage (min. 2 FGM) per game) and fifth in steals (min. 15 GP), as well as seventh in scoring (min. 15 GP) and eighth in rebounding ... In ACC-only action, placed second among league freshmen in assists (2.5) and fourth in field goal percentage (min. 2 FGM per game, 44.4), plus sixth in rebounding (4.1) and ninth in scoring (6.8) ... Joined classmate Mykea Gray as the first Miami freshmen to start every game since Shenise

#### Banks Career Highs

#### Points

Career: 15+\*, vs. Quinnipiac, 3/17/18 14, at Florida State, 1/11/18

#### Rebounds

Career: 10+\*, vs. Quinnipiac, 3/17/18 8, at North Carolina, 2/4/18

#### Assists

Career: 8, vs. Kentucky, 12/10/17 ACC: 6\*, at Georgia Tech, 2/22/18

Career: 3\*, vs. Virginia Tech, 2/25/18 ACC: 3\*, vs. Virginia Tech, 2/25/18

#### Blocked Shots

Career: 1+\*, vs. Quinnipiac, 3/17/18 ACC: 1\*, vs. NC State, 2/8/18

#### Field Goals Made

Career: 7+\*, vs. Quinnipiac, 3/17/18 ACC: 6, at Florida State, 1/11/18

#### Field Goal Attempts

Career: 13, vs. FIU, 11/10/17 ACC:\_\_ 10, at Florida State, 1/11/18

#### Free Throws Made

Career: 6, vs. Michigan State, 11/30/17

2\*, at Clemson, 1/14/18

#### Free Throw Attempts

Career: 8, vs. Southern Illinois, 12/20/17 2\*, vs. Louisville, 1/28/17

#### ACC: 3-Point Field Goals Made

Career: 2, vs. Virginia Tech, 2/25/18

#### ACC: 2, vs. Virginia Tech, 2/25/18 3-Point Field Goal Attempts

Career: 3\*, vs. Sacramento State, 12/18/17 2\*, vs. Virginia Tech, 2/25/18 ACC:

#### Minutes

Career: 36, vs. Southern Illinois, 12/20/17 32, at North Carolina, 2/4/18

\* Recorded more than once with most recent listed

+ NCAA Tournament game

Johnson in 2008-09 ... One of three freshmen to earn All-ACC Academic Team recognition ... In her first collegiate game, totaled a season-high 15 points on 7-of-13 shooting, the former a season best in makes, to go along with eight rebounds and four assists in 34 minutes versus FIU (11/10) ... Notched a game-high five assists against Vermont (11/12) ... Led Miami in points (11) and assists (five) at Colorado (11/18) ... Scored 10 points on 5-of-8 shooting while notching a season- and co-game-high three steals against No. 15/15 Maryland (11/26) ... Totaled 10 points in the triumph over Michigan State (11/30), connecting on all six of her free throws to set a season high in makes ... Had a team-high 10 points along with six rebounds and her first made 3-pointer versus St. John's (12/3) ... Compiled a team-high 13 points with a season- and game-high eight assists in the win over No. 20/23 Kentucky (12/10) ... Co-led Miami with three steals, tying a season high,



# #3 ENDIA BANKS

against Alabama State (12/15), adding six boards ... Pulled down a season- and co-game-high 10 boards and added five assists versus Sacramento State (12/18) ... Recorded a co-game-high 14 points, co-team-high six rebounds and game-high five assists in a seasonand game-high 36 minutes, adding a season-high-tying three steals and season-best eight free-throw attempts, against Southern Illinois (12/20) ... Notched a game-high four assists and season-high-tying three steals in the victory over No. 14/15 Duke (12/31) ... At secondranked Notre Dame (1/4), totaled eight points, six rebounds and a team-high six assists ... Scored a team-high 14 points, her most in ACC play, on 6-of-10 shooting and dished out a team-best six assists at No. 13/12 Florida State (1/11) ... Stuffed the stat sheet at North Carolina (2/4), compiling nine points, eight rebounds and a gamehigh six assists in a team-best 32 minutes ... Had four assists and seven boards versus Pittsburgh (2/15) ... Tallied a game-leading six assists in her homecoming outing at Georgia Tech (2/22) ... Posted 12 points on 5-of-7 shooting, including making both her 3-pointers, and added a co-game-high three steals in the home finale against Virginia Tech (2/25) ... Led all players with five assists in 34 minutes versus No. 11/11 Florida State in the ACC Tournament guarterfinals (3/2) ... Earned her first double-double by tying her season highs in points (15) and rebounds (game-high 10) in the first round of NCAA Tournament against Quinnipiac (3/17), playing 33 minutes and finishing 7-of-10 from the floor to tie her top mark in makes.

2017-18		_
Opposition FILL	15	<u>R</u>
Vermont	3	4
vermont at Colorado	3 11	4
	2	
New Orleans	4	3
Maine		
Maryland	10	3
Michigan State	10	2
St. John's	10	6
Kentucky	13	2
Alabama State	7	6
vs. Sacramento State	6	10
vs. Southern Illinois	14	6
Bethune-Cookman	4	3
Duke	6	3
at Notre Dame	8	6
Wake Forest	8	4
at Florida State	14	6
at Clemson	8	4
Syracuse	5	4
at Boston College	6	5
Louisville	9	2
at Virginia Tech	4	5
at North Carolina	9	8
NC State	0	1
Florida State	6	2
Pittsburgh	5	7
at Virginia	6	5
at Georgia Tech	2	4
Virginia Tech	12	0
vs. Wake Forest	8	3
vs. Florida State	7	2
vs. Quinnipiac	15	10

**High School:** Graduated from Duluth High School ... Listed by ProspectsNation.com as a four-star recruit and the No. 53 player in the country, including the No. 13 guard and the eighth-best player in Georgia ... McDonald's All-American Game nominee ... As a senior, named the Region 6-7A Player of the Year by the league's coaches and a Gwinnett Daily Post Super Six selection ... Helped lead her team to the state Sweet 16 while serving as a captain ... Tabbed as a Second Team All- Region 7-6A pick following a junior year in which she averaged 13.6 points, 7.0 rebounds, 3.9 assists, 2.4 steals and 1.3 blocks per game ... Also chosen as a Second Team All-Region 6-7A pick as a sophomore ... George Rogers, the 1980 Heisman Trophy winner and first pick in the 1981 NFL Draft, also attended Duluth, as did Brian McCann of the Houston Astros and former MLB player Nick Green.

**Personal:** Full name is Endia Nakyra Banks ... First name is pronounced IN-Dee-Uh, like the country ... Born Feb. 9, 1999 in Starkville, Miss. ... Parents are Dewitt Banks and Yalunda Winters ... Has two younger sisters, Olivia and London ... Majoring in sport administration ... Enjoys playing the piano and drawing ... Favorite athlete is LeBron James because he is a champion and it is so rare to find a player with his size and athleticism ... Best sports memory is defeating her top rival, Norcross High School, as a freshman ... Chose Miami because of the way the coaches treated her and the family-oriented nature of the program ... Committed to Miami over Auburn, Cincinnati and Georgia Tech.

BANKS CAREER STATISTICS							3-P	oint		Free Throws			Rebounds							Scoring					
Season	GP	GS	Min.	Avg.	FG	FGA	Pct	FG	FGA	Pct	FT	FTA	Pct	Off	Def	Tot	Avg	PF	FO	Ast	то	Blk	StI	Pts	Avg
2017-18	32	32	845	26.4	99	222	.446	12	48	.250	37	55	.673	36	105	141	4.4	55	0	87	90	3	34	247	7.7
TOTAL	32	32	845	26.4	99	222	.446	12	48	.250	37	55	.673	36	105	141	4.4	55	0	87	90	3	34	247	7.7





### #1 AURA CORNELIUS

REDSHIRT JUNIOR • GUARD • 5-8

#### GRONINGEN, NETHERLANDS CALAND LYCEUM

As a Junior (2017-18): Team co-captain redshirted due to left leg injury.

# As a Sophomore (2016-17): All-ACC Academic Team ... Miami Thanksgiving Tournament All-

Tournament Team Played in 31 of 33 games and earned six starts ... Scored in double figures 10 times, including posting 20-plus twice ... Led Miami in 3-point percentage (min. 1 3PM per game, 37.3) and placed second in assists (2.8) ... Ranked third on the team in minutes (25.8) and 3-pointers made (44) ... Finished fourth among Hurricanes in scoring (8.0), steals (1.2) and defensive rebounding (2.5), as well as tied for fifth in field goals made (87) ... Recorded the most 3-pointers made (six), 3-pointers made without a miss (six) and field goals made without a miss (eight) by a Hurricane all season ... Led or co-led Miami in scoring four times, in rebounding twice and in assists eight times ... Posted a top-10 single-season 3-point percentage for the second year in a row, tying for No. 10 in the Miami record book ... Connected on six 3-pointers in a game without a miss for the second straight season, something no other Hurricane has done even once ... Logged the 17th and 18th occurences in program history of a Miami player making at least six 3-pointers in a game ... Lone player in the ACC all season to make eight field goals in a game without a miss and to make six 3-pointers without a miss ... Ranked No. 14 in the conference in 3-point percentage and placed No. 10 in ACC-only play (39.1) ... In conference action only, also finished No. 11 in assist/turnover ratio (1.26:1) and No. 13 in assists (3.1) ... Making her first start as a collegian, logged a career-high-tying seven assists, good for a game best, at No. 19/19 Kentucky (11/11) in the season opener ... Had a teambest 12 points on 5-of-7 shooting, plus a co-season-high three steals, tying for the game lead, in a team-high 27 minutes versus Albany (11/13) ... Missed Miami's game at St. John's (11/20) due to her participation in the 2017 FIBA EuroBasket Qualifiers with the Dutch National Team and then did not play in the following game versus Grambling State (11/25) due to a coach's decision ... Upon returning to the court, scored a game-high 22 points, then a career best, against Texas Tech (11/27), shooting 8-of-13 from the field, including 6-of-10 from long range, with both marks co-career-highs in makes ... Logged 11 points and three assists in the overtime triumph at No. 9/10 Ohio State (12/1) ... Scored 13 points versus Loyola Chicago (12/6) ... Pulled down a team-best six boards at FIÚ (12/16) ... Tallied a season- and game-high 24 points in just 21 minutes at Pittsburgh (1/2), hitting all eight of her field goal attempts, including finishing 6-of-6 from beyond the arc ... Scored nine points and dished out a co-game-high five assists, with just one turnover, in 34 minutes in the win at RV/No. 23 NC State (1/5) ... Posted eight points at No. 9/8 Louisville (1/15) ... Recorded a team-best six assists versus No. 7/6 Notre Dame (2/8) ... Finished with 13 points and six rebounds against No. 15/16 Virginia Tech (1/11) ... Playing a career- and game-high 36 minutes, registered 19 points, shooting 5-of-8 from 3-point range, and grabbed six boards versus North Carolina (1/26) ... Notched 15 points, tying for the team lead, against Boston College (1/29), shooting 5-of-6 from the floor, including 3-of-4 from beyond the arc ... At Wake Forest (2/2), logged eight points, a co-team-best five assists and a season-high-tying three steals ... Scored 14

#### Cornelius Season / Career Highs Points

Season: N/A

Career: 24, at Pittsburgh, 1/2/17 ACC: 24, at Pittsburgh, 1/2/17

Rebounds

Season: N/A

Career: 8, at North Carolina, 1/17/16 8, at North Carolina, 1/17/16

Assists

Season: N/A

Career: 7\*, at Kentucky, 11/11/16 ACC: 7, at North Carolina, 1/17/16

Steals Season: N/A

Career: 3\*, at Wake Forest, 2/2/17 ACC: 3\*, at Wake Forest, 2/2/17

Blocked Shots

Season: N/A

Career: 1, at Georgia Tech, 2/11/16 ACC: 1, at Georgia Tech, 2/11/16

Field Goals Made

Season: N/A

Career: 8\*, at Pittsburgh, 1/2/17 ACC: 8, at Pittsburgh, 1/2/17

Field Goal Attempts

Season: N/A

Career: 14, vs. North Carolina, 1/26/17 14, vs. North Carolina, 1/26/17

Free Throws Made

Season: N/A

Career: 4!\*, vs. Georgia Tech, 3/2/17

3\*, at Duke, 2/19/17 Free Throw Attempts

Season: N/A

Career: 6, at Ohio State, 12/1/16 4\*, at Duke, 2/19/17 ACC:

3-Point Field Goals Made

Season: N/A

Career: 6\*, at Pittsburgh, 1/2/17 6\*, at Pittsburgh, 1/2/17 ACC:

3-Point Field Goal Attempts

Career: 10, vs. Texas Tech, 11/27/16 8\*, vs. North Carolina, 1/26/17 ACC:

Minutes

Season: N/A

Career: 36, vs. North Carolina, 1/26/17 36, vs. North Carolina, 1/26/17 ACC:

\* Recorded more than once with most recent listed ! ACC Tournament game

points against Clemson (2/12) ... Had 10 points and a game-leading five assists at No. 13/14 Duke ... Tallied six boards at Virginia Tech (2/23) ... Scored eight points, grabbed a co-game-best five boards and tied her career high in free throws made by finishing 4-of-4 at the line versus Georgia Tech (3/2) in the ACC Tournament opener



#### #1

### **LAURA CORNELIUS**

... Logged nine points and a team-high four assists in the ACC Tournament quarterfinal win over No. 8/12 Florida State (3/3) ... Pulled down a season-best seven rebounds against FGCU (3/18) in the first round of the NCAA Tournament.

As a Freshman (2015-16): Played in all 33 games, logging double-digit points in six of them ... Led the team in 3-point percentage (42.3) and finished third in 3-pointers made (47) ... Also fied for third on the team in assists (2.5) and ranked fifth in minutes (22.4) ... Posted the third-best 3-point percentage in a single season in program history ... Tied the school record with four 3-pointers made in an NCAA Tournament game ... Became the first Hurricane to make six 3-pointers in a game without a miss and was the eighth (16th occurrence) with at least a half-dozen 3-pointers in a contest ... Finished third in the ACC in 3-point percentage and also ranked third in conference-only games with a 43.6 percent clip ... Ranked fourth among ACC freshmen in assists ... One of two ACC players to make six 3-pointers in game without a miss and the only one to do so in an ACC contest ... Made her Hurricane debut against Wright State (11/13), finishing with six points and four assists in 24 minutes ... Scored eight points and dished out a game-high five assists at Old Dominion (11/17) ... Logged her first double-digit scoring game with 10 points against Milwaukee (11/27), shooting 4-of-4 from the floor and 2-of-2 at the stripe ... Tallied a co-game-high five assists to go along with two assists, her first-career multi-steal game, versus UMass Lowell (12/6) ... Scored 12 points in the win over Indiana (12/20) ... In the first ACC game of her career, shot 6-of-6 from 3-point range

2016-17 Opposition	Р	R	Λ
at Kentucky	5	5	_ <u>A</u>
vs. Albany	12	4	2
Charlotte	6	4	4
at St. John's	U	-	7
Grambling State		-	-
Texas Tech	22	1	0
at Ohio State	11	5	3
Old Dominion	3	0	0
Lovola Chicago	13	0	2
at FIU	4	6	1
Coppin State	5	4	3
Maine	6	2	2
Florida State	2	5	2
at Pittsburgh	24	2	3
at NC State	9	4	5
Notre Dame	2	3	6
Virginia Tech	13	6	2
at Louisville	8	3	1
at Syracuse	0	0	2
North Carolina	19	6	4
Boston College	15	3	1
at Wake Forest	8	4	5
at Florida State	0	3	2
Virginia	0	2	2
Clemson	14	4	3
at Duke	10	4	5
at Virginia Tech	6	6	2
Georgia Tech	0	0	4
vs. Georgia Tech	8	5	3
vs. Florida State	9	1	4
vs. Duke	6	1	3
FGCU	7	7	2
Quinnipiac	2	2	3

2015-16			
Opposition	Р	R	Α
Wright State	6	4	4
Bethune-Cookman	6	1	2
at Old Dominion	8	4	5
at Loyola Chicago	5	0	4
at Charlotte	2	1	2
Milwaukee	10	3	2
La Salle	2	1	3
Illinois	0	2	2
Coppin State	3	2	3
UMass Lowell	3	4	5
vs. Baylor	7	1	2
vs. Indiana	12	1	3
FIU	6	1	1
NC State	20	1	0
at Virginia	7	4	2
Pittsburgh	4	2	5
at Clemson	17	1	2
Wake Forest	0	3	5
at North Carolina	13	8	7
Florida State	0	2	1
at Virginia Tech	3	2	2
Syracuse	8	2	2
at Boston College	6	0	1
Duke	3	5	3
at Georgia Tech	3	1	2
at Notre Dame	0	2	0
Virginia Tech	3	2	1
Louisville	3	1	5
at Florida State	3	1	2
vs. Pittsburgh	4	2	3
vs. Florida State	0	2	1
vs. Notre Dame	2	1	1
vs. South Dakota State	18	0	1

and 2-of-2 at the line to tally a season-high 20 points in the victory against NC State (12/30) ... Posted five assists and a season-high three steals versus Pittsburgh (1/7) ... Poured in 17 points and shot 5-of-8 from 3-point range at Clemson (1/10) ... Filled the stat sheet in Miami's win at North Carolina (1/17), tallying 13 points, a team-best eight rebounds and a season- and game-high seven assists in a season-high 34 minutes ... Registered co-game-high five assists versus No. 10/10 Louisville (2/25) ... Scored 18 points on 7-of-11 shooting from the floor, including 4-of-6 from beyond the arc, in the NCAA Tournament against South Dakota State (3/19).

**High School/Prior to Miami:** Graduated from Caland Lyceum ... Played for CTO Amsterdam in Women's First Division in the Netherlands ... Averaged 15.8 points, 6.1 rebounds, 3.3 assists and 2.7 steals per game in 2013-14 ... Listed by ProspectsNation.com as a five-star prospect and the third-best international prospect in her class, including the top point guard ... Named to the Women's First Division All-Star Team in 2014 and helped her team reach the playoff semifinals ... Set the CTO Amsterdam career records for points, assists and steals, as well as ranked third in rebounds ... Named the Rookie of the Year in the Dutch Eredivisie in 2012-13 after posting 12.0 points, 4.3 rebounds, 4.0 assists and 1.6 steals per game ... Helped her team advance to the playoff semifinals that season ... Recorded 6.7 points, 3.3 rebounds, 2.8 assists and 1.0 steal per game in 2011-12 ... In July 2015, led the FIBA U19 World Championship in assists (6.7) and ranked fifth in average efficiency rating (18.1) ... Part of the first Dutch team regardless of age or gender to win a top-flight medal at a European Championship, earning bronze at the FIBA U20 European Championship in July 2015 ... Ranked eighth in the tournament in 3-point percentage (42.9) and ninth in assists (2.9) ... Averaged 11.4 points per game at the FIBA U19 World Championship in July 2013 ... Selected to the All-Star Five at the FIBA U18 European Championship Division A in field goal percentage (42.7) and ninth in assists (3.0) ... Also played in four other FIBA competitions from 2010-15, for a total of eight.

**Personal:** Full name is Laura Cornelius ... Born Feb. 8, 1996 ... Parents are Ernst-Jan Cornelius and Marie-Louise Cornelius-DeJonge ... Father is an agriculture official and mother works at a law firm ... Has a younger brother, Stefan ... Majoring in public health ... Favorite athletes are Stephen Curry because of his shooting ability and great skills, and LeBron James because of his strong mentality and athleticism ... Best sports memory is winning the bronze medal at the 2015 U20 FIBA European Championship Division A ... Chose Miami because of its basketball program and high-level academics ... Committed to Miami over Duke, Gonzaga, lowa State and Kansas State.

CORNELIUS CAREER STATISTICS						3-P	oint		Fre	Free Throws			Rebounds								Scoring				
Seaso	n GF	GS	Min.	Avg.	FG	FGA	Pct	FG	FGA	Pct	FT	FTA	Pct	Off	Def	Tot	Avg	PF	FO	Ast	то	Blk	Stl	Pts	Avg
2015-16	33	0	738	22.4	66	167	.395	47	111	.423	8	10	.800	14	53	67	2.0	55	1	84	56	1	23	187	5.7
2016-17			799	25.8		215	.405	44	118	.373			.756	25		102	3.3	59		88			38	249	8.0
2017-18	DN																								
TOTAL	64	6	1537	24.0	153	382	.401	91	229	.397	39	51	.765	39	130	169	2.6	114	2	172	133	1	61	436	6.8





# #5 MYKEA GRAY

**SOPHOMORE • GUARD • 5-4** 

UPPER MARLBORO, MD.
NATIONAL CHRISTIAN ACADEMY

As a Freshman (2017-18): Blue Ribbon | Panel All-Freshman Team & ACC | Coaches ACC All-Freshman Team ...

Two-time ACC Rookie of the Week (11/13, 11/27) ... Miami Thanksgiving Tournament All-Tournament Team

One of four Hurricanes to play in all 32 games and one of two to start all of them ... Scored in double figures 18 times, including each of her first six outings, with 15-plus 10 times and 20-plus four times, including three of her first six and each of her first two appearances ... Dished out five assists on four occasions ... Paced Miami in free throw percentage (min. 1 FTM per game, 74.8) ... Ranked second on the team in scoring (11.7), made field goals (121), made 3-pointers (48), 3-point percentage (min. 1 3PM per game, 31.6), made free throws (83), freethrow attempts (111), steals (1.4) and minutes (25.9) ... Also finished third in assists (2.3) ... Led or coled the Hurricanes in assists eight times, steals eight times and scoring six times ... Had the highest singlegame scoring total (27) by a Hurricane ... Logged four of the six occurrences of a Miami player making four 3-pointers in a contest ... Placed No. 26 in the ACC in scoring ... Tied for No. 13 in ACC-only free throw percentage (78.6) ... Among ACC freshmen, tied for first in made free throws, ranked second in steals, free throw percentage (min. 1 FTM per game) and free-throw attempts, as well as third in scoring, fourth in made field goals and 3-pointers, plus fifth in assists ... In ACC-only action, finished second among league freshmen in free throw percentage (min. 1 FTM per game) and made free throws (33), third in steals (1.1) and free-throw attempts (42), fourth in scoring (9.3) and made 3-pointers (22), fifth in assists (1.9) and tied for fifth in made field goals (47) ... Joined classmate Endia Banks as the first

#### **Gray Career Highs**

#### Points

Career: 27, vs. FIU, 11/10/17 ACC: 18, at Georgia Tech, 2/22/18

#### Rebounds

Career: 7, vs. NC State, 2/8/18 ACC: 7, vs. NC State, 2/8/18

#### Assists

Career: 5\*, vs. Pittsburgh, 2/18/18 ACC: 5\*, vs. Pittsburgh, 2/18/18

#### Steals

Career: 4, vs. Sacramento State, 12/18/17 ACC: 3\*, at Georgia Tech, 2/22/18

### Blocked Shots

Career: N/A ACC: N/A

#### Field Goals Made

Career: 8\*, vs. Bethune-Cookman, 12/28/17 ACC: 6\*, at Georgia Tech, 2/22/18

#### Field Goal Attempts

Career: 17, vs. Vermont, 11/12/17 ACC: 16\*, at Georgia Tech, 2/22/18

#### Free Throws Made

Career: 8, vs. FIU, 11/10/17 ACC: 6, at Florida State, 1/11/18

#### Free Throw Attempts

Career: 11, vs. FIU, 11/10/17 ACC: 7, at Florida State, 1/11/18

#### 3-Point Field Goals Made

Career: 4\*, at Georgia Tech, 2/22/18 ACC: 4\*, at Georgia Tech, 2/22/18

# **3-Point Field Goal Attempts** Career: 8\*, vs. Vermont, 11/12/17

ACC: 7\*, at Georgia Tech, 2/22/18

#### Minutes

Career: 35!\*, vs. Florida State, 3/2/18 ACC: 34, vs. Louisville, 1/28/17

\* Recorded more than once with most recent listed ! ACC Tournament game

Miami freshmen to start every game since Shenise Johnson in 2008-09 ... Second player in program history to earn multiple ACC Freshman of the Week awards, along with Johnson ... Joined classmate Kelsey Marshall as the third and fourth ACC All-Freshman Team honorees in program history ... Facing FIU (11/10) in her first-career outing, tallied season highs in points (game-high 27), assists (co-game-high five), made field goals (eight), made free throws (eight), free-throw attempts (11) and minutes (team-high 35), adding a co-game-high three steals ... Scored a game-best 21 points and shot 4-of-8 from 3-point range against Vermont (11/12) ... Had 10 points and went 5-of-5 at the line at Colorado (11/18) ... Notched 13 points and four assists versus New Orleans (11/21) ... Posted 16 points, shooting 6-of-11 from the floor and 3-of-6 beyond the arc, to go along with a team-leading four assists against Maine (11/24) ... Registered a team-high 21 points, shooting 8-of-15 from the field and 3-of-4 from deep, versus No. 15/15 Maryland (11/26) to cap her double-digit scoring streak ... Notched 12



# #5 MYKEA GRAY

points and shot 6-of-8 from the stripe in the win over No. 20/23 Kentucky (12/10) ... Scored a game-best 18 points on 8-of-13 shooting and had a co-game-high five assists, tying her top mark, against Alabama State (12/15) ... Tallied 10 points, four assists and a season- and team-high four steals versus Sacramento State (12/18) ... Amassed 24 points, a then-season-high four rebounds, co-team-high three assists and three steals against Bethune-Cookman (12/25), shooting 8-of-12 from the floor, 4-of-6 beyond the arc and 4-of-4 at the line ... Had 11 points and went 6-of-7 at the line at No. 13/12 Florida State (1/11) ... Turned in a 14-point performance at Clemson (1/14) ... Posted a game-high three steals at Boston College (1/21) ... Totaled 13 points and a team-leading four assists in a game-high 34 minutes against fourth-ranked Louisville (1/25) ... Logged 14 points at North Carolina (2/4) ... Tied for the team lead with a season-high seven rebounds in the victory over No. 23/23 NC State (2/8) ... Turned in a team-leading and season-high-tying five assists in a team-best 30 minutes, adding a trio of steals, against No. 12/12 Florida State (2/11) ... Compiled 17 points on 6-of-10 shooting, including a 4-of-6 mark from 3-point range, and dished out a seasonhigh-tying five assists versus Pittsburgh (2/15) ... At Georgia Tech (2/22), notched team highs in points (18), steals (three) and minutes (33), connecting on 4-of-7 3-pointers ... Recorded 15 points in a teambest and season-high-tying 35 minutes against No. 11/11 Florida State (3/2) in the ACC Tournament quarterfinals ... In the season finale, scored 10 points versus Quinnipiac (3/17) in the NCAA Tournament opening round.

Page				
Opposition         P         R         A           FIU         27         3         5           Vermont         21         1         0           at Colorado         10         2         3           Meine         16         1         4           Maine         16         1         4           Maryland         21         0         3         2           Kentucky         12         1         1         1         1         1         1         1         1         1         1         1         1         1         1         1         1         4         3         2         Y         1         0         No         1         2         4         4         3         2         2         X         1         1         1         4         3         2         X         1         1         1         4         3         2         2         2         3         2         2         3         4         3         2         2         4         3         3         4         8         3         4         3         3         4         8         3				
FIÚ 27 3 5 0 1 0 at Colorado 10 2 2 3 New Orleans 13 2 4 4 Manyland 25 1 0 0 1 0 1 0 1 0 1 0 1 0 1 0 1 0 1 0			_	
Vermont         21         1         0           at Colorado         10         2         3           Maine         16         1         4           Maine         16         1         4           Manyland         21         0         Michigan State         4         3         2           St. John's         5         0         2         2         1         1         1         1         Alabama State         18         3         5         0         2         1         1         Alabama State         18         3         5         0         2         4         4         3         0         4         4         3         0         4         1         3         4         ys. Southern Illinois         9         1         3         8         4         7         1         0         4         4         3         1         1         1         3         4         4         3         2         2         4         4         3         2         2         4         4         3         2         2         4         4         3         4         4         1         2				
at Colorado 10 2 3 3	1 10			
New Orleans         13         2         4           Maine         16         1         4           Maryland         21         0         0           Michigan State         4         3         2           Kentucky         12         1         1         1           Jabaman State         8         3         5         0         2         2         Kentucky         12         1         3         4         3         4         3         1         3         4         8         3         15         3         4         4         3         1         2         4         3         1         4         4         3         1         4         4         3         1         4         4         3         1         4         4         3         1         4         4         3         1         4         4         3         1         4         4         3         1         4         4         3         4         4         1         1         1         1         1         1         1         1         1         1         1         1         1         1				•
Maine         16         1         4           Maryland         11         0         0           Maryland         4         3         2           St. John's         5         0         2           St. John's         5         0         2           Kentucky         12         1         1           Alabama State         18         3         5           vs. Southern Illinois         9         1         3         8           Duke         7         1         0         3         4         4         3         0         3         1         1         1         1         1         1         1         1         1         1         1         1         3         5         9         1         3         9         1         3         9         1         3         9         1         3         9         1         3         9         1         3         4         4         3         2         4         4         3         2         4         4         3         2         2         4         4         3         2         2         2         2 </td <td></td> <td></td> <td></td> <td></td>				
Maryland         21         0         0           Michigan State         4         3         2           St. John's         5         0         2           Kentucky         12         1         1           Alabama State         18         3         4           vs. Sacramento State         10         3         4           vs. Southern Illinois         9         1         3           Duke         7         1         0           at Notre Cookman         7         1         0           Uwake Forest         2         3         0           at Florida State         11         1         1           at Clemson         14         0         1           Syracuse         9         2         2         2           4 at Boston College         7         1         0         4           Louisville         13         0         4         4         1         3           NC State         4         7         2         2         1         1         1         1         1         1         1         1         1         1         1         1				
Michigan State 4 3 2 2 St. John's 5 0 2 2 Kentucky 12 1 1 1 Alabama State 10 3 4 4 3 2 St. John's 5 0 1 2 1 1 1 1 1 1 1 1 1 1 1 1 1 1 1 1 1				
St. John's   5 0 2				
Kentucky         12         1         1           Kentucky         12         1         3         4           Alabama State         10         3         3         4           vs. Sacramento State         9         1         3         4           vs. Southern Illinois         9         1         3         4         3           Duke         7         1         2         4         3         3         0         4         3         0         4         3         0         4         1         0         3         4         4         1         1         1         1         1         1         0         2         2         2         2         2         3         0         4         1         3         4         4         1         0         3         4         4         1         1         1         1         1         1         1         1         1         1         1         1         1         1         2         2         2         2         2         2         2         2         2         2         2         2         2         3         0				
Alabama State         18         3         5           vs. Sacramento State         10         3         4           vs. Southern Illinois         9         1         3           Bethune-Cookman         24         4         3           Duke         7         1         0           at Norte Dame         7         1         2           Wake Forest         2         3         1         1         1           at Florida State         11         3         2         2         1			•	
vs. Sacramento State vs. Southern Illinois vs. Southern Illinois sethune-Cookman 24 4 3 Duke 7 1 0 at Notre Dame 11 1 1 1 0 Syracuse 9 2 2 at Elonda State 13 0 4 at Virginia Tech 14 7 2 Florida State 4 7 2 Florida State 4 7 2 Florida State 8 1 5 Pittsburgh 17 1 5 at Virginia 8 2 2 at Georgia Tech 18 1 0 Virginia Tech 18 2 2 vs. Wake Forest 9 2 2 vs. Wake Forest 9 2 2 vs. Wake Forest 9 0 2 vs. Florida State 15 0 3				
vs. Southern Illinois 9 1 3 3 Bethune-Cookman 24 4 3 3 Duke 7 1 0 0 4 Notre Dame 7 1 2 Wake Forest 2 3 0 4 1 1 1 1 1 1 1 1 1 1 1 1 1 1 1 1 1 1				
Bethune-Cookman				
Duke         7         1         0           at Notre Dame         7         1         2           at Notre Dame         2         3         0           wake Forest         2         3         0           at Florida State         11         1         1         0           at Clemson         14         0         0         2 </td <td></td> <td></td> <td></td> <td></td>				
At Notre Dame 7 1 2 2 Wake Forest 2 3 0 0 1 2 1 2 1 2 1 2 1 2 3 1 3 1 2 1 2 1 2 1				
Wake Forest         2         3         0           at Florida State         11         1         1         0           at Clemson         14         0         0         Syracuse         9         2         2         at A totlemson         1         0         0         4         1         3         0         4         4         1         3         0         4         4         7         2         1         3         4         4         7         2         2         1         3         N         3         4         4         7         2         2         1         3         N         4         7         2         2         1         3         1         4         4         7         2         2         1         4         7         2         2         1         1         5         3         3         4         4         7         2         2         1         4         7         2         2         1         1         5         4         2         2         2         4         7         2         2         2         2         2         2         2         2				
at Florida State 11 1 1 1 1 1 at Clemson 14 0 0 0 2 2 Syracuse 9 2 2 2 at Boston College 7 1 0 0 4 Virginia Tech 5 0 3 at 1 Vorth Carolina 14 1 1 3 NC State 4 7 2 Florida State 4 7 2 Florida State 4 7 2 at Virginia 8 2 2 at 4 Virginia 8 2 2 2 at Georgia Tech 18 1 0 Virginia Tech 5 2 2 2 vs. Wake Forest 9 2 2 2 vs. Wake Forest 9 2 2 2 vs. Horida State 15 0 3				
at Clemson 14 0 0 0 Syracuse 9 2 2 2 4 1 0 0 1 0 0 0 0 0 0 0 0 0 0 0 0 0 0 0				
Syracuse         9         2         2           at Boston College         7         1         0         4           Louisville         13         0         4         4         13         1         4         14         1         3         A         14         1         3         NC State         4         7         2         2         Florida State         8         1         5         2         2         3         4         17         1         5         2         2         2         4         4         7         2         2         17         1         5         4         4         7         2         2         17         1         5         4         7         2				
At Boston College 7 1 0 1 0 1 0 1 0 1 0 1 0 1 0 1 0 1 0 1			•	•
Louisville				
at Virginia Tech 5 0 3 at North Carolina 14 1 1 3 NC State 4 7 2 Florida State 8 1 5 Florida State 17 1 5 stat Virginia 8 2 2 at Georgia Tech 18 1 0 Virginia Tech 5 2 2 vs. Wake Forest 9 2 2 vs. Wake Forest 5 0 3 2				
at North Carolina 14 1 3 3 NC State 4 7 2 Florida State 8 1 5 Pittsburgh 17 1 5 4 Virginia Tech vs. Wake Forest 9 2 2 vs. Horida State 15 0 3			•	
NC State         4         7         2           Florida State         8         1         5           Pittsburgh         17         1         5           Pittsprinia         8         2         2           at Georgia Tech         18         1         0           Virginia Tech         5         2         2           vs. Wake Forest         9         2         2           vs. Florida State         15         0         3			•	
Florida State				
Pittsburgh         17         1         5           at Virginia         8         2         2           at Georgia Tech         18         1         0           Virginia Tech         5         2         2           vs. Wake Forest         9         2         2           vs. Florida State         15         0         3				
at Virginia 8 2 2 2 at Georgia Tech 18 1 0 Virginia Tech 5 2 2 vs. Wake Forest 9 2 2 vs. Florida State 15 0 3				
at Georgia Tech 18 1 0 Virginia Tech 5 2 2 vs. Wake Forest 9 2 2 vs. Florida State 15 0 3				
Virginia Tech         5         2         2           vs. Wake Forest         9         2         2           vs. Florida State         15         0         3				
vs. Wake Forest 9 2 2 vs. Florida State 15 0 3				
vs. Florida State 15 0 3				
vs. Quinnipiac 10 2 2			•	
	vs. Quinnipiac	10	2	2

**High School:** Graduated from SHABACH! Christian Academy Homeschool and played basketball for National Christian Academy ... Listed by ProspectsNation.com as a four-star recruit, the No. 60 overall player and the No. 16 point guard ... Ranked as a four-star prospect and the No. 69 prospect in the country by espnW HoopGurlz, as well as the No. 14 point guard and third-best player in Maryland ... Two-time Washington Post First Team All-Met selection and a McDonald's All-American Game nominee ... Averaged 18.9 points per game as a senior, helping her team to a 25-7 record and a No. 3 finish in the Washington Post's area rankings ... Tabbed as the Maryland Gatorade Player of the Year and a USA TODAY First Team All-State pick as a junior ... Logged 18.1 points, 4.2 assists and 2.9 assists, as her team finished a perfect 30-0 ... Attended Capital Christian Academy as a freshman ... Member of the honor society ... Played on the AAU circuit with the Fairfax Stars and won the Nike EYBL championship in 2015 ... Dante Taylor, a 2013 McDonald's All-American, also played for National Christian Academy, as did Kevin Durant for his first two years of high school.

**Personal:** Full name is Mykea Denise Gray ... First name is pronounced My-KEY-Uh ... Nickname is Kea ... Born May 19, 1998 ... Parents are Michael II and Nakia Gray ... Father is a realtor and mother is a lawyer ... Has a younger brother, Michael III ... Majoring in criminology ... Career goal is to be an FBI agent ... Enjoys dancing and listening to music ... Favorite athlete is Kyrie Irving because of how difficult he is to guard ... Best sports memory is hitting a game-winning shot at the buzzer in seventh grade and hugging her dad afterwards ... Chose Miami because it was the best school she visited in terms of the combination of academics and basketball ... Committed to Miami over DePaul, George Washington, Georgia, Penn State, Rhode Island, Seton Hall, USF and Temple.

GRAY C	ARE	ER S	TATIS	TICS				3-P	oint		Free	e Thro	ows	Reb	ounds									Scor	ing
Season	GP	GS	Min.	Avg.	FG	FGA	Pct	FG	FGA	Pct	FT	FTA	Pct	Off	Def	Tot	Avg	PF	FO	Ast	то	Blk	StI	Pts	Avg
2017-18	32	32	830	25.9	121	335	.361	48	152	.316	83	111	.748	8	44	52	1.6	74	0	74	86	0	45	373	11.7
TOTAL	32	32	830	25.9	121	335	.361	48	152	.316	83	111	.748	8	44	52	1.6	74	0	74	86	0	45	373	11.7





# #33 DESTINY HARDEN

SOPHOMORE • FORWARD • 6-0 CHICAGO, ILL. WEST VIRGINIA | MORGAN PARK

As a Freshman at West Virginia (2017-18): Played in 35 of 37 games ... Averaged 2.5 points and 1.5 rebounds in 8.2 minutes per game, shooting 44.3 percent from the floor ... Made her collegiate debut against Central Connecticut State (11/10), notching seven points and a season-high four steals in 18 minutes ... Tallied co-season-highs in points (eight), rebounds (six), blocks (two) and free throws made (four) in 18 minutes of action versus Sacramento State (11/14) ... Totaled six points on 3-of-3 shooting against North Florida (11/19), adding two steals and tying her season highs in rebounds (six) and blocks (two) ... Logged six points and two steals in a seasonhigh 20 minutes versus Coppin State (12/10) ... Posted a season-high-tying eight points against Radford (12/16), finishing 4-of-4 at the line and notching two assists in 18 minutes ... Tallied a season-best three steals in 18 minutes of action versus Morgan State (12/18) ... Recorded two assists and a co-season-high two blocks against Morehead State (12/21) ... Scored six points on 3-of-3 shooting and added two steals at eighthranked Texas (12/31) ... Scored five points at

#### Harden Career Highs (Recorded at West Virginia University) Points Career: 8#\*, vs. St. Joseph's, 3/18/18 Rebounds Career: 6\*, vs. North Florida, 11/19/17 Assists Career: 3, vs. Morgan State, 12/18/17 Steals Career: 4#\*, vs. Bucknell, 3/15/18 **Blocked Shots** Career: 2\*, vs. Morehead State, 12/21/17 Field Goals Made Career: 4#\*, vs. St. Joseph's, 3/18/18 Field Goal Attempts Career: 7#\*, vs. Bucknell, 3/15/18 Free Throws Made Career: 4\*, vs. Kansas, 2/14/18 Free Throw Attempts Career: 9, vs. Kansas, 2/14/18 3-Point Field Goals Made Career: N/A 3-Point Field Goal Attempts Career: N/A Minutes Career: 20, vs. Coppin State, 12/10/17 \* Recorded more than once with most recent listed

Oklahoma (2/3) ... At Kansas (2/14), scored six points and shot 4-of-9 at the stripe, tying her season high in makes and setting a top mark in attempts ... In the WNIT Round of 64 against Bucknell, equaled her season bests in points (eight), made field goals (four) and steals (four) ... Again scored eight points and made four field goals, this time on five attempts, in the WNIT Round of 32 versus St. Joseph's (3/18) ... Made her final appearance for the Mountaineers against Virginia Tech (3/28) in the WNIT semifinals.

# WNIT game

**High School:** Graduated from Morgan Park High School ... Listed by ProspectsNation.com as a four-star recruit ... Ranked by espnW HoopGurlz as a three-star prospect and the No. 19 wing player in the class ... McDonald's All-American Game nominee ... Averaged 18.0 points, 8.0 rebounds and 4.0 assists as a senior, leading her team to a regional title ... Finished No. 11 in Illinois Ms. Basketball voting ... Earned Champaign-Urbana News-Gazette First Team All-State, Chicago Tribune Second Team All-State and USA TODAY All-USA Illinois Second Team honors ... Also garnered IBCA 3A/4A Third Team All-State and Daily Southtown First Team All-Area distinction ... As a junior, averaged 13.2 points and 11.4 rebounds per game ... Received Champaign-Urbana News-Gazette Second Team All-State, IBCA 3A/4A Second Team All-State and USA TODAY All-USA Illinois Second Team accolades... Also logged Chicago Tribune All-State Special Mention and Daily Southtown Second Team All-Area honors ... Played varsity all four years of high school, including at Christ



# #33 DESTINY HARDEN

the King Jesuit College Prep as a freshman ... Played on the Nike EYBL circuit with the Mac Irvin Fire ... Multiple NFL and MLB players also attended Morgan Park, as did Mae Jemison, the first African-American woman to go to space, and musician Jermih.

**Personal:** Full name is Destiny Lorraine Harden ... Nickname is Des ... Born Sept. 24, 1998 ... Parents are Lamar Harden and Tyesa Chambers ... Has an older sister (Daija), an older brother (Daijon), two younger sisters (Dovion and Demaria) and a younger brother (Darius) ... Favorite athlete is Dwyane Wade ... Best sports memory is scoring a game-winning basket in overtime of an AAU game in North Carolina in 2016 with Katie Meier watching ... Chose Miami because the coaches made her feel comfortable and she felt it would help her go far as a basketball player ... Committed to Miami over Marquette, among many others.

2017-18 (at West	Vir		
Opposition Central Connecticut State		<u>R</u>	_A
Sacramento State	8	6	0
North Florida	6	6	0
	0	0	0
vs. Butler	2	1	0
vs. Drexel			
vs. Virginia Tech	0	2	0
at Texas A&M	0	0	0
Pittsburgh	2	0	0
Coppin State	6	2	1
vs. Radford	8	2	2
Morgan State	4	3	3
Morehead State	2	3	2
at TCU	2	3	0
at Texas	6	0	0
Kansas State	2	3	1
Iowa State	0	0	0
at Kansas	0	0	0
TCU	0	0	0
at Oklahoma State	2	1	0
at Iowa State	-	-	-
Texas Tech	0	1	1
Baylor	0	0	1
at Oklahoma	5	1	1
Texas	0	2	0
at Texas Tech	0	0	0
Kansas	6	3	0
Oklahoma	2	1	0
at Kansas State	0	0	0
Oklahoma State	0	0	0
at Baylor	0	0	0
vs. Oklahoma State	-	į.	-
vs. Texas	0	3	0
Bucknell	8	2	0
St. Joseph's	8	2	0
James Madison	2	1	0
St. John's	0	ò	0
Virginia Tech	0	0	0

HARD	EN C	ARE	ER ST	ATISTIC	s			3-P	oint		Fre	e Thro	ows	Reb	ound:	s								Scor	ing
Seaso	n G	P G	Min.	Avg.	FG	FGA	Pct	FG	FGA	Pct	FT	FTA	Pct	Off	Def	Tot	Avg	PF	FO	Ast	то	Blk	StI	Pts	Avg
2017-1	* 35	0	286	8.2	35	79	.443	0	0	.000	18	41	.439	25	26	51	1.5	34		12	23	10	19	88	2.5
TOTAL	35	0	286	8.2	35	79	.443	0	0	.000	18	41	.439	25	26	51	1.5	34	1	12	23	10	19	88	2.5
* - at \	Vest	Virgir	ia Univ	ersity																					





# #21 EMESE HOF

### SENIOR • FORWARD/CENTER • 6-3

### UTRECHT, NETHERLANDS CALAND LYCEUM

As a Junior (2017-18): All-ACC Academic Team Team co-captain played in 29 of 32 games, missing two due to injury and one with a fever ... Started 25 contests, including each of the final 11 ... Tallied three double-doubles, second-most on the team ... Recorded double-digit points 11 times, with 16-plus four times and 20-plus three times ... Logged seven-plus rebounds on nine occasions, reaching double figures in four outings ... Notched multiple blocks 10 times, with three-plus in five contests ... Led Miami in blocks (1.4) and ranked second in rebounding (5.4), offensive rebounding (2.1) and field goal percentage (52.5) ... Placed third on the team in scoring (9.0) and made field goals (106), as well as fourth in both free throws made (49) and attempted (72) ... Led or co-led the team in blocks 15 times, rebounding eight times and scoring four times ... Tied for the best single-game field goal percentage among Hurricanes at 83.3 (10-of-12) and was one of two Miami players to make six free throws in a game without a miss ... Recorded two of the three four-block games by a Hurricane ... Tied for the third-most made field goals (nine) in ACC Tournament game in program history ... Ranked eighth in the ACC in field goal percentage and ninth in blocked shots ... Placed sixth in the league in ACC-only blocks (1.5) and tied for eighth in ACConly field goal percentage (50.0) ... Ranked fifth in field goal percentage (60.0, 15-of-25) and ninth in scoring (17.0) at the ACC Tournament ... Became the eighth Hurricane with over 100 career blocks and ended the season in sixth place with 113 ... Became the second three-time All-ACC Academic Team honoree in program history ... Missed two of the first four games with an injury ... Pulled down a game-high nine rebounds in the victory over Michigan State (11/30) ... Notched a double-double with 13 points and a co-game-high

season highs in assists (three) and free-throw attempts (eight) ... Registered her second consecutive double-double with a game-high 21 points and co-game-high 10 rebounds versus Sacramento State (12/18), adding a season- and game-high four blocks while shooting 10-of-12, setting a career high in makes ... Finished with nine points, a co-team-leading six boards and a game-high two blocks against Southern Illinois (12/20) ... Tied for the team lead with a season-best three steals in the triumph over No. 14/15 Duke (12/31) ... In a career-high 33 minutes at second-ranked Notre Dame (1/4), totaled 14 points, a game- and season-high-tying three steals and a team-best two blocks ... Scored a team-best 14 points on 7-of-9 shooting, adding a co-team-high five boards and game-leading four blocked shots in a team-high 28 minutes versus Wake Forest (1/7) ... Grabbed a co-game-high 11 rebounds in a team-leading 31 minutes at Clemson (1/14) .. Co-led the team with a season-high-tying three assists in the victory over Syracuse (1/18) ... Did not play at Boston College (1/21) due to a fever ... Returned to the court with a team-high 20 points against fourth-ranked Louisville (1/25), shooting 7-of-9 from the floor and 6-of-6 at the line, setting a season high in made free throws ... Matched her season

10 rebounds against Alabama State (12/15), also setting

# Hof Season / Career Highs

Season: 21!\*, vs. Florida State, 3/2/18 Career: 26, vs. Indiana, 12/20/15 ACC: 20, vs. Louisville, 1/28/17

Rebounds

Season: 12, at Virginia, 2/18/18 Career: 15, at Charlotte, 11/23/15 ACC: 12, at Virginia, 2/18/18

**Assists** 

Season: 3\*, at North Carolina, 2/4/18 Career: 4\*, at Pittsburgh, 1/2/17 ACC: 4, at Pittsburgh, 1/2/17

Steals

Season: 3+\*, vs. Quinnipiac, 3/17/18 Career: 4, vs. La Salle, 11/29/15 ACC: 3\*, at Notre Dame, 1/4/18

Blocked Shots

Season: 4\*, vs. Wake Forest, 1/7/18 Career: 4\*, vs. Wake Forest, 1/7/18 ACC: 4\*, vs. Wake Forest, 1/7/18

Field Goals Made

Season: 10, vs. Sacramento State, 12/18/17 Career: 10\*, vs. Sacramento State, 12/18/17 ACC: 7\*, vs. Louisville, 1/28/17

Field Goal Attempts

Season: 16!, vs. Florida State, 3/2/18 Career: 16!, vs. Florida State, 3/2/18 ACC: 16!, vs. Florida State, 3/2/18

Free Throws Made

Season: 6, vs. Louisville, 1/28/17 Career: 9, vs. Virginia Tech, 2/21/16 ACC: 9, vs. Virginia Tech, 2/21/16

Free Throw Attempts

Season: 8, vs. Alabama State, 12/15/17 Career: 11, vs. Virginia Tech, 2/21/16 ACC: 11, vs. Virginia Tech, 2/21/16

#### 3-Point Field Goals Made

Season: N/A Career: N/A ACC: N/A

#### 3-Point Field Goal Attempts

Season: 1!, vs. Florida State, 3/2/18 Career: 1!\*, vs. Florida State, 3/2/18

ACC: N/A Minutes

Season: 33+\*, vs. Quinnipiac, 3/17/18

Career: 33+\*, vs. Quinnipiac, 3/17/18 ACC: 33\*, vs. NC State, 2/8/18

\* Recorded more than once with most recent listed ! ACC Tournament game

+ NCAA Tournament game

high with three assists at North Carolina (2/4) ... In a career-high-tying and team-leading 33 minutes in the triumph over No. 23/23 NC State (2/8), scored 13 points and led all players with three blocks ... Registered



# #21 EMESE HOF

11 points and a game-best eight boards to go along with a co-game-high two blocked shots versus Pittsburgh (2/15) ... Recorded a double-double with 13 points and a season-best 12 rebounds at Virginia (2/18), adding a game-high three blocks ... Tied for the game lead with three blocks at Georgia Tech (2/22) ... Pulled down a co-team-high eight boards in the home finale against Virginia Tech (2/25) ... Scored 13 points and shot 6-of-9 in 30 minutes of action in the win over Wake Forest (3/1) in the ACC Tournament second round ... Logged a game-high 21 points on 9-of-16 shooting and a team-best two blocks versus No. 11/11 Florida State (3/2) in the ACC Tournament quarterfinals ... Posted 16 points on 6-of-11 shooting and seven boards to go along with a co-season- and co-game-high three steals in a career-high-tying 33 minutes in the NCAA Tournament Round of 64 against Quinnipiac (3/17).

As a Sophomore (2016-17): All-ACC Academic Team

Played in 31 of 33 games, making three starts ... Registered double-digit points eight times ... Led Miami in blocked shots (31) ... Placed third in field goal percentage (min. 1 FGM per game, 51.5), rebounding (4.1) and defensive rebounding (2.8) ... Also ranked fifth on the team in offensive rebounding (1.4) and free throws attempted (45), plus tied for fifth in field goals made (87) ... Topped Miami in scoring once, led or coled the Hurricanes in rebounding seven times and tied for the lead in assists once ... Tied for No. 13 in the ACC in blocks per game (1.0) ... In ACC play only, shot 53.8 percent, good for the seventh-best mark in the conference ... Also tied for No. 13 in ACC-only acion with 1.1 blocks per outing ... Logged eight points and five rebounds in the home opener against Charlotte (11/16) ... Missed Miami's game at St. John's (11/20) due to her participation in the 2017 FIBA EuroBasket Qualifiers with the Dutch National Team and then did not play in the following game versus Grambling State (11/25) due to injury ... Recorded a co-season-high three blocked shots, good for the game lead, against Loyola Chicago (12/6) ... Had eight points and six rebounds versus Coppin State (12/19) ... Registered 12 points on 5-of-7 shooting to go along with six rebounds and a game-best two blocks against seventh-ranked Florida State (12/29) ... Notched eight points and a careerhigh-tying four assists, matching the team high, at Pittsburgh (1/2) ... Posted 11 points and a team-leading six rebounds in a co-season-best 26 minutes versus No. 7/6 Notre Dame (1/8) ... Logged a co-season-best 14 points to go along with a team- and season-high seven rebounds against No. 15/16 Virginia Tech (1/11), connecing on a season-high seven field goals ... Totaled 10 points on 5-of-7 shooting, plus five rebounds, in a season-high-tying 26 minutes of action at No. 9/8 Louisville (1/15) ... Scored in double figures for the fourth straight game with a co-team-best 12 points at RV/No. 24 Syracuse (1/22) in her first start of the year ... Started against North Carolina (1/26) and finished with eight points, five rebounds and a game-high two blocked shots ... Pulled down a season-best nine rebounds at Wake Forest (2/2) to lead all Hurricanes ... Tied for the team lead with five boards at fifth-ranked Florida State (2/6) ... Posted a team-high five rebounds and season-best three steals, tied for the game lead, at No. 13/14 Duke (2/19) ... Recorded 12 points, six rebounds and a co-game-high two blocks at Virginia Tech (2/23) ... Blocked a co-season-high three shots, good for the game lead, and grabbed six boards against Georgia Tech (2/26) ... Shot 7-of-11 in the ACC Tournament opener versus Georgia Tech (3/2), tying season bests in field goals made, points (14) and blocked shots (three), leading all players in blocks ... Tallied a season-high-tying 14 points against FGCU (3/18) in the opening round of the NCAA Tournament.

As a Freshman (2015-16): All-ACC Academic Team

Played in all 33 games, starting 12 of them ... Scored in double figures 12 times and tallied a pair of doubledoubles ... Led the Hurricanes in field goal percentage (54.2), offensive rebounding (2.2) blocked shots (42) ... Ranked second on the team in rebounding (5.5), free throws made (50) and free throws attempted (81) ... Fourth on Miami in scoring (8.6) and field goals made (117) ... Scored the most points (26) and tied for the most rebounds (15) by a Hurricane all season ... Recorded the fourth-best single-season field goal percentage in program history, as well as the No. 10 single-season blocks total ... Tied the program record with four blocked shots in an NCAA Tournament game ... Became the first Hurricane in the Katie Meier era to log 15 rebounds in a game away from home ... Ranked fifth in the ACC in field goal percentage ... Also finished No. 11 in the ACC in blocked shots (1.3) and tied for No. 12 in conference-only games (1.1) ... Ranked second among ACC freshmen in both field goal percentage and blocked shots ... Also finished sixth among ACC freshmen in rebounding and No. 12 (min. 10 games played) in scoring ... Tied for the third-best field goal percentage at the 2016 ACC Tournament (71.4, 15-of-21) ... Made her Miami debut with six points and eight rebounds versus Wright State (11/13) ... Recorded eight points, the first three steals of her career and her first multi-block game at Old Dominion (11/17) ... Tallied her first double-digit scoring game with 14 points at Loyola Chicago (11/21), shooting 6-of-6 from the floor and 2-of-2 at the line, to go along with seven rebounds ... Registered her first double-double with 11 points and a season- and game-high 15 rebounds at Charlotte (11/23) ... Against La Salle (11/29), scored 12 points, shot 4-of-4 at the stripe and set season highs in assists (four) and steals (four) ... Logged 13 points on 6-of-10 shooting in the win over Illinois (12/2) ... Posted 11 points versus UMass Lowell (12/6) ... In the first start of her career, against Indiana (12/20), poured in a team-high 26 points and a game-high 14 rebounds for her second-career double-double, while shooting 10-



# #21 EMESE HOF

of-13 from the floor and 6-of-7 from the line ... Recorded eight points, eight rebounds and a game-high four steals against Pittsburgh (1/7) ... Shot 5-of-5 in the victory at North Carolina (1/17) to finish with 10 points ... Tallied 12 points at third-ranked Notre Dame (2/14) ... Scored 15 points, pulled down a coteam-high seven boards and set season bests in free throws made (nine) and attempted (11) ... Registered 11 points in the ACC Tournament against Pittsburgh (3/3) ... Scored 15 points on 7-of-10 shooting in a season-best 32 minutes played in the ACC Tournament guarterfinal win versus No. 14/10 Florida State (3/4) ... Scored 17 points and tied her season high with four blocks in the NCAA Tournament against South Dakota State (3/19).

2017-18				2016-17			
Opposition	P	R	<u>A</u>	Opposition	P	R	_A
FIU	8	5	1	at Kentucky	2	0	0
Vermont	-	-	-	vs. Albany	4	5	1
at Colorado	6	2	0	Charlotte	8	5	1
New Orleans	-	-	-	at St. John's	-	-	-
Maine	4	2	0	Grambling State	-	-	-
Maryland	4	5	0	Texas Tech	2	2	0
Michigan State	2	9	2	at Ohio State	5	3	0
St. John's	6	5	0	Old Dominion	3	6	1
Kentucky	8	7	1	Loyola Chicago	2	3	1
Alabama State	13	10	3	at FIU	1	3	0
vs. Sacramento State	21	10	0	Coppin State	8	6	1
vs. Southern Illinois	9	6	2	Maine	6	2	1
Bethune-Cookman	6	5	1	Florida State	12	6	2
Duke	4	6	0	at Pittsburgh	8	1	4
at Notre Dame	14	6	2	at NC State	6	2	0
Wake Forest	14	5	0	Notre Dame	11	6	0
at Florida State	2	1	0	Virginia Tech	14	7	1
at Clemson	4	11	2	at Louisville	10	5	1
Syracuse	6	4	3	at Syracuse	12	4	2
at Boston College	-	-	-	North Carolina	8	5	2
Louisville	20	2	1	Boston College	0	3	0
at Virginia Tech	7	4	0	at Wake Forest	4	9	0
at North Carolina	7	5	3	at Florida State	4	5	0
NC State	13	5	1	Virginia	0	1	0
Florida State	1	0	0	Clemson	5	1	0
Pittsburgh	11	8	2	at Duke	4	5	3
at Virginia	13	12	2	at Virginia Tech	12	6	2
at Georgia Tech	2	2	0	Georgia Tech	3	6	0
Virginia Tech	6	8	0	vs. Georgia Tech	14	5	2
vs. Wake Forest	13	4	1	vs. Florida State	6	6	0
vs. Florida State	21	2	1	vs. Duke	7	3	0
vs. Quinnipiac	16	7	2	FGCU	14	5	1
				Quinnipiac	6	2	0

2015-16			
Opposition	P	R	<u>A</u>
Wright State	6	8	1
Bethune-Cookman	0	1	0
at Old Dominion	8	8	1
at Loyola Chicago	14	7	2
at Charlotte	11	15	2
Milwaukee	6	7	0
La Salle	12	6	4
Illinois	13	6	0
Coppin State	9	5	1
UMass Lowell	11	3	1
vs. Baylor	9	4	0
vs. Indiana	26	14	1
FIU	4	2	0
NC State	8	6	1
at Virginia	8	3	1
Pittsburgh	8	8	0
at Clemson	7	5	1
Wake Forest	4	5	0
at North Carolina	10	4	2
Florida State	6	4	0
at Virginia Tech	0	2	1
Syracuse	6	7	0
at Boston College	6	2	0
Duke	3	6	2
at Georgia Tech	2	3	1
at Notre Dame	12	5	0
Virginia Tech	15	7	0
Louisville	4	3	0
at Florida State	5	3	0
vs. Pittsburgh	11	5	1
vs. Florida State	15	4	0
vs. Notre Dame	8	3	0
vs. South Dakota State	17	9	1

# High School/Prior to Miami: Graduated from

Caland Lyceum ... Played for CTO Amsterdam in the Women's First Division in the Netherlands ... Listed by ProspectsNation.com as a four-star recruit and the No. 14 international prospect in her class, including fifth among post players ... Named to the Women's First Division All-Star Team in 2015 and helped lead the team to the playoff semifinals ... Set the CTO Amsterdam career records for rebound and blocks, while ranking second in points and steals, as well as fourth in assists ... At the FIBA U19 World Championship in July 2015, ranked in the top five of the tournament in six different categories, finishing second in average efficiency rating (24.4) and free throw percentage (83.3), third in field goal percentage (51.8), fourth in both scoring (16.9) and rebounding (10.0) and fifth in blocks (2.1) ... Selected to the All-Star Five at the FIBA U20 European Championship Division A in July 2015 after helping the Netherlands win the bronze medal, the nation's first top-flight medal at the European Championship, regardless of age or gender ... Led all players in the tournament in field goal percentage (55.0), tied for third in double-doubles (three), ranked fourth in scoring (14.8) and finished fifth in both rebounding (7.9) and blocks (1.4) ... Finished fifth in blocks (1.1) and sixth in rebounding (7.9) at the FIBA U18 European Championship Division A in July 2014 ... Ranked fourth in field goal percentage (43.2), sixth in blocks (1.2) and seventh in offensive rebounds (3.0) at the FIBA U18 European Championship Division A in July 2013 ... Averaged a double-double with 13.7 points and 11.7 rebounds in the FIBA U16 European Championship in July 2012 ... Also participated in four other FIBA competitions from 2011-15, for a total of nine.

**Personal:** Full name is Emese Eva Hof ... Name is pronounced Uh-MASE-Uh HOFF ... Nickname is Mese ... Born May 29, 1996 ... Parents are Ed Hof and Lia Mourits ... Father is an ICT system analyst and mother runs a physiotherapy practice ... Has an older sister, Roos, and a younger brother, Rik ... Parents both played basketball and sister plays professionally in the Netherlands ... Majoring in exercise physiology ... Favorite athlete is Elena Delle Donne ... Best sports memory is winning the bronze medal at the 2015 U20 FIBA European Championship Division A ... Chose Miami because she felt it would help her grow on and off the court, as well as its academic quality and scenic campus ... Committed to Miami over Syracuse and Vanderbilt.

HOF C	AREE	R S	TATIST	ics				3-P	oint		Free	e Thro	ows	Reb	ound	s								Scor	ing
Season	GP	GS	Min.	Avg.	FG	FGA	Pct	FG	FGA	Pct	FT	FTA	Pct	Off	Def	Tot	Avg	PF	FO	Ast	то	Blk	Stl	Pts	Avg
2015-16			631	19.1		216	.542			.000	50		.617		107	180	5.5	88		24				284	8.6
2016-17			510	16.5		169	.515			.000		45	.600		86	128	4.1	84		26				201	6.5
2017-18	29	25	649	22.4	106	202	.525	0		.000	49	72	.681	52	106	158	5.4	80		30	49	40	23	261	9.0
TOTAL	93	40	1790	19.2	310	587	.528	0	3	.000	126	198	.636	167	299	466	5.0	252	6	80	147	113	63	746	8.0





# #15 JAMIR HUSTON

FRESHMAN • FORWARD • 6-0 CLEVELAND, OHIO JOHN HAY

**High School:** Graduated from John Hay High School ... Tabbed as a threestar recruit and the No. 14 wing prospect in the nation by espnW HoopGurlz ... One of just 11 McDonald's All-American Game nominees from Ohio ... Averaged 20.4 points, 11.5 rebounds, 2.2 assists and 4.1 steals as a senior ... Won league MVP, as well as earned Cleveland.com First Team All-Star, OPSWA DI First Team All-District and OPSWA Second Team All-Ohio accolades ... Aided her team to an 18-3 record and a conference championship, district semifinal berth and its first city title ... Attended Shaker Heights High School her first three years at the prep level ... Averaged 13.8 points and 12.7 rebounds as a junior, serving as team captain and garnering team MVP distinction ... Tallied 14.9 points per game as a sophomore, receiving OPSWA DI Third Team All-District honors ... Amassed 10.0 points and 9.0 rebounds per game as a freshman ... Helped lead her AAU team, Sports City U, to the championship game of the U.S. Junior Nationals U17 National Championship in National Harbor, Md., in July 2018 ... Served as the NAACP treasurer at Shaker Heights, where she was also a MAC Sister Scholar and mentored local youth through the Student Group on Race Relations ... Four-year honor roll student ... Charles Oakley and Ruben Patterson also attended John Hay, as did multiple ex-NFL players. including Wesley Carroll, a two-time national champion at Miami, and College Football Hall of Famer, John Hicks.

**Personal:** Full name is Jamir Carolyn Huston ... First name is pronounced Juh-MEER and last name is pronounced HUE-Stin, like the city ... Born Feb. 16, 2000 ... Parents are Monté Driscal and Jacquelyn Huston ... Father is a correctional officer and mother is self-employed ... Has two older brothers, Jacqueri and Jalen, as well as a younger brother, Mason ... Intends to major in business ... Cousin, Denzel Ward, plays for the Cleveland Browns and was the fourth pick in the 2018 NFL Draft ... Has two cousins who are current college athletes; Mike Davis plays basketball at Alderson Broaddus and Asim Rose plays football at Kentucky ... Favorite athlete and role model is LeBron James ... Best sports memory is making a game-winning shot in the district playoffs as a senior ... Committed to Miami over Florida State, Michigan, Michigan State and Purdue.





# #20 KELSEY MARSHALL

**SOPHOMORE • GUARD • 5-9** 

DAVIE, FLA.

MIAMI COUNTRY DAY SCHOOL

### As a Freshman (2017-18): Blue Ribbon Panel ACC All-Freshman Team ... All-ACC Academic Team

Played in 31 of 32 games, missing only the opener due to a family matter ... Scored double-digit points 10 times, with nine in a span of 13 ACC games and five coming consecutively, reaching 14 in five outings and 17-plus twice ... Paced Miami in made 3-pointers (51) and 3-point percentage (min. 1 3PM per game, 32.9) ... Finished third among Hurricanes in free throw percentage (min. 1 FTM) per game, 74.0), as well as fourth in scoring (8.0) and fifth in assists (1.3) ... Led or co-led the team in assists three times and in scoring twice ... Logged two of the six occurrences of a Hurricane making four 3-pointers in a game and had the most 3-point attempts (nine) in a game on the season ... Placed seventh in ACC-only action with a 39.4 percent clip from 3-point range ... Finished second among ACC freshmen in made 3-pointers, third in free throw percentage (min. 1 FTM per game) and fifth in 3-point percentage (min. 1 3PM per game), plus sixth in scoring ... In ACC-only action, ranked first among conference freshmen in free throw percentage (min. 1 FTM per game, 82.1), second in 3-point percentage (min. 1 3PM per game, 39.4), third in made 3-pointers (28), fourth in made free throws (23) and fifth in both scoring (8.9) and field goal percentage (min. 2 FGM per game, 41.4) ... Joined classmate Mykea Gray as the third and fourth ACC All-Freshman Team honorees in program history ... One of three freshmen to earn All-ACC Academic Team recognition ... Posted five points, three assists and a season-high four steals in her collegiate debut against Vermont (11/12) ...

### Marshall Career Highs

#### Points

Career: 19, at Clemson, 1/14/18 ACC: 19, at Clemson, 1/14/18

#### Rebounds

Career: 8, vs. Virginia Tech, 2/25/18 ACC: 8, vs. Virginia Tech, 2/25/18

#### Assists

Career: 6, vs. Virginia Tech, 2/25/18 ACC: 6, vs. Virginia Tech, 2/25/18

#### Steals

Career: 4, vs. Vermont, 11/12/17 ACC: 2\*, vs. Virginia Tech, 2/25/18

#### Blocked Shots

Career: 1, at Georgia Tech, 2/22/18 ACC: 1, at Georgia Tech, 2/22/18

### Field Goals Made

Career: 6, vs. Virginia Tech, 2/25/18 ACC: 6, vs. Virginia Tech, 2/25/18

### Field Goal Attempts

Career: 11\*, vs. Kentucky, 12/10/17 ACC: 10\*, vs. Virginia Tech, 2/25/18

#### Free Throws Made

Career: 5, at Clemson, 1/14/18 ACC: 5, at Clemson, 1/14/18

### Free Throw Attempts

Career: 6\*, at Clemson, 1/14/18 ACC: 6, at Clemson, 1/14/18

### 3-Point Field Goals Made

Career: 4\*, at Clemson, 1/14/18 ACC: 4, at Clemson, 1/14/18

# **3-Point Field Goal Attempts** Career: 9, vs. Maryland, 11/26/17

ACC: 7\*, vs. Virginia Tech, 2/25/18

#### Minutes

Career: 28, at Virginia Tech, 1/28/18 ACC: 28, at Virginia Tech, 1/28/18

Logged three steals and shot 4-of-6 at the line, setting a season high in attempts, versus New Orleans (11/21) ... Recorded her first double-digit scoring output against No. 15/15 Maryland (11/26), finishing with 11 points ... Tallied 11 points and shot 3-of-5 from deep, adding two steals, in the win over Michigan State (11/30) ... Registered nine points in the triumph over No. 20/23 Kentucky (12/10) ... Logged 10 points and five boards against Southern Illinois (12/20) ... Totaled 14 points, shot 4-of-8 from 3-point range and added a co-team-high three assists versus Bethune-Cookman (12/28) ... Turned in an 11-point performance at No. 13/12 Florida State (1/11) ... Notched a season- and game-best 19 points along with a co-game-high four assists, then a season high, in 25 minutes at Clemson (1/14), shooting 5-of-7 from the floor, 4-of-5 beyond the arc and 5-of-6 at the line, setting highs in free throws made and attempted ... Scored 11 points against fourth-ranked Louisville (1/25) ... Posted 14 points and a team-high two steals in a season-best

<sup>\*</sup> Recorded more than once with most recent listed



# #20 KELSEY MARSHALL

28 minutes of action at Virginia Tech (1/28) ... Tallied 10 points in 25 minutes at North Carolina (2/4) ... Registered 14 points on 5-of-9 shooting in 25 minutes, chipping in two steals, in the victory over No. 23/23 NC State (2/8) ... Capped her five-game streak of scoring in double figures with 10-point showing against No. 12/12 Florida State (2/11) ... Had three assists versus Pittsburgh (2/15) ... Compiled 12 points and shot 3-of-6 from 3-point range at Virginia (2/18) ... In the home finale against Virginia Tech (2/25), logged a game-high 17 points and set season highs in rebounds (team-high eight), assists (game-high six) and made field goals (six), adding a pair of steals in 25 minutes.

**High School:** Graduated from Miami Country Day School ... Listed by espnW HoopGurlz as a five-star prospect and the No. 44 player in the nation, including the No. 13 guard and third-best Floridian ... Considered a four-star recruit by ProspectsNation.com, which ranked her No. 90 overall, No. 20 among guards and eighth in the state ... Four-year starter, three-time Miami Herald First Team All-Dade selection and a McDonald's All-American Game nominee ... Aided her team to four state titles and the DICK's Nationals crown as both a senior and sophomore ... Served as a captain as a senior and averaged 18.5 points, 7.5 rebounds and 4.5 assists ... Led her team to a 29-1 and No. 1 national ranking in the USA TODAY Super

2017-18			
Opposition	Р	R	A
FIU	-	-	-
Vermont	5	2	3
at Colorado	3	2	2
New Orleans	7	0	1
Maine	5	1	0
Maryland	11	2	0
Michigan State	11	2	0
St. John's	8	1	2
Kentucky	9	4	-1
Alabama State	5	2	0
vs. Sacramento State	8	2	0
vs. Southern Illinois	10	5	-1
Bethune-Cookman	14	1	3
Duke	0	2	0
at Notre Dame	2	3	2
Wake Forest	5	3	2
at Florida State	11	1	0
at Clemson	19	3	4
Syracuse	3	1	0
at Boston College	7	1	2
Louisville	11	2	0
at Virginia Tech	14	3	1
at North Carolina	10	4	2
NC State	14	2	0
Florida State	10	1	2
Pittsburgh	6	3	3
at Virginia	12	1	0
at Georgia Tech	2	3	0
Virginia Tech	17	8	6
vs. Wake Forest	3	1	0
vs. Florida State	6	1	2
vs. Quinnipiac	0	1	0

25 Expert Rankings in 2016-17 ... Posted 17.5 points, 6.2 rebounds and 4.7 assists per outing during a 21-6 junior campaign ... Member of the honor roll her senior year ... Manny Diaz, the defensive coordinator of the Miami football team, also attended MCDS, as did singer Emily Estefan and actresses Zoë Kravitz and Navi Rawat.

**Personal:** Full name is Kelsey Allysandra Marshall ... Nickname is Kels ... Born Feb. 26, 1999 ... Parents are Joseph and Myrline Marshall ... Father is a teacher chief and mother is the head manager of a hospital ... Has two older brothers, Khyle and Brandon ... Khyle, a professional basketball in France, was a three-year starter at Butler and played in the 2011 national title game ... Majoring in sport administration ... Enjoys listening to music ... Favorite athlete is LeBron James because he is so versatile and is a hard worker ... Best sports memory is winning the DICK's Nationals title at Madison Square Garden in 2015 ... Chose Miami because of how much she liked the coaches and players when she visited ... Committed to Miami over Illinois and USF.

MARSH	ALL	CAR	EER S	TATIST	ics			3-P	oint		Fre	e Thro	ows	Reb	ound	s								Scor	ing
Season	GP	GS	Min.	Avg.	FG	FGA	Pct	FG	FGA	Pct	FT	FTA	Pct	Off	Def	Tot	Avg	PF	FO	Ast	то	Blk	StI	Pts	Avg
2017-18	31	0	599	19.3	80	221	.362	51	155	.329	37	50	.740	11	57	68	2.2	49	0	39	49	1	25	248	8.0
TOTAL	31	0	599	19.3	80	221	.362	51	155	.329	37	50	.740	11	57	68	2.2	49	0	39	49	1	25	248	8.0





# #13 TAYLOR MASON

SOPHOMORE • GUARD • 5-9
DECATUR, GA.
NORCROSS

As a Freshman (2017-18): One of four Hurricanes to play in all 32 games ... Averaged 2.4 points and 1.4 rebounds in 12.4 minutes per outing ... Made her collegiate debut with one assist in 13 minutes versus FIU (11/10) ... Posted six points and four rebounds against Vermont (11/12), as well as set a season high in free-throw attempts, finishing 4-of-6 ... Logged a season-best nine points and three made field goals against New Orleans (11/21), shooting 3-of-3 from the floor and 3-of-4 at the stripe ... Notched multiple steals for the first time versus Maine (11/24) ... Made her first-career 3-pointer in the win over Michigan State (11/30) ... Hit both of her free throws versus St. John's (12/3), marking the fifth time in her first eight games she made multiple shots at the line ... Logged four rebounds and two steals against Alabama State (12/15) ... Tied her season high with two steals versus Southern Illinois (12/20) ... Posted a season- and co-game-high three assists in a then-season-high 18 minutes against Bethune-Cookman (12/28) ... Made a 3-pointer in ACC play for the first time at Virginia Tech (1/28) ... Totaled six points and two assists versus No. 12/12 Florida State (2/11), connecting on her lone 3-point attempt ... Pulled down five boards in a then-season-high-tying 18 minutes in the victory over Pittsburgh (2/15) ... At Virginia (2/18), scored seven points, set a season high in free throws made (five) and tied her top mark in attempts (six) ... Playing a season-best 25 minutes in her homecoming at Georgia Tech

### Mason Career Highs

#### Points

Career: 9, vs. New Orleans, 11/21/17 ACC: 7\*, at Georgia Tech, 2/22/18

#### Rebounds

Career: 7, at Georgia Tech, 2/22/18 ACC: 7, at Georgia Tech, 2/22/18

#### Assists

Career: 3\*, vs. Virginia Tech, 2/25/18 ACC: 3, vs. Virginia Tech, 2/25/18

#### Steals

Career: 2\*, vs. Southern Illinois, 12/20/17 ACC: 1, vs. Pittsburgh, 2/15/18

# Blocked Shots

Career: N/A ACC: N/A

#### **Field Goals Made**

Career: 3\*, at Georgia Tech, 2/22/18 ACC: 3, at Georgia Tech, 2/22/18

#### Field Goal Attempts

Career: 5\*, at Georgia Tech, 2/22/18 ACC: 5\*, at Georgia Tech, 2/22/18

#### Free Throws Made

Career: 5, at Virginia, 2/18/18 ACC: 5, at Virginia, 2/18/18

# Free Throw Attempts

Career: 6\*, at Virginia, 2/18/18 ACC: 6, at Virginia, 2/18/18

### 3-Point Field Goals Made

Career: 1\*, vs. Virginia Tech, 2/25/18 ACC: 1\*, vs. Virginia Tech, 2/25/18

# **3-Point Field Goal Attempts** Career: 2\*, vs. Virginia Tech, 2/25/18

ACC: 2\*, vs. Virginia Tech, 2/25/18

### Minutes

Career: 25, at Georgia Tech, 2/22/18 ACC: 25, at Georgia Tech, 2/22/18

(2/22), scored seven points, tied for the game lead with a season-high seven rebounds and shot 3-of-5 from the floor to tie her best mark in makes ... Totaled three assists and made a 3-pointer in the home finale versus Virginia Tech (2/25).

**High School:** Graduated from Norcross High School ... Tabbed by espnW HoopGurlz as a four-star prospect and the nation's No. 66 recruit, including No. 21 among guards and sixth in Georgia ... Ranked as a four-star player by ProspectsNation. com, which ranks her No. 82 overall, No. 18 at the guard position and No. 13 among Georgians ... McDonald's All-American Game nominee ... Aided her team to the region title every year and earned all-county honors three times ... As a senior, selected as a 7A North All-State pick and First Team All-Region 7-7A choice by the coaches ... Also tabbed as a Gwinnett Daily Post First Team All-County and Super

<sup>\*</sup> Recorded more than once with most recent listed



# **#13 TAYLOR MASON**

Six honoree ... Served as a captain and helped her team to the 7A state championship game, while finishing 29-3 ... Posted 17 points and eight rebounds in the state final ... As a junior, chosen as a Gwinnett Daily Post Second Team All-County pick, as well as a The Atlanta Journal Constitution Class 6A all-state honorable mention ... Team captain as a junior and led her team to a 25-5 record ... Averaged 10.8 points, 6.4 rebounds and 2.4 assists per outing ... Gwinnett Daily Post Third Team All-County choice as a sophomore ... Reached the 6A state championship game ... Teammate of Diamond DeShields as a freshman ... Won the 2016 Nike EYBL title with Team Elite ... NBA players Al-Farouq Aminu, Jeremy Lamb, Gani Lawal and Jodie Meeks also attended Norcross, as did NFL players Jeff Backus, Brice Butler, Geremy Davis, Max Garcia, Larry Grant and Alvin Kamara.

**Personal:** Full name is Taylor Symone Mason ... Nickname is Taymay ... Born Sept. 8, 1998 in Baltimore ... Parents are Nate and LaTonya Mason ... Father is a car dealer and mother is a letter carrier ... Has an older brother, Nate, who played basketball at Minnesota and was a First Team All-Big Ten pick in 2016-17 ... Intends to major in human development ... Career goal is play basketball and be an entrepreneur ... Enjoys running, writing

2017 10			
2017-18 Opposition	Р	R	Α
FIU	0	1	1
Vermont	6	4	1
at Colorado	n	2	1
New Orleans	9	1	0
Maine	4	1	1
Maryland	4	1	1
Michigan State	3	2	1
St. John's	2	1	1
Kentucky	0	1	0
Alahama State	0	4	2
vs. Sacramento State	4	0	0
vs. Southern Illinois	2	2	0
Bethune-Cookman	4	3	3
Duke	0	0	0
at Notre Dame	0	1	0
Wake Forest	0	0	1
at Florida State	2	1	1
at Clemson	4	0	0
Syracuse	0	1	1
at Boston College	2	0	0
Louisville	0	0	0
at Virginia Tech	3	2	0
at North Carolina	4	1	1
NC State	0	1	0
Florida State	6	0	2
Pittsburgh	2	5	0
at Virginia	7	1	1
at Georgia Tech	7	7	1
Virginia Tech	3	0	3
vs. Wake Forest	0	1	0
vs. Florida State	0	0	0
vs. Quinnipiac	0	2	0

poetry, meditating and listening to music ... Favorite athlete is Maya Moore because she is an all-around player who never quits or shows weakness ... Chose Miami because of the coaching staff, the genuine love the school is filled with and the family feeling of the basketball program ... Committed to Miami over Auburn, Georgia, Ole Miss and Virginia.

MASON	CAF	REER	STAT	ISTICS				3-P	oint		Free	e Thro	ws	Reb	ounds	5								Scor	ing
Season	GP	GS	Min.	Avg.	FG	FGA	Pct	FG	FGA	Pct	FT	FTA	Pct	Off	Def	Tot	Avg	PF	FO	Ast	то	Blk	StI	Pts	Avg
2017-18	32	0	398	12.4	26	79	.329	4	15	.267	22	37	.595	16	30	46	1.4	34	0	23	26	0	13	78	2.4
TOTAL	32	0	398	12.4	26	79	.329	4	15	.267	22	37	.595	16	30	46	1.4	34	0	23	26	0	13	78	2.4





# #32 BEATRICE MOMPREMIER

REDSHIRT JUNIOR • FORWARD • 6-4 MIAMI, FLA. **BAYLOR | MIAMI SENIOR** 

a Junior (2017-18): Transferred from Baylor University ... Sat out season due to NCAA transfer rules.

As a Sophomore at Baylor (2016-17): Played in 32 of 37 games and started 10, all consecutively to open the season ... Scored double-digit points 13 times, doing so in 10 of the first 16 games and tallying 15-plus three times ... Finished with double figures in the rebounding column eight times, including 15-plus twice ... Recorded six double-doubles ... Ranked second on the team in rebounds per game (6.5), as well as third in both offensive (2.2) and defensive (4.3) board per game ... Also ranked third in blocks (47) and free throw attempts (102) ... Placed fourth in field goal percentage (55.0) and free throws made (59), plus fifth in points per game (8.3) and field goals made (104) ... Opened the year with 14 points on 7-of-11 shooting and seven rebounds against Houston Baptist (11/11) ... Pulled down 10 boards at top-ranked Connecticut (11/17) ... Notched 11 points and 15 rebounds against Mississippi Valley State (11/20), shooting 7-of-10 at the line and blocking three shots ... Scored 18 points on 8-of-9 shooting against Southeastern Louisiana (11/22) Registered 14 points on 6-of-9 shooting in a season-high 26 minutes versus No. 18/17 DePaul (11/26) ... Posted 13 points, 14 rebounds and a co-season-best four blocks in a win over eighth-ranked Ohio State (11/27) ... Scored 12 points against Texas State (12/6) ... Tallied nine points, a season-best 17 boards and a season-high-tying four blocks versus Winthrop (12/15) ... Had 15 points, 10 rebounds and a co-season-high four blocked shots against Kansas (1/1) and went 9-of-12 at the line, both career bests ... Recorded 12 points and eight rebounds in the victory at No. 17/16 West Virginia (1/4) ... Scored 12 points at Oklahoma State (1/7) ... Logged 11 points

### Mompremier Career Highs

(Recorded at Baylor University)

Points

Career: 22+, vs. Texas Southern, 3/18/17 Rebounds

Career: 17\*, vs. Winthrop, 12/15/16

**As**sists

Career: 4+\*, vs. Texas Southern, 3/18/17

Steals

Career: 3\*, at Kansas State, 2/27/16

Blocked Shots

Career: 5, vs. Oklahoma State, 2/17/16

Field Goals Made

Career: 10+, vs. Texas Southern, 3/18/17

Field Goal Attempts

Career: 15, at West Virginia, 1/30/16

Free Throws Made

Career: 9, vs. Kansas, 1/1/17

Free Throw Attempts

Career: 13, vs. TCU, 1/9/16 3-Point Field Goals Made

Career: N/A

3-Point Field Goal Attempts

Career: N/A

Minutes

Career: 26\*, vs. DePaul, 11/26/16

\* Recorded more than once with most recent listed

+ NCAA Tournament game

and 11 rebounds versus Texas Tech (2/25) ... Registered nine points and eight boards in the win at No. 19/16 Oklahoma (2/27) ... Tallied a career-high 22 points on 10-of-14 shooting, both season bests, and added 11 rebounds, a season-high four assists and three blocks in just 21 minutes versus Texas Southern (3/18) in the opening round of the NCAA Tournament ... Posted 14 points and 13 rebounds in the victory over No. 13/12 Louisville (3/24) in the Sweet 16.

As a Freshman at Baylor (2015-16): Big 12 All-Freshman Team (unanimous) ... Twotime Big 12 Freshman of the Week (12/28/15, 3/3/16)

One of five Lady Bears to play in all 38 games ... Earned 26 starts, including each of the final 22 ... Scored in double figures nine times, including 15-plus on five occasions ... Grabbed double-digit rebounds in five outings, recording 15-plus twice ... Tallied four double-doubles ... Notched three-plus blocks 10 times ... Coled the team in rebounds (6.1) and offensive rebounds per game (2.3), as well as placed second in defensive rebounds per game (3.9) ... Also paced Baylor in blocked shots (60) ... Ranked fourth in field goal percentage (53.5), field goals made (116) and free throws attempted (101), as well as fifth in points per game (7.2) and steals (25) ... Posted eight points and six rebounds in 14 minutes in her college debut against UT Arlington (11/13) ... Notched nine points, seven boards and her first two collegiate blocks and steals versus Southern Miss (11/16) ... Tallied a co-season-best four assists versus Cincinnati (11/26) ... Registered 12 points of 6-of-7 shooting to go along with seven rebounds against Northwestern State (12/4) ... Posted co-season-highs in points and field goals made against Grambling State (12/6), finishing with 18 points on 8-of-11 shooting and adding eight rebounds ... Recorded her first double-double with 15 points and 13 boards in her opening start against McNeese State (12/13), going 7-of-9 from the floor and posting a trio of both assists and blocks ... Playing against No. 23/21 Miami (12/19), had five points and seven rebounds ... In a co-season-high 26 minutes versus James Madison (12/21), tallied 14 points and a season-best 17 rebounds ... Logged 10 points and seven boards at Oklahoma State (12/30) in her first conference game ... Scored a season-high-tying 18 points on a co-season-best eight made field goals against TCU (1/9) and set a season high with 13 free throw attempts ... Registered 16 points and 15 rebounds at No. 24/RV West Virginia (1/30) and set or tied season



### #32

### BEATRICE MOMPREMIER

highs in minutes (26), field goals made (eight) and field goal attempts (15) ... Notched 14 points and 12 rebounds against Kansas (2/6) and made a season-best four free throws on five attempts ... Set a season high with five blocks in the win over No. 17/24 Oklahoma State (2/17). Finished with nine points and nine rebounds at No. 20/21 Oklahoma (2/22) ... Against No. 6/8 Texas (2/29), notched nine points, 10 rebounds and three blocked shots ... Tied a season high with four assists in the Big 12 Tournament quarterfinals versus Texas Tech (3/5) ... Blocked four shots in the semifinals in a win over No. 24/22 Oklahoma (3/6) ... Tallied 15 points on 6-of-10 shooting and added nine boards versus seventh-ranked Texas (3/7) to help the Lady Bears win the conference title ... Started all four of Baylor's NCAA Tournament games.

**High School:** Graduated from Miami Senior High School ... Started in the McDonald's All-American Game and also made the Jordan Brand Classic ... Ranked as a four-star prospect and the No. 11 player in the country, including third-best post recruit and top Floridian, by ProspectsNation.com ... Tabbed by espnW HoopGurlz as a five-star recruit, the No. 20 overall prospect, third-ranked post player and second-best Floridian ... Helped the USA U18 National Team to a FIBA Americas Championship gold medal in 2014 ... Played in all five games in the tournament, averaging 9.0 points and 5.4 rebounds, shooting 58.1 percent from the field, fourth-best among all players ... Two-time Florida Gatorade Player of the Year, three-time first team all-state pick and the 2015 Miss Florida Basketball honoree ... Two-time South Florida player of the year and three-time Miami Herald First Team

2016-17 (at Ba	avlo	or)	
Opposition (at Bi	P	''R	Α
Houston Baptist	14	7	1
UCLA	3	4	1
at Connecticut	6	10	1
Mississippi Valley State	11	15	2
Southeastern Louisiana		3	0
vs. Kent State	13	6	1
vs. DePaul	14	6	0
vs. Ohio State	13	14	1
Abilene Christian	2	3	0
at Tennessee	6	8	0
Texas State	12	4	1
Winthrop	9	17	1
Kansas State	7	8	0
Kansas	15	10	1
at West Virginia	12	8	0
at Oklahoma State	12	2	0
TCU	8	4	0
at Kansas	3	7	1
Iowa State	2	2	0
West Virginia	8	2	0
at Kansas State	-	-	-
Oklahoma	-	-	-
at Iowa State	-	-	-
at Texas Tech	-	-	-
Texas	-	-	-
at TCU	0	0	0
Oklahoma State	6	6	0
at Texas	4	2	0
Texas Tech	11	11	1
at Oklahoma	8	9	1
vs. Texas Tech	0	1	0
vs. Kansas State	4	2	0
vs. West Virginia	0	1	0
Texas Southern	22	11	4
California	7	8	0
vs. Louisville	14	13	0
vs. Mississippi State	3	4	0

2015-16 (at	Povle	\	
Opposition	P	") R	Α
UT Arlington	8	6	0
Southern Miss	9	7	1
USF	0	0	0
DePaul	8	4	0
vs. Cincinnati	5	6	4
vs. Michigan State	2	7	0
Rice	0	0	0
Northwestern State	12	7	1
Grambling State	18	8	0
McNeese State	15	13	3
Oral Roberts	8	5	2
vs. Miami	5	7	0
vs. James Madison	14	17	1
at Oklahoma State	10	7	0
Oklahoma	0	5	2
at Kansas	1	4	0
TCU	18	5	1
West Virginia	3	6	0
at Texas	1	2	1
at Iowa State	7	6	0
Texas Tech	6	6	0
at West Virginia	16	15	0
Kansas State	6	6	1
Kansas	14	12	0
at TCU	5	7	0
at Texas Tech	4	1	0
Oklahoma State	6	7	0
Iowa State	8	4	0
at Oklahoma	9	9	0
at Kansas State	5	5	1
Texas	9	10	0
vs. Texas Tech	5	5	4
vs. Oklahoma	6	6	0
vs. Texas	15	9	2
Idaho	6	5	0
Auburn	5	2	1
vs. Florida State	2	1	0
vs. Oregon State	2	1	0

All-Dade selection ... Named the Miami Herald All-Dade 8A-6A Girls' Athlete of the Year as a senior, becoming the first Miami High athlete to win the award in any classification ... Also tabbed as the 8A-6A Player of the Year as a senior ... Garnered 8A state tournament MVP honors and USA TODAY Florida Player of the Year recognition as a junior ... Won back-to-back 8A state titles to conclude her career after finishing as the runnerup her sophomore season ... Averaged a double-double all four years ... Posted 25.2 points, 15.2 rebounds, 5.0 blocks, 3.5 steals and 2.6 assists per game as a senior, shooting 63.2 percent and helping the team finish 29-3 ... As a junior, logged 14.2 points and 13.6 rebounds per outing, as the team went 31-1 ... Averaged 11.9 points and 14.5 rebounds per game in a 25-7 campaign as a sophomore ... Tallied 10.5 points and 13.5 rebounds per game her freshman year ... Also competed in volleyball and cross country ... Volunteered as a youth basketball instructor and scorekeeper with the school's special education program, as well as with Key Club International and Kiwanis International ... Among the many notable Miami High alumni are former University of Miami stars Eddie Brown, Doug Edwards, Andre Johnson, Gardnar Mulloy and Roscoe Parrish, basketball coaches Anthony Grant and Frank Martin, Udonis Haslem of the Miami HEAT, Atlanta Falcons defensive coordinator Marquand Manuel, 1953 American League MVP Al Rosen, Pulitzer Prize-winning poet Donald Justice and 18-year U.S. Senator George Smathers.

Personal: Full name is Beatrice Mompremier ... Name is pronounced BEE-Uh-Triss MOM-Prih-Meer ... Nickname is "B" ... Born Aug. 8, 1996 ... Parents are Madilien Mompremier and Marie Claude Edouard ... Has three older brothers, Clifford, Wadly and Claudy, a younger brother, Rodney, and a younger sister, Marilyn ... Wadly played basketball at Ohio and Arkansas-Little Rock ... Majoring in economics ... Enjoys singing, reading comic books and doing yoga ... Speaks Creole ... Favorite athlete is Chris Bosh because he is a great athlete and she would like to expand her game like his ... Best sports memories are winning two state titles in high school ... Chose Miami because of the environment, the proximity to home and the quality of business school Committed to Miami over Florida State

MOMPR	EMI	ER C	AREE	R STAT	ISTIC	S			3-Poi	int		Free	Throw	sReb	ound	S								Scor	ing
Season	GP	GS	Min.	Avg.	FG	FGA	Pct	FG	FGA	Pct	FT	FTA	Pct	Off	Def	Tot	Avg	PF	FO	Ast	то	Blk	StI	Pts	Avg
2015-16*	38	26	568	14.9	116	217	.535	0	0	.000	41	101	.406	86	147	233	6.1	66	0	25	69	60	25	273	7.2
2016-17*			464	14.5	104	189	.550			.000	59	102	.578	69	139	208	6.5				55			267	8.3
2017-18	DNP	,																							
TOTAL	70	36	1032	14.7	220	406	.542	0	0	.000	100	203	.493	155	286	441	6.3	118	1	42	124	107	28	540	7.7





# #12 SARAH MORTENSEN

JUNIOR • GUARD/FORWARD • 6-1

**COPENHAGEN, DENMARK**LONG ISLAND LUTHERAN (N.Y.)

As a Sophomore (2017-18): Played in 26 of 32 games, missing five with a right hand injury ... Started the season's first five contests ... Twice registered double-digit points ... Tied for third on the team in made 3-pointers with 15 ... Lone Hurricane to make three 3-pointers in a game without a miss ... Earned her firstcareer start in the opener versus FIU (11/10) and played 20 minutes ... In a start against Vermont (11/12), logged a season-high four rebounds and set career highs in free-throws made (three) and attempted (four) while playing 20 minutes ... Scored nine points and shot 4-of-6 from the floor in her start at Colorado (11/18) ... Tallied six points on a pair of 3-pointers while playing a careerhigh 23 minutes in her start against New Orleans (11/21) ... Grabbed four rebounds in her final start, a win over Maine (11/24) ... Had five points and a season-hightying four boards versus No. 15/15 Maryland (11/26) ... In the win over Michigan State (11/30), tied her season high with four rebounds for the third game in a row ... Scored six points versus St. John's (12/3) ... Missed the final five games of non-conference play due to injury ... Totaled seven points and a career-best two steals, as well as made both her free throws at No. 13/12 Florida State (1/11) ... Posted seven points in the victory over Syracuse (1/18) ... Logged 11 points on 4-of-7 shooting from the floor, including a 3-of-5 clip from long range to set a career high in makes, while playing an ACC-high 21 minutes at Boston College (1/21) ... Tallied eight points and shot 2-of-3 from 3-point range at Virginia Tech (1/28) Scored a career-high 13 points at North Carolina (2/4), finishing with career bests in field goals made (five) and attempted (nine), as well as a co-season-high four boards and season-best two assists to go along with a 3-of-3 mark from deep to tie her top career number in makes ... Scored five points and made both her free throws at Virginia (2/18).

As a Freshman (2016-17): Played in 30 of 33 games ... Averaged 2.4 points and 1.7 rebounds per outing ... Twice scored in double figures ... Shot 40.0 percent from 3-point range, the best mark on the team (no min.) ... Ranked fifth on Miami in 3-pointers made (16) ... Led the Hurricanes in rebounding on one occasion and tied for the lead in assists once ... Made her collegiate debut with one assist in five minutes of play at No. 19/19 Kentucky (11/11) ... Pulled down the first four rebounds of her career versus Albany (11/13) ... Got in the scoring column for the first time by posting two points in the home opener against Charlotte (11/16) ... Recorded six points four rebounds and the first steal

... Recorded six points, four rebounds and the first steal of her career in a season-high 20 minutes versus Grambling State (11/25) ... Posted six points, six rebounds and a co-season-best three assists against Loyola Chicago (12/6) ... Scored a season-

high 12 points in 12 minutes at FIU (12/16), shooting 4-of-5 from the field, including 3-of-3 from

# Mortensen Season / Career Highs Points

Season: 13, at North Carolina, 2/4/18 Career: 13, at North Carolina, 2/4/18 ACC: 13, at North Carolina, 2/4/18

#### Rebounds

Season: 4\*, at North Carolina, 2/4/18 Career: 7, vs. Coppin State, 12/19/16 ACC: 4\*, at North Carolina, 2/4/18

#### Assists

Season: 2, at North Carolina, 2/4/18 Career: 3\*, vs. Florida State, 12/29/16 ACC: 3, vs. Florida State, 12/29/16

#### Steals

Season: 2, at Florida State, 1/11/18 Career: 2, at Florida State, 1/11/18 ACC: 2, at Florida State, 1/11/18

#### Blocked Shots

Season: 1\*, at Georgia Tech, 2/22/18 Career: 1\*, at Georgia Tech, 2/22/18 ACC: 1\*, at Georgia Tech, 2/22/18

#### Field Goals Made

Season: 5, at North Carolina, 2/4/18 Career: 5, at North Carolina, 2/4/18 ACC: 5, at North Carolina, 2/4/18

#### Field Goal Attempts

Season: 9, at North Carolina, 2/4/18 Career: 9, at North Carolina, 2/4/18 ACC: 9, at North Carolina, 2/4/18

#### Free Throws Made

Season: 3, vs. Vermont, 11/12/17 Career: 3, vs. Vermont, 11/12/17 ACC: 2\*, at Virginia, 2/18/18

#### Free Throw Attempts

Season: 4\*, vs. St. John's, 12/3/17 Career: 4\*, vs. St. John's, 12/3/17 ACC: 2\*, at Virginia, 2/18/18

#### 3-Point Field Goals Made

Season: 3\*, at North Carolina, 2/4/18 Career: 3\*, at North Carolina, 2/4/18 ACC: 3\*, at North Carolina, 2/4/18

#### **3-Point Field Goal Attempts** Season: 6, vs. New Orleans, 11/21/17

Career: 6, vs. New Orleans, 11/21/17 ACC: 5, at Boston College, 1/21/18

#### Minutes

Season: 23, vs. New Orleans, 11/21/17 Career: 23, vs. New Orleans, 11/21/17 ACC: 21, at Boston College, 1/21/18

\* Recorded more than once with most recent listed



# #12 SARAH MORTENSEN

beyond the arc ... Notched six points and a season-best seven rebounds, good for a game high, versus Coppin State (12/19) ... Tied her season high with a co-team-leading three assists against seventh-ranked Florida State (12/29) ... Registered 10 points in 15 minutes against No. 15/16 Virginia Tech (1/11), tying a season high with four made field goals and recording her first blocked shot ... Grabbed four rebounds at RV/No. 24 Syracuse (1/22) ... Totaled six points at fifth-ranked Florida State (2/6), making both of her shots from 3-point range ... Scored six points, connecting on both of her long range attempts, at No. 13/14 Duke (2/19) ... Logged seven points in the ACC Tournament opener against Georgia Tech (3/2), hitting all three of her shots from the floor.

**High School:** Attended Long Island Lutheran (N.Y.) High School as a senior ... Went to Falkonergarden in Denmark prior to coming to the United States ... Ranked by ProspectsNation.com as a four-star recruit and the No. 15 international player in her class, including third among wings ... Led Long Island Lutheran to the AA state title game as a senior in 2015-16, as the team finished 19-5 and ranked third in the MSG Varsity tri-state (CT/NJ/NY) rankings ... Named by MSG Varsity as

2017-18			
Opposition	Р	R	A
FIU	2	3	1
Vermont	3	4	0
at Colorado	9	3	0
New Orleans	6	3	0
Maine	0	4	0
Maryland	5	4	1
Michigan State	4	4	0
St. John's	6	1	1
Kentucky	-	-	-
Alabama State	-	-	-
vs. Sacramento State	-	-	-
vs. Southern Illinois	-	-	-
Bethune-Cookman	-	-	-
Duke	0	0	0
at Notre Dame	-	-	-
Wake Forest	0	1	0
at Florida State	7	3	1
at Clemson	4	3	0
Syracuse	7	1	0
at Boston College	11	3	0
Louisville	0	3	0
at Virginia Tech	8	2	0
at North Carolina	13	4	2
NC State	0	2	0
Florida State	0	1	0
Pittsburgh	2	1	0
at Virginia	5	0	1
at Georgia Tech	1	2	0
Virginia Tech	1	1	0
vs. Wake Forest	0	1	0
vs. Florida State	0	2	1
vs. Quinnipiac	0	0	0

		2016-17			
A		Opposition	Р	R	Α
1		at Kentucky	0	0	1
0		vs. Albany	0	4	0
0		Charlotte	2	1	0
0		at St. John's	1	1	0
0		Grambling State	6	4	2
1		Texas Tech	0	0	0
0		at Ohio State	-	_	_
1		Old Dominion	0	0	0
-		Loyola Chicago	6	6	3
-		at FIU	12	3	0
-		Coppin State	6	7	1
-		Maine	0	0	1
-		Florida State	0	1	3
0		at Pittsburgh	3	1	0
-		at NC State	-	-	-
0		Notre Dame	0	0	0
1		Virginia Tech	10	3	0
0		at Louisville	0	2	0
0		at Syracuse	0	4	0
0		North Carolina	3	1	0
0		Boston College	1	2	0
0		at Wake Forest	3	1	1
2		at Florida State	6	2	0
0		Virginia	0	0	0
0		Clemson	0	1	0
0		at Duke	6	0	0
1		at Virginia Tech	0	4	1
0		Georgia Tech	0	1	0
0		vs. Georgia Tech	7	1	0
0		vs. Florida State	0	0	0
1		vs. Duke	0	0	0
0		FGCU	0	0	0
		Quinnipiac	-	-	-

the Long Island Player of the Year and an All-Metro First Team pick as a senior ... Also selected as the team MVP after averaging 22.5 points, 9.5 rebounds and 3.0 assists, while shooting 57.0 percent from the field ... Averaged 14.0 points, 8.4 rebounds and 2.6 assists at the U18 European Championship Division B in July 2015 ... Recorded two double-doubles in the tournament, including posting 26 points and 13 rebounds against the host nation of Romania ... Led all players in the tournament in free throw percentage (85.7), while ranking fourth in free throws made per game (3.6), eighth in scoring and ninth in rebounding ... Tallied 14.3 points and 8.9 rebounds per game at the U16 European Championship Division B in July 2013 ... Averaged 13.7 points and 11.1 rebounds at the U16 European Championship Division B in July 2012 ... Led Denmark to the U-18 Nordic Championship title in May 2015 and was selected as the tournament MVP ... Played club basketball with BMS at both the senior and U-19 level in 2014-15 ... Named tournament MVP after the U-19 team won the Nordic Championship ... In the senior age group, averaged 18.1 points, 9.3 rebounds, 2.3 assists and shot 45.8 percent from the field, en route to earning the Talent of the Year award, given to the top young player ... Played in the Eastern European Basketball League with BMS at the U-18 level in 2013-14 and the U-17 level in 2012-13 ... Selected as an all-star both years after leading the league in scoring ... Named to the honor roll her senior year ... Three-time NBA champion Bill Wennington also attended Long Island Lutheran.

**Personal:** Full name is Sarah Sofie Mortensen ... Nickname is Sosa ... Born May 5, 1997 ... Parents are René and Pia Mortensen ... Father is an appraiser and mother is a secretary ... Both parents played basketball growing up ... Has an older brother, Daniel, and a younger sister, Josefine ... Brother plays basketball at Barry ... Majoring in business ... Enjoys cooking and baking ... Favorite athlete is Maya Moore because of how she plays the game and how humble and likeable she is ... Best sports memories are winning Nordic Championships with both her club team and national team ... Chose Miami because of the coaching staff, family atmosphere and the hard competition in the ACC ... Committed to Miami over Boston College, George Washington and Virginia Tech.

MORTE	NSE	N CA	REER	STATIS	STICS			3-P	oint		Fre	e Thro	ows	Reb	ounds	5								Scor	ing
Season	GP	GS	Min.	Avg.	FG	FGA	Pct	FG	FGA	Pct	FT	FTA	Pct	Off	Def	Tot	Avg	PF	FO	Ast	то	Blk	StI	Pts	Avg
2016-17	30	0	217	7.2	26	69	.377	16	40	.400	4	9	.444	18	32	50	1.7	28	0	13	13	2	4	72	2.4
2017-18	26	5	346	13.3	34	90	.378	15	51	.294	11	17	.647	22	34	56	2.2	29	0	8	11	5	9	94	3.6
TOTAL	56	5	563	10.1	60	159	.377	31	91	.341	15	26	.577	40	66	106	1.9	57	0	21	24	7	13	166	3.0





# #25 KHAILA PRATHER

REDSHIRT SENIOR • FORWARD • 6-1

**UPPER MARLBORO, MD.**RIVERDALE BAPTIST

As a Senior (2017-18): Redshirted due to left leg injury.

# As a Junior (2016-17): Allstate WBCA Good Works Team Nominee

Played in 27 games ... Missed the final five games of the season with a left leg injury ... Averaged 1.2 points and 2.5 rebounds ... Ranked third among Hurricanes in offensive rebounding (1.5) ... Co-led the team in rebounding one time ... Registered a co-season-high five points to go along with four rebounds against Charlotte (11/16) ... Posted a season-high-tying five points versus Grambling State (11/25), also pulling down five rebounds ... Notched two points and five rebounds against Loyola Chicago (12/6) ... Blocked a season-best two shots, good for a game high, and had two rebounds at FIU (12/16) ... Posted two points and four rebounds against No. 15/16 Virginia Tech (1/11) ... Tallied a season-high six rebounds, tied for the most on the team, at No. 9/8 Louisville (1/15) ... Registered two points and five boards at Wake Forest (2/2) ... Finished with four points, two rebounds and a season-high two steals, tied for the game lead, at fifthranked Florida State (2/6) ... Recorded four points and four rebounds in a season-high 17 minutes at No. 13/14 Duke (2/19) ... Suffered a season-ending injury in Miami's regular season finale versus Georgia Tech (2/26).

As a Sophomore (2015-16): Played in all 33 games and earned a pair of starts ... Averaged 1.9 points and 2.7 rebounds ... Finished fifth on the team in both blocked shots (nine) and offensive rebounds (38) ... Scored four points and grabbed six rebounds in 20 minutes against Bethune-Cookman (11/15) ... Tallied six points and made both of her free throw attempts versus Milwaukee (11/27) ... Led all players with eight rebounds in Miami's win over UMass Lowell (12/6) ... Recorded six boards and attempted a career-high six free throws against FIU (12/22) ... Pulled down seven rebounds in a co-season-high 21 minutes in the Hurricanes' victory at North Carolina (1/17) ... Blocked two shots at Boston College (2/4) ... Logged six points on 3-of-4 shooting to go along with a team-best six rebounds, a game- and career-high three blocked shots and a co-game-high, career-high-tying three steals at third-ranked Notre Dame (3/5) ... Made the first start of her career in an overtime win versus Virginia Tech (2/21) ... Also received the starting nod against No. 10/10 Louisville (2/25).

As a Freshman (2014-15): Played in all 33 games and ranked third on the team with 15 blocked shots ...

Grabbed 105 rebounds on the season ... Made her Miami debut against Oakland (11/14), scoring four points in the game ... Had a then-career-best six rebounds in 13 minutes in the win over North Florida (11/21) to tie for the game high ... Grabbed five rebounds against Illinois State (11/28) ... Her

# Prather Season / Career Highs Points

Season: N/A

Career: 6\*, at Notre Dame, 2/14/16 ACC: 6, at Notre Dame, 2/14/16

Rebounds Season: N/A

Career: 10, at Florida State, 2/8/15 ACC: 10, at Florida State, 2/8/15

Assists

Season: N/A

Career: 2, vs. Virginia Tech, 2/5/15 ACC: 2, vs. Virginia Tech, 2/5/15

Steals Season: N/A

Career: 3, at Notre Dame, 2/14/16 ACC: 3, at Notre Dame, 2/14/16

**Blocked Shots** 

Season: N/A

Career: 3, at Notre Dame, 2/14/16 ACC: 3, at Notre Dame, 2/14/16

Field Goals Made

Season: N/A

Career: 3\*, at Notre Dame, 2/14/16 ACC: 3, at Notre Dame, 2/14/16

Field Goal Attempts

Season: N/A

Career: 7, at Old Dominion, 11/17/15 ACC: 5, at North Carolina, 1/17/16

Free Throws Made

Season: N/A

Career: 3\*, vs. Grambling State, 11/25/16 ACC: 3, vs. NC State, 12/30/15

Free Throw Attempts

Season: N/A

Career: 6, vs. Loyola Chicago, 12/6/16 ACC: 4\*, at Virginia Tech, 2/23/17

3-Point Field Goals Made

Season: N/A Career: N/A ACC: N/A

#### 3-Point Field Goal Attempts

Season: N/A Career: N/A ACC: N/A Minutes

Season: N/A

Career: 27, at Florida State, 2/8/15 ACC: 27, at Florida State, 2/8/15

\* Recorded more than once with most recent listed



# #25 KHAILA PRATHER

five rebounds in 11 minutes against Jacksonville (12/6) tied for the game high ... Set career highs with six points and three made field goals against Florida A&M (12/28), also grabbing five rebounds in the game ... Matched career highs with six points, a team-high six rebounds, three made field goals and two steals in the Miami Holiday Tournament championship game against LSU (12/29) ... Blocked multiple shots for the first time in her career in the win over Boston College (1/4) ... Matched a then-career high with six rebounds in 20 minutes of action at Virginia Tech (1/11) ... Set a thencareer high with 23 minutes played against Virginia (1/21) and also equaled her then-career best with six

2016-17					2015-16	
Opposition	Р	R	Α		Opposition	Р
at Kentucky	0	0	0		Wright State	4
vs. Albany	2	1	0		Bethune-Cookman	4
Charlotte	5	4	0		at Old Dominion	2
at St. John's	1	4	0		at Loyola Chicago	0
Grambling State	5	5	0		at Charlotte	0
Texas Tech	0	0	0		Milwaukee	6
at Ohio State	0	0	0		La Salle	1
Old Dominion	0	0	0		Illinois	0
Loyola Chicago	2	5	0		Coppin State	5
at FIU	0	2	0		UMass Lowell	3
Coppin State	0	5	0		vs. Baylor	4
Maine	0	0	0		vs. Indiana	0
Florida State	-	-	-		FIU	3
at Pittsburgh	0	2	0		NC State	3
at NC State	0	0	0		at Virginia	4
Notre Dame	2	2	0		Pittsburgh	1
Virginia Tech	2	4	1		at Clemson	0
at Louisville	0	6	0		Wake Forest	4
at Syracuse	0	1	0		at North Carolina	2
North Carolina	0	4	0		Florida State	0
Boston College	2	2	0		at Virginia Tech	4
at Wake Forest	2	5	0		Syracuse	0
at Florida State	4	2	0		at Boston College	2
Virginia	0	2	0		Duke	2
Clemson	2	1	0		at Georgia Tech	0
at Duke	4	4	0		at Notre Dame	6
at Virginia Tech	0	5	0		Virginia Tech	2
Georgia Tech	0	1	0		Louisville	0
vs. Georgia Tech	-	-	-		at Florida State	0
vs. Florida State	-	-	-		vs. Pittsburgh	0
vs. Duke	-	-	-		vs. Florida State	0
FGCU	-	-	-		vs. Notre Dame	0
Quinnipiac	-	-	-		vs. South Dakota State	0
				1		

ı	2014-1			
ı	Opposition 2014-1	P	R	Α
ı	Oakland	4	1	0
ı	at Middle Tennessee	0	3	0
ı	North Florida	3	6	0
ı	Arizona State	0	0	0
ı	Illinois State	2	5	0
ı	Tulsa	2	4	1
ı	Wisconsin	0	2	0
ı	Jacksonville	2	5	0
ı	Coppin State	5	4	1
ı	vs. UCLA	0	0	0
ı	at Tulane	0	0	0
ı	Florida A&M	6	5	1
ı	LSU	6	6	0
ı	Boston College	4	2	0
ı	Notre Dame	2	3	0
ı	at Virginia Tech	4	6	1
ı	Clemson	2	5	0
ı	at Duke	2	3	0
ı	Virginia	2	6	-1
ı	at Louisville	2	3	0
ı	at Pittsburgh	0	6	0
ı	Virginia Tech	0	2	2
ı	at Florida State	2	10	0
ı	at Syracuse	2	3	0
ı	Georgia Tech	1	1	0
ı	at NC State	0	1	0
ı	North Carolina	1	2	0
ı	at Wake Forest	0	2	0
ı	Florida State	2	2	0
ı	vs. Virginia	0	0	0
ı	vs. Notre Dame	2	3	0
ı	vs. Washington	1	1	0
ı	at Iowa	2	3	0

R

0

0

0

rebounds ... Blocked two shots at fourth-ranked Louisville (1/25), tying her season best ... Recorded multiple assists for the first time in her career against Virginia Tech (2/5) and also equaled her season high with two blocks ... Grabbed a team-leading, career-high 10 rebounds at No. 9/8 Florida State (2/8) and also played a career-high 27 minutes in the game.

**High School:** Graduated from Riverdale Baptist School ... Averaged 12 points, 12 rebounds and 2.5 blocks as a senior, and her team was ranked No. 10 by ESPN ... Won the Dick's Sporting Goods High School National Tournament at Madison Square Garden as a senior and the National Association of Christian Athletes championship ... McDonald's All-American Game nominee and MVP of the 2014 Roundball Classic ... Selected to the All-Gazette Second Team as a senior ... As a junior at North Point High School, helped the team to a 4A state title and the first undefeated season in school history at 27-0, finishing No. 25 in the ESPN rankings ... Started every game of her high school basketball career ... Received two varsity letters in cross country and two in track and field ... Won the Minds in Motion Scholar Award and the Scholar Athlete Award at North Point ... Riverdale Baptist Distinguished Honor Roll as a senior, North Point Highest Honors and Honor Roll the prior three years ... Member of the National Honor Society ... WNBA veteran Tianna Hawkins also attended Riverdale Baptist.

**Personal:** Full name is Khaila Alese Prather ... Name is pronounced KAY-Luh PRAY-Thur ... Nicknames are "KP" and "KK" ... Born June 21, 1996 ... Parents are Craig and Susan Prather ... Father is a captain in the U.S. Navy and played basketball at the U.S. Naval Academy, where he was a teammate of eventual NBA Hall of Famer David Robinson on the 1986-87 team that went 30-5 ... Has an older brother, Craig, Jr. ... Majoring in public health ... Career goal is to be a pediatrician ... Enjoys writing poetry and reading ... Athletic role models are Elena Delle Donne and Candace Parker.

PRATHE	R C	ARE	ER ST	ATISTIC	cs			3-P	oint		Fre	e Thro	ws	Reb	ounds	5								Scor	ing
Season	GP	GS	Min.	Avg.	FG	FGA	Pct	FG	FGA	Pct	FT	FTA	Pct	Off	Def	Tot	Avg	PF	FO	Ast	то	Blk	StI	Pts	Avg
2014-15	33	0	393	11.9	22	69	.319	0	0	.000	17	36	.472	41	64	105	3.2	61	0	7	30	15	11	61	1.8
2015-16			351	10.6	24		.358			.000		35	.400	38	50	88	2.7	48			40			62	
2016-17			220	8.1			.279			.000		26	.346		26			36							1.2
2017-18	DNP																								
TOTAL	93	2	964	10.4	58	179	.324	0	0	.000	40	97	.412	120	140	260	2.8	145	1	13	89	30	38	156	1.7





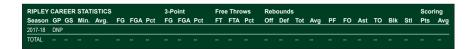
#23 REBECCA RIPLEY

REDSHIRT FRESHMAN • GUARD/FORWARD • 6-0 STRATHAM, N.H. NEW HAMPTON SCHOOL

As a Freshman (2017-18): Redshirted due to lower extremity injury.

High School: Graduated from New Hampton School ... Ranked by ProspectsNation.com as a four-star recruit and the No. 125 player in the nation, including No. 21 among wings ... Four-year high school starter competed in the 2017 Rose Classic and was a McDonald's All-American Game nominee ... Averaged 20.0 points, 10.0 rebounds and 2.0 assists per game as a senior ... Garnered MVP honors and All-NEPSAC distinction for the second vear in a row ... Aided her team to a 20-7 record and a berth in the NEPSAC AA championship game ... Named the New Hampshire Gatorade Player of the Year as a junior ... Posted 15.2 points, 10.5 points, 1.9 assists and 1.3 blocks per game ... Helped her team to a 21-7 mark and a NEPSAC AA semifinals appearance ... Averaged 15.0 points and 9.0 rebounds per game as a sophomore ... Logged 13.0 points and 8.0 rebounds an outing during her freshman season ... Member of the high honor roll her final three years of high school ... For her AAU basketball, played with the New York Gauchos on the Nike EYBL circuit ... Current NBA players Tyler Lydon and Noah Vonleh also attended New Hampton, as did former NBA players Rashad McCants and Darius Songaila, two-time MLB All-Star Roberto Hernandez, former U.S. Supreme Court justice Nathan Clifford and three ex-governors.

**Personal:** Full name is Rebecca Rae Ripley ... Goes by Becca ... Born Nov. 11, 1998 ... Parents are Jen and Bill Ripley ... Mother, a teacher, played Division III basketball at UMass Dartmouth ... Has an older brother, Neil ... Intends to major in marketing ... Career goal is to own a business or work at a large corporation ... Enjoys surfing, swimming and doing community service ... Favorite athlete is LeBron James because of his relentlessness, effort and ability ... Best sports memory is defeating the top team her league, Worcester Academy, to reach the championship game as a senior ... Chose Miami because of its location, the quality of the ACC and the coaching staff, with whom she formed a great bond ... Committed to Miami over Ohio State, St. John's and Syracuse.





# **2017-18 REVIEW**

Box Scores54-61
Season Statistics62
ACC Statistics63
Non-Conference Statistics64
Postseason Statistics65
Win Statistics66
Loss Statistics67
Home Statistics68
Away Statistics69
Neutral Site Statistics70
Team Game-by-Game Comparison71
Team Game-by-Game72
Opponent Game-by-Game73
Team Game Highs74
Team Game Lows75
Opponent Game Highs76
Opponent Game Lows77
Player Game-by-Game Highs78-79
Double-Doubles79
Player Game Highs80-81
Opponent Player Game Highs82-83
Category Leaders84-85
Player Game-by-Game Points-Rebounds-Assists 86



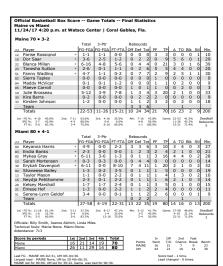
ETI	160 - 0-1							,								
FILU vs RV/#24 Miami 1/10/17/6-00/m. at Watsco Center   Coral Gables, Fla.  FILI 69 -0-1  Total 3-Pt  Fili 69 -0-1  Total 4-Pt  Fili 69 -0-1  Total 4-Pt  Fili 69 -0-1  Total 4-Pt  Fili 69 -0-1  Fili 70 -0-1																
	PI					l				0.5				DIII.		
		-														
		Q														
			,,,,		1.2	1-4				-	-4	ů			ů	23
			22-5	52	7-12	18-26				22	69	9		1	8	200
	3FG %: 2-2 100.0% FT %: 7-11 63.6%	1-4	25.0%		3.4	75.0%	4th	1-2	- 5	0.0%	Gam	7-	12	58.3%		ebound
## Player   GF-GR   GF																
	Player		IFG-F0	اهد	FG-FGA	IFT-FTA	Off	Def	Tat	PF	TP	Δ	TO	Blk	Stl	Min
		1									7					
12	Sarah Mortensen	-	1-4		0-3	0-0	2	1	3	2	2	1	1	0	0	20
30	Frykah Davennort	-	3-7	7	0-0	5-8	6	3		4		0	2	0	1	19
03		0	7-1	3	0-1	1-3	3	5	8	2	15	4	2	0	1	34
05	Mykea Gray	0	8-1	6	3-8	8-11	0	3	3	3	27	5	5	0	3	35
04	Shaneese Bailey		1-4		0-0	0-1	2	4	6	2	2	0	2	0	2	23
13	Taylor Mason		0-4	П	0-1	0-0	0	1	1	3		1	1	0		
15	Neydja Petithomme		1-2	2	0-0	0-0	0	1				0	1	0	1	6
21	Emese Hof		4-6	5	0-0	0-1	2	3				1	1	1	0	16
51			1-3	3	0-0	1-2				2	3	0		2	0	13
	-PG %: 7-17 41.2% 2nd: 3PG %: 1-4 25.0% FT %: 4-6 66.7%	1-3 4-5	46.7% 33.3% 80.0%		3rd: 8-2 1-5 0-1	40.0%		6-14	4	2.9%		: 28-	66	42.4%		Deadba
Tech Atte	inical fouls: FIU-None. RV/#2 ndance: 1073	4 Mi	ami-No	one.												
Sco								Doint								Booch
FIU								FIUV	1	20	2	4	1			23

Official Basketball Box Vermont vs RV/#24 Mi 11/12/17 2:02 p.m. at	ami							cs						
Vermont 49 • 0-2														
		Total	3-Ptr			ounc								
** Player		FG-FGA	FG-FGA	FT-FTA	Off I	Def 1	Γot	PF	TP	Α	TO	Blk	Sti	Min
03 Sydney Smith	•	1-6	0-1	0-0	0	0	0	3	2	0	4	0	0	16
10 Hanna Crymble		3-6	0-1	3-3	1	2	3	4	9	0	1	0	0	21
12 Katie Lavelle		1-3	0-0	4-6	2	1	3	3	6	4	6	0	1	30
13 Kristina White		4-12	2-7	1-3	1	2	3	2	11	3	3	0	3	30
15 Cassidy Derda		0-2	0-2	0-0	0	2	2	3	0	1	2	0	1	17
02 Josie Larkins		0-2	0-2	0-0	0	0	0	2	0	0	0	1	0	10
04 Hayley Robertson		0-7	0-1	0-0	1	4	5	2	0	2	3	0	1	24
os Kianna Funderburk		2-3	0-0	1-2	0	1	1	5	5	1	4	0	1	10
11 Candice Wright		1-3	0-1	2-2	2	4	6	2	4	0	4	0	0	21
14 Lauren Handy		4-6	2-3	0-0	0	2	2	2	10	1	1	0	0	15
21 Courtney Wright		0-0	0-0	0-0	0	1	1	0	0	0	1	0	0	5
24 Carmen Handy		0-0	0-0	2-2	0	0	0	0	2	0	0	0	0	1
Team		_			4	5	9		_		1		_	— 1
Totals		16-50	4-18	13-18	11	24	35	28	49	12	30	1	7	200
1st - FG %: 4-12 33.3% 2nd: 3FG %: 1-3 33.3% FT %: 4-5 80.0%	6-14 1-6 0-2	42.9% 16.7% 0.0%	3rd: 2-9 0-3 2-2	22.2% 0.0% 100.0%	4th:	4-15 2-6 7-9	33	1.7% 1.3% 1.8%	Garri	16-5 4-1 13-1	9 2	2.0% 2.2% 2.2%		Deadball ebounds
RV/#24 Miami 73 • 2-	,													
		Total	3-Ptr			ounc								
** Player		FG-FGA	FG-FGA		Off	Def 1	Γot	PF	TP		то		Stl	Min
oo Keyanna Harris		FG-FGA 5-9	FG-FGA 0-0	0-0	Off I	Def 1	Fot 4	2	10	2	2	0	5	24
oo Keyanna Harris oo Endia Banks		FG-FGA 5-9 1-2	FG-FGA 0-0 0-0	0-0 1-2	Off I	Def 1	7ot 4 4	2	10 3	2 5	2	0	5	24 28
oo Keyanna Harris oo Endia Banks oo Mykea Gray	:	FG-FGA 5-9 1-2 8-17	FG-FGA 0-0 0-0 4-8	0-0 1-2 1-2	0 Off 1	Def '	4 4 1	2 2 2	10 3 21	2 5 0	2 2	0	5 1	24 28 25
00 Keyanna Harris 03 Endia Banks 05 Mykea Gray 12 Sarah Mortensen	:	5-9 1-2 8-17 0-4	0-0 0-0 4-8 0-3	0-0 1-2 1-2 3-4	0 0 0 3	Def '	4 4 1 4	2 2 2 1	10 3 21 3	2 5 0	2 2 1 4	0 0 0 1	5 1 1	24 28 25 20
00 Keyanna Harris 03 Endia Banks 05 Mykea Gray 12 Sarah Mortensen 30 Erykah Davenport	:	5-9 1-2 8-17 0-4 4-7	0-0 0-0 4-8 0-3 0-0	0-0 1-2 1-2 3-4 2-5	0 0 0 3 2	Def '	4 4 1 4 6	2 2 2 1	10 3 21 3 10	2 5 0 0	2 2 1 4 3	0 0 0 1 0 0	5 1 1 1	24 28 25 20 15
co Keyanna Harris co Endia Banks co Mykea Gray co Sarah Mortensen co Erykah Davenport co Shaneese Bailey	:	FG-FGA 5-9 1-2 8-17 0-4 4-7 1-3	FG-FGA 0-0 0-0 4-8 0-3 0-0 0-0	0-0 1-2 1-2 3-4 2-5 0-0	Off   3   0   0   3   2   1	Def '1 4 1 1 4 4 4	4 4 1 4 6 5	2 2 2 1 2	10 3 21 3 10 2	2 5 0 0 0	2 2 1 4 3	0 0 0 1 0	5 1 1 1 1 0	24 28 25 20 15 23
oo Keyanna Harris oo Endia Banks oo Mykea Gray 12 Sarah Mortensen oo Erykah Davenport oo Shaneese Bailey 13 Taylor Mason	:	FG-FGA 5-9 1-2 8-17 0-4 4-7 1-3 1-2	FG-FGA 0-0 0-0 4-8 0-3 0-0 0-0	0-0 1-2 1-2 3-4 2-5 0-0 4-6	Off 3 0 0 3 2 1 3	Def '	1 4 4 6 5	2 2 2 1 2 1 3	10 3 21 3 10 2 6	2 5 0 0 2 1	2 2 1 4 3 1 2	0 0 0 1 0 0	5 1 1 1 1 0	24 28 25 20 15 23
00 Keyanna Harris 03 Endia Banks 05 Mykea Gray 12 Sarah Mortensen 10 Erykah Davenport 04 Shaneese Bailey 13 Taylor Mason 15 Neydja Petithomme	:	FG-FGA 5-9 1-2 8-17 0-4 4-7 1-3 1-2 2-5	FG-FGA 0-0 0-0 4-8 0-3 0-0 0-0 0-1 2-4	0-0 1-2 1-2 3-4 2-5 0-0 4-6 0-2	3 0 0 3 2 1 3	Def 1 4 1 1 4 4 4 1 5	1 4 4 6 5 4	2 2 2 1 2 1 3 0	10 3 21 3 10 2 6 6	2 5 0 0 2 1	2 2 1 4 3 1 2	0 0 0 1 0 0 0	5 1 1 1 1 0 1	24 28 25 20 15 23 14 13
00 Keyanna Harris 03 Endia Banks 05 Mykea Gray 12 Sarah Mortensen 05 Erykah Davenport 05 Shaneese Bailey 13 Taylor Mason 15 Neydja Petithomme 10 Kelsey Marshall	:	FG-FGA 5-9 1-2 8-17 0-4 4-7 1-3 1-2 2-5 1-9	FG-FGA 0-0 0-0 4-8 0-3 0-0 0-0 0-1 2-4 1-5	0-0 1-2 1-2 3-4 2-5 0-0 4-6 0-2 2-2	0 0 0 3 2 1 3 0 1	Def '1 4 1 1 4 4 1 5 1	1 4 4 6 5 4 5	2 2 2 1 2 1 3 0	10 3 21 3 10 2 6 6	2 5 0 0 2 1 2 3	2 2 1 4 3 1 2 0 2	0 0 0 1 0 0 0 0	5 1 1 1 0 1 0 4	24 28 25 20 15 23 14 13 20
co keyanna Harris 25 Endia Banks 26 Mykea Gray 27 Sarah Mortensen 28 Sarah Mortensen 29 Taylor Mason 20 Kelsey Marshall 20 Kelsey Marshall 21 Serena-Lynn Geldof	:	FG-FGA 5-9 1-2 8-17 0-4 4-7 1-3 1-2 2-5	FG-FGA 0-0 0-0 4-8 0-3 0-0 0-0 0-1 2-4	0-0 1-2 1-2 3-4 2-5 0-0 4-6 0-2	0 0 0 3 2 1 3 0 1 1 1	Def 1 4 1 1 4 4 1 5 1 2	1 4 4 6 5 4 5 2	2 2 2 1 2 1 3 0	10 3 21 3 10 2 6 6	2 5 0 0 2 1	2 2 1 4 3 1 2 0 2	0 0 0 1 0 0 0	5 1 1 1 1 0 1	24 28 25 20 15 23 14 13
oo keyanna Harris 3 Endia Banks 65 Mykea Gray 12 Sarah Mortensen 130 Erykah Davenport 14 Shaneese Bailey 15 Neydja Petithomme 15 Neydja Petithomme 16 Serena-Lynn Geldof Team	:	FG-FGA 5-9 1-2 8-17 0-4 4-7 1-3 1-2 2-5 1-9 2-2	FG-FGA 0-0 0-0 4-8 0-3 0-0 0-0 0-1 2-4 1-5 0-0	0-0 1-2 1-2 3-4 2-5 0-0 4-6 0-2 2-2 3-4	3 0 0 3 2 1 3 0 1 1 1	Def 1 4 1 1 4 4 1 5 1 2 2	1 4 4 6 5 4 5 2 3	2 2 2 1 2 1 3 0 3	10 3 21 3 10 2 6 6 5 7	2 5 0 0 2 1 2 3	2 2 1 4 3 1 2 0 2 4 2	0 0 0 1 0 0 0 0 0	5 1 1 1 0 1 0 4 1	24 28 25 20 15 23 14 13 20 18
co keyanna Harris 25 Endia Banks 26 Mykea Gray 27 Sarah Mortensen 28 Sarah Mortensen 29 Taylor Mason 20 Kelsey Marshall 20 Kelsey Marshall 21 Serena-Lynn Geldof	:	FG-FGA 5-9 1-2 8-17 0-4 4-7 1-3 1-2 2-5 1-9	FG-FGA 0-0 0-0 4-8 0-3 0-0 0-0 0-1 2-4 1-5	0-0 1-2 1-2 3-4 2-5 0-0 4-6 0-2 2-2	0 0 0 3 2 1 3 0 1 1 1	Def 1 4 1 1 4 4 1 5 1 2 2	1 4 4 6 5 4 5 2	2 2 2 1 2 1 3 0	10 3 21 3 10 2 6 6	2 5 0 0 2 1 2 3	2 2 1 4 3 1 2 0 2	0 0 0 1 0 0 0 0	5 1 1 1 0 1 0 4	24 28 25 20 15 23 14 13 20
oo Keyanna Harris 3 Endia Banks 5 Mykea Gray 12 Sarah Mortensen 5 Erykah Davenport 64 Shaneese Bailey 13 Taylor Mason 15 Neydja Petithomme 16 Kelsey Marshall 15 Serena-Lynn Geldof Team Totals	:	FG-FGA 5-9 1-2 8-17 0-4 4-7 1-3 1-2 2-5 1-9 2-2	FG-FGA 0-0 0-0 4-8 0-3 0-0 0-0 0-1 2-4 1-5 0-0	0-0 1-2 1-2 3-4 2-5 0-0 4-6 0-2 2-2 3-4 16-27 46.2%	3 0 0 3 2 1 3 0 1 1 1	Def 1 4 1 1 4 4 4 1 5 1 2 2	1 4 4 6 5 4 5 2 3 5	2 2 2 1 2 1 3 0 3	10 3 21 3 10 2 6 6 5 7	2 5 0 0 2 1 2 3	2 2 1 4 3 1 2 0 2 4 2 2 3	0 0 0 1 0 0 0 0 0	5 1 1 1 1 0 1 0 4 1	24 28 25 20 15 23 14 13 20 18
50	8-15 2-4 4-6	FG-FGA 5-9 1-2 8-17 0-4 4-7 1-3 1-2 2-5 1-9 2-2 25-60 51.3% 66.7%	FG-FGA 0-0 0-0 4-8 0-3 0-0 0-1 2-4 1-5 0-0 7-21	0-0 1-2 1-2 3-4 2-5 0-0 4-6 0-2 2-2 3-4 16-27 46.2%	Off   3   0   0   3   2   1   3   0   1   1   3   17	Def 1 4 1 1 4 4 4 1 5 1 2 2 6-16	1 4 4 6 5 4 5 2 3 5	2 2 2 1 2 1 3 0 3 3 3	10 3 21 3 10 2 6 6 5 7	2 5 0 0 2 1 2 3 0	2 2 1 4 3 1 2 0 2 4 2 2 3	0 0 0 1 0 0 0 0 4	5 1 1 1 1 0 1 0 4 1	24 28 25 20 15 23 14 13 20 18
100   100	8-15 2-4 4-6 ones,	FG-FGA 5-9 1-2 8-17 0-4 4-7 1-3 1-2 2-5 1-9 2-2 25-60 51.3% 50.0% 66.7% Kevin Pet	FG-FGA 0-0 0-0 4-8 0-3 0-0 0-0 0-1 2-4 1-5 0-0 7-21	0-0 1-2 1-2 3-4 2-5 0-0 4-6 0-2 2-2 3-4 16-27 46.2%	Off   3   0   0   3   2   1   3   0   1   1   3   17	Def 1 4 1 1 4 4 4 1 5 1 2 2 6-16	1 4 4 6 5 4 5 2 3 5	2 2 2 1 2 1 3 0 3 3 3	10 3 21 3 10 2 6 6 5 7	2 5 0 0 2 1 2 3 0	2 2 1 4 3 1 2 0 2 4 2 2 3	0 0 0 1 0 0 0 0 4	5 1 1 1 1 0 1 0 4 1	24 28 25 20 15 23 14 13 20 18
50 Keyanna Harris 51 Endia Banks 53 Mykea Gray 53 Sarah Mortensen 53 Erykah Davenport 54 Teykah Davenport 55 Neydja Petithomme 56 Kesey Harshall 58 Serena-Lynn Geldof Team Totals 61 12 12 12 12 12 12 12 12 12 12 12 12 12	8-15 2-4 4-6 ones,	FG-FGA 5-9 1-2 8-17 0-4 4-7 1-3 1-2 2-5 1-9 2-2 25-60 51.3% 50.0% 66.7% Kevin Pet	FG-FGA 0-0 0-0 4-8 0-3 0-0 0-1 2-4 1-5 0-0 7-21 3rd: 6-13 1-4 7-10 hell	0-0 1-2 1-2 3-4 2-5 0-0 4-6 0-2 2-2 3-4 16-27 46.2%	Off   3   0   0   3   2   1   3   0   1   1   3   17	Def 1 4 1 1 4 4 4 1 5 1 2 2 6-16	1 4 4 6 5 4 5 2 3 5	2 2 2 1 2 1 3 0 3 3 3	10 3 21 3 10 2 6 6 5 7	2 5 0 0 0 2 1 2 3 0	2 2 1 4 3 1 2 0 2 4 2 2 3	0 0 0 0 1 0 0 0 0 0 0 4 5	5 1 1 1 0 1 0 4 1 1 15 R	24 28 25 20 15 23 14 13 20 18
50 Keyanna Harris 51 Endia Baris 51 Mykes Gray 52 Mykes Gray 53 Mykes Gray 53 Erykah Davenport 64 Shanese Balley 65 Taylor Betthomne 65 Shanese Balley 65 Taylor Betthomne 65 Shanese Balley 66 Taylor Betthomne 66 Taylor Betthomne 67 Totals 68 Tota	8-15 2-4 4-6 ones, RV/#	FG-FGA 5-9 1-2 8-17 0-4 4-7 1-3 1-2 2-5 1-9 2-2 25-60 \$1.30% 66.7% Kevin Pet 24 Miami-	FG-FGA 0-0 0-0 4-8 0-3 0-0 0-1 2-4 1-5 0-0 7-21 3rd: 6-13 1-4 7-10 hell	0-0 1-2 1-2 3-4 2-5 0-0 4-6 0-2 2-2 3-4 16-27 46.2% 70.0%	Off 3 0 0 3 2 1 3 0 1 1 1 3 17 4th:	Def 1 4 4 1 1 4 4 1 5 5 1 2 2 2 6 6 1 6 3 3 6 1 1 5 5	Tot 4 4 1 4 6 5 4 5 2 3 5 43	2 2 2 1 2 1 3 0 3 3 3 3 19	10 3 21 3 10 2 6 6 5 7 7 73 Game	2 5 0 0 0 2 1 1 2 3 0	2 2 1 4 3 1 2 0 2 4 2 23 23 27 5 5 5 7 7 7 8 7 8 7 8 7 8 7 8 7 8 7 8	0 0 0 0 1 1 0 0 0 0 0 4 5 1.7%	5 1 1 1 1 0 4 1 1 15 R	24 28 25 20 15 23 14 13 20 18 200 Deadball abounds 5
50 Keyanna Harris 51 Endia Banks 53 Mykea Gray 53 Sarah Mortensen 53 Erykah Davenport 54 Teykah Davenport 55 Neydja Petithomme 56 Kesey Harshall 58 Serena-Lynn Geldof Team Totals 61 12 12 12 12 12 12 12 12 12 12 12 12 12	8-15 2-4 4-6 ones,	FG-FGA 5-9 1-2 8-17 0-4 4-7 1-3 1-2 2-5 1-9 2-2 25-60 \$1.30% 66.7% Kevin Pet 24 Miami-	FG-FGA 0-0 0-0 4-8 0-3 0-0 0-0 12-4 1-5 0-0 7-21 3rd: 6-13 1-4 7-10 hell	0-0 1-2 1-2 3-4 2-5 0-0 4-6 0-2 2-2 3-4 16-27 46.2% 25.0% 70.0%	Off 3 0 0 3 2 1 3 0 0 1 1 3 3 17 4th:	Def 1 4 1 1 4 4 4 1 5 1 2 2 6 6-16 3-8 1-5	Tot 4 4 1 4 6 5 4 5 2 3 5 43	2 2 2 2 1 2 1 3 0 3 3 3 3 19 19 10,0%	10 3 21 3 10 2 6 6 5 7 7 73 Game	2 5 0 0 0 2 1 2 3 0	2 2 1 4 3 1 2 0 2 4 2 23 27 5 5 7 7 7 8	0 0 0 0 1 1 0 0 0 0 0 4 5 1.7% 1.7% 9.3%	5 1 1 1 0 1 0 4 1 1 15 R	24 28 25 20 15 23 14 13 20 18 20 20 20 20 20 8 8 8 8 8 8 8 9 9 9 8 8 8 8 8 8 8 8 8
50 Keyanna Harris 50 Keykea Grar 51 Keykea Grar 52 Keykea Grar 52 Keykea Grar 53 Keykea Grar 54 Keykea Grar 55 Keykea Grar 56 Keykea Grar 56 Keykea Grar 57	8-15 2-4 4-6 ones, RV/#.	FG-FGA 5-9 1-2 8-17 0-4 4-7 1-3 1-2 2-5 1-9 2-2 25-60 53.3% 66.79 EEVIN Pet EVIN Pet EV	FG-FGA 0-0 0-0 0-0 4-8 0-3 0-0 0-1 2-4 1-5 0-0 7-21 3rd: 6-13 1-4 7-10 None.	0-0 1-2 1-2 3-4 2-5 0-0 4-6 0-2 2-2 3-4 16-27 46.2% 25.0% 70.0%	Off 3 0 0 3 2 1 3 0 0 1 1 3 3 17 4th:	Def 1 4 4 1 1 4 4 1 5 5 1 2 2 2 6 6 1 6 3 3 6 1 1 5 5	Tot 4 4 1 4 6 5 4 5 2 3 5 43	2 2 2 2 1 2 1 3 0 3 3 3 19 19 19 19 10 10 10 10 10 10 10 10 10 10 10 10 10	10 3 21 3 10 2 6 6 5 7 7 73 Game	2 5 0 0 0 2 1 2 3 0 15 15 16:3	2 2 1 4 3 1 2 0 2 4 2 23 27 5 20 4 17 5 5 5 7 7 8 7 8 7 8 7 8 7 8 7 8 7 8 7	0 0 0 0 0 0 0 0 0 0 0 0 0 0 0 0 0 0 0	5 1 1 1 0 1 0 4 1 1 15 R	24 28 25 20 15 23 14 13 20 18 200 Deadball abounds 5

	/#24 Miailii 61 • 2-1		Total	2 04-		-									
					l					-	١.				
**		-													
00															
		9													
51			2-6	0-0	1-2				2	- 5	0	0	0	1	
_															
	Totals		23-67	4-18	11-17	12	26	38	27	61	14	19	3	8	200
lst		1-6	56.3% 50.0% 100.0%	3rd: 4-16 1-3 3-4	22.2% 33.3% 75.0%	4th	0-5		0.0%	Gam	4-	19	22.2%		
Со	lorado 67 • 3-1														
			Total	3-Ptr		Re	ooun	ds							
	Player		FG-FGA	FG-FGA	FT-FTA	Off	Def	Tot	PF	TP	Δ	TO	Blk	SH	Min
01	Janea Bunn	- 6	3-6	0-0	2-3	1	8	9	4	8	0	- 2	3	0	28
25	Annika lank	- 6	6-14	0-2	2-2	1	11	12	3	14	1	4	1	0	36
00	Ouinessa Caylan-Do	-	1-7	0.0	0-2	1	2	3	2		1	4	- 1		13
														5	
24			2-5	0-1	0-0	2	5	7	4	4	1	1	0	- 2	28
00		-	3.6	1-3	0.0	1	0	- 1	0	7	0	0	0	0	13
23			00	00	0.0					- 0	-		-	-	
_	Totals	_	24-52	1-12	18-32	8	35		18	67	12		- 5	10	200
lst	3FG %: 0-3 0.0%	0-3	59.3% 0.0% 60.0%	1-4	25.0%	4th	0-2		0.5%		e: 24-	-52 12	9.3%		Deadb
Tech Atte Miar Miar	nnical fouls: RV/#24 Miami-No ndance: 1450 ni is ranked No. 24 in the WBI ni #0 fouled out with 1:45 left	EA p	Colorado ioll the 4th	None.											
							Poin		In	O	er c	2nd			Benri
	Erykah Devenoper (* ) 2-7 0-0 0 0 0 8 8 3 6 0 2 0 1 1 24 6 1														
30					28										
Laro	est lead - UM by 2 2nd-05:57, CC	LO E	y 15 3rd-0	10:34.											

Official Basketball Box Score -- Game Totals -- Final Statistics RV/#24 Miami vs Colorado 11/18/17 1:02 p.m. at Boulder, Colo. (Coors Events Center)

Ne	w Orleans 46 • 1-3														
			Total	3-Ptr			oun								
	Player			FG-FGA						TP		TO			
21	Whitley Larry	٠	0-2	0-0	0-0	0	1	1	3	0	0	0	0	0	17
22	Randi Brown		9-18	5-12	3-4	0	4	4	1	26	0	7	0	2	36
23	Mariah Wright	٠	0-3	0-0	0-0	1	3	4	2	0	3	3	0	1	30
30	Shania Woods		2-10	0-0	3-3	3	6	9	3	7	0	0	1	2	24
32	Kayla Mundy	٠	4-7	2-3	0-0	0	0	0	5	10	0	5	0	0	29
20	Halie Matthews		0-6	0-0	0-0	1	5	6	3	0	1	0	0	0	21
01	Jada Duncantell		0-3	0-1	0-0	1	0	1	0	0	0	2	0	0	7
33	Dionjhae Thomas		0-0	0-0	0-0	0	0	0	1	0	0	0	0	0	3
11	Annalise Brisco lada Swafford		0-1	0-0	0-0	0	0	0	2	0	0	2	0	0	5
20	Jada Swattord Katarina Maricic							0	1	0			0	0	3
24			0-1	0-0	0-0	0	0	0	1		0	0	0	0	
25	Alyssa Quixley Asia Woods		1-5	0-1	0-0	4	1	5	1	2	2	0	0	1	12
	Nicole Hutchins		0-0	0-0	1-2	0	1	1	1	1	0	0	0	0	2
33	Team		0-0	0-0	1-2	3	4	7	1	- 1	U	1	U	U	- 2
_	Totals	_	16-58	7-17	7-13	13	25	38	25	46	6	23	1	6	200
,	#24 Miami 76 • 3-1														
•			Total	3-Ptr			oun			_					
	Player		FG-FGA	FG-FGA		Off	Def	Tot		тр		то			
00	Player Keyanna Harris		FG-FGA 1-5	FG-FGA 0-3	0-0	Off 0	Def 5	Tot 5	0	2	6	2	1	5	20
00	Player Keyanna Harris Endia Banks		FG-FGA 1-5 1-5	0-3 0-2	0-0 0-1	Off 0	Def 5 2	Tot 5	0	2	6	2	1	5	20
00	Player Keyanna Harris Endia Banks Mykea Gray		FG-FGA 1-5 1-5 4-11	0-3 0-2 0-4	0-0 0-1 5-8	Off 0 1	5 2 1	Tot 5 3 2	0 3 2	2	6 2 4	3	1 0 0	5 1 2	20 22 26
00 03 05 12	Player Keyanna Harris Endia Banks Mykea Gray Sarah Mortensen		1-5 1-5 1-5 4-11 2-8	0-3 0-2 0-4 2-6	0-0 0-1 5-8 0-0	0 1 1 2	5 2 1	Tot 5 3 2 3	0 3 2	2 2 13 6	6 2 4 0	2 3 3 0	1 0 0	5 1 2 0	20 22 26 23
00 03 05 12	Player Keyanna Harris Endia Banks Mykea Gray Sarah Mortensen Erykah Davenport		1-5 1-5 4-11 2-8 5-9	0-3 0-2 0-4 2-6 0-0	0-0 0-1 5-8 0-0 6-9	Off 0 1 1 2 7	5 2 1 1	Tot 5 3 2 3	0 3 2 1	2 13 6 16	6 2 4 0	2 3 3 0	1 0 0 0	5 1 2 0	20 22 26 23 30
00 03 05 12 30	Player Keyanna Harris Endia Banks Mykea Gray Sarah Mortensen Erykah Davenport Shaneese Bailey		FG-FGA 1-5 1-5 4-11 2-8 5-9 5-9	FG-FGA 0-3 0-2 0-4 2-6 0-0 0-1	0-0 0-1 5-8 0-0 6-9 4-5	Off 0 1 1 2 7 5	5 2 1 1 1 12 2	Tot 5 3 2 3 19 7	0 3 2 1 0 4	2 13 6 16	6 2 4 0 0	2 3 3 0 1	1 0 0 0 2	5 1 2 0 1 2	20 22 26 23 30 18
00 03 05 12 30 04	Player Keyanna Harris Endia Banks Mykee Gray Sarah Mortensen Erykah Davenport Shaneese Bailey Taylor Mason		FG-FGA 1-5 1-5 4-11 2-8 5-9 5-9 3-3	FG-FGA 0-3 0-2 0-4 2-6 0-0 0-1 0-0	0-0 0-1 5-8 0-0 6-9 4-5 3-4	Off 0 1 1 2 7 5	5 2 1 1 12 2	Tot 5 3 2 3 19 7	0 3 2 1 0 4 2	2 13 6 16 14 9	6 2 4 0 0 2 0	2 3 3 0 1 3 1	1 0 0 0 2 0	5 1 2 0 1 2	20 22 26 23 30 18 16
00 03 05 12 30 04 13	Player Keyanna Harris Endia Banks Mykea Gray Sarah Mortensen Erykah Davenport Shaneese Bailey Taylor Mason Neydja Petithomme		FG-FGA 1-5 1-5 4-11 2-8 5-9 5-9 3-3 0-1	FG-FGA 0-3 0-2 0-4 2-6 0-0 0-1 0-0 0-1	0-0 0-1 5-8 0-0 6-9 4-5 3-4 1-2	0 1 1 2 7 5 0	5 2 1 1 12 2 1	Tot 5 3 2 3 19 7 1	0 3 2 1 0 4 2	2 2 13 6 16 14 9	6 2 4 0 0 2 0	2 3 3 0 1 3 1	1 0 0 0 2 0 0	5 1 2 0 1 2 0	20 22 26 23 30 18 16 7
00 03 05 12 30 04 13 15	Player Keyanna Harris Endia Banks Mykea Gray Sarah Mortensen Erykah Davenport Shaneese Bailey Taylor Mason Neydja Petithomme Kelsey Marshall		FG-FGA 1-5 1-5 4-11 2-8 5-9 5-9 3-3	FG-FGA 0-3 0-2 0-4 2-6 0-0 0-1 0-0	0-0 0-1 5-8 0-0 6-9 4-5 3-4	Off 0 1 1 2 7 5	5 2 1 1 12 2	Tot 5 3 2 3 19 7	0 3 2 1 0 4 2	2 13 6 16 14 9	6 2 4 0 0 2 0	2 3 3 0 1 3 1	1 0 0 0 2 0	5 1 2 0 1 2	20 22 26 23 30 18 16
00 03 05 12 30 04 13	Player Keyanna Harris Endia Banks Mykea Gray Sarah Mortensen Erykah Davenport Shaneese Bailey Taylor Mason Neydja Petithomme Kelsey Marshall Serena-Lynn Geldof		FG-FGA 1-5 1-5 4-11 2-8 5-9 5-9 3-3 0-1 1-8	FG-FGA 0-3 0-2 0-4 2-6 0-0 0-1 0-0 0-1 1-8	0-0 0-1 5-8 0-0 6-9 4-5 3-4 1-2 4-6	0 1 1 2 7 5 0 0	5 2 1 1 12 2 1 1 0	Tot 5 3 2 3 19 7 1	0 3 2 1 0 4 2 0	2 13 6 16 14 9 1	6 2 4 0 0 2 0 1	2 3 3 0 1 3 1 0	1 0 0 0 2 0 0 0	5 1 2 0 1 2 0 0 3	20 22 26 23 30 18 16 7 24
00 03 05 12 30 04 13 15	Player Keyanna Harris Endia Banks Mykea Gray Sarah Mortensen Erykah Davenport Shaneese Bailey Taylor Mason Neydja Petithomme Kelsey Marshall		FG-FGA 1-5 1-5 4-11 2-8 5-9 5-9 3-3 0-1 1-8	FG-FGA 0-3 0-2 0-4 2-6 0-0 0-1 0-0 0-1 1-8	0-0 0-1 5-8 0-0 6-9 4-5 3-4 1-2 4-6	Off 0 1 1 2 7 5 0 0 0	Def 5 2 1 1 12 2 1 1 0 2	Tot 5 3 2 3 19 7 1 1 0 3	0 3 2 1 0 4 2 0 1 2	2 13 6 16 14 9 1	6 2 4 0 0 2 0 1 1	2 3 3 0 1 3 1 0	1 0 0 0 2 0 0 0	5 1 2 0 1 2 0 0 3	20 22 26 23 30 18 16 7 24
00 03 05 12 30 04 13 15 20 51	Player Keyanna Harris Endia Banks Mykee Gray Sarah Mortensen Erykah Davenport Shanease Bailey Taylor Mason Neydja Petithomme Kelsey Marshall Serena-Lynn Geldof Team		FG-FGA 1-5 1-5 4-11 2-8 5-9 5-9 3-3 0-1 1-8 3-5	FG-FGA 0-3 0-2 0-4 2-6 0-0 0-1 0-0 0-1 1-8 0-0	0-0 0-1 5-8 0-0 6-9 4-5 3-4 1-2 4-6 0-2	Off 0 1 1 2 7 5 0 0 1 2	Def 5 2 1 1 12 2 1 1 0 2 4	Tot 5 3 2 3 19 7 1 0 3 6	0 3 2 1 0 4 2 0 1 2	2 2 13 6 16 14 9 1 7 6	6 2 4 0 0 2 0 1 1 0	2 3 3 0 1 3 1 0 1 1 1	1 0 0 0 2 0 0 0 0 1	5 1 2 0 1 2 0 0 3 0	20 22 26 23 30 18 16 7 24 14
00 03 05 12 30 04 13 15 20 51	Player Keyanna Harris Endia Banks Mykea Gray Sarah Klotvensen Erikah Dovenport Sarah Klotvensen Erikah Dovenport Sarah Klotvensen Keydia Petithomme Ketsey Marshall Serena-Lynn Geldof Team Totals		FG-FGA 1-5 1-5 4-11 2-8 5-9 5-9 3-3 0-1 1-8 3-5	FG-FGA 0-3 0-2 0-4 2-6 0-0 0-1 0-0 0-1 1-8 0-0	0-0 0-1 5-8 0-0 6-9 4-5 3-4 1-2 4-6 0-2	Off 0 1 1 2 7 5 0 0 1 2	Def 5 2 1 1 12 2 1 1 0 2 4	Tot 5 3 2 3 19 7 1 1 0 3 6 50	0 3 2 1 0 4 2 0 1 2	2 2 13 6 16 14 9 1 7 6	6 2 4 0 0 2 0 1 1	2 3 0 1 3 1 0 1 1 1 16	1 0 0 0 2 0 0 0 0	5 1 2 0 1 2 0 0 3 0	20 22 26 23 30 18 16 7 24 14
00 03 05 12 00 04 13 15 20 51	Player Keyanna Harris Endia Banks Mykea Gray Sarah Klotvensen Erikah Dovenport Sarah Klotvensen Erikah Dovenport Sarah Klotvensen Keydia Petithomme Ketsey Marshall Serena-Lynn Geldof Team Totals		FG-FGA 1-5 1-5 4-11 2-8 5-9 3-3 0-1 1-8 3-5 25-64 21.5% 18.2%	FG-FGA 0-3 0-2 0-4 2-6 0-0 0-1 0-0 0-1 1-8 0-0 3-25 ard: 7-18 6-5 6-11 dow Over	0-0 0-1 5-8 0-0 6-9 4-5 3-4 1-2 4-6 0-2 23-37 23-37 20-96 54-56	Off 0 1 1 2 7 5 0 0 1 2	Def 5 2 1 1 12 2 1 1 0 2 4	Tot 5 3 2 3 19 7 1 1 0 3 6 50	0 3 2 1 0 4 2 0 1 2	2 2 13 6 16 14 9 1 7 6	6 2 4 0 0 2 0 1 1 0	2 3 0 1 3 1 0 1 1 1 16	1 0 0 0 2 0 0 0 0 1	5 1 2 0 1 2 0 0 3 0	20 22 26 23 30 18 16 7 24 14
00 03 05 12 30 04 13 15 20 51	Player Keyanna Harris Endia Banks Mykea Grav Serah Morensen Serah Morensen Serah Morensen Serah Morensen Shaneese Bailey Taylor Mason Neydja Petithomme Ketsey Marshald Taylor Mason Totals  - 15 % C-15 % C-05 % C-15 % C-15 % C-15 % C-15 % C-05 % C-15 % C-15 % C-05 % C-15 % C-		FG-FGA 1-5 1-5 1-5 4-11 2-8 5-9 5-9 3-3 0-1 1-8 3-5 25-64 21.5% 66.7% Fren, Mea /#24 Mia	FG-FGA 0-3 0-2 0-4 2-6 0-0 0-1 1-8 0-0 3-25 3rd: 7-18 dow Overmi-None.	0-0 0-1 5-8 0-0 6-9 4-5 3-4 1-2 4-6 0-2 23-37 23-96 54.56 street	Off 0 1 1 2 7 5 0 0 1 2	Def 5 2 1 1 12 2 1 1 0 2 4 31 8-14 7-12	Tot 5 3 2 3 19 7 1 1 0 3 6 50 50	0 3 2 1 0 4 2 0 1 2 1 5 7,1%	2 2 13 6 16 14 9 1 7 6	6 2 4 0 0 2 0 1 1 0 0 16 16 12 23 - 23 - 23 - 23 - 23 - 23 - 23 - 2	2 3 3 0 1 3 1 0 1 1 1 1 1 1 1 1 1 1 1 1 1	1 0 0 0 2 0 0 0 0 0 0 1 1 4 9.1% 2.2%	5 1 2 0 1 2 0 0 3 0 1 4	20 22 26 23 30 18 16 7 24 14 200 Deadba
00 03 05 12 30 04 13 15 20 51	Player Keyanna Harris Endia Banks Endia Banks Endia Banks Sarah Mortensen Erykah Davenport Shanesse Bailey Taylor Mason Taylor Mason Serena-Lynn Geldof Team Totals		FG-FGA 1-5 1-5 1-5 4-11 2-8 5-9 5-9 3-3 0-1 1-8 3-5 25-64 21.5% 6fe7, Maa	FG-FGA 0-3 0-2 0-4 2-6 0-0 0-1 0-0 0-1 1-8 0-0 3-25 3rd: 7-18 0-5 6-11 dow Overmii-None.	0-0 0-1 5-8 0-0 6-9 4-5 3-4 1-2 4-6 0-2 23-37 23-37 20-96 54.5%	Off 0 1 1 2 7 5 0 0 1 2	Def 5 2 1 1 12 2 1 1 0 2 4	Tot 5 3 2 3 19 7 1 1 0 3 6 50 50	0 3 2 1 0 4 2 0 1 2	2 2 2 13 6 16 14 9 1 7 6	6 2 4 0 0 0 2 0 1 1 1 0 0 16 3-2 23-1	2 3 3 0 1 3 1 0 1 1 1 1 1 1 1 1 6	1 0 0 0 2 0 0 0 0 0 0 1 1 4 9.1% 2.2%	5 1 2 0 1 2 0 0 3 0 1 1 4	20 22 26 23 30 18 16 7 24 14



Official Basketball Box #15/15 Marvland vs M		e Ga	me Tota	als Fi	nal :	Stat	isti	cs			_	_		
11/26/17 12:02 p.m. a		tsco Ce	enter	Coral G	able	s, F	la.							
#15/15 Maryland 79 •	5-2													
		Total	3-Ptr		Ret	noun	de							
ee Player		IEG-EGA	FG-FGA	I ET-ETA	Off	Def	Tot	PF	TP		TO	RIIk	снІ	Min
13 Channise Lewis	-	5-11	0-2	2-2	1	4	5	0	12	3	3	2	1	40-
s Kaila Charles		9-13	0-0	0-0	4	8	12	4	18	1	7	0	3	31
12 Kristen Confrov		4-14	2-10	0-0	1	2	3	4	10	5	3	0	3	36
22 Blair Watson		1-8	1-7	0-0	2	1	3	1	3	1	2	1	0	15
24 Stephanie Jones		4-6	0-0	2-4	2	2	4	3	10	î	2	1	1	29
14 Jeshia Small		7-10	0-0	9-10	5	5	10	4	23	3	2	0	î	32
21 Sarah Myers		0-0	0-0	0-0	0	0	0	0	0	0	0	0	ô	0+
34 Brianna Fraser		1-3	0-0	1-1	1	3	4	3	3	1	1	1	0	17
Team		1-3	0-0	1-1	1	2	3	,	- 2	- 1	-	-	٧	1/
Totals		31-65	3-20	14-17	17	27	44	19	79	1.5	20	5	9	200
TOLAIS		31-02	3-20	14-1/	11/	21	441	19	79	15	20	0	91	200
1st - PG %: 6-12 50.0% 2nd: 3PG %: 1-4 25.0% FT %: 3-4 75.0%	8-19 0-6 4-4	42.1% 0.0% 100.0%	3rd: 9-20 2-9 2-3	45.0% 22.2% 66.7%	4th:	8-14 0-1 5-6	-	7.1% 0.0% 1.3%	Garne	31-4 3-2 14-1	65 4 10 1 17 8	7.7% 5.0% 2.4%		eadbai ibound 0.2
Miami 71 • 4-2														
		Total	3-Ptr		Dak	noun	de.							
DI			IFG-FGA	l				PF	TP		то	DIII.	stil	Min
** Player														
o Keyanna Harris		0-4	0-1	1-2	0	0	0	3	1	2	3	0	0	13
13 Endia Banks		5-8												
				0-0	2	1	3	2	10	1	2	0	3	
s Mykea Gray		8-15	3-4	2-4	0	0	0	4	21	0	1	0	1	24
ns Mykea Gray 21 Emese Hof		2-7	3-4 0-0	2-4 0-0	0	0	5	4	21	0	1	0	1	24
Mykea Gray Emese Hof Erykah Davenport	:	2-7 2-11	3-4 0-0 0-0	2-4 0-0 1-2	5	0	0 5 15	2	21 4 5	0	0 3	0	1 0 1	24 20 31
Mykea Gray Emese Hof Erykah Davenport Shaneese Bailey		2-7 2-11 0-3	3-4 0-0 0-0 0-2	2-4 0-0 1-2 0-0	0 5 5 2	0 0 10 2	0 5 15 4	4 2 3 0	21 4 5 0	0 0 2 0	0 3 0	0 0 1 0	1 0 1 0	24 20 31 14
Mykea Gray Emese Hof Erykah Davenport Shaneese Bailey Sarah Mortensen		2-7 2-11 0-3 2-6	3-4 0-0 0-0 0-2 0-2	2-4 0-0 1-2 0-0 1-1	0 5 5 2 4	0 0 10 2 0	0 5 15 4 4	4 2 3 0 0	21 4 5 0 5	0 0 2 0 1	1 0 3 0	0 0 1 0 0	1 0 1 0	24 20 31 14 11
Mykea Gray Emese Hof Erykah Davenport Shaneese Bailey Sarah Mortensen Taylor Mason		2-7 2-11 0-3 2-6 1-2	3-4 0-0 0-0 0-2 0-2 0-0	2-4 0-0 1-2 0-0 1-1 2-2	0 5 5 2 4 1	0 0 10 2 0 0	0 5 15 4 4 1	4 2 3 0 0	21 4 5 0 5	0 0 2 0 1	1 0 3 0 0	0 0 1 0 0	1 0 1 0 1 1	24 20 31 14 11 12
Mykea Gray Emese Hof Erykah Davenport Shaneese Balley Sarah Mortensen Taylor Mason Neydja Petithomme		2-7 2-11 0-3 2-6 1-2 2-5	3-4 0-0 0-0 0-2 0-2 0-0 1-2	2-4 0-0 1-2 0-0 1-1 2-2 0-0	0 5 5 2 4 1	0 0 10 2 0 0	0 5 15 4 4 1 2	4 2 3 0 0 1	21 4 5 0 5 4 5	0 0 2 0 1 1	1 0 3 0 0 2 1	0 0 1 0 0 0	1 0 1 0 1 1 1 0	24 20 31 14 11 12 9
Mykea Gray Emese Hof Erykah Davenport Shaneese Bailey Sarah Mortensen Taylor Mason Neydja Petithomme Kelsey Marshall		2-7 2-11 0-3 2-6 1-2 2-5 4-11	3-4 0-0 0-0 0-2 0-2 0-0 1-2 3-9	2-4 0-0 1-2 0-0 1-1 2-2 0-0 0-0	0 5 5 2 4 1 0	0 0 10 2 0 0 2 2	0 5 15 4 4 1 2 2	4 2 3 0 0 1 1	21 4 5 0 5 4 5	0 0 2 0 1 1 1	1 0 3 0 0 2 1	0 0 1 0 0 0 0	1 0 1 0 1 1 0 0	24 20 31 14 11 12 9 22
Mykea Gray Emese Hof Erykah Davenport Shaneese Bailey Sarah Mortensen Taylor Mason Nevdja Petithomme Kelsey Marshall Serena-Lynn Geldof		2-7 2-11 0-3 2-6 1-2 2-5	3-4 0-0 0-0 0-2 0-2 0-0 1-2	2-4 0-0 1-2 0-0 1-1 2-2 0-0	0 5 5 2 4 1 0 0	0 0 10 2 0 0 2 2 2	0 5 15 4 4 1 2 2	4 2 3 0 0 1	21 4 5 0 5 4 5	0 0 2 0 1 1	1 0 3 0 0 2 1 1	0 0 1 0 0 0	1 0 1 0 1 1 1 0	24 20 31 14 11 12 9
Mykea Gray Emese Hof O Erykah Davenport Shaneese Bailey Arah Mortensen Taylor Mason Neydja Petithomme Kelsey Marshall Ferna-Lynn Geldof		2-7 2-11 0-3 2-6 1-2 2-5 4-11 2-3	3-4 0-0 0-0 0-2 0-2 0-0 1-2 3-9 0-0	2-4 0-0 1-2 0-0 1-1 2-2 0-0 0-0 1-2	0 5 5 2 4 1 0 0	0 0 10 2 0 0 2 2 2 1	0 5 15 4 4 1 2 2 2	4 2 3 0 0 1 1 1 2	21 4 5 0 5 4 5 11 5	0 0 2 0 1 1 1 0	1 0 3 0 0 2 1 1 2	0 0 1 0 0 0 0 0	1 0 1 0 1 1 0 0 0	24 20 31 14 11 12 9 22 14
Mykea Gray Emese Hof Erykah Davenport Shaneese Bailey Sarah Mortensen Taylor Mason Nevdja Petithomme Kelsey Marshall Serena-Lynn Geldof		2-7 2-11 0-3 2-6 1-2 2-5 4-11	3-4 0-0 0-0 0-2 0-2 0-0 1-2 3-9	2-4 0-0 1-2 0-0 1-1 2-2 0-0 0-0	0 5 5 2 4 1 0 0	0 0 10 2 0 0 2 2 2	0 5 15 4 4 1 2 2	4 2 3 0 0 1 1	21 4 5 0 5 4 5	0 0 2 0 1 1 1	1 0 3 0 0 2 1 1	0 0 1 0 0 0 0	1 0 1 0 1 1 0 0 0	24 20 31 14 11 12 9
Mykea Gray Emese Hof Erykah Davenport Make Balley Sarah Mortensen Tylor Mason Neydja Petithomme Kelsey Marshall Ferena-Lynn Geldof Team Totals	:	2-7 2-11 0-3 2-6 1-2 2-5 4-11 2-3	3-4 0-0 0-0 0-2 0-2 0-0 1-2 3-9 0-0	2-4 0-0 1-2 0-0 1-1 2-2 0-0 0-0 1-2	0 5 5 2 4 1 0 0 1 0	0 0 10 2 0 0 2 2 1 2	0 5 15 4 4 1 2 2 2 2 40	4 2 3 0 0 1 1 1 2	21 4 5 0 5 4 5 11 5	0 0 2 0 1 1 1 0 1	1 0 3 0 0 2 1 1 2 1	0 0 1 0 0 0 0 0 1	1 0 1 0 1 1 0 0 0	24 20 31 14 11 12 9 22 14
55 Mykea Gray 25 Emese Hof 30 Erykah Davenport 30 Shaneses Bailey 25 Sarah Mortensen 31 Taylor Mason 35 Nevdja Petithomme 40 Keisey Marshall 55 Serena-Lynn Geldof Team Totals 318 576 8 28 53378 206	6-19	2-7 2-11 0-3 2-6 1-2 2-5 4-11 2-3 28-75	3-4 0-0 0-0 0-2 0-2 0-0 1-2 3-9 0-0 7-21	2-4 0-0 1-2 0-0 1-1 2-2 0-0 0-0 1-2 8-13	0 5 5 2 4 1 0 0 1 0	0 10 2 0 0 2 2 1 2 2 20 5-15	0 5 15 4 1 2 2 2 2 40	4 2 3 0 0 1 1 1 2	21 4 5 0 5 4 5 11 5	0 0 2 0 1 1 1 0 1	1 0 3 0 0 2 1 1 2 1 16	0 0 1 0 0 0 0 0 1	1 0 1 0 1 1 0 0 0	24 20 31 14 11 12 9 22 14 200
55 Mykea Gray 20 Emese Hof 30 Erykah Davenport 30 Sahaneese Balley 32 Sarah Mortensen 33 Taylor Mason 35 Neydja Petthomme 40 Kelsey Marshall 5 Serena-Lynn Geldof Team 18 16 16 18 20 18 20 18 20 18	6-19	2-7 2-11 0-3 2-6 1-2 2-5 4-11 2-3 28-75	3-4 0-0 0-0 0-2 0-2 0-0 1-2 3-9 0-0 7-21	2-4 0-0 1-2 0-0 1-1 2-2 0-0 0-0 1-2	0 5 5 2 4 1 0 0 1 0	0 0 10 2 0 0 2 2 1 2 2 2	0 5 15 4 1 2 2 2 2 40	4 2 3 0 0 1 1 1 2	21 4 5 0 5 4 5 11 5	0 0 2 0 1 1 1 0 1	1 0 3 0 0 2 1 1 2 1 16	0 0 1 0 0 0 0 0 1	1 0 1 0 1 1 0 0 0	24 20 31 14 11 12 9 22 14
55         Mykee Gray           56         Mykee Gray           51         Emess Hof           50         Erykah Davenport           52         Sarah Mortensen           33         Taylor Mason           55         Nevdja Pettthomme           50         Kelsey Marshall           51         Serena-Lynn Geldof           Tea         Totals           121         50.0%           75         0.0           375         1.0           126         0.0%           127         0.0           128         1.0           129         1.0           120         1.0           120         1.0           120         1.0           120         1.0           120         1.0           120         1.0           121         1.0           122         1.0           123         1.0           124         1.0           125         1.0           126         1.0           127         1.0           128         1.0           129         1.0	6-19 2-4 1-2	2-7 2-11 0-3 2-6 1-2 2-5 4-11 2-3 28-75 31.8% 50.0% 50.0%	3-4 0-0 0-0 0-2 0-2 0-0 1-2 3-9 0-0 7-21 3-6: 8-19 3-5 3-5	2-4 0-0 1-2 0-0 1-1 2-2 0-0 0-0 1-2 8-13	0 5 5 2 4 1 0 0 1 0	0 10 2 0 0 2 2 1 2 2 20 5-15	0 5 15 4 1 2 2 2 2 40	4 2 3 0 0 1 1 1 2	21 4 5 0 5 4 5 11 5	0 0 2 0 1 1 1 0 1	1 0 3 0 0 2 1 1 2 1 16	0 0 1 0 0 0 0 0 1	1 0 1 0 1 1 0 0 0	24 20 31 14 11 12 9 22 14 200
55 Mykea Gray	6-19 2-4 1-2	2-7 2-11 0-3 2-6 1-2 2-5 4-11 2-3 28-75 31.8% 50.0% 50.0%	3-4 0-0 0-0 0-2 0-2 0-0 1-2 3-9 0-0 7-21 3-6: 8-19 3-5 3-5	2-4 0-0 1-2 0-0 1-1 2-2 0-0 0-0 1-2 8-13	0 5 5 2 4 1 0 0 1 0	0 10 2 0 0 2 2 1 2 2 20 5-15	0 5 15 4 1 2 2 2 2 40	4 2 3 0 0 1 1 1 2	21 4 5 0 5 4 5 11 5	0 0 2 0 1 1 1 0 1	1 0 3 0 0 2 1 1 2 1 16	0 0 1 0 0 0 0 0 1	1 0 1 0 1 1 0 0 0	24 20 31 14 11 12 9 22 14 200
55 Mykee Gray 22 Emese Hof 100 Erykah Davenport 35 Shaneses Balley 12 Sarah Mortensen 13 Taylor Mason 13 Taylor Mason 15 Nevgia Petithomme 15 Sevgia Petithomme 15 Sevena-Lynn Geldof Team 16 Totals 16 Feb. 9.38 500% 2006 17 Title 0.5 3.50% 2006 17	6-19 2-4 1-2	2-7 2-11 0-3 2-6 1-2 2-5 4-11 2-3 28-75 31.8% 50.0% 50.0%	3-4 0-0 0-0 0-2 0-2 0-0 1-2 3-9 0-0 7-21 3-6 3-6 3-5 Grinter	2-4 0-0 1-2 0-0 1-1 2-2 0-0 0-0 1-2 8-13	0 5 5 2 4 1 0 0 1 0	0 0 10 2 0 0 2 2 1 2 20 5-16 0-5 4-6	0 5 15 4 4 1 2 2 2 2 2 4 40	4 2 3 0 0 1 1 1 1 2 19	21 4 5 0 5 4 5 11 5	0 0 2 0 1 1 1 0 1 1 9	1 0 3 0 0 2 1 1 2 1 16	0 0 1 0 0 0 0 0 1 2 7.3%	1 0 1 0 1 1 0 0 0 0	24 20 31 14 11 12 9 22 14 200 eadbal
Mykea Gray     Emese Hof     Erykah Davenport     Shanesse Balley     Shanese Balley     Shanesse Balley     Shanesse Balley     Shanesse Bal	6-19 2-4 1-2 irsberg	2-7 2-11 0-3 2-6 1-2 2-5 4-11 2-3 28-75 31.6% 50.0% 50.0% p, Felicia (ne. Miami)	3-4 0-0 0-0 0-2 0-2 0-0 1-2 3-9 0-0 7-21 3rd: 8-19 3-6 3-5 Srinter	2-4 0-0 1-2 0-0 1-1 2-2 0-0 0-0 1-2 8-13	0 5 5 2 4 1 0 0 1 0	0 0 10 2 0 0 2 2 1 2 20 5-15 0-5 4-6	0 5 15 4 4 1 2 2 2 2 2 4 40	4 2 3 0 0 1 1 1 1 2 19 19 19 10 10 10 10 10 10 10 10 10 10 10 10 10	21 4 5 0 5 4 5 11 5 71 Garne	0 0 2 0 1 1 1 0 1 1 9 8: 28-2 8-1	1 0 3 0 0 2 1 1 2 1 16	0 0 1 0 0 0 0 0 0 1 1 2 2 7.3%	1 0 1 1 0 0 0 7	24 20 31 14 11 12 9 22 14 200 eadbail
Mykee Gray     Emese Hof     Erykah Davenport     Shanese Balley     Shanese Balley     Say Shanese     Keep Masshall     Say Shanese     Team     Totals     Say Shanese     Totals     Say Shanese     Totals     Say Shanese     Say Shane	6-19 2-4 1-2 irsberg	2-7 2-11 0-3 2-6 1-2 2-5 4-11 2-3 28-75 31.6% 50.0% 50.0% 50.0% 60.0% 10	3-4 0-0 0-0 0-2 0-2 0-0 1-2 3-9 0-0 7-21 3rd: 8-19 3-5 Sirinter	2-4 0-0 1-2 0-0 1-1 2-2 0-0 0-0 1-2 8-13	0 5 5 2 4 1 0 0 1 0	0 0 10 2 0 0 2 2 1 2 20 5-16 0-5 4-6	0 5 15 4 4 1 2 2 2 2 2 4 40	4 2 3 0 0 1 1 1 1 2 19	21 4 5 0 5 4 5 11 5	0 0 2 0 1 1 1 1 0 1 1 9	1 0 3 0 0 2 1 1 2 1 16	0 0 1 0 0 0 0 0 1 2 7.3%	1 0 1 1 0 0 0 7 7 D Re	24 20 31 14 11 12 9 22 14 200 eadba

Mi	ichigan State 57 • 4-2		Total	3-Ptr			ound								
**	Player			FG-FGA					PF	TP	A		Blk	Stl	
01	Sidney Cooks	f	3-5	2-3	1-2	1	1	2	4	9	1	1	0	0	1
02	Mardrekia Cook	f	2-5	0-0	2-4	4	0	4	3	6	1	3	0	1	1
15	Victoria Gaines	f	1-4	0-2	0-0	2	3	5	5	2	1	2	1	1	2
00	Shay Colley	g	2-11	1-5	3-7	1	3	4	3	8	6	3	2	3	3
04	Taryn McCutcheon	g	5-8	4-4	0-0	1	1	2	1	14	3	- 4	0	0	3
10	Branndais Agee		1-3	1-3	0-0	1	3	4	2	3	0	6	0	2	1
12	Nia Hollie		1-2	0-0	0-0	0	1	1	1	2	2	0	0	0	1
24	Lexi Gussert		1-3	1-3	0-0	0	0	0	0	3	1	1	0	0	
32	Taya Reimer		3-9	0-0	0-1	1	6	7	3	6	1	- 4	1	0	2
33	Jenna Allen		2-3	0-1	0-0	0	2	2	3	4	0	3	1	0	
55	Kennedy Johnson		0-1	0-0	0-0	1	1	2	2	0	0	0	0	1	
	Team					3	3	6				1			
	Totals		21-54	9-21	6-14	15	24	39	27	57	16	28	5	8	20
14	t - FG %: 7-18 38.9% 2nd: 4 3FG %: 3-10 30.0%	4-14 2-5	28.6%	3rd: 5-10		4th:	5-12		.7%	Garry	e: 21-	sa .	30.9%		Dead
	iami 67 • 5-2	0-0	0.0% Total	3-Ptr	16.7%		4-5 4-7 cound	s: is	0.0% 7.1% DE	то	6	14 :	42.9% 42.9%		
	iami 67 • 5-2  Player  Keyanna Harris	6-0 f	Total FG-FGA 2-8	3-Ptr FG-FGA 0-2	16.7%	Off 0	4-7 sound Def 1	is Fot	PF 1	TP 4	A 0	TO 3	81k 0	Sti 3	4 M 2
00	iami 67 • 5-2  Player  Keyanna Harris Emese Hof	0-0	Total FG-FGA 2-8 1-5	3-Ptr FG-FGA 0-2 0-0	FT-FTA 0-0 0-0	Off 0 3	ound Def 1	is Fot 5	PF 1 4	4	A 0 2	TO 3	Blk 0	Sti 3	4 M 2 2
00 21 30	iami 67 • 5-2  Player Keyanna Harris Emese Hof Erykah Davenport	0-0 f	Total FG-FGA 2-8 1-5 4-10	3-Ptr FG-FGA 0-2 0-0 0-0	FT-FTA 0-0 0-0 4-6	0 3 4	4-7 Def 1 5 6 2	5 fot 5 9 6	PF 1 4 4	4 2 12	A 0 2 0	TO 3 1 0	Blk 0 0	Sti 3 1 0	4 2 2 2
00 21 30	iami 67 • 5-2  Player  Keyanna Harris Emese Hof Erykah Davenport Endia Banks	0-0 f f	Total FG-FGA 2-8 1-5 4-10 2-8	3-Ptr FG-FGA 0-2 0-0 0-0 0-3	FT-FTA 0-0 0-0 4-6 6-6	0 3 4 0	4-7 bound Def 1 5 6 2	5 Fot 5 9 6 2	PF 1 4 4 1	4 2 12 10	A 0 2 0	TO 3 1 0 3 3	Blk 0 0 1	Stl 3 1 0 0	4 M
00 21 30 03	iami 67 • 5-2  Player  Keyanna Harris Emese Hof Erykah Davenport Endia Banks Mykea Gray	0-0 f f f	Total FG-FGA 2-8 1-5 4-10 2-8 1-5	3-Ptr FG-FGA 0-2 0-0 0-0 0-3 0-3	FT-FTA 0-0 0-0 4-6 6-6 2-2	0 3 4 0 2	5 6 2 1	5 fot 5 9 6 2	PF 1 4 4 1 3	4 2 12 10 4	A 0 2 0 1 2	TO 3 1 0 3 3 3	Blk 0 0 1 0 0 0	Sti 3 1 0 0 2	4 M 2 2 2 2 1
00 21 30	iami 67 • 5-2  Player  Keyanna Harris  Emese Hof  Erykah Davenport  Endia Banks  Mykea Gray  Shaneese Bailey	f f f	Total FG-FGA 2-8 1-5 4-10 2-8 1-5 1-3	3-Ptr FG-FGA 0-2 0-0 0-0 0-3 0-3 1-2	FT-FTA 0-0 0-0 4-6 6-6 2-2 5-7	Off 0 3 4 0 2	4-7 bound 5 6 2 2 1	5 Fot 5 9 6 2 3	PF 1 4 4 1 3 2	12 12 10 4 8	A 0 2 0 1 2 0	TO 3 1 0 3 3 1 1	Blk 0 0 1 0 0 0 0 0	Stl 3 1 0 0 2 0 0	4 2 2 2 2 1 1
00 21 30 03 05 04	iami 67 • 5-2  Player Keyanna Harris Emese Hof Erykah Davenport Endia Banks Mykea Gray Shaneese Bailey Sarah Mortensen	f f f	Total FG-FGA 2-8 1-5 4-10 2-8 1-5 1-3 2-4	3-Ptr FG-FGA 0-2 0-0 0-0 0-3 0-3 1-2 0-1	FT-FTA 0-0 0-0 4-6 6-6 2-2 5-7 0-0	0 3 4 0 2 1	4-7 bound Def 1 5 6 2 2 1 0	5 fot 5 9 6 2 3 1	PF 1 4 4 1 3 2 3	4 2 12 10 4 8 4	A 0 2 0 1 2 0 0 0	TO 3 1 0 3 3 1 1 1	Blk 0 0 1 0 0 0	Sti 3 1 0 0 2 0 0 0	4 2 2 2 2 1
00 21 30 03 05 04	iami 67 • 5-2  Player  Keyanna Harris  Emese Hof  Erykah Davenport  Endia Banks  Mykea Gray  Shaneese Bailey	f f f	Total FG-FGA 2-8 1-5 4-10 2-8 1-5 1-3	3-Ptr FG-FGA 0-2 0-0 0-0 0-3 0-3 1-2	FT-FTA 0-0 0-0 4-6 6-6 2-2 5-7	0 3 4 0 2 1 2	4-7 bound 5 6 2 2 1	5 5 9 6 2 3 1 4 2	PF 1 4 4 1 3 2 3 1	4 2 12 10 4 8 4 3	A 0 2 0 1 2 0 0	TO 3 1 0 3 3 1 1 0 0	Blk 0 0 1 0 0 0 0 0	Sti 3 1 0 0 2 0 0 1	4 2 2 2 2 1
00 21 30 03 05 04	iami 67 • 5-2  Player Keyanna Harris Emese Hof Erykah Davenport Endia Banks Mykea Gray Shaneese Bailey Sarah Mortensen	f f f	Total FG-FGA 2-8 1-5 4-10 2-8 1-5 1-3 2-4	3-Ptr FG-FGA 0-2 0-0 0-0 0-3 0-3 1-2 0-1 1-1	FT-FTA 0-0 0-0 4-6 6-6 2-2 5-7 0-0	Off 0 3 4 0 2 1 2 0	5 6 2 2 1 0 2 2	5 Fot 5 9 6 2 3 1 4 2 2	PF 1 4 4 1 3 2 3 1 2	4 2 12 10 4 8 4 3	A 0 2 0 1 2 0 0 0	TO 3 1 0 3 3 1 1 1	Blk 0 0 1 0 0 0 0 0	Sti 3 1 0 0 2 0 0 1 0 0 0	4 2 2 2 2 1 1
00 21 30 03 05 04 12 13	FT %: 1-1 100.0%  Jami 67 • 5-2  Player  Keyanna Harris  Emese Hof  Erykah Davenport  Endia Banks  Mykea Gray  Shaneese Bailey  Sarah Mortensen  Taylor Mason	f f f	Total FG-FGA 2-8 1-5 4-10 2-8 1-5 1-3 2-4 1-3	3-Ptr FG-FGA 0-2 0-0 0-0 0-3 0-3 1-2 0-1 1-1	FT-FTA 0-0 0-0 4-6 6-6 2-2 5-7 0-0	Off 0 3 4 0 2 1 2 0 1 2	4-7 bound Def 1 5 6 2 2 1 0 2 2 1	5 5 9 6 2 3 1 4 2 2 2	PF 1 4 4 1 3 2 3 1 2 0	4 2 12 10 4 8 4 3 9	A 0 2 0 1 2 0 0 1 5	TO 3 1 0 0 3 3 1 1 0 0 4	Blk 0 0 1 0 0 0 0 0	Sti 3 1 0 0 2 0 0 1 0 2 2	4 M 2 2 2 2 1 1 1 2 2 2 2 2 2 2 2 2 2 2 2
99 00 21 30 03 05 04 12 13 15 20	rrsc. 1-1 100.5%  lami 67 ◆ 5-2  Player  Keyanna Harris Emese Hof Erykah Davenport Endia Banks Mykea Gray Shaneese Bailey Sarah Mortensen Taylor Mason Neydja Petithomme	f f f	Total FG-FGA 2-8 1-5 4-10 2-8 1-5 1-3 2-4 1-3 2-4	3-Ptr FG-FGA 0-2 0-0 0-0 0-3 0-3 1-2 0-1 1-1	FT-FTA 0-0 0-0 4-6 6-6 2-2 5-7 0-0 0-0 4-4	Off 0 3 4 0 2 1 2 0 1 1	4-7 Def 1 5 6 2 2 1 0 2 2 1	5 5 9 6 2 3 1 4 2 2 2	PF 1 4 4 1 3 2 3 1 2	4 2 12 10 4 8 4 3	A 0 2 0 1 2 0 0 1 5	TO 3 1 0 0 0 0 0	Blk 0 0 1 0 0 0 0 0	Sti 3 1 0 0 2 0 0 1 0 0 0	4 M 2 2 2 2 1 1 1 2 2 2 2 2 2 2 2 2 2 2 2
99 00 21 30 03 05 04 12 13 15 20	IT %: 1-1 100.5% Jami 67 • 5-2  Player Keyanna Harris Ernese Hof Erykah Davenport Endia Banks Mykea Gray Shaneese Bailey Sarah Mortensen Taylor Mason Neydja Petithomme Kelsey Marshall	f f f	Total FG-FGA 2-8 1-5 4-10 2-8 1-5 1-3 2-4 1-3 2-4 4-6	3-Ptr FG-FGA 0-2 0-0 0-0 0-3 0-3 1-2 0-1 1-1 1-3 3-5	FT-FTA 0-0 0-0 4-6 6-6 2-2 5-7 0-0 0-0 4-4 0-2	Off 0 3 4 0 2 1 2 0 1 2	4-7 bound Def 1 5 6 2 2 1 0 2 2 1	5 5 9 6 2 3 1 4 2 2 2	PF 1 4 4 1 3 2 3 1 2 0	4 2 12 10 4 8 4 3 9	A 0 2 0 1 2 0 0 1 5	TO 3 1 0 0 3 3 1 1 0 0 4	Blk 0 0 1 0 0 0 0 0	Sti 3 1 0 0 2 0 0 1 0 2 2	M 2 2 2 2 1 1 1 2 2
99 00 21 30 03 05 04 12 13 15 20	rrsc. 1-1 100.5%  lami 67 ◆ 5-2  Player  Keyanna Harris Emese Hof Erykah Davenport Endia Banks Mykea Grayley Sarah Mortensen Taylor Mason Neydja Petthomme Kelsey Marshall Serena-Lynn Geldof	f f f	Total FG-FGA 2-8 1-5 4-10 2-8 1-5 1-3 2-4 1-3 2-4 4-6	3-Ptr FG-FGA 0-2 0-0 0-0 0-3 0-3 1-2 0-1 1-1 1-3 3-5	FT-FTA 0-0 0-0 4-6 6-6 2-2 5-7 0-0 0-0 4-4 0-2	Off 0 3 4 0 2 1 2 0 1 1	4-7 bound Def 1 5 6 2 2 1 0 2 2 1 1 0 0	5 5 9 6 2 3 1 4 2 2 2	PF 1 4 4 1 3 2 3 1 2 0 0	4 2 12 10 4 8 4 3 9	A 0 2 0 1 2 0 0 1 5 0	TO 3 1 0 0 3 3 1 1 0 0 4	Blk 0 0 1 0 0 0 0 0	Sti 3 1 0 0 2 0 0 1 0 2 0 0 0 0 0 0 0 0 0 0 0	M 2 2 2 2 1 1 1 2 2 2 2
00 21 30 03 05 04 12 13 15 20 51	ami 67 • 5-2  Player Keyanna Harris Emese Hof Erykah Davenport Erykah Davenport Aykor Baray Shanesse Balley Sarah Mortensen Taylor Mason Neydia Petithorme Ketsey Marshall Totals Totals	0-0 f f f g q	Total FG-FGA 2-8 1-5 4-10 2-8 1-5 1-3 2-4 4-6 0-1 20-57	3-Ptr FG-FGA 0-2 0-0 0-0 0-3 1-2 0-1 1-1 1-3 3-5 0-0	16.7% 0-0 0-0 4-6 6-6 2-2 5-7 0-0 0-0 4-4 0-2 0-0	Off 0 3 4 0 2 1 2 0 1 1 1 1	00 00 00 00 00 00 00 00 00 00 00 00 00	5 ot 5 9 6 2 3 1 4 2 2 2 1 2 3 9	PF 1 4 4 1 3 2 2 3 1 1 2 0 0 0	4 2 12 10 4 8 4 3 9 11 0	A 0 2 0 1 2 0 0 1 5 0 0 0 1 1 1 1 0 2 20 0	TO 3 1 0 0 3 3 1 1 0 0 4 0 0 16 57	Blk 0 0 0 1 0 0 0 0 0 0 0 0 0 0 0 0 0 0 0	Stl 3 1 0 0 2 0 0 1 0 2 0 0 9	2 2 2 2 1 1 1 2 2 2 2 2 2 2 2 2 2 2 2 2
00 21 30 03 05 04 12 13 15 20 51	IT ME 13 1000% Iamin 67 • 5-2  Player Keyanna Harris Ermese Hof Erykah Davenport Erdia Banks Mykea Gray Shaneese Bailey Sarah Mortensen Taylor Mason Neydia Petthomme Keisey Marshall Serena-Lynn Geldof Team Totala Totala Serena-Lynn Geldof Team Totala Serena-Lynn Geldof Team Totala Serena-Lynn Geldof	f f g g	Total FG-FGA 2-8 1-5 4-10 2-8 1-5 1-3 2-4 1-3 2-4 4-6 0-1 20-57	3-Ptr FG-FGA 0-2 0-0 0-0 0-3 0-3 1-2 0-1 1-1 1-3 3-5 0-0	16.7% D-0 0-0 4-6 6-6 2-2 5-7 0-0 0-0 4-4 0-2 0-0	Off 0 3 4 0 2 1 2 0 1 1 1 1 2	4-7 coound Def 1 5 6 2 2 1 0 0 2 2 1 1 0 0 0 22 1 1 1 0 0 0 22 1 1 1 0 0 0 2 2 1 1 1 0 0 0 2 2 1 1 1 0 0 0 2 2 1 1 1 0 0 0 2 2 1 1 1 0 0 0 2 2 1 1 1 0 0 0 2 2 1 1 1 0 0 0 2 2 1 1 1 0 0 0 2 2 1 1 1 0 0 0 2 2 1 1 1 0 0 0 2 2 1 1 1 0 0 0 2 2 1 1 1 0 0 0 2 2 1 1 1 0 0 0 2 2 1 1 1 0 0 0 2 2 1 1 1 0 0 0 2 2 1 1 1 0 0 0 2 2 1 1 1 0 0 0 2 2 1 1 1 0 0 0 0	5 5 9 6 2 3 1 4 2 2 2 1 2 3 9	PF 1 4 4 1 3 2 3 1 2 0 0 0 21	4 2 12 10 4 8 4 3 9 11 0	A 0 2 0 1 2 0 0 1 5 0 0 0 1 1 1 1 1 1 1 1 1 1 1 1 1	TO 3 1 0 0 3 3 1 1 0 0 4 0 0 16 557	Blk 0 0 0 1 1 0 0 0 0 0 0 0 0 0 0 0 0 0 0	Stl 3 1 0 0 2 0 0 1 0 2 0 0 9	4 2 2 2 2 1 1 1 2 2 2 2 2 2 2 2 2 2 2 2
00 21 30 03 05 04 12 13 15 20 51	Ammi 67 e 5-2  Player Keyanna Harris Emese Hof Erykah Davenport Endia Banks Shanesse Bailey Taylor Mason Neydia Petithomme Keisey Marshall Serena-Lynn Geldof Team Totals	0-0 f f f f g g	Total FG-FGA 2-8 1-5 4-10 2-8 1-5 1-3 2-4 1-3 2-4 4-6 0-1 20-57 27.5% 16.7%	3-Ptr FG-FGA 0-2 0-0 0-0 0-3 0-3 1-2 0-1 1-1 1-3 3-5 0-0	16.7% D-0 0-0 4-6 6-6 2-2 5-7 0-0 0-0 4-4 0-2 0-0	Off 0 3 4 0 2 1 2 0 1 1 1 1 2	00 00 00 00 00 00 00 00 00 00 00 00 00	5 5 9 6 2 3 1 4 2 2 2 1 2 3 9	PF 1 4 4 1 3 2 2 3 1 1 2 0 0 0	4 2 12 10 4 8 4 3 9 11 0	A 0 2 0 1 2 0 0 1 5 0 0 0 1 1 1 1 0 2 20 0	TO 3 1 0 0 3 3 1 1 0 0 4 0 0 16 557	Blk 0 0 0 1 0 0 0 0 0 0 0 0 0 0 0 0 0 0 0	Stl 3 1 0 0 2 0 0 1 0 2 0 0 9	4 M 2 2 2 2 1 1 1 2 2 2 2 2 2 2 2 2 2 2 2
00 21 30 03 05 04 12 13 15 20 51	IT %: 1.1 1000% Jamin 57 + 5-2  Player Keyanna Harris Emese Hof Temese Hof Temese Hof Mykea Gray Shanesese Balley Sarah Mortensen Taylor Mason omner Kelsey Marshall Serena-Lynn Geldof Team Totals  Jamin 58 - 15 - 15 - 15 - 15 - 15 - 15 - 15 -	0-0 f f f g g	Total FG-FGA 2-8 1-5 4-10 2-8 1-5 1-3 2-4 1-3 2-4 1-3 2-4 1-3 2-4 1-7 10-2-8 0-1	3-Ptr FG-FGA 0-2 0-0 0-3 0-3 1-2 0-1 1-1 1-3 3-5 0-0 3rd: 4-14 2-5 7-10 torris	16.7% D-0 0-0 4-6 6-6 2-2 5-7 0-0 0-0 4-4 0-2 0-0	Off 0 3 4 0 2 1 2 0 1 1 1 1 2	4-7 coound Def 1 5 6 2 2 1 0 0 2 2 1 1 0 0 0 22 1 1 1 0 0 0 22 1 1 1 0 0 0 2 2 1 1 1 0 0 0 2 2 1 1 1 0 0 0 2 2 1 1 1 0 0 0 2 2 1 1 1 0 0 0 2 2 1 1 1 0 0 0 2 2 1 1 1 0 0 0 2 2 1 1 1 0 0 0 2 2 1 1 1 0 0 0 2 2 1 1 1 0 0 0 2 2 1 1 1 0 0 0 2 2 1 1 1 0 0 0 2 2 1 1 1 0 0 0 2 2 1 1 1 0 0 0 2 2 1 1 1 0 0 0 2 2 1 1 1 0 0 0 2 2 1 1 1 0 0 0 2 2 1 1 1 0 0 0 0	5 5 9 6 2 3 1 4 2 2 2 1 2 3 9	PF 1 4 4 1 3 2 3 1 2 0 0 0 21	4 2 12 10 4 8 4 3 9 11 0	A 0 2 0 1 2 0 0 1 5 0 0 0 1 1 1 1 1 1 1 1 1 1 1 1 1	TO 3 1 0 0 3 3 1 1 0 0 4 0 0 16 557	Blk 0 0 0 1 0 0 0 0 0 0 0 0 0 0 0 0 0 0 0	Stl 3 1 0 0 2 0 0 1 0 2 0 0 9	4 2 2 2 2 1 1 1 2 2 2 2 2 2 2 2 2 2 2 2
00 21 30 03 05 04 12 13 15 20 51	Ammi 67 e 5-2  Player Keyanna Harris Emese Hof Erykah Davenport Endia Banks Shanesse Bailey Taylor Mason Neydia Petithomme Keisey Marshall Serena-Lynn Geldof Team Totals	0-0 f f f g g	Total FG-FGA 2-8 1-5 4-10 2-8 1-5 1-3 2-4 1-3 2-4 1-3 2-4 1-3 2-4 1-7 10-2-8 0-1	3-Ptr FG-FGA 0-2 0-0 0-3 0-3 1-2 0-1 1-1 1-3 3-5 0-0 3rd: 4-14 2-5 7-10 torris	16.7% D-0 0-0 4-6 6-6 2-2 5-7 0-0 0-0 4-4 0-2 0-0	Off 0 3 4 0 2 1 2 0 1 1 1 1 2	4-7 coound Def 1 5 6 2 2 1 0 0 2 2 1 1 0 0 0 22 1 1 1 0 0 0 22 1 1 1 0 0 0 2 2 1 1 1 0 0 0 2 2 1 1 1 0 0 0 2 2 1 1 1 0 0 0 2 2 1 1 1 0 0 0 2 2 1 1 1 0 0 0 2 2 1 1 1 0 0 0 2 2 1 1 1 0 0 0 2 2 1 1 1 0 0 0 2 2 1 1 1 0 0 0 2 2 1 1 1 0 0 0 2 2 1 1 1 0 0 0 2 2 1 1 1 0 0 0 2 2 1 1 1 0 0 0 2 2 1 1 1 0 0 0 2 2 1 1 1 0 0 0 2 2 1 1 1 0 0 0 2 2 1 1 1 0 0 0 0	5 5 9 6 2 3 1 4 2 2 2 1 2 3 9	PF 1 4 4 1 3 2 3 1 2 0 0 0 21	4 2 12 10 4 8 4 3 9 11 0	A 0 2 0 1 2 0 0 1 5 0 0 0 1 1 1 1 1 1 1 1 1 1 1 1 1	TO 3 1 0 0 3 3 1 1 0 0 4 0 0 16 557	Blk 0 0 0 1 0 0 0 0 0 0 0 0 0 0 0 0 0 0 0	Stl 3 1 0 0 2 0 0 1 0 2 0 0 9	4 2 2 2 2 1 1 1 2 2 2 2 2 2 2 2 2 2 2 2
00 21 30 03 05 04 12 13 15 20 51	nm 67 e 5-2  Player  Flaver  Keyanna Harris  Emese Hof  Erykah Davenport  Endia Banks  Shaneese Balley  Sarah Mortensen  Taylor Meson  Sarah Mortensen  Taylor Meson  Serena-Lynn Gldof  Team  Serena-Lynn Gldof  Serena-Lynn Gldof  Serena-Lynn Gldof  Team  Serena-Lynn Gldof  Serena-L	0-0 f f f f g g	Total FG-FGA 2-8 1-5 4-10 2-8 1-5 1-3 2-4 1-3 2-4 1-3 2-4 1-3 2-4 1-7 10-2-8 0-1	3-Ptr FG-FGA 0-2 0-0 0-3 0-3 1-2 0-1 1-3 3-5 0-0 3rd: 4-14 7-10 0-0 0-0 3rd: 4-14 7-10 0-0 0-0 0-0 0-0 0-0 0-0 0-0 0-0 0-0	16.7% D-0 0-0 4-6 6-6 2-2 5-7 0-0 0-0 4-4 0-2 0-0	Off 0 3 4 0 2 1 2 0 1 1 1 1 2	4-7 coound Def 1 5 6 2 2 1 0 0 2 2 1 1 0 0 0 22 1 1 1 0 0 0 22 1 1 1 0 0 0 2 2 1 1 1 0 0 0 2 2 1 1 1 0 0 0 2 2 1 1 1 0 0 0 2 2 1 1 1 0 0 0 2 2 1 1 1 0 0 0 2 2 1 1 1 0 0 0 2 2 1 1 1 0 0 0 2 2 1 1 1 0 0 0 2 2 1 1 1 0 0 0 2 2 1 1 1 0 0 0 2 2 1 1 1 0 0 0 2 2 1 1 1 0 0 0 2 2 1 1 1 0 0 0 2 2 1 1 1 0 0 0 2 2 1 1 1 0 0 0 2 2 1 1 1 0 0 0 2 2 1 1 1 0 0 0 0	5 5 9 6 2 3 1 4 2 2 2 1 2 3 9	PF 1 4 4 1 3 2 3 1 2 0 0 0 21	4 2 12 10 4 8 4 3 9 11 0	A 0 2 0 1 2 0 0 1 5 0 0	TO 3 1 0 0 3 3 1 1 0 0 4 0 0 16 557	Blk 0 0 0 1 0 0 0 0 0 0 0 0 0 0 0 0 0 0 0	Stl 3 1 0 0 0 0 1 0 0 0 0 0 0 0 0 0 0 0 0 0	4 2 2 2 2 1 1 1 2 2 2 2 2 2 2 2 2 2 2 2
00 21 30 03 05 04 12 13 15 20 51	Fife. 1: 18896.  Mani (67 - 5-2)  Player  Keyanna Harris  Keyanna Harris  Erykah Davenport  Erykah Dav	0-0 f f f f g g	Total FG-FGA 2-8 1-5 4-10 2-8 1-5 1-3 2-4 1-3 2-4 4-6 0-1 20-57 27.5% 16.7% Bruce N Miami-N	3-Ptr FG-FGA 0-2 0-0 0-3 0-3 1-2 0-1 1-1 1-3 3-5 0-0 3rd: 4-14 2-5 7-10 torris	16.7%  FT-FTA 0-0 0-0 4-6 6-6 2-2 5-7 0-0 0-0 4-4 0-2 0-0 21-27 28.6% 40.0%	Off 0 3 4 0 2 1 2 0 1 1 1 1 2	4-7 coound Def 1 5 6 2 2 1 0 0 2 2 1 1 0 0 0 22 1 1 1 0 0 0 22 1 1 1 0 0 0 2 2 1 1 1 0 0 0 2 2 1 1 1 0 0 0 2 2 1 1 1 0 0 0 2 2 1 1 1 0 0 0 2 2 1 1 1 0 0 0 2 2 1 1 1 0 0 0 2 2 1 1 1 0 0 0 2 2 1 1 1 0 0 0 2 2 1 1 1 0 0 0 2 2 1 1 1 0 0 0 2 2 1 1 1 0 0 0 2 2 1 1 1 0 0 0 2 2 1 1 1 0 0 0 2 2 1 1 1 0 0 0 2 2 1 1 1 0 0 0 2 2 1 1 1 0 0 0 2 2 1 1 1 0 0 0 0	55 9 6 2 3 1 4 2 2 2 2 1 2 7	PF 1 4 4 1 3 2 2 3 1 1 2 0 0 0 1 1 4 1 1 1 1 1 1 1 1 1 1 1 1 1 1	4 2 12 10 4 8 4 3 9 11 0	A 0 2 0 1 2 0 0 1 1 5 0 0 0 6 2 2 1 2 2 1 2 2 1 2 2 1 2 2 1 2 1 2 1	TO 3 1 0 3 3 3 1 1 1 0 0 4 0 0 16 57 27 27 27 27 27 27 27 27 27 27 27 27 27	Blk 0 0 0 1 0 0 0 0 0 0 0 0 0 0 0 0 0 0 0	Stil 3 1 0 0 2 0 0 1 0 2 0 0 0 1 1 0 0 0 0 0 0	Mi 2 2 2 2 1 1 1 2 2 2 2 2 2 2 2 2 2 2 2

St	. John's 74 • 5-2														
			Total	3-Ptr			ouni	is .							
••	Player		FG-FGA	FG-FGA	FT-FTA	Off	Def '	Tot	PF	TP	Α	TO	Blk	Stl	Min
34	Maya Singleton	f	7-15	0-0	1-2	5	12	17	5	15	4	3	3	3	37
35	Imani Littleton	1	1-3	0-0	2-3	2	1	3	4	4	0	1	2	0	25
03	Tiana England	a	5-9	0-2	3-3	0	1	1	1	13	6	3	0	1	39
20	Akina Wellere	0	5-12	2-5	0-0	1	0	1	3	12	1	3	0	1	21
21	Qadashah Hoppie	9	6-10	4-7	0-0	0	2	2	1	16	2	3	1	2	36
01	Tamesha Alexander		0-2	0-0	0-2	0	1	1	0	0	1	1	0	1	7
11	Kayla Charles		0-1	0-0	1-2	3	3	6	3	1	0	1	0	0	7
15			4-10	2-5	3-4	0	0	0	2	13	2	0	0	0	28
	Team					1	2	3				2			
	Totals		28-62	8-19	10-16	12	22	34	19	74	16	17	6	8	200
110	1 - PG %: 8-16 50.0% 2nd: 6- 3PG %: 2-4 50.0% 0	15	33.3%	3rd: 8-11	72.7%	4th	6-17	35	1.3%	Garra	r: 28-6	52 4	5.2%		Neadba
	3FG %: 2-4 50.0% 0 FT %: 2-2 100.0% 3		50.0%	5-6 1-2	50.0%		4-6		1.0%		10-1		2.5%	R	ebound 3
	ami 64 • 5-3		Total	3-Ptr	let-eta		ouni		PF	те			Blk	cul	Min
**	Player	-					Def 3	l ot		IP Q					
21	Keyanna Harris Emese Hof	f	4-6 2-3	1-2	0-0	0	4	5	1	6	4	2	0	1	25
30	Ervkah Davenport	f	2-3	0-0	3-3	2	6	8	3	7	2	3	0	1	31
03	Endia Banks	q	4-10	1-2	1-1	3	3	6	1	10	0	4	0	0	26
03	Mykea Grav	9	1-9	1-2	2-2	0	0	0	3	5	2	2	0	1	20
03	Shaneese Bailey	y	2-4	0-0	3-4	2	3	5	1	7	0	0	0	Ô	15
12	Sarah Mortensen		2-9	1-1	1-4	1	0	1	2	6	1	0	0	0	10
13	Taylor Mason		0-2	0-0	2-2	1	0	1	2	2	1	1	0	1	12
15	Nevdia Petithomme		0-2	0-1	0-0	0	1	î	0	0	0	3	0	î	11
20	Kelsev Marshall		3-11	2-7	0-0	0	1	î	3	8	2	3	0	Ô	22
51	Serena-Lvnn Geldof		1-4	0-0	2-2	4	1	5	2	4	0	3	2	0	7
	Team			- 0		4	1	5	-	- 1			-	ŭ	- 1
_	Totals		21-58	6-18	16-20	18	23	41	21	64	12	23	3	6	200
1+4	t - PG %: 3-11 27.3% 2nd: 5-	12	41.7%	3rd: 6-18			7-17		2%	Germ	: 21-5	9 7	K 2%		Na Pa
-	3FG %: 1-4 25.0% 2	-6	33.3%	1-3	33.3%	-	2-5	40	0.0%		6-1	5 3	3.3%	R	ebound
		-			100.0%		2-5	40	1.0%		16-	ou E	0.0%		1,2
	cials: Luis Gonzalez, Norma Jor			Bryant											
	hnical fouls: St. John's-None. M andance: 665	IIAN	ni-None.												
	ore by periods 1:	. 1	2nd 3rd	4th	Total				In	0		2nd	Fa		
Sco															
	John's 2		15 22	17	74		Point S111	s	Paint 26	T/		hanci 12	Bre		Bench 14



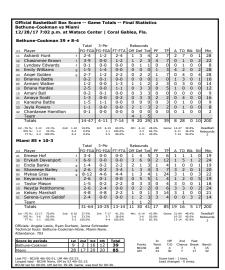
#2	0/23 Kentucky 54 •	8-3													
			Total	3-Ptr		Dat	nounc	de .							
	Player				FT-FTA				PF	TP	Δ	то	RIL	Stil	Mir
14	Tatvana Wyatt	- 1	2-8	2-4	0-0	1	1	2	2	- 6	0	1	0	0	20
22	Makenzie Cann	f	0-6	0-4	1-2	2	2	4	5	1	2	2	0	1	3
45	Alvssa Rice		4-8	0-0	3-4	4		12	5	11	0	2	1	ô	31
04	Maci Morris		7-22	2-8	2-2	2	5	7	3	18	1	4	1	2	31
24	Taylor Murray	9	3-8	1-1	1-2	1	7	8	4	10	2	1	0	0	30
03	Keke Mckinnev	9	0-1	0-0	0-0	0	1	1	0	0	0	1	0	1	3.
12			1-3	0-0	2-2	1	1	2	3	4	1	0	0	1	20
	Amanda Paschal Jessica Hardin		0-0	0-0	0-0	0	1	1	0	0	0	0	0	Ů	
15	Dorie Harrison		1-3			0	0	0	3	2		0	0	0	3
20	Kameron Roach		2-4	0-0	0-0	0	0	0	0	4	0	4	0	0	15
23			2-4	0-1	0-0	2	2	4	U	- 4	U	-4	U	U	10
_	Team										_		_	-	
	Totals		20-63	5-19	9-12	13	28	41	25	54	6	15	2	5	20
	- RG No. 18-18 44-4% 7mt-														
		5-16	31.3%	3rd: 4-12		4th:	3-17		.6%	Garry	: 20-		1.7%		had
	- FG %: 8-18 44.4% 2nd: 3FG %: 2-6 33.3% FT %: 0-0 0.0% ami 65 ● 6-3	5-16 0-3 2-4	50.0%	3-5 7-8	60.0% 87.5%		0-5	0	.0%	Gam	5- 5- 9-	9 2	1.7% 6.3% 5.0%		
Mi:	3FG %: 2-6 33.3% FT %: 0-0 0.0% ami 65 • 6-3	0-3 2-4	Total	3-5 7-8 3-Ptr FG-FGA	60.0% 87.5%	Ret	o-5 o-0 counc	ds Tot	PF	тр	5- 9-	TO	5.0% 5.0% Blk	Sti	A Min
<b>Mi</b> :	376 %: 2-6 33.3% FT %: 0-0 0.0% ami 65 • 6-3 Player Emese Hof	0-3 2-4	Total FG-FGA	3-5 7-8 3-Ptr FG-FGA 0-0	FT-FTA 2-4	Ret Off	o-5 o-0 ound Def 1	ds Tot	PF 2	TP 8	5 A 1	TO 1	8.3% 5.0% Blk	Sti	Mir 2
Mi:	376 %: 2-6 33.3% FT %: 0-0 0.0% ami 65 • 6-3 Player Emese Hof Erykah Davenport	0-3 2-4	Total FG-FGA 3-7 5-7	3-5 7-8 3-Ptr FG-FGA 0-0 0-0	FT-FTA 2-4 2-4	Ret Off 4	oounc Def 1	ds Tot 7	PF 2 2	TP 8 12	A 1 3	TO 1	5.0% Blk 1	Sti	Mii 2: 3!
## 21 30 03	316 %: 2-6 33.3% FT %: 0-0 0.8% ami 65 ● 6-3 Player Emese Hof Erykah Davenport Endia Banks	0-3 2-4	Total FG-FGA 3-7 5-7 5-9	3-5 7-8 3-Ptr FG-FGA 0-0 0-0 0-1	FT-FTA 2-4 2-4 3-6	Ret Off 4 5	oound Def 1	ds Tot 7 12 2	PF 2 2 2 2	TP 8 12 13	A 1 3 8	TO 1 0 4	Blk 1 3 0	Sti 1 1 2	Mii 2: 3:
Mi: 21 30 03	ami 65 • 6-3  Player Emese Hof Erykah Davenport Endla Banks Shaneese Bailey	0-3 2-4 f f g	Total FG-FGA 3-7 5-7 5-9 4-8	3-5 7-8 3-Ptr FG-FGA 0-0 0-0 0-1 1-2	FT-FTA 2-4 2-4 3-6 2-5	Ret Off 4 5 0	0-5 0-0 nounce Def 1 3 7 2 5	ds Tot 7 12 2	PF 2 2 2 1	TP 8 12 13 11	A 1 3 8	TO 1 0 4 0	Blk 1 3 0	Sti 1 1 2	Mii 2: 31: 31: 31: 31:
## 21 30 03 04 05	ami 65 • 6-3  Player Emese Hof Erykah Davenport Endia Banks Shaneese Bailey Mykea Gray	0-3 2-4	Total FG-FGA 3-7 5-7 5-9 4-8 3-12	3-Ptr FG-FGA 0-0 0-0 0-1 1-2 0-4	FT-FTA 2-4 2-4 3-6 2-5 6-8	Ret Off 4 5 0	0-5 0-0 00und Def 1 3 7 2 5	ds Tot 7 12 2 5	PF 2 2 2 1 3	TP 8 12 13 11 12	A 1 3 8 1	TO 1 0 4 0 3	Blk 1 3 0 1	Stl 1 1 2 0 2	Mii 2 3: 3: 3: 3: 3:
Mi: 21 30 03 04 05	ami 65 • 6-3  Player Emese Hof Erykah Davenport Endia Banks Shaneese Bailey Mykea Gray Keyanna Harris	0-3 2-4 f f g	Total FG-FGA 3-7 5-7 5-9 4-8 3-12 0-1	3-Ptr FG-FGA 0-0 0-0 0-1 1-2 0-4 0-0	FT-FTA 2-4 2-4 3-6 2-5 6-8 0-0	Ret Off 4 5 0 0 0	0-5 0-0 00uno Def 3 7 2 5 1	7 12 2 5 1	PF 2 2 2 1 3 3 3	TP 8 12 13 11 12 0	A 1 3 8 1 1	TO 1 0 4 0 3 0	Blk 1 3 0 1 0	Stl 1 2 0 2 0 0	Min 2: 3: 3: 3: 3: 3: 3: 3: 3: 3: 3: 3: 3: 3:
Mi: 21 30 03 04 05 00 13	ami 65 • 6-3  Player Emese Hof Erykah Davenport Endia Banks Shaneese Bailey Mykea Gray Keyanna Harris Taylor Mason	0-3 2-4 f f g	Total FG-FGA 3-7 5-7 5-9 4-8 3-12 0-1 0-4	3-5 7-8 3-Ptr FG-FGA 0-0 0-1 1-2 0-4 0-0 0-1	FT-FTA 2-4 2-4 3-6 2-5 6-8 0-0 0-0	Ret Off 4 5 0 0 0	0-5 0-0 00uno Def 1 3 7 2 5 1	ds Tot 7 12 2 5 1	PF 2 2 2 1 3 3 2	TP 8 12 13 11 12 0	A 1 3 8 1 1 0 0	TO 1 0 4 0 3 0 0 0	Blk 1 3 0 1 0 1	Stl 1 2 0 2 0 1	Min 2: 3: 3: 3: 3: 1: 1: 1:
Mia 21 30 03 04 05 00 13	ami 65 • 6-3  Player  Emese Hof Erykah Davenport Endia Banks Shaneese Bailey Mykea Gray Keyanna Harris Taylor Mason Neydja Pettihomme	0-3 2-4 f f g	Total FG-FGA 3-7 5-7 5-9 4-8 3-12 0-1 0-4	3-5 7-8 3-Ptr FG-FGA 0-0 0-1 1-2 0-4 0-0 0-1 0-1	FT-FTA 2-4 2-4 3-6 2-5 6-8 0-0 0-0	Ret Off 4 5 0 0 0 0	0-5 0-0 00und Def 1 3 7 2 5 1 1 1	ds Tot 7 12 2 5 1 1 1	PF 2 2 1 3 3 2 0	TP 8 12 13 11 12 0 0	A 1 3 8 1 1 0 0	TO 1 0 4 0 3 0 0 1	Blk 1 3 0 1 0 1 0	Stl 1 2 0 2 0 1 0	Mil 2 3: 3: 3: 3:
Mi: 21 30 03 04 05 00 13 15 20	21'5 %: 2-6 33.0%  ami 65 • 6-3  Player  Emese Hof  Entykah Davenport  Endia Banks  Shaneese Balley  Mykea Gray  Keyanna Harris  Taylor Mason  Neydja Petithomme  Kelsey Marshall	0-3 2-4 f f g	70tal FG-FGA 3-7 5-7 5-9 4-8 3-12 0-1 0-4 4-11	3-Ptr FG-FGA 0-0 0-1 1-2 0-4 0-0 0-1 0-1 1-6	ET-FTA 2-4 2-4 3-6 2-5 6-8 0-0 0-0 0-1	Ret Off 4 5 0 0 0 0 0	0-5 0-0 00uno Def 1 3 7 2 5 1 1 1 2 4	ds 77 12 2 5 1 1 1 1 2 4	PF 2 2 2 1 3 3 2 0 2	TP 8 12 13 11 12 0 0 0	A 1 3 8 1 1 0 0 0 1	TO 1 0 4 0 3 0 0 1 2	Blk 1 3 0 1 0 1 0 0	Stl 1 1 2 0 2 0 1 0 1	Min 2 3: 3: 3: 3: 1: 1: 1:
Mi: 21 30 03 04 05 00 13 15 20	ami 65 • 6-3  Player  Emese Hof Erykah Davenport Endia Banks Shaneese Balley Mykea Gray Keyama Harris Taylor Mason Neydja Petithomme Kelsey Marshall Serena-Lynn Geldof	0-3 2-4 f f g	Total FG-FGA 3-7 5-7 5-9 4-8 3-12 0-1 0-4	3-5 7-8 3-Ptr FG-FGA 0-0 0-1 1-2 0-4 0-0 0-1 0-1	FT-FTA 2-4 2-4 3-6 2-5 6-8 0-0 0-0	Ret Off 4 5 0 0 0 0 0 0	0-5 0-0 00und Def 1 3 7 2 5 1 1 1 2 4	ds Tot 7 12 2 5 1 1 1 2 4	PF 2 2 1 3 3 2 0	TP 8 12 13 11 12 0 0	A 1 3 8 1 1 0 0	TO 1 0 4 0 3 0 0 1 2 0	Blk 1 3 0 1 0 1 0	Stl 1 2 0 2 0 1 0	Min 2 3: 3: 3: 3: 1: 1: 1:
Mi: 21 30 03 04 05 00 13 15 20	37G %: 26 33.7%  Files 26 -0.0%  Player  Emese Hof  Erykah Davenport  Endia Banks  Shaneese Bailey  Mykea Gray  Keyanna Harris  Taylor Mason  Neydja Petithomme  Kelsey Marshall  Serena-Lynn Geldof  Team	0-3 2-4 f f g	Total FG-FGA 3-7 5-7 5-9 4-8 3-12 0-1 0-4 0-1 4-11 0-0	3-Ptr FG-FGA 0-0 0-0 0-1 1-2 0-4 0-0 0-1 0-1 1-6 0-0	ET-FTA 2-4 3-6 2-5 6-8 0-0 0-0 0-1 0-0	Ret 0ff 4 5 0 0 0 0 0 0 0	0-5 0-0 Def 3 7 2 5 1 1 1 2 4 0 3	ds 7 12 2 5 1 1 1 2 4 0 8	PF 2 2 2 1 3 3 2 0 2 0 0	TP 8 12 13 11 12 0 0 0 9	A 1 3 8 1 1 0 0 0 0	TO 1 0 4 0 3 0 0 1 2 0 1	Blk 1 3 0 1 0 0 0 0	Stl 1 1 2 0 2 0 1 1 0 1 1 1	Min 2: 3: 3: 3: 3: 1: 1: 1: 1: 1: 1: 1: 1: 1: 1: 1: 1: 1:
Mi: 21 30 03 04 05 00 13 15 20	ami 65 • 6-3  Player  Emese Hof Erykah Davenport Endia Banks Shaneese Balley Mykea Gray Keyama Harris Taylor Mason Neydja Petithomme Kelsey Marshall Serena-Lynn Geldof	0-3 2-4 f f g	70tal FG-FGA 3-7 5-7 5-9 4-8 3-12 0-1 0-4 4-11	3-Ptr FG-FGA 0-0 0-1 1-2 0-4 0-0 0-1 0-1 1-6	ET-FTA 2-4 2-4 3-6 2-5 6-8 0-0 0-0 0-1	Ret Off 4 5 0 0 0 0 0 0	0-5 0-0 Def 3 7 2 5 1 1 1 2 4 0 3	ds Tot 7 12 2 5 1 1 1 2 4	PF 2 2 2 1 3 3 2 0 2 0 0	TP 8 12 13 11 12 0 0 0 9	A 1 3 8 1 1 0 0 0 1	TO 1 0 4 0 3 0 0 1 2 0	Blk 1 3 0 1 0 1 0 0	Stl 1 1 2 0 2 0 1 1 0 1 1 1	Mi 2 3 3 3 3 1 1
Mia 21 30 03 04 05 00 13 15 20 51	370 %: 240 33.7%  Fif %: 96 0.0%  ami 55* 6-3  Player  Emese Hof  Erykah Davenport  Endia Banks  Shaneese Bailey  Mykea Gray  Keyanna Harris  Taylor Mason  Neydja Petithomme  Kelsey Marshall  Serena-Lynn Geldof  Team  Totals	0-3 2-4 f f g g	Total FG-FGA 3-7 5-7 5-9 4-8 3-12 0-1 0-4 0-1 4-11 0-0 24-60	3-5 7-8 3-Ptr FG-FGA 0-0 0-1 1-2 0-4 0-0 0-1 1-6 0-0 2-15	2-4 2-4 3-6 2-5 6-8 0-0 0-0 0-1 0-0	Reb Off 4 5 0 0 0 0 0 0 0 0 0 0 14	0-5 0-0 counce Def ' 3 7 2 5 1 1 1 2 4 0 3 29	ds Tot 7 12 2 5 1 1 1 2 4 0 8	PF 2 2 2 1 3 3 2 0 2 0 17	TP 8 12 13 11 12 0 0 0 9 0 65	A 1 3 8 1 1 0 0 0 1 1 5	TO 1 0 4 0 3 0 0 1 1 2 0 1 1 1 2	Blk 1 3 0 1 0 0 0 0 0 0 0 0 0 0 0 0 0 0 0 0	Stl 1 1 2 0 2 0 1 1 0 1 1 1 9	Min 2: 33 33 34 11 11 11 11 11 11 11 11 11 11 11 11 11
Mia 21 30 03 04 05 00 13 15 20 51	37G %: 26 33.3% mmi 55 * 6-3  Player Ermese Hof Errykah Davenport Endia Banks Shaneese Balley Mykea Gray Keyanna Harris Taylor Mason Neydja Petthomme Serena-Lynn Geldof Team  **Totals** *	0-3 2-4 f f f g g	Total FG-FGA 3-7 5-7 5-9 4-8 3-12 0-1 0-4 0-1 4-11 0-0 24-60	3-5 7-6 3-Ptr FG-FGA 0-0 0-0 0-1 1-2 0-4 0-0 0-1 1-6 0-0 2-15	ET-FTA  2-4  2-4  3-6  2-5  6-8  0-0  0-0  0-1  0-0  15-28	Reb Off 4 5 0 0 0 0 0 0 0 0 0 0 14	0-5 0-0 00unc Def ' 3 7 2 5 1 1 1 2 4 0 3 29	15 Tot 7 12 2 5 1 1 1 2 4 0 8	PF 2 2 2 1 3 3 2 0 0 2 17	TP 8 12 13 11 12 0 0 0 9 0 65	A 1 3 8 1 1 0 0 0 1 1 0 0 1 1 5 2 4 2 2 2 4	TO 1 0 4 0 3 0 0 1 1 2 0 1 1 1 2 1 1 2 1 1 1 1 1 1 1	Blk 1 3 0 1 0 0 0 0 0 0 6 0.0%	Stil 1 1 2 0 2 0 1 1 1 1 1 9	Min 2 3: 3: 3: 3: 3: 1: 1: 1: 2: 2: 2: 2: 2: 2: 2: 2: 2: 2: 2: 2: 2:
Mi: 21 30 03 04 05 00 13 15 20 51	370 % 26 32.3% mmi 55 • 6-3  Player Ernés bo de 3.3% Player Ernés bovenport Ernés bovenport Shaneesse Bailey Mykea Gray Keyanna Harris Taylor Mason Neydja Petithomme Keisey Marshall Seema-Lynn Gelof Totals Totals Totals 10 30 46.5% 10	0-3 2-4 f f f g g g g	Total FG-FGA 3-7 5-7 5-7 4-8 3-12 0-1 0-4 0-1 4-11 0-0 24-60 25.0%	3-5 7-8 3-Ptr FG-FGA 0-0 0-0 0-1 1-2 0-4 0-0 0-1 1-6 0-0 2-15 3rd: 11-1: 5-7	ET-FTA  2-4  2-4  3-6  2-5  6-8  0-0  0-0  0-1  0-0  15-28	Reb Off 4 5 0 0 0 0 0 0 0 0 0 0 14	0-5 0-0 counce Def ' 3 7 2 5 1 1 1 2 4 0 3 29	15 Tot 7 12 2 5 1 1 1 2 4 0 8	PF 2 2 2 1 3 3 2 0 2 0 17	TP 8 12 13 11 12 0 0 0 9 0 65	A 1 3 8 1 1 0 0 0 1 1 0 0 1 1 5 2 4 2 2 2 4	TO 1 0 4 0 3 0 0 1 1 2 0 1 1 1 2	Blk 1 3 0 1 0 0 0 0 0 0 6 0.0%	Stil 1 1 2 0 2 0 1 1 1 1 1 9	Min 2 3 3 3 3 3 1 1 1 1 2 1 1 1 1 1 1 1 1 1
## 21 30 03 04 05 00 13 15 20 51	ami 55 • 6-3  mmi 55 • 6-3  mmi 55 • 6-3  Rayer  Emese Hof Erykah Davenport Endia Banks Shaneese Balley Mykea Gray Keyama Harris Taylor Meson Taylor Meson Taylor Meson Totals  Frem 1-15 = 0.000  Totals  Frem 1-15 = 0.000  Totals  Frem 2-3 = 0.000  Totals  Totals	0-3 2-4 f f f g g g 9	Total FG-FGA 3-7 5-7 5-9 4-8 3-12 0-1 0-4 4-11 0-0 24-60 25.0% c, lennife	3-5 7-6  3-Ptr FG-FGA  0-0 0-0 0-1 1-2 0-4 0-0 0-1 1-6 0-0 2-15 3rd: 11-11 1-4 5-7	ET-FTA  2-4  2-4  3-6  2-5  6-8  0-0  0-0  0-1  0-0  15-28	Reb Off 4 5 0 0 0 0 0 0 0 0 0 0 14	0-5 0-0 00unc Def ' 3 7 2 5 1 1 1 2 4 0 3 29	15 Tot 7 12 2 5 1 1 1 2 4 0 8	PF 2 2 2 1 3 3 2 0 0 2 17	TP 8 12 13 11 12 0 0 0 9 0 65	A 1 3 8 1 1 0 0 0 1 1 0 0 1 1 5 2 4 2 2 2 4	TO 1 0 4 0 3 0 0 1 1 2 0 1 1 1 2 1 1 2 1 1 2 1 1 2 1 1 2 1 1 2 1	Blk 1 3 0 1 0 0 0 0 0 0 6 0.0%	Stil 1 1 2 0 2 0 1 1 1 1 1 9	Min 2 3: 3: 3: 3: 3: 1: 1: 1: 2: 2: 2: 2: 2: 2: 2: 2: 2: 2: 2: 2: 2:
Mi: 99 21 30 03 04 05 00 13 15 20 51	370 % 26 32.3% mmi 55 • 6-3  Player Ernés bo de 3.3% Player Ernés bovenport Ernés bovenport Shaneesse Bailey Mykea Gray Keyanna Harris Taylor Mason Neydja Petithomme Keisey Marshall Seema-Lynn Gelof Totals Totals Totals 10 30 46.5% 10	0-3 2-4 f f f g g g 9	Total FG-FGA 3-7 5-7 5-9 4-8 3-12 0-1 0-4 4-11 0-0 24-60 25.0% c, lennife	3-5 7-6  3-Ptr FG-FGA  0-0 0-0 0-1 1-2 0-4 0-0 0-1 1-6 0-0 2-15 3rd: 11-11 1-4 5-7	ET-FTA  2-4  2-4  3-6  2-5  6-8  0-0  0-0  0-1  0-0  15-28	Reb Off 4 5 0 0 0 0 0 0 0 0 0 0 14	0-5 0-0 00unc Def ' 3 7 2 5 1 1 1 2 4 0 3 29	15 Tot 7 12 2 5 1 1 1 2 4 0 8	PF 2 2 2 1 3 3 2 0 0 2 17	TP 8 12 13 11 12 0 0 0 9 0 65	A 1 3 8 1 1 0 0 0 1 1 0 0 1 1 5 2 4 2 2 2 4	TO 1 0 4 0 3 0 0 1 1 2 0 1 1 1 2 1 1 2 1 1 2 1 1 2 1 1 2 1 1 2 1	Blk 1 3 0 1 0 0 0 0 0 0 6 0.0%	Stil 1 1 2 0 2 0 1 1 1 1 1 9	Min 2 3: 3: 3: 3: 3: 1: 1: 1: 2: 2: 2: 2: 2: 2: 2: 2: 2: 2: 2: 2: 2:
9 9 21 30 03 04 05 00 13 15 20 51 1st Tech	James 2-6 23256  James 6-6-3  Player Emesse Hof Errykah Daverport Errykah Daverport Errykah Daverport Errykah Daverport Errykah Daverport Errykah Daverport Tendia Banks Keyanna Harris Taylor Nason Neydja Petithomme Kelsey Marshall Serena-Lynn Geldor Team Totals  James 6-6-6  James 6-7-6  Ja	0-3 2-4 f f f g g g 9	Total FG-FGA 3-7 5-7 5-9 4-8 3-12 0-1 0-4 4-11 0-0 24-60 25.0% c, lennife	3-5 7-8  3-Ptr FG-FGA 0-0 0-0 0-1 1-2 0-4 0-0 0-1 1-6 0-0 2-15 3rd: 11-1 5-7 r Rezac -None.	ET-FTA  2-4  2-4  3-6  2-5  6-8  0-0  0-0  0-1  0-0  15-28	Reb Off 4 5 0 0 0 0 0 0 0 0 0 0 14	0-3 0-0 00und Def 1 3 7 2 5 1 1 1 2 4 0 3 29 3-14 1-4 7-12	ds Tot 7 12 2 5 1 1 1 2 4 4 0 8 4 3 2 2 5 5 5 5 5 5 5 5 5 5 5	PF 2 2 2 1 3 3 2 2 0 0 17 17 17 17 17 17 17 17 17 17 17 17 17	TP 8 12 13 111 12 0 0 0 9 9 0 65 Garra	A 1 3 8 1 1 0 0 0 1 1 0 0 1 1 5 1 5 1 5 1 5	TO 1 0 4 4 0 3 0 0 1 1 2 0 1 1 2 0 1 1 2 0 1 2 0 1 1 2 0 1 2 0 1 1 2 0	Blk 1 3 0 1 0 0 0 0 0 6 0.0%	Stl 1 1 2 0 2 0 1 1 1 1 9 1 R	Min 2 33 36 36 36 36 36 36 36 36 36 36 36 36
Mis 9 9 21 30 03 04 05 00 13 15 20 51 1st	section 2 2256 sectio	0-3 2-4 f f f g g g 9	Total FG-FGB 3-7 5-9 4-8 3-12 0-4 0-1 4-11 0-0 24-60 25.0% 2	3-5 7-8  3-Ptr FG-FGA 0-0 0-1 1-2 0-4 0-0 0-1 1-6 0-0 2-15 3rd: 11-1: 1-4 5-7 r Rezac -None.	E7.5% FT-FTA 2-4 3-6 2-5 6-8 0-0 0-0 0-1 0-0 15-28 572.3% 71.4%	Reb Off 4 5 0 0 0 0 0 0 0 0 0 0 14	0-5 0-0 00unc Def ' 3 7 2 5 1 1 1 2 4 0 3 29	ds Tot 7 12 2 5 1 1 1 2 4 4 0 8 4 3 2 2 5 5 5 5 5 5 5 5 5 5 5	PF 2 2 2 1 3 3 2 0 2 0 0 17 4%	TP 8 12 13 111 12 0 0 0 9 9 0 65 Garra	A 1 3 8 1 1 0 0 0 1 1 0 1 5 1 5 1 5 1 5 1 5 1 5	TO 1 0 4 0 3 0 0 1 1 2 0 1 1 1 2 1 1 2 1 1 1 2 1 1 1 1	Blk 1 3 0 1 0 0 0 0 0 6 0.0%	Sti 1 1 2 0 2 0 1 1 1 1 9 1 R	Min 2 3 3 3 3 3 3 1 1 1 1 1 1 1 1 1 1 1 1 1

Official Basketball Box Scot	e Ga	me Tota	als Fi	nal S	tatisti	ics						
12/15/17 7:04 p.m. at Wat	sco Cer	nter   C	oral Ga	bles,	Fla.							
Alabama State 31 • 1-8												
	Total	3-Ptr		Rebo	unds							
** Player		FG-FGA	ET-ETA			PF	TP	Δ.	то	BILL	stil	Min
22 Kayla Stephens f	1-4	0-0	7-7	0	3 3	0	4	0	3	0	0	74
54 Tatvana Calhoun	1-3	0-0	0-2	2	2 4	5	2	0	3	1	0	13
02 Kenya Pye	0-5	0-2	0-0	0	1 1	3	ô	1	4	n	0	14
os Keimeshia Walker	4-19	2-9	2-2	0	1 1	3	12	Ô	5	0	1	29
11 Shamviah Smith	1-4	0-2	0-0	ő	0 0	ő	2	4	5	n	2	23
os Alivah Nelson	0-1	0-0	1-1	2	5 7	1	1	0	1	0	0	15
10 Courtney Lee	0-7	0-2	0-0	0	1 1	1	0	0	4	0	0	23
21 Nia Sapp	0-2	0-1	3-4	3	0 3	0	3	0	2	0	0	10
23 Arleatha Gipson	1-2	0-0	2-2	0	0 0	1	4	1	0	0	4	15
25 Amber Hunt	1-6	1-3	0-0	0	3 3	1	3	0	2	0	0	11
34 Victoria Harvey	0-4	0-0	0-0	2	4 6	3	0	0	1	1	0	23
Team				4	4 8				1			
Totals	9-57	3-19	10-13	13 2	4 37	18	31	6	31	2	7	200
1st - FG %: 5-15 33.3% 2nd: 1-10 3FG %: 2-9 22.2% 1-3 FT %: 0-0 0.0% 2-2	10.0% 33.3% 100.0%	3rd: 1-15 0-2 5-7	6.7% 0.0% 71.4%		0.5	1.8% 0.0% 5.0%	Garne	9-57 3-19 10-1	9 15	.0% .0% .0%		eadball abounds
Miami 79 • 7-3	100.0%	5-7	71.4%		3-4 75	5.0%		10-1	3 71	5.9%		3
Miami 79 • 7-3												
	Total	3-Ptr	ler er.		unds	l or					اسم	
** Player	FG-FGA	FG-FGA		Off D	ef Tot		TP		то		Stl	Min
21 Emese Hof f	FG-FGA 4-8	FG-FGA 0-0	5-8	Off D	ef Tot	3	13	3	0	2	2	19
21 Emese Hof 19 30 Erykah Davenport 19	FG-FGA 4-8 6-11	FG-FGA 0-0 0-0	5-8 2-4	Off D	ef Tot 5 10 4 7	3	13 14	3	0	2	2	19 24
21 Emese Hof f 30 Erykah Davenport f 03 Endia Banks g	FG-FGA 4-8 6-11 3-8	FG-FGA 0-0 0-0 1-2	5-8 2-4 0-0	0ff D 5 3 4	ef Tot 5 10 4 7 2 6	3 4 0	13 14 7	3 3 3	0 1 2	2 0 0	3	19 24 26
21 Emese Hof   f 30 Erykah Davenport   f 03 Endia Banks   g 04 Shaneese Bailey   g	FG-FGA 4-8 6-11 3-8 2-8	0-0 0-0 1-2 0-2	5-8 2-4 0-0 1-2	0ff D 5 3 4 4	ef Tot 5 10 4 7 2 6 6 10	3 4 0	13 14 7 5	3 3 3	0 1 2 2	2 0 0	3 3 2	19 24 26 24
21 Emese Hof f 30 Erykah Davenport f 03 Endia Banks 0 04 Shanesse Bailey 0 05 Mykea Gray 0	FG-FGA 4-8 6-11 3-8 2-8 8-13	0-0 0-0 1-2 0-2 2-6	5-8 2-4 0-0 1-2 0-0	Off D 5 3 4 4 0	ef Tot 5 10 4 7 2 6 6 10 3 3	3 4 0 0	13 14 7 5 18	3 3 3 0 5	0 1 2 2 8	0 0 0 0	2 3 3 2 2	19 24 26 24 26
21 Emese Hof f 30 Erykah Davenport f 03 Endia Banks 0 04 Shaneese Bailey 0 05 Mykea Gray 0 00 Keyanna Harris	FG-FGA 4-8 6-11 3-8 2-8 8-13 3-9	0-0 0-0 1-2 0-2 2-6 0-3	5-8 2-4 0-0 1-2 0-0 0-0	0ff D 5 3 4 4 0 3	ef Tot 5 10 4 7 2 6 6 10 3 3 4 7	3 4 0 0 0 3	13 14 7 5 18 6	3 3 0 5	0 1 2 2 8 1	2 0 0 0 0	2 3 3 2 2 3	19 24 26 24 26 23
21         Emese Hof         r           30         Erykah Davenport         r           03         Endia Banks         o           04         Shaneese Bailey         o           05         Mykea Gray         o           06         Keyanna Harris         o           13         Taylor Mason	FG-FGA 4-8 6-11 3-8 2-8 8-13 3-9 0-2	FG-FGA 0-0 0-0 1-2 0-2 2-6 0-3 0-0	5-8 2-4 0-0 1-2 0-0 0-0	Off D 5 3 4 4 0 3 1	ef Tot 5 10 4 7 2 6 6 10 3 3 4 7 3 4	3 4 0 0 0 3	13 14 7 5 18 6	3 3 0 5 5	0 1 2 2 8 1	2 0 0 0 0 0	2 3 3 2 2 2 3	19 24 26 24 26 23 16
21	FG-FGA 4-8 6-11 3-8 2-8 8-13 3-9 0-2 1-2	FG-FGA 0-0 0-0 1-2 0-2 2-6 0-3 0-0 1-2	5-8 2-4 0-0 1-2 0-0 0-0 0-0	Off D 5 3 4 4 0 3 1	ef Tot 5 10 4 7 2 6 6 10 3 3 4 7 3 4 1 1	3 4 0 0 0 3 1	13 14 7 5 18 6 0	3 3 0 5 5 2	0 1 2 2 8 1 2	2 0 0 0 0 0	2 3 3 2 2 2 3 1	19 24 26 24 26 23 16 5
21 Emese Hof r 30 Erykah Davenport r 31 Endia Banks r 32 Endia Banks r 33 Shaneese Bailey r 35 Mykea Gray r 30 Keyanna Harris r 31 Taylor Mason r 35 Neydja Petithomme r 36 Kelsey Marshall	FG-FGA 4-8 6-11 3-8 2-8 8-13 3-9 0-2 1-2 2-8	FG-FGA 0-0 1-2 0-2 2-6 0-3 0-0 1-2 1-6	5-8 2-4 0-0 1-2 0-0 0-0 0-0 0-0	0ff D 5 3 4 4 0 3 1 0	ef Tot 5 10 4 7 2 6 6 10 3 3 4 7 3 4 1 1 2 2	3 4 0 0 0 3 1 0	13 14 7 5 18 6 0 3 5	3 3 0 5 5 2 1	0 1 2 2 8 1 2 0	2 0 0 0 0 0 0	2 3 3 2 2 3 1 0	19 24 26 24 26 23 16 5
21	FG-FGA 4-8 6-11 3-8 2-8 8-13 3-9 0-2 1-2	FG-FGA 0-0 0-0 1-2 0-2 2-6 0-3 0-0 1-2	5-8 2-4 0-0 1-2 0-0 0-0 0-0	Off D 5 3 4 4 0 3 1	ef Tot 5 10 4 7 2 6 6 10 3 3 4 7 3 4 1 1 2 2 3 7	3 4 0 0 0 3 1	13 14 7 5 18 6 0	3 3 0 5 5 2	0 1 2 2 8 1 2	2 0 0 0 0 0	2 3 3 2 2 2 3 1	19 24 26 24 26 23 16 5
21 Emese Hof r 30 Erykah Davenport r 31 Endia Banks r 32 Endia Banks r 33 Shaneese Bailey r 35 Mykea Gray r 30 Keyanna Harris r 31 Taylor Mason r 35 Neydja Petithomme r 36 Kelsey Marshall	FG-FGA 4-8 6-11 3-8 2-8 8-13 3-9 0-2 1-2 2-8	FG-FGA 0-0 1-2 0-2 2-6 0-3 0-0 1-2 1-6	5-8 2-4 0-0 1-2 0-0 0-0 0-0 0-0	Off D 5 3 4 4 0 3 1 0 0 4 0	ef Tot 5 10 4 7 2 6 6 10 3 3 4 7 3 4 1 1 2 2 3 7	3 4 0 0 0 3 1 0	13 14 7 5 18 6 0 3 5	3 3 0 5 5 2 1 0	0 1 2 2 8 1 2 0	2 0 0 0 0 0 0 0 0 3	2 3 3 2 2 3 1 0 0	19 24 26 24 26 23 16 5
Imese Hof	FG-FGA 4-8 6-11 3-8 2-8 8-13 3-9 0-2 1-2 2-8 4-8	FG-FGA 0-0 0-0 1-2 0-2 2-6 0-3 0-0 1-2 1-6 0-0	5-8 2-4 0-0 1-2 0-0 0-0 0-0 0-0 0-0 0-2	Off D 5 3 4 4 0 3 1 0 0 4 0 24 3	ef Tot 5 10 4 7 2 6 6 10 3 3 4 7 3 4 1 1 2 2 3 7 3 2 5 59	3 4 0 0 0 3 1 0 2 2	13 14 7 5 18 6 0 3 5 8	3 3 0 5 5 2 1 0 1	0 1 2 2 8 1 2 0 2 1	2 0 0 0 0 0 0 0 3	2 3 3 2 2 3 1 0 0 1	19 24 26 24 26 23 16 5 18 19
21 Emese Hof 10 Erykäh Davenport 10 Erykäh Davenport 10 Endla Banks 10 Mykee Gray 10 Mykee Gray 11 Taylor Mason 15 Neydja Petithomme 15 Neydja Petithomme 15 Serena-Lynn Geldof Team	FG-FGA 4-8 6-11 3-8 2-8 8-13 3-9 0-2 1-2 2-8 4-8	FG-FGA 0-0 1-2 0-2 2-6 0-3 0-0 1-2 1-6 0-0	5-8 2-4 0-0 1-2 0-0 0-0 0-0 0-0 0-0 0-2	Off D 5 3 4 4 0 3 1 0 0 4 0 24 3	ef Tot 5 10 4 7 2 6 6 10 3 3 7 3 4 7 1 1 2 2 3 7 2 2 5 59	3 4 0 0 0 3 1 0 2 2	13 14 7 5 18 6 0 3 5 8	3 3 0 5 5 2 1 0	0 1 2 2 8 1 2 0 2 1	2 0 0 0 0 0 0 0 0 3	2 3 3 2 2 3 1 0 0 1	19 24 26 24 26 23 16 5 18 19
21 Emese Hof 6 30 Erykah Davenport 6 30 Erykah Davenport 6 30 Erykah Davenport 6 31 Erykah Davenport 6 32 Erykah Davenport 6 33 Favlor Mason 8 34 Nevyila Petthromme 20 Kelsey Marshall 5 35 Esema-Lyun Geldof 1 32 Esema-Lyun Geldof 1 34 Favlar 6 35 Second 200 200 200 200 200 200 200 200 200 20	FG-FGA 4-8 6-11 3-8 2-8 8-13 3-9 0-2 1-2 2-8 4-8 33-77	FG-FGA 0-0 0-0 1-2 0-2 2-6 0-3 0-0 1-2 1-6 0-0 5-21	5-8 2-4 0-0 1-2 0-0 0-0 0-0 0-0 0-2 8-16	Off D 5 3 4 4 0 3 1 0 0 4 0 24 3	ef Tot 5 10 4 7 2 6 6 10 3 3 7 3 4 7 1 1 2 2 3 7 2 2 5 59	3 4 0 0 0 3 1 0 2 2 2	13 14 7 5 18 6 0 3 5 8	3 3 0 5 5 2 1 0 1	0 1 2 2 8 1 2 0 2 1	2 0 0 0 0 0 0 0 0 3	2 3 3 2 2 3 1 0 0 1	19 24 26 24 26 23 16 5 18 19
21	FG-FGA 4-8 6-11 3-8 2-8 8-13 3-9 0-2 1-2 2-8 4-8 33-77 38.9% 25.0% 29.0% 20.0% 20.0%	FG-FGA 0-0 0-0 1-2 0-2 2-6 0-3 0-0 1-2 1-6 0-0 5-21 Jane: 11-2 3-7 1-2 i Partis	5-8 2-4 0-0 1-2 0-0 0-0 0-0 0-0 0-2 8-16	Off D 5 3 4 4 0 3 1 0 0 4 0 24 3	ef Tot 5 10 4 7 2 6 6 10 3 3 7 3 4 7 1 1 2 2 3 7 2 2 5 59	3 4 0 0 0 3 1 0 2 2 2	13 14 7 5 18 6 0 3 5 8	3 3 0 5 5 2 1 0 1	0 1 2 2 8 1 2 0 2 1	2 0 0 0 0 0 0 0 0 3	2 3 3 2 2 3 1 0 0 1	19 24 26 24 26 23 16 5 18 19
1	FG-FGA 4-8 6-11 3-8 2-8 8-13 3-9 0-2 1-2 2-8 4-8 33-77 31-9% 25.0% Miami-No	FG-FGA 0-0 0-0 1-2 0-2 2-6 0-3 0-0 1-2 1-6 0-0 5-21 3rd: 11-2 3-7 1-2 i Paris	5-8 2-4 0-0 1-2 0-0 0-0 0-0 0-0 0-2 8-16	Off D 5 3 4 4 0 3 1 0 0 4 0 24 3	ef Tot 5 10 4 7 2 6 6 10 3 3 7 3 4 7 1 1 2 2 3 7 2 2 5 59	3 4 0 0 0 3 1 0 2 2 2	13 14 7 5 18 6 0 3 5 8	3 3 3 0 5 5 5 2 1 0 1 23 	0 1 2 2 8 1 2 0 2 1 1 9	2 0 0 0 0 0 0 0 3 3	2 3 3 2 2 3 1 0 0 1	19 24 26 24 26 23 16 5 18 19
22 Emese Hof 22 Emese Hof 22 Emese Hof 23 Erykah Davesport 10 Endis Banks 20 Emese Hospital Parks 20 Emese Park	FG-FGA 4-8 6-11 3-8 2-8 8-13 3-9 0-2 1-2 2-8 4-8 33-77 31-9% 21.0%	FG-FGA 0-0 0-0 1-2 0-2 2-6 0-3 0-0 1-2 1-6 0-0 5-21 3rd: 11-2 3-7 1-2 i Paris	5-8 2-4 0-0 1-2 0-0 0-0 0-0 0-0 0-2 8-16	Off D 5 3 4 4 0 3 1 0 0 4 0 24 3	ef Tot 5 10 4 7 2 6 6 10 3 3 4 7 3 4 1 1 1 2 2 7 2 2 5 5 5 9 9-17 5 1-5 2 2 0 0 0 0 0 0 0 0 0 0 0 0 0 0 0 0 0	3 4 0 0 0 3 1 0 2 2 2 15	13 14 7 5 18 6 0 3 5 8	3 3 3 3 0 5 5 5 2 1 0 1 1 23 8-16	0 1 2 2 8 1 2 0 2 1 1 19	2 0 0 0 0 0 0 0 0 0 0 3 3	2 3 3 2 2 3 1 0 0 1	19 24 26 24 26 23 16 5 18 19 200 Nadball abounds 4
21 Emese Hof 50 Erylah Davesport 1	FG-FGA 4-8 6-11 3-8 2-8 8-13 3-9 0-2 1-2 2-8 4-8 33-77 33-99 0-2 1-2 2-8 4-8	FG-FGA 0-0 0-0 1-2 0-2 2-6 0-3 0-0 1-2 1-6 0-0 5-21 Jan: 11-2 3-7 1-2 i Paris	5-8 2-4 0-0 1-2 0-0 0-0 0-0 0-0 0-2 8-16	Off D 5 3 4 4 0 3 1 0 0 4 0 24 3	ef Tot 5 10 4 7 2 6 6 10 3 3 4 7 3 4 1 1 2 2 3 7 2 2 3 5 59 9-17 5 1-3 20 0-0 0	3 4 0 0 0 3 1 1 0 2 2 2 15 15 2.0%	13 14 7 5 18 6 0 3 5 8 79 Garrie	3 3 3 0 5 5 5 2 1 0 1 23 	0 1 2 2 8 1 2 0 2 1 1 19	2 0 0 0 0 0 0 0 0 0 3 3	2 3 3 2 2 2 3 1 0 0 1 1 17 DR	19 24 26 24 26 23 16 5 18 19 200 Neadbell abounds 4
22	FG-FGA 4-8 6-11 3-8 2-8 8-13 3-9 0-2 1-2 2-8 4-8 33-77 31-9% 21.0%	FG-FGA 0-0 0-0 1-2 0-2 2-6 0-3 0-0 1-2 1-6 0-0 5-21 Jan: 11-2 3-7 1-2 i Paris	5-8 2-4 0-0 1-2 0-0 0-0 0-0 0-0 0-2 8-16 2 50.0% 42.9% 50.0%	Off D 5 3 4 4 0 3 1 0 0 4 0 24 3	ef Tot 5 10 4 7 2 6 6 10 3 3 4 7 3 4 1 1 1 2 2 7 2 2 5 5 5 9 9-17 5 1-5 2 2 0 0 0 0 0 0 0 0 0 0 0 0 0 0 0 0 0	3 4 0 0 0 3 1 0 2 2 2 15 2.0%	13 14 7 5 18 6 0 3 5 8 79 Garret	3 3 3 0 5 5 5 2 1 0 1 23 	0 1 2 2 8 8 1 2 0 2 1 1 9 7 4 1 2 2 1 2 2 1 2 2 1 1 2 2 3 3 3 4 3 4 3 4 3 3 3 3 3 3 3 3 3 3	2 0 0 0 0 0 0 0 0 0 0 0 0 0 0 0 0 0 0 0	2 3 3 2 2 2 3 1 0 0 1 1 17 DR	19 24 26 24 26 23 16 5 18 19 200 Nadball abounds 4
21 Emese Hof 50 Erylah Davesport 1	FG-FGA 4-8 6-11 3-8 2-8 8-13 3-9 0-2 1-2 2-8 4-8 33-77 38.9% 25.0% ey, Tomm Miami-Nc 2nd 3rc 5 7 15 26	FG-FGA 0-0 0-0 1-2 0-2 2-6 0-3 0-0 1-2 1-6 0-0 1-2 1-6 1-7 1-2 1-7 1-2 1-9 1-9 1-9 1-9 1-9 1-9 1-9 1-9 1-9 1-9	5-8 2-4 0-0 1-2 0-0 0-0 0-0 0-0 0-2 8-16 2 20.% 42.9% 50.0%	Off D 5 3 4 4 0 3 1 0 0 4 0 24 3	ef Tot 5 10 4 7 2 6 6 10 3 3 4 7 3 4 1 1 2 2 3 7 2 2 3 5 59 9-17 5 1-3 20 0-0 0	3 4 0 0 0 3 1 1 0 2 2 2 15 15 10 10 10 10 10 10 10 10 10 10 10 10 10	13 14 7 5 18 6 0 3 5 8 79 Garrar	3 3 3 0 5 5 5 2 1 0 1 23 	0 1 2 2 8 1 2 0 2 1 1 19 7 4 4 5 5 8 8 1 1 2 0 1 1 1 1 1 1 1 1 1 1 1 1 1 1 1 1	2 0 0 0 0 0 0 0 0 0 0 0 0 0 0 0 0 0 0 0	2 3 3 2 2 3 1 0 0 1 17 DR	19 24 26 24 26 23 16 5 18 19 200 Neadbell abounds 4

	/18/17 4:30 p.m. at Col ami 82 • 8-3	seo nui	en zay	as Hon	itanez, r	P.R.					
M.	ami 82 • 6-3	Total	3-Ptr		Reboun	ele.					
	Player			I FT-FTA	Off Def		TP	ΔT	n Blk	сн1	Min
03	Endia Banks		1-3	1-2	0 10	10 1	6		7 O	1	25
03	Shaneese Bailey		0-1	3-4	1 3	4 1	13		5 0		29
05	Mykea Gray		1-5	3-4	0 3	3 2	10		2 0	4	23
21	Emese Hof		0-0	1-1	1 9	10 1	21		1 4	0	17
30	Erykah Davenport		0-0	0-1	0 1	1 1	4		0 0	0	3
00	Kevanna Harris	1-5	0-0	0-1	3 3	6 4	2		2 0	2	20
13	Taylor Mason	2-4	0-0	0-2	0 0	0 0	4		0 0	0	13
15	Nevdia Petithomme	2-4	0-0	2-2	0 2	2 2	6		3 0	0	20
20	Kelsev Marshall	3-7	2-6	0-0	0 2	2 0	8		3 0	0	21
	Serena-Lynn Geldof	4-6	0-0	0-0	3 5	8 5	8		2 3	0	20
-	Team		-		2 5	7	-1				
_	Totals	34-64	4-16	10-17	10 43	53 17	82	20 2	5 7	8 2	
Sa	cramento State 56 • 2-8		3. Dtr		Sehoun	ata.					
		Total	3-Ptr	I <sub>ET-ETA</sub>	Reboun		теІ	Δ T	n Blk	снІ і	Mir
	Player	Total FG-FGA	FG-FGA		Off Def	Tot PF					
03	Player Tiara Scott	Total FG-FGA		7-FTA 3-4 4-4	Off Def	Tot PF 4 1	5	4	0 Blk 3 0	0	25
	Player Tiara Scott	Total FG-FGA 1-8 1-7	FG-FGA 0-3	3-4	Off Def	Tot PF 4 1 3 5		4	3 0	0	Mir 25 18
03	Player Tiara Scott Dana Degraffenreid	Total FG-FGA 1-8 1-7 5-13	FG-FGA 0-3 0-0	3-4 4-4	Off Def 0 4 0 3	Tot PF 4 1 3 5	5	4 0 2	3 0	0 1 5	25
03 11 22	Player Tiara Scott Dana Degraffenreid Maranne Johnson	Total FG-FGA 1-8 1-7 5-13 4-18	FG-FGA 0-3 0-0 3-7	3-4 4-4 0-2	0 4 0 3 3 2	Tot PF 4 1 3 5 5 4	5 6 13	4 0 2	3 0 1 0 2 0	0 1 5	25 18 27
03 11 22 32	Player Tiara Scott Dana Degraffenreid Maranne Johnson Hannah Friend	Total FG-FGA 1-8 1-7 5-13 4-18	FG-FGA 0-3 0-0 3-7 1-9	3-4 4-4 0-2 4-7	Off Def 0 4 0 3 3 2 3 3	Tot PF 4 1 3 5 5 4 6 1 6 5 4 1	5 6 13 13	4 0 2 0	3 0 1 0 2 0 6 0	0 1 5 3 2	25 25 25 25 25 35
03 11 22 32 33	Player Tiara Scott Dana Degraffenreid Maranne Johnson Hannah Friend Kennedy Nicholas	Total FG-FGA 1-8 1-7 5-13 4-18 1-5	FG-FGA 0-3 0-0 3-7 1-9 0-0	3-4 4-4 0-2 4-7 0-0	Off Def 0 4 0 3 3 2 3 3 3 3 1 3 1 1	Tot PF 4 1 3 5 5 4 6 1 6 5 4 1 2 1	5 6 13 13	4 0 2 0 1	3 0 1 0 2 0 6 0 3 3	0 1 5 3 2 1	25 25 25 25 25 25 25 26
03 11 22 32 33 04	Player Tiara Scott Dana Degraffenreid Maranne Johnson Hannah Friend Kennedy Nicholas Justyce Dawson Anna Weibel Quayonna Harris	Total FG-FGA 1-8 1-7 5-13 4-18 1-5 4-7 0-1 0-6	FG-FGA 0-3 0-0 3-7 1-9 0-0 3-4 0-0 0-2	3-4 4-4 0-2 4-7 0-0 0-0 0-0	Off Def 0 4 0 3 3 2 3 3 3 3 1 3 1 1 2 0	Tot PF 4 1 3 5 5 4 6 1 6 5 4 1 2 1 2 0	5 6 13 13 2 11 0	4 0 2 0 1 0 0	3 0 1 0 2 0 6 0 3 3 2 0 1 0	0 1 5 3 2 1 0	25 18 27 27 31 26
03 11 22 32 33 04	Player Tiara Scott Dana Degraffenreid Maranne Johnson Hannah Friend Kennedy Nicholas Justyce Dawson Anna Weibel	Total FG-FGA 1-8 1-7 5-13 4-18 1-5 4-7 0-1	FG-FGA 0-3 0-0 3-7 1-9 0-0 3-4 0-0	3-4 4-4 0-2 4-7 0-0 0-0	Off Def 0 4 0 3 3 2 3 3 1 3 1 1 2 0 0 1	Tot PF 4 1 3 5 5 4 6 1 6 5 4 1 2 1 2 0 1 2	5 6 13 13 2 11 0	4 0 2 0 1 0 0	3 0 1 0 2 0 6 0 3 3 2 0 1 0	0 1 5 3 2 1	25 25 25 25 25 26
03 11 22 32 33 04 12	Player Tiara Scott Dana Degraffenreid Maranne Johnson Hannah Friend Kennedy Nicholas Justyce Dawson Anna Weibel Quayonna Harris Raeqen Rohn Team	Total FG-FGA 1-8 1-7 5-13 4-18 1-5 4-7 0-1 0-6 3-9	FG-FGA 0-3 0-0 3-7 1-9 0-0 3-4 0-0 0-2 0-5	3-4 4-4 0-2 4-7 0-0 0-0 0-0 0-0	Off Def 0 4 0 3 3 2 3 3 3 3 1 3 1 1 2 0 0 1 2 5	Tot PF 4 1 3 5 5 4 6 1 6 5 4 1 2 1 2 0 1 2 7	5 6 13 13 2 11 0 0	4 0 2 0 1 0 0 1	3 0 1 0 2 0 6 0 3 3 2 0 1 0 1 0	0 1 5 3 2 1 0 0	25 25 25 25 26 26 26 26 27 28
03 11 22 32 33 04 12	Player Tiara Scott Dana Degraffenreid Maranne Johnson Hannah Friend Kennedy Nicholas Justyce Dawson Anna Weibel Quayonna Harris Raeqen Rohn	Total FG-FGA 1-8 1-7 5-13 4-18 1-5 4-7 0-1 0-6	FG-FGA 0-3 0-0 3-7 1-9 0-0 3-4 0-0 0-2	3-4 4-4 0-2 4-7 0-0 0-0 0-0	Off Def 0 4 0 3 3 2 3 3 1 3 1 1 2 0 0 1	Tot PF 4 1 3 5 5 4 6 1 6 5 4 1 2 1 2 0 1 2	5 6 13 13 2 11 0	4 0 2 0 1 0 0	3 0 1 0 2 0 6 0 3 3 2 0 1 0 1 0	0 1 5 3 2 1 0 0	25 25 25 25 26 26 26 26 27 28
03 11 22 32 33 04 12 14 20	Player Tiara Scott Dana Degraffenreid Maranne Johnson Hannah Friend Kennedy Nicholas Justyce Dawson Anna Weibel Quayonna Harris Raeqen Rohn Team Totals	Total FG-FGA 1-8 1-7 5-13 4-18 1-5 4-7 0-1 0-6 3-9 19-74	FG-FGA 0-3 0-0 3-7 1-9 0-0 3-4 0-0 0-2 0-5	3-4 4-4 0-2 4-7 0-0 0-0 0-0 0-0 11-17	Off Def 0 4 0 3 3 2 3 3 3 3 1 3 1 1 2 0 0 1 2 5	Tot PF 4 1 3 5 5 4 6 1 6 5 4 1 2 1 2 0 1 2 7 40 20	5 6 13 13 2 11 0 0 6	4 0 2 0 1 0 0 1 0 8 2	3 0 1 0 2 0 6 0 3 3 2 0 1 0 1 0	0 1 5 3 2 1 0 0 0	25 25 25 26 26 28 28
03 11 22 32 33 04 12 14 20	Player Tiara Scott Dana Degraffenneid Maranne Johnson Hannah Friend Justyce Weben Quayonna Harris Raeqen Rohn Team Totals	Total FG-FGA 1-8 1-7 5-13 4-18 1-5 4-7 0-1 0-6 3-9	FG-FGA 0-3 0-0 3-7 1-9 0-0 3-4 0-0 0-2 0-5 7-30	3-4 4-4 0-2 4-7 0-0 0-0 0-0 0-0 0-0	Off Def 0 4 0 3 3 2 3 3 1 3 1 1 2 0 0 1 2 5	Tot PF 4 1 3 5 5 4 6 1 6 5 4 1 2 1 2 0 1 2 7 40 20	5 6 13 13 2 11 0 0 6	4 0 2 0 1 0 0 1 0 8 2	3 0 1 0 2 0 6 0 3 3 2 0 1 0 1 0	0 1 5 3 2 1 0 0 0	25 25 25 25 26 26 28 200 28
03 11 22 32 33 04 12 14 20	Player Tiara Scott Dana Degraffenreid Maranne Johnson Hannah Friend Kennedy Nicholas Justyce Dawson Anna Weibel Quayonna Harris Raeqen Rohn Team Totals  **FSM.4489 21.33% 2566 253 **SSM.21889 2566 253 **SSM.21889 2566 253	Total FG-FGA 1-8 1-7 1-7 1-7 1-7 1-7 1-7 1-7 1-7 1-7 1-7	FG-FGA 0-3 0-0 3-7 1-9 0-0 3-4 0-0 0-2 0-5 7-30	3-4 4-4 0-2 4-7 0-0 0-0 0-0 0-0 11-17	Off Def 0 4 0 3 3 2 3 3 3 3 1 1 2 0 0 1 2 5 15 25	Tot PF 4 1 3 5 5 4 6 1 6 5 4 1 2 1 2 0 1 2 7 40 20	5 6 13 13 2 11 0 0 6	4 0 2 0 1 0 0 1 0 8 2	3 0 1 0 2 0 6 0 3 3 2 0 1 0 1 0 1 0	0 1 5 3 2 1 0 0 0	25 25 25 25 26 28 200 adh
03 11 22 32 33 04 12 14 20	Player Tiara Scott Dana Degraffenreid Maranne Johnson Hannah Friend Kennedy Nicholas Justyke Dawson Quayonna Harris Reacen Rohn Team Totals 155% 231 235% 266 237 266 231 257 266 257	Total FG-FGA 1-8 1-7 5-13 4-18 1-5 4-7 0-1 0-6 3-9 19-74 13.3% co.7% co.	FG-FGA 0-3 0-0 3-7 1-9 0-0 3-4 0-0 0-2 0-5 7-30	3-4 4-4 0-2 4-7 0-0 0-0 0-0 0-0 11-17	Off Def 0 4 0 3 3 2 3 3 3 3 1 1 2 0 0 1 2 5 15 25	Tot PF 4 1 3 5 5 4 6 1 6 5 4 1 2 1 2 0 1 2 7 40 20	5 6 13 13 2 11 0 0 6	4 0 2 0 1 0 0 1 0 8 2	3 0 1 0 2 0 6 0 3 3 2 0 1 0 1 0 1 0	0 1 5 3 2 1 0 0 0	25 25 25 25 26 28 200 adh
03 11 22 32 33 04 12 14 20	Player Tiara Scott Dana Deparaffenreid Maranne Johnson Hannah Friend Kennedy Nicholas Justyce Dawson Anna Weibel Quayonna Harris Raecen Rohn Team Totals 706.8 439 231% 266 241 776.3 431 725% 266 251 776.3 431 725% 266 251	Total FG-FGA 1-8 1-7 5-13 4-18 1-5 4-7 0-1 0-6 3-9 19-74 13.3% co.7% co.	FG-FGA 0-3 0-0 3-7 1-9 0-0 3-4 0-0 0-2 0-5 7-30	3-4 4-4 0-2 4-7 0-0 0-0 0-0 0-0 11-17	Off Def 0 4 0 3 3 2 3 3 3 3 1 1 2 0 0 1 2 5 15 25	Tot PF 4 1 3 5 5 4 6 1 6 5 4 1 2 1 2 0 1 2 7 40 20	5 6 13 13 2 11 0 0 6	4 0 2 0 1 0 0 1 0 8 2	3 0 1 0 2 0 6 0 3 3 2 0 1 0 1 0 1 0	0 1 5 3 2 1 0 0 0	25 25 25 25 26 28 200 adh
03 11 22 32 33 04 12 14 20 Offi Tect Atte	Player Tiara Scott Dana Degraffenreid Maranne Johnson Hannah Friend Kennedy Nicholas Kennedy Nicholas Anna Webel Quayonna Harris Reagen Roh Team Team Team Team Team Team Team Team	Total FG-FGA 1-8 1-7 5-13 4-18 1-5 4-7 0-1 0-6 3-9 19-74 11.3% obsert McDonento State	FG-FGA 0-3 0-0 3-7 1-9 0-0 3-4 0-0 0-2 0-5 7-30 3rd: 9-20 3-6 3-3 0W -None.	3-4 4-4 0-2 4-7 0-0 0-0 0-0 0-0 11-17 45.0% 100.0%	Off Def 0 4 0 3 3 2 3 3 1 3 1 1 2 0 0 1 2 5 15 25	Tot PF 4 1 3 5 5 4 6 1 6 5 4 1 2 1 2 0 1 2 7 40 20 20.00% 25.00%	5 6 13 13 2 11 0 0 6	4 0 2 0 1 0 0 1 0 8 2 19-74 7-30 11-17	3 0 1 0 2 0 6 0 3 3 2 0 1 0 1 0 1 0 25.7% 64.7%	0 1 5 3 2 1 0 0 0 0 12 2	25 25 25 26 28 200 adh
03 11 22 32 33 04 12 14 20 Offici Atte	Player Tiara Scott Dana Degraffenreid Maranne Johnson Hannah Friend Kennedy Nicholas Kennedy Nicholas Anna Weble Quayonna Harris Raeqen Rohn Tearn Totals Totals Office July 2018 2018 2018 2018 Calaba Ded Office Pater Torres, August Calaba Ded Office Pater Torrandance: 1859	Total FG-FGA 1-8 1-8 1-7 5-13 4-18 1-5 4-7 0-1 0-6 3-9 19-74 13.3% obsert McDosento State	FG-FGA 0-3 0-0 3-7 1-9 0-0 3-4 0-0 0-2 0-5 7-30 3rd: 9-28 3-6 3-3 0w e-None.	3-4 4-4 0-2 4-7 0-0 0-0 0-0 0-0 11-17 45.0% 100.0%	Off Def 0 4 0 3 3 2 3 3 3 3 1 1 2 0 0 1 2 5 15 25	Tot PF 4 1 3 5 5 4 6 1 6 5 4 1 2 1 2 0 1 2 7 40 20 20.00% 25.00%	5 6 13 13 2 11 0 0 6	4 0 2 0 1 0 0 1 0 0 1 0 0 1 1 0 0 1 1 1 1	3 0 1 0 2 0 6 0 3 3 2 0 1 0 1 0 1 0 3 3 25.7% 64.7%	0 1 5 3 2 1 0 0 0 0	25 25 25 25 26 28 200 adh

Official Basketball Box Southern Illinois vs Mia 12/20/17 2:00 p.m. at	mi													
Southern Illinois 65 •						, .								
Southern Inniois 05 •	3-0	Total	3-Ptr		Pal	nun	de							
** Player		FG-FGA		FT-FTA				PF	TP	Δ	то	Blk	Stil	Min
12 Makenzie Silvev		2-10	0-5	0-0	1	4	5	1	4	0	2	0	0	32
23 Kristen Nelson		5-11	1-4	3-4	0	0	0	2	14	2	7	0	2	29
32 Kylie Giebelhausen		5-12	2-7	0-0	0	2	2	1	12	1	2	1	1	37
34 Nicole Martin		5-6	0-0	4-4	2	3	5	4	14	0	0	0	1	21
35 Celina VanHyfte		0-3	0-0	2-2	2	1	3	2	2	0	2	0	0	17
10 Brittney Patrick		0-2	0-0	0-0	0	1	1	2	0	2	4	0	0	13
22 Tialanev Hawkins		0-1	0-0	0-0	1	0	1	0	0	0	0	0	0	1
25 Abby Brockmeyer		1-4	0-1	4-6	3	6	9	2	6	1	2	0	0	26
31 Lauren Hartman		1-2	0-0	0-0	2	0	2	0	2	0	0	0	0	5
33 Rachel Pudlowski		0-0	0-0	2-2	0	0	0	4	2	0	1	0	2	8
42 Ashley Hummel		3-8	1-1	2-3	2	1	3	0	9	1	2	0	0	11
Team					0	5	5							
Totals		22-59	4-18	17-21	13	23	36	18	65	7	22	1	6	200
1st - FG %: 6-18 33.3% 2nd: 3FG %: 2-6 33.3% FT %: 5-7 71.4%	5-14 1-4 2-2	35.7% 25.0% 100.0%	3rd: 5-14 0-4 7-8	35.7% 0.0% 87.5%	4th	6-13 1-4 3-4	ź	5.2% 5.0% 5.0%	Game	4-1		7.3% 2.2% 1.0%		ebounds 2
Miami 75 • 9-3														
		Total	3-Ptr		Ref	noun	ds							
ee Player		FG-FGA	FG-FGA	FT-FTA	Off	Def	Tat	PF	TP	Δ	TO	Blk	Stil	Min
00 Kevanna Harris		6-8	2-2	0-0	1	2	3	4	14	2	2	0	6	32
na Endia Banks		5-9	0-2	4-8	0	6	6	1	14	5	4	0	3	36
04 Shaneese Bailey		2-6	0-2	4-4	0	4	4	3	8	1	4	ŏ	ő	23
os Mykea Grav		3-9	0-3	3-3	0	1	1	0	9	3	1	0	0	26
21 Emese Hof		3-7	0-0	3-4	2	4	6	2	9	2	3	2	0	29
13 Taylor Mason		1-1	0-0	0-2	0	2	2	0	2	0	1	0	2	7
15 Nevdia Petithomme		3-5	1-1	2-2	1	2	3	2	9	0	3	0	0	18
20 Kelsev Marshall		3-7	1-4	3-3	2	3	5	2	10	1	1	0	1	18
51 Serena-Lynn Geldof		0-2	0-0	0-0	î	2	3	2	0	n	1	1	- 2	11
Team		0.2			1	0	1	-	ŭ	Ü	ů	ů	Ĥ	
Totals		26-54	4-14	19-26	8	26	34	16	75	14	20	3	14	200
1st - PG %: 5-13 38.5% 2nd: 3PG %: 1-3 33.3% PT %: 10-12 83.3%	10-16 0-3 2-2	62.5% 0.0% 100.0%	3rd: 4-13 1-5 2-6	30.8% 20.0% 33.3%	4th	7-12 2-3 5-6	- 6	5.3% 5.7% 3.3%	Game	25- 4-1 19-	4 2	8.1% 8.6% 3.1%		ebounds
Officials: Carlos Villanueva, Pas Technical fouls: Southern Illinoi Attendance: 116														
Score by periods	1st	2nd 3rd	4th	Total				In	or	r	2nd	Fa	st	
Southern Illinois	19	13 17		65		Point	s	Paint	T/C	) C	hance	Bre	ak	Bench
Miami	21	22 11	21	75		SIU		20 38	17 26		14 4	6		19 21
Last FG - SIU 4th-01:08, UM 4th-0. Largest lead - SIU by 2 1st-03:05, SIU led for 01:54. UM led for 34:35	UM by	13 3rd-09: e was tied	47. for 03:27.						core tie ead che					

Last FG = UM 4th-00:53, SAC 4th-00:45. Largest lead = UM by 29 4th-05:32, SAC None. UM led for 39:13. SAC led for 00:00. Game was tied for 00:47.



#1	4/15 Duke 48 • 11-3.	0-	1 ACC												
			Total	3-Ptr		Ret	ound	ds							
	Player		FG-FGA	FG-FGA	FT-FTA	Off	Def 1	Tot	PF	TP	Α	то	Blk :	stil	Mir
05	Leannna Odom	1	5-10	0-0	2-2	3	4	7	1	12	0	3	1	1	35
35	Frin Mathias	-	2-6	0-0	1-2	2	5	7	3	5	2	5	0	0	30
02	Haley Gorecki	0	7-15	2-5	0-2	0	3	3	1	16	3	2	0	1	37
04	Lexie Brown	q	3-12	1-5	3-4	0	3	3	3	10	1	9	1	8	36
23	Rebecca Greenwell	9	2-8	0-5	0-0	0	6	6	3	4	1	0	0	3	32
14	Faith Suggs		0-0	0-0	0-0	1	0	1	0	0	0	1	0	0	- 4
21	Bego Faz Davalos		0-1	0-0	0-0	0	0	0	2	0	1	0	0	0	8
25	Jade Williams		0-2	0-0	0-0	1	1	2	3	0	0	1	1	0	8
32	Jayda Adams		0-1	0-1	1-2	0	0	0	0	1	0	0	0	0	10
	Team					5	1	6				1			
	Totals		19-55	3-16	7-12	12	23	35	16	48	8	22	3	13	200
MIS	ami 51 • 11-3, 1-0 AC														
,,	Player	١	Total FG-FGA	3-Ptr FG-FGA	FT-FTA		ound		PF	тр	А	то	Blk :	Sti	Min
		1			FT-FTA				PF 4	TP 4	0	TO 1	Blk :	3	
	Player Emese Hof Erykah Davenport		FG-FGA 2-3 5-9	0-0 0-0	0-0 3-4	Off	Def 1	Tot 6 14	4	4 13	0	1	1 2	3	2:
## 21	Player Emese Hof Erykah Davenport Endia Banks	f	FG-FGA 2-3 5-9 2-6	FG-FGA 0-0 0-0 0-0	0-0 3-4 2-2	Off 2 3 1	0ef 1 4 11 2	6 14 3	1	4 13 6	2 4	1 7	2	3 0 3	2: 3: 2:
## 21 30 03 04	Player Emese Hof Erykah Davenport Endia Banks Shaneese Bailey	f	FG-FGA 2-3 5-9 2-6 6-11	FG-FGA 0-0 0-0 0-0 0-2	0-0 3-4 2-2 1-2	Off 2 3 1	0ef 1 4 11 2 2	6 14 3 2	4 1 1	4 13 6 13	0 2 4 0	1 7 3	1 2 0	3 0 3 0	3:
## 21 30 03 04 05	Player Emese Hof Erykah Davenport Endia Banks Shaneese Bailey Mykea Gray	f f	FG-FGA 2-3 5-9 2-6 6-11 2-11	FG-FGA 0-0 0-0 0-0 0-2 1-7	0-0 3-4 2-2 1-2 2-2	Off 2 3 1 0	0ef 1 4 11 2 2 0	Tot 6 14 3 2	4 1 1 1 2	4 13 6 13 7	0 2 4 0	1 7 3 2	1 2 0 0	3 0 3 0 2	2: 3: 2: 3: 1:
21 30 03 04 05	Player Emese Hof Erykah Davenport Endia Banks Shaneese Bailey Mykea Gray Keyanna Harris	f f g	FG-FGA 2-3 5-9 2-6 6-11 2-11 1-3	FG-FGA 0-0 0-0 0-0 0-2 1-7 0-1	0-0 3-4 2-2 1-2 2-2 1-2	Off 2 3 1 0 1	0ef 11 2 2 0 3	Tot 6 14 3 2 1 6	4 1 1 1 2 3	4 13 6 13 7 3	0 2 4 0 0 2	1 7 3 2 2	1 2 0 0 0	3 0 3 0 2 2	2: 3: 2: 3: 1: 2:
21 30 03 04 05 00	Player Emese Hof Erykah Davenport Endia Banks Shaneese Balley Mykea Gray Keyanna Harris Sarah Mortensen	f f g	FG-FGA 2-3 5-9 2-6 6-11 2-11 1-3 0-0	FG-FGA 0-0 0-0 0-0 0-2 1-7 0-1 0-0	0-0 3-4 2-2 1-2 2-2 1-2 0-0	Off 2 3 1 0 1 3 0	0ef 11 2 2 0 3 0	Tot 6 14 3 2 1 6 0	4 1 1 1 2 3 0	4 13 6 13 7 3 0	0 2 4 0 0 2 2	1 7 3 2 2	1 2 0 0 0 0	3 0 3 0 2 2	2: 3: 2: 3: 1: 2:
21 30 03 04 05 00 12	Player Emese Hof Erykah Davenport Endia Banks Shaneese Bailey Mykea Gray Keyanna Harris Sarah Mortensen Taylor Mason	f f g	FG-FGA 2-3 5-9 2-6 6-11 2-11 1-3 0-0 0-0	FG-FGA 0-0 0-0 0-0 0-2 1-7 0-1 0-0 0-0	0-0 3-4 2-2 1-2 2-2 1-2 0-0 0-0	Off 2 3 1 0 1 3 0	0ef 11 2 2 0 3 0 0	Tot 6 14 3 2 1 6 0	4 1 1 1 2 3 0 2	4 13 6 13 7 3 0	0 2 4 0 0 2 0	1 7 3 2 2 0	1 2 0 0 0 0 0	3 0 3 0 2 2 2 0	2: 3: 2: 3: 19 2: 2:
99 21 30 03 04 05 00 12 13	Player Emese Hof Erykah Davenport Endia Banks Shaneese Bailey Mykea Gray Keyanna Harris Sarah Mortensen Taylor Mason Neydja Petithomme	f f g	FG-FGA 2-3 5-9 2-6 6-11 2-11 1-3 0-0 0-0 2-6	FG-FGA 0-0 0-0 0-0 0-2 1-7 0-1 0-0 0-0 1-5	0-0 3-4 2-2 1-2 2-2 1-2 0-0 0-0	Off 2 3 1 0 1 3 0 0 0	0 ef 4 11 2 2 0 3 0 0 0 0	Tot 6 14 3 2 1 6 0 0	4 1 1 1 2 3 0 2	4 13 6 13 7 3 0 0 5	0 2 4 0 0 2 0 0 0 3	1 7 3 2 2 0 1 3	1 2 0 0 0 0 0 0	3 0 3 0 2 2 0 0	26 31 19 26 31 19 26
21 30 03 04 05 00 12	Player Emese Hof Erykah Davenport Endia Banks Shaneese Bailey Mykea Gray Keyanna Harris Sarah Mortensen Taylor Mason Nevdja Petithomme Kelsey Marshall	f f g	FG-FGA 2-3 5-9 2-6 6-11 2-11 1-3 0-0 0-0	FG-FGA 0-0 0-0 0-0 0-2 1-7 0-1 0-0 0-0	0-0 3-4 2-2 1-2 2-2 1-2 0-0 0-0	Off 2 3 1 0 1 3 0 0 0 0	0ef 4 11 2 2 0 3 0 0 0	Tot 6 14 3 2 1 6 0 0 0 2	4 1 1 1 2 3 0 2	4 13 6 13 7 3 0	0 2 4 0 0 2 0	1 7 3 2 2 0 1 3 0	1 2 0 0 0 0 0	3 0 3 0 2 2 2 0	26 31 19 26 31 19 26
99 21 30 03 04 05 00 12 13	Player Emese Hof Erykah Davenport Endia Banks Shaneese Balley Mykea Gray Keyanna Harris Sarah Mortensen Taylor Mason Neydia Petithomme Kelsey Marshall Team	f f g	FG-FGA 2-3 5-9 2-6 6-11 2-11 1-3 0-0 0-0 2-6 0-4	FG-FGA 0-0 0-0 0-0 0-2 1-7 0-1 0-0 0-0 1-5 0-4	0-0 3-4 2-2 1-2 2-2 1-2 0-0 0-0 0-0	Off 2 3 1 0 1 3 0 0 0 0 0	0 0 0 0 2 3	Tot 6 14 3 2 1 6 0 0 0 2 3	4 1 1 2 3 0 2 1	4 13 6 13 7 3 0 0 5	0 2 4 0 0 2 0 0 3 0	1 7 3 2 2 0 1 3 0	1 2 0 0 0 0 0 0	3 0 3 0 2 2 0 0 1	2: 3: 2: 3: 1: 2: 1: 1:
21 30 03 04 05 00 12 13 15 20	Player Emese Hof Erykah Davenport Erykah Davenport Erykah Davenport Erykah Barks Shanesse Balley Mykea Gray Keyanna Harris Sarah Mortensen Taylor Mason Neydja Petthomme Kelsey Marshall Team Totals	f f g g	FG-FGA 2-3 5-9 2-6 6-11 2-11 1-3 0-0 0-0 2-6 0-4 20-53	FG-FGA 0-0 0-0 0-0 0-2 1-7 0-1 0-0 0-0 1-5	0-0 3-4 2-2 1-2 2-2 1-2 0-0 0-0 0-0 0-0 9-12	Off 2 3 1 0 1 3 0 0 0 0	Def 1 4 11 2 2 0 3 0 0 0 2 3 2 7	Tot 6 14 3 2 1 6 0 0 0 2 3 3 37	4 1 1 1 2 3 0 2 1 1	4 13 6 13 7 3 0 0 5 0	0 2 4 0 0 2 0 0 3 0	1 7 3 2 2 0 1 3 0 1 2	1 2 0 0 0 0 0 0 0	3 0 3 0 2 2 0 0 1 0	2: 3: 2: 3: 1: 2: 2: 1: 1: 2: 2: 2: 2: 2: 2: 2: 2: 2: 2: 2: 2: 2:
21 30 03 04 05 00 12 13 15 20	Player Emese Hof Eriykah Davenport Eriykah Davenport Eriykah Davenport Eriykah Davenport Eriykah Davenport Shanesse Balley Mykea Gray Keyanna Harris Sarah Mortensen Taylor Mason Nevida Petithomme Kelsey Marshall Team Totals	f f g g g	FG-FGA 2-3 5-9 2-6 6-11 2-11 1-3 0-0 0-0 2-6 0-4 20-53 43.8% 20.0%	FG-FGA 0-0 0-0 0-0 0-2 1-7 0-1 0-0 1-5 0-4 2-19	0-0 3-4 2-2 1-2 2-2 1-2 0-0 0-0 0-0 9-12	Off 2 3 1 0 1 3 0 0 0 0 0	0 0 0 0 2 3 27	Tot 6 14 3 2 1 6 0 0 0 2 3 37 37	4 1 1 2 3 0 2 1 1	4 13 6 13 7 3 0 0 5 0	0 2 4 0 0 2 0 0 3 0	1 7 3 2 2 0 1 3 0 1 21	1 2 0 0 0 0 0 0 0	3 0 3 0 2 2 2 0 0 1 0	23 34 26 31 15 26 17 17 17 17 17 17 17 18
21 30 03 04 05 00 12 13 15 20	Player Ernese Hof Ernese Hof Erykah Davenport Endia Banks Shaneese Balley Mykea Gray Keyanna Harris Sarah Mortensen Taylor Mason Nevdia Petithomme Kelsey Marshall Team Totals	f f g g g	FG-FGA 2-3 5-9 2-6 6-11 2-11 1-3 0-0 0-0 2-6 0-4 20-53	FG-FGA 0-0 0-0 0-0 0-2 1-7 0-1 0-0 0-0 1-5 0-4 2-19 3rd: 6-12 1-5 1-5 1-5 1-5 1-5 1-5 1-5 utlaw	0-0 3-4 2-2 1-2 2-2 1-2 0-0 0-0 0-0 0-0 9-12	Off 2 3 1 0 1 3 0 0 0 0 0	Def 1 4 11 2 2 0 3 0 0 0 0 2 3 2 7	Tot 6 14 3 2 1 6 0 0 0 2 3 37 37	4 1 1 1 2 3 0 2 1 1 1 1 6	4 13 6 13 7 3 0 0 5 0	0 2 4 0 0 2 0 0 3 0	1 7 3 2 2 0 1 3 0 1 21	1 2 0 0 0 0 0 0 0 0	3 0 3 0 2 2 2 0 0 1 0	23 34 26 31 15 26 17 17 17 17 17 17 18 18 18 18 18 18 18 18 18 18 18 18 18
9 9 21 30 03 04 05 00 12 13 15 20 Office Tech Atte	Player Emese Hof Emese Hof Errykah Davenport Endia Barks Errykah Davenport Endia Barks Mykea Gray Keyanna Harris Sarah Mortensen Taylor Mason Nevylo Petithomme Nevylo Petithomme Nevylo Petithomme Nevylo Petithomme Team Team Team Team Team Team Team T	f f g g g g	FG-FGA 2-3 5-9 2-6 6-11 2-11 1-3 0-0 0-0 2-6 0-4 20-53 41.8% 0.0% (th, Dan C tiami-Non	FG-FGA 0-0 0-0 0-0 0-2 1-7 0-1 0-0 1-5 0-4 2-19 3rd: 6-12 1-5 2-2 utlaw e.	0-0 3-4 2-2 1-2 2-2 1-2 0-0 0-0 0-0 9-12 50.0% 100.0%	Off 2 3 1 0 1 3 0 0 0 0 0	Def '4 11 2 0 3 0 0 0 2 3 27	Tot 6 14 3 2 1 6 0 0 0 2 3 37 37 33 7 5 5 5 5 5 5 5 5 5 5 5 5 5	4 1 1 1 1 2 3 0 2 1 1 1 1 1 1 1 1 1 1 1 1 1 1 1 1 1 1	4 13 6 13 7 3 0 0 5 0	0 2 4 0 0 2 0 0 3 0	1 1 7 3 2 2 2 0 1 3 0 1 21 21 21 22 22 20 21 21 22 22 22 22 22 22 22 22 22 22 22	1 2 0 0 0 0 0 0 0 0 0 0 0 0 0 0 0 0 0 0	3 0 3 0 2 2 2 0 0 1 1	
9 9 21 30 03 04 05 00 12 13 15 20 Office Tech Atte	Player Emese Hof Emese Hof Emylain Davenport Endia Banks Shanese Balley Hylea Gray Keyama Harele Taylor Mason Neydia Petthomne Kelsey Marshall Team Totals Totals Totals Totals Totals Sanese Sanese Sanese Totals T	f f g g g	FG-FGA 2-3 5-9 2-6 6-11 1-3 0-0 0-0 2-6 0-4 20-53 41.8% 20.0% 0.0%	FG-FGA 0-0 0-0 0-0 0-2 1-7 0-1 0-0 0-0 1-5 0-4 2-19 3rd: 6-12 1-5 2-2 utlaw e.	0-0 3-4 2-2 1-2 2-2 1-2 0-0 0-0 0-0 9-12 50.0% 20.0%	Off 2 3 1 0 1 3 0 0 0 0 0	Def 1 4 11 2 2 0 3 0 0 0 0 2 3 2 7	Tot 6 14 3 2 1 6 0 0 0 2 3 37 37 33 7 5 5 5 5 5 5 5 5 5 5 5 5 5	4 1 1 1 1 2 3 0 2 1 1 1 1 1 1 2 3 0 0 0 0 0 0 0 0 0 0 0 0 0 0 0 0 0	4 13 6 13 7 3 0 0 5 0	0 2 4 0 0 2 0 0 0 3 0	1 1 7 3 2 2 0 1 3 0 1 21	1 2 0 0 0 0 0 0 0 0 0 0 0 0 0 0 0 0 0 0	3 0 3 0 2 2 2 0 0 1 1 0	23 34 26 31 15 26 17 17 17 17 17 17 18 18 18 18 18 18 18 18 18 18 18 18 18

			Total	3-Ptr		Rel	ooune	ds							
	Player			FG-FGA	I ET-ETA				PF	TP	Α	ΤO	Blk	SH	Ιм
21	Emese Hof	- 1	6-14	0-0	2-4	1	5	6	2	14	2	- 5	2	3	3
30	Erykah Davenport	f	12-19	0-0	0-0	2	2	4	4	24	0	1	0	1	2
03	Endia Banks		4-8	0-2	0-0	1	5	6	3	8	6	6	0	2	3
04	Shaneese Bailey	0	4-9	0-0	5-6	3	5	8	5	13	4	2	0	0	3
05	Mykea Grav		2-7	1-3	2-2	0	1	1	1	7	2	2	0	0	2
00	Kevanna Harris		1-2	0-1	0-0	0	5	5	1	2	0	2	0	0	1
13	Taylor Mason		0-0	0-0	0-0	1	0	1	0	0	0	1	0	0	
15	Neydja Petithomme		2-5	2-4	0-0	1	2	3	1	6	0	2	0	0	1
20	Kelsev Marshall		1-4	0-1	0-0	0	3	3	1	2	2	0	0	2	1
	Team					2	3	5							
	Totals		32-68	3-11	9-12	11	31	42	18	76	16	21	2	8	20
lst	- PG %: 10-19 52.6% 2nd:	6-13	46.2%	3rd: 9-19	47.4%	4th	7-17	. 4	1.2%	Germ	r: 32-	68 .	47.1%		Dead
	3FG %: 0-1 0.0%														
	/2 Notre Dame 83 • Player		Total FG-FGA	3-Ptr FG-FGA		Off		ds Tot		TP		TO	27.3% 75.0% Blk	Sti	lebe
	/2 Notre Dame 83 •	1-1	100.0% 1, 3-0 A Total	CC 3-Ptr	0.0%		6-8 Douni	7 ds	5.0%		9-	12	27.3% 75.0%	8	bebo 2
	/2 Notre Dame 83 • Player	14-	100.0% 1, 3-0 A Total FG-FGA	CC 3-Ptr FG-FGA	FT-FTA	Off	6-8 count Def	ds Tot	5.0% PF	TP	9- A	TO	27.3% 75.0% Blk	Sti	ebor 2
	/2 Notre Dame 83 • Player Jessica Shepard	1-1	100.0% 1, 3-0 A Total	CC 3-Ptr	0.0%		oouni Def	ds Tot	5.0%	TP	9- A	12	27.3% 75.0%	Sti 0	M
##	/2 Notre Dame 83 •  /2 Notre Dame 83 •  Player  Jessica Shepard  Kathryn Westbeld	14-:	1, 3-0 A Total FG-FGA 4-10	3-Ptr FG-FGA	6.0% FT-FTA 4-5	Off 1	6-8 count Def	ds Tot	PF 3	TP	9- A	TO 4	27.3% 75.0% Blk	Sti	M
## 23 33 03	/2 Notre Dame 83 • Player Jessica Shepard Kathryn Westbeld Marina Mabrey	1-1 14-:	1, 3-0 A Total FG-FGA 4-10 5-10 7-14	3-Ptr FG-FGA 0-0 0-2	6.0% FT-FTA 4-5 0-0	Off 1	Def 5	ds Tot 6 3	PF 3 4	TP 12 10	9- A 1 3	TO 4 1	27.3% 75.0% Blk 3 0	Sti 0 2	M 4
## 23 33	/2 Notre Dame 83 • Player Jessica Shepard Kathryn Westbeld Marina Mabrey Jackie Young	1-1 14-:	1, 3-0 A Total FG-FGA 4-10 5-10	3-Ptr FG-FGA 0-0 0-2 3-8	6.0% FT-FTA 4-5 0-0 4-4	Off 1 1 0	Def	ds Tot 6	PF 3 4 2	TP 12 10 21	A 1 3 7	TO 4 1 4	Blk 3 0	Sti 0 2	M 2 3 40 3
23 33 03 05	/2 Notre Dame 83 • Player Jessica Shepard Kathryn Westbeld Marina Mabrey	1-1 14-:	1, 3-0 A Total FG-FGA 4-10 5-10 7-14 5-10	3-Ptr FG-FGA 0-0 0-2 3-8 0-1	FT-FTA 4-5 0-0 4-4 1-2	Off 1 1 0 2	Def 5 2 4 5	ds Tot 6 3 4 7	PF 3 4 2 0	TP 12 10 21	A 1 3 7 5	TO 4 1 4 3	Blk 3 0 0	Sti 0 2 1 3	M 2 3 40 3 3
23 33 03 05 24 02	/2 Notre Dame 83 • Player Jessica Shepard Kathryn Westbeld Marina Mabrey Jackle Young Arike Ogunbowale	1-1 14-:	Total FG-FGA 4-10 5-10 7-14 5-10 4-17	3-Ptr FG-FGA 0-0 0-2 3-8 0-1 0-1	FT-FTA 4-5 0-0 4-4 1-2 12-13	Off 1 1 0 2 2	5 2 4 5 4	ds Tot 6 3 4 7 6	PF 3 4 2 0 3	TP 12 10 21 11 20	A 1 3 7 5 4	TO 4 1 4 3 3 3	Blk 3 0 0 0	Sti 0 2 1 3 2	M 4
23 33 03 05 24	/2 Notre Dame 83 • Player Jessica Shepard Kathryn Westbeld Marina Mabrey Jackie Young Arike Oqunbowale Kaitlin Cole	1-1 14-:	Total FG-FGA 4-10 5-10 7-14 5-10 4-17 0-0	0-0 3-Ptr FG-FGA 0-0 0-2 3-8 0-1 0-1 0-0	FT-FTA 4-5 0-0 4-4 1-2 12-13 0-0	0 1 0 2 2 2 0	5 2 4 5 4 0	ds Tot 6 3 4 7 6	PF 3 4 2 0 3 0	TP 12 10 21 11 20 0	A 1 3 7 5 4 0	TO 4 1 4 3 3 0	Blk 3 0 0 0	Sti 0 2 1 3 2 0	M 2 3 40 3 3 0 1 1
23 33 03 05 24 02 21	Player Jessica Shepard Kathryn Westbeld Marina Mabrey Jackie Young Arike Oqunbowale Kaitlin Cole Kristina Nelson	1-1 14-:	Total FG-FGA 4-10 5-10 7-14 5-10 4-17 0-0 2-4	3-Ptr FG-FGA 0-0 0-2 3-8 0-1 0-1 0-0 0-0	FT-FTA 4-5 0-0 4-4 1-2 12-13 0-0 0-0	0ff 1 1 0 2 2 2 0	5 2 4 5 4 0 2	ds Tot 6 3 4 7 6 0 3	PF 3 4 2 0 3 0 0 0	TP 12 10 21 11 20 0 4	A 1 3 7 5 4 0 2	TO 4 1 4 3 3 0 1	Blk 3 0 0 0 0	Sti 0 2 1 3 2 0 1	M 44 3 3 1 1 1 1 1 1 1 1 1 1 1 1 1 1 1 1
23 33 03 05 24 02 21	/2 Notre Dame 83 • Player Jessica Shepard Kathryn Westbeld Marina Mabrey Jackie Young Arike Ogunbowale Kaitlin Cole Kristina Nelson Danielle Patterson	1-1 14-:	Total FG-FGA 4-10 5-10 7-14 5-10 4-17 0-0 2-4	3-Ptr FG-FGA 0-0 0-2 3-8 0-1 0-1 0-0 0-0	FT-FTA 4-5 0-0 4-4 1-2 12-13 0-0 0-0	Off 1 1 0 2 2 0 1 3	5 2 4 5 4 0 2 2 2 2	ds Tot 6 3 4 7 6 0 3 5	PF 3 4 2 0 3 0 0 0 0	TP 12 10 21 11 20 0 4	A 1 3 7 5 4 0 2	TO 4 1 4 3 3 0 1	Blk 3 0 0 0 0	Sti 0 2 1 3 2 0 1	M 2 2 2 2 2 2 2 2 2 2 2 2 2 2 2 2 2 2 2
23 33 03 05 24 02 21 32	/2 Notre Dame 83 •  Player Jessica Shepard Kathryn Westbeld Marina Mabrey Jackie Young Arike Ogunbowale Kristina Nelson Danielle Patterson Team Totals	1-1 14-:	Total FG-FGA 4-10 5-10 7-14 5-10 4-17 0-0 2-4 2-4	3-Ptr FG-FGA 0-0 0-2 3-8 0-1 0-1 0-0 0-0	6.0% FT-FTA 4-5 0-0 4-4 1-2 12-13 0-0 0-0 1-2	Off 1 1 0 2 2 0 1 3 2	5 2 4 5 4 0 2 2 2 2	ds Tot 6 3 4 7 6 0 3 5 4 38	PF 3 4 2 0 3 0 0 0 0	TP 12 10 21 11 20 0 4 5	A 1 3 7 5 4 0 2 0	TO 4 1 4 3 3 0 1 0 16	Blk 3 0 0 0 0 0	Sti 0 2 1 3 2 0 1 0 9	M 2 3 3 40 3 3 1 1 1 20
23 33 03 05 24 02 21 32	/2 Notre Dame 83 •  Player Jessica Shepard Kathryn Westbeld Marina Mabrey Jackie Young Arike Ogunbowale Kristina Nelson Danielle Patterson Team Totals	1-1 14-: f f g g	Total FG-FGA 4-10 5-10 7-14 5-10 4-17 0-0 2-4 2-4 29-69	3-Ptr FG-FGA 0-0 0-2 3-8 0-1 0-0 0-0 0-0 3-12	6.0% FT-FTA 4-5 0-0 4-4 1-2 12-13 0-0 0-0 1-2	Off 1 1 0 2 2 0 1 3 2	5 2 4 5 4 0 2 2 2 2 2 6 9-15	ds Tot 6 3 4 7 6 0 3 5 4 3 8	PF 3 4 2 0 3 0 0 0 0 12	TP 12 10 21 11 20 0 4 5	A 1 3 7 5 4 0 2 0	TO 4 1 1 4 3 3 0 1 0 16	Blk 3 0 0 0 0 0 0 0 0 0 0 0 0 0 0 0 0 0 0 0	Sti 0 2 1 3 2 0 1 0 9	MM 2 20 Dean Rebo
23 33 03 05 24 02 21 32	Player Jessica Shepard Kathryn Westbeld Marina Mabrey Jackie Young Arike Oqunbowale Kaitlin Cole Kristina Nelson Danielle Patterson Team Totals 3'0'%: 5-13 313'% 2'0'%: 7-6'%: 5-14 22:0% 7'%: 7-8 2-20.0%	1-1 14-: f f q q q	Total FG-FGA 4-10 5-10 4-17 0-0 2-4 2-4 29-69 40.9%	3-Ptr FG-FGA 0-0 0-2 3-8 0-1 0-0 0-0 0-0 3-12 3rd: 6-17 2-2	0.0% FT-FTA 4-5 0-0 4-4 1-2 12-13 0-0 0-0 1-2 22-26	Off 1 1 0 2 2 0 1 3 2	5 2 4 5 4 0 2 2 2 2 2 6 9-15	ds Tot 6 3 4 7 6 0 3 5 4 3 8	PF 3 4 2 0 3 0 0 0 0 12	TP 12 10 21 11 20 0 4 5	A 1 3 7 5 4 0 2 0	TO 4 1 1 4 3 3 0 1 0 16	Blk 3 0 0 0 0 0 0 0 0 0 0 0 0 0 0 0 0 0 0	Sti 0 2 1 3 2 0 1 0 9	MM 2 20 Dean Rebo
23 33 03 05 24 02 21 32	rf%: 2-3 66-7%  // Notre Dame 83 •  Player Jessica Shepard Kathryn Westbeld Marina Mabrey Jackie Young Arike Ogunbowale Kaitlin Cole Kristna Nelson Danielle Patterson Team Totals	1-1 14-1 f f q q q	Total FG-FGA 4-10 5-10 4-17 0-0 2-4 2-4 29-69 40.9% 50.0% 55, Fatou C	3-Ptr FG-FGA 0-0 0-2 3-8 0-1 0-1 0-0 0-0 3-12 3rd: 6-17 2-2 2:2:lissoko-St	0.0% FT-FTA 4-5 0-0 4-4 1-2 12-13 0-0 0-0 1-2 22-26	Off 1 1 0 2 2 0 1 3 2	5 2 4 5 4 0 2 2 2 2 2 6 9-15	ds Tot 6 3 4 7 6 0 3 5 4 3 8	PF 3 4 2 0 3 0 0 0 0 12	TP 12 10 21 11 20 0 4 5	A 1 3 7 5 4 0 2 0	TO 4 1 1 4 3 3 0 1 0 16	Blk 3 0 0 0 0 0 0 0 0 0 0 0 0 0 0 0 0 0 0 0	Sti 0 2 1 3 2 0 1 0 9	MM 2 20 Dean Rebo
23 33 03 05 24 02 21 32 1st	Player Jessica Shepard Kathryn Westbeld Marina Mabrey Jackie Young Arike Oqunbowale Kaitlin Cole Kristina Nelson Danielle Patterson Team Totals 3'0'%: 5-13 313'% 2'0'%: 7-6'%: 5-14 22:0% 7'%: 7-8 2-20.0%	1-1 14-1 f f q q q	Total FG-FGA 4-10 5-10 4-17 0-0 2-4 2-4 29-69 40.9% 50.0% 55, Fatou C	3-Ptr FG-FGA 0-0 0-2 3-8 0-1 0-1 0-0 0-0 3-12 3rd: 6-17 2-2 2:2:lissoko-St	0.0% FT-FTA 4-5 0-0 4-4 1-2 12-13 0-0 0-0 1-2 22-26	Off 1 1 0 2 2 0 1 3 2	5 2 4 5 4 0 2 2 2 2 2 6 9-15	ds Tot 6 3 4 7 6 0 3 5 4 3 8	PF 3 4 2 0 3 0 0 0 0 12	TP 12 10 21 11 20 0 4 5	A 1 3 7 5 4 0 2 0	TO 4 1 1 4 3 3 0 1 0 16	Blk 3 0 0 0 0 0 0 0 0 0 0 0 0 0 0 0 0 0 0 0	Sti 0 2 1 3 2 0 1 0 9	MM 2 20 Dean Rebo
23 33 03 05 24 02 21 32 1st Offici Tech	TT% 23 647%  Z Notre Dame 83 •  Player  Jessica Shepard  Kathryn Westbeld  Marina Mabrey  Jackie Young  Arike Ogunbowale  Kristina Nelson  Danielle Patterson  Team  Totals	1-1 14-: f f g g g	Total FG-FGA 4-10 5-10 7-14 5-10 4-17 0-0 2-4 2-4 29-69 40.0% s, Fatou C tre Dame	3-Ptr FG-FGA 0-0 0-2 3-8 0-1 0-1 0-0 0-0 0-0 3-12 3rd: 6-17 2-2 2:lissoko-St-None.	0.0% FT-FTA 4-5 0-0 4-4 1-2 12-13 0-0 0-0 1-2 22-26 35.3% 14.3% 100.0% ephens	Off 1 1 0 2 2 0 1 3 2	5 2 4 5 4 0 2 2 2 2 2 6 9-15	ds Tot 6 3 4 7 6 0 3 5 4 3 8	PF 3 4 2 0 3 0 0 0 0 12 0.0%	TP 12 10 21 11 20 4 5	A 1 3 7 5 4 0 2 0 2 2 0	TO 4 1 4 3 3 0 1 0 16 69 122 122 122 122 122 122 122 122 122 12	Blk 3 0 0 0 0 0 0 0 0 0 0 0 0 0 0 0 0 0 0	Sti 0 2 1 3 2 0 1 0 9 9	M 22 3 46 3 3 0 1 1 1
23 33 03 05 24 02 21 32 1st Offici Tech	The 23 647%  Z Notre Dame 83 • Player Jessica Shepard Asthryn Westbeld Marina Mabrey Jackle Young Arike Oqunbowale Kristina Nelson Denielle Patterson Totals	1-1 14-: f f g g g	Total FG-FGA 4-10 5-10 4-17 0-0 2-4 2-4 29-69 40.9% 50.0% 55, Fatou C	3-Ptr FG-FGA 0-0 0-2 3-8 0-1 0-1 0-0 0-0 3-12 3rd: 6-17 2-2 Clssoko-St-None.	0.0% FT-FTA 4-5 0-0 4-4 1-2 12-13 0-0 0-0 1-2 22-26	Off 1 1 0 2 2 0 1 3 2	5 2 4 5 4 0 2 2 2 2 2 6 9-15	7 ds Tot 6 3 4 7 6 0 3 5 4 38 1 9	PF 3 4 2 0 3 0 0 0 0 12	TP 12 10 21 11 20 0 4 5	A 1 3 7 5 4 0 0 2 0 0 22 22 35 22 5	TO 4 1 1 4 3 3 0 1 0 16	27.3% 75.0% Blk 3 0 0 0 0 0 0 0 0 0 0 0 0 0 0 0 0 0 0	Stl 0 2 1 3 2 0 1 0 9 8 8 8 8 8 8 8 8 8 8 8 8 8 8 8 8 8 8	MM 2 20 Dean Rebo

w	ake Forest 61 • 10-6	, 2-1	Total	3-Ptr		Ret	ounc	44							
	Player			JEG-EGA	FT-FTA				PF	TP	Δ	TO	Blk	SH	Min
02	Amber Campbell		8-17	0-2	6-6	7	1	8	7	22	3	2	1	7	38
14	Alex Sharp		3-9	1-2	7-7	3	3	6	2	9	3	5	1	1	32
25	Ariel Stephenson		2-8	0-3	0-0	1	1	2	4	4	3	2	0	1	23
41	Flisa Penna		5-16	1-8	1-2	1	6	7	1	12	3	1	0	3	38
44	Ona Udoh		0-1	0-0	0-0	1	1	2	1	0	0	0	0	0	5
05	Gina Conti		0-2	0-1	0-0	0	1	1	0	0	1	0	0	1	11
11	Ivana Raca		0-0	0-0	0-0	0	1	1	0	0	0	1	0	0	4
15	Kortni Simmons		2-4	0-1	0-0	1	0	1	2	4	0	0	0	0	12
21	Raegyn Branch		2-6	1-2	0-2	2	3	5	0	5	1	0	0	0	24
42	Tyra Whitehead		2-5	0-0	1-2	1	1	2	2	5	0	1	2	1	13
	Team					5	1	6							
	Totals		24-68	3-19	10-14	22	19	41	14	61	14	12	4	14	200
lat	t - FG %: 3-19 15.8% 2nd: 3FG %: 0-8 0.0% FT %: 0-0 0.0%	9-18 2-4 2-4	50.0% 50.0% 50.0%	3rd: 5-16 1-4 2-4	31.3% 25.0% 50.0%	4th:	7-15 0-3 6-6		1.0%	Garry	3-1	9 1	5.8%		Deadball sebound
			30.014					100	1.0%		10-	14 7	1.4%		1
Mi	ami 50 • 11-5, 1-2 A	cc	30.04						J. 0%		10-	14 7	1.4%		1
Mi		cc	Total	3-Ptr			ounc	ds							1
Mi	ami 50 • 11-5, 1-2 A	cc	Total				ounc	ds	PF	TP		14 7 TO		Stl	Min
03	Player Endia Banks		Total FG-FG	3-Ptr FG-FGA 0-2	FT-FTA	Off 1	ound Def 1	ds Tot	PF 3	8	A 1	<u>то</u>	Blk 0	0	Min 27
## 03 04	Player Endia Banks Shaneese Bailey		Total FG-FG 4-9 5-6	3-Ptr FG-FGA 0-2 0-0	FT-FTA 0-0 0-0	Off 1	Def 3	is Tot 4 4	PF 3 1	8	A 1 0	TO 5 2	Blk 0	0	Min 27 27
03 04 05	Player Endia Banks Shaneese Bailey Mykea Gray		Total FG-FG 4-9 5-6 1-4	3-Ptr FG-FGA 0-2 0-0 0-1	FT-FTA 0-0 0-0 0-0	Off 1 1	Def 1	Tot 4 4 3	PF 3 1	8 10 2	A 1 0 0	TO 5 2 4	Blk 0 0	0	Min 27 27 15
03 04 05 21	Player Endia Banks Shaneese Bailey Mykea Gray Emese Hof		Total FG-FG 4-9 5-6 1-4 7-9	3-Ptr FG-FGA 0-2 0-0 0-1 0-0	FT-FTA 0-0 0-0 0-0 0-0	Off 1 1 1 0	ound Def 1 3 3 2	is Tot 4 4 3 5	PF 3 1 0 2	8 10 2 14	A 1 0 0 0 0	TO 5 2 4 3	0 0 0 4	0 0 0	Min 27 27 15 28
03 04 05 21 30	Player Endia Banks Shaneese Bailey Mykea Gray Emese Hof Erykah Davenport		Total FG-FG/ 4-9 5-6 1-4 7-9 2-5	3-Ptr FG-FGA 0-2 0-0 0-1 0-0 0-0	FT-FTA 0-0 0-0 0-0 0-2 2-2	Off 1 1 1 0 2	3 3 2 5 3	Tot 4 4 3 5	PF 3 1 0 2 3	8 10 2 14 6	A 1 0 0 0 0 0 0	TO 5 2 4 3 2	0 0 0 4	0 0 1 0	Min 27 27 15 28 22
03 04 05 21 30	Player Endia Banks Shaneese Bailey Mykea Gray Emese Hof Erykah Davenport Keyanna Harris	:	Total FG-FG 4-9 5-6 1-4 7-9 2-5 2-5	3-Ptr FG-FGA 0-2 0-0 0-1 0-0 0-0 1-1	FT-FTA 0-0 0-0 0-0 0-2 2-2 0-0	Off 1 1 1 0 2	3 3 2 5 3	ds Tot 4 4 3 5 5	PF 3 1 0 2 3 3	8 10 2 14 6 5	A 1 0 0 0 0 0 2	TO 5 2 4 3 2 4	0 0 0 4 0	0 0 0 1 0	Min 27 27 15 28 22 25
03 04 05 21 30 00	Player Endia Banks Shaneese Bailey Mykea Gray Emese Hof Erykah Davenport Keyanna Harris Sarah Mortensen	:	Total FG-FGi 4-9 5-6 1-4 7-9 2-5 2-5 0-1	3-Ptr FG-FGA 0-2 0-0 0-1 0-0 0-0 1-1 0-1	FT-FTA 0-0 0-0 0-0 0-2 2-2 0-0 0-0	Off 1 1 1 0 2 1	Def 1 3 3 2 5 3 2	1s Tot 4 4 3 5 5 3	PF 3 1 0 2 3 3 2	8 10 2 14 6 5	A 1 0 0 0 0 2	TO 5 2 4 3 2 4 0	0 0 0 4 0	0 0 0 1 0 1	Min 27 27 15 28 22 25 3
03 04 05 21 30 00 12	Player Endia Banks Shaneese Bailey Mykea Gray Emese Hof Erykah Davenport Keyanna Harris Sarah Mortensen Taylor Mason	:	Total FG-FG/ 4-9 5-6 1-4 7-9 2-5 2-5 0-1 0-0	3-Ptr FG-FGA 0-2 0-0 0-1 0-0 0-0 1-1 0-1 0-0	FT-FTA 0-0 0-0 0-0 0-2 2-2 0-0 0-0	0ff 1 1 1 0 2 1 0 0	0 Def 1 3 3 2 5 3 2 1 0	15 Tot 4 4 3 5 5 3	PF 3 1 0 2 3 3 2 0	8 10 2 14 6 5 0	A 1 0 0 0 0 0 2 0	TO 5 2 4 3 2 4 0 0	Blk 0 0 0 4 0 1 0	0 0 0 1 0 1 0	Min 27 27 15 28 22 25 3 7
03 04 05 21 30 00 12 13	Player Endia Banks Shanese Bailey Mykea Gray Mykea Gray Erwese Hof Erykah Davenport Keyanna Harris Sarah Mortensen Taylor Mason Neydja Petithomme	:	Total FG-FG 4-9 5-6 1-4 7-9 2-5 2-5 0-1 0-0	3-Ptr FG-FGA 0-2 0-0 0-1 0-0 0-0 1-1 0-1 0-0 0-2	FT-FTA 0-0 0-0 0-0 0-2 2-2 0-0 0-0 0-0	Off 1 1 1 0 2 1 0 0 0	3 3 2 5 3 2 1 0	ds Tot 4 4 3 5 5 5 3 1 0	PF 3 1 0 2 3 3 2 0	8 10 2 14 6 5 0 0	A 1 0 0 0 0 2 0 1 3	5 2 4 3 2 4 0 0	Blk 0 0 0 4 0 1 0 0	0 0 0 1 0 1 0 2	Min 27 27 15 28 22 25 3 7
03 04 05 21 30 00 12 13 15 20	Player Endia Banks Shaneese Bailey Mykea Gray Emese Hof Erykah Davenport Keyanna Harris Sarah Mortensen Taylor Mason Neydja Petithomme Kelsey Marshall	:	Total FG-FG 4-9 5-6 1-4 7-9 2-5 2-5 0-1 0-0 0-3 1-6	3-Ptr FG-FGA 0-2 0-0 0-1 0-0 0-0 1-1 0-1 0-0 0-2 1-4	FT-FTA 0-0 0-0 0-0 0-2 2-2 0-0 0-0 0-0	0ff 1 1 0 2 1 0 0 0 0	3 3 2 5 3 2 1 0	ds Tot 4 4 3 5 5 3 1 0 1 3	PF 3 1 0 2 3 3 2 0 1 2	8 10 2 14 6 5 0 0 0 5	A 1 0 0 0 0 2 0 1 3 2	5 2 4 3 2 4 0 0	Blk 0 0 4 0 1 0 0	0 0 0 1 0 1 0 0 2	Min 27 27 15 28 22 25 3 7 18 26
03 04 05 21 30 00 12 13	Player Endia Banks Shaneese Bailey Mykea Gray Wykea Gray Emese Hof Erykah Davenport Keyanna Harris Sarah Mortensen Taylor Mason Neydja Petithomme Kelsey Marshall Serena-Lynn Geldof	:	Total FG-FG 4-9 5-6 1-4 7-9 2-5 2-5 0-1 0-0	3-Ptr FG-FGA 0-2 0-0 0-1 0-0 0-0 1-1 0-1 0-0 0-2	FT-FTA 0-0 0-0 0-0 0-2 2-2 0-0 0-0 0-0	0ff 1 1 0 2 1 0 0 0 0 0	0 0 0 0 0 0 0 0 0 0 0 0 0 0 0 0 0 0 0	ds Tot 4 4 3 5 5 3 1 0 1 3 0	PF 3 1 0 2 3 3 2 0	8 10 2 14 6 5 0 0	A 1 0 0 0 0 2 0 1 3	5 2 4 3 2 4 0 0	Blk 0 0 0 4 0 1 0 0	0 0 0 1 0 1 0 2	Min 27 27 15 28 22 25 3 7
03 04 05 21 30 00 12 13 15 20	Player Endia Banks Shaneese Bailey Mykea Gray Emese Hof Erykah Davenport Keyanna Harris Sarah Mortensen Taylor Mason Neydja Petithomme Kelsey Marshall Serena-Lynn Geldof Team	:	Total FG-FG 4-9 5-6 1-4 7-9 2-5 2-5 0-1 0-0 0-3 1-6 0-0	3-Ptr FG-FGA 0-2 0-0 0-1 0-0 0-1 0-1 0-1 0-1 0-1 0-0 0-2 1-4 0-0	FT-FTA 0-0 0-0 0-0 0-2 2-2 0-0 0-0 0-0	Off 1 1 1 0 2 1 0 0 0 0 0	Def ' 3 3 2 5 3 2 1 0 1 3 0 2	15 4 4 3 5 5 3 1 0 1 3 0 4	PF 3 1 0 2 3 3 2 0 1 2	8 10 2 14 6 5 0 0 0 5	A 1 0 0 0 2 0 1 3 2 0	TO 5 2 4 3 2 4 0 0 1 3 0	Blk 0 0 0 4 0 1 0 0 0 0 0	0 0 1 0 1 0 0 2 1	Min 27 27 15 28 22 25 3 7 18 26 2
03 04 05 21 30 00 12 13 15 20	Player Endia Banks Shaneese Bailey Mykea Gray Wykea Gray Emese Hof Erykah Davenport Keyanna Harris Sarah Mortensen Taylor Mason Neydja Petithomme Kelsey Marshall Serena-Lynn Geldof	:	Total FG-FG 4-9 5-6 1-4 7-9 2-5 2-5 0-1 0-0 0-3 1-6	3-Ptr FG-FGA 0-2 0-0 0-1 0-0 0-1 0-1 0-1 0-1 0-1 0-0 0-2 1-4 0-0	FT-FTA 0-0 0-0 0-0 0-2 2-2 0-0 0-0 0-0	0ff 1 1 0 2 1 0 0 0 0 0	Def ' 3 3 2 5 3 2 1 0 1 3 0 2	ds Tot 4 4 3 5 5 3 1 0 1 3 0	PF 3 1 0 2 3 3 2 0 1 2	8 10 2 14 6 5 0 0 0 5	A 1 0 0 0 0 2 0 1 3 2	5 2 4 3 2 4 0 0	Blk 0 0 4 0 1 0 0	0 0 0 1 0 1 0 0 2	Min 27 27 15 28 22 25 3 7 18 26 2
03 04 05 21 30 00 12 13 15 20	Player Endia Banks Shaneese Bailey Mykea Gray Emese Hof Ernese Hof Erykah Davenport Keyanna Harris Sarah Mortensen Taylor Mason Neydja Petithomme Kelsey Marshall Serena-Lynn Geldof Team Totals	5-15	Total FG-FG 4-9 5-6 1-4 7-9 2-5 2-5 0-1 0-0 0-3 1-6 0-0	3-Ptr FG-FGA 0-2 0-0 0-1 1-1 0-0 0-2 1-4 0-0 2-11	FT-FTA 0-0 0-0 0-0 0-0 0-2 2-2 0-0 0-0 0-0 0-0	Off 1 1 1 0 2 1 0 0 0 0 0	0 0 0 0 0 0 0 0 0 0 0 0 0 0 0 0 0 0 0	ds Tot 4 4 3 5 5 3 1 0 1 3 0 4 3 3	PF 3 1 0 2 3 3 2 0 1 1 2 0 0	8 10 2 14 6 5 0 0 0 5	A 1 0 0 0 0 2 0 1 3 2 0	TO 5 2 4 3 2 4 0 0 1 3 0 0 24	Blk 0 0 0 0 1 0 0 0 0 0 0 0 5 5 5 8 9 6	0 0 0 1 0 1 0 0 2 1 0	Min 27 27 15 28 22 25 3 7 18 26 2
03 04 05 21 30 00 12 13 15 20	Player Endis Banks Shaneese Bailey Mykee Brown Mykee Hof Emes Hof Emes Hof Expansi Harris Sarah Mortensen Taylor Mason Neydja Petithomme Kelsey Marshall Seraa-Lynn Geldof Team Totals	:	Total FG-FG 4-9 5-6 1-4 7-9 2-5 2-5 0-1 0-0 0-3 1-6 0-0	3-Ptr FG-FGA 0-2 0-0 0-1 0-0 1-1 0-1 0-0 0-2 1-4 0-0 2-11	FT-FTA 0-0 0-0 0-0 0-2 2-2 0-0 0-0 0-0 0-0 0-0	Off 1 1 1 0 2 1 0 0 0 0 0 0	0 Def 3 3 2 5 3 2 1 0 1 3 0 2 25	ds Tot 4 4 3 5 5 5 3 1 0 1 3 0 4 4 3 3 5 5 5 3 1 1 1 1 1 1 1 1 1 1 1 1 1 1	PF 3 1 0 2 3 3 2 0 1 2 0	8 10 2 14 6 5 0 0 0 5	A 1 0 0 0 0 2 0 1 3 2 0	TO 5 2 4 3 2 4 0 0 1 3 0 0 24	Blk 0 0 0 4 0 1 1 0 0 0 0 0 0 0 0	0 0 0 1 0 1 0 0 2 1 0	Min 27 27 15 28 22 25 3 7 18 26 2 200 Deadball abbounds
03 04 05 21 30 00 12 13 15 20 51	Player Endia Banks Shaneese Bailey Mykea Gray Emese Hof Ernese Hof Ernese Hof Ernese Hof Erykah Davenport Keyanna Harris Sarah Mortensen Taylor Mason Neydja Petithomme Kelsey Marshall Serena-Lynn Geldof Team Totals 176 %	5-15 5-14 2-4	Total FG-FG/G-FG/G-FG/G-FG/G-FG/G-FG/G-FG/G-F	3-Ptr FG-FGA 0-2 0-0 0-1 1-1 0-0 0-2 1-4 0-0 2-11 3rd: 7-11 2-2 2-2	0-0 0-0 0-0 0-2 2-2 0-0 0-0 0-0 2-2 0-0	Off 1 1 1 0 2 1 0 0 0 0 0 0	ounce 3 3 2 5 3 2 1 0 1 3 0 2 25 4-8 1-1	ds Tot 4 4 3 5 5 5 3 1 0 1 3 0 4 4 3 3 5 5 5 3 1 1 1 1 1 1 1 1 1 1 1 1 1 1	PF 3 1 0 2 3 3 2 0 1 1 2 0 0 17	8 10 2 14 6 5 0 0 0 5	A 1 0 0 0 0 2 0 1 3 2 0	TO 5 2 4 3 2 4 0 0 1 3 0 0 24	Blk 0 0 0 4 0 0 0 0 0 0 0 0 0 0 5 5 8 2 %	0 0 0 1 0 1 0 0 2 1 0	Min 27 27 15 28 22 25 3 7 18 26 2
03 04 05 21 30 00 12 13 15 20 51	Player Endia Banks Shaneese Bailey Mykea Gray Emese Hof Erykah Davenport Keyanna Harris Sarah Mortensen Taylor Mason Neydja Petithomme Kelsey Marshall Serena-Lynn Geldof Team	5-15 0-4 2-4	Total FG-FG. 4-9 5-6 1-4 7-9 2-5 0-1 0-0 0-3 1-6 0-0 22-48	3-Ptr FG-FGA 0-2 0-0 0-1 1-1 0-1 0-0 0-2 1-4 0-0 2-11 3rd: 7-11 2-2 asel Schmidt	0-0 0-0 0-0 0-2 2-2 0-0 0-0 0-0 2-2 0-0	Off 1 1 1 0 2 1 0 0 0 0 0 0	ounce 3 3 2 5 3 2 1 0 1 3 0 2 25 4-8 1-1	ds Tot 4 4 3 5 5 5 3 1 0 1 3 0 4 4 3 3 5 5 5 3 1 1 1 1 1 1 1 1 1 1 1 1 1 1	PF 3 1 0 2 3 3 2 0 1 1 2 0 0 17	8 10 2 14 6 5 0 0 0 5	A 1 0 0 0 0 2 0 1 3 2 0	TO 5 2 4 3 2 4 0 0 1 3 0 0 24	Blk 0 0 0 4 0 0 0 0 0 0 0 0 0 0 5 5 8 2 %	0 0 0 1 0 1 0 0 2 1 0	Min 27 27 15 28 22 25 3 7 18 26 2
03 04 05 21 30 00 12 13 15 20 51	Player Endia Banks Shaneese Bailey Mykea Gray Emese Hol Erykah Davenport Keyamah Harris Sarah Mortensen Nevdja Petithomme Kelsey Marshall Serena-Lyn Geldof Team 1.55 % 6.14 42.5% 200 200 % 6.25 % 6.00 % 6.	5-15 0-4 2-4	Total FG-FG. 4-9 5-6 1-4 7-9 2-5 0-1 0-0 0-3 1-6 0-0 22-48	3-Ptr FG-FGA 0-2 0-0 0-1 0-0 0-0 1-1 0-0 0-2 1-4 0-0 2-11 3rd: 7-11 2-2 asel Schmide.	0-0 0-0 0-0 0-2 2-2 0-0 0-0 0-0 2-2 0-0	Off 1 1 1 0 2 1 0 0 0 0 0 0	ounce 3 3 2 5 3 2 1 0 1 3 0 2 25 4-8 1-1	ds Tot 4 4 3 5 5 5 3 1 0 1 3 0 4 4 3 3 5 5 5 3 1 1 1 1 1 1 1 1 1 1 1 1 1 1	PF 3 1 0 2 3 3 2 0 1 1 2 0 0 17	8 10 2 14 6 5 0 0 0 5 0 Carro	A 1 0 0 0 0 0 2 0 1 1 3 2 0 9 9	TO 5 2 4 3 2 4 0 0 1 3 0 0 24 4 4 4 4 4 4 4 4 4 4 4 4 4 4 4 4	Blk 0 0 0 4 0 0 1 1 0 0 0 0 0 0 0 0 0 0 0 0	0 0 0 1 0 0 2 1 0 0 5	Min 27 27 15 28 22 25 3 7 18 26 2
99 03 04 05 21 30 00 12 13 15 20 51 United	Player Endia Banks Shaneese Balley Mykea Gray Emese Hof Erykah Davenport Erykah Davenport Erykah Davenport Erykah Davenport Taylor Mason Neydja Petithomme Kedelay Marshall Taylor Mason Team Team Totals  100.00 4.00 4.00 2.00 Tris. 00 2.00 T	* * * * * * * * * * * * * * * * * * *	Total FG-FG/ 4-9 5-6 1-4 7-9 2-5 2-5 0-1 0-0 0-3 1-6 0-0 22-48	3-Ptr 4 FG-FGA 0-2 0-0 0-1 0-0 1-1 0-0 0-2 1-4 0-0 2-11 3rd: 7-11 3-3 2-2 asel Schmidted	FT-FTA 0-0 0-0 0-0 0-0 0-2 2-2 0-0 0-0 0-0 2-2 0-0 4-6 63.6% 100.0%	Off 1 1 1 0 2 1 0 0 0 0 0 0	ounce 3 3 2 5 3 2 1 0 1 3 0 2 25 4-8 1-1	ds Tot 4 4 3 5 5 3 1 0 1 3 0 4 3 3 3 0 1 1 3	PF 3 1 0 2 3 3 2 0 1 2 0 0 177 177 177 177 177 177 177 177 177	8 10 2 14 6 5 0 0 0 5 0 0 5 0 Garman	A 1 0 0 0 0 2 0 1 1 3 2 0	TO 5 2 4 3 2 4 0 0 1 1 3 0 0	Blk 0 0 0 4 0 0 1 1 0 0 0 0 0 0 0 0 0 0 0 0	0 0 0 1 0 0 2 1 0 0 5	Min 27 27 15 28 22 25 3 7 18 26 2 200 Deadball abbounds



	ficial Basketball Box			ne Tota	ıls Fi	nal	Stat	isti	cs						
01	/11/18 7:00 p.m. at	The	Tucker	Center	- Talla	has	see,	FL							
Mi	ami 67 • 11-6, 1-3 A	сс													
			Total	3-Ptr			ouni								
••	Player			FG-FGA	FT-FTA				PF	TP	A	TO	Blk		
30	Erykah Davenport	f	1-7	0-0	0-2	1	2	3	2	2	1	4	0	1	23
21	Emese Hof	c	0-3	0-0	2-2	0	1	1	3	2	0	2	0	0	10
03	Endia Banks	g	6-10	1-2	1-1	2	4	6	4	14	1	3	0	1	27
04	Shaneese Bailey	g	3-6	0-0	4-4	1	2	3	2	10	0	- 4	0	1	29
05	Mykea Gray	9	2-7	1-4	6-7	0	1	1	2	11	1	1	0	0	21
00	Keyanna Harris		2-8	0-2	1-2	2	0	2	3	5	2	3	0	2	23
12	Sarah Mortensen		2-5	1-3	2-2	1	2	3	2	7	1	1	0	2	17
13	Taylor Mason		1-5	0-2	0-2	1	0	1	1	2	1	0	0	0	18
15	Neydja Petithomme		1-1	1-1	0-0	0	0	0	1	3	0	1	0	1	10
20	Kelsey Marshall		3-6	2-4	3-4	0	1	1	2	11	0	1	0	1	14
51	Serena-Lynn Geldof		0-2	0-0	0-0	1	2	3	1	0	0	0	1	0	8
_	Team Totals		21-60	6-18	19-26	12			23	67	_	20	-	_	200
	lotais		21-60	6-18	19-26	12	16	28	23	6/	7	20	1	9	200
#1	3FG %: 1-3 33.3% FT %: 6-8 75.0% L3/12 Florida State 1				33.3% 50.0%	_	3-8 7-9	77	.0%		19-	26	3.1%		5,2
			Total	3-Ptr			ouni								
**	Player	_		FG-FGA					PF	TP		TO			Min
20	Shakayla Thomas	f	6-9	0-0	0-0										
25	Ama Degbeon	f				5	3	8	3	12	1	1	0	0	17
50	Chatrice White		2-2	0-0	0-1	2	1	3	2	4	2	3	0	0	23
04		c	6-9	1-3	0-1 1-3	2	1	3	2	4	2	3	0	0 2 2	23 24
	AJ Alix	9	6-9 3-12	1-3 2-8	0-1 1-3 2-2	2 2 0	6 2	8 2	3	4 14 10	2	0	0 0 1	0 2 2	23 24 27
32	Imani Wright		6-9 3-12 6-11	1-3 2-8 4-6	0-1 1-3 2-2 1-2	2 2 0 0	1 6 2 1	3 8 2	2 3 1 4	14 10 17	2 1 6 3	3 0 3 2	0 0 1 0	0 2 2 1	23 24 27 24
32 11	Imani Wright Iho Lopez	9	6-9 3-12 6-11 0-2	1-3 2-8 4-6 0-0	0-1 1-3 2-2 1-2 1-2	2 2 0 0 2	1 6 2 1	3 8 2 1 3	2 3 1 4	4 14 10 17	2 1 6 3 0	3 0 3 2 2	0 0 1 0 0	0 2 2 1 1	23 24 27 24 14
32 11 12	Imani Wright Iho Lopez Nicki Ekhomu	9	6-9 3-12 6-11 0-2 5-8	1-3 2-8 4-6 0-0 1-2	0-1 1-3 2-2 1-2 1-2 6-8	2 2 0 0 2 2	1 6 2 1 1 5	3 8 2 1 3 7	2 3 1 4 1 3	4 14 10 17 1	2 1 6 3 0 5	3 0 3 2 2	0 0 1 0 0 0	0 2 2 1 1 1 3	23 24 27 24 14 31
32 11 12 13	Imani Wright Iho Lopez Nicki Ekhomu Nausia Woolfolk	9	6-9 3-12 6-11 0-2 5-8 9-13	1-3 2-8 4-6 0-0 1-2 2-4	0-1 1-3 2-2 1-2 1-2 6-8 3-4	2 2 0 0 2 2	1 6 2 1 1 5 4	3 8 2 1 3 7 5	2 3 1 4 1 3 2	4 14 10 17 1 17 23	2 1 6 3 0 5 2	3 0 3 2 2 1 4	0 0 1 0 0 1 0	0 2 2 1 1 1 3	23 24 27 24 14 31 27
32 11 12	Imani Wright Iho Lopez Nicki Ekhomu Nausia Woolfolk Savannah Wilkinson	9	6-9 3-12 6-11 0-2 5-8	1-3 2-8 4-6 0-0 1-2	0-1 1-3 2-2 1-2 1-2 6-8	2 2 0 0 2 2	1 6 2 1 1 5 4 2	3 8 2 1 3 7 5	2 3 1 4 1 3	4 14 10 17 1	2 1 6 3 0 5	3 0 3 2 2	0 0 1 0 0 0	0 2 2 1 1 1 3	23 24 27 24 14 31
32 11 12 13	Imani Wright Iho Lopez Nicki Ekhomu Nausia Woolfolk Savannah Wilkinson Team	9	6-9 3-12 6-11 0-2 5-8 9-13 2-4	1-3 2-8 4-6 0-0 1-2 2-4 2-3	0-1 1-3 2-2 1-2 1-2 6-8 3-4 1-2	2 2 0 0 2 2 1 1	1 6 2 1 1 5 4 2 4	3 8 2 1 3 7 5 3 5	2 3 1 4 1 3 2 2	4 14 10 17 1 17 23 7	2 1 6 3 0 5 2	3 0 3 2 2 1 4	0 0 1 0 0 1 0 0 0	0 2 2 1 1 1 3 1 0	23 24 27 24 14 31 27 13
32 11 12 13 31	Imani Wright Iho Lopez Nicki Ekhomu Nausia Woolfolk Savannah Wilkinson Team Totals	9	6-9 3-12 6-11 0-2 5-8 9-13 2-4	1-3 2-8 4-6 0-0 1-2 2-4 2-3	0-1 1-3 2-2 1-2 1-2 6-8 3-4 1-2	2 2 0 0 2 2 1 1 1	1 6 2 1 1 5 4 2 4 2 9	3 8 2 1 3 7 5 3 5	2 3 1 4 1 3 2 2	4 14 10 17 1 17 23 7	2 1 6 3 0 5 2 0	3 0 3 2 2 1 4 1	0 0 1 0 0 1 0 0 0	0 2 2 1 1 1 3 1 0	23 24 27 24 14 31 27 13
32 11 12 13 31	Imani Wright Iho Lopez Nicki Ekhomu Nausia Woolfolk Savannah Wilkinson Team Totals	9	6-9 3-12 6-11 0-2 5-8 9-13 2-4	1-3 2-8 4-6 0-0 1-2 2-4 2-3	0-1 1-3 2-2 1-2 1-2 6-8 3-4 1-2	2 2 0 0 2 2 1 1 1	1 6 2 1 1 5 4 2 4	3 8 2 1 3 7 5 3 5	2 3 1 4 1 3 2 2	4 14 10 17 1 17 23 7	2 1 6 3 0 5 2	3 0 3 2 2 1 4 1	0 0 1 0 0 1 0 0 0	0 2 2 1 1 1 3 1 0	23 24 27 24 14 31 27 13
32 11 12 13 31 1st	Imani Wright Iho Lopez Nicki Ekhomu Nausia Woolfolk Savannah Wilkinson Team Totals - ISC No. 122-18 66.7% 2nd: 3155 65.0%	9 9 10-19 2-5 6-8 Danah	6-9 3-12 6-11 0-2 5-8 9-13 2-4 39-70 52.6% 40.0% 75.0%	1-3 2-8 4-6 0-0 1-2 2-4 2-3 3rd: 10-26 5-10 3-4 Merritt	0-1 1-3 2-2 1-2 1-2 6-8 3-4 1-2 15-24	2 2 0 0 2 2 1 1 1 16	1 6 2 1 1 5 4 2 4 2 9	3 8 2 1 3 7 5 3 5	2 3 1 4 1 3 2 2 2	4 14 10 17 1 17 23 7	2 1 6 3 0 5 2 0	3 0 3 2 2 1 4 1	0 0 1 0 0 1 0 0 0	0 2 2 1 1 1 3 1 0	23 24 27 24 14 31 27 13 200 Deadball
32 11 12 13 31 1st Offic Atte	Imani Wright Iho Lopez Nicki Ekhomu Nausia Woolfolk Savannah Wilkinson Team Totals  - r6 %: 12-18 66.7% 2nd: 376 %: 3-6 56.7% 6.7% clais: Eric Brewton, Thomas hnical fouis: Niami-Keyanna	g g 10-19 2-5 6-8 Danah Harris	6-9 3-12 6-11 0-2 5-8 9-13 2-4 39-70 52.6% 40.0% 75.0% 40.0% 75.0% 40.0% 2nd 3rd	1-3 2-8 4-6 0-0 1-2 2-4 2-3 12-26 3rd: 10-20 3-10-20 3rd: 10-20 3-10-20 4th	0-1 1-3 2-2 1-2 1-2 6-8 3-4 1-2 15-24 50.0% 75.0%	2 2 0 0 2 2 1 1 1 16	1 6 2 1 1 5 4 2 2 4 29	3 8 2 1 3 7 5 3 5 45	2 3 1 4 1 3 2 2 2 21 80%	4 14 10 17 1 17 23 7	2 1 6 3 0 5 2 0 20 20 12- 15-	3 0 3 2 2 1 4 1 17 70 226 224	0 0 1 0 0 0 1 0 0 0 2 2 5.7%	0 2 2 1 1 1 3 1 0	23 24 27 24 14 31 27 13 200 Deadball sebounds 6
32 11 12 13 31 1st Offic Atte	Imani Wright Iho Lopez Nicki Ekhomu Nausia Woolfolk Sawannah Wilkinson Team Totals	g g 2-19 2-5 6-8 Danah Harris	6-9 3-12 6-11 0-2 5-8 9-13 2-4 39-70 52.6% 40.0% 75.0% ier, Marc i. #13/12	1-3 2-8 4-6 0-0 1-2 2-4 2-3 3rd: 10-22 5-10 3-4 Merritt Florida Si	0-1 1-3 2-2 1-2 1-2 6-8 3-4 1-2 15-24 15-24 15-24 15-24	2 2 0 0 2 2 1 1 1 16	1 6 2 1 1 5 4 2 4 2 9	3 8 2 1 3 7 5 3 5 45	2 3 1 4 1 3 2 2 21	4 14 10 17 1 17 23 7	2 1 6 3 0 5 2 0 12-12-13-13-13-13-13-13-13-13-13-13-13-13-13-	3 0 3 2 2 1 4 1 17	0 0 1 0 0 0 1 0 0 0 2 5.7%	0 2 2 1 1 1 3 1 0	23 24 27 24 14 31 27 13 200 Deadball

Mia	icial Basketball Box mi vs Clemson													
	/14/18 2:00 p.m. at ami 72 • 12-6, 2-3 A		ison, S	.C. (Litt	lejohn	Coli	seum	1)						
			Total	3-Ptr		Ret	ound							
	Player		EG-EGA	IEG-EGA	FT-FTA	Loff	Def T	nt PF	TP	Ι Δ	TO	BIL	stil	Min
21	Emese Hof	- 6	2-7	0-0	0-0	3	8 1		- 4	2	6	1	1	31
30	Erykah Davenport		3-6	0-0	4-6	5	6 1		10	2	0	1	4	27
03	Endia Banks	0	3-8	0-1	2-2	1		4 3	8	ñ	2	ô	0	20
04	Shaneese Bailey	9	1-3	0-0	3-4	2		2 2	5	1	3	0	n	14
05	Mykea Grav	9	5-11	2-4	2-2	ô		0 4	14	Ô	4	0	1	23
00	Kevanna Harris		7-4	0-1	0-0	0	1	1 4	4	1	1	0	1	23
12	Sarah Mortensen		2-4	0-1	0-0	0	3	3 2	4	0	0	0	1	12
13	Taylor Mason		2-5	0-0	0-0	0	0	0 2	4	0	1	0	0	18
15	Nevdia Petithomme		0-0	0-0	0-0	0	0	0 0	0	0	0	0	ō	5
20	Kelsev Marshall		5-7	4-5	5-6	0	3	3 2	19	4	1	0	1	25
51	Serena-Lynn Geldof		0-1	0-0	0-0	0	0	0 0	0	0	0	0	0	2
	Team					1	1	2						
	Totals		25-56	6-12	16-20	12	25 3	7 26	72	10	18	2	9	200
١	- FG %: 9-15 60.0% 2nd:	6-14	42.9%	3rd: 5-13	39.5%	٠	5-14	15.7%	_ `	e: 25-		4.6%		Teches
140	3FG %: 1-1 100.0%	1-4	25.0%	2-4	50.0%	4th:	2-3	66.7%	Garri	6-	2 5	9/0.0		sbounds
	FT %: 4-6 66.7%	1-2	50.0%	7-8	87.5%		4-4	100.0%		16-	20 B	0.0%		4
Cle	mson 60 • 10-8, 0-5	ACC	2											
			Total	3-Ptr		Ret	ound							
	Player		FG-FGA		ler era			nt PF		Δ	TO		- 4	Min
24									TP					
		- 6	2-5	0-0	1-4	011				1 1	10	Blk O	Stl 1	19
44	Ivy Atkism Kohi Thornton		2-5 7-9				2	2 1	5				1	
	Kobi Thornton Danielle Edwards	f		0-0	1-4	0	2	2 1		1	1	0		19
44	Kobi Thornton	f g	7-9	0-0	1-4 4-6	0	2	2 1 9 1	5 18	1	1 5	0	1 2	19 35
44 05	Kobi Thornton Danielle Edwards	f	7-9 4-13	0-0 0-0 2-6	1-4 4-6 2-2	0 3 1	2 6 0	2 1 9 1 1 4	5 18 12	1 4	1 5 2	0 3 1	1 2 4	19 35 34
44 05 10	Kobi Thornton Danielle Edwards Fran. Tagliapietra	f 9	7-9 4-13 1-2	0-0 0-0 2-6 0-0	1-4 4-6 2-2 0-0	0 3 1	2 6 0 4	2 1 9 1 1 4 5 2	18 12 2	1 4 1	1 5 2 2	0 3 1	1 2 4 0	19 35 34 22
44 05 10 33	Kobi Thornton Danielle Edwards Fran. Tagliapietra Alexis Carter	f 9	7-9 4-13 1-2 1-4	0-0 0-0 2-6 0-0 0-1	1-4 4-6 2-2 0-0 0-0	0 3 1 1	2 6 0 4 1 1	2 1 9 1 1 4 5 2 1 3 1 1 0 0	5 18 12 2 2	1 1 4 1 2	1 5 2 2 4	0 3 1 1	1 2 4 0 2 1	19 35 34 22 27
44 05 10 33 01	Kobi Thornton Danielle Edwards Fran. Tagliapietra Alexis Carter Destiny Thomas Jenise Strover Jaia Alexander	f 9	7-9 4-13 1-2 1-4 1-2	0-0 0-0 2-6 0-0 0-1 1-1	1-4 4-6 2-2 0-0 0-0 0-0 0-0 6-8	0 3 1 1 0 0 0	2 6 0 4 1 1 0 4	2 1 9 1 1 4 5 2 1 3 1 1 0 0 5 4	5 18 12 2 2 3 0 18	1 1 4 1 2 0 0	1 5 2 2 4 1 0 4	0 3 1 1 0 0 0	1 2 4 0 2 1 0	19 35 34 22 27 19 5
44 05 10 33 01 02	Kobi Thornton Danielle Edwards Fran. Tagliapietra Alexis Carter Destiny Thomas Jenise Strover	f 9	7-9 4-13 1-2 1-4 1-2 0-0	0-0 0-0 2-6 0-0 0-1 1-1 0-0	1-4 4-6 2-2 0-0 0-0 0-0	0 3 1 1 0 0	2 6 0 4 1 1 0 4	2 1 9 1 1 4 5 2 1 3 1 1 0 0	5 18 12 2 2 3 0	1 4 1 2 0 0	1 5 2 2 4 1	0 3 1 1 0 0	1 2 4 0 2 1	19 35 34 22 27 19 5
44 05 10 33 01 02 15	Kobi Thornton Danielle Edwards Fran. Tagliapietra Alexis Carter Destiny Thomas Jenise Strover Jaia Alexander	f 9	7-9 4-13 1-2 1-4 1-2 0-0 6-14	0-0 0-0 2-6 0-0 0-1 1-1 0-0	1-4 4-6 2-2 0-0 0-0 0-0 0-0 6-8	0 3 1 1 0 0 0	2 6 0 4 1 1 0 4 0	2 1 9 1 1 4 5 2 1 3 1 1 0 0 5 4 0 1	5 18 12 2 2 3 0 18	1 1 4 1 2 0 0	1 5 2 2 4 1 0 4	0 3 1 1 0 0 0	1 2 4 0 2 1 0 1 0	19 35 34 22 27 19 5
44 05 10 33 01 02 15 20	Kobi Thornton Danielle Edwards Fran. Tagliapietra Alexis Carter Destiny Thomas Jenise Strover Jaia Alexander Sirah Diarra	f 9	7-9 4-13 1-2 1-4 1-2 0-0 6-14 0-1	0-0 0-0 2-6 0-0 0-1 1-1 0-0 0-0	1-4 4-6 2-2 0-0 0-0 0-0 0-0 6-8 0-2	0 3 1 1 0 0 0 1 0 0	2 6 0 4 1 1 0 4 0 0	2 1 9 1 1 4 5 2 1 3 1 1 0 0 5 4 0 1 0 1 2 2	5 18 12 2 2 2 3 0 18 0	1 4 1 2 0 0	1 5 2 2 4 1 0 4 1	0 3 1 1 0 0 0 0	1 2 4 0 2 1 0 1	19 35 34 22 27 19 5 31 2
44 05 10 33 01 02 15 20 22	Kobi Thornton Danielle Edwards Fran. Tagliapietra Alexis Carter Destiny Thomas Jenise Strover Jaia Alexander Sirah Diarra Keniece Purvis Tylar Bennett Team	f 9	7-9 4-13 1-2 1-4 1-2 0-0 6-14 0-1 0-0 0-0	0-0 0-0 2-6 0-0 0-1 1-1 0-0 0-0 0-0 0-0	1-4 4-6 2-2 0-0 0-0 0-0 6-8 0-2 0-0 0-2	0 3 1 1 0 0 0 0 1 0 0 2	2 6 0 4 1 1 0 4 0 0 0	2 1 9 1 1 4 5 2 1 3 1 1 0 0 5 4 0 1 0 1 2 2	5 18 12 2 2 3 0 18 0 0	1 4 4 1 2 0 0 1 0 0	1 5 2 2 4 1 0 4 1 0	0 3 1 1 0 0 0 0 0	1 2 4 0 2 1 0 1 0 0	19 35 34 22 27 19 5 31 2 0+ 6
44 05 10 33 01 02 15 20 22	Kobi Thornton Danielle Edwards Fran. Tagliapietra Alexis Carter Destiny Thomas Jenise Strover Jaia Alexander Sirah Diarra Keniece Purvis Tylar Bennett	f 9	7-9 4-13 1-2 1-4 1-2 0-0 6-14 0-1 0-0	0-0 0-0 2-6 0-0 0-1 1-1 0-0 0-0 0-0	1-4 4-6 2-2 0-0 0-0 0-0 0-0 6-8 0-2 0-0	0 3 1 1 0 0 0 1 0 0	2 6 0 4 1 1 0 4 0 0 0	2 1 9 1 1 4 5 2 1 3 1 1 0 0 5 4 0 1 0 1 2 2	5 18 12 2 2 2 3 0 18 0	1 1 4 1 2 0 0 1 0	1 5 2 2 4 1 0 4 1	0 3 1 1 0 0 0 0 0	1 2 4 0 2 1 0 1 0	19 35 34 22 27 19 5 31 2 0+
44 05 10 33 01 02 15 20 22 55	Kobi Thornton Danielle Edwards Fran. Tagliapietra Alexis Carter Destiny Thomas Jenise Strover Jaia Alexander Sirah Diarra Keniece Purvis Tylar Bennett Team Totals	f 9 9	7-9 4-13 1-2 1-4 1-2 0-0 6-14 0-1 0-0 0-0	0-0 0-0 2-6 0-0 0-1 1-1 0-0 0-0 0-0 0-0 0-0	1-4 4-6 2-2 0-0 0-0 0-0 0-0 6-8 0-2 0-0 0-2	0 3 1 1 0 0 0 1 0 0 2 1	2 6 0 4 1 1 0 4 0 0 0 1	2 1 9 1 1 4 5 2 1 3 1 1 0 0 5 4 0 1 0 1 2 2 2 8 20	5 18 12 2 2 2 3 0 18 0 0	1 1 4 1 2 0 0 1 0 0	1 5 2 2 4 1 0 4 1 0	0 3 1 1 0 0 0 0 0	1 2 4 0 2 1 0 1 0 0	19 35 34 22 27 19 5 31 2 0+ 6
44 05 10 33 01 02 15 20 22 55	Kobi Thomton Danielle Edwards Fran. Tagliapietra Alexis Carter Destiny Thomas Jenise Strover Jaia Alexander Sirah Diarra Keniece Purvis Tylar Bennett Team Totals 16 %: 3-11 223% 206 206:	f 9 9 9	7-9 4-13 1-2 1-4 1-2 0-0 6-14 0-1 0-0 0-0	0-0 0-0 2-6 0-0 0-1 1-1 0-0 0-0 0-0 0-0 0-0 3-8	1-4 4-6 2-2 0-0 0-0 0-0 6-8 0-2 0-0 0-2	0 3 1 1 0 0 0 1 0 0 2 1	2 6 0 4 1 1 0 4 0 0 0 0 1 1 19 2	2 1 9 1 1 4 5 2 1 3 1 1 1 0 0 0 5 4 0 1 0 1 2 2 2 8 20	5 18 12 2 2 2 3 0 18 0 0	1 4 1 2 0 0 0 1 0 0	1 5 2 2 4 1 0 4 1 0	0 3 1 1 1 0 0 0 0 0 0 0	1 2 4 0 2 1 0 0 0 0 0	19 35 34 22 27 19 5 31 2 0+ 6
44 05 10 33 01 02 15 20 22 55	Kobi Thornton Danielle Edwards Fran, Tagliapietra Alexis Carter Destiny Thomas Jenise Strover Jaia Alexander Sirah Diarra Keniece Purvis Tylar Bennett Team Totals 370 %: 0-1 0.00% 2nd: 17% 6-10 0.00%	9 9 9 9 9 9 9 9 9 9 9 9 9 9 9 9 9 9 9	7-9 4-13 1-2 1-4 1-2 0-0 6-14 0-1 0-0 0-0 22-50	0-0 0-0 2-6 0-0 0-1 1-1 0-0 0-0 0-0 0-0 0-0 3-8	1-4 4-6 2-2 0-0 0-0 0-0 6-8 0-2 0-0 0-2	0 3 1 1 0 0 0 1 0 0 2 1	2 6 0 4 1 1 0 4 0 0 0 1 1 19 2	2 1 9 1 1 4 5 2 1 3 1 1 1 0 0 0 5 4 0 1 0 1 2 2 2 8 20	5 18 12 2 2 2 3 0 18 0 0	1 1 4 1 2 0 0 0 1 0 0	1 5 2 2 4 1 0 4 1 0	0 3 1 1 0 0 0 0 0 0	1 2 4 0 2 1 0 0 0 0 0	19 35 34 22 27 19 5 31 2 0+ 6
44 05 10 33 01 02 15 20 22 55	Kobi Thornton Danielle Edwards Fran. Tagliapietra Alexis Carter Destiny Thomas Jenise Strover Jaia Alexander Sirah Diarra Keniece Purvis Tylar Bennett Team Totals 16 % 3-11 22.73% Jan. 176 % 5-10 6.00% 177 % 6-10 6.00% 13415: Sosph Vascily, Tara 6	9 9 9 9 9 15 2-3 0-1 Cruse,	7-9 4-13 1-2 1-4 1-2 0-0 6-14 0-1 0-0 0-0 22-50 53.3% 66.7% 0.0% Talisa Gn	0-0 0-0 2-6 0-0 0-1 1-1 0-0 0-0 0-0 0-0 0-0 3-8	1-4 4-6 2-2 0-0 0-0 0-0 6-8 0-2 0-0 0-2	0 3 1 1 0 0 0 1 0 0 2 1	2 6 0 4 1 1 0 4 0 0 0 0 1 1 19 2	2 1 9 1 1 4 5 2 1 3 1 1 1 0 0 0 5 4 0 1 0 1 2 2 2 8 20	5 18 12 2 2 2 3 0 18 0 0	1 4 1 2 0 0 0 1 0 0	1 5 2 2 4 1 0 4 1 0	0 3 1 1 1 0 0 0 0 0 0 0	1 2 4 0 2 1 0 0 0 0 0	19 35 34 22 27 19 5 31 2 0+ 6
44 05 10 33 01 02 15 20 22 55	Kobi Thornton Danielle Edwards Fran. Tagliapietra Alexis Carter Destiny Thomas Jenise Strover Jaia Alexander Sirah Diarra Keniece Purvis Tylar Bennett Team Totals Totals Totals Totals Jenise Strover Jaia Alexander Sirah Diarra Keniece Purvis Totals Totals Totals Jenise Strover Jenise Strove	9 9 9 9 9 15 2-3 0-1 Cruse,	7-9 4-13 1-2 1-4 1-2 0-0 6-14 0-1 0-0 0-0 22-50 53.3% 66.7% 0.0% Talisa Gn	0-0 0-0 2-6 0-0 0-1 1-1 0-0 0-0 0-0 0-0 0-0 3-8	1-4 4-6 2-2 0-0 0-0 0-0 0-0 6-8 0-2 0-0 0-2	0 3 1 1 0 0 0 1 0 0 2 1	2 6 0 4 1 1 0 4 0 0 0 0 1 1 19 2	2 1 9 1 1 4 5 2 1 3 1 1 1 0 0 0 5 4 0 1 0 1 2 2 2 8 20	5 18 12 2 2 2 3 0 18 0 0	1 4 1 2 0 0 0 1 0 0	1 5 2 2 4 1 0 4 1 0	0 3 1 1 1 0 0 0 0 0 0 0	1 2 4 0 2 1 0 0 0 0 0	19 35 34 22 27 19 5 31 2 0+ 6
44 05 10 33 01 02 15 20 22 55	Kobi Thornton Danielle Edwards Fran. Tagliapietra Alexis Carter Destiny Thomas Jenise Strover Jaia Alexander Sirah Diarra Keniece Purvis Tylar Bennett Team Totals 16 % 3-11 22.73% Jan. 176 % 5-10 6.00% 177 % 6-10 6.00% 13415: Sosph Vascily, Tara 6	9 9 9 9 9 15 2-3 0-1 Cruse,	7-9 4-13 1-2 1-4 1-2 0-0 6-14 0-1 0-0 0-0 22-50 53.3% 66.7% 0.0% Talisa Gn	0-0 0-0 2-6 0-0 0-1 1-1 0-0 0-0 0-0 0-0 0-0 3-8	1-4 4-6 2-2 0-0 0-0 0-0 0-0 6-8 0-2 0-0 0-2	0 3 1 1 0 0 0 1 0 0 2 1	2 6 0 4 1 1 0 4 0 0 0 0 1 1 19 2	2 1 9 1 1 4 5 2 1 3 1 1 1 0 0 0 5 4 0 1 0 1 2 2 2 8 20	5 18 12 2 2 2 3 0 18 0 0	1 4 1 2 0 0 0 1 0 0	1 5 2 2 4 1 0 4 1 0	0 3 1 1 1 0 0 0 0 0 0 0	1 2 4 0 2 1 0 0 0 0 0	19 35 34 22 27 19 5 31 2 0+ 6
05 10 33 30 1 102 22 25 55 1st Cofficial Attack	Kobi Thornton Danielle Edwards Fran. Tagliapietra Alexis Carter Destiny Thomas Jenise Strover Jaia Alexander Sirah Diarra Keniece Purvis Tylar Bennett Team Totals Totals Totals Totals Jenise Strover Jaia Alexander Sirah Diarra Keniece Purvis Totals Totals Totals Jenise Strover Jenise Strove	9 9 9 9 9 1 1 1 1 1 1 1 1 1 1 1 1 1 1 1	7-9 4-13 1-2 1-4 1-2 0-0 6-14 0-1 0-0 0-0 22-50 53.3% 66.7% 0.0% Talisa Gn	0-0 0-0 2-6 0-0 0-1 1-1 0-0 0-0 0-0 0-0 0-0 3-8 3-5	1-4 4-6 2-2 0-0 0-0 0-0 0-0 6-8 0-2 0-0 0-2	0 3 1 1 0 0 0 1 0 0 2 1	2 6 0 4 1 1 0 0 0 0 0 1 19 2 5-12 0-1 4-8	2 1 9 1 1 4 5 2 1 3 1 1 0 0 0 0 5 4 0 1 2 2 2 8 20 41.7% 50.0%	5 18 12 2 2 3 0 0 18 0 0 0 0 0	1 1 4 1 2 0 0 0 1 0 0 0 0 0 0 0 0 0 0 0 0 0 0	1 5 2 2 4 1 0 0 4 1 1 0 0	0 3 1 1 0 0 0 0 0 0 0 0 5 4.0%	1 2 4 0 2 1 0 0 0 0 0	19 35 34 22 27 19 5 31 2 0+ 6
44 44 05 10 33 01 02 15 20 22 55 Tech Atte	Kobi Thornton Danielle Edwards Fran. Tagliapietra Alexis Carter Destiny Thomas Jenise Strover Jenise Strover Sirah Diarra Keniece Purvis Tylar Bennett Team Totals Jenise Strover Jenise S	6-15 2-3 0-1 Cruse, emsor	7-9 4-13 1-2 1-4 1-2 0-0 6-14 0-1 0-0 0-0  22-50  51,3% 66,7% 0.0% 7alisa Gn -None.	0-0 0-0 2-6 0-0 0-1 1-1 0-0 0-0 0-0 0-0 0-0 0-0 3-8 3rd: 6-13 3-5	1-4 4-6 2-2 0-0 0-0 0-0 0-0 0-0 0-2 0-2 0-2 0-2	0 3 1 1 0 0 0 1 0 0 2 1	2 6 0 4 1 1 1 0 0 0 0 1 19 2 5-12 0-1 4-8	2 1 9 1 1 4 5 2 1 3 1 1 0 0 5 4 0 1 0 1 2 2 2 8 20 41.7% 50.0%	5 18 12 2 2 2 3 0 0 18 0 0 0 Gam	1 1 1 4 1 1 2 0 0 0 1 0 0 0 0 0 1 0 0 0 1 1 1 1	1 5 2 2 4 1 0 0 4 1 1 0 0 0	0 3 1 1 1 0 0 0 0 0 0 0 0 5 4.0%	1 2 4 0 2 1 0 0 0 0 0 11 C R	19 35 34 22 27 19 5 31 2 0+ 6 200 wadball abounds 5
44 44 05 10 33 01 02 15 20 22 55 Tech Atte	Kobi Thornton Danielle Edwards Fran. Tagliapietra Alexis Carter Destiny Thomas Jenise Strover Jaia Alexander Sirah Diarra Keniece Purvis Keniece Purvis Team Totals -16 0.6 3-1 0.6 0.8 -17 0.6 0.6 1.0 0.6 0.8 -17 0.6 0.6 0.6 0.6 0.6 0.6 0.6 0.6 0.6 0.6	9 9 9 9 9 1 1 1 1 1 1 1 1 1 1 1 1 1 1 1	7-9 4-13 1-2 1-4 1-2 0-0 6-14 0-1 0-0 0-0 22-50 53.3% 66.7% 0.0% Talksa Gni-None.	0-0 0-0 2-6 0-0 0-1 1-1 0-0 0-0 0-0 0-0 0-0 0-0 3-8 3rd: 6-13 3-5	1-4 4-6 2-2 0-0 0-0 0-0 0-0 0-0 0-2 0-2 0-0 0-2 13-24	0 3 1 1 0 0 0 1 0 0 2 1	2 6 0 4 1 1 0 0 0 0 0 1 19 2 5-12 0-1 4-8	2 1 9 1 1 4 5 2 1 3 1 1 0 0 0 0 5 4 0 1 2 2 2 8 20 41.7% 50.0%	5 18 12 2 2 3 0 0 18 0 0 0 0 0	1 1 1 4 1 2 0 0 0 1 0 0 0 1 0 0 0 1 1 3 1 3 1 3 1 3	1 5 2 2 4 1 0 0 4 1 1 0 0	0 3 1 1 0 0 0 0 0 0 0 0 5 4.0%	1 2 4 0 2 1 0 0 0 0 0 11 C R	19 35 34 22 27 19 5 31 2 0+ 6
444 05 10 33 01 02 15 20 22 55 1st Tech Atte	Köbi Thomton Danielle Edwards Fran, Tagilapietra Fran, Tagilapietra Jesis Carter Destry Thomas Jenise Strover Jalia Alexander Jalia	6-15 2-3 0-1 Cruse, emsor	7-9 4-13 1-2 1-4 1-2 0-0 6-14 0-1 0-0 0-0  22-50  51,3% 66,7% 0.0% 7alisa Gn -None.	0-0 0-0 2-6 0-0 0-1 1-1 0-0 0-0 0-0 0-0 0-0 0-0 3-8 3rd: 6-13 3-5	1-4 4-6 2-2 0-0 0-0 0-0 0-0 0-0 0-2 0-2 0-2 0-2	0 3 1 1 0 0 0 1 0 0 2 1	2 6 0 4 1 1 0 0 0 0 0 1 19 2 5-12 1-40	2 1 1 4 5 2 1 1 3 1 1 3 1 1 3 1 1 3 1 1 3 1 1 3 1 1 3 1 1 3 1 3 1 1 3 1 3 1 1 3 1	5 18 12 2 2 3 3 0 0 18 8 0 0 0 Gam	1 1 4 1 2 0 0 0 1 0 0 0 1 0 0 0 1 1 3 1 3 1 3 1 3	1 5 2 2 4 1 0 4 1 1 0 0 20 20 20 20 24 50 10 10 10 10 10 10 10 10 10 10 10 10 10	0 3 1 1 0 0 0 0 0 0 0 0 0 0 0 0 0 0 1	1 2 4 0 2 1 0 0 0 0 0 11 C R	19 35 34 22 27 19 5 31 2 0+ 6 200 leadball abcords 5
944 95 10 33 01 02 15 20 22 25 55 1st Offi Tecl Atta	Kobi Thornton Danielle Edwards Fran. Tagliapietra Alexis Carter Destiny Thomas Jenise Strover Jenise Strover Sirah Diarra Keniece Purvis Tylar Bennett Team Totals Jenise Strover Jenise S	6-15 2-3 0-1 Cruse, emsor 123 12	7-9 4-13 1-2 1-4 1-2 0-0 6-14 0-1 0-0 0-0 22-50  \$\frac{64.7\tilde{6}}{6.0\tilde{6}}\$  Talisa Gn None.  2nd 3rc 14 15 18 16	0-0 0-0 2-6 0-0 0-1 1-1 0-0 0-0 0-0 0-0 0-0 0-0 0-0	1-4 4-6 2-2 0-0 0-0 0-0 0-0 0-0 0-2 0-2 0-2 0-2	0 3 1 1 0 0 0 1 0 0 2 1	2 6 0 4 1 1 0 0 0 0 0 1 19 2 5-12 1-40	2 1 1 4 9 1 1 4 4 1 1 1 1 1 1 1 1 1 1 1 1	5 18 12 2 2 3 3 0 0 18 0 0 0 Gam	1 1 1 4 1 2 0 0 0 1 0 0 0 1 0 0 0 1 1 3 1 3 1 3 1 3	1 5 2 2 4 1 0 4 1 1 0 0 0 20 20 20 21 24 5 5 6 6 6 7 7 8 7 8 7 8 7 8 7 8 7 8 7 8 8 7 8 7	0 3 1 1 0 0 0 0 0 0 0 0 0 0 5 5 4.2%	1 2 4 0 2 1 0 0 0 0 0 11 C Ro	19 35 34 22 27 19 5 31 2 0+ 6 200 leadball abcords 5

ъy	racuse 67 • 14-5, 2-4	AC													
			Total	3-Ptr			oouni								
	Player			FG-FGA					PF	TP			Blk		
32	Miranda Drummond	f	6-12	2-6	3-3	5	4	9	4	17	0	2	0	0	1
45	Digna Strautmane	f	1-11	0-7	1-2	1	2	3	3	3	1	0	1	0	1
22	Amaya Finklea-Guity	c	5-6	0-0	1-3	1	2	3	1	11	0	- 1	3	0	
34	Tiana Mangakahia	9	5-12	2-7	5-6	1	8	9	3	17	14	10	0	1	1
11	Gabrielle Cooper	g	4-11	3-8	0-0	1	3	4	4	11	0	4	0	2	:
01	Raven Fox		2-4	1-2	0-0	1	1	2	1	5	1	0	0	3	
32	Chelayne Bailey		1-1	1-1	0-0	0	1	1	1	3	0	0	0	0	
23	Isis Young		0-4	0-3	0-0	0	1	1	2	0	1	3	0	0	
44	Jasmine Nwajei		0-1	0-1	0-0	0	3	3	0	0	0	- 1	0	0	
	Team Totals		24-62	9-35	10-14	13	26	39	19	67	17		4	6	21
	3FG %: 4-11 36.4% :	1-12	5.3%	4-10	40.0%		0-2		.0%		9-3		5.7%		wbo
			66.7%	0-0	0.0%		8-10	- 50	.0%		10-	14 :	71.4%		
Mi	ami 72 • 13-6, 3-3 AC				0.0%	Dal			.0%		10-	14 :	71.4%		
	ami 72 • 13-6, 3-3 AC		Total	3-Ptr			oouni	ds .		тр				СН	
	ami 72 • 13-6, 3-3 AC	c	Total FG-FGA	3-Ptr FG-FGA	FT-FTA	Off	oouni Def	ds Tot	PF	TP	А	то	Blk		
21	Player Emese Hof	c	Total FG-FGA 3-7	3-Ptr FG-FGA 0-0	FT-FTA	Off 2	Def 2	ds Tot	PF 5	6	A 3	TO 0	Blk 1	1	l N
21	ami 72 • 13-6, 3-3 AC  Player  Emese Hof  Erykah Davenport	r r	Total FG-FGA 3-7 10-14	3-Ptr FG-FGA 0-0 0-0	FT-FTA 0-0 1-3	Off 2 5	Def 2	is Tot 4 13	PF 5 4	6 21	A 3 2	TO 0 4	Blk 1 0	1	N.
21 30	ami 72 • 13-6, 3-3 AC  Player  Emese Hof  Erykah Davenport  Endia Banks	r r	Total FG-FGA 3-7 10-14 2-6	3-Ptr FG-FGA 0-0 0-0 0-1	FT-FTA 0-0 1-3 1-2	Off 2 5	Def 2 8	Tot 4 13	PF 5 4 1	6 21 5	A 3 2 3	TO 0 4 1	Blk 1 0 0	1 2	
21 30 33	ami 72 • 13-6, 3-3 AC  Player  Emese Hof  Erykah Davenport  Endia Banks  Shaneese Bailey	f f q	Total FG-FGA 3-7 10-14 2-6 1-5	3-Ptr FG-FGA 0-0 0-0 0-1 0-0	FT-FTA 0-0 1-3 1-2 3-4	Off 2 5 1	Def 2 8 3	ds Tot 4 13 4 5	PF 5 4 1 0	6 21 5 5	A 3 2 3 0	TO 0 4 1 1 1	Blk 1 0 0	1 2 1	
21 30 33 34	ami 72 • 13-6, 3-3 AC  Player  Emese Hof  Erykah Davenport  Endla Banks  Shaneese Balley  Mykea Gray	r r	Total FG-FGA 3-7 10-14 2-6 1-5 2-12	3-Ptr FG-FGA 0-0 0-0 0-1	FT-FTA 0-0 1-3 1-2	Off 2 5	Def 2 8	13 4 13 4 5	PF 5 4 1	6 21 5 5	A 3 2 3 0 2	TO 0 4 1	Blk 1 0 0	1 2 1 0	
21 30 33	ami 72 • 13-6, 3-3 AC  Player  Emese Hof  Erykah Davenport  Endia Banks  Shaneese Bailey	f f q	Total FG-FGA 3-7 10-14 2-6 1-5	3-Ptr FG-FGA 0-0 0-0 0-1 0-0 1-6	0-0 1-3 1-2 3-4 4-4	Off 2 5 1 1	2 8 3 4	ds Tot 4 13 4 5 2	PF 5 4 1 0 0	6 21 5 5	A 3 2 3 0	TO 0 4 1 1 4	Blk 1 0 0 1 1 0	1 2 1	
21 30 33 34 35	ami 72 • 13-6, 3-3 AC  Player  Emese Hof  Erykah Davenport  Endla Banks  Shaneese Bailey  Mykea Gray  Keyanna Harris  Sarah Mortensen	f f q	Total FG-FGA 3-7 10-14 2-6 1-5 2-12 7-14	3-Ptr FG-FGA 0-0 0-0 0-1 0-0 1-6 1-4	FT-FTA 0-0 1-3 1-2 3-4 4-4 1-1	Off 2 5 1 1 1 2	2 8 3 4 1	13 4 13 4 5	PF 5 4 1 0 0 4	6 21 5 5 9 16	A 3 2 3 0 2 3	TO 0 4 1 1 4 0	Blk 1 0 0 1 0 0 0 0 0 0 0 0 0 0 0 0 0 0 0	1 2 1 0 3	b
21 30 33 34 35 30 12	ami 72 • 13-6, 3-3 AC  Player  Emese Hof  Erykah Davenport  Endia Banks  Shaneese Bailey  Mykea Gray  Keyanna Harris	f f q	Total FG-FGA 3-7 10-14 2-6 1-5 2-12 7-14 3-6	3-Ptr FG-FGA 0-0 0-0 0-1 0-0 1-6 1-4 1-2	0-0 1-3 1-2 3-4 4-4 1-1 0-0	Off 2 5 1 1 2 2	Def 2 8 3 4 1 3	13 4 13 4 5 2 5	PF 5 4 1 0 0 4 0	6 21 5 5 9 16 7	A 3 2 3 0 2 3 0	TO 0 4 1 1 4 0 0 0	Blk 1 0 0 1 0 0	1 2 1 0 3	P.
21 30 33 34 35 30 12	ami 72 • 13-6, 3-3 AC  Player  Emese Hof  Erykah Davenport  Endia Banks  Shaneese Balley  Mykea Gray  Keyanna Harris  Sarah Mortensen  Taylor Mason	f f q	Total FG-FGA 3-7 10-14 2-6 1-5 2-12 7-14 3-6 0-1	3-Ptr FG-FGA 0-0 0-0 0-1 0-0 1-6 1-4 1-2 0-1	FT-FTA 0-0 1-3 1-2 3-4 4-4 1-1 0-0 0-0	Off 2 5 1 1 1 2 1	Def 2 8 3 4 1 3 0	ds Tot 4 13 4 5 2 5	PF 5 4 1 0 0 4 0 0 0	6 21 5 5 9 16 7	A 3 2 3 0 2 3 0 1	TO 0 4 1 1 4 0 0 1 1	Blk 0 0 1 0 0 0 0 0 0	1 2 1 0 3 0	P.
21 30 33 34 35 30 12 13	ami 72 • 13-6, 3-3 AC  Player  Emese Hof  Erykah Davenport  Endia Banks  Shaneese Balley  Mykea Gray  Keyanna Harris  Sarah Mortensen  Taylor Mason  Neydja Petithomme	f f q	Total FG-FGA 3-7 10-14 2-6 1-5 2-12 7-14 3-6 0-1 0-2	3-Ptr FG-FGA 0-0 0-0 0-1 0-0 1-6 1-4 1-2 0-1	0-0 1-3 1-2 3-4 4-4 1-1 0-0 0-0	Off 2 5 1 1 1 2 1 1 0	2 8 3 4 1 3 0 0	ds Tot 4 13 4 5 2 5 1 1 4	PF 5 4 1 0 0 4 0 0 0 0	6 21 5 5 9 16 7 0	A 3 2 3 0 2 3 0 1 3	TO 0 4 1 1 4 0 0 1 2	Blk 0 0 1 0 0 0 0 0 0 0	1 2 1 0 3 0 0	b
21 30 33 34 35 30 12 13	ami 72 • 13-6, 3-3 AC  Player  Emese Hof  Erykah Davenport  Endla Banks  Shaneese Balley  Mykea Gray  Keyanna Harris  Sarah Mortensen  Taylor Mason  Nevdja Petithomme  Kelsey Marshall	f f q	Total FG-FGA 3-7 10-14 2-6 1-5 2-12 7-14 3-6 0-1 0-2	3-Ptr FG-FGA 0-0 0-0 0-1 0-0 1-6 1-4 1-2 0-1	0-0 1-3 1-2 3-4 4-4 1-1 0-0 0-0	Off 2 5 1 1 2 1 1 0 1	Def 2 8 3 4 1 3 0 0 4 0 3	13 4 13 4 5 2 5 1 1 4	PF 5 4 1 0 0 4 0 0 0 0	6 21 5 5 9 16 7 0	A 3 2 3 0 2 3 0 1 3 0	TO 0 4 1 1 4 0 0 1 2 3	Blk 0 0 1 0 0 0 0 0 0 0	1 2 1 0 3 0 0	

	/21/18 1:05 pm at Co	_													
Mi	ami 65 • 14-6, 4-3 AC	С	Total	3-Ptr			noun								
				FG-FGA	l				PF	1					
**	Player	_								TP		TO		Stl	
00	Keyanna Harris	f	3-9	1-2	0-0	3	5	9	0	. 7	3	2	0	2	26
30	Erykah Davenport	c	4-11	0-0	2-6			10		10	1		0	0	20
03	Endia Banks	q	2-5	1-1	1-2	0	5	5	0	12	2	1	1	1	21
04	Shaneese Bailey	9	4-8	0-1	4-4	1	4					1	1		23
05	Mykea Gray	q	2-7	1-3	2-2	0	1 2	1	0	. 7	0	2	0	3	24
12	Sarah Mortensen		1-2	3-5 0-0	0-0	1 0	0	0	0	11	0	0	1	0	21 15
13	Taylor Mason		0-3	0-0	0-2	0	0	0	2	2	3	1	0	0	17
15	Neydja Petithomme		3-7	1-3	0-0	1	0	1	2	7	2	0	0	0	16
20	Kelsey Marshall		1-2	0-0	1-2	0	2	2	2	3	1	1	1	2	15
51	Serena-Lynn Geldof		1-2	0-0	1-2	3	1	4	2	- 3	1	1	1	- 2	1/
	Team Totals	_	34.61	7.16	10.10			40	13	CF.	15		4	10	200
	TOLAIS		24-61	7-16	10-18	14	26	40	12	65	15	12	4	10	200
lst	- PG %: 8-19 42.1% 2nd: 1 3PG %: 3-6 50.0%	7-15	46.7%	3rd: 5-13	38.5%	4th:	4-14	28	1.6%	Garry	: 24-6	11 1	9.3%		Deadbal
	ston College 43 • 6-13		-5 ACC Total	3-8 3-Ptr	37.5%		3-6 souni	ds .	1.0% 1.0%	тоІ	7-1	6 4	3.8%	9	3
	ston College 43 • 6-13	3, 1	-5 ACC Total FG-FGA	3-Ptr FG-FGA	37.5%	Off	3-6 ouni Def	ds Tot	PF	TP	7-1 10-1	TO	3.8% 5.6% Blk	Stl	3 Min
02	ston College 43 • 6-13  Player Georgia Pineau	3, 1	-5 ACC Total FG-FGA 6-9	3-Ptr FG-FGA 0-0	37.5% FT-FTA 4-5	Off 1	3-6 souni Def	ds Tot	PF 2	16	7-1 10-1	5 4 15 5	8.6% Blk	Sti	3 Min 29
02 11	ston College 43 • 6-13 Player Georgia Pineau Emma Guy	3, 1	-5 ACC Total FG-FGA 6-9 2-8	3-9tr FG-FGA 0-0 0-0	37.5% FT-FTA 4-5 0-0	Off 1 3	ouni Def 7	ds Tot 8	PF 2 3	16 4	7-1 10-1 A 1	TO 2 2	Blk 1 3	Sti 1	Min 29 28
02 11 03	Player Georgia Pineau Emma Guy Andie Anastos	1 f	Total FG-FGA 6-9 2-8 0-2	3-8 3-Ptr FG-FGA 0-0 0-0 0-1	57.5% FT-FTA 4-5 0-0 0-0	Off 1 3 0	Def 7	ds Tot 8 8	PF 2 3 1	16 4 0	7-1 10-1 A 1 1 4	TO 2 2 3	Blk 1 3 0	Sti 1 0 0	Min 29 28 31
02 11	ston College 43 • 6-13 Player Georgia Pineau Emma Guy	f f g	-5 ACC Total FG-FGA 6-9 2-8	3-9tr FG-FGA 0-0 0-0	37.5% FT-FTA 4-5 0-0	Off 1 3	ouni Def 7	ds Tot 8	PF 2 3	16 4	7-1 10-1 A 1	TO 2 2	Blk 1 3	Sti 1	Min 29 28
02 11 03 04 23	Player Georgia Pineau Emma Guy Andie Anastos Taylor Ortlepp	1 f	-5 ACC Total FG-FGA 6-9 2-8 0-2 2-10	3-Ptr FG-FGA 0-0 0-0 0-1 0-6 2-8	57.5% FT-FTA 4-5 0-0 0-0 0-0	Off 1 3 0 0	3-6 sound 7 5 3 2	ds Tot 8 8 3 2	PF 2 3 1 3	16 4 0 4 11	A 1 1 4 1 1	TO 2 2 3 5	Blk 1 3 0	Stl 1 0 0 0 0	Min 29 28 31 26 34
02 11 03 04	Player Georgia Pineau Emma Guy Andie Anastos Taylor Ortlepp Milan Bolden-Morris	f f g	FG-FGA 6-9 2-8 0-2 2-10 4-12	3-Ptr FG-FGA 0-0 0-0 0-1 0-6	FT-FTA 4-5 0-0 0-0 0-0 1-2	Off 1 3 0 0	3-6 sound Def 7 5 3	ds Tot 8 8 8	PF 2 3 1 3 1	16 4 0 4	A 1 1 4	TO 2 2 3 5 2	Blk 1 3 0 0	Sti 1 0 0 0 2	Min 29 28 31 26
02 11 03 04 23	ston College 43 • 6-1:  Player Georgia Pineau Emma Guy Andie Anastos Taylor Ortiepp Milan Bolden-Morris Rachel Gartner Martina Mosetti	f f g	FG-FGA 6-9 2-8 0-2 2-10 4-12 0-0	3-Ptr FG-FGA 0-0 0-0 0-1 0-6 2-8 0-0	FT-FTA 4-5 0-0 0-0 0-0 1-2 0-0	Off 1 3 0 0 1	3-6 Def 7 5 3 2 3	ds Tot 8 8 8 3 2 4	PF 2 3 1 3 1 0	16 4 0 4 11 0 3	A 1 1 4 1 1 0	TO 2 2 3 5 2 1	Blk 1 3 0 0 0	Stl 1 0 0 0 2 0 0	Min 29 28 31 26 34 3
02 11 03 04 23 05 21	ston College 43 • 6-1:  Player Georgia Pineau Emma Guy Andie Anastos Taylor Ortlepp Milan Bolden-Morris Rachel Gartner Martina Mosetti Sydney Lowery	f f g	Total FG-FGA 6-9 2-8 0-2 2-10 4-12 0-0 1-4	3-8 3-Ptr FG-FGA 0-0 0-0 0-1 0-6 2-8 0-0 1-2	FT-FTA 4-5 0-0 0-0 1-2 0-0 0-0	Off 1 3 0 0 1 0	3-6 Def 7 5 3 2 3 1	ds Tot 8 8 3 2 4 1	PF 2 3 1 3 1 0 0	16 4 0 4 11	A 1 1 4 1 0 0	TO 2 2 3 5 2 1 1	Blk 1 3 0 0 0	Sti 0 0 0 2 0 0 0	Min 29 28 31 26 34 3 17
02 11 03 04 23 05 21 31	ston College 43 • 6-1:  Player Georgia Pineau Emma Guy Andie Anastos Taylor Ortiepp Milan Bolden-Morris Rachel Gartner Martina Mosetti	f f g	Total FG-FGA 6-9 2-8 0-2 2-10 4-12 0-0 1-4 2-5	3-Ptr FG-FGA 0-0 0-0 0-1 0-6 2-8 0-0 1-2 1-1	57.5% 4-5 0-0 0-0 0-0 1-2 0-0 0-0 0-0	Off 1 3 0 0 1 0 0 2	7 5 3 2 3 1 1	ds Tot 8 8 8 3 2 4 1 1 6	PF 2 3 1 3 1 0 0 4	16 4 0 4 11 0 3 5	A 1 1 1 1 0 0 0 0	TO 2 2 3 5 2 1 1 2	Blk 1 3 0 0 0 0 0 0 0	Sti 1 0 0 0 2 0 0 1	Min 29 28 31 26 34 3 17 28
02 11 03 04 23 05 21 31	ston College 43 • 6-1:  Player Georgia Pineau Emma Guy Andie Anastos Taylor Ortiepp Milan Bolden-Morris Rachel Gartner Martina Mosetti Sydney Lowery Katle Quandt	f f g	Total FG-FGA 6-9 2-8 0-2 2-10 4-12 0-0 1-4 2-5	3-Ptr FG-FGA 0-0 0-0 0-1 0-6 2-8 0-0 1-2 1-1	57.5% 4-5 0-0 0-0 0-0 1-2 0-0 0-0 0-0	Off 1 3 0 0 1 0 0 2	3-6 Def 7 5 3 2 3 1 1 4 0	ds Tot 8 8 8 3 2 4 1 1 6 0	PF 2 3 1 3 1 0 0 4	16 4 0 4 11 0 3 5	7-1 10-1 1 1 4 1 1 0 0 0	TO 2 2 3 5 5 2 1 1 2 0 0	Blk 1 3 0 0 0 0 0 0 0	Sti 1 0 0 0 2 0 0 1	Min 29 28 31 26 34 3 17 28 4
02 11 03 04 23 05 21 31 42	ston College 43 • 6-1:  Player Georgia Pineau Emma Guy Andie Anastos Taylor Ortlepp Milan Bolden-Morris Rachel Gartner Martina Mosetti Sydney Lowery Katle Quandt Team Totals	f f g g g	FG-FGA 6-9 2-8 0-2 2-10 4-12 0-0 1-4 2-5 0-1	3-Ptr FG-FGA 0-0 0-0 0-1 0-6 2-8 0-0 1-2 1-1 0-0	57.5% FT-FTA 4-5 0-0 0-0 0-0 1-2 0-0 0-0 0-0 0-0	Off 1 3 0 0 1 0 0 2 0 2	5 3 2 3 1 1 4 0 1 27	ds Tot 8 8 3 2 4 1 1 6 0 3 36	PF 2 3 1 3 1 0 0 4 0 0 14	16 4 0 4 11 0 3 5 0	A 1 1 4 1 1 0 0 0 2	TO 2 2 3 5 5 2 1 1 2 0 2 2 0 2 0	Blk 1 3 0 0 0 0 0 0 0 0 0 0 0 0 0 0 0 0 0 0	Sti 1 0 0 0 0 2 0 0 0 1 0 0 4	Min 29 28 31 26 34 3 17 28 4
02 11 03 04 23 05 21 31 42	Player Georgia Pineau Emma Guy Andie Anastos Taylor Ortlepp Milan Bolden-Morris Rachel Gartner Martina Mosettu Martina Mosettu Taeam Totalis Totalis Totalis Totalis Totalis	f f 9 9 9	-5 ACC Total FG-FGA 6-9 2-8 0-2 2-10 4-12 0-0 1-4 2-5 0-1 17-51	3-Ptr FG-FGA 0-0 0-0 0-1 0-6 2-8 0-0 1-2 1-1 0-0	97.5% FT-FTA 4-5 0-0 0-0 1-2 0-0 0-0 0-0 0-0 5-7	Off 1 3 0 0 1 0 0 2 0 2	3-6 sounn Def 7 5 3 2 3 1 1 4 0 1 27	ds Tot 8 8 3 2 4 1 1 6 0 3 36	PF 2 3 1 3 1 0 0 4 0 0 14	16 4 0 4 11 0 3 5 0	A 1 1 4 1 1 0 0 0 2	TO 2 2 3 5 2 1 1 2 2 2 2 2 2 2 2 2 2 2 2 2 2 2 2	Blk 1 3 0 0 0 0 0 0 0 0 0 0 0 0 0 0 0 0 0 0	Sti 1 0 0 0 0 2 0 0 1 0 0 4	Min 29 28 31 26 34 3 17 28 4
02 11 03 04 23 05 21 31 42	Player Georgia Pineau Emma Guy Andie Anastos Taylor Ortlepp Milan Bolden-Morris Rachel Gartner Martina Mosettu Martina Mosettu Taeam Totalis Totalis Totalis Totalis Totalis	f f g g g g 3-12	FG-FGA 6-9 2-8 0-2 2-10 4-12 0-0 1-4 2-5 0-1 17-51 25.0%	3-Ptr FG-FGA 0-0 0-1 0-6 2-8 0-0 1-2 1-1 0-0 4-18	57.5% FT-FTA 4-5 0-0 0-0 1-2 0-0 0-0 0-0 0-0 5-7	Off 1 3 0 0 1 0 0 2 0 2	3-6 sound 7 5 3 2 3 1 1 4 0 1 27 4-13	ds Tot 8 8 3 2 4 1 1 6 0 3 36	PF 2 3 1 3 1 0 0 4 0 0 14 0 0 14	16 4 0 4 11 0 3 5 0	A 1 1 4 1 1 0 0 0 2	TO 2 2 3 5 2 1 1 2 2 2 2 2 2 2 2 2 2 2 2 2 2 2 2	Blk 1 3 0 0 0 0 0 0 0 0 0 0 0 0 0 0 0 0 0 0	Sti 1 0 0 0 0 2 0 0 1 0 0 4	Min 29 28 31 26 34 3 17 28 4
02 11 03 04 23 05 21 31 42	Player Georgia Pineau Emma Guy Andie Anastos Taylor Ortlepp Milan Bolden-Morris Rachel Gartner Martina Mosetti Sydney Lowery Taylor Ortlepp Taylor Ortlepp Milan Bolden-Morris Rachel Gartner Martina Mosetti Taylor Ortlepp Taylor Ort	9 9 3-12 1-6 3-4 Illien,	-5 ACC Total FG-FGA 6-9 2-8 0-2 2-10 4-12 0-0 1-4 2-5 0-1 17-51 25.0% 16.7% 75.0%	3-Ptr FG-FGA 0-0 0-1 0-6 2-8 0-0 1-2 1-1 0-0 4-18 Jird: 5-13 1-3 0-1	97.5% FT-FTA 4-5 0-0 0-0 1-2 0-0 0-0 0-0 0-0 5-7	Off 1 3 0 0 1 0 0 2 0 2	3-6 sounn Def 7 5 3 2 3 1 1 4 0 1 27	ds Tot 8 8 3 2 4 1 1 6 0 3 36	PF 2 3 1 3 1 0 0 4 0 0 14	16 4 0 4 11 0 3 5 0	A 1 1 4 1 1 0 0 0 2	TO 2 2 3 5 2 1 1 2 2 2 2 2 2 2 2 2 2 2 2 2 2 2 2	Blk 1 3 0 0 0 0 0 0 0 0 0 0 0 0 0 0 0 0 0 0	Sti 1 0 0 0 0 2 0 0 1 0 0 4	Min 29 28 31 26 34 3 17 28 4 200 Deadbar
02 11 03 04 23 05 21 31 42 1st	Player Georgia Pineau Georgia Taylor Ortlepp Milan Bolden-Morris Rachel Gartner Martina Mosetti Sydney Lowery Katle Quandt Team Totals  Totals	9 9 3-12 1-6 3-4 Illien,	-5 ACC Total FG-FGA 6-9 2-8 0-2 2-10 4-12 0-0 1-4 2-5 0-1 17-51 25.0% 16.7% 75.0%	3-Ptr FG-FGA 0-0 0-1 0-6 2-8 0-0 1-2 1-1 0-0 4-18 Jird: 5-13 1-3 0-1	97.5% FT-FTA 4-5 0-0 0-0 1-2 0-0 0-0 0-0 0-0 5-7	Off 1 3 0 0 1 0 0 2 0 2	3-6 sounn Def 7 5 3 2 3 1 1 4 0 1 27	ds Tot 8 8 3 2 4 1 1 6 0 3 36	PF 2 3 1 3 1 0 0 4 0 0 14	16 4 0 4 11 0 3 5 0	A 1 1 4 1 1 0 0 0 2	TO 2 2 3 5 2 1 1 2 2 2 2 2 2 2 2 2 2 2 2 2 2 2 2	Blk 1 3 0 0 0 0 0 0 0 0 0 0 0 0 0 0 0 0 0 0	Sti 1 0 0 0 0 2 0 0 1 0 0 4	Min 29 28 31 26 34 3 17 28 4 200 Deadbar
02 11 03 04 23 05 21 31 42 1st	Player Georgia Pineau Emma Guy Andie Anastos Taylor Ortlepp Milan Bolden-Morris Rachel Gartner Martina Mosetti Sydney Lowery Taylor Ortlepp Taylor Ortlepp Milan Bolden-Morris Rachel Gartner Martina Mosetti Taylor Ortlepp Taylor Ort	9 9 3-12 1-6 3-4 Illien,	-5 ACC Total FG-FGA 6-9 2-8 0-2 2-10 4-12 0-0 1-4 2-5 0-1 17-51 25.0% 16.7% 75.0%	3-Ptr FG-FGA 0-0 0-1 0-6 2-8 0-0 1-2 1-1 0-0 4-18 Jird: 5-13 1-3 0-1	97.5% FT-FTA 4-5 0-0 0-0 1-2 0-0 0-0 0-0 0-0 5-7	Off 1 3 0 0 1 0 0 2 0 2	3-6 sounn Def 7 5 3 2 3 1 1 4 0 1 27	ds Tot 8 8 3 2 4 1 1 6 0 3 36	PF 2 3 1 3 1 0 0 4 0 0 14	16 4 0 4 11 0 3 5 0	A 1 1 4 1 1 0 0 0 2	TO 2 2 3 5 2 1 1 2 2 2 2 2 2 2 2 2 2 2 2 2 2 2 2	Blk 1 3 0 0 0 0 0 0 0 0 0 0 0 0 0 0 0 0 0 0	Sti 1 0 0 0 0 2 0 0 1 0 0 4	Min 29 28 31 26 34 3 17 28 4 200 Deadbar
02 11 03 04 23 05 21 31 42 1st Offici Atte	Player Georgia Pineau Georgia Pineau Georgia Pineau Emma Guy Andie Anastos Taylor Ortlepp Milan Boiden-Morris Milan Boiden-Morris Martina Mosetti Sydney Lowery Katle Quandt Team Totals	3, 1 f f g g g g	-5 ACC Total FG-FGA 6-9 2-8 0-2 2-10 4-12 0-0 1-4 2-5 0-1 17-51 25.0% 16.7% 75.0%	3-Ptr FG-FGA 0-0 0-1 0-6 2-8 0-0 1-2 1-1 0-0 4-18 3rd: 5-13 1-3 0-1 sch	97.5% FT-FTA 4-5 0-0 0-0 1-2 0-0 0-0 0-0 0-0 5-7	Off 1 3 0 0 1 0 0 2 0 2	3-6 sound 7 5 3 2 3 1 4 0 1 27 4-13 2-7 2-7 2-2	ds Tot 8 8 3 2 4 1 1 6 0 3 3 3 6	PF 2 3 1 1 3 1 1 0 0 4 0 0 14 1.5%	16 4 0 4 11 0 3 5 0 4 43 Game	A 1 1 4 1 1 0 0 0 2 10	TO 2 2 3 5 5 2 1 1 2 2 0 0 2 2 2 0 51 3 8 7 7	Blk 1 3 0 0 0 0 0 0 0 0 0 0 0 0 0 0 0 0 0 0	Stil 1 0 0 0 0 2 0 0 1 0 0 4 sst	Min 29 28 31 26 34 3 1.7 28 4 200 Deadbal sabound 1,1
02 11 03 04 23 05 21 31 42 1st Offici Atte	Ston College 43 e 6-1: Player Georgia Pineau Emma Guy Andie Anates Andie Anates Taylor Ottepp Taylor Ottepp Taylor Ottepp Taylor Ottepp Sydney Lowery Kathe Quanth Totals	3, 1 f f g g g g	-5 ACC Total FG-FGA 6-9 2-8 0-2 2-10 4-12 0-0 1-4 2-5 0-1 17-51 17-51 35.0% Mark Recollege-No	3-8 3-Ptr FG-FGA 0-0 0-1 0-6 2-8 0-0 1-2 1-1 0-0 4-18 3rd: 5-13 3-1 0-1 sch	37.5% FT-FTA 4-5 0-0 0-0 1-2 0-0 0-0 0-0 0-0 5-7	Off 1 3 0 0 1 0 0 2 0 2	3-6 rounn Def 7 5 3 2 3 1 1 4 0 1 27 4-13 2-7 2-7 2-2	ds Tot 8 8 3 2 4 1 1 6 0 3 3 3 6	PF 2 3 1 1 3 1 1 0 0 4 0 0 14 0 0 15 0 16 16 16 16 16 16 16 16 16 16 16 16 16	16 4 0 4 11 0 3 5 0 4 43 Game	A 1 1 4 1 1 1 0 0 0 2 10	TO 2 2 3 5 2 1 1 2 0 2 2 0 2 7 7 7 7 7 7 7 7 7 7 7 7 7 7	Blk 1 3 0 0 0 0 0 0 0 0 0 0 0 0 0 0 0 0 0 0	Sti 1 0 0 0 2 0 0 1 1 0 0 4 1 1 1 1 1 1 1 1 1 1 1 1 1	Min 29 28 31 26 34 3 17 28 4 200 Deadhal abbund 1,1
002 111 03 04 23 05 21 31 42 1st Offic Atte	Ston College 43 e 6-1: Plever Georgia Pineau Emma Guy Andie Anastos Taylor Ortlepp Milan Bolden-Horris Rachel Gartner Hadrina Mosetti Hadrina Mosetti Kate Quanti Team Totals Tot	9 9 9 3-12 1-6 3-4 Illien, ton C	-5 ACC Total FG-FGA 6-9 2-8 0-2 2-10 4-12 0-0 1-4 2-5 0-1 17-51 25.0% 16.7% 75.0% Mark Re- college-No	3-8 3-Ptr FG-FGA 0-0 0-1 0-6 2-8 0-0 1-2 1-1 0-0 4-18 3rd: 5-13 3-1 0-1 sch	57.5%  FT-FTA 4-5 0-0 0-0 0-0 1-2 0-0 0-0 0-0 0-0 5-7 33.5% 0.0%	Off 1 3 0 0 1 0 0 2 0 2	3-6 sound 7 5 3 2 3 1 4 0 1 27 4-13 2-7 2-7 2-2	ds Tot 8 8 3 2 4 1 1 6 0 3 3 3 6	PF 2 3 1 1 3 1 1 0 0 4 0 0 14 1.5%	16 4 0 4 11 0 3 5 0 4 43 Game	A 1 1 1 1 1 1 1 0 0 0 2 2 10 5 17-5	TO 2 2 3 5 5 2 1 1 2 2 0 0 2 2 2 0 51 3 8 7 7	Blk 1 3 0 0 0 0 0 0 0 0 0 0 0 0 0 0 0 0 0 0	Stil 1 0 0 0 2 0 0 1 0 0 4 1 1 1 1 1 1 1 1 1 1 1 1 1 1	Min 29 28 31 26 34 3 1.7 28 4 200 Deadbal sabound 1,1

Last FG - SU 4th-00:05, UM 4th-01:04. Largest lead - SU by 7 1st-04:54, UM by 16 2nd-03:11. SU led for 05:24. UM led for 31:05. Game was tied for 02:31.

	/25/18 11:02 a.m. a 1/4 Louisville 84 • 2:				co.ai G	JUIC	٥, ٢١	٠.						
	.,	, .	Total	3-Ptr		Ret	ound	ls .						
••	Player		FG-FGA	FG-FGA	FT-FTA	Off	Def T	ot PF	TP	Α	TO	Blk	Stl	Mi
02	Myisha Hines-Allen		11-13	1-1	3-4	2	9 :	11 4	26	1	2	1	1	3
03	Sam Fuehring		6-7	1-1	4-6	2	2	4 4	17	2	1	1	0	2
11	Arica Carter		1-4	0-1	4-4	2	2	4 3	6	7	4	0	0	3
23	Jazmine Jones		3-7	0-0	4-6	0	2	2 5		0	3	0	1	2
25	Asia Durr		1-7	0-3	5-7	0	1	1 3		1	3	0	2	3
01	Dana Evans		3-5	2-2	1-2	0	2	2 5	9	1	1	0	1	2
10	Sydney Zambrotta		1-2	1-2	2-2	2	0	2 1	5	1	0	0	0	
21	Kylee Shook		0-3	0-2	0-0	0	2	2 1	0	1	0	0	0	
24	Jessica Laemmle		0-0	0-0	0-0	0	0	0 1	0	0	1	0	0	
33	Bionca Dunham		1-1	0-0	2-4	1	2	3 3	4	1	1	1	0	1
	Team					3	3	6			2			
	Totals		27-49	5-12	25-35	12	25 :	37 30	84	15	18	3	-5	20
	ami 74 a 14-7 4-4 6	cc						72.7%		25-	35 7	1.4%		ь,
	ami 74 • 14-7, 4-4 A	cc	Total	3-Ptr	l		ound	ls .					اسم	
	Player		FG-FGA	FG-FGA	FT-FTA	Off	Def T	ls Tot PF		А	то	Blk	Sti	м
00	Player Keyanna Harris		FG-FGA 1-3	FG-FGA 1-2	0-0	Off	Def T	ot PF	3	A 1	TO 0	Blk 0	0	Mi
00	Player Keyanna Harris Endia Banks		FG-FGA 1-3 4-6	FG-FGA 1-2 0-1	0-0 1-2	Off 0	Def T	s fot PF 1 5 2 3	3	A 1	TO 0 3	Blk O O	0	Mi 1 2
00 03 04	Player Keyanna Harris Endia Banks Shaneese Bailey		FG-FGA 1-3 4-6 1-6	FG-FGA 1-2 0-1 0-1	0-0 1-2 6-9	0 0 0	Def T 1 2 0	ot PF 1 5 2 3 1 3	3 9 8	A 1 0	TO 0 3 0	Blk 0 0	0	Mi 1 2 2 2
00 03 04 05	Player Keyanna Harris Endia Banks Shaneese Bailey Mykea Gray	:	1-3 4-6 1-6 4-16	1-2 0-1 0-1 1-6	0-0 1-2 6-9 4-5	Off 0 0 1	Def T 1 2 0 0	ot PF 1 5 2 3 1 3 0 4	3 9 8 13	A 1 0 1 4	TO 0 3 0 3 3	0 0 0 0	0 0	Mi 1 2 2 3
00 03 04 05 30	Player Keyanna Harris Endia Banks Shaneese Bailey Mykea Gray Erykah Davenport		1-3 4-6 1-6 4-16 4-16 4-7	1-2 0-1 0-1 1-6 0-0	0-0 1-2 6-9 4-5 2-5	Off 0 0 1 0 6	Def T 1 2 0 0 3	1 5 2 3 1 3 0 4 9 4	3 9 8 13 10	A 1 0 1 4	TO 0 3 0 3 2	0 0 0 0	0 0 0	Mi 2 2 3 3 3
00 03 04 05 30	Player Keyanna Harris Endia Banks Shaneese Bailey Mykea Gray Erykah Davenport Sarah Mortensen	:	1-3 4-6 1-6 4-16 4-7 0-2	1-2 0-1 0-1 1-6 0-0 0-1	0-0 1-2 6-9 4-5 2-5 0-0	Off 0 0 1 0 6	Def T 1 2 0 0 3 3	1 5 2 3 1 3 0 4 9 4 3 2	3 9 8 13 10	A 1 0 1 4 0	TO 0 3 0 3 2 1	0 0 0 0 0	0 0 0 0 6	1 2 2 3 3
00 03 04 05 30 12	Player Keyanna Harris Endia Banks Shaneese Bailey Mykea Gray Erykah Davenport Sarah Mortensen Taylor Mason	:	FG-FGA 1-3 4-6 1-6 4-16 4-7 0-2 0-1	FG-FGA 1-2 0-1 0-1 1-6 0-0 0-1 0-0	0-0 1-2 6-9 4-5 2-5 0-0 0-0	0 0 1 0 6 0	Def T 1 2 0 0 3 3	s fot PF 1 5 2 3 1 3 0 4 9 4 3 2 0 1	3 9 8 13 10 0	A 1 0 1 4 0 0	TO 0 3 0 3 2 1 0	Blk 0 0 0 0 0	0 0 0 6 0	Mi 2 2 3 3 1
00 03 04 05 30 12 13	Player Keyanna Harris Endia Banks Shaneese Bailey Mykea Gray Erykah Davenport Sarah Mortensen Taylor Mason Neydja Petithomme	:	FG-FGA 1-3 4-6 1-6 4-16 4-7 0-2 0-1 0-1	FG-FGA 1-2 0-1 0-1 1-6 0-0 0-1 0-0	0-0 1-2 6-9 4-5 2-5 0-0 0-0	0 0 1 0 6 0 0	Def T 1 2 0 0 3 3 0	s of PF 1 5 2 3 1 3 0 4 9 4 3 2 0 1 0 0 0	3 9 8 13 10 0	A 1 0 1 4 0 0 0 0	TO 0 3 0 3 2 1 0	0 0 0 0 0 0	0 0 0 6 0 0	6,1 Mi 1 2 2 3 3 1 1 1
00 03 04 05 30 12 13 15 20	Player Keyanna Harris Endia Banks Shaneese Bailey Mykea Gray Erykah Davenport Sarah Mortensen Taylor Mason Neydja Petithomme Kelsey Marshall	:	FG-FGA 1-3 4-6 1-6 4-16 4-7 0-2 0-1 0-1 3-9	FG-FGA 1-2 0-1 0-1 1-6 0-0 0-1 0-0 0-1 3-7	0-0 1-2 6-9 4-5 2-5 0-0 0-0 0-0 2-2	0 0 1 0 6 0 0	Def T 1 2 0 0 3 3 3 0 0	s of PF 1 5 2 3 1 3 0 4 9 4 3 2 0 1 0 0 2 3	3 9 8 13 10 0 0	A 1 0 1 4 0 0 0 0 2	TO 0 3 0 3 2 1 0 1	Blk 0 0 0 0 0 0 0 0 0 0 0 0 0	0 0 0 6 0 0	Mi 2 2 3 3 1 1 1
00 03 04 05 30 12 13 15 20	Player Keyanna Harris Endia Banks Shanese Bailey Mykea Gray Erykah Davenport Sarah Mortensen Taylor Mason Neydja Petithomme Kelsey Marshall Emese Hof	:	FG-FGA 1-3 4-6 1-6 4-16 4-7 0-2 0-1 0-1	FG-FGA 1-2 0-1 0-1 1-6 0-0 0-1 0-0	0-0 1-2 6-9 4-5 2-5 0-0 0-0	Off 0 0 1 0 6 0 0 0	Def T 1 2 0 0 3 3 3 0 0 2 2	1 5 2 3 1 3 0 4 9 4 3 2 0 1 0 0 0 2 3 2 1	3 9 8 13 10 0	A 1 0 1 4 0 0 0 0	TO 0 3 0 3 2 1 0 1 1	0 0 0 0 0 0	0 0 0 6 0 0	Mi 2 2 3 3 1 1 1
00 03 04 05 30 12 13 15 20	Player Keyanna Harris Endia Banks Shaneese Bailey Mykea Gray Erykah Davenport Sarah Mortensen Taylor Mason Neydja Petithomme Kelsey Marshall	:	FG-FGA 1-3 4-6 1-6 4-16 4-7 0-2 0-1 0-1 3-9	FG-FGA 1-2 0-1 0-1 1-6 0-0 0-1 0-0 0-1 3-7	0-0 1-2 6-9 4-5 2-5 0-0 0-0 0-0 2-2	0 0 1 0 6 0 0	Def T  2  0  0  3  3  0  2  1	1 5 2 3 1 3 0 4 9 4 3 2 0 1 0 0 0 2 3 2 1 5	3 9 8 13 10 0 0 0 11 20	A 1 0 1 4 0 0 0 0 2	TO 0 3 0 3 2 1 0 1	Blk 0 0 0 0 0 0 0 0 0 0 0 0 0	0 0 0 6 0 0	Mi 1 2 2 3 3 3 1 1 1 1 1 2 2
9 8 000 03 04 05 30 12 13 15 20 21	Player Keyanna Harris Endia Banks Shaneese Bailey Mykea Gray Erykah Davenport Sarah Mortensen Taylor Mason Neydja Petithomme Kelsey Marshall Emese Hof Team Totals Totals 16-15 48-05% 2066 2015 48-15 48-05% 2066 calst: List Govzalez, Angela calst: List Govzalez, Angela	6-15 2-8 0-0 Lewis,	FG-FGA 1-3 4-6 1-6 4-16 4-7 0-2 0-1 0-1 3-9 7-9 24-60 40.0% 25.0% 0.0%	FG-FGA 1-2 0-1 0-1 1-6 0-0 0-1 0-0 0-1 3-7 0-0 5-19  Jrd: 5-16 1-2 10-1- eratore	0-0 1-2 6-9 4-5 2-5 0-0 0-0 2-2 6-6 21-29	Off 0 0 1 0 6 0 0 0 0 0 4	Def T  2  0  0  3  3  0  2  1	1 5 2 3 1 3 0 4 9 4 3 2 0 1 0 0 0 2 3 2 1	3 9 8 13 10 0 0 0 11 20	A 1 0 1 4 0 0 0 0 2 0	TO 0 3 0 3 2 1 0 0 1 1 1 1 1 1 1 1 1 1 1 1 1 1 1 1	Blk 0 0 0 0 0 0 0 0 0 0 0 0 0 0	0 0 0 0 6 0 0 1 0 2	Mi 1 2 2 3 3 3 1 1 1 1 2 2 2 3 2 2 3 2 2 2 2
9 8 000 03 04 05 30 12 13 15 20 21	Player Keyanna Harris Endia Banks Shaneese Bailey Mykea Gray Erykah Davenport Sarah Mortensen Taylor Mason Nevdja Petithomme Kelsey Marshall Emese Hof Team Totals 17 68: 615 40:506, 206: 17 68: 20:508, 206: 18 346 88: 12 5	6-15 2-8 0-0 Lewis,	FG-FGA 1-3 4-6 1-6 4-16 4-7 0-2 0-1 0-1 3-9 7-9 24-60 40.0% 25.0% 0.0%	FG-FGA 1-2 0-1 0-1 1-6 0-0 0-1 0-0 0-1 3-7 0-0 5-19  Jrd: 5-16 1-2 10-1- eratore	0-0 1-2 6-9 4-5 2-5 0-0 0-0 2-2 6-6 21-29	Off 0 0 1 0 6 0 0 0 0 0 4	Def T  1  2  0  0  3  3  0  0  2  1  14  7-20  1-4	s fot PF 1 5 2 3 1 3 0 4 9 4 3 2 0 1 0 0 2 3 2 1 5 5 26 35.0%	3 9 8 13 10 0 0 0 11 20	A 1 0 1 4 0 0 0 2 0 1	TO 0 3 0 3 2 1 0 0 1 1 1 1 1 1 1 1 1 1 1 1 1 1 1 1	Blk 0 0 0 0 0 0 0 0 0 0 0 0 0 0 0 0 0 0 0	0 0 0 0 6 0 0 1 0 2	Mi 1 2 2 3 3 3 1 1 1 1 2 2 2 3 3 2 2 2 3 2 2 2 2
00 03 04 06 30 12 13 15 20 21	Player Keyanna Harris Keyanna Harris Endid Banks Shaneese Balley Mykea Gray Erykah Davenport Erykah Davenport Taylor Mason Neydja Petthomme Neydja Petthomme Sarah Mortenen Taylor Mason Totals 10 200, 10 200	: 6-15 2-0 0-0 Lewis,-None.	FG-FGA 1-3 4-6 1-6 4-16 4-7 0-2 0-1 0-1 3-9 7-9 24-60 40.0% Frank St Miami-No	FG-FGA 1-2 0-1 0-1 1-6 0-0 0-1 0-0 0-1 3-7 0-0 5-19 Jrd: 5-16 1-2 10-1 eratore	0-0 1-2 6-9 4-5 2-5 0-0 0-0 2-2 6-6 21-29	Off 0 0 1 0 6 0 0 0 0 0 4	Def T 1 2 0 0 0 3 3 3 0 0 2 2 2 1 14 1-4 8-9	S   S   S   S   S   S   S   S   S   S	3 9 8 13 10 0 0 11 20 74	A 1 0 1 4 0 0 0 0 2 0 1 1 9 9 0: 24-5-5-21-	TO 0 3 0 3 2 1 0 0 1 1 1 1 1 1 2 29 7	Blk 0 0 0 0 0 0 0 0 0 0 0 0 0 0 0 0 0 0 0	0 0 0 0 6 0 0 1 0 2	Mi 1 2 3 3 1 1 1 1 2 20 20 20 20 7
00 03 04 06 30 12 13 15 20 21	Player Keyanna Harris Keyanna Harris Endia Banks Shaneese Balley Mykea Gräy Erykah Devenport Erykah Devenport Taylor Mason Neydja Petthonme Taylor Mason Neydja Petthonme Totals	: 6-15 2-8 0-0 Lewis,	FG-FGA 1-3 4-6 1-6 4-16 4-7 0-2 0-1 3-9 7-9 24-60 40.0% 25.0% 0.0% Frank St Miami-No	FG-FGA 1-2 0-1 0-1 1-6 0-0 0-1 0-0 0-1 3-7 0-0 5-19 Jrd: 5-16 1-2 10-1 eratore	0-0 1-2 6-9 4-5 2-5 0-0 0-0 0-0 2-2 6-6 21-29	Off 0 0 1 0 6 0 0 0 0 0 4	Def T  1  2  0  0  3  3  0  0  2  1  14  7-20  1-4	S   S   S   S   S   S   S   S   S   S	3 9 8 13 10 0 0 11 20 74	A 1 0 1 4 4 0 0 0 0 2 0 1 1 9 9 9 21 - 21 - 21 - 21 - 21 - 21 -	TO 0 3 0 3 2 1 0 1 1 1 1 1 1 1 2 2 2 7 7	Blk 0 0 0 0 0 0 0 0 0 0 0 0 0 0 0 0 0 0 0	0 0 0 0 6 0 0 1 0 2 2	Mi 1 2 2 3 3 3 1 1 1 1 2 2 2 3 3 2 2 2 3 2 2 2 2

	icial Basketball Box mi vs Virginia Tech	Scor	e Ga	ne Tota	als Fi	nal :	Statist	ics						
	/28/18 2:00 p.m. at	Cass	ell Coli	seum,	Blacksb	oura	, Va.							
l														
Mia	ami 82 • 15-7, 5-4 A	cc		3-Ptr										
	N		Total		IFT-FTA		oounds Def Tot	l pe	TP			Rik	اسم	Min
03	Player Endia Banks	-	1-8	0-2	2-2	1	4 5	1	4	2 2	3	O O	0	22 22
03	Shaneese Bailey		1-8	0-2	4-6	2	1 3	1	6	3	2	0	1	23
05	Mykea Grav		2-10	1-2	0-0	0	0 0	î	5	3	2	0	î	29
21	Emese Hof		2-10	0-0	3-4	0	4 4	4	7	0	0	2	Ô	16
30	Erykah Davenport		6-8	0-0	10-12	3	2 5	4	22	0	3	2	1	29
00	Kevanna Harris		4-5	1-1	4-5	2	8 10	2	13	1	3	0	0	25
12	Sarah Mortensen		3-5	2-3	0-0	1	1 2	1	8	0	1	0	1	18
13	Taylor Mason		1-3	1-1	0-0	2	0 2	0	3	0	0	0	0	7
20	Kelsey Marshall		5-10	2-7	2-2	1	2 3	3	14	1	1	0	2	28
51	Serena-Lynn Geldof		0-1	0-0	0-2	0	0 0	0	0	0	0	0	0	3
_	Team					2	0 2							
	Totals		25-56	7-16	25-33	14	22 36	17	82	10	15	4	6	200
lat	- PG %: 7-17 41.2% 2nd:	7-13	53.8%	3rd: 6-16	50.0%	4th:	3-10 3	10.0%	Gam	: 25-5	6 4	4.6%		redbell
	3FG %: 2-2 100.0% FT %: 4-7 57.1%	4-6 9-13	66.7%	1-4	25.0%		0-4 10-11 9	0.0%		7-1	5 4	3.8%	R	sbounds
					200.040		10-11			2.5-2		2.00		5
Vir	ginia Tech 78 • 14-8	3, 3-6												
			Total	3-Ptr			oounds							
**	Player				FT-FTA		Def Tot		TP		TO I		Stl	Min
01	Taylor Emery		6-12	1-4	1-2	2	6 8	1	14	1	3	1	0	36
10	Kendyl Brooks		1-5	1-5	0-0	0	0 0	3	17	0	0	0	0	23
11	Regan Magarity Rachel Camp		9-15	4-6 1-4	6-7	2	3 5	2	25	2	1	0	0	35
23	Alexis Jean	- :	0-5	0-1	0-0	0	2 2	4	0	2	2	0	1	21
02	Aisha Sheppard	-	2-7	1-5	1-1	0	1 1	2	6	1	1	1	Ů	15
12	Chanette Hicks		4-7	0-0	5-8	2	1 3	5	13	4	2	1	1	29
14	Kaela Kinder		0-0	0-0	0-0	0	1 1	2	13	0	2	0	Ô	4
20	Michelle Berry		0-0	0-0	0-0	1	1 2	2	0	0	0	1	0	3
20	Team		1		1 .	1	0 1	1	ŭ	_	_	î	ŭ	
_	Totals		27-62	8-26	16-22	13	19 32	24	78	11	16	5	3	200
1											-	-		
lst	- PG %: 6-17 35.3% 2nd: 3PG %: 2-10 20.0%	5-12 1-6	41.7%	3rd: 9-18 3-6	50.0%	4th:	2-4 5	16.7%	Garn	E: 27-6 5-2	5 30	3.5%		eadball abounds
			71.4%		75.0%		5-7 7	1.4%		16-2	2 7.	2.7%		6,1
	FT %: 0-0 0.0%	5-7	71.4%	0-0										
	PT %: 0-0 0.0% Sals: Karen Preato, Kathlee	n Lync	h, Dawn I	tarsh										
Tech	rt %: 0-0 0.0% dals: Karen Preato, Kathlee mical fouls: Miami-None. Vi	n Lync	h, Dawn I	tarsh										
Tech	PT %: 0-0 0.0% Sals: Karen Preato, Kathlee	n Lync	h, Dawn I	tarsh										
Tech Atte	rt %: 0-0 0.0% dals: Karen Preato, Kathlee mical fouls: Miami-None. Vi	n Lync rginia	h, Dawn I Tech-Non	farsh e.	Total			In	0		2nd	Fa		
Tech Atte	rr %: 0-0 0.0% cials: Karen Preato, Kathlee inical fouls: Miami-None. Vi ndance: 2878 re by periods	n Lync rginia 1st	h, Dawn I Tech-Non 2nd 3re 27 19	farsh e.	82		Points	Paint	T)	o ci	nance	Bre	ak	Bench
Tech Atte	rr %: 0-0 0.0% cials: Karen Preato, Kathlee nnical fouls: Miami-None. Vi ndance: 2878 re by periods	n Lync rginia	h, Dawn I Tech-Non	farsh e.			Points UM VT			O CI			ak	Bench 38 19
Sco Mia Viro	rT %: 0-0 0.0% ials: Karen Preato, Kathlee inical fouls: Miami-None. Vi indance: 2878 ire by periods mi jinia Tech	n Lync rginia 1st 20 14	h, Dawn I Tech-Non 2nd 3re 27 19	farsh e.	82		UM	Paint 30 26	T) 1	0 0	17 12	Bre 5	ak	38
Sco Mia Viro Last Laro	rr %: 0-0 0.0% cials: Karen Preato, Kathlee inical fouls: Miami-None. Vi ndance: 2878 re by periods	1st 20 14	2nd 3re 27 19 16 27	4th 16 21	82		UM	Paint 30 26 S	T) 1 1 core t	O CI	iance 17 12 time	Bre 5 3	ak	38

	/04/18 2:00 p.m. at	Carr	c.iiuci	Alena,	Citape									
Mi	ami 92 • 16-7, 6-4 A	cc												
			Total	3-Ptr		Reb	ound	s .						
	Player		FG-FGA	FG-FGA	FT-FTA	l off i	Def T	ot PF	TP	lΑ	TO	Blk	Stil	Min
21	Emese Hof	f	3-6	0-0	1-2	0	5	5 3	7	3	1	1	0	18
30	Erykah Davenport	f	9-16	0-0	2-2	3	8 :	11 4	20	0	0	1	2	26
03	Endia Banks	g	4-7	1-1	0-0	3	5	8 2	9	6	2	0	0	32
04	Shaneese Bailey	g	4-6	0-0	3-4	2	2	4 1	11	1	0	0	1	23
05	Mykea Gray	g	4-12	2-5	4-4	0	1	1 3	14	3	1	0	1	23
00	Keyanna Harris		2-5	0-1	0-0	1	1	2 3	4	3	1	0	1	16
12	Sarah Mortensen		5-9	3-3	0-0	1	3	4 1	13	2	0	0	1	20
13	Taylor Mason		2-5	0-0	0-0	0	1	1 1	4	1	1	0	0	11
20	Kelsey Marshall		4-8	2-4	0-0	0	4	4 0	10	2	2	0	1	25
51	Serena-Lynn Geldof		0-1	0-0	0-0	1	0	1 0	0	0	0	0	0	6
	Team					2	2	4						
	Totals		37-75	8-14	10-12	13	32 4	15 18	92	21	8	2	7	200
lst		9-24	37.5%	3rd: 12-1		4th:	6-13	46.2%	Garr	e: 37-	75 4	9.3%		headba
	3FG %: 1-3 33.3% FT %: 2-2 100.0%	3-5	50.0%	3-4 1-2	75.0% 50.0%		1-2 6-6	50.0%		S-1	12 8	57.1% 13.3%	R	ebound 2.2
	rth Carolina 72 • 14													4,4
NO	rtn Carolina 72 • 14	-9, 4	Total	3-Ptr			nound							
	Player				FT-FTA		ouna Def T		TP	١.	TO	DIII.	SH	Min
30		-	1-6	0-2	0-0	1	7	8 2	2	1	0	4	0	25
44	Jaelynn Murray Janelle Bailey	f c	5-10	0-2	4-5	1	5	6 4	14	1	3	3	1	32
01	Taylor Koenen		4-13	0-5	0-2	1	5	6 1	8	5	1	3	1	32
	Jamie Cherry	q	7-11	2-7	6-6	1	0	1 1	12	5	4	0	ů	36
10	Paris Kea	9	11-16	5-5	4-5	1	2	3 3	31	1	2	1	2	39
04	Jocelyn Jones	9	1-10	0-0	0-0	0	1	1 0	2	0	2	0	0	2
11	Emily Sullivan		0-0	0-0	0-0	0	0	0 0	0	0	0	0	0	2
14	Liz Roberts		0-0	0-0	0-0	0	0	0 0	0	0	0	0	0	1
15	Olivia Smith		0-1	0-1	0-0	0	1	1 0	0	1	0	0	0	11
20	Leah Church		1-6	1-5	0-0	0	3	3 2	3	Ô	0	0	n	15
34	Naomi Van Nes		0-0	0-0	0-0	0	1	1 0	0	0	0	0	0	- 5
	Team		0.0			1	0	1		Ŭ	_	_	ŭ	
_	Totals		25-64	8-25	14-18	6		31 13	72	14	12	11	4	200
	. EG %: 7-16 41 8% 2nd		35.7%		70.4%			47.1%				10 116		warfia
		2.6	35.7%	3rd: 5-17	25.0%	4th:	8-17 4-9	44,4%	Garr	e: 25- 9-2	25 3	12.0%		ahrun.
lst	3FG %: 1-6 16.7%						0-2	0.0%		14-	18 7	77.8%		3
lst	3FG %: 1-6 16.7% FT %: 4-5 80.0%	5-5	100.0%	5-6										
omi	FT %: 4-5 80.0% Sals: Edward Sidlasky, Dan	5-5 Outlas	100.0% w, Marc M	erritt										
Offic	FT %: 4-5 80.0% dals: Edward Sidlasky, Dan mical fouls: Miami-None. N	5-5 Outlas	100.0% w, Marc M	erritt										
Offic	FT %: 4-5 80.0% Sals: Edward Sidlasky, Dan	5-5 Outlas	100.0% w, Marc M	erritt										
Offic Tech Atte	FT %: 4-5 80.0% dals: Edward Sidlasky, Dan mical fouls: Miami-None. N	5-5 Outlan orth Ci	v, Marc Marolina-No	erritt ine.	Total			In		uff	2nd	Fa		
Offic Tech Atte	FT %: 4-5 80.0% dals: Edward Sidlasky, Dan nnical fouls: Miami-None. N nndance: 3549 wre by periods mi	5-5 Outlan orth Co	w, Marc Marolina-No	erritt ine.	92		Points	Pair	yt T	10 C	hance	e Bre	ak	Bench
Offic Tech Atte	FT %: 4-5 80.0% cials: Edward Sidlasky, Dan nnical fouls: Miami-None. N ndance: 3549 rre by periods	5-5 Outlan orth Ci	v, Marc Marolina-No	erritt ine.			Points UM NC		nt T	10 C			ak	Bench 31 5
Offic Tech Atte Sco Mia Nor	FT %: 4-5 80.0% dals: Edward Sidlasky, Dan nnical fouls: Miami-None. N nndance: 3549 wre by periods mi	Outlan orth Co	w, Marc Marolina-No	erritt ine.	92		UM	Pair 48 26	nt T	/O C	hance 9 7	e Bre 8 1	ak	31

	/08/18 7:02 p.m. at W						,								
#2	3/23 NC State 48 • 19	9-6													
			Total	3-Ptr			ouni								
	Player		FG-FGA	FG-FGA	FT-FTA	Off	Def '	Tot	PF	TP		TO	Blk	Stl	Min
01	Aislinn Konig	*	2-13	1-9	0-0	0	4	4	1	5	2	1	0	1	38
02	Kaila Ealey	×	1-11	1-4	3-4	1	4	5	2	6	2	5	0	1	36
05	Chelsea Nelson		5-9	0-0	1-4	2	3	5	5	11	1	2	0	0	28
11	Kiara Leslie	×	3-13	0-5	5-7	1	4	5	4	11	2	4	2	4	38
32	Akela Maize		0-8	0-0	2-2	1	5	6	2	2	1	1	2	2	27
03	Kai Crutchfield		0-0	0-0	0-0	0	0	0	0	0	0	0	0	0	0+
24	Erika Cassell		5-7	1-3	0-0	8	3	11	1	11	1	1	0	1	25
50	Armani Hawkins		1-3	0-2	0-0	0	0	0	0	2	0	0	0	0	8
	Team					2	4	6							
	Totals		17-64	3-23	11-17	15	27	42	15	48	9	14	4	9	200
lat	- PG %: 6-20 30.0% 2nd: 2	2-13	15.4%	3rd: 5-14	35.7%	4th:	4-17		.5%	Game	: 17-	64 2	5.6%		Deadba
-	3FG %: 1-8 12.5%	0-4 5-6	0.0%	2-6	33.3%	-	0-5		0.0%		3-2	17 6	3.0%	8	ebound
	F1 %: 4-5 80.0%	2-0	03.3%	0-2	0.0%		2-4	- 2	1.0%		11-	1/ 6	M./%		6
Μi	ami 52 • 17-7, 7-4 AC	С													
			Total	3-Ptr		Ret	ouni	ds							
	Player		FG-FGA	FG-FGA	FT-FTA	Off	Def '	Tot	PF	TP	Α	то	Blk	Stl	Min
03	Endia Banks	×	0-3	0-1	0-0	0	1	1	1	0	1	2	1	0	24
04	Shaneese Bailey	*	1-4	0-0	2-2	0	0	0	2	4	0	2	1	0	18
05	Mykea Gray		2-7	0-2	0-0	0	7	7	3	4	2	3	0	- 1	29
21	Emese Hof	×	5-8	0-0	3-6	0	5	5	3	13	1	5	3	0	33
30	Erykah Davenport		0-2	0-0	0-0	1	4	- 5	3	0	0	3	2	0	18
00	Kevanna Harris		7-11	2-3	1-3	1	6	7	1	17	1	0	0	3	31
12	Sarah Mortensen		0-2	0-1	0-0	0	2	2	1	0	0	0	0	0	12
13	Taylor Mason		0-0	0-0	0-0	0	1	1	1	0	0	0	0	0	5
20	Kelsev Marshall		5-9	2-5	2-2	0	2	2	0	14	0	1	0	2	25
51	Serena-Lynn Geldof		0-1	0-0	0-0	0	2	2	3	0	0	0	1	0	5
	Team			-		0	2	2		-		2		_	
	Totals		20-47	4-12	8-13	2	32	34	18	52	5	18	8	6	200
						٠.				. '					
110	- PG %: 6-14 42.9% 2nd: 4 3PG %: 3-5 60.0%	0.5	25.7%	3rd: 5-8 1-2	50.0%	4th:	5-10		0.0%	Garne	20-	47 4	2.6%		Deadba
	PT %: 4-6 66.7%	0-0	0.0%	0-0	0.0%		4-7		7.1%		5-1		1.5%		3
Off)	cials: Maj Forsberg, Billy Smith	h. Er	ika Herrin	nan-Cama	erota										
Ted	hnical fouls: #23/23 NC State-	Non	e. Miami-	TEAM.											
Atte	endance: 786														
		Lst	2nd 3rd		Total				In	01		2nd	Fa	st	
		17	9 12		48		Point ST	25	Paint 14	T/\ 6		hanci 11	Bre		Bench 13
	mi I	19	8 11	14	52		IIM		28	18		4	- 2		31



Official Basketball Box Scor #12/12 Florida State vs Mia		me Tota	als Fi	nal	Sta	tisti	cs						
02/11/18 4:02 p.m. at Wat		nter   C	oral Ga	bles	, FI	a.							
#12/12 Florida State 91 • 3	21-4. 9	-3 ACC											
	Total	3-Ptr		Rel	ooun	ds							
** Player	FG-FGA	FG-FGA	FT-FTA	Off	Def	Tot	PF	TP	Α	то	Blk	Stl	Min
20 Shakavla Thomas 1	9-17	0-0	1-2	0	5	5	2	19	0	2	1	2	24
25 Ama Degbeon c	4-6	0-0	1-2	2	5	7	4	9	1	1	1	1	29
50 Chatrice White c	6-9	1-2	1-3	3	2	5	4	14	1	- 4	1	3	25
04 A3 Alix g	2-5	1-3	0-0	0	1	1	2	5	4	2	0	1	21
32 Imani Wright g	7-14	4-9	3-3	0	3	3	2	21	3	2	0	1	36
11 Iho Lopez	0-0	0-0	0-0	0	2	2	2	0	1	1	0	0	3
12 Nicki Ekhomu	1-3	0-0	3-6	3	4	7	2	5	2	2	0	0	21
13 Nausia Woolfolk	5-8	0-2	8-10	2	7	9	3	18	10	5	1	4	33
31 Savannah Wilkinson	0-0	0-0	0-0	0	1	1	1	0	0	0	0	1	8
Team				1	2	3				1			
Totals	34-62	6-16	17-26	11	32	43	22	91	22	20	4	13	200
Miami 71 • 17-8, 7-5 ACC	Total	3-Ptr		Rel	ooun	ds							
** Player	FG-FGA	FG-FGA	FT-FTA	Off	Def	Tot	PF	TP	Α	TO	Blk	Stl	Min
21 Emese Hof f	0-2	0-0	1-2	0	0	0	3	- 1	0	2	0	0	18
30 Erykah Davenport r	8-13	0-0	5-5	3	9	12	4	21	0	7	2	3	27
03 Endia Banks g	3-4	0-1	0-0	0	2	2	4	6	2	1	0	0	23
04 Shaneese Bailey g	1-3	0-0	2-2	0	2	2	3	4	0	0	0	2	
os Mykea Gray g	2-9	1-5	3-5	0	1	1	3	8	5	3	0	3	30
oo Keyanna Harris	5-12	1-1	2-4	1	4	5	3	13	2	1	0	2	28
12 Sarah Mortensen	0-2	0-2	0-0	0	1	1	0	0	0	1	0	0	17
13 Taylor Mason	2-3	1-1	1-2	0	0	0	0	6	2	2	0	0	13
20 Kelsey Marshall	3-10	2-4	2-4	0	1	1	3	10	2	3	0	0	18
51 Serena-Lynn Geldof	1-1	0-0	0-0	0	0	0	0	2	0	0	0	0	3
Team				3	2	5		_	_		_	_	
Totals	25-59	5-14	16-24	7	22	29	23	71	13	20	2	10	200
1st - FG %: 5-13 38.5% 2nd: 7-14 3FG %: 3-5 60.0% 1-1 FT %: 5-6 83.3% 3-5	50.0% 100.0% 60.0%	3rd: 7-16 1-3 3-5	43.8% 33.3% 60.0%	4th	6-16 0-5 5-8		7.5% 0.0%	Garra	5- 16-	4 :	12.4% 15.7% 16.7%		Deadball sebound: 3.1
Officials: Joseph Vaszily, Jeffrey Smiti Technical fouls: #12/12 Florida State- Attendance: 2527													

Last FG - FSU 4th-00:20, UM 4th-00:41. Largest lead - FSU by 24 2nd-04:51, UM by 1 1st-09:11. FSU led for 38:20. UM led for 00:34. Game was tied for 01:06.

		_											_	_	
	icial Basketball Box Isburgh vs Miami	Scor	e Ga	me Tota	als Fi	nai :	Stat	isti	cs						
02,	15/18 7:02 p.m. at	Wat	sco Cer	iter   C	oral Ga	bles	, Fla	١.							
Die	tsburgh 58 • 10-16.	2-1	1 ACC												
• ••	13541911 50 + 10 10,		Total	3-Ptr		Dat	ounc	de .							
	Player				FT-FTA				PF	TP		то	RIL	снІ	Min
03	Jasmine Whitney	-	5-14	0-1	4-5	0	1	1	3	14	3	3	0	1	34
35	Kauai Bradlev		0-0	0-0	2-2	0	1	1	1	2	1	1	0	1	16
12	Yacine Diop		3-16	0-3	1-2	1	3	4	4	7	7	4	0	ô	31
23	Alavna Gribble		6-8	4-5	1-2	0	1	1	1	17	n	1	0	1	33
32	Kalista Walters		4-4	0-0	0-1	3	2	5	2	8	0	î	2	3	32
11	Danielle Garven		2-4	0-0	2-2	0	4	4	1	6	0	3	0	1	18
10	Cassidy Walsh		0-1	0-0	0-0	0	0	o	0	ő	0	0	0	ô	2
11	Cara Judkins		0-1	0-0	0-0	1	0	1	0	0	0	0	0	0	2
13	Kvia Nelson		0-1	0-0	2-2	0	0	ô	0	2	0	1	0	0	13
20	Pika Rodriguez		0-0	0-0	0-0	0	0	0	0	0	0	0	0	1	2
22	Jaala Henry		1-4	0-0	0-0	1	1	2	1	2	0	0	0	î	17
22	Team		7-4	0-0	0-0	2	3	5		- 4	0	0	0	-	1/
	Totals		21-55	4-10	12-16	8		24	13	58	11	14	2	9	200
			21-33	4-10	12-10	1 0	10	241	13	201	11	1.4	-		
lst	- PG %: 8-17 47.1% 2nd: 3PG %: 3-6 50.0% PT %: 1-3 33.3%	6-11 1-2 2-3	54.5% 50.0% 66.7%	3rd: 4-15 0-1 5-6	26.7% 0.0% 83.3%	4th:	3-12 0-1 4-4		.0% .0%	Garne	4-1 12-	0 4	0.0% 5.0%		Neadball ebounds 2,1
M:	ami 82 • 18-8, 8-5 A	cc													
••••	02 - 10 0, 0 3 A		Total	3-Ptr		Dat	nounc	de .							
	Player				FT-FTA				PF	TP		TO	DIII.	Stil	Min
10	Kevanna Harris	_	5-14	1-4	2-2	3	3	6	2	13	7	1	O O	3	35
13	Endia Banks		2-5	1-2	0-0	1	6	7	1	5	4	2	0	1	27
15	Mykea Grav	- :	6-10	4-6	1-2	0	1	1	4	17	5	3	0	î	27
21	Emese Hof	- :	5-8	0-0	1-2	5	3	8	1	11	2	0	2	ń	22
30	Erykah Davenport		10-12	0-0	0-1	2	2	4	3	20	4	4	1	Ô	25
12	Sarah Mortensen		1-4	0-0	0-0	0	1	1	1	20	0	0	1	0	11
				0-3	0-0	2		5	0		0		0		
13	Taylor Mason		1-5	2-5		0	3	3	2	2	3	2	0	1	18
20	Kelsey Marshall		2-6		0-0										
51	Serena-Lynn Geldof		3-4	0-0	0-0	1	3	4	3	6	1	1	2	0	12
_	Team		00.00			4	2	6					_	_	
	Totals		35-68	8-21	4-7	18	27	45	17	82	26	14	6	7	200
140	- PG %: 10-16 62.5% 2nd:	10-16	62.5%	3rd: 9-21	42.9%	4th:	6-15		10%	Garne	: 35-		1.5%		Neadball shounds
	3FG %: 4-7 57.1% FT %: 3-5 60.0%	0-0	20.0%	1-3 0-0	0.0%		1-2		.0%		8-3	7 5	7.1%	K	1.1
	3FG %: 4-7 57.1% FT %: 3-5 60.0%	0-0	0.0%	0-0	0.0%						4-	7 5		K	
Offic		o-o sch, Li	0.0% inda Miles	0-0	0.0%						4	7 5		K	
Offic Fech Atte	arg Nr. 4-7 57.1% FT Nr. 3-5 60.0% ials: Jules Gallien, Mark Re mical fouls: Pittsburgh-Non ndance: 840	sch, Li e. Mia	o.on. inda Miles mi-None.	0-0	0.0%				.0%		4-	7 5	7.1%		
Offic Tech Atte	and %: 4-7 57.1% FT %: 3-5 60.0% dals: Jules Gallien, Mark Re inical fouls: Pittsburgh-Non indance: 840 re by periods	o-o sch, L e. Mia	0.0% inda Miles mi-None.	0-0	0.0% Total		1-2 Points	50	In Paint	Of T/r	4- 0 c	7 5 2nd hance	7.1% Fa	st ak	1,1 Bench
Offici Tech Atte	ang %: 4-7 57.1% FT %: 3-5 60.0% ials: Jules Gallien, Mark Re inical fouls: Pittsburgh-Non indance: 840 re by periods	sch, Li e. Mia	inda Miles mi-None.	0-0 1 4th	Total 58		Points UP	50	In Paint	T/\	4- 0 C	2nd hance 8	7.1% Fa	st ak	1,1 Bench 10
offic fect litte	ang %: 4-7 57.1% FT %: 3-5 60.0% ials: Jules Gallien, Mark Re inical fouls: Pittsburgh-Non indance: 840 re by periods	o-o sch, L e. Mia	0.0% inda Miles mi-None.	0-0 1 4th	0.0% Total		1-2 Points	50	In Paint	T/	4- 0 C	7 5 2nd hance	7.1% Fa	st ak	1,1 Bench

Mi	ami 77 • 19-8, 9-5 AC	_													
			Total	3-Ptr	IFT-FTA		oun				١.				
**	Player	_								TP			Blk		
21	Emese Hof	f	5-13	0-0	3-4	8	4	12	3	13	2	0	3	1	2
30	Erykah Davenport	f	7-16	0-0	5-8	9	5	14	1	19	2	3	2	3	2
00	Keyanna Harris	q	2-8	1-4	0-0	0	4	4	1	5	4	1	0	2	3
03	Endia Banks	9	2-5	1-2	1-1	0	5	5	1	6	1 2	1 2	0	0	2
05	Mykea Gray Sarah Mortensen	9	3-9	1-5	2-2	0	0	2	4	- 8 - 5	1	0	0	0	1
12									2					0	
13	Taylor Mason		1-2 3-8	0-1 3-6	5-6 3-4	0	1	1	2	7	1	0	0	1	1
20	Kelsey Marshall Serena-Lynn Geldof		1-2	0-0	0-0	0	1	1	1	2	1	1	0	0	1
51	Serena-Lynn Geldor Team		1-2	0-0	0-0	1	8	9	1	- 2	1	1	0	U	1
-	Totals	_	25-64	7-19	20-28	18	31	49	16	77	14	8	5	7	20
-	3FG %: 2-5 40.0% FT %: 4-4 100.0%	5-17 2-9 3-4 AC	35.3% 22.2% 75.0%	2-4 5-6	50.0%	4th:	4-12 1-1 5-14	100	1.3% 1.0% 1.1%	Gam	e: 25- 7- 20-	9	99.1% 96.8% 71.4%		
Vii	37G %: 2-5 40.0% PT %: 4-4 100.0% rginia 62 • 16-11, 9-5	2-9 3-4	22.2% 75.0% C Total	2-4 5-6 3-Ptr	50.0% 83.3%	Ret	1-1 8-14	100 5	1.0%		7- 20-	9 28	15.8% 11.4%	Ř	ebou 4
Vii	37G %: 25 40.0% PT %: 44 100.0% rginia 62 • 16-11, 9-5	2-9 3-4	22.2% 75.0% C Total	2-4 5-6 3-Ptr	50.0%	Ret	B-14	ds Tot	0.0% 7.1% PF	TP	7- 20-	9 28	05.0%	Sti	Mi 3
Vii	37C %: 2-5 40.0% FT %: 4-4 100.0% rginia 62 • 16-11, 9-5 Player Jocelyn Willoughby	2-9 3-4 AC	22.2% 75.0% C Total FG-FGA	3-Ptr FG-FGA	50.0% 83.3% FT-FTA	Ret	1-1 8-14	ds Tot	PF 5	TP 6	7- 20-	TO	8.8% 71.4% Blk	Ř	Mi 3
-	37G %: 25 40.0% PT %: 44 100.0% rginia 62 • 16-11, 9-5	2-9 3-4 AC	22.2% 75.0% C Total FG-FGA 2-8	3-Ptr FG-FGA 2-4	50.0% 83.3% FT-FTA 0-0	Ret Off	noun Def	ds Tot	0.0% 7.1% PF	TP	7- 20-	70 1	Blk	Sti	Mi 3 2
Vii 13 30	3rG %: 2-5 40.0% rT %: 4-1 100.0% rginia 62 • 16-11, 9-5 Player Jocelyn Willoughby Felicia Alyeotan	2-9 3-4 AC	22.2% 75.0% C Total FG-FGA 2-8 4-4	3-Ptr FG-FGA 2-4 0-0	FT-FTA 0-0 1-2	Ret Off 5	boun Def 3	ds Tot 8 8 1	PF 5 0	TP 6 9	A 0 0	TO 1 1 2	Blk 1	Stl 1	Mii 3 2 2 3
70 13 30 01 04	31G %: 2-3 40.0% FT %: 4-4 100.0% rginia 62 • 16-11, 9-5 Player Jocelyn Willoughby Felicia Alyeotan Brianna Tinsley	2-9 3-4 AC	22.2% 75.0% C Total FG-FGA 2-8 4-4 4-6	3-Ptr FG-FGA 2-4 0-0 4-4	FT-FTA 0-0 1-2 1-4	Ret Off 5 1 0 1	1-1 8-14 boun Def 3 7 1 8	ds Tot 8 8 1 9	PF 5 0 2 3 4	TP 6 9 13 18 0	A 0 0	TO 1 1 2 2 2	Blk 1 1 0 1 1 1	Sti 1 1 0 4 0	Mii 3 2 2 3 2 2 3 2
70 13 30 01 04 23	rginia 62 • 16-11, 9-5  Player Jocelyn Willoughby Felicia Aiyeotan Brianna Tinsley Dominique Toussaint	2-9 3-4 AC	22.2% 75.0% C Total FG-FGA 2-8 4-4 4-6 6-15	3-Ptr FG-FGA 2-4 0-0 4-4 2-7	FT-FTA 0-0 1-2 1-4 4-6	Ret Off 5 1 0	1-1 8-14 boun Def 3 7 1 8	ds Tot 8 8 1	PF 5 0 2 3	TP 6 9 13 18	A 0 0 1 7	TO 1 1 2	Blk 1 0 1	Sti 1 1 0 4	ebou 4
Vii 13 30 01 04 23 03	31G %: 2-5 40.0% Tri %: 4-4 100.0% rginia 62 • 16-11, 9-5 Player Jocelyn Willoughby Felicia Alyeotan Brianna Tinsley Dominique Toussaint Aliyah Huland El	2-9 3-4 AC	22.2% 75.0% C Total FG-FGA 2-8 4-4 4-6 6-15 0-11	3-Ptr FG-FGA 2-4 0-0 4-4 2-7 0-5	FT-FTA 0-0 1-2 1-4 4-6 0-0	Ret Off 5 1 0 1 1 2	3 7 1 8 1 8 1 2	ds Tot 8 8 1 9 2 4 0	PF 5 0 2 3 4 3 1	TP 6 9 13 18 0	A 0 0 1 7	TO 1 1 2 2 2	Blk 1 1 0 1 1 0 0 0	Stl 1 1 0 4 0 0 0 0	Mii 3 2 2 3 2 2 3 2
Vii 13 30 01 04 23 03 05 10	310 %: 2-3 4000% Fri %: 44 1000% ginia 62 • 16-11, 9-5 Player Jocelyn Willoughby Fellicia Alyeotan Brianna Tinsley Dominique Toussaint Aliyah Huland El Lauren Moses Khyasia Caldwell J'Kyra Brown	2-9 3-4 AC	Z:2% 75.0% C Total FG-FGA 2-8 4-4 4-6 6-15 0-11 1-5 0-0 3-10	3-Ptr FG-FGA 2-4 0-0 4-4 2-7 0-5 0-0 0-0 1-5	50.0% 83.3% FT-FTA 0-0 1-2 1-4 4-6 0-0 1-2 0-0 4-4	Ret Off 5 1 0 1 1 2 0	3 7 1 8 1 2 0 2	ds Tot 8 8 1 9 2 4 0 2	PF 5 0 2 3 4 3 1 3	TP 6 9 13 18 0 3 0 11	A 0 0 1 7 1 1 0 4	TO 1 0 1 2 2 1 0 4	Blk 1 1 1 0 0 0 0 0	Sti 1 1 0 4 0 0 0 0 0 0	Mi 3 2 2 3 2 1 2
Vii 13 30 01 04 23 03 05 10	315%: 23 480% ginia 62 • 16-11, 9-5 Player Jocelyn Willoughby Felicia Alyeotan Brianna Tinsley Dominique Toussaint Allyah Huland El Lauren Moses Khyasia Caldwell J'Kyra Brown Lisa Jablonowski	2-9 3-4 AC	22.2% 73.0% C Total FG-FGA 2-8 4-4 4-6 6-15 0-11 1-5 0-0	3-Ptr FG-FGA 2-4 0-0 4-4 2-7 0-5 0-0 0-0	FT-FTA 0-0 1-2 1-4 4-6 0-0 1-2 0-0	Ret Off 5 1 0 1 1 2 0 0	3 7 1 8 1 2 0 2	ds Tot 8 8 1 9 2 4 0 2	PF 5 0 2 3 4 3 1	TP 6 9 13 18 0 3	A 0 0 1 7 1 1 0	TO 1 0 1 2 2 1 0	Blk 1 1 0 1 1 0 0 0	Stl 1 1 0 4 0 0 0 0	Mi 3 2 2 3 2 1 2
Vii 13 30 01 04 23 03 05 10	310 %: 2-3 4000% Fri %: 44 1000% ginia 62 • 16-11, 9-5 Player Jocelyn Willoughby Fellicia Alyeotan Brianna Tinsley Dominique Toussaint Aliyah Huland El Lauren Moses Khyasia Caldwell J'Kyra Brown	2-9 3-4 AC	Z:2% 75.0% C Total FG-FGA 2-8 4-4 4-6 6-15 0-11 1-5 0-0 3-10	3-Ptr FG-FGA 2-4 0-0 4-4 2-7 0-5 0-0 0-0 1-5	50.0% 83.3% FT-FTA 0-0 1-2 1-4 4-6 0-0 1-2 0-0 4-4	Ret Off 5 1 0 1 1 2 0	3 7 1 8 1 2 0 2	ds Tot 8 8 1 9 2 4 0 2	PF 5 0 2 3 4 3 1 3	TP 6 9 13 18 0 3 0 11	A 0 0 1 7 1 1 0 4	TO 1 0 1 2 2 1 0 4	Blk 1 1 1 0 0 0 0 0	Sti 1 1 0 4 0 0 0 0 0 0	Mi 3 2 2 3 3 2 1 1 2 1
Vii 13 30 01 04 23 03 05 10	315%: 23 480% ginia 62 • 16-11, 9-5 Player Jocelyn Willoughby Felicia Alyeotan Brianna Tinsley Dominique Toussaint Allyah Huland El Lauren Moses Khyasia Caldwell J'Kyra Brown Lisa Jablonowski	2-9 3-4 AC	Z:2% 75.0% C Total FG-FGA 2-8 4-4 4-6 6-15 0-11 1-5 0-0 3-10	3-Ptr FG-FGA 2-4 0-0 4-4 2-7 0-5 0-0 0-0 1-5	50.0% 83.3% FT-FTA 0-0 1-2 1-4 4-6 0-0 1-2 0-0 4-4	Ret Off 5 1 0 1 1 2 0 0	3 7 1 8 1 2 0 2	ds Tot 8 8 1 9 2 4 0 2	PF 5 0 2 3 4 3 1 3	TP 6 9 13 18 0 3 0 11	A 0 0 1 7 1 1 0 4 0	TO 1 0 1 2 2 1 0 4	Blk 1 1 1 0 0 0 0 0	Sti 1 1 0 4 0 0 0 0 0 0	Mi 3 2 2 3 2 1
98 13 30 01 04 23 03 05 10	ginia 62 • 16-11, 9-5 Player Jocelyn Willioughby Fellicia Alyeotan Fellicia Alyeotan Fellicia Alyeotan Alyeh Huland El Khyasia Caldwell JYkyra Brown Lisa Jablonowski Team Totals	2-9 3-4 AC	Total FG-FGA 2-8 4-4 4-6 6-15 0-11 1-5 0-0 3-10 1-2 21-61	3-Ptr FG-FGA 2-4 0-0 4-4 2-7 0-5 0-0 1-5 0-1 9-26	FT-FTA 0-0 1-2 1-4 4-6 0-0 1-2 0-0 4-4 0-0	Ret Off 5 1 0 1 1 2 0 0 0 0 3 13	3 7 1 8 1 2 0 2 1 0	ds Tot 8 8 1 9 2 4 0 2 1 3 38	PF 5 0 2 3 4 3 1 3 2	TP 6 9 13 18 0 3 0 111 2	A 0 0 1 7 1 1 0 4 0	TO 1 2 2 1 0 4 2 2 13	Blk 1 1 0 0 0 0 0 0	Stl 1 1 0 4 0 0 0 0 0 0 0 6	Mi 3 2 2 3 2 1
98 13 30 01 04 23 03 05 10	ginia 62 • 16-11, 9-5 Player Jocelyn Willoughby Felicia Alyeotan Brianna Tinsley Dominique Toussaint Allyah Huland Lisa Jablonowski Team Totals  **Totals**  **To	2-9 3-4 AC f c g g g	22.2% 75.0% C Total FG-FGA 2-8 4-4 4-6 6-15 0-11 1-5 0-0 3-10 1-2 21-61	3-Ptr FG-FGA 2-4 0-0 4-4 2-7 0-5 0-0 1-5 0-1 9-26	FT-FTA 0-0 1-2 1-4 4-6 0-0 1-2 0-0 4-4 0-0	Ret Off 5 1 0 1 1 2 0 0 0 0 3 13	3 7 1 8 1 2 0 2 1 0 25	ds Tot 8 8 1 9 2 4 0 2 1 3 38	PF 5 0 2 3 4 3 1 3 2 23 23	TP 6 9 13 18 0 3 0 111 2	A 0 0 0 1 7 7 1 1 0 4 4 0 0 14 9: 21-	TO 1 2 2 1 0 4 2 13 51 55 55 55 55 55 55 55 55 55 55 55 55	Blk 1 1 0 0 0 0 0 0 0 0 0 0 0 0 0 0 0 0 0	Stil 1 1 0 4 0 0 0 0 0 0 0 0 0 0	Mi 3 2 2 3 2 1 2 1 20 0 0 0 0 0 0 0 0 0 0 0 0 0 0
Vii 13 30 01 04 23 05 10 14	ginia 62 • 16-11, 9-5  Player Jocelyn Willoughby Felicia Alyeotan Felicia Alyeotan Hyan Tinsley Dominique Toussaint Alyah Huland El Lauren Moses Khasia Caldwell Lisa Jabinowski Team Totals Totals 1-5% 5-12 - 4-5% 20-6.	2.9 3-4 AC f c g g g	22.2% 75.0% C Total FG-FGA 2-8 4-4 4-6 6-15 0-11 1-5 0-0 3-10 1-2 21-61	3-Ptr FG-FGA 2-4 0-0 4-4 2-7 0-5 0-0 0-0 1-5 0-1 9-26 3rd: 3-17 3-8	FT-FTA 0-0 1-2 1-4 4-6 0-0 1-2 0-0 4-4 0-0	Ret Off 5 1 0 1 1 2 0 0 0 0 3 13	3 7 1 8 1 2 0 2 1 0 25 5-16	ds Tot 8 8 1 9 2 4 0 2 1 3 38	PF 5 0 2 3 4 3 1 3 2 23 23	TP 6 9 13 18 0 3 0 111 2	A 0 0 0 1 7 7 1 1 0 4 4 0 0 14 9: 21-	TO 1 2 2 1 0 4 2 2 13	Blk 1 1 0 0 0 0 0 0 0 0 0 0 0 0 0 0 0 0 0	Stil 1 1 0 4 0 0 0 0 0 0 0 0 0 0	Mi 3 2 2 3 2 1 2 1
Vii 13 30 01 04 23 05 10 14	grinia 62 • 16-11, 9-5  Player  Jocelyn Willoughby  Felicia Alyectan  Felicia Alyectan  Jocelyn Willoughby  Felicia Alyectan  Felicia Alyectan  Felicia Alyectan  Joseph Willoughby  Felicia Alyectan  Felicia Alyectan  Joseph Willoughby  Felicia Alyectan  Felicia Alyectan  Joseph Willoughby  Felicia Alyectan  Joseph Willoughby  Felicia Alyectan  Joseph Willoughby  Felicia State  Felicia State  Joseph Willoughby  Felicia State  Joseph Willoughby  Felicia State  Joseph Willoughby  Joseph Willoughby  Felicia State  Joseph Willoughby  Joseph William  Joseph	9 9 9 5-16 3-4 1-2 ris, 1	22.2% 75.0% C Total FG-FGA 2-8 4-4 4-6 6-15 0-11 1-5 0-0 3-10 1-2 21-61	3-Ptr FG-FGA 2-4 0-0 4-4 2-7 0-5 0-0 0-0 1-5 0-1 9-26 3rd: 3-17 3-8	FT-FTA 0-0 1-2 1-4 4-6 0-0 1-2 0-0 4-4 0-0	Ret Off 5 1 0 1 1 2 0 0 0 0 3 13	3 7 1 8 1 2 0 2 1 0 25	ds Tot 8 8 1 9 2 4 0 2 1 3 38	PF 5 0 2 3 4 3 1 3 2 23 23	TP 6 9 13 18 0 3 0 111 2	A 0 0 0 1 7 7 1 1 0 4 4 0 0 14 9: 21-	TO 1 2 2 1 0 4 2 13 51 55 55 55 55 55 55 55 55 55 55 55 55	Blk 1 1 0 0 0 0 0 0 0 0 0 0 0 0 0 0 0 0 0	Stil 1 1 0 4 0 0 0 0 0 0 0 0 0 0	Mi 3 2 2 3 2 1 2 1 20 0 0 0 0 0 0 0 0 0 0 0 0 0 0
Viii 13 30 01 04 23 05 10 14	ginia 62 • 16-11, 9-5  Player Jocelyn Willoughby Felicia Alyeotan Felicia Alyeotan Hyan Tinsley Dominique Toussaint Alyah Huland El Lauren Moses Khasia Caldwell Lisa Jabinowski Team Totals Totals 1-5% 5-12 - 4-5% 20-6.	9 9 9 5-16 3-4 1-2 ris, 1	22.2% 75.0% C Total FG-FGA 2-8 4-4 4-6 6-15 0-11 1-5 0-0 3-10 1-2 21-61	3-Ptr FG-FGA 2-4 0-0 4-4 2-7 0-5 0-0 0-0 1-5 0-1 9-26 3rd: 3-17 3-8	FT-FTA 0-0 1-2 1-4 4-6 0-0 1-2 0-0 4-4 0-0	Ret Off 5 1 0 1 1 2 0 0 0 0 3 13	3 7 1 8 1 2 0 2 1 0 25	ds Tot 8 8 1 9 2 4 0 2 1 3 38	PF 5 0 2 3 4 3 1 3 2 23 23	TP 6 9 13 18 0 3 0 111 2	A 0 0 0 1 7 7 1 1 0 4 4 0 0 14 9: 21-	TO 1 2 2 1 0 4 2 13 51 55 55 55 55 55 55 55 55 55 55 55 55	Blk 1 1 0 0 0 0 0 0 0 0 0 0 0 0 0 0 0 0 0	Stil 1 1 0 4 0 0 0 0 0 0 0 0 0 0	Mi 3 2 2 3 2 1 1 20 Ocead debou
Vii 9.0 13 30 01 04 23 03 05 10 14	architecture of the control of the c	9 9 9 1-16 3-4 1-2 ris, 1 inia-	22.2% 75.0% C Total FG-FGA 2-8 4-4 4-6 6-15 0-11 1-5 0-0 3-10 1-2 21-61 50.0% 75.0% 50.0% 75.0% 50.0% None.	3-Ptr FG-FGA 2-4 0-0 4-4 2-7 0-5 0-0 1-5 0-1 9-26 3rd: 3-17 3-8	FT-FTA 0-0 1-2 1-4 4-6 0-0 1-2 0-0 4-4 0-0 11-18	Ret Off 5 1 0 1 1 2 0 0 0 0 3 13	3 7 1 8 1 2 0 2 1 0 25	ds Tot 8 8 1 9 2 4 0 2 1 3 38	PF 5 0 2 3 4 3 1 3 2 23 1.7%	TP 6 9 13 18 0 3 0 111 2	A 0 0 1 7 1 1 1 0 4 4 0 1 1 4 2 1 1 1 1 1 1 1 1 1 1 1 1 1 1 1 1	TO 1 2 2 1 0 4 2 13 51 55 55 55 55 55 55 55 55 55 55 55 55	Blk 1 1 0 0 0 0 0 0 0 0 0 0 0 0 0 0 0 0 0	Stl 1 1 0 4 0 0 0 0 0 0 0 0 0 0 0 0 0 0 0 0	Mi 3 2 2 3 2 1 2 1 20 0 0 0 0 0 0 0 0 0 0 0 0 0 0
Vii 13 30 01 04 23 03 05 10 14	area, 2 o economica de la compania del compania de la compania del compania de la compania del c	9 9 9 1-16 3-4 1-2 ris, 1 inia-	22.2% 75.0% C Total FG-FGA 2-8 4-4 4-6 6-15 0-11 1-5 0-0 3-10 1-2 21-61	3-Ptr FG-FGA 2-4 0-0 4-4 2-7 0-0 0-0 1-5 0-1 9-26 3rd: 3-17 3-8	FT-FTA 0-0 1-2 1-4 4-6 0-0 1-2 0-0 4-4 0-0	Ret Off 5 1 0 1 1 2 0 0 0 0 3 13	3 7 1 8 1 2 0 2 1 0 25	ds Tot 8 8 1 9 2 4 0 0 2 1 3 38 30 100	PF 5 0 2 3 4 3 1 3 2 23 23	TP 6 9 13 18 0 0 11 1 2 62 Gam	A 0 0 0 1 7 1 1 0 4 4 0 0 14 9 11 1 1 9 11 1 1 1 1 1 1 1 1 1 1 1	TO 1 2 2 1 0 4 2 2 13 61 61 61 61 61 61 61 61 61 61 61 61 61	Bilk 1 1 0 0 0 0 0 0 0 0 0 0 0 0 0 0 0 0 0	Sti 1 1 0 4 0 0 0 0 0 0 0 6 R	Mi 3 2 2 3 2 1 1 20 Ocead debou

Mi	ami 51 • 19-9, 9-6 A														
			Total	3-Ptr			ound								
	Player			FG-FGA	FT-FTA	Off I	Def 1	Tot	PF	TP	Α	TO	Blk	Stl	Min
00	Keyanna Harris	f	2-5	0-1	0-0	0	2	2	2	4	2	6	0	1	19
21	Emese Hof	f	1-3	0-0	0-0	1	1	2	1	2	0	4	3	1	18
30	Erykah Davenport	c	2-2	0-0	3-4	2	0	2	4	7	1	2	1	0	22
03	Endia Banks	g	0-2	0-1	2-4	1	3	4	1	2	6	8	0	1	
05	Mykea Gray	g	6-16	4-7	2-2	0	1	1	4	18	0	5	0	3	33
04	Shaneese Bailey		1-3	0-0	4-4	1	1	2	0	6	0	0	0	0	15
12	Sarah Mortensen		0-2	0-2	1-2	0	2	2	1	- 1	0	1	1	1	16
13	Taylor Mason		3-5	0-0	1-3	2	5	7	1	7	1	1	0	0	25
20	Kelsey Marshall		1-4	0-2	0-0	0	3	3	2	2	0	5	1	0	19
51	Serena-Lynn Geldof		1-1	0-0	0-0	0	2	2	1	2	0	1	0	0	6
	Team Totals		17-43	4-13	13-19	10	6 26	9 36	17	51	10	33	6	7	200
lat	: FG %: 6-13 46.2% 2nd														
	3FG %: 2-6 33.3% FT %: 2-2 100.0% corgia Tech 70 • 17-	1-2 6-9	Total	3rd: 2-8 0-2 4-5 3-Ptr	25.0% 0.0% 80.0%	Reb	5-13 1-3 1-3 ound	33 33	.5% .3% .3%		17-4-1 4-1 13-1	19 6	0.8% 8.4%	g	tebound 4,2
	3FG %: 2-6 33.3% FT %: 2-2 100.0%	1-2 6-9	50.0% 66.7% -9 ACC Total	0-2 4-5	0.0% 80.0%	Reb	1-3 1-3	33 33	3%	TP	4-1	3 3	0.8% 8.4%	Sti	tebound 4,2
Ge	316 %: 2-6 33.3% FT %: 2-2 108.0% corgia Tech 70 • 17-: Player Breanna Brown Lorela Cubaj	11, 6	50.0% 66.7% -9 ACC Total FG-FGA 0-0 7-9	3-Ptr FG-FGA 0-0 0-0	FT-FTA 0-0 0-2	Reb Off I	ound Def 0	ds Tot	PF 3 3	TP 0 14	A 0 3	TO 0	Blk 0 1	Stl 1	Min 8
12 13 33	316 %: 2-6 33.3% FT %: 2-2 100.0% corgia Tech 70 ◆ 17-: Player Breanna Brown Lorela Cubaj Francesca Pan	11, 6	50.0% 66.7% -9 ACC Total FG-FGA 0-0 7-9 9-20	3-Ptr FG-FGA 0-0 0-0 4-10	FT-FTA 0-0 0-2 2-2	Reb Off I	0 2 2	33 Tot 3 4	PF 3 3 2	TP 0 14 24	A 0 3 2	TO 0 1 2	Blk 0 1	Stl 1 2 4	Min 8 34 39
12 13 33 41	arc %: 2-6 33.3% FT %: 2-2 100.0% corgia Tech 70 ◆ 17-1 Player Breanna Brown Lorela Cubaj Francesca Pan Kierra Fletcher	11, 6	-9 ACC Total FG-FGA 0-0 7-9 9-20 4-15	3-Ptr FG-FGA 0-0 0-0 4-10 0-0	FT-FTA 0-0 0-2 2-2 1-2	Reb Off I 3 2 0 3	0 2 2 4	33 Tot 3 4 2 7	PF 3 3 2 4	TP 0 14 24 9	A 0 3 2 1	TO 0 1 2 5	Blk 0 1 0	Stl 1 2 4 7	Min 8 34 39 34
12 13 33 41 55	arg %: 2-6 33.3% FT %: 2-2 100.0% corgia Tech 70 • 17-: Player Breanna Brown Lorela Cubaj Francesca Pan Kierra Fletcher Antonia Peresson	11, 6	9 ACC Total FG-FGA 0-0 7-9 9-20 4-15 0-3	3-Ptr FG-FGA 0-0 0-0 4-10 0-0 0-2	FT-FTA 0-0 0-2 2-2 1-2 0-0	Reb 0ff 1 3 2 0 3 0	0 2 2 4 0	33 Tot 3 4 2 7	PF 3 3 2 4 1	TP 0 14 24 9 0	A 0 3 2 1 0	TO 0 1 2 5 0	Blk 0 1 0 0	Stl 1 2 4 7 0	Min 8 34 39 34 4
12 13 33 41 55	arc %: 2-6 33.3% FT %: 2-2 10.05% corgia Tech 70 • 17-1 Player Breanna Brown Lorela Cubaj Francesca Pan Kierra Fletcher Antonia Peresson Imani Tilford	11, 6	9 ACC Total FG-FGA 0-0 7-9 9-20 4-15 0-3 2-7	3-Ptr FG-FGA 0-0 0-0 4-10 0-0 0-2 0-1	FT-FTA 0-0 0-2 2-2 1-2 0-0 2-2	Reb 0ff 1 3 2 0 3 0 1	0 2 2 4 0 2	33 Tot 3 4 2 7 0 3	PF 3 3 2 4 1 2	TP 0 14 24 9 0 6	A 0 3 2 1 0 1	TO 0 1 2 5 0 3	Blk 0 1 0 0 1	Stl 1 2 4 7 0 4	Min 8 34 39 34 4 32
12 13 33 41 55 00	Jac 8: 26 33.3% FT 8: 22: 100.5% eorgia Tech 70 • 17-: Player Breanna Brown Lorela Cubaj Francesca Pan Kierra Fletcher Antonia Peresson Imani Tilford Kaylan Pugh	11, 6	9 ACC Total FG-FGA 0-0 7-9 9-20 4-15 0-3 2-7 2-4	3-Ptr FG-FGA 0-0 0-0 4-10 0-0 0-2 0-1 0-0	FT-FTA 0-0 0-2 2-2 1-2 0-0 2-2 4-5	Reb Off I 3 2 0 3 0 1 1	0 2 4 0 2 2	33 4 2 7 0 3 3	PF 3 3 2 4 1 2 0	TP 0 14 24 9 0 6	A 0 3 2 1 0 1 3	TO 0 1 2 5 0 3 2	Blk 0 1 0 0 0 1 1 1	Stl 1 2 4 7 0 4 1	Min 8 34 39 34 4 32 12
12 13 33 41 55 00 01	Player Breanna Brown Lorela Cubaj Francesca Pan Kierra Fletcher Antonia Peresson Imani Tilford Kaylan Pugh Blo Edeferioka	11, 6	50.0% 66.7% -9 ACC Total FG-FGA 0-0 7-9 9-20 4-15 0-3 2-7 2-4 0-2	3-Ptr FG-FGA 0-0 0-0 4-10 0-0 0-2 0-1 0-0	0.0% 0.0% 0-0 0-2 2-2 1-2 0-0 2-2 4-5 0-0	Reb Off 1 3 2 0 3 0 1 1 1 2	0 2 2 4 0 2 2 3	33 4 2 7 0 3 3 5	PF 3 3 2 4 1 2 0 3	TP 0 14 24 9 0 6 8	A 0 3 2 1 0 1 3 0	TO 0 1 2 5 0 3 2 2 2	Blk 0 0 0 0 1 1 0 0 0	Sti 1 2 4 7 0 4 1 0	Min 8 34 39 34 4 32 12 8
12 13 33 41 55 00 01 11 21	316 %: 2-6 33.30.0% Frie: 2-3 03.00.0% porgia Tech 70 ◆ 17-: Player Breanna Brown Lorela Cubaj Francesca Pan Kierra Fletcher Antonia Peresson Imani Tilford Kaylan Pugh Elo Edeferioka Zaire O'Neil	11, 6	50.0% 66.7% -9 ACC Total FG-FGA 0-0 7-9 9-20 4-15 0-3 2-7 2-4 0-2 4-8	3-Ptr FG-FGA 0-0 0-0 4-10 0-0 0-2 0-1 0-0 0-0	0.0% 0.0% 0-0 0-2 2-2 1-2 0-0 2-2 4-5 0-0 1-1	Reb Off I 3 2 0 3 0 1 1 1 2 2	0 2 2 4 0 2 2 3 2	33 Tot 3 4 2 7 0 3 3 3 5 4	PF 3 3 2 4 1 2 0 3 3 3	TP 0 14 24 9 0 6 8 0 9	A 0 3 2 1 0 1 3 0 3	TO 0 1 2 5 0 3 2 2 1	Blk 0 1 0 0 0 1 1 0 0 0 0	Sti 1 2 4 7 0 4 1 0 2	Min 8 34 39 34 4 32 12 8 22
12 13 33 41 55 00 01 11 21	arc % ≥ 6 33.78 progra Tech 70 • 17-1 Breanna Brown Lorela Cubaj Francesca Pan Antonia Peresson Imani Tilford Kaylan Pugh Elo Edeferioka Zaire O'Neil Chanin Scott	11, 6	50.0% 66.7% -9 ACC Total FG-FGA 0-0 7-9 9-20 4-15 0-3 2-7 2-4 0-2	3-Ptr FG-FGA 0-0 0-0 4-10 0-0 0-2 0-1 0-0	0.0% 0.0% 0-0 0-2 2-2 1-2 0-0 2-2 4-5 0-0	Reb Off 1 3 2 0 3 0 1 1 1 2 2	0 2 2 4 0 2 2 3 2 0	33 dis Tot 3 4 2 7 0 3 3 3 3 5 4	PF 3 3 2 4 1 2 0 3	TP 0 14 24 9 0 6 8	A 0 3 2 1 0 1 3 0	TO 0 1 2 5 0 3 2 2 2	Blk 0 0 0 0 1 1 0 0 0	Sti 1 2 4 7 0 4 1 0	Min 8 34 39 34 4 32 12 8
12 13 33 41 55 00 01 11 21	aris № 26 33.30.0% Player Breanna Brown Lorela Cubaj Francesca Pan Kierra Fletcher Antonia Peresson Imani Tilford Kaylan Pugh Elo Edeferioka Zaire O'Neil	11, 6	50.0% 66.7% -9 ACC Total FG-FGA 0-0 7-9 9-20 4-15 0-3 2-7 2-4 0-2 4-8	3-Ptr FG-FGA 0-0 0-0 4-10 0-0 0-2 0-1 0-0 0-0	0.0% 0.0% 0-0 0-2 2-2 1-2 0-0 2-2 4-5 0-0 1-1	Reb Off 1 3 2 0 3 0 1 1 1 2 2 0 3	1-3 1-3 0 ounc Def 1 0 2 2 4 0 2 2 2 3 2 0 1	33 Tot 3 4 2 7 0 3 3 3 5 4	PF 3 3 2 4 1 2 0 3 3 1	TP 0 14 24 9 0 6 8 0 9	A 0 3 2 1 0 1 3 0 3 0 0	TO 0 1 2 5 0 3 2 2 1	Blk 0 1 0 0 0 1 1 0 0 0 0	Sti 1 2 4 7 0 4 1 0 2	Min 8 34 39 34 4 32 12 8 22 7
12 13 33 41 55 00 01 11 21	37G %: 26 33.3% Ff %: 25 30.00  Player  Player  Breanna Brown  Lorela Cubaj  Francesca Pan  Kierra Fletcher  Antronia Peresson  Imani Tilford  Kaylan Pugh  Elo Edeferioka  Zaire O'Neil  Chanin Scott  Team  Totals	1-2 6-9 11, 6	50.0% 66.7% FG-FGA 0-0 7-9 9-20 4-15 0-2 4-8 0-2 4-8 0-2	3-Ptr FG-FGA 0-0 0-0 4-10 0-2 0-1 0-0 0-0 0-0 4-13	0.0% 0.0% 0-0 0-2 2-2 1-2 0-0 2-2 4-5 0-0 1-1 0-0	Reb Off 1 3 2 0 3 0 1 1 2 2 0 3 1 7	1-3 1-3 ounce Def 1 0 2 2 4 0 2 2 2 3 2 0 1 18	33 4 2 7 0 3 3 5 4 0 4 0 4 3 5	PF 3 3 2 4 1 2 0 3 3 3 1 222	TP 0 14 24 9 0 6 8 0 9 0	A 0 3 2 1 0 1 3 0 3 0 13	TO 0 1 2 5 0 3 2 2 1 0 0 16	Blk 0 1 0 0 0 1 1 0 0 0 0 0 0 0 0 0 0 0 0	Stl 1 2 4 7 0 4 1 0 2 0 0 21	Min 8 34 39 34 4 32 12 8 22 7 200
12 13 33 41 55 00 01 11 21	376 %: 26 33.3% 176 %: 25 30.5% Player Player Breanna Brown Lorela Cubaj Francesca Pan Kierra Fletcher Antonia Peresson Imani Tilford Kaylan Pugh Elo Edeferioka Zalre O'Neil Chanin Scott Team Totals	11, 6	50.0% 66.7% FG-FGA 0-0 7-9 9-20 4-15 0-3 2-7 2-4 0-2 28-70	3-Ptr FG-FGA 0-0 0-0 4-10 0-0 0-2 0-1 0-0 0-0 0-0 4-13	0-0 0-2 2-2 1-2 0-0 2-2 4-5 0-0 1-1 0-0	Reb Off 1 3 2 0 3 0 1 1 2 2 0 3 1 7	0 0 0 0 0 0 0 0 0 0 0 0 0 0 0 0 0 0 0	33 44 22 7 0 3 3 4 0 4 0 4 3 5	PF 3 3 2 4 1 2 0 3 3 1 1 22	TP 0 14 24 9 0 6 8 0 9 0	A 0 3 2 1 0 1 3 0 3 0 1 3	TO 0 1 2 5 0 3 2 2 1 0 0 16	Blk 0 1 0 0 0 1 1 1 0 0 0 0 0 3	Stl 1 2 4 7 0 4 1 0 2 0 0 21	Min 8 34 39 34 4 32 12 8 22 7 200 Deadba
12 13 33 41 55 00 01 11 21 24	376 % 26 33.3% Frie 26 33.3% Player Player Breanna Brown Lorela Cubaj Francesca Pan Kierra Fletcher Antonia Peresson Imani Tilford Kaylan Puḥ Elo Edeferioka Zelan Neel Team Totals Totals 1-76 % 6-517 33.3% 206	1-2 6-9 111, 6	50.0% 66.7% 7.9 ACC Total FG-FGA 0-0 7-9 9-20 4-15 0-3 2-7 2-4 0-2 4-8 0-2 28-70 40.0% 100.0%	3-Ptr FG-FGA 0-0 0-0 0-0 0-1 0-0 0-0 0-0 0-0 0-0 0-0	0.0% 0.0% 0-0 0-2 2-2 1-2 0-0 2-2 4-5 0-0 1-1 0-0	Reb Off 1 3 2 0 3 0 1 1 2 2 0 3 1 7	0 Def 1 0 2 2 4 0 2 2 3 2 0 1 18 5-17 1-3	33 44 22 7 0 3 3 4 0 4 0 4 3 5	PF 3 3 2 4 1 2 0 3 3 3 1 222	TP 0 14 24 9 0 6 8 0 9 0	A 0 3 2 1 0 1 3 0 3 0 13	TO 0 1 2 5 0 3 2 2 1 0 0 16	Blk 0 1 0 0 0 1 1 0 0 0 0 0 0 0 0 0 0 0 0	Stl 1 2 4 7 0 4 1 0 2 0 0 21	Min 8 34 39 34 4 32 12 8 22 7 200 Deadball
12 13 33 41 55 00 01 11 21 24	JTG %: 26 33.3% progia Tech 70 • 17- Player Breanna Brown Lorela Cuba) Lorela Cuba) Kierra Fletcher Antonia Peresson Imani Tilford Kaylan Pugh Elo Eddefroika Zaire O'Nel Chanin Scott Tictals	1-2 6-9 111, 6 f f g g g g	50.0% 66.7% FG-FGA 0-0 7-9 9-20 4-15 0-3 2-7 2-4 0-2 4-8 0-2 28-70 40.0% 0.0% 100.0% flock, Kev	3-Ptr FG-FGA 0-0 0-0 4-10 0-0 0-2 0-1 0-0 0-0 0-0 4-13	0.0% 0.0% 0-0 0-2 2-2 1-2 0-0 2-2 4-5 0-0 1-1 0-0	Reb Off 1 3 2 0 3 0 1 1 2 2 0 3 1 7	0 Def 1 0 2 2 4 0 2 2 3 2 0 1 18 5-17 1-3	33 44 22 7 0 3 3 4 0 4 0 4 3 5	PF 3 3 2 4 1 2 0 3 3 3 1 222	TP 0 14 24 9 0 6 8 0 9 0	A 0 3 2 1 0 1 3 0 3 0 13	TO 0 1 2 5 0 3 2 2 1 0 0 16	Blk 0 1 0 0 0 1 1 0 0 0 0 0 0 0 0 0 0 0 0	Stl 1 2 4 7 0 4 1 0 2 0 0 21	Min 8 34 39 34 4 32 12 8 22 7 200 Deadbal
12 13 33 41 55 00 01 11 21 24 1st	375% 2-6 333% PFR 2-5 1050 • 17- Player Breanna Brown Lorela Cuba) Breanna Brown Lorela Cuba) Francesca Per Francesca Per Francesca Per Antonia Peresson Imani Tilford Kaylan Pugh Elo Eddefroika Zaire O'Nel Chanin Scott Team Totals  1-2 32 % 1-2 3	1-2 6-9 111, 6 f f g g g g	50.0% 66.7% 7-9 ACC Total FG-FGA 0-0 7-9 9-20 4-15 0-3 2-7 2-4 8 0-2 28-70 40.0% 100.0% 100.0% 2nd 3rd Tech-Nor	3-Ptr FG-FGA 0-0 0-0 4-10 0-0 0-2 0-1 0-0 0-0 0-0 4-13 3rd: 9-16 0-2 2-2 2-2 2-2 1n Dillard se.	0.0% 0.0% 0-0 0-2 2-2 1-2 0-0 2-2 4-5 0-0 1-1 0-0	Rebb Off   3	0 0 0 0 0 0 0 0 0 0 0 0 0 0 0 0 0 0 0	33 34 4 2 7 0 3 3 3 5 4 0 4 0 4 0 3 3	PF 3 3 3 2 4 1 2 2 0 3 3 3 1 1 222	TP 0 14 24 9 0 6 8 0 9 0 70 Garrage	A 0 3 2 1 0 0 1 3 0 3 0 0 1 3 1 1 1 1 1 1 1 1 1	TO 0 1 2 5 0 3 2 2 1 0 16 70 4 3 14 7	Blk 0 1 0 0 0 1 1 1 0 0 0 3 3 0.0%	Stl 1 2 4 7 7 0 4 1 1 0 2 0 2 1 st	Min 8 34 39 34 4 32 12 8 22 7 200 Deadbail
12 13 33 41 55 00 01 11 21 24 1st	JEGN 26 1335% Decorption of the comparation of the	1-2 6-9 111, 6 f f g g g 9	50.0% 66.7% 66.7% 7-9 ACC Total FG-FGA 0-0 7-9 9-20 4-15 0-3 2-7 2-4 8 0-2 28-70 40.0% 60.0% 100.0% Tech-Nor Tech-Nor Tech-Nor 100.0%	3-Ptr FG-FGA 0-0 0-0 0-0 4-10 0-2 0-1 0-0 0-0 0-0 0-0 0-0 0-0 0-0 0-0 0-0	0.0% 0.0% FT-FTA 0-0 0-2 2-2 1-2 0-0 2-2 4-5 0-0 1-1 0-0	Reb Off 1 3 2 0 3 0 1 1 1 2 2 0 3 1 7 4 4 1 4	0 Def 1 0 2 2 4 0 2 2 3 2 0 1 18 5-17 1-3	33 34 4 2 7 0 3 3 3 5 4 0 4 0 4 0 3 3	PF 3 3 3 2 4 1 2 0 3 3 3 1 222	TP 0 14 24 9 0 6 8 0 9 0 70 Garrage	A 0 3 2 1 0 1 3 3 0 0 13 41 10 10 10 10 10 10 10 10 10 10 10 10 10	TO 0 1 2 5 0 3 2 2 1 0 0 16	Blk 0 1 0 0 0 1 1 1 0 0 0 3 3 0.0%	Stl 1 2 4 7 0 4 1 1 0 2 0 21	Min 8 34 39 34 4 32 12 8 22 7 200 Deadball



Viro	inia Tech 46 • 17-12	2. 6	-10 AC												
			Total	3-Ptr		Reb	ound	is							
	Player		FG-FGA	FG-FGA	FT-FTA	Off I	Def 1	Fot	PF	TP	Α	TO	Blk	Stl	Mil
11	Regan Magarity	f	3-12	1-4	1-2	3	6	9	3	8	2	7	1	1	3
25	Alexis Jean	f	2-10	0-5	0-0	2	6	8	4	4	3	0	0	0	2
	Taylor Emery	9	3-9	1-4	0-0	1	0	1	0	7	2	4	0	1	3
02	Aisha Sheppard	g	3-7	2-5	0-1	1	2	3	3	8	1	2	0	0	2
	Rachel Camp	9	2-8	2-4	7-10	3	4	7	2	13	2	3	1	1	3
10	Kendyl Brooks		0-2	0-2	0-0	0	0	0	0	0	0	1	0	1	1
20	Michelle Berry		3-5	0-0	0-0	3	5	8	0	6	0	2	0	0	2
40 I	Erinn Brooks		0-0	0-0	0-0	0	0	0	0	0	0	0	0	0	
	Team					0	2	2				1			
	Totals		16-53	6-24	8-13	13	25	38	12	46	10	20	2	4	20
3	PG %: 4-15 26.7% 2nd: - PG %: 2-7 28.6% PT %: 1-2 50.0%	4-13 2-8 0-1	30.8% 25.0%	3rd: 3-10 1-4 5-6	30.0% 25.0%	4th:	5-15 1-5 2-2		3%	Garne	: 16- 6-3	24 :	10.2% 15.0%		Dead sebou
Mia	mi 76 • 20-9, 10-6 A	cc				Dak	nunc								
	N		Total	3-Ptr					0.5				DIII.	cul	
	Player		FG-FGA	FG-FGA		Off	Def 1	Fot		TP			Blk		
00	Keyanna Harris	f	FG-FGA 4-10	FG-FGA 1-3	0-0	Off I	Def 3	Tot 3	1	9	1	3	1	1	2
00 21	Keyanna Harris Emese Hof	f	FG-FGA 4-10 1-3	FG-FGA 1-3 0-0	0-0 4-4	Off I	3 8	7ot 3 8	1	9	1	3	1	1	2
00   21   30	Keyanna Harris Emese Hof Erykah Davenport	f	FG-FGA 4-10 1-3 4-9	FG-FGA 1-3 0-0 0-0	0-0 4-4 0-0	0 0 0 2	3 8 4	3 8 6	1 3 2	9 6 8	0	3 1 0	0	0 3	1 2
00   21   30   03	Keyanna Harris Emese Hof Erykah Davenport Endia Banks	f f	FG-FGA 4-10 1-3 4-9 5-7	1-3 0-0 0-0 2-2	0-0 4-4 0-0 0-0	0 0 0 2	3 8 4 0	3 8 6 0	1 3 2 1	9 6 8 12	1 0 1	3 1 0	1 0 1 0	1 0 3	2 1 2
00   21   30   03   05	Keyanna Harris Emese Hof Erykah Davenport Endia Banks Mykea Gray	f	FG-FGA 4-10 1-3 4-9 5-7 2-5	1-3 0-0 0-0 2-2 1-4	0-0 4-4 0-0 0-0 0-2	0 0 2 0	3 8 4 0	3 8 6 0 2	1 3 2 1	9 6 8 12 5	1 0 1 1 2	3 1 0 0 3	1 0 1 0 0	1 0 3 3	2 1 2 2
00   21   30   03   05   04	Keyanna Harris Emese Hof Erykah Davenport Endia Banks Mykea Gray Shaneese Balley	f f	FG-FGA 4-10 1-3 4-9 5-7 2-5 6-10	1-3 0-0 0-0 2-2 1-4 1-2	0-0 4-4 0-0 0-0 0-2 0-1	Off 0 0 2 0 1	3 8 4 0 1	3 8 6 0 2 2	1 3 2 1 1	9 6 8 12 5	1 0 1 1 2	3 1 0 0 3 1	1 0 1 0 0	1 0 3 3 1	2 1 2 2 2 2
00   21   30   03   05   04	Keyanna Harris Emese Hof Erykah Davenport Endla Banks Mykea Gray Shaneese Bailey Sarah Mortensen	f f	FG-FGA 4-10 1-3 4-9 5-7 2-5 6-10 0-0	FG-FGA 1-3 0-0 0-0 2-2 1-4 1-2 0-0	0-0 4-4 0-0 0-0 0-2 0-1 1-2	0 0 2 0 1 1	3 8 4 0 1 1	3 8 6 0 2 2	1 3 2 1 1 1	9 6 8 12 5 13	1 0 1 1 2 1 0	3 1 0 0 3 1	1 0 1 0 0 0	1 0 3 3 1 3 0	2 1 2 2 2 2
00   21   30   03   05   04   12	Keyanna Harris Emese Hof Erykah Davenport Endia Banks Mykea Gray Shaneese Bailey Sarah Mortensen Taylor Mason	f f	FG-FGA 4-10 1-3 4-9 5-7 2-5 6-10 0-0 1-4	FG-FGA 1-3 0-0 0-0 2-2 1-4 1-2 0-0 1-2	0-0 4-4 0-0 0-0 0-2 0-1 1-2 0-0	0 0 2 0 1 1 1	3 8 4 0 1 1 0	3 8 6 0 2 2 1	1 3 2 1 1 1 1	9 6 8 12 5 13 1	1 0 1 1 2 1 0 3	3 1 0 0 3 1 0	1 0 1 0 0 0 0	1 0 3 3 1 3 0 0	2 2 2 2 2 1
00   21   30   03   05   04   12   13	Keyanna Harris Emese Hof Erykah Davenport Endia Banks Mykea Gray Shaneese Balley Sarah Mortensen Taylor Mason Kelsey Marshall	f f	FG-FGA 4-10 1-3 4-9 5-7 2-5 6-10 0-0 1-4 6-10	FG-FGA 1-3 0-0 0-0 2-2 1-4 1-2 0-0 1-2 3-7	0-0 4-4 0-0 0-0 0-2 0-1 1-2 0-0 2-2	0 0 2 0 1 1 1 1 0 1	3 8 4 0 1 1 0 7	3 8 6 0 2 2 1 0 8	1 3 2 1 1 1 1 1 0	9 6 8 12 5 13 1 3 17	1 0 1 1 2 1 0 3 6	3 1 0 0 3 1 0 1	1 0 1 0 0 0 0	1 0 3 3 1 3 0 0	2 2 2 2 2 1 1
00   21   30   30   03   05   12   13   13   20   151	Keyanna Harris Emese Hof Erykah Davenport Endla Banks Mykea Gray Shaneese Balley Sarah Mortensen Taylor Mason Kelsey Marshall Serena-Lynn Geldof	f f	FG-FGA 4-10 1-3 4-9 5-7 2-5 6-10 0-0 1-4	FG-FGA 1-3 0-0 0-0 2-2 1-4 1-2 0-0 1-2	0-0 4-4 0-0 0-0 0-2 0-1 1-2 0-0	0 0 2 0 1 1 1	3 8 4 0 1 1 0 7	3 8 6 0 2 2 1 0 8	1 3 2 1 1 1 1	9 6 8 12 5 13 1	1 0 1 1 2 1 0 3	3 1 0 0 3 1 0 1 0	1 0 1 0 0 0 0	1 0 3 3 1 3 0 0	2 2 2 2 2 1 1 2
00   21   30   30   30   30   30   30   30   3	Keyanna Harris Emese Hof Ernykah Davenport Endla Banks Mykea Gray Shaneese Balley Sarah Mortensen Taylor Mason Kelsey Marshall Serena-Lynn Geldof Team	f f	FG-FGA 4-10 1-3 4-9 5-7 2-5 6-10 0-0 1-4 6-10 1-1	FG-FGA 1-3 0-0 0-0 2-2 1-4 1-2 0-0 1-2 3-7 0-0	0-0 4-4 0-0 0-0 0-2 0-1 1-2 0-0 2-2 0-0	0 0 2 0 1 1 1 1 0 1	3 8 4 0 1 1 0 7 0 2	Tot 3 8 6 0 2 2 1 0 8 0 3	1 3 2 1 1 1 1 1 0 0	9 6 8 12 5 13 1 3 17 2	1 0 1 1 2 1 0 3 6	3 1 0 0 3 1 0 1 0 0	1 0 1 0 0 0 0 0	1 0 3 3 1 3 0 0 2	2 1 2 2 2 2 1 1 2
00   21   30   03   05   04   12   13   20   51	Keyanna Harris Emese Hof Ernykah Davenport Endla Banks Mykea Gray Shaneese Balley Sarah Mortensen Taylor Mason Kelsey Marshall Serena-Lynn Geldof Team	9 9	FG-FGA 4-10 1-3 4-9 5-7 2-5 6-10 0-0 1-4 6-10	FG-FGA 1-3 0-0 0-0 2-2 1-4 1-2 0-0 1-2 3-7 0-0	0-0 4-4 0-0 0-0 0-2 0-1 1-2 0-0 2-2 0-0	Off 0 0 2 0 1 1 1 0 1 0 1 7	3 8 4 0 1 1 0 7 0 2 26	Fot 3 8 6 0 2 2 1 0 8 0 3 33	1 3 2 1 1 1 1 1 0 0	9 6 8 12 5 13 1 3 17 2	1 0 1 2 1 0 3 6 0	3 1 0 0 3 1 0 1 0 0 1	1 0 1 0 0 0 0	1 0 3 3 1 3 0 0 2 0	2 1 2 2 2 2 2 1 1 1 2
00   21   30   03   05   04   12   13   20   51   1st - 3	Keyanna Harris Emese Hof Erykah Davenport Endia Banks Mykea Gray Shaneese Balley Shaneese Balley Sarah Mortensen Taylor Mason Kelsey Marshall Serena-Lynn Geldof Team Totals	f f g g	FG-FGA 4-10 1-3 4-9 5-7 2-5 6-10 0-0 1-4 6-10 1-1 30-59	FG-FGA 1-3 0-0 0-0 2-2 1-4 1-2 0-0 1-2 3-7 0-0	0-0 4-4 0-0 0-0 0-2 0-1 1-2 0-0 2-2 0-0 7-11	Off 0 0 2 0 1 1 1 0 1 0 1 7	3 8 4 0 1 1 1 0 0 7 0 2 26 9-13 2-5	70t 3 8 6 0 2 2 2 1 0 8 0 3 3 3 3 3	1 3 2 1 1 1 1 1 1 0 0	9 6 8 12 5 13 1 3 17 2	1 0 1 1 2 1 0 3 6 0	3 1 0 0 3 1 0 1 0 0 1 1 0 0 1	1 0 1 0 0 0 0 0 0 0	1 0 3 3 1 3 0 0 2 0	2 1 2 2 2 2 2 1 1 2 2 2 2 2 2 2 2 2 2 2
00   21   30   03   05   04   12   13   20   51   1st - 3	Keyanna Harris Emese Hof Erykah Davenport Endia Banks Mykea Grayley Sarah Mortensen Taylor Mason Kelsey Marshall Serena-Lynn Geldof Jeam Totals	f f g g g 5-13 3-5 0-0	FG-FGA 4-10 1-3 4-9 5-7 2-5 6-10 0-0 1-4 6-10 1-1 30-59	FG-FGA 1-3 0-0 0-0 2-2 1-4 1-2 0-0 1-2 3-7 0-0  9-20 3rd: 9-19 2-6 1-4	0-0 4-4 0-0 0-0 0-2 0-1 1-2 0-0 2-2 0-0 7-11	Off 0 0 2 0 1 1 1 0 1 0 1 7	3 8 4 0 1 1 0 7 0 2 26	Fot 3 8 6 0 2 2 1 0 8 0 3 3 3 3 6 6	1 3 2 1 1 1 1 1 1 0 0	9 6 8 12 5 13 1 3 17 2	1 0 1 1 2 1 0 3 6 0	3 1 0 0 3 1 0 1 0 0 1 1 0 0 1	1 0 1 0 0 0 0 0 0 0	1 0 3 3 1 3 0 0 2 0	2 1 2 2 2 2 2 1 1 2 2 2 2 2 2 2 2 2 2 2
00   21   30   30   30   30   30   30   30   3	Keyanna Harris Emese Hof Erykah Davenport Endia Banks Mykea Gray Shaneese Balley Shaneese Balley Sarah Mortensen Taylor Mason Kelsey Marshall Serena-Lynn Geldof Team Totals	f f g g g 5-13 3-5 0-0 ica S	FG-FGA 4-10 1-3 4-9 5-7 2-5 6-10 0-0 1-4 6-10 1-1 30-59 38.5% 60.0% 0.0% utfren, To	FG-FGA 1-3 0-0 0-0 2-2 1-4 1-2 0-0 1-2 3-7 0-0 3rd: 9-19 2-6 1-4 m Halleace	0-0 4-4 0-0 0-0 0-2 0-1 1-2 0-0 2-2 0-0 7-11	Off 0 0 2 0 1 1 1 0 1 0 1 7	3 8 4 0 1 1 1 0 0 7 0 2 26 9-13 2-5	70t 3 8 6 0 2 2 2 1 0 8 0 3 3 3 3 3	1 3 2 1 1 1 1 1 1 0 0	9 6 8 12 5 13 1 3 17 2	1 0 1 1 2 1 0 3 6 0	3 1 0 0 3 1 0 1 0 0 1 1 0 0 1	1 0 1 0 0 0 0 0 0 0	1 0 3 3 1 3 0 0 2 0	2 1 2 2 2 2 2 1 1 1 2
00   21   30   30   05   04   12   13   20   151   1   1   1   1   1   1   1   1	Keyanna Harris Emese Hof Errykah Davenport Errykah Davenport Endia Banks Mykea Gray Shaneese Balley Sarah Mortensen Taylor Mason Kelsey Marshall Serena-Lynn Geldof Team Totals T	f f g g g 5-13 3-5 0-0 ica S	FG-FGA 4-10 1-3 4-9 5-7 2-5 6-10 0-0 1-4 6-10 1-1 30-59 38.5% 60.0% 0.0% utfren, To	FG-FGA 1-3 0-0 0-0 2-2 1-4 1-2 0-0 1-2 3-7 0-0  3rd: 9-19 2-6 1-4 m Halleace	0-0 4-4 0-0 0-0 0-2 0-1 1-2 0-0 2-2 0-0 7-11	Off 0 0 2 0 1 1 1 0 1 0 1 7 4th:	3 8 4 0 1 1 1 0 0 7 0 2 26 9-13 2-5 4-4	Tot 3 8 6 0 2 2 1 0 8 0 3 33 33	1 3 2 1 1 1 1 1 1 1 1 1 0 0	9 6 8 12 5 13 1 7 2 76	1 0 1 1 2 1 0 3 6 0	3 1 0 0 3 1 1 0 0 1 1 1 0 0 1 1 1 0 0 0 1 1 1 1	1 0 0 0 0 0 0 0 0 0 0 0 0 0 0 0 0 0 0 0	1 0 3 3 1 3 0 0 0 2 0	2 2 2 2 2 1 1 2 2 2 2 2 2 2 2 2 2 2 2 2
00   21   30   30   30   30   30   30   31   31	Keyanna Harris Emese Hof Errykah Davenport Endia Banks Mykea Gray Shaneese Balley Sarah Mortensen Taglvor Mason Kelsey Marshall Serena-Lynn Geldof Team Totals  10 20 20 20 20 20 20 20 20 20 20 20 20 20	5-13 3-5 0-0 ica S	FG-FGA 4-10 1-3 4-9 5-7 2-5 6-10 0-0 1-4 6-10 1-1 30-59 38.5% 60.0% 0.0% utfren, To	FG-FGA 1-3 0-0 0-0 0-0 2-2 1-4 1-2 0-0 1-2 3-7 0-0  3rd: 9-19 1-4 m Halleacee.	0-0 4-4 0-0 0-2 0-1 1-2 0-0 2-2 0-0 7-11	Off 0 0 2 0 1 1 1 1 0 1 0 1 7 4th:	3 8 4 0 1 1 1 0 0 7 0 2 26 9-13 2-5	Tot 3 8 6 0 2 2 1 0 8 0 3 33 33	1 3 2 1 1 1 1 1 1 1 0 0	9 6 8 12 5 13 1 7 2 76	1 0 1 1 2 1 0 3 6 0 0	3 1 0 0 3 1 1 0 0 1 1 1 0 0 1 1 1 0 0 0 1 1 1 1	1 0 0 0 0 0 0 0 0 0 0 0 0 0 0 0 0 0 0 0	1 0 3 3 1 3 0 0 2 0	2 2 2 2 2 1 1

w	ke Forest 60 • 14-17	. 5-	11 ACC												
		,-	Total	3-Ptr		Dah	ound	le.							
	Player			FG-FGA	ET-ETA				PF	TP		то в	DIII-	снІ	Min
41	Flisa Penna		6-19	2-11	3-3	1	4	5	3	17	2	3	1	2	36
14	Ona Udoh	f	2-3	0-0	2-2	6	1	7	1	6	0	1	Û	1	13
12	Amber Campbell		0-4	0-0	0-0	2	1	3	2	0	3	2	1	2	36
25	Gina Conti	9	0-0	0-0	0-0	0	n	o	2	0	1	3	n	Ô	5
14	Alex Sharn		7-17	1-4	2-2	5	8	13	3	17	3	5	0	0	39
11	Ivana Raca	-	1-3	0-2	0-0	0	2	2	1	2	1	0	0	1	16
15	Kortni Simmons		1-1	0-0	2-2	1	1	2	0	4	0	2	0	1	11
21	Raegyn Branch		1-3	1-3	0-0	0	2	2	1	3	0	0	2	0	9
25	Ariel Stephenson		2-8	1-5	0-0	ō	0	0	3	5	2	3	0	ō	18
42	Tyra Whitehead		3-4	0-0	0-0	1	2	3	2	6	1	2	0	1	17
	Team			-		0	0	0		7				-7	
	Totals		23-62	5-25	9-9	16	21	37	18	60	13	21	4	8	200
	FT %: 0-0 0.0%										5-2			Ro	
Mia	ami 68 • 21-9, 10-6 A		o.on. Total	2-2 3-Ptr	100.0%	Reb	7-7 ound	100. Is	0%		9-9		0.0%		0,1
Mia			Total				ound	ls .	PF	TP	9-6		0.0%	Sti	0,1 Min
	ami 68 • 21-9, 10-6 A		Total	3-Ptr			ound	ls .		TP 13	9-6	100	0.0%		
	emi 68 • 21-9, 10-6 A Player Keyanna Harris Emese Hof	cc	Total FG-FGA 3-10 6-9	3-Ptr FG-FGA	FT-FTA 7-8 1-2	Off I	ound Def 1	ot 5	PF 2 3	13 13	A 8 1	TO 1	Blk 0 1	Sti 2 0	Min 33 30
00 21 30	Player Keyanna Harris Emese Hof Erykah Davenport	cc	Total FG-FGA 3-10 6-9 5-8	3-Ptr FG-FGA 0-2 0-0 0-0	7-8 1-2 6-7	Off I	ound Def 1 4 3	s ot 5 4	PF 2 3 2	13 13 16	A 8 1	TO I	Blk 0 1	Stl 2 0 5	Min 33 30 31
00 21 30	Player Keyanna Harris Emese Hof Erykah Davenport Endia Banks	cc f	Total FG-FGA 3-10 6-9 5-8 3-8	3-Ptr FG-FGA 0-2 0-0 0-0 0-2	7-8 1-2 6-7 2-2	0ff I 1 1 1 2	ound Def 1 4 3 7	ot 5 4 8 3	PF 2 3 2 0	13 13 16 8	A 8 1 0	TO 1	0 1 2 0	Stl 2 0 5 1	Min 33 30 31 24
00 21 30 33	Player Keyanna Harris Emese Hof Erykah Davenport Endia Banks Mykea Gray	CC f	Total FG-FGA 3-10 6-9 5-8 3-8 3-8	3-Ptr FG-FGA 0-2 0-0 0-0 0-2 2-5	7-8 1-2 6-7 2-2 1-2	0ff t 1 1 1 2 0	ound 2ef 1 4 3 7 1	5 4 8 3	PF 2 3 2 0 3	13 13 16 8 9	A 8 1 0 0	TO 8	Blk 0 1 2 0	Stl 2 0 5 1 0	Min 33 30 31 24 34
00 21 30 33 35	emi 68 • 21-9, 10-6 A Player Keyanna Harris Emese Hof Erykah Davenport Endia Banks Mykea Gray Shaneese Bailey	f f	Total FG-FGA 3-10 6-9 5-8 3-8 3-8 3-4	3-Ptr FG-FGA 0-2 0-0 0-0 0-2 2-5 0-1	7-8 1-2 6-7 2-2 1-2 0-0	0 Off 1 1 1 1 2 0 0 0	ound 2ef 1 4 3 7 1 2	5 4 8 3 2	PF 2 3 2 0 3 2 2	13 13 16 8 9	A 8 1 0 0 2 1	TO 1	Blk 0 1 2 0 0	Stl 2 0 5 1 0 2	Min 33 30 31 24 34 17
00 21 30 33 35 34	emi 68 • 21-9, 10-6 A  Player  Keyanna Harris  Emese Hof  Erykah Davenport  Endia Banks  Mykea Gray  Shaneese Bailey  Sarah Mortensen	f f	Total FG-FGA 3-10 6-9 5-8 3-8 3-8 3-4 0-1	3-Ptr FG-FGA 0-2 0-0 0-0 0-2 2-5 0-1 0-0	7-8 1-2 6-7 2-2 1-2 0-0 0-0	0ff t 1 1 2 0 0	ound 0ef 1 4 3 7 1 2 0	5 4 8 3 2 0	PF 2 3 2 0 3 2 0 0	13 13 16 8 9 6	A 8 1 0 0 2 1	TO 1	Blk 0 1 2 0 0 0	Stl 2 0 5 1 0 2 0	Min 33 30 31 24 34 17 4
00 21 30 33 35 34 12	Player Keyanna Harris Emese Hof Erykah Davenport Endia Banks Mykea Gray Shaneese Bailey Sarah Mortensen Taylor Mason	f f	Total FG-FGA 3-10 6-9 5-8 3-8 3-8 3-4 0-1 0-0	3-Ptr FG-FGA 0-2 0-0 0-0 0-2 2-5 0-1 0-0	7-8 1-2 6-7 2-2 1-2 0-0 0-0	1 1 1 2 0 0 0	ound 2ef 1 4 3 7 1 2 0 1	5 4 8 3 2 0	PF 2 3 2 0 3 2 0 2	13 13 16 8 9 6 0	A 8 1 0 0 2 1 0	TO 1 3 3 4 2 2 1 0	Blk 0 1 2 0 0 0 0	Stl 2 0 5 1 0 2 0 1	Min 33 30 31 24 34 17 4
00 21 30 33 35 34 12 13	Player Kevanna Harris Emese Hof Erykah Davenport Endia Banks Mykea Gray Shaneese Bailey Sarah Mortensen Taylor Mason Kelsey Marshall	f f	Total FG-FGA 3-10 6-9 5-8 3-8 3-8 3-4 0-1 0-0 1-2	3-Ptr FG-FGA 0-2 0-0 0-0 0-2 2-5 0-1 0-0 0-0 1-2	FT-FTA 7-8 1-2 6-7 2-2 1-2 0-0 0-0 0-0	0 0 0 0 0 0	ound 2ef 1 4 3 7 1 2 0 1	5 4 8 3 2 0 1	PF 2 3 2 0 3 2 0 2 1	13 13 16 8 9 6 0 0	A 8 1 0 0 2 1 0 0	TO !	Blk 0 1 2 0 0 0 0 0 0 0	Sti 2 0 5 1 0 2 0 1 0 0	Min 33 30 31 24 34 17 4 10
00 21 30 33 35 34 12	Player Keyanna Harris Emese Hof Erykah Davenport Endia Banks Mykea Gray Shaneese Bailey Sarah Mortensen Taylor Mason Kelsey Marshall Serena-Lynn Geldof	f f	Total FG-FGA 3-10 6-9 5-8 3-8 3-8 3-4 0-1 0-0	3-Ptr FG-FGA 0-2 0-0 0-0 0-2 2-5 0-1 0-0	7-8 1-2 6-7 2-2 1-2 0-0 0-0	0 0 0 0 0 0 0 0 0 0 0 0 0 0 0 0 0 0 0	0und 3 7 1 2 0 1 1	5 4 8 3 2 0 1 1 1 0	PF 2 3 2 0 3 2 0 2	13 13 16 8 9 6 0	A 8 1 0 0 2 1 0	TO 1 3 3 4 2 2 1 0	Blk 0 1 2 0 0 0 0	Stl 2 0 5 1 0 2 0 1	Min 33 30 31 24 34 17 4
00 21 30 33 35 34 12 13	Player Kevanna Harris Emese Hof Erykah Davenport Endia Banks Mykea Gray Shaneese Bailey Sarah Mortensen Taylor Mason Kelsey Marshall	f f	Total FG-FGA 3-10 6-9 5-8 3-8 3-8 3-4 0-1 0-0 1-2	3-Ptr FG-FGA 0-2 0-0 0-0 0-2 2-5 0-1 0-0 0-0 1-2	FT-FTA 7-8 1-2 6-7 2-2 1-2 0-0 0-0 0-0	0 0 0 0 0 1	0 0 0 0 0 0 0 0 0 0 0 0 0 0 0 0 0 0 0	5 4 8 3 2 0 1	PF 2 3 2 0 3 2 0 2 1 0	13 13 16 8 9 6 0 0	8 1 0 0 2 1 0 0	TO !	Blk 0 1 2 0 0 0 0 0 0 0 0	Sti 2 0 5 1 0 2 0 1 0 0	Min 33 30 31 24 34 17 4 10 17 0+
9 9 20 21 30 33 35 34 12 13 20 51	Player Keyanna Harris Keyanna Harris Ermese Hof Erykah Davenport Erykah Davenport Erdile Banks Mykea Graballey Shaheese Balley Shaheese Balley Shaheese Balley Shaheese Balley Taylor Mason Kelsey Marshall Serena-Lynn Geldof Team Totals 105 to 10 000 105 t	f f c g g g	Total FG-FGA 3-10 6-9 5-8 3-8 3-8 3-4 0-1 0-0 1-2 0-0 24-50 5.00% 71.4%	3-Ptr FG-FGA 0-2 0-0 0-0 0-2 2-5 0-1 0-0 0-0 1-2 0-0 3-12 3-12	7-8 1-2 6-7 2-2 1-2 0-0 0-0 0-0 0-0 17-21	0 0 0 0 0 1	ound Def 1 4 3 7 1 2 0 1 1 1 0 2	5 4 8 3 2 0 1 1 1 1 0 3 3 28	PF 2 3 2 0 0 3 2 0 0 2 1 0 0 15	13 13 16 8 9 6 0 0 3 0	8 1 0 0 2 1 0 0	TO 1 3 3 4 4 2 2 1 0 0 118 0 0 46 2 2 2 1	Blk 0 1 2 0 0 0 0 0 0 0 0 0 0 0 0 0 0 0 0 0	Sti 2 0 5 1 0 2 0 1 1 0 0 0 1 1 1	Min 33 30 31 24 34 17 4 10 17 0+
000 001 003 003 005 004 12 13 20 51 1st Office Witte	mi 68 • 21-9, 10-6 A Player Keyama Harris Keyama Harris Erykah Davenport Endia Banks Mykea Gray Shaneese Balley Sarah Mortensen Taylor Mason Kelsey Marshall Serena-Lynn Geldof Team Totals	7-13 2-4 5-7 ch, P. Me. M	Total FG-FGA 3-10 6-9 5-8 3-8 3-8 3-4 0-1 0-0 1-2 0-0 24-50 53.8% 71.4% Spusialani None cond Round Rou	3-Ptr FG-FGA 0-2 0-0 0-0 0-2 2-5 0-1 0-0 1-2 0-0 3-12	7-8 1-2 6-7 2-2 1-2 0-0 0-0 0-0 0-0 17-21 27.3%	Off I	0 0 1 1 1 0 2 2 2 2 2 3 6 9 9 - 10	5 4 8 3 2 0 1 1 1 1 0 3 3 28	PF 2 3 2 0 0 3 2 0 0 2 1 0 0 15	13 13 16 8 9 6 0 0 3 0	A 8 1 0 0 2 1 0 0 0 0 12 24-5 3-1	TO 1 3 3 4 4 2 2 1 0 0 118 0 0 46 2 2 2 1	Blk 0 1 2 0 0 0 0 0 0 0 0 0 0 0 0 0 0 0 0 0	Sti 2 0 5 1 0 2 0 1 1 0 0 0 1 1 1	Min 33 30 31 24 34 17 4 10 17 0+
20 21 30 33 35 34 12 13 20 51	Pleyer  Reyanna Harris Emises Hof Errykah Davenport Endis Banks Hykea Groz Hy	7-13 g g 7-13 2-4 2-7 ch, PR	Total FG-FGA 3-10 6-9 5-8 3-8 3-8 3-4 0-1 0-0 1-2 0-0 24-50 53.8% 71.4% Spusialani None cond Round Rou	3-Ptr FG-FGA 0-2 0-0 0-0 0-2 2-5 0-1 0-0 1-2 0-0 3-12 3-4 urlock	7-8 1-2 6-7 2-2 1-2 0-0 0-0 0-0 0-0 17-21 27.3%	Off I	0 0 1 1 1 0 2 2 2 2 2 3 6 9 9 - 10	5 4 8 3 2 0 1 1 1 1 0 3 3 28	PF 2 3 2 0 0 3 2 0 0 2 1 0 0 15	13 13 16 8 9 6 0 0 3 0	9-6 8 1 0 0 2 1 0 0 0 0 12	TO 1 3 3 4 4 2 2 1 0 0 118 0 0 46 2 2 2 1	Blk 0 1 2 0 0 0 0 0 0 0 0 0 0 0 0 0 0 0 0 0	Sti 2 0 5 1 0 0 0 1 1 0 0 0 1 1 1	Min 33 30 31 24 34 17 4 10 17 0+
100 21 300 303 305 34 112 120 51 1st 0ffic ech 4tte 8t6-9	Player Reyanna Harris Emese Ne Keyanna Harris Emese Ne Keyanna Harris Emese Ne Harris Emese Ne Harris Emese Ne Harris Emese Ne Harris Mykea Gray Shanesee Bailey Sarah Mortensen Sarah Mortensen Sarah Mortensen Sarah Mortensen Totalis Germa-Lynn Geldof Team Totalis Germa-Lynn Geld	7-13 g g 7-13 2-4 2-7 ch, PR	Total FG-FGA 3-10 6-9 5-8 3-8 3-8 3-4 0-1 1-2 0-0 24-5	3-Ptr FG-FGA 0-2 0-0 0-0 0-2 2-5 0-1 0-0 1-2 0-0 3-12 3-4 urlock	7-8 1-2 6-7 2-2 1-2 0-0 0-0 0-0 0-0 17-21 27.3% 72.0%	Off I 1 1 1 2 0 0 0 0 0 1 6 4th:	0 0 1 1 1 0 2 2 2 2 2 3 6 9 9 - 10	5 4 8 3 2 0 1 1 1 0 3 3 228	PF 2 3 2 0 3 2 0 2 1 0 0 15	13 13 16 8 9 6 0 0 3 0	9-6 8 1 0 0 2 1 0 0 0 0 12	TO 8	Blk 0 1 1 2 0 0 0 0 0 0 0 0 0 0 0 0 0 0 0 0	Sti 2 0 5 1 0 0 2 0 0 1 1 0 0 0 1 1 1 C R	Min 33 30 31 24 34 17 4 10 17 0+

	ami 69 • 21-10, 10-	o ACI	Total	3-Ptr		Rebounds						
	_				ı						1	
**	Player					Off Def To		TP		) Blk		Min
00	Keyanna Harris	f	2-7	1-1	1-4		7 3	6		3 0	3	2
21	Emese Hof	f	9-16	0-1	3-4		2 4	21	1 (		1	2
30	Erykah Davenport	c	4-7	0-0	2-2	4 7 1		10	0 4		1	2
03	Endia Banks	9	3-9	1-1	0-0		2 0	7	5 :		2	3
05	Mykea Gray	9	6-14	1-5	2-2		0 1	15	3 (		2	3
04	Shaneese Bailey		2-3	0-0	0-0		2 2	4	1 :		1	1
12	Sarah Mortensen		0-2	0-2	0-0		2 2	0	1 (		0	1
13	Taylor Mason		0-0	0-0	0-0		0 1	0	0 (		0	- 1
20	Kelsey Marshall		2-5	2-5	0-0		1 1	6	2 (	0 0	0	1
	Team						6					
	Totals		28-63	5-15	8-12	15 18 3	3 19	69	15 10	2	10	20
14	t - PG %: 7-16 43.8% 2nd	7-16	43.8%	3rd: 6-13	46.2%	4th: 8-18	44.4%	Game	: 28-63	44.4%		wad:
	3FG %: 0-2 0.0% PT %: 0-0 0.0%	2-5	40.0%	1-1	100.0%	2-7 4-5	25.6%		5-15 8-12	33.3%	Re	spon
						***	30.014		0-12	00.710		2
#1	1/11 Florida State	73 • :										
			Total	3-Ptr		Rebounds						
**	Player					Off Def To		TP			StI	Mi
20	Shakayla Thomas	f	3-9	0-0	4-6		7 2	10	1 !	5 0	0	2
25	Ama Degbeon	f	4-6	0-0	2-2	3 4	7 0	10	1 :	1 0	1	2
50	Chatrice White	c	3-10	1-1	5-5		9 3	12	0 (		0	2
04	AJ Alix	9	1-5	1-3	2-2		1 1	5	4 !	5 0	1	2
32	Imani Wright	9	8-12	3-5	1-2	1 4	5 0	20		2 0	1	3
12	Nicki Ekhomu		3-7	0-2	2-2		2 1	8	2 (	0 0	0	2
13	Nausia Woolfolk		3-7	0-1	2-2		3 1	8	1 :	1 0	1	2
	Team						1					
	Totals		25-56	5-12	18-21	14 21 3	5 8	73	12 1	4 4	4	20
14	t - PG %: 7-18 38.9% 2nd	7-16	43.8%	3rd: 8-14	57.1%	4th: 3-5	37.5%	Game		44.6%		wad:
	3FG %: 2-6 33.3% PT %: 2-2 100.0%	2-3	66.7%	1-3	33.3%	0-0 12-14	0.0%		5-12 18-21	41.7%	Re	abou
					100.0%	12-14	85.7%		18-21	85.7%		2,1
Offi	cials: Joseph Vaszily, Karen hnical fouls: Miami-Emese I	Preato	1/11 Flor	isky Ida Stato-	None							
	endance: 4316	101 1	2/22 1101	ruu Juute	recine.							
	8 ACC Women's Tournamer											
#3-	seed Florida State advance	s to fac	e Notre D	lame in S	emifinals	on Saturday						
	ore by periods	1st	2nd 3rd	4th	Total		In	0	ff 2n	d Fa	st	
Sci		14	16 17	22	69	Points	Paint			nce Bre		Beno
Sci									2 19			
Mia	1/11 Florida State	18	18 19	18	73	FLST	42 32	2				10

	MAAC Total FG-FGA	3-Ptr											
f					noun	44							
f			ET ETA				PF	TP	Δ	то	DIII	stil	Min
	6-11	1-3	2-3	2	4	6	4	15	2	2	1	1	31
	6-15	3-11	4-6	4	2	6	4	19	2	4	0	1	31
	4-6	4-6	2-2	0	2	2	3	14	2	1	0	2	31
9	6-15	1-9	1-2	0	1	1	2	14	0	0	0	ó	2
9	3-9	0-0	7-8	3	6	9	3	13	9	3	3	3	31
,													
													1
													1
	3 4						-					-1	
	28-61	10-31	20-25	12	20	32	22	86	16	14	4	8	20
7-14 3-9 1-2	50.0% 33.3% 50.0%	3rd: 7-17 3-8 4-5	41.2% 37.5% 80.0%	4th:	3-7	42	.9%	Game	10-	11 3	2.3%		eadt ibou 3
мсс		3. Dtr		Dat	MI IN	de.							
- 1			ET-ETA				DE	то		то	RIL	снІ	Min
													36
													31
													3
													3
	2-10	1-3	5-8	0	2	- 2	4	10	2	4	0	1	21
-			0-0	0	0	0							
	1-5	0-0					3	2	1	1	0		10
	0-0	0-0	0-0	0	0	0	3	2	1	1	0	1	
												1	04
	0-0	0-0	0-0	0	0	0	0	0	0	0	0	1 0	04
	0-0	0-0	0-0	0	0	0	0	0	0	0	0	0 0	14
	0-0 0-3 0-3 0-0	0-0 0-0 0-2 0-0	0-0 0-0 0-0 0-0	0 1 1 0 1	0 1 0 0	0 2 1 0	0 2 0 0	0	0 0	0 0 3 0	0 0	1 0 0 0	14
	0-0 0-3 0-3	0-0 0-0 0-2	0-0 0-0 0-0	0 1 1 0	0 1 0 0	0 2 1	0 2 0 0	0	0 0	0 0 3 0	0	1 0 0 0	0+ 14 13 0+
7-13	0-0 0-3 0-3 0-0	0-0 0-0 0-2 0-0	0-0 0-0 0-0 0-0	0 1 1 0 1	0 1 0 0	0 2 1 0 1 40	0 2 0 0	0	0 0 0 0	0 0 3 0 1	0 0	1 0 0 0 0	14
	7-14 3-9 1-2 ACC	0-0 0-1 3-4 28-61 28-61 50.0% ACC Total FG-FGA f 3-8 f 8-10 c 6-11 g 7-10 g 2-10	0-0 0-0 0-1 0-0 3-4 1-2 28-61 10-31	0-0 0-0 0-0 0-0 0-0 0-0 0-1 0-0 0-0 0-0	0-0   0-0	0-0   0-0	0-0	0-0   0-0   0-0   0   0   1   2   3-4   1-2   4-8   1   2   4   3-8   1-2   4-8   1   2   4   3-8   1-2   4-8   1   2   4   3-8   3-8   1-2   4-8   3-8	0-0   0-0   0-0   0   0   1   0   0   1   0   0   1   0   0	0-0   0-0   0-0   0   0   0   1   0   0   0   0   1   0   0	0-0   0-0   0-0   0   0   0   1   0   0   0   0   0	0-0   0-0   0-0   0   0   0   0   0	0-0   0-0   0-0   0   0   0   0   0



### **SEASON STATISTICS**

#### All games

RECORD:	OVERALL	HOME	AWAY	NEUTRAL
ALL GAMES	21-11	13-5	5-4	3-2
CONFERENCE	10-6	5-3	5-3	0-0
NON-CONFERENCE	11-5	8-2	0-1	3-2

					Total		3-Poir	nt	F-Thro	W		Rebou	ınds									
##	Player	gp-gs	min	avg	fg-fga	fg%	3fg-fga	3fg%	ft-fta	ft%	off	def	tot	avg	pf	dq	а	to	blk	stl	pts	avg
30	Erykah Davenport	31-31	799	25.8	152-277	.549	0-0	.000	85-129	.659	110	157	267	8.6	89	1	30	69	26	47	389	12.5
05	Mykea Gray	32-32	830	25.9	121-335	.361	48-152	.316	83-111	.748	8	44	52	1.6	74	0	74	86	0	45	373	11.7
21	Emese Hof	29-25	649	22.4	106-202	.525	0-1	.000	49-72	.681	52	106	158	5.4	80	1	30	49	40	23	261	9.0
20	Kelsey Marshall	31-0	599	19.3	80-221	.362	51-155	.329	37-50	.740	11	57	68	2.2	49	0	39	49	1	25	248	8.0
03	Endia Banks	32-32	845	26.4	99-222	.446	12-48	.250	37-55	.673	36	105	141	4.4	55	0	87	90	3	34	247	7.7
04	Shaneese Bailey	30-17	640	21.3	74-167	.443	5-26	.192	69-93	.742	38	67	105	3.5	52	1	29	47	5	23	222	7.4
00	Keyanna Harris	32-18	778	24.3	89-224	.397	15-51	.294	29-49	.592	40	105	145	4.5	81	3	80	67	5	66	222	6.9
12	Sarah Mortensen	26-5	346	13.3	34-90	.378	15-51	.294	11-17	.647	22	34	56	2.2	29	0	8	11	5	9	94	3.6
15	Neydja Petithomme	21-0	282	13.4	22-62	.355	12-36	.333	11-14	.786	4	28	32	1.5	15	0	36	28	0	12	67	3.2
51	Serena-Lynn Geldof	27-0	234	8.7	32-65	.492	0-0	.000	9-21	.429	24	34	58	2.1	38	1	5	19	25	11	73	2.7
13	Taylor Mason	32-0	398	12.4	26-79	.329	4-15	.267	22-37	.595	16	30	46	1.4	34	0	23	26	0	13	78	2.4
	Team										62	70	132					17				
	Total	32	6400		835-1944	.430	162-535	.303	442-648	.682	423	837	1260	39.4	596	7	441	558	110	308	2274	71.1
	Opponents	32	6400		730-1890	.386	183-619	.296	408-589	.693	396	771	1167	36.5	613	-	398	624	109	267	2051	64.1

Opponent

W 77-69

W 73-49

L

L 71-79

W 82-56

W

w

W

L

w

L

61-67

76-46

80-70

67-57

64-74

65-54

79-31

75-65

85-39

51-48

76-83

50-61

67-105

72-60

72-67 65-43

74-84

82-78

92-72 52-48

71-91

82-58

77-62

51-70

76-46

68-60

69-73

72-86

1073

777

1450

2005 713

884

1062

665

868 929

105

116

793

878

7828

1138

3281

830 631

1232

2706

2878

3549

786

2527

840

3890

1476

1165

4008

4316

6154

SCORING			227	4	2051		11/10/17	FIU
Points per game			71.		64.1		11/12/17	VERMONT
Scoring margin			+7.	0	-		11/18/17	at Colorado
FIELD GOALS-ATT		83	35-194		730-1890		11/21/17	NEW ORLEANS
Field goal pct			.43	0	.386	٨	11/24/17	MAINE
3 POINT FG-ATT		1	162-53	5	183-619	٨	11/26/17	#15/15 MARYLAND
3-point FG pct			.30	3	.296	!	11/30/17	MICHIGAN STATE
3-pt FG made per game			5.		5.7		12/03/17	ST. JOHN'S
FREE THROWS-ATT		4	142-64	-	408-589		12/10/17	#20/23 KENTUCKY
Free throw pct			.68	_	.693		12/15/17	ALABAMA STATE
F-Throws made per gam	е		13.		12.8	#	12/18/17	vs Sacramento State
REBOUNDS			126		1167	#	12/20/17	vs Southern Illinois
Rebounds per game			39.		36.5		12/28/17	BETHUNE-COOKMAN
Rebounding margin			+2.		-	*	12/31/17	#14/15 DUKE
ASSISTS			44		398	*	01/04/18	at #2/2 Notre Dame
Assists per game			13.		12.4	*	01/07/18	WAKE FOREST
TURNOVERS			55		624	*	01/11/18	at #13/12 Florida State
Turnovers per game			17.		19.5	*	01/14/18	at Clemson
Turnover margin			+2.			*	01/18/18	SYRACUSE
Assist/turnover ratio			0.		0.6	*	01/21/18	at Boston College
STEALS			30		267	*	01/25/18	#4/4 LOUISVILLE
Steals per game			9.		8.3	*	01/28/18	at Virginia Tech
BLOCKS			11		109	*	02/04/18	at North Carolina
Blocks per game			3.		3.4	*	02/08/18	#23/23 NC STATE
ATTENDANCE			2044		41113	*	02/11/18	#12/12 FLORIDA STATE
Home games-Avg/Game		1	18-113	6	9-2935	*	02/15/18	PITTSBURGH
Neutral site-Avg/Game				-	5-2940	*	02/18/18	at Virginia
Const. In Durlants	1.1	01	21	411-	T. ( . )	*	02/22/18	at Georgia Tech
	1st	2nd	3rd	4th	Totals	*	02/25/18	VIRGINIA TECH
	585	538	585	566	2274	+	03/01/18	vs Wake Forest
Opponents	502	487	547	515	2051	+	03/02/18	vs #11/11 Florida State
						%	03/17/18	vs Quinnipiac

<sup>\* =</sup> Conference game

<sup>^ =</sup> Miami Thanksgiving Tournament (Coral Gables, Fla.)

<sup>! =</sup> Big Ten/ACC Challenge (Coral Gables, Fla.)

<sup># =</sup> Puerto Rico Classic (Trujillo Alto, P.R.)

<sup>+ =</sup> ACC Tournament (Greensboro, N.C.)

<sup>% =</sup> NCAA Tournament (Storrs, Conn.)



# **ACC STATISTICS**

### Conference games only

RECORD:	OVERALL	HOME	AWAY	NEUTRAL
ALL GAMES	10-6	5-3	5-3	0-0
CONFERENCE	10-6	5-3	5-3	0-0
NON-CONFERENCE	0-0	0-0	0-0	0-0

					Tota		3-Poi	nt	F-Thro	)W		Rebou	ınds									
##	Player	gp-gs	min	avg	fg-fga	fg%	3fg-fga	3fg%	ft-fta	ft%	off	def	tot	avg	pf	dq	а	to	blk	stl	pts	avg
30	Erykah Davenport	16-16	412	25.8	87-156	.558	0-0	.000	39-60	.650	54	74	128	8.0	50	0	16	38	15	27	213	13.3
05	Mykea Gray	16-16	406	25.4	47-153	.307	22-70	.314	33-42	.786	4	20	24	1.5	36	0	31	44	0	17	149	9.3
20	Kelsey Marshall	16-0	315	19.7	46-111	.414	28-71	.394	23-28	.821	4	37	41	2.6	26	0	24	22	1	14	143	8.9
04	Shaneese Bailey	14-12	325	23.2	39-83	.470	1-6	.167	41-52	.788	16	27	43	3.1	25	1	14	21	3	10	120	8.6
21	Emese Hof	15-14	336	22.4	49-98	.500	0-0	.000	26-38	.684	22	57	79	5.3	41	1	16	30	23	14	124	8.3
00	Keyanna Harris	16-6	392	24.5	50-118	.424	11-32	.344	12-19	.632	19	52	71	4.4	38	1	35	31	2	24	123	7.7
03	Endia Banks	16-16	404	25.3	44-99	.444	7-22	.318	13-18	.722	13	53	66	4.1	30	0	40	47	2	13	108	6.8
12	Sarah Mortensen	15-0	207	13.8	21-50	.420	11-28	.393	6-8	.750	6	21	27	1.8	15	0	4	5	3	6	59	3.9
13	Taylor Mason	16-0	204	12.8	15-41	.366	3-9	.333	7-15	.467	9	11	20	1.3	12	0	11	11	0	1	40	2.5
15	Neydja Petithomme	8-0	120	15.0	5-21	.238	4-15	.267	0-0	.000	1	7	8	1.0	6	0	14	11	0	5	14	1.8
51	Serena-Lynn Geldof	12-0	79	6.6	8-17	.471	0-0	.000	1-4	.250	3	12	15	1.3	11	0	3	4	5	2	17	1.4
	Team										34	39	73					8				
	Total	16	3200		411-947	.434	87-253	.344	201-284	.708	185	410	595	37.2	290	3	208	272	54	133	1110	69.4
	Opponents	16	3200		390-965	.404	90-309	.291	206-300	.687	201	381	582	36.4	290	-	220	271	63	142	1076	67.2

TEALACTATICTICS	1.0.4	ODD
TEAM STATISTICS	UM	OPP
SCORING	1110	1076
Points per game	69.4	67.2
Scoring margin	+2.1	-
FIELD GOALS-ATT	411-947	390-965
Field goal pct	.434	.404
3 POINT FG-ATT	87-253	90-309
3-point FG pct	.344	.291
3-pt FG made per game	5.4	5.6
FREE THROWS-ATT	201-284	206-300
Free throw pct	.708	.687
F-Throws made per game	12.6	12.9
REBOUNDS	595	582
Rebounds per game	37.2	36.4
Rebounding margin	+0.8	
ASSISTS	208	220
Assists per game	13.0	13.8
TURNOVERS	272	271
Turnovers per game	17.0	16.9
Turnover margin	-0.1	10.0
Assist/turnover ratio	0.8	0.8
STEALS	133	142
0.2.20	8.3	
Steals per game	•.•	8.9
BLOCKS	54	63
Blocks per game	3.4	3.9
ATTENDANCE	10671	24964
Home games-Avg/Game	8-1334	8-3120
Neutral site-Avg/Game	-	0-0

Score by Periods	1st	2nd	3rd	4th	Totals
Miami	303	267	273	267	1110
Opponents	273	269	269	265	1076

	Date	Opponent		Score	Att.
_					
ŧ	12/31/17	#14/15 DUKE	W	51-48	878
*	01/04/18	at #2/2 Notre Dame	L	76-83	7828
*	01/07/18	WAKE FOREST	L	50-61	1138
*	01/11/18	at #13/12 Florida State	L	67-105	3281
*	01/14/18	at Clemson	W	72-60	830
*	01/18/18	SYRACUSE	W	72-67	631
*	01/21/18	at Boston College	W	65-43	1232
*	01/25/18	#4/4 LOUISVILLE	L	74-84	2706
*	01/28/18	at Virginia Tech	W	82-78	2878
*	02/04/18	at North Carolina	W	92-72	3549
*	02/08/18	#23/23 NC STATE	W	52-48	786
*	02/11/18	#12/12 FLORIDA STATE	L	71-91	2527
*	02/15/18	PITTSBURGH	W	82-58	840
*	02/18/18	at Virginia	W	77-62	3890
*	02/22/18	at Georgia Tech	L	51-70	1476
*	02/25/18	VIRGINIA TECH	W	76-46	1165

<sup>\* =</sup> Conference game

<sup>^ =</sup> Miami Thanksgiving Tournament (Coral Gables, Fla.)

<sup>! =</sup> Big Ten/ACC Challenge (Coral Gables, Fla.)

<sup># =</sup> Puerto Rico Classic (Trujillo Alto, P.R.)



# **NON-CONFERENCE STATISTICS**

#### Non-conference games

RECORD:	OVERALL	HOME	AWAY	NEUTRAL
ALL GAMES	11-5	8-2	0-1	3-2
CONFERENCE	0-0	0-0	0-0	0-0
NON-CONFERENCE	11-5	8-2	0-1	3-2

					Total		3-Poi	nt	F-Thro	W		Rebou	ınds									
##	Player	gp-gs	min	avg	fg-fga	fg%	3fg-fga	3fg%	ft-fta	ft%	off	def	tot	avg	pf	dq	а	to	blk	stl	pts	avg
05	Mykea Gray	16-16	424	26.5	74-182	.407	26-82	.317	50-69	.725	4	24	28	1.8	38	0	43	42	0	28	224	14.0
30	Erykah Davenport	15-15	387	25.8	65-121	.537	0-0	.000	46-69	.667	56	83	139	9.3	39	1	14	31	11	20	176	11.7
21	Emese Hof	14-11	313	22.4	57-104	.548	0-1	.000	23-34	.676	30	49	79	5.6	39	0	14	19	17	9	137	9.8
03	Endia Banks	16-16	441	27.6	55-123	.447	5-26	.192	24-37	.649	23	52	75	4.7	25	0	47	43	1	21	139	8.7
20	Kelsey Marshall	15-0	284	18.9	34-110	.309	23-84	.274	14-22	.636	7	20	27	1.8	23	0	15	27	0	11	105	7.0
04	Shaneese Bailey	16-5	315	19.7	35-84	.417	4-20	.200	28-41	.683	22	40	62	3.9	27	0	15	26	2	13	102	6.4
00	Keyanna Harris	16-12	386	24.1	39-106	.368	4-19	.211	17-30	.567	21	53	74	4.6	43	2	45	36	3	42	99	6.2
15	Neydja Petithomme	13-0	162	12.5	17-41	.415	8-21	.381	11-14	.786	3	21	24	1.8	9	0	22	17	0	7	53	4.1
51	Serena-Lynn Geldof	15-0	155	10.3	24-48	.500	0-0	.000	8-17	.471	21	22	43	2.9	27	1	2	15	20	9	56	3.7
12	Sarah Mortensen	11-5	139	12.6	13-40	.325	4-23	.174	5-9	.556	16	13	29	2.6	14	0	4	6	2	3	35	3.2
13	Taylor Mason	16-0	194	12.1	11-38	.289	1-6	.167	15-22	.682	7	19	26	1.6	22	0	12	15	0	12	38	2.4
	Team										28	31	59					9				
	Total	16	3200		424-997	.425	75-282	.266	241-364	.662	238	427	665	41.6	306	4	233	286	56	175	1164	72.8
	Opponents	16	3200		340-925	368	93-310	300	202-289	699	195	390	585	36.6	323		178	353	46	125	975	60.9

TEAM STATISTICS	UM	OPP
SCORING	1164	975
Points per game	72.8	60.9
Scoring margin	+11.8	-
FIELD GOALS-ATT	424-997	340-925
Field goal pct	.425	.368
3 POINT FG-ATT	75-282	93-310
3-point FG pct	.266	.300
3-pt FG made per game	4.7	5.8
FREE THROWS-ATT	241-364	202-289
Free throw pct	.662	.699
F-Throws made per game	15.1	12.6
REBOUNDS	665	585
Rebounds per game	41.6	36.6
Rebounding margin	+5.0	-
ASSISTS	233	178
Assists per game	14.6	11.1
TURNOVERS	286	353
Turnovers per game	17.9	22.1
Turnover margin	+4.2	-
Assist/turnover ratio	0.8	0.5
STEALS	175	125
Steals per game	10.9	7.8
BLOCKS	56	46
Blocks per game	3.5	2.9
ATTENDANCE	9769	16149
Home games-Avg/Game	10-977	1-1450
Neutral site-Avg/Game	-	5-2940

Score by Periods	1st	2nd	3rd	4th	Totals
Miami	282	271	312	299	1164
Opponents	229	218	278	250	975

	Date	Opponent		Score	Att.
	11/10/17	FIU	W	77-69	1073
	11/12/17	VERMONT	W	73-49	777
	11/18/17	at Colorado	L	61-67	1450
	11/21/17	NEW ORLEANS	W	76-46	2005
٨	11/24/17	MAINE	W	80-70	713
٨	11/26/17	#15/15 MARYLAND	L	71-79	884
ļ	11/30/17	MICHIGAN STATE	W	67-57	1062
	12/03/17	ST. JOHN'S	L	64-74	665
	12/10/17	#20/23 KENTUCKY	W	65-54	868
	12/15/17	ALABAMA STATE	W	79-31	929
#	12/18/17	vs Sacramento State	W	82-56	105
#	12/20/17	vs Southern Illinois	W	75-65	116
	12/28/17	BETHUNE-COOKMAN	W	85-39	793
+	03/01/18	vs Wake Forest	W	68-60	4008
+	03/02/18	vs #11/11 Florida State	L	69-73	4316
%	03/17/18	vs Quinnipiac	L	72-86	6154

<sup>\* =</sup> Conference game

<sup>^ =</sup> Miami Thanksgiving Tournament (Coral Gables, Fla.)

<sup>! =</sup> Big Ten/ACC Challenge (Coral Gables, Fla.)

<sup># =</sup> Puerto Rico Classic (Trujillo Alto, P.R.)

<sup>+ =</sup> ACC Tournament (Greensboro, N.C.)

<sup>% =</sup> NCAA Tournament (Storrs, Conn.)



# **POSTSEASON STATISTICS**

### Postseason games

RECORD:	OVERALL	HOME	AWAY	NEUTRAL
ALL GAMES	1-2	0-0	0-0	1-2
CONFERENCE	0-0	0-0	0-0	0-0
NON-CONFERENCE	1-2	0-0	0-0	1-2

					Tota		3-Poi	nt	F-Thr	OW		Rebou	ınds									
##	Player	gp-gs	min	avg	fg-fga	fg%	3fg-fga	3fg%	ft-fta	ft%	off	def	tot	avg	pf	dq	а	to	blk	stl	pts	avg
21	Emese Hof	3-3	90	30.0	21-36	.583	0-1	.000	8-12	.667	5	8	13	4.3	11	0	4	7	4	4	50	16.7
30	Erykah Davenport	3-3	91	30.3	17-25	.680	0-0	.000	13-17	.765	12	16	28	9.3	10	1	0	10	3	6	47	15.7
05	Mykea Gray	3-3	97	32.3	11-32	.344	4-13	.308	8-12	.667	0	4	4	1.3	8	0	7	6	0	3	34	11.3
03	Endia Banks	3-3	91	30.3	13-27	.481	2-5	.400	2-2	1.000	4	11	15	5.0	4	0	5	6	1	3	30	10.0
00	Keyanna Harris	3-3	97	32.3	8-25	.320	1-3	.333	10-18	.556	6	14	20	6.7	10	1	16	6	0	7	27	9.0
04	Shaneese Bailey	3-0	43	14.3	6-12	.500	0-1	.000	0-0	.000	1	1	2	0.7	7	0	3	3	0	4	12	4.0
20	Kelsey Marshall	3-0	46	15.3	3-10	.300	3-9	.333	0-0	.000	2	1	3	1.0	2	0	2	5	0	0	9	3.0
51	Serena-Lynn Geldof	2-0	0	0.0	0-0	.000	0-0	.000	0-0	.000	0	0	0	0.0	0	0	0	0	0	0	0	0.0
12	Sarah Mortensen	3-0	15	5.0	0-3	.000	0-2	.000	0-0	.000	1	2	3	1.0	2	0	1	0	0	0	0	0.0
13	Taylor Mason	3-0	30	10.0	0-3	.000	0-0	.000	0-0	.000	1	2	3	1.0	5	0	0	1	0	1	0	0.0
	Team										6	4	10					1				
	Total	3	600		79-173	.457	10-34	.294	41-61	.672	38	63	101	33.7	59	2	38	45	8	28	209	69.7
	Opponents	3	600		76-179	.425	20-68	.294	47-55	.855	42	62	104	34.7	48	-	41	49	12	20	219	73.0

TEAM STATISTICS	UM	OPP
SCORING	209	219
Points per game	69.7	73.0
Scoring margin	-3.3	-
FIELD GOALS-ATT	79-173	76-179
Field goal pct	.457	.425
3 POINT FG-ATT	10-34	20-68
3-point FG pct	.294	.294
3-pt FG made per game	3.3	6.7
FREE THROWS-ATT	41-61	47-55
Free throw pct	.672	.855
F-Throws made per game	13.7	15.7
REBOUNDS	101	104
Rebounds per game	33.7	34.7
Rebounding margin	-1.0	-
ASSISTS	38	41
Assists per game	12.7	13.7
TURNOVERS	45	49
Turnovers per game	15.0	16.3
Turnover margin	+1.3	-
Assist/turnover ratio	0.8	0.8
STEALS	28	20
Steals per game	9.3	6.7
BLOCKS	8	12
Blocks per game	2.7	4.0
ATTENDANCE	0	14478
Home games-Avg/Game	0-0	0-0
Neutral site-Avg/Game	-	3-4826

Score by Periods	1st	2nd	3rd	4th	Totals
Miami	47	55	46	61	209
Opponents	41	56	51	71	219

	Date	Opponent		Score	Att.
+	03/01/18	vs Wake Forest	W	68-60	4008
+	03/02/18	vs #11/11 Florida State	L	69-73	4316
%	03/17/18	vs Quinnipiac	L	72-86	6154

<sup>\* =</sup> Conference game

<sup>^ =</sup> Miami Thanksgiving Tournament (Coral Gables, Fla.)

<sup>! =</sup> Big Ten/ACC Challenge (Coral Gables, Fla.)

<sup># =</sup> Puerto Rico Classic (Trujillo Alto, P.R.) + = ACC Tournament (Greensboro, N.C.)

<sup>% =</sup> NCAA Tournament (Storrs, Conn.)



### **WIN STATISTICS**

#### Games won

RECORD:	OVERALL	HOME	AWAY	NEUTRAL
ALL GAMES	21-0	13-0	5-0	3-0
CONFERENCE	10-0	5-0	5-0	0-0
NON-CONFERENCE	11-0	8-0	0-0	3-0

					Total		3-Poir	nt	F-Thro	W		Rebou	ınds									
##	Player	gp-gs	min	avg	fg-fga	fg%	3fg-fga	3fg%	ft-fta	ft%	off	def	tot	avg	pf	dq	а	to	blk	stl	pts	avg
30	Erykah Davenport	20-20	506	25.3	104-184	.565	0-0	.000	62-96	.646	76	105	181	9.1	51	0	24	37	21	32	270	13.5
05	Mykea Gray	21-21	549	26.1	85-217	.392	33-102	.324	50-69	.725	7	34	41	2.0	44	0	52	59	0	32	253	12.0
20	Kelsey Marshall	20-0	399	20.0	58-145	.400	36-106	.340	27-36	.750	9	39	48	2.4	30	0	27	28	0	21	179	9.0
21	Emese Hof	18-16	402	22.3	63-119	.529	0-0	.000	29-44	.659	40	81	121	6.7	51	1	24	25	26	11	155	8.6
04	Shaneese Bailey	19-12	415	21.8	51-113	.451	3-20	.150	45-64	.703	24	46	70	3.7	31	0	21	34	4	17	150	7.9
00	Keyanna Harris	21-11	527	25.1	66-160	.413	10-39	.256	21-29	.724	29	77	106	5.0	47	0	56	39	4	54	163	7.8
03	Endia Banks	21-21	537	25.6	55-135	.407	8-31	.258	29-43	.674	21	71	92	4.4	27	0	60	51	2	23	147	7.0
12	Sarah Mortensen	16-4	225	14.1	24-62	.387	12-35	.343	6-8	.750	14	22	36	2.3	15	0	4	7	3	4	66	4.1
15	Neydja Petithomme	14-0	195	13.9	17-44	.386	8-25	.320	11-14	.786	2	22	24	1.7	11	0	29	18	0	7	53	3.8
51	Serena-Lynn Geldof	19-0	185	9.7	25-48	.521	0-0	.000	5-15	.333	15	27	42	2.2	30	1	4	13	21	10	55	2.9
13	Taylor Mason	21-0	260	12.4	19-56	.339	3-12	.250	16-24	.667	9	22	31	1.5	24	0	15	18	0	11	57	2.7
	Team										36	47	83					14				
	Total	21	4200		567-1283	.442	113-370	.305	301-442	.681	282	593	875	41.7	361	2	316	343	81	222	1548	73.7
	Opponents	21	4200		413-1206	.342	123-427	.288	229-339	.676	243	497	740	35.2	406	-	221	436	66	155	1178	56.1

TEAM STATISTICS	UM	OPP
SCORING	1548	1178
Points per game	73.7	56.1
Scoring margin	+17.6	-
FIELD GOALS-ATT	567-1283	413-1206
Field goal pct	.442	.342
3 POINT FG-ATT	113-370	123-427
3-point FG pct	.305	.288
3-pt FG made per game	5.4	5.9
FREE THROWS-ATT	301-442	229-339
Free throw pct	.681	.676
F-Throws made per game	14.3	10.9
REBOUNDS	875	740
Rebounds per game	41.7	35.2
Rebounding margin	+6.4	-
ASSISTS	316	221
Assists per game	15.0	10.5
TURNOVERS	343	436
Turnovers per game	16.3	20.8
Turnover margin	+4.4	-
Assist/turnover ratio	0.9	0.5
STEALS	222	155
Steals per game	10.6	7.4
BLOCKS	81	66
Blocks per game	3.9	3.1
ATTENDANCE	12520	16608
Home games-Avg/Game	13-963	5-2476
Neutral site-Avg/Game	-	3-1410

Score by Periods	1st	2nd	3rd	4th	Totals
Miami	418	365	402	363	1548
Opponents	306	267	316	289	1178

	Date	Opponent		Score	Att.
	11/10/17	FIU	W	77-69	1073
	11/12/17	VERMONT	W	73-49	777
	11/21/17	NEW ORLEANS	W	76-46	2005
٨	11/24/17	MAINE	W	80-70	713
!	11/30/17	MICHIGAN STATE	W	67-57	1062
	12/10/17	#20/23 KENTUCKY	W	65-54	868
	12/15/17	ALABAMA STATE	W	79-31	929
#	12/18/17	vs Sacramento State	W	82-56	105
#	12/20/17	vs Southern Illinois	W	75-65	116
	12/28/17	BETHUNE-COOKMAN	W	85-39	793
ŧ	12/31/17	#14/15 DUKE	W	51-48	878
ŧ	01/14/18	at Clemson	W	72-60	830
ŧ	01/18/18	SYRACUSE	W	72-67	631
ŧ	01/21/18	at Boston College	W	65-43	1232
ŧ	01/28/18	at Virginia Tech	W	82-78	2878
ŧ	02/04/18	at North Carolina	W	92-72	3549
ŧ	02/08/18	#23/23 NC STATE	W	52-48	786
ŧ	02/15/18	PITTSBURGH	W	82-58	840
ŧ	02/18/18	at Virginia	W	77-62	3890
ŧ	02/25/18	VIRGINIA TECH	W	76-46	1165
+	03/01/18	vs Wake Forest	W	68-60	4008

<sup>\* =</sup> Conference game
^ = Miami Thanksgiving Tournament (Coral Gables, Fla.)

<sup>! =</sup> Big Ten/ACC Challenge (Coral Gables, Fla.) # = Puerto Rico Classic (Trujillo Alto, P.R.) + = ACC Tournament (Greensboro, N.C.)

<sup>% =</sup> NCAA Tournament (Storrs, Conn.)



# **LOSS STATISTICS**

### **Games lost**

RECORD:	OVERALL	HOME	AWAY	NEUTRAL
ALL GAMES	0-11	0-5	0-4	0-2
CONFERENCE	0-6	0-3	0-3	0-0
NON-CONFERENCE	0-5	0-2	0-1	0-2

					Total		3-Poi	nt	F-Thro	O.A.F		Rebou	indo									
					TULA		J-FUII	III	1-11110			KEDUU	IIIUS									
##	Player	gp-gs	min	avg	fg-fga	fg%	3fg-fga	3fg%	ft-fta	ft%	off	def	tot	avg	pf	dq	a	to	blk	stl	pts	avg
05	Mykea Gray	11-11	281	25.5	36-118	.305	15-50	.300	33-42	.786	1	10	11	1.0	30	0	22	27	0	13	120	10.9
30	Erykah Davenport	11-11	293	26.6	48-93	.516	0-0	.000	23-33	.697	34	52	86	7.8	38	1	6	32	5	15	119	10.8
21	Emese Hof	11-9	247	22.5	43-83	.518	0-1	.000	20-28	.714	12	25	37	3.4	29	0	6	24	14	12	106	9.6
03	Endia Banks	11-11	308	28.0	44-87	.506	4-17	.235	8-12	.667	15	34	49	4.5	28	0	27	39	1	11	100	9.1
04	Shaneese Bailey	11-5	225	20.5	23-54	.426	2-6	.333	24-29	.828	14	21	35	3.2	21	1	8	13	1	6	72	6.5
20	Kelsey Marshall	11-0	200	18.2	22-76	.289	15-49	.306	10-14	.714	2	18	20	1.8	19	0	12	21	1	4	69	6.3
00	Keyanna Harris	11-7	251	22.8	23-64	.359	5-12	.417	8-20	.400	11	28	39	3.5	34	3	24	28	1	12	59	5.4
12	Sarah Mortensen	10-1	121	12.1	10-28	.357	3-16	.188	5-9	.556	8	12	20	2.0	14	0	4	4	2	5	28	2.8
51	Serena-Lynn Geldof	8-0	49	6.1	7-17	.412	0-0	.000	4-6	.667	9	7	16	2.0	8	0	1	6	4	1	18	2.3
15	Neydja Petithomme	7-0	87	12.4	5-18	.278	4-11	.364	0-0	.000	2	6	8	1.1	4	0	7	10	0	5	14	2.0
13	Taylor Mason	11-0	138	12.5	7-23	.304	1-3	.333	6-13	.462	7	8	15	1.4	10	0	8	8	0	2	21	1.9
	Team										26	23	49					3				
	Total	11	2200		268-661	.405	49-165	.297	141-206	.684	141	244	385	35.0	235	5	125	215	29	86	726	66.0
	Opponents	11	2200		317-684	.463	60-192	.313	179-250	.716	153	274	427	38.8	207	-	177	188	43	112	873	79.4

TEAM CTATICTICS	UM	OPP
TEAM STATISTICS SCORING	726	873
	66.0	79.4
Points per game		19.4
Scoring margin	-13.4	047.004
FIELD GOALS-ATT	268-661	317-684
Field goal pct	.405	.463
3 POINT FG-ATT	49-165	60-192
3-point FG pct	.297	.313
3-pt FG made per game	4.5	5.5
FREE THROWS-ATT	141-206	179-250
Free throw pct	.684	.716
F-Throws made per game	12.8	16.3
REBOUNDS	385	427
Rebounds per game	35.0	38.8
Rebounding margin	-3.8	
ASSISTS	125	177
Assists per game	11.4	16.1
TURNOVERS	215	188
Turnovers per game	19.5	17.1
Turnover margin	-2.5	
Assist/turnover ratio	0.6	0.9
STEALS	86	112
Steals per game	7.8	10.2
BLOCKS	29	43
Blocks per game	26	3.9
ATTENDANCE	7920	24505
	7920 5-1584	4-3509
Home games-Avg/Game	D-1004	
Neutral site-Avg/Game	-	2-5235

Score by Periods	1st	2nd	3rd	4th	Totals
Miami	167	173	183	203	726
Opponents	196	220	231	226	873

	Date	Opponent		Score	Att.
	11/18/17	at Colorado	L	61-67	1450
٨	11/26/17	#15/15 MARYLAND	L	71-79	884
	12/03/17	ST. JOHN'S	L	64-74	665
*	01/04/18	at #2/2 Notre Dame	L	76-83	7828
*	01/07/18	WAKE FOREST	L	50-61	1138
*	01/11/18	at #13/12 Florida State	L	67-105	3281
*	01/25/18	#4/4 LOUISVILLE	L	74-84	2706
*	02/11/18	#12/12 FLORIDA STATE	L	71-91	2527
*	02/22/18	at Georgia Tech	L	51-70	1476
+	03/02/18	vs #11/11 Florida State	L	69-73	4316
%	03/17/18	vs Quinnipiac	L	72-86	6154

<sup>\* =</sup> Conference game

<sup>^ =</sup> Miami Thanksgiving Tournament (Coral Gables, Fla.)

<sup>! =</sup> Big Ten/ACC Challenge (Coral Gables, Fla.) # = Puerto Rico Classic (Trujillo Alto, P.R.)

<sup>+ =</sup> ACC Tournament (Greensboro, N.C.)

<sup>% =</sup> NCAA Tournament (Storrs, Conn.)



### **HOME STATISTICS**

### Home games

RECORD:	OVERALL	HOME	AWAY	NEUTRAL
ALL GAMES	13-5	13-5	0-0	0-0
CONFERENCE	5-3	5-3	0-0	0-0
NON-CONFERENCE	8-2	8-2	0-0	0-0

					Total		3-Poir	nt	F-Thro	W		Rebou	ınds									
##	Player	gp-gs	min	avg	fg-fga	fg%	3fg-fga	3fg%	ft-fta	ft%	off	def	tot	avg	pf	dq	а	to	blk	stl	pts	avg
05	Mykea Gray	18-18	462	25.7	76-195	.390	29-91	.319	45-64	.703	8	27	35	1.9	41	0	46	56	0	27	226	12.6
30	Erykah Davenport	18-18	483	26.8	86-158	.544	0-0	.000	46-71	.648	68	102	170	9.4	49	0	22	42	16	26	218	12.1
20	Kelsey Marshall	17-0	337	19.8	45-136	.331	31-100	.310	20-29	.690	5	32	37	2.2	30	0	23	29	0	16	141	8.3
21	Emese Hof	16-13	345	21.6	50-92	.543	0-0	.000	26-39	.667	31	55	86	5.4	43	1	15	18	17	13	126	7.9
00	Keyanna Harris	18-10	415	23.1	55-136	.404	9-33	.273	13-20	.650	20	58	78	4.3	42	1	43	33	5	42	132	7.3
03	Endia Banks	18-18	460	25.6	53-116	.457	5-24	.208	18-27	.667	20	43	63	3.5	31	0	43	44	1	21	129	7.2
04	Shaneese Bailey	17-9	363	21.4	40-96	.417	3-18	.167	35-53	.660	22	42	64	3.8	26	0	10	20	3	13	118	6.9
51	Serena-Lynn Geldof	15-0	139	9.3	23-41	.561	0-0	.000	7-15	.467	15	19	34	2.3	24	0	3	13	19	6	53	3.5
15	Neydja Petithomme	14-0	184	13.1	14-43	.326	8-28	.286	7-10	.700	1	22	23	1.6	7	0	26	17	0	11	43	3.1
12	Sarah Mortensen	15-4	195	13.0	13-48	.271	4-29	.138	6-11	.545	16	17	33	2.2	16	0	3	8	2	2	36	2.4
13	Taylor Mason	18-0	217	12.1	12-42	.286	3-11	.273	16-20	.800	9	17	26	1.4	21	0	18	19	0	10	43	2.4
	Team										36	36	72					15				
	Total	18	3600		467-1103	.423	92-334	.275	239-359	.666	251	470	721	40.1	330	2	252	314	63	187	1265	70.3
	Opponents	18	3600		381-1029	.370	100-337	.297	209-311	.672	223	438	661	36.7	360	-	216	379	51	150	1071	59.5

TEAM STATISTICS	UM	OPP
SCORING	1265	1071
Points per game	70.3	59.5
Scoring margin	+10.8	-
FIELD GOALS-ATT	467-1103	381-1029
Field goal pct	.423	.370
3 POINT FG-ATT	92-334	100-337
3-point FG pct	.275	.297
3-pt FG made per game	5.1	5.6
FREE THROWS-ATT	239-359	209-311
Free throw pct	.666	.672
F-Throws made per game	13.3	11.6
REBOUNDS	721	661
Rebounds per game	40.1	36.7
Rebounding margin	+3.3	-
ASSISTS	252	216
Assists per game	14.0	12.0
TURNOVERS	314	379
Turnovers per game	17.4	21.1
Turnover margin	+3.6	-
Assist/turnover ratio	0.8	0.6
STEALS	187	150
Steals per game	10.4	8.3
BLOCKS	63	51
Blocks per game	3.5	2.8
ATTENDANCE	20440	0
Home games-Avg/Game	18-1136	0-0
Neutral site-Avg/Game	-	0-0

Score by Periods	1st	2nd	3rd	4th	Totals
Miami	336	270	352	307	1265
Opponents	288	242	286	255	1071

	Date	Opponent		Score	Att.
	11/10/17	FIU	W	77-69	1073
	11/12/17	VERMONT	W	73-49	777
	11/21/17	NEW ORLEANS	W	76-46	2005
٨	11/24/17	MAINE	W	80-70	713
٨	11/26/17	#15/15 MARYLAND	L	71-79	884
!	11/30/17	MICHIGAN STATE	W	67-57	1062
	12/03/17	ST. JOHN'S	L	64-74	665
	12/10/17	#20/23 KENTUCKY	W	65-54	868
	12/15/17	ALABAMA STATE	W	79-31	929
	12/28/17	BETHUNE-COOKMAN	W	85-39	793
ŧ	12/31/17	#14/15 DUKE	W	51-48	878
*	01/07/18	WAKE FOREST	L	50-61	1138
ŧ	01/18/18	SYRACUSE	W	72-67	631
*	01/25/18	#4/4 LOUISVILLE	L	74-84	2706
ŧ	02/08/18	#23/23 NC STATE	W	52-48	786
*	02/11/18	#12/12 FLORIDA STATE	L	71-91	2527
*	02/15/18	PITTSBURGH	W	82-58	840
*	02/25/18	VIRGINIA TECH	W	76-46	1165

<sup>\* =</sup> Conference game

<sup>^ =</sup> Miami Thanksgiving Tournament (Coral Gables, Fla.)

<sup>! =</sup> Big Ten/ACC Challenge (Coral Gables, Fla.)
# = Puerto Rico Classic (Trujillo Alto, P.R.)
+ = ACC Tournament (Greensboro, N.C.)

<sup>% =</sup> NCAA Tournament (Storrs, Conn.)



### **AWAY STATISTICS**

#### **Away games**

RECORD:	OVERALL	HOME	AWAY	NEUTRAL
ALL GAMES	5-4	0-0	5-4	0-0
CONFERENCE	5-3	0-0	5-3	0-0
NON-CONFERENCE	0-1	0-0	0-1	0-0

					Total		3-Poi	nt	F-Thro	W		Rebou	ınds									
##	Player	gp-gs	min	avg	fg-fga	fg%	3fg-fga	3fg%	ft-fta	ft%	off	def	tot	avg	pf	dq	а	to	blk	stl	pts	avg
30	Erykah Davenport	9-9	222	24.7	47-92	.511	0-0	.000	26-40	.650	30	38	68	7.6	29	0	7	17	7	15	120	13.3
05	Mykea Gray	9-9	222	24.7	28-90	.311	14-40	.350	24-27	.889	0	9	9	1.0	23	0	14	21	0	11	94	10.4
20	Kelsey Marshall	9-0	177	19.7	26-61	.426	14-36	.389	14-18	.778	2	19	21	2.3	15	0	13	11	1	8	80	8.9
04	Shaneese Bailey	8-6	182	22.8	21-44	.477	2-4	.500	27-32	.844	14	17	31	3.9	15	1	13	15	2	5	71	8.9
03	Endia Banks	9-9	233	25.9	26-64	.406	4-14	.286	12-16	.750	12	35	47	5.2	18	0	29	29	1	6	68	7.6
12	Sarah Mortensen	8-1	136	17.0	21-39	.538	11-20	.550	5-6	.833	5	15	20	2.5	11	0	4	3	3	7	58	7.3
21	Emese Hof	8-7	168	21.0	22-55	.400	0-0	.000	11-16	.688	13	30	43	5.4	23	0	9	20	13	6	55	6.9
00	Keyanna Harris	9-4	205	22.8	19-50	.380	3-13	.231	6-9	.667	10	28	38	4.2	21	1	17	24	0	9	47	5.2
13	Taylor Mason	9-0	131	14.6	11-29	.379	1-4	.250	6-15	.400	6	9	15	1.7	8	0	5	5	0	0	29	3.2
15	Neydja Petithomme	5-0	60	12.0	3-10	.300	3-6	.500	0-0	.000	2	2	4	0.8	4	0	4	5	0	1	9	1.8
51	Serena-Lynn Geldof	8-0	64	8.0	5-16	.313	0-0	.000	2-6	.333	5	8	13	1.6	7	0	2	3	2	3	12	1.5
	Team										17	25	42					1				
	Total	9	1800		229-550	.416	52-137	.380	133-185	.719	116	235	351	39.0	174	2	117	154	29	71	643	71.4
	Opponents	9	1800		232-549	.423	52-166	.313	124-185	.670	103	223	326	36.2	167		126	154	42	79	640	71.1

TEAM STATISTICS	UM	OPP
SCORING	643	640
Points per game	71.4	71.1
Scoring margin	+0.3	-
FIELD GOALS-ATT	229-550	232-549
Field goal pct	.416	.423
3 POINT FG-ATT	52-137	52-166
3-point FG pct	.380	.313
3-pt FG made per game	5.8	5.8
FREE THROWS-ATT	133-185	124-185
Free throw pct	.719	.670
F-Throws made per game	14.8	13.8
REBOUNDS	351	326
Rebounds per game	39.0	36.2
Rebounding margin	+2.8	-
ASSISTS	117	126
Assists per game	13.0	14.0
TURNOVERS	154	154
Turnovers per game	17.1	17.1
Turnover margin	+0.0	-
Assist/turnover ratio	0.8	0.8
STEALS	71	79
Steals per game	7.9	8.8
BLOCKS	29	42
Blocks per game	3.2	4.7
ATTENDANCE	0	26414
Home games-Avg/Game	0-0	9-2935
Neutral site-Avg/Game		0-0

Score by Periods	1st	2nd	3rd	4th	Totals
Miami	163	169	150	161	643
Opponents	141	168	169	162	640

	Date	Opponent		Score	Att.
Ī	11/18/17	at Colorado	L	61-67	1450
*	01/04/18	at #2/2 Notre Dame	L	76-83	7828
*	01/11/18	at #13/12 Florida State	L	67-105	3281
*	01/14/18	at Clemson	W	72-60	830
*	01/21/18	at Boston College	W	65-43	1232
*	01/28/18	at Virginia Tech	W	82-78	2878
*	02/04/18	at North Carolina	W	92-72	3549
*	02/18/18	at Virginia	W	77-62	3890
*	02/22/18	at Georgia Tech	L	51-70	1476

<sup>\* =</sup> Conference game

<sup>^ =</sup> Miami Thanksgiving Tournament (Coral Gables, Fla.)

<sup>! =</sup> Big Ten/ACC Challenge (Coral Gables, Fla.)

<sup># =</sup> Puerto Rico Classic (Trujillo Alto, P.R.)

<sup>+ =</sup> ACC Tournament (Greensboro, N.C.)

<sup>% =</sup> NCAA Tournament (Storrs, Conn.)



# **NEUTRAL SITE STATISTICS**

### **Neutral site games**

RECORD:	OVERALL	HOME	AWAY	NEUTRAL
ALL GAMES	3-2	0-0	0-0	3-2
CONFERENCE	0-0	0-0	0-0	0-0
NON-CONFERENCE	3-2	0-0	0-0	3-2

					Total		3-Poi	nt	F-Thro	WC		Rebou	ınds									
##	Player	gp-gs	min	avg	fg-fga	fg%	3fg-fga	3fg%	ft-fta	ft%	off	def	tot	avg	pf	dq	а	to	blk	stl	pts	avg
21	Emese Hof	5-5	136	27.2	34-55	.618	0-1	.000	12-17	.706	8	21	29	5.8	14	0	6	11	10	4	80	16.0
30	Erykah Davenport	4-4	94	23.5	19-27	.704	0-0	.000	13-18	.722	12	17	29	7.3	11	1	1	10	3	6	51	12.8
05	Mykea Gray	5-5	146	29.2	17-50	.340	5-21	.238	14-20	.700	0	8	8	1.6	10	0	14	9	0	7	53	10.6
03	Endia Banks	5-5	152	30.4	20-42	.476	3-10	.300	7-12	.583	4	27	31	6.2	6	0	15	17	1	7	50	10.0
00	Keyanna Harris	5-4	158	31.6	15-38	.395	3-5	.600	10-20	.500	10	19	29	5.8	18	1	20	10	0	15	43	8.6
15	Neydja Petithomme	2-0	38	19.0	5-9	.556	1-2	.500	4-4	1.000	1	4	5	2.5	4	0	6	6	0	0	15	7.5
04	Shaneese Bailey	5-2	95	19.0	13-27	.481	0-4	.000	7-8	.875	2	8	10	2.0	11	0	6	12	0	5	33	6.6
20	Kelsey Marshall	5-0	85	17.0	9-24	.375	6-19	.316	3-3	1.000	4	6	10	2.0	4	0	3	9	0	1	27	5.4
51	Serena-Lynn Geldof	4-0	31	7.8	4-8	.500	0-0	.000	0-0	.000	4	7	11	2.8	7	1	0	3	4	2	8	2.0
13	Taylor Mason	5-0	50	10.0	3-8	.375	0-0	.000	0-2	.000	1	4	5	1.0	5	0	0	2	0	3	6	1.2
12	Sarah Mortensen	3-0	15	5.0	0-3	.000	0-2	.000	0-0	.000	1	2	3	1.0	2	0	1	0	0	0	0	0.0
	Team										9	9	18					1				
	Total	5	1000		139-291	.478	18-64	.281	70-104	.673	56	132	188	37.6	92	3	72	90	18	50	366	73.2
	Opponents	5	1000		117-312	.375	31-116	.267	75-93	.806	70	110	180	36.0	86		56	91	16	38	340	68.0

TEAM STATISTICS	UM	OPP
SCORING	366	340
Points per game	73.2	68.0
Scoring margin	+5.2	-
FIELD GOALS-ATT	139-291	117-312
Field goal pct	.478	.375
3 POINT FG-ATT	18-64	31-116
3-point FG pct	.281	.267
3-pt FG made per game	3.6	6.2
FREE THROWS-ATT	70-104	75-93
Free throw pct	.673	.806
F-Throws made per game	14.0	15.0
REBOUNDS	188	180
Rebounds per game	37.6	36.0
Rebounding margin	+1.6	-
ASSISTS	72	56
Assists per game	14.4	11.2
TURNOVERŠ	90	91
Turnovers per game	18.0	18.2
Turnover margin	+0.2	-
Assist/turnover ratio	0.8	0.6
STEALS	50	38
Steals per game	10.0	7.6
BLOCKS	18	16
Blocks per game	3.6	3.2
ATTENDANCE	0	14699
Home games-Avg/Game	0-0	0-0
Neutral site-Avg/Game		5-2940

Score by Periods	1st	2nd	3rd	4th	Totals
Miami	86	99	83	98	366
Opponents	73	77	92	98	340

	Date	Opponent		Score	Att.
#	12/18/17	vs Sacramento State	W	82-56	105
#	12/20/17	vs Southern Illinois	W	75-65	116
+	03/01/18	vs Wake Forest	W	68-60	4008
+	03/02/18	vs #11/11 Florida State	L	69-73	4316
%	03/17/18	vs Quinnipiac	L	72-86	6154

<sup>\* =</sup> Conference game

<sup>^ =</sup> Miami Thanksgiving Tournament (Coral Gables, Fla.)

<sup>! =</sup> Big Ten/ACC Challenge (Coral Gables, Fla.)

<sup># =</sup> Puerto Rico Classic (Trujillo Alto, P.R.)

<sup>+ =</sup> ACC Tournament (Greensboro, N.C.)

<sup>% =</sup> NCAA Tournament (Storrs, Conn.)



# **TEAM GAME-BY-GAME COMPARISON**

8868 8873 77.69 + 8 28-6607-56 471320 7-214.42 2200.583 18-3018-56 600.662 48:31 +71 139 381424 57.45 61-67 (6) 23-6704-56 471320 7-214.2 220.033 11-7178-2 6817.52 38-45 1517.2 220.03 18-3018-2 6817.52 38-45 1517.2 220.03 18-3018-2 6817.52 38-45 1517.2 220.03 18-3018-2 6817.52 38-45 1517.2 220.03 18-3018-2 6817.52 38-45 1517.2 220.03 18-3018-2 6817.52 38-45 1517.2 220.03 18-3018-2 6817.52 38-45 1517.52 3817.47 20.04 12.2 220.03 18-3018-2 6817.52 38.2 4617.52 220.03 18-3018-2 6817.52 38-55 1517.52 3817.47 20.04 12.2 220.03 18-2018-2 817.47 20.04 12.2 220.03 18-2018-2 817.47 20.04 12.2 220	Opponent	1st	2nd	Score	Mar	Total FG	FG Pct	3-Pointers	3FG Pct	Free Throws	FT Pct	Rebo	Rebounds	Assist	T/Over	Block	Steal	Fouls
37126         38123         73.44         4.24         25-6016-50         4171320         7-2144-18         3331222         16-27/13-18         5893772         43.85         4         1512           3317         4312         3744         31-67         6         23-6716-52         333422         25-6717-31         6         3777-43         859377-2         43.87         48.84         41-81-12         2220188         11-718-2         850.38         412         144         414<	FIU	38/36	39/33	69-77	8	28-66/22-52	.424/.423	3-15/7-12	.200/.583	18-30/18-26	.600/.692	48/31	+17	13/9	20/23	4/1	10/8	24/22
24/12 37/43 61-67 (6)         23-87/24-52         343,462         4-181+12         222/038         11-17/18-32         647/35-53         384.4         (6)         347/24-52         343/47         12-10-08         11-17/18-32         647/35-53         384.1         14-18         35.74-4         14/16         333/47         14/16         347/47         347/47         347/47         347/47         347/47         347/47         347/47         347/47         347/47         347/47         347/47         347/47         347/47         347/47	VERMONT	37/26	36/23	73-49	+24	25-60/16-50	.417/.320	7-21/4-18	.333/222	16-27/13-18	.593/.722	43/35	φ	15/12	23/30	5/1	15/7	19/28
3317 43729 76-46 +30 25-64/16-56 391/276 3-287-17 120/412 23-3177-13 622/538 50/38 +12 166 57 170/174 3562 41 141/6 5808 36.38 71-77 170/174 3562 41 141/6 5808 36.38 71-77 170/174 3562 41 141/6 178/423 38.05 65-74 170/174 3562 41 141/6 178/423 38.05 65-75 170/174 3562 41 141/6 178/423 38.05 65-75 170/174 3562 41 141/6 178/423 38.05 65-75 170/174 3562 41 124 178/423 38.05 65-75 170/174 36.05 170/174 36.05 170/174 36.05 170/174 36.05 170/174 35.05 170/174 36.05 170/174 20.05 170/174 36.05	Colorado	24/24	37/43	61-67	(9)	23-67/24-52	.343/.462	4-18/1-12	.222/.083	11-17/18-32	.647/.563	38/43	(2)	14/12	19/24	3/5	8/10	27/18
37/37         43/33         80-70         +10         27-58/22-53         4-19/11-26         21/14/25         23/31/15-21         71/10/714         35/34         +1         14/16           38/36         38/34         68/44         37/34         7-21/12-20         333/159         8-13/14-17         615/824         4044         4)         915           38/36         38/34         67-74         10         20-57/21-54         36/13/38         6-209-21         300/242         21-27/6-14         36/24         11/16         915           28/36         38/34         48/13         3-77/8-57         428/158         6-100-21         6-209-16         300/242         12-28/29-16         300/24         300/2	NEW ORLEANS	33/17	43/29	76-46	+30	25-64/16-58	.391/.276	3-25/7-17	.120/412	23-37/7-13	.622/.538	50/38	+12	16/6	16/23	4/1	14/6	15/25
35.68         36.43         71-79         (8)         28-75/31-56         373/477         7-21/3-20         333/150         8-13/14-17         515/829         -17/16-14         778/429         3999         - 1/1/16           28.68         67-57         +10         20-78/12/16-4         351/389         5-209-21         330/429         21-27/6-14         778/4-9         3999         - 1/1/16           28.68         58.69         64-7         +10         21-28/12-8         400/347         2156-19         333/429         16-20/10-16         3800/769         4944         - 21/16           34/17         45/14         79-31         +48         33-77/8-5         429/168         5-21/3-9         250/23         10-17/11-17         588/647         5340         +13         20           4021         4028         43         31-64/14-7         481/378         4-144-8         286/229         10-17/11-17         588/647         5340         +13         20         40         41         40         41         40         41         41         41         41         41         41         41         41         41         41         41         41         41         41         41         41         41	MAINE	37/37	43/33	80-70	4	27-58/22-53	.466/.415	4-19/11-26	.211/.423	22-31/15-21	.710/.714	35/34	Ŧ	14/16	16/23	0/2	13/9	19/21
34/28         36/29         67-57         41         26/57/21-54         361/389         6-209-21         300/429         21-27/6-14         778/429         3939         - 11/16           28/28         36/47         41         26-28/24         6-209-21         330/421         6-200/10-16         800.665         41/34         47         12/16           23/30         42/24         6-64/20-63         400/37         2-155-19         133/281         6-200-10-16         800.665         41/34         47         12/16           43/21         42/26         6-64/20-3         400/37         2-155-19         133/281         6-67/20-3         300/78         2-156-19         133/281         6-67/20-3         400/47         200/48         6-67/20-3         400/37         2-166-19         333/482         6-10         200/49         300/49	#15/15 MARYLAND	35/36	36/43	71-79	(8)	28-75/31-65	.373/.477	7-21/3-20	.333/.150	8-13/14-17	.615/.824	40/44	(4)	9/15	16/20	2/5	6/2	19/19
28.55         96.74         (10)         21-58/29-62         362/452         6-18/8-19         333/421         16-20/10-16         800/625         41/34         +7         12/16           23.04         42.24         65-54         +11         24-60/20-63         3-60/13         2-15/6-19         133/255         16-20/10-16         800/625         41/34         +7         12/16           34/17         45/14         79-3         4-26/13-19         2-36/13-39         1-6/14         2-36/13-39         3-36/14         2-3         15/6           4021         22.26         +26         3-46/19-74         3-14/19-74	MICHIGAN STATE	34/28	33/29	67-57	+10	20-57/21-54	.351/.389	6-20/9-21	.300/.429	21-27/6-14	.778/.429	39/39		11/16	16/28	1/5	8/6	21/27
2330         42/24         65-54         +11         24-60/20-63         400/317         2-155-19         133/263         15-289-12         536/750         4341         -2         160/20-63         400/317         2-155-19         238/156         15-289-12         536/750         4341         -2         160/20-63         400/317         2-155-19         238/156         160/20-76         534/0-7         13         14/7         14/7         58/64         15         26-24/22-6         48/13-7         4-14/4-7         280/22         19-22/617-2         13/40-14         58/64         10         26-24/22-6         48/13-3         4-14/4-7         26-26/17-1         13/14/1-1         588/64         10         26-24/22-6         48/14/4-7         440/208         10-25/4-1         400/364         13-14/1-1         588/64         10         26-24/22-6         44/14/4-7         440/208         10-25/24-1         400/364         13-14/1-1         588/64         10         26-24/22-6         441/14/20         4-14/14/20         4-14/14/20         4-14/14/20         4-14/14/20         4-14/14/20         4-14/14/20         4-14/14/20         4-14/14/20         4-14/14/20         4-14/14/20         4-14/14/20         4-14/14/20         4-14/14/20         4-14/14/20         4-14/14/20         4-14/14/20	ST. JOHN'S	28/35	36/39	64-74	(10)	21-58/28-62	.362/.452	6-18/8-19	.333/.421	16-20/10-16	.800/.625	41/34	+7	12/16	23/17	3/6	8/9	21/19
34/17         45/14         79-31         +48         33-779-57         429/13-58         5-21/3-19         238/13-58         B-16/10-14         500.769         59/37         +22         230/23-30         10-17/11-17         588 647         5340         +13         200         4021         4021         42/23-30         401/11-17         588 647         5340         +13         200         402	#20/23 KENTUCKY	23/30	42/24	65-54	7	24-60/20-63	.400/.317	2-15/5-19	.133/263	15-28/9-12	.536/.750	43/41	+5	15/6	12/15	6/2	9/2	17/25
4021 42/35 82-56 +26 426 434/19-74 531/1257 4-167-30 250/233 10-17/11-17 588/647 5340 +13 20/8 14/7 44 232 32/33 75-65 +10 26-54/22-59 481/1373 4-144-18 286/222 19-26/17-21 731/810 34/36 (2) 14/7 44 24/14-14 40/35 41/2-25 19-26/17-21 731/810 34/36 (2) 14/7 4 24/17-14 20/35 37/35 4-144-18 286/222 19-26/17-21 731/810 34/36 (2) 14/7 4 24/17-14 20/35 37/35 4-2 19-26/17-21 731/810 34/36 (2) 14/7 25-66/29-69 47/17-22 27/32-25 19-26/17-2 750/383 37/35 4-2 19/8 17-16 25-66/29-69 47/17-20 3-11/3-12 27/32-26 750/346 42/32 37/34 6 41/3-27 27/32-26 750/346 42/3-2 333/462 19-26/17-2 750/383 37/35 4-2 16/22 24/61/17-5 330/357 6-141/3-12 27/22-26 750/349 67/105 19-26/17-24	ALABAMA STATE	34/17	45/14	79-31	+48	33-77/9-57	.429/.158	5-21/3-19	.238/.158	8-16/10-13	.500/.769	59/37	+22	23/6	19/31	2/5	17/7	15/18
4372 32/33 75-65 +10 26-54/22-59 481/373 4-1444-18 226/221-27 731/810 34/36 (2) 14/7 44/14 40/28 85-39 +46 31-64/14-47 444/298 10-25/4-11 40/0.364 13-14/7-14 599/500 11/29 +12 19/8 3640 40/43 76-83 77 32-68/22-69 471/329 3-11/3-19 122/22-6 750/346 4/238 4-1 16/22 24/22-8 50-61 (11) 22-48/24-68 488/325 3-11/3-19 182/14-7 40/22-26 750/346 4/238 4-1 16/22 24/22-8 50-61 (11) 22-48/24-68 488/325 3-11/3-19 182/13-8 50/3-14/1-4 56/21-2-6 750/346 4/23-8 4-1 16/22 24/22-6 750/346 4/23-8 4-1 16/22 24/22-6 750/346 4/23-8 4-1 16/22 24/22-6 750/346 4/23-8 4-1 16/22 24/22-6 750/34-8 4-1 16/22 24/2-6-6 4/21/3-19 182/13-8 50/3-2-1 10-14/10-14 71-14/21 46/39 4-7 17/20 4/22 25/21-27 10-14/10-14 71-14/21 46/39 4-7 17/20 4/22 24/21/3-19 182/22-2-2-2-2-2-2-2-2-2-2-2-2-2-2-2-2-2-	Sacramento State	40/21	42/35	82-56	+26	34-64/19-74	.531/.257	4-16/7-30	.250/.233	10-17/11-17	.588/.647	53/40	+13	20/8	25/20	7/3	8/12	17/20
45/11 40/28 85-39 +46 31-64/14-47 484/298 10-25/4-11 400/364 13-14/7-14 929/500 41/29 +12 1918 424/7 484/298 10-25/4-11 400/364 13-14/7-14 929/500 41/29 +12 1118 428/29 41/2 13-14/7-14 13-14/7-14 929/500 41/29 41/2 1118 428/29 41/2 13-14/7-14/7-14 13-14/7-14/7-14 13-14/7-14/7-14 13-14/7-14/7-14 13-14/7-14/7-14 13-14/7-14/7-14 13-14/7-14/7-14 13-14/7-14/7-14 13-14/7-14/7-14 13-14/7-14/7-14 13-14/7-14/7-14 13-14/7-14/7-14/7-14/7-14/7-14/7-14/7-14/7	Southern Illinois	43/32	32/33	75-65	+10	26-54/22-59	.481/.373	4-14/4-18	.286/.222	19-26/17-21	.731/.810	34/36	(2)	14/7	20/22	3/1	14/6	16/18
24/12 7/12 51-48 +3 20-53/19-55 377/345 2-19/3-16 105/188 9-12/12-26 750/583 37735 +2 11/8 2-81/40 40/43 76-83 (7) 32-86/25-9 471/1420 3-11/3-12 273/250 9-12/22-26 750/346 42/33 97/35 5-061 (11) 22-86/22-96 45/45/40 9-12/3-26 33/34/52 19-26/15-24 731/625 28/45 17/17 2-80/23-97 33/345 18/2 19/24-26 33/34/52 19/24-26 19/24-12/3-26 19/24-12/3-2 800/342 19/24-26 19/24-12/3-2 800/342 19/24-26 19/24-12/3-2 800/342 19/24-2 19	BETHUNE-COOKMAN	45/11	40/28	85-39	446	31-64/14-47	.484/.298	10-25/4-11	.400/.364	13-14/7-14	.929/.500	41/29	+12	19/8	16/28	2/0	17/10	17/15
36,44 40,43 76-83 (7) 32-86/29-69 471/420 3-11/3-12 273/250 9-12/22-26 750/846 42/38 4-4 16/22 244/28 56.61 (11) 22-48/24-68 458/335 2-11/3-19 182/158 4-6/10-14 66/77/14 3341 (8) 9/14 23/3 56.61 (11) 22-48/24-68 458/335 2-11/3-19 182/158 4-6/10-14 66/77/14 3341 (8) 9/14 23/3 5/30 72-60 4-12 25-56/22-50 4-6/14-8 25/22/25 19-26/13-24 800/5-32 376/25 2/2 24-6/17-51 393/333 7-16/4-18 438/222 10-18/5-7 56/77/14 40/28 4-17/14/14 60/28 4-17/17/14 40/28 4-17/14/14 40/28 4-17/14/14 40/28 4-17/14/14 40/28 4-17/14/14 40/28 4-17/14/14 40/28 4-17/14/14 40/28 4-17/14/14 40/28 4-17/14/14 40/2	#14/15 DUKE	24/27	27/21	51-48	<del>ب</del>	20-53/19-55	.377/.345	2-19/3-16	.105/.188	9-12/7-12	.750/.583	37/35	+5	11/8	21/22	3/3	11/13	16/16
24/28 26/33 50-61 (11) 22-48/24-68 458/333 2-11/3-19 182/148 4-6/10-14 6671/714 3341 (8) 9/14 5177 20 13/15 56/44 66 1-18/12-26 333/462 19-26/15-24 73/1625 2845 (17) 720 23/162 2845 (17) 720 25/162	#2/2 Notre Dame	36/40	40/43	76-83	()	32-68/29-69	.471/.420	3-11/3-12	.273/.250	9-12/22-26	.750/.846	42/38	4	16/22	21/16	2/3	8/8	18/12
31157 36,48 67-105 (38) 21-60/39-70 (36)/450 6-18/12-26 (333/462) 19-26/15-24 (731/625 28/45 (17) 7120 (17) 25-66/22-50 446/440 6-12/3+8 (500/375 16-20/13-24 800/542 37/28 +9 10/10 (17) 24-60/24-50 446/440 6-12/3+8 (200/375 16-20/13-24 800/542 37/28 +9 10/10 (17) 24-60/27-49 (10) 24-60/27-49 (1	WAKE FOREST	24/28	26/33	50-61	(11)	22-48/24-68	.458/.353	2-11/3-19	.182/.158	4-6/10-14	.667/.714	33/41	(8)	9/14	24/12	2/4	5/14	17/14
37.30 35/30 72-60 +12 25-56/22-50 446/440 6-12/3-8 500/375 16-20/13-24 800/542 37728 +9 1010 420/13-24 30/3-6 72-67 +5 29-70/24-62 414/,387 4-189-35 222/257 10-14/10-14 714/714 46/39 +7 7717 714/714 46/39 47 7717 714/714 74-84 (10) 24-60/27-49 400/551 5-19/5-12 253/147 21-29/25-35 724/714 25/37 (12) 9/15 71/30 35/48 82-78 +4 25-56/27-62 446/45-5 7-168-26 433/30 8-23/31-62 7-23/31/6-2 7-28/31/6-2 7-2	#13/12 Florida State	31/57	36/48	67-105	(38)	21-60/39-70	.350/.557	6-18/12-26	.333/.462	19-26/15-24	.731/.625	28/45	(17)	7/20	20/17	112	9/11	23/21
4251 30/36 72-67 +5 29-70/24-62 414/387 4-189-35 222/257 10-14/10-14 714/714 46/39 +7 171/17 10-14/10-14 714/714 46/39 +7 171/17 10-14/10-14 714/714 46/39 +7 171/17 10-14/10-14 714/714 46/39 +7 171/17 10-14/10-14 714/714 46/39 +7 171/17 10-14/10-14 714/714 46/39 +7 171/17 10-14/10-14 714/714 46/39 +7 171/14 10-14/10-14 714/714 46/39 +7 171/14 10-14/10-14 714/714 46/39 +7 171/14 10-14/10-14 714/714 10-14/10-14 714/714 10-14/10-14 714/714 10-14/10-14 714/714 10-14	Clemson	37/30	35/30	72-60	+12	25-56/22-50	.446/.440	6-12/3-8	.500/.375	16-20/13-24	.800/.542	37/28	6+	10/10	18/20	2/5	9/11	26/20
40/20 25/23 65-43 +22 24-61/17-51 393/333 7-164-18 438/222 10-18/5-7 556/714 40/36 +4 15/10 17/10 18/5-7 556/714 10/36 +4 15/10 18/5-7 556/714 10/36 +4 15/10 18/5-7 556/714 10/36 +4 15/10 18/5-7 57/13/2-54 493/391 8-148-25 57/13/2-5 788/172 8-28/3-7-2 788/172 8-28/3-7-2 78/3-2 78/3-2	SYRACUSE	42/31	30/36	72-67	5	29-70/24-62	.414/.387	4-18/9-35	.222/.257	10-14/10-14	.714/.714	46/39	-/-	17/17	18/21	2/4	9/6	15/19
3037 44/47 74-84 (10) 24-60/27-49 400/551 5-196-12 263/417 21-29/25-35 724,714 25/37 (12) 91/5 (12) 81/6 25/27 52.48 82.78 46/435 7-168-26 48/3.380 25-3316-22 758,727 36/32 44 10/11 25/37 (12) 91/5 (12) 81/6 25/22 52-48 4 2 20-47/17-4 26/266 4-129-23 3331.30 8-1311-17 615/647 3442 81/6 11/3 25-8/34-62 48/3391 8-148-24/17-5 61/6-16 51/17-6 51/17-6 11/6-16 11/4-14 81/33 36/29 77-62 41/5 25-8/34-62 48/34 7-19/9-26 38/34 20/31 11/4-14 81/33 36/29 77-62 41/5 25-8/17-6 39/34 7-19/9-26 38/34 81/34 81/34 81/34 81/4-19 81/34 81/4-19 81/4	Boston College	40/20	25/23	65-43	+22	24-61/17-51	.393/.333	7-16/4-18	.438/.222	10-18/5-7	.556/.714	40/36	+4	15/10	12/20	4/4	10/4	12/14
4750 35/48 82-78 +4 25-56/27-62 446/435 7-16/8-26 438/308 25-331/6-22 758/727 36/32 +4 1011 1 1 1 1 1 1 1 1 1 1 1 1 1 1 1 1 1	#4/4 LOUISVILLE	30/37	44/47	74-84	(10)	24-60/27-49	.400/.551	5-19/5-12	.263/.417	21-29/25-35	.724/.714	25/37	(12)	9/15	12/18	0/3	9/2	26/30
45.56 47.78 92-72 +20 37-75/25-64 493/391 8-14/8-25 571/320 10-12/14-18 833.7778 45.71 4-14 21/14  27.726 25/24 +4 20-47/17-64 426/266 4-12/5-23 3333/30 8-13/11-17 615/647 3442 (8) 59  51.74TE 36.52 36/39 71-91 (20) 25-59/34-62 424/548 5-14/6-16 357/375 16-24/17-26 667/654 2943 (14) 13/22  483.5 34/32 36/29 77-62 4-15 25-64/21-61 391/344 7-199-26 388/346 20-28/11-18 7-14/611 49/38 +11 14/14  31.72 36/29 77-62 4-15 25-64/21-61 391/344 7-199-26 388/346 20-28/11-18 7-4/611 49/38 +11 14/14  31.72 36/29 31/31 68-60 4-30 30-59/16-53 508/302 9-20/6-24 450/250 7-11/8-13 636/615 33/38 (9) 12/13  93.5 37/39 17-39 17-39 17-39 17-39 17-39 17-39 18-39 1	Virginia Tech	47/30	35/48	82-78	4+	25-56/27-62	.446/.435	7-16/8-26	.438/.308	25-33/16-22	.758/.727	36/32	+4	10/11	15/16	4/5	6/3	17/24
Title         36/22         55/24         +4         20-47/17-64         426/266         4-12/3-23         3331/30         8-13/11-17         615/647         34/42         (8)         59           FITATE         36/52         36/23         71-91         (20)         25-59/34-62         424/548         5-14/6-16         357/375         16-24/17-26         667/654         29/43         (14)         13/22           4835         34/23         82-58         +24         35-68/21-55         515/382         82/14-10         381/400         4-7/12-16         57/17-60         467/42-16         57/17-60         467/42-16         57/17-60         467/42-16         57/17-60         467/42-16         57/17-60         47/17-16         57/17-60         467/42-16         56/11         47/17-16         57/17-60         467/42-16         56/11         47/17-16         57/17-60         467/42-16         56/11         47/17-16         57/17-60         46/17-61         36/17-61         38/17-18         47/17-16         57/17-61         46/17-61         47/17-16         57/17-61         46/17-61         47/17-16         46/17-61         46/17-61         47/17-16         46/17-61         46/17-61         46/17-61         46/17-61         46/17-61         46/17-61         46/17-61	North Carolina	45/36	47/36	92-72	+20	37-75/25-64	.493/.391	8-14/8-25	.571/.320	10-12/14-18	.833/.778	45/31	+14	21/14	8/12	2/11	1/4	18/13
DA STATE 36.52 35.73 71-91 (20) 25-59/34-62 424/1548 5-14/6-16 357/375 16-24/17-26 667/1654 29/43 (14) 13/22 18/25 34/23 82-58 +24 35-68/21-55 515/382 82-14-10 381/400 4-77/12-16 571/1750 45/24 +27 26/11 13/22 18/25 34/23 82-28 77-22 +15 25-64/21-61 331/344 7-199-26 3881/400 4-77/12-16 571/1750 45/24 +27 26/11 14/14	#23/23 NC STATE	27/26	25/22	52-48	4+	20-47/17-64	.426/.266	4-12/3-23	.333/.130	8-13/11-17	.615/.647	34/42	(8)	2/6	18/14	8/4	6/9	18/15
4835 34/23 82-58 +24 35-68/21-55 515/382 8-21/4-10 381/400 4-7/12-16 571/1750 45/24 +21 26/11 14/14 41/33 36/29 77-62 +15 25-64/21-61 391/344 7-19/9-26 388/346 20-28/11-18 714/611 49/38 +11 44/14 14/14 36/29 20-28/11-18 714/611 49/38 +11 14/14 14	#12/12 FLORIDA STATE	36/52	35/39	71-91	(20)	25-59/34-62	.424/.548	5-14/6-16	.357/.375	16-24/17-26	.667/.654	29/43	(14)	13/22	20/20	2/4	10/13	23/22
41133 36/29 77-62 +15 25-64/21-61 391/344 7-199-26 388/346 20-28/11-18 7-14/-611 49/38 +11 14/14	PITTSBURGH	48/35	34/23	82-28	+24	35-68/21-55	.515/.382	8-21/4-10	.381/.400	4-7/12-16	.571/.750	45/54	+21	26/11	14/14	6/2	6//	17/13
31.39 20/31 51-70 (19) 17-43/28-70 395/400 4-134-13 308/308 13-19/10-14 684.714 36/35 +1 10/13 512 145/25 76-46 +30 30-59/16-53 508/302 9-20/6-24 450/250 77-1/8-13 66-60 +8 24-50/23-62 480/371 3-12/5-25 250/200 17-21/9-9 810/1000 28/37 9) 12/13 53/32 93/37 62-973 (4) 27-66/29-66 444/446 5-15/6-12 33/34/17 8-12/18-21 667/857 33/35 (2) 12/13 35/32 93/36 42-50/29-64 44/446 5-15/6-12 33/34/17 8-12/18-21 667/857 33/35 (2) 14/13	Virginia	41/33	36/29	77-62	+15	25-64/21-61	.391/.344	7-19/9-26	.368/.346	20-28/11-18	.714/.611	49/38	+1	14/14	8/13	5/4	9//	16/23
31/21 45/25 76-46 +30 30-59/16-53 .508/302 9-20/6-24 .450/250 7-11/8-13 .636/615 33/38 (5) 15/10 1 12/13 37/29 31/31 68-60 +8 24-50/23-62 .480/371 3-12/5-25 .250/200 17-21/9-9 .810/1000 28/37 (9) 12/13 30/36 39/37 69-73 (4) 28-63/25-6 .444/446 5-15/5-12 .333/417 8-12/18-21 .667/857 33/35 (2) 15/12 3 .35/32 37/54 72-86 (14) 27-69/29-61 .450/459 2-7/10-31 .286/323 16-29/20-25 .57/1/800 40/32 +8 11/16	Georgia Tech	31/39	20/31	51-70	(19)	17-43/28-70	.395/.400	4-13/4-13	308/308	13-19/10-14	.684/.714	36/35	+	10/13	33/16	6/3	7/21	17/22
37/29 31/31 68-60 +8 24-50/23-62 480/371 3-12/5-25 .250/200 17-21/9-9 .810/1000 28/37 (9) 12/13 30/36 39/37 69-73 (4) 28-63/25-56 .444/446 5-15/5-12 .333/417 8-12/18-21 .667/857 33/35 (2) 15/12 335/32 37/54 72-86 (14) 27-50/28-61 .450/459 2-7/10-31 .286/323 16-28/20-25 .571/800 40/32 +8 11/16	VIRGINIA TECH	31/21	45/25	76-46	+30	30-59/16-53	.508/.302	9-20/6-24	.450/.250	7-11/8-13	.636/.615	33/38	(2)	15/10	10/20	2/2	13/4	11/12
3036 39/37 69-73 (4) 28-63/25-56 444/446 5-15/5-12 .333/417 8-12/18-21 .667/857 33/35 (2) 15/12 335/32 37/54 72-86 (14) 27-60/28-61 .450/458 2-7/10-31 .286/323 16-28/20-25 .57/1800 40/32 +8 11/16 3	Wake Forest	37/29	31/31	09-89	φ	24-50/23-62	.480/.371	3-12/5-25	.250/.200	17-21/9-9	.810/1000	28/37	(6)	12/13	18/21	3/4	11/8	15/18
35/32 37/54 72-86 (14) 27-60/28-61 450/459 27/10-31 286/323 16-28/20-25 571/800 40/32 +8 11/16 1	#11/11 Florida State	30/36	39/37	69-73	4)	28-63/25-56	.444/.446	5-15/5-12	.333/.417	8-12/18-21	.667/.857	33/35	(2)	15/12	10/14	2/4	10/4	19/8
	Quinnipiac	35/32	37/54	72-86	(14)	27-60/28-61	.450/.459	2-7/10-31	.286/.323	16-28/20-25	.571/.800	40/32	8+	11/16	17/14	3/4	8//	25/22

Note: Game totals are displayed in the format TEAM/OPPONENT for each category

All games



### **TEAM GAME-BY-GAME**

### All games

#### TEAM STATISTICS

Capponent   Date   Score   Fig.Fig.   Ord   3fg.Fig.   Ord   3fg.Fig.   Ord					Total		3-Point	ers	Free thr	ows		Rebou	ınds								
VERMONT	Opponent	Date	Score		fg-fga	pct	3fg-fga	pct	ft-fta	pct	off	def	tot	avg	pf	а	t/o	blk	stl	pts	avg
at Coloredo 111/81/7 61-67 L 23-67 3.43 4-18 .222 11-17 6.47 12 26 38 43.0 27 14 19 3 8 6 17 0.3  NEW ORLEANS 111/21/17 76-46 W 25-64 3.91 3-25 .120 23-37 6.22 19 31 50 44.8 15 16 16 4 14 76 71.8  MAINE 11/241/7 80-70 W 27-58 .466 4-19 .211 22-31 .710 13 22 35 42.8 19 14 16 0 13 80 73.4  ##15/15 MARYLAND 11/261/7 71-79 L 28-75 .351 6-20 .300 21-27 .78 17 22 39 41.9 21 11 60 0 13 80 73.4  ##15/15 MARYLAND 11/261/7 71-79 L 28-75 .351 6-20 .300 21-27 .78 17 22 39 41.9 21 11 60 0 13 80 73.4  ##15/15 MARYLAND 11/261/7 71-79 L 28-75 .351 6-20 .300 21-27 .78 17 22 39 41.9 21 11 60 0 13 80 73.4  ##15/15 MARYLAND 11/261/7 71-79 L 28-75 .351 6-20 .300 21-27 .78 17 22 39 41.9 21 11 60 0 13 80 73.4  ##15/15 MARYLAND 11/261/7 71-79 L 28-75 .351 6-20 .300 21-27 .78 17 22 39 41.9 21 11 60 0 13 80 73.4  ##15/15 MARYLAND 11/261/7 71-79 L 28-75 .351 6-20 .300 21-27 .78 17 22 39 41.9 21 11 60 0 13 80 73.4  ##15/15 MARYLAND 11/261/7 71-79 L 28-75 .351 6-20 .300 21-27 .78 17 22 39 41.9 21 11 60 0 13 80 73.4  ##15/15 MARYLAND 11/261/7 71-79 L 28-75 .351 6-20 .300 21-27 .78 17 22 39 41.9 21 11 60 0 13 80 73.4  ##15/15 MARYLAND 11/261/7 71-79 L 28-75 .351 6-20 .300 21-27 .78 17 22 39 41.9 21 11 60 0 13 80 73.4  ##15/15 MARYLAND 11/261/7 71-79 L 28-75 .351 6-20 .300 21-27 .78 17 22 39 41.9 21 11 70 12 20 3 6 67 71.4  ##15/15 MARYLAND 11/261/7 71-79 L 28-75 .37 18 8 2 6 34 43.6 17 12 12 23 3 6 6 7 71.4  ##15/15 MARYLAND 11/261/7 71-79 N	FIU	11/10/17	77-69	W	28-66	.424	3-15	.200	18-30	.600	17	31	48	48.0	24	13	20	4	10	77	77.0
NEWORLEANS  11/21/17 76-46 W 25-64 391 3-25 .120 23-37 .622 19 31 50 44.8 15 16 16 4 14 76 71.8  MAINE  11/24/17 80-70 W 27-58 .466 4-19 .211 22-31 .710 13 22 35 42.8 19 14 16 0 13 80 73.4  #15/15 MARYLAND  11/26/17 71-79 L 28-75 .373 7-21 .333 8-13 .615 20 20 40 42.3 19 9 16 2 7 71 73.0  MICHIGAN STATE  11/30/17 67-57 W 20-57 .351 6-20 .300 21-27 .778 17 22 39 41.9 21 11 16 1 1 9 67 72.1  \$\$T.JOHN'S  12/30/17 65-57 W 20-57 .351 6-20 .300 21-27 .778 17 22 39 41.9 21 11 16 1 1 9 67 72.1  \$\$T.JOHN'S  12/10/17 66-54 W 24-60 .400 2-15 .133 15-28 .536 14 29 43 41.9 17 15 12 23 3 6 64 71.1  #20/23 KENTUCKY  12/10/17 66-54 W 24-60 .400 2-15 .133 15-28 .536 14 29 43 41.9 17 15 12 23 3 6 67 70.4  **LABAMA STATE  12/15/17 79-31 W 33-67 .429 5-21 .238 8-16 .500 24 35 59 43.6 15 23 19 5 17 79 71.3  **VS Sacramento State  12/18/17 82-56 W 34-64 .531 4-16 .256 10-17 .588 10 43 53 44.5 17 0 25 7 7 8 82 72.3  **S SOUTHER Illinois  12/20/17 75-65 W 26-54 .481 4-14 .286 19-26 .731 8 26 .34 43.5 16 14 20 3 14 75 72.5  BETHUNE-COOKMAN  12/28/17 85-39 W 31-64 .484 10-25 .400 13-14 .929 11 30 41 43.4 17 19 16 5 17 85 73.5  #14/15 DUKE  12/31/17 51-48 W 20-53 .377 2-19 .105 9-12 .750 10 27 37 42.9 16 11 20 3 11 5 17 19  **at#2/2 Notre Dame  01/04/18 76-83 L 32-68 .471 3-11 .273 9-12 .750 11 31 42 42.9 18 16 21 2 8 76 72.1  **WAKE FOREST  01/07/18 66-43 W 24-61 .393 7-16 .438 10-18 .556 14 26 44 14 15 77 10 15 2 9 7 70.6  **EYRACUSE  01/14/18 72-60 W 25-56 .446 7-16 .438 10-18 .556 14 26 44 14 15 77 10 15 2 0 9 7 7 70.6  ##44 LOUISVILLE  01/28/18 77-62 W 25-64 .391 7-16 .338 1-18 .566 14 20 40 40 17 10 15 0 0 7 7 7 7 7 1.8  ##20/23 NC STATE  02/18/18 77-62 W 25-64 .391 7-19 .368 2-23 .376 .429 .724 11 14 25 40 0 17 2 1 10 6 7 7 0 7 7 7 7 1 8 7 7 7 7 7 1 8 7 7 7 7 7 7 7	VERMONT	11/12/17	73-49	W	25-60	.417	7-21	.333	16-27	.593	17	26	43	45.5	19	15	23	5	15	73	75.0
MAINE 11/24/17 80-70 W 27-58 466 4-19 211 22-31 7.10 13 22 35 42 8 19 14 16 0 13 80 73.4 #15/15 MARYLAND 11/26/17 71-79 L 28-75 3.73 7-21 3.33 8-13 6.15 20 20 40 42.3 19 9 16 2 7 7 71 73.0 MICHIGAN STATE 11/30/17 67-77 W 20-57 3.51 6-20 300 21-27 7.78 17 22 39 41.9 21 11 16 1 1 9 6 7 72.1 ST. JOHN'S 12/30/17 66-74 L 21-58 3.92 6-18 3.33 16-20 800 18 23 41 41.8 21 12 23 3 6 6 7 7.1 #20/23 KENTUCKY 12/10/17 66-54 W 24-60 400 2-15 1.33 15-26 5.08 14 29 43 41.9 17 15 12 6 9 6 7 72.1 MLABAMA STATE 12/15/17 79-31 W 33-77 429 5-21 238 8-16 5.00 24 35 59 43.6 15 23 12 6 9 5 7 7 7 7 13.3 W SACRIMENTO STATE 12/15/17 79-31 W 33-77 429 5-21 238 8-16 5.00 24 35 59 43.6 15 23 12 2 5 7 8 8 2 72.3 W SACRIMENTO STATE 12/15/17 79-31 W 33-77 429 5-21 238 8-16 5.00 24 35 59 43.6 15 23 12 2 5 7 8 8 2 72.3 W SACRIMENTO STATE 12/15/17 79-31 W 33-77 429 5-21 238 8-16 5.00 24 35 59 43.6 15 23 12 2 5 7 8 8 2 72.3 W SACRIMENTO STATE 12/15/17 79-31 W 34-64 5.31 4-16 286 49-26 7.31 8 26 34 45.1 17 20 25 7 8 8 27 2.3 W SACRIMENTO STATE 12/15/17 79-31 W 34-64 5.31 4-16 286 4-12 2	at Colorado	11/18/17	61-67	L	23-67	.343	4-18	.222	11-17	.647	12	26	38	43.0	27	14	19	3	8	61	70.3
##5/#5 MARYLAND	NEW ORLEANS	11/21/17	76-46	W	25-64	.391	3-25	.120	23-37	.622	19	31	50	44.8	15	16	16	4	14	76	71.8
MICHICAN STATE 11/00/17 67-57 W 20-57 351 6-20 300 21-27 778 17 22 39 41.9 21 11 16 1 9 67 72.1 ST. JOHN'S 12/03/17 64-74 L 21-58 3.62 6-18 3.33 16-20 8.00 18 23 41 41.8 21 12 23 3 6 64 71.1 #20/23 KENTUCKY 12/10/17 65-54 W 24-60 4.00 2-15 1.33 15-28 5.36 14 29 43 41.9 17 15 12 6 9 65 70.4 ALABAMA STATE 12/15/17 79-31 W 33-77 4.29 5-21 2.38 8-16 5.00 24 35 59 43.6 15 23 19 5 17 79 71.3 vs Sacramento State 12/18/17 82-56 W 34-64 5.31 4-16 2.50 10-17 5.88 10 43 53 44.5 17 20 25 7 8 82 72.3 vs Southern Illinois 12/20/17 75-65 W 26-54 4.81 4-14 2.86 19-26 7.31 8 26 34 43.6 16 14 20 3 14 75 72.5 BETHUNE-COOKMAN 12/28/17 85-39 W 31-64 4.84 10-25 4.00 13-14 9.29 11 30 41 43.4 17 19 16 5 17 85 73.5 #14/15 DUKE 12/31/17 87-683 L 32-68 4.71 3-11 2.73 9-12 7.50 10 27 37 42.9 16 11 21 3 11 51 71.9 at #2/2 Notre Dame 01/04/18 76-83 L 32-68 4.71 3-11 2.73 9-12 7.50 10 27 37 42.9 16 11 21 3 11 51 71.9 at #3/31 Florida State 011/11/18 67-105 L 21-60 350 6-18 3.33 10-26 7.31 12 16 28 44.4 23 7 20 1 9 6 77.2.1 WAKE FOREST 01/07/18 50-61 L 22-48 4.58 21-11 1.82 4-6 6.67 8 2 34 42.4 23 7 20 1 9 6 77.0.5 at Clemson 01/14/18 72-60 W 25-56 4.46 6-12 5.00 16-20 8.00 12 25 37 41.2 26 10 18 2 9 72 70.6 SYRACUSE 01/18/18 72-67 W 29-70 4.14 4.18 222 10-14 7.14 18 28 46 41.4 15 17 18 2 9 7 70.7 3.4 40.0 41.9 41.4 1.2 4.0 41.5 4.0 4.0 5.19 4.4 4.0 4.0 4.0 4.0 4.0 4.0 4.0 4.0 4.0	MAINE	11/24/17	80-70	W	27-58	.466	4-19	.211	22-31	.710	13	22	35	42.8	19	14	16	0	13	80	73.4
ST. JOHN'S 12/03/17 64-74 L 21-58 .362 6-18 .333 16-20 .800 18 23 41 41.8 21 12 23 3 6 64 71.1 #20/23 KENTUCKY 12/10/17 65-54 W 24-60 .400 2-15 .133 15-28 .536 14 29 43 41.9 17 15 12 6 9 65 70.4 ALABAMA STATE 12/15/17 79-31 W 33-77 .429 5-21 .238 8-16 .500 24 35 59 43.6 15 23 19 5 17 79 71.3 vs Sacramento State 12/18/17 82-56 W 34-64 .531 4-16 .250 10-17 .588 10 43 55 94.5 17 20 25 7 8 82 72.3 vs Southern Illinois 12/20/17 75-65 W 26-54 .481 4-14 .286 19-26 .731 8 26 34 43.6 16 14 20 3 14 75 72.5 BETHUNE-COOKMAN 12/28/17 51-48 W 20-53 .377 2-19 .105 9-12 .750 10 27 37 42.9 16 11 21 3 11 51 71.9 at #22/2 Notre Dame 01/04/18 76-83 L 32-68 .471 3-11 .273 9-12 .750 10 27 37 42.9 16 11 21 3 11 51 71.9 at #32/2 Notre Dame 01/04/18 76-83 L 32-68 .471 3-11 .273 9-12 .750 11 31 42 42.9 18 16 21 2 8 76 72.1 WAKE FOREST 01/07/18 50-61 L 22-48 .458 .211 .822 46-6 .667 8 25 33 42.2 17 9 24 5 5 5 07.08 at #33/12 Florida State 01/11/18 67-105 L 21-60 .350 6-18 .333 19-26 .731 12 16 28 41.4 23 7 0 1 9 67 70.5 at Clemson 01/14/18 72-60 W 25-56 .446 .612 .500 16-20 .800 12 25 37 41.2 26 10 18 2 9 72 70.6 SYRACUSE 01/14/18 72-67 W 29-70 .414 .418 .222 10-14 .714 .82 8 46 .414 .57 17 18 2 9 72 70.6 SYRACUSE 01/14/18 72-67 W 29-70 .414 .418 .222 10-14 .714 .82 8 46 .414 .57 17 18 2 9 72 70.7 at Boston College 01/21/18 67-48 W 25-56 .446 7-16 .438 .223 10-14 .714 .82 8 46 .414 .57 17 18 2 9 72 70.7 at Boston College 01/21/18 74-84 W 25-59 .424 .514 .333 .813 .512 .52 2 38 40.0 17 10 15 4 6 82 71.2 H2/12/12/12/12/14/14/14/14/14/14/14/14/14/14/14/14/14/	#15/15 MARYLAND	11/26/17	71-79	L	28-75	.373	7-21	.333	8-13	.615	20	20	40	42.3	19	9	16	2	7	71	73.0
#Z0/23 KENTUCKY 12/10/17 65-54 W 24-60 .400 2-15 .133 15-28 .536 14 .29 43 41.9 17 15 12 6 9 65 70.4  ALABAMA STATE 12/15/17 79-31 W 33-77 .429 5-21 .238 8-16 .500 24 .35 59 43.6 15 23 19 5 17 79 71.3  vs Sacramento State 12/18/17 82-56 W 34-64 .531 4-16 .250 10-17 .588 10 .43 53 44.5 17 20 .25 7 8 82 72.3  vs Southern Illinois 12/20/17 75-65 W 26-54 .481 4-14 .286 19-26 .731 8 .26 34 43.6 16 14 20 .3 14 75 72.5  BETHUNE-COOKMAN 12/28/17 85-39 W 31-64 .484 10-25 .400 13-14 .929 11 .30 .41 .43.4 17 19 .16 5 17 .85 73.5  #14/15 DUKE 12/31/17 51-48 W 20-53 .377 2-19 .105 .912 .750 10 .27 .37 .42.9 16 .11 .21 .3 11 .51 .71.9  at #2/2 Notre Dame 01/04/18 76-83 L .32-68 .471 .3-11 .273 .9-12 .750 .10 .27 .37 .42.9 16 .11 .21 .3 11 .51 .71.9  at #3/12 Florida State 01/11/18 67-105 L .21-60 .350 .6-18 .333 .19-26 .731 .12 .16 .28 .41.4 .23 .7 .20 .1 .9 .67 70.5  at Clemson 01/14/18 72-60 W 25-56 .446 .6-12 .500 .16-20 .800 .12 .25 .37 .41.2 .26 .10 .18 .2 .9 .72 .70.6  SYRACUSE 01/18/18 74-84 L .24-60 .400 .5-19 .263 .21-29 .724 .11 .14 .25 .40.6 .40 .41.3 .12 .15 .12 .4 .10 .65 .70.4  #444 LOUISVILLE 01/25/18 74-84 L .24-60 .400 .5-19 .263 .21-29 .724 .11 .14 .25 .40.6 .40 .41.3 .12 .15 .12 .4 .10 .65 .70.4  #444 LOUISVILLE 01/25/18 74-84 L .24-60 .400 .5-19 .263 .21-29 .724 .11 .14 .25 .40.6 .40 .41.3 .12 .15 .12 .4 .10 .65 .70.4  #23/23 NC STATE 02/04/18 .82-78 W .25-56 .446 .412 .333 .8-13 .615 .2 .32 .34 .40.3 .18 .2 .1 .8 .2 .7 .92 .71.2  #24/21/21 FLORIDA STATE 02/04/18 .70-27 .89 .424 .5-14 .357 .16-24 .667 .7 .2 .29 .38 .80 .1 .2 .1 .8 .2 .7 .7 .7 .7 .1 .1  #25/21/21/21 Florida State 02/11/18 .70-27 .426 .412 .331 .41 .57 .1 .1 .8 .2 .4 .4 .0 .0 .1 .1 .1 .1 .1 .1 .1 .1 .1 .1 .1 .1 .1	MICHIGAN STATE	11/30/17	67-57	W	20-57	.351	6-20	.300	21-27	.778	17	22	39	41.9	21	11	16	1	9	67	72.1
ALABAMA STATE  12/15/17 79-31 W 33-77 .429 5-21 .238 8-16 .500 24 35 59 43.6 15 23 19 5 17 79 71.3  vs Sacramento State 12/18/17 82-56 W 34-64 .531 4-16 .250 10-17 .568 10 43 53 44.5 17 20 25 7 8 82 72.3  vs Southern Illinois 12/20/17 75-65 W 26-54 .481 4-14 .286 19-26 .731 8 26 34 43.6 16 14 20 3 14 75 72.5  BETHUNE-COOKMAN 12/28/17 85-39 W 31-64 .484 10-25 .400 13-14 .929 11 30 41 43.4 17 19 16 5 17 85 73.5  #14/15 DUKE 12/31/17 51-48 W 20-53 .377 2-19 .105 9-12 .750 10 27 37 42.9 16 11 21 3 11 51 71.9  at #2/2 Notre Dame 01/04/18 76-83 L 32-68 .471 3-11 .273 9-12 .750 11 31 42 42.9 18 16 21 2 8 76 72.1  WAKE FOREST 01/07/18 50-61 L 22-48 .458 2-11 .182 4-6 .667 8 25 33 42.2 17 9 24 5 5 50 70.8  at #13/12 Florida State 01/11/18 72-60 W 25-56 .446 6-12 .500 16-20 .800 12 25 37 41.2 26 10 18 2 9 72 70.6  SYRACUSE 01/18/18 72-67 W 29-70 .414 4-18 .222 10-14 .714 18 28 46 41.4 15 17 18 2 9 72 70.6  SYRACUSE 01/18/18 72-67 W 29-70 .414 4-18 .222 10-14 .714 18 28 46 41.4 15 17 18 2 9 72 70.7  at Boston College 01/21/18 65-43 W 24-61 .393 7-16 .438 10-18 .556 14 26 40 41.3 12 15 12 4 10 65 70.4  #444 LOUISVILLE 01/25/18 74-84 L 24-60 .400 5-19 .263 21-29 .724 11 14 25 40.6 26 9 12 0 9 74 70.6  at Virginia Tech 01/28/18 82-78 W 25-56 .446 7-16 .438 25-33 .758 14 22 36 40.4 17 10 15 4 6 82 71.1  at North Carolina 02/04/18 92-72 W 37-75 .493 8-14 .571 10-12 .833 13 32 45 40.0 16 18 21 8 2 7 79. 71.8  #27/12/12 FLORIDA STATE 02/18/18 77-62 W 25-64 .391 7-19 .368 20-28 .714 18 31 49 40.4 16 14 8 5 7 7 7 7 7.8  at Georgia Tech 02/25/18 76-64 W 30-59 .508 9-20 .450 7-11 .636 7 26 33 40.0 11 15 10 2 13 76 71.2  vs Wake Forest 03/01/18 68-60 W 24-50 .480 3-12 .250 17-21 .810 66 22 28 39.6 15 12 18 3 11 68 71.1  vs #11/11 Florida State 03/02/18 69-73 L 28-63 .444 5-15 .333 8-12 .667 15 18 33 39.4 19 15 10 2 10 69 71.0	ST. JOHN'S	12/03/17	64-74	L	21-58	.362	6-18	.333	16-20	.800	18	23	41	41.8	21	12	23	3	6	64	71.1
vs Sacramento State         12/18/17         82-56         W         34-64         .531         4-16         .250         10-17         .588         10         43         53         44.5         17         20         25         7         8         27.23           BETHUNE-COOKMAN         12/20/17         75-65         W         26-54         .481         4-14         .286         19-26         .731         8         26         34         43.6         16         14         20         3         14         75         72.5           BETHUNE-COOKMAN         12/28/17         85-39         W         31-64         .484         10-25         .400         13-14         .929         11         30         41         43.4         17         19         16         5         17         85         73.5         3         42.9         16         11         21         31         15         17.19         14         43.4         17         19         16         5         17         85         73.5         3         44.5         21         10         19         67         75.1         11         31         42         42.9         16         11         21	#20/23 KENTUCKY	12/10/17	65-54	W	24-60	.400	2-15	.133	15-28	.536	14	29	43	41.9	17	15	12	6	9	65	70.4
vs Southern Illinois         12/20/17         75-65         W         26-54         .481         .414         .286         19-26         .731         8         26         34         43.6         16         14         20         3         14         75         72.5           BETHUNE-COOKMAN         12/28/17         85-39         W         31-64         .484         10-25         .400         13-14         .929         11         30         41         43.4         17         19         16         5         17         85         73.5         10         27         37         42.9         16         11         21         3         11         5         77.9         10         27         37         42.9         16         11         21         8         76         72.1         11         31         42         42.9         18         6         21         2         8         47         3.11         223         9.12         .750         11         31         42         42.9         18         6         21         2         8         45         23         34         22         17         9         27         70.1         18         48	ALABAMA STATE	12/15/17	79-31	W	33-77	.429	5-21	.238	8-16	.500	24	35	59	43.6	15	23	19	5	17	79	71.3
BETHUNE-COOKMAN 12/28/17 85-39 W 31-64 .484 10-25 .400 13-14 .929 11 30 41 43.4 17 19 16 5 17 85 73.5 #14/15 DUKE 12/31/17 51-48 W 20-53 .377 2-19 .105 9-12 .750 10 27 37 42.9 16 11 21 3 11 51 71.9 at #2/2 Notre Dame 01/04/18 76-83 L 32-68 .471 3-11 .273 9-12 .750 11 31 42 42.9 18 16 21 2 8 76 72.1 WAKE FOREST 01/07/18 50-61 L 22-48 .458 2-11 .182 4-6 .667 8 25 33 42.2 17 9 24 5 5 50 70.8 at #13/12 Florida State 01/11/18 67-105 L 21-60 .350 6-18 .333 19-26 .731 12 16 28 41.4 23 7 20 1 9 67 70.5 at Clemson 01/14/18 72-60 W 25-56 .446 6-12 .500 16-20 .800 12 25 37 41.2 26 10 18 2 9 72 70.6 SYRACUSE 01/18/18 72-67 W 29-70 .414 4-18 .222 10-14 .714 18 28 46 41.4 15 17 18 2 9 72 70.7 at Boston College 01/21/18 65-43 W 24-61 .393 7-16 .438 10-18 .556 14 26 40 41.3 12 15 12 4 10 65 70.4 #4/4 LOUISVILLE 01/25/18 74-84 L 24-60 .400 5-19 .263 21-29 .724 11 14 25 40.6 26 9 12 0 9 74 70.6 at Virginia Tech 01/28/18 82-78 W 25-56 .446 7-16 .438 25-33 .758 14 22 36 40.4 17 10 15 4 6 82 71.1 at North Carolina 02/04/18 92-72 W 37-75 .493 8-14 .571 10-12 .833 13 32 45 40.6 18 21 8 2 7 9 27 0.2 12 12/12/12 FLORIDA STATE 02/18/18 77-62 W 25-56 .426 .412 .333 8-13 .615 2 32 34 40.3 18 5 18 8 6 52 71.2 #11/12 FLORIDA STATE 02/18/18 77-62 W 25-56 .426 .412 .333 .8-13 .615 2 32 34 40.3 18 5 18 8 6 52 71.2 #11/12 FLORIDA STATE 02/18/18 77-62 W 25-56 .426 .413 .391 .719 .368 20-28 .714 18 31 49 40.4 16 14 8 5 7 7 77 71.8 at Georgia Tech 02/25/18 77-62 W 25-64 .391 7-19 .368 20-28 .714 18 31 49 40.4 16 14 8 5 7 7 77 71.8 at Georgia Tech 02/25/18 76-46 W 30-59 .508 9-20 .450 7-11 .366 7 26 33 40.0 11 15 10 2 13 76 71.2 ws Wake Forest 03/01/18 68-60 W 24-50 .480 3-12 .250 17-21 .810 6 22 28 39.6 15 12 18 3 11 68 71.1 vs #11/11 Florida State 03/01/18 68-60 W 24-50 .480 3-12 .250 17-21 .810 6 22 28 39.6 15 12 18 3 11 68 71.1 vs #11/11 Florida State 03/01/18 68-60 W 24-50 .480 3-12 .250 17-21 .810 6 22 28 39.6 15 12 18 3 11 68 71.1 vs #11/11 Florida State 03/01/18 68-60 W 24-50 .480 3-12 .250 17-21 .810 6 22 28 39.6 15 12 18 3 11 68 71.1 vs #	vs Sacramento State	12/18/17	82-56	W	34-64	.531	4-16	.250	10-17	.588	10	43	53	44.5	17	20	25	7	8	82	72.3
#14/15 DUKE 12/31/17 51-48 W 20-53 377 2-19 .105 9-12 .750 10 27 37 42.9 16 11 21 3 11 51 71.9  at #2/2 Notre Dame 01/04/18 76-83 L 32-68 .471 3-11 .273 9-12 .750 11 31 42 42.9 18 16 21 2 8 76 72.1  WAKE FOREST 01/07/18 50-61 L 22-48 .458 2-11 .182 4-6 .667 8 25 33 42.2 17 9 24 5 5 50 70.8  at #13/12 Florida State 01/11/18 67-105 L 21-60 .350 6-18 .333 19-26 .731 12 16 28 41.4 23 7 20 1 9 67 70.5  at Clemson 01/14/18 72-60 W 25-56 .446 6-12 .500 16-20 .800 12 25 37 41.2 26 10 18 2 9 72 70.6  SYRACUSE 01/18/18 72-67 W 29-70 .414 4-18 .222 10-14 .714 18 28 46 41.4 15 17 18 2 9 72 70.7  at Boston College 01/21/18 65-43 W 24-61 .393 7-16 .438 10-18 .556 14 26 40 41.3 12 15 12 4 10 65 70.4  #44/4 LOUISVILLE 01/25/18 74-84 L 24-60 .400 5-19 .263 21-29 .724 11 14 25 40.6 26 9 12 0 9 74 70.6  at Virginia Tech 01/28/18 82-78 W 25-56 .446 7-16 .438 25-33 .758 14 22 36 40.4 17 10 15 4 6 82 71.1  at North Carolina 02/04/18 92-72 W 37-75 .493 8-14 .571 10-12 .833 13 32 45 40.6 18 21 8 2 7 92 72.0  ##23/23 NC STATE 02/08/18 74-62 W 25-56 .426 .412 .333 8-13 .615 2 32 34 40.3 18 5 18 8 6 52 71.2  ##21/12 FLORIDA STATE 02/18/18 77-62 W 25-56 .426 .514 .381 .4-7 .571 18 27 45 40.0 7 26 14 6 7 82 71.6  at Virginia 02/15/18 82-58 W 35-68 .515 8-21 .381 .4-7 .571 18 27 45 40.0 7 26 14 6 7 82 71.6  at Virginia 02/15/18 82-58 W 35-68 .515 8-21 .381 .4-7 .571 18 27 45 40.0 17 0 33 6 7 51 71.0  VIRGINIA TECH 02/25/18 76-66 W 30-59 .508 9-20 .450 7-11 .636 7 26 33 40.0 11 15 10 2 13 7 7 7 7 18  at Georgia Tech 02/25/18 76-66 W 30-59 .508 9-20 .450 7-11 .636 7 26 33 40.0 1 1 5 10 2 10 69 71.0  vs Wake Forest 03/01/18 72-86 L 27-60 .450 2-7 .286 16-28 .571 17 23 40 39.4 25 11 17 3 7 7 27 17.1	vs Southern Illinois	12/20/17	75-65	W	26-54	.481	4-14	.286	19-26	.731	8	26	34	43.6	16	14	20	3	14	75	72.5
at #2/2 Notre Dame 01/04/18 76-83 L 32-68 471 3-11 .273 9-12 .750 11 31 42 42.9 18 16 21 2 8 76 72.1 WAKE FOREST 01/07/18 50-61 L 22-48 .458 2-11 .182 4-6 .667 8 25 33 42.2 17 9 24 5 5 50 70.8 at #13/12 Florida State 01/11/18 67-105 L 21-60 .350 6-18 .333 19-26 .731 12 16 28 41.4 23 7 20 1 9 67 70.5 at Clemson 01/14/18 72-60 W 25-56 .446 6-12 .500 16-20 .800 12 25 37 41.2 26 10 18 2 9 72 70.6 SYRACUSE 01/18/18 72-67 W 29-70 .414 4-18 .222 10-14 .714 18 28 46 41.4 15 17 18 2 9 72 70.7 at Boston College 01/21/18 65-43 W 24-61 .393 7-16 .438 10-18 .556 14 26 40 41.3 12 15 12 2 4 10 65 70.4 #4/4 LOUISVILLE 01/25/18 74-84 L 24-60 .400 5-19 .263 21-29 .724 11 14 25 40.6 26 9 12 0 9 74 70.6 at Virginia Tech 01/28/18 82-78 W 25-56 .446 7-16 .438 25-33 .758 14 22 36 40.4 17 10 15 4 6 8 27 1.1 at North Carolina 02/04/18 92-72 W 37-75 .493 8-14 .571 10-12 .833 13 32 45 40.6 18 21 8 2 7 92 72.0 #23/23 NC STATE 02/08/18 52-48 W 20-47 .426 4-12 .333 8-13 .615 2 32 34 40.3 18 5 18 8 6 52 71.2 #112/12 FLORIDA STATE 02/11/18 71-91 L 25-59 .424 5-14 .357 16-24 .667 7 22 29 39.8 23 13 20 2 10 71 71.2 PITTSBURGH 02/15/18 82-58 W 35-68 .515 8-21 .381 4-7 .571 18 27 45 40.0 17 26 14 6 7 82 71.6 at Virginia 02/15/18 82-58 W 35-68 .515 8-21 .381 4-7 .571 18 27 45 40.0 17 26 14 6 7 82 71.6 at Virginia 02/15/18 82-58 W 35-68 .515 8-21 .381 4-7 .571 18 27 45 40.0 17 26 14 6 7 82 71.6 at Virginia 02/15/18 82-58 W 35-68 .515 8-21 .381 4-7 .571 18 27 45 40.0 17 26 14 6 7 82 71.6 at Virginia 02/15/18 82-58 W 35-68 .515 8-21 .381 4-7 .571 18 27 45 40.0 17 26 14 6 7 82 71.6 at Virginia 02/15/18 82-58 W 35-68 .515 8-21 .381 4-7 .571 18 27 45 40.0 17 10 33 6 7 51 71.0 VIRGINIA TECH 02/25/18 76-46 W 30-59 .508 9-20 .450 7-11 .636 7 26 33 40.0 11 15 10 2 13 76 71.0 virginia 02/15/18 82-58 W 35-68 .515 8-21 .381 .516 .667 15 18 33 39.4 15 15 10 2 10 69 71.0 virginia 03/17/18 72-86 L 27-60 .450 2-7 .286 16-28 .571 17 23 40 39.4 25 11 17 3 7 72 71.1	BETHUNE-COOKMAN	12/28/17	85-39	W	31-64	.484	10-25	.400	13-14	.929	11	30	41	43.4	17	19	16	5	17	85	73.5
WAKE FOREST 01/07/18 50-61 L 22-48 458 2-11 .182 4-6 .667 8 25 33 42.2 17 9 24 5 5 50 70.8 at ##13/12 Florida State 01/11/18 67-105 L 21-60 .350 6-18 .333 19-26 .731 12 16 28 41.4 23 7 20 1 9 67 70.5 at Clemson 01/14/18 72-60 W 25-56 .446 6-12 .500 16-20 .800 12 25 37 41.2 26 10 18 2 9 72 70.6 SYRACUSE 01/18/18 72-67 W 29-70 .414 4-18 .222 10-14 .714 18 28 46 41.1 5 17 18 2 9 72 70.7 at Boston College 01/21/18 65-43 W 24-61 .393 7-16 .438 10-18 .556 14 26 40 41.3 12 15 12 15 12 4 10 65 70.4 ##14/LOUISVILLE 01/25/18 74-84 L 24-60 .400 5-19 .263 21-29 .724 11 14 25 40.6 26 9 12 0 9 74 70.6 at Virginia Tech 01/28/18 82-78 W 25-56 .446 7-16 .438 25-33 .758 14 22 36 40.4 17 10 15 4 6 82 71.1 at North Carolina 02/04/18 92-72 W 37-75 .493 8-14 .571 10-12 .833 13 32 45 40.6 18 21 8 2 7 92 72.0 ##23/23 NC STATE 02/08/18 52-48 W 20-47 .426 4-12 .333 8-13 .615 2 32 34 40.3 18 5 18 8 6 52 71.2 ##12/12 FLORIDA STATE 02/11/18 71-91 L 25-59 .424 5-14 .357 16-24 .667 7 22 29 39.8 23 13 20 2 10 71 71.2 PITTSBURGH 02/15/18 82-58 W 35-68 .515 8-21 .381 4-7 .571 18 27 45 40.0 17 26 14 6 7 82 71.6 at Virginia 02/18/18 77-62 W 25-64 .391 7-19 .368 20-28 .714 18 31 49 40.4 16 14 8 5 7 77 77 18 at Georgia Tech 02/25/18 76-46 W 30-59 .508 9-20 .450 7-11 .636 7 26 33 40.0 11 15 10 2 13 76 71.2 vs Wake Forest 03/01/18 86-60 W 24-50 .480 3-12 .250 17-21 .810 6 22 28 39.6 15 12 18 3 11 68 71.1 vs ##11/11 Florida State 03/01/18 86-60 W 24-50 .480 3-12 .250 17-21 .810 6 22 28 39.6 15 12 18 3 11 68 71.1 vs ##11/11 Florida State 03/01/18 86-60 W 24-50 .480 3-12 .250 17-21 .810 6 22 28 39.6 15 12 18 3 11 68 71.1 vs ##11/11 Florida State 03/01/18 86-60 W 24-50 .480 3-12 .250 17-21 .810 6 22 28 39.6 15 12 18 3 11 68 71.1 vs ##11/11 Florida State 03/01/18 86-60 W 24-50 .480 3-12 .250 17-21 .810 6 22 28 39.6 15 12 18 3 11 68 71.1 vs ##11/11 Florida State 03/01/18 86-60 W 24-50 .480 3-12 .250 17-21 .810 6 22 28 39.6 15 12 18 3 11 68 71.1 vs ##11/11 Florida State 03/01/18 86-60 W 24-50 .480 3-12 .250 17-21 .810 6 22 28 39.6 15 12 18 3 11 68 71.1 vs #	#14/15 DUKE	12/31/17	51-48	W	20-53	.377	2-19	.105	9-12	.750	10	27	37	42.9	16	11	21	3	11	51	71.9
at #13/12 Florida State 01/11/18 67-105 L 21-60 .350 6-18 .333 19-26 .731 12 16 28 41.4 23 7 20 1 9 67 70.5 at Clemson 01/14/18 72-60 W 25-56 .446 6-12 .500 16-20 .800 12 25 37 41.2 26 10 18 2 9 72 70.6 SYRACUSE 01/18/18 72-67 W 29-70 .414 4-18 .222 10-14 .714 18 28 46 41.4 15 17 18 2 9 72 70.7 at Boston College 01/21/18 65-43 W 24-61 .393 7-16 .438 10-18 .556 14 26 40 41.3 12 15 12 4 10 65 70.4 #4/4 LOUISVILLE 01/25/18 74-84 L 24-60 .400 5-19 .263 21-29 .724 11 14 25 40.6 26 9 12 0 9 74 70.6 at Virginia Tech 01/28/18 82-78 W 25-56 .446 7-16 .438 25-33 .758 14 22 36 40.4 17 10 15 4 6 82 71.1 at North Carolina 02/04/18 92-72 W 37-75 .493 8-14 .571 10-12 .833 13 32 45 40.6 18 21 8 2 7 92 72.0 #223/23 NC STATE 02/08/18 52-48 W 20-47 .426 4-12 .333 8-13 .615 2 32 34 40.3 18 5 18 8 6 52 71.2 #12/12 FLORIDA STATE 02/11/18 71-91 L 25-59 .424 5-14 .357 16-24 .667 7 22 29 39.8 23 13 20 2 10 71 71.2 PITTSIBURGH 02/15/18 82-58 W 35-68 .515 8-21 .381 4-7 .571 18 27 45 40.0 17 26 14 6 7 82 71.6 at Virginia 02/18/18 77-62 W 25-64 .391 7-19 .368 20-28 .714 18 31 49 40.4 16 14 8 5 7 7 77 18.8 at Georgia Tech 02/25/18 76-46 W 30-59 .508 9-20 .450 7-11 .636 7 26 33 40.0 11 15 10 2 13 76 71.2 vs Wake Forest 03/01/18 86-60 W 24-50 .480 3-12 .250 17-21 .810 6 22 28 39.6 15 12 18 3 11 68 71.1 vs #11/11 Florida State 03/02/18 69-73 L 28-63 .444 5-15 .333 8-12 .667 15 18 33 39.4 19 15 10 2 10 69 71.0 vs Quinnipiac 03/11/18 72-86 L 27-60 .450 2-7 .286 16-28 .571 17 23 40 39.4 25 11 17 3 7 72 71.1	at #2/2 Notre Dame	01/04/18	76-83	L	32-68	.471	3-11	.273	9-12	.750	11	31	42	42.9	18	16	21	2	8	76	72.1
at Clemson 01/14/18 72-60 W 25-56 446 6-12 .500 16-20 .800 12 25 37 41.2 26 10 18 2 9 72 70.6 SYRACUSE 01/18/18 72-67 W 29-70 .414 4-18 .222 10-14 .714 18 28 46 41.4 15 17 18 2 9 72 70.7 at Boston College 01/21/18 65-43 W 24-61 .393 7-16 .438 10-18 .556 14 26 40 41.3 12 15 12 4 10 65 70.4 #4/4 LOUISVILLE 01/25/18 74-84 L 24-60 .400 5-19 .263 21-29 .724 11 14 25 40.6 26 9 12 0 9 74 70.6 at Virginia Tech 01/28/18 82-78 W 25-56 .446 7-16 .438 25-33 .758 14 22 36 40.4 17 10 15 4 6 82 71.1 at North Carolina 02/04/18 92-72 W 37-75 .493 8-14 .571 10-12 .833 13 32 45 40.6 18 21 8 2 7 92 72.0 #23/23 NC STATE 02/08/18 52-48 W 20-47 .426 4-12 .333 8-13 .615 2 32 34 40.3 18 5 18 8 6 52 71.2 #12/12 FLORIDA STATE 02/11/18 71-91 L 25-59 .424 5-14 .357 16-24 .667 7 22 29 39.8 23 13 20 2 10 71 71.2 PITTSBURGH 02/15/18 82-58 W 35-68 .515 8-21 .381 4-7 .571 18 27 45 40.0 17 26 14 6 7 82 71.6 at Georgia Tech 02/25/18 76-46 W 30-59 .508 9-20 .450 7-11 .636 7 26 33 40.0 11 15 10 2 13 76 71.2 vs Wake Forest 03/01/18 72-86 L 27-60 .450 2-7 .286 16-28 .571 17 23 40 39.4 25 11 17 3 7 72 71.1 vs #11/11 Florida State 03/02/18 69-73 L 28-63 .444 5-15 .333 8-12 .667 15 18 33 39.4 19 15 10 2 10 69 71.0 vs Quinnipiac 03/11/18 72-86 L 27-60 .450 2-7 .286 16-28 .571 17 23 40 39.4 25 11 17 3 7 72 71.1	WAKE FOREST	01/07/18	50-61	L	22-48	.458	2-11	.182	4-6	.667	8	25	33	42.2	17	9	24	5	5	50	70.8
SYRACUSE 01/18/18 72-67 W 29-70 .414 4-18 .222 10-14 .714 18 28 46 41.4 15 17 18 2 9 72 70.7 at Boston College 01/21/18 65-43 W 24-61 .393 7-16 .438 10-18 .556 14 26 40 41.3 12 15 12 4 10 65 70.4 #4/4 LOUISVILLE 01/25/18 74-84 L 24-60 .400 5-19 .263 21-29 .724 11 14 25 40.6 26 9 12 0 9 74 70.6 at Virginia Tech 01/28/18 82-78 W 25-56 .446 7-16 .438 25-33 .758 14 22 36 40.4 17 10 15 4 6 82 71.1 at North Carolina 02/04/18 92-72 W 37-75 .493 8-14 .571 10-12 .833 .758 14 22 36 40.4 17 10 15 4 6 82 71.1 at North Carolina 02/04/18 92-72 W 37-75 .493 8-14 .571 10-12 .833 .758 14 .22 39 39.8 23 13 20 2 10 71 71.2 #23/23 NC STATE 02/08/18 52-48 W 20-47 .426 4-12 .333 8-13 .615 2 32 34 40.3 18 5 18 8 6 52 71.2 #12/12 FLORIDA STATE 02/11/18 71-91 L 25-59 .424 5-14 .357 16-24 .667 7 22 29 39.8 23 13 20 2 10 71 71.2 PITTSBURGH 02/15/18 82-58 W 35-68 .515 8-21 .381 4-7 .571 18 27 45 40.0 17 26 14 6 7 82 71.6 at Virginia 02/18/18 77-62 W 25-64 .391 7-19 .368 20-28 .714 18 31 49 40.4 16 14 8 5 7 77 71.8 at Georgia Tech 02/25/18 76-46 W 30-59 .508 9-20 .450 7-11 .636 7 26 33 40.0 11 15 10 2 13 76 71.2 vs Wake Forest 03/01/18 68-60 W 24-50 .480 3-12 .250 17-21 .810 6 22 28 39.6 15 12 18 3 11 68 71.1 vs #11/11 Florida State 03/02/18 69-73 L 28-63 .444 5-15 .333 8-12 .667 15 18 33 39.4 19 15 10 2 10 69 71.0 vs Quinnipiac 03/11/18 72-86 L 27-60 .450 2-7 .286 16-28 .571 17 23 40 39.4 25 11 17 3 7 72 71.1	at #13/12 Florida State	01/11/18	67-105	L	21-60	.350	6-18	.333	19-26	.731	12	16	28	41.4	23	7	20	1	9	67	70.5
at Boston College 01/21/18 65-43 W 24-61 393 7-16 .438 10-18 .556 14 26 40 41.3 12 15 12 4 10 65 70.4 #4/4 LOUISVILLE 01/25/18 74-84 L 24-60 .400 5-19 .263 21-29 .724 11 14 25 40.6 26 9 12 0 9 74 70.6 at Virginia rech 01/28/18 82-78 W 25-56 .446 7-16 .438 25-33 .758 14 22 36 40.4 17 10 15 4 6 82 71.1 at North Carolina 02/04/18 92-72 W 37-75 .493 8-14 .571 10-12 .833 .758 14 22 36 40.4 17 10 15 4 6 82 71.2 #23/23 NC STATE 02/08/18 52-48 W 20-47 .426 4-12 .333 8-13 .615 2 32 34 40.3 18 5 18 8 6 52 71.2 #23/23 NC STATE 02/11/18 71-91 L 25-59 .424 5-14 .357 16-24 .667 7 22 29 39.8 23 13 20 2 10 71 71.2 #12/12 FLORIDA STATE 02/15/18 82-58 W 35-68 .515 8-21 .381 4-7 .571 18 27 45 40.0 17 26 14 6 7 82 71.6 at Virginia 02/18/18 77-62 W 25-64 .391 7-19 .368 20-28 .714 18 31 49 40.4 16 14 8 5 7 7 77 71.8 at Georgia Tech 02/22/18 51-70 L 17-43 .395 4-13 .308 13-19 .684 10 26 36 40.2 17 10 33 6 7 51 71.0 VIRGINIA TECH 02/25/18 76-46 W 30-59 .508 9-20 .450 7-11 .636 7 26 33 40.0 11 15 10 2 13 76 71.2 vs Wake Forest 03/01/18 68-60 W 24-50 .480 3-12 .250 17-21 .810 6 22 28 39.6 15 12 18 3 11 68 71.1 vs #11/11 Florida State 03/02/18 69-73 L 28-63 .444 5-15 .333 8-12 .667 15 18 33 39.4 19 15 10 2 10 69 71.0 vs Quinnipiac 03/17/18 72-86 L 27-60 .450 2-7 .286 16-28 .571 17 23 40 39.4 25 11 17 3 7 72 71.1	at Clemson	01/14/18	72-60	W	25-56	.446	6-12	.500	16-20	.800	12	25	37	41.2	26	10	18	2	9	72	70.6
#4/4 LOUISVILLE 01/25/18 74-84 L 24-60 .400 5-19 .263 21-29 .724 11 1 4 25 40.6 26 9 12 0 9 74 70.6 at Virginia Tech 01/28/18 82-78 W 25-56 .446 7-16 .438 25-33 .758 14 22 36 40.4 17 10 15 4 6 82 71.1 at North Carolina 02/04/18 92-72 W 37-75 .493 8-14 .571 10-12 .833 .13 32 45 40.6 18 21 8 2 7 92 72.0 #23/23 NC STATE 02/08/18 52-48 W 20-47 .426 4-12 .333 8-13 .615 2 32 34 40.3 18 5 18 8 6 52 71.2 #12/12 FLORIDA STATE 02/11/18 71-91 L 25-59 .424 5-14 .357 16-24 .667 7 22 29 39.8 23 13 20 2 10 71 71.2 PITTSBURGH 02/15/18 82-58 W 35-68 .515 8-21 .381 4-7 .571 18 27 45 40.0 17 26 14 6 7 82 71.6 at Virginia 02/18/18 77-62 W 25-64 .391 7-19 .368 20-28 .714 18 31 49 40.4 16 14 8 5 7 77 71.8 at Georgia Tech 02/22/18 51-70 L 17-43 .395 4-13 .308 13-19 .684 10 26 36 40.2 17 10 33 6 7 51 71.0 VIRGINIA TECH 02/25/18 76-46 W 30-59 .508 9-20 .450 7-11 .636 7 26 33 40.0 11 15 10 2 13 76 71.2 vs Wake Forest 03/01/18 68-60 W 24-50 .480 3-12 .250 17-21 .810 6 22 28 39.6 15 12 18 3 11 68 71.1 vs #11/11 Florida State 03/02/18 69-73 L 28-63 .444 5-15 .333 8-12 .667 15 18 33 39.4 19 15 10 2 10 69 71.0 vs Quinnipiac 03/11/18 72-86 L 27-60 .450 2-7 .286 16-28 .571 17 23 40 39.4 25 11 17 3 7 72 71.1	SYRACUSE	01/18/18	72-67	W	29-70	.414	4-18	.222	10-14	.714	18	28	46	41.4	15	17	18	2	9	72	70.7
at Virginia Tech 01/28/18 82-78 W 25-56 446 7-16 .438 25-33 .758 14 22 36 40.4 17 10 15 4 6 82 71.1 at North Carolina 02/04/18 92-72 W 37-75 .493 8-14 .571 10-12 .833 13 32 45 40.6 18 21 8 2 7 92 72.0 #23/23 NC STATE 02/08/18 52-48 W 20-47 .426 4-12 .333 8-13 .615 2 32 34 40.3 18 5 18 8 6 52 71.2 #12/12 FLORIDA STATE 02/11/18 71-91 L 25-59 .424 5-14 .357 16-24 .667 7 22 29 39.8 23 13 20 2 10 71 71.2 PITTSBURGH 02/15/18 82-58 W 35-68 .515 8-21 .381 4-7 .571 18 27 45 40.0 17 26 14 6 7 82 71.6 at Virginia 02/18/18 77-62 W 25-64 .391 7-19 .368 20-28 .714 18 31 49 40.4 16 14 8 5 7 7 77 18. at Georgia Tech 02/22/18 51-70 L 17-43 .395 4-13 .308 13-19 .684 10 26 36 40.2 17 10 33 6 7 51 71.0 VIRGINIA TECH 02/25/18 76-46 W 30-59 .508 9-20 .450 7-11 .636 7 26 33 40.0 11 15 10 2 13 76 71.2 vs Wake Forest 03/01/18 68-60 W 24-50 .480 3-12 .250 17-21 .810 6 22 28 39.6 15 12 18 3 11 68 71.1 vs #11/11 Florida State 03/02/18 69-73 L 28-63 .444 5-15 .333 8-12 .667 15 18 33 39.4 19 15 10 2 10 69 71.0 vs Quinnipiac 03/11/18 72-86 L 27-60 .450 2-7 .286 16-28 .571 17 23 40 39.4 25 11 17 3 7 72 71.1	at Boston College	01/21/18	65-43	W	24-61	.393	7-16	.438	10-18	.556	14	26	40	41.3	12	15	12	4	10	65	70.4
at North Carolina 02/04/18 92-72 W 37-75 493 8-14 .571 10-12 .833 13 32 45 40.6 18 21 8 2 7 92 72.0 #23/23 NC STATE 02/08/18 52-48 W 20-47 .426 4-12 .333 8-13 .615 2 32 34 40.3 18 5 18 8 6 52 71.2 #12/12 FLORIDA STATE 02/11/18 71-91 L 25-59 .424 5-14 .357 16-24 .667 7 22 29 39.8 23 13 20 2 10 71 71.2 PITTSBURGH 02/15/18 82-58 W 35-68 .515 8-21 .381 4-7 .571 18 27 45 40.0 17 26 14 6 7 82 71.6 at Virginia 02/18/18 77-62 W 25-64 .391 7-19 .368 20-28 .714 18 31 49 40.4 16 14 8 5 7 77 71.8 at Georgia Tech 02/22/18 51-70 L 17-43 .395 4-13 .308 13-19 .684 10 26 36 40.2 17 10 33 6 7 51 71.0 VIRGINIA TECH 02/25/18 76-46 W 30-59 .508 9-20 .450 7-11 .636 7 26 33 40.0 11 15 10 2 13 76 71.2 vs Wake Forest 03/01/18 68-60 W 24-50 .480 3-12 .250 17-21 .810 6 22 28 39.6 15 12 18 3 11 68 71.1 vs #11/11 Florida State 03/02/18 69-73 L 28-63 .444 5-15 .333 8-12 .667 15 18 33 39.4 19 15 10 2 10 69 71.0 vs Quinnipiac 03/17/18 72-86 L 27-60 .450 2-7 .286 16-28 .571 17 23 40 39.4 25 11 17 3 7 72 71.1	#4/4 LOUISVILLE	01/25/18	74-84	L	24-60	.400	5-19	.263	21-29	.724	11	14	25	40.6	26	9	12	0	9	74	70.6
#23/23 NC STATE 02/08/18 52-48 W 20-47 426 4-12 .333 8-13 615 2 32 34 40.3 18 5 18 8 6 52 71.2 #12/12 FLORIDA STATE 02/11/18 71-91 L 25-59 4.24 5-14 .357 16-24 .667 7 22 29 39.8 23 13 20 2 10 71 71.2 PITTSBURGH 02/15/18 82-58 W 35-68 .515 8-21 .381 4-7 .571 18 27 45 40.0 17 26 14 6 7 82 71.6 at Virginia 02/18/18 77-62 W 25-64 .391 7-19 .368 20-28 .714 18 31 49 40.4 16 14 8 5 7 77 71.8 at Georgia Tech 02/22/18 51-70 L 17-43 .395 4-13 .308 13-19 .684 10 26 36 40.2 17 10 33 6 7 51 71.0 VIRGINIA TECH 02/25/18 76-46 W 30-59 .508 9-20 .450 7-11 .636 7 26 33 40.0 11 15 10 2 13 76 71.2 vs Wake Forest 03/01/18 68-60 W 24-50 .480 3-12 .250 17-21 .810 6 22 28 39.6 15 12 18 3 11 68 71.1 vs #11/11 Florida State 03/02/18 69-73 L 28-63 .444 5-15 .333 8-12 .667 15 18 33 39.4 19 15 10 2 10 69 71.0 vs Quinnipiac 03/17/18 72-86 L 27-60 .450 2-7 .286 16-28 .571 17 23 40 39.4 25 11 17 3 7 72 71.1	at Virginia Tech	01/28/18	82-78	W	25-56	.446	7-16	.438	25-33	.758	14	22	36	40.4	17	10	15	4	6	82	71.1
#12/12 FLORIDA STATE 02/11/18 71-91 L 25-59 .424 5-14 .357 16-24 .667 7 22 29 39.8 23 13 20 2 10 71 71.2  PITTSBURGH 02/15/18 82-58 W 35-68 .515 8-21 .381 4-7 .571 18 27 45 40.0 17 26 14 6 7 82 71.6  at Virginia 02/18/18 77-62 W 25-64 .391 7-19 .368 20-28 .714 18 31 49 40.4 16 14 8 5 7 77 71.8  at Georgia Tech 02/22/18 51-70 L 17-43 .395 4-13 .308 13-19 .684 10 26 36 40.2 17 10 33 6 7 51 71.0  VIRGINIA TECH 02/25/18 76-46 W 30-59 .508 9-20 .450 7-11 .636 7 26 33 40.0 11 15 10 2 13 76 71.2  vs Wake Forest 03/01/18 68-60 W 24-50 .480 3-12 .250 17-21 .810 6 22 28 39.6 15 12 18 3 11 68 71.1  vs #11//11 Florida State 03/02/18 69-73 L 28-63 .444 5-15 .333 8-12 .667 15 18 33 39.4 19 15 10 2 10 69 71.0  vs Quinnipiac 03/17/18 72-86 L 27-60 .450 2-7 .286 16-28 .571 17 23 40 39.4 25 11 17 3 7 72 71.1	at North Carolina	02/04/18	92-72	W	37-75	.493	8-14	.571	10-12	.833	13	32	45	40.6	18	21	8	2	7	92	72.0
PITTSBURGH 02/15/18 82-58 W 35-68 .515 8-21 .381 4-7 .571 18 27 45 40.0 17 26 14 6 7 82 71.6 at Virginia 02/18/18 77-62 W 25-64 .391 7-19 .368 20-28 .714 18 31 49 40.4 16 14 8 5 7 77 71.8 at Georgia Tech 02/22/18 51-70 L 17-43 .395 4-13 .308 13-19 .684 10 26 36 40.2 17 10 33 6 7 51 71.0 VIRGINIA TECH 02/25/18 76-46 W 30-59 .508 9-20 .450 7-11 .636 7 26 33 40.0 11 15 10 2 13 76 71.2 vs Wake Forest 03/01/18 68-60 W 24-50 .480 3-12 .250 17-21 .810 6 22 28 39.6 15 12 18 3 11 68 71.1 vs #11//11 Florida State 03/02/18 69-73 L 28-63 .444 5-15 .333 8-12 .667 15 18 33 39.4 19 15 10 2 10 69 71.0 vs Quinnipiac 03/17/18 72-86 L 27-60 .450 2-7 .286 16-28 .571 17 23 40 39.4 25 11 17 3 7 72 71.1	#23/23 NC STATE	02/08/18	52-48	W	20-47	.426	4-12	.333	8-13	.615	2	32	34	40.3	18	5	18	8	6	52	71.2
at Virginia 02/18/18 77-62 W 25-64 391 7-19 .368 20-28 .714 18 31 49 40.4 16 14 8 5 7 77 71.8 at Georgia Tech 02/22/18 51-70 L 17-43 .395 4-13 .308 13-19 .684 10 26 36 40.2 17 10 33 6 7 51 71.0 VIRGINIA TECH 02/25/18 76-46 W 30-59 .508 9-20 .450 7-11 .636 7 26 33 40.0 11 15 10 2 13 76 71.2 vs Wake Forest 03/01/18 68-60 W 24-50 .480 3-12 .250 17-21 .810 6 22 28 39.6 15 12 18 3 11 68 71.1 vs #11//11 Florida State 03/02/18 69-73 L 28-63 .444 5-15 .333 8-12 .667 15 18 33 39.4 19 15 10 2 10 69 71.0 vs Quinnipiac 03/17/18 72-86 L 27-60 .450 2-7 .286 16-28 .571 17 23 40 39.4 25 11 17 3 7 72 71.1	#12/12 FLORIDA STATE	02/11/18	71-91	L	25-59	.424	5-14	.357	16-24	.667	7	22	29	39.8	23	13	20	2	10	71	71.2
at Georgia Tech 02/22/18 51-70 L 17-43 3.95 4-13 .308 13-19 .684 10 26 36 40.2 17 10 33 6 7 51 71.0 VIRGINIA TECH 02/25/18 76-46 W 30-59 .508 9-20 .450 7-11 .636 7 26 33 40.0 11 15 10 2 13 76 71.2 vs Wake Forest 03/01/18 68-60 W 24-50 .480 3-12 .250 17-21 .810 6 22 28 39.6 15 12 18 3 11 68 71.1 vs #11//11 Florida State 03/02/18 69-73 L 28-63 .444 5-15 .333 8-12 .667 15 18 33 39.4 19 15 10 2 10 69 71.0 vs Quinnipiac 03/17/18 72-86 L 27-60 .450 2-7 .286 16-28 .571 17 23 40 39.4 25 11 17 3 7 72 71.1	PITTSBURGH	02/15/18	82-58	W	35-68	.515	8-21	.381	4-7	.571	18	27	45	40.0	17	26	14	6	7	82	71.6
VIRGINIA TECH 02/25/18 76-46 W 30-59 .508 9-20 .450 7-11 .636 7 26 33 40.0 11 15 10 2 13 76 71.2 vs Wake Forest 03/01/18 68-60 W 24-50 .480 3-12 .250 17-21 .810 6 22 28 39.6 15 12 18 3 11 68 71.1 vs #11//11 Florida State 03/02/18 69-73 L 28-63 .444 5-15 .333 8-12 .667 15 18 33 39.4 19 15 10 2 10 69 71.0 vs Quinnipiac 03/17/18 72-86 L 27-60 .450 2-7 .286 16-28 .571 17 23 40 39.4 25 11 17 3 7 72 71.1	at Virginia	02/18/18	77-62	W	25-64	.391	7-19	.368	20-28	.714	18	31	49	40.4	16	14	8	5	7	77	71.8
vs Wake Forest     03/01/18     68-60     W     24-50     .480     3-12     .250     17-21     .810     6     22     28     39.6     15     12     18     3     11     68     71.1       vs #11/11 Florida State     03/02/18     69-73     L     28-63     .444     5-15     .333     8-12     .667     15     18     33     39.4     19     15     10     2     10     69     71.0       vs Quinnipiac     03/17/18     72-86     L     27-60     .450     2-7     .286     16-28     .571     17     23     40     39.4     25     11     17     3     7     7     7     7.1.1	at Georgia Tech	02/22/18	51-70	L	17-43	.395	4-13	.308	13-19	.684	10	26	36	40.2	17	10	33	6	7	51	71.0
vs #11/11 Florida State 03/02/18 69-73 L 28-63 .444 5-15 .333 8-12 .667 15 18 33 39.4 19 15 10 2 10 69 71.0 vs Quinnipiac 03/17/18 72-86 L 27-60 .450 2-7 .286 16-28 .571 17 23 40 39.4 25 11 17 3 7 72 71.1	VIRGINIA TECH	02/25/18	76-46	W	30-59	.508	9-20	.450	7-11	.636	7	26	33	40.0	11	15	10	2	13	76	71.2
vs Quinnipiac 03/17/18 72-86 L 27-60 .450 2-7 .286 16-28 .571 17 23 40 39.4 25 11 17 3 7 72 71.1	vs Wake Forest	03/01/18	68-60	W	24-50	.480	3-12	.250	17-21	.810	6	22	28	39.6	15	12	18	3	11	68	71.1
	vs #11/11 Florida State	03/02/18	69-73	L	28-63	.444	5-15	.333	8-12	.667	15	18	33	39.4	19	15	10	2	10	69	71.0
NE :	vs Quinnipiac	03/17/18	72-86	L	27-60	.450	2-7	.286	16-28	.571	17	23	40	39.4	25	11	17	3	7	72	71.1
Miami 2274 835-1944 .430 162-535 .303 442-648 .682 423 837 1260 39.4 596 441 558 110 308 2274 71.1	Miami		2274		835-1944	.430	162-535	.303	442-648	.682	423	837	1260	39.4	596	441	558	110	308	2274	71.1
Opponents 2051 730-1890 386 183-619 296 408-589 .693 396 771 1167 36.5 613 398 624 109 267 2051 64.1	Opponents		2051		730-1890	.386	183-619	.296	408-589	.693	396	771	1167	36.5	613	398	624	109	267	2051	64.1

Games played: 32 Points/game: 71.1 FG Pct: 43.0 3FG Pct: 30.3 FT Pct: 68.2

Rebounds/game: 39.4 Assists/game: 13.8 Turnovers/game: 17.4 Assist/turnover ratio: 0.8 Steals/game: 9.6 Blocks/game: 3.4



### **OPPONENT GAME-BY-GAME**

### All games

#### OPPONENT STATISTICS

Part					Total	1	3-Point	ers	Free th	rows		Reboi	unds								
VERMONT	Opponent	Date	Score		fg-fga	pct	3fg-fga	pct	ft-fta	pct	off	def	tot	avg	pf	а	t/o	blk	stl	pts	avg
at Colorado	FIU	11/10/17	77-69	W	22-52	.423	7-12	.583	18-26	.692	4	27	31	31.0	22	9	23	1	8	69	69.0
NEW ORLEANS    11/21/17   76-46   W   16-58   276   7-17   4-12   7-13   5-38   13   25   38   36.8   25   6   23   1   6   46   57.8	VERMONT	11/12/17	73-49	W	16-50	.320	4-18	.222	13-18	.722	11	24	35	33.0	28	12	30	1	7	49	59.0
MAINE 11/24/17 80-70 W 22-53 4/15 11-26 4/23 15-21 714 10 24 34 36 2 21 16 23 2 9 70 60 2 #15/15 MARYLAND 11/26/17 71-79 L 31-65 477 3-20 150 14-17 824 17 27 44 37.5 19 15 20 5 9 79 63.3 MICHIGAN STATE 11/30/17 67-57 W 21-54 389 9-21 4/29 6-14 4/29 15 24 39 37.7 27 16 28 5 8 57 62.4 ST.JOHN'S 12/31/7 64-74 L 28-62 4/52 8-19 4/21 10-16 6/25 12 22 34 37.2 19 16 17 6 8 7 6 3.9 #20/23 KENTUCKY 12/10/17 65-54 W 20-63 317 5-19 263 9-12 750 13 28 41 37.7 25 6 15 2 5 5 6 62.4 ALABAMA STATE 12/15/17 79-31 W 9-57 158 3-19 158 10-13 769 13 24 37 37.6 18 6 31 2 7 31 59.6  ***Sacramento State 12/15/17 79-31 W 9-57 158 3-19 158 10-13 769 13 24 37 37.6 18 6 31 2 7 31 59.6  ***S SOUTHEN Illinois 12/20/17 75-65 W 22-59 373 4-18 222 17-21 8-10 13 23 36 37.7 18 7 22 1 16 65 59.3  ***BETHUNE-COKMAN 12/28/17 85-39 W 14-47 298 4-11 364 7-14 500 9 20 29 37.0 15 8 28 01 03 9 58.2  #14/15 DUKE 12/31/7 51-48 W 19-55 345 3-16 188 7-12 583 12 23 35 36.9 16 8 22 3 13 48 57.4  #### ALTO COKMAN 12/28/17 85-39 W 14-47 298 4-11 364 7-14 500 9 20 29 37.0 15 8 28 01 03 9 58.2  #### ALTO COKMAN 12/28/17 85-39 W 14-47 298 4-11 364 7-14 500 9 20 29 37.0 15 8 28 01 03 9 58.2  #### ALTO COKMAN 12/28/17 85-39 W 14-47 298 4-11 364 7-14 500 9 20 29 37.0 15 8 28 01 03 9 58.2  #### ALTO COKMAN 12/28/17 85-39 W 14-47 298 4-11 364 7-14 500 9 20 29 37.0 15 8 28 01 03 9 58.2  #### ALTO COKMAN 12/28/17 85-39 W 14-47 298 4-11 364 7-14 500 9 20 29 37.0 15 8 22 0 1 6 65 59.8  #### ALTO COKMAN 12/28/17 85-39 W 14-47 298 4-11 364 7-14 500 9 20 29 37.0 15 8 22 0 1 6 65 59.8  #### ALTO COKMAN 12/28/17 85-39 W 14-47 298 4-11 364 7-14 500 9 20 29 37.0 15 8 22 0 1 6 65 59.8  #### ALTO COKMAN 12/28/17 85-39 W 14-47 298 4-11 364 7-14 500 9 20 29 37.0 15 8 22 0 1 6 65 59.8  #### ALTO COKMAN 12/28/17 85-39 W 14-47 298 4-11 364 7-14 500 9 20 29 37.0 15 8 22 0 1 6 65 59.8  #### ALTO COKMAN 12/28/17 85-39 W 14-47 298 4-11 364 7-14 500 9 29 19 28 37.0 12 10 10 20 5 1 11 60 61.8  #### ALTO COKMAN 12/28/17 85-39 W 14-47 298 55 15 51 51 2 47 2 535 71-14 12 25 37 37.1 20 15 18 3 5	at Colorado	11/18/17	61-67	L	24-52	.462	1-12	.083	18-32	.563	8	35	43	36.3	18	12	24	5	10	67	61.7
#15/15 MARYLAND 11/26/17 71-79 L 31-65 477 3-20 .150 14-17 8.24 77 27 44 37.5 19 15 20 5 9 79 63.3 MICHIGAN STATE 11/30/17 67-57 W 21-54 3.89 9-21 4.29 61-14 4.29 15 24 39 37.7 27 16 28 5 8 57 62.4 ST. JOHN'S 12/03/17 64-74 L 28-62 4.52 8-19 4.21 10-16 6.25 12 22 34 37.2 19 16 17 6 8 7 64 63.9 #20/23 KENTUCKY 12/10/17 65-54 W 20-63 317 5-19 263 9-12 .750 13 28 41 37.7 25 6 15 2 5 5 6 2.4 ALABAMA STATE 12/16/17 79-31 W 9-57 1.58 3-19 .158 3-19 .58 10-13 .769 13 28 41 37.7 25 6 15 2 5 5 6 2.8 ALABAMA STATE 12/16/17 79-31 W 9-57 1.58 3-19 .158 3-19 .158 10-13 .769 13 24 37 37.6 18 6 31 2 7 31 59.6 vs Sacramento State 12/16/17 79-31 W 9-57 1.58 3-19 .158 3-19 .158 10-13 .769 13 24 37 37.6 18 6 31 2 7 31 59.6 vs Sacramento State 12/16/17 79-65 W 22-59 .373 4-18 222 17-21 .810 13 23 36 37.7 18 7 22 1 6 6 59.3 W SOUTHERN Illinois 12/20/17 75-65 W 22-59 .373 4-18 222 17-21 .810 13 23 36 37.7 18 7 22 1 6 6 59.3 W SOUTHERN Illinois 12/20/17 75-65 W 22-59 .373 4-18 222 17-21 .810 13 23 36 37.7 18 7 22 1 6 6 59.3 W SOUTHERN Illinois 12/20/17 75-65 W 22-59 .373 4-18 222 17-21 .810 13 23 36 37.7 18 7 22 1 6 6 59.3 W SOUTHERN Illinois 12/20/17 75-65 W 22-59 .373 4-18 22 22 17-21 .810 13 23 36 37.7 18 7 22 1 6 6 59.3 W SOUTHERN Illinois 12/20/17 75-65 W 22-59 .373 4-18 22 22 17-21 .810 13 23 36 37.7 18 7 22 1 6 6 59.3 W SOUTHERN Illinois 12/20/17 75-65 W 21-59 3.45 3-16 .188 7-12 .583 12 23 35 36.9 16 8 22 3 13 48 57.4 at#2/2 Notre Dame 01/04/18 76-83 L 29-69 .420 3-12 .220 2-26 .846 12 2 6 38 36.9 16 8 22 3 1 3 8 59.1 WAKE FOREST 01/07/18 50-61 L 24-68 .353 3-19 .158 10-14 .714 22 19 41 37.2 14 14 12 2 1 1 105 61.9 at#2/20/20/20/20/20/20/20/20/20/20/20/20/20	NEW ORLEANS	11/21/17	76-46	W	16-58	.276	7-17	.412	7-13	.538	13	25	38	36.8	25	6	23	1	6	46	57.8
MICHIGAN STATE 11/30/17 67-57 W 21-54 .389 9-21 .429 6-14 .429 15 24 39 37.7 27 16 28 5 8 5 62.4 ST. JOHN'S 12/03/17 64-74 L 28-62 .452 8-19 .421 10-16 .625 12 22 .34 37.2 19 16 17 6 8 7 46 3.9 #20/23 KENTUCKY 12/10/17 65-54 W 20-63 .317 5-19 .263 9-12 .750 13 28 .41 37.7 25 6 15 2 5 5 64 62.8 ALABAMA STATE 12/15/17 79-31 W 9-57 .158 3-19 .158 10-13 .769 13 24 .37 37.6 18 6 31 2 7 31 59.6 Ws Sacramento State 12/18/17 82-56 W 19-74 .257 7-30 .233 11-17 .647 15 25 40 37.8 20 8 20 3 12 56 59.3 Ws Southern Illinois 12/20/17 75-65 W 22-59 .373 4-18 .222 17-21 .810 13 23 36 37.7 18 7 22 1 6 65 59.8 BETHUNE-COOKMAN 12/28/17 85-39 W 14-47 .298 4-11 .364 7-14 .500 9 20 29 37.0 15 8 28 0 10 39 58.2 #14/15 DUKE 12/31/17 81-68 W 19-55 .345 3-16 .188 7-12 .583 12 23 35 36.9 16 8 22 3 13 48 57.4 at #2/2 Notre Dame 01/04/18 76-68 L 29-69 .420 3-19 .570 12-26 .660 15-24 .625 10 10 10/07/18 50-61 L 24-68 .353 3-19 .158 10-13 .250 12-26 .846 12 .26 .39 37.2 12 12 12 12 14 14 12 14 14 61 59.2 at #13/12 Florida State 01/11/18 67-105 L 39-70 .557 12-26 .662 15-24 .625 12 29 19 28 37.1 20 10 20 5 11 10 6 18.8 SYRACUSE 01/18/18 72-67 W 24-62 .387 9-35 .257 10-14 .714 12 25 37 37.1 30 15 18 3 5 8 46 62.4 at Wirginia Tech 01/28/18 82-78 W 27-62 .435 8-26 .308 16-22 .777 13 19 32 36.9 12 21 10 10 6 10.8 SYRACUSE 01/18/18 77-68 W 27-62 .435 8-26 .308 16-22 .777 13 19 32 36.9 15 14 14 12 11 4 72 63.3 #23/21/21/21/21/21/21/21/21/21/21/21/21/21/	MAINE	11/24/17	80-70	W	22-53	.415	11-26	.423	15-21	.714	10	24	34	36.2	21	16	23	2	9	70	60.2
ST. JOHN'S 12/03/17 64-74 L 28-62 .452 8.19 .421 10-16 .625 12 22 34 37.2 19 16 17 6 8 74 63.9 #20/23 KENTUCKY 12/10/17 65-54 W 2-63 .317 5-19 .263 9-12 .750 13 28 41 37.7 25 6 15 2 5 5 46 2.8 ALABAMA STATE 12/15/17 79-31 W 9-57 .158 3-19 .158 10-13 .769 13 24 37 37.6 18 6 31 2 7 3 1 59.6 vs Sacramento State 12/18/17 82-56 W 19-74 .257 7-30 .233 11-17 .647 15 25 40 37.8 20 8 20 3 12 56 59.3 vs Southern Illinois 12/20/17 75-65 W 2-259 .373 4-18 .222 17-21 .810 13 23 36 37.7 18 7 22 1 6 65 59.8 BETHUNE-COCKIMAN 12/28/17 85-39 W 14-47 .298 4-11 .364 7-14 .500 9 20 29 37.0 15 8 28 0 10 39 58.2 #14/15 DUKE 12/31/17 51-48 W 19-55 .345 3-16 .188 7-12 .583 12 23 35 36.9 16 8 22 3 13 48 57.4 at #2/2 Notre Dame 01/04/18 76-38 L 29-69 .420 3-12 .250 .252 6 .846 12 26 38 36.9 12 22 16 6 3 9 .9 35 59.1 WAKE FOREST 01/11/18 67-105 L 24-68 .353 3-19 .158 10-14 .714 .25 19 19 28 37.1 20 10 20 5 11 105 61.9 at Alagham SYRACUSE 01/14/18 72-60 W 22-50 .440 3-8 .375 13-24 .542 9 19 28 37.1 20 10 20 5 11 105 61.9 at Alagham SYRACUSE 01/14/18 72-60 W 22-50 .440 3-8 .375 13-24 .542 9 19 28 37.1 20 10 20 5 11 105 61.9 at Alagham SYRACUSE 01/18/18 74-84 L 27-49 .551 5-12 .417 25-35 .714 12 25 37 37.1 30 15 18 3 5 8 4 62.2 at Virginia Tech 01/28/18 82-78 W 2-55 .382 4-10 .303 16-22 .727 13 19 32 36.9 15 9 14 4 9 4 43 61.2 at Virginia Tech 01/28/18 77-65 W 2-55 .382 4-10 .400 12-16 .750 8 16 25 31 36.7 13 14 12 11 4 7 6 6.3 at North Carolina 02/04/18 92-72 W 2-564 .391 8-25 .300 14-18 .776 6 25 31 36.7 13 14 12 11 4 7 6 6.3 at Georgia Tech 02/28/18 77-64 W 2-55 .382 4-10 .400 12-16 .750 8 16 25 31 36.7 13 14 12 11 4 7 6 6.3 at Georgia Tech 02/28/18 77-65 W 2-55 .382 4-10 .400 12-16 .750 8 16 11 32 25 36 6.8 12 14 4 8 6 6.3 at Georgia Tech 02/28/18 77-65 W 2-55 .382 4-10 .400 12-16 .750 8 16 12 37 36.7 18 13 21 4 8 6 6 6.3 at Georgia Tech 02/28/18 77-65 W 2-55 .382 4-10 .400 12-16 .750 8 16 12 37 36.7 18 13 21 4 8 6 6 6.3 at Georgia Tech 02/28/18 77-65 W 2-55 .382 4-10 .400 12-16 .750 8 10 12 3 3 36.9 12 10 10 2 2 4 4 6 6 3.2 at Georgia T	#15/15 MARYLAND	11/26/17	71-79	L	31-65	.477	3-20	.150	14-17	.824	17	27	44	37.5	19	15	20	5	9	79	63.3
#20/23 KENTUCKY 12/10/17 65-54 W 20-63 3.17 5-19 263 9-12 .750 13 28 41 37.7 25 6 15 2 5 54 62.8  ALABAMA STATE 12/15/17 79-31 W 9-57 .158 3-19 .158 10-13 .769 13 24 37 37.6 18 6 31 2 7 31 59.6  vs Sacramento State 12/18/17 82-56 W 19-74 .257 7-30 .233 11-17 .647 15 25 40 37.8 20 8 20 3 12 56 59.3  vs Southern Illinois 12/20/17 75-65 W 22-59 .373 4.18 .222 17-21 .810 13 23 36 37.7 18 7 22 1 6 65 59.8  BETHUNE-COOKMAN 12/28/17 85-39 W 14-47 .298 4.11 .364 7-14 .500 9 20 29 37.0 15 8 28 0 10 39 58.2  #14/15 DUKE 12/31/17 51-48 W 19-55 .345 3.16 .188 7-12 .583 12 23 35 36.9 16 8 22 3 13 48 57.4  at #2/2 Notre Dame 01/04/18 76-83 L 29-69 .420 3.12 .250 22-26 .846 12 26 38 36.9 12 22 16 3 9 83 59.1  WAKE FOREST 01/07/18 50-61 L 24-68 .353 3-19 .158 10-14 .714 .22 19 41 37.2 14 14 12 4 14 61 59.2  at Clemson 01/14/18 72-60 W 22-50 .440 3.8 .375 13-24 .542 .9 19 28 .37.1 20 10 20 5 11 60 61.8  SYRACUSE 01/18/18 72-67 W 24-62 .387 9-35 .257 10-14 .714 .714 .2 2 19 41 .37.2 14 10 20 4 4 36 62.1  at Boston College 01/21/18 65-43 W 17-51 .333 4.18 .222 .77 .714 .9 27 36 .37.2 14 10 20 4 4 43 61.2  at Working Table 101/28/18 82-78 W 27-62 .435 .8-26 .308 16-22 .727 .714 .9 27 36 .37.2 14 10 20 0 4 4 43 61.2  at Working Table 101/28/18 82-78 W 27-62 .435 .8-26 .308 16-24 .727 .714 .9 2 7 36 .37.2 14 10 20 0 4 4 43 61.2  at Working Table 101/28/18 82-78 W 27-62 .435 .8-26 .308 .1-28 .717 .647 .15 .25 .30 .8 .6 .8 .12 .14 .9 .9 .9 .9 .8 .8 .9 .9 .9 .9 .9 .9 .9 .9 .9 .9 .9 .9 .9	MICHIGAN STATE	11/30/17	67-57	W	21-54	.389	9-21	.429	6-14	.429	15	24	39	37.7	27	16	28	5	8	57	62.4
ALABAMA STATE  12/15/17  79-31  W  9-57  158  3-19  158  16-10-3  7-69  13  24  37  37.6  18  6 31  2 7  31  59.6  vs Sacramento State  12/18/17  75-65  W  12/20/17  75-65  W  22-59  373  4-18  222  17-21  8-10  130  130  130  130  130  130  130	ST. JOHN'S	12/03/17	64-74	L	28-62	.452	8-19	.421	10-16	.625	12	22	34	37.2	19	16	17	6	8	74	63.9
vs Sacramento State         12/18/17         82-56         W         19-74         257         7-30         233         11-17         647         15         25         40         37.8         20         8         20         3         12         56         9.3           ws Southern Illinois         12/20/17         75-65         W         22-59         3.73         4-18         222         17-21         .810         13         23         36         37.7         18         7         22         1         6         6         59.8           BETHUNE-COOKMAN         12/28/17         85-39         W         14-47         298         4-11         .364         7-14         .500         9         20         29         37.0         15         8         20         1         0         10         39         8         5         5         4         0         10         39         8         5         5         4         0         10         39         8         3         5         1.62         8.46         12         26         38         36.9         16         8         22         3         13         4         18         7-12         6	#20/23 KENTUCKY	12/10/17	65-54	W	20-63	.317	5-19	.263	9-12	.750	13	28	41	37.7	25	6	15	2	5	54	62.8
vs Southern Illinois         12/20/17         75-65         W         22-59         373         4-18         222         17-21         8-10         13         23         36         37.7         18         7         22         1         6         6         59.8           BETHUNE-COOKMAN         12/28/17         85-39         W         14-47         298         4-11         .364         7-14         .500         9         20         29         37.0         15         8         20         0         10         39         58.2           #14/15 DUKE         12/31/17         51-48         W         19-55         .345         3-16         .188         7-12         .583         12         23         35         36.9         16         8         22         3         13         48         57.4           at #2/2 Notre Dame         01/04/18         76-83         L         29-69         .420         .312         22-26         .846         12         26         .38         .36.9         12         22         16         3         9.70         .557         12-26         .462         15-24         .625         16         29         45         37.6         21	ALABAMA STATE	12/15/17	79-31	W	9-57	.158	3-19	.158	10-13	.769	13	24	37	37.6	18	6	31	2	7	31	59.6
BETHUNE-COOKMAN 12/28/17 85-39 W 14-47 298 4-11 3.64 7-14 5.00 9 20 29 37.0 15 8 28 0 10 39 58.2 #14/15 DUKE 12/31/17 51-48 W 19-55 345 3-16 1.88 7-12 5.83 12 23 35 36.9 16 8 22 3 13 48 57.4 at #2/2 Notre Dame 01/04/18 76-83 L 29-69 4.20 3-12 2.50 22-26 8.46 12 26 38 36.9 12 22 16 3 9 83 59.1 WAKE FOREST 01/07/18 50-61 L 24-68 353 3-19 1.58 10-14 7.14 22 19 41 37.2 14 14 12 2 14 14 61 59.2 at #3/12 Florida State 01/11/18 67-105 L 39-70 5.57 12-26 4.62 15-24 6.25 16 29 45 37.6 21 20 17 2 11 10.5 61.9 at Clemson 01/14/18 72-60 W 22-50 4.40 3-8 3.75 13-24 5.42 9 19 28 37.1 2 0 10 20 5 11 60 61.8 SYRACUSE 01/18/18 72-67 W 24-62 3.87 9-35 2.57 10-14 7.14 13 26 39 37.2 19 17 21 4 6 67 62.1 at Boston College 01/21/18 65-43 W 17-51 3.33 4-18 222 5-7 7.14 9 27 36 37.2 14 10 20 4 4 4 36 12.2 41 WIGNINIA TECH 01/25/18 74-84 L 27-49 5.51 5-12 4.17 25-35 7.14 12 25 37 37.1 30 15 18 3 5 84 62.2 at Virginia Tech 01/28/18 82-78 W 27-62 4.35 8-26 3.08 16-22 7.77 13 19 32 36.9 24 11 16 5 3 78 63.0 at North Carolina 02/04/18 92-72 W 25-64 3.91 8-25 3.20 14-18 7.78 6 25 31 36.7 13 14 12 11 4 72 63.3 #23/23/NC STATE 02/08/18 82-8 W 17-64 266 3-23 1.30 11-17 6.47 15 27 42 36.9 15 9 14 4 9 48 62.7 #12/12 FLORIDA STATE 02/18/18 77-62 W 21-61 3.44 9-26 3.46 11-18 611 13 25 38 36.7 23 14 13 4 6 62 63.6 at Virginia 02/18/18 77-62 W 21-61 3.44 9-26 3.46 11-18 611 13 25 38 36.7 23 14 13 4 6 62 63.6 at Wirginia 02/18/18 77-62 W 21-61 3.44 9-26 3.46 11-18 611 13 25 38 36.7 23 14 13 4 6 62 63.6 at Georgia Tech 02/25/18 76-46 W 16-53 302 6-24 250 8-13 615 13 25 38 36.7 12 10 20 2 4 4 6 63.2 ws Wake Forest 03/01/18 68-60 W 23-62 371 5-25 200 9-9 1.000 16 21 37 36.7 18 13 21 4 8 60 63.1 ws #11/11 Florida State 03/01/18 68-60 W 23-62 371 5-25 200 9-9 1.000 16 21 37 36.7 18 13 21 4 4 8 60 63.1 ws #11/11 Florida State 03/01/18 68-60 W 23-62 371 5-25 200 9-9 1.000 16 21 37 36.5 613 38 624 109 267 261 64.1	vs Sacramento State	12/18/17	82-56	W	19-74	.257	7-30	.233	11-17	.647	15	25	40	37.8	20	8	20	3	12	56	59.3
#14/15 DUKE 12/31/17 51-48 W 19-55 345 3-16 1.88 7-12 5.83 12 23 35 36.9 16 8 22 3 13 48 57.4 at #2/2 Notre Dame 01/04/18 76-83 L 29-69 420 3-12 2.50 22-26 8.46 12 26 38 36.9 12 22 16 3 9 83 59.1 WAKE FOREST 01/07/18 50-61 L 24-68 353 3-19 1.58 10-14 7.14 22 19 41 37.2 14 14 12 4 14 61 59.2 at #3/31/2 Florida State 01/11/18 67-105 L 39-70 557 12-26 462 15-24 6.25 16 29 45 37.6 21 20 17 2 11 105 61.9 at Clemson 01/14/18 72-60 W 22-50 440 3-8 3.75 13-24 5.42 9 19 28 37.1 20 10 20 5 11 60 61.8 SYRACUSE 01/18/18 72-67 W 24-62 387 9.35 2.57 10-14 7.14 13 26 39 37.2 19 17 21 4 6 6 76 62.1 at Boston College 01/21/18 65-43 W 17-51 333 4-18 222 5-7 7.14 19 27 36 37.2 14 10 20 4 4 4 33 61.2 44/4 LOUISVILLE 01/25/18 74-84 L 27-49 551 5-12 4.17 25-35 7.14 12 25 37 37.1 30 15 18 3 5 84 62.2 at Virginia Tech 01/28/18 82-78 W 27-62 435 8-26 380 16-22 7.72 13 19 32 36.9 24 11 16 5 3 78 63.0 at North Carolina 02/04/18 92-72 W 25-64 391 8-25 320 14-18 7.78 6 25 31 36.7 13 14 12 11 4 72 63.3 48/23/3 NC STATE 02/18/18 77-62 W 21-61 344 9-26 3.82 4.10 4.00 12-16 7.50 8 16 24 36.6 13 11 14 2 9 58 63.6 at Wirginia 02/18/18 82-58 W 21-55 382 4-10 4.00 12-16 7.50 8 16 24 36.6 13 11 14 2 9 58 63.6 at Georgia Tech 02/25/18 76-46 W 16-53 302 6-24 250 8-13 61-14 7.14 17 18 35 36.6 22 13 16 3 21 70 63.8 Virginia 02/18/18 77-62 W 21-61 344 9-26 3.46 11-18 611 13 25 38 36.7 12 10 20 2 4 4 6 63.2 ws Wirginia 02/18/18 77-62 W 21-61 344 9-26 3.46 11-18 611 13 25 38 36.7 12 10 20 2 4 4 6 63.2 ws Wirginia 02/18/18 77-62 W 21-61 344 9-26 3.46 11-18 611 13 25 38 36.7 12 10 20 2 4 4 6 63.2 ws Wirginia 02/18/18 77-62 W 21-61 344 9-26 3.46 11-18 611 13 25 38 36.7 12 10 20 2 4 4 6 63.2 ws Wirginia 02/18/18 77-62 W 21-61 344 9-26 3.46 11-18 611 13 25 38 36.7 12 10 20 2 4 4 6 63.2 ws Wirginia 02/18/18 77-62 W 21-61 344 9-26 3.46 11-18 611 13 25 38 36.7 12 10 20 2 4 4 6 63.2 ws Wirginia 02/18/18 77-62 W 21-61 344 9-26 3.46 11-18 611 13 25 38 36.7 12 10 20 2 2 4 4 6 63.2 ws Wirginia 02/18/18 77-62 W 21-61 344 9-26 3.47 18-21 35 36.6 8 12 14 4 4 73 63.4 ws W	vs Southern Illinois	12/20/17	75-65	W	22-59	.373	4-18	.222	17-21	.810	13	23	36	37.7	18	7	22	1	6	65	59.8
at #2/2 Notre Dame 01/04/18 76-83 L 29-69 420 3-12 250 22-26 8-86 12 2 6 38 36.9 12 22 16 3 9 83 59.1  WAKE FOREST 01/07/18 50-61 L 24-68 353 3-19 1.58 10-14 7.14 22 19 41 37.2 14 14 12 4 14 61 59.2  at #3/12 Florida State 01/11/18 67-105 L 39-70 557 12-26 462 15-24 6.25 16 29 45 37.6 21 20 17 2 11 105 61.9  at Clemson 01/14/18 72-60 W 22-50 440 3-8 3.75 13-24 5.42 9 19 28 37.1 20 10 20 5 11 60 61.8  SYRACUSE 01/18/18 72-67 W 24-62 387 9-35 257 10-14 7.14 13 26 39 37.2 19 17 21 4 6 67 62.1  at Boston College 01/21/18 65-43 W 17-51 333 4-18 222 5-7 7.14 19 27 36 37.2 14 10 20 4 4 4 33 61.2  #4/4 LOUISVILLE 01/25/18 74-84 L 27-49 551 5-12 4.17 25-35 7.14 12 25 37 37.1 30 15 18 3 5 84 62.2  at North Carolina 02/04/18 92-72 W 25-64 391 8-25 320 14-18 7.78 6 25 31 36.7 13 14 12 11 4 72 63.3  ##23/23 NC STATE 02/08/18 82-8 W 17-64 266 3-23 1.30 11-17 6.47 15 27 42 36.9 15 9 14 4 9 9 8 62.7  ##12/12 FLORIDA STATE 02/18/18 77-62 W 21-61 344 9-26 3.46 11-18 611 13 25 38 36.7 23 14 13 4 6 62 63.6  at Virginia 02/18/18 77-62 W 21-61 344 9-26 3.46 11-18 611 13 25 38 36.7 23 14 13 4 6 62 63.6  at Georgia Tech 02/25/18 76-46 W 16-53 302 6-24 250 8-13 615 13 25 38 36.7 12 10 20 2 2 4 4 6 63.2  vs Wake Forest 03/01/18 72-86 L 28-61 459 10-31 323 20-25 8/00 12 20 32 36.5 22 16 14 4 8 86 64.1  Opponents 2051 730-1890 386 183-619 296 408-89 6.63 396 771 1167 36.5 613 39 862 10 9 267 2015 64.1	BETHUNE-COOKMAN	12/28/17	85-39	W	14-47	.298	4-11	.364	7-14	.500	9	20	29	37.0	15	8	28	0	10	39	58.2
WAKE FOREST 01/07/18 50-61 L 24-68 353 3-19 .158 10-14 .714 22 19 41 37.2 14 14 12 4 14 61 59.2 at #13/12 Florida State 01/11/18 67-105 L 39-70 .557 12-26 .462 15-24 .625 16 29 45 37.6 21 20 17 2 11 105 61.9 at Clemson 01/14/18 72-60 W 22-50 .440 3-8 .375 13-24 .542 9 19 28 37.1 20 10 20 5 11 60 61.8 SYRACUSE 01/18/18 72-67 W 24-62 .387 9-35 .257 10-14 .714 13 26 39 37.2 19 17 21 4 6 67 62.1 at Boston College 01/21/18 65-43 W 17-51 .333 4-18 .222 5-7 .714 9 27 36 37.2 14 10 20 4 4 43 61.2 41/44 LOUISVILLE 01/25/18 74-84 L 27-49 .551 5-12 .417 25-35 .714 12 25 37 37.1 30 15 18 3 5 84 62.2 at Virginia Tech 01/28/18 82-78 W 27-62 .435 8-26 .308 16-22 .727 13 19 32 36.9 24 11 16 5 3 78 63.0 at North Carolina 02/04/18 92-72 W 25-64 .391 8-25 .320 14-18 .778 6 25 31 36.7 13 14 12 11 4 72 63.3 42/323 NC STATE 02/08/18 82-8 W 17-64 .266 3-23 .130 11-17 .647 15 27 42 36.9 15 9 14 4 9 48 62.7 #12/12 FLORIDA STATE 02/11/18 71-91 L 34-62 .548 6-16 .375 17-26 .654 11 32 43 37.1 22 2 2 0 4 13 91 63.8 PITTSBURGH 02/15/18 82-58 W 21-55 .382 4-10 .400 12-16 .750 8 16 24 36.6 13 11 14 2 9 58 63.6 at Virginia 02/18/18 77-62 W 21-61 .344 9-26 .346 11-18 .611 13 25 38 36.7 23 14 13 4 6 62 63.6 at Georgia Tech 02/25/18 76-46 W 16-53 .302 6-24 .250 8-13 .615 13 .25 38 36.7 23 14 13 4 6 62 63.6 at Georgia Tech 02/25/18 76-46 W 16-53 .302 6-24 .250 8-13 .615 13 .25 38 36.7 12 10 20 2 2 4 46 63.2 vs.Wake Forest 03/01/18 68-60 W 23-62 .371 5-25 .200 9-9 1.000 16 21 37 36.7 18 13 21 4 8 60 63.1 vs.#11/11 Florida State 03/02/18 67-73 L 28-61 .459 10-31 .323 20-25 .800 12 20 32 36.5 22 16 14 4 8 86 64.1 Opponents 2051 73/01/80 .866 14.10 .400 .2051 80.	#14/15 DUKE	12/31/17	51-48	W	19-55	.345	3-16	.188	7-12	.583	12	23	35	36.9	16	8	22	3	13	48	57.4
at #13/12 Florida State	at #2/2 Notre Dame	01/04/18	76-83	L	29-69	.420	3-12	.250	22-26	.846	12	26	38	36.9	12	22	16	3	9	83	59.1
at Clemson 01/14/18 72-60 W 22-50 440 3-8 3.75 13-24 5-42 9 19 28 37.1 20 10 20 5 11 60 61.8 SYRACUSE 01/18/18 72-67 W 24-62 387 9-35 .257 10-14 7.14 13 26 39 37.2 19 17 21 4 6 67 62.1 at Boston College 01/21/18 65-43 W 17-51 333 4-18 .222 5-7 .714 9 27 36 37.2 14 10 20 4 4 43 61.2 #4/4 LOUISVILLE 01/25/18 74-84 L 27-49 .551 5-12 .417 25-35 .714 12 25 37 37.1 30 15 18 3 5 84 62.2 at Virginia Tech 01/28/18 82-78 W 27-62 .435 8-26 .308 16-22 .727 13 19 32 36.9 24 11 16 5 3 78 63.0 at North Carolina 02/04/18 92-72 W 25-64 .391 8-25 .320 14-18 .778 6 25 31 36.7 13 14 12 11 4 72 63.3 #23/23 NC STATE 02/08/18 52-48 W 17-64 .266 3-23 .130 11-17 .647 15 27 42 36.9 15 9 14 4 9 48 62.7 #12/12 FLORIDA STATE 02/11/18 71-91 L 34-62 .548 6-16 .375 17-26 .654 11 32 43 37.1 22 22 20 4 13 91 63.8 PITTSBURGH 02/15/18 82-58 W 21-55 .382 4-10 .400 12-16 .750 8 16 24 36.6 13 11 14 2 9 58 63.6 at Georgia Tech 02/21/8 15-70 L 28-70 .400 4-13 .308 10-14 .714 17 18 35 36.6 22 13 16 3 21 70 63.8 VIRGINIA TECH 02/25/18 76-46 W 16-53 .302 6-24 .250 8-13 .615 13 .25 38 36.7 12 10 20 2 4 4 6 63.2 VIRGINIA TECH 02/25/18 69-73 L 25-66 .446 5-12 .417 18-21 .857 14 21 .3 5 36.6 8 12 14 4 4 73 63.4 vs Quinnipiac 03/17/18 72-86 L 28-61 .459 10-31 .323 20-25 .800 12 20 32 36.5 22 16 14 4 8 86 64.1 Opponents 2051 730-1890 .386 183-619 296 408-589 .693 396 771 1167 36.5 613 39 8624 109 267 2051 64.1	WAKE FOREST	01/07/18	50-61	L	24-68	.353	3-19	.158	10-14	.714	22	19	41	37.2	14	14	12	4	14	61	59.2
SYRACUSE 01/18/18 72-67 W 24-62 387 9-35 .257 10-14 .714 13 26 39 37.2 19 17 21 4 6 67 62.1 at Boston College 01/21/18 65-43 W 17-51 .333 4-18 .222 5-7 .714 9 27 36 37.2 14 10 20 4 4 43 61.2 #4/4 LOUISVILLE 01/25/18 74-84 L 27-49 .551 5-12 .417 25-35 .714 12 25 37 37.1 30 15 18 3 5 84 62.2 at Virginia Tech 01/28/18 82-78 W 27-62 .435 8-26 .308 16-22 .727 13 19 32 36.9 24 11 16 5 3 78 63.0 at North Carolina 02/04/18 92-72 W 25-64 .391 8-25 .320 14-18 .778 6 25 31 36.7 13 14 12 11 4 72 63.3 #23/23 NC STATE 02/08/18 52-48 W 17-64 .266 3-23 .130 11-17 .647 15 27 42 36.9 15 9 14 4 9 48 62.7 #12/12 FLORIDA STATE 02/11/18 71-91 L 34-62 .548 6-16 .375 17-26 .654 11 32 43 37.1 22 22 20 4 13 91 63.8 PITTSBURGH 02/15/18 82-58 W 21-55 .382 4-10 .400 12-16 .750 8 16 24 36.6 13 11 14 2 9 58 63.6 at Virginia 02/18/18 77-62 W 21-61 .344 9-26 .346 11-18 .611 13 25 38 36.7 23 14 13 4 6 62 63.6 at Georgia Tech 02/22/18 51-70 L 28-70 .400 4-13 .308 10-14 .714 17 18 35 36.6 22 13 16 3 21 70 63.8 VIRGINIA TECH 02/25/18 66-46 W 16-53 .302 6-24 .250 8-13 .615 13 .25 38 36.7 12 10 20 2 4 4 6 63.2 vs Wake Forest 03/01/18 68-60 W 23-62 .371 5-25 .200 9-9 1.000 16 21 37 36.7 18 13 21 4 8 60 63.1 vs #11/11 Florida State 03/02/18 69-73 L 25-66 .446 5-12 .417 18-21 .857 14 21 35 36.6 8 12 14 4 4 73 63.4 vs Quinnipiac 03/17/18 72-86 L 28-61 .459 10-31 .323 20-25 .800 12 20 32 36.5 22 16 14 4 8 86 64.1 Opponents 2051 73/01-890 .386 183-619 296 408-589 .693 396 771 1167 36.5 613 39 624 109 267 2051 64.1	at #13/12 Florida State	01/11/18	67-105	L	39-70	.557	12-26	.462	15-24	.625	16	29	45	37.6	21	20	17	2	11	105	61.9
at Boston College 01/21/18 66-43 W 17-51 333 4-18 222 5-7 .7.14 9 27 36 37.2 14 10 20 4 4 43 61.2 #4/4 LOUISVILLE 01/25/18 74-84 L 27-49 551 5-12 .417 25-35 .7.14 12 25 37 37.1 30 15 18 3 5 84 62.2 at Virginia Tech 01/28/18 82-78 W 27-62 435 8-26 .308 16-22 .7.27 13 19 32 36.9 24 11 16 5 3 78 63.0 at North Carolina 02/04/18 92-72 W 25-64 .391 8-25 .320 14-18 .7.78 6 25 31 36.7 13 14 12 11 4 72 63.3 #23/23 NC STATE 02/08/18 52-48 W 17-64 .266 3-23 .130 11-17 .647 15 27 42 36.9 15 9 14 4 9 48 62.7 #12/12 FLORIDA STATE 02/15/18 82-58 W 21-55 .382 4-10 .400 12-16 .7.50 8 16 24 36.6 13 11 14 2 9 58 63.6 at Virginia 02/15/18 82-58 W 21-55 .382 4-10 .400 12-16 .7.50 8 16 24 36.6 13 11 14 2 9 58 63.6 at Georgia Tech 02/25/18 76-46 W 16-53 .302 6-24 .250 8-13 .615 13 25 38 36.7 23 14 13 4 6 62 63.6 at Georgia Tech 02/25/18 76-46 W 16-53 .302 6-24 .250 8-13 .615 13 25 38 36.7 12 10 20 2 4 4 6 63.2 ws Wake Forest 03/01/18 68-60 W 23-62 .371 5-25 .200 9-9 1.000 16 21 37 36.7 18 13 21 4 8 60 63.1 vs #11/11 Florida State 03/02/18 69-73 L 25-56 .446 5-12 .417 18-21 .857 14 21 .35 36.6 8 12 14 4 4 73 63.4 vs Quinnipiac 03/17/18 72-86 L 28-61 .459 10-31 .323 20-25 .800 12 20 32 36.5 22 16 14 4 8 86 64.1 Opponents 2051 730-1890 .386 183-619 296 408-589 .683 396 771 1167 36.5 613 398 624 109 267 2051 64.1	at Clemson	01/14/18	72-60	W	22-50	.440	3-8	.375	13-24	.542	9	19	28	37.1	20	10	20	5	11	60	61.8
#4/4 LOUISVILLE 01/25/18 74-84 L 27-49 551 5-12 .417 25-35 .7.14 12 25 37 37.1 30 15 18 3 5 84 62.2 at Virginia Tech 01/28/18 82-78 W 27-62 .435 8-26 .308 16-22 .7.27 13 19 32 36.9 24 11 16 5 3 78 63.0 at North Carolina 02/04/18 92-72 W 25-64 .391 8-25 .320 14-18 .7.78 6 25 31 36.7 13 14 12 11 4 72 63.3 #23/23 NC STATE 02/08/18 52-48 W 17-64 .266 3-23 .130 11-17 .647 15 27 42 36.9 15 9 14 4 9 48 62.7 #12/12 FLORIDA STATE 02/11/18 71-91 L 34-62 .548 6-16 .375 17-26 .654 11 32 43 37.1 22 22 20 4 13 91 63.8 PITTSBURGH 02/15/18 82-58 W 21-55 .382 4-10 .400 12-16 .7.50 8 16 24 36.6 13 11 14 2 9 58 63.6 at Virginia 02/18/18 77-62 W 21-61 .344 9-26 .346 11-18 .611 13 25 38 36.7 23 14 13 4 6 62 63.6 at Georgia Tech 02/22/18 51-70 L 28-70 .400 4-13 .308 10-14 .714 17 18 35 36.6 22 13 16 3 21 70 63.8 VIRGINIA TECH 02/25/18 76-46 W 16-53 .302 6-24 .250 8-13 .615 13 25 38 36.7 12 10 20 2 4 46 63.2 ws Wake Forest 03/01/18 68-60 W 23-62 .371 5-25 .200 9-9 1.000 16 21 37 36.7 18 13 21 4 8 60 63.1 vs #11/11 Florida State 03/02/18 69-73 L 25-56 .446 5-12 .417 18-21 .857 14 21 35 36.6 8 12 14 4 4 73 63.4 vs Quinnipiac 03/17/18 72-86 L 28-61 .459 10-31 .323 20-25 .800 12 20 32 36.5 22 16 14 4 8 86 64.1 Opponents 2051 73/01-890 .386 183-619 296 408-589 .693 396 771 1167 36.5 613 398 624 109 267 2051 64.1	SYRACUSE	01/18/18	72-67	W	24-62	.387	9-35	.257	10-14	.714	13	26	39	37.2	19	17	21	4	6	67	62.1
at Virginia Tech 01/28/18 82-78 W 27-62 435 8-26 3.08 16-22 7.27 13 19 32 36.9 24 11 16 5 3 78 63.0 at North Carolina 02/04/18 92-72 W 25-64 391 8-25 320 14-18 7.78 6 25 31 36.7 13 14 12 11 4 72 63.3 #23/23 NC STATE 02/08/18 52-48 W 17-64 266 3-23 130 11-17 6.47 15 27 42 36.9 15 9 14 4 9 48 62.7 #12/12 FLORIDA STATE 02/11/18 71-91 L 34-62 5.48 6-16 3.75 17-26 6.54 11 32 43 37.1 22 22 20 4 13 91 63.8 PITTSBURGH 02/15/18 82-58 W 21-55 382 4-10 4.00 12-16 7.50 8 16 24 36.6 13 11 14 2 9 58 63.6 at Virginia 02/18/18 77-62 W 21-61 3.44 9-26 3.46 11-18 6.11 13 25 38 36.7 23 14 13 4 6 62 63.6 at Georgia Tech 02/22/18 51-70 L 28-70 400 4-13 3.08 10-14 7.14 17 18 35 36.6 22 13 16 3 21 70 63.8 VIRGINIA TECH 02/25/18 76-46 W 16-53 3.02 6-24 250 8-13 6.15 13 25 38 36.7 12 10 20 2 4 46 63.2 ws Wake Forest 03/01/18 68-60 W 23-62 371 5-25 200 9-9 1.000 16 21 37 36.7 18 13 21 4 8 60 63.1 vs #11/11 Florida State 03/02/18 69-73 L 25-56 446 5-12 417 18-21 8-57 14 21 35 36.6 8 12 14 4 4 73 63.4 vs Quinnipiac 03/17/18 72-86 L 28-61 459 10-31 323 20-25 800 12 20 32 36.5 22 16 14 4 8 86 64.1 Opponents 2051 730-1890 386 183-619 296 408-589 6.63 396 771 1167 36.5 613 398 624 109 267 2051 64.1	at Boston College	01/21/18	65-43	W	17-51	.333	4-18	.222	5-7	.714	9	27	36	37.2	14	10	20	4	4	43	61.2
at North Carolina 02/04/18 92-72 W 25-64 391 8-25 3.20 14-18 7.78 6 25 31 36.7 13 14 12 11 4 72 63.3 #23/23 NC STATE 02/08/18 52-48 W 17-64 266 3-23 130 11-17 647 15 27 42 36.9 15 9 14 4 9 48 62.7 #12/12 FLORIDA STATE 02/11/18 71-91 L 34-62 548 6-16 3.75 17-26 6.54 11 32 43 37.1 22 22 0 4 13 91 63.8 PITTSBURGH 02/15/18 82-58 W 21-55 382 4-10 .400 12-16 .750 8 16 24 36.6 13 11 14 2 9 58 63.6 at Virginia 02/18/18 77-62 W 21-61 3.44 9-26 .346 11-18 .611 13 25 38 36.7 23 14 13 4 6 62 63.6 at Georgia Tech 02/22/18 51-70 L 28-70 .400 4-13 .308 10-14 .714 17 18 35 36.6 22 13 16 3 21 70 63.8 VIRGINIA TECH 02/25/18 76-46 W 16-53 .302 6-24 .250 8-13 .615 13 25 38 36.7 12 10 20 2 2 4 46 63.2 ws Wake Forest 03/01/18 68-60 W 23-62 .371 5-25 .200 9-9 1.000 16 21 37 36.7 18 13 21 4 8 60 63.1 vs #11/11 Florida State 03/02/18 69-73 L 25-56 .446 5-12 .417 18-21 .857 14 21 35 36.6 8 12 14 4 4 73 63.4 vs Quinnipiac 03/17/18 72-86 L 28-61 .459 10-31 .323 20-25 .800 12 20 32 36.5 22 16 14 4 8 86 64.1 Opponents 2011 73/01-890 .386 183-619 296 408-899 .633 396 771 1167 36.5 613 39 624 109 267 2015 64.1	#4/4 LOUISVILLE	01/25/18	74-84	L	27-49	.551	5-12	.417	25-35	.714	12	25	37	37.1	30	15	18	3	5	84	62.2
#23/23 NC STATE	at Virginia Tech	01/28/18	82-78	W	27-62	.435	8-26	.308	16-22	.727	13	19	32	36.9	24	11	16	5	3	78	63.0
#12/12 FLORIDA STATE 02/11/18 71-91 L 34-62 548 6-16 .375 17-26 .654 11 32 43 37.1 22 22 20 4 13 91 63.8 PITTSBURGH 02/15/18 82-58 W 21-55 .382 4-10 .400 12-16 .750 8 16 24 36.6 13 11 14 2 9 58 63.6 at Virginia 02/18/18 77-62 W 21-61 .344 9-26 .346 11-18 .611 13 25 38 36.7 23 14 13 4 6 62 63.6 at Georgia Tech 02/22/18 51-70 L 28-70 .400 4-13 .308 10-14 .714 17 18 35 36.6 22 13 16 3 21 70 63.8 VIRGINIA TECH 02/25/18 76-46 W 16-53 .302 6-24 .250 8-13 .615 13 25 38 36.7 12 10 20 2 4 46 63.2 vs Wake Forest 03/01/18 68-60 W 23-62 .371 5-25 .200 9-9 1.000 16 21 37 36.7 18 13 21 4 8 60 63.1 vs #11/11 Florida State 03/02/18 69-73 L 25-56 .446 5-12 .417 18-21 .857 14 21 35 36.6 8 12 14 4 4 73 63.4 vs Quinnipiac 03/17/18 72-86 L 28-61 .459 10-31 .323 20-25 .800 12 20 32 36.5 22 16 14 4 8 86 64.1 Opponents 2051 730-1890 .386 183-619 296 408-899 .633 396 771 1167 36.5 613 398 624 109 267 2051 64.1	at North Carolina	02/04/18	92-72	W	25-64	.391	8-25	.320	14-18	.778	6	25	31	36.7	13	14	12	11	4	72	63.3
PITTSBURGH 02/15/18 82-58 W 21-55 382 4-10 .400 12-16 .750 8 16 24 36.6 13 11 14 2 9 58 63.6 at Virginia 02/18/18 77-62 W 21-61 .344 9-26 .346 11-18 .611 13 25 38 36.7 23 14 13 4 6 62 63.6 at Georgia Tech 02/22/18 51-70 L 28-70 .400 4-13 .308 10-14 .714 17 18 35 36.6 22 13 16 3 21 70 63.8 VIRGINIA TECH 02/25/18 76-46 W 16-53 .302 6-24 .250 8-13 .615 13 25 38 36.7 12 10 20 2 4 46 63.2 vs Wake Forest 03/01/18 68-60 W 23-62 .371 5-25 .200 9-9 1.000 16 21 37 36.7 18 13 21 4 8 60 63.1 vs #11/11 Florida State 03/02/18 69-73 L 25-56 .446 5-12 .417 18-21 .857 14 21 35 36.6 8 12 14 4 4 73 63.4 vs Quinnipiac 03/17/18 72-86 L 28-61 .459 10-31 .323 20-25 .800 12 20 32 36.5 22 16 14 4 8 86 64.1 Opponents 2051 730-1890 .386 183-619 296 408-889 .693 396 771 1167 36.5 613 398 624 109 267 2051 64.1	#23/23 NC STATE	02/08/18	52-48	W	17-64	.266	3-23	.130	11-17	.647	15	27	42	36.9	15	9	14	4	9	48	62.7
at Virginia 02/18/18 77-62 W 21-61 344 9-26 .346 11-18 .611 13 25 38 36.7 23 14 13 4 6 62 63.6 at Georgia Tech 02/22/18 51-70 L 28-70 .400 4-13 .308 10-14 .714 17 18 35 36.6 22 13 16 3 21 70 63.8 VIRGINIA TECH 02/25/18 76-46 W 16-53 .302 6-24 .250 8-13 .615 13 25 38 36.7 12 10 20 2 4 46 63.2 vs Wake Forest 03/01/18 68-60 W 23-62 .371 5-25 .200 9-9 1.000 16 21 37 36.7 18 13 21 4 8 60 63.1 vs #11/11 Florida State 03/02/18 69-73 L 25-56 .446 5-12 .417 18-21 .857 14 21 35 36.6 8 12 14 4 4 73 63.4 vs Quinnipiac 03/17/18 72-86 L 28-61 .459 10-31 .323 20-25 .800 12 20 32 36.5 22 16 14 4 8 86 64.1 Opponents 2051 730-1890 .386 183-619 296 408-889 .693 396 771 1167 36.5 613 398 624 109 267 2051 64.1	#12/12 FLORIDA STATE	02/11/18	71-91	L	34-62	.548	6-16	.375	17-26	.654	11	32	43	37.1	22	22	20	4	13	91	63.8
at Georgia Tech 02/22/18 51-70 L 28-70 .400 4-13 .308 10-14 .714 17 18 35 36.6 22 13 16 3 21 70 63.8 VIRGINIA TECH 02/25/18 76-46 W 16-53 .302 6-24 .250 8-13 .615 13 25 38 36.7 12 10 20 2 4 46 63.2 vs Wake Forest 03/01/18 68-60 W 23-62 .371 5-25 .200 9-9 1.000 16 21 37 36.7 18 13 21 4 8 60 63.1 vs #11/11 Florida State 03/02/18 69-73 L 25-56 .446 5-12 .417 18-21 .857 14 21 35 36.6 8 12 14 4 4 73 63.4 vs Quinnipiac 03/17/18 72-86 L 28-61 .459 10-31 .323 20-25 .800 12 20 32 36.5 22 16 14 4 8 86 64.1 Opponents 2051 730-1890 .386 183-619 296 408-889 .693 396 771 1167 36.5 613 398 624 109 267 2051 64.1	PITTSBURGH	02/15/18	82-58	W	21-55	.382	4-10	.400	12-16	.750	8	16	24	36.6	13	11	14	2	9	58	63.6
VIRGINIA TECH 02/25/18 76-46 W 16-53 302 6-24 2.50 8-13 6.15 13 25 38 36.7 12 10 20 2 4 46 63.2 vs Wake Forest 03/01/18 68-60 W 23-62 371 5-25 2.00 9-9 1.000 16 21 37 36.7 18 13 21 4 8 60 63.1 vs #11/11 Florida State 03/02/18 69-73 L 25-56 4.46 5-12 4.17 18-21 8.57 14 21 35 36.6 8 12 14 4 4 73 63.4 vs Quinnipiac 03/17/18 72-86 L 28-61 4.59 10-31 323 20-25 8.00 12 20 32 36.5 22 16 14 4 8 8 66 64.1 Opponents 2051 730-1890 386 183-619 296 408-889 6.93 396 771 1167 36.5 613 398 624 109 267 2051 64.1	at Virginia	02/18/18	77-62	W	21-61	.344	9-26	.346	11-18	.611	13	25	38	36.7	23	14	13	4	6	62	63.6
vs Wake Forest         03/01/18         68-60         w         23-62         371         5-25         .200         9-9         1.000         16         21         37         36.7         18         13         21         4         8         60         63.1           vs #11/I1 Florida State         03/02/18         69-73         L         25-56         .446         5-12         .417         18-21         .857         14         21         35         36.6         8         12         14         4         4         73         63.4           vs Quimnipiac         03/17/18         72-86         L         28-61         .459         10-31         .323         20-25         .800         12         20         32         36.5         22         16         14         4         8         86         64.1           Opponents         201         730-1890         .386         18-3619         296         408-589         .693         396         771         1167         36.5         613         398         624         109         267         2051         64.1	at Georgia Tech	02/22/18	51-70	L	28-70	.400	4-13	.308	10-14	.714	17	18	35	36.6	22	13	16	3	21	70	63.8
vs #11/11 Florida State     03/02/18 69-73     L     25-56     A46     5-12     .417     18-21     .857     14     21     35     36.6     8     12     14     4     4     73     63.4       vs Quinnipiac     03/17/18     72-86     L     28-61     .459     10-31     .323     20-25     .800     12     20     32     36.5     22     16     14     4     8     86     64.1       Opponents     201     730-1890     .386     183-619     29     408-589     .693     396     771     1167     36.5     613     398     624     109     267     2051     64.1	VIRGINIA TECH	02/25/18	76-46	W	16-53	.302	6-24	.250	8-13	.615	13	25	38	36.7	12	10	20	2	4	46	63.2
vs Quinnipiac         03/17/18         72-86         L         28-61         .459         10-31         .323         20-25         .800         12         20         32         36.5         22         16         14         4         8         64.1           Opponents         2051         730-1890         .386         183-619         296         408-589         .693         396         771         1167         36.5         613         398         624         109         267         2051         64.1	vs Wake Forest	03/01/18	68-60	W	23-62	.371	5-25	.200	9-9	1.000	16	21	37	36.7	18	13	21	4	8	60	63.1
Opponents 2051 730-1890 .386 183-619 .296 408-589 .693 .396 .771 .1167 .36.5 .613 .398 .624 .109 .267 .2051 .64.1	vs #11/11 Florida State	03/02/18	69-73	L	25-56	.446	5-12	.417	18-21	.857	14	21	35	36.6	8	12	14	4	4	73	63.4
	vs Quinnipiac	03/17/18	72-86	L	28-61	.459	10-31	.323	20-25	.800	12	20	32	36.5	22	16	14	4	8	86	64.1
Miami 2274 835-1944 .430 162-535 .303 442-648 .682 423 837 1260 39.4 596 441 558 110 308 2274 71.1	Opponents		2051		730-1890	.386	183-619	.296	408-589	.693	396	771	1167	36.5	613	398	624	109	267	2051	64.1
	Miami		2274		835-1944	.430	162-535	.303	442-648	.682	423	837	1260	39.4	596	441	558	110	308	2274	71.1

Games played: 32 Points/game: 64.1 FG Pct: 38.6 3FG Pct: 29.6 FT Pct: 69.3

Rebounds/game: 36.5 Assists/game: 12.4 Turnovers/game: 19.5 Assist/turnover ratio: 0.6 Steals/game: 8.3 Blocks/game: 3.4



# **TEAM GAME HIGHS**

### All games

### **Miami - TEAM GAME HIGHS**

POINTS	92		at North Carolina (02/04/18)
	85		BETHUNE-COOKMAN (12/28/17)
	82		PITTSBURGH (02/15/18)
	82		at Virginia Tech (01/28/18)
	82		vs Sacramento State (12/18/17)
FIELD GOALS MADE	37		at North Carolina (02/04/18)
	35		PITTSBURGH (02/15/18)
FIELD GOAL ATTEMPTS	77		ALABAMA STATE (12/15/17)
	75		at North Carolina (02/04/18)
	75		#15/15 MARYLAND (11/26/17)
FIELD GOAL PERCENTAGE	.531	(34-64)	vs Sacramento State (12/18/17)
	.515	(35-68)	PITTSBURGH (02/15/18)
3 PT FIELD GOALS MADE	10		BETHUNE-COOKMAN (12/28/17)
	9		VIRGINIA TECH (02/25/18)
3 PT FG ATTEMPTS	25		BETHUNE-COOKMAN (12/28/17)
	25		NEW ORLEANS (11/21/17)
3 PT FG PERCENTAGE	.571	(8-14)	at North Carolina (02/04/18)
	.500	(6-12)	at Clemson (01/14/18)
FREE THROWS MADE	25		at Virginia Tech (01/28/18)
	23		NEW ORLEANS (11/21/17)
FREE THROW ATTEMPTS	37		NEW ORLEANS (11/21/17)
	33		at Virginia Tech (01/28/18)
FREE THROW PERCENTAGE	.929	(13-14)	BETHUNE-COOKMAN (12/28/17)
	.833	(10-12)	at North Carolina (02/04/18)
REBOUNDS	59		ALABAMA STATE (12/15/17)
	53		vs Sacramento State (12/18/17)
ASSISTS	26		PITTSBURGH (02/15/18)
	23		ALABAMA STATE (12/15/17)
STEALS	17		BETHUNE-COOKMAN (12/28/17)
	17		ALABAMA STATE (12/15/17)
BLOCKED SHOTS	8		#23/23 NC STATE (02/08/18)
	7		vs Sacramento State (12/18/17)
TURNOVERS	33		at Georgia Tech (02/22/18)
	25		vs Sacramento State (12/18/17)
FOULS	27		at Colorado (11/18/17)
	26		#4/4 LOUISVILLE (01/25/18)
	26		at Clemson (01/14/18)



### **TEAM GAME LOWS**

### All games

### **Miami - GAME LOWS**

POINTS	50		WAKE FOREST (01/07/18)
	51		#14/15 DUKE (12/31/17)
	51		at Georgia Tech (02/22/18)
	52		#23/23 NC STATE (02/08/18)
	61		at Colorado (11/18/17)
FIELD GOALS MADE	17		at Georgia Tech (02/22/18)
	20		MICHIGAN STATE (11/30/17)
	20		#14/15 DUKE (12/31/17)
	20		#23/23 NC STATE (02/08/18)
FIELD GOAL ATTEMPTS	43		at Georgia Tech (02/22/18)
	47		#23/23 NC STATE (02/08/18)
FIELD GOAL PERCENTAGE	.343	(23-67)	at Colorado (11/18/17)
	.350	(21-60)	at #13/12 Florida State (01/11/18)
3 PT FIELD GOALS MADE	2		#20/23 KENTUCKY (12/10/17)
	2		#14/15 DUKE (12/31/17)
	2		WAKE FOREST (01/07/18)
	2		vs Quinnipiac (03/17/18)
3 PT FG ATTEMPTS	7		vs Quinnipiac (03/17/18)
	11		at #2/2 Notre Dame (01/04/18)
	11		WAKE FOREST (01/07/18)
3 PT FG PERCENTAGE	.105	(2-19)	#14/15 DUKE (12/31/17)
	.120	(3-25)	NEW ORLEANS (11/21/17)
FREE THROWS MADE	4		WAKE FOREST (01/07/18)
	4		PITTSBURGH (02/15/18)
FREE THROW ATTEMPTS	6		WAKE FOREST (01/07/18)
	7		PITTSBURGH (02/15/18)
FREE THROW PERCENTAGE	.500	(8-16)	ALABAMA STATE (12/15/17)
	.536	(15-28)	#20/23 KENTUCKY (12/10/17)
REBOUNDS	25		#4/4 LOUISVILLE (01/25/18)
	28		at #13/12 Florida State (01/11/18)
	28		vs Wake Forest (03/01/18)
ASSISTS	5		#23/23 NC STATE (02/08/18)
	7		at #13/12 Florida State (01/11/18)
STEALS	5		WAKE FOREST (01/07/18)
	6		ST. JOHN'S (12/03/17)
	6		at Virginia Tech (01/28/18)
	6		#23/23 NC STATE (02/08/18)
BLOCKED SHOTS	0		MAINE (11/24/17)
	0		#4/4 LOUISVILLE (01/25/18)
TURNOVERS	8		at North Carolina (02/04/18)
	8		at Virginia (02/18/18)
FOULS	11		VIRGINIA TECH (02/25/18)
	12		at Boston College (01/21/18)



### **OPPONENT GAME HIGHS**

# All games

# **Opponent - GAME HIGHS**

POINTS	105		at #13/12 Florida State (01/11/18)
	91		#12/12 FLORIDA STATE (02/11/18)
	86		vs Quinnipiac (03/17/18)
	84		#4/4 LOUISVILLE (01/25/18)
	83		at #2/2 Notre Dame (01/04/18)
FIELD GOALS MADE	39		at #13/12 Florida State (01/11/18)
	34		#12/12 FLORIDA STATE (02/11/18)
FIELD GOAL ATTEMPTS	74		vs Sacramento State (12/18/17)
	70		at Georgia Tech (02/22/18)
	70		at #13/12 Florida State (01/11/18)
FIELD GOAL PERCENTAGE	.557	(39-70)	at #13/12 Florida State (01/11/18)
			#4/4 LOUISVILLE (01/25/18)
3 PT FIELD GOALS MADE	12	,	at #13/12 Florida State (01/11/18)
	11		MAINE (11/24/17)
3 PT FG ATTEMPTS	35		SYRACUSE (01/18/18)
	31		vs Quinnipiac (03/17/18)
3 PT FG PERCENTAGE	.583	(7-12)	FIU (11/10/17)
	.462	(12-26)	at #13/12 Florida State (01/11/18)
FREE THROWS MADE	25		#4/4 LOUISVILLE (01/25/18)
	22		at #2/2 Notre Dame (01/04/18)
FREE THROW ATTEMPTS	35		#4/4 LOUISVILLE (01/25/18)
	32		at Colorado (11/18/17)
FREE THROW PERCENTAGE	1.000	(9-9)	vs Wake Forest (03/01/18)
	.857	(18-21)	vs #11/11 Florida State (03/02/18)
REBOUNDS	45		at #13/12 Florida State (01/11/18)
	44		#15/15 MARYLAND (11/26/17)
ASSISTS	22		#12/12 FLORIDA STATE (02/11/18)
	22		at #2/2 Notre Dame (01/04/18)
STEALS	21		at Georgia Tech (02/22/18)
	14		WAKE FOREST (01/07/18)
BLOCKED SHOTS	11		at North Carolina (02/04/18)
	6		ST. JOHN'S (12/03/17)
TURNOVERS	31		ALABAMA STATE (12/15/17)
	30		VERMONT (11/12/17)
FOULS	30		#4/4 LOUISVILLE (01/25/18)
	28		VERMONT (11/12/17)



# **OPPONENT GAME LOWS**

### All games

#### **Opponent - GAME LOWS**

POINTS	31		ALABAMA STATE (12/15/17)
	39		BETHUNE-COOKMAN (12/28/17)
	43		at Boston College (01/21/18)
	46		NEW ORLEANS (11/21/17)
	46		VIRGINIA TECH (02/25/18)
FIELD GOALS MADE	9		ALABAMA STATE (12/15/17)
	14		BETHUNE-COOKMAN (12/28/17)
FIELD GOAL ATTEMPTS	47		BETHUNE-COOKMAN (12/28/17)
	49		#4/4 LOUISVILLE (01/25/18)
FIELD GOAL PERCENTAGE	.158	(9-57)	ALABAMA STATE (12/15/17)
	.257	(19-74)	vs Sacramento State (12/18/17)
3 PT FIELD GOALS MADE	1	, ,	at Colorado (11/18/17)
	3		#15/15 MARYLAND (11/26/17)
	3		ALABAMA STATE (12/15/17)
	3		#14/15 DUKE (12/31/17)
	3		at #2/2 Notre Dame (01/04/18)
	3		WAKE FOREST (01/07/18)
	3		at Clemson (01/14/18)
	3		#23/23 NC STATE (02/08/18)
3 PT FG ATTEMPTS	8		at Clemson (01/14/18)
	10		PITTSBURGH (02/15/18)
3 PT FG PERCENTAGE	.083	(1-12)	at Colorado (11/18/17)
3 T T G T ENGENTINGE	.130	(3-23)	#23/23 NC STATE (02/08/18)
FREE THROWS MADE	5	(3 23)	at Boston College (01/21/18)
TREE TINOWS TINDE	6		MICHIGAN STATE (11/30/17)
FREE THROW ATTEMPTS	7		at Boston College (01/21/18)
TREE THROW ATTERN 15	9		vs Wake Forest (03/01/18)
FREE THROW PERCENTAGE	.429	(6-14)	MICHIGAN STATE (11/30/17)
TREE THROW FERCENTAGE	.500	(7-14)	BETHUNE-COOKMAN (12/28/17)
REBOUNDS	24	(/ 17)	PITTSBURGH (02/15/18)
REBOONDS	28		at Clemson (01/14/18)
ASSISTS	6		NEW ORLEANS (11/21/17)
A331313	6		#20/23 KENTUCKY (12/10/17)
	6		#20/23 KENTOCKT (12/10/17) ALABAMA STATE (12/15/17)
STEALS	3		at Virginia Tech (01/28/18)
STEALS	4		at Boston College (01/21/18)
	4		at North Carolina (02/04/18)
	4		VIRGINIA TECH (02/04/18)
	4		vs #11/11 Florida State (03/02/18)
BLOCKED SHOTS	0		BETHUNE-COOKMAN (12/28/17)
BLUCKED SHUTS	-		( , , ,
	1		FIU (11/10/17)
	1		VERMONT (11/12/17)
	1		NEW ORLEANS (11/21/17)
TUDNOVEDC	1		vs Southern Illinois (12/20/17)
TURNOVERS	12		WAKE FOREST (01/07/18)
FOLLIC	12		at North Carolina (02/04/18)
FOULS	8		vs #11/11 Florida State (03/02/18)
	12		at #2/2 Notre Dame (01/04/18)
	12		VIRGINIA TECH (02/25/18)



# **PLAYER GAME-BY-GAME HIGHS**

### All games

Opponent	Date	Score	Points	Rebounds	Assists	Steals	Blocked shots
FIU	11/10/17	77-69	, ,	9-Erykah Davenport	5-Mykea Gray	3-Mykea Gray	2-Serena-Lynn Geldo
VERMONT	11/12/17		21-Mykea Gray	6-Erykah Davenport	5-Endia Banks	5-Keyanna Harris	4-Serena-Lynn Geldo
at Colorado	11/18/17		11-Endia Banks	8-Erykah Davenport	5-Endia Banks	2-Endia Banks Mykea Gray	1-Sarah Mortensen Emese Hof Shaneese Bailey
NEW ORLEANS MAINE	11/21/17 11/24/17	76-46 80-70	16-Erykah Davenport 20-Erykah Davenport	19-Erykah Davenport 11-Erykah Davenport	6-Keyanna Harris 4-Mykea Gray	5-Keyanna Harris 3-Keyanna Harris Neydja Petithomme	2-Erykah Davenport None
#15/15 MARYLAND	11/26/17	71-79	21-Mykea Gray	15-Erykah Davenport	2-Keyanna Harris Erykah Davenport	3-Endia Banks	1-Serena-Lynn Geldo Erykah Davenport
MICHIGAN STATE ST. JOHN'S	11/30/17 12/03/17	67-57 64-74	12-Erykah Davenport 10-Endia Banks	9-Emese Hof 8-Erykah Davenport	5-Neydja Petithomme 4-Keyanna Harris	3-Keyanna Harris 1-Neydja Petithomme Mykea Gray Emese Hof Erykah Davenport Taylor Mason Keyanna Harris	1-Erykah Davenport 2-Serena-Lynn Geldo
#20/23 KENTUCKY	12/10/17	65-54	13-Endia Banks	12-Erykah Davenport	8-Endia Banks	2-Endia Banks Mykea Gray	3-Erykah Davenport
ALABAMA STATE	12/15/17	79-31	18-Mykea Gray	10-Shaneese Bailey Emese Hof	5-Mykea Gray Keyanna Harris	3-Keyanna Harris Endia Banks Erykah Davenport	3-Serena-Lynn Geldo
vs Sacramento State	12/18/17	82-56	21-Emese Hof	10-Emese Hof Endia Banks	6-Neydja Petithomme	4-Mykea Gray	4-Emese Hof
vs Southern Illinois	12/20/17	75-65	14-Endia Banks Keyanna Harris	6-Emese Hof Endia Banks	5-Endia Banks	6-Keyanna Harris	2-Emese Hof
BETHUNE-COOKMAN	12/28/17	85-39	24-Mykea Gray	9-Erykah Davenport	3-Mykea Gray Neydja Petithomme Kelsey Marshall Taylor Mason Shaneese Bailey	5-Keyanna Harris	3-Serena-Lynn Geldo
#14/15 DUKE	12/31/17	51-48	13-Shaneese Bailey Erykah Davenport	14-Erykah Davenport	4-Endia Banks	3-Endia Banks Emese Hof	2-Erykah Davenport
at #2/2 Notre Dame WAKE FOREST	01/04/18 01/07/18	76-83 50-61	24-Erykah Davenport 14-Emese Hof	8-Shaneese Bailey 5-Erykah Davenport Emese Hof	6-Endia Banks 3-Neydja Petithomme	3-Emese Hof 2-Neydja Petithomme	2-Emese Hof 4-Emese Hof
at #13/12 Florida State	01/11/18	67-105	14-Endia Banks	6-Endia Banks	2-Keyanna Harris	2-Keyanna Harris Sarah Mortensen	1-Serena-Lynn Geldo
at Clemson	01/14/18	72-60	19-Kelsey Marshall	11-Erykah Davenport Emese Hof	4-Kelsey Marshall	4-Erykah Davenport	1-Emese Hof Erykah Davenport
SYRACUSE	01/18/18	72-67	21-Erykah Davenport		3-Neydja Petithomme Keyanna Harris Emese Hof Endia Banks	3-Keyanna Harris	1-Shaneese Bailey Emese Hof
at Boston College	01/21/18	65-43	12-Shaneese Bailey	10-Erykah Davenport	3-Neydja Petithomme Shaneese Bailey Keyanna Harris	3-Mykea Gray	1-Sarah Mortensen Endia Banks Serena-Lynn Geldof Shaneese Bailey
#4/4 LOUISVILLE	01/25/18	74-84	20-Emese Hof	9-Erykah Davenport	4-Mykea Gray	6-Erykah Davenport	None
at Virginia Tech	01/28/18	82-78	22-Erykah Davenport	10-Keyanna Harris	3-Mykea Gray Shaneese Bailey	2-Kelsey Marshall	2-Erykah Davenport Emese Hof
at North Carolina	02/04/18	92-72	20-Erykah Davenport	11-Erykah Davenport	6-Endia Banks	2-Erykah Davenport	1-Emese Hof Erykah Davenport



# PLAYER GAME-BY-GAME HIGHS & DOUBLE-DOUBLES

### All games

Opponent	Date	Score	Points	Rebounds	Assists	Steals	Blocked shots
#23/23 NC STATE	02/08/18	52-48	17-Keyanna Harris	7-Keyanna Harris Mykea Gray	2-Mykea Gray	3-Keyanna Harris	3-Emese Hof
#12/12 FLORIDA STATE	02/11/18	71-91	21-Erykah Davenport	12-Erykah Davenport	5-Mykea Gray	3-Erykah Davenport Mykea Gray	2-Erykah Davenport
PITTSBURGH	02/15/18	82-58	20-Erykah Davenport	8-Emese Hof	7-Keyanna Harris	3-Keyanna Harris	2-Emese Hof Serena-Lynn Geldof
at Virginia	02/18/18	77-62	19-Erykah Davenport	14-Erykah Davenport	4-Keyanna Harris	3-Erykah Davenport	3-Emese Hof
at Georgia Tech	02/22/18	51-70	18-Mykea Gray	7-Taylor Mason	6-Endia Banks	3-Mykea Gray	3-Emese Hof
VIRGINIA TECH	02/25/18	76-46	17-Kelsey Marshall	8-Emese Hof Kelsey Marshall	6-Kelsey Marshall	3-Erykah Davenport Endia Banks Shaneese Bailey	1-Keyanna Harris Erykah Davenport
vs Wake Forest	03/01/18	68-60	16-Erykah Davenport	8-Erykah Davenport	8-Keyanna Harris	5-Erykah Davenport	2-Erykah Davenport
vs #11/11 Florida State	03/02/18	69-73	21-Emese Hof	11-Erykah Davenport	5-Endia Banks	3-Keyanna Harris	2-Emese Hof
vs Quinnipiac	03/17/18	72-86	21-Erykah Davenport	10-Endia Banks	6-Keyanna Harris	3-Emese Hof	1-Erykah Davenport Emese Hof Endia Banks

### All games

Endia Banks	15 pts, 10 reb; vs Quinnipiac, 03/17/18
Erykah Davenport	16 pts, 19 reb; NEW ORLEANS, 11/21/17
Erykah Davenport	20 pts, 11 reb; MAINE, 11/24/17
Erykah Davenport	12 pts, 12 reb; #20/23 KENTUCKY, 12/10/17
Erykah Davenport	13 pts, 14 reb; #14/15 DUKE, 12/31/17
Erykah Davenport	10 pts, 11 reb; at Clemson, 01/14/18
Erykah Davenport	21 pts, 13 reb; SYRACUSE, 01/18/18
Erykah Davenport	10 pts, 10 reb; at Boston College, 01/21/18
Erykah Davenport	20 pts, 11 reb; at North Carolina, 02/04/18
Erykah Davenport	21 pts, 12 reb; #12/12 FLORIDA STATE, 02/11/18
Erykah Davenport	19 pts, 14 reb; at Virginia, 02/18/18
Erykah Davenport	10 pts, 11 reb; vs #11/11 Florida State, 03/02/18
Keyanna Harris	13 pts, 10 reb; at Virginia Tech, 01/28/18
Emese Hof	13 pts, 10 reb; ALABAMA STATE, 12/15/17
Emese Hof	21 pts, 10 reb; vs Sacramento State, 12/18/17
Emese Hof	13 pts, 12 reb; at Virginia, 02/18/18



### **PLAYER GAME HIGHS**

### All games

#### **Miami - INDIVIDUAL GAME HIGHS**

B : 1	27		M   0 FILL (44 (40 (47))
Points	27		Mykea Gray vs FIU (11/10/17)
	24		Erykah Davenport at #2/2 Notre Dame (01/04/18)
	24		Mykea Gray vs Bethune-Cookman (12/28/17)
	22		Erykah Davenport at Virginia Tech (01/28/18)
	21		Erykah Davenport vs Quinnipiac (03/17/18)
	21		Emese Hof vs #11/11 Florida State (03/02/18)
	21		Erykah Davenport vs #12/12 Florida State (02/11/18)
	21		Erykah Davenport vs Syracuse (01/18/18)
	21		Emese Hof vs Sacramento State (12/18/17)
	21		Mykea Gray vs #15/15 Maryland (11/26/17)
5: 11 C 1 M 1	21		Mykea Gray vs Vermont (11/12/17)
Field Goals Made	12		Erykah Davenport at #2/2 Notre Dame (01/04/18)
	10		Erykah Davenport vs Pittsburgh (02/15/18)
	10		Erykah Davenport vs Syracuse (01/18/18)
	10		Emese Hof vs Sacramento State (12/18/17)
Field Goal Att.	19		Erykah Davenport at #2/2 Notre Dame (01/04/18)
	17		Mykea Gray vs Vermont (11/12/17)
FG Pct (min 5 made)	.833	(10-12)	Erykah Davenport vs Pittsburgh (02/15/18)
	.833	(10-12)	Emese Hof vs Sacramento State (12/18/17)
	.833	(5-6)	Shaneese Bailey vs Wake Forest (01/07/18)
3-Point FG Made	4		Mykea Gray at Georgia Tech (02/22/18)
	4		Mykea Gray vs Pittsburgh (02/15/18)
	4		Kelsey Marshall at Clemson (01/14/18)
	4		Kelsey Marshall vs Bethune-Cookman (12/28/17)
	4		Mykea Gray vs Bethune-Cookman (12/28/17)
	4		Mykea Gray vs Vermont (11/12/17)
3-Point FG Att.	9		Kelsey Marshall vs #15/15 Maryland (11/26/17)
	8		Kelsey Marshall vs Bethune-Cookman (12/28/17)
	8		Kelsey Marshall vs New Orleans (11/21/17)
	8		Mykea Gray vs Vermont (11/12/17)
	8		Mykea Gray vs FIU (11/10/17)
3-Pt FG Pct (min 2 made)	1.000	(3-3)	Sarah Mortensen at North Carolina (02/04/18)
	1.000	(2-2)	Endia Banks vs Virginia Tech (02/25/18)
	1.000	(2-2)	Keyanna Harris vs Southern Illinois (12/20/17)
Free Throws Made	10		Erykah Davenport at Virginia Tech (01/28/18)
	8		Erykah Davenport vs Maine (11/24/17)
	8		Mykea Gray vs FIU (11/10/17)
Free Throw Att.	12		Erykah Davenport at Virginia Tech (01/28/18)
	11		Mykea Gray vs FIU (11/10/17)
FT Pct (min 3 made)	1.000	(6-6)	Emese Hof vs #4/4 Louisville (01/25/18)
	1.000	(6-6)	Endia Banks vs Michigan State (11/30/17)
	1.000	(5-5)	Erykah Davenport vs #12/12 Florida State (02/11/18)
	1.000	(5-5)	Mykea Gray at Colorado (11/18/17)
	1.000	(4-4)	Emese Hof vs Virginia Tech (02/25/18)
	1.000	(4-4)	Shaneese Bailey at Georgia Tech (02/22/18)
	1.000	(4-4)	Mykea Gray at North Carolina (02/04/18)
	1.000	(4-4)	Shaneese Bailey at Boston College (01/21/18)
	1.000	(4-4)	Mykea Gray vs Syracuse (01/18/18)
	1.000	(4-4)	Shaneese Bailey at #13/12 Florida State (01/11/18)
	1.000	(4-4)	Mykea Gray vs Bethune-Cookman (12/28/17)
	1.000	(4-4)	Shaneese Bailey vs Southern Illinois (12/20/17)
	1.000	(4-4)	Neydja Petithomme vs Michigan State (11/30/17)
	1.000	(3-3)	Kelsey Marshall vs Southern Illinois (12/20/17)



# **PLAYER GAME HIGHS**

	1.000	(3-3)	Mykea Gray vs Southern Illinois (12/20/17)
	1.000	(3-3)	Erykah Davenport vs St. John's (12/03/17)
Rebounds	19		Erykah Davenport vs New Orleans (11/21/17)
	15		Erykah Davenport vs #15/15 Maryland (11/26/17)
Assists	8		Keyanna Harris vs Wake Forest (03/01/18)
	8		Endia Banks vs #20/23 Kentucky (12/10/17)
Steals	6		Erykah Davenport vs #4/4 Louisville (01/25/18)
	6		Keyanna Harris vs Southern Illinois (12/20/17)
Blocked Shots	4		Emese Hof vs Wake Forest (01/07/18)
	4		Emese Hof vs Sacramento State (12/18/17)
	4		Serena-Lynn Geldof vs Vermont (11/12/17)
Turnovers	8		Endia Banks at Georgia Tech (02/22/18)
	8		Mykea Gray vs Alabama State (12/15/17)
Fouls	5		Keyanna Harris vs Quinnipiac (03/17/18)
	5		Erykah Davenport vs #11/11 Florida State (03/02/18)
	5		Keyanna Harris vs #4/4 Louisville (01/25/18)
	5		Emese Hof vs Syracuse (01/18/18)
	5		Shaneese Bailey at #2/2 Notre Dame (01/04/18)
	5		Serena-Lynn Geldof vs Sacramento State (12/18/17)
	5		Keyanna Harris at Colorado (11/18/17)
Minutes	36		Keyanna Harris vs Quinnipiac (03/17/18)
	36		Endia Banks vs Southern Illinois (12/20/17)
	35		Mykea Gray vs #11/11 Florida State (03/02/18)
	35		Keyanna Harris vs Pittsburgh (02/15/18)
	35		Shaneese Bailey at #2/2 Notre Dame (01/04/18)
	35		Erykah Davenport vs #20/23 Kentucky (12/10/17)
	35		Mykea Gray vs FIU (11/10/17)



### **OPPONENT PLAYER GAME HIGHS**

### All games

#### **OPPONENT INDIVIDUAL GAME HIGHS**

Points	31		Paris Kea at North Carolina (02/04/18)
Tomes	26		Myisha Hines-Allen vs #4/4 Louisville (01/25/18)
	26		Randi Brown vs New Orleans (11/21/17)
	25		Rachel Camp at Virginia Tech (01/28/18)
	24		Francesca Pan at Georgia Tech (02/22/18)
Field Goals Made	11		Paris Kea at North Carolina (02/04/18)
	11		Myisha Hines-Allen vs #4/4 Louisville (01/25/18)
Field Goal Att.	22		Maci Morris vs #20/23 Kentucky (12/10/17)
	20		Francesca Pan at Georgia Tech (02/22/18)
FG Pct (min 5 made)	.857	(6-7)	Sam Fuehring vs #4/4 Louisville (01/25/18)
,	.846	(11-13)	Myisha Hines-Allen vs #4/4 Louisville (01/25/18)
3-Point FG Made	5	` ′	Paris Kea at North Carolina (02/04/18)
	5		Randi Brown vs New Orleans (11/21/17)
3-Point FG Att.	12		Randi Brown vs New Orleans (11/21/17)
	11		Jen Fay vs Quinnipiac (03/17/18)
	11		Elisa Penna vs Wake Forest (03/01/18)
3-Pt FG Pct (min 2 made)	1.000	(5-5)	Paris Kea at North Carolina (02/04/18)
	1.000	(4-4)	Brianna Tinsley at Virginia (02/18/18)
	1.000	(4-4)	Taryn McCutcheon vs Michigan State (11/30/17)
	1.000	(2-2)	Dana Evans vs #4/4 Louisville (01/25/18)
	1.000	(2-2)	Kiandre'a Pound vs FIU (11/10/17)
Free Throws Made	12		Arike Ogunbowale at #2/2 Notre Dame (01/04/18)
	9		Ieshia Small vs #15/15 Maryland (11/26/17)
	9		Kennedy Leonard at Colorado (11/18/17)
Free Throw Att.	16		Kennedy Leonard at Colorado (11/18/17)
	13		Arike Ogunbowale at #2/2 Notre Dame (01/04/18)
FT Pct (min 3 made)	1.000	(6-6)	Jamie Cherry at North Carolina (02/04/18)
	1.000	(6-6)	Amber Campbell vs Wake Forest (01/07/18)
	1.000	(5-5)	Chatrice White vs #11/11 Florida State (03/02/18)
	1.000	(4-4)	Brittany Martin vs Quinnipiac (03/17/18)
	1.000	(4-4)	J'Kyra Brown at Virginia (02/18/18)
	1.000	(4-4)	Arica Carter vs #4/4 Louisville (01/25/18)
	1.000	(4-4)	Marina Mabrey at #2/2 Notre Dame (01/04/18)
	1.000	(4-4)	Nicole Martin vs Southern Illinois (12/20/17)
	1.000	(4-4)	Dana Degraffenreid vs Sacramento State (12/18/17)
	1.000	(3-3)	Elisa Penna vs Wake Forest (03/01/18)
	1.000	(3-3)	Imani Wright vs #12/12 Florida State (02/11/18)
	1.000	(3-3)	Miranda Drummond vs Syracuse (01/18/18)
	1.000	(3-3)	Tiana England vs St. John's (12/03/17)
	1.000	(3-3)	Shania Woods vs New Orleans (11/21/17)
	1.000	(3-3)	Hanna Crymble vs Vermont (11/12/17)
Rebounds	17		Maya Singleton vs St. John's (12/03/17)
	13		Alex Sharp vs Wake Forest (03/01/18)
Assists	14		Tiana Mangakahia vs Syracuse (01/18/18)
	10		Nausia Woolfolk vs #12/12 Florida State (02/11/18)
Steals	8		Lexie Brown vs #14/15 Duke (12/31/17)
	7		Kierra Fletcher at Georgia Tech (02/22/18)
	7		Amber Campbell vs Wake Forest (01/07/18)
Blocked Shots	4		Chatrice White vs #11/11 Florida State (03/02/18)
	4		Jaelynn Murray at North Carolina (02/04/18)
Turnovers	10		Tiana Mangakahia vs Syracuse (01/18/18)
	9		Lexie Brown vs #14/15 Duke (12/31/17)
Fouls	5		Jocelyn Willoughby at Virginia (02/18/18)



# **OPPONENT PLAYER GAME HIGHS**

5	5	Chelsea Nelson vs #23/23 NC State (02/08/18)
5	,	Chanette Hicks at Virginia Tech (01/28/18)
5	5	Dana Evans vs #4/4 Louisville (01/25/18)
5	5	Jazmine Jones vs #4/4 Louisville (01/25/18)
5	5	Kennedy Nicholas vs Sacramento State (12/18/17)
5	5	Dana Degraffenreid vs Sacramento State (12/18/17)
5	5	Tatyana Calhoun vs Alabama State (12/15/17)
5	,	Makenzie Cann vs #20/23 Kentucky (12/10/17)
5	5	Alyssa Rice vs #20/23 Kentucky (12/10/17)
5	,	Maya Singleton vs St. John's (12/03/17)
5	5	Victoria Gaines vs Michigan State (11/30/17)
5	5	Tanesha Sutton vs Maine (11/24/17)
5	5	Kayla Mundy vs New Orleans (11/21/17)
5	5	Kianna Funderburk vs Vermont (11/12/17)
5		Kayla Pogers vs FILL (11/10/17)



### **CATEGORY LEADERS**

### All games

				-
Points	G	Pts	Pts/G	Scoring Average G Pts Avg/G
Erykah Davenport	31	389	12.5	Erykah Davenport 31 389 12.5
Mykea Gray	32	373	11.7	Mykea Gray 32 373 11.7
Emese Hof	29	261	9.0	Emese Hof 29 261 9.0
Kelsey Marshall	31	248	8.0	Kelsey Marshall 31 248 8.0
Endia Banks	32	247	7.7	Endia Banks 32 247 7.7
Keyanna Harris	32	222	6.9	Shaneese Bailey 30 222 7.4
Shaneese Bailey	30	222	7.4	Keyanna Harris 32 222 6.9
Sarah Mortensen	26	94	3.6	Sarah Mortensen 26 94 3.6
Taylor Mason	32	78	2.4	Neydja Petithomme 21 67 3.2
Serena-Lynn Geldof	27	73	2.7	Serena-Lynn Geldof 27 73 2.7
Neydja Petithomme	21	67	3.2	Taylor Mason 32 78 2.4
FG Percentage	FG	Att	Pct	Field Goal Attempts G Att Att/G
Erykah Davenport	152	277	.549	Mykea Gray 32 335 10.5
Emese Hof	106	202	.525	Erykah Davenport 31 277 8.9
Serena-Lynn Geldof	32	65	.492	Keyanna Harris 32 224 7.0
Endia Banks	99	222	.446	Endia Banks 32 222 6.9
Shaneese Bailey	74	167	.443	Kelsey Marshall 31 221 7.1
Keyanna Harris	89	224	.397	
Sarah Mortensen	34	90	.378	Field Goals Made G Made Made/G
Kelsey Marshall	80	221	.362	Erykah Davenport 31 152 4.9
Mykea Gray	121	335	.361	Mykea Gray 32 121 3.8
Neydja Petithomme	22	62	.355	Emese Hof 29 106 3.7
Taylor Mason	26	79	.329	Endia Banks 32 99 3.1
,				Keyanna Harris 32 89 2.8
3-Point Percentage	3FG	Att	Pct	3-Point FG Attempts G Att Att/G
Neydja Petithomme	12	36	.333	Kelsey Marshall 31 155 5.0
Kelsey Marshall	51	155	.329	Mykea Gray 32 152 4.8
Mykea Gray	48	152	.316	Sarah Mortensen 26 51 2.0
Sarah Mortensen	15	51	.294	Keyanna Harris 32 51 1.6
Keyanna Harris	15	51	.294	Endia Banks 32 48 1.5
Taylor Mason	4	15	.267	
Endia Banks	12	48	.250	3-Point FG Made G Made Made/G
Shaneese Bailey	5	26	.192	Kelsey Marshall 31 51 1.6
Emese Hof	0	1	.000	Mykea Gray 32 48 1.5
				Sarah Mortensen 26 15 0.6
				Keyanna Harris 32 15 0.5
				Endia Banks 32 12 0.4
				Neydja Petithomme 21 12 0.6
Free Throw Percent	FG	Att	Pct	Free Throw Attempts G Att Att/G
Neydja Petithomme	11	14	.786	Erykah Davenport 31 129 4.2
Mykea Gray	83	111	.748	Mykea Gray 32 111 3.5
Shaneese Bailey	69	93	.742	Shaneese Bailey 30 93 3.1
Kelsey Marshall	37	50	.740	Emese Hof 29 72 2.5
Emese Hof	49	72	.681	Endia Banks 32 55 1.7
Endia Banks	37	55	.673	
Erykah Davenport	85	129	.659	Free Throws Made G Made Made/G
Sarah Mortensen	11	17	.647	Erykah Davenport 31 85 2.7
Taylor Mason	22	37	.595	Mykea Gray 32 83 2.6
Keyanna Harris	29	49	.592	Shaneese Bailey 30 69 2.3
Serena-Lynn Geldof	9	21	.429	Emese Hof 29 49 1.7
January IIII Goldon	,	21	. 123	Endia Banks 32 37 1.2
				Kelsey Marshall 31 37 1.2
				,



### **CATEGORY LEADERS**

#### All games

Rebounds	G	Reb	Reb/G
Erykah Davenport	31	267	8.6
Emese Hof	29	158	5.4
Keyanna Harris	32	145	4.5
Endia Banks	32	141	4.4
Shaneese Bailey	30	105	3.5
Rebound Average	G	Reb	Avg/G
Erykah Davenport	31	267	8.6
Emese Hof	29	158	5.4
Keyanna Harris	32	145	4.5
Endia Banks	32	141	4.4
Shaneese Bailey	30	105	3.5
Offensive Rebounds	G	No.	Avg/G
Erykah Davenport	31	110	3.5
Emese Hof	29	52	1.8
Keyanna Harris	32	40	1.3
Shaneese Bailey	30	38	1.3
Endia Banks	32	36	1.1
Defensive Rebounds	G	No.	Ava/G
Defensive Rebounds Erykah Davenport	<b>G</b>	<b>No.</b> 157	<b>Avg/G</b> 5.1
<b>Defensive Rebounds</b> Erykah Davenport Emese Hof			
Erykah Davenport	31	157	5.1
Erykah Davenport Emese Hof	31 29	157 106	5.1 3.7
Erykah Davenport Emese Hof Keyanna Harris	31 29 32	157 106 105	5.1 3.7 3.3
Erykah Davenport Emese Hof Keyanna Harris Endia Banks	31 29 32 32	157 106 105 105	5.1 3.7 3.3 3.3
Erykah Davenport Emese Hof Keyanna Harris Endia Banks Shaneese Bailey	31 29 32 32 30 <b>G</b>	157 106 105 105	5.1 3.7 3.3 3.3
Erykah Davenport Emese Hof Keyanna Harris Endia Banks Shaneese Bailey  Fouls Erykah Davenport	31 29 32 32 30 <b>G</b>	157 106 105 105 67 <b>No.</b>	5.1 3.7 3.3 3.3 2.2 Per/G 2.9
Erykah Davenport Emese Hof Keyanna Harris Endia Banks Shaneese Bailey  Fouls Erykah Davenport Keyanna Harris	31 29 32 32 30 <b>G</b> 31 32	157 106 105 105 67 <b>No.</b>	5.1 3.7 3.3 3.3 2.2 Per/G 2.9 2.5
Erykah Davenport Emese Hof Keyanna Harris Endia Banks Shaneese Bailey  Fouls Erykah Davenport Keyanna Harris Emese Hof	31 29 32 32 30 <b>G</b> 31 32 29	157 106 105 105 67 <b>No.</b> 89 81 80	5.1 3.7 3.3 3.3 2.2 Per/G 2.9 2.5 2.8
Erykah Davenport Emese Hof Keyanna Harris Endia Banks Shaneese Bailey  Fouls Erykah Davenport Keyanna Harris Emese Hof Mykea Gray	31 29 32 32 30 <b>G</b> 31 32 29 32	157 106 105 105 67 <b>No.</b> 89 81 80 74	5.1 3.7 3.3 3.3 2.2 Per/G 2.9 2.5 2.8 2.3
Erykah Davenport Emese Hof Keyanna Harris Endia Banks Shaneese Bailey  Fouls Erykah Davenport Keyanna Harris Emese Hof	31 29 32 32 30 <b>G</b> 31 32 29	157 106 105 105 67 <b>No.</b> 89 81 80	5.1 3.7 3.3 3.3 2.2 Per/G 2.9 2.5 2.8
Erykah Davenport Emese Hof Keyanna Harris Endia Banks Shaneese Bailey  Fouls Erykah Davenport Keyanna Harris Emese Hof Mykea Gray Endia Banks  Foulouts	31 29 32 32 30 <b>G</b> 31 32 29 32	157 106 105 105 67 <b>No.</b> 89 81 80 74	5.1 3.7 3.3 3.3 2.2 Per/G 2.9 2.5 2.8 2.3
Erykah Davenport Emese Hof Keyanna Harris Endia Banks Shaneese Bailey  Fouls  Erykah Davenport Keyanna Harris Emese Hof Mykea Gray Endia Banks  Foulouts Keyanna Harris	31 29 32 32 30 <b>G</b> 31 32 29 32 32 <b>G</b>	157 106 105 105 67 <b>No.</b> 89 81 80 74 55 <b>No.</b>	5.1 3.7 3.3 3.3 2.2 Per/G 2.9 2.5 2.8 2.3
Erykah Davenport Emese Hof Keyanna Harris Endia Banks Shaneese Bailey  Fouls Erykah Davenport Keyanna Harris Emese Hof Mykea Gray Endia Banks  Foulouts Keyanna Harris Shaneese Bailey	31 29 32 32 30 <b>G</b> 31 32 29 32 32 32 32 32	157 106 105 105 67 <b>No.</b> 89 81 80 74 55 <b>No.</b>	5.1 3.7 3.3 3.3 2.2 Per/G 2.9 2.5 2.8 2.3
Erykah Davenport Emese Hof Keyanna Harris Endia Banks Shaneese Bailey  Fouls Erykah Davenport Keyanna Harris Emese Hof Mykea Gray Endia Banks  Foulouts Keyanna Harris Shaneese Bailey Emese Hof	31 29 32 32 30 31 32 29 32 32 32 32 32 32 32	157 106 105 105 67 <b>No.</b> 89 81 80 74 55 <b>No.</b>	5.1 3.7 3.3 3.3 2.2 Per/G 2.9 2.5 2.8 2.3
Erykah Davenport Emese Hof Keyanna Harris Endia Banks Shaneese Bailey  Fouls Erykah Davenport Keyanna Harris Emese Hof Mykea Gray Endia Banks  Foulouts Keyanna Harris Shaneese Bailey	31 29 32 32 30 <b>G</b> 31 32 29 32 32 32 32 32	157 106 105 105 67 <b>No.</b> 89 81 80 74 55 <b>No.</b>	5.1 3.7 3.3 3.3 2.2 Per/G 2.9 2.5 2.8 2.3

Assists	G	No.	Ast/G
Endia Banks	32	87	2.7
Keyanna Harris	32	80	2.5
Mykea Gray	32	74	2.3
Kelsey Marshall	31	39	1.3
Neydja Petithomme	21	36	1.7
Steals	G	No.	StI/G
Keyanna Harris	32	66	2.1
Erykah Davenport	31	47	1.5
Mykea Gray	32	45	1.4
Endia Banks	32	34	1.1
Kelsey Marshall	31	25	0.8
Blocked Shots	G	No.	Blk/G
Emese Hof	29	40	1.4
Erykah Davenport	31	26	0.8
Serena-Lynn Geldof	27	25	0.9
Shaneese Bailey	30	5	0.2
Keyanna Harris	32	5	0.2
Sarah Mortensen	26	5	0.2
Minutes	G	No.	Min/G
Endia Banks	32	845	26.4
Mykea Gray	32	830	25.9
Erykah Davenport	31	799	25.8
Keyanna Harris	32	778	24.3
Emese Hof	29	649	22.4
Turnovers	G	No.	TO/G
Endia Banks	32	90	2.8
Mykea Gray	32	86	2.7
Erykah Davenport	31	69	2.2
Keyanna Harris	32	67	2.1
Emese Hof	29	49	1.7
Kelsey Marshall	31	49	1.6



### **PLAYER GAME-BY-GAME PTS-REB-AST**

### All games

							0.5		4.0	45
Oppopont	Data	Score		00 UADDIS VEV	03 BANKS,ENDI	04 DAILEV CHA	O5 CDAY MYKEA	12 MODTENSEN	13	15 DETITUOMME
Opponent FIU	Date	77-69		HARRIS,KEY		BAILEY,SHA 2-6-0	GRAY,MYKEA 27-3-5	MORTENSEN, 2-3-1	MASON,TAYL	PETITHOMME 2-1-0
VERMONT	11/10/17 11/12/17	73-49	W	7-6-1 10-4-2	15-8-4 3-4-5	2-0-0 2-5-2	21-3-3	2-3-1 3-4-0	0-1-1 6-4-1	6-5-2
at Colorado	11/18/17	61-67	L	3-3-1	11-4-5	8-4-1	10-2-3	9-3-0	0-2-1	0-1-1
NEW ORLEANS	11/21/17	76-46	W	2-5-6	2-3-2	14-7-2	13-2-4	6-3-0	9-1-0	1-1-1
MAINE	11/24/17	80-70	W	10-6-3	4-3-2	5-1-0	16-1-4	0-4-0	4-1-1	6-1-2
#15/15 MARYLAND MICHIGAN STATE	11/26/17 11/30/17	71-79 67-57	L W	1-0-2 4-5-0	10-3-1 10-2-1	0-4-0 8-1-0	21-0-0 4-3-2	5-4-1 4-4-0	4-1-1 3-2-1	5-2-1 9-2-5
ST. JOHN'S	12/03/17	64-74	W L	9-3-4	10-2-1	7-5-0	5-0-2	6-1-1	2-1-1	0-1-0
#20/23 KENTUCKY	12/10/17	65-54	W	0-1-0	13-2-8	11-5-1	12-1-1	DNP	0-1-0	0-2-0
ALABAMA STATE	12/15/17	79-31	W	6-7-5	7-6-3	5-10-0	18-3-5	DNP	0-4-2	3-1-1
vs Sacramento State	12/18/17	82-56	W	2-6-2	6-10-5	13-4-2	10-3-4	DNP	4-0-0	6-2-6
vs Southern Illinois BETHUNE-COOKMAN	12/20/17 12/28/17	75-65 85-39	W	14-3-2 4-5-1	14-6-5 4-3-1	8-4-1 7-4-3	9-1-3 24-4-3	DNP DNP	2-2-0 4-3-3	9-3-0 6-2-3
#14/15 DUKE	12/31/17	51-48	W	3-6-2	6-3-4	13-2-0	7-1-0	0-0-0	0-0-0	5-0-3
at #2/2 Notre Dame	01/04/18	76-83	L	2-5-0	8-6-6	13-8-4	7-1-2	DNP	0-1-0	6-3-0
WAKE FOREST	01/07/18	50-61	L	5-3-2	8-4-1	10-4-0	2-3-0	0-1-0	0-0-1	0-1-3
at #13/12 Florida State	01/11/18	67-105	L	5-2-2	14-6-1	10-3-0	11-1-1	7-3-1	2-1-1	3-0-0
at Clemson	01/14/18 01/18/18	72-60 72-67	W	4-1-1 16-5-3	8-4-0 5-4-3	5-2-1	14-0-0 9-2-2	4-3-0 7-1-0	4-0-0	0-0-0 0-4-3
SYRACUSE at Boston College	01/10/10	65-43	W	7-9-3	5-4-3 6-5-2	5-5-0 12-5-3	9-2-2 7-1-0	11-3-0	0-1-1 2-0-0	0-4-3
#4/4 LOUISVILLE	01/25/18	74-84	L	3-1-1	9-2-0	8-1-1	13-0-4	0-3-0	0-0-0	0-0-3
at Virginia Tech	01/28/18	82-78	W	13-10-1	4-5-2	6-3-3	5-0-3	8-2-0	3-2-0	DNP
at North Carolina	02/04/18	92-72	W	4-2-3	9-8-6	11-4-1	14-1-3	13-4-2	4-1-1	DNP
#23/23 NC STATE	02/08/18	52-48	W	17-7-1	0-1-1	4-0-0	4-7-2	0-2-0	0-1-0	DNP
#12/12 FLORIDA STATE	02/11/18 02/15/18	71-91 82-58	L	13-5-2 13-6-7	6-2-2 5-7-4	4-2-0 DNP	8-1-5 17-1-5	0-1-0 2-1-0	6-0-2 2-5-0	DNP DNP
PITTSBURGH at Virginia	02/13/16	77-62	W	5-4-4	5-7-4 6-5-1	DNP	8-2-2	5-0-1	7-1-1	DNP
at Georgia Tech	02/22/18	51-70	L	4-2-2	2-4-6	6-2-0	18-1-0	1-2-0	7-7-1	DNP
VIRGINĬA TECH	02/25/18	76-46	W	9-3-1	12-0-1	13-2-1	5-2-2	1-1-0	3-0-3	DNP
vs Wake Forest	03/01/18	68-60	W	13-5-8	8-3-0	6-0-1	9-2-2	0-1-0	0-1-0	DNP
vs #11/11 Florida State	03/02/18 03/17/18	69-73 72-86	L	6-7-2 8-8-6	7-2-5 15-10-0	4-2-1 2-0-1	15-0-3 10-2-2	0-2-1 0-0-0	0-0-0 0-2-0	DNP DNP
vs Quinnipiac	03/11/10	12-00	L	0-0-0	10-10-0	2-0-1	10-2-2	0-0-0	0-2-0	DINE
Opponent	Data	Coore		20	21	30	51			
Opponent	Date	Score		MARSHALL,K	HOF,EMESE	DAVENPORT,	GELDOF,SER			
FIU	11/10/17	77-69	W	MARSHALL,K DNP	HOF,EMESE 8-5-1	DAVENPORT, 11-9-0	GELDOF,SER 3-2-0			
FIU VERMONT	11/10/17 11/12/17	77-69 73-49	W	MARSHALL,K DNP 5-2-3	HOF,EMESE 8-5-1 DNP	DAVENPORT, 11-9-0 10-6-0	GELDOF,SER 3-2-0 7-3-0			
FIU	11/10/17	77-69		MARSHALL,K DNP	HOF,EMESE 8-5-1	DAVENPORT, 11-9-0 10-6-0 6-8-0	3-2-0 7-3-0 5-4-0			
FIU VERMONT at Colorado NEW ORLEANS MAINE	11/10/17 11/12/17 11/18/17 11/21/17 11/24/17	77-69 73-49 61-67 76-46 80-70	W	DNP 5-2-3 3-2-2 7-0-1 5-1-0	8-5-1 DNP 6-2-0 DNP 4-2-0	DAVENPORT, 11-9-0 10-6-0 6-8-0 16-19-0 20-11-2	3-2-0 7-3-0 5-4-0 6-3-0 6-2-0			
FIU VERMONT at Colorado NEW ORLEANS MAINE #15/15 MARYLAND	11/10/17 11/12/17 11/18/17 11/21/17 11/24/17 11/26/17	77-69 73-49 61-67 76-46 80-70 71-79	W L W W	DNP 5-2-3 3-2-2 7-0-1 5-1-0 11-2-0	HOF, EMESE 8-5-1 DNP 6-2-0 DNP 4-2-0 4-5-0	11-9-0 10-6-0 6-8-0 16-19-0 20-11-2 5-15-2	3-2-0 7-3-0 5-4-0 6-3-0 6-2-0 5-2-1			
FIU VERMONT at Colorado NEW ORLEANS MAINE #15/15 MARYLAND MICHIGAN STATE	11/10/17 11/12/17 11/18/17 11/21/17 11/24/17 11/26/17 11/30/17	77-69 73-49 61-67 76-46 80-70 71-79 67-57	W L W W L	DNP 5-2-3 3-2-2 7-0-1 5-1-0 11-2-0 11-2-0	HOF, EMESE 8-5-1 DNP 6-2-0 DNP 4-2-0 4-5-0 2-9-2	11-9-0 10-6-0 6-8-0 16-19-0 20-11-2 5-15-2 12-6-0	3-2-0 7-3-0 5-4-0 6-3-0 6-2-0 5-2-1 0-1-0			
FIU VERMONT at Colorado NEW ORLEANS MAINE #15/15 MARYLAND MICHIGAN STATE ST. JOHN'S	11/10/17 11/12/17 11/18/17 11/21/17 11/24/17 11/26/17 11/30/17 12/03/17	77-69 73-49 61-67 76-46 80-70 71-79 67-57 64-74	W L W W L	DNP 5-2-3 3-2-2 7-0-1 5-1-0 11-2-0 11-2-0 8-1-2	HOF, EMESE 8-5-1 DNP 6-2-0 DNP 4-2-0 4-5-0 2-9-2 6-5-0	11-9-0 10-6-0 6-8-0 16-19-0 20-11-2 5-15-2 12-6-0 7-8-2	3-2-0 7-3-0 5-4-0 6-3-0 6-2-0 5-2-1 0-1-0 4-5-0			
FIU VERMONT at Colorado NEW ORLEANS MAINE #15/15 MARYLAND MICHIGAN STATE	11/10/17 11/12/17 11/18/17 11/21/17 11/24/17 11/26/17 11/30/17	77-69 73-49 61-67 76-46 80-70 71-79 67-57	W L W W L	DNP 5-2-3 3-2-2 7-0-1 5-1-0 11-2-0 11-2-0	HOF, EMESE 8-5-1 DNP 6-2-0 DNP 4-2-0 4-5-0 2-9-2	11-9-0 10-6-0 6-8-0 16-19-0 20-11-2 5-15-2 12-6-0	3-2-0 7-3-0 5-4-0 6-3-0 6-2-0 5-2-1 0-1-0			
FIU VERMONT at Colorado NEW ORLEANS MAINE #15/15 MARYLAND MICHIGAN STATE ST. JOHN'S #20/23 KENTUCKY ALABAMA STATE vs Sacramento State	11/10/17 11/12/17 11/18/17 11/21/17 11/24/17 11/26/17 11/30/17 12/03/17 12/10/17 12/15/17 12/18/17	77-69 73-49 61-67 76-46 80-70 71-79 67-57 64-74 65-54 79-31 82-56	W W W L W L W	MARSHALL,K DNP 5-2-3 3-2-2 7-0-1 5-1-0 11-2-0 8-1-2 9-4-1 5-2-0 8-2-0	HOF,EMESE 8-5-1 DNP 6-2-0 DNP 4-2-0 4-5-0 2-9-2 6-5-0 8-7-1 13-10-3 21-10-0	DAVENPORT, 11-9-0 10-6-0 6-8-0 16-19-0 20-11-2 5-15-2 12-6-0 7-8-2 12-12-3 14-7-3 4-1-1	3-2-0 7-3-0 5-4-0 6-3-0 6-2-0 5-2-1 0-1-0 4-5-0 0-0-0 8-7-1 8-8-0			
FIU VERMONT at Colorado NEW ORLEANS MAINE #15/15 MARYLAND MICHIGAN STATE ST. JOHN'S #20/23 KENTUCKY ALABAMA STATE vs Sacramento State vs Southern Illinois	11/10/17 11/12/17 11/18/17 11/21/17 11/24/17 11/26/17 11/30/17 12/03/17 12/10/17 12/15/17 12/18/17 12/20/17	77-69 73-49 61-67 76-46 80-70 71-79 67-57 64-74 65-54 79-31 82-56 75-65	W L W W L W W W W W	MARSHALL,K DNP 5-2-3 3-2-2 7-0-1 5-1-0 11-2-0 11-2-0 8-1-2 9-4-1 5-2-0 8-2-0 10-5-1	HOF,EMESE 8-5-1 DNP 6-2-0 DNP 4-2-0 4-5-0 2-9-2 6-5-0 8-7-1 13-10-3 21-10-0 9-6-2	DAVENPORT, 11-9-0 10-6-0 6-8-0 16-19-0 20-11-2 5-15-2 12-6-0 7-8-2 12-12-3 14-7-3 4-1-1 DNP	3-2-0 7-3-0 5-4-0 6-3-0 6-2-0 5-2-1 0-1-0 4-5-0 0-0-0 8-7-1 8-8-0 0-3-0			
FIU VERMONT at Colorado NEW ORLEANS MAINE #15/15 MARYLAND MICHIGAN STATE ST. JOHN'S #20/23 KENTUCKY ALABAMA STATE vs Sacramento State vs Southern Illinois BETHUNE-COOKMAN	11/10/17 11/12/17 11/18/17 11/21/17 11/24/17 11/26/17 11/30/17 12/03/17 12/10/17 12/15/17 12/18/17 12/20/17 12/28/17	77-69 73-49 61-67 76-46 80-70 71-79 67-57 64-74 65-54 79-31 82-56 75-65 85-39	W L W W L W W W	MARSHALL,K  DNP 5-2-3 3-2-2 7-0-1 5-1-0 11-2-0 11-2-0 8-1-2 9-4-1 5-2-0 8-2-0 10-5-1 14-1-3	HOF,EMESE 8-5-1 DNP 6-2-0 DNP 4-2-0 4-5-0 2-9-2 6-5-0 8-7-1 13-10-3 21-10-0 9-6-2 6-5-1	DAVENPORT, 11-9-0 10-6-0 6-8-0 16-19-0 20-11-2 5-15-2 12-6-0 7-8-2 12-12-3 14-7-3 4-1-1 DNP 12-9-1	3-2-0 7-3-0 5-4-0 6-3-0 6-2-0 5-2-1 0-1-0 4-5-0 0-0-0 8-7-1 8-8-0 0-3-0 4-3-0			
FIU VERMONT at Colorado NEW ORLEANS MAINE #15/15 MARYLAND MICHIGAN STATE ST. JOHN'S #20/23 KENTUCKY ALABAMA STATE vs Sacramento State vs Southern Illinois BETHUNE-COOKMAN #14/15 DUKE	11/10/17 11/12/17 11/18/17 11/21/17 11/24/17 11/26/17 11/30/17 12/03/17 12/10/17 12/15/17 12/18/17 12/20/17 12/28/17 12/31/17	77-69 73-49 61-67 76-46 80-70 71-79 67-57 64-74 65-54 79-31 82-56 75-65 85-39 51-48	W L W W L W W W W W	MARSHALL, K DNP 5-2-3 3-2-2 7-0-1 5-1-0 11-2-0 11-2-0 8-1-2 9-4-1 5-2-0 8-2-0 10-5-1 14-1-3 0-2-0	HOF,EMESE 8-5-1 DNP 6-2-0 DNP 4-2-0 4-5-0 2-9-2 6-5-0 8-7-1 13-10-3 21-10-0 9-6-2 6-5-1 4-6-0	DAVENPORT, 11-9-0 10-6-0 6-8-0 16-19-0 20-11-2 5-15-2 12-6-0 7-8-2 12-12-3 14-7-3 4-1-1 DNP 12-9-1 13-14-2	3-2-0 7-3-0 5-4-0 6-3-0 6-2-0 5-2-1 0-1-0 4-5-0 0-0-0 8-7-1 8-8-0 0-3-0 4-3-0 DNP			
FIU VERMONT at Colorado NEW ORLEANS MAINE #15/15 MARYLAND MICHIGAN STATE ST. JOHN'S #20/23 KENTUCKY ALABAMA STATE vs Sacramento State vs Southern Illinois BETHUNE-COOKMAN	11/10/17 11/12/17 11/18/17 11/21/17 11/24/17 11/26/17 11/30/17 12/03/17 12/10/17 12/15/17 12/18/17 12/20/17 12/28/17	77-69 73-49 61-67 76-46 80-70 71-79 67-57 64-74 65-54 79-31 82-56 75-65 85-39	W L W W L W W W	MARSHALL,K  DNP 5-2-3 3-2-2 7-0-1 5-1-0 11-2-0 11-2-0 8-1-2 9-4-1 5-2-0 8-2-0 10-5-1 14-1-3	HOF,EMESE 8-5-1 DNP 6-2-0 DNP 4-2-0 4-5-0 2-9-2 6-5-0 8-7-1 13-10-3 21-10-0 9-6-2 6-5-1	DAVENPORT, 11-9-0 10-6-0 6-8-0 16-19-0 20-11-2 5-15-2 12-6-0 7-8-2 12-12-3 14-7-3 4-1-1 DNP 12-9-1	3-2-0 7-3-0 5-4-0 6-3-0 6-2-0 5-2-1 0-1-0 4-5-0 0-0-0 8-7-1 8-8-0 0-3-0 4-3-0			
FIU VERMONT at Colorado NEW ORLEANS MAINE #15/15 MARYLAND MICHIGAN STATE ST. JOHN'S #20/23 KENTUCKY ALABAMA STATE vs Sacramento State vs Southern Illinois BETHUNE-COOKMAN #14/15 DUKE at #2/2 Notre Dame WAKE FOREST at #13/12 Florida State	11/10/17 11/12/17 11/18/17 11/21/17 11/21/17 11/26/17 11/30/17 12/10/17 12/15/17 12/18/17 12/20/17 12/28/17 12/28/17 12/31/17 01/04/18 01/07/18	77-69 73-49 61-67 76-46 80-70 71-79 67-57 64-74 65-54 79-31 82-56 75-65 85-39 51-48 76-83 50-61 67-105	W L W W W W W L L L L	MARSHALL, K DNP 5-2-3 3-2-2 7-0-1 5-1-0 11-2-0 8-1-2 9-4-1 5-2-0 10-5-1 14-1-3 0-2-0 2-3-2 5-3-2 11-1-0	HOF, EMESE  8-5-1 DNP 6-2-0 DNP 4-2-0 4-5-0 2-9-2 6-5-0 8-7-1 3-10-3 21-10-0 9-6-2 6-5-1 4-6-0 14-6-2 14-5-0 2-1-0	DAVENPORT, 11-9-0 10-6-0 6-8-0 16-19-0 20-11-2 5-15-2 12-6-0 7-8-2 12-12-3 14-7-3 14-1 DNP 12-9-1 13-14-2 24-4-0 6-5-0 2-3-1	3-2-0 7-3-0 5-4-0 6-3-0 6-3-0 6-3-0 6-2-0 5-2-1 0-1-0 4-5-0 0-0-0 0-3-0 0-3-0 0-9-0 0-3-0			
FIU VERMONT at Colorado NEW ORLEANS MAINE #15/15 MARYLAND MICHIGAN STATE ST. JOHN'S #20/23 KENTUCKY ALABAMA STATE vs Sacramento State vs Southern Illinois BETHUNE-COOKMAN #14/15 DUKE at #2/2 Notre Dame WAKE FOREST at #13/12 Florida State at Clemson	11/10/17 11/12/17 11/18/17 11/21/17 11/24/17 11/26/17 11/30/17 12/03/17 12/15/17 12/15/17 12/28/17 12/	77-69 73-49 61-67 76-46 80-70 71-79 67-57 64-74 65-54 79-31 82-56 75-65 85-39 51-48 76-83 50-61 67-105 72-60	W L W W W W W L L L W	MARSHALL, K DNP 523 3.22 7-0-1 51-0 11-2-0 11-2-0 8-1-2 9-4-1 5-2-0 8-2-0 10-5-1 14-1.3 0.2-0 2.3-2 5-3-2 11-1-0 19-3-4	HOF, EMESE  8-5-1 DNP 6-2-0 DNP 4-2-0 4-5-0 2-9-2 6-5-0 8-7-1 13-10-3 21-10-0 9-6-2 6-5-1 4-6-0 14-6-2 14-5-0 2-1-0 4-11-2	DAVENPORT, 11-9-0 10-6-0 6-8-0 6-8-0 16-19-0 20-11-2 5-15-2 12-6-0 7-8-2 12-12-3 14-7-3 4-1-1 DNP 12-9-1 13-14-2 24-4-0 6-5-0 2-3-1 10-11-2	GELDOF, SER 3-2-0 7-3-0 5-4-0 6-3-0 6-2-0 6-2-1 0-1-0 4-5-0 0-0-0 8-7-1 8-8-0 0-3-0 4-3-0 DNP 0-0-0 0-0-0 0-0-0			
FIU VERMONT at Colorado NEW ORLEANS MAINE #15/15 MARYLAND MICHIGAN STATE ST. JOHN'S #20/23 KENTUCKY ALABAMA STATE vs Sacramento State vs Southern Illinois BETHUNE-COOKMAN #14/15 DUKE at #2/2 Notre Dame WAKE FOREST at #13/12 Florida State at Clemson SYRACUSE	11/10/17 11/12/17 11/18/17 11/26/17 11/26/17 11/26/17 11/26/17 12/10/17 12/	77-69 73-49 61-67 76-46 80-70 71-79 67-57 64-74 65-54 79-31 82-56 75-65 85-39 51-48 76-83 50-61 67-105 72-60 72-67	W L W W W W W L L L L W W	MARSHALL, K DNP 5-2-3 3-2-2 7-0-1 5-1-0 11-2-0 81-2 9-4-1 14-1-3 0-2-0 2-3-2 11-1-0 19-3-4 3-1-0	HOF, EMESE  8-5-1 DNP 6-2-0 C-2-0 DNP 4-2-0 4-5-0 2-9-2 6-5-0 3-7-1 3-10-3 21-10-0 9-6-2 6-5-1 4-6-0 14-6-2 14-5-0 2-1-0 4-11-2 6-4-3	DAVENPORT, 11-9-0 10-6-0 6-8-0 6-8-0 16-19-0 20-11-2 12-6-0 7-8-2 12-12-3 14-7-3 4-1-1 DNP 12-9-1 13-14-2 24-4-0 6-5-0 2-3-1 10-11-2 21-13-2 21-13-2	3-2-0 7-3-0 7-3-0 6-3-0 6-3-0 6-3-0 6-2-1 0-1-0 4-5-0 0-0-0 8-7-1 8-8-0 0-3-0 0-0-0 0-3-0 0-0-0 0-NP			
FIU VERMONT at Colorado NEW ORLEANS MAINE #15/15 MARYLAND MICHIGAN STATE ST. JOHN'S #20/23 KENTUCKY ALABAMA STATE vs Sacramento State vs Southern Illinois BETHUNE-COOKMAN #14/15 DUKE at #2/2 Notre Dame WAKE FOREST at #13/12 Florida State at Clemson SYRACUSE at Boston College	11/10/17 11/12/17 11/12/17 11/12/17 11/2/17 11/2/17 11/26/17 11/26/17 12/10/17 12/10/17 12/15/17 12/28/17 12/28/17 01/04/18 01/07/18 01/14/18 01/14/18	77-69 73-49 61-67 76-46 80-70 71-79 67-57 64-74 65-54 79-31 82-56 75-65 85-39 51-48 76-83 50-61 67-105 72-60 72-60 72-67 65-43	W L W W W W L L L W W W	MARSHALL, K DNP 5-2-3 3-2-2 7-0-1 5-1-0 11-2-0 8-1-2 9-4-1 14-1-3 0-2-0 2-3-2 5-3-2 11-1-0 19-3-4 3-1-0 7-1-2	HOF, EMESE  8-5-1 DNP 6-2-0 DNP 4-2-0 4-5-0 2-9-2 6-5-0 8-7-1 3-10-3 21-10-0 9-6-2 6-5-1 4-6-0 14-6-2 14-5-0 2-1-0 4-11-2 6-4-3 DNP	DAVENPORT, 11-9-0 10-6-0 6-8-0 16-19-0 20-11-2 5-15-2 12-6-0 7-8-2 12-12-3 4-1-1 DNP 12-9-1 13-14-2 24-4-0 6-5-0 2-3-1 10-11-2 21-13-2 10-10-1	3-2-0 7-3-0 7-3-0 5-4-0 6-3-0 6-3-0 6-2-0 5-2-1 0-1-0 4-5-0 0-0-0 0-3-0 0-0-0			
FIU VERMONT at Colorado NEW ORLEANS MAINE #15/15 MARYLAND MICHIGAN STATE ST. JOHN'S #20/23 KENTUCKY ALABAMA STATE vs Sacramento State vs Southern Illinois BETHUNE-COOKMAN #14/15 DUKE at #2/2 Notre Dame WAKE FOREST at #13/12 Florida State at Clemson SYRACUSE	11/10/17 11/12/17 11/18/17 11/26/17 11/26/17 11/26/17 11/26/17 12/10/17 12/	77-69 73-49 61-67 76-46 80-70 71-79 67-57 64-74 65-54 79-31 82-56 75-65 85-39 51-48 76-83 50-61 67-105 72-60 72-67 65-43 74-84 82-78	W L W W W W W L L L L W W	MARSHALL, K DNP 5-2-3 3-2-2 7-0-1 5-1-0 11-2-0 81-2 9-4-1 14-1-3 0-2-0 2-3-2 11-1-0 19-3-4 3-1-0	HOF, EMESE  8-5-1 DNP 6-2-0 C-2-0 DNP 4-2-0 4-5-0 2-9-2 6-5-0 3-7-1 3-10-3 21-10-0 9-6-2 6-5-1 4-6-0 14-6-2 14-5-0 2-1-0 4-11-2 6-4-3	DAVENPORT, 11-9-0 10-6-0 6-8-0 6-8-0 16-19-0 20-11-2 12-6-0 7-8-2 12-12-3 14-7-3 4-1-1 DNP 12-9-1 13-14-2 24-4-0 6-5-0 2-3-1 10-11-2 21-13-2 21-13-2	3-2-0 7-3-0 7-3-0 6-3-0 6-3-0 6-3-0 6-2-1 0-1-0 4-5-0 0-0-0 8-7-1 8-8-0 0-3-0 0-0-0 0-3-0 0-0-0 0-NP			
FIU VERMONT at Colorado NEW ORLEANS MAINE #15/15 MARYLAND MICHIGAN STATE ST. JOHN'S #20/23 KENTUCKY ALABAMA STATE vs Sacramento State vs Southern Illinois BETHUNE-COOKMAN #14/15 DUKE at #2/2 Notre Dame WAKE FOREST at #13/12 Florida State at Clemson SYRACUSE at Boston College #4/4 LOUISVILLE at Virginia Tech at Virginia Tech at Virginia Tech at Colorado	11/10/17 11/12/17 11/12/17 11/2/17 11/2/17 11/2/17 11/2/17 11/2/17 12/03/17 12/10/17 12/16/17 12/16/17 12/2/8/17 12/2/8/17 12/2/8/17 12/16/17 12/16/17 12/16/17 12/16/17 12/16/17 12/16/17 12/16/17 12/16/17 11/16/18 01/14/18 01/16/18 01/2/18 01/2/18 01/2/18	77-69 73-49 61-67 76-46 80-70 71-79 67-57 64-74 65-54 75-65 85-39 51-48 76-83 50-61 67-105 72-67 65-43 74-84 82-72	W U U U U U U U U U U U U U U U U U U U	MARSHALL K DNP 5-2-3 3-2-2 7-0-1 5-1-0 11-2-0 8-1-2 9-4-1 14-1-3 0-2-0 2-3-2 5-3-2 11-1-0 19-3-4 3-1-0 11-2-0 14-3-1 10-4-2	HOF, EMESE  8-5-1 DNP 6-2-0 DNP 4-2-0 4-5-0 2-9-2 6-5-0 8-7-1 13-10-3 21-10-0 9-6-2 14-6-0 14-6-2 14-5-0 2-1-0 4-11-2 6-4-3 DNP 20-2-1 7-4-0 7-5-3	DAVENPORT, 11-9-0 10-6-0 6-8-0 6-8-0 16-19-0 20-11-2 5-15-2 12-6-0 7-8-2 12-12-3 14-7-3 4-1-1 DNP 12-9-1 13-14-2 24-4-0 6-5-0 2-3-1 10-11-2 21-13-2 10-10-1 10-9-0 22-5-0 20-11-0 20-11-0 10-9-0 20-11-0 10-9-0 10-8-0 11-9-0 10-9-0 11-0-9-0 11-9-0 10-9-0 20-11-0 1	GELDOF, SER 3-2-0 7-3-0 5-4-0 6-3-0 6-3-0 6-2-0 5-2-1 0-1-0 4-5-0 0-0-0 8-7-1 8-8-0 0-3-0 DNP DNP DNP 0-0-0 DNP 3-2-1 DNP 0-0-0 0-1-0			
FIU VERMONT at Colorado NEW ORLEANS MAINE #15/15 MARYLAND MICHIGAN STATE ST. JOHN'S #20/23 KENTUCKY ALABAMA STATE vs Sacramento State vs Southem Illinois BETHUNE-COOKMAN #14/15 DUKE at #2/2 Notre Dame WAKE FOREST at #13/12 Florida State at Clemson SYRACUSE at Old State at Old S	11/10/17 11/12/17 11/18/17 11/12/17 11/2/17 11/2/17 11/2/17 11/2/17 12/10/17 12/10/17 12/10/17 12/10/17 12/20/1	77-69 73-49 61-67 76-46 80-70 71-79 67-57 64-74 65-54 79-31 82-56 85-39 51-48 76-83 50-61 67-105 72-60 72-60 72-60 74-84 82-78 92-72 92-78	W W W W W L L W W W W W W W W W W W W W	MARSHALLK  DNP 523 3.22 7-0-1 51-0 11-2-0 11-2-0 8-1-2 8-4-1 5-2-0 8-2-0 10-5-1 14-1.3 0.2-0 2.3-2 2.5-3-2 11-1-0 19-3-4 3.1-0 7-1-2 11-2-0 14-3-1 10-4-2 14-2-0	HOF, EMESE  8-5-1 DNP 4-2-0 DNP 4-5-0 2-9-2 6-5-0 8-7-1 13-10-3 21-10-0 9-6-2 6-5-1 4-6-0 2-1-0 4-6-2 14-5-0 2-1-0 7-4-0 7-5-3 13-5-1	DAVENPORT, 11-9-0 10-6-0 6-8-0 6-8-0 16-19-0 20-11-2 5-15-2 12-6-0 7-8-2 12-12-3 14-7-3 4-1-1 DNP 12-9-1 13-14-2 24-4-0 6-5-0 2-3-1 10-11-2 21-13-2 10-10-1 10-9-0 22-5-0 20-11-0 0-5-0	GELDOF, SER 3-2-0 7-3-0 5-4-0 6-3-0 6-2-0 6-3-0 6-2-0 0-1-0 4-5-0 0-0-0 8-7-1 8-8-0 0-3-0 4-3-0 DNP 0-0-0 0-0-0 DNP 3-2-1 DNP 0-0-0 0-10 0-10 0-10 0-10 0-10 0-10 0-			
FIU VERMONT at Colorado NEW ORLEANS MAINE #15/15 MARYLAND MICHIGAN STATE ST. JOHN'S #20/23 KENTUCKY ALABAMA STATE vs Sacramento State vs Southern Illinois BETHUNE-COOKMAN #14/15 DUKE at #2/2 Notre Dame WAKE FOREST at #13/12 Florida State at Clemson SYRACUSE at Boston College #4/4 LOUISVILLE at Virginia Tech at North Carolina #23/23 NC STATE #12/12 FLORIDA STATE	11/10/17 11/12/17 11/12/17 11/24/17 11/24/17 11/26/17 11/26/17 12/03/17 12/10/17 12/18/17 12/18/17 12/28/17 12/28/17 12/28/17 12/28/17 12/28/17 12/28/17 12/28/17 12/28/17 12/28/17 12/28/17 12/28/17 12/28/17 12/28/17 12/28/18 01/14/18 01/28/18 02/26/18 02/26/18 02/26/18	77-69 73-49 61-67 76-46 80-70 71-79 67-57 64-74 65-54 79-31 82-56 75-65 85-39 51-48 76-83 50-61 67-105 72-60 72-67 65-43 74-84 82-78 92-72 52-72 52-72 52-72	W W W W L L L W W W W L L L W W W L L L L W W W L L L L W W W W L L L L W W W W L L L W W W W L L W W W W L L W W W W L L W W W W L L W W W W L L W W W W L L W W W W W L L W W W W W L L W	MARSHALLK  DNP 5-2-3 3-2-2 7-0-1 5-1-0 11-2-0 81-2 9-4-1 14-1-3 0-2-0 2-3-2 11-1-0 19-3-4 19-	HOF.EMESE  8-5-1 DNP 6-2-0 6-2-0 DNP 4-2-0 4-5-0 2-9-2 6-5-0 8-7-1 13-10-3 21-10-0 9-6-2 14-5-0 2-1-0 4-11-2 6-4-3 DNP 20-2-1 7-4-0 7-5-3 13-5-1 1-0-0	DAVENPORT, 11-9-0 10-6-0 6-8-0 6-8-0 16-19-0 20-11-2 5-15-2 12-6-0 7-8-2 12-12-3 14-7-3 4-1-1 DNP 12-9-1 13-14-2 24-4-0 6-5-0 23-1 10-11-1 10-9-0 22-5-0 20-11-0 0-5-0 21-12-0	GELDOF, SER 3-2-0 7-3-0 5-3-0 6-3-0 6-3-0 6-3-0 6-2-0 5-2-1 0-1-0 4-5-0 0-0-0 8-7-1 8-8-0 0-3-0 0-9-0 0-1-0 0-1-0 0-1-0 0-2-0-0			
FIU VERMONT at Colorado NEW ORLEANS MAINE #15/15 MARYLAND MICHIGAN STATE ST. JOHN'S #20/23 KENTUCKY ALABAMA STATE vs Sacramento State vs Southern Illinois BETHUNE-COOKMAN #14/15 DUKE at #2/2 Notre Dame WAKE FOREST at #13/12 Florida State at Clemson SYRACUSE at Boston College #4/4 LOUISVILLE at Virginia Tech at Virginia Tech at North Carolina #23/23 NC STATE #12/12 FLORIDA STATE PITTSBURGH	11/10/17 11/12/17 11/12/17 11/12/17 11/2/17 11/2/17 11/2/17 11/2/17 12/03/17 12/10/17 12/15/17 12/15/17 12/2/8/17 12/2/8/17 12/2/8/17 12/2/8/17 12/2/8/17 12/2/8/17 12/2/8/17 12/2/8/17 12/2/8/17 12/2/8/17 12/2/8/17 12/2/8/17 12/2/8/17 12/2/8/17 12/2/8/17 12/2/8/17 12/2/8/17 12/2/8/18 11/2/18 11	77-69 73-49 61-67 76-46 80-70 71-79 67-57 64-74 65-54 79-31 50-61 67-105 83-39 92-72 52-48 92-72 52-48 92-72 52-84 92-72	W W W W L L W W W W L L W W W W W L W	MARSHALLK  DNP 5-2-3 3-2-2 7-0-1 5-1-0 11-2-0 8-1-2 9-4-1 15-2-0 8-2-0 10-5-1 14-1-3 0-2-0 2-3-2 5-3-2 11-1-0 19-3-4 3-1-0 7-1-2 11-2-0 14-3-1 10-4-2 14-2-0 10-1-2 6-3-3	HOF, EMESE  8-5-1 DNP 6-2-0 DNP 4-2-0 2-9-2 6-5-0 8-7-1 13-10-3 21-10-0 9-6-2 14-5-0 2-1-0 4-11-2 6-4-3 DNP 20-2-1 7-4-0 1-5-3 13-5-1 1-0-0 11-8-2	DAVENPORT, 11-9-0 10-6-0 6-8-0 6-8-0 16-19-0 20-11-2 5-15-2 12-6-0 7-8-2 12-12-3 14-7-3 4-1-1 DNP 12-9-1 13-14-2 24-4-0 6-5-0 2-3-1 10-11-2 10-10-1 10-9-0 22-5-0 21-12-0 0-5-0 21-12-0 20-4-4	GELDOF, SER 3-2-0 7-3-0 5-4-0 6-3-0 6-3-0 6-2-0 5-2-1 0-1-0 4-5-0 0-0-0 8-7-1 8-8-0 0-3-0 0-1 0-1 0-1 0-1 0-1 0-1 0-1 0-1 0-1 0			
FIU VERMONT at Colorado NEW ORLEANS MAINE #15/15 MARYLAND MICHIGAN STATE ST. JOHN'S #20/23 KENTUCKY ALABAMA STATE vs Sacramento State vs Southem Illinois BETHUNE-COOKMAN #14/15 DUKE at #2/2 Notre Dame WAKE FOREST at #13/12 Florida State at Clemson SYRACUSE at Old State at Old State at Old State at North Carolina #23/23 NC STATE #12/12 FLORIDA STATE #17/12 FLORIDA STATE #17/12 FLORIDA STATE #17/12 FLORIDA STATE #17/12 FLORIDA STATE #17/10 FLORIDA STATE #17/12 FLORIDA STATE #17/10 FLORIDA	11/10/17 11/12/17 11/18/17 11/28/17 11/28/17 11/28/17 11/26/17 11/26/17 12/10/17 12/10/17 12/10/17 12/10/17 12/10/17 12/20/17 12/	77-69 73-49 61-67 76-46 80-70 71-79 65-54 65-54 79-31 82-56 67-105 72-60 72-67 72-80 72-67 74-84 82-78 82-78 82-78 82-78 82-78 71-91 82-58	W W W W L L L W W W W L L L W W W L L L L W W W L L L L W W W W L L L L W W W W L L L W W W W L L W W W W L L W W W W L L W W W W L L W W W W L L W W W W L L W W W W W L L W W W W W L L W	MARSHALLK  DNP 523 3.22 7-0-1 5-1-0 11-2-0 11-2-0 8-1-2 8-4-1 5-2-0 8-2-0 10-5-1 14-1-3 0-2-0 2-3-2 11-1-0 14-3-1 10-4-2 14-2-0 14-3-1 10-1-2 6-3-3 12-1-0	HOF, EMESE  8-5-1 DNP 6-2-0 DNP 4-2-0 DNP 4-5-0 2-9-2 6-5-0 8-7-1 13-10-3 21-10-0 9-6-2 6-5-1 4-6-0 2-1-0 4-6-2 14-5-0 2-1-1 7-4-0 7-5-3 13-5-1 1-0-0 11-8-2 13-12-2	DAVENPORT,  11-9-0 10-6-0 6-8-0 6-8-0 16-19-0 20-11-2 5-15-2 12-6-0 7-8-2 12-12-3 14-7-3 4-1-1 DNP 12-9-1 13-14-2 21-13-2 10-10-1 10-9-0 22-5-0 20-11-0 20-5-0 21-12-0 20-14-1 19-14-2	GELDOF, SER 3-2-0 7-3-0 5-4-0 6-3-0 6-2-0 6-3-0 6-2-1 0-1-0 4-5-0 0-0-0 8-7-1 8-8-0 0-3-0 0-3-0 0-3-0 0-3-0 0-9-0			
FIU VERMONT at Colorado NEW ORLEANS MAINE #15/15 MARYLAND MICHIGAN STATE ST. JOHN'S #20/23 KENTUCKY ALABAMA STATE vs Sacramento State vs Southern Illinois BETHUNE-COOKMAN #14/15 DUKE at #2/2 Notre Dame WAKE FOREST at #13/12 Florida State at Clemson SYRACUSE at Boston College #4/4 LOUISVILLE at Virginia Tech at Virginia Tech at North Carolina #23/23 NC STATE #12/12 FLORIDA STATE PITTSBURGH	11/10/17 11/12/17 11/12/17 11/12/17 11/2/17 11/2/17 11/2/17 11/2/17 12/03/17 12/10/17 12/15/17 12/15/17 12/2/8/17 12/2/8/17 12/2/8/17 12/2/8/17 12/2/8/17 12/2/8/17 12/2/8/17 12/2/8/17 12/2/8/17 12/2/8/17 12/2/8/17 12/2/8/17 12/2/8/17 12/2/8/17 12/2/8/17 12/2/8/17 12/2/8/17 12/2/8/18 11/2/18 11/2/18 11/2/18 11/2/18 12/2/18 12/2/8/18 12/2/8/18	77-69 73-49 61-67 76-46 80-70 71-79 67-57 64-74 65-54 79-31 50-61 67-105 83-39 92-72 52-48 92-72 52-48 92-72 52-84 92-72	W W W W W W W W W W W W W W W W W W W	MARSHALLK  DNP 5-2-3 3-2-2 7-0-1 5-1-0 11-2-0 8-1-2 9-4-1 15-2-0 8-2-0 10-5-1 14-1-3 0-2-0 2-3-2 5-3-2 11-1-0 19-3-4 3-1-0 7-1-2 11-2-0 14-3-1 10-4-2 14-2-0 10-1-2 6-3-3	HOF, EMESE  8-5-1 DNP 6-2-0 DNP 4-2-0 2-9-2 6-5-0 8-7-1 13-10-3 21-10-0 9-6-2 14-5-0 2-1-0 4-11-2 6-4-3 DNP 20-2-1 7-4-0 1-5-3 13-5-1 1-0-0 11-8-2	DAVENPORT, 11-9-0 10-6-0 6-8-0 6-8-0 16-19-0 20-11-2 5-15-2 12-6-0 7-8-2 12-12-3 14-7-3 4-1-1 DNP 12-9-1 13-14-2 24-4-0 6-5-0 2-3-1 10-11-2 10-10-1 10-9-0 22-5-0 21-12-0 0-5-0 21-12-0 20-4-4	GELDOF, SER 3-2-0 7-3-0 5-4-0 6-3-0 6-3-0 6-2-0 5-2-1 0-1-0 4-5-0 0-0-0 8-7-1 8-8-0 0-3-0 0-1 0-1 0-1 0-1 0-1 0-1 0-1 0-1 0-1 0			
FIU VERMONT at Colorado NEW ORLEANS MAINE #15/15 MARYLAND MICHIGAN STATE ST. JOHN'S #20/23 KENTUCKY ALABAMA STATE vs Sacramento State vs Southem Illinois BETHUNE-COOKMAN #14/15 DUKE at #2/2 Notre Dame WAKE FOREST at #13/12 Florida State at Clemson SYRACUSE at Boston College #4/4 LOUISVILLE at Virginia Tech at North Carolina #23/23 NO STATE #12/12 FLORIDA STATE #12/12 FLORIDA STATE #11/2 FLORIDA STATE #1	11/10/17 11/12/17 11/12/17 11/12/17 11/2/17 11/2/17 11/2/17 11/2/17 11/2/17 12/10/17 12/10/17 12/10/17 12/10/17 12/20/17	77-69 73-49 67-57 64-74 65-54 66-54 77-31 82-56 65-54 77-31 82-56 67-105 72-67 66-43 77-62 92-72 82-78	W W W W W W W W W W W W W W W W W W W	MARSHALLK  DNP 523 3.22 7-0-1 5-1-0 11-2-0 11-2-0 8-1-2 8-4-1 5-2-0 8-2-0 10-5-1 14-1-3 0-2-0 10-5-1 14-1-3 0-2-0 19-3-4 3-1-0 7-1-2 11-2-0 14-3-1 10-4-2 14-2-0 14-3-1 10-1-2 6-3-3 12-1-0 2-3-0 17-8-6 3-3-1-0	HOF, EMESE  8-5-1 DNP 4-2-0 DNP 4-2-0 4-5-0 2-9-2 6-5-0 8-7-1 13-10-3 21-10-0 9-6-2 6-5-1 4-6-0 2-1-0 4-5-0 2-1-1 7-4-0 7-5-3 13-5-1 1-0-0 11-8-2 2-2-0 6-8-0 13-4-1	DAVENPORT,  11-9-0 10-6-0 6-8-0 6-8-0 16-19-0 20-11-2 5-15-2 12-6-0 7-8-2 12-12-3 14-7-3 4-1-1 DNP 12-9-1 13-14-2 24-4-0 6-5-0 2-3-1 10-11-2 21-13-2 10-10-1 10-9-0 22-5-0 20-11-0 20-4 19-14-2 7-2-1 8-6-1 16-8-0	GELDOF, SER 3-2-0 7-3-0 5-4-0 6-3-0 6-2-0 6-3-0 6-2-0 0-1-0 4-5-0 0-0-0 8-7-1 8-8-0 0-3-0 0-3-0 0-3-0 0-3-0 0-9-0			
FIU VERMONT at Colorado NEW ORLEANS MAINE #15/15 MARYLAND MICHIGAN STATE ST. JOHN'S #20/23 KENTUCKY ALABAMA STATE vs Sacramento State vs Southern Illinois BETHUNE-COOKMAN #14/15 DUKE at #2/2 Notre Dame WAKE FOREST at #13/12 Florida State at Clemson SYRACUSE at Boston College #14/14 LOUISVILLE at Virginia Tech at Virginia Tech at GRORDA STATE PITTSBURGH at GRORDA STATE PITTSBURGH at Georgia Tech VIRGINIA TECH	11/10/17 11/12/17 11/12/17 11/12/17 11/24/17 11/24/17 11/26/17 12/03/17 12/13/17 12/15/17 12/15/17 12/15/17 12/15/17 12/15/17 12/15/17 12/15/17 12/15/17 12/15/18 01/16/18 01/16/18 01/16/18 01/16/18 02/15/18 02/15/18 02/15/18 02/15/18	77-69 73-49 76-46 80-70 71-79 64-74 65-54 75-65 51-48 82-56 67-105 72-60	W W W W W W W W W W W W W W W W W W W	MARSHALLK  DNP 5-2-3 3-2-2 7-0-1 5-1-0 11-2-0 8-1-2 9-4-1 15-2 9-4-1 14-1-3 0-2-0 2-3-2 11-1-0 19-3-4 3-1-0 7-1-2 11-2-0 14-3-1 10-4-2 14-2-0 10-1-1 10-4-2 14-2-0 10-1-2 10-2 10-1-2 10-1-2 10-1-2 10-1-2 11-1-0 17-8-6	HOF, EMESE  8-5-1 DNP 6-2-0 DNP 4-2-0 4-5-0 2-9-2 6-5-0 8-7-1 13-10-3 21-10-0 9-6-2 14-5-0 2-1-0 4-11-2 14-5-0 2-1-0 14-5-3 13-5-1 1-0-0 7-5-3 13-5-1 1-0-0 11-8-2 13-12-2 2-2-0 6-8-0	DAVENPORT, 11-9-0 10-6-0 6-8-0 6-8-0 16-19-0 20-11-2 5-15-2 12-6-0 7-8-2 14-7-3 4-1-1 DNP 12-9-1 13-14-2 24-4-0 6-5-0 2-3-1 10-11-2 10-10-1 10-9-0 22-5-0 21-12-0 20-4-4 19-14-2 7-2-1 8-6-1	GELDOF, SER 3-2-0 7-3-0 5-4-0 6-3-0 6-2-0 5-2-1 0-1-0 4-5-0 0-0-0 8-7-1 8-8-0 0-3-0 0-1 0-1 0-1 0-1 0-1 0-1 0-1 0-1 0-1 0			



# **HISTORY & RECORDS**

Conference Tournament History	88
NCAA Tournament History	89
WNIT & AIAW Tournament History	90
NCAA Tournament Teams	91-95
WNIT Teams	
Hurricane Honors	98-101
Team Game Records	102-103
Team NCAA Tournament Game Records	104-105
Team WNIT Game Records	
Team ACC Tournament Game Records	108-109
Team Season Records & All-Time Streaks	110
Individual Career Records	111-112
Individual Season Records	113-114
Individual Game Records	115-116
Individual NCAA Tournament Game Records	117-118
Individual WNIT Game Records	
Individual ACC Tournament Game Records	121-122
Yearly Leaders	122-124
1,000 Points Club	125-128
All-Time Results	129-143
Overtime Games	144
100-Point Games	
Home Attendance Records	145
Series Records	146-148
Series Results	
Year-by-Year Coaching Records	
Hurricane Letter Winners	
UM Sports HOF, ACC Legends & Pro Canes	
Retired/Honored Jerseys	169-172



### **CONFERENCE TOURNAMENT HISTORY**

### NWSAC Tournament Results (3-0) | ACC Tournament Results (9-14)

1990-91		Tournar	ment champions
3/7/91	vs. Stetson	W	98-77
3/8/91	vs. FIU	W	75-55
3/9/91	vs. Florida A&M	W	73-44

#### BIG EAST Tournament Results (14-11)

BIR FWE	i Tournamer	it Kesult	s (14-11,
1991-92	(Storrs, Conn.)	Tournament	champions
3/7/92	vs. Seton Hall	W	76-62
3/8/92	vs. Providence	W	82-70
3/9/92	at Connecticut	W	56-47
3/9/92	at Connecticut	VV	30-41
1992-93	(Providence, R.I.)	Tournament	
3/6/93	vs. St. John's	W	84-61
3/7/93	vs. Villanova	W	67-49
3/8/93	at Providence	W	76-55
1993-94	(Storrs, Conn.)		
3/5/94	vs. Pittsburgh	L	70-60
<u>1994-95</u>	(South Orange, N.J.		
3/4/95	at Seton Hall	L	66-50
1995-96	(Storrs, Conn.)		
3/2/96	vs. Pittsburgh	L	52-49
1996-97 (Sto	urre Conn )		
3/1/97	vs. Pittsburgh	W	64-50
3/2/97	vs. Boston College	W	63-48
3/3/97	at Connecticut	L	98-71
3/3/9/	at Connecticut	L	90-71
1997-98	(Piscataway, N.J.)		
3/1/98	vs. Georgetown	W	81-66
3/2/98	at Rutgers	L	81-62
1998-99	(Piscataway, N.J.)		
2/27/99	vs. West Virginia	W	86-69
2/28/99	at Rutgers	L	79-53
	(2)		
1999-2000	(Storrs, Conn.)	147	
3/4/00	vs. Seton Hall	W	69-42
3/5/00	vs. Notre Dame	L	67-52
2000-01	(Storrs, Conn.)		
3/3/01	vs. Boston College	L	62-49
2224 22	(D) ( NI)		
2001-02	(Piscataway, N.J.)		
3/2/02	vs. Georgetown	W	69-52
3/3/02	vs. Villanova	L	68-49
2002-03	(Piscataway, N.J.)		
3/8/03	vs. Syracuse	W	77-64
3/9/03	at Rutgers	W	77-74
3/10/03	vs. Villanova	L	65-59
2003-04	(Hartford, Conn.)		
3/7/04	vs. Boston College	L	65-53

2004-05	(No. 8 seed — Greensboro,	N.C.)	
3/4/05	vs. No. 8 Georgia Tech	W	60-58
3/5/05	vs. No. 1 North Carolina	L	64-57
2005-06	(No. 6 seed — Greensboro,	N.C.)	
3/2/06	vs. No. 11 Georgia Tech	L	79-62
2006-07	(No. 11 seed — Greensbord	, N.C.)	
3/1/07	vs. No. 6 Georgia Tech	L	66-52
2007-08	(No. 12 seed — Greensbord	o, N.C.)	
3/6/08	vs. No. 5 Georgia Tech	L	76-49
2008-09	(No. 10 seed — Greensbord		
3/5/09	vs. No. 7 Boston College	L	76-59
2000 10	(No. 12 acad Croonshare	NC)	
2009-10 3/4/10	(No. 12 seed — Greensbord vs. No. 7 Wake Forest	), IN.U.) I	61-60 (OT)
3/4/10	VS. INO. 1 Wake Folest	L	01-00 (01)
2010-11	(No. 2 seed — Greensboro,	N C )	
3/4/11	vs. No. 10 NC State	W	93-85
3/5/11	vs. 6 North Carolina	L	83-57
0/0/11	vo. o rvorur oaronna	_	00 01
2011-12	(No. 2 seed — Greensboro,	N.C.)	
3/2/12	vs. No. 7 Wake Forest	L	81-74
2012-13	(No. 5 seed — Greensboro,	N.C.)	
3/7/13	vs. No. 12 Virginia Tech	W	45-39
3/8/13	vs. No. 4 Florida State	L	70-58
2013-14	(No. 8 seed — Greensboro,	N.C.)	
3/6/14	vs. No. 9 Florida State	L	72-67 (OT)
0044.45			
2014-15	(No. 8 seed — Greensboro,		00.50
3/5/15	vs. No. 9 Virginia	W	62-52
3/6/15	vs. No. 1 Notre Dame	L	77-61
2015-16	(No. 5 seed — Greensboro,	N C )	
3/3/16	vs. No. 12 Pittsburgh	W.C.)	77-55
3/4/16	vs. No. 4 Florida State	W	74-56
3/5/16	vs. No. 1 Notre Dame	L	78-67
0/0/10	V3. NO. 1 NOUG Dame	_	10 01
2016-17	(No. 7 seed — Conway, S.C	(.)	
3/2/17	vs. No. 10 Georgia Tech	W	87-71
3/3/17	vs. No. 2 Florida State	W	56-54
3/4/17	vs. No. 3 Duke	L	57-52
2017-18	(No. 6 seed — Greensboro,	N.C.)	
3/1/18	vs. No. 11 Wake Forest	W	68-60
3/2/18	vs. No. 3 Florida State	L	73-69



# **NCAA TOURNAMENT HISTORY**

### NCAA Tournament Results (6-13)

1988-89	(No. 8 seed — Midwest Region)			
3/15/89	at No. 9 Oklahoma State	L	93-69	Stillwater, Okla.
<u>1991-92</u>	(No. 2 seed — East Region)	W	06.70	Caral Cables Fla
3/21/92 3/26/92	No. 7 North Carolina vs. No. 3 Vanderbilt	vv L	86-72 77-67	Coral Gables, Fla. Charlottesville, Va.
3/20/32	vs. No. 5 variderbilt	L	11-01	Chanottesville, va.
1992-93	(No. 5 seed — East Region)			
3/17/93	No. 12 St. Peter's	W	61-44	Coral Gables, Fla.
3/20/93	at No. 4 Western Kentucky	L	73-63	Bowling Green, Ky.
1997-98	(No. 11 seed — Midwest Region)	1	CO 40	Duetes Le
3/14/98	vs. No. 6 Clemson	L	60-49	Ruston, La.
2002-03	(No. 11 seed — Midwest Region)			
3/22/03	at No. 6 New Mexico	L	91-85 (OT)	Albuquerque, N.M.
			,	1 1 /
2003-04	(No. 5 seed — West Region)			
3/21/04	vs. No. 12 Maryland	L	86-85	Baton Rouge, La.
2010-11	(No. 2 good Douten Region)			
3/20/11	(No. 3 seed — Dayton Region) vs. No. 14 Gardner-Webb	W	80-62	Charlottesville, Va.
3/22/11	vs. No. 6 Oklahoma	L	88-83	Charlottesville, Va.
0/22/	75. 115. 6 6 116.116.116	_		ondirection mo, rai
2011-12	(No. 3 seed — Kingston Region)			
3/17/12	vs. No. 14 Idaho State	W	70-41	Spokane, Wash.
3/19/12	at No. 11 Gonzaga	L	65-54	Spokane, Wash.
2012-13	(No. 8 seed — Norfolk Region)			
3/24/13	at No. 9 Iowa	L	69-53	Iowa City, Iowa
0/24/10	at No. 5 lowa	_	00 00	iowa oity, iowa
2014-15	(No. 11 seed — Oklahoma City Region	n)		
3/22/15	vs. No. 6 Washington	W	86-80	Iowa City, Iowa
3/24/15	at No. 3 Iowa	L	88-70	Iowa City, Iowa
0045.40	(No Forest Levientes Denies)			
2015-16 3/19/16	(No. 5 seed — Lexington Region) vs. No. 12 South Dakota State	L	74-71	Stanford, Calif.
3/13/10	vs. No. 12 South Dakota State	L	74-71	Stariloru, Gaiii.
2016-17	(No. 4 seed — Stockton Region)			
3/18/17	vs. No. 13 FGCU	W	62-60	Coral Gables, Fla.
3/20/17	vs. No. 12 Quinnipiac	L	85-78	Coral Gables, Fla.
004= 40				
2017-18 3/17/18	(No. 8 seed — Albany Region) vs. No. 9 Quinnipiac	L	82-76	Storrs, Conn.
3/1//10	vs. No. 9 Quilliplac	L	02-70	Storrs, Corn.
1988-89	First Round		2011-12	Second Round
1991-92	Sweet Sixteen		2012-13	First Round
1992-93	Second Round		2014-15	Second Round
1997-98	First Round		2015-16	First Round
2002-03	First Round		2016-17	Second Round
2003-04	First Round		2017-18	First Round
2010-11	Second Round			

13 NCAA Appearances, 6-13 Overall Record, One Sweet 16



# **WNIT & AIAW HISTORY**

### WNIT Results (8-7)

1989-90*				
3/22/90	vs. Illinois State	W	85-83	Amarillo, Texas
3/23/90	vs. Kentucky	L	80-68	Amarillo, Texas
3/24/90	vs. Charlotte	L	82-80	Amarillo, Texas
1000 00				
1998-99 3/12/99	at Rice	L	65-58	Houston, Texas
0/12/00	atrioc	_	00-00	riouston, roxus
2001-02				
3/13/02	at Georgia Tech	W	73-64	Atlanta, Ga.
3/16/02	at Houston	L	83-76	Houston, Texas
2005-06				
3/18/06	FIU	W	95-83	Coral Gables, Fla.
3/22/06	at Virginia	L	82-73	Charlottesville, Va.
2009-10				
3/18/10	FGCU	W	70-57	Coral Gables, Fla.
3/21/10	Florida	W	77-64	Coral Gables, Fla.
3/25/10	North Carolina A&T	W	84-77	Coral Gables, Fla.
3/28/10	at Providence	W	73-65	Providence, R.I.
3/31/10	at Michigan	W	76-59	Ann Arbor, Mich.
4/3/10	at California	L	73-61	Berkeley, Calif.
2013-14				
3/20/14	Stetson	L	70-63	Coral Gables, Fla.
* Then c	alled the National Womer	n's Invitational To	urnament	

WNIT Appearances	6	1989-90	Second Round
Overall Record	8-7	1998-99	First Round
Finals Apperances	1	2001-02	Second Round
		2005-06	Second Round
		2009-10	Finals
		2013-14	First Round

### AIAW Tournament Results (0-2)

1980-81					
3/5/81	at Southern Miss	i	L	80-75	Hattiesburg, Miss.
1981-82					
3/7/82	vs. Delta State		L	81-66	Tallahassee, Fla.
AIAW A	pearances	2		1980-81	First Round
Overall	Record	0-2		1981-82	First Round



1988-89 Record: 21-8 (11-1 H, 7-7 A, 3-0 N)

Head Coach: Ferne Labati

Assistant Coaches: Robin Harmony, Carlos Aldave

3	Lisa Jones	F	5-9	JR	Miami, Fla. (Florida JC)
12	Elaine Harlow	G	5-5	JR	Cocoa Beach, Fla. (Cocoa Beach)
15	Julie Feicht	G	5-7	FR	East Liverpool, Ohio (Wellsville)
22	Merren Armour	G	5-9	FR	Annville, Pa. (Annville)
23	Tanya Wood	F	5-9	SO	Jersey City, N.J. (St. Peter's College)
24	Frances Savage	F	5-9	SO	Ft. Lauderdale, Fla. (Piper)
25	Melissa Edwards	С	6-0	JR	Morrow, Ga. (Morrow)
33	Vicki Bowers	F	5-10	FR	Nevada, Ohio (Upper Sandusky)
34	Chountelle Bullock	F	5-10	JR	Bradenton, Fla. (USF)
41	Sherri Eyer	F	5-10	FR	Hershey, Penn. (Hershey)
42	Jeannie Hebert	G	5-8	FR	North Pole, Alaska (Monroe Catholic)
43	Nanci Clayton	С	6-0	JR	Los Angeles, Calif. (Locke)

1991-92 Record: 30-2 (17-0 H, 11-1 A, 2-1 N)

BIG EAST: 18-0 (Regular Season & Tournament Champions)

Head Coach: Ferne Labati

Assistant Coaches: Robin Harmony, Dan Olson, Toni Smiley

14	Mary Tantillo	G	5-5	SO	North Beach, N.J. (Southern Regional)
15	Dellareese Wilson	G	5-9	JR	Miami, Fla. (Norland)
20	Tanya Young	F	5-11	FR	Miami, Fla. (South Miami)
22	Merren Armour	G	5-9	SR	Canberra, Australia (Annville, Pa.)
23	Ronnie McGarry	F	5-11	SO	W. Swanzey, N.H. (Monadnock Regional)
24	Frances Savage	F	5-9	SR	Ft. Lauderdale, Fla. (Piper)
25	Vicki Plowden	С	6-0	JR	Miami, Fla. (South Miami)
33	Vicki Bowers	F	5-10	SR	Nevada, Ohio (Upper Sandusky)
40	Carla Harris	G	5-9	JR	Miami, Fla. (Norland)
41	Sherri Eyer	F	5-10	SR	Hershey, Pa. (Hershey)
42	Jeannie Hebert	G	5-8	SR	North Pole, Alaska (Monroe Catholic)
43	Galia Maik	F	6-0	SO	Petah-Tikva, Israel (Tel Aviv University)
44	Cami Young	F	6-0	JR	Orlando, Fla. (Valencia CC)

1992-93 Record: 24-7 (13-3 H, 8-4 A, 2-0 N)

BIG EAST: 15-3 (Co-Regular Season & Tournament Champions)

Head Coach: Ferne Labati

Assistant Coaches: Robin Harmony, Toni Smiley

Grad. Asst: Jeannie Hebert

3	Nickki Mitchell	0	5-6	JR	Ct Data Fla (Miami Dada CC Cauth)
-		G			St. Pete, Fla. (Miami-Dade CC South)
12	Holly Rilinger	G	5-4	FR	Waynesboro, Va. (Waynesboro)
14	Mary Tantillo	G	5-6	SR	North Beach, N.J. (Southern Regional)
15	Dellareese Wilson	G	5-9	SR	Miami, Fla. (Norland)
20	Tanya Young	F	5-11	SO	Miami, Fla. (South Miami)
21	Desma Thomas	F	5-11	FR	Miami, Fla. (American)
22	Christine Olson	С	6-4	FR	Seminole, Fla. (Seminole)
23	Ronnie McGarry	F	5-11	JR	W. Swanzey, N.H. (Monadnock Regional)
25	Vicki Plowden	С	6-0	SR	Miami, Fla. (South Miami)
30	Nina Wagner	G	5-5	SO	Horsham, Pa. (Archbishop Wood)
32	Veronica Watson	С	6-3	FR	Pigeon Forge, Tenn. (Sevier County)
33	Mionsha Jones	F	5-11	FR	Miami, Fla. (American)
41	Carla Harris	G	5-9	SR	Miami, Fla. (Norland)
43	Galia Maik	F	6-0	JR	Petah-Tikva, Israel (Tel-Aviv University)
44	Cami Young	F	6-0	JR	Orlando, Fla. (Valencia CC)



1997-98 Record: 19-10 (12-1 H, 5-8 A, 2-1 N)

BIG EAST: 13-5

Head Coach: Ferne Labati

Associate Head Coach: Robin Harmony

Assistant Coaches: Toni Smiley, Nina Wagner

3	MeChelle Murray	G	5-11	SR	Hollywood, Fla. (Norland)
10	Octavia Blue	F	6-1	SR	Deerfield Beach, Fla. (Davie Nova)
13	Gina Graziani	G	5-8	SO	Pembroke Pines, Fla. (Cooper City)
14	Tessa Iacoboni	G	5-5	SR	Hollidaysburg, Pa. (Hollidaysburg Senior)
20	Shannon Drury	G	5-8	SO	Virginia Beach, Va. (Frank W. Cox)
23	Kym Hope	F/C	6-2	JR	Hollywood, Fla. (McArthur)
24	Dona Nando	G	5-6	FR	Flushing, N.Y. (Cardozo)
31	Cassaundra Wimes	G	5-10	JR	Miami, Fla. (Central)
34	Beth Barnhart	G	5-9	JR	Hodgen, Okla. (Moss School)
41	Camilla Östh	F/C	6-2	FR	Sodertalje, Sweden (Sodertalje BBK)
42	Jennifer Jordan	С	6-0	JR	Miami, Fla. (Norland)
53	Saritta Hines	F	5-11	FR	Detroit, Mich. (Martin Luther King)

2002-03 Record: 18-11 (11-4 H, 5-7 A, 2-2 N)

**BIG EAST: 8-8** 

Head Coach: Ferne Labati

Associate Head Coach: Robin Harmony

Assistant Coaches: Geneva Morgan, Nina Wagner

1	Tatjana Marincic	G/F	6-2	FR	Mississauga, Ontario (T.L. Kennedy)
2	Tamara James	G/F	5-9	FR	Dania, Fla. (South Broward)
3	Melissa Knight	F	5-11	SO	Philadelphia, Pa. (William Penn Charter)
10	Yalonda McCormick	G	5-8	SO	Miami, Fla. (Monsignor Pace)
15	Vera Arsova	F	6-1	JR	STIP, Macedonia (Slavco Stojmenski)
22	Fallon Phanord	G	5-9	SO	Miami, Fla. (Dr. Michael M. Krop)
23	Shaquana Wilkins	F	6-2	JR	Plymouth, Fla. (Winter Park)
25	Meghan Saake	G	5-10	SR	Wellington, Fla. (Wellington)
30	Hutashi Wilson	G	5-6	JR	Toronto, Canada (Michael Power)
34	Alicia Hartlaub	F	6-2	SR	Schaefferstown, Pa. (Elco)
40	Katie Hayek	G	5-9	FR	Lancaster, Pa. (Lancaster Catholic)
53	Chanivia Broussard	F	6-0	JR	Miami, Fla. (Northwestern)

2003-04 Record: 22-7 (12-2 H, 7-3 A, 3-2 N)

BIG EAST: 11-5

Head Coach: Ferne Labati

Associate Head Coach: Robin Harmony

Assistant Coaches: Meghan Burke, Jackie Moore

1 Tatjana Marincic G/F 6-2 SO Mississauga, Ontario (T.L. Kennedy) 2 Tamara James G/F 5-9 SO Dania, Fla. (South Broward) 5-9 SO Dania, Fla. (South Broward)	
	,
2 Maliana Mainta E E E E E E E DE MAIlliana Dana Oba	
3 Melissa Knight F 5-11 JR Philadelphia, Pa. (William Penn Cha	rter)
5 Imani Dhahabu F/C 6-1 FR Vallejo, Calif. (Salesian)	
10 Yalonda McCormick G 5-8 JR Miami, Fla. (Monsignor Pace)	
15 Vera Arsova F 6-1 SR STIP, Macedonia (Slavco Stojmensk	i)
21 Sandra Jansson G 5-6 FR Sodertalje, Sweden (Vastergards)	
22 Fallon Phanord G 5-9 JR Miami, Fla. (Dr. Michael M. Krop)	
23 Shaquana Wilkins F 6-2 SR Plymouth, Fla. (Winter Park)	
30 Hutashi Wilson G 5-6 SR Toronto, Canada (Michael Power)	
40 Katie Hayek G 5-9 SO Lancaster, Pa. (Lancaster Catholic)	
53 Chanivia Broussard F 6-0 SR Miami, Fla. (Northwestern)	



2010-11 Record: 28-5 (20-0 H, 6-3 A, 2-2 N) ACC: 12-2 (Regular Season Co-Champions)

**Head Coach: Katie Meier** 

Assistant Coaches: Darrick Gibbs, Carolyn Kieger, Vernette Skeete

1	Riquna Williams	G	5-6	JR	Pahokee, Fla. (Pahokee)
3	Stefanie Yderstrom	G	5-8	SO	Ostertalje, Sweden (Igelstaviken)
12	Krystal Saunders	G	5-8	FR	West Park, Fla. (South Broward)
21	Stephanie Gardner	G	5-7	FR	Glassboro, N.J. (Glassboro)
23	Shanel Williams	G	5-8	SO	Chesapeake, Va. (Indian River)
32	Morgan Stroman	F	6-1	SO	Hopkins, S.C. (Lower Richland)
34	Sylvia Bullock	F	6-2	JR	Anchorage, Alaska (South Anchorage)
42	Shenise Johnson	G	5-11	JR	Henrietta, N.Y. (Rush-Henrietta)
50	Maria Brown	F	6-1	FR	Monroe, La. (Ouchita Parish)
54	Selina Archer	С	6-4	FR	Clermont, Fla. (East Ridge)

2011-12 Record: 26-6 (16-0 H, 9-5 A, 1-1 N)

ACC: 14-2

**Head Coach: Katie Meier** 

Assistant Coaches: Darrick Gibbs, Carolyn Kieger, Vernette Skeete

1	Riguna Williams	G	5-6	SR	Pahokee, Fla. (Pahokee)
3	Stefanie Yderstrom	G	5-8	JR	Ostertalje, Sweden (Igelstaviken)
10	Michelle Woods	G	5-8	FR	Naples, Fla. (Community)
12	Krystal Saunders	G	5-8	SO	West Park, Fla. (South Broward)
15	Tyler Hobgood	F	6-1	FR	Oxford, N.C. (J.F. Webb)
23	Shanel Williams	G	5-8	JR	Chesapeake, Va. (Indian River)
24	Jessica Capers	F	6-2	JR	Gastonia, N.C. (Indian River CC)
32	Morgan Stroman	F	6-1	JR	Hopkins, S.C. (Lower Richland)
33	Suriya McGuire	G	5-11	FR	Minneapolis, Minn. (Roosevelt)
34	Sylvia Bullock	F	6-2	SR	Anchorage, Alaska (South Anchorage)
40	Shawnice Wilson	С	6-6	JR	Pittsburgh, Pa. (Pittsburgh)
42	Shenise Johnson	G	5-11	SR	Henrietta, N.Y. (Rush-Henrietta)
50	Maria Brown	F	6-1	SO	Monroe, La. (Ouchita Parish)
54	Selina Archer	С	6-4	SO	Clermont, Fla. (East Ridge)

2012-13 Record: 21-11 (15-3 H, 5-7 A, 1-1 N)

ACC: 11-7

Head Coach: Katie Meier

Assistant Coaches: Darrick Gibbs, Carolyn Kieger, Octavia Blue

1	Caprice Dennis	G	5-9	FR	Detroit, Mich. (Pershing)
3	Stefanie Yderstrom	G	5-8	SR	Ostertalje, Sweden (Igelstaviken)
10	Michelle Woods	G	5-8	SO	Naples, Fla. (Community)
12	Krystal Saunders	G	5-8	SO	West Park, Fla. (South Broward)
20	Keyona Hayes	F	6-1	FR	Marietta, Ga. (St. Francis)
21	Jassany Williams	F	6-2	JR	Davie, Fla. (Auburn)
32	Morgan Stroman	F	6-1	SR	Hopkins, S.C. (Lower Richland)
33	Suriya McGuire	G	5-11	SO	Minneapolis, Minn. (Roosevelt)
40	Shawnice Wilson	С	6-6	SR	Pittsburgh, Pa. (Pittsburgh)
50	Maria Brown	F	6-1	JR	Monroe, La. (Ouchita Parish)



2014-15 Record: 20-13 (15-3 H, 2-9 A, 3-1 N)

ACC: 8-8

**Head Coach: Katie Meier** 

Assistant Coaches: Darrick Gibbs, Octavia Blue, Zach Kancher

0	Keyanna Harris	F	6-0	FR	Riveria Beach, Fla. (William T. Dwyer)
3	Jessica Thomas	G	5-6	SO	Gainesville, Fla. (Buchholz)
5	Nigia Greene	G	5-10	SO	Atlanta, Ga. (St. Francis)
10	Michelle Woods	G	5-8	RJR	Naples, Fla. (Community)
14	Aisha Edwards	G	5-8	FR	Boca Raton, Fla. (West Boca Raton)
15	Necole Sterling	F	5-10	SR	Los Angeles, Calif. (Gulf Coast State College)
20	Keyona Hayes	F	6-1	JR	Marietta, Ga. (St. Francis)
21	Jassany Williams	F	6-2	RSR	Davie, Fla. (Auburn)
23	Adrienne Motley	G	5-9	SO	Newport News, Va. (Woodside)
25	Khaila Prather	F	6-1	FR	Upper Marlboro, Md. (Riverdale Baptist)
30	Erykah Davenport	F	6-2	FR	Decatur, Ga. (Tucker)
33	Suriya McGuire	G	5-11	SR	Minneapolis, Minn. (Roosevelt)

2015-16 Record: 24-9 (13-3 H, 8-3 A, 3-3 N)

ACC: 10-6

**Head Coach: Katie Meier** 

Assistant Coaches: Octavia Blue, Tia Jackson, Fitzroy Anthony

0	Keyanna Harris	F	6-0	SO	Riveria Beach, Fla. (William T. Dwyer)
1	Laura Cornelius	G	5-8	FR	Groningen, Netherlands (Caland Lyceum)
3	Jessica Thomas	G	5-6	JR	Gainesville, Fla. (Buchholz)
5	Nigia Greene	G	5-10	JR	Atlanta, Ga. (St. Francis)
10	Michelle Woods	G	5-8	RSR	Naples, Fla. (Community)
20	Keyona Hayes	F	6-1	RJR	Marietta, Ga. (St. Francis)
21	Emese Hof	F/C	6-3	FR	Utrecht, Netherlands (Caland Lyceum)
22	Zada Williams	F/C	6-2	FR	Babson Park, Fla. (Lake Wales)
23	Adrienne Motley	G	5-9	JR	Newport News, Va. (Woodside)
25	Khaila Prather	F	6-1	SO	Upper Marlboro, Md. (Riverdale Baptist)
30	Erykah Davenport	F/C	6-2	SO	Decatur, Ga. (Tucker)

2016-17 Record: 24-9 (14-2 H, 7-5 A, 3-2 N)

ACC: 10-6

**Head Coach: Katie Meier** 

Assistant Coaches: Octavia Blue, Tia Jackson, Fitzroy Anthony

0	Keyanna Harris	F	6-0	JR	Riveria Beach, Fla. (William T. Dwyer)
1	Laura Cornelius	G	5-8	SO	Groningen, Netherlands (Caland Lyceum)
3	Jessica Thomas	G	5-6	SR	Gainesville, Fla. (Buchholz)
4	Shaneese Bailey	G/F	5-9	RJR	Callahan, Fla. (Florida Atlantic)
5	Nigia Greene	G	5-10	SR	Atlanta, Ga. (St. Francis)
12	Sarah Mortensen	G/F	6-1	FR	Copenhagen, Denmark (Long Island Lutheran [N.Y.])
15	Neydja Petithomme	G	5-8	JR	Boca Raton, Fla. (Auburn)
20	Keyona Hayes	F	6-1	RSR	Marietta, Ga. (St. Francis)
21	Emese Hof	F/C	6-3	SO	Utrecht, Netherlands (Caland Lyceum)
22	Zada Williams	F/C	6-2	SO	Babson Park, Fla. (Lake Wales)
23	Adrienne Motley	G	5-9	SR	Newport News, Va. (Woodside)
25	Khaila Prather	F	6-1	JR	Upper Marlboro, Md. (Riverdale Baptist)
30	Erykah Davenport	F/C	6-2	JR	Decatur, Ga. (Tucker)
51	Serena-Lynn Geldof	С	6-6	FR	Ostend, Belgium (KA Redingenhof Leuven)



2017-18 Record: 21-11 (13-5 H, 5-4 A, 3-2 N)

ACC: 10-6

**Head Coach: Katie Meier** 

Assistant Coaches: Octavia Blue, Tia Jackson, Fitzroy Anthony

0	Keyanna Harris	F	6-0	SR	Riveria Beach, Fla. (William T. Dwyer)
1	Laura Cornelius	G	5-8	JR	Groningen, Netherlands (Caland Lyceum)
3	Endia Banks	G	5-9	FR	Duluth, Ga. (Duluth)
4	Shaneese Bailey	G/F	5-9	RSR	Callahan, Fla. (Florida Atlantic)
5	Mykea Gray	G	5-4	FR	Upper Marlboro, Md. (National Christian Academy)
12	Sarah Mortensen	G/F	6-1	SO	Copenhagen, Denmark (Long Island Lutheran [N.Y.])
13	Taylor Mason	G	5-9	FR	Decatur, Ga. (Norcross)
15	Neydja Petithomme	G	5-8	SR	Boca Raton, Fla. (Auburn)
20	Kelsey Marshall	G	5-9	FR	Davie, Fla. (Miami Country Day School)
21	Emese Hof	F/C	6-3	JR	Utrecht, Netherlands (Caland Lyceum)
23	Rebecca Ripley	G/F	6-0	FR	Stratham, N.H. (New Hampton School)
25	Khaila Prather	F	6-1	SR	Upper Marlboro, Md. (Riverdale Baptist)
30	Erykah Davenport	F/C	6-2	SR	Decatur, Ga. (Tucker)
32	Beatrice Mompremier	F	6-4	JR	Miami, Fla. (Baylor)
51	Serena-Lynn Geldof	С	6-6	SO	Ostend, Belgium (KA Redingenhof Leuven)



### **WNIT TEAMS**

1989-90 Record: 25-6 (13-1 H, 8-1 A, 4-4 N)

Head Coach: Ferne Labati

Assistant Coaches: Robin Harmony, Tim Rapant, Toni Smiley

3	Lisa Jones	F	5-9	SR	Miami, Fla. (Florida JC)
12	Elaine Harlow	G	5-5	SR	Cocoa Beach, Fla. (Cocoa Beach)
14	Christi Johnson	G	5-5	SO	Chattanooga, Tenn. (Southridge [Fla.])
22	Merren Armour	G	5-9	SO	Annville, Pa. (Annville)
23	Tanya Wood	F	5-9	JR	Jersey City, N.J. (St. Peter's College)
24	Frances Savage	F	5-9	JR	Ft. Lauderdale, Fla. (Piper)
32	Margaret Farley	G/F	5-10	FR	Belle Glade, Fla. (Glades Central Community)
33	Vicki Bowers	F	5-10	SO	Nevada, Ohio (Upper Sandusky)
35	Belinda Kunczt	С	6-4	FR	Peru, Ind. (Maconaquah)
41	Sherri Eyer	F	5-10	SO	Hershey, Penn. (Hershey)
42	Jeannie Hebert	G	5-8	SO	North Pole, Alaska (Monroe Catholic)
43	Nanci Clayton	С	6-0	SR	Los Angeles, Calif. (Locke)

1998-99 Record: 15-14 (10-4 H, 4-10 A, 1-0 N)

BIG EAST: 9-9

Head Coach: Ferne Labati

Assistant Coaches: Robin Harmony, Dan Olson, Toni Smiley

4	Rachel Oates	G	5-4	SO	Plantation, Fla. (Dade Christian)
5	Sheila James	G	5-3	FR	Rubonia, Fla. (Palmetto)
10	Bianca Rosales	G	5-9	SO	Miami, Fla. (Holy Cross)
13	Gina Graziani	G	5-8	JR	Pembroke Pines, Fla. (Cooper City)
20	Shannon Drury	G	5-8	JR	Virginia Beach, Va. (Frank W. Cox)
23	Kym Hope	F/C	6-2	SR	Hollywood, Fla. (McArthur)
24	Dona Nando	G	5-6	SO	Flushing, N.Y. (Cardozo)
30	Toni Williams	F/C	6-4	FR	LaBelle, Fla. (LaBelle)
31	Cassaundra Wimes	G	5-10	SR	Miami, Fla. (Central)
33	Kathryn Fowler	F	6-0	FR	New York, N.Y. (Christ the King)
34	Beth Barnhart	G	5-9	SR	Hodgen, Okla. (Moss School)
41	Camilla Östh	F/C	6-2	SO	Sodertalje, Sweden (Sodertalje BBK)
42	Jennifer Jordan	С	6-0	SR	Miami, Fla. (Norland)
45	Martha Bodley	С	6-3	FR	St. Croix, U.S.V.I. (St. Croix Educational)
52	Christal White	F	5-11	FR	Pittsburgh Pa (Mt Alvernia)

2001-02 Record: 19-12 (12-3 H, 5-8 A, 2-1 N)

BIG EAST: 10-6

Head Coach: Ferne Labati

Associate Head Coach: Robin Harmony

Assistant Coaches: Geneva Morgan, Nina Wagner

3	Melissa Knight	F	5-11	FR	Philadelphia, Pa. (William Penn Charter)
5	Sheila James	G	5-5	SR	Orlando, Fla. (Palmetto)
10	Yalonda McCormick	G	5-8	FR	Miami, Fla. (Monsignor Pace)
14	Yolanda Whigham	G	5-8	FR	Plant City, Fla. (Plant City)
15	Vera Arsova	F	6-1	FR	STIP, Macedonia (Slavco Stojmenski)
21	Amanda Papuga	G	5-10	JR	Oak Brook, III. (Lyons Township)
22	Fallon Phanord	G	5-9	FR	Miami, Fla. (Dr. Michael M. Krop)
23	Shaquana Wilkins	F	6-2	SO	Plymouth, Fla. (Winter Park)
25	Meghan Saake	G	5-10	JR	Wellington, Fla. (Wellington)
30	Hutashi Wilson	G	5-6	SO	Toronto, Canada (Michael Power)
33	Kathryn Fowler	F	6-0	SR	New York, N.Y. (Christ the King)
34	Alicia Hartlaub	F	6-2	JR	Schaefferstown, Pa. (Elco)
45	Martha Bodley	С	6-3	SR	St. Croix, U.S.V.I. (St. Croix Educational)
53	Chanivia Broussard	F	6-0	SO	Miami, Fla. (Northwestern)



### **WNIT TEAMS**

2005-06 Record: 17-13 (13-5 H, 4-6 A, 0-2 N)

ACC: 6-8

**Head Coach: Katie Meier** 

Assistant Coaches: Darrick Gibbs, Angie Hembree, Tombi Bell

00	Amy Audibert	F/C	6-3	JR	Niagara Falls, Ont,, Canada (A.N. Myer)
1	Tatjana Marincic	G/F	6-1	SR	Mississauga, Ont., Canada (T.L. Kennedy)
2	Tamara James	G/F	5-9	SR	Dania, Fla. (South Broward)
3	Melissa Knight	F	5-11	SR	Philadelphia, Pa. (William Penn Charter)
4	Lamese James	G/F	6-0	SO	Hollywood, Fla. (South Broward)
5	Imani Dhahabu	F/C	6-1	JR	Vallejo, Calif. (Salesian)
20	Albrey Grimsley	G	5-9	SO	Fort Pierce, Fla. (Centennial)
21	Renee Taylor	G	5-2	JR	Harlem, N.Y. (Monroe CC)
23	LaToya Cunningham	G	5-6	FR	Vallejo, Calif. (La Jolla Country Day)
30	Selena Eskinazi-Budge	G	5-9	SO	Beachwood, Ohio (Beachwood)
32	Brittany Denson	С	6-3	FR	Winter Haven, Fla. (Winter Haven)
33	Marianne Curtis	G	5-8	SO	Miami, Fla. (Palmetto)
40	Katie Hayek	G	5-9	SR	Lancaster, Pa. (Lancaster Catholic)

2009-10 Record: 22-14 (13-6 H, 9-7 A, 0-1 N)

ACC: 4-10

**Head Coach: Katie Meier** 

Assistant Coaches: Darrick Gibbs, Carolyn Kieger, Lonnette Hall

1	Riquna Williams	G	5-6	SO	Pahokee, Fla. (Pahokee)
3	Stefanie Yderstrom	G	5-8	FR	Ostertalje, Sweden (Igelstaviken)
13	Hannah Shaw	С	6-4	FR	Nottingham, England (Beckett School)
14	Charmaine Clark	G/F	5-11	SR	Hinesville, Ga. (Bradwell Institute)
23	Shanel Williams	G	5-8	FR	Chesapeake, Va. (Indian River)
31	Lee Anna Osei	G	5-3	FR	Toronto, Ont., Canada (Commerce)
32	Morgan Stroman	F	6-1	FR	Hopkins, S.C. (Lower Richland)
33	Diane Barnes	F	6-2	SR	Lakeland, Fla. (Trinity Valley CC)
34	Sylvia Bullock	F	6-2	SO	Anchorage, Alaska (South Anchorage)
42	Shenise Johnson	G	5-11	SO	Henrietta, N.Y. (Rush-Henrietta)

2013-14 Record: 16-15 (10-9 H, 6-5 A, 0-1 N)

ACC: 8-8

**Head Coach: Katie Meier** 

Assistant Coaches: Darrick Gibbs, Carolyn Kieger, Octavia Blue

1	Caprice Dennis	G	5-9	SO	Detroit, Mich. (Pershing)
3	Jessica Thomas	G	5-6	FR	Gainesville, Fla. (Buchholz)
5	Nigia Greene	G	5-10	FR	Atlanta, Ga. (St. Francis)
10	Michelle Woods	G	5-8	JR	Naples, Fla. (Community)
13	Tara Scwhitter	G	5-7	SR	Oradell, N.J. (Immaculate Heart Academy)
12	Krystal Saunders	G	5-8	SR	West Park, Fla. (South Broward)
15	Necole Sterling	F	5-10	JR	Los Angeles, Calif. (Gulf Coast State College)
20	Keyona Hayes	F	6-1	SO	Marietta, Ga. (St. Francis)
21	Jassany Williams	F	6-2	RJR	Davie, Fla. (Auburn)
33	Suriya McGuire	G	5-11	JR	Minneapolis, Minn. (Roosevelt)
23	Adrienne Motley	G	5-9	FR	Newport News, Va. (Woodside)
50	Maria Brown	F	6-1	SR	Monroe, La. (Ouachita Parish)



### **HURRICANE HONORS**

### **National Accolades**

#### National Player of the Year

Name Organization Year Frances Savage Sports Illustrated 1991-92

### All-Americans

Name	Organization	Team	Year
Maria Rivera	Kodak/WBCA	Hon. Mention	1987-88
Frances Savage	Kodak/WBCA	Hon. Mention	1990-91
Frances Savage	AP	Second	1990-91
Jeannie Hebert	WBBY	Hon. Mention	1991-92
Vicki Plowden	WBBY	Hon. Mention	1991-92
Frances Savage	Kodak/WBCA	First	1991-92
Vicki Plowden	Kodak/WBCA	Hon. Mention	1992-93
Octavia Blue	Kodak/WBCA	Hon. Mention	1997-98
Octavia Blue	WBNS	Third	1997-98
Tamara James	Kodak/WBCA	Hon. Mention	2002-03
Tamara James	AP	Hon. Mention	2002-03
Tamara James	Full Court Press	Hon. Mention	2003-04
Tamara James	Kodak/WBCA	Hon. Mention	2004-05
Tamara James	AP	Hon. Mention	2004-05
Tamara James	WBNS	Second	2005-06
Tamara James	Full Court Press	Third	2005-06
Tamara James	AP	Hon. Mention	
Tamara James	Kodak/WBCA	Hon. Mention	
	n State Farm/WBCA		2010-11
Shenise Johnson		First	2010-11
	Full Court Press		2010-11
Shenise Johnson		Third	2010-11
Riquna Williams		Hon. Mention	
Shenise Johnson		First	2011-12
Shenise Johnson		First	2011-12
Shenise Johnson		First	2011-12
Shenise Johnson		First	2011-12
Shenise Johnson		Second	2011-12
Riquna Williams		Third	2011-12
Adrienne Motley	WBCA	Hon. Mention	2015-16

AP—Associated Press CSM-College Sports Madness

S&S-Street & Smith's

WBBY-Women's Basketball Yearbook

WBCA—Women's Basketball Coaches Association WBNS-Women's Basketball News Service

USBWA—United States Basketball Writers Association

#### Preseason All-Americans

Name	Organization	Team	Year
Frances Savage	S&S	Hon. Mention	1989-90
Jeannie Hebert	S&S	Hon. Mention	1991-92
Frances Savage	WBBY	Hon. Mention	1991-92
Tamara James	S&S	Hon. Mention	2003-04
Shenise Johnson	ıΑP	First	2011-12
Adrienne Motley	CSM	Fourth	2016-17

#### Freshman All-Americans

nization Year
1983-84
1989-90
1988-89
1990-91

### **Atlantic Coast Conference Awards**

#### Player of the Year

Name Year Shenise Johnson 2010-11

Preseason Player of the Year

Year Shenise Johnson 2011-12

### **BIG EAST Conference Awards**

Player of the Year

Year Name 1991-92 Frances Savage

Preseason Player of the Year

Name Year Vicki Plowden 1992-93

Defensive Player of the Year

Name Year Meghan Saake 2001-02

Freshman of the Year

Name Year Holly Rilinger 1992-93

Most Improved Player

Name Year Frances Savage 1991-92 1997-98 Kym Hope

#### **All-ACC Teams**

#### ΔΙΙ-ΔΩΩ

AII-AUU		
Name	Team	Year
Tamara James	First	2004-05
Tamara James	First	2005-06
Renee Taylor	Hon. Mention	2005-06
Renee Taylor	Second	2006-07
Maurita Reid	Hon. Mention	2007-08
Shenise Johnson	Hon. Mention	2008-09
Shenise Johnson	First	2009-10
Riquna Williams	Second	2009-10
Shenise Johnson	First	2010-11
Riquna Williams	First	2010-11
Morgan Stroman	Third	2010-11
Shenise Johnson	First	2011-12
Riquna Williams	First	2011-12
Stefanie Yderstrom	Third	2011-12
Morgan Stroman	First (BRP, HC)	2012-13
Stefanie Yderstrom	First (HC)	2012-13
Adrienne Motley	First (BRP, HC)	2014-15
Adrienne Motley	First (BRP, HC)	2015-16
Adrienne Motley	Second (BRP, HC)	2016-17
Jessica Thomas	Second (BRP, HC)	2016-17
Erykah Davenport	Second (BRP, HC)	2017-18

The Blue Ribbon Panel (BRP) and ACC Coaches (HC) began selecting separate teams in 2012-13



### **HURRICANE HONORS**

#### Preseason All-ACC

Name	Year
Tamara James	2004-05
Tamara James	2005-06
Shenise Johnson	2010-11
Shenise Johnson	2011-12
Riquna Williams	2011-12
Stefanie Yderstrom (BRP, HC)	2012-13
Adrienne Motley (BRP, HC)	2015-16
Adrienne Motley (BRP, HC)	2016-17

#### All-ACC Defensive Team

Name	Year
Maurita Reid	2007-08
Shenise Johnson	2009-10
Shenise Johnson	2010-11
Shenise Johnson	2011-12
Morgan Stroman	2012-13

#### ACC All-Freshman Team

Name	Team	Year
Shenise Johnson	First	2008-09
Adrienne Motley	First (BRP, HC)	2013-14
Mykea Gray	First (BRP, HC)	2017-18
Kelsey Marshall	First (BRP)	2017-18

#### **Past All-Conference Teams**

#### Past All-Conference

		_	
Name	Conference	Team	Year
Jill Poorman	FSAC	First	1979-80
Sylvia Wilson	FSAC	First	1979-80
Dottie Richardson		First	1980-81
Sylvia Wilson	FSAC	First	1980-81
Joani Bowles	FSAC	Second	1983-84
Cordelia Fulmore	FSAC	First	1983-84
Vicki Plowden	NSWAC	First	1990-91
Jeannie Hebert	NSWAC	Second	1990-91
Jeannie Hebert	BIG EAST	Second	1991-92
Frances Savage	BIG EAST	First	1991-92
Vicki Plowden	BIG EAST	First	1991-92
Vicki Plowden	BIG EAST	First	1992-93
Holly Ringer	BIG EAST	Third	1992-93
Della Wilson	BIG EAST	Second	1992-93
Desma Thomas	BIG EAST	Third	1993-94
Octavia Blue	BIG EAST	Third	1995-96
Octavia Blue	BIG EAST	Third	1996-97
Desma Thomas	BIG EAST	Third	1996-97
Octavia Blue	BIG EAST	First	1997-98
Kym Hope	BIG EAST	First	1997-98
Kym Hope	BIG EAST	First	1998-99
Jennifer Jordan	BIG EAST	Third	1998-99
Chanivia Broussard	BIG EAST	Second	2001-02
Meghan Saake	BIG EAST	Hon. Mention	2001-02
Tamara James	BIG EAST	Second	2002-03
Chanivia Broussard	BIG EAST	Third	2003-04
Tamara James	BIG EAST	First	2003-04
Yalonda McCormick	BIG EAST	Hon. Mention	2003-04

FSAC—Florida State Athletic Conference (AIAW) NSWAC-New South Women's Athletic Conference

#### Past Preseason All-Conference

Name	Conference	Team	Year
Frances Savage	BIG EAST	First	1991-92
Vicki Plowden	BIG EAST	First	1992-93
Desma Thomas	BIG EAST	Second	1994-95
Octavia Blue	BIG EAST	Second	1995-96
Octavia Blue	BIG EAST	Second	1996-97
Octavia Blue	BIG EAST	First	1997-98
Kym Hope	BIG EAST	First	1997-98
Chanivia Broussard	BIG EAST	First	2002-03
Tamara James	BIG EAST	First	2003-04

#### Past Preseason Conference All-Freshman Team

rast rieseasu	iii comerence	: All-Fresilli	ali leali
Name	Conference	Team	Year
Holly Rilinger	BIG EAST	Second	1992-93
Veronica Watson	BIG EAST	First	1992-93
Jill Henne	BIG EAST	Second	1993-94
Octavia Blue	BIG EAST	First	1994-95
Chanivia Broussard	BIG EAST	First	2000-01
Tamara James	BIG EAST	First	2002-03

#### **Conference Leaders**

#### ACC

Name	Category	Year
Tamara James	Scoring	2004-05
Tamara James	Scoring	2005-06
Renee Taylor	Scoring	2006-07
Riguna Williams	Scoring	2010-11

#### BTG FAST

DIO EVO I		
Name	Category	Year
Frances Savage	Rebounding	1991-92
Jeannie Hebert	Assists	1991-92
Gina Graziani	Assists	1996-97
Desma Thomas	3-Pointers	1996-97
Gina Graziani	Assists	1997-98
Kym Hope	Rebounding	1997-98
Gina Graziani	Assists	1999-00
Tamara James	Scoring	2002-03

### **Atlantic Coast Conference Academic Honors**

#### All-ACC Academic Team

Name	Year
Tatjana Marincic	2004-05
Tatjana Marincic	2005-06
Amy Audibert	2006-07
Epiphany Woodson	2007-08
Morgan Stroman	2009-10
Stefanie Yderstrom	2010-11
Stefanie Yderstrom	2011-12
Stefanie Yderstrom	2012-13
Adrienne Motley	2013-14
Jassany Williams	2014-15
Emese Hof	2015-16
Jessica Thomas	2015-16
Laura Cornelius	2016-17
Emese Hof	2016-17
Jessica Thomas	2016-17
Endia Banks	2017-18



# **HURRICANE HONORS**

	HUKKI
Emese Hof	2017-18
Kelsey Marshall	2017-18
Noissy Marshair	2011 10
ACC Honor Roll	
Name	Year
Amy Audibert	2004-05
Marianne Curtis	2004-05
Selena Eskinazi	2004-05
Tatjana Marincic	2004-05
Marianne Curtis	2005-06
Amy Audibert	2006-07
Marianne Curtis	2006-07
Briyana Blair	2007-08
LaToya Drake	2007-08
Damisha Moore	2007-08
Vitalia Vasciunaite	2007-08
Epiphany Woodson	2007-08
LaToya Cunningham	2008-09
LaToya Drake	2008-09
Sylvia Bullock	2010-11
Stefanie Yderstrom	2010-11
Stefanie Yderstrom	2011-12
Morgan Stroman	2012-13
Jassany Williams	2012-13
Stefanie Yderstrom	2012-13
Shawnice Wilson	2012-13
Krystal Saunders	2013-14
Jessica Thomas	2013-14
Jassany Williams	2013-14
Keyona Hayes	2014-15
Jassany Williams	2014-15
Laura Cornelius	2015-16
Erykah Davenport	2015-16
Emese Hof	2015-16
Khaila Prather	2015-16
Laura Cornelius	2016-17
Serena Lynn-Geldof	2016-17
Keyanna Harris	2016-17
Keyona Hayes	2016-17
Emese Hof	2016-17
Sarah Mortensen	2016-17
Adrienne Motley	2016-17
Jessica Thomas	2016-17
Shaneese Bailey	2017-18
Endia Banks	2017-18
Laura Cornelius	2017-18
Keyanna Harris	2017-18
Emese Hof	2017-18
Kelsey Marshall	2017-18
Sarah Mortensen	2017-18
Khaila Prather	2017-18

### **All-Tournament Teams**

### **NCAA Tournament**

Name Region Year Vicki Plowden 1991-92 East

WNIT

Year Name Frances Savage 1989-90 Shenise Johnson 2009-10 Riquna Williams 2009-10

#### **ACC Tournament**

Name	Team	Year
Tamara James	Second	2004-05
Shenise Johnson	First	2010-11
Riquna Williams	Second	2010-11
Shawnice Wilson	Second	2011-12
Jessica Thomas	Second	2015-16
Keyona Hayes	Second	2016-17

#### **BIG EAST Tournament**

Name	Year
Jeannie Hebert	1991-92
Vicki Plowden	1991-92
Frances Savage (MVP)	1991-92
Carla Harris	1992-93
Vicki Plowden	1992-93
Holly Rilinger	1992-93
Desma Thomas	1996-97
Kym Hope	1997-98
Tamara James	2002-03

#### **NSWAC Tournament**

Name	Year
Jeannie Hebert (MVP)	1990-91
Vicki Plowden	1990-91

### **ACC Weekly Awards**

#### Player of the Week

Name	Date	Year
Tamara James	1/3	2004-05
Tamara James	2/7	2004-05
Tamara James	2/14	2004-05
Tamara James	12/5	2005-06
Renee Taylor	11/20	2006-07
Riquna Williams	11/16	2009-10
Riquna Williams	1/11	2009-10
Shenise Johnson	2/8	2009-10
Riquna Williams	12/13	2010-11
Riquna Williams	12/27	2010-11
Shenise Johnson	1/3	2010-11
Riquna Williams	1/17	2010-11
Riquna Williams	1/31	2010-11
Shenise Johnson	2/14	2010-11
Shenise Johnson	2/21	2010-11
Shenise Johnson	11/28	2011-12
Riquna Williams	12/12	2011-12
Morgan Stroman	2/11	2012-13
Shawnice Wilson	3/4	2012-13
Adrienne Motley	1/12	2014-15

Riquna Williams Shenise Johnson 5x Tamara James 4x Adrienne Motley 1x Morgan Stroman 1x Renee Taylor 1x Shawnice Wilson

#### Rookie of the Week

ROUKIE UI LIIE WEE	K	
Name	Date	Year
Brittany Denson	1/9	2005-06
Shenise Johnson	12/1	2008-09
Shenise Johnson	1/5	2008-09



2000-01 2002-03

2002-03

2002-03 2002-03

2002-03

### **HURRICANE HONORS**

Shenise Johnson	2/23	2008-09	Chanivia Broussar
Morgan Stroman	1/11	2009-10	Tamara James
Keyona Hayes	2/11	2012-13	Tamara James
Adrienne Motley	2/3	2013-14	Tamara James
Mykea Gray	11/13	2017-18	Tamara James
Mykea Gray	11/27	2017-18	Tamara James
Shenise Johnson	3x		Tamara James
Mykea Gray	2x		Holly Rilinger
Brittany Denson	1x		Octavia Blue
Keyona Hayes	1x		Chanivia Brouss
Adrienne Motley	1x		Alicia Hartlaub
Morgan Stroman	1x		MeChelle Murray

### **BIG EAST Weekly Awards**

#### Player of the Week

riayei ui tile week		
Name	Date	Year
Vicki Plowden	12/23	1991-92
Frances Savage	12/30	1991-92
Frances Savage	1/19	1991-92
Frances Savage	2/9	1991-92
Frances Savage	2/16	1991-92
Frances Savage	3/2	1991-92
Vicki Plowden	1/10	1992-93
Vicki Plowden	2/21	1992-93
Octavia Blue	12/27	1995-96
Jennifer Jordan	1/29	1995-96
Octavia Blue	12/7	1997-98
Octavia Blue	12/12	1997-98
Kym Hope	1/4	1997-98
Kym Hope	2/8	1997-98
Octavia Blue	2/12	1997-98
Jennifer Jordan	1/18	1998-99
Kym Hope	2/22	1998-99
Dalia Clarke	1/15	2000-01
Chanivia Broussard	12/10	2001-02
Meghan Saake	12/17	2001-02
Shaquana Wilkins	1/21	2001-02
Tamara James	11/23	2003-04
Tamara James	2/23	2003-04

Frances Savage 5x Octavia Blue 4x Кут Норе 3x Vicki Plowden 3x Tamara James 2x Jennifer Jordan 2x Chanivia Broussard 1x Dalia Clarke 1x Meghan Saake 1x Shaquana Wilkins 1x

#### Freshman of the Week

Treatment of the t	Trestition of the Week					
Name	Date	Year				
Holly Rilinger	1/4	1992-93				
Holly Rilinger	1/17	1992-93				
Holly Rilinger	2/1	1992-93				
Holly Rilinger	2/15	1992-93				
Sheron Murray	12/13	1993-94				
MeChelle Murray	12/19	1994-95				
Octavia Blue	1/23	1994-95				
Amanda Papuga	11/22	1999-00				
Alicia Hartlaub	1/17	1999-00				

Tamara James	1/13	
Tamara James		5x
Holly Rilinger		4x
Octavia Blue		1x
Chanivia Broussard		1x
Alicia Hartlaub		1x
MeChelle Murray		1x
Sheron Murray		1x
Amanda Papuga		1x

1/15

11/25 12/2

12/23

1/6



# **TEAM GAME RECORDS**

Marg	in of V	ictory
------	---------	--------

Category	Points	Opponent	Date
Largest Margin of Victory	81	Prairie View A&M (UM, 107-26)	1/17/11
Largest Margin of Defeat	69	at Texas (UT, 112-43)	2/17/86
Largest Margin of Victory at Home	81	Prairie View A&M (UM, 107-26)	1/17/11
Largest Margin of Defeat at Home	58	Maryland (MD, 111-53)	1/10/07
Largest Margin of Victory on Road	63	at Miami-Dade New World (UM, 98-35)	12/10/79
		at Broward Central (UM, 101-38)	11/28/79
Largest Margin of Defeat on Road	69	at Texas (UT, 112-43)	2/17/86

#### Points

i dilica			
Category	Points	Opponent	Date
Most Points	112	Stetson	1/12/91
Fewest Points	21	Miami-Dade North	1/9/73
Most Points Allowed	112	at Texas	2/17/86
Fewest Points Allowed	19	Miami-Dade New World	2/14/80
Most Points in an ACC Game	100	North Carolina	1/26/17
Most Points at Home	112	Stetson	1/12/91
Most Points on Road	111	at CSU Bakersfield	11/15/09
Most Points Neutral	98	vs. Stetson&	3/7/91
Most Points in a Loss	93	Duke (2OT)	2/19/06
Most Points Combined	204	at CSU Bakersfield (UM, 111-93)	11/15/09

#### Points in a Quarter^

Category	Points	Opponent	Date
Most Points in a Quarter	31	North Carolina (3rd)	1/26/17
Fewest Points in a Quarter	1	at Colorado (1st)	11/18/17
Most Points Allowed in a Quarter	33	vs. Quinnipiac (4th)!	3/17/18
Fewest Points Allowed in a Quarter	2	Bethune-Cookman (2nd)	12/28/17
		Coppin State (3rd)	12/19/16
		Duke (2nd)	2/7/16
Most Points Combined in a Quarter	52	North Carolina (UM, 27-25, 4th)	1/26/17
Fewest Points Combined in a Quarter	8	at Colorado (CU, 7-1, 1st)	11/18/17
Largest Positive Margin in a Quarter	+22	at Clemson (UM, 26-4, 1st)	1/10/16
		Milwaukee (UM, 26-4, 4th)	11/27/15
Largest Negative Margin in a Quarter	-19	at Virginia (VA, 28-9, 2nd)	1/3/16
Most Points in a Quarter at Home	31	North Carolina (3rd)	1/26/17
Most Points Allowed in a Quarter at Home	28	Florida State (1st)	2/11/18
		Florida State (3rd)	12/29/16
Most Points in a Quarter on the Road	29	at Notre Dame (4th)	2/14/16
Most Points Allowed in a Quarter on the Road	29	at Florida State (1st)	1/11/18
		at Ohio State (3rd)	12/1/16
Most Points in a Quarter at Neutral Site	30	vs. Indiana (3rd)	12/20/15
Most Points Allowed in a Quarter at Neutral Site	29	vs. Baylor (2nd)	12/19/15

<sup>^ -</sup> NCAA switched to the quarter system in advance of the 2015-16 season

#### Field Goals

Category	FG	Opponent	Date
Most Field Goal Attempts	102	FIU	1/15/80
Fewest Field Goal Attempts	41	Rutgers	2/6/97
Most Field Goals Made	51	FIU	1/27/81
Fewest Field Goals Made	9	Rutgers	12/16/12
Highest Field Goal Percentage	.661 (39-59)	Bethune-Cookman	12/1/87
Lowest Field Goal Percentage	.191 (9-47)	Rutgers	12/16/12

LICE HILLOWS			
Category	FT	Opponent	Date
Most Free Throw Attempts	56	Homestead AFB	1/14/76
Fewest Free Throw Attempts	2	Illinois-Chicago	12/16/89
Most Free Throws Made	35*	Pittsburgh	1/21/99
Fewest Free Throws Made	1	at West Virginia	1/8/02
Highest Free Throw Percentage	1.000 (12-12)*	Jacksonville	11/13/07
Lowest Free Throw Percentage	.143 (1-7)	at West Virginia	1/8/02

#### Rebounds

Category	Reb	Opponent	Date
Most Rebounds	72	Stetson@	3/4/82
Fewest Rebounds	18	Stetson	2/13/89



1/5/92

### **TEAM GAME RECORDS**

Assists			
Category	Ast	Opponent	Date
Most Assists	32*	North Carolina A&T	12/28/05
Fewest Assists	0	Illinois	12/14/85
Blocked Shots			
Category	Blk	Opponent	Date
Most Blocked Shots	12	FIÚ	2/21/81
Fewest Blocked Shots	0*	Tennessee	11/15/11
Steals			
Category	Stl	Opponent	Date
Most Steals	38	Broward Central	2/12/80
Fewest Steals	1*	Villanova&	3/10/03
rewest Steals	į.	VIIIaliova&	3/10/03
Turnovers			
Category	TO	Opponent	Date
Most Turnovers	50	Florida	1/12/80
Fewest Turnovers	3	Boston College	2/1/92
Personal Fouls			
Category	PF	Opponent	Date
			4/5/00

Seton Hall

5

Fewest Personal Fouls

<sup>\* -</sup> recorded more than once with most recent listed

vs. - neutral site game

<sup>\$ -</sup> NSWAC Tournament game

<sup>! -</sup> NCAA Tournament game

<sup>@ -</sup> FAIAW State Championship Tournament game

<sup>&</sup>amp; - BIG EAST Tournament game



	TOURN	AMENT GAME REC	CORDS
Margin of Victory	Points	Onnement	D-4-
Category	Points 29	Opponent	Date 3/17/12
Largest Margin of Victory	29 24	vs. Idaho State (UM, 70-41)	3/17/12
Largest Margin of Defeat	24	at Oklahoma State (OSU, 93-69)	3/15/69
Points			
Category	Points	Opponent	Date
Most Points	86	vs. Washington	3/20/15
	86	North Carolina	3/21/92
Fewest Points	49	vs. Clemson	3/14/98
Most Points Allowed	93	at Oklahoma State	3/15/89
Fewest Points Allowed	41	vs. Idaho State	3/17/12
Most Points in a Loss	85	vs. Maryland	3/21/04
Most Points Combined	85 176	at New Mexico (OT) at New Mexico (UNM, 91-85, OT)	3/22/03 3/22/03
Wost Points Combined	170	at New Mexico (ONM, 91-65, O1)	3/22/03
Points in a Quarter^	5		
Category	Points	Opponent	Date
Most Points in a Quarter	23	Quinnipiac (4th)	3/20/17
	_	vs. South Dakota State (4th)	3/19/16
Fewest Points in a Quarter	9	vs. South Dakota State (3rd)	3/19/16
Most Points Allowed in a Quarter	33	vs. Quinnipiac (4th)	3/17/18
Fewest Points Allowed in a Quarter	9	FGCU (2nd)	3/18/17
Most Points Combined in a Quarter	51	vs. Quinnipiac (QU, 33-18, 4th)	3/17/18
Fewest Points Combined in a Quarter	23	FGCU (UM, 14-9, 2nd)	3/18/17
Largest Positive Margin in a Quarter	+5	FGCU (UM, 14-9, 2nd)	3/18/17
Largest Negative Margin in a Quarter	-15	vs. Quinnipiac (QU, 33-18, 4th)	3/17/18
^ - NCAA switched to the quarter sy: Field Goals	stem in advance of t	he 2015-16 season	
Category	FG	Opponent	Date
Most Field Goal Attempts	81	at New Mexico (OT)	3/22/03
Fewest Field Goal Attempts	43	North Carolina	3/21/92
Most Field Goals Made	34	at New Mexico (OT)	3/22/03
Fewest Field Goals Made	13	vs. Clemson	3/14/98
Highest Field Goal Percentage	.651 (28-43)	North Carolina	3/21/92
Lowest Field Goal Percentage	.260 (13-50)	vs. Clemson	3/14/98
3-Point Field Goals			
	3FG	Opponent	Dot-
Category Most 2 Point Attempts	3FG 23	Opponent vs. Oklahoma	<i>Date</i> 3/22/11
Most 3-Point Attempts			
Fewest 3-Point Attempts Most 3-Pointers Made	1 8	North Carolina	3/21/92
IVIOSI 3-POINTEIS IVIAGE	ŏ	at New Mexico (OT)	3/22/03 3/22/11
Fewest 3-Pointers Made	0	vs. Oklahoma St. Peter's	3/17/93
I GWGSL J-FUITIETS IVIAUE	U		3/17/93
Highest 3-Point Percentage	.583 (7-12)	North Carolina vs. Washington	3/21/92 3/20/15
Lowest 3-Point Percentage	.000 (0-2)	vs. wasnington St. Peter's	3/20/15
Lowest o-1 oillt i eloentage	.000 (0-2)	Ot. 1 Ot61 3	3/11/33
Free Throws	<b>-</b>	0	Def
Category	FT	Opponent	Date
Most Free Throw Attempts	40	vs. Washington	3/20/15
Fewest Free Throw Attempts	10	at Gonzaga	3/19/12
Most Eros Throws Mado	20	at New Mexico (OT)	3/22/03

Rebounds			
Category	Reb	Opponent	Date
Most Rebounds	53	at Iowa	3/24/13
Fewest Rebounds	26	North Carolina	3/21/92
Most Offensive Rebounds	25	at Iowa	3/24/13
Fewest Offensive Rebounds	6	North Carolina	3/21/92
Most Defensive Rebounds	34	vs. Washington	3/20/15
Fewest Defensive Rebounds	18	at Western Kentucky	3/20/93
		St. Peter's	3/17/93

North Carolina

at New Mexico (OT)

at lowa

at lowa

at Gonzaga

30

.900 (9-10)

.538 (14-26)

Most Free Throws Made

Fewest Free Throws Made

Highest Free Throw Percentage

Lowest Free Throw Percentage

3/21/92

3/22/15

3/19/12

3/22/03

3/24/13



# **TEAM NCAA TOURNAMENT GAME RECORDS**

		—	
Assists			
Category	Ast	Opponent	Date
Most Assists	24	at New Mexico (OT)	3/22/03
Fewest Assists	7	at Gonzaga	3/19/12
Blocked Shots			
Category	Blk	Opponent	Date
Most Blocked Shots	8	vs. Gardner-Webb	3/20/11
Fewest Blocked Shots	0	at Western Kentucky	3/20/93
Steals			
Category	Stl	Opponent	Date
Most Steals	14	vs. South Dakota State	3/19/16
Fewest Steals	4	vs. Washington	3/20/15
Turnovers			
Category	TO	Opponent	Date
Most Turnovers	27	at Oklahoma State	3/15/89
Fewest Turnovers	4	vs. Washington	3/20/15
Personal Fouls			
Category	PF	Opponent	Date
Most Personal Fouls	25	vs. Quinnipiac	3/17/18
Fewest Personal Fouls	12	vs. Gardner-Webb	3/20/11



### **TEAM WNIT GAME RECORDS**

Marc	nin	of \	lie:	to	n
IVICITY	ym.	01 1	110	LU	

Category	Points	Opponent	Date
Largest Margin of Victory	17	at Michigan (UM, 76-59)	3/31/10
Largest Margin of Defeat	12	at California (Cal, 73-61)	4/3/10
		vs. Kentucky (UK. 80-68)	3/23/90

#### **Points**

Category	Points	Opponent	Date
Most Points	95	FIU	3/18/06
Fewest Points	58	at Rice	3/12/99
Most Points Allowed	83	FIU	3/18/06
		at Houston	3/16/02
		vs. Illinois State	3/22/90
Fewest Points Allowed	57	FGCU	3/18/10
Most Points in a Loss	80	vs. Charlotte	3/24/90
Most Points Combined	178	FIU (UM, 95-83)	3/18/06

Miami has not played a game in the WNIT since the NCAA switched to the quarter system in advance of the 2015-16 season

#### Field Goals

Category	FG	Opponent	Date
Most Field Goal Attempts	78	at Houston	3/16/02
Fewest Field Goal Attempts	49	Providence	3/28/10
Most Field Goals Made	31	at Houston	3/16/02
Fewest Field Goals Made	21	Stetson	3/20/14
Highest Field Goal Percentage	.520 (26-50)	at Rice	3/12/99
Lowest Field Goal Percentage	.288 (21-73)	Stetson	3/20/14

#### 3-Point Field Goals

Category	3FG	Opponent	Date
Most 3-Point Attempts	26	Stetson	3/20/14
		FIU	3/18/06
Fewest 3-Point Attempts	7	at Rice	3/12/99
Most 3-Pointers Made	14	FIU	3/18/06
Fewest 3-Pointers Made	3	FGCU	3/18/10
		at Rice	3/12/99
		vs. Kentucky	3/23/90
Highest 3-Point Percentage	.556 (10-18)	North Carolina A&T	3/25/10
Lowest 3-Point Percentage	.231 (3-13)	FGCU	3/18/10

#### Free Throws

Category	FT	Opponent	Date
Most Free Throw Attempts	27	at Providence	3/28/10
		North Carolina A&T	3/25/10
Fewest Free Throw Attempts	11	at Rice	3/12/99
Most Free Throws Made	21	at Providence	3/28/10
		vs. Illinois State	3/22/90
Fewest Free Throws Made	3	at Rice	3/12/99
Highest Free Throw Percentage	.826 (19-23)	FIU	3/18/06
Lowest Free Throw Percentage	.273 (3-11)	at Rice	3/12/99

#### Rebounds

Category	Reb	Opponent	Date
Most Rebounds	59	Stetson	3/20/14
Fewest Rebounds	30	at Georgia Tech	3/13/02
Most Offensive Rebounds	21	Stetson	3/20/14
Fewest Offensive Rebounds	8	FIU	3/18/06
Most Defensive Rebounds	38	Stetson	3/20/14
Fewest Defensive Rebounds	15+	vs. Charlotte	3/24/90

+ - Miami had one team rebound in the game not designated as offensive or defensive in the official statistics

#### Assists

Category	Ast	Opponent	Date
Most Assists	21	North Carolina	3/25/10
Fewest Assists	6	at Providence	3/28/10



## **TEAM WNIT GAME RECORDS**

Blocked Shots Category Most Blocked Shots Fewest Blocked Shots	<i>Blk</i> 9 0	Opponent at Houston at Michigan at Providence	Date 3/16/02 3/31/10 3/28/10
Steals Category	Stl	Opponent	Date
Most Steals	15	FIU	3/18/06
Fewest Steals	3	vs. Illinois State	3/22/90
Turnovers Category Most Turnovers Fewest Turnovers	<i>TO</i> 23 8	Opponent at Virginia vs. Illinois State	Date 3/22/06 3/22/90
Personal Fouls			
Category	PF	Opponent	Date
Most Personal Fouls	21	Stetson at Virginia	3/20/14 3/22/06
Fewest Personal Fouls	12	vs. Illinois State	3/22/90



## **TEAM ACC TOURNAMENT GAME RECORDS**

Marc	in of Victory	1

Category	Points	Opponent	Date
Largest Margin of Victory	22	vs. Pittsburgh (UM, 77-55)	3/3/16
Largest Margin of Defeat	27	vs. Georgia Tech (GT, 76-49)	3/6/08

#### **Points**

Category	Points	Opponent	Date
Most Points	93	vs. NC State	3/4/11
Fewest Points	45	vs. Virginia Tech	3/7/13
Most Points Allowed	85	vs. NC State	3/4/11
Fewest Points Allowed	39	vs. Virginia Tech	3/7/13
Most Points in a Loss	74	vs. Wake Forest	3/2/12
Most Points Combined	178	vs. NC State (UM, 93-85)	3/4/11

### Points in a Quarter^

i oliita ili a qualtei			
Category	Points	Opponent	Date
Most Points in a Quarter	28	vs. Georgia Tech (2nd)	3/2/17
Fewest Points in a Quarter	8	vs. Florida State (4th)	3/3/17
Most Points Allowed in a Quarter	25	vs. Georgia Tech (3rd)	3/2/17
Fewest Points Allowed in a Quarter	8	vs. Georgia Tech (1st)	3/2/17
		vs. Florida State (3rd)	3/4/16
Most Points Combined in a Quarter	45	vs. Georgia Tech (UM, 28-17, 2nd)	3/2/17
Fewest Points Combined in a Quarter	19	vs. Duke (DU, 10-9, 1st)	3/4/17
Largest Positive Margin in a Quarter	+11	vs. Georgia Tech (UM, 28-17, 2nd)	3/2/17
		vs. Georgia Tech (UM, 19-8, 1st)	3/2/17
		vs. Florida State (UM, 22-11, 4th)	3/4/16
		vs. Pittsburgh (UM, 20-9, 2nd)	3/3/16
Largest Negative Margin in a Quarter	-8	vs. Georgia Tech (GT, 25-17, 3rd)	3/2/17

<sup>^ -</sup> NCAA switched to the quarter system in advance of the 2015-16 season

#### Field Goals

Category	FG	Opponent	Date
Most Field Goal Attempts	70	vs. NC State	3/4/11
Fewest Field Goal Attempts	49	vs. Virginia Tech	3/7/13
		vs. Georgia Tech	3/1/07
		vs. Georgia Tech	3/4/05
Most Field Goals Made	37	vs. Georgia Tech	3/2/17
Fewest Field Goals Made	14	vs. Virginia Tech	3/7/13
Highest Field Goal Percentage	.638 (37-58)	vs. Georgia Tech	3/2/17
Lowest Field Goal Percentage	.286 (14-49)	vs. Virginia Tech	3/7/13

#### 3-Point Field Goals

Category	3FG	Opponent	Date
Most 3-Point Attempts	25	vs. North Carolina	3/5/111
Fewest 3-Point Attempts	6	vs. Georgia Tech	3/2/17
Most 3-Pointers Made	9	vs. Georgia Tech	3/2/06
Fewest 3-Pointers Made	1	vs. Virginia Tech	3/7/13
		vs. Florida State	3/3/17
Highest 3-Point Percentage	.533 (8-15)	vs. Florida State	3/4/16
Lowest 3-Point Percentage	.091 (1-11)	vs. Florida State	3/3/17

#### Free Throws

Category	FT	Opponent	Date
Most Free Throw Attempts	28	vs. NC State	3/4/11
Fewest Free Throw Attempts	5	vs. Georgia Tech	3/1/07
Most Free Throws Made	19	vs. NC State	3/4/11
Fewest Free Throws Made	4	vs. Georgia Tech	3/1/07
Highest Free Throw Percentage	.889 (8-9)	vs. Notre Dame	3/5/16
Lowest Free Throw Percentage	.417 (5-12)	vs. Pittsburgh	3/3/16

Rebounds			
Category	Reb	Opponent	Date
Most Rebounds	48	vs. Florida State	3/8/13
Fewest Rebounds	20	vs. Georgia Tech	3/1/07
Most Offensive Rebounds	18	vs. Boston College	3/5/09
Fewest Offensive Rebounds	5	vs. Pittsburgh	3/3/16
		vs. Georgia Tech	3/1/07
Most Defensive Rebounds	34	vs. Florida State	3/7/13
Fewest Defensive Rebounds	14	vs Boston College	3/5/09



## TEAM ACC TOURNAMENT GAME RECORDS

I EAIVI AGG	IUUKN	IAIVIEN I BAIVIE REL	CUNU
Assists			
Category	Ast	Opponent	Date
Most Assists	21	vs. Pittsburgh	3/3/16
Fewest Assists	6	vs. Notre Dame	3/6/15
		vs. Virginia Tech	3/7/13
		vs. Wake Forest (OT)	3/4/10
Blocked Shots			
Category	Blk	Opponent	Date
Most Blocked Shots	7	vs. Florida State	3/4/16
Fewest Blocked Shots	1	vs. Boston College	3/5/09
		vs. Georgia Tech	3/2/06
		vs. North Carolina	3/3/05
Steals			
Category	Stl	Opponent	Date
Most Steals	26	vs. Florida State	3/4/16
Fewest Steals	3	vs. Virginia	3/5/15
		vs. Boston College	3/5/09
		vs. Georgia Tech	3/1/07
Turnovers			
Category	TO	Opponent	Date
Most Turnovers	23	vs. Florida State	3/6/14
most ramororo	20	vs. Florida State	3/8/13
Fewest Turnovers	9	vs. Notre Dame	3/6/15
Personal Fouls			
Category	PF	Opponent	Date
Most Personal Fouls	25	vs. Georgia Tech	3/2/06
		70. 000.9.0 .00.1	0/2/00

vs. Boston College

8

Fewest Personal Fouls

3/5/09



# **IS & ALL-TIME STREAKS**| Miscellaneous Team Records

TEAM SEA	45(	ON R	EC	ORD
Points Category Most Points Fewest Points Highest Scoring Average Lowest Scoring Average#	G 36 8 33 30	Pts 2,693 283 2,636 1,810	PPG 74.8 35.4 79.9 60.3	Year 2009-10 1972-73 2010-11 2007-08
Field Goals	50	1,010	00.0	2007-00
Category Most Field Goal Attempts Fewest Field Goal Attempts# Most Field Goals Made Fewest Field Goals Made Highest Field Goal Percentage Lowest Field Goal Percentage#	G 38 29 38 27 28 27		9-1,172)	Year 1980-81 1989-90 1980-81 1993-94 1984-85 1993-94
Free Throws Category Most Free Throw Attempts Fewest Free Throw Attempts# Most Free Throws Made Fewest Free Throws Made# Highest Free Throw Percentage Lowest Free Throw Percentage#				Year 1980-81 2007-08 2009-10 2007-08 2005-06 1982-83
Rebounds Category Most Rebounds Fewest Rebounds# Highest Rebounding Average Lowest Rebounding Average#	G 39 27 29 30	Reb 1,733 883 1,376 921	RPG 44.4 32.7 47.4 30.7	Year 1980-81 1985-86 1980-81 1986-87
Assists Category Most Assists Fewest Assists#	G 32 27	Ast 559 255		<b>Year</b> 1991-92 1994-95
Blocked Shots Category Most Blocked Shots Fewest Blocked Shots#	G 34 30	<i>BIk</i> 156 16		<b>Year</b> 1979-80 1986-87
Steals Category Most Steals Fewest Steals#	G 34 29	<i>Stl</i> 582 242		<b>Year</b> 1979-80 1996-97
Turnovers Category Most Turnovers Fewest Turnovers#	<i>G</i> 38 30	<i>TO</i> 931 395		<b>Year</b> 1980-81 1991-92
Personal Fouls Category Most Personal Fouls Fewest Personal Fouls# Fewest Disqualifications#	G 39 30 32	<i>PF/FC</i> 768 405 2	)	Year 1980-81 1991-92 2012-13

<sup>\* -</sup> recorded more than once with most recent listed

Wins and Losses				
Category	W/L		Record	Year
Most Wins	30		30-2	1991-92
Fewest Wins	2		2-6	1972-73
Most Losses	21		9-21	2007-08
Fewest Losses	2		30-2	1991-92
Winning Percentage				
Category	W-L		Pct.	Year
Best Winning Percentage	30-2		.938	1991-92
Worst Winning Percentage	2-6		.250	1972-73
Games Played				
Category	G		Record	Year
Most Games Played	39		24-15	1980-81
Fewest Games Played	8		2-6	1972-73
Winning and Losing Stre	aks			
Category		G	Dates	
Winning Streak		30	12/1/91-3	/21/92
Winning Streak Regular Season	on	30	12/1/91-3	,
Winning Streak Home		41	2/28/10-1	
Winning Streak Home Regular Season		37	2/28/10-1	
Winning Streak Road		13	12/8/91-3 12/9/91-3	
Winning Streak Road Regular Losing Streak	Season	13 8	1/10/86-2	
Losing Streak Regular Seasor	,	8	1/10/86-2	
Losning Otreak Negular Season		J	1/10/00-2	10/00

<sup># -</sup> statistic first recorded in 1979



## **INDIVIDUAL CAREER RECORDS**

S			

CAREER SCORING			
Name (years)	G	Pts	Avg
1. Tamara James (2002-06)	118	2,406	20.4
2. Maria Rivera (1984-88)	112	2,358	21.1
3. Shenise Johnson (2008-12)	131	2,262	17.3
4. Frances Savage (1988-92)	94	2,184	23.2
5. Riquna Williams (2008-12)	125	2,148	17.2
6. Adrienne Motley (2013-17)	129	1,844	14.3
7. Jeannie Hebert (1988-92)	119	1,766	14.8
8. Octavia Blue (1994-98)	109	1,724	15.8
9. Sylvia Wilson (1979-82)	99	1,713	17.3
10. Chanivia Broussard (2000-04)	114	1,482	13.0

#### CAREER SCORING AVERAGE

Name (years)	G	Pts	Avg
1. Frances Savage (1988-92)	94	2,184	23.2
2. Maria Rivera (1984-88)	112	2,358	21.1
3. Tamara James (2002-06)	118	2,406	20.4
4. Cordelia Fulmore (1983-85)	59	1,142	19.4
5. Wendy Foote (1974-78)	62	1,174	18.9
6. Sylvia Wilson (1979-82)	99	1,713	17.3
7. Shenise Johnson (2008-12)	131	2,262	17.3
8. Riquna Williams (2008-12)	125	2,148	17.2
9. Renee Taylor (2005-07)	60	1,025	17.1
10. Octavia Blue (1994-98)	109	1,724	15.8

### **FIELD GOALS**

#### **CAREER FIELD GOALS MADE**

Name (years)	G	FGM
1. Maria Rivera (1984-88)	112	891
2. Tamara James (2002-06)	118	868
3. Frances Savage (1988-92)	94	830
3. Shenise Johnson (2008-12)	131	830
5. Riquna Williams (2008-12)	125	760
6. Sylvia Wilson (1979-82)	99	721
7. Adrienne Motley (2013-17)	129	689
8. Octavia Blue (1994-98)	109	671
9. Jeannie Hebert (1988-92)	119	652
10. Chanivia Broussard (2000-04)	114	621

#### CAREER ETELD COAL ATTEMBTE

CAREER FIELD GUAL ATTEMPTS	)	
Name (years)	G	FGA
1. Riquna Williams (2008-12)	125	1,969
2. Maria Rivera (1984-88)	112	1,931
3. Shenise Johnson (2008-12)	99	1,803
4. Tamara James (2002-06)	118	1,754
5. Frances Savage (1988-92)	94	1,593
6. Adrienne Motley (2013-16)	129	1,537
7. Octavia Blue (1994-98)	109	1,524
8. Sylvia Wilson (1979-82)	99	1,509
9. Jeannie Hebert (1989-92)	119	1,492
10. Chanivia Broussard (2000-04)	114	1,398

### CAREER FIELD GOAL PERCENTAGE (500 FGA MIN.)

Name (years)	G	FGM	FGA	Pct
1. Cordelia Fulmore (1983-85)	59	486	895	.543
2. Erykah Davenport (2014-18)	130	380	721	.527
3. Kym Hope (1995-99)	113	362	691	.526
4. Frances Savage (1998-92)	94	830	1,590	.521
5. Shaquana Wilkins (2000-04)	116	384	743	.517
6. Keyona Hayes (2012-14, 15-17)	129	459	898	.511
7. Joani Bowles (1983-85)	48	274	539	.508
8. Jennifer Jordan (1994-99)	109	365	722	.506
9 Vicki Plowden (1990-93)	91	579	1,155	.501

10. Hope Butler (1984-88) 101 481 961 .500 Note: Emese Hof's .528 mark (310-of-587) would rank second if her career was complete

#### **3-POINT FIELD GOALS**

#### CAREER 3-POINT FG MADE

Name (years)	G	3PM
1. Riquna Williams (2008-12)	125	272
2. Stefanie Yderstrom (2009-13)	127	228
3. Jessica Thomas (2013-17)	130	179
4. Adrienne Motley (2013-17)	129	169
5. Desma Thomas (1992-94; 1995-97)	111	152
6. Tamara James (2002-06)	118	150
7. Shenise Johnson (2008-12)	131	148
8. Maurita Reid (2006-08)	60	142
9. LaToya Cunningham (2005-09)	119	140
10. Shelia James (1998-02)	100	134

#### **CAREER 3-POINT FG ATTEMPTS**

Name (years)	G	3PA
1. Riquna Williams (2008-12)	125	839
2. Stefanie Yderstrom (2009-13)	127	690
3. Jessica Thomas (2013-17)	130	586
4. Krystal Saunders (2010-2014)	119	490
5. Adrienne Motley (2013-17)	129	477
6. LaToya Cunningham (2005-09)	119	473
7. Desma Thomas (1992-94; 1995-97)	111	463
8. Shenise Johnson (2008-12)	131	429
9. Shelia James (1998-02)	100	427
10. Tamara James (2002-06)	118	417

#### CAREER 3-POINT FG PERCENTAGE (100 3PA MIN.)

Name (years)	G	3PM	3PA	Pct			
1. Elaine Harlow (1987-90)	115	92	243	.379			
2. Frances Savage (1988-92)	94	43	114	.377			
3. Maria Rivera (1984-88)	112	66	177	.373			
4. Holly Rilinger (1992-93)	28	52	140	.371			
5. Maurita Reid (2006-08)	60	142	389	.365			
6. Tamara James (2002-06)	118	150	471	.360			
7. Adrienne Motley (2013-17)	129	169	477	.354			
8. Melissa Knight (2001-06)	107	103	291	.354			
9. Shenise Johnson (2008-12)	131	148	429	.345			
10. Stefanie Yderstrom (2009-13)	127	228	690	.330			
Note: Laura Cornelius' .397 mark (91-of-229) would							
rank first if her career was complete							

#### **FIELD GOALS**

### CAREER FREE THROWS MADE

Name (years)	G	FTM
1. Tamara James (2002-06)	118	520
2. Maria Rivera (1984-88)	112	508
3. Frances Savage (1988-92)	94	481
4. Shenise Johnson (2008-12)	131	454
5. Jeannie Hebert (1988-92)	119	437
6. Morgan Stroman (2009-13)	120	403
7. Kym Hope (1995-99)	113	369
8. Octavia Blue (1994-98)	109	358
9. Riquna Williams (2008-12)	125	356
10. Desma Thomas (1992-94; 1995-97)	111	330

#### **CAREER FREE THROW ATTEMPTS**

Name (years)	G	FTA
1. Tamara James (2002-06)	118	664
2 Maria Rivera (1984-88)	112	651



IND	IV	וםז	JAI	L CA	REER RECORD	IS		
3. Frances Savage (1988-92)		94		603	STEALS			
4. Morgan Stroman (2009-13)		120		585	CAREER STEALS			
5. Jeannie Hebert (1988-92)		119		583	Name (years)	G	Stl	Avg
6. Shenise Johnson (2008-12)		131		550	1. Shenise Johnson (2008-12)	131	401	3.1
7. Octavia Blue (1994-98)		109		549	2. Maria Rivera (1984-88)	112	382	3.4
8. Kym Hope (1995-99)		113		498	3. Meghan Saake (1999-02)	118	358	3.0
9. Desma Thomas (1992-97)		111		475	4. Loretta Harvey (1981-84)	122	357	2.9
10. Jennifer Jordan (1994-99)		109		465	5. Robin Harmony (1980-84)	125	314	2.5
					6. Yalonda McCormick (2001-05)	105	280	2.7
CAREER FREE THROW PER					7. Tamara James (2002-06)	118	279	2.4
Name (years)  1. Stefanie Yderstrom (2009-13)	<u>G</u> 127	<u>FTM</u> 181	<u>FTA</u> 211	Pct_	8. Morgan Stroman (2009-13)	120	272	2.3
2. Renee Taylor (2005-07)	60	241	287	.860 .840	9. Jeannie Hebert (1988-92) 10. Ronnie McGarry (1990-94)	119 117	237 224	2.0 1.9
3. Shenise Johnson (2008-12)	131	454	550	.825	10. Rolline McGarry (1990-94)	117	224	1.9
4. Frances Savage (1988-92)	94	481	603	.798	DI COVED CUICTO			
5. Tamara James (2002-06)	118	520	664	.783	BLOCKED SHOTS			
6. Maria Rivera (1984-88)	112	508	651	.780	CAREER BLOCKED SHOTS	_	DIL	Δνα
7. Shawnice Wilson (2011-13)	64	125	162	.772	Name (years) 1. Sylvia Wilson (1979-82)	<u>G</u> 99	Blk 198	Avg_ 2.0
8. Riquna Williams (2008-12)	125	356	463	.769	2. Kym Hope (1995-99)	113	164	1.5
9. Elaine Harlow (1986-90)	115	213	280	.761	3. Jassany Williams (2013-15)	64	133	2.1
10. Adrienne Motley (2013-17)	129	297	396	.750	4. Chanivia Broussard (2000-04)	114	132	1.2
10. Jeannie Hebert (1988-92)	119	437	583	.750	5. Sylvia Bullock (2008-12)	129	120	0.9
					6. Emese Hof (2015-pres.)	93	113	1.2
REBOUNDS					7. Vicki Plowden (1990-93)	91	108	1.2
CAREER REBOUNDS					8. Morgan Stroman (2009-13)	120	100	8.0
Name (years)	G		Reb	Avg	9. Shaquana Wilkins (2000-04)	116	95	8.0
1. Sylvia Wilson (1979-82)	99		,115	11.3	9. Meghan Saake (1999-03)	118	95	0.8
2. Shenise Johnson (2008-12)	131		,020	7.8				
3. Frances Savage (1988-92)	94		19	9.8	PARTICIPATION			
4. Kym Hope (1995-99) 5. Morgan Stroman (2009-13)	113 120		88 86	7.9 7.4	CAREER GAMES PLAYED			
6. Vicki Plowden (1990-93)	91		57	9.4	Name (years)		G	
7. Tamara James (2002-06)	118		05	6.8	1. Shenise Johnson (2008-12)		131	
8. Robin Harmony (1980-84)	125		60	6.1	2. Erykah Davenport (2014-18)		130	
9. Keyona Hayes (2012-14; 15-1		7	54	5.8	2. Jessica Thomas (2013-17)		130	
10. Erykah Davenport (2014-18)	130	7	22	5.6	4. Keyona Hayes (2012-14; 15-17) 4. Adrienne Motley (2013-17)		129 129	
					4. Sylvia Bullock (2008-12)		129	
CAREER REBOUNDING AVE		_			7. Michelle Woods (2011-13, 14-16	i)	128	
Name (years)	G		Reb	_Avg_	7. Maria Brown (2010-14)	,	128	
1. Sylvia Wilson (1979-82)	99		,115	11.3	9. Suriya McGuire (2011-15)		127	
2. Cordelia Fulmore (1983-85)	59		90	10.3	9. Stefanie Yderstrom (2009-13)		127	
<ol> <li>Frances Savage (1988-92)</li> <li>Vicki Plowden (1990-93)</li> </ol>	94 91		19 57	9.8 9.4				
5. Donna Mapp (1981-83)	54		89	9.1	CAREER GAMES STARTED			
6. Kym Hope (1995-99)	113		88	7.9	Name (years)		G	GS
7. Shenise Johnson (2008-12)	131		,020	7.8	1. Shenise Johnson (2008-12)		131	131
8. Joani Bowles (1983-85)	48		56	7.4	2. Adrienne Motley (2013-17)		129	126
8. Morgan Stroman (2009-13)	120	8	86	7.4	3. Loretta Harvey (1980-84) 4. Jeannie Hebert (1988-92)		122 119	120 119
10. Shawnice Wilson (2011-13)	64	4	59	7.2	5. Meghan Saake (1999-03)		118	118
					5. Robin Harmony (1980-84)		125	118
ASSISTS					7. Tamara James (2002-06)		118	117
CAREER ASSISTS					8. Stefanie Yderstrom (2009-13)		127	114
Name (years)	G	Α	st	Avg	9. Ronnie McGarry (1990-94)		117	112
1. Gina Graziani (1996-00)	111		43	6.7	9. Maria Rivera (1984-88)		112	112
2. Jeannie Hebert (1988-92)	119		94	5.8				
3. Loretta Harvey (1981-84)	122		88	4.8				
4. Shenise Johnson (2008-12)	131		56	4.2				
5. Yalonda McCormick (2001-05)			39	5.1				
6. Maria Rivera (1984-88) 7. Robin Harmony (1980-84)	112 125		87 45	4.3 3.6				
8. Elaine Harlow (1986-90)	115		45 32	3.8				
9. Meghan Saake (1999-03)	118		03	3.4				
10. Jessica Thomas (2013-17)	130		74	2.9				
				•	I			



IND	IV	[Dl	JAL	SE	Δ		ASON RECORDS	
SCORING					I	, , , , , , , ,		
SINGLE-SEASON SCORING					Ì	` '		
Name (season)	G		ots .	Avg		10. Cordelia Fulmore (1983-84) 31	10. Cordelia Fulmore (1983-84) 31 258	10. Cordelia Fulmore (1983-84) 31 258 479
. Frances Savage (1991-92)	32		42	23.2	I			
. Frances Savage (1989-90)	31		33	23.6	I	1	3-POINT FIELD GOALS	
B. Riquna Williams (2010-11)	33		17	21.7	I	I .	SINGLE-SEASON 3-POINT FG MADE	1
Riquna Williams (2009-10)	36 36		07 85	19.6	ı	Name (season)		
5. Shenise Johnson (2009-10) 6. Sylvia Wilson (1980-81)	38		70	19.0 17.6	ı	1. Riquna Williams (2009-10)		
7. Tamara James (2002-03)	31		50	21.0	I	2. Desma Thomas (1996-97) 3. Maurita Reid (2007-08)		
B. Frances Savage (1988-89)	29		49	22.4	I	4. Riguna Williams (2010-11)		
). Tamara James (2004-05)	29		47	22.3	I	5. Krystal Saunders (2010-11)		
10. Shenise Johnson (2009-10)	33		48	19.6	I	6. Renee Taylor (2006-07)	. ,	. ,
(						7. Stefanie Yderstrom (2011-12)		
SINGLE-SEASON SCORING	AVERA	GE				8. Riguna Williams (2011-12)		
lame (season)	G	P	ts	Avg		9. Maurita Reid (2006-07)		
. Wendy Foote (1977-78)	16	4	03	25.2	I	10. Maria Rivera (1987-88)		
Frances Savage (1989-90)	31		33	23.6	I			
. Maria Rivera (1987-88)	27		28	23.3	ı	SINGLE-SEASON 3-POINT FG A	SINGLE-SEASON 3-POINT FG ATTEMPT	SINGLE-SEASON 3-POINT FG ATTEMPTS
1. Frances Savage (1991-92)	32		42	23.2	I	Name (season)		
5. Frances Savage (1988-89)	29		49	22.4	I	1. Riquna Williams (2009-10)		
6. Tamara James (2004-05)	29		47	22.3	I	2. Riquna Williams (2010-11)		
7. Riquna Williams (2010-11) 3. Tamara James (2005-06)	33 30		17 45	21.7 21.5	I	3. Renee Taylor (2006-07)	, , ,	
9. Maria Rivera (1985-86)	27		79	21.4	I	4. Maurita Reid (2007-08) 5. Krystal Saunders (2013-14)		
10. Tamara James (2002-03)	31		50	21.0	I	6. Desma Thomas (1996-97)	. ,	. ,
11. Maria Rivera (1986-87)	30		27	20.9	I	7. Stefanie Yderstrom (2011-12)	1 ' '	1 ' '
,					I	8. Riguna Williams (2011-12)	` '	` '
FIELD GOALS					I	9. Jessica Thomas (2015-16)	1 ' ' '	
SINGLE-SEASON FIELD GOA	us M	\nF			ı	10. Maria Rivera (1987-88)	, ,	, ,
lame (season)	LO IVI	G		FGM	ı	, ,	, ,	, ,
I. Frances Savage (1989-90)		31		284	ı	SINGLE-SEASON 3-POINT FG P	SINGLE-SEASON 3-POINT FG PCT. (50 3	SINGLE-SEASON 3-POINT FG PCT. (50 3PA M)
2. Frances Savage (1991-92)		32		271	I			
3. Sylvia Wilson (1980-81)		38		268	I	· · · ·	` '	` '
1. Cordelia Fulmore (1983-84)		31		258	I	, ,		, ,
5. Frances Savage (1988-89)		29		256	I	· · · ·		
6. Riquna Williams (2009-10)		36		253	I	, , , , , , , , , , , , , , , , , , ,	1	,
7. Maria Rivera (1986-87)		30		251	I	` '		· '
7. Shenise Johnson (2009-10)		36		251	I	` ′	` '	, ,
7. Riquna Williams (2010-11)		33		251	I	` ,		· '
10. Tamara James (2004-05)		29		242	I			
					I	` '		, ,
SINGLE-SEASON FIELD GOA	AL ATT		j	FO 4	I	. ,	` '	` '
Name (season)		G 33		FGA	ı	10. Mana (1007 00)	10. Mana (1007 00) 27 00	10. Mana 14401a (1007 00)
1. Riquna Williams (2010-11) 2. Riquna Williams (2009-10)		36		632 628	ı	EDEE TUDOWE	EDEE TUDOWE	EDEE TUDOWS
3. Sylvia Wilson (1980-81)		38		568	I	FREE THROWS	1	I .
4. Frances Savage (1991-92)		32		557	I	1	SINGLE-SEASON FREE THROWS MADE	
5. Maria Rivera (1986-87)		30		545	١	Name (season)  1. Frances Savage (1991-92)		
6. Maria Rivera (1985-86)		27		533	Ì	2. Tamara James (2005-06)	, , , , , , , , , , , , , , , , , , ,	,
7. Frances Savage (1989-90)		31		526		3. Tamara James (2002-00)	,	,
8. Shenise Johnson (2009-10)		36		506		4. Frances Savage (1989-90)		
9. Tamara James (2004-05)		29		504	I	5. Maria Rivera (1987-88)		
10. Sylvia Wilson (1981-82)		28		503	I	6. Sylvia Wilson (1986-87)	, ,	, ,
,					1	7. Shenise Johnson (2009-10)		
SINGLE-SEASON FIELD GOA	L PCT	(200	FGA M	IN.)	1	8. Kym Hope (1998-99)	1 ' '	
Name (season)	G		FGA	Pct	1	8. Shenise Johnson (2010-11)		
1. Erykah Davenport (2017-18)	31	152	277	.5487	I	10. Frances Savage (1988-89)		
2. Frances Savage (1988-89)	29	256	467	.5482	I	10. Frances Savage (1900-09)	10. Frances Savage (1900-09)	10. Frances Savage (1900-09) 29
2. Frances Savage (1986-89) 3. Cordelia Fulmore (1984-85)	28	228	416	.5481	I	CTNCLE-CEACON EDEC TUDOW	CTNOLE-BEACON FREE THROW ATTEMP	CTACLE-CEACON FREE THROW ATTEMPTS
3. Cordella Fulmore (1964-65) 4. Diane Barnes (2009-10)	20 35	126	231	.545	I	Name (season)	1	SINGLE-SEASON FREE THROW ATTEMPTS
					I			
5. Emese Hof (2015-16)	33	117	216	.542			1. Frances Savage (1991-92) 32	1 Francos Covego (1001.02) 22

6. Keyona Hayes (2016-17)

7. Frances Savage (1989-90)

33 135 250 .540

31 284 526 38

31

1. Sylvia Wilson (1980-81)

3. Tamara James (2002-03)

.5399

222

204



## **INDIVIDUAL SEASON RECORDS**

4. Tamara James (2005-06)	30	188
5. Frances Savage (1989-90)	31	187
6. Morgan Stroman (2012-13)	32	183
7. Maria Rivera (1987-88)	27	174
8. Morgan Stroman (2010-11)	31	173
9. Shenise Johnson (2009-10)	36	172
10. Octavia Blue (1997-98)	29	169

#### SINGLE-SEASON FREE THROW PCT. (70 FTA MIN.)

Name (season)	G	FTM	FTA	Pct
1. Stefanie Yderstrom (2012-13)	32	68	77	.883
2. Shenise Johnson (2011-12)	32	107	122	.877
3. Holly Rilinger (1992-93)	28	90	105	.857
4. Shenise Johnson (2010-11)	33	132	156	.846
5. Renee Taylor (2006-07)	30	129	153	.843
6. Renee Taylor (2005-06)	30	112	156	.836
7. Jeannie Hebert (1991-92)	32	116	139	.835
8. Tamara James (2005-06)	30	156	188	.830
9. Maria Rivera (1987-88)	27	144	174	.828
10. Shenise Johnson (2008-09)	30	82	100	.820

#### **REBOUNDS**

#### SINGLE-SEASON REBOUNDS

Name (season)	G	Reb	Avg
1. Sylvia Wilson (1980-81)	38	449	11.8
2. Cordelia Fulmore (1983-84)	31	359	11.6
3. Sylvia Wilson (1979-80)	33	344	10.4
4. Frances Savage (1991-92)	32	339	10.6
5. Sylvia Wilson (1981-82)	28	322	11.5
6. Vicki Plowden (1992-93)	31	311	10.0
7. Donna Mapp (1982-83)	27	310	11.5
8. Kym Hope (1997-98)	29	306	10.6
9. Frances Savage (1989-90)	31	293	9.5
10. Vicki Plowden (1990-91)	28	281	10.0
10. Morgan Stroman (2012-13)	32	281	8.8

#### SINGLE-SEASON REBOUNDING AVERAGE

Name (season)	G	Reb	Avg
1. Sylvia Wilson (1980-81)	38	449	11.8
2. Cordelia Fulmore (1983-84)	31	359	11.6
3. Sylvia Wilson (1981-82)	28	322	11.5
4. Donna Mapp (1982-83)	27	310	11.48
5. Frances Savage (1991-92)	32	339	10.59
6. Kym Hope (1997-98)	29	306	10.55
7. Sylvia Wilson (1979-80)	33	344	10.4
8. Vicki Plowden (1992-93)	31	311	10.0
8. Vicki Plowden (1990-91)	28	281	10.0
10. Tanya Young (1993-94)	26	257	9.9

#### **ASSISTS**

### SINGLE-SEASON ASSISTS

Name (season)	G	Ast	Avg
1. Jeannie Hebert (1991-92)	32	221	6.9
2. Gina Graziani (1997-98)	29	210	7.2
3. Gina Graziani (1996-97)	29	198	6.8
4. Jeannie Hebert (1996-97)	28	189	6.8
5. Yalonda McCormick (2002-03)	31	185	6.0
6. Gina Graziani (1999-00)	29	182	6.3
7. Loretta Harvey (1981-82)	29	168	5.8
8. Yalonda McCormick (2004-05)	28	167	6.0
9. Shenise Johnson (2009-10)	36	166	4.6
10. Yalonda McCormick (2003-04)	29	157	5.4

#### **STEALS**

### SINGLE-SEASON STEALS

Name (season)	G	Stl	Avg
1. Meghan Saake (2001-02)	31	121	3.9
2. Meghan Saake (2002-03)	31	114	3.7
3. Shenise Johnson (2009-10)	36	111	3.1
4. Maurita Reid (2007-08)	30	110	3.7
5. Morgan Stroman (2010-11)	33	109	3.3
6. Shenise Johnson (2011-12)	32	108	3.4
7. Maria Rivera (1986-87)	30	106	3.5
8. Loretta Harvey (1980-81)	37	105	2.8
8. Dottie Richardson (1980-81)	38	105	2.8
10. Shenise Johnson (2010-11)	33	104	3.2

#### **BLOCKED SHOTS**

#### SINGLE-SEASON BLOCKED SHOTS

STROFF SEVSOR DESCRED	311013		
Name (season)	G	Blk	Avg
1. Sylvia Wilson (1979-80)	33	80	2.4
2. Jassany Williams (2014-15)	33	76	2.3
3. Kym Hope (1998-99)	29	62	2.1
4. Sylvia Wilson (1980-81)	28	61	2.2
5. Sylvia Wilson (1981-82)	28	57	2.0
5. Jassany Williams (2013-14)	31	57	1.8
7. Kym Hope (1996-97)	29	53	1.8
8. Joani Bowles (1983-84)	31	45	1.5
9. Sylvia Bullock (2011-12)	32	44	1.4
10. Emese Hof (2015-16)	33	42	1.3



## **INDIVIDUAL GAME RECORDS**

### SCORING

CCCITTIC					
SINGLE-GAME SCORING					
Name	Opponent (date)	Pts			
<ol> <li>Renee Taylor</li> </ol>	at Houston (12/19/06)	42			
2. Frances Savage	vs. Providence (3/8/92)	41			
<ol><li>Maria Rivera</li></ol>	vs. UCF (2/25/88)	41			
4. Octavia Blue	vs. Florida Atlantic (11/25/97)	40			
4. Frances Savage	vs. FIU (2/24/89)	40			
<ol><li>Maria Rivera</li></ol>	vs. Illinois (12/30/87)	40			
<ol><li>Wendy Foote</li></ol>	vs. Miami-Dade NW (1978)	40			
8. Tamara James	vs. Fairfield (12/28/04)	39			
<ol><li>Maria Rivera</li></ol>	vs. Monmouth (11/28/86)	38			
<ol><li>Tamara James</li></ol>	vs. Georgia Tech (2/26/06)	37			
<ol><li>Tamara James</li></ol>	vs. Eastern Kentucky (11/23/03)	37			
<ol><li>Frances Savage</li></ol>	vs. Stetson (1/13/90)	37			
<ol><li>Joani Bowles</li></ol>	vs. Temple (1/13/84)	37			

#### **FIELD GOALS**

SINGLE-G	SAME FIELI	D GOALS	MADE
----------	------------	---------	------

Name	Opponent (date)	FGI
1. Tamara James	vs. Fairfield (12/28/04)	17
<ol> <li>Joani Bowles</li> </ol>	vs. Temple (1/13/84)	17
1. Wendy Foote	vs. Miami-Dade NW (1978)	17
4. Octavia Blue	vs. Florida Atlantic (11/25/97)	16
4. Frances Savage	vs. Villanova (3/1/92)	16
6. Tamara James	vs. Quinnipiac (11/29/02)	15
6. Chanivia Broussard	vs. Richmond (12/21/03)	15
<ol><li>Maria Rivera</li></ol>	vs. UCF (2/25/88)	15
<ol><li>Sylvia Wilson</li></ol>	vs. FIU (1/26/82)	15
10. 13 different times a	player has recorded	14

#### SINGLE-GAME FIELD GOAL ATTEMPTS

OTHER OF HITE LIEL		
Name	Opponent (date)	FGA
<ol> <li>Maria Rivera</li> </ol>	vs. LSU (1/10/86)	34
2. Joani Bowles	vs. Temple (1/13/84)	31
2. Riguna Williams	vs. North Carolina (2/13/11)	31
4. Tamara James	vs. Virginia Tech (2/6/05)	29
4. Frances Savage	vs. Rutgers (1/28/89)	29
4. Maria Rivera	vs. North Carolina (12/29/86)	29
4. Riguna Williams	vs. Boston College (1/16/11)	29
8. Octavia Blue	vs. Georgetown (2/14/96)	28
8. Riquna Williams	vs. Tennessee (11/15/11)	28
10. Eight different times	a player has recorded	27

#### SINGLE-GAME FIELD GOAL PCT. (10 FGA MIN.)

Name	FG	FGA	Pct	Opponent (date)
<ol> <li>Jill Poorman</li> </ol>	11	12	.917	vs. Flagler (2/16/80)
<ol><li>Jennifer Jordan</li></ol>	10	11	.909	vs. Syracuse (1/20/96)
<ol><li>Maria Rivera</li></ol>	10	11	.909	vs. Lamar (1/11/85)
<ol><li>Tamara James</li></ol>	12	14	.857	vs. NC A&T (12/28/05)
5. Frances Savage	11	13	.846	vs. SW MO St. (11/25/88)
<ol><li>Melissa Knight</li></ol>	10	12	.833	vs. Maryland (12/29/02)
<ol><li>Della Wilson</li></ol>	10	12	.833	vs. UConn (2/14/93)
<ol><li>Frances Savage</li></ol>	10	12	.833	vs. Arizona (12/2/89)
<ol><li>LaToya Drake</li></ol>	10	12	.833	vs. Norfolk St. (11/14/08)
<ol><li>Jeannie Hebert</li></ol>	9	11	.818	vs. Stetson (3/9/91)
<ol><li>Hope Butler</li></ol>	9	11	.818	vs. UCF (1/20/88)

#### **3-POINT FIELD GOALS**

#### SINGLE-GAME 3-POINT FG MADE

Name	Opponent (date)	3PM
1. Riquna Williams	at CSU Bakersfield (11/15/09)	8
<ol> <li>Riquna Williams</li> </ol>	vs. Maryland (1/12/12)	8
<ol><li>Renee Taylor</li></ol>	at Houston (12/19/06)	7

3. Maria Rivera	vs. UCF (2/25/88)	7
3. Riquna Williams	at Michigan (3/31/10)	Ī
6. 12 times a player has	recorded	6
(Most recent: Laura	Cornelius, at Pittsburgh, 1/2/17)	

STINGLE-GHIME S-LO	TIVE FO ATTEIVIF 13	
Name	Opponent (date)	3PA
1. Riquna Williams	at Michigan (3/31/10)	15
2. Shannon Drury	vs. Tulane (11/22/98)	14
2. Riquna Williams	at CSU Bakersfield (11/15/10)	14
2. Riquna Williams	vs. Maryland (1/12/12)	14
<ol><li>Maurita Reid</li></ol>	vs. Florida Atlantic (11/9/07)	13
<ol><li>Maurita Reid</li></ol>	at North Carolina (2/18/07)	13
<ol><li>Maria Rivera</li></ol>	vs. UCF (2/25/88)	13
<ol><li>Riquna Williams</li></ol>	at Cornell (12/21/09)	13
<ol><li>Riquna Williams</li></ol>	vs. Boston College (1/16/11)	13
<ol><li>Krystal Saunders</li></ol>	at Duke (1/31/13)	13

#### SINGLE-GAME 3-POINT FG PCT. (4 3PA MIN.)

Name	3PM	3PA	Pct	Opponent (date)
1. Laura Cornelius	6	6	1.000	at Pittsburgh (1/2/17)
<ol> <li>Laura Cornelius</li> </ol>	6	6	1.000	vs. NC State (12/30/15)
3. Shenise Johnson	5	5	1.000	vs. PV A&M (11/17/11)
<ol><li>Maria Rivera</li></ol>	4	4	1.000	vs. Beth-Cook (12/1/87)
4. Shenise Johnson	4	4	1.000	at Providence (3/28/10)
4. Adrienne Motley	4	4	1.000	vs. Pittsburgh (1/7/16)
7. Renee Taylor	5	6	.833	vs. UCF (12/20/05)
7. Melissa Knight	5	6	.833	vs. Clemson (1/12/06)
7. Renee Taylor	5	6	.833	vs. NC State (1/26/06)
7. Maurita Reid	5	6	.833	at Virginia Tech (1/25/07)

#### **FREE THROWS**

SINGLE-GAME FRE	E THROWS MADE	
Name	Opponent (date)	FTM
<ol> <li>Desma Thomas</li> </ol>	vs. St. John's (2/3/96)	18
2. Desma Thomas	vs. Georgetown (2/25/97)	16
<ol><li>Frances Savage</li></ol>	vs. Purdue (11/25/90)	15
3. Maria Rivera	vs. UCF (1/20/88)	15
<ol><li>Maria Rivera</li></ol>	vs. Florida A&M (1/11/88)	15
<ol><li>Tamara James</li></ol>	vs. FIU (3/18/06)	14
7. Jessica Thomas	at St. John's (11/20/16)	13
<ol><li>Michelle Woods</li></ol>	at Syracuse (2/12/15)	13
7. Tamara James	vs. Duke (2/29/06)	13
<ol><li>Tamara James</li></ol>	vs. Rutgers (3/9/03)	12
<ol><li>Octavia Blue</li></ol>	vs. Providence (2/20/98)	12
<ol><li>Jeannie Hebert</li></ol>	vs. FIU (2/23/90)	12
10/ Frances Savage	vs. FIU (2/24/89)	12

SINGLE-GAME FREE	THROW ATTEMPTS	
Name	Opponent (date)	FTA
1. Desma Thomas	vs. St. John's (2/3/96)	22
2. Frances Savage	vs. Purdue (11/25/90)	20
3. Desma Thomas	vs. Georgetown (2/25/97)	19
<ol><li>Maria Rivera</li></ol>	vs. UCF (1/20/88)	19
<ol><li>Maria Rivera</li></ol>	vs. Florida A&M (1/11/88)	19
6. Frances Savage	vs. Providence (3/8/92)	17
7. Tamara James	vs. FIU (3/18/06)	16
8. Seven different times	a player has recorded	15
(Most recent: Jessic	a Thomas at St. John's 11/2	0/16)

#### SINGLE-GAME FREE THROW PCT. (8 FTA MIN.)

Name	FTM	FTA	Pct	Opponent (date)
1. Tamara James	11	11	1.000	vs. FDU (12/2/05)
1. Frances Savage	11	11	1.000	vs. Pittsburgh (1/11/92)
1. Frances Savage	11	11	1.000	vs. Rutgers (12/8/91)



## **INDIVIDUAL GAME RECORDS**

<ol><li>Renee Taylor</li></ol>	10	10	1.000	vs. Virginia (1/22/06)
<ol><li>Kym Hope</li></ol>	10	10	1.000	vs. Boston Coll. (1/16/99)
4. Jeannie Hebert	10	10	1.000	vs. Boston Coll. (1/3/92)
<ol><li>Maria Rivera</li></ol>	10	10	1.000	vs. Boston Coll. (1/3/92)
8. Renee Taylor	9	9	1.000	at Houston (12/19/06)
8. Renee Taylor	9	9	1.000	at St. Mary's (11/17/06)
8. Octavia Blue	9	9	1.000	vs. Georgetown (1/31/98)
11. 14 times	8	8	1.000	

(Most recent: Morgan Stroman, at Maryland, 1/10/13)

#### **ASSISTS**

#### SINGLE-GAME ASSISTS

Name	Opponent (date)	Ast
1. Robin Harmony	vs. FIU (12/4/82)	14
2. Gina Graziani	vs. Providence (12/6/97)	13
2. Gina Graziani	vs. West Virginia (1/22/97)	13
2. Jeannie Hebert	vs. Syracuse (12/27/90)	13
5. 10 different times a player has recorded		12

#### **REBOUNDS**

#### SINGLE-GAME REBOUNDS

0211022 0711112 11221				
Name	Opponent (date)	Reb		
<ol> <li>Cordelia Fulmore</li> </ol>	vs. Georgia State (2/24/84)	25		
<ol><li>Donna Mapp</li></ol>	vs. Stetson (2/5/83)	24		
<ol><li>Sylvia Wilson</li></ol>	vs. USF (2/20/80)	22		
4. Tamara James	vs. USF (11/22/02)	21		
<ol><li>Frances Savage</li></ol>	vs. Florida State (12/11/80)	20		
<ol><li>Cordelia Fulmore</li></ol>	vs. Florida Memorial (2/14/84)	20		
<ol><li>Sylvia Wilson</li></ol>	vs. UCF (2/6/81)	20		
<ol><li>Sylvia Wilson</li></ol>	vs. Miami-Dade South (2/3/81)	20		
9. 10 different times a player has recorded 19				
(Most recent: Erykah Davenport, vs. New Orleans, 11/21/17)				

#### **STEALS**

#### SINGLE-GAME STEALS

Name	Opponent (date)	Stl
<ol> <li>Maurita Reid</li> </ol>	vs. Wake Forest (2/8/07)	10
<ol> <li>Maria Rivera</li> </ol>	vs. Minnesota (12/22/86)	10
<ol> <li>Pat Bentoski</li> </ol>	vs. Stetson (2/3/80)	10
<ol><li>Maria Rivera</li></ol>	vs. Stetson (1/21/87)	9
<ol> <li>Cordelia Fulmore</li> </ol>	vs. Purdue (12/31/84)	9
<ol><li>Robin Harmony</li></ol>	vs. USF (1/16/82)	9
4. Dottie Richardson	vs. Broward (2/13/81)	9
<ol><li>Loretta Harvey</li></ol>	vs. USF (1/9/81)	9
<ol><li>Debra Jackson</li></ol>	vs. Florida Southern (1/18/80)	9
4. Shenise Johnson	vs. Boston College (1/16/11)	9
4. Riquna Williams	vs. Morgan State (12/30/10)	9

#### **BLOCKED SHOTS**

#### SINGLE-GAME BLOCKED SHOTS

Name	Opponent (date)	Blk
1. Jassany Williams	vs. Notre Dame (1/8/15)	9
2. Jassany Williams	at Virginia Tech (1/11/15)	8
Sylvia Bullock	vs. Houston (11/24/09)	8
4. Joani Bowles	vs. USF (1/20/84)	7
<ol><li>Sylvia Wilson</li></ol>	vs. Oral Roberts (12/17/79)	7
6. 10 different times a player has recorded		



## IDIVIDUALNCAATOURNAMENTGAMERECORDS

### SCORING

COUTING		
NCAA SINGLE-GAN	ME SCORING	
Name	Opponent (date)	Pts
1. Adrienne Motley	vs. Washington (3/20/15)	30
2. Riquna Williams	vs. Gardner-Webb (3/20/11)	28
2. Vicki Plowden	vs. Vanderbilt (3/26/92)	28
<ol><li>Jeannie Hebert</li></ol>	North Carolina (3/21/92)	26
<ol><li>Jessica Thomas</li></ol>	Quinnipiac (3/20/17)	25
<ol><li>Shenise Johnson</li></ol>	vs. Oklahoma (3/22/11)	25
<ol><li>Frances Savage</li></ol>	North Carolina (3/21/92)	25

### **FIELD GOALS**

NCAA SINGLE-GAN	NE FIELD GOALS MADE	
Name	Opponent (date)	FGM
<ol> <li>Vicki Plowden</li> </ol>	vs. Vanderbilt (3/26/92)	12
2. Adrienne Motley	vs. Washington (3/20/15)	10
2. Shenise Johnson	at Gonzaga (3/19/12)	10
2. Shenise Johnson	vs. Oklahoma (3/22/11)	10
<ol><li>Tamara James</li></ol>	at New Mexico (3/22/03)	10
2. Frances Savage	North Carolina (3/21/92)	10
2. Frances Savage	at Oklahoma State (3/15/89)	10

#### NCAA SINGLE-GAME FIELD GOAL ATTEMPTS

Name	Opponent (date)	FGA
1. Frances Savage	at Oklahoma State (3/15/89)	24
<ol><li>Vicki Plowden</li></ol>	vs. Vanderbilt (3/26/92)	23
2. Shenise Johnson	at Gonzaga (3/19/12)	23
<ol><li>Jessica Thomas</li></ol>	at Iowa (3/22/15)	22
<ol><li>Frances Savage</li></ol>	vs. Vanderbilt (3/26/92)	22

### NCAA SINGLE-GAME FIELD GOAL PCT. (10 FGA MIN.)

Name	FG	FGA	Pct	Opponent (date)
1. Erykah Davenport	8	10	.800	vs. Quinnipiac (3/17/18)
1. Shaquana Wilkins	8	10	.800	vs. Maryland (3/21/04)
3. Frances Savage	10	14	.714	No. Carolina (3/21/92)
<ol><li>Endia Banks</li></ol>	7	10	.700	vs. Quinnipiac (3/17/18)
<ol><li>Keyona Hayes</li></ol>	8	12	.667	Quinnipiac (3/20/17)

#### **3-POINT FIELD GOALS**

### NCAA SINGLE-GAME 3-POINT FG MADE

Name	Opponent (date)	3PM
<ol> <li>Laura Cornelius</li> </ol>	vs. South Dakota State (3/19/16)	4
<ol> <li>Stefanie Yderstrom</li> </ol>	vs. Oklahoma (3/22/11)	4
<ol> <li>Yalonda McCormick</li> </ol>	vs. Maryland (3/21/04)	4
<ol><li>Jessica Thomas</li></ol>	Quinnipiac (3/20/17)	3
<ol><li>Jessica Thomas</li></ol>	at Iowa (3/22/15)	3
<ol><li>Stefanie Yderstrom</li></ol>	vs. Gardner-Webb (3/20/11)	3
<ol><li>Yalonda McCormick</li></ol>	at New Mexico (3/22/03)	3
<ol><li>Tamara James</li></ol>	at New Mexico (3/22/03)	3
<ol><li>Shannon Drury</li></ol>	vs. Clemson (3/14/98)	3
4. Holly Rilinger	at Western Kentucky (3/20/93)	3

NCAA SINGLE-GAME	3-POINT FG ATTEMPTS	
Name	Opponent (date)	3PA
<ol> <li>Jessica Thomas</li> </ol>	at Iowa (3/22/15)	11
2. Stefanie Yderstrom	vs. Oklahoma (3/22/11)	9
<ol><li>Riquna Williams</li></ol>	vs. Gardner-Webb (3/20/11)	8
3. Yalonda McCormick	vs. Maryland (3/21/04)	8
<ol><li>Krystal Saunders</li></ol>	at Iowa (3/24/13)	7
<ol><li>Riquna Williams</li></ol>	vs. Oklahoma (3/22/11)	7
<ol><li>Stefanie Yderstrom</li></ol>	vs. Gardner-Webb (3/20/11)	7
5. Holly Rilinger	at Western KY (3/20/93)	7
5. Elaine Harlow	at Oklahoma St. (3/15/89)	7

## NCAA SINGLE-GAME 3-POINT FG PCT. (2 3PM MIN.)

Name	3PM	3PA	Pct Opponent (date)
1. Tamara James	3	3	1.000at New Mexico (3/22/03)
2. Keyanna Harris	2	2	1.000 Quinnipiac (3/20/17)
2. Adrienne Motley	2	2	1.000vs. Washington (3/20/15)
2. Necole Sterling	2	2	1.000vs. Washington (3/20/15)
5. Jessica Thomas	3	4	.750 Quinnipiac (3/20/17)
5. Yalonda McCormick	(3	4	.750 at New Mexico (3/22/03)
5. Shannon Drury	3	4	.750 vs. Clemson (3/14/98)

#### **FREE THROWS**

NCAA SINGLE-GAME FREE THROWS MADE					
Name	Opponent (date)	FTM			
1. Riquna Williams	vs. Gardner-Webb (3/20/11)	10			
2. Adrienne Motley	vs. Washington (3/20/15)	8			
2. Chanivia Broussard	vs. Maryland (3/21/04)	8			
2. Jeannie Hebert	North Carolina (3/21/92)	8			
<ol><li>Michelle Woods</li></ol>	vs. Washington (3/20/15)	7			
<ol><li>Shawnice Wilson</li></ol>	at Iowa (3/24/13)	7			
<ol><li>Morgan Stroman</li></ol>	vs. Gardner-Webb (3/20/11)	7			
5. Della Wilson	St. Peter's (3/17/93)	7			

#### NOAA STNOLE-CAME EDEE THOOM ATTEMDTS

NCAA SINGLE-GAME FREE THROW ATTEMPTS				
Opponent (date)	FTA			
vs. Maryland (3/21/04)	14			
vs. Washington (3/20/15)	11			
vs. Gardner-Webb (3/20/11)	11			
vs. Gardner-Webb (3/20/11)	11			
vs. Washington (3/20/15)	10			
vs. Washington (3/20/15)	10			
at Iowa (3/24/13)	10			
	Opponent (date) vs. Maryland (3/21/04) vs. Washington (3/20/15) vs. Gardner-Webb (3/20/11) vs. Gardner-Webb (3/20/11) vs. Washington (3/20/15) vs. Washington (3/20/15)			

#### NCAA SINGLE-GAME FREE THROW PCT. (5 FTA MIN.)

Name	FTM	FTA	Pct Opponent (date)
1. Jeannie Hebert	8	8	1.000vs. Maryland (3/21/04)
2. Della Wilson	7	7	1.000St. Peter's (3/17/93)
3. Carla Harris	6	6	1.000North Carolina (3/21/92)
4. Riquna Williams	9	11	.909 vs. Gard-Webb (3/20/11)
5. Keyona Hayes	5	6	.833 Quinnipiac (3/20/17)
5. Michelle Woods	5	6	.833 vs. Idaho State (3/17/12)
5. Riquna Williams	5	6	.833 vs. Oklahoma (3/22/11)
5. Frances Savage	5	6	.833 North Carolina (3/21/92)
5. Vicki Plowden	5	6	.833 North Carolina (3/21/92)

#### **REBOUNDS**

#### NOAA STNGLE-GAME DEBOLINDS

NCAA SINGEE GAME REDOGRES			
Name	Opponent (date)	Reb	
1. Shawnice Wilson	at Iowa (3/24/13)	18	
<ol> <li>Shenise Johnson</li> </ol>	vs. Gardner-Webb (3/20/11)	18	
<ol><li>Frances Savage</li></ol>	vs. Vanderbilt (3/26/92)	16	
<ol><li>Kym Hope</li></ol>	vs. Clemson (3/14/98)	15	
<ol><li>Shawnice Wilson</li></ol>	vs. Idaho State (3/17/12)	14	
<ol><li>Morgan Stroman</li></ol>	vs. Oklahoma (3/22/11)	14	

### NCAA STNGLE-GAME OFFENSIVE REPOLINDS

HOTH CHICEE CHIN	IE OIT ENGIVE REDUCINDO		
Name Opponent (date)		Reb	
Vicki Plowden	vs. Vanderbilt (3/26/92)	9	
1. Shenise Johnson	vs. Gardner-Webb (3/20/11)	9	
<ol><li>Erykah Davenport</li></ol>	vs. Quinnipiac (3/17/18)	7	
3. Frances Savage	vs. Vanderbilt (3/26/92)	7	
<ol><li>Shawnice Wilson</li></ol>	at Iowa (3/24/13)	7	



## **INDIVIDUAL NCAATOURNAMENT GAME RECORDS**

NCAA SINGLE-GAME DEFENSIVE REBOUNDS				
Name	Opponent (date)	Reb		
<ol> <li>Kym Hope</li> </ol>	vs. Clemson (3/14/98)	11		
2. Shawnice Wilson	at Iowa (3/24/13)	11		
3. Frances Savage	vs. Vanderbilt (3/26/92)	9		
3. Shenise Johnson	vs. Gardner-Webb (3/20/11)	9		
3. Shawnice Wilson	vs. Idaho State (3/17/12)	9		

#### **ASSISTS**

#### NCAA SINGLE-GAME ASSISTS

Name	Opponent (date)	Ast
1. Jeannie Hebert	vs. Vanderbilt (3/26/92)	8
2. Meghan Saake	at New Mexico (3/22/03)	7
3. Keyanna Harris	vs. Quinnipiac (3/17/18)	6
3. Shenise Johnson	vs. Oklahoma (3/22/11)	6
3. Shenise Johnson	vs. Gardner-Webb (3/20/11)	6
3. Yolanda McCormick	at New Mexico (3/22/03)	6
3. Della Wilson	at Western Kentucky (3/20/93)	6
3. Frances Savage	North Carolina (3/21/92)	6
3. Jeannie Hebert	North Carolina (3/21/92)	6

### **STEALS**

#### NCAA SINGLE-GAME STEALS

Name	Opponent (date)	Stl
1. Yalonda McCormick	vs. Maryland (3/21/04)	5
<ol> <li>Carla Harris</li> </ol>	St. Peter's (3/17/93)	5
<ol> <li>Jeannie Hebert</li> </ol>	at Oklahoma State (3/15/89)	5
<ol><li>Shenise Johnson</li></ol>	vs. Idaho State (3/17/12)	4
<ol> <li>Riquna Williams</li> </ol>	vs. Gardner-Webb (3/20/11)	4
<ol><li>Morgan Stroman</li></ol>	vs. Gardner-Webb (3/20/11)	4
<ol><li>Vicki Plowden</li></ol>	vs. Vanderbilt (3/26/92)	4
<ol><li>Jeannie Hebert</li></ol>	North Carolina (3/21/92)	4

#### **BLOCKED SHOTS**

#### NCAA SINGLE-GAME BLOCKED SHOTS

Name	Opponent (date)	Blk
1. Emese Hof	vs. South Dakota State (3/19/16)	4
<ol> <li>Sylvia Bullock</li> </ol>	vs. Gardner-Webb (3/20/11)	4
3. Ronnie McGarry	North Carolina (3/21/92)	3
3. Kym Hope	vs. Clemson (3/14/98)	3
5. Adrienne Motley	Quinnipiac (3/20/17)	2
<ol><li>Jassany Williams</li></ol>	at Iowa (3/22/15)	2
<ol><li>Jassany Williams</li></ol>	vs. Washington (3/20/15)	2
<ol><li>Shawnice Wilson</li></ol>	at Gonzaga (3/19/12)	2
5. Shawnice Wilson	vs. Idaho State (3/17/12)	2



## INDIVIDUAL WNIT GAME RECORDS

### SCORING

WNIT	SINGLE-GAME	SCORING	3
Name		Opponent	(da

Name	Opponent (date)	Pts
1. Frances Savage	vs. Charlotte (3/24/90)	36
2. Shenise Johnson	at Providence (3/28/10)	33
3. Tamara James	FIU (3/18/06)	32
4. Tamara James	at Virginia (3/22/06)	31
5. Elaine Harlow	vs. Illinois State (3/22/90)	27

#### **FIELD GOALS**

#### WNIT SINGLE-GAME FIELD GOALS MADE

Name Opponent (date)		FGM
1. Frances Savage	vs. Charlotte (3/24/90)	14
2. Shenise Johnson	at Providence (3/28/10)	11
2. Kym Hope	at Rice (3/12/99)	11
2. Frances Savage	vs. Kentucky (3/23/90)	11
5. Tamara James	at Virginia (3/22/06)	10
5. Elaine Harlow	vs. Illinois State (3/22/90)	10
5. Frances Savage	vs. Illinois State (3/22/90)	10

#### WNIT SINGLE-GAME FIELD GOAL ATTEMPTS

Name	Opponent (date)	
1. Chanivia Broussard	at Houston (3/16/02)	23
2. Tamara James	FIU (3/18/06)	22
2. Frances Savage	vs. Kentucky (3/23/90)	22
4. Tamara James	at Virginia (3/22/06)	21
4. Frances Savage	vs. Charlotte (3/24/90)	21
4. Frances Savage	vs. Illinois State (3/22/90)	21

#### WNIT SINGLE-GAME FIELD GOAL PCT. (10 FGA MIN.) Name FG FGA Pct Opponent (date)

1. Shenise Johnson	11	14	.786	at Providence (3/28/10)
2. Cassaundra Wimes	7	10	.700	at Rice (3/12/99)
3. Frances Savage	14	21	.667	vs. Charlotte (3/24/90)
4. Martha Bodley	8	12	.667	at Houston (3/16/02)
<ol><li>Kym Hope</li></ol>	11	17	.647	at Rice (3/12/99)

### **3-POINT FIELD GOALS**

#### WNIT SINGLE-GAME 3-POINT FG MADE

Name	Opponent (date)	3PM
<ol> <li>Riquna Williams</li> </ol>	at Michigan (3/31/10)	7
2. Krystal Saunders	Stetson (3/20/14)	5
2. Riquna Williams	North Carolina A&T (3/25/10)	5
4. Shenise Johnson	at Providence (3/28/10	4
<ol> <li>Riquna Williams</li> </ol>	at Providence (3/28/10	4
4. Tamara James	FIU (3/18/06)	4
<ol><li>Melissa Knight</li></ol>	FIU (3/18/06)	4
<ol><li>Sheila James</li></ol>	at Houston (3/16/02)	4

#### WNIT SINGLE-GAME 3-POINT FG ATTEMPTS

Opponent (date)	3PA
at Michigan (3/31/10)	15
Stetson (3/20/14)	13
vs. Kentucky (3/23/90)	10
FIU (3/18/06)	9
at Houston (3/16/02)	9
vs. Illinois State (3/22/90)	9
	at Michigan (3/31/10) Stetson (3/20/14) vs. Kentucky (3/23/90) FIU (3/18/06) at Houston (3/16/02)

#### WNIT SINGLE-GAME 3-POINT FG PCT. (2 3PM MIN.)

Name	3PM	3PA	Pct Opponent (date)
1. Shenise Johnson	4	4	1.000at Providence (3/28/10)
<ol><li>Katie Hayek</li></ol>	2	2	1.000FIU (3/18/06)
<ol><li>Melissa Knight</li></ol>	4	5	.800 FIU (3/18/06)
4. Shenise Johnson	3	5	.600 at Michigan (3/31/10)

4. Melissa Knight 3 5 .600 at Virginia (3/22/06) 3 .600 at Rice (3/12/99) 4. Cassaundra Wimes 5

### FREE THROWS

MINT I STINGTE-GUINE	TREE I HRUWS WADE	
Name	Opponent (date)	FTM
<ol> <li>Tamara James</li> </ol>	FIU (3/18/06)	14
2. Tamara James	at Virginia (3/22/06)	10
3. Jeannie Hebert	vs. Charlotte (3/24/90)	8
4. Shenise Johnson	at Providence (3/28/10)	7
5. Charmaine Clark	Florida (3/21/10)	6

.E-GAME FREE THROW AT	TEMPTS	
Opponent (date)	FTA	
ies FIU (3/18/06)	16	
ies at Virginia (3/22/06)	14	
pert vs. Charlotte (3/24/	90) 13	
nnson at Providence (3/28	/10) 8	
nson North Carolina A&T	(3/25/10) 8	
Clark Florida (3/21/10)	. 8	
	,	

WNIT SINGLE-GA	AME I	FREE	THR	OW PCT. (5 FTA MIN.)
Name	FTM	FTA	Pct	Opponent (date)
<ol> <li>Renee Taylor</li> </ol>	5	5	1.000	)FIU (3/18/06)
2. Tamara James	14	16	.875	FIU (3/18/06)
3. Shenise Johnson	7	8	.875	at Providence (3/28/10)
4. Adrienne Motley	5	6	.833	Stetson (3/20/14)
4. Diane Barnes	5	6	.833	at Providence (3/28/10)
4. Frances Savage	5	6	.833	vs. Charlotte (3/24/90)
4. Frances Savage	5	6	.833	vs. Illinois State (3/22/90)

#### REBOUNDS

#### WNTT STNGLE-GAME REBOLINDS

MINTI STINGEE-GAIL	אוב אבטטטואטט	
Name	Opponent (date)	Reb
1. Keyona Hayes	Stetson (3/20/14)	15
2. Frances Savage	vs. Kentucky (3/23/90)	12
3. Diane Barnes	FGCU (3/18/10)	11
3. Frances Savage	vs. Charlotte (3/24/90)	11
3. Frances Savage	vs. Illinois State (3/22/90)	11
•		

WNIT SINGLE-GAM	E OFFENSIVE REBOUNDS	
Name	Opponent (date)	Reb
1. Frances Savage	vs. Charlotte (3/24/90)	8
2. Martha Bodley	at Houston (3/16/02)	6
2. Frances Savage	vs. Kentucky (3/23/90)	6
<ol><li>Keyona Hayes</li></ol>	Stetson (3/20/14)	5
4. Morgan Stroman	at Michigan (3/31/10)	5
4. Shenise Johnson	Florida (3/21/10)	5
4. Tamara James	at Virginia (3/22/06)	5
1 Franços Savago	ve Illinois State (3/22/00)	5

WNIT SINGLE-GAM	E DEFENSIVE REBOUNDS	
Name	Opponent (date)	Reb
<ol> <li>Keyona Hayes</li> </ol>	Stetson (3/20/14)	10
2. Charmaine Clark	at Michigan (3/31/10)	8
2. Diane Barnes	FGCU (3/18/10)	8
2. Tamara James	FIU (3/18/06)	8
2. Martha Bodley	at Georgia Tech (3/13/02)	8



## **INDIVIDUAL WNIT GAME RECORDS**

#### **ASSISTS**

#### WNIT SINGLE-GAME ASSISTS

Name	Opponent (date)	Ast
1. Renee Taylor	FIU (3/18/06)	10
2. Shenise Johnson	Florida (3/21/10)	8
2. Renee Taylor	at Virginia (3/22/06)	8
4. Shenise Johnson	at Michigan (3/31/10)	7
4. Charmaine Clark	North Carolina A&T (3/25/10)	7
4. Shenise Johnson	FGCU (3/18/10)	7
4. Elaine Harlow	vs. Charlotte (3/24/90)	7

#### **STEALS**

#### WNIT SINGLE-GAME STEALS

WHITE OTHERE OF HE	LOTERLO	
Name	Opponent (date)	Stl
<ol> <li>Tamara James</li> </ol>	FIU (3/18/06)	5
2. Shenise Johnson	at Michigan (3/31/10)	4
<ol><li>Morgan Stroman</li></ol>	North Carolina A&T (3/25/10)	4
2. Melissa Knight	FIU (3/18/06)	4
2. Renee Taylor	FIU (3/18/06)	4
2. Meghan Saake	at Georgia Tech (3/13/02)	4
2. Elaine Harlow	vs. Charlotte (3/24/90)	4
2. Lisa Jones	vs. Charlotte (3/24/90)	4
2. Nanci Clayton	vs. Kentucky (3/23/90)	4

#### **BLOCKED SHOTS**

#### WNIT SINGLE-GAME BLOCKED SHOTS

MINTI OTHOCK OWING	L DECONED SHOTS	
Name	Opponent (date)	Blk
1. Jassany Williams	Stetson (3/20/14)	3
1. Martha Bodley	at Houston (3/16/02)	3
1. Chanivia Broussard	at Houston (3/16/02)	3
1. Kym Hope	at Rice (3/12/99)	3
<ol><li>Sylvia Bullock</li></ol>	North Carolina A&T (3/25/10)	2
<ol><li>Diane Barnes</li></ol>	FGCU (3/18/10)	2
<ol><li>Meghan Saake</li></ol>	at Houston (3/16/02)	2
<ol><li>Belinda Kunczt</li></ol>	vs. Kentucky (3/23/90)	2
5 Frances Savage	vs. Kentucky (3/23/90)	2



## INDIVIDUAL ACC TOURNAMENT GAME RECORDS

### **SCORING**

ACC TOURN	. SINGLE-GAME SCORING
Al	O

Name	Opponent (date)	Pts
1. Riquna Williams	vs. Wake Forest (3/4/10)	28
2. Shenise Johnson	vs. NC State (3/4/11)	25
3. Jessica Thomas	vs. Notre Dame (3/6/15)	24
4. Riquna Williams	vs. Wake Forest (3/2/12)	22
<ol><li>Riquna Williams</li></ol>	vs. NC State (3/4/11)	22

#### **FIELD GOALS**

#### ACC TOURN, SINGLE-GAME FIELD GOALS MADE

ACC TOURN, STRUCK	E OVINE LIFED COVES INV	(DL
Name	Opponent (date)	FGM
1. Shenise Johnson	vs. NC State (3/4/11)	10
<ol> <li>Riquna Williams</li> </ol>	vs. Wake Forest (3/4/10)	10
3. Emese Hof	vs. Florida State (3/2/18)	9
<ol><li>Keyona Hayes</li></ol>	vs. Pittsburgh (3/3/16)	9
3. Jessica Thomas	vs. Notre Dame (3/6/15)	9
<ol><li>Riquna Williams</li></ol>	vs. Wake Forest (3/2/12)	9

#### ACC TOURN. SINGLE-GAME FIELD GOAL ATTEMPTS

Name	Opponent (date)	FG
<ol> <li>Riquna Williams</li> </ol>	vs. Wake Forest (3/4/10)	25
2. Riquna Williams	vs. North Carolina (3/5/11)	24
<ol><li>Riquna Williams</li></ol>	vs. Wake Forest (3/2/12)	21
4. Shenise Johnson	vs. North Carolina (3/4/11)	20
4. Shenise Johnson	vs. NC State (3/4/11)	20
4. Shenise Johnson	vs. North Carolina (3/4/11)	20

#### ACC TOURN, SINGLE-GAME FG PCT. (10 FGA MIN.)

Name	FG	FGA	Pct	Opponent (date)
1. Keyona Hayes	8	11	.727	vs. Georgia Tech (3/2/17)
2. Emese Hof	7	10	.700	vs. Florida State (3/4/16)
3. Jessica Thomas	9	14	.643	vs. Notre Dame (3/5/15)
<ol><li>Keyona Hayes</li></ol>	7	11	.636	vs. Duke (3/4/17)
4. Emese Hof	7	11	.636	vs. Georgia Tech (3/2/17)
Note: Keyona	Haye	s has	the re	ecord for most field goals
made without	a mis	s (9-o	f-9. vs	s. Pittsburah. 3/3/16)

#### **3-POINT FIELD GOALS**

#### ACC TOURN, SINGLE-GAME 3-POINT FG MADE

Name	Opponent (date)	3PM
1. Jessica Thomas	vs. Notre Dame (3/5/16)	5
<ol> <li>Jessica Thomas</li> </ol>	vs. Florida State (3/4/16)	5
<ol><li>Krystal Saunders</li></ol>	vs. Florida State (3/6/14)	4
<ol><li>Riquna Williams</li></ol>	vs. Wake Forest (3/2/12)	4
<ol><li>Riquna Williams</li></ol>	vs. North Carolina (3/5/11)	4
<ol><li>Shenise Johnson</li></ol>	vs. NC State (3/4/11)	4

### ACC TOURN, STNGLE-GAME 3-POINT EG ATTEMPTS

AGG TOOTHI. STITO	CE OWING O LOTIST LO WLIE	1411 1.0
Name	Opponent (date)	3PA
1. Riquna Williams	vs. North Carolina (3/5/11)	11
2. Stefanie Yderstrom	vs. NC State (3/4/11)	10
3. Jessica Thomas	vs. Notre Dame (3/5/16)	9
3. Stefanie Yderstrom	vs. Florida State (3/8/13)	9
3. Riquna Williams	vs. NC State (3/4/11)	9
3. Riquna Williams	vs. Wake Forest (3/4/10)	9

#### ACC TOURN, SINGLE-GAME 3-POINT FG PCT. (2 3PM MIN.) 3PM 3PA Pct Opponent (date)

I TUITIO		0171	1 01	opportont (dato)
1. Jessica Thomas	5	6	.833	vs. Florida State (3/4/16)
2. Shenise Johnson	4	5	.800	vs. NC State (3/4/11)
<ol><li>Maurita Reid</li></ol>	2	3	.667	vs. Georgia Tech (3/1/07)
4. Jessica Thomas	3	5	.600	vs. Notre Dame (3/6/15)
<ol><li>Necole Sterling</li></ol>	3	5	.600	vs. Virginia (3/5/15)

#### **FREE THROWS**

ACC TOURN. SINGLE-GAME FREE THROWS MADE					
Name	Opponent (date)	FTM			
1. Morgan Stroman	vs. Florida State (3/8/13)	8			
1. Fallon Phanord	vs. North Carolina (3/5/05)	8			
<ol><li>Keyanna Harris</li></ol>	vs. Wake Forest (3/1/18)	7			
3. Shawnice Wilson	vs. Virginia Tech (3/7/13)	7			
3. Riquna Williams	vs. NC State (3/4/11)	7			

ACC TOURN. SINGLE-GAME FREE THROW ATTEMPTS					
Name	Opponent (date)	FTA			
<ol> <li>Morgan Stroman</li> </ol>	vs. Florida State (3/8/13)	10			
<ol> <li>Riquna Williams</li> </ol>	vs. NC State (3/4/11)	10			
<ol><li>Riquna Williams</li></ol>	vs. Wake Forest (3/4/10)	9			
<ol><li>Keyanna Harris</li></ol>	vs. Wake Forest (3/1/18)	8			
<ol><li>Morgan Stroman</li></ol>	vs. Virginia Tech (3/7/13)	8			
4. Shawnice Wilson	vs. Virginia Tech (3/7/13)	8			
<ol><li>Morgan Stroman</li></ol>	vs. NC State (3/4/11)	8			
4. Fallon Phanord	vs. North Carolina (3/5/05)	8			

#### ACC TOURN. SINGLE-GAME FREE THROW PCT. (5 FTA MIN.)

Name	FTM	FTA	Pct	Opponent (date)
1. Fallon Phanord	8	8	1.000	vs. North Carolina (3/5/05)
<ol><li>Keyanna Harris</li></ol>	7	8	.875	vs. Wake Forest (3/1/18)
2. Shawnice Wilson	7	8	.875	vs. Virginia Tech (3/7/13)
4. Shenise Johnson	5	6	.833	vs. North Carolina (3/5/05)
4. Lamese James	5	6	.833	vs. Florida State (3/5/09)

#### REBOUNDS

#### ACC TOURN. SINGLE-GAME REBOUNDS

Name	Opponent (date)	Reb
Shawnice Wilson	vs. Florida State (3/8/13)	18
2. Shenise Johnson	vs. North Carolina (3/5/11)	14
2. Tamara James	vs. North Carolina (3/5/05)	14
<ol><li>Morgan Stroman</li></ol>	vs. Virginia Tech (3/7/13)	13
4. Shawnice Wilson	vs. Wake Forest (3/2/12)	13
4. Shenise Johnson	vs. NC State (3/4/11)	13

ACC TOURN, SING	TE-PAME OFFENSIVE KERO	UNDS
Name	Opponent (date)	Reb
1. Shawnice Wilson	vs. Wake Forest (3/2/12)	6
<ol> <li>Shenise Johnson</li> </ol>	vs. Boston College (3/5/09)	6
<ol><li>Morgan Stroman</li></ol>	vs. Florida State (3/8/13)	5
<ol><li>Shawnice Wilson</li></ol>	vs. Florida State (3/8/13)	5
<ol><li>Shenise Johnson</li></ol>	vs. North Carolina (3/5/11)	5
<ol><li>Morgan Stroman</li></ol>	vs. Wake Forest (3/4/10)	5
3. Renee Taylor	vs. Georgia Tech (3/2/06)	5

ACC TOURN, SINGLE-GAME DEFENSIVE REBOUNDS					
Name	Opponent (date)	Reb			
1. Shawnice Wilson	vs. Florida State (3/8/13)	13			
<ol><li>Morgan Stroman</li></ol>	vs. Virginia Tech (3/7/13)	12			
3. Tamara James	vs. North Carolina (3/5/05)	10			
4. Shenise Johnson	vs. North Carolina (3/5/11)	9			
4. Shenise Johnson	vs. NC State (3/4/11)	9			



### INDIVIDUAL ACC TOURNAMENT GAME RECORDS & YEARLY LEADERS

#### **ASSISTS**

ACC TOURN. SINGLE-GAME ASSISTS										
Name	Opponent (date)	Ast								
<ol> <li>Keyanna Harris</li> </ol>	vs. Wake Forest (3/1/18)	8								
2. Michelle Woods	vs. Florida State (3/4/16)	6								
2. Shenise Johnson	vs. Wake Forest (3/2/12)	6								
2. Riquna Williams	vs. NC State (3/4/11)	6								
2. LaToya Cunningham	vs. Boston College (3/5/09)	6								
2. Yalonda McCormick	vs. North Carolina (3/5/05)	6								

#### **STEALS**

ACC TOURN. SINGLI	E-GAME STEALS	
Name	Opponent (date)	Stl
1. Yalonda McCormick	vs. North Carolina (3/5/05)	6
<ol><li>Erykah Davenport</li></ol>	vs. Wake Forest (3/1/18)	5
2. Adrienne Motley	vs. Florida State (3/4/16)	5
<ol><li>Morgan Stroman</li></ol>	vs. NC State (3/4/11)	5
<ol><li>Renee Taylor</li></ol>	vs. Georgia Tech (3/2/06)	5
<ol><li>Tamara James</li></ol>	vs. Georgia Tech (3/4/05)	5

#### **BLOCKED SHOTS**

ACC TOURN. SINGL	LE-GAME BLOCKED SHOTS	
Name	Opponent (date)	Blk
1. Jassany Williams	vs. Virginia (3/5/15)	5
2. Emese Hof	vs. Georgia Tech (3/2/17)	3
2. Emese Hof	vs. Pittsburgh (3/3/16)	3
<ol><li>Morgan Stroman</li></ol>	vs. Florida State (3/8/13)	3
2. Sylvia Bullock	vs. Wake Forest (3/2/12)	3

### **SCORING AVERAGE**

<b>SCOKTING A</b>	VERAGE	
1979-1980	Sylvia Wilson	15.8
1980-1981	Sylvia Wilson	17.6
1981-1982	Sylvia Wilson	18.7
1982-1983	Donna Mapp	17.1
1983-1984	Cardelia Fulmore	19.5
1984-1985	Cardelia Fulmore	19.1
1985-1986	Maria Rivera	21.4
1986-1987	Maria Rivera	20.9
1987-1988	Maria Rivera	23.3
1988-1989	Frances Savage	22.4
1989-1990	Frances Savage	23.6
1990-1991	Jeannie Hebert	16.9
1991-1992	Frances Savage	23.2
1992-1993	Holly Rilinger	15.8
1993-1994	Desma Thomas	14.0
1994-1995	Octavia Blue	14.5
1995-1996	Octavia Blue	16.0
1996-1997	Desma Thomas	15.4
1997-1998	Octavia Blue	19.2
1998-1999	Kym Hope	17.2
1999-2000	Shelia James	15.2
2000-2001	Chanivia Broussard	13.2
2001-2002	Chanivia Broussard	14.2
2002-2003	Tamara James	21.0
2003-2004	Tamara James	16.6
2004-2005	Tamara James	22.3
2005-2006	Tamara James	21.5
2006-2007	Renee Taylor	18.6
2007-2008	Maurita Reid	15.3
2008-2009	Shenise Johnson	12.8
2009-2010	Riquna Williams	19.6
2010-2011	Riquna Williams	21.7
2011-2012	Shenise Johnson	17.0
2012-2013	Morgan Stroman	12.9
2013-2014	Adrienne Motley	11.1
2014-2015	Adrienne Motley	16.9
2015-2016	Adrienne Motley	15.7
2016-2017	Adrienne Motley	13.3
2017-2018	Erykah Davenport	12.5

### REBOUNDING AVERAGE

1979-1980         Sylvia Wilson         10.4           1980-1981         Sylvia Wilson         11.8           1981-1982         Sylvia Wilson         11.5           1982-1983         Donna Mapp         11.5           1983-1984         Cardelia Fulmore         11.6           1984-1985         Cardelia Fulmore         8.9           1985-1986         Hope Butler         8.9           1986-1987         Hope Butler         8.9           1987-1988         Hope Butler         8.0           1988-1989         Frances Savage         9.2           1989-1990         Frances Savage         9.5           1990-1991         Vicki Plowden         10.0           1991-1992         Frances Savage         10.6           1992-1993         Vicki Plowden         10.0           1993-1994         Tanya Young         9.9           1994-1995         Octavia Blue         7.2           1995-1996         Jennifer Jordon         6.7           1996-1997         Kym Hope         8.1           1997-1998         Kym Hope         8.1           1998-1999         Kym Hope         8.7           1998-1999         Kym Hope         8.7	KEBUUNL	JING AVEKAGE	
1981-1982         Sylvia Wilson         11.5           1982-1983         Donna Mapp         11.5           1983-1984         Cardelia Fulmore         11.6           1984-1985         Cardelia Fulmore         8.9           1985-1986         Hope Butler         5.5           1986-1987         Hope Butler         8.9           1987-1988         Hope Butler         8.0           1988-1989         Frances Savage         9.2           1989-1990         Frances Savage         9.5           1990-1991         Vicki Plowden         10.0           1991-1992         Frances Savage         10.6           1992-1993         Vicki Plowden         10.0           1993-1994         Tanya Young         9.9           1994-1995         Octavia Blue         7.2           1995-1996         Jennifer Jordon         6.7           1996-1997         Kym Hope         8.1           1997-1998         Kym Hope         8.1           1998-1999         Kym Hope         8.7           1998-1999         Kym Hope         8.7           1998-1990         Alicia Hartlaub         7.3           2000-2001         Dalia Clarke         6.4	1979-1980	Sylvia Wilson	10.4
1982-1983 Donna Mapp 11.5 1983-1984 Cardelia Fulmore 11.6 1984-1985 Cardelia Fulmore 8.9 1985-1986 Hope Butler 5.5 1986-1987 Hope Butler 8.9 1987-1988 Hope Butler 8.0 1988-1989 Frances Savage 9.2 1989-1990 Frances Savage 9.5 1990-1991 Vicki Plowden 10.0 1991-1992 Frances Savage 10.6 1992-1993 Vicki Plowden 10.0 1993-1994 Tanya Young 9.9 1994-1995 Octavia Blue 7.2 1995-1996 Jennifer Jordon 6.7 1996-1997 Kym Hope 8.1 1997-1998 Kym Hope 10.6 1998-1999 Kym Hope 8.7 1999-2000 Alicia Hartlaub 7.3 2000-2001 Dalia Clarke 6.4	1980-1981	Sylvia Wilson	11.8
1983-1984         Cardelia Fulmore         11.6           1984-1985         Cardelia Fulmore         8.9           1985-1986         Hope Butler         5.5           1986-1987         Hope Butler         8.0           1987-1988         Hope Butler         8.0           1988-1989         Frances Savage         9.2           1989-1990         Frances Savage         9.5           1990-1991         Vicki Plowden         10.0           1991-1992         Frances Savage         10.6           1992-1993         Vicki Plowden         10.0           1993-1994         Tanya Young         9.9           1994-1995         Octavia Blue         7.2           1995-1996         Jennifer Jordon         6.7           1996-1997         Kym Hope         8.1           1997-1998         Kym Hope         8.7           1998-1999         Kym Hope         8.7           1999-2000         Alicia Hartlaub         7.3           2000-2001         Dalia Clarke         6.4	1981-1982	Sylvia Wilson	11.5
1984-1985         Cardelia Fulmore         8.9           1985-1986         Hope Butler         5.5           1986-1987         Hope Butler         8.9           1987-1988         Hope Butler         8.0           1988-1989         Frances Savage         9.2           1989-1990         Frances Savage         9.5           1990-1991         Vicki Plowden         10.0           1991-1992         Frances Savage         10.6           1992-1993         Vicki Plowden         10.0           1993-1994         Tanya Young         9.9           1994-1995         Octavia Blue         7.2           1995-1996         Jennifer Jordon         6.7           1996-1997         Kym Hope         8.1           1997-1998         Kym Hope         10.6           1998-1999         Kym Hope         8.7           1999-2000         Alicia Hartlaub         7.3           2000-2001         Dalia Clarke         6.4	1982-1983	Donna Mapp	11.5
1985-1986         Hope Butler         5.5           1986-1987         Hope Butler         8.9           1987-1988         Hope Butler         8.0           1988-1989         Frances Savage         9.2           1989-1990         Frances Savage         9.5           1990-1991         Vicki Plowden         10.0           1991-1992         Frances Savage         10.6           1992-1993         Vicki Plowden         10.0           1993-1994         Tanya Young         9.9           1994-1995         Octavia Blue         7.2           1995-1996         Jennifer Jordon         6.7           1996-1997         Kym Hope         8.1           1997-1998         Kym Hope         10.6           1998-1999         Kym Hope         8.7           1999-2000         Alicia Hartlaub         7.3           2000-2001         Dalia Clarke         6.4	1983-1984	Cardelia Fulmore	11.6
1986-1987         Hope Butler         8.9           1987-1988         Hope Butler         8.0           1988-1989         Frances Savage         9.2           1989-1990         Frances Savage         9.5           1990-1991         Vicki Plowden         10.0           1991-1992         Frances Savage         10.6           1992-1993         Vicki Plowden         10.0           1993-1994         Tanya Young         9.9           1994-1995         Octavia Blue         7.2           1995-1996         Jennifer Jordon         6.7           1996-1997         Kym Hope         8.1           1997-1998         Kym Hope         10.6           1998-1999         Kym Hope         8.7           1999-2000         Alicia Hartlaub         7.3           2000-2001         Dalia Clarke         6.4	1984-1985	Cardelia Fulmore	8.9
1987-1988         Hope Butler         8.0           1988-1989         Frances Savage         9.2           1989-1990         Frances Savage         9.5           1990-1991         Vicki Plowden         10.0           1991-1992         Frances Savage         10.6           1992-1993         Vicki Plowden         10.0           1993-1994         Tanya Young         9.9           1994-1995         Octavia Blue         7.2           1995-1996         Jennifer Jordon         6.7           1996-1997         Kym Hope         8.1           1997-1998         Kym Hope         10.6           1998-1999         Kym Hope         8.7           1999-2000         Alicia Hartlaub         7.3           2000-2001         Dalia Clarke         6.4	1985-1986	Hope Butler	5.5
1988-1989         Frances Savage         9.2           1989-1990         Frances Savage         9.5           1990-1991         Vicki Plowden         10.0           1991-1992         Frances Savage         10.6           1992-1993         Vicki Plowden         10.0           1993-1994         Tanya Young         9.9           1994-1995         Octavia Blue         7.2           1995-1996         Jennifer Jordon         6.7           1996-1997         Kym Hope         8.1           1997-1998         Kym Hope         10.6           1998-1999         Kym Hope         8.7           1999-2000         Alicia Hartlaub         7.3           2000-2001         Dalia Clarke         6.4	1986-1987	Hope Butler	8.9
1989-1990         Frances Savage         9.5           1990-1991         Vicki Plowden         10.0           1991-1992         Frances Savage         10.6           1992-1993         Vicki Plowden         10.0           1993-1994         Tanya Young         9.9           1994-1995         Octavia Blue         7.2           1995-1996         Jennifer Jordon         6.7           1996-1997         Kym Hope         8.1           1997-1998         Kym Hope         10.6           1998-1999         Kym Hope         8.7           1999-2000         Alicia Hartlaub         7.3           2000-2001         Dalia Clarke         6.4	1987-1988	Hope Butler	8.0
1990-1991         Vicki Plowden         10.0           1991-1992         Frances Savage         10.6           1992-1993         Vicki Plowden         10.0           1993-1994         Tanya Young         9.9           1994-1995         Octavia Blue         7.2           1995-1996         Jennifer Jordon         6.7           1996-1997         Kym Hope         8.1           1997-1998         Kym Hope         10.6           1998-1999         Kym Hope         8.7           1999-2000         Alicia Hartlaub         7.3           2000-2001         Dalia Clarke         6.4	1988-1989	Frances Savage	9.2
1991-1992         Frances Savage         10.6           1992-1993         Vicki Plowden         10.0           1993-1994         Tanya Young         9.9           1994-1995         Octavia Blue         7.2           1995-1996         Jennifer Jordon         6.7           1996-1997         Kym Hope         8.1           1997-1998         Kym Hope         10.6           1998-1999         Kym Hope         8.7           1999-2000         Alicia Hartlaub         7.3           2000-2001         Dalia Clarke         6.4	1989-1990	Frances Savage	9.5
1992-1993         Vicki Plowden         10.0           1993-1994         Tanya Young         9.9           1994-1995         Octavia Blue         7.2           1995-1996         Jennifer Jordon         6.7           1996-1997         Kym Hope         8.1           1997-1998         Kym Hope         10.6           1998-1999         Kym Hope         8.7           1999-2000         Alicia Hartlaub         7.3           2000-2001         Dalia Clarke         6.4	1990-1991	Vicki Plowden	10.0
1993-1994         Tanya Young         9.9           1994-1995         Octavia Blue         7.2           1995-1996         Jennifer Jordon         6.7           1996-1997         Kym Hope         8.1           1997-1998         Kym Hope         10.6           1998-1999         Kym Hope         8.7           1999-2000         Alicia Hartlaub         7.3           2000-2001         Dalia Clarke         6.4	1991-1992	Frances Savage	10.6
1994-1995 Octavia Blue 7.2 1995-1996 Jennifer Jordon 6.7 1996-1997 Kym Hope 8.1 1997-1998 Kym Hope 10.6 1998-1999 Kym Hope 8.7 1999-2000 Alicia Hartlaub 7.3 2000-2001 Dalia Clarke 6.4	1992-1993	Vicki Plowden	10.0
1995-1996         Jennifer Jordon         6.7           1996-1997         Kym Hope         8.1           1997-1998         Kym Hope         10.6           1998-1999         Kym Hope         8.7           1999-2000         Alicia Hartlaub         7.3           2000-2001         Dalia Clarke         6.4	1993-1994	Tanya Young	9.9
1996-1997         Kym Hope         8.1           1997-1998         Kym Hope         10.6           1998-1999         Kym Hope         8.7           1999-2000         Alicia Hartlaub         7.3           2000-2001         Dalia Clarke         6.4	1994-1995	Octavia Blue	7.2
1997-1998         Kym Hope         10.6           1998-1999         Kym Hope         8.7           1999-2000         Alicia Hartlaub         7.3           2000-2001         Dalia Clarke         6.4		Jennifer Jordon	
1998-1999         Kym Hope         8.7           1999-2000         Alicia Hartlaub         7.3           2000-2001         Dalia Clarke         6.4	1996-1997	Kym Hope	8.1
1999-2000 Alicia Hartlaub 7.3 2000-2001 Dalia Clarke 6.4		, ,	
2000-2001 Dalia Clarke 6.4			
<b>l</b> 2001-2002 Shaquana Wilkins 6.0			
	2001-2002	Shaquana Wilkins	6.0



## **YEARLY LEADERS**

	YEAF	(LY	LEAUEKS		
2002-2003	Tamara James	7.9	1985-1986	Maria Rivera	.730
2003-2004	Shaquana Wilkins	8.5	1986-1987	Maria Rivera	.791
2004-2005	Tamara James	6.9	1987-1988	Maria Rivera	.828
2005-2006	Tamara James	7.8	1988-1989	Elaine Harlow	.796
2006-2007	Brittany Denson	6.9	1989-1990	Frances Savage	.786
2007-2008	Maurita Reid	5.6	1990-1991	Jeannie Hebert	.758
2008-2009	Shenise Johnson	7.1	1991-1992	Jeannie Hebert	.835
2009-2010	Shenise Johnson	7.7	1992-1993	Holly Rilinger	.857
2010-2011	Shenise Johnson	8.3	1993-1994	Desma Thomas	.679
2011-2012	Shenise Johnson	8.0	1994-1995	Rinat Zaltz	.734
2012-2013	Morgan Stroman	8.8	1995-1996	Cassaundra Wimes	.714
2013-2014	Keyona Hayes	6.5	1996-1997	Desma Thomas	.800
2014-2015	Jassany Williams	6.0	1997-1998	Kym Hope	.771
2015-2016	Keyona Hayes & Emese Hof	5.5	1998-1999	Kym Hope	.810
2016-2017	Keyona Hayes	6.1	1999-2000	Gina Graziani	.714
2017-2018	Erykah Davenport	8.6	2000-2001	Meghan Saake	.629
2017-2010	Liykali Davelipolt	0.0	2001-2001	Shaquana Wilkins	.711
ETEL D. COA	L DOT (DOD FOA NAT		2001-2002	Tamara James	.760
	L PCT. (200 FGA MI	_	2003-2004	Tamara James	.766
1979-1980	Sylvia Wilson	.530	2003-2004	Tamara James	.770
1980-1981	Dottie Richardson	.514	2004-2003	Renee Taylor	.836
1981-1982	Sylvia Wilson	.439	2005-2006	Renee Taylor	.843
1982-1983	Donna Mapp	.492	2000-2007	Maurita Reid	.651
1983-1984	Cardelia Fulmore	.539	1		
1984-1985	Cardelia Fulmore	.548	2008-2009	Shenise Johnson	.820
1985-1986	Hope Butler	.467	2009-2010	Shenise Johnson	.773
1986-1987	Hope Butler	.501	2010-2011	Shenise Johnson	.846
1987-1988	Hope Butler	.531	2011-2012	Shenise Johnson	.877
1988-1989	Frances Savage	.548	2012-2013	Stefanie Yderstrom	.883
1989-1990	Frances Savage	.540	2013-2014	Krystal Saunders	.775
1990-1991	Vicki Plowden	.539	2014-2015	Adrienne Motley	.764
1991-1992	Vicki Plowden	.515	2015-2016	Adrienne Motley	.767
1992-1993	Vicki Plowden	.457	2016-2017	Jessica Thomas	.781
1993-1994	Nickki Mitchell	.394	2017-2018	Mykea Gray	.748
1994-1995	Sheron Murray	.398			
1995-1996	Octavia Blue	.488	ASSISTS		
1996-1997	Kym Hope	.540	1979-1980	Pat Bentoski	130
1997-1998	Kym Hope	.534	1980-1981	Loretta Harvey	156
1998-1999	Kym Hope	.529	1981-1982	Loretta Harvey	168
1999-2000	Alicia Hartlaub	.436	1982-1983	Loretta Harvey	120
2000-2001	Dalia Clarke	.452	1983-1984	Loretta Harvey	144
2001-2002	Shaquana Wilkins	.482	1984-1985	Maria Rivera	149
2002-2003	Tamara James	.516	1985-1986	Maria Rivera	89
2003-2004	Shaquana Wilkins	.520	1986-1987	Maria Rivera	141
2004-2005	Tamara James	.480	1987-1988	Maria Rivera	108
2005-2006	Melissa Knight	.498	1988-1989	Jeannie Hebert	147
2006-2007	Albrey Grimsley	.463	1989-1990	Jeannie Hebert	137
2007-2008	Albrey Grimsley	.408	1990-1991	Jeannie Hebert	189
2008-2009	Shenise Johnson	.385	1991-1992	Jeannie Hebert	221
2009-2010	Diane Barnes	.545	1992-1993	Della Wilson	134
2010-2011	Morgan Stroman	.519	1993-1994	Nickki Mitchell	65
2011-2012	Shenise Johnson	.452	1994-1995	Maureen Faulkner	71
2012-2013	Shawnice Wilson	.519	1995-1996	Desma Thomas	72
2013-2014	Keyona Hayes	.506	1996-1997	Gina Graziani	198
2014-2015	Adrienne Motley	.492	1997-1998	Gina Graziani	210
2015-2016	Emese Hof	.542	1998-1999	Gina Graziani	153
2016-2017	Keyona Hayes	.540	1999-2000	Gina Graziani	94
2017-2018	Erykah Davenport	.549	2000-2001	Meghan Saake	99
			2001-2002	Meghan Saake	125
FREE THRO	IW PCT. (70 FTA MIN	_	2002-2003	Yalonda McCormick	185
1979-1980	Sandra Wells & Pat Bentoski	.673	2003-2004	Yalonda McCormick	157
1980-1981	Gwen Harris	.779	2004-2005	Yalonda McCormick	167
1981-1982	Sylvia Wilson	.618	2005-2006	Renee Taylor	115
1982-1983	Dana Hunter	.675	2006-2007	Albrey Grimsley	82 93
1983-1984	Robin Harmony	.657	2007-2008 2008-2009	Albrey Grimsley Shenise Johnson	122
1984-1985	Maria Rivera	.729	2000-2003	OHOTHSE SOUTHSULL	122
1304-1303	Ividila ittivera	., 20	-		



### YEARLY LEADERS

	YEAR	LYL	.EADERJ		
2009-2010	Shenise Johnson	166	1992-1993	Vicki Plowden	40
2010-2011	Shenise Johnson	127	1993-1994	Tanya Young	23
2011-2012	Shenise Johnson	141	1994-1995	Octavia Blue	20
2012-2013	Stefanie Yderstrom	75	1995-1996	Desma Thomas	21
2013-2014	Adrienne Motley	82	1996-1997	Kym Hope	53
2014-2015	Jessica Thomas	74	1997-1998	Kym Hope	33
2015-2016	Jessica Thomas	120	1998-1999	Kym Hope	62
2016-2017	Jessica Thomas	130	1999-2000	Alicia Hartlaub	11
2017-2018	Endia Banks	87	2000-2001	Chanivia Broussard	32
			2001-2002	Chanivia Broussard & Martha Bodley	35
STEALS			2002-2003	Meghan Saake	36
1979-1980	Dottie Richardson	100	2003-2004	Shaquana Wilkins	37
1980-1981	Dottie Richardson & Loretta Harvey		2004-2005	Imani Dhahabu	24
1981-1982	Loretta Harvey	84	2005-2006	Brittany Denson	30
1982-1983	Gwen Harris	64	2006-2007	Brittany Denson	17
1983-1984	Robin Harmony	98	2007-2008	Charmaine Clark	18
1984-1985	Cardelia Fulmore & Maria Rivera	100	2008-2009	Shenise Johnson	29
1985-1986	Maria Rivera	77	2009-2010	Sylvia Bullock	35
1986-1987	Maria Rivera	106	2010-2011	Morgan Stroman & Sylvia Bullock	29
1987-1988	Maria Rivera	99	2011-2012	Sylvia Bullock	44
1988-1989	Frances Savage & Elaine Harlow	56	2012-2013	Morgan Stroman	39
1989-1990	Frances Savage & Liaine Harlow	71	2013-2014	Jassany Williams	57
1990-1991	Jeannie Hebert	71	2014-2015	Jassany Williams	74
1990-1991	Vicki Plowden	76	2015-2016	Emese Hof	42
1992-1993	Della Wilson	93	2016-2017	Emese Hof	31
1992-1993	Ronnie McGarry	49	2017-2018	Emese Hof	40
1994-1995	Maureen Faulkner	49			
1995-1996	Desma Thomas	60	MINUTES P	ED CAME	
1996-1997	Desma Thomas	60	1985-1986	Maria Rivera	37.7
1997-1998	Kym Hope	56	1986-1987	Maria Rivera	37.0
1998-1999	Kym Hope	54	1987-1988	Maria Rivera	36.3
1999-2000	Shelia James	26	1988-1989	Jeannie Hebert	34.8
2000-2001	Meghan Saake	74	1989-1990	Frances Savage	34.1
2001-2002	Meghan Saake	121	1990-1991	Jeannie Hebert	35.9
2002-2003	Meghan Saake	114	1991-1992	Jeannie Hebert	34.4
2002-2003	Yalonda McCormick	93	1992-1993	Della Wilson	35.7
2004-2005	Yalonda McCormick	78	1993-1994	Nickki Mitchell	33.6
2005-2006	Tamara James	93	1994-1995	Octavia Blue	29.8
2006-2007	Maurita Reid	95	1995-1996	Desma Thomas	32.1
2007-2008	Maurita Reid	110	1996-1997	Desma Thomas	35.8
2008-2009	Shenise Johnson	78	1997-1998	Gina Graziani	36.3
2009-2010	Shenise Johnson	111	1998-1999	Kym Hope	33.8
2010-2011	Morgan Stroman	109	1999-2000	Gina Graziani	33.5
2011-2012	Shenise Johnson	108	2000-2001	Meghan Saake	30.3
2012-2013	Morgan Stroman	57	2001-2002	Meghan Saake	36.2
2013-2014	Suriya McGuire	43	2002-2003	Meghan Saake	36.0
2014-2015	Adrienne Motley	47	2003-2004	Yalonda McCormick	36.4
2015-2016	Adrienne Motley	53	2004-2005	Yalonda McCormick	36.4
2016-2017	Jessica Thomas	52	2005-2006	Tamara James	32.8
2017-2018	Keyanna Harris	66	2006-2007	Renee Taylor	34.8
2011 2010	rioyanna riamo		2007-2008	Maurita Reid	29.2
BLOCKED S	ипте		2008-2009	Shenise Johnson	31.0
1979-1980	Svlvia Wilson	80	2009-2010	Shenise Johnson	34.8
1979-1980	Sylvia Wilson Sylvia Wilson	61	2010-2011	Shenise Johnson	31.8
		57	2011-2012	Shenise Johnson	31.2
1981-1982	Sylvia Wilson	-	2012-2013	Stefanie Yderstrom	30.0
1982-1983	Donna Mapp	15 45	2013-2014	Krystal Saunders	31.5
1983-1984	Joani Bowles		2014-2015	Adrienne Motley	31.4
1984-1985	Cardelia Fulmore	25	2015-2016	Jessica Thomas	31.6
1985-1986	Julie Colville	8	2016-2017	Jessica Thomas	32.2
1986-1987	Regina Brant	5	2017-2018	Endia Banks	26.4
1987-1988	Ruth Smith	12	2011 2010	Daimo	20.7

17

35

27

35

through 1984-85

**124** 2018-19 MEDIA GUIDE

1988-1989

1989-1990

1990-1991

1991-1992

Frances Savage

Belinda Kunczt

Vicki Plowden

Vicki Plowden

All categories for the program's first seven seasons (1972-

79) are unavailable, with minutes leaders unavailable



				L,001	D P	OINT	rs (	CLUB				
1. TAM	ARA JAN	/ES (200										
SEASON	I GP-GS	FGM-FGA	PCT	3PM-3PA	PCT	FTM-FTA	PCT	REB-AVG	AST	BLK	STL	PTS-AVG
2002-03	31-31	238-461	.516	19-58	.328	155-204	.760	244-7.9	49	14	56	650-21.0
2003-04	28-26	170-340	.500	39-103	.379	85-111	.766	129-4.6	72	18	55	464-16.6
2004-05		242-504	.480	19-119	.328	124-161	.770	199-6.9	57	13	75	647-22.3
2005-06		218-449	.486	53-137	.387	156-188	.830	233-7.8	70	11	93	645-21.5
Total	118-116	868-1754	.495	150-417	.360	520-664	.783	805-6.8	248	56	279	2,406-20.4
		-04 (100		0.050								
		ERA (198			DOT	CT14 CT4	DOT	DED 41/0	4 ОТ	DLI	OTI	DTO AVO
1984-85	N GP-GS	FGM-FGA 202-380	.531	3PM-3PA		FTM-FTA 120-156	.769	REB-AVG 93-3.3	149	BLK 4	STL 100	PTS-AVG 524-18.7
1985-86		230-533	.432	_	_	119-163	.730	93-3.3 118-4.4	89	2	77	579-21.4
1986-87		251-545	.461	_	_	125-158	.791	97-3.2	141	3	106	627-20.9
1987-88		209-473	.442	66-177	.373	144-174	.828	102-3.8	108	3	99	628-23.3
Total		892-1931	.462	66-177	.373	508-651	.780	410-3.7	487	12	382	2,358-21.1
												_,
3. SHE	NISE JO	HNSON (	2008-	12) – 2,20	62							
SEASON	I GP-GS	FGM-FGA	PCT	3PM-3PA	PCT	FTM-FTA	PCT	REB-AVG	AST	BLK	STL	PTS-AVG
2008-09	30-30	141-366	.385	20-62	.323	82-100	.820	213-7.1	122	29	78	384-12.8
2009-10	36-36	251-506	.496	50-127	.394	133-172	.773	276-7.7	166	21	111	685-19.0
2010-11	33-33	236-484	.488	44-126	.349	132-156	.846	275-8.3	127	26	104	648-19.6
2011-12		202-447	.452	34-114	.298	107-122	.877	256-8.0	141	14	108	545-17.0
Total	131-131	830-18-3	.460	148-429	.345	3454-550	.825	1020-7.8	556	90	4-1	2,262-17.3
		AVAGE (19				CT14 CT4	DOT	DED 4\/0	4 ОТ	DLI	OTI	DTO AVO
	N GP-GS	FGM-FGA		3PM-3PA		FTM-FTA	PCT	REB-AVG		BLK	STL	PTS-AVG
1988-89 1989-90		256-467	.548	6-23	.261	131-166	.789	268-9.2	66	17	56 71	649-22.4 733-23.6
1990-91		284-526 19-43	.540 .442	18-43 0-2	.419 .000	147-187 22-28	.786 .786	293-9.5 20-10.0	76 7	17 0	71 4	60-30.0
1990-91		271-557	.442	19-46	.413	181-222	.815	339-10.6	77	10	71	742-23.2
Total	94-94	830-1593	.521	43-114	.377	481-603	.798	920-9.8	226	44	202	2,184-23.2
70101	0.0.		.02.			.0	00	020 0.0			202	2,.0.20.2
5. RIO	UNA WI	LLIAMS (	2008-	12) – 2.14	48							
SEASON	I GP-GS	FGM-FGA	PCT	3PM-3PA	PCT	FTM-FTA	PCT	REB-AVG	AST	BLK	STL	PTS-AVG
2008-09	26-6	78-261	.299	24-111	.216	47-61	.770	51-2.0	19	11	44	227-8.7
2009-10	36-25	253-628	.403	106-294	.361	95-129	.736	152-4.2	62	17	64	707-19.6
2010-11	33-33	251-632	.397	75-252	.298	140-181	.773	176-5.3	93	16	91	717-21.7
2011-12		178-448	.397	67-182	.368	74-92	.804	103-3.4	77	20	71	497-16.6
Total	125-91	760-1969	.386	272-839	.324	356-463	.769	482-3.9	251	64	270	2,148-17.2
0 400	TENINIE I	MOTI EV (	0010	17) 100								
		MOTLEY (				CT14 CT4	DOT	DED 4\/0	4 ОТ	DLI	OTI	DTO AVO
	N GP-GS	FGM-FGA 128-288		3PM-3PA		FTM-FTA		REB-AVG		BLK	STL	PTS-AVG
2013-14 2014-15		214-435	.444 .492	21-70 35-99	.300 .354	66-91 94-123	.725 .764	122-3.9 139-4.2	82 68	5 3	39 47	343-11.1 557-16.9
2014-13		191-440	.529	58-159	.365	79-103	.767	119-3.6	84	2	53	519-15.7
2016-17		156-374	.417	55-149	.359	58-79	.734	93-2.9	86	12	34	425-13.3
TOTAL		689-1537		169-477	.354	297-396	.750	473-3.7	320	22	173	1844-14.3
7. JEAN	INIE HE	BERT (19	88-92	) - 1,766								
SEASON	I GP-GS	FGM-FGA	PCT	3PM-3PA	PCT	FTM-FTA	PCT	REB-AVG	AST	BLK	STL	PTS-AVG
1988-89	29-29	147-367	.401	3-35	.086	104-159	.654	92-3.2	147	10	44	401-13.8
1989-90	30-30	145-340	.426	3-9	.333	117-153	.765	72-2.4	137	12	49	410-13.7
1990-91		179-406	.441	14-42	.333	100-132	.758	109-3.9	189	6	71	472-16.9
		181-379		5-16	.313	116-139	.835	70-2.2	221	7	73	483-15.1
Total				25-102	.245	437-583	.750	343-2.9	694	35	237	1,766-14.8
	129-126	052-1492	.437	20-102	.240							,
					.240							,
	AVIA BL	.UE (1994	I-98) -	- 1,724				DED AVA				
SEASON	AVIA BL	UE (1994 FGM-FGA	<mark>I-98)</mark> - PCT	- <b>1,724</b> 3PM-3PA	PCT	FTM-FTA	PCT	REB-AVG	AST	BLK	STL	PTS-AVG
SEASON 1994-95	AVIA BL I GP-GS 24-23	UE (1994 FGM-FGA 127-329	I-98) - PCT .386	- <mark>1,724</mark> 3PM-3PA 0-2	PCT .000	FTM-FTA 94-144	PCT .653	172-7.2	AST 14	BLK 20	STL 32	PTS-AVG 348-14.5
SEASON 1994-95 1995-96	AVIA BL N GP-GS 24-23 27-27	UE (1994 FGM-FGA 127-329 178-365	I-98) - PCT .386 .488	- <mark>1,724</mark> 3PM-3PA 0-2 0-0	PCT .000 .000	FTM-FTA 94-144 76-134	PCT .653 .567	172-7.2 174-6.4	AST 14 26	BLK 20 5	STL 32 35	PTS-AVG 348-14.5 432-16.0
SEASON 1994-95 1995-96 1996-97	AVIA BL N GP-GS 24-23 27-27 29-28	UE (1994 FGM-FGA 127-329 178-365 161-382	I-98) - PCT .386 .488 .421	- 1,724 3PM-3PA 0-2 0-0 0-1	PCT .000 .000	FTM-FTA 94-144 76-134 66-102	PCT .653 .567 .647	172-7.2 174-6.4 162-5.6	AST 14 26 15	BLK 20 5 5	STL 32 35 37	PTS-AVG 348-14.5 432-16.0 388-13.4
SEASON 1994-95 1995-96	AVIA BL N GP-GS 24-23 27-27 29-28 29-29	UE (1994 FGM-FGA 127-329 178-365	PCT .386 .488 .421 .458	- <mark>1,724</mark> 3PM-3PA 0-2 0-0	PCT .000 .000	FTM-FTA 94-144 76-134	PCT .653 .567	172-7.2 174-6.4	AST 14 26	BLK 20 5	STL 32 35	PTS-AVG 348-14.5 432-16.0



				1,00	0 P	OINT	rs (	CLUB				
		SON (197										
SEASON		FGM-FGA		3PM-3PA	PCT	FTM-FTA		REB-AVG		BLK	STL	PTS-AVG
1979-80		232-438	.530	_	_	56-103	.544	344-10.4	24	80	56	520-15.8
1980-81		268-568	.472	_	_	134-222	.604	449-11.8	17	61	53	670-17.6
<u>1981-82</u>		221-503	.439	_		81-131	.618	322-11.5	21	57	45	523-18.7
TOTAL	99-94	721-1509	.478	_	_	271-456	.594	1115-11.3	62	198	154	1,713-17.3
10. CH/	ANIVIA	BROUSS	ARD (2	2000-04)	- 1,48	32						
SEASON	I GP-GS	FGM-FGA	PCT	3PM-3PA	PCT	FTM-FTA	PCT	REB-AVG	AST	BLK	STL	PTS-AVG
2000-01	27-22	158-369	.428	4-15	.267	36-74	.486	152-25.6	22	32	46	356-13.2
2001-02	29-20	173-407	.425	13-51	.255	54-85	.635	124-4.3	27	35	57	413-14.2
2002-03	29-5	115-263	.437	8-31	.258	35-69	.507	126-4.3	31	32	35	273-9.4
2003-04	29-28	175-359	.487	3-15	.200	87-127	.685	181-6.2	48	33	64	440-15.2
TOTAL	114-75	621-1398	.444	28-112	.250	212-355	.597	583-5.1	128	132	202	1,482-13.0
11. KYN	Л НОРЕ	(1995-99	9) – 1,4	462								
SEASON	I GP-GS	FGM-FGA	PCT	3PM-3PA	PCT	FTM-FTA	PCT	REB-AVG	AST	BLK	STL	PTS-AVG
1995-96	26-0	28-68	.412	0-0	.000	28-52	.538	95-3.7	11	16	17	84-3.2
1996-97	29-29	143-265	.540	0-2	.000	81-117	.692	234-8.1	33	53	45	367-12.7
1997-98	29-29	191-358	.534	1-1	1.000	128-166	771	306-10.6	53	33	56	511-17.6
1998-99	29-29	184-348	.529	0-3	.000	132-163	.810	253-8.7	52	62	54	500-17.2
TOTAL	113-87	546-1039	.526	0-3	.000	369-498	.741	888-7.9	149	164	172	1,462-12.9
12. VTC	KT PI N	WDEN (19	990-9	3) – 1.404	4							
SEASON		FGM-FGA		3PM-3PA		FTM-FTA	PCT	REB-AVG	AST	BLK	STL	PTS-AVG
1990-91		194-360	.539	0-0	.000	67-108	.620	281-10.0	18	27	53	455-16.3
1991-92		194-377	.515	1-2	.500	87-144	.604	265-8.3	17	41	35	476-14.9
1992-93		191-418	.457	2-5	.400	89-143	.622	311-10.0	44	40	64	473-15.3
TOTAL	91-90	579-1155	.501	3-7	.429	243-395	.615	857-9.4	79	108	152	1,404-15.4
10.440	DO AN G	TDOMAN	. (000	0.10) 1	071							
		TROMAN				CTN4 CTA	DOT	DED 41/0	л ОТ	DLI	OTI	DTO AVO
		FGM-FGA		3PM-3PA		FTM-FTA	PCT	REB-AVG		BLK	STL	PTS-AVG
2009-10		83-201	.413	0-1	.000	97-136	.713	211-5.9	38	24	64	263- 7.3
2010-11		164-316	.519	1-6	.167	121-187	.647	270-8.2	69	29	109	450-13.6
2011-12		93-168	.554	1-2	.500	58-79	.734	124-6.5	25 65	8	42	245-12.9
2012-13 TOTAL		143-301	.475	<u>0-7</u> 2-15	.000	127-183	.694	281-8.8	65	39 100	57	413-12.9
TOTAL	120-105	483-986	.490	2-15	.133	403-585	.688	886-7.4	197	100	272	1,371-11.4
		RMONY ()										
SEASON		FGM-FGA		3PM-3PA	PCT	FTM-FTA	PCT	REB-AVG		BLK	STL	PTS-AVG
1980-81		159-404	.394	_	_	48-76	.632	174-4.6	139	16	100	366-9.6
1981-82		133-325	.409	_	_	29-44	.659	193-6.7	127	13	56	295-10.2
1982-83		120-264	.455	_	_	35-57	.614	218-8.1	67	11	60	275-10.2
1983-84		163-385	.423	_	_	46-70	.657	175-5.6	115	18	98	372-12.0
TOTAL	125-118	575-1378	.417	_	_	158-247	.640	760-6.1	448	58	314	1,308-10.5
15. DES	SMA TH	OMAS (19	992-9	4; 1995-9	97) – 1,	284						
SEASON	I GP-GS	FGM-FGA	PCT	3PM-3PA	PCT	FTM-FTA	PCT	REB-AVG	AST	BLK	STL	PTS-AVG
1992-93	30-6	36-107	.336	0-4	.000	36-65	.554	87-2.9	13	8	20	108-3.6
1993-94	25-24	110-351	.313	25-88	.288	106-156	.679	195-7.8	47	20	37	351-14.0
1994-95	DNP											
1995-96	27-27	120-339	.354	46-155	.297	92-134	.687	134-5.0	72	21	60	378-14.0
1996-97	29-29	135-355	.380	81-216	.375	96-120	.800	136-4.7	64	9	60	447-15.4
TOTAL	111-86	401-1152	.348	152-463	.328	330-475	.695	552-5.0	196	58	177	1,284-11.6
16. JES	SICA TI	HOMAS (a	2013-1	17) – 1.28	1							
		FGM-FGA		3PM-3PA		FTM-FTA	PCT	REB-AVG	AST	BLK	STL	PTS-AVG
2013-14		52-152	.342	24-92	.261	30-41	.732	58-1.9	50	3	27	158-5.1
2014-15		106-309	.343	45-155	.290	50-68	.735	88-2.7	74	2	41	307-9.3
2015-16		139-363	.383	64-181	.354	45-73	.616	122-3.7	120	6	50	387-11.7
2016-17	33-33	138-374	.369	46-158	.291	107-137	.781	79-2.4	130	2	52	429-13.0
TOTAL	130-100	435-1198	.363	179-586	.305	232-319	.727	347-2.7	374	13	170	1281-9.9



## 1,000 POINTS CLUB

			'	-		OTIN		LLUD				
				009-13) -								
	N GP-GS	FGM-FGA		3PM-3PA		FTM-FTA		REB-AVG		BLK	STL	PTS-AVG
2009-10		78-245	.318	47-159	.296	22-26	.846	44-1.5	64	10	26	225-7.5
2010-11	33-33	83-255	.325	53-172	.308	45-54	.833	75-2.3	88	7	44	264-8.0
2011-12		113-299	.378	68-195	.349	46-54	.852	49-1.5	54	5	36	340-10.6
2012-13	32-32	123-362	.340	60-164	.366	68-77	.883	43-1.3	75	2	41	374-11.7
TOTAL	127-114	397-1161	.342	228-690	.330	181-211	.860	211-1.7	281	24	147	1,203-9.5
18. WE	NDY FO	OTE (197	4-78) -	- 1,174								
SEASON	N GP-GS	FGM-FGA	PCT	3PM-3PA	PCT	FTM-FTA	PCT	REB-AVG	AST	BLK	STL	PTS-AVG
1974-75	13	102	_	_	_	36-72	.500	_	_	_	_	240-18.5
1975-76	15	103	_	_	_	30-59	.508	_	_	_	_	236-15.7
1976-77	18	115	_	_	_	45-68	.662	_	_	_	_	295-16.4
1977-78	16	160	_	_	_	83-119	.697	_	_	_	_	403-25.2
TOTAL	62	480		_	_	194-318	.610	_	_	_	_	1.174-18.9
												.,
19 HN	PE RIITI	LER (198	U-881	- 1 157								
	N GP-GS	FGM-FGA		3PM-3PA	PCT	FTM-FTA	PCT	REB-AVG	ΔST	BLK	STL	PTS-AVG
1984-85		19-40	.475		_	22-35	.629	64-3.8	9	1	14	60-3.5
1985-86		106-227	.467	_	_	27-48	.563	148-5.5	30	4	43	239-8.9
1986-87		211-421	.501	_	_	77-125	.616	266-8.9	36	2	82	499-16.6
1987-88		145-273	.531	0-1	.000	69-98	.704		49	2		359-13.3
								216-8.0			51	
TOTAL	101-79	481-961	.501	0-1	.000	195-306	.637	694-6.9	124	9	190	1,157-11.5
			- (100									
	– – –			33-85) - 3	-,		ВОТ	DED 41/0	A O.T.	DLI	OTI	DT0 41/0
	N GP-GS	FGM-FGA		3PM-3PA	PCI	FTM-FTA		REB-AVG		BLK	STL	PTS-AVG
1983-84		258-479	.539	_	_	90-141	.638	359-11.6	46	17	88	606-19.5
1984-85		228-417	.548			80-123	.650	250-8.9	73	25	100	536-19.1
TOTAL	59-59	486-896	.542	_	_	170-264	.644	609-10.3	119	42	188	1,142-19.4
		4YES (20	12-14;	2015-17)	-1,14	1						
<u>SEASON</u>	N GP-GS	FGM-FGA	PCT	3PM-3PA	PCT	FTM-FTA	PCT	REB-AVG	AST	BLK	STL	PTS-AVG
2012-13	32-0	67-154	.435	0-1	.000	40-59	.678	166-5.2	12	18	25	174-5.4
	24 22	107 051	E00	0.44		=0.404			O 4			
2013-14	31-23	127-251	.506	3-11	.273	70-104	.673	203-6.5	34	18	39	327-10.5
2013-14 2014-15		127-251	.506	3-11	.273	70-104	.673	203-6.5	34	18	39	327-10.5
	DNP	130-243	.506	3-11 6-18	.333	70-104 35-52	.673	203-6.5 183-5.5	51	18	39 42	327-10.5 301-9.1
2014-15	DNP 33-31											
2014-15 2015-16	DNP 33-31	130-243	.535	6-18	.333	35-52	.673	183-5.5	51	10	42	301-9.1
2014-15 2015-16 2016-17	DNP 33-31 33-32	130-243 135-250	.535 .540	6-18 6-18	.333	35-52 63-99	.673 .636	183-5.5 202-6.1	51 40	10 22	42 28	301-9.1 339-10.3
2014-15 2015-16 <u>2016-17</u> TOTAL	DNP 33-31 33-32 129-86	130-243 135-250 459-898	.535 .540 .511	6-18 6-18	.333 .333 .313	35-52 63-99 208-314	.673 .636	183-5.5 202-6.1	51 40	10 22	42 28	301-9.1 339-10.3
2014-15 2015-16 2016-17 TOTAL	DNP 33-31 33-32 129-86	130-243 135-250 459-898	.535 .540 .511	6-18 6-18 15-48	.333 .333 .313	35-52 63-99 208-314	.673 .636	183-5.5 202-6.1	51 40 137	10 22	42 28	301-9.1 339-10.3
2014-15 2015-16 2016-17 TOTAL	DNP 33-31 33-32 129-86 LONDA N N GP-GS	130-243 135-250 459-898	.535 .540 .511	6-18 6-18 15-48	.333 .333 .313	35-52 63-99 208-314	.673 .636 .662	183-5.5 202-6.1 754-5.8	51 40 137	10 22 68	42 28 134	301-9.1 339-10.3 1141-8.8
2014-15 2015-16 2016-17 TOTAL 22. YAI SEASON 2001-02	DNP 33-31 33-32 129-86 LONDA N N GP-GS 17-0	130-243 135-250 459-898 McCDRM FGM-FGA 21-72	.535 .540 .511 ICK (2 . PCT .292	6-18 6-18 15-48 2001-05) 3PM-3PA 1-9	.333 .333 .313 - 1,077 PCT .111	35-52 63-99 208-314 2 FTM-FTA 7-11	.673 .636 .662 PCT .636	183-5.5 202-6.1 754-5.8 REB-AVG 22-1.3	51 40 137 AST 30	10 22 68 BLK 0	42 28 134 STL 9	301-9.1 339-10.3 1141-8.8 PTS-AVG 50-2.9
2014-15 2015-16 2016-17 TOTAL 22. YAI SEASON 2001-02 2002-03	DNP 33-31 33-32 129-86 LONDA N GP-GS 17-0 31-31	130-243 135-250 459-898 MCCORM FGM-FGA 21-72 125-300	.535 .540 .511 ICK (2 .PCT .292 .417	6-18 6-18 15-48 2001-05) 3PM-3PA	.333 .333 .313 — 1,076 PCT .111 .327	35-52 63-99 208-314 2 FTM-FTA	.673 .636 .662 PCT .636 .710	183-5.5 202-6.1 754-5.8 REB-AVG 22-1.3 98-3.2	51 40 137 AST	10 22 68 BLK	42 28 134 STL 9 100	301-9.1 339-10.3 1141-8.8 PTS-AVG 50-2.9 316-10.2
2014-15 2015-16 2016-17 TOTAL 22. YAI SEASON 2001-02 2002-03 2003-04	DNP 33-31 33-32 129-86 LONDA N N GP-GS 17-0 31-31 29-29	130-243 135-250 459-898 MCCORM FGM-FGA 21-72 125-300 126-333	.535 .540 .511 ICK (2 . PCT .292 .417 .378	6-18 6-18 15-48 2001-05) 3PM-3PA 1-9 17-52 52-145	.333 .333 .313 - 1,077 PCT .111 .327 .359	35-52 63-99 208-314 2 FTM-FTA 7-11 49-69 50-65	.673 .636 .662 PCT .636 .710 .769	183-5.5 202-6.1 754-5.8 REB-AVG 22-1.3 98-3.2 114-3.9	51 40 137 AST 30 185 157	10 22 68 BLK 0 7 11	42 28 134 STL 9 100 93	301-9.1 339-10.3 1141-8.8 PTS-AVG 50-2.9 316-10.2 354-12.2
2014-15 2015-16 2016-17 TOTAL 22. YAI SEASON 2001-02 2002-03 2003-04 2004-05	DNP 33-31 33-32 129-86 LONDA N N GP-GS 17-0 31-31 29-29 28-27	130-243 135-250 459-898 WCCORM FGM-FGA 21-72 125-300 126-333 139-369	.535 .540 .511 ICK (2 .PCT .292 .417 .378 .377	6-18 6-18 15-48 1001-05) 3PM-3PA 1-9 17-52 52-145 40-136	.333 .333 .313 - 1,076 PCT .111 .327 .359 .294	35-52 63-99 208-314 2 FTM-FTA 7-11 49-69 50-65 34-53	.673 .636 .662 PCT .636 .710 .769 .642	183-5.5 202-6.1 754-5.8 REB-AVG 22-1.3 98-3.2 114-3.9 117-4.2	51 40 137 AST 30 185 157 167	10 22 68 BLK 0 7 11 7	42 28 134 STL 9 100 93 78	301-9.1 339-10.3 1141-8.8 PTS-AVG 50-2.9 316-10.2 354-12.2 352-12.6
2014-15 2015-16 2016-17 TOTAL 22. YAI SEASON 2001-02 2002-03 2003-04	DNP 33-31 33-32 129-86 LONDA N N GP-GS 17-0 31-31 29-29	130-243 135-250 459-898 MCCORM FGM-FGA 21-72 125-300 126-333	.535 .540 .511 ICK (2 . PCT .292 .417 .378	6-18 6-18 15-48 2001-05) 3PM-3PA 1-9 17-52 52-145	.333 .333 .313 - 1,077 PCT .111 .327 .359	35-52 63-99 208-314 2 FTM-FTA 7-11 49-69 50-65	.673 .636 .662 PCT .636 .710 .769	183-5.5 202-6.1 754-5.8 REB-AVG 22-1.3 98-3.2 114-3.9	51 40 137 AST 30 185 157	10 22 68 BLK 0 7 11	42 28 134 STL 9 100 93	301-9.1 339-10.3 1141-8.8 PTS-AVG 50-2.9 316-10.2 354-12.2
2014-15 2015-16 2016-17 TOTAL 22. YAI SEASON 2001-02 2002-03 2003-04 2004-05 TOTAL	DNP 33-31 33-32 129-86 LONDA N N GP-GS 17-0 31-31 29-29 28-27 105-87	130-243 135-250 459-898 MCCORM FGM-FGA 21-72 125-300 126-333 139-369 411-1074	.535 .540 .511 ICK (2 .PCT .292 .417 .378 .377 .383	6-18 6-18 15-48 2001-05) 3PM-3PA 1-9 17-52 52-145 40-136 110-342	.333 .333 .313 - 1,077 PCT .111 .327 .359 .294 .322	35-52 63-99 208-314 2 FTM-FTA 7-11 49-69 50-65 34-53 140-198	.673 .636 .662 PCT .636 .710 .769 .642	183-5.5 202-6.1 754-5.8 REB-AVG 22-1.3 98-3.2 114-3.9 117-4.2	51 40 137 AST 30 185 157 167	10 22 68 BLK 0 7 11 7	42 28 134 STL 9 100 93 78	301-9.1 339-10.3 1141-8.8 PTS-AVG 50-2.9 316-10.2 354-12.2 352-12.6
2014-15 2015-16 2016-17 TOTAL 22. YAI SEASON 2001-02 2002-03 2003-04 2004-05 TOTAL 23. JEN	DNP 33-31 33-32 129-86 LONDA N N GP-GS 17-0 31-31 29-29 28-27 105-87	130-243 135-250 459-898 WCCORM FGM-FGA 21-72 125-300 126-333 139-369 411-1074	.535 .540 .511 ICK (2 .PCT .292 .417 .378 .377 .383	6-18 6-18 15-48 1001-05) 3PM-3PA 1-9 17-52 52-145 40-136 110-342	.333 .333 .313 - 1,076 PCT .111 .327 .359 .294 .322	35-52 63-99 208-314 2 FTM-FTA 7-11 49-69 50-65 34-53 140-198	.673 .636 .662 PCT .636 .710 .769 .642	183-5.5 202-6.1 754-5.8 REB-AVG 22-1.3 98-3.2 114-3.9 117-4.2 351-3.3	51 40 137 AST 30 185 157 167 539	10 22 68 BLK 0 7 11 7	42 28 134 STL 9 100 93 78 280	301-9.1 339-10.3 1141-8.8 PTS-AVG 50-2.9 316-10.2 354-12.2 352-12.6 1,072-10.2
2014-15 2015-16 2016-17 TOTAL 22. YAI SEASON 2001-02 2002-03 TOTAL 23. JET SEASON	DNP 33-31 33-32 129-86 LONDA N N GP-GS 17-0 31-31 29-29 28-27 105-87 NNIFER N GP-GS	130-243 135-250 459-898 MCCORM FGM-FGA 21-72 125-300 126-333 139-369 411-1074 JORDAN FGM-FGA	.535 .540 .511 ICK (2 .PCT .292 .417 .378 .377 .383	6-18 6-18 15-48 001-05) 3PM-3PA 1-9 17-52 52-145 40-136 110-342 96; 1997 3PM-3PA	.333 .333 .313 - 1,077 PCT .111 .327 .359 .294 .322	35-52 63-99 208-314 2 FTM-FTA 7-11 49-69 50-65 34-53 140-198 1,050 FTM-FTA	.673 .636 .662 PCT .636 .710 .769 .642 .707	183-5.5 202-6.1 754-5.8 REB-AVG 22-1.3 98-3.2 114-3.9 117-4.2 351-3.3	51 40 137 AST 30 185 157 167 539	10 22 68 BLK 0 7 11 7 25	42 28 134 STL 9 100 93 78 280	301-9.1 339-10.3 1141-8.8 PTS-AVG 50-2.9 316-10.2 354-12.2 352-12.6 1,072-10.2
2014-15 2015-16 2016-17 TOTAL 22. YAI SEASON 2001-02 2002-03 2003-04 2004-05 TOTAL 23. JET SEASON 1994-95	DNP 33-31 33-32 129-86 LONDA N N GP-GS 17-0 31-31 29-29 28-27 105-87 NNIFER N GP-GS 26-7	130-243 135-250 459-898 MCCORM FGM-FGA 21-72 125-300 126-333 139-369 411-1074 JORDAN FGM-FGA 51-113	.535 .540 .511 ICK (2 .PCT .292 .417 .378 .377 .383 [1994 .PCT .451	6-18 6-18 15-48 001-05) 3PM-3PA 1-9 17-52 52-145 40-136 110-342 96; 1997 3PM-3PA 0-0	.333 .333 .313 - 1,077 PCT .111 .327 .359 .294 .322 - PCT .000	35-52 63-99 208-314 2 FTM-FTA 7-11 49-69 50-65 34-53 140-198 1,050 FTM-FTA 69-99	.673 .636 .662 PCT .636 .710 .769 .642 .707 PCT .697	183-5.5 202-6.1 754-5.8 REB-AVG 22-1.3 98-3.2 114-3.9 117-4.2 351-3.3	51 40 137 AST 30 185 157 167 539 AST 6	10 22 68 BLK 0 7 11 7 25 BLK 3	42 28 134 STL 9 100 93 78 280 STL 26	301-9.1 339-10.3 1141-8.8 PTS-AVG 50-2.9 316-10.2 354-12.2 352-12.6 1,072-10.2 PTS-AVG 171-6.6
2014-15 2015-16 2016-17 TOTAL 22. YAI SEASON 2001-02 2002-03 2003-04 2004-05 TOTAL 23. JET SEASON 1994-95 1995-96	DNP 33-31 33-32 129-86 LONDA N N GP-GS 17-0 31-31 29-29 28-27 105-87 NNIFER N GP-GS 26-7 26-23	130-243 135-250 459-898 MCCORM FGM-FGA 21-72 125-300 126-333 139-369 411-1074 JORDAN FGM-FGA	.535 .540 .511 ICK (2 .PCT .292 .417 .378 .377 .383	6-18 6-18 15-48 001-05) 3PM-3PA 1-9 17-52 52-145 40-136 110-342 96; 1997 3PM-3PA	.333 .333 .313 - 1,077 PCT .111 .327 .359 .294 .322	35-52 63-99 208-314 2 FTM-FTA 7-11 49-69 50-65 34-53 140-198 1,050 FTM-FTA	.673 .636 .662 PCT .636 .710 .769 .642 .707	183-5.5 202-6.1 754-5.8 REB-AVG 22-1.3 98-3.2 114-3.9 117-4.2 351-3.3	51 40 137 AST 30 185 157 167 539	10 22 68 BLK 0 7 11 7 25	42 28 134 STL 9 100 93 78 280	301-9.1 339-10.3 1141-8.8 PTS-AVG 50-2.9 316-10.2 354-12.2 352-12.6 1,072-10.2
2014-15 2015-16 2016-17 TOTAL  22. YAI SEASON 2001-02 2002-03 2003-04 2004-05 TOTAL  23. JEN SEASON 1994-95 1995-96 1996-97	DNP 33-31 33-32 129-86 LONDA N GP-GS 17-0 31-31 29-29 28-27 105-87 NNIFER N GP-GS 26-7 26-23 DNP	130-243 135-250 459-898 WCCORM FGM-FGA 21-72 125-300 126-333 139-369 411-1074 JORDAN FGM-FGA 51-113 110-195	.535 .540 .511 ICK (2 .PCT .292 .417 .378 .377 .383 (1994- .451 .564	6-18 6-18 15-48 1001-05] 3PM-3PA 1-9 17-52 52-145 40-136 110-342 -96; 1997 3PM-3PA 0-0 0-0	.333 .333 .313 -1,076 PCT .111 .327 .359 .294 .322 7-99] - PCT .000 .000	35-52 63-99 208-314 2 FTM-FTA 7-11 49-69 50-65 34-53 140-198 1,050 FTM-FTA 69-99 84-126	.673 .636 .662 PCT .636 .710 .769 .642 .707 PCT .697 .667	183-5.5 202-6.1 754-5.8 REB-AVG 22-1.3 98-3.2 114-3.9 351-3.3 REB-AVG 122-4.7 173-6.7	51 40 137 30 185 157 167 539 AST 6 13	10 22 68 BLK 0 7 11 7 25 BLK 3 7	42 28 134 STL 9 100 93 78 280 STL 26 34	301-9.1 339-10.3 1141-8.8 PTS-AVG 50-2.9 316-10.2 354-12.2 352-12.6 1,072-10.2 PTS-AVG 171-6.6 304-11.7
2014-15 2015-16 2016-17 TOTAL  22. YAI SEASON 2001-02 2002-03 2003-04 2004-05 TOTAL  23. JEN SEASON 1994-96 1996-97 1997-98	DNP 33-31 33-32 129-86 LONDA N GP-GS 17-0 31-31 29-29 29-29 28-27 105-87 NNIFER GP-GS 26-7 26-23 DNP 28-4	130-243 135-250 459-898 WCCORM FGM-FGA 21-72 125-300 126-333 139-369 411-1074 JORDAN FGM-FGA 51-113 110-195	.535 .540 .511 ICK (2 .PCT .292 .417 .378 .377 .383 (1994 .451 .564 .496	6-18 6-18 15-48 1001-05] 3PM-3PA 1-9 17-52 52-145 40-136 110-342 96; 1997 3PM-3PA 0-0 0-0	.333 .333 .313 - 1,077 .111 .327 .359 .294 .322 7-99] - PCT .000 .000	35-52 63-99 208-314 2 FTM-FTA 7-11 49-69 50-65 34-53 140-198 1,050 FTM-FTA 69-99 84-126 55-83	.673 .636 .662 PCT .636 .710 .769 .642 .707 PCT .697 .667	183-5.5 202-6.1 754-5.8 REB-AVG 22-1.3 98-3.2 114-3.2 351-3.3 REB-AVG 122-4.7 173-6.7 85-3.0	51 40 137 AST 30 185 157 167 539 AST 6 13	10 22 68 BLK 0 7 11 7 25 BLK 3 7	42 28 134 STL 9 100 93 78 280 STL 26 34	301-9.1 339-10.3 1141-8.8 PTS-AVG 50-2.9 316-10.2 354-12.2 352-12.6 1,072-10.2 PTS-AVG 171-6.6 304-11.7
2014-15 2015-16 2016-17 TOTAL  22. YAI SEASON 2001-02 2002-03 2003-04 2004-05 TOTAL  23. JEN SEASON 1994-95 1995-99 1997-98 1998-99	DNP 33-31 33-32 129-86 LONDA N GP-GS 17-0 31-31 29-29 28-27 105-87 WNIFER GP-GS 26-7 26-23 DNP 28-4 29-29	130-243 135-250 459-898 MCCORM FGM-FGA 21-72 125-300 126-333 139-369 411-1074 JORDAN FGM-FGA 51-113 110-195 65-131 139-283	.535 .540 .511 ICK (2 .PCT .292 .417 .378 .377 .383 (1994 .451 .564 .496 .491	6-18 6-18 15-48 001-05) 3PM-3PA 1-9 17-52 52-145 40-136 110-342 96; 1997 3PM-3PA 0-0 0-0	.333 .333 .313 - 1,076 PCT .111 .327 .359 .294 .322 7-99] - PCT .000 .000	35-52 63-99 208-314 2 FTM-FTA 7-11 49-69 50-65 34-53 140-198 1,050 FTM-FTA 69-99 84-126 55-83 112-157	.673 .636 .662 PCT .636 .710 .769 .642 .707 PCT .697 .667 .663 .713	183-5.5 202-6.1 754-5.8 REB-AVG 22-1.3 98-3.2 114-3.9 117-4.2 351-3.3 REB-AVG 122-4.7 173-6.7 85-3.0 200-6.9	51 40 137 AST 30 185 157 167 539 AST 6 13	10 22 68 BLK 0 7 11 7 25 BLK 3 7	42 28 134 STL 9 100 93 78 280 STL 26 34 18 31	301-9.1 339-10.3 1141-8.8 PTS-AVG 50-2.9 316-10.2 354-12.2 352-12.6 1,072-10.2 PTS-AVG 171-6.6 304-11.7 185-6.6 390-13.4
2014-15 2015-16 2016-17 TOTAL  22. YAI SEASON 2001-02 2002-03 2003-04 2004-05 TOTAL  23. JEN SEASON 1994-96 1996-97 1997-98	DNP 33-31 33-32 129-86 LONDA N GP-GS 17-0 31-31 29-29 29-29 28-27 105-87 NNIFER GP-GS 26-7 26-23 DNP 28-4	130-243 135-250 459-898 WCCORM FGM-FGA 21-72 125-300 126-333 139-369 411-1074 JORDAN FGM-FGA 51-113 110-195	.535 .540 .511 ICK (2 .PCT .292 .417 .378 .377 .383 (1994 .451 .564 .496	6-18 6-18 15-48 1001-05] 3PM-3PA 1-9 17-52 52-145 40-136 110-342 96; 1997 3PM-3PA 0-0 0-0	.333 .333 .313 - 1,077 .111 .327 .359 .294 .322 7-99] - PCT .000 .000	35-52 63-99 208-314 2 FTM-FTA 7-11 49-69 50-65 34-53 140-198 1,050 FTM-FTA 69-99 84-126 55-83	.673 .636 .662 PCT .636 .710 .769 .642 .707 PCT .697 .667	183-5.5 202-6.1 754-5.8 REB-AVG 22-1.3 98-3.2 114-3.2 351-3.3 REB-AVG 122-4.7 173-6.7 85-3.0	51 40 137 AST 30 185 157 167 539 AST 6 13	10 22 68 BLK 0 7 11 7 25 BLK 3 7	42 28 134 STL 9 100 93 78 280 STL 26 34	301-9.1 339-10.3 1141-8.8 PTS-AVG 50-2.9 316-10.2 354-12.2 352-12.6 1,072-10.2 PTS-AVG 171-6.6 304-11.7
2014-15 2015-16 2016-17 TOTAL  22. YAI SEASON 2001-02 2002-03 2003-04 2004-05 TOTAL  23. JET SEASON 1994-95 1995-96 1996-97 1997-98 1998-99 TOTAL	DNP 33-31 33-32 129-86 LONDA N GP-GS 17-0 31-31 29-29 28-27 105-87 NNIFER N GP-GS 26-7 26-23 DNP 28-4 29-29 109-63	130-243 135-250 459-898 MCCORM FGM-FGA 21-72 125-300 126-333 139-369 411-1074 JORDAN FGM-FGA 51-113 110-195 65-131 139-283 365-722	.535 .540 .511 ICK (2 .PCT .292 .417 .378 .377 .383 (1994 .451 .564 .496 .491	6-18 6-18 15-48 1001-05] 3PM-3PA 1-9 17-52 52-145 40-136 110-342 96; 1997 3PM-3PA 0-0 0-0 0-0	.333 .333 .313 - 1,076 PCT .111 .327 .359 .294 .322 7-99] - PCT .000 .000	35-52 63-99 208-314 2 FTM-FTA 7-11 49-69 50-65 34-53 140-198 1,050 FTM-FTA 69-99 84-126 55-83 112-157 320-465	.673 .636 .662 PCT .636 .710 .769 .642 .707 PCT .697 .663 .713 .688	183-5.5 202-6.1 754-5.8 REB-AVG 22-1.3 98-3.2 114-3.9 117-4.2 351-3.3 REB-AVG 122-4.7 173-6.7 85-3.0 200-6.9	51 40 137 AST 30 185 157 167 539 AST 6 13	10 22 68 BLK 0 7 11 7 25 BLK 3 7	42 28 134 STL 9 100 93 78 280 STL 26 34 18 31	301-9.1 339-10.3 1141-8.8 PTS-AVG 50-2.9 316-10.2 354-12.2 352-12.6 1,072-10.2 PTS-AVG 171-6.6 304-11.7 185-6.6 390-13.4
2014-15 2015-16 2016-17 TOTAL  22. YAI SEASON 2001-02 2002-03 2003-04 2004-05 TOTAL  23. JEI SEASON 1994-95 1995-96 1996-97 1997-98 1998-99 TOTAL  24. CA	DNP 33-31 33-32 129-86 LONDA N GP-GS 17-0 31-31 29-29 28-27 105-87 NNIFER GP-GS 26-7 26-23 DNP 28-4 29-29 109-63 SSAUNIE	130-243 135-250 459-898 WCCORM FGM-FGA 21-72 125-300 126-333 139-369 411-1074 JORDAN FGM-FGA 51-113 110-195 65-131 139-283 365-722 DRA WIM	.535 .540 .511 .511 .512 .512 .292 .417 .378 .377 .383 .377 .383 .377 .456 .496 .496 .491 .506	6-18 6-18 15-48 1001-05] 3PM-3PA 1-9 17-52 52-145 40-136 110-342 96; 1997 3PM-3PA 0-0 0-0 0-0 0-0 0-0	.333 .333 .313 .313 .313 .313 .313 .327 .329 .329 .322 .000 .000 .000 .000	35-52 63-99 208-314 2 FTM-FTA 7-11 49-69 50-65 34-53 140-198 41,050 FTM-FTA 69-99 84-126 55-83 112-157 320-465 9) - 1,034	.673 .636 .662 .662 .636 .710 .642 .707 .667 .663 .713 .688	183-5.5 202-6.1 754-5.8 REB-AVG 22-1.3 98-3.2 114-3.9 117-4.2 351-3.3 REB-AVG 122-4.7 173-6.7 85-3.0 200-6.9 580-5.3	51 40 137 30 185 157 167 539 AST 6 13 7 15 41	10 22 68 BLK 0 7 11 7 25 BLK 3 7	42 28 134 5TL 9 100 93 78 280 STL 26 34 18 31 109	301-9.1 339-10.3 1141-8.8 PTS-AVG 50-2.9 316-10.2 352-12.6 1,072-10.2 PTS-AVG 171-6.6 304-11.7 185-6.6 390-13.4 1,050-9.6
2014-15 2015-16 2016-17 TOTAL  22. YAI SEASON 2001-02 2002-03 2003-04 TOTAL  23. JEI SEASON 1994-95 1995-96 1996-97 1997-98 1998-99 TOTAL  24. CA SEASON	DNP 33-31 33-32 129-86 LONDA N GP-GS 17-0 31-31 29-29 28-27 105-87 NNIFER GP-GS 26-7 26-23 DNP 28-4 29-29 109-63 SSAUNI GP-GS	130-243 135-250 459-898 WCCORM FGM-FGA 21-72 125-300 126-333 139-369 411-1074 JORDAN FGM-FGA 51-113 110-195 65-131 139-283 365-722 DRA WIM FGM-FGA	.535 .540 .511 ICK (2 .292 .417 .378 .378 .377 .383 .377 .451 .564 .491 .506 ES (19 .506	6-18 6-18 15-48 1001-05] 3PM-3PA 1-9 17-52 52-145 40-136 110-342 96; 1997 3PM-3PA 0-0 0-0 0-0 0-0 0-0	.333 .333 .313 .313 .313 .313 .321 .322 .322	35-52 63-99 208-314 2 FTM-FTA 7-11 49-69 50-65 34-53 140-198 1,050 FTM-FTA 69-99 84-126 55-83 112-157 320-465 9) - 1,034 FTM-FTA	.673 .636 .662 PCT .636 .710 .769 .642 .707 PCT .667 .663 .713 .688	183-5.5 202-6.1 754-5.8 REB-AVG 22-1.3 98-3.2 114-3.9 351-3.3 REB-AVG 122-4.7 173-6.7 85-3.0 200-6.9 580-5.3	51 40 137 AST 30 185 157 167 539 AST 6 13 7 15 41	10 22 68 BLK 0 7 11 7 25 BLK 1 6 17	42 28 134 5TL 9 100 93 78 280 STL 26 34 18 31 109	301-9.1 339-10.3 1141-8.8 PTS-AVG 50-2.9 316-10.2 354-12.2 352-12.6 1,072-10.2 PTS-AVG 171-6.6 304-11.7 185-6.6 390-13.4 1,050-9.6
2014-15 2015-16 2016-17 TOTAL  22. YAI SEASON 2001-02 2002-03 2003-04 2004-05 TOTAL  23. JET SEASON 1994-95 1995-96 1996-97 1997-98 1998-99 TOTAL  24. CA SEASON 1994-95	DNP 33-31 33-32 129-86 LONDA N GP-GS 17-0 31-31 29-29 28-27 105-87 WNIFER GP-GS 26-7 26-23 DNP 28-4 29-29 109-63 SSAUNE N GP-GS 26-7	130-243 135-250 459-898 MCCORM FGM-FGA 21-72 125-300 126-333 139-369 411-1074 JORDAN FGM-FGA 51-113 110-195 65-131 139-283 365-722 DRA WIM FGM-FGA 51-113	.535 .540 .511 .511 .511 .511 .512 .522 .378 .377 .383 .377 .383 .377 .451 .564 .496 .491 .506	6-18 6-18 15-48 001-05) 3PM-3PA 1-9 17-52 52-145 40-136 110-342 96; 1997 3PM-3PA 0-0 0-0 0-0 0-0 0-0 0-0 0-0	.333 .333 .313 .313 .313 .313 .313 .327 .327 .329 .322 .294 .322 .000 .000 .000 .000 .000 .000	35-52 63-99 208-314 2 FTM-FTA 7-11 49-69 50-65 34-53 140-198 -1,050 FTM-FTA 69-99 84-126 55-83 112-157 320-465 -1,034 -1,	.673 .636 .662 PCT .636 .710 .769 .642 .707 PCT .697 .663 .713 .688	183-5.5 202-6.1 754-5.8 REB-AVG 22-1.3 98-3.2 114-3.9 117-4.2 351-3.3 REB-AVG 122-4.7 173-6.7 85-3.0 200-6.9 580-5.3	51 40 137 30 185 157 167 539 AST 6 13 7 15 41	10 22 68 BLK 0 7 11 7 25 BLK 3 7 1 6	42 28 134 STL 9 100 93 78 280 STL 26 34 18 31 109	301-9.1 339-10.3 1141-8.8 PTS-AVG 50-2.9 316-10.2 354-12.2 352-12.6 1,072-10.2 PTS-AVG 171-6.6 304-11.7 185-6.6 390-13.4 1,050-9.6
2014-15 2015-16 2016-17 TOTAL  22. YAI SEASON 2001-02 2002-03 2003-04 2004-05 TOTAL  23. JET SEASON 1994-95 1995-96 1996-97 1997-98 1998-99 TOTAL  24. CA SEASON 1994-95 1995-96	DNP 33-31 33-32 129-86 LONDA N GP-GS 17-0 31-31 29-29 28-27 105-87 NNIFER N GP-GS 26-7 26-23 DNP 28-4 29-29 109-63 SSAUNI N GP-GS 26-7 26-23 26-7 26-23	130-243 135-250 459-898 WCCORM FGM-FGA 21-72 125-300 126-333 139-369 411-1074 JORDAN FGM-FGA 51-113 110-195 65-131 139-283 365-722 DRA WIM FGM-FGA	.535 .540 .511 ICK (2 .292 .417 .378 .378 .377 .383 .377 .451 .564 .491 .506 ES (19 .506	6-18 6-18 15-48 1001-05] 3PM-3PA 1-9 17-52 52-145 40-136 110-342 96; 1997 3PM-3PA 0-0 0-0 0-0 0-0 0-0	.333 .333 .313 .313 .313 .313 .321 .322 .322	35-52 63-99 208-314 2 FTM-FTA 7-11 49-69 50-65 34-53 140-198 1,050 FTM-FTA 69-99 84-126 55-83 112-157 320-465 9) - 1,034 FTM-FTA	.673 .636 .662 PCT .636 .710 .769 .642 .707 PCT .667 .663 .713 .688	183-5.5 202-6.1 754-5.8 REB-AVG 22-1.3 98-3.2 114-3.9 351-3.3 REB-AVG 122-4.7 173-6.7 85-3.0 200-6.9 580-5.3	51 40 137 AST 30 185 157 167 539 AST 6 13 7 15 41	10 22 68 BLK 0 7 11 7 25 BLK 1 6 17	42 28 134 5TL 9 100 93 78 280 STL 26 34 18 31 109	301-9.1 339-10.3 1141-8.8 PTS-AVG 50-2.9 316-10.2 354-12.2 352-12.6 1,072-10.2 PTS-AVG 171-6.6 304-11.7 185-6.6 390-13.4 1,050-9.6
2014-15 2015-16 2016-17 TOTAL  22. YAI SEASON 2001-02 2002-03 2003-04 2004-05 TOTAL  23. JET SEASON 1994-95 1995-96 1996-97 TOTAL  24. CA SEASON 1994-95 1995-96 1996-97	DNP 33-31 33-32 129-86 LONDA N	130-243 135-250 459-898 MCCORM FGM-FGA 21-72 125-300 126-333 139-369 411-1074 JORDAN FGM-FGA 51-113 110-195 65-131 139-283 365-722 DRA WIM FGM-FGA 51-113 110-195	.535 .540 .511 .511 .511 .511 .511 .512 .512 .512	6-18 6-18 15-48 1001-05] 3PM-3PA 1-9 17-52 52-145 40-136 110-342 96; 1997 3PM-3PA 0-0 0-0 0-0 0-0 0-0 0-0 0-0 0-0	.333 .333 .313 .313 .313 .313 .313 .327 .327 .3359 .294 .322 .000 .000 .000 .000 .000 .000 .000	35-52 63-99 208-314 2 FTM-FTA 7-11 49-69 50-65 34-53 140-198 1,050 FTM-FTA 69-99 84-126 55-83 112-157 320-465 89 — 1,034 FTM-FTA 69-99 84-126	.673 .636 .662 .710 .636 .710 .769 .642 .707 .667 .668 .713 .688 .713 .688	183-5.5 202-6.1 754-5.8 REB-AVG 22-1.3 98-3.2 114-3.9 117-4.2 351-3.3 REB-AVG 122-4.7 173-6.7 85-3.0 200-6.9 580-5.3	51 40 137 AST 30 185 167 539 AST 6 13 7 15 41 AST 6 13	10 22 68 BLK 0 7 111 7 25 BLK 3 7 1 6 17	42 28 134 5TL 9 100 93 78 280 STL 26 34 18 31 109 STL 26 34	301-9.1 339-10.3 1141-8.8 PTS-AVG 50-2.9 316-10.2 354-12.2 352-12.6 1,072-10.2 PTS-AVG 171-6.6 304-11.7 185-6.6 390-13.4 1,050-9.6 PTS-AVG
2014-15 2015-16 2016-17 TOTAL  22. YAI SEASON 2001-02 2002-03 2003-04 2004-05 TOTAL  23. JEI SEASON 1994-95 1995-96 1996-97 1997-98 1998-99 TOTAL  24. CA SEASON 1994-95 1995-96 1996-97	DNP 33-31 33-32 129-86 LONDA N GP-GS 17-0 31-31 29-29 28-27 105-87 NNIFER N GP-GS 26-7 26-23 DNP 28-4 29-29 109-63 SSAUNE N GP-GS 26-7 26-23 DNP 24-13	130-243 135-250 459-898 MCCORM FGM-FGA 21-72 125-300 126-333 139-369 411-1074 JORDAN FGM-FGA 51-113 110-195 0FA WIM FGM-FGA 51-113 110-195 82-202	.535 .540 .511 .511 .511 .511 .511 .511 .377 .383 .377 .383 .377 .383 .377 .383 .377 .383 .377 .383 .377 .383 .377 .383 .377 .383 .377 .564 .491 .506 .491 .506 .491 .506 .491 .506 .491 .506 .491 .506 .491 .506 .491 .506 .491 .506 .491 .506 .491 .506 .491 .506 .491 .506 .491 .506 .491 .506 .491 .506 .491 .506 .491 .506 .506 .506 .506 .506 .506 .506 .506	6-18 6-18 15-48 1001-05] 3PM-3PA 1-9 17-52 52-145 40-136 110-342 -96; 1997 0-0 0-0 0-0 0-0 0-0 0-0 0-0 0-0 0-0 0-	.333 .333 .313 .313 .313 .313 .313 .327 .329 .329 .322 .000 .000 .000 .000 .000 .000 .000	35-52 63-99 208-314 22 FTM-FTA 7-11 49-69 50-65 34-53 140-198 140-198 112-157 320-465 81 - 1,034 FTM-FTA 69-99 84-126 37-47	.673 .636 .662 PCT .636 .710 .642 .707 PCT .663 .713 .688 PCT .697 .6667 .787	183-5.5 202-6.1 754-5.8 REB-AVG 22-1.3 98-3.2 114-3.9 117-4.2 351-3.3 REB-AVG 122-4.7 173-6.7 85-3.0 200-6.9 580-5.3 REB-AVG 122-4.7 173-6.7	51 40 137 AST 30 185 157 167 539 AST 6 13 AST 6 13 23	10 22 68 BLK 0 7 11 7 25 BLK 3 7 1 6 17	42 28 134 5TL 9 100 93 78 280 STL 26 34 18 31 109 STL 26 34 36	301-9.1 339-10.3 1141-8.8 PTS-AVG 50-2.9 316-10.2 352-12.6 1,072-10.2 PTS-AVG 171-6.6 304-11.7 185-6.6 390-13.4 1,050-9.6 PTS-AVG 171-6.6 304-11.7
2014-15 2015-16 2016-17 TOTAL  22. YAI SEASON 2001-02 2002-03 2003-04 2004-05 TOTAL  23. JEI SEASON 1994-95 1995-96 1996-97 1997-98 1998-99 TOTAL  24. CA SEASON 1994-95 1995-96 1996-97	DNP 33-31 33-32 129-86 LONDA N GP-GS 17-0 31-31 29-29 28-27 105-87 NNIFER GP-GS 26-7 26-23 DNP 28-4 29-29 109-63 SSAUNI N GP-GS 26-7 26-23 DNP 28-4 29-29 109-63 29-29 109-63	130-243 135-250 459-898 WCCORM FGM-FGA 21-72 125-303 126-333 139-369 411-1074 JORDAN FGM-FGA 51-113 110-195 65-131 139-283 365-722 DRA WIM FGM-FGA 51-113 110-195 82-202 128-336	.535 .540 .511 ICK [2 .292 .417 .378 .377 .383 .377 .451 .564 .496 .491 .506 ES [19 .564 .491 .564 .491 .564	6-18 6-18 15-48 1001-05] 3PM-3PA 1-9 17-52 52-145 40-136 110-342 -96; 1997 3PM-3PA 0-0 0-0 0-0 0-0 0-0 0-0 0-0 0-0 0-0 21-62 23-80	.333 .333 .313 .313 .313 .313 .321 .322 .322	35-52 63-99 208-314 2 2 FTM-FTA 7-11 49-69 50-65 34-53 140-198 1,050 FTM-FTA 69-99 84-126 37-47 58-82	.673 .636 .662 PCT .636 .710 .642 .707 PCT .667 .663 .713 .688 PCT .697 .6667 .797	183-5.5 202-6.1 754-5.8 REB-AVG 22-1.3 98-3.2 114-3.9 117-4.2 351-3.3 REB-AVG 122-4.7 173-6.7 85-3.0 200-6.9 580-5.3 REB-AVG 122-4.7 173-6.7	51 40 137 AST 30 185 157 167 539 AST 6 13 7 15 41 41 AST 6 13 23 51	10 22 68 BLK 0 7 11 7 25 BLK 3 7 1 6 17	42 28 134 5TL 9 100 93 78 280 STL 26 34 18 31 109 STL 26 34 36 47	301-9.1 339-10.3 1141-8.8 PTS-AVG 50-2.9 316-10.2 354-12.2 352-12.6 1,072-10.2 PTS-AVG 171-6.6 304-11.7 1,050-9.6 PTS-AVG 171-6.6 304-11.7 222-9.3 337-11.6
2014-15 2015-16 2016-17 TOTAL  22. YAI SEASON 2001-02 2002-03 2003-04 2004-05 TOTAL  23. JEI SEASON 1994-95 1995-96 1996-97 1997-98 1998-99 TOTAL  24. CA SEASON 1994-95 1995-96 1996-97	DNP 33-31 33-32 129-86 LONDA N GP-GS 17-0 31-31 29-29 28-27 105-87 NNIFER N GP-GS 26-7 26-23 DNP 28-4 29-29 109-63 SSAUNE N GP-GS 26-7 26-23 DNP 24-13	130-243 135-250 459-898 MCCORM FGM-FGA 21-72 125-300 126-333 139-369 411-1074 JORDAN FGM-FGA 51-113 110-195 0FA WIM FGM-FGA 51-113 110-195 82-202	.535 .540 .511 .511 .511 .511 .511 .511 .377 .383 .377 .383 .377 .383 .377 .383 .377 .383 .377 .383 .377 .383 .377 .383 .377 .383 .377 .564 .491 .506 .491 .506 .491 .506 .491 .506 .491 .506 .491 .506 .491 .506 .491 .506 .491 .506 .491 .506 .491 .506 .491 .506 .491 .506 .491 .506 .491 .506 .491 .506 .491 .506 .491 .506 .506 .506 .506 .506 .506 .506 .506	6-18 6-18 15-48 1001-05] 3PM-3PA 1-9 17-52 52-145 40-136 110-342 -96; 1997 0-0 0-0 0-0 0-0 0-0 0-0 0-0 0-0 0-0 0-	.333 .333 .313 .313 .313 .313 .313 .327 .329 .329 .322 .000 .000 .000 .000 .000 .000 .000	35-52 63-99 208-314 22 FTM-FTA 7-11 49-69 50-65 34-53 140-198 140-198 112-157 320-465 81 - 1,034 FTM-FTA 69-99 84-126 37-47	.673 .636 .662 PCT .636 .710 .642 .707 PCT .663 .713 .688 PCT .697 .6667 .787	183-5.5 202-6.1 754-5.8 REB-AVG 22-1.3 98-3.2 114-3.9 117-4.2 351-3.3 REB-AVG 122-4.7 173-6.7 85-3.0 200-6.9 580-5.3 REB-AVG 122-4.7 173-6.7	51 40 137 AST 30 185 157 167 539 AST 6 13 AST 6 13 23	10 22 68 BLK 0 7 11 7 25 BLK 3 7 1 6 17	42 28 134 5TL 9 100 93 78 280 STL 26 34 18 31 109 STL 26 34 36	301-9.1 339-10.3 1141-8.8 PTS-AVG 50-2.9 316-10.2 352-12.6 1,072-10.2 PTS-AVG 171-6.6 304-11.7 185-6.6 390-13.4 1,050-9.6 PTS-AVG 171-6.6 304-11.7



## 1,000 POINTS CLUB

25. MEGH	AN SAAKE (1	999-0	3) - 1,030	כ							
SEASON GP	-GS FG-FGA	PCT	3PM-3PA	PCT	FTM-FTA	PCT	REB-AVG	AST	BLK	STL	PTS-AVG
1999-00 29-	29 85-250	.340	2-19	.105	22-55	.400	115-4.0	71	18	49	194-6.7
2000-01 27-	27 62-186	.343	5-28	.179	44-70	.618	120-4.5	99	16	74	173-6.6
2001-02 31-	31 139-348	.401	30-94	.322	38-50	.760	152-4.9	125	25	121	346-11.2
2002-03 31-	31 118-299	.395	30-94	.319	51-67	.761	120-3.9	108	36	114	317-10.2
TOTAL 118	-118 404-1083	.373	67-243	.275	160-242	.661	507-4.3	403	95	358	1.030-8.7

26. REI	<b>NEE TAY</b>	LOR (20)	05-07)	- 1,025								
SEASON	GP-GS	FG-FGA	PCT	3PM-3PA	PCT	FTM-FTA	PCT	REB-AVG	AST	BLK	STL	PTS-AVG
2005-06	30-29	153-387	.298	49-150	.327	112-134	.836	77-2.6	115	0	71	467-15.6
2006-07	30-29	180-468	.385	69-227	.304	129-153	.843	79-2.6	63	1	63	558-18.6
TOTAL	60 E0	222 052	201	110 277	212	244 207	010	156 2 6	170	1	12/	1 005 17 1

#### 1972-73

Record: 2-6 (1-1 H, 1-3 A, 0-2 N) Head Coach: Barry Schimer

Date	W/L	Opponent	Score
J9	L	MIAMI-DADE NORTH	37-21
J12	W	at Broward Central	36-26
F8	L	at Miami-Dade South	56-26
F13	W	BROWARD CENTRAL	41-25
F15	L	at Barry College	51-45
F22	L	at Miami-Dade North	47-36
F26	L	vs. Florida Tech=	38-31
F27	L	vs. Florida A&M=	55-47
- = 1/1/1	N/ State /	Championship Tournament (Miami	Ela l

<sup>=</sup> FAIAW State Championship Tournament (Miami, Fla.)

#### 1973-74

Record: 6-3 (2-0 H, 4-1 A, 0-2 N)

Head Coach: Barry Schimer

Date	W/L	Opponent	Score
J30	W	at Broward Central	43-27
F1	W	at Barry College	44-41
F12	W	at Miami-Dade South	48-47
F13	W	at Miami-Dade North	29-23
F18	L	at Miami-Dade North	38-36
F19	W	BARRY COLLEGE	41-33
F21	W	BROWARD CENTRAL	44-28
F26	L	vs. Flagler=	74-38
F27	L	vs. Florida Tech=	41-36
$= F\Delta I\Delta M$	/ State I	Championship Tournament (Miami	Fla )

#### 1974-75

Record: 8-6 (3-0 H, 3-2 A, 2-4 N) Head Coach: Barry Schimer

		any common			
Date	W/L	Opponent	Score		
NA	W	at Miami-Dade Downtown	65-21		
NA	W	MIAMI-DADE DOWNTOWN	58-26		
NA	L	at Flagler^	62-49		
NA	L	vs. Florida^	58-45		
NA	L	vs. Miami-Dade North <sup>^</sup>	65-49		
NA	W	MIAMI-DADE NORTH	44-38		
NA	W	at Broward Central	49-19		
NA	W	BROWARD CENTRAL	61-26		
NA	W	at Miami-Dade South	60-52		
NA	L	at Miami-Dade North	54-46		
NA	L	vs. Florida=	67-32		
NA	W	vs. Florida A&M=	59-38		
NA	W	vs. Florida Tech=	53-32		
NA	L	vs. Florida State=	59-45		
A Florier Invitational (St. Augustina, Flo.)					

<sup>^</sup> Flagler Invitational (St. Augustine, Fla.) = FAIAW State Championship Tournament (Lake City, Fla.)

#### 1975-76

Record: 7-13 (3-4 H, 2-4 A, 2-5 N)

Head Coach: Shula Feuer

Date	W/L	Opponent	Score
J3	L	MARYMACK (MO)	63-53
J14	W	HOMESTEAD AFB	100-20
J17	L	FLORIDA TECH	60-57
J20	L	at Miami-Dade South	49-40
J22	W	at Miami-Dade Downtown	74-54
J27	L	MIAMI-DADE NORTH	80-58
J29	W	FIU	56-38
F2	L	at Broward Central	69-65
F3	W	MIAMI-DADE DOWNTOWN	71-38
F6	W	vs. USF <sup>^</sup>	59-52
F7	L	vs. Miami-Dade South <sup>^</sup>	62-60
F7	W	vs. Florida Tech <sup>^</sup>	60-55
F9	L	at Florida	103-53
F11	L	at Miami-Dade North	64-49
F17	L	FIU	57-50
F20	L	vs. Florida&	83-41
F21	L	vs. Broward Central&	91-65
F23	W	at Homestead AFB	63-50
F26	L	vs. FIU=	59-57
F27	L	vs. USF=	71-46
^ Elage	ar Invitatio	anal (St. Augustine, Ela.)	

<sup>^</sup> Flager Invitational (St. Augustine, Fla.)

#### 1976-77

Record: 9-11 (8-3 H, 1-6 A, 0-2 N)

Head Coach: Shula Feuer

Date	W/L	Opponent	Score
J9	W	MANHATTANVILLE	48-46
J13	W	at Miami-Dade Downtown	75-56
J24	L	at Miami-Dade North	106-69
J26	W	MIAMI-DADE SOUTH	42-39
J28	L	at USF	59-46
J29	L	at Tampa	50-45
F1	L	at FIU	57-49
F4	L	at Broward Central	69-59
F6	W	STETSON	74-59
F7	L	at Miami-Dade South	56-50
F8	L	FLORIDA	75-28
F10	W	MIAMI-DADE DOWNTOWN	67-45
F14	W	FIU	73-65
F16	W	BROWARD CENTRAL	75-64
F18	L	vs. Broward Central&	72-65
F19	L	vs. FIU&	52-48
F22	W	MIAMI-DADE NORTH	75-68
F24	W	FIU=	64-51
F25	L	FLORIDA=	73-41
F26	L	FIU=	66-58
0 44			

<sup>&</sup>amp; Miami-Dade North CC Invitational (Miami, Fla.)

<sup>&</sup>amp; Miami-Dade North CC Invitational (Miami, Fla.)

<sup>=</sup> FAIAW State Championship Tournament (Lake City, Fla.)

<sup>=</sup> FAIAW State Championship Tournament (Coral Gables, Fla.)



#### 1977-78

Record: 8-8 (3-2 H, 3-3 A, 2-3 N) Head Coach: Isabella Hutchinson

Date	W/L	Opponent	Score	
J16	W	at Miami-Dade New World	63-57	
J20	W	MIAMI-DADE SOUTH	73-69	
J23	W	FIU	71-42	
J25	W	at Miami-Dade North	88-34	
J27	L	USF	71-65	
J28	L	at Florida	84-47	
F1	L	at Broward Central	59-47	
F7	L	at Miami-Dade South	53-46	
F8	W	at FIU	54-50	
F13	W	MIA-DADE NEW WORLD	67-41	
F17	W	vs. Miami-Dade New World&	54-41	
F18	W	vs. FIU&	50-43	
F18	L	vs. Miami-Dade South&	69-59	
F21	L	BROWARD CENTRAL	70-62	
F23	L	vs. Florida=	76-55	
F24	L	vs. Florida State=	66-56	
& Miami-Dade North CC Invitational (Miami, Fla.)				

<sup>=</sup> FAIAW State Championship Tournament (Tampa, Fla.)

#### 1978-79

Record: 10-13 (5-3 H, 4-5 A, 1-5 N) Head Coach: Lin Dunn

Date	W/L	Opponent	Score
NA	L	at Broward Central	77-61
NA	L	at Florida State	79-53
NA	L	at Florida A&M	67-37
NA	W	MIAMI-DADE NEW WORLD	52-35
NA	W	at Tampa	56-49
NA	L	at USF	72-33
NA	W	MIAMI-DADE NORTH	74-42
NA	L	vs. UCF <sup>^</sup>	69-51
NA	L	vs. Stetson <sup>^</sup>	66-57
NA	L	BROWARD CENTRAL	93-82
NA	W	MIAMI-DADE SOUTH	66-60
NA	L	FLORIDA STATE	74-64
NA	W	FIU	74-44
NA	L	FLORIDA A&M	90-58
NA	L	at Stetson	60-44
NA	W	FIU	86-58
NA	W	at Miami-Dade North	97-61
NA	L	vs. Broward Central&	81-58
NA	W	vs. Miami-Dade New World&	79-54
NA	W	at Miami-Dade North&	86-44
NA	W	at Miami-Dade New World	81-63
NA	L	vs. Florida State=	73-57
NA	L	vs. USF=	85-45

<sup>^</sup> Flagler Invitational (St. Augustine, Fla.)

#### 1979-80

Record: 18-16 (9-7 H, 7-6 A, 2-3 N)

Head Coach: Lin Dunn

Date	W/L	Opponent	Score
N28	W	at Broward Central	101-38
D1	W	MIAMI-DADE NORTH	77-56
D8	W	at Miami-Dade North	90-66
D10	W	at Miami-Dade New World	98-35
D11	W	MIAMI-DADE SOUTH	84-71

D14	L	FLORIDA STATE	82-64
D17	L	ORAL ROBERTS	68-58
D31	L	KANSAS	101-62
J1	L	LAMAR	78-56
J2	L	EDINBORO STATE	70-62
J4	L	ALABAMA	73-61
J6	W	UPPER IOWA	70-39
J7	W	ARMY WEST POINT	73-62
J10	W	MIAMI-DADE NEW WORLD	89-54
J12	L	FLORIDA	80-71
J15	W	FIU	98-41
J18	L	at Florida Southern	71-69
J19	W	at USF	84-72
J22	L	at Florida State	93-74
J26	L	vs. USF <sup>^</sup>	81-76
J27	W	at Flagler^	74-73
F2	W	USF	72-55
F5	W	FIU	83-35
F8	L	at Stetson	72-50
F9	L	at UCF	57-56
F12	W	BROWARD CENTRAL	104-35
F14	W	vs. Miami-Dade New World&	85-19
F15	W	at Miami-Dade North&	55-52
F16	W	vs. Flagler&	64-62
F18	L	at Florida	77-66
F20	L	vs. Florida=	81-66
F21	W	at USF=	84-77
F22	L	vs. Florida State=	72-61
F28	L	at Miami-Dade South	60-57
		ational (St. Augustine, Fla.)	
		North CC Invitational (Minusi Fla.)	

<sup>&</sup>amp; Miami-Dade North CC Invitational (Miami, Fla.)

#### 1980-81

Record: 24-15 (17-6 H, 4-7 A, 3-2 N)

Head Coach: Lin Dunn				
Date	W/L	Opponent	Score	
N17	W	BROWARD CENTRAL	87-49	
N21	L	at UAB&	79-63	
N22	L	vs. South Alabama&	74-51	
N24	W	USF	78-60	
D2	W	MIAMI-DADE SOUTH	75-51	
D6	L	at Florida State	87-73	
D7	L	at Florida A&M	72-50	
D10	W	MIAMI-DADE NEW WORLD	82-55	
D15	W	GEORGIA TECH	86-80	
D28	W	WEST VIRGINIA%	(OT) 89-87	
D29	L	JACKSON STATE%	71-45	
D30	W	MIDDLE TENNESSEE%	80-74	
J1	W	WEST KENTUCKY\$	76-65	
J2	L	DRAKE\$	101-63	
J4	L	ST. JOSEPH'S\$	73-52	
J5	L	AUBURN	78-72	
J9	W	at USF	59-41	
J10	L	at Florida	84-55	
J16	L	at NC State	97-50	
J17	L	vs. North Carolina+	75-61	
J20	W	BETHUNE-COOKMAN (forfei	t) 2-0	
J22	W	MIAMI-DADE NORTH	80-60	
J23	L	UAB	83-71	
J27	W	FIU	109-56	
J31	L	FLORIDA STATE	62-55	
F3	L	at Miami-Dade South	63-60	
F6	W	UCF	86-75	

<sup>&</sup>amp; Miami-Dade North CC Invitational (Miami, Fla.)

<sup>=</sup> FAIAW State Championship Tournament (Orlando, Fla.)

<sup>=</sup> FAIAW State Championship Tournament (Tampa, Fla.)



F7	W	FLORIDA	75-64	
F10	W	at Miami-Dade New World	72-57	
F13	W	at Broward Central	69-50	
F14	W	STETSON	70-58	
F15	W	DAYTON	62-58	
F20	W	FLORIDA A&M	79-47	
F21	W	FIU	84-56	
F23	W	at Miami-Dade North	58-48	
F26	W	vs. USF=	69-47	
F27	W	vs. Florida State=	79-70	
F28	W	vs. Florida=	65-59	
M5	L	at Southern Miss@	80-75	
& UAB Invitational (Birmingham, Ala.)				
% Huri	ricane Ch	ristmas Classic (Coral Gables,	Fla.)	

#### 1981-82

Record: 19-10 (11-3 H, 5-4 A, 3-3 N)

Head Coach: Lin Dunn

neau cu	nead Coach. Ein buill					
Date	W/L	Opponent	Score			
N23	W	USF	87-52			
N27	W	at Florida Memorial	75-47			
D5	W	FLORIDA	87-85			
D12	L	FLORIDA STATE	77-74			
D15	W	vs. UCF#	66-63			
D17	W	vs. Carson-Newman#	88-73			
D19	L	vs. Clemson#	74-59			
D29	L	GEORGIA STATE%	63-60			
D30	W	MERCER%	68-67			
J2	W	EAST CAROLINA\$	60-56			
J4	W	AUSTIN PEAY\$	74-52			
J5	L	EAST TENNESSEE\$	70-44			
J9	W	HOUSTON	64-47			
J11	W	at FIU	78-59			
J15	W	at Stetson	95-65			
J16	W	at USF	60-48			
J20	L	at Florida	80-73			
J26	W	FIU	69-66			
J28	W	FLORIDA MEMORIAL	100-54			
J30	W	TAMPA	81-33			
F1	W	FLORIDA A&M	66-62			
F6	W	STETSON	75-67			
F13	L	at Florida State	66-52			
F15	L	at Florida A&M	69-64			
F20	L	at Georgia	91-51			
F22	W	at Georgia State	72-66			
M4	W	vs. Stetson=	75-60			
M5	L	vs. Florida State=	84-80			
M7	L	vs. Delta State@	81-66			
^ South Florida Invitational (Tampa, Fla.)						

#### 1982-83

Record: 14-13 (8-5 H, 3-6 A, 3-2 N)

Head Coach: Lin Dunn

Houd	oouoii.	an bann	
Date	W/L	Opponent	Score
N19	W	FLORIDA MEMORIAL	88-40
D4	L	at FIU	89-73
D11	W	at USF	75-63
D14	W	LAWRENCE	74-34
D15	L	vs. UT Martin+	85-81
D17	L	vs. Ohio State#	91-63
D18	W	vs. Tampa#	77-68
D19	L	vs. Georgia State#	83-69
D28	L	FAIRFIELD%	76-71
D30	L	NEBRASKA%	76-74
D31	W	PITTSBURGH%	(2OT) 79-75
J2	W	MILLIKIN\$	66-62
J3	W	ROBERT MORRIS\$	56-45
J4	W	WESTERN ILLINOIS\$	80-63
J7	W	vs. Georgia State <sup>^</sup>	71-66
J8	W	vs. Wake Forest <sup>^</sup>	81-65
J14	W	at Stetson	77-64
J17	W	at Florida Memorial	89-71
J22	L	at Florida A&M	65-58
J24	L	at UCF	70-60
J28	W	RICE	87-57
F5	W	STETSON	83-61
F12	L	at USF	64-63
F14	L	at Florida	78-64
F18	L	FLORIDA A&M	(OT) 80-78
F28	L	SOUTH CAROLINA	66-56
M2	L	FIU	63-53
+ at Ste	etson (De	Land, Fla.)	

### 1983-84

Record: 19-12 (11-3 H, 6-5 A, 2-4 N)

Head	Coach: L	in Dunn	
Date	W/L	Opponent	Score
N18	W	FLORIDA MEMORIAL	76-56
N25	L	vs. North Carolina+	77-65
N26	L	at NC State	60-54
D2	W	LAMAR	71-62
D3	L	SOUTH CAROLINA STATE	73-69
D7	W	USF	81-64
D11	L	at Florida	78-58
D17	W	TAMPA	82-57
D28	L	PROVIDENCE#	70-60
D29	W	AUGUSTANA#	77-50
D31	W	TOLEDO#	88-77
J1	W	NORTH DAKOTA STATE@	64-61
J2	W	WESTERN KENTUCKY@	65-58
J4	W	MEMPHIS STATE@	76-73
J6	W	vs. SW Louisiana <sup>^</sup>	84-78
J7	W	at Stetson <sup>^</sup>	89-54
J13	L	at Florida State%	76-64
J14	L	vs. Temple%	87-69
J20	W	at USF	88-68
J24	W	FIU	82-64
J28	W	STETSON	79-52
F2	L	at St. John's	79-69
F4	W	at Rutgers	63-58

<sup>\$</sup> Hurricane New Year's Classic (Coral Gables, Fla.)

<sup>+</sup> at NC State (Raleigh, N.C.)

<sup>=</sup>FAIAW State Championship Tournament (Daytona Beach, Fla.) @ AIAW Region III Championships (Hattiesburg, Miss.)

<sup>%</sup> Hurricane Christmas Classic (Coral Gables, Fla.)

<sup>\$</sup> Hurricane New Year's Classic (Coral Gables, Fla.) = FAIAW State Championship Tournament (Daytona Beach, Fla.)

<sup>@</sup> AIAW Region III Championships (Tallahassee, Fla.)

<sup>#</sup> South Florida Invitational (Tampa, Fla.)

<sup>%</sup> Hurricane Christmas Classic (Coral Gables, Fla.)

<sup>\$</sup> Hurricane New Year's Classic (Coral Gables, Fla.)

<sup>^</sup> Stetson Hatter Classic (DeLand, Fla.)



Fb	L	FLORIDA	55-53		
F10	W	at Tampa	73-64		
F11	W	at Stetson	80-62		
F14	W	at Florida Memorial	75-43		
F22	L	vs. Idaho\$	68-66		
F24	L	vs. Georgia State\$	88-79		
F26	W	vs. Pepperdine\$	67-43		
M3	L	at FIU	(2OT) 83-81		
+ at NC State (Palaigh N.C.)					

+ at NC State (Raleigh, N.C.)

@ Miami Masonic Classic (Coral Gables, Fla.)

^ Stetson Hatter Classic (DeLand, Fla.)

% Florida State Invitational (Tallahassee, Fla.)

\$ Alaska Northern Lights Invitational (Anchorage, Alaska)

#### 1984-85

### Record: 21-7 (16-1 H, 4-4 A, 1-2 N)

#### Head Coach: Lin Dunn

Date	W/L	Opponent	Score	
N23	L	vs. Arkansas#	79-58	
N24	L	vs. Eastern Kentucky#	81-74	
N26	W	vs. New Orleans&	77-57	
N27	L	at Memphis State&	91-74	
D7	W	at USF	68-62	
D15	W	FLORIDA STATE	79-65	
D20	W	DARTMOUTH	62-52	
D27	W	CLEVELAND STATE%	95-48	
D28	W	ST. JOHN'S%	73-59	
D30	W	MICHIGAN STATE%	78-68	
D31	W	PURDUE%	69-64	
J2	W	ST. JOSEPH'S\$	68-65	
J4	W	MURRAY STATE\$	73-62	
J5	W	MISSOURI\$	82-81	
J8	W	FORDHAM	92-73	
J11	W	LAMAR	89-54	
J14	L	at Florida	85-68	
J16	L	LOUISIANA STATE	67-62	
J21	W	at Stetson	68-58	
J25	W	USF	91-65	
F7	L	at FIU	73-72	
F9	W	at Texas A&M	75-62	
F11	L	at Houston	83-68	
F16	W	STETSON	77-46	
F18	W	FLORIDA	68-53	
F25	W	at Florida State	74-67	
F26	W	EVANSVILLE	61-60	
M4	W	FIU	81-73	
		e Classic (Orlando, Fla.)		
& Memphis Classic (Memphis, Tenn.)				

& Memphis Classic (Memphis, Tenn.)

% Women's Court Christmas Classic (Coral Gables, Fla.) \$ Women's Court New Year's Classic (Coral Gables, Fla.)

#### 1985-86

Record: 9-18 (6-7 H, 1-8 A, 2-3 N)

Head Coach: Lin Dunn

N/L	Opponent	Score
_	vs. lowa&	83-63
Ν	vs. Baylor&	64-55
Ν	UCF	62-61
_	GRAMBLING STATE	81-75
Ν	vs. BYU#	78-74
_	at Illinois#	73-47
Ν	MERCER	71-57
_	EAST CAROLINA	58-43
N	SAN DIEGO STATE@	88-51
	- V V - V	. vs. lowa& V vs. Baylor& V UCF . GRAMBLING STATE V vs. BYU# . at Illinois# V MERCER . EAST CAROLINA

D30	L	NE LOUISIANA@	88-62
D31	L	MISSISSIPPI@	79-61
J3	L	FAIRFIELD%	71-68
J4	W	DAYTON%	76-62
J5	L	NOTRE DAME%	59-53
J10	L	vs. Louisiana State\$	94-54
J11	L	vs. Rhode Island\$	66-65
J13	L	at Old Dominion	86-64
J15	L	at Florida	79-58
J25	L	at Louisiana Tech	81-40
J27	L	at Auburn	92-46
F8	L	at Kentucky	108-53
F10	L	at Iowa	75-46
F15	W	at USF	82-59
F17	L	at #1 Texas	112-43
F24	W	FLORIDA	70-45
M1	W	USF	53-48
M4	L	FIU	81-52
		ate Classic (Baton Rouge, La.)	

# Illini Classic (Champaign, III.) @ Burger King/Orange Bowl Invitational (Coral Gables, Fla.)

% Burger King Classic (Coral Gables, Fla.) \$ Lady Pirate Classic (Greenville, N.C.)

#### 1986-87

Record: 15-15 (9-6 H, 3-4 A, 3-5 N)

Head Coach: Lin Dunn

Date	W/L	Opponent	Score
N28	W	vs. Monmouth <sup>^</sup>	82-73
N29	L	vs. Purdue <sup>^</sup>	69-68
D4	W	GRAMBLING STATE	67-65
D6	L	KENTUCKY	71-55
D13	L	at Florida	81-73
D15	L	FLORIDA STATE	75-74
D19	L	at Michigan State#	63-52
D20	L	vs. BYU#	82-80
D22	W	MINNESOTA	77-64
D27	L	OHIO STATE@	79-75
D28	W	TEMPLE@	77-70
D29	L	NORTH CAROLINA@	89-71
J2	W	vs. Holy Cross%	83-76
J3	L	vs. Auburn%	98-55
J4	L	vs. Maryland%	84-64
J14	W	UMES	82-61
J17	L	at USF	84-62
J21	W	STETSON	77-65
J29	W	at Florida State	80-73
F7	W	at Notre Dame	62-61
F9	L	at Northern Illinois	77-72
F14	W	USF	80-61
F18	L	FIU	78-71
F22	W	FLORIDA	78-66
F27	L	vs. Mississippi State\$	81-67
F28	W	vs. Gonzaga\$	79-52
M1	W	at Alaska-Anchorage\$	71-62
M5	L	LOUISIANA TECH	76-58
M7	W	TULANE	76-72
M9	W	FLORIDA ATLANTIC	59-43
		Classic (Miami, Fla.)	
# Michiga.	n State Chi	ristmas Tournament (East Lansing,	Mich.)

@ Burger King/Orange Bowl Invitational (Coral Gables, Fla.) % Miami Burger King Classic (Miami, Fla.)

\$ Northern Lights Invitational (Anchorage, Alaska)



#### 1987-88

Record: 14-13 (7-6 H, 5-7 A, 2-0 N) Head Coach: Ken Patrick

пеац с	uacii:	Keli Fatilitk	
Date	W/L	Opponent	Score
N27	W	vs. Howard\$	81-58
N28	L	at Minnesota\$	76-72
D1	W	BETHUNE-COOKMAN	90-55
D12	W	at Florida	69-68
D19	W	FLORIDA	84-75
D21	W	vs. Mercer+	93-62
D28	L	VIRGINIA@	78-69
D29	L	AUBURN@	96-48
D30	L	ILLINOIS@	85-83
J7	L	NOTRE DAME	83-68
J9	L	OLD DOMINION	93-79
J11	W	FLORIDA A&M	104-86
J13	L	at Maine	76-56
J20	W	at UCF	93-82
J27	L	at Arizona	78-71
J28	L	at Arizona State	78-74
J31	W	USF	82-71
F4	L	at Florida A&M	89-88
F6	W	NORTHERN ILLINOIS	88-80
F8	W	at Stetson	67-63
F13	L	FIU	79-69
F15	W	FLORIDA ATLANTIC	87-66
F20	L	at Bethune-Cookman	80-72
F23	L	at FIU	79-70
F25	W	UCF	103-87
F29	W	at North Carolina	75-69
M6	W	at USF	76-60
\$ Minnes	sota Di	al Classic (Minneapolis, Minn.)	

#### 1988-89

Record: 21-8 (11-1 H, 7-7 A, 3-0 N) Head Coach: Ferne Labati

Date	W/L	Opponent	Score
N25	W	vs. SW Missouri State#	90-71
N26	W	vs. Florida State#	96-85
D2	L	at Houston&	(OT) 81-76
D3	W	vs. Northwestern State&	92-89
D6	W	at Bethune-Cookman	77-65
D11	W	FLORIDA STATE	88-79
D19	W	FLORIDA A&M	103-64
D29	W	OKLAHOMA%	69-66
D30	L	SYRACUSE%	78-62
J4	L	at Purdue	79-65
J8	W	at Detroit	74-61
J9	W	at Toledo	66-52
J11	W	at Louisville	59-58
J14	W	USF	77-74
J16	L	at Florida	75-61
J21	W	at Florida A&M	73-66
J24	W	FLORIDA+	75-67
J28	L	at Rutgers	97-64
J31	W	FIU	83-76
F2	W	at Mercer	75-47
F4	L	at Auburn	73-44
F6	W	BARRY	85-36
F11	W	UCF	94-69
F13	W	STETSON	69-63
F18	W	FLORIDA ATLANTIC	94-77

	JUL				
F22	W	BETHUNE-COOKMAN	72-55		
F24	W	at FIU	100-85		
M4	L	at USF	85-82		
M15	L	at Oklahoma State!	93-69		
# Lady	Sunshin	e Tournament (Lake Mary, Fla.)			
& Lady	Cougar	Classic (Houston, Texas)			
% Burg	ger King/l	Pepsi Classic (Coral Gables, Fla.)			
+ at Miami Arena (Miami, Fla.)					
! NCAA	A Tournai	ment (Stillwater, Okla.)			

#### 1989-90

Record: 25-6 (13-1 H, 8-1 A, 4-4 N) Head Coach: Ferne Labati

Date	W/L	Opponent	Score
N29	W	FLORIDA	76-61
D1	W	NIAGARA\$	88-52
D2	W	ARIZONA\$	85-65
D6	W	at Florida A&M	77-70
D8	W	vs. Temple#	79-73
D9	L	vs. Kentucky#	80-71
D16	W	ILLINOIS-CHICAGO	70-41
D27	W	CLEVELAND STATE%	81-53
D28	W	MICHIGAN%	72-64
D29	L	WASHINGTON%	85-68
J3	W	vs. Dist. of Columbia <sup>^</sup>	79-47
J4	W	vs. James Madison <sup>^</sup>	72-53
J5	L	vs. Stephen F. Austin^	69-62
J9	W	at Massachusetts	76-58
J11	W	at Boston University	87-69
J13	W	at Stetson	88-69
J16	W	at Florida	85-73
J18	W	at USF	89-72
J22	W	FLORIDA A&M	90-56
J25	W	at Bethune-Cookman	76-26
F1	W	FIU	71-64
F5	W	BETHUNE-COOKMAN	76-43
F9	W	UMKC	70-58
F10	W	UCF	96-74
F17	L	at Florida State	95-66
F19	W	MERCER	84-62
F23	W	at FIU	94-76
M3	W	USF	72-59
M22	W	vs. Illinois State!	85-83
M23	L	vs. Kentucky!	80-68
M24	L	vs. Charlotte!	82-80
		Off Classic (Coral Gables, Fla.)	
# Felpausch/MSU Holiday Classic (East Lansing, Mich.)			
		lassic (Coral Gables, Fla.)	

<sup>^</sup> FIU Sun and Fun Classic (Miami, Fla.) ! National Women's Invitational Tourn. (WNIT) (Amarillo, Texas)

#### 1990-91

Record: 20-10 (9-6 H, 5-4 A, 6-0 N) NSWAC: 9-3 (Tournament Champs) Head Coach: Ferne Labati

Date	W/L	Opponent	Score
N23	W	at Western Michigan	94-72
N25	L	at Purdue	86-56
D4	W	at Georgia State*	85-60
D8	L	RUTGERS	67-57
D14	W	TEXAS SOUTHERN	73-65
D15	L	TOLEDO	59-58
D19	L	FLORIDA STATE	76-62
D27	W	SYRACUSE%	68-53

<sup>+</sup> at Coral Springs, Fla.

<sup>@</sup> Burger King/Orange Bowl Invitational (Coral Gables, Fla.)



		71	TIVI
D28	L	KANSAS%	76-48
D29	L	MICHIGAN STATE%	79-73
J2	W	vs. Oklahoma State <sup>^</sup>	74-71
J3	W	vs. Mississippi^	66-64
J4	W	vs. Murray State <sup>^</sup>	82-60
J9	L	at UMKC	53-44
J12	W	STETSON*	112-74
J17	L	at Florida A&M*	73-65
J19	W	at Georgia Southern*	86-79
J24	W	GEORGIA STATE*	68-49
J26	L	MERCER*	(OT) 86-83
J31	W	GEORGIA SOUTHERN*	89-66
F2	W	FLORIDA A&M*	78-71
F5	W	at FIU*	74-64
F9	W	HOWARD	78-58
F14	L	at Mercer*	80-71
F16	W	PORTLAND STATE	84-63
F20	W	at Stetson*	77-63
M2	W	FIU*	79-54
M7	W	vs. Stetson=	98-77
M8	W	vs. FIU=	75-55
M9	W	vs. Florida A&M=	73-44
* New So	outh	Women's Athletic Conference gan	ne

New South Women's Athletic Conference game

#### 1991-92

Record: 30-2 (17-0 H, 11-1 A, 2-1 N)

BIG EAST: 18-0 (Regular Season & Tournament Champs)

Head (	Coach: F	erne Labati	
Date	W/L	Opponent	Score
N23	L	at Florida State	(OT) 71-69
D1	W	FLORIDA	95-75
D8	W	at Rutgers	72-53
D13	W	TEXAS SOUTHERN	85-48
D19	W	No. 10 PURDUE	65-63
D22	W	HARVARD	87-62
D28	W	Cleveland State%	91-59
D29	W	FIU%	78-53
D30	W	Georgia Tech%	78-63
J3	W	at Boston College*	78-59
J5	W	at Seton Hall*	76-54
J8	W	GEORGETOWN*	89-51
J11	W	at Pittsburgh*	73-54
J13	W	at Providence*	87-83
J17	W	No. 22 CONNECTICUT*	70-66
J21	W	SYRACUSE*	74-52
J23	W	at St. John's*	58-57
J26	W	at Villanova*	75-50
F1	W	BOSTON COLLEGE*	79-60
F5	W	SETON HALL*	68-46
F8	W	at Georgetown*	83-76
F11	W	PITTSBURGH*	79-64
F16	W	PROVIDENCE*	95-69
F21	W	at Connecticut*	75-59
F23	W	at Syracuse*	79-66
F26	W	ST. JOHN'S*	85-63
M1	W	VILLANOVA*	84-67
M7	W	vs. Seton Hall&	76-62
M8	W	vs. Providence&	82-70
M9	W	at Connecticut&	56-47

NORTH CAROLINA<sup>^</sup>

vs. Vanderbilt<sup>^</sup>

% Pepsi/Church's Holiday Classic (Coral Gables, Fla.) & BIG EAST Tournament (Storrs, Conn.)

! NCAA Tournament (Coral Gables, Fla.) !! NCAA Tournament (Charlottesville, Va.)

#### 1992-93

Record: 24-7 (13-3 H, 8-4 A, 2-0 N)

BIG EAST: 15-3 (Co-Regular Season & Tournament Champs) Head Coach: Ferne Labati

Head Coach: Ferne Labati					
Date	W/L	Opponent	Score		
D6	W	FLORIDA ATLANTIC	94-37		
D13	W	at FIU	80-58		
D18	W	TEXAS SOUTHERN	98-41		
D19	L	FLORIDA STATE	64-61		
D28	W	BUCKNELL%	74-54		
D29	W	APPALACHIAN STATE%	80-63		
D30	L	TEXAS TECH%	(OT) 75-74		
J3	L	at Seton Hall*	73-59		
J5	W	at Providence*	64-52		
J9	W	GEORGETOWN*	62-55		
J15	W	at Connecticut*	69-66		
J17	W	at Syracuse*	65-53		
J21	W	VILLANOVA*	64-53		
J24	L	ST. JOHN'S*	65-59		
J29	W	at Pittsburgh*	55-50		
J31	W	at Boston College*	80-67		
F3	W	SYRACUSE*	60-40		
F6	W	PROVIDENCE*	85-65		
F9	L	at Georgetown*	(3OT) 90-88		
F11	L	at Maryland	67-57		
F14	W	CONNECTICUT*	69-51		
F16	W	BOSTON COLLEGE*	84-55		
F20	W	at Villanova*	57-52		
F22	W	at St. John's*	84-68		
F27	W	SETON HALL*	72-60		
M1	W	PITTSBURGH*	77-65		
M6	W	vs. St. John's&	84-61		
M7	W	vs. Villanova&	67-49		
M8	W	at Providence&	76-55		
M17	W	ST. PETER'S!	61-44		
M20	L	at Western Kentucky!!	78-63		
	* BIG EAST Conference game				
		y Classic (Coral Gables, Fla	a.)		
& BIG EAST Tournament (Providence, R.I.)					

#### 1993-94

86-72

77-67

Record: 10-17 (7-5 H, 2-8 A, 1-4 N) BIG EAST: 7-11 (T-6th)

! NCAA Tournament (Coral Gables, Fla.) !! NCAA Tournament (Bowling Green, Ky.)

Head	Coach: F	erne Labati	
Date	W/L	Opponent	Score
N27	L	vs. Wake Forest\$	74-65
N28	L	vs. South Carolina\$	71-68
D3	W	vs. Dayton^	67-53
D4	L	vs. Rhode Island <sup>^</sup>	56-54
D11	W	GEORGETOWN*	67-59
D18	W	VALPARAISO	77-59
D28	W	FLORIDA ATLANTIC%	90-69
D30	L	FIU%	75-56
J3	L	at Providence*	78-62
J6	W	VILLANOVA*	64-40
.19	1	at Pittshurgh*	71-66

W

L

M21

M26

<sup>=</sup> NSWAC Tournament

<sup>%</sup> Pepsi/Church's Holiday Classic (Coral Gables, Fla.)

<sup>^</sup> FIU Sun and Fun Classic (Miami, Fla.)

<sup>\*</sup> BIG EAST Conference game



		ALL	ITIVII
J13	L	at Seton Hall*	93-50
J15	W	at St. John's*	(OT) 80-72
J19	W	SYRACUSE*	(2OT) 62-59
J23	L	at Connecticut*	87-46
J25	L	at Boston College*	80-71
J27	L	at Florida	59-50
J30	L	ST. JOHN'S*	68-67
F2	L	PITTSBURGH*	59-53
F6	W	at Villanova*	64-60
F10	L	SETON HALL*	82-46
F13	L	CONNECTICUT*	60-48
F17	L	at Georgetown*	81-60
F20	L	at Syracuse*	58-41
F23	W	PROVIDENCE*	65-63
F26	W	BOSTON COLLEGE*	75-72
M5	L	vs. Pittsburgh&	70-60
* BIG E	AST C	onference game	
\$ Old D	ominio	n/Dial Classic (Norfolk, Va.)	
^ Florid	a State	/Dial Classic (Tallahassee, Fla.)	
% Chur	ch's Ho	oliday Classic (Coral Gables, Fla	.)

#### 1994-95

Record: 11-16 (6-7 H, 5-7 A, 0-2 N) BIG EAST: 8-10 (6th)

& BIG EAST Tournament (Storrs, Conn.)

#### Head Coach: Ferne Labati

Date	W/L	Opponent	Score
N27	W	FAIRFIELD	81-71
N29	W	at Florida Atlantic	90-81
D2	L	vs. Florida <sup>^</sup>	84-63
D3	L	vs. USF <sup>^</sup>	74-65
D6	L	at FIU	77-62
D17	W	LIU BROOKLYN	74-59
D22	L	at Seton Hall*	72-44
D28	L	GRAMBLING STATE%	98-75
D29	L	AUBURN%	73-43
J2	W	BOSTON COLLEGE*	80-45
J4	L	at Villanova*	64-51
J7	L	at Pittsburgh*	73-61
J11	W	at Georgetown*	72-66
J14	L	ST. JOHN'S*	73-63
J18	W	at Syracuse*	65-54
J21	W	PROVIDENCE*	80-78
J24	L	No. 1 CONNECTICUT*	92-51
J28	W	at Boston College*	73-67
F1	W	PITTSBURGH*	54-50
F5	L	VILLANOVA*	72-59
F9	L	at #1 Connecticut*	85-48
F11	W	at St. John's*	60-56
F15	L	GEORGETOWN*	65-63
F18	W	SYRACUSE*	67-65
F21	L	SETON HALL*	82-65
F25	L	at Providence*	76-72
M4	L	at Seton Hall&	66-50
* BIG E	AST Con	ference game	

BIG EAST Conference game

#### 1995-96

Record: 14-13 (10-6 H, 4-6 A, 0-1 N) BIG EAST: 9-9 (T-1st BE 7)

Head Coach: Ferne Labati

Head	Coach: F	erne Labati	
Date	W/L	Opponent	Score
N24	W	MANHATTAN+	74-66
N28	L	at Houston	80-72
D1	W	USF <sup>^</sup>	73-68
D2	L	FLORIDA <sup>^</sup>	71-70
D16	W	FIU	71-49
D20	W	SOUTHERN ILLINOIS	70-61
D22	W	at Pittsburgh*	72-44
D28	L	DETROIT%	78-77
D30	W	FLORIDA ATLANTIC%	93-54
J4	L	at Providence*	81-60
J7	L	VILLANOVA*	59-53
J10	L	CONNECTICUT*	79-52
J13	L	at Seton Hall*	69-62
J17	W	RUTGERS*	58-45
J20	L	at Syracuse*	69-60
J22	W	at Boston College*	60-59
J25	W	WEST VIRGINIA*	77-58
J27	L	NOTRE DAME*	67-50
J31	W	PROVIDENCE*	74-73
F3	W	at St. John's*	62-54
F8	W	at West Virginia*	88-69
F10	L	at Villanova*	51-47
F14	L	GEORGETOWN*	71-69
F17	W	SYRACUSE*	84-60
F20	L	at Notre Dame*	86-70
F27	W	SETON HALL*	67-60
M2	L	vs. Pittsburgh&	52-49
		ference game	
+ at Mi	ami Arena	ı (Miami, Fla.)	

#### 1996-97

Record: 15-14 (8-5 H, 5-8 A, 2-1 N) BIG EAST: 8-10 (T-2nd BE 7)

Head Coach: Ferne Labati

пеац	cuacii: r	erne Labati	
Date	W/L	Opponent	Score
N22	L	vs. Florida <sup>^</sup>	65-58
N23	W	at USF <sup>^</sup>	58-30
N26	W	FLORIDA ATLANTIC	74-53
D1	L	at Old Dominion	94-55
D4	L	at St. John's*	61-44
D8	L	RUTGERS*	57-44
D14	W	at FIU	55-49
D19	W	ORAL ROBERTS	69-49
D27	W	BUTLER%	70-55
D29	L	ALABAMA%	73-43
J2	L	BOSTON COLLEGE*	66-48
J6	L	at Pittsburgh*	64-59
J9	L	CONNECTICUT*	69-51
J12	W	at Providence*	60-56
J15	L	Georgetown*	62-55
J19	W	SETON HALL*	79-67
J22	L	at West Virginia*	75-70
J25	W	ST. JOHN'S*	71-48
J29	L	NOTRE DAME*	72-71
F2	W	VILLANOVA*	71-56
F5	W	at Rutgers*	49-41

<sup>^</sup> Florida Four Challenge (Tallahassee, Fla.)

<sup>%</sup> Church's Chicken Holiday Classic (Coral Gables, Fla.) & BIG EAST Tournament (South Orange, N.J.)

<sup>^</sup> Florida Four Challenge (Coral Gables, Fla.)

<sup>%</sup> Church's Chicken Holiday Classic (Coral Gables, Fla.)

<sup>&</sup>amp; BIG EAST Tournament (Storrs, Conn.)



Score

F12	W	PITTSBURGH*	89-61		
F16	L	at Connecticut*	86-59		
F19	L	at Boston College*	67-55		
F22	W	at Syracuse*	64-53		
F25	W	GEORGETOWN*	62-58		
M1	W	vs. Pittsburgh&	64-50		
M2	W	vs. Boston College&	63-48		
M3	L	at Connecticut&	98-71		
* BIG	EAST Co.	nference game			
^ Dial Classic (Tampa, Fla.)					
% UM Holiday Classic (Coral Gables, Fla.)					
& BIG EAST Tournament (Storrs, Conn.)					

#### 1997-98

Record: 19-10 (12-1 H, 5-8 A, 2-1 N)

BIG EAST: 13-5 (2nd BE 7)

Head Coach: Ferne Labati Date W/L Opponent

N216	W	FAIRFIELD	87-66	
N20	W	USF^	55-52	
N21	L	at Florida^	70-51	
N25	W	at Florida Atlantic	105-84	
D6	W	PROVIDENCE*	97-70	
D14	L	FIU	81-60	
D20	L	at Oklahoma	67-62	
D27	W	DELAWARE STATE%	105-62	
D28	W	MAINE%	91-78	
D31	W	WEST VIRGINIA*	(OT) 74-72	
J3	W	at Seton Hall*	70-66	
J6	L	at Syracuse*	87-75	
J8	L	at Notre Dame*	75-47	
J10	W	BOSTON COLLEGE*	85-79	
J14	L	at Villanova*	(OT) 68-67	
J17	W	ST. JOHN'S*	72-60	
J24	W	PITTSBURGH*	72-55	
J28	L	at Rutgers*	77-65	
J31	W	at Georgetown*	81-74	
F3	W	NOTRE DAME*	77-76	
F7	W	SYRACUSE*	58-56	
F10	W	at Providence*	90-79	
F13	L	at Connecticut*	80-60	
F18	W	SETON HALL*	73-66	
F21	W	VILLANOVA*	67-64	
F24	W	at West Virginia*	90-69	
M1	W	vs. Georgetown&	81-66	
M2	L	at Rutgers&	81-62	
M14	L	vs. Clemson!	60-49	
* BIG EAST Conference game				

#### 1998-99

Record: 15-14 (10-4 H, 4-10 A, 1-0 N) BIG EAST: 9-9 (T-6th)

Head Coach: Ferne Labati

Date	W/L	Opponent	Score
N18	W	at FIU	67-65
N22	L	at Tulane	63-56
N24	L	at Florida	85-69
D1	W	COPPIN STATE	97-68
D5	W	BOSTON COLLEGE*	65-57
D8	W	SYRACUSE *	68-52

D12	W	HAMPTON	84-52
D12	W	FLORIDA ATLANTIC	91-57
D10 D19	W	OKLAHOMA	62-60
D19	L		
	_		OT) 76-72
J2	W	PITTSBURGH*	75-60
J5	L	at Rutgers*	68-54
J7	L	WESTERN KENTUCKY	75-61
J10	L	at Pittsburgh*	63-61
J13	W	PROVIDENCE*	85-63
J16	W	No. 21 Boston College*	66-53
J20	L	at Connecticut*	89-55
J23	L	at Villanova*	56-54
J26	L	GEORGETOWN*	69-51
F3	W	WEST VIRGINIA*	98-73
F6	L	CONNECTICUT*	88-66
F10	L	RUTGERS*	66-57
F13	W	at Georgetown*	81-62
F17	W	at Seton Hall*	66-52
F20	W	ST. JOHN'S*	83-51
F23	L	at Notre Dame*	89-62
F27	W	vs. West Virginia&	86-69
F28	L	at Rutgers&	79-53
M12	L	at Rice!	65-58
		ence game	
		rence Tournament (Piscatawa	y, N.J.)

! WNIT (Houston, Texas)

#### 1999-00

Record: 14-15 (9-8 H, 4-6 A, 1-1 N) BIG EAST: 7-9 (T-6th)

Head Coach: Ferne Labati					
Date	W/L	Opponent	Score		
N21	W	FURMAN	88-46		
N24	W	EASTERN KENTUCKY	83-66		
N28	L	TULANE	75-66		
D1	L	FLORIDA	85-77		
D4	W	FIU	76-61		
D11	W	at Florida Atlantic	89-73		
D19	L	NC STATE@	80-60		
D28	W	BROWN%	79-62		
D29	L	SMU%	76-55		
J2	W	TEMPLE	64-44		
J5	L	at Rutgers*	65-45		
J8	W	at St. John's*	68-47		
J11	L	at Western Kentucky	75-68		
J15	W	SETON HALL*	64-60		
J19	L	GEORGETOWN*	63-61		
J22	L	NOTRE DAME*	76-54		
J26	L	at Villanova*	44-34		
J29	L	CONNECTICUT*	84-36		
F2	L	BOSTON COLLEGE*	66-55		
F5	W	at West Virginia*	70-50		
F8	L	at Connecticut*	93-46		
F12	W	at Providence*	71-66		
F15	W	WEST VIRGINIA*	77-55		
F19	L	at Georgetown*	66-61		
F22	L	at Notre Dame*	83-68		
F26	W	SYRACUSE*	66-64		
F29	W	PITTSBURGH*	80-60		
M4	W	vs. Seton Hall&	69-42		
M5	L	vs. Notre Dame&	67-52		
	* BIG EAST Conference game				
@ Orange Bowl Classic (Miami, Fla.)					

<sup>@</sup> Orange Bowl Classic (Miami, Fla.)

<sup>^</sup> Dial Classic/Florida Four Challenge (Gainesville, Fla.) % UM Holiday Classic (Coral Gables, Fla.)

<sup>&</sup>amp; BIG EAST Tournament (Piscataway, N.J.)

<sup>!</sup> NCAA Tournament (Ruston, La.)

<sup>%</sup> Hurricane Holiday Classic (Coral Gables, Fla.) & BIG EAST Tournament (Storrs, Conn.)



#### 2000-01

Record: 13-15 (11-6 H, 2-8 A, 0-1 N) BIG EAST: 6-10 (T-8th)

Head Coach: Ferne Labati

moda (	50a0ii.	I OITIO EUDUCI	
Date	W/L	Opponent	Score
N20	W	FLORIDA ATLANTIC	87-50
N24	L	at Northwestern	56-48
D2	W	ST. BONAVENTURE	71-51
D5	L	CONNECTICUT*	77-53
D9	L	at FIU	78-48
D16	W	USF	73-51
D19	W	KENTUCKY	74-59
D22	L	FAIRFIELD	67-55
D28	W	NEW HAMPSHIRE%	70-61
D29	W	WESTERN MICHIGAN%	64-51
J2	W	RADFORD	83-48
J7	L	at Virginia Tech*	64-51
J10	W	at Boston College*	65-59
J13	W	at St. John's*	67-51
J17	L	PROVIDENCE*	77-60
J21	L	WESTERN KENTUCKY	(OT) 82-75
J23	L	at Connecticut*	81-45
J27	L	RUTGERS*	39-37
J30	L	at Pittsburgh*	84-74
F3	W	GEORGETOWN*	52-46
F7	W	WEST VIRGINIA*	84-68
F10	L	at Seton Hall*	69-61
F14	W	ST. JOHN'S*	80-43
F17	W	PITTSBURGH*	96-69
F20	L	at Notre Dame*	81-54
F24	L	at Syracuse*	62-61
F27	L	VILLANOVA*	60-59
M3	L	vs. Boston College&	62-49
* BIG E	AST Co	nference game	

<sup>%</sup> Hurricane Holiday Classic (Coral Gables, Fla.) & BIG EAST Tournament (Storrs, Conn.)

#### 2001-02

Record: 19-12 (12-3 H, 5-8 A, 2-1 N) BIG EAST: 10-6 (5th)

Head Coach: Ferne Labati

Date	W/L	Opponent	Score
N18	W	IONA	71-52
N21	W	NORTHWESTERN	86-69
N23	W	IUPUI	72-58
N27	L	at USF	76-68
D1	L	at Kentucky	60-57
D4	W	WEST VIRGINIA*	69-53
D9	W	vs. No. 17 Texas@	57-55
D15	W	at Florida Atlantic	92-77
D27	W	LEHIGH%	76-49
D28	W	YALE%	75-46
D30	L	MINNESOTA	80-65
J2	L	NOTRE DAME*	69-65
J5	W	at Rutgers*	67-53
J8	L	at West Virginia*	57-52
J12	L	at No. 1 Connecticut*	96-50
J16	W	SYRACUSE*	(OT) 75-71
J19	W	SETON HALL*	56-54
J23	W	at St. John's	68-51
J26	W	RUTGERS*	65-55
J29	L	at Villanova*	80-52
F2	W	PITTSBURGH*	77-61
F5	L	at Virginia Tech*	72-60

F13	W	at Georgetown*	64-56
F16	L	FIU	71-65
F20	W	No. 24 VIRGINIA TECH*	55-53
F23	L	at Providence*	69-64
F26	W	No. 18 BOSTON COLLEGE*	60-57
M2	W	vs. Georgetown&	69-52
M3	L	vs. Villanova&	68-49
M13	W	at Georgia Tech!	73-64
M16	L	at Houston!!	83-76
* BIG E	AST Co	onference game	
@ Oran	ige Bov	vl Fab Four Classic (Miami, Fla.)	
% Hurri	cane H	oliday Classic (Coral Gables, Fla.)	
& BIG E	EAST TO	ournament (Piscataway, N.J.)	
! WNIT	(Atlanta	a, Ga.)	
!! WNIT	(Houst	on, Texas)	

#### 2002-03

Record: 18-13 (11-4 H, 5-7 A, 2-2 N) BIG EAST: 8-8 (7th)

Head Coach: Ferne Labati

Date	W/L	Opponent	Score	
N22	W	USF	60-49	
N25	W	MORRIS BROWN	111-44	
N29	W	vs. Quinnipiac <sup>^</sup>	87-56	
N30	L	at Green Bay <sup>^</sup>	83-72	
D2	L	at Florida	76-67	
D14	L	at FIU	81-70	
D16	W	FLORIDA ATLANTIC	86-61	
D19	W	TEXAS A&M	84-58	
D21	W	EASTERN MICHIGAN	85-66	
D28	W	WILLIAM & MARY%	85-57	
D29	W	MARYLAND%	97-66	
J4	W	at Georgetown*	60-57	
J8	W	at Syracuse*	85-68	
J11	W	at No. 16 Notre Dame*	80-70	
J15	L	No. 24 BOSTON COLLEGE*	79-61	
J22	W	at Pittsburgh*	79-76	
J25	L	SYRACUSE*	62-59	
J28	W	VIRGINIA TECH*	(OT) 67-66	
F1	L	No. 20 VILLANOVA*	61-55	
F4	L	at Rutgers*	65-56	
F8	W	ST. JOHN'S*	69-54	
F15	L	at West Virginia*	100-84	
F19	L	No. 1 CONNECTICUT*	81-60	
F22	W	PROVIDENCE*	77-64	
F26	L	at Seton Hall*	(OT) 78-71	
M1	L	at No. 23 Boston College*	84-77	
M4	W	GEORGETOWN*	73-71	
M8	W	vs. Syracuse&	77-64	
M9	W	at No. 18 Rutgers&	77-74	
M10	L	vs. No. 18 Villanova&	65-59	
M22	L	vs. New Mexico!	(OT) 91-85	
* BIG EAST Conference game				
^ Wisconsin-Green Bay Tournament (Green Bay, Wis.)				
% Hurricane Holiday Classic (Coral Gables, Fla.)				

<sup>&</sup>amp; BIG EAST Tournament (Piscataway, N.J.) ! NCAA Tournament (Albuqerque, N.M.)

Beginning Jan. 15, 2003, all home games played at BankUnited Center (name changed to Watsco Center prior to 2016-17)



#### 2003-04

Record: 22-7 (12-2 H, 7-3 A, 3-2 N) BIG EAST: 11-5 (T-4th)

Head Coach: Ferne Labati

неац	Loacn: r	-erne Labati	
Date	W/L	Opponent	Score
N22	W	at Morehead State#	93-54
N23	W	vs. Eastern Kentucky#	90-81
N25	W	at USF	62-55
N28	W	vs. Weber State\$	82-60
N29	W	vs. Bradley\$	70-52
D2	W	FIU	78-58
D12	W	FLORIDA	80-75
D16	W	DARTMOUTH	74-53
D21	W	RICHMOND	80-73
D28	W	TOLEDO%	68-57
D29	W	No. 24 VANDERBILT%	79-57
J3	W	at St. John's*	79-60
J7	L	at Villanova*	58-55
J10	W	at No. 20 Boston College*	70-66
J14	W	GEORGETOWN*	(OT) 57-55
J17	W	PITTSBURGH*	77-68
J20	W	at Providence*	86-67
J28	L	NOTRE DAME*	59-50
J31	L	RUTGERS*	76-69
F8	L	at No. 4 Connecticut*	83-65
F10	W	ST. JOHN'S*	85-74
F14	W	at No. 21 Virginia Tech*	65-56
F18	W	at Syracuse*	85-65
F21	W	SETON HALL*	81-43
F25	L	at Notre Dame*	93-58
F28	W	WEST VIRGINIA*	82-74
M2	W	PROVIDENCE*	81-62
M7	L	vs. Boston College&	65-53
M21	L	vs. Maryland!	86-85

\* BIG EAST Conference game

# Morehead State Tournament (Morehead, Ky.)

\$ Saint Mary's Thanksgiving Classic (Moraga, Calif.) % Hurricane Holiday Classic (Coral Gables, Fla.)

& BIG EAST Tournament (Hartford, Conn.) ! NCAA Tournament (Baton Rouge, La.)

#### 2004-05

Record: 13-16 (9-5 H, 2-9 A, 2-2 N) Atlantic Coast: 4-10 (T-8th)

Head Coach: Ferne Labati

Date	W/L	Opponent	Score	
N19	W	GARDNER-WEBB <sup>^</sup>	65-47	
N21	W	TCU <sup>^</sup>	68-57	
N23	L	at Hartford	63-53	
N26	L	vs. Oregon\$	79-73	
N27	W	vs. UMES\$	88-64	
N30	L	at George Mason	60-35	
D4	L	at FIU	67-62	
D6	L	at No. 12 Texas Tech	109-49	
D13	W	UCF	69-50	
D20	W	MONTANA	55-49	
D28	W	FAIRFIELD%	84-70	
D29	W	LOYOLA MARYMOUNT%	78-67	
J2	W	COPPIN STATE	93-83	
J9	L	at Florida State*	65-56	
J13	L	WAKE FOREST*	78-63	
J17	L	at No. 8 North Carolina*	83-52	
J20	L	at NC State*	73-59	
J23	L	GEORGIA TECH*	62-46	

J27	W	No. 21 FLORIDA STATE*	62-57		
J31	W	at Clemson*	83-69		
F3	L	No. 3 DUKE*	72-63		
F6	W	VIRGINIA TECH*	78-67		
F10	W	at Virginia*	66-60		
F14	L	No. 21 NC STATE*	71-68		
F17	L	No. 20 MARYLAND*	70-65		
F24	L	at No. 2 Duke*	95-61		
F27	L	at Virginia Tech*	90-45		
M4	W	vs. Georgia Tech^	60-58		
M5	L	vs. North Carolina <sup>^</sup>	64-57		
* Atlantic Coast Conference game					
^ The Miami Jam (Coral Gables, Fla.)					
\$ LIU Turkey Classic (Brooklyn, N.Y.)					

<sup>^</sup> ACC Tournament (Greensboro, N.C.)

2005-06 Record: 17-13 (13-5 H, 4-6 A, 0-2 N)

% Miami Holiday Classic (Coral Gables, Fla.)

Atlantic Coast: 6-8 (6th)

Head Coach: Katie Meier

riead Coacii. Katie Welei				
Date	W/L	Opponent	Score	
N18	W	SAMFORD	72-51	
N25	W	BRADLEY#	73-61	
N26	W	OAKLAND#	78-65	
N30	L	GEORGE MASON	68-61	
D2	W	FAIRLEIGH DICKINSON	100-62	
D3	W	SIENA	76-47	
D6	W	FIU	75-63	
D10	W	HARTFORD	82-62	
D16	L	at Montana	83-74	
D20	W	at UCF	82-72	
D28	W	NORTH CAROLINA A&T%	104-65	
D29	W	No. 25 MISSISSIPPI%	79-70	
J5	W	at Georgia Tech*	75-63	
J9	L	No. 4 NORTH CAROLINA*	90-57	
J12	W	at Clemson*	74-52	
J15	L	vs. No. 13 Georgia+	74-59	
J19	W	No. 21 BOSTON COLLEGE*	82-68	
J22	L	VIRGINIA*	77-65	
J26	L	at NC State*	83-77	
J29	W	No. 25 VIRGINIA TECH*	77-62	
F1	L	at No. 6 Maryland*	88-77	
F5	W	at Wake Forest*	79-71	
F9	L	FLORIDA STATE*	79-54	
F12	L	at No. 21 Boston College*	79-69	
F17	L	at Florida State*	68-61	
F19	L	No. 1 DUKE* (2	OT) 99-93	
F26	W	GEORGIA TECH* (2	OT) 90-85	
M2	L	vs. Georgia Tech^	79-62	
M18	W	FIU!	95-83	
M22	L	at Virginia!!	83-72	
* Atlanti	c Coas	t Conference game		

\* Atlantic Coast Conference game

# UM Thanksgiving Tournament (Coral Gables, Fla.) % Hurricane Holiday Classic (Coral Gables, Fla.) + ACC/SEC Russell Athletic Shootout (Duluth, Ga.)

^ ACC Tournament (Greensboro, N.C.)

! WNIT (Coral Gables, Fla.)

!! WNIT (Charlottesville, Va.)



#### 2006-07

Record: 11-19 (9-6 H, 2-13 A, 0-1 N) Atlantic Coast: 2-12 (11th)

Head Coach: Katie Meier

Date	W/L	Opponent	Score
N10	W	GEORGIA STATE	68-60
N13	W	MILWAUKEE	78-71
N15	W	at Santa Clara	78-65
N17	L	at St. Mary's	69-68
N19	W	at San Francisco	69-59
N24	W	NICHOLLS STATE#	85-42
N25	W	INDIANA#	79-70
D1	W	JACKSON STATE+	77-50
D3	L	at Michigan	60-55
D5	L	at FIU	83-78
D16	W	TEXAS STATE	92-67
D19	L	at Houston	82-73
D21	L	at Mississippi	82-64
D28	W	COPPIN STATE%	60-54
D29	L	AUBURN%	79-61
J3	L	at No. 3 Duke*	72-42
J7	L	at Florida State*	71-62
J10	L	No. 1 MARYLAND*	111-53
J15	L	at Georgia Tech*	52-37
J18	W	BOSTON COLLEGE*	83-68
J25	L	at Virginia Tech*	78-71
J28	L	CLEMSON*	79-69
F1	L	FLORIDA STATE*	75-68
F4	L	at Virginia*	73-60
F8	W	WAKE FOREST*	77-51
F11	L	at Boston College*	78-65
F15	L	GEORGIA TECH*	66-45
F18	L	at No. 2 North Carolina*	93-70
F24	L	NC STATE*	77-53
M1	L	vs. Georgia Tech^	66-52
* Atlantic	Coast Cor	nference game	

#### 2007-08

Record: 9-21 (6-13 H, 2-6 A, 1-1 N) Atlantic Coast: 2-12 (12th)

Head Coach: Katie Meier

Date	W/L	Opponent	Score
N9	W	FLORIDA ATLANTIC	64-45
N13	L	JACKSONVILLE	72-64
N19	L	MICHIGAN+	65-50
N23	W	FORDHAM#	57-40
N24	L	BUTLER#	62-59
N28	W	at Milwaukee	(OT) 73-70
D2	W	UCF	64-56
D4	L	FIU	60-58
D8	L	HOUSTON	63-62
D15	L	MISSISSIPPI	65-52
D18	W	vs. Southern Mississippi\$	63-56
D19	L	No. 8 LSU\$	63-52
D29	L	MAINE%	54-53
D30	W	CENTRAL ARKANSAS%	90-57
J2	W	CHARLESTON SOUTHERN	88-56
J5	L	No. 12 DUKE*	84-72
J10	W	at Clemson*	66-61
J13	L	at Georgia Tech*	68-65

J21	L	VIRGINIA	79-68
J24	L	FLORIDA STATE*	(OT) 75-70
J31	L	at No. 5 Maryland*	90-50
F3	L	at Boston College*	70-42
F7	W	GEORGIA TECH*	54-52
F11	L	VIRGINIA TECH*	(OT) 81-73
F14	L	at NC State*	51-45
F21	L	No. 2 NORTH CAROLINA*	79-61
F24	L	at Wake Forest*	50-45
F28	L	at Florida State*	50-49
M3	L	BOSTON COLLEGE*	63-52
M6	L	vs. Georgia Tech^	76-49
+ 4414:-			

<sup>\*</sup> Atlantic Coast Conference game

#### 2008-09

Record: 13-17 (9-9 H, 4-7 A, 0-1 N) Atlantic Coast: 2-12 (T-10th)

Head Coach: Katie Meier

Date	W/L	Opponent	Score
N14	W	NORFOLK STATE	91-42
N16	L	GREEN BAY	63-61
N21	L	at Houston	70-64
N25	W	at FIU	66-49
N28	W	AUSTIN PEAY#	64-51
N29	W	SANTA CLARA#	60-44
D1	W	FLORIDA A&M	83-69
D5	L	INDIANA+	69-54
D13	W	BINGHAMTON	72-37
D18	W	at UCF	66-59
D21	W	GRAMBLING STATE	83-65
D29	W	BROWN%	81-41
D30	L	No. 9 AUBURN%	68-53
J2	W	CORNELL	61-47
J5	L	CLEMSON*	74-68
J9	L	at No. 5 Duke*	73-58
J12	L	No. 24 GEORGIA TECH*	68-50
J18	L	at Boston College*	62-54
J22	W	NC STATE*	72-60
J29	L	at Georgia Tech*	68-42
F1	L	WAKE FOREST*	78-69
F4	W	at SIU-Edwardsville	83-72
F8	L	No. 15 FLORIDA STATE*	75-59
F12	W	at Virginia Tech*	59-56
F16	L	BOSTON COLLEGE*	71-64
F19	L	at No. 23 Virginia*	(OT) 84-75
F22	L	at No. 11 Florida State*	59-58
F26	L	at No. 9 North Carolina*	90-76
M1	L	No. 5 MARYLAND*	89-64
M5	L	vs. Boston College <sup>^</sup>	76-59
		Conference game	
		giving Tournament (Coral Gab	les, Fla.)

<sup>#</sup> Miami Thanksgiving Tournament (Coral Gables, Fla.)

<sup>+</sup> Played at the Knight Sports Complex (Coral Gables, Fla.) % Miami Holiday Tournament (Coral Gables, Fla.)

<sup>^</sup> ACC Tournament (Greensboro N.C.)

<sup>+</sup> ACC/Big Ten Challenge

<sup>#</sup> Miami Thanksgiving Tournament (Coral Gables, Fla.)

<sup>\$</sup> Caribbean Classic (Cancun, Mexico)

<sup>%</sup> Miami Holiday Tournament (Coral Gables, Fla.)

<sup>^</sup> ACC Tournament (Greensboro, N.C.)

<sup>+</sup> ACC/Big Ten Challenge

<sup>%</sup> Miami Holiday Tournament (Coral Gables, Fla.)

<sup>^</sup> ACC Tournament (Greensboro, N.C.)



#### 2009-10

Record: 22-14 (13-6 H, 9-7 A, 0-1 N) Atlantic Coast: 4-10 (T-10th) Head Coach: Katie Meier

Head Co	ıach: Kat	ie Meier	
Date	W/L	Opponent	Score
N13	W	at UC Riverside	86-63
N13	W	at CSU Bakersfield	111-93
N18	W	BETHUNE-COOKMAN	88-46
N21	W	at UAB	70-56
N24	W	HOUSTON	68-54
N27	W	LONG BEACH STATE#	83-66
N28	W	MASSACHUSETTS#	63-57
D5	L	NEBRASKA	76-71
D19	W	at Binghamton	68-52
D21	W	at Cornell	101-62
D28	W	QUINNIPIAC%	93-48
D29	L	No. 17/22 TEXAS%	76-65
D31	W	NORTH FLORIDA	80-36
J3	W	at Miami (OH)	75-61
J10	W	No. 13/11 FLORIDA STATE*	78-71
J14	L	No. 7 DUKE*	69-62
J17	L	at Wake Forest*	67-64
J21	W	at Maryland*	80-77
J24	L	VIRGINIA TECH*	73-69
J27	L	at No. 25 Georgia Tech*	(OT) 80-73
J31	L	at Boston College*	72-64
F4	W	No. 9 NORTH CAROLINA*	80-69
F7	W	SIU-EDWARDSVILLE	85-60
F11	L	No. 21 VIRGINIA*	(OT) 69-63
F14	L	at NC State*	66-64
F18	L	at Clemson*	(OT) 73-72
F21	L	No. 19 GEORGIA TECH*	77-73
F25	L	at No. 9 Florida State*	87-62
F28	W	BOSTON COLLEGE*	(OT) 76-68
M4	L	vs. Wake Forest <sup>^</sup>	(OT) 61-60
M18	W	FGCU!	70-57
M21	W	FLORIDA!	77-64
M25	W	NORTH CAROLINA A&T!	84-77
M28	W	at Providence!!	73-65
M31	W	at Michigan!!!	76-59
A3	L	at California!!!!!	73-61

<sup>\*</sup> Atlantic Coast Conference game

#### 2010-11

Record: 28-5 (20-0 H, 6-3 A, 2-2 N)

Atlantic Coast: 12-2 (Regular Season Co-Champs) Head Coach: Katie Meier

meda c	Joucii. r	tatic Micici	
Date	W/L	Opponent	Score
N12	W	KENNESAW STATE	93-39
N17	L	at No. 21 Nebraska	99-85
N20	W	MIAMI (OH)	96-64
N22	W	UAB	68-52
N26	W	FLORIDA ATLANTIC#	89-48
N27	W	UNCG#	78-60
N29	W	SOUTHERN	85-36
D5	W	CSU BAKERSFIELD	88-61
D7	W	No. 12 GEORGETOWN	(OT) 81-72
D11	W	ALCORN STATE	94-32

D18	W	UC RIVERSIDE	81-59
D21	W	at Mississippi	82-46
D28	W	GEORGE WASHINGTON%	83-62
D30	W	MORGAN STATE%	74-47
J1	W	LIPSCOMB	91-52
J6	W	at Virginia*	82-73
J9	W	at Virginia Tech*	69-56
J14	W	CLEMSON*	77-48
J16	W	BOSTON COLLEGE*	65-53
J24	L	at No. 21 Florida State*	66-59
J27	W	NC STATE*	84-77
J30	W	No. 25 GEORGIA TECH*	(OT) 84-74
F3	L	at No. 3 Duke*	82-58
F10	W	No. 11 MARYLAND*	83-75
F13	W	at No. 10 North Carolina*	78-66
F17	W	at Boston College*	90-80
F21	W	WAKE FOREST*	74-46
F24	W	No. 12 FLORIDA STATE*	84-68
F27	W	at Georgia Tech*	70-59
M4	W	vs. NC State <sup>^</sup>	93-85
M5	L	vs. North Carolina <sup>^</sup>	83-57
M20	W	Gardner-Webb!	80-62
M22	L	Oklahoma!	88-83

<sup>\*</sup> Atlantic Coast Conference game

#### 2011-12

Record: 26-6 (16-0 H, 9-5 A, 1-1 N) Atlantic Coast: 14-2 (2nd)

Head Co	ach: Kat	ie Meier	
Date	W/L	Opponent	Score
N11	W	TEXAS-PAN AMERICAN	83-37
N15	L	at No. 3 Tennessee	92-76
N17	W	PRAIRIE VIEW A&M	107-26
N23	W	at Alaska Anchorage\$	72-55
N25	W	vs. USF\$	92-72
N27	W	LONGWOOD	92-43
D1	W	at Michigan State+	76-60
D5	W	No. 11 RUTGERS	(2OT) 92-81
D10	W	MISSISSIPPI	76-48
D16	W	LOUISIANA-MONROE	103-39
D21	L	at No. 17 Georgetown	71-46
D28	W	HOLY CROSS%	89-49
D29	W	VCU%	91-61
J2	L	at No. 23 North Carolina*	65-63
J5	W	NC STATE*	78-68
J9	W	at Georgia Tech*	77-65
J12	W	No. 5 MARYLAND*	75-63
J15	W	at Florida State*	60-57
J19	W	at Virginia*	56-53
J23	W	VIRGINIA TECH*	79-48
J26	W	WAKE FOREST*	64-39
J29	W	at Boston College*	88-57
F5	W	CLEMSON*	68-47
F8	W	No. 22 NORTH CAROLINA*	61-37
F12	W	at No. 8 Maryland*	76-74
F16	W	at NC State*	73-61
F19	W	FLORIDA STATE*	67-60
F24	L	at No. 7 Duke*	74-64
F26	W	BOSTON COLLEGE*	88-42
M2	L	vs. Wake Forest <sup>^</sup>	81-74

<sup>#</sup> Wyndham Miami Thanksgiving Tournament (Coral Gables, Fla.) % Wyndham Miami Holiday Tournament (Coral Gables, Fla.)

<sup>^</sup> ACC Tournament (Greensboro, N.C.) ! WNIT (Coral Gables, Fla.)

<sup>!!</sup> WNIT (Providence, R.I.)

<sup>!!!</sup> WNIT (Ann Arbor, Mich.) !!!! WNIT (Berkeley, Calif.)

<sup>#</sup> Miami Thanksgiving Tournament (Coral Gables, Fla.) % Miami Holiday Tournament (Coral Gables, Fla.)

<sup>^</sup> ACC Tournament (Greensboro, N.C.)

<sup>!</sup> NCAA Tournament (Charlottesville, Va.)



M17	W	Idaho State!	70-4			
M19	L	No. 24 Gonzaga!	65-5			
* Atlantic	Coast Co.	nference game				
		otout (Anchorage, Alaska)				
+ ACC/Big Ten Challenge						
% Miami Holiday Tournament (Coral Gables, Fla.)						
^ ACC Tournament (Greensboro, N.C.)						
! NCAA	Tournamen	t (Spokane, Wash.)				

#### 2012-13

Record: 21-11 (15-3 H, 5-6 A, 0-0 N)

Atlantic Coast: 11-7 (T-4th) Head Coach: Katie Meier

Date	W/L	Opponent	Score
N9	W	NORTH FLORIDA	77-24
N12	W	at Richmond	69-63
N18	L	No. 20 TENNESSEE	79-67
N23	W	FLORIDA ATLANTIC#	76-61
N24	W	RADFORD#	75-58
N29	W	No. 6 PENN STATE+	69-65
D3	W	ALCORN STATE	68-53
D8	W	DAVIDSON	67-35
D16	L	at Rutgers	42-34
D20	W	NC STATE *	79-53
D28	W	CENTRAL CONN. STATE%	64-43
D29	W	WISCONSIN%	67-44
J3	W	CLEMSON*	78-56
J6	W	VIRGINIA*	58-52
J10	L	at No. 10 Maryland*	84-62
J13	L	at No. 18 Florida State*	86-65
J17	W	GEORGIA TECH*	71-65
J20	L	at Virginia *	62-52
J24	W	at Wake Forest*	79-78
J27	L	No. 11 NORTH CAROLINA*	64-62
J31	L	at No. 4 Duke*	82-43
F3	W	VIRGINIA TECH*	68-42
F7	W	at Clemson*	62-46
F10	L	No. 19 FLORIDA STATE*	93-78
F17	W	BOSTON COLLEGE*	79-54
F21	W	at NC State*	59-55
F24	L	at Georgia Tech*	68-64
F28	W	No. 4 DUKE*	69-65
M3	W	VIRGINIA TECH*	64-46
M7	W	vs. Virginia Tech^	45-39
M8	L	vs. No. 23 Florida State <sup>^</sup>	70-58
M24	L	at lowa!	69-53
* Atlantic	Coast Coa	nference game	

Atlantic Coast Conference game

#### 2013-14

Record: 16-15 (10-9 H, 6-5 A, 0-1 N)

Atlantic Coast: 8-8 (8th) Head Coach: Katie Meier

Date	W/L	Opponent	Score
N8	W	NORTH FLORIDA	79-39
N10	L	RICHMOND	57-50
N15	L	MIDDLE TENNESSEE	61-55
N19	W	at Oakland	86-68
N25	W	YALE	91-67
N29	W	ST. FRANCIS BROOKLYN#	78-56

DFG	ill.	TS	
RES	W	MISSOURI#	74-68
D5	L	at Minnesota+	74-67
D15	W	COPPIN STATE	63-58
D21	L	at Arizona State	75-73
D28	W	MORGAN STATE%	80-42
D29	W	NEW MEXICO%	67-50
J1	L	PENN	67-66
J4	W	at Wake Forest*	84-53
J9	L	No. 18/17 FLORIDA STATE*	68-63
J12	W	at Virginia Tech*	64-62
J16	L	at Boston College*	63-62
J19	W	No. 20/21 NC STATE*	80-71
J23	L	at No. 2/2 Notre Dame*	79-52
J26	L	at Clemson*	60-52
J30	L	No. 3/3 DUKE*	76-75
F2	W	at No. 6/6 North Carolina*	83-80
F9	L	GEORGIA TECH*	89-87
F13	L	No. 9/9 MARYLAND*	67-52
F16	W	at RV/RV Florida State*	76-73
F20	L	SYRACUSE*	69-48
F23	W	WAKE FOREST*	72-64
F27	W	at Virginia*	83-63
M2	W	PITTSBURGH*	67-54
M6	L	vs. Florida State <sup>^</sup>	(OT) 72-67
M29	L	STETSON!	70-63
		Conference game	
# Miami	Thanks	giving Tournament (Coral Gable	es, Fla.)

+ ACC/Big Ten Challenge

% Miami Holiday Tournament (Coral Gables, Fla.)

^ ACC Tournament (Greensboro, N.C.)

! WNIT (Coral Gables, Fla.)

#### 2014-15

Record: 20-13 (15-3 H, 2-9 A, 3-1 N) Atlantic Coast: 8-8 (8th)

Head Co	ach: Kat	tie Meier	
Date	W/L	Opponent	Score
N14	W	OAKLAND	66-53
N17	L	at Middle Tennessee	53-48
N21	W	NORTH FLORIDA	81-53
N25	L	RV/RV ARIZONA STATE	65-61
N28	W	ILLINOIS STATE#	95-44
N29	W	TULSA#	69-57
D4	W	WISCONSIN+	66-54
D6	W	JACKSONVILLE	65-36
D13	W	COPPIN STATE	70-54
D18	W	vs. UCLA&	74-67
D19	L	vs. Tulane&	70-65
D28	W	FLORIDA A&M%	83-47
D29	W	LSU%	76-71
J4	W	BOSTON COLLEGE*	74-53
J8	W	No. 4/4 NOTRE DAME*	78-63
J11	W	at Virginia Tech*	62-45
J15	W	CLEMSON*	79-42
J18	L	at No. 16/14 Duke*	68-53
J21	W	VIRGINIA*	67-58
J25	L	at No. 4/4 Louisville*	68-55
F1	L	at Pittsburgh*	81-66
F5	W	VIRGINIA TECH*	42-39
F8	L	at No. 9/8 Florida State*	80-60
F12	W	at No. 23/22 Syracuse*	85-71
F15	W	GEORGIA TECH*	64-59
F19	L	at NC State*	68-65
F22	L	No. 17/14 NORTH CAROLINA*	66-65
F26	L	at Wake Forest*	60-59

<sup>#</sup> Miami Thanksgiving Tournament (Coral Gables, Fla.)

<sup>+</sup> ACC/Big Ten Challenge

<sup>%</sup> Miami Holiday Tournament (Coral Gables, Fla.)

<sup>^</sup> ACC Tournament (Greensboro, N.C.)

<sup>!</sup> NCAA Tournament (Iowa City, Iowa)



M1	L	No. 9/8 FLORIDA STATE*	69-55			
M5	W	vs. Virginia^	62-52			
M6	L	vs. No. 2/2 Notre Dame^	77-61			
M20	W	vs. Washington!	86-80			
M22	L	at No. 18/15 lowa!	88-70			
* Atlant	* Atlantic Coast Conference game					

# Miami Thanksgiving Tournament (Coral Gables, Fla.)

+ ACC/Big Ten Challenge

% Miami Holiday Tournament (Coral Gables, Fla.)

& Tulane/DoubleTree Classic (New Orleans, La.)

^ ACC Tournament (Greensboro, N.C.) ! NCAA Tournament (Iowa City, Iowa)

#### 2015-16

Record: 24-9 (13-3 H, 8-3 A, 3-3 N) Atlantic Coast: 10-6 (T-5th)

Head Coach: Katie Meier

Head Coach: Natie Weier					
Date	W/L	Opponent	Score		
N13	W	WRIGHT STATE	80-67		
N15	W	BETHUNE-COOKMAN	55-47		
N17	W	at Old Dominion	61-35		
N21	W	at Loyola Chicago	77-50		
N23	W	at Charlotte	77-70		
N27	W	MILWAUKEE#	77-38		
N29	W	LA SALLE#	86-58		
D2	W	ILLINOIS+	73-64		
D4	W	COPPIN STATE	78-59		
D6	W	UMASS LOWELL	84-53		
D19	L	vs. No. 4/4 Baylor&	88-81		
D20	W	vs. Indiana&	89-75		
D22	W	FIU	83-55		
D30	W	NC STATE*	73-44		
J3	L	at Virginia*	76-56		
J7	W	PITTSBURGH*	79-55		
J10	W	at Clemson*	83-49		
J14	W	WAKE FOREST*	71-60		
J17	W	at North Carolina*	76-61		
J24	L	No. 14/13 FLORIDA STATE*	69-58		
J28	W	at Virginia Tech*	57-45		
F1	L	SYRACUSE*	57-51		
F4	W	at Boston College*	67-62		
F7	W	RV/RV DUKE*	61-53		
F11	W	at Georgia Tech*	58-55		
F14	L	at No. 3/3 Notre Dame*	90-69		
F21	W	VIRGINIA TECH*	(OT) 67-56		
F25	L	No. 10/10 LOUISVILLE*	79-51		
F28	L	at No. 12/12 Florida State*	70-67		
M3	W	vs. Pittsburgh^	77-55		
M4	W	vs. No. 14/10 Florida State <sup>^</sup>	74-56		
M5	L	vs. No. 2/3 Notre Dame^	78-67		
M19	L	vs. South Dakota State!	74-71		

<sup>\*</sup> Atlantic Coast Conference game

## 2016-17

Record: 24-9 (14-2 H, 7-5 A, 3-2 N) Atlantic Coast: 10-6 (7th)

Head Coach: Katie Meier

Head Coach: Katle Meier					
Date	W/L	Opponent	Score		
N11	L	at No. 19/19 Kentucky&	68-62		
N13	W	vs. Albany&	77-53		
N16	W	CHARLOTTE	80-46		
N20	W	at St. John's	62-50		
N25	W	GRAMBLING STATE#	89-61		
N27	W	TEXAS TECH#	74-56		
D1	W	at No. 9/10 Ohio State+	(OT) 94-89		
D4	W	OLD DOMINION	66-56		
D6	W	LOYOLA CHICAGO	81-43		
D16	W	at FIU	69-49		
D19	W	COPPIN STATE%	75-35		
D20	W	MAINE%	76-51		
D29	L	No. 7/7 FLORIDA STATE*	81-66		
J2	W	at Pittsburgh*	82-50		
J5	W	at RV/No. 23 NC State*	67-64		
J8	L	No. 7/6 NOTRE DAME*	67-55		
J11	W	No. 15/16 VIRGINIA TECH*	82-75		
J15	L	at No. 9/8 Louisville*	63-59		
J22	L	at RV/No. 24 Syracuse*	81-48		
J26	W	NORTH CAROLINA*	100-88		
J29	W	BOSTON COLLEGE*	58-51		
F2	W	at Wake Forest*	79-56		
F6	L	at No. 5/5 Florida State*	80-71		
F9	W	VIRGINIA*	63-52		
F12	W	CLEMSON*	81-57		
F19	L	at No. 13/14 Duke*	83-70		
F23	W	at Virginia Tech*	79-69		
F26	W	GEORGIA TECH*	75-70		
M2	W	vs. Georgia Tech <sup>^</sup>	87-71		
M3	W	vs. No. 8/12 Florida State <sup>^</sup>	56-54		
M4	L	vs. No. 13/11 Duke <sup>^</sup>	57-52		
M18	W	FGCU!	62-60		
M20	L	QUINNIPIAC!	85-78		
* Atlantic Coast Conference game					
& Kentucky Classic (Lexington, Ky.)					
# Miami Thanksgiving Tournament (Coral Gables, Fla.) + ACC/Big Ten Challenge					
% Miami Holiday Tournament (Coral Gables, Fla.)					
^ ACC Tournament (Conway, S.C.)					

#### 2017-18

Record: 21-11 (13-5 H, 5-4 A, 3-2 N) Atlantic Coast: 10-6 (T-6th)

Head Coach: Katie Meier

Date	W/L	Opponent	Score
N10	W	FIU	77-69
N12	W	VERMONT	73-49
N18	L	at Colorado	67-61
N21	W	NEW ORLEANS	76-46
N24	W	MAINE#	80-70
N26	L	No. 15/15 MARYLAND#	79-71
N30	W	MICHIGAN STATE+	67-57
D3	L	ST. JOHN'S	74-64
D10	W	No. 20/23 KENTUCKY	65-54
D15	W	ALABAMA STATE	79-31
D18	W	vs. Sacramento State&	82-56
D20	W	vs. Southern Illinois&	75-65
D28	W	BETHUNE-COOKMAN	85-39

<sup>#</sup> Miami Thanksgiving Classic (Coral Gables, Fla.)

<sup>+</sup> ACC/Big Ten Challenge

<sup>&</sup>amp; Florida Sunshine Classic (Winter Park, Fla.)

<sup>^</sup> ACC Tournament (Greensboro, N.C.)

<sup>!</sup> NCAA Tournament (Stanford, Calif.)

<sup>!</sup> NCAA Tournament (Coral Gables, Fla.)



## **ALL-TIME RESULTS**

D31	W	No. 14/15 DUKE*	51-48
J4	L	at No. 2/2 Notre Dame*	83-76
J7	L	WAKE FOREST*	61-50
J11	L	at No. 13/12 Florida State*	105-67
J14	W	at Clemson*	72-60
J18	W	SYRACUSE*	72-67
J21	W	at Boston College*	65-43
J25	L	No. 4/4 LOUISVILLE*	84-74
J28	W	at Virginia Tech*	82-78
F4	W	at North Carolina*	92-72
F8	W	No. 23/23 NC STATE*	52-48
F11	L	No. 12/12 FLORIDA STATE*	91-71
F15	W	PITTSBURGH*	82-58
F18	W	at Virginia*	77-62
F22	L	at Georgia Tech*	70-51
F25	W	VIRGINIA TECH*	76-46
M1	W	vs. Wake Forest <sup>^</sup>	68-60
M2	L	vs. Florida State <sup>^</sup>	73-69
M17	L	vs. Quinnipiac!	86-72

<sup>\*</sup> Atlantic Coast Conference game

<sup>#</sup> Miami Thanksgiving Tournament (Coral Gables, Fla.) + ACC/Big Ten Challenge

<sup>&</sup>amp; Puerto Rico Classic (Trujillo Alto, P.R.)

<sup>^</sup> ACC Tournament (Greensboro, N.C.)

<sup>!</sup> NCAA Tournament (Storrs, Conn.)



### **OVERTIME GAMES**

OVER LIVIE GAIVIES										
Season	Date	Opponent	H/A/N	W/L	OT	Score	Margin			
1982-83	12/31/82	Pittsburgh	Н	W	20T	79-75	+4			
1982-83	2/18/83	Florida A&M	Н	L	OT	80-78	-2			
1983-84	3/1/84	FIU	Α	L	2OT	83-81	-2			
1988-89	12/2/88	Houston	Α	L	OT	81-76	-5			
1990-91	1/26/91	Mercer#	Н	L	OT	86-83	-3			
1991-92	11/23/91	Florida State	Α	L	OT	71-69	-2			
1992-93	12/30/92	Texas Tech	Н	L	OT	75-74	-1			
1992-93	2/9/93	Georgetown&	Α	L	3OT	90-88	-2			
1993-94	1/15/94	St. John's&	Α	W	OT	80-72	+8			
1993-94	1/19/94	Syracuse&	Н	W	2OT	62-59	+3			
1997-98	12/31/97	West Virginia&	Н	W	OT	74-72	+2			
1997-98	1/14/98	Villanova&	Α	L	OT	68-67	-1			
1998-99	12/30/98	St. John's&	Α	L	OT	76-72	-4			
2000-01	1/21/01	Western Kentucky	Н	L	OT	82-75	-7			
2001-02	1/16/02	Syracuse&	Н	W	OT	75-71	+4			
2002-03	1/28/03	Virginia Tech&	Н	W	OT	67-66	+1			
2002-03	2/26/03	Seton Hall&	Α	L	OT	78-71	-7			
2003-04	1/14/04	Georgetown&	Н	W	OT	57-55	+2			
2005-06	2/19/06	No. 1 Duke*	Н	L	2OT	99-93	-6			
2005-06	2/26/06	Georgia Tech*	Н	W	2OT	90-85	+5			
2007-08	11/28/07	Milwaukee	Α	W	OT	73-70	+3			
2007-08	1/24/08	Florida State*	Н	L	OT	75-70	-5			
2007-08	2/11/08	Virginia Tech*	Н	L	OT	81-73	-8			
2008-09	2/19/09	No. 23 Virginia*	Α	L	OT	84-75	-9			
2009-10	1/27/10	No. 25 Georgia Tech*	Α	L	OT	80-73	-7			
2009-10	2/11/10	No. 21 Virginia*	Н	L	OT	69-63	-6			
2009-10	2/18/10	Clemson*	Α	L	OT	73-72	-1			
2009-10	2/28/10	Boston College*	Н	W	OT	76-68	+8			
2009-10	3/4/10	Wake Forest%	N	L	OT	61-60	-1			
2010-11	12/7/10	No. 12 Georgetown	Н	W	OT	81-72	+9			
2010-11	1/30/11	No. 25 Georgia Tech*	Н	W	OT	84-74	+10			
2011-12	12/5/11	No. 11 Rutgers	Н	W	2OT	92-81	+11			
2013-14	3/6/14	Florida State%	N	L	OT	72-67	-5			
2015-16	2/21/16	Virginia Tech*	Н	W	OT	67-56	+11			
2016-17	12/1/16	No. 9/10 Ohio State	Α	W	OT	94-89	+5			

#### **OVERTIME RECORDS**

15-20 ΑII 20T 4-2 3OT 0-1

Conference 9-11 (2-1 OT, 0-1 3OT)

ACC 3-6 (1-1 2OT) **ACC Tournament** 0-2

Home 12-8 3-10 Away Neutral 0-2 8-9 Under Katie Meier

<sup>\*</sup> Atlantic Coast Conference game

<sup>&</sup>amp; BIG EAST Conference game

<sup>#</sup> New South Women's Athletic Conference game

<sup>%</sup> ACC Tournament game



### 100-POINT GAMES & HOME ATTENDANCE RECORDS

#### **MIAMI 100-POINT GAMES**

Season	Date	Opponent	H/A/N	W/L	UM	Орр	Margin
1975-76	1/14/76	Homestead AFB	Н	W	100	20	+80
1979-80	11/28/79	<b>Broward Central</b>	Α	W	101	38	+63
1979-80	2/12/80	<b>Broward Central</b>	Н	W	104	35	+69
1980-81	1/27/81	FIU	Н	W	109	56	+53
1981-82	1/28/82	Florida Memorial	Н	W	100	54	+46
1987-88	1/11/88	Florida A&M	Н	W	104	86	+18
1987-88	2/25/88	UCF	Н	W	103	87	+16
1988-89	12/19/88	Florida A&M	Н	W	103	64	+39
1988-89	2/24/89	FIU	Α	W	100	85	+15
1997-98	11/25/97	Florida Atlantic	Α	W	105	84	+21
1997-98	12/27/97	Delaware State	Н	W	105	62	+43
2002-03	11/25/02	Morris Brown	Н	W	111	44	+67
2005-06	12/2/05	Farleigh Dickinson	Н	W	100	62	+38
2005-06	12/28/05	North Carolina A&T	Н	W	104	65	+39
2009-10	11/13/09	CSU Bakersfield	Α	W	111	93	+18
2009-10	12/21/09	Cornell	Α	W	101	62	+39
2011-12	11/17/11	Prairie View A&M	Н	W	107	26	+81
2011-12	12/16/11	Louisiana-Monroe	Н	W	103	39	+64
2016-17	1/26/17	North Carolina*	Н	W	100	88	+12

 Total
 19

 Home
 14

 Away
 5

 ACC
 1

 Under Katie Meier
 7

#### **OPPONENT 100-POINT GAMES**

Season	Date	Opponent	H/A/N	W/L	UM	Opp	Margin
1975-76	2/9/76	Florida	Α	L	53	103	-50
1976-77	1/24/76	Miami-Dade North	Α	L	69	106	-37
1979-80	12/31/79	Kansas	Н	L	62	101	-39
1980-81	12/28/80	Drake	Н	L	63	101	-38
1985-86	2/8/86	Kentucky	Α	L	53	108	-55
1985-86	2/17/86	No. 1 Texas	Α	L	43	112	-69
2002-03	2/15/03	West Virginia&	Α	L	84	100	-16
2004-05	12/6/04	No. 12 Texas Tech	Α	L	49	109	-60
2006-07	1/10/07	No. 1 Maryland*	Н	L	53	111	-58
2017-18	1/11/18	No. 13/12 Florida State	* A	L	67	105	-38

Total 10 Home 3 Away 7 Under Katie Meier 2

\* Atlantic Coast Conference game & BIG EAST Conference game

#### **HOME ATTENDANCE RECORDS**

**Overall:** 4,989 (vs. Loyola Chicago, 12/6/16) **Students:** 515 (vs. Quinnipiac^, 3/20/17)

^ NCAA Tournament game



## **SERIES RECORDS**

2	EKTE2 I	KECUKUS	
A Alabama UAB Alabama State Alaska Anchorage Albany Alcorn State Appalachian State Arizona	0-2 2-2 1-0 2-0 1-0 2-0 1-0	E East Carolina East Tennessee State Eastern Kentucky Eastern Michigan Edinboro State Evansville	1-1 0-1 2-1 1-0 0-1 1-0
Arizona State Arkansas Army West Point Auburn Augustana Austin Peay  Barry Baylor Bethune-Cookman Binghamton Boston College Boston University	0-3 0-1 1-0 0-8 1-0 2-0 3-1 1-1 9-1 3-0 27-17	Fairfield Farleigh Dickinson Flagler Florida Florida A&M Florida Atlantic FGCU FIU Florida Memorial Florida Southern Florida State Florida Tech Fordham Furman	3-3 1-0 2-2 14-28 12-9 17-0 2-0 36-22 6-0 0-1 14-44 2-3 2-0 1-0
Bradley BYU Broward Central Brown Bucknell Butler  C California UC Riverside Cal State Bakersfield Carson-Newman Central Arkansas Central Connecticut State	2-0 1-1 11-9 2-0 1-0 1-1 0-1 2-0 2-0 1-0 1-0	G Gardner-Webb Georgetown George Mason George Washington Georgia Georgia Southern Georgia State Georgia Tech Gonzaga Grambling State Green Bay	2-0 16-9 0-2 1-0 0-2 2-0 5-3 15-14 1-1 3-2
Charleston Southern Charlotte Clemson Cleveland State Colorado Connecticut Coppin State Cornell	11-3 1-0 2-1 11-6 3-0 0-1 5-18 4-0 2-0	Hampton Hartford Harvard Holy Cross Homestead AFB Houston Howard	1-0 0-2 1-0 2-0 2-0 2-7 2-0
Dartmouth Davidson Dayton Delaware State Delta State Detroit District of Columbia Drake Duke	2-0 1-0 3-0 1-0 0-1 1-1 1-0 0-1 3-14	Idaho Idaho State Illinois Illinois-Chicago Illinois State Indiana IUPUI Iona Iowa	0-1 1-0 1-2 1-0 2-0 2-1 1-0 1-0



	SERIES F	RECORDS	
	J	Morehead State	1-0
Jackson State	1-1	Morgan State	2-0
Jacksonville	1-1	Morris Brown	1-0
James Madison	1-0	Murray State	2-0
	K	N	
Kansas	0-2	Nebraska	0-3
Kennesaw State	1-0	New Hampshire	1-0
Kentucky	2-6	New Mexico	1-1
,		New Orleans	2-0
	L	Niagara	1-0
La Salle	1-0	Nicholls State	1-0
Lamar	2-1	Norfolk State	1-0
Lawrence	1-0	North Carolina	9-13
Lehigh	1-0	North Carolina A&T UNCG	2-0 1-0
Lipscomb	1-0	NC State	11-10
Long Beach State	1-0	North Florida	4-0
LIU Brooklyn	1-0 1-0	North Dakota State	1-0
Longwood LSU	1-3	Northern Illinois	1-1
Louisiana	1-3 1-0	Northwestern	1-1
Louisiana-Monroe	1-0	Northwestern State	1-0
Louisiana Tech	0-2	Notre Dame	4-19
Louisville	1-4		
Loyola Chicago	2-0	0	
Loyola Marymount	1-0	Oakland	3-0
		Ohio State	1-2
•	M	Oklahoma	2-2
Maine	3-2	Oklahoma State	1-1
Manhattan	1-0	Old Dominion Oral Roberts	2-3 1-1
Manhattanville	1-0	Oregon	0-1
Maryland UMES	5-11 2-0	Oregon	0-1
UMass Lowell	2-0 1-0	Р	
Marymack (MO)	0-1	Penn	0-1
Massachusetts	2-0	Penn State	1-0
Memphis	1-1	Pepperdine	1-0
Mercer	5-2	Pittsburgh	21-9
Miami-Dade Downtown	6-0	Prairie View A&M	1-0
Miami-Dade New World	11-0	Portland State	1-0
Miami-Dade North	12-8	Providence	18-6
Miami-Dade South	7-8	Purdue	2-3
Miami (OH)	2-0	Q	
Michigan	2-2 3-2	Quinnipiac	2-2
Michigan State Middle Tennessee	3-2 1-2	Quilliplao	2.2
Millikin	1-0	R	
Milwaukee	3-0	Radford	2-0
Minnesota	1-3	Rhode Island	0-2
Mississippi	4-3	Rice	1-1
Mississippi State	0-1	Richmond	2-1
Missouri	2-0	Robert Morris	1-0
Missouri State	1-0	Rutgers	8-13
UMKC	1-1		
Monmouth	1-0		
Montana	1-1		
		•	



## RECORDS

	SERIES F
Sacramento State St. Bonaventure St. Francis Brooklyn St. John's St. Joseph's St. Mary's St. Peter's Samford San Diego State San Francisco Santa Clara Siena Seton Hall South Alabama South Carolina State South Carolina State USF Southern Southern Illinois SIU-Edwardsville SMU Southern Miss Stephen F. Austin Stetson Syracuse	1-0 1-0 1-0 19-7 1-1 0-1 1-0 1-0 1-0 1-0 2-0 1-0 13-9 0-1 0-1 29-11 1-0 2-0 2-0 0-1 1-0 1-0 1-0 1-0 1-0 1-0 1-0 1-0 1
Tampa Temple Tennessee UT Martin Texas Texas A&M TCU UT Rio Grande Valley Texas State Texas Southern Texas Tech Toledo Tulane Tulsa	5-1 3-1 0-2 0-1 1-2 2-0 1-0 1-0 3-0 1-2 3-1 1-3
UCLA Upper lowa	1-0 1-0
V Valparaiso Vanderbilt Vermont Villanova Virginia VCU Virginia Tech	1-0 1-1 1-0 9-13 9-9 1-0 20-6

W	
Wake Forest	11-9
Washington	1-1
Weber State	1-0
West Virginia	12-3
Western Illinois	1-0
Western Kentucky	2-4
Western Michigan	2-0
William & Mary	1-0
Wisconsin	2-0
Wright State	1-0
Y	
Yale	2-0



		SERII	ES	RESULTS			
Alabama (0-2) 12/29/96 1/4/80	L L	73-43 73-61	(h) (h)	Barry (3-1) 2/6/89 2/19/74 2/1/74	W W W	85-36 41-33 44-41	(h) (h) (a)
UAB (2-2) 11/22/10 11/21/09 11/21/80 1/23/80	W W L L	68-52 70-54 79-63 83-71	(h) (a) (a) (h)	2/15/73  Baylor (1-1) 12/19/15 11/30/85	L W	51-45 88-81 64-55	(a) (n) (n)
Alabama Stat 12/15/17	W	79-31	(h)	Bethune-Cook 12/28/17 11/15/15	W W	85-39 55-47	(h) (h)
<b>Alaska Ancho</b> 11/23/11 3/1/87	rage (2-0) W W	72-55 71-62	(a) (a)	11/18/09 2/5/90 1/25/90 2/22/89	W W W	88-46 76-43 76-26 72-55	(h) (h) (a) (h)
Albany (1-0) 11/13/16 Alcorn State (	W 2-0)	77-53	(n)	12/6/88 2/20/88 12/1/87 1/20/81	W L W W	77-65 80-72 90-55 2-0—forfeit	(a) (a) (h) (h)
12/3/12 12/11/10 Appalachian S	W W State (1-0)	68-53 94-32	(h) (h)	Binghamton (3 12/19/09 12/13/08	3-0) W W	68-52 72-37	(a) (h)
12/29/92 Arizona (1-1)	W	80-63	(h)	11/30/85  Boston Colleg	W e (27-17)	64-55	(n)
12/2/89 1/27/88 <b>Arizona State</b>		85-65 78-71	(h) (a)	1/21/18 1/29/17 2/4/16 1/4/15	W W W	65-43 58-51 67-62 74-53	(a) (h) (a) (h)
11/25/14 12/21/13 1/28/88	L L	65-61 75-73 78-74	(h) (a) (a)	1/16/14 2/17/13 2/26/12 2/5/12	L W W	63-62 79-54 88-42 88-57	(a) (h) (h) (a)
Arkansas (O-1) 11/23/84 Army West Po	L	79-58	(a)	2/17/11 1/16/11 2/28/10 1/31/10	W W W L	90-80 65-53 76-68 72-64	(a) (h) (h) (a)
1/7/80 Auburn (0-8) 12/30/08	W L	73-62 68-53	(h) (h)	3/5/09* 2/16/09 1/18/09 3/2/08	L L L	76-59 71-64 62-54 63-52	(n) (h) (a) (h)
12/29/06 12/29/94 2/4/89 12/29/87	L L L	79-61 73-43 73-44 96-48	(h) (h) (a) (h)	2/3/08 2/11/07 1/18/07 2/12/06	L L W L	70-42 78-65 83-68 79-69	(a) (a) (h) (a)
1/3/87 1/27/86 1/5/81	L L	98-55 92-46 78-72	(a) (a) (h)	1/19/06 3/7/04# 1/10/04 3/1/03	W L W L	82-68 65-53 70-66 84-77	(h) (n) (a) (a)
Augustana (1- 12/29/84 Austin Peay (2	W	77-50	(h)	1/15/03 2/26/02 3/3/01# 1/10/01	L W L W	79-61 60-57 62-49 65-59	(h) (h) (n) (a)
11/28/08 1/4/82	W W	64-51 74-52	(h) (h)	2/2/00 1/16/99 12/5/98 1/10/98 3/2/97# 2/19/97 1/2/97	W W W W L L	66-55 66-53 65-57 85-79 63-48 67-55 66-48	(h) (a) (h) (h) (n) (a) (h)



SERIES RESULTS									
1/22/96	W	60-59	(a)	Cal State Bal	cersfield (	2-0)			
1/22/95	W	73-67	(a)	12/5/10	W	86-61	(h)		
1/2/95	W	80-45	(h)	11/15/09	W	111-93	(a)		
2/26/94	W	75-72	(h)		(7.0)				
1/25/94	L	80-71	(a)	Carson-Newn		00.00	()		
2/16/93 1/31/93	W W	84-55 80-67	(h)	12/17/81	W	86-63	(n)		
2/1/92	W	79-60	(a) (h)	Central Arkar	.eae (1-0)				
1/3/92	W	78-59	(ii)	12/30/07	W	90-57	(h)		
* ACC Tournam		#BIG EAST Tourna		12/00/01	**	30 01	(11)		
				Central Conn	ecticut St	ate (1-0)			
Boston Unive	3			12/28/12	W	64-43	(h)		
1/11/90	W	87-69	(a)						
DII (O. O)				UCF (11-3)	147	00.50	(-)		
Bradley (2-0) 11/25/05	W	73-61	(h)	12/18/08 12/2/07	W W	66-59 64-56	(a) (h)		
11/29/03	W	70-52	(h) (n)	12/20/05	W	82-72	(II) (a)		
11/25/05	**	10-32	(11)	12/13/04	W	60-50	(h)		
BYU (1-1)				2/10/90	W	96-74	(h)		
12/20/86	L	82-80	(n)	2/11/89	W	94-69	(h)		
12/13/85	W	78-74	(n)	2/25/88	W	103-87	(h)		
				1/20/88	W	93-82	(a)		
Broward Cent				12/04/85	W	62-61	(h)		
2/13/81	W	69-50	(a)	1/24/83	L	70-60	(a)		
11/17/80	W	87-49	(h)	12/15/81	W	66-63	(n)		
2/12/80	W	104-35	(h)	2/06/81	W	86-75	(h)		
11/28/79 1978-79	W	101-38 81-58	(a)	2/19/80 1978-79	L L	57-56 69-51	(a)		
1978-79	L L	93-82	(n) (h)	1970-79	L	09-01	(n)		
1978-79	Ĺ	77-61	(ii)	Charleston S	outhern (1	I-N)			
2/21/78	Ĺ	70-62	(n)	12/2/07	W	64-56	(h)		
1/2/78	Ĺ	59-47	(a)				()		
2/18/77	L	72-65	(n)	Charlotte (2-)	1)				
2/16/77	W	75-64	(h)	11/16/16	W	80-46	(h)		
2/4/77	L	69-59	(a)	11/23/15	W	77-70	(a)		
2/21/76	L	91-65	(n)	3/24/90^	L	82-80	(n)		
2/2/76	L	69-65	(a)	^ WNIT					
1974-75	W W	61-26	(h)	01 (77.4	2)				
1974-75 1/30/74	W	49-19 43-27	(a) (a)	Clemson (11-0	W	72-60	(a)		
2/21/74	W	44-28	(a) (h)	2/12/17	W	81-57	(a) (h)		
1/12/73	W	36-26	(a)	1/10/16	W	83-49	(n) (a)		
2/13/73	W	41-25	(h)	1/15/15	W	79-42	(h)		
			( )	1/26/14	L	60-52	(a)		
Brown (2-0)				2/7/13	W	62-46	(a)		
12/29/08	W	81-41	(h)	1/3/13	W	78-56	(h)		
12/29/99	W	79-62	(h)	2/5/12	W	68-47	(h)		
B 1 11 (1 6)	,			1/14/11	W	77-48	(h)		
Bucknell (1-0) 12/28/92	W	74-54	/h)	2/18/10	L	73-72	(a)		
12/20/92	VV	74-54	(h)	1/5/09	L W	74-68 66-61	(h)		
Butler (1-1)				1/10/08	L	79-69	(a) (b)		
11/24/07	L	62-59	(h)	1/28/07	W	74-52	(h) (a)		
12/27/96	W	70-55	(h)	1/31/05	W	83-69	(a)		
,_,,,,,			()	3/14/98!	Ĺ	60-49	(n)		
California (O-	1)			12/19/81	L	74-59	(n)		
4/3/10^	L	73-61	(a)	! NCAA Tourna	ment		, ,		
^ WNIT				1					
	(0.0)			Cleveland Sta		0.4 = 0			
UC Riverside		04.50	(1.)	2/28/91	W	91-59	(h)		
12/18/10	W W	81-59	(h)	12/27/89	W	81-53	(h)		
11/13/09	VV	88-73	(a)	12/27/84	W	95-48	(h)		
				I					



SERIES RESULTS								
Colorado (0-1				District of Co				
11/18/17	L	67-61	(a)	1/3/90	W	79-47	(n)	
Connecticut (	5-181			Drake (0-1)				
2/8/04	L	83-65	(a)	1/2/81	L	101-63	(h)	
2/19/03	Ĺ	81-60	(h)		_		()	
1/12/02	Ĺ	96-50	(a)	Duke (3-14)				
1/23/01	L	81-45	(a)	12/31/17	W	51-48	(h)	
12/5/00	L	77-53	(h)	3/4/17*	L	57-52	(n)	
1/29/00	L	84-36	(h)	2/19/17	L	83-70	(a)	
2/8/00	L	93-46	(a)	2/7/16	W	61-53	(h)	
2/6/99	L	88-66	(h)	1/18/15	L	68-53	(a)	
1/20/99	L	89-55	(a)	1/30/14	L	76-75	(h)	
2/13/98	Ļ	80-60	(a)	2/28/13	W	69-65	(h)	
3/3/97#	L	98-71	(a)	1/31/13	L	82-43	(a)	
2/16/97 1/9/97	L L	86-59 69-51	(a)	2/24/12 2/3/11	L L	74-64 82-58	(a)	
1/10/96	Ĺ	79-52	(h) (h)	1/14/10	L	69-62	(a) (h)	
2/9/95	Ĺ	85-48	(ii) (a)	1/9/09	Ĺ	73-58	(ii) (a)	
1/24/95	Ĺ	92-51	(h)	1/5/08	Ĺ	84-72	(h)	
2/13/94	Ĺ	60-48	(h)	1/3/07	Ĺ	72-42	(a)	
1/23/94	Ĺ	87-46	(a)	2/19/06	Ĺ	99-93	(h)	
2/14/93	W	69-51	(h)	2/24/05	L	95-61	(a)	
1/15/93	W	69-66	(a)	2/3/05	L	72-63	(h)	
3/9/92#	W	56-47	(a)	* ACC Tournam	ent			
2/21/92	W	75-59	(a)					
1/17/92	W	70-66	(h)	East Carolina	*. *	<b>-0.40</b>		
# BIG EAST To	urnament			12/19/85	L	58-43	(a)	
Coppin State	(/I-U)			1/2/82	W	60-56	(h)	
12/19/16	W	75-35	(h)	East Tenness	oo Stato (i	n-1)		
12/4/15	W	78-59	(h)	1/5/82	L L	70-44	(h)	
12/13/14	W	70-54	(h)	170702	_	70 44	(11)	
12/15/13	W	63-58	(h)	Eastern Kent	uckv (2-1)			
			( )	11/23/03	W	90-81	(n)	
Cornell (2-0)				11/24/99	W	83-66	(h)	
12/21/09	W	101-62	(a)	11/24/94	L	81-74	(n)	
1/2/09	W	61-47	(h)	l <u></u>	(7.0)			
Dartmouth (2	-D1			Eastern Mich 12/21/02	igan (1-U) W	85-66	(h)	
12/16/03	W	74-53	(h)	12/21/02	VV	03-00	(11)	
12/20/84	W	62-52	(h)	Edinboro Stat	e (U-1)			
12/20/04	**	02 02	(11)	1/2/80	L L	70-62	(h)	
Davidson (1-0	)						( )	
12/8/12	W	67-35	(h)	Evansville (1-0	))			
				2/26/85	W	61-60	(h)	
Dayton (3-0)	147	07.50	( )					
12/3/94	W	67-53	(n)	Fairfield (3-3)		04.70	/l=\	
1/4/86 2/15/81	W W	76-62 62-58	(h)	11/28/04 12/22/00	W L	84-70 67-55	(h)	
2/13/01	VV	02-30	(h)	11/16/97	W	87-66	(h) (h)	
Delaware Sta	te (1-N)			11/27/94	W	81-71	(h)	
12/27/97	W	105-62	(h)	1/3/86	Ĺ	71-68	(h)	
			(**)	12/28/82	Ĺ	76-71	(h)	
Delta State (0	)-1)						. ,	
3/7/82+	L	81-66	(n)	Fairleigh Dick				
+ AIAW Tournar	ment			12/2/05	W	100-62	(h)	
Dotroit (1.1)				Florier (2.2)				
<b>Detroit (1-1)</b> 12/28/95	L	78-77	(h)	Flagler (2-2) 2/16/80	W	64-62	(n)	
1/8/89	W	74-61	(II) (a)	1/27/80	W	74-73	(n) (a)	
110100	**	1701	(α)	1974-75	L	62-49	(a)	
				2/26/74	Ĺ	74-38	(n)	
				•			` /	



		SERI	ES	RESULT	S		
Florida (14-2)	8)			<b>1</b> 1978-79	L	90-58	(h)
3/21/10^	W	77-64	(h)	1978-79	L	67-37	(a)
12/12/03	W	80-75	(h)	1974-75	W	59-38	(n)
12/2/02	Ë	76-67	(a)	2/27/73	Ĺ	55-47	(n)
12/1/99	Ĺ	85-77	(h)	@ NWSAC To			()
11/24/98	Ē	85-69	(a)				
11/21/97	Ī	70-51	(a)	Florida Atlaı	ntic (17-0)		
11/22/96	Ĺ	65-58	(n)	11/23/12	W	76-61	(h)
12/2/95	Ĺ	71-70	(h)	11/26/10	W	89-48	(h)
12/2/94	Ĺ	84-63	(n)	11/9/07	W	64-45	(h)
1/27/94	Ĺ	59-50	(a)	12/16/02	W	86-61	(h)
12/1/91	W	95-75	(h)	12/15/01	W	92-77	(a)
1/16/90	W	85-73	(a)	11/20/00	W	87-50	(h)
11/29/89	W	76-61	(h)	12/11/99	W	89-73	(a)
1/24/89	W	75-67	(h)	12/16/98	W	91-57	(h)
1/16/89	Ľ	75-61	(a)	11/25/97	W	105-84	(a)
12/19/87	W	84-75	(h)	11/26/96	W	74-53	(h)
12/12/87	W	69-68	\ /	12/30/95	W	93-54	(h)
2/22/87	W	78-66	(a) (h)	11/29/94	W	90-81	(a)
12/13/86	L	81-73	\ /	12/28/93	W	90-69	(a) (h)
2/24/86	W	70-45	(a)	12/6/92	W	94-37	(h)
	L	70-45 79-58	(h)	2/18/89	W	72-55	(h)
1/15/86			(a)		W		
2/18/85	W	68-53	(h)	2/15/88		87-66	(h)
1/14/85	Ļ	85-68	(a)	3/9/87	W	59-43	(h)
2/06/85	Ļ	55-53	(h)	E0011 (0.0)			
12/11/83	Ļ	78-58	(a)	FGCU (2-0)	147	00.00	71-3
2/14/83	Ļ	78-64	(a)	3/18/17!	W	62-60	(h)
1/20/82	L	80-73	(a)	3/18/10^	W	70-57	(h)
12/05/81	W	87-85	(h)	! NCAA Tourn	ament	^ WNIT	
2/28/81	W	65-59	(n)	ET. (00 00)			
2/7/81	W	75-64	(h)	FIU (36-22)	147	77.00	4.1
1/10/81	L	84-55	(a)	11/10/17	W	77-69	(h)
2/20/80	L	81-66	(n)	12/16/16	W	69-49	(a)
2/18/80	L	77-66	(a)	12/22/15	W	83-55	(h)
1/12/80	L	80-71	(h)	11/25/08	W	66-49	(a)
2/23/78	L	76-55	(n)	12/4/07	L	60-58	(h)
1/28/78	L	84-47	(a)	12/5/06	L	83-78	(a)
2/25/77	L	73-41	(h)	3/18/06^	W	95-83	(h)
2/8/77	L	75-28	(h)	12/6/05	W	75-63	(h)
2/20/76	L	83-41	(n)	12/4/04	L	67-62	(a)
2/9/76	L	103-53	(a)	12/2/03	W	78-58	(h)
1974-75	L	58-45	(n)	12/14/02	L	81-70	(a)
1974-75	L	67-32	(n)	2/16/02	L	71-65	(h)
^ WNIT				12/9/00	L	78-48	(a)
				12/4/99	W	76-61	(h)
Florida A&M	(12-9)			11/18/98	W	67-65	(a)
12/29/14	W	83-47	(h)	12/14/97	L	81-60	(h)
12/1/09	W	83-69	(h)	12/14/96	W	55-49	(a)
3/9/91@	W	73-44	(n)	12/16/95	W	71-49	(h)
2/2/91	W	78-71	(h)	12/6/94	L	77-62	(a)
1/17/91	L	73-65	(a)	12/30/93	L	75-56	(h)
1/22/90	W	90-56	(h)	12/13/92	W	80-53	(a)
12/6/89	W	77-70	(a)	12/29/91	W	78-53	(h)
1/21/89	W	73-66	(a)	3/8/91@	W	75-55	(n)
12/19/88	W	103-64	(h)	3/2/91	W	79-54	(h)
2/4/88	L	89-88	(a)	2/5/91	W	74-64	(a)
1/11/88	W	104-86	(h)	2/23/90	W	94-76	(a)
2/18/83	Ĺ	80-78	(h)	2/1/90	W	71-64	(h)
1/22/83	Ĺ	65-58	(a)	2/24/89	W	100-85	(a)
2/15/82	Ĺ	69-64	(a)	1/31/89	W	83-76	(h)
2/1/82	W	66-62	(h)	2/23/88	L	79-70	(a)
2/20/81	W	79-47	(h)	2/13/88	Ĺ	79-69	(h)
12/7/80	Ĺ	72-50	(a)	2/18/87	L	78-71	(h)
			( )				` '



		SEK.	LE5 I	KESULIE			
3/4/86	L	81-52	(h)	2/22/09	L	59-58	(a)
3/4/85	W	81-73	(h)	2/8/09	Ĺ	75-59	(h)
2/7/85	Ľ	73-72	(a)	2/28/08	Ĺ	50-49	(a)
3/3/84	L	83-81	(a)	1/24/08	Ļ	75-70	(h)
1/24/84	W	82-64	(h)	2/1/07	L	75-68	(h)
3/2/83	L	63-53	(h)	1/7/07	L	71-62	(a)
12/4/82	L	89-73	(a)	2/17/06	L	68-61	(a)
1/26/82	W	69-66	(h)	2/9/06	Ĺ	79-54	(h)
					W		
1/11/82	W	78-59	(a)	1/27/05		62-57	(h)
2/21/81	W	84-56	(h)	1/9/05	L	65-56	(a)
1/27/81	W	109-56	(h)	12/19/92	L	64-61	(h)
2/15/80	W	83-35	(h)	1/23/91	L	71-69	(a)
1/15/81	W	98-41	(h)	12/19/91	L	76-62	(h)
2/6/79	W	86-58	(h)	2/17/90	Ĺ	95-66	(a)
2/12/79	W	74-44		12/11/88	W	88-79	
			(h)				(h)
2/18/78	W	50-43	(n)	11/26/88	W	96-85	(n)
2/8/78	W	54-50	(a)	1/29/87	W	80-73	(a)
1/23/78	W	71-42	(h)	12/15/86	L	75-74	(h)
2/26/77	L	66-58	(h)	2/25/85	W	74-67	(a)
2/24/77	W	64-51	(h)	12/15/84	W	79-65	(h)
2/19/77	Ë	52-48	(n)	1/13/84	Ë	76-64	(n)
			1. /				
2/14/77	W	73-65	(h)	3/5/82	Ļ	84-80	(n)
2/1/77	L	57-49	(a)	2/13/82	L	66-52	(a)
2/26/76	L	59-57	(n)	12/12/81	L	77-74	(h)
2/17/76	L	57-50	(h)	2/27/81	W	79-70	(n)
1/29/76	W	56-38	(h)	1/13/81	L	62-55	(h)
^ WNIT		@ NWSAC Tou		12/6/80	L	87-73	(a)
******		@77770710 70di	rioi rioi it	2/22/80	Ē	72-61	(n)
Florida Mem	owiel (G-O	า		1/22/80	Ĺ	93-74	
	-	•					(a)
2/14/84	W	75-43	(a)	12/14/79	L	82-64	(h)
11/18/83	W	76-56	(h)	1978-79	L	73-57	(n)
1/17/83	W	89-71	(a)	1978-79	L	74-64	(h)
11/19/82	W	88-40	(h)	1978-79	L	79-53	(a)
11/28/82	W	100-54	(h)	2/24/78	Ĺ	66-56	(n)
11/27/81	W	75-47	(a)	1974-75	Ĺ	59-45	(n)
11/21/01	VV	13-41	(a)		_	33-43	(11)
	(0.7)			* ACC Tournam	ent		
Florida South							
1/18/80	L	71-69	(a)	Florida Tech (	-		
				2/7/76	W	60-55	(n)
Florida State	(14-44)			1/17/76	L	60-57	(h)
3/2/18*	L	73-69	(n)	1974-75	W	53-32	(n)
2/11/18	Ē	91-71	(h)	2/27/74	Ľ	36-41	(n)
1/11/18	Ĺ	105-67		2/26/73	Ĺ	38-31	
	W		(a)	2/20/13	L	30-31	(n)
3/3/17*		56-54	(n)				
2/6/17	L	80-71	(a)	Fordham (2-0			
12/29/16	L	81-66	(h)	11/23/07	W	57-40	(h)
3/4/16*	W	74-56	(n)	1/8/85	W	92-73	(h)
2/28/16	L	70-67	(a)				
1/24/16	Ĺ	69-58	(h)	Furman (1-0)			
3/1/15	ī	69-55	(h)	11/21/99	W	88-46	(h)
				11/21/99	V V	00-40	(11)
2/8/15	Ļ	80-60	(a)	l <u> </u>			
3/6/14*	L	72-67 (OT)	(n)	Gardner-Web			
2/16/14	W	76-73	(a)	3/20/11!	W	80-62	(n)
1/09/14	L	68-63	(h)	11/19/04	W	65-47	(h)
3/8/13*	Ĺ	70-58	(n)	! NCAA Tournai			( ')
2/10/13	Ĺ	93-78	(h)				
1/13/13	Ĺ			Georgetown	16-01		
		86-65	(a)	_		74.40	(-1
2/19/12	W	67-60	(h)	12/21/11	L	71-46	(a)
1/15/12	W	60-57	(a)	12/7/10	W	81-72	(h)
2/24/11	W	84-68	(h)	1/4/04	W	57-55	(h)
1/24/11	L	66-59	(a)	3/4/03	W	73-71	(h)
2/25/10	L	87-62	(a)	1/4/03	W	60-57	(a)
1/10/10	W	78-70	(h)	3/2/02	W	69-52	(n)
., 10, 10	• •		(11)	3,2,02	••	00 02	(11)



		SERI	ES I	RESULTS	}		
2/13/02 2/3/01 1/19/00 2/19/00	W W L L	64-56 52-46 63-61 66-61	(a) (h) (h) (a)	2/7/08 1/13/08 3/1/07* 2/15/07	W L L	54-52 68-65 66-52 66-45	(h) (a) (n) (h)
2/13/99 1/26/99 3/1/98#	W L W	81-62 69-51 81-66	(a) (h) (h)	1/15/07 3/2/06* 2/26/06	L L W	52-37 79-62 90-85	(a) (n) (h)
1/31/98 2/25/97 1/15/97 2/14/96	W W L L	81-74 62-58 62-55 71-69	(a) (h) (a) (h)	1/5/06 3/4/05* 1/23/05 3/13/02^	W W L W	75-63 60-58 62-46 73-64	(a) (n) (h) (a)
2/15/95 1/11/95 2/17/94	L W L	65-63 72-66 81-60	(h) (a) (a)	12/30/91 12/15/80 * ACC Tourname	W W	78-63 86-80 ^ <i>WNIT</i>	(h) (h)
2/11/93 2/9/93 1/9/93 2/8/92	L W W	67-59 90-88 62-55 83-76	(h) (a) (h) (a)	Gonzaga (1-1) 3/19/11! 2/28/86	L W	65-54 79-52	(a) (n)
1/8/92 # BIG EAST Tou	W Irnament	89-51	(h)	! NCAA Tournar			
<b>George Masor</b> 11/30/05 11/30/04	n (0-2) L L	68-61 60-35	(h) (a)	Grambling Sta 11/25/16 12/21/08 12/28/94	ate (3-2) W W L	89-61 83-65 98-75	(h) (h) (h)
George Washii	ngton (1-C		(-)	12/4/86 12/6/85	W L	67-65 81-75	(h) (h)
12/28/10	W	83-62	(h)	Green Bay (1-)	L)		, ,
<b>Georgia (0-2)</b> 1/15/06 2/20/82	L L	74-59 91-51	(n) (a)	11/16/08 11/30/02	L	63-61 83-72	(h) (a)
Georgia South 1/31/91	ern (2-0) W	89-66	(h)	Hampton (1-0   12/12/98 	W	84-52	(h)
1/19/91 Georgia State	W	86-79	(a)	Hartford (0-2) 12/10/05 11/23/04	W L	82-62 63-53	(h) (a)
11/10/06 1/24/91 12/4/90	W W W	68-60 68-49 85-60	(h) (h) (a)	Harvard (1-0) 12/22/91	W	87-62	(h)
2/24/84 1/7/83 12/19/82	L W L	88-79 71-66 83-69	(n) (n) (n)	Holy Cross (2- 12/28/11	· <b>0)</b> W	89-49	(h)
2/22/82 12/29/81	W L	72-66 63-60	(a) (h)	1/2/87	W	83-76	(n)
Georgia Tech ( 2/22/18 3/2/17*	( <mark>15-14)</mark> L W	70-51 87-71	(a) (n)	<b>Homestead A</b> 2/23/76 1/14/76	FB (2-0) W W	63-50 100-20	(a) (h)
2/26/17 2/11/16 2/15/15	W W W	75-70 58-55 64-59	(h) (a) (h)	Houston (2-7) 11/24/09 11/21/08	W L	68-54 70-64	(h) (a)
2/9/14 2/24/13 1/17/13 1/9/12	L L W	89-87 68-64 71-65 77-65	(h) (a) (h) (a)	12/8/07 12/19/06 3/16/02^ 11/28/95	L L L	63-62 82-73 83-76 80-72	(h) (a) (a) (a)
2/27/11 1/30/11 2/21/10 1/27/10	W W L L	70-59 84-74 77-73 80-73	(a) (h) (h) (a)	12/2/89 2/11/85 1/9/82 ^WNIT	L L W	81-76 83-68 64-47	(a) (a) (h)
1/29/09 1/12/09 3/6/08*	L L	68-42 60-50 76-49	(a) (h) (n)				



		<b>PEKT</b>	E5	KESULI S	l		
Howard (2-0)		-0 -0		12/1/01	L	60-57	(a)
2/9/91 11/27/87	W W	78-58 81-58	(h) (n)	12/19/00 3/23/90^	W L	74-59 80-68	(h)
11/2//0/	VV	01-30	(11)	12/9/89	Ĺ	80-71	(n) (n)
Idaho (0-1)				12/6/86	Ĺ	71-55	(h)
2/22/84	L	68-66	(n)	2/8/86	L	108-53	(a)
Talaba Chaha (	1.0)			^ WNIT			
Idaho State (3/17/11!	W T-UJ	70-41	(n)	La Salle (1-0)			
! NCAA Tournar	• • •	70 41	('')	11/29/15	W	86-58	(h)
							` '
Illinois (1-2)	14/	70.64	/h)	Lamar (2-1)	14/	00 E4	/b)
12/2/15 12/30/87	W L	73-64 85-83	(h) (h)	1/11/85 12/2/83	W	89-54 71-62	(h) (h)
12/14/85	Ĺ	73-47	(n)	1/1/80	Ľ	78-56	(h)
			` '				` '
Illinois-Chica		70.44	/l=\	Lawrence (1-0		74.24	/b)
12/16/89	W	70-41	(h)	12/14/82	W	74-34	(h)
Illinois State	(2-0)			Lehigh (1-0)			
11/28/14	W	95-44	(h)	12/27/01	W	76-49	(h)
3/22/90^	W	85-83	(n)				
^ WNIT				Lipscomb (1-0   1/1/11	W	91-52	(h)
Indiana (2-1)				1/1/11	VV	31-32	(11)
12/20/15	W	89-75	(n)	Long Beach S	tate (1-0)		
12/5/08	L	69-54	(h)	11/27/09	W	83-66	(h)
11/25/06	W	79-70	(h)	LIU Brooklyn I	(1-0)		
IUPUI (1-0)				1/17/95	W	74-59	(h)
11/23/01	W	72-58	(h)				( )
T (7.0)				Longwood (1-0		00.40	/I- \
<b>Iona (1-0)</b> 11/18/01	W	71-52	(h)	11/27/11	W	92-43	(h)
11/10/01	VV	71-52	(11)	LSU (1-3)			
Iowa (0-4)				12/29/14	W	76-71	(h)
3/22/15!	L	88-70	(a)	12/19/07	L	63-52	(n)
3/24/13! 2/10/86	L L	69-53 75-46	(a) (a)	1/10/86 1/16/85	L	54-94 62-67	(n) (h)
11/29/85	Ĺ	83-63	(a) (n)	1/10/03	_	02-01	(11)
! NCAA Tournar	ment		( )	Louisiana (1-0			
In alice of Objects	(1.1)			1/6/84	W	84-78	(n)
Jackson State 12/1/06	M = (T-T)	77-50	(h)	Louisiana-Moi	orne (1-N)		
12/29/81	Ľ	71-45	(h)	12/16/11	W	103-39	(h)
			( )	12/30/85	L	88-62	(h)
Jacksonville ( 12/6/14	1-1) W	65.36	/h)	Louisiana Tec	r (U-J)		
11/13/07	L VV	65-36 72-64	(h) (h)	3/5/87	L (0-2)	76-58	(h)
11/10/01	_	1201	(11)	1/25/86	Ĺ	81-40	(a)
James Madiso			, ,				
1/4/90	W	72-53	(n)	Louisville (1-4)	J L	94.74	(h)
Kansas (0-2)				1/25/18 1/15/17	L	84-74 63-59	(h) (a)
12/28/90	L	76-48	(h)	2/25/16	Ĺ	79-51	(h)
12/31/79	L	101-62	(h)	1/25/15	L	68-55	(a)
Kennesaw Sta	ato (J-O)			1/11/89	W	59-58	(a)
11/12/10	W (I-O)	93-39	(h)	Loyola Chicag	o (2-0)		
			( 7	12/6/16	W	81-43	(h)
Kentucky (2-6		CE E4	/l=\	11/21/15	W	77-50	(a)
12/10/17 11/11/16	W L	65-54 82-66	(h) (a)				
	_	J2 00	(u)	I			



			SERI	ES I	RESULTS				
ı	oyola Marym	ount (1-0)			Miami-Dade D	lowntown	(6-0)		
1	12/29/04	W	78-67	(h)	2/10/77	W	67-45	(h)	
					1/13/77	W	75-56	(a)	
	Vlaine (3-2)				2/3/76	W	71-38	(h)	
	11/24/17	W	80-70	(h)	1/22/76	W	74-54	(a)	
	12/20/16	W	76-51	(h)	1974-75	W	58-26	(h)	
	12/29/07	L	54-53	(h)	1974-75	W	65-21	(a)	
	12/28/97	W	91-78	(h)	Minus David N		(11.0)		
	1/13/88	L	76-56	(a)	Miami-Dade N 2/10/81	W World	72-57	(0)	
٠,	Manhattan (1-	n1			12/10/80	W	82-55	(a) (h)	
	11/24/95	W	74-66	(h)	2/14/80	W	85-19	(n)	
	11/24/55	V V	74-00	(11)	1/10/80	W	89-54	(h)	
-	Manhattanville	e (1-0)			12/10/79	W	98-35	(a)	
	1/9/77	W	48-46	(h)	1978-79	W	81-63	(a)	
				()	1978-79	W	79-54	(n)	
- 1	Maryland (5-1)	L)			1978-79	W	52-35	(h)	
	11/26/17	L	79-71	(h)	2/17/78	W	54-41	(n)	
2	2/13/14	L	67-52	(h)	2/13/78	W	67-41	(h)	
1	1/10/13	L	84-62	(a)	1/16/78	W	63-57	(a)	
	2/12/12	W	76-74	(a)					
	1/12/12	W	75-63	(h)	Miami-Dade N				
	2/10/11	W	83-75	(h)	2/23/81	W	58-48	(a)	
	1/21/10	W	80-77	(a)	1/22/81	W	80-60	(h)	
	3/1/09	L	89-65	(h)	2/15/80	W	55-52	(a)	
	1/31/08	L	90-50	(a)	12/8/79	W	90-66	(a)	
	1/10/07 2/1/06	L L	111-53 88-77	(h)	12/1/79 1978-79	W W	77-56 86-44	(h)	
	2/17/05 2/17/05	L	70-65	(a) (h)	1978-79	W	97-61	(a)	
	3/21/04!	Ĺ	86-85	(n)	1978-79	W	74-42	(a) (h)	
	12/29/02	W	97-66	(h)	1/25/78	W	88-34	(ii)	
	2/11/93	Ľ	67-57	(n) (a)	2/22/77	W	75-68	(h)	
	1/4/87	Ī	84-64	(n)	1/24/77	Ľ	106-69	(a)	
	NCAA Tournam	_	0101	(11)	2/11/76	Ĺ	64-49	(a)	
					1/27/76	Ē	80-58	(h)	
ı	JMES (2-0)				1974-75	L	54-46	(a)	
1	11/27/04	W	88-64	(n)	1974-75	W	44-38	(h)	
1	1/14/87	W	82-61	(h)	1974-75	L	65-49	(n)	
					2/18/74	L	38-36	(a)	
	Marymack (Mi				2/13/74	W	29-23	(h)	
1	1/3/76	L	63-53	(h)	2/22/73	L	47-36	(a)	
		(0.0)			1/9/73	L	37-21	(h)	
	Massachusett		00.57	(1-)		(7.0)			
	11/28/09	W	63-57	(h)	Miami-Dade S			(0)	
	1/9/90	VV	76-58	(a)	2/3/81 12/2/80	L W	63-60 75-51	(a)	
	JMass Lowell	(1-0)			2/28/80	L	60-57	(h) (a)	
	12/6/15	W	84-53	(h)	12/11/79	W	84-71	(a) (h)	
	12/0/13	VV	04-33	(11)	1978-79	W	66-60	(h)	
-	Memphis (1-1)				2/18/78	Ľ	69-59	(n)	
	11/27/84	L	91-74	(a)	2/7/78	Ĺ	53-46	(a)	
	1/4/84	W	76-73	(h)	1/20/78	W	73-69	(h)	
				( )	2/7/77	L	56-50	(a)	
- 1	Mercer (5-2)				1/26/77	W	42-39	(h)	
2	2/14/91	L	80-71	(a)	2/7/76	L	62-60	(n)	
	1/26/91	L	86-83	(h)	1/20/76	L	49-40	(a)	
	2/19/90	W	84-62	(h)	1974-75	W	60-52	(a)	
	2/2/89	W	75-47	(a)	2/12/74	W	48-47	(a)	
	12/21/88	W	93-62	(h)	2/8/73	L	56-26	(a)	
	12/17/85	W	71-57	(h)	Minnet (OU) (O	0)			
1	12/30/81	W	68-67	(h)	Miami (OH) (2		06.64	/h\	
					11/20/10	W	96-64 75-61	(h)	
					1/3/10	W	75-61	(a)	



		SERII	ES	RESULTS			
Michigan (2-2 3/31/10^ 11/19/07	) W L	76-59 65-50	(a) (h)	Morehead Sta 11/22/03	a <mark>te (1-0)</mark> W	93-54	(a)
12/3/06 12/28/89 ^ <i>WNIT</i>	L W	60-55 72-64	(a) (h)	Morgan State 12/28/13 12/30/10	( <b>2-0)</b> W W	80-42 74-47	(h) (h)
Michigan Stat 11/30/17 12/1/11	W W	67-57 76-60	(h) (a)	Morris Brown 11/25/02	W	111-44	(h)
12/29/90 12/19/86 12/30/84	L L W	79-73 63-52 78-68	(h) (a) (h)	Murray State 1/4/91 1/4/85	( <b>2-0)</b> W W	82-60 73-62	(n) (h)
Middle Tennes 11/17/14 11/15/13 12/30/80	ssee (1-2) L L W	53-48 61-55 80-74	(a) (h) (h)	Nebraska (D-3 11/17/10 12/5/09 12/30/82	3) L L L	99-85 76-71 76-74	(a) (h) (h)
Millikin (1-0) 1/2/83	W	66-62	(h)	New Hampshi 12/28/00	re (1-0) W	70-61	(h)
Milwaukee (3- 11/27/15 11/28/07 11/13/06	-0) W W W	77-38 73-70 (OT) 78-71	(h) (a) (h)	New Mexico (: 12/29/13 3/22/03! ! NCAA Tournan	W L	67-50 91-85	(h) (n)
Minnesota (1-12/05/13 12/30/01 11/28/87	L L L	74-67 80-65 76-72	(a) (h) (a)	New Orleans ( 11/21/17 11/26/84	<mark>2-0)</mark> W W	76-46 77-57	(h) (n)
12/22/86 <b>Mississippi (4</b>	W -31	77-64	(h)	<b>Niagara (1-0)</b> 12/1/89	W	88-52	(h)
12/10/11 12/21/10 12/15/07	W W L	76-48 82-46 65-52	(h) (a) (h)	Nicholls State 11/24/06	<b>(1-0)</b> W	85-42	(h)
12/21/06 12/29/05 1/3/91	L W W	82-64 79-70 66-64	(a) (h) (n)	Norfolk State 11/14/08	W	91-42	(h)
12/31/85 Mississippi St	-ata (N-1)	79-61	(h)	North Carolina 2/4/18 1/26/17	a <b>(9-13)</b> W W	92-72 100-88	(h) (h)
2/27/87	L	81-67	(n)	1/17/16 2/22/15	W L W	76-61 66-65	(a) (h)
<b>Missouri (2-0)</b> 11/30/13 1/5/85	W W	74-68 82-81	(h) (n)	2/2/14 1/27/13 2/8/12 1/2/12	L W L	83-80 64-62 61-37 65-63	(a) (h) (h) (a)
Missouri Stat 11/25/88	<b>e (1-0)</b> W	90-71	(n)	3/5/11* 2/13/11 2/4/10	L W W	83-57 78-66 80-69	(n) (a) (h)
UMKC (1-1) 1/9/91 2/9/90	L W	53-44 70-58	(a) (h)	2/29/09 2/21/08 2/18/07 1/9/06 3/5/05*		90-76 79-61 93-70 90-57 64-57	(a) (h) (a) (h) (n)
Monmouth (1- 11/28/86	<b>0)</b> W	82-73	(n)	1/17/05 3/21/92! 2/29/88	L W W	83-52 86-72 75-69	(a) (h) (a)
Montana (1-1) 12/16/05 12/20/04	L W	83-74 55-49	(a) (h)	1/29/87 11/25/83 1/17/81 * ACC Tourname	L L L	89-71 77-65 75-61 ! NCAA Tournam	(h) (n) (n)



		SERI	RESULTS				
North Carolin 3/25/10^	a <mark>A&amp;T (2-C</mark> W W	84-77	(h)	1/2/02 2/20/01 1/22/00	L L L	69-65 81-54	(h) (a)
12/28/05 ^ <i>WNIT</i>	VV	104-65	(h)	3/5/00# 2/23/99	L L	76-54 67-52 89-62	(h) (a) (a)
UNCG (1-0) 11/27/10	W	78-60	(h)	2/3/98 1/8/98 1/29/97	W L L	77-76 75-47 72-71	(h) (a) (h)
NC State (11-) 2/8/18	W	52-48	(h)	2/20/96 1/27/96	L L	86-70 67-50	(a) (h)
1/5/17 12/30/15 2/19/15	W W L	67-64 73-44 68-65	(a) (h) (a)	1/7/88 2/7/87 1/5/86	L W L	83-68 62-61 59-53	(h) (a) (h)
1/19/14 2/21/13	W W	80-71 59-55	(h) (a)	* ACC Tournam	_	#BIG EAST Tourn	
12/20/12 2/16/12 1/5/12	W W W	79-53 73-61 78-68	(h) (a) (h)	Oakland (3-0) 11/14/14 11/19/13	W W	66-53 86-68	(h) (a)
3/4/11* 1/27/11	W W	93-85 84-77	(n) (h)	11/26/05	W	78-65	(h)
2/14/10 1/22/09 2/14/08	L W L	66-64 72-60 51-45	(a) (h) (a)	Ohio State (1- 12/1/16 12/27/86	· <mark>2)</mark> W L	94-89 (OT) 79-75	(a) (h)
2/24/07 1/26/06	L L	77-53 83-77	(h) (a)	12/17/82	L	91-63	(n)
2/14/05 1/20/05 12/19/99	L L L	71-68 73-59 80-60	(h) (a) (h)	Oklahoma (2- 3/22/11! 12/20/97	2) L L	88-83 67-62	(n) (a)
11/26/83 1/16/81 * ACC Tournam	L L	60-54 97-50	(a) (a)	1/2/91 12/29/88 ! NCAA Tournai	W W	74-71 69-66	(n) (h)
North Florida 11/21/14	W	81-53	(h)	Oklahoma Sta 12/19/98	W	62-60	(h)
11/8/13 11/9/12 12/31/09	W W W	79-39 77-24 80-36	(h) (h) (h)	3/15/89! ! NCAA Tournai	L ment	93-69	(a)
North Dakota 1/1/84	State (1-0 W	<b>3)</b> 64-61	(h)	Old Dominion 12/4/16 11/17/15	(2-3) W W	66-56 61-35	(h) (a)
Northern Illin	ois (1-1)		, ,	12/1/96 1/9/88	Ĺ L	94-55 93-79	(a) (h)
2/6/88 2/9/87	W L	88-80 77-72	(h) (a)	1/13/86 Oral Roberts	L (1-1)	86-64	(a)
Northwestern 11/21/01	W	86-69	(h)	12/19/96 12/17/79	W	69-49 68-58	(h) (h)
Northwestern		•	(a)	Oregon (O-1) 11/26/04	L	79-73	(n)
12/3/88 Notre Dame (	W <b>4-19)</b>	92-89	(n)	Penn (0-1) 1/01/14	L	67-66	(h)
1/4/18 1/8/17 3/5/16*	L L L	83-76 67-55 78-67	(a) (h) (n)	Penn State (1 11/29/12	- <b>0)</b> W	69-65	(h)
2/14/16 3/6/15* 1/8/15	L L W	90-69 77-61 78-63	(a) (n) (h)	Pepperdine (1 2/26/84	L-O) W	67-43	(n)
1/23/14 2/25/04	L L	79-52 93-58	(a) (a)	Pittsburgh (2	1-9)		
1/28/04 1/11/03	L W	59-50 80-70	(h) (a)	2/15/18 1/2/17	W W	82-58 82-50	(h) (a)



		<b>SEKTI</b>	:5	KESULIS	j		
3/3/16*	W	77-55	(n)	Purdue (2-3)			
1/7/16	W	79-55	(h)	12/19/91	W	65-63	(h)
2/1/15	L	81-66	(a)	11/25/90	L	86-56	(a)
3/2/14	W	67-54	(h)	1/4/89	L	79-65	(a)
1/17/04	W	77-68	(h)	11/29/86	L	69-68	(n)
1/22/03	W	79-76	(a)	12/31/84	W	69-64	(h)
2/2/02	W	77-61	(h)	12/01/01	••	00 0 1	(,
2/17/01	W	96-69	(h)	Quinnipiac (2-	.ລາ		
1/30/01	Ľ	84-74	(a)	3/17/18!	Ĺ	86-72	(n)
2/29/00	W	80-60	(h)	3/20/17!	Ĺ	85-78	(n) (h)
1/10/99	Ľ	63-61	(a)	12/28/09	W	93-48	(h)
1/2/99	W	75-60		11/29/02	W		
1/24/98	W		(h)			87-56	(n)
3/1/97#	W	72-55 64-50	(h)	! NCAA Tournar	nent		
			(n)	D-464 (0.0)			
2/12/97	W	89-61	(h)	Radford (2-0)	147	75 50	/1- \
1/6/97	L	64-59	(a)	11/24/12	W	75-58	(h)
3/2/96#	L	52-49	(n)	1/2/01	W	83-48	(h)
12/22/95	W	73-63	(a)				
2/1/95	W	54-50	(h)	Rhode Island			
1/7/95	L	73-61	(a)	1/4/94	L	56-54	(n)
3/5/94#	L	70-60	(n)	1/11/86	L	66-65	(n)
2/2/94	L	59-53	(h)				
1/9/94	L	71-66	(a)	Rice (1-1)			
3/1/93	W	77-65	(h)	3/12/99^	L	65-58	(a)
1/29/93	W	55-50	(a)	1/28/83	W	87-57	(n)
2/11/92	W	79-64	(h)	^ WNIT			. ,
1/11/92	W	73-54	(a)				
12/31/82	W	79-75	(h)	Richmond (2-)	1)		
# BIG EAST To	urnament		( )	11/10/13	L	57-50	(h)
				11/12/12	W	69-63	(a)
Prairie View A	6M-C1-01			12/2/03	W	80-73	(h)
11/17/11	W	107-26	(h)	12/2/00	••	00.0	()
	••		()	Robert Morris	: (1-N)		
Portland Stat	e (1-N)			1/3/83	W	56-45	(h)
2/16/91	W	84-63	(h)	170700	**	00 40	(11)
2/10/01	**	0+ 00	(11)	Rutgers (8-13	1		
Providence (1	0-6)			12/16/12	Ĺ	42-34	(a)
3/28/10^	W	73-65	(a)	12/5/11	W	92-81 (2OT)	(h)
3/2/04	W	81-62	(h)	1/31/04	L	76-69	
1/20/04	W	86-67		3/9/03#	W	70-09 77-74	(h)
2/22/03	W	77-64	(a)	2/4/03	L		(a)
			(h)			65-56	(a)
2/23/02	L	69-64	(a)	1/26/02	W	65-55	(h)
1/17/01	L	77-60	(h)	1/5/02	W	67-53	(a)
2/12/00	W	71-66	(a)	1/27/01	L	39-37	(h)
1/13/99	W	85-63	(h)	1/5/00	Ļ	65-45	(a)
2/10/98	W	90-79	(a)	2/28/99#	Ļ	79-53	(a)
12/6/97	W	97-70	(h)	2/10/99	L	66-57	(h)
1/12/97	W	60-56	(a)	1/5/99	L	68-54	(a)
1/31/96	W	74-73	(h)	3/2/98#	L	81-62	(a)
1/4/96	L	81-60	(a)	1/8/98	L	77-65	(a)
2/25/95	L	76-72	(a)	2/5/97	W	49-41	(a)
1/21/95	W	80-78	(h)	12/8/96	L	57-44	(h)
2/23/95	L	78-62	(a)	1/17/96	W	58-45	(h)
1/3/94	W	65-63	(h)	12/8/91	W	72-53	(a)
3/8/93#	W	76-55	(a)	12/8/90	L	67-57	(h)
2/6/93	W	85-65	(h)	1/28/89	L	97-64	(a)
1/5/93	W	64-52	(a)	2/4/84	W	63-58	(a)
3/8/92#	W	82-70	(n)	# BIG EAST Too			(/
2/16/92	W	95-69	(h)				
11/13/92	W	87-83	(a)	Sacramento 9	State (1-M)		
12/28/83	Ľ	70-60	(h)	12/18/17	W	82-56	(n)
^ WNIT	-	#BIG EAST Tourna					(''')
******		DIO E TOT TOUTH	. / IOI IL				



		SERI	ES	RESULTS			
St. Bonavento 12/2/00	ure (1-0) W	71-51	(h)	Seton Hall (13 2/21/04 2/26/03	8 <b>-9)</b> W L	81-43 78-71	(h) (a)
<b>St. Francis Br</b> 11/29/13	ooklyn (1- W	<mark>D)</mark> 78-57	(h)	1/19/02 2/10/01 3/4/00#	W L W	56-54 69-61 64-60	(h) (a) (h)
St. John's (19- 12/3/17 11/20/16 2/10/04 1/3/04 2/8/03 1/23/02 2/14/01 1/13/01 1/8/00 2/20/99 12/30/98 1/17/98 1/25/97 12/4/96 2/3/96 2/11/95 1/30/94	-7] L W W W W W W W W W W W U L W W L W L	74-64 62-50 85-74 79-60 69-54 68-51 80-43 67-51 68-47 83-51 76-72 72-60 71-48 61-44 62-54 60-56 73-63 68-67	(h) (a) (h) (a) (h) (a) (h) (a) (h) (a) (h) (a) (h) (h) (a) (h)	3-175/00 2/17/99 2/18/98 1/3/98 1/3/98 1/19/97 2/27/96 1/13/96 3/4/95# 2/21/95 12/22/94 2/10/94 1/13/94 2/27/93 1/3/93 3/7/92# 2/5/92 # BIG EAST Tot	W W W W W L L L L L W W W W W W W W W W	69-42 66-52 73-66 70-66 79-67 67-60 69-62 66-50 82-65 72-44 82-46 93-50 72-60 73-59 76-62 68-46 76-54	(a) (a) (b) (a) (h) (a) (h) (a) (h) (a) (h) (a) (h) (a) (h) (a)
1/15/94 3/6/93# 2/3/93	W W W	80-72 84-61 84-68	(a) (n) (a)	South Alabam 11/22/80	na (0-1) L	74-51	(n)
1/17/93 2/26/92 1/23/92 12/28/84	L W W	65-59 85-63 58-57 73-59	(h) (h) (a) (h)	South Carolin 11/28/93 2/28/83	L L	71-68 66-56	(n) (h)
2/2/84 # BIG EAST To	L urnament	79-69	(a)	South Carolin 12/3/83	a State (U L	73-69	(h)
<b>St. Joseph's (</b> 1/2/85 1/4/81	<b>1-1)</b> W L	68-65 73-52	(h) (a)	South Dakota 3/19/16! ! NCAA Tournan	L	<mark>1)</mark> 74-71	(n)
<b>St. Mary's (0-</b> 11/17/06	<b>1)</b> L	69-68	(a)	USF (29-11) 11/25/11 11/25/03	W W	92-72 62-55	(n) (a)
<b>St. Peter's (1-</b> 3/17/93! ! NCAA Tournar	W	61-44	(h)	11/22/02 11/27/01 12/16/00 11/20/97	W L W	60-49 76-68 73-51 55-52	(h) (a) (h) (n)
<b>Samford (1-0)</b> 11/18/05	W	72-51	(h)	11/23/96 12/1/95 12/3/94	W W L	58-30 73-68 74-65	(a) (h) (n)
<b>San Diego Sta</b> 12/29/85	a <b>te (1-0)</b> W	88-51	(h)	3/3/90 1/18/90 3/4/89	W W L	72-59 89-72 85-82	(h) (a) (a)
San Francisco 11/19/06	o <b>(1-0)</b> W	69-59	(a)	1/14/89 3/6/88 1/31/87	W W W	77-74 76-60 82-71	(h) (a) (h)
Santa Clara (i 11/29/08 11/15/06	<b>2-0)</b> W W	60-44 85-83	(h) (a)	2/14/87 1/17/87 3/1/86 2/15/86	W L W W	80-61 84-62 53-48 82-59	(h) (a) (h) (a)
<b>Siena (1-0)</b> 12/3/05	W	76-47	(h)	1/25/85 12/7/84 1/20/84 12/7/83	W W W	91-65 68-62 88-68 81-64	(h) (a) (a) (h)



		SEF	RIES I	RESULTS	3		
2/12/83	L	64-63	(a)	2/6/77	W	74-59	(h)
12/11/82	W	75-63	(h)	^ WNIT		@ NWSAC Toul	
1/16/82	W	60-48	(a)			0	
11/23/81	W	87-52	(h)	Syracuse (19	1-91		
2/26/81	W	69-47	(n)	1/18/18	W	72-60	(h)
1/9/81	W	59-41	(a)	1/22/17	Ë	81-48	(a)
11/24/80	W	78-60	(h)	2/1/16	Ĺ	57-51	(h)
2/21/80	W	84-77	(n) (a)	2/12/15	W	85-71	(a)
2/2/80	W	72-55	(h)	2/20/14	Ľ	69-48	(h)
1/26/80	Ľ	81-76	(n)	2/18/04	W	85-65	(ii)
1/19/80	W	84-72	(ii) (a)	3/8/03#	W	77-64	(a) (n)
1/20/79	L	72-33	(a)	1/25/03	L	62-59	(h)
2/22/79	Ĺ	85-45	1 1	1/8/03	W	85-68	(ii) (a)
1/27/78	Ĺ	84-47	(n) (h)	1/16/02	W	75-71	(a) (h)
1/28/77	Ĺ	59-46	(ii) (a)	2/24/01	L	62-61	(ii) (a)
	Ĺ	71-46		2/26/00	W	66-64	
2/27/76 2/6/76	W	59-52	(n)	12/8/98	W	68-52	(h)
2/0/70	VV	39-3Z	(n)				(h)
0	21			2/7/98	W	58-56	(h)
Southern (1-0		05.00	(1-)	1/6/98	L	87-75	(a)
11/29/10	W	85-36	(h)	2/22/97	W	64-53	(a)
	. (0.0)			2/17/96	W	84-60	(h)
Southern Illi		75.05	( )	1/20/96	L	69-60	(a)
12/20/17	W	75-65	(n)	2/18/95	W	67-65	(h)
12/20/95	W	70-61	(h)	1/18/95	W	65-54	(a)
				2/20/94	L	58-41	(a)
SIU-Edwards				1/19/94	W	59-62	(h)
2/7/10	W	85-60	(h)	2/3/93	W	60-40	(h)
2/4/09	W	83-72	(a)	1/17/93	W	65-53	(a)
				2/23/92	W	79-66	(a)
SMU (0-1)				1/21/92	W	74-52	(h)
12/29/99	L	76-55	(h)	12/27/90	W	68-53	(h)
				12/30/88	L	78-62	(h)
Southern Mis				# BIG EAST To	ournament		
12/18/07	W	63-56	(n)				
3/5/81+	L	80-75	(a)	Tampa (5-1)			
+ AIAW Tourna	ment			2/10/84	W	73-64	(a)
				12/17/83	W	82-57	(h)
Stephen F. A	ustin (0-1)			12/18/82	W	77-68	(n)
1/5/90	L	69-62	(n)	1/30/82	W	81-33	(h)
				1978-79	W	56-49	(a)
Stetson (19-4	4)			1/29/77	L	50-45	(a)
3/20/14^	L	70-63	(h)				
3/7/91	W	98-77	(n)	Temple (3-1)			
2/20/91	W	77-63	(a)	1/2/00	W	64-44	(h)
1/12/91@	W	112-74	(h)	12/8/89	W	79-73	(n)
1/13/90	W	88-69	(a)	12/28/86	W	77-70	(h)
2/13/89	W	69-63	(h)	1/14/84	L	87-69	(n)
2/8/88	W	67-63	(a)				
1/21/87	W	77-65	(h)	Tennessee (0	)-2)		
2/16/85	W	77-46	(h)	11/18/12	L	79-67	(h)
1/2/85	W	68-58	(a)	11/15/11	L	92-76	(a)
2/11/84	W	80-62	(a)				( )
1/28/84	W	79-52	(h)	UT Martin (0	-1)		
1/7/84	W	89-54	(a)	12/15/82	L	85-81	(n)
2/5/83	W	83-61	(h)				( )
1/14/83	W	77-64	(a)	Texas (1-2)			
3/4/82	W	75-60	(n)	12/29/09	L	76-65	(h)
2/6/82	W	75-67	(h)	12/9/01	W	57-55	(n)
1/15/82	W	95-65	(a)	2/17/86	Ë	112-43	(a)
2/14/81	W	70-58	(h)			*	()
2/8/80	Ľ	72-50	(n) (a)	Texas A&M (a	2-0)		
1978-79	Ĺ	60-44	(a)	12/19/02	W	84-58	(h)
1978-79	Ĺ	66-57	(n)	2/9/85	W	75-62	(n)
.0.0.0	_	00 01	(''')	1 -/0/00	••	1002	(ω)



		SER	IES	RESULT	5		
<b>TCU (1-0)</b> 11/21/04	W	68-57	(h)	2/10/96 1/7/96 2/5/95	L L L	51-47 59-53 72-59	(a) (h) (h)
UT Rio Grand	e Valley (1:	-n)		1/4/95	Ĺ	64-51	(n)
11/11/11	W	83-37	(h)	2/6/94	W	64-60	(a)
			( · · /	1/6/94	W	64-40	(h)
Texas State (	1-0)			3/7/93#	W	67-49	(n)
2/16/06	W	92-67	(h)	2/20/93	W	57-52	(a)
			. ,	1/21/93	W	64-53	(a)
Texas Southe				3/1/92	W	84-67	(h)
12/18/92	W	98-41	(h)	1/26/92	W	75-50	(a)
12/31/91	W	85-48	(h)	# BIG EAST 1	ournament		
12/14/90	W	73-65	(h)				
T T (	. 63			Virginia (9-9		77.00	(-)
Texas Tech (1	(-2) W	74-56	/b)	2/18/18 2/9/17	W W	77-62	(a)
11/27/16 12/6/04	L VV	109-49	(h)	1/3/16	L	63-52 76-56	(h) (a)
12/30/92	Ĺ	75-74	(a) (h)	3/5/15*	W	62-52	(a) (n)
12/30/32	L	13-14	(11)	1/21/15	W	67-58	(h)
Toledo (3-1)				2/27/14	W	83-63	(a)
12/28/03	W	68-57	(h)	1/20/13	Ľ	62-52	(a)
12/15/90	Ĺ	59-58	(h)	1/6/13	W	58-52	(h)
1/9/89	W	66-52	(a)	1/19/12	W	56-53	(a)
12/31/83	W	88-77	(h)	1/6/11	W	82-73	(a)
				2/11/10	L	69-63	(h)
Tulane (1-3)				2/19/09	L	84-75	(a)
12/19/14	L	70-65	(a)	1/21/08	L	79-68	(h)
11/28/99	L	75-66	(h)	2/4/07	L	73-60	(a)
11/22/98	L	63-56	(a)	3/22/06^	L	83-72	(a)
3/7/87	W	76-72	(h)	1/22/06	L W	77-68	(h)
Tulsa (1-0)				2/10/05 12/28/87	L VV	66-60 78-69	(a) (h)
11/29/14	W	69-57	(h)	* ACC Tourna		^ WNIT	(11)
11/25/14	V V	03-01	(11)	Acc rounia	mem	******	
UCLA (1-0)				VCU (1-0)			
12/18/14	W	74-67	(n)	12/29/11	W	91-61	(h)
			,				
Upper Iowa (	1-0)			Virginia Tecl			
1/6/80	W	70-39	(h)	2/25/18	W	76-46	(h)
				1/28/18	W	82-78	(a)
Valparaiso (1-		77.50	(1.)	2/23/17	W	79-68	(a)
12/18/93	W	77-59	(h)	1/11/17 2/21/16	W	82-75	(h)
Vanderbilt (1-	<b>a</b> 1			1/28/16	W W	67-56 (OT) 57-45	(h) (a)
12/29/03	W	79-57	(h)	2/5/15	W	42-39	(h)
3/26/92!	Ľ	77-67	(n)	1/11/15	W	62-45	(a)
! NCAA Tourna	_	11 01	(11)	1/12/14	W	64-62	(a)
				3/7/13*	W	45-39	(n)
Vermont (1-0)	)			3/3/13	W	64-46	(a)
11/12/17	W	73-49	(h)	2/3/13	W	68-42	(h)
				1/23/12	W	79-48	(h)
Villanova (9-1				1/9/11	W	69-56	(a)
1/7/04	W	58-55	(a)	1/24/10	L	73-69	(h)
3/10/03#	L	65-59	(n)	2/12/09	W	59-56	(a)
2/1/03	L	61-55	(h)	2/11/08	L	81-73	(h)
3/3/02#	L	68-49	(n)	1/25/07	L W	78-71 77-62	(a)
1/29/02 2/27/01	L L	80-52 60-59	(a)	1/29/06 2/27/05	VV L	77-62 90-45	(h)
1/26/00	L	44-34	(h) (a)	2/6/05	W	78-67	(a) (h)
1/23/99	Ĺ	56-54	(a) (a)	2/14/04	W	65-56	(ii) (a)
2/21/98	W	67-64	(h)	1/28/03	W	67-66	(h)
1/14/98	Ľ	68-67	(n) (a)	2/20/02	W	55-53	(h)
2/2/96	W	70-56	(h)	2/5/02	Ĺ	72-60	(a)
			` '	•			` '



(h) (a)

(h)

(h) (h)

(h)

(h) (h)

		SEF	RIES I	RESULT	S	
1/7/01 * ACC Tournal	L ment	64-51	(a)	Western Mi 12/29/00 11/23/90		64-51 94-72
Wake Forest 3/1/18* 1/7/18	(11-9) W L	68-60 61-50	(n) (h)	William & N 12/28/02		85-57
2/2/17 1/14/16 2/26/15	W W L	79-56 71-60 60-59	(a) (h) (a)	Wisconsin (	( <b>2-0)</b> W	66-54
2/23/14 1/4/14	W W W	72-64 84-53	(h) (a)	12/29/12	W	67-44
1/24/13 3/2/12* 1/26/11	L W	79-78 81-74 64-39	(a) (n) (h)	Wright Stat 11/13/16	W	80-67
2/21/11 3/4/10* 1/17/10 2/1/09	W L L L	74-46 66-65 67-64 78-69	(h) (n) (a) (h)	Yale (2-0) 11/25/13 12/28/01	W W	91-67 75-46
2/24/08 2/8/07 1/5/06 1/9/05	L W W L	50-45 77-51 79-71 78-63	(a) (h) (a) (h)			
11/27/93 1/8/83 * ACC Tournal	L W	74-65 81-65	(n) (n)			
Washington 3/20/15! 12/29/89 ! NCAA Tourna	W L	86-80 85-68	(n) (h)			
Weber State 11/28/03	e (1-0) W	82-60	(n)			
West Virgini 2/28/04	W	82-74	(h)			
2/15/03 1/8/02 12/4/01	L L W	100-84 57-52 69-53	(a) (a) (h)			
2/7/01 2/15/00 2/5/00 2/27/99#	W W W	84-68 77-55 70-50 86-69	(h) (h) (a)			
2/3/99 2/24/98 12/31/97	W W W	98-73 90-69 74-72	(n) (h) (a) (h)			
1/22/97 2/8/96 1/25/96	L W W	75-70 88-69 77-58	(a) (a) (h)			
12/28/80 # BIG EAST 7	W ournament	89-87	(h)			
Western Illi 1/4/83	nois (1-0) W	80-63	(h)			
Western Ker 1/21/01 1/11/00 1/7/99	ntucky (2-/ L L L	4) 82-75 75-68 75-61	(h) (a) (h)			
3/20/93! 1/2/84 1/1/81 ! NCAA Tourns	L W W ament	78-63 65-58 76-65	(a) (h) (h)			

! NCAA Tournament



### VEAR-RY-VEAR COACHING RECORDS

	YEA	L-D			CUACI	ITIAG	KE	LUR	DO
Season	Coach		Conference			Home	Away	Neutral	Postseason
1972-73	Barry Schimer	2-6	FAIAW	N/A	5th*	1-1	1-3	0-2	_
1973-74	Barry Schimer	6-3	FAIAW	N/A	5th*	2-0	4-1	0-2	_
1974-75	Barry Schimer	8-6	FAIAW	N/A	2nd*	3-0	3-2	2-4	_
1975-76	Shula Feuer	7-13	FAIAW	N/A	5th*	3-4	2-4	2-5	_
1976-77	Shula Feuer	9-11	FAIAW	N/A	T-3rd*	8-3	1-6	0-2	_
1977-78	Isabella Hutchinson	18-8	FAIAW	N/A	5th*	3-2	3-3	2-3	_
1978-79	Lin Dunn	10-13	FAIAW	N/A	5th*	5-3	4-5	1-5	_
1979-80	Lin Dunn	18-16	FAIAW	N/A	T-3rd*	9-7	7-6	2-3	_
1980-81	Lin Dunn	24-15	FAIAW	N/A	1st*	17-6	4-7	3-2	AIAW First Round
1981-82	Lin Dunn	19-10	FAIAW	N/A	T-3rd*	11-3	5-4	3-3	AIAW First Round
1982-83	Lin Dunn	14-13	_			8-5	3-5	3-3	_
1983-84	Lin Dunn	19-12	_			11-3	6-5	2-4	_
1984-85	Lin Dunn	21-7	_			16-1	4-4	1-2	_
1985-86	Lin Dunn	9-18	_			6-7	1-8	2-3	_
1986-87	Lin Dunn	15-15	_			9-6	3-4	3-5	_
1987-88	Ken Patrick	14-13	_			7-6	5-7	3-0	_
1988-89	Ferne Labati	21-8	_			11-1	7-7	3-0	NCAA First Round
1989-90	Ferne Labati	25-6	_			13-1	8-1	4-4	WNIT First Round
1990-91	Ferne Labati	20-10	NSWAC	9-3	1st^	9-6	5-4	6-0	_
1991-92	Ferne Labati	30-2	BIG EAST	18-0	1st	17-0	11-1	2-1	NCAA Sweet 16
1992-93	Ferne Labati	24-7	BIG EAST		T-1st	13-3	9-4	2-0	NCAA Second Round
1993-94	Ferne Labati	10-17	BIG EAST		T-6th	7-5	2-8	1-4	_
1994-95	Ferne Labati	11-16	BIG EAST		6th	6-7	5-7	0-2	_
1995-96	Ferne Labati	14-13	BIG EAST		T-4th (T-1st BE 7	') 10-6	4-6	0-1	_
1996-97	Ferne Labati	15-14	BIG EAST		T-6th (T-2nd BE		5-8	2-1	_
1997-98	Ferne Labati	19-10	BIG EAST		3rd (2nd BE 7)	12-1	5-8	2-1	NCAA First Round
1998-99	Ferne Labati	15-14	BIG EAST		T-6th	10-4	4-10	1-0	WNIT First Round
1999-00	Ferne Labati	14-15	BIG EAST		T-6th	9-8	4-6	1-1	_
2000-01	Ferne Labati	13-15	BIG EAST		T-8th	11-6	2-8	0-1	_
2001-02	Ferne Labati	19-12	BIG EAST		5th	12-3	5-8	2-1	WNIT First Round
2002-03	Ferne Labati	18-13	BIG EAST		7th	11-4	5-7	2-2	NCAA First Round
2003-04	Ferne Labati	22-7	BIG EAST		T-4th	12-2	7-3	3-2	NCAA First Round
2004-05		13-16	ACC	4-10	9th	9-5	2-9	2-2	_
2005-06	Katie Meier	17-13	ACC	6-8	6th	13-5	4-6	0-2	WNIT Second Round
2006-07		11-19	ACC	2-12	11th	9-6	2-13	0-0	_
2007-08	Katie Meier	9-21	ACC	2-12	T-10th	6-13	2-6	1-2	_
2008-09	Katie Meier	13-17	ACC	2-12	T-10th	9-9	4-7	0-1	_
2009-10	Katie Meier	22-14	ACC	4-10	T-10th	13-6	9-7	0-1	WNIT Finals
2010-11	Katie Meier	28-5	ACC	12-2	T-1st	20-0	6-3	2-2	NCAA Second Round
2011-12	Katie Meier	26-6	ACC	14-2	2nd	16-0	9-5	1-1	NCAA Second Round
2012-13		21-11	ACC	11-7	T-4th	15-3	5-7	0-2	NCAA First Round
2013-14	Katie Meier	16-15	ACC	8-8	8th	10-9	6-5	0-1	WNIT First Round
2014-15		20-13	ACC	8-8	8th	15-3	2-9	3-1	NCAA Second Round
2015-16	Katie Meier	24-9	ACC	10-6	T-5th	13-3	8-3	3-3	NCAA First Round
2016-17	Katie Meier	24-9	ACC	10-6	7th	14-2	7-5	3-2	NCAA Second Round
2017-18	Katie Meier	21-11	ACC	10-6	T-6th	13-5	5-4	2-3	NCAA First Round
45 Seaso		758-537		241-207		465-188	215-25		21 Postseasons (14-22)
			(103-	109 ACC,	) (190-75	at Watsco*)	(13 NCA	As: 6-13, Six	WNITs: 8-7, Two AIAWs: 0-2)

<sup>^</sup> Finish based off postseason conference tournament

#### **COACHING AWARDS**

Lin Dunn 1980-81 NSWAC Coach of the Year Ferne Labati 1991-92 BIG EAST Coach of the Year

Ferne Labati 1991-92 Kodak/WBCA National Coach of the Year

Katie Meier 2010-11 ACC Coach of the Year

Katie Meier 2010-11 Russell Athletic/WBCA Region 2 Coach of the Year Katie Meier 2010-11 Associated Press National Coach of the Year Katie Meier 2013 USA Basketball National Coach of the Year

#### ALL-TIME COACHING RECORDS (by wins)

ALL TIME COACHING RECORDS (by Wills)				
Name	Year(s)	Season(s)	Record	Pct.
Ferne Labati	1988-05	17	303-195	.608
Katie Meier	2005-pres.	13	252-163	.607
Lin Dunn	1978-87	9	149-119	.556
Barry Schimer	1972-75	3	16-15	.516
Shula Feuer	1975-77	2	16-24	.400
Ken Patrick	1987-88	1	14-13	.519
Isabella Hutchinson	1977-78	1	8-8	.500

<sup>\*</sup> Watsco Center record is from Jan. 15, 2003 to present except for a game on Dec. 1, 2006 played at the Knight Sports Complex



## **HURRICANE LETTER WINNERS**

	-A-
Anderson, Sandra	1978-79
Archer, Selina	2010-11
Armour, Merren	1988-92
Audibert, Amy	2003-07
Arsova, Vera	2001-03
Athanas, Marecion	1972-73

2016-18
1976-77
2017-pres.
2007-10
1995-99
1974-75
1975-77
1979-80
1975-76
2007-09
1972-75
1994-98
1998-02
1972-73
1988-92
1978-79
1983-85
1985-87
2000-04
2010-14
1986-89
2008-12
1984-88

-(	D-
Caffey, Chandra	1976-78
Capers, Jessica	2011-13
Castaneda, Jessie	1993-94
Castineira, Barbara	1976-80
Chiarelli, Ann	1972-73
Clark, Charmaine	2006-10
Clark, Dalia	1999-01
Clayton, Nanci	1985-90
Clement, Jeannine	1973-74
Collinson, Carly	1996-97
Colville, Julie	1985-86
Cornelius, Laura	2015-pres.
Cunningham, LaToya	2005-09
Curtis, Marianne	2004-06

	-D-
Davenport, Erykah	2014-18
DelPrincipe, Laura	1983-84
Dennis, Caprice	2012-14
Denson, Brittany	2005-07
Dhahabu, Imani	2003-05
Dourney, Sue	1972-73
Drake, LaToya	2007-09
Drury, Shannon	1996-99
-	

-E-	
East, Sue	1973-75
Edwards, Melissa	1985-89
Erman, Lisa	1981-83
Eskinazi-Budge, Selena	2004-06
Eyer, Sherri	1988-92
-F-	
Farber, Sue	1975-76
Farley, Margaret	1989-90
Faulkner, Maureen	1993-96

Farber, Sue	1975-76
Farley, Margaret	1989-90
Faulkner, Maureen	1993-96
Feicht, Julie	1988-89
Fistel, Naomi	1973-74
Foote, Wendy	1974-78
Fowler, Kathryn	1998-02
Fuentes, Ana	1978-79
Fulmore, Cordelia	1983-85
	-G-

Gardner, Stephanie	2010-11
Gatlin, Rikiah	2008-09
Geldof, Serena-Lynn	2016-18
Gering, Marjorie	1978-79
Grafentin, Debbie	1977-79
Gray, Mykea	2017-pres.
Graziani, Gina	1996-00
Greene, Nigia	2014-17
Grimsley, Albrey	2004-08

-H-
1973-75
1985-86
1986-90
1980-84
1999-03
1990-93
1980-84
2014-18
1976-80
1980-84
2002-06
2012-14; 2015-17
1988-92
1993-97
2006-08
1997-98
2011-13
2015-pres.
1977-79
1972-74
1995-99
1976-77
1979-83

lacoboni, Tessa

1995-98



## **ACHING RECORDS**

YEA	R-BY-YEAR CO
Jackson, Deborah James, Lamese James, Sheila James, Tamara Johnson, Christi Johnson, Shenise Jones, Debbie Jones, JoJuana Jones, Lisa Jones, Shay Jordan, Jennifer	1979-80 2004-06; 2007-09 1998-02 2002-06 1989-90 2008-12 1972-74 2004-05 1988-90 1992-93; 1994-96 1994-96; 1997-99
Knight, Melissa Kunczt, Belinda	2001-06 1989-91
Lavrinovich, Ann Lewman, Lori Lichtenwalner, Kristin Lusinski, Kim	-L- 1980-81 1983-85 1981-85 1975-77
	-M-
Maggs, Marguerite Maik, Galia Mapp, Donna Marincic, Tatjana Marshall, Debbie Marshall, Kelsey Martin, Tania Mason, Taylor McCarthy, Carolyn McCorrnick, Yalonda McCray, Johonna McCrystal, Margaret McGarry, Ronnie McGarw, Toni McGuire, Suriya Melendez, Lisa Mendoza, Yasmin Metcalfe, Lauve Miller, Lynn Mitchell, Käthy Mitchell, Nickki Moore, Damisha Mortensen, Sarah Moss, Rochelle Mottley, Adrienne Mounts, Lorraine Mulkewicz, Nancy Mullin, Annette Murray, MeChelle Murray, Sheron	1978-79 1991-94 1981-83 2002-06 1980-85 <b>2017-pres.</b> 1985-87 <b>2017-pres.</b> 1981-83 2001-05 1980-81; 1982-83 1976-79 1990-94 1987-88 2011-15 1991-92 1992-94 1972-73 1972-73 1978-79 1992-94 2007-09 <b>2016-pres.</b> 1973-75 2013-17 1978-79 1973-74 1987-88 1994-98 1993-96
Need Dalit	-N-
Nagel, Bobbi Nando, Dona Nelson, Lori	1975-76 1997-01 1979-81

	-0-
Oates, Rachel	1997-98
Osth, Camilla	1997-01
Olson, Christine	1992-96 2009-10
Osei, Lee Anna	2009-10
	-Р-
Papuga, Amanda	1999-02
Petithomme, Neydja	2016-18
Phanord, Fallon	2001-05 1980-81; 1982-85
Pier, Juli Plowden, Vicki	1990-93
Poorman, Jill	1979-82
Poulin, Michelle	1974-75
Prather, Khaila	2014-pres.
Presswood, Shannon	2000-01
	-Q-
Quevedo, Laura	2014-15
	-R-
Rayam, Linda	1974-75
Reid, Maurita	2006-08
Richardson, Dottie	1976-77; 1978-81
Rilinger, Holly	1992-93
Rivera, Maria	1984-88
Robinson, Heather	1994-95
Roos, Asa Roper, Nancy	1987-88 1972-73
Rosales, Bianca	1997-98
Rubin, Barb	1974-77
Ruddell, Colleen	1984-88
	-\$-
Saake, Meghan	1999-03
Sadler, Eboni	2006-07
Sanderson, Anita	1973-74
Sands, Kim	1974-75
Santiago, Lynda Saunders, Krystal	1974-76 2010-14
Savage, Frances	1988-92
Schmid, Kate	1994-95
Schwitter, Tara	2013-14
Segall, Nancy	1976-78
Serra, Sue	1975-76
Shaw, Hannah Simcox, Tina	2009-10 1975-76
Slover, Melinda	1973-74
Smiley, Toni	1984-88
Smith, Iris	1984-86
Smith, Ruth	1987-88
Smith, Tracey	1977-78
Sos, Marcella Sours, Ashley	1974-75 2008-09
Sterling, Necole	2013-15
Stroman, Morgan	2009-13
Surowich, Liz	1976-77



## **HURRICANE LETTER WINNERS**

_	
	-Т-
Taft, Laurie	1972-75
Tantillo, Mary	1990-93
Taylor, Joyce	1979-82
Taylor, Renee	2005-07
Thomas, Desma	1992-94; 1995-97
Thomas, Jessica	2013-17
Thomas, Sue	1973-76
Thomasson, Erin	1985-87
Toomer, Tarla	1994-97
Trachten, Roberta	1977-78
Trifiro, Michelle	1974-76

Trachten, Roberta Trifiro, Michelle	1977-78 1974-76
	-V-
Vasciunaite, Vitalija	2007-2009
	-W-
Wade, Chris Wade, Linda Wagner, Nina Watson, Veronica Wells, Sandra Werb, Sue Whigham, Yolanda White, Betsy White, Christal Wilkins, Shaquana Willey, Jean Williams, Carla Williams, Riquna Williams, Robin Williams, Shanel Williams, Zada Wilson, Della Wilson, Hutashi Wilson, Shawnice Wilson, Sylvia	1986-87 1983-84 1991-95 1992-94 1979-80 1984-85 2001-02 1978-80 1998-00 2000-04 1982-83 2006-08 2013-15 2008-12 1985-87 2009-12 2015-17 1990-93 2000-04 2011-13 1979-82
Wimes, Cassaundra Wood, Tanya	1994-96; 1997-99 1988-90
Woods, Michelle Woodson, Epiphany Wygal, Wynn	2011-13; 2014-16 2007-09 1972-73
	-ү-
Yderstrom, Stefanie Young, Cami Young, Tanya	2009-13 1992-94 1991-95
	-7-

Young, Tanya	1991-95		
	-Z-		
Zaltz, Rinat	1994-95	_	



# UM SPORTS HOF, ACC LEGENDS & PRO CANES UNIVERSITY OF MIAMI | Suriya McGuire 2011-15

#### **PLAYERS**

Name	Played	Inducted
Robin Harmony	1980-84	1997
Maria Rivera	1984-88	1998
Frances Savage	1988-92	2002
Jeannie Hebert	1988-92	2003
Vicki Plowden	1990-93	2007
Octavia Blue	1994-98	2008
Desma Thomas	1992-94; 1995-97	2012
Kym Hope	1995-99	2015
Tamara James	2002-06	2016
Chanivia Broussard	2000-04	2018

**SPORTS HALL OF FAMERS** 

#### COACHES

Name	Coached	Inducted
Lin Dunn	1978-87	1995
Ferne Labati	1988-2005	2004
Katie Meier	2005-pres.	2017

### **ACC WOMEN'S BASKETBALL LEGENDS**

#### PLAYERS

, ., _, .		
Name	Played	Honored
Frances Savage	1988-92	2005
Vicki Plowden	1990-93	2006
Jeannie Hebert	1988-92	2007
Octavia Blue	1994-98	2008
Kym Hope	1995-99	2009
Meghan Saake	1999-03	2010
Chanivia Broussard	2000-04	2011
Tamara James	2002-06	2012
Robin Harmony	1980-84	2013
Sylvia Wilson	1979-82	2016

#### **PLAYERS**

Name	Coached	Honored
Lin Dunn	1978-87	2014
Ferne Labati	1988-2005	2015
Katie Meier <sup>^</sup>	2005-pres.	2006

<sup>^ -</sup> Honored by Duke as a former player No ACC Legends were named in 2017 or 2018

### PROFESSIONAL PLAYERS

#### KATIE MEIER ERA (20)

Name	Played
Diane Barnes	2007-10
Maria Brown	2010-14
Charmaine Clark	2006-10
LaToya Drake	2007-09
Keyona Hayes	2012-14; 2015-17
Tamara James	2002-06
Shenise Johnson	2008-12

Suriya McGuire	2011-15
Adrienne Motley	2013-17
Laura Quevedo	2014-15
Maurita Reid	2006-08
Necole Sterling	2013-15
Morgan Stroman	2009-13
Renee Taylor	2005-07
Jessica Thomas	2013-17
Carla Williams	2006-08
Jassany Williams	2013-15
Riquna Williams	2008-12
Shawnice Wilson	2011-13
Stefanie Yderstrom	2009-13

### PRF-MFTFR FRA (13)

I IVE MIETELY EIVA	(IU)
Name	Played
Octavia Blue	1994-98
Martha Bodley	1998-02
Wendy Foote*	1974-78
Robin Harmony	1980-84
Kym Hope	1995-99
Galia Maik	1991-94
MeChelle Murray	1994-98
Vicki Plowden*	1990-93
Dottie Richardson	1976-77; 1978-8
Maria Rivera	1984-88
Frances Savage	1988-92

Desma Thomas 1992-94: 1995-97 Shaquana Wilkins 2000-04

## WNBA HISTORY

#### DRAFTED (5)

Name	Rd.	Pick	Team	Active
Octavia Blue	2	15	Sparks	1998; 2003-04
Tamara James	1	8	Mystics	2006-07
Shenise Johnson	1	5	Silver Stars	2012-pres.
Adrienne Motley	3	32	Fever	_
Riquna Williams	2	17	Shock	2012-15; 2017-pres.

#### IINDBAFTED (B)

OHDINAL IED	(0)	
Name	Team	Active
Martha Bodley	Sol	_
Keyona Hayes	Lynx	_
Kym Hope	Starzz	2000
Desma Thomas	Mercury	_
Jessica Thomas	Stars	_
Shawnice Wilson	Lyny	_

<sup>\* -</sup> Played in the United States prior to the WNBA era



#### #2 TAMARA JAMES (2002-06)

2003 Kodak/WBCA & AP Honorable Mention All-American 2003 Second Team All-BIG EAST 2003 BIG EAST All-Tournament Team 2004 Full Court Press Honorable Mention All-American 2004 First Team All-BIG EAST 2005 Kodak/WBCA & AP Honorable Mention All-American 2005 First Team All-ACC 2005 ACC All-Tournament Second Team 2006 WBNS Second Team All-American 2006 Full Court Press Third Team All-American 2006 First Team All-ACC University of Miami Sports Hall of Fame ACC Women's Basketball Legend Three-time conference scoring champion Miami's all-time leading scorer Seventh in rebounding and steals at Miami



From day one at the University of Miami, Tamara James made her mark as one of the top basketball players in program history. One

of the country's most prolific players in her four collegiate seasons, James averaged 20.4 points per game and finished her career as Miami's all-time leading scorer with 2,406 points.

A standout guard at South Broward High School, James was ranked No. 14 in the nation by All-Star Girls Report in her senior season, during which she averaged 21.0 points and 11.0 rebounds per game. She was named the Florida State Player of the Year in 2002.

James was a McDonald's All-American, Fourth Team Parade All-American and Nike All-American in high school before choosing to attend the University of Miami, where she helped turn the program into one of the nation's best. She recorded one of the best freshman seasons in UM history, becoming the first freshman to lead the BIG EAST in scoring, with an average of 21.0 points per game. This total ranked her No. 12 nationally and was fourthbest in Miami history at the time. She scored double figures in 30 of 31 games played in the 2002-03 season.

Selected to the All-BIG EAST Preseason First Team, James' sophomore season continued in much the same fashion. She became the 17th Hurricane to reach 1,000 points, finishing the season ranked No. 14 in program history with 1,114. She scored a career-high 37 points in a win against Eastern Kentucky, and 22 points in 25 minutes in a win against Seton Hall. She earned All-BIG EAST First Team honors and was named BIG EAST Player of the Week twice on the season.

With Miami's move to the ACC in time for the 2004-2005 season, James became the second player in NCAA history to lead two major conferences in scoring. She led the Hurricanes in nearly every statistical category during her junior season, including field goals made (242), 3-point percentage (.328), rebounding (6.9 rpg) and minutes played (36.1 mpg), helping the Hurricanes to an NCAA Tournament berth.

In her senior season, James led the ACC in scoring with an average of 21.5 points per game and helped earn Miami a place in the 2006 WNIT. She passed UM Hall of Famer Maria Rivera's all-time scoring record when she netted 32 points against FIU. During James' career, the Hurricanes posted a 70-47 record.


James not only left UM with the most points in program history, but also as the leader in free throws made and free throws attempted, in addition to ranking in the top three all-time in nine different categories. She was the first-round draft pick of the WNBA's Washington Mystics in 2006 and has since played overseas for teams in Israel, Turkey and Spain. She was chosen as a member of the ACC Women's Basketball Legends Class of 2012.



#10 OCTAVIA BLUE (1994-98)

1995 BIG EAST All-Freshman Team 1996 Second Team All-BIG EAST 1997 Second Team All-BIG EAST 1998 WBNS Third Team All-American 1998 Kodak/WBCA Honorable Mention All-American 1998 First Team All-BIG EAST University of Miami Sports Hall of Fame ACC Women's Basketball Legend Miami's single-season 3-point percentage leader Eighth in scoring at Miami

The first player in University of Miami program history to be drafted by a WNBA team, Octavia Blue had an illustrious career as a Hurricane. She ended her tenure at UM ranking in the top six of numerous career statistical categories, including fourth in scoring with 1,724 points, a number that still ranks eighth all-time.



A native of Deerfield Beach, Fla., Blue matriculated to Miami after a

stellar prep career at nearby Nova High School, where she was a two-time team captain. She averaged double figures all four seasons, including posting 28.2 points and 15.0 rebounds per game during a dominant senior season. That year, she received first team all-state and player of the year recognition from both the Miami Herald and the Sun Sentinel. Both papers named Blue, who notched 46 points in one high school game, second team all-state after a junior season in which she logged 26.4 points and 13.0 rebounds per game.

Blue made an impact right away at Miami, leading the Hurricanes in scoring (14.5 ppg), rebounding (7.2 rpg), minutes (29.8 mpg) and blocks (20) during her freshman campaign in 1994-95. In the first game of her career, Blue notched 24 points and nine rebounds against Fairfield. She followed that with a 28-point outing versus Florida Atlantic in her second-career contest. Following the season, Blue was selected to the BIG EAST All-Freshman Team

In 1995-96, as a sophomore, Blue garnered the first of three straight All-BIG EAST honors. Starting all 27 contests, Blue scored in double figures 24 times and led Miami in scoring (16.0 ppg) for the second straight year. She also tallied a team-best five double-doubles and paced UM in field goal percentage (.488). Blue earned the first of four career BIG EAST Player of the Week honors during a season in which Miami tied for first in the BIG EAST 7 Division.

Blue was named a Third Team All-BIG EAST selection for the second season in a row as a junior in 1996-97. The skilled forward posted 13.4 points and 5.6 rebounds per contest and totaled a career-best 37 steals during the campaign.

Saving her best for last, Blue was dominant during her senior season in 1997-98. She became the second player in program history to garner first, second or third team All-America honors, earning WBNS Third Team All-America status. A Second Team All-BIG EAST pick and a Kodak/WBCA Honorable Mention All-American, Blue led Miami in scoring for the third time (19.2 ppg) and helped the Hurricanes to their fourth NCAA Tournament appearance. Her 40 points and 16 made field goals against Florida Atlantic were then the third-highest singlegame marks by a UM player and it still stands tied for fourth. After attempting just three 3-pointers in her first three seasons, Blue posted the best single-season mark in program history (.453) in her last year.

Blue started 107 of 112 games during her career and three of contests she did not start were games she missed with an ankle injury as a freshman. Entering 2017-18, she has still has six career records in the top 10 on Miami's all-time list. In 2008, Blue was both inducted into the UM Sports Hall of Fame and tabbed as an ACC Women's Basketball Legend.



#11 MARIA RIVERA (1984-88)

1984 WBBY Freshman All-American 1988 Kodak/WBCA Honorable Mention All-American University of Miami Sports Hall of Fame Miami's all-time leader in field goals made Second in scoring and steals, sixth in assists at Miami Only Hurricane to score 40-plus points in a game multiple times

As one of the most electric scorers ever to step on the court and play at the University of Miami, Maria Rivera left her mark as a fouryear standout with the Hurricanes. During her playing career from 1984-88. Rivera reached a level never before achieved at Miami and departed as the Hurricanes' record holder in several categories, including career points with 2,358.

Rivera came to Miami by way of Canovana, Puerto Rico, where, at just the age of 14, she was named the 1978 Player of the Year by the Puerto Rican Olympic Committee before going on to star on the Puerto Rican 1979 and 1983 Pan American Teams.



From day one she showed an unprecedented desire to achieve at UM. Speaking only Spanish, Rivera borrowed \$2.000 dollars from a bank to enroll in an intense fast-paced English program to pass an English equivalency exam required to enroll at Miami, and just three months later she was on campus and playing for the Hurricanes.

Rivera averaged 18.7 points and 5.3 assists, leading the Hurricanes in scoring in 13-of-28 games in 1984-85, her first season at Miami. That season she showed what lay ahead on several occasions, including a schoolrecord-setting performance against Lamar during which she hit 10-of-11 shots from the field and a 33-point outing against Florida. Following the conclusion of the regular season, she was named to the Women's Basketball Yearbook Freshman All-America Team.

The following season she stepped up her game, averaging 21.4 points, 4.4 rebounds and 3.3 assists. Her 21.4 points per game was the second-highest single-season average in UM history and her 579 points was the thirdhighest ever at Miami.

Rivera's junior season was highlighted by yet another impressive scoring output, averaging 20.9 points, which ranked third all-time at UM just behind her previous season's mark. That year was full of memorable achievements, including a then-career-high 38-point game in UM's opener against Monmouth, but none were more exciting than when she surpassed former Hurricane Sylvia Wilson to become Miami's all-time leading scorer.

In her senior campaign at Miami, Rivera turned in another memorable season. Needing 29 points to break former men's basketball legend Rick Barry's UM basketball record of 2,298 points, Rivera scored 30 points in the first half of a Feb. 25 contest with UCF en route to a then-school-record 41 points to become Miami's all-time leading scorer in both men's and women's basketball.

Upon finishing her career with the Hurricanes, Rivera left as the school record-holder in 16 separate categories including points (2,358), scoring average (21.1 ppg), steals (382) and field goals made (891) and attempted (1,931) to firmly ensure her place as one of the greatest basketball players to ever play at Miami.



### #24 FRANCES SAVAGE (1988-92)

1990 WNIT All-Tournament Team 1991 AP Second Team All-American 1991 Kodak/WBCA Honorable Mention All-American 1992 Sports Illustrated Player of the Year 1992 Kodak/WBCA First Team All-American 1992 BIG EAST Player of the Year 1992 BIG EAST Tournament MVP 1992 First Team All-BIG EAST 1992 BIG EAST Most Improved Player University of Miami Sports Hall of Fame ACC Women's Basketball Legend Iron Arrow Society Third in rebounding, fourth in scoring at Miami

Frances Savage is one of the best players to ever don a uniform at the University of Miami. During her four-year career from 1988-91 Savage etched her name throughout the UM record books. She left as the school's second all-time leading scorer with 2,184 points and



still ranks first all-time with a career 23.2 scoring average—despite missing all but two games of the 1990-91 season

The 12th child of a household of 13 children, the Fort Lauderdale, Fla., native averaged greater than 30 points per game during her senior season at Sunrise Piper High School and was named the Miami Herald's Broward Player of the Year in 1985 and 1987.

After drawing All-America honors as a high school standout, Savage chose to attend the University of Miami, but was forced to sit out her freshman season in 1987 while fulfilling academic requirements. Once her opportunity arose in 1988, Savage burst onto the scene, scoring 32 points in her collegiate debut versus Southwest Missouri State—the most points scored by a Miami player in her opening game. She would go on to start and score double figures in all 29 games of the 1988 season, averaging 22.4 points and 9.2 rebounds per game.

As a preseason All-America candidate, Savage's junior season picked up where the 1988 season left off, scoring double figures in all 31 games that season while leading the team in scoring (23.6 ppg), rebounding (9.5 rpg), steals (71), free throw percentage (.786) and field goal percentage (.540). In 1990, Savage opened her senior season with back-to-back 30-point outings, but was lost for the year with a torn ACL suffered in just the second game of the season.

Granted a fifth year of eligibility, in 1991. Savage returned to score 31 points in her first start against in-state rival Florida. She tied the then-school record with 41 points in Miami's win over Providence during the course of the Hurricanes' 30-game win streak.

Averaging 23.3 points and 10.6 rebounds per game. Savage helped lead the Hurricanes to the BIG EAST Championship title in only their first season in the conference and was named both the BIG EAST and Sports Illustrated Player of the Year, in addition to garnering Kodak/WBCA All-America honors.

At the end of her illustrious career, Savage ranked No. 10 in Division I history in scoring average (minimum 1,500 points) and her 23.2 mark stands at No. 20 all-time entering 2016-17.

Savage left Miami as one of the most decorated athletes in school history, holding nine Hurricane records, as well as finishing as the school's second all-time leading scorer. She has since been inducted into the UM Sports Hall of Fame and to UM's Iron Arrow Society—the highest honor bestowed on an individual by the university. Savage was Miami's inaugural ACC Women's Basketball Legend, earning the distinction in 2005.





# HURRICANES BASKETBALL 2018-19 SCHEDULE

### **NOVA SOUTHEASTERN**

OCTOBER 29

AT **FIU**NOVEMBER 6

## **STEPHEN F. AUSTIN**

NOVEMBER 9
PRESEASON WNIT GAME I

OPPONENT TRO

NOVEMBER 11

### **OPPONENT TBD**

NOVEMBER 15
PRESEASON WNIT GAME 3

# OPPONENT/LOCATION TBD TO BE DETERMINED

PRESEASON WNIT GAME 4 (IF APPLICABLE)

### **NEBRASKA**

NOVEMBER 23
MIAMI THANKSGIVING CLASSIC

# TEMPLE NOVEMBER 25

MIAMI THANKSGIVING CLASSIC

### AT **PURDUE**

NOVEMBER 29 ACC/BIG TEN CHALLENGE

# COLORADO DECEMBER 2

NEW ORLEANS
DECEMBER 9

# **UMES**DECEMBER 16

## vs. **VANDERBILT**

DECEMBER 20
FLORIDA SUNSHINE CLASSIC (WINTER PARK, FLA.)

## vs. **ALABAMA**

NOVEMBER 21
FLORIDA SUNSHINE CLASSIC (WINTER PARK, FLA.)

### FLORIDA ASM DECEMBER 28

MIAMI HOLIDAY CLASSIC

### **CENTRAL MICHIGAN**

DECEMBER 30
MIAMI HOLIDAY CLASSIC

## VIRGINIA TECH\* JANUARY 3

AT WAKE FOREST\*
JANUARY 6

**CLEMSON\***JANUARY 10

AT **DUKE\***JANUARY 17

# NORTH CAROLINA\* JANUARY 20

AT **SYRACUSE\***JANUARY 23

## **BOSTON COLLEGE\***JANUARY 27

## AT **FLORIDA STATE\***JANUARY 31

VIRGINIA\* FEBRUARY 3

# NOTRE DAME\* FEBRUARY 7

# AT **PITTSBURGH\***FEBRUARY 10

# AT **LOUISVILLE\* FEBRUARY 17**

## AT **VIRGINIA TECH\* FEBRUARY 21**

## FLORIDA STATE\* FEBRUARY 24

# **GEORGIA TECH\***FEBRUARY 28

## AT NC STATE\* MARCH 3

