

2016 MIAMI BASEBALL GAME NOTES

Miami Athletic Communications • 5821 San Amaro Drive • Coral Gables, FL 33146

HurricaneSports.com • Twitter & Instagram: @CanesBaseball • Facebook: Facebook.com/TheUBaseball
Home to Four National Championships (1982, 1985, 1999, 2001) and 43 Consecutive NCAA Postseason Appearances

GAME INFORMATION

Date: Tuesday, March 8, 2016 Game Times: 6:00 p.m.

Site: Coral Gables, Fla. | Alex Rodriguez Park (4,999)

TV: ESPN3 / WatchESPN (all home games)

• Talent: Kyle Sielaff (pxp), Wicho Hernandez (color)

Student Radio: WVUM 90.5 FM | WVUM.org (all games)

Live Stats: HurricaneSports.com

Twitter Updates: @CanesBaseball / @MiamiHurricanes

Postgame Recap: HurricaneSports.com

Series History: Miami leads, 63-13 Coral Gables: Miami leads, 50-6 Orono: Miami leads, 7-5 Neutral Site: Miami leads, 6-2

First Meeting: April 1, 1976 - Miami won, 3-1 Last Meeting: February 16, 2014 - Miami won, 11-2

Streak: Miami, one win

#6 MIAMI

9-2, 0-0 ACC

2015: 50-17, 22-8 ACC (first place, ACC Coastal)
Last Game: March 6, 2016 (Coral Gables, Fla.)

7-4 win, Manhattan

Head Coach: Jim Morris (Elon, 1973)

DI Career: 1,494-651-4 (35th season)

at UM: 990-407-3 (23rd season)

vs Maine: 12-1-0

Starting Pitcher: SO RHP Jesse Lepore (1-0, 2.84 ERA)

MAINE 3-7, 0-0 America East

2015: 24-28, 10-10 America East **Last Game:** March 7, 2016 (Port Charlotte, Fla.)

2-9 loss, St. Bonaventure

Head Coach: Steve Trimper (Eastern Conn. State, 1992)

DI Career: 464-438-4 (18th season) **at Maine:** 292-264-2 (11th season)

Twitter: @MaineBaseball

Starting Pitcher: SO RHP Justin Courtney (1-0, 0.75 ERA)

MIAMI ATHLETICS COMMUNICATIONS

Camron Ghorbi (Miami, 2011) c.ghorbi@miami.edu | @CamronGhorbi (305) 284-3230 (office) (786-877-7329 (cell)



GAME 12

CORAL GABLES, FLA. (Alex Rodriguez Park at Mark Light Field)

#6 MIAMI HURRICANES (9-2, 0-0 ACC) Head Coach: Jim Morris (Elon, 1973)

Career Division | Record: 1,494-651-4 (35th season) | Record at Miami: 990-407-3 (23rd season)

MAINE BLACK BEARS (3-7, 0-0 America East)

Manager: Steve Trimper (Eastern Connecticut State, 1992)

Career Division I Record: 464-438-4 (18th season) | Record at Maine: 292-264-2 (11th season)

MIDWEEK STORY LINES & NEWS

- No. 6 Miami wraps up a 13-game, season-opening homestand with a pair of games, beginning March 8 with Maine at 6 PM.
- The Hurricanes lead the all-time series against the Black Bears 63-13, including a 50-6 lead in games at Mark Light Field.
- Miami is ranked in the top 10 of every major college baseball poll. The Hurricanes check in at No. 5 in Collegiate
 Baseball Newspaper, No. 6 in NCBWA, the USA Today Coaches Poll and Baseball America & No. 10 by D1Baseball.com.
- The Hurricanes are on a season-long four-game winning streak, and just completed a sweep of Manhattan (March 4-6).
- Sophomore Jesse Lepore will start vs. Maine; he picked up his first career win last week vs. FGCU (5.2 IP, 2 R, 0 BB, 7 Ks).
- The Hurricanes made their 24th trip to the College World Series in 2015, finishing with a 50-17 record and a 22-8 mark
 in ACC play. Miami was the No. 5 national seed for the postseason, and won its second straight ACC Coastal Division title.
- In a preseason poll of ACC head coaches, the Hurricanes were picked to win the ACC Coastal Division in 2016.
- Head coach Jim Morris entered 2016 with the sixth-most wins in Division I history (1,485) and the fourth-most among
 active skippers. With 15 more wins in 2016, Morris will move into fifth place in all-time Division I wins (Larry Hays, 1.508).
- Miami returns several hitters from an offense that ranked No. 1 nationwide in runs scored in 2015, including Preseason All-America Zack Collins, two-time All-ACC outfielder Willie Abreu and CWS All-Tournament selection Jacob Heyward.

PROJECTED STARTERS



Miami: Jesse Lepore 1-0, 2.84 ERA



Maine: Justin Courtney 1-0, 0.75 ERA

POTENTIAL STARTING LINEUP											
Pos.	#	Player	AVG	AB	R	Н	2B	3B	HR	RBI	SB-SBA
C	0	Zack Collins	.433	30	7	13	0	0	3	13	0-1
1B	17	Christopher Barr	.289	38	8	11	0	1	0	6	2-2
2B	4	Johnny Ruiz	.385	39	3	15	4	0	0	14	1-2
SS	51	Brandon Lopez	.353	17	4	6	0	0	0	2	0-1
3B	16	Edgar Michelangeli	.371	35	8	13	1	0	0	5	0-0
LF	24	Jacob Heyward	.171	35	6	6	1	0	0	2	0-1
CF	9	Carl Chester	.359	39	12	14	4	0	0	5	2-3
RF	13	Willie Abreu	.243	37	6	9	1	0	1	4	0-2
DH	10	Romy Gonzalez	.154	39	7	6	4	0	0	2	0-0



2016 SCHEDULE (9-2, 0-0 ACC) DATE OPPONENT TIME / RESULT DAY eb. 13 Saturday FanFest & Alumni Game** W. 17-4 Feb. 19 Friday **RUTGERS** W, 4-1 Feb. 20 Saturday RUTGERS W 2-N Feb. 21 Sunday RUTGERS W, 8-1 ST. THOMAS (FL) Feb. 24 Wednesday W, 7-6 (10) Feb. 26 Friday #1 FLORIDA L. 0-5 Feh. 27 Saturday #1 FLORIDA W. 5-3 Feb. 28 Sunday #1 FLORIDA L. 3-7 March 1 Tuesday at Miami Marlins (exhibition) L, 1-5 March 2 Wednesday **FGCU** W. 6-2 March 4 Friday MANHATTAN W. 10-0 March 5 Saturday MANHATTAN W, 14-4 MANHATTAN W, 7-4 March 6 Sunday March 8 Tuesday MAINE 6:00 p.m. March 9 Wednesday STETSON 6:00 p.m. March 11 Friday at Virginia Tech* 5:30 p.m. March 12 1:00 p.m. Saturday at Virginia Tech* March 13 Sunday at Virginia Tech* 1:00 p.m. March 16 at UCF 6:30 p.m. Wednesday March 18 LOUISVILLE* 7:00 p.m. Friday LOUISVILLE* 8:00 p.m. March 19 Saturday March 20 LOUISVILLE* 2:30 p.m. Sunday March 23 Wednesday BETHUNE-COOKMAN 6:00 p.m. March 25 7:00 p.m. CLEMSON* Friday March 26 Saturday **CLEMSON*** 7:00 p.m. March 27 Sunday **CLEMSON*** 1:00 p.m. March 30 Wednesday at FAU 6:30 p.m. April 1 **NORTH CAROLINA*** 7:00 p.m. Friday April 2 **NORTH CAROLINA*** 7:00 p.m. Saturday April 3 Sunday **NORTH CAROLINA*** 1:00 p.m. April 5 Tuesday at FGCU 6:30 p.m. April 8 at Notre Dame* 6:05 p.m. Friday April 9 Saturday at Notre Dame* 4:05 p.m. April 10 at Notre Dame^{*} 1:05 p.m. Sunday April 13 Wednesday UCF 6:00 p.m. April 15 Friday at Duke* 6:00 p.m. April 16 at Duke* 1:00 p.m. Saturday April 17 at Duke* 1:00 p.m. Sunday April 20 6:00 p.m. Wednesday FAU April 22 VIRGINIA* 7:00 p.m. Friday April 23 **VIRGINIA*** 7:00 p.m. Saturday April 24 Sunday **VIRGINIA*** 1:00 p.m. April 29 Friday FLORIDA A&M 7:00 p.m. April 30 Saturday FLORIDA A&M 7:00 p.m. FLORIDA A&M May 1 Sunday 1:00 p.m. May 4 Wednesday FAU 7:00 p.m. May 7 7:00 p.m. Saturday at Georgia Tech* May 8 Sunday at Georgia Tech* 4:00 p.m. May 9 Monday at Georgia Tech* 7:00 p.m. May 10 Tuesday BETHUNE-COOKMAN 7:00 p.m. May 13 PITTSBURGH* 7:00 p.m. Friday May 14 PITTSRIIRGH* 7:00 p.m. Saturday May 15 PITTSBURGH* 1:00 p.m. Sunday May 17 **FGCU** 7:00 p.m. Tuesday at Florida State* May 19 Thursday 6:00 p.m. May 20 Friday at Florida State* 6:00 p.m. May 21 Saturday at Florida State* 1:00 p.m. May 24-29 Tues.-Sun. 2016 ACC Championship (Durham, N.C)

Home games in CAPS, played at Mark Light Field in Coral Gables, Fla. * indicates Atlantic Coast Conference game



Location	Coral Gables, Fla.
Enrollment	15,629
Founded	1925
Nickname	Hurricanes
Colors	Orange (PMS 1665), Green (PMS 3435) and White
President	Dr. Julio Frenk
Athletics Director	Blake James
Conference	Atlantic Coast Conference
Stadium / Capacity	Alex Rodriguez Park at Mark Light Field / 4,999
Ticket Office Phone	305-284-2263

BASEBALL COACHING / SUPPORT STAFF

Head Coach	Jim Morris
Record at Miami / Seasons	990-407-3 (.719) / 22+
Career Division I Record / Seasons	1,494-651-4 (.695) / 34+
Career Coaching Record / Seasons	1,625-690-4 (.700) / 38+

Associate Head Coach / Hitting / Recruiting Coor. Gino DiMare (Miami, 1998)
Assistant Coach / Pitching J.D. Arteaga (Miami, 2002)
Assistant Coach / Catchers Norberto Lopez (Nova Southeastern, 1999)

Strength & Conditioning Coach
Athletic Trainer

Brian Gabriel (Incarnate Word, 1996)
H.R. Powell (Montclair State, 2013)

Director of Baseball Operations / Camps Robert "G.M." McDaniel (FIU, 2003)

PROGRAM HISTORY

1940
2,461-992-18 (.708)
24 / 2015
48-40 (.545)
44 / 2015
122-44 (.735)
11 / 2015
16-10 (.615)
Florida / 2015
College World Series (Omaha, Neb.)
Lost, 2-10

POSTSEASON HISTORY

National Championships: 4 (1982, 1985, 1999, 2001)

College World Series Appearances: 24 (1974, 1978, 1979, 1980, 1981, 1982, 1984, 1985, 1986, 1988, 1989, 1992, 1994, 1995, 1996, 1997, 1998, 1999, 2001, 2003, 2004, 2006, 2008, 2015)

Super Regional Appearances: 11 (1999, 2000, 2001, 2002, 2003, 2004, 2005, 2006, 2008, 2010, 2015)

Super Regional Titles: 7 (1999, 2001, 2003, 2004, 2006, 2008, 2015)

NCAA Regional Appearances: 44 (1971, 1973, 1974, 1975, 1976, 1977, 1978, 1979, 1980, 1981, 1982, 1983, 1984, 1985, 1986, 1987, 1988, 1989, 1990, 1991, 1992, 1993, 1994, 1995, 1996, 1997, 1998, 1999, 2000, 2001, 2002, 2003, 2004, 2005, 2006, 2007, 2008, 2009, 2010, 2011, 2012, 2013, 2014, 2015)

NCAA Regional Titles: 28 (1974, 1978, 1979, 1980, 1981, 1982, 1984, 1985, 1986, 1988, 1989, 1992, 1994, 1995, 1996, 1997, 1998, 1999, 2001, 2002, 2003, 2004, 2005, 2006, 2008, 2010, 2015)







^{*} indicates Atlantic Coast Conference game



2016 UNIVERSITY OF MIAMI BASEBALL ROSTER

No. Name Pos. B/T HT. WT. Year Hometown / High School / Previous School 0 **Zack Collins** L/R 6-3 Pembroke Pines, Fla. / American Heritage C 220 Jr. 2 Randy Batista INF S/R 6-0 185 Jr. Kissimmee, Fla. / Gateway / Indian River St. 4 INF L/R 5-11 195 Coral Gables, Fla. / Westminster Christian Johnny Ruiz Jr. 7 **Justin Smith** 0F R/R 6-2 205 Soph. St. John's, Fla. / Bartram Trail 9 0F 200 Carl Chester R/R 6-0 Soph. Longwood, Fla. / Lake Brantley 10 Romy Gonzalez INF R/R 6-2 200 Fr. Miami, Fla. / American Senior 13 Willie Abreu 0F 6-4 225 Hialeah, Fla. / Mater Academy L/L Jr. 14 Danny Garcia Miami, Fla. / Westwood Christian LHP L/L 6-1 195 Jr. R/R 16 Edgar Michelangeli INF 6-1 210 R-Jr. Miami, Fla. / Florida Christian 17 Christopher Barr 1B L/L 6-1 200 R-Jr. Royal Palm Beach, Fla. / Royal Palm Beach 18 Michael Mediavilla LHP L/L 6-5 225 Soph. Hialeah, Fla. / Mater Academy 19 **RHP** Miami, Fla. / Christopher Columbus Bryan Garcia R/R 6-1 205 Jr. 21 RHP R/R 170 Miami, Fla. / Westminster Christian Isaiah Musa 6-0 Fr. 24 **Jacob Heyward** 0F R/R 6-3 210 Jr. McDonough, Ga. / Eagle's Landing Christian 27 **Daniel Epstein** R-Fr. Weston, Fla. / University School LHP L/L 6-0 160 31 Barry Buchowski Moorestown, N.J. / St. Augustine / Indian River St. 0F R/R 6-3 215 Jr. **Devin Meyer** 35 L/R 6-3 190 Coral Springs, Fla. / Coral Springs Christian RHP R-Fr. 36 Miami, Fla. / Christopher Columbus Rvan Alvarez 0F L/R 6-1 185 Fr. 37 Keven Pimentel 6-3 Huntington Station, N.Y. / Montverde Academy RHP R/R 225 R-Fr. 39 **RHP** Cooper Hammond R/R 6-3 205 Jr. Venice, Fla. / Venice Senior 40 C S/R 190 Joe Gomez 6-0 Jr. Wellington, Fla. / King / Indian River St.

177

205

205

220

180

190

180

180

210

Fr.

Sr.

Soph.

R-Jr.

Sr.

Sr.

Fr.

Fr.

Soph.

Milton, Mass. / Milton Academy

Miami, Fla. / Christopher Columbus

Miramar, Fla. / American Heritage

Miami, Fla. / Coral Gables Senior

Beverly Hills, Fla. / Trinity Catholic

Palm City, Fla. / South Fork

Miami, Fla / TERRA

Lighthouse Point, Fla. / Cardinal Gibbons

Panama City, Panama / Academia Interamericana

Head Coach: Jim Morris, Elon (1973), 23rd season

Alex MacDonagh

Thomas Woodrey

Peter Crocitto

Ryan Guerra

Enrique Sosa

Brandon Lopez

Frankie Bartow

Jesse Lepore

Andrew Cabezas

Assistant Coaches: Gino DiMare, Miami (1998), 17th season

J.D. Arteaga, Miami (2002), 14th season

Norberto Lopez, Nova Southeastern (1999), first season

C

LHP

C/1B

RHP

RHP

RHP

RHP

RHP

SS

R/R

L/L

R/R

R/R

R/R

R/R

R/R

R/R

R/R

6-0

6-3

6-0

6-1

5-10

6-1

6-3

6-0

6-4

Strength & Conditioning Coach: Brian Gabriel, Incarnate Word (1996), third season Director of Baseball Operations & Camps: Robert McDaniel, FIU (2003), 14th season

Athletic Trainer: H.R. Powell, Montclair State (2013), first season Communications: Camron Ghorbi, Miami (2011), fifth season

PRONUNCIATION GUIDE

Willie Abreu uh-BRAY-oo Barry Buchowski buh-KOW-skee Frankie Bartow bar-TOE kuh-BAY-suss Andrew Cabezas Peter Crocitto cruh-SHEE-toe Jesse Lepore leh-POR-ee Michael Mediavilla med-EE-uh-VEE-uh Edgar Michelangeli my-cuh-LANJ-uh-lee MOOSE-uh Isaiah Musa Keven Pimentel PIM-in-tell J.D. Arteaga are-tee-AH-gah



41

43

44

45

47

51

52

53

55







JIM MORRIS

HEAD COACH

THE HURRICANES SKIPPER

1999 & 2001 National Coach of the Year (*Collegiate Baseball*)
1999 & 2001 National Coach of the year (*ABCA*)
1994 Coach of the Year (*Baseball America*)
2008 ACC Coach of the Year

It doesn't matter if his roster is full of rookies or veterans, University of Miami head coach Jim Morris continues to produce some of college baseball's most consistent and dominant teams in his 23rd season in Coral Gables. With a talented staff around him, Morris' Hurricanes are continually the class of collegiate baseball, having won national titles in 1999 and 2001 and the ACC Baseball Regular Season Championship in both 2008 and 2014.

In his 22-plus season tenure at Miami, no program has qualified for the College World Series as much as Morris and his Hurricanes. Miami, which has qualified for the NCAA Tournament a college baseball-record 43 consecutive years, has made it to Omaha in 12 of Morris' 22 seasons in Coral Gables - including most recently in 2015, when Miami was awarded the No. 5 national seed heading into the NCAA postseason.

Morris set an NCAA record for guiding a program to the CWS in each of his first six years at UM. In addition, Morris has won 16 of 22 NCAA Regional appearances at UM, including a record 13-straight to start his tenure in Coral Gables. His teams have qualified for NCAA Regionals for the last 31 years - 22 at Miami and nine at Georgia Tech.

A three-time national coach of the year and 2008 Atlantic Coast Conference Coach of the Year, Morris has directed the Hurricanes to a 990-407-3 (.706) mark since arriving in 1994. Including his 12 seasons at Georgia Tech (1982-93), Morris has forged a 1,494-651-4 (.694) Division I record in 33 years as a head coach. Overall, Morris has been the head coach at the collegiate level for 37 seasons, spending the first four at DeKalb (Ga.) C.C. from 1976-79, and has recorded a 1,625-692-4 (.698) mark.


In addition to carrying on Miami's great baseball reputation in the last 22 years, Morris personally led the charge in the construction of Alex Rodriguez Park, and logged hundreds of hours raising funds for the stadium's renovation prior to its reopening in 2009.

In 2015, Morris led the Hurricanes to their second straight ACC Coastal Division title, the 24th College World Series appearance in program history, and reached the 50-win mark for the 12th time in his 22 seasons.

Morris entered 2015 as among the winningest active coaches in Division I baseball with 1,435 wins. He wasted little time in moving up the record books, moving into sole possession of eighth place in all-time wins (1,439) on Feb. 15 with a 25-4 win over Rutgers and then seventh place with a 9-5 win over Louisville on March 7 (1,445).

Miami captured the 2014 ACC Regular Season Championship under his watch, recording 24 wins in conference play for the first time in program history. The conference win total set a new record for the program and tied the ACC's all-time single-season win total.

Morris reached two coaching milestones in the first half of the 2014 season. He became just the eighth Division I coach to reach 1,400 wins in a 5-2 win over Boston College on March 8, and won his 900th game at Miami in a 7-1 upset of No. 3 Virginia on March 22. The Hurricanes, who have never missed the Atlantic Coast Conference Championship since joining the ACC in 2004, qualified for their 10th straight conference tournament under Morris and earned a Regional host spot for their 42nd consecutive postseason trip.



Morris has reached a number of other coaching milestones in his time in Coral Gables. His 1,000th Division-I game on April 4, 2004, at his old stomping grounds at Georgia Tech. He also achieved another milestone during the 2004 season, winning his 500th game at the helm of the Miami program. Morris' 500th win came just a few weeks following his 1,000th overall win as a Division-I head coach by beating Florida State 7-3 on April 17.

Over 150 professional baseball players have played under Morris during their college careers at Miami, Georgia Tech and DeKalb.

Among the players Morris coached at Miami that went on to play in the Major Leagues were Ryan Braun (Milwaukee), Pat Burrell (Tampa Bay), Alex Cora (New York Mets), Bobby Hill (San Diego), Aubrey Huff (Detroit), Chris Perez (Cleveland), Cesar Carrillo (San Diego), Brian Barton (St. Louis), Gaby Sanchez (Florida), Charlton Jimerson (Houston), Jay Tessmer (New York Yankees), and Danny Graves (Cincinnati) and Jason Michaels (Houston). Several more Hurricanes during the Morris tenure are right on the cusp of making the show, including Mike Rodriguez (Houston), David Gil (Cincinnati) and Jon Jay (St. Louis). Standout players under Morris from his days at Georgia Tech were Nomar Garciaparra (Los Angeles Dodgers), Jay Payton (Oakland A's) and Jason Varitek (Boston Red Sox).

Morris has also enjoyed success on the International scene. From 1989-90, Morris served as head coach of the USA Baseball team that won a Silver Medal in the 1989 Presidential Cup (Taiwan), Bronze Medal at the Goodwill Games and the 1990 International Baseball Association (IBA) World All-Star Game in Atlanta.

FAMILY MAN

Coach Morris and his wife Nhan live in Miami with their four-year old son, James W. Morris IV (Will).







L U

MIDWEEK NEWS & NOTES

MIDWEEK PAIR AT THE LIGHT

- #6 Miami wraps up its season-opening, 13-game homestand with a pair of midweek games on March 8-9 when Maine and Stetson arrive at Mark Light Field - both will be carried live on ESPN3 / WatchESPN.
- The Hurricanes carry a **63-13 lead** in the all-time series against the Black Bears, including a **50-6 mark in Coral Gables**. Miami last played Maine in the **2014** Opening Weekend series for both teams; the Hurricanes won the set by taking **two of three games**.
- Sophomore lefthander Jesse Lepore (1-0, 2.84 ERA), who earned his first career win last time out vs. FGCU, will get the nod for Miami.

LAST TIME OUT

- Miami cruised to a **weekend sweep of Manhattan** at Mark Light Field from March 4-6; the Hurricanes **outscored** the Jaspers **31-8** in the three-game series, while the staff recorded a collective **2.33 ERA**.
- Among Miami's top performers **at the plate** against the Jaspers were **Edgar Michelangeli** (.750, 9-for-12, 3 RBI), junior **Zack Collins** (.625, 5-for-8, 1 HR, 5 RBI) & sophomore **Carl Chester** (.400, 4-for 10, 5 runs, 3 RBI); UM hit .371 as a team and recorded 39 hits vs. MC.
- Senior lefthander Thomas Woodrey delivered a brilliant start against the Jaspers in the series opener, tossing eight shutout innings, allowing two hits, one walk and striking out a career-best 10 batters.
- In 20 combined innings against Manhattan, Miami's **starting pitchers** went 3-0, allowed 11 hits, surrendered one earned run and totaled 18 strikeouts and just five walks (**0.45 combined ERA**)

MILESTONES IN SIGHT FOR MORRIS

- With six more victories in 2016, head coach Jim Morris will become just the sixth coach in the history of Division I baseball to reach the 1,500-win milestone (1,494).
- With 15 more wins, Morris will move past Larry Hays (1,508) as the fifth-winningest coach in Division I baseball history by victories.
 - Since his arrival in 1994, Miami's 990 wins are sixth-most in D1.
- Morris, who has won **990** games during his illustrious 22-year-plus tenure, is **10** wins away from becoming the second coach in Miami history to reach **1,000** wins at the helm (Ron Fraser 1,267).

CLIMBING UP THE RECORD BOOKS

- Closer Bryan Garcia entered the year with the fifth-most saves in Miami history (25), and recorded back-to-back saves against Rutgers (Feb. 19-20) on Opening Weekend. He added one vs. Florida on Feb. 27.
- Garcia is chasing the **all-time record for saves in a career**, which is **39** held by **George Huguet** (2001-2004). Garcia's 15 saves as a freshman in 2014 tied for the **seventh-most in a single season**.
- Garcia needs **one more save** to tie **Danny Graves** (1992-94 for fourth (29), six more to tie **Robbie Morrison** (1996-98) for third (34), nine more to tie **Rick Raether** (1984-86) for second (37) and is 11 behind **Huguet** for first.

HEATING UP

- Miami went 4-0 last week, and got strong offensive performances from **Edgar Michelangeli** (10-for-16, six runs), **Zack Collins** (.636, 3 HR, 8 RBI) and **Brandon Lopez** (.429, 6-for-14).
- On the hill, **Thomas Woodrey** (8.0 IP, 0 R, 10 Ks), **Danny Garcia** (6.0 IP, 5 H, 0 R, 3 SO) and **Cooper Hammond** (2.0 IP, 0 R) impressed.

SERIES HISTORY: LAST 10

Miami / Maine (UM leads 9-1)

2014	2/16	Coral Gables, Fla.	11-2 W
2014	2/15	Coral Gables, Fla.	1-3 L
2014	2/14	Coral Gables, Fla.	6-3 W
2013	3/5	Coral Gables, Fla.	6-2 W
2008	3/12	Coral Gables, Fla.	7-5 W
2007	3/13	Coral Gables, Fla.	4-2 W
2004	3/4	Coral Gables, Fla.	9-3 W
1996	3/17	Coral Gables, Fla.	15-3 W
1996	3/16	Coral Gables, Fla.	10-3 W
1996	3/15	Coral Gables, Fla.	17-4 W

TEAM COMPARISON

HURRICANI	HURRICANES			
.294	AVG	.258		
4	HR	5		
66	RUNS	37		
.398	<u>OBP</u>	.334		
2.79	<u>ERA</u>	5.86		
71	<u>so</u>	66		
.212	B/AVG			

IN THE POLLS: WEEK 3 (March 7)

- Collegiate Baseball Newspaper: #5
- NCBWA: #6
- Baseball America: #6
- USA Today Coaches Poll: #
- D1Baseball.com: #10
- Perfect Game: #12

WINNINGEST ACTIVE COACHES

- 1) Augie Garrido (Texas) 1,955
- 2) Mike Martin (Florida State) 1,865
- 3) Mark Marguess (Stanford) 1,561
- 4) JIM MORRIS (Miami) 1.494
- 5) Jim Gilligan (Lamar) 1,327
- 6) Mike Fox (North Carolina) 1,311
- 7) Pete Dunn (Stetson) 1,289
- 8) Paul Mainieri (LSU) 1,288
- 9) John Anderson (Minnesota) 1,179
- 10) Keith Guttin (Missouri State) 1,147

BASEBALL AMERICA TOP 25

- 1) Florida*
- 2) Texas A&M
- 3) Oregon State
- 4) Louisville*
- 5) Vanderbilt
- 6) MIAMI
- 7) Louisiana State
- 8) Texas Christian
- 9) California
- 10) Virginia*
- 11) Oregon
- 12) North Carolina*
- 13) Mississippi
- 14) UCLA
- 15) Florida State*
- 16) Louisiana-Lafayette
- 17) North Carolina State
- 18) Arkansas
- 19) Michigan
- 20) Georgia Tech*
- 21) Houston
- 22) Oklahoma State
- 23) Alabama
- 24) Mississippi State
- 25) East Carolina

ACC PRESEASON POLL

Atlantic Division

- 1) Louisville (14) 98
- 2) Florida State 74
- 3) NC State 72
- 4) Notre Dame 50
- 5) Clemson 46
- 6) Wake Forest 35
- 7) Boston College 17

Coastal Division

1) MIAMI (13) - 97

- 2) Virginia (1) 80
- 3) North Carolina 71
- 4) Georgia Tech 58
 - 5) Duke 38
- 6) Virginia Tech 30
- 7) Pittsburgh 18

Overall Champion:

Louisville (14)





^{*} indicates 2016 opponent

MIDWEEK MATCHUP NEWS & NOTES

MIAMI HANDS #1 FLORIDA FIRST LOSS

- Miami dropped two of three in its weekend series with No. 1 Florida at Mark Light Field from Feb. 26-28; the Hurricanes won **Game 2** by a final score of **5-3**, but dropped Games 1 and 3.
- The Hurricanes got five strong innings from lefthander Michael Mediavilla (2-0) Saturday and four RBI from sluger Zack Collins.
- Saturday's 5-3 win was played in front of a sellout crowd of 4,999; over 13,000 fans made their way through the gates to see the annual rivalry between the Hurricanes and Gators.

OPENING WEEKEND SWEEP

- Led by dominant performances from the starting rotation, Miami opened its 2016 season with a sweep of visiting Rutgers Feb. 19-21.
- Lefthanders Thomas Woodrey (5 IP, 1 ER), Michael Mediavilla (6 IP, O R, 7 K) and Danny Garcia (7 IP, O R, 4 K) combined for a 0.50 ERA with two walks and 15 strikeouts in 18 innings of work.
- Junior Johnny Ruiz led the offense with a .667 (6-for-9) average against the Scarlet Knights.

HIGH EXPECTATIONS

- Miami was ranked in the top 10 in preseason polls from nearly every major college baseball outlet, including a No. 4 ranking from Collegiate Baseball Newspaper and a No. 6 ranking from several outlets.
- The Hurricanes, who have won back-to-back ACC Coastal Division titles, were projected to once again win the division in 2016 in a preseason poll of ACC head coaches.
- Miami's preseason ranking of No. 4 from Collegiate Baseball Newspaper was its highest from the publication since 2005; its No. 6 ranking from Baseball America was its highest from BA since 2007.

DESTINATION: OMAHA

- Miami made its return to the College World Series in 2015. marking the program's first trip to Omaha, Neb., since 2008. Miami's 24 College World Series trips are the second-most of any program.
- The Hurricanes have won 48 games in the College World Series, the fourth-most of any program nationwide; Miami's four national championships (1982, 1985, 1999, 2001) rank fifth-most.

LOOKING FOR A THREE-PEAT

- Miami won its second straight ACC Coastal Division title in 2015, posting a 22-8 record in ACC play to earn the division crown.
- The Hurricanes, who were picked to win the ACC Coastal Division once again in 2016, have won 46 ACC games over the past two seasons - the second-best two-year stretch by any program since ACC expanded to a 30-game conference schedule prior to 2005.
- Miami has won the ACC Regular Season Championship twice, most recently in 2014 when the Canes finished 24-6; the Hurricanes won the ACC regular season crown & ACC Tournament in 2008.

2015 TEAM LEADERS: RETURNERS

OFFENSE

Average: Jacob Heyward (.327) Games Played: Z. Collins / W. Abreu (66)

Games Started: Z. Collins / W. Abreu (66)

At Bats: Zack Collins (242) Runs: Zack Collins (61) Hits: Zack Collins (73) Doubles: Zack Collins (14) Triples: Z. Collins/C. Barr (5) Home Runs: Zack Collins (15) Runs Batted In: Zack Collins (70) Total Bases: Zack Collins (142) SLG Percent.: Zack Collins (.587) Walks: Zack Collins (57)

OB Percent.: Zack Collins (.445) Stolen Bases: Christopher Barr (14)

PITCHING

ERA: Thomas Woodrey (2.88) Wins: T Woodrey / D Garcia / E Sosa (7)

Losses: Enrique Sosa (5)

APP: C. Hammond / M. Mediavilla (37) Starts: T. Woodrey / E. Sosa (17) Complete Games: Thomas Woodrey (1)

Saves: Bryan Garcia (10) Innings: Thomas Woodrey (103.0) Hits Allowed: Thomas Woodrey (90) Runs Allowed: Thomas Woodrev (50) E. Runs Allowed: Enrique Sosa (39)

Walks: Enrique Sosa (31) Strikeouts: Danny Garcia (80) Wild Pitches: Enrique Sosa (8) B/AVG: Thomas Woodrey (.234)

THE LAST TIME A HURRICANE...

Led Off Game with HR....

Back-to-Back Games with Leadoff HR ... Had Six Hits in a Game...

Five Hits...

Two Hits in One Inning...

Hit Three HR's in a Game...

Two HR's...

Hit Two HR's in One Inning...

Hit Pinch Hit HR... Hit Inside the Park HR...

Hit Grand Slam...

Hit for the Cycle...

Recorded 10 RBI in One Game...

Nine RBI... Eight RBI... Seven RBI...

Six RBI...

Recorded Back-to-Back CG's... Recorded CG 1-Hit S/O...

Recorded a Perfect Game... Recorded a No-Hitter (non-PG)...

Charlton Jimerson (6/09/2001, 6/11/2001) Mark Sobolewski (3/18/2008 vs. Cornell) George Iskenderian (6/12/2015 vs. FAU) Zack Collins (3/6/2016 vs. Manhattan) David Thompson (5/15/2015 vs. Georgia Tech) Zack Collins (3/2/2016 vs. FGCU) Kevin Brown (3/16/1999 vs. Ohio State) Sebastian Diaz (5/2/2014 vs. Alabama St.) Paco Figueroa (5/8/2005 vs. Jacksonville) David Thompson (5/15/2015 vs. Georgia Tech) Gaby Sanchez (5/2/2003 vs. Pace)

Carl Chester (3/21/2015 vs. Wake Forest)

Kevin Brown (5/27/2001 vs. Stetson) David Thompson (5/15/2015 vs. Georgia Tech) Danny Valencia (4/9/2005 vs. Virginia) David Thompson (3/20/2015 vs. Wake Forest) Jacob Heyward (5/16/2015 vs. Georgia Tech)

Threw Complete Game Shutout... Thomas Woodrey (5/14/2015 vs. Georgia Tech) David Gil (5/12/2000, 5/27/2000) Thomas Woodrey (5/14/2015 vs. Georgia Tech) Javi Salas (3/4/2014 vs. Villanova) Alex Fernandez (3/18/1989 vs. Maine)

Andrew Suarez (4/4/2015 vs. Duke) Struck Out 10 Batters... Recorded Three-Pitch Inning... Chris Hernandez (6/2/2010 vs. Florida) Recorded Three Pickoffs in a Game... Brian Walker (3/16/2001 vs. East Carolina)







MIDWEEK SERIES NEWS & NOTES

ONES TO WATCH

- Two Hurricanes picked up 2016 Preseason All-America honors: junior catcher Zack Collins and junior closer Bryan Garcia.
- Collins, a unanimous Preseason All-America candidate, was among the 50 players named to the initial watch list for the Golden Spikes Award by USA Baseball. He was also named to last year's list.
- Garcia, who was recognized by Louisville Slugger and Perfect Game, was named to the watch list for the **Stopper of the Year Award** by NCBWA for the second straight year.
- Both players have earned All-America recognition in their two-year Hurricane careers; Collins was a third-team ABCA/Rawlings All America choice last season, while Garcia was a NCBWA third-team All American after his freshman year in 2014.
- UM had three All-Americans in 2015: David Thompson (unanimous), George Iskenderian (NCBWA) & Collins (ABCA).

MIAMI ADDS ANOTHER MAJOR LEAGUER

- Arizona Diamondbacks slugger Peter O'Brien became the 53rd former University of Miami player to play in Major League Baseball when he was called up late in 2015.
- O'Brien joined a 2015 group that included now Oakland A's teammates Yonder Alonso and Danny Valencia, new San Diego Padres outfielder Jon Jay, Dodgers All-Star catcher Yasmani Grandal, new D-Backs catcher/outfielder Chris Herrmann, infielders Rvan Jackson and Jemile Weeks and Milwaukee All-Star Ryan Braun.
- Miami had five players selected in the 2015 MLB Draft: lefthander Andrew Suarez, third baseman David Thompson, infielder George Iskenderian, catcher Garrett Kennedy and outfielder Ricky Eusebio.

ESPN NETWORK TO CARRY HOME SCHEDULE

- All 37 of Miami's home games will be carried on the ESPN Networks in 2016; 35 games will be broadcast on **ESPN3**, while a pair of games against Louisville are tentatively slated for ESPNU.
- In total, 46 of Miami's 55 games are tentatively slated for broadcast on ESPN Networks.
- 560 WQAM, the flagship radio station for Miami Athletics, is tentatively slated to carry 15 regular season games throughout the 2016 season. WVUM 90.5 FM carries every game, home and away.

HURRICANES TOP ALUMNI IN EXHIBITION

- In its annual exhibition against the program's alumni, the 2016 Hurricanes won 17-4 on Saturday, Feb 13.
- Roughly 2,000 fans made their way thorugh the gates for Fan Fest and the Alumni Game, which featured a number of Hurricane greats taking part in pregame ceremonies.
- MLB All-Star Yasmani Grandal, former Marlins first-round Draft pick and retired number honoree Charles "CJ" Johnson and 2015 Miami staff ace Andy Suarez, with about 50 others, were introduced.
- Alumni taking part in the game included "Downtown" Kevin Brown, former MLB outfielder Brian Barton, fan favorite Jose Trujillo and sidewinder Sam Abrams, who was a key member of Miami's 2015 CWS team.
- Sophomore Carl Chester finished the Alumni game 3-for-6 with four RBI, while junior Johnny Ruiz went 3-for-4 with four runs scored.

MORRIS ERA: YEAR-BY-YEAR

l		
2016		9-2
2015	College World Series	50-17
2014	NCAA Regional	44-19
2013	NCAA Regional	37-25
2012	NCAA Regional	36-23
2011	NCAA Regional	38-23
2010	NCAA Super Regional	43-20
2009	NCAA Regional	38-22
2008	College World Series	53-11
2007	NCAA Regional	37-24
2006	College World Series	42-24
2005	NCAA Super Regional	41-19-
2004	College World Series	50-13
2003	College World Series	45-17-
2002	NCAA Super Regional	34-29
2001	National Champions	53-12
2000	NCAA Super Regional	41-19-
1999	National Champions	50-13
1998	College World Series	51-12
1997	College World Series	51-18
1996	College World Series	40-14
1995	College World Series	48-17
1994	College World Series	49-14

ACC YEAR-BY-YEAR RECORDS

2016	0-0	Coastal Division
2015	22-8	First Place, Coastal
2014	24-6	First Place, Coastal
2013	14-16	Fifth Place, Coastal
2012	16-14	Third Place, Coastal
2011	19-10	Fourth Place, Coastal
2010	20-10	Third Place, Coastal
2009	18-12	Third Place, Coastal
2008	23-5	First Place, Coastal
2007	17-13	Third Place, Coastal
2006	17-13	Fourth Place, Coastal
2005	19-10-1	Third Place, ACC

D1BASEBALL TOP 25

- **l**1) Florida*
- 2) Vanderbilt
- 3) Texas A&M
- 4) **Oregon State**
- Louisville*
- 6) North Carolina*
- Louisiana State
- North Carolina State
- 9) Oregon
- 10) MIAMI
- 11) Texas Christian
- l12) California
- 13) Mississippi
- 14) Arkansas
- l15) Florida State*
- 16) East Carolina
- 17) South Carolina
- 18) Virginia*
- 19) UCLA
- 20) Mississippi State
- 21) Georgia Tech*
- 22) Clemson*
- l23) Cal State Fullerton
- 24) Louisiana-Lafayette
- l25) Oklahoma State

GAMEWINNING HITS / RBI

2/19	Rutgers	Abreu HR (4th)
2/20	Rutgers	Chester 1B (5th)
2/20 2/21 2/24 2/27 3/2	Rutgers	Ruiz 1B (1st)
2/24	St. Thomas	Heyward E-1 (10th)
2/27	Florida	Collins 1B (3rd)
3/2	FGCU	Collins 2-R HR (5th
3/4	Manhattan	Ruiz 1B (1st)
3/4 3/5 3/6	Manhattan	N/A (E-1, 3rd)
3/6	Manhattan	Ruiz 1B (3rd)

HOME RUN TRACKER

Date		Player	RBI	INN.
2/19	Rutgers	Abreu	solo	4th
3/2	FGCU	Collins	solo	1st
3/2	FGCU	Collins	2-R	5th
3/5	Manhattan	Collins	2-R	3rd







^{*} indicates 2016 opponent



2016 MIAMI HURRICANES BASEBALL

PITCHER PROFILES

52 • FRANKIE BARTOW RHP

6-3 • 180 • FR • Miami, FL • TERRA

- · Has served as one of team's primary relievers in first season
- Tagged for career high 4 H and 3 R last time vs. Manhattan (3/6)
- Earned 1st win of career vs. St. Thomas 2.0 scoreless innings
- Made first two appearances of career vs. Rutgers 3.0 IP. 0 R
- Pitching coach JD Arteaga says freshman has "no fear on mound"
- · Was second-team All-Dade honoree by Miami Herald in final year
- Finished final season with 6-3 record and 3.05 ERA on the mound · Sisters Ashley & Brittany are UM grads; sis Chelsey is UM student

CARFER STATISTICS

YEAR										
2016	3.72	1-0	6	9.2	9	4	4	1	2	0

CAREER HIGHS

nnings: 2.1, vs. Florida, 2/27/2016 Hits: 4, vs. Manhattan, 3/6/2016 Runs: 3, vs. Manhattan, 3/6/2016 Earned Runs: 3, vs. Manhattan, 3/6/2016 Strikeouts: 1, twice (last vs. Florida, 2/27/2016) Walks: 1, vs. Rutgers, 2/19/2016

53 • ANDREW CABEZAS RHP

6-0 • 180 • FR • Miami Gardens, FL • Coral Gables Sr.

- Has made 4 appearances; gave up 2 ER last time vs. Jaspers (3/5)
- Made debut against Rutgers in G3 and tossed one scoreless IP
- Drafted in 34th round of 2015 MLB Draft by Cleveland Indians
- Earned All-Dade recognition from Miami Herald in final three years
- Einished senior season at Gables with 84 strikenuts and 0.39 FRA

CARFER STATISTICS

YEAR	ERA	W-L	APP	IP	Н	R	ER	BB	SO	SV
2016	11.05	0-0	4	7.1	9	9	9	5	5	0

CAREER HIGHS

Innings: 3.2, vs. St. Thomas, 2/24/2016 **Hits:** 4, vs. St. Thomas, 2/24/2016 Runs: 4. vs. St. Thomas, 2/24/2016 **Earned Runs:** 4, vs. St. Thomas, 2/24/2016 Strikeouts: 2, twice (last vs. Manhattan, 3/5/2016)

Walks: 2, vs. Manhattan, 3/5/2016

27 • DANIEL EPSTEIN

6-0 • 160 • R-FR • Weston, FL • University School

- Made career debut vs. Manhattan (3/4) and allowed just one 1B
- Four-year letterwinner at University School in Weston
- Finished senior season with 1.40 FRA and .321 hatting average

CAREER STATISTICS

YEAR	ERA	W-L	APP	ΙP	Н	R	ER	BB	SO	SV
YEAR 2016	0.00	0-0	1	1.0	1	0	0	0	0	0

19 • BRYAN GARCIA

6-1 • 205 • JR • Miami, FL • Christopher Columbus

- Struck out the side against FGCU (3/2); has 7 K's and 1 BB
- Allowed solo HR last time v. Manhattan (3/6) first run of 2016
- Ranks fifth all-time at Miami with 28 career saves; had 10 in 2015
- Preseason All-America pick by Perfect Game & Louisville Slugger
- Preseason Watch List for Stopper of the Year Award (top closer)
- Pitched in all three UM games at CWS in 2015: 2.2 IP, 0 R, 4 K's
- Refined his changeup in offseason, coaches call it "out" pitch
- 3rd-team All-ACC relief pitcher in back-to-back years (2014/2015)
- Two-year team captain, two-time ACC All-Academic Team pick
- Named 2013 Class 6A-8A Pitcher of the Year by Miami Herald

CAREER STATISTICS

YEAR	ERA	W-L	APP	IP	Н	R	ER	BB	SO	SV
2016	2.08	0-0	5	4.1	2	1	1	1	7	3
2015	2.50	6-2	35	39.2	29	12	11	20	38	10
YEAR 2016 2015 2014	1.75	7-4	31	51.1	40	12	10	19	56	15
CAREER	2.08	13-6	71	95.1	71	25	22	40	101	28

BRYAN GARCIA CAREER HIGHS

Innings: 3.0, three times (last vs. Texas Tech, 6/1/2014) Hits: 3, 10 times (last vs. Virginia, 4/18/2015) Runs: 4, vs. Virginia, 4/18/2015 Earned Runs: 4, vs. Virginia, 4/18/2015

Strikeouts: 4, three times (last vs. Duke, 5/24/2015) Walks: 3, four times (last vs. NC State, 5/22/2015)

45 • RYAN GUERRA

6-1 • 220 • JR • Miami, FL • Christopher Columbus

- Made career debut in exhibition vs. Marlins, allowed 1R in 9th
- Played at Broward College in 2014-15, led team to state tourney
- Older brother Rene played at Miami in 2008-2009
- Described by coaches as having "great makeup" locker room guy

39 • COOPER HAMMOND RHP

6-3 • 205 • JR • Venice, FL • Venice

- Tied for team high with six appearances (5.2 IP), has .053 B/AVG
- Pitched scoreless eighth inning last time out vs. Manhattan (3/6)
- Struck out three but allowed first run against Florida (2/27)
- Has served as Miami's top righthanded reliever for both years
- Tied for team lead with 37 total annearances in 2015
- Added changeup in offseason that should be tough on lefties
- Named 2013 Sarasota-Herald Tribune 7A Player of the Year
- Registered 9-0 record with 0.13 ERA in 56 innings as HS senior

CAREER STATISTICS

YEAR	ERA	W-L	APP	IΡ	Н	R	ER	BB	SO	SV
2016	1.59	0.0	6	5.2	1	1	1	0	6	0
2015	2.25	5-1	37	40.0	40	12	10	9	30	2
2014	2.29	5-2	35	35.1	32	14	9	11	37	2
CAREER	2 22	10 2	70	01 0	72	27	20	20	72	4

CARFER HIGHS

Innings: 2.1, vs. Texas Tech, 6/2/2014 Hits: 4, twice (last at Wake Forest, 3/21/2015)

Runs: 3, vs. Florida, 6/13/2015

Earned Runs: 2, four times (last vs. Florida, 6/13/2015)

Strikeouts: 4, at Pittsburgh, 5/3/2015 Walks: 2, vs. Florida State, 4/24/2015

35 • DEVIN MEYER

6-3 • 190 • R-FR • Coral Springs, FL • Cor. Sp. Christian

- One scoreless inning vs. Manhattan (3/5), allowed one hit, one BB
- Made career debut in opener vs. Florida, tossed scoreless inning
- Was progressing well in spring 2015 before suffering nerve injury
- Coaching staff has worked on regaining arm strength & velo
- All-County first-team recognition by Miami Herald junior season

CARFER STATISTICS

YEAR	ERA	W-L	APP	IP	Н	R	ER	BB	SO	SV
2016	0.00	0.0	2	2.0	1	0	0	1	0	0

21 • ISAIAH MUSA

6-0 • 170 • FR • Miami, FL • Westminster Christian

- Tossed scoreless inning (1K, 1 BB) last time vs. Manhttan (3/5)
- Made debut vs. Florida (2/28) and pitched scoreless inning Ranked No. 255 nationally in Perfect Game's senior rankings
- Four-year letterwinner at nearby Westminster Christian
- Sister Kaitlyn plays softball at FIU, also has sister Katrina

CAREER STATISTICS

YEAR	ERA	W-L	APP	IP	Н	R	ER	BB	SO	SV
2016	0.00	0-0	1	1.0	1	0	0	1	0	0

37 • KEVEN PIMENTEL

6-3 • 225 • R-FR • Huntington Station, N.Y. • Montverde

- . Started vs. Marlins in exhibition, held his own: 4 IP, 6 H, 3 ER
- Pitched scoreless inning against Florida (2/28), allowing one hit Made career debut vs. Rutgers, allowed one run but K'd the side
- Ranked No. 105 national high school prospect by Perfect Game Broke arm in high school that caused loss of velocity

CAREER STATISTICS

YEAR	ERA	W-L	APP	IP	Н	R	ER	BB	SO	SV
2016	4.50	0-0	2	2.0	2	1	1	2	3	0

HITTER PROFILES

13 • WILLIE ABREU

6-4 • 225 • JR • Hialeah, FL • Mater Academy

- Had three hits, three runs (3-for-14) in Miami's perfect 4-0 week
- HR against Rutgers in G1 was GWH; went 3-for-9 (.333) in series
- . Two-year team captain, described as "heart & soul" of Hurricanes
- Two-time All-ACC outfielder; started 66 of 67 games in 2015
- Toolset stacks up among nation's best; rocket arm & big LH power
- Ranked No. 70 Draft-eligible college prospect by D1Baseball.com • Drafted in 14th round of 2013 MLB Draft by Cincinnati Reds

CAREER STATISTICS

YEAR	AVG	GP-GS	AB	R	Н	2B	3B	HR	RBI	SB-A
2016	.243	11-11	37	6	9	1	0	1	4	0-2
2015	.288	66-66	229	44	66	10	1	6	47	4-4
2014	.277	61-59	220	29	61	8	1	1	28	4-5

CAREER .280 138-136 486 79 136 19 8 79 8-11

CAREER HIGHS

At Bats: 7, vs. North Carolina, 5/16/2014 Runs: 3, three times (last vs. Columbia, 6/1/2015) Hits: 4, twice (last at Virginia, 4/19/2015)

RBI: 5, vs. Columbia, 6/1/2015

Walks: 2, nine times (last vs. Bethune-Cookman, 4/1/2015) Steals: 1, eight times (last vs. Virginia Tech, 4/11/2015)

Hitting Streak: 13 games (2015)

36 • RYAN ALVAREZ

0F

- 6-1 185 FR Miami, FL Christopher Columbus
- First official season with team did not play in 2015 due to injury Four-year letterman and two-time Miami Herald All-Dade honoree
- Known for his bat, hit .392 with four HR and 46 RBI senior year

CAREER STATISTICS

YEAR	AVG	GP-GS	AB	R	Н	2B	3B	HR	RBI	SB-A
2016	.000	3-0	3	0	0	0	0	0	0	0-0

17 • CHRISTOPHER BARR

1B

- 6-1 200 R-JR Royal Palm Beach, FL R. Palm Beach
- Batted .429 against Manhattan (3-for-7), 3 HBPs, 4 runs scored RBI groundout against FGCU (3/2) provided insurance run in 7th
- Single in ninth inning in finale broke up no-hitter by Florida (2/28)
- Batted .364 vs. Rutgers (4-for-11) had two-RBI triple in Game 3
- Rated No. 37 first baseman in country by D1Baseball.com
- Father Jim won college championship w/Florida Southern in 1985 Returned in 2015 after one-year hiatus due to shoulder injury

CAKE	:K 5 I <i>I</i>	1112110	٥.							
YEAR	AVG	GP-GS	AB	R	Н	2B	3B	HR	RBI	SB-A
2016	.289	11-11	38	8	11	0	1	0	6	2-2
2015	.306	61-58	206	44	63	7	5	1	32	14-14
2013	.217	55-29	115	27	25	1	1	0	6	7-10

RHP

BARR CAREER HIGHS At Bats: 6, vs. Florida State, 4/24/2015 Runs: 3, twice (last vs. NYIT, 5/10/2015) Hits: 3, twice (last vs. Bethune-Cookman, 5/6/2015) RBI: 3, three times (last vs. Columbia, 6/1/2015) Walks: 2, three times (last vs. UCF, 4/1/2015) Steals: 2 vs. North Carolina, 3/17/2013 Hitting Streak: 11 (2015-current)

CAREER .275 127-98 359 79 99 8 7

2 • RANDY BATISTA

5-11 • 170 • JR • Kissimmee, FL • Indian River State

- Went 2-for-3 in taem's series with Manhattan and scored 1 run
- Had first career hit in last start vs. St. Thomas 1-for-5, 1 BB
- Coaches say he is a "spray" hitter: battled light elbow ini. in spring Brother Roman Jr. played four years college and some pro baseball

CAREER STATISTICS

			_							
YEAR	AVG	GP-GS	AB	R	Н	2B	3B	HR	RBI	SB-A
2016	.200	8-3	15	1	3	0	0	0	0	0-1







PLAYER PROFILES

31 • BARRY BUCHOWSKI

0F

6-3 • 215 • JR • Moorestown, NJ • Indian River State

- Had first career RBI sacrifice fly in team's series vs. Manhattan
- Made Miami debut in finale vs. Rutgers as replacement leftfielder
- Four-year high school letterman started college career at Tulane

CAREER STATISTICS

R H 2B 3B HR RBI 1 0 0 0 2-0 0

9 • CARL CHESTER

CF

6-0 • 200 • SO • Longwood, FL • Lake Brantley

- Batted .400 (4-for-10) with five runs scored vs. Manhattan
- Leadoff whose .447 OBP is 2nd-best on UM -- 4 HBPs, 3 BBs
- Hit .333 against Gators (one double) and scored three runs
- Started all three games vs. Rutgers in CF; went 3-for-11 w/1 RBI
- Showed power with five HRs in '15; also is fastest player on team
- Ranked No. 59 college prospect for 2017 Draft by D1Baseball.com
- Scored game-winning run as pinch runner vs. Arkansas at CWS
- Selected in 38th round of 2014 MLB Draft by Milwaukee Brewers
- Ranked No. 69 high school prospect by Baseball America in 2014

CAREER STATISTICS

YEAR	AVG	GP-GS	AB	R	Н	2B	3B	HR	RBI	SB-A
2016	.359	11-11	39	12	14	3	0	0	5	2-3
2015	.267	64-47	191	37	51	10	1	5	25	SB-A 2-3 11-14
CARFFE	2 283	75.58	230	49	65	13	1	5	30	13-17

CAREER HIGHS

At Bats: 6, vs. Wake Forest, 3/21/2015

Runs: 2, nine times (last vs. Bethune-Cookman, 5/6/2015)

Hits: 3. three times (last vs. FGCU, 3/2/2016) RBI: 2, twice (last vs. Virginia Tech. 4/11/2015)

Walks: 2, twice (last at Wake Forest, 3/20/2015)

Hitting Streak: 7 (2015)

0 • ZACK COLLINS

- 6-3 220 JR Pembroke Pines, Fla. Amer Heritage
- Hit .636 last week (7-for-11) with three home runs and 8 RBI
- Had fourth career multi-HR game last week vs FGCU (solo, 2R)
- Returning leader in H, 2B, 3B, HR, RBI, OBP, SLG, BB, TB, Runs 1 of just 50 on Golden Spikes Award Watch List by USA Baseball
- Rawlings 3T All-America in 2015; tied for sixth in nation w/70 RBI
- Rated No. 2 catcher in country entering 2016 by D1Baseball.com
- Ranked No. 17 Draft-eligible college prospect by D1Baseball.com
- Became 1st Cane since Y. Alonso (2006) w/HR as career-first hit
- Drafted by Cincinnati Reds in 27th round of 2013 MLB Draft

CAREER STATISTICS

YEAR	AVG	GP-GS	AB	R	Н	2B	3B	HR	RBI	SB-A
2016	.433	11-11	30	7	13	0	0	3	13	0-1
2015	.302	66-66	242	61	73	14	5	15	70	7-8
2014	.298	61-58	205	32	61	14	3	11	54	SB-A 0-1 7-8 0-0
CAREE	R .308	138-135	477	100	147	28	8	29	137	7.9

CAREER HIGHS

At Bats: 8, vs. Florida State, 4/24/2015 Runs: 4. vs. NYIT. 5/8/2015

Hits: 4, twice (last vs. NYIT, 5/8/2015)

RBI: 6, at NC State, 3/30/2014

Walks: 3, five times (last at Wake Forest, 3/20/2015)

Hitting Streak: 15 games (2015)

44 • PETER CROCITTO

1B/3B

6-0 • 205 • SO • Palm City, FL • South Fork

- Had one double and one run scored in last start vs. Florida (2/27)
- Will see increased role in 2016 after hitting .389 in 2015
- Swung bat well in fall and spring, impressed in practices
- Four-year letterman at South Fork: named team MVP in final year

CAREER STATISTICS

YEAR	AVG	GP-GS	AB	R	Н	2B	3B	HR	RBI	SB-A
2016	.200	7-4	15	1	3	1	0	0	0	0-0
2015	.389	GP-GS 7-4 14-0	18	4	7	4	0	0	4	0-0
		21-4								

CROCITTO CAREER HIGHS

At Bats: 4, vs. Rutgers, 2/19/2016

Runs: 1, three times (last vs. Florida State, 4/25/2015)

Hits: 2, vs. Rutgers, 2/19/2016

RBI: 1, four times (last at Pittsburgh, 5/2/2015)

Hitting Streak: 3 games

40 • JOE GOMEZ

C

6-0 • 190 • JR • Wellington, FL • Indian River State

- Saw action in all three games vs. Manahttan went went 3-for-4
- Played two seasons at Indian River State before moving to Miami Will serve as primary backup catcher to Zack Collins in 2016
- Helped lead team to back-to-back district title at King's Academy

CAREER STATISTICS

AB R H 4 3 3 AVG GP-GS AB 3-0

10 • ROMY GONZALEZ

3B

6-2 • 200 • FR • Miami, FL • American Senior

- Had opened career on four-game hitting streak in 1st four starts
- Scored five runs and had two RBI in team's series with Manhattan
- Only freshman in Opening Day lineup starter at third base
- Heralded recruit w/RH power Miami Herald All-Dade (2013-15)
- Checked in at No. 44 in D1Baseball's college freshman rankings
- Batted .420 with four HRs and 36 RBI senior season at American

CARFER STATISTICS

YEAR	AVG	GP-GS	AB	R	Н	2B	3B	HR	RBI	SB-A	
2016	.154	11 - 11	39	7	6	4	0	0	2	0-0	

24 • JACOB HEYWARD

6-3 • 210 • JR • McDonough, GA • Eagle's Landing Christian

- Reaching base at .370 clip despite slow start at plate (.171 AVG) Highlight reel catch was #2 on SportsCenter Top 10 on March 5
- Had breakout season in second year, emerging as starting LF
- Coaches think his toolset stacks up against nation's best
- Ranked No. 65 Draft-eligible college prospect by D1Baseball.com 2015 CWS All-Tourney pick; hero w/walkoff hit & HR vs. Arkansas
- Had 5 hits in 3 games in Omaha, including two multi-hit games
- Older brother is new Chicago Cubs outfielder Jason Heyward

CAREER STATISTICS

YEAK	AVG	GP-GS	AB	К	н	2B	3B	HK	KBI	SB-A	
2016	.171	11 - 11	35	6	6	1	0	0	2	0-1	
2015	.327	56-22	110	37	36	4	0	4	24	7-9	
2014	.205	24-11	44	8	9	2	0	0	4	0-1	
CAREER	.272	91-44	187	51	51	6	0	4	28	7-11	

CAREER HIGHS

Hitting Streak: 8 games (2015)

At Bats: 5, three times (last vs. Columbia, 6/1/2015) Runs: 3, three times (last vs. Georgia Tech, 5/16/2015) Hits: 3, three times (last vs. Arkansas, 6/15/2015) RBI: 6, vs. Georgia Tech, 5/16/2015 Walks: 2, three times (last vs. Georgia Tech, 5/15/2015) Steals: 2 vs. VCU, 6/6/2015

51 • BRANDON LOPEZ

6-3 • 210 • JR • McDonough, GA • Eagle's Landing Christian

- Batted .429 in team's 4-0 week (6-for-14) with two RBI, two runs
- Went 2-for-4 with one run last time out vs. FGCU (3/2)
- One of just 3 seniors on team (Woodrey, Sosa) four-year starter
- Had big season for Miami in CWS run in 2015, hitting .303
- Has started 167 games at SS since freshman season in 2013 Ranked No. 37 shortstop nationwide by D1Baseball.com
- Finished 3-for-3 at the plate in CWS debut against Florida in 2015
- Known for highlight-reel plays in infield and powerful arm at SS Started 2016 season on bench to suspension - missed 6 games

LOPEZ CAREER STATISTICS

ILAN	AVG	ar.as	AD	n	п	20	JD	nn	nbi	OD.W
2016	.353	5-5	17	4	6	0	0	0	2	0-0
2015	.303	49-47	165	29	50	9	2	0	23	1-2
2014	.233	56-56	189	23	44	6	1	0	29	6-11
2013	.243	59-58	181	17	44	1	0	1	15	5-7
CAREE	2 256 1	170-167	562	73	1///	16	3	1	60	12-19

LOPEZ CAREER HIGHS

At Bats: 7, vs. North Carolina, 5/16/2014 Runs: 2, eight times (last at Pittsburgh, 5/3/2015) Hits: 3, four times (last vs. Florida, 6/13/2015) RBI: 4, twice (last vs. Boston College, 3/7/2014) Walks: 3, twice (last at Clemson, 4/27/2014) Steals: 2, at Clemson, 4/27/2014 Hitting Streak: 7 games (2013)

41 • ALEX MACDONAGH

 C

6-0 • 177 • FR • Milton, MA • Milton Academy

- · Two-year letterwinner in baseball at Milton Academy
- Joined team in spring as walk-on will add to catcher depth
- Intends to major in biochemistry

16 • EDGAR MICHELANGELI INF

6-1 • 210 • R-JR • Miami, FL • Florida Christian

- Led UM with .667 AVG last week (10-for-15) with 3 3-hit games
- Had one hit in team's series with Florida, started all three games
- Started all three games vs. Rutgers (2 DH, 1 2B) hit .182 (2-11)
- Saw action in 36 games in 2015; could start 2016 at second
- Can play both third base and second base will be factor in INF
- Hit .231 with four doubles and six RBI in 65 at bats in 2015
- Saw action in two postseason games, including CWS debut vs. UF · Sat out 2013 season due to NCAA transfer rules (Miami-Dade Coll)

CADEED STATISTICS

UMILL	317	1113110								
YEAR	AVG	GP-GS	AB	R	Н	2B	3B	HR	RBI	SB-A
2016	.371	10-10	35	8	13	1	0	0	5	0-0
2015	.231	36-10	65	10	15	4	0	0	6	1-1
2014	.196	18-10	46	4	9	3	0	0	9	0-1
CAREE	R .253	64-30	146	22	37	8	0	0	20	1.2

CAREER HIGHS At Bats: 5, at FGCU, 3/10/2015 Runs: 2, twice (last vs. NYIT, 5/10/2015) Hits: 2, vs. FAU, 2/17/2015 RBI: 2. twice (last vs. Rutgers, 2/14/2015)

Walks: 2, vs. Wright State, 2/26/2015

Hitting Streak: 4 games (2015)

4 • JOHNNY RUIZ

INF

3-6

5-11 • 195 • JR • Coral Gables, FL • Westminster Chr.

- Batted .250 (4-for-16) with three RBI in series with Manhattan
- Moved to cleanup before FGCU (3/2), went 1-for-3 with 2B & BB
- Posted team-high .400 average vs. Gators (4-for-10) with four RBI
- Bases-clearing double in finale in ninth cut UF lead from 7-0 to 7-3 Led UM with .667 AVG vs. Rutgers, including 4 hits in Sunday G3
- Started at SS on Opening Day, has seen most time at second
- Hit .315 sophomore year in 21 starts had 19 RBI and 16 runs
- Named 2013 4A-2A Player of the Year by Miami Herald Hit .564 with five home runs and 40 RBI during senior season

CARFER STATISTICS

0 . 7	1110110	•							
AVG	GP-GS	AB	R	Н	2B	3B	HR	RBI	SB-A
.385	11-11	39	3	15	4	0	0	14	1-2
.315	47-21	108	16	34	3	1	0	19	0-0
.229	45-38	131	22	30	7	0	0	11	2-4
	.385 .315	AVG GP-GS .385 11-11 .315 47-21	.385 11-11 39 .315 47-21 108	AVG GP-GS AB R .385 11-11 39 3 .315 47-21 108 16	AVG GP-GS AB R H .385 11-11 39 3 15 .315 47-21 108 16 34	AVG GP-GS AB R H 2B .385 11-11 39 3 15 4 .315 47-21 108 16 34 3	AVG GP-GS AB R H 2B 3B .385 11-11 39 3 15 4 0 .315 47-21 108 16 34 3 1	AVG GP-GS AB R H 2B 3B HR .385 11-11 39 3 15 4 0 0 .315 47-21 108 16 34 3 1 0	AVG GP-GS AB R H 2B 3B HR RBI .385 11-11 39 3 15 4 0 0 14

CAREER .287 103-70 278 41 79 14 1 0 44

CAREER HIGHS At Bats: 5. vs. Rutgers, 2/15/2015 Runs: 2, five times (last vs. Duke, 5/10/2014) Hits: 4, vs. Rutgers, 2/21/2016

RBI: 3, vs. Rutgers, 2/13/2015 Walks: 2, eight times (last vs. Duke, 4/5/2015) Steals: 1 twice (last at Virginia Tech, 4/6/2014) Hitting Streak: 6 games (2014)



YEAR	AVG	GP-GS	AB	R	Н	2B	3B	HR	RBI	SB-A
2016	.353	5-5	17	4	6	0	0	0	2	0-0
2015	.303	49-47	165	29	50	9	2	0	23	1-2
2014	.233	56-56	189	23	44	6	1	0	29	6-11
2013	.243	59-58	181	17	44	1	0	1	15	5-7









2016 Miami Hurricanes Baseball Overall Statistics for Miami (FL) (as of Mar 06, 2016) (All games Sorted by Batting avg)



Record: 9-2 Home: 9-2 Away: 0-0 ACC: 0-0


Player	avg	gp-gs	ab	r	h	2b	3b	hr	rbi	tb	slg%	bb	hp	so g	gdp	ob%	sf	sh	sb-att	ро	а	e fl	ld%
Zack Collins	.433	11-11	30	7	13	0	0	3	13	22	.733	13	1	6	2	.614	0	0	0-1	61	4	3	.956
Johnny Ruiz	.385	11-11	39	3	15	4	0	0	14	19	.487	4	1	4	0	.435	2	0	1-2	28	26	0 1	1.000
Edgar Michelangeli	.371	10-10	35	8	13	1	0	0	5	14	.400	4	0	6	2	.436	0	1	0-0	4	13	0 1	1.000
Carl Chester	.359	11-11	39	12	14	4	0	0	5	18	.462	3	4	7	0	.447	1	4	2-3	26	0	0 1	1.000
Christopher Barr	.289	11-11	38	8	11	0	1	0	6	13	.342	3	5	6	0	.396	2	1	2-2	97	9	0 1	1.000
Willie Abreu	.243	11-11	37	6	9	1	0	1	4	13	.351	5	0	16	0	.333	0	3	0-2	26	0	0 1	1.000
Randy Batista	.200	8-3	15	1	3	0	0	0	0	3	.200	1	1	4	1	.294	0	1	0-1	6	14	0 1	1.000
Jacob Heyward	.171	11-11	35	6	6	1	0	0	2	7	.200	10	1	13	0	.370	0	1	0-1	18	1	1 .	.950
Romy Gonzalez	.154	11-11	39	7	6	4	0	0	2	10	.256	2	1	10	1	.214	0	2	0-0	6	14	2	.909
Joe Gomez	.750	3-0	4	3	3	1	0	0	2	4	1.000	0	1	1	0	.800	0	0	0-0	7	1	0 1	1.000
Brandon Lopez	.353	5-5	17	4	6	0	0	0	2	6	.353	1	1	5	0	.421	0	0	0-1	10	13	0 1	1.000
Peter Crocitto	.200	7-4	15	1	3	1	0	0	0	4	.267	1	1	3	0	.294	0	1	0-0	4	0	0 1	1.000
Ryan Alvarez	.000	3-0	3	0	0	0	0	0	0	0	.000	0	0	1	0	.000	0	0	0-0	1	0	0 1	1.000
Barry Buchowski	.000	3-0	1	0	0	0	0	0	1	0	.000	0	0	1	0	.000	1	0	0-0	1	0	0 1	1.000
Totals	.294	11	347	66	102	17	1	4	56	133	.383	47	17	83	6	.398	6	14	5-13	300	129	7	.984
Opponents	.212	11	353	33	75	10	1	7	31	108	.306	31	4	71	7	.283	1	6	4-7	275	102	16	.959

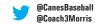
LOB - Team (90), Opp (62). DPs turned - Team (7), Opp (8).

(All games Sorted by Earned run avg)

Player	era	w-I	app gs	cg	sho	sv	ip	h	r	er	bb	so	2b	3b	hr	b/avg	wp	hp	bk s	fa s	sha
Michael Mediavilla	1.06	3-0	3 3	0	0/1	0	17.0	9	3	2	8	16	1	0	0	.155	1	1	0	1	0
Danny Garcia	1.47	2-1	3 3	0	0/0	0	18.1	14	4	3	3	8	0	0	0	.230	0	1	0	0	2
Jesse Lepore	2.84	1-0	3 2	0	0/0	0	12.2	13	4	4	4	9	1	0	2	.283	1	0	0	0	1
Thomas Woodrey	3.00	2-1	3 3	0	0/1	0	18.0	13	6	6	4	14	1	0	3	.206	0	1	0	0	2
Isaiah Musa	0.00	0-0	2 0	0	0/0	0	2.0	1	0	0	2	1	0	0	0	.143	0	0	0	0	0
Devin Meyer	0.00	0-0	2 0	0	0/0	0	2.0	1	0	0	1	0	0	0	0	.167	0	0	0	0	0
Daniel Epstein	0.00	0-0	1 0	0	0/1	0	1.0	1	0	0	0	0	0	0	0	.250	0	0	0	0	0
Cooper Hammond	1.59	0-0	6 0	0	0/1	0	5.2	1	1	1	0	6	1	0	0	.053	0	0	0	0	0
Bryan Garcia	2.08	0-0	5 0	0	0/1	3	4.1	2	1	1	1	7	0	0	1	.133	0	0	0	0	0
Frankie Bartow	3.72	1-0	6 0	0	0/1	0	9.2	9	4	4	1	2	4	0	0	.250	0	0	0	0	1
Keven Pimentel	4.50	0-0	2 0	0	0/0	0	2.0	2	1	1	2	3	1	0	0	.250	1	0	0	0	0
Andrew Cabezas	11.05	0-0	4 0	0	0/0	0	7.1	9	9	9	5	5	1	1	1	.300	1	1	0	0	0
Totals	2.79	9-2	11 11	0	2/2	3	100.0	75	33	31	31	71	10	1	7	.212	4	4	0	1	6
Opponents	4.52	2-9	11 11	1	1/0	0	91.2	102	66	46	47	83	17	1	4	.294	7	17	2	6	14

PB - Team (0), Opp (1). Pickoffs - Team (6), Garcia, D. 2, Lepore, J. 2, Woodrey, T. 1, Mediavilla 1, Opp (2).









2016 Miami Hurricanes Baseball Overall Statistics for Miami (FL) (as of Mar 06, 2016) (All games Sorted by Fielding pct)



Player	С с	ро	а	е	fld%	dp	sba	csb	sba%	pb	ci
Christopher Barr	106	97	9	0	1.000	6	0	0		0	0
Johnny Ruiz	54	28	26	0	1.000	7	0	0		0	0
Carl Chester	26	26	0	0	1.000	0	0	0		0	0
Willie Abreu	26	26	0	0	1.000	0	0	0		0	0
Brandon Lopez	23	10	13	0	1.000	2	0	0		0	0
Randy Batista	20	6	14	0	1.000	2	0	0		0	0
Edgar Michelangeli	17	4	13	0	1.000	2	0	0		0	0
Michael Mediavilla	10	2	8	0	1.000	0	4	0	1.000	0	0
Joe Gomez	8	7	1	0	1.000	0	0	0		0	0
Thomas Woodrey	5	1	4	0	1.000	0	0	2	.000	0	0
Jesse Lepore	5	0	5	0	1.000	1	0	0		0	0
Frankie Bartow	5	1	4	0	1.000	0	0	0		0	0
Peter Crocitto	4	4	0	0	1.000	1	0	0		0	0
Andrew Cabezas	3	1	2	0	1.000	0	0	0		0	0
Cooper Hammond	2	0	2	0	1.000	0	0	0		0	0
Ryan Alvarez	1	1	0	0	1.000	0	0	0		0	0
Barry Buchowski	1	1	0	0	1.000	0	0	0		0	0
Keven Pimentel	1	0	1	0	1.000	0	0	0		0	0
Zack Collins	68	61	4	3	.956	0	4	1	.800	0	0
Jacob Heyward	20	18	1	1	.950	0	0	0		0	0
Romy Gonzalez	22	6	14	2	.909	0	0	0		0	0
Danny Garcia	9	0	8	1	.889	1	0	1	.000	0	0
Daniel Epstein	0	0	0	0	.000	0	0	0		0	0
Isaiah Musa	0	0	0	0	.000	0	0	0		0	0
Devin Meyer	0	0	0	0	.000	0	0	0		0	0
Bryan Garcia	0	0	0	0	.000	0	0	0		0	0
Totals	436	300	129	7	.984	7	4	3	.571	0	0
Opponents	393	275	102	16	.959	8	5	8	.385	1	0

Hitting minimums - 8 Games 3 AB Pitching minimums - 1 Games 1.0 IP/Game





Score by innings 1 2 3 4





2016 Miami Hurricanes Baseball Games Summary for Miami (FL) (as of Mar 06, 2016) (All games)



Total

8 9 EX

Miami (I Oppone	FĹ)	iigs	7 3	5	,	9	14 2	5 0	5 5	7 8	9 4	4 3	1 0		66 33
		Non-Co Hom Awa Ne Da Nigh vs Le	Over onferen onferen a gam utral si y gam ar gam ar gam ar gam ar gam ar start	all ce ce es es es es er		9-2 0-0 9-2 0-0 0-0 2-1 4-0) 2 2 0 1 1 1				After 	t 7 le t t	railin tie eadin railin tie	9d 99d 9	9-0 0-2 0-0 9-0 0-2 0-0 8-0 1-2 0-0
		2-Ru 5+Ru	in gam in gam in gam in gam a innin	es es es		5-2 1-0 2-0 3-1 1-0) [] [. 2+ ł	hon nom	ne ru e run	n s	6-2 2-0 1-0
	S	Scoring	Shutou 0-2 ru 3-5 ru	ns		2-1 1-1 2-1	l		Opp		ent 0 f 1	hon		n	5-1 3-0 1-1
	0		6-9 ru 10+ ru	ns ns		4-(2-()					1	error error	r	5-1 2-1 2-0
	Ор		3-5 ru 6-9 ru	ns ns		5-(3-1 1-1 0-(l 1				. mad	1	erro	r	1-1 4-0 4-1
	Op	red in 1 op. scor Sc Opp. sc	ed in 1 ores fir	st		5-0 0-2 9-0 0-2	<u>2</u>)		C		ut-hit hit by Hit	opp		ıt	8-0 1-2 0-0
Record Runs W-L	when 0 0-1	team s	cores 2 1-0	3 0-1	1	4 1-		5 1-0	6 1-		7 2-0		3 -0	9 0-0	10+ 2-0
Record Runs W-L	when 0 2-0	oppon 1 2-0	ent sc 2 1-0	ores 3 1-0		4 2-		5 0-1	6 1-		7 0-1		3 -0	9 0-0	10+ 0-0
Record Inn. W-L	when 1 5-0	leading 2 6-0	g afte 3 5-0	1: 4 7-0		5 9-		6 9-0	7 9-		8 8-0				
Record Inn. W-L	when 1 0-2	trailing 2 0-2	g after 3 1-2	' : 4 1-2		5 0-		6 0-2	7 0-2		8 1-2				
Record Inn. W-L	when 1 4-0	tied af 2 3-0	ter: 3 3-0	4 1-0		5 0-		6 0-0	7 0-0		8 0-0				







2016 Miami Hurricanes Baseball Miscellaneous Stats for Miami (FL) (as of Mar 06, 2016) (All games)



Multiple Hit Games	2	3	4	5+	Total
Zack Collins	5	-	-	-	5
Edgar Michelangeli	1	3	-	-	4
Carl Chester	2	2	-	-	4
Johnny Ruiz	2	1	1	-	4
Christopher Barr	3	-	-	-	3
Willie Abreu	3	-	-	-	3
Brandon Lopez	1	1	-	-	2
Joe Gomez	1	-	-	-	1
Peter Crocitto	1	-	-	-	1
TEAM	19	7	$\overline{1}$	0	27

Multiple RBI Games	2	3	4	5+	Total
Zack Collins	1	2	1	-	4
Johnny Ruiz	1	2	-	-	3
Edgar Michelangeli	2	-	-	-	2
Christopher Barr	1	-	-	-	1
Brandon Lopez	1	-	-	-	1
Willie Abreu	1	-	-	-	1
Romy Gonzalez	1	-	-	-	1
Carl Chester	1	-	-	-	1
TEAM	9	4	1	0	14

Hitting Streaks	Longest	Current
Christopher Barr	5	-
Johnny Ruiz	4	1
Edgar Michelangeli	4	4
Romy Gonzalez	4	-
Zack Collins	4	4
Carl Chester	4	4
Brandon Lopez	3	-
Willie Abreu	2	-
Randy Batista	2	-
Joe Gomez	2	2
Jacob Heyward	2	-
Peter Crocitto	1	-

Reached Base Streaks	Longest	Current
Christopher Barr	7	3
Edgar Michelangeli	6	6
Carl Chester	6	4
Jacob Heyward	6	6
Zack Collins	6	6
Brandon Lopez	4	4
Willie Abreu	4	-
Johnny Ruiz	4	1
Romy Gonzalez	4	-
Peter Crocitto	2	-
Joe Gomez	2	2
Randy Batista	2	-









2016 Miami Hurricanes Baseball Manhattan at #6 Miami (FL)



Mar 04, 2016 at Coral Gables, Fla. (Alex Rodriguez Park)

Manhattan 0 (1-3)

Miami (FL) 10 (7-2)

Player	ab	r	h	rbi	bb	so	ро	а	lob	Player	ab	r	h	rbi	bb	so	ро	а	lob
Carrera, Jose ss	4	0	0	0	0	2	2	3	0	Carl Chester cf	4	2	1	2	0	1	1	0	0
Bisset, Brendan cf	3	0	1	0	1	0	3	0	0	Christopher Barr 1b	2	1	1	1	0	0	8	1	0
Santisteban, C. rf	4	0	1	0	0	2	1	0	0	Peter Crocitto ph/1b	1	0	0	0	0	1	2	0	1
Pena, Fabian c	4	0	1	0	0	1	6	4	2	Zack Collins c	3	0	1	0	0	1	7	1	0
Forlow, Matt 2b	3	0	0	0	0	1	4	1	0	Joe Gomez c	2	1	2	1	0	0	2	0	0
Reynolds, Chris dh	2	0	0	0	0	1	0	0	0	Johnny Ruiz 2b	4	0	2	1	0	0	1	1	0
Gronlier, Ryan ph	1	0	0	0	0	1	0	0	2	Randy Batista 2b	1	0	1	0	0	0	1	1	0
Credendino, Joe If	3	0	0	0	0	0	3	0	0	Jacob Heyward If	3	0	1	0	1	2	0	0	2
Rocchietti, Anthony 1b	3	0	0	0	0	2	3	0	0	Ryan Alvarez lf/rf	1	0	0	0	0	0	0	0	0
Pfenninger, Michael 3b	2	0	0	0	0	0	2	1	0	Willie Abreu rf	4	2	2	0	0	1	1	0	0
Rondon, Anthony ph/3b	1	0	0	0	0	0	0	0	0	Barry Buchowski ph/lf	0	0	0	1	0	0	0	0	0
Cosgrove, Tom p	0	0	0	0	0	0	0	0	0	Brandon Lopez ss	5	2	3	0	0	1	2	3	1
Kanwisher, Shawn p	0	0	0	0	0	0	0	0	0	Edgar Michelangeli dh	3	1	3	1	1	0	0	0	0
Arntsen, Steve p	0	0	0	0	0	0	0	0	0	Romy Gonzalez 3b	4	1	1	2	0	0	1	2	4
DiTorrice, Joe p	0	0	0	0	0	0	0	0	0	Thomas Woodrey p	0	0	0	0	0	0	1	1	0
Totals	30	0	3	0	1	10	24	9	4	_ Daniel Epstein p	0	0	0	0	0	0	0	0	0
										Totals	37	10	18	9	2	7	27	10	9

Score by Innings	1	2	3	4	5	6	7	8	9	R	Н	<u>E</u>
Manhattan	0	0	0	0	0	0	0	0	0	0	3	1
Miami (FL)	1	4	1	0	0	1	2	1	Χ	10	18	0

E - Rocchietti,A(1). DP - Manhattan 1. LOB - Manhattan 4; Miami (FL) 9. 2B - Chester, C.(4); Gomez, J.(1); Heyward, J.(1); Gonzalez, R.(4). HBP - Barr, C.. SF - Chester, C.(1); Barr, C.(2); Buchowski(1). SB - Barr, C.(2). CS - Collins, Z.(1); Ruiz, J.(1).


Manhattan	ip ł	ı r	er	bb	so	ab	bf	np	Miami (FL)	ip	h	r
Cosgrove, Tom	5.0 11	. 6	5	2	4	23	27	105	Thomas Woodrey	8.0	2	0
Kanwisher, Shawn	1.0 2	2 1	1	0	1	5	5	18	Daniel Epstein	1.0	1	0
Arntsen, Steve	1.0 3	3 2	2	0	1	5	6	17				
DiTorrice, Joe	1.0 2	2 1	1	0	1	4	5	14				

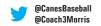
Win - Woodrey, T. (2-1). Loss - Cosgrove (0-1). Save - None.

WP - Cosgrove(1). HBP - by Cosgrove (Barr, C.). BK - Cosgrove(1). Pitches/strikes: Cosgrove 105/69; Kanwisher 18/14; Arntsen 17/12; DiTorrice 14/9; Woodrey, T. 95/65; Epstein, D. 12/8.

Umpires - HP: Rob Healey 1B: Chris Tipton 3B: Damien Beal

Start: 7:02 p.m Time: 2:32 Attendance: 2608







 er
 bb
 so
 ab
 bf

 0
 1
 10
 26
 27

0 0 0 4 4 12

95



2016 Miami Hurricanes Baseball Manhattan at #6 Miami (FL)



Mar 05, 2016 at Coral Gables, Fla. (Alex Rodriguez Park)

Manhattan 4 (1-4)

Miami (FL) 14 (8-2)

Player	ab	r	h	rbi	bb	so	ро	а	lob	Player	ab	r	h	rbi	bb	so	ро	а	lob
Carrera, Jose ss	5	1	1	0	0	1	1	1	1	Carl Chester cf	2	2	1	1	0	0	0	0	0
Bisset, Brendan cf	3	1	1	0	0	1	3	0	0	Ryan Alvarez ph/lf	2	0	0	0	0	1	1	0	1
Genners, Paul cf	1	1	0	0	1	1	1	0	0	Christopher Barr 1b	3	2	2	1	0	0	9	0	0
Santisteban, C. rf	4	1	2	1	1	2	2	0	1	Randy Batista ph/2b	1	1	1	0	0	0	0	2	0
Pena, Fabian dh	5	0	0	1	0	1	0	0	0	Zack Collins c	2	1	2	3	1	0	5	0	0
Forlow, Matt 2b	2	0	0	0	1	0	2	4	0	Joe Gomez c	1	2	1	1	0	0	2	1	0
Genners, Adam ph/2b	1	0	0	0	1	0	0	0	1	Johnny Ruiz 2b/ss	5	0	0	1	0	1	2	1	1
Reynolds, Chris c	1	0	0	1	2	1	4	1	2	Jacob Heyward lf/cf	3	0	1	1	1	0	4	0	2
Gronlier, Ryan 1b	2	0	1	1	2	0	8	0	1	Willie Abreu rf	4	0	0	0	0	1	0	0	0
Rondon, Anthony 3b	4	0	1	0	0	0	0	3	4	Peter Crocitto ph/1b	1	0	0	0	0	0	1	0	1
Patnick, Jason If	3	0	1	0	0	1	2	0	0	Brandon Lopez ss	4	0	1	2	0	0	0	2	0
Barrella, Richie ph/lf	1	0	0	0	0	0	1	0	0	Barry Buchowski If	1	0	0	0	0	1	1	0	0
Rocchietti, Joey p	0	0	0	0	0	0	0	1	0	Edgar Michelangeli dh	5	3	3	0	0	0	0	0	2
Meyers, Casey p	0	0	0	0	0	0	0	0	0	Romy Gonzalez 3b	3	3	1	0	0	0	1	0	0
Galvan, Marc p	0	0	0	0	0	0	0	0	0	Michael Mediavilla p	0	0	0	0	0	0	1	4	0
Scarinci, Michael p	0	0	0	0	0	0	0	0	0	Andrew Cabezas p	0	0	0	0	0	0	0	0	0
DiTorrice, Joe p	0	0	0	0	0	0	0	0	0	Devin Meyer p	0	0	0	0	0	0	0	0	0
DiNizio, Joe p	0	0	0	0	0	0	0	0	0	Isaiah Musa p	0	0	0	0	0	0	0	0	0
Totals	32	4	7	4	8	8	24	10	10	Totals	37	14	13	10	2	4	27	10	7

Score by Innings	1	2	3	4	5	6	7	8	9	R	Н	<u> </u>
Manhattan	0	0	0	0	0	2	2	0	0	4	7	4
Miami (FL)	0	Ω	5	3	1	2	3	Ω	Χ	14	13	1

E - Gronlier(1); Rondon(1); Patnick(1); Rocchietti,J(1); Collins, Z.(3). DP - Miami (FL) 1. LOB - Manhattan 10; Miami (FL) 7. 2B - Carrera(3); Santisteban(1). HR - Collins, Z.(3). HBP - Barr, C.; Gomez, J.; Heyward, J.; Gonzalez, R.. SH - Chester, C.(4); Gonzalez, R.(2). SF - Reynolds(1). SB - Patnick(1).

<u>Manhattan</u>	ip	h	r	er	bb	so	ab	bf	np
Rocchietti, Joey	5.0	9	9	6	1	0	24	28	80
Meyers, Casey	0.0	0	1	1	0	0	0	1	1
Galvan, Marc	0.0	0	1	1	0	0	0	1	3
Scarinci, Michael	1.0	1	1	1	1	1	4	6	22
DiTorrice, Joe	1.0	3	2	1	0	2	6	6	23
DiNizio, Joe	1.0	0	0	0	0	1	3	3	16

Miami (FL)	ip	h	r	er	bb	so	ab	bf	np
Michael Mediavilla	6.0	4	2	1	4	5	21	26	106
Andrew Cabezas	1.0	2	2	2	2	2	5	7	34
Devin Meyer	1.0	1	0	0	1	0	3	4	21
Isaiah Musa	1.0	0	0	0	1	1	3	4	16

Win - Mediavilla (3-0). Loss - Rocchietti, J (1-1). Save - None.

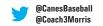
WP - Scarinci(1); Mediavilla(1); Cabezas, A.(1). HBP - by Rocchietti,J (Heyward, J.); by Meyers (Barr, C.); by Galvan (Gomez, J.); by Scarinci (Gonzalez, R.). Pitches/strikes: Rocchietti,J 80/53; Meyers 1/0; Galvan 3/0; Scarinci 22/11; DiTorrice 23/17; DiNizio 16/10; Mediavilla 106/62; Cabezas, A. 34/17; Meyer, D. 21/13; Musa, I. 16/11.

Umpires - HP: Chris Tipton 1B: Damien Beal 3B: Rob Healey

Start: 7:02 p.m Time: 3:03 Attendance: 2734

Meyers faced 1 batter in the 6th. Galvan faced 1 batter in the 6th.











2016 Miami Hurricanes Baseball Manhattan at #6 Miami (FL)



Mar 06, 2016 at Coral Gables, Fla. (Alex Rodriguez Park)

Manhattan 4 (1-5)

Miami (FL) 7 (9-2)

Player	ab	r	h	rbi	bb	so	ро	а	lob	Player	ab	r	h	rbi	bb	so	ро	а	lob
Carrera, Jose ss	4	0	1	0	0	0	2	5	1	Carl Chester cf	4	1	2	0	1	0	3	0	0
Bisset, Brendan cf	4	0	0	0	0	1	2	0	1	Christopher Barr 1b	2	1	0	0	1	0	12	1	1
Santisteban, C. rf	4	1	2	0	0	1	1	0	0	Peter Crocitto ph/1b	1	0	0	0	0	0	1	0	2
Pena, Fabian c	4	2	2	2	0	0	4	1	0	Zack Collins c	3	1	2	2	1	0	3	0	0
Forlow, Matt 2b	4	0	1	0	0	1	1	4	0	Johnny Ruiz 2b/ss	4	1	1	1	0	0	3	6	3
Barrella, Richie dh	3	1	1	1	0	0	0	0	0	Jacob Heyward If	3	0	0	0	1	1	1	0	0
Genners, Adam ph	1	0	0	0	0	0	0	0	0	Willie Abreu rf	4	0	0	0	0	3	0	0	1
Gronlier, Ryan 1b	2	0	0	0	0	0	6	0	0	Brandon Lopez ss	1	1	0	0	1	0	4	3	0
Pfenninger, Michael ph/1b	2	0	0	0	0	0	4	0	0	Randy Batista 2b	1	0	0	0	0	0	0	2	0
Rocchietti, Anthony 3b	3	0	1	1	0	0	1	1	0	Edgar Michelangeli 3b	4	1	3	2	0	0	0	2	0
Patnick, Jason If	3	0	2	0	0	0	2	0	1	Romy Gonzalez dh	4	1	0	0	0	0	0	0	0
Jacques, Joe p	0	0	0	0	0	0	1	0	0	Danny Garcia p	0	0	0	0	0	0	0	3	0
Scarinci, Michael p	0	0	0	0	0	0	0	1	0	Frankie Bartow p	0	0	0	0	0	0	0	1	0
Meyers, Casey p	0	0	0	0	0	0	0	0	0	Cooper Hammond p	0	0	0	0	0	0	0	0	0
Arntsen, Steve p	0	0	0	0	0	0	0	0	0	Bryan Garcia p	0	0	0	0	0	0	0	0	0
Totals	34	4	10	4	0	3	24	12	3	Totals	31	7	8	5	5	4	27	18	7

Score by Innings	1	2	3	4	5	6	7	8	9	R	Н	<u> </u>
Manhattan	0	0	0	0	0	0	3	0	1	4	10	1
Miami (FL)	0	0	0	7	0	0	0	0	Χ	7	8	0

E - Rocchietti,A(2). DP - Miami (FL) 2. LOB - Manhattan 3; Miami (FL) 7. 2B - Pena(3). HR - Pena(1). HBP - Barr, C.; Lopez, B.. CS - Lopez, B.(1).

Manhattan	ip	h	r	er	bb	so	ab	bf	np	Miami (FL)	ip	h	r	er	bb	so	ab	bf	np
Jacques, Joe	5.0	4	7	3	4	3	19	25	108	Danny Garcia	6.0	5	0	0	0	3	20	20	75
Scarinci, Michael	0.2	2	0	0	0	0	3	3	11	Frankie Bartow	1.0	4	3	3	0	0	7	7	20
Meyers, Casey	2.0	2	0	0	1	1	8	9	36	Cooper Hammond	1.0	0	0	0	0	0	3	3	7
Arntsen, Steve	0.1	0	0	0	0	0	1	1	3	Bryan Garcia	1.0	1	1	1	0	0	4	4	16

Win - Garcia, D. (2-1). Loss - Jacques (0-1). Save - None.

WP - Jacques(1); Meyers(1). HBP - by Jacques (Lopez, B.); by Jacques (Barr, C.). Pitches/strikes: Jacques 108/61; Scarinci 11/6; Meyers 36/18; Arntsen 3/2; Garcia, D. 75/51; Bartow, F. 20/14; Hammond, C. 7/5; Garcia, B. 16/11.

Umpires - HP: Damien Beal 1B: Rob Healey 3B: Chris Tipton

Start: 1:04 p.m Time: 2:29 Attendance: 2659





