

2019-20 @CANESHOOPS GAME NOTES

Miami Athletics Communications • 5821 San Amaro Drive • Coral Gables, FL 33146 • HurricaneSports.com Associate Director of Communications: Alex Schwartz • Email: alexschwartz@miami.edu • Phone: 609-802-3674/305-284-3249 Twitter: @CanesHoops | Instagram: @CanesHoops | Facebook: /CanesHoops

COACHING CONNECTION

NC State's James Johnson worked for Coach L for two (2) years each at Miami and George Mason, including a 2006 Final Four run.

CONSISTENT CANES

5 Miami is the lone ACC team with the same starting five (5) in each game and only two others have had four players start every game.

CLOSE CALLS

The Hurricanes have won all six (6) of their games decided 6 by single digits this season, including all four by five or fewer.

Sam Waardenburg is averaging **9.5** points and 8.1 boards in the last eight games after logging 4.0 and 5.3 the first seven.

STREAK SNAPPED

From 2014-15 to 2017-18, Miami, Duke, North Carolina and Virginia were the only teams with **10**-plus ACC wins each year.

TRIANGLE TRIPS

The Hurricanes' game at NC State is their first of three in North Carolina over an 11-day span from Jan. 15 to Jan. 25.

McGUST-KEY

17.4 Kameron McGusty is averaging 17.4 points on 49.3 percent shooting in wins and 11.4 points on a 37.7 percent clip in losses.

AUTOMATIC

DJ Vasiljevic has hit 33 straight free throws dating back to last year and is 28-of-28 in 2019-20, 18 more makes than the next closest ACC player without a miss this season, through 1/13.

WINNING WAYS

With a 655-436 career record, Jim Larrañaga ranks No. 10 in 655 victories among active DI coaches and places No. 38 all-time (min. 10 years at DI school). More on pages 8-9

2019-20 SCHEDULE

DATE <i>OCT. 30</i> NOV. 5	OPPONENT FLAGLER (EXHIB.) #5/5 LOUISVILLE*	TIME/SCORE (TV) W, 86-65 (ACCNX) L, 87-74 (ACCN)
NOV. 8	FLORIDA ATLANTIC	W, 74-60 (RSN)
Nov. 12	at UCF	W, 79-70 (CBSSN)
NOV. 16	QUINNIPIAC	W, 80-52 (ACCNX)
Nov. 21 Nov. 22	vs. Missouri State^ vs. RV/RV Florida^	W, 74-70 (ESPNU)
Nov. 22 Nov. 24		L, 78-58 (ESPN2)
Dec. 2	vs. RV/ UConn^ at Illinois+	L, 80-55 (ESPN2)
Dec. 2 DEC. 14	ALABAMA A&M	W, 81-79 (ESPN2) W, 88-74 (ACCN)
Dec. 14 Dec. 17	vs. Temple&	W, 78-77 (ESPNU)
DEC. 17	COPPIN STATE	W, 91-60 (ACCN)
Dec. 31	at Clemson*	W, 73-68 (OT) (ACCN)
JAN. 4	#2/2 DUKE*	L, 95-62 (ESPN)
Jan. 7	at #13/11 Louisville*	L, 74-58 (ESPN2)
JAN. 12	PITTSBURGH*	W, 66-58 (ACCN)
Jan 15	at NC State*	7 p.m. (RSN)
JAN. 18	#9/9 FLORIDA STATE*	1 p.m. (ACCN)
Jan. 21	at Duke*	9 p.m. (ESPN)
Jan. 25	at North Carolina*	12 p.m. (ESPN/2/U/ACCN)
JAN. 28	VIRGINIA TECH*	8 p.m. (ACCN)
Feb. 2	at Pittsburgh*	12 p.m. (ACCN)
FEB. 5	NC STATE*	8:30 p.m. (ACCN)
Feb. 8	at Florida State*	12 p.m. (ACCN)
FEB. 12	BOSTON COLLEGE*	7 p.m. (RSN)
FEB. 15	WAKE FOREST*	2 p.m. (RSN)
Feb. 19	at Virginia Tech*	9 p.m. (RSN)
Feb. 23	at Notre Dame*	6 p.m. (ACCN)
Feb. 29	at Georgia Tech*	6 p.m. / 8 p.m. (ACCN)
MARCH 4	VIRGINIA*	9 p.m. (ACCN)
MARCH 7	SYRACUSE*	2 p.m. / 4 p.m. (ACCN)
March 10-14	ACC Tournament (Green	sboro, N.C.) TBD (ESPN/2/ACCN)

BOLD CAPS - home game, played at the Watsco Center in Coral Gables, Fla.

- ACC game
- ^ Charleston Classic (Charleston, S.C.)
- Big Ten/ACC Challenge (Champaign, III.)
- & Air Force Reserve Basketball Hall of Fame Invitational (Brooklyn, N.Y.)

All times Eastern and subject to change

GAME 16 | JAN. 15, 2020 • 7 P.M. ET • RALEIGH, N.C.



MIAMI HURRICANES (10-5, 2-3 ACC)

Head Coach: Jim Larrañaga (Providence, 1971)

Record at UM: 185-102 (ninth season), Career Record: 655-436 (36th season)



NC STATE WOLFPACK (11-5, 2-3 ACC)

Head Coach: Kevin Keatts (Ferrum, 1995)

Record at ST: 56-29 (third season), Career Record: 128-57 (sixth season)

All-Time: 11-13 (11-12 since rebirth) | Home: 5-5 | Away: 4-7 | Neutral: 2-1 | Coach L: 7-7 (7-6 at Miami) Streak: Lost 1 | Last Meeting: 87-82 home loss (1/3/19) | First Meeting: 46-35 road loss (1939-40 season)

BROADCAST INFORMATION

RSN • Play-by-Play: Bob Rathbun • Color: Mike Gminski | FOX Sports Florida | https://es.pn/2Tl469o WQAM 560 AM • Joe Zagacki | WQAM.Radio.com

NEWS & NOTES

START TO FINISH

DJ Vasiljevic and Sam Waardenburg both played all 40 minutes in Miami's last outing, a 66-58 win over Pittsburgh in which it never trailed. Prior to Sunday, the last time a Hurricane played an entire game was Jan. 3, 2015, when Sheldon McClellan saw all 50 minutes of action in a double overtime setback at third-ranked Virginia.

HELPING HANDS

On Jan. 2, DJ Vasiljevic created a GoFundMe account to raise money for the New South Wales Rural Fire Service to aid its bushfire crisis relief in his home country of Australia. He is donating \$5 for every 3-pointer he hits in ACC play, good for \$60 thus far. On Jan. 4, before Miami hosted Duke on ESPN, the broadcast crew of Jay Bilas, Holly Rowe and Dan Shulman–in addition to initial donations–all generously pledged to match Vasiljevic's \$5 per make.

TERRIFIC TRIO (ALL NUMBERS ARE THROUGH 1/13)

Kameron McGusty (15.4), Chris Lykes (15.3) and DJ Vasiljevic (14.3) form the lone trio of teammates top-20 in the ACC in scoring-all are top-13-and the lone trio all averaging 13-plus. Their combined 45.0-point average is second in the ACC, trailing Syracuse's 47.2 mark from Elijah Hughes (19.5), Buddy Boeheim (15.3) and Joseph Girard III (12.4).

THE U TO THE LEAGUE

Miami is one of nine schools-just two are in the ACC-with at least one player selected in the NBA Draft each of the last three years, along with Duke, Kentucky, Michigan, Oregon, Purdue, Texas, UCLA and Villanova. Miami is also one of 11 schools with at least four total players picked in the NBA Draft over the past three years, joining Duke, Florida State, Gonzaga, Kentucky, Michigan, North Carolina, Oregon, UCLA, Villanova and Virginia. The Hurricanes are one of only seven teams on both of those lists. More information can be found on page five.

HURRICANE HERO

Jim Larrañaga ranks second at Miami with 185 victories and third with a .645 winning percentage. His six 20-win seasons at The U are the most of any coach and a third of the program's total. Coach L has also led Miami to all three of its 25-win campaigns, two of its three Sweet 16 berths and half of its eight NCAA Tournament trips.

The Wolfpack, 11-5 (2-3 ACC) thus far, is led by redshirt senior guard CJ Bryce's 16.1 points per game. NC State was picked sixth in the ACC preseason poll after going 24-12 (9-9) and reaching the NIT quarterfinals last year.

PROJECTED STARTERS

CHRIS LYKES Jr. | G | 5-7 | 165 Mitchellville, Md.

2019-20: 15.3 ppg, 1.9 rpg, 2.9 apg

DEJAN "DJ" VASILJEVIC Sr. | G | 6-3 | 190 Melbourne, Australia

2019-20: 14.3 ppg, 3.8 rpg, 1.1 apg RODNEY MILLER, JR. RJr. | C | 7-0 | 238

Laurelton, N.Y. 2019-20: 5.7 ppg, 5.1 rpg, 0.5 apg

SAM WAARDENBURG RJr. | F | 6-10 | 215 Auckland, New Zealand 2019-20: 6.9 ppg, 6.8 rpg, 1.2 apg

> KAMERON McGUSTY RJr. | G | 6-5 | 192 Katy, Texas

2019-20: 15.4 ppg, 4.5 rpg, 1.8 apg

CAREER HIGHS Pts: 28 Stl: 5 Reb: 6 Blk: 1 Ast: 9 Min: 41 **NOTES** ACC's second-leading returning scorer (16.2 ppg); Preseason Second Team All-ACC

CAREER HIGHS Pts: 25 Stl: 4 Reb: 10 Blk: 1

Min: 43

Ast: 5

NOTES Led ACC in 3P% in 2017-18 (41.1%); Sits fourth all-time at Miami in both 3PM and 3PA

CAREER HIGHS Pts: 12 Stl: 2 Reb: 9 Blk: 1 Ast: 2 Min: 36

CAREER HIGHS

NOTES Redshirted in 2018-19; Played 109 total minutes in first two seasons at Miami

Pts: 15 Stl: 3 Reb: 11 Blk: 3 Ast: 5 Min: 40 Only player from New Zealand in the ACC: Career 3-point mark of 36.0% (41-of-114)



CAREER HIGHS Pts: 28 Stl: 5 Reb: 10 Blk: 2 Ast: 4 Min: 44

NOTES

Averaged 9.4 ppg in two years at OU; Won Co-ACC Player of the Week on 12/23/19

ROSTER BREAKDOWN

	RICAL ROSTER					
NO.	NAME	POS	HT	WT	CL	HOMETOWN / LAST SCHOOL
0	Chris Lykes	G	5-7	165	Jr.	Mitchellville, Md. / Gonzaga College HS (D.C.)
1	Dejan "DJ" Vasiljevic	G	6-3	193	Sr.	Melbourne, Australia / Australian Institute of Sport
2	Isaiah Wong	G	6-3	170	Fr.	Piscataway, N.J. / Monsignor Bonner (Pa.)
3	Nysier Brooks	С	6-11	245	Sr.	Philadelphia, Pa. / Cincinnati / Advanced Prep International (Texas)
4	Keith Stone	F	6-8	244	RSr.	Deerfield Beach, Fla. / Florida / Zion Lutheran
5	Harlond Beverly	G	6-4	186	Fr.	Detroit, Mich. / Montverde Academy (Fla.)
11	Anthony Walker	F	6-9	208	Fr.	Baltimore, Md. / Brewster Academy (N.H.)
13	Filippos Gkogkos	G	6-3	190	Fr.	Athens, Greece / International School of Bucharest (Romania)
14	Rodney Miller, Jr.	С	7-0	238	RJr.	Laurelton, N.Y. / Oak Hill Academy (Va.)
15	Willie Herenton	G	6-1	173	Jr.	Lincolnshire, III. / Adlai Stevenson
21	Sam Waardenburg	F	6-10	215	RJr.	Auckland, New Zealand / Rangitoto College
22	Deng Gak	F	6-10	222	RSo.	Sydney, Australia / Blair Academy (N.J.)
23	Kameron McGusty	G	6-5	192	RJr.	Katy, Texas / Oklahoma / Sunrise Christian Academy (Kan.)
ALPHA	BETICAL ROSTER					
NO.	NAME	POS	HT	WT	CL	HOMETOWN / LAST SCHOOL
5	Harlond Beverly	G	6-4	186	Fr.	Detroit, Mich. / Montverde Academy (Fla.)
3	Nysier Brooks	С	6-11	245	Sr.	Philadelphia, Pa. / Cincinnati / Advanced Prep International (Texas)
22	Deng Gak	F	6-10	222	RSo.	Sydney, Australia / Blair Academy (N.J.)
2					1100.	Sydney, Adstralia / Blall Academy (N.S.)
13	Filippos Gkogkos	G	6-3	193	Fr.	Athens, Greece / International School of Bucharest (Romania)
	Filippos Gkogkos Willie Herenton	G G	6-3 6-1	193 173		
13 15)					Fr.	Athens, Greece / International School of Bucharest (Romania)
15	Willie Herenton	G	6-1	173	Fr. Jr.	Athens, Greece / International School of Bucharest (Romania) Lincolnshire, Ill. / Adlai Stevenson
5)	Willie Herenton Chris Lykes	G G	6-1 5-7	173 165	Fr. Jr. Jr.	Athens, Greece / International School of Bucharest (Romania) Lincolnshire, Ill. / Adlai Stevenson Mitchellville, Md. / Gonzaga College HS (D.C.)
5	Willie Herenton Chris Lykes Kameron McGusty	G G G	6-1 5-7 6-5	173 165 192	Fr. Jr. Jr. RJr.	Athens, Greece / International School of Bucharest (Romania) Lincolnshire, Ill. / Adlai Stevenson Mitchellville, Md. / Gonzaga College HS (D.C.) Katy, Texas / Oklahoma / Sunrise Christian Academy (Kan.)
5	Willie Herenton Chris Lykes Kameron McGusty Rodney Miller, Jr.	G G G C	6-1 5-7 6-5 7-0	173 165 192 238	Fr. Jr. Jr. RJr. RJr.	Alhens, Greece / International School of Bucharest (Romania) Lincolnshire, Ill. / Adlai Stevenson Mitchellville, Md. / Gonzaga College HS (D.C.) Katy, Texas / Oklahoma / Sunrise Christian Academy (Kan.) Laurelton, N.Y. / Oak Hill Academy (Va.)
5)	Willie Herenton Chris Lykes Kameron McGusty Rodney Miller, Jr. Keith Stone	G G G C F	6-1 5-7 6-5 7-0 6-8	173 165 192 238 244	Fr. Jr. Jr. RJr. RJr. RSr.	Athens, Greece / International School of Bucharest (Romania) Lincolnshire, Ill. / Adlai Stevenson Mitchellville, Md. / Gonzaga College HS (D.C.) Katy, Texas / Oklahoma / Sunrise Christian Academy (Kan.) Laurelton, N.Y. / Oak Hill Academy (Va.) Deerfield Beach, Fla. / Florida / Zion Lutheran
5 13 4	Willie Herenton Chris Lykes Kameron McGusty Rodney Miller, Jr. Keith Stone Dejan "DJ" Vasiljevic	G G G C F	6-1 5-7 6-5 7-0 6-8 6-3	173 165 192 238 244 190	Fr. Jr. Jr. RJr. RJr. RSr. Sr.	Athens, Greece / International School of Bucharest (Romania) Lincolnshire, Ill. / Adlai Stevenson Mitchellville, Md. / Gonzaga College HS (D.C.) Katy, Texas / Oklahoma / Sunrise Christian Academy (Kan.) Laurelton, N.Y. / Oak Hill Academy (Va.) Deerfield Beach, Fla. / Florida / Zion Lutheran Melbourne, Australia / Australian Institute of Sport

COACHES & STAFF

Head Coach: Jim Larrañaga (Providence '71, ninth season)

Associate Head Coach: Chris Caputo (Westfield State [Mass.] '02, ninth season) Assistant Coach: Adam Fisher (Penn State '06, seventh season, fifth as AC)

Assistant Coach: Bill Courtney (Bucknell '92, first season)

Director of Basketball Operations: Lamont Franklin (UNC Wilmington '97, third season) Associate Director of Basketball Operations: Jeff Dyer (Delaware '14, third season)

Athletic Trainer: Cory Kaplan (Florida '14, first season)

Strength & Conditioning Coach: Phil Baier (Springfield [Mass.] '13, first season)

RETURNERS (7)

Chris Lykes* Dejan "DJ" Vasiljevic* No 1 Rodney Miller, Jr.+ No. 14 Willie Herenton No 15 No. 21 Sam Waardenburg

No. 22 Deng Gak Kameron McGusty+ No. 23

* returning starter

+ redshirted last season

NEWCOMERS (6)

No. 2 Isaiah Wong No. 3 Nysier Brooks[^] No. 4 Keith Stone

No. 5 Harlond Beverly No. 11 Anthony Walker

No. 13 Filippos Gkogkos

^ redshirting in 2019-20

FRESHMEN (4)

Isaiah Wong Harlond Beverly No 5 No. 11 Anthony Walker No. 13 Filippos Gkogkos

SOPHOMORES (1)

No. 22 Deng Gak (RS)

JUNIORS (5)

Chris Lykes Rodney Miller, Jr. (RS) No. 14

Willie Herenton

Sam Waardenburg (RS) No. 21

No. 23 Kameron McGusty (RS)

SENIORS (3)

Dejan "DJ" Vasiljevic No 1 No. 3 Nysier Brooks[^] No. 4 Keith Stone (RS)

PRONUNCIATION GUIDE

Jim Larrañaga: Lare-Uh-NAY-Guh Chris Caputo: Kuh-PEW-Toe Phil Baier: BUY-er

Nysier Brooks: Nah-SEER Deng Gak: GACK Filippos Gkogkos: Fili-EEP-Ose GO-Gose

BY STATE/COUNTRY

MARYLAND (2)

No. 0 Chris Lykes No. 11 Anthony Walker

AUSTRALIA (2) No. 1 Dejan "DJ" Vasiljevic No. 22 Deng Gak

FLORIDA (1)

No. 4 Keith Stone

ILLINOIS (1)

No. 15 Willie Herenton

MICHIGAN (1)

No. 5 Harlond Beverly

NEW JERSEY (1)

No. 2 Isaiah Wong

NEW YORK (1)

No. 14 Rodney Miller, Jr.

PENNSYLVANIA (1)

Nysier Brooks

TEXAS (1)

No. 23 Kameron McGusty

GREECE (1)

No. 13 Filippos Gkogkos

NEW ZEALAND (1)

No. 21 Sam Waardenburg

Willie Herenton: HEHR-In-Ton

Dejan Vasiljevic: DAY-On Vuh-SEE-Luh-Vitch Sam Waardenburg: WAR-Din-Berg

PLAYER SPOTLIGHTS



#0 CHRIS LYKES Jr. • G • 5-7 • 165 Mitchellville, Md.

	GP-GS	PPG	RPG	APG	MPG
2019-20	15-15	15.3	1.9	2.9	30.1
CAREER	79-57	13.3	1.9	2.8	28.1



#3 NYSIER BROOKS Sr. • C • 6-11 • 245 Philadelphia, Pa.

	GP-GS	PPG	RPG	APG	MPG
2019-20	-	-	-	-	-
CAREER	103-37	4.4	4.9	0.2	13.8



#11 ANTHONY WALKER
Fr. • F • 6-9 • 208
Baltimore, Md.

	GP-GS	PPG	RPG	APG	MPG
2019-20	12-0	2.7	1.5	0.3	11.3
CAREER	12-0	2.7	1.5	0.3	11.3



#15 WILLIE HERENTON
Jr. • G • 6-1 • 173
Lincolnshire, III.

	GP-GS	PPG	RPG	APG	MPG
2019-20	5-0	0.0	0.0	0.0	2.6
CAREER	21-0	0.7	0.1	0.0	2.0



#1 DEJAN "DJ" VASILJEVIC Sr. • G • 6-3 • 190 Melbourne, Australia

	GP-GS	PPG	RPG	APG	MPG
2019-20	15-15	14.3	3.8	1.1	34.0
CAREER	112-60	9.6	2.9	0.7	25.4




#4 KEITH STONE RSr. • F • 6-8 • 244 Deerfield Beach, Fla.

	GP-GS	PPG	RPG	APG	MPG
2019-20	6-0	5.5	3.8	0.7	18.0
CAREER	91-39	6.1	3.4	0.6	18.3



#13 FILIPPOS GKOGKOS
Fr. • G • 6-3 • 193
Athens, Greece

	GP-GS	PPG	RPG	APG	MPG
2019-20	2-0	0.0	1.0	0.0	2.0
CAREER	2-0	0.0	1.0	0.0	2.0



#21 SAM WAARDENBURG

RJr. • F • 6-10 • 215

Auckland, New Zealand

	GP-GS	PPG	RPG	APG	MPG
2019-20	15-15	6.9	6.8	1.2	28.7
CAREER	68-26	5.0	4.0	1.1	22.6



#22 DENG GAK RSo. • F • 6-10 • 222 Sydney, Australia

	GP-GS	PPG	RPG	APG	MPG
2019-20	7-0	1.7	2.0	0.1	12.0
CAREER	15-1	2.1	3.1	0.4	13.4




#2 ISAIAH WONG Fr. • G • 6-3 • 172 Piscataway, N.J.

		GP-GS	PPG	RPG	APG	MPG
20	19-20	15-0	3.1	1.5	0.7	13.0
CA	REER	15-0	3.1	1.5	0.7	13.0



#5 HARLOND BEVERLY Fr. • G • 6-4 • 186 Detroit, Mich.

	GP-GS	PPG	RPG	APG	MPG
2019-20	15-0	6.9	1.8	2.3	17.4
CAREER	15-0	6.9	1.8	2.3	17.4



#14 RODNEY MILLER, JR. RJr. • C • 7-0 • 238 Laurelton, N.Y.

	GP-GS	PPG	RPG	APG	MPG
2019-20	15-15	5.7	5.1	0.5	23.6
CAREER	45-15	2.6	2.1	0.2	10.3



#23 KAMERON McGUSTY

RJr. • G • 6-5 • 192

Katy, Texas

	GP-GS	PPG	RPG	APG	MPG
2019-20	15-15	15.4	4.5	1.8	32.0
CAREER	78-40	10.6	2.5	0.8	23.6



Player Scored 40+ Points

Miami Darius Rice (43), vs. Connecticut, 1/20/03 Opponent Sean Singletary (41), vs. Virginia, 3/1/08

Player Scored 35+ Points

Miami Jack McClinton (35), vs. North Carolina, 3/15/09
Opponent Xavier Rathan-Mayes (35), vs. Florida State, 2/25/15

Player Scored 30+ Points

Miami Bruce Brown, Jr. (30), vs. North Carolina, 1/28/17 Opponent Coby White (33), at North Carolina, 2/9/19

Two Players Scored 20 Points

Miami Chris Lykes (28), DJ Vasiljevic (20), at Illinois, 12/2/19
Opponent Vernon Carey, Jr. (24), Cassius Stanley (20), vs. Duke, 1/4/20

Three Players Scored 20+ Points

Miami Dwayne Colins (23), Brian Asbury (21), Jack McClinton (20), vs. Virginia Tech,

1/25/09

Opponent Travis Mays (40), Alvin Heggs (22), Lance Blanks (21), Texas, 2/22/89

Five (not 5+) Players Scored in Double Figures

Miami Chris Lykes (17), Keith Stone (13), Kameron McGusty (12), Rodney Miller, Jr. (11), DJ Vasiljevic (11), vs. Temple, 12/17/19 (Note: second consecutive game

with five players in double figures)

Opponent Jordan Nwora (23), Ryan McMahon (16), Dwayne Sutton (16), Samuell

Williamson (13), Steven Enoch (11), Louisville, 11/5/19

Six (not 6+) Players Scored in Double Figures

Miami Chris Lykes (18), Ja'Quan Newton (15), Dewan Huell (14), Lonnie Walker IV (13), Ebuka Izundu (12), DJ Vasiljevic (10), at North Carolina, 2/27/18

Opponent Phil Cofer (21), Braian Angola (18), CJ Walker (17), Terance Mann (14), MJ

Walker (13), Christ Koumadje (13), at Florida State, 1/27/18

Seven+ Players Scored in Double Figures

Miami Sheldon McClellan (18), Ja'Quan Newton (15), James Palmer (14), Ebuka Izundu (11) Angel Rodriguez (11), Ivan Cruz Uceda (10), Anthony Lawrence II

(10), vs. Mississippi State 11/19/15

Player Grabbed 15+ Rebounds

Miami Ebuka Izundu (19), vs. Stephen F. Austin, 11/13/18
Opponent Tulio Da Silva (17), vs. Missouri State, 11/21/19

Player Grabbed 20+ Rebounds

Miami Reggie Johnson (20), vs. Florida Atlantic, 3/16/11
Opponent Kelly Wise (21), vs. Memphis, 12/21/00

Two Players Grabbed 10+ Rebounds

Miami Ebuka Izundu (14) & Anthony Lawrence II (11), vs. Pittsburgh, 3/5/19
Opponent Steven Enoch (12) & Jordan Nwora (12), vs. Louisville, 11/5/19

Three Players Grabbed 10+ Rebounds

Miami Mark Richardson (11), Eric Brown (10), Joe Wylie (10) vs. FIU, 3/6/89

Opponent Matt Harpring (12), Dion Glover (10), Michael Maddox (10), Georgia Tech, 12/27/97

Player Had 10+ Assists

Miami Bruce Brown, Jr. (10), vs. Gardner-Webb, 11/10/17

Opponent John Gillon (11), at Syracuse, 1/4/17

Player Had 10+ Blocks

Miami Anthony King (10) vs. Florida Atlantic, 11/29/04 Opponent Jarvis Varnado (10), Mississippi State, 12/13/07

Player Had a Double-Double

Miami Sam Waardenburg (15 pts, 11 reb), vs. Coppin State, 12/21/19

Opponent Steven Enoch (12 pts, 10 reb) & Jordan Nwora (19 pts, 12 reb), at Louisville,

1/7/20

Player Had a Triple-Double

Miami Bruce Brown, Jr. (10 pts, 11 reb, 11 ast), vs. Gardner-Webb, 11/10/17 Opponent Brendan Haywood (18 pts, 14 reb, 10 blk), North Carolina, 12/4/00

Hit Last-Second Shot to Win

Miami Zach Johnson, jumper with 0.4 secs remaining vs. Clemson to win, 65-64, 2/13/19
Opponent Donte Ingram, Loyola Chicago, 3-pointer with 0.3 secs remaining to win, 64-62,

in NCAA Tournament, 3/15/18

Two Players Had Double-Doubles

Miami Anthony Lawrence II (27 pts, 11 reb) & Ebuka Izundu (14 pts, 14 reb),

vs. Pittsburgh, 3/5/19

Opponent Steven Enoch (12 pts, 10 reb) & Jordan Nwora (19 pts, 12 reb), at Louisville,

1/7/20

Team Scored 100+ Points

Miami 105, vs. Mississippi State, 11/19/15
Opponent 103, at Florida State, 1/27/18

Team Scored 90-99 Points

Miami 91, vs. Coppin State, 12/21/19

Opponent 95, vs. Duke, 1/4/20

Team Scored 50 Points in a Half

Miami 50, first half, at Illinois, 12/2/19 *Opponent* 50, first half, vs. Duke, 1/4/20

Team Shot 50 Percent in Both Halves

Miami .520 (13-25) / .538 (14-26), vs. Pittsburgh, 1/12/20 Opponent .618 (21-34) / .576 (19-33), vs. Duke, 1/4/20

Team Shot 60 Percent in a Half

Miami .667 (20-30), first half, at Illinois, 12/2/19 **Opponent** .618 (21-34), first half, vs. Duke, 1/4/20

Team Shot 70 Percent in a Half

Miami .720 (18-25), second half, vs. Middle Tennessee, 12/25/17

Team Shot 60 Percent in a Game

Miami .600 (30-50), vs. Middle Tennessee, 12/25/17 **Opponent** .600 (33-55), at Florida State, 1/27/18

Team Shot Less Than 30 Percent in a Game

Miami .279 (17-61), at Louisville, 1/7/20 **Opponent** .288 (15-52), vs. La Salle, 11/22/17

Team Won by 50+ Points

Miami 50, vs. Nova Southeastern (108-58), 11/16/09 Opponent 53, vs. Notre Dame (126-73), 2/22/86

Team won by 40-49 Points

Miami 49, vs. Western Carolina (92-43), 11/11/16 **Opponent** 41, at North Carolina (105-64), 1/31/07

Team Won by 30-39 Points

Miami 31, vs. Coppin State (91-60), 12/21/19
Opponent 33, vs. Duke (95-62), 1/4/20

Overtime

Miami won in overtime 73-68 (OT), at Clemson, 12/31/19
Miami lost in overtime 88-85 (OT), at North Carolina, 2/9/19

Rankings

Miami defeated a ranked opponent
Miami lost to a ranked opponent
Miami defeated a top-10 opponent
Miami lost to a top-10 opponent
Miami defeated a top-five opponent
Miami lost to a top-five opponent

THE LAST TIME A MIAMI FRESHMAN...

Scored 30 Points: Bruce Brown, Jr., (30), vs. North Carolina, 1/28/17 Scored 20+ Points: Lonnie Walker IV (23), at Florida State, 1/27/18

Perfect from Field (5+ att): Reggie Johnson (RS), 8-of-8, vs. Wake Forest, 3/11/10
Perfect from 3-Pt (3+ att): Anthony Lawrence II, 4-of-4, vs. Notre Dame, 2/3/16

10+ Rebounds: Bruce Brown, Jr., 12, vs. George Washington, 12/22/16
10+ Assists: Bruce Brown, Jr., 10, vs. South Carolina State, 12/6/16

5-9 Assists: Harlond Beverly, 5, vs. Pittsburgh, 1/12/20
5+ Steals: Shane Larkin, 6, vs. North Carolina, 1/10/12
4+ Blocks: Raphael Akpejiori, 4, McNeese State, 11/24/10

Double-Double: Bruce Brown, Jr. (14 pts, 12 reb), vs. George Washington, 12/22/16

Triple-Double: Bruce Brown, Jr. (11 pts, 11 reb, 10 ast), vs. South Carolina State, 12/6/16

UPCOMING CAREER MILESTONES

Chris Lykes is 27 minutes played away from 2,250 ... Kameron McGusty is one made 3-pointer away from 100, one steal from 50, three rebounds from 200 and 26 points from 850 ... Rodney Miller, Jr., is seven rebounds away from 100 and 37 minutes from 500 ... Keith Stone is three blocks away from 50 ... Sam Waardenburg is seven points away from 350 Isaiah Wong is four points away from 50.

STARTING LINEUPS

Miami has used just one starting lineup thus far in 2019-20.

~ Lykes/McGusty/Miller/Vasiljevic/Waardenburg: 15x, 10-5 record, most recent: 1/7/20

EXCEEDING EXPECTATIONS

In seven of Jim Larrañaga's eight seasons at Miami, the Hurricanes have finished higher in the final ACC standings than they were picked in the preseason poll.

Year	Pre	Final	Margin
2011-12	5th	t-4th	+1
2012-13	5th	1st	+4
2013-14	12th	10th	+2
2014-15	10th	t-6th	+4
2015-16	5th	t-2nd	+3
2016-17	9th	t-7th	+2
2017-18	4th	t-3rd	+1
2018-19	10th	t-11th	-1

BEATING THE BLUE BLOODS

During Jim Larrañaga's eight seasons at Miami, the Hurricanes have an 11-14 combined record against Duke (5-6) and North Carolina (6-8), tied for the second-most wins—trailing only Virginia's 12—by any school against those two programs since 2011-12. They defeated at least one of the two in each of Coach L's first seven years, topping both in 2012-13 (four total wins) and 2016-17 (two). Prior to Jim Larrañaga's arrival, Miami was 4-31 all-time against the Blue Devils and Tar Heels. Miami is the only team in the country with five road wins against those two schools since 2011-12 (only other school school, Duke, has four). The Hurricanes are also the only school with at least five victories by double digits, posting six. In addition, Miami is the lone team with at least three triumphs by 15-plus, owning four, and joins Ohio State as the only schools with two decisions by 20-plus. Duke's most lopsided loss of the last eight years is to Miami (90-63 on 1/23/13) and North Carolina's second-most lopsded loss of that stretch is to the Hurricanes (87-61 on 2/9/13).

QUITE THE COACH

Jim Larrañaga is one of 20 active coaches with 650 career wins, including one of 11 at the DI level. He is the 64th of 66 NCAA coaches all-time to reach 650, including the 39th of 40 with DI experience and the 38th of 39 with at least 10 years at that level. Coach L ranks No. 16 all-time in ACC victories (regular season and ACC Tournament) with 90, including fifth among active coaches. He is also No. 20 all-time in total victories while serving as an ACC coach with 184, good for fifth-most among active coaches. In addition, Larrañaga is one of 17 coaches with 100-plus wins at three DI schools and one of just four such active coaches, alongside Steve Alford, John Calipari and Lon Kruger. Only one of those coaches, Calipari, also has 650-plus total triumphs.

HEART OVER HEIGHT

Chris Lykes is one of just 13 recruited scholarship players under 6'0 at a high-major program (Power Five and BIG EAST), five of whom are in the ACC. Only 11 of them are competing in 2019-20 and just nine began college at a high-major school. Standing 5'7, Lykes is the shortest of the bunch, with 5'9 Kihei Clark of Virginia the lone other one under 5'10. At 16.2 points per game, Lykes was the second-leading scorer in 2018-19 of high-major players under 6'0, trailing only 5'11 Markus Howard of Marquette (25.0), and No. 12 among all DI players under 6'0. Of the six high-major starters under 6'0 last season, Lykes and Howard are the lone returnees.

THE U TO THE LEAGUE (CONTINUED FROM PAGE 1)

Four Hurricanes have been selected in the NBA Draft over the past three years. In 2017, Davon Reed went No. 32 to the Suns. In 2018–the third time Miami has had two players picked (1968 and 1970)–Lonnie Walker went No. 18 to the Spurs and Bruce Brown, Jr., went No. 42 to the Pistons. Most recently, in 2019, Dewan Hernandez went No. 59 to the Raptors

MIAMI'S RECORD WHEN...

	2019-2	0	Larrañ	aga
Record All games	All 10-5	ACC 2-3	At UM 185-102	ACC
Home	5-2 3-1	1-2 1-1	104-32 51-47	50-24 32-41
Away Neutral	2-2	-	31-23	- -
November	4-3	0-1	44-14	0-1
December January	5-0 1-2	1-0 1-2	41-12 32-31	3-1 30-31
February	-	-	41-25	41-25
March April	_	_	27-19 0-1	9-7 0-0
vs. Top-10 opponents	0-2	0-2	8-20	7-17
vs. Top-25 (includes Top-10)	0-3 0-2	0-3	19-48 15-10	13-37 8-4
vs. RV opponents (either poll) vs. Teams over .500 on gameday	0-2 5-4	1-2	114-91	0 -4 59-57
vs. Teams under .500 on gameday	3-0	-	43-8	17-7
vs. Teams at .500 on gameday While UM in Top 25	2-1	1-1	24-3 58-25	6-1 29-17
While UM is RV (only)	_	_	50-18	20-9
Leading at halftime	9-0	1-0	140-21	57-17
Trailing at halftime	0-5	0-3	35-73	20-43
Tied at halftime In overtime games	1-0 _	1-0 _	10-8 8-8	4-5 5-4
Single overtime	-	_	5-7	3-3
Double overtime	- 10.0	_ 2-0	3-1	2-1 74-6
Leading w/2:00 left in regulation Trailing w/2:00 left in regulation	10-0 0-5	0-3	171-11 11-87	6-68
Tied w/2:00 left in regulation	-	-	3-2	1-1
UM shoots 50% or better from field	5-0	1-0	77-8	25-3
UM shoots 40-49% from field UM shoots under 40% from field	5-3 0-2	1-1 0-2	88-37 21-57	47-29 10-33
Opp. shoots 50% or better from field	2-4	0-2	16-38	9-22
Opp. shoots 40-49% from field	4-1	1-1	80-44	41-29
Opp. shoots under 40% from field UM shoots 70% or better from line	4-0 6-2	1-0 1-2	91-18 115-54	33-12 52-36
UM shoots under 70% from line	4-3	1-1	70-47	39-27
UM makes more 3-point FGs	7-2	2-2	102-40	46-31
UM makes fewer 3-point FGs 3-point FGs are even	3-3 _	0-1 _	52-46 22-9	25-28 11-6
4+ Canes in double figures	6-0	-	98-27	38-19
3 Canes in double figures 2 or fewer Canes in double figures	4-2 0-3	2-2 0-1	66-35 21-40	35-19 9-27
Outrebounding opponent	2-0	_	115-30	45-20
Opponent outrebounds UM	7-5	1-3	60-71	33-43
Tied in rebounds UM records 10 or more steals	1-0	1-0	8-1 25-9	4-1 9-6
UM records 15 or more assists	3-0	-	61-7	26-6
UM commits fewer than 15 turnovers UM commits 15 or more turnovers	8-4 2-1	1-2 1-1	155-80 27-15	68-53 11-12
UM commits fewer turnovers than opp		1-2	107-40	46-25
UM commits more turnovers than opp. Tied in turnovers	2-3	1-1 -	60-43 15-18	27-28 9-12
UM scores 59 points or fewer	0-3	0-1	13-47	7-29
UM scores 60-69 points UM scores 70-79 points	1-1 5-1	1-1 1-1	45-29 74-21	26-15 31-17
UM scores 80-89 points	3-0	-	38-4	13-3
UM scores 90-99 points	1-0	-	14-1	4-1
UM scores 100 or more points Playing in morning	- 1-0	_	1-0 4-1	0-0
Playing in afternoon (12-4:59 p.m.)	4-2	1-0	62-36	34-25
Playing in evening (5 p.m. or later) Games decided by 3 points or fewer	5-3 2-0	1-3 _	117-64 26-19	48-40 15-12
Games decided by 4-10 points	4-0	2-0	57-39	30-30
Games decided by 11-19 points	2-2	0-2	60-30	26-15
Games decided by 20+ points	2-3	0-1	42-13	11-7

HAPPY AT HOME

The Hurricanes are 104-32 (.765) at the Watsco Center in Jim Larrañaga's nine seasons at the helm, including 54-12 (.818) over their last 66 outings. As a whole, Miami is 199-76 (.724) at the Watsco Center, which opened as the BankUnited Center Jan. 4, 2003. Prior to Coach L's arrival, the Hurricanes were 95-44 (.683) there.

Miami at the Watsco Center under Jim Larrañaga

Year	Overall	Non-Conf	ACC
2011-12	14-4	8-2	6-2
2012-13	14-1	6-0	8-1
2013-14	8-8	5-2	3-6
2014-15	12-6	7-2	5-4
2015-16	15-1	6-1	9-0
2016-17	14-2	7-0	7-2
2017-18	11-3	5-0	6-3
2018-19	11-5	6-1	5-4
2019-20	5-2	4-0	1-2
Totals	104-32	54-8	50-24

CURRENT PRO CANES (23)

NBA (3)

Name	Letter Years	Team
Bruce Brown, Jr.	2016-18	Detroit Pistons
Dewan Hernandez	2016-18	Toronto Raptors (two-way contract)
Lonnie Walker IV	2017-18	San Antonio Spurs

NFL (1)

Name	Letter rears	ream
Jimmy Graham	2005-09	Green Bay Packers

NBA G League (4)

Name	Letter Years	Team
Anthony Lawrence II	2015-19	Northern Arizona Suns
Sheldon Mac	2014-16	Canton Charge
Davon Reed	2015-18	Sioux Falls Skyforce
Angel Rodriguez	2014-16	Rio Grande Valley Vipers

International (15)

international (10)			
Name	Letter Years	Team	Country
Brian Asbury	2005-09	Naturtex-SZTE-Szedeak	Hungary
Rion Brown	2010-14	Panathinaikos BC OPAP	Greece
Ivan Cruz Uceda	2014-16	RETAbet Bilbao Basket	Spain
Guillermo Diaz	2003-06	Plateados de Fresnillo	Mexico
Julian Gamble	2008-11; 12-13	Virtus Pallacanestro Bologna	Italy
Malcolm Grant	2009-12	BC Pieno Žvaigždės	Lithuania
Gary Hamilton	2002-06	Saga Ballooners	Japan
Ebuka Izundu	2015-19	Real Betis	Spain
Tonye Jekiri	2012-16	ASVEL	France
DeQuan Jones	2008-12	Pallacanestro Trieste	Italy
Kenny Kadji	2011-13	Movistar Estudiantes	Spain
Anthony King	2003-08	Keravnos Strovolou B.C.	Cyprus
Shane Larkin	2011-13	Anadolu Efes	Turkey
Trey McKinney Jones	2011-13	Telekom Baskets Bonn	Germany
Kamari Murphy	2015-17	SC Rasta Vechta	Germany

TOP TOTALS

On Dec. 21, Hurricanes set program records in both 3-pointers made and attempted in their 91-60 victory over Coppin State at the Watsco Center. Miami went 18-of-38 from long range in the triumph, good for a stellar 47.4 shooting percentage.

PRIME PROGRAM

Through Jim Larrañaga's first eight seasons at Miami (2011-19), the Hurricanes had the fifth-most victories (175) of any team in the ACC for that full stretch. In addition, Miami matched Duke for the third-most road victories (47) and had the fourth-most wins away from home (97) of any such program. In ACC play only, the Hurricanes tied for the fourth-most victories (80) and registered the fourth-most road triumphs (31).

SHORT BENCH

With Deng Gak out for the remainder of the 2019-20 campaign and Keith Stone out indefinitely, Miami has just eight available scholarship players. The Hurricanes had just eight to begin the 2018-19 season and then played with only seven in the final 24 games, following Gak's previous injury. The last time Miami used double-digit scholarship players in the same game was Dec. 23, 2017, against New Mexico State in the Diamond Head Classic semifiinals in Honolulu.

MAJOR MINUTES

In Miami's 73-68 overtime victory at Clemson Dec. 31, four Hurricanes played 40-plus minutes. It marked the first time since Miami joined the ACC (2004-05) that a quartet of Hurricanes reached that mark in the same game and the first time even three did so since Jan. 3, 2015, in an 89-80 double overtime loss at third-ranked Virginia. DJ Vasiljevic played a career-high 43 minutes in the victory, Chris Lykes logged a career-high-tying 41 minutes, Kameron McGusty posted a season-best 41 minutes and Sam Waardenburg notched a career-high 40 minutes.

WELCOME TO THE CLUB

Two Hurricanes have eclipsed 1,000 points during the 2019-20 season. DJ Vasiljevic did so in Miami's 78-77 triumph over Temple Dec. 17 at the Barclays Center in Brooklyn, N.Y., while Chris Lykes did so Dec. 31 in the overtime win at Clemson. They are the 40th and 41st quadruple-digit scorers in program history, including the ninth and 10th to reach 1,000 in Jim Larrañaga's nine-year tenure. In addition, Lykes is the 26th Hurricane to hit that mark in fewer than four seasons.

BALLIN' ABROAD

Former Miami star Shane Larkin set the EuroLeague scoring record Nov. 29, 2019, tallying 49 points in Anadolu Efes' 103-75 victory over FC Bayern Munich. The 2013 ACC Player of the Year, as voted by the league coaches, Larkin took just 19 shots to amass his total and went 10-of-12 from 3-point range in the record-setting performance. Larkin also owns the EuroLeague championship game scoring record of 29 points, which he set May 19, 2019, in Anadolu Efes' 91-83 loss to CSKA Moscow. In addition, the Orlando, Fla., native holds the EuroLeague record for most points in a Final Four with 59 in 2019, as he tallied 30 in his team's 92-73 semifinal win over Lokomotiv Kuban Krasnodar two days before posting 29 in the title game, both in Vitoria-Gasteiz, Spain. The No. 18 pick in the 2013 NBA Draft, Larkin has played four seasons in the NBA (2013-16 and 2017-18) with four franchises.

SELECT GROUP

Just eight of the top-25 scorers in the ACC in 2018-19 are back for the 2019-20 campaign, including only three of the top 15. The complete list is below.

1.	Jordan Nwora	Louisville	No. 6 (17.0)
2.	Chris Lykes	Miami	No. 8 (16.2)
3.	Xavier Johnson	Pittsburgh	No. 11 (15.5)
4.	Brandon Childress	Wake Forest	No. 16 (14.7)
5.	Nik Popovic	Boston College	No. 17 (14.5)
6.	John Mooney	Notre Dame	No. 18 (14.1)
7.	Elijah Hughes	Syracuse	No. 20 (13.7)
8.	TJ Gibbs	Notre Dame	No. 24 (13.4)

TRACKING VASILJEVIC

Below is DJ Vasiljevic's place on several Miami career leaderboard lists, as well as the all-time record-holder and those he is closing in on catching in each category.

	Vlade		
Rank	Name	Years	Total
1.	Jack McClinton	2006-09	286
3.	Darius Rice	2000-04	260
4.	DJ Vasiljevic	2016-pres.	240
0.0.1.4			
3-Pointers /		V	T. (.)
Rank	Name	Years	Total
1.	Steven Edwards	1992-96	766
3.	Jack McClinton	2006-09	650
4.	DJ Vasiljevic	2016-pres.	628
3-Point Per	centage (min. 75 3PA)		
Rank	Name	Years	Total
1.	Jack McClinton	2006-09	.440 (286-650)
7.	Malcolm Grant	2009-12	.387 (223-576)
8.	Trey McKinney Jones	2011-13	.385 (99-257)
9.	Robert Hite	2002-06	.384 (228-593)
10.	James Jones	1999-2003	.3827 (124-324)
11.	DJ Vasiljevic	2016-pres.	.3822 (240-628)
12.	Guillermo Diaz	2003-06	.380 (174-458)
13.	Anthony Lawrence II	2015-19	.378 (142-376)
14.	Samarr Logan	1989-92	.377 (100-265)
-	-Pointers Made		
Rank	Name	Years	Total
1.	Jack McClinton	2006-09	150
2.	Davon Reed	2013-17	116
* *			
2. 3.	Davon Reed DJ Vasiljevic	2013-17	116
2. 3.	Davon Reed	2013-17	116
2. 3. ACC-Only 3	Davon Reed DJ Vasiljevic -Pointers Attempted	2013-17 2016-pres .	116 110
2. 3. ACC-Only 3 Rank	Davon Reed DJ Vasiljevic -Pointers Attempted Name	2013-17 2016-pres. Years	116 110 Total
2. 3. ACC-Only 3 Rank 1. 2.	Davon Reed DJ Vasiljevic -Pointers Attempted Name Jack McClinton DJ Vasiljevic	2013-17 2016-pres. Years 2006-09 2016-pres.	116 110 Total 357
2. 3. ACC-Only 3 Rank 1. 2. ACC-Only 3	Davon Reed DJ Vasiljevic -Pointers Attempted Name Jack McClinton DJ Vasiljevic -Point Percentage (min	2013-17 2016-pres. Years 2006-09 2016-pres.	116 110 Total 357 322
2. 3. ACC-Only 3 Rank 1. 2. ACC-Only 3 Rank	Davon Reed DJ Vasiljevic -Pointers Attempted Name Jack McClinton DJ Vasiljevic -Point Percentage (min	2013-17 2016-pres. Years 2006-09 2016-pres.	116 110 Total 357 322
2. 3. ACC-Only 3 Rank 1. 2. ACC-Only 3 Rank 1.	Davon Reed DJ Vasiljevic -Pointers Attempted Name Jack McClinton DJ Vasiljevic -Point Percentage (min Name Kenny Kadji	2013-17 2016-pres. Years 2006-09 2016-pres. 1. 100 3PA) Years 2011-13	116 110 Total 357 322 Total .437 (52-119)
2. 3. ACC-Only 3 Rank 1. 2. ACC-Only 3 Rank 110.	Davon Reed DJ Vasiljevic -Pointers Attempted Name Jack McClinton DJ Vasiljevic -Point Percentage (min Name Kenny Kadji Sheldon McClellan	2013-17 2016-pres. Years 2006-09 2016-pres. 1. 100 3PA) Years 2011-13 2014-16	116 110 Total 357 322 Total .437 (52-119) .348 (55-158)
2. 3. ACC-Only 3 Rank 1. 2. ACC-Only 3 Rank 110. 11.	Davon Reed DJ Vasiljevic -Pointers Attempted Name Jack McClinton DJ Vasiljevic -Point Percentage (min Name Kenny Kadji Sheldon McClellan DJ Vasiljevic	2013-17 2016-pres. Years 2006-09 2016-pres. 1. 100 3PA) Years 2011-13 2014-16 2016-pres.	Total 357 322 Total .437 (52-119) .348 (55-158) .342 (110-322)
2. 3. ACC-Only 3 Rank 1. 2. ACC-Only 3 Rank 110.	Davon Reed DJ Vasiljevic -Pointers Attempted Name Jack McClinton DJ Vasiljevic -Point Percentage (min Name Kenny Kadji Sheldon McClellan	2013-17 2016-pres. Years 2006-09 2016-pres. 1. 100 3PA) Years 2011-13 2014-16	116 110 Total 357 322 Total .437 (52-119) .348 (55-158)
2. 3. ACC-Only 3 Rank 1. 2. ACC-Only 3 Rank 110. 11. 12.	Davon Reed DJ Vasiljevic -Pointers Attempted Name Jack McClinton DJ Vasiljevic -Point Percentage (min Name Kenny Kadji Sheldon McClellan DJ Vasiljevic	2013-17 2016-pres. Years 2006-09 2016-pres. 1. 100 3PA) Years 2011-13 2014-16 2016-pres.	Total 357 322 Total .437 (52-119) .348 (55-158) .342 (110-322)
2. 3. ACC-Only 3 Rank 1. 2. ACC-Only 3 Rank 110. 11.	Davon Reed DJ Vasiljevic -Pointers Attempted Name Jack McClinton DJ Vasiljevic -Point Percentage (min Name Kenny Kadji Sheldon McClellan DJ Vasiljevic Rion Brown	2013-17 2016-pres. Years 2006-09 2016-pres. 1. 100 3PA) Years 2011-13 2014-16 2016-pres.	Total 357 322 Total .437 (52-119) .348 (55-158) .342 (110-322)
2. 3. ACC-Only 3 Rank 1. 2. ACC-Only 3 Rank 110. 11. 12. ACC-Only M	Davon Reed DJ Vasiljevic -Pointers Attempted Name Jack McClinton DJ Vasiljevic -Point Percentage (min Name Kenny Kadji Sheldon McClellan DJ Vasiljevic Rion Brown //inutes Played	2013-17 2016-pres. Years 2006-09 2016-pres. 1. 100 3PA) Years 2011-13 2014-16 2016-pres. 2010-14	Total 357 322 Total .437 (52-119) .348 (55-158) .342 (110-322) .336 (91-271)
2. 3. ACC-Only 3 Rank 1. 2. ACC-Only 3 Rank 110. 11. 12. ACC-Only N Rank	Davon Reed DJ Vasiljevic -Pointers Attempted Name Jack McClinton DJ Vasiljevic -Point Percentage (min Name Kenny Kadji Sheldon McClellan DJ Vasiljevic Rion Brown Minutes Played Name	2013-17 2016-pres. Years 2006-09 2016-pres. 1. 100 3PA) Years 2011-13 2014-16 2016-pres. 2010-14	Total 357 322 Total .437 (52-119) .348 (55-158) .342 (110-322) .336 (91-271)

NEW AT THE U

The Hurricanes have three scholarship freshmen on the roster in guard Harlond Beverly (No. 54 in 247Sports' Composite rankings), forward Anthony Walker (No. 225) and guard Isaiah Wong (No. 79). The group placed No. 30 nationally in 247Sports' Composite rankings, including third among three-player classes and sixth in the ACC.

TRACKING LYKES

Below is Chris Lykes' place on several Miami career leaderboard lists, as well as the all-time record-holder and those he is closing in on catching in each category.

Cacil catego	ny.		
ACC-Only	Scoring		
Rank	Name	Years	Total (Avg.)
1.	Jack McClinton	2006-09	888 (18.7)
5.	Dwayne Collins	2005-10	613 (9.9)
6.	Chris Lykes	2017-pres.	584 (14.2)
0.	Olli S Lykes	2011-p163.	304 (14.2)
ACC-Only I	Field Goals Made		
Rank	Name	Years	Total
1.	Durand Scott	2009-13	293
7.	Anthony Lawrence II	2015-19	195
8.	Rion Brown	2010-14	194
9.	Reggie Johnson	2009-13	191
10.	Chris Lykes	2017-pres.	188
	•		
ACC-Only I	Free Throws Made		
Rank	Name	Years	Total
1.	Jack McClinton	2006-09	170
3.	Sheldon McClellan	2014-16	142
4.	Dwayne Collins	2006-10	141
5.	Chris Lykes	2017-pres.	136
	Free Throws Attempted		Total
Rank	Name	Years	Total
1.	Dwayne Collins	2006-10	249
4.	Jack McClinton	2006-09	188
T5.	Guillermo Diaz	2004-06	171
T5.	Chris Lykes	2017-pres.	171
ACC-Only I	Free Throw Percentage	(min. 1 FTM per gar	me)
Rank	Name	Years	Total
1.	Jack McClinton	2006-09	.904 (170-188)
8.	Malcolm Grant	2009-12	.804 (82-102)
9,	Chris Lykes	2017-pres.	.795 (136-171)
10.	Lance Hurdle	2007-09	.786 (77-98)
11.	Manu Lecomte	2013-15	.784 (58-74)
ACC-Only	3-Pointers Made		
Rank	Name	Years	Total
1.	Jack McClinton	2006-09	170
8.	Guillermo Diaz	2004-06	77
9.	Robert Hite	2004-06	73
10.	Chris Lykes	2017-pres.	72
	3-Pointers Attempted	V	Total
Rank	Name	Years	Total
1.	Jack McClinton	2006-09	357
6.	Adrian Thomas	2005-11	258
7.	Chris Lykes	2017-pres.	228
ACC-Only	Assists		
Rank	Name	Years	Total (Avg.)
1.	Anthony Harris	2004-07	187 (3.9)
l	Chana Larkin	2001 07	107 (0.0)

2011-13

2017-pres.

...6.

7.

Shane Larkin

Chris Lykes

128 (3.8)

126 (3.1)

10 COMMITMENTS OF MIAMI BASKETBALL

Prior to each practice, 10 poster boards are placed on the baseline, each featuring one commitment of Miami basketball. The 10 are as follows:

- ~ We will set our defense every time.
- ~ We will pressure the man with the ball.
- ~ We will pack the lane to prevent penetration.
- ~ We will contest all shots, hands high. Without fouling.
- ~ We will block out, rebound and run.
- ~ We will run for layups and open threes.
- ~ We will share the ball.
- ~ We will penetrate the defense.
- ~ We will create good shots both inside and outside.
- ~ We will attack the offensive boards.

PERFECTION

The Miami men's basketball team posted its first perfect Graduate Success Rate (GSR) in 2018 and then repeated the feat in 2019. The Hurricanes' 100 score was 12 points above the national average in 2019 (88) and 13 above it in 2018 (87). In addition, University of Miami studentathletes as a whole tallied a 92 in 2019, the top mark of any DI school in Florida and tied for No. 20 of all Football Bowl Subdivision (FBS) schools.

HURRICANES GO ABROAD

Miami went on a 10-day, eight-night foreign tour to Italy this past summer. From Aug. 9-18, the Hurricanes spent time sightseeing and exploring in Rome, Florence and Como, while also stopping in cities such as Lucca and Pisa. The team went 3-0 on the court during the trip, winning by an average of 18.0 points per game. DJ Vasiljevic led Miami in scoring (16.3), while Sam Waardenburg paced Miami in rebounding (10.0), Kameron McGusty did so in assists (4.3) and Chris Lykes did so in steals (3.0).

COACHING CONTINUITY

Miami's three assistant coaches are in the 35th combined season working for Jim Larrañaga. Associate head coach Chris Caputo is in his 18th year (nine at Miami, nine at George Mason), Bill Courtney is in his 10th (one at Miami, eight at George Mason, one at Bowling Green) and Adam Fisher is in his seventh (all at Miami). That is the second-highest total in the ACC, behind only the 40-year tally from North Carolina's three assistants. Florida State (31) is the lone other ACC school at the three-decade mark.

PRESEASON PICK

Chris Lykes earned 2019-20 Preseason Second Team All-ACC accolades. He is the fourth ACC preseason honoree in program history, joining fellow guards Jack McClinton (2008-09), Malcolm Grant (2011-12) and Bruce Brown, Jr., (2017-18) on the list.

ATTENDANCE INCREASE

Miami has sold over 5,400 season tickets at the Watsco Center in each of the past four years, fulling selling out the season ticket allotment in three of them (noted with asterisks). The 22,962 season tickets sold over the last four years (2015-19) is good for a 95.9 percent increase over the 11,724 sold in Coach L's first four seasons (2011-15).

2018-19: 5,461 **2017-18:** 5,986* **2016-17:** 5,965* **2015-16:** 5,550* **2014-15:** 3,427 **2013-14:** 3,674 **2012-13:** 2,372 **2011-12:** 2,251

COACHING COORDINATORS

Jim Larrañaga's assistant coaching staff is set up in a coordinator system. Associate head coach Chris Captuo, in his ninth year with the Hurricanes, is the defensive coordinator. Adam Fisher, in his seventh season at Miami (fifth as a coach) is the offensive coordinator. Bill Courtney, in his first year with the Hurricanes, handles the scout for every opponent.

AP PRESEASON POLL

The Hurricanes will play at least seven games this year against teams in the preseason Associated Press Poll, all of which started in the top 11. Below is the full poll with the Hurricanes' 2019-20 opponents in bold.

1. Michigan State 2. Kentucky 3. Kansas 4. Duke (2x) 5. Louisville (2x) 6. Florida 7. Maryland 8. Gonzaga 9. North Carolina 10. Villanova 11. Virginia 12. Seton Hall 13. Texas Tech 14. Memphis

15. Oregon 16. Baylor 17. **Utah State** 18. Ohio State 19. Xavier 20. St. Mary's 21. Arizona 22. LSU 23. Purdue

24. Auburn 25. VCU

Miami has also has seven games against teams that received votes in the preseason AP Poll: Florida State (twice), Illinois, NC State (twice), Notre Dame and Syracuse.

FAMILIAR FACES

Associate head coach Chris Caputo is in his 18th season as a member of Jim Larrañaga's coaching staff, dating back to the 2002-03 campaign at George Mason. Only three assistants in the ACC have worked for their current head coach longer: North Carolina's Steve Robinson (25), Florida State's Stan Jones (23) and Notre Dame's Rod Balanis (20). In addition, Caputo and Larrañaga are both New York natives and graduates of Archbishop Molloy High School, where they played for the legendary Jack Curran. The only other Division I staffs in the country with two coaches who attended the same high school are East Tennessee, Southern Illinois and St. Mary's. The Salukis, with brothers Bryan and Brendan Mullins, are the lone other team in which the head coach is a part of the duo.

ACC POLL

Miami was picked to finish ninth in the ACC this year, two positions above where it finished the 2018-19 season. Below is the predicted order of finish with each team's point total and number of first-place votes.

Duke (1564, 51)
 North Carolina (1493, 19)
 Louisville (1448, 29)

4. Virginia (1405, 12)

5. Florida State (1157)6. NC State (1038)

7. Notre Dame (915)

8. Syracuse (910)

9. Miami (768)

9. Miami (768)10. Pittsburgh (577)

11. Clemson (564) 12. Georgia Tech (437)

13. Boston College (382) 14. Virginia Tech (334)

15. Wake Forest (328)

20-GAME SLATE

This season, 2019-20, is the first of the 20-game ACC schedule. Miami still has the same two primary rivals (Florida State and Virginia Tech) it plays twice each year, while its other repeats are Duke, Louisville, NC State and Pittsburgh. Four of those six were picked top-six in the ACC preseason poll, including two in the top three. Next year, in 2020-21, the Hurricanes' repeat foes will be Boston College, Clemson, Florida State, North Carolina, Notre Dame and Virginia Tech.

WELCOME TO THE U

The Hurricanes inked one recruit, Matt Cross, during the early signing period in November. A 6-foot-6, 225-pound forward from Beverly, Mass., Cross attends Brewster Academy in Wolfeboro, N.H., the alma mater of Miami freshman forward Anthony Walker. The consensus four-star, top-100 recruit checks in at No. 80 in the 247 Sports Composite rankings for the class of 2020. Cross chose Miami over schools such as Butler, Florida, Indiana. Iowa and Texas A&M.

HALL CALL

In 2020, Johnny Hemsley (1996-00) will become the 22nd Miami men's basketball player in the UM Sports Hall of Fame, joining a group that includes standouts such as Rick Barry, James Jones and John Salmons.

QUICK FACTS

UNIVERSITY INFORMATION	
Location	Coral Gables, Fla.
Enrollment	17,840
Founded	1925
Nickname	Hurricanes
Colors	Orange (PMS 1665), Green (PMS 3435) and White
President	Dr. Julio Frenk
Director of Athletics	Blake James
Faculty Athletics Representative	Dr. Marvin Dawkins
Conference	Atlantic Coast Conference (joined in 2004)
Arena / Capacity	Watsco Center / 7,972
Ticket Office Phone	1-800-GO-CANES
Press Row Phone	305 - 284-2111
Website	HurricaneSports.com
Mailing Address	5821 San Amaro Drive, Coral Gables, FL 33146
COACHING STAFF	
Head Coach	Jim Larrañaga (Providence, 1971)
Record at Miami	185-102, 82-65 ACC (ninth season)
Career Record	655-436 (36th season)
Associate Head Coach	Chris Caputo (Westfield State [Mass.] '02, ninth season)
Assistant Coach	Bill Courtney (Bucknell '92, first season)
Assistant Coach	Adam Fisher (Penn State '06, seventh season, fifth as AC)
Director of Basketball Operations	Lamont Franklin (UNC Wilmington '97, third season)
Associate Director of Basketball Operati	
Athletic Trainer	Cory Kaplan (Florida '14, first season)
Strength & Conditioning Coach	Phil Baier (Springfield [Mass.] '13, first season)

PROGRAM INFORMATION

First Year of Basketball All-Time Record All-Time ACC Record NCAA Tournament Appearances Last NCAA Tournament Opponent NIT Appearances Last NIT Opponent	, ,	'98, '99, 2000, Loyol	, '02, '08, '13, '1 la Chicago, 201 '05, '06, '09, '11	,	772 (.578) 134 (.483) 10 record) rst Round) 12 record)
2018-19 Overall Record Home / Away / Neutral ACC Record / Finish Letter Winners Returning / Lost Starters Returning / Lost Newcomers			6 (14-18 0-10 / 3-3 13 / T-11th 6 / 6 2 / 3 e transfer)
RETURNING STARTERS	CL	POS	PPG	RPG	APG
Chris Lykes Dejan "DJ" Vasiljevic	Jr. Sr.	G G	16.2 11.8	2.7 4.5	3.2 1.2
KEY LOSSES (5.0+ PPG)		POS	PPG	RPG	APG
Ebuka Izundu (graduation) Anthony Lawrence II (graduation) Zach Johnson (graduation)		C G G	10.9 12.6 11.8	8.3 6.7 2.8	1.0 3.1 2.4
RETURNING NUMBERS		AVG/NUM	I	PCT	
Points Rebounds (excludes team rebounds, Assists Blocks Steals Starts)	34.3 11.8 5.7 0.7 2.6 69 of 160		.478 .387 .443 .220 .387 .431	
NEWCOMERS		POS	HT	WT	CL
Harlond Beverly Nysier Brooks (redshirting) Filippos Gkogkos (walk-on) Kameron McGusty (redshirted last ye Keith Stone Anthony Walker Isaiah Wong	ear)	G C G F F G	6-4 6-11 6-3 6-5 6-8 6-9 6-3	170 240 190 192 253 210	Fr. Sr. Fr. RJr. RSr. Fr.

ELITE EIGHT SEASONS

In his first eight seasons, Jim Larrañaga has led Miami to 20 more wins (175) than it had in any prior eight-year stretch (155 from 1958-66). The six 20-win campaigns in Coach L's tenure are over half of the program's previous total (11) and match the full prior total since the reberth (1985-86). Miami's four NCAA Tournament trips under Larrañaga are two shy of its previous total and one short of its prior postreberth total. The Hurricanes' six postseason trips under Coach L are one shy of their record for an eightyear stretch (seven from 1994-02 and 2010-18), the latter of which features Coach L's first seven years.

2011-12: 20-13 (9-7 ACC; T4th); NIT Second Round 2012-13: 29-7 (15-3 ACC; 1st), NCAA Tournament Sweet 16

2013-14: 17-16 (7-11 ACC; 10th), no postseason 2014-15: 25-13 (10-8 ACC; T6th), NIT Final

2015-16: 27-8 (13-5 ACC; T2nd), NCAA Tournament Sweet 16 2016-17: 21-12 (10-8; T7th), NCAA Tournament First Round 2017-18: 22-10 (11-7; T3rd), NCAA Tournament First Round 2018-19: 14-18 (5-13 ACC; T11th), no postseason

WINNINGEST COACHES OF ALL-TIME

		hing seasons in Division I	th co
		rareer victories are listed; Coaches in bold are still ac	tive
		yed through Jan. 12, 2020	\A/i.o.o
-	Name	Schools	Wins
1.	•	Army West Point, Duke	1,147
2.	Jim Boeheim	Syracuse	955
3.	Bob Knight	Army West Point, Indiana, Texas Tech	902
4.	Jim Calhoun	Northeastern, UConn, St. Joseph (CT)	900
5.	Roy Williams	Kansas, North Carolina	879
7	Dean Smith	North Carolina	879
7.	Adolph Rupp	Kentucky (2x)	876
8.	Bob Huggins	Walsh (OH), Akron, Cincinnati, Kansas St., West Virginia	
9.	Jim Phelan	Mount St. Mary's	830
10.		Stony Brook, Villanova, UNLV, Cleveland St., Keiser (FL)	
12.	Eddie Sutton	Creighton, Arkansas, Kentucky, Oklahoma St., San Francisco	805
13.	Rick Byrd Lefty Driesell	Maryville (TN), Lincoln Memorial, Belmont	
14.	Lute Olson	Davidson, Maryland, James Madison, Georgia State Long Beach State, Iowa, Arizona	781
15.	Lou Henson	Hardin-Simmons (TX), New Mexico St. (2x), Illinois	
16.	Cliff Ellis	South Alabama, Clemson, Auburn, Coastal Carolina	
17.	Bo Ryan	Wisconsin-Platteville, Milwaukee, Wisconsin	762
18.	Ed Diddle	Western Kentucky	759
19.	Henry Iba	Northwest Missouri State, Colorado, Oklahoma State	
20.	John Beilein	six schools	753
21.	Phog Allen	Baker (KS) (2x), Kansas (3x), Haskell (KS), Central Missouri	
22.	John Chaney	Cheyney (PA), Temple	741
23.	Norm Stewart	Northern Iowa, Missouri	729
20.	Jerry Tarkanian	Long Beach State, UNLV, Fresno State	729
25.	Ray Meyer	DePaul	724
26.	Jerry Slocum	Nyack (NY), Geneva (PA), Gannon (PA), Youngstown St.	
27.	John Calipari	UMass, Memphis, Kentucky	720
28.	Don Haskins	UTEP	719
29.	Rick Barnes	George Mason, Providence, Clemson, Texas, Tennessee	702
	Larry Hunter	Wittenberg, Ohio, Western Carolina	702
31.	Bill Self	Oral Roberts, Tulsa, Illinois, Kansas	692
32.	Mike Montgomery	Montana, Stanford, California	677
33.	Denny Crum	Louisville	675
34.	Gary Williams	American, Boston College, Ohio State, Maryland	668
35.	John Wooden	Indiana State, UCLA	664
36.	Dana Altman	Marshall, Kansas State, Creighton, Oregon	659
37.	Ralph Miller	Wichita State, Iowa, Oregon State	657
38.		American Int'l (MA), Bowling Green, George Mason, Miami	
39.	Lon Kruger	six schools (currently at Oklahoma)	650
40.	Tom Penders	seven schools	649
41.	Gene Bartow	six schools	647
46	Rick Pitino	Hawai'i, Boston U., Providence, Kentucky, Louisville	647
43.	Billy Tubbs	Southwestern (TX), Lamar (2x), Oklahoma, TCU	641
44	Homer Drew	Bethel (IN), Indiana-South Bend, Valparaiso	640
45.		Pacific Lutheran (WA), Washington St., Washington	
46.	Hugh Durham	Florida State, Georgia, Jacksonville	633
47.	•	Montana Tech, Washington St. Oklahoma, Indiana, Houston	
48.	Norm Sloan	Presbyterian, The Citadel, Florida (2x), NC State	624
49.	Greg Kampe	Oakland Michigan State	623
50.	Tom Izzo Stew Morrill	Montana Colorado Stata Utah Stata	620 620
52.	Tubby Smith	Montana, Colorado State, Utah State seven schools (currently at High Point)	616
53.	Ben Braun	Siena Heights (MI), Eastern Michigan, California, Rice	
55.	Dell Diduit	Ciona i leigino (ivii), Lasterri iviidiligari, Caliloitila, Rice	010

ATHLETICS COMMUNICATIONS

Associate Director of Communications (MBB Primary) Phone Email Twitter Communications Assistant (MBB Co-Secondary) Phone / Email

Communications Assistant (MBB Co-Secondary)

Phone / Email Twitter Instagram

Facebook Coach Larrañaga & Blake James Twitter

Alex Schwartz C: 609-802-3674 / O: 305-284-3249 alexschwartz@miami.edu @AlexJSchwartz Ashleigh Young C: 786-423-1320 / ashleigh.young@miami.edu Kevin Ivany C: 305-389-6612 / ksi9@miami.edu @CanesHoops | @MiamiHurricanes @CanesHoops | @Miami Hurricanes /CanesHoops | /MiamiHurricanes @CanesCoachL | @CanesAllAccess



HEAD COACH JIM LARRAÑAGA

NINTH SEASON AT MIAMI | 36TH SEASON OVERALL

Alma Mater: Providence, 1971 | Hometown: Bronx, N.Y.

LARRAÑAGA'S CAREER

1971-76	Davidson Assistant Coach
1976-77	Geronemo BC Player/Coach
1977-79	American Int'l Head Coach
1979-86	Virginia Assistant Coach
1986-97	Bowling Green Head Coach
1997-2011	George Mason Head Coach
2011-pres.	Miami Head Coach

EDUCATION

Archbishop Molloy High School, 1967 Providence College, 1971 (B.A. Economics)

NCAA APPEARANCES

1999 - George Mason - First Round 2001 - George Mason - First Round 2006 - George Mason - Final Four 2008 - George Mason - First Round 2011 - George Mason - Second Round 2013 - Miami - Sweet 16 2016 - Miami - Sweet 16 2017 - Miami - First Round

NIT APPEARANCES

2018 - Miami - First Round

1990 - Bowling Green - First Round 1991 - Bowling Green - First Round 1997 - Bowling Green - First Round 2002 - George Mason - Opening Round 2004 - George Mason - Round of 16 2009 - George Mason - First Round 2012 - Miami - Round of 16 2015 - Miami - Final

CIT APPEARANCES

2010 - George Mason - First Round

PLAYING CAREER

Archbishop Molloy High School, 1963-67 Providence College, 1968-71 1971 NBA Draft sixth-round pick (Detroit) Geronemo BC (Belgium), 1976-77

NATIONAL COACHING HONORS

Associated Press - 2013 Naismith - 2013 Rupp - 2013 USBWA Henry Iba - 2013 Clair Bee - 2006

REGION COACHING HONORS

USBWA District IV - 2016, 2013 (2x) NABC All-District II - 2013

CONFERENCE COACHING HONORS

ACC - 2016, 2013 (2x) CAA - 2011, 1999 (2x) MAC - 1997

TEAM SUCCESS

18 postseason appearances (six at Miami) Nine NCAA Tournament beths (four at Miami) Eight NIT appearances (two at Miami) 12 20-win campaigns (six at Miami) 21 10-win conference seasons (six at Miami) In his eight seasons at the University of Miami, head coach Jim Larrañaga has led the Hurricanes to four NCAA Tournament appearances, including two trips to the Sweet 16, and won the 2013 ACC regular-season and tournament titles. He has been named the Associated Press, Naismith, USBWA and Henry Iba National Coach of the Year, twice was both the ACC and USBWA District Coach of the Year and was the 2013 NABC District Coach of the Year.

LARRAÑAGA'S CAREER RECORDS School Years Overall Conf.										
American International	1977-79 (2)	27-26	n/a							
Bowling Green	1986-97 (11)	170-144	101-85							
George Mason	1997-2011 (14)	273-164	165-79							
Miami	2011-pres. (9)	185-102	82-65							
Overall	36	655-436	348-229							

Larrañaga has posted three 25-win seasons at UM – the only Miami coach to do so – and five in his career. He also has recorded six 20-win campaigns at Miami and 12 in his career. In conference action, the Canes have won nine or more league games in six of eight seasons, while prior to Larrañaga's arrival, Miami had never won more than eight ACC games in a season. Larrañaga has helped the Canes to 18 postseason victories, including four in the NCAA Tournament (three appearances), nine in the ACC Tournament (eight) and five in the NIT (two).

Miami's 47 total road wins in the past seven seasons are tied for the third-most among league teams and in that time the Canes are tied for fourth in conference wins (80), fourth in ACC road victories (31) and fifth in ACC home victories (49). In the six years prior to Larrañaga's arrival, when the ACC had only 12 teams, Miami was tied for ninth in ACC victories (36) and won just 10 total ACC road games.

Miami has seen unprecedented fan interest in the program under Larrañaga. For the third straight season in 2017-18, Miami sold out its season-ticket allotment at the Watsco Center. The 2015-16 season marked the first time in Miami Hurricanes' history that any team sold out of season tickets.

Miami played in its fourth NCAA Tournament in the past six years in 2017-18, claiming a No. 6 seed in the South Region. The Hurricanes tied for third in the ACC and finished the season with a 22-10 mark, including an 11-7 record in conference play. The Canes were nationally ranked for 15 weeks, reaching as high as No. 6 in the polls.

Freshman Lonnie Walker IV was named Honorable Mention All-ACC, becoming the first freshman all-conference honoree in program history. He also was named to the ACC All-Freshman Team. Miami earned road wins over then-No. 12 Minnesota and then-No. 9 North Carolina, the fourth straight year and the sixth time in Larrañaga's seven seasons that the Canes defeated two or more top-15 teams.

The 2015-16 Hurricanes played their way into the NCAA Tournament's Sweet 16 for the second time in four seasons, and just the third time in school history.

In 2012-13, Larrañaga helped Miami to a No. 2 national ranking by both the AP and USA TODAY and a No. 2 seed in the NCAA tournament. At the time, he was the 10th coach in the last 10 years to lead two top-10 programs, as Miami was No. 2 on Feb. 18, 2013, and George Mason was No. 8 in the final Top 25 poll in 2006.

Individually, Shane Larkin earned the ACC Player of the Year and Lute Olson National Player of the Year

awards, as well as All-American status and finalist nods for the Bob Cousy, John Wooden and James Naismith player of the year honors before declaring early for the 2013 NBA Draft. Larkin was also the ACC Tournament MVP, on the ACC All-Defensive Team and a Defensive All-American. Durand Scott was the ACC Defensive Player of the Year.

Larrañaga came to Miami after serving as the head coach at George Mason for 14 seasons. He guided the program to five NCAA Tournament appearances (1999, 2001, 2006, 2008, 2011), including an unprecedented run to the 2006 Final Four that captured the nation's attention, as the Patriots defeated Michigan State, North Carolina, Wichita State and UConn along the way. Following that run, Larrañaga was selected the 2006 Clair Bee National Coach of the Year.

Larrañaga built the George Mason program into a perennial contender in the highly-regarded

WINNINGEST ACTIVE COACHES AT MAJOR SCHOOLS (600+ VICTORIES)

THE NOTE OF THE PERSON NOT ONLE OF									
Rank	Name	School	Wins						
1.	Mike Krzyzewski	Duke	1,147						
2.	Jim Boeheim	Syracuse	955						
3.	Roy Williams	North Carolina	879						
4.	Bob Huggins	West Virginia	873						
5.	Cliff Ellis	Coastal Carolina	775						
6.	John Calipari	Kentucky	720						
7.	Rick Barnes	Tennessee	702						
8.	Bill Self	Kansas	692						
9.	Dana Altman	Oregon	659						
10.	Jim Larrañaga	Miami	655						
11.	Lon Kruger	Oklahoma	650						
12.	Kelvin Sampson	Houston	628						
13.	Greg Kampe	Oakland	623						
14.	Tom Izzo	Michigan State	620						
15.	Tubby Smith	High Point	616						
List inclu	ides games played th	rough Jan 12 2020							

Colonial Athletic Association, winning more games than any other coach in program and conference history (273) en route to three conference titles (1999, 2001, 2008).

In 2006, Larrañaga became the first coach at a mid-major school to take his team to the Final Four in 27 years and earned the CAA's first NCAA tournament at-large berth in 20 years. Along the way, he led Mason to a school record in wins, its first-ever national ranking, its first-ever appearance in the Top 10 and its first wins over Top 10 teams.

Larrañaga served as the head coach at Bowling Green for 11 seasons (1986-1997) and at Division II American International for two seasons (1977-79).

At Bowling Green, he made an immediate impact in his first season. In 1986-87, the Falcons were the nation's most improved team under a first-year head coach that took over a program with a losing record, posting a 15-14 record for an eight-game improvement over the previous season. Larrañaga went on to record a 170-144 mark in 11 years at Bowling Green, earning 1997 Mid-American Conference Coach of the Year honors after leading Bowling Green to a 22-10 record, a conference regular season co-championship and a berth in the NIT. The 22 victories were the most by a Bowling Green team in 47 years and the 13 conference wins were the second- highest total in BGSU history.

Larrañaga's 170 victories at Bowling Green ranked second all-time on the Falcons' coaching list and he was only the second coach to record consecutive postseason appearances. Larrañaga led his squad to NIT berths in 1990 (18-11) and again in 1991 (17-13), the first time the Falcons enjoyed back-to-back postseason appearances since the early '60s. Bowling Green won better than 60 percent of its games in Larrañaga's last four years, recording a 70-44 mark during that stretch. The Falcons finished fourth or better in the MAC in five of Larrañaga's 11 seasons and he is among the winningest coaches in MAC history.

Larrañaga received his first head coaching position in 1977 when he was named to the post at American International, a Division II program in Springfield, Mass. Taking over a team that had suffered through five consecutive losing seasons prior to his arrival, Larrañaga turned AIC into a winning program in his first year and compiled a 28-25 mark in two seasons.

Larrañaga's first coaching opportunity came at Davidson College from 1971-76, serving as an assistant coach to Terry Holland. Davidson captured three Southern Conference regular-season championships and an NIT berth in his five years there, and he compiled a 47-12 record doubling as the freshman team coach. In 1976, he left Davidson and spent one season as player-coach for the Geronemo Basketball Club in Belgium.

After his two-year stint at American International, Larrañaga was reunited with Holland at the University of Virginia in April 1979. An assistant coach under Holland at UVA for seven seasons from 1979-86, he helped the Cavaliers reach the NCAA

Final Four on two occasions (1981 and 1984), finish in the top five of the AP and UPI polls and average more than 24 victories per season. The Cavaliers were 169-62, won three regular-season Atlantic Coast Conference championships and made four NCAA Tournament appearances in that span. Virginia also made a pair of NIT

NOTARI	FNRA	DI AYERS	COACHED

School Name Lee Blanks Virginia Frank Booker **Bowling Green** Bruce Brown, Jr. Miami Rick Carlisle Virginia Antonio Daniels **Bowling Green** Dewan Hernandez Miami DeQuan Jones Miami Jeff Jones Virginia Virginia Andrew Kennedy Jeff Lamp Virginia Shane Larkin Miami Lewis Latimore Virginia Sheldon Mac Miami Trey McKinney Jones Miami Jason Miskiri George Mason Olden Polynice Virginia Lee Raker Virginia Davon Reed Miami Ralph Sampson Virginia Tom Sheehey Virginia **Bowling Green** Clinton Venable Lonnie Walker IV Miami Othell Wilson Virginia

appearances, winning the NIT Championship in 1980. Larrañaga was on the staff during the careers of three-time National Player of the Year Ralph Sampson and NBA first-round draft choice Olden Polynice.

A 1971 graduate of Providence College with a degree in economics, Larrañaga was a four-year letterman for the Friars. As the team captain in his senior season, he led Providence to a 20-8 record and an NIT appearance. He graduated as the school's fifth all-time leading scorer with 1,258 points and was selected in the sixth round of the draft by the Detroit Pistons of the National Basketball Association. He was the team's top scorer as a sophomore and junior and was named New England's Division I Sophomore of the Year in 1969. He was inducted into the Providence College Hall of Fame in 1991.

Larrañaga and his wife, Liz, have two sons and four grandchildren. Their son, Jay, played for his father at Bowling Green, was the head coach of the NBDL's Erie Bayhawks and is now an assistant coach with the Boston Celtics. Jon was a member of his father's George Mason teams from 1999-2003, earning first team Academic All-America honors for NCAA Division I-AAA schools.

		Overall	Conf.		Post-
Year	School	W-L	W-L	Finish	Season
1977-78	American Int'l	14-13			
1978-79	American Int'l	13-13			
1986-87	Bowling Green	15-14	10-6	3	
1987-88	Bowling Green	12-16	7-9	t-5	
1988-89	Bowling Green	13-15	6-10	t-6	
1989-90	Bowling Green	18-11	9-7	t-3	NIT 0-1
1990-91	Bowling Green	17-13	9-7	t-4	NIT 0-1
1991-92	Bowling Green	14-15	8-8	5	
1992-93	Bowling Green	11-16	8-10	t-6	
1993-94	Bowling Green	18-10	12-6	t-2	
1994-95	Bowling Green	16-11	10-8	t-5	
1995-96	Bowling Green	14-13	9-9	t-6	
1996-97	Bowling Green	22-10	13-5	t-1	NIT 0-1
1997-98	George Mason	9-18	6-10	6	
1998-99	George Mason	19-11	13-3	1	NCAA 0-1
1999-2000	George Mason	19-11	12-4	t-1	
2000-01	George Mason	18-12	11-5	3	NCAA 0-1
2001-02	George Mason	19-10	13-5	2	NIT 0-1
2002-03	George Mason	16-12	11-7	4	
2003-04	George Mason	23-10	12-6	3	NIT 2-1
2004-05	George Mason	16-13	10-8	6	
2005-06	George Mason	27-8	15-3	t-1	NCAA 4-1
2006-07	George Mason	18-15	9-9	5	
2007-08	George Mason	23-11	12-6	2	NCAA 0-1
2008-09	George Mason	22-11	13-5	2	NIT 0-1
2009-10	George Mason	17-15	12-6	4	CIT 0-1
2010-11	George Mason	27-7	16-2	1	NCAA 1-1
2011-12	Miami	20-13	9-7	t-4	NIT 1-1
2012-13	Miami	29-7	15-3	1	NCAA 2-1
2013-14	Miami	17-16	7-11	10	
2014-15	Miami	25-13	10-8	t-6	NIT 4-1
2015-16	Miami	27-8	13-5	t-2	NCAA 2-1
2016-17	Miami	21-12	10-8	t-7	NCAA 0-1
2017-18	Miami	22-10	11-7	t-3	NCAA 0-1
2018-19	Miami	14-18	5-13	t-11	
2019-20	Miami	10-5	2-3		
	Overall	655-436	348-2	29	16-18

STUDENT-ATHLETE HONORS

AT MIAMI

One All-American One USBWA District IV selection One Basketball Times All-District honoree One ACC Player of the Year One ACC Defensive Player of the Year One ACC Skip Prosser Award winner One ACC Tournament MVP Two ACC All-Rookie Team selections Three NABC Honors Court designees Four Preseason All-ACC Team choices Five ACC All-Defensive Team honorees Five ACC Rookies of the Week Six ACC All-Tournament picks Seven ACC Players of the Week Eight NBA players (five drafted) 15 All-ACC Team selections

PRIOR TO MIAMI

Two All-Americans
Two MAC Freshman of the Year honorees
Three Dean Ehlers Award winners
Four MAC All-Freshman Team picks
Eight CAA All-Rookie Team choices
Nine CAA All-Defensive Team picks
12 All-MAC Team selections
28 All-CAA Team designees





HARLOND BEVERLY

Freshman | Guard | 6-4 | 186

Detroit, Mich. | Montverde Academy (Fla.)

- 10-Point Games: Four (all in 2019-20)
- Five-Assist Games: Two (both in 2019-20)
- Size, skill and versatility give Miami the flexibility to play him at multiple positions on both offense and defense
- Brings a genuine, youthful enthusiam to the team and is fun for everyone to be around and play basketball with
- Logged 15 points on 6-of-11 shooting at UCF (11/12) in the first road game of his college career
- One of two players at the Charleston Classic to attempt six-plus free throws and make all of them, along with UConn's Christian Vital
- With six assists against Coppin State (12/21), became the first Miami freshman to tally at least five in a game since Chris Lykes did so against Pittsburgh on 1/31/18
- Limited to three minutes at No. 13/11 Louisville (1/7) due to upper back spasms

High School: Graduated from Montverde Academy (Fla.) ... Consensus four-star recruit ... Tabbed as the No. 42 recruit nationally by Rivals, including ninth among shooting guards ... Ranked No. 69 in the country by 247Sports and No. 55 by ESPN ... Averaged 14.0 points per game in his lone year at Montverde, aiding the team to a 22-3 record and a No. 4 spot in the USA TODAY Super 25 Expert Rankings ... Scored a team-high 23 points in the GEICO Nationals semifinals against national champion IMG Academy ... Led Southfield Christian (Mich.) to the Class D state championship during his junior season, tallying 23 points, seven rebounds, four assists, eight blocks and six steals in the title game ... Earned Associated Press Class D Player of the Year honors after averaging 16 points, six rebounds, six assists and three steals per game ... Helped his team to the Class D semifinals as a sophomore ... Attended University of Detroit Jesuit as a freshman and scored 51 points in a junior varsity game... Former Montverde basketball players include RJ Barrett, Jordan Caroline, Joel Embiid, Dakari Johnson, Luc Richard Mbah a Moute, D'Angelo Russell and Ben Simmons.

2019-20		_	
Opposition Louisville	9 9	<u>R</u>	2 2
			4
Florida Atlantic	14	3	
at UCF	15	1	4
Quinnipiac	10	3	3
vs. Missouri State	6	1	1
vs. Florida	2	2	1
vs. UConn	7	3	3
at Illinois	2	0	0
Alabama A&M	12	4	3
vs. Temple	6	0	1
Coppin State	3	4	6
at Clemson	3	3	1
Duke	6	1	1
at Louisville	2	0	0
Pittsburgh	6	1	5
at NC State	-	-	-
Florida State	-	-	-
at Duke	-	-	-
at North Carolina	-	-	-
Virginia Tech	-	-	-
at Pittsburgh	-	-	-
NC State	-	-	-
at Florida State	-	-	-
Boston College	-	-	-
Wake Forest	-	-	-
at Virginia Tech	-	-	_
at Notre Dame	-	-	_
at Georgia Tech	-	-	_
Virginia	-	-	_
Syracuse	-	-	_
,			

BEVERLY CAREER / SEASON HIGHS
Points
Career: 15, at UCF, 11/12/19
Season: 15, at UCF, 11/12/19
ACC: 9, vs. Louisville, 11/5/19
Rebounds
Career: 4*, vs. Coppin State, 12/21/19
Season: 4*, vs. Coppin State, 12/21/19
ACC: 3, at Clemson, 12/31/19
Assists
Career: 6, vs. Coppin State, 12/21/19
Season: 6, vs. Coppin State, 12/21/19

5, vs. Pittsburgh, 1/12/20 Steals Career: 3, at Clemson, 12/31/19 Season: 3, at Clemson, 12/31/19 3, at Clemson, 12/31/19 ACC:

Blocked Shots Career: 2, vs. Pittsburgh, 1/12/20 Season: 2, vs. Pittsburgh, 1/12/20 ACC: 2, vs. Pittsburgh, 1/12/20 Field Goals Made

Career: 6*, at UCF, 11/12/19 Season: 6*, at UCF, 11/12/19 ACC: 4, vs. Louisville, 11/5/19

Field Goal Attempts Career: 13, vs. Quinnipiac, 11/16/19 Season: 13, vs. Quinnipiac, 11/16/19 ACC: 11, vs. Louisville, 11/5/19

Free Throws Made Career: 6, vs. Alabama A&M, 12/14/19 Season: 6, vs. Alabama A&M, 12/14/19

ACC: N/A Free Throw Attempts Career: 8, vs. Alabama A&M, 12/14/19

Season: 8, vs. Alabama A&M, 12/14/19 N/A 3-Point Field Goals Made

Career: 2*, vs. Quinnipiac, 11/16/19 Season: 2*, vs. Quinnipiac, 11/16/19 ACC: 1*, at Clemson, 12/31/19
3-Point Field Goal Attempts

Career: 4*, vs. Quinnipiac, 11/16/19 Season: 4*, vs. Quinnipiac, 11/16/19 4, vs. Louisville, 11/5/19

Minutes

Career: 28, vs. Florida Atlantic, 11/8/19 Season: 28, vs. Florida Atlantic, 11/8/19 22, vs. Louisville, 11/5/19

* Recorded more than once with most recent listed

Personal: Full name is Harlond Terrill Beverly ... Goes by "H" ... Born May 31, 2001 ... Parents are Clayton and Rebecca Holmes ... Father works for an energy company and mother works in a senior citizen community ... Has a younger sister, Madison ... Majoring in finance ... Favorite athlete is CJ McCollum ... Best sports memory is playing in the 2019 GEICO Nationals ... Committed to Miami over Georgia, Indiana, Kansas and Michigan State.

CAREER STATISTICS T			Tota	<u>I</u>		3-Po	int		Free	Throws	S		Rebo	ounds							Scor	ring			
Year	GP	GS	Min	Avg	FG	FGA	Pct	FG	FGA	Pct	FT	FTA	Pct	Off	Def	Tot	Avg	PF	FO	Ast	TO	Blk	StI	Pts	Avg
2019-20	15	0	261	17.4	40	92	.435	9	27	.333	14	21	.667	4	23	27	1.8	25	0	35	32	4	10	103	6.9
TOTAL	15	0	261	17.4	40	92	.435	9	27	.333	14	21	.667	4	23	27	1.8	25	0	35	32	4	10	103	6.9





Nysier Brooks

Senior | Center | 6-11 | 245



Philadelphia, Pa. | Cincinnati | Advanced Prep International (Texas)

- 10-Point Games: 14 (13 in 2018-19 at Cincinnati)
- 10-Rebound Games: Six (six in 2018-19 at Cincinnati)
- As big and strong as he is, his greatest attribute is his ability to communicate and make teammates/team better
- Expected to help elevate the Hurricanes on a national level once eligible
- Played against current Miami teammate Keith Stone on 12/9/18 when Brooks was at Cincinnati and Stone was at Florida

As a Junior at Cincinnati (2018-19): Started all 35 games, averaging 8.1 points, 6.3 rebounds and 1.5 blocks in 22.9 minutes ... Ranked among the AAC leaders in blocks (third at 1.5), offensive rebounds (fourth at 2.7) and rebounds (11th at 6.3) ... Posted three double-doubles ... Led the Bearcats in rebounds in 15 games ... Recorded at least two blocks in 17 games ... Scored 17 points on 5-of-8 shooting from the field and 7-of-8 shooting from the free throw line with eight rebounds against South Carolina State (12/22) ... Matched a career high, scoring 17 points on 6-of-8 shooting against UConn (1/12) ... Matched a career high with five blocks against Wichita State (2/17) ... Grabbed a careerhigh 12 rebounds against SMU (2/27) and Memphis (3/2) ... Tallied 16 points on 6-of-8 shooting with six rebounds and two blocks against Houston (3/10) ... Scored a team-high 13 points to go with a game-high nine rebounds against Wichita State (3/16) in the semifinals of the AAC Tournament ... Aided the Bearcats to a 28-7 (14-4 AAC) finish, including winning the AAC Tournament and reaching the NCAA Tournament.

2018-19 (at Cinc	inna P	ti) R	A
Ohio State	7	6	(
North Carolina Central		7	1
Milwaukee	12	10	(
Western Michigan	15	10	1
vs. George Mason	3	3	(
vs. Ole Miss	4	4	1
Arkansas-Pine Bluff	6	3	(
at UNLV	9	4	(
Northern Kentucky	10	2	(
Xavier	4	4	(
at Mississippi State	9	8	(
UCLA	14	6	3
South Carolina State	17	8	(
Tulane	0	2	1
at East Carolina	15	5	(
at Tulsa	2	4	1
UConn	17	6	1
USF	10	6	1
at Wichita State	8	10	(
Tulsa	8	7	(
at Temple	2	6	(
SMU	10	5	-1
at Memphis	0	5	-1
at Houston	7	10	(
Wichita State	3	6	(
UCF	9	7	(
at UConn	4	5	(
at SMU	8	12	(
Memphis	13	12	(
at UCF	2	3	(
Houston	16	6	-1
vs. SMU	7	8	1
vs. Wichita State	13	9	(
vs. Houston	2	7	(
vs. Iowa	11	5	(

2017-18 (at Cin	cınna			2016-17 (at Cil			
Opposition	Р	Ŕ	Α	Opposition `	P	Ŕ	A
Savannah State	3	7	0	Brown	1	1	0
Western Carolina	4	8	2	Albany	1	1	1
Coppin State	2	2	1	vs. Rhode Island	1	0	0
vs. Buffalo	2	2	0	vs. Penn State	0	1	0
vs. Richmond	2	1	0	Samford	10	4	0
vs. Wyoming	2	2	0	Lipscomb	5	0	0
Alabama State	9	1	0	at Iowa State	2	4	0
at Xavier	0	0	0	Bowling Green	6	1	0
vs. Florida	2	2	0	at Butler	0	0	0
Mississippi State	0	1	0	Texas Southern	6	2	0
at UCLA	2	1	0	Farleigh Dickinson	8	3	0
Arkansas-Pine Bluff	7	1	0	Marshall	2	0	0
Cleveland State	8	2	1	at Temple	0	2	0
Memphis	6	3	0	Tulane	5	1	0
at Temple	2	7	0	at Houston	0	1	0
SMU	0	2	0	SMU	0	0	0
at USF	6	2	0	at East Carolina	2	4	0
at UCF	2	0	0	Temple	2	1	0
East Carolina	8	5	1	at Tulane	0	3	1
Temple	0	2	0	Xavier	4	3	0
at Memphis	0	2	0	USF	-	-	-
Houston	6	0	0	at Tulsa	-	-	-
at UConn	0	0	0	UConn	-	-	-
UCF	3	6	0	UCF	8	1	0
at SMU	4	5	1	at SMU	0	0	0
at Houston	0	5	0	at USF	1	1	0
Wichita State	0	0	0	Tulsa	3	2	0
UConn	2	3	1	Memphis	4	2	0
Tulsa	0	0	0	at UCF	2	1	0
at Tulane	4	3	0	Houston	0	2	0
at Wichita State	0	3	0	at UConn	0	0	0
vs. SMU	6	1	0	vs. Tulsa	0	3	0
vs. Memphis	0	0	0	at UConn	3	5	0
vs. Houston	0	1	0	vs. SMU	0	2	0
vs. Georgia State	0	1	1	vs. Kansas State	1	1	0
vs. Nevada	-	-	-	vs. UCLA	2	1	0

	S CAREER / SEASON HIGHS ed at University of Cincinnati)
Points	,
Career:	17*, vs. UConn, 1/13/19
Season:	N/A
ACC:	N/A
Rebound	ds
Career:	12*, vs. Memphis, 3/3/19
Season:	N/A
ACC:	N/A
Assists	·
	3, vs. UCLA, 12/20/18
Season:	
ACC:	N/A
Steals	
	3, at Tulsa, 1/10/19
Season:	
ACC:	
Blocked	
	5, vs. Wichita State, 2/17/19
Season:	
ACC:	
	als Made
	6*, vs. Houston, 3/10/19
Season:	
ACC:	
	al Attempts
career:	12, at SMU, 2/27/19

Season: N/A ACC: N/A Free Throws Made

Career: 7, vs. South Carolina State, 12/22/18 Season: N/A

ACC: N/A
Free Throw Attempts

Career: 9, at East Carolina, 1/5/19

Season: N/A ACC: N/A

3-Point Field Goals Made

Career: N/A Season: N/A ACC: N/A

3-Point Field Goal Attempts

Career: N/A Season: N/A ACC: N/A Minutes

Career: 36^A, vs. Houston, 3/17/19

Season: N/A ACC: N/A

* Recorded more than once with most recent listed
^ AAC Tournament

As a Sophomore at Cincinnati (2017-18): Started two of 35 games played, averaging 2.6 points, 2.3 rebounds and 0.6 blocks in 9.7 minutes ... Pulled down three or more rebounds in 11 games ... Recorded at least one block in 10 conference games ... Blocked two shots each at No. 21 Xavier (12/2), at USF (1/13) and at Wichita State (3/4) ... Scored a season-high nine points on 3-of-3 shooting from the field in 13 minutes against Alabama State (11/27) ... Netted eight points on 4-of-5 shooting with two rebounds, a block and a steal in 12 minutes against Cleveland State (12/21) ... Tallied eight points with five rebounds in 11 minutes against ECU (1/20) ... Made his first collegiate start, pulling down a season-best eight rebounds with four points and two assists in 12 minutes against Western Carolina (11/13) ... Grabbed a team-high seven rebounds at Temple (1/4) ... Helped the Bearcats go 31-5 (16-2 AAC), sweep the AAC championships and make the NCAA Tournament Round of 32.

As a Freshman at Cincinnati (2016-17): Played in 33 games as a reserve, averaging 2.4 points, 1.6 rebounds and 0.7 blocks in 8.5 minutes ... Scored 10 points on 4-of-5 shooting with four rebounds and three blocks against Samford (11/23) ... Had eight points with three rebounds against Fairleigh Dickinson (12/17) ... Recorded a season-best five blocks with four rebounds at East Carolina (1/15) ... Tallied eight points in a season-high 16 minutes against USF (1/29) ... Grabbed a season-high five rebounds at UConn (3/5) ... Earned the Legion of Excellence award for the highest GPA (3.5) on the men's basketball team ... Cincinnati finished 30-6 (16-2 AAC) and advanced to the second round of the NCAA Tournament

High School: Graduated from Advanced Prep International (API) in Dallas ... Tabbed as a three-star prospect by 247Sports, ESPN and Rivals ... Considered the No. 207 recruit nationally by 247Sports, as well as No. 213 on its composite list ... Averaged eight points, eight rebounds and two blocks in his lone year at API, helping the team go 34-7 and win the league title ... Helped the team finish No. 24 in the USA TODAY Super 25 Expert Rankings, alongside teammate Terrance Ferguson, the No. 21 pick in the 2017 NBA Draft ... Attended Life Center Academy (N.J.) as a

junior, tallying 12 points and eight rebounds per game while playing for the No. 1 pick in the 1989 NBA Draft, Pervis Ellison ... Went to Archbishop Carroll (Pa.) as a sophomore and Imhotep Charter (Pa.) as a freshman, claiming the Class AAA state title at the latter.

Personal: Full name is Nysier Ta-Jhon Brooks ... Goes by Nas ... First name is pronounced Nah-SEER... Born Dec. 5, 1996 ... Parents are John Walter Mitchell and Monique Brooks ... Guardian is James Johns ... Has 10 siblings (two older sisters, three younger sisters and five younger brothers) ... Majoring in criminology with a minor in sociology ... Career goal is to be a children's psychologist ... Enjoys giving back to the youth in his community ... Made the Dean's List in two of his three years at Cincinnati ... Favorite athlete is Russell Westbrook because of his activity on the court and determination to be the best ... Best sports memory is getting a late-game stop at Wichita State in 2018 to clinch the AAC regular season title with the Bearcats ... Chose Miami because he felt it would help him get better on and off the court, as well as allow him to build a resume and gain the tools he needs for the workplace when he is done with basketball ... Committed to Miami over Baylor, Georgia, LSU, Texas Tech, UCLA, Virginia Tech and West Virginia.

CAREER	STAT	ISTIC	cs		Total			3-Po	int		Free	Throws	5		Rebo	ounds							Scor	ring	
Year	GP	GS	Min	Avg	FG	FGA	Pct	FG	FGA	Pct	FT	FTA	Pct	Off	Def	Tot	Avg	PF	FO	Ast	TO	Blk	StI	Pts	Avg
2016-17*	33	0	279	8.5	28	53	.528	0	0	.000	23	40	.575	20	33	53	1.6	55	1	2	19	22	4	79	2.4
2017-18*	35	2	340	9.7	38	77	.494	0	0	.000	16	29	.552	32	49	81	2.3	54	0	8	22	20	12	92	2.6
2018-19*	35	35	802	22.9	99	185	.535	0	0	.000	84	133	.632	94	127	221	6.3	114	6	14	31	51	13	282	8.1
2019-20																									
TOTAL	103	37	1421	13.8	165	315	.524	0	0	.000	123	202	.609	146	355	501	4.9	223	7	24	72	93	29	453	4.4
* - at Univ	* - at University of Cincinnati																								



DENG GAK

REDSHIRT SOPHOMORE | FORWARD | 6-10 | 222

Sydney, Australia | Blair Academy (N.J.)

- Suffered a season-ending injury to his right knee in practice the week before the Illinois (12/2) game and will miss the remainder of the 2019-20 season
- Missed the final 24 games of the 2018-19 season due to a serious left knee injury that needed surgery
- Height and length are exactly what Miami needs to protect the rim when the defense breaks down
- Offensive game is steadily improving
- Played against his brother, Gorjok, a redshirt junior center, in a competitive game for the first time in his life when Miami met Florida (11/22) in the Charleston Classic

As a Redshirt Freshman (2018-19): Played in eight games, including making one start ... Suffered season-

ending left knee injury on Dec. 1 against Yale ... Played at least 11 minutes

off the bench in each of his eight games ... Recorded six rebounds and three blocks in 14 minutes of action in his Miami debut against Lehigh (11/9) ... Scored first college points in win over Stephen F. Austin (11/13) ... Made first college start against Yale (12/1), scored five points in season-high 19 minutes.

As a Freshman (2017-18): Redshirted and did not compete.

High School: 2017 Jordan Brand Classic Regional Team ... Ranked No. 91 nationally by ESPN, including No. 16 among power forwards and first in New Jersey ... Joined current Hurricane Dejan Vasilievic on the Australian U19 team, averaging 4.0 points, 4.1 rebounds and 0.7 blocks for the Emus at the 2015 FIBA World Championship ... Played high school basketball at Australia's Centre of Excellence before attending Blair Academy in New Jersey ... Other Blair grads include NBA players Luol Deng, Charlie Villanueva and Royal Ivey ... Played on the AAU circuit for the PSA Cardinals ... Pangos All-American Camp Top 30 Cream of the Crop Game ... A long shot blocker who protects the rim with his

7-foot-5-inch wingspan ... A versatile big man who can run the floor and hit the mid-range jump shot ... Chose Miami over Connecticut, Florida and Kansas.

Personal: Born in Cairo and moved to Australia at three months old ... Of Dinka descent ... Older brother, Gorjok, plays basketball at Florida ... Moved to New Jersey in the fall of 2015 to begin his career at Blair Academy ... Majoring in sociology with a minor in sport administration.

CAREER	STAT	TISTI(cs		Tota	ı		3-Po	int		Free	Throws	6		Rebo	ounds							Sco	ring	
Year	GP	GS	Min	Avg	FG	FGA	Pct	FG	FGA	Pct	FT	FTA	Pct	Off	Def	Tot	Avg	PF	FO	Ast	TO	Blk	StI	Pts	Avg
2017-18	DN	P																							
2018-19	8	1	117	14.6	8	24	.333	0	1	.000	4	10	.400	16	17	33	4.1	15	0	5	3	9	1	20	2.5
2019-20	7	0	84	12.0	5	8	.625	0	0	.000	2	6	.333	4	10	14	2.0	7	0	1	2	4	4	12	1.7
TOTAL	15	1	201	13.4	13	32	.406	0	1	.000	6	16	.375	20	27	47	3.1	22	0	6	5	13	5	32	2.1

2019-20				2018-19
Opposition 2013-20	Р	R	Α	Opposition P R A
Louisville	2	2	0	Lehigh 0 6 1
Florida Atlantic	0	0	0	Stephen F. Austin 2 4 1
at UCF	4	2	0	Bethune-Cookman 2 3 0
Quinnipiac	4	4	0	vs. La Salle 4 7 1
vs. Missouri State	0	0	0	vs. Fresno State 2 1 1
vs. Florida	4	3	0	vs. Seton Hall 4 3 0
vs. UConn	0	3	1	Rutgers 1 6 1
at Illinois	-	-	-	vs. Yale 5 3 0
Alabama A&M	-	-	-	at Penn
vs. Temple	-	-	-	Houston Baptist
Coppin State	-	-	-	Florida Atlantic
at Clemson	-	-	-	Campbell
Duke	-	-	-	NC State
at Louisville	-	-	-	at Louisville
Pittsburgh	-	-	-	at Florida State
at NC State	-	-	-	Wake Forest
Florida State	-	-	-	North Carolina
at Duke	-	-	-	at Syracuse
at North Carolina	-	-	-	Florida State
Virginia Tech	-	-	-	Virginia Tech
at Pittsburgh	-	-	-	at Virginia
NC State	-	-	-	Notre Dame
at Florida State	-	-	-	at North Carolina
Boston College	-	-	-	Clemson
Wake Forest	-	-	-	at Boston College
at Virginia Tech	-	-	-	Georgia Tech
at Notre Dame	-	-	-	at Wake Forest
at Georgia Tech	-	-	-	at Duke
Virginia	-	-	-	Pittsburgh
Syracuse	-	-	-	at Virginia Tech
				vs. Wake Forest

vs. Virginia Tech

GAK CAREER / SEASON HIGHS Points Career: 5~, vs. Yale, 12/1/18 Season: 4~*, vs. Florida, 11/22/19 ACC: 2, vs. Louisville, 11/5/19 Rebounds Career: 7~, vs. La Salle, 11/25/18 Season: 4, vs. Quinnipiac, 11/16/19 2, vs. Louisville, 11/5/19 Assists Career: 1~*, vs. UConn, 11/24/19 Season: 1~, vs. UConn, 11/24/19 N/A Steals

Career: 2, vs. Louisville, 11/5/19 Season: 2, vs. Louisville, 11/5/19 2, vs. Louisville, 11/5/19 Blocked Shots

Career: 3, vs. Lehigh, 11/9/18 Season: 2*, vs. Quinnipiac, 11/16/19 ACC: 2, vs. Louisville, 11/5/19 Field Goals Made

Career: 2~*, vs. Florida, 11/22/19 Season: 2~*, vs. Florida, 11/22/19 N/A ACC:

Field Goal Attempts Career: 6, vs. Stephen F. Austin, 1/13/18 Season: 3. vs. Quinnipiac. 11/16/19

ACC: N/A Free Throws Made

Career: 3~, vs. Yale, 12/1/18 Season: 2, at UCF, 11/12/19 ACC: N/A
Free Throw Attempts

Career: 4~, vs. Yale, 12/1/18 Season: 3, at UCF, 11/12/19 1, vs. Louisville, 11/5/19

3-Point Field Goals Made Career: N/A Season: N/A

3-Point Field Goal Attempts Career: 1, vs. Lehigh, 11/9/18

Season: N/A ACC: N/A Minutes

Career: 20~, vs. UConn, 11/24/19 Season: 20~, vs. UConn, 11/24/19 12, vs. Louisville, 11/5/19

^{*} Recorded more than once with most recent listed

[~] Regular season game at neutral site





FILIPPOS GKOGKOS

#13

Freshman | Guard | 6-3 | 193

Athens, Greece | International School of Bucharest (Romania)

- A brilliant student who has added an energetic personality to the team
- Solid shooter and ball-handler

High School: Graduated from the International School of Bucharest in Romania ... Played for Ka Sam Basketball Club ... Aided his team to a third-place finish in the Romanian Basketball Federation tournament in 2019 ... Ranked as a top-five player in the league after averaging 23 points, 12 rebounds and four assists per game ... Helped his team finish second in 2018 after tallying 20 points, 11 boards and five assists per contest ... Finished in fourth place in Romania in 2017 and took second in 2016 ... Competed in national and international fencing tournaments, including winning the Romanian U16 title in 2017 and U17 crown in 2018, as well as the Greek U20 championship in 2018 ... High school prefect and high honors receipt for his academic success.

2019-20			
Opposition	Ρ	R	Α
Louisville	-	-	-
Florida Atlantic	-	-	-
at UCF	-	-	-
Quinnipiac	0	0	0
vs. Missouri State	-	-	-
vs. Florida	-	-	-
vs. UConn	-	-	-
at Illinois	-	-	-
Alabama A&M	-	-	-
vs. Temple	-	-	-
Coppin State	0	2	0
at Clemson	-	-	-
Duke	-	-	-
at Louisville	-	-	-
Pittsburgh	-	-	-
at NC State	-	-	-
Florida State	-	-	-
at Duke	-	-	-
at North Carolina	-	-	-
Virginia Tech	-	-	-
at Pittsburgh	-	-	-
NC State	-	-	-
at Florida State	-	-	-
Boston College	-	-	-
Wake Forest	-	-	-
at Virginia Tech	-	-	-
at Notre Dame	-	-	-
at Georgia Tech	-	-	-
Virginia	-	-	-
Syracuse	-	-	-

Personal: Full name is Filippos Gkogkos ... Name is pronounced Fill-EEP-Ose GO-Gose ... Goes by Filip ... Born June 16, 2001 ... Parents are Anargyros Gkogkos and Theano Milla ... Father is a business executive and mother owns a company ... Has an older brother, Alexandros ... Intends to major in finance ... Favorite athlete is LeBron James because of his athletic ability, accomplishments, community involvement and personality ... Best sports memory is winning the Romanian national title in 2015, the year before starting high school ... Chose Miami because of its great business school, receiving an academic scholarship and the opportunities the University provides ... Also considered attending Drexel, Hofstra, North Carolina and San Diego.

GKUGK	OS CADEED / SEASON LICUS
Points	OS CAREER / SEASON HIGHS
Career:	N/A
Season:	7.77
ACC:	N/A
Reboun	
Career:	
	2, vs. Coppin State, 12/21/19
	2, vs. Coppin State, 12/21/19
ACC:	N/A
Assists	***
Career:	
Season:	
ACC:	N/A
Steals	
Career:	N/A
Season:	
ACC:	N/A
Blocked	
Career:	
Season:	
ACC:	N/A
	oals Made
Career:	
Season:	N/A
ACC:	N/A
Field Go	oal Attempts
Career:	N/A
Season:	N/A
ACC:	N/A
Free Th	rows Made
Career:	N/A
Season:	N/A
ACC:	N/A
Free Th	row Attempts
Career:	N/A
Season:	N/A
ACC:	N/A
3-Point	Field Goals Made
Career:	N/A
Season:	N/A
ACC:	N/A
	Field Goal Attempts
Career:	
Season:	
ACC:	N/A
Minutes	
Career:	3, vs. Coppin State, 12/21/19
Season:	
ACC:	N/A

CAREER	STAT	ISTI	cs		Tota			3-Po	int		Free	Throws	S		Rebo	ounds							Sco	ring	
Year	GP	GS	Min	Avg	FG	FGA	Pct	FG	FGA	Pct	FT	FTA	Pct	Off	Def	Tot	Avg	PF	FO	Ast	TO	Blk	Stl	Pts	Avg
2019-20	2	0	4	2.0	0	0	.000	0	0	.000	0	0	.000	0	2	2	1.0	1	0	0	0	0	0	0	0.0
TOTAL	2	0	4	2.0	0	0	.000	0	0	.000	0	0	.000	0	2	2	1.0	1	0	0	0	0	0	0	0.0





WILLIE HERENTON

JUNIOR | GUARD | 6-1 | 173

Lincolnshire, III. | Adlai Stevenson

- Has created a solid role within the program
- Terrific practice player who may earn some playing time because of his tenacious defense and 3-point shooting ability
- Wore No. 2 as a sophomore in 2018-19

schooled up until high school.

As a Sophomore (2018-19): Joined team as walkon, but was awarded scholarship for remainder of season on Jan. 18 ... Played in 16 games, including 11 Syracuse (1/24), Boston College (2/17) and Duke (3/2) ... Saw his first playing time in final minute of season

Opposition Louisville Florida Atlantic Opposition at UCF Bethune-Cookman vs. La Salle
vs. Fresno State
vs. Seton Hall
Rutgers
vs. Yale
at Penn
Houston Bantist Quinnipiac vs. Missouri State vs. Florida vs. UConn at Illinois Alabama A&M vs. Temple Houston Baptist Coppin State at Clemson Duke Florida Atlantic Campbell NC State at Louisville at Louisville at Florida State Wake Forest North Carolina Florida State at Duke at Syracuse Florida State Virginia Tech at North Carolina Virginia Tech at Pittsburgh at Virginia NC State at Florida State Boston College Notre Dame at North Carolina Clemson at Boston College Wake Forest at Virginia Tech at Notre Dame at Georgia Tech Georgia Tech at Wake Forest at Duke Virginia Syracuse Pittsburgh 0 1 0 vs. Virginia Tech

5~, vs. La Salle, 11/22/18 Season: N/A ACC: 3, at Duke, 3/2/19 Rebounds Career: 1+*, vs. Virginia Tech, 3/13/19 Season: N/A 1, vs. Georgia Tech, 2/23/19 Assists Career: N/A Season: N/A ACC: Steals Career: 1, vs. Quinnipiac, 11/16/19 Season: 1, vs. Quinnipiac, 11/16/19 N/A **Blocked Shots** Career: N/A Season: N/A N/A Field Goals Made Career: 1*, at Duke, 3/2/19 Season: N/A 1*, at Duke, 3/2/19 ACC: Field Goal Attempts
Career: 3+*, vs. Virginia Tech, 3/13/19 Season: 2, vs. Coppin State, 12/21/19 ACC: 2, at Boston College, 2/17/19 Free Throws Made Career: 2~, vs. La Salle, 11/22/18 Season: N/A

HERENTON CAREER / SEASON HIGHS

ACC: Free Throw Attempts 10 scorers in Stevenson history despite only playing one year as a full-time starter (2016-Career: 2~, vs. La Salle, 11/22/18 Season: N/A 17) ... Averaged 17.2 ppg during his senior season, including 19.8 ppg during conference ACC: play ... Also averaged 1.8 spg ... Shot 51.0 percent from the field and 80.0 percent at the 3-Point Field Goals Made Career: 1*, at Duke, 3/2/19 charity stripe during his senior campaign ... Went to Whitney Young Magnet High School in Chicago his first two years of high school ... Once named Prep Hoops Player of the Week

0

0

0

0

0

Season: N/A

N/A

N/A

ACC: 1*, at Duke, 3/2/19
3-Point Field Goal Attempts

Career: 2, vs. Coppin State, 12/21/19 Season: 2, vs. Coppin State, 12/21/19 1*, at Virginia Tech, 3/8/19 Minutes

Career: 6, vs. Coppin State, 12/21/19 Season: 6, vs. Coppin State, 12/21/19 4, at Boston College, 2/17/19

- * Recorded more than once with most recent listed
- + ACC Tournament
- ~ Regular season game at neutral site

in conference action ... Hit 3-pointers in ACC play at opener against Lehigh (11/9) ... Scored first five Miami points against La Salle (11/22) ... Played two minutes, including final minute of first half, at Louisville (1/6) ... Played season-high four minutes at Boston College (2/17). High School: Graduated from Adlai Stevenson High School ... Named First Team All-Area and First Team All-Conference by the Daily Herald in 2017 ... Finished as one of the top

Personal: Parents are Rodney and Andrea Herenton, both of whom attended Harvard University ... Has two brothers, Rodney and Samuel ... Rodney is a senior on the Stanford basketball team ... Named after his grandfather, Dr. Willie Herenton, who was a five-time Golden Glove Boxing Champion and whose jersey is retired at Lemoyne-Owen College

for Illinois ... Played in every AAU Basketball National since the second grade ... Was home

... His grandfather was also a five-term mayor of Memphis and the first African-American mayor in the state of Tennessee ... Enjoys international travel and entrepreneurialism ... Chose Miami because it was his dream school ... Majoring in economics with a minor in marketing.

CAREER	STAT	ISTIC	cs		Tota	1		3-Po	int		Free	Throws	s		Rebo	unds							Sco	ring	
Year	GP	GS	Min	Avg	FG	FGA	Pct	FG	FGA	Pct	FT	FTA	Pct	Off	Def	Tot	Avg	PF	FO	Ast	TO	Blk	Stl	Pts	Avg
2018-19	16	0	30	1.9	4	11	.364	4	8	.500	2	2	1.000	1	1	2	0.1	2	0	0	0	0	0	14	0.9
2019-20	5	0	13	2.6	0	2	.000	0	2	.000	0	0	.000	0	0	0	0.0	1	0	0	1	0	1	0	0.0
TOTAL	21	0	43	2.0	4	13	.308	4	10	.400	2	2	1.000	1	1	2	0.1	3	0	0	1	0	1	14	0.7



CHRIS LYKES

JUNIOR | GUARD | 5-7 | 165



Mitchellville, Md. | Gonzaga College HS (D.C.)

2019-20

R

Opposition

Louisville Florida Atlantic

at UCF Quinnipiac vs. Missouri State vs. Florida vs. UConn at Illinois Alabama A&M

vs. Temple Coppin State at Clemson Duke

at Louisville

Pittsburgh at NC State Florida State

at Duke at North Carolina Virginia Tech at Pittsburgh

NC State at Florida State Boston College

Wake Forest

at Virginia Tech at Notre Dame at Georgia Tech

at UCF

- 20-Point Games: 12 (two in 2019-20)
- 10-Point Games: 56 (13 in 2019-20)
- Five-Assist Games: 15 (three in 2019-20)
- An offensive dynamo with the ability to get in the paint repeatedly against anybody
- Expected to be one of the top scorers in the ACC, but for the Hurricanes to excel, needs to distribute and make others better
- Wore No. 2 as a freshman in 2017-18
- Fourth player in Miami history to garner Preseason All-ACC honors, joining Jack McClinton (2008-09), Malcolm Grant (2011-12) and Bruce Brown, Jr. (2017-18)
- Second-leading returning scorer in the ACC (16.2 ppg)
- Placed No. 12 nationally in 2018-19 among players under
- 6-foot, including second among players in a high-major league (ACC, Big 12, BIG EAST, Big Ten, Pac-
- Shortest of the 13 recruited scholarship players at a high-major program this season
- Tied a career high with 28 points in Miami's win at Illinois (12/2), as well as set career bests in made field goals (11) and steals (four), finishing 11-of-15 from the floor after starting 9-of-11
- Scored 18 points on 7-of-9 shooting in the first half at Illinois, good for a career-best before the break the third-most of his career in any half, one shy of the 19 he posted twice in the second stanza against both Bethune-Cookman (11/17/18) and Wake Forest (1/12/19) last season
- Named MVP in Miami's victory over Temple (12/17) in the Air Force Reserve Basketball HOF Invitational at the Barclays Center after posting 17 points, a season-high six assists and a career-best five steals, as well as making the game-winning free throws with 4.4 seconds left
- Scored 27 points, one shy of his career best, in the overtime victory at Clemson (12/31), to eclipse 1,000 in his career, becoming the 41st Hurricane to reach quadruple digits, including the 26th in fewer than four years and the 10th under Jim Larrañaga

As a Junior (2019-20): Preseason Second Team All-ACC ... Air Force Reserve Basketball HOF Invitational Game MVP (12/17)

	0040.40				0047.40			
Λ	2018-19 Opposition	Р	R	<u>A</u>	2017-18 Opposition	Р	R	Α
<u>A</u>	Lehigh	22	5	4	Gardner-Webb	3	1	1
2	Stephen F. Austin	20	2	6	Navv	8	1	2
3	Bethune-Cookman	21	2	6	Florida A&M	13	1	4
1	vs. La Salle	18	1	0	vs. La Salle	0	1	0
1	vs. Fresno State	17	5	2	North Florida	10	0	4
2	vs. Seton Hall	18	4	2	at Minnesota	10	1	0
1	Rutgers	8	2	4	vs. Princeton	5	1	2
2	vs. Yale	12	0	3	Boston University	8	0	0
5	at Penn	16	4	5	at George Washington	3	0	1
6	Houston Baptist	14	5	4	at Hawai'i	7	5	0
3	Florida Atlantic	12	1	7	vs. New Mexico State	1	1	0
2	Campbell	21	2	2	vs. Middle Tennessee	8	0	2
4	NC State	28	0	2	at Pittsburgh	10	1	0
2	at Louisville	18	4	4	at Georgia Tech	8	0	5
4	at Florida State	17	3	2	Florida State	18	1	2
-	Wake Forest	25	2	4	at Clemson	13	1	1
-	North Carolina	20	3	6	Duke	13	1	2
-	at Syracuse	8	3	2	at NC State	6	2	5
-	Florida State	1	2	2	Louisville	9	0	4
-	Virginia Tech	19	0	4	at Florida State	0	0	5
-	at Virginia	16	4	1	Pittsburgh	13	3	5
-	Notre Dame	11	3	1	at Virginia Tech	6	2	0
-	at North Carolina	27	2	4	Wake Forest	13	2	5
-	Clemson	21	4	2	at Boston College	16	3	2
-	at Boston College	10	2	4	Virginia	19	1	1
-	Georgia Tech	11	2	0	Syracuse	14	0	4
-	at Wake Forest	26	4	1	at Notre Dame	9	1	1
-	at Duke	4	3	2	Boston College	15	0	3
-	Pittsburgh	8	2	3	at North Carolina	18	1	4
-	at Virginia Tech	16	3	9	Virginia Tech	15	1	7
	vs. Wake Forest	13	5	4	vs. North Carolina	6	1	1
	vs. Virginia Tech	19	2	1	vs. Loyola Chicago	10	6	2

LY	K	ES	CAREER	SEASON	HIGHS

Career: 28*, at Illinois, 12/2/19 Season: 28, at Illinois, 12/2/19 28, vs. NC State, 1/3/19 ACC:

Rebounds

Career: 6!, vs. Loyola Chicago, 3/15/18 Season: 4, vs. Quinnipiac, 11/16/19 4*, at Wake Forest, 2/26/19

Assists

Career: 9, at Virginia Tech, 3/8/19 Season: 6~, vs. Temple, 12/17/19 9, at Virginia Tech, 3/8/19

Steals

Career: 5~, vs. Temple, 12/17/19 Season: 5~, vs. Temple, 12/17/19 3, at Virginia Tech, 3/8/19

Blocked Shots

Career: 1*, at Louisville, 1/7/20 Season: 1*, at Louisville, 1/7/20 ACC: 1*, at Louisville, 1/7/20

Field Goals Made

Career: 11, at Illinois, 12/2/19 Season: 11, at Illinois, 12/2/19 ACC: 10*, at Clemson, 12/31/19

Field Goal Attempts

Career: 23, at North Carolina, 2/9/19 Season: 17, at Illinois, 12/2/19 ACC: 23, at North Carolina, 2/9/19

Free Throws Made

Career: 14, vs. Wake Forest, 1/12/19 Season: 8, at Louisville, 1/7/20 ACC: 14, vs. Wake Forest, 1/12/19

Free Throw Attempts

Career: 14, vs. Wake Forest, 1/12/19 Season: 9, at Illinois, 12/2/19

14, vs. Wake Forest, 1/12/19 3-Point Field Goals Made

Career: 6, at Wake Forest, 2/26/19 Season: 4, vs. Coppin State, 12/21/19 6, at Wake Forest, 2/26/19

3-Point Field Goal Attempts Career: 11, at North Carolina, 2/9/19 Season: 7, vs. Coppin State, 12/21/19 11, at North Carolina, 2/9/19

Minutes

Career: 41*, at Clemson, 12/31/19 Season: 41, at Clemson, 12/31/19 41*, at Clemson, 12/31/19 ACC:

As a Sophomore (2018-19): All-ACC Academic Team

Played and started in all 32 games ... Ranked ninth in ACC in overall scoring (16.2) and eighth in league play (15.9) ... was fifth in conference in free-throw shooting in ACC play at 80.8 percent (63-78) ... Racked up 10 games of 20 or more points, including six in conference action ... Scored in double figures in all but five games and 16 or more points in 20 games ... Upped his scoring average by 6.6 ppg (9.6 to 16.2), which was third highest among ACC players ... Played at least 30 minutes in 26 of 32 games ... Ranked No. 14 in ACC in minutes per game (33.8) and No. 16 in league-only action (34.8) ... Ranked fifth in ACC in free-throw shooting in conference games (63-78, 80.8 percent) ... First Miami player to record three straight 20-point efforts since Shane Larkin put up 20 or more points in consecutive games in 2013 ... Scored 20 or more points in each of the first three games this season, becoming first UM player since Joe Wylie in 1989 to do so ... Scored 22 points and also played then-career-best 39 minutes in season opener against Lehigh (11/9) ... Averaged 17.7 ppg in three games at Wooden Legacy ... Scored career-high 28 points on 10-of-15 shooting in ACC opener against NC State (1/3) ... Scored 25 points against Wake Forest (1/12), including 14-of-14 from free-throw line which is second-best FT performance in program history (Jack McClinton, 16-16 vs. NC State, March 7, 2009) ... Recorded 27 points in career-high 41 minutes at North Carolina (2/9), including 19 points

Recorded more than once with most recent listed ! NCAA Tournament

[~] Regular season game at neutral site

CHRIS LYKES



in second half and overtime ... Scored 21 points in win over Clemson (2/13) ... Scored 26 points and hit career-high six 3-pointers at Wake Forest (2/26) ... Had streak of 21 straight made free throws snapped against Florida State (1/27) ... Scored 16 points and dished out career-high nine assists at Virginia Tech (3/8) ... Totaled 19 points and hit 3-pointers against Virginia Tech in ACC Tournament (3/13).

As a Freshman (2017-18): All-ACC Academic Team ... ACC Rookie of the Week (1/8)

Played in all 32 games, with 10 starts ... Averaged 9.6 points and 2.3 assists per game ... Shot 72 percent (59-82) from free-throw line ... Averaged 11.9 points per game in ACC play (second on team) ... Scored in double figures in 12 ACC games, including eight of last 10 in regular season ... Averaged team-high 12.8 points per game in the 12 games after Bruce Brown Jr.'s injury ... Averaged 12.1 ppg in his 10 starts ... Hit at least one 3-pointer in 26 of 32 games, including two or more in 17 contests ... Hit a 3-pointer and played 18 minutes in college debut against Gardner-Webb (11/10) ... Scored 13 points and dished out four assists in win over Florida A&M (11/16) ... Scored 10 points and added three steals in win at No. 12 Minnesota (11/29) ... Recorded 10 points (2-3 3FG) in ACC opener at Pitt (12/30) ... Scored eight points and handed out five assists at Georgia Tech (1/3) ... Recorded 18 points on 6-of-10 shooting in 25 minutes in win over Florida State (1/7) ... Named ACC Rookie of Week on Jan. 8 after GT/FSU performances ... Scored 13 points (3-5 3FG) at Clemson (1/13) ... Made first college start at NC State (1/21) ... Started and played season-high 33 minutes against Pitt, scoring 13 points and dishing out five assists (1/31) ... Scored 16 points at Boston College (2/10) ... Scored career-high 19 points (17 in second half) against Virginia (2/13) ... Scored 15 points, including 11 in the game's final four minutes, in comeback win over Boston College (2/24) ... Recorded team-high 18 points, including four 3-pointers, in victory at UNC (2/27) ... Scored 15 points and dished out season-high seven assists against Virginia Tech (3/3); hit goahead free throw with three seconds remaining.

High School: 2017 Jordan Brand Classic Regional Team ... Ranked No. 45 in the ESPN Top 100, No. 12 at his position and first in Maryland ... 2017 All-Met Player of the Year ... 2017 DC State Athletic Association MVP... 2016 Washington, D.C. Gatorade Player of the Year ... 2017 American Family Insurance third team ALL-USA Boys Basketball Team ... 2017 Max Preps All-American, fifth team ... Two-time Washington Catholic Athletic Conference (WCAC) Player of the Year ... As a senior, set school's career scoring record with 2,266 points ... Won 2017 Triple Crown of WCAC Championship, DC State Athletic Association (DCSAA) Championship and Alhambra Catholic Invitational Tournament ... Also won Gonzaga D.C. Classic and took third at Les Schwab Invitational (Ore.) ... Eagles finished No. 1 in D.C. area, according to *The Washington Post final* rankings ... Averaged 17.6 points, 4.2 assists and 2.9 rebounds while leading Gonzaga to a 32-5 overall and 15-3 region record ... As a junior, averaged 22.0 points, 4.3 assists, 3.7 rebounds and 2.7 steals. Knocked down 47.3 percent of shots from three and hit 74.9 percent at the line ... Led Eagles (24-10) to the semifinals in both the WCAC and DCSAA ... As a sophomore won the WCAC Championship ... Skilled ball-handler with a dynamic combination of quickness and shooting ability who can finish in traffic with contact or hit long-range threes ... Played AAU ball for Team Takeover on the EYBL circuit ... Chose Miami over offers from Villanova, Georgetown, Notre Dame and Stanford.

Personal: Born July 22, 1998, in Mitchellville, Md. ... Parents are Marvin and Vanessa Lykes ... Sport administration major with a marketing minor ... Has donated his time as a youth basketball instructor, as well as volunteering both at his church and the National Foundation for Cancer Research as a peer tutor.

CAREER	STAT	ISTIC	cs		Total			3-Po	int		Free	Throws	s		Rebo	ounds							Scor	ring	
Year	GP	GS	Min	Avg	FG	FGA	Pct	FG	FGA	Pct	FT	FTA	Pct	Off	Def	Tot	Avg	PF	FO	Ast	TO	Blk	StI	Pts	Avg
2017-18	32	10	690	21.6	100	249	.402	48	139	.345	59	82	.720	3	36	39	1.2	70	0	75	58	1	25	307	9.6
2018-19	32	32	1082	33.8	171	421	.406	61	192	.318	114	146	.781	14	72	86	2.7	72	0	103	93	1	43	517	16.2
2019-20	15	15	451	30.1	80	182	.440	24	68	.353	45	54	.833	1	27	28	1.9	40	1	43	28	4	19	229	15.3
TOTAL	79	57	2223	28.1	351	852	.412	133	399	.333	218	282	.773	18	135	153	1.9	182	1	221	179	6	87	1053	3 13.3



KAMERON McGusty

REDSHIRT JUNIOR | GUARD | 6-5 | 192

0 2

8 17

13 21 12

2019-20

Opposition

Florida Atlantic

Quinnipiac vs. Missouri State vs. Florida

vs. UConn at Illinois Alabama A&M

vs. Temple

Coppin State at Clemson Duke

at Louisville

Pittsburgh at NC State Florida State

Virginia Tech at Pittsburgh

at Florida State Boston College

Wake Forest

at Virginia Tech at Notre Dame at Georgia Tech

NC State

at North Carolina

at Duke

at UCF

Katy, Texas | Oklahoma | Sunrise Christian Academy (Kan.)

2017-18 (at Oklahoma)

Opposition

vs. Arkansas

vs. Portland vs. Oregon North Texas

vs. USC at Wichita State

Northwestern

at TCU Oklahoma State

at West Virginia

at Kansas State

at Oklahoma State

Texas Tech TCU

Kansas at Alabama

at Texas

West Virginia at Iowa State

at Texas Tech

Kansas State

lowa State vs. Oklahoma State

vs. Rhode Island

at Baylor

0 13

Northwestern State

UTSA

2016-17 (at Oklahoma) Opposition P

vs. Tulane

vs. Northern Iowa

vs. Clemson Abilene Christian

Northern Colorado

at Wisconsin

Oral Roberts

Wichita State

Memphis

Baylor at TCU

vs Auhum

at Kansas State

at West Virginia

Oklahoma State

at Texas Tech

West Virginia at Iowa State

at Kansas

TCU vs. TCU

at Oklahoma State at Baylor Kansas State

Texas

Inwa State

at Texas Florida

13 10 17

22

16 11 13

22

- 20-Point Games: Nine (three in 2019-20)
- 10-Point Games: 41 (13 in 2019-20)
- 10-Rebound Games: Two (both in 2019-20)
- Double-Doubles: Two (both in 2019-20)
- Multi-dimensional offensive player adds experience to the
- Improved his strength, ball handling and 3-point shooting while redshirting in 2018-19
- A quality complement to Chris Lykes and DJ Vasiljevic with the ability to help bring out the best in them
- Wore No. 20 both years at Oklahoma
- Played against current Miami teammate Keith Stone on 1/28/17 when McGusty was at Oklahoma and Stone was at Florida
- Recorded the first double-digit rebounding output (10) and first double-double of his career in his first road game at Miami, a victory at UCF (11/12) in which he also paced the team in scoring (17) and tied his career best in assists (three)
- Scored exactly 22 points for the fifth time in his career in Miami's win over Quinnipiac (11/16)
- Recorded three-plus assists in six of his first nine games as a Hurricane after doing so twice in two seasons at Oklahoma
- Tallied five-plus rebounds in seven of his first 14 games at Miami after doing so three times in two years as a Sooner
- Twice connected on buzzer-beating jump-shots to end the first half this season, doing so both at UCF (11/12/19) and against
- Set career highs in points (28) and made 3-pointers (nine) versus

Coppin State (12/23), tied his top career mark in made field goals (nine) and set a season high in steals (three), plus equaled his best marks of the year in free throws made (five) and attempted (six)

- Earned Co-ACC Player of the Week distinction on 12/23 after averaging 20.0 points on 58.3 percent shooting to go along with 7.5 boards in Miami's wins over Temple (12/17) and Coppin State (12/23), becoming the 10th Hurricane—13th total honor—to claim the award, including the first since Tonye Jekiri on 11/23/15

As a Redshirt Junior (2019-20): Co-ACC Player of the Week (12/23)

As a Junior (2018-19): Transferred from the University of Oklahoma ... Sat out season in accordance with NCAA transfer rules.

As a Sophomore at the University of Oklahoma (2017-18): Preseason All-Big 12 Team Honorable Mention

Played in 32 games, making eight starts ... Averaged 8.0 points per game in 18.5 minutes per game ... Shot 42.3 percent from field, 33.3 percent from 3-point range and 75.0 percent from free-throw line ... Averaged 8.1 points and shot 40.0 percent (20-50) from 3-point range in Big 12 play ... Had nine games of double-digit scoring, including two games with 20-plus points ... Shot 4-of-6 from the field to score nine points against Omaha (11/12) ... Sunk a pair of 3-pointers and scored eight points against USC (12/8) ... Led Oklahoma reserves with a then-season-high 13 points at Wichita State (12/16), making 3-of-6 attempts from behind the arc .. Produced a career-high-tying 22 points against TCU (12/30) ... Came off bench to shoot 3-of-3 from deep and score 13 points at Texas Tech (2/13) ... Tied his career high with 22 points at Kansas (2/19) ... Scored 18 points with 4-of-7 3-point shooting against lowa State (3/2) Started and scored nine points in the NCAA Tournament Round of 64 against Rhode Island (3/15)

As a Freshman at the University of Oklahoma (2016-17): All Big-12 Team Honorable Mention ... Big 12 All-Newcomer Team ... Big 12 Newcomer of the

Played in all 31 games with 17 starts ... Averaged 10.9 points and 2.2 rebounds in 24.9 minutes ... Shot 43.0 percent from the field, 35.2 percent from 3-point range and 77.8 percent from the line ... During conference play, led the Sooners with 14.4 points (No. 12 in Big 12), 2.3 rebounds and 1.0 steal in 30.7 minutes per game Shot 30-of-79 (38.0 percent) from 3-point range in Big 12 games (No. 11 in Big 12) ... First Oklahoma freshman to earn All-Big 12 honors and All-Newcomer status since Tommy Mason-Griffin in 2009-10 ... Finished third in conference scoring among freshmen ... Had a double-figure scoring streak of 15 consecutive outings (Jan. 3-Feb. 21), the longest streak by a Sooner freshman since Jeff Webster (22) in 1990-91 and longest by any Big 12 freshman on the season ... Shot 4-of-4 from the field to score 11 points in first true road game at Wisconsin (12/3) ... Logged 20 points, shooting 5-of-9 from the field and 2-of-3 from 3-point range while making 8-of-9 foul shots, against Kansas State (1/7) ... Made his starting debut versus Kansas (1/10), scoring a team-best 13 points ... Notched 17 points at seventh-ranked West Virginia (1/18) ... Tallied 21 points at Texas (1/23) ... Posted 19 points against Iowa State (1/21) ... Recorded a career-high 22 points against Oklahoma State (1/30) ... Scored 14 points against Kansas (2/27) ... Tied a career best with 22 points versus TCU (3/4).

McGUSTY CAREER / SEASON HIGHS (Includes two years at University of Oklahoma)

Career: 28, vs. Coppin State, 12/21/19 Season: 28, vs. Coppin State, 12/21/19 19, vs. Pittsburgh, 1/12/20

Rebounds

Career: 10~*, vs. Temple, 12/17/19 Season: 10~*, vs. Temple, 12/17/19 7, at Louisville, 1/7/20 ACC:

Assists

Career: 4~, vs. UConn, 11/24/19 Season: 4~, vs. UConn, 11/24/19 1*, vs. Pittsburgh, 1/12/20 ACC:

Steals

Career: 5, vs. Texas, 2/14/17

Season: 3, vs. Coppin State, 12/21/19 ACC: 1*, at Louisville, 1/7/20

Blocked Shots

Career: 2, vs. Northern Colorado, 11/29/16 Season: 1, vs. Florida Atlantic, 11/8/19

ACC: N/A Field Goals Made

Career: 9*, vs. Coppin State, 12/21/19 Season: 9*, vs. Coppin State, 12/21/19 8, vs. Pittsburgh, 1/12/20

Field Goal Attempts

Career: 18, at Clemson, 12/31/19 Season: 18, at Clemson, 12/31/19 18, at Clemson, 12/31/19

Free Throws Made

Career: 8, at Kansas State, 1/7/17 Season: 5*, vs. Coppin State, 12/21/19 ACC: 3*, at Louisville, 1/7/20

Free Throw Attempts

Career: 9, at Kansas State, 1/7/17 Season: 6*, vs. Coppin State, 12/21/19 ACC: 5*, at Louisville, 1/7/20

3-Point Field Goals Made

Career: 5, vs. Coppin State, 12/21/19 Season: 5, vs. Coppin State, 12/21/19 ACC: 3, at Louisville, 1/7/20

3-Point Field Goal Attempts

Career: 8, at Kansas, 2/9/18 Season: 7*, vs. Coppin State, 12/21/19 7, at Louisville, 1/7/20

Minutes

Career: 44. vs. Iowa State. 1/21/17 Season: 41, at Clemson, 12/31/19 41, at Clemson, 12/31/19

* Recorded more than once with most recent listed

~ Regular season game at neutral site

High School: Graduated from Sunrise Christian Academy (Kan.) ... Consensus four-star, top-55 recruit ... Ranked as the No. 46 prospect, including the No. 10 shooting guard, by ESPN ... Tabbed as the No. 47 overall player, including seventh among shooting guards, by 247Sports, which placed him No. 41 on its composite list ... Listed as the nation's No. 51 recruit by Rivals ... Attended Seven Lakes High School (Texas) the first three years of his high school tenure ... Averaging 22 points, five rebounds and three rebounds as a junior, winning district offensive player of the year honors and helping team reach the third round of the state playoffs ... Became the first player in his district to win MVP as a sophomore after leading Seven Lakes to a perfect 14-0 mark in district play ... NBA standout Buddy Hield and former Miami basketball player Raphael Akpieiori also attended Sunrise Christian Academy

Personal: Full name is Kameron Alexander McGusty ... Goes by Kam ... Born Sept. 9, 1997 ... Parents are Kerol McGusty and Julie Winn ... Father played basketball at Stephen F. Austin ... Mother is a talent acquisition manager ... Has a younger half-sister, Kylie, a younger stepsister, Jayden, and a younger stepbrother, Jackson ... Majoring in sport administration with a minor in sociology ... Favorite athlete is LeBron James because of his influence ... Chose Miami because of the opportunity to play and accomplish his goals ... Committed to Miami over Houston and Virginia Tech.

CAREER	STAT	ISTIC	cs		Total			3-Po	int		Free	Throws	5		Rebo	unds							Scor	ing	
Year	GP	GS	Min	Avg	FG	FGA	Pct	FG	FGA	Pct	FT	FTA	Pct	Off	Def	Tot	Avg	PF	FO	Ast	TO	Blk	StI	Pts	Avg
2016-17*	31	17	771	24.9	125	291	.430	38	108	.352	49	63	.778	12	55	67	2.2	41	0	27	48	8	24	337	10.9
2017-18*	32	8	592	18.5	90	213	.423	34	102	.333	42	56	.750	12	50	62	1.9	34	0	11	26	1	11	256	8.0
2018-19	DNF)																							
2019-20	15	15	480	32.0	87	189	.460	27	74	.365	30	41	.732	6	62	68	4.5	18	0	27	31	2	14	231	15.4
TOTAL	78	40	1843	23.6	302	693	.436	99	284	.349	121	160	.756	30	167	197	2.5	93	0	65	105	11	49	824	10.6
* - at Univ	versit	v of C	Oklahoi	ma																					





RODNEY MILLER, JR.

REDSHIRT JUNIOR | CENTER | 7-0 | 238

Laurelton, N.Y. | Oak Hill Academy (Va.)

Opposition Louisville Florida Atlantio

Quinnipiac vs. Missouri State vs. Florida

vs. UConn at Illinois Alabama A&M

vs. Temple Coppin State at Clemson at Louisville

Pittsburgh at NC State

at Duke

at North Carolina

Virginia Tech at Pittsburgh

at Virginia Tech

at Notre Dame at Georgia Tech

Virginia

Syracuse

NC State at Florida State Boston College Wake Forest

at UCF

2019-20

10

- 10-Point Games: Three (all in 2019-20)
- Expected to have a strong season as one of the most improved players in the ACC
- Back-to-the-basket game is extremely fundamental
- Both left and right jump hooks are very difficult to guard
- In Miami's season opener against No. 5 Louisville (11/5), earned his first collegiate start and set then-career highs in points (six). rebounds (nine) and minutes (20), as well as field goals made (three) and attempted (five)
- In the next game, against Florida Atlantic (11/8), logged his first double-digit point total, first two assists and first two steals as a Hurricane, while also setting new highs in field goals made (five) and attempted (six), plus minutes (32)
- Placed ninth in field goal percentage at the Charleston Classic with a 55.0 percent clip (11-of-20)
- Playing in his home state of New York, logged 11 points, a career-high-tying nine boards and a career-hightying five made field goals in the Hurricanes' victory over Temple (12/17) at the Barclays Center

As a Junior (2018-19): Redshirted and did not compete.

As a Sophomore (2017-18): Played in 15 games off bench, including seven in ACC play ... Averaged 1.1 points and 0.5 rebounds per game ... Scored four points in five minutes of action against Navy (11/12) ... Played season-high six minutes against Middle Tennessee (12/25) ... Scored two points and matched career high with three rebounds at Virginia Tech (2/3) ... Recorded three points in five minutes of action in ACC tournament against North Carolina (3/8).

As a Freshman (2016-17): Played 15 games ... Averaged 0.9 points, 0.6 rebounds, 0.1 blocks in 3.8 minutes per game ... Totaled 14 points, nine rebounds and one block in 57 minutes ... Hit 45.5 percent (5-of-11) from the field, and 44.4 percent (4-of-9) at the line ... Season highs: 5 points vs. Western Carolina (11/11); 3 rebounds at North Florida (11/16); 1 blocked shot vs. NC State (12/31); 11 minutes at North Florida (11/16) ... Played in six ACC games ... In ACC play, totaled one point in 10 minutes.

2017-18 Opposition	P	R	Α	Oppos	2016-17	P	R	Α
Gardner-Webb	0	1	0		n Carolina	5	2	0
Navv	4	0	0	at North	Florida	4	3	0
Florida A&M	2	1	0	Penn		2	0	0
vs. La Salle	0	0	0	vs. Star	nford	-	-	-
North Florida	_	-	-	vs. low	a State	-	-	-
at Minnesota	-	-	-	vs. Flor	ida	0	0	0
vs. Princeton	2	0	0	Rutgers	3	0	0	0
Boston University	-	-	-	vs. Wof	ford	-	-	-
at George Washington	-	-	-	South 0	Carolina State	0	2	0
at Hawai'i	-	-	-	Florida	Atlantic	0	0	0
vs. New Mexico State	0	1	0	George	Washington	-	-	-
vs. Middle Tennessee	2	0	0	Columb	nia .	-	-	-
at Pittsburgh	0	0	0	NC Sta	te	0	0	0
at Georgia Tech	0	0	0	at Syra	cuse	0	0	0
Florida State	-	-	-	Notre D		-	-	-
at Clemson	-	-	-	at Pittsl	ourgh	0	0	0
Duke	-	-	-	at Wake	e Forest	1	0	0
at NC State	-	-	-	at Duke	:	-	-	-
Louisville	-	-	-	Boston	College	-	-	-
at Florida State	-	-	-	North C	arolina	-	-	-
Pittsburgh	-	-	-	Florida	State	0	0	0
at Virginia Tech	2	3	0	at NC S	State	-	-	-
Wake Forest	1	0	0	Virginia	Tech	-	-	-
at Boston College	0	0	0	at Louis	sville	0	0	0
Virginia	-	-	-	Georgia	a Tech	-	-	-
Syracuse	-	-	-	Clemso	n	-	-	-
at Notre Dame	0	0	0	at Virgii	nia	-	-	-
Boston College	-	-	-	Duke		-	-	-
at North Carolina	-	-	-	at Virgii	nia Tech	-	-	-
Virginia Tech	2	0	0	at Florid	da State	-	-	-
vs. North Carolina	3	1	0	vs. Syra		-	-	-
vs. Loyola Chicago	-	-	-	vs. Nor	th Carolina	2	1	0

	2016-17			
<u>A</u>	Opposition	Ρ	R	<u>A</u>
<u>A</u> 0	Western Carolina	5	2	0
0	at North Florida	4	3	0
0	Penn	2	0	0
0	vs. Stanford	-	-	-
-	vs. Iowa State	-	-	-
-	vs. Florida	0	0	0
0	Rutgers	0	0	0
-	vs. Wofford	-	-	-
-	South Carolina State	0	2	0
-	Florida Atlantic	0	0	0
0	George Washington	-	-	-
0	Columbia	-	-	-
0	NC State	0	0	0
0	at Syracuse	0	0	0
-	Notre Dame	-	-	-
-	at Pittsburgh	0	0	0
-	at Wake Forest	1	0	0
-	at Duke	-	-	-
-	Boston College	-	-	-
-	North Carolina	-	-	-
-	Florida State	0	0	0
0	at NC State	-	-	-
0	Virginia Tech	-	-	-
0	at Louisville	0	0	0
-	Georgia Tech	-	-	-
-	Clemson	-	-	-
0	at Virginia	-	-	-
-	Duke	-	-	-
-	at Virginia Tech	-	-	-
0	at Florida State	-	-	-
n	ve Syracuso			

vs. Michigan State

0 1 0

MILLER, JR. CAREER / SEASON HIGHS 12, vs. Florida Atlantic, 11/8/19 Season: 12, vs. Florida Atlantic, 11/8/19 ACC: 8, vs. Duke, 1/4/20 Rebounds Career: 9~*, vs. Temple, 12/17/19 Season: 9~*, vs. Temple, 12/17/19 9, vs. Louisville, 11/5/19 Assists Career: 2*, at Illinois, 12/2/19 Season: 2*, at Illinois, 12/2/19 1, vs. Clemson, 12/31/19 Steals Career: 2~*, vs. Florida, 11/22/19

Season: 2~*, vs. Florida, 11/22/19 1*, vs. Pittsburgh, 1/12/20 Blocked Shots Career: 2~, vs. Florida, 11/22/19

Season: 2~, vs. Florida, 11/22/19 ACC: 1*, at Virginia Tech, 2/3/18 Field Goals Made

Career: 5~*, vs. Temple, 12/17/19 Season: 5~*, vs. Temple, 12/17/19 4, vs. Duke, 1/4/20 ACC: Field Goal Attempts

Career: 9~, vs. Temple, 12/17/19 Season: 9~, vs. Temple, 12/17/19 ACC: 8, vs. Duke, 1/4/20

Free Throws Made Career: 3, vs. Western Carolina, 11/11/16 Season: 2*, vs. Alabama A&M, 12/14/19 ACC: 1*, vs. Pittsburgh, 1/12/20

Free Throw Attempts Career: 6, vs. Western Carolina, 11/11/16

Season: 4~, vs. Florida, 11/22/19 3, vs. Pittsburgh, 1/12/20 3-Point Field Goals Made Career: N/A

Season: N/A 3-Point Field Goal Attempts

Career: N/A Season: N/A ACC: N/A

Minutes Career: 36, vs. Pittsburgh, 1/12/20 Season: 36, vs. Pittsburgh, 1/12/20 36, vs. Pittsburgh, 1/12/20

* Recorded more than once with most recent listed

~ Regular season game at neutral site

High School: Consensus four-star recruit, ranked No. 90 overall by Scout.com and No. 96 by 247.com ... As a center, was ranked No. 15 by ESPN and No. 17 by Scout.com ... Has a 7-foot-1-inch wingspan ... In 2014 participated in the Nike Elite 100 ... Played AAU ball for the NY Lightning ... Played freshman season at St. Benedict's (N.J.) ... On Oak Hill's Honor Court, a leadership committee where student members are chosen by the administration for their citizenship and sound ethical and moral judgment.

Personal: Born Dec. 29, 1996 ... Parents are Rodney, Sr., and Maria ... Has a sister, Sasha ... Majoring in sport administration ... Started playing basketball at age 11 and first dunk was at age 12, in the Rucker League ... While attending Eaglebrook School (Mass.) in seventh and eighth grade, also competed in middle school baseball and water polo.

CAREER	STAT	ISTIC	s		Tota			3-Po	int		Free	Throws	3		Rebo	unds							Sco	ing	
Year	GP	GS	Min	Avg	FG	FGA	Pct	FG	FGA	Pct	FT	FTA	Pct	Off	Def	Tot	Avg	PF	FO	Ast	TO	Blk	Stl	Pts	Avg
2016-17	15	0	57	3.8	5	11	.455	0	0	.000	4	9	.444	4	5	9	0.6	6	0	0	1	1	0	14	0.9
2017-18	15	0	52	3.5	8	14	.571	0	0	.000	2	12	.167	3	4	7	0.5	7	0	0	3	1	0	18	1.2
2018-19	DNF)																							
2019-20	15	15	354	23.6	40	72	.556	0	0	.000	6	17	.353	23	54	77	5.1	34	0	8	8	11	8	86	5.7
TOTAL	45	15	463	10.3	53	97	.546	0	0	.000	12	38	.316	30	63	93	2.1	47	0	8	12	13	8	118	2.6



KEITH STONE



REDSHIRT SENIOR | FORWARD | 6-8 | 244

Deerfield Beach, Fla. | Florida | Zion Lutheran

2018-19 (at Florida

Opposition
at Florida State
Charleston Southern

vs. Oklahoma
vs. Stanford
vs. Butler
North Florida
vs. West Virginia
Michigan State

vs. FGCU

at Arkansas

at Georgia

at Aubum

at Tennessee Vanderbilt

at Alabama

at LSU Missouri at Vanderbilt

vs. Arkansas

vs. LSU vs. Auburn vs. Nevada

vs. Michigan

Georgia LSU

Texas A&M at TCU Ole Miss

Tennessee at Mississippi State

La Salle

PRA

Opposition

Louisville Florida Atlantic

at UCF Quinnipiac vs. Missouri State vs. Florida vs. UConn at Illinois Alabama A&M

vs. Temple Coppin State at Clemson Duke

at Louisville

Pittsburgh at NC State Florida State

at North Carolina

Virginia Tech at Pittsburgh

at Florida State Boston College

Wake Forest

at Georgia Tech

NC State

at Duke

at UCF

- 20-Point Games: Three (zero in 2019-20)
- 10-Point Games: 20 (one in 2019-20)
- 10-Rebound Games: One (zero in 2019-20)
- A consistent threat from 3-point line
- Has the ability to switch all screens and quard smaller players
- Wore No. 25 his final three years at Florida after donning No. 23 during his redshirt season in 2015-16
- On 1/28/17, helped Florida to an 84-52 road win over current Miami teammate Kameron McGusty when he was at Oklahoma
- Also helped the Gators to a 66-60 victory in Newark, N.J., over current Miami teammate Nysier Brooks on 12/9/18 when Brooks was at Cincinnati
- Twice competed against Miami while at Florida, the first during his redshirt year when the Gators lost. 66-55, on 12/8/15 and the second

in a 65-56 victory on 11/27/16 in Orlando, Fla., a game in which he logged his first double-digit point total (15)

- Played 14 minutes in his Miami debut in the victory at Illinois
- (12/2/19), his first action in 317 days after missing 26 games (19
- at Florida and seven at Miami) due to a right knee injury suffered on 1/19/19 while with the Gators
- In just his third game playing for Miami, scored 13 points on 4-of-5 shooting from the field and 5-of-7 shooting from the line to help the team defeat Temple (12/17) at the Barclays Center
- Logged six points, a game-high nine rebounds and two assists in 27 minutes of action-the latter three marks all season highs-at Clemson (12/31) in his first appearance in an ACC contest
- Suffered a left knee injury in advance of Miami's game at No. 13/11 Louisville (1/7) and is out indefinitely

As a Redshirt Junior at Florida (2018-19): Averaged 6.1 points and 3.9 rebounds in 17 games with 13 starts ... Suffered a season-ending right knee injury at Georgia (1/19) ... Scored in double figures three times in non-conference play ... Posted nine points and eight boards in the victory over West Virginia (12/4) in the Jimmy V Classic at Madison Square Garden ... Logged a season-high 12 points in a win at Butler (12/29) ... Scored eight points in nine minutes in the aforementioned game against Georgia ... Gators went 20-16 (9-9 SEC) and advanced to the NCAA Tournament Round of 32.

As a Redshirt Sophomore at Florida (2017-18): Averaged 8.8 points and 4.3 rebounds per game, starting 26 games and appearing in all 34 ... Scored 20-plus points three times ... Scored a then-career-high 18 points and set new career highs in made field goals (seven) and 3-pointers (four) in a win at No. 11 Texas A&M (1/2) ... Tallied a career-high 23 points at Ole Miss (1/13) and shot 13-of-18 from the line, good for the most attempts by a Gator since Joakim Noah (22) in 2006 Led the team with 22 points in the SEC Tournament game against Arkansas (3/9) ... Posted his first 10-rebound game versus Texas Tech (3/17) in the NCAA Tournament Round of 32 ... Helped the team finish 21-13 (11-7) and make the second round of the NCAA Tournament.

As a Redshirt Freshman at Florida (2016-17): Averaged 3.6 points and 2.2 rebounds in 34 appearances, all off the bench ... Tallied 15 points and eight rebounds against Miami (11/27) at the AdvoCare Invitational ... Led the team with 14 points in a win at Alabama (1/10) ... Scored 17 points in a victory at Georgia (1/14), including making a go-ahead 3-pointer in overtime to give Florida the lead for good ... Helped the Gators go 27-9 (14-4 SEC) and reach the NCAA Tournament Elite Eight.

As a Freshman at Florida (2015-16): Redshirted and did not compete ... Gators finished 21-15 (9-9 SEC) and made the NIT quarterfinals.

honoree as a senior ... Led his team to a 20-8 mark and an appearance in the 2A regional semifinals that year.

High School: Graduated from Zion Lutheran ... Considered a four-star recruit by both ESPN and Rivals, as well as a three-star prospect by 247Sports ... Ranked No. 82 nationally, including seventh in the state and No. 13 nationally by ESPN ... Tabbed No. 94 overall by Rivals and No. 148 by 247Sports, placing No. 82 on the latter's composite list ... Named an FACA 2A All-State

Personal: Full name is Keith Martin Stone ... Nicknames are K-Stone and K-Smooth ... Born Aug. 25, 1997 ... Parents are William Stone and Julia Nero ... Has an older brother, Jeremy, and a older sister, Kira ... Wears No. 4 because it was his number his last year of AAU basketball and as a dedication to someone close to him ... Graduated from the University of Florida in May 2018 and pursuing a master's degree in liberal arts at Miami ... Favorite athletes are Carmelo Anthony and Jamal Mashburn ... Best sports memory is hitting a game winner against Ocala High School ... Chose Miami because it is close to home and he loved both the staff and the players ... Committed to Miami over Arizona, Arkansas, Maryland, Nevada, USC and others.

						,	,	,	,																
CAREER	STAT	TISTI	cs		Tota	l		3-Pc	int		Free	Throw	s		Rebo	ounds							Sco	ring	
Year	GP	GS	Min	Avg	FG	FGA	Pct	FG	FGA	Pct	FT	FTA	Pct	Off	Def	Tot	Avg	PF	FO	Ast	TO	Blk	StI	Pts	Avg
2015-16*	DN	P																							
2016-17*	34	0	410	12.1	44	104	.423	15	46	.326	20	31	.645	29	45	74	2.2	46	1	18	23	7	11	123	3.6
2017-18*	34	26	817	24.0	98	224	.438	39	92	.424	65	90	.722	53	94	147	4.3	91	1	24	46	29	20	300	8.8
2018-19*	17	13	326	19.2	34	87	.391	15	37	.405	20	33	.606	21	46	67	3.9	34	0	10	24	9	14	103	6.1
2019-20	6	0	108	18.0	11	22	.500	1	6	.167	10	13	.769	12	11	23	3.8	21	2	4	3	2	6	33	5.5
TOTAL	91	39	1661	18.3	187	437	.428	70	181	.387	115	167	.689	115	196	311	3.4	192	4	56	96	47	51	559	6.1
* - at Uni	versit	ty of I	lorida																						

Opposi Gardner-North Flo vs. Stanf vs. Gonz vs. Duke Florida S Loyola C vs. Cincii vs. Clem James N Incarnat at Misso Mississip at Ole M at Georg at South Georgia at Vande at Tenne Auburn at Alaba Kentuck vs. Arkar vs. St. Br vs. Texas

2017-18 (at F	lorida)			2016-17 (at Fi	orida)		
ition `	P	R	<u>A</u>		Opposition	P	R	Α
-Webb	3	2	3		vs. FGCU	0	2	0
orida	14	3	1		vs. Mercer	2	3	2
mpshire	2	1	0		vs. St. Bonaventure	0	0	0
ford	5	3	1		vs. Belmont	4	1	2
zaga	9	4	2		vs. Seton Hall	0	0	0
9	2	1	0		vs. Gonzaga	0	0	0
State	5	3	0		vs. Miami	15	8	0
Chicago	8	5	0		at North Florida	8	1	1
innati	5	3	0		vs. Duke	3	1	0
nson	3	3	1		at Florida State	2	3	0
Madison	7	4	0		vs. Charlotte	10	4	0
e Word	6	4	0		Arkansas-Little Rock	5	2	0
ilt	6	6	1		at Arkansas	5	0	0
A&M	18	5	1		Ole Miss	0	1	1
ouri	13	6	1		Tennessee	5	1	1
ppi State	10	8	0		at Alabama	14	2	2
liss	23	8	2		Georgia	17	2	1
IS	7	3	0		at South Carolina	1	6	0
icky	14	3	1		Vanderbilt	0	0	0
arolina	2	2	1		at LSU	0	5	1
	9	1	1		at Oklahoma	0	3	0
gia	5	6	1		Missouri	-	-	-
а	12	5	1		Kentucky	-	-	-
	15	3	0		at Georgia	0	5	1
Carolina	3	6	0		Texas A&M	0	2	0
	7	6	0		at Auburn	0	0	0
erbilt	20	6	0		at Mississippi State	0	1	0
essee	11	3	0		South Carolina	2	3	2
	0	2	1		at Kentucky	0	1	0
ma	8	3	1		Arkansas	8	3	0
у	10	6	2		at Vanderbilt	6	4	3
nsas	22	5	1		vs. Vanderbilt	6	5	0
onaventure	9	8	1		vs. East Tenn. State	0	3	0
is Tech	7	10	0		vs. Virginia	3	0	0
				ı	vs Wisconsin	5	1	Ω

vs. South Carolina 2 1 0

STONE CAREER / SEASON HIGHS (includes three years at University of Florida)

Career: 23, at Ole Miss, 1/13/18 Season: 13~, vs. Temple, 12/17/19 6, at Clemson, 12/31/19

Rebounds

Career: 10!, vs. Texas Tech, 3/17/18 Season: 9, at Clemson, 12/31/19 9, at Clemson, 12/31/19 Assists

Career:

3*, vs. Gardner-Webb, 11/3/17 Season: 2, at Clemson, 12/31/19 2, at Clemson, 12/31/19 ACC: Steals

Career: 3*, vs. Duke, 1/4/20 Season: 3, vs. Duke, 1/4/20

3, vs. Duke, 1/4/20 Blocked Shots

Career: 3!*, vs. St. Bonaventure, 3/15/18 Season: 1*, vs. Coppin State, 12/21/19 N/A

Field Goals Made

Career: 8° , vs. Arkansas, 3/9/18 Season: 4° , vs. Temple, 12/17/193, at Clemson, 12/31/19

Field Goal Attempts

Career: 14, at Texas A&M, 1/2/18 Season: 6, at Clemson, 12/31/19 6, at Clemson, 12/31/19

Free Throws Made

Career: 13, at Ole Miss, 1/13/18 Season: 5~, vs. Temple, 12/17/19 ACC: 2, vs. Duke, 1/4/20

Free Throw Attempts

Career: 18, at Ole Miss, 1/13/18 Season: 7~, vs. Temple, 12/17/19 2, vs. Duke, 1/4/20

3-Point Field Goals Made Career: 8^{*}, vs. Arkansas, 3/9/18 Season: 1, vs. Alabama A&M, 12/14/19

3-Point Field Goal Attempts

Career: 6*, vs. Tennessee, 2/21/18 Season: 2*, at Clemson, 12/31/19 ACC: 2, at Clemson, 12/31/19

Minutes

Career: 35, at Ole Miss, 1/13/18 Season: 27, at Clemson, 12/31/19 27, at Clemson, 12/31/19

- * Recorded more than once with most recent listed
- ~ Regular season game at neutral site
- I NCAA Tournament
- ^ SEC Tournament





DEJAN "DJ" VASILJEVIC

SENIOR | GUARD | 6-3 | 190

Melbourne, Australia | Australian Institute of Sport

- 20-Point Games: Nine (three in 2019-
- 10-Point Games: 54
- 2019-201
- Five-Assist Games: One (zero in 2019-20)
- Double-Doubles:
- Considered by Jim Larrañaga to be one of the best 3-point shooters he has

- Long-range shooting ability is his most

runners, floaters and a variety of layups

- Wore No. 4 as a freshman in 2016-17

league and the first since Malcolm Grant in 2010-11

starting 9-of-11 from the floor before finishing 9-of-13

2019-20			
Opposition	Р	R	
Louisville	16	4	
Florida Atlantic	8	3	
at UCF	16	4	
Quinnipiac	13	10	
vs. Missouri State	25	2	
vs. Florida	8	1	
vs. UConn	11	3	
at Illinois	20	3	
Alabama A&M	17	1	
vs. Temple	11	8	
Coppin State	21	1	
at Clemson	15	7	
Duke	9	4	
at Louisville	12		
Pittsburgh	13	1	
at NC State	-	-	
Florida State	-	-	
at Duke	-	-	
at North Carolina	-	-	
Virginia Tech	-	-	
at Pittsburgh	-	-	
NC State	-	-	
at Florida State	-	-	
Boston College	-	-	
Wake Forest	-	-	
at Virginia Tech	-	-	
at Notre Dame	-	-	
at Georgia Tech	-	-	
Virginia	-	-	
Syracuse	-	-	

	2018-19			
	Opposition 2018-19	Р	R	Α
	Lehigh	16	3	2
	Stephen F. Austin	17	4	0
	Bethune-Cookman	20	5	2
ı	vs. La Salle	15	7	3
	vs. Fresno State	12	5	1
ı	vs. Seton Hall	8	5	5
	Rutgers	3	3	0
ı	vs. Yale	17	6	1
	at Penn	10	3	0
ı	Houston Baptist	13	5	4
ı	Florida Atlantic	9	5	3
	Campbell	10	4	2
ı	NC State	6	3	1
ı	at Louisville	19	4	0
ı	at Florida State	6	5	1
ı	Wake Forest	14	4	0
ı	North Carolina	3	3	0
	at Syracuse	11	8	1
ı	Florida State	12	3	0
ı	Virginia Tech	8	1	2
ı	at Virginia	0	2	0
ı	Notre Dame	15	10	1
ı	at North Carolina	11	7	2
ı	Clemson	22	3	2
ı	at Boston College	2	1	0
ı	Georgia Tech	21	5	4
ı	at Wake Forest	12	6	0
	at Duke	4	5	0
	Pittsburgh	13	4	0
Į	at Virginia Tech	9	6	0
	vs. Wake Forest	21	6	0
	vs. Virginia Tech	17	3	0
ı				

2017-18 Opposition	Р	R	A
Gardner-Webb	7	2	0
Navy	16	3	0
Florida A&M	15	4	2
vs. La Salle	8	1	0
North Florida	2	2	0
at Minnesota	11	2	0
vs. Princeton	20	3	1
Boston University	15	5	0
at George Washington	10	1	0
at Hawai'i	6	3	0
vs. New Mexico State	15	5	1
vs. Middle Tennessee	13	5	1
at Pittsburgh	3	2	0
at Georgia Tech	3	1	0
Florida State	8	3	4
at Clemson	0	0	0
Duke	0	2	0
at NC State	6	4	0
Louisville	0	0	0
at Florida State	20	2	0
Pittsburgh	8	3	0
at Virginia Tech	14	1	0
Wake Forest	9	5	1
at Boston College	17	6	0
Virginia	5	0	0
Syracuse	6	3	1
at Notre Dame	3	0	0
Boston College	8	2	1
at North Carolina	10	3	0
Virginia Tech	16	1	1
vs. North Carolina	6	1	0
vs. Loyola Chicago	9	5	1

	2016-17			
<u>A</u> 0	Opposition	Ρ	R	_ <u>A</u>
	Western Carolina	11	2	
0	at North Florida	13	1	0
2	Penn	11	0	1
0	vs. Stanford	3	1	1
0	vs. Iowa State	5	0	0
0	vs. Florida	0	0	0
1	Rutgers	3	1	1
0	vs. Wofford	6	2	0
0	South Carolina State	17	2	2
0	Florida Atlantic	2	2	0
1	George Washington	6	3	0
1	Columbia	3	1	1
0	NC State	3	2	0
0	at Syracuse	18	0	0
4	Notre Dame	3	0	1
0	at Pittsburgh	6	2	1
0	at Wake Forest	3	0	0
0	at Duke	0	1	0
0	Boston College	3	1	0
0	North Carolina	3	1	0
0	Florida State	3	1	0
0	at NC State	0	1	0
1	Virginia Tech	5	1	0
0	at Louisville	3	0	0
0	Georgia Tech	13	2	1
1	Clemson	5	3	1
0	at Virginia	10	4	0
1	Duke	0	2	0
0	at Virginia Tech	9	1	0
1	at Florida State	9	3	0
0	vs. Syracuse	13	1	1
1	vs. North Carolina	6	1	1
	vs. Michigan State	2	2	1

VASILJ	EVIC (CAREER	/ SEASO	ON HIGHS
Points				

Career: 25~, vs. Missouri State, 11/21/19 Season: 25~, vs. Missouri State, 11/21/19 22, vs. Clemson, 2/13/19

Rebounds

Career: 10*, vs. Quinnipiac, 11/16/19 Season: 10, vs. Quinnipiac, 11/16/19 10, vs. Notre Dame, 2/6/19

Career: 5~, vs. Seton Hall, 11/25/18 Season: 4, at UCF, 11/12/19 4*, vs. Georgia Tech, 2/23/19

Steals

Career: 4, vs. Pittsburgh, 3/5/19 Season: 2*,vs. Duke, 1/4/20 4, vs. Pittsburgh, 3/5/19

Blocked Shots

Career: 1*, vs. Clemson, 2/13/19

Season: N/A

1, vs. Clemson, 2/13/19

Field Goals Made

Career: 9,~ vs. Missouri State, 11/21/19 Season: 9~, vs. Missouri State, 11/21/19 ACC: 7*, vs. Georgia Tech, 2/23/19

Field Goal Attempts

Career: 15*, at Wake Forest, 2/26/19 Season: 13~, vs. Missouri State, 11/21/19 ACC: 15*, at Wake Forest, 2/26/19

Free Throws Made

Career: 8, vs. Coppin State, 12/21/19 Season: 8, vs. Coppin State, 12/21/19 5, at Clemson, 12/31/19

Free Throw Attempts

Career: 8, vs. Coppin State, 12/21/19 Season: 8, vs. Coppin State, 12/21/19 5, at Clemson, 12/31/19

3-Point Field Goals Made

Career: 6*, at Illinois, 12/2/19 Season: 6, at Illinois, 12/2/19 6*, at Florida State, 1/27/18 3-Point Field Goal Attempts

Career: 12, at Syracuse, 1/4/17 Season: 11*, at Louisville, 1/7/20 12, at Syracuse, 1/4/17

Minutes

Career: 43, at Clemson, 12/31/19 Season: 43, at Clemson, 12/31/19 43, at Clemson, 12/31/19

* Recorded more than once with most recent listed

~ Regular season game at neutral site

(11 in 2019-20)	VS.
- 10-Rebound	at l
Games: Two (one in	vs. at Ala vs. Co at
2010 201	at

- Two (one in 2019-20)
- coached

Louisville	16	4	3	L
Florida Atlantic	8	3	1	S
at UCF	16	4	4	В
Quinnipiac	13	10	1	VS
vs. Missouri State	25	2	1	VS
vs. Florida	8	1	1	VS
vs. UConn	11	3	1	R
at Illinois	20	3	0	VS
Alabama A&M	17	1	1	at
vs. Temple	11	8	0	Н
Coppin State	21	1	1	F
at Clemson	15	7	1	С
Duke	9	4	1	N
at Louisville	12	5	0	at
Pittsburgh	13	1	1	at
at NC State	-	-	-	W
Florida State	-	-	-	N
at Duke	-	-	-	at
at North Carolina	-	-	-	F
Virginia Tech	-	-	-	٧
at Pittsburgh	-	-	-	at
NC State	-	-	-	N
at Florida State	-	-	-	at
Boston College	-	-	-	С
Wake Forest	-	-	-	at
at Virginia Tech	-	-	-	G
at Notre Dame	-	-	-	at
at Georgia Tech	-	-	-	at
Virginia	-	-	-	Р
Syracuse	-	-	-	at
				VS
				VS

consistent asset, but is also very effective getting in the paint and then making

Opposition		-/\	
Lehigh	16	3	2
Stephen F. Austin	17	4	0
Bethune-Cookman	20	5	2
vs. La Salle	15	7	3
vs. Fresno State	12	5	1
vs. Seton Hall	8	5	5
Rutgers	3	3	0
vs. Yale	17	6	1
at Penn	10	3	0
Houston Baptist	13	5	4
Florida Atlantic	9	5	3
Campbell	10	4	2
NC State	6	3	1
at Louisville	19	4	0
at Florida State	6	5	1
Wake Forest	14	4	0
North Carolina	3	3	0
at Syracuse	11	8	1
Florida State	12	3	0
Virginia Tech	8	1	2
at Virginia	0	2	0
Notre Dame	15	10	1
at North Carolina	11	7	2
Clemson	22	3	2
at Boston College	2	1	0
Georgia Tech	21	5	4
at Wake Forest	12	6	0
at Duke	4	5	0
Pittsburgh	13	4	0
at Virginia Tech	9	6	0
vs. Wake Forest	21	6	0
vs. Virginia Tech	17	3	0

Opposition	Ρ	ĸ	<u>A</u>	Opposition	Ρ	ĸ	٠,
Gardner-Webb	7	2	0	Western Carolina	11	2	
Navy	16	3	0	at North Florida	13	1	
Florida A&M	15	4	2	Penn	11	0	
vs. La Salle	8	1	0	vs. Stanford	3	1	
North Florida	2	2	0	vs. Iowa State	5	0	
at Minnesota	11	2	0	vs. Florida	0	0	
vs. Princeton	20	3	1	Rutgers	3	1	
Boston University	15	5	0	vs. Wofford	6	2	
at George Washington	10	1	0	South Carolina State	17	2	
at Hawai'i	6	3	0	Florida Atlantic	2	2	
vs. New Mexico State	15	5	1	George Washington	6	3	
vs. Middle Tennessee	13	5	1	Columbia	3	1	
at Pittsburgh	3	2	0	NC State	3	2	
at Georgia Tech	3	1	0	at Syracuse	18	0	
Florida State	8	3	4	Notre Dame	3	0	
at Clemson	0	0	0	at Pittsburgh	6	2	
Duke	0	2	0	at Wake Forest	3	0	
at NC State	6	4	0	at Duke	0	1	
Louisville	0	0	0	Boston College	3	1	
at Florida State	20	2	0	North Carolina	3	1	
Pittsburgh	8	3	0	Florida State	3	1	
at Virginia Tech	14	1	0	at NC State	0	1	
Wake Forest	9	5	1	Virginia Tech	5	1	
at Boston College	17	6	0	at Louisville	3	0	
Virginia	5	0	0	Georgia Tech	13	2	
Syracuse	6	3	1	Clemson	5	3	
at Notre Dame	3	0	0	at Virginia	10	4	
Boston College	8	2	1	Duke	0	2	
at North Carolina	10	3	0	at Virginia Tech	9	1	
Virginia Tech	16	1	1	at Florida State	9	3	
vs. North Carolina	6	1	0	vs. Syracuse	13	1	
vs. Loyola Chicago	9	5	1	vs. North Carolina	6	1	
				vs. Michigan State	2	2	

•	J .	
- Finished tied for first at the Cha	arleston Classic in 3-point per	centage (50.0, 7-of-14), as well as eighth
in scoring (14.7) and No. 10 in fi	ield goal percentage (54.8, 17	-of-31)

- In the Hurricanes' win over Temple (12/17) at the Barclays Center, became the 40th player in program

- Set new career highs in points (25) and made field goals (nine) in the win over Missouri State (11/21),

history to reach 1,000 career points, including the ninth under Jim Larrañaga

- Led the ACC with a 41.1 percent 3-point mark in 2017-18, becoming the fifth Hurricane to pace the

- Went 8-of-8 from the line against Coppin State (12/21), setting career highs in both makes and attempts
- One of seven Hurricanes with at least 200 made 3-pointers and one of four with at least 100 makes in
- Ranks fourth all-time at Miami in both 3-pointers made (240) and attempted (628), as well as No. 11 in percentage (38.2)
- Started a GoFundMe page on 1/2 to raise money for the New South Wales Fire Service for its bushfire crisis relief efforts in his home country of Australia and is donating \$5 for every 3-pointer he makes in ACC play-currently at \$60 from 12 makes in five games-in a pledge that ESPN's Jay Bilas, Holly Rowe and Dan Shulman all matched on 1/4 before Miami's game against Duke

As a Junior (2018-19): Played in all 32 games, with 25 starts ... Finished sixth in ACC in 3-point field goals made (2.53/game) ... Hit three or more 3-pointers in 16 games ... Had streak of 33 consecutive games with at least one 3-pointer made snapped on Feb. 2 at Virginia (at the time, was longest active streak in ACC, third-longest in program history and 20th-longest in ACC history) ... Placed No. 21 in the ACC in minutes per game (32.0) ... Hit four 3-pointers and scored 16 points in season opener against Lehigh (11/9) ... Averaged 11.7 ppg and 5.7 rpg in three games at Wooden Legacy ... Hit season-high five 3-pointers and scored 19 points at Louisville (1/6) ... Recorded first-career doubledouble with 15 points and 10 rebounds against Notre Dame (2/6) ... Scored career-high 22 points in win over Clemson (2/13) and hit his first five 3-point attempts to start the second half ... Posted 21 points, including five 3-pointers, against Georgia Tech (2/23) ... Scored 21 points against Wake Forest (3/12) and 17 versus Virginia Tech (3/13) in ACC Tournament, finishing 8-of-17 overall from 3-point range ... Played all 40 minutes for first time in career in the contest against the Hokies.

DEJAN "DJ" VASILJEVIC

As a Sophomore (2017-18): All-ACC Academic Team

Played in all 32 games, with 20 starts ... Averaged 9.0 points and 2.5 rebounds per game ... Led ACC in 3-point FG percentage at 41.1 percent (67-163) ... Led team in 3-point field goals (67) ... Hit at least one 3-pointer in 29 of 32 games, including 20 games with two or more ... Hit at least one 3-pointer in 13 straight games to end season ... Connected 32-of-66 3-point attempts over last 11 games of season (.485) ... Made first college start in 2017-18 season opener against Gardner-Webb after coming off bench in all 33 games his freshman year ... After tough shooting night in opener, bounced back to score 16 points against Navy and 15 against Florida A&M ... Hit 3-of-5 from 3-point range and scored 11 points in win at No. 12 Minnesota (11/29) ... Scored career-high 20 points and hit 5-of-7 3-pointers in win over Princeton (12/2) ... Recorded 15 points and hit 3-of-6 3-pointers in win over Boston U. (12/5) ... Averaged 11.3 points and 4.3 rebounds in three games at Diamond Head Classic ... Hit six 3-pointers (five in second half) and matched career high with 20 points at Florida State (1/27) ... Scored 14 points, including nine in the first 5:26, in win at Virginia Tech (2/3) ... Scored 17 points at Boston College, including 11 of Miami's first 16 points (2/10) ... Perfect from field in win at UNC: 4-4 FG, 2-2 3FG, 10 points (2/27) ... Scored team-high 16 points, including 4-6 from 3-point range, in win over Virginia Tech (3/3) ... Hit 4-of-5 field-goal attempts and scored nine points with five rebounds in NCAA Tournament against Loyola Chicago (3/15).

As a Freshman (2016-17):

Miami Record Book Listings: Freshman – Season (since 2004-05): No. 1 3-point field goals made (51), No. 1 3-point field goals attempted (146), No. 5 3-point field goal percentage (34.9% / 51-146).

Freshman – Game (since 2004-05): T-No. 1 3-point field goals made (6), T-No. 1 3-point field goal attempts (12), No. 3 3-point field goal attempts (11).

Season: Played in all 33 games ... Averaged 6.0 points, 1.3 rebounds, 0.5 assists, 0.3 steals in 17.5 minutes per game ... Totaled 197 points, 44 rebounds, 15 assists, 11 steals in 577 minutes ... Hit 35.7 percent (65-182) from the field, 34.9 percent (51-146) from three and 80.0 percent (16-20) at the line ... Led or tied for team high in scoring once and steals twice ... Scored in double digits in eight games ... Notched 3-pointer in 26 outings ... Hit multiple 3-pointers in 13 games ... Multiple assists twice ... Season highs: 18 points at Syracuse, 1/4; 4 rebounds at Virginia, 2/20; 2 assists, twice; 1 steal, 10 times; 1 blocked shot vs. Stanford, 11/24; 29 minutes at Virginia, 2/20 ... Played in all 18 ACC games ... In ACC play averaged 5.3 points, 1.4 rebounds, 0.2 assists, 0.2 steals in 16.7 minutes ... In ACC play totaled 96 points, 25 rebounds, 4 assists and 4 steals in 301 minutes ... Connected on 34.4 percent (32-93) from the field, 33.3 percent (26-78) from three and 60.0 percent (6-10) at the line ... In two ACC Tournament games, averaged 9.5 points, 1.0 rebounds, 1.0 assists and 1.0 steals in 20.5 minutes per game ... Shot 6-18 from the field, 4-14 from three and 3-3 at the line ... In one NCAA Tournament game, had two points, two rebounds, one assist and one steal in 16 minutes ... Hit 1-3 from the field.

High School: Experience of playing in FIBA World Championships ... At 2015 FIBA U19 World Championships in Greece, averaged 13.3 points, 3.1 rebounds and 1.0 assists per game ... At 2014 FIBA U18 Oceania Championships, averaged of 12.6 points, 4.6 rebounds and 4.2 assists per game ... All-tournament team at the 2014 U17s, where he averaged 17.4 points, 6.6 rebounds and 1.3 assists per game and led team to silver medal ... Leading scorer at the 2013 FIBA Oceania U16 Championships, putting up 19.3 points, 3.7 rebounds and 1.0 assists per game ... Won national title with Victorian U18s team ... Captain of the U17 Australian team ... Played in the 2015 Basketball Without Borders Camp ... Participated in adidas Nations Tournament in Los Angeles ... Played at the Australian Institute of Sport (AIS) ... Played in U20 National Championships in Ipswich, averaging 16.3 points, 3.9 rebounds and 1.9 assists, hitting 48 percent of his shots, while notching 20-plus points in three games, with a high of 25 in his first outing.

Personal: Name is pronounced Day-On Vuh-SEE-Luh-Vitch ... Goes by DJ ... Born April 26, 1997 in Calgary, Alberta, Canada, but moved to Melbourne, Australia, at age six ... Of Serbian descent ... Parents are Todor and Danijela Vasiljevic ... Both parents played semi-pro handball ... Has a younger sister, Ivana ... Started playing basketball at age 12 ... Shaping his game into the mold of Croatian scoring legend, Drazen Petrovic ... Chose to attend Miami over offers from LSU, Louisville and Stanford, among others ... Graduated in May 2019 after majoring in management and minoring in economics ... Enrolled in Miami's graduate sport administration program.

CAREER	STAT	ISTIC	cs		Total			3-Po	int		Free	Throws	S		Rebo	unds							Scor	ing	
Year	GP	GS	Min	Avg	FG	FGA	Pct	FG	FGA	Pct	FT	FTA	Pct	Off	Def	Tot	Avg	PF	FO	Ast	TO	Blk	Stl	Pts	Avg
2016-17	33	0	577	17.5	65	182	.357	51	146	.349	16	20	.800	5	39	44	1.3	31	0	15	13	1	11	197	6.0
2017-18	32	20	731	22.8	104	231	.450	67	163	.411	14	16	.875	15	65	80	2.5	49	0	14	16	2	13	289	9.0
2018-19	32	25	1024	32.0	125	312	.401	81	221	.367	45	49	.918	33	111	144	4.5	50	0	37	27	1	22	376	11.8
2019-20	15	15	510	34.0	73	159	.459	41	98	.418	28	28	1.000	3	54	57	3.8	19	0	17	11	1	10	215	14.3
TOTAL	112	60	2842	25.4	367	884	.415	240	628	.382	103	113	.912	56	269	325	2.9	149	0	83	67	5	56	1077	9.6





SAM WAARDENBURG

#21

REDSHIRT JUNIOR | FORWARD | 6-10 | 215

Auckland, New Zealand | Rangitoto College

- 10-Point Games: 11 (four in 2019-20)
- 10-Rebound Games: Four (all in 2019-20)
- Has the potential to be Miami's best defender and is both bigger and stronger than he was the past two
- A quality 3-point shooter who can also drive to the rim and finish strong
- Only men's basketball player from New Zealand in the ACC
- Logged his first-career double-digit rebounding game by tallying 11 against Florida Atlantic (11/8) and finished one point shy of a double-double
- In the win over Alabama A&M (12/14), recorded a second straight double-digit scoring game for the first time in his career, as well as set career bests in both free throws made (five) and attempted (nine)
- Notched his first-career double-double in the win over Coppin State (12/23), posting a career-high 15 points and co-career-best 11 rebounds, as well as setting new top marks in made field goals (six) and 3-point attempts (five), plus matching his top total in made 3-pointers (three)

			_
2019-20	_	_	
<u>Opposition</u>	Р	R	_
Louisville	2	4	
Florida Atlantic	9	11	
at UCF	2	2	
Quinnipiac	4	5	
vs. Missouri State	0	5	
vs. Florida	5	5	
vs. UConn	6	5	
at Illinois	12	8	
Alabama A&M	11	9	
vs. Temple	8	5	
Coppin State	15	11	
at Clemson	7	6	
Duke	11	6	
at Louisville	5	10	
Pittsburgh	7	10	
at NC State	-	-	
Florida State	-	-	
at Duke	-	-	
at North Carolina	-	-	
Virginia Tech	-	-	
at Pittsburgh	-	-	
NC State	-	-	
at Florida State	-	-	
Boston College	-	-	
Wake Forest	-	-	
at Virginia Tech	-	-	
at Notre Dame	-	-	
at Georgia Tech	-	-	
Virginia	-	-	
Syracuse	-	-	
.,			

2018-19				2017-18		
Opposition	P	R	Α	Opposition	Ρ	F
Lehigh	11	5	2	Gardner-Webb	-	
Stephen F. Austin	2	4	5	Navy	-	
Bethune-Cookman	8	4	1	Florida A&M	-	
vs. La Salle	10	4	2	vs. La Salle	7	2
vs. Fresno State	6	4	0	North Florida	9	6
vs. Seton Hall	5	5	0	at Minnesota	0	
Rutgers	2	3	0	vs. Princeton	0	4
vs. Yale	0	0	0	Boston University	0	2
at Penn	14	3	0	at George Washington	-	
Houston Baptist	6	3	1	at Hawai'i	-	
Florida Atlantic	4	2	1	vs. New Mexico State	0	(
Campbell	2	4	1	vs. Middle Tennessee	-	
NC State	0	0	0	at Pittsburgh	-	
at Louisville	2	8	1	at Georgia Tech	-	
at Florida State	4	0	0	Florida State	-	
Wake Forest	6	9	3	at Clemson	-	
North Carolina	5	3	3	Duke	-	
at Syracuse	0	3	1	at NC State	0	(
Florida State	13	2	1	Louisville	0	i
Virginia Tech	9	6	3	at Florida State	5	
at Virginia	10	3	0	Pittsburgh	4	4
Notre Dame	2	5	0	at Virginia Tech	3	
at North Carolina	8	3	1	Wake Forest	12	
Clemson	6	2	0	at Boston College	6	(
at Boston College	10	5	2	Virginia	6	(
Georgia Tech	7	2	1	Syracuse	2	4
at Wake Forest	4	1	3	at Notre Dame	6	2
at Duke	6	3	2	Boston College	4	6
Pittsburgh	0	1	2	at North Carolina	3	2
at Virginia Tech	0	5	0	Virginia Tech	0	4 40 40
vs. Wake Forest	6	5	1	vs. North Carolina	2	-
vs. Virginia Tech	2	6	1	vs. Loyola Chicago	0	2

As a Redshirt Sophomore (2018-19): Played in all 32 games, with 11 starts ... Scored 10 points on perfect shooting (3-3 FG, 2-2 3FG, 2-2 FT) at Boston College (2/17) ... Scored 10 points in 36 minutes at Virginia (2/2) ... Recorded nine points in 30 minutes against Virginia Tech (1/30) ... Scored 13 points on 4-for-4 shooting against Florida State (1/27) ... Grabbed career-high nine rebounds and added six points and three assists in 26 minutes against Wake Forest (1/12) ... Recorded eight rebounds at Louisville (1/6) ... Scored career-high 14 points in 37 minutes at Penn (12/4) ... Averaged 7.0 ppg and 4.3 rpg in three games at Wooden Legacy ... Made first-career start and scored 11 points with career-high five rebounds in career-high 28 minutes in season opener against Lehigh (11/9).

As a Redshirt Freshman (2017-18): Played in 21 games off bench, including each of last 15 contests ... Averaged 3.3 points and 2.8 rebounds per game ... Shot 43.8 percent (14-32) from 3-point range ... Averaged 16.7 minutes per game in conference play .. Did not play in first three games of season (back) ... Made solid Miami debut with seven points and two rebounds in 12 minutes of action vs. La Salle (11/22) ... Scored nine points and added six rebounds against North Florida (11/25) ... Saw first action in ACC play in final minute of first half at NC State (1/21) ... Played 13 minutes off bench against Louisville and recorded career-high seven rebounds (1/24) ... Hit three straight 3-pointers in second half and scored career-high 12 points in win over Wake Forest (2/7) ... Nailed pair of 3-pointers and racked up three steals at Boston College (2/10) ... Played season-high 23 minutes and pulled down six rebounds in comeback win over Boston College (2/24).

As a Freshman (2016-17): Enrolled at Miami at the semester break ... Did not compete and redshirted.

High School: Won tournament MVP honors when he helped Rangitoto College win the SAS Secondary Schools National Championship. In the final game, he had 18 points, eight rebounds and four blocks ... Internationally, has represented New Zealand in the FIBA 3x3 U18 World Championship in Kazakhstan ... On the U17 team that won silver at the age-groups FIBA Oceania Championships ... Member of the U16 team that won bronze at the Australian State Championships ... Played in adidas Nations Tournament in Los Angeles, averaging 13.4 points and 6.4 rebounds in five outings, finishing 7-of-11 from long range in the event and to be named one of the top 10 players of the camp ... Played in the National Basketball Players Association (NBPA) Top 100 High School Basketball Camp in Charlottesville, Va. ... Named the most outstanding player at both the Nike All Asia Camp in Beijing and the Basketball Without Borders Camp in Australia ... Spent time with the Supercity Rangers and the Breakers Academy, which led him to a role as a development player for the SKYCITY Breakers ... Played games in the United States with Harbour Basketball.

Personal: Joins Hurricanes DJ Vasiljevic and Deng Gak, both of Australia, as the third player from the Australasia region of the South Pacific ... Majoring in geography with a minor in sociology ... Chose Miami over offers from Virginia, SMU and Utah

1111101 111 00		0,					- 5																		
CAREER	STA	TISTI	cs		Tota			3-Po	int		Free	Throws	3		Rebo	ounds							Scor	ing	
Year	GP	GS	Min	Avg	FG	FGA	Pct	FG	FGA	Pct	FT	FTA	Pct	Off	Def	Tot	Avg	PF	FO	Ast	TO	Blk	StI	Pts	Avg
2016-17	DN	P																							
2017-18	21	0	310	14.8	24	58	.414	14	32	.438	7	8	.875	26	33	59	2.8	31	0	17	14	9	10	69	3.3
2018-19	32	11	798	24.9	56	134	.418	19	54	.352	39	52	.750	35	78	113	3.5	71	0	38	37	11	16	170	5.3
2019-20	15	15	430	28.7	40	85	.471	8	28	.286	16	26	.615	30	72	102	6.8	25	0	18	21	19	10	104	6.9
TOTAL	68	26	1538	22.6	120	277	.433	41	114	.360	62	86	.721	91	183	274	4.0	127	0	73	72	39	36	343	5.0

WAARDENBURG CAREER / SEASON HIGHS Season: 15, vs. Coppin State, 12/21/19 Rebounds Career: 11*, vs. Coppin State, 12/21/19 Season: 11*, vs. Coppin State, 12/21/19

Career: 5, vs. Stephen F. Austin, 11/13/18 Season: 2*, at Louisville, 1/7/20 4, at North Carolina, 2/27/18 Steals Career: 3, at Boston College, 2/10/18 Season: 2~, vs. Missouri State, 11/21/19 ACC: 3, at Boston College, 2/10/18

15, vs. Coppin State, 12/21/19

13, vs. Florida State, 1/27/19

10*, vs. Pittsburgh, 1/12/20

Blocked Shots Career: 3~, vs. Temple, 12/17/19 Season: 3~, vs. Temple, 12/17/19 ACC: 2*, vs. Pittsburgh, 1/12/20

Field Goals Made

Career: 6, vs. Coppin State, 12/21/19 Season: 6, vs. Coppin State, 12/21/19 ACC: 4*, vs. Duke, 1/4/20

Field Goal Attempts

Career: 10~, vs. La Salle, 11/22/18 Season: 9*, vs. Pittsburgh, 1/12/20 9*, vs. Pittsburgh, 1/12/20 ACC:

Free Throws Made

Career: 5, vs. Alabama A&M, 12/14/19 Season: 5, vs. Alabama A&M, 12/14/19 ACC: 4*, vs. Virginia Tech, 1/30/19

Free Throw Attempts

Career: 9, vs. Alabama A&M, 12/14/19 Season: 9, vs. Alabama A&M, 12/14/19 ACC: 4*, vs. Duke, 1/4/20

3-Point Field Goals Made

Career: 3*, vs. Coppin State, 12/21/19 Season: 3, vs. Coppin State, 12/21/19 3, vs. Wake Forest, 2/7/18

3-Point Field Goal Attempts Career: 5*, at Clemson, 12/31/19 Season: 5*, at Clemson, 12/31/19

5, at Clemson, 12/31/19 Minutes

Career: 40*, vs. Pittsburgh, 1/12/20 Season: 40*, vs. Pittsburgh, 1/12/20 40*, vs. Pittsburgh, 1/12/20

- * Recorded more than once with most recent listed
- ~ Regular season game at neutral site





ANTHONY WALKER

Freshman | Forward | 6-9 | 208

CAREER / SEASON HIGHS

Baltimore, Md. | Brewster Academy (N.H.)

- Possesses tremendous long-term potential
- Expected to make an impact as a freshman, but will improve as he gains valuable experience

High School: Graduated from Brewster Academy (N.H.) ... Listed as a four-star prospect by ESPN, as well as a three-star recruit by 247Sports and Rivals ... Tabbed as the No. 33 power forward in the country by both 247Sports and Rivals ... McDonald's All-American Game nominee ... Helped Brewster win the National Prep Championships and a region championship, as well as reach the NEPSAC AAA title game, during his lone year with the team ... Led Perry Hall (Md.) to 4A state crowns, the first two in school history, as a junior and sophomore ... Attended Hope Academy (Ga.) as a freshman and did not play basketball ... Member of multiple high schools honor rolls ... Numerous NBA players have attended Brewster, including Will Barton, Donovan Mitchell, Thomas Robinson and TJ Warren.

2019-20			
Opposition 2019-20	Р	R	Α
Louisville	9	5	0
Florida Atlantic	4	2	1
at UCF	6	2	1
Quinnipiac	4	3	1
vs. Missouri State	0	1	0
vs. Florida	4	1	0
vs. UConn	2	2	0
at Illinois	0	0	0
Alabama A&M	0	0	0
vs. Temple	-	-	-
Coppin State	3	2	0
at Clemson	-	-	-
Duke	0	0	0
at Louisville	0	0	0
Pittsburgh	-	-	-
at NC State	-	-	-
Florida State	-	-	-
at Duke	-	-	-
at North Carolina	-	-	-
Virginia Tech	-	-	-
at Pittsburgh	-	-	-
NC State	-	-	-
at Florida State	-	-	-
Boston College	-	-	-
Wake Forest	-	-	-
at Virginia Tech	-	-	-
at Notre Dame	-	-	-
at Georgia Tech	-	-	-
Virginia	-	-	-
Syracuse	-	-	-

Personal: Full name is Anthony Edward Walker III ... Born Feb. 9, 2001 ... Parents are Anthony Walker, Jr., and Towanda Hayes ... Has a younger brother, Darius ... Majoring in sociology ... Started playing competitive basketball as a 15-year-old sophomore ... Favorite athlete is Giannis Antetokounmpo ... Best sports memory is making a game-winning shot in the state playoffs as a junior ... Chose Miami because he felt was a great fit both basketballwise and academically ... Committed to Miami over Kansas, Maryland, Pittsburgh, Seton Hall and VCU.

				1	
2019-20					WALKER
)pposition	Р	R	Α		Points
ouisville	9	5	0		
orida Atlantic	4	2	1		Career: 9
	6	2	1		Season: 9
	4	3	1		ACC: 9
	4	1	0		Rebounds
s. Florida s. UConn		2	0		
	0	0	0		Career: 5
	0	0	0		Season: 5
s. Temple	-	-			ACC: 5
oppin State	3	2	0		Assists
Clemson	-	-	-		
uke	0	0	0		Career: 1
Louisville	0	0	0		Season: 1
ittsburgh	-	-	-		ACC: N
NC State	-	-	-		Steals
orida State	-	-	-		
: Duke	-	-	-		Career: 2 Season: 2
North Carolina		-	-		Season: 2
irginia Tech		-	-		ACC: 1
Pittsburgh		-	-		Blocked S
C State Florida State	-	-	-		
oston College		-	-		Career: 3
ake Forest	-	-	-		Season: 3
	-				ACC: N
	-		-		Field Goa
Georgia Tech	-	_			
irginia		-			Career: 3
yracuse	-	-	-		Season: 3
					ACC: 3
				•	Field Goa
					Career: 6
					Season: 6

Points
Career: 9, vs. Louisville, 11/5/19
Season: 9, vs. Louisville, 11/5/19
ACC: 9, vs. Louisville, 11/5/19
Rebounds
Career: 5, vs. Louisville, 11/5/19
Season: 5, vs. Louisville, 11/5/19
ACC: 5, vs. Louisville, 11/5/19
Assists
Career: 1*, vs. Quinnipiac, 11/16/19
Season: 1*, vs. Quinnipiac, 11/16/19
ACC: N/A
Steals
Career: 2, at UCF, 11/12/19
Season: 2, at UCF, 11/12/19
ACC: 1, vs. Duke, 1/4/20
Blocked Shots
Career: 3~, vs. UConn, 11/24/19 Season: 3~, vs. UConn, 11/24/19
ACC: N/A
Field Goals Made
Career: 3*, at UCF, 11/12/19
Season: 3*, at UCF, 11/12/19
ACC: 3, vs. Louisville, 11/5/19
Field Goal Attempts
Career: 6*, at UCF, 11/12/19
Season: 6*, at UCF, 11/12/19 ACC: 6, vs. Louisville, 11/5/19
ACC: 6, vs. Louisville, 11/5/19 Free Throws Made
Carpor: 2* vs. Elorida Atlantia 11/8/10
Career: 2*, vs. Florida Atlantic, 11/8/19 Season: 2*, vs. Florida Atlantic, 11/8/19
ACC: 2, vs. Louisville, 11/5/19
Free Throw Attempts
Career: 4*, vs. Florida Atlantic, 11/8/19
Season: 4*, vs. Florida Atlantic, 11/8/19
ACC: 4, vs. Louisville, 11/5/19
3-Point Field Goals Made
Career: 1, vs. Louisville, 11/5/19
Season: 1, vs. Louisville, 11/5/19
ACC: 1, vs. Louisville, 11/5/19
3-Point Field Goal Attempts
Career: 2, vs. Louisville, 11/5/19
Season: 2, vs. Louisville, 11/5/19
ACC: 2, vs. Louisville, 11/5/19
Minutes

- 18, vs. Louisville, 11/5/19 * Recorded more than once with most recent listed
- ~ Regular season game at neutral site

Career: 19~, vs. Florida, 11/22/19 Season: 19~, vs. Florida, 11/22/19

CAREE	R STAT	ISTI	cs		Tota			3-Po	int		Free	Throws	5		Rebo	unds							Sco	ring	
Year	GP	GS	Min	Avg	FG	FGA	Pct	FG	FGA	Pct	FT	FTA	Pct	Off	Def	Tot	Avg	PF	FO	Ast	TO	Blk	StI	Pts	Avg
2019-20	12	0	135	11.3	13	32	.406	2	8	.250	4	9	.444	8	10	18	1.5	9	0	3	8	9	8	32	2.7
TOTAL	12	0	135	11.3	13	32	.406	2	8	.250	4	9	.444	8	10	18	1.5	9	0	3	8	9	8	32	2.7





ISAIAH WONG

Freshman | Guard | 6-3 | 172



Piscataway, N.J. | Monsignor Bonner (Pa.)

- High-octane scorer who is consistently in attack mode
- Aggressive player at both ends of the court

High School: Graduated from Monsignor Bonner (Pa.) ... Consensus top-90, four-star recruit ... Ranked No. 78 nationally, including No. 12 among point guards, by Rivals ... Tabbed No. 83 in the country and No. 16 among shooting guards by ESPN ... Listed No. 87 overall, including No. 13 among combo guards, by 247Sports, as well as No. 79 nationally in its composite rankings ... McDonald's All-American Game nominee ... Helped Bonner go 22-6 and reach the 4A state finals his senior season, logging 29 points and eight rebounds in the title game ... Averaged 22.0 points and 7.4 rebounds per game, claiming a second straight Philadelphia Catholic League MVP distinction ... Posted 22.3 points and 6.9 boards per game as a junior, winning his first PCL MVP award ... Attended Notre Dame (N.J.) the first two years of his high school tenure ... Won the

Mercer County Tournament title as a freshman ... Notable Bonner alums include former NBA general managers John Nash and Ed Stafanski, La Salle head men's basketball coach Ashley Howard, Villanova head women's basketball coach Harry Perretta, 1973 Heisman Trophy winner John Cappelletti and 12-year NFL veteran Anthony Becht.

Personal: Full name is Isaiah Robert-Johan Wong ... Nickname is Zay ... Born Jan. 28, 2001 ... Parents are Terrence and Lachelle Wong ... Has two older brothers, Brian and Tyler, and a younger brother, Elijah ... Majoring in sport administration ... Favorite athlete is Kobe Bryant ... Best sports memory is making a game-winning shot against Roman Catholic in a league game as a senior ... Chose Miami because he felt it was a great opportunity and he could have a big role ... Committed to Miami over Clemson, Connecticut, Pittsburgh and Villanova.

2019-20			
Opposition	Ρ	R	A
Louisville	2	2	0
Florida Atlantic	4	1	0
at UCF	0	1	0
Quinnipiac	7	1	2
vs. Missouri State	5	0	2
vs. Florida	5	3	1
vs. UConn	7	1	3
at Illinois	2	2	0
Alabama A&M	4	2	1
vs. Temple	0	0	0
Coppin State	3	2	2
at Clemson	0	1	0
Duke	2	1	0
at Louisville	3	2	0
Pittsburgh	2	3	0
at NC State	-	-	-
Florida State	-	-	-
at Duke	-	-	-
at North Carolina	-	-	-
Virginia Tech	-	-	-
at Pittsburgh	-	-	-
NC State	-	-	-
at Florida State	-	-	-
Boston College	-	-	-
Wake Forest	-	-	-
at Virginia Tech	-	-	-
at Notre Dame	-	-	-
at Georgia Tech	-	-	-
Virginia	-	-	-
Syracuse	-	-	-

WONG CAREER / SEASON HIGHS

Points
Career: 7~*, vs. UConn, 11/24/19
Season: 7~*, vs. UConn, 11/24/19
ACC: 2*, vs. Pittsburgh, 1/12/20

Rebounds

Career: 3~, vs. Florida, 11/22/19 Season: 3~, vs. Florida, 11/22/19 ACC: 2*, at Louisville, 1/7/20

Assists

Career: 3~, vs. UConn, 11/24/19 Season: 3~, vs. UConn, 11/24/19

Steals

Career: 1, vs. Alabama A&M, 12/14/19 Season: 1, vs. Alabama A&M, 12/14/19

Blocked Shots

Career: 1*, vs. Coppin State, 12/21/19 Season: 1*, vs. Coppin State, 12/21/19

ACC: N/A
Field Goals Made

Career: 3~, vs. UConn, 11/24/19 Season: 3~, vs. UConn, 11/24/19 ACC: 1*, vs. Pittsburgh, 1/12/20

Field Goal Attempts

Career: 8, vs. Quinnipiac, 11/16/19 Season: 8, vs. Quinnipiac, 11/16/19 ACC: 6, vs. Louisville, 11/5/19

Free Throws Made

Career: 2*, vs. Quinnipiac, 11/16/19 Season: 2*, vs. Quinnipiac, 11/16/19 ACC: 1, at Louisville, 1/7/20

Free Throw Attempts

Career: 2*, vs. Quinnipiac, 11/16/19 Season: 2*, vs. Quinnipiac, 11/16/19 ACC: 2*, vs. Pittsburgh, 1/12/20

3-Point Field Goals Made

Career: 1~*, at Louisville, 1/7/20 Season: 1~*, at Louisville, 1/7/20 ACC: 1*, at Louisville, 1/7/20

3-Point Field Goal Attempts
Career: 2-*, vs. UConn, 11/24/19
Season: 2-*, vs. UConn, 11/24/19
ACC: 2*, at Louisville, 1/7/20

Minutes

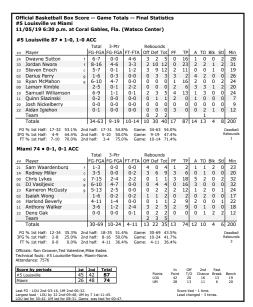
Career: 26, at Louisville, 1/7/20 Season: 26, at Louisville, 1/7/20 ACC: 26, at Louisville, 1/7/20

CAREE	R STAT	risti	cs		Tota			3-Po	int		Free	Throws	S		Rebo	ounds							Scor	ring	
Year	GP	GS	Min	Avg	FG	FGA	Pct	FG	FGA	Pct	FT	FTA	Pct	Off	Def	Tot	Avg	PF	FO	Ast	TO	Blk	Stl	Pts	Avg
2019-20	15	0	195	13.0	17	51	.333	4	13	.308	8	13	.615	8	14	22	1.5	12	0	11	15	3	1	46	3.1
TOTAL	15	0	195	13.0	17	51	.333	4	13	.308	8	13	.615	8	14	22	1.5	12	0	11	15	3	1	46	3.1

^{*} Recorded more than once with most recent listed

[~] Regular season game at neutral site

BOX SCORES



.1/08/19 7:00 p.m. at 0				Watso	o Ce	nter	7)							
Florida Atlantic 60 • 1-1	l , 0 -													
		Total	3-Ptr FG-FGA	l		Def :		PF	ТР		то		SH	
Player Madiaw Niang		2-7	0-2	3-4	4	Det 8	12	2	7	A 0	10	3	Sti 1	Mir 23
	f	1-10	0-2		1	3	4	0	3	1	0	1	0	24
3 Jaylen Sebree	f	4-8	2-4	1-2 2-2	2	3	5	4	12	0	1	0	0	14
	- 1	1-4	1-3	0-0	2	0	2	1	3	2	3	0	1	21
Michael Forrest Richardson Maitre	9	1-4	0-0	0-0	0	2	2	0	2	3	1	1	1	11
O Cornelius Taylor	9	4-9	2-4	0-0	1	1	2	1	10	1	2	0	0	21
2 Everett Winchester		1-4	0-1	1-2	0	0	0	0	3	1	1	0	1	1
A D.1. Robertson		0-2	0-0	0-0	0	1	1	1	0	2	1	1	0	1
5 Carrington McCaskill		2-2	0-0	1-2	0	0	0	0	5	0	0	0	0	
Aleksandar Zecevic		3-5	0-0	0-0	1	3	4	1	6	1	1	1	0	19
3 Kenan Blackshear		1-3	0-0	0-0	1	1	2	1	2	0	2	0	0	13
s Jailyn Ingram		3-7	1-1	0-0	2	4	6	1	7	0	1	0	0	12
s Dardan Kapiti		0-1	0-0	0-0	ı î	0	1	2	ó	0	Ô	0	0	-
Team		0.2			2	1	3	-	_		1		ŭ	
Totals		23-66	6-22	8-12	17	27	44	14	60	11	15	7	4	20
	:	Total	3-Ptr			ooun								
Player		FG-FGA	FG-FGA		Off	Def	Tot	PF	TP		TO 1			
Player Sam Waardenburg	r			FT-FTA 1-2 2-2				PF 4 2	TP 9	A 2 2	TO 1 1	Blk 1 0	Sti 1 2	2
Player Sam Waardenburg Rodney Miller	r	FG-FGA 4-9	FG-FGA 0-1	1-2	Off 5	Def	Tot 11	4	9	2	1	1	1	21
Player Sam Waardenburg Rodney Miller Chris Lykes	f c	FG-FGA 4-9 5-6	0-1 0-0	1-2 2-2	Off 5	Def 6 4	Tot 11 5	4 2	9 12	2	1	1	1 2	2: 3: 2:
Player Sam Waardenburg Rodney Miller Chris Lykes DJ Vasiljevic	f	FG-FGA 4-9 5-6 6-14 3-8 4-12	0-1 0-0 1-6	1-2 2-2 2-2	0 0 0 0	6 4 3 3	Tot 11 5 3 3	4 2 3 0 0	9 12 15 8	2 2 2 1	1 0	1 0 0 0	1 2 2 0 1	2: 3: 2: 2: 2:
Player 1 Sam Waardenburg 4 Rodney Miller 0 Chris Lykes 1 DJ Vasiljevic 3 Kameron McGusty	f c g	FG-FGA 4-9 5-6 6-14 3-8 4-12 1-3	FG-FGA 0-1 0-0 1-6 2-4 0-4 0-0	1-2 2-2 2-2 0-0 0-0 2-2	0ff 5 1 0 0 0	Def 6 4 3 3 3 0	Tot 11 5 3 3 3	4 2 3 0 0	9 12 15 8 8	2 2 2 1 1	1 1 0 0 0	1 0 0 0 1	1 2 2 0 1	2: 3: 2: 2: 2: 1:
Player Sam Waardenburg Rodney Miller Chris Lykes Di Vasiljevic Kameron McGusty Isaiah Wong	f c g	FG-FGA 4-9 5-6 6-14 3-8 4-12	0-1 0-0 1-6 2-4 0-4	1-2 2-2 2-2 0-0 0-0 2-2 0-2	0 0 0 0	Def 6 4 3 3 3 0 3	Tot 11 5 3 3 1	4 2 3 0 0 0	9 12 15 8	2 2 2 1	1 0 0 0	1 0 0 0	1 2 2 0 1 0	2: 3: 2: 2: 2: 2: 2:
Player Sam Waardenburg Rodney Miller Chris Lykes Di Vasiljevic Xameron McGusty Isalah Wong Harlond Beverly Anthony Walker	f c g	FG-FGA 4-9 5-6 6-14 3-8 4-12 1-3 6-9 1-5	FG-FGA 0-1 0-0 1-6 2-4 0-4 0-0 2-3 0-0	1-2 2-2 2-2 0-0 0-0 2-2 0-2 2-4	0 0 0 0 1 0 1	Def 6 4 3 3 3 0 3 1	Tot 11 5 3 3 1 3	4 2 3 0 0 0 1	9 12 15 8 8 4 14 4	2 2 2 1 1 0 4	1 1 0 0 0 1 2	1 0 0 0 1 0 0	1 2 2 0 1 0 1	2: 3: 2: 2: 2: 1: 2:
Player Sam Waardenburq Rodney Miller Orbris Lykes DI Wasiljevic Kameron McGusty Slasiah Wong Harlond Beverly Anthony Walker Deng Galke	f c g	FG-FGA 4-9 5-6 6-14 3-8 4-12 1-3 6-9	FG-FGA 0-1 0-0 1-6 2-4 0-4 0-0 2-3	1-2 2-2 2-2 0-0 0-0 2-2 0-2	0 0 0 0 1 0 0 1 0 0 0 0 0 0 0 0 0 0 0 0	Def 6 4 3 3 3 0 3 1 0	Tot 11 5 3 3 3 1 3	4 2 3 0 0 0	9 12 15 8 8 4 14	2 2 2 1 1 0 4	1 1 0 0 0 1 2 0	1 0 0 0 1 0	1 2 2 0 1 0	2: 3: 2: 2: 2: 1: 2:
Player Sam Waardenburq Rodney Miller Chris Lykes DJ Vasiljevic Sameron McGusty Isalah Wong Harlond Beverly Anthony Walker Deng Gak Team	f c g	FG-FGA 4-9 5-6 6-14 3-8 4-12 1-3 6-9 1-5 0-0	FG-FGA 0-1 0-0 1-6 2-4 0-4 0-0 2-3 0-0 0-0	1-2 2-2 2-2 0-0 0-0 2-2 0-2 2-4 0-0	0 0 0 0 1 0 0 3	Def 6 4 3 3 3 0 3 1 0 5	Tot 11 5 3 3 3 1 3 2 0 8	4 2 3 0 0 0 1 0	9 12 15 8 8 4 14 4 0	2 2 2 1 1 0 4 1	1 1 0 0 0 1 2 0 0	1 0 0 0 1 0 0	1 2 2 0 1 0 1 1 0	2 3 2 2 2 1 2 1
Player Sam Waardenburq Rodney Miller Othris Lykes Di Vasiljevic Isaih Wong Hardon Walker Hardon Walker Arbony Walker Deng Gak Team Totals F6 % 1st Half: 14-33 42.4% F6 % 1st Half: 1-8 12.5%	f c g g g q	FG-FGA 4-9 5-6 6-14 3-8 4-12 1-3 6-9 1-5 0-0 30-66	FG-FGA 0-1 0-0 1-6 2-4 0-0 2-3 0-0 0-0 5-18	1-2 2-2 2-2 0-0 0-0 2-2 0-2 2-4 0-0 9-14	Off 5 1 0 0 0 1 0 1 0 3 11 me: 3 ne: 3	Def 6 4 3 3 3 0 3 1 0 5 28	Tot 111 5 3 3 3 1 3 2 0 8 39	4 2 3 0 0 0 1 0 0 1 0 0 0	9 12 15 8 8 4 14 4	2 2 2 1 1 0 4 1	1 1 0 0 0 1 2 0	1 0 0 0 1 0 0	1 2 2 0 1 0 1 1 0	29 32 28 27 28 13 28 12 20 200 200 200
Ja Pilayer 11 Sam Waardenburg 4 Rodney Miller 10 Chris Lykes 10 Di Vasilyein 3 Kameron McGusty 3 Kameron McGusty 13 Hartond Beverly 14 Anthony Walker 20 Deng Gak Team 7 Totals 7 Totals 7 F % 1st Half: 14-33 42.4% F 18 Half: 16-10 60.0% 17 F % 1st Half: 16-10 60.0% 17 F % 1st Half: 16-10 follow 18 Half:	r c g g g q 2nc 2nc 2nc Caffrillone.	FG-FGA 4-9 5-6 6-14 3-8 4-12 1-3 6-9 1-5 0-0 30-66 I half: 16 I half: 4 I half: 4	FG-FGA 0-1 0-0 1-6 2-4 0-0 2-3 0-0 0-0 5-18 i-33 48.5 i-33 48.5 i-4 75.6 Hendersone.	1-2 2-2 2-2 0-0 0-0 2-2 0-2 2-4 0-0 9-14 6% Gar 1% Gar	Off 5 1 0 0 0 1 0 1 0 3 11 me: 3	Def 6 4 3 3 3 0 3 1 0 5 28	Tot 111 5 3 3 3 1 3 2 0 8 39	4 2 3 0 0 0 1 0 0	9 12 15 8 8 4 14 4 0	2 2 2 1 1 0 4 1 0	1 1 0 0 0 1 2 0 0	1 0 0 0 1 0 0 1 0 3	1 2 2 0 1 0 1 1 0 8	29 32 28 27 28 13 28 12
Jay Player 11 Sam Waardenburg 12 Rodney Miller 13 Christykes 15 Vasilyes 15 Vasilyes 15 Vasilyes 15 Vasilyes 16 Vasilyes 17 Vasilyes 17 Vasilyes 17 Vasilyes 18 Va	r c g g g g q 2ncc 2ncc 2nc Gaffi None.	FG-FGA 4-9 5-6 6-14 3-8 4-12 1-3 6-9 1-5 0-0 30-66 d half: 16 d half: 3 rey, Tony Miami-No	FG-FGA 0-1 0-0 1-6 2-4 0-4 0-0 2-3 0-0 0-0 5-18 i-33 48.5 i-33 48.5 i-4 75.0 Hendersoone.	1-2 2-2 2-2 0-0 0-0 2-2 0-2 2-4 0-0 9-14 6% Gar 1% Gar	Off 5 1 0 0 0 1 0 1 0 3 11 me: 3 ne: 3	Def 6 4 3 3 3 3 0 0 3 1 0 5 28 10-66 5-18 9-14	Tot 111 5 3 3 1 3 2 0 8 39 45 27 64	4 2 3 0 0 0 1 0 0 1 0 .5% .8% .3%	9 12 15 8 8 4 14 4 0	2 2 2 1 1 0 4 1 0	1 1 0 0 0 1 2 0 0 1 1 6	1 0 0 0 1 0 0 1 0 3	1 2 2 0 1 0 1 1 1 0 8	
Ja Player Jan Waardenburg Rodney Miller Rodney Miller Rodney Miller Jan Wasiljevic Jan Wasiljevic Jan Wasiljevic Jan Harbon McGusty Janih Wong Janih Won	r c g g g g q 2nc 2nc 2nc Gaffillone.	FG-FGA 4-9 5-6 6-14 3-8 4-12 1-3 6-9 1-5 0-0 30-66 6 half: 16 6 half: 16 6 half: 3 ney,Tony Miami-No	FG-FGA 0-1 0-0 1-6 2-4 0-4 0-0 2-3 0-0 0-0 5-18 i-0 40:6 i-4 75:0 Hendersoone.	1-2 2-2 2-2 0-0 0-0 2-2 0-2 2-4 0-0 9-14 6% Gar 1% Gar	Off 5 1 0 0 0 1 0 1 0 3 11 me: 3 ne: 3	Def 6 4 3 3 3 0 3 1 0 5 28	Tot 111 5 3 3 1 3 2 0 8 39 45 27 64	4 2 3 0 0 0 1 0 0 1 0 0 .5% .8% .3%	9 12 15 8 8 4 14 4 0	2 2 2 1 1 0 4 1 0	1 1 0 0 0 1 2 0 0 1 1 6	1 0 0 0 1 0 0 1 0 3	1 2 2 0 1 0 0 1 1 1 0 0 8 R	29 32 28 27 28 13 28 13 28 13 20 20 20 20 20 20 20 20 20 20 20 20 20
13 Sam Waardenburg 48 Rodney Miller 40 Christ Lykes 51 DJ Vasiljewic 52 Sameron McGusty 53 Kameron McGusty 54 Sameron McGusty 54 Sameron McGusty 55 Harfond Beverly 56 Harfond Beverly 56 Sameron 56 S	r c g g g g q 2ncc 2ncc 2nc Gaffi None.	FG-FGA 4-9 5-6 6-14 3-8 4-12 1-3 6-9 1-5 0-0 30-66 6 half: 16 6 half: 16 6 half: 3 ney,Tony Miami-No	FG-FGA 0-1 0-0 1-6 2-4 0-4 0-0 2-3 0-0 0-0 5-18 i-33 48.5 i-33 48.5 i-4 75.0 Hendersoone.	1-2 2-2 2-2 0-0 0-0 2-2 0-2 2-4 0-0 9-14 6% Gar 1% Gar	Off 5 1 0 0 0 1 0 1 0 3 11 me: 3 ne: 3	Def 6 4 3 3 3 3 0 0 5 28 10-66 5-18 9-14	Tot 111 5 3 3 1 3 2 0 8 39 45 27 64	4 2 3 0 0 0 0 1 1 0 0 0 1 1 0 .5% .8% .3%	9 12 15 8 8 4 4 4 0	2 2 2 2 1 1 0 4 4 1 0	1 1 0 0 0 1 2 0 0 1 1 6	1 0 0 0 0 1 0 0 1 0 0	1 2 2 0 1 1 0 0 1 1 1 0 8 R	21 21 21 21 21 21 21 21 21 21 21 21 21 2

Official Basketball Box 9 Miami vs UCF 11/12/19 9:00 p.m. at														
Miami 79 • 2-1, 0-1 AC	2													
		Total	3-Ptr			oun								
## Player		FG-FGA	FG-FGA	FT-FTA	Off	Def	Tot		TP	Α	TO	Blk	Stl	Min
21 Sam Waardenburg	f	1-4	0-1	0-1	1	1	2	3	2	1	1	0	0	18
14 Rodney Miller	c	4-5	0-0	0-0	3	3	6	4	8	0	0	0	0	21
oo Chris Lykes	g	2-6	1-2	6-7	0	1	1	4	11	3	5	0	1	30
01 DJ Vasilievic	a	6-12	2-7	2-2	1	3	4	2	16	4	1	0	2	34
23 Kameron McGusty	9	6-17	1-7	4-5	1	9	10	0	17	3	0	ō	1	35
oz Isaiah Wong	_	0-0	0-0	0-0	1	0	1	0	0	0	0	0	0	7
os Harlond Beverly		6-11	1-2	2-4	0	1	1	0	15	4	2	0	0	25
11 Anthony Walker		3-6	0-1	0-0	1	1	2	1	6	1	0	2	2	18
22 Deng Gak		1-1	0-0	2-3	1	1	2	2	4	n	0	0	1	12
Team		1-1	0-0	2-3	3	1	4	-	- "				-	12
Totals		29-62	5-20	16-22		21	33	16	70	16	9	2	7	200
FG % 1st Half: 12-32 37.5% 3FG % 1st Half: 2-13 15.4% FT % 1st Half: 4-6 66.7% UCF 70 • 1-1, 0-0 AAC	2n	d half: 17 d half: 3 d half: 12	-7 42.9	9% Gan	ne: 2 ne: ! ne: 1	5-20	72	.8% .0% .7%						leadball ebounds 3,1
## Player				FT-FTA					TP		TO			Min
35 Collin Smith	f	4-6	0-0	0-2	1	2	3	5	8	1	2	0	0	22
02 Matt Milon	g	2-10	1-7	1-2	3	2	5	0	6	0	1	0	3	23
04 Ceasar DeJesus	9	4-12	0-3	3-4	0	3	3	3	11	2	4	0	0	31
12 Dazon Ingram	9	4-6	0-0	1-3	2	4	6	4	9	4	4	1	0	30
20 Frank Bertz	g	5-7	3-5	0-0	3	2	5	0	13	4	0	0	0	30
03 Dre Fuller Jr.		0-0	0-0	0-0	0	1	1	0	0	1	0	0	0	4
os Avery Diggs		3-5	0-0	0-0	1	4	5	2	6	1	3	0	0	23
13 Brandon Mahan		1-4	0-2	0-0	1	0	1	0	2	0	1	1	0	8
14 Ibrahim Famo Doumbi	a	1-3	0-0	0-0	3	4	7	2	2	1	2	1	0	9
22 Darin Green 1r.		5-9	3-7	0-1	1	2	3	2	13	0	0	0	1	20
Team		, ,	٠,	0.1	Î	ñ	1	~	13				-	20
Totals		29-62	7-24	5-12	16	74	40	18	70	14	17	3	4	200
FG % 1st Half: 11-26 42.3% 3FG % 1st Half: 4-10 40.0% FT % 1st Half: 3-5 60.0% Officials: William Covington,Chu	2n 2n	d half: 18 d half: 3 d half: 2	1-36 50.0 -14 21.4 !-7 28.6	0% Gan	ne: 2 ne: ne:	7-24	29	.8% .2% .7%						leadball ebounds 2
Technical fouls: Miami-Chris Lyk Attendance: 7514														
Score by periods	1st 30		otal			Point		In Paint	Of T/		2nd hann	Fa Bro		Bench
Miami	29		79 70			UM		38	2	1	8	1	3	25
UCF	29	41	/U			UCF		42	1	1	17	- 8	3	23
Last FG - UM 2nd-03:15, UCF 2nd-0 Largest lead - UM by 15 2nd-06:06, UM led for 34:33. UCF led for 04:36	UCF I								core ti ead ch				_	

Total	Qu	innipiac 52 • 0-2, 0	-0 MA	AC												
rion Falzon f 1-6 1-6 0-0 0 0 0 2 3 1 3 0 1 25 cob Rigoni f 5-12 3-8 0-0 0 3 3 1 13 0 0 1 rion Falzon f 5-12 3-8 0-0 0 3 3 1 13 1 0 0 27 rion Marfo f 5-12 3-8 0-0 0 3 3 1 13 1 0 0 27 rion Marfo f 5-12 3-8 0-0 0 3 3 1 13 1 0 0 27 rion Marfo f 5-12 3-8 3-10 13 1 9 1 1 3 1 3 1 3 3 1 3 3 1 3 3 3	•	•		Total												
cob Rigoni 5-112 3-8 0-0 0 3 3 1 3 1 1 0 0 27		Player		FG-FGA	FG-FGA	FT-FTA	Off	Def	Tot	PF		Α	TO	Blk	Stl	Min
win Marfor r 2-6 0-0 5-8 3 10 13 1 9 1 1 3 1 3 1 3 0 1 3 1 3 1 3 1 3 1 3 1 3	13	Aaron Falzon	f													
rese Williams 2-7 0-4 0-0 1 4 5 3 4 2 2 1 1 26 th Kelly 9 2-12 1-8 2-2 1 3 4 1 7 0 3 th Balanc 0-6 0-4 0-0 0 4 4 1 0 2 1 0 0 24 th Balanc 0-6 0-4 0-0 0 4 4 1 0 2 1 0 0 24 th Pinkney 0-1 0-0 0-0 2 3 3 2 16 1 0 0 24 th Pinkney 0-1 0-0 0-0 2 3 3 2 16 1 0 0 10 tals 2-0-6 3-3 3 7-10 8 34 1 2 2 9 4 3 tals 2-0-6 3-3 3 7-10 8 34 1 2 2 9 4 3 tals 2-0-6 3-3 3 7-10 8 34 1 2 2 9 9 tal Half -9-10 300% 2nd half -11 3 3.3 % Game: 0-6 3 1-70 tal Half -9-10 300% 2nd half -13 200% Game: 2-30 16-7% tal Half -4-6 66-7% 2nd half -3 3 3 3 1 1 2 2 tal Half -9-10 300% 2nd half -3 3 3 3 1 3 3 tal Half -9-10 300 3 3 3 3 3 3 3 tal Half -9-10 300 3 3 3 3 3 3 tal Half -9-10 3 3 3 3 3 3 3 3 3 tal Half -9-10 3 3 3 3 3 3 3 3 3 tal Half -9-10 3 3 3 3 3 3 3 3 3	25	Jacob Rigoni	f		3-8											
ch Kelly 2-12 1-8 2-2 1 3 4 1 7 0 3 0 0 3 2 2 1	45	Kevin Marfo	f													
att Balanc	05	Tyrese Williams	9													
Wind Lewis	22	Rich Kelly	9													
th Principle 0-1 0-0 0-0 2 4 6 1 0 1 0 0 0 10 table 1-1 1-2 3 2 3 2 3 3 4 1 2 5 9 12 4 3 200 table 1-2 1-3 3 3 4 1 2 5 9 12 4 3 200 table 1-3 1-3 3 3 4 3 3 4 1 2 5 9 12 4 3 200 table 1-3 1-3 1-3 3 3 4 3 3 4 3 3 4 3 3	02	Matt Balanc														
arm tals 20-63 5-30 7-10 83 34 1 2 5 9 12 4 3 20 14 148	03	Savion Lewis														
tals 14 Mar. 2-30 30 Mar. 2-30 3-30 7-10 8 33 41 12 52 9 12 4 3 200	04			0-1	0-0	0-0				1	0	1	0	0	0	10
114 Half : 9-J0 30,0% 2nd Mart 11-33 31,3% Gamez 20-63 31,7% Reduce 114 Half : 9-J0 30,0% 2nd half : 31-30,0% Gamez 20-63 12-7% Reduce 114 Half : 40 60.7% 2nd half : 34 75,0% Gamez 7-10 70,0% Reduce 7-10 70,0% Reduce 7-10 7-		Team										_				
Isla Haif: 2-15 13.3% 20 haif: 3-15 20.0% Game: 5-30 16.7% Rebounds 15 haif: 4-6 6-70 Rebounds Rebo		Totals		20-63	5-30	/-10	8	33	41	12	52	9	12	4	3	200
im Waardenburg r 2-6 0-0 0-0 5 0 5 0 5 0 4 1 1 1 1 1 21 (dropt Miller c 2-55 0-0 0-0 0-0 3 4 7 3 4 0 1 1 1 1 1 21 (dropt Miller c 2-55 0-0 0-0 0-0 3 4 7 3 4 0 1 1 0 1 1 0 21 (dropt Miller c 2-5 0-0 0-0 0 4 4 2 12 1 1 0 1 1 0 21 (dropt Miller c 2-5 0 0 0 0 4 4 1 2 12 1 0 1 1 1 28 (dropt Massilver)																
widey Miller c 2-55 0-0 0-0 3 4 7 3 4 0 1 0 21 Inst Lykes o 5-12 2-6 0-0 0 4 4 2 1 0 1 1 0 2 Vasilgevic g 7-11 4-9 2-2 0 10 10 11 1 1 0 0 2 Bish Wong 7-11 4-6 4-4 0 3 3 0 2 3 2 0 1 3 2 2 3 2 2 3 2 2 3 3 1 2 2 0 1 3 3 1 2 2 0 <		Player		FG-FGA	FG-FGA			Def		PF	TP	A	TO	Blk	Still	
insi Livkes 0 5-12 2-6 0-0 0 4 4 2 12 1 0 1 1 2 8 1 2 1 2 1 2 1 2 1 2 1 2 1 2 1 2		Player Sam Waardenburg	f													
Vasilyevic	## 21 14	Player Sam Waardenburg Rodney Miller		2-6	0-0	0-0	5	0	5	0	4	1	1	1	1	21
slash Wong 2-8 1-1 2-2 1 0 7 2 0 0 5 riond Beverly 4-13 2-4 0-1 0 3 3 3 3 2 0 0 0 0 0 3 3 3 3 2 0	21	Sam Waardenburg	c	2-6 2-5	0-0 0-0	0-0	5 3	0	5 7	0	4	1	1	1	1	21 21
Infond Beverly 4-1.3 2-4 0-1 0 3 3 3 10 3 2 0 2 21 1 1 1 1 1 1 1 1 1 1 1 1 1 1 1	21 14	Sam Waardenburg Rodney Miller Chris Lykes DJ Vasiljevic	c q	2-6 2-5 5-12 4-11	0-0 0-0 2-6 3-9	0-0 0-0 0-0 2-2	5 3 0	0 4 4 10	5 7 4 10	0 3 2 1	4 4 12 13	1 0 1	1 1 0 1	1 1 1 0	1 0 1 0	21 21 28 28
thony Walker 2-3 0-0 0-0 1 2 3 1 4 1 0 0 0 15 pippo S(opjos 0-0 0-0 0 0 0 0 0 0 0	21 14 00	Sam Waardenburg Rodney Miller Chris Lykes DJ Vasiljevic Kameron McGusty	q 9	2-6 2-5 5-12 4-11 7-11	0-0 0-0 2-6 3-9 4-6	0-0 0-0 0-0 2-2 4-4	5 3 0 0	0 4 4 10 3	5 7 4 10 3	0 3 2 1 0	4 12 13 22	1 0 1 1 3	1 0 1 2	1 1 1 0 0	1 0 1 0	21 21 28 28 33
	21 14 00 01	Sam Waardenburg Rodney Miller Chris Lykes DJ Vasiljevic Kameron McGusty Isaiah Wong	q 9	2-6 2-5 5-12 4-11 7-11 2-8	0-0 0-0 2-6 3-9 4-6 1-1	0-0 0-0 0-0 2-2 4-4 2-2	5 3 0 0 0	0 4 4 10 3 0	5 7 4 10 3	0 3 2 1 0	4 4 12 13 22 7	1 0 1 1 3	1 1 0 1 2 0	1 1 1 0 0	1 0 1 0 1	21 21 28 28 33 15
Illie Herenton	21 14 00 01 23	Sam Waardenburg Rodney Miller Chris Lykes DJ Vasiljevic Kameron McGusty Isaiah Wong Harlond Beverly	q 9	2-6 2-5 5-12 4-11 7-11 2-8 4-13	0-0 0-0 2-6 3-9 4-6 1-1 2-4	0-0 0-0 0-0 2-2 4-4 2-2 0-1	5 3 0 0 0 1	0 4 4 10 3 0 3	5 7 4 10 3 1 3	0 3 2 1 0 0	4 4 12 13 22 7 10	1 0 1 1 3 2 3	1 0 1 2 0 2	1 1 0 0 0	1 0 1 0 1 0 2	21 28 28 33 15 21
reng Gak 2-3 0-0 0-0 0 4 4 1 4 0 0 2 0 15 am m	21 14 00 01 23 02 05	Sam Waardenburg Rodney Miller Chris Lykes DJ Vasiljevic Kameron McGusty Isaiah Wong Harlond Beverly Anthony Walker	q 9	2-6 2-5 5-12 4-11 7-11 2-8 4-13 2-3	0-0 0-0 2-6 3-9 4-6 1-1 2-4 0-0	0-0 0-0 0-0 2-2 4-4 2-2 0-1 0-0	5 3 0 0 0 1 0	0 4 4 10 3 0 3	5 7 4 10 3 1 3	0 3 2 1 0 0 3 1	4 4 12 13 22 7 10 4	1 0 1 1 3 2 3	1 0 1 2 0 2	1 1 0 0 0 0	1 0 1 0 1 0 2	21 28 28 33 15 21
arm 0 5 5 1 1 1 1 2 1 2 1 2 1 2 2 1 2 2 1 2 2 1 2 2 1 2 2 1 2 2 1 2	21 14 00 01 23 02 05 11	Sam Waardenburg Rodney Miller Chris Lykes DJ Vasiljevic Kameron McGusty Isaiah Wong Harlond Beverly Anthony Walker Filippos Gkogkos	q 9	2-6 2-5 5-12 4-11 7-11 2-8 4-13 2-3 0-0	0-0 0-0 2-6 3-9 4-6 1-1 2-4 0-0	0-0 0-0 0-0 2-2 4-4 2-2 0-1 0-0	5 3 0 0 0 1 0	0 4 4 10 3 0 3 2	5 7 4 10 3 1 3 3	0 3 2 1 0 0 3 1	4 4 12 13 22 7 10 4 0	1 0 1 1 3 2 3 1 0	1 0 1 2 0 2 0 0	1 1 0 0 0 0 0	1 0 1 0 1 0 2 0	21 28 28 33 15 21 15
tals 30-72 12-26 8-9 10 35 45 12 80 12 9 5 6 200 1st Half: 12-37 32.4% 2nd half: 18-35 51.4% Game: 30-72 41.7% Deadla	21 14 00 01 23 02 05 11 13 15	Sam Waardenburg Rodney Miller Chris Lykes DJ Vasiljevic Kameron McGusty Isaiah Wong Harlond Beverly Anthony Walker Filippos Gkogkos Willie Herenton	q 9	2-6 2-5 5-12 4-11 7-11 2-8 4-13 2-3 0-0 0-0	0-0 0-0 2-6 3-9 4-6 1-1 2-4 0-0 0-0	0-0 0-0 0-0 2-2 4-4 2-2 0-1 0-0 0-0	5 3 0 0 0 1 0 1 0	0 4 4 10 3 0 3 2 0	5 7 4 10 3 1 3 3 0 0	0 3 2 1 0 0 3 1 0	4 4 12 13 22 7 10 4 0	1 0 1 1 3 2 3 1 0	1 0 1 2 0 2 0 0 1	1 1 0 0 0 0 0 0	1 0 1 0 1 0 2 0 0	21 28 28 33 15 21 15 1
1st Half: 12-37 32.4% 2nd half: 18-35 51.4% Game: 30-72 41.7% Deadba	21 14 00 01 23 02 05 11 13	Sam Waardenburg Rodney Miller Chris Lykes DJ Vasiljevic Kameron McGusty Isaiah Wong Harlond Beverly Anthony Walker Filippos Gkogkos Willie Herenton Deng Gak	q 9	2-6 2-5 5-12 4-11 7-11 2-8 4-13 2-3 0-0 0-0	0-0 0-0 2-6 3-9 4-6 1-1 2-4 0-0 0-0	0-0 0-0 0-0 2-2 4-4 2-2 0-1 0-0 0-0	5 3 0 0 1 0 1 0 0	0 4 4 10 3 0 3 2 0 0 4	5 7 4 10 3 1 3 3 0 0 4	0 3 2 1 0 0 3 1 0	4 4 12 13 22 7 10 4 0	1 0 1 1 3 2 3 1 0	1 1 0 1 2 0 2 0 0 1	1 1 0 0 0 0 0 0	1 0 1 0 1 0 2 0 0	21 28 28 33 15 21 15 1
1st Half: 1-11 9.1% 2nd half: 11-15 73.3% Game: 12-26 46.2%	21 14 00 01 23 02 05 11	Sam Waardenburg Rodney Miller Chris Lykes DJ Vasiljevic Kameron McGusty Isaiah Wong Harlond Beverly Anthony Walker Filippos Gkogkos	q 9	2-6 2-5 5-12 4-11 7-11 2-8 4-13 2-3 0-0	0-0 0-0 2-6 3-9 4-6 1-1 2-4 0-0	0-0 0-0 0-0 2-2 4-4 2-2 0-1 0-0	5 3 0 0 0 1 0	0 4 4 10 3 0 3 2	5 7 4 10 3 1 3 3	0 3 2 1 0 0 3 1	4 4 12 13 22 7 10 4 0	1 0 1 1 3 2 3 1 0	1 0 1 2 0 2 0 0		1 1 0 0 0 0 0	1 1 1 1 0 1 1 1 0 0 0 1 0 0 0 0 0 0 0 0
	21 14 00 01 23 02 05 11 13 15 22 FG	Sam Waardenburg Rodney Miller Chris Lykes DJ Vasiljevic Kameron McGusty Isaiah Wong Harlond Beverty Anthony Walker Filippos Gkogkos Willie Herenton Deng Gak Team	c 9 9 9 9 % 2nc % 2nc ssinger	2-6 2-5 5-12 4-11 7-11 2-8 4-13 2-3 0-0 0-0 2-3 30-72 8 half: 18 6 half: 11 half: 4	0+0 0+0 2-6 3-9 4-6 1-1 2-4 0-0 0-0 0-0 0-0 12-26 -35 51.4 -15 73.3 -5 80.0	0-0 0-0 0-0 2-2 4-4 2-2 0-1 0-0 0-0 0-0 0-0	5 3 0 0 0 1 0 1 0 0 0 0 0 0 0 0 0 0 0 0 0	0 4 4 10 3 0 3 2 0 0 4 5 35	5 7 4 10 3 1 3 3 0 0 4 5 45	0 3 2 1 0 0 3 1 0 1 1	4 4 12 13 22 7 10 4 0 0 4	1 0 1 1 3 2 3 1 0 0	1 0 1 2 0 2 0 0 1 0 1	1 1 0 0 0 0 0 0 0 2	1 0 1 0 1 0 2 0 0 0 1 0	21 28 28 33 15 21 15 1 2 15
	21 14 00 01 23 02 05 11 13 15 22 FG 3FG 6tte	Sam Waardenburg Rodney Miller Chris Lykes DJ Vasiljevic Kameron McGusty Isaiah Wong Harlond Beverly Anthony Walker Filippos Gkogkos Willie Herenton Deng Gak Team Totals % 1st Half: 12-37 32,4* % 1st Half: 1-11 9,11* % 1st Half: 4-4 100	g g g g % 2nd % 2nd .0 2nd ssinger AM. Mia	2-6 2-5 5-12 4-11 7-11 2-8 4-13 2-3 0-0 0-0 2-3 30-72 8 half: 18 9 half: 11 half: 4 9 hrian Dormi-None.	0-0 0-0 2-6 3-9 4-6 1-1 2-4 0-0 0-0 0-0 0-0 12-26 -35 51.4 -15 73.3 -5 80.0	0-0 0-0 0-0 2-2 4-4 2-2 0-1 0-0 0-0 0-0 0-0	5 3 0 0 0 1 0 1 0 0 0 0 0 0 0 0 0 0 0 0 0	0 4 4 10 3 0 3 2 0 0 4 5 35 35 80-72 12-26 8-9	5 7 4 10 3 1 3 3 0 0 4 5 45 45 46 88	0 3 2 1 0 0 3 1 1 0 1 1 1 1 1 1 1 1 1 1 1 1 1	4 4 4 12 13 22 7 10 4 0 0 4 80	1 0 1 1 3 2 3 1 0 0 0	1 1 0 1 2 0 0 2 0 0 1 0 1 1 9	1 1 1 0 0 0 0 0 0 0 2 5	1 0 1 0 1 0 2 0 0 0 1 0 0 1 0 0 0 0	21 22 28 28 33 15 21 15 1 2 15 2 15 200 Deadbalebound 0,1
	21 14 00 01 23 02 05 11 13 15 22 FC 3FC FI	Sam Waardenburg Rodney Miles Rodney Miller Rodney Miller Chris Lykes DJ Vasiljevic Kameron McGusty Isaaih Wong Harlond Beverly Anthony Walker Filippos Gkogkos Willie Herenton Deng Gako Willie Herenton Deng Gako Willie Herenton Leng Gako Leng William Le	c g g g 9 % 2nc % 2nc .0 2nc ssinger AM. Mia	2-6 2-5 5-12 4-11 7-11 2-8 4-13 2-3 0-0 0-0 2-3 30-72 8 half: 18 9 half: 11 half: 4 9 hrian Dormi-None.	0-0 0-0 2-6 3-9 4-6 1-1 2-4 0-0 0-0 0-0 0-0 12-26 -35 51.4 -15 73.3 -5 80.0	0-0 0-0 0-0 2-2 4-4 2-2 0-1 0-0 0-0 0-0 0-0	5 3 0 0 0 1 0 1 0 0 0 0 0 0 0 0 0 0 0 0 0	0 4 4 10 3 0 3 2 0 0 4 5 35 35 80-72 8-9	5 7 4 10 3 1 3 3 0 0 4 5 45 45 46 88	0 3 2 1 0 0 3 1 1 0 1 1 1 1 1 1 1 1 1 1 1 1 1	4 4 4 12 13 22 7 10 4 0 0 4 80	1 0 1 1 3 2 3 1 0 0 0	1 1 0 1 2 0 2 0 0 1 0 1 1 9	1 1 1 0 0 0 0 0 0 0 0 2 5	1 0 1 0 1 0 2 0 0 0 1 0 0	21 21 28 28 33 15 21 15 1 2 15 2 15 2 10 200 0eadbase 0,1

	/21/19 11:30 a.m. a issouri State 70 • 2-3			ı, S.C. (TD Are	na)									
MI	1550uri State 70 • 2-3	s, u-c	Total	3-Ptr		Rel	ound	ls							
	Player		FG-FGA	FG-FGA	FT-FTA	Off	Def T	Tot	PF	TP	Α	то	Blk	Stl	Mir
15	Lamont West	f	4-9	1-5	4-4	3	4	7	1	13	1	1	0	0	27
23	Kabir Mohammed	f	2-3	0-0	0-1	3	0	3	2	4	3	1	0	1	17
30	Tulio Da Silva	f	5-15	0-2	2-2	7	10 1	17	0	12	1	5	0	0	38
00	Tyrik Dixon	9	2-4	0-0	0-0	2	2	4	3	4	4	2	0	0	31
01	Keandre Cook	9	4-13	2-6	2-3	1	6	7	3	12	1	3	0	1	31
04	Ja'Monta Black		0-0	0-0	0-0	0	0	0	0	0	0	0	0	0	
11	Isiaih Mosley		1-1	0-0	0-0	0	0	0	0	2	0	0	0	0	
24	Ford Cooper, Jr.		1-1	1-1	0-0	0	0	0	2	3	0	2	0	0	
33	Josh Hall		1-4	0-1	0-0	1	0	1	2	2	1	0	0	0	14
44	Gaige Prim		8-15	0-0	2-3	1	2	3	3	18	2	2	2	0	2:
_	Team Totals		28-65	4-15	10-13	2	25 4	3	16		13		2	_	201
Mi															
21 14	Player Sam Waardenburg Rodney Miller	f	0-1 4-8	0-0 0-0	0-0 0-0	Off 1 3	4 5	ot 5 8	PF 4 3	TP 0 8	1	2	Blk 2 1	2	2:
21 14 00	Sam Waardenburg Rodney Miller Chris Lykes	c g	FG-FGA 0-1 4-8 3-14	FG-FGA 0-0 0-0 2-6	0-0 0-0 3-4	Off 1 3 0	Def T 4 5	5 8 1	4 3 3	0 8 11	1 0 1	2 1 0	2 1 0	1 1	3:
21 14 00 01	Sam Waardenburg Rodney Miller Chris Lykes DJ Vasiljevic	9	0-1 4-8 3-14 9-13	0-0 0-0 0-0 2-6 4-7	0-0 0-0 3-4 3-3	Off 1 3 0 0	Def T 4 5 1 2	5 8 1 2	4 3 3 3	0 8 11 25	1 0 1	2 1 0	2 1 0 0	1 1 1	2: 3: 3: 3:
21 14 00 01 23	Sam Waardenburg Rodney Miller Chris Lykes DJ Vasiljevic Kameron McGusty	c g	0-1 4-8 3-14 9-13 6-14	FG-FGA 0-0 0-0 2-6 4-7 2-7	0-0 0-0 3-4 3-3 5-6	Off 1 3 0 0	Def T 4 5 1 2 5	5 8 1 2 5	4 3 3 3 1	0 8 11 25 19	1 0 1 1	2 1 0 1	2 1 0 0	2 1 1 1	31 30 36 37
21 14 00 01 23 02	Sam Waardenburg Rodney Miller Chris Lykes DJ Vasiljevic Kameron McGusty Isaiah Wong	9	FG-FGA 0-1 4-8 3-14 9-13 6-14 2-3	FG-FGA 0-0 0-0 2-6 4-7 2-7 1-1	0-0 0-0 3-4 3-3 5-6 0-0	Off 1 3 0 0 0	Def T 4 5 1 2 5	5 8 1 2 5 0	4 3 3 3 1 1	0 8 11 25 19 5	1 0 1 1 1 2	2 1 0 1 1	2 1 0 0 0	1 1 1 1 0	29 31 30 36 32
21 14 00 01 23 02 05	Sam Waardenburg Rodney Miller Chris Lykes DJ Vasiljevic Kameron McGusty Isaiah Wong Harlond Beverly	9	FG-FGA 0-1 4-8 3-14 9-13 6-14 2-3 1-4	FG-FGA 0-0 0-0 2-6 4-7 2-7 1-1 0-1	0-0 0-0 3-4 3-3 5-6 0-0 4-4	Off 1 3 0 0 0 0	Def T 4 5 1 2 5 0	5 8 1 2 5 0	4 3 3 3 1 1	0 8 11 25 19 5 6	1 0 1 1 1 2	2 1 0 1 1 1 2	2 1 0 0 0 0	1 1 1 1 0 0	29 31 30 36 32 11
21 14 00 01 23 02 05 11	Sam Waardenburg Rodney Miller Chris Lykes DJ Vasiljevic Kameron McGusty Isaiah Wong Harlond Beverly Anthony Walker	9	FG-FGA 0-1 4-8 3-14 9-13 6-14 2-3 1-4 0-0	FG-FGA 0-0 0-0 2-6 4-7 2-7 1-1 0-1 0-0	0-0 0-0 3-4 3-3 5-6 0-0 4-4 0-0	Off 1 3 0 0 0 0 0	Def T 4 5 1 2 5 0 1	5 8 1 2 5 0 1	4 3 3 3 1 1 1	0 8 11 25 19 5 6	1 0 1 1 1 2 1 0	1 0 1 1 1 2	2 1 0 0 0 0 0	1 1 1 0 0	2: 3: 3: 3: 3: 1:
21 14 00 01 23 02 05	Sam Waardenburg Rodney Miller Chris Lykes DJ Vasiljevic Kameron McGusty Isaiah Wong Harlond Beverly Anthony Walker Deng Gak	9	FG-FGA 0-1 4-8 3-14 9-13 6-14 2-3 1-4	FG-FGA 0-0 0-0 2-6 4-7 2-7 1-1 0-1	0-0 0-0 3-4 3-3 5-6 0-0 4-4	Off 1 3 0 0 0 0 0 0	Def T 4 5 1 2 5 0 1 0	5 8 1 2 5 0 1 1 0	4 3 3 3 1 1	0 8 11 25 19 5 6	1 0 1 1 1 2	2 1 0 1 1 1 2	2 1 0 0 0 0	1 1 1 1 0 0	2: 3: 3: 3: 3: 1:
21 14 00 01 23 02 05 11	Sam Waardenburg Rodney Miller Chris Lykes DJ Vasiljevic Kameron McGusty Isaiah Wong Harlond Beverly Anthony Walker	9	FG-FGA 0-1 4-8 3-14 9-13 6-14 2-3 1-4 0-0	FG-FGA 0-0 0-0 2-6 4-7 2-7 1-1 0-1 0-0 0-0	0-0 0-0 3-4 3-3 5-6 0-0 4-4 0-0	Off 1 3 0 0 0 0 0	Def T 4 5 1 2 5 0 1 0 0	5 8 1 2 5 0 1	4 3 3 3 1 1 1	0 8 11 25 19 5 6	1 0 1 1 1 2 1 0	1 0 1 1 1 2	2 1 0 0 0 0 0	1 1 1 0 0 0	2: 3: 3: 3: 3: 1: 1:
21 14 00 01 23 02 05 11 22 FG 3FG F	Sam Waardenburg Rodney Miller Chris Lykes DJ Vasiljevic Kameron McGusty Isalah Wong Harlond Beverly Anthony Walker Deng Gak Team Totals S % 1st Half: 12-25 48,0% 6 % 1st Half: 5-10 50,0% 17 % 1st Half: 9-9 100. 18 (1st Half: 5-10 50,0% 18 (1st Ha	g g g q % 2nc % 2nc 0 2nc	FG-FGA 0-1 4-8 3-14 9-13 6-14 2-3 1-4 0-0 0-0 25-57 half: 13 half: 4 half: 6	FG-FGA 0-0 0-0 2-6 4-7 2-7 1-1 0-1 0-0 0-0 9-22 -32 40.6 12 33.3 -8 75.6 etty	0+0 0+0 3-4 3-3 5-6 0+0 4-4 0+0 0+0 0+0 15-17 5% Gan	Off 1 3 0 0 0 0 0 1 0 2 7	Def T 4 5 1 2 5 0 1 0 0	5 8 1 2 5 0 1 1 0 2 25 43 40	4 3 3 3 1 1 1 1 1 1 1 1 1 1 9%	0 8 11 25 19 5 6 0	1 0 1 1 1 2 1 0 0	2 1 0 1 1 1 2 1 0	2 1 0 0 0 0 0 1	2 1 1 1 0 0 0 0	29 31 30 36 32 11 13 200
21 14 00 01 23 02 05 11 22 FG FF Offi Tec Atta	Sam Waardenburg Rodney Miller Chris Lykes DJ Vasiljevic Kameron McGusty Lsaiah Wong Harlond Beverly Anthony Walker Deng Gak Team Totals 6 % 1st Half: 12-25 48,0% 6 % 1st Half: 19-9 100. cials: Ray Natili, Jeffrey And Incal Foliation of Same Same Same Same Same Same Same Same	g g g q % 2nc % 2nc 0 2nc	FG-FGA 0-1 4-8 3-14 9-13 6-14 2-3 1-4 0-0 0-0 25-57 half: 13 half: 4 half: 6	FG-FGA 0-0 0-0 2-6 4-7 2-7 1-1 0-1 0-0 0-0 9-22 -32 40.6 12 33.3 -8 75.6 etty	0+0 0+0 3-4 3-3 5-6 0+0 4-4 0+0 0+0 0+0 15-17 5% Gan	Off 1 3 0 0 0 0 0 1 0 2 7	Def T 4 5 1 2 5 0 1 0 0 0 18 2	5 8 1 2 5 0 1 1 0 2 25 43 40	4 3 3 3 1 1 1 1 1 1 1 1 1 1 9%	0 8 11 25 19 5 6 0	1 0 1 1 1 2 1 0 0	2 1 0 1 1 1 2 1 0	2 1 0 0 0 0 0 1	2 1 1 1 0 0 0 0	29 31 30 36 32 11 13 200 Deadh
21 14 00 01 23 02 05 11 22 Fr 3F6 F Tec Attre Cha	Sam Waardenburg Rodney Mille Chris Lykes DJ Vasiljewic Kameron McGusty Isaiah Wong Hariond Beverly Leng DA Totals G % 1st Half: 12-25 48,00 G % 1st Half: 5-10 50,00 T % 1s	g g q Q No 2nd No 2nd O 2nd Herson, None.	FG-FGA 0-1 4-8 3-14 9-13 6-14 2-3 1-4 0-0 0-0 25-57 half: 13 half: 4 half: 6 Antinio P Miami-An	FG-FGA 0-0 0-0 2-6 4-7 2-7 1-1 0-1 0-0 0-0 9-22 	0+0 0+0 3-4 3-3 5-6 0+0 4-4 0+0 0+0 0+0 15-17 5% Gan	Off 1 3 0 0 0 0 0 1 0 2 7	Def T 4 4 5 1 2 5 0 1 0 0 0 18 2 15-57 9-22 5-17	5 8 1 2 5 0 1 1 0 2 25 430 888	4 3 3 3 3 1 1 1 1 1 1 1 1 1 1 1 1 1 1 1	0 8 11 25 19 5 6 0 0	1 0 1 1 1 2 1 0 0	2 1 0 1 1 1 2 1 0	2 1 0 0 0 0 0 0 1 0	2 1 1 1 1 0 0 0 0	
21 14 00 01 23 02 05 11 22 FG 3FG F Offi Tec Attac Cha	Sam Waardenburg Rodney Mille Chris Lykes DJ Vasiljevic Kameron McGusty Kameron McGusty Harlond Beverty Anthony Walker Deng Gak Team Totals G % 1st Helf: 5-10 50.0% G % 1st Helf: 5-10 50.0% G % 1st Helf: 5-10 60.0% G % 1st	c g g g g g g g g g g g g g g g g g g g	FG-FGA 0-1 4-8 3-14 9-13 6-14 2-3 1-4 0-0 0-0 25-57 half: 13 half: 4 half: 4 half: 4	FG-FGA 0-0 0-0 2-6 4-7 2-7 1-1 0-0 0-0 9-22 -32 40.6 112 33.5 -8 75.6 etty	0+0 0+0 3-4 3-3 5-6 0+0 4-4 0+0 0+0 0+0 15-17 5% Gan	Off 1 3 0 0 0 0 0 1 0 2 7	Def T 4 5 1 2 5 0 1 0 0 0 18 2	5 8 1 2 5 0 1 1 0 2 25 430 888	4 3 3 3 3 1 1 1 1 1 1 1 1 1 1 1 2 9%	0 8 11 25 19 5 6 0 0	1 0 1 1 1 1 2 1 0 0	2 1 0 1 1 1 2 1 0	2 1 0 0 0 0 0 0 1 0 4	2 1 1 1 1 0 0 0 0	29 31 30 36 32 11 13 200 Deadh
21 14 00 01 23 02 05 11 22 Fr 3F6 F Tec Attre Cha	Sam Waardenburg Rodney Mille Chris Lykes DJ Vasiljevic Kameron McGusty Kameron McGusty Harlond Beverty Anthony Walker Deng Gak Team Totals G % 1st Helf: 5-10 50.0% G % 1st Helf: 5-10 50.0% G % 1st Helf: 5-10 60.0% G % 1st	g g q Q No 2nd No 2nd O 2nd Herson, None.	FG-FGA 0-1 4-8 3-14 9-13 6-14 2-3 1-4 0-0 0-0 25-57 half: 13 half: 4 half: 4 half: 4	FG-FGA 0-0 0-0 2-6 4-7 2-7 1-1 0-1 0-0 0-0 9-22 	0+0 0+0 3-4 3-3 5-6 0+0 4-4 0+0 0+0 0+0 15-17 5% Gan	Off 1 3 0 0 0 0 0 1 0 2 7	Def T 4 4 5 1 2 5 0 1 0 0 0 0 18 2 5-57 9-22 5-17	5 8 1 2 5 0 1 1 0 2 25 430 888	4 3 3 3 3 1 1 1 1 1 1 1 1 1 1 1 1 1 1 1	0 8 11 25 19 5 6 0 0	1 0 1 1 1 1 2 1 0 0	2 1 0 1 1 1 1 2 1 0	2 1 0 0 0 0 0 1 0 4	2 1 1 1 1 0 0 0 0 0	29 33 31 31 31 11 11 12 12 10 10 10 10 10 10 10 10 10 10 10 10 10

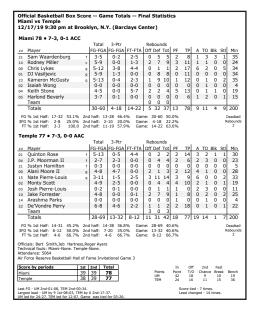
Official Basketball Box Scor Miami vs Florida 11/22/19 12:00 p.m. at Chi					
Miami 58 • 4-2, 0-1 ACC					
	Total 3-Ptr		Rebounds		
## Player	FG-FGA FG-FGA			TP A TO BIK S	
21 Sam Waardenburg f	2-4 1-2	0-0	0 5 5 2		0 22
14 Rodney Miller c	2-4 0-0	0-4	3 1 4 1		2 28
00 Chris Lykes g	7-12 2-4	0-0	0 0 0 2		1 30
01 DJ Vasiljevic g	3-9 2-5	0-0	0 1 1 0		0 34
23 Kameron McGusty g	3-12 2-3	2-2	0 5 5 3		1 30
02 Isaiah Wong	2-4 0-2	1-1	0 3 3 0		0 11
os Harlond Beverly	0-3 0-2	2-2	1 1 2 2		0 13
11 Anthony Walker	2-5 0-1	0-0	0 1 1 2		1 19
15 Willie Herenton	0-0 0-0	0-0	0 0 0 0		0 2
22 Deng Gak	2-2 0-0	0-2	2 1 3 1	4 0 1 0	1 11
Team			1 3 4		
Totals	23-55 7-19	5-11	7 21 28 13	58 10 14 4	6 200
3FG % 1st Half: 5-10 50.0% 2n	1 half: 9-27 33.3 1 half: 2-9 22.2 1 half: 5-9 55.6	2% Gan	ne: 23-55 41.8% ne: 7-19 36.8% ne: 5-11 45.5%		Deadball Rebounds 3
	Total 3-Ptr		Rebounds		
## Player	FG-FGA FG-FGA			TP A TO BIK S	
11 Johnson, Keyontae f	5-8 1-2	1-1	1 6 7 4		1 29
24 Blackshear, Kerry f	6-12 3-4	5-6	3 8 11 1		1 35
02 Nembhard,Andrew g	3-8 2-5	0-1	0 3 3 2		4 32
10 Locke,Noah g	2-4 2-4	0-0	0 2 2 0		0 29
23 Lewis,Scottie g	5-10 1-2	2-2	4 4 8 1		2 36
oo Glover,Ques	5-6 1-2	0-0	0 1 1 2		0 17
os Payne,Omar	3-6 0-0	0-1	1 4 5 2		0 14
21 Bassett,Dontay	0-0 0-0	0-0	0 0 0 2		0 3
33 Jitoboh, Jason	1-2 0-0	0-2	0 0 0 0	2 0 0 0	0 5
Team			0 0 0	1	
Totals	30-56 10-19	8-13	9 28 37 14	78 18 12 5	8 200
3FG % 1st Half: 7-12 58.3% 2n	i half: 15-29 51.7 i half: 3-7 42.9 i half: 7-12 58.3	9% Gan	ne: 30-56 53.6% ne: 10-19 52.6% ne: 8-13 61.5%		Deadball Rebounds 1
Officials: John Higgins, Ron Groover, Technical fouls: Miami-None. Florida- Attendance: 3245 Charleston Classic Semifinal 1	John Gaffney None.				
Score by periods 1st	2nd Total		In	Off 2nd Fast	
Miami 33	25 58		Points Paint	T/O Chance Break	
Florida 38	40 78		UM 26 UF 30	10 10 4 21 11 11	15 19
Last FG - UM 2nd-00:34, UF 2nd-00:43. Largest lead - UM by 6 1st-14:28, UF by 2 UM led for 03:28. UF led for 34:27. Game	3 2nd-02:44.		s	core tied - 3 times. ead changed - 4 times.	19

	/24/19 1:00 p.m. at C		,	5.0. (.	D A. C	۵,								
Mia	ami 55 • 4-3, 0-1 ACC		Total	3-Ptr		D - I-	ounds							
	Player		Total	3-Ptr FG-FGA	ET ETA		ounas Def Ta	tl PF	TP	ΙA	то	DIL	Stil	Min
21	Sam Waardenburg	f	3-6	0-0	0-0	2		5 1	6	0	2	0	1	23
14	Rodnev Miller	r c	5-8	0-0	0-0	0		1 2	10	0	1	0	0	17
00	Chris Lykes	9	3-6	0-0	1-1	0		1 3	7	1	1	0	0	22
01	DJ Vasilievic	9	5-9	1-2	0-0	0		3 1	11	1	0	0	0	32
23	Kameron McGustv	9	2-8	1-2	0-0	0		3 0	- 5	4	0	0	2	28
	Isaiah Wong	- 9	3-5	1-2	0-0	0	1		7	3	1	1	õ	20
05	Harlond Beverly		3-6	1-1	0-0	0		3 4	7	3	3	0	0	17
	Anthony Walker		1-4	0-1	0-1	1	1		2	0	3	3	1	20
15	Willie Herenton		0-0	0-0	0-0	Ô	0 1		o o	0	0	0	ô	1
	Deng Gak		0-2	0-0	0-0	1		3 2	0	1	0	0	0	20
**	Team			0.0	0 0	3	1 4		-	-	1			20
	Totals	_	25-54	4-10	1-2			5 14	55	13	12	4	4	200
UC	onn 80 • 4-2, 0-0 AA0	0	Total	3-Ptr		Reb	ounds							
uc	onn 80 • 4-2, 0-0 AAC	0		3-Ptr FG-FGA	FT-FTA		ounds Def To	t PF	TP	A	то	Blk	Sti	Min
		r			FT-FTA 0-0		Def To	1 2	4	1	TO 1	0	0	15
	Player Tyler Polley Akok Akok		FG-FGA 2-4 2-6	FG-FGA 0-2 1-2	0-0	0 1	Def To	1 2	4 5	1	1	0	0	15 25
##	Player Tyler Polley Akok Akok Josh Carlton	f	FG-FGA 2-4 2-6 7-8	0-2 1-2 0-0	0-0 0-0 2-4	0 1 3	1 6 2	1 2 7 0 5 1	4 5 16	1 0 3	1 0	0 6 0	0 0 2	15 25 29
## 12 23 25 01	Player Tyler Polley Akok Akok Josh Carlton Christian Vital	f	2-4 2-6 7-8 5-10	0-2 1-2 0-0 2-4	0-0 0-0 2-4 2-2	0 1 3 0	1 6 2	1 2 7 0 5 1 5 1	4 5 16 14	1 0 3 0	1 1 0 0	0 6 0	0 0 2	15 25 29 24
## 12 23 25 01	Player Tyler Polley Akok Akok Josh Carlton Christian Vital Alterique Gilbert	f f c	2-4 2-6 7-8 5-10 2-5	0-2 1-2 0-0 2-4 0-3	0-0 0-0 2-4 2-2 0-1	0 1 3 0	0ef To 1 6 2 5	1 2 7 0 5 1 5 1 3 1	4 5 16 14 4	1 0 3 0 7	1 0 0 2	0 6 0 0 0	0 0 2 1 0	15 25 29 24 27
12 23 25 01 03 00	Player Tyler Polley Akok Akok Josh Carlton Christian Vital Alterique Gilbert Jalen Gaffney	f f c	2-4 2-6 7-8 5-10 2-5 1-4	FG-FGA 0-2 1-2 0-0 2-4 0-3 1-2	0-0 0-0 2-4 2-2 0-1 0-0	0 1 3 0 0 0 0	0ef To 1 6 2 5 3	1 2 7 0 5 1 5 1 3 1	4 5 16 14 4 3	1 0 3 0 7	1 0 0 2 0	0 6 0 0 0	0 0 2 1 0	15 25 29 24 27 13
12 23 25 01 03 00 02	Player Tyler Polley Akok Akok Josh Carlton Christian Vital Alterique Gilbert Jalen Gaffney James Bouknight	f f c	FG-FGA 2-4 2-6 7-8 5-10 2-5 1-4 6-7	FG-FGA 0-2 1-2 0-0 2-4 0-3 1-2 1-1	0-0 0-0 2-4 2-2 0-1 0-0 0-0	0 1 3 0 0 0 1 1	Def To 1 6 2 5 3 1	1 2 7 0 5 1 5 1 3 1 1 0	4 5 16 14 4 3 13	1 0 3 0 7 1 2	1 0 0 2 0	0 6 0 0 0	0 0 2 1 0 0	15 25 29 24 27 13 19
## 12 23 25 01 03 00 02 05	Player Tyler Polley Akok Akok Josh Carlton Christian Vital Alterique Gilbert Jalen Gaffney James Bouknight Isaiah Whaley	f f c	FG-FGA 2-4 2-6 7-8 5-10 2-5 1-4 6-7 2-5	FG-FGA 0-2 1-2 0-0 2-4 0-3 1-2 1-1 0-0	0-0 0-0 2-4 2-2 0-1 0-0 0-0	0 1 3 0 0 0 1 1 2	Def To 1 6 2 5 3 1 2	1 2 7 0 5 1 5 1 3 1 1 0 3 1 3 2	4 5 16 14 4 3 13 4	1 0 3 0 7 1 2	1 0 0 2 0 1	0 6 0 0 0 0 0	0 0 2 1 0 0 1	15 25 29 24 27 13 19
00 02 05 10	Player Tyler Polley Akok Akok Josh Carlton Christian Vital Alterique Gilbert Jalen Gaffney James Bouknight Isalah Whaley Brendan Adams	f f c	FG-FGA 2-4 2-6 7-8 5-10 2-5 1-4 6-7 2-5 4-9	FG-FGA 0-2 1-2 0-0 2-4 0-3 1-2 1-1 0-0 2-5	0-0 0-0 2-4 2-2 0-1 0-0 0-0 0-0 3-3	0 1 3 0 0 0 1 1 2 1	Def To 1 6 2 5 3 1 2	1 2 7 0 5 1 5 1 3 1 1 0 3 1 3 2 1 1	4 5 16 14 4 3 13 4 13	1 0 3 0 7 1 2 0 2	1 0 0 2 0 1 0	0 6 0 0 0 0 0	0 0 2 1 0 0 1 0	15 25 29 24 27 13 19 11 21
9.9 12 23 25 01 03 00 02 05 10	Player Tyler Polley Akok Akok Josh Carlton Christian Vital Alterique Gilbert Jalen Gaffney James Bouknight Isalah Whaley Brendan Adams Sidney Wilson	f f c	FG-FGA 2-4 2-6 7-8 5-10 2-5 1-4 6-7 2-5 4-9 1-2	FG-FGA 0-2 1-2 0-0 2-4 0-3 1-2 1-1 0-0 2-5 0-0	0-0 0-0 2-4 2-2 0-1 0-0 0-0 0-0 3-3 2-2	Off I 0 1 3 0 0 0 1 2 1 2	Def To 1 6 2 5 3 1 2 1 0	1 2 7 0 5 1 5 1 3 1 1 0 3 1 3 2 1 1 4 1	4 5 16 14 4 3 13 4 13 4	1 0 3 0 7 1 2 0 2	1 0 0 2 0 1 0 0	0 6 0 0 0 0 0 1 0 2	0 0 2 1 0 0 1 0 0	15 25 29 24 27 13 19 11 21
98 12 23 25 01 03 00 02 05 10 15 41	Player Tyler Polley Akok Akok Josh Carlton Christian Vital Alterique Gilbert Jalen Gaffney James Bouknight Isalah Whaley Brendan Adams Sidney Wilson Matt Garry	f f c	FG-FGA 2-4 2-6 7-8 5-10 2-5 1-4 6-7 2-5 4-9 1-2 0-0	FG-FGA 0-2 1-2 0-0 2-4 0-3 1-2 1-1 0-0 2-5 0-0 0-0	0-0 0-0 2-4 2-2 0-1 0-0 0-0 0-0 3-3 2-2 0-0	Off I 0 1 3 0 0 0 1 2 1 2	Def To 1 6 2 5 3 1 2 1 0	1 2 7 0 5 1 5 1 3 1 1 0 3 1 1 3 2 1 1 1 0 0	4 5 16 14 4 3 13 4 13 4	1 0 3 0 7 1 2 0 2 1 0	1 0 0 2 0 1 0 0	0 6 0 0 0 0 0 1 0 2	0 0 2 1 0 0 1 0 0	15 25 29 24 27 13 19 11 21 14
98 12 23 25 01 03 00 02 05 10 15 41	Player Tyler Polley Akok Akok Josh Carlton Christian Vital Alterique Gilbert Jalen Gaffney James Bouknight Isalah Whaley Brendan Adams Sidney Wilson Matt Garry Temi Alyegbusi	f f c	FG-FGA 2-4 2-6 7-8 5-10 2-5 1-4 6-7 2-5 4-9 1-2	FG-FGA 0-2 1-2 0-0 2-4 0-3 1-2 1-1 0-0 2-5 0-0	0-0 0-0 2-4 2-2 0-1 0-0 0-0 0-0 3-3 2-2	Off I 0 1 3 0 0 0 1 2 1 2 0	Def To 1 6 2 5 3 1 2 1 0 2 0	1 2 7 0 5 1 5 1 5 1 1 0 1 1 1 0 1 1 1 1 1 1 1	4 5 16 14 4 3 13 4 13 4	1 0 3 0 7 1 2 0 2	1 0 0 2 0 1 0 0	0 6 0 0 0 0 0 1 0 2	0 0 2 1 0 0 1 0 0	15 25 29 24 27 13 19 11 21
12 23 25 01 03 00 02 05 10 15	Player Tyler Polley Akok Akok Josh Carlon Christian Vital Alterique Gilbert Jalen Gaffney James Bouknight Isaiah Whaley Brendan Adams Sidney Wilson Matt Garry Temi Alyegbusi Team	f f c	FG-FGA 2-4 2-6 7-8 5-10 2-5 1-4 6-7 2-5 4-9 1-2 0-0 0-0	FG-FGA 0-2 1-2 0-0 2-4 0-3 1-2 1-1 0-0 2-5 0-0 0-0	0-0 0-0 2-4 2-2 0-1 0-0 0-0 3-3 2-2 0-0	Off I 0 1 3 0 0 0 1 2 1 2 0 0	Def To 1 6 2 5 3 1 2 1 0 2 0 0 0	1 2 7 0 5 1 5 1 3 1 1 0 3 1 1 1 4 1 1 0 0 0 0 1 1	4 5 16 14 4 3 13 4 13 4 0 0	1 0 3 0 7 1 2 0 2 1 0	1 0 0 2 0 1 0 0 1 0	0 6 0 0 0 0 0 1 0 2 0	0 0 2 1 0 0 1 0 0	15 25 29 24 27 13 19 11 21 14 1
98 12 23 25 01 03 00 02 05 10 15 41 45	Player Tyler Polley Akok Akok Josh Carlton Christian Vital Alterique Gilbert Jalen Gaffrey James Bouknight Isaiah Whaley Brendan Adams Sidney Wilson Matt Garry Temi Alyegbusi Team Temi Alyegbusi Team % 1st Heff: 15-29 51.7% % 1st Heff: 15-30 30.0%	r r c g g	FG-FGA 2-4 2-6 7-8 5-10 2-5 1-4 6-7 2-5 4-9 1-2 0-0 0-0	FG-FGA 0-2 1-2 0-0 2-4 0-3 1-2 1-1 0-0 2-5 0-0 0-0	0-0 0-0 2-4 2-2 0-1 0-0 0-0 3-3 2-2 0-0 0-0	Off I 0 1 3 0 0 1 2 1 2 0 1 1 1 1 ne: 3	Def To 1 6 2 5 3 1 2 1 0 2 4 0 0 2 3 3 2 6 6 6 6 7 7 8 7 8 8 8 8 8 8 8 8 8 8 8 8	1 2 7 0 5 1 5 1 6 1 1 0 3 1 1 0 3 1 1 1 0 0 0 0	4 5 16 14 4 3 13 4 13 4 0 0	1 0 3 0 7 1 2 0 2 1 0	1 0 0 2 0 1 0 0	0 6 0 0 0 0 0 1 0 2	0 0 2 1 0 0 0 1 0 0 0	15 25 29 24 27 13 19 11 21 14 1 1
98 12 23 25 01 03 00 02 05 10 15 41 45 FG 3FG FT	Player Tyler Polley Akok Tyler Ty	r r r c g g g	FG-FGA 2-4 2-6 7-8 5-10 2-5 1-4 6-7 2-5 4-9 1-2 0-0 32-60 half: 17 half: 4 half: 4	FG-FGA 0-2 1-2 0-0 2-4 0-3 1-2 1-1 0-0 2-5 0-0 0-0 7-19 7-19 154.8 1-9 44.4 1-6 101 ffreey	0-0 0-0 2-4 2-2 0-1 0-0 0-0 3-3 2-2 0-0 0-0	Off I 0 1 3 0 0 1 2 1 2 0 1 1 1 1 ne: 3	Def To 1 6 2 5 3 1 2 1 0 2 0 0 23 3 2-60	1 2 7 0 5 1 5 1 3 1 1 0 3 1 3 2 1 1 4 1 0 0 0 0 1 4 10	4 5 16 14 4 3 13 4 13 4 0 0	1 0 3 0 7 1 2 0 2 1 0	1 0 0 2 0 1 0 0 1 0	0 6 0 0 0 0 0 1 0 2 0	0 0 2 1 0 0 0 1 0 0 0	15 25 29 24 27 13 19 11 21 14 1 1
12 23 25 01 03 00 02 05 10 15 41 45 FG 3FG FI Office Chair	Player Tyler Polley Tyler Polley Tyler Polley Acko Akok Akok Akok Akok Akok Akok Akok Ak	f f c g g g g g g g g g g g g g g g g g	FG-FGA 2-4 2-6 7-8 5-10 2-5 1-4 6-7 2-5 4-9 1-2 0-0 0-0 32-60 8 half: 17 8 half: 4 6 half: 2 6 half: 4 6 h	FG-FGA 0-2 1-2 1-2 1-1 0-0 2-4 0-3 1-2 1-1 0-0 2-5 0-0 0-0 7-19 1-31 54.8 1-9 44.6 101 fffney e.	0-0 0-0 2-4 2-2 0-1 0-0 0-0 3-3 2-2 0-0 0-0	0 1 1 3 0 0 0 1 1 2 1 2 2 0 0 1 1 1 1 1 1 1 1 1	Def To 1	1 2 7 7 0 5 1 1 5 1 1 1 1 1 1 1 1 1 1 1 1 1 1 1	4 5 16 14 4 3 13 4 13 4 0 0	1 0 3 0 7 1 2 0 2 1 0 0	1 1 0 0 2 0 1 0 0 0 1 0 0 0 6	0 6 0 0 0 0 0 0 1 0 2 0 0	0 0 2 1 0 0 0 1 0 0 0 5 E R	15 25 29 24 27 13 19 11 21 14 1 1 1 200 0
98 12 23 25 01 03 00 02 05 10 15 41 45 FG 3FG FT Office Char	Player Polley Yyler Polley Yyler Polley Yolk Alex Adors Adors Adors Adors Adors Adors Adors Adors Alex Alex Agong Andrew Yellow Yolk Alex Agong Adors Adors Adors Stafen Wilson Team Alyegbusi Team Alyegbusi Team Alex Agong Adors Adors Yellow	f f c g g g g g g g g g g g g g g g g g	FG-FGA 2-4 2-6 7-8 5-10 2-5 1-4 6-7 2-5 1-4 6-7 2-5 1-2 0-0 32-60 32-60 32-60 32-60 32-60	FG-FGA 0-2 1-2 0-0 2-4 0-3 1-2 1-1 0-0 2-5 0-0 0-0 7-19 7-19 1-3 54.8 6-6 10 fffney e.	0-0 0-0 2-4 2-2 0-1 0-0 0-0 3-3 2-2 0-0 0-0	Off I 0 1 3 0 0 0 1 1 2 1 2 0 0 1 11 11 11 11 11 11 11 11 11 11 11	Def To 1 6 2 5 3 1 2 1 0 2 0 0 23 3 2-60	1 2 7 0 0 5 1 1 5 1 1 1 2 1 1 2 1 1 2 1 1 1 2 1 1 1 1	4 5 16 14 4 3 13 4 13 4 0 0	1 0 3 0 7 1 2 0 2 1 0 0	1 1 0 0 2 0 1 0 0 0 1 0 0 0 0 0 6 6	0 6 0 0 0 0 0 0 1 0 2 0 0	0 0 2 1 0 0 0 1 1 0 0 0 5 E R	15 25 29 24 27 13 19 11 21 14 1 1

Official Basketball Box Scor Miami vs Illinois	e Gai	ne Tota	ıls Fi	nal :	Stati	sti	cs						
12/02/19 7:00 p.m. at Cha	mpaign	III. (S	tate Fa	rm C	Cent	er)							
W 04 - F 2 0 4 400													
Miami 81 • 5-3, 0-1 ACC	Total	3-Ptr		D =1	hound								
P.I			FT-FTA				0.5	wo.	١.	***	о	اا	
## Player							PF	TP		TO			Min
21 Sam Waardenburg f	4-7	2-4	2-2	1	7	8	2	12	1	1	0	1	34
14 Rodney Miller c	1-2	0-0	0-0	1	1	2	3	2	2	0	1	0	25
00 Chris Lykes 9	11-17	1-3	5-9	0	0	0	4	28	2	0	0	4	27
01 DJ Vasiljevic 9	7-11	6-9	0-0	0	3	3	2	20	0	1	0	0	37
23 Kameron McGusty 9	6-13	1-2	0-2	1	2		1	13	3	3	0	0	35
02 Isaiah Wong	1-2	0-0	0-0	0	2	2	3	2	0	2	1	0	18
04 Keith Stone	1-1	0-0	0-0	1	2	3	3	2	1	0	0	1	15
os Harlond Beverly	1-1	0-0	0-0	0	0	0	3	2	0	3	0	0	5
11 Anthony Walker	0-0	0-0	0-0	0	0	0	0	0	0	0	0	1	4
Team				0	2	2			_	1	_	_	
Totals	32-54	10-18	7-13	4	19	23	21	81	9	11	2	7	200
3FG % 1st Half: 6-12 50.0% 2n		-24 50.0 -6 66.7 -6 50.0	1% Gan	ne: 1	32-54 10-18 7-13	55	.3% .6% .8%						Deadball ebounds 2
1111101373 - 0 2, 0 0 210	Total	3-Ptr		Dol	hound	10							
## Player			FT-FTA				PF	TP	١.	то	DII.	cul	Min
	3-5	0-0	0-2	4	4	8	3	6	- A	1	2	0	32
	8-8	0-0	7-8	2	2	4	3	23	0	3	0	0	23
	4-7	4-5	7-8	0	2	2	2	14	2	2	0	0	34
	4-7	0-1	3-5	0	6	6	1	11	3	3	0	0	25
	5-14	0-1	2-2	0	0	0	3	12	4	2	0	2	36
11 Ayo Dosunmu g	2-4	2-4	2-2	1	2	3	3	8	0	1	2	0	15
02 Kipper Nichols	0-1	0-1	0-0	0	0	0	1	0	0	1	0	0	4
	0-0	0-0	0-0	0	0	0	0	0	0	0	0	0	4
13 Benjamin Bosmans-Ver 20 Da'Monte Williams	2-6	0-0	1-2	1	6	7	1	5	2	0	0	2	27
	2*0	0-2	1-2	2	0	2	1	3		U	U	- 4	21
Team Totals	28-53	6-17	17-23			32	17	70	16	13	4	4	200
	1							/9	10	13	*	41	200
3FG % 1st Half: 3-8 37.5% 2n	d half: 17 d half: 3 d half: 11	-9 33.3	% Gan	ne:	28-53 6-17 17-23	35	.3%						Deadball ebounds 2
Officials: Chris Beaver, Larry Scirotto, Technical fouls: Miami-Chris Lykes. Il Attendance: 11819													
		otal					In	0		2nd	Fa		
Miami 50		31			Point	5	Paint 28	T/ 2		hance		eak 7	Bench
Illinois 31	48 7	79			ILLIN	Ωī	28 36	1		10		5	13
Last FG - UM 2nd-03:17, ILLINOIS 2nd-0 Largest lead - UM by 27 1st-04:33, ILLIN UM led for 38:08. ILLINOIS led for 01:05	OIS by 3 1s		0:47.							1 time d - 1 t			

2/14/19 2:00 p.m. at	Cora													
labama A&M 74 • 2-6	, 0-0	SWAC												
		Total	3-Ptr		Reb	ound	ds							
Player		FG-FGA	FG-FGA	FT-FTA	Off I	Def '	Tot	PF	TP	Α	TO	Blk	Stl	Min
TJ Parham	f	4-13	1-6	2-2	1	4	5	4	11	4	0	0	1	27
s EJ Williams	c	4-6	0-0	1-2	0	4	4	1	9	0	0	0	2	18
Cameron Tucker	9	3-6	1-3	0-0	1	4	5	3	7	5	3	0	0	33
Garrett Hicks	9	5-12	2-6	0-0	0	5	5	4	12	2	1	0	1	28
3 Cameron Alford	9	4-8	2-4	0-0	0	2	2	4	10	4	3	0	0	26
2 Brandon Miller		1-3	1-2	0-0	0	1	1	2	3	4	1	0	1	18
Jalen Johnson		7-9	0-0	0-2	1	0	1	1	14	0	0	0	0	24
Gerron Scisssum		1-1	0-0	0-0	1	1	2	2	2	0	2	2	0	6
Evan Wiley		0-0	0-0	0-0	0	0	0	0	0	0	0	0	0	3
Brandon Houston		1-1	0-0	0-0	0	0	0	1	2	0	1	0	0	6
Walter Jones Jr.		1-1	0-0	2-2	0	1	1	1	4	1	0	0	0	11
Team					3	0	3							
Totals		31-60	7-21	5-8	7	22	29	23	74	20	11	2	5	200
FG % 1st Half: 3-9 33.39 FT % 1st Half: 2-4 50.09	% 2n % 2n	d half: 16 d half: 4 d half: 3		3% Gan		1-60	51. 33. 62.	.7% .3% .5%		20		_		Deadball ebounds 2
FG % 1st Half: 3-9 33.3% FT % 1st Half: 2-4 50.0% Nami 88 • 6-3, 0-1 AC	% 2n % 2n	d half: 4 d half: 3 Total FG-FGA	-12 33.3 I-4 75.0 3-Ptr FG-FGA	3% Gan 0% Gan	Reb	1-60 7-21 5-8 ound	51. 33. 62. ds	.7% .3% .5%	TP	A	то	Blk	Sti	ebounds 2
FG % 1st Half: 3-9 33.3° FT % 1st Half: 2-4 50.0° flami 88 • 6-3, 0-1 AC Player 1 Sam Waardenburg	% 2n % 2n	thalf: 4 half: 3	-12 33.3 -4 75.0 -4 75.0 -4 75.0 -4 75.0 -4 75.0	3% Gar 3% Gar FT-FTA 5-9	Reb	1-60 7-21 5-8 sound Def	51. 33. 62. ds	.7% .3% .5% PF 0	TP 11	A 1	TO 0	Blk 2	Sti 0	Min 29
FG % 1st Half: 3-9 33.3° FT % 1st Half: 2-4 50.0° fliami 88 • 6-3, 0-1 AC Player Sam Waardenburq Rodney Miller	% 2n % 2n CC	Total FG-FGA 3-5 2-2	3-Ptr FG-FGA 0-0 0-0	3% Gar 0% Gar 5-9 2-2	Reb Off I	1-60 7-21 5-8 sound Def 1	51. 33. 62. ds Tot 9	.7% .3% .5% PF 0	TP 11 6	A 1	TO 0 0	Blk 2 2	Sti 0	Min 29 16
FG % 1st Half: 3-9 33.39 FT % 1st Half: 2-4 50.09 Hiami 88 • 6-3, 0-1 AC # Player 2 Sam Waardenburg 4 Rodney Miller 5 Chris Lykes	% 2n % 2n % 2n	Total FG-FGA 3-5 2-2 5-12	3-Ptr FG-FGA 0-0 0-0 1-3	FT-FTA 5-9 2-2 2-2	Reb Off I	1-60 7-21 5-8 sound Def 1	51. 33. 62. ds Tot 9	.7% .3% .5% PF 0 1 2	TP 11 6 13	A 1 1 5	TO 0 0 1	Blk 2 2 1	Stl 0 1 1	Min 29 16 33
FG % 1st Half: 3-9 33.3% fT % 1st Half: 2-4 50.0% fliami 88 • 6-3, 0-1 AC Player 1 Sam Waardenburq 4 Rodney Miller 0 Chris Lykes 1 DJ Vasiljevic	% 2n % 2n CC	Total FG-FGA 3-5 2-2 5-12 5-6	3-Ptr FG-FGA 0-0 0-0 1-3 5-6	FT-FTA 5-9 2-2 2-2 2-2	Reb Off I 2 0	1-60 7-21 5-8 sound Def 1 3	51. 33. 62. ds Tot 9 3 3	.7% .3% .5% PF 0 1 2 3	TP 11 6 13 17	A 1 1 5	TO 0 0 1 1 1	Blk 2 2 1 1 1	Stl 0 1 1 0	Min 29 16 33 34
FG % 1st Half: 3-9 33.38 FT % 1st Half: 2-4 50.09 fliami 88 • 6-3, 0-1 AC Player Sam Waardenburq Rodney Miller Chris Lykes DJ Vasiljevic Kameron McGusty	% 2n % 2n % 2n	Total FG-FGA 3-5 2-2 5-12 5-6 9-15	3-Ptr FG-FGA 0-0 0-0 1-3 5-6 1-6	FT-FTA 5-9 2-2 2-2 2-2 2-3	Reb Off I 2 0 0	1-60 7-21 5-8 sound Def 1 3 1 5	51. 33. 62. ds Tot 9 3 3 1 6	.7% .3% .5% PF 0 1 2 3 2	TP 11 6 13 17 21	A 1 1 5 1 3	TO 0 0 1 1 5	Blk 2 2 1 1 0	Sti 0 1 1 0 0 0	Min 29 16 33 34 30
FG % 1st Half: 3-9 33.38 Ff % 1st Half: 2-4 50.09 fliami 88 • 6-3, 0-1 AC # Player I Sam Waardenburq Rodney Miller C Chris Lykes DJ Vasiljevic Kameron McGusty S Isaiah Wong	% 2n % 2n CC	Total FG-FGA 3-5 2-2 5-12 5-6	3-Ptr FG-FGA 0-0 0-0 1-3 5-6	FT-FTA 5-9 2-2 2-2 2-2	Reb Off I 2 0	1-60 7-21 5-8 sound Def 1 3	51. 33. 62. ds Tot 9 3 3 1 6 2	.7% .3% .5% PF 0 1 2 3	TP 11 6 13 17	A 1 1 5	TO 0 0 1 1 1	Blk 2 2 1 1 1	Stl 0 1 1 0	Min 29 16 33 34
FG %: 1st Half: 3-9 33.3% fiami 88 • 6-3, 0-1 AC Player Sam Waardenburq Rodney Miller Chris Lykes D J Vasiljevic S Kameron McGusty Isaiah Wong Keith Stone	% 2n % 2n CC	Total FG-FGA 3-5 2-2 5-12 5-6 9-15 1-7	3-Ptr FG-FGA 0-0 0-0 1-3 5-6 1-6 0-1	FT-FTA 5-9 2-2 2-2 2-2 2-3 2-2	Reb Off I 2 0 0 1	1-60 7-21 5-8 sound Def 1 3 1 5	51. 33. 62. ds Tot 9 3 3 1 6	.7% .3% .5% PF 0 1 2 3 2 0	TP 11 6 13 17 21 4	A 1 1 5 1 3	TO 0 0 1 1 5 0	Blk 2 2 1 1 0	Stl 0 1 1 0 0 1 1	Min 29 16 33 34 30 16
F6 % 1st Half: 3-9 33.38 fiami 88 ● 6-3, 0-1 AC # Player Sam Waardenburq Rodney Miller Orhis Lykes DJ Vasiljevic Xameron McGusty Isaiah Wong Keth Stone Harlond Beverly	% 2n % 2n CC	Total FG-FGA 3-5 2-2 5-6 9-15 1-7 1-3	3-Ptr FG-FGA 0-0 1-3 5-6 1-6 0-1 1-2	FT-FTA 5-9 2-2 2-2 2-3 2-2 1-2	Reb Off I 2 0 0 1 1 1	1-60 7-21 5-8 sound Def 8 1 3 1 5	51. 33. 62. ds Tot 9 3 3 1 6 2 3 4 0	.7% .3% .5% PF 0 1 2 3 2 0 2	TP 11 6 13 17 21 4	A 1 1 5 1 3 1 1 1	TO 0 0 1 1 5 0 2	Blk 2 2 1 1 0 0	Stl 0 1 1 0 0 1 0 0	Min 29 16 33 34 30 16 13
FG % 1st Half: 3-9 33.38 FF % 1st Half: 2-4 50.09 fliami 88 ● 6-3, 0-1 AC # Player 1 Sam Waardenburq 4 Rodney Miller 0 Chris Lykes DJ Vasiljevic 3 Kameron McGusty 2 Isaiah Wong 4 Keith Stone 5 Harlond Beverly	% 2n % 2n CC	Total FG-FGA 3-5 2-2 5-12 5-6 9-15 1-7 1-3 3-6	3-Ptr FG-FGA 0-0 0-0 1-3 5-6 1-6 0-1 1-2 0-1	5-9 Gard FT-FTA 5-9 2-2 2-2 2-2 2-2 2-3 2-2 1-2 6-8	Reb Off I 2 0 0 1 1 1 2	1-60 7-21 5-8 sound Def 1 3 1 5 1 2	51. 33. 62. ds Tot 9 3 3 1 6 2 3 4	7% 3% 5% PF 0 1 2 3 2 0 2	TP 11 6 13 17 21 4 4 12	A 1 1 5 1 3 1 1 3	TO 0 0 1 1 5 0 2 1	Blk 2 2 1 1 0 0 0 1	Stil 0 1 1 1 0 0 0 1 0 0 0	Min 29 16 33 34 30 16 13 26
FG % 1st Half: 3-9 33,34 tliami 88 • 6-3, 0-1 AC Player 1 Sam Waardenburg 4 Rodney Miller 5 Chris Lykes 1 Di Vasiljevic 3 Kameron McGusty 2 Isaiah Wong 4 Keith Stone 5 Harlond Beverly 1 Anthony Walker	% 2n % 2n CC	Total FG-FGA 3-5 2-2 5-12 5-6 9-15 1-7 1-3 3-6	3-Ptr FG-FGA 0-0 0-0 1-3 5-6 1-6 0-1 1-2 0-0	5-9 Gard FT-FTA 5-9 2-2 2-2 2-2 2-2 2-3 2-2 1-2 6-8	Reb Off I 2 0 0 1 1 1 2 0 2	1-60 7-21 5-8 sound Def ' 8 1 3 1 5 1 2 2 0 0	51. 33. 62. ds Tot 9 3 3 1 6 2 3 4 0	7% 3% 5% PF 0 1 2 3 2 0 2 2	TP 11 6 13 17 21 4 4 12 0	A 1 1 5 1 3 1 1 3	TO 0 0 1 1 5 0 2 1 0	Blk 2 2 1 1 0 0 0 1	Stil 0 1 1 1 0 0 0 1 0 0 0	Min 29 16 33 34 30 16 13 26 3
F6 % 1st Half: 3-9 33,34 1 5-9 33,34 1 5-9 33,34 1 5-9 33,34 1 5-9 34 50,04 1 5-9 1	66 2nn 66 2nn CC	Total FG-FGA 3-5 2-2 5-12 5-6 9-15 1-7 1-7 1-7 1-7 29-56	3-Ptr FG-FGA 0-0 0-0 1-3 5-6 1-6 0-1 1-2 0-1 0-0	5-9 2-2 2-2 2-3 2-2 1-2 6-8 0-0 22-30	Reb Off I 2 0 0 1 1 1 2 0 2	1-60 7-21 5-8 sound Def : 8 1 3 1 5 1 2 2 0 0	51. 33. 62. ds Tot 9 3 3 1 6 2 3 4 0 2	7% 33% 55% PF 0 1 2 3 2 0 2 2 0	TP 11 6 13 17 21 4 4 12 0	A 1 1 5 1 3 1 1 3 0	TO 0 0 1 1 5 0 2 1 0	Blk 2 2 1 1 0 0 0 1 0	Stil 0 0 1 1 0 0 0 0 0 0 3	Min 29 16 33 34 30 16 13 26 3
FG % 1st Half: 3-9 33.74 filmin 88 • 6-3, 0-1 AC Player 1 Sam Waardenburq Rodney Miller 0 Chris Lykes 10 J Vasiljevic 3 Kameron McGusty 2 Isalah Wong 4 Keith Stone 5 Harlond Beverly 1 Anthony Walker Team Totals Totals 76 % 1st Half: 16-31 51.61	66 2m 66 2m CC	Total FG-FGA 3-5 2-2 5-12 5-6 9-15 1-7 1-3 3-6 0-0 29-56	3-Ptr FG-FGA 0-0 0-0 1-3 5-6 1-6 0-1 1-2 0-1 0-0	5-9 2-2 2-2 2-3 2-2 1-2 6-8 0-0 22-30	Reb Off I 2 0 0 1 1 1 2 0 2	1-60 7-21 5-8 sound Def ' 8 1 3 1 5 1 2 2 0 0	51. 33. 62. ds Tot 9 3 3 1 6 2 3 4 0 2 3 3	7% 3% 5% PF 0 1 2 3 2 0 2 2 0	TP 11 6 13 17 21 4 4 12 0	A 1 1 5 1 3 1 1 3 0	TO 0 0 1 1 5 0 2 1 0	Blk 2 2 1 1 0 0 0 1 0	Stil 0 1 1 1 0 0 0 0 0 0 0 0 0 0 0 0 0 0 0	Min 29 16 33 34 30 16 13 26 3 200 Deadball ebounds
FG % 1st Half: 3-9 33,74 titiami 88 • 6-3, 0-1 AC Player Sam Waardenburg Rodrey Miller Rodr	66 2m 66 2m CC	Total FG-FGA 3-5 2-2 5-12 5-6 9-15 1-7 1-3 3-6 0-0 29-56	3-Ptr FG-FGA 0-0 0-0 1-3 5-6 1-6 0-1 1-2 0-1 0-0 8-19	5-9 2-2 2-2 2-3 2-2 1-2 6-8 0-0 22-30 2-30 6-8 0-0	Reb Off I 2 0 0 1 1 1 2 0 2	1-60 7-21 5-8 sound Def ' 8 1 3 1 5 1 2 2 0 0	51. 33. 62. ds Tot 9 3 3 1 6 2 3 4 0 2 2 3 3 51. 42.	7% 3% 5% PF 0 1 2 3 2 0 2 2 0	TP 11 6 13 17 21 4 4 12 0	A 1 1 5 1 3 1 1 3 0	TO 0 0 1 1 5 0 2 1 0	Blk 2 2 1 1 0 0 0 1 0	Stil 0 1 1 1 0 0 0 0 0 0 0 0 0 0 0 0 0 0 0	Min 29 16 33 34 30 16 13 26 3
FG % 1st Half: 3-9 33.74 Islami 88 • 6-3, 0-1 AC Player Player Player Rodney Miller Chris Lykes D Vasiljevic S Kameron McGusty S Kameron McGusty Anthony Walker Team Totals Fo % 1st Half: 16-31 51.68 FG % 1st Half: 16-31 51.67 FG % 1st Half: 16-31 51.67 FG % 1st Half: 16-31 51.67	f c g g g q	Total FG-FGA 3-5 2-2 5-12 5-6 9-15 1-7 1-7 1-7 1-7 1-7 1-7 1-7 1-7 1-7 1-7	3-Ptr FG-FGA 0-0 0-0 1-3 5-6 1-6 0-1 1-2 0-1 0-0 8-19 1-25 52.0 1-9 44.6 1-19 73.1	5-9 2-2 2-2 2-3 2-2 1-2 6-8 0-0 22-30 2-30 6-8 0-0	Reb Off I 2 0 0 1 1 1 2 0 0 2 10 ne: 2	1-60 7-21 5-8 sound Def ' 8 1 3 1 5 1 2 2 0 0	51. 33. 62. ds Tot 9 3 3 1 6 2 3 4 0 2 2 3 3 51. 42.	7% 3% 5% PF 0 1 2 3 2 0 2 2 0	TP 11 6 13 17 21 4 4 12 0	A 1 1 5 1 3 1 1 3 0	TO 0 0 1 1 5 0 2 1 0	Blk 2 2 1 1 0 0 0 1 0	Stil 0 1 1 1 0 0 0 0 0 0 0 0 0 0 0 0 0 0 0	Min 29 16 33 34 30 16 13 26 3 200 Deadball ebounds
FG % ist helf: 3-9 33.4% Islami B8 • 6-3, 0-1 AC Islami B8 • 6-3, 0-1 AC Sam Waardenburg Sam Waardenburg Sam Waardenburg John Sam Waardenburg Keith Stone Keith	6 2n 6 2n 7 c 7 q 9 q 9 q	Total FG-FGA 3-5 2-2 5-12 5-6 9-15 1-7 1-3 3-6 0-0 29-56 d half: 13 d half: 4 d half: 4 n,Ted Vale	3-Ptr FG-FGA 0-0 0-0 1-3 5-6 0-1 1-2 0-1 1-2 0-1 1-2 0-1 1-9 44.4 1-19 73.2	5-9 2-2 2-2 2-3 2-2 1-2 6-8 0-0 22-30 2-30 6-8 0-0	Reb Off I 2 0 0 1 1 1 2 0 0 2 10 ne: 2	1-60 7-21 5-8 sound Def ' 8 1 3 1 5 1 2 2 0 0	51. 33. 62. ds Tot 9 3 3 1 6 2 3 4 0 2 2 3 3 51. 42.	7% 3% 5% PF 0 1 2 3 2 0 2 2 0	TP 11 6 13 17 21 4 4 12 0	A 1 1 5 1 3 1 1 3 0	TO 0 0 1 1 5 0 2 1 0	Blk 2 2 1 1 0 0 0 1 0	Stil 0 1 1 1 0 0 0 0 0 0 0 0 0 0 0 0 0 0 0	Min 29 16 33 34 30 16 13 26 3 200 Deadball ebounds
To % is the Mar. 3-9 3.30." This is their. 3-9 3.00." Isami 88-6-3, 0-1 AC Bam Waardenburg Rodney Miller Rodney Miller Rodney Miller Lod Valley Lod Walley Rodney Miller Lod Walley Rodney Waller Lod Walley Rodney	6 2n 6 2n 7 c 7 q 9 q 9 q	Total FG-FGA 3-5 2-2 5-12 5-6 9-15 1-7 1-3 3-6 0-0 29-56 d half: 14 d half: 4 d half: 14 Miami-Not Miami-N	3-Ptr FG-FGA 0-0 0-0 1-3 5-6 0-1 1-2 0-1 1-2 0-1 1-2 0-1 1-9 44.4 1-19 73.2	5-9 2-2 2-2 2-3 2-2 1-2 6-8 0-0 22-30 2-30 6-8 0-0	Reb Off I 2 0 0 1 1 1 2 0 0 2 10 ne: 2	1-60 7-21 5-8 sound Def ' 8 1 3 1 5 1 2 2 0 0	51. 33. 62. ds Tot 9 3 3 1 6 2 3 4 0 2 2 3 3 51. 42.	7% 3% 55% PF 0 1 2 3 2 0 2 2 0 12 12 8% 33%	TP 111 6 13 17 21 4 4 12 0	A 1 1 5 1 3 1 1 3 0	TO 0 0 1 1 5 0 2 1 1 0 10	Blk 2 2 1 1 0 0 0 1 0 7	Stil 0 1 1 0 0 0 0 0 0 R	Min 29 16 33 34 30 16 13 26 3 200 Deadball ebounds
Ff %, Ist half: 2-4 S0.01 diami 88 • 6-3, 0-1 AC player Sam Waardenburg Rodney Miller Christ Lykes D Vasiljevic S Kameron McGusty Isaiah Wong Keith Stone Harlond Beverly Anthony Walker Team Totals FG %, Ist half: 16-31 51.66 FG %, Ist half: 4-31 40.00	66 2n 67 2n 68 2n 68 2n 68 2n 68 2n 68 2n 68 2n 68 2n 68 2n	Total FG-FGA 3-5 2-2 5-12 5-6 9-15 1-7 1-3 3-6 0-0 29-56 d half: 14 d half: 14 n,Ted Vale Miami-Not 2nd Tr.	33.3 -4 75.0 3-Ptr FG-FGA 0-0 0-0 1-3 5-6 1-6 0-1 1-2 0-1 0-0 8-19 8-19 44.6 1-19 73.7	5-9 2-2 2-2 2-3 2-2 1-2 6-8 0-0 22-30 2-30 6-8 0-0	Reb Off I 1 2 0 0 1 1 1 1 2 0 2 1 1 1 1 2 0 2 1 1 1 1	1-60 7-21 5-8 sound Def ' 8 1 3 1 5 1 2 2 0 0	513362dds Tot 9 3 3 1 6 2 3 4 4 0 2 2 33 514273	7% 3% 3% 55% PF 0 1 2 3 2 0 2 2 0 1 2 1 2 3 3 8 6 1 1 1 1 1 1 1 1 1 1 1 1 1 1 1 1 1 1	TP 111 6 13 17 21 4 4 12 0	A 1 1 1 5 1 3 1 1 3 0 16	TO 0 0 1 1 1 5 0 2 1 0 10	Blk 2 2 1 1 0 0 0 1 0 7 7	Stil 0 1 1 0 0 0 0 0 0 R	Min 29 16 33 34 30 16 13 26 3 200 Deadball ebounds

BOX SCORES



Official Basketball Box Sco Coppin State vs Miami	ore	Ga	me Tota	ıls Fi	nal s	Stati	stic	s						
12/21/19 2:00 p.m. at Co	ral	Gable	s, Fla. (Watsc	Ce	nter)							
							-							
Coppin State 60 • 4-9, 0-0	O M													
	- 1	Total	3-Ptr	ı		ounc			1				1	
## Player			FG-FGA					PF	TP		TO		Stl	Min
10 Koby Thomas	1	4-10	0-1	4-6	3		10	3	12	1	1	0	0	33
	c	1-3	0-0	0-0	1	2	3	2	2	1	1	1	0	15
no Aaron Robinson	9	0-6	0-5	0-0	2	0	2	1	0	1	1	0	1	23
13 Dejuan Clayton	9	5-13	0-5	0-0	0	5	5		10	4		0	3	33
4 Andrew Robinson	9	1-12	1-6	4-5	3	2	5	1	7	0	3	0	0	25
1 Ibn Williams		4-10	3-7	0-1	0	1	1	3	11	2	1	0	1	23
3 Giir Ring	-1	3-7	3-6	4-6	1	1	2	1	13	0	0	0	1	20
s Reggie James		1-2	0-0	1-1 0-0	1	1	2	0	3	2	1	0	2	17
o Jordan Hardwick Team	-1	1-3	0-0	0-0	3	5	8	U	- 4	U	1	U	U	11
Totals	-	20-66	7-30	13-19			40	1.4	60	11	14	1		200
Totals	- 1	20-00	7-30	12-19	123	25	401	14	00	11	144	1	٩I	200
		half: 9				3-19	68.						ю	ebounds 3
		Total	3-Ptr			ounc								
* Player		FG-FGA	FG-FGA	FT-FTA	Off	Def 1	Tot	PF	TP	Α	TO	Blk	Stl	Min
1 Sam Waardenburg	f	6-8	3-5	0-0	4		11	1	15	1	2	2	0	29
14 Rodney Miller	c	0-1	0-0	0-0	0	5	5	2	0	1	0	1	0	21
00 Chris Lykes	q	5-8	4-7	2-4	0	4	4	1	16	3	4	0	0	26
1 DJ Vasiljevic	9	5-15	3-11	8-8	0	1	1	1	21	1	1	0	2	27
3 Kameron McGusty	9	9-11	5-7	5-6	0	5	5	2	28	2	4	0	3	29
2 Isaiah Wong		1-3	1-2	0-0	0	2	2	1	3	2	2	1	0	14
4 Keith Stone	_	0-2	0-1	2-2	0	1	1	2	2	0	0	1	1	17
s Harlond Beverly		1-3	1-1	0-0	0	4	4	1	3	6	1	0	1	20
1 Anthony Walker	_	1-2	1-2	0-0	0	2	2	1	3	0	3	1	0	8
13 Filippos Gkogkos		0-0	0-0	0-0	0	2	2	1	0	0	0	0	0	3
s Willie Herenton	_	0-2	0-2	0-0	0	0	0	0	0	0	0	0	0	6
Team	-	20.55	40.30	47.20	4			4.7				_	_	200
Totals	- 1	28-55	18-38	17-20	4	34	38	13	91	16	17	6	7	200
	2nd 2nd	half: 9	2-21 57.1 -11 81.8	% Gan	ne: 1	8-55 8-38 7-20	47.	4%						leadball ebounds 1
Technical fouls: Coppin State-Koby Attendance: 4963	The	omas; TE	AM 2. Mis	ımi-D3 Va	siljevi	ic.								
			otal			Points		In Paint	Of T/		2nd bance	Fas		Rench
Coppin State 20			50			CSUM		Paint 24	1/		nance 14	Bres 6	ax.	Bench 29
Miami 34	7	57 !	91			UM		16	2	3	4	11		11
ast FG - CSUM 2nd-03:22, UM 2nd-01: Largest lead - CSUM None, UM by 40 2nd	nd-0	16:08.	-d fr 01-3								time:			

	/31/19 4:00 p.m. at C	іеп	.50, 5.												
Mia	ami 73 • 9-3, 1-1 ACC														
			Total	3-Ptr			oun								
##	Player			FG-FGA					PF	TP			Blk		Min
21	Sam Waardenburg	f	3-8	1-5	0-0	1	5	6	0	7	2	1	1	1	40
14	Rodney Miller	С	0-0	0-0	0-0	0	2	2	1	0	0	0	0	0	12
00	Chris Lykes	q	10-16	3-6	4-5	0	2	2	2	27	2	1	1	1	41
01	DJ Vasiljevic	9	4-11	2-5	5-5	1	6	7	3	15	1	1	0	1	43
23	Kameron McGusty	9	7-18	1-4	0-0	0	3	3	1	15	1	2	0	0	41
02	Isaiah Wong		0-0	0-0	0-0	0	1	1	2	0	0	2	0	0	5
04	Keith Stone		3-6	0-2	0-0	6	3	9	5	6	2	0	0	1	27
05	Harlond Beverly Team		1-5	1-3	0-0	0	3	3	2	3	1	5	0	3	16
	Totals		28-64	8-25	9-10	8	28	36	16	73	9	12	2	7	225
Cle	emson 68 • 6-7, 0-3 A	cc	Total	3-Ptr		Reb	oun	ds							
	Player	cc		3-Ptr FG-FGA	FT-FTA				PF	тр	A	то	Blk	Sti	Min
::		cc f		FG-FGA 1-2	4-5	Off 4	Def 4	Tot 8	0	21	4	1	2	2	41
##	Player Aamir Simms Clyde Trapp		FG-FGA 8-14 4-8	FG-FGA 1-2 3-5	4-5 2-3	Off 4 0	Def 4 5	Tot 8 5	0	21 13	4	1 2	2	2	41 35
## 25 00	Player Aamir Simms Clyde Trapp Curran Scott	f	FG-FGA 8-14	FG-FGA 1-2 3-5 0-3	4-5	Off 4 0 1	Def 4 5 2	Tot 8 5 3	3	21 13 10	1 2	2 2	0	1 2	41 35 42
## 25 00 10	Player Aamir Simms Clyde Trapp Curran Scott Tevin Mack	f g	FG-FGA 8-14 4-8 5-9 4-11	FG-FGA 1-2 3-5 0-3 0-3	4-5 2-3 0-0 0-0	Off 4 0 1	Def 4 5 2 4	Tot 8 5 3 4	0 3 3 2	21 13 10 8	4 1 2 1	1 2 2 1	0 0 0	2 1 2 0	41 35 42 26
## 25 00 10 13 15	Player Aamir Simms Clyde Trapp Curran Scott Tevin Mack John Newman III	f g	8-14 4-8 5-9 4-11 3-9	FG-FGA 1-2 3-5 0-3 0-3 0-2	4-5 2-3 0-0 0-0 1-1	Off 4 0 1 0	Def 4 5 2 4 6	Tot 8 5 3 4 7	0 3 3 2 0	21 13 10 8 7	4 1 2 1 2	1 2 2 1 2	0 0 0 0	2 1 2 0 1	41 35 42 26 29
25 00 10 13 15 02	Player Aamir Simms Clyde Trapp Curran Scott Tevin Mack John Newman III Al-Amir Dawes	f g g	FG-FGA 8-14 4-8 5-9 4-11 3-9 2-7	FG-FGA 1-2 3-5 0-3 0-3 0-2 2-4	4-5 2-3 0-0 0-0 1-1 0-0	Off 4 0 1 0 1	Def 4 5 2 4 6 1	Tot 8 5 3 4 7	0 3 3 2 0 4	21 13 10 8 7 6	4 1 2 1 2 4	1 2 2 1 2 4	2 0 0 0 0	2 1 2 0 1	41 35 42 26 29 32
25 00 10 13 15 02 05	Player Aamir Simms Clyde Trapp Curran Scott Tevin Mack John Newman III Al-Amir Dawes Hunter Tyson	f g g	FG-FGA 8-14 4-8 5-9 4-11 3-9 2-7 1-4	FG-FGA 1-2 3-5 0-3 0-3 0-2 2-4 0-3	4-5 2-3 0-0 0-0 1-1 0-0 1-1	Off 4 0 1 0 1 0 0	Def 4 5 2 4 6 1 3	Tot 8 5 3 4 7 1	0 3 3 2 0 4 0	21 13 10 8 7 6 3	4 1 2 1 2 4 1	1 2 2 1 2 4 0	2 0 0 0 0 0	2 1 2 0 1 1	41 35 42 26 29 32 16
25 00 10 13 15 02 05	Player Aamir Simms Clyde Trapp Curran Scott Tevin Mack John Newman III Al-Amir Dawes Hunter Tyson Trey Jemison	f g g	FG-FGA 8-14 4-8 5-9 4-11 3-9 2-7	FG-FGA 1-2 3-5 0-3 0-3 0-2 2-4	4-5 2-3 0-0 0-0 1-1 0-0	Off 4 0 1 0 1 0 0 2	Def 4 5 2 4 6 1 3	Tot 8 5 3 4 7 1 3 2	0 3 3 2 0 4	21 13 10 8 7 6	4 1 2 1 2 4	1 2 2 1 2 4 0 0	2 0 0 0 0	2 1 2 0 1	41 35 42 26 29 32
25 00 10 13 15 02 05	Player Aamir Simms Clyde Trapp Curran Scott Tevin Mack John Newman III Al-Amir Dawes Hunter Tyson	f g g	FG-FGA 8-14 4-8 5-9 4-11 3-9 2-7 1-4	FG-FGA 1-2 3-5 0-3 0-3 0-2 2-4 0-3	4-5 2-3 0-0 0-0 1-1 0-0 1-1	Off 4 0 1 0 1 0 0	Def 4 5 2 4 6 1 3	Tot 8 5 3 4 7 1	0 3 3 2 0 4 0 2	21 13 10 8 7 6 3	4 1 2 1 2 4 1	1 2 2 1 2 4 0	2 0 0 0 0 0	2 1 2 0 1 1	41 35 42 26 29 32 16
25 00 10 13 15 02 05 55 FG 3FG FT	Player Aamir Simms Clyde Trapp Curran Scott Tevin Mack Tevin Mack Tevin Mack John Newman III Al-Amir Dawes Hunter Tyson Trey Jemison Team Totals % 1st Haff: 11-26 42.3% % 1st Haff: 41-1 36.4% % 1st Haff: 92 0.0% Jakis Ber Smith, Bill Covingtonical fouls: Mimml-lone. Clen	f g g g q 2nc 2nc 2nc 2nc	FG-FGA 8-14 4-8 5-9 4-11 3-9 2-7 1-4 0-0 27-62 d half: 14 d half: 2 d half: 6 , Ted Valee	FG-FGA 1-2 3-5 0-3 0-3 0-2 2-4 0-3 0-0 6-22 -28 50.0 -7 28.6 -8 75.0	4-5 2-3 0-0 0-0 1-1 0-0 1-1 0-2 8-12	Off 4 0 1 0 1 0 0 2 2	Def 4 5 2 4 6 1 3 0 3 28	Tot 8 5 3 4 7 1 3 2 5	0 3 3 2 0 4 0 2	21 13 10 8 7 6 3 0	4 1 2 1 2 4 1 0	1 2 2 1 2 4 0 0 1 13	2 0 0 0 0 0 0	2 1 2 0 1 1 0 0 7	41 35 42 26 29 32 16 4
25 00 10 13 15 02 05 55 FG 3FG FT Office	Player Aamir Simms Clyde Trapp Curran Scott Tevin Mack John Newman III Al-Amir Dawes Hunter Tyson Trey Jemison Team % 1st Half: 11-26 42-3% % 1st Half: 411 36-4% % 1st Half: 19-2 0/36-36 last: Bert Smith, Bill Covington incial floits 'Mami-None. Cen micrae: 52-99	f g g g q 2nc 2nc 2nc	FG-FGA 8-14 4-8 5-9 4-11 3-9 2-7 1-4 0-0 27-62 d half: 14 d half: 2 d half: 6 ,Ted Valei-None.	FG-FGA 1-2 3-5 0-3 0-2 2-4 0-3 0-0 6-22 -28 50.0 -7 28.6 -8 75.0 ontine	4-5 2-3 0-0 0-0 1-1 0-0 1-1 0-2 8-12 8-12 1% OT:	Off 4 0 1 0 1 0 2 2 10	Def 4 5 2 4 6 1 3 0 3 28	Tot 8 5 3 4 7 1 3 2 5 38 5.0%	0 3 3 2 0 4 0 2	21 13 10 8 7 6 3 0 68 ame: ame: ame:	4 1 2 1 2 4 1 0 15 27-6-2 8-1	1 2 2 1 2 4 0 0 1 13	2 0 0 0 0 0 0 0 2 3.59	2 1 2 0 1 1 0 0 7	41 35 42 26 29 32 16 4 225 Seadba
25 00 10 13 15 02 05 55 FG 3FG FT Office Atte	Player Aamir Simms Clyde Trapp Curran Scott Tevin Mack John Newman III Al-Amir Dawes Al-Amir Dawes Trey Jemison Trey We lat Half: 1-126 42,3% % lat Half: 4-11 36.4% % lat Half: 4-11 36.4% size Half: 4-11 36.4% contained from the second seco	f g g g q 2nc 2nc 2nc 2nc	FG-FGA 8-14 4-8 5-9 4-11 3-9 2-7 1-4 0-0 27-62 d half: 14 d half: 2 d half: 2 d half: 2 d half: 14 d half: 2	FG-FGA 1-2 3-5 0-3 0-3 0-2 2-4 0-3 0-0 6-22 -28 50.0 -7 28.6 -8 75.0 ntine	4-5 2-3 0-0 0-0 1-1 0-0 1-1 0-2 8-12 8-12	Off 4 0 1 0 1 0 2 2 10	Def 4 5 2 4 6 1 3 0 3 28 28	Tot 8 5 3 4 7 1 3 2 5 38 5.0% (00.00	0 3 3 2 0 4 0 2 14	21 13 10 8 7 6 3 0 68 ame: ame:	4 1 2 1 2 4 1 0 15 27-4 6-2 8-1	1 2 2 1 2 4 0 0 1 1 13 62 4 2 2 2 6	2 0 0 0 0 0 0 0	2 1 2 0 1 1 0 0 7	41 35 42 26 29 32 16 4 225 Deadba ebound 1,1
## 25 00 10 13 15 02 05 55 FG 3FG FT Office Tech Atte	Player Aamir Simms Clyde Trapp Curran Scott Tevin Mack John Newman III Al-Amir Dawes Hunter Tyson Trey Jemison Team 70 tals 11 36.4% % 1st Haff: 11-26 42.3% % 1st Haff: 10-2 0.0% inical fools: Mami-None. Clen nical fool	f g g g q 2nc 2nc 2nc	FG-FGA 8-14 4-8 5-9 4-11 3-9 2-7 1-4 0-0 27-62 d half: 14 d half: 2 d half: 6 ,Ted Valei-None.	FG-FGA 1-2 3-5 0-3 0-2 2-4 0-3 0-0 6-22 -28 50.0 -7 28.6 -8 75.0 ontine	4-5 2-3 0-0 0-0 1-1 0-0 1-1 0-2 8-12 8-12	Off 4 0 1 0 1 0 2 2 10	Def 4 5 2 4 6 1 3 0 3 28	Tot 8 5 3 4 7 1 3 2 5 38 5.0% (00.00	0 3 3 2 0 4 0 2	21 13 10 8 7 6 3 0 68 ame: ame:	4 1 2 1 2 4 1 0 15 27-4 6-2 8-1	1 2 2 1 2 4 0 0 1 13 52 4 2 2 2 6	2 0 0 0 0 0 0 0 0 2 3.59 6.79	2 1 2 0 1 1 0 0 7	41 35 42 26 29 32 16 4 225 Deadbaseboune 1,1

Official Basketball Box #2 Duke vs Miami	Scor	e Gai	me Tota		nal S	otatis							
01/04/20 8:00 p.m. at	Cora	l Gable	s, Fla.	(Watsc	Ce	nter))						
#2 Duke 95 • 13-1, 3-0) AC	=											
		Total	3-Ptr		Reh	nund	s						
** Player		FG-FGA	FG-FGA	FT-FTA	Off	Def T	ا ادن	F T	۵ اه	то	RIV	Sti	Min
21 Matthew Hurt	f	6-8	1-2	0-0	2	4		0 1		2	2	3	27
01 Vernon Carev		11-14	0-0	2-4	2	7	9	2 2		2	1	1	25
02 Cassius Stanley		8-11	2-2	2-4	2	3	5	2 2		1	Ô	1	26
na Tre lones	9	4-7	0-1	1-2	0	2	2	3 2		3	0	2	22
15 Alex O'Connell	9	2-6	0-2	0-0	0	2		1 4		ő	0	1	10
no Wendell Moore	9	3-7	0-0	0-0	3	1	4	1 1		3	0	0	21
12 Javin DeLaurier		1-2	0-0	4-4	2	1	3	2		0	0	0	13
13 Joev Baker		2-5	0-0	0-0	0	2	2	3		2	1	0	15
13 July Baker 14 Jordan Goldwire		1-3	1-2	0-0	0	1		0 :		0	1	1	26
41 lack White		1-3	1-2	0-0	1	2	3	2		1	0	0	13
so Tustin Robinson		1-1	1-1	0-0	Ô	1		0		Ô	0	0	2
Team		1-1	1-1	0-0	1	2	3	0 .	"			۰	- 4
Totals		40-67	6-14	9-14	13			6 9	23	14	5	0	200
FT % 1st Half: 4-8 50.09	6 2n		i-5 40.0 i-6 83.3	% Gan	ne: 6	5-14	59.7 42.9 64.3	96					
FT % 1st Half: 4-8 50.09 Miami 62 • 9-4, 1-2 AC	6 2n	f half:	i-6 83.3	3% Gan	ne: 6	5-14 9-14 iound	42.9 64.3	96 96	۰ ۱	TO	DII.	R	ebound 3
FT % 1st Half: 4-8 50.09 Miami 62 • 9-4, 1-2 AC ## Player	6 2ni	Total	3-Ptr	9% Gan 8% Gan	Reb Off	5-14 9-14 ound	42.9 64.3 s	% % PF TI		TO 1		Sti	ebound 3
FT % 1st Half: 4-8 50.09 Miami 62 • 9-4, 1-2 AC ## Player 21 Sam Waardenburg	6 2nd	Total FG-FGA 4-6	3-Ptr FG-FGA 0-1	9% Gan 9% Gan FT-FTA 3-4	Reb Off	ound Def T	42.9 64.3 s ot F	% % PF TI 0 1:	0	1	1	Sti 1	Min 28
FT % 1st Half: 4-8 50.09 Miami 62 • 9-4, 1-2 AC ** Player 21 Sam Waardenburg 14 Rodney Miller	6 2nd	Total FG-FGA 4-6 4-8	3-Ptr FG-FGA 0-1 0-0	6% Gan 6% Gan FT-FTA 3-4 0-0	Reb Off	ound Def T	42.9 64.3 s ot F	% PF TI 0 1:	0 0	1	1	Sti 1	Min 28 29
FT % 1st Half: 4-8 50.09 Miami 62 • 9-4, 1-2 AC Player Sam Waardenburg Rodney Miller Chris Lykes	6 2nd	Total FG-FGA 4-6 4-8 2-15	3-Ptr FG-FGA 0-1 0-0 0-3	FT-FTA 3-4 0-0 4-4	Reb Off	5-14 9-14 nound Def T 5 2	42.9 64.3 s ot F 6 3	% PF TI 0 1: 3 2	0 0 4	1 1 1	1 0	Sti 1 0 0	Min 28 29 33
FT % 1st Half: 4-8 50.09 Miami 62 • 9-4, 1-2 AC Player Sam Waardenburg Rodney Miller Chris Lykes D J Vasiljevic	f c q g	Total FG-FGA 4-6 4-8 2-15 3-9	3-Ptr FG-FGA 0-1 0-0 0-3 1-3	FT-FTA 3-4 0-0 4-4 2-2	Reb Off 1 1 0	5-14 9-14 sound: Def T 5 2 1 3	42.9 64.3 s ot F 6 3 1 4	% PF TI 0 1:3 1:2 1:1 1:1	0 0 4	1 1 2	1 1 0 0	Stl 1 0 0 2	Min 28 29 33 34
### FT % 1st Half: 4-8 50.09 ### Miami 62 ● 9-4, 1-2 AC ### Player 21 Sam Waardenburg 21 Rodney Miller 22 Chris Lykes 23 U Vasiljevic 23 Kameron McGusty	6 2nd	Total FG-FGA 4-6 4-8 2-15 3-9 4-7	3-Ptr FG-FGA 0-1 0-0 0-3 1-3 1-3	FT-FTA 3-4 0-0 4-4 2-2 3-5	Reb Off 1 1 0 1	5-14 9-14 nound: Def T 5 2 1 3	42.9 64.3 s ot F 6 3 1 4 0	% PF TI 0 1: 3 1 1 1 1 1 1 1 1 1 1 1 1 1 1 1 1 1	1 0 3 0 3 4 9 1 2 0	1 1 1 2 6	1 0 0 0	Stl 1 0 0 2 0	Min 28 29 33 34 26
FT % 1st Helf: 4-8 50.09 Miami 62 • 9-4, 1-2 AC Player Sam Waardenburg A Rodney Miller Chris Lykes D Vasiljevic Kameron McGusty Z Isaiah Wong	f c q g	Total FG-FGA 4-6 4-8 2-15 3-9 4-7 1-2	3-Ptr FG-FGA 0-1 0-0 0-3 1-3 1-3 0-0	FT-FTA 3-4 0-0 4-4 2-2 3-5 0-1	Reb Off 1 1 0 0	5-14 9-14 nound: Def T 5 2 1 3 0	42.9 64.3 s ot F 6 3 1 4 0	% PF TI 0 1: 3 1: 2 1: 1 1: 2 1: 0 : :	0 3 4 9 1 2 0 2	1 1 2 6	1 0 0 0 0	Stl 1 0 0 2 0 0 0	Min 28 29 33 34 26 8
FT % 1st Helf: 4-8 50.09 Miami 62 • 9-4, 1-2 AC Player Is Rodney Miller Ochris Lykes Di Vasiljevic Kameron McGusty Is Kameron McGusty Ac A	f c q g	Total FG-FGA 4-6 4-8 2-15 3-9 4-7 1-2 2-5	3-Ptr FG-FGA 0-1 0-0 0-3 1-3 1-3 0-0 0-1	FT-FTA 3-4 0-0 4-4 2-2 3-5 0-1 2-2	Reb Off 1 1 0 1 0 2	5-14 9-14 nound: Def T 5 2 1 3 0 1	42.9 64.3 s ot F 6 3 1 4 0 1 3	% % % % % % % % % % % % % % % % % % %	0 0 0 0 0 0 0 0 0 0 0 0 0 0 0 0 0 0 0	1 1 2 6 1 0	1 0 0 0 0	Stl 1 0 0 2 0 0 3	Min 28 29 33 34 26 8 17
Miami 62 • 9-4, 1-2 AC ## Player 21 Sam Waardenburg Rodney Miller On'is Lykes Di Vasijevic Di Vasijevic Sameron McGusty C2 Isalah Wong Keith Stone Starlond Beverly	f c q g	Total FG-FGA 4-6 4-8 2-15 3-9 4-7 1-2 2-5 3-6	3-Ptr FG-FGA 0-1 0-0 0-3 1-3 1-3 0-0 0-1 0-1	6% Gan 6% Gan 6% Gan 6% Gan 70 Gan	Reb Off 1 1 0 1 0 2	5-14 3-14 sound: Def T 5 2 1 3 0 1 1	42.9 64.3 s ot F 6 3 1 4 0 1 3	% % % % % % % % % % % % % % % % % % %	0 0 0 0 0 0 0 0 0 0 0 0 0 0 0 0 0 0 0	1 1 2 6 1 0	1 0 0 0 0 0	Stl 1 0 0 2 0 0 3 0	Min 28 29 33 34 26 8 17 19
Miami 62 • 9-4, 1-2 AC Miami 62 • 9-4, 1-2 AC Player 14 Rodney Miller 15 DJ Vasiljevic 25 Kameron McGusty 25 Isalah Wong 26 Keith Stone 27 Hong Mong 28 Keith Stone 39 Harlond Beverly	f c q g	Total FG-FGA 4-6 4-8 2-15 3-9 4-7 1-2 2-5	3-Ptr FG-FGA 0-1 0-0 0-3 1-3 1-3 0-0 0-1	FT-FTA 3-4 0-0 4-4 2-2 3-5 0-1 2-2	Reb Off 1 1 0 1 0 2	5-14 9-14 nound: Def T 5 2 1 3 0 1	42.9 64.3 s ot F 6 3 1 4 0 1 3	% % % % % % % % % % % % % % % % % % %	0 0 0 0 0 0 0 0 0 0 0 0 0 0 0 0 0 0 0	1 1 2 6 1 0	1 0 0 0 0	Stl 1 0 0 2 0 0 3	Min 28 29 33 34 26 8 17
FT % 1st Half: 4-8 50.09 Miami 62 • 9-4, 1-2 AC ## Player 25 Sam Waardenburg 16 Rodney Miller 10 Chris Lykes 10 Di Vasiljevic 25 Kameron McGusty 25 Isaiah Wong 26 Keith Stone 27 Harlond Beverly 1 Anthony Walker	f c q g	Total FG-FGA 4-6 4-8 2-15 3-9 4-7 1-2 2-5 3-6	3-Ptr FG-FGA 0-1 0-0 0-3 1-3 1-3 0-0 0-1 0-1	6% Gan 6% Gan 6% Gan 6% Gan 70 Gan	Reb 0ff 1 1 0 1 0 2 1	5-14 9-14 sound: Def T 5 2 1 3 0 1 1 0 0 2	42.9 64.3 s ot F 6 3 1 4 0 1 3 1 0 5	% % % % % % % % % % % % % % % % % % %	0 0 0 0 0 0 0 0 0 0 0 0 0 0 0 0 0 0 0	1 1 2 6 1 0	1 0 0 0 0 0	Stl 1 0 0 2 0 0 3 0	Min 28 29 33 34 26 8 17 19
Ff % 12 Half: 4-8 50.09 Miami 62 • 9-4, 1-2 AC Miami Wasilewic Di Vasiljewic Si Kameron McGusty Ozi Saiah Wong A Keith Stone SH Hardond Beverly I Anthony Walker Team Totals Totals	f c g g g	Total FG-FGA 4-6 4-8 2-15 3-9 4-7 1-2 2-5 3-6 0-0	3-Ptr FG-FGA 0-1 0-0 0-3 1-3 1-3 0-0 0-1 0-1 0-0	FT-FTA 3-4 0-0 4-4 2-2 3-5 0-1 2-2 0-0 14-18	Reb Off 1 1 0 0 1 0 0 2 1 0 3	5-14 3-14 bound: Def T 5 2 1 3 0 1 1 0 0 2 15 2	42.9 64.3 s s oot F 6 3 1 4 0 1 3 1 0 0 5	% % % PF TI 0 1:33 1:22 1:10 1:10 1:10 1:10 1:10 1:10 1:10	0 0 0 0 0 0 0 0 0 0 0 0 0 0 0 0 0 0 0	1 1 2 6 1 0 3	1 0 0 0 0 0 0	Stil 1 0 0 2 0 0 3 0 1 7	Min 28 29 33 34 26 8 17 19 6
is that: 4-8 50.09 Mami 62 • 9-4, 1-2 AC ## Player ## Player ## Characteristics of the control of the contro	6 2nd	Total FG-FGA 4-6 4-8 2-15 3-9 4-7 1-2 2-5 3-6 0-0 23-58	3-Ptr FG-FGA 0-1 0-0 0-3 1-3 1-3 0-0 0-1 0-0	FT-FTA 3-4 0-0 4-4 2-2 3-5 0-1 2-2 0-0 14-18	Reb Off 1 1 0 0 0 2 1 0 0 3	5-14 3-14 Def T 5 2 1 3 0 1 1 0 0 2 15 2 3	42.9 64.3 s s oot F 6 3 1 4 0 1 3 1 1 0 5 24 1 3 9.7	% % PF TI 0 1: 3 ! 2 !: 0 : 4 ! ! 1 ! 0 ! 0 ! 3 : 6: %	0 0 0 0 0 0 0 0 0 0 0 0 0 0 0 0 0 0 0	1 1 2 6 1 0 3	1 0 0 0 0 0 0	Stl 1 0 0 2 0 0 3 0 1 7	Min 28 29 33 34 26 8 17 19 6
is that: 4-8 50.09 Mami 62 • 9-4, 1-2 AC ## Player ## Player ## Characteristics of the control of the contro	6 2nd c r c q g g	Total FG-FGA 4-6 4-8 2-15 3-9 4-7 1-2 2-5 3-6 0-0 23-58	3-Ptr FG-FGA 0-1 0-0 0-3 1-3 0-0 0-1 0-1 0-0	9% Gan FT-FTA 3-4 0-0 4-4 2-2 3-5 0-1 2-2 0-0 14-18	Reb Off 1 1 0 0 2 1 0 0 3	5-14 3-14 bound: Def T 5 2 1 3 0 1 1 0 0 2 15 2	42.9 64.3 s sot F 6 3 1 4 0 0 1 1 3 1 0 5 1 3 1 3 1 3 1 3 1 3 1 3 1 3 1 3 1 3 1	%6 %6 %6 %6 %6 %6 %6 %6 %6 %6 %6 %6 %6 %	0 0 0 0 0 0 0 0 0 0 0 0 0 0 0 0 0 0 0	1 1 2 6 1 0 3	1 0 0 0 0 0 0	Stl 1 0 0 2 0 0 3 0 1 7	Min 28 29 33 34 26 8 17 19 6
Ff% is their: 4-8 50.09 Miami 62 • 9-4, 1-2 AC ### Player 21 Sam Waardenburg 12 Sam Waardenburg 13 Rodney Miller 21 Sain Wood 22 Kameron McGusty 22 Kameron McGusty 23 Isain Wood 5 Harlond Beverly 11 Anthony Walker Team Totals 7 Totals	f c 9 9 9	Total FG-FGA 4-8 2-15 3-9 4-7 1-2 2-5 3-6 0-0 23-58 d half: 6 d half: 6 d half: 8	3-Ptr FG-FGA 0-1 0-0 0-3 1-3 1-3 0-0 0-1 0-1 0-0 2-12 2-12 36.0 1-9 88.9	9% Gan FT-FTA 3-4 0-0 4-4 2-2 3-5 0-1 2-2 0-0 14-18	Reb Off 1 1 0 0 2 1 0 0 3	5-14 3-14 sound: Def T 5 2 1 3 0 1 1 0 0 0 2 15 2 3-58 2-12	42.9 64.3 s sot F 6 3 1 4 0 0 1 1 3 1 0 5 1 3 1 3 1 3 1 3 1 3 1 3 1 3 1 3 1 3 1	%6 %6 %6 %6 %6 %6 %6 %6 %6 %6 %6 %6 %6 %	0 0 0 0 0 0 0 0 0 0 0 0 0 0 0 0 0 0 0	1 1 2 6 1 0 3	1 0 0 0 0 0 0	Stl 1 0 0 2 0 0 3 0 1 7	Min 28 29 33 34 26 8 17 19 6 200 Deadball ebound
"Fr% is trial": 4-8 50.00 Miami 62 • 9-4, 1-2 AC ## Player 21 Sam Waardenburg 18 Rodney Miller 50 DJ Vasiljevic 22 Kameron McGusty 23 Kameron McGusty 24 Keith Stone 25 Keith Stone 26 Keith Stone 26 Keith Stone 27 Hardin Half 14-3 42-40 76 14 Half 14-3 42-40 76 14 Half 14-3 42-40 76 14 Half 14-3 42-40 77 14 Half 14-3 42-40 78 14 Half 14-3 42-40 79 14-40 79 14-40-40 79 14-40-40 79 14-40-40 79 14-40-40 79 14-40-40 79 14-40-40 79 14-40-40 79 14-40-40 79 14-40-40 79 14-40-40 79 14-40 79	f c q g g 9	Total FG-FGA 4-6 4-8 2-15 3-9 4-7 1-2 2-5 3-6 0-0 23-58 i half: (i	3-Ptr FG-FGA 0-1 0-0 0-3 1-3 1-3 0-0 0-1 0-1 0-0 2-12 2-12 36.0 1-9 88.9	9% Gan FT-FTA 3-4 0-0 4-4 2-2 3-5 0-1 2-2 0-0 14-18	Reb Off 1 1 0 0 2 1 0 0 3	5-14 3-14 sound: Def T 5 2 1 3 0 1 1 0 0 0 2 15 2 3-58 2-12	42.9 64.3 s sot F 6 3 1 4 0 0 1 1 3 1 0 5 1 3 1 3 1 3 1 3 1 3 1 3 1 3 1 3 1 3 1	%6 %6 %6 %6 %6 %6 %6 %6 %6 %6 %6 %6 %6 %	0 0 0 0 0 0 0 0 0 0 0 0 0 0 0 0 0 0 0	1 1 2 6 1 0 3	1 0 0 0 0 0 0	Stl 1 0 0 2 0 0 3 0 1 7	Min 28 29 33 34 26 8 17 19 6 200 Deadball ebound
"Ff"% iz Half: 4-8 50.00 Miami 62 • 9-4, 1-2 AC *** Player 21: Sam Waardenburg 22: Sam Waardenburg 23: Sam Waardenburg 24: Rodney Mile 25: Sam Waardenburg 25: Sam Waardenburg 25: Sam Waardenburg 26: Sam Wa	f c 2ni	Total FG-FGA 4-6 4-8 2-15 3-9 4-7 1-2 2-5 3-6 0-0 23-58 i half: 9 i half: 6 i half: 8 i half: 6 i half: 8 i half: 6 i half: 8 i half: 9 i half: 6 i half: 8 i half: 9 i half: 6 i half: 8 i half: 9	3-Ptr FG-FGA 0-1 0-0 0-3 1-3 1-3 0-0 0-1 0-1 0-0 2-12 -25 36.0 1-9 88.9	9% Gan FT-FTA 3-4 0-0 4-4 2-2 3-5 0-1 2-2 0-0 14-18	Reb Off 1 1 0 0 2 1 0 0 3	5-14 3-14 sound: Def T 5 2 1 3 0 1 1 0 0 0 2 15 2 3-58 2-12	42.9 64.3 s ot 6 3 1 4 0 1 3 1 0 5 24 1 1 39.7 77.8	%%%%%%%%%%%%%%%%%%%%%%%%%%%%%%%%%%%%%%	1 0 3 0 3 0 4 1 2 2 0 5 0 5 1 0 0 0 0	1 1 2 6 1 0 3	1 1 0 0 0 0 0 0 1 0	Sti 1 0 0 2 0 0 3 0 1 1 R	Min 28 29 33 34 26 8 17 19 6 200 Deadball ebound
if % is that! 4-8 50.00 miami 62 • 9-4, 1-2 AC ### Mami 62 • 9-4, 1-2 AC ### Miami 62 • 9-4, 1-2 AC ### Miami 62 • 9-4, 1-2 AC ### Miami 42 · 9-2 AC *** M	f c q g g 9	Total FG-FGA 4-6 4-8 2-15 3-9 4-7 1-2 2-5 3-6 0-0 23-58 di half: 6 di half: 6 di half: 8 dike Step i-None.	3-Ptr FG-FGA 0-1 0-0 0-3 1-3 1-3 0-0 0-1 0-1 0-0 2-12 2-12 36.0 1-9 88.9	9% Gan FT-FTA 3-4 0-0 4-4 2-2 3-5 0-1 2-2 0-0 14-18	Reb Off 1 1 0 0 2 1 0 0 3	5-14 3-14 0ound: Def T 5 2 1 3 0 0 1 1 1 0 0 0 2 2 15 2 4-18	42.9 64.3 s s fot F 6 3 1 4 0 1 3 1 0 5 5 7 7.8	%% %% %% %% %% %% %% %% %% %% %% %% %%	1 0 0 8 0 0 1 0 1 0 0 0 0 0 0 0 0 0 0 0	1 1 1 2 6 1 0 3 0 15	1 1 0 0 0 0 0 0 0 1 0 0	Sti 1 0 0 2 0 0 3 0 1 7 1 R	Min 28 29 33 34 26 8 17 19 6 200 Deadbal ebound 2,1
"Fif's Lit Half: 4-8 50.00 Miami 62 • 9-4, 1-2 AC ## Player 21 Sam Waardenburg 18 Rodney Miller 50 Di Vasiljevi 50 Di Vasiljevi 50 Di Vasiljevi 50 Esiahi Wong 50 Keith Stone 50 Harlond Beverly 11 Anthony Walker Team 70 Totals 70 11 Half: 14-33 43-01 70 15 Half 70 11 Half 70 15 Half 70	f c q g g g g G G G G G G G G G G G G G G G	Total FG-FGA 4-6 4-8 2-15 3-9 4-7 1-2 2-5 3-6 0-0 23-58 d half: 9 d half: 6 d half: 7 d half: 7 d half: 8 d half: 9 d half: 9 d half: 6	3-Ptr FG-FGA 0-1 0-0 0-3 1-3 1-3 0-0 0-1 0-1 0-1 0-1 0-0	9% Gan FT-FTA 3-4 0-0 4-4 2-2 3-5 0-1 2-2 0-0 14-18	Reb Off 1 1 0 0 1 0 0 2 1 0 0 3 9	5-14 3-14 bound: Def T 5 2 1 3 0 1 1 0 0 2 2 15 2 3-58 2-12 4-18	42.9 64.3 s s ot F 6 3 1 4 0 1 1 3 1 1 0 5 24 1 77.8	%% %% %% %% %% %% %% %% %% %% %% %% %%	1 0 0 8 0 0 0 0 0 0 0 0 0 0 0 0 0 0 0 0	1 1 1 2 6 1 0 3 0	1 1 0 0 0 0 0 0 1 0	Stil 1 0 0 2 2 0 0 3 3 0 1 1 7 R	Min 28 29 33 34 26 8 17 19 6 2000 Deadbal abbound 2,1

Miami 58 • 9-5, 1-3 ACC											
	т	otal 3-Ptr		Rebo	unds						
** Player	FG	-FGA FG-FGA	FT-FTA	Off D	ef Tot	PF	TP	Α	TO	Blk	Stl
21 Sam Waardenburg	f 1	1-4 1-3	2-2	2	8 10	4	5	2	2	1	1
14 Rodney Miller		0-0	0-1	0	6 6	3	0	0	0	0	1
00 Chris Lykes		-16 2-6	8-8	1	3 4	2	18	2	1	1	0
01 DJ Vasilievic		-16 2-11	2-2	0	5 5	1	12	0	0	0	1
23 Kameron McGusty		-13 3-7	3-5	2	5 7	2	18	1	1	0	- 1
02 Isaiah Wong		1-6 0-2	1-1	1	1 2	3	3	0	0	0	0
os Harlond Beverly		1-2 0-1	0-0	0	0 0	0	2	0	1	0	0
11 Anthony Walker	0	0-1 0-1	0-0	0	0 0	1	0	0	0	0	1
15 Willie Herenton	- 0	0-0	0-0	0	0 0	0	0	0	0	0	0
Team			1	1	2 3	Ť	-				Ť
Totals	17	7-61 8-31	16-19	7 3	0 37	16	58	5	5	2	5
#13/11 Louisville 74 • 1				Rehn	unde	1.2%					
ss Player	FG	B-1 ACC otal 3-Ptr			ef Tot	PF	TP		то		
## Player 24 Dwayne Sutton	FG f 4	3-1 ACC otal 3-Ptr i-FGA FG-FGA 4-9 0-2	1-2	Off D	ef Tot .3 13	PF 2	9	3	2	2	1
## Player 24 Dwayne Sutton 33 Jordan Nwora	f f f	3-1 ACC otal 3-Ptr i-FGA FG-FGA 4-9 0-2 i-12 3-5	1-2 4-4	Off D 0 1 1 1	ef Tot .3 13 .1 12	PF 2 3	9 19	3 4	2	2	1
## Player 24 Dwayne Sutton 33 Jordan Nwora 23 Steven Enoch	f 4 f 6 c 4	3-1 ACC total 3-Ptr i-FGA FG-FGA 4-9 0-2 i-12 3-5 i-12 0-1	1-2 4-4 4-6	0 ff D 0 1 1 1 3	ef Tot .3 13 .1 12 7 10	PF 2 3 1	9 19 12	3 4 1	2 1 0	0	1 1 0
## Player 24 Dwayne Sutton 33 Jordan Nwora 33 Steven Enoch 00 Lamarr Kimble	f 4 f 6 c 4 g (3-1 ACC otal 3-Ptr i-FGA FG-FGA 4-9 0-2 i-12 3-5 i-12 0-1 0-4 0-0	1-2 4-4 4-6 0-0	0 ff D 0 1 1 1 3	ef Tot .3 13 .1 12 7 10 1 2	PF 2 3 1 1 1	9 19 12 0	3 4 1 0	2 1 0 0	0 1 0	1 1 0
## Player 24 Dwayne Sutton 33 Jordan Nwora 23 Steven Enoch 24 Lamarr Kimble 25 Darius Perry	f 4 f 6 c 4 g (g 4	3-1 ACC otal 3-Ptr i-FGA FG-FGA 4-9 0-2 i-12 3-5 i-12 0-4 0-0 4-7 1-2	1-2 4-4 4-6 0-0 1-1	0 ff D 0 1 1 1 3 1	ef Tot .3 13 .1 12 7 10 1 2 2 2	PF 2 3 1 1 1 3	9 19 12 0 10	3 4 1 0 3	2 1 0 0	2 0 1 0 0	1 0 0
ss Player 24 Dwayne Sutton 33 Jordan Nwora 23 Steven Enoch 00 Lamarr Kimble 02 Darius Perry 05 Malik Williams	f 6 c 4 g (3-1 ACC otal 3-Ptr i-FGA FG-FGA 4-9 0-2 i-12 3-5 -12 0-1 0-4 0-0 4-7 1-2 4-8 0-1	1-2 4-4 4-6 0-0 1-1 2-4	0 ff D 0 1 1 1 3 1 0	ef Tot 3 13 1 12 7 10 1 2 2 2 4 6	PF 2 3 1 1 3 2	9 19 12 0 10	3 4 1 0 3	2 1 0 0 0	2 0 1 0 0 2	1 0 0 0 0
ss Player 24 Dwayne Sutton 33 Jordan Nwora 23 Steven Enoch 0 Lamarr Kimble 02 Darius Perry 05 Malik Williams 10 Samuell Williamson	f 4 f 6 c 4 g (g 4	3-1 ACC otal 3-Ptr 1-FGA FG-FGA 4-9 0-2 -12 3-5 -12 0-1 0-4 0-0 4-7 1-2 4-8 0-1 3-3 0-0	1-2 4-4 4-6 0-0 1-1 2-4 0-1	Off D 0 1 1 1 3 1 0 2	ef Tot 3 13 1 12 7 10 1 2 2 2 4 6 0 1	PF 2 3 1 1 3 2 3	9 19 12 0 10 10	3 4 1 0 3 1	2 1 0 0 0 0	2 0 1 0 0 2	1 0 0 0 0
ss Player 24 Dwayne Sutton 33 Jordan Nwora 35 Steven Enoch 00 Lamarr Kimble 20 Darius Perry 05 Malik Williams 10 Samuell Williamson 13 David Johnson	FG f 4 f 6 c 4 g (g 4 4 4 1 1 1 1 1 1 1 1 1 1 1 1 1 1 1 1	3-1 ACC 3-Ptr 1-FGA FG-FGA 4-9 0-2 1-12 3-5 1-12 0-1 0-4 7 1-2 4-8 0-1 1-3-3 0-0 1-2 0-0 1-2 0-0	1-2 4-4 4-6 0-0 1-1 2-4 0-1 0-0	Off D 0 1 1 1 3 1 0 2 1	ef Tot 3 13 1 12 7 10 1 2 2 2 4 6 0 1 0 0	PF 2 3 1 1 3 2 3 0	9 19 12 0 10 10 6 2	3 4 1 0 3 1 0	2 1 0 0 0 0 2 2	2 0 1 0 0 2 0	1 0 0 0 0 0
Player 24 Dwayne Sutton 33 Jordan Nwora 35 Steven Enoch 06 Lamarr Kimble 07 Darlus Perry Malik Williams 10 Samuell Williamson 30 Ryan McMahon	FG f 4 f 6 c 4 g (g 4 4 4 1 1 1 1 1 1 1 1 1 1 1 1 1 1 1 1	3-1 ACC otal 3-Ptr 1-FGA FG-FGA 4-9 0-2 -12 3-5 -12 0-1 0-4 0-0 4-7 1-2 4-8 0-1 3-3 0-0	1-2 4-4 4-6 0-0 1-1 2-4 0-1	Off D 0 1 1 1 3 1 0 2	ef Tot 3 13 1 12 7 10 1 2 2 2 4 6 0 1	PF 2 3 1 1 3 2 3	9 19 12 0 10 10	3 4 1 0 3 1	2 1 0 0 0 0	2 0 1 0 0 2	1 0 0 0 0
Player 24 Dwayne Sutton 33 Jordan Nwora 25 Steven Enoch 06 Lamarr Kimble 20 Darius Perry 65 Malik Williams 10 Samuell Williams 10 David Johnson 30 Ryan McMahon Team	FG f 6 6 c 4 4 9 0 4 4 3 3	3-1 ACC otal 3-Ptr -FGA FG-FGA -FGA FG-FG	1-2 4-4 4-6 0-0 1-1 2-4 0-1 0-0 0-0	Off D 0 1 1 1 3 1 0 2 1 0 0 1	ef Tot 3 13 1 12 7 10 1 2 2 2 4 6 0 1 0 0 1 1 0 1	PF 2 3 1 1 3 2 3 0 1	9 19 12 0 10 10 6 2 6	3 4 1 0 3 1 0 0	2 1 0 0 0 0 2 2	2 0 1 0 0 2 0	1 0 0 0 0 0 0
January Player Junyare Sutton Jordan Nwora Steven Enoch Lamarr Kimble Junyar Kimble Malik Williams January Junyary Roman Ryan McMahon Team Totals	T FG	3-1 ACC Solution 3-Ptr -FGA FG-FGA -FGA FG	1-2 4-4 4-6 0-0 1-1 2-4 0-1 0-0 0-0	Off D 0 1 1 1 3 1 0 2 1 0 0 1 9 3	ef Tot 3 13 13 1 12 7 10 1 2 2 2 4 6 0 1 0 0 1 1 0 1 9 48	PF 2 3 1 1 3 2 3 0 1 1 16	9 19 12 0 10 10 6 2 6	3 4 1 0 3 1 0 0	2 1 0 0 0 0 2 2 0	2 0 1 0 0 2 0 1	1 0 0 0 0 0 0
## Player 24 Dwayne Sutton 3 Jordan Nwora 25 Steven Enoch Lamarr Kimble 20 Darius Perry 5 Malik Williams 10 Samuell Williams 10 Sawan Mohanon Team Totals F % 1st Half: 16-33 48.5%	T FG f 4 f 6 c 4 g 4 3 11 28 2nd ha	3-1 ACC Otal 3-Ptr -FGA FG-FGA -12 3-5 -12 0-1 -13 0-1 -3-3 0-0 -2 0-0 -3-62 6-15 otal 3-10	1-2 4-4 4-6 0-0 1-1 2-4 0-1 0-0 0-0 12-18	Off D 0 1 1 1 3 1 0 2 1 0 0 1 9 3 ne: 28	ef Tot 3 13 1 12 7 10 1 2 2 2 4 6 0 1 0 0 1 1 0 0 1 9 48	PF 2 3 1 1 3 2 3 0 1 1 16 i.2%	9 19 12 0 10 10 6 2 6	3 4 1 0 3 1 0 0	2 1 0 0 0 0 2 2 0	2 0 1 0 0 2 0 1	1 0 0 0 0 0 0
28 Player 24 Dwayne Sutton 33 Jordan Nwora 25 Steven Enoch 00 Lamarr Kimble 00 Darius Perry 05 Malik Williamson 13 David Johnson 13 David Johnson 16 Nyan McNahon Team Totals 16 % 18 Half: 16-33 48.5% 376 % 18 Half: 5-10 50.0%	T FG f 4 f 6 c 4 g (g 4 3 11 22 22 2nd ha 2nd ha	3-1 ACC Solution Solution	1-2 4-4 4-6 0-0 1-1 2-4 0-1 0-0 0-0 12-18	Off D 0 1 1 1 3 1 0 2 1 0 0 1 9 3 ne: 28 ne: 6-	ef Tot 3 13 1 12 7 10 1 2 2 2 4 6 0 1 0 0 1 1 0 1 9 48 -62 45 15 40	PF 2 3 1 1 3 2 3 0 1 1 16 i.2% i.0%	9 19 12 0 10 10 6 2 6	3 4 1 0 3 1 0 0	2 1 0 0 0 0 2 2 0	2 0 1 0 0 2 0 1	1 0 0 0 0 0 0
## Player 24 Dwayne Sutton 33 Jordan Nwora 25 Steven Enoch 26 Lamar Kimble 20 Darius Perry 20 Malik Williams 10 Samuell Williamson 30 Ryan McMahon Team Totals 376 % 1st Half: 16-33 48.5% 376 % 1st Half: 5-10 50.0%	T FG f 4 f 6 c 4 g (g 4 3 1 28 2nd ha 2nd ha 2nd ha 2nd ha	3-1 ACC Second 3-Ptr -FGA FG-FGA -FGA FG-FGA -12 3-5 -12 0-1 -14 0-0 -4-7 1-2 -4-8 0-1 -3-3 0-0 -2-5 2-4 -3-62 6-15 -3-62 6-15 -3-63 6-9 -3-64 6-9 -3-65 6-9 -3-66 6-9 -3-66 6-9 -3-66 -3-66 -3-67	1-2 4-4 4-6 0-0 1-1 2-4 0-1 0-0 0-0 12-18	Off D 0 1 1 1 3 1 0 2 1 0 0 1 9 3 ne: 28	ef Tot 3 13 1 12 7 10 1 2 2 2 4 6 0 1 0 0 1 1 0 1 9 48 -62 45 15 40	PF 2 3 1 1 3 2 3 0 1 1 16 i.2% i.0%	9 19 12 0 10 10 6 2 6	3 4 1 0 3 1 0 0	2 1 0 0 0 0 2 2 0	2 0 1 0 0 2 0 1	1 0 0 0 0 0 0
28 Player 24 Dwayne Sutton 33 Jordan Nwora 25 Steven Enoch 00 Lamarr Kimble 00 Darius Perry 05 Malik Williamson 13 David Johnson 13 David Johnson 16 Nyan McNahon Team Totals 16 % 18 Half: 16-33 48.5% 376 % 18 Half: 5-10 50.0%	FG f 6 c 4 g 6 g 4 22 2nd ha 2nd ha 2nd ha 2nd ha	3-1 ACC otal 3-Ptr otal 3-Ptr	1-2 4-4 4-6 0-0 1-1 2-4 0-1 0-0 0-0 12-18	Off D 0 1 1 1 3 1 0 2 1 0 0 1 9 3 ne: 28 ne: 6-	ef Tot 3 13 1 12 7 10 1 2 2 2 4 6 0 1 0 0 1 1 0 1 9 48 -62 45 15 40	PF 2 3 1 1 3 2 3 0 1 1 16 i.2% i.0%	9 19 12 0 10 10 6 2 6	3 4 1 0 3 1 0 0	2 1 0 0 0 0 2 2 0	2 0 1 0 0 2 0 1	1 0 0 0 0 0 0
## Player 24 Dwayne Sutton 25 Dwayne Sutton 25 Steven Enoch 26 Lamar Kimble 20 Darlus Perry 26 Malik Williamlamson 27 Steven 27 Darlus Perry 27 Malik Williamlamson 28 Darlus Perry 28 Malik Williamlamson 28 Darlus Perry 29 Malik Williamlamson 29 Darlus Perry 20 Malik Williamlamson 20 Darlus Perry 20 Malik Milliamlamson 20 Darlus Perry 20 Malik Milliamlamson 20 Darlus Perry 20 Darlus Perry 21 Darlus Perry 22 Darlus Perry 23 Darlus Perry 24 Darlus Perry 25 Darlus Perry 26 Darlus Perry 26 Darlus Perry 26 Darlus Perry 27 Darlus Perry 27 Darlus Perry 28 Darlus Perry 29 Darlus Perry 29 Darlus Perry 20 Darlus Perry 2	FG f 6 c 4 g 6 g 4 22 2nd ha 2nd ha 2nd ha 2nd ha	3-1 ACC otal 3-Ptr otal 3-Ptr	1-2 4-4 4-6 0-0 1-1 2-4 0-1 0-0 0-0 12-18	Off D 0 1 1 1 3 1 0 2 1 0 0 1 9 3 ne: 28 ne: 6-	ef Tot 3 13 1 12 7 10 1 2 2 2 4 6 0 1 0 0 1 1 0 1 9 48 -62 45 15 40	PF 2 3 1 1 3 2 3 0 1 1 16 i.2% i.0%	9 19 12 0 10 10 6 2 6	3 4 1 0 3 1 0 0	2 1 0 0 0 0 2 2	2 0 1 0 0 2 0 1	1 0 0 0 0 0 0
Jay Player 24 Dwayn Sutton 31 Jordan Nwora 25 Steven Enoch 26 Even Enoch 27 Even Enoch 28 Even Enoch 28 Even Enoch 29 Darhus Perry 20 Darhus Perry 21 Darhus Perry 22 Darhus Perry 23 Even 24 Even 25 Even 26 Even 26 Even 26 Even 27 Even 27 Even 28 Even	T FG f 6 6 6 4 9 (9 4 3 1 1 1 2 2 2 2 2 2 2 2 2 2 2 2 2 2 2 2	3-1 ACC otal 3-Ptr 4-9 -1-2 -1-2 -1-1 -1-4 -1-2 -1-2 -1-1 -1-4 -1-2 -1-3 -1-3 -1-2 -1-3 -1-3 -1-2 -1-3 -1-3	1-2 4-4 4-6 0-0 1-1 2-4 0-1 0-0 0-0 12-18	Off D 0 1 1 1 3 1 0 2 1 0 0 1 9 3 ne: 28 ne: 6-	ef Tot 3 13 1 12 7 10 1 2 2 2 4 6 0 1 0 0 1 1 0 1 9 48 -62 45 15 40	PF 2 3 1 1 3 2 3 0 1 1 16 i.2% i.0%	9 19 12 0 10 10 6 2 6	3 4 1 0 3 1 0 0 1	2 1 0 0 0 0 2 2	2 0 1 0 0 2 0 1	1 1 0 0 0 0 0 0 0 0
## Player 24 Dwayne Sutton 25 Dwayne Sutton 25 Steven Enoch 26 Lamar Kimble 26 Lamar Kimble 36 Malik Williams 36 Malik Williams 37 David Johnson Totals 38 Totals 38 Totals 38 Totals 38 Totals 38 Totals 39 Totals 39 Totals 30 Samuel Williamson 10	FG f 6 c 4 g 6 g 4 22 2nd ha 2nd ha 2nd ha 2nd ha	3-1 ACC otal 3-Ptr -FGA FG-FGA 4-9 0-2 -12 3-5 -12 0-1 0-4 0-0 4-7 1-2 4-8 0-1 3-3 0-0 1-2 0-0	1-2 4-4 4-6 0-0 1-1 2-4 0-1 0-0 0-0 12-18	Off D 0 1 1 1 3 1 0 2 1 0 0 1 9 3 ne: 28 ne: 6-ne: 12	ef Tot 3 13 1 12 7 10 1 2 2 2 4 6 0 1 0 0 1 1 0 1 9 48 -62 45 15 40	PF 2 3 1 1 3 2 3 0 1 1 16 5.2% 1.0% 5.7%	9 19 12 0 10 10 6 2 6	3 4 1 0 3 1 0 0 1 1 13	2 1 0 0 0 0 2 2 0	2 0 1 0 0 2 0 1 0	1 1 0 0 0 0 0 0 0 0 0 0 0 0 0 0 0 0 0 0

Pit	tsburgh 58 • 11-5, 2-3	3 A	cc										
			Total	3-Ptr		Reb	ounds						
**	Player		FG-FGA	FG-FGA	FT-FTA	off I	Def Tot	PF	TP	A	TO	Blk	StI
00	Eric Hamilton	f	0-2	0-0	0-0	1	2 3	1	0	0	0	0	0
11	Justin Champagnie	f	3-16	0-4	2-2	6	5 11	2	8	0	1	1	3
01	Xavier Johnson	q	1-5	0-2	2-2	1	1 2	3	4	3	4	0	1
02	Trev McGowens	q	6-16	1-3	5-5	0	3 3	2	18	7	3	0	1
24	Ryan Murphy	a	4-12	1-5	0-0	1	3 4	2	9	0	1	0	0
05	Au'Diese Toney	,	4-7	1-2	0-2	3	2 5	0	9	1	0	0	0
21	Terrell Brown		5-6	0-0	0-0	2	2 4	3	10	0	0	1	0
	Team					2	0 2	Ť			2		Ť
_	Totals		23-64	3-16	9-11	16	18 34	13	58	11	11	2	5
							-16 1						R
	r % 1st Half: 5-5 100.0 ami 66 • 10-5, 2-3 ACC			-6 66.T		ne: 9	-11 8						R
Mi	ami 66 • 10-5, 2-3 ACC		Total	3-Ptr	°% Gan	ne: 9	-11 8	.8%					
Mi	ami 66 • 10-5, 2-3 ACC	C	Total FG-FGA	3-Ptr FG-FGA	% Gan	Reb	ounds	.8% PF	TP		TO		Stl
Mi :	ami 66 • 10-5, 2-3 ACC	C f	Total FG-FGA 3-9	3-Ptr FG-FGA 0-4	FT-FTA	Reb Off I	ounds	.8% PF	7	3	2	2	Stl 0
## 21 14	Player Sam Waardenburg Rodney Miller	f c	Total FG-FGA 3-9 3-6	3-Ptr FG-FGA 0-4 0-0	FT-FTA 1-1 1-3	Reb Off I	ounds Def Tot 8 10 6 7	PF 1 0	7	3	2	2	Stl 0 1
## 21 14	Player Sam Waardenburg Rodney Miller Chris Lykes	f c	Total FG-FGA 3-9 3-6 5-7	3-Ptr FG-FGA 0-4 0-0 0-2	FT-FTA 1-1 1-3 2-2	Reb Off I	ounds Oef Tot 8 10 6 7 2 2	PF 1 0 5	7 7 12	3 0 4	2 0 4	2 2 0	Stl 0 1 0
## 21 14 00 01	Player Sam Waardenburg Rodney Miller Chris Lykes DJ Vasiljevic	f c g	Total FG-FGA 3-9 3-6 5-7 4-10	3-Ptr FG-FGA 0-4 0-0 0-2 3-9	FT-FTA 1-1 1-3 2-2 2-2	Reb Off I 2 1 0	ounds Def Tot 8 10 6 7 2 2 1 1	PF 1 0 5 1	7 7 12 13	3 0 4 1	2 0 4 1	2 2 0 0	Stl 0 1 0 1 1
## 21 14 00 01 23	Player Sam Waardenburg Rodney Miller Chris Lykes DJ Vasiljevic Kameron McGusty	f c	Total FG-FGA 3-9 3-6 5-7 4-10 8-12	3-Ptr FG-FGA 0-4 0-0 0-2 3-9 3-7	FT-FTA 1-1 1-3 2-2 2-2 0-0	Reb Off I 2 1 0 0	ounds Ounds Ounds Ounds 0 1 1 1 1 1 1 1 1 1 1 1 1 1 1 1 1 1 1	PF 1 0 5 1 1 1	7 7 12 13 19	3 0 4 1	2 0 4 1 3	2 0 0	Stl 0 1 0 1 0 0
## 21 14 00 01 23 02	Player Sam Waardenburg Rodney Miller Chris Lykes DJ Vasiljevic Kameron McGusty Isaiah Wong	f c g	Total FG-FGA 3-9 3-6 5-7 4-10 8-12 1-2	3-Ptr FG-FGA 0-4 0-0 0-2 3-9 3-7 0-0	FT-FTA 1-1 1-3 2-2 2-2 0-0 0-2	Reb Off I 2 1 0 0 0	ounds Ounds Ounds 8 10 6 7 2 2 1 1 3 3 1 3	PF 1 0 5 1 1 1 1	7 12 13 19 2	3 0 4 1 1	2 0 4 1 3	2 2 0 0 1	Stl 0 1 0 1 0 0 0
## 21 14 00 01 23 02	ami 66 • 10-5, 2-3 ACC Player Sam Waardenburg Rodney Miller Chris Lykes DJ Vasiljevic Kameron McGusty Isaiah Wong Harlond Beverly	f c g	Total FG-FGA 3-9 3-6 5-7 4-10 8-12	3-Ptr FG-FGA 0-4 0-0 0-2 3-9 3-7	FT-FTA 1-1 1-3 2-2 2-2 0-0	Reb Off I 2 1 0 0 0 2	ounds Def Tot 8 10 6 7 2 2 1 1 3 3 1 3 1 1	PF 1 0 5 1 1 1	7 7 12 13 19	3 0 4 1	2 0 4 1 3 1 3	2 0 0	Stl 0 1 0 1 0 0
## 21 14 00 01 23	Player Sam Waardenburg Rodney Miller Chris Lykes DJ Vasiljevic Kameron McGusty Isaiah Wong	f c g	Total FG-FGA 3-9 3-6 5-7 4-10 8-12 1-2	3-Ptr FG-FGA 0-4 0-0 0-2 3-9 3-7 0-0	FT-FTA 1-1 1-3 2-2 2-2 0-0 0-2	Reb Off I 2 1 0 0 0 2 0 4	ounds Def Tot 8 10 6 7 2 2 1 1 3 3 1 3 1 1 3 7	PF 1 0 5 1 1 1 1	7 7 12 13 19 2 6	3 0 4 1 1	2 0 4 1 3 1 3	2 2 0 0 1	Stl 0 1 0 1 0 0 0
## 21 14 00 01 23 02 05 FG 3FG FT	ami 66 • 10-5, 2-3 ACC Player Sam Waardenburg Rodney Miller Chris Lykes D V Sailjevis Kameron McGusty Isaiah Wong Harlond Beverly Team 70 totals % Ist Haif: 13-25 52.0% % Ist Haif: 13-335 54.0%	f c g g g 2no	Total FG-FGA 3-9 3-6 5-7 4-10 8-12 1-2 3-5 27-51 d half: 14 d half: 2-2 d half: 5	3-Ptr FG-FGA 0-4 0-0 0-2 3-9 3-7 0-0 0-2 6-24 -26 53.8 12 16.7	FT-FTA 1-1 1-3 2-2 2-2 0-0 0-2 0-0 6-10	Reb Off I 2 1 0 0 0 2 0 4 9	ounds Def Tot 8 10 6 7 2 2 1 1 3 3 1 3 1 1 3 7	PF 1 0 5 1 1 1 1 3 12 2.9% i.0%	7 7 12 13 19 2 6	3 0 4 1 1 0 5	2 0 4 1 3 1 3	2 0 0 1 0 2	Stl 0 1 0 1 0 0 1 1
## 21 14 00 01 23 02 05 FG 3FG FI Office Atte	ami 66 • 10-5, 2-3 ACC Player Sam Waardenburg Rodney Miller Chris Lykes DJ Vasiljevic Kameron McGusty Isaiah Wong Harfond Beverly Team Totals % Ist Half: 13-25 52.0% % Ist Half: 14-2 33.3% % Ist Half: 13-33.3% Lials: Jeffrey Anderson, Pat Drisnical Fouis Ptatburgh-Mone. Indiance: 6387	f c g g g g 2nd	Total FG-FGA 3-9 3-6 5-7 4-10 8-12 1-2 3-5 27-51 d half: 14 d half: 2- d half: 2- d half: 5- J,Jamie Lumi-None.	3-Ptr FG-FGA 0-4 0-0 0-2 3-9 3-7 0-0 0-2 6-24 -26 53.8 12 16.7	FT-FTA 1-1 1-3 2-2 2-2 0-0 0-2 0-0 6-10	Reb Off I 2 1 0 0 0 2 0 4 9	ounds Def Tot 8 10 6 7 2 2 1 1 3 3 1 1 3 7 25 34 7-51 5:	PF 1 0 5 1 1 1 1 3 12 2.9% i.0%	7 7 12 13 19 2 6	3 0 4 1 1 0 5	2 0 4 1 3 1 3	2 0 0 1 0 2	Sti 0 1 0 0 1 1 3 R
## 21 14 00 01 23 02 05 FG 3FG FI Office Atte	ami 66 • 10-5, 2-3 ACC Player Sam Waardenburg Rodney Miller Chris Lykes DJ Vasiljevit Kameron McGusty Isaiah Wong Harlond Beverly Team Totals We 1st Half: 13-25 52.0% % 1st Half: 41-2 33.3% % 1st Half: 41-2 33.3% cials: Jeffrey Anderson, Pat Drin cials: Jeffrey Anderson, Pat Drin dance: 6387	f c g g g g 2nd	Total FG-FGA 3-9 3-6 5-7 4-10 8-12 1-2 3-5 27-51 d half: 14 d half: 2- d half: 5 J,Jamie Lu mi-None.	3-Ptr FG-FGA 0-4 0-0 0-2 3-9 3-7 0-0 0-2 6-24 -26 53.8 12 16.5 12 16.5 1-7 71.4	FT-FTA 1-1 1-3 2-2 2-2 0-0 0-2 0-0 6-10	Reb Off I 2 1 0 0 0 2 0 4 9	ounds Def Tot 8 10 6 7 2 2 1 1 3 3 1 1 3 7 25 34 7-51 5:	PF 1 0 5 1 1 1 3 12 2.9% 6.0% 6.0%	7 7 12 13 19 2 6	3 0 4 1 1 0 5	2 0 4 1 3 1 3 2 16	2 2 0 0 1 0 2	Stl 0 1 1 0 0 1 1 3 R



Miami Player High/Low Analysis (as of Jan 12, 2020) All games

Miami - INDIVIDUAL GAME HIGHS

Points	28		Vamoron McCusty vs Connin State (12/21/10)
Politics	28		Kameron McGusty vs Coppin State (12/21/19) Chris Lykes at Illinois (12/02/19)
	27		Chris Lykes at Clemson (12/31/19)
	25		DJ Vasiljevic vs Missouri State (11/21/19)
	22		Kameron McGusty vs Quinnipiac (11/16/19)
Field Goals Made	11		Chris Lykes at Illinois (12/02/19)
riela doals made	10		Chris Lykes at Clemson (12/31/19)
Field Goal Att.	18		Kameron McGusty at Clemson (12/31/19)
Tield Godi Att.	17		Chris Lykes at Illinois (12/02/19)
	17		Kameron McGusty at UCF (11/12/19)
FG Pct (min 5 made)	.833	(5-6)	DJ Vasiljevic vs Alabama A&M (12/14/19)
	.833	(5-6)	Rodney Miller vs Florida Atlantic (11/08/19)
3-Point FG Made	6	()	DJ Vasiljevic at Illinois (12/02/19)
	5		Kameron McGusty vs Coppin State (12/21/19)
	5		DJ Vasiljevic vs Alabama A&M (12/14/19)
3-Point FG Att.	11		DJ Vasiljevic at #13/11 Louisville (01/07/20)
	11		DJ Vasiljevic vs Coppin State (12/21/19)
3-Pt FG Pct (min 2 made)	.833	(5-6)	DJ Vasiljevic vs Alabama A&M (12/14/19)
•	.714	(5-7)	Kameron McGusty vs Coppin State (12/21/19)
Free Throws Made	8		Chris Lykes at #13/11 Louisville (01/07/20)
	8		DJ Vasiljevic vs Coppin State (12/21/19)
Free Throw Att.	9		Sam Waardenburg vs Alabama A&M (12/14/19)
	9		Chris Lykes at Illinois (12/02/19)
FT Pct (min 3 made)	1.000	(8-8)	Chris Lykes at #13/11 Louisville (01/07/20)
	1.000	(8-8)	DJ Vasiljevic vs Coppin State (12/21/19)
	1.000	(5-5)	DJ Vasiljevic at Clemson (12/31/19)
	1.000	(4-4)	Chris Lykes vs #2 Duke (01/04/20)
	1.000	(4-4)	Chris Lykes vs Temple (12/17/19)
	1.000	(4-4)	Harlond Beverly vs Missouri State (11/21/19)
	1.000	(4-4)	Kameron McGusty vs Quinnipiac (11/16/19)
	1.000	(3-3)	DJ Vasiljevic vs Missouri State (11/21/19)
Rebounds	11		Sam Waardenburg vs Coppin State (12/21/19)
	11		Sam Waardenburg vs Florida Atlantic (11/08/19)
Assists	6		Harlond Beverly vs Coppin State (12/21/19)
0	6		Chris Lykes vs Temple (12/17/19)
Steals	5		Chris Lykes vs Temple (12/17/19)
DI 1 1 CI 1	4		Chris Lykes at Illinois (12/02/19)
Blocked Shots	3		Sam Waardenburg vs Temple (12/17/19)
+	3		Anthony Walker vs UConn (11/24/19)
Turnovers	6		Kameron McGusty vs #2 Duke (01/04/20)
Faula	6		Chris Lykes vs Florida (11/22/19)
Fouls	5		Chris Lykes vs Pittsburgh (01/12/20)
	5 5		Keith Stone at Clemson (12/31/19) Keith Stone vs Temple (12/17/19)
Minutes	43		DJ Vasiljevic at Clemson (12/31/19)
rillutes	43		Kameron McGusty at Clemson (12/31/19)
	41		Chris Lykes at Clemson (12/31/19)
	40		DJ Vasiljevic vs Pittsburgh (01/12/20)
	40		Sam Waardenburg vs Pittsburgh (01/12/20)
	40		Sam Waardenburg at Clemson (12/31/19)
	70		Juli Waarachbarg at Cicinson (12/31/17)



Miami Team High/Low Analysis (as of Jan 12, 2020) All games

Miami - TEAM GAME HIGHS

POINTS	91		COPPIN STATE (12/21/19)
	88		ALABAMA A&M (12/14/19)
	81		at Illinois (12/02/19)
	80		QUINNIPIAC (11/16/19)
	79		at UCF (11/12/19)
FIELD GOALS MADE	32		at Illinois (12/02/19)
	30		vs Temple (12/17/19)
	30		QUINNIPIAC (11/16/19)
	30		FLORIDA ATLANTIC (11/08/19)
	30		#5 LOUISVILLE (11/05/19)
FIELD GOAL ATTEMPTS	72		QUINNIPIAC (11/16/19)
	69		#5 LOUISVILLE (11/05/19)
FIELD GOAL PERCENTAGE	.593	(32-54)	at Illinois (12/02/19)
	.529	(27-51)	PITTSBURGH (01/12/20)
3 PT FIELD GOALS MADE	18		COPPIN STATE (12/21/19)
	12		QUINNIPIAC (11/16/19)
3 PT FG ATTEMPTS	38		COPPIN STATE (12/21/19)
	31		at #13/11 Louisville (01/07/20)
3 PT FG PERCENTAGE	.556	(10-18)	at Illinois (12/02/19)
	.474	(18-38)	COPPIN STATE (12/21/19)
FREE THROWS MADE	22		ALABAMA A&M (12/14/19)
	17		COPPIN STATE (12/21/19)
FREE THROW ATTEMPTS	30		ALABAMA A&M (12/14/19)
	22		vs Temple (12/17/19)
	22		at UCF (11/12/19)
FREE THROW PERCENTAGE	.900	(9-10)	at Clemson (12/31/19)
	.889	(8-9)	QUINNIPIAC (11/16/19)
REBOUNDS	45		QUINNIPIAC (11/16/19)
	39		FLORIDA ATLANTIC (11/08/19)
ASSISTS	16		COPPIN STATE (12/21/19)
	16		ALABAMA A&M (12/14/19)
	16		at UCF (11/12/19)
STEALS	9		vs Temple (12/17/19)
	8		FLORIDA ATLANTIC (11/08/19)
BLOCKED SHOTS	7		PITTSBURGH (01/12/20)
	7		ALABAMA A&M (12/14/19)
TURNOVERS	17		COPPIN STATE (12/21/19)
	16		PITTSBURGH (01/12/20)
FOULS	21		at Illinois (12/02/19)
	18		vs Missouri State (11/21/19)

Miami Individual Double-Doubles (as of Jan 12, 2020) All games

Kameron McGusty
Kameron McGusty
UCF, 11/12/19
La pts, 10 reb; vs Temple, 12/17/19
La pts, 10 reb; vs Temple, 12/17/19
La pts, 10 reb; QUINNIPIAC, 11/16/19
La pts, 11 reb; COPPIN STATE, 12/21/19



Miami Season Schedule/Results & Leaders (as of Jan 12, 2020) All games

RECORD:	OVERALL	HOME	AWAY	NEUTRAL
ALL GAMES	10-5	5-2	3-1	2-2
CONFERENCE	2-3	1-2	1-1	0-0
NON-CONFERENCE	8-2	4-0	2-0	2-2

Date	Opponent		Score		Att.	High Points	High Rebounds
11/05/19	*#5 LOUISVILLE		74-87	L	7576	(18)Chris Lykes	(9)Rodney Miller
11/08/19	FLORIDA ATLANTIC	W	74-60		5168	(15)Chris Lykes	(11)Sam Waardenburg
11/12/19	at UCF	W	79-70		7514	(17)Kameron McGusty	(10)Kameron McGusty
11/16/19	QUINNIPIAC	W	80-52		4882	(22)Kameron McGusty	(10)DJ Vasiljevic
11/21/19	#vs Missouri State	W	74-70		2914	(25)DJ Vasiljevic	(8)Rodney Miller
11/22/19	#vs Florida		58-78	L	3245	(16)Chris Lykes	(5)Sam Waardenburg
							(5)Kameron McGusty
11/24/19	#vs UConn		55-80	L	3122	(11)DJ Vasiljevic	(5)Sam Waardenburg
12/02/19	+at Illinois	W	81-79		11819	(28)Chris Lykes	(8)Sam Waardenburg
12/14/19	ALABAMA A&M	W	88-74		4649	(21)Kameron McGusty	(9)Sam Waardenburg
12/17/19	&vs Temple	W	78-77		5064	(17)Chris Lykes	(10)Kameron McGusty
12/21/19	COPPIN STATE	W	91-60		4963	(28)Kameron McGusty	(11)Sam Waardenburg
12/31/19	*at Clemson	Wot	73-68		5549	(27)Chris Lykes	(9)Keith Stone
01/04/20	*#2 DUKE		62-95	L	7049	(12)Kameron McGusty	(6)Sam Waardenburg
01/07/20	*at #13/11 Louisville		58-74	L	14980	(18)Kameron McGusty	(10)Sam Waardenburg
						(18)Chris Lykes	
01/12/20	*PITTSBURGH	W	66-58		6387	(19)Kameron McGusty	(10)Sam Waardenburg

^{* =} Conference game # = Charleston Classic (Charleston, S.C.) + = Big Ten/ACC Challenge (Champaign, Ill.) & = Air Force Reserve Basketball Hall of Fame Invitational (Brooklyn, N.Y.)

Attendance Summary	Games	Attend	Avg/Game
Home	7	40674	5811
Away	4	39862	9966
Neutral	4	14345	3586
Total	15	94881	6325

Miami Team Game-by-Game (as of Jan 12, 2020) All games

TEAM STATISTICS

				Total		3-Point	ers	Free thr	ows		Rebou	nds								
Opponent	Date	Score		fg-fga	pct	3fg-fga	pct	ft-fta	pct	off	def	tot	avg	pf	а	t/o	blk	stl	pts	avg
#5 LOUISVILLE	11/05/19	74-87	L	30-69	.435	10-24	.417	4-11	.364	13	22	35	35.0	13	12	10	4	6	74	74.0
FLORIDA ATLANTIC	11/08/19	74-60	W	30-66	.455	5-18	.278	9-14	.643	11	28	39	37.0	10	13	6	3	8	74	74.0
at UCF	11/12/19	79-70	W	29-62	.468	5-20	.250	16-22	.727	12	21	33	35.7	16	16	9	2	7	79	75.7
QUINNIPIAC	11/16/19	80-52	W	30-72	.417	12-26	.462	8-9	.889	10	35	45	38.0	12	12	9	5	6	80	76.8
vs Missouri State	11/21/19	74-70	W	25-57	.439	9-22	.409	15-17	.882	7	18	25	35.4	18	7	9	4	6	74	76.2
vs Florida	11/22/19	58-78	L	23-55	.418	7-19	.368	5-11	.455	7	21	28	34.2	13	10	14	4	6	58	73.2
vs UConn	11/24/19	55-80	L	25-54	.463	4-10	.400	1-2	.500	7	19	26	33.0	14	13	12	4	4	55	70.6
at Illinois	12/02/19	81-79	W	32-54	.593	10-18	.556	7-13	.538	4	19	23	31.8	21	9	11	2	7	81	71.9
ALABAMA A&M	12/14/19	88-74	W	29-56	.518	8-19	.421	22-30	.733	10	23	33	31.9	12	16	10	7	3	88	73.7
vs Temple	12/17/19	78-77	W	30-60	.500	4-18	.222	14-22	.636	5	32	37	32.4	13	9	11	4	9	78	74.1
COPPIN STATE	12/21/19	91-60	W	28-55	.509	18-38	.474	17-20	.850	4	34	38	32.9	13	16	17	6	7	91	75.6
at Clemson	12/31/19	73-68	Wot	28-64	.438	8-25	.320	9-10	.900	8	28	36	33.2	16	9	12	2	7	73	75.4
#2 DUKE	01/04/20	62-95	L	23-58	.397	2-12	.167	14-18	.778	9	15	24	32.5	13	6	15	3	7	62	74.4
at #13/11 Louisville	01/07/20	58-74	L	17-61	.279	8-31	.258	16-19	.842	7	30	37	32.8	16	5	5	2	5	58	73.2
PITTSBURGH	01/12/20	66-58	W	27-51	.529	6-24	.250	6-10	.600	9	25	34	32.9	12	14	16	7	3	66	72.7
Miami		1091		406-894	.454	116-324	.358	163-228	.715	123	370	493	32.9	212	167	166	59	91	1091	72.7
Opponents		1082		421-938	.449	102-315	.324	138-203	.680	182	403	585	39.0	232	224	188	57	81	1082	72.1

Games played: 15 Points/game: 72.7 FG Pct: 45.4 3FG Pct: 35.8 FT Pct: 71.5

Rebounds/game: 32.9 Assists/game: 11.1 Turnovers/game: 11.1 Assist/turnover ratio: 1.0 Steals/game: 6.1 Blocks/game: 3.9



Miami Combined Team Statistics (as of Jan 12, 2020) Conference games only

RECORD:	OVERALL	HOME	AWAY	NEUTRAL
ALL GAMES	2-3	1-2	1-1	0-0
CONFERENCE	2-3	1-2	1-1	0-0
NON-CONFERENCE	0-0	0-0	0-0	0-0

					Total		3-Poi	nt	F-Thr	OW		Rebou	ınds									
##	Player	gp-gs	min	avg	fg-fga	fg%	3fg-fga	3fg%	ft-fta	ft%	off	def	tot	avg	pf	dq	а	to	blk	stl	pts	avg
00	Chris Lykes	5-5	163	32.6	28-69	.406	7-21	.333	20-21	.952	1	9	10	2.0	14	1	17	9	2	3	83	16.6
23	Kameron McGusty	5-5	165	33.0	30-63	.476	10-26	.385	6-10	.600	2	13	15	3.0	8	0	4	14	1	2	76	15.2
01	DJ Vasiljevic	5-5	187	37.4	21-56	.375	12-35	.343	11-11	1.000	2	19	21	4.2	6	0	6	4	0	5	65	13.0
21	Sam Waardenburg	5-5	161	32.2	12-30	.400	2-13	.154	6-7	.857	10	26	36	7.2	6	0	8	7	7	3	32	6.4
04	Keith Stone	2-0	44	22.0	5-11	.455	0-3	.000	2-2	1.000	8	4	12	6.0	9	1	2	0	0	4	12	6.0
05	Harlond Beverly	5-0	78	15.6	12-29	.414	2-11	.182	0-0	.000	1	5	6	1.2	8	0	9	12	3	5	26	5.2
14	Rodney Miller	5-5	118	23.6	10-22	.455	0-0	.000	1-6	.167	5	22	27	5.4	10	0	0	2	3	2	21	4.2
11	Anthony Walker	3-0	29	9.7	3-7	.429	1-3	.333	2-4	.500	3	2	5	1.7	3	0	0	1	0	2	9	3.0
02	Isaiah Wong	5-0	66	13.2	4-16	.250	0-4	.000	1-6	.167	4	5	9	1.8	6	0	0	6	0	0	9	1.8
22	Deng Gak	1-0	12	12.0	0-0	.000	0-0	.000	0-1	.000	0	2	2	2.0	0	0	0	1	2	2	0	0.0
15	Willie Herenton	1-0	2	2.0	0-0	.000	0-0	.000	0-0	.000	0	0	0	0.0	0	0	0	0	0	0	0	0.0
	Team										10	13	23					2				
	Total	5	1025		125-303	.413	34-116	.293	49-68	.721	46	120	166	33.2	70	2	46	58	18	28	333	66.6
	Opponents	5	1025		152-318	.478	30-86	.349	48-69	.696	58	143	201	40.2	76	0	76	58	19	31	382	76.4

TEAM STATISTICS	UM	OPP
SCORING	333	382
Points per game	66.6	76.4
Scoring margin	-9.8	-
FIELD GOALS-ATT	125-303	152-318
Field goal pct	.413	.478
3 POINT FG-ATT	34-116	30-86
3-point FG pct	.293	.349
3-pt FG made per game	6.8	6.0
FREE THROWS-ATT	49-68	48-69
Free throw pct	.721	.696
F-Throws made per game	9.8	9.6
REBOUNDS	166	201
Rebounds per game	33.2	40.2
Rebounding margin	-7.0	-
ASSISTS	46	76
Assists per game	9.2	15.2
TURNOVERS	58	58
Turnovers per game	11.6	11.6
Turnover margin	+0.0	-
Assist/turnover ratio	0.8	1.3
STEALS	28	31
Steals per game	5.6	6.2
BLOCKS	18	19
Blocks per game	3.6	3.8
ATTENDANCE	21012	20529
Home games-Avg/Game	3-7004	2-10264
Neutral site-Avg/Game	-	0-0

Score by Periods	ISt	2nd	ΟI	lotals
Miami	151	171	11	333
Opponents	186	190	6	382

	Date	Opponent		Score	Att.
*	11/05/19	#5 LOUISVILLE	L	74-87	7576
*	12/31/19	at Clemson	Wot	73-68	5549
*	01/04/20	#2 DUKE	L	62-95	7049
*	01/07/20	at #13/11 Louisville	L	58-74	14980
*	01/12/20	PITTSBURGH	W	66-58	6387

^{* -} Conference game



Miami Combined Team Statistics (as of Jan 12, 2020) All games

RECORD:	OVERALL	HOME	AWAY	NEUTRAL
ALL GAMES	10-5	5-2	3-1	2-2
CONFERENCE	2-3	1-2	1-1	0-0
NON-CONFERENCE	8-2	4-0	2-0	2-2

					Total		3-Poir	nt	F-Thro	W		Rebou	ınds									
##	Player	gp-gs	min	avg	fg-fga	fg%	3fg-fga	3fg%	ft-fta	ft%	off	def	tot	avg	pf	dq	а	to	blk	stl	pts	avg
23	Kameron McGusty	15-15	480	32.0	87-189	.460	27-74	.365	30-41	.732	6	62	68	4.5	18	0	27	31	2	14	231	15.4
00	Chris Lykes	15-15	451	30.1	80-182	.440	24-68	.353	45-54	.833	1	27	28	1.9	40	1	43	28	4	19	229	15.3
01	DJ Vasiljevic	15-15	510	34.0	73-159	.459	41-98	.418	28-28	1.000	3	54	57	3.8	19	0	17	11	1	10	215	14.3
21	Sam Waardenburg	15-15	430	28.7	40-85	.471	8-28	.286	16-26	.615	30	72	102	6.8	25	0	18	21	19	10	104	6.9
05	Harlond Beverly	15-0	261	17.4	40-92	.435	9-27	.333	14-21	.667	4	23	27	1.8	25	0	35	32	4	10	103	6.9
14	Rodney Miller	15-15	354	23.6	40-72	.556	0-0	.000	6-17	.353	23	54	77	5.1	34	0	8	8	11	8	86	5.7
04	Keith Stone	6-0	108	18.0	11-22	.500	1-6	.167	10-13	.769	12	11	23	3.8	21	2	4	3	2	6	33	5.5
02	Isaiah Wong	15-0	195	13.0	17-51	.333	4-13	.308	8-13	.615	8	14	22	1.5	12	0	11	15	3	1	46	3.1
11	Anthony Walker	12-0	135	11.3	13-32	.406	2-8	.250	4-9	.444	8	10	18	1.5	9	0	3	8	9	8	32	2.7
22	Deng Gak	7-0	84	12.0	5-8	.625	0-0	.000	2-6	.333	4	10	14	2.0	7	0	1	2	4	4	12	1.7
15	Willie Herenton	5-0	13	2.6	0-2	.000	0-2	.000	0-0	.000	0	0	0	0.0	1	0	0	1	0	1	0	0.0
13	Filippos Gkogkos	2-0	4	2.0	0-0	.000	0-0	.000	0-0	.000	0	2	2	1.0	1	0	0	0	0	0	0	0.0
	Team										24	31	55					6				
	Total	15	3025		406-894	.454	116-324	.358	163-228	.715	123	370	493	32.9	212	3	167	166	59	91	1091	72.7
	Opponents	15	3025		421-938	.449	102-315	.324	138-203	.680	182	403	585	39.0	232	1	224	188	57	81	1082	72.1

TEAM STATISTICS	UM	OPP
SCORING	1091	1082
Points per game	72.7	72.1
Scoring margin	+0.6	-
FIELD GOALS-ATT	406-894	421-938
Field goal pct	.454	.449
3 POINT FG-ATT	116-324	102-315
3-point FG pct	.358	.324
3-pt FG made per game	7.7	6.8
FREE THROWS-ATT	163-228	138-203
Free throw pct	.715	.680
F-Throws made per game	10.9	9.2
REBOUNDS	493	585
Rebounds per game	32.9	39.0
Rebounding margin	-6.1	-
ASSISTS	167	224
Assists per game	11.1	14.9
TURNOVERS	166	188
Turnovers per game	11.1	12.5
Turnover margin	+1.5	-
Assist/turnover ratio	1.0	1.2
STEALS	91	81
Steals per game	6.1	5.4
BLOCKS	59	57
Blocks per game	3.9	3.8
ATTENDANCE	40674	54207
Home games-Avg/Game	7-5811	4-9966
Neutral site-Avg/Game	-	4-3586

Score by Periods	1st	2nd	OT	Totals
Miami	510	570	11	1091
Opponents	493	583	6	1082

	Date	Opponent		Score	Att.
*	11/05/19	#5 LOUISVILLE	L	74-87	7576
	11/08/19	FLORIDA ATLANTIC	W	74-60	5168
	11/12/19	at UCF	W	79-70	7514
	11/16/19	QUINNIPIAC	W	80-52	4882
#	11/21/19	vs Missouri State	W	74-70	2914
#	11/22/19	vs Florida	L	58-78	3245
#	11/24/19	vs UConn	L	55-80	3122
+	12/02/19	at Illinois	W	81-79	11819
	12/14/19	ALABAMA A&M	W	88-74	4649
&	12/17/19	vs Temple	W	78-77	5064
	12/21/19	COPPIN STATE	W	91-60	4963
*	12/31/19	at Clemson	Wot	73-68	5549
*	01/04/20	#2 DUKE	L	62-95	7049
*	01/07/20	at #13/11 Louisville	L	58-74	14980
*	01/12/20	PITTSBURGH	W	66-58	6387

^{* =} Conference game
= Charleston Classic (Charleston, S.C.)
+ = Big Ten/ACC Challenge (Champaign, Ill.)

[&]amp; = Air Force Reserve Basketball Hall of Fame Invitational (Brooklyn, N.Y.)