

2016 MIAMI BASEBALL GAME NOTES

Miami Athletic Communications • 5821 San Amaro Drive • Coral Gables, FL 33146 HurricaneSports.com • Twitter & Instagram: @CanesBaseball • Facebook: Facebook.com/TheUBaseball

Home to Four National Championships (1982, 1985, 1999, 2001) and 43 Consecutive NCAA Postseason Appearances

GAME INFORMATION

Date: Tuesday, April 5, 2016 Game Time: 6:30 p.m. Site: Fort Myers, Fla. | Hammond Stadium (9,300)

Student Radio: WVUM 90.5 FM | WVUM.org (all games)

In-Game Updates: @CanesBaseball / @MiamiHurricanes Postgame Recap: HurricaneSports.com

Series History: Miami leads, 14-2-0 Coral Gables: Miami leads, 9-2 Fort Myers: Miami leads, 5-0 Neutral: Miami leads, 3-2 First Meeting: April 8, 2008 - Miami won, 4-2 (11 innings) Last Meeting: March 2, 2016 - Miami won, 6-2 Streak: Miami, one win

23-4, 10-2 ACC

 2015:
 50-17, 22-8 ACC (first place, Coastal)

 Last Game:
 April 3, 2016

 7-4 win, North Carolina

#2 MIAMI

 Head Coach:
 Jim Morris (Elon, 1973)

 DI Career:
 1,508-653-4 (35th season)

 at UM:
 1,004-409-3 (23rd season)

 vs FGCU:
 14-2-0

Starting Pitcher: SO RHP Jesse Lepore (3-0, 2.93 ERA)

FGCU13-15, 0-0 A-Sun2015:30-26-1, 11-19 Atlantic SunLast Game:April 3, 201613-7 loss, EvansvilleHead Coach:Dave Tollett (Tusculum, 1998)DI Career:476-279-3 (14th season)at FGCU:476-279-3 (14th season)Twitter:@FGCU_Baseball

Starting Pitcher: R-SO RHP Mario Leon (2-1, 5.16 ERA)

MIAMI ATHLETICS COMMUNICATIONS


Camron Ghorbi (Miami, 2011) c.ghorbi@miami.edu | @CamronGhorbi (305) 284-3230 (office) (786-877-7329 (cell)





- in ACC play. Miami was the No. 5 national seed for the postseason, and won its second straight ACC **Coastal Division title**.
- Miami returned several hitters from an offense that ranked No. 1 nationwide in runs scored in 2015, including Preseason All-America Zack Collins, two-time All-ACC outfielder Willie Abreu and CWS All-Tournament selection Jacob Heyward.

PROJECTED STARTERS





FGCU: Mario Leon 2-1, 5.16 ERA

	POTENTIAL STARTING LINEUP										
Pos.	#	Player	AVG	AB	R	H	2B	3B	HR	RBI	SB-SBA
C	0	Zack Collins	.416	77	21	32	3	0	6	31	0-1
1B	17	Christopher Barr	.269	104	18	28	1	2	0	11	7-7
2B	4	Johnny Ruiz	.337	101	16	34	6	0	1	24	2-5
SS	51	Brandon Lopez	.346	78	15	27	8	0	0	11	0-1
3B	16	Edgar Michelangeli	.301	93	16	28	2	1	0	12	1-3
LF	24	Jacob Heyward	.225	89	17	20	5	0	2	14	4-6
CF	9	Carl Chester	.392	102	25	40	8	0	0	13	6-9
RF	13	Willie Abreu	.263	95	21	25	6	0	5	23	1-3
DH	2	Randy Batista	.205	39	7	8	0	0	0	3	1-2

2016 SCHEDULE (23-4, 10-2 ACC)

DATE	DAY	OPPONENT	TIME / RESULT
eb. 13	Saturday	FanFest & Alumni Game**	W, 17-4
eb. 19	Friday	RUTGERS	W, 4-1
eb. 20	Saturday	RUTGERS	W, 2-0
eb. 21	Sunday	RUTGERS	W, 8-1
eb. 24	Wednesday	ST. THOMAS (FL)	W, 7-6 (10
eb. 26	Friday	#1 FLORIDA	L, 0-!
eb. 27	Saturday	#1 FLORIDA	W, 5-3
eb. 28	Sunday	#1 FLORIDA	L, 3-7
Aarch 1	Tuesday	at Miami Marlins (exhibition	_, _, .
March 2	Wednesday	FGCU	W, 6-2
March 4	Friday	MANHATTAN	W, 10-0
March 5	Saturday	MANHATTAN	W, 14-4
March 6	Sunday	MANHATTAN	W, 7-4
March 8	Tuesday	MAINE	W, 6-2
March 9	Wednesday Eridov	STETSON	W, 4-2
March 11 March 12	Friday Saturday	at Virginia Tech* at Virginia Tech*	L, 3-14
Viarch 12 Viarch 13	'	at Virginia Tech*	W, 8-6 W, 7-2
March 13 March 16	Sunday Wednesday	at virginia iecn" at UCF	W, 7-2 W, 5-2
March 18	Friday	LOUISVILLE*	W, 3-2 W, 8-4
March 19	Saturday	LOUISVILLE*	W, 6-3 W, 6-3
March 19 March 20	Sunday	LOUISVILLE*	vv, o L, 3-4
March 23	Wednesdav	BETHUNE-COOKMAN	W, 5-4
March 25	Friday	CLEMSON*	W, 9-8
March 26	Saturday	CLEMSON*	W, 5-4
March 27	Sunday	CLEMSON*	W, 10-
Aarch 30	Wednesday	at FAU	postponed
April 1	Friday	NORTH CAROLINA*	W, 10-4
April 2	Saturday	NORTH CAROLINA*	W, 7-3
April 3	Sunday	NORTH CAROLINA*	W, 7-4
April 5	Tuesday	at FGCU	6:30 p.m
April 8	Friday	at Notre Dame*	6:05 p.m
April 9	Saturday	at Notre Dame*	4:05 p.m
April 10	Sunday	at Notre Dame*	1:05 p.m
April 13	Wednesday	UCF	6:00 p.m
April 15	Friday	at Duke*	6:00 p.m
April 16	Saturday	at Duke*	1:00 p.m
April 17	Sunday	at Duke*	1:00 p.m
April 20	Wednesday	FAU	6:00 p.m
April 22	Friday	VIRGINIA*	7:00 p.m
April 23	Saturday Sunday	VIRGINIA*	7:00 p.m
April 24 April 29	Sunday Friday	VIRGINIA* Florida A&M	1:00 p.m 7:00 p.m
April 29 April 30	Saturday	FLORIDA A&M	7:00 p.m 7:00 p.m
/lay 1	Sunday	FLORIDA A&M	1:00 p.m
May 4	Wednesday	FAU	7:00 p.m
May 7	Saturday	at Georgia Tech*	7:00 p.m
Aay 8	Sunday	at Georgia Tech*	4:00 p.m
/lay 9	Monday	at Georgia Tech*	7:00 p.m
May 10	Tuesday	BETHUNE-COOKMAN	7:00 p.m
May 13	Friday	PITTSBURGH*	7:00 p.m
May 14	Saturday	PITTSBURGH*	7:00 p.m
May 15	Sunday	PITTSBURGH*	1:00 p.m
May 17	Tuesday	FGCU	7:00 p.m
May 19	Thursday	at Florida State*	6:00 p.m
May 20	Friday	at Florida State*	6:00 p.m
	Saturday	at Florida State*	1:00 p.m

May 24-29 Tues.-Sun. 2016 ACC Championship (Durham, N.C)

Home games in CAPS, played at Mark Light Field in Coral Gables, Fla. * indicates Atlantic Coast Conference game

* indicates Atlantic Coast Conference game

UNIVERSITY INFORMATION

Location	Coral Gables, Fla.
Enrollment	15,629
Founded	1925
Nickname	Hurricanes
Colors	Orange (PMS 1665), Green (PMS 3435) and White
President	Dr. Julio Frenk
Athletics Director	Blake James
Conference	Atlantic Coast Conference
Stadium / Capacity	Alex Rodriguez Park at Mark Light Field / 4,999
Ticket Office Phone	305-284-2263

BASEBALL COACHING / SUPPORT STAFF

Head Coach	Jim Morris
Record at Miami / Seasons	1,004-409-3 (.719) / 22+
Career Division I Record / Seasons	1,508-653-4 (.695) / 34+
Career Coaching Record / Seasons	1,638-692-4 (.700) / 38+
Associate Head Coach / Hitting / Recruiting (Coor. Gino DiMare (Miami, 1998)
Assistant Coach / Pitching	J.D. Arteaga (Miami, 2002)
Assistant Coach / Catchers Norbo	erto Lopez (Nova Southeastern, 1999)
Strength & Conditioning Coach Athletic Trainer	Brian Gabriel (Incarnate Word, 1996) H.R. Powell (Montclair State, 2013)
Director of Baseball Operations / Camps	Robert "G.M." McDaniel (FIU, 2003)

PROGRAM HISTORY

First Year of Baseball	1940
All-Time Program Record	2,475-994-18 (.708)
College World Series Appearances / Last	24 / 2015
College World Series Record	48-40 (.545)
NCAA Regional Appearances/ Last	44 / 2015
NCAA Regional Record	122-44 (.735)
NCAA Super Regional Appearances / Last	11 / 2015
NCAA Super Regional Record	16-10 (.615)
Last Postseason Opponent	Florida / 2015
	College World Series (Omaha, Neb.)
Result	Lost, 2-10

POSTSEASON HISTORY

National Championships: 4 (1982, 1985, 1999, 2001)

College World Series Appearances: 24 (1974, 1978, 1979, 1980, 1981, 1982, 1984, 1985, 1986, 1988, 1989, 1992, 1994, 1995, 1996, 1997, 1998, 1999, 2001, 2003, 2004, 2006, 2008, 2015)

Super Regional Appearances: 11 (1999, 2000, 2001, 2002, 2003, 2004, 2005, 2006, 2008, 2010, 2015)

Super Regional Titles: 7 (1999, 2001, 2003, 2004, 2006, 2008, 2015)

NCAA Regional Appearances: 44 (1971, 1973, 1974, 1975, 1976, 1977, 1978, 1979, 1980, 1981, 1982, 1983, 1984, 1985, 1986, 1987, 1988, 1989, 1990, 1991, 1992, 1993, 1994, 1995, 1996, 1997, 1998, 1999, 2000, 2001, 2002, 2003, 2004, 2005, 2006, 2007, 2008, 2009, 2010, 2011, 2012, 2013, 2014, 2015)

NCAA Regional Titles: 28 (1974, 1978, 1979, 1980, 1981, 1982, 1984, 1985, 1986, 1988, 1989, 1992, 1994, 1995, 1996, 1997, 1998, 1999, 2001, 2002, 2003, 2004, 2005, 2006, 2008, 2010, 2015)



@CanesBaseball @Coach3Morris



@CANESBASEBALL

325EB3

2016 UNIVERSITY OF MIAMI BASEBALL ROSTER

No.	Name	Pos.	B/T	HT.	WT.	Year	Hometown / High School / Previous School
0	Zack Collins	С	L/R	6-3	220	Jr.	Pembroke Pines, Fla. / American Heritage
2	Randy Batista	INF	S/R	6-0	185	Jr.	Kissimmee, Fla. / Gateway / Indian River St.
4	Johnny Ruiz	INF	L/R	5-11	195	Jr.	Coral Gables, Fla. / Westminster Christian
9	Carl Chester	OF	R/R	6-0	200	Soph.	Longwood, Fla. / Lake Brantley
10	Romy Gonzalez	INF	R/R	6-2	200	Fr.	Miami, Fla. / American Senior
13	Willie Abreu	OF	L/L	6-4	225	Jr.	Hialeah, Fla. / Mater Academy
14	Danny Garcia	LHP	L/L	6-1	195	Jr.	Miami, Fla. / Westwood Christian
16	Edgar Michelangeli	INF	R/R	6-1	210	R-Jr.	Miami, Fla. / Florida Christian
17	Christopher Barr	1B	L/L	6-1	200	R-Jr.	Royal Palm Beach, Fla. / Royal Palm Beach
18	Michael Mediavilla	LHP	L/L	6-5	225	Soph.	Hialeah, Fla. / Mater Academy
19	Bryan Garcia	RHP	R/R	6-1	205	Jr.	Miami, Fla. / Christopher Columbus
21	Isaiah Musa	RHP	R/R	6-0	170	Fr.	Miami, Fla. / Westminster Christian
24	Jacob Heyward	OF	R/R	6-3	210	Jr.	McDonough, Ga. / Eagle's Landing Christian
27	Daniel Epstein	LHP	L/L	6-0	160	R-Fr.	Weston, Fla. / University School
31	Barry Buchowski	OF	R/R	6-3	215	Jr.	Moorestown, N.J. / St. Augustine / Indian River St.
35	Devin Meyer	RHP	L/R	6-3	190	R-Fr.	Coral Springs, Fla. / Coral Springs Christian
36	Ryan Alvarez	OF	L/R	6-1	185	Fr.	Miami, Fla. / Christopher Columbus
37	Keven Pimentel	RHP	R/R	6-3	225	R-Fr.	Huntington Station, N.Y. / Montverde Academy
39	Cooper Hammond	RHP	R/R	6-3	205	Jr.	Venice, Fla. / Venice Senior
40	Joe Gomez	С	S/R	6-0	190	Jr.	Wellington, Fla. / King / Indian River St.
41	Alex MacDonagh	С	R/R	6-0	177	Fr.	Milton, Mass. / Milton Academy
43	Thomas Woodrey	LHP	L/L	6-3	205	Sr.	Lighthouse Point, Fla. / Cardinal Gibbons
44	Peter Crocitto	C/1B	R/R	6-0	205	Soph.	Palm City, Fla. / South Fork
45	Ryan Guerra	RHP	R/R	6-1	220	R-Jr.	Miami, Fla. / Christopher Columbus
47	Enrique Sosa	RHP	R/R	5-10	180	Sr.	Panama City, Panama / Academia Interamericana
51	Brandon Lopez	SS	R/R	6-1	190	Sr.	Miramar, Fla. / American Heritage
52	Frankie Bartow	RHP	R/R	6-3	180	Fr.	Miami, Fla / TERRA
53	Andrew Cabezas	RHP	R/R	6-0	180	Fr.	Miami, Fla. / Coral Gables Senior
55	Jesse Lepore	RHP	R/R	6-4	210	Soph.	Beverly Hills, Fla. / Trinity Catholic

Head Coach: Jim Morris, Elon (1973), 23rd season Assistant Coaches: Gino DiMare, Miami (1998), 17th season J.D. Arteaga, Miami (2002), 14th season Norberto Lopez, Nova Southeastern (1999), first season Strength & Conditioning Coach: Brian Gabriel, Incarnate Word (1996), third season Director of Baseball Operations & Camps: Robert McDaniel, FIU (2003), 14th season

Athletic Trainer: H.R. Powell, Montclair State (2013), first season

Communications: Camron Ghorbi, Miami (2011), fifth season

PRONUNCIATION GUIDE

Willie Abreu	uh-BRAY-oo
Barry Buchowski	buh-KOW-skee
Frankie Bartow	bar-TOE
Andrew Cabezas	kuh-BAY-suss
Peter Crocitto	cruh-SHEE-toe
Jesse Lepore	leh-POR-ee
Michael Mediavilla	med-EE-uh-VEE-uh
Edgar Michelangeli	my-cuh-LANJ-uh-lee
Isaiah Musa	M00SE-uh
Keven Pimentel	PIM-in-tell
J.D. Arteaga	are-tee-AH-gah





JIM MORRIS 3

HEAD COACH

THE HURRICANES SKIPPER

1999 & 2001 National Coach of the Year (Collegiate Baseball) 1999 & 2001 National Coach of the Year (ABCA) 1994 Coach of the Year (Baseball America) 2008 ACC Coach of the Year

It doesn't matter if his roster is full of rookies or veterans, University of Miami head coach Jim Morris continues to produce some of college baseball's most consistent and dominant teams in his 23rd season in Coral Gables. With a talented staff around him, Morris' Hurricanes are continually the class of collegiate baseball, having won national titles in 1999 and 2001 and the ACC Baseball Regular Season Championship in both 2008 and 2014.

In his 22-plus season tenure at Miami, no program has qualified for the College World Series as much as Morris and his Hurricanes. Miami, which has qualified for the NCAA Tournament a college baseball-record 43 consecutive years, has made it to Omaha in 12 of Morris' 22 seasons in Coral Gables - including most recently in 2015, when Miami was awarded the No. 5 national seed heading into the NCAA postseason.

Morris set an NCAA record for guiding a program to the CWS in each of his first six years at UM. In addition, Morris has won 16 of 22 NCAA Regional appearances at UM, including a record 13-straight to start his tenure in Coral Gables. His teams have qualified for NCAA Regionals for the last 31 years - 22 at Miami and nine at Georgia Tech.

A three-time national coach of the year and 2008 Atlantic Coast Conference Coach of the Year, Morris has directed the Hurricanes to a 1,004-409-3 (.706) mark since arriving in 1994. Including his 12 seasons at Georgia Tech (1982-93), Morris has forged a 1,508-653-4 (.694) Division I record in 33 years as a head coach. Overall, Morris has been the head coach at the collegiate level for 37 seasons, spending the first four at DeKalb (Ga.) C.C. from 1976-79, and has recorded a 1,635-694-4 (.698) mark.


In addition to carrying on Miami's great baseball reputation in the last 22 years, Morris personally led the charge in the construction of Alex Rodriguez Park, and logged hundreds of hours raising funds for the stadium's renovation prior to its reopening in 2009.

Morris became just the sixth coach in the history of Division I baseball to reach the 1,500win plateau when Miami topped Louisville 8-4 in dramatic fashion on March 18, 2016. A walk-off grand slam from junior Willie Abreu gave Morris his 1,500th.

In 2015, Morris led the Hurricanes to their second straight ACC Coastal Division title, the 24th College World Series appearance in program history, and reached the 50-win mark for the 12th time in his 22 seasons.

Miami captured the 2014 ACC Regular Season Championship under his watch, recording 24 wins in conference play for the first time in program history. The conference win total set a new record for the program and tied the ACC's all-time single-season win total.

Morris reached two coaching milestones in the first half of the 2014 season. He became just the eighth Division I coach to reach 1,400 wins in a 5-2 win over Boston College on March 8, and won his 900th game at Miami in a 7-1 upset of No. 3 Virginia on March 22. The Hurricanes, who have never missed the Atlantic Coast Conference Championship since joining the ACC in 2004, qualified for their 10th straight conference tournament under Morris and earned a Regional host spot for their 42nd consecutive postseason trip.



Morris has reached a number of other coaching milestones in his time in Coral Gables. His 1,000th Division-I game on April 4, 2004, at his old stomping grounds at Georgia Tech. He also achieved another milestone during the 2004 season, winning his 500th game at the helm of the Miami program. Morris' 500th win came just a few weeks following his 1,000th overall win as a Division-I head coach by beating Florida State 7-3 on April 17.

Over 150 professional baseball players have played under Morris during their college careers at Miami, Georgia Tech and DeKalb.

Among the players Morris coached at Miami that went on to play in the Major Leagues were Ryan Braun (Milwaukee), Pat Burrell (Tampa Bay), Alex Cora (New York Mets), Bobby Hill (San Diego), Aubrey Huff (Detroit), Chris Perez (Cleveland), Cesar Carrillo (San Diego), Brian Barton (St. Louis), Gaby Sanchez (Florida), Charlton Jimerson (Houston), Jay Tessmer (New York Yankees), and Danny Graves (Cincinnati) and Jason Michaels (Houston). Several more Hurricanes during the Morris tenure are right on the cusp of making the show, including Mike Rodriguez (Houston), David Gil (Cincinnati) and Jon Jay (St. Louis). Standout players under Morris from his days at Georgia Tech were Nomar Garciaparra (Los Angeles Dodgers), Jay Payton (Oakland A's) and Jason Varitek (Boston Red Sox).

Morris has also enjoyed success on the International scene. From 1989-90, Morris served as head coach of the USA Baseball team that won a Silver Medal in the 1989 Presidential Cup (Taiwan), Bronze Medal at the Goodwill Games and the 1990 International Baseball Association (IBA) World All-Star Game in Atlanta.

FAMILY MAN

Coach Morris and his wife Nhan live in Miami with their four-year old son, James W. Morris IV (Will).









MIDWEEK NEWS & NOTES

CANES TRAVEL WEST TO FACE EAGLES

• After completing a sweep of top-10 ranked North Carolina, No. 2 Miami hits the road for a midweek game against FGCU at Hammond Stadium in Fort Myers on April 5. First pitch is set for 6:30 p.m.

• The Hurricanes carry a 14-2 all-time lead in the head-to-head series against the Eagles, including a perfect **5-0 mark** in road games. Miami beat FGCU 6-2 in the first matchup of the season on March 2.

• Miami (23-4) has won 18 of its past 20 games and sits in first place in the ACC's Coastal Division with a 10-2 conference record.

• Sophomore righthander Jesse Lepore (3-0, 2.93 ERA) will oppose sophomore righthander Mario Leon (2-1, 5.16 ERA) Tuesday night.

MORRIS EARNS MILESTONE WINS IN STYLE

• With a walk-off grand slam by junior Willie Abreu vs. Louisville on March 18, Miami head coach Jim Morris became just the sixth coach in history of Division I baseball to reach the 1,500-win milestone.

• Morris became the second coach in the history of Miami baseball to win 1,000 games in Coral Gables when the Hurricanes walked off against No. 17 Clemson 5-4 on March 26 (Ron Fraser - 1,267).

• With one more win, Morris will move past Larry Hays (1,508)

as the **fifth-winningest coach** in Division I baseball history by wins.

• Since his arrival in 1994, UM's 1,004 wins are sixth-most in D1.

MIAMI SWEEPS TAR HEELS AT THE LIGHT

• The Hurricanes captured their fourth straight series over No. 9 North Carolina and fifth straight series of 2016 from April 1-3.

• The series win was Miami's third straight over North Carolina

and sixth in the last seven years dating back to 2010.

• With a sweep, UM boosted its Coastal Division lead to four games.

USA TODAY TABS MIAMI #3 PROGRAM

• In a ranking of Division I baseball programs by athletic competitiveness, academic quality, return on investment and leadership, Miami was ranked the No. 3 program in America by USA Today.

• Miami trailed only Vanderbilt & LSU in the list released on March 4.

CANES HAND CARDS 1ST ACC SERIES LOSS

• By capturing the first two games of a weekend series against #4 Louisville (8-4 in Game 1, 6-3 in Game 2) from March 18-20, Miami handed UofL its first ACC series loss since joining the conference.

• UM is now 10-2 in ACC play through its first four weekends, having won all four ACC series (Va Tech, Louisville, Clemson & UNC).

CLIMBING UP THE RECORD BOOKS

• Closer Bryan Garcia entered the year with the fifth-most saves in Miami history (25), and has gotten off to a hot start in 2016. His ACC-leading ninth save of 2016 against North Carolina (4/3).

• Garcia is chasing the all-time record for saves in a career, which is 39 - held by George Huguet (2001-2004). Garcia's 15 saves as a freshman in 2014 tied for the seventh-most in a single season.

• Garcia moved past **Danny Graves** (1992-94, 29) and into a tie with Robbie Morrison (1996-98) for third (34) in the history of Miami baseball with a save on April 3. He needs three more to tie Rick Raether (1984-86) for second (37) and is five behind Huguet for first (39).

SERIES RESULTS: LAST 10

Mia	mi / F	GCU (UM lead	s 8-2)
2016	3/2	Coral Gables, Fla.	6-2 W
2015	3/25	Coral Gables, Fla.	1-8 L
2015	3/10	Fort Myers, Fla.*	15-4 W
2015	3/4	Coral Gables, Fla.	7-3 W
2014	5/7	Coral Gables, Fla.	7-3 W
2014	3/26	Coral Gables, Fla.	4-0 W
2014	3/19	Fort Myers, Fla.	5-2 W
2012	4/11	Coral Gables, Fla.	2-4 L
2012	2/22	Fort Myers, Fla.	3-0 W
2011	4/6	Fort Myers, Fla.	8-1 W

*only game played at Swanson Stadium; others played at Hammond Stadium

TEAM COMPARISON HURBICANES EACLES

HUKKICAN	E9	EAGLES
.297	AVG	.277
14	HR	13
172	RUNS	166
.402	<u>OBP</u>	.369
3.49	ERA	5.64
197	<u>so</u>	169
.240	B/AVG	.314

IN THE POLLS: APRIL 4

- USA Today Coaches Poll: #2
- Baseball America: #2
- Perfect Game: #2
- Collegiate Baseball Newspaper: #2

WINNINGEST ACTIVE COACHES

1) Augie Garrido (Texas) - 1,961 2) Mike Martin (Florida State) - 1,875 3) Mark Marguess (Stanford) - 1,565 4) JIM MORRIS (Miami) - 1,508 5) Jim Gilligan (Lamar) - 1,335 6) Mike Fox (North Carolina) - 1,313 7) Pete Dunn (Stetson) - 1,299 8) Paul Mainieri (LSU) - 1,293 9) John Anderson (Minnesota) - 1,184 10) Keith Guttin (Missouri State) - 1,160

BASEBALL AMERICA TOP 25

1) Florida*

- 2) MIAMI
- 3) Texas A&M
- 4) Louisville*
- 5) Mississippi State
- 6) Vanderbilt
- 7) **Texas Christian**
- 8) South Carolina
- 9) California
- 10) **Oregon State**
- 11) Florida State*
- 12) UC Santa Barbara
- 13) North Carolina*
- 14) Mississippi
- 15) Louisiana State
- 16) Oklahoma State
- 17) Michigan
- 18) Florida Atlantic*
- 19) Kentucky
- 20) Long Beach State
- 21) Clemson*
- 22) East Carolina
- 23) Texas Tech
- 24) Houston
- 25) Rice

indicates 2016 opponent

ACC PRESEASON POLL

Atlantic Division 1) Louisville (14) - 98 2) Florida State - 74 3) NC State - 72 4) Notre Dame - 50 5) Clemson - 46 6) Wake Forest - 35 7) Boston College - 17

Coastal Division

1) MIAMI (13) - 97 2) Virginia (1) - 80 3) North Carolina - 71 4) Georgia Tech - 58 5) Duke - 38 6) Virginia Tech - 30 7) Pittsburgh - 18

Overall Champion: Louisville (14)



@CanesBasehall @Coach3Morris

.240	B/AV

• NCBWA: #2

- D1Baseball.com: #3

MIDWEEK NEWS & NOTES

MIDWEEK WARRIOS

• Miami is a perfect 6-0 in midweek games this season, including a 5-0 mark in home games. UM beat UCF 5-2 on March 16 in Orlando.

LOOKING FOR A THREE-PEAT

 Miami won its second straight ACC Coastal Division title in 2015, posting a 22-8 record in ACC play to earn the division crown.

• The Hurricanes, who were picked to win the ACC Coastal Division once again in 2016, won 46 ACC games over the 2014-2015 seasons - the second-best two-year stretch by any program since ACC expanded to a 30-game conference schedule prior to 2005.

 Miami has won the ACC Regular Season Championship twice, most recently in 2014 when the Canes finished 24-6; the Hurricanes won the ACC regular season crown & ACC Tournament in 2008.

COMEBACK CANES TOP HOKIES

• After dropping its ACC opener 14-3 on March 11 in Blacksburg. Miami came back to win the final two games of the series (11-6, 7-2)

 The road series win marked Miami's fourth in its last five ACC road trips dating to 2015, and the Hurricanes' fourth straight series win over the Hokies overall. UM is 28-8 all-time against Virginia Tech.

CANES SWEEP JASPERS

 Miami cruised to a weekend sweep of Manhattan at Mark Light Field from March 4-6; the Hurricanes outscored the Jaspers 31-8 in the three-game series, while the staff recorded a collective 2.33 ERA.

• Among Miami's top performers at the plate against the Jaspers were Edgar Michelangeli (.750, 9-for-12, 3 RBI), junior Zack Collins (.625, 5-for-8, 1 HR, 5 RBI) & sophomore Carl Chester (.400, 4-for 10, 5 runs, 3 RBI); UM hit .371 as a team and recorded 39 hits vs. MC.

• Senior lefthander Thomas Woodrey delivered a brilliant start against the Jaspers in the series opener, tossing eight shutout innings, allowing two hits, one walk and striking out a career-best 10 batters.

 In 20 combined innings against Manhattan, Miami's starting pitchers went 3-0, allowed 11 hits, surrendered one earned run and totaled 18 strikeouts and just five walks (0.45 combined ERA).

MIAMI HANDS #1 FLORIDA FIRST LOSS

• Miami dropped two of three in its weekend series with No. 1 Florida at Mark Light Field from Feb. 26-28; the Hurricanes won Game 2 by a final score of 5-3, but dropped Games 1 and 3.

• The Hurricanes got five strong innings from lefthander Michael Mediavilla (2-0) Saturday and four RBI from sluger Zack Collins.

• Saturday's 5-3 win was played in front of a sellout crowd of 4,999; over 13,000 fans made their way through the gates to see the annual rivalry between the Hurricanes and Gators.

OPENING WEEKEND SWEEP

 Led by dominant performances from the starting rotation, Miami opened its 2016 season with a sweep of visiting Rutgers Feb. 19-21

• Lefthanders Thomas Woodrey (5 IP, 1 ER), Michael Mediavilla (6 IP, O R, 7 K) and Danny Garcia (7 IP, O R, 4 K) combined for a 0.50 ERA with two walks and 15 strikeouts in 18 innings of work.

• Junior Johnny Ruiz led the offense with a .667 (6-for-9) average

2015 TEAM LEADERS: RETURNERS

OFFENSE

Average: Jacob Heyward (.327) Games Played: Z. Collins / W. Abreu (66) Games Started: Z. Collins / W. Abreu (66) At Bats: Zack Collins (242) Runs: Zack Collins (61) Hits: Zack Collins (73) Doubles: Zack Collins (14) Triples: Z. Collins/C. Barr (5) Home Runs: Zack Collins (15) Runs Batted In: Zack Collins (70) Total Bases: Zack Collins (142) SLG Percent.: Zack Collins (.587) Walks: Zack Collins (57) **OB Percent.**: Zack Collins (.445) Stolen Bases: Christopher Barr (14)

PITCHING

ERA: Thomas Woodrey (2.88) Wins: T Woodrey / D Garcia / E Sosa (7) Losses: Enrique Sosa (5) APP: C. Hammond / M. Mediavilla (37) Starts: T. Woodrey / E. Sosa (17) **Complete Games:** Thomas Woodrey (1) Saves: Bryan Garcia (10) Innings: Thomas Woodrev (103.0) Hits Allowed: Thomas Woodrey (90) Runs Allowed: Thomas Woodrev (50) E. Runs Allowed: Enrique Sosa (39) Walks: Enrique Sosa (31) Strikeouts: Danny Garcia (80) Wild Pitches: Enrique Sosa (8) B/AVG: Thomas Woodrey (.234)

THE LAST TIME A HURRICANE...

Led Off Game with HR.... Back-to-Back Games with Leadoff HR ... Had Six Hits in a Game... Five Hits... Two Hits in One Inning... Hit Three HR's in a Game... Two HR's... Hit Two HR's in One Inning... Hit Pinch Hit HR.... Hit Inside the Park HR... Hit Grand Slam... Hit for the Cycle...

Recorded 10 RBI in One Game... Nine RBI... Eight RBI... Seven RBI... Six RBI...

Threw Complete Game Shutout... Recorded Back-to-Back CG's... Recorded CG 1-Hit S/O... Recorded a Perfect Game... Recorded a No-Hitter (non-PG)...

Struck Out 10 Batters... **Recorded Three-Pitch Inning...** Recorded Three Pickoffs in a Game... Brian Walker (3/16/2001 vs. East Carolina)

Carl Chester (3/21/2015 vs. Wake Forest) Charlton Jimerson (6/09/2001, 6/11/2001) Mark Sobolewski (3/18/2008 vs. Cornell) George Iskenderian (6/12/2015 vs. FAU) Zack Collins (3/6/2016 vs. Manhattan) David Thompson (5/15/2015 vs. Georgia Tech) Zack Collins (3/2/2016 vs. FGCU) Kevin Brown (3/16/1999 vs. Ohio State) Sebastian Diaz (5/2/2014 vs. Alabama St.) Paco Figueroa (5/8/2005 vs. Jacksonville) David Thompson (5/15/2015 vs. Georgia Tech) Gaby Sanchez (5/2/2003 vs. Pace)

Kevin Brown (5/27/2001 vs. Stetson) David Thompson (5/15/2015 vs. Georgia Tech) Danny Valencia (4/9/2005 vs. Virginia) David Thompson (3/20/2015 vs. Wake Forest) Jacob Heyward (5/16/2015 vs. Georgia Tech)

Thomas Woodrey (5/14/2015 vs. Georgia Tech) David Gil (5/12/2000, 5/27/2000) Thomas Woodrey (5/14/2015 vs. Georgia Tech) Javi Salas (3/4/2014 vs. Villanova) Alex Fernandez (3/18/1989 vs. Maine)

> Andrew Suarez (4/4/2015 vs. Duke) Chris Hernandez (6/2/2010 vs. Florida)





MIDWEEK NEWS & NOTES

HIGH EXPECTATIONS

• Miami was ranked in the **top 10 in preseason polls** from nearly every major college baseball outlet, including a **No. 4** ranking from *Collegiate Baseball Newspaper* and a **No. 6** ranking from several outlets.

• Miami's preseason ranking of No. 4 from *Collegiate Baseball Newspaper* was its **highest from the publication since 2005**; its No. 6 ranking from *Baseball America* was its highest from BA since **2007**.

DESTINATION: OMAHA

 Miami made its return to the College World Series in 2015, marking the program's first trip to Omaha, Neb., since 2008. Miami's 24 College World Series trips are the second-most of any program.

• The Hurricanes have won **48 games** in the College World Series, the **fourth-most** of any program nationwide; Miami's **four national championships** (1982, 1985, 1999, 2001) rank **fifth-most**.

ONES TO WATCH

• Two Hurricanes picked up 2016 Preseason All-America honors: junior catcher **Zack Collins** and junior closer **Bryan Garcia**.

• Collins, a unanimous Preseason All-America candidate, was among the 50 players named to the initial watch list for the **Golden Spikes Award** by USA Baseball. He was also named to last year's list.

 Garcia, who was recognized by Louisville Slugger and Perfect Game, was named to the watch list for the Stopper of the Year Award by NCBWA for the second straight year.

• Both players have earned All-America recognition in their two-year Hurricane careers; Collins was a **third-team ABCA/Rawlings All America** choice last season, while Garcia was a **NCBWA third-team All American** after his freshman year in 2014.

• UM had three All-Americans in 2015: David Thompson (unanimous), George Iskenderian (NCBWA) & Collins (ABCA).

MIAMI ADDS ANOTHER MAJOR LEAGUER

• Arizona Diamondbacks slugger **Peter O'Brien** became the **53rd** former University of Miami player to play in Major League Baseball when he was called up late in 2015.

• O'Brien joined a 2015 group that included now Oakland A's teammates **Yonder Alonso** and **Danny Valencia**, new San Diego Padres outfielder **Jon Jay**, Dodgers All-Star catcher **Yasmani Grandal**, new D-Backs catcher/outfielder **Chris Herrmann**, infielders **Ryan Jackson** and **Jemile Weeks** and Milwaukee All-Star **Ryan Braun**.

• Miami had five players selected in the 2015 MLB Draft: lefthander Andrew Suarez, third baseman David Thompson, infielder George Iskenderian, catcher Garrett Kennedy and outfielder Ricky Eusebio.

ESPN NETWORK TO CARRY HOME SCHEDULE

 All 37 of Miami's home games will be carried on the ESPN Networks in 2016; 35 games will be broadcast on ESPN3, while a pair of games against Louisville are tentatively slated for ESPNU.

• In total, **46 of Miami's 55 games** are tentatively slated for broadcast on ESPN Networks.

• 560 WQAM, the flagship radio station for Miami Athletics, is tentatively slated to carry 15 regular season games throughout the 2016 season. WVUM 90.5 FM carries every game, home and away.

2016		23-4
2015	College World Series	50-17
2014	NCAA Regional	44-19 37-25
2013	NCAA Regional	37-25
2012	NCAA Regional	36-23
2011	NCAA Regional	38-23
2010	NCAA Super Regional	
2009	NCAA Regional	38-22
2008	College World Series	53-11
2007	NCAA Regional	37-24
2006	College World Series	42-24
2005	NCAA Super Regional	41-19-1
2004	College World Series	50-13
2003	College World Series	45-17-1
2002	NCAA Super Regional	34-29
2001	National Champions	53-12
2000	NCAA Super Regional	41-19-1
1999	National Champions	50-13
1998	College World Series	51-12
1997	College World Series	51-18
1996	College World Series	40-14
1995	College World Series	48-17
1994	College World Series	49-14

MORRIS ERA: YEAR-BY-YEAR

ACC YEAR-BY-YEAR RECORDS

2016	10-2	Coastal Division
2015	22-8	First Place, Coastal
2014	24-6	First Place, Coastal
2013	14-16	Fifth Place, Coastal
2012	16-14	Third Place, Coastal
2011	19-10	Fourth Place, Coastal
2010	20-10	Third Place, Coastal
2009	18-12	Third Place, Coastal
2008	23-5	First Place, Coastal
2007	17-13	Third Place, Coastal
2006	17-13	Fourth Place, Coastal
2005	19-10-1	Third Place, ACC

D1BASEBALL TOP 25

1	
1)	Florida*
2)	Vanderbilt
3)	MIAMI
4)	Louisville*
5)	Mississippi State
6)	Texas A&M
7	Oregon State
8)	South Carolina
2) 3) 5) 6) 7) 8) 9)	Florida State*
10)	Texas Christian
11)	California
12)	Clemson*
13)	North Carolina*
14)	North Carolina State
15)	Louisiana State
16)	East Carolina
17)	Florida Atlantic*
18)	Mississippi
19)	UC Santa Barbara
20)	Long Beach State
21)	Kentucky
22)	Texas Tech
23)	Oklahoma State
24)	College of Charleston
24) 25)	Michigan
* indica	ites 2016 opponent
""""	
F G	AMEWINNING HITS /

G/	AMEWINNING	i HITS / RBI
2/19	Rutgers	Abreu HR (4th)
2/20	Rutgers	Chester 1B (5th)
2/21	Rutgers	Ruiz 1B (1st)
2/24	St. Thomas	Heyward E-1 (10th)
2/27	Florida	Collins 1B (3rd)
3/2	FGCU	Collins HR (5th)
3/4	Manhattan	Ruiz 1B (1st)
3/5	Manhattan	N/A (E-1, 3rd)
3/6	Manhattan	Ruiz 1B (3rd)
3/8	Maine	Batista 1B (6th)
3/9	Stetson	Abreu 1B (2nd)
3/12	Virginia Tech	Chester 2B (7th)
3/13	Virginia Tech	Heyward HR (1st)
3/16	UCF	Ruiz 1B (5th)
3/18	Louisville	Abreu HR (9th)
3/19	Louisville	Heyward HR (4th)
3/23	Bethune-Cookman	Gonzalez 1B (6th)
3/25	Clemson	Abreu HR (9th)
3/26	Clemson	Michelangeli 1B (11th)
3/27	Clemson	Crocitto 1B (4th)
¥/1	North Carolina	Collins 2B (5th)
1/2	North Carolina	Lopez 2B (3rd)
1/3	North Carolina	N/A (wild pitch, 5th)

HOME RUN TRACKER (14)

Date	Game	Player	RBI	INN.
2/19	Rutgers	Abreu	solo	4th
3/2	FGCU	Collins	solo	1st
3/2	FGCU	Collins	2-R	5th
3/5	Manhattan	Collins	2-R	3rd
3/9	Stetson	Abreu	3-R	4th
3/11	Va. Tech	Collins	solo	5th
3/12	Va. Tech	Ruiz	solo	2nd
3/13	Va. Tech	Heyward	2-R	1st
3/13	Va. Tech	Collins	3-R	8th
3/18	Louisville	Abreu	3-R	2nd
3/18	Louisville	Abreu	slam	9th
3/19	Louisville	Heyward	2-R	4th
3/20	Louisville	Collins	solo	6th
3/25	Clemson	Abreu	2-R	11 th







2016 MIAMI HURRICANES BASEBALL

RHP

RHP

LHP

RHP

PITCHER PROFILES

52 • FRANKIE BARTOW

6-3 • 180 • FR • Miami, FL • TERRA

- · Has impressed as one of team's primary relievers in first season
- Earned W vs Clemson (3/26); 2 shutout innings, Morris' 1,000th W
- Team leader in appearances (17), been mostly used in 8th inning
- Heavy sink on fastball leads to groundball outs just 7 K's on year
- Pitching coach JD Arteaga says freshman has "no fear on mound"
- Was second-team All-Dade honoree by Miami Herald in final year
- · Sisters Ashley & Brittany are UM grads; sis Chelsey is UM student

CAREER STATISTICS

YEAR	ERA	W·L	APP	IP	Н	R	ER	BB	SO	SV
YEAR 2016	3.10	2-0	17	20.1	21	7	7	3	7	0
CAREE	R HIGH	IS								
PANEE										

Innings: 2.1, vs. Florida, 2/27/2016 Hits: 4, vs. Manhattan, 3/6/2016 Runs: 3, vs. Manhattan, 3/6/2016 Earned Runs: 3, vs. Manhattan, 3/6/2016 Strikeouts: 1, three times (last vs. Maine, 3/8/2016)

Walks: 1, vs. Rutgers, 2/19/2016

53 • ANDREW CABEZAS

- 6-0 180 FR Miami Gardens, FL Coral Gables Sr.
- Earned win last time out vs. UNC (4/3) 2.1 scoreless IP, 4 Ks
- · 25.0 innings are tops amongst relievers; 28 strikeouts are second
- Earned first career win with 3.0 scoreless innings vs. VT (3/11)
- Struck out career-high five batters, dominated vs. Hokies in win • Drafted in 34th round of 2015 MLB Draft by Cleveland Indians
- · Earned All-Dade recognition from Miami Herald in final three years
- · Finished senior season at Gables with 84 strikeouts and 0.39 ERA

CAREER STATISTICS

YEAR	ERA	W·L	APP	IP	H	R	ER	BB	SO	SV
YEAR 2016	5.04	2-0	12	25.0	21	14	14	10	28	0

CAREER HIGHS

Innings: 3.2, vs. St. Thomas, 2/24/2016
Hits: 4, vs. St. Thomas, 2/24/2016
Runs: 4, vs. St. Thomas, 2/24/2016
Earned Runs: 4, vs. St. Thomas, 2/24/2016
Strikeouts: 5, vs. Virginia Tech, 3/11/2016
Walks: 2, vs. Manhattan, 3/5/2016

27 • DANIEL EPSTEIN

6-0 • 175 • R-FR • Weston, FL • University School

- Made career debut vs. Manhattan (3/4) and allowed just one 1B
- Four-year letterwinner at University School in Weston
- Finished senior season with 1.40 ERA and .321 batting average

CAREER STATISTICS

YEAR	ERA	W·L	APP	IP	Н	R	ER	BB	SO	SV
2016	6.75	0-0	2	1.1	3	1	1	1	0	0

19 • BRYAN GARCIA

6-1 • 205 • JR • Miami, FL • Christopher Columbus

- Picked up ACC-leading ninth save of season last time out vs. UNC
- 3rd in UM history 34 saves for career, tied with Robbie Morrison • Leads ACC with nine saves (30 Ks, 6 BBs); had just 10 in 2015
- Preseason All-America pick by Perfect Game & Louisville Slugger
- Preseason Watch List for Stopper of the Year Award (top closer)
- · Refined his changeup in offseason, coaches call it "out" pitch
- 3rd-team All-ACC relief pitcher in back-to-back years (2014/2015)
- Two-year team captain, two-time ACC All-Academic Team pick
- Named 2013 Class 6A-8A Pitcher of the Year by Miami Herald

TheUBaseball

MiamiHurricanes

CAREER	CAREER STATISTICS													
YEAR	ERA	W·L	APP	IP	H	R	ER	BB	SO	SV				
2016	2.50	2-0	15	18.0			5	6	30	9				
2015 2014	2.50	6-2	35	39.2	29	12	11	20	38	10				
2014	1.75	7-4	31	51.1	40	12	10	19	56	15				
CAREER	2.15	15-6	81	109.0	79	29	26	45	124	34				

BRYAN GARCIA CAREER HIGHS

Innings: 3.0, three times (last vs. Texas Tech, 6/1/2014) Hits: 3, 10 times (last vs. Virginia, 4/18/2015) Runs: 4, vs. Virginia, 4/18/2015 Earned Runs: 4, vs. Virginia, 4/18/2015 Strikeouts: 4, five times (last vs. Virginia Tech, 3/12/2016) Walks: 3, four times (last vs. NC State, 5/22/2015)

45 • RYAN GUERRA

- 6-1 220 JR Miami, FL Christopher Columbus
- Made career debut vs. VT (3/1): 3.2 IP, 1 H, 1 ER, 2 BB, 3 Ks
- Made Miami debut in exhibition vs. Marlins, allowed 1R in 9th
- Played at Broward College in 2014-15, led team to state tourney
- Older brother Rene played at Miami in 2008-2009
- Described by coaches as having "great makeup" locker room guy

CAREER STATISTICS

 ERA
 W·L
 APP
 IP

 2.45
 0·0
 1
 3.2
 VFAR **R** 1 ER BB SO SV н 1 0

39 • COOPER HAMMOND

6-3 • 205 • JR • Venice, FL • Venice

- Was pulled from game last time out vs. Maine with arm injury (3/8)
- Has served as Miami's top righthanded reliever for both years
 - At Bats: 7, vs. North Carolina, 5/16/2014 Tied for team lead with 37 total appearances in 2015 Runs: 3, three times (last vs. Columbia, 6/1/2015)

RHP

RHP

•

YFAR

2016 .263 27-27

2015 .288

2014 .277

CAREER STATISTICS

CAREER HIGHS

AVG GP-GS AB

Named 2013 Sarasota-Herald Tribune 7A Player of the Year

CAREER STATISTICS

YEAR	ERA	W·L	APP	IP	Н	R	ER	BB	SO	SV
2016	3.18	0-0	7	5.2	2	2	2	0	6	0
2015	2.25	5-1	37	40.0	40	12	10	9	30	2
2014	2.29	5-2	35	35.1	32	14	9	11	37	2

CAREER 2.33 10.3 79 81.0 74 28 21 20 73 4

CAREER HIGHS

Innings: 2.1, vs. Texas Tech, 6/2/2014 Hits: 4, twice (last at Wake Forest, 3/21/2015) Runs: 3, vs. Florida, 6/13/2015 Earned Runs: 2, four times (last vs. Florida, 6/13/2015) Strikeouts: 4, at Pittsburgh, 5/3/2015 Walks: 2, vs. Florida State, 4/24/2015

35 • DEVIN MEYER

- 6-3 190 R-FR Coral Springs, FL Cor. Sp. Christian
- One scoreless inning vs. Manhattan (3/5), allowed one hit, one BB
- Made career debut in opener vs. Florida, tossed scoreless inning
- Was progressing well in spring 2015 before suffering nerve injury
- Coaching staff has worked on regaining arm strength & velo
- All-County first-team recognition by Miami Herald junior season

CAREER STATISTICS

R ER SO SV YEAR ERA W-L APP IP н BB 0.00 0.0 2 2.0 1 0 0 1 0

21 • ISAIAH MUSA RHP

- 6-0 170 FR Miami, FL Westminster Christian
- · Retired CU's Seth Beer for final out of sweep vs. Tigers (3/27)
- Ranked No. 255 nationally in Perfect Game's senior rankings
- Four-year letterwinner at nearby Westminster Christian
- Sister Kaitlyn plays softball at FIU, also has sister Katrina

CAREER STATISTICS

YEAR	ERA	W·L	APP	IP	н	R	ER	BB	SO	SV
2016	4.76	0-0	5	5.2	4	3	3	7	4	0

37 • KEVEN PIMENTEL

- 6-3 225 R-FR Huntington Station, N.Y. Montverde
- Made 2 relief appearances in series with Clemson, totaled 3.2 IP
- Delivered impressive first career start vs. Stetson: 5.2 IP. 2 H. O R
- Started vs. Marlins in exhibition, held his own: 4 IP, 6 H, 3 ER .
- Ranked No. 105 national high school prospect by Perfect Game

@CanesBasebal @Coach3Morris

Broke arm in high school that caused loss of velocity; missed 2015

CARFER STATISTICS

UNILLI	1017		00							
YEAR	ERA	W·L	APP	IP	H	R	ER	BB	SO	SV
2016	4.32	2-0	8	16.2	21	8	8	5	12	0

HITTER PROFILES

OF

SB-A

1.3

4-4

4-5

9.12

OF

SB-A

N-N

1B

13 • WILLIE ABREU

6-4 • 225 • JR • Hialeah, FL • Mater Academy

- "Walk-Off Willie" 2nd walk-off Friday night homer vs. Clem (3/25)
 - Walk-off grand slam vs. Louisville (3/18) capped 2 HR, 7 RBI game • Drove in all 4 of team's runs (1B, 3-R HR) in W over Stetson (3/9) Two-year team captain, described as "heart & soul" of Hurricanes

Toolset stacks up among nation's best; rocket arm & big LH power

Ranked No. 70 Draft-eligible college prospect by D1Baseball.com

8

1

2 12 98

3B HB BBI

6 47

1

28

Drafted in 14th round of 2013 MLB Draft by Cincinnati Reds

R H 2B

44 66 10

29

21 25 6 0 5 23

61

6-1 • 185 • FR • Miami, FL • Christopher Columbus

· Four-year letterman and two-time Miami Herald All-Dade honoree

• Known for bat in HS, hit .392 with four HR and 46 RBI senior year

6-1 • 200 • R-JR • Royal Palm Beach, FL • R. Palm Beach

• One of six players to start all 27 games in 2016 - 114 career starts

Stepped up with five hits in team's sweep of Carolina (4/1-4/3)

Perfect 21-for-21 dating to beginning of 2015 in steal attempts

Single in ninth inning in finale broke up no-hitter by Florida (2/28) Father Jim won college championship w/Florida Southern in 1985

Rated No. 37 first baseman in country by D1Baseball.com

One of best defensive first baseman in recent Miami history

Returned in 2015 after one-year hiatus due to shoulder injury

R Н 2B 3B

18 28

44 63 7 5

2B

0

3B HR RBI

0 0 0

HR RBI

0 11

1 32

2

1

1 1 0 6 7.10

9 8 1 49 28-31

5-11 • 170 • JR • Kissimmee, FL • Indian River State

Had two walks, one hit and two runs in finale vs. UNC (4/3)

 Had game-tying and game-winning hits in win over Maine (3/8) Coaches say he is a "spray" hitter; battled light elbow inj. in spring

> 8 Λ Λ Λ

H 2B 3B HR RBI

CanesBaseball

MiamiHurricanes

• Has started 11 games, mostly at designated hitter in 9-hole

SB-A

14.14

7.7

INF

SB-A

1.2

95

66-66 229

61-59 220

CAREER .279 154-152 544 94 152 24

Hits: 4, twice (last at Virginia, 4/19/2015) RBI: 7, vs. Louisville, 3/19/2016

Hitting Streak: 13 games (2015)

CAREER STATISTICS

CAREER STATISTICS

.306

BARR CAREER HIGHS

AVG GP-GS AB

CAREER .273 143-114 425 89 116

At Bats: 6, vs. Florida State, 4/24/2015 Runs: 3, twice (last vs. NYIT, 5/10/2015)

Hits: 3, three times (last vs. Maine, 3/8/2016)

Walks: 2, three times (last vs. UCF, 4/1/2015)

Steals: 2, twice (last vs. Maine, 3/8/2016)

Hitting Streak: 11 (2015-2016)

CAREER STATISTICS

.205 20-11 39

AVG GP-GS

YEAR

2016

RBI: 3, three times (last vs. Columbia, 6/1/2015)

2 • RANDY BATISTA

AB R

27.27 104

61-58 206

55-29 115 27 25

YEAR

2016

.

•

YEAR

2016 .269

2015

2013 .217

RHP

RHP

AVG GP-GS .000 5-0

Walks: 2, 10 times (last vs. FGCU, 3/2/2016)

Steals: 1, nine times (last vs. Louisville, 3/19/2016)

36 • RYAN ALVAREZ

AB **R H** 0 0

5

17 • CHRISTOPHER BARR

С

INF

SR-A

6 1.1

1.3

2.5

INF

SB-A

2.5

٥.٥

4.9

HR RBI

Λ 19

24

LOPEZ CAREER HIGHS At Bats: 7, vs. North Carolina, 5/16/2014

Runs: 3, vs. Louisville, 3/18/2016

Steals: 2, at Clemson, 4/27/2014 Hitting Streak: 7 games (2013)

C

3B

OF

.

.

•

.

.

•

•

•

•

YEAR

2016 .301 26-26 93 16 28 2 1 0 12

2015

2014 .196 18-10 46 4 9 3 0 0 9 0-1

•

•

•

•

•

•

.

•

YEAR

2016

2015

2014

SS

0-1

1-2

12.20

11

23

0 29 6-11

3 1 78

CAREER STATISTICS

.337

315

229

Hits: 4, vs. Rutgers, 2/21/2016

Hitting Streak: 6 games (2014)

RBI: 4, at Virginia Tech, 3/12/2016 Walks: 2, eight times (last vs. Duke, 4/5/2015)

CAREER HIGHS

AVG GP-GS AB

27-27 101 16 34

47.21 108 16 34

45-38 131

CAREER .288 119-86 340 54 98 16

At Bats: 5 five times (last vs Clemson 3/27/2016)

Runs: 2, six times (last vs. Clemson, 3/26/2016)

Steals: 1 twice (last at Virginia Tech, 4/6/2014)

CAREER STATISTICS

.231

CAREER HIGHS

AVG GP-GS

36-10

CAREER .255 80-46 204 30 52

RBI: 2, five times (last at Virginia Tech, 3/12/2016)

At Bats: 6, vs. Clemson, 3/26/2016

Walks: 2, vs. Wright State, 2/26/2015

Hitting Streak: 4 games, twice (last 2016)

4 • JOHNNY RUIZ

Runs: 3, vs. Manhattan, 3/5/2016

Hits: 4, vs. Clemson, 3/26/2016

AR

65 10 15 4 0 0

R Н

Hits: 3, six times (last vs. Clemson, 3/27/2016)

RBI: 4, twice (last vs. Boston College, 3/7/2014) Walks: 3, twice (last at Clemson, 4/27/2014)

41 • ALEX MACDONAGH

Intends to major in biochemistry

6-0 • 177 • FR • Milton, MA • Milton Academy

Joined team in spring as walk-on - will add to catcher depth

Two-year letterwinner in baseball at Milton Academy

16 • EDGAR MICHELANGELI

6-1 • 210 • R-JR • Miami, FL • Florida Christian

• Turning it up of late, batted .500 vs. Clemson - fifth with .301 AVG

Walk-off 1B vs. Clemson (3/26) in 11th was 4th hit; Morris 1K win

Has already surpassed 2015 hitting totals in nearly every category

Saw action in two postseason games, including CWS debut vs. UF

Sat out 2013 season due to NCAA transfer rules (Miami-Dade Coll)

2R 3B HR RRI

9 1 0 27

5-11 • 195 • JR • Coral Gables, FL • Westminster Chr.

One of team's top producers offensively - .337 average, 24 RBI

Batted .400 (4-for-10) with .538 OBP in series W over Louisville

Batted .400 (4-for-10) with first career HR in series at Va. Tech

Has switched between hitting fourth and fifth in lineup in 2016

Posted team-high .400 average vs. Gators (4-for-10) with four RBI

Bases-clearing double in finale in ninth cut UF lead from 7-0 to 7-3

Led UM with .667 AVG vs. Rutgers, including 4 hits in Sunday G3

Started at SS on Opening Day, has seen most time at second

Named 2013 4A-2A Player of the Year by Miami Herald

R Н

22 30 7

Hit .315 sophomore year in 21 starts - had 19 RBI and 16 runs

Hit .564 with five home runs and 40 RBI during senior season

2B 3B

> 6 0

> 3 1

CanesBaseball

MiamiHurricanes

Λ Λ 11 2.4

1 1 54

2-out 1B was GWH in Orlando vs. UCF (3/16) - 19 RBI is 2nd-most

.333 average through first 23 starts is fifth-highest on UM

Saw action in 36 games in 2015 - can play both 3B and 2B

Hit .231 with four doubles and six RBI in 65 at bats in 2015

PLAYER PROFILES

31 • BARRY BUCHOWSKI

6-3 • 215 • JR • Moorestown, NJ • Indian River State

- Had first career RBI sacrifice fly in team's series vs. Manhattan
- Made Miami debut in finale vs. Rutgers as replacement leftfielder
- Four-year high school letterman started college career at Tulane

CAREER STATISTICS

YEAR AVG GP-GS AB R H 2B 3B HR RBI SB-A 2 0 0 0 2016 .000 4-0 0 0 1

9 • CARL CHESTER

6-0 • 200 • SO • Longwood, FL • Lake Brantley

- Ranks 2nd on UM with .392 average; 25 runs, 8 2Bs leads team
- Hit .538 in team's sweep of UNC (7-for-13) with .571 on-base %
- Reaching base at a .525 clip in ACC play with a .426 batting avg
- Reached base 13x in team's series with Clemson 5x in G2 & G3
- Showed power with five HRs in '15; also is fastest player on team
- Ranked No. 59 college prospect for 2017 Draft by D1Baseball.com
- Scored game-winning run as pinch runner vs. Arkansas at CWS
- Selected in 38th round of 2014 MLB Draft by Milwaukee Brewers Ranked No. 69 high school prospect by Baseball America in 2014

REED STATISTICS

GANEE	VEAR AVG GP-GS AB R H 2B 3B HR RBI SB-A 2016 .392 27-27 102 25 40 8 0 0 13 6-9 2015 .267 64-47 191 37 51 10 1 5 25 11-14											
YEAR	AVG	GP-GS	AB	R	Н	2B	3B	HR	RBI	SB-A		
2016	.392	27-27	102	25	40	8	0	0	13	6-9		
2015	.267	64-47	191	37	51	10	1	5	25	11-14		
CAREEI	R .310	91.74	293	62	91	18	1	5	38	17-23		

CAREER HIGHS

At Bats: 6, vs. Wake Forest, 3/21/2015 Runs: 2, 12 times (last vs. Clemson, 3/27/2016) Hits: 3. five times (last vs. Clemson, 3/25/2016) RBI: 2, four times (last at Virginia Tech, 3/12/2016) Walks: 3, vs. Clemson, 3/26/2016 Hitting Streak: 7 (2015)

0 • ZACK COLLINS

6-3 • 220 • JR • Pembroke Pines, Fla. • Amer Heritage

- · Reached base in 22 straight; .582 OBP is 3rd in nation begin/wk
- Tied for country's active on-base percentage career lead (.462)
- 34 walks is t-most in nation; .716 SLG is 30th in country begin/wk
- 5 of 6 home runs have none opposite field: last HR G3 vs. UofL
- Had fourth career multi-HR game vs. FGCU (3/2) 6 HRs team-high
- Returning leader in H, 2B, 3B, HR, RBI, OBP, SLG, BB, TB, runs .
- 1 of just 50 on Golden Spikes Award Watch List by USA Baseball
- Rawlings 3T All-America in 2015; tied for sixth in nation w/70 RBI
- Rated No. 2 catcher in country entering 2016 by D1Baseball.com
- Ranked No. 17 Draft-eligible college prospect by D1Baseball.com
- Drafted by Cincinnati Reds in 27th round of 2013 MLB Draft

CAREER STATISTICS

YEAR	AVG	GP-GS	AB	R	H	2B	3B	HR	RBI	SB-A
2016	.416	27-27	77	21	32	3	0	6	31	0-1
2015	.302	66-66	242	61	73	14	5	15	70	7-8
2014	.298	61-58	205	32	61	14	3	11	54	SB-A 0-1 7-8 0-0
CAREER	.317	154-151	524	114	166	31	8	32	155	7.9

CAREER HIGHS

At Bats: 8, vs. Florida State, 4/24/2015 Runs: 4, vs. NYIT, 5/8/2015 Hits: 4. twice (last vs. NYIT, 5/8/2015) RBI: 6, at NC State, 3/30/2014 Walks: 4, vs. Clemson, 3/26/2016

Hitting Streak: 15 games (2015)

44 • PETER CROCITTO 1B/3B

- 6-0 205 SO Palm City, FL South Fork
- RBI single in finale vs. Clemson (3/27) was game-winning hit
- Will see increased role in 2016 after hitting .389 in 2015
- Swung bat well in fall and spring, impressed in practices
- Four-year letterman at South Fork; named team MVP in final year

ADEED STATISTICS

TheUBaseball

MiamiHurricanes

GAILE	CRAR AVG GP-GS AB R H 2B 3B HR RBI SB-A 2016 .219 14-9 32 5 7 1 0 0 1 0-0 2015 .389 14-0 18 4 7 4 0 0 4 0-0												
YEAR	AVG	GP-GS	AB	R	Н	2B	3B	HR	RBI	SB-A			
2016	.219	14-9	32	5	7	1	0	0	1	0-0			
										0-0			
CAREER	.280	28-9	50	9	14	5	0	0	5	0-0			

CROCITTO CAREER HIGHS

OF

CF

С

At Bats: 4, vs. Rutgers, 2/19/2016 Runs: 1, three times (last vs. Florida State, 4/25/2015) Hits: 2, vs. Rutgers, 2/19/2016 RBI: 1, four times (last at Pittsburgh, 5/2/2015) Hitting Streak: 3 games

40 • JOE GOMEZ

6-0 • 190 • JR • Wellington, FL • Indian River State

- Saw action in all three games vs. Manahttan went went 3-for-4
- Played two seasons at Indian River State before moving to Miami
- Will serve as primary backup catcher to Zack Collins in 2016
- Helped lead team to back-to-back district title at King's Academy

CAREER STATISTICS

YEAR	AVG	GP-GS	AB	R	Н	2B	3B	HR	RBI	SB-A
2016	.750	3-0	4	3	3	1	0	0	2	0-0

10 • ROMY GONZALEZ

6-2 • 200 • FR • Miami, FL • American Senior

- Making first start since 3/9, had GWH · 2·RBI single · vs. Bethune
- Only freshman in Opening Day lineup starter at third base
- Heralded recruit w/RH power · Miami Herald All-Dade (2013-15) •
- Checked in at No. 44 in D1Baseball's college freshman rankings
- Batted .420 with four HRs and 36 RBI senior season at American

CAREER STATISTICS

YEAR	AVG	GP ·GS	AB	R	Н	2B	3B	HR	RBI	SB-A	
2016	.140	16-14	50	7	7	4	0	0	5	0-0	

24 • JACOB HEYWARD

- 6-3 210 JR McDonough, GA Eagle's Landing Christian
- Big hit last time out vs. UNC (4/3), two-run double to dead center
- Ranks second on team with 24 walks; .407 OBP despite .225 BA
- 2-run HB vs. LOU (3/19) proved to be GWH; bit 400 vs. Cardinals
- Belted first home run of season (2R) in series finale vs. VT (3/13) •
- Highlight reel catch was #2 on SportsCenter Top 10 on March 5 .
- Coaches think his toolset stacks up against nation's best
- Ranked No. 65 Draft-eligible college prospect by D1Baseball.com
- 2015 CWS All-Tourney pick: hero w/walkoff hit & HR vs. Arkansas
- Older brother is new Chicago Cubs outfielder Jason Heyward

CAREER STATISTICS

YEAR	AVG	GP-GS	AB	R	Н	2B	3B	HR	RBI	SB-A
2016	.225	27-27	89	17	20	5	0	2	14	4-6
2015	.327	56-22	110	37	36	4	0	4	24	7-9
2014	.205	24-11	44	8	9	2	0	0	4	0-1

CAREER .270	107-60	241	62	65	11	0	6	42	11-16
-------------	--------	-----	----	----	----	---	---	----	-------

CARFER HIGHS

At Bats: 5, three times (last vs. Columbia, 6/1/2015) Runs: 3, four times (last vs. Maine, 3/8/2016) Hits: 3 four times (last vs Maine 3/8/2016)

RBI: 6, vs. Georgia Tech, 5/16/2015

Walks: 3, at UCF, 3/16/2016

Steals: 2, twice (last vs. Maine, 3/8/2016)

Hitting Streak: 8 games (2015)

51 • BRANDON LOPEZ

6-1 • 190 • SR • Miramar, FL • American Heritage

- Five hits during team's sweep of Carolina (4/1-4/3)- .346 is 3rd
- Batted .538 (7-for-13) in sweep of Clemson off. production is up •
- Tied for team lead with 8 doubles despite missing first 6 games •
- One of just 3 seniors on team (Woodrey, Sosa) four-year starter
- ٠ Started 2016 season on bench to suspension - missed 6 games •
- Has started 182 games at SS since freshman season in 2013 Had big season for Miami in CWS run in 2015, hitting .303
- Ranked No. 37 shortstop nationwide by D1Baseball.com

R

23 44 17 44

@CanesBaseball

@Coach3Morris

Known for highlight-reel plays in infield and powerful arm at SS

н 2B 3B HR RRI SB-A

> 0 0

8

6 1

1 Π 1 15 5.7

27

LOPEZ CAREER STATISTICS AVG GP-GS 21-21

56.56 189

CAREER 265 185-182 623 84 165 24

243 59-58 AB

78 15

165 29 50 9 2 0

181

YEAR


2016 .346

2015 .303 49-47

2014 .233

2013

STARTING PITCHER PROFILES



Senior (2016)...

Made first career start on Opening Day and struck out four batters over five innings to earn a victory over Rutgers (Feb. 19)..Struck out career high 10 batters over eight shutout innings last time out vs. Manhattan (March 4)...One of 30 candidates for Senior CLASS Award, recognizing excellence on & off diamond... Allowed four runs in 5.2 innings, exited with no-decision vs. Louisville (3/18)... Allowed five hits and one earned run vs. Clemson (3/25), no decision...Picked up win with 7.0 innings, allowing four hits and two earned vs. UNC (4/1).

Junior (2015)...

Stepped up in first season as starting pitcher, tossed at least 6.0 innings in every regular season start but one and earned second-team All-ACC recognition... Second among all pitchers with seven wins and first with 103.0 innings...2.88 ERA was lowest among weekend starters...Tossed first completegame, one-hit shutout by Miami pitcher since J.D. Cockroft in 2003...Moved up to Friday night role after Florida series, beginning vs Wright State (Feb. 20).

Sophomore (2014)...

Served as one of team's most reliable relievers, finishing with 31 appearances totaling 49.2 innings...Recorded 2.54 ERA – third-lowest among bullpen regulars...Made six postseason appearances.

Freshman (2013)...

Saw action in 19 games including three starts...Totaled 40.1 innings, fifth-most of any pitcher on staff...Ended season with 4-0 record and 3.12 ERA...

CAREER HIGHS

Innings: 9.0, vs. Georgia Tech, 5/14/2015 Hits Allowed: 11, vs. Louisville, 3/7/2015 Runs Allowed: 9, at Virginia Tech, 3/11/2016 Earned Runs Allowed: 8, at Virginia Tech, 3/11/2016 Strikeouts: 10, vs. Manhattan (3/4/2016) Walks: 5, vs. FAU, 2/20/2013

	CARE	ER STA	TISTICS
--	------	--------	---------

YEAR	ERA	W-L	APP	IP	Н	R	ER	BB	SO	B/AVG
2016	4.89	3-2	7	38.2	40	24	21	14	24	.268
2015	2.88	7-2	17	103.0	90	50	33	24	62	.234
2014	2.54	4-0	31	49.2	38	14	14	11	36	.221
2016 2015 2014 2013	3.12	4-0	19	40.1	35	18	14	14	30	.230
CAREER	3.19	18-4	74	231.2	203	106	82	63	152	

18 MICHAEL MEDIAVILLA SOPH LHP



Sophomore (2016)...

Dazzled in first career start, striking out seven batters over six shutout innings to earn a win over Rutgers (Feb. 20)...Earned second straight victory with five solid innings vs. No. 1 Florida (Feb. 27), allowing just one earned run...Struck out five batters in 106-pitch outing, allowing four hits, one earned run and four walks to earn third win of season over Manhattan (March 5)...Struck out nine batters but got no-decision at Virginia Tech (3/12)...Tossed seven innings, earned win vs. No. 4 Louisville (3/19)...Struggled with command last vs. Clemson (3/26), walking four in no decision...Allowed three runs in career-long 7.1 innings with five strikeouts in win over UNC (4/2).

True Freshman (2015)...

Served as team's top lefthanded reliever in first season and turned in dominant campaign...Recognized with Louisville Slugger Freshman All-America honors from *Collegiate Baseball Newspaper*...Recorded 1.94 ERA in team-leading 37 appearances (lowest among qualifying relievers), totaling 53 strikeouts in 41.2 innings...Held opponents to paltry .182 batting average and finished with 3-2 record...53 strikeouts were most among all relievers and fifth-most on staff... Tossed 2.0 innings in back-to-back NCAA Coral Gables Super Regional games vs. VCU (June 5-6) and combined to strike out five batters...Saw action in all three games of team's run at College World Series...

High School/Prep...

Selected by Cincinnati Reds in 40th Round of 2014 MLB First-Year Player Draft...Ranked No. 240 national high school prospect by Perfect Game...Helped lead Mater to 2014 state championship...Finished pitching career with 25-4 record and 237 strikeouts...Hit seven home runs with 143 RBI over four seasons, including three home runs and 41 RBI in final year...

CAREER HIGHS

Innings: 7.1, vs. North Carolina, 4/1/2016 Hits Allowed: 7, at Virginia Tech, 3/12/2016 Runs Allowed: 5 at Virginia Tech, 3/12/2016 Earned Runs Allowed: 4, at Virginia Tech, 3/12/2016 Strikeouts: 9, at Virginia Tech, 3/12/2016 Walks: 4, three times (last vs. Clemson, 3/26/2016)

CAREER S	STATIS [.]	TICS								
YEAR	ERA	W-L	APP	IP	Η	R	ER	BB	SO	B/AVG
YEAR 2016 2015	2.75	5-0	7	39.1	28	14	12	16	40	.203
2015	1.94	3-2	37	41.2	26	13	9	19	53	.182
CAREER	2.15	8-2	44	81.0	54	27	21	35	93	







STARTING PITCHER PROFILES



Junior (2016)...

Made first start as member of rotation against Rutgers (Feb. 21) and tossed seven shutout innings...Had strong start in win over Manhattan - 6.0 IP, 5 H, 0 R, 0 BB, 3 Ks (March 6)...Allowed two unearned runs and five hits in start at Virginia Tech (3/13) - 7 SO in 7.0 IP...Tied season-long seven innings last time out vs. Clemson - earned win, threw 98 pitches...Struggled with command against UNC (4/3), departed after 3.1 innings - no-decision.

Sophomore (2015)...

Served as one of team's top pitchers in second season, ending year as No. 4 starter and primary left-handed long reliever...Recorded 3.69 ERA and led all pitchers with 80 strikeouts...83.0 innings were third-most among all pitchers... Tied for second on team with seven wins (7-1)...Tossed 7.2 innings with one earned run and nine strikeouts vs. Barry to pick up first win of his season (Feb. 25)...Helped clinch NCAA Coral Gables Regional with 6.0 innings in finale vs. Columbia (June 1)... Made three relief appearances in College World Series (June 13-17), including 2.0 innings in CWS finale vs. Florida (June 17).

Freshman (2014)...

Saw action in 11 games, including three starts...Finished with 18 strikeouts... Recorded career-first start against Villanova (March 5), allowing two runs while striking out career-high eight...Struck out 11 batters in three starts.

High School/Prep...

Earned first-team All-Dade recognition from *Miami Herald* for final two seasons at Westwood Christian...Recorded 5-2 record with 1.85 ERA as senior, guiding WC to first state championship history...Program's all-time record in strikeouts.

CAREER HIGHS

Innings: 7.2, vs. Barry, 2/25/2015 Hits Allowed: 11, vs. FGCU, 3/25/2015 Runs Allowed: 7, vs. FGCU, 3/25/2015 Earned Runs Allowed: 5, vs. FGCU, 3/25/2015 Strikeouts: 11, vs. Stetson, 3/11/2015 Walks: 4, twice (last vs. North Carolina, 4/3/2016)

CAREER STATISTICS

	ERA	W·L	APP	IP	H	R	ER	BB	SO	B/AVG
2016 2015 2014	2.63	4-2	7	41.0	37	16	12	15	22	.247
2015	3.69	7-1	23	83.0	88	37	34	17	80	.275
2014	6.30	0-1	11	20.0	22	16	14	10	18	.282
CAREER	3.75	11-4	41	144.0	147	69	60	42	120	



Sophomore (2016)...

Made first career start vs. St. Thomas (Feb. 24) and allowed six hits over four innings, exited with no-decision...Tossed 5.2 innings and had career-high seven strikeouts in second start vs. FGCU (March 2), picking up first win of career... Earnd win with line of 6.0 innings, 6 H, 1 R, 1 BB, 6 Ks vs. Maine (March 8)... Won for third straight decision with 5.0 + at UCF (March 16)...Struggled with command last time out vs. Bethune-Cookman (March 23).

Freshman (2015)...

Saw action in 10 games in first season and recorded 1.93 ERA...Struck out 10 batters in 14.0 innings...Made career debut vs. Rutgers (Feb. 14)...Tossed 2.0 innings at Florida (Feb. 20)...Struck out two batters in 2.0 scoreless innings vs. Florida State (April 24)...Made final appearance of season vs. NYIT (May 8), striking out career-high four batters and surrendering just one hit.

High School/Prep

Ranked No. 210 national high school prospect by Perfect Game...Four-year letterwinner at Trinity Catholic...Led team to state championship in final season... Named 2014 FACA 4A Player of the Year and 2014 Florida Dairy Farmers 4A Player of the Year..Earned Pitcher of the Year recognition from Ocala Star-Banner in 2014...Finished final season with 8-1 record...Struck out 97 batters in 55.1 innings, allowing just five earned runs with 0.63 ERA...Struck out 111 batters junior season, finishing with 1.2 ERA.

High School/Prep...

Son of John and Linda...Has two brothers, Jon (25) and Joe (23)...Won English Award and Student-Athlete Award in final year at Trinity Catholic...Boasted 4.4 cumulative GPA...Member of Spanish Honor Society...

CAREER HIGHS

Innings: 6.0, vs. Maine, 3/8/2016 Hits Allowed: 6, four times (last at UCF, 3/16/2016) Runs Allowed: 3, vs. Rutgers, 2/14/2015 (G2) Earned Runs Allowed: 2, four times (last at UCF, 3/16/2016) Strikeouts: 7, 5.2, vs. FGCU, 3/2/2016 Walks: 4, at UCF, 3/16/2016

CAREER	STATIS	TICS								
YEAR	ERA	W·L	APP	IP	H	R	ER	BB	SO	B/AVG
2016	2.93	3-0	6	27.2	28	9	9	12	21	.275
2015	1.93	0-0	10	14.0	13	5	3	7	10	.236
CAREER	2.39	3-0	16	41.2	41	14	12	19	31	









2016 Miami Hurricanes Baseball Overall Statistics for Miami (FL) (as of Apr 03, 2016) (All games Sorted by Batting avg)



Record: 23-4 Home: 20-3 Away: 3-1 ACC: 10-2

	I		ι.																	I			
Player	avg	gp-gs	ab	r	h	2b	<u>3b</u>	hr	rbi	tb	slg%	bb	hp	SO	gdp	ob%	sf	sh	sb-att	po	а	e fld%	<u>′o</u>
Zack Collins	.416	27-27	77	21	32	3	0	6	31	53	.688	34	2	16	2	.581	4	0	0-1	183	10	3.98	5
Carl Chester	.392	27-27	102	25	40	8	0	0	13	48	.471	10	10	16	0	.484	2	7	6-9	71	0	0 1.00	10
Brandon Lopez	.346	21-21	78	15	27	8	0	0	11	35	.449	6	3	12	2	.414	0	5	0-1	32	56	4 .95	7
Johnny Ruiz	.337	27-27	101	16	34	6	0	1	24	43	.426	14	1	20	3	.412	3	0	2-5	65	71	3.97	8
Edgar Michelangeli	.301	26-26	93	16	28	2	1	0	12	32	.344	9	0	20	2	.356	2	3	1-3	20	41	1.98	4
Christopher Barr	.269	27-27	104	18	28	1	2	0	11	33	.317	10	6	19	2	.361	2	6	7-7	224	19	2.99	2
Willie Abreu	.263	27-27	95	21	25	6	0	5	23	46	.484	9	4	33	1	.352	0	5	1-3	62	2	0 1.00	10
Jacob Heyward	.225	27-27	89	17	20	5	0	2	14	31	.348	24	4	24	0	.407	1	2	4-6	37	1	1 .97	4
Randy Batista	.205	20-11	39	7	8	0	0	0	3	8	.205	7	2	9	2	.347	1	3	1-2	6	15	0 1.00	10
Joe Gomez	.571	5-0	7	4	4	1	0	0	2	5	.714	0	1	1	0	.625	0	0	0-0	12	1	0 1.00	10
Peter Crocitto	.219	14-9	32	5	7	1	0	0	1	8	.250	2	2	6	1	.306	0	1	0-0	4	0	0 1.00	0
Romy Gonzalez	.140	16-14	50	7	7	4	0	0	5	11	.220	2	1	16	1	.189	0	4	0-0	6	17	3.88	5
Ryan Alvarez	.000	5-0	5	0	0	0	0	0	0	0	.000	0	0	2	0	.000	0	0	0-0	1	0	0 1.00	0
Barry Buchowski	.000	4-0	2	0	0	0	0	0	1	0	.000	0	0	2	0	.000	1	0	0-0	2	0	0 1.00	0
Totals	.297	27	874	172	260	45	3	14	151	353	.404	127	36	196	16	.402	16	36	22-37	735	285	19 .98	2
Opponents	.240	27	905	104	217	34	3	24	99	329	.364	92	16	197	18	.318	10	14	14-25	683	271	47 .95	3

LOB - Team (234), Opp (198). DPs turned - Team (19), Opp (23).

(All games Sorted by Earned run avg)

Player	era	w-l	app gs	cg	sho	sv	ip	h	r	er	bb	so	2b	3b	hr	b/avg	wp	hp	bk s	fa s	sha
Danny Garcia	2.63	4-2	77	0	0/0	0	41.0	37	16	12	15	22	4	0	4	.247	1	2	0	2	4
Michael Mediavilla	2.75	5-0	77	0	0/1	0	39.1	28	14	12	16	40	8	0	4	.203	1	5	0	3	1
Jesse Lepore	2.93	3-0	65	0	0/0	0	27.2	28	9	9	12	21	3	0	3	.275	1	1	0	1	2
Thomas Woodrey	4.89	3-2	77	0	0/1	0	38.2	40	24	21	14	24	4	0	7	.268	1	3	0	1	4
Devin Meyer	0.00	0-0	20	0	0/0	0	2.0	1	0	0	1	0	0	0	0	.167	0	0	0	0	0
Ryan Guerra	2.45	0-0	1 0	0	0/0	0	3.2	1	1	1	2	3	0	0	0	.083	0	1	0	0	0
Bryan Garcia	2.50	2-0	15 0	0	0/1	9	18.0	10	5	5	6	30	3	0	2	.156	2	0	0	0	1
Frankie Bartow	3.10	2-0	17 0	0	0/1	0	20.1	21	7	7	3	7	7	1	0	.276	0	0	1	2	1
Cooper Hammond	3.18	0-0	70	0	0/1	0	5.2	2	2	2	0	6	1	0	0	.100	0	0	0	0	0
Keven Pimentel	4.32	2-0	8 1	0	0/0	0	16.2	21	8	8	5	12	3	1	3	.300	1	1	0	0	1
Isaiah Musa	4.76	0-0	50	0	0/0	0	5.2	4	3	3	7	4	0	0	0	.200	0	0	0	0	0
Andrew Cabezas	5.04	2-0	12 0	0	0/0	0	25.0	21	14	14	10	28	1	1	1	.231	2	3	0	1	0
Daniel Epstein	6.75	0-0	2 0	0	0/1	0	1.1	3	1	1	1	0	0	0	0	.429	0	0	0	0	0
Totals	3.49	23-4	27 27	0	2/2	9	245.0	217	104	95	92	197	34	3	24	.240	9	16	1	10	14
Opponents	5.06	4-23	27 27	1	1/0	1	227.2	260	172	128	127	196	45	3	14	.297	23	36	2	16	36

PB - Team (1), Collins, Z. 1, Opp (4). Pickoffs - Team (11), Mediavilla 4, Lepore, J. 3, Garcia, D. 2, Woodrey, T. 1, Cabezas, A. 1, Opp (7).









2016 Miami Hurricanes Baseball Conference statistics for Miami (FL) (as of Apr 03, 2016) (ACC games only Sorted by Batting avg)



Record: 10-2 Home: 8-1 Away: 2-1 ACC: 10-2

	I				_	_	_	_			. 1		_			. 1				I		
Player	avg	gp-gs	ab	r	h	2b	<u>3b</u>	hr	rbi	tb	slg%	bb	hp	SO	gdp	ob%	sf	sh	sb-att	ро	а	e fld%
Zack Collins	.441	12-12	34	11	15	3	0	3	16	27	.794	17	0	7	0	.582	4	0	0-0	93	3	0 1.000
Carl Chester	.426	12-12	47	10	20	3	0	0	8	23	.489	7	4	8	0	.525	1	3	3-3	36	0	0 1.000
Johnny Ruiz	.348	12-12	46	10	16	2	0	1	8	21	.457	8	0	12	3	.436	1	0	1-3	28	30	3 .951
Brandon Lopez	.333	12-12	48	9	16	4	0	0	8	20	.417	3	1	4	2	.385	0	4	0-0	13	30	2 .956
Willie Abreu	.267	12-12	45	12	12	5	0	3	13	26	.578	3	3	15	0	.353	0	2	1-1	26	2	0 1.000
Edgar Michelangeli	.261	12-12	46	7	12	1	1	0	6	15	.326	3	0	11	0	.300	1	2	0-1	12	25	1 .974
Christopher Barr	.240	12-12	50	9	12	0	1	0	4	14	.280	6	1	9	2	.333	0	4	3-3	93	8	2 .981
Jacob Heyward	.238	12-12	42	8	10	3	0	2	10	19	.452	10	3	11	0	.411	1	0	1-2	16	0	0 1.000
Randy Batista	.167	10-6	18	5	3	0	0	0	1	3	.167	4	1	5	0	.333	1	2	1-1	0	1	0 1.000
Joe Gomez	.333	2-0	3	1	1	0	0	0	0	1	.333	0	0	0	0	.333	0	0	0-0	5	0	0 1.000
Peter Crocitto	.235	7-5	17	4	4	0	0	0	1	4	.235	1	1	3	1	.316	0	0	0-0	0	0	0 .000
Romy Gonzalez	.000	3-1	5	0	0	0	0	0	1	0	.000	0	0	2	0	.000	0	1	0-0	0	1	0 1.000
Ryan Alvarez	.000	2-0	2	0	0	0	0	0	0	0	.000	0	0	1	0	.000	0	0	0-0	0	0	0 .000
Barry Buchowski	.000	1-0	1	0	0	0	0	0	0	0	.000	0	0	1	0	.000	0	0	0-0	1	0	0 1.000
Totals	.300	12	404	86	121	21	2	9	76	173	.428	62	14	89	8	.403	9	18	10-14	327	112	9.980
Opponents	.263	12	418	61	110	22	2	15	58	181	.433	47	10	97	8	.346	8	5	7-11	309	133	26 .944

LOB - Team (112), Opp (100). DPs turned - Team (9), Opp (9).

(ACC games only Sorted by Earned run avg)

Player	era	w-l	app gs	cg	sho	sv	ip	h	r	er	bb	so	2b	3b	hr	b/avg	wp	hp	bk s	fa s	sha
Andrew Cabezas	1.88	2-0	60	0	0/0	0	14.1	9	3	3	3	18	0	0	0	.184	1	1	0	1	0
Danny Garcia	3.57	2-1	44	0	0/0	0	22.2	23	12	9	12	14	4	0	4	.258	1	1	0	2	2
Michael Mediavilla	4.03	2-0	44	0	0/0	0	22.1	19	11	10	8	24	7	0	4	.238	0	4	0	2	1
Thomas Woodrey	6.53	1-1	44	0	0/0	0	20.2	27	18	15	10	10	3	0	4	.314	1	2	0	1	2
Ryan Guerra	2.45	0-0	1 0	0	0/0	0	3.2	1	1	1	2	3	0	0	0	.083	0	1	0	0	0
Frankie Bartow	3.52	1-0	8 0	0	0/0	0	7.2	10	3	3	2	4	3	1	0	.333	0	0	1	2	0
Bryan Garcia	3.72	2-0	70	0	0/0	3	9.2	6	4	4	2	18	3	0	1	.171	1	0	0	0	0
Keven Pimentel	7.50	0-0	4 0	0	0/0	0	6.0	11	5	5	3	5	2	1	2	.393	0	1	0	0	0
Isaiah Musa	16.20	0-0	20	0	0/0	0	1.2	2	3	3	4	1	0	0	0	.333	0	0	0	0	0
Daniel Epstein	27.00	0-0	1 0	0	0/0	0	0.1	2	1	1	1	0	0	0	0	.667	0	0	0	0	0
Totals	4.46	10-2	12 12	C	0/0	3	109.0	110	61	54	47	97	22	2	15	.263	4	10	1	8	5
Opponents	5.77	2-10	12 12	C	0/0	1	103.0	121	86	66	62	89	21	2	9	.300	11	14	0	9	18

PB - Team (1), Collins, Z. 1, Opp (3). Pickoffs - Team (4), Mediavilla 3, Cabezas, A. 1, Opp (3).









2016 Miami Hurricanes Baseball Games Summary for Miami (FL) (as of Apr 05, 2016) (All games)



Score by inning Miami (FL) Opponents	ponents 17 1					6 16 12	7 16 12	8 20 17	9 17 8	EX 2 0	Т	otal 172 104
N	cord when Overa Conference on-Conference Home game Away game Neutral si Day game Night game vs Left start	all ce ce es es te es es es es	23 10- 13- 20- 3- 0- 7- 16- 10-	2 2 3 1 0 3 1 2				After	- 7 le - 7 le t - 8 le	railir tie eadir railir tie		20-0 2-4 1-0 21-0 1-4 1-0 20-0 1-4 2-0
v	s Right start 1-Run game 2-Run game 5+Run game Extra inning	es es es	13- 4- 3- 7- 2-	1 0 2				Hit 0 1 2+	hon	ne ru	in	14-2 6-2 3-0
Sc	Shutou coring 0-2 rui 3-5 rui	าร	2- 1- 6-	1		Ор		ent 0 I 1 	hon		in	11-1 6-2 6-1
	3-3 rui 6-9 rui 10+ rui	าร	11- 5-	0					1	erro Lerro erro	or	13-1 6-2 4-1
	onent 0-2 rui 3-5 rui 6-9 rui 10+ rui	าร าร	9- 11- 3- 0-	2 1			•••	o. mac	1	l erro	or	1-2 9-0 13-2
Score Opp O	st st	9- 6 14- 9	4 0			C Out-)ut-hit hit by Hi	opp	onei onei re tie	nt	18-0 4-4 1-0	
Record when to Runs 0 W-L 0-1	eam scores: 1 2 0-0 1-0	3 0-3	2 2-	1 -0	5 4-0	(3-	5 -0	7 5-0		8 -0	9 1-0	10+ 5-0
Record when o Runs 0 W-L 2-0	pponent sc 1 2 2-0 5-0	or es: 3 3-0	2 7-	1 -1	5 1-1	(2-	5 •0	7 0-1		8 -0	9 0-0	10+ 0-1
Record when le Inn. 1 W-L 8-1 1		4	ی 20	5 -0	6 20-0		, -0	8 20-0				
Record when to Inn. 1 W-L 6-3	railing after 2 3 5-3 4-3	4		5 •4	6 2-4	-	7 •4	8 1-4				
Record when t i Inn. 1 W-L 9-0	ied after: 2 3 7-0 7-0	4 5-1		5 -0	6 1-0		7 •0	8 2-0				
Current winning Longest winning Longest losing sl	streak: 7											
Home attendanc Away attendance Total attendance	Home attendance : 70228 (23 dates avg = 3053) Away attendance : 5301 (4 dates avg = 1325) Total attendance: 75529 (27 dates avg = 2797)											







2016 Miami Hurricanes Baseball Game Results for Miami (FL) (as of Apr 05, 2016) (All games)



Date	Opponent		Score	Inns	Overall	ACC	Pitcher of record	Attend	Time
Feb 19, 2016	RUTGERS	W	4-1	9	1-0-0	0-0-0	Woodrey, T. (W 1-0)	3299	2:28
Feb 20, 2016	RUTGERS	W	2-0	9	2-0-0	0-0-0	Mediavilla (W 1-0)	3047	2:23
Feb 21, 2016	RUTGERS	W	8-1	9	3-0-0	0-0-0	Garcia, D. (W 1-0)	2888	2:52
Feb 24, 2016	ST. THOMAS	W	7-6	(10)	4-0-0	0-0-0	Bartow, F. (W 1-0)	2470	10:1
Feb 26, 2016	#1 FLORIDA	L	0-5	9	4-1-0	0-0-0	Woodrey, T. (L 1-1)	4147	2:25
Feb 27, 2016	#1 FLORIDA	W	5-3	9	5-1-0	0-0-0	Mediavilla (W 2-0)	4999	3:24
Feb 28, 2016	#1 FLORIDA	L	3-7	9	5-2-0	0-0-0	Garcia, D. (L 1-1)	4784	3:03
Mar 02, 2016	FLORIDA GULF COAST	W	6-2	9	6-2-0	0-0-0	Lepore, J. (W 1-0)	2289	2:50
Mar 04, 2016	MANHATTAN	W	10-0	9	7-2-0	0-0-0	Woodrey, T. (W 2-1)	2608	2:32
Mar 05, 2016	MANHATTAN	W	14-4	9	8-2-0	0-0-0	Mediavilla (W 3-0)	2734	3:03
Mar 06, 2016	MANHATTAN	W	7-4	9	9-2-0	0-0-0	Garcia, D. (W 2-1)	2659	2:29
Mar 08, 2016	MAINE	W	6-2	9	10-2-0	0-0-0	Lepore, J. (W 2-0)	2411	2:38
Mar 09, 2016	STETSON	W	4-2	9	11-2-0	0-0-0	Pimentel, K. (W 1-0)	2393	2:37
* Mar 11, 2016	at Virginia Tech	L	3-14	9	11-3-0	0-1-0	Woodrey, T. (L 2-2)	1053	3:03
* Mar 12, 2016	at Virginia Tech	W	11-6	9	12-3-0	1-1-0	Cabezas, A. (W 1-0)	1457	3:21
* Mar 13, 2016	at Virginia Tech	W	7-2	9	13-3-0	2-1-0	Garcia, D. (W 3-1)	357	2:36
Mar 16, 2016	at UCF	W	5-2	9	14-3-0	2-1-0	Lepore, J. (W 3-0)	2434	3:35
* Mar 18, 2016	#4 LOUISVILLE	W	8-4	9	15-3-0	3-1-0	Garcia, B. (W 1-0)	2905	3:19
* Mar 19, 2016	#4 LOUISVILLE	W	6-3	9	16-3-0	4-1-0	Mediavilla (W 4-0)	3316	3:07
* Mar 20, 2016	#4 LOUISVILLE	L	3-4	9	16-4-0	4-2-0	Garcia, D. (L 3-2)	2503	2:47
Mar 23, 2016	BETHUNE-COOKMAN	W	5-4	9	17-4-0	4-2-0	Pimentel, K. (W 2-0)	2430	2:33
* Mar 25, 2016	#17 CLEMSON	W	9-8	9	18-4-0	5-2-0	Garcia, B. (W 2-0)	2811	3:58
* Mar 26, 2016	#17 CLEMSON	W	5-4	(11)	19-4-0	6-2-0	Bartow, F. (W 2-0)	3246	4:28
* Mar 27, 2016	#17 CLEMSON	W	10-5	9	20-4-0	7-2-0	Garcia, D. (W 4-2)	2480	3:05
* Apr 01, 2016	#9 NORTH CAROLINA	w	10-4	9	21-4-0	8-2-0	Woodrey, T. (W 3-2)	3243	3:28
* Apr 02, 2016	#9 NORTH CAROLINA	W	7-3	9	22-4-0	9-2-0	Mediavilla (W 5-0)	3441	2:47
* Apr 03, 2016	#9 NORTH CAROLINA	W	7-4	9	23-4-0	10-2-0	Cabezas, A. (W 2-0)	3125	3:30

* = Conference game

() extra inning game







2016 Miami Hurricanes Baseball Miscellaneous Stats for Miami (FL) (as of Apr 05, 2016) (All games)



Multiple Hit Games	2	3	4	5+	Total
Carl Chester	8	5	-	-	13
Zack Collins	13	-	-	-	13
Johnny Ruiz	6	3	1	-	10
Willie Abreu	9	-	-	-	9
Christopher Barr	7	1	-	-	8
Brandon Lopez	5	3	-	-	8
Edgar Michelangeli	2	4	1	-	7
Jacob Heyward	2	1	-	-	3
Joe Gomez	1	-	-	-	1
Randy Batista	1	-	-	-	1
Peter Crocitto	1	-	-	-	1
TEAM	55	17	2	0	74

Multiple RBI Games	2	3	4	5+	Total
Zack Collins	2	3	2	-	7
Willie Abreu	4	-	1	1	6
Johnny Ruiz	1	2	1	-	4
Edgar Michelangeli	3	-	-	-	3
Jacob Heyward	3	-	-	-	3
Brandon Lopez	2	1	-	-	3
Carl Chester	2	-	-	-	2
Christopher Barr	2	-	-	-	2
Romy Gonzalez	2	-	-	-	2
Randy Batista	1	-	-	-	1
TEAM	22	6	4	1	33

Hitting Streaks	Longest	Current
Carl Chester	7	7
Brandon Lopez	7	-
Jacob Heyward	6	1
Christopher Barr	5	4
Edgar Michelangeli	5	-
Zack Collins	4	-
Johnny Ruiz	4	-
Romy Gonzalez	4	-
Joe Gomez	3	-
Willie Abreu	2	1
Randy Batista	2	1
Peter Crocitto	2	-

Reached Base Streaks	Longest	Current
Zack Collins	22	22
Brandon Lopez	11	11
Willie Abreu	11	11
Johnny Ruiz	10	-
Christopher Barr	8	8
Edgar Michelangeli	7	-
Jacob Heyward	7	6
Carl Chester	7	7
Romy Gonzalez	4	-
Randy Batista	3	1
Joe Gomez	3	-
Peter Crocitto	3	3







2016 Miami Hurricanes Baseball Florida Gulf Coast at #6 Miami (FL)

Mar 02, 2016 at Coral Gables, Fla. (Alex Rodriguez Park)



Florida Gulf Coast 2 (2-6)

Miami (FL) 6 (6-2)

Player	ab	r	h	rbi	bb	so	ро	а	lob
NOLL, Jake 2b	4	1	1	0	0	2	4	1	1
SELESKY, Tyler 3b	4	1	2	2	0	0	2	1	0
BOTTOMLEY, Colton rf	4	0	0	0	0	0	0	0	0
RIVERA, Nick dh	4	0	1	0	0	2	0	0	1
ATWELL, Tyler 1b	3	0	1	0	0	1	7	0	0
FEHRIBACH, Corey ph	1	0	0	0	0	1	0	0	0
ANDERSON, Brady If	4	0	0	0	0	2	0	0	2
BLASUCCI, Nick ss	3	0	1	0	0	1	2	3	0
SPIVEY, Zach cf	2	0	0	0	0	1	3	0	0
GILBERT, Kyle c	3	0	0	0	0	1	5	2	0
ANDERSON, Garrett p	0	0	0	0	0	0	0	1	0
HAMILTON, Parker p	0	0	0	0	0	0	0	0	0
LANG, Ryan p	0	0	0	0	0	0	0	1	0
WEIAND, Cory p	0	0	0	0	0	0	1	0	0
Totals	32	2	6	2	0	11	24	9	4

Player	ab	r	h	rbi	bb	SO	ро	а	lob
Carl Chester cf	5	1	3	0	0	0	2	0	1
Christopher Barr 1b	4	0	0	1	0	0	7	0	0
Zack Collins c	3	2	2	3	1	1	11	0	1
Johnny Ruiz 2b	3	0	1	0	1	0	1	2	2
Jacob Heyward If	3	0	0	0	1	1	0	0	1
Willie Abreu rf	2	1	1	0	2	0	4	0	0
Brandon Lopez ss	4	1	2	0	0	1	2	2	0
Edgar Michelangeli 3b	3	1	1	2	1	0	0	1	2
Romy Gonzalez dh	3	0	0	0	0	1	0	0	0
Jesse Lepore p	0	0	0	0	0	0	0	2	0
Frankie Bartow p	0	0	0	0	0	0	0	0	0
Cooper Hammond p	0	0	0	0	0	0	0	1	0
Bryan Garcia p	0	0	0	0	0	0	0	0	0
Totals	30	6	10	6	6	4	27	8	7

Score by Innings	1	2	3	4	5	6	7	8	9	R	Н	E
Florida Gulf Coast	0	0	2	0	0	0	0	0	0	2	6	0
Miami (FL)	1	0	0	0	2	0	1	2	Х	6	10	0

DP - FGCU 1. LOB - FGCU 4; Miami (FL) 7. 2B - Chester, C.(3); Ruiz, J.(4); Michelangeli(1). HR - SELESKY(1); Collins, Z. 2(2). SH - SPIVEY(1); Gonzalez, R.(1). SB - Chester, C. 2(2). CS - Abreu, W. 2(2).

Florida Gulf Coast	ip	h	r	er	bb	so	ab	bf	np
ANDERSON, Garrett	3.0	4	1	1	0	2	12	12	45
HAMILTON, Parker	3.0	3	3	3	4	2	10	14	67
LANG, Ryan	1.1	3	2	2	2	0	6	9	40
WEIAND, Cory	0.2	0	0	0	0	0	2	2	4

Miami (FL)	ip	h	r	er	bb	so	ab	bf	np
Jesse Lepore	5.2	6	2	2	0	7	22	23	90
Frankie Bartow	1.1	0	0	0	0	0	4	4	11
Cooper Hammond	1.0	0	0	0	0	1	3	3	13
Bryan Garcia	1.0	0	0	0	0	3	3	3	17

Win - Lepore, J. (1-0). Loss - HAMILTON (0-1). Save - None. Pitches/strikes: ANDERSON, G 45/28; HAMILTON 67/34; LANG 40/24; WEIAND 4/2; Lepore, J. 90/55; Bartow, F. 11/8; Hammond, C. 13/9; Garcia, B. 17/10.

Umpires - HP: AJ Lostaglio 1B: Olinda Mattia 3B: Josh Miller Start: 6:02 p.m Time: 2:50 Attendance: 2289 HAMILTON faced 1 batter in the 7th.



