

2016-17 @CANESWBB GAME NOTES

Miami Athletics Communications • 5821 San Amaro Drive • Coral Gables, FL 33146 • HurricaneSports.com Assistant Director of Communications: Alex Schwartz • Email: alexschwartz@miami.edu • Phone: 609-802-3674/305-284-3249 Twitter: @CanesWBB | Instagram: @CanesWBB | Facebook: /CanesWBB

CLOSING IN

Head coach Katie Meier currently has 297 victories in her 16-year career, just three (3) shy of reaching 300.

CONSISTENT CANES

of the teams in the ACC since 2010-11, Miami is one of three (3) with a winning percentage over .699 in that timespan.

North Carolina is the second unranked team Miami faces in its first eight (8) ACC games, ending a span of five in a row.

GUARD'S GREAT GAME

In last year's 15-point win at North Carolina, Laura Cornelius set career highs in both rebounds (**8**) and assists (7).

Miami, UConn, Maryland, NC State, Oregon State and South Carolina are the lone teams with AP top-10 road victories. 10

DOUBLE-DIGIT W'S

Miami, Duke and Florida State are the only schools with 10-10 plus ACC victories in at least four of the past six seasons.

HERE COMES HOF

Emese Hof is averaging **10.4** points on 60.0 percent (33-of-**10.4** 55) shooting in ACC play after averaging 4.1 points on 42.9 percent (18-of-42) shooting in non-conference games.

Victories

The Hurricanes have tallied **20**-plus wins in six of the past 20 seven seasons after doing so once in the prior 16.

STELLAR SHOOTING

Erykah Davenport is 60-of-96 from the floor thus far in **62.5** 2016-17 and her **62.5** field goal percentage is the best mark in the ACC.

2016-17 SCHEDULE

DATE	OPPONENT	TIME/SCORE (TV)
Nov. 11	[14/20] at 19/19 Kentucky@	L, 82-66 (SECN +)
Nov. 13	[14/20] vs. Albanv@	W. 77-53
NOV. 16	[22/22] CHARLOTTE	W, 80-46 (ACCN Extra)
Nov. 20	[22/22] at/RV St. John's	W, 62-50 (<i>ESPN3</i>)
NOV. 25	[21/22] GRAMBLING STATE	
NOV. 27	[21/22] TEXAS TECH [^]	W, 74-56 (ACCN Extra)
Dec. 1	[18/16] at 9/10 Ohio State!	W, 94-89 (OT) (BTN)
DEC. 4	[18/16] OLD DOMINION	W, 66-56 (ACCN Extra)
DEC. 6	[14/16] LOYOLA CHICAGO	W, 81-43 (ACCN Extra)
Dec. 16	[13/12] at FIU	W, 69-49 (CUSA.tv)
DEC. 19	[11/12] COPPIN STATE#	W, 75-35 (ACCN Extra)
DEC. 20	[11/11] MAINE#	W, 76-51 (ACCN Extra)
DEC. 29	[11/11] 7/7 FLORIDA STATE*	
Jan. 2	[14/11] at Pittsburgh*	W, 82-50 (ACCN Extra)
Jan. 5	[14/14] at RV/23 NC State*	W, 67-64 (ACCN Extra)
JAN. 8 JAN. 11	[14/14] 7/6 NOTRE DAME* [14/14] 15/16 VIRGINIA TEC	L, 67-55 (ESPN2) CH* W. 82-75 (ACCN Extra)
Jan. 15	[14/14] 15/16 VIRGINIA 1EC	L, 63-59 (ESPN2)
Jan. 22	[14/14] at RV/24 Syracuse*	L, 81-48 (RSN/ACCN Extra)
JAN. 26	[17/17] NORTH CAROLINA*	7 p.m. (RSN/ACCN Extra)
JAN. 29	[17/17] NORTH CAROLINA [17/17] BOSTON COLLEGE*	1 p.m. (ACCN Extra)
Feb. 2	at Wake Forest*	7 p.m. (ACCN Extra)
Feb. 6	at Florida State*	7 p.m. (RSN/ACCN Extra)
FEB. 9	VIRGINIA*	7 p.m. (ACCN Extra)
FEB. 12	CLEMSON*	2 p.m. (ACCN Extra)
Feb. 19	at Duke*	1 p.m. (RSN/ACCN Extra)
Feb. 23	at Virginia Tech*	7 p.m. (ACCN Extra)
FEB. 26	GEORGIA TECH*	1 p.m. (RSN/ACCN Extra)
March 1-5	5 ACC Tournament (Conway, S	C.C.) TBA
BOLD CAPS	S - home game, played at the Watsc	o Center in Coral Gables, Fla.

[#/#] - Miami's Associated Press Poll/USA TODAY Coaches Poll rankings

- ACC game

@ - Kentucky Classic (Lexington, Ky.)

- Miami Thanksgiving Tournament (Coral Gables, Fla.)

- ACC/Big Ten Challenge (Columbus, Ohio)

Miami Holiday Tournament (Coral Gables, Fla.)

All times Eastern and subject to change

GAME 20 | Jan. 26, 2017 • 7 P.M. ET • CORAL GABLES, FLA.



17/17 **MIAMI HURRICANES** (14-5, 3-4 ACC)

Head Coach: Katie Meier (Duke, 1989 [B.A.], 1990 [M.A.]) Record at UM: 221-148 (12th season), Career Record: 297-193 (16th season)



NORTH CAROLINA TAR HEELS (12-8, 1-6 ACC)



Record at UNC: 715-286 (31st season), Career Record: 987-366 (42nd season)

SERIES HISTORY

Miami is 7-13 all-time against North Carolina, and the away team has won the past four games in the series. Most recently, Katie Meier tallied the 200th victory of her Miami career with a 76-61 road win on Jan. 17, 2016.

REPORT AST INFORMATION

RSN/ACCN Extra • Play-by-Play: Tom Werme • Color: LaChina Robinson | FOX Sports Sun | http://es.pn/2iXo73G WVUM 90.5 FM • Ben Bokun | Luis Gonzalez | WVUM.org

NEWS & NOTES

TOP-25 TRIUMPHS

This is the first time since the 2011-12 campaign the Hurricanes have registered at least three top-25 victories in a season and the first time since 2003-04 they have won multiple top-25 road games in a year.

After going 2-9 against North Carolina in the teams' first 11 meetings from 1981-2009, Miami is 5-4 since 2010, including 3-2 since 2012. Additionally, four of the last six meetings between the two sides, including three of the past four, have been decided by three points or fewer, after none of the first 14 were within five points.

FLOOD GENERAL THOMAS

In her past 27 contests—back to the last eight of 2015-16—Jessica Thomas is averaging 4.2 assists per game and has posted four-plus assists 20 times (14 this season), including five-plus 17 times (12 this season). Over her first 89 outings, she averaged 2.4 assists per game and had four-plus assists 20 times, with five-plus 12 times.

In 16 of 19 games, the Hurricanes have led their opponent in bench scoring, posting a differential of plus-10 or better 10 times, including at least plus-28 four times. On the season, Miami has registered 486 bench points and allowed just 232, good for a margin of plus-254 (13.4 per game). In total, 35.5 percent of the Hurricanes' points have come from the bench, while opponents have recorded only 20.1 percent of points from the bench.

Miami posted a 94-89 overtime win at No. 9/10 Ohio State in the ACC/Big Ten Challenge on 12/1/16. It was the Hurricanes' first top-10 road win since 2/2/14 (83-80 at No. 6 North Carolina). It was also their first time scoring 90-plus points against a ranked team since 12/5/11 (92-81 in 2OT vs. No. 11/12 Rutgers). Keyona Hayes had a career-high 23 points and Erykah Davenport notched her first double-double (10 points, 10 rebounds).

Miami has made the postseason in seven straight seasons, more than doubling the previous program record (2002-04) and surpassing its total (six) from the prior 16 years. Additionally, the Hurricanes have reached the NCAA Tournament five times in the last six years after making three appearances in the previous 17 seasons.

3

20

The Tar Heels, 12-8 (1-6 ACC), are paced by sophomore guard Stephanie Watts' 18.6 points and 8.6 rebounds per game. After a 14-18 (4-12) year in 2015-16, North Carolina was voted No. 8/9 in the ACC preseason polling.

PROJECTED STARTERS

Laura Cornelius 5-8 | G | So. Groningen, Netherlands



CAREER HIGHS

Points: 24 Steals: 3 Rebounds: 8 Blocks: 1 Assists: 7 Minutes: 34



CAREER HIGHS Points: 24

Steals: 5 Rebounds: 9 Blocks: 2 Minutes: 42 Assists: 7

Keyona Hayes 6-1 | F | RSr. Marietta, Ga.

Emese Hof

6-3 | F/C | So.



CAREER HIGHS Points: 23

Steals: 3 Rebounds: 15 Blocks: 4 Minutes: 36 Assists: 5



CAREER HIGHS Points: 26

Steals: 4 Rebounds: 15 Blocks: 4 Assists: 4 Minutes: 32

CAREER HIGHS

Points: 32 Rebounds: 8 Assists: 8

Steals: 5 Blocks: 3 Minutes: 43

Adrienne Motley 5-9 | G | Sr. Newport News, Va.

Utrecht, Netherlands



ROSTER BREAKDOWN

NUMERI	ICAL ROSTER				
NO.	NAME	POS	HT	CL	HOMETOWN / LAST SCHOOL
0	Keyanna Harris	F	6-0	Jr.	Riviera Beach, Fla. / William T. Dwyer
1	Laura Cornelius	G	5-8	So.	Groningen, Netherlands / Caland Lyceum
3	Jessica Thomas	G	5-6	Sr.	Gainesville, Fla. / Buchholz
4	Shaneese Bailey	G/F	5-9	RJr.	Callahan, Fla. / Florida Atlantic / University Christian School
5	Nigia Greene	G	5-10	Sr.	Atlanta, Ga. / St. Francis
12	Sarah Mortensen	G/F	6-1	Fr.	Copenhagen, Denmark / Long Island Luthern (N.Y.)
15	Neydja Petithomme	G	5-8	Jr.	Boca Raton, Fla. / Auburn / Grandview Prep
20	Keyona Hayes	F	6-1	RSr.	Marietta, Ga. / St. Francis
21	Emese Hof	F/C	6-3	So.	Utrecht, Netherlands / Caland Lyceum
22	Zada Williams	F/C	6-2	So.	Babson Park, Fla. / Lake Wales
23	Adrienne Motley	G	5-9	Sr.	Newport News, Va. / Woodside
25	Khaila Prather	F	6-1	Jr.	Upper Marlboro, Md. / Riverdale Baptist
30	Erykah Davenport	F/C	6-2	Jr.	Decatur, Ga. / Tucker
51	Serena-Lynn Geldof	С	6-6	Fr.	Ostend, Belgium / KA Redingenhof Leuven
ALDUAD	BETICAL ROSTER				
NO.	NAME	POS	HT	CL	HOMETOWN / LAST SCHOOL
4	Shaneese Bailey	G/F	5-9	RJr.	Callahan, Fla. / Florida Atlantic / University Christian School
1	Laura Cornelius		5-8	So.	Groningen, Netherlands / Caland Lycecum
30	Ervkah Davenport	F/C	6-2	Jr.	Decatur, Ga. / Tucker
51	Serena-Lynn Geldof	C	6-6	Fr.	Ostend, Belgium / KA Redingenhof Leuven
5	Nigia Greene	G	5-10	Sr.	Atlanta, Ga. / St. Francis
0	Keyanna Harris	F	6-0	Jr.	Riviera Beach, Fla. / William T. Dwyer
20	Keyona Hayes	F	6-1	RSr.	Marietta, Ga. / St. Francis
21	Emese Hof	F/C	6-3	So.	Utrecht, Netherlands / Caland Lyceum
12	Sarah Mortensen	G/F	6-1	Fr.	Copenhagen, Denmark / Long Island Luthern (N.Y.)
27	Adrienne Motlev				
23	Adiletitle Piolicy	G	5-9	Sr.	Newport News, Va. / Woodside
15	Neydja Petithomme	G G	5-9 5-8	Sr. Jr.	Boca Raton, Fla. / Auburn / Grandview Prep
					Boca Raton, Fla. / Auburn / Grandview Prep
15	Neydja Petithomme	G	5-8	Jr.	
15 25	Neydja Petithomme Khaila Prather	G F	5-8 6-1	Jr. Jr.	Boca Raton, Fla. / Auburn / Grandview Prep Upper Marlboro, Md. / Riverdale Baptist

Head Coach: Katie Meier (Duke '89 [B.A] & '90 [M.A.], 12th season)

Assistant Coach: Octavia Blue (Miami '98, fifth season) Assistant Coach: Tia Jackson (Iowa '95, second season)

Assistant Coach: Fitzroy Anthony (Palm Beach Atlantic '08, second season)

Director of Basketball Operations & Special Projects: Margie Gill (Florida '03, third season) **Director of Basketball Operations / Coordinator of Recruiting:** Lonnette Hall (Cal State Northridge '94, 10th season)

Special Assistant: Sarah Smoak (Lynchburg '06, second season)

Coordinator of Video Services: Michael Whalen (Ohio State '16, first season)

Coordinator of Program & Player Development: Michaela Mabrey (Notre Dame' 16, first season)

Athletic Trainer: Natalie Fontela (Miami '13, second season)

Strength & Conditioning Coach: Tyler Farwell (Illinois State '10, second season)

RETURNEES

No. 0	Keyanna Harris
No. 1	Laura Cornelius
No. 3	Jessica Thomas
No. 5	Nigia Greene
No. 20	Keyona Hayes
No. 21	Emese Hof
No. 22	Zada Williams
No. 23	Adrienne Motley
No. 25	Khaila Prather
No. 30	Erykah Davenport

NEWCOMERS

Shaneese Bailey (sat 2015-16 as a transfer) No. 4

No. 12 Sarah Mortensen

No. 15 Neydja Petithomme (sat 2015-16 as a transfer)

No. 51 Serena-Lynn Geldof

FRESHMEN

No. 12 Sarah Mortensen No. 51 Serena-Lynn Geldof

SOPHOMORES

Laura Cornelius No. 1 No. 21 Emese Hof Zada Williams

JUNIORS

No. 0 Keyanna Harris No. 4 Shaneese Bailey (redshirt) No. 15 Neydja Petithomme No. 25 Khaila Prather Erykah Davenport No. 30

SENIORS

Jessica Thomas No. 3 No. 5 Nigia Greene No. 20 Keyona Hayes (redshirt) Adrienne Motley

GEOGRAPHIC BREAKDOWN

FLORIDA

Keyanna Harris No. 0 No. 3 Jessica Thomas Shaneese Bailey No. 4 No. 15 Neydja Petithomme No. 22 Zada Williams

GEORGIA

No. 5 Nigia Greene No. 20 Keyona Hayes No. 30 Erykah Davenport

NETHERLANDS

No. 1 Laura Cornelius No. 21 Emese Hof

BELGIUM

No. 51 Serena-Lynn Geldof

DENMARK

Sarah Mortensen No. 12

MARYLAND

No. 25 Khaila Prather

VIRGINIA

No. 23 Adrienne Motley

PRONUNCIATION GUIDE

Katie Meier: MY-Urr Shaneese Bailey: Shuh-NEESE Erykah Davenport: Erica Nigia Greene: Nye-ZHEE-Uh **Keyona** Hayes: Key-AH-Nuh

Keyanna Harris: Key-AH-Nuh Emese Hof: Uh-MASE-Uh HOFF

Neydja Petithomme: NEE-Zhuh PET-Ee-Home

Khaila Prather: KAY-Luh PRAY-Thur

Zada Williams: ZAY-Duh

PLAYER SPOTLIGHTS



#O KEYANNA HARRIS
JR • F • 6-0 • Riviera Beach, Fla.

	GP-GS	PPG	RPG	APG	MPG
2016-17	19-15	4.4	3.9	1.2	19.4
CAREER	74-15	2.7	2.0	0.7	11.9



#1 LAURA CORNELIUS SO • G • 5-8 • Groningen, Netherlands

	GP-GS	PPG	RPG	APG	MPG
2016-17	17-4	8.5	3.2	2.6	24.2
CAREER	50-4	6.6	2.4	2.6	23.0



#3 JESSICA THOMAS SR • G • 5-6 • Gainesville, Fla.

	GP-GS	PPG	RPG	APG	MPG
2016-17	19-19	12.6	2.3	4.3	31.5
CAREER	116-86	9.4	2.7	2.8	26.2



#4 SHANEESE BAILEY RJR • G/F • 5-9 • Callahan, Fla.

	GP-GS	PPG	RPG	APG	MPG
2016-17	19-0	2.3	1.7	0.4	8.8
CAREER	78-33	8.9	3.8	0.7	16.9



#5 NIGIA GREENE SR • G • 5-10 • Atlanta, Ga.

	GP-GS	PPG	RPG	APG	MPG
2016-17	19-0	5.3	1.2	0.7	15.7
CAREER	68-4	4.6	1.2	0.5	14.1



#12 SARAH MORTENSEN
FR • G/F • 6-1 • Copenhagen, Denmark

	GP-GS	PPG	RPG	APG	MPG
2016-17	17-0	2.7	2.2	0.6	8.9
CAREER	17-0	2.7	2.2	0.6	8.9



#15 NEYDJA PETITHOMME JR • G • 5-8 • Boca Raton, Fla.

	GP-GS	PPG	RPG	APG	MPG
2016-17	5-0	0.4	0.2	0.6	2.4
CAREER	36-16	4.8	1.9	2.8	19.3



#20 KEYONA HAYES RSR • F • 6-1 • Marietta, Ga.

	GP-GS	PPG	RPG	APG	MPG
2016-17	19-19	8.2	6.0	1.4	22.9
CAREER	115-73	8.3	5.8	1.1	21.0



#21 EMESE HOF SO • F/C • 6-3 • Utrecht, Netherlands

30 17		oticent, netherianas			
	GP-GS	PPG	RPG	APG	MPG
2016-17	17-1	6.7	3.9	0.9	15.3
CAREER	50-13	8.0	4.9	0.8	17.8




#22 ZADA WILLIAMS SO • F/C • 6-2 • Babson Park, Fla.

	GP-GS	PPG	RPG	APG	MPG
2016-17	9-0	2.1	1.3	0.0	4.3
CAREER	30-0	1.9	1.5	0.2	4.8



#23 ADRIENNE MOTLEY SR • G • 5-9 • Newport News, Va.

	GP-GS	PPG	RPG	APG	MPG
2016-17	19-19	12.9	2.8	3.1	29.3
CAREER	116-113	14.4	3.7	2.5	30.2



#25 KHAILA PRATHER
JR • F • 6-1 • Upper Marlboro, Md.

	GP-GS	PPG	RPG	APG	MPG
2016-17	18-0	1.1	2.3	0.1	7.7
CAREER	84-2	1.7	2.8	0.2	10.5



#30 ERYKAH DAVENPORT JR • F/C • 6-2 • Decatur, Ga.

	GP-GS	PPG	RPG	APG	MPG
2016-17	19-18	7.3	5.4	0.4	17.9
CAREER	85-39	5.4	4.6	0.3	15.8



#51 SERENA-LYNN GELDOF FR • C • 6-6 • Ostend, Belgium

	GP-GS	PPG	RPG	APG	MPG
2016-17	9-0	1.7	1.4	0.0	5.2
CAREER	9-0	1.7	1.4	0.0	5.2



UPCOMING CAREER MILESTONES

Shaneese Bailey is four rebounds away from 300 and six points from 700 ... Laura Cornelius is 18 points away from 350 ... Erykah Davenport is five rebounds away from 400 and seven field goals made from 200 ... Emese Hof is two points away from 400 and four rebounds from 250 ... Sarah Mortensen is four points away from 50 ... Adrienne Motley is eight assists away from 300 ... Jessica Thomas is eight points away from 1,100 ... Zada Williams is four rebounds away from 50.

POLL RANKINGS

Below are Miami's rankings (points received in parenthesis) by week this season, with the AP Poll listed first and the Coaches Poll second. **Preseason:** 14 (328) / 20 (179) ... **Week 2:** 22 (163) / 22 (107) ... **Week 3:** 21 (155) / 22 (143) ... **Week 4:** 18 (245) / 16 (255) ... **Week 5:** 14 (398) / 13 (400) ... **Week 6:** 13 (415) / 12 (416) ... **Week 7:** 11 (459) / 11 (452) ... **Week 8:** 11 (473) / 11 (468) ... **Week 9:** 14 (405) / 14 (387) ... **Week 10:** 14 (388) / 14 (337) ... **Week 11:** 14 (401) / 14 (368) ... **Week 12:** 17 (254) / 17 (238).

STARTING LINEUPS

The Hurricanes have used three starting lineups thus far in 2016-17.

- ~ Cornelius/Davenport/Hayes/Motley/Thomas: 2-1 (most recent: 11/16/16)
- ~ Davenport/Harris/Hayes/Motley/Thomas: 12-3 (most recent: 1/15/17)
- ~ Cornelius/Hayes/Hof/Motley/Thomas: 0-1 (most recent: 1/22/17)

1K CLUB

Adrienne Motley ranks ninth all-time at Miami with 1,665 points. She is 48 behind Sylvia Wilson for eighth and 59 behind assistant coach Octavia Blue for seventh. Fellow senior guard Jessica Thomas became the 25th member of Miami's 1,000 points club when she had 12 points against Maine. Redshirt senior forward Keyona Hayes is just 42 points shy of 1,000.

ACC ACTIVE LEADERBOARD

Hurricanes are among the ACC's active leaders in each main stat category.

- ~ Points: 2. Adrienne Motley (1,665) and 16. Jessica Thomas (1,092)
- ~ Rebounds: 4. Keyona Hayes (666)
- ~ Assists: 7. Jessica Thomas (326) and 9. Adrienne Motley (292)

SENIOR CLASS & GOOD WORKS NOMINEES

Two Hurricanes have been selected for lists for achievements not just limited to athletics. Adrienne Motley is one of 30 players, including one of three from the ACC, among the candidates for the 2016-17 Senior CLASS Award. Khaila Prather is one of 64 Dl players, seven of whom are from the ACC, among the nominees for the 2017 Allstate WBCA Good Works Team.

TV TIME

For the second straight year, all of Miami's home games will be on TV. In total, 27 of Miami's 28 contests will be broadcast live-including all 16 ACC matchups-with two on ESPN2, five on RSN and one on Big Ten Network.

FROM OVERSEAS TO THE U

Miami has five players born outside the United States: Laura Cornelius (Netherlands), Serena-Lynn Geldof (Belgium), Emese Hof (Netherlands), Sarah Mortensen (Denmark) and Adrienne Motley (Netherlands).

MAYOR JAMES

Miami's all-time leading scorer, Tamara James, was elected mayor of Dania Beach, Fla. The three-time conference scoring leader and four-time all-conference pick scored 2,406 points from 2002-06. James, a member of the UMSHoF and an ACC Legend, went eighth in the 2006 WNBA Draft.

RECORDS AGAINST 2016-17 OPPONENTS

OPPONENT	RECORD	STREAK	LAST MEETING
Kentucky	1-5	L1	12/1/01, L, 60-57, away
Albany	n/a	n/a	n/a
Charlotte	1-1	W1	11/23/15, W, 77-70, away
St. John's	18-6	W8	2/10/04, W, 85-74, home
Grambling State	2-2	W1	12/21/08, W, 83-65, home
Texas Tech	0-2	L2	12/6/04, L, 109-49, away
Ohio State	0-2	L2	12/27/86, L, 79-75, away
Old Dominion	1-3	W1	11/17/15, W, 61-35, away
Loyola Chicago	1-0	W1	11/21/16, W, 77-50, away
FIU	34-22	W2	12/22/15, W, 83-55, home
Coppin State	3-0	W3	12/4/15, W, 78-59, home
Maine	1-2	L1	12/29/07, L, 54-53, home
Florida State	13-39	W1	3/4/16, W, 75-56, neutral (ACCT)
Pittsburgh	19-9	W2	3/3/16, W, 77-55, neutral (ACCT)
NC State	9-10	W1	12/30/15, W, 73-44, home
Notre Dame	4-17	L3	3/5/16, L, 78-67, neutral (ACCT)
Virginia Tech	16-6	W10	2/21/16, W, 67-56 (OT), home
Louisville	1-2	L2	2/25/16, L, 79-51, home
Syracuse	18-7	L1	2/1/16, L, 57-51, home
North Carolina	7-13	W1	1/17/16, W, 76-61, away
Boston College	25-17	W2	2/4/16, W, 67-62, away
Wake Forest	9-8	W1	1/14/16, W, 71-60, home
Virginia	7-9	L1	1/3/16, L, 76-56, away
Clemson	9-6	W2	1/10/16, W, 83-49, away
Duke	2-12	W1	2/7/16, W, 61-53, home
Georgia Tech All information is as of	13-13 the start of the 20	W2 016-17 season	2/11/16, W, 58-55, away

OVER 200 WINS AT THE U

With a 76-61 victory at North Carolina on Jan. 17, 2016, Katie Meier became the second coach to win 200 games directing the Hurricanes. Meier has led Miami to a 171-78 (.687) record since 2009-10, including 149-64 (.700) since 2010-11.

HEADED TO THE HALL

Katie Meier has been named a part of the University of Miami Sports Hall of Fame's Class of 2017. Meier, who will be the third head coach in program history inducted, is joined by Ryan Braun, Jeremy Shockey and six others in the class.

MEIER'S PROCANES

Seventeen of Katie Meier's players at Miami have played professionally: Diane Barnes, Maria Brown, Charmaine Clark, LaToya Drake, Tamara James (WNBA), Shenise Johnson (WNBA), Suriya McGuire, Laura Quevedo, Maurita Reid, Necole Sterling, Morgan Stroman, Renee Taylor, Carla Williams, Jassany Williams, Riquna Williams (WNBA), Shawnice Wilson and Stefanie Yderstrom.

MIAMI IN THE PRESEASON POLLS

At No. 14 in the AP Poll and No. 20 in the Coaches Poll, Miami received its highest preseason national rankings since checking in at No. 7 in both polls in 2011. The Hurricanes were voted as high as No. 11 in the AP Poll and were in the top 19 on 31 of the 33 ballots. The last time Miami was nationally ranked entering a season was in 2012, when it was No. 24 in the AP Poll and No. 23 in the Coaches Poll.

MOTLEY'S EARLY ACCOLADES

Adrienne Motley was tabbed as a Preseason First Team All-ACC pick by both the Blue Ribbon Panel and the ACC Coaches for the second year in a row. She was also chosen as a College Sports Madness Preseason Fourth Team All-American and was named to the Naismith Trophy and the Nancy Lieberman Award preseason watch lists, as well as the Wooden Award Preseason Top 30.

IN THE RECORD BOOKS

In 2015-16, three Hurricanes combined to post four top-10 single-season marks in the Miami record books across three statistical categories. Emese Hof's 54.2 field goal percentage placed fourth on Miami's list, while Keyona Hayes' 53.5 percent clip ranked eighth. Those marks were also fifth and eighth, respectively, in the ACC last year. Laura Cornelius registered a 42.3 3-point percentage, good for the third-best mark by a Hurricane and the third-best figure in the ACC in 2015-16. Also, Hof's 42 blocks put her No. 10 on Miami's single-season leaderboard, while her 1.3 blocks per game ranked No. 11 in the conference last season.

A YEAR TO REMEMBER

The 2015-16 season was the top combined season ever between Miami's men's and women's basketball programs. Together, they went 51-17, setting a school record for combined victories and winning percentage (.750). It was the third time, joining 1997-98 and 2012-13, both reached the NCAA Tournament the same year. Miami was one of 10 schools to have both teams conclude 2015-16 ranked in the USA TODAY Coaches Poll, checking in at No. 8 and No. 24, respectively. The men had the second-most wins in a season in program history, while the women tied for the fifth-most.

WATSCO CENTER

After 13-plus years as the BankUnited Center, Miami's on-campus arena is now the Watsco Center. Watsco, Inc., based in Miami, is traded on the NYSE and is the largest distributor of air conditioning, heating and refrigeration products with annual sales of more than \$4 billion, 5,000 employees and 563 locations in North America. Watsco has provided funding to Miami since the 1990s through its "Watsco's Kids" program, giving kids in the community free access to performance arts, sports and other events at UM.

FACILITY UPGRADES

The Miami basketball facility is undergoing a \$1.7 million renovation. The project features upgrades to the locker rooms, student-athlete lounges, office spaces, weight room and practice facility hallways. It is being split into two phases, with the second part to begin following the season. The coaches' offices and hallways of the facility will feature highlights from great moments in program history, plus photos of select stars from both the men's and women's teams. Also on display will be large-scale images of UM's ProCanes, as well as the newest Miami adidas gear. The players' lounge will have a gaming center with couches and televisions. The walls of the practice facility will show photos of celebrity Canes fans throwing up the U. Student-athletes will have custom lockers and the sound system in the locker room, lounges and coaches' offices will be upgraded, too.

EXTENSION, DONATION, CHALLENGE

On Oct. 13, 2014, Katie Meier received a contract extension from Miami that runs through 2020-21. Upon signing the deal, Meier announced plans to contribute \$75,000 back to the school towards women's athletics and she challenged the UM and South Florida communities to donate, too.

AP PRESEASON POLL

The Hurricanes are scheduled to play seven games this season against teams ranked in the top 20 of the preseason Associated Press Poll, with five of them on the road. Below is the preseason AP Poll, with Miami's 2016-17 opponents listed in hold

listea	in boid.
1.	Notre Dame
2.	Baylor
3.	Connecticut
4.	South Carolina
5.	Louisville
6.	Maryland
7.	Ohio State
8.	Texas
9.	UCLA
10.	Mississippi State
11.	Stanford
12.	Florida State (two meetings)
13.	Tennessee
T-14.	Miami
T-14.	Syracuse
16.	Oklahoma
17.	Washington
18.	Arizona State
19.	Kentucky

21. DePaul22. West Virginia23. Indiana

Florida

20.

24. Missouri

5. Oregon State

In addition, the Hurricanes will play four games, including three on the road, against teams that received votes in the preseason USA TODAY Coaches Poll and/or preseason AP Poll: Duke, Georgia Tech, NC State and St. John's.

NEW AT THE U

After having six new staff members last year, including two assistant coaches, Miami has just two newcomers in 2016-17. Michael Whalen joins the Hurricanes as the coordinator of video services, while former Notre Dame standout Michaela Mabrey is now the coordinator of program & player development.

2015-16 STANDINGS

Miami finished in fifth place in the ACC last season, one spot above where it was picked in the preseason poll by both the Blue Ribbon Panel and the ACC Coaches. It marked the sixth straight year the Hurricanes went at least .500 in ACC play and ended the season top eight of the standings.

1.	Notre Dame	16-0
2.	Louisville	15-1
3.	Syracuse	13-3
4.	Florida State	13-3
5.	Miami	10-6
6.	NC State	10-6
7.	Georgia Tech	8-8
8.	Duke	8-8
9.	Virginia	6-10
10.	Wake Forest	6-10
11.	Virginia Tech	5-11
12.	Pittsburgh	4-12
13.	North Carolina	4-12
14.	Boston College	2-14
15.	Clemson	0-16

ACC PRESEASON POLL

Miami was picked to finish fifth in the ACC this year by the Blue Ribbon Panel and the ACC Coaches. It is the highest the team has been tabbed since 2011-12, when it was chosen in the top spot and went on to finish second. Below are the preseason polls from both outlets, with the number of points and first place votes received.

#	BRP	COACH
1.	ND (795, 44)	ND (221, 13)
2.	UL (758, 8)	UL (209, 1)
3.	FS (674, 2)	FS (194, 1)
4.	SU (646)	SU (178)
5.	UM (584)	UM (162)
6.	DU (516)	DU (144)
7.	ST (479)	ST (132)
8.	NC (415)	GT (110)
9.	GT (376)	NC (108)
10.	VA (296)	VA (85)
11.	WF (264)	WF (74)
12.	VT (224)	VT (72)
13.	UP (209)	BC (48)
14.	BC (176)	UP (47)
15.	CU (68)	CU (16)

MONEY MOT

Adrienne Motley was one of three players to finish 2015-16 in the top 10 in the ACC in PPG (15.7, sixth), 3P% (36.5, ninth) and FT% (76.7, 10th). In 2014-15, she was the lone player in the ACC top 15 in PPG, 3P%, FT% and FG%.

WELCOME TO THE U

Miami's 2017 signing class is one of the best in program history and includes five highly-touted prospects. The group is ranked as a top-17 class by both ProspectsNation.com and espnW HoopGurlz. Three of Miami's signees are four-star, top-90 recruits according to both outlets, while all of them are four-star, top-125 players on at least one site.

- ~ Endia Banks, 5-9, Guard, Duluth, Ga. ProspectsNation: 4 stars, No. 53 . . . espnW: 3 stars, unranked
- ~ Mykea Gray, 5-6, Guard, Upper Marlboro, Md. ProspectsNation: 4 stars, No. 60 . . . espnW: 4 stars, No. 70
- ~ Kelsey Marshall, 5-9, Guard, Davie, Fla. ProspectsNation: 4 stars, No. 90 . . . espnW: 4 stars, No. 81
- ~ Taylor Mason, 5-9, Guard, Decatur, Ga. ProspectsNation: 4 stars, No. 82 . . . espnW: 4 stars, No. 66
- ~ Rebecca Ripley, 6-0, Wing/Forward, Stratham, N.H. ProspectsNation: 4 stars, No. 125 . . . espnW: 3 stars, unranked ACC top 15 in PPG, 3P%, FT% and FG%.

QUICK FACTS

UNIVERSITY INFORMATION Coral Gables, Fla. Location **Enrollment** 16.818 Founded 1925 Nickname Hurricanes Colors Orange (PMS 1665), Green (PMS 3435) and White President Dr. Julio Frenk **Director of Athletics** Blake James Conference Atlantic Coast Conference Arena / Capacity Watsco Center / 7,972 **Ticket Office Phone** 1-800-GO-CANES

COACHING STAFF

Press Row

Katie Meier (Duke, 1989 [B.A.], 1990 [M.A.]) **Head Coach** Record at Miami 221-148 (12th season) **Career Record** 297-193 (16th season) Octavia Blue (Miami '98, fifth season) **Assistant Coach Assistant Coach** Tia Jackson (Iowa '95, second season) **Assistant Coach** Fitzroy Anthony (Palm Beach Atlantic '08, second season) **Director of Ops / Coordinator of Recruiting** Lonnette Hall (Cal State Northridge '94, 10th season) **Director of Ops & Special Projects** Margie Gill (Florida '03, third season) **Special Assistant** Sarah Smoak (Lynchburg '06, second season) **Coordinator of Video Services** Michael Whalen (Ohio State '16, first season) Coordinator of Program & Player Development Michaela Mabrey (Notre Dame '16, first season) Natalie Fontela (Miami '13, second season) **Athletic Trainer Strength & Conditioning Coach** Tyler Farwell (Illinois State '10, second season)

PROGRAM INFORMATION

First Year of Basketball 1972-73 All-Time Record 727-522 (.582) 86-101 (.460) All-Time ACC Record 11 (1989, '92, '93, '98, 2003, '04, '11, '12, '13, '15, '16) **NCAA Tournament Appearances** Last NCAA Tournament Opponent South Dakota State, 2016 (L, 74-71, First Round) **WNIT Appearances** Six (1990, '99, 2002, '06, '10, '14) **Last WNIT Opponent** Stetson, 2014 (L, 70-63, First Round) 2015-16 Overall Record 24-9 13-3 / 8-3 / 3-3 Home / Away / Neutral ACC Record / Finish 10-6 / 5th **Letter Winners Returning / Lost** 10/1 Starters Returning / Lost 4/1 Newcomers 4 RETURNING STARTERS CL **POS PPG RPG** APG 0.4 F/C 5.2 Erykah Davenport Jr. 6.2 Keyona Hayes RSr. F 9.1 5.5 1.5 G Adrienne Motley Sr. 15.7 3.6 2.5 Jessica Thomas G 3.7 3.6 Sr. 11.7 **KEY LOSSES POS PPG RPG** APG 3.6 3.1 Michelle Woods (graduation) G 6.5 RETURNING NUMBERS AVG PCT **Points** 64.2 .908 Rebounds 36.1 .908 12.5 **Assists** .804 Blocks 3.1 .904 Steals 8.4 .866 132 of 165 .800 Starts **NEWCOMERS** POS HT CLShaneese Bailey G/F 5-9 R.Ir. Serena-Lynn Geldof C 6-6 Fr. G/F Sarah Mortensen 6-1 Fr. Neydja Petithomme 5-8 G Jr.

SEVEN STRAIGHT POSTSEASON BERTHS

Miami has now made the postseason in each of the last seven years, more than doubling the program's prior top streak of three. Below are the results from each of those tournaments, as well as the team's final record each season.

2009-10: WNIT Finals (22-14, 4-10 ACC)

2010-11: NCAA Tournament Second Round (28-5, 12-2 ACC)

2011-12: NCAA Tournament Second Round (26-6, 14-2 ACC) 2012-13: NCAA Tournament First Round (21-11, 11-7 ACC)

2013-14: WNIT First Round (16-15, 8-8 ACC)

2014-15: NCAA Tournament Second Round (20-13, 8-8 ACC) **2015-16:** NCAA Tournament First Round (24-9, 10-6 ACC)

THE LAST TIME IT HAPPENED...

TEAM SCORING

Miami scored 100+ points 103 vs. Louisiana-Monroe (12/16/11) An opponent scored 100+ points 111 by [1/1] Maryland (1/10/07) Miami scored 90-99 points 94 at [9/10] Ohio State (12/1/16) An opponent scored 90-99 points 90 by [3/3] Notre Dame (2/14/16) Miami scored 80-89 points 82 vs. Virginia Tech (1/11/17) An opponent scored 80-89 points 81 by [7/7] Florida State (12/29/16)

MARGIN OF VICTORY

51 vs. Illinois State (11/28/14) Miami won by 50+ points 58 by [1/1] Maryland (1/10/07) An opponent won by 50+ points Miami won by 40-49 points 40 vs. Coppin State (12/19/16) An opponent won by 40-49 points 40 by [5/5] Maryland (1/31/08) Miami won by 30-39 points 32 at Pittsburgh (1/2/17) An opponent won by 30-39 points 33 by [RV/24] Syracuse (1/22/17)

OVERTIME

305-284-2111

Miami won in overtime 94-89 (OT) at [9/10] Ohio State (12/1/16) Miami lost in overtime 72-67 (OT) vs. Florida State (3/6/14)

RANKINGS

Miami defeated a ranked opponent Miami lost to a ranked opponent Miami defeated a top 11-15 opponent Miami lost to a top 11-15 opponent Miami defeated a top 6-10 opponent Miami lost to a top 6-10 opponent Miami defeated a top 5 opponent Miami lost to a top 5 opponent

82-75 vs. [15/16] Virginia Tech (1/11/17) 81-48 at [RV/24] Syracuse (1/22/17) 82-75 vs. [15/16] Virginia Tech (1/11/17) 70-67 at [12/12] Florida State (2/28/16) 94-89 (OT) at [9/10] Ohio State (12/1/16) 63-59 at [9/8] Louisville (1/15/17) 78-63 vs. [4/4] Notre Dame (1/8/15) 78-67 vs. [2/3] Notre Dame (3/5/16)

A UM player scored 40+ points 42 by Renee Taylor at Houston (12/19/05) An opponent scored 40+ points 43 by Monique Currie of Duke (2/19/06) A UM player scored 30-39 points 30 by Adrienne Motley vs. Washington (3/20/15) An opponent scored 30-39 points 37 by Ty Marshall of Georgia Tech (2/24/13)

REBOUNDS

A UM player had 20+ rebounds 21 by Tamara James vs. USF (11/22/02) An opponent had 20+ rebounds 22 by Crystal Langhorne of Maryland (2/17/05) A UM player had 15-19 rebounds 15 by Erykah Davenport vs. Duke (2/7/16) An opponent 15-19 rebounds 17 by Adut Bulgak of Florida State (2/8/15)

A UM player had 10+ assists 10 by Riquna Williams at Cornell (12/21/09) An opponent had 10+ assists 11 by Emily Pollock of Austin Peay (11/28/08)

A UM player had 5+ steals 5 by Erykah Davenport vs. Old Dominion (12/4/16) An opponent had 5+ steals 5 by Kyley Simmons of Illinois (12/2/15)

BLOCKED SHOTS

Mailing Address

A UM player had 5+ blocks 5 by Erykah Davenport at Loyola Chicago (11/21/15) 6 by Brianna Turner of Notre Dame (2/14/16) An opponent had 5+ blocks

ATHLETICS COMMUNICATIONS

Assistant Director of Communications (Women's Basketball Primary) Alex Schwartz Phone C: 609-802-3674 / O: 305-284-3249 **Fmail** alexschwartz@miami.edu Twitter @AlexJSchwartz Communications Assistant (Women's Basketball Secondary) Kevin Ivany Phone / Email C: 848-480-3783 / ksi9@miami.edu

HurricaneSports.com **Athletics Website** Twitter @CanesWBB | @MiamiHurricanes **Coach Meier Twitter** @CoachKatieMeier Instagram @CanesWBB | @Miami Hurricanes /CanesWBB | /MiamiHurricanes Facebook 5821 San Amaro Drive, Coral Gables, FL 3314



Miami Combined Team Statistics (2015-16 Final) All games

RECORD:	OVERALL	HOME	AWAY	NEUTRAL
ALL GAMES	24-9	13-3	8-3	3-3
CONFERENCE	10-6	5-3	5-3	0-0
NON-CONFERENCE	14-3	8-0	3-0	3-3

					Total		3-Poir	nt	F-Thro	W		Rebou	ınds									
##	Player	gp-gs	min	avg	fg-fga	fg%	3fg-fga	3fg%	ft-fta	ft%	off	def	tot	avg	pf	dq	а	to	blk	stl	pts	avg
23	Adrienne Motley	33-33	1001	30.3	191-440	.434	58-159	.365	79-103	.767	56	63	119	3.6	53	0	84	51	2	53	519	15.7
03	Jessica Thomas	33-33	1044	31.6	139-363	.383	64-181	.354	45-73	.616	12	110	122	3.7	54	1	120	62	6	50	387	11.7
20	Keyona Hayes	33-31	792	24.0	130-243	.535	6-18	.333	35-52	.673	65	118	183	5.5	67	0	51	57	10	42	301	9.1
21	Emese Hof	33-12	631	19.1	117-216	.542	0-1	.000	50-81	.617	73	107	180	5.5	88	1	24	57	42	25	284	8.6
10	Michelle Woods	33-33	847	25.7	75-233	.322	30-117	.256	34-43	.791	22	98	120	3.6	78	1	101	76	11	43	214	6.5
30	Erykah Davenport	33-21	591	17.9	83-162	.512	0-1	.000	37-72	.514	53	119	172	5.2	80	3	14	53	25	31	203	6.2
01	Laura Cornelius	33-0	738	22.4	66-167	.395	47-111	.423	8-10	.800	14	53	67	2.0	55	1	84	56	1	23	187	5.7
00	Keyanna Harris	32-0	361	11.3	33-87	.379	1-18	.056	26-39	.667	25	37	62	1.9	45	0	19	27	7	22	93	2.9
05	Nigia Greene	16-0	164	10.3	16-56	.286	11-38	.289	3-6	.500	1	9	10	0.6	3	0	6	7	0	9	46	2.9
25	Khaila Prather	33-2	351	10.6	24-67	.358	0-0	.000	14-35	.400	38	50	88	2.7	48	0	5	40	9	16	62	1.9
22	Zada Williams	21-0	105	5.0	16-33	.485	0-0	.000	6-16	.375	16	18	34	1.6	14	0	6	5	1	7	38	1.8
	Team										85	68	153					23				
	Total	33	6625		890-2067	.431	217-644	.337	337-530	.636	460	850	1310	39.7	585	7	514	514	114	321	2334	70.7
	Opponents	33	6625		734-1910	.384	159-503	.316	376-572	.657	416	819	1235	37.4	540	-	381	624	110	239	2003	60.7

TEAM STATISTICS	UM	<u>OPP</u>	Date	Opponent		Score	Att.
SCORING	2334	2003	11/13	/15 WRIGHT STATE	W	80-67	4034
Points per game	70.7	60.7	11/15	/15 BETHUNE-COOKMAN	W	55-47	718
Scoring margin	+10.0	-	11/17	/15 at Old Dominion	W	61-35	2576
FIELD GOALS-ATT	890-2067	734-1910	11/21	/15 at Loyola Chicago	W	77-50	221
Field goal pct	.431	.384	11/23		W	77-70	720
3 POINT FG-ATT	217-644	159-503	% 11/27	/15 MILWAUKEE	W	77-38	631
3-point FG pct	.337	.316	% 11/29	/15 LA SALLE	W	86-58	570
3-pt FG made per game	6.6	4.8	^ 12/02	/15 ILLINOIS	W	73-64	910
FREE THROWS-ATT	337-530	376-572	12/04	/15 COPPIN STATE	W	78-59	616
Free throw pct	.636	.657	12/06	/15 UMASS LOWELL	W	84-53	556
F-Throws made per game	10.2	11.4	@ 12/19	/15 vs #4/4 Baylor	L	81-88	1789
REBOUNDS	1310	1235	@ 12/20		W	89-75	1367
Rebounds per game	39.7	37.4	12/22		W	83-55	650
Rebounding margin	+2.3	-	* 12/30	/15 NC STATE	W	73-44	857
ASSISTS	514	381	* 01/03	/16 at Virginia	L	56-76	3656
Assists per game	15.6	11.5	* 01/07	/16 PITTSBURGH	W	79-55	629
TURNOVERS	514	624	* 01/10	/16 at Clemson	W	83-49	733
Turnovers per game	15.6	18.9	* 01/14	/16 WAKE FOREST	W	71-60	606
Turnover margin	+3.3	-	* 01/17	/16 at North Carolina	W	76-61	2761
Assist/turnover ratio	1.0	0.6	* 01/24	/16 #14/13 FLORIDA STATE	L	58-69	2313
STEALS	321	239	* 01/28	/16 at Virginia Tech	W	57-45	1447
Steals per game	9.7	7.2	* 02/01	/16 SYRACUSE	L	51-57	745
BLOCKS	114	110	* 02/04	/16 at Boston College	W	67-62	406
Blocks per game	3.5	3.3	* 02/07	/16 DUKE	W	61-53	1293
ATTENDANCE	18686	56550	* 02/11		W	58-55	975
Home games-Avg/Game	16-1168	11-2417	* 02/14	/16 at #3/3 Notre Dame	L	69-90	9149
Neutral site-Avg/Game	-	6-4994	* 02/21	/16 VIRGINIA TECH	Wot	67-56	2180
			* 02/25	/16 #10/10 LOUISVILLE	L	51-79	1378
Score by Periods 1st	2nd 3rd 4t		* 02/28	/16 at #12/12 Florida State	L	67-70	3945
Miami 552	582 587 59		+ 03/03	/16 vs Pittsburgh	W	77-55	8790
Opponents 496	473 527 50	1 6 2003	+ 03/04		W	74-56	8548
			+ 03/05	/16 vs #2/3 Notre Dame	L	67-78	6361
			. 00/40	40 0 11 0 1 1 01 1		74 74	0400

^{* =} Conference game

! 03/19/16

vs South Dakota State

71-74

3106

^{% =} Miami Thanksgiving Classic (Coral Gables, Fla.)
^ = Big Ten/ACC Challenge
@ = Florida Sunshine Classic (Winter Park, Fla.)

^{+ =} ACC Tournament (Greensboro, N.C.)

^{! =} NCAA Tournament (Stanford, Calif.)



HEAD COACH KATIE MEIER

12TH SEASON | DUKE, 1989 (B.A.) | DUKE, 1990 (M.A.)

Hometown: Wheaton, III. | Head Coach: Charlotte, 2001-05 | Miami, 2005-present

MEIER'S CAREER

Assistant Coach

1993-94 UNC Asheville 1994-99 Tulane Associate Head Coach

1999-2001 Tulane

Head Coach

2001-05 Charlotte 2005-pres. Miami

EDUCATION

Wheaton Central High School, 1985 Duke University, 1989 B.A. English (Literature) Duke University, 1990 M.A. English (Teaching English)

NCAA APPEARANCES

2003 - Charlotte

2011 - Miami

2012 - Miami

2013 - Miami

2015 - Miami

2016 - Miami

WNIT APPEARANCES

2004 - Charlotte

2005 - Charlotte

2006 - Miami

2010 - Miami

2014 - Miami

PLAYING CAREER

Wheaton Central High School, 1981-85 Duke University, 1985-90 BBC Mini-Flat Waregem (Belgium), 1990-93

MISCELLANEOUS

ACC Rookie of the Year, 1986
GTE Academic All-American, 1988
First Team All-ACC, 1990
Kodak/WBCA District All-American, 1990
Duke Hall of Honor Inductee, 2002
C-USA Coach of the Year, 2003
WBCA Region 4 Coach of the Year, 2003
ACC Tournament Legend, 2006
ACC Coach of the Year, 2011
WBCA Region 2 Coach of the Year, 2011
AP National Coach of the Year, 2011
USA Basketball Coach of the Year, 2013

PERSONAL

Hometown: Wheaton, III.

Katie Meier completed her 11th season as the head coach of the Hurricanes' women's basketball program in 2015-16. A well-known and respected figure in women's basketball, Meier has worked tirelessly to put her mark on Miami's program and to build a winning tradition.

In 2015-16, Meier guided her team to a seventh consecutive postseason, a fifth trip to the NCAA Tournament in the last six years, and a sixth 20-plus win season in the last seven years, all extending program records. The Hurricanes finished with a 24-9 record to tie for the fifth-most wins in a single campaign in program history.

In January 2014, Meier was named a co-recipient of the 2013 USA Basketball National Coach of the Year award after leading the USA U19 team to a gold medal and perfect 9-0 record at the 2013 FIBA U19 World Championship.

All of her hard work was rewarded after the 2010-11 season when she was named the Associated Press National Coach of the Year - sharing the award with Connecticut's Geno Auriemma and Stanford's Tara VanDerveer.

That season, Meier led the Hurricanes into the NCAA tournament for the first time since 2004 and their win over Gardner-Webb in the first round was the first tournament win for Miami since 1993. The Canes entered the 2010-11 season with high internal expectations, but were picked eighth in the Preseason ACC Poll after a season in which they were the No. 12 seed in the ACC Tournament.

However, the Hurricanes exceeded all of the outside expectations and, at one point, won 17 straight games. They were a perfect 20-0 inside the BankUnited Center and finished 12-2 in ACC play - earning their first regular season conference title since joining the league in 2004. As a reward, Meier was named the ACC Coach of the Year and later would be selected as the WBCA/RUSSELL ATHLETIC Region 2 Coach of the Year, as voted on by her peers.

Meier continued that success into the 2011-12 season, a year in which the Canes accomplished many firsts for the program. Miami defeated Maryland - the eventual ACC Tournament champ - twice during the regular season, the first when the Terrapins were ranked fifth in the nation. It was the first time in program history that the Hurricanes had defeated a top-five team. Later in the year, UM ascended to its highest ranking ever, also at No. 5.

The Hurricanes have proved to be formidable on the court in the BankUnited Center, as the 2011-12 season saw Miami go undefeated at home for the second consecutive season. Their 16-0 mark on the year pushed the Canes record home win streak to 40 straight games. Only Stanford ended the season with a longer active streak.

For her dedication to the University of Miami and the athletic department, Meier was signed to a two-year contract extension, securing the Wheaton, Ill., native through the 2017-18 season. Prior to the 2014-15 season, Meier received another extension, through the 2020-21 campaign, and donated \$75,000 back to the school to go towards women's athletics as well as challenged to community to contribute too.

Five people who have been assistants for Meier during her head coaching career have gone on to earn Division I head coaching positions: Lynn Bria (Stetson), Amanda Butler (Florida), Darrick Gibbs (North Florida), Carolyn Kieger (Marquette) and Stephanie McCormick (Western Carolina). Additionally, 17 of Meier's players at Miami have signed professional contracts after their college careers.

Through the 2015-16 season, Meier has a career record of 283-188, including a 207-143 mark at Miami.

A New Era

Hired April 19, 2005, Meier was appointed by then-Miami AD Paul Dee in front of national and local media, fans, alumni and support staff, signifying the beginning of a new era.

Following an unprecedented career as one of the greatest athletes to ever play in the Atlantic Coast Conference, Meier quickly established herself in the coaching ranks. Following an impressive four-year tenure as the head coach at Charlotte where she helped bring the 49er program into national prominence, Meier made it clear

MEIER'S CAF	REER RECORD	S	
School	Years	Overall	Conference
Charlotte	2001-05	76-45	36-20
Miami	2005-pres.	221-148	82-91
Overall	16	297-193	118-111

that her goal was to make Miami one of the premier women's basketball programs in the country.

Creating a Winning Program

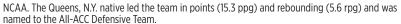
In her first season, Meier wasted little time in making the first steps towards those goals. After receiving little attention in the ACC preseason polls, the Hurricanes posted an impressive overall record of 17-13. They fought through a conference that would send nine teams to the postseason, including three to the NCAA Final Four. Miami finished with a sixth-place, 6-8 record in ACC play en route to earning a berth into the second round of the 2006 Women's National Invitation Tournament.

During the season, Miami posted wins over ranked teams such as No. 25 Mississippi, No. 21 Boston College and No. 25 Virginia Tech, and nearly knocked off then-No. 1 Duke in double overtime. The Hurricanes also recorded wins over two eventual conference champions in Hartford (America East) and Oakland (Mid-Continent). Under Meier's direction, in 2005-06, standout Tamara James produced one of the greatest seasons ever seen by a UM player, becoming the Miami's all-time leading scorer. James was selected with the eighth overall pick in the 2006 WNBA Draft by the Washington Mystics.

In Meier's second season in 2006-07, the Hurricanes got off to a strong start, winning seven of their first eight games-including a 79-70 win over Indiana to claim the UM Thanksgiving Tournament title. On Dec. 1, Meier picked up her 100th career victory as the Hurricanes defeated Jackson State, 77-50. However, with only eight healthy players to call upon by the start of the ACC schedule, Miami faced challenge after challenge competing in a league that ranked among the top-three strongest women's basketball conferences nationally and produced two of the NCAA Tournament's four No. 1 seeds in 2006-07.

Renee Taylor emerged as the ACC's leading scorer--upholding Miami's streak of producing the league's leading scorer in all three years it had been a member. The All-ACC Second Team selection set school records in single-game scoring with 42 points at Houston and becoming the 19th Hurricane to score at least 1,000 points--and just the sixth to do so in her first two seasons. In addition, transfer Maurita Reid emerged as a defensive threat, tying the school record with 10 steals versus Wake Forest and finishing among the ACC's leaders and NCAA's top 10 in steals per game.

The 2007-08 season, Meier's third with the Hurricanes, saw Maurita Reid continue her rise among the ACC elite. The senior was nothing short of impressive shooting beyond the arc and picking opponent's pockets. She hit four or more 3-pointers on 10 different occasions and finished the season with 110 steals, good for second in the conference and fifth in the



With the No. 21-ranked incoming recruiting class, Meier and the Hurricanes saw significant improvement during the 2008-09 season. The freshman class was highlighted by McDonald's All-American Shenise Johnson - out of Henrietta, N.Y. - and Riquna Williams - from nearby Pahokee, Fla.

Johnson lived up to the hype, as she was the team leader on the season in points, rebounds, assists and steals. Under Meier's guidance, Johnson was named the ACC Rookie of the Week on three occasions and was named to the ACC All-Freshmen team as well as ACC Honorable Mention. The versatile guard/forward also led the U19 USA team to a gold medal finish in the 2009 World Championships in Bangkok. Thailand.

The 2009-10 season was one of the most successful in program history. Under Meier's vision, the Hurricanes advanced to the WNIT Championship game. Miami posted a 22-14 overall record - the first 20-win campaign since the 2002-03 season and just the eighth all-time in history.

In her sophomore season, Johnson was joined by a healthy Riquna Williams and the duo racked up accolades throughout the season. Johnson was named first team All-ACC, while Williams garnered second-team honors. The tandem led Miami to a 5-1 WNIT record - the deepest postseason run in team history - with both earning all-tournament honors along the way.

Following the 2009-10 campaign, then-Miami AD Kirby Hocutt announced that Meier signed a contract extension through 2015.

"We are excited about the tremendous progress our women's basketball team achieved this past season," said Hocutt. "Coach Meier continues to assemble a special group of talented young women at the University of Miami and we look forward to the future success of our program."

Miami's success proved to be immediate, as it earned a conference regular season title in 2010-11 and returned to the NCAA Tournament for the first time in seven seasons.

Johnson and Williams proved to be the All-America candidates that they were expect to come. In fact, Johnson was named to four different All-America squads, including the prestigious WBCA/ State Farm Coaches' All-America Team. She also earned AP, USBWA and Full Court Press honors and became the second player in program history to be named the conference player of the year

(Frances Savage - BIG EAST - 1992). Johnson also garnered All-ACC Defensive Team honors for the second straight season and was named to the ACC Tournament Team. Williams, along with Johnson, was named first team All-ACC and was the conference scoring champion, pouring in 21.7 points per game.

The duo combined for seven ACC Player of the Week accolades on the season as Williams took home the award on four occasions. No other team in the league was recognized more than twice for the weekly honor.

The season also saw the emergence of sophomore forward Morgan Stroman. The 6-foot-1, 2009 McDonald's All-American matched Johnson for the team lead with 11 double-doubles on the season, as she scored 13.6 points and grabbed 8.2 rebounds per game. For her efforts she was named third team All-ACC.

Miami's success continued into the 2011-12 season. The Canes finished second in the conference standings with a record of 14-2 and were 26-6 overall. UM also defeated the eventual conference tournament champion - Maryland - both times they played in the regular season.

Seniors Shenise Johnson and Riquna Williams continued to live up to the hype of being the nation's top backcourt duo as they were second and third in the league in scoring and each were again named first team All-ACC. The accolade was the third straight honor for Johnson and the second for Williams. Johnson was also named to the All-ACC Defensive Team for the third consecutive season. Johnson earned a place on five different All-America teams, including the WBCA squad for the second straight year. Williams earned AP All-America third team recognition in her final collegiate campaign as well.

Unfortunately, Morgan Stroman suffered a season-ending injury midway through the conference schedule, leaving a seemingly insurmountable void in the lineup. However, junior guard Stefanie Yderstrom stepped up to the occasion. The native of Sweden ended the season with more 3-pointers than any other player in the league as was rewarded with a Third Team All-ACC selection.

Miami once again advanced to the NCAA Tournament as a No. 3 seed. The Canes traveled to Spokane, Wash., and defeated the No. 14 seed, Idaho State in the first round, but fell to host Gonzaga in the second.

The Hurricanes went to a school record third straight NCAA Tournament in 2012-13, earning a No. 8 seed. Miami dropped its first round contest to ninth-seeded lowa, the host school, but picked up two top-10 wins during the season. Meier's Hurricanes defeated No. 6/7 Penn State and knocked off No. 5/4 Duke on senior day, marking the first win over a team in the top four of either poll in program history and the school's first win over the Blue Devils, who went 20-1 against ACC opponents that season, including winning the ACC Tournament. Stroman averaged 12.9 points and 8.8 rebounds, while Yderstrom posted 11.7 points per game, and both received First Team All-ACC honors.

After reaching the WNIT in 2014, Meier guided the Hurricanes back to the NCAA Tournament in 2015 and the 11th-seeded Hurricanes defeated No. 6 seed Washington in the first round, before dropping their second round matchup against third-seeded lowa, the host school. The victory over the Huskies made Meier the first coach in program history to win an NCAA Tournament game in three different years.

Earlier in the 2014-15 season, Meier also led the Hurricanes to the program's first win over a team in the top four of the AP Poll. They defeated No. 4/4 Notre Dame, 78-63, the Fighting Irish's only loss in their first two years in the ACC. Sophomore guard Adrienne Motley scored 32 points in the game and went on to be named First Team All-ACC by both the Blue Ribbon Panel and the ACC Coaches after averaging 16.9 points on 49.2 percent shooting. Meier also earned her 250th career win during the season.

In 2015-16, Meier led Miami to a 24-9 record to tie for the fifth most wins in a season in program history. The Hurricanes defeated No. 14/10 Florida State, 74-56, to reach the ACC Tournament semifinals for the second time. Miami received a No. 5 seed the NCAA Tournament and made its fifth appearance in the field in the past six years.

The 2015-16 campaign also saw the Hurricanes beat both Duke and North Carolina in the same year for the first time. The victory at North Carolina was good for the 200th of Meier's tenure at Miami. Adrienne Motley was also tabbed as a consensus First Team All-ACC honoree for the second straight year, in addition to garnering WBCA All-America Team Honorable Mention recognition.

Establishing Her Legacy as a Player

Meier's success as a coach is a direct reflection of her playing career as a standout at Duke University. A four-year letter winner for the Blue Devils under head coach Debbie Leonard from 1986-90, Meier's name is scattered throughout the Duke record books.

She currently ranks among the school's all-time career leaders in scoring average (16.2 points per game), steals (232), free throws made (447) and free throws attempted (624). She is also listed among Duke's leaders in career points (1,761), field goals made (653), field goals attempted (1,283), assists (409) and rebounding average (6.1 rebounds per game). Meier wasted no time making her mark at Duke, earning ACC Rookie of the Year and Basketball Yearbook Freshman All-America honors in 1986. Meier injured her knee in 1988

during her junior season and ultimately missed the entire 1988-89 campaign while recovering.

Meier returned to Duke for her senior season in 1990 without missing a beat, earning Kodak/WBCA District 2 All-America and All-ACC first team accolades while being named the Blue Devils' most valuable player.

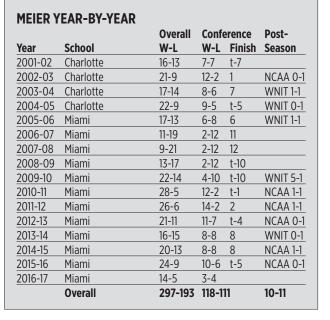
In 2002, Meier was honored by Duke for her efforts as a player when she was named to the inaugural induction class in the Blue Devils' Hall of Honor. That same year Meier was named to the Atlantic Coast Conference's 50th Anniversary Team. In 2006, she was once again honored by the conference when she was named one of 12 ACC Tournament Legends at the 2006 ACC Women's Basketball Tournament.

Meier's success on the court was only outdone by her accomplishments in the classroom. She was named to the Dean's List from 1986-88. In 1988 she also earned GTE Academic All-America Second Team honors.

After receiving a bachelor's degree in English literature with cum laude honors in 1989, Meier went on to earn a master's degree in teaching English from Duke in 1990.

Following her career at Duke, Meier moved overseas to play three seasons with BBC Mini-Flat Waregem in Belgium from 1990-93. There, she helped lead her team to three First Division regular season titles and one Belgian Cup Championship. While in Belgium, Meier also spent time teaching classes of conversational English while coaching teams of 15- to 17-year-olds.

A native of Wheaton, Ill., Meier graduated from Wheaton Central High School in 1985 and in October 2009 was inducted into her high school's athletic hall of fame.





SHANEESE BAILEY

2016-17

Opposition 1 4 1

at Kentucky vs. Albany

at St. John's

exas Tech

at Ohio State

Old Dominion

Coppin State

at Pittsburgh

at NC State

Notre Dame Virginia Tech

at Louisville

at Syracuse North Carolina

Boston College

at Wake Forest

at Florida State Virginia

at Virginia Tech Georgia Tech

Clemson

at Duke

Loyola Chicago at FIU

Charlotte

REDSHIRT JUNIOR | GUARD/FORWARD | 5-9

Callahan, Fla. | Florida Atlantic | University Christian School

vs. Louisiana Tech

- One of four Floridians from the Orlando area and above to play for Katie Meier at Miami
- Had the highest single-game rebounding total at Florida Atlantic in of both her seasons there (15 as a freshman, 17 as a sophomore)
- Listed by Katie Meier as possibly the most athletic player she has ever coached
- Explosive, can make plays in the air and a versatile

As a Junior (2015-16): Transferred from Florida Atlantic University ... Sat out season due to NCAA transfer rules.

As a Sophomore at Florida Atlantic (2014-15): First Team All-C-USA ... C-USA Co-Player of the Week (12/1/14)

Played in 29 of 30 games with 28 starts and scored in double figures 25 times, including 16 games in a row ... Posted 15-plus points on 16 occasions and had a stretch of three straight games with 27-plus points ... Led the team in points per game (16.2), steals (34), field goal percentage (51.3), field goals made (175), free throws made (107) and free throws attempted (138) ... Ranked second on Florida Atlantic in rebounds per game (5.3), 3-point field goal percentage (min. 1 3PA per game, 35.3) and free throw percentage (77.5), as well as third in offensive rebounds

(42) ... Finished fifth in Conference USA in field goal percentage, seventh in scoring and

seventh in free throw percentage, one of just two players in the top seven of all three categories ... Set a career high with 37 minutes played in the season opener at UCF (11/14) and scored 10 points ... Tallied 16 points and seven

rebounds in a victory at Bethune-Cookman (11/16) ... Posted a double-double with 26 points on 11-of-21 shooting and a career-high 17 rebounds, the most by an Owl all season, against NJIT (11/28), while setting a career high with three assists ... Scored 21 points and tied her career high with three assists in a win over Northeastern (11/29) ... Logged 17 points on 7-of-11 shooting in only 15 minutes in a victory over Webber International (12/6) ... Netted 16 points on 7-of-9 shooting against Long Beach State (12/19) and set a career high with five steals ... Recorded a double-double against New Mexico State (12/20) with 12 points and 12 rebounds ... Poured in a career-high 29 points on a career-best 12 made field goals (12-of-18) in a victory at FIU (1/4) ... Matched her career highs in minutes (37) and points (29) on 11-of-21 shooting in a win against UAB (1/8) and also had 11 rebounds for a double-double ... Tallied 27 points and seven rebounds against Middle Tennessee State (1/10) ... Logged 14 points and nine rebounds at Western Kentucky (1/15) ... Scored 16 points and shot 10-of-13 at the free throw line at Marshall (1/17) ... Had 25 points on 11-of-16 shooting to go along with four steals in only 18 minutes in a win over FIU (1/24) ... Netted 15 points on 7-of-11 shooting and had seven rebounds in just 18 minutes against Old Dominion (1/31) ... Recorded 24 points on 9-of-17 shooting against Louisiana Tech (2/12) ... Posted 17 points and shot 7-of-10 at the free throw line at North Texas (2/19) ... Tallied 19 points, seven rebounds and a career-high-tying three assists against Western Kentucky (2/26), while shooting 7-of-9 at the free throw line ... Had 19 points and seven rebounds in 34 minutes in a victory over Marshall (2/28) ... Scored 19 points in the C-USA Tournament opener against Louisiana Tech (3/11).

As a Freshman at Florida Atlantic (2013-14): C-USA Freshman of the Week (3/3/14)

Played in all 30 games with five starts and scored double digits seven times, including in three of the final five games of the season ... Finished second on the team in field goal percentage (48.6), third in offensive rebounds (50), fourth in rebounds per game (3.6), fourth in free throws attempted (64) and fifth in free throws made (41) ... Made her college debut at Akron (11/8), scoring two points in five minutes ... Poured in 15 points on 6-of-9 shooting in just 15 minutes in a win over Florida Memorial (11/16), also recording her first career blocked shot ... Logged nine points, nine rebounds and a season-high four steals in a double overtime victory against UCF (12/13) ... Scored eight points in her first career start, a win over Bethune-Cookman (1/2) ... Started and posted 11 points in a win against Rice (1/11) ... Tallied 11 points in only 13 minutes in a victory over North Texas (1/25) ... Recorded her first career double-double with 14 points on 7-of-13 shooting and 10 rebounds at FIU (2/1) ... Scored a season-high 18 points on 6-of-9 shooting in just 20 minutes against Southern Miss (2/22), while also tying her season high with four steals and making the first 3-pointer of her career ... Played a season-high 24 minutes and logged a double-double with 13 points and a season-best 15 rebounds, the highest total by an Owl all season, in a win at Marshall (2/26), while also shooting 7-of-10 at the free throw line, both season highs . Netted 11 points and pulled down seven rebounds in the first round of the C-USA Tournament against Marshall (3/11).

2014-15 (at Florida Atlantic) 2013-14 (at Florida Atlantic) at Ohio State Florida Memorial Cleveland State at Western Illinois at Cleveland State Georgia Southern Western Illinois NJIT Northeastern Rhode Island Webber International at Colorado State at Long Beach State vs. New Mexico State vs. Abilene Christian at Texas Tech vs. Jacksonville UNC-Wilmington at FIU UAB at UNC-Wilmington Bethune-Cookman at East Carolina Middle Tennessee at Western Kentucky at Marshall at Old Dominion Charlotte 10 at Louisiana Tech Old Dominion North Texas at FIU UAB at UTSA Louisiana Tech 24 at Tulsa Southern Miss at North Texas at Rice at Charlotte Western Kentucky Southern Miss at Middle Tennessee UTEP

vs. Marshall

Bailey Season / Career Highs

(Career includes two years at Florida Atlantic)

Season: 9, vs. Grambling State, 11/25/16 Career: 29, vs. UAB, 1/8/15 6, at Pittsburgh, 1/2/17

Rebounds

Season: 4*, at FIU, 12/16/16 Career: 17, vs. NJIT, 11/28/14 3, at Syracuse, 1/22/17

Assists

Season: 2*, vs. Coppin State, 12/19/16 Career: 3*, vs. Western Kentucky, 2/26/15

ACC:

Season: 2*, vs. Grambling State, 11/25/16 Career: 5, at Long Beach State, 12/19/14 1, at Pittsburgh, 1/2/17

Blocked Shots

Season: 1, at St. John's, 11/20/16 Career: 1*, at St. John's, 11/20/16

ACC: N/A
Field Goals Made Season: 4. vs. Grambling State, 11/25/16

Career: 12, at FIU, 1/4/15 2, at Pittsburgh, 1/2/17

Field Goal Attempts

Season: 5, vs. Grambling State, 11/25/16 Career: 21*, vs. UAB, 1/8/15

2*, at Syracuse, 1/22/17 ACC: Free Throws Made

Season: 3, vs. Albany, 11/13/16 Career: 10, at Marshall, 1/17/15 2, at Pittsburgh, 1/2/17

Free Throw Attempts

Season: 4, vs. Albany, 11/13/16 Career: 13, at Marshall, 1/17/15 2, at Pittsburgh, 1/2/17

3-Point Field Goals Made

Season: N/A

Career: 2, vs. UAB, 1/8/15 ACC: N/A
3-Point Field Goal Attempts

Season: 1*, vs. Coppin State, 12/19/16

Career: 4, vs. UAB, 1/8/15

N/A

Minutes

Season: 16, vs. Loyola Chicago, 12/6/16 Career: 37*, vs. UAB, 1/8/15 10, at Syracuse, 1/22/17

*Recorded more than once with most recent listed

High School: Graduated from University Christian School ... Ranked among the top 250 prospects in her class by Collegiate Girls Basketball Report ... Listed as a three-star recruit by espnW HoopGurlz ... Scored over 1,000 points in her career ... Selected to the FABC/Source Hoops 3A All-State Team as a senior ... Named to the Florida Times-Union All-First Coast First Team as a senior, the second team as a junior and the third team as a sophomore and freshman ... Helped team to a 44-8 record over her final two seasons and won the district title both years ... Attended West Nassau High School as a freshman and led the 3A state classification in scoring ... Lettered in track and field all four years of high school and finished fourth in the 2A state high jump finals as a sophomore ... Earned a letter in volleyball as a freshman ... Member of the National Honor Society.

Personal: Full name is Shaneese Renae Bailey ... First name is pronounced Shuh-NEESE ... Born Sept. 15, 1994 ... Parents are Ken and Alma Bailey ... Mother is a physical education teacher ... Has an older sister, Shayla, and an older brother, Shannon ... Cousin of former NFL players Champ Bailey, a 12-time Pro Bowl selection, and Boss Bailey ... Majoring in communication studies ... Favorite athlete is Kobe Bryant because he will do whatever it takes to win ... Best sports memory is signing with Miami ... Chose Miami because of its atmosphere of both family and competition on the court and in the classroom ... Committed to Miami over Auburn, St. John's, USF and Temple.

CAREE	R ST	ATIS	STICS		Tota	ı		3-Pc	oint		Free	Throw	S		Rebo	ounds								Scor	ing
Year	GP	GS	Min	Avg	FG	FGA	Pct	FG	FGA	Pct	FT	FTA	Pct	Off	Def	Tot	Avg	PF	FO	Ast	TO	Blk	Stl	Pts	Avg
2013-14*	30	5	421	14.0	70	144	.486	1	12	.083	41	64	.640	50	59	109	3.6	72	2	15	27	2	37	182	6.1
2014-15*	29	28	730	25.2	175	341	.513	12	34	.353	107	138	.775	42	112	154	5.3	80	2	29	59	1	34	469	16.2
2015-16	DNI	P																							
2016-17	19	0	168	8.8	15	36	.417	0	6	.000	13	16	.813	11	22	33	1.7	30	1	7	23	1	9	43	2.3
TOTAL	78	33	1319	16.9	260	521	.499	13	52	.250	161	218	.739	103	193	296	3.8	122	5	51	109	4	80	694	8.9
* - at Flo	rida A	tlant	ic Univ	rersity																					



Laura Cornelius

SOPHOMORE | GUARD | 5-8

Groningen, Netherlands | Caland Lyceum

- In her first 45 games at Miami, recorded three of the 18 occurrences in program history of a player making at least six 3-pointers
- Has twice shot 6-of-6 from 3-point range, something no other Hurricane has done even once, doing so against NC State (12/30/15) in her firstcareer ACC game and at Pittsburgh (1/2/17)
- Missed in Miami's game at St. John's (11/20/16) due her to participation in the 2017 FIBA EuroBasket Qualifiers with the Dutch National Team and then did not play in the next game versus Grambling State (11/25/16) as a coach's decision
- Upon returning to the court after not playing in back-to-back games, scored a then-career-high 22 points versus Texas Tech and shot 6-of-10 from 3-point range, marking her second-career outing with six made
- Verbally committed to Gonzaga as a class of 2014 prospect, but reopened her recruitment after a right knee injury
- True court leader who excels in the pick and roll game and possesses both elite court vision and basketball IQ

As a Sophomore (2016-17): Miami Thanksgiving Tournament All-Tournament Team

As a Freshman (2015-16): Played in all 33 games, logging double-digit points in six of them ... Led the team in 3-point percentage (42.3) and finished third in 3-pointers made (47) ... Also tied for third on the team in assists (2.5) and ranked fifth in minutes (22.4) ... Posted the third-best 3-point percentage in a single season in program history ... Tied the school

record with four 3-pointers made in an NCAA Tournament game ... Became the first Hurricane to make six 3-pointers in a game without a miss and was the eighth (16th occurrence) with at least a half-dozen 3-pointers in a contest ... Finished third in the ACC in 3-point percentage and also ranked third in conference-only games with a 43.6 percent clip ... Ranked fourth among ACC freshmen in assists ... One of two ACC players to make six 3-pointers in game without a miss and the only one to do so in an ACC contest ... Made her Hurricane debut against Wright State (11/13), finishing with six points and four assists in 24 minutes ... Scored eight points and dished out a game-high five assists at Old Dominion (11/17) ... Logged her first double-digit scoring game with 10 points against Milwaukee (11/27), shooting 4-of-4 from the floor and 2-of-2 at the stripe ... Tallied a co-game-high five assists to go along with two assists, her first-career multi-steal game, versus UMass Lowell (12/6) ... Scored 12 points in win over Indiana (12/20) ... In the first ACC game of her career, shot 6-of-6 from 3-point range and 2-of-2 at the line to tally a season-high 20 points in the victory against NC State (12/30) ... Posted five assists and a season-high three steals versus Pittsburgh (1/7) ... Poured in 17 points and shot 5-of-8 from 3-point range at Clemson (1/10) ... Filled the stat sheet in Miami's win at North Carolina (1/17), tallying 13 points, a team-best eight rebounds and a season- and game-high seven assists in a season-high 34 minutes ... Registered co-game-high five assists versus No. 10/10 Louisville (2/25) ... Scored 18 points on 7-of-11 shooting from the floor, including 4-of-6 from beyond the arc, in the NCAA Tournament against South Dakota State (3/19).

High School/Prior to Miami: Graduated from Caland Lyceum ... Played for CTO Amsterdam in Women's First Division in the Netherlands ... Averaged 15.8 points, 6.1 rebounds, 3.3 assists and 2.7 steals per game in 2013-14 ... Listed by Prospects Nation.com as a five-star prospect and the third-best international prospect in her class, including the top point guard ... Named to the Women's First Division All-Star Team in 2014 and helped her team reach the playoff semifinals ... Set the CTO Amsterdam career records for points, assists and steals, as well as ranked third in rebounds ... Named the Rookie of the Year in the Dutch Eredivisie in 2012-13 after posting 12.0 points, 4.3 rebounds, 4.0 assists and 1.6 steals per game ...

Helped her team advance to the playoff semifinals that season ... Recorded 6.7 points, 3.3 rebounds, 2.8 assists and 1.0 steal per game in 2011-12 ... In July 2015, led the FIBA U19 World Championship in assists (6.7) and ranked fifth in average efficiency rating (18.1) ... Part of the first Dutch team regardless of age or gender to win a top-flight medal at a European Championship, earning bronze at the FIBA U20 European Championship in July 2015 ... Ranked eighth in the tournament in 3-point percentage (42.9) and ninth in assists (2.9) ... Averaged 11.4 points per game at the FIBA U19 World Championship in July 2013 ... Selected to the All-Star Five at the FIBA U18 European Championship Division A in July 2013 after finishing first in free throw percentage (85.2), seventh in 3-point percentage (40.0), eighth in field goal percentage (42.7) and ninth in assists (3.0) ... Also played in four other FIBA competitions from 2010-15, for a total of eight.

Personal: Full name is Laura Cornelius ... Born Feb. 8, 1996 ... Parents are Ernst-Jan Cornelius and Marie-Louise Cornelius-DeJonge ... Father is an agriculture official and mother works at a law firm ... Has a younger brother, Stefan ... Intends to major in public health ... Favorite athletes are Stephen Curry because of his shooting ability and great skills, and LeBron James because of his strong mentality and athleticism ... Best sports memory is winning the bronze medal at the 2015 U20 FIBA European Championship Division A ... Chose Miami because of its basketball program and high-level academics ... Committed to Miami over Duke, Gonzaga, Iowa State and Kansas State.

CAREE	R ST	ATIS	STICS		Tota	al		3-P	oint		Free	Throw	'S		Rebo	ounds								Scor	ring
Year	GP	GS	Min	Avg	FG	FGA	Pct	FG	FGA	Pct	FT	FTA	Pct	Off	Def	Tot	Avg	PF	F0	Ast	TO	Blk	Stl	Pts	Avg
2015-16	33	0	738	22.4	66	167	.395	47	111	.423	8	10	.800	14	53	67	2.0	55	1	84	56	1	23	187	5.7
2016-17	17	4	412	24.2	51	116	.440	25	62	.403	18	23	.783	13	41	54	3.2	36	1	45	37	0	21	145	8.5
TOTAL	50	4	1150	23.0	117	283	.413	72	173	.416	26	33	.788	27	94	121	2.4	91	2	129	93	1	44	332	6.6

2016-17 Opposition **Opposition** at Kentucky vs. Albany Charlotte at Old Dominion at Loyola Chicago at Charlotte at St. John's Grambling State Texas Tech Milwaukee La Salle at Ohio State Illinois Coppin State UMass Lowell Old Dominion Loyola Chicago at FIU Coppin State Maine vs. Baylor vs. Indiana FIU NC State Florida State at Pittsburgh at Virginia Pittsburgh at Clemson at NC State Notre Dame Virginia Tech 3 6 3 0 at Louisville 8 Wake Forest at Syracuse North Carolina Boston College at North Carolina Florida State at Virginia Tech at Wake Forest Syracuse at Florida State at Boston College Virginia at Georgia Tech at Duke at Notre Dame Virginia Tech Louisville at Florida State at Virginia Tech Georgia Tech

vs. Pittsburgh vs. Florida State vs. Notre Dame 2 vs. South Dakota State 18

Cornelius Season / Career Highs Points Season: 24, at Pittsburgh, 1/2/17 Career: 24, at Pittsburgh, 1/2/17

24, at Pittsburgh, 1/2/17 Rebounds

Season: 6*, vs. Virginia Tech, 1/11/17 Career: 8, at North Carolina, 1/17/16 8, at North Carolina, 1/17/16

Assists

Season: 7, at Kentucky, 11/11/16 Career: 7*, at Kentucky, 11/11/16 7, at North Carolina, 1/17/16

Steals

Season: 3, vs. Albany, 11/13/16 Career: 3*, vs. Albany, 11/13/16 ACC: 3, vs. Pittsburgh, 1/7/16

Blocked Shots Season: N/A

Career: 1, at Georgia Tech, 2/11/16 ACC: 1, at Georgia Tech, 2/11/16

Field Goals Made

Season: 8*, at Pittsburgh, 1/2/17 Career: 8*, at Pittsburgh, 1/2/17 8, at Pittsburgh, 1/2/17

Field Goal Attempts

Season: 13, vs. Texas Tech, 11/27/16 Career: 13, vs. Texas Tech, 11/27/16 10, at North Carolina, 1/17/16

Free Throws Made

Season: 4, at Ohio State, 12/1/16 Career: 4, at Ohio State, 12/1/16 ACC: 3, at NC State, 1/5/17

Free Throw Attempts

Season: 6, at Ohio State, 12/1/16 Career: 6, at Ohio State, 12/1/16 4. at NC State, 1/5/17

3-Point Field Goals Made

Season: 6*, at Pittsburgh, 1/2/17 Career: 6*, at Pittsburgh, 1/2/17 ACC: 6*, at Pittsburgh, 1/2/17

3-Point Field Goal Attempts

Season: 10, vs. Texas Tech, 11/27/16 Career: 10, vs. Texas Tech, 11/27/16 8*, at North Carolina, 1/17/16

Minutes

Season: 34, at NC State, 1/5/17 Career: 34*, at NC State, 1/5/17 34*, at NC State, 1/5/17



ERYKAH DAVENPORT

JUNIOR | FORWARD/CENTER | 6-2

2016-17

vs. Florida State

vs. Notre Dame vs. South Dakota State

Opposition

at Kentucky

vs. Albany Charlotte

at St. John's

Grambling State
Texas Tech
at Ohio State

Old Dominion

Loyola Chicago at FIU

Coppin State

Florida State

at Pittsburgh at NC State

Virginia Tech

at Louisville

at Syracuse

North Carolina Boston College

at Wake Forest

at Florida State

at Virginia Tech Georgia Tech

at Duke

Decatur, Ga. | Tucker

- Has two double-doubles in her career, logging the first in Miami's overtime win at No. 9/10 Ohio State (12/1/16), as she finished with 10 points and 10 rebounds
- First Hurricane freshman in the Meier era to record 13 rebounds in a game away from home, with Shenise Johnson (12 at FIU, 11/25/08) the only prior one with
- One of three Hurricanes from the Atlanta area, along with Nigia Greene (Atlanta) and Keyona Hayes (Marietta)
- Possesses tremendous athleticism, as well as quality composure and leadership
- Runs the floor well and has great speed

As a Junior (2016-17): Miami Holiday Tournament All-Tournament Team

As a Sophomore (2015-16): Played in all 33 games, starting the first 11 contests and the final 10 for a total of 21 . Scored in double figures seven times ... Lone Hurricane to tally five blocked shots in a game and tied for the most rebounds (15) and steals (five) on the team in a game all season ... Led Miami in defensive rebounds (3.6) and finished second in blocked shots (25) ... Ranked third on the team in field goal percentage (51.2) and rebounding (5.2) ... Fourth among Hurricanes in offensive rebounding

and two blocks at No. 12/12 Florida State (2/28).

(1.6) and free throws attempted (72), as well as fifth in steals (31) ... Averaged 6.2 points, scoring a total of 203 points on the season ... Made her first-career start in the season opener against Wright State (11/13) ... Nearly recorded a double-double

of the New York Giants and former NBA player MarShon Brooks, who now plays in China.

with 10 points on 5-of-6 shooting and a co-game-high nine rebounds at Old Dominion (11/17) ... Led the Hurricanes in rebounding for the second game in a row with nine at Loyola Chicago (11/21) ... Scored 12 points, recorded four steals and blocked two shots versus La Salle (11/29) ... Recorded double-digit points in back-to-back games for the first time in her career with 10 against both Coppin State (12/4) and UMass Lowell (12/6) ... Posted 11 points in Miami's victory over FIU (12/22) ... Tallied 12 points at Clemson (1/10) ... Finished with nine points and a co-team-high seven boards at Virginia Tech (1/28) ... Led all players with eight rebounds against eventual NCAA runner-up Syracuse (2/1) ... Scored eight points and grabbed a game-high nine rebounds versus Boston College (2/4) ... Set a career best with a game-high 15 rebounds in the Hurricanes' victory over Duke (2/7), marking her fourth straight game with at least seven boards ... Logged 12 points on 5-of-7 shooting blocked a pair of shots in her first-career game in her home state when Miami won at Georgia Tech (2/11) ... Tied for the team lead with seven rebounds against Virginia Tech (2/21) ... Registered nine points, seven rebounds, a game- and career-high five steals

As a Freshman (2014-15): Played in all 33 games, twice scored double figures and finished second on Miami with 18 blocks ... Ranked fifth on the team with 121 rebounds on the season and had the most boards of any Hurricane in a single game with 13 in the first round of the NCAA Tournament ... Had six points, two rebounds and one block in her Hurricane debut against Oakland (11/14) ... Recorded a block in each of the first five games of her career ... Set then-career bests in points (nine), rebounds (five), field goals (four) and field goal attempts (six) in the win over Jacksonville (12/6), with her five boards tying for the team lead ... Recorded multiple blocks for the first time in her career in Miami's win over Boston College (1/4) ... Set a season high with three steals at Virginia Tech (1/11) and also had five rebounds ... Set a then-career best with a team-high seven rebounds and also played a season-high 24 minutes at No. 16/14 Duke (1/18) ... Set a new career high in rebounds for the second consecutive game, this time grabbing nine to tie for the game's top mark in the win over Virginia (1/21). Recorded a season-high 13 points and pulled down eight rebounds, including a career-high six on the offensive end, at Pittsburgh (2/1), while also equaling her career best with two blocks ... Had seven rebounds in the win over Virginia Tech (2/5), the fourth time in a five-game stretch she had seven-plus boards ... Posted eight points and a season-high-tying three steals in the victory at No. 23/22 Syracuse (2/12) ...

Scored in double figures for the second time in her career with 10 points against No. 17/14 North Carolina (2/22), giving her 100 points as a Hurricane ... Led all players with a season-high 13 rebounds in the win over No. 6 seed Washington (3/20) in the first round of the NCAA Tournament, with the 13 boards placing her tied for seventh in program history in NCAA Tournament action, her five offensive rebounds tied for eighth and eight defensive boards tied for sixth ... Became the eighth player in program history with a block in multiple NCAA Tournament games when she recorded one in the second round against third-seeded lowa (3/22). High School: Graduated from Tucker High School ... Averaged 15.0 points, 10.0 rebounds, 6.0 assists and 4.0 steals per game as a senior, leading her team in scoring, rebounding and steals ... Ranked as a three-star prospect and top-25 forward recruit by ESPN HoopGurlz ... Selected as the 5A Georgia Player of the Year as a senior ... Team captain and team MVP as both a junior and senior ... Won the first state title in school history as a senior, finishing the season with a 27-4 record ... Averaged 16 points and nine rebounds as a junior ... Named all-state as a sophomore and junior ... Received a varsity letter in basketball all four years of high school ... Played on the volleyball team as a junior and senior ... Junior class president ... Graduated with

Personal: Full name is Erykah Joyn'e Davenport ... First name is pronounced like Erica ... Nickname is "E" ... Born July 24, 1996 ... Mother is Quovadis Davenport ... Has an older brother, Erus ... Majoring in broadcast journalism ... Enjoys singing and taking pictures ... Favorite athlete is Érika de Souza of the Atlanta Dream.

honors distinction ... Member of the Beta Club ... Part of the Cupcake Kids, a volunteer organization ... High school prom queen ... Notable Tucker alumni in athletics include Dwayne Harris

CAREE	R ST	ATIS	STICS		Tota	ı		3-Pc	oint		Free	Throw	'S		Rebo	ounds								Scor	ing
Year	GP	GS	Min	Avg	FG	FGA	Pct	FG	FGA	Pct	FT	FTA	Pct	Off			Avg		FO	Ast	TO	Blk	Stl	Pts	Avg
2014-15	33	0	409	12.4	50	114	.439	0	0	.000	16	37	.432	47	74	121	3.7	76	2	4	48	18	21	116	3.5
2015-16	33	21	591	17.9	83	162	.512	0	1	.000	37	72	.514	53	119	172	5.2	80	3	14	53	25	31	203	6.2
2016-17	19	18	341	17.9	60	96	.625	0	0	.000	19	35	.543	46	56	102	5.4	48	2	8	31	10	23	139	7.3
TOTAL	85	39	1341	15.8	193	372	.519	0	1	.000	72	144	.500	146	249	395	4.6	204	7	26	132	53	75	458	5.4

Opposition Wright State Bethune-Cookman at Old Dominion at Middle Tenn 0 2 0 0 1 0 0 0 North Florida at Lovola Chicago Arizona State at Charlotte Milwaukee La Salle Illinois State Tulsa Wisconsin Illinois Jacksonville Coppin State UMass Lowell vs. Baylor Coppin State vs. UCLA at Tulane vs. Indiana Florida A&M LSII NC State at Virginia Boston College Notre Dame Pittsburgh at Clemson Wake Forest at Virginia Tech Clemson at Duke at North Carolina Virginia at Louisville at Pittsburgh Florida State at Virginia Tech Virginia Tech at Boston College 9 15 4 2 7 2 7 at Florida State at Syracuse Georgia Tech at NC State at Georgia Tech at Notre Dame Virginia Tech Louisville at Florida State North Carolina at Wake Forest Florida State vs. Pittsburgh vs. Virginia

vs. Notre Dame

vs. Washington

at Iowa

Davenport Season / Career Highs

Season: 16, at St. John's, 11/20/16 Career: 16, at St. John's, 11/20/16 13, at Pittsburgh, 2/1/15

Rebounds

Season: 10*. vs. Maine. 12/20/16 Career: 15, vs. Duke, 2/7/16 15, vs. Duke, 2/7/16

Assists

Season: 2, vs. Charlotte, 11/16/16 Career: 2*, vs. Charlotte, 11/16/16 2*, vs. Virginia Tech, 2/21/16

Steals

Season: 5, vs. Old Dominion, 12/4/16 Career: 5*, vs. Old Dominion, 12/4/16 ACC: 5, at Florida State, 2/28/16

Blocked Shots

Season: 2*, vs. Old Dominion, 12/4/16 Career: 5, at Loyola Chicago, 11/21/15 ACC: 2*, at Florida State, 2/28/16

Field Goals Made

Season: 6*, vs. Coppin State, 12/19/16 Career: 6*, vs. Coppin State, 12/19/16 6, at Pittsburgh, 2/1/15

Field Goal Attempts

Season: 10, at St. John's, 11/20/16 Career: 10*, at St. John's, 11/20/16 10, at Pittsburgh, 2/1/15

Free Throws Made

Season: 4*, at St. John's, 11/20/16 Career: 6, vs. Pittsburgh, 1/7/16 6, vs. Pittsburgh, 1/7/16

Free Throw Attempts

Season: 8, at St. John's, 11/20/16 Career: 8*, at St. John's, 11/20/16 8, vs. Pittsburgh, 1/7/16

3-Point Field Goals Made

Season: N/A Career: N/A

3-Point Field Goal Attempts

Season: N/A

Career: 1, vs. Virginia Tech, 2/21/16 1, vs. Virginia Tech, 2/21/16

Minutes

Season: 34, at St. John's, 11/20/16 Career: 34, at St. John's, 11/20/16 30. at Florida State. 2/28/16





SERENA-LYNN GELDOF

#51

Freshman | Center | 6-6

Ostend, Belgium | KA Redingenhof Leuven

- Tallest player Miami has signed out of high school under Katie Meier
- Joins fellow 6-foot-6 center Shawnice "Pepper" Wilson as the two tallest Hurricanes to play for Meier
- Highly-skilled post player with great fluidity and dexterity for her size, allowing her to play in Miami's system
- A player whose potential and development the staff is excited about

High School/Prior to Miami: Graduated from KA Redingenhof Leuven ... Ranked by ProspectsNation.com as a four-star recruit and the No. 18 international player in her class, including fifth among post players ... Averaged 8.1 points and 8.3 rebounds per game at the U20 FIBA European Championship Division A in July 2016 ... Tallied 10.2 points, 8.1 rebounds and 2.1 blocks per contest at the FIBA U18 European Championship Division A in August 2015 ... Led all players in the event in blocks per game and singlegame blocks (five), plus ranked ninth in defensive rebounds per contest (5.9) ... Notched 8.7 points and 6.1 rebounds a game at the FIBA U19 World Championship in July 2015 ... Averaged 10.8 points, 6.8 rebounds and 3.8

blocks an outing at the FIBA U16 European Championship Division A in July 2013 ... Logged two double-doubles in the tournament, led all players in blocks per game and single-game blocks (10), as well as finished fourth in field goal percentage (45.7) ... Also played in three other FIBA tournaments with Belgium from 2012-16 for a total of seven ... Participated in the EuroCup with the Lotto Young Cats in both 2014 and 2015 ... Soccer player Dries Mertens of the Belgian Men's National Team and former Alabama men's basketball player Retin Obasohan also attended KA Redingenhof Leuven.

Personal: Full name is Serena-Lynn Petra G Geldof ... The "G" in her middle name is for her godfather, whose name is Guy ... Goes by Serena ... Born March 2, 1997 ... Parents are Paul Covemaecker and Sandra Geldof ... Father is a mechanist and mother is a physiotherapist ... Has an older stepbrother, Vic ... Intends to major in forensic science ... Career goal is to be a forensic scientist for the police ... Enjoys swimming, lifeguarding and reading ... Favorite athletes are Ann Wauters and Emma Meesseman because they are Belgian centers who played in the WNBA ... Best sports memory is winning a tournament in Vienna ... Chose Miami because of the coaching staff, the vibe of the team and Katie Meier's familiarity with playing overseas ... Committed to Miami over Illinois.

2016-17			
<u>Opposition</u>	P	R	_A
at Kentucky	-	-	-
vs. Albany	0	3	0
Charlotte	0	1	0
at St. John's	3	2	0
Grambling State	-	-	-
Texas Tech	-	-	-
at Ohio State	-	-	-
Old Dominion	-	-	-
Loyola Chicago	2	0	0
at FIU	2	2	0
Coppin State	2	1	0
Maine	0	1	0
Florida State	-	-	-
at Pittsburgh	2	1	0
at NC State	-	-	-
Notre Dame	-	-	-
Virginia Tech	-	-	-
at Louisville	-	-	-
at Syracuse	4	2	0
North Carolina	-	-	-
Boston College	-	-	-
at Wake Forest	-	-	-
at Florida State	-	-	-
Virginia	-	-	-
Clemson	-	-	-
at Duke	-	-	-
at Virginia Tech	-	-	-
Georgia Tech	-	-	-
-			

Geldof Season / Career Highs Points

Points Season: 4, at Syracuse, 1/22/17 Career: 4, at Syracuse, 1/22/17

ACC: 4, at Syracuse, 1/22/17 **Rebounds**

Season: 3, vs. Albany, 11/13/16 Career: 3, vs. Albany, 11/13/16 ACC: 2, at Syracuse, 1/22/17

Assists

Season: N/A Career: N/A ACC: N/A

Steals

Season: 1*, at Syracuse, 1/22/17 Career: 1*, at Syracuse, 1/22/17 ACC: 1, at Syracuse, 1/22/17

Blocked Shots

Season: 1*, at FIU, 12/16/16 Career: 1*, at FIU, 12/16/16

Field Goals Made

Season: 2, at Syracuse, 1/22/17 Career: 2, at Syracuse, 1/22/17 ACC: 2, at Syracuse, 1/22/17

Field Goal Attempts

Season: 2*, at Syracuse, 1/22/17 Career: 2*, at Syracuse, 1/22/17 ACC: 2, at Syracuse, 1/22/17

Free Throws Made

Season: 1, vs. Grambling State, 11/25/16 Career: 1, vs. Grambling State, 11/25/16

Free Throw Attempts

Season: 1, vs. Grambling State, 11/25/16 Career: 1, vs. Grambling State, 11/25/16

3-Point Field Goals Made

Season: N/A Career: N/A

ACC: N/A **3-Point Field Goal Attempts**

Season: N/A

Career: N/A ACC: N/A

Minutes

Season: 8, vs. Coppin State, 12/19/16 Career: 8, vs. Coppin State, 12/19/16 ACC: 6, at Pittsburgh, 1/2/17

CAREE	R ST.	ATIS	STICS		Tota	ıl		3-P	oint		Free	Throw	S		Rebo	ounds								Scor	ring
Year	GP	GS	Min	Avg	FG	FGA	Pct	FG	FGA	Pct	FT	FTA	Pct	Off	Def	Tot	Avg	PF	FO	Ast	TO	Blk	Stl	Pts	Avg
2016-17	9	0	47	5.2	7	11	.636	0	0	.000	1	1	1.000	5	8	13	1.4	10	0	0	4	4	3	15	1.7
TOTAL	9	0	47	5.2	7	11	.636	0	0	.000	1	1	1.000	5	8	13	1.4	10	0	0	4	4	3	15	1.7



NIGIA GREENE

SENIOR | GUARD | 5-10

Opposition

at Kentucky

vs. Albany Charlotte at St. John's

Grambling State Texas Tech at Ohio State Old Dominion

Loyola Chicago at FIU

Coppin State

Florida State at Pittsburgh

at NC State

Notre Dame

Virginia Tech at Louisville

at Syracuse

North Carolina Boston College

at Wake Forest

at Florida State

at Virginia Tech Georgia Tech

Virginia Clemson at Duke

Maine

Wright Sta

Bethune-Co at Old Dom

at Lovola C

at Charlotte Milwaukee La Salle

Coppin Stat UMass Low

vs. Baylor

vs. Indiana

NC State

at Virginia Pittsburgh at Clemson Wake Fores

at North Ca

Florida Sta at Virginia

at Boston (

at Notre Da

Virginia Teo Louisville at Florida S

vs. Pittsbur

0 2 0

Illinois



Atlanta, Ga. | St. Francis

- Spent one year, 2011-12, as a high school teammate of fellow Hurricane Keyona Hayes
- As a freshman, one of her two ACC contests with double-digit points and three of her season highs came in her first-career game against her hometown school, Georgia Tech
- Taken on the role as a tough on-ball defender
- Combo guard with a good 3-point shot

As a Junior (2015-16): Played in 16 games, missing 14 contests due to a right knee injury ... Averaged 10.3 minutes and 2.9 points per game ... Turned the ball over only seven times ... Made both of her free throw attempts in the B1G/ACC Challenge

win over Illinois (12/2) ... Scored a season-

high 10 points in a co-season-high 17 minutes against UMass Lowell (12/6), connecting on two 3-pointers and tallying two

steals in the victory ... Tallied eight points, including connecting on a pair of 3-pointers, and two steals in her return from injury at third-ranked Notre Dame (2/14) ... Made two 3-pointers versus Virginia Tech (2/21) ... Tied her season best with 17 minutes of court time against No. 10/10 Louisville (2/25) ... Dished out a career-high-tying two assists in Miami's ACC Tournament win over Pittsburgh (3/3).

As a Sophomore (2014-15): Played in all 33 games with four starts and scored in double digits seven times ... Shot 81.8 percent (18-of-22) from the free throw line, the best mark of any Hurricane, and also finished third on the team in total steals (35) ... Scored eight points and shot 2-of-3 from 3-point range in her Miami debut against Oakland (11/14) ... Scored 10 points in her first-career road game at Middle Tennessee (11/17) ... Posted seven points in the first start of her career in Miami's win over North Florida (11/21) ... Tied for the team lead with a career-high 16 points against Illinois State (11/28) and also posted multiple steals for third straight game, leading or sharing the team lead each time ... Had 12 points in the Hurricanes' win over Jacksonville (12/6) ... Scored a game-high 11 points against Coppin State (12/13), giving her double digits for the fourth time in her first nine career games ... Had eight points and hit two 3-pointers in Miami's win over UCLA (12/18) ... Posted 14 points and set career highs in made 3-pointers (three) and minutes played (27) against Florida A&M (12/28) ... Recorded 12 points, the second-most on the team, in a victory at Virginia Tech (1/11) ... Scored 11 points, tied a career best with a team-high three steals and set career highs in free throws made (three) and attempted (four) against Georgia Tech (2/15).

				Ιſ				
2015-16					2014-15			
	Р	R	_A	ш	Opposition	P	R	_A
te	-	-	-	ш	Oakland	8 10	1	0
ookman	-	-	-	ш	at Middle Tennessee	7	3	0
ninion	-	-	-	ш	North Florida		1	0
hicago	3	1	0	ш	Arizona State	0		
е	3	0	0	ш	Illinois State	16	2	0
				ш	Tulsa	3		0
	5	1	0	ш	Wisconsin	3	0	0
	2	1	1	ш	Jacksonville	12	1	1
ite	3	2	0	ш	Coppin State	11	3	0
/ell	10	1	1	ш	vs. UCLA	8	1	1
	0	2	0	ш	at Tulane	0	0	0
	-	-	-	ш	Florida A&M	14	3	2
	-	-	-	ш	LSU	7	1	0
	-	-	-	ш	Boston College	2	3	0
	-	-	-	ш	Notre Dame	2	0	0
	-	-	-	ш	at Virginia Tech	12	2	0
1	-	-	-	ш	Clemson	4	3	1
st	-	-	-	ш	at Duke	6	0	0
arolina	-	-	-	ш	Virginia	7	0	1
te	-	-	-	ш	at Louisville	0	1	1
Tech	-	-	-	ш	at Pittsburgh	0	0	0
	-	-	-	ш	Virginia Tech	0	1	0
College	-	-	-	ш	at Florida State	2	0	0
	-	-	-	ш	at Syracuse	5	4	1
Tech	-	-	-	ш	Georgia Tech	11	2	1
ame	8	0	1	ш	at NC State	0	0	0
ch	6	1	0	ш	North Carolina	0	0	1
	0	0	0		at Wake Forest	4	1	0
State	3	0	0		Florida State	4	2	0
rgh	0	0	2		vs. Virginia	4	3	0
State	0	0	0		vs. Notre Dame	2	2	1
ame	0	0	0	1	vs. Washington	0	0	1

Greene Season / Career Highs

Points

Season: 14, vs. Loyola Chicago, 12/6/16 Career: 16, vs. Illinois State, 11/28/14 12, at Virginia Tech, 1/11/15

Rebounds

Season: 4. vs. Lovola Chicago, 12/6/16 Career: 4*, vs. Loyola Chicago, 12/6/16 4, at Syracuse, 2/12/15

Assists

Season: 3*, vs. Grambling State, 11/25/16 Career: 3*, vs. Grambling State, 11/25/16 ACC: 2, vs. Virginia Tech, 1/11/17

Steals

Season: 3, vs. Loyola Chicago, 12/6/16 Career: 3*, vs. Loyola Chicago, 12/6/16 vs. Georgia Tech, 2/15/15

Blocked Shots

Season: 1*, at FIU, 12/16/16 Career: 1*, at FIU, 12/16/16 N/A

Field Goals Made

Season: 5, vs. Loyola Chicago, 12/6/16 Career: 6, vs. Illinois State, 11/28/14 ACC: 4, at Virginia Tech, 1/11/15

Field Goal Attempts

Season: 9, vs. Loyola Chicago, 12/6/16 Career: 15, vs. Illinois State, 11/28/14 8, vs. Boston College, 1/4/15

Free Throws Made

Season: 2*, at Pittsburgh, 1/2/17 Career: 3, vs. Georgia Tech, 2/15/15 ACC: 3, vs. Georgia Tech, 2/15/15

Free Throw Attempts

Season: 3, at St. John's, 11/20/16 Career: 4*, vs. Milwaukee, 11/27/15 4, vs. Georgia Tech, 2/15/15

3-Point Field Goals Made

Season: 4, vs. Loyola Chicago, 12/6/16 Career: 4, vs. Loyola Chicago, 12/6/16 vs. Virginia Tech, 2/21/16

3-Point Field Goal Attempts

Season: 8, vs. Loyola Chicago, 12/6/16 Career: 8*, vs. Loyola Chicago, 12/6/16 6, at Duke, 1/18/15

Minutes

Season: 33, at St. John's, 11/20/16 Career: 33, at St. John's, 11/20/16 23, at Virginia Tech, 1/11/15

* Recorded more than once with most recent listed

As a Freshman (2013-14): Missed season due to right knee injury.

High School: Graduated from St. Francis High School ... Ranked No. 41 overall in the nation and eighth at position according to ESPN HoopGurlz ... Averaged 18.0 points per game while leading St. Francis to a 25-6 record ... Played for Peak Performance National ... Named to North Fulton All-Metro Honorable Mention ... As a sophomore was named Georgia All-State Class A Second Team.

Personal: Full name is Nigia Greene ... First name is pronounced Nye-ZHEE-Uh ... Goes by Gia ... Born on Oct. 5, 1994, in Chesapeake, Va. ... Majoring in electronic media ... Hobbies include shopping and listening to music ... Daughter of Shikena Greene.

CAREE					Tota			3-P				Throw				ounds								Sco	_
Year	GP	GS	Min	Avg	FG	FGA	Pct	FG	FGA	Pct	FT	FTA	Pct	Off	Def	Tot	Avg	PF	FO	Ast	TO	Blk	Stl	Pts	Avg
2013-14	DN	P																							
2014-15	33	4	497	15.1	60	155	.387	29	103	.282	18	22	.818	12	34	46	1.4	24	0	14	27	0	35	167	5.1
2015-16	16	0	164	10.3	16	56	.286	11	38	.289	3	6	.500	1	9	10	0.6	3	0	6	7	0	9	46	2.9
2016-17	19	0	298	15.7	36	84	.429	23	60	.383	6	9	.667	9	14	23	1.2	9	0	14	14	2	12	101	5.3
TOTAL	68	4	959	14.1	112	295	.380	63	201	.313	27	37	.730	22	57	79	1.2	36	0	34	48	2	56	314	4.6



KEYANNA HARRIS

JUNIOR | FORWARD | 6-0



Riviera Beach, Fla. | William T. Dwyer

- Recorded the first start of her career in Miami's win at St. John's (11/20/16)
- Went to high school with Gage Batten, a fullback on the Miami football team
- High energy player who excels in pressing situations
- Really active and makes hustle plays

As a Sophomore (2015-16): Played in

Opposition at Kentucky vs. Albany Charlotte Grambling State Texas Tech at Ohio State Old Dominion Loyola Chicago at FIU Coppin State Florida State at Pittsburgh at NC State Notre Dame Virginia Tech at Louisville at Syracuse North Carolina Boston College at Wake Forest at Florida State Virginia at Virginia Tech Georgia Tech

<u>Opposition</u> Wright State Bethune-Cookmar at Old Dominion at Loyola Chicago at Charlotte La Salle Coppin State UMass Lowell vs. Baylor vs. Indiana NC State at Virginia Pittsburgh at Clemsor Wake Forest at North Carolina Florida State at Virginia Tech Syracuse at Boston College at Georgia Tech at Notre Dame Virginia Tech at Florida State vs. Pittsburgh vs. Florida State vs. Notre Dame vs. South Dakota State

<u>Opposition</u> at Middle Tennesse 0 North Florida Illinois State Tulsa Wisconsin Jacksonville 0 2 1 Coppin State vs. UCLA at Tulane Florida A&M 0 LSU Boston College 0 0 at Virginia Tech at Duke Virginia at Louisville at Pittsburgh Virginia Tech at Florida State at Syracuse 0 0 1 Georgia Tech at NC State North Carolina 0 at Wake Forest Florida State vs. Virginia vs. Notre Dame vs. Washington

Harris Season / Career Highs

Season: 11, vs. Albany, 11/13/16 Career: 11, vs. Albany, 11/13/16 6, at NC State, 1/5/17

Rebounds

Season: 9, vs. Charlotte, 11/16/16 Career: 9, vs. Charlotte, 11/16/16 6, at Pittsburgh, 1/2/17

Assists Season: 3*, vs. Notre Dame, 1/8/17 Career: 4, vs. FIU, 12/22/15

3*, vs. Notre Dame, 1/8/17 Steals

Season: 4, vs. Grambling State, 11/25/16 Career: 4, vs. Grambling State, 11/25/16 , vs. Louisville, 2/25/16

Blocked Shots

Season: 1*, at Syracuse, 1/22/17 Career: 2!, vs. Notre Dame, 3/5/16 1*, at Syracus<u>e</u>, 1/22/17

Field Goals Made

Season: 5, vs. Albany, 11/13/16 Career: 5*, vs. Albany, 11/13/16 3, at NC State, 1/5/17

Field Goal Attempts

Season: 10, vs. Albany, 11/13/16 Career: 10, vs. Albany, 11/13/16 5*, at NC State, 1/5/17

Free Throws Made

Season: 3, vs. Florida State, 12/29/16 Career: 4*, vs. FIU, 12/22/15 ACC: 3*, vs. Florida State, 12/29/16

Free Throw Attempts

Season: 4, vs. Florida State, 12/29/16 Career: 6, vs. Louisville, 2/25/16 6, vs. Louisville, 2/25/16

3-Point Field Goals Made Season: 2, at Ohio State, 12/1/16 Career: 2, at Ohio State, 12/1/16 1, at North Carolina, 1/17/16

3-Point Field Goal Attempts Season: 4, vs. Albany, 11/13/16 Career: 4, vs. Albany, 11/13/16 ACC: 2*, at Pittsburgh, 1/2/17

Minutes Season: 27, vs. Charlotte, 11/16/16 Career: 27, vs. Charlotte, 11/16/16

* Recorded more than once with most recent listed I ACC Tournament game

22. at Pittsburgh, 1/2/17

32 of 33 games ... Averaged 2.9 points and 1.9 rebounds ... Tallied 22 steals ... Shot 26-of-39 at the free throw line ... Ranked fourth on the team in free throw percentage (min. 1 FTA per game, 66.7) ... Recorded her first double-digit scoring game with 10 points on a career-high five made field goals at Charlotte (11/23) ... Set a career best with five rebounds against Milwaukee (11/27) ... Posted 10 points

for the second time in her career a win against Coppin State (12/4), while also matching her career best with five rebounds and shooting 4-of-5 at the stripe... Scored eight points against

UMass Lowell (12/6) ... Logged a career-high and co-game-high four assists in a career-best 21 minutes the Hurricanes' victory over FIU (12/22) and also shot 4-of-4 at the line ... Posted three steals in a game for the first time against No. 10/10 Louisville (2/25), while also setting a career high with six free throws attempted ... Scored six points in Miami's NCAA Tournament game versus South Dakota State (3/19).

As a Freshman (2014-15): Played in 23 games and finished the season with 25 points, 15 rebounds, 14 steals and eight assists ... Connected on 8-of-11 free throws in her first season at Miami ... Made her Hurricane debut against Oakland (11/14), recording two steals ... Posted the first points, rebound and assist of her career in the win over North Florida (11/21) ... Set several season highs against Illinois State (11/28), including minutes (17), points (nine), assists (three), field goals made (four) and field goal attempts (five), as well recorded her first block and made 3-pointer ... Scored her first career points in ACC play at No. 9/8 Florida State (2/8) ... Scored five points, the second-most of her season, to help Miami to a win at No. 23/22 Syracuse (2/12) ... Had three assists at Wake Forest (2/26), tying for the team lead and matching her season high, while also setting season bests in free throws made (three) and attempted (three).

High School: Graduated from William T. Dwyer High School ... Averaged 20.4 points, 9.3 rebounds, 4.1 assists and 5.3 steals as a senior ... Ranked as a three-star prospect and a top-25 forward recruit by ESPN HoopGurlz ... McDonald's All-American Game nominee ... Named the Palm Beach Post Large Schools Player of the Year as a junior, as well as the Sun Sentinel 8A Player of the Year ... Palm Beach County

Athletic Association First Team selection as a junior ... Won a district title and finished as the state runner-up her junior year ... First team allconference as a sophomore ... Second team all-county and Outstanding Rookie of the Year as a freshman ... Member of the track and field team ... Set the school record in the high jump and made regionals ... Named to the honor roll ... Notable William T. Dwyer alumni in athletics include Alonzo Gee of the Denver Nuggets and Matt Elam of the Baltimore Ravens.

Personal: Full name is Kevanna Renika Harris ... Nickname is Keke ... Born Feb. 14. 1995 ... Parents are Lamar and Beverly Harris ... Has an older sister, Shamar, and an older brother, Chris ... Sister played basketball at Lynn University ... Cousin of former NBA player Jumaine Jones ... Majoring in criminology ... Loves to dance ... Lists former Miami All-American Shenise Johnson, a current standout with the Indiana Fever, as her role model and favorite athlete.

CAREE	R ST	ATIS	STICS		Tota	ıl		3-P	oint		Free	Throw	S		Rebo	ounds								Scor	ing
Year	GP	GS	Min	Avg	FG	FGA	Pct	FG	FGA	Pct	FT	FTA	Pct	Off	Def	Tot	Avg	PF	FO	Ast	TO	Blk	Stl	Pts	Avg
2014-15	23	0	148	6.4	8	23	.348	1	5	.200	8	11	.727	6	9	15	0.7	24	0		- 17	2	14	25	1.1
2015-16	32	0	361	11.3	33	87	.379	1	18	.056	26	39	.667	25	37	62	1.9	45	0	19	27	7	22	93	2.9
2016-17	19	15	368	19.4	34	85	.400	6	20	.300	9	20	.450	28	46	74	3.9	32	0	23	28	2	24	83	4.4
TOTAL	74	15	877	11.9	75	195	.385	8	43	.186	43	70	.614	59	92	151	2.0	101	0	50	69	11	60	201	2.7



KEYONA HAYES

REDSHIRT SENIOR | FORWARD | 6-1



Marietta, Ga. | St. Francis

- Led all players at the 2016 ACC Tournament in field goal percentage (76.2)
- Has recorded 12 doubledoubles in her career, including eight in her first two seasons
- One of five Miami players to ever be named ACC Rookie of the Week
- Possesses the best hands on the team and loves to finish with contact
- One of the toughest matchups on the Miami roster

As a Redshirt Senior (2016-17): NCAA.com Starting Five (12/7) ... Miami Thanksgiving Tournament MVP

As a Redshirt Junior (2015-16): Played in all 33 games, earning 31 starting nods ... Logged double-digit points 13 times, including three games

in a row on two occasions, and had one double-double ... Led Miami in rebounding (5.5) and ranked second in field goal percentage (53.5), offensive rebounding (2.0) and defensive rebounding (3.6) ... Third on the team in scoring (9.1), field goals made (131) and free throw percentage (min. 1FTA per game, 67.3) ... Was fourth among Hurricanes in minutes (24.0), steals (42) and blocks (10), as well as fifth in assists (1.5), free throws made (35) and free throws attempted (52) ... Registered the eighth-best field goal percentage in a single season in Miami history ... Ranked eighth in the ACC in field goal percentage and had the second-best clip (56.3) in conference-only games ... One of two players in the ACC to make nine field goals in a game without a miss ... Had the best field goal percentage at the 2016 ACC Tournament (76.2, 16-of-21) ... Opened the season

at Kentucky vs. Albany Charlotte at St. John's Grambling State Texas Tech at Ohio State Old Dominion Loyola Chicago Coppin State Florida State at NC State Notre Dame Virginia Tech at Louisville North Carolina Boston College at Florida State Virginia Clemson at Duke at Virginia Tech Georgia Tech

2015-16			
<u>Opposition</u>	Р	R	_ <u>A</u>
Wright State	14	9	
Bethune-Cookman	12	11	2
at Old Dominion	6	4	0
at Loyola Chicago	8	8	3
at Charlotte	10	9	0
Milwaukee	8	7	0
La Salle	6	4	1
Illinois	6	5	3
Coppin State	8	9	1
UMass Lowell	8	1	5
vs. Baylor	7	5	2
vs. Indiana	10	9	2
FIU	4	4	4
NC State	8	7	1
at Virginia	9	5	2
Pittsburgh	15	5	0
at Clemson	8	3	2
Wake Forest	22	6	1
at North Carolina	7	7	1
Florida State	18	7	2
at Virginia Tech	7	7	1
Syracuse	4	2	2
at Boston College	11	2	1
Duke	13	7	2
at Georgia Tech	16	5	1
at Notre Dame	2	2	1
Virginia Tech	6	2	2
Louisville	0	2	0
at Florida State	10	9	3
vs. Pittsburgh	18	7	2
vs. Florida State	13	5	2
vs. Notre Dame	5	5	0
vs. South Dakota State	2	3	0

				2012-13			
Р	R	A		<u>Opposition</u>	Р	R	<u>A</u>
				North Florida	4		0
				at Richmond			2
				Tennessee		-	-1
							0
					•		0
							0
							0
							0
				at Rutgers	•		1
							0
							0
	-				•	_	0
							0
							0
							0
							2
							0
							0
							0
							0
							0
							0
							0
							1
							1
							1
							1
							1
							0
							0
13	15	1					1
				at Iowa	0	1	0
	P 13 2 12 15 17 15 0 20 8 15 17 12 3 8 2 6 11 4 0 11 2 14 14 2 2 2 6 11 14 2 15 16 17 17 18 18 18 18 18 18 18 18 18 18 18 18 18	$ \begin{array}{cccccccccccccccccccccccccccccccccccc$	13 9 2 1 1 1 1 1 1 1 1 1 1 1 1 1 1 1 1 0 1 1 2 2 1 1 0 1 1 1 1	13 9 2 2 1 0 15 5 2 1 17 7 7 0 15 5 2 17 7 7 0 15 5 5 0 17 17 7 10 4 1 17 17 10 4 1 17 10 4 1 17 10 1 1 1 1 1 1 1 1 1 1 1 1 1 1 1 1	P A A Quancition 13 9 2 2 6 0 North Florida at Richmond 12 1 0 Toncomment 1 <td>P R A Qaposition P 13 9 2 North Florida 4 12 1 0 Thorida Atlantic 14 15 5 2 Florida Atlantic 14 17 7 0 Radford 0 15 5 0 Penn State 4 4 0 8 2 Alcorn State 3 20 6 2 Alcorn State 10 12 4 8 12 0 At Rutgers 10 15 6 2 NC State 10 12 4 18 12 0 NC State 10 12 4 18 14 Wisconsin 6 6 12 0 4 Wirginia 4 4 18 4 0 18 4 18 4 0 4 4 Wirginia 2 4 3 1 4 Wirginia 2 4</td> <td>P R A 13 9 2 13 9 2 12 1 0 12 1 0 15 5 2 17 7 0 Radford 0 5 15 5 0 Radford 0 5 17 0 Radford 0 5 20 6 2 Alcorn State 3 0 20 6 2 Alcorn State 10 4 15 6 2 NC State 10 4 17 10 4 Central Conn. State 11 4 1 12 8 2 Wisconsin 6 9 9 3 1 1 Wirginia 4 1 4 1 2 3 1 at Maryland 2 3 1 deorgia Tech 2 1 3</td>	P R A Qaposition P 13 9 2 North Florida 4 12 1 0 Thorida Atlantic 14 15 5 2 Florida Atlantic 14 17 7 0 Radford 0 15 5 0 Penn State 4 4 0 8 2 Alcorn State 3 20 6 2 Alcorn State 10 12 4 8 12 0 At Rutgers 10 15 6 2 NC State 10 12 4 18 12 0 NC State 10 12 4 18 14 Wisconsin 6 6 12 0 4 Wirginia 4 4 18 4 0 18 4 18 4 0 4 4 Wirginia 2 4 3 1 4 Wirginia 2 4	P R A 13 9 2 13 9 2 12 1 0 12 1 0 15 5 2 17 7 0 Radford 0 5 15 5 0 Radford 0 5 17 0 Radford 0 5 20 6 2 Alcorn State 3 0 20 6 2 Alcorn State 10 4 15 6 2 NC State 10 4 17 10 4 Central Conn. State 11 4 1 12 8 2 Wisconsin 6 9 9 3 1 1 Wirginia 4 1 4 1 2 3 1 at Maryland 2 3 1 deorgia Tech 2 1 3

4	2012-13 Opposition	Р	D	4
<u>4</u> 2 0	North Florida	4	2 2	_ <u>A</u>
۸	at Richmond	10	11	2
0	Tennessee	7	6	1
บ ว	Florida Atlantic	14	11	0
0 2 0	Radford	0	5	0
	Penn State	4	6	0
0 2 2 0 2	Alcorn State	3	0	0
2	Davidson	12	4	0
n	at Rutgers	0	3	1
2	NC State	10	4	0
4	Central Conn. State	11	15	0
	Wisconsin	6	9	0
2	Clemson	5	1	0
0	Virginia	4	i	0
1	at Marvland	2	3	0
0	at Florida State	7	3	2
1	Georgia Tech	2	1	0
1	at Virginia	8	5	0
0	at Wake Forest	3	2	0
0	North Carolina	0	1	0
0	at Duke	2	8	0
0	Virginia Tech	8	11	0
	at Clemson	12	10	0
2	Florida State	8	10	1
3	Boston College	7	9	1
1	at NC State	4	6	1
0	at Georgia Tech	14	11	1
2	Duke	2	2	1
1	at Virginia Tech	2	3	0
4	vs. Virginia Tech	2	1	0
1	vs. Florida State	1	1	1
	at lowa	Λ	1	Λ

Season: 23, at Ohio State, 12/1/16 Career: 23, at Ohio State, 12/1/16 22*, vs. Wake Forest, 1/14/16 Rebounds

Season: 11. at St. John's. 11/20/16 Career: 15#*, vs. Stetson, 3/20/14 13, at Boston College, 1/16/14

Hayes Season / Career Highs

Assists Season: 4*, at St. John's, 11/20/16 Career: 5, vs. UMass Lowell, 12/6/15 3*, at Florida State, 2/28/16

Steals Season: 2*, at NC State, 1/5/17 Career: 3*, vs. Florida State, 1/24/16 ACC: 3*, vs. Florida State, 1/24/16

Blocked Shots Season: 2*, vs. Virginia Tech, 1/11/17

Career: 4, vs. Davidson, 12/8/12 ACC: 2*, vs. Virginia Tech, 1/11/17 Field Goals Made

Season: 9, at Ohio State, 12/1/16 Career: 10, at Virginia, 2/27/14 10, at Virginia, 2/27/14

Field Goal Attempts Season: 14, at Ohio State, 12/1/16 Career: 16*, at Florida State, 2/16/14 16, at Florida State, 2/16/14

Free Throws Made Season: 6, vs. Old Dominion, 12/4/16 Career: 10, vs. Georgia Tech, 2/9/14 10, vs. Georgia Tech, 2/9/14

Free Throw Attempts Season: 7*, vs. Old Dominion, 12/4/16 Career: 10, vs. Georgia Tech, 2/9/14 10, vs. Georgia Tech, 2/9/14

3-Point Field Goals Made Season: 2, at St. John's, 11/20/16 Career: 2, at St. John's, 11/20/16 ACC: 1*, at Georgia Tech, 2/11/16

3-Point Field Goal Attempts Season: 3, at St. John's, 11/20/16 Career: 3, at St. John's, 11/20/16 ACC: 2*, at North Carolina, 1/17/16

Minutes

Season: 35*, at NC State, 1/5/17 Career: 36!, vs. Florida State, 3/6/14 35*, at NC State, 1/5/17

* Recorded more than once with most recent listed ! ACC Tournament game # WNIT game

As a Junior (2014-15): Redshirted due to right ankle injury.

As a Sophomore (2013-14): Started 28 of 31 games ... Averaged 10.5 points, 6.5 rebounds, 1.1 assists in 23.7 minutes per game ... Totaled 327 points, 203 rebounds, 34 assists and 734 minutes ... Hit 50.6 percent (127-251) shots from field, 27.3 (38-115) shots from three and 67.3 (70-104) of shots at free throw line ... Started 11 of 16 ACC games ... In ACC play averaged 9.7 points and 6.1 rebounds in 22.1 minutes ... Totaled 155 points, 12 assists and 97 rebounds ... Connected on 51.7 percent (60-116) from field, 33.3 percent (33-46) from three and 71.7 percent (33-46) at free throw line ... Scored in double-figures in 19 games ... Led Canes in scoring in seven games ... Averaged team-high 14 ppg over last three games while shooting team-best 58 percent ... Finished season with team-high three double-doubles (12/28/13 vs Morgan State, 1/16/14 at Boston College, 3/20/14 vs. Stetson) ... Season highs: 22 points at Virginia, 02/27/14; 13 rebounds at Boston College, 01/16/14; 4 assists vs. Morgan State, 12/28/13; 32 minutes vs. Wake Forest,

with 14 points and a team-high nine rebounds against Wright State (11/3) ... Tallied a double-double with 12 points and a game-high 11 points versus

Bethune-Cookman (11/15) ... Had eight points, eight rebounds and a season-high three blocks at Loyola Chicago (11/21) ... Posted 10 points and nine

rebounds at Charlotte (11/23) ... Tallied eight points, a team-high nine rebounds and a game-high three steals versus Coppin State (12/4) ... Recorded a

career-high and co-game-high five assists in the win over UMass Lowell (12/6) ... Scored 10 points and grabbed nine rebounds against Indiana (12/20) ... Shot 7-of-7 and totaled 15 points versus Pittsburgh (1/7) ... Scored a season-high 22 points against Wake Forest, shooting 8-of-10 from the field and 6-of-7 at the stripe, in the win over Wake Forest (1/14), while blocking a co-game-high two shots and tallying season-high-tying three steals ...

Had 18 points and a co-season-high three steals against No. 14/18 Florida State, shooting 7-of-11 from the floor and 4-of-5 from the line ... Totaled 11 points at Boston College (2/4) ... Scored 13 points in the win over Duke (2/7) ... Registered 16 points in her home state when Miami won at Georgia Tech (2/11) ... Fell just shy of a double-double win 10 points and a game-high nine boards in a season-best 34 minutes at No. 12/12 Florida State (2/28) ...

Recorded 18 points and a team-high seven rebounds in the ACC Tournament victory over Pittsburgh (3/3), shooting 9-of-9 from the floor, her second perfect mark of the season against the Panthers ... Notched 13 points in Miami's ACC Tournament quarterfinal win versus No. 14/10 Florida State (3/4).

As a Freshman (2012-13): ACC Rookie of the Week (1/11/13) ... Miami Holiday Tournament All-Tournament Team

Scored four points and grabbed two rebounds in collegiate debut vs. North Florida (11/9) ... Recorded first double-double of collegiate career with 10 points and 11 rebounds at Richmond (11/12) ... Second double-double came vs. Florida Atlantic, scored new career-high 14 points and grabbed 14 boards (11/23) ... Pulled down six rebounds in win over No. 6 Penn State (11/29) ... Scored 12 points to go with four rebounds and a season-best four block vs. Davidson (12/8) ... Poured in 10 points in ACC opener against NC State (12/20) ... Third double-double came with 11 points and 15 rebounds vs. Central Connecticut State (12/28) ... Scored seven points at Florida State (1/13) ... Led Miami with 11 rebounds vs. Virginia Tech (2/3), also scored eight points ... Netted fourth double-double of season with 12 points and 10 rebounds at Clemson (2/7) ... Pulled down nine rebounds and scored seven points vs. Boston College (2/17) ... Recorded her fifth double-double of the season with 14 points and 11 rebounds at Georgia Tech (2/24).

High School: Graduated from St. Francis High School ... Ranked as high as No. 31 overall prospect by Blue Star Basketball ... ESPN HoopGurlz ranked her as the No. 11 forward in nation ... Named to 2012 GSWA Class A All-State First Team and 2012 Atlanta Journal-Constitution Class A All-State First Team averaging 16.0 points and 6.0 rebounds per game as a senior ... Averaged 18.0 points, 12.0 rebounds, 6.0 assists and 5.0 blocks a game as junior ... Posted 19.0 points and 13.0 rebounds per game as sophomore.

CAR	EER :	STA	\TIS	TICS		Tota	ı		3-P	oint		Free	Throw	s		Rebo	ounds								Scor	ing
Year	(iΡ	GS	Min	Avg	FG	FGA	Pct	FG	FGA	Pct	FT	FTA	Pct	Off	Def	Tot	Avg	PF	FO	Ast	TO	Blk	Stl	Pts	Avg
2012-1	3	52	0	458	14.3	67	154	.435	0	1	.000	40	59	.678	65	101	166	5.2	45	0	12	41	18	25	174	5.4
2013-1	4 3	31	23	734	23.7	127	251	.506	3	11	.273	70	104	.673	72	131	203	6.5	86	3	34	68	18	39	327	10.5
2014-	15 C	NP																								
2015-1	16 3	3	31	792	24.0	130	243	.535	6	18	.333	35	52	.673	65	118	183	5.5	67	0	51	57	10	42	301	9.1
2016-	17 1	9	19	436	22.9	64	131	.489	4	12	.333	24	42	.571	35	79	114	6.0	36	0	26	34	14	14	156	8.2
TOTAL	_ 1	15	73	2420	21.0	388	779	.498	13	42	.310	169	257	.658	237	429	666	5.8	234	3	123	200	60	120	958	8.3



EMESE HOF

SOPHOMORE | FORWARD/CENTER | 6-3



Utrecht, Netherlands | Caland Lyceum

- Did not play in Miami's game at St. John's due her to participation in the 2017 FIBA EuroBasket Qualifiers with the Dutch National Team and then missed the following game against Grambling State due to injury
- Tied for the third-best field goal percentage at the 2016 ACC Tournament (71.4 percent, 15-of-21)
- Logged 15 rebounds in the fifth game of her career, the most by a Miami freshman in a game away from home during the Meier era
- Played with fellow Hurricane freshman Laura Cornelius in the Netherlands. but the two made independent decisions to attend Miami
- Has tremendous touch for a post player, shares the ball as well as anyone on the team and plays with great flow to her game

As a Freshman (2015-16): All-ACC Academic Team

Played in 33 games, starting 12 of them \dots Scored in double figures 12 times and tallied a pair of double-doubles ... Led the Hurricanes in field goal percentage (54.2), offensive rebounding (2.2) blocked shots (42) ... Ranked second on the team in rebounding (5.5), free throws made (50) and free throws attempted (81) ... Fourth on Miami in scoring (8.6) and field goals made (117) ... Scored the most points (26) and tied for the most rebounds (15) by a Hurricane all season ... Recorded the fourth-best single-season field goal percentage in program history, as well as the No. 10 single-season blocks total ... Tied the program record with four blocked shots in an NCAA Tournament game ... Became the first Hurricane in the

Katie Meier era to log 15 rebounds in a game away from home ... Ranked fifth in the ACC in field goal percentage ... Also finished No. 11 in the ACC in blocked shots (1.3) and tied for No. 12 in conferenceonly games (1.1) ... Ranked second among ACC freshmen in both field goal percentage and blocked

shots ... Also finished sixth among ACC freshmen in rebounding and No. 12 (min. 10 games played) in scoring ... Tied for the third-best field goal percentage at the 2016 ACC Tournament (71.4, 15-of-21) ... Made her Miami debut with six points and eight rebounds versus Wright State (11/13) ... Recorded eight points, the first three steals of her career and her first multi-block game at Old Dominion (11/17) ... Tallied her first double-digit scoring game with 14 points at Loyola Chicago (11/21), shooting 6-of-6 from the floor and 2-of-2 at the line, to go along with seven rebounds ... Registered her first double-double with 11 points and a season- and game-high 15 rebounds at Charlotte (11/23) ... Against La Salle (11/29), scored 12 points, shot 4-of-4 at the stripe and set season highs in assists (four) and steals (four) ... Logged 13 points on 6-of-10 shooting in the win over Illinois (12/2) ... Posted 11 points versus UMass Lowell (12/6) ... In the first start of her career, against Indiana (12/20), poured in a team-high 26 points and a game-high 14 rebounds for her second-career double-double, while shooting 10-of-13 from the floor and 6-of-7 from the line ... Recorded eight points, eight rebounds and a game-high four steals against Pittsburgh (1/7) ... Shot 5-of-5 in the victory at North Carolina (1/17) to finish with 10 points ... Tallied 12 points at third-ranked Notre Dame (2/14) ... Scored 15 points, pulled down a co-team-high seven boards and set season bests in free throws made (nine) and attempted (11) ... Registered 11 points in the ACC Tournament against Pittsburgh (3/3) ... Scored 15 points on 7-of-10 shooting in a season-best 32 minutes played in the ACC Tournament guarterfinal win versus No. 14/10 Florida State (3/4) ... Scored 17 points and tied her season high with four blocks in the NCAA Tournament against South Dakota State (3/19).

High School/Prior to Miami: Graduated from Caland Lyceum ... Played for CTO Amsterdam in the Women's First Division in the Netherlands ... Listed by ProspectsNation.com as a four-star recruit and the No. 14 international prospect in her class, including fifth among post players ... Named to the Women's First Division All-Star Team in 2015 and helped lead the team to the playoff semifinals ... Set the CTO Amsterdam career records for rebound and blocks, while ranking second in points and steals, as well as fourth in assists ... At the FIBA U19 World Championship in July 2015, ranked in the top five of the tournament in six different categories, finishing second in average efficiency rating (24.4) and free throw percentage (83.3), third in field goal percentage (51.8), fourth in both scoring (16.9) and rebounding (10.0) and fifth in blocks (2.1) ... Selected to the All-Star Five at the FIBA Ù20 Éuropean Championship Division A in July 2015 after helping the Netherlands win the bronze medal, the nation's first top-

flight medal at the European Championship, regardless of age or gender ... Led all players in the tournament in field goal percentage (55.0), tied for third in double-doubles (three), ranked fourth in scoring (14.8) and finished fifth in both rebounding (7.9) and blocks (1.4) ... Finished fifth in blocks (1.1) and sixth in rebounding (7.9) at the FIBA U18 European Championship Division A in July 2014 ... Ranked fourth in field goal percentage (43.2), sixth in blocks (1.2) and seventh in offensive rebounds (3.0) at the FIBA U18 European Championship Division A in July 2013 ... Averaged a double-double with 13.7 points and 11.7 rebounds in the FIBA U16 European Championship in July 2012 ... Also participated in four other FIBA competitions from 2011-15, for a total of nine.

Personal: Full name is Emese Eva Hof ... Name is pronounced Uh-MASE-Uh HOFF ... Nickname is Mese ... Born May 29, 1996 ... Parents are Ed Hof and Lia Mourits ... Father is an ICT system analyst and mother runs a physiotherapy practice ... Has an older sister, Roos, and a younger brother, Rik ... Both parents played basketball and sister plays professionally in Europe ... Major is undecided ... Favorite athlete is Elena Delle Donne of the Chicago Sky ... Best sports memory is winning the bronze medal at the 2015 U20 FIBA European Championship Division A ... Chose Miami because she felt it would help her grow on and off the court, as well as its academic quality and scenic campus ... Committed to Miami over Syracuse and Vanderhilt

Committee	1 10 1	IIaiiii	ovel 3	yracuse	anu v	ranuen	JIIL.																		
CAREE					Tota	•		3-Pc				Throw				ounds								Scori	
Year	GP	GS	Min	Avg	FG	FGA	Pct	FG	FGA	Pct	FT	FTA	Pct	Off	Def	Tot	Avg	PF	F0	Ast	TO	Blk	Stl	Pts	Avg
2015-16	33	12	631	19.1	117	216	.542	0	1	.000	50	81	.617	73	107	180	5.5	88	1	24	57	42	25	284	8.6
2016-17	17	1	260	15.3	51	97	.526	0	0	.000	12	23	.522	22	44	66	3.9	43	3	16	23	15	7	114	6.7
TOTAL	50	13	891	17.8	168	313	.537	0	1	.000	62	104	.596	95	151	246	4.9	131	4	40	80	57	32	398	8.0

				1
2016-17				
Opposition 2010-17	Р	R	A	
at Kentucky	2	0	0	
vs. Albany	4	5	1	
Charlotte	8	5	1	
at St. John's	-	-	-	
Grambling State	-	-	-	
Texas Tech	2	2	0	
at Ohio State	5	3	0	
Old Dominion	3	6	1	
Loyola Chicago	2		1	
at FIU	1	3	0	
Coppin State	8	6	1	
Maine	6	2	1	
Florida State	12	6	2	
at Pittsburgh	8	1	4	
at NC State	6	2	0	
Notre Dame	11	6	0	
Virginia Tech	14		1	
at Louisville	10		1	
at Syracuse	12	4	2	
North Carolina	-	-	-	
Boston College	-	-	-	
at Wake Forest	-	-	-	
at Florida State	-	-	-	
Virginia	-	-	-	
Clemson	-	-	-	
at Duke	-	-	-	
at Virginia Tech	-	-	-	
Georgia Tech	-	-	-	

2015-16			
Opposition	Р	R	_A
Wright State	6	8	1
Bethune-Cookman	0	1	0
at Old Dominion	8	8	1
at Loyola Chicago	14	7	2
at Charlotte	11	15	2
Milwaukee	6	7	0
La Salle	12	6	4
Illinois	13	6	0
Coppin State	9	5	1
UMass Lowell	11	3	1
vs. Baylor	9	4	0
vs. Indiana	26		1
FIU	4	2	0
NC State	8	6	-1
at Virginia	8	3	-1
Pittsburgh	8	8	0
at Clemson	7	5	-1
Wake Forest	4	5	0
at North Carolina	10	4	2
Florida State	6	4	0
at Virginia Tech	0	2	-1
Syracuse	6	7	0
at Boston College	6	2	0
Duke	3	6	2
at Georgia Tech	2	3	-1
at Notre Dame	12	5	0
Virginia Tech	15	7	0
Louisville	4	3	0
at Florida State	5	3	0
vs. Pittsburgh	11	5	-1
vs. Florida State	15	4	0
vs. Notre Dame	8	3	0
vs. South Dakota State	17	9	1

Career: 4*, vs. South Dakota State, 3/19/16 4, vs. Pittsburgh, 1/7/16 Field Goals Made Season: 7. vs. Virginia Tech. 1/11/17 Career: 10, vs. Indiana, 12/20/15 ACC: 7, vs. Virginia Tech, 1/11/17 Field Goal Attempts

Blocked Shots

Season: 13, vs. Virginia Tech, 1/11/17 Career: 14+, vs. South Dakota State, 3/19/16 ACC: 13, vs. Virginia Tech, 1/11/17
Free Throws Made

at Boston College, 2/4/16

Season: 3, vs. Notre Dame, 1/8/17 Career: 9, vs. Virginia Tech, 2/21/16 ACC: 9, vs. Virginia Tech, 2/21/16

Hof Season / Career Highs

Season: 14, vs. Virginia Tech, 1/11/17 Career: 26, vs. Indiana, 12/20/15

Season: 7, vs. Virginia Tech, 1/11/17

Career: 15, at Charlotte, 11/23/15

Season: 4, at Pittsburgh, 1/2/17 Career: 4*, at Pittsburgh, 1/2/17 4, at Pittsburgh, 1/2/17

Season: 1*, at Syracuse, 1/22/17

Career: 4, vs. La Salle, 11/29/15

Season: 3, vs. Loyola Chicago, 12/6/16

8, vs. Pittsburgh, 1/7/16

15, vs. Virginia Tech, 2/21/16

Points

Rebounds

Assists

Free Throw Attempts

Season: 4*, vs. Notre Dame, 1/8/17 Career: 11, vs. Virginia Tech, 2/21/16 11, vs. Virginia Tech, 2/21/16

3-Point Field Goals Made

Season: N/A Career: N/A

ACC: N/A
3-Point Field Goal Attempts

Season: N/A

Career: 1+, vs. South Dakota State, 3/19/16 ACC: N/A

Minutes

Season: 26*, at Louisville, 1/15/17 Career: 32!, vs. Florida State, 3/4/16 31, vs. Virginia Tech, 2/21/16

Recorded more than once with most recent listed ! ACC Tournament game

+ NCAA Tournament game





SARAH MORTENSEN

Freshman | Guard/Forward | 6-1

Copenhagen, Denmark | Long Island Lutheran (N.Y.)

- The Denmark native and Belgian freshman Serena-Lynn Geldof represent the eighth and ninth different nations Katie Meier has had a player from at Miami (Belgium, Canada, Denmark, England, Jamaica, Lithuania, the Netherlands, Sweden and the USA)
- Swing player with deep 3-point range and a great nose for the ball
- Highly coachable, has great fundamentals and does things the right way on the court

High School/Prior to Miami: Attended Long Island Lutheran (N.Y.) High School as a senior ... Went to Falkonergården in Denmark prior to coming to the United States ... Ranked by ProspectsNation.com as a four-star recruit and the No. 15 international player in her class, including third among wings ... Led Long Island Lutheran to the AA state title game as a senior in 2015-16, as the team finished 19-5 and ranked third in the MSG Varsity tri-state (CT/ NJ/NY) rankings ... Named by MSG Varsity as the Long Island Player of the Year and an All-Metro First Team pick as a senior ... Also selected as the team MVP after averaging 22.5 points, 9.5 rebounds and 3.0 assists, while

shooting 57.0 percent from the field ... Averaged 14.0 points, 8.4 rebounds and 2.6 assists at the U18 European Championship Division B in July 2015 ... Recorded two double-doubles in the tournament, including posting 26 points and 13 rebounds against the host nation of Romania ... Led all players in the tournament in free throw percentage (85.7), while ranking fourth in free throws made per game (3.6), eighth in scoring and ninth in rebounding ... Tallied 14.3 points and 8.9 rebounds per game at the U16 European Championship Division B in July 2013 ... Averaged 13.7 points and 11.1 rebounds at the U16 European Championship Division B in July 2012 ... Led Denmark to the U-18 Nordic Championship title in May 2015 and was selected as the tournament MVP ... Played club basketball with BMS at both the senior and U-19 level in 2014-15 ... Named tournament MVP after the U-19 team won the Nordic Championship ... In the senior age group, averaged 18.1 points, 9.3 rebounds, 2.3 assists and shot 45.8 percent from the field, en route to earning the Talent of the Year award, given to the top young player ... Played in the Eastern European Basketball League with BMS at the U-18 level in 2013-14 and the U-17 level in 2012-13 ... Selected as an all-star both years after leading the league in scoring ... Named to the honor roll her senior year ... Three-time NBA champion Bill Wennington also attended Long Island Lutheran.

Personal: Full name is Sarah Sofie Mortensen ... Nickname is Sosa ... Born May 5, 1997 ... Parents are René and Pia Mortensen ... Father is an appraiser and mother is a secretary ... Both parents

2016-17			
Opposition	Ρ	R	A
at Kentucky	0	0	1
vs. Albany	0	4	0
Charlotte	2	1	0
at St. John's	1	1	0
Grambling State	6	4	2
Texas Tech	0	0	0
at Ohio State	-	-	-
Old Dominion	0	0	0
Loyola Chicago	6	6	3
at FIU	12	3	0
Coppin State	6	7	1
Maine	0	0	1
Florida State	0	1	3
at Pittsburgh	3	1	0
at NC State	-	-	-
Notre Dame	0	0	0
Virginia Tech	10	3	0
at Louisville	0	2	0
at Syracuse	0	4	0
North Carolina	-	-	-
Boston College	-	-	-
at Wake Forest	-	-	-
at Florida State	-	-	-
Virginia	-	-	-
Clemson	-	-	-
at Duke	-	-	-
at Virginia Tech	-	-	-
Georgia Tech			-

2016-17			
Opposition	Р	R	A
at Kentucky	0	0	1
vs. Albany	0	4	0
Charlotte	2	1	0
at St. John's	1	1	0
Grambling State	6	4	2
Texas Tech	0	0	0
at Ohio State	-	-	-
Old Dominion	0	0	0
Loyola Chicago	6	6	3
at FIU	12	3	0
Coppin State	6	7	1
Maine	0	0	1
Florida State	0	1	3
at Pittsburgh	3	1	0
at NC State	-	-	-
Notre Dame	0	0	0
Virginia Tech	10	3	0
at Louisville	0	2	0
at Syracuse	0	4	0
North Carolina	-	-	-
Boston College	-	-	-
at Wake Forest	-	-	-
at Florida State	-	-	-
Virginia	-	-	-
Clemson	-	-	-
at Duke	-	-	-
at Virginia Toch			

Mortensen Season / Career Highs **Points** Season: 12, at FIU, 12/16/16

Career: 12, at FIU, 12/16/16 10, vs. Virginia Tech, 1/11/17

Rebounds

Season: 7, vs. Coppin State, 12/19/16 Career: 7, vs. Coppin State, 12/19/16 4, at Syracuse, 1/22/17

Assists

Season: 3*, vs. Florida State, 12/29/16 Career: 3*, vs. Florida State, 12/29/16 3, vs. Florida State, 12/29/16

Season: 1*, at Louisville, 1/15/17 Career: 1*, at Louisville, 1/15/17 ACC: 1*, at Louisville, 1/15/17

Blocked Shots

Season: 1, vs. Virginia Tech, 1/11/17 Career: 1, vs. Virginia Tech, 1/11/17 1, vs. Virginia Tech, 1/11/17

Field Goals Made

Season: 4*, vs. Virginia Tech, 1/11/17 Career: 4*, vs. Virginia Tech, 1/11/17 ACC: 4, vs. Virginia Tech, 1/11/17

Field Goal Attempts

Season: 7*, vs. Virginia Tech, 1/11/17 Career: 7*, vs. Virginia Tech, 1/11/17 7, vs. Virginia Tech, 1/11/17

Free Throws Made

Season: 1*, at Pittsburgh, 1/2/17 Career: 1*, at Pittsburgh, 1/2/17 1, at Pittsburgh, 1/2/17

Free Throw Attempts

Season: 2*, at Syracuse, 1/22/17 Career: 2*, at Syracuse, 1/22/17 , at Syracuse, 1/22/17

3-Point Field Goals Made

Season: 3, at FIU, 12/16/16 Career: 3, at FIU, 12/16/16 2, vs. Virginia Tech, 1/11/17

3-Point Field Goal Attempts Season: 4*, vs. Virginia Tech, 1/11/17 Career: 4*, vs. Virginia Tech, 1/11/17 4, vs. Virginia Tech, 1/11/17

Minutes

Season: 20, vs. Grambling State, 11/25/16 Career: 20, vs. Grambling State, 11/25/16 15, vs. Virginia Tech, 1/11/17

* Recorded more than once with most recent listed

played basketball growing up ... Has an older brother, Daniel, and a younger sister, Josefine ... Brother plays basketball at Barry ... Intends to major within the arts and sciences department ... Enjoys cooking and baking ... Favorite athlete is Maya Moore because of how she plays the game and how humble and likeable she is ... Best sports memories are winning Nordic Championships with both her club team and national team ... Chose Miami because of the coaching staff, family atmosphere and the hard competition in the ACC ... Committed to Miami over Boston College, George Washington and Virginia Tech.

CAREE	R ST	ATIS	STICS		Total 3-Point Free Throws Rebounds FG FGA Pct FG FGA Pct FT FTA Pct Off Def Tot Avg PF FO Ast TO BI												Scoring								
Year	GP	GS	Min	Avg	FG	FGA	Pct	FG	FGA	Pct	FT	FTA	Pct	Off	Def	Tot	Avg	PF	FO	Ast	TO	Blk	Stl	Pts	Avg
2016-17	17	0	151	8.9	17	51	.333	9	27	.333	3	8	.375	14	23	37	2.2	20	0	11	11	1	4	46	2.7
TOTAL	17	0	151	8.9	17	51	.333	9	27	.333	3	8	.375	14	23	37	2.2	20	0	11	11	1	4	46	2.7



ADRIENNE MOTLEY

SENIOR | GUARD | 5-9

Newport News, Va. | Woodside

- Second-year team cocaptain
- Ranks as the ACC's active scoring leader and sits ninth on Miami's career list
- Moved into the top 10 on Miami's all-time scoring list against Grambling State (11/25/16) and became the ninth Hurricane to eclipse 1,500 points versus Loyola Chicago (12/6/16)
- In the seventh game of 2015-16, became the 24th Hurricane to reach 1,000 points and the 13th to do so in fewer than four years
- One of three Hurricanes born in the Netherlands, as her parents were both stationed there with the U.S. Military (father with Air the Force, mother with the Army)
- Katie Meier's first recruit at Miami from Virginia
- Consistently hits the difficult midrange jump shot
- and has improved her 3-point shooting, passing and defensive effort
- Steadying force on the team who shines in big-time moments

2016-17			
Opposition	P	R	_ <u>A</u>
at Kentucky	16	5	3
vs. Albany	9	4	7
Charlotte	12	2	2
at St. John's	5	3	0
Grambling State	12	3	5
Texas Tech	14	4	3
at Ohio State	8	1	8
Old Dominion	2	2	2
Loyola Chicago	12	2	3
at FIU	22	5	2
Coppin State	15	3	2
Maine	21	1	3
Florida State	18	1	- 1
at Pittsburgh	7	2	4
at NC State	16	3	- 1
Notre Dame	14	1	0
Virginia Tech	18	3	4
at Louisville	13	6	6
at Syracuse	12	3	2
North Carolina	-	-	-
Boston College	-	-	-
at Wake Forest	-	-	-
at Florida State	-	-	-
Virginia	-	-	-
Clemson	-	-	-
at Duke	-	-	-
at Virginia Tech	-	-	-
Georgia Tech	-	-	-
-			

2015-16			
Opposition Wright State	P 13	<i>R</i> 3	_ <u>A</u> 3
Bethune-Cookman	7	3	
at Old Dominion	22	4	4
at Lovola Chicago	17	3	4
at Charlotte	22	5	4
Milwaukee	17	5	3
l a Salle	14	7	5
Illinois	24	6	4
Coppin State	7	2	3
UMass Lowell	18	5	2
vs. Baylor	24	1	2
vs. Indiana	18	5	4
FIU	19	3	1
NC State	5	4	2
at Virginia	5	3	1
Pittsburgh	20	2	1
at Clemson	18	4	4
Wake Forest	18	5	2
at North Carolina	20	2	3
Florida State	20	3	-1
at Virginia Tech	17	6	-1
Syracuse	16	4	4
at Boston College	13	0	-1
Duke	21	1	-1
at Georgia Tech	13	4	-1
at Notre Dame	8	0	3
Virginia Tech	12	5	3
Louisville	12	3	1
at Florida State	18	7	2
vs. Pittsburgh	19	2	3
vs. Florida State	13	5	2
vs. Notre Dame	10	2	3
vs. South Dakota State	19	5	4

2014-15				2013-14	
Opposition	Ρ	R	A	Opposition P F	2
Oakland	21	6	3	North Florida 9 8	
at Middle Tennessee	0	3	0	Richmond 0 3	
North Florida	21	4	1	Middle Tennessee 2 3	
Arizona State	21	3	0	at Oakland 8 3	5
Illinois State	16	4	2	Yale 4 4	
Tulsa	17	5	0	St. Francis Brooklyn 9 4	
Wisconsin	21	7	6	Missouri 12 4	
Jacksonville	17	1	3	at Minnesota 2 (
Coppin State	10	3	5	Coppin State 8 1	
vs. UCLA	23	3	3	at Arizona State 6	
at Tulane	17	3	1	Morgan State 10 4	
Florida A&M	12	4	5	New Mexico 18 3	
LSU	16	5	1	Penn 17 6	
Boston College	16	4	3	at Wake Forest 10 6	
Notre Dame	32	7	4	Florida State 8 4	
at Virginia Tech	22	8	0	at Virginia Tech 11 3	
Clemson	15	4	0	at Boston College 11 5	
at Duke	8	3	1	NC State 14 2	
Virginia	8	3	2	at Notre Dame 10 5	
at Louisville	18	4	2	at Clemson 14 3	
at Pittsburgh	17	7	2	Duke 15 7	
Virginia Tech	16	5	1	at North Carolina 27 8	
at Florida State	14	3	4	Georgia Tech 26 3	
at Syracuse	14	3	3	Maryland 12 2	
Georgia Tech	18	6	1	at Florida State 10 3	
at NC State	27	8	2	Syracuse 5 1	
North Carolina	13	2	1	Wake Forest 15 3	
at Wake Forest	19	3	3	at Virginia 21 7	
Florida State	20	5	2	Pittsburgh 2 6	
vs. Virginia	15	5	3	vs. Florida State 11 5	
vs. Notre Dame	5	2	2	Stetson 16 5	5
vs. Washington	30	4	1		
at Iowa	18	2	1		

	2013-1	14		
1	Opposition	Р	R	_A
5	North Florida	9	8	2
)	Richmond	0	3	3
	Middle Tennessee	2	3	
)	at Oakland	8	3	
2	Yale	4	4	2
)	St. Francis Brooklyn	9	4	2
ò	Missouri	12	4	3
5	at Minnesota	2	0	
5	Coppin State	8	1	5
5	at Arizona State	6	1	2
	Morgan State	10	4	
5	New Mexico	18		2
	Penn	17		2
5	at Wake Forest	10	6	1
1	Florida State	8	4	
)	at Virginia Tech	11	3	
)	at Boston College	11	5	
	NC State	14	2	3
2	at Notre Dame	10	5	1
2	at Clemson	14	3	1
2	Duke	15	7	6
	at North Carolina	27	8	2
1	Georgia Tech	26	3	8
5	Maryland	12	2	
	at Florida State	10		0
2	Syracuse	5	1	3
	Wake Forest	15	3	4
5	at Virginia	21	7	4
2	Pittsburgh	2	6	2
5	vs. Florida State	11	5	3
2	Stetson	16	5	3

Motley Season / Career Highs

Season: 22, at FIU, 12/16/16 Career: 32, vs. Notre Dame, 1/8/15 ACC: 32, vs. Notre Dame, 1/8/15

Rebounds

Season: 6, at Louisville, 1/15/17 Career: 8*, at NC State, 2/19/15 8*, at NC State, 2/19/15

Assists

Season: 8, at Ohio State, 12/1/16 Career: 8*, at Ohio State, 12/1/16 8, vs. Georgia Tech, 2/9/14

Steals

Season: 3, vs. Notre Dame, 1/8/17 Career: 5!*, vs. Florida State, 3/4/16 ACC: 5, vs. Boston College, 1/4/15

Blocked Shots

Season: 3, vs. Texas Tech, 11/27/16 Career: 3, vs. Texas Tech, 11/27/16 ACC: 1*, vs. Louisville, 2/25/16

Field Goals Made

Season: 8*, vs. Maine, 12/20/16 Career: 13. vs. Notre Dame, 1/8/15 13, vs. Notre Dame, 1/8/15

Field Goal Attempts

Season: 19, at Kentucky, 11/11/16 Career: 19*, at Kentucky, 11/11/16 ACC: 19, vs. Notre Dame, 1/8/15

Free Throws Made

Season: 6, at Ohio State, 12/1/16 Career: 8+*, vs. Washington, 3/20/15 ACC: 8, at Virginia Tech, 1/11/15

Free Throw Attempts

Season: 6, at Ohio State, 12/1/16 Career: 10+*, vs. Washington, 3/20/15 10, vs. Notre Dame, 1/8/15

3-Point Field Goals Made

Season: 4*, vs. Florida State, 12/29/16 Career: 5, vs. Baylor, 12/19/15 4*, vs. Florida State, 12/29/16

3-Point Field Goal Attempts Season: 11, at Kentucky, 11/11/16

Career: 11, at Kentucky, 11/11/16 9, vs. Duke, 2/7/16

Minutes

Season: 37, at Louisville, 1/15/17 Career: 43!, vs. Florida State, 3/6/14 38, at Georgia Tech, 2/11/16

Recorded more than once with most recent listed

! ACC Tournament game

+ NCAA Tournament game

As a Senior (2016-17): College Sports Madness Preseason Fourth Team All-American ... Blue Ribbon Panel Preseason All-ACC Team & ACC Coaches Preseason All-ACC Team ... John R. Wooden Award Preseason Top 30 ... Naismith Trophy Player of the Year Preseason Watch List ... Nancy Lieberman Award Pre-Season Watch List ... Senior CLASS Award Candidate ... Miami Holiday Tournament MVP ... Miami Thanksgiving Tournament All-Tournament Team

As a Junior (2015-16): WBCA Coaches' All-America Team Honorable Mention & Regional Finalist ... Blue Ribbon Panel First Team All-ACC & ACC Coaches First Team All-ACC ... Wade Watch List ... Naismith Trophy Player of the Year Early Season Watch List ... The Dawn Staley Award Mid-Season Watch List ... Blue Ribbon Panel Preseason All-ACC Team & ACC Coaches Preseason

All-ACC Team ... College Sports Madness Preseason First Team All-ACC ... Florida Sunshine Classic All-Tournament Team Team co-captain was one of three Hurricanes to start all 33 contests ... Scored in double digits on 28 occasions, including 17 of the final 18 games, with 10 in a row to start the stretch ... Tallied 15-plus points 20 times and 20-plus eight times, the latter mark tied for fifth-most in the ACC ... Led Miami in scoring (15.7), field goals made (191), free throws made (79), free throws attempted (103), free throw percentage (min 1.5 FTA per game, 76.7) and steals (1.6) ... Ranked second among Hurricanes in 3-point percentage (36.5), 3-pointers made (58) and minutes (30.2) ... Tied for third on the team in assists (2.5) and finished fourth in field goal percentage (min. 1 FGM per game, 43.4) ... Tied for the most steals in a game (five) by a Hurricane all year ... Led or co-led Miami in scoring 19 times ... Became the 24th Hurricane to reach 1,000 career points and the 13th to do so in fewer than four years ... Finished sixth in the ACC in scoring and No. 13 in conference-only games (14.8) ... Ranked ninth in the ACC in 3-point percentage and No. 11 in conference-only action (37.0) ... Ended the season No. 10 in the ACC in free throw percentage and No. 12 in conference-only contests (78.3) ... Was No. 15 in the ACC in 3-pointers made per game (1.8) and tied for No. 11 in conference-only matchups (1.9) ... Finished No. 15 in the ACC in steals ... One of three players in the ACC to rank top 10 (or top 15) in the conference in scoring, 3-point percentage and free throw percentage and one of just two players in the top 15 of all three categories in conference-only games ... Had 13 points in the first game of the season versus Wright State (11/13) ... Scored a game-high 22 points on 10-of-17 shooting

at Old Dominion (11/17) ... Tallied a co-game-high 17 points, a co-game-high four assists and a game-high three steals at Loyola Chicago (11/21) ... Registered a team-high 22 points and co-game-highs in assists (four) and steals (three) in the win at Charlotte (11/23) ... Recorded a game-high 17 points versus Milwaukee (11/27) ... Finished with 14 points and a team-high five assists against La Salle (11/29), as well as a co-team-high and co-season-high seven rebounds, while eclipsing 1,000 career points in the victory ... Scored a game- and season-high 24 points and grabbed six rebounds while shooting 11-of-18 against Illinois (12/2) ... Posted a game-high 18 points on 7-of-10 shooting versus UMass Lowell (12/6) ... Facing fourth-ranked Baylor, scored 18 points on 9-of-16 shooting from the floor, connecting on a career-high five 3-pointers on only seven attempts ... Had 18 points, shot 8-of-14 from the field and tied for the game lead with four assists in the win over Indiana (12/20) ... Shot 9-of-14 from the floor against FIU (12/22) and scored a team-high 19 points ... Poured in 20 points versus Pittsburgh (1/7), shooting 8-of-11 from the field and 4-of-4 at the line, becoming the fifth Hurricane to make at least four 3-pointers in a game without a miss ... Went 4-of-6 from 3-point range at Clemson to finish with a game-high 18 points ... Totaled 18 point against Wake Forest (1/14) ... Recorded a game-high 20 points and shot 7-of-8 at the stripe in the victory at North Carolina (1/17) ... Logged a game-best 20 points versus No. 14/13 Florida State (1/24) ... Registered a game-high 17 points and pulled down six boards at Virginia Tech (1/28) ... Posted a co-game-high 16 points and a game-high four assists against eventual NCAA runner-up Syracuse (2/1) ... Had 13 points at Boston College (2/4) ... Tallied a game-high 21 points in the victory over Duke (2/7) ... Scored 13 points in a season-high 38 minutes at Georgia Tech (2/11), her 10th game in a row with over a dozen points ... Logged 12 points against Virginia Tech (2/21) ... Registered a team-best 12 points versus No. 10/10 Louisville (12/25) ... Scored 18 points at No. 12/12 Florida State (2/28) ... Shot 8-of-14 in the Hurricanes' ACC Tournament against Pittsburgh (3/3) to finish with a game-high 19 points ... Scored 13 points and came away with a game-high five steals to tie her career best in the ACC Tournament quarterfinal win over No. 14/10 Florida State (3/4) ... Notched 10 points versus Notre Dame (3/5) in the ACC Tournament semifinals ... Recorded a co-game-high 19 points in the NCAA Tournament against South Dakota State (3/19).

Continued on next page

ADRIENNE MOTLEY

As a Sophomore (2014-15): Blue Ribbon Panel First Team All-ACC & ACC Coaches First Team All-ACC ... College Sports Madness First Team All-ACC ... espnW National Player of the Week (1/12/15) ... ACC Player of the Week (1/12/15) ... Miami Thanksgiving Tournament MVP ... Tulane/DoubleTree Classic MVP ... Miami Holiday Tournament MVP One of two Hurricanes to start all 33 games and posted double figures 29 times, with 15-plus on 24 occasions ... Led the team in field goals made (214), field goal percentage (49.2), free throws made (94), free throw percentage (min. 1 FTA per game, 76.4) and steals (47) ... Ranked first on Miami in points (16.9) and minutes (31.4) per game, as well as second in 3-point percentage (35.4), plus third in rebounds (4.2) and assists (2.1) ... Finished fifth in the ACC in scoring, No. 11 in free throw percentage, No. 11 in field goal percentage and No. 15 in 3-point percentage, as the only player in the conference top 12 in the first three categories or top 15 in all four ... Ranked eighth in the NCAA among guards in field goal percentage and No. 11 among players under six-foot ... Scored a team-high 21 points, grabbed six rebounds and tied for a game-best three steals in the season-opening win over Oakland (11/14) ... Led all players with 21 points in just 22 minutes on 8-of-10 shooting against North Florida (11/21) ... Scored a game-high 21 points against Arizona State (11/25) ... Tied for the game lead with 16 points in only 18 minutes on 7-of-9 shooting in Miami's victory over Illinois State (11/28) ... Tied for a game-high 17 points in the Miami Thanksgiving Tournament championship game win against Tulsa (11/29) ... Led all players in points (21), rebounds (seven) and assists (six) in the win over Wisconsin (12/4) ... Posted game highs in points (17) and assists (three) against Jacksonville (12/6) ... In the victory over Coppin State (12/13), tied for game highs with five assists and three steals ... Scored 23 points and shot 7-of-7 at the free throw line in Miami's victory against UCLA (12/18) ... Posted 17 points at Tulane (12/19), scoring in double digits for the 10th straight game ... Recorded five assists in the win over Florida A&M (12/28) ... Posted a team-high 16 points in the Miami Holiday Tournament championship game win over LSU (12/29) ... Recorded 16 points and a career-high five steals against Boston College (1/4) ... Set career highs in points (32), field goals made (13), field goals attempted (19) and free throws attempted (10) in Miami's win over fourth-ranked Notre Dame (1/8), and also matched her then-career high in minutes (36) and then-season high in rebounds (seven) as well as led the team with four assists ... Scored a game-high 22 points and equaled a career high with eight rebounds at Virginia Tech (1/11) ... Scored 15 points in Miami's win over Clemson (1/15), her fifth consecutive game with 15-plus points ... Led the team with 18 points on 8-of-12 shooting at fourth-ranked Louisville (1/25) ... Netted 17 points and grabbed seven rebounds at Pittsburgh (2/1) ... Scored a game-high 16 points in the win over Virginia Tech (2/5) ... Had a team-high four assists and a game-high three steals at No. 9/8 Florida State (2/8) ... Posted 14 points in the victory at No. 23/22 Syracuse (2/12) ... Led all players with 18 points against Georgia Tech (2/15) and tied for the team high with six rebounds ... Scored a game-high 27 points, including 17 in the first half, on 11-of-16 shooting at NC State (2/19) and equaled her career bests with three made 3-pointers, 37 minutes played and a team-high-tying eight rebounds ... Scored 13 points against No. 17/14 North Carolina (2/22) and also played a career-high-tying 37 minutes for the third game in a row ... Poured in a game-high 19 points at Wake Forest (2/26), plus set a career high with four made 3-pointers and tied for the team lead with three assists ... Led all scorers with 20 points against No. 9/8 Florida State (3/1), her 10th game with 20-plus points on the season ... Scored a game-high 15 points, her 28th straight outing with eight-plus points, and tied for the game lead with three assists in the victory over Virginia (3/5) in the ACC Tournament ... Garnered "Performance of the Day" honors from espnW on the first day of the NCAA Tournament after scoring a school NCAA Tournament record 30 points in Miami's first round victory against sixth-seeded Washington (3/20) to lead all scorers across all games on the day, and also shot 8-of-10 at the free throw line, both marks tying season highs ... Made her mark in Miami's NCAA Tournament record books against Washington, finishing tied for second in field goals made with 10 and free throws made, tied for fifth in free throws attempted, seventh in field goal percentage (min. 10 FGA) at 55.6 percent (10-of-18), ninth in free throw percentage (min. 6 FTA), and becoming one of three players to make multiple 3-pointers without a miss ... Scored 18 points, including 14 in a stretch of six-and-a-half minutes in the second half, in the second round of the NCAA Tournament at No. 3 seed lowa (3/22) and her eight made field goals tied for the ninth-most in NCAA Tournament play in program history.

As a Freshman (2013-14): Blue Ribbon Panel ACC All-Freshman Team & ACC Coaches ACC All-Freshman Team ... All-ACC Academic Team ... ACC Rookie of the Week (2/3/14)

Started 28 of 31 games played ... Averaged team-leading 11.1 points, 3.9 rebounds, 2.6 assists in 29.3 minutes per game ... Totaled 343 points, 122 rebounds, 82 assists and 908 minutes ... Hit 44.4 percent of shots (128-288) from field, 30.0 percent (21-70) of shots from three and 72.5 percent (66-91) of shots at free throw line ... Started all 16 ACC games ... In ACC play averaged team-best 13.2 points and 4.3 rebounds in 31.1 minutes ... Totaled 211 points, team-high 43 assists and 68 rebounds ... Connected on 48.5 percent (79-of-163) from field, 38.9 percent (14-of-36) from three and 70.9 percent (39-of-55) at free throw line ... Reached double-figures in 10 straight ACC games from 1/9/14 to 1/16/14 ... Reached double-figures scoring in all but three ACC games ... Led the team in scoring in nine games ... Finished fifth among freshman in ACC play with 13.2 ppg ... Averaged impressive 15.8 ppg against top-10 opponents (Notre Dame, Duke, North Carolina, Maryland) ... Season highs: 26 points at No. 6 North Carolina, 2/2/14; 8 rebounds at No. 6 North Carolina, 2/2/14; 4 steals vs. Wake Forest 2/23/14; 36 minutes vs. Georgia Tech, 2/9/14.

High School: Graduated from Woodside High School ... Ranked as the No. 27 overall player in the nation and seventh at her position by ESPN HoopGurlz ... TCIS Player of the Year ... Named TCIS First Team All-Conference ... Named 2011, 2012 and 2013 Peninsula District Player of the Year ... 2012 and 2013 Gatorade Player of the Year Finalist ... 2012 and 2013 first team all-state ... Nominee for 2013 McDonald's All-American Game ... Rated No. 27 overall and No. 7 guard in 2013 ESPN HoopGurlz rankings ... Recipient of 2013 Peninsula Sports Club Award, Outstanding High School Female Athlete of the Year ... 2012 Virginia Co-Player of the Year ... 2011-12 Eastern Region Player of the Year.

Personal: Born Sept. 27, 1995, in Amsterdam, Netherlands ... Moved to the United States at age two ... Hobbies include listening to music ... Majoring in electronic media ... Held summer jobs at Hampton University communications program and as youth league coach ... Names Rajon Rondo as athletic role model ... Her uncle, Kenny Harris, played basketball at VCU ... Daughter of Adrian and Norma Motley ... Has two sisters, Nikesha Williams and Dominique Mason.

CAREE Year			TICS Min	Avg	Tota FG		Pct	3-Po FG	oint FGA	Pct		Throw FTA	s Pct	Off				PF	FO	Ast	то	Blk	Stl	Scoring Pts Avg
2013-14	31	28	908	29.3	128	288	.444	21	70	.300	66	91	.725	49	73	122	3.9	69	1	82	64	5	39	343 11.1
2014-15	33	33	1035	31.4	214	435	.492	35	99	.354	94	123	.764	43	96	139	4.2	56	0	68	55	3	47	557 16.9
2015-16	33	33	1001	30.3	191	440	.434	58	159	.365	79	103	.767	56	63	119	3.6	53	0	84	51	2	53	519 15.7
2016-17	19	19	556	29.3	89	215	.414	40	94	.426	28	37	.757	10	44	54	2.8	40	0	58	30	6	12	246 12.9
TOTAL	116	113	3500	30.2	623	1378	.452	154	422	.365	267	354	.754	158	276	434	3.7	218	1	292	200	16	151	1665 14.4



NEYDJA **P**ETITHOMME

JUNIOR | GUARD | 5-8

Boca Raton, Fla. | Auburn | Grandview Prep

- Joined Miami for the 2016 spring semester and, in accordance with NCAA transfer rules, was eligible to begin playing for the Hurricanes following the 2016 fall semester when they played at FIU (12/16/16)
- Most local player on the Miami roster, hailing from Palm **Beach County**
- Speedy guard who plays the game at a great pace
- Defends with toughness and effort

As a Sophomore (2015-16): Transferred from Auburn University after the fall semester ... Sat out season due to NCAA transfer rules.

As a Freshman at Auburn (2014-15): Played in all 31 games, starting the final 16 ... Scored in double digits five times ... Led the Tigers in assists per game (3.2) and finished third in steals (38) ... Also ranked fifth on the team in points per game (5.5) ... Made her college debut against Troy (11/14). tallying six points, five assists and four rebounds in 21 minutes

... Recorded 11 points and connected on a season-high three 3-pointers against

Southeastern Louisiana (12/4) ... Scored 10 points and tallied a season-best eight assists at FIU (12/29) ... Posted 10 points her first-career conference game at top-ranked South Carolina (1/2) ... Logged five assists in the first start of her career at No. 10/11 Kentucky (1/8) ... Scored 11 points against No. 18/20 Mississippi State (1/26) ... Posted eight points and pulled down a season-high nine rebounds at Missouri (2/8) ... Tallied nine points in a season-high-tying 30 minutes of action at Vanderbilt (2/26) ... Notched a season-high 12 points at Alabama (3/1).

High School: Graduated from Grandview Preparatory School ... Played varsity basketball at American Heritage (Delray Beach) School in eighth and ninth grade ... Rated as a three-star prospect and a top-20 guard recruit by ESPN HoopGurlz ... McDonald's All-American Game nominee ... Grandview Prep's all-time leader in points, assists and steals ... Scored over 1,800 points in her career ... Four-time team captain and four-time district champion ... As a senior year, helped team to the class 2A state title, the first in school history ... Named MVP of the state final ... Tabbed as an FABC First Team All-State selection as a senior ... Chosen as the Palm Beach Post Small Schools Player of the Year as a junior ... Selected as the Sun Sentinel 5A-2A Player of the Year as a sophomore after leading the team to the first of three consecutive 2A state semifinal trips ... Four-time Sun Sentinel All-County selection, including as an eighth grader ... Participated in the 2011 USA U16 National Team Trials in Colorado Springs, Colo. ... Member of the Spanish National Honor Society, chess club and debate club.

Personal: Full name is Neydja D'Jenay Petithomme ... Name is pronounced NEE-Zhuh PET-Ee-Home ... Parents are Dr. Yveny Petithomme II and Junette Petithomme ... Father is a doctor and mother is a nurse

... Has a younger brother, Yveny III ... Majoring in broadcast journalism ... Career goal is to be a television anchor or broadcaster ... Enjoys playing the piano and volunteering at her church ... Favorite athlete is Chris Paul because of his finesse, smooth style of play ... Best sports memory is winning the state championship as a high school senior ... Chose Miami because of its great academics, quality of its conference and the coaching staff.

2014-15 (at Aul			
<u>Opposition</u>		R	_A
Troy	6	4	5
Grambling State	4	3	5
FGCU	7	0	1
at Virginia	5	1	2
at Winthrop	0	2	4
Marquette	8	1	3
Southeastern Louisiana		3	6
Samford	9	1	1
Savannah State	4	1	1
at St. John's	0	0	0
at SMU	0	0	4
at FIU	10	4	8
vs. Hampton	0	1	1
at South Carolina	10	4	3
Florida	7	1	3
at Kentucky	4	3	5
Georgia	9	2	4
Tennessee	0	1	3
at Alabama	5	3	3
Mississippi State	11	0	3
at Arkansas	1	0	3
at Texas A&M	6	1	
LSU	0	2	0
at Missouri	8	9	5
Arkansas	7	2	1
Ole Miss	2	4	2
at Georgia	4	5	6
at Vanderbilt	9	3	3
Alabama	12	3	5
vs. Florida	8	1	4
vs. Texas A&M	4	1	2

2014-15 (at Aul	burn)	
Opposition	Р	R	_A
Troy	6	4	5
Grambling State	4	3	5
FGCU	7	0	1
at Virginia	5	1	2
at Winthrop	0	2	4
Marquette	8	1	3
Southeastern Louisiana	11	3	6
Samford	9	1	1
Savannah State	4	1	1
at St. John's	0	0	0
at SMU	0	0	4
at FIU	10	4	8
vs. Hampton	0	1	1
at South Carolina	10	4	3
Florida	7	1	3
at Kentucky	4	3	5
Georgia	9	2	4
Tennessee	0	1	3
at Alabama	5	3	3
Mississippi State	11	0	3
at Arkansas	1	0	3
at Texas A&M	6	1	2
LSU	0	2	0
at Missouri	8	9	5
Arkansas	7	2	1
Ole Miss	2	4	2
at Georgia	4	5	6
at Vanderbilt	9	3	3
Alahama	12	7	5

Petithomme Season / Career Highs (Career includes one year at Auburn) Season: 1*, at Syracuse, 1/22/17 Career: 12, vs. Alabama, 3/1/15 1*, at Syracuse, 1/22/17 Rebounds

Season: 1, at Pittsburgh, 1/2/17 Career: 9, at Missouri, 2/8/15 1, at Pittsburgh, 1/2/17

Assists Season: 2, vs. Coppin State, 12/19/16

Career: 8, at FIU, 12/29/14 1, at Syracuse, 1/22/17 Steals

Season: 1, at Pittsburgh, 1/2/17 Career: 4, vs. Grambling State, 11/17/14

1, at Pittsburgh, 1/2/17 Blocked Shots Season: N/A

Career: 1*, at Missouri, 2/8/15 N/A **Field Goals Made**

Season: N/A Career: 5, vs. Mississippi State, 1/26/15

Field Goal Attempts Season: N/A

Career: 13, vs. Mississippi State, 1/26/15 1, at Pittsburgh, 1/2/17

Free Throws Made Season: 1*, at Syracuse, 1/22/17 Career: 4=, vs. Florida, 3/4/15

1*, at Syracuse, 1/22/17 Free Throw Attempts Season: 2*, at Syracuse, 1/22/17

Career: 7, vs. Alabama, 3/1/15 ACC: 2*, at Syracuse, 1/22/17 **3-Point Field Goals Made**

Season: N/A Career: 3, vs. SE Lousiana, 12/4/14 3-Point Field Goal Attempts

Season: N/A Career: 5*, vs. Arkansas, 2/15/15 ACCN/A

Minutes Season: 5, at Pittsburgh, 1/2/17 Career: 30*, at Vanderbilt, 2/26/15 5, at Pittsburgh, 1/2/17

CAREE Year	GP	GS	Min	Avg	Tota FG	FGA		3-Po FG	oint FGA	Pct	Free FT	Throw FTA	Pct	Off	Def	ounds Tot	Avg	PF		Ast	то	Blk	Stl	Scoi Pts	ring Avg
2014-15*	31	16	683	22.0	67	206	.325	19	66	.288	18	39	.462	13	53	66	2.1	40	0	98	87	3	38	171	5.5
2015-16	DNI)																							
2016-17	5	0	12	2.4	0	1	.000	0	0	.000	2	4	.500	0	1	1	0.2	1	0	3	1	0	1	2	0.4
TOTAL	36	16	695	19.3	67	207	.324	19	66	.288	20	43	.465	13	54	67	1.9	41	0	101	88	3	39	173	4.8
* - at Auk	burn l	<i>Inive</i>	ersity																						

^{*} Recorded more than once with most recent listed = SEC Tournament game



KHAILA PRATHER

Junior | Forward | 6-1



Upper Marlboro, Md. | Riverdale Baptist

- Member of the UM Student-Athlete Advisory Committee (SAAC) Executive Board
- Katie Meier's first recruit at Miami from Maryland
- Possesses the length and energy typically seen on successful Miami teams
- A tremendous leader who is incredibly intelligent, plays with high mental energy and can defend anywhere on the floor

As a Junior (2016-17): Allstate WBCA Good Works Team Nominee

As a Sophomore (2015-16): Played in all 33 games and earned a pair of starts ... Averaged 1.9 points and 2.7 rebounds ... Finished fifth on the team in both blocked shots (nine) and offensive rebounds (38) ... Scored four points and grabbed six rebounds in 20 minutes against Bethune-Cookman (11/15) ... Tallied six points and made both of her free throw attempts versus Milwaukee (11/27) ... Led all players with eight

rebounds in Miami's win over UMass Lowell (12/6) ... Recorded six boards vs. Notre Dame vs. South Dakota State 0 0 0

and attempted a career-high six free throws against FIU (12/22) ... Pulled down seven rebounds in a co-season-high 21 minutes in the Hurricanes'

victory at North Carolina (1/17) ... Blocked two shots at Boston College (2/4) ... Logged six points on 3-of-4 shooting to go along with a team-best six rebounds, a game- and career-high three blocked shots and a co-game-high, career-high-tying three steals at third-ranked Notre Dame (3/5) ... Made the first start of her career in an overtime win versus Virginia Tech (2/21) and scored Miami's first basket of the game ... Also received the starting nod against No. 10/10 Louisville (2/25).

As a Freshman (2014-15): Played in all 33 games and ranked third on the team with 15 blocked shots ... Grabbed 105 rebounds on the season ... Made her Miami debut against Oakland (11/14), scoring four points in the game ... Had a thencareer-best six rebounds in 13 minutes in the win over North Florida (11/21) to tie for the game high ... Grabbed five rebounds against Illinois State (11/28) ... Her five rebounds in 11 minutes against Jacksonville (12/6) tied for the game high ... Set career highs with six points and three made field goals against Florida A&M (12/28), also grabbing five rebounds in the game ... Matched career highs with six points, a team-high six rebounds, three made field goals and two steals in the Miami Holiday Tournament championship game against LSU (12/29) ... Blocked multiple shots for the first time in her career in the win over Boston College (1/4) ... Matched a then-career high with six rebounds in 20 minutes of action at Virginia Tech (1/11) ... Set a then-career high with 23 minutes played against Virginia (1/21) and also equaled her thencareer best with six rebounds ... Blocked two shots at fourth-ranked Louisville (1/25), tying her season best ... Recorded multiple assists for the first time in her career against Virginia Tech (2/5) and also equaled her season high with two blocks ... Grabbed a team-leading, career-high 10 rebounds at No. 9/8 Florida State (2/8) and also played a career-high 27 minutes in the game.

High School: Graduated from Riverdale Baptist School ... Averaged 12 points, 12 rebounds and 2.5 blocks as a senior, and her team was ranked No. 10 by ESPN ... Won the Dick's Sporting Goods High School National Tournament at Madison

Square Garden as a senior and the National Association of Christian Athletes championship ... McDonald's All-American Game nominee and MVP of the 2014 Roundball Classic ... Selected to the All-Gazette Second Team as a senior ... As a junior at North Point High School, helped the team to a 4A state title and the first undefeated season in school history at 27-0, finishing No. 25 in the ESPN rankings ... Started every game of her high school basketball career ... Received two varsity letters in cross country and two in track and field ... Won the Minds in Motion Scholar Award and the Scholar Athlete Award at North Point ... Riverdale Baptist Distinguished Honor Roll as a senior, North Point Highest Honors and Honor Roll the prior three years ... Member of the National Honor Society ... Three-year WNBA veteran Tianna Hawkins also attended Riverdale Baptist.

Personal: Full name is Khaila Alese Prather ... Name is pronounced KAY-Luh PRAY-Thur ... Nicknames are "KP" and "KK" ... Born June 21, 1996 ... Parents are Craig and Susan Prather ... Has an older brother. Craig. Jr. ... Father is a captain in the U.S. Navy and played basketball at the U.S. Naval Academy, where he was a teammate of eventual NBA Hall of Famer David Robinson on the 1986-87 team that went 30-5 ... Career goal is to be a pediatrician ... Enjoys writing poetry and reading ... Athletic role models are Flena Delle Donne of the Chicago Sky and Candace Parker of the Los Angeles Sparks

- Inouci	is aic	LICI	ia Delic	DOM	C OI ti	ic criic	ugo Sky	ana	canaac	e i dike	i Oi tii	ic Los A	ingeles.	Jpui ks).										
CAREE	R ST	ATIS	STICS		Tota	ı		3-Pc	oint		Free	Throw	s		Rebo	ounds								Scor	ring
Year	GP	GS	Min	Avg	FG	FGA	Pct	FG	FGA	Pct	FT	FTA	Pct	Off	Def	Tot	Avg	PF	FO	Ast	TO	Blk	Stl	Pts	Avg
2014-15	33	0	393	11.9	22	69	.319	0	0	.000	17	36	.472	41	64	105	3.2	61	0	7	30	15	11	61	1.8
2015-16	33	2	351	10.6	24	67	.358	0	0	.000	14	35	.400	38	50	88	2.7	48	0	5	40	9	16	62	1.9
2016-17	18	0	138	7.7	6	24	.250	0	0	.000	7	17	.412	25	16	41	2.3	23	1	1	14	4	6	19	1.1
TOTAL	84	2	882	10.5	52	160	.325	0	0	.000	38	88	.432	104	130	234	2.8	132	1	13	84	28	33	142	1.7

2016-17					2015-16				2014-15		
oposition	Р	R	Α		<u>Opposition</u>	Р	R	Α	Opposition	Ρ	R
Kentucky	0	0	0		Wright State	4	1	0	Oakland	4	1
s. Albany	2	1	0		Bethune-Cookman	4	6	0	at Middle Tennessee	0	3
narlotte	5	4	0		at Old Dominion	2	5	0	North Florida	3	6
St. John's	1	4	0		at Loyola Chicago	0	3	0	Arizona State	0	0
rambling State	5	5	0		at Charlotte	0	3	0	Illinois State	2	5
exas Tech	0	0	0		Milwaukee	6	2	1	Tulsa	2	4
Ohio State	0	0	0		La Salle	1	3	0	Wisconsin	0	2
ld Dominion	0	0	0		Illinois	0	2	0	Jacksonville	2	5
yola Chicago	2	5	0		Coppin State	5	2	0	Coppin State	5	4
FIU	0	2	0		UMass Lowell	3	8	0	vs. UCLA	0	0
oppin State	0	5	0		vs. Baylor	4	2	0	at Tulane	0	0
aine	0	0	0		vs. Indiana	0	2	0	Florida A&M	6	5
orida State	-	-	-		FIU	3	6	1	LSU	6	6
Pittsburgh	0	2	0		NC State	3	5	0	Boston College	4	2
NC State	0	0	0		at Virginia	4	4	0	Notre Dame	2	3
otre Dame	2	2	0		Pittsburgh	1	2	0	at Virginia Tech	4	6
irginia Tech	2	4	1		at Clemson	0	1	0	Clemson	2	5
Louisville	0	6	0		Wake Forest	4	2	0	at Duke	2	3
: Syracuse	0	1	0		at North Carolina	2	7	1	Virginia	2	6
orth Carolina	-	-	-		Florida State	0	0	1	at Louisville	2	3
oston College	-	-	-		at Virginia Tech	4	2	0	at Pittsburgh	0	6
Wake Forest	-	-	-		Syracuse	0	1	0	Virginia Tech	0	2
Florida State	-	-	-		at Boston College	2	2	0	at Florida State	2	10
irginia	-	-	-		Duke	2	0	0	at Syracuse	2	3
emson	-	-	-		at Georgia Tech	0	2	0	Georgia Tech	1	1
Duke	-	-	-		at Notre Dame	6	6	1	at NC State	0	1
: Virginia Tech	-	-	-		Virginia Tech	2	1	0	North Carolina	1	2
eorgia Tech	-	-	-		Louisville	0	5	0	at Wake Forest	0	2
					at Florida State	0	0	0	Florida State	2	2
					vs. Pittsburgh	0	1	0	vs. Virginia	0	0
					vs. Florida State	0	1	0	vs. Notre Dame	2	3
					vs. Notre Dame	Ω	1	Ω	vs Washington	1	1

Career: 2, vs. Virginia Tech, 2/5/15 2, vs. Virginia Tech, 2/5/15 Steals Season: 1*, at Louisville, 1/15/17 Career: 3, at Notre Dame, 2/14/16 at Notre Dame, 2/14/16 Blocked Shots Season: 2, at FIU, 12/16/16

Season: 1, vs. Virginia Tech, 1/11/17

Prather Season / Career Highs

Career: 6*, at Notre Dame, 2/14/16

Season: 6, at Louisville, 1/15/17 Career: 10, at Florida State, 2/8/15

Rebounds

Season: 5*, vs. Grambling State, 11/25/16

6, at Notre Dame, 2/14/16

10, at Florida State, 2/8/15

Career: 3, at Notre Dame, 2/14/16 ACC: 3, at Notre Dame, 2/14/16 Field Goals Made

Season: 2, vs. Charlotte, 11/16/16 Career: 3*, at Notre Dame, 2/14/16 ACC: 3, at Notre Dame, 2/14/16

Field Goal Attempts Season: 6, vs. Charlotte, 11/16/16 Career: 7, at Old Dominion, 11/17/15 5, at North Carolina, 1/17/16

Free Throws Made Season: 3, vs. Grambling State, 11/25/16 Career: 3*, vs. Grambling State, 11/25/16 ACC: 3, vs. NC State, 12/30/15

Free Throw Attempts Season: 6, vs. Loyola Chicago, 12/6/16 Career: 6, vs. Loyola Chicago, 12/6/16 4*, vs. Pittsburgh, 1/7/16

3-Point Field Goals Made Season: N/A

Career: N/A

3-Point Field Goal Attempts Season: N/A

Career: N/A N/A Minutes

Season: 14*, vs. Virginia Tech, 1/11/17 Career: 27, at Florida State, 2/8/15 27, at Florida State, 2/8/15



Jessica Thomas

SENIOR | GUARD | 5-6



Gainesville, Fla. | Buchholz

- Second-year team co-captain
- Became the 25th member of Miami's 1,000 points club when she scored 12 points against Maine (12/20/16)
- Tied for second in assists per game (5.0), tied for second in 3-pointers made (11) and tied for fourth in 3-point percentage (61.1 percent, 11-of-18) at the 2016 ACC Tournament
- Motor of the team who provides the fuel and the spark,

fuel and the spark, and challenges her teammates vocally

- Has developed into a triple-threat point guard

2016-17			
Opposition	Р	R	_A
at Kentucky	10	0	1
vs. Albany	11	0	5
Charlotte	18	1	5
at St. John's	15	5	4
Grambling State	14	0	5
Texas Tech	10	3	4
at Ohio State	16	3	5
Old Dominion	21	3	5
Loyola Chicago	4	4	5
at FIU	12	1	5
Coppin State	5	2	5
Maine	12	5	7
Florida State	20	3	1
at Pittsburgh	10	3	3
at NC State	9	2	5
Notre Dame	15	1	3
Virginia Tech	17	4	6
at Louisville	11	2	5
at Syracuse	10	2	3
North Carolina	-	-	
Boston College	-	-	-
at Wake Forest	-	-	-
at Florida State	-	-	-
Virginia	-	-	-
Clemson	-	-	-
at Duke	-	-	-
at Virginia Tech	-	-	-
Coorgia Toch			

Opposition North Florida Arizona State Illinois State Tulsa Wisconsin Jacksonville Coppin State vs. UCLA at Tulane Florida A&M LSU Boston College Notre Dame Clemson at Duke Virginia at Louisville at Pittsburgh Virginia Tech at Florida State at Syracuse Georgia Tech at NC State North Carolina at Wake Forest Florida State vs. Virginia vs. Notre Dame vs. Washington vs. Iowa 20

Opposition North Florida Richmond Middle Tennessee at Oakland St. Francis Brooklyn at Minnesota Coppin State at Arizona State Morgan State New Mexico Penn at Wake Forest Florida State at Virginia Tech at Boston College NC State at Notre Dame at Clemson Duke at North Carolina at Florida State Syracuse 0 0 2 0 1 2 Wake Forest at Virginia Pittsburgh vs. Florida State Stetson

Thomas Season / Career Highs

Points
Season: 21, vs. Old Dominion, 12/4/16
Career: 24!, vs. Notre Dame, 3/6/15
ACC: 20. vs. Florida State. 12/29/16

Rebounds

Season: 5*, vs. Maine, 12/20/16 Career: 9, vs. North Carolina, 2/22/15 ACC: 9, vs. North Carolina, 2/22/15

Assists

Season: 7, vs. Maine, 12/20/16 Career: 7*, vs. Maine, 12/20/16 ACC: 7*, at Clemson, 1/10/16

Steals

Season: 3*, at Syracuse, 1/22/17 Career: 5*, vs. Illinois, 12/2/15 ACC: 4, vs. Virginia, 1/21/15

Blocked Shots

Season: 1, vs. Virginia Tech, 1/11/17 Career: 2*, vs. Florida State, 3/4/16 ACC: 1*, vs. Virginia Tech, 1/11/17

Field Goals Made

Season: 7*, vs. Florida State, 12/29/16 Career: 9!, vs. Notre Dame, 3/6/15 ACC: 7, vs. Florida State, 12/29/16

Field Goal Attempts

Season: 14, vs. Maine, 12/20/16 Career: 22+, at Iowa, 3/22/15 ACC: 17, at North Carolina, 1/17/16

Free Throws Made

Season: 13, at St. John's, 11/20/16 Career: 13, at St. John's, 11/20/16 ACC: 8, at Boston College, 2/4/16

Free Throw Attempts

Season: 15, at St. John's, 11/20/16 Career: 15, at St. John's, 11/20/16 ACC: 10, vs. Virginia Tech, 1/11/17

3-Point Field Goals Made

Season: 4*, vs. Florida State, 12/29/16 Career: 5!*, vs. Notre Dame, 3/5/16 ACC: 4*, vs. Florida State, 12/29/16

3-Point Field Goal Attempts

Season: 7*, vs. Texas Tech, 11/27/16 Career: 11+~, at Iowa, 3/22/15 ACC: 10, at North Carolina, 1/17/16

Minutes

Season: 42, at Ohio State, 12/1/16 Career: 42, at Ohio State, 12/1/16 ACC: 38, vs. Duke, 2/7/16

* Recorded more than once with most recent listed

! ACC Tournament game

+ NCAA Tournament game

~ Program NCAA Tournament record

As a Junior (2015-16): ACC All-Tournament Second Team ... All-ACC Academic Team ... Florida Sunshine Classic All-Tournament Team

vs. South Dakota State

Team co-captain was one of three Miami players to start all 33 games ... Scored in double figures 22 times, with 15-plus points on eight occasions, and had five-plus assists 11 times ... Led the Hurricanes in assists (3.6), 3-pointers made (64) and minutes (31.6) ... Ranked second on the team in scoring (11.7), steals (1.5) and field goals made (139) ... Finished third on Miami in 3-point percentage (35.4), free throws made (45) and defensive rebounding (3.3), plus fourth in rebounding (3.7) ... Tied for the most steals in a game (five) by a Hurricane all season ... Logged the ninth-most 3-point field goal attempts (181) in a single season in program history ... Finished second in the ACC and No. 56 in Division I in assist/turnover ratio (1.94:1) and was also second in conference-only games (1.81:1) ... Ranked No. 11 in the ACC in assists, both overall and in conference-only contests (3.6) ... Ended the season tied for No. 11 in the ACC in 3-pointers made per game (1.9) both overall and in conference-only action ... Was No. 12 in the ACC in 3-point percentage ... Finished No. 24 in the ACC in scoring and tied for No. 27 in conference-only games (11.3) ... At the 2016 ACC Tournament, ranked second in assists (5.0), tied for second in 3-pointers made (11) and tied for fourth in 3-point percentage (61.1, 11-of-18) ... Scored 17 points in the first game of the season against Wright State (11/13) ... Shot 7-of-11 and posted a game-high 17 points at Loyola Chicago (11/21) ... Tallied 11 points and a coteam-high four assists at Charlotte (11/23) ... Recorded nine points, a game-high six assists and a game-high four steals versus Milwaukee (11/27) ... Had 12 points against La Salle (11/29) ... In the win over Illinois (12/2). logged 15 points, a co-game high five assists and a season-high and co-game-high five steals, plus had a her

first-career multi-block game with a game-high two ... Posted a game-high 16 points and a co-game-high five assists versus Coppin State (12/4) ... Registered 18 points, a co-game-high six assists and zero turnovers against fourth-ranked Baylor (12/19) ... Scored 14 points versus Indiana (12/20) ... Logged 15 points and six rebounds against FIU (12/22) ... Recorded 14 points and five boards versus NC State (12/30) ... Had a team-high 12 points at Virginia (1/3), her fifth straight outing with at least a dozen points ... Totaled 13 points to go along with a game- and career-high seven assists at Clemson (1/10) ... Finished with 12 points and a co-game-high five assists against Wake Forest (1/14) ... Posted 13 points in the win at North Carolina (1/17) ... Notched 14 points and a co-team-high seven boards at Virginia Tech (1/28) ... Scored 14 points, shooting 8-of-9 from the line, and grabbed six rebounds at Boston College (2/4) ... Had 13 points and shot 4-of-7 from 3-point range in 38 minutes in the victory over Duke (2/7) ... Posted 10 points at Georgia Tech (2/11) ... Registered 12 points and a game-high five assists at third-ranked Notre Dame (2/14) ... Scored 14 points at No. 12/12 Florida State (2/28) ... Poured in a season-high 21 points in 38 minutes and made a career-best five 3-pointers on just six attempts in the ACC Tournament quarterfinal win over No. 14/10 Florida State (3/4), also tallying five assists and tying for the game lead with a career-high-tying two blocked shots ... In a career-high 39 minutes against No. 2/3 Notre Dame (3/5) in the ACC Tournament semifinals, finished with 17 points, a team-high five assists and made five 3-pointers for the second game in a row after having never previously done so.

Continued on next page

Jessica Thomas



As a Sophomore (2014-15): Started 32 of 33 games and led Miami in total assists (74) and made 3-pointers (45) ... Finished second on the team in points (9.3), steals (1.2) and minutes (26.3) per game ... Posted double figures 13 times, ending the season with the three highest points totals of her career in the final three games ... Pulled down five-plus rebounds four times in the final seven games of the year after doing so just twice in the first 57 games of her career ... Recorded a game-high four assists in the season opener against Oakland (11/14) ... Led the team with a then-career-high 17 points and three made 3-pointers at Middle Tennessee (11/17) ... Scored 11 points and had a game-high five assists in the win over North Florida (11/21) ... Had 14 points and a game-high five assists against Illinois State (11/28) ... Posted 10 points and tied for a game-high three assists in the Miami Thanksgiving Tournament championship win over Tulsa (11/29) ... Scored 13 points, hit three shots from 3-point range and tied for a gamehigh five rebounds against Jacksonville (12/6) ... Tied game highs with five assists, matching her season best, and three steals, equaling her thencareer high, in the win over Coppin State (12/13) ... Scored 11 points in the victory against Florida A&M (12/28) and set a new career high in steals with five ... Finished with 12 points, four rebounds and three assists against Boston College (1/4) ... Netted a then-career-high 18 points and matched her then-career best with six made field goals in the victory over Virginia (1/21), while also committing just one turnover in 25 minutes and making all four of her free throw attempts ... Had zero turnovers in a then-career-high 35 minutes at fourth-ranked Louisville (1/25), while tying for the team lead in assists and steals with three each ... Posted 14 points at No. 9/8 Florida State (2/8) to tie for the team lead ... Had a career-high seven assists and just two turnovers in a then-career-high-tying 35 minutes of play in the win at No. 23/22 Syracuse (2/12) ... Dished out a game-high-tying five assists at NC State (2/19), her fifth game of the season with five-plus assists ... Scored 12 points and tied for the team lead with a career-high nine rebounds against No. 17/14 North Carolina (2/22) ... Scored a career-high 24 points on 9-of-14 shooting to lead all players in scoring against secondranked Notre Dame (3/6) in the ACC Tournament guarterfinals, while also setting career bests in field goals made (nine) and minutes played (36) ... Posted 19 points and six rebounds in Miami's win over No. 6 seed Washington (3/20) in the first round of the NCAA Tournament and also set season highs in free throws made (six) and attempted (10), with the six makes fied for ninth in an NCAA Tournament game in program history and the 10 attempts tied for fifth ... Scored a team-high 20 points to become the 16th Hurricane to reach 20 in an NCAA Tournament game, tied for the team lead with three assists and played a career-high 37 minutes in the second round against third-seeded lowa (3/22), with her 11 3-point attempts the most in an NCAA Tournament contest in program history, her 22 field goal attempts tied for fourth and her three made 3-pointers tied for third.

As a Freshman (2013-14): Played in all 31 games, starting two ... Averaged 5.1 points, 1.9 rebounds and 1.6 assists in 17.2 minutes per game ... Totaled 158 points, 58 rebounds and 50 assists in 533 minutes ... Hit 34.2 percent (52-of-152) of shots from field, 26.1 percent (24-of-92) from 3-point range and 73.2 percent (30-of-41) at free throw line ... Appeared in every ACC game where she averaged 3.8 points and 1.5 rebounds in 14.7 minutes ... Totaled 60 points, 22 assists and 24 rebounds... Hit 29.9 percent (20-67) shots from field, 17.5 percent (7-of-40) from three and 92.9 percent (13-of-14) at free throw line ... Scored in double figures in first five games of career ... Finished the year with eight double-digit scoring games ... Season highs: 15 points at Oakland, 11/19/13; 5 rebounds at Oakland, 11/19/13; 6 assists at Oakland, 11/19/13; 3 steals vs. Yale, 11/25/13; 29 minutes played vs. North Florida, 11/8/13.

High School: Graduated from Buchholz High School ... Named 2013 Florida Miss Basketball ... Named all-state, first team all-area, 7A MVP and Father Lopez Christmas Tournament MVP ... Named team captain and Queen of the Court ... Averaged 32.0 points, 6.0 assists and 3.0 steals in senior season ... Team won class 7A State Championship ... Also member of the golf team ... Member of National Honor Society and was named Scholar-Athlete of the Year.

Personal: Full name is Jessica Lauren Thomas ... Goes by "JT" ... Born Oct. 27, 1994, in Gainesville, Fla. ... Majoring in sport administration ... Daughter of Tara and Larone Thomas ... Has three older brothers, Eric, Daren and Lamar, who played football at Miami and in the NFL.

CAREE	CAREER STATISTICS Total							3-Pc	int					Rebounds								Scoring		
Year	GP	GS	Min	Avg	FG	FGA	Pct	FG	FGA	Pct	FT	FTA	Pct	Off	Def	Tot	Avg	PF	FO	Ast	TO	Blk	Stl	Pts Avg
2013-14	31	2	533	17.2	52	152	.342	24	92	.261	30	41	.732	11	47	58	1.9	50	1	50	57	3	27	158 5.1
2014-15	33	32	868	26.3	106	309	.343	45	155	.290	50	68	.735	9	79	88	2.7	64	0	74	67	2	41	307 9.3
2015-16	33	33	1044	31.6	139	363	.383	64	181	.354	45	73	.616	12	110	122	3.7	54	1	120	62	6	50	387 11.7
2016-17	19	19	599	31.5	75	198	.379	29	91	.319	61	75	.813	2	42	44	2.3	28	0	82	49	1	34	240 12.6
TOTAL	116	86	3044	26.2	372	1022	.364	162	519	.312	186	257	.724	34	278	312	2.7	196	2	326	235	12	152	1092 9.4





ZADA WILLIAMS

SOPHOMORE | FORWARD/CENTER | 6-2



Babson Park, Fla. | Lake Wales

- Lone first-year player to go with the Hurricanes on their European tour in the summer of 2015
- Great defensive rebounder who will put a body on someone
- Solid high post player

As a Freshman (2015-16): Played in 21 games and finished the year with 38 points and 34 rebounds ... Shot 48.5 percent from the floor, good for the eighth-best mark among ACC freshmen with at least 30 field goal attempts and the fourth-best clip on the team ... Committed just five turnovers ... Made her Miami debut at Old Dominion (11/17), grabbing one rebound ... Posted three boards and scored the first points of her career against Milwaukee (11/27) ... Pulled down five rebounds versus UMass Lowell (12/6) ... Set season highs in points (seven) and rebounds (six) in Miami's victory over FIU (12/22) ... Played a season-high 12 minutes at Clemson (1/10) and attempted a season-best eight free throws ... Scored five points in just eight minutes on the road at third-ranked Notre Dame (2/14) ... Posted six points in eight minutes of play against No. 10/10 Louisville (2/25).

2016-1			
Opposition	Р	R	_
at Kentucky	- 1	-	
vs. Albany	0	3	
Charlotte	4	1	
at St. John's	-	-	
Grambling State	8	4	
Texas Tech	-	-	
at Ohio State	-	-	
Old Dominion	-	-	
Loyola Chicago	-	-	
at FIU	1	0	
Coppin State	2	3	
Maine	0	0	
Florida State	4	0	
at Pittsburgh	0	0	
at NC State	-	-	
Notre Dame	-	-	
Virginia Tech	-	-	
at Louisville	-	-	
at Syracuse	0	1	
North Carolina	-	-	
Boston College		-	
at Wake Forest		-	
at Florida State	-	-	
Virginia	-	-	
Clemson	-	-	
at Duke	-	-	
at Virginia Tech	-	-	
Georgia Tech		-	

2015-16 Opposition	Р	R	
Wright State		K	_A
Bethune-Cookman			
at Old Dominion	0	1	0
at Lovola Chicago	0	0	0
at Charlotte	U	U	U
Milwaukee	2	3	1
La Salle	2	0	0
Illinois	-	-	-
Coppin State	4	2	0
UMass Lowell	3	5	1
vs. Baylor	0	0	0
vs. Indiana	-	-	-
FILI	7	6	2
NC State	2	3	0
at Virginia	2	1	0
Pittsburgh	0	'n	0
at Clemson	3	2	0
Wake Forest	2	3	0
at North Carolina	0	1	0
Florida State	-	- 1	-
at Virginia Tech	0	0	0
Syracuse	-	-	-
at Boston College	0	2	0
Duke	-	-	-
at Georgia Tech		-	
at Notre Dame	5	1	2
Virginia Tech	0	1	0
Louisville	6	1	0
at Florida State	-	-	-
vs. Pittsburgh	0	2	0
vs. Florida State	-	-	-
vs. Notre Dame	0	0	0
vs. South Dakota State	-	-	-

Williams Season / Career Highs

Season: 8, vs. Grambling State, 11/25/16 Career: 8, vs. Grambling State, 11/25/16 6, vs. Louisville, 2/26/16

Rebounds

Season: 4. vs. Grambling State, 11/25/16 Career: 6, vs. FIU, 12/22/15 3*, vs. Wake Forest, 1/14/16

Assists

Season: N/A

Career: 2*, at Notre Dame, 2/14/16 ACC: 2, at Notre Dame, 2/14/16

Steals

Season: 1, vs. Albany, 11/13/16 Career: 2*, at Notre Dame, 2/14/16 ACC: 2, at Notre Dame, 2/14/16

Blocked Shots

Season: 1, at FIU, 12/16/16 Career: 1*, at FIU, 12/16/16 1, vs. NC State, 12/30/15

Field Goals Made

Season: 4, vs. Grambling State, 11/25/16 Career: 4, vs. Grambling State, 11/25/16 ACC: 3, vs. Louisville, 2/26/16

Field Goal Attempts

Season: 4, vs. Grambling State, 11/25/16 Career: 6, vs. FIU, 12/22/15 5, vs. Louisville, 2/26/16

Free Throws Made

Season: 2, vs. Charlotte, 11/16/16 Career: 3, at Clemson, 1/10/16 ACC: 3, at Clemson, 1/10/16

Free Throw Attempts

Season: 2. vs. Charlotte, 11/16/16 Career: 8, at Clemson, 1/10/16 8, at Clemson, 1/10/16

3-Point Field Goals Made

Season: N/A Career: N/A

3-Point Field Goal Attempts

Season: N/A Career: N/A N/A

Minutes

Season: 12, vs. Grambling State, 11/25/16 Career: 12*, vs. Grambling State, 11/25/16 12. at Clemson, 1/10/16

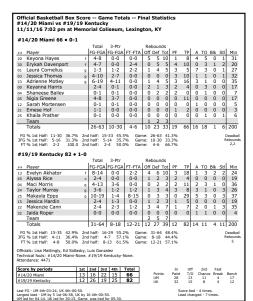
* Recorded more than once with most recent listed

High School: Graduated from Lake Wales High School Ranked as a three-star recruit by espnW
HoopGurlz FABC/Source Hoops 6A Second Team All-State and PolkPreps.com First Team All-County
as a senior McDonald's All-American Game nominee As a team captain, led her team to a 19-4 record
as a senior, including 9-3 in conference play Named First Team All-County by PolkPreps.com as a junior
after averaging 16.2 points, 10.0 rebounds and 4.0 assists per game and was selected to the second team
as a sophomore Helped her team to a regional championship game appearance as a sophomore
Tabbed as the Region 13 5A Player of the Year as a freshman Earned one varsity letter in volleyball and
one in track and field Named to the honor roll.

Personal: Full name is Zada Keandre Williams ... First name is pronounced ZAY-Duh ... Born Dec. 12, 1996 ... Parents are Kindreek and Andrea Williams ... Father is a teacher and mother is a guidance counselor ... Has a younger sister, Zaria ... Intends to major in chemistry on a pre-med track ... Career goal is to work in forensic science ... Favorite athlete is LeBron James ... Best sports memory is making the regional finals as a sophomore ... Chose Miami because of its blend of great academics and a great basketball experience ... Committed to Miami over Auburn, LIU, Southern Miss and Virginia Tech.

CAREE	CAREER STATISTICS Total Year GP GS Min Avg FG FGA Po							3-P	oint		Free		Reb	ounds				Scoring							
Year	GP	GS	Min	Avg	FG	FGA	Pct	FG	FGA	Pct	FT	FTA	Pct	Off	Def	Tot	Avg	PF	FO	Ast	TO	Blk	Stl	Pts	Avg
2015-16	21	0	105	5.0	16	33	.485	0	0	.000	6	16	.375	16	18	34	1.6	14	0	6	5	1	7	38	1.8
2016-17	9	0	39	4.3	8	10	.800	0	0	.000	3	4	.750	4	8	12	1.3	3	0	0	3	1	1	19	2.1
TOTAL	30	0	144	4.8	24	43	.558	0	0	.000	9	20	.450	20	26	46	1.5	17	0	6	8	2	8	57	1.9

BOX SCORES



#14/20 Miami 77 • 1-:	ı	Total	3-Ptr		Dol	noun	de							
** Plaver			A FG-FGA	le es				PF	ТР	Α.	то	nu.	StI	Min
** Player 20 Kevona Haves	-	3-4	0-0	0-0	1	6	7	0	6	1	2	2	0	20
30 Ervkah Davenport	- 1	3-4	0-0	4-5	2	2	4	3	10	1	2	1	3	16
or Laura Comelius		5-7	2-4	0-0	2	2	4	1	12	2	4	0	3	27
ns lessica Thomas	q	4-11		0-0	0	0	0	1	11	5	3	0	2	26
03 Jessica I nomas 23 Adrienne Motlev	9	3-9	3-7	0-0	1	3	4	1	11	7	5	0	1	25
	9	5-10		0-0	3	1	4	1	11	0	1	0	2	17
		0-2	0-1	3-4	1	1	2	4	11	0	3	0	2	12
04 Shaneese Bailey		3-4	3-4	0-0	1	0	1	1	9	3	3	0	0	18
os Nigia Greene 12 Sarah Mortensen		0-5	0-3	0-0	3	1	4	1	0	0	2	0	0	18
12 Saran Mortensen 21 Emese Hof		2-4	0-3	0-0	3	2	5	2	4	1	3	0	1	9
21 Emese Hor 22 Zada Williams		0-1	0-0	0-2	2	1	3	0	0	0	0	0	1	5
22 Zada Williams 25 Khaila Prather		1-1	0-0	0-0	1	0	1	2	2	0	1	0	0	9
25 Knalla Prather 51 Serena-Lynn Geldof		0-2	0-0	0-0	1	2	3	0	0	0	0	1	0	7
Team		0-2	0-0	0-0	1	3	4	U	U	U	1	1	U	_ ′
Totals		29-6	1 12 20	7-12	22	24	46	17	77	20	30	4	15	200
FT % 1st Half: 4-5 80.09	6 2nd		6-14 42. 3-7 42.	9% Gar	ne: 2 ne: 1 ne: 1	2-30 7-12	58 58	.3% .0% .3%	***	20	30			
3FG % 1st Half: 6-16 37.59 FT % 1st Half: 4-5 80.09 Albany 53 • 0-2	6 2nd	half: half: Tota	6-14 42. 3-7 42.	9% Gar 9% Gar	ne: 2 ne: 1 ne:	2-30 7-12 ooun	58 ds	1.0%	TP	A	то	Blk		ebour 4,1
3FG % 1st Half: 6-16 37.5% FT % 1st Half: 4-5 80.0% Albany 53 • 0-2	6 2nd	half: half: Tota	6-14 42. 3-7 42.	9% Gar 9% Gar	ne: 2 ne: 1 ne:	2-30 7-12 ooun	58 ds	1.0%				Blk 0	R	Min 21
3FG % 1st Half: 6-16 37.59 FT % 1st Half: 4-5 80.09 Albany 53 • 0-2	6 2nd	half: half: Tota	6-14 42. 3-7 42. 3-Ptr A FG-FG/	9% Gar 9% Gar	ne: 2 ne: 1 ne: :	2-30 7-12 ooun Def	ds Tot	.0% .3%	тр	A	то		Sti	eboun 4,1 Min
3FG % 1st Half: 6-16 37.5% FT % 1st Half: 4-5 80.0% Albany 53 • 0-2 ** Player 10 Bailey Hixson 15 Jessica Fequiere	6 2nd	Tota FG-FG	6-14 42. 3-7 42. 3-Ptr A FG-FG/ 1-4	9% Gar 9% Gar FT-FTA 0-0	ne: 2 ne: 1 ne: 1	2-30 7-12 boun Def 0 1	ds Tot 0	.0% .3%	TP 5 5 3	A 0	TO 3	0	Stl 0	Min 21
3FG % 1st Half: 6-16 37.5% FT % 1st Half: 4-5 80.0% Albany 53 • 0-2 ** Player 10 Bailey Hixson 15 Jessica Fequiere 22 Heather Forster	6 2nd	Tota FG-FG 2-6 2-8	3-7 42. 3-7 42. 3-Ptr A FG-FG/ 1-4 1-4	9% Gar 9% Gar 0-0 0-0	Ret Off	2-30 7-12 ooun Def 0	ds Tot 0	PF 0 2	TP 5 5	A 0 1	TO 3 1	0	Sti 0	Min 21 32
3FG % 1st Half: 6-16 37.5% FT % 1st Half: 4-5 80.0% Albany 53 • 0-2 Player 10 Bailey Hixson 15 Jessica Fequiere 22 Heather Forster 04 Mackenzie Trpcic	6 2nd	Tota FG-FG 2-6 2-8 1-2 10-1	3-Ptr A FG-FG/ 1-4 1-4 0-0 1-4 7 0-1	9% Gar 9% Gar 0-0 0-0 1-2 0-0 3-3	Ret Off 0 2 0 2 3	2-30 7-12 boun Def 0 1 0 2	ds Tot 0 3 0 4 6	PF 0 2 4 1 2	TP 5 3 3 23	A 0 1 0 5	TO 3 1 1 4 4 4	0 0 0	Stl 0 0 2 0 3	Min 21 32 13 27 35
3RG % 12t Half: 6-16 37.5% FT % 12t Half: 4-5 80.0% Albany 53 • 0-2 *** Player 10 Bailey Hixson 15 Jessica Fequiere 21 Heather Forster 00 Mackenzie Trpcic 12 Imani Tate 00 Khepera Stokes	6 2nd 6 2nd	Tota FG-FG 2-6 2-8 1-2 1-5 10-1	3-Ptr A FG-FG/ 1-4 0-0 1-4 7 0-1 0-1	9% Gar 9% Gar 0-0 0-0 1-2 0-0 3-3 0-0	Ret Off 0 2 0 2 3 0	2-30 7-12 boun Def 0 1 0 2 3 2	ds Tot 0 3 0 4 6 2	PF 0 2 4 1 2 0	TP 5 5 3 3 23 23 2	A 0 1 0 5 2	TO 3 1 1 4 4 4	0 0 0 0	Stl 0 0 2 0 3 2	Min 21 32 13 27 35
375 % 1st Half: 6-16 37.5% Albany 53 * 0-2 *** Player 10 Balley Hixson 15 Jessica Fequiere 22 Heather Forster 00 Mackenzie Trpcic 12 Imani Tate 13 Bose Alyalogbe	6 2nd 6 2nd	Tota FG-FG 2-6 2-8 1-2 1-5 10-1 1-5 2-6	3-Ptr A FG-FG/ 1-4 0-0 1-4 7 0-1 0-0	9% Gar 9% Gar 0-0 0-0 1-2 0-0 3-3 0-0 0-0	Ret Off 0 2 0 2 3 0 2	2-30 7-12 0oun Def 0 1 0 2 3 2 4	ds Tot 0 3 0 4 6 2	PF 0 2 4 1 2 0 2	TP 5 5 3 23 23 4	A 0 1 0 5 2 1 0	TO 3 1 1 4 4 4 5	0 0 0 0 0	Stl 0 0 2 0 3 2 1	Min 21 32 13 27 35 16 23
375 % 1st Half: 6-16 37.5% Albany 53 • 0-2 Player 10 Balley Hixson 15 Jessica Fequiere 22 Heather Forster 00 Mackenzie Trpcic 12 Imani Tate 03 Khepera Stokes 13 Bose Alyalogbe 24 Alexi Schecter	6 2nd 6 2nd	Tota FG-FG 2-6 2-8 1-2 1-5 10-1 1-5 2-6 1-2	3-Ptr A FG-FGA 1-4 1-4 0-0 1-4 7 0-1 0-1 0-0 0-0	9% Gar 9% Gar 0-0 0-0 1-2 0-0 3-3 0-0 0-0 2-4	Ret Off 0 2 0 2 3 0 2	2-30 7-12 0 oun Def 0 1 0 2 3 2 4 1	ds Tot 0 3 0 4 6 2 6	PF 0 2 4 1 2 0 2 3	TP 5 5 3 23 23 4 4	A 0 1 0 5 2 1 0	TO 3 1 1 4 4 4 5 3	0 0 0 0 0 0	Sti 0 0 2 0 3 2 1 0	Min 21 32 13 27 35 16 23
375 % 1st Half: 6-16 37.5% Albany 53 • 0-2 ** Player 10 Balley Hixson 15 Jessica Fequiere 22 Heather Forster 00 Mackenzie Trpcic 12 Imani Tackes 10 Bose Alyalogbe 14 Alexi Schecter 14 Cassandra Edwards	6 2nd 6 2nd	Tota FG-FG 2-6 2-8 1-2 1-5 10-1 1-5 2-6	3-Ptr A FG-FG/ 1-4 0-0 1-4 7 0-1 0-0	9% Gar 9% Gar 0-0 0-0 1-2 0-0 3-3 0-0 0-0	Ret Off 0 2 0 2 3 0 2 0	2-30 7-12 boun Def 0 1 0 2 3 2 4 1	ds Tot 0 3 0 4 6 2 6 1 2	PF 0 2 4 1 2 0 2	TP 5 5 3 23 23 4	A 0 1 0 5 2 1 0	TO 3 1 1 4 4 4 5 3 0	0 0 0 0 0	Stl 0 0 2 0 3 2 1	Min 21 32 13 27 35 16 23
376 % ist half: 6-16 37.5 % Alibany 53 • 0-2 ** Player 10 Bailey Hixson 11 Bailey Hixson 12 Half Scheder 13 Bose Alyalogbe 24 Alexi Scheder 14 Cassandra Edwards Team	6 2nd 6 2nd	Tota FG-FG 2-6 2-8 1-2 10-1 1-5 2-6 1-2 1-1	3-Ptr A FG-FGF 1-4 1-4 0-0 1-4 7 0-1 0-0 0-0 0-0 0-0	9% Gar 9% Gar 0-0 0-0 1-2 0-0 3-3 0-0 0-0 2-4 2-2	Ret Off 0 2 0 2 3 0 2 0 1 0	2-30 7-12 00un Def 0 1 0 2 3 2 4 1 1 0	ds Tot 0 3 0 4 6 2 6 1 2	PF 0 2 4 1 2 0 2 3 1	TP 5 5 3 3 2 2 4 4 4 4	A 0 1 0 5 2 1 0 0 1	TO 3 1 1 4 4 4 5 3 0 1 1	0 0 0 0 0 0 0 0	Sttl 0 0 0 2 0 3 2 1 0 0 0	Min 21 32 13 27 35 16 23 18
375 % 1st Half: 6-16 37.5% Albany 53 • 0-2 ** Player 10 Balley Hixson 15 Jessica Fequiere 22 Heather Forster 00 Mackenzie Trpcic 12 Imani Tackes 10 Bose Alyalogbe 14 Alexi Schecter 14 Cassandra Edwards	6 2nd 6 2nd f f	Tota FG-FG 2-6 2-8 1-2 1-5 10-1 1-5 2-6 1-2	3-Ptr A FG-FGF 1-4 1-4 0-0 1-4 7 0-1 0-0 0-0 0-0 0-0	9% Gar 9% Gar 0-0 0-0 1-2 0-0 3-3 0-0 0-0 2-4 2-2	Ret Off 0 2 0 2 3 0 2 0	2-30 7-12 boun Def 0 1 0 2 3 2 4 1	ds Tot 0 3 0 4 6 2 6 1 2 0	PF 0 2 4 1 2 0 2 3	TP 5 5 3 3 2 2 4 4 4 4	A 0 1 0 5 2 1 0	TO 3 1 1 4 4 4 5 3 0	0 0 0 0 0 0	Sti 0 0 2 0 3 2 1 0	Min 21 32 13 27 35 16 23 18
376 % ist Half: 6-16 37.5% Albany S3 • 0-2 *** Player 15 Balley Hixson 15 Jessica Fequiere 22 Heather Forster 06 Mackenzie Trpcic 16 Imani Tate 16 Kenzie Albert 17 Jessina Fequiere 17 Jessina Fequiere 18 Cassandra Edwards 18 Team 18	6 2nd 6 2nd f f g q	Tota FG-FG 2-6 2-8 1-2 1-5 10-1 1-5 2-6 1-2 1-4	6-14 42. 3-7 42. 3-Ptr A FG-FG-4 1-4 0-0 1-4 7 0-1 0-0 0-0 0-0 0-0 0-0 0-0 0-0	9% Gar 9% Gar 0-0 0-0 1-2 0-0 3-3 0-0 0-0 2-4 2-2 8-11 1% Gar 0% Gar	Ret Off 0 2 0 2 3 0 2 0 1 0	2-30 7-12 bound Def 0 1 0 2 3 2 4 1 1 0 14 11-55 3-14	ds Tot 0 3 0 4 6 2 6 1 2 0 24 38 21	PF 0 2 4 1 2 0 2 3 1	TP 5 5 3 3 2 2 4 4 4 4	A 0 1 0 5 2 1 0 0 1	TO 3 1 1 4 4 4 5 3 0 1 1	0 0 0 0 0 0 0 0	Sti 0 0 2 0 3 2 1 0 0 0 8	Min 21 32 13 27 35 16 23
376% is telsel*: 6-16 275% Albany S3 • 0-2 **Player** Dealley Hisson Balley Hisson Hi	f f f g q q	Total FG-FG 2-6 2-8 1-2 1-5 2-6 1-2 1-4 21-5 i half:	6-14 42. 3-Ptr A FG-FG/ 1-4 1-4 0-0 1-4 7 0-1 0-1 0-0 0-0 0-0 0-0 0-0 0-0 0-0 0-0	9% Gar 9% Gar 0-0 0-0 1-2 0-0 3-3 0-0 0-0 2-4 2-2 8-11 1% Gar 0% Gar	Ret 2 0 0 2 2 3 0 2 2 0 1 1 0 0 1 10 ne: 2	2-30 7-12 bound Def 0 1 0 2 3 2 4 1 1 0 14 11-55 3-14	ds Tot 0 3 0 4 6 2 6 1 2 0 24 38 21	PF 0 2 4 1 2 0 2 3 1 15 .2% .4%	TP 5 5 3 3 2 2 4 4 4 4	A 0 1 0 5 2 1 0 0 1	TO 3 1 1 4 4 4 5 3 0 1 1	0 0 0 0 0 0 0 0	Sti 0 0 2 0 3 2 1 0 0 0 8	Min 21 32 13 27 35 16 23 18 15 200 Deadb:
376 % 1st half: 6-16 27,50 Albany S3 • 0-2 *** Player 10 Balley Hixson 13 Jessica Fequiere 13 Jessica Fequiere 14 Jessica Fequiere 15 Jessica Fequiere 16 MacKenzie Trpcic 17 Imani Tate 18 Line Schwarz 18 Line Schwarz 18 Cassandra Edwards 17 Cassandra Edwards 18 Totals 18 Cassandra Edwards 17 Cassandra Edwards 18 Totals 18 Cassandra Edwards 17 File 11 27,33 17 Sine 11 12,33 17 File 11 12,33 17 File 11 12,33 18 Sine 11 1	f f f g q q	Tota FG-FG 2-6 2-8 1-2 1-5 1-1 1-5 2-6 1-2 1-4 21-5 4 half: b half: cualani Albany-	3-Ptr A FG-FGA 1-4 1-4 1-4 1-4 1-4 1-9-23 39-0-3 0.5 5-8 62. Spurlock None.	9% Gar 9% Gar 0-0 0-0 1-2 0-0 0-0 2-4 2-2 8-11 1% Gar 0% Gar Total	Ret 2 0 0 2 2 3 0 2 2 0 1 1 0 0 1 10 ne: 2	2-30 7-12 00un Def 0 1 0 2 3 2 4 1 1 0 14 15 3-14 8-11	ds Tot 0 3 0 4 6 2 6 1 2 2 4 38 21 72	PF 0 2 4 1 2 0 2 2 3 1 1 15 .2% .4% .7%	TP 5 5 3 3 23 2 4 4 4 5 5 3	A 0 1 0 5 2 1 0 0 1	TO 3 1 1 4 4 4 5 5 3 0 1 26	0 0 0 0 0 0 0 0 3 0	Stil 0 0 2 0 3 2 1 0 0 0 8 E R	Min 21 32 13 27 35 16 23 18 15 200 Deadb:
376% is triaf: 6-16 37.5% Ff% is triaf: 80.0% Albany S3 • 0-2 *** Player 15 Balley Hixson 15 Jessica Fequiere 21 Heather Forstelic 12 Imani Tate 12 Imani Tate 13 Experiment Forstelic 14 Imani Tate 15 Khepera Stokes 16 Sos Alyalogbe 24 Alexi Schedard 16 Sos Alyalogbe 36 Alexi Schedard 17 Experiment 18 Sos Alyalogbe 37 Sos Alexi Schedard 18 Sos Alyalogbe 38 Alexi Schedard 18 Sos Alexi Schedard	f f f g q q	Tota FG-FG 2-6 2-8 1-2 1-5 1-1 1-5 2-6 1-2 1-4 21-5 4 half: b half: cualani Albany-	6-14 42. 3-7 42. 3-Ptr A FG-FGA 1-4 1-4 1-4 1-4 1-4 1-4 1-4 1-4 1-4 1-4	9% Gar 9% Gar 0-0 0-0 1-2 0-0 3-3 0-0 0-0 2-4 2-2 8-11 1% Gar 0% Gar	Ret 2 0 0 2 2 3 0 2 2 0 1 1 0 0 1 10 ne: 2	2-30 7-12 bound Def 0 1 0 2 3 2 4 1 1 0 14 11-55 3-14	ds Tot 0 3 0 4 6 2 6 1 2 2 4 38 21 72	PF 0 2 4 1 2 0 2 3 1 1 15 .2% .4% .7%	TP 5 5 3 3 23 2 4 4 4 5 5 3	A 0 1 0 5 2 1 0 0 1 1	TO 3 1 1 4 4 4 5 3 0 1 1 26	0 0 0 0 0 0 0 0 3 0	Stil 0 0 0 2 0 0 3 2 1 0 0 0 8 R	Min 21 32 13 27 35 16 23 18 15 200 Deadb:

ch	arlotte 46 • 2-1														
٠.,	anotte 40 ¥ 2-1		Total	3-Ptr		Dak	noun	de							
	Player				FT-FTA				PF	TP	Ι Δ	то	Blk	Sti	Min
01	Ciara Gregory	×	2-12	1-8	0-0	2	0	2	3	- 5	3	2	0	1	25
04	Laia Raventos	×	1-6	0-1	1-2	1	2	3	2	3	4	8	0	3	34
21	Lefty Webster		2-11	0-4	3-4	1	3	4	3	7	2	3	0	2	32
23	Kenya Olley	×	2-2	0-0	0-0	0	1	1	2	4	0	0	0	0	9
44	Amava Ransom	×	3-6	2-4	0-0	1	4	5	1	8	0	0	0	0	26
15	Nvilah Jamison-Myers		2-9	0-0	4-10	3	0	3	2	8	0	0	2	1	19
22	Lauren Harley		0-2	0-0	2-4	4	1	5	0	2	2	1	0	1	18
30	Jaida Robinson		1-4	0-2	1-4	0	5	5	0	3	0	2	1	0	18
34	Dara Pearson		3-5	0-0	0-0	1	3	4	1	6	0	0	1	2	19
	Team					3	4	7				2			
	Totals		16-57	3-19	11-24	16	23	39	14	46	11	18	4	10	200
	7 % 1st Half: 4-10 40.0% 2/22 Miami 80 • 2-1	2ni	d half: 7-	-14 50.0	1% Gan	ne: 1	1-24		5.8%						5
	Player				FT-FTA				PF	TP	ΙA	то	RIL	Sti	Min
01	Laura Cornelius		2-5	2-4	0-0	011	4	4	1	6	4	1	0	2	21
	lessica Thomas	×	7-9	3-5	1-1	0	1	1	0	18	5	3	0	1	24
	Kevona Haves	*	1-1	0-0	0-0	0	6	6	1	2	1	2	0	1	16
20	Keyona Hayes Adrienne Motley	×	1-1 4-9	0-0 3-4	0-0 1-2	0									16 25
20 23							2	6 2 4	1 3 4	12 11	1 2 2	2	0	0 4	
20 23 30	Adrienne Motley Erykah Davenport Keyanna Harris		4-9 5-5 1-6	3-4 0-0 0-0	1-2 1-2 0-0	0 2 4	6 2 2 5	6 2 4 9	1 3 4 2	2 12 11 2	1 2 2 3	1 1 2	0 0 0	1 0 4 1	25 13 27
20 23 30 00 04	Adrienne Motley Erykah Davenport Keyanna Harris Shaneese Bailey		4-9 5-5 1-6 2-3	3-4 0-0 0-0 0-0	1-2 1-2 0-0 0-0	0 2 4 0	6 2 2 5 3	6 2 4 9 3	1 3 4 2	2 12 11 2 4	1 2 2 3 2	1 1 2 2	0 0 0	1 0 4 1	25 13 27 13
20 23 30 00 04 05	Adrienne Motley Erykah Davenport Keyanna Harris Shaneese Bailey Nigia Greene		4-9 5-5 1-6 2-3 2-8	3-4 0-0 0-0 0-0 2-5	1-2 1-2 0-0 0-0 0-0	0 2 4 0	6 2 2 5 3 0	6 2 4 9 3	1 3 4 2 1	12 11 2 4 6	1 2 2 3 2	2 1 1 2 2	0 0 0 0	1 0 4 1 0 2	25 13 27 13 19
20 23 30 00 04 05 12	Adrienne Motley Erykah Davenport Keyanna Harris Shaneese Bailey Nigia Greene Sarah Mortensen		4-9 5-5 1-6 2-3 2-8 1-4	3-4 0-0 0-0 0-0 2-5 0-1	1-2 1-2 0-0 0-0 0-0 0-0	0 2 4 0 0	6 2 2 5 3 0	6 2 4 9 3 0	1 3 4 2 1 0 2	12 11 2 4 6 2	1 2 2 3 2 1	2 1 1 2 2 1 1	0 0 0 0 0 0	1 0 4 1 0 2	25 13 27 13 19 10
20 23 30 00 04 05 12 21	Adrienne Motley Erykah Davenport Keyanna Harris Shaneese Bailey Nigia Greene Sarah Mortensen Emese Hof		4-9 5-5 1-6 2-3 2-8 1-4 3-6	3-4 0-0 0-0 0-0 2-5 0-1 0-0	1-2 1-2 0-0 0-0 0-0 0-0 2-2	0 2 4 0 0 0	6 2 2 5 3 0 1	6 2 4 9 3 0 1	1 3 4 2 1 0 2	2 12 11 2 4 6 2 8	1 2 2 3 2 1 0	2 1 1 2 2 1 1 0	0 0 0 0 0 0 0	1 0 4 1 0 2 0	25 13 27 13 19 10
20 23 30 00 04 05 12 21 22	Adrienne Motley Erykah Davenport Keyanna Harris Shaneese Bailey Nigia Greene Sarah Mortensen Emese Hof Zada Williams		4-9 5-5 1-6 2-3 2-8 1-4 3-6 1-1	3-4 0-0 0-0 0-0 2-5 0-1 0-0 0-0	1-2 1-2 0-0 0-0 0-0 0-0 2-2 2-2	0 2 4 0 0 0 0	6 2 2 5 3 0 1 5	6 2 4 9 3 0 1 5	1 3 4 2 1 0 2 1	2 12 11 2 4 6 2 8 4	1 2 2 3 2 1 0	1 1 2 2 1 1 0 0	0 0 0 0 0 0 0	1 0 4 1 0 2 0	25 13 27 13 19 10 11 4
20 23 30 00 04 05 12 21 22 25	Adrienne Motley Erykah Davenport Keyanna Harris Shaneese Bailey Nigla Greene Sarah Mortensen Emese Hof Zada Williams Khalla Prather		4-9 5-5 1-6 2-3 2-8 1-4 3-6 1-1 2-6	3-4 0-0 0-0 0-0 2-5 0-1 0-0 0-0	1-2 1-2 0-0 0-0 0-0 0-0 2-2 2-2 1-2	0 2 4 0 0 0 0 0	6 2 2 5 3 0 1 5 1 3	6 2 4 9 3 0 1 5 1	1 3 4 2 1 0 2 1 0 3	2 12 11 2 4 6 2 8 4 5	1 2 2 3 2 1 0 1 0	2 1 1 2 2 1 1 0 0	0 0 0 0 0 0 0 0	1 0 4 1 0 2 0 1 0	25 13 27 13 19 10 11 4 14
20 23 30 00 04 05 12 21 22 25	Adrienne Motley Erykah Davenport Keyanna Harris Shaneese Bailey Nigia Greene Sarah Mortensen Ernese Hof Zada Williams Khaila Prather Serena-Lynn Geldof		4-9 5-5 1-6 2-3 2-8 1-4 3-6 1-1	3-4 0-0 0-0 0-0 2-5 0-1 0-0 0-0	1-2 1-2 0-0 0-0 0-0 0-0 2-2 2-2	0 2 4 0 0 0 0 0 1 1	6 2 2 5 3 0 1 5 1 3 0	6 2 4 9 3 0 1 5 1 4	1 3 4 2 1 0 2 1	2 12 11 2 4 6 2 8 4	1 2 2 3 2 1 0	2 1 1 2 2 1 1 0 0 0	0 0 0 0 0 0 0	1 0 4 1 0 2 0	25 13 27 13 19 10 11 4
20 23 30 00 04 05 12 21 22 25	Adrienne Motley Erykah Davenport Keyanna Harris Shaneese Bailey Nigia Greene Sarah Mortensen Emese Hof Zada Williams Khaila Prather Serena-Lynn Geldof Team		4-9 5-5 1-6 2-3 2-8 1-4 3-6 1-1 2-6 0-0	3-4 0-0 0-0 0-0 2-5 0-1 0-0 0-0 0-0	1-2 1-2 0-0 0-0 0-0 0-0 2-2 2-2 1-2 0-0	0 2 4 0 0 0 0 0 1 1 1 3	6 2 2 5 3 0 1 5 1 3 0 0	6 2 4 9 3 0 1 5 1 4 1 3	1 3 4 2 1 0 2 1 0 3 3	2 12 11 2 4 6 2 8 4 5 0	1 2 2 3 2 1 0 1 0 0	2 1 1 2 2 1 1 0 0 0 0 2	0 0 0 0 0 0 0 0 1	1 0 4 1 0 2 0 1 0 1	25 13 27 13 19 10 11 4 14 3
3FC	Adrienne Motley Erykah Davenport Keyanna Harris Shaneese Bailey Nigia Greene Sarah Mortensen Ernese Hof Zada Williams Khaila Prather Serena-Lynn Geldof	2ni	4-9 5-5 1-6 2-3 2-8 1-4 3-6 1-1 2-6 0-0 31-63 d half: 13 d half: 13	3-4 0-0 0-0 0-0 2-5 0-1 0-0 0-0 0-0 10-19	1-2 1-2 0-0 0-0 0-0 0-0 2-2 2-2 1-2 0-0 8-11	0 2 4 0 0 0 0 0 1 1	6 2 2 5 3 0 1 5 1 3 0 0 3 3 3 0-1 9 1-63	6 2 4 9 3 0 1 5 1 4 1 3 44 1 3 44 1 5 5 5 7	1 3 4 2 1 0 2 1 0 3 3 3	2 12 11 2 4 6 2 8 4 5	1 2 2 3 2 1 0 1 0	2 1 1 2 2 1 1 0 0 0	0 0 0 0 0 0 0 0	1 0 4 1 0 2 0 1 0 1 1	25 13 27 13 19 10 11 4 14 3
20 23 30 00 04 05 12 21 22 25 51 FC Office Attee Mian	Adrienne Mottey Erykah Davenport Keyanna Harris Shaneese Balley Nigia Greene Sarah Mortensen Emese Hof Sarah Mortensen Emese Hof Khalia Prather Serena-Lynn Geldof Team Totals % ist Half: 18-11 58.1% % ist Half: 19-17 52.9% % ist Half: 24-2 50.0% sizhickenese Serena-Lynnifer Kenenical Gostic Charles Honole Greenese Serenese Se	2nd 2nd 2nd 2nd 2nd 2nd 2nd 2nd 2nd 2nd	4-9 5-5 1-6 2-3 2-8 1-4 3-6 1-1 2-6 0-0 31-63 3 half: 13 4 half: 6 Erika Hen 22 Miami-	3-4 0-0 0-0 0-0 0-0 2-5 0-1 0-0 0-0 0-0 10-19 1-32 40.6 2-2 50.6 2-7 85.7 riman-Car-None.	1-2 1-2 0-0 0-0 0-0 0-0 2-2 2-2 1-2 0-0 8-11 896 Gam	0 2 4 0 0 0 0 0 1 1 1 3 ne: 3	6 2 2 5 3 0 1 5 1 3 0 0 3 3 3 0-1 9 1-63	6 2 4 9 3 0 1 5 1 4 1 3 44 1 3 44 1 5 5 5 7	1 3 4 2 1 0 2 1 0 3 3 3 2 21 0 2.2 1 0 2.2 1 0 2.2 1 0 2.2 1 0 0.2 1 0 1 0 1 0 1 0 1 0 1 0 1 0 1 0 1 0 1	2 12 11 2 4 6 2 8 4 5 0	1 2 2 3 2 1 0 0 1 0 0 0	2 1 1 2 2 2 1 1 0 0 0 0 0 2 1 16	0 0 0 0 0 0 0 1 0 0 1 2	1 0 4 1 0 2 0 0 1 1 1 1	25 13 27 13 19 10 11 4 14 3 200
20 23 30 00 04 05 12 21 22 25 51 FI Offici Atte	Adrienne Mottey Erykaln Davenport Keyanna Harris Shannese Balley Nigia Greene Nigia Greene Nigia Greene Shannese Hori Zada Williams Khalia Prather Serena-Lynn Geldof Team Totals We 1st Half: 18-11 58.1% We 1st Half: 18-17 28.20% We 1st Half: 18-17 28.20% In the 18-18 18	2nd 2nd 2nd 2nd 2nd 2nd 2nd 2nd 2nd 2nd	4-9 5-5 1-6 2-3 2-8 1-4 3-6 1-1 2-6 0-0 31-63 d half: 13 d half: 2 d half: 2 Minimized Henricz Minimized Henricz Minimiz	3-4 0-0 0-0 0-0 2-5 0-1 0-0 0-0 0-0 10-19 1-32 40.6 -2 50.0 -7 85.7 riman-Car-None.	1-2 1-2 0-0 0-0 0-0 0-0 0-0 2-2 2-2 1-2 0-0 8-11 5% Gan 9% Gan	0 2 4 0 0 0 0 0 1 1 1 3 ne: 3	6 2 2 5 3 0 1 5 1 3 0 0 3 3 3 11-63 0-19 8-11	6 2 4 9 3 0 1 5 1 4 1 3 44 1 5 7 2 7 2 7 2 7 2 7 2 7 2 7 2 7 2 7 2 7	1 3 4 2 1 0 2 1 0 3 3 3 2 2 1 2 2 2 2 2 2 2 2 2 2 2 2 2 2	2 12 11 2 4 6 2 8 4 5 0	1 2 2 3 2 1 0 1 0 0 0	2 1 1 2 2 2 1 1 0 0 0 0 2 16	0 0 0 0 0 0 0 0 0 1 0 0 1 2	1 0 4 1 0 2 0 0 1 1 1 1	25 13 27 13 19 10 11 4 14 3 200 Deadbal tebound
20 23 30 00 04 05 12 21 22 25 51 FG Offici Atte Miar	Adrienne Mottey Erykaln Davenport Keyanna Harris Sthaneese Balley Sarah Mortensen Emese Hof Zada Williams Khalia Prather Totals % 1st Half: 18-11 58.1% % 1st Half: 18-21 58.1% % 1st Half: 24-2 50.0% include Charles Charles Charles Feeder Mortensen Include Charles Mortensen Sarah Mortensen Lean Lean Lean Lean Lean Lean Lean Le	2nd 2nd 2nd 2nd 2nd 2nd 2nd 2nd 2nd 2nd	4-9 5-5 1-6 2-3 2-8 1-4 3-6 1-1 2-6 0-0 31-63 3 half: 13 4 half: 6 Erika Hen 22 Miami-	3-4 0-0 0-0 0-0 0-0 2-5 0-1 0-0 0-0 0-0 10-19 1-32 40.6 2-2 50.6 1-7 85.7	1-2 1-2 0-0 0-0 0-0 0-0 2-2 2-2 1-2 0-0 8-11 896 Gam	0 2 4 0 0 0 0 0 1 1 1 3 ne: 3	6 2 2 5 3 0 1 5 1 3 0 0 3 3 3 0-1 9 1-63	6 2 4 9 3 0 1 5 1 4 1 3 44 1 5 7 2 7 2 7 2 7 2 7 2 7 2 7 2 7 2 7 2 7	1 3 4 2 1 0 2 1 0 3 3 3 2 21 0 2.2 1 0 2.2 1 0 2.2 1 0 2.2 1 0 0.2 1 0 1 0 1 0 1 0 1 0 1 0 1 0 1 0 1 0 1	2 12 11 2 4 6 2 8 4 5 0	1 2 2 3 2 1 0 0 0 0 0	2 1 1 2 2 2 1 1 0 0 0 0 0 2 1 16	0 0 0 0 0 0 0 0 0 0 0 1 1	1 0 4 1 0 2 0 0 1 1 1 1	25 13 27 13 19 10 11 4 14 3 200

11/20/16 7:00 p.m. at 0	₂ ue	ens, N.	r. (Cari	iesecca	Are	ena)							
#22/22 Miami 62 • 3-1													
		Total	3-Ptr			ounds							
** Player		FG-FGA	FG-FGA	FT-FTA				TP			Blk		Min
oo Keyanna Harris	f	1-4	0-0	0-2	2	3 .		2	0	2	0	2	20
20 Keyona Hayes	f	5-12	2-3	1-1	0	11 1		13	4	2	2	1	33
30 Erykah Davenport	c	6-10	0-0	4-8	4	5 !		16	1	3	2	1	34
03 Jessica Thomas	9	1-10	0-2	13-15		4 !		15	4	6	0	1	35
23 Adrienne Motley	9	1-7	0-3	3-4	0		3 4	5	0	5	1	1	24
04 Shaneese Bailey		1-3	0-0	2-2	2	0 :	2 4	4	0	2	1	0	10
os Nigia Greene		2-3	0-0	1-3	2		2 1	5	0	1	1	2	33
12 Sarah Mortensen		0-0	0-0	1-2	0		0	1	0	0	0	0	2
25 Khaila Prather		0-0	0-0	1-2	3	1 .		1	0	1	0	0	9
Team					0	6 1	5						
Totals		17-49	2-8	26-39	14	34 4	3 20	62	9	22	7	8	200
St. John's 50 • 1-2		Total											
			3-Ptr	ı		ounds	.1						
	_	FG-FGA	FG-FGA		Off	Def To		TP			Blk		Min
20 Akina Wellere	f	FG-FGA 7-12	FG-FGA 5-7	0-0	Off	Def To	1 5	19	1	6	1	2	31
20 Akina Wellere 24 Jade Walker	f	7-12 0-2	FG-FGA 5-7 0-0	0-0 2-2	Off 0	Def To	1 5 5 5	19 2	1	6	1	2	31 10
20 Akina Wellere 24 Jade Walker 35 Imani Littleton	f f	7-12 0-2 1-2	FG-FGA 5-7 0-0 0-0	0-0 2-2 1-4	0 1 3	Def To 1 4	5 5 3 3	19 2 3	0 2	6 3 1	1 0 2	2 0 0	31 10 22
20 Akina Wellere 24 Jade Walker 35 Imani Littleton 00 Alisha Kebbe	r r g	7-12 0-2 1-2 0-5	5-7 0-0 0-0 0-2	0-0 2-2 1-4 1-2	Off 0 1 3	Def To 1 4 5	5 5 5 3 3 1 4	19 2 3 1	1 0 2 0	6 3 1	1 0 2 0	2 0 0	31 10 22 10
20 Akina Wellere 24 Jade Walker 35 Imani Littleton 00 Alisha Kebbe 04 Aaliyah Lewis	f f	7-12 0-2 1-2 0-5 2-13	5-7 0-0 0-0 0-2 0-6	0-0 2-2 1-4 1-2 0-0	Off 0 1 3 1	Def To 1 4 5 0 7	1 5 5 5 3 3 1 4 7 5	19 2 3 1 4	1 0 2 0 4	6 3 1 1 3	1 0 2 0 0	2 0 0 1	31 10 22 10 36
Akina Wellere Jade Walker Imani Littleton Alisha Kebbe Aaliyah Lewis Tamesha Alexander	r r g	7-12 0-2 1-2 0-5 2-13 0-0	FG-FGA 5-7 0-0 0-0 0-2 0-6 0-0	0-0 2-2 1-4 1-2 0-0 0-2	Off 0 1 3 1 0	Def To 1 4 5 0 7	5 5 5 3 3 4 4 7 5	19 2 3 1 4 0	1 0 2 0 4 0	6 3 1 1 3 3	1 0 2 0 0	2 0 0 1 0	31 10 22 10 36 3
Akina Wellere Jade Walker Littleton Alisha Kebbe Aaliyah Lewis Tamesha Alexander Kendyl Nunn	r r g	FG-FGA 7-12 0-2 1-2 0-5 2-13 0-0 0-0	FG-FGA 5-7 0-0 0-0 0-2 0-6 0-0 0-0	0-0 2-2 1-4 1-2 0-0 0-2 0-0	Off 0 1 3 1 0 0	Def To 1 4 5 0 7 1	5 5 5 3 3 1 4 7 5 1 0 1 0	19 2 3 1 4 0	1 0 2 0 4 0	6 3 1 1 3 3 0	1 0 2 0 0 0	2 0 0 1 0 0	31 10 22 10 36 3
Akina Wellere Jade Walker Jade Walker Jade Walker Jamesha Kebbe Aaliyah Lewis Tamesha Alexander Kendyl Nunn Crystal Simmons	r r g	FG-FGA 7-12 0-2 1-2 0-5 2-13 0-0 0-0 2-3	FG-FGA 5-7 0-0 0-0 0-2 0-6 0-0 0-0	0-0 2-2 1-4 1-2 0-0 0-2 0-0 1-4	Off 0 1 3 1 0 0 1	Def To 1 4 5 0 7 1 0	5 5 5 3 3 4 4 7 5 1 0 1 0 1 2	19 2 3 1 4 0 0	1 0 2 0 4 0 0	6 3 1 1 3 3 0	1 0 2 0 0 0 0	2 0 0 1 0 0 0	31 10 22 10 36 3 1
Akina Wellere Adde Walker Imani Littleton Alisha Kebbe Aaliyah Lewis Tamesha Alexander Kendyl Nunn Crystal Simmons Andrayah Adams	r r g	FG-FGA 7-12 0-2 1-2 0-5 2-13 0-0 0-0 2-3 1-8	FG-FGA 5-7 0-0 0-0 0-2 0-6 0-0 0-0 0-0 0-0	0-0 2-2 1-4 1-2 0-0 0-2 0-0 1-4 3-4	Off 0 1 3 1 0 0 1 1 1	Def To 1 4 ! 5 ! 0 7 1 0 0 1	5 5 5 3 3 1 4 4 7 5 1 0 1 0 1 2 1 2 1 2	19 2 3 1 4 0 0 5	1 0 2 0 4 0 0 2	6 3 1 1 3 3 0 1 0	1 0 2 0 0 0 0	2 0 0 1 0 0 0 1	31 10 22 10 36 3 1 32 13
Akina Wellere Ade Walker Imani Littleton Alisha Kebbe Aliyah Lewis Tamesha Alexander Kendyl Nunn Crystal Simmons Andrayah Adams Andrayah Adams Jordan Agustus	r r g	FG-FGA 7-12 0-2 1-2 0-5 2-13 0-0 0-0 2-3 1-8 0-3	FG-FGA 5-7 0-0 0-2 0-6 0-0 0-0 0-0 0-4 0-0	0-0 2-2 1-4 1-2 0-0 0-2 0-0 1-4 3-4 1-2	Off 0 1 3 1 0 0 1	Def To 1 4 5 0 7 1 0	5 5 5 3 3 1 4 7 5 1 0 1 0 1 2 1 2	19 2 3 1 4 0 0 5 5	1 0 2 0 4 0 0	6 3 1 1 3 3 0	1 0 2 0 0 0 0 0	2 0 0 1 0 0 0 1 0	31 10 22 10 36 3 1 32 13
20 Akina Wellere 24 Jade Walker 35 Imani Littleton 00 Alisha Kebbe 01 Tamesha Alexander 02 Kendyl Nunn 13 Crystal Simmons 15 Andrayah Adams 23 Jordan Agustus 33 Sandra Udobi	r r g	FG-FGA 7-12 0-2 1-2 0-5 2-13 0-0 0-0 2-3 1-8	FG-FGA 5-7 0-0 0-0 0-2 0-6 0-0 0-0 0-0 0-0	0-0 2-2 1-4 1-2 0-0 0-2 0-0 1-4 3-4	Off 0 1 3 1 0 0 1 1 1 0	Def To 1 4 ! 5 ! 0 7 1 0 0 0 1 0	5 5 5 3 3 1 4 7 5 1 0 1 0 1 2 1 2	19 2 3 1 4 0 0 5	1 0 2 0 4 0 0 2 0	6 3 1 1 3 3 0 1 0 2	1 0 2 0 0 0 0	2 0 0 1 0 0 0 1 0 0	31 10 22 10 36 3 1 32 13 9
20 Akina Wellere 21 Jade Walker 22 Jade Walker 23 Imani Littleton 20 Alisha Kebbe 21 Tamesha Alexander 22 Kendyl Nunn 23 Crystal Simmons 23 Jordan Agustus 23 Jordan Agustus 23 Maya Singleton	r r g	FG-FGA 7-12 0-2 1-2 0-5 2-13 0-0 0-0 2-3 1-8 0-3 1-3	FG-FGA 5-7 0-0 0-0 0-2 0-6 0-0 0-0 0-0 0-4 0-0 0-0	0-0 2-2 1-4 1-2 0-0 0-2 0-0 1-4 3-4 1-2 0-0	Off 0 1 3 1 0 0 1 1 1 0	Def To 1 4 5 0 7 1 0 0 1 0 0 1	5 5 5 3 3 1 4 7 5 1 0 1 0 1 2 1 2 1 2 1 2 1 2 1 2 1 2 1 2	19 2 3 1 4 0 0 5 5 1 2	1 0 2 0 4 0 0 2 0 0	6 3 1 1 3 3 0 1 0 2	1 0 2 0 0 0 0 0 0	2 0 0 1 0 0 0 1 0	31 10 22 10 36 3 1 32 13 9
20 Akina Wellere 24 Jade Walker 35 Imani Littleton 00 Alisha Kebbe 01 Tamesha Alexander 02 Kendyl Nunn 13 Crystal Simmons 15 Andrayah Adams 23 Jordan Agustus 33 Sandra Udobi	r r g	FG-FGA 7-12 0-2 1-2 0-5 2-13 0-0 0-0 2-3 1-8 0-3 1-3	FG-FGA 5-7 0-0 0-0 0-2 0-6 0-0 0-0 0-0 0-4 0-0 0-0	0-0 2-2 1-4 1-2 0-0 0-2 0-0 1-4 3-4 1-2 0-0	Off 0 1 3 1 0 0 1 1 1 0 2	Def To 1 4 5 0 7 1 0 0 1 0 0 1	1 5 5 5 3 3 1 4 7 5 1 0 1 0 1 2 1 2 1 2 1 0 2 4 4 4	19 2 3 1 4 0 0 5 5 1 2	1 0 2 0 4 0 0 2 0 0 0	6 3 1 1 3 3 0 1 0 2	1 0 2 0 0 0 0 0 0	2 0 0 1 0 0 0 1 0 0 0 2	31 10 22 10 36 3 1 32 13 9
20 Akina Wellere 24 Jade Walker 35 Imani Littleton 26 Alisha Kebbe 26 Alishyah Lewis 27 Alishyah Lewis 28 Alishyah Lewis 28 Kendy Nunn 28 Crystal Simmons 29 Izrdan Agustus 29 Jordan Agustus 29 Jordan Agustus 29 Jordan Agustus 20 Jordan Agustus 27 Alishyah Singleton 27 Totals 27 Merit Helf: 8-30 26 Merit 27 Totals 27 Merit Helf: 4-8 50 Merit Helf: 4-8 50 Merit Meri	r r g g g	FG-FGA 7-12 0-2 1-2 0-5 2-13 0-0 0-0 2-3 1-8 0-3 1-8 0-3 1-8 0-3 1-8 Keith Mill	FG-FGA 5-7 0-0 0-0 0-2 0-6 0-0 0-0 0-0 0-4 0-0 0-0 0-0 5-19 -30 33.3 -8 25.6 -12 41.7	0-0 2-2 1-4 1-2 0-0 0-2 0-0 1-4 3-4 1-2 0-0 0-0	Off 0 1 3 1 0 0 1 1 1 0 0 1 1 0 2 4 1 1 4 ne: 1 1 ne:	Def To 1 4 5 0 7 1 0 0 1 0 1 2 2 3 8-60	5 5 3 3 4 4 7 5 1 0 1 2 1 2 1 2 1 0 2 1 4 4 5 7 32 80.0%	19 2 3 1 4 0 0 5 5 1 2 8	1 0 2 0 4 0 0 2 0 0 0	6 3 1 1 3 3 0 1 0 2 1	1 0 2 0 0 0 0 0 0 0	2 0 0 1 0 0 0 0 1 0 0 0 2	31 10 22 10 36 3 1 32 13 9 11 22
20 Akina Wellere 24 Jade Walker 35 Imani Littleton 36 Imani Littleton 36 Allsha Kebbe 36 Allsha Kebbe 36 Allsha Kebbe 37 Allsha Kebbe 38 Allsha Kebbe 38 Allsha Kebbe 39 Kendy Numon 30 Crystal Simmons 31 Grystal Simmons 32 Jordan Agustus 32 Jordan Agustus 32 Jordan Agustus 31 Sandra Udobi 36 Malya Singleton Totals 57 6% 1st Haif 8-30 26,7% 57 % 1st Haif 1-31 27,3% 57 % 1st Haif 1-31 27,3% 57 Ff % 1st Haif 4-3 50,0% 57 Ff % 1st Haif 6-30 26,7% 57 Ff % 1st Haif 6-30 26,7% 57 Kenthelis Bouls 22/22 Miami-N	r r g g g	FG-FGA 7-12 0-2 1-2 0-5 2-13 0-0 0-0 2-3 1-8 0-3 1-3 4-9 18-60 8 half: 10 8 half: 5 Keith Mill St. John's	FG-FGA 5-7 0-0 0-0 0-2 0-6 0-0 0-0 0-0 0-0 0-0 0-0 0-0	0-0 2-2 1-4 1-2 0-0 0-2 0-0 1-4 3-4 1-2 0-0 0-0 9-20	Off 0 1 3 1 0 0 1 1 1 0 0 1 1 0 2 4 1 1 4 ne: 1 1 ne:	Def To 1 4 5 0 7 1 0 0 1 0 0 1 2 2 23 3 8-60 5-19	5 5 5 3 3 4 4 7 5 0 1 0 0 1 0 0 1 0 0 1 0 0 1 0 0 1 0 0 1 0	19 2 3 1 4 0 0 5 5 1 1 2 8	1 0 2 0 4 0 0 0 2 0 0 0 0 0	6 3 1 1 3 3 0 1 0 2 1 0	1 0 2 0 0 0 0 0 0 0 0 1 0 0	2 0 0 1 0 0 0 1 0 0 0 2	31 10 22 10 36 3 1 32 13 9 11 22
20 Akina Wellere 24 Jade Waller 35 Imani Ittleton 26 Akisha Keebe 26 Akisha Keebe 27 Akisha Keebe 28 Akisha Akisha 38 Candra Udobi 38 Alaya Singleton Team Totals 39 Sandra Udobi 40 Akisha Akisha 40 Akis	r r g g g	FG-FGA 7-12 0-2 1-2 0-5 2-13 0-0 0-0 2-3 1-8 0-3 1-8 0-3 1-8 0-3 1-8 Keith Mill	FG-FGA 5-7 0-0 0-0 0-0 0-2 0-6 0-0 0-0 0-0 0-0 0-0 5-19 1-30 33.3 -8 25.6 12 41.7	0-0 2-2 1-4 1-2 0-0 0-2 0-0 1-4 3-4 1-2 0-0 0-0	Off 0 1 3 1 0 0 0 1 1 1 0 0 1 0 1 1 0 1 1 0 1	Def To 1 4 5 0 7 1 0 0 1 0 0 1 2 2 23 3 8-60 5-19	5 5 3 3 4 4 7 5 1 0 1 2 1 2 1 2 1 0 2 1 4 4 5 7 32 80.0%	19 2 3 1 4 0 0 5 5 5 1 2 8	1 0 2 0 4 0 0 0 2 0 0 0 0 0	6 3 1 1 3 3 3 0 1 0 2 1 0 2 2 1	1 0 2 0 0 0 0 0 0 0	2 0 0 1 0 0 0 1 0 0 0 2 6	31 10 22 10 36 3 1 32 13 9 11 22

Grambling State 61 • 1-4														
drainbing state of • 1-4		Total	3-Ptr		Reb	ound	1s							
** Player	In.	G-FGA	FG-FGA	FT-FTA	Off	Def :	Tot	PF	TP	A	то	Blk	Stil	Min
04 Monisha Neal	× .	4-10	0-1	0-2	2	4	6	3	8	1	2	0	1	38
os Shakvla Hill	*	7-13	0-1	2-4	3	3	6	4	16	1	6	0	2	35
13 Jazmin Boyd		3-10	2-7	3-4	0	3	3	2	11	1	1	0	2	32
20 Jazmine Torian	* .	4-11	0-1	2-2	3	2	5	1	10	1	4	0	0	33
Bre'Nae Andrews	*	3-5	3-5	1-2	0	3	3	1	10	2	1	0	1	34
03 Takerra Parsons		1-3	0-0	0-0	0	0	0	1	2	2	1	1	0	7
10 Kiana Jones		0-2	0-2	0-0	0	0	0	0	0	1	1	0	0	5
11 Khadijah Pearson		0-0	0-0	0-0	0	0	0	1	0	0	0	0	0	2
23 Darae Taylor 24 Chantiara Lewis		1-1	0-0	0-0	1	0	1	1	2	0	0	0	0	2
		1-1	0-0	0-0	0	1	1	1	2	0	0	0	0	3
25 Aliah Kennedy Team		1-2	0-0	0-0	3		10	1	- 4	U	0	0	U	- 3
Totals	- 1	24-62	5-17	8-14	12		36	15	61	9	16	1	6	200
* Player		Total G-FGA	3-Ptr FG-FGA	FT-FTA	Reb Off			PF	TP	А	то	Blk	Sti	Min
o Keyanna Harris	. F	G-FGA 3-8	FG-FGA 0-2	1-1	Off 3	Def 5	Tot 8	1	7	3	1	0	4	26
00 Keyanna Harris 03 Jessica Thomas		G-FGA 3-8 5-12	FG-FGA 0-2 4-7	1-1 0-0	Off 3 0	Def :	Tot 8 0	1 0	7 14	3 5	1	0	4	26 29
00 Keyanna Harris 03 Jessica Thomas 20 Keyona Hayes		G-FGA 3-8 5-12 3-6	FG-FGA 0-2 4-7 1-1	1-1 0-0 1-2	0 0	5 0 6	Tot 8 0 7	0 2	7 14 8	3 5 0	0 2	0 0 1	4 2 0	26 29 20
Keyanna Harris Jessica Thomas Keyona Hayes Adrienne Motley		G-FGA 3-8 5-12 3-6 5-13	FG-FGA 0-2 4-7 1-1 2-7	1-1 0-0 1-2 0-0	0 1 1	5 0 6 2	8 0 7	1 0 2 3	7 14 8 12	3 5 0 5	1 0 2 2	0 0 1	4 2 0 0	26 29 20 28
Keyanna Harris Jessica Thomas Keyona Hayes Adrienne Motley Erykah Davenport		3-8 5-12 3-6 5-13 3-3	FG-FGA 0-2 4-7 1-1 2-7 0-0	1-1 0-0 1-2 0-0 3-3	3 0 1 1	5 0 6 2	7 3 2	1 0 2 3 4	7 14 8 12 9	3 5 0 5 0	1 0 2 2	0 0 1 0	4 2 0 0	26 29 20 28 12
Keyanna Harris Jessica Thomas Keyona Hayes Keyona Hayes Adrienne Motley Erykah Davenport Shaneese Bailey		3-8 5-12 3-6 5-13 3-3 4-5	FG-FGA 0-2 4-7 1-1 2-7 0-0 0-0	1-1 0-0 1-2 0-0 3-3 1-3	0 1 1 0 0	5 0 6 2 2	Fot 8 0 7 3 2 2	1 0 2 3 4 1	7 14 8 12 9	3 5 0 5 0	1 0 2 2 1	0 0 1 0 1 0	4 2 0 0 0 2	26 29 20 28 12 14
Keyanna Harris Sessica Thomas Keyona Hayes Adrienne Motley Frykah Davenport Shaneese Bailey Nigla Greene		3-8 5-12 3-6 5-13 3-3 4-5 3-8	FG-FGA 0-2 4-7 1-1 2-7 0-0 0-0 2-7	1-1 0-0 1-2 0-0 3-3 1-3 0-0	0 1 1 0 0 0 0	5 0 6 2 2 2	Tot 8 0 7 3 2 2	1 0 2 3 4 1	7 14 8 12 9 9	3 5 0 5 0 0 3	1 0 2 2 1 2 0	0 0 1 0 1 0 0	4 2 0 0 0 2 0	26 29 20 28 12 14 19
Keyanna Harris Jessica Thomas Keyona Hayes Keyona Hayes Adrienne Motley Erykah Davenport Shaneese Bailey		3-8 5-12 3-6 5-13 3-3 4-5	FG-FGA 0-2 4-7 1-1 2-7 0-0 0-0	1-1 0-0 1-2 0-0 3-3 1-3	0 1 1 0 0	5 0 6 2 2	Fot 8 0 7 3 2 2	1 0 2 3 4 1	7 14 8 12 9	3 5 0 5 0	1 0 2 2 1	0 0 1 0 1 0	4 2 0 0 0 2	26 29 20 28 12 14
00 Keyanna Harris 20 Jessica Thomas 20 Keyona Hayes 21 Adrienne Motley 22 Erykah Davenport 23 Shaneese Bailey 25 Niglia Greene 21 Sarah Mortensen		3-8 5-12 3-6 5-13 3-3 4-5 3-8 3-7	FG-FGA 0-2 4-7 1-1 2-7 0-0 0-0 2-7 0-1	1-1 0-0 1-2 0-0 3-3 1-3 0-0 0-0	3 0 1 1 0 0 0 2	5 0 6 2 2 2 0	Tot 8 0 7 3 2 2 0 4	1 0 2 3 4 1 0 2	7 14 8 12 9 9 8 6	3 5 0 5 0 0 3 2	1 0 2 2 1 2 0 0	0 0 1 0 1 0 0 0	4 2 0 0 0 2 0	26 29 20 28 12 14 19 20
Meyanna Harris Meyanna Harris Meyana Hayes Meyana		3-8 5-12 3-6 5-13 3-3 4-5 3-8 3-7 4-4	FG-FGA 0-2 4-7 1-1 2-7 0-0 0-0 2-7 0-1 0-0	1-1 0-0 1-2 0-0 3-3 1-3 0-0 0-0	3 0 1 1 0 0 2 1 2	5 0 6 2 2 2 0 2 3 3	7 3 2 2 0 4 4 5	1 0 2 3 4 1 0 2	7 14 8 12 9 9 8 6	3 5 0 5 0 0 3 2	1 0 2 2 1 2 0 0	0 0 1 0 1 0 0 0	4 2 0 0 0 2 0 1	26 29 20 28 12 14 19 20
20 Keyanna Harris 21 Jessica Thomas 22 Adrienne Motley 23 Adrienne Motley 26 Erykah Davenport 27 Shanesse Balley 27 Nigla Greene 28 Zarah Mortensen 22 Zada Williams 25 Khalla Prather 26 Serena-Lynn Geldof Team	×	3-8 5-12 3-6 5-13 3-3 4-5 3-8 3-7 4-4 1-2 1-2	FG-FGA 0-2 4-7 1-1 2-7 0-0 0-0 2-7 0-1 0-0 0-0 0-0	1-1 0-0 1-2 0-0 3-3 1-3 0-0 0-0 0-0 3-4 1-1	Off 3 0 1 1 0 0 0 2 1 2 1 3	5 0 6 2 2 2 0 2 3 3 1	8 0 7 3 2 2 0 4 4 5 5 2 6	1 0 2 3 4 1 0 2 1 1	7 14 8 12 9 9 8 6 8 5 3	3 5 0 5 0 0 3 2 0 0	1 0 2 2 1 2 0 0 1 2	0 0 1 0 1 0 0 0 0 0	4 2 0 0 0 2 0 1 0 1	26 29 20 28 12 14 19 20 12 13 7
200 Keyanna Harris 23 Jessica Thomas 240 Keyona Hayes 25 Adrienne Motley 260 Erykah Davenport 25 Nigia Greene 261 Sarah Mortensen 262 Zada Williams 25 Khaila Prather 25 Serena-Lynn Geldof	×	3-8 5-12 3-6 5-13 3-3 4-5 3-8 3-7 4-4 1-2	FG-FGA 0-2 4-7 1-1 2-7 0-0 0-0 2-7 0-1 0-0 0-0	1-1 0-0 1-2 0-0 3-3 1-3 0-0 0-0 0-0 3-4	Off 3 0 1 1 0 0 0 2 1 2 1 3	5 0 6 2 2 2 0 2 3 3 1	7 3 2 2 0 4 4 5	1 0 2 3 4 1 0 2 1 1	7 14 8 12 9 9 8 6 8 5	3 5 0 5 0 0 3 2 0 0	1 0 2 2 1 2 0 0 1 2	0 0 1 0 1 0 0 0 0	4 2 0 0 0 2 0 1 0	26 29 20 28 12 14 19 20 12 13 7
200 Keyanna Harris 201 Jessica Thomas 201 Keyona Hayes 202 Adrienne Motley 202 Erykah Davenport 203 Shaneses Bailey 203 Nijala Greene 203 Sarah Mortensen 204 Adrienne Mortensen 205 Khalia Prather 31 Serena-Lynn Geldof Team 7 Totals 207 Se 1st Half: 19-38 50.0%; 2	2nd h	G-FGA 3-8 5-12 3-6 5-13 3-3 4-5 3-8 3-7 4-4 1-2 1-2 35-70 nalf: 16	FG-FGA 0-2 4-7 1-1 2-7 0-0 0-0 2-7 0-1 0-0 0-0 0-0 9-25	1-1 0-0 1-2 0-0 3-3 1-3 0-0 0-0 0-0 3-4 1-1 10-14	Off 3 0 1 1 0 0 0 2 1 2 1 3	Def 5 0 6 2 2 2 0 2 3 3 1 3 29 5-70 9-25	Tot 8 0 7 3 2 2 2 0 4 4 5 5 6 43	1 0 2 3 4 1 0 2 1 1 1 1 16	7 14 8 12 9 9 8 6 8 5 3	3 5 0 5 0 0 3 2 0 0	1 0 2 2 1 2 0 0 1 2	0 0 1 0 1 0 0 0 0 0	4 2 0 0 0 2 0 1 0 1 0	26 29 20 28 12 14 19 20 12 13 7
200 Keyanna Harris 20 Jessica Thomas 20 Jessica Thomas 20 Keyona Hayes 20 Adrienne Motley 10 Erykah Davenport 10 Shanesse Balley 20 Nigla Greene Sarah Mortesen 25 Arah 10 Jessica 10 Jessi	Final State of the	G-FGA 3-8 5-12 3-6 5-13 3-3 4-5 3-8 3-7 4-4 1-2 1-2 1-2 35-70 naif: 16 naif: 6	FG-FGA 0-2 4-7 1-1 2-7 0-0 0-0 2-7 0-1 0-0 0-0 0-0 9-25 -32 50.0 -16 66.7	1-1 0-0 1-2 0-0 3-3 1-3 0-0 0-0 0-0 3-4 1-1 10-14 9% Gar	Off 3 0 1 1 0 0 0 2 1 2 1 3 14	Def 5 0 6 2 2 2 0 2 3 3 1 3 29 5-70 9-25	Tot 8 0 7 3 2 2 2 0 4 4 5 5 6 43	1 0 2 3 4 1 0 2 1 1 1 1 16	7 14 8 12 9 9 8 6 8 5 3	3 5 0 5 0 0 3 2 0 0	1 0 2 2 1 2 0 0 1 2	0 0 1 0 1 0 0 0 0 0	4 2 0 0 0 2 0 1 0 1 0	26 29 20 28 12 14 19 20 12 13 7
00 Keyanna Harris 00 Jessica Thomas 00 Keyona Hayes 100 Keyona Hayes 100 Arrivan Hay	Final State of the	G-FGA 3-8 5-12 3-6 5-13 3-3 4-5 3-8 3-7 4-4 1-2 1-2 1-2 35-70 naif: 16 naif: 6	FG-FGA 0-2 4-7 1-1 2-7 0-0 0-0 2-7 0-1 0-0 0-0 0-0 9-25 -32 50.0 -16 66.7	1-1 0-0 1-2 0-0 3-3 1-3 0-0 0-0 0-0 3-4 1-1 10-14 9% Gar	Off 3 0 1 1 0 0 0 2 1 2 1 3 14	Def 5 0 6 2 2 2 0 2 3 3 1 3 29 5-70 9-25	Tot 8 0 7 3 2 2 2 0 4 4 5 5 6 43	1 0 2 3 4 1 0 2 1 1 1 1 16	7 14 8 12 9 9 8 6 8 5 3	3 5 0 5 0 0 3 2 0 0	1 0 2 2 1 2 0 0 1 2	0 0 1 0 1 0 0 0 0 0	4 2 0 0 0 2 0 1 0 1 0	26 29 20 28 12 14 19 20 12 13 7
00 Keyanna Harris 00 Isesical Thomas 00 Keyona Hayes 00 Keyona Hayes 00 Erykah Daweimort 00 Kingla Greene 10 Singla Greene 10 Singla Greene 10 Sarah Mortensen 10 Sar	Fi	G-FGA 3-8 5-12 3-6 5-13 3-3 4-5 3-7 4-4 1-2 1-2 35-70 nalf: 16 nalf: 6 nalf: 6 nalf: 6 nalf: 6 nalf: 6 nalf: 6	FG-FGA 0-2 4-7 1-1 2-7 0-0 0-0 2-7 0-1 0-0 0-0 0-0 0-0 9-25 -32 50.0 16 37.5 -9 66.7 illes Miami-No	1-1 0-0 1-2 0-0 3-3 1-3 0-0 0-0 0-0 3-4 1-1 10-14 10-14 9% Gar	Off 3 0 1 1 0 0 0 2 1 2 1 3 14	Def 5 0 6 2 2 2 0 0 2 3 3 1 3 29 5-70 0-14	Tot 8 0 7 3 2 2 0 4 4 5 5 2 6 43	1 0 2 3 4 1 0 2 1 1 1 1 16 .0% .4%	7 14 8 12 9 9 8 6 8 8 5 3	3 5 0 0 0 3 2 0 0 0	1 0 2 2 1 2 0 0 1 2 0	0 0 1 0 0 0 0 0 0 1 1 1	4 2 0 0 0 0 2 0 1 0 1 0	26 29 20 28 12 14 19 20 12 13 7 200 200 200 12
Meyanna Harris Messach Montage Meyanna Hayes Meya	st 22	G-FGA 3-8 5-12 3-6 5-13 3-3 4-5 3-8 3-7 4-4 1-2 1-2 35-70 nalf: 16 nalf: 6 unida M #21/22 nd 3rd 10 14	FG-FGA 0-2 4-7 1-1 2-7 0-0 0-0 2-7 0-1 0-0 0-0 0-0 9-25 -32 50.0 16 37.5-9 66.7 iiles Miami-No	1-1 0-0 1-2 0-0 3-3 1-3 0-0 0-0 0-0 3-4 1-1 10-14 10-14 9% Gar 9% Gar	Off 3 0 1 1 0 0 0 0 2 1 1 3 1 4 ne: 3 ne: 1	Def 5 0 6 2 2 2 2 0 2 3 3 1 3 29 9-25 0-14	Tot 8 0 7 3 2 2 0 4 4 5 5 2 6 43	1 0 2 3 4 1 0 2 1 1 1 1 16 .0% .4%	7 14 8 12 9 9 8 6 8 8 5 3	3 5 0 5 0 0 3 2 0 0 0	1 0 2 2 1 2 0 0 1 2 0 1 1 2 1	0 0 1 0 1 0 0 0 0 0 1 1 1	4 2 0 0 0 0 2 0 1 0 1 0 0 1 1 0 0	26 29 20 28 12 14 19 20 12 13 7 200 20adball 1
00 Keyanna Harris 00 Isesical Thomas 00 Keyona Hayes 00 Keyona Hayes 00 Erykah Daweimort 00 Kingla Greene 10 Singla Greene 10 Singla Greene 10 Sarah Mortensen 10 Sar	st 22	G-FGA 3-8 5-12 3-6 5-13 3-3 4-5 3-7 4-4 1-2 1-2 35-70 nalf: 16 nalf: 6 nalf: 6 nalf: 6 nalf: 6 nalf: 6 nalf: 6	FG-FGA 0-2 4-7 1-1 2-7 0-0 0-0 2-7 0-1 0-0 0-0 0-0 0-0 9-25 -32 50.0 16 37.5 -9 66.7 illes Miami-No	1-1 0-0 1-2 0-0 3-3 1-3 0-0 0-0 0-0 3-4 1-1 10-14 10-14 9% Gar	Off 3 0 1 1 0 0 0 0 2 1 1 3 1 4 ne: 3 ne: 1	Def 5 0 6 2 2 2 2 0 2 3 3 1 3 29 5-70 9-25 0-14	Tot 8 0 7 3 2 2 0 4 4 5 5 2 6 43	1 0 2 3 4 1 0 2 1 1 1 1 16 .0% .4%	7 14 8 12 9 9 8 6 8 5 3	3 5 0 5 0 0 3 2 0 0 0	1 0 2 2 1 2 0 0 1 1 2 0	0 0 1 0 0 0 0 0 0 1 1 4	4 2 0 0 0 0 2 0 1 0 1 0 0 1 1 0 0	26 29 20 28 12 14 19 20 12 13 7 200 Deadbal 1
Meyanna Harris Messach Montage Meyanna Hayes Meya	* * * * * * * * * * * * * * * * * * *	G-FGA 3-8 5-12 3-6 5-12 3-6 5-13 3-3 3-7 4-4 1-2 1-2 1-2 1-2 1-2 1-2 1-2 1-2 1-2 1-2	FG-FGA 0-2 4-7 1-1 2-7 0-0 0-0 2-7 0-1 0-0 0-0 0-0 9-25 -32 50.0 16 37.5-9 66.7 iiles Miami-No	1-1 0-0 1-2 0-0 3-3 1-3 0-0 0-0 0-0 3-4 1-1 10-14 10-14 9% Gar 9% Gar	Off 3 0 1 1 0 0 0 0 2 1 1 3 1 4 ne: 3 ne: 1	Def 5 0 6 2 2 2 2 0 2 3 3 1 3 29 9-25 0-14	Tot 8 0 7 3 2 2 0 4 4 5 5 2 6 43	1 0 2 3 4 1 0 2 1 1 1 1 1 1 1 1 1 1 1 1 1 1 1 1 1	7 14 8 12 9 9 8 6 8 8 5 3	3 5 0 5 0 0 3 2 0 0 0 0	1 0 2 2 2 1 2 0 0 1 1 2 0 1 1 1 1 1 1 1	0 0 1 0 1 0 0 0 0 0 1 1 1 4	4 2 0 0 0 0 2 0 1 0 1 0 0 1 1 0 0	26 29 20 28 12 14 19 20 12 13 7 200 20adball 1

exas Tech vs #21/22 M 1/27/16 12:00 p.m. at			enter (0	Coral G	able	s, Fl	a.)							
exas Tech 56 • 3-2							•							
		Total	3-Ptr		Rel	boun	ds .							
 Player 		FG-FGA	FG-FGA	FT-FTA	Off	Def	Tot	PF	TP	Α	TO	Blk	Stl	Min
2 Ivonne CookTaylor	*	4-7	0-0	0-0	0	5	5	0	8	0	3	0	2	30
Recee Caldwell	*	2-12	2-9	2-2	0	2	2	1	8	2	2	0	1	35
s Larryn Brooks	*	2-6	2-4	0-0	1	0	1	1	6	3	2	0	0	30
2 Jada Terry	*	4-5	0-0	3-6	1	5	6	4	11	0	0	1	0	26
3 Arella Guirantes	*	6-16	1-5	1-2	0	3	3	1	14	2	3	0	1	36
o Grayson Bright		0-0	0-0	0-2	1	0	1	0	0	1	0	1	1	10
o Brittany Brewer		2-4	0-0	1-2	3	1	4	3	5	0	4	1	0	17
2 Dayo Olabode		1-2	1-1	1-2	1	2	3	2	4	0	1	0	0	13
2 Ionna McKenzie		0-0	0-0	0-0	0	0	0	0	0	0	0	0	0	3
Team					3	5	8							
Totals		21-52	6-19	8-16	10	23	33	12	56	8	15	3	5	200
FG % 1st Half: 2-7 28.6% FT % 1st Half: 1-4 25.0% 21/22 Miami 74 • 5-1		I half: 7			ne: ne:	8-16	50	.6% 1.0%					R	ebound 5
		Total	3-Ptr		Rel	boun	ds .							
Player		FG-FGA	FG-FGA	FT-FTA	Off	Def			TP	Α	TO	Blk	Stl	Min
Keyanna Harris	*	2-5	0-1	0-1	2	3	5	2	4	1	3	0	1	23
3 Jessica Thomas	*	3-12	0-7	4-6	0	3	3	0	10	4	1	0	0	37
Keyona Hayes	*	5-12	0-0	2-2	6	4	10	3	12	3	2	2	2	27
3 Adrienne Motley	*	6-11	2-4	0-0	1	3	4	1	14	3	0	3	2	33
o Erykah Davenport	*	4-6	0-0	0-0	4	4	8	2	8	1	0	0	0	26
1 Laura Cornelius		8-13	6-10	0-0	0	1	1	1	22	0	1	0	1	22
4 Shaneese Bailey		1-2	0-1	0-0	1	3	4	1	2	0	1	0	0	12
5 Nigia Greene		0-2	0-2	0-0	0	0	0	0	0	0	1	0	0	10
2 Sarah Mortensen		0-0	0-0	0-0	0	0	0	0	0	0	0	0	0	1
Emese Hof Khaila Prather		1-3	0-0	0-0	1	1	2	0	2	0	0	1	0	6
		0-0	0-0	0-0				U	U	U	U	U	U	- 3
Team Totals		30-66	8-25	6-9	15	24	39	12	74	12	9	6	6	200
FG % 1st Half: 14-32 43.8% FG % 1st Half: 3-11 27.3% FT % 1st Half: 0-1 0.0% fficials: Billy Smith, Carla Fount schnical fouls: Texas Tech-None tendance: 722	2nd 2nd ain,	leffrey Sr	-14 35.7 5-8 75.0 nith	7% Gar 1% Gar	ne: : ne: ne:		32	i.5% !.0% i.7%						Deadball sebound:
CERTAGOCE. 722														
		2nd 3rd		Total				In	0		2nd		ist	
exas Tech	9	14 20		56		Point	s	Paint 22	T/		hano 12		eak	Bench
21/22 Miami	13	18 19	24	74		UM		30	1		13		0	26
									core ti					

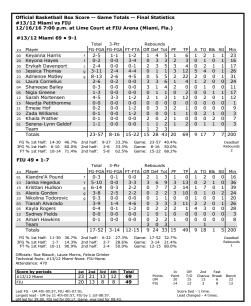
00 20	Player													
00 20	Player		Total	3-Ptr			ound							
20			FG-FGA	FG-FGA	FT-FTA	Off [Def T		TP	Α	TO	Blk	Stl	Mir
	Keyanna Harris	f	3-8	2-2	0-0	1	5	6 1	8	1	1	0	0	23
	Keyona Hayes	f	9-14	1-1	4-7	1	5	6 4	23	1	2	0	0	35
	Erykah Davenport	f	5-7	0-0	0-0	3		10 5		0	0	0	0	32
	Jessica Thomas	9	4-8	1-1	7-8	0	3	3 2		5	1	0	1	42
	Adrienne Motley	9	1-11	0-4	6-6	0	1	1 2	8	8	2	0	0	28
	Laura Cornelius		3-7	1-3	4-6	1	4	5 4		3	1	0	1	31
	Shaneese Bailey		1-1	0-0	2-2	0	0	0 2	4	0	1	0	1	- 7
	Nigia Greene		3-7	2-4	1-2	1	1	2 0	9	0	0	0	2	17
	Emese Hof		2-4	0-0	1-1	2	1	3 3	5	0	2	0	0	9
	Khaila Prather		0-0	0-0	0-0	0	0	0 1	0	0	2	0	0	- 3
	Team			7-15	25-32	1	30 4	40 24	94		1	_	5	225
FG 3FG FT	Totals % 1st Half: 13-33 39.4% % 1st Half: 3-6 50.0% % 1st Half: 12-14 85.7% /10 Ohio State 89 •	6 2nd	I half: 8	i-31 51.6 i-8 37.5 -12 66.7	5% OT:	2-3 1-1 5-6	66 10 83	.7% 00.0 .3%	Game: Game: Game:	7-1	5 4	6.79	b E	Deadh ebour 4
FG 3FG FT #9,	Totals % 1st Half: 13-33 39.4% % 1st Half: 3-6 50.0% % 1st Half: 12-14 85.7% /10 Ohio State 89 •	6 2nd	half: 16 half: 3 half: 8	i-31 51.6 i-8 37.5 -12 66.7	5% OT: 5% OT: 7% OT:	2-3 1-1 5-6 Reb	66 10 83 ound	.7% 00.0 .3%	Game: Game: Game:	31-1 7-1 25-	57 4 5 4 32 7	6.39 6.79 8.19	b E	Deadb ebour 4
FG 3FG FT #9,	Totals % 1st Half: 13-33 39.4% % 1st Half: 3-6 50.0% % 1st Half: 12-14 85.7% /10 Ohio State 89 • Player	6 2nd	I half: 16 I half: 3 I half: 8 Total FG-FGA	i-31 51.6 i-8 37.5 -12 66.7 3-Ptr FG-FGA	5% OT: 5% OT: 7% OT:	2-3 1-1 5-6 Reb Off I	66 10 83 ound	.7% 00.0 .3% Is	Game: Game: Game:	31-1 7-1 25-	57 4 5 4 32 7	6.39 6.79 8.19	Stl	Deadb ebour 4
FG 3FG FT #9,	Totals % 1st Half: 13-33 39.4% % 1st Half: 3-6 50.0% % 1st Half: 12-14 85.7% /10 Ohio State 89 • Player Alexa Hart	5 2nd 5 2nd 5-3	Total FG-FGA	i-31 51.6 i-8 37.5 -12 66.7 3-Ptr FG-FGA 0-0	5% OT: 5% OT: 7% OT: FT-FTA 1-3	2-3 1-1 5-6 Reb Off I	66 10 83 ound Def T	.7% 00.0 .3% Is ot PF	Game: Game: Game:	31-1 7-1 25-1	57 4 5 4 32 7	6.39 6.79 8.19 Blk 3	Sti	Mir 3
FG 3FG FT #9,	Totals % 1st Half: 13-33 39.4% % 1st Half: 3-6 50.0% % 1st Half: 12-14 85.7% /10 Ohio State 89 • Player Alexa Hart Shayla Cooper	5 2nd 5 2nd 5-3	Total FG-FGA 5-6 6-11	i-31 51.6 i-8 37.5 -12 66.7 3-Ptr FG-FGA 0-0 1-4	5% OT: 5% OT: 7% OT: FT-FTA 1-3 4-6	2-3 1-1 5-6 Reb Off I	66 10 83 ound Def T 3 7	.7% 00.0 .3% s ot PF 5 2	Game: Game: TP	31-1 7-1 25-1	57 4 5 4 32 7	6.39 6.79 8.19 Blk 3	Stl 0	Mir 33
FG 3FG FT #9, #8 22 32 03	Totals % 1st Half: 13-33 39.4% % 1st Half: 3-6 50.0% % 1st Half: 12-14 85.7% /10 Ohio State 89 • Player Alexa Hart Shayla Cooper Kelsey Mitchell	5 2nd 5 2nd 5-3	Total FG-FGA 5-6 6-11 9-21	i-31 51.6 i-8 37.5 -12 66.7 3-Ptr FG-FGA 0-0 1-4 5-11	5% OT: 5% OT: 7% OT: FT-FTA 1-3 4-6 6-7	2-3 1-1 5-6 Reb Off I 2 4	66 10 83 ound Def T 3 7	.7% 00.0 .3% s ot PF 5 2 11 4 4 4	Game: Game: TP 11 17 29	31-1 7-1 25-:	57 4 5 4 32 7 TO 0 8 5	6.39 6.79 8.19 Blk 3 0	Stl 0	Mir 3:
FG 3FG FT #9, #8 22 32 03 04	Totals % 1st Half: 13-33 39.4% % 1st Half: 3-6 50.0% % 1st Half: 12-14 85.7% /10 Ohio State 89 • Player Alexa Hart Shayla Cooper Kelsey Mitchell Sierra Calhoun	5-3 f f g	Total FG-FGA 5-6 6-11 9-21 3-13	3-Ptr FG-FGA 0-0 1-4 5-11 1-7	5% OT: 5% OT: 7% OT: FT-FTA 1-3 4-6 6-7 1-2	2-3 1-1 5-6 Reb Off I 2 4 0	66 10 83 ound Def T 3 7 :	.7% 00.0 .3% s ot PF 5 2 11 4 4 4 3 1	Game: Game: TP 11 17 29 8	31-1 7-1 25-1 A 1 3 2	57 4 5 4 32 7 TO 0 8 5	6.39 6.79 8.19 Blk 3 0 0	Stl 0 1 1 0	Mir 33 30 45
FG 3FG FT #9, #8 22 32 03 04 20	Totals % ist Half: 13-33 39.4% % ist Half: 3-6 50.0% % ist Half: 12-14 85.7% //10 Ohio State 89 • Player Alexa Hart Shayla Cooper Kelsey Mitchell Sierra Calhoun Asia Doss	5-3 f f	Total FG-FGA 5-6 6-11 9-21 3-13 1-6	3-Ptr FG-FGA 0-0 1-4 5-11 1-7 0-3	5% OT: 5% OT: 7% OT: 1-3 4-6 6-7 1-2 2-2	2-3 1-1 5-6 Reb Off I 2 4 0 2	66 10 83 ound Def T 3 7 4 1 4	.7% 00.0 .3% s ot PF 5 2 11 4 4 4 3 1 5 5	Game: Game: TP 11 17 29 8	31-1 7-1 25-3 A 1 3 2 0 2	57 4 5 4 32 7 TO 0 8 5 0	6.39 6.79 8.19 Blk 3 0 0	Stl 0 1 1 0 0	Mir 33 30 45 32
FG 3FG FT #9, ## 22 32 03 04 20 00 00	Totals % 1st Half: 13-33 39.4% % 1st Half: 3-6 50.0% % 1st Half: 12-14 85.7% /10 Ohio State 89 • Player Alexa Hart Shayla Cooper Kelsey Mitchell Sierra Calihoun Asia Doss Tori Mccoy	5-3 f f g	Total FG-FGA 5-6 6-11 9-21 3-13 1-6 2-2	3-Ptr FG-FGA 0-0 1-4 5-11 1-7 0-3 0-0	5% OT: 5% OT: 7% OT: 1-3 4-6 6-7 1-2 2-2 1-2	2-3 1-1 5-6 Reb Off I 2 4 0 2 1	66 10 83 ound Def T 3 7: 4 1 4	.7% 00.0 .3% s ot PF 5 2 11 4 4 4 3 1 5 5 4 3	TP 11 17 29 8 4	31-1 7-1 25-1 A 1 3 2 0 2	57 4 5 4 32 7 TO 0 8 5 0 1	6.39 6.79 8.19 Blk 3 0 0 0	Stl 0 1 1 0 0 0 0	Mir 33 30 45 32 40
FG 3FG FT #9, ## 22 32 03 04 20 00 23	Totals % ist Half: 13-33 39.4% % ist Half: 3-6 50.0% % ist Half: 22-14 85.7% /10 Ohio State 89 • Player Alexa Hart Shayla Cooper Kelsey Mitchell Sierra Calhoun Asia Doss Tori Mccoy Kıara Lewis	5-3 f f g	Total FG-FGA 5-6 6-11 9-21 3-13 1-6 2-2 5-8	3-Ptr FG-FGA 0-0 1-4 5-11 1-7 0-3 0-0 1-3	5% OT: 5% OT: 7% OT: 1-3 4-6 6-7 1-2 2-2 1-2 0-0	2-3 1-1 5-6 Reb Off I 2 4 0 2 1 1	66 10 83 ound Def T 3 7 4 1 4 3	.7% 00.0 .3% Is ot PF 5 2 11 4 4 4 3 1 5 5 4 3 1 2	TP 11 17 29 8 4 5 11	31-1 7-1 25-1 A 1 3 2 0 2 0	57 4 5 4 32 7 TO 0 8 5 0 1 1	6.39 6.79 8.19 Blk 3 0 0 0 0 1	Stl 0 1 1 0 0 0 0 0 0	Mirror 33 30 45 32 40 14 16
FG 3FG FT #9, ## 22 32 03 04 20 00 23 24	Totals % 1st Half: 13-33 39.4% % 1st Half: 3-6 50.0% % 1st Half: 12-14 85.7% /10 Ohio State 89 • Player Alexa Hart Shayla Cooper Kelsey Mitchell Sierra Calihoun Asia Doss Tori Mccoy	5-3 f f g	Total FG-FGA 5-6 6-11 9-21 3-13 1-6 2-2	3-Ptr FG-FGA 0-0 1-4 5-11 1-7 0-3 0-0	5% OT: 5% OT: 7% OT: 1-3 4-6 6-7 1-2 2-2 1-2	2-3 1-1 5-6 Reb Off I 2 4 0 2 1	66 10 83 ound Def T 3 7: 4 1 4	.7% 00.0 .3% s ot PF 5 2 11 4 4 4 3 1 5 5 4 3	TP 11 17 29 8 4 5 11	31-1 7-1 25-1 A 1 3 2 0 2	57 4 5 4 32 7 TO 0 8 5 0 1	6.39 6.79 8.19 Blk 3 0 0 0	Stl 0 1 1 0 0 0 0	Mir 33 30 45 32 40

Official Basketball Box Sco	re Ga	me Tota	als Fi	nal Stat	istics						
Old Dominion vs #18/16 N 12/04/16 2:02 p.m. at Co	liami										
	ai Gable	15, FId.	(watsc	o Cente	"						
Old Dominion 56 • 3-3	Total	3-Ptr		Rehoun							
** Plaver			ET-ETA	Off Def		TP	۱ ۵	то	RIV	SHI	Min
	· 4-10	0-0	1-4	3 6	9 3	9	0	2	1	1	30
	1-5	0-0	0-0	0 1	1 3	2	2	5	0	Ô	21
	8-16	3-5	5-6	1 4	5 4	24	3	4	0	3	37
	1-3	0-1	2-2	0 3	3 3	4	1	1	1	0	16
	6-12	0-0	0-1	3 10	13 4	12	3	3	1	1	36
oo Rhaven Kemp	0-2	0-1	0-0	0 1	1 1	0	3	5	Ô	2	16
na Tessica Munoz	0-0	0-0	0-0	0 0	0 0	0	0	0	0	0	- 5
os Gianna Smith	1-4	1-2	2-4	1 0	1 2	5	0	1	0	1	22
14 Annika Holonainen	0-0	0-0	0-0	0 0	0 0	0	0	0	0	0	0+
20 Kevana Brown	0-2	0-2	0-2	0 0	0 0	0	0	0	0	0	8
34 Odegua Olgbokie	0-1	0-0	0-0	0 1	1 1	0	0	0	0	0	9
Team				2 3	5			1			
Totals	21-55	4-13	10-19	10 29	39 21	56	12	22	3	8	200
3FG % 1st Half: 2-7 28.6% 2 FT % 1st Half: 5-8 62.5% 2 #18/16 Miami 66 • 7-1	nd half: 5	9-6 33.1 -11 45.5	% Gan	ne: 4-13 ne: 10-19							4
	Total	3-Ptr		Reboun							
** Player		FG-FGA				TP		TO			Min
00 Reyallia Hallis	• 0-5	0-2	2-2	2 1	3 1	2	3	1	0	2	23
	6-12	2-4 0-1	7-10 6-7	0 3	3 3	21 18	5	4	0	3	34 28
	6-12	0-1	0-0	1 1	2 3	18	2	1	0	0	28
	4-8	0-0	0-0	1 4	5 3	8	0	0	2	5	23
	1-3	1-1	0-2	0 0	0 1	3	0	3	0	2	22
01 Laura Cornelius	0-2	0-1	0-0	0 0	3 0	0	0	1	0	0	9
04 Shaneese Bailey	3-3	1-1	2-2	0 2	2 1	9	0	1	0	1	17
os Nigia Greene	0-0	0-0	0-0	0 0	0 0	0	0	0	0	0	2
21 Emese Hof	1-6	0-0	1-2	2 4	6 2	3	1	1	1	0	15
25 Khaila Prather	0-1	0-0	0-0	0 0	0 1	0	Ô	1	0	1	3
Team	0-1	0-0	0-0	0 6	6			-		- 1	,
Totals	22-58	4-11	18-25	8 29	37 18	66	13	15	4	15	200
	,		1			00					
	nd half: 15			ne: 22-58	37.9%						ebounds
	nd half: 3			ne: 4-11						К	ebounas 6
			001	20 23							
Officials: Jennifer Rezac, Mark Hard- Technical fouls: Old Dominion-TFAM	astle, Marc	Merritt									
Technical fouls: Old Dominion-TEAM Attendance: 537	. #18/16 M	iami-Non	е.								
Score by periods 1st	2nd 3rd	4th	Total		In		er	2nd	Fa	st	
Old Dominion 12	13 15	16	56	Point				hance			Bench
#18/16 Miami 16	7 20	23	66	ODU	11		5	9	3	′	5

Score tied - 5 times. Lead changed - 4 times.

Lovola Chicago 43 • 0-		ral Gabl	.cə, r ld	***al5		ciiti)							
Loyola Chicago 43 • 0-	•	Total	3-Ptr		Rel	noun	15							
e Player		FG-FGA	FG-FGA	FT-FTA	Off	Def	Tot	PF	TP	Α	TO	Blk	Stil	Min
3 Katie Salmon	ſ	5-13	0-2	2-4	0	4	4	1	12	1	4	0	0	34
33 Lee Williams	f	1-3	0-0	0-0	3	4	7	2	2	1	0	0	0	19
o Kaitlyn Williams	a	2-8	2-6	0-0	0	0	0	0	6	0	2	0	1	31
2 Citiana Negatu	9	1-5	0-0	3-5	1	0	1	0	5	0	4	0	1	31
1 Miya Williams	9	0-2	0-2	0-0	0	2	2	0	0	0	1	0	0	11
3 Kianna Mayers		0-0	0-0	0-0	0	1	1	0	0	0	0	1	0	3
s Tiara Wallace		3-5	1-1	0-0	0	1	1	2	7	4	2	0	1	19
11 Brandi Segars		1-10	0-1	1-2	1	3	4	1	3	3	2	1	2	28
2 Kiana Coomber		3-6	1-2	1-2	0	4	4	1	8	0	4	0	0	24
Team					3	4	7	_		_	2	_		
Totals		16-52	4-14	7-13	8	23	31	7	43	9	21	2	5	200
FT % 1st Half: 4-6 66.79 #14/16 Miami 81 • 8-1		d half: 3	1-7 28.6 3-7 42.9	9% Gar	ne:	-	-	.8%						3
		Total	3-Ptr		Ret	oune	is .							
* Player			FG-FGA	FT-FTA		Def :		PF	TP	Α	TO	Blk	Stl	Min
o Keyanna Harris	f	2-3	0-1	0-0	0	3	3	2	4	1	0	0	2	18
Kevona Haves	f	2-2	0-0	1-2	1	5	6	2	5	1	0	- 1	1	18
80 Erykah Davenport	f	5-6	0-0	0-0	5	4	9	2	10	0	1	1	0	14
Erykah Davenport Jessica Thomas	9	2-9	0-5	0-0	0	4	4	0	4	5	2	1	0	26
Erykah Davenport Jessica Thomas Adrienne Motley		2-9 5-14	0-5 2-7	0-0 0-0	0	4	4	0	4	5	2	0 2	0 2 2	26 26
Erykah Davenport Jessica Thomas Adrienne Motley Laura Cornelius	9	2-9 5-14 5-8	0-5 2-7 2-5	0-0 0-0 1-1	0 1 0	4 1 0	4 2 0	0 0 2	4 12 13	5 3 2	1	1 0 2 0	0 2 2 2	26 26 18
Erykah Davenport Jessica Thomas Adrienne Motley Laura Cornelius Shaneese Bailey	9	2-9 5-14 5-8 3-5	0-5 2-7 2-5 0-1	0-0 0-0 1-1 1-1	0 1 0 0	4 1 0 3	2 0 3	0 0 2 0	12 13 7	5 3 2 2	1 1 1	1 0 2 0 0	0 2 2 2	26 26 18 16
Erykah Davenport Jessica Thomas Adrienne Motley Laura Cornelius Shaneese Bailey Nigia Greene	9	2-9 5-14 5-8 3-5 5-9	0-5 2-7 2-5 0-1 4-8	0-0 0-0 1-1 1-1 0-0	0 1 0 0 1	4 1 0 3	4 2 0 3 4	0 0 2 0	4 12 13 7 14	5 3 2 2 2	1 1 1 1	1 0 2 0 0	0 2 2 2 1 3	26 26 18 16 22
Erykah Davenport Jessica Thomas Adrienne Motley Laura Cornelius Shaneese Bailey Nigia Greene Sarah Mortensen	9	2-9 5-14 5-8 3-5 5-9 2-6	0-5 2-7 2-5 0-1 4-8 2-4	0-0 0-0 1-1 1-1 0-0 0-0	0 1 0 0 1 3	4 1 0 3 3 3	4 2 0 3 4 6	0 0 2 0 1 3	4 12 13 7 14 6	5 3 2 2 2 2 3	1 1 1 1	1 0 2 0 0 0	0 2 2 2 1 3 0	26 26 18 16 22 12
Erykah Davenport Sessica Thomas Adrienne Motley Laura Cornelius Shaneese Bailey Siglia Greene Sarah Mortensen	9	2-9 5-14 5-8 3-5 5-9 2-6 1-5	0-5 2-7 2-5 0-1 4-8 2-4 0-0	0-0 0-0 1-1 1-1 0-0 0-0	0 1 0 0 1 3 2	4 1 0 3 3 3	4 2 0 3 4 6 3	0 0 2 0 1 3	4 12 13 7 14 6 2	5 3 2 2 2 2 3 1	2 1 1 1 1 1 3	1 0 2 0 0 0 0 0	0 2 2 2 1 3 0	26 26 18 16 22 12
Erykah Davenport Erykah Davenport Erykah Davenport Erykah Davenport Erykah Davenport Autor Davenport Erykah Davenport Autor Davenport Erykah Davenpo	9	2-9 5-14 5-8 3-5 5-9 2-6 1-5 0-3	0-5 2-7 2-5 0-1 4-8 2-4 0-0 0-0	0-0 0-0 1-1 1-1 0-0 0-0 0-0 2-6	0 1 0 0 1 3 2	4 1 0 3 3 3 1 2	4 2 0 3 4 6 3 5	0 0 2 0 1 3 2	4 12 13 7 14 6 2	5 3 2 2 2 2 3 1	1 1 1 1 1 3	1 0 2 0 0 0 0 0 3	0 2 2 2 1 3 0 1	26 26 18 16 22 12 13 10
Erykah Davenport Sessica Thomas Adrienne Motley Laura Cornellius Shaneese Bailey Nigla Greene Sarah Mortensen Emese Hof Khaila Prather	9	2-9 5-14 5-8 3-5 5-9 2-6 1-5	0-5 2-7 2-5 0-1 4-8 2-4 0-0	0-0 0-0 1-1 1-1 0-0 0-0	0 1 0 0 1 3 2	4 1 0 3 3 3	4 2 0 3 4 6 3	0 0 2 0 1 3	4 12 13 7 14 6 2	5 3 2 2 2 2 3 1	2 1 1 1 1 1 3	1 0 2 0 0 0 0 0	0 2 2 2 1 3 0	26 26 18 16 22 12
100 Erýkah Davenport 11 Jessica Thomas 121 Adrienne Motley 11 Laura Cornellius 122 Sarah Mortensen 123 Ermes Hof 134 Khaila Prather 145 Khaila Prather 155 Khaila Prather 156 Serena-Lynn Geldof	9	2-9 5-14 5-8 3-5 5-9 2-6 1-5 0-3	0-5 2-7 2-5 0-1 4-8 2-4 0-0 0-0	0-0 0-0 1-1 1-1 0-0 0-0 0-0 2-6	0 1 0 0 1 3 2 3	4 1 0 3 3 3 1 2 0 2	4 2 0 3 4 6 3 5 0	0 0 2 0 1 3 2	4 12 13 7 14 6 2	5 3 2 2 2 2 3 1	1 1 1 1 1 3	1 0 2 0 0 0 0 0 3	0 2 2 2 1 3 0 1	26 26 18 16 22 12 13 10 7
100 Erykah Davenport 201 Jessica Thomas 210 Adrienne Motley 210 Adrienne Motley 211 Sharease Balley 212 Errorelius 213 Shaneese Balley 213 Errorelius 214 Errorelius 215 Khalla Prather 215 Errorelius 216 Khalla Prather 216 Errorelius 217 Errorelius 217 Errorelius 218 Challa Prather 218 Challa Frather 218 Challa Frath	g g 6 2nd 6 2nd 6 2nd Spuric	2-9 5-14 5-8 3-5 5-9 2-6 1-5 0-3 1-1 33-71 d half: 20 d half: 20	0-5 2-7 2-5 0-1 4-8 2-4 0-0 0-0 0-0 10-31 10-34 58.8 1-15 46.2 1-2 1-3 1-3 1-3 1-3 1-3 1-3 1-3 1-3 1-3 1-3	0-0 0-0 1-1 1-1 0-0 0-0 0-0 2-6 0-0 5-10 5-10 Gar	0 1 0 0 1 3 2 3 0	4 1 0 3 3 3 1 2 0 2 31 3-71	4 2 0 3 4 6 3 5 0 3 4 8 4 8 4 8 8 8 8 8 8 8 8 8 8 8 8 8 8	0 0 2 0 1 3 2 1 2	4 12 13 7 14 6 2 2 2	5 3 2 2 2 2 3 1 0	1 1 1 1 1 3 1	1 0 2 0 0 0 0 3 0	0 2 2 2 1 3 0 1 0 1	26 26 18 16 22 12 13 10
io Erykah Davenport ja Jessica Thomas ja Adrienne Motley ja Laura Cornelius la Shaneese Balley Shigia Greensen ja Erick Shigia Greensen ja Erick Shigia Greensen ja Erick Shigia Prather ja Serena-Lynn Geldof Team Totals F6 % 1st Half: 13-37 35.19 F6 % 1st Half: 3-16 18.89 F6 % 1st Half: 3-6 50.09 Fficials: Maj Forberp, Pulsain	g g 6 2nd 6 2nd 6 2nd Spuric	2-9 5-14 5-8 3-5 5-9 2-6 1-5 0-3 1-1 33-71 d half: 20 d half: 20	0-5 2-7 2-5 0-1 4-8 2-4 0-0 0-0 0-0 10-31 10-34 58.8 1-15 46.2 1-2 1-3 1-3 1-3 1-3 1-3 1-3 1-3 1-3 1-3 1-3	0-0 0-0 1-1 1-1 0-0 0-0 0-0 2-6 0-0 5-10 5-10 Gar	0 1 0 0 1 3 2 3 0 1 17	4 1 0 3 3 3 1 2 0 2 31 3-71	4 2 0 3 4 6 3 5 0 3 4 8 4 8 4 8 8 8 8 8 8 8 8 8 8 8 8 8 8	0 0 2 0 1 3 2 1 2 1 2	4 12 13 7 14 6 2 2 2	5 3 2 2 2 2 3 1 0	1 1 1 1 1 3 1	1 0 2 0 0 0 0 3 0	0 2 2 2 1 3 0 1 0 1	26 26 18 16 22 12 13 10 7
io Erykah Davenport 23 Adrienne Motley 23 Adrienne Motley 24 Adrienne Motley 25 Annesse Bailey 25 Sarah Mortensen 25 Sarah Mortensen 26 Emses Hof 25 Khalla Prather 26 Serana-Lynn Geldof Team 76 Val Haff: 13-37 35-18 76 Val Haff: 13-37 35-18 76 Val Haff: 13-37 35-18 76 Val Haff: 13-37 55-18 77 Val Haff: 13-37 55-18 78 Val Haff: 13-37 55-18 79 Va	9 9 9 6 2nd	2-9 5-14 5-8 3-5 5-9 2-6 1-5 0-3 1-1 33-71 d half: 20 d half: 20 d half: 20 ck, Tim D #14/16 l	0-5 2-7 2-5 0-1 4-8 2-4 0-0 0-0 0-0 10-31 10-34 58.8 2-4 50.6 2-4 50.6	0-0 0-0 1-1 1-1 0-0 0-0 0-0 2-6 0-0 5-10 5-10	0 1 0 0 1 3 2 3 0 1 17	4 1 0 3 3 3 1 2 0 2 31 33-71 0-31 5-10	4 2 0 3 4 6 3 5 0 3 48 48 46 32 50	0 0 2 0 1 3 2 1 2 17 .5% .3% .0%	4 12 13 7 14 6 2 2 2 2	5 3 2 2 2 2 3 1 0 0	2 1 1 1 1 1 1 1 1 1 1 1 1 1 1 1 1	1 0 2 0 0 0 0 0 3 0 0 7	0 2 2 2 1 3 0 1 0 1 1 15	26 26 18 16 22 12 13 10 7 200 Deadball ebounds 3
one Erykah Davenport 20 Jessica Thomas 21 Adrienne Motley 22 Adrienne Motley 23 Adrienne Motley 24 Shanesse Balley 25 Singlia Greene 25 Sarah Mortensen 25 Sarah Mortensen 25 Sarah Mortensen 25 Sarah Mortensen 26 Sarah Mortensen 26 Sarah Mortensen 26 Sarah Mortensen 27 Sarah Mortensen 27 Sarah Mortensen 28 Sarah Mortensen 28 Sarah Mortensen 28 Sarah Mortensen 29 Sarah Mortensen 29 Sarah Mortensen 29 Sarah Mortensen 20 Sarah Mort	9 9 9 6 2nd Spurice-None.	2-9 5-14 5-8 3-5 5-9 2-6 1-5 0-3 1-1 33-71 d half: 20 d half: 7 d half: 2 eck, Tim D	0-5 2-7 2-5 0-1 4-8 2-4 0-0 0-0 0-0 10-31 10-34 58.8 15 46.7 10-4 50.0 10-4 10-1 10-1 10-1 10-1 10-1 10-1 10-	0-0 0-0 1-1 1-1 1-1 0-0 0-0 0-0 2-6 0-0 5-10 3% Gar 7% Gar	0 1 0 0 1 3 2 3 0 1 17	4 1 0 3 3 3 1 2 0 2 31 3-71	4 2 0 3 4 6 3 5 0 3 48 48 46 32 50	0 0 2 0 1 3 2 1 2 17 .5% .3%	4 12 13 7 14 6 2 2 2 2	5 3 2 2 2 2 3 1 0 0	2 1 1 1 1 1 1 1 3 1 1 1 1 1 1 1 1 1 1 1	1 0 2 0 0 0 0 0 3 0 0 7	0 2 2 2 1 3 0 0 1 1 15 R	26 26 18 16 22 12 13 10 7

BOX SCORES



20 Vai 23 Chi 21 Mia 21 Kee 11 Cai 12 Olu 24 Ale 25 Jor 34 Olu	yer ra Goode nessa Neal ance Graham t Crooms ena Samuels ndice Beverly iwadamilol Oloyede xis Taylor dan Meaur Pickett	f f c g	Total FG-FGA 2-9 1-4 2-6 2-12 4-9 3-4	3-Ptr FG-FGA 1-5 0-1 0-0 1-4	FT-FTA 1-2 0-0		Def 2		PF 2	TP 6	Α 0	TO 2	Blk 1	Stl 3	Min 32
14 Tia 20 Vai 23 Chi 21 Kei 21 Cai 12 Olt 24 Ale 25 Jor 34 Olt	ra Goode nessa Neal ance Graham a Crooms ena Samuels ndice Beverly wadamilol Oloyede xis Taylor	f c g	2-9 1-4 2-6 2-12 4-9	1-5 0-1 0-0	1-2	1								3	
20 Vai 23 Chi 21 Mia 21 Kee 11 Cai 12 Olu 24 Ale 25 Jor 34 Olu	nessa Neal ance Graham a Crooms ena Samuels ndice Beverly awadamiloi Oloyede xis Taylor	f c g	1-4 2-6 2-12 4-9	0-1 0-0									1		
23 Chi 21 Mia 21 Kei 21 Cai 22 Olu 24 Ale 25 Jor 34 Olu	ance Graham crooms ena Samuels ndice Beverly wadamilol Oloyede xxis Taylor	9	2-6 2-12 4-9	0-0	0-0				3						
01 Mia 21 Kei 11 Cai 12 Olu 24 Ale 25 Jor 34 Olu	e Crooms ena Samuels ndice Beverly iwadamilol Oloyede xis Taylor	g	2-12 4-9		0-2	3	0	0	2	2	1	0	1	0	18
21 Kee 11 Cai 12 Olu 24 Ale 25 Jor 34 Olu	ena Samuels ndice Beverly wadamilol Oloyede xis Taylor		4-9		0-2	1	2	3	1	5	2	2	0	2	29
11 Cai 12 Olu 24 Ale 25 Jor 34 Olu	ndice Beverly wadamilol Oloyede xis Taylor	q		0-3	0-2	0	2	2	2	8	0	4	0	3	36
12 Olu 24 Ale 25 Jor 34 Olu	wadamilol Oloyede xis Taylor			0-3	0-0	1	0	1	2	6	1	4	0	0	16
Ale S Jor OL	xis Taylor		0-2	0-0	1-2	0	0	0	1	1	0	0	0	0	10
s Jor			1-3	0-0	1-2	2	3	5	0	3	0	0	1	0	25
34 OIL		-	0-1	0-0	0-0	0	0	0	0	3	0	0	0	1	23
	waseun Adeniii		0-0	0-0	0-0	0	0	0	0	0	0	0	0	0	2
Tea		-	0-0	0-0	0-0	0	3	3		- 0	U	2	U	U	- 2
	als	-	15-50	2-13	3-12			23	13	35	4	15	4	10	200
e Pla				3-Ptr FG-FGA		Off		Tot		TP	А	то		Stl	Min
	yanna Harris	f	2-4	1-2	1-3	3	1	4	1	6	2	0	0	3	17
	yona Hayes	f	2-3	0-1	0-1	0	3	3	1	4	0	1	0	0	17
	kah Davenport	f	6-7	0-0	3-4	3	1	4	0	15	0	2	0	2	18
	sica Thomas	g	2-8	1-5	0-0	0	2	2	0	5	5	3	0	3	24
	rienne Motley	q	6-9	3-4	0-0	1	2	3	1	15	2	0	0	0	21
	ıra Cornelius aneese Bailev		2-8 0-2	1-5 0-1	2-2	2	2	4	2	5	3	2	0	0	21
	aneese Bailey ila Greene		2-7	1-4	0-0	0	1	1	1	5	1	2	0	0	19
	rah Mortensen		2-7	2-3	0-0	2	5	7	3	6	1	0	0	0	19
	vdia Petithomme		0-0	0-0	0-0	0	0	ó	0	0	2	1	0	0	3
	ese Hof		4-6	0-0	0-0	2									
									1	8	1	1		0	
	da Williams		1-1	0-0	0-0	1	4	6	1	8	1	1	1	0	15
22 Za				0-0	0-0					2			1		15
z Zai	da Williams		1-1			1	2	3	1	2	0	0	1	0	15

1a	icial Basketball Box ine vs #11/11 Miam /20/16 5:00 p.m. at								cs						
Ма	ine 51 • 7-6														
			Total	3-Ptr			ooun								
	Player		FG-FGA	FG-FGA	FT-FTA	Off	Def	Tot	PF	TP	Α	TO	Blk	Sti	Min
3	Laia Sole	f	3-4	0-0	0-0	0	1	1	1	6	0	2	0	0	17
51	Fanny Wadling	f	1-2	0-1	1-3	0	1	1	1	3	3	0	1	1	32
2	Blanca Millan	9	0-3	0-2	0-0	0	0	0	2	0	0	0	0	1	11
3	Tanesha Sutton	9	3-6	1-2	6-7	3	3	6	3	13	2	2	0	0	30
2	Sigi Koizar	q	2-13	1-10	2-2	0	2	2	1	7	4	3	0	0	28
13	Naira Caceres		0-3	0-0	0-0	0	0	0	1	0	0	2	0	2	24
14	Maddy Mcvicar		0-0	0-0	0-0	0	0	0	1	0	0	0	0	0	3
0	T. Stojsavljevic Julie Brosseau		4-11	0-0 2-6	0-0	0	0	0	0	10	0	1	0	1	6 21
11	Sheraton lones		1-3	0-0	2-4	3	2	5	0	4	0	0	0	0	11
1	Anita Kelaya		1-3	0-0	2-4	0	2	2	1	4	0	1	0	0	12
2	I. Hernandez Pepe		1-2	0-0	0-0	1	0	1	0	2	0	0	0	0	2
3	Kirsten Johnson		0-0	0-0	0-0	0	0	0	0	0	0	1	0	0	3
	Team				0.0	2	3	5		ď	_	3			
	Totals		17-49	4-22	13-18	9	14	23	13	51	9	15	1	6	200
	1/11 Miami 76 • 11-	1	Total	3-Ptr			oun								
	Player				FT-FTA		Def		PF	TP		TO		StI	Min
0	Keyanna Harris	f	4-6	1-1	0-0	1	1	2	2	9	0	3	0	1	24
10	Keyona Hayes	f	2-7	0-0	2-2	6	3	10	3	11	1	2	1	0	24
13	Erykah Davenport Jessica Thomas	f	5-7	1-6	1-2	0	5	5	0	12	7	0	0	1	31
2	Adrienne Motley	9	8-9	3-3	2-2	0	1	1	1	21	3	1	0	0	29
11	Laura Cornelius		2-6	0-1	2-2	2	Ô	2	3	6	2	2	0	1	19
14	Shaneese Bailey		0-1	0-0	0-0	0	1	1	0	0	1	1	0	1	8
15	Nigia Greene		2-3	1-2	0-0	1	2	3	2	5	0	0	0	0	11
2	Sarah Mortensen		0-2	0-2	0-0	0	0	0	1	0	1	2	0	0	11
5	Neydja Petithomme		0-0	0-0	0-0	0	0	0	0	0	0	0	0	0	1
1	Emese Hof		3-5	0-0	0-0	0	2	2	3	6	1	0	1	0	14
22	Zada Williams Khaila Prather		0-0	0-0	0-0	0	0	0	1	0	0	0	0	0	1 2
51	Serena-Lynn Geldof		0-0	0-0	0-0	0	1	1	0	0	0	0	0	0	2
11	Team		0-0	0-0	0-0	0	4	4	0	- 0	0	1	0	- 0	
_	Totals		31-60	6-15	8-9	15	25	40	18	76	17	14	2	4	200
FG FT ffic	i % 1st Half: 17-30 56.7% % 1st Half: 2-6 33.3% "% 1st Half: 5-5 100.0 itals: Edward Sidlasky, Fator inical fouls: Maine-None. #1 indance: 624	2n 2n Ciss	d half: 3 oko-Steph	1-9 44.4 1-4 75.0 nens, Mich	4% Gar 0% Gar			40	.7% .0% .9%						Deadball ebounds 1
ico	re by periods	1st	2nd 3rd	1 4th	Total				In	0	rr	2nd	Fa	st	
		14	14 13		51		Point		Paint 14	T/	0 0	hance 12	Bre		Bench 22
Mair	/11 Miami	21	20 13	22	76		UM	ec.	40	2	1	14	1		17
	/II Pildilli														

	icial Basketball Box 5	Score	e Gar	ne Tota	ıls Fi	nal :	Stat	isti	cs	_				_	
#7,	/7 Florida State vs #	11/	11 Mian	ni					-						
	.,				Irdi Gau	nes,	Fia	.,							
#7	/7 Florida State 81	13-				D - 1									
			Total	3-Ptr	FT-FTA		oun		25						
	Player The		FG-FGA	n-n	4-6	Off 6		Tot 11	PF 3	TP 14	A	TO 2	Blk 0	Stl 1	Min 27
20	Shakayla Thomas			0-0	1-2	1	1	11	5	14	3	3	0	2	27
10	Ivey Slaughter Leticia Romero	f	1-3 7-11	3-6	2-2	0	3	3	0	19	6	2	0	4	30
12		9	3-8	0-2	4-5	4	3	7	1	10	4	3	0	1	35
	Imani Wright	9	7-13	4-7	1-1	0	4	4	2	19	1	0	0	1	36
01	A'Tvanna Gaulden	9	0-0	0-0	1-2	0	0	0	1	19	0	0	0	0	2
11	Maria Conde		1-3	0-0	0-0	0	1	1	1	2	1	0	0	0	14
13	Nausia Woolfolk		0-0	0-2	0-0	0	0	0	0	0	0	1	0	0	14
24	Nicole Ekhomu		0-0	0-0	0-0	0	0	0	1	0	0	0	0	0	2
	Ama Degbeon	- 1	0-0	0-0	0-0	0	0	0	2	0	0	2	0	0	4
12	Kai James		0-0	0-0	0-0	2	2	4	0	0	0	0	0	0	5
	Chatrice White		5-11	0-3	3-3	6		10	2	13	0	1	1	0	22
6	Team		J	0.5	33	1	0	1	-		-	-		-	-
_	Totals	\neg	29-66	7-21	16-21			43	18	81	15	14	1	9	200
	% 1st Half: 14-33 42.4%		half: 15			ne: 2						-			Deadb
#1	1/11 Miami 66 • 11-	2, 0													
			Total	3-Ptr			oun								
	Player		FG-FGA	FG-FGA	FT-FTA	Off	Def	Tot	PF	TP		то			
00	Keyanna Harris	f	FG-FGA 1-2	FG-FGA 0-0	3-4	Off 2	Def 2	Tot 4	1	5	3	1	0	2	18
00 20	Keyanna Harris Keyona Hayes	f	FG-FGA 1-2 1-4	0-0 0-1	3-4 0-2	Off 2	Def 2 0	Tot 4 1	0	5 2	3	1 2	0	2	18 18
00 20 30	Keyanna Harris Keyona Hayes Erykah Davenport	f	1-2 1-4 0-3	0-0 0-1 0-0	3-4 0-2 0-0	Off 2 1 0	Def 2 0 1	Tot 4 1	1 0 1	5 2 0	3 0 1	2 2	0	2 1 0	18 18
00 20 30 03	Keyanna Harris Keyona Hayes Erykah Davenport Jessica Thomas	f f g	1-2 1-4 0-3 7-12	0-0 0-1 0-0 4-6	3-4 0-2 0-0 2-3	Off 2 1 0	Def 2 0 1 3	Tot 4 1 1 3	1 0 1	5 2 0 20	3 0 1	1 2 2 6	0 0 0	2 1 0	18 18 17 36
00 20 30 03 23	Keyanna Harris Keyona Hayes Erykah Davenport Jessica Thomas Adrienne Motley	f	1-2 1-4 0-3 7-12 6-11	FG-FGA 0-0 0-1 0-0 4-6 4-7	3-4 0-2 0-0 2-3 2-4	Off 2 1 0 0	Def 2 0 1 3	Tot 4 1 1 3	1 0 1 1 2	5 2 0 20 18	3 0 1 1	1 2 2 6 1	0 0 0	2 1 0 1	18 18 17 36 35
00 20 30 03 23	Keyanna Harris Keyona Hayes Erykah Davenport Jessica Thomas Adrienne Motley Laura Cornelius	f f g	FG-FGA 1-2 1-4 0-3 7-12 6-11 0-4	FG-FGA 0-0 0-1 0-0 4-6 4-7 0-1	3-4 0-2 0-0 2-3 2-4 2-2	Off 2 1 0 0 0	Def 2 0 1 3 1 4	Tot 4 1 1 3 1 5	1 0 1 1 2 3	5 0 20 18 2	3 0 1 1 1 2	1 2 2 6 1 3	0 0 0 0	2 1 0 1 0 2	18 17 36 35 23
00 20 30 03 23 01	Keyanna Harris Keyona Hayes Erykah Davenport Jessica Thomas Adrienne Motley Laura Cornelius Shaneese Bailey	f f g	FG-FGA 1-2 1-4 0-3 7-12 6-11 0-4 0-0	FG-FGA 0-0 0-1 0-0 4-6 4-7 0-1 0-0	3-4 0-2 0-0 2-3 2-4 2-2 0-0	Off 2 1 0 0 0 1 1 0	Def 2 0 1 3 1 4 0	Tot 4 1 1 3 1 5	1 0 1 1 2 3 2	5 0 20 18 2	3 0 1 1 1 2 0	1 2 2 6 1 3	0 0 0 0 0 0	2 1 0 1 0 2	18 17 36 39 23
00 20 30 03 23 01 04	Keyanna Harris Keyona Hayes Erykah Davenport Jessica Thomas Adrienne Motley Laura Cornellus Shaneese Bailey Nigia Greene	f f g	FG-FGA 1-2 1-4 0-3 7-12 6-11 0-4 0-0 1-3	FG-FGA 0-0 0-1 0-0 4-6 4-7 0-1 0-0 1-3	3-4 0-2 0-0 2-3 2-4 2-2 0-0 0-0	Off 2 1 0 0 0 1 0	Def 2 0 1 3 1 4 0 1	Tot 4 1 1 3 1 5 0	1 0 1 1 2 3 2	5 2 0 20 18 2 0 3	3 0 1 1 1 2 0	1 2 2 6 1 3 0 2	0 0 0 0 0 0 0	2 1 0 1 0 2 0	18 18 17 36 39 23
00 20 30 03 23 01 04 05	Keyanna Harris Keyona Hayes Erykah Davenport Jessica Thomas Adrienne Motley Laura Cornelius Shaneese Bailey Nigia Greene Sarah Mortensen	f f g	FG-FGA 1-2 1-4 0-3 7-12 6-11 0-4 0-0 1-3 0-1	FG-FGA 0-0 0-1 0-0 4-6 4-7 0-1 0-0 1-3 0-1	3-4 0-2 0-0 2-3 2-4 2-2 0-0 0-0	Off 2 1 0 0 0 1 0 0	Def 2 0 1 3 1 4 0 1 1 1	Tot 4 1 1 3 1 5 0 1	1 0 1 1 2 3 2 1	5 2 0 20 18 2 0 3	3 0 1 1 1 2 0 1 3	1 2 2 6 1 3 0 2	0 0 0 0 0 0 0 0	2 1 0 1 0 2 0 0	18 18 17 36 35 25 17
00 20 30 03 23 01 04 05	Keyanna Harris Keyona Hayes Erykah Davenport Jessica Thomas Adrienne Motley Laura Cornelius Shaneese Balley Nigla Greene Sarah Mortensen Emese Hof	f f g	FG-FGA 1-2 1-4 0-3 7-12 6-11 0-4 0-0 1-3 0-1 5-7	FG-FGA 0-0 0-1 0-0 4-6 4-7 0-1 0-0 1-3 0-1 0-0	3-4 0-2 0-0 2-3 2-4 2-2 0-0 0-0 0-0 2-4	Off 2 1 0 0 0 1 0 0 0	Def 2 0 1 3 1 4 0 1 1 6	Tot 4 1 3 1 5 0 1	1 0 1 1 2 3 2 1 1 5	5 2 0 20 18 2 0 3 0 12	3 0 1 1 1 2 0 1 3 2	1 2 2 6 1 3 0 2 1	0 0 0 0 0 0 0 0	2 1 0 1 0 2 0 0 0	18 18 17 36 39 23 11 8
00 00 03 03 01 04 05	Keyanna Harris Keyona Hayes Erykah Davenport Jessica Thomas Adrienne Motley Laura Cornelius Shaneese Bailey Nigia Greene Sarah Mortensen Emese Hof Zada Williams	f f g	FG-FGA 1-2 1-4 0-3 7-12 6-11 0-4 0-0 1-3 0-1	FG-FGA 0-0 0-1 0-0 4-6 4-7 0-1 0-0 1-3 0-1	3-4 0-2 0-0 2-3 2-4 2-2 0-0 0-0	Off 2 1 0 0 0 1 0 0 0 0 0 0 0 0	Def 2 0 1 3 1 4 0 1 1 6 0	Tot 4 1 3 1 5 0 1 1 6	1 0 1 1 2 3 2 1	5 2 0 20 18 2 0 3	3 0 1 1 1 2 0 1 3	1 2 2 6 1 3 0 2	0 0 0 0 0 0 0 0	2 1 0 1 0 2 0 0	18 18 17 36 35 21 11 8
00 00 03 03 01 04 05	Keyanna Harris Keyana Hayes Erykah Davenport Jessica Thomas Adrienne Motley Laura Cornellius Shaneese Bailey Nigia Greene Sarah Mortensen Emese Hof Zada Williams Team	f f g	FG-FGA 1-2 1-4 0-3 7-12 6-11 0-4 0-0 1-3 0-1 5-7 2-2	FG-FGA 0-0 0-1 0-0 4-6 4-7 0-1 0-0 1-3 0-1 0-0 0-0	3-4 0-2 0-0 2-3 2-4 2-2 0-0 0-0 0-0 2-4 0-0	Off 2 1 0 0 0 1 0 0 0 0 0 2	2 0 1 3 1 4 0 1 1 6 0	Tot 4 1 3 1 5 0 1 1 6 0 2	1 0 1 1 2 3 2 1 1 5	5 2 0 20 18 2 0 3 0 12 4	3 0 1 1 1 2 0 1 3 2	1 2 2 6 1 3 0 2 1 0 0	0 0 0 0 0 0 0 0 0	2 1 0 1 0 2 0 0 0	18 18 17 36 35 22 11 8 25
00 00 00 03 03 03 04 04 05 12 21	Keyanna Harris Keyona Hayes Erykah Davenport Jessica Thomas Adrienne Motley Laura Cornelius Shaneese Bailey Nigia Greene Sarah Mortensen Emese Hof Zada Williams Team Totals	r 9 9	FG-FGA 1-2 1-4 0-3 7-12 6-11 0-4 0-0 1-3 0-1 5-7 2-2 23-49	FG-FGA 0-0 0-1 0-0 4-6 4-7 0-1 1-3 0-1 0-0 0-0 9-19	3-4 0-2 0-0 2-3 2-4 2-2 0-0 0-0 2-4 0-0	Off 2 1 0 0 0 1 0 0 0 0 2 6	Def 2 0 1 3 1 4 0 1 1 6 0 0 19	Tot 4 1 1 3 1 5 0 1 1 1 6 0 2 25	1 0 1 1 2 3 2 1 1 5 0	5 2 0 20 18 2 0 3 0 12 4	3 0 1 1 1 2 0 1 3 2	1 2 2 6 1 3 0 2 1	0 0 0 0 0 0 0 0	2 1 0 1 0 2 0 0 0 0 1 0 7	18 18 17 36 35 25 11 8 25
00 00 00 00 00 00 00 01 04 05 12 12 12 12 12 12	Keyana Harris Keyona Hayes Erykah Davenport Jessika Thomas Adrienne Motley Laura Cornelius Shaneese Balley Nigia Greene Sarah Mortensen Emese Hof Zada Williams Team Totals	f f g q	FG-FGA 1-2 1-4 0-3 7-12 6-11 0-4 0-0 1-3 0-1 5-7 2-2 23-49	FG-FGA 0-0 0-1 0-0 4-6 4-7 0-1 0-0 1-3 0-1 0-0 0-0 9-19	3-4 0-2 0-0 2-3 2-4 2-2 0-0 0-0 0-0 2-4 0-0	Off 2 1 0 0 0 1 0 0 0 0 0 0 0 0 0 0 0 0 0 0	Def 2 0 1 3 1 4 0 1 1 6 0 0 19 13-49	Tot 4 1 1 3 1 5 0 1 1 1 6 0 2 25	1 0 1 1 2 3 2 1 1 5 0	5 2 0 20 18 2 0 3 0 12 4	3 0 1 1 1 2 0 1 3 2	1 2 2 6 1 3 0 2 1 0 0	0 0 0 0 0 0 0 0 0	2 1 0 1 0 2 0 0 0 1 0 7	11 11 31 31 21 11 12 21
000 200 300 300 303 23 001 004 005 112 221 222 FG 33FG	Keyana Harris Keyona Hayes Erykah Davenport Jessica Thomas Adrienne Motley Laura Comelius Shaneese Bailey Nigia Greene Sarah Mortensen Ermese Hof Zada Williams Team % 1st Half: 12-26 46.2% % 1st Half: 12-25 50.0%	f f g g g	FG-FGA 1-2 1-4 0-3 7-12 6-11 0-4 0-0 1-3 0-1 5-7 2-2 23-49	FG-FGA 0-0 0-1 0-0 4-6 4-7 0-1 0-0 1-3 0-1 0-0 0-0 9-19 -23 47.8 -7 42.9	3-4 0-2 0-0 2-3 2-4 2-2 0-0 0-0 0-0 2-4 0-0 11-19	Off 2 1 0 0 0 1 0 0 0 0 2 6	Def 2 0 1 3 1 4 0 1 1 6 0 0 19	Tot 4 1 1 3 1 5 0 1 1 1 6 0 2 25 46 47	1 0 1 1 2 3 2 1 1 5 0	5 2 0 20 18 2 0 3 0 12 4	3 0 1 1 1 2 0 1 3 2	1 2 2 6 1 3 0 2 1 0 0	0 0 0 0 0 0 0 0 0	2 1 0 1 0 2 0 0 0 1 0 7	18 18 17 36 35 25 11 8 25 4
000 200 330 330 330 330 301 304 305 12 221 222 FG 37FG FT	Keyana Harris Keyona Hayes Erykah Davenport Jessica Thomas Adrienne Motley Laura Cornelius Shaneese Balley Nigla Greene Sarah Mortensen Ermese Hof Zada Williams Team Totals % 1st Half: 12-26 46.2% % 1st Half: 612 50.0% % 1st Half: 612 50.0%	f f g g q 2nd 2nd 2nd 2nd	FG-FGA 1-2 1-4 0-3 7-12 6-11 0-4 0-0 1-3 0-1 5-7 2-2 23-49 half: 11 half: 3 half: 10	FG-FGA 0-0 0-1 0-0 4-6 4-7 0-1 0-0 1-3 0-1 0-0 0-0 9-19 -23 47.8 -7 42.9 -15 66.7	3-4 0-2 0-0 2-3 2-4 2-2 0-0 0-0 0-0 2-4 0-0 11-19	Off 2 1 0 0 0 1 0 0 0 0 0 2 6 ne: 2 ne: 2	Def 2 0 1 3 1 4 0 1 1 6 0 0 19	Tot 4 1 1 3 1 5 0 1 1 1 6 0 2 25 46 47	1 0 1 1 2 3 2 1 1 5 0	5 2 0 20 18 2 0 3 0 12 4	3 0 1 1 1 2 0 1 3 2	1 2 2 6 1 3 0 2 1 0 0	0 0 0 0 0 0 0 0 0	2 1 0 1 0 2 0 0 0 1 0 7	18 18 17 36 35 21 11 8 25 20 20 20 20 20 20 20 20 20 20 20 20 20
00 20 30 30 33 23 30 10 4 05 12 21 22 FG 3FG FT	Keyana Harris Keyona Hayes Erykah Davenport Jessica Thomas Adrienne Motley Laura Cornelius Shaneese Bailey Nigla Greene Sarah Mortensen Ernese Höf Zada Williams Team Totals % 1st Half: 12-26 46.2% % 1st Half: 6-12 50.0% % 1st Half: 6-12 50.0%	f f g g g g g g g g g g g g g g g g g g	FG-FGA 1-2 1-4 0-3 7-12 6-11 0-4 0-0 1-3 0-1 5-7 2-2 23-49 I half: 13 I half: 3 I half: 4 I ha	FG-FGA 0-0 0-1 0-0 4-6 4-7 0-1 0-0 1-3 0-1 0-0 0-0 9-19 -23 47.8 -7 42.9 -7 42.9 -7 42.9	3-4 0-2 0-0 2-3 2-4 2-2 0-0 0-0 2-4 0-0 11-19 Gan	Off 2 1 0 0 0 1 0 0 0 0 0 2 6 ne: 2 ne: 2	Def 2 0 1 3 1 4 0 1 1 6 0 0 19	Tot 4 1 1 3 1 5 0 1 1 1 6 0 2 25 46 47	1 0 1 1 2 3 2 1 1 5 0	5 2 0 20 18 2 0 3 0 12 4	3 0 1 1 1 2 0 1 3 2	1 2 2 6 1 3 0 2 1 0 0	0 0 0 0 0 0 0 0 0	2 1 0 1 0 2 0 0 0 1 0 7	18 18 17 36 35 21 11 8 25 20 20 20 20 20 20 20 20 20 20 20 20 20
00 20 30 30 33 23 01 04 05 12 21 22 FG 3FG FT	Keyana Harris Keyona Hayes Erykah Davenport Jessica Thomas Adrienne Motley Laura Cornelius Shaneese Balley Nigla Greene Sarah Mortensen Ermese Hof Zada Williams Team Totals % 1st Half: 12-26 46.2% % 1st Half: 612 50.0% % 1st Half: 612 50.0%	f f g g g g g g g g g g g g g g g g g g	FG-FGA 1-2 1-4 0-3 7-12 6-11 0-4 0-0 1-3 0-1 5-7 2-2 23-49 I half: 13 I half: 3 I half: 4 I ha	FG-FGA 0-0 0-1 0-0 4-6 4-7 0-1 0-0 1-3 0-1 0-0 0-0 9-19 -23 47.8 -7 42.9 -7 42.9 -7 42.9	3-4 0-2 0-0 2-3 2-4 2-2 0-0 0-0 2-4 0-0 11-19 Gan	Off 2 1 0 0 0 1 0 0 0 0 0 2 6 ne: 2 ne: 2	Def 2 0 1 3 1 4 0 1 1 6 0 0 19	Tot 4 1 1 3 1 5 0 1 1 1 6 0 2 25 46 47	1 0 1 1 2 3 2 1 1 5 0	5 2 0 20 18 2 0 3 0 12 4	3 0 1 1 1 2 0 1 3 2	1 2 2 6 1 3 0 2 1 0 0	0 0 0 0 0 0 0 0 0	2 1 0 1 0 2 0 0 0 1 0 7	18 18 17 36 35 21 11 8 25 20 20 20 20 20 20 20 20 20 20 20 20 20
00 20 30 03 23 01 04 05 12 21 22 FG FT Office Fech	Keyana Harris Keyona Hayes Erykah Davenpor Jessica Thomas Adrienne Mottley Adrienne Mottley Sarah Mortensen Emese Hof Zada Williams Todal Wil	f f f g g g 2ndd s 1st l s t l s	FG-FGA 1-2 1-4 0-3 7-12 6-11 0-4 0-0 1-3 0-1 5-7 2-2 23-49 Bhalf: 11 bhalf: 3 half: 10 ez, Tiara Cone. #11/1 2nd 3rd 3rd 3rd	FG-FGA 0-0 0-1 0-0 4-6 4-7 0-1 0-0 1-3 0-1 0-0 0-0 9-19 9-19 1-3 7-42.9 1-3 1-3 1-3 1-3 1-3 1-3 1-3 1-3	3-4 0-2 0-0 2-3 2-4 2-2 0-0 0-0 0-0 2-4 0-0 11-19 146 Gan	Off 2 1 0 0 0 1 0 0 0 0 0 2 6 ne: 2 ne: 2	Def 2 0 1 3 1 4 0 1 1 6 6 0 0 19 13-49 9-19 1-19	Tot 4 1 1 3 1 5 0 1 1 6 0 2 25 46 47 57	1 0 1 1 2 3 2 1 1 5 0	5 2 0 20 18 2 0 3 0 12 4	3 0 1 1 1 2 0 1 3 2 0	1 2 2 6 1 3 0 2 1 0 0 0	0 0 0 0 0 0 0 0 0 2 0	2 1 0 1 0 2 0 0 0 0 1 0 7	18 18 17 36 35 22 11 8 25 4 200 200 200 200 200 200 200 200 200 2
00 20 30 30 33 30 31 30 4 005 12 22 FG 3FG FT Office Fech Atter	Keyana Harris Keyana Hayes Erykah Davenport Jessika: Thomas Jessika: Thomas Jessika: Thomas Laura Cornelius Shaneese Balley Nigia Greene Sarah Mortensen Jada Williams Team Totals W 1st Half: 6-12 50,0% W 1st Half: 6-12 50,0% Sels: Byan Burnette, List G S	f f g g g g g g g g g g g g g g g g g g	FG-FGA 1-2 1-4 0-3 7-12 6-11 0-4 0-0 1-3 0-1 5-7 2-2 23-49 half: 11 half: 3 ihalf: 3 thalf: 3 thal	FG-FGA 0-0 0-1 0-0 4-6 4-7 0-1 0-0 1-3 0-1 0-0 0-0 9-19 -23 47.8 -7 42.9 -15 66.7 -7 42.9 -15 66.7 -7 42.9 -1 15 66.7	3-4 0-2 0-0 2-3 2-4 2-2 0-0 0-0 0-0 2-4 0-0 11-19 % Gan % Gan None.	Off 2 1 0 0 0 1 0 0 0 0 0 2 6 ne: 2 ne: 2	Def 2 0 1 3 1 4 0 1 1 6 0 0 19	Tot 4 1 1 3 1 5 0 1 1 6 0 2 25 46 47 57	1 0 1 1 1 2 3 2 1 1 5 0	5 2 0 20 18 2 0 3 0 12 4	3 0 1 1 1 1 2 0 1 3 2 0	1 2 2 6 1 3 0 2 1 0 0	0 0 0 0 0 0 0 0 0 2 0	2 1 0 1 0 2 0 0 0 0 1 0 7	18 18 17 36 35 21 11 8 25 20 20 20 20 20 20 20 20 20 20 20 20 20
3FG FT Offic Tech Atter Sco #7/	Keyana Harris Keyona Hayes Erykah Davenpor Jessica Thomas Adrienne Mottley Adrienne Mottley Sarah Mortensen Emese Hof Zada Williams Todal Wil	f f f g g g 2ndd s 1st l s t l s	FG-FGA 1-2 1-4 0-3 7-12 6-11 0-4 0-0 1-3 0-1 5-7 2-2 23-49 Bhalf: 11 bhalf: 3 half: 10 ez, Tiara Cone. #11/1 2nd 3rd 3rd 3rd	FG-FGA 0-0 0-1 0-0 4-6 4-7 0-1 0-0 1-3 0-1 0-0 0-0 9-19 -23 47.8 -7 42.9 -15 66.7 -7 42.9 -15 66.7 -7 42.9 -1 15 66.7	3-4 0-2 0-0 2-3 2-4 2-2 0-0 0-0 0-0 2-4 0-0 11-19 146 Gan	Off 2 1 0 0 0 0 1 1 0 0 0 0 0 0 0 2 6 ne: 2 ne: 1	Def 2 0 1 3 1 4 0 1 1 1 6 0 0 19 13-49 9-19 1-19	Tot 4 1 1 3 1 5 0 1 1 6 0 2 25 46 47 57	1 0 1 1 2 3 2 1 1 5 0	5 2 0 20 18 2 0 3 0 12 4	3 0 1 1 1 2 0 1 3 2 0	1 2 2 6 1 3 0 2 1 0 0 0	0 0 0 0 0 0 0 0 0 0 0 2 2	2 1 0 1 0 2 0 0 0 1 0 7	11 1 1 1 3 3 3 2 2 1 1 1 2 2 4 4 2 2 1 4 1 2 1 2

#14/11 Miami vs Pittsb 01/02/17 7:00 PM at Pe			nts Ce	nter (Pi	ttsb	urgi	h, P	a.)						
#14/11 Miami 82 • (12	-2, :													
e Plaver		Total	3-Ptr	I FT-FTA		ounc		PF	те		то	DIII	Stil	Mir
o Kevanna Harris	-	1-4	0-2	0-0	1	5	6	2	2	1	1	0	1	22
Nevona Haves	ſ	3-7	0-1	0-2	1	3	4	2	6	2	0	1	2	15
Erykah Davenport		4-7	0-0	0-0	5	1	6	3	8	1	1	1	2	21
3 Jessica Thomas	g	3-7	0-1	4-4	0	3	3	0	10	3	3	0	1	28
23 Adrienne Motley	q	3-7	1-3	0-2	0	2	2	3	7	4	0	0	1	23
1 Laura Cornelius		8-8	6-6	2-2	0	2	2	0	24	3	5	0	0	21
34 Shaneese Bailey		2-2	0-0	2-2	1	0	1	1	6	0	1	0	1	9
s Nigia Greene		1-4	1-4 0-2	1-2	2	1	3	0	5	1	0	0	1	13
2 Sarah Mortensen		0-1	0-2	1-2	0	1	1	1	1	0	0	0	1	11
IS Neydja Petithomme		4-6	0-0	0-1	1	0	1	1	8	4	1	0	0	17
22 Zada Williams		0-0	0-0	0-0	0	0	0	0	0	0	0	0	0	3
s Khaila Prather		0-1	0-0	0-0	1	1	2	0	0	0	1	0	1	6
Serena-Lynn Geldof		1-1	0-0	0-0	0	1	1	1	2	0	1	0	Ô	6
Team					0	3	3							
Totals		31-59	8-19	12-19	12	24	36	16	82	19	15	2	12	200
FT % 1st Half: 6-8 75.0%	2nd 2nd	half: 6-	-5 40.0	0% Gan	ne: 3 ne: 8 ne: 1	3-19	42 63	.5% .1% .2%						
3FG % 1st Half: 6-14 42.9% FT % 1st Half: 6-8 75.0% Pittsburgh 50 • (9-5, 0-	2nd 2nd	half: 2 half: 6 CC) Total FG-FGA	3-Ptr	0% Gan 5% Gan	Ret	3-19 2-19 ound	42 63 Is	1% 2% PF	те		то		StI	ebour 5
3FG % 1st Half: 6-14 42.9% FT % 1st Half: 6-8 75.0% Pittsburgh 50 • (9-5, 0-	2nd 2nd -1 Ad	half: 2 half: 6- CC) Total FG-FGA 3-7	3-Ptr FG-FGA	FT-FTA	Ret	3-19 2-19 sound Def 3	42 63 is Tot	1% 2% PF 0	6	2	5	0	Sti 0	Mir 32
3FG % 1st Half: 6-14 42.9% FT % 1st Half: 6-8 75.0% Pittsburgh 50 ● (9-5, 0- Pity Player 22 Destinie Gibbs 50 Brenna Wise	2nd 2nd -1 At	half: 2 half: 6- CC) Total FG-FGA 3-7 1-6	3-Ptr FG-FGA 0-2 0-3	FT-FTA 0-0 5-6	Reb Off	3-19 2-19 sound Def 3 4	42 63 is Tot 3	2% PF 0	6 7	2	5	0	Stl 0	Mir 32 25
3RG % 1st Half: 6-14 42.9% FT % 1st Half: 6-8 75.0% Pittsburgh 50 • (9-5, 0- ## Player 22 Destinie Gibbs 50 Brenna Wise 44 Brandi Harvey-Carr	2nd 2nd -1 Ad	Total FG-FGA 3-7 1-6 6-10	3-Ptr FG-FGA 0-2 0-3 1-3	FT-FTA 0-0 5-6 1-1	Reti	8-19 2-19 sound Def 3 4 2	42 63 is Tot 3 8 6	PF 0 0 3	6 7 14	1 2	5 4 2	0 1 0	Stl 0 0 1	Mir 32 25
3FG % 1st Half: 6-14 42.9% FT % 1st Half: 6-8 75.0% Pittsburgh 50 ● (9-5, 0- Pity Player 22 Destinie Gibbs 50 Brenna Wise	2nd 2nd -1 At	Total FG-FGA 3-7 1-6 6-10 1-10	3-Ptr FG-FGA 0-2 0-3	FT-FTA 0-0 5-6 1-1 0-0	Reb Off	3-19 2-19 sound Def 3 4	42 63 is Tot 3	2% PF 0	6 7	2	5	0	Stl 0	Mir 32 25 28 22
3RG % 1st Half: 6-14 42.9% FT % 1st Half: 6-8 75.0% Pittsburgh 50 ◆ (9-5, 0- 22 Destrine Gibbs 30 Brenna Wise 41 Brandi Harvey-Carr 22 Aysia Bugg	2nd 2nd -1 At	Total FG-FGA 3-7 1-6 6-10	3-Ptr FG-FGA 0-2 0-3 1-3 1-2	FT-FTA 0-0 5-6 1-1	Ret 0 4 4 0	3-19 2-19 sound Def 3 4 2	42 63 Is Tot 3 8 6	PF 0 0 3 2	6 7 14 3	2 1 2 3	5 4 2 4	0 1 0	Stl 0 0 1 0	Mir 32 25 28 22 32
3RG % 1st Half: 6-14 42.9% FT % 1st Half: 6-8 75.09 Pittsburgh 50 ◆ (9-5, 0- 22 Destinie Gibbs 23 Destinie Gibbs 24 Brandi Harvey-Carr 25 Aysia Bugg 26 Jaysia Bugg 27 Jaysia Bugg 28 Jasmine Whitney	2nd 2nd -1 At	Total FG-FGA 3-7 1-6 6-10 1-10 3-8 1-2 2-4	3-Ptr FG-FGA 0-2 0-3 1-3 1-2 1-3 0-1 2-4	FT-FTA 0-0 5-6 1-1 0-0 1-2 0-0 0-2	Ret Off 0 4 4 0 1 0 1	3-19 2-19 sound Def 3 4 2 1 3 1	42 63 1s Tot 3 8 6 1 4 1 2	PF 0 0 3 2 2 3 3 3	6 7 14 3 8 2 6	2 1 2 3 5 0 2	5 4 2 4 4	0 1 0 1 1 0 0	Stl 0 0 1 0 2 1 1 1	Mir 32 25 28 22 32 13
376 % Ist Half: 6-14 42.9% F1% Ist Half: 6-8 75.0% Pittsburgh 50 • (9-5, 0- ** Player 22 Destinie Gibbs 50 Brenna Wise 48 Brandi Harvey-Carr 22 Aysia Bugg 30 Jasmine Whitney 55 Kaual Bradley 10 Cassidy Walsh 20 Alayna Gribble	2nd 2nd -1 At	Total FG-FGA 3-7 1-6 6-10 1-10 3-8 1-2 2-4 0-2	3-Ptr FG-FGA 0-2 0-3 1-3 1-2 1-3 0-1 2-4 0-2	FT-FTA 0-0 5-6 1-1 0-0 1-2 0-0 0-2 0-0	Ret Off 0 4 4 0 1 0 1 0 0	3-19 2-19 sound Def 3 4 2 1 3 1	42 63 is Tot 3 8 6 1 4 1 2	PF 0 0 3 2 2 3 3 0	6 7 14 3 8 2 6 0	2 1 2 3 5 0 2	5 4 2 4 4 3 2 0	0 1 0 1 1 1 0 0	Stl 0 0 1 0 2 1 1 0	Min 32 25 28 22 32 13
376 % Ist Half: 6-14 42.9% FT % 1st Half: 6-8 75.0% Pittsburgh 50 • (9-5, 0- 12 Destrile Gibbs 50 Brenna Wise 4 Brandi Harvey-Carr 22 Aysia Bugg 3 Jasmine Witney 56 Kaual Bradley 10 Cassidy Walsh 22 Alayna Gribble 24 Madison Serio	2nd 2nd -1 At	half: 2 half: 6 CC) Total FG-FGA 3-7 1-6 6-10 1-10 3-8 1-2 2-4 0-2 0-0	3-Ptr FG-FGA 0-2 0-3 1-3 1-2 1-3 0-1 2-4 0-2 0-0	5% Gar 5% Gar 0-0 5-6 1-1 0-0 1-2 0-0 0-2 0-0 0-0	Ret: 0 0 4 4 4 0 1 0 0 0 0 0 0	3-19 2-19 sound Def 1 3 4 2 1 3 1 1 0	42 63 fis Tot 3 8 6 1 4 1 2 0 0	PF 0 0 3 2 2 3 3 0 2	6 7 14 3 8 2 6 0	2 1 2 3 5 0 2 0	5 4 2 4 4 3 2 0	0 1 0 1 1 0 0 0	Sti 0 0 1 1 0 2 1 1 0 0 0	Min 32 25 28 22 32 13 17
3FG % Lst Halfr. 6-14 42-9% FT% Lst Halfr. 6-8 75.0% Pittsburgh 50 • (9-5, 0- 22 Destinie Gibbs 50 Brenna Wise 4 Brandi Harvey-Carr 22 Aysia Bugg 50 Kauau Bradley 50 Kauau Bradley 51 Alayna Gribble 54 Madison Serio 52 Kallsta Walters	2nd 2nd -1 At	Total FG-FGA 3-7 1-6 6-10 1-10 3-8 1-2 2-4 0-2	3-Ptr FG-FGA 0-2 0-3 1-3 1-2 1-3 0-1 2-4 0-2	FT-FTA 0-0 5-6 1-1 0-0 1-2 0-0 0-2 0-0	Ret: 0 0 4 4 0 1 0 0 0 0 0	3-19 2-19 sound Def 3 4 2 1 3 1 0 0	42 63 fis Tot 3 8 6 1 4 1 2 0 0	PF 0 0 3 2 2 3 3 0	6 7 14 3 8 2 6 0	2 1 2 3 5 0 2	5 4 2 4 4 3 2 0 1	0 1 0 1 1 1 0 0	Stl 0 0 1 0 2 1 1 0	Mir 32 25 22 32 13
976 % Ist Half: 6-14 42,9% Pİttsburgh 50 ● (9-5, 0-6) Pİttsburgh 50 ● (9-5, 0-6) Pİttsburgh 50 ● (9-5, 0-6) PİTTSBURGH 50 ● (9-5	2nd 2nd -1 At	half: 2 half: 6- CC) Total FG-FGA 3-7 1-6 6-10 1-10 3-8 1-2 2-4 0-2 0-0 2-3	3-Ptr FG-FGA 0-2 0-3 1-3 1-2 1-3 0-1 2-4 0-2 0-0	5% Gars FT-FTA 0-0 5-6 1-1 0-0 1-2 0-0 0-2 0-0 0-0	Ret: 0 0 4 4 4 0 1 0 0 1 0 0 0	3-19 2-19 sound Def 1 3 4 2 1 3 1 0 0 2	42 63 55 10 1 4 1 2 0 0 2 2	PF 0 0 3 2 2 3 3 0 2 2 2	6 7 14 3 8 2 6 0 0	2 1 2 3 5 0 2 0 0	5 4 2 4 4 3 2 0 1	0 1 0 1 1 0 0 0 0	Sti 0 0 1 1 0 2 1 1 0 0 1 1	Mir 32 25 28 22 32 15 17 5 24
JEG® wize Helf: 6-14 42.9% Pittsburgh 50 • (9-5, 0-9) Pi	2nd 2nd 2nd 2nd 2nd 2nd 2nd 2nd 2nd 2nd	half: 2 half: 6- CC) Total FG-FGA 3-7 1-6 6-10 1-10 3-8 1-2 2-4 0-2 0-2 2-3	3-Ptr FG-FGA 0-2 0-3 1-3 1-2 1-3 0-1 2-4 0-2 0-0 0-0	9% Gars 5% Gars 0-0 5-6 1-1 0-0 1-2 0-0 0-2 0-0 0-0 7-11	Ret Off 0 4 4 0 1 0 0 0 0 1 1 1 1 1	3-19 2-19 3 4 2 1 3 1 1 0 0 2 1 1 8	42 63 fis Tot 3 8 6 1 4 1 2 0 0 2 2 2	PF 0 0 3 2 2 3 3 0 2 2 2 17	6 7 14 3 8 2 6 0	2 1 2 3 5 0 2 0 0	5 4 2 4 4 3 2 0 1	0 1 0 1 1 0 0 0	Stil 0 0 1 1 0 2 1 1 0 0 1 1 6	Mirr 32 25 28 22 32 15 17 24 200
Jacob Nation Nat	2nd 2nd 2nd 2nd 2nd 2nd 2nd 2nd 2nd 2nd	half: 2 half: 6- CC) Total FG-FGA 3-7 1-6 6-10 1-10 3-8 1-2 2-4 0-2 0-0 2-3	3-Ptr FG-FGA 0-2 0-3 1-3 1-2 1-3 0-1 2-4 0-2 0-0 0-0	9% Gard 5% Gard 1-2 0-0 1-2 0-0 0-0 0-0 7-11	Reb Off 0 4 4 0 1 0 0 1 1 0 0 1	3-19 2-19 sounce Def 1 3 4 2 1 3 1 1 0 0 2 1 1 8 9-52	42 63 fis Tot 3 8 6 1 4 1 2 0 0 2 2 2 29	PF 0 0 3 2 2 3 3 0 2 2 2 17 5%	6 7 14 3 8 2 6 0 0	2 1 2 3 5 0 2 0 0	5 4 2 4 4 3 2 0 1	0 1 0 1 1 0 0 0 0	Sti 0 0 1 1 0 2 1 1 0 0 1 1 6	Mirr 32 25 26 22 32 15 17 24 200 200 200 200 200 200 200 200 200
Jacob Nation Nat	2nd 2nd 2nd 2nd 2nd 2nd 2nd 2nd 2nd 2nd	half: 2 half: 6- CC) Total FG-FGA 3-7 1-6 6-10 1-10 3-8 1-2 2-4 0-0 2-3 19-52 half: 10 half: 10 half: 10	3-Ptr FG-FGA 0-2 0-3 1-3 1-2 1-3 0-1 2-4 0-2 0-0 0-0	9% Gar 5% Gar FT-FTA 0-0 5-6 1-1 0-0 1-2 0-0 0-0 0-0 7-11 0% Gar 3% Gar	Reb Off 0 4 4 0 0 1 0 0 0 0 1 1 1 0 0 1 1 1 1 1	3-19 2-19 3 4 2 1 3 1 1 0 0 2 1 1 8	42 63 5 8 6 1 4 1 2 0 0 0 2 2 2 29	PF 0 0 3 2 2 3 3 0 2 2 2 17	6 7 14 3 8 2 6 0 0	2 1 2 3 5 0 2 0 0	5 4 2 4 4 3 2 0 1	0 1 0 1 1 0 0 0 0	Sti 0 0 1 1 0 2 1 1 0 0 1 1 6	Mirr 32 25 26 22 32 15 17 24 200 200 200 200 200 200 200 200 200
36% biz Haif: 6-14 42% Piktsburgh 50 • (9-5, 0- Piktsburgh 50 • (9-5,	2nd 2nd -1 Ad f f f c c g g	half: 2 half: 2 half: 2 half: 2 half: 2 half: 2 half: 2 half: 3 half: 3 half: 5	3-Ptr FG-FGA 0-2 0-3 1-3 1-2 1-3 0-1 2-4 0-2 0-0 0-0 5-20	9% Gar 5% Gar FT-FTA 0-0 5-6 1-1 0-0 1-2 0-0 0-0 0-0 7-11 0% Gar 3% Gar	Reb Off 0 4 4 0 0 1 0 0 0 0 1 1 1 0 0 1 1 1 1 1	3-19 2-19 sounce Def 1 3 4 2 1 3 1 1 0 0 2 1 1 8 9-52 5-20	42 63 5 8 6 1 4 1 2 0 0 0 2 2 2 29	PF 0 0 3 2 2 3 3 0 0 2 2 2 17 5% 0%	6 7 14 3 8 2 6 0 0	2 1 2 3 5 0 2 0 0	5 4 2 4 4 3 2 0 1	0 1 0 1 1 0 0 0 0	Sti 0 0 1 1 0 2 1 1 0 0 1 1 6	Mir 32 25 28 22 32 15 17 5 24 200 Seadb
136 % 124 147	2nd 2nd -1 A4 f f f c q q	half: 2 half: 6- CC) Total FG-FGA 3-7 1-6 6-10 1-10 3-8 1-2 2-4 0-2 0-0 2-3 19-52 half: 10 half: 3- ha	3-Ptr FG-FGA 0-2 0-3 1-3 1-2 1-3 0-1 2-4 0-2 0-0 0-0 5-20 5-20 1-3 37.0 5-20 5-20 5-20 5-20 5-20 5-20 5-20 5-2	9% Gar 5% Gar FT-FTA 0-0 5-6 1-1 0-0 1-2 0-0 0-0 0-0 7-11 0% Gar 3% Gar	Reb Off 0 4 4 0 0 1 0 0 0 0 1 1 1 0 0 1 1 1 1 1	3-19 2-19 sounce Def 1 3 4 2 1 3 1 1 0 0 2 1 1 8 9-52 5-20	42 63 5 8 6 1 4 1 2 0 0 0 2 2 2 29	PF 0 0 3 2 2 3 3 0 0 2 2 2 17 5% 0%	6 7 14 3 8 2 6 0 0	2 1 2 3 5 0 2 0 0	5 4 2 4 4 3 2 0 1	0 1 0 1 1 0 0 0 0	Sti 0 0 1 1 0 2 1 1 0 0 1 1 6	Mir 32 25 28 22 32 15 17 5 24 200 Seadb
136 % Let Netr. 6-14 42 % 12 %	2nd 2nd -1 A4 f f f c q q	half: 2 half: 6- CC) Total FG-FGA 3-7 1-6 6-10 1-10 3-8 1-2 2-4 0-2 0-0 2-3 19-52 half: 10 half: 3- ha	3-Ptr FG-FGA 0-2 0-3 1-3 1-2 1-3 0-1 2-4 0-2 0-0 0-0 5-20 5-20 1-3 37.0 5-20 5-20 5-20 5-20 5-20 5-20 5-20 5-2	9% Gar 5% Gar FT-FTA 0-0 5-6 1-1 0-0 1-2 0-0 0-0 0-0 7-11 0% Gar 3% Gar	Reb Off 0 4 4 0 0 1 0 0 0 0 1 1 1 0 0 1 1 1 1 1	3-19 2-19 sounce Def 1 3 4 2 1 3 1 1 0 0 2 1 1 8 9-52 5-20	42 63 5 8 6 1 4 1 2 0 0 0 2 2 2 29	PF 0 0 3 2 2 3 3 0 0 2 2 2 17 5% 0%	6 7 14 3 8 2 6 0 0	2 1 2 3 5 0 2 0 0	5 4 2 4 4 3 2 0 1	0 1 0 1 1 0 0 0 0	Sti 0 0 1 1 0 2 1 1 0 0 1 1 6	Mir 32 25 28 22 32 15 17 5 24 200 Seadb
360 % 124 Mart. 6-14 42.9% 71 % 124 Mart. 6-7 75.0% 72 % 124 Mart. 6-7 75.0% 73 % 124 Mart. 6-7 75.0% 74 % 124 Mart. 6-7 75.0% 75 % 124 Mart. 6-	2nd 2nd 2nd 2nd 2nd 2nd 2nd 2nd 2nd 2nd	half: 2 half: 6- CC) Total FG-FGA 3-7 1-6 6-10 1-10 3-8 1-2 2-4 0-2 0-0 2-3 19-52 half: 13 half: 5 sayo, Gina Pittsburgh	3-Ptr FG-FGA 0-2 0-3 1-3 1-2 1-3 0-1 2-4 0-2 0-0 0-0 5-20 1-27 37.0 1-12 7.2 1-8 62.5 Cross 1-None.	9% Gar 5% Gar FT-FTA 0-0 5-6 1-1 0-0 1-2 0-0 0-0 0-0 0-0 7-11 3% Gar 5% Gar 5% Gar	Reb Off 0 4 4 0 0 1 0 0 0 0 1 1 1 0 0 1 1 1 1 1	3-19 2-19 sounce Def 1 3 4 2 1 3 1 1 0 0 2 1 1 8 9-52 5-20	42 63 5 8 6 1 4 1 2 0 0 0 2 2 2 29	PF 0 0 3 2 2 3 3 0 0 2 2 2 17 55% 6%	6 7 14 3 8 2 6 0 0 4	2 1 2 3 5 0 2 0 0 2 17	5 4 2 4 4 3 2 0 1 0 1 26	0 1 0 1 1 1 0 0 0 0 0 1 1 4	Stil 0 0 1 1 0 0 1 1 6 E	Mirr 32 25 28 22 32 13 17 5 2 24 200 0eadb
### A ### A	2nd 2nd 2nd 2nd 2nd 2nd 2nd 2nd 2nd 2nd	half: 2 half: 2 half: 6 CC) Total FG-FGA 3-7 1-6 6-10 1-10 3-8 1-2 2-4 0-2 2-3 19-52 half: 3 half: 3 half: 3 half: 3 half: 3	3-Ptr FG-FGA 0-2 0-3 1-3 1-2 1-3 0-1 2-4 0-2 0-0 0-0 5-20 1-27 37.0 1-12 27.3 1-12 27.3 1-13 27.3 1-2 1-3	9% Gar 5% Gar FT-FTA 0-0 5-6 1-1 0-0 1-2 0-0 0-2 0-0 0-0 0-0 7-11 9% Gar 5% Gar	Reb Off 0 4 4 0 1 0 0 1 1 0 0 1 1 1 1 1 1 1 1 1	8-19 2-19 sounce Def 1 3 4 2 1 3 1 1 0 0 2 1 1 1 8 9-52 9-7-11	42 63 fis Tot 3 8 6 1 4 1 2 0 0 2 2 2 2 9	PF 0 0 0 3 2 2 3 3 3 0 2 2 2 17 5% 6% 6%	6 7 14 3 8 2 6 0 0 4 50	2 1 2 3 5 0 2 0 0 2	5 4 2 4 4 3 2 0 1 1 0 1 26	0 1 0 1 1 1 0 0 0 0 0 1 4	Sti 0 0 0 1 1 0 0 2 1 1 0 0 1 1 6 E R	Min 32 25 28 22 32 32 32 32 32 32 32 32 32 32 32 32
### STAND 14 12 14 12 15 16 17 18 18 17 18 18 17 18 18	2nd	half: 2 half: 6- CC) Total FG-FGA 3-7 1-6 6-10 1-10 3-8 1-2 2-4 0-2 0-0 2-3 19-52 half: 13 half: 5 sayo, Gina Pittsburgh	3-Ptr FG-FGA 0-2 0-3 1-3 1-3 1-3 0-1 2-4 0-2 0-0 0-0 5-20 1-27 37.0 1-1 27.3 1-8 62.5 Cross 3-None.	9% Gar 5% Gar FT-FTA 0-0 5-6 1-1 0-0 1-2 0-0 0-0 0-0 0-0 7-11 3% Gar 5% Gar 5% Gar	Reb Off 0 4 4 4 0 1 1 0 0 0 1 1 1 1 1 1 1 1 1 1 1 1 1 1	3-19 2-19 3 4 2 1 3 1 1 0 0 2 1 1 1 8 9-52 7-11	42 63 fis Tot 3 8 6 1 4 1 2 0 0 2 2 2 2 9	PF 0 0 3 2 2 3 3 0 2 2 2 17 5 % 6 % 6 %	6 7 14 3 8 2 6 0 0 4 50	2 1 2 3 5 0 2 0 0 2 17	5 4 2 4 4 3 2 0 1 1 0 1 2 6	0 1 0 1 1 1 0 0 0 0 0 1 1	Sti 0 0 0 1 0 2 1 1 0 0 0 1 1 6 E R	Mirr 32 25 22 25 32 31 3 17 2 2 4 2 2 4 2 2 4 2 2 4 2 2 4 2 2 4 2 2 4 2 2 4 2 2 4 2 2 4 2 2 4 2 2 4 2 2 4 2 2 4 2 2 4 2 2 4 2 4 2 2 4 2 4 2 2 4 2 4 2 2 4 2 4 2 2 4 2 4 2 2 4
360 % 124 Mart. 6-14 42.9% 71 % 124 Mart. 6-7 75.0% 72 % 124 Mart. 6-7 75.0% 73 % 124 Mart. 6-7 75.0% 74 % 124 Mart. 6-7 75.0% 75 % 124 Mart. 6-	2nd 2nd 2nd f f c c g q 2nd 2nd 2nd 2nd 2nd 2nd 2nd 2nd 2nd 2nd	half: 2 half: 6 CC) Total FG-FGA 3-7 1-6 6-10 1-10 3-8 1-2 2-4 0-2 0-0 2-3 19-52 half: 10 half: 3 half: 5 ayo, Gina Pittsburgh	3-Ptr FG-FGA 0-2 0-3 1-3 1-3 1-3 0-1 2-4 0-2 0-0 0-0 5-20 1-27 37.0 1-1 27.3 1-8 62.5 Cross 3-None.	9% Gar 5% Gar FT-FTA 0-0 5-6 1-1 0-0 1-2 0-0 0-0 0-0 7-11 9% Gar 3% Gar Total	Reb Off 0 4 4 4 0 1 1 0 0 0 1 1 1 1 1 1 1 1 1 1 1 1 1 1	8-19 2-19 sounce Def 1 3 4 2 1 1 0 0 0 2 1 1 1 1 1 1 1 1 1 1 1 1 1	42 63 fis Tot 3 8 6 1 4 1 2 0 0 2 2 2 2 9	PF 0 0 3 2 2 3 3 0 2 2 2 17 In Paint 336 20	6 7 14 3 8 2 6 0 0 4 50	2 1 2 3 5 0 2 0 0 2 17	5 4 2 4 4 3 2 0 1 0 1 26	0 1 1 0 0 0 0 0 1 1 4 4	Sti 0 0 0 1 0 2 1 1 0 0 0 1 1 6 E R	Min 32 25 28 22 32 32 31 31 75 5 2 24 200 0eadb. sbour 2

#1	icial Basketball Box 4/14 Miami vs RV/# /05/17 7:02 pm at R	23 N	C State	•					ics						
#1	4/14 Miami 67 • 13	-2 (2	-1 ACC)											
			Total	3-Ptr		Rel	ooun	ds							
	Player		FG-FGA	FG-FGA	FT-FTA	Off	Def	Tot	PF	TP	Α	TO	Blk	Sti	Min
00	Keyanna Harris	×	3-5	0-0	0-0	0	3	3	4	6	0	1	0	1	20
03	Jessica Thomas	×	3-10	0-4	3-3	0	2	2	3	9	5	2	0	3	31
20	Keyona Hayes		8-13	0-1	2-6	4	6	10	2	18	1	2	1	2	35
23	Adrienne Motley	×	6-15	2-4	2-2	1	2	3	3	16	1	1	0	0	34
30	Erykah Davenport	*	1-5	0-0	1-2	5	3	8	5	3	0	3	0	0	19
01	Laura Cornelius		3-8	0-1	3-4	0	4	4	2	9	5	1	0	0	34
04	Shaneese Bailey		0-1	0-0	0-0	0	0	0	1	0	0	1	0	0	4
05	Nigia Greene		0-0	0-0	0-0	0	0	0	0	0	0	0	0	0	5
21	Emese Hof		3-3	0-0	0-0	0	2	2	5	6	0	4	1	0	12
25	Khaila Prather		0-0	0-0	0-2	0	0	0	0	0	0	0	0	0	6
2.5	Team				0.2	6	3	9			-	1	-	-	-
_	Totals		27-60	2-10	11-19	16	25	41	25	67	12	16	2	6	200
3FG FT	% 1st Half: 15-32 46.9% % 1st Half: 2-5 40.0% % 1st Half: 4-6 66.7% /#23 NC State 64 •	2nd	half: 7-	-5 0.0 -13 53.8	1% Gar	ne: 2 ne: 1	2-10	20	1.0%						Deadball ebounds 4
			Total	3-Ptr		Ret	ooun	ds							
	Player		FG-FGA		FT-FTA	Off	Def	Tot	PF	TP	Α	то	Blk	Sti	Min
03	Miah Spencer	×	6-12	0-2	4-5	1	2	3	4	16	5	4	0	1	32
04	Ashlev Williams	×	1-4	1-4	0-0	0	6	6	4	3	2	2	0	1	35
05	Chelsea Nelson		4-6	0-1	3-5	2	2	4	3	11	0	1	0	1	20
11	lennifer Mathurin	×	6-13	2-7	3-3	2	2	4	3	17	0	0	0	0	35
22	Dominique Wilson		3-11	1-4	3-4	1	5	6	3	10	4	1	0	2	38
		-				0			1			2		0	12
01	Aislinn Konig		2-6 0-0	1-4	0-0	1	1	1	0	5	1	1	0	0	12
02	Kaila Ealey														
21	DD Rogers		0-1	0-0	0-2	0	1	1	1	0	0	1	0	0	5
24	Erika Cassell		0-1	0-0	0-0	0	0	0	1	0	0	0	0	0	3
32	Akela Maize		1-1	0-0	0-0	1	0	1	3	2	0	0	0	0	9
44	Nae Nae Cole		0-0	0-0	0-2	0	1	1	0	0	0	0	0	0	7
	Team					2	1	3							
	Totals		23-55	5-22	13-21	10	21	31	23	64	12	12	0	5	200
Office Tech Atte	1% 1st Half: 13-31 41.9% 1% 1st Half: 4-13 30.8% 1% 1st Half: 2-7 28.6% 1% 1st Half: 2-7 48.6% 101cal fouls: #14/14 Miami- Indance: 2574 ed Out: Miami: #21 Hof, E. #30 Davenpor, E.	erator None.	i half: 11 re, Tom D RV/#23 N 12 in 4th o	-9 11.1 -14 78.6 anaher IC State-N	1% Gar 5% Gar	ne: 2 ne: ! ne: 1	5-22	22	.7%						Deadball sebounds 5
100													_		
	re by periods	1st	2nd 3rd		Total		Point	re .	In Paint	Ot T/1		2nd hano	Fa e Bry		Bench
	/14 Miami	13	23 14		67		UM		36	14		11		5	15
RV/	#23 NC State	23	9 12	20	64		ST		34	22	2	13		9	7
Large	FG - UM 4th-01:17, ST 4th-00: sst lead - UM by 11 4th-07:49, ad for 24:28. ST led for 13:35.	ST by	14 1st-01: was tied f	11. or 01:41.						core ti ead ch					

30 Marina Mabrev 5-11 2-7 3-4 1 4 5 1 15 4 0 4 1	#7/	08/17 3:00 p.m. at				ral Gab	oles,	Fla	.)							
### Pilever February	#7/	-														
## Player		6 Notre Dame 67 •														
		unic 0, -	15-2													
30 Marina Mabrev 5-11 2-7 3-4 1 4 5 1 15 4 0 4 1																
11 Brianna Turner 3-4 0-0 1-2 2 8 10 4 7 2 4 0 1 3 12 Lindsay Allen 3-7 0-1 1-1 0 2 2 7 7 1 0 0 24 Anrike Ogunbowale 5-12 0-3 1-1 0 2 2 7 7 1 0 0 25 Anrike Ogunbowale 5-12 0-3 1-1 0 2 2 3 7 7 1 0 0 26 Anrike Ogunbowale 5-12 0-3 1-1 0 0 4 1 1 1 4 1 1 27 Anrike Ogunbowale 5-12 0-3 1-1 0 0 5 1 6 2 9 1 2 0 0 28 Jacket Young 4-7 1 0-0 5 1 6 2 9 1 2 0 0 29 Jacket Young 4-7 1 0-0 5 1 6 2 9 1 2 0 0 20 Jacket Young 4-7 1 0-0 5 1 6 2 9 1 2 0 0 20 Jacket Young 4-7 1 0-0 0 0 0 0 0 0 20 Jacket Young 4-7 1 1 2 0 0 0 0 20 Jacket Young 4-7 1 1 2 0 0 0 0 20 Jacket Young 4-7 1 1 2 0 0 0 0 20 Jacket Young 4-7 1 1 2 0 0 0 0 20 Jacket Young 4-7 1 2 0 0 0 0 0 20 Jacket Young 4-7 1 2 0 0 0 0 0 20 Jacket Young 4-7 1 2 0 0 0 0 20 Jacket Young 4-7 2 2 2 3 3 0 0 20 Jacket Young 4-7 2 2 3 3 3 0 0 20 Jacket Young 4-7 2 3 3 3 3 3 3 3 20 Jacket Young 4-7 3 4 4 4 4 4 4 4 4 4		Player								PF						
15 Lindsay Allien 3-7 0-1 1-1 0 2 2 2 7 7 1 0 0																3
284 Arike Gounbowale																3
33 Kathyny Westbeld																29
sos Jackier Young 4+7 1:1 0-0 5 1 6 2 2 9 1 2 0 0 0 1 1 3 0 0 0 0 0 1 1 3 0 0 0 0 1 1 1 2 0 0 1 1 2 0 0 0 1 1 1 2 0 0 1 1 2 0 0 0 1 1 1 2 0 0 0 1 2 0 0 0 2 0 1 2 0 0 0 0 1 2 0 0 0 0 2 0 1 2 0 0 0 0 2 0 1 2 0 0 0																19
14 Mychal Johnson 0-0 0-0 0-0 0-1 1 3 0 0 0 0 0 0 20 Ali Pathers 0-0 0-0 0-2 0 0 2 0 0 2 0 1 2 0 0 21 Kristina Nelson 2-3 0-0 0-2 1 1 2 0 4 0 2 0 0 22 Erin Boley 0-1 0-0 0-0 0 1 1 0 0 0 0 0 0 Team 28 0-1 0-0 0-0 0 1 1 0 0 0 0 0 Totals 0-1 0-1 0-0 0-1 1 1 2 0 1 1 1 Totals 1-127 48.1% 28-56 3-13 8-14 114 25 39 16 67 16 21 3 10 Totals 1-127 48.1% 28-56 3-13 8-14 114 25 39 16 67 16 21 3 10 Totals 1-127 48.1% 28-56 3-13 8-14 114 25 39 16 67 16 21 3 10 Totals 1-127 48.1% 28-56 28-56 28-56 28-56 28-56 28-56 28-56 Totals 1-127 28-56 28-56 28-56 28-56 28-56 Totals 1-127 28-56 28-56 28-56 28-56 Totals 1-127 28-56 28-56 28-56 Totals 1-127 28-56 28-56 Totals 1-127 28-56 28-56 Totals 1-127 28-56 28-56 Totals 1-127 28-56 28-56 Totals 1-127 28-56 28-56 Totals 1-127 28-56 28-56 Totals 1-127 28-56 28-56 Totals 1-127 28-56 28-56 Totals 1-127 28-56 Totals 1-127 28-56 Totals 1-127 28-56 Totals 1-127 28-56 Totals 1-127 28-56 Totals 1-127 28-56 Totals 1-127 28-56 Totals 1-127 28-56 Totals 1-127 28-56 Totals 1-127 28-56 Totals 1-127 28-56 Totals 1-127 28-56 Totals 1-127 28-56 Totals 1-127 28-56 Totals 1-127 28-56 Totals 1-127 28-56 Totals 1-127			*													3:
200 All Patherry 0-0 0-0 0-2 0 0 0 2 0 1 2 0 0 1																
22 Kristian Nelson 2-3 0-0 0-2 1 1 2 0 4 0 2 0 0 Team 0-1 0-0 0-0 0 1 1 0 0 0 0 0 0 Team 0-1 0-0 0-0 0 1 1 0 0 0 0 0 0 Totals 0-1 0-1 0-0 0-0 0 1 1 0 0 0 0 0 F0 % Lift Melf: 13-27 48.1% 28-856 3-13 8-14 14 25 39) 1.6 67 16 21 3 10 20 F0 % Lift Melf: 1-5 20.0% 20 de laft 15-29 51.7% 6 ame: 24-5 50.0% F0 % Lift Melf: 1-5 20.0% 20 de laft 28-8 25.0% 6 ame: 3-13 23.1% F0 % Lift Melf: 3-5 30.0% 20 de laft 5-8 6 25.5% 6 ame: 8-14 57.1% F0 % Lift Melf: 3-5 30.0% 20 de laft 5-8 6 25.5% 6 ame: 8-14 57.1% F0 % Lift Melf: 3-5 30.0% 20 de laft 5-8 6 25.5% F0 % Lift Melf: 3-5 30.0% 20 de laft 5-8 6 25.5% F0 % Lift Melf: 3-5 30.0% 20 de laft 5-8 6 25.5% F0 % Lift Melf: 3-5 30.0% 20 de laft 30.0% F0 % Lift Melf: 3-5 30.0% 30.0% F0 % Lift Melf: 3-5 30.0% 30.0% F0 % Lift Melf: 3-5 30.0% 30.0% F0 % Lift Melf: 3-5 30.0% 30.0% F0 % Lift Melf: 3-5 30.0% 30.0% F0 % Lift Melf: 3-5 30.0% 30.0% F0 % Lift Melf: 3-5 30.0% 30.0% F0 % Lift Melf: 3-5 30.0% 30.0% F0 % Lift Melf: 3-5 30.0% F0 % Lift Melf: 3																
222 Erin Boley 0-1 0-0 0-0 0 1 0 0 0 0 0 0 0																
Team																
Totals 28-56 3-13 8-14 14 25 39 16 67 16 21 3 10 20				0-1	0-0	0-0				0	0	0		0	0	
FG %, 11 Hoff: 13-27 48,1% Archant 15-29 5,17% Came: 29-55 50,00% Came: 29-50 50,00%															_	
### 1476 #1 #1 #1 #1 * 5 20.0% 2nd half : 2-8 25.0% Came: 3-13 23.1% Reacher ### 14/14 Miami 55 • 13-3, 2-2 ACC ### 14/14 Miami 55 • 13-3, 2-2 ACC ### 15 ** 13-3, 2-2 ACC ### 15 ** 13-3, 2-2 ACC ### 15 ** 13-3, 2-2 ACC ### 15 ** 13-3, 2-2 ACC ### 15 ** 13-3, 2-2 ACC ### 15 ** 13-3, 2-2 ACC ### 15 ** 13-3, 2-2 ACC ### 15 ** 13-3, 2-3, 2-3, 2-3, 2-3, 2-3, 2-3, 2-3,		lotals		28-56	3-13	8-14	14	25	39	16	6/	16	21	- 3	10	20
00 Keyanna Harris * 1-2 0-1 0-0 0 2 2 2 3 2 0.1 2 0 1 1 0.1 3 1 3 2 0 1 1 0 1 0 1 0 1 0 0 2 2 2 2 3 2 0 1 0 0 2 1 0 0 0 2 2 2 2 3 2 0 1 1 0 0 2 2 2 3 2 0 1 1 0 0 2 2 2 3 2 0 1 1 0 0 2 2 2 3 2 0 1 1 0 0 2 2 2 3 2 0 1 1 0 0 0 1 0 0 1 1 0 <th>FT</th> <th>% 1st Half: 3-6 50.0%</th> <th>2nd</th> <th>half: 2 half: 5</th> <th>-8 25.0</th> <th>0% Gan</th> <th>ne:</th> <th>3-13</th> <th>23.</th> <th>1%</th> <th></th> <th></th> <th></th> <th></th> <th></th> <th>ebour</th>	FT	% 1st Half: 3-6 50.0%	2nd	half: 2 half: 5	-8 25.0	0% Gan	ne:	3-13	23.	1%						ebour
03. Jessica Thomas • 6-11 2-5 1-2 1 0 1 3 15 3 2 0 3 3 2 0 Evyona Hayes • 1-6 0-1 0-0 2 1 3 0 2 1 1 0 0 2 22 Adrienne Motley • 4-13 2-4 4-4 0 1 1 2 14 0 4 0 3 3 5 Erykah Davenport • 1-1 0-0 0-0 1 4 5 1 2 0 3 0 3 1	#14	% 1st Half: 3-6 50.0%	2nd	half: 2 half: 5 -2 ACC Total	-8 25.0 -8 62.5 3-Ptr	0% Gan 5% Gan	ne: i	3-13 3-14 soun	23. 57. ds	1% 1%					F	ebou 4
20 Keyona Hayes * 1-6 0-1 0-0 2 1 3 0 2 1 1 0 0 2 2 3 Adrienne Motley * 4-13 2-4 4-4 0 1 1 2 14 0 4 0 3 3 3 0 Erykah Davenport * 1-1 0-0 0-0 1 4 5 1 2 0 3 0 3 0	#14	% 1st Half: 3-6 50.0% 8/14 Miami 55 • 13- Player	2nd 2nd 3, 2	half: 2 half: 5 -2 ACC Total FG-FGA	-8 25.0 -8 62.5 3-Ptr FG-FGA	9% Gan 5% Gan	Reb Off	3-13 3-14 soun Def	23. 57. ds Tot	1% 1% PF					Sti	ebou 4
23 Adrienne Motley * 4-13 2-4 4-4 0 1 1 2 14 0 4 0 3 3 3	#14	% 1st Half: 3-6 50.0% 6/14 Miami 55 • 13- Player Keyanna Harris	2nd 2nd 3, 2	half: 2 half: 5 -2 ACC Total FG-FGA 1-2	-8 25.0 -8 62.5 3-Ptr FG-FGA 0-1	9% Gan 5% Gan FT-FTA 0-0	Ret Off	3-13 3-14 soun Def	23. 57. ds Tot	1% 1% PF 2	2	3	2	0	Sti 1	Mi 1
30 Erykah Davenport * 1-1 0-0 0-0 1 4 5 1 2 0 3 0 3 1	#14	% 1st Half: 3-6 50.0% 1/14 Miami 55 • 13- Player Keyanna Harris Dessica Thomas	3, 2	half: 2 half: 5 -2 ACC Total FG-FGA 1-2 6-11	3-Ptr FG-FGA 0-1 2-5	0% Gan 5% Gan FT-FTA 0-0 1-2	Ret Off	3-13 3-14 soun Def 2	23. 57. ds Tot 2	1% 1% PF 2 3	2 15	3	2	0	Sti 1	Min 16
	#14	% 1st Half: 3-6 50.0% 1/14 Miami 55 • 13- Player Keyanna Harris Jessica Thomas Keyona Hayes	2nc r>Total FG-FGA 1-2 6-11 1-6	3-Ptr FG-FGA 0-1 2-5 0-1	FT-FTA 0-0 1-2 0-0	Ret Off 0	3-13 3-14 soun Def 2 0	23. 57. ds Tot 2 1	1% 1% PF 2 3 0	2 15 2	3 3 1	2 2 1	0	Sti 1 3	Mii 10 31	
	#14 #00 00 03 20 23	% 1st Half: 3-6 50.0% 1/14 Miami 55 • 13- Player Keyanna Harris Jessica Thomas Keyona Hayes Adrienne Motley	3, 2	half: 2 half: 5 -2 ACC Total FG-FGA 1-2 6-11 1-6 4-13	3-Ptr FG-FGA 0-1 2-5 0-1 2-4	6% Gan 6% Gan 0-0 1-2 0-0 4-4	Ret Off 0 1 2 0	3-13 3-14 soun Def 2 0 1	23. 57. ds Tot 2 1 3	1% 1% PF 2 3 0 2	2 15 2 14	3 1 0	2 2 1 4	0 0 0	Sti 1 3 0 3	Mi 10 3: 2:
	#14 #00 00 03 20 23 30	% 1st Half: 3-6 50.0% 1/14 Miami 55 • 13- Player Keyanna Harris Jessica Thomas Keyona Hayes Adrienne Motley Erykah Davenport	3, 2	half: 2 half: 5 -2 ACC Total FG-FGA 1-2 6-11 1-6 4-13 1-1	3-Ptr FG-FGA 0-1 2-5 0-1 2-4 0-0	FT-FTA 0-0 1-2 0-0 4-4 0-0	Ret Off 0 1 2 0 1	3-13 3-14 soun Def 2 0 1 1	23. 57. ds Tot 2 1 3 1	PF 2 3 0 2 1	2 15 2 14 2	3 1 0 0	2 2 1 4 3	0 0 0	Sti 1 3 0 3 3 3	Mii 10 33 23 11
	#14 #00 00 03 20 23 30 01	% 1st Half: 3-6 50.0% 1/14 Miami 55 • 13- Player Keyanna Harris Jessica Thomas Keyona Hayes Adrienne Motley Erykah Davenport Laura Cornelius	3, 2	Half: 2 Half: 5 -2 ACC Total FG-FGA 1-2 6-11 1-6 4-13 1-1 1-7	3-Ptr FG-FGA 0-1 2-5 0-1 2-4 0-0 0-3	FT-FTA 0-0 1-2 0-0 4-4 0-0 0-2	Ret Off 0 1 2 0 1 0 0 1 0 0 1 0 0 0 0 0 0 0 0 0	3-13 3-14 soun Def 2 0 1 1 4 3	23. 57. ds Tot 2 1 3 1 5	PF 2 3 0 2 1 2	2 15 2 14 2	3 3 1 0 0 6	2 2 1 4 3 2	0 0 0 0	Sti 1 3 0 3 3 1	Mi 10 33 21 34 11
	#14 #14 00 03 20 23 30 01 04	% 1st Half: 3-6 50.0% I/14 Miami 55 • 13- Player Keyanna Harris Jessica Thomas Keyona Hayes Adrienne Motley Erykah Davenport Laura Cornellus Shaneese Bailey	3, 2	Half: 2 Half: 5 -2 ACC Total FG-FGA 1-2 6-11 1-6 4-13 1-1 1-7 0-0	3-Ptr FG-FGA 0-1 2-5 0-1 2-4 0-0 0-3 0-0	FT-FTA 0-0 1-2 0-0 4-4 0-0 0-2 0-0	Ret Off 0 1 2 0 1 0 0 0	3-13 3-14 soun Def 2 0 1 1 4 3	23. 57. ds Tot 2 1 3 1 5	PF 2 3 0 2 1 2 2 2	2 15 2 14 2 2 0	3 1 0 0 6 0	2 2 1 4 3 2	0 0 0 0 0	Stl 1 3 0 3 3 1 0	Mi 10 3: 2: 3-
os Nigia Greene 2-5 1-4 0-0 0 0 0 5 0 0 0 0 1	#14 00 03 20 23 30 01 04 05	% 1st Half: 3-6 50.0% 1/14 Miami 55 • 13- Player Keyanna Harris Jessica Thomas Keyona Hayes Adrienne Motley Erykah Davenport Laura Cornelius Shaneese Balley Nigia Greene	3, 2	FG-FGA 1-6 4-13 1-7 0-0 2-5	3-Ptr FG-FGA 0-1 2-5 0-1 2-4 0-0 0-3 0-0 1-4	9% Gan FT-FTA 0-0 1-2 0-0 4-4 0-0 0-2 0-0 0-0	Ret Off 0 1 2 0 1 0 0 0 0	3-13 3-14 soun Def 2 0 1 1 4 3 0	23. 57. ds Tot 2 1 3 1 5 3 0	PF 2 3 0 2 1 2 2 0	2 15 2 14 2 2 0 5	3 3 1 0 0 6 0	2 2 1 4 3 2 2	0 0 0 0 0 0	Stl 1 3 0 3 3 1 0 0	Mii 16 33 23 11 21
05 Nigia Greene 2-5 1-4 0-0 0 0 0 0 5 0 0 0 0 1 12 Sarah Mortensen 0-0 0-0 0-0 0 0 0 0 0 0 0 0 0	#14 00 03 20 23 30 01 04 12	% 1st Half: 3-6 50.0% // 14 Miami 55 • 13- Player Keyanna Harris Jessica Thomas Keyona Hayes Adrienne Motley Erykah Davenport Laura Cornelius Shaneese Balley Nigia Greene Sarah Mortensen	3, 2	half: 2 half: 5 half:	3-Ptr FG-FGA 0-1 2-5 0-1 2-4 0-0 0-3 0-0 1-4 0-0	9% Gan 5% Gan FT-FTA 0-0 1-2 0-0 4-4 0-0 0-2 0-0 0-0 0-0	Ret Off 0 1 2 0 1 0 0 0 0 0	3-13 3-14 soun Def 2 0 1 1 4 3 0 0	23. 57. ds Tot 2 1 3 1 5 3 0 0	PF 2 3 0 2 1 2 2 0 0	2 15 2 14 2 2 0 5	3 1 0 0 6 0	2 2 1 4 3 2 2 0 0	0 0 0 0 0 0	Sti 1 3 0 3 3 1 0 0 0 0	Mii 10 33 22 34 11 26 41 11
os Nigia Greene 2-5 1-4 0-0 0 0 0 0 5 0 0 0 0 0 1 12 Sarah Mortensen 0-0 0-0 0-0 0 0 0 0 0 0 0 0 0 0 0 0 1 1 1 1	#14 #14 00 03 20 23 30 01 04 12 12 12	% 1st Half: 3-6 50.0% //14 Miami 55 • 13- Player Keyanna Harris Jessica Thomas Keyona Hayes Keyo	3, 2	half: 2 half: 5 half: 5 half: 5 half: 5 half: 5 half: 5 half: 5 half: 5 half: 6 half	3-Ptr FG-FGA 0-1 2-5 0-0 0-3 0-0 1-4 0-0 0-0	9% Gan 5% Gan FT-FTA 0-0 1-2 0-0 4-4 0-0 0-2 0-0 0-0 3-4	Ret Off 0 1 2 0 1 0 0 0 0 0 2	3-13 3-14 noun Def 2 0 1 1 4 3 0 0 0 4	23, 57, ds Tot 2 1 3 1 5 3 0 0 0 6	PF 2 3 0 2 1 2 2 0 0 3	2 15 2 14 2 2 0 5 0	3 3 1 0 0 6 0 0	2 2 1 4 3 2 2 0 0	0 0 0 0 0 0 0 0	Sti 1 3 0 3 3 1 0 0 0 1	Mii 10 33 22 34 12 12 12 12 12 12 12 12 12 12 12 12 12
os Nigia Greene 2-5 1-4 0-0 0 0 0 0 5 0 0 0 0 1 12 Sarah Mortensen 0-0 0-0 0-0 0 0 0 0 0 0 0 0 0 0 1 12 Emese Hof 4-9 0-0 3-4 2 4 6 3 11 0 1 1 1 2	#14 #14 00 03 20 23 30 01 04 12 12 12	% 1st Helf: 3-6 50.0% //14 Miami 55 • 13- Player Keyanna Harris Jessica Thomas Keyona Hayes Adrienne Motley Erykah Davenport Laura Cornelius Shaneese Balley Nigia Greene Sarah Mortensen Emese Hof Khaila Prather	3, 2	half: 2 half: 5 half: 5 half: 5 half: 5 half: 5 half: 5 half: 5 half: 5 half: 6 half	3-Ptr FG-FGA 0-1 2-5 0-0 0-3 0-0 1-4 0-0 0-0	9% Gan 5% Gan FT-FTA 0-0 1-2 0-0 4-4 0-0 0-2 0-0 0-0 3-4	Ret Off 0 1 2 0 1 0 0 0 0 2 2 2	3-13 3-14 noun Def 2 0 1 1 4 3 0 0 0 4 0	23. 57. ds Tot 2 1 3 1 5 3 0 0 0 6 2	PF 2 3 0 2 1 2 2 0 0 3	2 15 2 14 2 2 0 5 0	3 3 1 0 0 6 0 0	2 2 1 4 3 2 2 0 0 1	0 0 0 0 0 0 0 0	Sti 1 3 0 3 3 1 0 0 0 1	Mii 10 33 22 34 11 26 41 11
	FT	% 1st Half: 3-6 50.0%	2nd	half: 2 half: 5 -2 ACC Total	-8 25.0 -8 62.5 3-Ptr	0% Gan 5% Gan	ne: i	3-13 3-14 soun	23. 57. ds	1% 1%					F	e
	#14 #14 00 03 20 23 30 01 04	% 1st Half: 3-6 50.0% I/14 Miami 55 • 13- Player Keyanna Harris Jessica Thomas Keyona Hayes Adrienne Motley Erykah Davenport Laura Cornellus Shaneese Bailey	3, 2	Half: 2 Half: 5 -2 ACC Total FG-FGA 1-2 6-11 1-6 4-13 1-1 1-7 0-0	3-Ptr FG-FGA 0-1 2-5 0-1 2-4 0-0 0-3 0-0	FT-FTA 0-0 1-2 0-0 4-4 0-0 0-2 0-0	Ret Off 0 1 2 0 1 0 0 0	3-13 3-14 soun Def 2 0 1 1 4 3	23. 57. ds Tot 2 1 3 1 5	PF 2 3 0 2 1 2 2 2	2 15 2 14 2 2 0	3 1 0 0 6 0	2 2 1 4 3 2	0 0 0 0 0	Stl 1 3 0 3 3 1 0	Mi 1 3 2 3 1 2
	#14 #00 00 03 20 23 30 01 04	% 1st Half: 3-6 50.0% I/14 Miami 55 • 13- Player Keyanna Harris Jessica Thomas Keyona Hayes Adrienne Motley Erykah Davenport Laura Cornellus Shaneese Bailey	3, 2	Half: 2 Half: 5 -2 ACC Total FG-FGA 1-2 6-11 1-6 4-13 1-1 1-7 0-0	3-Ptr FG-FGA 0-1 2-5 0-1 2-4 0-0 0-3 0-0	FT-FTA 0-0 1-2 0-0 4-4 0-0 0-2 0-0	Ret Off 0 1 2 0 1 0 0 0	3-13 3-14 soun Def 2 0 1 1 4 3	23. 57. ds Tot 2 1 3 1 5	PF 2 3 0 2 1 2 2 2	2 15 2 14 2 2 0	3 1 0 0 6 0	2 2 1 4 3 2	0 0 0 0 0	Stl 1 3 0 3 3 1 0	Mi 1 3 2 3 1 2
os Nigia Greene 2-5 1-4 0-0 0 0 0 5 0 0 0 0 1	#14 #14 00 03 20 23 30 04 505	% 1st Half: 3-6 50.0% 1/14 Miami 55 • 13- Player Keyanna Harris Jessica Thomas Keyona Hayes Adrienne Motley Erykah Davenport Laura Cornelius Shaneese Balley Nigia Greene	3, 2	FG-FGA 1-6 4-13 1-7 0-0 2-5	3-Ptr FG-FGA 0-1 2-5 0-1 2-4 0-0 0-3 0-0 1-4	9% Gan FT-FTA 0-0 1-2 0-0 4-4 0-0 0-2 0-0 0-0	Ret Off 0 1 2 0 1 0 0 0 0	3-13 3-14 soun Def 2 0 1 1 4 3 0	23. 57. ds Tot 2 1 3 1 5 3 0	PF 2 3 0 2 1 2 2 0	2 15 2 14 2 2 0 5	3 3 1 0 0 6 0	2 2 1 4 3 2 2	0 0 0 0 0 0	Stl 1 3 0 3 3 1 0 0	Mii 1 3 2 3 1 2 1
os Nigia Greene 2-5 1-4 0-0 0 0 0 0 5 0 0 0 0 1 12 Sarah Mortensen 0-0 0-0 0-0 0 0 0 0 0 0 0 0 0	#14 #14 00 03 20 23 30 01 04 105	% 1st Half: 3-6 50.0% // 14 Miami 55 • 13- Player Keyanna Harris Jessica Thomas Keyona Hayes Adrienne Motley Erykah Davenport Laura Cornelius Shaneese Balley Nigia Greene Sarah Mortensen	3, 2	half: 2 half: 5 half:	3-Ptr FG-FGA 0-1 2-5 0-1 2-4 0-0 0-3 0-0 1-4 0-0	9% Gan 5% Gan FT-FTA 0-0 1-2 0-0 4-4 0-0 0-2 0-0 0-0 0-0	Ret Off 0 1 2 0 1 0 0 0 0 0	3-13 3-14 soun Def 2 0 1 1 4 3 0 0	23. 57. ds Tot 2 1 3 1 5 3 0 0	PF 2 3 0 2 1 2 2 0 0	2 15 2 14 2 2 0 5	3 1 0 0 6 0	2 2 1 4 3 2 2 0 0	0 0 0 0 0 0	Sti 1 3 0 3 3 1 0 0 0 0	Mii 1 3 2 3 1 2
os Nigia Greene 2-5 1-4 0-0 0 0 0 0 5 0 0 0 0 0 1 1 1 1 2 2 Emese Hof 4-9 0-0 3-4 2 4 6 3 11 0 1 1 1 2 1 2 Emese Hof	#14 #00 00 00 00 00 00 00 00	% 1st Half: 3-6 50.0% //14 Miami 55 • 13- Player Keyanna Harris Jessica Thomas Keyona Hayes Keyo	3, 2	half: 2 half: 5 half: 5 half: 5 half: 5 half: 5 half: 5 half: 5 half: 5 half: 6 half	3-Ptr FG-FGA 0-1 2-5 0-0 0-3 0-0 1-4 0-0 0-0	9% Gan 5% Gan FT-FTA 0-0 1-2 0-0 4-4 0-0 0-2 0-0 0-0 3-4	Ret Off 0 1 2 0 1 0 0 0 0 0 2	3-13 3-14 noun Def 2 0 1 1 4 3 0 0 0 4	23, 57, ds Tot 2 1 3 1 5 3 0 0 0 6	PF 2 3 0 2 1 2 2 0 0 3	2 15 2 14 2 2 0 5 0	3 3 1 0 0 6 0 0	2 2 1 4 3 2 2 0 0	0 0 0 0 0 0 0 0	Sti 1 3 0 3 3 1 0 0 0 1	Mii 1 3 2 3 1 2 1 2
DSS Nigla Greene 2-5 1-4 0-0 0	#14 #14 #14 #14 #15 #15 #15 #15 #15 #15 #15 #15 #15 #15	% 1st Helf: 3-6 50.0% //14 Miami 55 • 13- Player Keyanna Harris Jessica Thomas Keyona Hayes Adrienne Motley Erykah Davenport Laura Cornelius Shaneese Balley Nigia Greene Sarah Mortensen Emese Hof Khaila Prather	3, 2	half: 2 half: 5 half: 5 half: 5 half: 5 half: 5 half: 5 half: 5 half: 5 half: 6 half	3-Ptr FG-FGA 0-1 2-5 0-0 0-3 0-0 1-4 0-0 0-0	9% Gan 5% Gan FT-FTA 0-0 1-2 0-0 4-4 0-0 0-2 0-0 0-0 3-4	Ret Off 0 1 2 0 1 0 0 0 0 2 2 2	3-13 3-14 noun Def 2 0 1 1 4 3 0 0 0 4 0	23. 57. ds Tot 2 1 3 1 5 3 0 0 0 6 2	PF 2 3 0 2 1 2 2 0 0 3	2 15 2 14 2 2 0 5 0	3 3 1 0 0 6 0 0	2 2 1 4 3 2 2 0 0 1	0 0 0 0 0 0 0 0	Sti 1 3 0 3 3 1 0 0 0 1	Mii 1 3 2 3 1 2 1 2

8		35	Tara Nanodii		
4		_	Team		
-			Totals		
200 leadball ebounds 4		3FG FT	6 % 1st Half: 14-31 6 % 1st Half: 2-9 7 % 1st Half: 5-9 4/14 Miami 82	22.2% 55.6%	
	ш		Player		
Min		00	Kevanna Harris		Τ
16		03	Jessica Thomas		
33		20	Keyona Hayes		
22			Adrienne Motley		
34		30	Erykah Davenpo	ort	
12		01	Laura Cornelius		
28		04	Shaneese Bailey	,	
4		05	Nigia Greene		
15		12	Sarah Mortense	n	
1		21	Emese Hof		
26		25	Khaila Prather		
9	1 1		Team		
200	ш		Totals		Ī
leadball	ш		6 % 1st Half: 13-30		
ebounds 2	Ш		% 1st Half: 5-10		
		Tech	cials: Maj Forsberg, C nnical fouls: #15/16 ndance: 685		

Last FG - VT 4th-00:15, UM 4th-01:43. Largest lead - VT by 9 1st-05:25, UM by 10 4th VT led for 18:05. UM led for 16:46. Game was

		· IOLAI	3-FU		, Kei	Journ	us,							
## Player		FG-FGA		FT-FTA	Off	Def '		PF	TP	A	TO	Blk		Min
02 Sidney Cook	*	1-9	0-3	2-4	1	7	8	3	4	0	5	0	2	36
os Vanessa Panousis	*	2-6	1-5	4-4	0	2	2	2	9	1	0	0	0	33
11 Regan Magarity	*	6-9	1-1	5-8	8		14	4	18	0	4	3	0	39
12 Chanette Hicks	*	8-18	0-2	3-3	2	0	2	5	19	3	2	1	1	31
25 Samantha Hill	*	9-17	4-9	1-2	0	3	3	4	23	2	3	0	0	34
10 Kendyl Brooks		0-3	0-2	0-0	0	1	1	5	0	1	0	0	0	17
14 Kaela Kinder		1-2	0-0	0-0	0	0	0	0	2	0	0	0	0	8
35 Tara Nahodil		0-0	0-0	0-0	0	0	0	0	0	0	0	0	0	2
Team					1	2	3							
Totals		27-64	6-22	15-21	12	21	33	23	75	7	14	4	3	200
FG % 1st Half: 14-31 45.29 3FG % 1st Half: 2-9 22.29 FT % 1st Half: 5-9 55.69 #14/14 Miami 82 • 14	6 2nd		13 30.8 -12 83.3	8% Gan	ne: 2 ne: 6 ne: 1	5-22 5-21	71	.3%						Deadball ebounds 5
		Total	3-Ptr			oun								
## Player				FT-FTA	Off	Def '		PF	TP	Α	TO	Blk		
oo Keyanna Harris	*	1-3	0-0	1-2	1	1	2	1	3	1	1	0	0	15
03 Jessica Thomas	*	4-12	2-5	7-10	0	4	4	2	17	6	3	1	2	36
20 Keyona Hayes	*	1-5	0-1	1-2	2	1	3	4	3	0	3	2	0	15
23 Adrienne Motley	*	7-13	2-3	2-4	1	2	3	2	18	4	0	0	1	34
30 Erykah Davenport	*	1-1	0-0	0-0	0	0	0	2	2	0	2	0	0	5
01 Laura Cornelius		5-8	1-4	2-2	0	6	6	2	13	2	1	0	2	30
04 Shaneese Bailey		0-0	0-0	0-0	0	0	0	0	0	0	0	0	0	0+
os Nigia Greene		0-0	0-0	0-0	0	2	2	0	0	2	0	0	0	11
12 Sarah Mortensen		4-7	2-4	0-0	1	2	3	2	10	0	0	1	0	15
21 Emese Hof		7-13	0-0	0-1	2	5	7	2	14	1	3	1	0	25
25 Khaila Prather		1-3	0-0	0-1	2	2	4	3	2	1	1	0	0	14
Team					3	1	4				1			
Totals		31-65	7-17	13-22	12	26	38	20	82	17	15	5	5	200
Totals [31-65] 7-77 [13-22] 12 26 38] 20 82 [17 15 5 5] 200 To % 15 thing 11-30 43.3% and half 18-35 5.14% @ mer: 31-55 47.7% Gene: 13-55 47.7% Gene: 31-55 47.7% Gene: 31-55 47.7% Gene: 31-55 47.7% Gene: 31-55 47.7% Gene: 31-52 59.1% Gene: 31-52														
Score by periods	1st	2nd 3rd		Total				In	0		2nd		st	
#15/16 Virginia Tech	18	17 23		75		Point	s	Paint	T/			e Bro		Bench
#14/14 Miami	17	19 21	25	82		VT		24 38	1		12	- 1	,	2 39
								30		-	-			

Official Basketball Box Score -- Game Totals -- Final Statistics #15/16 Virginia Tech vs #14/14 Miami 01/11/17 7:00 p.m. at Watsco Center (Coral Gables, Fla.)

#15/16 Virginia Tech 75 • 15-1, 2-1 ACC

Official Basketball Box Score Game Totals Final Statistics #14/14 Miami vs #9/8 Louisville														
1/15/17 1:32PM at KFC			er, Lou	isville,	ΚY									
#14/14 Miami 59 • 14-	4, 3													
		Total	3-Ptr			boun								
## Player			FG-FGA			Def			TP		TO			
oo Keyanna Harris	f	0-0	0-0	0-0	0	0	0	3	0	0	0	0	0	6
20 Keyona Hayes	f	5-6	0-0	0-0	0	2	2	3	10	2	3	0	1	29
30 Erykah Davenport	f	1-4	0-0	0-0	0	3	5	0	2	0	1	0	0	10
03 Jessica Thomas	9	4-11	0-4 3-6	3-4	0	6	6	3	11	6	2	0	3	37
23 Adrienne Motley	9	3-8	2-5	0-0	1	2	3	3	13	1	3	0	1	22
01 Laura Cornelius 04 Shaneese Bailey		0-1	0-0	0-0	0	0	0	1	0	0	0	0	U	22
os Nigia Greene		2-5	1-3	0-0	0	0	0	0	5	0	0	0	0	15
12 Sarah Mortensen		0-2	0-1	0-0	0	2	2	1	0	0	0	0	1	4
21 Emese Hof		5-7	0-0	0-0	2	3	5	3	10	1	1	1	1	26
25 Khaila Prather		0-2	0-0	0-0	3	3	6	1	10	0	0	1	1	11
Team		0.2		0.0	0	0	0	-				-	-	
Totals		24-58	6-19	5-6	8	23	31	20	59	15	11	2	8	200
3FG % 1st Half: 3-11 27.3% FT % 1st Half: 2-2 100.0 #9/8 Louisville 63 • 16	2nc	half: 3	-8 37.5 -4 75.0		ne: ne:	6-19 5-6		.6% .3%					P	ebounds 1,1
		Total	3-Ptr		Rel	boun	ds							
** Player		FG-FGA	FG-FGA	FT-FTA	Off	Def	Tot	PF	TP	Α	то	Blk	Sti	Min
02 Myisha Hines-Allen	f	4-11	0-0	2-2	4	7	11	0	10	1	2	0	2	27
04 Mariva Moore	f	8-18	4-9	4-5	4	3	7	2	24	2	4	0	0	39
13 Cortnee Walton	f	2-4	0-0	0-0	2	4	6	4	4	0	0	0	0	24
oo Briahanna Jackson	g	5-11	0-1	1-2	1	4	5	4	11	4	1	0	3	37
25 Asia Durr	9	2-12	1-5	3-5	3	5	8	1	8	4	3	0	1	38
03 Sam Fuehring		0-1	0-0	0-0	1	2	3	0	0	0	1	0	0	6
15 Taylor Johnson		0-1	0-0	0-0	0	0	0	0	0	0	0	0	0	3
21 Kylee Shook		0-1	0-0	0-0	0	0	0	0	0	0	1	0	0	1
23 Jazmine Jones		1-3	0-0	0-0	0	1	1	1	2	0	0	0	0	16
24 Jessica Laemmle		0-0	0-0	0-0	0	0	0	0	0	0	0	0	0	0+
33 Bionca Dunham		2-3	0-0	0-0	3	0	3	0	4	0	1	1	0	6
40 Ciera Johnson		0-0	0-0	0-0	1	0	1	0	0	0	1	0	0	3
Team					1	0	1						_	
Totals		24-65	5-15	10-14	20	26	46	12	63	11	14	1	6	200
FG % 1st Half: 14-38 36.8% 3FG % 1st Half: 2-8 25.0% FT % 1st Half: 2-2 100.0	2nd 2nd	half: 8	-7 42.9 12 66.7	9% Gar	ne: 2 ne: ne: 1	5-15	33	.9% .3% .4%						Deadball sebounds 1
Officials: Joseph Vaszily, Angela echnical fouls: #14/14 Miami-N kttendance: 10016	one.	#9/8 Lou	sville-No	Total						_				
	1st	2nd 3rd 14 18		Total 59		Point	c	In Paint	O T/		2nd hance	Fa Pro		Rench
				63		UM	-	22	1	2	5	8		23
UM 22 12 5 8 23									core ti	ied - :	2 time			

BOX SCORES

01/22/17 2:30 p.m. at Syracuse, N.Y. (Carrier Dome)														
#14/14 Miami 48 • 14-5,	, 3-													
		Total	3-Ptr			boun								
ee Player				FT-FTA		Def		PF	TP		TO		Stl	Min
20 Keyona Hayes	f	3-7	0-0	1-2	2	4	6	1 5	12	2	0	0	0	17 25
21 Emese Hof	f	5-10					3							
23 Adrienne Motley	c	5-14	2-6 0-5	0-0	1	2	0	1 5	12	2	4	0	2	31 22
1 Laura Cornelius	9	0-7	2-6	0-0	0	2	2	2	10	3	3	0	3	32
3 Jessica Thomas	q	2-9 0-1	0-0	0-2	0	0	0	0	10	0	3	1	0	13
00 Keyanna Harris	-													
94 Shaneese Bailey	_	1-2	0-0	0-0	2	0	3	5	2	0	1	0	0	10
os Nigia Greene	-1	0-2	0-2	0-0	1	3	4	1	0	0	2	0	0	14
12 Sarah Mortensen	_	0-4	0-0	1-2	0	0	0	0	1	1	0	0	0	
15 Neydja Petithomme 22 Zada Williams	-1	0-0	0-0	0-0	0	1	1	0	0	1	0	0	0	2
22 Zada Williams 25 Khaila Prather	_	0-0	0-0	0-0	1	0	1	5	0	0	2	0	0	9
		0-0	0-0	0-0	2	0	2	2	0	0	2	0	0	8
	_	2-2	0-0	0-2	1	1	2	1	4	0	0	0	1	4
si Serena-Lynn Geldof Team	-1	2-2	0-0	0-0	4	4	8	1	4	U	0	U	1	- 4
Totals	\rightarrow	18-59	4-20	8-16	18	19	37	29	40	12	23	2	7	200
FT % 1st Half: 3-6 50.0% :		. 5-3 A	cc	1% Gar		8-16	50	.0%						
RV/#24 Syracuse 81 • 14	4-7	Total	3-Ptr		Ret	boun	ds		70		то.	DIL	CH	Min
RV/#24 Syracuse 81 • 14	4-7	Total FG-FGA	3-Ptr FG-FGA	FT-FTA	Ret	boun Def	ds Tot	PF	TP 3	A 1		Blk 1	Sti	Min
RV/#24 Syracuse 81 • 14 •• Player 10 Isabella Slim	4-7	Total FG-FGA 1-2	3-Ptr FG-FGA 1-2	FT-FTA 0-0	Ret Off	Def 0	ds Tot	PF 4	3	1	0	1	0	20
RV/#24 Syracuse 81 • 14 •• Player 10 Isabella Slim 20 Brittney Sykes	4-7	Total FG-FGA	3-Ptr FG-FGA	FT-FTA	Ret	boun Def	ds Tot	PF 4 4				1	0	
RV/#24 Syracuse 81 • 14 *** Player 10 Isabella Slim 20 Britney Sykes 50 Briana Day	f r c	Total FG-FGA 1-2 9-17	3-Ptr FG-FGA 1-2 2-7	FT-FTA 0-0 9-11	Rel Off 1	Def 0 9	ds Tot 1 11 14	PF 4	3	1	0	1	0 3 1	20 37
RV/#24 Syracuse 81 • 14 Player Io Isabella Slim Brittney Sykes Briana Day Alexis Peterson	f r c g	Total FG-FGA 1-2 9-17 2-6	3-Ptr FG-FGA 1-2 2-7 0-0	FT-FTA 0-0 9-11 2-2	Ret Off 1 2 6	Def 0 9 8	ds Tot 1	PF 4 4 2	29 6	1 4 1	0 5 1	1 3 2	0	20 37 30
RV/#24 Syracuse 81 • 14 Player Isabella Slim Brittney Sykes Brittney Sykes Alexis Peterson Gabby Cooper	f r c	Total FG-FGA 1-2 9-17 2-6 6-17	3-Ptr FG-FGA 1-2 2-7 0-0 2-10	FT-FTA 0-0 9-11 2-2 10-13	Ret Off 1 2 6	Def 0 9 8	ds Tot 1 11 14 5	PF 4 4 2 2 2	3 29 6 24	1 4 1 7	0 5 1 5	1 3 2 0	0 3 1 2	20 37 30 37
RV/#24 Syracuse 81 • 14 *** Player 10 Isabella Slim 20 Brittney Sykes 50 Briana Day 11 Gabby Cooper 12 Chelayne Bailey	f r c g	Total FG-FGA 1-2 9-17 2-6 6-17 4-11	3-Ptr FG-FGA 1-2 2-7 0-0 2-10 3-10	0-0 9-11 2-2 10-13 0-0	Ret Off 1 2 6 1	0 9 8 4	ds Tot 1 11 14 5	PF 4 4 2 2 2 2	3 29 6 24 11	1 4 1 7	0 5 1 5 0	1 3 2 0 0	0 3 1 2 2	20 37 30 37 37
RV/#24 Syracuse 81 • 14 Player Isabella Silm Isabella Silm Rittney Sykes Briana Day Alexis Peterson Gabby Cooper Chelayne Bailey Desiree Elmore	f r c g	Total FG-FGA 1-2 9-17 2-6 6-17 4-11 0-1	3-Ptr FG-FGA 1-2 2-7 0-0 2-10 3-10 0-0	9-11 2-2 10-13 0-0 0-0	Ret Off 1 2 6 1 0	Def 0 9 8 4 1	ds Tot 1 11 14 5 1	PF 4 4 2 2 2 0	3 29 6 24 11 0	1 4 1 7 1	0 5 1 5 0	1 3 2 0 0	0 3 1 2 2	20 37 30 37 37 37
RV/#24 Syracuse 81 • 14 ### Player 10 Isabella Slim 20 Brittney Sykes 20 Briana Day 21 Alexis Peterson 11 Gabby Cooper 22 Chelayne Bailey 21 Desiree Elimore 24 Abby Grant	f r c g	Total FG-FGA 1-2 9-17 2-6 6-17 4-11 0-1 1-3	3-Ptr FG-FGA 1-2 2-7 0-0 2-10 3-10 0-0 0-0	9-11 2-2 10-13 0-0 0-0 1-2	Ret Off 1 2 6 1 0 0 2	Def 0 9 8 4 1 0	ds Tot 1 11 14 5 1 0 3	PF 4 4 2 2 2 0 2	3 29 6 24 11 0 3	1 4 1 7 1 0 0	0 5 1 5 0 0	1 3 2 0 0 0	0 3 1 2 2 1 0	20 37 30 37 37 37 1
Player Io Isabella Slim Distribution Silm Silm Silm Silm Silm Silm Silm Silm	r r c g	Total FG-FGA 1-2 9-17 2-6 6-17 4-11 0-1 1-3 0-0 1-1	3-Ptr FG-FGA 1-2 2-7 0-0 2-10 3-10 0-0 0-0 0-0	0-0 9-11 2-2 10-13 0-0 0-0 1-2 0-0 3-4	Ret Off 1 2 6 1 0 0 2 0 3	Def 0 9 8 4 1 0	ds Tot 1 11 14 5 1 0 3	PF 4 4 2 2 2 0 2 0 2 0	3 29 6 24 11 0 3 0 5	1 4 1 7 1 0 0	0 5 1 5 0 0 0	1 3 2 0 0 0 0	0 3 1 2 2 1 0	20 37 30 37 37 37 1 11
RV/#24 Syracuse 81 • 14 *** Player 10 Isabella Silim 20 Brittney Sykes 10 Briana Day 11 Gabby Cooper 12 Chelyne Balley 12 Desiree Elmore 14 Abby Grant 15 Bria Day	r r c g	Total FG-FGA 1-2 9-17 2-6 6-17 4-11 0-1 1-3 0-0	3-Ptr FG-FGA 1-2 2-7 0-0 2-10 3-10 0-0 0-0 0-0	FT-FTA 0-0 9-11 2-2 10-13 0-0 0-0 1-2 0-0	Ret Off 1 2 6 1 0 0 2 0 3	Def 0 9 8 4 1 0 1 0 3	ds Tot 1 11 14 5 1 0 3	PF 4 4 2 2 2 0 2 0 3	3 29 6 24 11 0 3	1 4 1 7 1 0 0	0 5 1 5 0 0 0	1 3 2 0 0 0 0	0 3 1 2 2 1 0	20 37 30 37 37 37 1 11 4
RV / 8-24 Syracuse 81 • 1 • 2 • 2 • 2 • 2 • 2 • 2 • 2 • 2 •	f f c g g g 2nd 2nd 2nd 2nd 2nd	Total FG-FGA 1-2 9-17 2-6 6-17 4-11 0-1 1-3 0-0 1-1 24-58 half: 10 half: 2- half: 14	3-Ptr FG-FGA 1-2 2-7 0-0 2-10 3-10 0-0 0-0 0-0 0-0 8-29 1-27 37.0 1-17 82.6	FT-FTA 0-0 9-11 2-2 10-13 0-0 0-0 1-2 0-0 3-4 25-32 9% Gar 9% Gar 9% Gar	Ret Off 1 2 6 1 0 0 2 0 3	0 9 8 4 1 0 1 1 0 3 1 27 24-58 8-29	ds Tot 1 11 14 5 1 0 3 0 6 2 43	PF 4 4 2 2 2 2 0 3 3 19 .4% .6%	3 29 6 24 11 0 3 0 5	1 4 1 7 1 0 0 0	0 5 1 5 0 0 0 0	1 3 2 0 0 0 0 0 0 3	0 3 1 2 2 1 0 0 1	20 37 30 37 37 1 11 4 23
RV/#24 Syracuse 81 • 14 25 Pilayer 10 Isabella Slim 10 Brithny Sykes 10 Britan Day 11 Alexis Peterson 12 Alexis Peterson 12 Alexis Peterson 13 Alexis Peterson 14 Alexis Peterson 15 Alexis Peterson 15 Alexis Peterson 16 Alexis 16 Alexis Peterson 17 Alexis 17 Alexis Hall 14-31 • 42-39. 17 Alexis Hall 14-31 • 43-39. 17 Alexis Hall 14-31 • 43-39. 17 Alexis Hall 14-31 • 43-39. 18 Alexis Hall 14-31 • 43-39. 19 Alexis Hall 14-31 • 43-39. 19 Alexis Hall 14-31 • 43-39. 10 Alexis Hall 14-31 • 43-39. 10 Alexis Hall 14-31 • 43-39. 10 Alexis Hall 14-31 • 43-39. 10 Alexis Hall 14-31 • 43-39. 11 Alexis Hall 14-31 • 43-39. 12 Alexis Hall 14-31 • 43-39. 13 Alexis Hall 14-31 • 43-39. 14 Alexis Hall 14-31 • 43-39. 15 Alexis Hall 14-31 • 43-39. 16 Alexis Hall 14-31 • 43-39. 17 Alexis Hall 14-31 • 43-39. 18 Alexis Hall 14-31 • 43-39. 19 Alexis Hall 14-31 • 43-39. 19 Alexis Hall 14-31 • 43-39. 10 Alexis	f f c g g g 2nd 2nd 2nd 2nd 2nd 2nd 2nd 2nd 2nd 2nd	Total FG-FGA 1-2 9-17 2-6 6-17 4-11 0-1 1-3 0-0 1-1 24-58 half: 10 half: 2- half: 14	3-Ptr FG-FGA 1-2 2-7 0-0 2-10 3-10 0-0 0-0 0-0 0-0 8-29 1-27 37.0 12 16.3 1-17 82.4 20 20 20 20 20 20 20 20 20 20 20 20 20 2	FT-FTA 0-0 9-11 2-2 10-13 0-0 0-0 1-2 0-0 3-4 25-32 9% Gar 9% Gar 9% Gar	Ret Off 1 2 6 1 0 0 2 0 3 1 16	Def 0 9 8 4 1 0 1 27 24-58 8-29 25-32	ds Tot 11 11 14 5 1 0 3 0 6 2 43	PF 4 4 4 2 2 2 2 0 3 3 19 .4% .1%	3 29 6 24 11 0 3 0 5	1 4 1 7 1 0 0 0 0 0	0 5 1 5 0 0 0 0 1 1 1 13	1 3 2 0 0 0 0 0 0 3	0 3 1 2 2 1 0 0 1	20 37 30 37 37 37 1 11 4 23 200 Deadball sebounds
RV/#24 Syracuse 81 • 14 22 Player 10 Isabella Slim 10 Birthely Sykes 10 Brithna Day 11 Alexis Peterson 11 Gabby Cooper 12 Chelsyne Balley 12 Chelsyne Balley 13 Alexis Peterson 14 Abby Grant 15 Brita Day 17 Earn 17 Totals 17 Gw 1st Haif: 14-31 45.2% 17 Gw 1st Haif: 14-31 45.2% 18 Chelst Brithna St. 28 18 Chelst B	f f c g g g 2nd 2nd 2nd 2nd 2nd 2nd 2nd 2nd 2nd 2nd	Total FG-FGA 1-2 9-17 2-6 6-17 4-11 1-3 0-0 1-1 24-58 half: 10 half: 14 Kevin Spr. (V) #24 S	3-Ptr FG-FGA 1-2 2-7 0-0 2-10 0-0 0-0 0-0 0-0 0-0 8-29 1-27 37.6 1-17 82.6 parrock pyracuse-l	FT-FTA 0-0 9-11 2-2 10-13 0-0 1-2 0-0 3-4 25-32 196 Gar 196 Gar	Ret Off 1 2 6 1 0 0 2 0 3 1 16	Def 0 9 8 4 1 0 1 0 3 1 27 24-58 8-29 25-32	ds Tot 11 11 14 5 1 0 3 0 6 2 43	PF 4 4 2 2 2 0 2 0 3 19 4% 6% 11%	3 29 6 24 11 0 3 0 5 81	1 4 1 7 1 1 0 0 0 0 0	0 5 1 5 0 0 0 0 1 1 1 13	1 3 2 0 0 0 0 0 0 0 3	0 3 1 2 2 1 0 0 1 1 10	20 37 30 37 37 11 11 4 23 200 Deadball lebounds 6
RV /# 24 Syracuse 81 • 14 *** Pilayer 10 Isabella Slim 30 Brithey Sykes 30 Brithey Sykes 30 Brithey Sykes 30 Brithey Sykes 30 Brithey Sykes 31 Gabby Coopen 11 Gabby Coopen 12 Chelayne Balley 21 Desiree Elmore 24 Abby Grant 57 Team 70 Totals 70 % 1st Haif 14-31 45.2% 70 % 1st Haif 14-31 73.3% 70 % 1st Haif 1-13 73.3%	f f c g g g 2nd >FG-FGA 1-2 9-17 2-6 6-17 4-11 0-1 1-3 0-0 1-1 24-58 half: 10 half: 2- half: 14 Kevin Sp tV/#24 S	3-Ptr FG-FGA 1-2 2-7 0-0 2-10 0-0 0-0 0-0 0-0 0-0 8-29 1-27 37.6 1-17 82.6 parrock pyracuse-l	FT-FTA 0-0 9-11 2-2 10-13 0-0 1-2 0-0 3-4 25-32 1% Gar 1% Gar	Ret Off 1 2 6 1 0 0 2 0 3 1 16	Def 0 9 8 4 1 0 1 27 24-58 8-29 25-32	ds Tot 11 11 14 5 1 0 3 0 6 2 43	PF 4 4 4 2 2 2 2 0 3 3 19 .4% .1%	3 29 6 24 11 0 3 0 5	1 4 1 7 1 0 0 0 0	0 5 1 5 0 0 0 0 1 1 1 13	1 3 2 0 0 0 0 0 0 3 3	0 3 1 2 2 1 0 0 1 1 10	20 37 30 37 37 37 1 11 4 23 200 Deadball sebounds 6	



Miami Player High/Low Analysis (as of Jan 22, 2017) All games

Miami - INDIVIDUAL GAME HIGHS

Points	24		Laura Cornelius at Pittsburgh (01/02/17)
Folities	23		Keyona Hayes at #9/10 Ohio State (12/01/16)
	22		Adrienne Motley at FIU (12/16/16)
	22		Laura Cornelius vs Texas Tech (11/27/16)
	21		Adrienne Motley vs Maine (12/20/16)
	21		Jessica Thomas vs Old Dominion (12/04/16)
Field Goals Made	9		Keyona Hayes at #9/10 Ohio State (12/01/16)
Tield Godis Flade	8		Keyona Hayes at RV/#23 NC State (01/05/17)
	8		Laura Cornelius at Pittsburgh (01/02/17)
	8		Adrienne Motley vs Maine (12/20/16)
	8		Adrienne Motley at FIU (12/16/16)
	8		Laura Cornelius vs Texas Tech (11/27/16)
Field Goal Att.	19		Adrienne Motley at #19/19 Kentucky (11/11/16)
Tield Godi Acc.	15		Adrienne Motley at RV/#23 NC State (01/05/17)
FG Pct (min 5 made)	1.000	(8-8)	Laura Cornelius at Pittsburgh (01/02/17)
r o r ee (mm s made)	1.000	(5-5)	Erykah Davenport vs Charlotte (11/16/16)
3-Point FG Made	6	(3 3)	Laura Cornelius at Pittsburgh (01/02/17)
3 Tollie To Tidde	6		Laura Cornelius vs Texas Tech (11/27/16)
3-Point FG Att.	11		Adrienne Motley at #19/19 Kentucky (11/11/16)
3 Tome To Acc.	10		Laura Cornelius vs Texas Tech (11/27/16)
3-Pt FG Pct (min 2 made)	1.000	(6-6)	Laura Cornelius at Pittsburgh (01/02/17)
5 Tere rec (mm 2 made)	1.000	(3-3)	Adrienne Motley vs Maine (12/20/16)
	1.000	(3-3)	Sarah Mortensen at FIU (12/16/16)
	1.000	(2-2)	Keyanna Harris at #9/10 Ohio State (12/01/16)
Free Throws Made	13	(2 2)	Jessica Thomas at St. John's (11/20/16)
Tree Throws Flade	7		Jessica Thomas vs #15/16 Virginia Tech (01/11/17)
	7		Jessica Thomas vs Old Dominion (12/04/16)
	7		Jessica Thomas at #9/10 Ohio State (12/01/16)
Free Throw Att.	15		Jessica Thomas at St. John's (11/20/16)
Tree Tillow Acc.	10		Jessica Thomas vs #15/16 Virginia Tech (01/11/17)
	10		Jessica Thomas vs Old Dominion (12/04/16)
FT Pct (min 3 made)	1.000	(6-6)	Adrienne Motley at #9/10 Ohio State (12/01/16)
Tree (IIIII 5 IIIdde)	1.000	(4-4)	Jessica Thomas at RV/#24 Syracuse (01/22/17)
	1.000	(4-4)	Adrienne Motley vs #7/6 Notre Dame (01/08/17)
	1.000	(4-4)	Jessica Thomas at Pittsburgh (01/02/17)
	1.000	(4-4)	Jessica Thomas at FIU (12/16/16)
	1.000	(3-3)	Jessica Thomas at RV/#23 NC State (01/05/17)
	1.000	(3-3)	Erykah Davenport vs Grambling State (11/25/16)
Rebounds	11	(3 3)	Keyona Hayes at St. John's (11/20/16)
Researce	10		Keyona Hayes at RV/#23 NC State (01/05/17)
	10		Erykah Davenport vs Maine (12/20/16)
	10		Erykah Davenport at #9/10 Ohio State (12/01/16)
	10		Keyona Hayes vs Texas Tech (11/27/16)
	10		Keyona Hayes at #19/19 Kentucky (11/11/16)
Assists	8		Adrienne Motley at #9/10 Ohio State (12/01/16)
	7		Jessica Thomas vs Maine (12/20/16)
	7		Adrienne Motley vs Albany (11/13/16)
	7		Laura Cornelius at #19/19 Kentucky (11/11/16)
Steals	5		Erykah Davenport vs Old Dominion (12/04/16)
	4		Keyanna Harris vs Grambling State (11/25/16)
	4		Erykah Davenport vs Charlotte (11/16/16)
Blocked Shots	3		Emese Hof vs Loyola Chicago (12/06/16)
	3		Adrienne Motley vs Texas Tech (11/27/16)
	9		(11, 17, 10)

Turnovers	6	Jessica Thomas vs #7/7 Florida State (12/29/16)
	6	Jessica Thomas at St. John's (11/20/16)
Fouls	5	Emese Hof at RV/#24 Syracuse (01/22/17)
	5	Laura Cornelius at RV/#24 Syracuse (01/22/17)
	5	Shaneese Bailey at RV/#24 Syracuse (01/22/17)
	5	Khaila Prather at RV/#24 Syracuse (01/22/17)
	5	Emese Hof at RV/#23 NC State (01/05/17)
	5	Erykah Davenport at RV/#23 NC State (01/05/17)
	5	Emese Hof vs #7/7 Florida State (12/29/16)
	5	Erykah Davenport at #9/10 Ohio State (12/01/16)
Minutes	42	Jessica Thomas at #9/10 Ohio State (12/01/16)
	37	Adrienne Motley at #9/8 Louisville (1/15/17)
	37	Jessica Thomas at #9/8 Louisville (1/15/17)
	37	Jessica Thomas vs Texas Tech (11/27/16)
	36	Jessica Thomas vs #15/16 Virginia Tech (01/11/17)
	36	Jessica Thomas vs #7/7 Florida State (12/29/16)



Miami Team High/Low Analysis (as of Jan 22, 2017) All games

Miami - TEAM GAME HIGHS

POINTS	94		at #9/10 Ohio State (12/01/16)
	89		GRAMBLING STATE (11/25/16)
	82		#15/16 VIRGINIA TECH (01/11/17)
	82		at Pittsburgh (01/02/17)
	81		LOYOLA CHICAGO (12/06/16)
FIELD GOALS MADE	35		GRAMBLING STATE (11/25/16)
11225 337 (23 1 17 (32	33		LOYOLA CHICAGO (12/06/16)
FIELD GOAL ATTEMPTS	71		LOYOLA CHICAGO (12/06/16)
TILLE SOME MITERIAL	70		GRAMBLING STATE (11/25/16)
FIELD GOAL PERCENTAGE	.525	(31-59)	at Pittsburgh (01/02/17)
TILLD COMETERCENTAGE	.517	(31-60)	MAINE (12/20/16)
3 PT FIELD GOALS MADE	12	(31 00)	vs Albany (11/13/16)
31111223 337(231)7(32	10		LOYOLA CHICAGO (12/06/16)
	10		CHARLOTTE (11/16/16)
	10		at #19/19 Kentucky (11/11/16)
3 PT FG ATTEMPTS	31		LOYOLA CHICAGO (12/06/16)
31113711211113	30		vs Albany (11/13/16)
	30		at #19/19 Kentucky (11/11/16)
3 PT FG PERCENTAGE	.526	(10-19)	CHARLOTTE (11/16/16)
3 T T G T ERGENTAGE	.500	(8-16)	at FIU (12/16/16)
FREE THROWS MADE	26	(0 10)	at St. John's (11/20/16)
TREE THROWS THREE	25		at #9/10 Ohio State (12/01/16)
FREE THROW ATTEMPTS	39		at St. John's (11/20/16)
TREE THROW ATTERN 13	32		at #9/10 Ohio State (12/01/16)
FREE THROW PERCENTAGE	.889	(8-9)	MAINE (12/20/16)
TREE THROW TERCEIVINGE	.833	(5-6)	at #9/8 Louisville (1/15/17)
REBOUNDS	52	(3 0)	COPPIN STATE (12/19/16)
NEDGG11DG	48		LOYOLA CHICAGO (12/06/16)
	48		at St. John's (11/20/16)
ASSISTS	21		CHARLOTTE (11/16/16)
1001010	20		LOYOLA CHICAGO (12/06/16)
	20		vs Albany (11/13/16)
STEALS	15		LOYOLA CHICAGO (12/06/16)
5 1 27 125	15		OLD DOMINION (12/04/16)
	15		vs Albany (11/13/16)
BLOCKED SHOTS	7		at FIU (12/16/16)
DECONES CITO IC	7		LOYOLA CHICAGO (12/06/16)
	7		at St. John's (11/20/16)
TURNOVERS	30		vs Albany (11/13/16)
	23		at RV/#24 Syracuse (01/22/17)
FOULS	29		at RV/#24 Syracuse (01/22/17)
. 3 3 2 3	25		at RV/#23 NC State (01/05/17)
			20.11, " 20.110 01410 (02, 00, 21)



Miami Season Schedule/Results & Leaders (as of Jan 22, 2017) All games

RECORD:	OVERALL	HOME	AWAY	NEUTRAL
ALL GAMES	14-5	8-2	5-3	1-0
CONFERENCE	3-4	1-2	2-2	0-0
NON-CONFERENCE	11-1	7-0	3-1	1-0

Date	Opponent		Score		Att.	High Points	High Rebounds
11/11/16	@at #19/19 Kentucky		66-82	L	4471	(16)Adrienne Motley	(10)Keyona Hayes
11/13/16	@vs Albany	W	77-53		150	(12)Laura Cornelius	(7)Keyona Hayes
11/16/16	CHARLOTTE	W	80-46		582	(18)Jessica Thomas	(9)Keyanna Harris
11/20/16	at St. John's	W	62-50		695	(16)Erykah Davenport	(11)Keyona Hayes
11/25/16	^GRAMBLING STATE	W	89-61		725	(14)Jessica Thomas	(8)Keyanna Harris
11/27/16	^TEXAS TECH	W	74-56		722	(22)Laura Cornelius	(10)Keyona Hayes
12/01/16	!at #9/10 Ohio State	Wot	94-89		4165	(23)Keyona Hayes	(10)Erykah Davenport
12/04/16	OLD DOMINION	W	66-56		537	(21)Jessica Thomas	(7)Keyona Hayes
12/06/16	LOYOLA CHICAGO	W	81-43		4989	(14)Nigia Greene	(9)Erykah Davenport
12/16/16	at FIU	W	69-49		470	(22)Adrienne Motley	(6)Laura Cornelius
12/19/16	#COPPIN STATE	W	75-35		601	(15)Adrienne Motley	(7)Sarah Mortensen
						(15)Erykah Davenport	
12/20/16	#MAINE	W	76-51		624	(21)Adrienne Motley	(10)Erykah Davenport
12/29/16	*#7/7 FLORIDA STATE		66-81	L	1780	(20)Jessica Thomas	(6)Emese Hof
01/02/17	*at Pittsburgh	W	82-50		904	(24)Laura Cornelius	(6)Keyanna Harris
							(6)Erykah Davenport
01/05/17	*at RV/#23 NC State	W	67-64		2574	(18)Keyona Hayes	(10)Keyona Hayes
01/08/17	*#7/6 NOTRE DAME		55-67	L	1546	(15)Jessica Thomas	(6)Emese Hof
01/11/17	*#15/16 VIRGINIA TECH	W	82-75		685	(18)Adrienne Motley	(7)Emese Hof
1/15/17	*at #9/8 Louisville		59-63	L	10016	(13)Adrienne Motley	(6)Adrienne Motley
							(6)Khaila Prather
01/22/17	*at RV/#24 Syracuse		48-81	L	1900	(12)Emese Hof	(6)Keyona Hayes
	,					(12)Adrienne Motley	

^{* =} Conference game

^{# =} Miami Holiday Tournament (Coral Gables, Fla.)

Attendance Summary	Games	Attend	Avg/Game
Home	10	12791	1279
Away	8	25195	3149
Neutral	1	150	150
Total	19	38136	2007

^{@ =} Kentucky Classic (Lexington, Ky.)
^ = Miami Thanksgiving Tournament (Coral Gables, Fla.)
! = ACC/Big Ten Challenge (Columbus, Ohio)



Miami Team Game-by-Game (as of Jan 22, 2017) All games

TEAM STATISTICS

				Total		3-Pointers Free throws		Rebounds												
Opponent	Date	Score		fg-fga	pct	3fg-fga	pct	ft-fta	pct	off	def	tot	avg	pf	а	t/o	blk	stl	pts	avg
at #19/19 Kentucky	11/11/16	66-82	L	26-63	.413	10-30	.333	4-6	.667	10	23	33	33.0	19	16	18	1	6	66	66.0
vs Albany	11/13/16	77-53	W	29-64	.453	12-30	.400	7-12	.583	22	24	46	39.5	17	20	30	4	15	77	71.5
CHARLOTTE	11/16/16	80-46	W	31-63	.492	10-19	.526	8-11	.727	11	33	44	41.0	21	21	16	2	14	80	74.3
at St. John's	11/20/16	62-50	W	17-49	.347	2-8	.250	26-39	.667	14	34	48	42.8	20	9	22	7	8	62	71.2
GRAMBLING STATE	11/25/16	89-61	W	35-70	.500	9-25	.360	10-14	.714	14	29	43	42.8	16	18	11	4	10	89	74.8
TEXAS TECH	11/27/16	74-56	W	30-66	.455	8-25	.320	6-9	.667	15	24	39	42.2	12	12	9	6	6	74	74.7
at #9/10 Ohio State	12/01/16	94-89	Wot	31-67	.463	7-15	.467	25-32	.781	10	30	40	41.9	24	18	13	0	5	94	77.4
OLD DOMINION	12/04/16	66-56	W	22-58	.379	4-11	.364	18-25	.720	8	29	37	41.2	18	13	15	4	15	66	76.0
LOYOLA CHICAGO	12/06/16	81-43	W	33-71	.465	10-31	.323	5-10	.500	17	31	48	42.0	17	20	13	7	15	81	76.6
at FIU	12/16/16	69-49	W	23-57	.404	8-16	.500	15-22	.682	15	28	43	42.1	20	9	17	7	7	69	75.8
COPPIN STATE	12/19/16	75-35	W	30-61	.492	9-25	.360	6-12	.500	21	31	52	43.0	14	19	16	1	9	75	75.7
MAINE	12/20/16	76-51	W	31-60	.517	6-15	.400	8-9	.889	15	25	40	42.8	18	17	14	2	4	76	75.8
#7/7 FLORIDA STATE	12/29/16	66-81	L	23-49	.469	9-19	.474	11-19	.579	6	19	25	41.4	17	14	18	2	7	66	75.0
at Pittsburgh	01/02/17	82-50	W	31-59	.525	8-19	.421	12-19	.632	12	24	36	41.0	16	19	15	2	12	82	75.5
at RV/#23 NC State	01/05/17	67-64	W	27-60	.450	2-10	.200	11-19	.579	16	25	41	41.0	25	12	16	2	6	67	74.9
#7/6 NOTRE DAME	01/08/17	55-67	L	21-56	.375	5-18	.278	8-12	.667	12	16	28	40.2	16	13	18	1	12	55	73.7
#15/16 VIRGINIA TECH	01/11/17	82-75	W	31-65	.477	7-17	.412	13-22	.591	12	26	38	40.1	20	17	15	5	5	82	74.2
at #9/8 Louisville	1/15/17	59-63	L	24-58	.414	6-19	.316	5-6	.833	8	23	31	39.6	20	15	11	2	8	59	73.3
at RV/#24 Syracuse	01/22/17	48-81	L	18-59	.305	4-20	.200	8-16	.500	18	19	37	39.4	29	12	23	2	7	48	72.0
Miami		1368		513-1155	.444	136-372	.366	206-314	.656	256	493	749	39.4	359	294	310	61	171	1368	72.0
Opponents		1152		424-1093	.388	94-352	.267	210-344	.610	233	429	662	34.8	320	205	329	57	131	1152	60.6

Games played: 19 Points/game: 72.0 FG Pct: 44.4 3FG Pct: 36.6 FT Pct: 65.6 Rebounds/game: 39.4 Assists/game: 15.5 Turnovers/game: 16.3 Assist/turnover ratio: 0.9 Steals/game: 9.0 Blocks/game: 3.2



Miami Combined Team Statistics (as of Jan 22, 2017) Conference games

RECORD:	OVERALL	HOME	AWAY	NEUTRAL
ALL GAMES	3-4	1-2	2-2	0-0
CONFERENCE	3-4	1-2	2-2	0-0
NON-CONFERENCE	0-0	0-0	0-0	0-0

					Total		3-Poir	nt	F-Thro	W		Rebou	ınds									
##	Player	gp-gs	min	avg	fg-fga	fg%	3fg-fga	3fg%	ft-fta	ft%	off	def	tot	avg	pf	dq	а	to	blk	stl	pts	avg
23	Adrienne Motley	7-7	228	32.6	35-85	.412	16-33	.485	12-18	.667	3	16	19	2.7	16	0	18	11	0	5	98	14.0
03	Jessica Thomas	7-7	233	33.3	29-72	.403	10-31	.323	24-30	.800	1	16	17	2.4	13	0	26	21	1	16	92	13.1
21	Emese Hof	7-1	156	22.3	33-55	.600	0-0	.000	7-12	.583	10	21	31	4.4	24	3	10	13	7	4	73	10.4
01	Laura Cornelius	7-1	180	25.7	20-50	.400	9-25	.360	9-12	.750	2	21	23	3.3	17	1	21	17	0	8	58	8.3
20	Keyona Hayes	7-7	151	21.6	22-48	.458	0-5	.000	4-14	.286	12	17	29	4.1	12	0	8	11	4	6	48	6.9
51	Serena-Lynn Geldof	2-0	10	5.0	3-3	1.000	0-0	.000	0-0	.000	1	2	3	1.5	2	0	0	1	0	1	6	3.0
00	Keyanna Harris	7-6	110	15.7	7-17	.412	0-3	.000	4-8	.500	4	13	17	2.4	13	0	8	9	1	5	18	2.6
05	Nigia Greene	7-0	79	11.3	6-19	.316	4-16	.250	2-2	1.000	3	4	7	1.0	2	0	4	4	0	1	18	2.6
30	Erykah Davenport	7-6	92	13.1	8-22	.364	0-0	.000	1-4	.250	15	12	27	3.9	14	1	2	14	1	5	17	2.4
12	Sarah Mortensen	6-0	53	8.8	5-18	.278	2-9	.222	1-4	.250	2	9	11	1.8	7	0	3	3	1	2	13	2.2
22	Zada Williams	3-0	11	3.7	2-2	1.000	0-0	.000	0-0	.000	0	1	1	0.3	0	0	0	0	0	0	4	1.3
04	Shaneese Bailey	7-0	35	5.0	3-6	.500	0-0	.000	2-2	1.000	3	1	4	0.6	12	1	0	5	0	1	8	1.1
15	Neydja Petithomme	2-0	7	3.5	0-1	.000	0-0	.000	2-4	.500	0	1	1	0.5	1	0	1	0	0	1	2	1.0
25	Khaila Prather	6-0	55	9.2	2-8	.250	0-0	.000	0-3	.000	9	6	15	2.5	10	1	1	4	1	2	4	0.7
	Team										19	12	31					3				
	Total	7	1400		175-406	.431	41-122	.336	68-113	.602	84	152	236	33.7	143	7	102	116	16	57	459	65.6
	Opponents	7	1400		174-416	.418	39-142	.275	94-134	.701	103	161	264	37.7	128	-	92	114	22	49	481	68.7

TEAM STATISTICS	UM	OPP
SCORING	459	481
Points per game	65.6	68.7
Scoring margin	-3.1	-
FIELD GOALS-ATT	175-406	174-416
Field goal pct	.431	.418
3 POINT FG-ATT	41-122	39-142
3-point FG pct	.336	.275
3-pt FG made per game	5.9	5.6
FREE THROWS-ATT	68-113	94-134
Free throw pct	.602	.701
F-Throws made per game	9.7	13.4
REBOUNDS	236	264
Rebounds per game	33.7	37.7
Rebounding margin	-4.0	-
ASSISTS	102	92
Assists per game	14.6	13.1
TURNOVERS	116	114
Turnovers per game	16.6	16.3
Turnover margin	-0.3	-
Assist/turnover ratio	0.9	0.8
STEALS	57	49
Steals per game	8.1	7.0
BLOCKS	16	22
Blocks per game	2.3	3.1
ATTENDANCE	4011	15394
Home games-Avg/Game	3-1337	4-3848
Neutral site-Avg/Game	-	0-0

Score by Periods	1st	2nd	3rd	4th	Totals
Miami	105	129	107	118	459
Opponents	124	104	136	117	481

	Date	Opponent		Score	Att.
*	12/29/16	#7/7 FLORIDA STATE	L	66-81	1780
*	01/02/17	at Pittsburgh	W	82-50	904
*	01/05/17	at RV/#23 NC State	W	67-64	2574
*	01/08/17	#7/6 NOTRE DAME	L	55-67	1546
*	01/11/17	#15/16 VIRGINIA TECH	W	82-75	685
*	1/15/17	at #9/8 Louisville	L	59-63	10016
*	01/22/17	at RV/#24 Syracuse	L	48-81	1900

^{* =} Conference game



Miami Combined Team Statistics (as of Jan 22, 2017) All games

RECORD:	OVERALL	HOME	AWAY	NEUTRAL
ALL GAMES	14-5	8-2	5-3	1-0
CONFERENCE	3-4	1-2	2-2	0-0
NON-CONFERENCE	11-1	7-0	3-1	1-0

					Total		3-Poir	nt	F-Thro	W		Rebou	ınds									
##	Player	gp-gs	min	avg	fg-fga	fg%	3fg-fga	3fg%	ft-fta	ft%	off	def	tot	avg	pf	dq	а	to	blk	stl	pts	avg
23	Adrienne Motley	19-19	556	29.3	89-215	.414	40-94	.426	28-37	.757	10	44	54	2.8	40	0	58	30	6	12	246	12.9
03	Jessica Thomas	19-19	599	31.5	75-198	.379	29-91	.319	61-75	.813	2	42	44	2.3	28	0	82	49	1	34	240	12.6
01	Laura Cornelius	17-4	412	24.2	51-116	.440	25-62	.403	18-23	.783	13	41	54	3.2	36	1	45	37	0	21	145	8.5
20	Keyona Hayes	19-19	436	22.9	64-131	.489	4-12	.333	24-42	.571	35	79	114	6.0	36	0	26	34	14	14	156	8.2
30	Erykah Davenport	19-18	341	17.9	60-96	.625	0-0	.000	19-35	.543	46	56	102	5.4	48	2	8	31	10	23	139	7.3
21	Emese Hof	17-1	260	15.3	51-97	.526	0-0	.000	12-23	.522	22	44	66	3.9	43	3	16	23	15	7	114	6.7
05	Nigia Greene	19-0	298	15.7	36-84	.429	23-60	.383	6-9	.667	9	14	23	1.2	9	0	14	14	2	12	101	5.3
00	Keyanna Harris	19-15	368	19.4	34-85	.400	6-20	.300	9-20	.450	28	46	74	3.9	32	0	23	28	2	24	83	4.4
12	Sarah Mortensen	17-0	151	8.9	17-51	.333	9-27	.333	3-8	.375	14	23	37	2.2	20	0	11	11	1	4	46	2.7
04	Shaneese Bailey	19-0	168	8.8	15-36	.417	0-6	.000	13-16	.813	11	22	33	1.7	30	1	7	23	1	9	43	2.3
22	Zada Williams	9-0	39	4.3	8-10	.800	0-0	.000	3-4	.750	4	8	12	1.3	3	0	0	3	1	1	19	2.1
51	Serena-Lynn Geldof	9-0	47	5.2	7-11	.636	0-0	.000	1-1	1.000	5	8	13	1.4	10	0	0	4	4	3	15	1.7
25	Khaila Prather	18-0	138	7.7	6-24	.250	0-0	.000	7-17	.412	25	16	41	2.3	23	1	1	14	4	6	19	1.1
15	Neydja Petithomme	5-0	12	2.4	0-1	.000	0-0	.000	2-4	.500	0	1	1	0.2	1	0	3	1	0	1	2	0.4
	Team										32	49	81					8				
	Total	19	3825		513-1155	.444	136-372	.366	206-314	.656	256	493	749	39.4	359	8	294	310	61	171	1368	72.0
	Opponents	19	3825		424-1093	.388	94-352	.267	210-344	.610	233	429	662	34.8	320	-	205	329	57	131	1152	60.6

TEAM STATISTICS	UM	OPP
SCORING	1368	1152
Points per game	72.0	60.6
Scoring margin	+11.4	-
FIELD GOALS-ATT	513-1155	424-1093
Field goal pct	.444	.388
3 POINT FG-ATT	136-372	94-352
3-point FG pct	.366	.267
3-pt FG made per game	7.2	4.9
FREE THROWS-ATT	206-314	210-344
Free throw pct	.656	.610
F-Throws made per game	10.8	11.1
REBOUNDS	749	662
Rebounds per game	39.4	34.8
Rebounding margin	+4.6	-
ASSISTS	294	205
Assists per game	15.5	10.8
TURNOVERS	310	329
Turnovers per game	16.3	17.3
Turnover margin	+1.0	-
Assist/turnover ratio	0.9	0.6
STEALS	171	131
Steals per game	9.0	6.9
BLOCKS	61	57
Blocks per game	3.2	3.0
ATTENDANCE	12791	25345
Home games-Avg/Game	10-1279	8-3149
Neutral site-Avg/Game	-	1-150

Score by Periods	1st	2nd	3rd	4th	OT	Totals
Miami	336	344	338	340	10	1368
Opponents	295	252	320	280	5	1152

	Date	Opponent		Score	Att.
@	11/11/16	at #19/19 Kentucky	L	66-82	4471
@	11/13/16	vs Albany	W	77-53	150
	11/16/16	CHARLOTTE	W	80-46	582
	11/20/16	at St. John's	W	62-50	695
٨	11/25/16	GRAMBLING STATE	W	89-61	725
٨	11/27/16	TEXAS TECH	W	74-56	722
!	12/01/16	at #9/10 Ohio State	Wot	94-89	4165
	12/04/16	OLD DOMINION	W	66-56	537
	12/06/16	LOYOLA CHICAGO	W	81-43	4989
	12/16/16	at FIU	W	69-49	470
#	12/19/16	COPPIN STATE	W	75-35	601
#	12/20/16	MAINE	W	76-51	624
*	12/29/16	#7/7 FLORIDA STATE	L	66-81	1780
*	01/02/17	at Pittsburgh	W	82-50	904
*	01/05/17	at RV/#23 NC State	W	67-64	2574
*	01/08/17	#7/6 NOTRE DAME	L	55-67	1546
*	01/11/17	#15/16 VIRGINIA TECH	W	82-75	685
*	1/15/17	at #9/8 Louisville	L	59-63	10016
*	01/22/17	at RV/#24 Syracuse	L	48-81	1900

^{* =} Conference game

^{@ =} Kentucky Classic (Lexington, Ky.)
^ = Miami Thanksgiving Tournament (Coral Gables, Fla.)
! = ACC/Big Ten Challenge (Columbus, Ohio)
= Miami Holiday Tournament (Coral Gables, Fla.)