

2016-17 @CANESWBB GAME NOTES

Miami Athletics Communications • 5821 San Amaro Drive • Coral Gables. FL 33146 • HurricaneSports.com Assistant Director of Communications: Alex Schwartz • Email: alexschwartz@miami.edu • Phone: 609-802-3674/305-284-3249 Twitter: @CanesWBB | Instagram: @CanesWBB | Facebook: /CanesWBB

CENTURY MARK

AWESOME ACC

VICTORIES

DOUBLE-DIGIT W'S

STELLAR SHOOTING

Miami was one of two (2) ACC teams to score 100 points in 2 conference play this year, its most ever in an ACC contest. Васк-То-Васк

Miami has now made the ACC Tournament semifinals two 2 (2) years in a row after reaching it just one prior time (2011).

CONSISTENT CANES

3

5

10

20

Of the teams in the ACC since 2010-11, Miami is one of three 3 (**3**) with a winning percentage over .700 in that timespan. **1K Trio**

ACC with three (3) active 1,000-point scorers.

Miami, Florida State and Syracuse are the only teams in the

Of the eight schools ranked in both men's and women's basketball, five (**5**), including Miami, are in the ACC.

Miami, Duke and Florida State are the only schools with 10-

plus ACC victories in at least five of the past seven seasons.

This year included. Miami has tallied **20**-plus wins in seven

of the past eight seasons after doing so once in the prior 16.



GAME 31 | MARCH 4, 2017 • 2:30 P.M. ET • CONWAY, S.C.

16/16 [7] MIAMI HURRICANES (23-7, 10-6 ACC) Head Coach: Katie Meier (Duke, 1989 [B.A.], 1990 [M.A.]) Record at UM: 230-150 (12th season), Career Record: 306-195 (16th season)



13/11 [3] DUKE BLUE DEVILS (26-4, 13-3 ACC)

Head Coach: Joanne P. McCallie (Northwestern, 1987) Record at DU: 271-69 (10th season), Career Record: 587-217 (25th season)

SERIES HISTORY

Miami is 2-13 all-time against the Blue Devils, with both wins coming in the last five meetings. In the most recent matchup, earlier this year, Duke registered an 83-70 home victory on Feb. 19.

BROADCAST INFORMATION

ESPNU • Play-by-Play: Beth Mowins • Color: Debbie Antonelli | http://es.pn/2lewENI WVUM 90.5 FM • Matt Walter | WVUM.org

NEWS & NOTES

MEIER AN ALL-TIME DUKE GREAT

Katie Meier, in the Duke Hall of Honor and its first ACC Legend, was on the ACC 50th Anniversary Team. The 1986 ACC Rookie of the Year and 1990 First Team All-ACC pick was a four-time All-ACC Academic Team choice.

RARE AIR

TOP-25 TRIUMPHS

Erykah Davenport is 90-of-151 from the floor thus far in 2016-17 and her **59.6** field goal percentage is the third-best mark in the ACC. Miami has a pair of wins over top-10 teams this year. The Hurricanes won, 94-89 (OT), at No. 9/10 Ohio State on 12/1/16 and beat No. 8/12 Florida State, 56-54, in the ACC Tournament on 3/3/17. Miami, Baylor, UConn, NC State, South Carolina, Tennessee and Texas are the lone teams with at least two non-home AP top-10 victories. FANTASTIC FRONTCOURT Iowa State, Maryland, Oregon State, Stanford, UCLA and USC are the others with an AP top-10 road triumph.

68.8 of -40, 12.8 ppg) and Emese Hof (24-of-37, 10.8 ppg) are together averaging 23.6 points on 68.8 percent shooting.

2016-17 SCHEDULE

DATE OPPONENT TIME/SCORE (TV) [14/20] at 19/19 Kentucky@ L, 82-66 (SECN +) Nov. 11 Nov. 13 [14/20] vs. Albany@ W, 77-53 NOV. 16 [22/22] CHARLOTTE W. 80-46 (ACCN Extra) Nov. 20 [22/22] at --/RV St. John's W, 62-50 (ESPN3) NOV. 25 [21/22] GRAMBLING STATE W, 89-61 (ACCN Extra) NOV. 27 [21/22] TEXAS TECH W, 74-56 (ACCN Extra) [18/16] at 9/10 Ohio State! W, 94-89 (OT) (BTN) Dec. 1 DEC. 4 [18/16] OLD DOMINION W, 66-56 (ACCN Extra) W, 81-43 (ACCN Extra) DEC. 6 [14/16] LOYOLA CHICAGO Dec. 16 [13/12] at FIU W, 69-49 (CUSA.tv) DEC. 19 [11/12] COPPIN STATE# W, 75-35 (ACCN Extra) W, 76-51 (ACCN Extra) DEC. 20 [11/11] MAINE# DEC. 29 [11/11] 7/7 FLORIDA STATE* L, 81-66 (ACCN Extra) Jan. 2 [14/11] at Pittsburgh* W, 82-50 (ACCN Extra) Jan. 5 [14/14] at RV/23 NC State* W, 67-64 (ACCN Extra) JAN.8 [14/14] 7/6 NOTRE DAME* L, 67-55 (ESPN2) W, 82-75 (ACCN Extra) JAN. 11 [14/14] 15/16 VIRGINIA TECH* [14/14] at 9/8 Louisville* L, 63-59 (ESPN2) Jan. 15 Jan. 22 [14/14] at RV/24 Syracuse* L, 81-48 (RSN/ACCN Extra) JAN. 26 [17/17] NORTH CAROLINA* W, 100-88 (RSN/ACCN Extra) JAN. 29 [17/17] BOSTON COLLEGE* W, 58-51 (ACCN Extra) Feb. 2 [16/16] at --/RV Wake Forest* W, 79-56 (ACCN Extra) [16/16] at 5/5 Florida State* L, 80-71 (RSN/ACCN Extra) Feb. 6 FEB. 9 [16/17] VIRGINIA* W, 63-52 (ACCN Extra) FEB. 12 [16/17] CLEMSON* W, 81-57 (ACCN Extra) [16/17] at 13/14 Duke* L, 83-70 (RSN/ACCN Extra) Feb. 19 Feb. 23 [17/17] at Virginia Tech* W, 79-69 (ACCN Extra) W. 75-70 (RSN/ACCN Extra) FEB. 26 [17/17] GEORGIA TECH* W, 87-71 (RSN/ACCN Extra) March 2 [16/16] vs. Georgia Tech+ March 3 [16/16] vs. 8/12 Florida State+ W, 56-54 (RSN/ACCN Extra) March 4 [16/16] vs. 13/11 Duke+ 2:30 p.m. (ESPNU) BOLD CAPS - home game, played at the Watsco Center in Coral Gables, Fla. [#/#] - Miami's Associated Press Poll/USA TODAY Coaches Poll rankings - ACC game @ - Kentucky Classic (Lexington, Ky.) ^ - Miami Thanksgiving Tournament (Coral Gables, Fla.) ! - ACC/Big Ten Challenge (Columbus, Ohio) # - Miami Holiday Tournament (Coral Gables, Fla.)

+ - ACC Tournament (Conway, S.C.)

a season and the first time since 2003-04 they have won multiple top-25 road games in a year. This is also the first time in the ACC era (since 2004-05), Miami has logged three ranked wins away from home in a season. ACC HONOREES

Jessica Thomas and Adrienne Motley were named Second Team All-ACC by the Blue Ribbon Panel. Miami last had two All-ACC players in 2013 and Motley is the sixth Hurricane with three-plus all-league awards. Thomas, Laura Cornelius and Emese Hof became the first Miami trio with All-ACC Academic Team honors the same year.

This is the first time since the 2010-11 campaign the Hurricanes have registered at least four top-25 victories in

BIG-TIME BENCH

In 25 of 30 games, the Hurricanes have led their opponent in bench scoring, posting a differential of plus-10 or better 17 times, including at least plus-28 four times. On the season, Miami has registered 710 bench points and allowed just 381, good for a margin of plus-329 (11.0 per game). In total, 32.5 percent of the Hurricanes' points have come from the bench, while opponents have recorded only 20.2 percent of points from the bench.

POSTSEASON PLAY

U

30

Miami has made the postseason in seven straight seasons, more than doubling the previous program record (2002-04) and surpassing its total (six) from the prior 16 years. Additionally, the Hurricanes have reached the NCAA Tournament five times in the last six years after making three appearances in the previous 17 seasons. DUKE

The Blue Devils are 26-4 (13-3 ACC) and enter the semifinals on a nine-game winning streak. Redshirt junior guard Lexie Brown, the Kay Yow Scholar-Athlete of the Year, paces Duke in scoring at 18.3 points per game.

PROJECTED STARTERS **CAREER HIGHS** Kevanna Harris Steals: 5 Points: 17 6-0 | F | Jr. Rebounds: 9 Blocks: 2 Riviera Beach, Fla. Assists: 4 Minutes: 28

3	Jessica Thomas 5-6 G Sr. Gainesville, Fla.	CAREER HIGHS Points: 24 Rebounds: 9 Assists: 7	Steals: 5 Blocks: 2 Minutes: 42
20	Keyona Hayes 6-1 F RSr. Marietta, Ga.	CAREER HIGHS Points: 24 Rebounds: 15 Assists: 5	Steals: 3 Blocks: 4 Minutes: 36
23	Adrienne Motley 5-9 G Sr. Newport News, Va.	CAREER HIGHS Points: 32 Rebounds: 8 Assists: 8	Steals: 5 Blocks: 3 Minutes: 43
		CARFER HIGHS	

Points: 16

Assists: 2

Rebounds: 15

Erykah Davenport 6-2 | F/C | Jr. Decatur, Ga.



Roster **B**reakdown

NUMERICAL ROSTER

NUMERIC	AL ROSTER				
NO.	NAME	POS	HT	CL	HOMETOWN / LAST SCHOOL
0	Keyanna Harris	F	6-0	Jr.	Riviera Beach, Fla. / William T. Dwyer
1	Laura Cornelius	G	5-8	So.	Groningen, Netherlands / Caland Lyceum
3	Jessica Thomas	G	5-6	Sr.	Gainesville, Fla. / Buchholz
4	Shaneese Bailey	G/F	5-9	RJr.	Callahan, Fla. / Florida Atlantic / University Christian School
5	Nigia Greene	G	5-10	Sr.	Atlanta, Ga. / St. Francis
12	Sarah Mortensen	G/F	6-1	Fr.	Copenhagen, Denmark / Long Island Luthern (N.Y.)
15	Neydja Petithomme	G	5-8	Jr.	Boca Raton, Fla. / Auburn / Grandview Prep
20	Keyona Hayes	F	6-1	RSr.	Marietta, Ga. / St. Francis
21	Emese Hof	F/C	6-3	So.	Utrecht, Netherlands / Caland Lyceum
22	Zada Williams	F/C	6-2	So.	Babson Park, Fla. / Lake Wales
23	Adrienne Motley	G	5-9	Sr.	Newport News, Va. / Woodside
25	Khaila Prather	F	6-1	Jr.	Upper Marlboro, Md. / Riverdale Baptist
30	Erykah Davenport	F/C	6-2	Jr.	Decatur, Ga. / Tucker
51	Serena-Lynn Geldof	С	6-6	Fr.	Ostend, Belgium / KA Redingenhof Leuven
	TICAL ROSTER				
NO.	NAME	POS	HT	CL	HOMETOWN / LAST SCHOOL
4	Shaneese Bailey	G/F	5-9	RJr.	Callahan, Fla. / Florida Atlantic / University Christian School
1	Laura Cornelius	G	5-8	So.	Groningen, Netherlands / Caland Lycecum
30	Erykah Davenport	F/C	6-2	Jr.	Decatur, Ga. / Tucker
51	Serena-Lynn Geldof	С	6-6	Fr.	Ostend, Belgium / KA Redingenhof Leuven
5	Nigia Greene	G	5-10	Sr.	Atlanta, Ga. / St. Francis
0	Keyanna Harris	F	6-0	Jr.	Riviera Beach, Fla. / William T. Dwyer
20	Keyona Hayes	F	6-1	RSr.	Marietta, Ga. / St. Francis
21	Emese Hof	F/C	6-3	So.	Utrecht, Netherlands / Caland Lyceum
12	Sarah Mortensen	G/F	6-1	Fr.	Copenhagen, Denmark / Long Island Luthern (N.Y.)
23	Adrienne Motley	G	5-9	Sr.	Newport News, Va. / Woodside
15	Neydja Petithomme	G	5-8	Jr.	Boca Raton, Fla. / Auburn / Grandview Prep
25	Khaila Prather	F	6-1	Jr.	Upper Marlboro, Md. / Riverdale Baptist
3	Jessica Thomas	G	5-6	Sr.	Gainesville, Fla. / Buchholz
22	Zada Williams	F/C	6-2	So.	Babson Park, Fla. / Lake Wales

Head Coach: Katie Meier (Duke '89 [B.A] & '90 [M.A.], 12th season) Assistant Coach: Octavia Blue (Miami '98, fifth season) Assistant Coach: Tia Jackson (Iowa '95, second season) Assistant Coach: Fitzroy Anthony (Palm Beach Atlantic '08, second season)

Director of Basketball Operations & Special Projects: Margie Gill (Florida '03, third season)

Director of Basketball Operations / Coordinator of Recruiting: Lonnette Hall (Cal State Northridge '94, 10th season)

RETURNEES

No. 0	Keyanna Harris
No. 1	Laura Cornelius
No. 3	Jessica Thomas
No. 5	Nigia Greene
No. 20	Keyona Hayes
No. 21	Emese Hof
No. 22	Zada Williams
No. 23	Adrienne Motley
No. 25	Khaila Prather
No. 30	Erykah Davenport

NEWCOMERS

- No. 4 Shaneese Bailey (sat 2015-16 as a transfer)
- No. 12 Sarah Mortensen

2

- No. 15 Neydja Petithomme (sat 2015-16 as a transfer)
- No. 51 Serena-Lynn Geldof

FRESHMEN

No. 12 Sarah Mortensen No. 51 Serena-Lynn Geldof

SOPHOMORES

No. 1Laura CorneliusNo. 21Emese HofNo. 22Zada Williams

JUNIORS

- No. 0 Keyanna Harris
- No. 4 Shaneese Bailey (redshirt) No. 15 Neydja Petithomme
- No. 15 Neydja Petithor No. 25 Khaila Prather
- No. 30 Erykah Davenport

SENIORS

- No. 3 Jessica Thomas
- No. 5 Nigia Greene
- No. 20 Keyona Hayes (redshirt)
- No. 23 Adrienne Motley

PRONUNCIATION GUIDE

Coordinator of Video Services: Michael Whalen (Ohio State '16, first season) Coordinator of Program & Player Development: Michaela Mabrey (Notre Dame' 16, first season) Athletic Trainer: Natalie Fontela (Miami '13, second season) Strength & Conditioning Coach: Tyler Farwell (Illinois State '10, second season) th season)

Special Assistant: Sarah Smoak (Lynchburg '06, second season)

GEOGRAPHIC BREAKDOWN

No. 0	Keyanna Harris
No. 3	Jessica Thomas
No. 4	Shaneese Bailey
No. 15	Neydja Petithomme
No. 22	Zada Williams

GEORGIA

No. 5Nigia GreeneNo. 20Keyona HayesNo. 30Erykah Davenport

Netherlands No. 1 Laura Cornelius No. 21 Emese Hof

BELGIUM No. 51 Serena-Lynn Geldof

DENMARK No. 12 Sarah Mortensen

MARYLAND No. 25 Khaila Prather

VIRGINIA No. 23 Adrienne Motley

Katie Meier: MY-Urr Shaneese Bailey: Shuh-NEESE Erykah Davenport: Erica Nigia Greene: Nye-ZHEE-Uh Keyona Hayes: Key-AH-Nuh

Neydja Petithomme: NEE-Zhuh PET-Ee-Home **Khaila Prather**: KAY-Luh PRAY-Thur **Zada** Williams: ZAY-Duh

Keyanna Harris: Key-AH-Nuh

Emese Hof: Uh-MASE-Uh HOFF

@CANESWBB GAME 31

PLAYER SPOTLIGHTS



#O KEYANNA HARRIS JR • F • 6-0 • Riviera Beach, Fla.

,						
	GP-GS	PPG	RPG	APG	MPG	
2016-17	30-24	4.8	3.6	1.1	19.7	
CAREER	85-24	3.1	2.2	0.7	12.9	



#1 LAURA CORNELIUS SO • G • 5-8 • Groningen, Netherlands

	GP-GS	PPG	RPG	APG	MPG
2016-17	28-6	8.4	3.3	2.7	25.6
CAREER	61-6	6.9	2.6	2.7	23.8



#3 JESSICA THOMAS SR • G • 5-6 • Gainesville, Fla.

	GP-GS	PPG	RPG	APG	MPG
2016-17	30-30	12.9	2.5	4.0	31.7
CAREER	127-97	9.7	2.7	2.9	26.7



#4 SHANEESE BAILEY RJR • G/F • 5-9 • Callahan, Fla.

	GP-GS	PPG	RPG	APG	MPG
2016-17	30-2	3.5	1.8	0.4	10.4
CAREER	89-35	8.5	3.6	0.6	16.4



SR • G • 5-10 • Atlanta, Ga.

	GP-GS	PPG	RPG	APG	MPG
2016-17	26-0	4.0	1.1	0.6	12.7
CAREER	75-4	4.2	1.1	0.5	13.2



#12 SARAH MORTENSEN FR • G/F • 6-1 • Copenhagen, Denmark

	GP-GS	PPG	RPG	APG	MPG
2016-17	28-0	2.6	1.8	0.5	7.6
CAREER	28-0	2.6	1.8	0.5	7.6



#15 NEYDJA PETITHOMME JR • G • 5-8 • Boca Raton, Fla.

	GP-GS	PPG	RPG	APG	MPG
2016-17	7-0	0.3	0.3	0.4	1.9
CAREER	38-16	4.6	1.8	2.7	18.3



#20 KEYONA HAYES RSR • F • 6-1 • Marietta, Ga.

	GP-GS	PPG	RPG	APG	MPG		
2016-17	30-29	9.5	5.8	1.2	23.6		
CAREER	126-83	8.6	5.8	1.1	21.4		




#25 KHAILA PRATHER JR • F • 6-1 • Upper Mariboro. Md.

•	• • • • • • • • • • • • • • • • • • • •							
	GP-GS	PPG	RPG	APG	MPG			
2016-17	27-0	1.2	2.5	0.0	8.1			
CAREER	93-2	1.7	2.8	0.1	10.4			

#21 EMESE HOF S0 • F/C • 6-3 • Utrecht, Netherlands

	GP-GS	PPG	RPG	APG	MPG
2016-17	28-3	6.2	4.2	0.9	16.4
CAREER	61-15	7.5	4.9	0.8	17.9



#22 ZADA WILLIAMS SO • F/C • 6-2 • Babson Park, Fla.

	-					
	GP-GS	PPG	RPG	APG	MPG	
2016-17	13-0	1.5	1.0	0.0	3.6	
CAREER	34-0	1.7	1.4	0.2	4.5	



#23 ADRIENNE MOTLEY SR • G • 5-9 • Newport News, Va.

	GP-GS	PPG	RPG	APG	MPG
2016-17	29-29	13.9	2.8	2.8	30.0
CAREER	126-123	14.5	3.7	2.5	30.3



#30 ERYKAH DAVENPORT

JK • F/C • 0-2 • Decalul, Gd.						
	GP-GS	PPG	RPG	APG	MPG	
2016-17	30-27	7.0	4.7	0.4	18.2	
CAREER	96-48	5.5	4.5	0.3	16.1	



#51 SERENA-LYNN GELDOF FR • C • 6-6 • Ostend, Belgium


	GP-GS	PPG	RPG	APG	MPG		
2016-17	12-0	1.4	1.3	0.0	4.3		
CAREER	12-0	1.4	1.3	0.0	4.3		



THE HURRICANES HAVE REACHED THE NCAA TOURNAMENT FIVE TIMES IN THE LAST SIX YEARS

HAS RECORDED 20-PLUS VICTORIES IN SEVEN OF THE LAST EIGHT SEASONS

THE HURRICANES HAVE POSTED A 102-20 HOME RECORD (.836) SINCE THE START OF THE 2010-11 SEASON







UPCOMING CAREER MILESTONES

Laura Cornelius is three made field goals away from 150 . . . Erykah Davenport is five steals away from 100 . . . Nigia Greene is nine minutes played away from 1,000 . . . Keyona Hayes is two made free throws away from 200 and 13 points from 1,100 . . . Emese Hof is one assist away from 50, two rebounds from 200 and six made field goals from 200 . . . Jessica Thomas is eight rebounds away from 350 and 12 points from 1,250 . . . Zada Williams is three rebounds away from 50.

POLL RANKINGS

Below are Miami's rankings (points received in parenthesis) by week this season, with the AP Poll listed first and the Coaches Poll second. **Preseason:** 14 (328) / 20 (179) ... **Week 2:** 22 (163) / 22 (107) ... **Week 3:** 21 (155) / 22 (143) ... **Week 4:** 18 (245) / 16 (255) ... **Week 5:** 14 (398) / 13 (400) ... **Week 6:** 13 (415) / 12 (416) ... **Week 7:** 11 (459) / 11 (452) ... **Week 8:** 11 (473) / 11 (468) ... **Week 9:** 14 (405) / 14 (387) ... **Week 10:** 14 (388) / 14 (337) ... **Week 11:** 14 (401) / 14 (368) ... **Week 12:** 17 (254) / 17 (238) ... **Week 13:** 16 (320) / 16 (311) ... **Week 14:** 16 (331) / 17 (262) ... **Week 15:** 16 (313) / 17 (289) ... **Week 16:** 17 (274) / 17 (255) ... **Week 17:** 16 (293) / 16 (301).

STARTING LINEUPS

~ Cornelius/Davenport/Hayes/Motley/Thomas: 2-1 (most recent: 11/16/16)

- ~ Davenport/Harris/Hayes/Motley/Thomas: 19-5 (most recent: 3/3/17)
- ~ Cornelius/Hayes/Hof/Motley/Thomas: 0-1 (most recent: 1/22/17)
- ~ Bailey/Cornelius/Hayes/Hof/Thomas: 1-0 (most recent: 1/26/17)
- ~ Bailey/Cornelius/Hof/Motley/Thomas: 1-0 (most recent: 1/29/17)

1K CLUB

Adrienne Motley ranks sixth all-time at Miami with 1,822 points, Jessica Thomas is No. 16 with 1,238 and Keyona Hayes checks in at No. 21 with 1,087. This is the second time in program history, joining the 1998-99 season, Miami has three active 1,000-point scorers on the same team.

ACC ACTIVE LEADERBOARD

- ~ Points: 2. Motley (1,822), 15. Thomas (1,238) and 20. Hayes (1,087)
- ~ Rebounds: 5. Hayes (727)
- ~ Assists: 7. Thomas (365) and 9. Motley (314)

SENIOR CLASS & GOOD WORKS LISTS

Two Hurricanes have been selected for lists for achievements not just limited to athletics. Adrienne Motley is one of 10 players, including one of three from the ACC, among the finalsts for the 2016-17 Senior CLASS Award. Khaila Prather was one of 64 DI players, seven of whom were in the ACC, nominated for the 2017 Allstate WBCA Good Works Team.

TV TIME

For the second straight year, all of Miami's home games were on TV. In total, 27 of the Hurricanes' 28 regular season contests were broadcast live.

FROM OVERSEAS TO THE U

Miami has five players born outside the United States: Laura Cornelius (Netherlands), Serena-Lynn Geldof (Belgium), Emese Hof (Netherlands), Sarah Mortensen (Denmark) and Adrienne Motley (Netherlands).

MAYOR JAMES

Miami's all-time leading scorer, Tamara James, was elected mayor of Dania Beach, Fla. A three-time conference scoring leader, an ACC Legend and a four-time all-conference pick, James scored 2,406 points from 2002-06.

RECORDS AGAINST 2016-17 OPPONENTS

OPPONENT	RECORD	STREAK	LAST MEETING
Kentucky	1-5	L1	12/1/01, L, 60-57, away
Albany	n/a	n/a	n/a
Charlotte	1-1	W1	11/23/15, W, 77-70, away
St. John's	18-6	W8	2/10/04, W, 85-74, home
Grambling State	2-2	W1	12/21/08, W, 83-65, home
Texas Tech	0-2	L2	12/6/04, L, 109-49, away
Ohio State	0-2	L2	12/27/86, L, 79-75, away
Old Dominion	1-3	W1	11/17/15, W, 61-35, away
Loyola Chicago	1-0	W1	11/21/16, W, 77-50, away
FIU	34-22	W2	12/22/15, W, 83-55, home
Coppin State	3-0	W3	12/4/15, W, 78-59, home
Maine	1-2	L1	12/29/07, L, 54-53, home
Florida State	13-39	W1	3/4/16, W, 75-56, neutral (ACCT)
Pittsburgh	19-9	W2	3/3/16, W, 77-55, neutral (ACCT)
NC State	9-10	W1	12/30/15, W, 73-44, home
Notre Dame	4-17	L3	3/5/16, L, 78-67, neutral (ACCT)
Virginia Tech	16-6	W10	2/21/16, W, 67-56 (OT), home
Louisville	1-2	L2	2/25/16, L, 79-51, home
Syracuse	18-7	L1	2/1/16, L, 57-51, home
North Carolina	7-13	W1	1/17/16, W, 76-61, away
Boston College	25-17	W2	2/4/16, W, 67-62, away
Wake Forest	9-8	W1	1/14/16, W, 71-60, home
Virginia	7-9	L1	1/3/16, L, 76-56, away
Clemson	9-6	W2	1/10/16, W, 83-49, away
Duke	2-12	W1	2/7/16, W, 61-53, home
Georgia Tech	13-13	W2	2/11/16, W, 58-55, away

All information is as of the start of the 2016-17 season

300 WINS AND GOING STRONG

With a 79-56 win at Wake Forest on Feb. 2, Katie Meier earned career victory No. 300. One of two coaches with over 200 wins at Miami, she has led the Hurricanes to a 180-80 (.692) mark since 2009-10, including 158-66 (.705) since 2010-11.

HEADED TO THE HALL

Katie Meier has been named a part of the University of Miami Sports Hall of Fame's Class of 2017. Meier, who will be the third head coach in program history inducted, is joined by Ryan Braun, Jeremy Shockey and six others in the class.

MEIER'S PROCANES

Seventeen of Katie Meier's players at Miami have played professionally: Diane Barnes, Maria Brown, Charmaine Clark, LaToya Drake, Tamara James (WNBA), Shenise Johnson (WNBA), Suriya McGuire, Laura Quevedo, Maurita Reid, Necole Sterling, Morgan Stroman, Renee Taylor, Carla Williams, Jassany Williams, Riquna Williams (WNBA), Shawnice Wilson and Stefanie Yderstrom.

MIAMI IN THE PRESEASON POLLS

At No. 14 in the AP Poll and No. 20 in the Coaches Poll, Miami received its highest preseason national rankings since checking in at No. 7 in both polls in 2011. The Hurricanes were voted as high as No. 11 in the AP Poll and were in the top 19 on 31 of the 33 ballots. The last time Miami was nationally ranked entering a season was in 2012, when it was No. 24 in the AP Poll and No. 23 in the Coaches Poll.

MOTLEY'S EARLY ACCOLADES

Adrienne Motley was tabbed as a Preseason First Team All-ACC pick by both the Blue Ribbon Panel and the ACC Coaches for the second year in a row. She was also chosen as a College Sports Madness Preseason Fourth Team All-American and was named to the Naismith Trophy and the Nancy Lieberman Award preseason watch lists, as well as the Wooden Award Preseason Top 30.

IN THE RECORD BOOKS

In 2015-16, three Hurricanes combined to post four top-10 single-season marks in the Miami record books across three statistical categories. Emese Hof's 54.2 field goal percentage placed fourth on Miami's list, while Keyona Hayes' 53.5 percent clip ranked eighth. Those marks were also fifth and eighth, respectively, in the ACC last year. Laura Cornelius registered a 42.3 3-point percentage, good for the third-best mark by a Hurricane and the third-best figure in the ACC in 2015-16. Also, Hof's 42 blocks put her No. 10 on Miami's single-season leaderboard, while her 1.3 blocks per game ranked No. 11 in the conference last season.

A YEAR TO REMEMBER

The 2015-16 season was the top combined season ever between Miami's men's and women's basketball programs. Together, they went 51-17, setting 6. a school record for combined victories and winning percentage (.750). It was the third time, joining 1997-98 and 2012-13, both reached the NCAA Tournament the same year. Miami was one of 10 schools to have both teams conclude 2015-16 ranked in the USA TODAY Coaches Poll, checking in 10. at No. 8 and No. 24, respectively. The men had the second-most wins in a season in program history, while the women tied for the fifth-most.

WATSCO CENTER

After 13-plus years as the BankUnited Center, Miami's on-campus arena is now the Watsco Center. Watsco, Inc., based in Miami, is traded on the NYSE and is the largest distributor of air conditioning, heating and refrigeration products with annual sales of more than \$4 billion, 5,000 employees and 563 locations in North America. Watsco has provided funding to Miami since the 1990s through its "Watsco's Kids" program, giving kids in the community free access to performance arts, sports and other events at UM.

FACILITY UPGRADES

The Miami basketball facility is undergoing a \$1.7 million renovation. The project features upgrades to the locker rooms, student-athlete lounges, office spaces, weight room and practice facility hallways. It is being split into two phases, with the second part to begin following the season. The coaches' offices and hallways of the facility will feature highlights from great moments in program history, plus photos of select stars from both the men's and women's teams. Also on display will be large-scale images of UM's ProCanes, as well as the newest Miami adidas gear. The players' lounge will have a gaming center with couches and televisions. The walls of the practice facility will show photos of celebrity Canes fans throwing up the U. Student-athletes will have custom lockers and the sound system in the locker room, lounges and coaches' offices will be upgraded, too.

EXTENSION, DONATION, CHALLENGE

On Oct. 13, 2014, Katie Meier received a contract extension from Miami that runs through 2020-21. Upon signing the deal, Meier announced plans to contribute \$75,000 back to the school towards women's athletics and she challenged the UM and South Florida communities to donate, too.

WELCOME TO THE U

Miami's 2017 signing class is one of the best in program history and includes five highly-touted prospects. The group is ranked as a top-17 class by both ProspectsNation.com and espnW HoopGurlz. Three of Miami's signees are fourstar, top-90 recruits according to both outlets, while all of them are four-star, top-125 players on at least one site.

- ~ Endia Banks, 5-9, Guard, Duluth, Ga. ProspectsNation: 4 stars, No. 53... espnW: 3 stars, unranked
- ~ Mykea Gray, 5-6, Guard, Upper Marlboro, Md. ProspectsNation: 4 stars, No. 60 . . . espnW: 4 stars, No. 70
- ~ Kelsey Marshall, 5-9, Guard, Davie, Fla. ProspectsNation: 4 stars, No. 90 . . . espnW: 4 stars, No. 81
- ~ Taylor Mason, 5-9, Guard, Decatur, Ga. ProspectsNation: 4 stars, No. 82 . . . espnW: 4 stars, No. 66

~ Rebecca Ripley, 6-0, Wing/Forward, Stratham, N.H. – ProspectsNation: 4 stars, No. 125 . . . espnW: 3 stars, unranked ACC top 15 in PPG, 3P%, FT% and FG%.

AP PRESEASON POLL

The Hurricanes are scheduled to play seven games this season against teams ranked in the top 20 of the preseason Associated Press Poll, with five of them on the road. Below is the preseason AP Poll, with Miami's 2016-17 opponents listed in bold.

	Notre Dame Baylor
	Connecticut
	South Carolina
	Louisville
	Maryland
	Ohio State
	Texas
	UCLA
	Mississippi State
	Stanford
	Florida State (two meetings)
	Tennessee
4.	Miami
4.	Syracuse
	Oklahoma
	Washington
	Arizona State

Arizona State Kentuckv

- 19. Florida
- 20. 21. DePaul

1.

2. 3.

4.

5.

7.

8.

9.

11.

12. 13.

T-14 T-14

16.

17.

18.

- 22. West Virginia
- 23. Indiana
- 24. Missouri
- 25. Oregon State

In addition, the Hurricanes will play four games, including three on the road, against teams that received votes in the preseason USA TODAY Coaches Poll and/or preseason AP Poll: Duke. Georgia Tech, NC State and St. John's.

NEW AT THE U

After having six new staff members last year, including two assistant coaches, Miami has just two newcomers in 2016-17. Michael Whalen joins the Hurricanes as the coordinator of video services. while former Notre Dame standout Michaela Mabrey is now the coordinator of program & player development.

FINAL ACC STANDINGS

Miami finished in seventh place in the ACC this season. It marked the seventh straight year the Hurricanes went at least .500 in ACC play and ended the season top eight of the standings. It was also the fifth time in the last seven seasons Katie Meier directed Miami to 10-plus ACC wins.

1.	Notre Dame	15-1
2.	Florida State	13-3
3.	Duke	13-3
4.	NC State	12-4
5.	Louisville	12-4
6.	Syracuse	11-5
7.	Miami	10-6
8.	Virginia	7-9
9.	Wake Forest	6-10
10.	Georgia Tech	5-11
11.	Pittsburgh	4-12
12.	Virginia Tech	4-12
13.	Clemson	3-13
14.	North Carolina	3-13
15.	Boston College	2-14

ACC PRESEASON POLL

Miami was picked to finish fifth in the ACC this year by the Blue Ribbon Panel and the ACC Coaches. It was the highest the team has been tabbed since 2011-12, when it was chosen in the top spot and went on to finish second. Below are the preseason polls from both outlets, with the number of points and first place votes received.

#	BRP	COACH
1.	ND (795, 44)	ND (221, 13)
2.	UL (758, 8)	UL (209, 1)
3.	FS (674, 2)	FS (194, 1)
4.	SU (646)	SU (178)
5.	UM (584)	UM (162)
6.	DU (516)	DU (144)
7.	ST (479)	ST (132)
8.	NC (415)	GT (110)
9.	GT (376)	NC (108)
10.	VA (296)	VA (85)
11.	WF (264)	WF (74)
12.	VT (224)	VT (72)
13.	UP (209)	BC (48)
14.	BC (176)	UP (47)
15.	CU (68)	CU (16)

MONEY MOT

Adrienne Motley was one of three players to finish 2015-16 in the top 10 in the ACC in PPG (15.7, sixth), 3P% (36.5, ninth) and FT% (76.7, 10th). In 2014-15, she was the lone player in the

MIAMI IN THE ACC TOURNAMENT (8-12)

2004-05 (No. 9 seed) W, 60-58 vs. No. 8 Georgia Tech L, 64-57 vs. No. 1 North Carolina

2005-06 (No. 6 seed) L, 79-62 vs. No. 11 Georgia Tech

2006-07 (No. 11 seed) L, 66-52 vs. No. 6 Georgia Tech

2007-08 (No. 12 seed) L, 76-49 vs. No. 5 Georgia Tech

2008-09 (No. 10 seed) L, 76-59 vs. No. 7 Boston College

2009-10 (No. 12 seed) L, 66-65 (OT) vs. No. 5 Wake Forest

2010-11 (No. 2 seed) W, 93-85 vs. No. 10 NC State L, 83-57 vs. No. 6 North Carolina

2011-12 (No. 2 seed) L, 81-74 vs. No. 7 Wake Forest

2012-13 (No. 5 seed) W, 45-39 vs. No. 12 Virginia Tech L, 70-58 vs. No. 4 Florida State

2013-14 (No. 8 seed) L, 72-67 (OT) vs. No. 9 Florida State

2014-15 (No. 8 seed) W, 62-52 vs. No. 9 Virginia

L, 77-61 vs. No. 1 Notre Dame

2015-16 (No. 5 seed)

W, 77-55 vs. No. 12 Pittsburgh W, 74-56 vs. No. 4 Florida State L, 78-67 vs. No. 1 Notre Dame

2016-17 (No. 7 seed)

W, 87-71 vs. No. 10 Georgia Tech W, 56-54 vs. No. 2 Florida State

BREAKDOWN

As a . . .

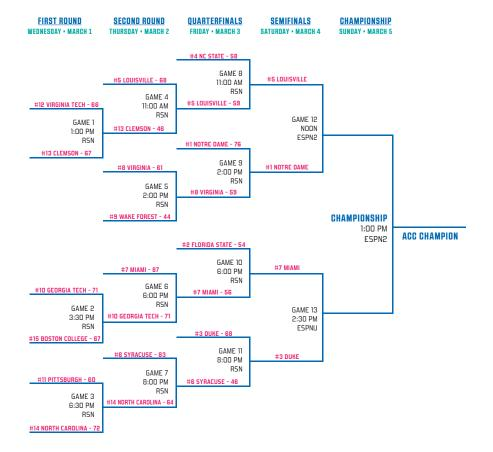
- ~ Higher seed: 5-4
- ~ Lower seed: 3-8
- ~ No. 7 seed: 2-0
- ~ Top-seven seed: 6-5
- ~ Single-digit seed: 8-8

Against . . .

- ~ No. 3 seeds: 0-0
- ~ Duke: 0-0
- ~ Single-digit seeds: 4-11

2017 ACC WOMEN'S BASKETBALL TOURNAMENT





RSN, which reaches in excess of SL4 million homes and includes FOX Sports South, FOX Sports Carolinas, FOX Sports Fordia, FOX Sports Sout, FOX Sports Midwest, Comcast Sports Net Mid-Maint: New English Sports Network (NESN), the YSC Network in New York and Root Sports in Pennsylvania. All ACC games produced as part of the RSN package will be available via WatchSSPN and FOX Sports Go, but are subject to regional blackout.

HTC CENTER | MARCH 1-5 | THEACC.COM | @ACCWBB | #ACCWBB40

CAREER CONFERNCE TOURNAMENT STATS

NAME	GP	GS	FG	3P	FT	MPG	PPG	RPG	APG
Shaneese Bailey^	4	1	15-22	1-1	10-12	18.0	10.3	4.3	1.5
Laura Cornelius	5	0	8-19	2-9	5-6	22.0	4.6	2.2	2.4
Erykah Davenport	7	5	14-29	0-0	4-11	15.9	4.6	4.1	0.3
Nigia Greene	6	0	3-7	0-3	0-0	7.8	1.0	0.8	0.5
Keyanna Harris	5	0	6-11	0-2	1-2	12.8	2.6	1.6	0.4
Keyona Hayes	8	6	33-50	2-3	9-14	22.9	9.6	4.1	1.3
Emese Hof	5	0	24-37	0-0	6-8	21.4	10.8	3.4	0.6
Sarah Mortensen	2	0	3-3	1-1	0-0	4.5	3.5	0.5	0.0
Adrienne Motley	8	8	39-92	9-30	13-16	34.8	12.5	3.1	2.5
Neydja Petithomme*	2	2	4-14	0-2	4-5	26.0	6.0	1.0	3.0
Khaila Prather	5	0	1-3	0-0	0-1	6.0	0.4	1.2	0.0
Jessica Thomas	8	7	36-80	18-38	5-7	31.5	11.9	3.6	3.5
Zada Williams	3	0	0-0	0-0	0-0	2.3	0.0	0.7	0.0

^ = includes C-USA Tournament

* = SEC Tournament only

IS MIAMI'S MOMENTS

The Hurricanes had two moments selected for the "40 Days of 40 Moments" in conjunction with the 40th Annual ACC Tournament. First was Miami's 78-63 victory over Notre Dame on Jan. 8, 2015 to hand the Fighting Irish their first of just two losses in ACC play since joining the league. The second moment selected was Tamara James' buzzer beater to defeat Georgia Tech, 60-58, in the Hurricanes' first ACC Tournament game on March 4, 2005. James, now the mayor of Dania Beach, is the all-time leading scorer in Miami program history.

QUICK FACTS

UNIVERSITY INFORMATION	
Location	Coral Gables, Fla.
Enrollment	16,818
Founded	1925
Nickname	Hurricanes
Colors	Orange (PMS 1665), Green (PMS 3435) and White
President	Dr. Julio Frenk
Director of Athletics	Blake James
Conference	Atlantic Coast Conference
Arena / Capacity	Watsco Center / 7,972
Ticket Office Phone	1-800-GO-CANES
Press Row	305 - 284-2111
COACHING STAFF	
Head Coach	Katie Meier (Duke, 1989 [B.A.], 1990 [M.A.])
Record at Miami	230-150 (12th season)

	250 150 (1211 560501)
Career Record	306-195 (16th season)
Assistant Coach	Octavia Blue (Miami '98, fifth season)
Assistant Coach	Tia Jackson (Iowa '95, second season)
Assistant Coach Fit	tzroy Anthony (Palm Beach Atlantic '08, second season)
Director of Ops / Coordinator of Recruitin	ng Lonnette Hall (Cal State Northridge '94, 10th season)
Director of Ops & Special Projects	Margie Gill (Florida '03, third season)
Special Assistant	Sarah Smoak (Lynchburg '06, second season)
Coordinator of Video Services	Michael Whalen (Ohio State '16, first season)
Coordinator of Program & Player Develop	pment Michaela Mabrey (Notre Dame '16, first season)
Athletic Trainer	Natalie Fontela (Miami '13, second season)
Strength & Conditioning Coach	Tyler Farwell (Illinois State '10, second season)

PROGRAM INFORMATION

First Year of Basketball All-Time Record All-Time ACC Record NCAA Tournament Appeara Last NCAA Tournament Opp WNIT Appearances Last WNIT Opponent 2015-16 Overall Record	ne Record 735-524 (. ne ACC Record 93-103 (. Tournament Appearances 11 (1989, '92, '93, '98, 2003, '04, '11, '12, '13, '15 CAA Tournament Opponent South Dakota State, 2016 (L, 74-71, First Ro Appearances Six (1990, '99, 2002, '06, '10 /NIT Opponent Stetson, 2014 (L, 70-63, First Ro 16 Overall Record Stetson, 2014 (L, 70-63, First Ro									
Home / Away / Neutral ACC Record / Finish Letter Winners Returning / 1	Lost				' 8-3 / 3-3 10-6 / 5th 10 / 1					
Starters Returning / Lost					4 /1					
Newcomers RETURNING STARTERS	CL	POS	PPG	RPG	4 APG					
Erykah Davenport	Jr.	F/C	6.2	5.2	0.4					
Keyona Hayes	RSr.	F	9.1	5.5	1.5					
Adrienne Motley	Sr.	G	15.7	3.6	2.5					
Jessica Thomas	Sr.	G	11.7	3.7	3.6					
KEY LOSSES		POS	PPG	RPG	APG					
Michelle Woods (graduation)		G	6.5	3.6	3.1					
RETURNING NUMBERS		AVG		PCT						
Points		64.2		.908						
Rebounds		36.1		.908						
Assists		12.5		.804						
Blocks		3.1		.904						
Steals		8.4		.866						
Starts		132 of 165	-	.800						
NEWCOMERS		POS	HT	CL						
Shaneese Bailey		G/F	5-9	RJr.						
Serena-Lynn Geldof		C C /r	6-6	Fr.						
Sarah Mortensen		G/F	6-1 5-8	Fr.						
Neydja Petithomme		G	Ъ-Q	Jr.						

SEVEN STRAIGHT POSTSEASON BERTHS

Miami has now made the postseason in each of the last seven years, more than doubling the program's prior top streak of three. Below are the results from each of those tournaments, as well as the team's final record each season.

2009-10: WNIT Finals (22-14, 4-10 ACC)

2010-11: NCAA Tournament Second Round (28-5, 12-2 ACC) 2011-12: NCAA Tournament Second Round (26-6, 14-2 ACC) 2012-13: NCAA Tournament First Round (21-11, 11-7 ACC) 2013-14: WNIT First Round (16-15, 8-8 ACC) 2014-15: NCAA Tournament Second Round (20-13, 8-8 ACC) 2015-16: NCAA Tournament First Round (24-9, 10-6 ACC)

THE LAST TIME IT HAPPENED...

TEAM SCORING

Miami scored 100+ points An opponent scored 100+ points Miami scored 90-99 points An opponent scored 90-99 points Miami scored 80-89 points An opponent scored 80-89 points

MARGIN OF VICTORY

Miami won by 50+ points An opponent won by 50+ points Miami won by 40-49 points An opponent won by 40-49 points Miami won by 30-39 points An opponent won by 30-39 points

OVERTIME

Miami won in overtime Miami lost in overtime

RANKINGS

Miami defeated a ranked opponent Miami lost to a ranked opponent Miami defeated a top 11-15 opponent Miami lost to a top 11-15 opponent Miami defeated a top 6-10 opponent Miami lost to a top 6-10 opponent Miami defeated a top 5 opponent Miami lost to a top 5 opponent

POINTS

A UM player scored 40+ points An opponent scored 40+ points An opponent scored 30-39 points

REBOUNDS

A UM player had 20+ rebounds An opponent had 20+ rebounds 22 by Crystal Langhorne of Maryland (2/17/05) A UM player had 15-19 rebounds An opponent 15-19 rebounds

Assists

A UM player had 10+ assists An opponent had 10+ assists

STEALS.

A UM player had 5+ steals An opponent had 5+ steals

BLOCKED SHOTS A UM player had 5+ blocks An opponent had 5+ blocks

5 by Erykah Davenport at Loyola Chicago (11/21/15) 6 by Brianna Turner of Notre Dame (2/14/16)

ATHLETICS COMMUNICATIONS

Assistant Director of Communications (Wome	en's Basketball Primarv)	Alex Schwartz
Phone	C: 609-802-3674 / (0: 305-284-3249
Email	alexschw	artz@miami.edu
Twitter		@AlexJSchwartz
Communications Assistant (Women's Basket	ball Secondary)	Kevin Ivany
Phone / Email	C: 848-480-3783 /	ksi9@miami.edu
Athletics Website	Hurr	icaneSports.com
Twitter	@CanesWBB @	MiamiHurricanes
Coach Meier Twitter	@	CoachKatieMeier
Instagram	@CanesWBB @I	Miami Hurricanes
Facebook	/CanesWBB /	MiamiHurricanes
Mailing Address	5821 San Amaro Drive, Cora	Gables, FL 3314

100 vs. North Carolina (1/26/17) 111 by [1/1] Maryland (1/10/07) 94 at [9/10] Ohio State (12/1/16) 90 by [3/3] Notre Dame (2/14/16) 87 vs. Georgia Tech (3/2/17) 83 by [13/14] Duke (2/19/17)

51 vs. Illinois State (11/28/14) 58 by [1/1] Maryland (1/10/07) 40 vs. Coppin State (12/19/16) 40 by [5/5] Maryland (1/31/08) 32 at Pittsburgh (1/2/17) 33 by [RV/24] Syracuse (1/22/17)

94-89 (OT) at [9/10] Ohio State (12/1/16) 72-67 (OT) vs. Florida State (3/6/14)

56-54 vs. [8/12] Florida State (3/3/17) 83-70 at [13/14] Duke (2/19/17) 82-75 vs. [15/16] Virginia Tech (1/11/17) 83-70 at [13/14] Duke (2/19/17) 56-54 vs. [8/12] Florida State (3/3/17) 63-59 at [9/8] Louisville (1/15/17) 78-63 vs. [4/4] Notre Dame (1/8/15) 80-71 at [5/5] Florida State (2/6/17)

42 by Renee Taylor at Houston (12/19/05) 43 by Monique Currie of Duke (2/19/06) A UM player scored 30-39 points 30 by Adrienne Motley vs. Washington (3/20/15) 37 by Ty Marshall of Georgia Tech (2/24/13)

> 21 by Tamara James vs. USF (11/22/02) 15 by Erykah Davenport vs. Duke (2/7/16) 17 by Adut Bulgak of Florida State (2/8/15)

> 10 by Riguna Williams at Cornell (12/21/09) 11 by Emily Pollock of Austin Peay (11/28/08)

> 5 by Erykah Davenport vs. Clemson (2/12/17) 5 by Kyley Simmons of Illinois (12/2/15)



HEAD COACH KATIE MEIER

12TH SEASON | DUKE, 1989 (B.A.) | DUKE, 1990 (M.A.)

Hometown: Wheaton, Ill. | Head Coach: Charlotte, 2001-05 | Miami, 2005-present

MEIER'S CAREER

Assistant Coach	
1993-94	UNC Asheville
1994-99	Tulane
Associate Head Coa	ch
1999-2001	Tulane
Head Coach	
2001-05	Charlotte
2005-pres.	Miami

EDUCATION

Wheaton Central High School, 1985 Duke University, 1989 B.A. English (Literature) Duke University, 1990 M.A. English (Teaching English)

NCAA APPEARANCES

2003 - Charlotte
2011 - Miami
2012 - Miami
2013 - Miami
2015 - Miami
2016 - Miami

WNIT APPEARANCES

2004 - Charlotte 2005 - Charlotte 2006 - Miami 2010 - Miami 2014 - Miami

PLAYING CAREER

Wheaton Central High School, 1981-85 Duke University, 1985-90 BBC Mini-Flat Waregem (Belgium), 1990-93

MISCELLANEOUS

ACC Rookie of the Year, 1986 GTE Academic All-American, 1988 First Team All-ACC, 1990 Kodak/WBCA District All-American, 1990 Duke Hall of Honor Inductee, 2002 C-USA Coach of the Year, 2003 WBCA Region 4 Coach of the Year, 2003 ACC Tournament Legend, 2006 ACC Coach of the Year, 2011 WBCA Region 2 Coach of the Year, 2011 AP National Coach of the Year, 2011 USA Basketball Coach of the Year, 2013

PERSONAL

Hometown: Wheaton, III.

Katie Meier completed her 11th season as the head coach of the Hurricanes' women's basketball program in 2015-16. A well-known and respected figure in women's basketball, Meier has worked tirelessly to put her mark on Miami's program and to build a winning tradition.

In 2015-16, Meier guided her team to a seventh consecutive postseason, a fifth trip to the NCAA Tournament in the last six years, and a sixth 20-plus win season in the last seven years, all extending program records. The Hurricanes finished with a 24-9 record to tie for the fifth-most wins in a single campaign in program history.

In January 2014, Meier was named a co-recipient of the 2013 USA Basketball National Coach of the Year award after leading the USA U19 team to a gold medal and perfect 9-0 record at the 2013 FIBA U19 World Championship.

All of her hard work was rewarded after the 2010-11 season when she was named the Associated Press National Coach of the Year - sharing the award with Connecticut's Geno Auriemma and Stanford's Tara VanDerveer.

That season, Meier led the Hurricanes into the NCAA tournament for the first time since 2004 and their win over Gardner-Webb in the first round was the first tournament win for Miami since 1993. The Canes entered the 2010-11 season with high internal expectations, but were picked eighth in the Preseason ACC Poll after a season in which they were the No. 12 seed in the ACC Tournament.

However, the Hurricanes exceeded all of the outside expectations and, at one point, won 17 straight games. They were a perfect 20-0 inside the BankUnited Center and finished 12-2 in ACC play - earning their first regular season conference title since joining the league in 2004. As a reward, Meier was named the ACC Coach of the Year and later would be selected as the WBCA/ RUSSELL ATHLETIC Region 2 Coach of the Year, as voted on by her peers.

Meier continued that success into the 2011-12 season, a year in which the Canes accomplished many firsts for the program. Miami defeated Maryland - the eventual ACC Tournament champ - twice during the regular season, the first when the Terrapins were ranked fifth in the nation. It was the first time in program history that the Hurricanes had defeated a top-five team. Later in the year, UM ascended to its highest ranking ever, also at No. 5.

The Hurricanes have proved to be formidable on the court in the BankUnited Center, as the 2011-12 season saw Miami go undefeated at home for the second consecutive season. Their 16-0 mark on the year pushed the Canes record home win streak to 40 straight games. Only Stanford ended the season with a longer active streak.

For her dedication to the University of Miami and the athletic department, Meier was signed to a two-year contract extension, securing the Wheaton, III., native through the 2017-18 season. Prior to the 2014-15 season, Meier received another extension, through the 2020-21 campaign, and donated \$75,000 back to the school to go towards women's athletics as well as challenged to community to contribute too.

Five people who have been assistants for Meier during her head coaching career have gone on to earn Division I head coaching positions: Lynn Bria (Stetson), Amanda Butler (Florida), Darrick Gibbs (North Florida), Carolyn Kieger (Marquette) and Stephanie McCormick (Western Carolina). Additionally, 17 of Meier's players at Miami have signed professional contracts after their college careers.

Through the 2015-16 season, Meier has a career record of 283-188, including a 207-143 mark at Miami.

A New Era

Hired April 19, 2005, Meier was appointed by then-Miami AD Paul Dee in front of national and local media, fans, alumni and support staff, signifying the beginning of a new era.

Following an unprecedented career as one of the greatest athletes to ever play in the Atlantic Coast Conference, Meier quickly established herself in the coaching ranks. Following an impressive four-year tenure as the head coach at Charlotte where she helped bring the 49er program into national prominence, Meier made it clear

MEIER'S CA	REER RECORD	S	
School	Years	Overall	Conference
Charlotte	2001-05	76-45	36-20
Miami	2005-pres.	230-150	89-93
Overall	16	306-195	125-113

that her goal was to make Miami one of the premier women's basketball programs in the country.

Creating a Winning Program

In her first season, Meier wasted little time in making the first steps towards those goals. After receiving little attention in the ACC preseason polls, the Hurricanes posted an impressive overall record of 17-13. They fought through a conference that would send nine teams to the postseason, including three to the NCAA Final Four. Miami finished with a sixth-place, 6-8 record in ACC play en route to earning a berth into the second round of the 2006 Women's National Invitation Tournament.

During the season, Miami posted wins over ranked teams such as No. 25 Mississippi, No. 21 Boston College and No. 25 Virginia Tech, and nearly knocked off then-No. 1 Duke in double overtime. The Hurricanes also recorded wins over two eventual conference champions in Hartford (America East) and Oakland (Mid-Continent). Under Meier's direction, in 2005-06, standout Tamara James produced one of the greatest seasons ever seen by a UM player, becoming the Miami's all-time leading scorer. James was selected with the eighth overall pick in the 2006 WNBA Draft by the Washington Mystics.

In Meier's second season in 2006-07, the Hurricanes got off to a strong start, winning seven of their first eight gamesincluding a 79-70 win over Indiana to claim the UM Thanksgiving Tournament title. On Dec. 1, Meier picked up her 100th career victory as the Hurricanes defeated Jackson State, 77-50. However, with only eight healthy players to call upon by the start of the ACC schedule, Miami faced challenge after challenge competing in a league that ranked among the top-three strongest women's basketball conferences nationally and produced two of the NCAA Tournament's four No. 1 seeds in 2006-07.

Renee Taylor emerged as the ACC's leading scorer--upholding Miami's streak of producing the league's leading scorer in all three years it had been a member. The All-ACC Second Team selection set school records in single-game scoring with 42 points at Houston and becoming the 19th Hurricane to score at least 1,000 points--and just the sixth to do so in her first two seasons. In addition, transfer Maurita Reid emerged as a defensive threat, tying the school record with 10 steals versus Wake Forest and finishing among the ACC's leaders and NCAA's top 10 in steals per game.

The 2007-08 season, Meier's third with the Hurricanes, saw Maurita Reid continue her rise among the ACC elite. The senior was nothing short of impressive shooting beyond the arc and picking opponent's pockets. She hit four or more 3-pointers on 10 different occasions and finished the season with 110 steals, good for second in the conference and fifth in the

NCAA. The Queens, N.Y. native led the team in points (15.3 ppg) and rebounding (5.6 rpg) and was named to the All-ACC Defensive Team.

With the No. 21-ranked incoming recruiting class, Meier and the Hurricanes saw significant improvement during the 2008-09 season. The freshman class was highlighted by McDonald's All-American Shenise Johnson - out of Henrietta, N.Y. - and Riquna Williams - from nearby Pahokee, Fla.

Johnson lived up to the hype, as she was the team leader on the season in points, rebounds, assists and steals. Under Meier's guidance, Johnson was named the ACC Rookie of the Week on three occasions and was named to the ACC All-Freshmen team as well as ACC Honorable Mention. The versatile guard/forward also led the U19 USA team to a gold medal finish in the 2009 World Championships in Bangkok, Thailand.

The 2009-10 season was one of the most successful in program history. Under Meier's vision, the Hurricanes advanced to the WNIT Championship game. Miami posted a 22-14 overall record - the first 20-win campaign since the 2002-03 season and just the eighth all-time in history.

In her sophomore season, Johnson was joined by a healthy Riquna Williams and the duo racked up accolades throughout the season. Johnson was named first team All-ACC, while Williams garnered second-team honors. The tandem led Miami to a 5-1 WNIT record - the deepest postseason run in team history - with both earning all-tournament honors along the way.

Following the 2009-10 campaign, then-Miami AD Kirby Hocutt announced that Meier signed a contract extension through 2015.

"We are excited about the tremendous progress our women's basketball team achieved this past season," said Hocutt. "Coach Meier continues to assemble a special group of talented young women at the University of Miami and we look forward to the future success of our program."

Miami's success proved to be immediate, as it earned a conference regular season title in 2010-11 and returned to the NCAA Tournament for the first time in seven seasons.

Johnson and Williams proved to be the All-America candidates that they were expect to come. In fact, Johnson was named to four different All-America squads, including the prestigious WBCA/ State Farm Coaches' All-America Team. She also earned AP, USBWA and Full Court Press honors and became the second player in program history to be named the conference player of the vear

(Frances Savage - BIG EAST - 1992). Johnson also garnered All-ACC Defensive Team honors for the second straight season and was named to the ACC Tournament Team. Williams, along with Johnson, was named first team All-ACC and was the conference scoring champion, pouring in 21.7 points per game.

The duo combined for seven ACC Player of the Week accolades on the season as Williams took home the award on four occasions. No other team in the league was recognized more than twice for the weekly honor.

The season also saw the emergence of sophomore forward Morgan Stroman. The 6-foot-1, 2009 McDonald's All-American matched Johnson for the team lead with 11 doubledoubles on the season, as she scored 13.6 points and grabbed 8.2 rebounds per game. For her efforts she was named third team All-ACC.

Miami's success continued into the 2011-12 season. The Canes finished second in the conference standings with a record of 14-2 and were 26-6 overall. UM also defeated the eventual conference tournament champion - Maryland - both times they played in the regular season.

Seniors Shenise Johnson and Riquna Williams continued to live up to the hype of being the nation's top backcourt duo as they were second and third in the league in scoring and each were again named first team All-ACC. The accolade was the third straight honor for Johnson and the second for Williams. Johnson was also named to the All-ACC Defensive Team for the third consecutive season. Johnson earned a place on five different All-America teams, including the WBCA squad for the second straight year. Williams eanred AP All-America third team recognition in her final collegiate campaign as well.

Unfortunately, Morgan Stroman suffered a season-ending injury midway through the conference schedule, leaving a seemingly insurmountable void in the lineup. However, junior guard Stefanie Yderstrom stepped up to the occasion. The native of Sweden ended the season with more 3-pointers than any other player in the league as was rewarded with a Third Team All-ACC selection.

Miami once again advanced to the NCAA Tournament as a No. 3 seed. The Canes traveled to Spokane, Wash., and defeated the No. 14 seed, Idaho State in the first round, but fell to host Gonzaga in the second.

The Hurricanes went to a school record third straight NCAA Tournament in 2012-13, earning a No. 8 seed. Miami dropped its first round contest to ninth-seeded lowa, the host school, but picked up two top-10 wins during the season. Meier's Hurricanes defeated No. 6/7 Penn State and knocked off No. 5/4 Duke on senior day, marking the first win over a team in the top four of either poll in program history and the school's first win over the Blue Devils, who went 20-1 against ACC opponents that season, including winning the ACC Tournament. Stroman averaged 12.9 points and 8.8 rebounds, while Yderstrom posted 11.7 points per game, and both received First Team All-ACC honors.

After reaching the WNIT in 2014, Meier guided the Hurricanes back to the NCAA Tournament in 2015 and the 11th-seeded Hurricanes defeated No. 6 seed Washington in the first round, before dropping their second round matchup against third-seeded Iowa, the host school. The victory over the Huskies made Meier the first coach in program history to win an NCAA Tournament game in three different years.

Earlier in the 2014-15 season, Meier also led the Hurricanes to the program's first win over a team in the top four of the AP Poll. They defeated No. 4/4 Notre Dame, 78-63, the Fighting Irish's only loss in their first two years in the ACC. Sophomore guard Adrienne Motley scored 32 points in the game and went on to be named First Team All-ACC by both the Blue Ribbon Panel and the ACC Coaches after averaging 16.9 points on 49.2 percent shooting. Meier also earned her 250th career win during the season.

In 2015-16, Meier led Miami to a 24-9 record to tie for the fifth most wins in a season in program history. The Hurricanes defeated No. 14/10 Florida State, 74-56, to reach the ACC Tournament semifinals for the second time. Miami received a No. 5 seed the NCAA Tournament and made its fifth appearance in the field in the past six years.

The 2015-16 campaign also saw the Hurricanes beat both Duke and North Carolina in the same year for the first time. The victory at North Carolina was good for the 200th of Meier's tenure at Miami. Adrienne Motley was also tabbed as a consensus First Team All-ACC honoree for the second straight year, in addition to garnering WBCA All-America Team Honorable Mention recognition.

Establishing Her Legacy as a Player

10

Meier's success as a coach is a direct reflection of her playing career as a standout at Duke University. A four-year letter winner for the Blue Devils under head coach Debbie Leonard from 1986-90, Meier's name is scattered throughout the Duke record books.

She currently ranks among the school's all-time career leaders in scoring average (16.2 points per game), steals (232), free throws made (447) and free throws attempted (624). She is also listed among Duke's leaders in career points (1,761), field goals made (653), field goals attempted (1,283), assists (409) and rebounding average (6.1 rebounds per game).

Meier wasted no time making her mark at Duke, earning ACC Rookie of the Year and Basketball Yearbook Freshman All-America honors in 1986. Meier injured her knee in 1988 during her junior season and ultimately missed the entire 1988-89 campaign while recovering.

Meier returned to Duke for her senior season in 1990 without missing a beat, earning Kodak/WBCA District 2 All-America and All-ACC first team accolades while being named the Blue Devils' most valuable player.

In 2002, Meier was honored by Duke for her efforts as a player when she was named to the inaugural induction class in the Blue Devils' Hall of Honor. That same year Meier was named to the Atlantic Coast Conference's 50th Anniversary Team. In 2006, she was once again honored by the conference when she was named one of 12 ACC Tournament Legends at the 2006 ACC Women's Basketball Tournament.

Meier's success on the court was only outdone by her accomplishments in the classroom. She was named to the Dean's List from 1986-88. In 1988 she also earned GTE Academic All-America Second Team honors.

After receiving a bachelor's degree in English literature with cum laude honors in 1989, Meier went on to earn a master's degree in teaching English from Duke in 1990.

Following her career at Duke, Meier moved overseas to play three seasons with BBC Mini-Flat Waregem in Belgium from 1990-93. There, she helped lead her team to three First Division regular season titles and one Belgian Cup Championship. While in Belgium, Meier also spent time teaching classes of conversational English while coaching teams of 15- to 17-vear-olds.

A native of Wheaton, III., Meier graduated from Wheaton Central High School in 1985 and in October 2009 was inducted into her high school's athletic hall of fame.

MEIER YEAR-BY-YEAR

		Overall	Confe		Dect
Veer	School	Overall		Finish	Post-
Year	School	W-L	W-L	Finish	Season
2001-02	Charlotte	16-13	7-7	t-7	
2002-03	Charlotte	21-9	12-2	1	NCAA 0-1
2003-04	Charlotte	17-14	8-6	7	WNIT 1-1
2004-05	Charlotte	22-9	9-5	t-5	WNIT 0-1
2005-06	Miami	17-13	6-8	6	WNIT 1-1
2006-07	Miami	11-19	2-12	11	
2007-08	Miami	9-21	2-12	12	
2008-09	Miami	13-17	2-12	t-10	
2009-10	Miami	22-14	4-10	t-10	WNIT 5-1
2010-11	Miami	28-5	12-2	t-1	NCAA 1-1
2011-12	Miami	26-6	14-2	2	NCAA 1-1
2012-13	Miami	21-11	11-7	t-4	NCAA 0-1
2013-14	Miami	16-15	8-8	8	WNIT 0-1
2014-15	Miami	20-13	8-8	8	NCAA 1-1
2015-16	Miami	24-9	10-6	t-5	NCAA 0-1
2016-17	Miami	23-7	10-6	7	
	Overall	306-195	125-1	13	10-11



SHANEESE BAILEY



REDSHIRT JUNIOR | GUARD/FORWARD | 5-9

Callahan, Fla. | Florida Atlantic | University Christian School

 Earned the first start of her Miami career against North Carolina (1/26/17) and set a new season high in points (17), matching her total from the prior 12 games, as well as in rebounds (six), field goals made (seven) and minutes (24)
 One of four Floridians from the Orlando area and above to play for Katie Meier at Miami

- Had the highest single-game rebounding total at Florida Atlantic in of both her seasons there (15 as a freshman, 17 as a sophomore)

 Listed by Katie Meier as possibly the most athletic player she has ever coached

- Explosive, can make plays in the air and a versatile defender

As a Junior (2015-16): Transferred from Florida Atlantic University ... Sat out season due to NCAA transfer rules.

As a Sophomore at Florida Atlantic (2014-15): First Team All-C-USA ... C-USA Co-Player of the Week (12/1/14)

Played in 29 of 30 games with 28 starts and scored in double figures 25 times, including 16 games in a row ... Posted 15-plus points on 16 occasions and had a stretch of three straight games with 27-plus points ... Led the team in points per game (16.2), steals (34), field goal percentage (51.3), field goals made (175), free throws made (107) and free throws attempted (138) ... Ranked second on Florida Atlantic in rebounds per game (5.3), 3-point field goal percentage (min. 1 3PA per game, 35.3) and free throw

								1 1			_
0010 17									2013-14 (at Florid		
2016-17 Opposition	Р	R	Α	2014-15 (at Florida Opposition	P Atlai	ntic) R	Α		Opposition		
at Kentucky	0	2	0	at UCF	10	5	1		at Akron	2	1
vs. Albany	3	2	0	at Bethune-Cookman	16	7	0		at Ohio State	4	1
Charlotte	4	3	2	Cleveland State	9	4	1		Florida Memorial	15	5
at St. John's	4	2	0	Western Illinois	6	1	0		at Western Illinois	0	1
Grambling State	9	2	0	NJIT	26	17	3		at Cleveland State	6	4
Texas Tech	2	4	0	Northeastern	21	6	3		Georgia Southern	6	6
at Ohio State	4	0	0	Webber International	17	3	2		Rhode Island	4	0
Old Dominion	0	3	0	at Colorado State	11	5	1		UCF	9	9
Loyola Chicago	7	3	2	at Long Beach State			1		vs. Abilene Christian	5	1
at FIU	0	4	0	vs. New Mexico State	12		0		at Texas Tech	0	4
Coppin State	2	3	2	UNC-Wilmington	12		2		vs. Jacksonville	0	0
Maine	0	1	1	at FIU	29		1		at UNC-Wilmington	3	3
Florida State	0	0	0	UAB	29		0		Bethune-Cookman	8	4
at Pittsburgh	6	1	0	Middle Tennessee	27		0		at East Carolina	0	1
at NC State	0	0	0	at Western Kentucky	14		1		Rice	11	5
Notre Dame	0	0	0	at Marshall	16		1		FIU	5	3
Virginia Tech	0	0	0	FIU	25		0		at Old Dominion	9	4
at Louisville	0	0	0	Charlotte	10		1		at Louisiana Tech	0	C
at Syracuse	2	3	0	Old Dominion	15		1		North Texas	11	4
North Carolina	17	6	2	at UTEP	12		0		at FIU	14	1(
Boston College	4	0	0	at UTSA	9		0		UAB	4	2
at Wake Forest	5	0	0	Louisiana Tech	24		2		at Tulsa	9	4
at Florida State	6	2	0	Southern Miss	11		0		Tulane	2	0
Virginia	5	1	0	at North Texas	17	5	1		Middle Tennessee	0	C
Clemson	3	2	1	at Rice	-	-	-		at Charlotte	4	1
at Duke	2	3	0	Western Kentucky	19		3		Southern Miss	18	4
at Virginia Tech	0	0	0	Marshall	19	7	1		at Marshall	13	15
Georgia Tech	8	0	0	at UAB	13		2		at UTSA	7	8
vs. Georgia Tech	8	5	2	at Middle Tennessee			0		UTEP	2	2
vs. Florida State	3	2	1	vs. Louisiana Tech	19	3	1		vs. Marshall	11	7
vs. Duke	-	-	-								

itic)

Points

∆CC·

Rebounds

percentage (77.5), as well as third in offensive rebounds (42) ... Finished fifth in Conference USA in field goal percentage, seventh in scoring and seventh in free throw percentage, one of just two players in the top seven of all three categories ... Set a career high with 37 minutes played in the season opener at UCF (11/14) and scored 10 points ... Tallied 16 points and seven rebounds in a victory at Bethune-Cookman (11/16) ... Posted a double-double with 26 points on 11-of-21 shooting and a career-high with three assists ... Scored 21 points and tied her career high with three assists in a win over Northeastern (11/29) ... Logged 17 points on 7-of-11 shooting in only 15 minutes in a victory over Webber International (12/6) ... Netted 16 points on 7-of-9 shooting against Long Beach State (12/19) and set a career high with five steals ... Recorded a double-double against New Mexico State (12/20) with 12 points and 12 rebounds ... Poured in a career-high 29 points on a career-best 12 made field goals (12-of-18) in a victory at FIU (11/4) ... Matched her career highs in minutes (37) and points (29) on 11-of-21 shooting in a win against UAB (1/8) and also had 11 rebounds for a double-double... Tallied 27 points and seven rebounds against Middle Tennessee State (1/10) ... Logged 14 points and also had 11 rebounds at Western Kentucky (1/15) ... Scored 16 points and seven rebounds in just 18 minutes against 010 cof-13 at the free throw line at Marshall (1/17) ... Had 25 points on 11-of-16 shooting to go along with four steals in only 18 minutes in a win over FIU (1/24) ... Netted 15 points on 7-of-11 shooting and had seven rebounds in just 18 minutes against 010 Dominion (1/31) ... Recorded 24 points, seven rebounds and a career-high-tying three assists against western Kentucky (2/26), while shooting 7-of-9 at the free throw line at Marshall (2/28) ... Scored 19 points in the C-USA Tournament opener against Louisiana Tech (3/1).

As a Freshman at Florida Atlantic (2013-14): C-USA Freshman of the Week (3/3/14)

Played in all 30 games with five starts and scored double digits seven times, including in three of the final five games of the season ... Finished second on the team in field goal percentage (48.6), third in offensive rebounds (50), fourth in rebounds per game (3.6), fourth in free throws attempted (64) and fifth in free throws made (41) ... Made her college debut at Akron (11/8), scoring two points in five minutes ... Poured in 15 points on 6-of-9 shooting in just 15 minutes in a win over Florida Memorial (11/16), also recording her first career blocked shot ... Logged nine points, nine rebounds and a season-high four steals in a double overtime victory against UCF (12/13) ... Scored eight points in her first career start, a win over Bethune-Cookman (1/2) ... Started and posted 11 points in a win against Rice (1/11) ... Tallied 11 points in only 13 minutes in a victory over North Texas (1/25) ... Recorded her first career double-double with 14 points on 7-of-13 shooting and 10 rebounds at FIU (2/1) ... Scored a season-high 18 points on 6-of-9 shooting in just 20 minutes against Southern Miss (2/22), while also tying her season high with four steals and making the first 3-pointer of her career ... Played a season-high 12 minutes and logged a double-double with 13 points and a season-best 15 rebounds, the highest total by an Owl all season, in a win at Marshall (2/26), while also shooting 7-of-10 at the free throw line, both season highs ... Netted 11 points and pulled down seven rebounds in the first round of the C-USA Tournament against Marshall (3/11).

Season:	6, vs. North Carolina, 1/26/17
	17, vs. NJIT, 11/28/14
ACC:	6, vs. North Carolina, 1/26/17
Assists	
	2!*, vs. Georgia Tech, 3/2/17
	3*, vs. Western Kentucky, 2/26/1
ACC:	2, vs. North Carolina, 1/26/17
Steals	
	2*, at Duke, 2/19/17
Career:	5, at Long Beach State, 12/19/14
	2, at Duke, 2/19/17
Blocked	l Shots
	1, at St. John's, 11/20/16
Career:	1*, at St. John's, 11/20/16
ACC:	N/A
Field G	oals Made
Season:	7, vs. North Carolina, 1/26/17
Career:	12, at FIU, 1/4/15
ACC:	7, vs. North Carolina, 1/26/17
Field G	oal Attempts
Season:	10, vs. North Carolina, 1/26/17
Career:	21*, vs. UAB, 1/8/15
ACC:	10, vs. North Carolina, 1/26/17
Free Th	rows Made
Season:	4, at Florida State, 2/6/17
Career:	10, at Marshall, 1/17/15
ACC:	4, at Florida State, 2/6/17
Free Th	row Attempts
Season:	4*, vs. Virginia, 2/9/17
(areer:	13. at Marshall, 1/1//15
ACC:	4*, vs. Virginia, 2/9/17
3-Point	Field Goals Made
Season:	N/A
	2, vs. UAB, 1/8/15
ACC:	N/A
	Field Goal Attempts
	1*, vs. North Carolina, 1/26/17
Career:	4, vs. UAB, 1/8/15
ACC:	1*, vs. Clemson, 2/12/17
Minutes	i
Season:	24. vs. North Carolina, 1/26/17
Career.	37*. vs. UAB. 1/8/15
ACC	24, vs. North Carolina, 1/26/17 37*, vs. UAB, 1/8/15 24, vs. North Carolina, 1/26/17
	,

Bailey Season / Career Highs

Season: 17, vs. North Carolina, 1/26/17

17, vs. North Carolina, 1/26/17

North Carolina 1/26/17

Career: 29, vs. UAB, 1/8/15

(Career includes two years at Florida Atlantic)

* Recorded more than once with most recent listed ! ACC Tournament game

High School: Graduated from University Christian School ... Ranked among the top 250 prospects in her class by Collegiate Girls Basketball Report ... Listed as a three-star recruit by espnW HoopGurlz ... Scored over 1,000 points in her career ... Selected to the FABC/Source Hoops 3A All-State Team as a senior ... Named to the *Florida Times-Union* All-First Coast First Team as a senior, the second team as a junior and the third team as a sophomore and freshman ... Helped team to a 44-8 record over her final two seasons and won the district title both years ... Attended West Nassau High School as a freshman and led the 3A state classification in scoring ... Lettered in track and field all four years of high school and finished fourth in the 2A state high jump finals as a sophomore ... Earned a letter in volleyball as a freshman ... Member of the National Honor Society.

Personal: Full name is Shaneese Renae Bailey ... First name is pronounced Shuh-NEESE ... Born Sept. 15, 1994 ... Parents are Ken and Alma Bailey ... Mother is a physical education teacher ... Has an older sister, Shayla, and an older brother, Shannon ... Cousin of former NFL players Champ Bailey, a 12-time Pro Bowl selection, and Boss Bailey ... Majoring in communication studies ... Favorite athlete is Kobe Bryant because he will do whatever it takes to win ... Best sports memory is signing with Miami ... Chose Miami because of its atmosphere of both family and competition on the court and in the classroom ... Committed to Miami over Auburn, St. John's, USF and Temple.

		mme		iluiiii 01	CI / IUDI	uni, oc	, 0	or una	rempie.																
CAREE Year	R STAT			Avg	Tota FG	FGA	Pct	3-Po FG		Pct	Free FT	Throw FTA	's Pct	Off		ounds Tot	Avg	PF	FO	Ast	TO	Blk	Stl	Scorir Pts	
2013-14*	30 5	5	421	14.0	70	144	.486	1	12	.083	41	64	.640	50	59	109	3.6	72	2	15	27	2	37	182 (5.1
2014-15*	29 2	28	730	25.2	175	341	.513	12	34	.353	107	138	.775	42	112	154	5.3	80	2	29	59	1	34	469 1	6.2
2015-16	DNP																								
2016-17	30 2		312	10.4	35	80	.438	0	10	.000	34	41	.829	20	34	54	1.8	47	1	13	33	1	14	104 3	3.5
TOTAL	89 3	5	1463	16.4	280	565	.496	13	56	.232	182	243	.749	112	206	317	3.6	139	5	57	119	4	85	755 8	3.5
* - at Flo	rida Atla	anti	ic Univ	ersitv																					



LAURA CORNELIUS



SOPHOMORE | GUARD | 5-8

Groningen, Netherlands | Caland Lyceum

Opposition at Kentucky vs. Albany Charlotte

at St. John's Grambling Sta Texas Tech

at Ohio State

Old Dominion Loyola Chicago at FIU

Coppin State Maine Florida State at Pittsburgh

at NC State Notre Dame Virginia Tech

at Louisville at Syracuse North Carolina Boston College

at Wake Forest at Florida State Virginia

at Duke at Virginia Tech Georgia Tech vs. Georgia Tech

vs. Florida Stat vs. Duke

Clemson

- In her first 45 games at Miami, recorded three of the 18 occurrences in program history of a player making at least six 3-pointers

- Has twice shot 6-of-6 from 3-point range, something no other Hurricane has done even once, doing so against NC State (12/30/15) in her first-career ACC game and at Pittsburgh (1/2/17)

- Missed Miami's game at St. John's (11/20/16) due her to participation in the 2017 FIBA EuroBasket Qualifiers with the Dutch National Team and then did not play in the next game versus Grambling State (11/25/16) as a coach's decision

- Upon returning to the court after not playing in back-to-back games, scored a then-career-high 22 points versus Texas Tech and shot 6-of-10 from 3-point range, marking her second-career outing with six made 3-pointers

- Verbally committed to Gonzaga as a class of 2014 prospect, but reopened her recruitment after a right knee injury

- True court leader who excels in the pick and roll game and possesses both elite court vision and basketball IQ

As a Sophomore (2016-17): All-ACC Academic Team ... Miami Thanksgiving Tournament All-Tournament Team

As a Freshman (2015-16): Played in all 33 games, logging double-digit points in six of them ... Led the team in 3-point percentage (42.3) and finished third in 3-pointers made (47) ... Also tied for third on the team

in assists (2.5) and ranked fifth in minutes (22.4) ... Posted the third-best 3-point percentage in

a single season in program history ... Tied the school record with four 3-pointers made in an NCAA Tournament game ... Became the first Hurricane to make six 3-pointers in a game without a miss and was the eighth (16th occurrence) with at least a half-dozen 3-pointers in a contest ... Finished third in the ACC in 3-point percentage and also ranked third in conference-only games with a 43.6 percent clip ... Ranked fourth among ACC freshmen in assists ... One of two ACC players to make six 3-pointers in game without a miss and the only one to do so in an ACC contest ... Made her Hurricane debut against Wright State (11/13), finishing with six points and four assists in 24 minutes ... Scored eight points and dished out a game-high five assists at Old Dominion (11/17) ... Logged her first double-digit scoring game with 10 points against Milwaukee (11/27), shooting 4-of-4 from the floor and 2-of-2 at the stripe ... Tallied a co-game-high five assists to go along with two assists, her first-career multi-steal game, versus UMass Lowell (12/6) ... Scored 12 points in win over Indiana (12/20) ... In the first ACC game of her career, shot 6-of-6 from 3-point range and 2-of-2 at the line to tally a season-high 20 points in the victory against NC State (12/30) ... Posted five assists and a season-high three steals versus Pittsburgh (1/7) ... Poured in 17 points and shot 5-of-8 from 3-point range at Clemson (1/10) ... Filled the stat sheet in Miami's win at North Carolina (1/17), tallying 13 points, a team-best eight rebounds and a season- and game-high seven assists in a season-high 34 minutes ... Registered co-game-high five assists versus No. 10/10 Louisville (2/25) ... Scored 18 points on 7-of-11 shooting from the floor, including 4-of-6 from beyond the arc, in the NCAA Tournament against South Dakota State (3/19).

High School/Prior to Miami: Graduated from Caland Lyceum ... Played for CTO Amsterdam in Women's First Division in the Netherlands ... Averaged 15.8 points, 6.1 rebounds, 3.3 assists and 2.7 steals per game in 2013-14 ... Listed by ProspectsNation.com as a five-star prospect and the third-best international prospect in her class, including the top point guard ... Named to the Women's First Division All-Star Team in 2014 and helped her team reach the playoff semifinals ... Set the CTO Amsterdam career records for points, assists and steals, as well as ranked third in rebounds ... Named the Rookie of the Year in the Dutch Eredivisie in 2012-13 after posting 12.0 points, 4.3 rebounds, 4.0 assists and 1.6 steals per game ...

2016-17				2015-16		
	Р	R	Α	Opposition	Р	R
	5	5	7	Wright State	6	4
	12	4	2	Bethune-Cookman	6	1
	6	4	4	at Old Dominion	8	4
	-	-	-	at Loyola Chicago	5	0
te	-	-	-	at Charlotte	2	1
	22	1	0	Milwaukee	10	3
	11	5	3	La Salle	2	1
	3	0	0	Illinois	0	2
D	13	0	2	Coppin State	3	2
	4	6	1	UMass Lowell	3	4
	5	4	3	vs. Baylor	7	1
	6	2	2	vs. Indiana	12	1
	2	5	2	FIU	6	1
	24	2	3	NC State	20	1
	9	4	5	at Virginia	7	4
	2	3	6	Pittsburgh	4	2
	13	6	2	at Clemson	17	1
	8	3	1	Wake Forest	0	3
	0	0	2	at North Carolina	13	8
1	19	6	4	Florida State	0	2 2
9	15	3	1	at Virginia Tech	3	2
t	8	4	5	Syracuse	8	2
e	0	3	2	at Boston College	6	0
	0	2	2	Duke	3	5
	14	4	3	at Georgia Tech	3	1
	10	4	5	at Notre Dame	0	2 2
h	6	6	2	Virginia Tech	3	2
	0	0	4	Louisville	3	1
ch	8	5	3	at Florida State	3	1
te	9	1	4	vs. Pittsburgh	4	2
	-	-	-	vs. Florida State	0	2
				vs. Notre Dame	2	1
				vs. South Dakota State	18	0

romus
Season: 24, at Pittsburgh, 1/2/17
Career: 24, at Pittsburgh, 1/2/17
ACC: 24, at Pittsburgh, 1/2/17
Rebounds
Season: 6*, at Virginia Tech, 2/23/17
Career: 8, at North Carolina, 1/17/16
ACC: 8, at North Carolina, 1/17/16
Assists
Season: 7, at Kentucky, 11/11/16
Career: 7*, at Kentucky, 11/11/16
ACC: 7, at North Carolina, 1/17/16
Steals
Season: 3*, at Wake Forest, 2/2/17
Career: 3*, at Wake Forest, 2/2/17 ACC: 3*, at Wake Forest, 2/2/17
ACC: 3 [*] , at Wake Forest, 2/2/17
Blocked Shots
Season: N/A
Career: 1, at Georgia Tech, 2/11/16
ACC: 1, at Georgia Tech, 2/11/16
Field Goals Made
Season: 8*, at Pittsburgh, 1/2/17
Career: 8*, at Pittsburgh, 1/2/17
ACC: 8, at Pittsburgh, 1/2/17
Field Goal Attempts
Season: 14, vs. North Carolina, 1/26/17
Career: 14, vs. North Carolina, 1/26/17
ACC: 14, vs. North Carolina, 1/26/17
Free Throws Made
Season: 4!*, vs. Georgia Tech, 3/2/17 Career: 4!*, vs. Georgia Tech, 3/2/17 ACC: 3*, at Duke, 2/19/17
Career: 4!*, vs. Georgia Tech, 3/2/17
ACC: 3* at Duke 2/19/17
Free Throw Attempts
Season: 6, at Ohio State, 12/1/16
Career: 6, at Ohio State, 12/1/16
ACC: 4*, at Duke, 2/19/17
3-Point Field Goals Made
Season: 6* at Pittsburgh 1/2/17
Season: 6*, at Pittsburgh, 1/2/17 Career: 6*, at Pittsburgh, 1/2/17 ACC: 6*, at Pittsburgh, 1/2/17
ΔCC 6* at Pittsburgh 1/2/17
3-Point Field Goal Attempts
Season: 10, vs. Texas Tech, 11/27/16
Career: 10, vs. Texas Tech, 11/27/16
ACC: 8*, vs. North Carolina, 1/26/17
Minutes
Season: 36, vs. North Carolina, 1/26/17
Career: 36, vs. North Carolina, 1/26/17
ACC: 36, vs. North Carolina, 1/26/17
Acc. 50, vs. Norul Carolina, 1/20/1/
* Recorded more than once with most recent listed

Cornelius Season / Career Highs

Points

2

* Recorded more than once with most recent listed ! ACC Tournament game

Helped her team advance to the playoff semifinals that season ... Recorded 6.7 points, 3.3 rebounds, 2.8 assists and 1.0 steal per game in 2011-12 ... In July 2015, led the FIBA U19 World Championship in assists (6.7) and ranked fifth in average efficiency rating (18.1) ... Part of the first Dutch team regardless of age or gender to win a top-flight medal at a European Championship, earning bronze at the FIBA U20 European Championship in July 2015 ... Ranked eighth in the tournament in 3-point percentage (42.9) and ninth in assists (2.9) ... Averaged 11.4 points per game at the FIBA U19 World Championship in July 2013 ... Selected to the All-Star Five at the FIBA U18 European Championship Division A in July 2013 after finishing first in free throw percentage (85.2), seventh in 3-point percentage (40.0), eighth in field goal percentage (42.7) and ninth in assists (3.0) ... Also played in four other FIBA competitions from 2010-15, for a total of eight.

Personal: Full name is Laura Cornelius ... Born Feb. 8, 1996 ... Parents are Ernst-Jan Cornelius and Marie-Louise Cornelius-DeJonge ... Father is an agriculture official and mother works at a law firm ... Has a younger brother, Stefan ... Intends to major in public health ... Favorite athletes are Stephen Curry because of his shooting ability and great skills, and LeBron James because of his strong mentality and athleticism ... Best sports memory is winning the bronze medal at the 2015 U20 FIBA European Championship Division A ... Chose Miami because of its basketball program and high-level academics ... Committed to Miami over Duke, Gonzaga, Iowa State and Kansas State.

CAREE	R ST	ATIS	STICS		Tota			3-P(oint		Free	Throw	S		Rebo	ounds								Scor	ing
Year																									
2015-16	33	0	738	22.4	66	167	.395	47	111	.423	8	10	.800	14	53	67	2.0	55	1	84	56	1	23	187	5.7
2016-17	28	6	716	25.6	81	195	.415	42	106	.396	30	39	.769	23	69	92	3.3	53	1	80	69	0	34	234	8.4
TOTAL	61	6	1454	23.8	147	362	.406	89	217	.410	38	49	.776	37	122	159	2.6	108	2	164	125	1	57	421	6.9



ERYKAH DAVENPORT



JUNIOR | FORWARD/CENTER | 6-2

2016-17

10 5 4 0

10

Opposition

at Kentucky

vs. Albany

Decatur, Ga. | Tucker

 Has two double-doubles in her career, logging the first in Miami's overtime win at No. 9/10 Ohio State (12/1/16), as she finished with 10 points and 10 rebounds

First Hurricane freshman in the Meier era to record 13 rebounds in a game away from home, with Shenise Johnson (12 at FIU, 11/25/08) the only prior one with even 12

- One of three Hurricanes from the Atlanta area, along with Nigia Greene (Atlanta) and Keyona Hayes (Marietta) - Possesses tremendous athleticism, as well as quality

composure and leadership

- Runs the floor well and has great speed

As a Junior (2016-17): Miami Holiday Tournament All-Tournament Team

As a Sophomore (2015-16): Played in all 33 games, starting the first 11 contests and the final 10 for a total of 21 ... Scored in double figures seven times ... Lone Hurricane to tally five blocked shots in a game and tied for the most rebounds (15) and steals (five) on the team in a game all season ... Led Miami in defensive rebounds (3.6) and finished second in blocked shots (25) ... Ranked third on the team in field goal percentage (51.2) and rebounding (5.2) ... Fourth among Hurricanes in offensive rebounding (1.6) and free throws attempted (72), as well as fifth in steals (31) ... Averaged 6.2 points,

vs. Alburry	10	-		Demane Cookman	0	0		
Charlotte	11	4	2	at Old Dominion	10	9	0	
at St. John's	16	9	1	at Loyola Chicago	6	9	2	
Grambling State	9	2	0	at Charlotte	3	4	0	
Texas Tech	8	8	1	Milwaukee	8	6	0	
at Ohio State	10	10	0	La Salle	12	3	1	
Old Dominion	8	5	0	Illinois	6	1	0	
Loyola Chicago	10	9	0	Coppin State	10	7	0	
at FIU	4	5	0	UMass Lowell	10	5	0	
Coppin State	15	4	0	vs. Baylor	2	2	0	
Maine	11	10	1	vs. Indiana	2	5	0	
Florida State	0	1	0	FIU	11	4	1	
at Pittsburgh	8	6	1	NC State	0	5	0	
at NC State	3	8	0	at Virginia	9	5	0	
Notre Dame	2	5	0	Pittsburgh	6	4	1	
Virginia Tech	2	0	0	at Clemson	12	4	0	
at Louisville	2	5	0	Wake Forest	2	2	0	
at Syracuse	0	2	0	at North Carolina	4	5	1	
North Carolina	4	4	0	Florida State	2	2	2	
Boston College	2	4	0	at Virginia Tech	9	7	0	
at Wake Forest	8	4	0	Syracuse	2	8	0	
at Florida State	9	5	0	at Boston College	8	9	1	
Virginia	6	1	0	Duke	6	15	1	
Clemson	10	5	1	at Georgia Tech	12	4	0	
at Duke	6	2	0	at Notre Dame	4	2	0	
at Virginia Tech	5	5	1	Virginia Tech	5	7	2	
Georgia Tech	8	2	2	Louisville	7	2	0	
vs. Georgia Tech	7	5	0	at Florida State	9	7	0	
vs. Florida State	6	2	1	vs. Pittsburgh	6	5	1	
vs. Duke	-	-	-	vs. Florida State	4	8	0	
				vs. Notre Dame	8	4	0	
				vs. South Dakota State	0	2	0	

2015-16

Opposition

Wright State

Bethune-Cookmai

2014-15

0 13

4 10

6 0

Opposition

at Middle Ten North Florida

Arizona State

Illinois State Tulsa

Wisconsin

at Tulane

1511 Boston College Notre Dame

Virginia

at Louisville at Pittsburgh

Virginia Tech

at Florida State at Syracuse Georgia Tech at NC State

North Carolina at Wake Fores Florida State

vs. Virginia

at lowa

vs. Notre Dame vs. Washington

Florida A&M

at Virginia Tech Clemson at Duke

Jacksonville Coppin State vs. UCLA

Dakland

scoring a total of 203 points on the season ... Made her first-career start in the

season opener against Wright State (11/13) ... Nearly recorded a double-double with 10 points on 5-of-6 shooting and a co-game-high rebounds at Old Dominion (11/17) ... Led the Hurricanes in rebounding for the second game in a row with nine at Loyola Chicago (11/2 Scored 12 points, recorded four steals and blocked two shots versus La Salle (11/29) ... Recorded double-digit points in back-to-back ga for the first time in her career with 10 against both Coppin State (12/4) and UMass Lowell (12/6) ... Posted 11 points in Miami's victory FIU (12/22) ... Tallied 12 points at Clemson (1/10) ... Finished with nine points and a co-team-high seven boards at Virginia Tech (1/2 Led all players with eight rebounds against eventual NCAA runner-up Syracuse (2/1) ... Scored eight points and grabbed a game-high rebounds versus Boston College (2/4) ... Set a career best with a game-high 15 rebounds in the Hurricanes' victory over Duke (2/7), mar her fourth straight game with at least seven boards ... Logged 12 points on 5-of-7 shooting blocked a pair of shots in her first-career g in her home state when Miami won at Georgia Tech (2/11) ... Tied for the team lead with seven rebounds against Virginia Tech (2/2 Registered nine points, seven rebounds, a game- and career-high five steals and two blocks at No. 12/12 Florida State (2/28).

As a Freshman (2014-15): Played in all 33 games, twice scored double figures and finished second on Miami with 18 blocks ... Ranked on the team with 121 rebounds on the season and had the most boards of any Hurricane in a single game with 13 in the first round of NCAA Tournament ... Had six points, two rebounds and one block in her Hurricane debut against Oakland (11/14) ... Recorded a block in e of the first five games of her career ... Set then-career bests in points (nine), rebounds (five), field goals (four) and field goal attempts in the win over Jacksonville (12/6), with her five boards tying for the team lead ... Recorded multiple blocks for the first time in her ca in Miami's win over Boston College (1/4) ... Set a season high with three steals at Virginia Tech (1/11) and also had five rebounds ... then-career best with a team-high seven rebounds and also played a season-high 24 minutes at No. 16/14 Duke (1/18) ... Set a new ca high in rebounds for the second consecutive game, this time grabbing nine to tie for the game's top mark in the win over Virginia (1/2 Recorded a season-high 13 points and pulled down eight rebounds, including a career-high six on the offensive end, at Pittsburgh (2 while also equaling her career best with two blocks ... Had seven rebounds in the win over Virginia Tech (2/5), the fourth time in a five-game stretch she had seven-plus boards ... Posted eight points and a season-high-tying three steals in the victory at No. 23/22 Syracuse (2/12) ... Scored in double figures for the second time in her career with 10 points against No. 17/14 North Carolina (2/22), giving her 100 points as a Hurricane ... Led all players with a season-high 13 rebounds in the win over No. 6 seed Washington (3/20) in the first round of the NCAA

A	Davenport Season / Career Highs
0	Points
0	Season: 16, at St. John's, 11/20/16
0	Career: 16, at St. John's, 11/20/16
0	ACC: 13, at Pittsburgh, 2/1/15
0	Rebounds
0	Season: 10*, vs. Maine, 12/20/16
0	Career: 15, vs. Duke, 2/7/16
0	ACC: 15, vs. Duke, 2/7/16
0	Assists
0	Season: 2*, vs. Georgia Tech, 2/26/17
0	Career: 2*, vs. Georgia Tech, 2/26/17
0	ACC: 2*, vs. Georgia Tech, 2/26/17
0	Steals
1	Season: 5*, vs. Clemson, 2/12/17
0	Career: 5*, vs. Clemson, 2/12/17
0	Career: 5*, vs. Clemson, 2/12/17 ACC: 5*, vs. Clemson, 2/12/17
0	Blocked Shots
0	Season: 2!*, vs. Georgia Tech, 3/2/17
0	Career: 5, at Loyola Chicago, 11/21/15
1	Career: 5, at Loyola Chicago, 11/21/15 ACC: 2*, vs. Virginia, 2/9/17
0	Field Goals Made
0	Season: 6*, vs. Coppin State, 12/19/16
0	Career: 6*, vs. Coppin State, 12/19/16
0	ACC: 6, at Pittsburgh, 2/1/15
0	Field Goal Attempts
	Season: 10, at St. John's, 11/20/16
	Career: 10*, at St. John's, 11/20/16
nine	ACC: 10, at Pittsburgh, 2/1/15
21)	Free Throws Made
ames	Season: 4*, at Duke, 2/19/17
over	Career: 6, vs. Pittsburgh, 1/7/16
(8	ACC: 6, vs. Pittsburgh, 1/7/16
nine	Free Throw Attempts
rking	Season: 8, at St. John's, 11/20/16
lame	Career: 8*, at St. John's, 11/20/16
21)	ACC: 8, vs. Pittsburgh, 1/7/16
	3-Point Field Goals Made
	Season: N/A
fifth	Career: N/A
f the	ACC: N/A 7 Doint Field Cool Attempts
each	3-Point Field Goal Attempts
(six)	Season: N/A
areer	Career: 1, vs. Virginia Tech, 2/21/16
Set a	ACC: 1, vs. Virginia Tech, 2/21/16
areer	Minutes Sesson: 74 at St. John's 11/20/16
21)	Season: 34, at St. John's, 11/20/16
(2/1),	Career: 34, at St. John's, 11/20/16
iame	ACC: 30, at Florida State, 2/28/16

* Recorded more than once with most recent listed ! ACC Tournament game

Tournament, with the 13 boards placing her tied for seventh in program history in NCAA Tournament action, her five offensive rebounds tied for eighth and eight defensive boards tied for sixth ... Became the eighth player in program history with a block in multiple NCAA Tournament games when she recorded one in the second round against third-seeded Iowa (3/22).

High School: Graduated from Tucker High School ... Averaged 15.0 points, 10.0 rebounds, 6.0 assists and 4.0 steals per game as a senior, leading her team in scoring, rebounding and steals ... Ranked as a three-star prospect and top-25 forward recruit by ESPN HoopGurlz ... Selected as the 5A Georgia Player of the Year as a senior ... Team captain and team MVP as both a junior and senior ... Won the first state title in school history as a senior, finishing the season with a 27-4 record ... Averaged 16 points and nine rebounds as a junior ... Named all-state as a sophomore and junior ... Received a varsity letter in basketball all four years of high school ... Played on the volleyball team as a junior and senior ... Junior class president ... Graduated with honors distinction ... Member of the Beta Club ... Part of the Cupcake Kids, a volunteer organization ... High school prom queen ... Notable Tucker alumni in athletics include Dwayne Harris of the New York Giants and former NBA player MarShon Brooks, who now plays in China.

Personal: Full name is Erykah Joyn'e Davenport ... First name is pronounced like Erica ... Nickname is "E" ... Born July 24, 1996 ... Mother is Quovadis Davenport ... Has an older brother, Erus ... Majoring in broadcast journalism ... Enjoys singing and taking pictures ... Favorite athlete is Érika de Souza of the Atlanta Dream.

CAREE	R ST	ATIS	STICS		Tota			3-P(oint		Free	Throw	'S		Rebo	ounds								Scor	ing
Year	GP	GS	Min	Avg	FG	FGA	Pct	FG	FGA	Pct	FT	FTA	Pct	Off	Def	Tot	Avg	PF	FO	Ast	TO	Blk	Stl	Pts	Avg
2014-15	33	0	409	12.4	50	114	.439	0	0	.000	16	37	.432	47	74	121	3.7	76	2	4	48	18	21	116	3.5
2015-16	33	21	591	17.9	83	162	.512	0	1	.000	37	72	.514	53	119	172	5.2	80	3	14	53	25	31	203	6.2
2016-17	30	27	545	18.2	90	151	.596	0	0	.000	30	56	.536	56	85	141	4.7	80	3	13	44	20	43	210	7.0
TOTAL	96	48	1545	16.1	223	427	.522	0	1	.000	83	165	.503	156	278	434	4.5	236	8	31	145	63	95	529	5.5

SERENA-LYNN GELDOF



FRESHMAN | CENTER | 6-6

Ostend, Belgium | KA Redingenhof Leuven

- Tallest player Miami has signed out of high school under Katie Meier - Joins fellow 6-foot-6 center Shawnice "Pepper" Wilson as the two tallest Hurricanes to play for Meier

- Highly-skilled post player with great fluidity and dexterity for her size, allowing her to play in Miami's system

- A player whose potential and development the staff is excited about

High School/Prior to Miami: Graduated from KA Redingenhof Leuven ... Ranked by ProspectsNation.com as a four-star recruit and the No. 18 international player in her class, including fifth among post players ... Averaged 8.1 points and 8.3 rebounds per game at the U20 FIBA European Championship Division A in July 2016 ... Tallied 10.2 points, 8.1 rebounds and 2.1 blocks per contest at the FIBA U18 European Championship Division A in August 2015 ... Led all players in the event in blocks per game and single-game blocks (five), plus ranked ninth in defensive rebounds per contest (5.9) ... Notched 8.7 points and 6.1 rebounds a game at the FIBA U19 World Championship in July 2015 ... Averaged 10.8 points, 6.8 rebounds and 3.8 blocks an outing at the FIBA U16 European Championship Division A in July 2013 ... Logged two double-doubles in the tournament, led all players in

blocks per game and single-game blocks (10), as well as finished fourth in field goal percentage (45.7) ... Also played in three other FIBA tournaments with Belgium from 2012-16 for a total of seven ... Participated in the EuroCup with the Lotto Young Cats in both 2014 and 2015 ... Soccer player Dries Mertens of the Belgian Men's National Team and former Alabama men's basketball player Retin Obasohan also attended KA Redingenhof Leuven.

Personal: Full name is Serena-Lynn Petra G Geldof ... The "G" in her middle name is for her godfather, whose name is Guy ... Goes by Serena ... Born March 2, 1997 ... Parents are Paul Covemaecker and Sandra Geldof ... Father is a mechanist and mother is a physiotherapist ... Has an older stepbrother, Vic ... Intends to major in forensic science ... Career goal is to be a forensic scientist for the police ... Enjoys swimming, lifeguarding and reading ... Favorite athletes are Ann Wauters and Emma Meesseman because they are Belgian centers who played in the WNBA ... Best sports memory is winning a tournament in Vienna ... Chose Miami because of the coaching staff, the vibe of the team and Katie Meier's familiarity with playing overseas ... Committed to Miami over Illinois.

2016-17			
Opposition	Р	R	_ <u>A</u>
at Kentucky	-	-	-
vs. Albany	0	3	0
Charlotte	0	1	0
at St. John's	3	2	0
Grambling State	-	-	-
Texas Tech	-	-	-
at Ohio State	-	-	-
Old Dominion	-	-	-
Loyola Chicago	2	0	0
at FIU	2	2	0
Coppin State	2	1	0
Maine	0	1	0
Florida State	-	-	-
at Pittsburgh	2	1	0
at NC State	-	-	-
Notre Dame	-	-	-
Virginia Tech	-	-	-
at Louisville	-	-	-
at Syracuse	4	2	0
North Carolina	-	-	-
Boston College	-	-	-
at Wake Forest	0	0	0
at Florida State	-	-	-
Virginia	-	-	-
Clemson	2	3	0
at Duke	-	-	-
at Virginia Tech	-	-	-
Georgia Tech	0	0	0
vs. Georgia Tech	-	-	-
vs. Florida State	-	-	-
vs. Duke	-	-	-

Career: 4, at Syracuse, 1/22/17 ACC: 4, at Syracuse, 1/22/17 Rebounds Season: 3*, vs. Clemson, 2/12/17 Career: 3*, vs. Clemson, 2/12/17 ACC: 3, vs. Clemson, 2/12/17 Assists Season: N/A Career: N/A ACC: N/A Steals Season: 1*, at Syracuse, 1/22/17 Career: 1*, at Syracuse, 1/22/17 ACC 1, at Syracuse, 1/22/17 Blocked Shots Season: 1*, at FIU, 12/16/16 Career: 1*, at FIU, 12/16/16 N/A ACC Field Goals Made Season: 2, at Syracuse, 1/22/17 Career: 2, at Syracuse, 1/22/17 ACC: 2, at Syracuse, 1/22/17 Field Goal Attempts Season: 2*, vs. Clemson, 2/12/17 Career: 2*, vs. Clemson, 2/12/17 2*, vs. Clemson, 2/12/17 ACC Free Throws Made Season: 2, vs. Clemson, 2/12/17 Career: 2, vs. Clemson, 2/12/17 2, vs. Clemson, 2/12/17 ACC: **Free Throw Attempts** Season: 2, vs. Clemson, 2/12/17 Career: 2, vs. Clemson, 2/12/17 ACC: 2, vs. Clemson, 2/12/17 **3-Point Field Goals Made** Season: N/A Career: N/A ACC 3-Point Field Goal Attempts Season: N/A Career: N/A ACC N/A Minutes Season: 8. vs. Coppin State, 12/19/16 Career: 8, vs. Coppin State, 12/19/16 6. at Pittsburgh. 1/2/17 ACC

Geldof Season / Career Highs

Season: 4, at Syracuse, 1/22/17

Points

* Recorded more than once with most recent listed

CAREE	CAREER STATISTICS Total /ear GP GS Min Avg FG FGA :016-17 12 0 52 4.3 7 13							3-Pc	oint		Free	Throw	s		Rebo	ounds								Sco	ring
Year	GP	GS	Min	Avg	FG	FGA	Pct	FG	FGA	Pct	FT														Avg
2016-17	12	0	52	4.3	7	13	.538	0	0	.000	3	3	1.000	7	9	16	1.3	11	0	0	4	4	3	17	1.4
TOTAL	12	0	52	4.3	7	13	.538	0	0	.000	3	3	1.000	7	9	16	1.3	11	0	0	4	4	3	17	1.4



NIGIA **G**REENE



SENIOR | GUARD | 5-10

<u>Oppo</u> at Kei vs. Al Charl at St.

Gram Texas at Oh Old D

Loyol at FIL

Copp Maine Florid at Pit at NC

Notre Virgir at Lor at Syr North Bosto at Wa at Flo

Virgir Clem: at Du

at Du at Vir Georg vs. Ge vs. Fl vs. Du

Atlanta, Ga. | St. Francis

- Spent one year, 2011-12, as a high school teammate of fellow Hurricane Keyona Haves

- As a freshman, one of her two ACC contests with double-digit points and three of her season highs came in her first-career game against her hometown school, Georgia Tech

- Taken on the role as a tough on-ball defender

- Combo guard with a good 3-point shot

As a Junior (2015-16): Played in 16 games, missing 14 contests due to a right knee injury ... Averaged 10.3 minutes and 2.9 points per game ... Turned the ball over only seven times ... Made both of her free throw attempts in the B1G/ACC Challenge win over Illinois (12/2) ... Scored a season-high 10 points in a co-season-high 17 minutes against UMass Lowell

2016-17				2015-16				2014-15		
osition	Р	R	Α	Opposition 2010 10	Р	R	Α	Opposition	Р	ĥ
entucky	11	0	0	Wright State	-	-	-	Oakland	8	1
lbany .	9	1	3	Bethune-Cookman	-	-	-	at Middle Tennessee	10	3
lotte	6	0	1	at Old Dominion	-	-	-	North Florida	7	2
. John's	5	2	0	at Loyola Chicago	3	1	0	Arizona State	0	1
nbling State	8	0	3	at Charlotte	3	0	1	Illinois State	16	2
s Tech	0	0	0	Milwaukee	3	1	0	Tulsa	3	2
hio State	9	2	0	La Salle	5	1	0	Wisconsin	3	C
Dominion	9	2	0	Illinois	2	1	1	Jacksonville	12	1
la Chicago	14	4	2	Coppin State	3	2	0	Coppin State	11	3
U	2	1	0	UMass Lowell	10	1	1	vs. UCLA	8	1
pin State	5	1	1	vs. Baylor	0	2	0	at Tulane	0	C
ie	5	3	0	vs. Indiana	-	-	-	Florida A&M	14	3
da State	3	1	1	FIU	-	-	-	LSU	7	1
ttsburgh	5	3	1	NC State	-	-	-	Boston College	2	3
C State	0	0	0	at Virginia	-	-	-	Notre Dame	2	C
e Dame	5	0	0	Pittsburgh	-	-	-	at Virginia Tech	12	2
inia Tech	0	2	2	at Clemson	-	-	-	Clemson	4	3
ouisville	5	0	0	Wake Forest	-	-	-	at Duke	6	C
/racuse	0	1	0	at North Carolina	-	-	-	Virginia	7	C
h Carolina	0	1	0	Florida State	-	-	-	at Louisville	0	1
on College	0	1	0	at Virginia Tech	-	-	-	at Pittsburgh	0	C
/ake Forest	0	0	0	Syracuse	-	-	-	Virginia Tech	0	1
orida State	-	-	-	at Boston College	-	-	-	at Florida State	2	C
inia	-	-	-	Duke	-	-	-	at Syracuse	5	4
nson	2	2	2	at Georgia Tech	-	-	-	Georgia Tech	11	2
uke	0	0	0	at Notre Dame	8	0	1	at NC State	0	C
irginia Tech	0	2	0	Virginia Tech	6	1	0	North Carolina	0	C
rgia Tech	-	-	-	Louisville	0	0	0	at Wake Forest	4	1
ieorgia Tech	0	0	0	at Florida State	3	0	0	Florida State	4	2
lorida State	-	-	-	vs. Pittsburgh	0	0	2	vs. Virginia	4	3
luke	-	-	-	vs. Florida State	0	0	0	vs. Notre Dame	2	2
				vs. Notre Dame	0	0	0	vs. Washington	0	C
				vs. South Dakota State	0	0	0	at Iowa	3	2

(12/6), connecting on two 3-pointers and tallying two steals in

the victory ... Tallied eight points, including connecting on a pair of 3-pointers, and two steals in her return from injury at third-ranked Notre Dame (2/14) ... Made two 3-pointers versus Virginia Tech (2/21) ... Tied her season best with 17 minutes of court time against No. 10/10 Louisville (2/25) ... Dished out a careerhigh-tying two assists in Miami's ACC Tournament win over Pittsburgh (3/3).

As a Sophomore (2014-15): Played in all 33 games with four starts and scored in double digits seven times ... Shot 81.8 percent (18-of-22) from the free throw line, the best mark of any Hurricane, and also finished third on the team in total steals (35) ... Scored eight points and shot 2-of-3 from 3-point range in her Miami debut against Oakland (11/14) ... Scored 10 points in her first-career road game at Middle Tennessee (11/17) ... Posted seven points in the first start of her career in Miami's win over North Florida (11/21) ... Tied for the team lead with a career-high 16 points against Illinois State (11/28) and also posted multiple steals for third straight game, leading or sharing the team lead each time ... Had 12 points in the Hurricanes' win over Jacksonville (12/6) ... Scored a game-high 11 points against Coppin State (12/13), giving her double digits for the fourth time in her first nine career games ... Had eight points and hit two 3-pointers in Miami's win over UCLA (12/18) ... Posted 14 points and set career highs in made 3-pointers (three) and minutes played (27) against Florida A&M (12/28) ... Recorded 12 points, the second-most on the team, in a victory at Virginia Tech (1/11) ... Scored 11 points, tied a career best with a team-high three steals and set career highs in free throws made (three) and attempted (four) against Georgia Tech (2/15).

Points
Season: 14, vs. Loyola Chicago, 12/6/16
Career: 16, vs. Illinois State, 11/28/14
ACC: 12, at Virginia Tech, 1/11/15
Rebounds
Season: 4, vs. Loyola Chicago, 12/6/16
Career: 4*, vs. Loyola Chicago, 12/6/16
ACC: 4, at Syracuse, 2/12/15
Assists
Season: 3* vs. Grambling State 11/25/16
Career: 3* vs. Grambling State 11/25/16
Season: 3*, vs. Grambling State, 11/25/16 Career: 3*, vs. Grambling State, 11/25/16 ACC: 2*, vs. Clemson, 2/12/17
Steals
Season: 3, vs. Loyola Chicago, 12/6/16 Career: 3*, vs. Loyola Chicago, 12/6/16
ACC: 3, vs. Georgia Tech, 2/15/15
Blocked Shots
Season: 1*, at FIU, 12/16/16
Season: 1*, at FIU, 12/16/16 Career: 1*, at FIU, 12/16/16
ACC: N/A
Field Goals Made
Season: 5, vs. Loyola Chicago, 12/6/16
Career: 6, vs. Illinois State, 11/28/14
ACC: 4, at Virginia Tech, 1/11/15
Field Goal Attempts
Season: 9, vs. Loyola Chicago, 12/6/16
Career: 15, vs. Illinois State, 11/28/14
ACC: 8, vs. Boston College, 1/4/15
Free Throws Made
Season: 2*, at Pittsburgh, 1/2/17
Career: 3, vs. Georgia Tech, 2/15/15
ACC: 3, vs. Georgia Tech, 2/15/15
Free Throw Attempts
Season: 3, at St. John's, 11/20/16
Career: 4*, vs. Milwaukee, 11/27/15
ACC: 4, vs. Georgia Tech, 2/15/15
3-Point Field Goals Made
Season: 4, vs. Loyola Chicago, 12/6/16
Career: 4, vs. Loyola Chicago, 12/0/10 Career: 4, vs. Loyola Chicago, 12/6/16
ACC: 2*, vs. Virginia Tech, 2/21/16
3-Point Field Goal Attempts
Season: 8, vs. Loyola Chicago, 12/6/16
Career: 8*, vs. Loyola Chicago, 12/6/16
ACC: 6, at Duke, 1/18/15
Minutes
Season: 33, at St. John's, 11/20/16
Career: 33, at St. John's, 11/20/16
ACC: 23, at Virginia Tech, 1/11/15
* Recorded more than once with most recent listed

Greene Season / Career Highs

As a Freshman (2013-14): Missed season due to right knee injury.

High School: Graduated from St. Francis High School ... Ranked No. 41 overall in the nation and eighth at position according to ESPN HoopGurlz ... Averaged 18.0 points per game while leading St. Francis to a 25-6 record ... Played for Peak Performance National ... Named to North Fulton All-Metro Honorable Mention ... As a sophomore was named Georgia All-State Class A Second Team.

Personal: Full name is Nigia Greene ... First name is pronounced Nye-ZHEE-Uh ... Goes by Gia ... Born on Oct. 5, 1994, in Chesapeake, Va. ... Majoring in electronic media ... Hobbies include shopping and listening to music ... Daughter of Shikena Greene.

CAREE	R ST	ATIS	STICS		Tota			3-P(oint		Free	Throw	s		Rebo	ounds								Scor	ring
Year	GP	GS	Min	Avg	FG	FGA	Pct	FG	FGA	Pct	FT	FTA	Pct	Off	Def	Tot	Avg	PF	FO	Ast	TO	Blk	Stl	Pts	Avg
2013-14	DN)																							
2014-15	33	4	497	15.1	60	155	.387	29	103	.282	18	22	.818	12	34	46	1.4	24	0	14	27	0	35	167	5.1
2015-16	16	0	164	10.3	16	56	.286	11	38	.289	3	6	.500	1	9	10	0.6	3	0	6	7	0	9	46	2.9
2016-17	26	0	330	12.7	37	87	.425	23	62	.371	6	9	.667	12	17	29	1.1	14	0	16	17	2	12	103	4.0
TOTAL	75	4	991	13.2	113	298	.379	63	203	.310	27	37	.730	25	60	85	1.1	41	0	36	51	2	56	316	4.2





JUNIOR | FORWARD | 6-0

Riviera Beach, Fla. | William T. Dwyer

Oppo at Ke vs. Al Charl at St.

Texas at Of Old E

Loyol at FIL Copp Maine Floric at Pit at NC Notre

Virgir at Lor at Syr North

Bosto at Wa at Flo

Virgir Clem: at Du at Vir

Georg vs. Ge vs. Fl vs. Du

- Recorded the first start of her career in Miami's win at St. John's (11/20/16)

- Went to high school with Gage Batten, a fullback on the Miami football team in 2015 and 2016

- High energy player who excels in pressing situations

- Really active and makes hustle plays

As a Sophomore (2015-16): Played in 32 of 33 games ... Averaged 2.9 points and 1.9 rebounds ... Tallied 22 steals ... Shot 26-of-39 at the free throw line ... Ranked fourth on the team in free throw percentage (min. 1 FTA per game, 66.7) ... Recorded her first double-digit scoring game with 10 points on a career-high five made field goals at Charlotte (11/23) ... Set a career best with five rebounds against Milwaukee (11/27) ... Posted 10 points for the second time in her career a win against Coppin State (12/4),

2016-17 osition	Р	R	Α	2015-16 Opposition	Р	R	Α	2014-15 Opposition	Р	R
entuckv	4	3	0	Wright State	4	1	0	Oakland	0	0
lbany	11	4	0	Bethune-Cookman	0	1	2	at Middle Tennessee	0	0
lotte	2	9	3	at Old Dominion	2	1	1	North Florida	2	1
. John's	2	5	0	at Loyola Chicago	2	2	0	Arizona State	-	
nbling State	7	8	3	at Charlotte	10	3	0	Illinois State	9	2
s Tech	4	5	1	Milwaukee	4	5	0	Tulsa	0	1
hio State	8	6	1	La Salle	3	2	0	Wisconsin	0	0
Dominion	2	3	3	Illinois	0	0	0	Jacksonville	2	2
ola Chicago	4	3	1	Coppin State	10	5	1	Coppin State	2	1
U	6	5	1	UMass Lowell	8	2	2	vs. UCLA	-	-
pin State	6	4	2	vs. Baylor	0	0	0	at Tulane	0	0
1e	9	2	0	vs. Indiana	2	0	0	Florida A&M	0	2
ida State	5	4	3	FIU	4	4	4	LSU	-	-
ttsburgh	2	6	1	NC State	2	2	1	Boston College	0	0
C State	6	3	0	at Virginia	0	2	1	Notre Dame	-	-
e Dame	2	2	3	Pittsburgh	5	4	0	at Virginia Tech	0	0
inia Tech	3	2	1	at Clemson	0	3	2	Clemson	0	1
ouisville	0	0	0	Wake Forest	0	1	0	at Duke	0	1
/racuse	0	0	0	at North Carolina	5	2	0	Virginia	0	0
h Carolina	17	1	2	Florida State	1	0	2	at Louisville	-	-
on College	0	4	2	at Virginia Tech	3	0	0	at Pittsburgh	0	1
/ake Forest	10	3	1	Syracuse	2	3	0	Virginia Tech	0	1
orida State	0	1	0	at Boston College	2	2	1	at Florida State	2	1
inia	8	5	1	Duke	0	3	0	at Syracuse	5	0
nson	6	5	1	at Georgia Tech	2	1	1	Georgia Tech	0	0
uke	6	2	0	at Notre Dame	3	1	0	at NC State	0	1
irginia Tech	5	6	0	Virginia Tech	2	1	0	North Carolina	-	-
rgia Tech	3	2	0	Louisville	5	4	0	at Wake Forest	3	0
ieorgia Tech	3	1	0	at Florida State	-	-	-	Florida State	0	0
lorida State	4	3	2	vs. Pittsburgh	2	1	0	vs. Virginia	-	-
luke	-	-	-	vs. Florida State	0	2	0	vs. Notre Dame	-	-
				vs. Notre Dame	4	1	0	vs. Washington	-	-
				vs. South Dakota State	6	3	1	at lowa		1

while also matching her career best with five rebounds and

shooting 4-of-5 at the stripe... Scored eight points against UMass Lowell (12/6) ... Logged a career-high and co-game-high four assists in a career-best 21 minutes the Hurricanes' victory over FIU (12/22) and also shot 4-of-4 at the line ... Posted three steals in a game for the first time against No. 10/10 Louisville (2/25), while also setting a career high with six free throws attempted ... Scored six points in Miami's NCAA Tournament game versus South Dakota State (3/19).

As a Freshman (2014-15): Played in 23 games and finished the season with 25 points, 15 rebounds, 14 steals and eight assists ... Connected on 8-of-11 free throws in her first season at Miami ... Made her Hurricane debut against Oakland (11/14), recording two steals ... Posted the first points, rebound and assist of her career in the win over North Florida (11/21) ... Set several season highs against Illinois State (11/28), including minutes (17), points (nine), assists (three), field goals made (four) and field goal attempts (five), as well recorded her first block and made 3-pointer ... Scored her first career points in ACC play at No. 9/8 Florida State (2/8) ... Scored five points, the second-most of her season, to help Miami to a win at No. 23/22 Syracuse (2/12) ... Had three assists at Wake Forest (2/26), tying for the team lead and matching her season high, while also setting season bests in free throws made (three) and attempted (three).

High School: Graduated from William T. Dwyer High School ... Averaged 20.4 points, 9.3 rebounds, 4.1 assists and 5.3 steals as a senior ... Ranked as a three-star prospect and a top-25 forward recruit by ESPN HoopGurlz ... McDonald's All-American Game nominee ... Named the *Palm Beach Post* Large Schools Player of the Year as a junior, as well as the *Sun Sentinel* 8A Player of the Year ... Palm Beach County Athletic Association First

Harris S	Season / Career Highs
Points	
	17, vs. North Carolina, 1/26/17
	17, vs. North Carolina, 1/26/17
ACC:	17, vs. North Carolina, 1/26/17
Rebound	ds
Season:	9, vs. Charlotte, 11/16/16
Career:	9, vs. Charlotte, 11/16/16
ACC:	6*, at Virginia Tech, 2/23/17
Assists	
Season:	3*, vs. Notre Dame, 1/8/17
Career:	4, vs. FIU, 12/22/15
ACC:	3*, vs. Notre Dame, 1/8/17
Steals	
Season:	5*, vs. Virginia, 2/9/17 5*, vs. Virginia, 2/9/17
Career: !	5*, vs. Virginia, 2/9/17
ACC:	5*, vs. Virginia, 2/9/17 5*, vs. Virginia, 2/9/17
Blocked	Shots
Season:	1!*, vs. Georgia Tech, 3/2/17
Career:	2!, vs. Notre Dame, 3/5/16
ACC:	1*, at Virginia Tech, 2/23/17
	als Made
Season:	6, vs. North Carolina, 1/26/17
Career:	6, vs. North Carolina, 1/26/17
ACC:	6, vs. North Carolina, 1/26/17
Field Go	al Attempts
Season:	10, vs. Albany, 11/13/16
Career: 1	10, vs. Albany, 11/13/16
ACC:	9, vs. North Carolina, 1/26/17
Free Thr	ows Made
Season:	4, vs. North Carolina, 1/26/17 4*, vs. North Carolina, 1/26/17
Career:	4*, vs. North Carolina, 1/26/17
ACC:	4, vs. North Carolina, 1/26/17
Free Thr	ow Attempts
Season:	4*, vs. North Carolina, 1/26/17
Career:	6, vs. Louisville, 2/25/16
	6, vs. Louisville, 2/25/16
3-Point	Field Goals Made
	2, at Ohio State, 12/1/16
	2, at Ohio State, 12/1/16
ACC:	1*, vs. North Carolina, 1/26/17
	Field Goal Attempts
Season:	4, vs. Albany, 11/13/16
Career:	4, vs. Albany, 11/13/16
ACC:	2*, at Duke, 2/19/17
Minutes	, , , , , , , ,
	28, vs. Georgia Tech, 2/26/17
Career:	28, vs. Georgia Tech, 2/26/17
	28, vs. Georgia Tech, 2/26/17
* Decende	d more than once with most recent listed

Harris Season / Career Highs

0

0

* Recorded more than once with most recent listed ! ACC Tournament game

Team selection as a junior ... Won a district title and finished as the state runner-up her junior year ... First team all-conference as a sophomore ... Second team all-county and Outstanding Rookie of the Year as a freshman ... Member of the track and field team ... Set the school record in the high jump and made regionals ... Named to the honor roll ... Notable William T. Dwyer alumni in athletics include Matt Elam of the Baltimore Ravens, Nick O'Leary of the Buffalo Bills and eight-year NBA veteran Alonzo Gee.

Personal: Full name is Keyanna Renika Harris ... Nickname is Keke ... Born Feb. 14, 1995 ... Parents are Lamar and Beverly Harris ... Has an older sister, Shamar, and an older brother, Chris ... Sister played basketball at Lynn University ... Cousin of former NBA player Jumaine Jones ... Majoring in criminology ... Loves to dance ... Lists former Miami All-American Shenise Johnson, a current standout with the Indiana Fever, as her role model and favorite athlete.

CAREE Year			STICS Min	Ava	Tota FG	l FGA	Dct	3-Po FG	oint FGA	Pct	Free FT	Throw FTA	s Pct	Off		ounds Tot	Δνα	DF	FO	∆ct	то	Rik	Sti	Scoring Pts Avg
2014-15	23	0	148	6.4	8	23	.348	1	5	.200	8	11	.727	6	9	15	0.7	24	0	8	14	2	14	25 1.1
2015-16 2016-17	32 30	•	361 590	11.3 19.7	33 60	87 141	.379 .426	1 8	18 31	.056 .258	26 17	39 32	.667 .531	25 46	37 61	62 107	1.9 3.6	45 49	0 0	19 32	27 44	/ 7	22 43	93 2.9 145 4.8
TOTAL	85	24	1099	12.9	101	251	.402	10	54	.185	51	82	.622	77	107	184	2.2	118	0	59	85	16	79	263 3.1



KEYONA HAYES

REDSHIRT SENIOR | FORWARD | 6-1



Hayes Season / Career Highs

Season: 24, vs. Georgia Tech, 2/26/17

Career: 24, vs. Georgia Tech, 2/26/17

Season: 13. vs. Virginia. 2/9/17

Career: 15#*, vs. Stetson, 3/20/14 ACC: 13*, vs. Virginia, 2/9/17

Season: 4*, at St. John's, 11/20/16

Career: 5, vs. UMass Lowell, 12/6/15 ACC: 3*, at Florida State, 2/28/16

24, vs. Georgia Tech, 2/26/17

Points

Rebounds

Assists

Steals

6 11 5

6 0 4

Marietta, Ga. | St. Francis

- In the win against Virginia (2/9/17), became the 26th Hurricane to eclipse 1,000 points and the ninth to surpass 700 rebounds

Has recorded 13 doubledoubles in her career, including

eight in her first two seasons - Scored a career-high 24 points on her senior day versus her hometown school, Georgia

Tech (2/26/17) - Led all players at the 2016

ACC Tournament in field goal percentage (76.2) - One of five Miami players to

ever be named ACC Rookie of the Week

- Possesses the best hands on the team and loves to finish

with contact - One of the toughest matchups

on the Miami roster

As a Redshirt Senior (2016-17): NCAA.com Starting Five (12/7) ... Miami Thanksgiving Tournament MVP

Opposition	Р	R	A	
at Kentucky	8	10	4	
vs. Albany	6	7	1	
Charlotte	2	6	1	
at St. John's	13	11	4	
Grambling State	8	7	0	
Texas Tech	12	10	3	
at Ohio State	23	6	1	
Old Dominion	18	7	2	
Loyola Chicago	5	6	1	
at FIU	3	3	0	
Coppin State	4	3	0	
Maine	6	9	1	
Florida State	2	1	0	
at Pittsburgh	6	4	2	
at NC State	18	10	1	
Notre Dame	2	3	1	
Virginia Tech	3	3	0	
at Louisville	10	2	2 2	
at Syracuse	7	6	2	
North Carolina	8	10	1	
Boston College	10	8	1	
at Wake Forest	3	3	1	
at Florida State	17	3	0	
Virginia	14	13	2 2	
Clemson	4	1	2	
at Duke	3	3	0	
at Virginia Tech	18	5	1	
Georgia Tech	24	8	1	
vs. Georgia Tech	16	3	1	
vs. Florida State	12	4	0	
vs. Duke	-	-	-	
	_	_		

2016-17

2015-16					2013-14					2012-13	
Opposition	Р	R	A		Opposition	Р	R	Α		Opposition	Р
Wright State	14	9	2		North Florida	13	9	2		North Florida	4
Bethune-Cookman	12	11	2		Richmond	2	6	0		at Richmond	10
at Old Dominion	6	4	0		Middle Tennessee	12	1	0		Tennessee	7
at Loyola Chicago	8	8	3		at Oakland	15	5	2		Florida Atlantic	14
at Charlotte	10	9	0		Yale	17	7	0		Radford	0
Milwaukee	8	7	0		St. Francis Brooklyn	15	5	0		Penn State	4
La Salle	6	4	1		Missouri	0	8	2		Alcorn State	3
Illinois	6	5	3		at Minnesota	20	6	2		Davidson	12
Coppin State	8	9	1		Coppin State	8	12	0		at Rutgers	0
UMass Lowell	8	1	5		at Arizona State	15	6	2		NC State	10
vs. Baylor	7	5	2		Morgan State	17	10	4		Central Conn. State	11
vs. Indiana	10	9	2		New Mexico	12	8	2		Wisconsin	6
FIU	4	4	4		Penn	3	1	1		Clemson	5
NC State	8	7	1		at Wake Forest	8	4	0		Virginia	4
at Virginia	9	5	2		Florida State	2	3	1		at Maryland	2
Pittsburgh	15	5	0		at Virginia Tech	6	12	0		at Florida State	7
at Clemson	8	3	2		at Boston College	11	13	1		Georgia Tech	2
Wake Forest	22	6	1		NC State	4	3	1		at Virginia	8
at North Carolina	7	7	1		at Notre Dame	0	7	0		at Wake Forest	3
Florida State	18	7	2		at Clemson	11	7	0		North Carolina	0
at Virginia Tech	7	7	1		Duke	2	2	0		at Duke	2
Syracuse	4	2	2		at North Carolina	14	3	0		Virginia Tech	8
at Boston College	11	2	1		Georgia Tech	14	7	2		at Clemson	12
Duke	13	7	2		Maryland	2	1	0		Florida State	8
at Georgia Tech	16	5	1		at Florida State	22	8	3		Boston College	7
at Notre Dame	2	2	1		Syracuse	6	7	1		at NC State	4
Virginia Tech	6	2	2		Wake Forest	12	4	0		at Georgia Tech	14
Louisville	0	2	0		at Virginia	22	9	2		Duke	2
at Florida State	10	9	3		Pittsburgh	19	7	1		at Virginia Tech	2
vs. Pittsburgh	18	7	2		vs. Florida State	10	7	4		vs. Virginia Tech	2
vs. Florida State	13	5	2		Stetson	13	15	1		vs. Florida State	1
vs. Notre Dame	5	5	0							at Iowa	0
vs. South Dakota State	2	3	0								
				1					L		

4 15 9 8 11 10 10 9 11 2 3

As a Redshirt Junior (2015-16): Played in all 33 games, earning 31 starting nods ... Logged double-digit points 13

times, including three games in a row on two occasions, and had one double-double ... Led Miami in rebounding (5.5) and ranked second in field goal percentage (53.5), offensive rebounding (2.0) and defensive rebounding (3.6) ... Third on the team in scoring (9.1), field goals made (131) and free throw percentage (min. 1 FTA per game, 67.3) ... Was fourth among Hurricanes in minutes (24.0), steals (42) and blocks (10), as well as fifth in assists (1.5), free throws made (35) and free throws attempted (52) ... Registered the eighth-best field goal percentage in a single season in Miami history ... Ranked eighth in the ACC in field goal percentage and had the second-best clip (56.3) in conference-only games ... One of two players in the ACC to make nine field goals in a game without a miss ... Had the best field goal percentage at the 2016 ACC Tournament (76.2, 16-of-21) ... Opened the season with 14 points and a In a game window and a more than the drive better head of the ported the second drive th over Wake Forest (1/14), while blocking a co-game-high two shots and tallying season-high-tying three steals ... Had 18 points and a co-season-high three steals against No. 14/13 Florida State, shooting 7-of-11 from the floor and 4-of-5 from the line ... Totaled 11 points at Boston College (2/4) ... Scored 13 points in the win over Duke (2/7) ... Registered 16 points in her home state when Miami won at Georgia Tech (2/11) ... Fell just shy of a double-double win 10 points and a game-high nine boards in a season-best 34 minutes at No. 12/12 Florida State (2/28) ... Recorded 18 points and a team-high seven rebounds in the ACC Tournament victory over Pittsburgh (3/3), shooting 9-of-9 from the floor, her second perfect mark of the season against the Panthers Notched 13 points in Miami's ACC Tournament quarterfinal win versus No. 14/10 Florida State (3/4).

As a Junior (2014-15): Redshirted due to right ankle injury.

As a Sophomore (2013-14): Started 28 of 31 games ... Averaged 10.5 points, 6.5 rebounds, 1.1 assists in 23.7 minutes per game ... Totaled 327 points, 203 rebounds, 34 assists and 734 minutes ... Hit 50.6 percent (127-251) shots from field, 27.3 (38-115) shots from three and 67.3 (70-104) of shots at free throw line ... Started 11 of 16 ACC games ... In ACC play averaged 9.7 points and 6.1 rebounds in 22.1 minutes ... Totaled 155 points, 12 assists and 97 rebounds ... Connected on 51.7 percent (60-116) from field, 33.3 percent (33-46) from three and 71.7 percent (33-46) at free throw line ... Scored in double-figures in 19 games ... Led Canes in scoring in seven games ... Averaged team-high 14 ppg over last three games while shooting team-best 58 percent ... Finished season with team-high three double-doubles (12/28/13 vs Morgan State, 1/16/14 at Boston College, 3/20/14 vs. Stetson) ... Season highs: 22 points at Virginia, 02/27/14; 13 rebounds at Boston College, 01/16/14; 4 assists vs. Morgan State, 12/28/13; 32 minutes vs. Wake Forest, 02/23/14.

Season: 3*, vs. Virginia, 2/9/17
Career: 3*, vs. Virginia, 2/9/17
Career: 3*, vs. Virginia, 2/9/17 ACC: 3*, vs. Virginia, 2/9/17
Blocked Shots
Season: 2*, at Duke, 2/19/17
Career: 4, vs. Davidson, 12/8/12
ACC: 2 [*] , at Duke, 2/19/17
Field Goals Made
Season: 9*, vs. Georgia Tech, 2/26/17
Career: 10, at Virginia, 2/27/14
ACC: 10, at Virginia, 2/27/14
Field Goal Attempts
Season: 14*, vs. Georgia Tech, 2/26/17
Career: 16 [*] , at Florida State, 2/16/14
ACC: 16, at Florida State, 2/16/14
Free Throws Made
Season: 6*, vs. Georgia Tech, 2/26/17
Career: 10, vs. Georgia Tech, 2/9/14
ACC: 10, vs. Georgia Tech, 2/9/14
Free Throw Attempts
Season: 9, at Virginia Tech, 2/23/17
Career: 10, vs. Georgia Tech, 2/9/14
ACC: 10, vs. Georgia Tech, 2/9/14
3-Point Field Goals Made
Season: 2, at St. John's, 11/20/16
Career: 2, at St. John's, 11/20/16
ACC: 1*, at Florida State, 2/6/17
3-Point Field Goal Attempts
Season: 3, at St. John's, 11/20/16
Career: 3, at St. John's, 11/20/16
ACC: 2*, at North Carolina, 1/17/16
Minutes
Season: 35*, at NC State, 1/5/17
Career: 36!, vs. Florida State, 3/6/14
ACC: 35*, at NC State, 1/5/17
* Percented more than once with most recent listed

* Recorded more than once with most recent listed ! ACC Tournament game # WNIT game

As a Freshman (2012-13): ACC Rookie of the Week (1/11/13) ... Miami Holiday Tournament All-Tournament Team

As a resulting (2012-15). ACC Rooke of the Week (7) (7) (5) ... Phalm Rondow for Contract Ref Participation (11/2) ... Second four points and grabbed two rebounds in collegiate debut vs. North Florida (11/9) ... Recorded first double-double of collegiate career with 10 points and 11 rebounds at Richmond (11/12) ... Second double-double came vs. Florida Atlantic, scored new career-high 14 points and grabbed 14 boards (11/23) ... Pulled down six rebounds in win over No. 6 Penn State (11/29) ... Scored 12 points to go with four rebounds and a season-best four block vs. Davidson (12/8) ... Poured in 10 points in ACC opener against NC State (12/20) ... Third double-double came with 11 points and 15 rebounds vs. Central Connecticut State (12/28) ... Scored seven points at Florida State (11/3) ... Led Miami with 11 rebounds vs. Virginia Tech (2/3), also scored eight points ... Netted fourth double-double of season with 12 points and 10 rebounds at Clemson (2/7) ... Pulled down nine rebounds and scored seven points vs. Boston College (2/17) ... Recorded her fifth double-double of the season with 14 points and 11 rebounds at Georgia Tech (2/24).

High School: Graduated from St. Francis High School ... Ranked as high as No. 31 overall prospect by Blue Star Basketball ... ESPN HoopGurlz ranked her as the No. 11 forward in nation ... Named to 2012 GSWA Class A All-State First Team and 2012 Atlanta Journal-Constitution Class A All-State First Team averaging 16.0 points and 6.0 rebounds per game as a senior ... Averaged 18.0 points, 12.0 rebounds, 6.0 assists and 5.0 blocks a game as junior ... Posted 19.0 points and 13.0 rebounds per game as sophomore.

CAREE	R STAT	ISTI	CS		Tota			3-P(oint		Free	Throw	s		Rebo	ounds								Scor	ring
Year	GP G	S Mi	in	Avg	FG	FGA	Pct	FG	FGA	Pct	FT	FTA	Pct	Off	Def	Tot	Avg	PF	FO	Ast	TO	Blk	Stl	Pts	Avg
2012-13	32 0	45	58	14.3	67	154	.435	0	1	.000	40	59	.678	65	101	166	5.2	45	0	12	41	18	25	174	5.4
2013-14	31 23	373	54	23.7	127	251	.506	3	11	.273	70	104	.673	72	131	203	6.5	86	3	34	68	18	39	327	10.5
2014-15	DNP																								
2015-16	33 31	79	92	24.0	130	243	.535	6	18	.333	35	52	.673	65	118	183	5.5	67	0	51	57	10	42	301	9.1
2016-17	30 29	9 70)7	23.6	113	216	.523	6	14	.429	53	85	.624	58	117	175	5.8	66	0	36	53	21	26	285	9.5
TOTAL	126 8	3 26	591	21.4	437	864	.505	15	44	.341	198	300	.660	260	467	727	5.8	264	3	133	219	67	132	1087	8.6



EMESE HOF



Hof Season / Career Highs

Career: 26, vs. Indiana, 12/20/15

Season: 9, at Wake Forest, 2/2/17

Career: 15, at Charlotte, 11/23/15

Season: 4, at Pittsburgh, 1/2/17

Career: 4*, at Pittsburgh, 1/2/17

Career: 4, vs. La Salle, 11/29/15

ACC: 4, vs. Pittsburgh, 1/7/16 Field Goals Made

Season: 14!*, vs. Georgia Tech, 3/2/17

15, vs. Virginia Tech, 2/21/16

9, at Wake Forest, 2/2/17

4, at Pittsburgh, 1/2/17

, vs. Georgia Tech, 2/26/17

Season: 3!*, vs. Georgia Tech, 3/2/17 Career: 4*, vs. South Dakota State, 3/19/16

Season: 3*, vs. Georgia Tech, 2/26/17

Points

ACC

ACC:

ACC:

ACC

Blocked Shots

Steals

Assists

Rebounds

SOPHOMORE | FORWARD/CENTER | 6-3

201

Opposition at Kentucky vs. Albany

Charlotte

at St. John's Grambling State Texas Tech

at Ohio State Old Dominion Loyola Chicago

Coppin State Maine Florida State

at Pittsburgh

Notre Dame Virginia Tech

at Louisville

at Syracuse North Carolina

Boston College

at Wake Forest

at Florida State

at Duke at Virginia Tech

Georgia Tech vs. Georgia Tech vs. Florida State vs. Duke

/irginia Clemson

at NC State

at FIU

Utrecht, Netherlands | Caland Lyceum

- Did not play in Miami's game at St. John's due her to participation in the 2017 FIBA EuroBasket Qualifiers with the Dutch National Team and then missed the following game against Grambling State due to injury - Tied for the third-best field goal percentage at the 2016 ACC Tournament

(71.4 percent, 15-of-21)

- Logged 15 rebounds in the fifth game of her career, the most by a Miami freshman in a game away from home during the Meier era

- Played with fellow Hurricane freshman Laura Cornelius in the Netherlands, but the two made independent decisions to attend Miami

- Has tremendous touch for a post player, shares the ball as well as anyone on the team and plays with great flow to her game

As a Sophomore (2016-17): All-ACC Academic Team

As a Freshman (2015-16): All-ACC Academic Team

Played in 33 games, starting 12 of them ... Scored in double figures 12 times and tallied a pair of double-doubles ... Led the Hurricanes in field goal percentage (54.2), offensive rebounding (2.2) blocked shots (42) ... Ranked second on the team in rebounding (5.5), free throws made (50) and free throws attempted (81) ... Fourth on Miami in scoring (8.6) and field goals made (117) ... Scored the most points (26) and tied for the most rebounds (15) by a Hurricane all season ... Recorded the fourth-best single-season field goal percentage in program history, as well as the No. 10 single-season blocks total ... Tied the program record with four blocked shots in an NCAA

6-17				2015-16			
	Р	R	A	Opposition	Р	R	_ <u>A</u>
	2	0	0	Wright State	6	8	1
	4	5	1	Bethune-Cookman	0	1	0
	8	5	1	at Old Dominion	8	8	1
	-	-	-	at Loyola Chicago	14	7	2
	-	-	-	at Charlotte	11	15	2
	2	2	0	Milwaukee	6	7	0
	5	3	0	La Salle	12	6	4
	3	6	1	Illinois	13	6	0
	2	3	1	Coppin State	9	5	1
	1	3	0	UMass Lowell	11	3	1
	8	6	1	vs. Baylor	9	4	0
	6	2	1	vs. Indiana	26	14	1
	12	6	2	FIU	4	2	0
	8	1	4	NC State	8	6	1
	6	2	0	at Virginia	8	3	1
	11	6	0	Pittsburgh	8	8	0
	14	7	1	at Clemson	7	5	1
	10	5	1	Wake Forest	4	5	0
	12	4	2	at North Carolina	10	4	2
	8	5	2	Florida State	6	4	0
	0	3	0	at Virginia Tech	0	2	1
	4	9	0	Syracuse	6	7	0
	4	5	0	at Boston College	6	2	0
	0	1	0	Duke	3	6	2
	5	1	0	at Georgia Tech	2	3	1
	4	5	3	at Notre Dame	12	5	0
	12	6	2	Virginia Tech	15	7	0
	3	6	0	Louisville	4	3	0
	14	5	2	at Florida State	5	3	0
	6	6	0	vs. Pittsburgh	11	5	1
	-	-	-	vs. Florida State	15	4	0
				vs. Notre Dame	8	3	0
				vs. South Dakota State	17	Q	1

Tournament game ... Became the first Hurricane in the Katie Meier era to

log 15 rebounds in a game away from home ... Ranked fifth in the ACC in field goal percentage ... Also finished No. 11 in the ACC in blocked shots (1.3) and tied for No. 12 in conference-only games (1.1) ... Ranked second among ACC freshmen in both field goal percentage and blocked shots ... Also finished sixth among ACC freshmen in rebounding and No. 12 (min. 10 games played) in scoring ...Tied for the third-best field goal percentage at the 2016 ACC Tournament (71.4, 15-of-21) ... Made her Miami debut with six points and eight rebounds versus Wright State (11/13) ... Recorded eight points, the first three steals of her career and her first multi-block game at Old Dominion (11/17) ... Tallied her first double-digit scoring game with 14 points at Loyola Chicago (11/21), shooting 6-of-6 from the floor and 2-of-2 at the line, to go along with seven rebounds ... Registered her first double-double with 11 points and a season- and game-high 15 rebounds at Charlotte (11/23) ... Against La Salle (11/29), scored 12 points, shot 4-of-4 at the stripe and set season highs in assists (four) and steals (four) ... Logged 13 points on 6-of-10 shooting in the win over Illinois (12/2) ... Posted 11 points versus UMass Lowell (12/6) ... In the first start of her career, against Indiana (12/20), poured in a team-high 26 points and a game-high 14 rebounds for her second-career double-double, while shooting 10-of-13 from the floor and 6-of-7 from the line ... Recorded eight points, eight rebounds and a game-high four steals against Pittsburgh (1/7) .. Shot 5-of-5 in the victory at North Carolina (1/17) to finish with 10 points ... Tallied 12 points at third-ranked Notre Dame (2/14) .. Scored 15 points, pulled down a co-team-high seven boards and set season bests in free throws made (nine) and attempted (11) ... Registered 11 points in the ACC Tournament against Pittsburgh (3/3) ... Scored 15 points on 7-of-10 shooting in a season-best 32 minutes played in the ACC Tournament quarterfinal win versus No. 14/10 Florida State (3/4) ... Scored 17 points and tied her season high with four blocks in the NCAA Tournament against South Dakota State (3/19).

High School/Prior to Miami: Graduated from Caland Lyceum ... Played for CTO Amsterdam in the Women's First Division in the Netherlands ... Listed by ProspectsNation.com as a four-star recruit and the No. 14 international prospect in her class, including fifth among post players ... Named to the Women's First Division All-Star Team in 2015 and helped lead the team to the playoff semifinals ... Set the CTO Amsterdam career records for rebound and blocks, while ranking second in points and steals, as well as fourth in assists ... At the FIBA U19 World Championship in July 2015, ranked in the top five of the tournament in six different categories, finishing second in average efficiency rating (24.4) and free throw percentage (83.3), third in field goal percentage (51.8), fourth in both scoring (16.9) and rebounding (10.0) and fifth in blocks (2.1) ... Selected to the All-Star Five at the FIBA U20 European Championship Division A in July 2015 after helping the Netherlands win the bronze medal, the nation's first top-flight

Field Goals Made
Season: 7!*, vs. Georgia Tech, 3/2/17
Career: 10, vs. Indiana, 12/20/15
ACC: 7, vs. Virginia Tech, 1/11/17
Field Goal Attempts
Season: 13, vs. Virginia Tech, 1/11/17
Career: 14+, vs. South Dakota State, 3/19/16
ACC: 13, vs. Virginia Tech, 1/11/17
Free Throws Made
Season: 3*, vs. Clemson, 2/12/17
Career: 9, vs. Virginia Tech, 2/21/16
ACC: 9, vs. Virginia Tech, 2/21/16
Free Throw Attempts
Season: 5, vs. Clemson, 2/12/17
Career: 11, vs. Virginia Tech, 2/21/16
ACC: 11, vs. Virginia Tech, 2/21/16
3-Point Field Goals Made
Season: N/A
Career: N/A
ACC: N/A
3-Point Field Goal Attempts
Season: N/A
Career: 1+, vs. South Dakota State, 3/19/16
ACC: N/A
Minutes
Season: 26*, at Louisville, 1/15/17
Career: 32!, vs. Florida State, 3/4/16
ACC: 31, vs. Virginia Tech, 2/21/16

* Recorded more than once with most recent listed ! ACC Tournament game + NCAA Tournament game

medal at the European Championship, regardless of age or gender ... Led all players in the tournament in field goal percentage (55.0), tied for third in double-doubles (three), ranked fourth in scoring (14.8) and finished fifth in both rebounding (7.9) and blocks (1.4) ... Finished fifth in blocks (1.1) and sixth in rebounding (7.9) at the FIBA U18 European Championship Division A in July 2014 ... Ranked fourth in field goal percentage (43.2), sixth in blocks (1.2) and seventh in offensive rebounds (3.0) at the FIBA U18 European Championship Division A in July 2013 ... Averaged a double-double with 13.7 points and 11.7 rebounds in the FIBA U16 European Championship in July 2012 ... Also participated in four other FIBA competitions from 2011-15, for a total of nine.

Personal: Full name is Emese Eva Hof ... Name is pronounced Uh-MASE-Uh HOFF ... Nickname is Mese ... Born May 29, 1996 ... Parents are Ed Hof and Lia Mourits ... Father is an ICT system analyst and mother runs a physiotherapy practice ... Has an older sister, Roos, and a younger brother, Rik ... Both parents played basketball and sister plays professionally in Europe ... Major is undecided ... Favorite athlete is Elena Delle Donne of the Chicago Sky ... Best sports memory is winning the bronze medal at the 2015 U20 FIBA European Championship Division A ... Chose Miami because she felt it would help her grow on and off the court, as well as its academic quality and scenic campus ... Committed to Miami over Syracuse and Vanderbilt.

CAREE	R ST/	ATIS	STICS		Tota			3-P(oint		Free	Throw	S		Rebo	ounds								Scoring
																								Pts Avg
2015-16	33	12	631	19.1	117	216	.542	0	1	.000	50	81	.617	73	107	180	5.5	88	1	24	57	42	25	284 8.6
2016-17	28	3	459	16.4	77	151	.510	0	1	.000	20	36	.556	37	81	118	4.2	75	4	25	35	30	15	174 6.2
TOTAL	61	15	1090	17.9	194	367	.529	0	2	.000	70	117	.598	110	188	298	4.9	163	5	49	92	72	40	458 7.5



SARAH MORTENSEN



FRESHMAN | GUARD/FORWARD | 6-1

Copenhagen, Denmark | Long Island Lutheran (N.Y.)

2016-17

0

0

0 4 1

Opposition at Kentucky vs. Albany

at Ohio State Old Dominion Loyola Chicago at FIU

Coppin State Maine Florida State

at Pittsburgh at NC State Notre Dame Virginia Tech

at Louisville at Syracuse North Carolina

Boston College at Wake Forest

at Florida State

Georgia Tech vs. Georgia Tech vs. Florida State vs. Duke

Virginia Clemson at Duke at Virginia Tech

Charlotte at St. John's Grambling State Texas Tech

- Made all three of her field goal attempts in the first ACC Tournament game of her career, a win over Georgia Tech (3/2/17)

- The Denmark native and Belgian freshman Serena-Lynn Geldof represent the eighth and ninth different nations Katie Meier has had a player from at Miami (Belgium, Canada, Denmark, England, Jamaica, Lithuania, the Netherlands, Sweden and the USA)

- Swing player with deep 3-point range and a great nose for the ball

- Highly coachable, has great fundamentals and does things the right way on the court

High School/Prior to Miami: Attended Long Island Lutheran (N.Y.) High School as a senior ... Went to Falkonergården in Denmark prior to coming to the United States ... Ranked by ProspectsNation.com as a four-star recruit and the No. 15 international player in her class, including third among wings ... Led Long Island Lutheran to the AA state title game as a senior in 2015-16, as the team finished 19-5 and ranked third in the MSG Varsity tri-state (CT/ NJ/NY) rankings ... Named by MSG Varsity as the Long Island Player of the Year and an All-Metro First Team pick as a senior ... Also selected as the team MVP after averaging 22.5 points, 9.5 rebounds and 3.0 assists, while

shooting 57.0 percent from the field ... Averaged 14.0 points, 8.4 rebounds and 2.6 assists at the U18 European Championship Division B in July 2015 ... Recorded two double-doubles in the tournament, including posting 26 points and 13 rebounds against the host nation of Romania ... Led all players in the tournament in free throw percentage (85.7), while ranking fourth in free throws made per game (3.6), eighth in scoring and ninth in rebounding ... Tallied 14.3 points and 8.9 rebounds per game at the U16 European Championship Division B in July 2013 ... Averaged 13.7 points and 11.1 rebounds at the U16 European Championship Division B in July 2012 ... Led Denmark to the U-18 Nordic Championship title in May 2015 and was selected as the tournament MVP ... Played club basketball with BMS at both the senior and U-19 level in 2014-15 ... Named tournament MVP after the U-19 team won the Nordic Championship ... In the senior age group, averaged 18.1 points, 9.3 rebounds, 2.3 assists and shot 45.8 percent from the field, en route to earning the Talent of the Year award, given to the top young player ... Played in the Eastern European Basketball League with BMS at the U-18 level in 2013-14 and the U-17 level in 2012-13 ... Selected as an all-star both years after leading the league in scoring ... Named to the honor roll her senior year ... Three-time NBA champion Bill Wennington also attended Long Island Lutheran.

Points	nsen Season / Career Highs
	: 12, at FIU, 12/16/16
	12, at FIU, 12/16/16
ACC:	10, vs. Virginia Tech, 1/11/17
Rebour	ıds
	: 7, vs. Coppin State, 12/19/16
	7, vs. Coppin State, 12/19/16
	4*, at Virginia Tech, 2/23/17
Assists	
Season	: 3*, vs. Florida State, 12/29/16 3*, vs. Florida State, 12/29/16
Career:	3*, vs. Florida State, 12/29/16
ACC:	3, vs. Florida State, 12/29/16
Steals	: 1*, at Louisville, 1/15/17
SedSUII	1 , dt Louisville, 1/15/1/
	1*, at Louisville, 1/15/17 1*, at Louisville, 1/15/17
RIOCKO	d Shots
	: 1*, at Virginia Tech, 2/23/17
Career	1* at Virginia Tech 2/23/17
ACC	1*, at Virginia Tech, 2/23/17 1*, at Virginia Tech, 2/23/17
Field G	oals Made
	4*, vs. Virginia Tech, 1/11/17
Career:	4*, vs. Virginia Tech, 1/11/17
ACC:	4, vs. Virginia Tech, 1/11/17
Field G	oal Attempts
Season	: 7*, vs. Virginia Tech, 1/11/17
Career:	7*, vs. Virginia Tech, 1/11/17
ACC:	7, vs. Virginia Tech, 1/11/17
Free Th	rows Made
Season	1*, vs. Boston College, 1/29/17 1*, vs. Boston College, 1/29/17
Career:	1*, VS. Boston College, 1/29/1/
ALC:	1*, vs. Boston College, 1/29/17
Socon	row Attempts
Caroor.	2 , dl Syldcuse, 1/22/17 2* at Syracuso 1/22/17
	2*, at Syracuse, 1/22/17 2*, at Syracuse, 1/22/17 2*, at Syracuse, 1/22/17
3-Point	t Field Goals Made
	3, at FIU, 12/16/16
	3, at FIU, 12/16/16
ACC:	
3-Point	Field Goal Attempts
Season	. 4*, vs. Virginia Tech, 1/11/17
Career:	: 4*, vs. Virginia Tech, 1/11/17 4*, vs. Virginia Tech, 1/11/17
ACC:	4, vs. Virginia Tech, 1/11/17
Minute	5
Season	: 20, vs. Grambling State, 11/25/16
	20, vs. Grambling State, 11/25/16
ACC:	15, vs. Virginia Tech, 1/11/17

* Recorded more than once with most recent listed

Personal: Full name is Sarah Sofie Mortensen ... Nickname is Sosa ... Born May 5, 1997 ... Parents are René and Pia Mortensen ... Father is an appraiser and mother is a secretary ... Both parents played basketball growing up ... Has an older brother, Daniel, and a younger sister, Josefine ... Brother plays basketball at Barry ... Intends to major within the arts and sciences department ... Enjoys cooking and baking ... Favorite athlete is Maya Moore because of how she plays the game and how humble and likeable she is ... Best sports memories are winning Nordic Championships with both her club team and national team ... Chose Miami because of the coaching staff, family atmosphere and the hard competition in the ACC ... Committed to Miami over Boston College, George Washington and Virginia Tech.

Year GP GS Min Avg FG FGA Pct FG FGA Pct FTA Pct Off Def Tot Avg PF FO Ast TO Blk Stl Pts Avg 2016-17 28 0 213 7.6 26 69 .377 16 40 .400 4 9 .444 18 32 50 1.8 28 0 13 13 2 4 72 2.6 TOTAL 28 0 213 7.6 26 69 .377 16 40 .400 4 9 .444 18 32 50 1.8 28 0 13 13 2 4 72 2.6	CAREE					Tota			3-Po				Throw				ounds								Sco	
	Year																									
TOTAL 28 0 213 7.6 26 69 .377 16 40 .400 4 9 .444 18 32 50 1.8 28 0 13 13 2 4 72 2.6	2016-17	28	0	213	7.6	26	69	.377	16	40	.400	4	9	.444	18	32	50	1.8	28	0	13	13	2	4	72	2.6
	TOTAL	28	0	213	7.6	26	69	.377	16	40	.400	4	9	.444	18	32	50	1.8	28	0	13	13	2	4	72	2.6



Adrienne Motley



SENIOR | GUARD | 5-9

Newport News, Va. | Woodside

- Second-year team cocaptain

- Ranks second on the ACC's active scoring list and sits sixth on Miami's career leaderboard

- Moved into the top 10 on Miami's all-time scoring list against Grambling State (11/25/16) and became the eighth Hurricane to eclipse 1,700 points versus Virginia (2/9/17)

- Had her streak of 116 straight games played and 105 consecutive games started snapped against North Carolina (1/26/17) due to a family matter

- Moved into sole possession of second place on Miami's all-time games started list against Georgia Tech (2/26/17) on senior day

vs. Albany	9	4	7	Bet
Charlotte	12	2	2	at C
at St. John's	5	3	0	at L
Grambling State	12	3	5	at C
Texas Tech	14	4	3	Milv
at Ohio State	8	1	8	La S
Old Dominion	2	2	2 3	Illin
Loyola Chicago	12	2	3	Сор
at FIU	22	5	2	UM
Coppin State	15	3	2 2 3	vs. I
Maine	21	1		vs. I
Florida State	18	1	1	FIU
at Pittsburgh	7	2	4	NC
at NC State	16	3	1	at V
Notre Dame	14	1	0	Pitt
Virginia Tech	18	3	4	at C
at Louisville	13	6	6	Wal
at Syracuse	12	3	2	at N
North Carolina	-	-	-	Flor
Boston College	9	1	0	at V
at Wake Forest	16	5	5	Syra
at Florida State	9	0	3	at B
Virginia	15	6	1	Duk
Clemson	15	1	4	at G
at Duke	23	3	1	at N
at Virginia Tech	26	7	1	Virg
Georgia Tech	17	1	3	Lou
vs. Georgia Tech	15	1	3	at F
vs. Florida State	12	3	1	vs. I
vs. Duke	-	-	-	vs. I
				vs. I
				VS. S

2016-17

<u>Opposition</u> at Kentucky

	2015-16				
Α	Opposition	Р	R	Α	Opp
<u>A</u> 3 7 2	Wright State	13	3	3	Oakl
7	Bethune-Cookman	7	3	4	at Mi
2	at Old Dominion	22	4	2	Nort
0	at Loyola Chicago	17	3	4	Arizo
5	at Charlotte	22	5	4	Illino
3	Milwaukee	17	5	3	Tulsa
8	La Salle	14	7	5	Wisc
2	Illinois	24	6	4	Jacks
8 2 3 2 2 3	Coppin State	7	2	3	Copp
2	UMass Lowell	18	5	2	vs. U
2	vs. Baylor	24	1	2	at Tu
3	vs. Indiana	18	5	4	Flori
1	FIU	19	3	1	LSU
4	NC State	5	4	2	Bost
1	at Virginia	5	3	1	Notr
0	Pittsburgh	20	2	1	at Vi
4	at Clemson	18	4	4	Clem
6	Wake Forest	18	5	2	at Du
2	at North Carolina	20	2	3	Virgi
-	Florida State	20	3	1	at Lo
0	at Virginia Tech	17	6	1	at Pi
5 3	Syracuse	16	4	4	Virgi
3	at Boston College	13	0	1	at Flo
1	Duke	21	1	1	at Sy
4	at Georgia Tech	13	4	1	Geor
1	at Notre Dame	8	0	3	at NO
1	Virginia Tech	12	5	3	Nort
3	Louisville	12	3	1	at W
3	at Florida State	18	7	2	Flori
1	vs. Pittsburgh	19	2	3	vs. V
-	vs. Florida State	13	5	2	vs. N
	vs. Notre Dame	10	2	3	vs. V
	vs. South Dakota State	19	5	4	at lo

	2014-15				2013-1	4	
<u>A</u> 3	Opposition	Р	R	A	Opposition	Р	R
	Oakland	21	6	3	North Florida	9	8
4	at Middle Tennessee	0	3	0	Richmond	0	3
2	North Florida	21	4	1	Middle Tennessee	2	3
4	Arizona State	21	3	0	at Oakland	8	3
4	Illinois State	16	4	2	Yale	4	4
3	Tulsa	17	5	0	St. Francis Brooklyn	9	4
5	Wisconsin	21	7	6	Missouri	12	4
4	Jacksonville	17	1	3	at Minnesota	2	0
3	Coppin State	10	3	5	Coppin State	8	1
2	vs. UCLA	23	3	3	at Arizona State	6	1
2	at Tulane	17	3	1	Morgan State	10	4
4	Florida A&M	12	4	5	New Mexico	18	3
1	LSU	16	5	1	Penn	17	6
2	Boston College	16	4	3	at Wake Forest	10	6
1	Notre Dame	32	7	4	Florida State	8	4
1	at Virginia Tech	22	8	0	at Virginia Tech	11	3
4	Clemson	15	4	0	at Boston College	11	5
2	at Duke	8	3	1	NC State	14	2
3	Virginia	8	3	2	at Notre Dame	10	5
1	at Louisville	18	4	2	at Clemson	14	3
1	at Pittsburgh	17	7	2	Duke	15	7
4	Virginia Tech	16	5	1	at North Carolina	27	8
1	at Florida State	14	3	4	Georgia Tech	26	3
1	at Syracuse	14	3	3	Maryland	12	2
1	Georgia Tech	18	6	1	at Florida State	10	3
3	at NC State	27	8	2	Syracuse	5	1
3	North Carolina	13	2	1	Wake Forest	15	3
1	at Wake Forest	19	3	3	at Virginia	21	7
2	Florida State	20	5	2	Pittsburgh	2	6
3	vs. Virginia	15	5	3	vs. Florida State	11	5
2	vs. Notre Dame	5	2	2	Stetson	16	5
3	vs. Washington	30	4	1			
4	at Iowa	18	2	1			

2013-14 Motley Season / Career Highs Ozozátion P A North Florida 9 8 Richmond 0 3 Middle Tennessee 2 3 At Oakind 8 3 Yale 4 4 St. Francis Brooklyn 9 4 Coppin State 1 2 Minnesota 2 0 Coppin State 1 2 Morgan State 10 4 1 4 3 At Moresota 8 5 at Marke Forest 10 1 Horida State 8 4 1 3 1 At Nore Dame 16 1 at North Carolina 27 8 Cerongia

Season: 26, at Virginia Tech, 2/23/17 Career: 32, vs. Notre Dame, 1/8/15 ACC: 32, vs. Notre Dame, 1/8/15 Rebounds Season: 7, at Virginia Tech, 2/23/17 Career: 8*, at NC State, 2/19/15 8*, at NC State, 2/19/15 ACC: Assists Season: 8, at Ohio State, 12/1/16 Career: 8*, at Ohio State, 12/1/16 ACC: 8, vs. Georgia Tech, 2/9/14 Steals Season: 3*, vs. Georgia Tech, 2/26/17 Career: 5!*, vs. Florida State, 3/4/16 ACC: 5, vs. Boston College, 1/4/15 **Blocked Shots** Season: 3, vs. Texas Tech, 11/27/16 Career: 3, vs. Texas Tech, 11/27/16 vs. Boston College, 1/29/17 **Field Goals Made** Season: 9, at Duke, 2/19/17 Career: 13. vs. Notre Dame, 1/8/15 13, vs. Notre Dame, 1/8/15 **Field Goal Attempts** Season: 21, at Duke, 2/19/17 Career: 21, at Duke, 2/19/17 ACC: 21, at Duke, 2/19/17 Free Throws Made Season: 8, at Virginia Tech, 2/23/17 Career: 8*, at Virginia Tech, 2/23/17 ACC: 8*, at Virginia Tech, 2/23/17 Free Throw Attempts Season: 11, at Virginia Tech, 2/23/17 Career: 11, at Virginia Tech, 2/23/17 ACC: 11, at Virginia Tech, 2/23/17 **3-Point Field Goals Made** Season: 4*, at Duke, 2/19/17 Career: 5, vs. Baylor, 12/19/15 ACC: 4*, at Duke, 2/19/17 **3-Point Field Goal Attempts** Season: 11*, at Duke, 2/19/17 Career: 11*, at Duke, 2/19/17 11, at Duke, 2/19/17 ACC: Minutes Season: 37, at Louisville, 1/15/17 Career: 43!, vs. Florida State, 3/6/14 38, at Georgia Tech, 2/11/16 ACC:

* Recorded more than once with most recent listed + NCAA Tournament game

- In the seventh game of 2015-16, became the 24th

Hurricane to reach 1,000 points and the 13th to do so in under four years

- One of three Hurricanes born in the Netherlands, as her parents were both stationed there with the U.S. Military (father with Air the Force, mother with the Army)

- Katie Meier's first recruit at Miami from Virginia

- Consistently hits the difficult midrange jump shot and has improved her 3-point shooting, passing and defensive effort

- Steadying force on the team who shines in big-time moments

@CANESWBB GAME 31

As a Senior (2016-17): Blue Ribbon Panel Second Team All-ACC ... College Sports Madness Preseason Fourth Team All-American ... Blue Ribbon Panel Preseason All-ACC Team & ACC Coaches Preseason All-ACC Team ... John R. Wooden Award Preseason Top 30 ... Naismith Trophy Player of the Year Preseason Watch List ... The Dawn Staley Award Mid-Season Watch List ... Nancy Lieberman Award Pre-Season Watch List ... Senior CLASS Award Finalist ... Miami Holiday Tournament MVP ... Miami Thanksgiving Tournament All-Tournament Team

As a Junior (2015-16): WBCA Coaches' All-America Team Honorable Mention & Regional Finalist ... Blue Ribbon Panel First Team All-ACC & ACC Coaches First Team All-ACC ... Wade Watch List ... Naismith Trophy Player of the Year Early Season Watch List ... The Dawn Staley Award Mid-Season Watch List ... Blue Ribbon Panel Preseason All-ACC Team & ACC Coaches Preseason All-ACC Team ... College Sports Madness Preseason First Team All-ACC ... Florida Sunshine Classic All-Tournament Team

Team co-captain was one of three Hurricanes to start all 33 contests ... Scored in double digits on 28 occasions, including 17 of the final 18 games, with 10 in a row to start the stretch ... Tallied 15-plus points 20 times and 20-plus eight times, the latter mark tied for fifth-most in the ACC ... Led Miami in scoring (15.7), field goals made (191), free throws made (79), free throws attempted (103), free throw percentage (min 1.5 FTA per game, 76.7) and steals (1.6) ... Ranked second among Hurricanes in

3-point percentage (36.5), 3-pointers made (58) and minutes (30.2) ... Tied for third on the team in assists (2.5) and finished fourth in field goal percentage (min. 1 FGM per game, 43.4) ... Tied for the most steals in a game (five) by a Hurricane all year ... Led or co-led Miami in scoring 19 times ... Became the 24th Hurricane to reach 1,000 career points and the 13th to do so in fewer than four years ... Finished sixth in the ACC in scoring and No. 13 in conference-only games (14.8) ... Ranked ninth in the ACC in 3-point percentage and No. 11 in conference-only action (37.0) ... Ended the season No. 10 in the ACC in free throw percentage and No. 12 in conference-only contests (78.3) ... Was No. 15 in the ACC in 3-pointers made per game (1.8) and tied for No. 11 in conference-only matchups (1.9) ... Finished No. 15 in the ACC in steals ... One of three players in the ACC to rank top 10 (or top 15) in the conference in scoring, 3-point percentage and free throw percentage and one of just two players in the top 15 of all three categories in conference-only games ... Had 13 points in the first game of the season versus Wright State (11/13) ... Scored a game-high 22 points on 10-of-17 shooting at Old Dominion (11/17) ... Tallied a co-game-high 17 points, a co-game-high four assists and a game-high three steals at Loyola Chicago (11/21) ... Registered a team-high 22 points and cogame-highs in assists (four) and steals (three) in the win at Charlotte (11/23) ... Recorded a game-high 17 points versus Milwaukee (11/27) ... Finished with 14 points and a team-high five assists against La Salle (11/29), as well as a co-team-high and co-season-high seven rebounds, while eclipsing 1,000 career points in the victory ... Scored a game- and season-high 24 points and grabbed six rebounds while shooting 11-of-18 against Illinois (12/2) ... Posted a game-high 18 points on 7-of-10 shooting versus UMass Lowell (12/6) ... Facing fourth-ranked Baylor, scored 18 points on 9-of-16 shooting from the floor, connecting on a career-high five 3-pointers on only seven attempts ... Had 18 points, shot 8-of-14 from the field and tied for the game lead with four assists in the win over Indiana (12/20) ... Shot 9-of-14 from the floor against FIU (12/22) and scored a team-high 19 points ... Poured in 20 points versus Pittsburgh (1/7), shooting 8-of-11 from the field and 4-of-4 at the line, becoming the fifth Hurricane to make at least four 3-pointers in a game without a miss ... Went 4-of-6 from 3-point range at Clemson to finish with a game-high 18 points Totaled 18 point against Wake Forest (1/14) Recorded a game-high 20 points and shot 7-of-8 at the stripe in the victory at North Carolina (1/17) ... Logged a game-best 20 points versus No. 14/13 Florida State (1/24) ...

Continued on next page

ADRIENNE MOTLEY



Registered a game-high 17 points and pulled down six boards at Virginia Tech (1/28) ... Posted a co-game-high 16 points and a game-high four assists against eventual NCAA runner-up Syracuse (2/1) ... Had 13 points at Boston College (2/4) ... Tallied a game-high 21 points in the victory over Duke (2/7) ... Scored 13 points in a season-high 38 minutes at Georgia Tech (2/11), her 10th game in a row with over a dozen points ... Logged 12 points against Virginia Tech (2/21) ... Registered a team-best 12 points versus No. 10/10 Louisville (12/25) ... Scored 18 points at No. 12/12 Florida State (2/28) ... Shot 8-of-14 in the Hurricanes' ACC Tournament against Pittsburgh (3/3) to finish with a game-high 19 points ... Scored 13 points and came away with a game-high five steals to tie her career best in the ACC Tournament quarterfinal win over No. 14/10 Florida State (3/4) ... Notched 10 points versus Notre Dame (3/5) in the ACC Tournament semifinals ... Recorded a co-game-high 19 points in the NCAA Tournament against South Dakota State (3/19).

As a Sophomore (2014-15): Blue Ribbon Panel First Team All-ACC & ACC Coaches First Team All-ACC ... College Sports Madness First Team All-ACC ... espnW National Player of the Week (1/12/15) ... ACC Player of the Week (1/12/15) ... Miami Thanksgiving Tournament MVP ... Tulane/DoubleTree Classic MVP ... Miami Holiday Tournament MVP

One of two Hurricanes to start all 33 games and posted double figures 29 times, with 15-plus on 24 occasions, 20-plus 10 times and 30-plus twice ... Led the team in field goals made (214), field goal percentage (49.2), free throws made (94), free throw percentage (min. 1 FTA per game, 76.4) and steals (47) ... Ranked first on Miami in points (16.9) and minutes (31.4) per game, as well as second in 3-point percentage (35.4), plus third in rebounds (4.2) and assists (2.1) ... Finished fifth in the ACC in scoring. No. 11 in free throw percentage, No. 11 in field goal percentage and No. 15 in 3-point percentage, as the only player in the conference top 12 in the first three categories or top 15 in all four ... Ranked eighth in the NCAA among guards in field goal percentage and No. 11 among players under six-foot ... Scored a team-high 21 points, grabbed six rebounds and tied for a game-best three steals in the season-opening win over Oakland (11/14) ... Led all players with 21 points in just 22 minutes on 8-of-10 shooting against North Florida (11/21) ... Scored a game-high 21 points against Arizona State (11/25) ... Tied for the game lead with 16 points in only 18 minutes on 7-of-9 shooting in Miami's victory over Illinois State (11/28) ... Tied for a game-high 17 points in the Miami Thanksgiving Tournament championship game win against Tulsa (11/29) ... Led all players in points (21), rebounds (seven) and assists (six) in the win over Wisconsin (12/4) ... Posted game highs in points (17) and assists (three) against Jacksonville (12/6) ... In the victory over Coppin State (12/13), tied for game highs with five assists and three steals ... Scored 23 points and shot 7-of-7 at the free throw line in Miami's victory against UCLA (12/18) ... Posted 17 points at Tulane (12/19), scoring in double digits for the 10th straight game ... Recorded five assists in the win over Florida A&M (12/28) ... Posted a team-high 16 points in the Miami Holiday Tournament championship game win over LSU (12/29) ... Recorded 16 points and a career-high five steals against Boston College (1/4) ... Set career highs in points (32), field goals made (13), field goals attempted (19) and free throws attempted (10) in Miami's win over fourthranked Notre Dame (1/8), and also matched her then-career high in minutes (36) and then-season high in rebounds (seven) as well as led the team with four assists ... Scored a game-high 22 points and equaled a career high with eight rebounds at Virginia Tech (1/11) ... Scored 15 points in Miami's win over Clemson (1/15), her fifth consecutive game with 15-plus points ... Led the team with 18 points on 8-of-12 shooting at fourth-ranked Louisville (1/25) ... Netted 17 points and grabbed seven rebounds at Pittsburgh (2/1) ... Scored a game-high 16 points in the win over Virginia Tech (2/5) ... Had a team-high four assists and a game-high three steals at No. 9/8 Florida State (2/8) ... Posted 14 points in the victory at No. 23/22 Syracuse (2/12) ... Led all players with 18 points against Georgia Tech (2/15) and tied for the team high with six rebounds ... Scored a game-high 27 points, including 17 in the first half, on 11-of-16 shooting at NC State (2/19) and equaled her career bests with three made 3-pointers, 37 minutes played and a team-high-tying eight rebounds ... Scored 13 points against No. 17/14 North Carolina (2/22) and also played a career-high-tying 37 minutes for the third game in a row ... Poured in a game-high 19 points at Wake Forest (2/26), plus set a career high with four made 3-pointers and tied for the team lead with three assists ... Led all scorers with 20 points against No. 9/8 Florida State (3/1), her 10th game with 20-plus points on the season ... Scored a game-high 15 points, her 28th straight outing with eight-plus points, and tied for the game lead with three assists in the victory over Virginia (3/5) in the ACC Tournament ... Garnered "Performance of the Day" honors from espnW on the first day of the NCAA Tournament after scoring a school NCAA Tournament record 30 points in Miami's first round victory against sixth-seeded Washington (3/20) to lead all scorers across all games on the day, and also shot 8-of-10 at the free throw line, both marks tying season highs ... Made her mark in Miami's NCAA Tournament record books against Washington, finishing tied for second in field goals made with 10 and free throws made, tied for fifth in free throws attempted, seventh in field goal percentage (min. 10 FGA) at 55.6 percent (10-of-18), ninth in free throw percentage (min. 6 FTA), and becoming one of three players to make multiple 3-pointers without a miss ... Scored 18 points, including 14 in a stretch of six-and-a-half minutes in the second half, in the second round of the NCAA Tournament at No. 3 seed Iowa (3/22) and her eight made field goals tied for the ninth-most in NCAA Tournament play in program history.

As a Freshman (2013-14): Blue Ribbon Panel ACC All-Freshman Team & ACC Coaches ACC All-Freshman Team ... All-ACC Academic Team ... ACC Rookie of the Week (2/3/14)

Started 28 of 31 games played ... Averaged team-leading 11.1 points, 3.9 rebounds, 2.6 assists in 29.3 minutes per game ... Totaled 343 points, 122 rebounds, 82 assists and 908 minutes ... Hit 44.4 percent of shots (128-288) from field, 30.0 percent (21-70) of shots from three and 72.5 percent (66-91) of shots at free throw line ... Started all 16 ACC games ... In ACC play averaged team-best 13.2 points and 4.3 rebounds in 31.1 minutes ... Totaled 211 points, team-high 43 assists and 68 rebounds ... Connected on 48.5 percent (79-of-163) from field, 38.9 percent (14-of-36) from three and 70.9 percent (39-of-55) at free throw line ... Reached double-figures in 10 straight ACC games from 1/9/14 to 1/16/14 ... Reached double-figures scoring in all but three ACC games ... Led the team in scoring in nine games ... Finished fifth among freshman in ACC play with 13.2 ppg ... Averaged impressive 15.8 ppg against top-10 opponents (Notre Dame, Duke, North Carolina, Maryland) ... Season highs: 26 points at No. 6 North Carolina, 2/2/14; 8 rebounds at No. 6 North Carolina, 2/2/14; 36 minutes vs. Georgia Tech, 2/9/14.

High School: Graduated from Woodside High School ... Ranked as the No. 27 overall player in the nation and seventh at her position by ESPN HoopGurlz ... TCIS Player of the Year ... Named TCIS First Team All-Conference ... Named 2011, 2012 and 2013 Peninsula District Player of the Year ... 2012 and 2013 Gatorade Player of the Year Finalist ... 2012 and 2013 first team all-state ... Nominee for 2013 McDonald's All-American Game ... Rated No. 27 overall and No. 7 guard in 2013 ESPN HoopGurlz rankings ... Recipient of 2013 Peninsula Sports Club Award, Outstanding High School Female Athlete of the Year ... 2012 Virginia Co-Player of the Year ... 2011-12 Eastern Region Player of the Year.

Personal: Born Sept. 27, 1995, in Amsterdam, Netherlands ... Moved to the United States at age two ... Hobbies include listening to music ... Majoring in electronic media ... Held summer jobs at Hampton University communications program and as youth league coach ... Names Rajon Rondo as athletic role model ... Her uncle, Kenny Harris, played basketball at VCU ... Daughter of Adrian and Norma Motley ... Has two sisters, Nikesha Williams and Dominique Mason.

CAREE Year	GP	GS	Min			FGA			FGA	Pct		Throw FTA			Def			PF	FO	Ast	то	Blk	Stl	Scoring Pts Avg
2013-14	31	28	908	29.3	128	288	.444	21	70	.300	66	91	.725	49	73	122	3.9	69	1	82	64	5	39	343 11.1
2014-15	33	33	1035	31.4	214	435	.492	35	99	.354	94	123	.764	43	96	139	4.2	56	0	68	55	3	47	557 16.9
2015-16	33	33	1001	30.3	191	440	.434	58	159	.365	79	103	.767	56	63	119	3.6	53	0	84	51	2	53	519 15.7
2016-17	29	29	871	30.0	149	346	.431	54	139	.388	51	69	.739	22	60	82	2.8	61	1	80	51	10	30	403 13.9
TOTAL	126	123	3815	30.3	682	1509	.452	168	467	.360	290	386	.751	170	272	462	3.7	239	2	314	221	20	169	1822 14.5





JUNIOR | GUARD | 5-8

Boca Raton, Fla. | Auburn | Grandview Prep

- Joined Miami for the 2016 spring semester and, in accordance with NCAA transfer rules, was eligible to begin playing for the Hurricanes following the 2016 fall semester when they played at FIU (12/16/16)

- Most local player on the Miami roster, hailing from Palm Beach County

- Speedy guard who plays the game at a great pace

- Defends with toughness and effort

As a Sophomore (2015-16): Transferred from Auburn University after the fall semester ... Sat out season due to NCAA transfer rules.

As a Freshman at Auburn (2014-15): Played in all 31 games, starting the final 16 ... Scored in double digits five times ... Led the Tigers in assists per game (3.2) and finished third in steals (38) ... Also ranked fifth on the team in points per game (5.5) ... Made her college debut against Troy (11/14), tallying six points, five assists and four rebounds in 21 minutes ... Recorded 11 points and connected on a season-high three

				I II	
2016-17					2014-15 (at
position	Р	R	<u>_</u> A		Opposition
lentucky	-	-	-		Troy
Albany	-	-	-		Grambling State
rlotte	-	-	-		FGCU
t. John's	-	-	-		at Virginia
mbling State	-	-	-		at Winthrop
as Tech	-	-	-		Marquette
hio State	-	-	-		Southeastern Louisia
Dominion	-	-	-		Samford
ola Chicago	-	-	-		Savannah State
IU	0	0	0		at St. John's
pin State	0	0	2		at SMU
ne	0	0	0		at FIU
ida State	-	-	-		vs. Hampton
ittsburgh	1	1	0		at South Carolina
IC State	-	-	-		Florida
re Dame	-	-	-		at Kentucky
inia Tech	-	-	-		Georgia
ouisville	-	-	-		Tennessee
yracuse	1	0	1		at Alabama
th Carolina	0	1	0		Mississippi State
ton College	-	-	-		at Arkansas
Vake Forest	-	-	-		at Texas A&M
lorida State	-	-	-		LSU
inia	-	-	-		at Missouri
nson	0	0	0		Arkansas
luke	-	-	-		Ole Miss
'irginia Tech	-	-	-		at Georgia
rgia Tech	-	-	-		at Vanderbilt
Georgia Tech	-	-	-		Alabama
Florida State	-	-	-		vs. Florida
Duke		-			vs. Texas A&M

(uburn)

0

9 12

8 4 0

0

ina 11

3-pointers against Southeastern Louisiana (12/4) ... Scored 10 points and tallied a season-best eight assists at FIU (12/29) ... Posted 10 points her first-career conference game at top-ranked South Carolina (1/2) ... Logged five assists in the first start of her career at No. 10/11 Kentucky (1/8) ... Scored 11 points against No. 18/20 Mississippi State (1/26) ... Posted eight points and pulled down a season-high nine rebounds at Missouri (2/8) ... Tallied nine points in a season-high-tying 30 minutes of action at Vanderbilt (2/26) ... Notched a season-high 12 points at Alabama (3/1).

High School: Graduated from Grandview Preparatory School ... Played varsity basketball at American Heritage (Delray Beach) School in eighth and ninth grade ... Rated as a three-star prospect and a top-20 guard recruit by ESPN HoopGurlz ... McDonald's All-American Game nominee ... Grandview Prep's all-time leader in points, assists and steals ... Scored over 1,800 points in her career ... Four-time team captain and four-time district champion ... As a senior year, helped team to the class 2A state title, the first in school history ... Named MVP of the state final ... Tabbed as an FABC First Team All-State selection as a senior ... Chosen as the *Palm Beach Post* Small Schools Player of the Year as a junior ... Selected as the *Sun Sentinel* 5A-2A Player of the Year as a sophomore after leading the team to the first of three consecutive 2A state semifinal trips ... Four-time *Sun Sentinel* All-County selection, including as an eighth grader ... Participated in the 2011 USA U16 National Team Trials in Colorado Springs, Colo. ... Member of the Spanish National Honor Society, chess club and debate club.

Petithomme Season / Career Highs (Career includes one year at Auburn) Points Season: 1*, at Syracuse, 1/22/17 Career: 12, vs. Alabama, 3/1/15 ACC: 1*, at Syracuse, 1/22/17 Rebounds Season: 1*, at Wake Forest, 2/2/17 Career: 9, at Missouri, 2/8/15 1*, at Wake Forest, 2/2/17 ACC: Assists Season: 2, vs. Coppin State, 12/19/16 Career: 8, at FIU, 12/29/14 ACC 1, at Syracuse, 1/22/17 Steals Season: 1, at Pittsburgh, 1/2/17 Career: 4, vs. Grambling State, 11/17/14 ACC. 1, at Pittsburgh, 1/2/17 Blocked Shots Season: N/A Career: 1*, at Missouri, 2/8/15 ACC: N/A **Field Goals Made** Season: N/A Career: 5, vs. Mississippi State, 1/26/15 Ń/A ACC **Field Goal Attempts** Season: 1*, vs. Clemson, 2/12/17 Career: 13, vs. Mississippi State, 1/26/15 1*, vs. Clemson, 2/12/17 **Free Throws Made** Season: 1*, at Syracuse, 1/22/17 Career: 4=, vs. Florida, 3/4/15 1*, at Syracuse, 1/22/17 ACC: Free Throw Attempts Season: 2*, at Syracuse, 1/22/17 Career: 7, vs. Alabama, 3/1/15 ACC: 2*, at Syracuse, 1/22/17 **3-Point Field Goals Made** Season: N/A Career: 3, vs. SE Lousiana, 12/4/14 ACC N/A **3-Point Field Goal Attempts** Season: N/A Career: 5*, vs. Arkansas, 2/15/15 ACC N/A Minutes Season: 5, at Pittsburgh, 1/2/17 Career: 30*, at Vanderbilt, 2/26/15 ACC 5, at Pittsburgh, 1/2/17 * Recorded more than once with most recent listed

= SEC Tournament game

Personal: Full name is Neydja D'Jenay Petithomme ... Name is pronounced NEE-Zhuh PET-Ee-Home ...

Parents are Dr. Yveny Petithomme II and Junette Petithomme ... Father is a doctor and mother is a nurse ... Has a younger brother, Yveny III ... Majoring in broadcast journalism ... Career goal is to be a television anchor or broadcaster ... Enjoys playing the piano and volunteering at her church ... Favorite athlete is Chris Paul because of his finesse, smooth style of play ... Best sports memory is winning the state championship as a high school senior ... Chose Miami because of its great academics, quality of its conference and the coaching staff.

CAREE Year	GP	GS	Min	Avg		FGA		3-Po FG		Pct	FT		Pct		Def	ounds Tot	Avg	PF	FO	Ast				Scor Pts	ring Avg
2014-15*	31	16	683	22.0	67	206	.325	19	66	.288	18	39	.462	13	53	66	2.1	40	0	98	87	3	38	171	5.5
2015-16	DN	Р																							
2016-17	7	0	13	1.9	0	2	.000	0	0	.000	2	4	.500	0	2	2	0.3	1	0	3	1	0	1	2	0.3
TOTAL	38	16	696	18.3	67	208	.322	19	66	.288	20	43	.465	13	55	68	1.8	41	0	101	88	3	39	173	4.6
* - at Aul	burn l	Unive	ersity																						



KHAILA PRATHER



JUNIOR | FORWARD | 6-1

at Ke vs. A Charl at St. Gram

Texas at Of Old D

Loyol at FII Copp Main

Florid at Pit at NO Notre

Virgii at Lo

at Sy North

at Flo

Virgi Clerr at Du

vs. F

vs. D

Upper Marlboro, Md. | Riverdale Baptist

- Member of the UM Student-Athlete Advisory Committee (SAAC) Executive Board

- Katie Meier's first recruit at Miami from Maryland

- Possesses the length and energy typically seen on successful Miami teams

- A tremendous leader who is incredibly intelligent, plays with high mental energy and can defend anywhere on the floor

As a Junior (2016-17): *Allstate WBCA Good Works Team Nominee*

As a Sophomore (2015-16): Played in all 33 games and earned a pair of starts ... Averaged 1.9 points and 2.7 rebounds ... Finished fifth on the team in both blocked shots (nine) and offensive rebounds (38) ... Scored four points and grabbed six rebounds in 20 minutes against Bethune-Cookman (11/15) ... Tallied six points and made both of her free throw attempts versus Milwaukee (11/27) ... Led all players with eight rebounds in Miami's win over UMass Lowell (12/6) ... Recorded six boards and attempted

2016-17	Р	0			2015-16 Opposition	0	0		2014-15 Opposition	0	0
osition entuckv	0	<u>R</u>	<u>_A</u>		Wright State	P A	<u>R</u>	<u>A</u>	Oakland	<u>Р</u> 4	<u>R</u>
Albany	2	1	0		Bethune-Cookman	4	6	0	at Middle Tennessee	4	3
rlotte	5	4	0		at Old Dominion	4	5	0	North Florida	3	6
riotte t. John's	5 1	4	0		at Loyola Chicago	0	3	0	Arizona State	0	0
nbling State	5	5	0		at Charlotte	0	3	0	Illinois State	2	5
noing state as Tech	0	0	0		Milwaukee	6	2	1	Tulsa	2	4
hio State	0	0	0		La Salle	1	3	0	Wisconsin	0	2
Dominion	0	0	0		Illinois	0	2	0	Jacksonville	2	5
ola Chicago	2	5	0		Coppin State	5	2	0	Coppin State	5	4
Dia Chicago II I	2	2	0		UMass Lowell	3	2	0	vs. UCLA	5 0	4
oin State	0	5	0		vs. Baylor	4	2	0	at Tulane	0	0
pin state 1e	0	5 0	0		vs. Indiana	4	2	0	Elorida A&M	6	5
ida State	0	0	0		FIU	3	6	1	I SU	6	6
ittsburgh	0	2	0		NC State	3	5	0	Boston College	4	2
C State	0	0	0		at Virginia	4	4	0	Notre Dame	2	3
re Dame	2	2	0		Pittsburgh	1	2	0	at Virginia Tech	4	6
inia Tech	2	4	1		at Clemson	0	1	0	Clemson	2	5
puisville	0	6	0		Wake Forest	4	2	0	at Duke	2	3
vracuse	0	1	0		at North Carolina	2	7	1	Virginia	2	6
th Carolina	0	4	0		Elorida State	0	0	1	at Louisville	2	3
ton College	2	2	0		at Virginia Tech	4	2	0	at Pittsburgh	0	6
lon conege /ake Forest	2	5	0		Svracuse	0	1	0	Virginia Tech	0	2
lorida State	4	2	0		at Boston College	2	2	0	at Florida State	2	10
inia	0	2	0		Duke	2	0	0	at Svracuse	2	3
nson	2	1	0		at Georgia Tech	0	2	0	Georgia Tech	1	1
uke	4	4	0		at Notre Dame	6	6	1	at NC State	0	1
irginia Tech	0	5	0		Virginia Tech	2	1	0	North Carolina	1	2
rgia Tech	0	1	0		Louisville	0	5	0	at Wake Forest	0	2
Georgia Tech	0		0		at Florida State	0	0	0	Florida State	2	2
lorida State	-				vs. Pittsburgh	0	1	0	vs. Virginia	2	2
-iorida State Duke	-				vs. Florida State	0	1	0	vs. Virginia vs. Notre Dame	2	3
Juke	-				vs. Notre Dame	0	1	0	vs. Washington	2	1
]	vs. Notre Dame	0	0	0	vs. wasnington at Iowa	2	3
					vs. south Dakota State	U	U	U	atiowa	2	5

a career-high six free throws against FIU (12/22) ... Pulled down seven

rebounds in a co-season-high 21 minutes in the Hurricanes' victory at North Carolina (1/17) ... Blocked two shots at Boston College (2/4) ... Logged six points on 3-of-4 shooting to go along with a team-best six rebounds, a game- and career-high three blocked shots and a co-game-high, career-high-tying three steals at third-ranked Notre Dame (3/5) ... Made the first start of her career in an overtime win versus Virginia Tech (2/21) and scored Miami's first basket of the game ... Also received the starting nod against No. 10/10 Louisville (2/25).

As a Freshman (2014-15): Played in all 33 games and ranked third on the team with 15 blocked shots ... Grabbed 105 rebounds on the season ... Made her Miami debut against Oakland (11/14), scoring four points in the game ... Had a thencareer-best six rebounds in 13 minutes in the win over North Florida (11/21) to tie for the game high ... Grabbed five rebounds against Illinois State (11/28) ... Her five rebounds in 11 minutes against Jacksonville (12/6) tied for the game high ... Set career highs with six points and three made field goals against Florida A&M (12/28), also grabbing five rebounds in the game ... Matched career highs with six points, a team-high six rebounds, three made field goals and two steals in the Miami Holiday Tournament championship game against LSU (12/29) ... Blocked multiple shots for the first time in her career in the win over Boston College (1/4) ... Matched a then-career high with six rebounds in 20 minutes of action at Virginia Tech (1/11) ... Set a then-career high with 23 minutes played against Virginia (1/21) and also equaled her then-career best with six rebounds ... Blocked two shots at fourth-ranked Louisville (1/25), tying her season best ... Recorded multiple assists for the first time in her career against Virginia Tech (2/5) and also equaled her season high with two blocks ... Grabbed a team-leading, career-high 10 rebounds at No. 9/8 Florida State (2/8) and also played a career-high 27 minutes in the game.

	er Season / Career Highs
Points	
Season:	5*, vs. Grambling State, 11/25/16 6*, at Notre Dame, 2/14/16
Career:	6*, at Notre Dame, 2/14/16
ACC:	6, at Notre Dame, 2/14/16
Reboun	
	6, at Louisville, 1/15/17
	10, at Florida State, 2/8/15
ACC:	10, at Florida State, 2/8/15
Assists	10, at 110110a State, 2/0/15
	1 vs. Virginia Tach 1/11/17
SedSUII.	1, vs. Virginia Tech, 1/11/17
Cdreer.	2, vs. Virginia Tech, 2/5/15
ACC:	2, vs. Virginia Tech, 2/5/15
Steals	
	2, at Florida State, 2/6/17
	3, at Notre Dame, 2/14/16
ACC:	3, at Notre Dame, 2/14/16
Blocked	
	2, at FIU, 12/16/16
Career:	3, at Notre Dame, 2/14/16
ACC:	3, at Notre Dame, 2/14/16
Field G	pals Made
Season:	2, vs. Charlotte, 11/16/16
Career:	3*, at Notre Dame, 2/14/16
ACC:	
	pal Attempts
	6, vs. Charlotte, 11/16/16
	7, at Old Dominion, 11/17/15
	5, at North Carolina, 1/17/16
	rows Made
Season.	3 vs Grambling State 11/25/16
Caroor:	3, vs. Grambling State, 11/25/16 3*, vs. Grambling State, 11/25/16
	7 vc NC State 12/70/1E
	3, vs. NC State, 12/30/15 row Attempts
	6, vs. Loyola Chicago, 12/6/16
Career:	6, vs. Loyola Chicago, 12/6/16
ACC:	4*, at Virginia Tech, 2/23/17
	Field Goals Made
Season:	
Career:	
ACC:	N/A
	Field Goal Attempts
Season:	N/A
Career:	N/A
ACC:	N/A
Minutes	5
	17, at Duke, 2/19/17
Career:	27, at Florida State, 2/8/15
ACC:	27, at Florida State, 2/8/15

Prather Season / Career Highs

* Recorded more than once with most recent listed

High School: Graduated from Riverdale Baptist School ... Averaged 12 points, 12 rebounds and 2.5 blocks as a senior, and

her team was ranked No. 10 by ESPN ... Won the Dick's Sporting Goods High School National Tournament at Madison Square Garden as a senior and the National Association of Christian Athletes championship ... McDonald's All-American Game nominee and MVP of the 2014 Roundball Classic ... Selected to the All-*Gazette* Second Team as a senior ... As a junior at North Point High School, helped the team to a 4A state title and the first undefeated season in school history at 27-0, finishing No. 25 in the ESPN rankings ... Started every game of her high school basketball career ... Received two varsity letters in cross country and two in track and field ... Won the Minds in Motion Scholar Award and the Scholar Athlete Award at North Point ... Riverdale Baptist Distinguished Honor Roll as a senior, North Point Highest Honors and Honor Roll the prior three years ... Member of the National Honor Society ... Three-year WNBA veteran Tianna Hawkins also attended Riverdale Baptist.

Personal: Full name is Khaila Alese Prather ... Name is pronounced KAY-Luh PRAY-Thur ... Nicknames are "KP" and "KK" ... Born June 21, 1996 ... Parents are Craig and Susan Prather ... Has an older brother, Craig, Jr. ... Father is a captain in the U.S. Navy and played basketball at the U.S. Naval Academy, where he was a teammate of eventual NBA Hall of Famer David Robinson on the 1986-87 team that went 30-5 ... Career goal is to be a pediatrician ... Enjoys writing poetry and reading ... Athletic role models are Elena Delle Donne of the Chicago Sky and Candace Parker of the Los Angeles Sparks.

CAREE	R ST	ATIS	STICS		Tota			3-P(oint		Free	Throw	S		Rebo	ounds								Scor	ring
Year	GP	GS	Min	Avg	FG	FGA	Pct	FG	FGA	Pct	FT	FTA	Pct	Off	Def	Tot	Avg	PF	FO	Ast	TO	Blk	Stl	Pts	Avg
2014-15	33	0	393	11.9	22	69	.319	0	0	.000	17	36	.472	41	64	105	3.2	61	0	7	30	15	11	61	1.8
2015-16	33	2	351	10.6	24	67	.358	0	0	.000	14	35	.400	38	50	88	2.7	48	0	5	40	9	16	62	1.9
2016-17	27	0	220	8.1	12	43	.279	0	0	.000	9	26	.346	41	26	67	2.5	36	1	1	19	6	11	33	1.2
TOTAL	93	2	964	10.4	58	179	.324	0	0	.000	40	97	.412	120	140	260	2.8	145	1	13	89	30	38	156	1.7



JESSICA THOMAS

2015-16

<u>R</u>

17



Thomas Season / Career Highs

Season: 24, vs. North Carolina, 1/26/17

Career: 24*, vs. North Carolina, 1/26/17

Season: 7!. vs. Florida State. 3/3/17

Career: 9, vs. North Carolina, 2/22/15

Season: 7*, vs. North Carolina, 1/26/17 Career: 7*, vs. North Carolina, 1/26/17

Season: 4, at Wake Forest, 2/2/17

Career: 5^{*}, vs. Illinois, 12/2/15 ACC: 4^{*}, at Wake Forest, 2/2/17

Season: 1*, vs. Georgia Tech, 2/26/17 Career: 2*, vs. Florida State, 3/4/16 ACC: 1*, vs. Georgia Tech, 2/26/17

Season: 8, vs. North Carolina, 1/26/17

Career: 9!, vs. Notre Dame, 3/6/15 8, vs. North Carolina, 1/26/17

Season: 20, at Wake Forest, 2/2/17

Season: 13, at St. John's, 11/20/16

Career: 13, at St. John's, 11/20/16 8, at Boston College, 2/4/16

Season: 15, at St. John's, 11/20/16 Career: 15, at St. John's, 11/20/16 ACC: 10, vs. Virginia Tech, 1/11/17

at Wake Forest. 2/2/17

10, at North Carolina, 1/17/16

Career: 22+, at Iowa, 3/22/15 20, at Wake Forest, 2/2/17

24, vs. North Carolina, 1/26/17

9, vs. North Carolina, 2/22/15

7*, vs. North Carolina, 1/26/17

Points

ACC

ACC:

ACC:

Steals

ACC.

ACC:

ACC:

ACC

ACC

ACC

Minutes

Blocked Shots

Field Goals Made

Field Goal Attempts

Free Throws Made

Free Throw Attempts

3-Point Field Goals Made Season: 4*, at Wake Forest, 2/2/17 Career: 5!*, vs. Notre Dame, 3/5/16

3-Point Field Goal Attempts Season: 9, at Wake Forest, 2/2/17

Career: 11+~, at Iowa, 3/22/15

Season: 42, at Ohio State, 12/1/16 Career: 42, at Ohio State, 12/1/16

~ Program NCAA Tournament record

38*. vs. Virginia. 2/9/17

* Recorded more than once with most recent listed

∆*

! ACC Tournament game + NCAA Tournament game

Assists

Rebounds

2 2 4

0023233

2 0 1

SENIOR | GUARD | 5-6

Gainesville, Fla. | Buchholz

Opposition

Second-year team co-captain

Became the 25th member of Miami's 1,000 points club when she scored 12 points versus Maine (12/20/16)

Against Clemson (2/12/17), scored 18 points to become the 17th Hurricane with 1.200 points

 Moved into the top 10 on Miami's all-time assists list at Virginia Tech (2/23/17)

- Tied for second in assists per game (5.0), tied for second in 3-pointers made (11) and tied for fourth in

at Kentucky	10	0	1		۷
vs. Albany	11	0	5		E
Charlotte	18	1	5		а
at St. John's	15	5	4		а
Grambling State	14	0	5		а
Texas Tech	10	3	4		Ν
at Ohio State	16	3	5		L
Old Dominion	21	3	5		I
Loyola Chicago	4	4	5		C
at FIU	12	1	5		ι
Coppin State	5	2	5		٧
Maine	12	5	7		٧
Florida State	20	3	1		F
at Pittsburgh	10	3	3		Ν
at NC State	9	2	5		а
Notre Dame	15	1	3		P
Virginia Tech	17	4	6		а
at Louisville	11	2	5		٧
at Syracuse	10	2	3		а
North Carolina	24	2	7		F
Boston College	15	2	3		а
at Wake Forest	20	2	4		S
at Florida State	16	1	2		а
Virginia	15	5	3		D
Clemson	18	1	0		а
at Duke	6	0	3		а
at Virginia Tech	7	5	4		٧
Georgia Tech	12	4	6		L
vs. Georgia Tech	9	1	4		а
vs. Florida State	4	7	3		٧
					٧
					V
		_	_	·	v

2016-17

Wright State Bethune-Cookman at Old Dominion 4 3 5 7 t Lovola Chicago $\begin{array}{c} 17 \\ 1 \\ 9 \\ 12 \\ 15 \\ 16 \\ 8 \\ 18 \\ 14 \\ 15 \\ 14 \\ 12 \\ 9 \\ 13 \\ 12 \\ 13 \\ 9 \\ 14 \end{array}$ t Charlotte 1ilwaukee 3 4 0 1 4 a Salle linois Coppin State IMass Lowell s. Baylor s. Indiana 2 5 2 4 2 5 7 5 7 IC State t Virginia Pittsburgh t Clemson Vake Forest t North Carolina Iorida State t Virginia Tech 5 14 13 10 12 . t Boston Colleg t Georgia Tech t Notre Dame 'irginia Tech 4 2 4 5 3 ouisville t Florida State 9 14 . Pittsburgh . Florida State . Notre Dame vs. South Dakota State 5

,	2014-15 Opposition	Р	0		2013-14 Opposition	P
<u></u>	Oakland	7	<u>R</u> 2	_ <u>A</u>	North Florida	13
1	at Middle Tennessee	17	2	0	Richmond	10
2	North Florida	11	3	5	Middle Tennessee	11
2	Arizona State	5	0	2	at Oakland	15
4	Illinois State	14	1	5	Yale	10
6	Tulsa	10	4	3	St. Francis Brooklyn	7
2	Wisconsin	5	1	1	Missouri	3
5	Jacksonville	13	5	1	at Minnesota	0
5	Coppin State	8	2	5	Coppin State	4
3	vs. UCLA	0	2	1	at Arizona State	10
6	at Tulane	5	3	1	Morgan State	2
4	Florida A&M	11	0	3	New Mexico	2
3	LSU	9	1	2	Penn	3
4	Boston College	12	4	3	at Wake Forest	4
3	Notre Dame	2	2	0	Florida State	0
2	at Virginia Tech	9	1	1	at Virginia Tech	9
7	Clemson	9	2	2	at Boston College	4
5	at Duke	8	2	3	NC State	5
4	Virginia	18	0	2	at Notre Dame	7
1	at Louisville	8	4	3	at Clemson	11
4	at Pittsburgh	7	3	0	Duke	0
2	Virginia Tech	2	3	0	at North Carolina	4
3	at Florida State	14	3	1	Georgia Tech	11
4	at Syracuse	8	4	7	Maryland	0
3	Georgia Tech	5	3	2	at Florida State	0
5	at NC State	0	2	5	Syracuse	2
4	North Carolina	12	9	1	Wake Forest	0
5	at Wake Forest	4	5	3	at Virginia	3
2	Florida State	3	0	0	Pittsburgh	0
5	vs. Virginia	8	5	3	vs. Florida State	6
5	vs. Notre Dame	24	3	1	Stetson	2
5	vs. Washington	19	6	1		
1	vs. Iowa	20	1	3		

3-point percentage (61.1 percent, 11-of-18) at

the 2016 ACC Tournament Motor of the team who provides the fuel and the spark, and challenges her teammates vocally

Has developed into a triple-threat point guard

As a Senior (2016-17): Blue Ribbon Panel Second Team All-ACC ... All-ACC Academic Team

As a Junior (2015-16): ACC All-Tournament Second Team ... All-ACC Academic Team ... Florida Sunshine Classic All-Tournament Team

Team co-captain was one of three Miami players to start all 33 games ... Scored in double figures 22 times, with 15plus points on eight occasions, and had five-plus assists 11 times ... Led the Hurricanes in assists (3.6), 3-pointers made (64) and minutes (31.6) ... Ranked second on the team in scoring (11.7), steals (1.5) and field goals made (139) ... Finished third on Miami in 3-point percentage (35.4), free throws made (45) and defensive rebounding (3.3), plus fourth in rebounding (3.7) ... Tied for the most steals in a game (five) by a Hurricane all season ... Logged the ninth-most 3-point field goal attempts (181) in a single season in program history ... Finished second in the ACC and No. 56 in Division I in assist/turnover ratio (1.94:1) and was also second in conference-only games (1.81:1) ... Ranked No. 11 in the ACC in assists, both overall and in conference-only contests (3.6) ... Ended the season tied for No. 11 in the ACC in 3-pointers made per game (1.9) both overall and in conference-only action ... Was No. 12 in the ACC in 3-point percentage ... Finished No. 24 in the ACC in scoring and tied for No. 27 in conference-only games (11.3) ... At the 2016 ACC Tournament, ranked second in assists (5.0), tied for second in 3-pointers made (11) and tied for fourth in 3-point percentage (61.1, 11-of-18) ... Scored 17 points in the first game of the season against Wright State (11/13) ... Shot 7-of-11 and posted a game-high 17 points at Loyola Chicago (11/21) ... Tallied 11 points and a co-team-high four assists at Charlotte (11/23) ... Recorded nine points, a game-high six

assists and a game-high four steals versus Milwaukee (11/27) ... Had 12 points against La Salle (11/29) ... In the win over Illinois (12/2), logged 15 points, a co-game high five assists and a season-high and co-game-high five steals, plus had a her first-career multi-block game with a game-high two ... Posted a game-high 16 points and a co-game-high five assists versus Coppin State (12/4) ... Registered 18 points, a co-game-high six assists and zero turnovers against fourth-ranked Baylor (12/19) ... Scored 14 points versus Indiana (12/20) ... Logged 15 points and six rebounds against FIU (12/22) ... Recorded 14 points and five boards versus NC State (12/30) ... Had a team-high 12 points at Virginia (1/3), her fifth straight outing with at least a dozen points ... Totaled 13 points to go along with a game- and career-high seven assists at Clemson (1/10) ... Finished with 12 points and a co-game-high five assists against Wake Forest (1/14) ... Posted 13 points in the win at North Carolina (1/17) ... Notched 14 points and a co-team-high seven boards at Virginia Tech (1/28) ... Scored 14 points, shooting 8-of-9 from the line, and grabbed six rebounds at Boston College (2/4) ... Had 13 points and shot 4-of-7 from 3-point range in 38 minutes in the victory over Duke (2/7) ... Posted 10 points at Georgia Tech (2/11) ... Registered 12 points and a game-high five assists at third-ranked Notre Dame (2/14) ... Scored 14 points at No. 12/12 Florida State (2/28) ... Poured in a season-high 21 points in 38 minutes and made a career-best five 3-pointers on just six attempts in the ACC Tournament quarterfinal win over No. 14/10 Florida State (3/4), also tallying five assists and tying for the game lead with a career-high-tying two blocked shots ... In a career-high 39 minutes against No. 2/3 Notre Dame (3/5) in the ACC Tournament semifinals, finished with 17 points, a team-high five assists and made five 3-pointers for the second game in a row after having never previously done so.

JESSICA THOMAS



Continued on next page

As a Sophomore (2014-15): Started 32 of 33 games and led Miami in total assists (74) and made 3-pointers (45) ... Finished second on the team in points (9.3), steals (1.2) and minutes (26.3) per game ... Posted double figures 13 times, ending the season with the three highest points totals of her career in the final three games ... Pulled down five-plus rebounds four times in the final seven games of the year after doing so just twice in the first 57 games of her career ... Recorded a game-high four assists in the season opener against Oakland (11/14) ... Led the team with a then-career-high 17 points and three made 3-pointers at Middle Tennessee (11/17) ... Scored 11 points and had a game-high five assists in the win over North Florida (11/21) ... Had 14 points and a game-high five assists against Illinois State (11/28) ... Posted 10 points and tied for a game-high three assists in the Miami Thanksgiving Tournament championship win over Tulsa (11/29) ... Scored 13 points, hit three shots from 3-point range and tied for a game-high five rebounds against Jacksonville (12/6) ... Tied game highs with five assists, matching her season best, and three steals, equaling her then-career high, in the win over Coppin State (12/13) Scored 11 points in the victory against Florida A&M (12/28) and set a new career high in steals with five ... Finished with 12 points, four rebounds and three assists against Boston College (1/4) ... Netted a then-career-high 18 points and matched her then-career best with six made field goals in the victory over Virginia (1/21), while also committing just one turnover in 25 minutes and making all four of her free throw attempts ... Had zero turnovers in a thencareer-high 35 minutes at fourth-ranked Louisville (1/25), while tying for the team lead in assists and steals with three each ... Posted 14 points at No. 9/8 Florida State (2/8) to tie for the team lead ... Had a career-high seven assists and just two turnovers in a then-career-high-tying 35 minutes of play in the win at No. 23/22 Syracuse (2/12) ... Dished out a game-high-tying five assists at NC State (2/19), her fifth game of the season with five-plus assists ... Scored 12 points and tied for the team lead with a career-high nine rebounds against No. 17/14 North Carolina (2/22) ... Scored a career-high 24 points on 9-of-14 shooting to lead all players in scoring against second-ranked Notre Dame (3/6) in the ACC Tournament guarterfinals, while also setting career bests in field goals made (nine) and minutes played (36) ... Posted 19 points and six rebounds in Miami's win over No. 6 seed Washington (3/20) in the first round of the NCAA Tournament and also set season highs in free throws made (six) and attempted (10), with the six makes tied for ninth in an NCAA Tournament game in program history and the 10 attempts tied for fifth ... Scored a team-high 20 points to become the 16th Hurricane to reach 20 in an NCAA Tournament game, tied for the team lead with three assists and played a career-high 37 minutes in the second round against third-seeded Iowa (3/22), with her 11 3-point attempts the most in an NCAA Tournament contest in program history, her 22 field goal attempts tied for fourth and her three made 3-pointers tied for third.

As a Freshman (2013-14): Played in all 31 games, starting two ... Averaged 5.1 points, 1.9 rebounds and 1.6 assists in 17.2 minutes per game ...Totaled 158 points, 58 rebounds and 50 assists in 533 minutes ... Hit 34.2 percent (52-of-152) of shots from field, 26.1 percent (24-of-92) from 3-point range and 73.2 percent (30-of-41) at free throw line ... Appeared in every ACC game where she averaged 3.8 points and 1.5 rebounds in 14.7 minutes ... Totaled 60 points, 22 assists and 24 rebounds... Hit 29.9 percent (20-67) shots from field, 17.5 percent (7-of-40) from three and 92.9 percent (13-of-14) at free throw line ... Scored in double figures in first five games of career ... Finished the year with eight double-digit scoring games ... Season highs: 15 points at Oakland, 11/19/13; 5 rebounds at Oakland, 11/19/13; 6 assists at Oakland, 11/19/13; 3 steals vs. Yale, 11/25/13; 29 minutes played vs. North Florida, 11/8/13.

High School: Graduated from Buchholz High School ... Named 2013 Florida Miss Basketball ... Named all-state, first team all-area, 7A MVP and Father Lopez Christmas Tournament MVP ... Named team captain and Queen of the Court ... Averaged 32.0 points, 6.0 assists and 3.0 steals in senior season ... Team won class 7A State Championship ... Also member of the golf team ... Member of National Honor Society and was named Scholar-Athlete of the Year.

Personal: Full name is Jessica Lauren Thomas ... Goes by "JT" ... Born Oct. 27, 1994, in Gainesville, Fla. ... Majoring in sport administration ... Daughter of Tara and Larone Thomas ... Has three older brothers, Eric, Daren and Lamar, who played football at Miami and in the NFL.

CAREE Year			STICS Min	Avg	Tota FG	l FGA	Pct	3-Po FG	oint FGA	Pct	Free FT	Throw FTA	s Pct	Off		ounds Tot	Avg	PF	FO	Ast	TO	Bik	Sti	Scorin Pts A	
2013-14	31	2	533	17.2	52	152	.342	24	92	.261	30	41	.732	11	47	58	1.9	50	1	50	57	3	27	158 5	5.1
2014-15	33	32	868	26.3	106	309	.343	45	155	.290	50	68	.735	9	79	88	2.7	64	0	74	67	2	41	307 9	9.3
2015-16	33	33	1044	31.6	139	363	.383	64	181	.354	45	73	.616	12	110	122	3.7	54	1	120	62	6	50	387 1	1.7
2016-17	30	30	950	31.7	123	334	.368	43	148	.291	97	123	.789	2	72	74	2.5	44	0	121	80	2	48	386 1	2.9
TOTAL	127	97	3395	26.7	420	1158	.363	176	576	.306	222	305	.728	34	308	342	2.7	212	2	365	266	13	166	1238 9	9.7



ZADA WILLIAMS



SOPHOMORE | FORWARD/CENTER | 6-2

Babson Park, Fla. | Lake Wales

- Lone first-year player to go with the Hurricanes on their European tour in the summer of 2015

- Great defensive rebounder who will put a body on someone

- Solid high post player

As a Freshman (2015-16): Played in 21 games and finished the year with 38 points and 34 rebounds ... Shot 48.5 percent from the floor, good for the eighth-best mark among ACC freshmen with at least 30 field goal attempts and the fourth-best clip on the team ... Committed just five turnovers ... Made her Miami debut at Old Dominion (11/17), grabbing one rebound ... Posted three boards and scored the first points of her career against Milwaukee (11/27) ... Pulled down five rebounds versus UMass Lowell (12/6) ... Set season highs in points (seven) and rebounds (six) in Miami's victory over FIU (12/22) ... Played a season-high 12 minutes at Clemson (1/10) and attempted a season-best eight free throws ... Scored five points in just eight minutes on the road at third-ranked Notre Dame (2/14) ... Posted six points in eight minutes of play against No. 10/10 Louisville (2/25).

position	Р	R	_ <u>A</u>	Opposition
Kentucky	-	-	-	Wright State
. Albany	0	3	0	Bethune-Cookman
arlotte	4	1	0	at Old Dominion
St. John's	-	-	-	at Loyola Chicago
ambling State	8	4	0	at Charlotte
xas Tech	-	-	-	Milwaukee
Ohio State	-	-	-	La Salle
d Dominion	-	-	-	Illinois
yola Chicago	-	-	-	Coppin State
FIU	1	0	0	UMass Lowell
ppin State	2	3	0	vs. Baylor
aine	0	0	0	vs. Indiana
orida State	4	0	0	FIU
Pittsburgh	0	0	0	NC State
NC State	-	-	-	at Virginia
otre Dame	-	-	-	Pittsburgh
rginia Tech	-	-	-	at Clemson
Louisville	-	-	-	Wake Forest
Syracuse	0	1	0	at North Carolina
orth Carolina	-	-	-	Florida State
ston College	-	-	-	at Virginia Tech
Wake Forest	0	1	0	Syracuse
Florida State	-	-	-	at Boston College
rginia	-	-	-	Duke
emson	0	0	0	at Georgia Tech
Duke	-	-	-	at Notre Dame
Virginia Tech	-	-	-	Virginia Tech
eorgia Tech	0	0	0	Louisville
. Georgia Tech	0	0	0	at Florida State
. Florida State	-	-	-	vs. Pittsburgh
. Duke	-	-	-	vs. Florida State
				vs. Notre Dame
				vs. South Dakota Stat

2015-16

0 2 3

320

0 2 0

0 0 0

0

0 2 0

5 1 2 0 1 0 6 1 0

2016-17

High School: Graduated from Lake Wales High School ... Ranked as a three-star recruit by espnW HoopGurlz ... FABC/Source Hoops 6A Second Team All-State and PolkPreps.com First Team All-County as a senior ... McDonald's All-American Game nominee ... As a team captain, led her team to a 19-4 record as a senior, including 9-3 in conference play ... Named First Team All-County by PolkPreps.com as a junior after averaging 16.2 points, 10.0 rebounds and 4.0 assists per game and was selected to the second team as a sophomore ... Helped her team to a regional championship game appearance as a sophomore ... Tabbed as the Region 13 5A Player of the Year as a freshman ... Earned one varsity letter in volleyball and one in track and field ... Named to the honor roll.

Personal: Full name is Zada Keandre Williams ... First name is pronounced ZAY-Duh ... Born Dec. 12, 1996 ... Parents are Kindreek and Andrea Williams ... Father is a teacher and mother is a guidance counselor ... Has a younger sister, Zaria ... Intends to major in chemistry on a pre-med track ... Career goal is to work in forensic science ... Favorite athlete is LeBron James ... Best sports memory is making the regional finals as a sophomore ... Chose Miami because of its blend of great academics and a great basketball experience ... Committed to Miami over Auburn, LIU, Southern Miss and Virginia Tech.

Willia	ms Season / Career Highs
Points	
	: 8, vs. Grambling State, 11/25/16
Career:	8, vs. Grambling State, 11/25/16
ACC:	6, vs. Louisville, 2/26/16
Rebour	
Season	: 4, vs. Grambling State, 11/25/16
Career:	6, vs. FIU, 12/22/15
ACC:	3*, vs. Wake Forest, 1/14/16
Assists	
Season	
Career:	2*, at Notre Dame, 2/14/16
	2, at Notre Dame, 2/14/16
Steals	
	: 1, vs. Albany, 11/13/16
Career:	2*, at Notre Dame, 2/14/16
ACC:	2, at Notre Dame, 2/14/16
	d Shots
Season	: 1*, at Wake Forest, 2/2/17
Career:	1*, at Wake Forest, 2/2/17 1*, at Wake Forest, 2/2/17
ACC:	1*, at Wake Forest, 2/2/17
	oals Made
	: 4, vs. Grambling State, 11/25/16
	4, vs. Grambling State, 11/25/16
ACC:	
	oal Attempts
	: 4, vs. Grambling State, 11/25/16
	6, vs. FIU, 12/22/15
ACC:	
Free Th	rows Made
Season	2, vs. Charlotte, 11/16/16
	3, at Clemson, 1/10/16
ACC:	
Free In	row Attempts
Season	: 2. vs. Charlotte, 11/16/16
Career:	8, at Clemson, 1/10/16
ACC:	8, at Clemson, 1/10/16
	t Field Goals Made
Season	
Career:	
ACC:	
	t Field Goal Attempts
Season	
Career:	· .
ACC:	
Minute	
Season	: 12, vs. Grambling State, 11/25/16
	12*, vs. Grambling State, 11/25/16
ACC:	12, at Clemson, 1/10/16

* Recorded more than once with most recent listed

CAREE	R ST	ATIS	STICS		Tota	al		3-P(oint		Free	Throw	S		Rebo	ounds								Scor	ing
Year	GP	GS	Min	Avg	FG	FGA	Pct	FG	FGA	Pct	FT	FTA	Pct	Off	Def	Tot	Avg	PF	FO	Ast	TO	Blk	Stl	Pts	Avg
2015-16	21	0	105	5.0	16	33	.485	0	0	.000	6	16	.375	16	18	34	1.6	14	0	6	5	1	7	38	1.8
2016-17	13	0	47	3.6	8	10	.800	0	0	.000	3	4	.750	4	9	13	1.0	4	0	0	3	2	1	19	1.5
TOTAL	34	0	152	4.5	24	43	.558	0	0	.000	9	20	.450	20	27	47	1.4	18	0	6	8	3	8	57	1.7

Official Basketball Box Score -- Game Totals -- Final Statistics

#14/20 Miami 66 • 0-1	L													
		Total	3-Ptr FG-FGA			oun			TP		-			
## Player											TO			
20 Keyona Hayes	f	4-8	0-0	0-0	5	5	10	1	8	4	5	0	1	31
30 Erykah Davenport	f	4-7	0-0	2-4	0	5	5	4	10	0	3	1	2	20
1 Laura Cornelius	9	1-3	1-2	2-2	1	4	5	3	5	7	3	0	1	27
Jessica Thomas	9	4-10	2-7	0-0	0	0	0	3	10	1	1	0	1	32
23 Adrienne Motley	9	6-19	4-11	0-0	1	4	5	3	16	3	1	0	0	35
00 Keyanna Harris		2-4	0-1	0-0	2	1	3	2	4	0	3	0	0	17
04 Shaneese Bailey		0-1	0-1	0-0	0	2	2	2	0	0	1	0	0	7
os Nigia Greene		4-8	3-7	0-0	0	0	0	0	11	0	0	0	0	17
12 Sarah Mortensen		0-1	0-1	0-0	0	0	0	0	0	1	0	0	0	5
21 Emese Hof		1-1	0-0	0-0	0	0	0	1	2	0	0	0	0	3
25 Khaila Prather		0-1	0-0	0-0	0	0	0	0	0	0	1	0	1	6
Team					1	2	3			_	_			
Totals		26-63	10-30	4-6	10	23	33	19	66	16	18	1	6	200
FT % 1st Half: 2-2 100.0			-14 35.7 2-4 50.0 3-Ptr		ne:	4-6 ouni	66	.3% .7%					F	2,2
#19/19 Kentucky 82 •		i half: 2	2-4 50.0	1% Gan	ne: Reb	4-6 ouni	66 ds	.7%	ТР	А	то	Blk	Sti	
#19/19 Kentucky 82 •		i half: 2	2-4 50.0	1% Gan	ne: Reb	4-6 ouni Def	66 ds	.7%	TP 18	A 1	<u>то</u> 3	Blk 2		Min
#19/19 Kentucky 82 • Player Sevelyn Akhator	1-0	Total	2-4 50.0 3-Ptr FG-FGA	FT-FTA	Reb	4-6 ouni Def	66 ds Tot	.7% PF					Sti	Min 24
#19/19 Kentucky 82 • Player Evelyn Akhator Alyssa Rice	1-0 f	Total FG-FGA 8-14	2-4 50.0 3-Ptr FG-FGA 0-0	6 Gan FT-FTA 2-2	Reb Off I	4-6 ouni <u>Def</u> 2 2	66 ds <u>Tot</u> 10	.7% PF 3 2 2	18	1	3	2	Stl 2	Min 24 19
#19/19 Kentucky 82 • Player 13 Evelyn Akhator 45 Alyssa Rice 14 Maci Morris	1-0	Total FG-FGA 8-14 2-4	3-Ptr <u>FG-FGA</u> 0-0 0-0	FT-FTA 2-2 0-0	Reb Off 1 4	4-6 ouni <u>Def</u> 2 2 3	66 ds <u>Tot</u> 10 3 2 4	.7% PF 3 2	18 4 11 8	1	3	2 0	Stl 2 0 3	Min 24 19 36
#19/19 Kentucky 82 • Player Evelyn Akhator S Alyssa Rice Akaci Morris Taylor Murray S Makayla Epps	1-0	Total FG-FGA 8-14 2-4 4-13 3-6 10-19	3-Ptr FG-FGA 0-0 0-0 3-6 1-2 1-4	FT-FTA 2-2 0-0 0-0 1-2 8-15	Reb 0ff 1 4 1 0 1 0	4-6 ouni Def 2 2 3 3	66 ds <u>Tot</u> 10 3 2 4 3	.7% PF 3 2 2 3 0	18 4 11 8 29	1 0 2 3 5	3 0 3 1 3	2 0 1 0 0	Stl 2 0 3 3	Min 24 19 36 26 37
#19/19 Kentucky 82 • Player Evelyn Akhator S Alyssa Rice Akaci Morris Taylor Murray S Makayla Epps	1-0 f c g	Total FG-FGA 8-14 2-4 4-13 3-6 10-19 2-4	3-Ptr FG-FGA 0-0 0-0 3-6 1-2 1-4 1-3	FT-FTA 2-2 0-0 0-0 1-2 8-15 0-0	Reb Off 1 4 1 0 1 0	4-6 ouni Def 2 2 3 3 2	66 ds Tot 10 3 2 4 3 3	.7% PF 3 2 2 3 0 1	18 4 11 8 29 5	1 0 2 3 5 0	3 0 3 1 3 0	2 0 1 0 0 0	Stl 2 0 3 3 0	Min 24 19 36 26 37 19
#19/19 Kentucky 82 • Player 13 Evelyn Akhator 45 Alyssa Rice 44 Taylor Muray 45 Makayla Epps 15 Jessica Hardin 15 Zesica Hardin	1-0 f c g	Total FG-FGA 8-14 2-4 4-13 3-6 10-19 2-4 2-4	3-Ptr FG-FGA 0-0 0-0 3-6 1-2 1-4 1-3 2-3	FT-FTA 2-2 0-0 0-0 1-2 8-15 0-0 1-2	Reb 0ff 1 4 1 0 1 0 1 3	4-6 oun 2 6 2 3 3 2 4	66 ds Tot 10 3 2 4 3 7	.7% PF 3 2 2 3 0 1 1	18 4 11 8 29 5 7	1 2 3 5 0 2	3 0 3 1 3 0 0	2 0 1 0 0 0 1	Stl 2 0 3 3 0 3	Min 24 19 36 26 37 19 35
#19/19 Kentucky 82 • Player 13 Evelyn Akhator 15 Alyssa Rice 14 Maci Morris 15 Taylor Murray 15 Makayla Epps 15 Jessica Hardin 12 Makenzie Cann	1-0 f c g	Total FG-FGA 8-14 2-4 4-13 3-6 10-19 2-4	3-Ptr FG-FGA 0-0 0-0 3-6 1-2 1-4 1-3	FT-FTA 2-2 0-0 0-0 1-2 8-15 0-0	Reb 0ff 1 4 1 0 1 0 1 3 0	4-6 oune 2 2 3 3 2 4 0	66 ds Tot 3 2 4 3 7 0	.7% PF 3 2 2 3 0 1	18 4 11 8 29 5	1 0 2 3 5 0	3 0 3 1 3 0	2 0 1 0 0 0	Stl 2 0 3 3 0	Min 24 19 36 26 37 19 35
 #19/19 Kentucky 82 • Evelyn Akhator Evelyn Akhator Maci Morris Maylor Murray Taylor Murray Si Makayla Epps Jessica Hardin Zi Makenzie Cann Jaida Roper Team 	1-0 f c g	Total FG-FGA 8-14 2-4 4-13 3-6 10-19 2-4 2-4 0-0	3-Ptr FG-FGA 0-0 0-0 3-6 1-2 1-4 1-3 2-3 0-0	FT-FTA 2-2 0-0 0-2 8-15 0-0 1-2 0-0 1-2 0-0 1-2 0-0	Reb Off 1 4 1 0 1 0 1 3 0 2	4-6 Ouni Def 2 2 3 3 2 4 0 5	66 ds 10 3 2 4 3 7 0 7	.7% PF 3 2 3 0 1 1 0	18 4 11 8 29 5 7 0	1 2 3 5 0 2 1	3 0 3 1 3 0 0 1	2 0 1 0 0 1 0	Sti 2 0 3 3 0 3 0 3	Min 24 19 36 26 37 19 35 4
 #19/19 Kentucky 82 • Player Evelyn Akhator Alyssa Rice Maci Morris Taylor Murray Makayla Epps Jessica Hardin Makenzie Cann Jaida Roper 	1-0 f c g	Total FG-FGA 8-14 2-4 4-13 3-6 10-19 2-4 2-4	3-Ptr FG-FGA 0-0 0-0 3-6 1-2 1-4 1-3 2-3	FT-FTA 2-2 0-0 0-0 1-2 8-15 0-0 1-2	Reb Off 1 4 1 0 1 0 1 3 0 2	4-6 Ouni Def 2 2 3 3 2 4 0	66 ds 10 3 2 4 3 7 0 7	.7% PF 3 2 2 3 0 1 1	18 4 11 8 29 5 7 0	1 2 3 5 0 2	3 0 3 1 3 0 0	2 0 1 0 0 0 1	Stl 2 0 3 3 0 3	Min 24 19 36 26 37 19 35 4
 #19/19 Kentucky 82 • Evelyn Akhator Evelyn Akhator Maci Morris Maylor Murray Taylor Murray Si Makayla Epps Jessica Hardin Zi Makenzie Cann Jaida Roper Team 	1-0 f c g g	Total FG-FGA 8-14 2-4 4-13 3-6 10-19 2-4 2-4 0-0 31-64	3-Ptr FG-FGA 0-0 0-0 3-6 1-2 1-4 1-3 2-3 0-0	FT-FTA 2-2 0-0 0-0 1-2 8-15 0-0 1-2 0-0 1-2 0-0 1-2 0-0 1-2 0-0 1-2	Reb Off 1 4 1 0 1 0 1 3 0 2	4-6 00000 000 0	66 ds 10 3 2 4 3 3 7 0 7 39	PF 3 2 2 3 0 1 1 0 1 2 3 0 1 1 1 2	18 4 11 8 29 5 7 0	1 2 3 5 0 2 1	3 0 3 1 3 0 0 1	2 0 1 0 0 1 0	Stl 2 0 3 3 0 3 0 11	Min 24 19 36 26 37 19 35 4 200
# 19/19 Kentucky 82 • # Player 13 Evelyn Akhator 15 Evelyn Akhator 16 Evelyn Akhator 17 Algys Rice 18 Maya Karka 19 Algys Ardinary 19 Algys Argy 19 Algys	1-0 f c g g g	Total FG-FGA 8-14 2-4 4-13 3-6 10-19 2-4 2-4 0-0 31-64 half: 16 half: 16	2-4 50.0 3-Ptr FG-FGA 0-0 0-0 3-6 1-2 1-4 1-3 2-3 0-0 8-18 5-29 55.2 55.2	FT-FTA 2-2 0-0 1-2 8-15 0-0 1-2 0-0 1-2 0-0 1-2 0-0 1-2 0-0 1-2 0-0 1-2 0-0 12-21 % Gan % Gan	Reb Off 4 1 0 1 3 0 2 12 ne: 3 ne: 8	4-6 ouni <u>Def</u> 6 2 2 3 3 2 4 0 5 27 1-64 8-18	66 ds Tot 10 3 2 4 3 7 0 7 39 48 44	.7% PF 3 2 3 0 1 1 1 0 12 4%	18 4 11 8 29 5 7 0	1 2 3 5 0 2 1	3 0 3 1 3 0 0 1	2 0 1 0 0 1 0	Sti 2 0 3 3 0 3 0 11	Min 24 19 36 26 37 19 35 4 200
#19/19 Kentucky 82 • # Player 13 Evelyn Akhator 15 Ayssa Rice 14 Karlon Murray 15 Jessica Hardin 2 Jakda Roper Team Totals 76 % 1at Heft 15-35 42.99	1-0 f c g g g	Total FG-FGA 8-14 2-4 4-13 3-6 10-19 2-4 2-4 0-0 31-64 half: 16 half: 16	2-4 50.0 3-Ptr FG-FGA 0-0 0-0 3-6 1-2 1-4 1-3 2-3 0-0 8-18 5-29 55.2	FT-FTA 2-2 0-0 1-2 8-15 0-0 1-2 0-0 1-2 0-0 1-2 0-0 1-2 0-0 1-2 0-0 1-2 0-0 12-21 % Gan % Gan	Reb Off 1 4 1 0 1 0 1 3 0 2 12 ne: 3	4-6 ouni <u>Def</u> 6 2 2 3 3 2 4 0 5 27 1-64 8-18	66 ds Tot 10 3 2 4 3 7 0 7 39 48 44	.7% PF 3 2 3 0 1 1 1 0 12 4%	18 4 11 8 29 5 7 0	1 2 3 5 0 2 1	3 0 3 1 3 0 0 1	2 0 1 0 0 1 0	Sti 2 0 3 3 0 3 0 11	Min 24 19 36 26 37 19 35 4 200
# 19/19 Kentucky 82 • ## Player 13 Evelyn Akhator 5 Alyssa Rice 8 Alyssa Rice 14 Algor Murray 25 Makayla Epos 15 Jessica Hardin 12 Jaida Roper Team Totals 17 % 11 Half - 43 50,00 17 % 14 Half - 43 50,00	1-0 f c g g g g g c 2nc 6 2nc	Total FG-FGA 8-14 2-4 4-13 3-6 10-19 2-4 2-4 0-0 31-64 half: 16 half: 8	2-4 50.0 3-Ptr FG-FGA 0-0 0-0 3-6 1-2 1-4 1-3 2-3 0-0 8-18 5-29 55.2 4-7 57.1 -13 61.5	FT-FTA 2-2 0-0 1-2 8-15 0-0 1-2 0-0 1-2 0-0 1-2 0-0 1-2 0-0 1-2 0-0 1-2 0-0 12-21 % Gan % Gan	Reb Off 4 1 0 1 3 0 2 12 ne: 3 ne: 8	4-6 ouni <u>Def</u> 6 2 2 3 3 2 4 0 5 27 1-64 8-18	66 ds Tot 10 3 2 4 3 7 0 7 39 48 44	.7% PF 3 2 3 0 1 1 1 0 12 4%	18 4 11 8 29 5 7 0	1 2 3 5 0 2 1	3 0 3 1 3 0 0 1	2 0 1 0 0 1 0	Sti 2 0 3 3 0 3 0 11	Min 24 19 36 26 37 19 35 4 200
# 19/19 Kentucky 82 • # Player 13 Evelyn Akhator 5 Alyssa Rice 4 Taylor Murray 5 Makayla Epps 2 Makenic Cann 12 Jaida Roper Team Totals 16 % 1st Half -11 36.49 976 % 1st Half -11 36.49 976 % 1st Half -41 36.49 976	1-0 f c g g q q	Total FG-FGA 8-14 2-4 4-13 3-6 10-19 2-4 2-4 0-0 31-64 half: 10 half: 4 half: 8 half: 8	2-4 50.0 3-Ptr FG-FGA 0-0 0-0 3-6 1-2 1-4 1-3 2-3 0-0 8-18 5-29 55.2 4-7 57.1 -13 61.5 salez	FT-FTA. 2-2 0-0 1-2 8-15 0-0 1-2 0-0 1-2 0-0 1-2 0-0 1-2 0-0 1-2 0-0 12-21 % Gan % Gan	Reb Off 4 1 0 1 3 0 2 12 ne: 3 ne: 8	4-6 ouni <u>Def</u> 6 2 2 3 3 2 4 0 5 27 1-64 8-18	66 ds Tot 10 3 2 4 3 7 0 7 39 48 44	.7% PF 3 2 3 0 1 1 1 0 12 4%	18 4 11 8 29 5 7 0	1 2 3 5 0 2 1	3 0 3 1 3 0 0 1	2 0 1 0 0 1 0	Sti 2 0 3 3 0 3 0 11	Min 24 19 36 26 37 19 35 4 200
# 19/19 Kentucky 82 • # Player 13 Evelyn Akhator 5 Alyssa Rice 4 Taylor Murray 5 Makayla Epps 2 Makenic Cann 12 Jaida Roper Team Totals 16 % 1st Half -11 36.49 976 % 1st Half -11 36.49 976 % 1st Half -41 36.49 976	1-0 f c g g q q	Total FG-FGA 8-14 2-4 4-13 3-6 10-19 2-4 2-4 0-0 31-64 half: 10 half: 4 half: 8 half: 8	2-4 50.0 3-Ptr FG-FGA 0-0 0-0 3-6 1-2 1-4 1-3 2-3 0-0 8-18 5-29 55.2 4-7 57.1 -13 61.5 salez	FT-FTA. 2-2 0-0 1-2 8-15 0-0 1-2 0-0 1-2 0-0 1-2 0-0 1-2 0-0 1-2 0-0 12-21 % Gan % Gan	Reb Off 4 1 0 1 3 0 2 12 ne: 3 ne: 8	4-6 ouni <u>Def</u> 6 2 2 3 3 2 4 0 5 27 1-64 8-18	66 ds Tot 10 3 2 4 3 7 0 7 39 48 44	.7% PF 3 2 3 0 1 1 1 0 12 4%	18 4 11 8 29 5 7 0	1 2 3 5 0 2 1	3 0 3 1 3 0 0 1	2 0 1 0 0 1 0	Sti 2 0 3 3 0 3 0 11	Min 24 19 36 26 37 19 35 4 200
# 19/19 Kentucky 82 • # Player 13 Evelyn Akhator 54 Alyssa Rice 44 Taylor Murray 25 Makayla Epps 15 Jessica Hardin 22 Makenzie Cann 22 Jaida Roper Team Totals 676 % 114 Half 15-35 42.99 676 % 114 Half - 11 36.49	1-0 f c g g q q	Total FG-FGA 8-14 2-4 4-13 3-6 10-19 2-4 2-4 0-0 31-64 half: 16 half: 4 half: 4	2-4 50.0 3-Ptr FG-FGA 0-0 0-0 3-6 1-2 1-4 1-3 2-3 0-0 8-18 5-29 55.2 4-7 57.1 -13 61.5 salez Centucky-F	FT-FTA. 2-2 0-0 1-2 8-15 0-0 1-2 0-0 1-2 0-0 1-2 0-0 1-2 0-0 1-2 0-0 12-21 % Gan % Gan	Reb Off I 4 1 0 1 1 0 1 3 0 2 12 ne: 3 ne: 1	4-6 ouni 0 2 2 3 2 4 0 5 27 1-64 8-18 2-21	66 ds 10 3 2 4 3 7 0 7 39 48 44 57	PF 3 2 2 3 0 1 1 1 0 1 2 3 0 1 1 1 0 1 1 2 3 0 1 1 1 0 1 1 1 0 1 1 1 0 1 1 1 0 1	18 4 11 8 29 5 7 0 82	1 0 2 3 5 0 2 1 14	3 0 3 1 3 0 0 1 1 11	2 0 1 0 0 0 1 0 4	Stl 2 0 3 3 0 3 0 11	Min 24 19 36 26 37 19 35 4 200 0eadba s
# 19/19 Kentucky 82 • ** Biawi 5 welyn Akhator 5 Alyssa Rice • Maci Morris • Maci Morris • Masya Rice • Macy Morris • Masya Epos • Mas	1-0 f c q g g g g g k 2nc 6 2nc 6 2nc 6 2nc 6 2nc 8 2nc	Total FG-FGA 8-14 2-4 4-13 3-6 10-19 2-4 2-4 0-0 31-64 half: 16 half: 4 half: 8 half: 8 half: 8 half: 8 half: 8 half: 9 half:	2-4 50.0 3-Ptr FG-FGA 0-0 0-0 3-6 1-2 1-4 1-3 2-3 0-0 8-18 5-29 55.2 4-7 57.1 -13 61.5 salez kentucky-f 4 4th	FT-FTA 2-2 0-0 0-0 1-2 8-15 0-0 1-2 0-0 1-2 0-0 1-2 0-0 12-21 % Gan % Gan % Gan Wone. None.	Reb Off 1 4 1 0 1 1 0 1 3 0 2 2 1 2 1 2 1 2 1 2 1 2 1 2 1 2 1 2 1	4-6 ouni <u>Def</u> 6 2 2 3 3 2 4 0 5 27 1-64 8-18	66 ds 10 3 2 4 3 7 0 7 39 48 44 57	PF 3 2 2 3 0 1 1 0 12 .4% .4% .1%	18 4 11 8 29 5 7 0 82	1 0 2 3 5 0 2 1 14	3 0 3 1 3 0 0 1 11	2 0 1 0 0 0 1 0 4	Sti 2 0 3 3 0 3 0 3 0 11	Min 24 19 36 26 37 19 35 4 200

11	/13/16 7:00 pm at M	iemo												
#1	4/20 Miami 77 • 1-1													
			Total	3-Ptr		Dah	ound	le le						
	Player				FT-FTA				те	۰. ا	то	DIL	C+1	Mir
20	Kevona Haves	,	3-4	0-0	0-0	1	6	7 (1	2	2	0	20
30	Erykah Davenport	r	3-4	0-0	4-5	2	2	4 3		1	2	1	3	16
01	Laura Cornelius	9	5-7	2-4	0-0	2	2	4 1		2	4	ô	3	27
03	Jessica Thomas	q	4-11	3-7	0-0	õ	0	0 1		5	3	Ő	2	26
23	Adrienne Motley	9	3-9	3-7	0-0	1	3	4 1		7	5	ŏ	1	25
00	Keyanna Harris		5-10	1-4	0-1	3	1	4 1	11	0	1	Ō	2	17
04	Shaneese Bailey		0-2	0-1	3-4	1	1	2 4		0	3	0	2	12
05	Nigia Greene		3-4	3-4	0-0	1	0	1 1	9	3	3	Ō	0	18
12	Sarah Mortensen		0-5	0-3	0-0	3	1	4 1	0	0	2	0	0	9
21	Emese Hof		2-4	0-0	0-2	3	2	5 2	4	1	3	0	1	9
22	Zada Williams		0-1	0-0	0-0	2	1	3 0	0	0	0	0	1	5
25	Khaila Prather		1-1	0-0	0-0	1	0	1 2		0	1	0	0	9
51	Serena-Lynn Geldof		0-2	0-0	0-0	1	2	3 (0	0	0	1	0	7
_	Team		29-64	12-30	7-12	22	3	4 46 17		20	1 30	4		200
3F0 F	5 % 1st Half: 18-35 51.4% 5 % 1st Half: 6-16 37.5% T % 1st Half: 4-5 80.0% bany 53 • 0-2	6 2nd	ihalf: 6- ihalf: 3	-7 42.9	9% Gan	ne: 1 ne: 1	2-30	45.39 40.09 58.39						
3FC F	3 % 1st Half: 6-16 37.5% T % 1st Half: 4-5 80.0% bany 53 • 0-2	6 2nd	i half: 6- i half: 3 Total	14 42.9 -7 42.9 3-Ptr	9% Gar 9% Gar	ne: 1 ne: 1 Reb	2-30 7-12	40.09 58.39					R	ebour 4,1
3FC F All	3 % 1st Half: 6-16 37.5% T % 1st Half: 4-5 80.0% bany 53 • 0-2 Player	6 2nd	half: 6- half: 3 Total FG-FGA	14 42.9 -7 42.9 3-Ptr FG-FGA	9% Gar 9% Gar FT-FTA	Reb	2-30 7-12 iound	40.09 58.39 Is Fot PI	TP		то		R	ebour 4,1 Mir
3FC F All ## 10	3 % 1st Half: 6-16 37.5% T % 1st Half: 4-5 80.0% bany 53 • 0-2 Player Bailey Hixson	6 2nd	Total FG-FGA	-14 42.9 -7 42.9 3-Ptr FG-FGA 1-4	9% Gar 9% Gar FT-FTA 0-0	Reb	2-30 7-12 iound Def 1 0	40.09 58.39 Is Tot PI 0 (<u>тр</u>	0	3	0	R Stl	4,1 Mir 21
3FC F All 10	3 % 1st Half: 6-16 37.5% 7 % 1st Half: 4-5 80.0% bany 53 • 0-2 Player Bailey Hixson Jessica Fequiere	6 2nd 6 2nd 7 f	Total FG-FGA 2-6 2-8	-7 42.9 -7 42.9 -7 42.9 FG-FGA 1-4 1-4	% Gar % Gar FT-FTA 0-0 0-0	Reb 0ff 2	2-30 7-12 iound Def 1 0	40.09 58.39 Is Fot PI 0 0 3 2	<u>тр</u> 5	0	3	0	R Stl 0	ebour 4,1 Mir 21 32
3FG F All 10 15 22	3 % 1st Half: 6-16 37.5% 7 % 1st Half: 4-5 80.0% bany 53 • 0-2 Player Bailey Hixson Jessica Fequiere Heather Forster	6 2nd 6 2nd 7 f	Total FG-FGA 2-6 2-8 1-2	14 42.9 -7 42.9 3-Ptr FG-FGA 1-4 1-4 0-0	9% Gar 9% Gar 9% Gar 0-0 0-0 1-2	Reb 0ff 0 2 0	2-30 7-12 0 0 1 0	40.09 58.39 Is Fot PI 0 (3 2 0 4	<u>тр</u> 5	010	3 1 1	0 0 0	8 Stl 0 2	ebour 4,1 Mir 21 32 13
3FC F All 10 15 22 00	3 % ist Half: 6-16 37.5% 7 % ist Half: 4-5 80.0% bany 53 • 0-2 Player Bailey Hixson Jessica Fequiere Heather Forster Mackenzie Trpcic	6 2nd 6 2nd 7 f f g	Total FG-FGA 2-6 2-8 1-2 1-5	14 42.9 -7 42.9 FG-FGA 1-4 1-4 0-0 1-4	9% Gar 9% Gar 9% Gar 0-0 0-0 1-2 0-0	Ret: 0 0 2 0 2	2-30 7-12 100000 1001 0 1002	40.09 58.39 Is Fot PI 0 0 3 2 0 4 4 1	TP 5 3	0 1 0 5	3 1 1 4	0 0 0 0	8 5tl 0 2 0	ebour 4,1 Mir 21 32 13 27
3FC F All 10 15 22 00 12	3 % ist Half: 6-16 37.5% T % ist Half: 4-5 80.0% bany 53 • 0-2 Player Balley Hixson Jessica Fequiere Heather Forster Mackenzie Trpcic Imani Tate	6 2nd 6 2nd 7 f	Total FG-FGA 2-6 2-8 1-2 1-5 10-17	3-Ptr FG-FGA 1-4 0-0 1-4 0-1	6 Gar Gar FT-FTA 0-0 0-0 1-2 0-0 3-3	Ret Off 0 2 0 2 3	2-30 7-12 0 0 1 0 2 3	40.09 58.39 Is Tot Pl 0 (3 2 0 4 4 1 6 2	TP 5 3 3 23	0 1 0 5 2	3 1 1 4 4	0 0 0 0 0 0 0 0	R Stl 0 2 0 3	ebour 4,1 Mir 21 32 13 27 35
3FC F All 10 15 22 00 12 03	3 % ist Half: 6-16 37.5% 7 % ist Half: 4-5 80.0% bany 53 e 0-2 Player Bailey Hixson Jessica Fequiere Heather Forster Mackenzie Trpcic Imani Tate Khepera Stokes	6 2nd 6 2nd 7 f f g	Total FG-FGA 2-6 2-8 1-2 1-5 10-17 1-5	3-Ptr FG-FGA 1-4 0-0 1-4 0-1 0-1	6 Gar Gar 6 Gar 6 Gar 0-0 1-2 0-0 3-3 0-0	Ret Off 0 2 0 2 3 0	2-30 7-12 00und Def 1 0 1 0 2 3 2	40.09 58.39 Is Fot PI 0 0 3 2 0 4 4 1 6 2 2 0	TF 5 3 3 23 23	0 1 0 5 2 1	3 1 1 4 4 4	0 0 0 0 0	8 5tl 0 2 0 3 2	Mir 21 32 13 27 35 16
3F0 F 10 15 22 00 12 03 13	3 % ist Half: 6-16 37.5% 7 % ist Half: 4-5 80.0% bany 53 • 0-2 Player Bailey Hixson Jessica Fequiere Heather Forster Mackenzie Trpcic Imani Tate Khepera Stokes Bose Alyalogbe	6 2nd 6 2nd 7 f f g	Total FG-FGA 2-6 2-8 1-2 1-5 10-17 1-5 2-6	14 42.9 -7 42.9 FG-FGA 1-4 0-0 1-4 0-1 0-1 0-1 0-0	6 Gar 6 Gar 6 Gar 6 Gar 6 -0 0 -0 1 -2 0 -0 3 -3 0 -0 0 -0 0 -0	Rel: 0 0 2 0 2 3 0 2 3 0 2	2-30 7-12 0 0 1 0 2 3 2 4	40.09 58.39 58.39 6 0 0 4 1 6 2 2 0 6 2	TP 5 3 23 23 4	0 1 0 5 2 1 0	3 1 4 4 4 5	0 0 0 0 0 0	8 5tl 0 2 0 3 2 1	ebour 4,1 21 32 13 27 35 16 23
3FC F All 10 15 22 00 12 03	3 % ist Half: 6-16 37.5% 7 % ist Half: 4-5 80.0% bany 53 e 0-2 Player Bailey Hixson Jessica Fequiere Heather Forster Mackenzie Trpcic Imani Tate Khepera Stokes	6 2nd 6 2nd 7 f f g	Total FG-FGA 2-6 2-8 1-2 1-5 10-17 1-5	3-Ptr FG-FGA 1-4 0-0 1-4 0-1 0-1	6 Gar Gar 6 Gar 6 Gar 0-0 1-2 0-0 3-3 0-0	Ret Off 0 2 0 2 3 0	2-30 7-12 00und Def 1 0 1 0 2 3 2	40.09 58.39 Is Fot PI 0 0 3 2 0 4 4 1 6 2 2 0	TP 5 3 23 23 4 4	0 1 0 5 2 1	3 1 1 4 4 4 4	0 0 0 0 0	8 5tl 0 2 0 3 2	ebour 4,1 Mir 21 32 13 27 35
3F0 F 10 15 22 00 12 03 13 24	3 % ist Half: 6-16 37.5% 7 % ist Half: 4-5 80.0% bany 53 • 0-2 Player Bailey Hixson Jessica Fequiere Heather Forster Mackenzie Trpcic Imani Tate Khepera Stokes Bose Alyalogbe Alexi Schecter	6 2nd 6 2nd 7 f f g	Half: 6- Half: 3 Total FG-FGA 2-6 2-8 1-2 1-5 10-17 1-5 2-6 1-2	14 42.9 -7 42.9 FG-FGA 1-4 0-0 1-4 0-1 0-1 0-1 0-0 0-0	P% Gar	Reb Off 0 2 0 2 3 0 2 3 0 2 0 2 0	2-30 7-12 0 0 1 0 2 3 2 4 1	40.09 58.39 58.39 0 0 0 3 2 0 4 4 1 6 2 2 0 6 2 1 3	TP 5 3 23 23 4 4	0 1 0 5 2 1 0 0	3 1 4 4 4 5 3	0 0 0 0 0 0 0 3	Stl 0 2 0 3 2 1 0	ebour 4,1 21 32 13 27 35 16 23 18
3F0 F 10 15 22 00 12 03 13 24	s ki ta hair: 6-16 37.5% T % 1a hair: 6-16 37.5% Bailey Hixson Jessica Fequire Heather Forster Mackenzie Trpcic Imani Tate Khepera Stokes Bose Alyalogbe Alexi Schecter Cassandra Edwards	6 2nd 6 2nd 7 f f g	Half: 6- Half: 3 Total FG-FGA 2-6 2-8 1-2 1-5 10-17 1-5 2-6 1-2	14 42.9 -7 42.9 FG-FGA 1-4 0-0 1-4 0-1 0-1 0-1 0-0 0-0	Phi Gar Phi	Reb 0 0 0 2 0 2 0 2 0 2 0 2 0 2 0 1 0 1 0	2-30 7-12 0 1 0 1 0 2 3 2 4 1 1 0	40.09 58.39 58.39 0 0 0 3 2 0 4 4 1 6 2 2 0 6 2 1 3 2 1	TP 5 3 23 23 23 4 4 4	0 1 0 5 2 1 0 0	3 1 4 4 5 3 0	0 0 0 0 0 0 0 3	Sti 0 2 0 3 2 1 0 0	ebour 4,1 21 32 13 27 35 16 23 18
3FC F 10 15 22 00 12 03 13 24 34 FC FC FC FC FC	S is ist late: 6-16 32.5% W ist late: 6-16 32.5% bany 53 • 0-2 Player Balley Huson Balley Huson Heather Forster Heather Forster Mackenzie Trpcic Imani Tate Khepers Stokes Biel Schloder Cassandra Evaluation Totals S is ist late: 12-32 32.5% W ist late: 12-32 32.5% W ist late: 12-32 32.5% W ist late: 12-32 32.5% M ist late: 12-3	6 2nc 6 2nc 7 f 7 g 9 9 9	Total FG-FGA 2-6 2-8 1-2 1-5 2-6 1-2 1-5 2-6 1-2 1-4 21-55 half: 9- half: 5 balf: 5 ba	14 42.9 -7 42.9 FG-FGA 1-4 0-0 1-4 0-1 0-1 0-1 0-1 0-0 0-0 0-0 0-0 3-14 23 39.1 -3 0.0 -8 62.9 urlock	% Gar % Gar % Gar 0-0 1-2 0-0 3-3 0-0 2-4 2-2 8-11 % Gar % Gar	Reb 0 0 0 2 0 2 0 2 0 2 0 2 0 2 0 1 0 1 0	2-30 P-12 Hound Def 1 0 1 0 2 3 2 4 1 1 0 14 1 	40.09 58.39 58.39 0 0 0 3 2 0 4 4 1 6 2 2 0 6 2 1 3 2 1 0	TP 5 3 23 23 4 4 4 4 53	0 1 0 5 2 1 0 0 1	3 1 4 4 5 3 0 1	0 0 0 0 0 0 3 0	8 5tl 0 2 0 3 2 1 0 0 8	A,1 4,1 21 32 13 27 35 16 23 18 15 200
3FC F 10 15 22 00 12 03 13 24 34 FC 3FC F Offi Tec Atto	s ki sti kai: 6-16 32.5% Wi sti kai: 6-5 80.0% baany 53 • 0-2 Player Bailey Hixson Jessica Fequire Jessica Fequire Jessica Fequire Imani Tate Khepera Stokes Bose Alyalogbe Alexi Schetzer Cassandra Edwards Alexi Schetzer Statistical 2005 % ist kai: 12.33 % ist kai: 3.31 22.3% % ist kai: 3.31 22.3%	6 2nc 6 2nc 7 f 7 f 9 q 9 q	Total FG-FGA 2-6 2-8 1-2 1-5 2-6 1-2 1-5 2-6 1-2 1-4 21-55 half: 9- half: 5 balf: 5 ba	14 42.9 -7 42.9 3-Ptr FG-FGA 1-4 1-4 1-4 1-4 0-1 1-4 0-1 0-0 0-0 0-0 3-14 23 -3 0.0 -8 62.5 urlock one.	% Gar % Gar % Gar 0-0 1-2 0-0 3-3 0-0 2-4 2-2 8-11 % Gar % Gar	Reb Off 0 2 0 2 3 0 2 3 0 2 0 1 0 10 10 ne: 2	2-30 2-12 sound Def 1 0 1 0 2 3 2 4 1 0 14 1 	40.09 58.39 58.39 0 (3 2 2 (6 2 2 1 6 2 2 1 0 24 15 38.29 21.49 72.79	TP 5 5 3 3 2 3 2 3 3 2 3 5 3 5 3 3 5 3 5 5 5 5	0 1 0 5 2 1 0 0 1 10	3 1 1 4 4 4 4 5 3 0 1 1 26	0 0 0 0 0 0 3 0 3	R Stl 0 0 2 0 3 2 1 0 0 8 1 R	Mir 4,1 21 32 15 27 35 16 23 18 15 200 200 200 200 200
3F0 F 10 15 22 00 12 31 32 4 34 F0 3F0 F 3F0 F 03F0 F 10 15 22 00 12 34 34 10 15 22 13 24 34 10 15 5 7 7 8 7 8 7 8 7 8 7 8 7 8 7 8 7 8 7	s to ten inc. E-16 279 W ten inc. E-16 279 W ten inc. E-15 800% bany 53 • 0-2 Player Play	6 2nc 6 2nc 7 f 7 f 9 q 9 q	Inalf: 6- Inalf: 3 Total FG-FGA 2-6 2-8 1-2 1-5 1-5 2-6 1-2 1-4 21-55 1-4 21-55 1-4 21-55 1-4 21-55 1-3 1-4 21-55 1-5 2-6 1-4 21-55 1-4 21-55 1-4 21-55 1-5 2-6 1-7 1-5 2-6 1-2 1-4 21-55 1-4 21-55 1-4 21-55 1-4 21-55 1-5 2-6 1-7 2-7 1-8 2-8 2-9 1-15 2-9 1-16 2-16 2-17 2-17 2-16 2-16 2-16 2-17 2-16 2-16 2-16 <td>14 42.5 -7 42.5 3-Ptr FG-FGA 1-4 1-4 1-4 0-1 0-1 0-1 0-0 0-0 3-14 23 -3 0.6 -8 62.5 urlock me.</td> <td>Phi Gar PM6 Gar PM6 Gar O-O O-O O-O O-O O-O O-O O-O O-O O-O O-O Q-O O-O Q-O O-O Q-O O-O Q-2-4 Q-2 8-111 % S% Gar</td> <td>Reb Off 0 2 0 2 3 0 2 0 1 0 10 10 ne: 2 ne: 8</td> <td>2-30 P-12 Hound Def 1 0 1 0 2 3 2 4 1 1 0 14 1 </td> <td>40.09 58.39 58.39 0 (3 2 2 (6 2 2 1 6 2 2 1 0 24 15 38.29 21.49 72.79</td> <td>TP 5 5 3 23 23 23 4 4 4 4 53</td> <td>0 1 0 5 2 1 0 0 1 10</td> <td>3 1 4 4 4 5 3 0 1 26</td> <td>0 0 0 0 0 0 3 0 3</td> <td>R Stil 0 2 0 3 2 1 0 0 0 8 1 8</td> <td>A,1 4,1 21 32 13 27 35 16 23 18 15 200 200 200</td>	14 42.5 -7 42.5 3-Ptr FG-FGA 1-4 1-4 1-4 0-1 0-1 0-1 0-0 0-0 3-14 23 -3 0.6 -8 62.5 urlock me.	Phi Gar PM6 Gar PM6 Gar O-O O-O O-O O-O O-O O-O O-O O-O O-O O-O Q-O O-O Q-O O-O Q-O O-O Q-2-4 Q-2 8-111 % S% Gar	Reb Off 0 2 0 2 3 0 2 0 1 0 10 10 ne: 2 ne: 8	2-30 P-12 Hound Def 1 0 1 0 2 3 2 4 1 1 0 14 1 	40.09 58.39 58.39 0 (3 2 2 (6 2 2 1 6 2 2 1 0 24 15 38.29 21.49 72.79	TP 5 5 3 23 23 23 4 4 4 4 53	0 1 0 5 2 1 0 0 1 10	3 1 4 4 4 5 3 0 1 26	0 0 0 0 0 0 3 0 3	R Stil 0 2 0 3 2 1 0 0 0 8 1 8	A,1 4,1 21 32 13 27 35 16 23 18 15 200 200 200

$ \begin{array}{c} 1/16/16 7:00 \ p.m. et Watsco Center (Coral Gables, Fa.) \\ \hline Charlot et 4 e .2. \\ \hline$	official Basketball Box harlotte vs #22/22 Mi	ami							cs						
$\begin{array}{c c c c c c c c c c c c c c c c c c c $		Wat	sco Cen	iter (Co	ral Gal	oles,	Fla.	.)							
$ \begin{array}{ c c c c c c c c c c c c $	anariotte 40 ¥ 2-1		Total	3-Dtr		Dak	ound	10							
$ \begin{array}{ c $	 Player 				FT-FTA				PF	тр		то	Blk	SH	Min
$ \begin{array}{c c c c c c c c c c c c c c c c c c c $		*													
$\begin{array}{c c c c c c c c c c c c c c c c c c c $		×													
$\begin{array}{c c c c c c c c c c c c c c c c c c c $			2-11	0-4	3-4	1	3		3		2	3	0		32
$ \begin{array}{c c c c c c c c c c c c c c c c c c c $		×	2-2	0-0	0-0	0	1	1	2	4	0	Ő	Ő	0	9
$ \begin{array}{c c c c c c c c c c c c c c c c c c c $		*	3-6	2-4	0-0	1	4		1	8	0	0	0	0	26
$\begin{array}{c c c c c c c c c c c c c c c c c c c $	s Nyilah Jamison-Myers		2-9	0-0	4-10	3	0		2			0	2	1	19
$\begin{tabular}{ c c c c c c c c c c c c c c c c c c c$	2 Lauren Harley		0-2	0-0	2-4										
$\begin{array}{c c c c c c c c c c c c c c c c c c c $															
Totals 1e-57 3-19 11-24 12 32 11-34 12 32 14 46 11 18 4 10 Denote G6 % is table 7.22 12.4% Content 1-4 12.5% Game: 16-75 21.5% Sec			3-5	0-0	0-0			4	1	6	0		1	2	19
RG % 1514167 7.21 24.1%, 24.1%, 24.1%, 6.2% Sem: 16.24 24.5% Detable FT % 1514167 7.21 24.1%, 24.1% Sem: 11.24								7							
Main Total Series Total Series	Totals		16-57	3-19	11-24	16	23	39	14	46	11	18	4	10	200
$\begin{array}{ c $	FT % 1st Half: 4-10 40.0%	2ni	d half: 7-	14 50.0	% Gar	ne: 1	3-19 1-24	15. 45.	.8%					R	
$ \begin{array}{ c c c c c c c c c c c c c$														1.0	
$\begin{array}{c c c c c c c c c c c c c c c c c c c $															
$ \begin{array}{c c c c c c c c c c c c c c c c c c c $															
$\begin{array}{c c c c c c c c c c c c c c c c c c c $															
b proved bases 5-5 0-0 0-1 2 2 2 4 4 1 2 1 0 4 1 2 1 0 4 1 2 1 0 4 1 2 1 0 4 1 2 1 0 4 1 2 1 0 4 1 2 1 0 4 1 2 1 0 1 1 2 2 0															
$ \begin{array}{c c c c c c c c c c c c c c c c c c c $															
a Shanesee Balley 2-3 0-0 0 0 1 1 4 2 0 0 1 1 4 2 0 0 1 1 4 2 0 0 1 0 1 1 0 1 1 0 1 1 0 1 1 0 1 0 1 0 1 0 1 0 1 0 1 0 1 0 1 0 1 0 1 0 1 0 1 0 1 0 1 1 0 1															
$ \begin{array}{c c c c c c c c c c c c c c c c c c c $															
2 Sarah Mortensen 1-4 0-1 0-0 0 1 1 2 2 0 1 0 0 1 1 2 2 0 1 0 0 1 0 0 1 0 1 0 0 1 0 1 0 0 1 0 1 0 0 0 1 1 0 0 0 0 1 1 0															
$ \begin{array}{ c c c c c c c c c c c c c c c c c c c$															
2 Zada Williams 1-1 0-0 2-2 0 1 0 4 0 0 0 4 Serien-Lynn Gelof 0-0 0-0 1-3 1 3 6 0 0 1 4 Serien-Lynn Gelof 0-0 0-0 1 3 0 0 0 1 4 Strate 3 0 0 0 1 3 0 0 1 1 R6% is 1148 19-13 3.4 1 3 4 0 1 1 3 0 0 1 1 3 0 0 1 1 3 0 0 1 1 3 0 0 1 1 3 0 0 1 1 3 0 0 1 1 3 0 0 1 1 3 0 0 1 1 3 0 0 1 1 <td></td>															
Serenzi - Lymn Geldof 0-0 0-0 0-0 1 1 3 0 0 1 1 3 Total 31-63 10-19 8-11 11 33 4 2 14 20 2 1 2 14 20 2 1 2 14 20 2 1 2 14 20 1 1 3 4 2 1 0 2 1 2 14 2 14 1 13 1 1 3 4 1 2 1 1 3 4 1 2 1 1 2 1 1 3 4 1 2 1 1 3 4 1 2 1 1 3 4 1 1 1 3 4 1 1 1 1 1 1 1 1 1 1 1 1 1 1 1			1-1	0-0		Ő	1		0		õ	Õ	0	0	
1 Serena-Lym Geldof 0-0 0-0 1 1 3 3 0 0 0 0 1 1 3 Totals 3 3 0 0 0 1 1 3 Totals 3 0 0 0 1 1 3 Totals 0 1 1 3 0 0 0 0 1 1 3 Totals 0 1 1 1 3 4 0 0 0 1 1 3 Totals 0 0 0 1 1 3 0 0 0 0 1 1 3 Totals 0 0 0 0 1 1 3 0 0 0 0 1 1 3 Totals 0 0 0 0 1 1 3 0 0 0 0 1 1 3 Totals 0 0 0 0 0 1 1 3 0 0 0 0 1 1 3 Totals 0 0 0 0 0 1 1 3 0 0 0 0 0 1 1 3 0 0 0 0						1	3	4		5		0	0		14
Totals 31-63 10-19 8-11 11 33 44 21 80 21 16 2 14 200 FG % 1st 1461 1-13 51.0 10-20 66.0 11.3 34.44 21 80 21 16 2 14 200 FG % 1st 1461 51.3 52.6% cmm: 10-33 26.6% Cmm: 1 25.6% Cmm: 1 1 2.6% Cmm: 1 2.6% Cmm: 1 1 2.6% Cmm: 1 1 2.6% Cmm: 1 1 2.6% Cmm: 1 1 1.6% 1 <td>Serena-Lynn Geldof</td> <td></td> <td>0-0</td> <td>0-0</td> <td>0-0</td> <td></td> <td></td> <td></td> <td>3</td> <td>0</td> <td>0</td> <td></td> <td>1</td> <td>1</td> <td>3</td>	Serena-Lynn Geldof		0-0	0-0	0-0				3	0	0		1	1	3
Click Des Korth 13.22 40.6% came: 31.61 49.2% Destination FW 31.8146 19.13 29.05% Came: 10.13 29.2% Destination FW 31.8147 24.50.0% Xorbit 25.0% Destination De	Team					3	0	3				2			
Yes Table 7 91.7 52.9% Comme: 10-19 92.6% Reform Tiff bit Table 7 53.9% Comme: 10-19 92.6% 1 Tifficiti: Dec Kanter, Jonnifer Rezz, Eriks Herriman-Camarota controlladional folio: Charles Hone. 1 1 Tifficiti: Dec Kanter, Jonnifer Rezz, Eriks Herriman-Camarota controlladional folio: Charles Hone. 1 1 Tifficiti: Dec Kanter, Jonnifer Rezz, Eriks Herriman-Camarota controlladional folio: Charles Hone. 1 1 Tifficiti: Dec Kanter, Jonnifer Rezz, Eriks Herriman-Camarota controlladional folio: Charles Hone. 1	Totals		31-63	10-19	8-11	11	33	44	21	80	21	16	2	14	200
harlotte 10 10 13 13 46 Points Paint T/O Chance Break Bench CHA 18 15 10 4 19	FG % 1st Half: 9-17 52.9% FT % 1st Half: 2-4 50.0% fficials: Dee Kanter, Jennifer R schnical fouls: Charlotte-None. tendance: 582	2ni 2ni ezac,	d half: 1 d half: 6 Erika Hen	-2 50.0 -7 85.1	% Gar % Gar	ne: 1	0-19	52.	.6%						ebound
harlotte 10 10 13 13 46 Points Paint T/O Chance Break Bench CHA 18 15 10 4 19															
CHA 18 15 10 4 19				1 4th											
				12											

#22/22 Miami 62 • 3-1														
		Total	3-Ptr			oun								
🕫 Player			FG-FGA					PF	TP		то		Stl	
00 Keyanna Harris	f	1-4	0-0	0-2	2	3	5	3	2	0	2	0	2	20
20 Keyona Hayes	f	5-12	2-3	1-1	0		11	2	13	4	2	2	1	33
30 Erykah Davenport	с	6-10	0-0	4-8	4	5	9	2	16	1	3	2	1	34
Jessica Thomas	9	1-10	0-2	13-15	1	4	5	3	15	4	6	0	1	35
Adrienne Motley	9	1-7	0-3	3-4	0	3	3	4	5	0	5	1	1	24
A Shaneese Bailey		1-3	0-0	2-2	2	0	2	4	4	0	2	1	0	10
os Nigia Greene		2-3	0-0	1-3	2	0	2	1	5	0	1	1	2	33
12 Sarah Mortensen		0-0	0-0	1-2	0	1	1	0	1	0	0	0	0	2
25 Khaila Prather		0-0	0-0	1-2	3	1	4	1	1	0	1	0	0	9
Team					0	6	6						_	
Totals		17-49	2-8	26-39	14	34	48	20	62	9	22	7	8	200
FG % 1st Half: 9-20 45.0% 3FG % 1st Half: 1-1 100.1 FT % 1st Half: 9-15 60.0% St. John's 50 • 1-2) 2n		-29 27.6 -7 14.3 -24 70.8	1% Gan	ne: 1 ne: ne: 2	2-8	25	.7% .0% .7%						eadball ebounds 8
30. John 3 30 • 1-2		Total	3-Ptr		Rol	noun	de							
Plaver			FG-FGA					PF	TP		то		cul	Min
		7-12	5-7	0-0	0	1	100	5	19	1	6	1	2	31
Akina Wellere Jade Walker	r	0-2	0-0	2-2	1	4	5	5	2	0	3	0	0	10
s Imani Littleton	r	1-2	0-0	1-4	3	5	8	3	3	2	1	2	0	22
Alisha Kebbe	9	0-5	0-2	1-7	1	0	1	4	1	0	1	0	1	10
Alivah Lewis	9	2-13	0-2	0-0	Ô	7	7	5	4	4	3	0	Ó	36
1 Tamesha Alexander		0-0	0-0	0-2	0	1	1	0	0	0	3	0	0	3
2 Kendyl Nunn		0-0	0-0	0-0	1	ô	i	ő	ő	0	0	ő	ŏ	1
13 Crystal Simmons		2-3	0-0	1-4	1	0	1	2	5	2	1	0	1	32
15 Andrayah Adams		1-8	0-4	3-4	0	1	1	2	5	0	0	0	ō	13
		0-3	0-0	1-2	1	0	1	0	1	0	2	1	Ő	9
23 Jordan Aquistus		1-3	0-0	0-0	0	0	0	2	2	õ	1	0	õ	11
		4-9	0-0	0-0	2	2	4	4	8	0	0	0	2	22
33 Sandra Udobi														
33 Sandra Udobi		4-5	0-0	0-0	4	2	6							
33 Sandra Udobi 34 Maya Singleton	_	18-60	5-19	9-20			6 37	32	50	9	21	4	6	200
33 Sandra Udobi 34 Maya Singleton Team Totals FG % 1st Half: 8-30 26.7% 9G % 1st Half: 3-11 27.3% FT % 1st Half: 3-14 27.3% FT % 1st Half: 3-10 26.7% Officials: Norma Jones, Jeffrey 5 20.9% Officials: Norma Jones, Jeffrey 5 20.9%	2n 2n imith	18-60 half: 10 half: 2 half: 5 Keith Mill	-30 33.3 -8 25.0 -12 41.7	9-20 1% Gan	4	2 23 .8-60 5-19	37 30 26	32 .0% .3% .0%	50	9	21	4		200 Deadball ebounds 5
33 Sandra Udobi 34 Maya Singleton Team Totals FG % 1st Half: 8-30 26.7% 9G % 1st Half: 3-11 27.3% FT % 1st Half: 3-14 27.3% FT % 1st Half: 3-10 26.7% Officials: Norma Jones, Jeffrey 5 20.9% Officials: Norma Jones, Jeffrey 5 20.9%	2n 2n imith	18-60 half: 10 half: 2 half: 5 Keith Mill	-30 33.3 -8 25.0 -12 41.7	9-20 1% Gan	4 14 ne: 1	2 23 .8-60 5-19	37 30 26	.0%	50	9	21	4		eadball
33 Sandra Udobi 34 Maya Singleton Team Totals FG %: List Half: 8-30 26.7% FG %: List Half: 8-30 26.7% FG %: List Half: 8-30 26.7% FG %: List Half: 8-30 50.0% Officials: Norma Jones, Jeffrey 5 echnical foult: #22/22 Mismi-I Uttendance: 695 695	2n 2n imith ione.	18-60 i half: 10 i half: 2 i half: 5 Keith Mill St. John's 2nd 3rd	5-19 -30 33.3 -8 25.0 -12 41.7 er -None.	9-20 9-20 % Gan % Gan	4 14 ne: 1	2 23 8-60 5-19 9-20	37 30 26 45	.0% .3% .0%	or		2nd	Fa	I R st	Deadball ebounds 5
33 Sandra Udobi 34 Maya Singleton Team Totals Totals FG % 1st Half: 8-30 26.7% 3FG % 1st Half: 3-11 27.3% 75 FT % 1st Half: 4-8 50.0% 000000000000000000000000000000000000	2n 2n imith ione.	18-60 i half: 10 i half: 2 i half: 5 Keith Mill St. John's	5-19 -30 33.3 -8 25.0 -12 41.7 er -None.	9-20 1% Gan % Gan	4 14 ne: 1	2 23 .8-60 5-19	37 30 26 45	.0% .3% .0%	or			Fa	E R st	eadball

Grambling State vs #21 1/25/16 4:29 p.m. at 1			ter (Co	oral Gal	oles,	Fla	.)							
Grambling State 61 • 1-	4	Total	3-Ptr		Ret	nun	15							
Player		EG-EGA	EG-EGA	FT-FTA	lor	Def	Tot	PF	тр		то	BIK	Stil	Min
Monisha Neal		4-10	0-1	0-2	2	4	6	3	8	1	2	0	1	38
s Shakyla Hill		7-13	0-1	2-4	3	3	6	4	16	1	6	0	2	35
3 Jazmin Boyd		3-10	2-7	3-4	õ	3	3	2	11	î	1	ŏ	2	32
Diazmine Torian		4-11	0-1	2-2	3	2	5	1	10	1	4	0	0	33
Bre'Nae Andrews		3-5	3-5	1-2	0	3	3	1	10	2	1	0	1	34
3 Takerra Parsons		1-3	0-0	0-0	Ō	Ő	0	1	2	2	1	1	0	7
Kiana Jones		0-2	0-2	0-0	0	0	0	0	0	1	1	0	0	5
1 Khadijah Pearson		0-0	0-0	0-0	0	0	0	1	0	0	0	0	0	2
3 Darae Taylor		0-5	0-0	0-0	0	1	1	0	0	0	0	0	0	9
4 Chantiara Lewis		1-1	0-0	0-0	1	0	1	1	2	0	0	0	0	2
Aliah Kennedy		1-2	0-0	0-0	0	1	1	1	2	0	0	0	0	3
Team					3	7	10							
Totals		24-62	5-17	8-14	12	24	36	15	61	9	16	1	6	200
IFG % 1st Half: 0-8 0.0% FT % 1st Half: 2-4 50.0% #21/22 Miami 89 • 4-1		i half: 5 i half: 6	-9 55.6 10 60.0		ne: 1			.4%					R	ebounds 3
,		Total	3-Ptr		Ret	oun	ds							
Player		FG-FGA	FG-FGA	FT-FTA	lorr	Def	Tot	PF	TP	Α	то	Blk	Stil	Min
n Keyanna Harris		3-8	0-2	1-1	3	5	8	1	7	3	1	0	4	26
3 Jessica Thomas		5-12	4-7	0-0	0	0	0	0	14	5	0	0	2	29
Keyona Hayes		3-6	1-1	1-2	1	6	7	2	8	0	2	1	0	20
Adrienne Motley		5-13	2-7	0-0	1	2	3	3	12	5	2	0	0	28
8 Erykah Davenport		3-3	0-0	3-3	0	2	2	4	9	0	1	1	0	12
A Shaneese Bailey		4-5	0-0	1-3	0	2	2	1	9	0	2	0	2	14
is Nigia Greene		3-8	2-7	0-0	0	0	0	0	8	3	0	0	0	19
2 Sarah Mortensen		3-7	0-1	0-0	2	2	4	2	6	2	0	0	1	20
2 Zada Williams		4-4	0-0	0-0	1	3	4	1	8	0	1	0	0	12
s Khaila Prather		1-2	0-0	3-4	2	3	5	1	5	0	2	1	1	13
Serena-Lynn Geldof		1-2	0-0	1-1	1	1	2	1	3	0	0	1	0	7
Team Totals		35-70	9-25	10-14	14		6 43	16	89	18	11	4	10	200
FG % 1st Half: 19-38 50.0% JFG % 1st Half: 3-9 33.3% FT % 1st Half: 4-5 80.0% fficials: Lawson Newton, Dawn	2nd 2nd Mars	i half: 16 i half: 6 i half: 6 h, Linda M	-32 50.0 16 37.5 -9 66.7	0% Gan 5% Gan 7% Gan	ne: 3 ne: 1 ne: 1	5-70 9-25	50	.0% .0% .4%						ebounds
echnical fouls: Grambling State attendance: 725	-None	2nd 3rc		one.				In	0	r	2nd	Fi	st	
Grambling State	14	10 14	23	61		Point	\$	Paint 28		0 0	hance 11	Bri	ak	Bench 6
#21/22 Miami	22	23 21	23	89		GRAN	we	28 44	1		11 15	1	8	6 39
									core ti					

Te	xas Tech 56 • 3-2														
			Total	3-Ptr		Reb	ioun	ds							
	Plaver		FG-FG/	FG-FGA	FT-FTA	Off	Def	Tot	PF	TP	Α	то	Blk	Stil	Min
02	Ivonne CookTavlor	*	4-7	0-0	0-0	0	5	5	0	8	0	3	0	2	30
04	Recee Caldwell	*	2-12	2-9	2-2	0	2	2	1	8	2	2	0	1	35
05	Larryn Brooks	*	2-6	2-4	0-0	1	0	1	1	6	3	2	0	0	30
12	Jada Terry	*	4-5	0-0	3-6	1	5	6	4	11	0	0	1	0	26
23	Arella Guirantes	*	6-16	1-5	1-2	0	3	3	1	14	2	3	0	1	36
10	Grayson Bright		0-0	0-0	0-2	1	0	1	0	0	1	Ő	1	1	10
	Brittany Brewer		2-4	0-0	1-2	3	1	4	3	5	0	4	1	0	17
32	Dayo Olabode		1-2	1-1	1-2	1	2	3	2	4	0	1	0	0	13
42	Ionna McKenzie		0-0	0-0	0-0	0	0	0	0	0	0	0	0	0	3
	Team					3	5	8							
	Totals		21-52	6-19	8-16	10	23	33	12	56	8	15	3	5	200
			Total	3-Ptr		Reb	ioun	ds							
	Plaver		FG-FG/	FG-FGA	FT-FTA	Off	Def	Tot	PF	TP	А	то	Blk	Stil	Min
	Player Kevanna Harris		FG-FG/ 2-5	FG-FGA	FT-FTA 0-1	Off 2	Def 3	Tot 5	PF 2	TP 4	A	то 3	Blk	Sti 1	
00		*													23
00 03	Keyanna Harris	-	2-5	0-1	0-1	2	3	5	2	4	1	3	0	1	23 37
00 03 20 23	Keyanna Harris Jessica Thomas	*	2-5 3-12	0-1 0-7	0-1 4-6	2	3 3	5	2	4 10	1	3 1	0	1 0	23 37 27
00 03 20 23	Keyanna Harris Jessica Thomas Keyona Hayes	*	2-5 3-12 5-12	0-1 0-7 0-0	0-1 4-6 2-2	2 0 6	3 3 4	5 3 10	2 0 3	4 10 12	1 4 3	3 1 2	0 0 2	1 0 2	23 37 27 33
00 03 20 23 30	Keyanna Harris Jessica Thomas Keyona Hayes Adrienne Motley Erykah Davenport Laura Cornelius	*	2-5 3-12 5-12 6-11 4-6 8-13	0-1 0-7 0-0 2-4 0-0 6-10	0-1 4-6 2-2 0-0 0-0 0-0	2 0 6 1 4 0	3 3 4 3 4 1	5 3 10 4 8 1	2 0 3 1 2 1	4 10 12 14 8 22	1 4 3 1 0	3 1 2 0 0 1	0 2 3 0 0	1 0 2 2 0 1	23 37 27 33 26 22
00 03 20 23 30 01	Keyanna Harris Jessica Thomas Keyona Hayes Adrienne Motley Erykah Davenport Laura Cornelius Shaneese Bailey	*	2-5 3-12 5-12 6-11 4-6 8-13 1-2	0-1 0-7 0-0 2-4 0-0 6-10 0-1	0-1 4-6 2-2 0-0 0-0 0-0 0-0 0-0	2 0 6 1 4 0 1	3 4 3 4 1 3	5 3 10 4 8 1 4	2 0 3 1 2 1 1	4 10 12 14 8 22 2	1 4 3 1 0 0	3 1 2 0 0 1 1	0 2 3 0 0 0	1 2 2 0 1	23 37 27 33 26 22 12
00 03 20 23 30 01 04	Keyanna Harris Jessica Thomas Keyona Hayes Adrienne Motley Erykah Davenport Laura Cornelius Shaneese Bailey Nigia Greene	*	2-5 3-12 5-12 6-11 4-6 8-13	0-1 0-7 0-0 2-4 0-0 6-10	0-1 4-6 2-2 0-0 0-0 0-0	2 0 6 1 4 0 1 0	3 4 3 4 1 3 0	5 3 10 4 8 1 4 0	2 0 3 1 2 1 1 0	4 10 12 14 8 22 2 0	1 4 3 1 0	3 1 2 0 0 1	0 2 3 0 0 0 0	1 2 2 0 1 0 0	23 37 27 33 26 22 12
00 03 20 23 30 01 04 05 12	Keyanna Harris Jessica Thomas Keyona Hayes Adrienne Motley Erykah Davenport Laura Cornelius Shaneese Bailey Nigia Greene Sarah Mortensen	*	2-5 3-12 5-12 6-11 4-6 8-13 1-2 0-2 0-0	0-1 0-7 0-0 2-4 0-0 6-10 0-1 0-2 0-0	0-1 4-6 2-2 0-0 0-0 0-0 0-0 0-0 0-0 0-0 0-0	2 0 6 1 4 0 1 0 0	3 4 3 4 1 3 0 0	5 3 10 4 8 1 4 0 0	2 0 3 1 2 1 1 0 0	4 10 12 14 8 22 2 0 0	1 4 3 1 0 0 0 0	3 1 2 0 1 1 1 1 0	0 2 3 0 0 0 0 0 0	1 2 2 0 1 0 0 0 0	23 37 27 33 26 22 12 10 10
00 03 20 23 30 01 04 05 12 21	Keyanna Harris Jessica Thomas Keyona Hayes Adrienne Motley Erykah Davenport Laura Cornelius Shaneese Bailey Nigia Greene Sarah Mortensen Emese Hof	*	2-5 3-12 5-12 6-11 4-6 8-13 1-2 0-2 0-0 1-3	0-1 0-7 0-0 2-4 0-0 6-10 0-1 0-2 0-0 0-0 0-0	0-1 4-6 2-2 0-0 0-0 0-0 0-0 0-0 0-0 0-0 0-0	2 0 6 1 4 0 1 0 0 1	3 4 3 4 1 3 0 0 1	5 3 10 4 8 1 4 0 0 2	2 0 3 1 2 1 1 0 0 2	4 10 12 14 8 22 2 0 0 0 2	1 4 3 1 0 0 0 0 0 0	3 1 2 0 1 1 1 0 0 0	0 2 3 0 0 0 0 0 0 1	1 2 2 0 1 0 0 0 0 0 0	23 37 27 33 26 22 12 10 10 1 6
D0 D3 20 23 30 D1 D4 D5 12 21	Keyanna Harris Jessica Thomas Keyona Hayes Adrienne Motley Erykah Davenport Laura Cornelius Shaneese Bailey Nigia Greene Sarah Mortensen Ernese Hof Khaila Prather	*	2-5 3-12 5-12 6-11 4-6 8-13 1-2 0-2 0-0	0-1 0-7 0-0 2-4 0-0 6-10 0-1 0-2 0-0	0-1 4-6 2-2 0-0 0-0 0-0 0-0 0-0 0-0 0-0 0-0	2 0 6 1 4 0 1 0 0 1 0 0	3 4 3 4 1 3 0 0 1 0	5 3 10 4 8 1 4 0 2 0 2	2 0 3 1 2 1 1 0 0	4 10 12 14 8 22 2 0 0	1 4 3 1 0 0 0 0	3 1 2 0 1 1 1 1 0	0 2 3 0 0 0 0 0 0	1 2 2 0 1 0 0 0 0	23 37 27 33 26 22 12 10 10 1 6
D0 D3 20 23 30 D1 D4 D5 12 21	Keyanna Harris Jessica Thomas Keyona Hayes Adrienne Motley Erykah Davenport Laura Cornelius Shaneese Bailey Nigia Greene Sarah Mortensen Emese Hof Khaila Prather Team	*	2-5 3-12 5-12 6-11 4-6 8-13 1-2 0-2 0-0 1-3 0-0	0-1 0-7 0-0 2-4 0-0 6-10 0-1 0-2 0-0 0-0 0-0	0-1 4-6 2-2 0-0 0-0 0-0 0-0 0-0 0-0 0-0 0-0	2 0 6 1 4 0 1 0 0 1 0 0 1 0 0	3 4 3 4 1 3 0 0 1 0 2	5 3 10 4 8 1 4 0 2 0 2 0 2	2 0 3 1 2 1 1 0 0 2 0	4 10 12 14 8 22 2 0 0 0 2 0 0	1 4 3 1 0 0 0 0 0 0 0	3 1 2 0 0 1 1 1 1 0 0 0 0	0 2 3 0 0 0 0 0 1 0	1 2 2 0 1 0 0 0 0 0 0	23 37 27 33 26 22 12 10 1 1 6 3
D0 D3 20 23 30 D1 D4 D5 12 21	Keyanna Harris Jessica Thomas Keyona Hayes Adrienne Motley Erykah Davenport Laura Cornelius Shaneese Bailey Nigia Greene Sarah Mortensen Ernese Hof Khaila Prather	*	2-5 3-12 5-12 6-11 4-6 8-13 1-2 0-2 0-0 1-3	0-1 0-7 0-0 2-4 0-0 6-10 0-1 0-2 0-0 0-0 0-0	0-1 4-6 2-2 0-0 0-0 0-0 0-0 0-0 0-0 0-0 0-0	2 0 6 1 4 0 1 0 0 1 0 0	3 4 3 4 1 3 0 0 1 0	5 3 10 4 8 1 4 0 2 0 2	2 0 3 1 2 1 1 0 0 2 0	4 10 12 14 8 22 2 0 0 0 2	1 4 3 1 0 0 0 0 0 0 0	3 1 2 0 1 1 1 0 0 0	0 2 3 0 0 0 0 0 0 1	1 2 2 0 1 0 0 0 0 0 0	23 37 27 33 26 22 12 10 1 1 6 3
00 03 20 23 30 01 04 05 12 21 25	Keyana Harris Jessica Thomas Keyona Hayes Adrienne Motley Erykah Davenport Laura Cornelius Shaneese Bailey Nigia Greene Sarah Mortensen Emese Hof Khalia Prather Team Totals (%) 1141: 14-32 43.8%	* * * *	2-5 3-12 5-12 6-11 4-6 8-13 1-2 0-2 0-0 1-3 0-0 30-66 half: 1	0-1 0-7 0-0 2-4 0-0 6-10 0-1 0-2 0-0 0-0 0-0 0-0 8-25 5-34 47.:	0-1 4-6 2-2 0-0 0-0 0-0 0-0 0-0 0-0 0-0 0-0 0-0	2 0 6 1 4 0 1 0 0 1 0 0 1 5 ne: 3	3 4 3 4 1 3 0 0 1 0 2 24 0-66	5 3 10 4 8 1 4 0 2 0 2 39 39	2 0 3 1 2 1 1 0 0 2 0 12 .5%	4 10 12 14 8 22 2 0 0 0 2 0 0 2 0	1 4 3 1 0 0 0 0 0 0 0	3 1 2 0 0 1 1 1 1 0 0 0 0	0 2 3 0 0 0 0 0 1 0	1 0 2 0 1 0 0 0 0 0 0 0 0 0 0 0	23 37 27 33 26 22 12 10 10 1 6 3 200
00 03 20 23 30 01 04 05 12 21 25 FG 3FG	Keyanna Harris Jessica Thomas Keyona Hayes Adrienne Motley Erykah Davenport Laura Cornelius Stancese Balley Nigia Greene Sarah Mortensen Emese Hof Khalia Prather Team Totals % 1st Heli: 14-32 43.8% % 1st Heli: 314 27.3%	* * * *	2-5 3-12 5-12 6-11 4-6 8-13 1-2 0-2 0-0 1-3 0-0 30-66 half: 1 half: 5	0-1 0-7 0-0 2-4 0-0 6-10 0-1 0-2 0-0 0-0 0-0 0-0 8-25 6-34 47.: -14 35.:	0-1 4-6 2-2 0-0 0-0 0-0 0-0 0-0 0-0 0-0 0-0 0-0	2 0 6 1 4 0 1 0 0 1 0 0 1 5 ne: 3 ne: 4	3 4 3 4 1 3 0 0 1 0 2 24 0-66 3-25	5 3 10 4 8 1 4 0 2 0 2 39 39	2 0 3 1 2 1 1 0 0 2 0 12 .5% .0%	4 10 12 14 8 22 2 0 0 0 2 0 0 2 0	1 4 3 1 0 0 0 0 0 0 0	3 1 2 0 0 1 1 1 1 0 0 0 0	0 2 3 0 0 0 0 0 1 0	1 0 2 0 1 0 0 0 0 0 0 0 0 0 0 0	23 37 27 33 26 22 12 10 1 1 6 3 200 200 200
00 03 20 23 30 01 04 05 12 21 25 FG 3FG FT	Keyana Harris Jessica Thomas Keyona Hayes Adrienne Motley Erykah Davenport Laura Cornelius Stanesee Balley Nigia Greene Sarah Mortensen Ermese Hof Khaila Prather Team Totals % 1st Half: 14-32 438% % 1st Half: 31-1 27.3%	* * * * *	2-5 3-12 5-12 6-11 4-6 8-13 1-2 0-0 1-3 0-0 1-3 0-0 30-66 half: 1 half: 5	0-1 0-7 0-0 2-4 0-0 6-10 0-1 0-2 0-0 0-0 0-0 8-25 6-34 47.: 5-8 75.0	0-1 4-6 2-2 0-0 0-0 0-0 0-0 0-0 0-0 0-0 0-0 0-0	2 0 6 1 4 0 1 0 0 1 0 0 1 5 ne: 3 ne: 4	3 4 3 4 1 3 0 0 1 0 2 24 0-66	5 3 10 4 8 1 4 0 2 0 2 39 39	2 0 3 1 2 1 1 0 0 2 0 12 .5%	4 10 12 14 8 22 2 0 0 0 2 0 0 2 0	1 4 3 1 0 0 0 0 0 0 0	3 1 2 0 0 1 1 1 1 0 0 0 0	0 2 3 0 0 0 0 0 1 0	1 0 2 0 1 0 0 0 0 0 0 0 0 0 0 0	23 37 27 33 26 22 12 10 10 1 6 3 200
00 03 20 23 30 01 04 05 12 21 25 FG 3FG FT Offic	Keyanna Harris Jessica Thomas Keyona Hayes Adrienne Motley. Erykah Davenport Laura Cornelius Shanese Bailey. Shanese Bailey. Sarah Mortensen. Emese Hof Khaila Prather Totals % 1st Half: 14-32 43.8% % 1st Half: 14-32 43.8% % 1st Half: 0.1 0.0%	* * * * * * * * * * * * * * * * * * *	2-5 3-12 5-12 6-11 4-6 8-13 1-2 0-2 0-0 1-3 0-0 30-66 half: 1 half: 1 half: 2 half: S	0-1 0-7 0-0 2-4 0-0 6-10 0-1 0-2 0-0 0-0 0-0 0-0 0-0 8-25 6-34 47:: 5-8 75:0 mith	0-1 4-6 2-2 0-0 0-0 0-0 0-0 0-0 0-0 0-0 0-0 0-0	2 0 6 1 4 0 1 0 0 1 0 0 1 5 ne: 3 ne: 4	3 4 3 4 1 3 0 0 1 0 2 24 0-66 3-25	5 3 10 4 8 1 4 0 2 0 2 39 39	2 0 3 1 2 1 1 0 0 2 0 12 .5% .0%	4 10 12 14 8 22 2 0 0 0 2 0 0 2 0	1 4 3 1 0 0 0 0 0 0 0	3 1 2 0 0 1 1 1 1 0 0 0 0	0 2 3 0 0 0 0 0 1 0	1 0 2 0 1 0 0 0 0 0 0 0 0 0 0 0	23 37 27 33 26 22 12 10 1 6 3 200 200 0eadbz ebourn
00 03 20 23 30 01 04 05 12 21 25 FG 3FG FT Offic Fect	Keyana Harris Jessica Thomas Keyona Hayes Adrienne Motley Erykah Davenport Laura Cornelius Stanesee Balley Nigia Greene Sarah Mortensen Ermese Hof Khaila Prather Team Totals % 1st Half: 14-32 438% % 1st Half: 31-1 27.3%	* * * * * * * * * * * * * * * * * * *	2-5 3-12 5-12 6-11 4-6 8-13 1-2 0-2 0-0 1-3 0-0 30-66 half: 1 half: 1 half: 2 half: S	0-1 0-7 0-0 2-4 0-0 6-10 0-1 0-2 0-0 0-0 0-0 0-0 0-0 8-25 6-34 47:: 5-8 75:0 mith	0-1 4-6 2-2 0-0 0-0 0-0 0-0 0-0 0-0 0-0 0-0 0-0	2 0 6 1 4 0 1 0 0 1 0 0 1 5 ne: 3 ne: 4	3 4 3 4 1 3 0 0 1 0 2 24 0-66 3-25	5 3 10 4 8 1 4 0 2 0 2 39 39	2 0 3 1 2 1 1 0 0 2 0 12 .5% .0%	4 10 12 14 8 22 2 0 0 0 2 0 0 2 0	1 4 3 1 0 0 0 0 0 0 0	3 1 2 0 0 1 1 1 1 0 0 0 0	0 2 3 0 0 0 0 0 1 0	1 0 2 0 1 0 0 0 0 0 0 0 0 0 0 0	23 37 27 33 26 22 12 10 1 6 3 200 200 0eadbz ebourn
00 03 20 23 30 01 05 12 21 25 FG 3FG FT Offic Fech Atte	Keyanna Harris Jessica Thomas Keyona Nayes Adrianne Motley Erykah Davenport Laura Cornelius Shaneese Bailey Nigia Greene Sarah Mortensen Emese Höf Khalia Prather Team Totas Visis Heit : 3-11 22/3 Visis Heit : 3-10 20/3 Visis Heit : 3-10 20/3 Visis Heit : 3-10 20/3 Visis Heit : 3-10 20/3 Visis Heit : 3-10 20/3	6 2nc 6 2nc 6 2nc 6 2nc 1tain, ; #2	2-5 3-12 5-12 6-11 4-6 8-13 1-2 0-2 0-0 1-3 0-0 30-66 half: 1 half: 1/22 Mia	0-1 0-7 0-0 2-4 0-0 6-10 0-1 0-2 0-0 0-0 0-0 0-0 8-25 6-34 47.: -14 35.: 6-8 75.0 mith mi-Keyona d 4th	0-1 4-6 2-2 0-0 0-0 0-0 0-0 0-0 0-0 0-0 0-0 0-0	2 0 6 1 4 0 1 0 0 1 0 0 1 5 ne: 3 ne: 4	3 4 3 4 1 3 0 0 1 0 2 4 0.66 3-25 6-9	5 3 10 4 8 1 4 0 2 0 2 39 32 66	2 0 3 1 2 1 1 1 0 0 2 0 0 12 .5% .0% .7%	4 10 12 14 8 22 2 0 0 2 0 74	1 4 3 1 0 0 0 0 0 0 0 0 0 12	3 1 2 0 0 1 1 1 1 1 0 0 0 9	0 2 3 0 0 0 0 0 0 0 0 0 0 0 0 0 0 0 0 5 7 5 8	1 0 2 0 1 0 0 0 0 0 0 0 0 0 0 0 0 0 0 0	33 26 22 12 10 1 1 6 3 200 0 eedbar 1
00 03 20 23 30 01 05 12 21 25 FG 3FG FT Offic Fech Atte	Keyanna Harris Jessica Thomas Keyona Hayes Adrienne Motley Erykah Davenport Laura Cornellius Jaura Cornellius Nigia Greenellus Nigia Greenellus Nigia Greenellus Khalia Prather Team Totals % 1st Half: 14-12 43.8% % 1st Half: 16-11 22.3% % 1st Half: 16-11 22.3% % 1st Half: 16-11 22.3%	6 2nc 6 2nc 6 2nc 6 2nc 7tain, 7	2-5 3-12 5-12 6-11 4-6 8-13 1-2 0-0 0-0 1-3 0-0 30-66 half: 1 half: 1 half: 9 half: 9	0-1 0-7 0-0 2-4 0-0 6-10 0-1 0-2 0-0 0-0 0-0 8-25 6-34 47:: 	0-1 4-6 2-2 0-0 0-0 0-0 0-0 0-0 0-0 0-0 0-0 0-0	2 0 6 1 4 0 1 0 0 1 0 0 1 5 ne: 3 ne: 4	3 4 3 4 1 3 0 0 1 0 2 24 0-66 3-25	5 3 10 4 8 1 4 0 2 0 2 39 32 66	2 0 3 1 2 1 1 0 0 2 0 12 .5% .7%	4 10 12 14 8 22 2 0 0 2 0 74	1 4 3 1 0 0 0 0 0 0 0 0 0 0 0 0 0 0 0 0 0 0	3 1 2 0 0 1 1 1 1 0 0 0 9	0 2 3 0 0 0 0 0 0 0 0 0 0 0 0 0 0 0 0 5 7 5 8	1 0 2 2 0 1 0 0 0 0 0 0 0 0 0 0 0 0 0 0	23 37 27 33 26 22 12 10 1 6 3 200 200 0eadbz ebourn

Official Basketball Box #18/16 Miami vs #9/1 12/01/16 7:00 p.m. at	0 Ohio Stat	e					Official Basketball Box Score Old Dominion vs #18/16 Mi 12/04/16 2:02 p.m. at Cora
#18/16 Miami 94 • 6-1							Old Dominion 56 • 3-3
	Total	3-Ptr	Rehounds				
## Plaver	EG-EGA	FG-FGA FT-FT/	Off Def Tot P	F TP	A TO BI	k Stil Min	## Player
00 Kevanna Harris	f 3-8	2-2 0-0		1 8	1 1 (01 Manaya Jones *
20 Kevona Haves	f 9-14	1-1 4-7		4 23	1 2 0		02 Makayla Timmons *
30 Ervkah Davenport	f 5-7	0-0 0-0		5 10	0 0 0		25 Jennie Simms
03 Jessica Thomas	4-8	1-1 7-8		2 16	5 1 0		30 Ashley Jackson * 40 Destinee Young *
23 Adrienne Motley		0-4 6-6		2 10	8 2 0		40 Destinee Young *
01 Laura Cornelius	9 1-11	1-3 4-6		2 0 4 11	3 1 (04 Jessica Munoz
01 Laura Cornellus 04 Shaneese Bailey	1-1	0-0 2-2		4 11 7 4	0 1 0		os Gianna Smith
					0 0 0		14 Annika Holopainen
os Nigia Greene	3-7						20 Kevana Brown
21 Emese Hof	2-4	0-0 1-1		35	0 2 0		34 Odegua Oigbokie
25 Khaila Prather	0-0	0-0 0-0		1 0	0 2 0	0 0 1	Team
Team Totals	31-67	7-15 25-32	1 3 4	4 94	18 13 0	5 225	Totals
FG % 1st Half: 13-33 39.4% 3FG % 1st Half: 3-6 50.0% FT % 1st Half: 12-14 85.7% #9/10 Ohio State 89 •	6 2nd half: 3 6 2nd half: 8	I-8 37.5% OT	: 1-1 100.0	Game:	31-67 46. 7-15 46. 25-32 78.	7% Rebounds	FG % 1st Half: 9-28 32.1% 2nd 3FG % 1st Half: 2-7 28.6% 2nd FT % 1st Half: 5-8 62.5% 2nd #18/16 Miami 66 • 7-1
#9/10 Onio State 89 •	J-J Total	3-Ptr	Rehounds				** Player
## Plaver		FG-FGA FT-FT/		F TP	A TO BI	K Stil Min	00 Kevanna Harris *
	f 5-6	0-0 1-3		r 1P 2 11	1 0 3		03 Jessica Thomas
22 Alexa Hart 32 Shavla Cooper	f 6-11	1-4 4-6		4 17	3 8 0		20 Kevona Haves *
		5-11 6-7		4 1/	250		23 Adrienne Motley *
03 Kelsey Mitchell 04 Sierra Calhoun		1-7 1-2		4 29	0 0 0		30 Erykah Davenport *
							01 Laura Cornelius
20 Asia Doss	g 1-6	0-3 2-2		54			04 Shaneese Bailey
00 Tori Mccoy	2-2	0-0 1-2					os Nigia Greene
23 Kiara Lewis	5-8	1-3 0-0		2 11	1 1 (12 Sarah Mortensen
24 Makayla Waterman	2-2	0-0 0-5		2 4	0 1 1	L 0 15	21 Emese Hof
Team			1 2 3				25 Khaila Prather
Totals	33-69	8-28 15-27	12 29 41 2	3 89	9 17 5	5 2 225	Team
FG % 1st Half: 10-31 32.3% 3FG % 1st Half: 1-13 7.7% FT % 1st Half: 9-14 64.3%	6 2nd half: 6 6 2nd half: 6	-10 60.0% OT	1-5 20.0%	Game:	33-69 47.1 8-28 28.0 15-27 55.0	5% Rebounds	Totals FG % 1st Half: 7-25 28.0% 2nd 3FG % 1st Half: 1-4 25.0% 2nd FT % 1st Half: 8-10 80.0% 2nd
Officials: Sue Blauch, Mark Zent Technical fouls: #18/16 Miami-I Attendance: 4165	None. #9/10 OI						Officials: Jennifer Rezac, Mark Hardcas Technical fouls: Old Dominion-TEAM. a Attendance: \$37
Score by periods	1st 2nd 3n			In O		Fast	Score by periods 1st
#18/16 Miami	17 24 19		4	sint T/ 38 1		reak Bench 8 29	Old Dominion 12
#9/10 Ohio State	22 8 29	25 5 8		12 2		10 20	#18/16 Miami 16
Last FG - UM OT-01:47, OSU OT-0 Largest lead - UM by 11 2nd-02:25 UM led for 33:01. OSU led for 09:41	OSU by 5 1st-00				ied - 3 times. anged - 13 tin	nes.	Last FG - ODU 4th-00:40, UM 4th-02:28, Largest lead - ODU by 2 2nd-01:52, UM by ODU led for 05:18. UM led for 31:11. Gam

off	cial Basketball Box S	Scor	e Gai	me Tota	als Fi	nal	Stat	isti	ics	_	_			_	
DId	Dominion vs #18/1	6 Mi	ami												
	04/16 2:02 p.m. at	Cora	Gable	5, FId.	watsc	o ce	inte	"							
Dic	Dominion 56 • 3-3		Total	3-Ptr		D -1	houn								
	Player			FG-FGA					PF	тр		то		Sti	Min
1	Manava Jones		4-10	0-0	1-4	3	6	9	3	9	0	2	1 1	1	30
			1-5	0-0	0-0	0	1	1	3	2	2	5	0	0	
2	Makayla Timmons Jennie Simms		1-5	3-5	5-6	1	4	5	4	24	2	4	0	3	21
5					2-2	0	3	3	3		1	1	1	0	
)	Ashley Jackson		1-3	0-1		3	10	13		4	3	3			16
2	Destinee Young		6-12 0-2	0-0	0-1	0	10		4	12	3	5	1	1	36
0	Rhaven Kemp							1		0				2	16
4	Jessica Munoz		0-0	0-0	0-0	0	0		0	0	0	0	0		5
5	Gianna Smith		1-4	1-2	2-4	1	0	1	2	5	0	1	0	1	22
4	Annika Holopainen		0-0	0-0	0-0	0	0	0	0	0	0	0	0	0	0+
0	Keyana Brown		0-2	0-2	0-2	0	0	0	0	0	0	0	0	0	8
4	Odegua Oigbokie		0-1	0-0	0-0	0	1	1	1	0	0	0	0	0	9
	Team					2	3	5				1			
	Totals		21-55	4-13	10-19	10	29	39	21	56	12	22	3	8	200
FŤ	% 1st Half: 2-7 28.6% % 1st Half: 5-8 62.5% 8/16 Miami 66 • 7-1	2nd	I half: 2 I half: 5-	-6 33.3 -11 45.5		ne: 1	10-19		.8% .6%						ebounds 4
			Total	3-Ptr		Rel	boun	ds							
	Player		FG-FGA	FG-FGA	FT-FTA	Off	Def	Tot	PF	TP	A	то	Blk	Stl	Min
2	Kevanna Harris		0-5	0-2	2-2	2	1	3	1	2	3	1	0	2	23
3	Jessica Thomas		6-12	2-4	7-10	0	3	3	3	21	5	4	0	3	34
0	Keyona Hayes		6-12	0-1	6-7	2	5	7	3	18	2	2	1	1	28
3	Adrienne Motley	х	1-6	0-1	0-0	1	1	2	3	2	2	1	0	0	23
0	Ervkah Davenport		4-8	0-0	0-2	1	4	5	3	8	0	0	2	5	24
1	Laura Cornelius		1-3	1-1	0-0	0	0	0	1	3	0	3	0	2	22
4	Shaneese Bailey		0-2	0-1	0-0	0	3	3	0	0	0	1	0	0	9
5	Nigia Greene		3-3	1-1	2-2	0	2	2	1	9	0	1	0	1	17
2	Sarah Mortensen		0-0	0-0	0-0	ō	0	0	0	ō	0	0	0	0	2
1	Emese Hof		1-6	0-0	1-2	2	4	6	2	3	1	1	1	Ō	15
5	Khaila Prather		0-1	0-0	0-0	0	0	0	1	ō	0	1	0	1	3
	Team					0	6	6		-		-		-	
-	Totals		22-58	4-11	18-25	8	29	37	18	66	13	15	4	15	200
FG	% 1st Half: 7-25 28.0% % 1st Half: 1-4 25.0% % 1st Half: 8-10 80.0%	2nc	half: 3	-33 45.5 -7 42.9 -15 66.7	9% Gan	ne:	22-58 4-11 18-25	36	.4%						beadball ebounds 6
te	ials: Jennifer Rezac, Mark H nical fouls: Old Dominion-Ti idance: 537	EAM.	#18/16 M	iami-Non											
	re by periods	1st	2nd 3rd		Total		Point		In Paint	01 T/		2nd hano		est eak	Bench
	Dominion	12	13 15	16	56										
	/16 Miami	16	7 20		66		ODU		16 24	1	5	9 4		7	5 15

Official Basketball Box Score -- Game Totals -- Final Statistics Loyola Chicago vs #14/16 Miami 12/06/16 11:00 a.m. at Coral Gables, Fla. (Watsco Center) Loyola Chicago 43 • 0-8 Player Rever Artie Salmon Sal. Lee Williams Kattyn Williams Kattyn Williams Citiana Negatu Minams Siana Mayers Siana Mayers Siana Segars Kiana Coomber Team Totals For sit blaf. #-23.348% FG % 1st Half: 8-23 34.8% 2nd half: 8-29 27.6% Game: 16-52 30.8% 3FG % 1st Half: 2-7 28.6% 2nd half: 2-7 28.6% Game: 14-14 28.6% FT % 1st Half: 4-6 66.7% 2nd half: 3-7 42.9% Game: 7-13 53.8% Deadball Rebounds 3 #14/16 Miami 81 • 8-1 Figure 1 Total J-Prof Rebounds 25 Physer FG-FGA/IG-FGA/IT-FA Off-TA 3-Pt

Officials: Maj Forsberg, Pualani Spurlock, Tim Daley Technical fouls: Loyola Chicago-None. #14/16 Miami-None. Attendance: 4989 Program record for home attendance

Score by periods	1st	2nd	3rd	4th	Total		In	Off	2nd	Fast	
Loyola Chicago	11	11	8	13	43	Points	Paint 20	T/O	Chance	Break	Bencl 18
#14/16 Miami	20	12	29	20	81	UM	38	19	12	19	46
Last FG - LUC 4th-04:10, UM 4th- Largest lead - LUC by 2 1st-04:13 LUC led for 00:14. UM led for 36:	. UM by	/ 38 4ti 1e was	h-00:1 tied fi	9. pr 03:3	16.				- 2 times ged - 2 ti		

Deadball Rebound: 3

27

@CANESWBB | HURRICANESPORTS.COM

#1	3/12 Miami 69 • 9-1			3-Ptr											
	Plaver		Total		FT-FTA		Dof		PF	TP		то	011/	cul	Min
00	Kevanna Harris	,	2-5	1-1	1-2	1	4	5	1	6	1	2	1	1	23
20	Keyona Haves	f	0-2	0-0	3-4	0	3	3	2	3	0	1	0	1	16
30	Erykah Davenport		2-4	0-0	0-1	2	3	5	3	4	ő	2	1	1	17
03	lessica Thomas	a	3-11	2-4	4-4	õ	1	1	3	12	5	4	Ô	1	26
23		9	8-13	2-6	4-5	0	ŝ	5	2	22	2	0	0	1	31
01			2-6	0-2	0-0	3	3	6	1	4	1	2	Ő	Ó	24
04	Shaneese Bailey		0-3	0-0	0-0	3	1	4	2	0	0	1	0	õ	11
05	Nigia Greene		1-3	0-0	0-0	0	1	1	0	2	0	0	1	1	17
12	Sarah Mortensen		4-5	3-3	1-2	2	1	3	1	12	0	2	0	1	12
15	Neydja Petithomme		0-0	0-0	0-0	0	0	0	0	0	0	0	0	0	1
21	Emese Hof		0-2	0-0	1-2	0	3	3	2	1	0	0	0	0	9
22			0-1	0-0	1-2	0	0	0	1	1	0	2	1	0	3
25	Khaila Prather		0-1	0-0	0-0	2	0	2	1	0	0	0	2	0	7
51	Serena-Lynn Geldof		1-1	0-0	0-0	1	1	2	1	2	0	1	1	0	3
	Team					1	2	3							_
3FC	Totals 5 % 1st Half: 14-30 46.7% 5 % 1st Half: 6-10 60.0% 7 % 1st Half: 10-14 71.4% U 49 • 1-7	2nd	d half: 1 d half: 9	-27 33.3 2-6 33.3 3-8 62.5	1% Garr 1% Garr	ie: 1	13-57 8-16 .5-22	50 68	.4%	69	9	17	7		200 leadball ebounds 2
3FC FT	5 % 1st Half: 14-30 46.7% 5 % 1st Half: 6-10 60.0% 7 % 1st Half: 10-14 71.4% U 49 • 1-7 Player	2nd	half: 9 half: 2 half: 5 Total	-27 33.3 1-6 33.3 1-8 62.5 3-Ptr FG-FGA	1% Garr 1% Garr	Reb	13-57 8-16 .5-22	40 50 68 1s	.4% .0% .2%	TP	A	то		sti	eadball
3FC FT FT 01	5 % 1st Half: 14-30 46.7% 5 % 1st Half: 6-10 60.0% 7 % 1st Half: 10-14 71.4% U 49 • 1-7 Player Kiandre'A Pound	2nd	thalf: 9 thalf: 2 thalf: 5 Total FG-FGA 0-3	-27 33.3 -6 33.3 -8 62.5 3-Ptr FG-FGA 0-1	1% Gan 1% Gan 1% Gan 1% Gan	e: 2 ie: 1 ie: 1 Ret Off	13-57 8-16 .5-22 bound Def	40 50 68 1s <u>Tot</u> 3	.4% .0% .2%	TP	<u>A</u>	<u>T0</u>	Blk	sti	Min 16
3FC FI 60 01	5 % 1st Half: 14-30 46.7% 5 % 1st Half: 6-10 60.0% 7 % 1st Half: 10-14 71.4% U 49 • 1-7 Player Klandre'A Pound Janka Hegedus	2nc 2nc f	Total FG-FGA 0-3 5-10	-27 33.3 -6 33.3 -8 62.5 3-Ptr FG-FGA 0-1 0-0	1% Gam 1% Gam 1% Gam 1% Gam	re: 2 re: 1 re: 1 Ret Off 2 3	13-57 8-16 5-22 000000 Def 1 6	40 50 68 1s Tot 3	.4% .0% .2%	TP 0 13	A 1 0	T0 2 2	Blk 0	Sti 0	Min 16 36
3FC FI 01 13	5 % 1st Half: 14-30 46.7% 5 % 1st Half: 6-10 60.0% 7% 1st Half: 10-14 71.4% U 49 • 1-7 Player Klandre'A Pound Janka Hegedus Kristian Hudson	2nc 2nc f f g	Total FG-FGA 0-3 5-10 6-14	-27 33.3 -6 33.3 -8 62.5 -8 7 -8 62.5 -8 7 -8 7 -8 7 -8 7 -8 7 -8 7 -8 7 -8 7	1% Gam 1% Gam 1% Gam 1% Gam 0-0 3-3 2-2	Reb 0ff 2 0	3-57 8-16 5-22 00000 Def 1 6 7	40 50 68 1s Tot 3 9 7	.4% .0% .2% PF 1 3 2	TP 0 13 14	A 1 0 1	TO 2 2 7	Blk 0 1 0	Stl 0 1	Min 16 39
3FC FI 01 13 15 21	3 % 1st Half: 14-30 46.7% 3 % 1st Half: 6-10 60.0% 7 % 1st Half: 10-14 71.4% U 49 • 1-7 Player Kiandre'A Pound Janka Hegedus Kristian Hudson Alexis Gordon	2nc 2nc 7 7 9 9	Total FG-FGA 0-3 5-10 6-14 3-8	-27 33.3 -6 33.3 -8 62.5 3-Ptr FG-FGA 0-1 0-0 0-3 2-5	P% Gam P% Gam P% Gam FT-FTA 0-0 3-3 2-2 2-2	Ret 0 0 0 0 0	3-57 8-16 5-22 00000 Def 1 6 7 2	40 50 68 1s Tot 3 9 7 2	.4% .0% .2% PF 1 3 2 3	TP 0 13 14 10	A 1 0 1 0	TO 2 2 7 1	Blk 0 1 0	Sti 0 1 2	Min 16 39 24
3FC FI 01 13 15 21 23	5 % 1st Half: 14-30 46.7% 5 % 1st Half: 6-10 60.0% % 1st Half: 10-14 71.4% U 49 • 1-7 Player Klandre'A Pound Janka Hegedus Kristian Hudson Alexis Gordon Nikolina Todorovic	2nc 2nc f f g	Total FG-FGA 0-3 5-10 6-14 3-8 0-3	-27 33.3 -6 33.3 -8 62.5 3-Ptr FG-FGA 0-1 0-0 0-3 2-5 0-0	I% Gam 1% Gam	Rek Off 2 3 0 0 0	13-57 8-16 5-22 00000 00000 00000 00000 00000 00000 0000	40 50 68 1s Tot 3 9 7 2 1	.4% .0% .2% PF 1 3 2 3 0	TP 0 13 14 10 0	A 1 0 1 0	TO 2 2 7 1 0	Blk 0 1 0 0	Stl 0 1 2 1	Min 16 36 39 24 20
3FC FI 01 13 15 21 23 03	3 % 1st Half: 14-30 46.7% 5 % 1st Half: 6-10 60.0% 1% 1st Half: 10-14 71.4% U 49 • 1-7 Player Klandre'A Pound Janka Hegedus Kristian Hudson Alexis Gordon Nikolina Todorovic Tianah Alvarado	2nc 2nc 7 7 9 9	Total FG-FGA 0-3 5-10 6-14 3-8 0-3 3-9	-27 33.3 -6 33.5 -8 62.5 -8 62.5 -8 62.5 -8 62.5 -8 62.5 -8 62.5 -0 -1 -0 -0 0 -0 0 -3 2 -5 0 -0 1 -4	FT-FTA 0-0 3-3 2-2 2-2 0-0 4-6	Reb 0ff 2 3 0 0 0 0 0	23-57 8-16 5-22 00000 Def 1 6 7 2 1 3	40 50 68 1s Tot 3 9 7 2 1 3	.4% .0% .2% PF 1 3 2 3 0 3	TP 0 13 14 10 0 11	A 1 0 1 0 1 2	TO 2 7 1 0 2	Blk 0 1 0 0 0	Sti 0 1 2 1	Min 16 36 39 24 20 26
3FC FI 01 13 15 21 23 03 05	5 % 1st Half: 14-30 46.7% 5 % 1st Half: 6-10 60.0% 7% 1st Half: 10-14 71.4% U 49 • 1-7 Player Klandre'A Pound Janka Hegedus Kristian Hudson Alexis Gordon Nikolina Todorovic Tianah Alvarado Kayla Rogers	2nc 2nc 7 7 9 9	Total FG-FGA 0-3 5-10 6-14 3-8 0-3 3-9 0-4	-27 33.3 -6 33.3 -8 62.5 -8 7 -8	I% Gam I% Gam	Reb 0 0 0 0 0 0 0 0 0 0 0 0 0	13-57 8-16 5-22 00000 1 6 7 2 1 3 2	40 50 68 1s 7 2 1 3 2 1 3 2	.4% .0% .2% PF 1 3 2 3 0 3 2	TP 0 13 14 10 0 11 1	A 1 0 1 0 1 2 4	TO 2 7 1 0 2 3	Blk 0 1 0 0 0 0	Stl 0 1 2 1 0	Min 16 36 39 24 20 26 28
3FC FI 01 13 15 21 23 03 05 12	3 % 1st Half: 14-30 46.7% % 1st Half: 6-10 60.0% % 1st Half: 10-10 71.4% U 49 • 1-7 Player Klandref A Pound Janka Hegedus Kristian Hudson Alexis Gordon Nikolina Todorovic Tianah Alyarado Kayla Rogers Sydney Fields	2nc 2nc 7 7 9 9	thalf: 9 half: 2 half: 2 half: 5 half: 5 half: 5 half: 5 5-10 6-14 3-8 0-3 3-9 0-4 0-0	-27 33.2 -27 33.2 -26 33.3 -8 62.5 -8 62.5 -8 62.5 -8 62.5 -8 62.5 -9 -1 0-0 0-3 2-5 0-0 1-4 0-1 0-0	% Gam	Ret Off 2 3 0 0 0 0 0 1	13-57 8-16 5-22 00000 00000 1 6 7 2 1 3 2 0	40 50 68 1s 7 2 1 3 2 1 3 2 1	PF 1 3 2 3 0 3 2 0 3 2 0 3 0 3 2 0	TP 0 13 14 10 0 11 1 1 0	A 1 0 1 0 1 2 4 0	TO 2 7 1 0 2 3 0	Blk 0 1 0 0 0 0 0 0	Stl 0 1 2 1 0 0	Min 16 36 39 24 20 26 28 3
3FC FI 01 13 15 21 23 03 05 12	3 % 11 Hef: 14-30 46.7% 3 % 11 Hef: 10-14 71.4% U 49 • 1-7 Player Kiandre'A Pound Janka Hegedus Kristian Hudson Alexis Gordon Nikolina Todovic Tianah Alvarado Kayla Rogers Sydney Fields Amari Hawkins	2nc 2nc 7 7 9 9	Total FG-FGA 0-3 5-10 6-14 3-8 0-3 3-9 0-4	-27 33.3 -6 33.3 -8 62.5 -8 7 -8	I% Gam I% Gam	Reb 0 0 0 0 0 0 0 0 0 0 0 0 0	13-57 8-16 5-22 00000 1 6 7 2 1 3 2	40 50 68 1s 7 2 1 3 2 1 3 2	.4% .0% .2% PF 1 3 2 3 0 3 2	TP 0 13 14 10 0 11 1	A 1 0 1 0 1 2 4	TO 2 7 1 0 2 3	Blk 0 1 0 0 0 0	Stl 0 1 2 1 0	Min 16 36 39 24 20 26 28
3FC FI 01 13 15 21 23 03 05 12	3 % 1st Half: 14-30 46.7% % 1st Half: 6-10 60.0% % 1st Half: 10-10 71.4% U 49 • 1-7 Player Klandref A Pound Janka Hegedus Kristian Hudson Alexis Gordon Nikolina Todorovic Tianah Alyarado Kayla Rogers Sydney Fields	2nc 2nc 7 7 9 9	thalf: 9 half: 2 half: 2 half: 5 half: 5 half: 5 half: 5 5-10 6-14 3-8 0-3 3-9 0-4 0-0	-27 33.3 -27 33.3 -8 62.5 -8 62.5 -8 62.5 -0 -1 0 -0 0 -3 2 -5 0 -0 1 -4 0 -1 0 -0 0 -0 0 0 -0 0 0 -0 0 0 0 0 0 0 0 0 0 0 0 0 0	% Gam	Ret Off 2 3 0 0 0 0 0 0 1 0	13-57 8-16 5-22 00000 1 6 7 2 1 3 2 0 2 0 2	40 50 68 1s 7 2 1 3 2 1 3 2 1 2 2	PF 1 3 2 3 0 3 2 0 3 2 0	TP 0 13 14 10 0 11 1 1 0	A 1 0 1 0 1 2 4 0	TO 2 7 1 0 2 3 0 0	Blk 0 1 0 0 0 0 0 0	Stl 0 1 2 1 0 0	Min 16 36 39 24 20 26 28 3 8
3FC FI 01 13 15 21 23 03 05 12 25 FC 3FC FI 05 12 25 FC 05 12 25 FC 05 12 25 FC 05 12 25 FC 05 12 25 FC 05 7 7 7 7 7 7 7 7 7 7 7 7 7 7 7 7 7 7	1% 1x1 bdf: 1-20 6.7% 1x1 bdf: 1-01 0.0% 1% 1x1 bdf: 1-00 0.0% 1% <td< td=""><td>2nc 2nc 2nc 2nc 9 9 9 9 9 9</td><td>Total FG-FGA 0-3 5-10 6-14 3-8 0-3 3-9 0-4 0-0 0-1 17-52 6 half: 6 6 half: 2 6 half: 6 6 half: 2 8 half: 9</td><td>27 33.3 -6 33.3 -8 62.5 3-Ptr FG-FGA 0-1 0-0 0-3 2-5 0-0 1-4 0-1 0-0 0-0 3-14 -22 27.5 -7 28.6 -4 50.0 ter</td><td>FT-FTA 0-0 3-3 2-2 0-0 4-6 1-2 0-0 0-0 12-15 1% Garr</td><td>re: 2 re: 1 re: 1 re: 1 2 3 0 0 0 0 0 0 0 0 0 0 0 0 0 0 0 0 0 0</td><td>3-57 8-16 5-22 00000 0 1 6 7 2 1 3 2 0 2 0 2 0 2 2 4 .7-52</td><td>40 50 68 1s Tot 3 9 7 2 1 3 2 1 2 3 3 3 3 2 2 1 2 3 3 3 2 2 1</td><td>2% PF 1 3 2 3 0 3 2 0 1 15 .7%</td><td>TP 0 13 14 10 0 11 1 1 0 0</td><td>A 1 0 1 1 2 4 0 0</td><td>TO 2 2 7 1 0 2 3 0 0 1</td><td>Blk 0 1 0 0 0 0 0 0 0</td><td>Stil 0 0 1 1 2 1 1 0 0 0 5</td><td>Min 16 36 39 24 20 26 28 3 8</td></td<>	2nc 2nc 2nc 2nc 9 9 9 9 9 9	Total FG-FGA 0-3 5-10 6-14 3-8 0-3 3-9 0-4 0-0 0-1 17-52 6 half: 6 6 half: 2 6 half: 6 6 half: 2 8 half: 9	27 33.3 -6 33.3 -8 62.5 3-Ptr FG-FGA 0-1 0-0 0-3 2-5 0-0 1-4 0-1 0-0 0-0 3-14 -22 27.5 -7 28.6 -4 50.0 ter	FT-FTA 0-0 3-3 2-2 0-0 4-6 1-2 0-0 0-0 12-15 1% Garr	re: 2 re: 1 re: 1 re: 1 2 3 0 0 0 0 0 0 0 0 0 0 0 0 0 0 0 0 0 0	3-57 8-16 5-22 00000 0 1 6 7 2 1 3 2 0 2 0 2 0 2 2 4 .7-52	40 50 68 1s Tot 3 9 7 2 1 3 2 1 2 3 3 3 3 2 2 1 2 3 3 3 2 2 1	2% PF 1 3 2 3 0 3 2 0 1 15 .7%	TP 0 13 14 10 0 11 1 1 0 0	A 1 0 1 1 2 4 0 0	TO 2 2 7 1 0 2 3 0 0 1	Blk 0 1 0 0 0 0 0 0 0	Stil 0 0 1 1 2 1 1 0 0 0 5	Min 16 36 39 24 20 26 28 3 8
3FC FI 01 13 15 21 23 03 05 12 25 FC 3FC FC 00 01 05 12 25 FC 00 05 12 25 FC 05 05 12 25 FC FC FC FC FC FC FC FC FC FC	% tat haif: 14-30 45, "%" % tat haif: 10-10 60,0% % tat haif: 10-10 60,0% % tat haif: 10-10 71,4% U 49 • 1-7 Player Klandre?A Pound Alexis Gordon Nikolina Todorvic Tanha Hegedus Alexis Gordon Nikolina Todorvic Tanha Hayarado Kayla Rogers Sydney Fields Totals % tat haif: 11-30 36,7% % tat haif: 11-90,3% % tat haif: 11-90,3%	2nc 2nc 2nc 2nc 9 9 9 9 9 9	Total FG-FGA 0-3 5-10 6-14 3-8 0-3 3-9 0-4 0-0 0-1 17-52 6 half: 6 6 half: 2 6 half: 6 6 half: 2 8 half: 9	27 33.3 -6 33.3 -8 62.5 3-Ptr FG-FGA 0-1 0-0 0-3 2-5 0-0 1-4 0-1 0-0 0-0 3-14 -22 27.5 -7 28.6 -4 50.0 ter	FT-FTA 0-0 3-3 2-2 0-0 4-6 1-2 0-0 0-0 12-15 1% Garr	re: 2 re: 1 re: 1 re: 1 2 3 0 0 0 0 0 0 0 0 0 0 0 0 0 0 0 0 0 0	3-57 8-16 5-22 00000 0 1 6 7 2 1 3 2 0 2 0 2 4 7-52 3-14	40 50 68 1s Tot 3 9 7 2 1 3 2 1 2 3 3 3 3 2 2 1 2 3 3 3 2 2 1	2% PF 1 3 2 3 0 3 2 0 1 15 .7%	TP 0 13 14 10 0 11 1 1 0 0	A 1 0 1 1 2 4 0 0	TO 2 2 7 1 0 2 3 0 0 1	Blk 0 1 0 0 0 0 0 0 0	Stil 0 0 1 1 2 1 1 0 0 0 5	Min 16 36 39 24 20 26 28 3 8 200 Deadball ebounds
3FC FI 01 13 15 21 23 03 05 12 25 FC 3FC FI 0ffic Atte	1% 12 mill 1-20 d 67% % 12 mill 2-10 d 67% % 12 mill 2-10 d 71% 10 d 9 - 1-7 Entram Extended A Pound Janke Hepduls Kayla Rogers Sydney Fields Amari Hawins Marine J. 1-30 Sey % 12 mill 1-1 d 57% % 12 mill 1-1	2nc 2nc 2nc 2nc 9 9 9 9 9 9	I half: 9 I half: 2 I half: 3 I half: 3 I half: 2 I half: 2	27 33.3 -6 33.3 -8 62.5 3-Ptr FG-FGA 0-1 0-0 0-3 2-5 0-0 1-4 0-0 0-0 3-14 -22 27.5 -7 28.6 -4 50.0 ter -4 50.0	FT-FTA 0-0 3-3 2-2 0-0 4-6 1-2 0-0 0-0 12-15 1% Garr	re: 2 re: 1 re: 1 re: 1 2 3 0 0 0 0 0 0 0 0 0 0 0 0 0 0 0 0 0 0	3-57 8-16 5-22 00000 0 1 6 7 2 1 3 2 0 2 0 2 4 7-52 3-14	40 50 68 3 9 7 2 1 3 2 1 2 3 3 3 3 3 3 2 21 80	2% PF 1 3 2 3 0 3 2 0 1 15 .7%	TP 0 13 14 10 0 11 1 1 0 0 0 49	A 1 0 1 1 2 4 0 0	TO 2 2 7 1 0 2 3 0 0 1	Blk 0 1 0 0 0 0 0 0 0 1	Sti 0 0 1 2 1 1 0 0 0 5 1 8	Min 16 36 39 24 20 26 28 3 8 200 Deadball ebounds

Co	ppin State 35 • 0-9														
			Total	3-Ptr			oun								
**	Player	_			FT-FTA	Off				TP		TO		Stl	Min
14	Tiara Goode	f	2-9	1-5	1-2	1	2	3	2	6	0	2	1	3	32
20	Vanessa Neal	f	1-4	0-1	0-0	0	0	0	3	2	1	0	1	0	18
23	Chance Graham	с	2-6	0-0	0-2	3	3	6	2	- 4	0	1	1	1	31
01	Mia Crooms	9	2-12	1-4	0-2	1	2	3	1	5	2	2	0	2	29
21	Keena Samuels	q	4-9	0-3	0-0	0	2	2	2	8	0	4	0	3	36
11	Candice Beverly		3-4	0-0	0-2	1	0	1	2	6	1	4	0	0	16
12	Oluwadamilol Oloyede		0-2	0-0	1-2	0	0	0	1	1	0	0	0	0	25
24	Alexis Taylor Jordan Meaur Pickett		0-1	0-0	1-2	2	3	0	0	3	0	0	1	1	25
			0-0	0-0	0-0	0	0	0	0	0	0	0	0	0	2
34	Oluwaseun Adeniji Team		0-0	0-0	0-0	0	3	3	U	0	0	2	U	0	2
	Totals	-	15-50	2-13	3-12	8	15	23	13	35	4	15	4	10	200
	Player		Total FG-FGA	3-Ptr FG-FGA	ET-ETA	Reb Off	oun Def							Sti	Min
									PF	TP		TO	RIK		
	Keyanna Harris	f	2-4	1-2	1-3	3	1	4	1	TP 6	2	0	0 BIK	3	17
00	Keyona Hayes	f f	2-3	1-2 0-1	1-3 0-1	3 0	1	4	1	6	2	0	0	3	17 17
00 20 30	Keyona Hayes Erykah Davenport	f f	2-3 6-7	1-2 0-1 0-0	1-3 0-1 3-4	3 0 3	1 3 1	4 3 4	1 1 0	6 4 15	200	0 1 2	0 0 0	3 0 2	17 17 18
00 20 30 03	Keyona Hayes Erykah Davenport Jessica Thomas	f f g	2-3 6-7 2-8	1-2 0-1 0-0 1-5	1-3 0-1 3-4 0-0	3 0 3 0	1 3 1 2	4 3 4 2	1 1 0 0	6 4 15 5	2 0 0 5	0 1 2 3	0 0 0 0	3 0 2 3	17 17 18 24
00 20 30 03 23	Keyona Hayes Erykah Davenport Jessica Thomas Adrienne Motley	f f	2-3 6-7 2-8 6-9	1-2 0-1 0-0 1-5 3-4	1-3 0-1 3-4 0-0 0-0	3 0 3 0	1 3 1 2 2	4 3 4 2 3	1 1 0 0	6 4 15 5 15	2 0 0 5 2	0 1 2 3 0	0 0 0 0 0 0 0	3 2 3 0	17 17 18 24 21
00 20 30 03 23 01	Keyona Hayes Erykah Davenport Jessica Thomas Adrienne Motley Laura Cornelius	f f g	2-3 6-7 2-8 6-9 2-8	1-2 0-1 0-0 1-5 3-4 1-5	1-3 0-1 3-4 0-0 0-0 0-0	3 0 3 0 1 2	1 3 1 2 2 2	4 3 4 2 3 4	1 0 0 1 2	6 4 15 5 15	2 0 5 2 3	0 1 2 3 0 2	0 0 0 0 0 0 0 0 0 0	3 2 3 0 0	17 17 18 24 21 21
00 20 30 03 23 01 04	Keyona Hayes Erykah Davenport Jessica Thomas Adrienne Motley Laura Cornelius Shaneese Bailey	f f g	2-3 6-7 2-8 6-9 2-8 0-2	1-2 0-1 0-0 1-5 3-4 1-5 0-1	1-3 0-1 3-4 0-0 0-0 0-0 2-2	3 0 3 0 1 2 1	1 3 1 2 2 2 2 2	4 3 4 2 3 4 3	1 0 0 1 2 1	6 4 15 5 15 5 2	2 0 5 2 3 2	0 1 2 3 0 2 2	000000000000000000000000000000000000000	3 2 3 0 0	17 17 18 24 21 21 14
00 20 30 03 23 01 04 05	Keyona Hayes Erykah Davenport Jessica Thomas Adrienne Motley Laura Cornellus Shaneese Balley Nigia Greene	f f g	2-3 6-7 2-8 6-9 2-8 0-2 2-7	1-2 0-1 0-0 1-5 3-4 1-5 0-1 1-4	1-3 0-1 3-4 0-0 0-0 0-0 2-2 0-0	3 0 3 0 1 2 1 0	1 3 1 2 2 2 2 2 1	4 3 4 2 3 4 3 1	1 0 0 1 2 1 1	6 4 15 5 15 5 2 5	2 0 5 2 3 2 1	0 1 2 3 0 2 2 2 2	000000000000000000000000000000000000000	3 0 2 3 0 0 1	17 17 18 24 21 21 14 19
00 20 30 03 23 01 04 05 12	Keyona Hayes Erykah Davenport Jessica Thomas Adrienne Motley Laura Cornellus Shaneese Bailey Nigia Greene Sarah Mortensen	f f g	2-3 6-7 2-8 6-9 2-8 0-2 2-7 2-7 2-3	1-2 0-1 0-0 1-5 3-4 1-5 0-1 1-4 2-3	1-3 0-1 3-4 0-0 0-0 0-0 2-2 0-0 0-0	3 0 3 0 1 2 1 0 2	1 3 1 2 2 2 2 2 1 5	4 3 4 2 3 4 3 1 7	1 0 0 1 2 1 1 3	6 4 15 5 15 5 2 5 6	2 0 5 2 3 2 1 1	0 1 2 3 0 2 2 2 0		3 2 3 0 1 0	17 17 18 24 21 21 14 19 14
00 20 30 03 23 01 04 05 12 15	Keyona Hayes Erykah Davenport Jessica Thomas Adrienne Motley Laura Cornelius Shaneese Bailey Nigla Greene Sarah Mortensen Neydja Petithomme	f f g	2-3 6-7 2-8 6-9 2-8 0-2 2-7 2-3 0-0	1-2 0-1 0-0 1-5 3-4 1-5 0-1 1-4 2-3 0-0	1-3 0-1 3-4 0-0 0-0 0-0 2-2 0-0 0-0 0-0 0-0	3 0 3 0 1 2 1 0 2 0	1 3 1 2 2 2 2 2 1 5 0	4 3 4 3 4 3 1 7 0	1 0 0 1 2 1 1 3 0	6 4 15 5 15 5 2 5 6 0	2 0 5 2 3 2 1 1 2	0 1 2 3 0 2 2 2 0 1		3 0 2 3 0 1 0 0 0	17 17 18 24 21 21 14 19 14 3
00 20 30 03 23 01 04 05 12 15 21	Keyona Hayes Erykah Davenport Jessica Thomas Adrienne Motley Laura Cornellus Shaneese Bailey Nigia Greene Sarah Mortensen	f f g	2-3 6-7 2-8 6-9 2-8 0-2 2-7 2-7 2-3	1-2 0-1 0-0 1-5 3-4 1-5 0-1 1-4 2-3	1-3 0-1 3-4 0-0 0-0 0-0 2-2 0-0 0-0	3 0 3 0 1 2 1 0 2	1 3 1 2 2 2 2 2 1 5	4 3 4 2 3 4 3 1 7	1 0 0 1 2 1 1 3	6 4 15 5 15 5 2 5 6	2 0 5 2 3 2 1 1	0 1 2 3 0 2 2 2 0		3 2 3 0 1 0	17 17 18 24 21 21 14 19 14
00 20 30 03 23 01 04 05 12 15 21	Keyona Hayes Erykah Davenport Jessica Thomas Adrienne Motley Laura Cornelius Shaneese Bailey Nigla Greene Sarah Mortensen Neydja Petithomme Emese Hof	f f g	2-3 6-7 2-8 6-9 2-8 0-2 2-7 2-3 0-0 4-6	1-2 0-1 0-0 1-5 3-4 1-5 0-1 1-4 2-3 0-0 0-0	1-3 0-1 3-4 0-0 0-0 2-2 0-0 0-0 0-0 0-0 0-2	3 0 3 0 1 2 1 0 2 0 2	1 3 1 2 2 2 2 2 1 5 0 4	4 3 4 3 4 3 1 7 0 6	1 0 0 1 2 1 1 3 0 1	6 4 15 5 15 5 2 5 6 0 8	2 0 5 2 3 2 1 1 2 1	0 1 2 3 0 2 2 2 2 0 1 1	0 0 0 0 0 0 0 0 0 0 0 0 0 1	3 0 2 3 0 0 1 0 0 0 0 0	17 17 18 24 21 21 14 19 14 3 15
00 20 30 03 23 01 04 05 12 15 21 22 25	Keyona Hayes Erykah Davenport Jessica Thomas Adrienne Motley Laura Comelius Shaneese Balley Nigia Greene Sarah Mortensen Neydja Petithomme Emese Hof Zada Williams	f f g	2-3 6-7 2-8 6-9 2-8 0-2 2-7 2-3 0-0 4-6 1-1	1-2 0-1 0-0 1-5 3-4 1-5 0-1 1-4 2-3 0-0 0-0 0-0	1-3 0-1 3-4 0-0 0-0 2-2 0-0 0-0 0-0 0-0 0-2 0-0	3 0 3 0 1 2 1 0 2 0 2 1	1 3 1 2 2 2 2 2 1 5 0 4 2	4 3 4 2 3 4 3 1 7 0 6 3	1 0 0 1 2 1 1 3 0 1 1	6 4 15 5 15 5 2 5 6 0 8 2	2 0 5 2 3 2 1 1 2 1 0	0 1 2 3 0 2 2 2 0 1 1 0	0 0 0 0 0 0 0 0 0 0 0 0 0 0 1	3 2 3 0 1 0 0 0 0 0 0 0 0 0 0	17 17 18 24 21 21 14 19 14 3 15 3
00 20 30 03 23 01 04 05 12 15 21 22 25	Keyona Hayes Erykah Davenport Jessica Thomas Adrienne Motley Laura Cornelius Shaneese Balley Nigla Greene Sarah Mortensen Neydja Petithomme Emese Hof Zada Williams Khaila Prather Serena-Lynn Geldof Team	f f g	2-3 6-7 2-8 6-9 2-8 0-2 2-7 2-3 0-0 4-6 1-1 0-1 1-2	$\begin{array}{c} 1-2\\ 0-1\\ 0-0\\ 1-5\\ 3-4\\ 1-5\\ 0-1\\ 1-4\\ 2-3\\ 0-0\\ 0-0\\ 0-0\\ 0-0\\ 0-0\\ 0-0\\ 0-0\\ 0$	1-3 0-1 3-4 0-0 0-0 2-2 0-0 0-0 0-0 0-0 0-0 0-2 0-0 0-0	3 0 3 0 1 2 1 0 2 0 2 1 4 0 2	1 3 1 2 2 2 2 2 2 2 2 2 2 1 5 0 4 2 1 1 4	4 3 4 2 3 4 3 1 7 0 6 3 5 1 6	1 0 0 1 2 1 1 3 0 1 1 1 1	6 4 15 5 15 5 2 5 6 0 8 2 0 2	2 0 5 2 3 2 1 1 2 1 0 0 0 0	0 1 2 3 0 2 2 2 0 1 1 0 1 1 1	0 0 0 0 0 0 0 0 0 0 0 0 0 0 0 0 1 0 0 0	3 0 2 3 0 0 1 0 0 0 0 0 0 0 0 0 0 0 0 0 0 0 0	17 18 24 21 21 14 19 14 3 15 3 6 8
00 20 30 03 23 01 04 05 12 15 21 22 25	Keyona Hayes Erykah Davenport Jessica Thomas Adrienne Motley Laura Cornelius Shaneese Balley Nigia Greene Sarah Mortensen Neydja Petthomme Emese Hof Zada Williams Khalla Prather Serena-Lynn Geldof	f f g	2-3 6-7 2-8 6-9 2-8 0-2 2-7 2-3 0-0 4-6 1-1 0-1	1-2 0-1 0-0 1-5 3-4 1-5 0-1 1-4 2-3 0-0 0-0 0-0 0-0 0-0	1-3 0-1 3-4 0-0 0-0 2-2 0-0 0-0 0-0 0-0 0-2 0-0 0-0	3 0 3 0 1 2 1 0 2 0 2 1 4 0	1 3 1 2 2 2 2 2 2 2 2 2 1 5 0 4 2 1 1	4 3 4 2 3 4 3 1 7 0 6 3 5 1	1 0 0 1 2 1 1 3 0 1 1 1 1	6 4 15 5 15 5 2 5 6 0 8 2 0	2 0 5 2 3 2 1 1 2 1 0 0 0 0	0 1 2 3 0 2 2 2 0 1 1 0 1	0 0 0 0 0 0 0 0 0 0 0 0 0 0 1 0 0	3 2 3 0 0 1 0 0 0 0 0 0 0 0 0 0 0	17 17 18 24 21 21 14 19 14 3 15 3 6
00 20 30 03 23 01 04 05 12 15 21 22 25 51 FG 3FG	Keyona Hayes Erykah Davenport Jessica Thomas Adrienne Motter Shanesse Balley Nigla Greene Sarah Mortensen Neydja Petthomme Ermese Hof Zada Williamer Revergia Petthomme Serena-Lynn Geldof Team Totals % List Haff - 1-14 - 28.6% % List Haff - 45.05.0%	f f g q 2nd 2nd 2nd	2-3 6-7 2-8 6-9 2-8 0-2 2-7 2-3 0-0 4-6 1-1 0-1 1-2 30-61 half: 14 half: 5- half: 3	1-2 0-1 0-0 1-5 3-4 1-5 0-1 1-4 2-3 0-0 0-0 0-0 0-0 0-0 0-0 0-0 0-0 0-0 0	1-3 0-1 3-4 0-0 0-0 2-2 0-0 0-0 0-0 0-2 0-0 0-0 0-0	3 0 3 0 1 2 1 0 2 0 2 1 4 0 2	1 3 1 2 2 2 2 2 2 2 2 2 2 2 2 2 2 2 2 2	4 3 4 3 4 3 1 7 0 6 3 5 1 6 52 49 36	1 0 0 1 2 1 1 3 0 1 1 1 1	6 4 15 5 15 5 2 5 6 0 8 2 0 2	2 0 5 2 3 2 1 1 2 1 0 0 0 0	0 1 2 3 0 2 2 2 0 1 1 0 1 1	0 0 0 0 0 0 0 0 0 0 0 0 0 0 0 0 1 0 0 0	3 0 2 3 0 0 0 1 0 0 0 0 0 0 0 0 0 0 9	17 17 18 24 21 21 14 19 14 3 15 3 6 8
00 20 30 03 23 01 04 05 12 15 21 22 25 51 FG 3FG FG 0ffic Atte	Keyona Hayes Erykah Davenport Jessica Thomas Valenia Combine Shanese Balley Nigla Greene Sarah Mortensen Neydig Pithomme Neydig Pithomme Neydig Pithomme Sarah Mortensen Sarah	f f g q 2nd 2nd 2nd 2nd 1 Sci e. #	2-3 6-7 2-8 6-9 2-8 0-2 2-7 2-3 0-0 4-6 1-1 0-1 1-2 30-61 1-1 1-2 30-61 1-1 1-2 30-61 1-1 1-2 1-1 1-2 1-1 1-2 1-1 1-2 1-1 1-1	1-2 0-1 0-0 1-5 3-4 1-5 0-1 1-4 2-3 0-0 0-0 0-0 0-0 0-0 0-0 0-0 0-0 0-0 0	1-3 0-1 3-4 0-0 0-0 0-0 0-2 0-0 0-0 0-2 0-0 0-0 0-0	3 0 3 0 1 2 1 0 2 0 2 1 4 0 2 2 1 4 0 2 2 1 4 0 2 2 1 4 0 2 2 1 5 1 5 1 6 1 2 1 2 1 5 1 5 1 5 1 5 1 5 1 5 1 5 1 5	1 3 1 2 2 2 2 2 2 2 2 2 2 2 2 2 2 2 2 2	4 3 4 3 4 3 1 7 0 6 3 5 1 6 52 49 36	1 0 0 1 2 1 1 1 1 1 1 1 1 1 1 1 1 1	6 4 15 5 5 2 5 6 6 0 8 2 0 2 75	2 0 0 5 2 3 2 1 1 2 1 0 0 0 0 19	0 1 2 3 0 2 2 2 0 1 1 1 0 1 1 1	0 0 0 0 0 0 0 0 0 0 0 0 0 0 0 0 1 1	3 0 2 3 0 0 0 0 0 0 0 0 0 0 0 0 0 0 0 0	17 18 24 21 14 19 14 3 15 3 6 8 200
00 20 30 03 23 01 04 05 12 15 21 22 25 51 FG 3FG FG 3FG FT Offlic Atte	Keyona Hayes Erykah Davenport Jessica Thomas Laura Comelius Laura Comelius Shanese Balley Nigia Greene Marking Comelius Shanese Balley Nigia Greene Marking Comelius Neydip Petithomme Emese Hof Zada Williams Khalla Prather Marking Comelius Neydip Petithomme Comelius Neydip Petithomme Comelius Neydip Petithomme Comelius Neydip Petithomme Comelius Neydip Neydi	f f g q 2nd 2nd 2nd 2nd	2-3 6-7 2-8 0-2 2-7 2-7 2-3 0-0 4-6 1-1 0-1 1-2 30-61 half: 14 half: 5 half: 5 half: 5 half: 5 half: 5 half: 14	1-2 0-1 0-0 1-5 3-4 1-5 0-1 1-4 2-3 0-0 0-0 0-0 0-0 0-0 0-0 0-0 0-0 0-0 0	1-3 0-1 3-4 0-0 0-0 0-0 0-0 0-0 0-0 0-0 0-0 0-0 0	3 0 3 0 1 2 1 0 2 0 2 1 4 0 2 2 1 4 0 2 2 1 4 0 2 2 1 4 0 2 2 1 5 1 5 1 6 1 2 1 2 1 5 1 5 1 5 1 5 1 5 1 5 1 5 1 5	1 3 1 2 2 2 2 2 2 2 2 2 2 2 2 2 2 2 2 2	4 3 4 2 3 4 3 1 7 0 6 3 5 1 6 52 49 36 50 50	1 0 0 1 2 1 1 3 0 1 1 1 1 1 1 1 1 1 4	6 4 15 5 15 5 2 5 6 0 8 2 0 2	2 0 0 5 2 3 2 2 1 1 2 1 0 0 0 0 19	0 1 2 3 0 2 2 2 0 1 1 0 1 1	0 0 0 0 0 0 0 0 0 0 0 0 0 0 0 1 0 0 0 1	3 0 2 3 0 0 1 0 0 0 0 0 0 9 0 0 8 8 8	17 18 24 21 14 19 14 3 15 3 6 8 200

$ \begin{array}{c c c c c c c c c c c c c c c c c c c $	Ma	ine 51 • 7-6													
$ \begin{array}{c c c c c c c c c c c c c c c c c c c $				Total	3-Ptr		Reb	oun	is						
$ \begin{array}{c c c c c c c c c c c c c c c c c c c $		Player		FG-FGA	FG-FGA	FT-FTA	Off I	Def 1	Tot	PF	TP	A	то	Blk	Stl
$ \begin{array}{c c c c c c c c c c c c c c c c c c c $	4.2														
$ \begin{array}{c c c c c c c c c c c c c c c c c c c $															
$ \begin{array}{c c c c c c c c c c c c c c c c c c c $															
$ \begin{array}{cccccccccccccccccccccccccccccccccccc$															
$ \begin{array}{c c c c c c c c c c c c c c c c c c c $															
$\begin{array}{c c c c c c c c c c c c c c c c c c c $			q												
$ \begin{array}{c c c c c c c c c c c c c c c c c c c $															
$ \begin{array}{ c c c c c c c c c c c c c c c c c c c$															
$ \begin{array}{c c c c c c c c c c c c c c c c c c c $															
$ \begin{array}{c c c c c c c c c c c c c c c c c c c $															
$ \begin{array}{c c c c c c c c c c c c c c c c c c c $															
$ \begin{array}{c c c c c c c c c c c c c c c c c c c $															
$\begin{array}{c c c c c c c c c c c c c c c c c c c $															
$ \begin{array}{ c c c c c c c c c c c c c c c c c c c$	کد			0-0	0-0	0-0				0	0	0		0	0
P16 % 12 Half: 10-24 11.7% 2-25 20.0% Game: 12-49 34.7% P16 % 12 Half: 5-10 30.0% 20 half: 12-2 33.7% Game: 12-39 34.7% P17 % 12 Half: 5-10 30.0% 20 half: 12-2 33.7% Game: 12-39 32.7% P17 % 12 Half: 5-10 30.0% 20 half: 12-2 30.7% Game: 12-39 32.7% P11/11 Half: 5-10 3.7% Rebounds Rebounds 1 1 2 9 0 0 0 1 1 2 9 0	-		-	17-49	4-22	13-18				13	51	0		1	6
$ \begin{array}{c ccccccccccccccccccccccccccccccccccc$		1/11 Miami 76 • 11	-1	Total	3-Dtr		Deb	000	40						
$ \begin{array}{c ccccccccccccccccccccccccccccccccccc$	#1	Player		FG-FGA	FG-FGA		Off I	Def	Tot						Stl
$ \begin{array}{cccccccccccccccccccccccccccccccccccc$	#1	Player Keyanna Harris	f	FG-FGA 4-6	FG-FGA 1-1	0-0	Off I	Def	Tot 2	2	9	Ō	3	0	
0. Lavar Correlia: 2-4 0-1 2-2 2 0 3 6 2 0 1 Shancese Bary 0-3 0-2 0-0 0 1 1 0 1 0 1 0	#1	Player Keyanna Harris Keyona Hayes Erykah Davenport	r r	FG-FGA 4-6 2-7 5-7	FG-FGA 1-1 0-0 0-0	0-0 2-2 1-2	0ff 1 6 5	Def 1 3 5	Tot 2 9 10	2 3 2	9 6 11	0 1 1	3 2 2	0 1 0	1 0 0
Ois Sharkerse Balley 0-1 0-0 0-0 0 1 1 0 0 1 1 0 0 </td <td>#1</td> <td>Player Keyanna Harris Keyona Hayes Erykah Davenport</td> <td>f f f</td> <td>FG-FGA 4-6 2-7 5-7</td> <td>FG-FGA 1-1 0-0 0-0</td> <td>0-0 2-2 1-2</td> <td>0ff 1 6 5</td> <td>Def 1 3 5</td> <td>Tot 2 9 10</td> <td>2 3 2</td> <td>9 6 11</td> <td>0 1 1</td> <td>3 2 2</td> <td>0 1 0</td> <td>1</td>	#1	Player Keyanna Harris Keyona Hayes Erykah Davenport	f f f	FG-FGA 4-6 2-7 5-7	FG-FGA 1-1 0-0 0-0	0-0 2-2 1-2	0ff 1 6 5	Def 1 3 5	Tot 2 9 10	2 3 2	9 6 11	0 1 1	3 2 2	0 1 0	1
05 Nigo Greene 2-3 1-2 0-0 1 2 3 2 5 0 1 2 0 0 0 0 0 0 1 2 0 0 0 0 1 2 0	#1 00 20 30 03	Player Keyanna Harris Keyona Hayes Erykah Davenport Jessica Thomas	r r g	FG-FGA 4-6 2-7 5-7 5-14	FG-FGA 1-1 0-0 0-0 1-6	0-0 2-2 1-2 1-1	Off 1 6 5 0	Def 1 3 5 5	Tot 2 9 10 5 1	2 3 2 0	9 6 11 12	0 1 1 7 3	3 2 2 0	0 1 0 0	1 0 0 1 0
Jiai Safa Matricissen 0-2 <th0-2< th=""> 0-2 <th0-2< th=""></th0-2<></th0-2<>	#1 00 20 30 03 23 01	Player Keyana Harris Keyona Hayes Erykah Davenport Jessica Thomas Adrienne Motley Laura Cornelius	r r g	FG-FGA 4-6 2-7 5-7 5-14 8-9 2-6	FG-FGA 1-1 0-0 0-0 1-6 3-3 0-1	0-0 2-2 1-2 1-1 2-2 2-2	Off 1 6 5 0 0 2	Def 1 3 5 5 1 0	Tot 2 9 10 5 1 2	2 3 2 0 1 3	9 6 11 12 21 6	0 1 7 3 2	3 2 2 0 1 2	0 1 0 0 0 0 0 0	1 0 1 0 1
isis Nergia Pretitionmme 0-0 0-0 0-0 0	#1 00 20 30 03 23 01 04	Player Keyanna Harris Keyona Hayes Erykah Davenport Jessica Thomas Adrienne Motley Laura Cornelius Shaneese Bailey	r r g	FG-FGA 4-6 2-7 5-7 5-14 8-9 2-6 0-1	FG-FGA 1-1 0-0 0-0 1-6 3-3 0-1 0-0	0-0 2-2 1-2 1-1 2-2 2-2 2-2 0-0	Off 1 6 5 0 0 2 0	Def 1 3 5 5 1 0	Tot 2 9 10 5 1 2 1 2	2 3 2 0 1 3 0	9 6 11 12 21 6 0	0 1 7 3 2 1	3 2 2 0 1 2 1	0 1 0 0 0 0 0	1 0 1 0 1 1
21: Emess Hof 3-5 0-0 0-0 0 2 2 3 6 1 0 1 0 1 0 1 0 1 0	#1 00 20 30 03 23 01 04 05	Player Keyanna Harris Keyona Hayes Erykah Davenport Jessica Thomas Adrienne Motley Laura Cornelius Shaneese Bailey Nigia Greene	r r g	FG-FGA 4-6 2-7 5-7 5-14 8-9 2-6 0-1 2-3	FG-FGA 1-1 0-0 0-0 1-6 3-3 0-1 0-0 1-2	0-0 2-2 1-2 1-1 2-2 2-2 2-2 0-0 0-0	Off 1 6 5 0 0 2 0 1	Def 1 3 5 5 1 0 1 2	Tot 2 9 10 5 1 2 1 2 1 3	2 3 0 1 3 0 2 2	9 6 11 12 21 6 0 5	0 1 7 3 2 1 0	3 2 2 0 1 2 1 0	0 1 0 0 0 0 0 0	1 0 1 0 1 1 0
22 Zadd Williams 0-0 0-0 0-0 0	#1 00 20 03 03 01 04 05 12	Player Keyanna Harris Keyona Hayes Erykah Davenport Jessica Thomas Adrienne Motley Laura Cornelius Shaneese Bailey Nigia Greene Sarah Mortensen	r r g	FG-FGA 4-6 2-7 5-7 5-7 5-14 8-9 2-6 0-1 2-3 0-2	FG-FGA 1-1 0-0 1-6 3-3 0-1 0-0 1-2 0-2	0-0 2-2 1-2 1-1 2-2 2-2 0-0 0-0 0-0 0-0	Off 1 6 5 0 0 2 0 1 0	Def 1 3 5 5 1 0 1 2 0	Tot 2 9 10 5 1 2 1 2 1 3 0	2 3 2 0 1 3 0 2 1	9 6 11 12 21 6 0 5 0	0 1 7 3 2 1 0	3 2 2 0 1 2 1 0 2	0 1 0 0 0 0 0 0 0	1 0 1 0 1 1 0 0
$ \begin{array}{c ccccccccccccccccccccccccccccccccccc$	#1 00 20 30 03 23 01 04 05 12 15	Player Keyanna Harris Keyana Hayes Erykah Davenport Jessica Thomas Adrienne Motley Laura Cornelius Shaneese Bailey Nigia Greene Sarah Mortensen Neydja Pettihomme	r r g	FG-FGA 4-6 2-7 5-7 5-7 5-14 8-9 2-6 0-1 2-3 0-2 0-0	FG-FGA 1-1 0-0 1-6 3-3 0-1 0-0 1-2 0-2 0-0	0-0 2-2 1-2 1-1 2-2 2-2 0-0 0-0 0-0 0-0 0-0	Off 1 6 5 0 0 2 0 1 0 0	Def 1 3 5 5 1 0 1 2 0 0 0	Tot 2 9 10 5 1 2 1 3 0 0	2 3 2 0 1 3 0 2 1 0	9 6 11 12 21 6 0 5 0 0	0 1 7 3 2 1 0 1 0	3 2 0 1 2 1 0 2 0 2 0	0 1 0 0 0 0 0 0 0 0 0	1 0 1 0 1 1 0 0 0 0
Serena-Lynn Geldof 0-0 0-0 0-0 0 1 0 <td>#1 00 20 30 03 23 01 04 05 12 15 21</td> <td>Player Keyanna Harris Keyana Hayes Erykah Davenport Jessica Thomas Adrienne Motley Laura Cornelius Shaneese Bailey Nigia Greene Sarah Mortensen Neydja Petithomme Emese Hof</td> <td>r r g</td> <td>FG-FGA 4-6 2-7 5-7 5-14 8-9 2-6 0-1 2-3 0-2 0-0 3-5</td> <td>FG-FGA 1-1 0-0 1-6 3-3 0-1 1-6 3-3 0-1 0-0 1-2 0-0 0-0 0-0 0-0</td> <td>0-0 2-2 1-2 1-1 2-2 2-2 0-0 0-0 0-0 0-0 0-0 0-0</td> <td>Off 1 1 6 5 0 0 2 0 1 0 0 1 0 0 0</td> <td>Def 1 3 5 5 1 0 1 2 0 0 2</td> <td>Tot 2 9 10 5 1 2 1 3 0 0 2</td> <td>2 3 2 0 1 3 0 2 1 0 3</td> <td>9 6 11 21 6 0 5 0 0 6</td> <td>0 1 7 3 2 1 0 1 0 1</td> <td>3 2 0 1 2 1 0 2 0 0 0</td> <td>0 1 0 0 0 0 0 0 0 0 0 1</td> <td>1 0 1 0 1 1 0 0 0 0 0 0</td>	#1 00 20 30 03 23 01 04 05 12 15 21	Player Keyanna Harris Keyana Hayes Erykah Davenport Jessica Thomas Adrienne Motley Laura Cornelius Shaneese Bailey Nigia Greene Sarah Mortensen Neydja Petithomme Emese Hof	r r g	FG-FGA 4-6 2-7 5-7 5-14 8-9 2-6 0-1 2-3 0-2 0-0 3-5	FG-FGA 1-1 0-0 1-6 3-3 0-1 1-6 3-3 0-1 0-0 1-2 0-0 0-0 0-0 0-0	0-0 2-2 1-2 1-1 2-2 2-2 0-0 0-0 0-0 0-0 0-0 0-0	Off 1 1 6 5 0 0 2 0 1 0 0 1 0 0 0	Def 1 3 5 5 1 0 1 2 0 0 2	Tot 2 9 10 5 1 2 1 3 0 0 2	2 3 2 0 1 3 0 2 1 0 3	9 6 11 21 6 0 5 0 0 6	0 1 7 3 2 1 0 1 0 1	3 2 0 1 2 1 0 2 0 0 0	0 1 0 0 0 0 0 0 0 0 0 1	1 0 1 0 1 1 0 0 0 0 0 0
Team 0 4 1 Totals 31-60 6-15 8-9 15 25 40 18 76 17 14 2 4	#1 00 20 30 03 23 01 04 05 12 15 21 22	Player Keyanna Harris Keyona Hayes Erykah Davenport Jasicon Thomas Jasicon Thomas Jasicon Thomas Jasicon Thomas Jasicon Thomas Shaneese Bailey Nigia Greene Sarah Mortensen Neydja Petthomme Emese Hof Zada Williams	r r g	FG-FGA 4-6 2-7 5-7 5-14 8-9 2-6 0-1 2-3 0-2 0-0 3-5 0-0	FG-FGA 1-1 0-0 1-6 3-3 0-1 0-0 1-2 0-2 0-2 0-0 0-0 0-0 0-0	0-0 2-2 1-2 1-1 2-2 2-2 0-0 0-0 0-0 0-0 0-0 0-0 0-0 0-0	Off 1 1 6 5 0 0 2 0 1 0 0 0 0 0 0 0 0 0 0 0 0 0	Def 1 3 5 5 1 0 1 2 0 0 2 0 2 0	Tot 2 9 10 5 1 2 1 3 0 0 2 0 2 0	2 3 2 0 1 3 0 2 1 0 3 0	9 6 11 21 6 0 5 0 0 6 0 0	0 1 1 7 3 2 1 0 1 0 1 0	3 2 0 1 2 1 0 2 0 0 0 0 0	0 1 0 0 0 0 0 0 0 0 1	1 0 1 1 0 0 0 0 0 0 0 0
Totals 31-60 6-15 8-9 15 25 40 18 76 17 14 2 4	#1 00 20 30 03 23 01 04 05 12 15 21 22 25	Player Keyanna Harris Keyana Hayes Erykah Davenport Jessica Thomas Adrienne Motley Laura Cornelius Shaneese Bailey Nigia Greene Sarah Mortensen Neydja Petithomme Emese Hof Zada Williams Khaila Prather	r r g	FG-FGA 4-6 2-7 5-7 5-7 5-14 8-9 2-6 0-1 2-3 0-2 0-0 3-5 0-0 0-0	FG-FGA 1-1 0-0 0-0 1-6 3-3 0-1 0-0 1-2 0-2 0-2 0-0 0-0 0-0 0-0 0-0 0	0-0 2-2 1-2 2-2 2-2 0-0 0-0 0-0 0-0 0-0 0-0 0-0 0	Off 1 1 6 5 0 0 2 0 1 0 0 0 0 0 0 0 0 0 0 0	Def 1 3 5 5 1 0 1 2 0 0 2 0 0 0	Tot 2 9 10 5 1 2 1 3 0 0 2 0 0 0 0 0	2 3 2 0 1 3 0 2 1 0 3 0 1	9 6 11 21 6 0 5 0 0 6 0 0 0	0 1 1 7 3 2 1 0 1 0 1 0 0 0 0	3 2 2 0 1 2 1 0 2 0 0 0 0 0 0 0	0 1 0 0 0 0 0 0 0 0 1 0 0	1 0 1 0 1 1 0 0 0 0 0 0 0 0 0
	#1 00 20 30 03 23 01 04 05 12 15 21 22 25	Player Keyanna Harris Keyona Hayes Erykah Davenport Jessica Thomas Autor a mellus Shanese Bailey Nigia Greene Sarah Mortensen Neydja Petithomme Emese Hof Zada Williams Khaila Prather Serena-Lynn Geldof	r r g	FG-FGA 4-6 2-7 5-7 5-7 5-14 8-9 2-6 0-1 2-3 0-2 0-0 3-5 0-0 0-0	FG-FGA 1-1 0-0 0-0 1-6 3-3 0-1 0-0 1-2 0-2 0-2 0-0 0-0 0-0 0-0 0-0 0	0-0 2-2 1-2 2-2 2-2 0-0 0-0 0-0 0-0 0-0 0-0 0-0 0	Off 1 1 6 5 0 0 2 0 1 0 0 0 0 0 0 0 0 0 0 0 0 0 0 0	Def 1 3 5 5 1 0 1 2 0 0 2 0 1 1 2 0 1 1 2 0 1 1 2 0 1 1 2 0 1 1 1 1 1 1 1 1 1 1 1 1 1	Tot 2 9 10 5 1 2 1 3 0 0 2 0 0 1 1 3 0 0 1 1 1 1 1 1 1 1 1 1 1 1 1	2 3 2 0 1 3 0 2 1 0 3 0 1	9 6 11 21 6 0 5 0 0 6 0 0 0	0 1 1 7 3 2 1 0 1 0 1 0 0 0 0	3 2 2 0 1 2 1 0 2 0 0 0 0 0 0 0 0	0 1 0 0 0 0 0 0 0 0 1 0 0	1 0 1 1 0 0 0 0 0 0 0 0
	#1 00 20 30 03 23 01 04 05 12 15 21 22 25	Player Keyanna Harris Keyona Hayes Erykah Davenport Jessica Thomas Autor a mellus Shanese Bailey Nigia Greene Sarah Mortensen Neydja Petithomme Emese Hof Zada Williams Khaila Prather Serena-Lynn Geldof	r r g	FG-FGA 4-6 2-7 5-7 5-7 5-14 8-9 2-6 0-1 2-3 0-2 0-0 3-5 0-0 0-0	FG-FGA 1-1 0-0 0-0 1-6 3-3 0-1 0-0 1-2 0-2 0-2 0-0 0-0 0-0 0-0 0-0 0	0-0 2-2 1-2 2-2 2-2 0-0 0-0 0-0 0-0 0-0 0-0 0-0 0	Off 1 1 6 5 0 0 2 0 1 0 0 0 0 0 0 0 0 0 0 0 0 0 0 0	Def 1 3 5 5 1 0 1 2 0 0 2 0 1 1 2 0 1 1 2 0 1 1 2 0 1 1 2 0 1 1 1 1 1 1 1 1 1 1 1 1 1	Tot 2 9 10 5 1 2 1 3 0 0 2 0 0 1 1 3 0 0 1 1 1 1 1 1 1 1 1 1 1 1 1	2 3 2 0 1 3 0 2 1 0 3 0 1	9 6 11 21 6 0 5 0 0 6 0 0 0	0 1 1 7 3 2 1 0 1 0 1 0 0 0 0	3 2 2 0 1 2 1 0 2 0 0 0 0 0 0 0 0	0 1 0 0 0 0 0 0 0 0 1 0 0	11 11 11 11 11 11 11 11 11 11 11 11 11
	#1 00 20 30 03 23 01 04 05 12 12 12 12 12 12 25 51 FC 3FC FC 3FC FT Offlic	Player Kryana Harris Keyna Harris Keyna Harris Keyna Harris Lasac Comelus Jana Come	f f f 9 9 9 9 9 9 9 9 9 9 9 9 9 9 9 9 9	FG-FGA 4-6 2-7 5-7 5-14 8-9 2-6 0-1 2-3 0-2 0-0 0-0 0-0 0-0 0-0 0-0 0-0 0-0 0-0	FG-FGA 1-1 0-0 1-6 3-3 0-1 0-0 1-2 0-2 0-0 0-0 0-0 0-0 0-0 0-0 0	0-0 2-2 1-2 1-1 2-2 2-2 0-0 0-0 0-0 0-0 0-0 0-0 0-0 0-0	Off 1 6 5 0 0 2 0 1 0 0 0 0 0 0 0 0 0 0 0 0 0 0 0	Def 1 3 5 5 1 0 1 2 0 0 2 0 0 1 4 25 1 	Tot 2 9 10 5 1 2 1 2 1 3 0 0 0 2 0 0 0 1 4 40 51 40	2 3 2 0 1 3 0 2 1 0 3 0 1 0 1 0 1 8 .7% .0% .9%	9 6 11 12 21 6 0 5 0 0 0 0 0 0 0 0 76	0 1 1 7 3 2 1 0 1 0 1 0 0 0 0 1 1 7	3 2 2 0 1 2 1 0 2 2 0 0 0 0 0 0 0 0 1 1 4	0 1 0 0 0 0 0 0 0 0 0 0 2	1 0 0 1 1 0 0 0 0 0 0 0 0 0 0 0 0 0 0
Maine 14 14 13 10 51 Points Paint T/O Chance Break	#1 00 20 30 03 23 01 04 05 12 21 22 25 51 15 21 22 25 51 0ffic Ted Atte	Payer Kayana Hayrsi Kayana Hayrsi Kayana Hayrsi Kayana Hayrsi Jasacsa Danas Sanacsa Danasa	f f 9 9 9 1 9 2 0 0 2 0 0 0 2 0 0 0 2 0 0 0 0 2 0	FG-FGA 4-6 2-7 5-7 5-7 5-14 8-9 2-6 0-1 2-3 0-2 0-0 3-5 0-0 0-0 0-0 3-5 0-0 0-0 0-0 0-0 0-0 0-0 0-0 0	FG-FGA 1-1 0-0 0-10 0-10 0-2 0-2 0-0 0-0 0-1 0-2 0-0 0-0 0-0 0-0 0-1 0-2 0-3 0-4 0-5 0-4 0-4 0-4 0-4 0-4 0-4 0-4 0-4 0-4 0-4 0-4 0-4 0-4 0-4 0-4 0-4 0-4 0-4 0-5 0-5 0-6 1 0-7 0-8 0-9 0-10 0-10 0-10 0-15 0-2 0-3 <td>0-0 2-2 1-2 1-1 2-2 0-0 0-0 0-0 0-0 0-0 0-0 0-0 0-0 0-0</td> <td>Off 1 1 6 5 0 0 2 0 0 0 0 0 0 0 0 0 0 0 0 0</td> <td>Def 1 3 5 5 1 0 1 2 0 0 0 2 0 0 1 2 0 0 1 2 0 0 1 2 0 0 1 2 0 0 1 2 0 0 0 1 2 0 0 0 0 0 0 0 0 0 0 0 0 0</td> <td>Tot 2 9 10 5 1 2 1 3 0 0 2 0 0 1 4 40 88 88 5</td> <td>2 3 2 0 1 3 0 2 1 0 0 3 0 1 1 0 0 1 1 8 .7% .0% .9%</td> <td>9 6 111 12 216 0 5 0 0 6 0 0 0 0 7 6</td> <td>0 1 1 7 3 2 1 0 1 0 1 0 1 0 0 1 1 7 7 3 2 2 1 0 0 0 1 1 7 7 3 2 2 1 0 1 0 0 0 1 1 7 7 0 0 0 0 0 0 0 0 0 0</td> <td>3 2 2 0 1 1 2 1 0 0 0 0 0 0 0 0 0 0 0 0 0</td> <td>0 1 0 0 0 0 0 0 0 0 0 0 0 0 0</td> <td>1 0 0 1 0 1 1 1 0 0 0 0 0 0 0 0 0 0 0 0</td>	0-0 2-2 1-2 1-1 2-2 0-0 0-0 0-0 0-0 0-0 0-0 0-0 0-0 0-0	Off 1 1 6 5 0 0 2 0 0 0 0 0 0 0 0 0 0 0 0 0	Def 1 3 5 5 1 0 1 2 0 0 0 2 0 0 1 2 0 0 1 2 0 0 1 2 0 0 1 2 0 0 1 2 0 0 0 1 2 0 0 0 0 0 0 0 0 0 0 0 0 0	Tot 2 9 10 5 1 2 1 3 0 0 2 0 0 1 4 40 88 88 5	2 3 2 0 1 3 0 2 1 0 0 3 0 1 1 0 0 1 1 8 .7% .0% .9%	9 6 111 12 216 0 5 0 0 6 0 0 0 0 7 6	0 1 1 7 3 2 1 0 1 0 1 0 1 0 0 1 1 7 7 3 2 2 1 0 0 0 1 1 7 7 3 2 2 1 0 1 0 0 0 1 1 7 7 0 0 0 0 0 0 0 0 0 0	3 2 2 0 1 1 2 1 0 0 0 0 0 0 0 0 0 0 0 0 0	0 1 0 0 0 0 0 0 0 0 0 0 0 0 0	1 0 0 1 0 1 1 1 0 0 0 0 0 0 0 0 0 0 0 0

	Wat	11 Miar sco Cer		oral Ga	bles,	Fla	.)							
/7 Florida State 81	• 13-													
		Total	3-Ptr			oun								
Player			FG-FGA					PF	TP	<u>A</u>	TO		Stl	Min
Shakayla Thomas	r	5-16	0-0	4-6	6	5	11	3	14	0	2	0	1	27
Ivey Slaughter	f	1-3	0-1	1-2	1	1	2	5	3	3	3	0	2	22
Leticia Romero	9	7-11				3	3				2		4	
Brittany Brown	9	3-8	0-2	4-5	4	3		1	10	4		0	1	35
Imani Wright	9	7-13	4-7	1-1	0	4	4			1	0	0		36
A'Tyanna Gaulden		0-0	0-0	1-2	0	0	1	1	2	0	0	0	0	2
Maria Conde Nausia Woolfolk		0-0	0-2	0-0	0	0	1	0	2	0	1	0	0	
Nausia Woolfolk Nicole Ekhomu		0-0	0-0	0-0	0	0	0	0	0	0	1	0	0	1
		0-0	0-0	0-0	0	0	0	2	0	0	2	0	0	4
Ama Degbeon Kai James		0-0	0-0	0-0	2	2	4	2	0	0	2	0	0	4
Chatrice White		5-11	0-0	3-3	6	4	10	2	13	0	1	1	0	22
Team		5-11	0-5	3-3	6	4	10	2	13	U	1	1	0	22
Totals		29-66	7-21	16-21		23	43	18	81	15	14	1	9	200
% 1st Half: 14-33 42.49		2.9-00 half: 15			120 me: 2			9%	51		***	+		200
% 1st Half: 1-1 100. /11 Miami 66 • 11		Total	3-Ptr			oun	ds .							
Player			FG-FGA		Off	Def	Tot	PF	TP	Δ.	то	BIL	Sti	Min
Keyanna Harris	f	1-2	0-0											
				3-4	2	2	4	1	5	3	1	0	2	18
Keyona Hayes	f	1-4	0-1	0-2	1	0	1	0	5	3	1	0	2	18
Keyona Hayes Erykah Davenport	r	1-4 0-3	0-1 0-0	0-2	1	0	1	0	5 2 0	3 0 1	1 2 2	0	2 1 0	18 17
Keyona Hayes Erykah Davenport Jessica Thomas	r r g	1-4 0-3 7-12	0-1 0-0 4-6	0-2 0-0 2-3	1 0 0	0 1 3	1 1 3	0 1 1	5 2 0 20	3 0 1	1 2 2 6	0 0 0 0	2 1 0 1	18 17 36
Keyona Hayes Erykah Davenport Jessica Thomas Adrienne Motley	r	1-4 0-3 7-12 6-11	0-1 0-0 4-6 4-7	0-2 0-0 2-3 2-4	1 0 0 0	0 1 3 1	1 1 3 1	0 1 1 2	5 2 0 20 18	3 0 1 1	1 2 2 6 1	000000000000000000000000000000000000000	2 1 0 1 0	18 17 36 35
Keyona Hayes Erykah Davenport Jessica Thomas Adrienne Motley Laura Cornelius	r r g	1-4 0-3 7-12 6-11 0-4	0-1 0-0 4-6 4-7 0-1	0-2 0-0 2-3 2-4 2-2	1 0 0 0	0 1 3 1 4	1 1 3 1 5	0 1 1 2 3	5 2 0 20 18 2	3 0 1 1 1 2	1 2 2 6 1 3	000000000000000000000000000000000000000	2 1 0 1 0 2	18 17 36 35 23
Keyona Hayes Erykah Davenport Jessica Thomas Adrienne Motley Laura Cornelius Shaneese Bailey	r r g	1-4 0-3 7-12 6-11 0-4 0-0	0-1 0-0 4-6 4-7 0-1 0-0	0-2 0-0 2-3 2-4 2-2 0-0	1 0 0 1 1	0 1 3 1 4 0	1 1 3 1 5 0	0 1 1 2 3 2	5 2 0 20 18 2 0	3 0 1 1 1 2 0	1 2 6 1 3 0	000000000000000000000000000000000000000	2 1 0 1 0 2 0	18 17 36 35 23 5
Keyona Hayes Erykah Davenport Jessica Thomas Adrienne Motley Laura Cornelius Shaneese Bailey Nigia Greene	r r g	1-4 0-3 7-12 6-11 0-4 0-0 1-3	0-1 0-0 4-6 4-7 0-1 0-0 1-3	0-2 0-0 2-3 2-4 2-2 0-0 0-0	1 0 0 1 0	0 1 3 1 4 0 1	1 1 3 1 5 0	0 1 1 2 3 2 1	5 2 0 20 18 2 0 3	3 0 1 1 1 2 0 1	1 2 6 1 3 0 2	0 0 0 0 0 0 0	2 1 0 1 0 2 0 0	18 17 36 35 23 5 11
Keyona Hayes Erykah Davenport Jessica Thomas Adrienne Motley Laura Cornelius Shaneese Bailey Nigia Greene Sarah Mortensen	r r g	1-4 0-3 7-12 6-11 0-4 0-0 1-3 0-1	0-1 0-0 4-6 4-7 0-1 0-0 1-3 0-1	0-2 0-0 2-3 2-4 2-2 0-0 0-0 0-0 0-0	1 0 0 1 0 0 0 0	0 1 3 1 4 0 1 1 1	1 1 3 1 5 0 1	0 1 1 2 3 2 1 1 1	5 2 0 20 18 2 0 3 0	3 0 1 1 2 0 1 3	1 2 6 1 3 0 2 1	000000000000000000000000000000000000000	2 1 0 1 2 0 0 0	18 17 36 35 23 5 11 8
Keyona Hayes Erykah Davenport Jessica Thomas Adrienne Motley Laura Cornelius Shaneese Bailey Nigia Greene Sarah Mortensen Emese Hof	r r g	1-4 0-3 7-12 6-11 0-4 0-0 1-3 0-1 5-7	0-1 0-0 4-6 4-7 0-1 0-0 1-3 0-1 0-0	0-2 0-0 2-3 2-4 2-2 0-0 0-0 0-0 0-0 2-4	1 0 0 1 0 0 0 0 0 0 0	0 1 3 1 4 0 1 1 6	1 1 3 1 5 0 1 1 6	0 1 2 3 2 1 1 5	5 2 0 20 18 2 0 3 0 12	3 0 1 1 2 0 1 3 2	1 2 6 1 3 0 2 1 0	0 0 0 0 0 0 0 0 0 0 2	2 1 0 1 0 2 0 0 0 1	18 17 36 35 23 5 11 8 25
Keyona Hayes Erykah Davenport Jessica Thomas Adrienne Motley Laura Cornelius Shaneese Bailey Nigia Greene Sarah Mortensen Emese Hof Zada Williams	r r g	1-4 0-3 7-12 6-11 0-4 0-0 1-3 0-1	0-1 0-0 4-6 4-7 0-1 0-0 1-3 0-1	0-2 0-0 2-3 2-4 2-2 0-0 0-0 0-0 0-0	1 0 0 1 0 0 0 0 0 0 0 0 0	0 1 3 1 4 0 1 1 6 0	1 1 3 1 5 0 1 1 6 0	0 1 1 2 3 2 1 1 1	5 2 0 20 18 2 0 3 0	3 0 1 1 2 0 1 3	1 2 6 1 3 0 2 1	0 0 0 0 0 0 0 0	2 1 0 1 2 0 0 0	18 17 36 35 23 5 11 8
Keyona Hayes Erykah Davenport Jessica Thomas Adrienne Motley Laura Cornelius Shaneese Bailey Nigia Greene Sarah Mortensen	r r g	1-4 0-3 7-12 6-11 0-4 0-0 1-3 0-1 5-7	0-1 0-0 4-6 4-7 0-1 0-0 1-3 0-1 0-0	0-2 0-0 2-3 2-4 2-2 0-0 0-0 0-0 0-0 2-4	1 0 0 1 0 0 0 0 0 0 0	0 1 3 1 4 0 1 1 6	1 1 3 1 5 0 1 1 6	0 1 2 3 2 1 1 5	5 2 0 20 18 2 0 3 0 12	3 0 1 1 2 0 1 3 2	1 2 6 1 3 0 2 1 0	0 0 0 0 0 0 0 0 0 0 2	2 1 0 1 0 2 0 0 0 1	18 17 36 35 23 5 11 8 25
Keyona Hayes Erykah Davenport Jessica Thomas Adrienne Motley Laura Cornelius Shaneese Balley Nigia Greene Smese Hof Zada Williams Team Totals % 1st Holf: 12-26 46.25 % 1st Holf: 12-26 46.25 % 1st Holf: 12-26 46.25 % 1st Holf: 12-26 46.25	f f g g % 2nc % 2nc % 2nc	1-4 0-3 7-12 6-11 0-4 0-0 1-3 0-1 5-7 2-2 23-49 thalf: 11 thalf: 10 sz, Tiara (0-1 0-0 4-6 4-7 0-1 0-0 1-3 0-1 0-0 0-0 9-19 9-19 -23 47.8 -7 42.9 -15 66.3 Cruse	0-2 0-0 2-3 2-4 2-2 0-0 0-0 0-0 2-4 0-0 11-19 3% Ga 3% Ga 2% Ga	1 0 0 1 0 0 0 0 0 0 0 0 0 2	0 1 3 1 4 0 1 1 6 0 19 3-49 3-19	1 3 1 5 0 1 1 6 0 2 25 46 47	0 1 2 3 2 1 1 5 0	5 2 0 20 18 2 0 3 0 12 4	3 0 1 1 2 0 1 3 2 0	1 2 6 1 3 0 2 1 0 0	0 0 0 0 0 0 0 0 0 2 0	2 1 0 2 0 0 0 1 0 7	18 17 36 35 23 5 11 8 25 4
Keyona Hayes Erykah Davenport Jessica Thomas Adrienne Motley Laura Cornelius Shaneese Bailey Nigia Greene Zada Williams Team Totals % 1st helf: 12-26 46.25 % 1st helf: 12-26 46.25 % 1st helf: 12-26 46.25	f f g g % 2nc % 2nc % 2nc	1-4 0-3 7-12 6-11 0-4 0-0 1-3 0-1 5-7 2-2 23-49 thalf: 11 thalf: 10 sz, Tiara (0-1 0-0 4-6 4-7 0-1 0-0 1-3 0-1 0-0 0-0 9-19 9-19 -23 47.8 -7 42.9 -15 66.3 Cruse	0-2 0-0 2-3 2-4 2-2 0-0 0-0 0-0 2-4 0-0 11-19 3% Ga 3% Ga 2% Ga	1 0 0 1 0 0 0 0 0 0 0 0 0 0 0 0 0 0 0 0	0 1 3 1 4 0 1 1 6 0 19 3-49 3-19	1 3 1 5 0 1 1 6 0 2 25 46 47	0 1 2 3 2 1 1 5 0 17 .9% .4%	5 2 0 20 18 2 0 3 0 12 4	3 0 1 1 2 0 1 3 2 0	1 2 6 1 3 0 2 1 0 0	0 0 0 0 0 0 0 0 0 2 0	2 1 0 2 0 0 0 1 0 7	18 17 36 35 23 5 11 8 25 4 200 Deadball ebounds
Keyona Hayes Erykah Davenport Jessica Thomas Adrienne Motley Laura Cornelius Shaneese Bailey Nigia Greene Sarah Mortensen Ermese Hof Zada Williams Team Totals % tit Half: 12-26 46.23 % tit Half: 6-12 50.0%	f f g q % 2nc % 2ncc % 2nc % 2nc % 2nc % 2nc % 2nc % 2nc % 2nc % 2nc % 2nc % 2	1-4 0-3 7-12 6-11 0-4 0-0 1-3 0-1 5-7 2-2 23-49 thalf: 11 thalf: 3 thalf: 10 ez, Tiara (one. #11/ 2nd 3re	0-1 0-0 4-6 4-7 0-1 0-0 1-3 0-1 0-0 0-0 9-19 9-19 -23 47.3 -7 42.5 -15 66.3 Cruse 11 Miami-	0-2 0-0 2-3 2-4 2-2 0-0 0-0 2-4 0-0 2-4 0-0 11-19 3% Ga 3% Ga 3% Ga -None.	1 0 0 1 0 0 0 0 0 0 0 0 0 0 0 0 0 0 0 0	0 1 3 1 4 0 1 1 6 0 0 19 3-49 -19 1-19 1-19	1 1 3 1 5 0 1 1 6 0 2 25 46 47 57	0 1 1 2 3 2 1 1 5 0 17 .9% .4% .9%	5 2 0 200 18 2 0 3 0 12 4 666	3 0 1 1 2 0 1 3 2 0 0	1 2 2 6 1 3 0 2 1 0 0 0 18	0 0 0 0 0 0 0 0 0 2 0 2	2 1 0 1 0 2 0 0 0 1 0 7 7 1 R	18 17 36 35 23 5 11 8 25 4 200 Deadball ebounds 5
Keyona Hayes Erykah Davenport Jessica Thomas Adrience Motley Laura Cornelius Digla Greenele Sarah Mortensen Ermese Hof Zada Williams Team Totals % 1st Half: 12-26 46.21 % 1st Half: 12-26 46.21 % 1st Half: 14-25.00 ials: Bryan Burnete, Luic G % 1st Half: 17.01 forda St viancel foul: 37.01 forda St viancel foul: 37.01 forda St	f f g g % 2nc % 2nc % 2nc % 2nc % 2nc % 2nc % 119	1-4 0-3 7-12 6-11 0-4 0-0 1-3 0-1 5-7 2-2 23-49 thalf: 11 thalf: 3 thalf: 3 thalf: 3 thalf: 3 thalf: 3 10 thalf: 10 thalf: 3 12 thalf: 3 thalf: 3 t	0-1 0-0 4-6 4-7 0-1 0-0 1-3 0-1 0-0 0-0 9-19 -23 47.4 -7 42.5 -7 4.5 -7	0-2 0-0 2-3 2-2 0-0 0-0 2-4 0-0 2-4 0-0 11-19 3% Ga 3% Ga 3% Ga 3% Ga 3% Sa 3%	1 0 0 1 0 0 0 0 0 0 0 0 0 0 0 0 0 0 0 0	0 1 3 1 4 0 1 1 1 6 0 0 19 3-49 9-19 1-19 Point	1 1 3 1 5 0 1 1 6 0 2 25 46 47 57	0 1 1 2 3 2 1 1 5 0 17 .9% .4% .9%	5 2 0 20 18 2 0 3 0 12 4 66	3 0 1 1 2 0 1 3 2 0 1 3 2 0 1 4	1 2 2 6 1 3 0 2 1 0 0 0 18	0 0 0 0 0 0 0 0 0 0 0 0 0 0 0 0 0 0 0	2 1 0 1 0 2 0 0 0 0 1 0 7 1 8 8 8 8 8 8 8 8 8 8 8 8 8 8 8 8 8 8	18 17 36 35 23 5 11 8 25 4 200 beadball ebounds 5
Keyona Hayes Erykah Davenport Jessica Thomas Adrienne Motley Laura Cornelius Shanecse Balley Nigia Greene Sarah Mortensen Emese Hof Zada Williams Team Totals % ist Helf: 12-26 46.2% % ist Helf: 12-26 46.2% % ist Helf: 12-26 46.2% % ist Helf: 12-26 46.2% % ist Helf: 12-2% 46.2% Solat: Byan Burnette, Luis C Innical focks: #7/7 Florids St Innical Focks: #7/7 Florids St	f f g q % 2nc % 2ncc % 2nc % 2nc % 2nc % 2nc % 2nc % 2nc % 2nc % 2nc % 2nc % 2	1-4 0-3 7-12 6-11 0-4 0-0 1-3 0-1 5-7 2-2 23-49 thalf: 11 thalf: 3 thalf: 10 ez, Tiara (one. #11/ 2nd 3re	0-1 0-0 4-6 4-7 0-1 0-0 1-3 0-1 0-0 0-0 9-19 -23 47.4 -7 42.5 -15 66.2 Cruse 11 Miami- 1 M	0-2 0-0 2-3 2-4 2-2 0-0 0-0 2-4 0-0 2-4 0-0 11-19 3% Ga 3% Ga 3% Ga -None.	1 0 0 1 0 0 0 0 0 0 0 0 0 0 0 0 0 0 0 0	0 1 3 1 4 0 1 1 6 0 0 19 3-49 -19 1-19 1-19	1 1 3 1 5 0 1 1 6 0 2 25 46 47 57	0 1 1 2 3 2 1 1 5 0 17 .9% .4% .9%	5 2 0 200 18 2 0 3 0 12 4 666	3 0 1 1 2 0 1 3 2 0 1 3 2 0 1 4	1 2 2 6 1 3 0 2 1 0 0 0 18	0 0 0 0 0 0 0 0 0 0 0 0 0 0 0 0 0 0 0	2 1 0 1 0 2 0 0 0 0 1 0 7 1 8 8 8 8 8 8 8 8 8 8 8 8 8 8 8 8 8 8	18 17 36 35 23 5 11 8 25 4 200 Deadball ebounds 5

14/11 Miami vs Pittsl		e Gai h				Stat								
1/02/17 7:00 PM at P	eter	sen Eve	ents Ce	nter (P	ittsb	urg	h, I	Pa.)						
#14/11 Miami 82 • (1	2-2,	1-1 ACC	.)											
, , ,	,	Total	3-Ptr			ooun								
 Player 			FG-FGA	FT-FTA	Off	Def	Tot	PF	TP	Α	то	Blk	Stl	Min
o Keyanna Harris	f	1-4	0-2	0-0	1	5	6	2	2	1	1	0	1	22
x Keyona Hayes	f	3-7	0-1	0-2	1	3	4	2	6	2	0	1	2	15
o Erykah Davenport	c	4-7	0-0	0-0	5	1	6	3	8	1	1	1	2	21
3 Jessica Thomas	9	3-7	0-1	4-4	0	3	3	0	10	3	3	0	1	28
3 Adrienne Motley	q	3-7	1-3	0-2	0	2	2	3	7	4	0	0	1	23
1 Laura Cornelius		8-8	6-6	2-2	0		2		24		5	0	0	21
4 Shaneese Bailey		2-2	0-0	2-2	1	0	1	1	6	0	1	0	1	9
s Nigla Greene 2 Sarah Mortensen		1-4	0-2	1-2		1	3	2	3	1	1	0	1	13
s Nevdia Petithomme		0-1	0-2	1-2	0	1	1	1	1	0	0	0	1	5
1 Emese Hof		4-6	0-0	0-1	1	0	1	1	8	4	1	0	0	17
2 Zada Williams		0-0	0-0	0-0	1 ô	0	0	0	0	0	0	0	0	3
s Khaila Prather		0-1	0-0	0-0	1	1	2	0	0	0	1	0	1	6
1 Serena-Lynn Geldof		1-1	0-0	0-0	0	1	1	1	2	0	1	Ő	Ô	6
Team					0	3	3		-	-	-		-	-
FG % 1st Half: 6-14 42.99 FT % 1st Half: 6-8 75.09	% 2n % 2n	d half: 6 CC)	-5 40.0 -11 54.5	0% Gar	ne: 3 ne: 1 ne: 1	8-19	52 42 63	16 .5% .1% .2%	82	19	15	2		200 Neadball ebounds 5
FG % 1st Half: 18-35 51.4% FG % 1st Half: 6-14 42.9% FT % 1st Half: 6-8 75.0% Pittsburgh 50 • (9-5, 0	% 2n % 2n	d half: 13 d half: 2 d half: 6 CC) Total	-24 54.2 -5 40.0 -11 54.5 3-Ptr	2% Gar 2% Gar	ne: 3 ne: 1 ne: 1 Ret	81-59 8-19 12-19	52 42 63 ds	.5%	82 TP	19 A	15 T0		, i	ebounds
FG % 1st Half: 18-35 51.4% IFG % 1st Half: 6-14 42.9% FT % 1st Half: 6-8 75.0% Pittsburgh 50 • (9-5, 0 # Player	% 2n % 2n	d half: 13 d half: 2 d half: 6 CC) Total	-24 54.2 -5 40.0 -11 54.5 3-Ptr	2% Gar 2% Gar 5% Gar	ne: 3 ne: 1 ne: 1 Ret	81-59 8-19 12-19	52 42 63 ds <u>Tot</u> 3	.5% .1% .2%	TP				Stl	Min 32
FG % lat Half: 18-35 51.49 IFG % lat Half: 6-14 42.99 FT % lat Half: 6-8 75.09 Pittsburgh 50 • (9-5, 0 # Player 2 Destinie Gibbs 0 Brenna Wise	№ 2ni № 2ni)-1 A	thalf: 13 thalf: 2 thalf: 6 CC) Total FG-FGA 3-7 1-6	-24 54.2 -5 40.0 -11 54.5 3-Ptr FG-FGA 0-2 0-3	2% Gar 2% Gar 5% Gar FT-FTA 0-0 5-6	ne: 3 ne: 1 ne: 1 Ret Off 0 4	81-59 8-19 12-19 Doun Def 3 4	52 42 63 ds <u>Tot</u> 3	.5% .1% .2% PF 0	TP 6 7	A 2 1	TO 5 4	Bik 0	Stl 0	Min 32 25
FG % 1st Half: 18-35 51.49 FG % 1st Half: 6-14 42.99 FT % 1st Half: 6-8 75.90 Pittsburgh 50 • (9-5, 0 Pittsburgh 50 • (9-5, 0 Player 2 Destinie Gibbs 0 Brenna Wise 4 Brandi Harvey-Carr	% 2ni % 2ni)-1 A	thalf: 13 half: 2 half: 6 CC) Total FG-FGA 3-7 1-6 6-10	-24 54.2 -5 40.0 -11 54.5 	2% Gar 2% Gar 5% Gar FT-FTA 0-0 5-6 1-1	ne: 3 ne: 1 ne: 1 Ret Off 0 4 4	81-59 8-19 12-19 boun <u>Def</u> 3 4 2	52 42 63 ds Tot 3 8 6	.5% .1% .2% PF 0 0 3	TP 6 7 14	A 2 1 2	TO 5 4 2	Blk 0 1 0	Sti 0	Min 32 25 28
6 % ist Half: 18-35 51.4% FG % ist Half: 6-14 42.9% FT % Ist Half: 6-67 75.0% Pittsburgh 50 • (9-5, 0 <i>a</i> Player 2 Destinie Gibbs 0 Brenna Wise 4 Brandi Harvey-Carr 2 Aysia Bugg	% 2ni % 2ni)-1 A f f c	thalf: 13 thalf: 2 thalf: 2 thalf: 6 CC) Total FG-FGA 3-7 1-6 6-10 1-10	-24 54.2 -5 40.0 -11 54.5 3-Ptr FG-FGA 0-2 0-3 1-3 1-2	FT-FTA 0-0 5-6 1-1 0-0	ne: 3 ne: 1 ne: 1 Off 0 4 4 0	01-59 8-19 12-19 00000 Def 3 4 2 1	52 42 63 ds <u>Tot</u> 3 8 6 1	.5% .1% .2% PF 0 0 3 2	TP 6 7 14 3	A 2 1 2 3	TO 5 4 2 4	Bik 0 1 0	Stl 0 1	Min 32 25 28 22
Columnation Columnati	6 2ni 6 2ni 6 2ni 7 A	thalf: 13 thalf: 2 thalf: 2 thalf: 6 CC) Total FG-FGA 3-7 1-6 6-10 1-10 3-8	-24 54.2 -5 40.0 -11 54.5 3-Ptr FG-FGA 0-2 0-3 1-3 1-2 1-3	FT-FTA 0-0 5-6 1-1 0-0 1-2	Ret Off 0 4 0 1	01-59 8-19 2-19 00000 Def 3 4 2 1 3	52 42 63 ds <u>Tot</u> 3 8 6 1 4	.5% .1% .2% PF 0 0 3 2 2	TP 6 7 14 3 8	A 2 1 2 3 5	TO 5 4 2 4 4	Blk 0 1 0 1	Stl 0 1 2	Min 32 25 28 22 32
FG % 1st Half: 18-35 51.4% FG % 1st Half: 6-37 501 FG % 1st Half: 6-17 42.9% FT % 1st Half: 6-8 7.500 Pittsburgh 50 • (9-5, 0 # Player 2 Destinie Gibbs 0 Brenna Wise 4 Brandi Harvey-Carr 2 Aysia Bugg 3 Jasmine Whitney 5 Kauai Bradley	% 2ni % 2ni)-1 A f f c	thalf: 13 thalf: 2 thalf: 2 thalf: 6 CC) Total FG-FGA 3-7 1-6 6-10 1-10 3-8 1-2	-24 54.2 -5 40.0 -11 54.5 -11 54.5 -115	FT-FTA 0-0 5-6 1-1 0-0 1-2 0-0	Ret Off 0 4 0 1 0	81-59 8-19 12-19 Def 3 4 2 1 3 1	52 42 63 ds <u>Tot</u> 3 8 6 1 4 1	.5% .1% .2% PF 0 0 3 2 2 2 3	TP 6 7 14 3 8 2	A 2 1 2 3 5 0	TO 5 4 2 4 4 3	Blk 0 1 0 1 1 0	Stl 0 0 1 0 2	Min 32 25 28 22 32 13
FG % 12t Half: 18-32 § 1.43 FG % 12t Half: 6-14 92.23 FG % 12t Half: 6-14 92.23 FG % 12t Half: 6-14 92.25 Pittsburgh 50 • (9-5, 0 • Player 2 Destinie Gibbs 0 Brenna Wise 4 Brandi Harvey-Carr 2 Aysia Bugg 3 Jasmine Whitney 5 Kauai Bradley 0 Cassidy Walsh	% 2ni % 2ni)-1 A f f c	CC) Total FG-FGA 3-7 1-6 6-10 1-10 3-8 1-2 2-4	-24 54.2 -5 40.0 -11 54.5 -11 54.5 -11 54.5 -2 0-2 0-3 1-2 1-3 0-1 2-4	FT-FTA 0-0 5-6 1-1 0-0 1-2 0-0 1-2 0-0 0-2	Ret Off 0 4 0 1 0	51-59 8-19 2-19 Def 3 4 2 1 3 1 1	52 42 63 ds Tot 3 8 6 1 4 1 2	PF 0 3 2 3 3	TP 6 7 14 3 8 2 6	A 2 1 2 3 5 0 2	TO 5 4 2 4 4 3 2	Blk 0 1 0 1 1 0 0	Stl 0 0 1 0 2 1	Min 32 25 28 22 32 13 17
F6% ist Half: 18-35 51.4% F6% ist Half: 18-35 51.4% F6% ist Half: 6-14 42.9% F7% ist Half: 6-8 7.500 Pittsburgh 50 • (9-5, 0 # Player 20 Berenna Wise 40 Brandi Harvey-Carr 20 Aysia Bugg 30 Jasmine Whitney 30 Kauai Bradley 40 Cassidy Walsh 20 Alayna Gribble	% 2ni % 2ni)-1 A f f c	thalf: 13 dhalf: 2 dhalf: 2 dhalf: 6 CC) Total FG-FGA 3-7 1-6 6-10 1-10 3-8 1-2 2-4 0-2	-24 54.2 -5 40.0 -11 54.5 3-Ptr FG-FGA 0-2 0-3 1-3 1-2 1-3 1-2 1-3 0-1 2-4 0-2	FT-FTA 0-0 5-6 1-1 0-0 1-2 0-0 0-2 0-2 0-0	Ret Off 0 4 4 0 1 0	51-59 8-19 12-19 00un Def 3 4 2 1 3 1 1 0	52 42 63 ds Tot 3 8 6 1 4 1 2 0	.5% .1% .2% PF 0 0 3 2 2 3 3 0	TP 6 7 14 3 8 2 6 0	A 2 1 2 3 5 0 2 0	TO 5 4 2 4 4 3 2 0	Blk 0 1 0 1 1 0 0 0	Sti 0 0 1 1 1 1 0	Min 32 25 28 22 32 13 17 5
FG % 12 + Half: 19-35 3:4 3 FG % 12 + Half: 6-14 3:4 3 FG % 13 + Half: 6-14 3:4 3 FG % 13 + Half: 6-14 3:4 3 Pittsburgh 50 • (9-5, 0 21 Destine Gibbs 00 Brenna Wise 40 Brandi Harvey-Carr 22 Aysia Bugg 3 Jasmine Whitney 15 Casaid Yudish 20 Casaid Yudish 20 Casaid Yudish 20 Alana Gribble 4 Madison Serio	% 2ni % 2ni)-1 A f f c	t half: 13 d half: 2 d half: 2 d half: 6 CC) Total FG-FGA 3-7 1-6 6-10 1-10 3-8 1-2 2-4 0-2 0-0	-24 54.2 -5 40.0 -11 54.5 -5 -5 -5 -11 54.5 -11 54.5 -12 -2 -2 -2 -2 -2 -2 -2 -2 -2 -2 -2 -2 -2 -	2% Gar 5% Gar 5% Gar FT-FTA 0-0 5-6 1-1 0-0 1-2 0-0 0-2 0-0 0-2 0-0 0-0	Ret Off 0 4 4 0 1 0 1 0 0	81-59 8-19 12-19 Def 3 4 2 1 3 1 1 0 0	52 42 63 ds <u>Tot</u> 3 8 6 1 4 1 2 0 0	PF 0 0 3 2 3 0 2	TP 6 7 14 3 8 2 6 0 0	A 2 1 2 3 5 0 2 0 0	TO 5 4 2 4 4 3 2 0 1	Bik 0 1 0 1 1 0 0 0 0 0	Stil 0 1 1 0 2 1 1 0 0 0	Min 32 25 28 22 32 13 17 5 2
reference and the second secon	% 2ni % 2ni)-1 A f f c	thalf: 13 dhalf: 2 dhalf: 2 dhalf: 6 CC) Total FG-FGA 3-7 1-6 6-10 1-10 3-8 1-2 2-4 0-2	-24 54.2 -5 40.0 -11 54.5 3-Ptr FG-FGA 0-2 0-3 1-3 1-2 1-3 1-2 1-3 0-1 2-4 0-2	FT-FTA 0-0 5-6 1-1 0-0 1-2 0-0 0-2 0-2 0-0	Ret Off 0 4 4 0 1 0	51-59 8-19 12-19 00un Def 3 4 2 1 3 1 1 0	52 42 63 ds <u>Tot</u> 3 8 6 1 4 1 2 0 0 2	.5% .1% .2% PF 0 0 3 2 2 3 3 0	TP 6 7 14 3 8 2 6 0	A 2 1 2 3 5 0 2 0	TO 5 4 2 4 4 3 2 0	Blk 0 1 0 1 1 0 0 0	Sti 0 0 1 1 1 1 0	Min 32 25 28 22 32 13 17 5
FG % 12 + Half: 19-35 3:4 3 FG % 12 + Half: 6-14 3:4 3 FG % 13 + Half: 6-14 3:4 3 FG % 13 + Half: 6-14 3:4 3 Pittsburgh 50 • (9-5, 0 21 Destine Gibbs 00 Brenna Wise 40 Brandi Harvey-Carr 22 Aysia Bugg 3 Jasmine Whitney 15 Casaid Yudish 20 Casaid Yudish 20 Casaid Yudish 20 Alana Gribble 4 Madison Serio	% 2ni % 2ni)-1 A f f c	t half: 13 d half: 2 d half: 2 d half: 6 CC) Total FG-FGA 3-7 1-6 6-10 1-10 3-8 1-2 2-4 0-2 0-0	-24 54.2 -5 40.0 -11 54.5 -5 -5 -5 -11 54.5 -11 54.5 -12 -2 -2 -2 -2 -2 -2 -2 -2 -2 -2 -2 -2 -2 -	2% Gar 5% Gar 5% Gar FT-FTA 0-0 5-6 1-1 0-0 1-2 0-0 0-2 0-0 0-2 0-0 0-0	Ret Off 0 4 4 0 1 0 0 1 0 0 0 0	11-59 8-19 12-19 00000 0 1 1 3 4 2 1 3 1 1 0 0 0 2	52 42 63 ds <u>Tot</u> 3 8 6 1 4 1 2 0 0	PF 0 0 3 2 3 0 2 2 3 2 2 3 2 2 3	TP 6 7 14 3 8 2 6 0 0	A 2 1 2 3 5 0 2 0 0 2	TO 542443200110	Bik 0 1 0 1 1 0 0 0 0 0	Stil 0 1 1 0 2 1 1 0 0 0	Min 32 25 28 22 32 13 17 5 2
refer sameline 19-35 51-4 42-9 FF % 1at Hair 6-8 75:00 Pittsburgh 50 e (9-5, 0 2 Destinie Gibbs Destinie Gibbs Destinie Gibbs 2 Destinie Gibbs 2 Dest	No 2ni No 2ni D-1 A r r r r g g q	t half: 11 d half: 2 d half: 2 d half: 6 CC) Total F <u>G-FGA</u> 3-7 1-6 6-10 1-10 3-8 1-2 2-4 0-2 0-2 0-2 3-3 19-52	-24 54.2 -5 40.0 -11 54.5 3-Ptr FG-FGA 0-2 0-3 1-3 1-2 1-3 0-1 2-4 0-2 0-0 0-0 5-20	FT-FTA 0-0 5% Gar 5% Gar 5% Gar 0-0 5-6 1-1 0-0 1-2 0-0 0-2 0-0 0-2 0-0 0-2 0-0 0-0 0-0 0-0 0-0 0-0 0-0 0-0 0-1 7-11 0-0	Ret: 3 me: 3 me: 1 0ff 0 4 4 4 0 1 1 0 0 0 1 1 1 1	11-59 8-19 22-19 0000 0 1 1 1 1 1 1 0 0 2 1 1 8	52 42 63 Tot 3 8 6 1 4 1 2 0 0 2 2 29	5% 1% 2% PF 0 0 3 2 2 3 3 0 2 2 2 3 17	TP 6 7 14 3 8 2 6 0 0 4	A 2 1 2 3 5 0 2 0 0 2	TO 54244320011011	Blk 0 1 1 0 0 0 0 0 0	Stl 0 0 1 0 2 1 1 0 0 1 6	Min 32 5 28 22 32 13 17 5 2 24 200
Pro Statustr 18-35 51-4 2-39 PT % List Hair 6-4 2-39 2-34 2-39 PT % List Hair 6-4 2-39 2-34 2-39 2-34<	No 2mi No 2mi P-1 A f f f f c g g g g	half: 13 half: 2 half: 2 half: 6 CC) Total FG-FGA 3-7 1-6 6-10 1-10 3-8 1-2 2-4 0-0 2-3 19-52 half: 10 half: 10 19-52	-24 54.2 -5 40.0 -11 54.5 3-Ptr FG-FGA 0-2 0-3 1-3 0-1 2-4 0-2 0-0 0-0 5-20 5-20	2% Gar 2% Gar 2% Gar 5% Gar 5% Gar 0-0 5-6 1-1 0-0 1-2 0-0 0-2 0-0 0-0 0-2 0-0 0-2 0-0 7-11 0% Gar 3% Gar	Ret Off 0 4 4 0 1 0 0 1 1 1 1 1 1 1 1 1 1 1 1 1	81-59 8-19 22-19 0000 0 0 1 3 4 2 1 3 4 2 1 3 1 1 0 0 2 1 1 8 9-520	52 42 63 70t 3 8 6 1 4 1 2 0 0 2 2 29 36 25	.5% .1% .2% PF 0 0 3 2 2 3 3 0 2 2 3 3 0 2 2 2 17 .5% .0%	TP 6 7 14 3 8 2 6 0 0 4	A 2 1 2 3 5 0 2 0 0 2	TO 54244320011011	Blk 0 1 1 0 0 0 0 0 0	Sti 0 0 1 1 0 0 1 1 1 0 0 1	Min 32 25 28 22 13 17 5 2 24 200 Neadball
10 % 12 % 14 % 15 % 14 %	No 2mi No 2mi P-1 A f f f f c g g g g	half: 13 half: 2 half: 2 half: 6 CC) Total FG-FGA 3-7 1-6 6-10 1-10 3-8 1-2 2-4 0-0 2-3 19-52 half: 10 half: 10 19-52	-24 54.2 -5 40.0 -11 54.5 3-Ptr FG-FGA 0-2 0-3 1-3 0-1 2-4 0-2 0-0 0-0 5-20 -27 37.0	2% Gar 2% Gar 2% Gar 5% Gar 5% Gar 0-0 5-6 1-1 0-0 1-2 0-0 0-2 0-0 0-0 0-2 0-0 0-2 0-0 7-11 0% Gar 3% Gar	me: 3 me: 1 me: 1 0ff 0 4 4 4 0 1 0 1 0 0 1 1 11 me: 1	81-59 8-19 22-19 0000 0 0 1 3 4 2 1 3 4 2 1 3 1 1 0 0 2 1 1 8 9-520	52 42 63 70t 3 8 6 1 4 1 2 0 0 2 2 29 36 25	5% 1% 2% PF 0 0 3 2 2 3 3 0 2 2 3 3 0 2 2 17 5%	TP 6 7 14 3 8 2 6 0 0 4	A 2 1 2 3 5 0 2 0 0 2	TO 54244320011011	Blk 0 1 1 0 0 0 0 0 0	Sti 0 0 1 1 0 0 1 1 1 0 0 1	Min 32 25 28 22 32 13 17 5 2 24 200 Neadball
Free Statust 19-35 51-4 2-59 Free Statust 5-6 7.50 14 2-59 Free Statust 5-6 7.50 16 2-59 Free Statust 5-8 2-50 16 5-50 16 2-50 Free Barnet Barnet Barnet 3-35 -35	% 2ni % 2ni)-1 A f f f c c g g g g g v k 2ni % 2ni is DeM	d half: 13 d half: 2 d half: 2 d half: 2 d half: 6 CC) Total F <u>G-FGA</u> 3-7 1-6 6-10 1-10 3-8 1-2 2-4 0-0 2-3 19-52 d half: 3 d half: 3	-24 54.2 -5 40.0 -11 54.5 -11 54.5 -11 54.5 -2 0-3 1-3 1-2 1-3 1-2 1-3 0-1 2-4 0-2 0-0 0-0 -2 0-0 0-1 2-4 -4 -2 0-2 0-3 1-3 1-2 1-3 0-1 2-4 -4 -5 -2 0-2 0-3 1-3 0-1 2-4 -5 -2 0-2 0-3 1-3 0-1 2-4 -5 -2 0-2 0-3 1-3 0-1 2-4 -5 -5 -5 -5 -5 -5 -5 -5 -5 -5	2% Gar 2% Gar 2% Gar 5% Gar 5% Gar 0-0 5-6 1-1 0-0 1-2 0-0 0-2 0-0 0-0 0-2 0-0 0-2 0-0 7-11 0% Gar 3% Gar	Ret Off 0 4 4 0 1 0 0 1 1 1 1 1 1 1 1 1 1 1 1 1	81-59 8-19 22-19 0000 0 0 1 3 4 2 1 3 4 2 1 3 1 1 0 0 2 1 1 8 9-520	52 42 63 70t 3 8 6 1 4 1 2 0 0 2 2 29 36 25	.5% .1% .2% PF 0 0 3 2 2 3 3 0 2 2 3 3 0 2 2 2 17 .5% .0%	TP 6 7 14 3 8 2 6 0 0 4	A 2 1 2 3 5 0 2 0 0 2	TO 54244320011011	Blk 0 1 1 0 0 0 0 0 0	Sti 0 0 1 1 0 0 1 1 1 0 0 1	Min 32 25 28 22 13 17 5 2 24 200 Neadball
Professional Profession Profession Profession Profession Profession Profession Profession Participation Profession Profession Profession	% 2ni % 2ni)-1 A f f f c c g g g g g v k 2ni % 2ni is DeM	d half: 13 d half: 2 d half: 2 d half: 2 d half: 6 CC) Total F <u>G-FGA</u> 3-7 1-6 6-10 1-10 3-8 1-2 2-4 0-0 2-3 19-52 d half: 3 d half: 3	-24 54.2 -5 40.0 -11 54.5 3-Ptr FG-FGA 0-2 0-3 1-3 1-2 1-3 1-2 1-3 0-1 2-4 0-2 0-0 0-1 2-4 0-2 0-3 1-3 1-2 1-3 0-1 2-4 0-2 0-3 1-3 0-1 2-4 5-5 0-2 0-3 1-3 0-1 2-4 5-5 0-2 0-3 1-3 0-1 2-4 5-5 0-2 0-3 0-2 0-3 1-3 0-1 2-4 5-5 0-2 0-3 1-3 0-1 2-4 5-5 0-2 0-3 0-1 2-4 5-5 0-2 0-3 0-1 2-4 5-5 0-1 2-5 0-2 0-3 0-1 2-5 0-5 0-5 0-5 0-5 0-5 0-5 0-5 0	2% Gar 2% Gar 2% Gar 5% Gar 5% Gar 0-0 5-6 1-1 0-0 1-2 0-0 0-2 0-0 0-0 0-2 0-0 0-2 0-0 7-11 0% Gar 3% Gar	Ret Off 0 4 4 0 1 0 0 1 1 1 1 1 1 1 1 1 1 1 1 1	81-59 8-19 22-19 0000 0 0 1 3 4 2 1 3 4 2 1 3 1 1 0 0 2 1 1 8 9-520	52 42 63 70t 3 8 6 1 4 1 2 0 0 2 2 29 36 25	.5% .1% .2% PF 0 0 3 2 2 3 3 0 2 2 3 3 0 2 2 2 17 .5% .0%	TP 6 7 14 3 8 2 6 0 0 4	A 2 1 2 3 5 0 2 0 0 2	TO 5424432001101	Blk 0 1 1 0 0 0 0 0 0	Sti 0 0 1 1 0 0 1 1 1 0 0 1	Min 32 25 28 22 13 17 5 2 24 200 Neadball
FC % Lat laff: 18-35 51.4 FC % Lat laff: 6-1 42.0% FT % Lat laff: 6-1 42.0% FT % Lat laff: 6-1 42.0% Prestice 6-1 42.0% Paracit Biblio 6-2 Brandi Biblio 6-2 Brandi Brandi 6-1 Assis Brandi 6-1 Scalit Brandi 6-1 Brandi Brandi 6-1 Brandi Brandi 6-1 Asyna 6-1 7-10 Cassidy Walsh - Asyna Alayna 6-10 2-3 Totals FC % Lat laft 2-3 CK 6-10 2-3 Totals CC % Lat laft 2-3 CK 14 14-2 State law 2-3 2-3 Totals CC % Lat laft 2-3 CK 14 14-3 3-3 Totals CC % 2-3 <td>% 2ni % 2ni)-1 A f f f c c g g g g g v k 2ni % 2ni is DeM</td> <td>d half: 13 d half: 2 d half: 2 d half: 2 d half: 6 CC) Total F<u>G-FGA</u> 3-7 1-6 6-10 1-10 3-8 1-2 2-4 0-0 2-3 19-52 d half: 3 d half: 3</td> <td>-24 54.2 -5 40.0 -11 54.5 -5 40.0 -11 54.5 -7 -7 -7 -7 -7 -7 -7 -7 -7 -7 -7 -7 -7</td> <td>2% Gar 2% Gar 2% Gar 5% Gar 5% Gar 0-0 5-6 1-1 0-0 1-2 0-0 0-2 0-0 0-0 0-2 0-0 0-2 0-0 7-11 0% Gar 3% Gar</td> <td>Ret Off 0 4 4 0 1 0 0 1 1 1 1 1 1 1 1 1 1 1 1 1</td> <td>11-59 8-19 12-19 0000 1 1 1 1 1 1 1 1 0 0 2 1 1 1 1 1 1</td> <td>52 42 63 ds Tot 3 8 6 1 4 1 2 0 0 2 2 29 36 25 63</td> <td>5% 1% 2% PF 0 0 3 2 2 3 3 0 2 2 17 5% .6% In</td> <td>TP 6 7 14 3 8 2 6 0 0 4 50</td> <td>A 2 1 2 3 5 0 2 0 0 2 17</td> <td>TO 542443220101226</td> <td>Blk 0 1 0 1 1 0 0 0 0 1 1 4</td> <td>Stl 0 0 1 0 2 1 1 0 0 1 6 1 R</td> <td>Min 32 25 28 22 13 17 5 2 24 200 Xeadball ebounds 2</td>	% 2ni % 2ni)-1 A f f f c c g g g g g v k 2ni % 2ni is DeM	d half: 13 d half: 2 d half: 2 d half: 2 d half: 6 CC) Total F <u>G-FGA</u> 3-7 1-6 6-10 1-10 3-8 1-2 2-4 0-0 2-3 19-52 d half: 3 d half: 3	-24 54.2 -5 40.0 -11 54.5 -5 40.0 -11 54.5 -7 -7 -7 -7 -7 -7 -7 -7 -7 -7 -7 -7 -7	2% Gar 2% Gar 2% Gar 5% Gar 5% Gar 0-0 5-6 1-1 0-0 1-2 0-0 0-2 0-0 0-0 0-2 0-0 0-2 0-0 7-11 0% Gar 3% Gar	Ret Off 0 4 4 0 1 0 0 1 1 1 1 1 1 1 1 1 1 1 1 1	11-59 8-19 12-19 0000 1 1 1 1 1 1 1 1 0 0 2 1 1 1 1 1 1	52 42 63 ds Tot 3 8 6 1 4 1 2 0 0 2 2 29 36 25 63	5% 1% 2% PF 0 0 3 2 2 3 3 0 2 2 17 5% .6% In	TP 6 7 14 3 8 2 6 0 0 4 50	A 2 1 2 3 5 0 2 0 0 2 17	TO 542443220101226	Blk 0 1 0 1 1 0 0 0 0 1 1 4	Stl 0 0 1 0 2 1 1 0 0 1 6 1 R	Min 32 25 28 22 13 17 5 2 24 200 Xeadball ebounds 2
Pro Statustr 18-35 51-4 2-39 PT % List Hair 6-4 2-39 2-34 2-39 PT % List Hair 6-4 2-39 2-34 2-39 2-34<	% 2ni % 2ni 0-1 A f f c g g q q % 2ni % 2n	d half: 13 d half: 2 d half: 2 d half: 6 CC) Total FG-FGA 3-7 1-6 6-10 1-10 3-8 1-2 2-4 0-0 2-3 19-52 d half: 10 d half: 5 d	-24 54.2 -5 40.0 -11 54.5 3-Ptr FG-FGA 0-2 0-3 1-3 0-1 2-4 0-2 0-0 0-0 5-20 -27 37.0 -11 27.3 -8 62.5 Cross n-None. 4 th	2% Gar 2% Gar 5% Gar 0-0 5-6 1-1 0-0 0-1 1-2 0-0 0-2 0-0 0-0 0-0 0-0 0-0 0-0 0-0 0-0 0-0 0-0 0-0 7-11 0% Gar 5% Gar	Ret Off 0 4 4 0 1 0 0 1 1 1 1 1 1 1 1 1 1 1 1 1	81-59 8-19 22-19 0000 0 0 1 3 4 2 1 3 4 2 1 3 1 1 0 0 2 1 1 8 9-520	52 42 63 ds Tot 3 8 6 1 4 1 2 0 0 2 2 29 36 25 63	5% 1% 2% PF 0 0 3 2 2 3 3 0 2 2 17 5% 6%	TP 6 7 14 3 8 2 6 0 0 4 50	A 2 1 2 3 5 0 2 0 0 2 2 17	TO 5424 4320 1101 26	Blk 0 1 0 1 1 0 0 0 0 1 1 4	Stl 0 0 1 0 2 1 1 0 0 1 6 1 R	Min 32 25 28 22 13 17 5 2 24 200 Neadball

	4/14 Miami vs RV/#2 05/17 7:02 pm at Re	3 N	IC State			h, N	5tat	ist	ics						
#1	4/14 Miami 67 • 13-2	2 (2	-1 ACC)											
		•	Total	3-Ptr		Rel	houn	ds							
	Player				FT-FTA	Off	Def	Tot	PF	TP	A	то	Blk	Stil	Min
00	Keyanna Harris	×	3-5	0-0	0-0	0	3	3	4	6	0	1	0	1	20
03	Jessica Thomas	×	3-10	0-4	3-3	Ö	2	2	3	9	5	2	Ő	3	31
20	Kevona Haves	*	8-13	0-1	2-6	4	6	10	2	18	1	2	1	2	35
23	Adrienne Motley	×	6-15	2-4	2-2	1	2	3	3	16	1	1	0	0	34
30	Erykah Davenport	×	1-5	0-0	1-2	5	3	8	5	3	0	3	0	0	19
01	Laura Cornelius		3-8	0-1	3-4	0	4	4	2	9	5	1	0	0	34
04	Shaneese Bailey		0-1	0-0	0-0	0	0	0	1	0	0	1	0	0	4
05	Nigia Greene		0-0	0-0	0-0	0	0	0	0	0	0	0	0	0	5
21	Emese Hof		3-3	0-0	0-0	0	2	2	5	6	0	4	1	0	12
25	Khaila Prather		0-0	0-0	0-2	0	0	0	0	0	0	0	0	0	6
	Team					6	3	9				1			
	Totals		27-60	2-10	11-19	16	25	41	25	67	12	16	2	6	200
	% 1st Half: 15-32 46.9%		d half: 12			۰.	27-60		.0%					- 2	
3EG	% 1st Half: 15-32 40.9%		d half: 0	-28 42.9	9% Gar 1% Gar	ne: .	2-10	20	1.0%					R	eadball
	% 1st Half: 4-6 66.7%			-13 53.8			1-19								4
RV	/#23 NC State 64 • 1	2-4													
			Total	3-Ptr			boun	ds							
**	Player		FG-FGA	FG-FGA	FT-FTA	Off	Def	Tot	PF	TP	Α	то	Blk	Sti	Min
03	Miah Spencer	×	6-12	0-2	4-5	1	2	3	4	16	5	4	0	1	32
04	Ashley Williams	×	1-4	1-4	0-0	0	6	6	4	3	2	2	0	1	35
05	Chelsea Nelson	×	4-6	0-1	3-5	2	2	4	3	11	0	1	0	1	20
11	Jennifer Mathurin	×	6-13	2-7	3-3	2	2	4	3	17	0	0	0	0	35
22	Dominique Wilson	×	3-11	1-4	3-4	1	5	6	3	10	4	1	0	2	38
01	Aislinn Konig		2-6	1-4	0-0	0	1	1	1	5	1	2	0	0	12
02	Kaila Ealey		0-0	0-0	0-0	1	0	1	0	0	0	1	0	0	4
21	DD Rogers		0-1	0-0	0-2	0	1	1	1	0	0	1	0	0	5
24	Erika Čassell		0-1	0-0	0-0	0	0	0	1	0	0	0	0	0	3
32	Akela Maize		1-1	0-0	0-0	1	0	1	3	2	0	0	0	0	9
44	Nae Nae Cole		0-0	0-0	0-2	0	1	1	0	0	0	0	0	0	7
	Team					2	1	3							
_	Totals		23-55	5-22	13-21	10	21	31	23	64	12	12	0	5	200
50	% 1st Half: 13-31 41.9%	2	d half: 10		w c		23-55		8%						Deadball
	% 1st Half: 4-13 30.8%			-9 11.1		ne. A			7%						ebounds
FT	% 1st Half: 2-7 28.6%	2ni	i half: 11	-14 78.6	5% Gar	ne: 1	3-21	61	.9%						5
	ials: Karen Preato, Frank Ste inical fouls: #14/14 Miami-No				lone										
	ndance: 2574		,												
	ed Out: Miami: #21 Hof, E. @	3:2	22 in 4th i	quarter											
	#30 Davenpor, E. @	3:0	3 in 4th c	uarter											
Sco	re by periods	1st	2nd 3rd	1 4th	Total				Io	0	"	2nd	Fa	~	
		13	23 14		67		Point	s	Paint	τ/	io c	hanc	e Bre	ak	Bench
		23	9 12		64		UM		36	1		11	6		15
IKV/	#23 NC State	دے	5 12	1201	04		ST		34	2	2	13	5		7
Last	FG - UM 4th-01:17, ST 4th-00:1	7.								core ti					
Large	ast lead - UM by 11 4th-07:49. S	T by	14 1st-01:	11.					L L	ad ch	ange	d - 1	time.		
UM Is	ad for 24:28. ST led for 13:35. G	ame	was tied f	or U1:41.											

Official Basketball Box Score -- Game Totals -- Final Statistics

Official Basketball Box Scor		als Final Statistic	5	Official Basketball Box Score Game Totals Final Statistics
#7/6 Notre Dame vs #14/1 01/08/17 3:00 p.m. at Wat		val Cables Ela)		#15/16 Virginia Tech vs #14/14 Miami 01/11/17 7:00 p.m. at Watsco Center (Coral Gables, Fla.)
#7/6 Notre Dame 67 • 15-2	•	, an eables, many		
#776 Notre Dame 67 • 15-2	Total 3-Ptr	Rebounds		#15/16 Virginia Tech 75 • 15-1, 2-1 ACC Total 3-Ptr Rebounds
** Player		FT-FTA Off Def Tot	F TP A TO BIK Stil Mir	
03 Marina Mabrev *	5-11 2-7	3-4 1 4 5	1 15 4 4 0 4 33	se Player IG-IGA IG-IGA II-ITA OILDEI TOC FL TE A TO DIK SU MIII
11 Brianna Turner *	3-4 0-0	1-2 2 8 10	4 7 2 4 0 1 35	02 Sidney Cook 19 0-5 2-4 1 7 8 5 4 0 5 0 2 50
15 Lindsay Allen *	3-7 0-1	1-1 0 2 2	2 7 7 1 0 0 29	US Vallessa Pallousis * 2*6 1*5 4*4 0 2 2 2 9 1 0 0 0 55
24 Arike Ogunbowale *	5-12 0-3	1-1 0 4 4	1 11 1 4 1 1 19	a 11 Regan Magarity * 6-9 1-1 5-8 8 6 14 4 18 0 4 3 0 39
33 Kathryn Westbeld *	6-11 0-1	2-2 3 2 5	1 14 0 1 2 3 31	12 Chanette Hicks * 8-18 0-2 3-3 2 0 2 5 19 3 2 1 1 31
os Jackie Young	4-7 1-1	0-0 5 1 6	2 9 1 2 0 0 20	25 Samantha Hill * 9-17 4-9 1-2 0 3 3 4 23 2 3 0 0 34
14 Mychal Johnson	0-0 0-0	0-0 0 1 1	3 0 0 0 0 1 10	10 Kendyl Brooks 0-3 0-2 0-0 0 1 1 5 0 1 0 0 0 1/
20 Ali Patberg	0-0 0-0	0-2 0 0 0	2 0 1 2 0 0 11	14 Kaela Kinder 1-2 0-0 0-0 0 0 0 0 2 0 0 0 0 8
21 Kristina Nelson	2-3 0-0	0-2 0 0 0		
22 Erin Boley	0-1 0-0	0-2 0 1 1		
Team	0-1 0-0	2 1 3	0 0 0 0 0 4	Totals 27-64 6-22 15-21 12 21 33 23 75 7 14 4 3 200
Totals	28-56 3-13	8-14 14 25 39	6 67 16 21 3 10 200	
Iotais	28-56 3-13	8-14 14 25 39 .	6 67 16 21 3 10 200	
FG % 1st Half: 13-27 48.1% 2nd 3FG % 1st Half: 1-5 20.0% 2nd				
FT % 1st Half: 3-6 50.0% 2nd				#14/14 Miami 82 • 14-3, 3-2 ACC
#14/14 Miami 55 • 13-3, 2	-2 ACC			#14/14 Miami 82 • 14-3, 3-2 ACC Total 3-Ptr Rehounds
#14/14 main 55 + 15 5/2	Total 3-Ptr	Rehounds		## Plaver FG-FGA FG-FGA FT-FTA Off Def Tot PF TPL A TO BIK Stil Min
** Player	IFG-FGA FG-FGA		PF TP A TO BIK Stil Mir	
	1-2 0-1	0-0 0 2 2	2 2 3 2 0 1 16	
00 Keyanna Harris *	6-11 2-5	1-2 1 0 1	3 15 3 2 0 3 33	
03 Jessica Thomas * 20 Kevona Haves *	1-6 0-1	0-0 2 1 3	3 15 3 2 0 3 33 0 2 1 1 0 0 22	
	4-13 2-4	4-4 0 1 1	2 14 0 4 0 3 34	
	1-1 0-0	0-0 1 4 5	1 2 0 3 0 3 12	
	1-7 0-3	0-2 0 3 3		
	0-0 0-0		2 2 6 2 0 1 28	
04 Shaneese Bailey	2-5 1-4			
os Nigia Greene	0-0 0-0			12 Salali Molteliseli 4-7 2-4 0-0 1 2 5 2 10 0 0 1 0 15
12 Sarah Mortensen 21 Emese Hof	4-9 0-0	3-4 2 4 6		21 Emese Hor /-13 U-U U-1 Z 5 / Z 14 I 3 I U Z5
21 Emese Hor 25 Khaila Prather	1-2 0-0	0-0 2 0 2		25 Knalla Prather 1-3 0-0 0-1 2 2 4 3 2 1 1 0 0 14
	1-2 0-0		1 2 0 0 0 0 5	9 Team 3 1 4 1
Team Totals	21-56 5-18	4 1 5 8-12 12 16 28	6 55 13 18 1 12 200	Totals 31-65 7-17 13-22 12 26 38 20 82 17 15 5 5 200
				FG % 1st Half: 13-30 43.3% 2nd half: 18-35 51.4% Game: 31-65 47.7% Deadball
	i half: 10-29 34. i half: 1-8 12.			3FG % 1st Half: 5-10 50.0% 2nd half: 2-7 28.6% Game: 7-17 41.2% Rebounds
FT % 1st Half: 3-4 75.0% 2nd				
Officials: Eric Brewton, Wesley Dean,	Annalisa Cuffron			Officials: Maj Forsberg, Cameron Inouye, Roy Gulbeyan
Technical fouls: #7/6 Notre Dame-No		None		Technical fouls: #15/16 Virginia Tech-None. #14/14 Miami-None.
Attendance: 1546	ne. • 14/14 mann	indire.		Attendance: 685
Score by periods 1st	2nd 3rd 4th	Total	In Off 2nd Fast	Score by periods 1st 2nd 3rd 4th Total In Off 2nd Fast
	15 21 16	67 Points	aint T/O Chance Break Bench	
	15 15 11	ND	34 23 14 11 13	
14 14/14 Pilatin	11 61 61	55 UM	28 16 12 4 20	UM 38 10 6 7 39
Last FG - ND 4th-02:18, UM 4th-00:43.			Score tied - 2 times.	Last FG - VT 4th-00:15, UM 4th-01:43. Score tied - 8 times.
Largest lead - ND by 17 4th-05:18, UM by			Lead changed - 2 times.	Largest lead - VT by 9 1st-05:25, UM by 10 4th-00:34. Lead changed - 13 times.
ND led for 38:31. UM led for 00:57. Game	was tied for 00:31.			VT led for 18:05. UM led for 16:46. Game was tied for 04:58.

	/15/17 1:32PM at KF					,									
#1	4/14 Miami 59 • 14-	4, 3	-3 ACC Total	3-Ptr		0	ound								
							Def 1								ι.
**	Player				FT-FTA				PF	TP	A 0	TO 0		Stl 0	N
00	Keyanna Harris	r	0-0	0-0	0-0	0	0	0					0		_
20	Keyona Hayes	f	5-6	0-0	0-0	0	2	2	3	10	2	3	0	1	
30	Erykah Davenport	r	1-4	0-0	0-0	2	2	2	0	2	0	2	0	0	
03	Jessica Thomas	9	4-11	3-6	2-2	0	2	6	2	13	5	2	0	3	
23	Adrienne Motley	9	3-8	2-5	0-0	1	2	3	3	13	1	3	0	1	
01	Shaneese Bailey		0-1	0-0	0-0	1	2	3	3	8	1	3	0	1	
			2-5	1-3	0-0	0	0	0	0	5	0	0	0	0	
05 12	Nigia Greene Sarah Mortensen		0-2	0-1	0-0	0	2	2	1	0	0	0	0	1	
21	Emese Hof		5-7	0-1	0-0	2	3	5	3	10	1	1	1	1	
21	Khaila Prather		0-2	0-0	0-0	- 2	3	6	1	10	0	0	1	1	
25	Team		0-2	0-0	0-0	0	0	0	1	0	0	U	1	1	
_	Totals		24-58	6-19	5-6	0		31	20	59	15	11	2	8	2
#9	/8 Louisville 63 • 16	-4.	4-2 ACC	:											
		-4, -	Total	3-Ptr	I		ound								
	Player	<i>.</i>	Total FG-FGA	3-Ptr FG-FGA	FT-FTA	Off	Def 1	Fot	PF	TP		TO		Sti	
**	Player Myisha Hines-Allen	r	Total FG-FGA 4-11	3-Ptr FG-FGA 0-0	2-2	Off 4	Def 1 7	Tot 11	0	10	1	2	0	2	
<i>02</i>	Player Myisha Hines-Allen Mariya Moore	r	Total FG-FGA 4-11 8-18	3-Ptr FG-FGA 0-0 4-9	2-2 4-5	Off 4 4	Def 1 7 3	Tot 11 7	0	10 24	1	2	0	2	
02 04 13	Player Myisha Hines-Allen Mariya Moore Cortnee Walton	r r f	Total FG-FGA 4-11 8-18 2-4	3-Ptr FG-FGA 0-0 4-9 0-0	2-2 4-5 0-0	Off 4 4 2	Def 1 7 3 4	Fot 11 7 6	0 2 4	10 24 4	1 2 0	2 4 0	0	2 0 0	
02 04 13 00	Player Myisha Hines-Allen Mariya Moore Cortnee Walton Briahanna Jackson	r r f g	Total FG-FGA 4-11 8-18 2-4 5-11	3-Ptr FG-FGA 0-0 4-9 0-0 0-1	2-2 4-5 0-0 1-2	0ff 4 4 2 1	Def 1 7 3 4 4	Tot 11 7 6 5	0 2 4 4	10 24 4 11	1 2 0 4	2 4 0	000000000000000000000000000000000000000	2 0 0 3	
02 04 13 00 25	Player Myisha Hines-Allen Mariya Moore Cortnee Walton Briahanna Jackson Asia Durr	r r f	Total FG-FGA 4-11 8-18 2-4 5-11 2-12	3-Ptr FG-FGA 0-0 4-9 0-0 0-1 1-5	2-2 4-5 0-0 1-2 3-5	Off 4 4 2 1 3	Def 1 7 3 4 4 5	Fot 11 7 6 5 8	0 2 4 4 1	10 24 4 11 8	1 2 0 4 4	2 4 0 1 3	000000000000000000000000000000000000000	2 0 3 1	
02 04 13 00 25 03	Player Myisha Hines-Allen Mariya Moore Cortnee Walton Briahanna Jackson Asia Durr Sam Fuehring	r r f g	Total FG-FGA 4-11 8-18 2-4 5-11	3-Ptr FG-FGA 0-0 4-9 0-0 0-1	2-2 4-5 0-0 1-2	0ff 4 4 2 1	Def 1 7 3 4 4	Tot 11 7 6 5	0 2 4 4	10 24 4 11	1 2 0 4	2 4 0	000000000000000000000000000000000000000	2 0 0 3	
02 04 13 00 25 03 15	Player Myisha Hines-Allen Mariya Moore Cortnee Walton Briahanna Jackson Asia Durr Sam Fuehring Taylor Johnson	r r f g	Total FG-FGA 4-11 8-18 2-4 5-11 2-12 0-1	3-Ptr FG-FGA 0-0 4-9 0-0 0-1 1-5 0-0	2-2 4-5 0-0 1-2 3-5 0-0	Off 4 2 1 3	Def 1 7 3 4 4 5 2	Fot 11 7 6 5 8 3	0 2 4 4 1 0	10 24 4 11 8 0	1 2 0 4 4 0	2 4 0 1 3 1	000000000000000000000000000000000000000	2 0 3 1 0	
02 04 13 00 25 03 15 21	Player Myisha Hines-Allen Mariya Moore Cortnee Walton Briahanna Jackson Asia Durr Sam Fuehring Taylor Johnson Kylee Shook	r r f g	Total FG-FGA 4-11 8-18 2-4 5-11 2-12 0-1 0-1	3-Ptr FG-FGA 0-0 4-9 0-0 0-1 1-5 0-0 0-0 0-0	2-2 4-5 0-0 1-2 3-5 0-0 0-0	0ff 4 2 1 3 1 0	Def 1 7 3 4 4 5 2 0	Fot 11 7 6 5 8 3 0	0 2 4 4 1 0 0	10 24 4 11 8 0 0 0	1 2 0 4 4 0 0	2 4 0 1 3 1 0	000000000000000000000000000000000000000	2 0 3 1 0 0	
02 04 13 00 25 03 15	Player Myisha Hines-Allen Mariya Moore Cortnee Walton Briahanna Jackson Asia Durr Sam Fuehring Taylor Johnson	r r f g	Total FG-FGA 4-11 8-18 2-4 5-11 2-12 0-1 0-1 0-1 0-1	3-Ptr FG-FGA 0-0 4-9 0-0 0-1 1-5 0-0 0-0 0-0 0-0	2-2 4-5 0-0 1-2 3-5 0-0 0-0 0-0	Off 4 2 1 3 1 0 0	Def 1 7 3 4 4 5 2 0 0	Tot 11 7 6 5 8 3 0 0	0 2 4 4 1 0 0 0	10 24 4 11 8 0 0	1 2 4 4 0 0 0	2 4 0 1 3 1 0 1	000000000000000000000000000000000000000	2 0 3 1 0 0 0	P
02 04 13 00 25 03 15 21 23	Player Myisha Hines-Allen Mariya Moore Cortnee Walton Briahanna Jackson Asia Durr Sam Fuehring Taylor Johnson Kylee Shook Jazmine Jones	r r f g	Total FG-FGA 4-11 8-18 2-4 5-11 2-12 0-1 0-1 0-1 1-3	3-Ptr FG-FGA 0-0 4-9 0-0 0-1 1-5 0-0 0-0 0-0 0-0 0-0	2-2 4-5 0-0 1-2 3-5 0-0 0-0 0-0 0-0	Off 4 4 2 1 3 1 0 0 0 0	Def 1 7 3 4 4 5 2 0 0 1	Tot 11 7 6 5 8 3 0 0 1	0 2 4 4 1 0 0 0 1	10 24 4 11 8 0 0 0 2	1 2 4 4 0 0 0 0	2 4 0 1 3 1 0 1 0	000000000000000000000000000000000000000	2 0 3 1 0 0 0 0	
02 04 13 00 25 03 15 21 23 24	Player Myisha Hines-Allen Mariya Moore Cortnee Walton Briahanna Jackson Asia Durr Sam Fuehring Taylor Johnson Kyilee Shook Jazmine Jones Jessica Laemmle	r r f g	Total FG-FGA 4-11 8-18 2-4 5-11 2-12 0-1 0-1 0-1 1-3 0-0	3-Ptr FG-FGA 0-0 4-9 0-1 1-5 0-0 0-0 0-0 0-0 0-0 0-0 0-0	2-2 4-5 0-0 1-2 3-5 0-0 0-0 0-0 0-0 0-0 0-0	Off 4 4 2 1 3 1 0 0 0 0 0	Def 1 7 3 4 4 5 2 0 0 1 0	Tot 11 7 6 5 8 3 0 0 1 0	0 2 4 4 1 0 0 0 0 1 0	10 24 4 11 8 0 0 0 2 0	1 2 0 4 4 0 0 0 0 0 0	2 4 0 1 3 1 0 1 0 0		2 0 3 1 0 0 0 0 0 0	
02 04 13 00 25 03 15 21 23 24 33	Player Myisha Hines-Allen Mariya Moore Cortnee Walton Briahanna Jackson Asia Durr Sam Fuehring Taylor Johnson Kylee Shook Jazmine Jones Jessica Laemmle Bionca Dunham	r r f g	Total FG-FGA 4-11 8-18 2-4 5-11 2-12 0-1 0-1 0-1 1-3 0-0 2-3	3-Ptr FG-FGA 0-0 4-9 0-0 0-1 1-5 0-0 0-0 0-0 0-0 0-0 0-0 0-0 0	2-2 4-5 0-0 1-2 3-5 0-0 0-0 0-0 0-0 0-0 0-0	Off 4 4 2 1 3 1 0 0 0 0 0 0 3	Def 1 7 3 4 4 5 2 0 0 1 0 0 1 0 0	Tot 11 7 6 5 8 3 0 0 1 0 1 0 3	0 2 4 4 1 0 0 0 1 0 0	10 24 4 11 8 0 0 0 2 0 4	1 2 0 4 4 0 0 0 0 0 0 0 0	2 4 0 1 3 1 0 1 0 0 1	0 0 0 0 0 0 0 0 0 0 0 1	2 0 3 1 0 0 0 0 0 0 0	
02 04 13 00 25 03 15 21 23 24 33	Player Myisha Hines-Allen Mariya Moore Cortnee Walton Briahanna Jackson Asia Durr Sam Fuehring Taylor Johnson Kylee Shook Jazmine Jones Jessica Laemmle Bionca Dunham Ciera Johnson	r r f g	Total FG-FGA 4-11 8-18 2-4 5-11 2-12 0-1 0-1 0-1 1-3 0-0 2-3	3-Ptr FG-FGA 0-0 4-9 0-0 0-1 1-5 0-0 0-0 0-0 0-0 0-0 0-0 0-0 0	2-2 4-5 0-0 1-2 3-5 0-0 0-0 0-0 0-0 0-0 0-0	Off 4 4 2 1 3 1 0 0 0 0 0 3 1	Def 1 7 3 4 4 5 2 0 0 1 0 0 1 0 0 0 0	Fot 11 7 6 5 8 3 0 0 1 0 1 0 3 1	0 2 4 4 1 0 0 0 1 0 0	10 24 4 11 8 0 0 0 2 0 4	1 2 0 4 4 0 0 0 0 0 0 0 0	2 4 0 1 3 1 0 1 0 0 1	0 0 0 0 0 0 0 0 0 0 0 1	2 0 3 1 0 0 0 0 0 0 0	
02 04 13 00 25 03 15 21 23 24 33 40 FC 3FC	Player Myisha Hines-Allen Mariya Moore Cortnee Walton Briahanna Jackson Asia Durr Sam Fuehring Taylor Johnson Kylee Shook Jazmine Jones Jessica Laemmle Bionca Dunham Ciera Johnson Team Totals % Lat Haf: 14-38 36.9%	f f g g	Total FG-FGA 4-11 8-18 2-4 5-11 2-12 0-1 0-1 0-1 0-1 1-3 0-0 2-3 0-0 24-65 shalf: 10 shalf: 3	3-Ptr FG-FGA 0-0 4-9 0-0 0-1 1-5 0-0 0-0 0-0 0-0 0-0 0-0 0-0 0	2-2 4-5 0-0 1-2 3-5 0-0 0-0 0-0 0-0 0-0 0-0 0-0 0-0 0-0 0	Off 4 4 2 1 3 1 0 0 0 0 0 0 0 0 1 1 20 me: 2 me: 2	Def 1 7 3 4 4 5 2 0 0 1 2 0 0 1 0 0 0 0 0 0 0 0 0 0 0 0	Fot 11 7 6 5 8 3 0 0 1 0 3 1 1 46 33 36 33 36 33 36 31 1 1 1 1 1 1 1 1 1 1 1 1 1	0 2 4 4 1 0 0 0 1 0 0 0 1 0 0 0 1 2 	10 24 4 11 8 0 0 0 2 0 4	1 2 0 4 4 0 0 0 0 0 0 0 0 0	2 4 0 1 3 1 0 1 0 0 1	0 0 0 0 0 0 0 0 0 0 0 1	2 0 3 1 0 0 0 0 0 0 0 0 0 0 0 0	2
02 04 13 00 25 03 15 21 23 24 33 40 FC 3FC FT Offic Acte	Player Myisha Tilnes-Allen Mariya Moore Cortnee Waton Berlahanna Jackson Sam Fuaykor Johnson Kylee Shook Jaarnine Jones Jessica Leenmike Seona Dunham Boona Dunham Boona Dunham Dionas Dunham Dionas Dunham Team Team Ya Lat Hari 2-4 30 26% % tat Heli 2-4 30 26% % tat Heli 2-4 40 26% % tat Heli 2-4 40 26% % tat Heli 2-4 40 40% % tat Heli 2-4 40 40% % tat Heli 2-4 40 40%	r r g g g g	Total FG-FGA 4-11 8-18 2-4 5-11 2-12 0-1 0-1 0-1 1-3 0-0 2-3 0-0 24-65 1 half: 3 1 half: 8- s, Mark Re #9/8 Lou	3-Ptr FG-FGA 0-0 4-9 0-1 1-5 0-0 0-0 0-0 0-0 0-0 0-0 0-0 0	2-2 4-5 0-0 1-2 3-5 0-0 0-0 0-0 0-0 0-0 0-0 0-0 0-0 0-0 10-14 19% Gam	Off 4 4 2 1 3 1 0 0 0 0 0 0 0 0 1 1 20 me: 2	Def 1 7 3 4 4 5 2 0 0 1 2 0 0 1 0 0 0 0 0 0 0 0 0 0 0 0	Fot 11 7 6 5 8 3 0 0 1 0 3 1 1 46 33 36 33 36 33 36 31 1 1 1 1 1 1 1 1 1 1 1 1 1	0 2 4 4 1 0 0 0 1 0 0 0 1 0 0 0 1 2 9% 5 .3% .4%	10 24 4 11 8 0 0 0 2 0 4 0 63	1 2 0 4 4 0 0 0 0 0 0 0 0 0 11	2 4 0 1 3 1 0 0 1 1 1 1 1 4	0 0 0 0 0 0 0 0 0 1 1 0	2 0 3 1 0 0 0 0 0 0 0 0 0 0 0 0	2 Dez
02 04 13 00 25 03 15 21 23 24 33 40 FC 3FC FI Offic Atte	Player Myisha Hines-Allen Mariya Moore Cortisen Watchcon Akia Durr Sam Fuelkring Taylor Johnson Kyles Shock Bionca Dunham Ciera Johnson Team Joestica Laemmile Bionca Dunham Ciera Johnson Teat Wat Hiel 1: 2-3 2, 1000 Jack Leep Harting Wat Hiel 1: 2-3 2, 1000 Jack Leep Harting Wat Hiel 1: 2-3 2, 1000 Jack Leep Harting Mathematica Statistica Mathematica Mathematica Statistica Mathematica Mathematica Statistica Mathematica Statistica Mathematica Math	r r g g g 2ni 2ni 2ni Lewis Ione.	Total FG-FGA 4-11 8-18 2-4 5-11 2-12 0-1 0-1 1-3 0-0 2-3 0-0 24-65 5 half: 10 5 half: 3 5 half: 3 5 half: 3 5 half: 3 5 half: 4 5 half: 3 5 half: 4 5 half: 3 5 half: 4 5 half	3-Ptr FG-FGA 0-0 4-9 0-0 0-1 1-5 0-0 0-0 0-0 0-0 0-0 0-0 0-0 0	2-2 4-5 0-0 1-2 3-5 0-0 0-0 0-0 0-0 0-0 0-0 0-0 0-0 0-0 0	Off 4 4 2 1 3 1 0 0 0 0 0 0 0 0 1 1 20 me: 2 me: 2	Def 1 7 3 4 4 5 2 0 0 1 0 0 0 1 0 0 0 0 26 - 4 -65 5-15 0-14	Tect 111 7 6 5 8 3 0 0 1 1 1 6 5 8 3 0 0 1 1 1 1 7 6 5 8 3 0 0 1 1 1 1 7 6 5 8 3 0 0 1 1 1 1 1 1 1 1 1 1 1 1 1	0 2 4 4 1 0 0 0 0 1 0 0 0 1 0 0 0 1 1 2 .3% .4%	10 24 4 11 8 0 0 0 2 0 4 0 0 2 0 63	1 2 0 4 4 4 0 0 0 0 0 0 0 0 0 0 0 1 1	2 4 0 1 3 1 0 1 0 0 1 1 1 1 4	0 0 0 0 0 0 0 0 0 0 0 0 1 1	2 0 0 3 1 0 0 0 0 0 0 0 0 0 0 0 0 0 0 0 0	(Dea
02 04 13 00 25 03 15 21 23 24 33 40 FC 3FC 7 FT 0 0 ffit Ted Atte	Player Myisha Tilnes-Allen Mariya Moore Cortnee Waton Berlahanna Jackson Sam Fuaykor Johnson Kylee Shook Jaarnine Jones Jessica Leenmike Seona Dunham Boona Dunham Boona Dunham Dionas Dunham Dionas Dunham Team Team Ya Lat Hari 2-4 30 26% % tat Heli 2-4 30 26% % tat Heli 2-4 40 26% % tat Heli 2-4 40 26% % tat Heli 2-4 40 40% % tat Heli 2-4 40 40% % tat Heli 2-4 40 40%	r r g g g g	Total FG-FGA 4-11 8-18 2-4 5-11 2-12 0-1 0-1 0-1 1-3 0-0 2-3 0-0 24-65 1 half: 3 1 half: 8- s, Mark Re #9/8 Lou	3-Ptr FG-FGA 0-0 4-9 0-0 0-1 1-5 0-0 0-0 0-0 0-0 0-0 0-0 0-0 0	2-2 4-5 0-0 1-2 3-5 0-0 0-0 0-0 0-0 0-0 0-0 0-0 0-0 0-0 10-14 19% Gam	Off 4 4 2 1 3 1 0 0 0 0 0 0 0 0 1 1 20 me: 2 me: 2	Def 1 7 3 4 4 5 2 0 0 1 2 0 0 1 0 0 0 0 0 0 0 0 0 0 0 0	Tect 111 7 6 5 8 3 0 0 1 1 1 6 5 8 3 0 0 1 1 1 1 7 6 5 8 3 0 0 1 1 1 1 7 6 5 8 3 0 0 1 1 1 1 1 1 1 1 1 1 1 1 1	0 2 4 4 1 0 0 0 1 0 0 0 1 0 0 0 1 2 9% 5 .3% .4%	10 24 4 11 8 0 0 0 2 0 4 0 63	1 2 0 4 4 0 0 0 0 0 0 0 0 0 0 0 0 0 0 0 0	2 4 0 1 3 1 0 0 1 1 1 1 1 4	0 0 0 0 0 0 0 0 0 0 0 0 0 0 0 0 0 0 0	2 0 0 3 1 0 0 0 0 0 0 0 0 0 0 0 0 0 0 0 0	2 Dez

@CANESWBB GAME 31

ast FG - UM 4th-00:25, WF 4th-00:56. argest lead - UM by 24 4th-02:02, WF by 3 2nd-01:31.

Official Basketball Box 9 #14/14 Miami vs RV/# 01/22/17 2:30 p.m. at	24 S	yracus	e				sti	cs						
#14/14 Miami 48 • 14-	-					,								
	-, -	Total	3-Ptr		Dak	hound								
** Plaver				FT-FTA				PF	TP		то	Blk	Sti	Min
20 Kevona Haves	r	3-7	0-0	1-2	2	4	6	1	7	2	0	0	0	17
21 Emese Hof	r	5-10	0-0	2-2	3	1	4	5	12	2	3	1	1	25
23 Adrienne Motley	c	5-14	2-6	0-0	1	2	3	1	12	2	4	Ô	0	31
01 Laura Cornelius	a	0-7	0-5	0-0	0	0	0	5	12	2	2	0	2	22
03 Jessica Thomas	9	2-9	2-6	4-4	0	2	2	2	10	3	3	0	3	32
00 Kevanna Harris	9	0-1	0-0	0-2	0	0	0	0	0	0	3	1	0	13
04 Shaneese Bailey		1-2	0-0	0-0	2	1	3	5	2	0	1	Ô	0	10
os Nigia Greene		0-2	0-2	0-0	1	0	1	1	0	0	1	0	0	9
12 Sarah Mortensen		0-2	0-1	0-2	1	3	4	1	0	0	2	0	0	14
15 Nevdia Petithomme		0-0	0-0	1-2	0	0	0	0	1	1	0	0	0	2
22 Zada Williams		0-0	0-0	0-0	0	1	1	0	0	0	0	0	0	4
25 Khaila Prather		0-0	0-0	0-0	1	0	1	5	0	0	2	0	0	9
25 Knalla Pratner 30 Erykah Davenport		0-0	0-0	0-0	2	0	2	2	0	0	2	0	0	9
30 Erykan Davenport 51 Serena-Lynn Geldof		2-2	0-0	0-2	1	1	2	1	4	0	0	0	1	4
51 Serena-Lynn Geldor Team		2-2	0-0	0-0	4	4	2	1	- 4	0	U	0	1	4
Totals		18-59	4-20	8-16	18		37	29	48	12	23	2	7	200
RV/#24 Syracuse 81 •	14-7	7, 5-3 A Total	CC 3-Ptr		Ret	ound	s							
** Plaver				FT-FTA		Def T		PF	ΤР	A	то	BIK	Sti	Min
10 Isabella Slim	f	1-2	1-2	0-0	1	0	1	4	3	1	0	1	0	20
20 Brittney Sykes	f	9-17	2-7	9-11	2	9 1	11	4	29	4	5	3	3	37
so Briana Day		2-6	0-0	2-2	6		14	2	6	1	1	2	1	30
01 Alexis Peterson	9	6-17	2-10	10-13	1	4	5	2	24	7	5	0	2	37
11 Gabby Cooper		4-11	3-10	0-0	0	1	1	2	11	1	õ	õ	2	37
02 Chelavne Bailey		0-1	0-0	0-0	0	0	0	0	0	0	0	0	1	1
21 Desiree Elmore		1-3	0-0	1-2	2	1	3	2	3	õ	Ő	õ	0	11
34 Abby Grant		0-0	0-0	0-0	0	0	0	0	0	0	0	0	0	4
ss Bria Day		1-1	0-0	3-4	3	3	6	3	5	0	1	3	1	23
Team					1	1	2				1		-	
Totals		24-58	8-29	25-32	16	27 4	13	19	81	14	13	9	10	200
FG % 1st Half: 14-31 45.2% 3FG % 1st Half: 6-17 35.3% FT % 1st Half: 11-15 73.3% Officials: Bryan Brunette, Jules O Technical fouls: #14/14 Miami-N Attendance: 1900	2nd 2nd Gallien	d half: 14	-12 16.7 -17 82.4 parrock	7% Gan 1% Gan	ne: 2 ne: 1 ne: 2	3-29	27	.4% .6% .1%						Deadbal lebound 6
Attendance, 1900														
Score by periods		2nd 3rd		Total				In	0		2nd	Fi		
#14/14 Miami	14	15 9	10	48		Points		Paint 24	T)		hanc 4	e Br	eak	Bench 7
		25 19	17											
RV/#24 Syracuse	20	25 19	1/	81		SU		28	2	5	10		3	8

01 .			7 ACC												
01 .			Total	3-Ptr		Reb	ound	ls							
01 .	Plaver	- 1	EG-EGA	EG-EGA	FT-FTA	Off	Def 1	Tot	PF	TP	Α	то	Blk	Stil	Min
	Taylor Koenen	q	2-7	0-2	0-0	1	1	2	0	4	0	3	1	1	21
	Stephanie Watts	9	3-12	1-7	1-2	0	3	3	2	8	2	0	1	0	37
	Jamie Cherry	q	7-12	3-7	5-7	Ő	1	1	4	22	5	5	ô	2	35
	Paris Kea	a	12-18	1-2	1-2	0	4	4	5	26	4	3	1	2	36
	Destinee Walker	a	7-12	4-4	5-6	3	3	6	3	23	1	1	Ô	3	39
	Divia Smith	- 1	0-2	0-2	0-0	0	0		2	0	0	0	0	0	6
	Alvssa Okoene		2-2	0-0	1-2	3	3	6	5	5	1	1	1	1	26
	Team		~ ~	00		1	0	1	5		-	-	-	-1	20
	Totals	-	33-65	9-24	13-19	8	15 3	23	21	88	13	13	4	9	200
	% 1st Half: 2-5 40.0% 3			2	5% Gar	ne: 1			476						3,1
#17	/17 Miami 100 • 15-5	5,4	1-4 ACC	3-Ptr		Reb	ound	ls		то		то	DIL	c+l	
#17	/17 Miami 100 • 15-5	5, 4	Total FG-FGA	3-Ptr FG-FGA	FT-FTA	Ret	iound Def 1	is fot	PF	TP			Blk		Min
#17	/17 Miami 100 • 15-5	5,4	1-4 ACC	3-Ptr		Reb	iound Def 1	ls		TP 8	A 1 2	<u>T0</u>	Blk 0 2	Stl 0	
#17 === 20 21	/ 17 Miami 100 • 15-5 Player Keyona Hayes	5, 4 f	Total FG-FGA 3-5	3-Ptr FG-FGA 0-0	FT-FTA	Reb Off 4	iound Def 1	ls Tot	PF 3	8	1	1	0	0	Min 26
#17 55 20 21 01	2 /17 Miami 100 • 15-5 Player Keyona Hayes Emese Hof	5, 4	1-4 ACC Total FG-FGA 3-5 4-7	3-Ptr FG-FGA 0-0 0-0	FT-FTA 2-2 0-0	Reb Off 4 2	ound Def 1 6	Is Tot 10 5 6 2	PF 3 2	8 8	1	1 1 4	0 2 0	0	Min 26 21
#17 20 21 01 03]	/17 Miami 100 • 15-5 Player Keyona Hayes Emese Hof Laura Cornelius	5 , 4	1-4 ACC Total <u>FG-FGA</u> 3-5 4-7 7-14	3-Ptr FG-FGA 0-0 0-0 5-8	FT-FTA 2-2 0-0 0-0	Reb Off 4 2 1	ound Def 1 6	ls Tot 10 5 6 2 6	PF 3 2	8 8 19	1 2 4 7 2	1 1 4 3 2	0 2 0 0	0 2 0 1	Min 26 21 36
#17 20 21 01 03 _ 04	/17 Miami 100 • 15-5 Player Keyona Hayes Emese Hof Laura Cornelius Jessica Thomas Shaneese Bailey Keyanna Harris	f f g	Total FG-FGA 3-5 4-7 7-14 8-17 7-10 6-9	3-Ptr FG-FGA 0-0 0-0 5-8 1-6 0-1 1-2	FT-FTA 2-2 0-0 0-0 7-7 3-4 4-4	Reb 0ff 4 2 1 0 3 0	ound Def 1 6 3 5 2 3 1	is fot 10 5 6 2 6 1	PF 3 2 1 2 3 1	8 19 24 17 17	1 2 4 7 2 2	1 4 3 2 2	0 2 0 0 0 0	0 0 2 0 1	Min 26 21 36 34 24 27
#17 20 21 01 03 04 00 05	/17 Miami 100 • 15-5 Player Keyona Hayes Emese Hof Laura Cornelius Jessica Thomas Shaneese Bailey Keyanna Harris Nigla Greene	f f g	Total FG-FGA 3-5 4-7 7-14 8-17 7-10 6-9 0-1	3-Ptr FG-FGA 0-0 0-0 5-8 1-6 0-1 1-2 0-1	FT-FTA 2-2 0-0 0-0 7-7 3-4 4-4 0-0	Reb Off 4 2 1 0 3 0 1	ound Def 1 6 3 5 2 3 1 0	Is Tot 10 5 6 2 6 1 1	PF 3 2 1 2 3 1 2	8 19 24 17 17 0	1 2 4 7 2 2 0	1 4 3 2 2 1	0 2 0 0 0 0 0	0 2 0 1 1 0	Min 26 21 36 34 24 27 5
#17 20 21 01 03 04 05 12	/17 Miami 100 • 15-5 Player Ceyona Hayes Emese Hof Laura Cornelius Jessica Thomas Shaneese Balley Keyanna Harris Nigia Greene Sarah Mortensen	f f g	4-4 ACC Total FG-FGA 3-5 4-7 7-14 8-17 7-10 6-9 0-1 1-3	3-Ptr FG-FGA 0-0 0-0 5-8 1-6 0-1 1-2 0-1 1-2	FT-FTA 2-2 0-0 0-0 7-7 3-4 4-4 0-0 0-0	Reb 0ff 4 2 1 0 3 0 1 0	ound Def 1 6 3 5 2 3 1 0 1	ls Tot 10 5 6 2 6 1 1	PF 3 2 1 2 3 1 2 0	8 19 24 17 17 0 3	1 2 4 7 2 2 0 0	1 4 3 2 2 1 0	0 2 0 0 0 0 0 0	0 2 0 1 1 0 0	Min 26 21 36 34 24 27 5 8
#17 20 21 01 03 04 05 12 25	/17 Miami 100 • 15-5 Player Keyona Hayes Emese Hof Laura Cornelius Jessica Thomas Shaneese Bailey Keyana Harris Nigia Greene Sarah Mortensen Khaila Prather	f f g	I-4 ACC Total <u>FG-FGA</u> 3-5 4-7 7-14 8-17 7-10 6-9 0-1 1-3 0-2	3-Ptr FG-FGA 0-0 0-0 5-8 1-6 0-1 1-2 0-1 1-2 0-1 1-2 0-0	FT-FTA 2-2 0-0 7-7 3-4 4-4 0-0 0-0 0-0	Reb 0ff 4 2 1 0 3 0 1 0 2	ound Def 1 6 3 5 2 3 1 0 1 2	ls Tot 10 5 6 2 6 1 1 1 4	PF 3 2 1 2 3 1 2 3 1 2 0 0	8 19 24 17 17 0 3 0	1 2 4 7 2 2 0 0 0	1 4 3 2 2 1 0	0 2 0 0 0 0 0 0 0 0	0 2 0 1 1 0 0 0	Min 26 21 36 34 24 27 5 8 5
#17 20 21 01 03 04 05 12 25 30	/17 Miami 100 • 15-5 Player Ceyona Hayes Emese Hof Laura Cornelius Jessica Thomas Shaneese Balley Keyanna Harris Nigia Greene Sarah Mortensen	f f g	4-4 ACC Total FG-FGA 3-5 4-7 7-14 8-17 7-10 6-9 0-1 1-3	3-Ptr FG-FGA 0-0 0-0 5-8 1-6 0-1 1-2 0-1 1-2	FT-FTA 2-2 0-0 0-0 7-7 3-4 4-4 0-0 0-0	Reb 0ff 4 2 1 0 3 0 1 0	ound Def 1 6 3 5 2 3 1 0 1	ls Tot 10 5 6 2 6 1 1	PF 3 2 1 2 3 1 2 0	8 19 24 17 17 0 3	1 2 4 7 2 2 0 0	1 4 3 2 2 1 0	0 2 0 0 0 0 0 0	0 2 0 1 1 0 0	Min 26 21 36 34 24 27 5 8

RV/#24 Syracuse 20	25 19 17 81	SU 28 25 10 13 8		36 26 17 2 24
Last FG - UM 4th-00:02, SU 4th-03:19. Largest lead - UM by 3 1st-08:40, SU by 3	6 4th-02:19	Score tied - 0 times. Lead changed - 2 times.	Last FG - NC 4th-00:12, UM 4th-00:19. Largest lead - NC by 8 1st-03:12, UM by 17 4th-08:42.	Score tied - 7 times. Lead changed - 4 times.
UM led for 01:06. SU led for 38:01. Game	was tied for 00:07.	changed - 2 chines.	NC led for 17:04. UM led for 19:16. Game was tied for 03:28.	-
Official Basketball Box Score #16/16 Miami vs Wake Fore		inal Statistics	Official Basketball Box Score Game Totals Final Stati	stics
02/02/17 7:00 p.m. at Wins		(M Coliseum)	#16/16 Miami vs #5/5 Florida State	
1 02/02/17 7:00 pinn at this	con surein, mei (Es	in consean)	02/06/17 7:00 pm at the Tucker Center - Tallahassee, FL	-
#16/16 Miami 79 • 17-5, 6	-4 ACC		#16/16 Miami 71 • 17-6, 6-5 ACC	
	Total 3-Ptr	Rebounds	Total 3-Ptr Rebound	c
ee Player	FG-FGA FG-FGA FT-FTA		## Player FG-FGA FG-FGA FT-FTA Off Def 1	
00 Keyanna Harris r	5-12 0-2 0-0	2 1 3 1 10 1 1 0 2 24	00 Kevanna Harris f 0-2 0-0 0-0 0 1	1 4 0 0 2 1 0 8
20 Keyona Hayes r	1-2 0-0 1-4 4-6 0-0 0-2	3 0 3 4 3 1 1 0 3 18 2 2 4 3 8 0 0 2 2 13	20 Keyona Hayes f 7-11 1-1 2-3 0 3	3 3 17 0 3 1 1 30
30 Erykah Davenport r 03 Jessica Thomas	4-6 0-0 0-2 8-20 4-9 0-0	2 2 4 3 8 0 0 2 2 13 0 2 2 1 20 4 3 0 4 33	30 Erykah Davenport c 3-6 0-0 3-5 1 4	5 4 9 0 1 2 2 23
23 Adrienne Motley	5-13 1-6 5-6		30 Erykan Davenport c 3-6 0-0 3-5 1 4 03 Jessica Thomas a 6-15 2-7 2-3 0 1	1 0 16 2 5 0 1 38
01 Laura Cornelius	3-9 2-6 0-0		23 Adrienne Motley a 4-11 0-1 1-2 0 0	0 4 9 3 1 0 2 32
04 Shaneese Bailey	2-5 0-1 1-2	0 0 0 3 5 0 1 0 1 15	01 Laura Cornelius 0-3 0-2 0-0 0 3	3 3 0 2 4 0 0 26
os Nigia Greene	0-0 0-0 0-0	0 0 0 0 0 0 0 0 0 2	04 Shaneese Bailey 1-3 0-0 4-4 1 1	
12 Sarah Mortensen	1-1 1-1 0-0	0 1 1 1 3 1 0 0 0 6	12 Sarah Mortensen 2-2 2-2 0-0 1 1	
15 Neydja Petithomme	0-0 0-0 0-0	0 1 1 0 0 0 0 0 0 0+	21 Emese Hof 1-6 0-0 2-2 2 3	5 4 4 0 1 1 0 18
21 Emese Hof	2-2 0-0 0-0	2 7 9 3 4 0 3 1 2 22	25 Khaila Prather 2-2 0-0 0-1 1 1	2 3 4 0 0 0 2 9
22 Zada Williams 25 Khaila Prather	0-0 0-0 0-0	0 1 1 0 0 0 1 0 2 4 1 5 0 2 0 1 0 1 9	Team 2*2 0*0 0*1 1 1	7 4 0 0 0 2 9
25 Khaila Prather 51 Serena-Lynn Geldof	0-0 0-0 0-0			31 28 71 7 18 5 8 200
Team	0-0 0-0 0-0			51/20 /11 / 10 5 0/200
Totals	32-73 8-25 7-14			42.6% Deadball 38.5% Rebounds
FG % 1st Half: 11-37 29.7% 2nd		me: 32-73 43.8% Deadball	3FG % 1st Half: 2-6 33.3% 2nd half: 3-7 42.9% Game: 5-13 FT % 1st Half: 4-7 57.1% 2nd half: 10-13 76.9% Game: 14-20	
		me: 3-2-73 43.8% Deadball me: 8-25 32.0% Rebounds	P1 % 15c Hall. 4-7 57.1% 20d Hall. 10-15 70.5% Galile. 14-20	70.0%
FT % 1st Half: 5-10 50.0% 2nd	i half: 2-4 50.0% Gar	me: 7-14 50.0% 4,1	#5/5 Florida State 80 • 22-2, 10-1 ACC	
Wake Forest 56 • 13-9, 4-5	ACC		Total 3-Ptr Rebound	s
wake Polest 50 + 15-5, 4-5	Total 3-Ptr	Rebounds	## Player FG-FGA FG-FGA FT-FTA Off Def 1	ot PF TP A TO Blk Stl Min
** Player	FG-FGALFG-FGALFT-FTA		20 Shakavla Thomas f 8-17 0-0 3-9 0 2	2 2 19 2 2 1 0 29
32 Milan Ouinn r	2-7 0-0 1-2	3 4 7 3 5 1 3 2 3 32	23 Ivey Slaughter f 3-5 0-1 5-6 3 3	6 4 11 0 3 1 0 20
41 Elisa Penna r	1-8 1-5 0-0	1 2 3 5 3 3 5 0 0 24	10 Leticia Romero g 3-5 1-2 2-2 3 4	7 4 9 1 2 1 2 24
02 Amber Campbell g	1-6 0-0 2-2	0 2 2 1 4 3 8 0 1 25	12 Brittany Brown g 4-9 1-4 4-6 0 4	4 1 13 6 4 0 2 35
14 Alex Sharp 9	4-12 0-1 0-0	4 7 11 1 8 1 6 0 0 40	32 Imani Wright g 3-8 2-3 1-3 0 3	3 4 9 0 5 1 0 35
25 Ariel Stephenson 9	8-16 2-4 6-6	0 2 2 3 24 4 3 1 1 38	11 Maria Conde 0-4 0-1 0-0 0 1	1 3 0 1 0 0 2 20
os Clarisse Berranger 15 Kortni Simmons	0-0 0-0 0-0 1-2 0-0 1-4	$\begin{array}{cccccccccccccccccccccccccccccccccccc$	25 Ama Degbeon 0-1 0-0 0-0 0 0	0 3 0 0 1 1 0 9
15 Kortni Simmons 42 Tyra Whitehead	4-5 0-0 0-0	1 0 1 0 3 1 1 0 1 11 1 3 4 1 8 0 2 0 2 19	so Chatrice White 4-9 1-3 10-10 5 9	14 2 19 0 1 1 0 28
44 Ona Udoh	0-0 0-0 1-2		Team 4 1	5
Team	00 00 11	4 4 8	Totals 25-58 5-14 25-36 15 27	42 23 80 10 18 6 6 200
Totals	21-56 3-10 11-16	15 28 43 19 56 13 29 3 8 200	FG % 1st Half: 13-32 40.6% 2nd half: 12-26 46.2% Game: 25-58	43.1% Deadball
FG % 1st Half: 10-30 33.3% 2nd	half: 11-26 42.3% Gar	me: 21-56 37.5% Deadball		35.7% Rebounds
3FG % 1st Half: 2-7 28.6% 2nd	half: 1-3 33.3% Gar	me: 3-10 30.0% Rebounds	FT % 1st Half: 9-13 69.2% 2nd half: 16-23 69.6% Game: 25-36	69.4% 8
FT % 1st Half: 9-10 90.0% 2nd	i half: 2-6 33.3% Gar	me: 11-16 68.8% 2	Officials: Mark Zentz, Karen Preato, Pualani Spurlock	
Officials: Joseph Vaszily, Wesley Dean	, Shannon Feck		Technical fouls: #16/16 Miami-None, #5/5 Florida State-None.	
Technical fouls: #16/16 Miami-None.	Wake Forest-None.		Attendance: 3571	
Attendance: 419			Score by periods 1st 2nd 3rd 4th Total	In Off 2nd East
Score by periods 1st	2nd 3rd 4th Total	In Off 2nd Fast	#16/16 Miami 12 20 19 20 71 Points	
	12 27 21 79	Points Paint T/O Chance Break Bench UM 42 29 8 15 22	#16/16 Miami 12 20 19 20 71 UM #5/5 Florida State 20 20 14 26 80 FSI	30 20 12 4 20
Wake Forest 14	17 9 16 56	WF 22 12 7 10 12	100 20 14 20 00 FSU	26 30 15 2 19

Last FG - UM 4th-00:15, FSU 4th-01:55. Largest lead - UM by 5 1st-06:34, FSU by 15 2nd-05:13. UM led for 06:08. FSU led for 32:29. Game was tied for 0

Boston College 51 • 8-1	4.1	-8 ACC												
boston concyc bi + 0 i	-, -	Total	3-Ptr		Reh	nun	1s							
## Player		EG-EGA	EG-EGA	FT-FTA	Off	Def	Tot	PF	тр	А	то	Blk	Stl	Ιм
11 Emma Guy	f	1-6	0-0	1-1	1	2	3	3	3	1	3	2	1	
14 Kailey Edwards	f	3-6	0-1	2-2	2	õ	2	3	8	3	2	õ	2	
34 Mariella Fasoula	c	7-11	0-0	7-12	1	5	6	4	21	ő	6	2	1	
04 Taylor Ortlepp	9	2-5	0-2	0-0	0	2	2	1	4	2	6	0	3	
23 Kelly Hughes	9	2-8	2-6	0-0	Ő	7	7	4	6	3	2	õ	2	
02 Georgia Pineau		2-4	0-0	0-0	2	5	7	4	4	1	10	1	2	
21 Martina Mosetti		1-2	0-1	1-2	1	2	3	5	3	0	2	0	3	
22 Emilee Daley		1-3	0-2	0-0	1	1	2	2	2	Ō	1	Ő	Ő	l i
42 Katie Quandt		0-0	0-0	0-0	ō	ō	0	0	0	ō	õ	õ	Õ	1
Team					3	3	6				2		- í	
Totals		19-45	2-12	11-17	11	27	38	26	51	10	34	5	14	20
#17/17 Miami 58 • 16-	5, 5		2 Dtr		Rok		de la							
#17/17 Miami 58 • 16-	5, 5	Total	3-Ptr FG-FGA	FT-FTA		oouni Def		PF	тр	A	то	Blk	Sti	۱ĸ
** Player	5, 5	Total		FT-FTA				PF 5	TP	A 0	<u>то</u>	Blk 2	Sti	
## Player		Total FG-FGA	FG-FGA		Off	Def	Tot							
ee Player 21 Emese Hof	f	Total FG-FGA 0-1	FG-FGA 0-0	0-0	Off 1	Def 2	Tot 3	5	0	0	1	2	0	
Player Player Emese Hof Laura Cornelius Jessica Thomas of Shaneese Bailey	f g	Total FG-FGA 0-1 5-6	FG-FGA 0-0 3-4 1-3 0-0	0-0 2-2	Off 1 2	Def 2 1	Tot 3	5	0 15 15 4	0	1 6 6 3	2 0 0 0	0 0 2 1	
Player Emese Hof Laura Cornelius Jessica Thomas	f g g	Total FG-FGA 0-1 5-6 5-13 2-6 2-8	FG-FGA 0-0 3-4 1-3 0-0 1-3	0-0 2-2 4-6 0-0 4-4	0ff 1 2 0 0 0	Def 2 1 2 0	Tot 3 2 0 1	5 1 1 2 1	0 15 15 4 9	0 1 3 0 0	1 6 3 4	2 0 0 0 2	0 2 1 3	
 Player Emese Hof Laura Cornelius Jessica Thomas Shaneese Bailey Adrienne Motley Keyanna Harris 	f 9 9	Total FG-FGA 0-1 5-6 5-13 2-6 2-8 0-2	FG-FGA 0-0 3-4 1-3 0-0 1-3 0-0	0-0 2-2 4-6 0-0 4-4 0-2	0ff 1 2 0 0 0 3	Def 2 1 2 0 1 1	Tot 3 3 2 0 1 4	5 1 1 2 1 0	0 15 15 4 9 0	0 1 3 0 0 2	1 6 3 4 0	2 0 0 2 0	0 0 2 1 3 5	
Player Emese Hof Laura Cornelius Jessica Thomas Shanese Bailey Adrienne Motley Keyanna Harris Nigia Greene	f 9 9	Total FG-FGA 0-1 5-6 5-13 2-6 2-8 0-2 0-0	FG-FGA 0-0 3-4 1-3 0-0 1-3 0-0 0-0 0-0	0-0 2-2 4-6 0-0 4-4 0-2 0-0	0ff 1 2 0 0 0 3 0	Def 2 1 2 0 1 1 1 1	Tot 3 2 0 1 4 1	5 1 1 2 1 0 0	0 15 15 4 9 0	0 1 3 0 0 2 0	1 6 3 4 0	2 0 0 2 0 0	0 0 2 1 3 5 0	
Player Emese Hof Laura Cornelius Jessica Thomas Shaneese Bailey Adrienne Motley Keyanna Harris Nigia Greene Sarah Mortensen	f 9 9	Total FG-FGA 0-1 5-6 5-13 2-6 2-8 0-2 0-0 0-2 0-2	FG-FGA 0-0 3-4 1-3 0-0 1-3 0-0 0-0 0-0 0-2	0-0 2-2 4-6 0-0 4-4 0-2 0-0 1-1	0ff 1 2 0 0 0 3 0 0 0	Def 2 1 2 0 1 1 1 2	Tot 3 2 0 1 4 1 2	5 1 1 2 1 0 0 1	0 15 15 4 9 0 0 0	0 1 3 0 0 2 0 0 0	1 6 3 4 0 1	2 0 0 2 0 0 0 0	0 0 2 1 3 5 0	
 Player Ernese Hof Laura Cornelius Jessica Thomas Shaneese Bailey Adrienne Motley Keyana Harris Nigia Greene Zarah Mortensen Keyana Hayes 	f 9 9	Total FG-FGA 0-1 5-6 5-13 2-6 2-8 0-2 0-0 0-2 0-0 0-2 2-7	FG-FGA 0-0 3-4 1-3 0-0 1-3 0-0 0-0 0-0 0-2 1-1	0-0 2-2 4-6 0-0 4-4 0-2 0-0 1-1 5-8	Off 1 2 0 0 0 3 0 0 4	Def 2 1 2 0 1 1 1 2 4	Tot 3 2 0 1 4 1 2 8	5 1 1 2 1 0 0 1 1	0 15 15 4 9 0 0 0 1 10	0 1 3 0 0 2 0 0 1	1 6 3 4 0 1 0 1	2 0 0 2 0 0 0 0 0 2	0 2 1 3 5 0 2	
Player Emese Hof Laura Cornelius Jessica Thomas Shaneese Bailey Adrienne Motley Keyanna Harris Sigia Greene Sarah Mortensen Seknaik Prather	f 9 9	Total FG-FGA 0-1 5-6 2-8 0-2 0-0 0-2 2-7 0-2	FG-FGA 0-0 3-4 1-3 0-0 1-3 0-0 0-0 0-0 0-2 1-1 0-0	0-0 2-2 4-6 0-0 4-4 0-2 0-0 1-1 5-8 2-4	Off 1 2 0 0 0 3 0 0 4 2	Def 2 1 2 0 1 1 1 2 4 0	Tot 3 2 0 1 4 1 2 8 2	5 1 1 2 1 0 0 1 1 1	0 15 15 4 9 0 0 1 10 2	0 1 3 0 0 2 0 0 1 0	1 6 3 4 0 1 0 1 1	2 0 0 2 0 0 0 0 2 0 0 2 0	0 0 2 1 3 5 0 0 2 1 1 1 1 1 1 1 1 1 1 1 1 1 1 1 1 1	
Player Emese Hof Laura Cornelius Jessica Thomas Shaneese Bailey Z Adrienne Motley Keyanna Harris Singia Greene Zarah Mortensen Xeyana Hayes Kkalia Prather S Erykah Davenport	f 9 9	Total FG-FGA 0-1 5-6 5-13 2-6 2-8 0-2 0-0 0-2 0-0 0-2 2-7	FG-FGA 0-0 3-4 1-3 0-0 1-3 0-0 0-0 0-0 0-2 1-1	0-0 2-2 4-6 0-0 4-4 0-2 0-0 1-1 5-8	Off 1 2 0 0 0 0 3 0 0 4 2 2	Def 2 1 2 0 1 1 1 2 4 0 2	Tot 3 2 0 1 4 1 2 8 2 4	5 1 1 2 1 0 0 1 1	0 15 15 4 9 0 0 0 1 10	0 1 3 0 0 2 0 0 1	1 6 3 4 0 1 1 0 1 1 3	2 0 0 2 0 0 0 0 0 2	0 2 1 3 5 0 2	
Player Enese Hof Laura Cornelius Jessica Thomas Shanese Bailey Adrienne Motley Motienne Motley Singa Greene Sarah Mortensen Serkona Hayes Skhalla Prather Se Khalla Prather Team	f 9 9	Total FG-FGA 0-1 5-6 5-13 2-6 2-8 0-2 0-0 0-2 2-7 0-2 1-5	FG-FGA 0-0 3-4 1-3 0-0 1-3 0-0 0-0 0-0 0-2 1-1 0-0 0-0	0-0 2-2 4-6 0-0 4-4 0-2 0-0 1-1 5-8 2-4 0-1	Off 1 2 0 0 0 3 0 0 4 2 2 0	Def 2 1 2 0 1 1 1 2 4 0 2 4 0 2 4	Tot 3 2 0 1 4 1 2 8 2 4 4 4	5 1 2 1 0 0 1 1 1 4	0 15 15 4 9 0 0 1 10 2 2	0 1 3 0 0 2 0 0 1 0 0 1 0 0 0 0 0 0 0 0 0 0 0	1 6 3 4 0 1 0 1 1 3 1	2 0 0 2 0 0 0 2 0 0 2 0 1	0 2 1 3 5 0 2 1 5 0 2 1 5	
Player Player Frenses Hof Laura Cornelius Jessica Thomas Shanesse Bailey Adrienne Motley Adrienne Motley Adrienne Harris Kingia Greene Sarah Mortensen Skrahd Partier Skhaid a Partier Tetam Totals	f 9 9 9	Total FG-FGA 0-1 5-6 5-13 2-6 2-8 0-2 0-0 0-2 2-7 0-2 1-5 17-52	FG-FGA 0-0 3-4 1-3 0-0 1-3 0-0 0-0 0-2 1-1 0-0 0-0 0-0 6-13	0-0 2-2 4-6 0-0 4-4 0-2 0-0 1-1 5-8 2-4 0-1 18-28	Off 1 2 0 0 0 3 0 0 4 2 2 0 14	Def 2 1 2 0 1 1 1 1 2 4 0 2 4 20	Tot 3 3 2 0 1 4 1 2 8 2 4 4 3 4 34	5 1 1 2 1 0 0 1 1 1 4	0 15 15 4 9 0 0 1 10 2	0 1 3 0 0 2 0 0 1 0	1 6 3 4 0 1 1 0 1 1 3	2 0 0 2 0 0 0 0 2 0 0 2 0	0 0 2 1 3 5 0 0 2 1 5 19	2
Player Player Player Ernses Hof Laura Cornelius Jessica Thomas Shaneses Bailey Adrenne Motley Kayana Harris Nigia Greene Sigia Greene Skania Ravis Sigia Greene Skania Ravis Skania Ravis Skania Ravis Totals Totals Totals	f 9 9 9 9	Total FG-FGA 0-1 5-6 5-13 2-6 2-8 0-2 0-2 0-2 0-2 0-2 2-7 0-2 1-5 17-52 half: 6	FG-FGA 0-0 3-4 1-3 0-0 1-3 0-0 0-0 0-2 1-1 0-0 0-0 6-13 19 31.1	0-0 2-2 4-6 0-0 4-4 0-2 0-0 1-1 5-8 2-4 0-1 18-28	Off 1 2 0 0 0 3 0 0 4 2 2 0 14 14 ne: 1	Def 2 1 2 0 1 1 1 2 4 0 2 4 0 2 4 20 7-52	Tot 3 3 2 0 1 4 1 2 8 2 4 4 34 32 32 33 32 33 32 33 32 33 32 33 32 32	5 1 1 2 1 0 0 1 1 1 4 7%	0 15 15 4 9 0 0 1 10 2 2	0 1 3 0 0 2 0 0 1 0 0 1 0 0 0 0 0 0 0 0 0 0 0	1 6 3 4 0 1 0 1 1 3 1	2 0 0 2 0 0 0 2 0 0 2 0 1	0 0 2 1 3 5 0 0 2 1 5 19	21 Dea
Player Player Player Ernese Hof Laura Cornelius Jessica Thomas Shaneses Bailey Additional Arris Shaneses Bailey Additional Arris Shala Greene Shaneses Bailey Sarah Mortensen Shala Prather Schlaß Prather Schlaß Prather Totals Fr\data Davenport Totals Fr\data 11-23 J3.3%	f 9 9 9 9 9 9 9 9	Total FG-FGA 0-1 5-6 5-13 2-6 2-8 0-2 0-0 0-2 2-7 0-2 1-5 17-52	FG-FGA 0-0 3-4 1-3 0-0 1-3 0-0 0-0 0-2 1-1 0-0 0-0 0-0 1-3 1-3 0-0 1-3 0-0 1-3 0-0 1-3 0-0 1-3 0-0 1-3 0-0 1-3 0-0 1-3 0-0 0-1 1-3 0-0 0-1 1-3 0-0 0-1 1-3 0-0 0-1 1-3 0-0 0-1 1-3 0-0 0-1 0-0 0-1 0-0 0-1 0-0 0-1 0-0 0-1 0-0 0-1 0-0 0-1 0-0 0-0	0-0 2-2 4-6 0-0 4-4 0-2 0-0 1-1 5-8 2-4 0-1 18-28 3% Gar 3% Gar	Off 1 2 0 0 0 3 0 0 4 2 2 0 14	Def 2 2 1 2 0 1 1 1 1 2 4 0 2 4 0 2 4 20 5-13	Tot 3 3 2 0 1 4 1 2 8 2 4 4 34 32 46.	5 1 1 2 1 0 0 1 1 1 1 4 7% 2%	0 15 15 4 9 0 0 1 10 2 2	0 1 3 0 0 2 0 0 1 0 0 1 0 0 0 0 0 0 0 0 0 0 0	1 6 3 4 0 1 0 1 1 3 1	2 0 0 2 0 0 0 2 0 0 2 0 1	0 0 2 1 3 5 0 0 2 1 5 19	21 Dea Rebo
Player 21 Eness Hof 20 Laura Cornelius 20 Jasca Carnelius 20 Jasca Thomas 20 Jasca Thomas 21 Eness Hof 20 Jasca Thomas 21 Eness Hof 22 Sanah Mortensen 23 Explant Harris 24 Keyona Harris 25 Keyona Harris 26 Keyona Harris 27 Sanah Mortensen 28 Totals 76 % Lat Harris 1-33 276 % Lat Harris -6	f 9 9 9 9 9 9 9 9 9 9 9 9 9 9 9	Total FG-FGA 0-1 5-6 5-13 2-6 2-8 0-2 0-2 0-2 2-7 0-2 1-5 17-52 half: 6 half: 2 half: 12	FG-FGA 0-0 3-4 1-3 0-0 1-3 0-0 0-0 0-0 0-0 0-0 6-13 19 31 -6 33 -19 63	0-0 2-2 4-6 0-0 4-4 0-2 0-0 1-1 5-8 2-4 0-1 18-28 3% Gar 3% Gar	Off 1 2 0 0 0 3 0 0 4 2 0 4 2 0 14 ne: 1 ne: 1	Def 2 2 1 2 0 1 1 1 1 2 4 0 2 4 0 2 4 20 5-13	Tot 3 3 2 0 1 4 1 2 8 2 4 4 34 32 46.	5 1 1 2 1 0 0 1 1 1 1 4 7% 2%	0 15 15 4 9 0 0 1 10 2 2	0 1 3 0 0 2 0 0 1 0 0 1 0 0 0 0 0 0 0 0 0 0 0	1 6 3 4 0 1 0 1 1 3 1	2 0 0 2 0 0 0 2 0 0 2 0 1	0 0 2 1 3 5 0 0 2 1 5 19	21 Dea Rebo
Player Player Erness Hof Laura Corretaus Sharan Corretaus Sharan Corretaus Shannesse Balley Shiga Createment Shiga Createment Shiga Createment Shiga Createment Totals Keynon Hayes Skhalla Parther Totals Team Totals	f 9 9 9 9 9 9 9 9 9 9 9 9 9 9 9 9 9 9 9	Total FG-FGA 0-1 5-6 5-13 2-6 2-8 0-2 0-2 0-2 2-7 0-2 1-5 17-52 half: 2 half: 2 half: 12 e, Timoth	FG-FGA 0-0 3-4 1-3 0-0 1-3 0-0 0-0 0-0 0-2 1-1 0-0 0-0 0-0 6-13 19 31, -19 63, -19 63,	0-0 2-2 4-6 0-0 4-4 0-2 0-0 1-1 5-8 2-4 0-1 18-28 5% Gar 2% Gar	Off 1 2 0 0 0 3 0 0 4 2 0 4 2 0 14 ne: 1 ne: 1	Def 2 2 1 2 0 1 1 1 1 2 4 0 2 4 0 2 4 20 5-13	Tot 3 3 2 0 1 4 1 2 8 2 4 4 34 32 46.	5 1 1 2 1 0 0 1 1 1 1 4 7% 2%	0 15 15 4 9 0 0 1 10 2 2	0 1 3 0 0 2 0 0 1 0 0 1 0 0 0 0 0 0 0 0 0 0 0	1 6 3 4 0 1 0 1 1 3 1	2 0 0 2 0 0 0 2 0 0 2 0 1	0 0 2 1 3 5 0 0 2 1 5 19	21 Dea Rebo
Player 21 Eness Hof 20 Laura Cornelius 20 Jasca Carnelius 20 Jasca Thomas 20 Jasca Thomas 21 Eness Hof 20 Jasca Thomas 21 Eness Hof 22 Sanah Mortensen 23 Explant Harris 24 Keyona Harris 25 Keyona Harris 26 Keyona Harris 27 Sanah Mortensen 28 Totals 76 % Lat Harris 1-33 276 % Lat Harris -6	f 9 9 9 9 9 9 9 9 9 9 9 9 9 9 9 9 9 9 9	Total FG-FGA 0-1 5-6 5-13 2-6 2-8 0-2 0-2 0-2 2-7 0-2 1-5 17-52 half: 2 half: 2 half: 12 e, Timoth	FG-FGA 0-0 3-4 1-3 0-0 1-3 0-0 0-0 0-0 0-2 1-1 0-0 0-0 0-0 6-13 19 31, -19 63, -19 63,	0-0 2-2 4-6 0-0 4-4 0-2 0-0 1-1 5-8 2-4 0-1 18-28 5% Gar 2% Gar	Off 1 2 0 0 0 3 0 0 4 2 0 4 2 0 14 ne: 1 ne: 1	Def 2 2 1 2 0 1 1 1 1 2 4 0 2 4 0 2 4 20 5-13	Tot 3 3 2 0 1 4 1 2 8 2 4 4 34 32 46.	5 1 1 2 1 0 0 1 1 1 1 4 7% 2%	0 15 15 4 9 0 0 1 10 2 2	0 1 3 0 0 2 0 0 1 0 0 1 0 0 0 0 0 0 0 0 0 0 0	1 6 3 4 0 1 0 1 1 3 1	2 0 0 2 0 0 0 2 0 0 2 0 1	0 0 2 1 3 5 0 0 2 1 5 19	20 Deac
Player Player Ernese Hof Laura Corretaus Laura Corretaus Shanneses Balley Shanneses Balley Shiga Creane S	f g g g g g g g g g g g g g g g g g g g	Total FG-FGA 0-1 5-6 5-13 2-6 2-8 0-2 0-2 0-2 2-7 0-2 1-5 17-52 half: 2 half: 2 half: 12 e, Timoth	FG-FGA 0-0 3-4 1-3 0-0 1-3 0-0 0-0 0-2 1-1 0-0 0-0 0-0 6-13 -19 31. (-6 33.) -19 63.) y Bryant 4jami-No	0-0 2-2 4-6 0-0 4-4 0-2 0-0 1-1 5-8 2-4 0-1 18-28 5% Gar 2% Gar	Off 1 2 0 0 0 3 0 0 4 2 0 4 2 0 14 ne: 1 ne: 1	Def 2 2 1 2 0 1 1 1 1 2 4 0 2 4 0 2 4 20 5-13	Tot 3 3 2 0 1 4 1 2 8 2 4 4 34 32 46.	5 1 1 2 1 0 0 1 1 1 1 4 7% 2%	0 15 15 4 9 0 0 1 10 2 2	0 1 3 0 0 2 0 0 0 1 0 0 7	1 6 3 4 0 1 0 1 1 3 1	2 0 0 2 0 0 0 2 0 0 0 2 0 1	0 0 2 1 3 5 0 0 2 1 5 19	20 Deac
Player Diabura Corrients Diabura Corrients Diabura Corrients Diabura Corrients Diabura Corrients Diabura Corrigitation Diabura Co	f g g g g g g g g g g g g g g g g g g g	Total FG-FGA 0-1 5-6 2-8 0-2 0-2 0-2 2-7 0-2 17-52 half: 6 half: 2 half: 6 half: 2 the first	FG-FGA 0-0 3-4 1-3 0-0 1-3 0-0 0-0 0-2 1-1 0-0 0-2 1-1 0-0 0-0 6-13 19 31., -6 33 -19 63 y Bryant 4iami-No	0-0 2-2 4-6 0-0 4-4 0-2 0-0 1-1 5-8 2-4 0-1 18-28 3% Gar 2% Gar 2% Gar	Off 1 2 0 0 0 0 0 0 0 0 0 0 0 0 0	Def 2 2 1 2 0 1 1 1 1 2 4 0 2 4 0 2 4 20 5-13	Tot 3 2 0 1 4 1 2 8 2 4 4 4 32 4 4 34 32 4 4 4 34 32 4 4 4 34 32 34 34 34 34 34 34 34 34 34 34	5 1 2 1 0 0 1 1 1 1 4 7% 2% 3%	0 15 15 4 9 0 0 1 10 2 2 58	0 1 3 0 0 2 0 0 0 1 0 0 0 1 0 0 7	1 6 6 3 4 0 1 1 1 3 1 27	2 0 0 0 2 0 0 0 0 2 0 0 0 1 1 7	0 0 2 1 3 5 0 0 2 1 5 19 19	20 Rebo

$ \begin{array}{ccccccc} \mbox{que Toussaint} & qu$	<i>yyer</i> Fe-FGA/FCFGA/FCFA ort Der Top Fr A TO Bit. Sci Mail <i>yz</i> Darmen Age (*) -17 0.0 0.2 3 7 10 12 1 4 3 2 2 <i>wz</i> Darmen Age (*) -17 0.0 0.0 0 0 12 1 4 3 2 2 3 7 10 0 0 0 0 0 0 1 1 4 1 1 2 1 4 1 1 1 1 1 1 1 0 0 0 0 1 1 1 0	Vir	ginia 52 • 15-9, 4-7 A	cc													
$ \begin{array}{cccccccccccccccccccccccccccccccccccc$	21 Lauren Mozes 6-17 0-0 0-2 3 7.10 3 12 1 4 2 2 be Dominique Constanti e 5 0-2 1-2 0 5 1 4 1 2 2 0 5 1 4 1 2 2 0 5 1 4 1 2 2 0 5 1 4 1 2 2 0 5 1 4 1 2 2 1 3 1 5 1 4 1 2 0 0 1 0 1 0 1 0 1 0 <																
$ \begin{array}{cccccccccccccccccccccccccccccccccccc$	Borningue Toussaint a 2.5 or.2 1.2 0 5 4 5 1 4 1 </th <th></th>																
$ \begin{split} \begin{array}{ccccccccccccccccccccccccccccccccccc$	$ \begin{array}{c c c c c c c c c c c c c c c c c c c $	21		f													
$ \begin{array}{cccccccccccccccccccccccccccccccccccc$	$ \begin{array}{c c c c c c c c c c c c c c c c c c c $	04		9													
$ \begin{array}{c c c c c c c c c c c c c c c c c c c $	22 Alyan Huland El 0.6 0.2 0.3 2.2 2.2 2.2 2.2 2.2 2.2 2.2			9													
$ \begin{array}{c c c c c c c c c c c c c c c c c c c $	$\begin{array}{c c c c c c c c c c c c c c c c c c c $																
bichowski 0-1 0-0 0-0 0	is Liss Jabionowski 0-1 0-0 0-0 1 0 1 1 1 0 0 0 1 1 1 1 0 0 <td></td> <td></td> <td>9</td> <td></td>			9													
Alvectan 1.1 0.0 0.	Sing Relica Asynction 1 : 1 0 : 0 0 : 0 0 0 0 0 1 1 0 : 0 0 0 0 0 2 1 0 0 0 0 0 0 0 0 0 0 0 0 0 0 0 1 1 0 0 1 1 0 0 1 1 0 0 1 1 0 0 1 1 0 0 1 1 0 0 1 1 0 0 1																
ones 0-0 0-0 0-0 0 1 1 1 0 0 0 0 1 1 1 0 0 0 0 1 1 1 1 0 1 0 0 0 0 1 <th1< td=""><td>22 More Jones 0-0 0-0 0-1 1 1 0 1 0 0 0 1 Team 22-64 5-18 3-9 15 24-39 21 12 15 12</td><td></td><td></td><td>_</td><td></td><td></td><td></td><td></td><td></td><td></td><td></td><td></td><td></td><td></td><td></td><td></td><td></td></th1<>	22 More Jones 0-0 0-0 0-1 1 1 0 1 0 0 0 1 Team 22-64 5-18 3-9 15 24-39 21 12 15 12			_													
Interview O O O O O O O O I	Team O																
Image: 12 - 64 5-18 3-9 15-24 39 21 52 12 23 4 B 16 25-25 20% 6 6 6 24 8 20 24 8 20 24 8 20 24 8 20 24 8 20 24 8 20 25 26% 6 8 5 12 25.0% 6 8 5 12 33.0% 26 7 6 7 6 7 6 7 6 7 6 7 6 7	Totals 122-64 5-18 3-9 15 24 9 12 24 8 Description Totals 12 23 24 5 10 15 24 9 12 23 4 8 Description 24 5 10 23 12 23 4 8 Description 24 13 22 34 8 Description 24 34 10 13 12 25 10 10 11 13 25 15 10 10 11 12 25 10 15 13 33 15 10 11 12 25 10 10 11 12<	s2			0-0	0-0	0-0				1	0	1		U	0	10
Jiff 8-53 2204% Jord haff 1-59 35.5% Genes 22-64 34.4% Description Description Jiff 2-63 33.3% Jiff 2-63 33.3% Genes 2-69 33.3% Same 2-99 33.3%	P10% is 11 bit: P31	-		-	22-64	5-18	3-9				21	52	12		4	8	200
Hayes f 7-11 0-0 0-0 5 8 13 4 14 2 4 0 3 11 Davenport c 3-5 0-0 0-1 0 1 1 2 6 0 3 2 1 25 Thomas g 5-13 1-6 4-8 0 5 5 0 1 3 1 3	Zie Keyona Hayes r 7.11 0.0 0.0 5 8.13 4 1.4 2.4 0 3 Des Erycka Downas 5 0.0 0.1 1 1 1 1.6 0 0.2 1.13 4 1.4 2.4 0 3 1.2 3 1.6 0.1 1 1 1 1.2 0 0.2 0 2.5 1.6 0 3 0 1 3 0.1 3 0 1 3 0 1 2 3 0.1 2 3 0 1 1 0 0 1 1 0 0 1 1 0	#1	6/17 Miami 63 • 18-6	, 7		2.04-		0									
Davenport c 3-5 0-0 0-1 0 1 1 2 6 0 3 2 1 25 Thomas g 5-13 1-6 4-8 0 5 5 0 15 3 3 0 1 38	30 Enrykah Davenport c 3-5 0-0 0-1 0 1 2 6 0 2 1 20 Derksda Thomas 6 5-13 1-6 4-8 0 5 5 0 0 1 3 2 1 3 2 1 3 2 1 3 2 1 3 2 1 3 2 1 3 2 1 3 2 1 3 2 1 3 2 1 3 2 1 3 2 1 3 2 1 3 2 1 3 2 1 3 2 2 2 2 2 2 2 2 2 2 2 2 2 2 2 2 2 2 2 3 2 2 2 2 2 2 2 2 2 2 2 2 2 </td <td></td> <td></td> <td>۰.</td> <td>Total</td> <td></td> <td>FT-FTA</td> <td></td> <td></td> <td></td> <td>PF</td> <td>тр</td> <td>A</td> <td>то</td> <td>Bik</td> <td>stil</td> <td>Min</td>			۰.	Total		FT-FTA				PF	тр	A	то	Bik	stil	Min
Thomas 9 5-13 1-6 4-8 0 5 5 0 15 3 3 0 1 38	Discission Thomas a 5-13 1-6 4-8 0 5 0 15 13 0 1 20 Adrison Power 6 5-12 2-5 1-5 2 15 13 0 1 2 3 0 1 2 3 0 1 2 3 0 1 2 3 0 1 2 3 0 1 2 3 0 1 2 3 0 1 2 3 0 1 2 3 0 1 2 0		Player		Total FG-FGA	FG-FGA		Off	Def	Tot						5	
	23 Adfinishere Motley 6-12 2-5 1-5 2 4.6 5 15 1 3 2 2 23 Adfinese Motley 0 0 2 0 2 2 2 0 2 2 2 2 0 2 2 2 2 2 2 0 2 0 <td>## 00 20</td> <td>Player Keyanna Harris Keyona Hayes</td> <td>f.</td> <td>Total FG-FGA 3-7 7-11</td> <td>FG-FGA 0-2 0-0</td> <td>2-2 0-0</td> <td>Off 2 5</td> <td>Def 3 8</td> <td>Tot 5</td> <td>0</td> <td>8 14</td> <td>1</td> <td>3</td> <td>0</td> <td>5</td> <td>22</td>	## 00 20	Player Keyanna Harris Keyona Hayes	f.	Total FG-FGA 3-7 7-11	FG-FGA 0-2 0-0	2-2 0-0	Off 2 5	Def 3 8	Tot 5	0	8 14	1	3	0	5	22
	0: Laura Cormeliusi 0-5 0-7.2 0-2 2 0 0 2 0 2 0 3 0 <td><i>8 8</i> 00 20 30</td> <td>Player Keyanna Harris Keyona Hayes Erykah Davenport</td> <td>f f c</td> <td>Total FG-FGA 3-7 7-11 3-5</td> <td>FG-FGA 0-2 0-0 0-0</td> <td>2-2 0-0 0-1</td> <td>0ff 2 5 0</td> <td>Def 3 8 1</td> <td>Tot 5 13</td> <td>0 4 2</td> <td>8 14 6</td> <td>1 2 0</td> <td>3 4 3</td> <td>0 0 2</td> <td>5 3</td> <td>22 31 25</td>	<i>8 8</i> 00 20 30	Player Keyanna Harris Keyona Hayes Erykah Davenport	f f c	Total FG-FGA 3-7 7-11 3-5	FG-FGA 0-2 0-0 0-0	2-2 0-0 0-1	0ff 2 5 0	Def 3 8 1	Tot 5 13	0 4 2	8 14 6	1 2 0	3 4 3	0 0 2	5 3	22 31 25
	os Shaneses Balley 1-2 0-0 3-4 0 1 1 0 5 0 0 0 0 2 1 2 Sarah Mortensen 0 0 0-0 0 0-0 0 0 0 0 0 0 0 0 0 0 0 0	# # 00 20 30 03	Player Keyanna Harris Keyona Hayes Erykah Davenport Jessica Thomas	f f c g	Total FG-FGA 3-7 7-11 3-5 5-13	FG-FGA 0-2 0-0 0-0 1-6	2-2 0-0 0-1 4-8	0ff 2 5 0 0	Def 3 8 1 5	Tot 5 13 1 5	0 4 2 0	8 14 6 15	1 2 0 3	3 4 3 3	0 0 2 0	5 3 1	22 31 25 38
	Sarah Mortensen 0.0 0.0 0.0 0	20 20 30 03 23	Player Keyanna Harris Keyona Hayes Erykah Davenport Jessica Thomas Adrienne Motley	f f c g	Total FG-FGA 3-7 7-11 3-5 5-13 6-12	FG-FGA 0-2 0-0 0-0 1-6 2-5	2-2 0-0 0-1 4-8 1-5	0ff 2 5 0 0 2	Def 3 8 1 5 4	Tot 5 13 1 5 6	0 4 2 0 5	8 14 6 15 15	1 2 0 3	3 4 3 3 3	0 0 2 0	5 3 1 2	22 31 25 38 32
	21 Emess Hof 0-1 0-0 0-0 0 1 1 0 0 0 0 2 Sc Maile Prather 0-2 0-0 0-0 1 1 1 0 0 0 0 0 1 0 1 0 0 0 1 0 0 0 1 0 0 0 1 0 0 0 1 0 0 0 1 0 0 0 0 0 0 1 0 0 0 1 0 0 0 1 0 0 0 0 0 1 0 0 0 1 0 0 0 1 0 0 0 1 0 0 0 1 0 0 0 1 0 0 0 1 1 0 0 0 1 1 0 0 0 1 1	# # 20 30 23 23 21	Player Keyana Harris Keyona Hayes Erykah Davenport Jessica Thomas Adrienne Motley Laura Cornelius	f f c g	Total FG-FGA 3-7 7-11 3-5 5-13 6-12 0-5	FG-FGA 0-2 0-0 0-0 1-6 2-5 0-2	2-2 0-0 0-1 4-8 1-5 0-2	Off 2 5 0 0 2 0	Def 3 8 1 5 4 2	Tot 5 13 1 5 6 2	0 4 2 0 5 0	8 14 6 15 15 0	1 2 0 3 1 2	3 4 3 3 3 2	0 0 2 0 1	5 3 1 1 2 2	22 31 25 38 32 22
	St Khalla Prather 0-2 0-0 0-1 1 2 1 0 0 1 0 1 1 2 1 0 0 1 0 2 3 2 5 3 2 5 3 2 5 3 2 5 3 2 5 3 2 5 3 1 1 2 1 0 0 1 0 1 2 1 0 0 1 0 1 1 2 1 1 0 0 1 1 2 1 1 0 0 1 <th1< th=""> <th1< th=""> <th1< th=""> 1</th1<></th1<></th1<>	20 20 30 23 23 01	Player Keyanna Harris Keyona Hayes Erykah Davenport Jessica Thomas Adrienne Motley Laura Cornelius Shaneese Bailey	f f c g	Total FG-FGA 3-7 7-11 3-5 5-13 6-12 0-5 1-2	FG-FGA 0-2 0-0 0-0 1-6 2-5 0-2 0-0	2-2 0-0 0-1 4-8 1-5 0-2 3-4	0ff 2 5 0 0 2 0 0	Def 3 8 1 5 4 2 1	Tot 5 13 1 5 6 2 1	0 4 2 0 5 0	8 14 6 15 15 0 5	1 2 0 3 1 2 0	3 4 3 3 3 2 0	0 0 2 0 1 0 0	5 3 1 2 2 0	22 31 25 38 32 22 9
	Team 3 2 5 3 Totals 25-58 3-15 10-22 13 28 41 13 63 9 21 4 16 200 FG % ist Half: 12-29 41.4% 2nd half: 13-29 44.8% Game: 25-58 3.1% Deads FG % ist Half: 1-7 14.3% 2nd half: 23-25.0% Game: 25-52 20.0% Rebourse	20 20 30 23 01 04 12	Player Keyanna Harris Keyona Hayes Erykah Davenport Jessica Thomas Adrienne Motley Laura Cornelius Shaneese Bailey Sarah Mortensen	f f c g	Total FG-FGA 3-7 7-11 3-5 5-13 6-12 0-5 1-2 0-0	FG-FGA 0-2 0-0 0-0 1-6 2-5 0-2 0-2 0-0 0-0	2-2 0-0 0-1 4-8 1-5 0-2 3-4 0-0	Off 2 5 0 0 2 0 0 0 0	Def 3 8 1 5 4 2 1 0	Tot 5 13 1 5 6 2 1 0	0 4 2 0 5 0 0 0 0	8 14 6 15 15 0 5 0	1 2 0 3 1 2 0 0	3 4 3 3 3 2 0 0	0 0 2 0 1 0 0 0 0	5 3 1 2 2 0 0	22 31 25 38 32 22 9 3
Hof 0-1 0-0 0-0 0 1 1 1 0 0 0 0 2 9	FG % 1st Half: 12-29 41.4% 2nd half: 13-29 44.8% Game: 25-58 43.1% Deadb 3FG % 1st Half: 1-7 14.3% 2nd half: 2-8 25.0% Game: 3-15 20.0% Rebou	20 20 30 23 01 04 12 21	Player Keyanna Harris Keyana Hayes Erykah Davenport Jessica Thomas Adrienne Motley Laura Cornelius Shaneese Bailey Sarah Mortensen Emese Hof	f f c g	Total FG-FGA 3-7 7-11 3-5 5-13 6-12 0-5 1-2 0-0 0-1	FG-FGA 0-2 0-0 0-0 1-6 2-5 0-2 0-0 0-0 0-0 0-0	2-2 0-0 0-1 4-8 1-5 0-2 3-4 0-0 0-0	Off 2 5 0 2 0 0 0 0 0 0 0	Def 3 8 1 5 4 2 1 0 1	Tot 5 13 1 5 6 2 1 0 1	0 4 2 0 5 0 0 0 0 1	8 14 6 15 15 0 5 0 0	1 2 0 3 1 2 0 0 0 0	3 4 3 3 2 0 0 0 0	0 0 2 0 1 0 0 0 0 0 0	5 3 1 2 2 0 0 2	22 31 25 38 32 22 9 3 9
Hof 0-1 0-0 0-0 0 1 1 0 0 0 2 9 Prather 0-2 0-0 0-0 1 1 2 0 0 1 9	3FG % 1st Half: 1-7 14.3% 2nd half: 2-8 25.0% Game: 3-15 20.0% Rebout	20 20 30 23 01 04 12 21	Player Keyanna Harris Keyana Hayes Erykah Davenport Jessica Thomas Adrienne Motley Laura Cornelius Shaneese Balley Sarah Mortensen Emese Hof Khaila Prather	f f c g	Total FG-FGA 3-7 7-11 3-5 5-13 6-12 0-5 1-2 0-0 0-1	FG-FGA 0-2 0-0 0-0 1-6 2-5 0-2 0-0 0-0 0-0 0-0	2-2 0-0 0-1 4-8 1-5 0-2 3-4 0-0 0-0	Off 2 5 0 2 0 0 0 0 0 0 1	Def 3 8 1 5 4 2 1 0 1 1	Tot 5 13 1 5 6 2 1 0 1 2	0 4 2 0 5 0 0 0 0 1	8 14 6 15 15 0 5 0 0	1 2 0 3 1 2 0 0 0 0	3 4 3 3 2 0 0 0 0 0	0 0 2 0 1 0 0 0 0 0 0	5 3 1 2 2 0 0 2	22 31 25 38 32 22 9 3 9
Cornelius 0-5 0-2 0-2 0 2 2 0 0 2 2 0 2	St Khalla Prather 0-2 0-0 0-0 1 1 0 0 0 1 0 Team 25-58 3-15 10-22 1 28 3 3 3 4 16 Totals 25-58 3-15 10-22 1 28 4 16 63 9 2 4 16 F0% tist Hat* 12-29 44.4% Game: 3:55 43.1% 3 9 21 4 16 F0% tist Hat* 7:143% And Hat* 24.8% Game: 3:55 43.1% 8 9 20.0% Ref		Player		Total FG-FGA 3-7	FG-FGA 0-2	2-2	Off 2	Def 3	Tot 5	0	8	1	3	0	5	
	i: Emess Hof 0-1 0-0 0-0 0 1 1 0 0 0 0 2 Schala Prather 0-2 0-0 0 1 1 1 0 0 0 1 0 0 0 1 0 0 0 1 0 0 0 1 0 0 0 1 0 0 0 1 0 0 0 1 0 1 1 0 0 0 1 0 1 1 1 0 0 0 1 0 1 1 0 0 0 1 0 1 1 0 0 0 1 0 1 1 0 0 0 1 1 0 1 1 0 0 1 1 1 1 1 1 1 1 1 1 1 1 <th1< th=""> 1 2</th1<>	10 10 13 13	Player Keyana Harris Keyona Hayes Erykah Davenport Jessica Thomas Adrienne Motley Laura Cornelius	f f c g	Total FG-FGA 3-7 7-11 3-5 5-13 6-12 0-5	FG-FGA 0-2 0-0 0-0 1-6 2-5 0-2	2-2 0-0 0-1 4-8 1-5 0-2	Off 2 5 0 0 2 0	Def 3 8 1 5 4 2	Tot 5 13 1 5 6 2	0 4 2 0 5 0	8 14 6 15 15 0	1 2 0 3 1 2	3 4 3 3 3 2	0 0 2 0 1	5 3 1 1 2 2	22 31 25 38 32 22
	St Khalls Prather 0-2 0-0 0 1 1 1 0 0 1 1 2 1 0 0 1 1 2 1 0 0 1 1 2 1 0 0 1 0 1 3 2 1 3 0 1 1 2 1 0 0 1 0 1 3 2 1 1 0 0 1 0 1 1 2 1 0 0 1 0 1	20 20 30 23 23 01	Player Keyanna Harris Keyona Hayes Erykah Davenport Jessica Thomas Adrienne Motley Laura Cornelius Shaneese Bailey	f f c g	Total FG-FGA 3-7 7-11 3-5 5-13 6-12 0-5 1-2	FG-FGA 0-2 0-0 0-0 1-6 2-5 0-2 0-0	2-2 0-0 0-1 4-8 1-5 0-2 3-4	0ff 2 5 0 0 2 0 0	Def 3 8 1 5 4 2 1	Tot 5 13 1 5 6 2 1	0 4 2 0 5 0	8 14 6 15 15 0 5	1 2 0 3 1 2 0	3 4 3 3 3 2 0	0 0 2 0 1 0 0	5 3 1 1 2 2 0	22 31 25 38 32 22 9
	Team 3 2 5 3 Totals 25-58 3-15 10-22 13 28 41 13 63 9 21 4 16 200 F6% ist Half: 12-29 41.4% 2nd Half: 13-29 44.8% Game: 25-58 3.1% beads F6% ist Half: 1-7 14.3% 2nd Half: 2-8 25.0% Game: 25-52 20.0% Rebound	20 20 30 23 01 04 12	Player Keyanna Harris Keyona Hayes Erykah Davenport Jessica Thomas Adrienne Motley Laura Cornelius Shaneese Bailey Sarah Mortensen	f f c g	Total FG-FGA 3-7 7-11 3-5 5-13 6-12 0-5 1-2 0-0	FG-FGA 0-2 0-0 0-0 1-6 2-5 0-2 0-2 0-0 0-0	2-2 0-0 0-1 4-8 1-5 0-2 3-4 0-0	Off 2 5 0 0 2 0 0 0 0	Def 3 8 1 5 4 2 1 0	Tot 5 13 1 5 6 2 1 0	0 4 2 0 5 0 0 0 0	8 14 6 15 15 0 5 0	1 2 0 3 1 2 0 0	3 4 3 3 3 2 0 0	0 0 2 0 1 0 0 0 0	5 3 1 2 2 0 0	22 31 25 38 32 22 9 3
Hof 0-1 0-0 0-0 0 1 1 1 0 0 0 0 2 9	Totals 25-58 3-15 10-22 13 28 41 13 63 9 21 4 16 200 F0 % ist Half: 12-29 41.4% 2nd half: 13-29 43.4% Game: 25-58 3-15 10-22 13 28 41 13 63 9 21 4 16 200 F0 % ist Half: 12-29 41.4% 2nd half: 13-25.0% Game: 25-58 3-16 Deads F0 % ist Half: 1-7 4.3% Cod half: 2.8 25.0% Game: 3-15 20.0% Rebour	20 20 30 23 01 04 12 21	Player Keyanna Harris Keyana Hayes Erykah Davenport Jessica Thomas Adrienne Motley Laura Cornelius Shaneese Bailey Sarah Mortensen Emese Hof	f f c g	Total FG-FGA 3-7 7-11 3-5 5-13 6-12 0-5 1-2 0-0 0-1	FG-FGA 0-2 0-0 0-0 1-6 2-5 0-2 0-0 0-0 0-0 0-0	2-2 0-0 0-1 4-8 1-5 0-2 3-4 0-0 0-0	Off 2 5 0 2 0 0 0 0 0 0 0	Def 3 8 1 5 4 2 1 0 1	Tot 5 13 1 5 6 2 1 0 1	0 4 2 0 5 0 0 0 0 1	8 14 6 15 15 0 5 0 0	1 2 0 3 1 2 0 0 0 0	3 4 3 3 2 0 0 0 0	0 0 2 0 1 0 0 0 0 0 0	5 3 1 2 2 0 0 2	22 31 25 38 32 22 9 3 9
Hof 0-1 0-0 0-0 0 1 1 0 0 0 2 9 Prather 0-2 0-0 0-0 1 1 2 1 0 0 0 2 9	FG % 1st Half: 12-29 41.4% 2nd half: 13-29 44.8% Game: 25-58 43.1% Deadb 3FG % 1st Half: 1-7 14.3% 2nd half: 2-8 25.0% Game: 3-15 20.0% Rebou	20 20 30 23 01 04 12 21	Player Keyanna Harris Keyana Hayes Erykah Davenport Jessica Thomas Adrienne Motley Laura Cornelius Shaneese Balley Sarah Mortensen Emese Hof Khaila Prather	f f c g	Total FG-FGA 3-7 7-11 3-5 5-13 6-12 0-5 1-2 0-0 0-1	FG-FGA 0-2 0-0 0-0 1-6 2-5 0-2 0-0 0-0 0-0 0-0	2-2 0-0 0-1 4-8 1-5 0-2 3-4 0-0 0-0	Off 2 5 0 2 0 0 0 0 0 0 1	Def 3 8 1 5 4 2 1 0 1 1	Tot 5 13 1 5 6 2 1 0 1 2	0 4 2 0 5 0 0 0 0 1	8 14 6 15 15 0 5 0 0	1 2 0 3 1 2 0 0 0 0	3 4 3 3 2 0 0 0 0 0	0 0 2 0 1 0 0 0 0 0 0	5 3 1 2 2 0 0 2	22 31 25 38 32 22 9 3 9
Hof 0-1 0-0 0-0 0 1 1 0 0 0 2 9 Prather 0-2 0-0 0-0 1 1 2 1 0 0 0 2 9 Brather 0-2 0-0 0-0 1 1 2 1 0 0 0 1 0 3 2 5 3 9	3FG % 1st Half: 1-7 14.3% 2nd half: 2-8 25.0% Game: 3-15 20.0% Rebout	20 20 30 23 01 04 12 21	Player Keyanna Harris Keyona Hayes Erykah Davenport Jessica Thomas Adrienne Motley Laura Cornelius Sanato Motleysen Sarah Mortensen Emese Hof Khaila Prather Team	f f c g	Total FG-FGA 3-7 7-11 3-5 5-13 6-12 0-5 1-2 0-0 0-1 0-2	FG-FGA 0-2 0-0 0-0 1-6 2-5 0-2 0-0 0-0 0-0 0-0 0-0	2-2 0-0 0-1 4-8 1-5 0-2 3-4 0-0 0-0 0-0	Off 2 5 0 2 0 0 0 0 0 0 0 1 3	Def 3 8 1 5 4 2 1 0 1 1 2	Tot 5 13 1 5 6 2 1 0 1 2 5	0 4 2 0 5 0 0 0 1 1	8 14 6 15 15 0 5 0 0 0 0	1 2 0 3 1 2 0 0 0 0 0	3 4 3 3 2 0 0 0 0 0 3	0 0 2 0 1 0 0 0 0 0 0 1	5 3 1 2 2 0 0 2 0	22 31 25 38 32 22 9 3 9 9 9
Hof 0-1 0-0 0-0 0 1 1 0 0 0 2 Prather 0-2 0-0 0-0 1 1 2 1 0 0 0 1 0	PT % 1st hair: 1-3 33.3% 2nd hair: 9-19 47.4% Game: 10-22 45.5%	20 20 30 23 01 04 12 21	Player Keyanna Harris Keyana Hayes Erykah Davenport Jessica Thomas Adrienne Motley Laura Cornelius Shaneese Balley Sarah Mortensen Emese Hof Khaila Prather	f f c g	Total FG-FGA 3-7 7-11 3-5 5-13 6-12 0-5 1-2 0-0 0-1	FG-FGA 0-2 0-0 0-0 1-6 2-5 0-2 0-0 0-0 0-0 0-0	2-2 0-0 0-1 4-8 1-5 0-2 3-4 0-0 0-0	Off 2 5 0 2 0 0 0 0 0 0 1	Def 3 8 1 5 4 2 1 0 1 1	Tot 5 13 1 5 6 2 1 0 1 2	0 4 2 0 5 0 0 0 0 1	8 14 6 15 15 0 5 0 0	1 2 0 3 1 2 0 0 0 0	3 4 3 3 2 0 0 0 0 0	0 0 2 0 1 0 0 0 0 0 0	5 3 1 2 2 0 0 2	2: 3: 2: 3: 2: 2:
Hof 0-1 0-0 0-0 1 1 1 0 0 0 2 Prather Prather 0-2 0-0 0 1 1 1 0 0 0 2 1 0 1 0 0 0 1 0 1 0 0 0 1 0 0 0 1 0 0 0 1 0 0 0 1 0 0 0 1 0 0 1 0 0 0 1 0 0 0 1 0 0 0 1 0 0 0 1 0 0 0 1 0 0 0 1 0 0 0 1 0 0 0 1 0 0 0 1 0 0 0 1 0 0 0 1 0 0 0 0 0 0 <td></td> <td>00 20 30 23 23 23 24 21 25 FG 3FG 7 FG 3FG</td> <td>Payer Keyana Harris Keyana Hayes Erykah Davenport Jessica Thomas Adrienne Motley Laura Cornelius Shanese Bailey Sarah Mortensen Emese Hof Khaila Prather Team Totals % 1st Haf: 12-29 41.4% % 1st Haf: 13-33.3%</td> <td>f f g g q 2nd 2nd 2nd 2nd</td> <td>Total <u>FG-FGA</u> 3-7 7-11 3-5 5-13 6-12 0-5 1-2 0-5 1-2 0-0 0-1 0-2 25-58 half: 13 half: 12 half: 9- ffery Smitt</td> <td>FG-FGA 0-2 0-0 0-0 1-6 2-5 0-2 0-0 0-0 0-0 0-0 0-0 0-0 3-15 -29 44.8 -8 25.0 19 47.4 h</td> <td>2-2 0-0 0-1 4-8 1-5 0-2 3-4 0-0 0-0 0-0 0-0 0-0 0-0 0-0 0-0 0-0 0</td> <td>Off 2 5 0 0 2 0 0 0 0 1 3 13 13</td> <td>Def 3 8 1 5 4 2 1 0 1 1 2 28 5-58 3-15</td> <td>Tot 5 13 1 5 6 2 1 5 6 2 1 0 1 2 5 41 41 43 20</td> <td>0 4 2 0 5 0 0 1 1 1 1 3 .1%</td> <td>8 14 6 15 15 0 5 0 0 0 0</td> <td>1 2 0 3 1 2 0 0 0 0 0</td> <td>3 4 3 3 2 0 0 0 0 0 3</td> <td>0 0 2 0 1 0 0 0 0 0 0 1</td> <td>5 3 1 1 2 2 0 0 2 0 1 6</td> <td>22 31 25 38 32 22 9 3 9 9 9 9 9 9 9 9 9 9 9 9 9 9 9</td>		00 20 30 23 23 23 24 21 25 FG 3FG 7 FG 3FG	Payer Keyana Harris Keyana Hayes Erykah Davenport Jessica Thomas Adrienne Motley Laura Cornelius Shanese Bailey Sarah Mortensen Emese Hof Khaila Prather Team Totals % 1st Haf: 12-29 41.4% % 1st Haf: 13-33.3%	f f g g q 2nd 2nd 2nd 2nd	Total <u>FG-FGA</u> 3-7 7-11 3-5 5-13 6-12 0-5 1-2 0-5 1-2 0-0 0-1 0-2 25-58 half: 13 half: 12 half: 9- ffery Smitt	FG-FGA 0-2 0-0 0-0 1-6 2-5 0-2 0-0 0-0 0-0 0-0 0-0 0-0 3-15 -29 44.8 -8 25.0 19 47.4 h	2-2 0-0 0-1 4-8 1-5 0-2 3-4 0-0 0-0 0-0 0-0 0-0 0-0 0-0 0-0 0-0 0	Off 2 5 0 0 2 0 0 0 0 1 3 13 13	Def 3 8 1 5 4 2 1 0 1 1 2 28 5-58 3-15	Tot 5 13 1 5 6 2 1 5 6 2 1 0 1 2 5 41 41 43 20	0 4 2 0 5 0 0 1 1 1 1 3 .1%	8 14 6 15 15 0 5 0 0 0 0	1 2 0 3 1 2 0 0 0 0 0	3 4 3 3 2 0 0 0 0 0 3	0 0 2 0 1 0 0 0 0 0 0 1	5 3 1 1 2 2 0 0 2 0 1 6	22 31 25 38 32 22 9 3 9 9 9 9 9 9 9 9 9 9 9 9 9 9 9
Hof 0-1 0-0 0-0 1 1 1 0 0 0 0 0 2 1 Parber 2-5-58 3-15 10-22 12 3 2 1 1 0 0 2 3 3 1 1 0 0 1 1 0 0 1 0 0 1 0 0 0 1 0 0 1 0 0 0 1 0 0 0 3 3 1 0 0 1 0 0 1 0 0 0 1 0 0 0 3 3 1 1 0 0 1 1 1 0 0 1 0 0 0 0 0 1 0 0 0 1 0 0 0 1 0 0 1 0 0 0 1 0 0<		00 20 30 23 23 23 24 22 21 25 FG 3FG 7ffie	Naver Keyana Harris Keyana Hayes Erykah Davenport Jessica Thomas Adrienne Motley Laura Cornelius Shanese Bailey Shanese Bailey Shanese Bailey Shanese Bailey Shanese Bailey Maila Prather Team Totals % Ist Hail: 1.2.29 41.4% % Ist Hail: 1.2.29 41.4% % Ist Hail: 1.3.33% % Ist Hail: 1.3.33%	f f g g q 2nd 2nd 2nd 2nd	Total <u>FG-FGA</u> 3-7 7-11 3-5 5-13 6-12 0-5 1-2 0-5 1-2 0-0 0-1 0-2 25-58 half: 13 half: 12 half: 9- ffery Smitt	FG-FGA 0-2 0-0 0-0 1-6 2-5 0-2 0-0 0-0 0-0 0-0 0-0 0-0 3-15 -29 44.8 -8 25.0 19 47.4 h	2-2 0-0 0-1 4-8 1-5 0-2 3-4 0-0 0-0 0-0 0-0 0-0 0-0 0-0 0-0 0-0 0	Off 2 5 0 0 2 0 0 0 0 1 3 13 13	Def 3 8 1 5 4 2 1 0 1 1 2 28 5-58 3-15	Tot 5 13 1 5 6 2 1 5 6 2 1 0 1 2 5 41 41 43 20	0 4 2 0 5 0 0 1 1 1 1 3 .1%	8 14 6 15 15 0 5 0 0 0 0	1 2 0 3 1 2 0 0 0 0 0	3 4 3 3 2 0 0 0 0 0 3	0 0 2 0 1 0 0 0 0 0 0 1	5 3 1 1 2 2 0 0 2 0 1 6	22 31 25 38 32 22 9 3 9 9 9 9 9 9 9 9 9 9 9 9 9 9 9
Hof 0-1 0-0 0-0 1 1 1 0 1 1 0 0 0 0 0 1 1 0 0 0 2 5 4 1 3 2 1 1 0 0 0 1 1 1 0 0 0 1 1 1 0 0 1 1 0 0 1 1 0 0 1 0 0 1 0 0 1 0 1 0	Attendance: 1008 Score by periods 1st 2nd 3rd 4th Total In Off 2nd Fast	00 20 30 30 30 30 30 30 30 31 23 50 4 21 25 50 60 50 60 50 60 50 60 50 60 50 50 50 50 50 50 50 50 50 50 50 50 50	Naver Keyanan Harris Keyana Hayes Erykah Davenport Marking Keyana Hayes Contention State Sarah Mortensen Emese Hof Khalla Prather Totals % tat Hari: 12-29 41.4% % tat Hari: 12-30 41.4% % tat Hari: 13-33.3% % tat Hari: 13-33.3% mical Folick: Virgina-None. # 1 minal: Folick: Virgina-None. # 1 minal: Colick: Virgina-None. # 1	f f g g 2nd 2nd 2nd 2nd 2nd	Total <u>FG-FGA</u> 3-7 7-11 3-5 5-13 6-12 0-5 1-2 0-0 0-1 0-2 25-58 half: 13 half: 2 half: 9- ffery Smith 7 Miami-N	FG-FGA 0-2 0-0 0-0 1-6 2-5 0-2 0-0 0-0 0-0 0-0 0-0 0-0 0-0 0-0 0-0	2-2 0-0 0-1 4-8 1-5 0-2 3-4 0-0 0-0 0-0 0-0 0-0 10-22 % Gan % Gan	Off 2 5 0 0 2 0 0 0 0 1 3 13 13	Def 3 8 1 5 4 2 1 1 2 28 5-58 8-15 0-22	Tot 5 13 1 5 6 2 1 1 5 6 2 1 1 2 5 41 2 5 41 45	0 4 2 0 5 0 0 0 0 1 1 1 1 3 .1% .5%	8 14 6 15 15 0 0 0 0 0 0 0 6 3	1 2 0 3 1 2 0 0 0 0 0 0 0 9	3 4 3 3 2 0 0 0 0 0 0 3 21	0 0 2 0 1 0 0 0 0 0 1 1 4	5 3 1 1 2 2 0 0 2 0 16	22 31 25 38 32 22 9 3 9 9 9 9 9 9 9 9 9 9 9 9 0 0 0 0 0 0
Mof 0-1 0-0 0-0 1 1 1 0 0 0 2 P Prather 20 0-2 0-0 0 1 1 1 0 0 0 2 1 0 0 0 2 9 2 1 0 0 0 1 1 0 0 0 2 3 1 0 0 1 2 1 0 0 1 1 0 0 1 1 1 0 0 2 1 2 1 1 0 0 2 1 2 1 1 2 1 1 2 1 1 2 1 1 1 0 0 2 1 1 1 1 0 0 2 1 1 1 0 0 1 1 1 0 1 1 0 1 1	Attendance: 1008 Score by periods 1st 2nd 3rd 4th Total In Off 2nd Fast Vincelus 170 Chance Break Bend	FG 30 30 30 30 30 30 37 37 37 57 57 57 57 57 57 57 57 57 57 57 57 57	Paver Keyana Harris Keyana Hayes Erykah Davenport Jessica Thomas Adrienne Motley Javare Correlley Shantesce Balley Shantesce Balley Emese Hof Emese Hof Khaila Prather Team Totals % 1st Haff: 12-29 % 1st Haff: 13-33.% Lak: Billy Smith, Bruce Morris Mathematic More: # James More Indance: 1008 re by periods 1	f f g g g g g 2nd 2nd 2nd 2nd 5/17	Total FG-FGA 3-7 7-11 3-5 5-13 6-12 0-5 1-2 0-1 0-1 0-2 25-58 half: 13 half: 2 half: 9 ffery Smit 7 Miami-N 2nd 3rd	FG-FGA 0-2 0-0 0-0 1-6 2-5 0-2 0-0 0-0 0-0 0-0 0-0 0-0 0-0 0-0 0-0	2-2 0-0 0-1 4-8 1-5 0-2 3-4 0-0 0-0 0-0 0-0 10-22 1% Gan % Gan	Off 2 5 0 0 2 0 0 0 0 1 3 13 13	Def 3 8 1 5 4 2 1 0 1 1 2 28 5-58 8-15 0-22 Point	Tot 5 13 1 5 6 2 1 1 5 6 2 1 1 2 5 41 2 5 41 45	0 4 2 0 5 0 0 0 1 1 1 1 3 .1% .5%	8 14 6 15 15 0 5 0 0 0 0 6 3	1 2 0 3 1 2 0 0 0 0 0 0 0 9	3 4 3 3 2 0 0 0 0 0 0 0 3 21	0 0 2 0 1 0 0 0 0 0 0 1 4	5 3 1 2 2 0 0 2 0 16 16 st sak	22 31 25 38 32 22 9 3 9 9 9 9 9 9 9 9 9 9 9 9 9 9 0 0 0 0

nal Statistics	Official Basketball Box Score Game Totals Final Statistics #17/17 Miami vs Virginia Tech
door Stadium)	02/23/17 7:00 PM at Cassell Coliseum, Blacksburg, Va.
	#17/17 Miami 79 • 20-7, 9-6 ACC
Rebounds	Total 3-Ptr Rebounds
Off Def Tot PF TP A TO Blk Sti Min	## Player FG-FGA FG-FGA FT-FTA Off Def Tot PF TP A TO Bik Stl Min
1 1 2 2 6 0 4 0 2 23	00 Keyanna Harris * 2-4 0-0 1-2 5 1 6 2 5 0 0 1 0 17
1 2 3 1 3 0 0 2 0 21	03 Jessica Thomas * 1-8 1-6 4-6 0 5 5 3 7 4 2 0 0 30
0 2 2 3 6 0 1 0 1 18	20 Keyona Haves * 6-11 0-0 6-9 2 3 5 4 18 1 2 1 1 24
	23 Adriente Motley * 8-17 2-7 8-11 3 4 7 2 26 1 2 1 2 36
3 0 3 3 23 1 1 0 2 36	30 Frykah Davenport * 2-4 0-0 1-2 1 4 5 1 5 1 3 0 1 13
2 2 4 4 10 5 1 0 1 27	01 Laura Correlius 2-7 2-4 0-0 2 4 6 1 6 2 2 0 0 31
	04 Shaneese Bailey 0-2 0-0 0-0 0 0 0 2 0 0 0 0 0 6
	os Nigia Greene 0-0 0-0 0-0 1 1 2 1 0 0 1 0 0 5
	12 Sarah Mortensen 0-5 0-3 0-0 1 3 4 1 0 1 0 1 0 10
	21 Emese Hof 6-9 0-0 0-1 2 4 6 3 12 2 1 2 0 20
	25 Khaila Prather 0-1 0-0 0-4 3 2 5 2 0 0 1 1 0 8
	Team 1 5 6
	Totals 27-68 5-20 20-35 21 36 57 22 79 12 14 7 4 200
13 17 30 28 70 12 12 2 11 200	
te: 23-67 34.3% Deadball	FG % 1st Half: 13-35 37.1% 2nd half: 14-33 42.4% Game: 27-68 39.7% Deadball
ne: 7-28 25.0% Rebounds	3FG % 1st Half: 1-9 11.1% 2nd half: 4-11 36.4% Game: 5-20 25.0% Rebounds
ne: 17-22 77.3% 6	FT % 1st Half: 9-13 69.2% 2nd half: 11-22 50.0% Game: 20-35 57.1% 10,1
	Virginia Tech 69 • 16-12, 3-12 ACC
Rebounds	Total 3-Ptr Rebounds
Off Def Tot PF TP A TO Blk Sti Min	## Player FG-FGA FG-FGA FT-FTA Off Def Tot PF TP A TO Bik Stil Min
1 3 4 3 12 0 1 3 0 23	02 Sidney Cook * 1-1 1-1 0-0 0 1 1 3 3 1 1 0 0 6
0 5 5 4 4 4 4 1 0 28	05 Vanessa Panousis * 6-20 3-12 2-2 2 3 5 4 17 1 1 0 0 35
0 2 2 3 28 2 4 0 2 39	
3 10 13 3 22 4 5 1 0 36 2 1 3 4 11 1 3 0 3 20	
0 0 0 0 0 0 0 0 0 3	35 Tara Nahodil 1-1 0-0 0-0 0 2 2 3 2 0 0 2 0 12
1 1 2 3 1 1 1 1 1 20	40 Erinn Brooks 0-1 0-0 0-0 2 0 2 1 0 0 1 0 0 4
0 4 4 1	Team 3 0 3 1
9 30 39 21 83 16 21 6 7 200	Totals 22-72 7-29 18-23 17 25 42 24 69 9 10 4 7 200
ne: 26-50 52.0% Deadball	FG % 1st Half: 10-32 31.3% 2nd half: 12-40 30.0% Game: 22-72 30.6% Deadball
te: 5-8 62.5% Rebounds	3FG % 1st Half: 4-13 30.8% 2nd half: 3-16 18.8% Game: 7-29 24.1% Rebounds
ne: 26-32 81.3% 4	FT % 1st Half: 5-9 55.6% 2nd half: 13-14 92.9% Game: 18-23 78.3% 1
	Officials: Geraldine Smith, Angela Lewis, Daryl Humphrey
	Technical fouls: #17/17 Miami-None. Virginia Tech-None.
	Attendance: 2377
In Off 2nd Fast	Score by periods 1st 2nd 3rd 4th Total In Off 2nd Fast
In Off 2nd Fast Points Paint T/O Chance Break Bench	Score by periods 1st 2nd 3rd 4th Total In Off 2nd Fast #17/17 Miami 11 25 17 26 79 Points Paint T/O Chance Break Bench
UM 20 18 11 4 26	#1/1/1 Plant 11 2.3 17 2.0 50 UM 38 13 18 4 18
DU 34 18 9 10 12	Virginia iecn 20 9 20 20 09 VAT 18 13 16 5 10
Score tied - 1 time.	Last FG - UM 4th-01:32, VAT 4th-00:34. Score tied - 7 times.
Lead changed - 4 times.	Largest lead - UM by 11 4th-02:50, VAT by 10 2nd-09:40. Lead changed - 4 times.
	UM led for 21:24. VAT led for 13:23. Game was tied for 05:13.

Score tied - 2 times. Lead changed - 3 time

Official Basketball Box Sco Clemson vs #16/17 Miami	re G	ame Tot	als Fi	nal	Stat	isti	cs						
02/12/17 2:02 p.m. at Wa	ISCO CE	nter (Co	oral Gal	oles	Fla								
				,		.,							
Clemson 57 • 14-12, 3-10	ACC												
	Total	3-Ptr		Rel	bound	ds .							
** Player	FG-FG	A FG-FGA	FT-FTA	Off	Def 1	Tot	PF	TP	A	то	Blk	Stl	Min
24 Ivy Atkism	1-1	0-0	1-2	1	1	2	2	3	0	1	0	0	20
00 Nelly Perry	2-10	0-3	4-6	2	3	5	2	8	1	5	0	1	30
03 Victoria Cardaci		2-8	0-0	0	0	0	4	6	0	0	0	1	27
os Danielle Edwards	3-12	0-3	4-5	0	1	1	2	10	5	6	1	1	36
12 Aliyah Collier		0-0	3-4	4		10	5	17	1	3	1	0	31
11 Siana Fields	1-3	1-3	0-0	0	0	0	1	3	2	1	0	0	26
20 Sirah Diarra	1-1	0-0	0-0	1	0	1	0	2	0	0	0	0	5
44 Kobi Thornton	3-6	0-0	2-4	4	1	5	4	8	1	0	3	1	25
Team				2	4	6				2			
Totals	20-5:	3-17	14-21	14	16	30	20	57	10	18	5	4	200
FG % 1st Half: 10-23 43.5% 2	d half:	0-28 35	7% Gar		20-51	30	2%						Deadball
3FG % 1st Half: 2-7 28.6% 2	d half:	1-10 10.	0% Gar	ne:	3-17	17	.6%						ebounds
FT % 1st Half: 8-12 66.7% 2	d half:	6-9 66.	7% Gar	ne: 1	14-21	66	.7%						6
#16/17 Miami 81 • 19-6,													
	Total	3-Ptr			bound								
## Player		A FG-FGA			Def 1		PF	TP		TO		Stl	
00 Keyanna Harris		0-0	0-0	2	3	5	2	6	1	1	0	0	20
20 Keyona Hayes		0-0	2-2	0	1	1	2	4	2	3	0	1	17
30 Erykah Davenport		0-0	2-2	1	4	5	1	10	1	1	1	5	23
03 Jessica Thomas		2-4	6-7	0	1	1	2	18	0	1	0	2	24
23 Adrienne Motley		1-4	0-0	0	1	1	0	15	4	0	0	2	27
01 Laura Cornelius	4-9	3-6	3-4	1	3	4	0	14	3	1	0	1	25
04 Shaneese Bailey	1-5	0-1	1-1	2	0	2	1	3	1	1	0	0	17
os Nigia Greene	1-2	0-1	0-0	1	1	2	0	2	2	0	0	0	11
12 Sarah Mortensen	0-0	0-0	0-0	0	1	1	2	0	0	0	0	0	9
15 Neydja Petithomme	0-1		3-5	0	1	1	4	5	0	1	0	1	1
21 Emese Hof	1-1	0-0	0-0	0	0	1	4	0	0	1	0	0	3
22 Zada Williams 25 Khaila Prather	0-0	0-0	0-0	1	0	1		2	0	1	0	0	12
25 Khaila Prather 51 Serena-Lynn Geldof	1-1	0-0	2-2	2	1	3	1	2	0	0	0	0	12
Team	0-2	0-0	2-2	2	0	3	1	2	0	0	0	U	2
Totals	28-58	6-16	10.22		17	30	16	01	14	10	1	12	200
Tutais	26-58	01 0-10	19-23	113	1/	20	10	81	14	10	1	12	200
	d half:				8-58		.3%						Deadball
		3-10 30.		ne:	6-16		.5%					R	ebounds 5.1
FI % 15t Hair: 9-11 81.8% 2	a nalt: :	10-12 83.	3% Gar	ne: 1	19-23	82	-0%						3,4
Officials: Dennis DeMayo, Jennifer R	zac, Luis	Gonzalez											
Technical fouls: Clemson-None. #16	17 Miam	i-None.											
Attendance: 2312													
Score by periods 1st	2nd 3	rd 4th	Total				In	0	rr	2nd	B	ict	
Clemson 13		4 23	57		Point	s	Paint	Τ/	0 0	Thanc	e Bri	ak	Bench
#16/17 Miami 25		7 16	81		CU		30	2		10 13	1.1	2	13 28
		. 101			014		30	4		13		4	20
Last FG - CU 4th-00:50, UM 4th-02:56.								core t					
Largest lead - CU by 3 1st-07:13, UM by	32 4th-05	:54.					b	ead ch	ange	d - 2	times		
CU led for 02:01. UM led for 36:18. Gam													

Score tied - 3 times. Lead changed - 2 times.

Official Basketball Box Score -- Game Totals -- Fin #16/17 Miami vs #13/14 Duke 02/19/17 1:00 PM at Durham, N.C. (Cameron Inde #16/17 Miami 70 • 19-7, 8-6 ACC 3-Ptr FG-FGA FG-FGA FT-FTA Jas Player 00 Keyana Haris 02 Keyana Hayes 03 Erkeah Davenport 04 Jessica Thomas 12 Jessica Thomas 12 Jaura Comelius 13 Naja Greene 12 Sarah Mortensen 12 Enese Hof 15 Krahle Prather Totals För % te Hoff 11-3 ## Player 23-67 7-28 17-22 FG % 1st Half: 11-33 33.3% 2nd half: 12-34 35.3% Game 3FG % 1st Half: 3-13 23.1% 2nd half: 4-15 26.7% Game FT % 1st Half: 6-7 85.7% 2nd half: 11-15 73.3% Game #13/14 Duke 83 • 24-4, 12-3 ACC Total ar Dayer Total 3-Pr Re av Rendall Cooper r 5-9 0-0 2-4 21. Vendall Cooper r 5-9 0-0 2-4 22. Oderah Chidom r 1-5 0-1 2-4 et usie Brown e 8-10 4-4 8-8 st Kyra Lambert e 1-8 0-1 3-4 27. Rebecca Greenwell o 0-0 0-0 0-3 12. Crystal Primm 0-0 0-0 0-0 1-2 4 Fath Suggs 0-0 0-0 0-0 1-2 Total 3-500/M, 2a/Mrit 1-3 5-630/S-8 2-630/S-8 2-632/S-7 76 % statile* 3-500/M, 2a/Mrit 1-3 5-54/S-6 Green 75-63 76 % statile* 3-3 000/2 2/Mrit* 2-3 5-73/S Green 77 % statile* 3-3 000/2 2/Mrit* 2-3 5-73/S Green $\begin{array}{c} \mbox{Total} & 3\text{-Ptr} \\ \hline FG-FGA \ FG-FGA \ FT-FTA \\ r \ 5-9 & 0-0 & 2-4 \\ r \ 1-5 & 0-1 & 2-4 \\ s \ 8-10 & 4-4 & 8-8 \\ s \ 1-8 & 0-1 & 3-4 \\ s \ 7-10 & 1-2 & 7-7 \\ 4-6 & 0-0 & 3-3 \\ 0-0 & 0-0 & 0-0 \\ 0-2 & 0-0 & 1-2 \end{array}$ Officials: Lawson Newton, Carla Fountain, Angelica Suffren Technical fouls: #16/17 Miami-None. #13/14 Duke-None. Attendance: 4153 Score by periods

1st 2nd 3rd 4th Total 14 17 17 22 70 18 14 25 26 83 #16/17 Miami #13/14 Duke Last FG - UM 4th-01:13, DU 4th-00:09. Largest lead - UM by 6 2nd-07:15, DU by 16 4th-06:57. UM led for 09:50, DU led for 29:26, Game was tied for 00

29

60	orgia Tech 70 • 16-1	3 5	11 400	r				Georgia Tech 70 • 16-13, 5-11 ACC Total 3-Ptr Rehounds													
36	orgia recit / 0 + 16=1	3, 5	Total	3-Ptr		Reb	ound	is													
	Plaver		FG-FGA	FG-FGA	FT-FTA	Off E	Def 1	Tot	PF	TP	А	то	Blk	Stl	Min						
10	Katarina Vuckovic	f	3-7	3-5	0-0	1	6	7	1	9	0	0	0	0	31						
11	Elo Edeferioka	f	2-6	0-0	2-2	3	2	5	4	6	0	2	0	0	20						
21	Zaire O'Neil	r	3-14	0-0	3-6	4	5	9	5	9	2	3	0	1	30						
00	Imani Tilford	9	2-6	0-0	3-5	0	0	0	3	7	6	5	0	2	23						
33	Francesca Pan	9	8-18	3-7	2-2	3	4	7	4	21	1	2	0	1	31						
01	Kaylan Pugh		6-11	0-0	3-4	4	3	7	2	15	1	0	0	0	27						
13	Cha'Ron Sweeney		1-4	0-2	0-0	1	1	2	0	2	1	0	0	0	7						
24	Chanin Scott		0-1	0-0	1-2	1	2	3	2	1	0	0	0	0	10						
55	Antonia Peresson		0-2	0-2	0-0	0	0	0	2	0	1	1	0	1	21						
	Team					7	1	8				1									
	Totals		25-69	6-16	14-21	24	24 .	48	23	70	12	14	0	5	200						
#1	7/17 Miami 75 • 21-	7, 1				Pah	ound	10													
	Player		Total FG-FGA	3-Ptr FG-FGA		Off I		Tot	PF	ТР		то									
**	Player Keyanna Harris	r	Total FG-FGA 1-2	3-Ptr FG-FGA 1-2	0-0	Off I	Def 1	Tot 2	2	3	0	1	1	2	28						
<i>* *</i> 00 20	Player Keyanna Harris Keyona Hayes	r	Total FG-FGA 1-2 9-14	3-Ptr FG-FGA 1-2 0-0	0-0 6-7	0ff [1 3	Def 1 1 5	Tot 2 8	2	3 24	0	1	1	2	28 33						
00 20 30	Player Keyanna Harris Keyona Hayes Erykah Davenport	f f f	Total FG-FGA 1-2 9-14 4-5	3-Ptr FG-FGA 1-2 0-0 0-0	0-0 6-7 0-0	0ff [1 3 0	Def 1 1 5 2	2 8 2	2 1 5	3 24 8	0 1 2	1 0 1	1 1 0	2 1 0	28 33 21						
00 20 30 03	Player Keyanna Harris Keyona Hayes Erykah Davenport Jessica Thomas	r r g	Total FG-FGA 1-2 9-14 4-5 3-13	3-Ptr FG-FGA 1-2 0-0 0-0 1-3	0-0 6-7 0-0 5-6	0ff [1 3 0 0	Def 1 1 5 2 4	2 2 2 4	2 1 5 2	3 24 8 12	0 1 2 6	1 0 1 2	1 1 0 1	2 1 0 2	28 33 21 35						
00 20 30 03 23	Player Keyanna Harris Keyona Hayes Erykah Davenport Jessica Thomas Adrienne Motley	f f f	Total FG-FGA 1-2 9-14 4-5 3-13 7-15	3-Ptr FG-FGA 1-2 0-0 0-0 1-3 2-4	0-0 6-7 0-0 5-6 1-1	0ff [1 3 0 0 0	Def 1 5 2 4	Tot 2 8 2 4 1	2 1 5 2 3	3 24 8 12 17	0 1 2 6 3	1 0 1 2 2	1 0 1 0	2 1 0 2 3	28 33 21 35 25						
00 20 30 03 23 01	Player Keyona Harris Keyona Hayes Erykah Davenport Jessica Thomas Adrienne Motley Laura Cornelius	r r g	Total FG-FGA 1-2 9-14 4-5 3-13 7-15 0-3	3-Ptr FG-FGA 1-2 0-0 0-0 1-3 2-4 0-2	0-0 6-7 0-0 5-6 1-1 0-0	0ff 1 3 0 0 0	Def 1 5 2 4 1 0	Tot 2 8 2 4 1 0	2 1 5 2 3 3	3 24 8 12 17 0	0 1 2 6 3 4	1 0 1 2 2 1	1 0 1 0 0	2 1 0 2 3 1	28 33 21 35 25 23						
00 20 30 03 23 01 04	Player Keyanna Harris Keyona Hayes Erykah Davenport Jessica Thomas Adrienne Motley Laura Cornelius Shaneese Bailey	r r g	Total FG-FGA 9-14 4-5 3-13 7-15 0-3 2-3	3-Ptr FG-FGA 1-2 0-0 0-0 1-3 2-4 0-2 0-1	0-0 6-7 0-0 5-6 1-1 0-0 4-4	0ff I 1 3 0 0 0 0 0 0	Def 1 5 2 4 1 0	Tot 2 8 2 4 1 0 0	2 1 5 2 3 3 0	3 24 8 12 17 0 8	0 1 2 6 3 4 0	1 0 1 2 2 1 1	1 0 1 0 0 0	2 1 0 2 3 1 0	28 33 21 35 25 23 11						
00 20 30 03 23 01 04 12	Player Keyanna Harris Keyona Hayes Erykah Davenport Jessica Thomas Adrienne Motley Laura Cornelius Shaneese Bailey Sarah Mortensen	r r g	Total FG-FGA 9-14 4-5 3-13 7-15 0-3 2-3 0-0	3-Ptr FG-FGA 1-2 0-0 0-0 1-3 2-4 0-2 0-1 0-0	0-0 6-7 0-0 5-6 1-1 0-0 4-4 0-0	0ff I 1 3 0 0 0 0 0 0 1	Def 1 5 2 4 1 0 0 0	Tot 2 8 2 4 1 0 0	2 1 5 2 3 3 0 1	3 24 8 12 17 0 8 0	0 1 2 6 3 4 0	1 0 1 2 2 1 1 0	1 0 1 0 0 0 0 0	2 1 0 2 3 1 0 0	28 33 21 35 25 23 11 2						
00 20 30 03 23 01 04 12 21	Player Keyanna Harris Keyona Hayes Erykah Davenport Jessica Thomas Adrienne Motley Laura Cornelius Shaneese Bailey Sarah Mortensen Emese Hof	r r g	Total FG-FGA 9-14 4-5 3-13 7-15 0-3 2-3 0-0 1-5	3-Ptr FG-FGA 0-0 0-0 1-3 2-4 0-2 0-1 0-0 0-0	0-0 6-7 0-0 5-6 1-1 0-0 4-4 0-0 1-3	0ff I 1 3 0 0 0 0 0 0 1 2	Def 1 1 5 2 4 1 0 0 0 0 4	Tot 2 8 2 4 1 0 0 1 6	2 1 5 2 3 3 0 1 3	3 24 8 12 17 0 8 0 3	0 1 2 6 3 4 0 0 0	1 0 1 2 2 1 1 0 1	1 0 1 0 0 0 0 3	2 1 2 3 1 0 0 0	28 33 21 35 25 23 11 2 17						
#1 00 20 30 03 23 01 04 12 21 22 25	Player Keyanna Harris Keyona Hayes Erykah Davenport Jessica Thomas Adrienne Motley Laura Cornelius Shaneese Bailey Sarah Mortensen Emese Hof Zada Williams	r r g	Total FG-FGA 9-14 4-5 3-13 7-15 0-3 2-3 0-0 1-5 0-0	3-Ptr FG-FGA 0-0 0-0 1-3 2-4 0-2 0-1 0-0 0-0 0-0 0-0	0-0 6-7 0-0 5-6 1-1 0-0 4-4 0-0 1-3 0-0	0ff I 1 3 0 0 0 0 0 0 1 2 0	Def 1 5 2 4 1 0 0 0 4 0 4 0	Tot 2 8 2 4 1 0 0 1 6 0	2 1 5 2 3 0 1 3 0	3 24 8 12 17 0 8 0 3 0 3	0 1 2 6 3 4 0 0 0 0	1 0 1 2 2 1 1 0 1 0	1 0 1 0 0 0 0 3 0	2 1 2 3 1 0 0 0 0	28 33 21 35 25 23 11 2 17 0+						
00 20 30 03 23 01 04 12 21 22 25	Player Keyanna Harris Keyona Hayes Erykah Davenport Jessica Thomas Adrienne Motley Laura Cornelius Shaneese Bailey Sarah Mortensen Ermese Hof Zada Williams Khaila Prather	r r g	Total FG-FGA 9-14 4-5 3-13 7-15 0-3 2-3 0-0 1-5	3-Ptr FG-FGA 0-0 0-0 1-3 2-4 0-2 0-1 0-0 0-0	0-0 6-7 0-0 5-6 1-1 0-0 4-4 0-0 1-3	0ff I 1 3 0 0 0 0 0 0 1 2	Def 1 1 5 2 4 1 0 0 0 0 4	Tot 2 8 2 4 1 0 0 1 6	2 1 5 2 3 3 0 1 3	3 24 8 12 17 0 8 0 3	0 1 2 6 3 4 0 0 0	1 0 1 2 2 1 1 0 1	1 0 1 0 0 0 0 3	2 1 2 3 1 0 0 0	28 33 21 35 25 23 11 2 17						
00 20 30 03 23 01 04 12 21 22 25	Nayer Keyana Harris Keyana Hayes Erykah Davenport Jessica Thomas Adrienne Motley Laura Cornelius Shanesee Bailey Sarah Mortensen Emese Hof Zada Williams Khaila Prather Serena-Lynn Geldof	r r g	Total FG-FGA 9-14 4-5 3-13 7-15 0-3 2-3 0-0 1-5 0-0 0-1	3-Ptr FG-FGA 1-2 0-0 1-3 2-4 0-2 0-1 0-0 0-0 0-0 0-0 0-0 0-0	0-0 6-7 0-0 5-6 1-1 0-0 4-4 0-0 1-3 0-0 0-0	0ff I 1 3 0 0 0 0 0 0 0 0 1 2 0 0 0	Def 1 5 2 4 1 0 0 0 4 0 1	Tot 2 8 2 4 1 0 0 1 6 0 1	2 1 5 2 3 3 0 1 3 0 1 3 0 1	3 24 8 12 17 0 8 0 3 0 0 0	0 1 2 6 3 4 0 0 0 0 0	1 0 1 2 2 1 1 0 1 0 0 0	1 0 1 0 0 0 0 3 0 0 0	2 1 2 3 1 0 0 0 0 0 0	28 33 21 35 25 23 11 2 17 0+ 5						
00 20 30 03 23 01 04 12 21 22 25	Player Keyanna Harris Keyona Hayes Erykah Davenport Jessica Thomas Adrienne Motley Laura Cornelius Shaneese Bailey Sarah Mortensen Ermese Hof Zada Williams Khaila Prather	r r g	Total FG-FGA 9-14 4-5 3-13 7-15 0-3 2-3 0-0 1-5 0-0 0-1	3-Ptr FG-FGA 1-2 0-0 1-3 2-4 0-2 0-1 0-0 0-0 0-0 0-0 0-0 0-0	0-0 6-7 0-0 5-6 1-1 0-0 4-4 0-0 1-3 0-0 0-0 0-0 0-0	0ff I 1 3 0 0 0 0 0 0 1 2 0 0 0 4	Def 1 1 5 2 4 1 0 0 0 4 0 0 4 0 1 1 0 3	Fot 2 8 2 4 1 0 0 0 1 6 0 1 0 1 0	2 1 5 2 3 3 0 1 3 0 1 3 0 1	3 24 8 12 17 0 8 0 3 0 0 0	0 1 2 6 3 4 0 0 0 0 0 0 0	1 0 1 2 2 1 1 0 1 0 0 0 0	1 0 1 0 0 0 0 3 0 0 0	2 1 2 3 1 0 0 0 0 0 0	28 33 21 35 25 23 11 2 7 7 0+ 5 0+						
00 20 30 03 23 01 04 12 22 25 51 FG 3FG FT	Naver Keyona Harris Keyona Hayes Erykah Davenport Jessica Thomas Adrienne Motley Laura Cornelius Shanesse Bailey Sarah Mortensen Ermese Hof Zada Williams Khaila Prather Serena-Lynn Geldof Team Totals % 1st Haff: 72-36 47.2% % 1st Haff: 72-36 47.2%	f f f g g g 2nc 2nc 2nc 2nc	Total FG-FGA 1-2 9-14 4-5 3-13 7-15 0-3 2-3 0-0 1-5 0-0 0-1 0-0 0-1 0-0 1-1 1-1 1-1	3-Ptr FG-FGA 1-2 0-0 0-0 1-3 2-4 0-2 0-1 0-0 0-0 0-0 0-0 0-0 0-0 0-0	0-0 6-7 0-0 5-6 1-1 0-0 4-4 0-0 1-3 0-0 0-0 0-0 0-0 0-0 17-21 1% Gan	0ff I 1 3 0 0 0 0 0 0 0 1 2 0 0 0 4	Def 1 1 5 2 4 1 0 0 0 4 0 0 4 0 0 4 0 1 0 0 4 0 1 - - - - - - - - - - - - -	Tot 2 8 2 4 1 0 0 1 6 0 1 6 0 1 0 7 32 44. 33	2 1 5 2 3 0 1 3 0 1 0 21 .3%	3 24 8 12 17 0 8 0 3 0 0 0 0 0	0 1 2 6 3 4 0 0 0 0 0 0 0	1 0 1 2 2 1 1 0 1 0 0 0 0 2	1 0 1 0 0 0 0 3 0 0 0 0 0	2 1 0 2 3 1 0 0 0 0 0 0 0 0 9	28 33 21 35 25 23 11 2 17 0+ 5 0+						
60 00 20 30 03 23 01 04 12 21 22 51 FG 3FG FT Offict Atte	Player Keyanan Harris Keyana Haysis Erykah Davenport Jesica Thomas Laura Cornelius Sanah Mortensen Emese Hof Zada Williams Zada Williams Zada Williams Zada Williams Wa Laura (2000) Saran Mortensen Zada Williams (2000) Wa Laura (2000) Wa L	f f f g g g s 2nc s 2nc s 2nc s 2nc s 2nc s 2nc s s	Total FG-FGA 1-2 9-14 4-5 3-13 7-15 0-3 2-3 0-0 1-5 0-0 1-5 0-0 0-1 0-0 27-61 half: 10 half: 14 Talisa Gr 17/17 Mi	3-Ptr FG-FGA 1-2 0-0 0-0 1-3 2-4 0-2 0-1 0-0 0-0 0-0 0-0 0-0 0-0 0-0	0-0 6-7 0-0 5-6 1-1 0-0 4-4 0-0 1-3 0-0 0-0 0-0 0-0 0-0 0-0 0-0 0-0 0-0 0	Off I 1 3 0 0 0 0 0 0 0 0 1 2 0 0 0 4 11 1 2 0 0 0 0 1 2 0 0 0 0 0 0 0 0 0 0 0 0 0	Def 1 1 5 2 4 1 0 0 0 4 0 0 4 0 0 4 0 1 0 0 4 0 1 - - - - - - - - - - - - -	Tot 2 8 2 4 1 0 0 1 6 0 1 6 0 1 0 7 32 44. 33	2 1 5 2 3 0 1 3 0 1 3 0 21 3% .0%	3 24 8 12 17 0 8 0 0 0 0 0 75	0 1 2 6 3 4 0 0 0 0 0 0 16	1 0 1 2 2 1 1 0 0 0 0 2 11	1 1 0 0 0 0 0 0 0 0 0 0 0 0 0 0 0 0	2 1 0 2 3 1 0 0 0 0 0 0 0 0 0 0	28 33 21 35 25 23 11 2 17 0+ 5 0+ 200 Decadball cebound						
00 20 30 03 23 01 04 12 25 51 FG 3FG 51 FG 3FG FT Offic Atte	Player Keyana Hayes Keyana Hayes Erykah Duerent Erykah Duerent Karlan Kontensen Sarah Mortensen Sarah Mortensen Sarah Mortensen Sarah Mortensen Sarah Mortensen Sarah Mortensen Sarah Mortensen Sarah Mortensen Sarah Mortensen Sarah Jakob Sarah Jakob	r f f g g g g g s 2nc s 2nc s 2nc s 2nc	Total FG-FGA 1-2 9-14 4-5 3-13 7-15 0-3 2-3 0-0 1-5 0-0 1-5 0-0 0-1 0-0 27-61 half: 10 half: 14 Talisa Gr 17/17 Mi	3-Ptr FG-FGA 1-2 0-0 0-0 1-3 2-4 0-2 0-1 0-0 0-0 0-0 0-0 0-0 0-0 0-0	0-0 6-7 0-0 5-6 1-1 0-0 4-4 0-0 1-3 0-0 0-0 0-0 0-0 0-0 0-0 0-0 0-0 0-0 0	0 ff 1 1 3 0 0 0 0 0 0 0 0 0 1 2 0 0 0 0 4 11 1 2 0 0 0 0 1 2 0 0 0 0 0 0 0 0 0 0 0 0 0	Def 1 1 5 2 4 1 0 0 0 4 0 0 4 0 0 4 0 1 0 0 4 0 1 - - - - - - - - - - - - -	Tot 2 8 2 4 1 0 0 1 6 0 1 0 7 32 44. 33. 81.	2 1 5 2 3 0 1 3 0 1 0 21 .3%	3 24 8 12 17 0 8 0 3 0 0 0 0 0	0 1 2 6 3 4 0 0 0 0 0 0 0 16	1 0 1 2 2 1 1 0 1 0 0 0 0 2	1 1 0 0 0 0 0 0 0 0 0 0 0 6	2 1 0 2 3 1 0 0 0 0 0 0 0 0 0 0 0 0 0 0 0 0 0 0	28 33 21 35 25 23 11 2 17 0+ 5 0+ 200 Decadball cebound						

Geo	icial Basketball Box 9 orgia Tech vs #16/10 /02/17 6:00 pm at th	6 Mia	ami				Staf	isti	ics						
					nway,	ac.									
Ge	orgia Tech 71 • 17-1	4, 5													
			Total	3-Ptr			oun								
**	Player			FG-FGA						TP	A	TO		Stl	Min
10	Katarina Vuckovic	f	5-9	2-6	0-0	0	2	2	1	12	0	3	1	1	31
11	Elo Edeferioka	f	2-6	0-0	1-2	2	2	4	2	5	0	1	1	1	31
21	Zaire O'Neil	f	6-10	0-0	0-4	1	0	1	4	12	0	1	0	0	21
00	Imani Tilford	9	3-11	0-0	5-6	1	2	3	5	11	5	5	1	1	35
33	Francesca Pan	g	2-10	1-6	0-0	1	0	1	3	5	2	2	0	0	28
01	Kaylan Pugh		8-12	0-0	5-9	2	3	5	3	21	1	1	0	2	23
04	Anne Diouf		0-0	0-0	0-0	0	0	0	0	0	0	0	0	0	0+
15	Chelsea Guimaraes		0-0	0-0	0-0	0	0	0	0	0	0	0	0	0	2
24	Chanin Scott		1-2	0-0	0-0	2	3	5	1	2	1	1	1	0	20
55	Antonia Peresson		1-1	1-1	0-0	0	0	0	0	3	1	0	0	1	9
	Team					6	1	7							
_	Totals		28-61	4-13	11-21	15	13	28	19	71	10	14	4	6	200
FT	% 1st Half: 2-6 33.3% % 1st Half: 1-3 33.3% 6/16 Miami 87 • 22-	2nd	i half: 10			ne: 4 ne: 1		52	.8% .4%					н	ebounds 6
**	Player			FG-FGA						TP		TO			Min
00	Keyanna Harris	f	1-1	0-0	1-2	0	1	1	3	3	0	1	1	1	18
20	Keyona Hayes	f	8-11	0-0	0-1	0	3	3	3	16	1	1	0	0	22
30	Erykah Davenport	f	3-5	0-0	1-2	2	3	5	2	7	0	0	2	0	18
03	Jessica Thomas	9	4-9	1-2	0-0	0	1	1	2	9	4	2	0	1	28
23	Adrienne Motley	9	6-9	1-2	2-2	0	1	1	1	15	3	3	0	1	31
01	Laura Cornelius		2-5	0-1	4-4	1	4	5	2	8	3	5	0	2	30
04	Shaneese Bailey		3-4	0-0	2-2	1	4	5	2	8	2	1	0	0	22
05	Nigia Greene		0-0	0-0	0-0	0	0	0	0	0	0	0	0	0	1
12	Sarah Mortensen		3-3	1-1	0-0	1	0	1	0	7	0	1	0	0	8
21	Emese Hof		7-11	0-0	0-0	2	3	5	2	14	2	2	3	0	19
22	Zada Williams		0-0	0-0	0-0	0	0	0	1	0	0	0	0	0	3
_	Team					1	1	2							
3FG	Totals % 1st Half: 20-31 64.5% % 1st Half: 2-4 50.0% % 1st Half: 5-6 83.3%	2 10		3-6 -27 63.0 -2 50.0 -7 71.4	0% Gan	8 ne: 3 ne: ne: 1	3-6	50	.8%	87	15	16	6		200 Neadball ebounds 3,1
Tech Atte Gam	ials: Joseph Vaszily, Karen I inical fouls: Georgia Tech-Za ndance: 3145 ie 6 of the 2017 ACC Wome seed Miami advances to face	aire O n's To	'Neil. #16 urnament	/16 Miam		5:00 p	m E	r							
Sco	re by periods		2nd 3rd		Total				In	01		2nd	Fa		
Geo	rgia Tech	8	17 25		71		Point GT	s	Paint 34	T/0	, c	hance 10	Bre 6	ak	Bench 26
#16	/16 Miami	19	28 17	23	87		UM		34 44	17		10	č		26 37
	FG - GT 4th-00:01, UM 4th-01: sst lead - GT by 2 1st-09:23, U		3 2nd-02:	55.						core ti ead ch	ed - :	L time			

#16/16 Miami 56 • 23-	•7, 1	0-6 AC										
		Total	3-Ptr			ounds						
## Player		FG-FGA	FG-FGA	FT-FTA	Off	Def To	t PF	TP	Α	TO I	Blk	Stl
00 Keyanna Harris	f	2-5	0-1	0-0	2	1 3	3 0	4	2	1	1	1
20 Keyona Hayes	f	5-8	0-0	2-3	1	3 .	4 4	12	0	3	0	0
30 Erykah Davenport	c	3-7	0-0	0-0	0	2	2 4	6	1	0	0	3
03 Jessica Thomas	9	2-9	0-4	0-0	0		7 1	4	3	1	0	1
23 Adrienne Motley	9	6-11	0-2	0-0	2		3 1	12	1	3	0	0
01 Laura Cornelius		4-8	1-4	0-0	0	1		9	4	5	0	1
04 Shaneese Bailey		1-2	0-0	1-2	1		2 0	3	1	0	0	0
12 Sarah Mortensen		0-0	0-0	0-0	0		2	0	0	1	0	0
21 Emese Hof		2-5	0-0	2-2	1		5 1	6	0	0	1	0
Team					2		2					
Totals		25-55	1-11	5-7	9	21 3	14	56	12	14	2	6
		1	1		044	Def To	t PF	TP				
## Player		FG-FGA	FG-FGA	FT-FTA				111	A	TO I	Blk	Sti
20 Shakayla Thomas	f	6-14	0-0	1-2	1	2	3 2	13	1	2	1	2
20 Shakayla Thomas	f f	6-14 2-5			1 4	2 5	3 2	13 4	1	2	1 0	2
20 Shakayla Thomas 23 Ivey Slaughter 10 Leticia Romero		6-14 2-5 5-11	0-0 0-0 3-5	1-2 0-2 1-2	1 4 2	2 5 9	3 2 9 4 5 2	13 4 14	1 1 5	2 4 5	1 0 0	2 0 0
20 Shakayla Thomas 23 Ivey Slaughter 10 Leticia Romero 12 Brittany Brown	f	6-14 2-5 5-11 3-12	0-0 0-0 3-5 1-4	1-2 0-2 1-2 0-0	1 4 2 3	2 5 4 6	3 2 9 4 5 2 9 1	13 4 14 7	1 1 5 4	2 4 5 2	1 0 0	2 0 0 3
20 Shakayla Thomas 23 Ivey Slaughter 10 Leticia Romero 12 Brittany Brown 32 Imani Wright	f g	6-14 2-5 5-11 3-12 3-6	0-0 0-0 3-5 1-4 2-4	1-2 0-2 1-2 0-0 0-0	1 4 2 3 1	2 5 4 6 1	3 2 9 4 5 2 9 1 2 2	13 4 14 7 8	1 5 4	2 4 5 2 3	1 0 0 0	2 0 0 3 0
20 Shakayla Thomas 23 Ivey Slaughter 10 Leticia Romero 12 Brittany Brown 32 Imani Wright 11 Maria Conde	f 9 9	6-14 2-5 5-11 3-12 3-6 0-0	0-0 0-0 3-5 1-4 2-4 0-0	1-2 0-2 1-2 0-0 0-0 0-0	1 4 2 3 1 0	2 5 4 6 1	3 2 9 4 5 2 9 1 2 2 2 2 0 2	13 4 14 7 8 0	1 5 4 1 0	2 4 5 2 3 0	1 0 0 0 0	2 0 3 0 0
20 Shakayla Thomas 23 Ivey Slaughter 10 Leticia Romero 29 Brittany Brown 32 Imani Wright 11 Maria Conde 24 Nicole Ekhomu	f 9 9	6-14 2-5 5-11 3-12 3-6 0-0 0-1	0-0 0-0 3-5 1-4 2-4 0-0 0-1	1-2 0-2 1-2 0-0 0-0 0-0 0-0 0-0	1 4 2 3 1 0 0	2 5 4 6 1 0	3 2 9 4 5 2 9 1 2 2 2 2 1 0	13 4 14 7 8 0	1 5 4 1 0 0	2 4 5 2 3 0 1	1 0 0 0 0 0	2 0 0 3 0 0 0 0
20 Shakayla Thomas 23 Ivey Slaughter 10 Leticia Romero 29 Brittany Brown 32 Imani Wright 11 Maria Conde 24 Nicole Ekhomu 25 Ama Degbeon	f 9 9	6-14 2-5 5-11 3-12 3-6 0-0 0-1 0-0	0-0 0-0 3-5 1-4 2-4 0-0 0-1 0-0	1-2 0-2 1-2 0-0 0-0 0-0 0-0 0-0	1 4 2 3 1 0 0 0	2 5 4 6 1 0 1 0	3 2 9 4 5 2 9 1 2 2 2 2 1 0 0 0	13 4 14 7 8 0 0 0	1 5 4 1 0 0	2 4 5 2 3 0 1 0	1 0 0 0 0 0 0 0 0	2 0 3 0 0 0 0 0 0
20 Shakayla Thomas 21 Ivey Slaughter 12 Leticia Romero 22 Irnani Wright 23 Miran Kright 24 Mirac Conde 24 Nicole Ekhomu 25 Ama Degbeon 26 Chatrice White	f 9 9	6-14 2-5 5-11 3-12 3-6 0-0 0-1	0-0 0-0 3-5 1-4 2-4 0-0 0-1	1-2 0-2 1-2 0-0 0-0 0-0 0-0 0-0	1 4 2 3 1 0 0 0 2	2 5 4 1 0 1 0 1	3 2 9 4 5 2 9 1 2 2 2 2 1 0	13 4 14 7 8 0	1 5 4 1 0 0	2 4 5 2 3 0 1	1 0 0 0 0 0	2 0 3 0 0 0
20 Shakayla Thomas 23 Ivey Slaughter 10 Leticia Romero 29 Brittany Brown 32 Imani Wright 11 Maria Conde 24 Nicole Ekhomu 25 Ama Degbeon	f 9 9	6-14 2-5 5-11 3-12 3-6 0-0 0-1 0-0	0-0 0-0 3-5 1-4 2-4 0-0 0-1 0-0 0-0	1-2 0-2 1-2 0-0 0-0 0-0 0-0 0-0	1 4 2 3 1 0 0 0	2 5 4 6 1 0 1 0 1 1 1	3 2 9 4 5 2 9 1 2 2 2 2 1 0 0 0	13 4 14 7 8 0 0 0	1 5 4 1 0 0 0 1	2 4 5 2 3 0 1 0	1 0 0 0 0 0 0 0 0	2 0 3 0 0 0 0 0 0
20 Shakavja Thomas 20 Ivey Slaughter 10 Leticia Romero 12 Brittany Brown 21 Inani Wright 11 Maria Condu 21 Inani Wright 11 Maria Condu 25 Anna Degbeon 26 Chatrice White Team Totals T6% tat Half: 12-26 76% tat Half: 12-36 76% <	f 9 9 9 9 9 9 9 9 9 9 9 9 9 9 9 9 9 9 9	6-14 2-5 5-11 3-12 3-6 0-0 0-1 0-0 4-5 23-54 5 half: 12 5 half: 12 5 half: 2 5 half: 2 5 half: 2 7 half: 12 7	0-0 0-0 3-5 1-4 2-4 0-0 0-1 0-0 0-1 0-0 0-0 6-14 1-28 42.9 1-7 1-2 0.0 5 5 1-4 1-4 1-4 1-4 1-4 1-4 1-4 1-4	1-2 0-2 1-2 0-0 0-0 0-0 0-0 0-1 2-7 2% Gan 2% Gan 2% Gan 2% Gan	1 4 2 3 1 0 0 0 2 0 1 3 ne: 2 ne: (2 5 4 6 1 1 0 1 1 21 3 5-14 2-7 2	3 2 4 4 5 2 2 2 1 2 2 2 1 0 0 0 3 3 1 1 6 12.6% 12.6% 12.6% 12.6% 12.6%	13 4 14 7 8 0 0 0 8	1 5 4 1 0 0 0 1	2 4 5 2 3 0 1 0 0	1 0 0 0 0 0 0 2	2 0 3 0 0 0 0 0 0
20 Shakavja Thomas 20 Ivey Slaughter 10 Leticia Romero 12 Brittany Brown 21 Inani Wright 11 Maria Condu 21 Inani Wright 11 Maria Condu 25 Anna Degbeon 26 Chatrice White Team Totals T6% tat Half: 12-26 76% tat Half: 12-36 76% <	f g g g q q a 2nt b 2 2nt b 2 2nt b 2	6-14 2-5 5-11 3-12 3-6 0-0 0-1 0-0 4-5 23-54 5 half: 12 5 half: 12 5 half: 2 5 half: 2 5 half: 2 7 half: 12 7	0-0 0-0 3-5 1-4 2-4 0-0 0-1 0-0 0-0 6-14 -28 42.9 -7 71.4 -2 0.0 3 Spurlock orida Statumen's Toule	1-2 0-2 1-2 0-0 0-0 0-0 0-0 0-1 2-7 2% Gan 2% Gan 2% Gan 2% Gan	1 4 2 3 1 0 0 0 2 0 1 3 ne: 2 ne: (2 5 4 6 1 1 0 1 1 21 3 5-14 2-7 2	3 2 4 4 5 2 2 2 1 2 2 2 1 0 0 0 3 3 1 1 6 12.6% 12.6% 12.6% 12.6% 12.6%	13 4 14 7 8 0 0 0 8	1 5 4 1 0 0 0 1 1 13	2 4 5 2 3 0 1 0 0	1 0 0 0 0 0 0 2	2 0 0 0 0 0 0 0 0 0 0 0 0 0 0 0 0 0 0
20 Shakayla Thomas 21 Ivey Slaughter 10 Leticia Romero 12 Brittany Brown 21 Brittany Brown 21 Imani Wright 11 Maria Conde 24 Nicole Exhomu 25 Ama Degleon 26 Brain Wrighten 27 Ama Degleon 7 Brain Statistics 8 Brain Stat	f g g g q q a 2nt b 2 2nt b 2 2nt b 2	6-14 2-5 5-11 3-12 3-6 0-0 0-1 0-0 4-5 23-54 5 half: 12 5 half: 25 5 half: 27 5 half: 27 5 half: 27 6 half: 27 8 half: 27	0-0 0-0 3-5 1-4 2-4 0-0 0-1 0-0 0-0 6-14 1-28 42.9 1-2 0.0 i Spurlock orida Stab men's Tou e winner, 4 4th	1-2 0-2 1-2 0-0 0-0 0-0 0-0 0-0 0-1 2-7 3% Gan 3% Gan 3% Gan 2* Saturday	1 4 2 3 1 0 0 0 2 0 1 3 ne: 2 ne: (2 5 4 6 1 1 0 1 1 21 3 5-14 2-7 2	3 2 9 4 5 2 9 1 2 2 2 2 0 2 1 0 0 0 3 3 1 12.6% 12.6% 12.6% 12.6% 12.6%	13 4 14 7 8 0 0 0 8 54	1 5 4 1 0 0 0 1 13	2 4 5 2 3 0 1 0 0 0	1 0 0 0 0 2 3	2 0 3 0 0 0 0 0 0 0 0 0 0 0 0 0 0 0 0 0

Miami Player High/Low Analysis (as of Mar 03, 2017) All games

Miami - INDIVIDUAL GAME HIGHS

Points	26		Adrienne Motley at Virginia Tech (02/23/17)
1 011100	24		Keyona Hayes vs Georgia Tech (02/26/17)
	24		Jessica Thomas vs North Carolina (01/26/17)
	24		Laura Cornelius at Pittsburgh (01/02/17)
	23		Adrienne Motley at #13/14 Duke (02/19/17)
	23		Keyona Hayes at $\#9/10$ Ohio State $(12/01/16)$
Field Goals Made	9		Keyona Hayes vs Georgia Tech (02/26/17)
	9		Adrienne Motley at #13/14 Duke (02/19/17)
	9		Keyona Hayes at #9/10 Ohio State (12/01/16)
Field Goal Att.	21		Adrienne Motley at #13/14 Duke (02/19/17)
	20		Jessica Thomas at Wake Forest (02/02/17)
FG Pct (min 5 made)	1.000	(8-8)	Laura Cornelius at Pittsburgh (01/02/17)
	1.000	(5-5)	Erykah Davenport vs Charlotte (11/16/16)
3-Point FG Made	6	(00)	Laura Cornelius at Pittsburgh (01/02/17)
5 Former 6 Frade	6		Laura Cornelius vs Texas Tech (11/27/16)
3-Point FG Att.	11		Adrienne Motley at #13/14 Duke (02/19/17)
5 Forne Fornee	11		Adrienne Motley at #19/19 Kentucky (11/11/16)
3-Pt FG Pct (min 2 made)	1.000	(6-6)	Laura Cornelius at Pittsburgh (01/02/17)
	1.000	(3-3)	Adrienne Motley vs Maine (12/20/16)
	1.000	(3-3)	Sarah Mortensen at FIU (12/16/16)
	1.000	(2-2)	Sarah Mortensen at #13/14 Duke (02/19/17)
	1.000	(2-2)	Sarah Mortensen at #5/5 Florida State (02/06/17)
	1.000	(2-2)	Keyanna Harris at #9/10 Ohio State (12/01/16)
Free Throws Made	1.000	(22)	Jessica Thomas at St. John's $(11/20/16)$
Thee Throws Made	8		Adrienne Motley at Virginia Tech (02/23/17)
Free Throw Att.	15		Jessica Thomas at St. John's (11/20/16)
Thee Throw Act.	11		Adrienne Motley at Virginia Tech (02/23/17)
FT Pct (min 3 made)	1.000	(7-7)	Jessica Thomas vs North Carolina (01/26/17)
TTPCt (IIIII 5 IIIade)	1.000	(6-6)	Adrienne Motley at #9/10 Ohio State (12/01/16)
	1.000	(4-4)	Laura Cornelius vs Georgia Tech (03/02/17)
	1.000	(4-4)	Shaneese Bailey vs Georgia Tech (02/26/17)
	1.000	(4-4)	Shaneese Bailey at #5/5 Florida State (02/06/17)
	1.000	(4-4)	Adrienne Motley vs Boston College (01/29/17)
	1.000	(4-4)	Keyanna Harris vs North Carolina (01/26/17)
	1.000	(4-4)	Jessica Thomas at RV/#24 Syracuse (01/22/17)
	1.000	(4-4)	Adrienne Motley vs $\#7/6$ Notre Dame (01/08/17)
	1.000	(4-4)	Jessica Thomas at Pittsburgh (01/02/17)
	1.000	(4-4)	Jessica Thomas at FIU (12/16/16)
	1.000	(3-3)	Jessica Thomas at RV/#23 NC State (01/05/17)
	1.000	(3-3)	Erykah Davenport vs Grambling State (11/25/16)
Rebounds	1.000	(55)	Keyona Hayes vs Virginia (02/09/17)
Rebounds	11		Keyona Hayes at St. John's (11/20/16)
Assists	8		Adrienne Motley at #9/10 Ohio State (12/01/16)
A331313	7		Jessica Thomas vs North Carolina (01/26/17)
	7		Jessica Thomas vs Morth Carolina (01/20/17) Jessica Thomas vs Maine (12/20/16)
	7		Adrienne Motley vs Albany (11/13/16)
	7		Laura Cornelius at #19/19 Kentucky (11/11/16)
Steals	5		Erykah Davenport vs Clemson (02/12/17)
Stears	5		Keyanna Harris vs Virginia (02/09/17)
	5		Erykah Davenport vs Boston College (01/29/17)
	5		Keyanna Harris vs Boston College (01/29/17)
	5		Erykah Davenport vs Old Dominion (12/04/16)
Blocked Shots	3		Emese Hof vs Georgia Tech (03/02/17)
BIOCREG SHOLS	J		

	3	Emese Hof vs Georgia Tech (02/26/17)
	3	Emese Hof vs Loyola Chicago (12/06/16)
	3	Adrienne Motley vs Texas Tech (11/27/16)
Turnovers	6	Jessica Thomas vs Boston College (01/29/17)
	6	Laura Cornelius vs Boston College (01/29/17)
	6	Jessica Thomas vs #7/7 Florida State (12/29/16)
	6	Jessica Thomas at St. John's (11/20/16)
Fouls	5	Erykah Davenport vs Georgia Tech (02/26/17)
	5	Adrienne Motley vs Virginia (02/09/17)
	5	Emese Hof vs Boston College (01/29/17)
	5	Khaila Prather at RV/#24 Syracuse (01/22/17)
	5	Shaneese Bailey at RV/#24 Syracuse (01/22/17)
	5	Emese Hof at RV/#24 Syracuse (01/22/17)
	5	Laura Cornelius at RV/#24 Syracuse (01/22/17)
	5	Erykah Davenport at RV/#23 NC State (01/05/17)
	5	Emese Hof at RV/#23 NC State (01/05/17)
	5	Emese Hof vs #7/7 Florida State (12/29/16)
	5	Erykah Davenport at #9/10 Ohio State (12/01/16)
Minutes	42	Jessica Thomas at #9/10 Ohio State (12/01/16)
	38	Jessica Thomas vs Virginia (02/09/17)
	38	Jessica Thomas at #5/5 Florida State (02/06/17)
	37	Jessica Thomas at #9/8 Louisville (01/15/17)
	37	Adrienne Motley at #9/8 Louisville (01/15/17)
	37	Jessica Thomas vs Texas Tech (11/27/16)

Miami Team High/Low Analysis (as of Mar 03, 2017) All games

Miami - TEAM GAME HIGHS

POINTS	100		NORTH CAROLINA (01/26/17)
	94		at #9/10 Ohio State (12/01/16)
	89		GRAMBLING STATE (11/25/16)
	87		vs Georgia Tech (03/02/17)
	82		#15/16 VIRGINIA TECH (01/11/17)
	82		at Pittsburgh (01/02/17)
FIELD GOALS MADE	38		NORTH CAROLINA (01/26/17)
	37		vs Georgia Tech (03/02/17)
FIELD GOAL ATTEMPTS	73		at Wake Forest (02/02/17)
	72		NORTH CAROLINA (01/26/17)
FIELD GOAL PERCENTAGE	.638	(37-58)	vs Georgia Tech (03/02/17)
	.528	(38-72)	NORTH CAROLINA (01/26/17)
3 PT FIELD GOALS MADE	12	(00/2)	vs Albany (11/13/16)
	10		LOYOLA CHICAGO (12/06/16)
	10		CHARLOTTE (11/16/16)
	10		at #19/19 Kentucky (11/11/16)
3 PT FG ATTEMPTS	31		LOYOLA CHICAGO (12/06/16)
	30		vs Albany (11/13/16)
	30		at #19/19 Kentucky (11/11/16)
3 PT FG PERCENTAGE	.526	(10-19)	CHARLOTTE (11/16/16)
	.500	(8-16)	at FIU (12/16/16)
	.500	(3-6)	vs Georgia Tech (03/02/17)
FREE THROWS MADE	26		at St. John's (11/20/16)
	25		at #9/10 Ohio State (12/01/16)
FREE THROW ATTEMPTS	39		at St. John's (11/20/16)
	35		at Virginia Tech (02/23/17)
FREE THROW PERCENTAGE	.941	(16-17)	NORTH CAROLINA (01/26/17)
	.889	(8-9)	MAINE (12/20/16)
REBOUNDS	57		at Virginia Tech (02/23/17)
	52		COPPIN STATE (12/19/16)
ASSISTS	21		CHARLOTTE (11/16/16)
	20		LOYOLA CHICAGO (12/06/16)
	20		vs Albany (11/13/16)
STEALS	19		at Wake Forest (02/02/17)
	19		BOSTON COLLEGE (01/29/17)
BLOCKED SHOTS	7		at Virginia Tech (02/23/17)
	7		BOSTON COLLEGE (01/29/17)
	7		at FIU (12/16/16)
	7		LOYOLA CHICAGO (12/06/16)
	7		at St. John's (11/20/16)
TURNOVERS	30		vs Albany (11/13/16)
	27		BOSTON COLLEGE (01/29/17)
FOULS	29		at RV/#24 Syracuse (01/22/17)
	28		at #5/5 Florida State (02/06/17)

Miami Season Schedule/Results & Leaders (as of Mar 03, 2017) All games

RECORD:	OVERALL	HOME		AWA	Y	NEUTRAL	
ALL GAMES	23-7	13-2		7-5		3-0	
CONFERENC		6-2		4-4		0-0	
NON-CONFE	RENCE 13-1	7-0		3-1		3-0	
Date	Opponent		Score		Att.	High Points	High Rebounds
1/11/16	@at #19/19 Kentucky		66-82	L	4471	(16)Adrienne Motley	(10)Keyona Hayes
1/13/16	@vs Albany	W	77-53		150	(12)Laura Cornelius	(7)Keyona Hayes
1/16/16	CHARLOTTE	W	80-46		582	(18)Jessica Thomas	(9)Keyanna Harris
11/20/16	at St. John's	W	62-50		695	(16)Erykah Davenport	(11)Keyona Hayes
11/25/16	^GRAMBLING STATE	W	89-61			(14)Jessica Thomas	(8)Keyanna Harris
11/27/16	^TEXAS TECH	W	74-56			(22)Laura Cornelius	(10)Keyona Hayes
12/01/16	!at #9/10 Ohio State	Wot	94-89			(23)Keyona Hayes	(10)Erykah Davenport
12/04/16	OLD DOMINION	W	66-56			(21)Jessica Thomas	(7)Keyona Hayes
12/06/16	LOYOLA CHICAGO	W	81-43			(14)Nigia Greene	(9)Erykah Davenport
12/16/16	at FIU	W	69-49			(22)Adrienne Motley	(6)Laura Cornelius
L2/19/16	#COPPIN STATE	W	75-35			(15)Adrienne Motley	(7)Sarah Mortensen
,, 10					501	(15)Erykah Davenport	
12/20/16	#MAINE	W	76-51		624	(21)Adrienne Motley	(10)Erykah Davenport
.2/29/16	*#7/7 FLORIDA STATE		66-81	L		(20)Jessica Thomas	(6)Emese Hof
)1/02/17	*at Pittsburgh	W	82-50	-		(24)Laura Cornelius	(6)Keyanna Harris
1,02,17	dt i ittsburgii	vv	02 50		504		(6)Erykah Davenport
)1/05/17	*at RV/#23 NC State	W	67-64		2574	(18)Keyona Hayes	(10)Keyona Hayes
)1/08/17	*#7/6 NOTRE DAME		55-67	L		(15)Jessica Thomas	(6)Emese Hof
)1/11/17	*#15/16 VIRGINIA TECH	W	82-75	L		(18)Adrienne Motley	(7)Emese Hof
)1/15/17	*at #9/8 Louisville		59-63	L :		(13)Adrienne Motley	(6)Adrienne Motley
)1/13/1/			39-03	ь.	10010	(15)Adhenne Hotley	(6)Khaila Prather
)1/22/17	*at RV/#24 Syracuse		48-81	L	1000	(12)Emese Hof	(6)Keyona Hayes
)1/22/1/	at RV/#24 Sylacuse		40-01	L	1900	(12)Adrienne Motley	(O)Reyona hayes
01/26/17	*NORTH CAROLINA	W	100-88		1076	(24)Jessica Thomas	(10)Keyona Hayes
)1/29/17	*BOSTON COLLEGE	W	58-51			(15)Jessica Thomas	(8)Keyona Hayes
)1/29/17	"BOSTON COLLEGE	vv	56-51		1000	(15)Laura Cornelius	(6)Reyona hayes
2/02/17	*at Make Ferent		79-56		410	(20)Jessica Thomas	
$\frac{2}{02}$	*at Wake Forest	W				(17)Keyona Hayes	(9)Emese Hof (5)Emese Hof
02/06/17	*at #5/5 Florida State		71-80	L	32/1	(17)Keyona Hayes	
)2/09/17			63-52		1000	(15)Jessica Thomas	(5)Erykah Davenport
JZ/U9/17	*VIRGINIA	W	03-52		1008		(13)Keyona Hayes
			01 57		2212	(15)Adrienne Motley	
)2/12/17	*CLEMSON	W	81-57		2312	(18)Jessica Thomas	(5)Erykah Davenport
			70.00		4450		(5)Keyanna Harris
)2/19/17	*at #13/14 Duke		70-83	L		(23)Adrienne Motley	(5)Emese Hof
)2/23/17	*at Virginia Tech	W	79-69			(26)Adrienne Motley	(7)Adrienne Motley
)2/26/17	*GEORGIA TECH	W	75-70			(24)Keyona Hayes	(8)Keyona Hayes
03/02/17	+vs Georgia Tech	W	87-71		3145	(16)Keyona Hayes	(5)Shaneese Bailey
							(5)Emese Hof
							(5)Laura Cornelius
03/03/17	+vs #8/12 Florida State	W	56-54		3600	(12)Adrienne Motley	(7)Jessica Thomas
						(12)Keyona Hayes	

* = Conference game

34

Conterence game
 Exercise Game
 Kentucky Classic (Lexington, Ky.)
 Miami Thanksgiving Tournament (Coral Gables, Fla.)
 ACC/Big Ten Challenge (Columbus, Ohio)
 Miami Holiday Tournament (Coral Gables, Fla.)
 ACC Tournament (Conway, S.C.)

Attendance Summary	Games	Attend	Avg/Game
Home	15	20376	1358
Away	12	35715	2976
Neutral	3	6895	2298
Total	30	62986	2100

Miami Team Game-by-Game (as of Mar 03, 2017) Áll games

TEAM STATISTICS

				Tatal	I		1	Casa tha			Dahar		I							
Opponent	Date	Score		Total fg-fga	pct	3-Point 3fg-fga	ers pct	Free thre ft-fta	pct	off	Rebou def	tot	avq	pf	а	t/o	blk	stl	pts	avq
at #19/19 Kentucky	11/11/16	66-82	L	26-63	.413	10-30	.333	4-6	.667	10	23	33	33.0	19	16	18	1	<u> </u>	<u>66</u>	66.0
vs Albany	11/13/16	77-53	W	29-64	.453	12-30	.400	7-12	.583	22	24	46	39.5	17	20	30	4	15	77	71.5
CHARLOTTE	11/16/16	80-46	W	31-63	.492	10-19	.526	8-11	.727	11	33	44	41.0	21	21	16	2	14	80	74.3
at St. John's	11/20/16	62-50	W	17-49	.347	2-8	.250	26-39	.667	14	34	48	42.8	20	9	22	7	8	62	71.2
GRAMBLING STATE	11/25/16	89-61	W	35-70	.500	9-25	.360	10-14	.714	14	29	43	42.8	16	18	11	4	10	89	74.8
TEXAS TECH	11/27/16	74-56	W	30-66	.455	8-25	.320	6-9	.667	15	24	39	42.2	12	12	9	6	6	74	74.7
at #9/10 Ohio State	12/01/16	94-89	Wot	31-67	.463	7-15	.467	25-32	.781	10	30	40	41.9	24	18	13	0	5	94	77.4
OLD DOMINION	12/04/16	66-56	W	22-58	.379	4-11	.364	18-25	.720	8	29	37	41.2	18	13	15	4	15	66	76.0
LOYOLA CHICAGO	12/06/16	81-43	W	33-71	.465	10-31	.323	5-10	.500	17	31	48	42.0	17	20	13	7	15	81	76.6
at FIU	12/16/16	69-49	W	23-57	.404	8-16	.500	15-22	.682	15	28	43	42.1	20	9	17	7	7	69	75.8
COPPIN STATE	12/19/16	75-35	W	30-61	.492	9-25	.360	6-12	.500	21	31	52	43.0	14	19	16	1	9	75	75.7
MAINE	12/20/16	76-51	W	31-60	.517	6-15	.400	8-9	.889	15	25	40	42.8	18	17	14	2	4	76	75.8
#7/7 FLORIDA STATE	12/29/16	66-81	L	23-49	.469	9-19	.474	11-19	.579	6	19	25	41.4	17	14	18	2	7	66	75.0
at Pittsburgh	01/02/17	82-50	W	31-59	.525	8-19	.421	12-19	.632	12	24	36	41.0	16	19	15	2	12	82	75.5
at RV/#23 NC State	01/05/17	67-64	W	27-60	.450	2-10	.200	11-19	.579	16	25	41	41.0	25	12	16	2	6	67	74.9
#7/6 NOTRE DAME	01/08/17	55-67	L	21-56	.375	5-18	.278	8-12	.667	12	16	28	40.2	16	13	18	1	12	55	73.7
#15/16 VIRGINIA TECH	01/11/17	82-75	W	31-65	.477	7-17	.412	13-22	.591	12	26	38	40.1	20	17	15	5	5	82	74.2
at #9/8 Louisville	01/15/17	59-63	L	24-58	.414	6-19	.316	5-6	.833	8	23	31	39.6	20	15	11	2	8	59	73.3
at RV/#24 Syracuse	01/22/17	48-81	L	18-59	.305	4-20	.200	8-16	.500	18	19	37	39.4	29	12	23	2	7	48	72.0
NORTH CAROLINA	01/26/17	100-88	W	38-72	.528	8-20	.400	16-17	.941	18	27	45	39.7	17	18	15	2	5	100	73.4
BOSTON COLLEGE	01/29/17	58-51	W	17-52	.327	6-13	.462	18-28	.643	14	20	34	39.4	17	7	27	7	19	58	72.7
at Wake Forest	02/02/17	79-56	W	32-73	.438	8-25	.320	7-14	.500	16	22	38	39.4	18	17	13	4	19	79	73.0
at #5/5 Florida State	02/06/17	71-80	L	26-61	.426	5-13	.385	14-20	.700	10	21	31	39.0	28	7	18	5	8	71	72.9
VIRGINIA	02/09/17	63-52	W	25-58	.431	3-15	.200	10-22	.455	13	28	41	39.1	13	9	21	4	16	63	72.5
CLEMSON	02/12/17	81-57	W	28-58	.483	6-16	.375	19-23	.826	13	17	30	38.7	16	14	10	1	12	81	72.8
at #13/14 Duke	02/19/17	70-83	L	23-67	.343	7-28	.250	17-22	.773	13	17	30	38.4	26	12	12	2	11	70	72.7
at Virginia Tech	02/23/17	79-69	W	27-68	.397	5-20	.250	20-35	.571	21	36	57	39.1	22	12	14	7	4	79	72.9
GEORGIA TECH	02/26/17	75-70	W	27-61	.443	4-12	.333	17-21	.810	11	21	32	38.8	21	16	11	6	9	75	73.0
vs Georgia Tech	03/02/17	87-71	W	37-58	.638	3-6	.500	10-13	.769	8	21	29	38.5	18	15	16	6	5	87	73.5
vs #8/12 Florida State	03/03/17	56-54	W	25-55	.455	1-11	.091	5-7	.714	9	21	30	38.2	14	12	14	2	6	56	72.9
Miami		2187		818-1838	.445	192-551	.348	359-536	.670	402	744	1146	38.2			481		285	2187	72.9
Opponents		1883		688-1738	.396	149-527	.283	358-566	.633	389	679	1068	35.6	553	333	540	101	210	1883	62.8

Games played: 30 Points/game: 72.9 FG Pct: 44.5 3FG Pct: 34.8 FT Pct: 67.0

Rebounds/game: 38.2 Assists/game: 14.4 Turnovers/game: 16.0 Assist/turnover ratio: 0.9 Steals/game: 9.5 Blocks/game: 3.6

@CANESWBB GAME 31

Miami Combined Team Statistics (as of Feb 26, 2017) Conference games

	-	RECORD: ALL GAMES CONFERENCE NON-CONFERENCE					ERA	LL	н	OME 6-2			WAY 4-4	,			-0		-				
					F		10-6 0-0			6-2 0-0			4-4 0-0				-0 -0						
							00			00			00			Ū	U						
						Total		3-Poi	nt	F-Thro	W		Rebou	inds									
##	Player		gp-gs	min	avg	fg-fga	fg%	3fg-fga	3fg%	ft-fta	ft%	off	def	tot	avg	pf	dq	а		blk	stl	pts	avg
23	Adrienne Motley		15-15	476		83-196	.423	29-74	.392	33-48	.688	13	30	43	2.9	35	1	36	26			228	15.2
03	Jessica Thomas		16-16			71-190	.374	23-82	.280	60-78	.769	1	38	39	2.4	26	0	58	49			225	14.1
20	Keyona Hayes		16-15			58-114	.509	2-7	.286	31-53	.585	34	49	83	5.2	35	0	17	26		18	149	9.3
01	Laura Cornelius		16-3			44-116	.379	25-64	.391	17-24	.708	11	44	55	3.4	31	1	49	39		18	130	8.1
21	Emese Hof		16-3	311		50-93	.538	0-1	.000	13-23	.565	22	50	72	4.5	53	4	17	23		12	113	7.1
30	Erykah Davenpo		16-13		16.3	32-65	.492	0-0	.000	11-23	.478	23	36	59	3.7	40	2	6	27		22	75	4.7
00	Keyanna Harris		16-13	296	18.5	30-67	.448	2-13	.154	11-18	.611	20	26	46	2.9	27	0	15	23		22	73	4.6
04	Shaneese Baile		16-2	149	9.3	19-44	.432	0-4	.000	20-23	.870	10	8	18	1.1	27	1	3	14	0	6	58	3.6
12	Sarah Mortense	n	15-0	106	7.1	11-33	.333	8-21	.381	2-5	.400	5	18	23	1.5	13	0	5	3	2	2	32	2.1
51	Serena-Lynn Ge	eldof	5-0	15	3.0	3-5	.600	0-0	.000	2-2	1.000	3	3	6	1.2	3	0	0	1	0	1	8	1.6
05	Nigia Greene		13-0	110	8.5	7-22	.318	4-18	.222	2-2	1.000	6	7	13	1.0	7	0	6	7	0	1	20	1.5
25	Khaila Prather		15-0	137	9.1	8-27	.296	0-0	.000	2-12	.167	25	16	41	2.7	23	1	1	9	3	7	18	1.2
22	Zada Williams		6-0	16	2.7	2-2	1.000	0-0	.000	0-0	.000	0	2	2	0.3	0	0	0	0	1	0	4	0.7
15	Neydja Petithon	nme	4-0	8	2.0	0-2	.000	0-0	.000	2-4	.500	0	2	2	0.5	1	0	1	0	0	1	2	0.5
	Team											40	32	72					10				
	Total		16	3200		418-976	.428	93-284		206-315	.654	213	361	574	35.9	321	10	214	257	54	160	1135	70.9
	Opponents		16	3200		387-946	.409	84-290	.290	229-328	.698	231	377	608	38.0	326	-	197	294	59	117	1087	67.9
	AM STATISTICS)			UM	OF				Date		ppone								Scor			<u>Att.</u>
	ORING oints per game				135 ′0.9	108 67			*	12/29/16			ORID	A STA	TE			L		66-8			780
	coring margin				0.9 ·3.0	07	.9		*	01/02/17				Ctoto				W		82-5 67-6			904 574
	ELD GOALS-ATT			418-		387-94	16		*	01/05/17 01/08/17			23 NC DTRE					W L		67-6 55-6			574 546
	ield goal pct				428	.4(*	01/11/17			VIRGI					Ŵ		82-7			685
	POINT FĠ-ATT			93-		84-29	90		*	01/15/17			Louisv		2011			Ľ		59-6			016
3-	-point FG pct				327	.29			*	01/22/17			24 Sy)			L		48-8			900
	pt FG made per	•			5.8		.3		*	01/26/17			I CAŔ					W	1	00-8	38	1	076
	EE THROWS-AT	Т		206-		229-32				01/29/17			N CO		E			W		58-5			868
	ree throw pct				654	.69			*	02/02/17			Fore					W		79-5			419
	-Throws made pe BOUNDS	er game			2.9 574	14 60			*	02/06/17			Florida	a State	Э			L		71-8			571
	ebounds per gan				374 35.9	38			*	02/09/17								W		63-5			008
	ebounding margi				-2.1	00	-		*	02/12/17 02/19/17		LEMS	UN 14 Duk	'n				W		81-5 70-8			312 153
	SISTS				214	19	97		*	02/23/17			nia Te					L W		79-6			377
	ssists per game				3.4	12				02/26/17			SIA TE					Ŵ		75-7			321
	RNOVERS				257	29	94				-												
	urnovers per gan	ne			6.1	18	.4		* =	Conferer	nce gar	ne											
	urnover margin				-2.3	0	-																
	ssist/turnover rati	0			0.8 160		.7																
	EALS teals per game				0.0		17 .3																
	OCKS				54		.0 59																
	locks per game				3.4		.7																
	TENDANCE			11	596	259																	
Н	ome games-Avg/	Game		8-1-	450	8-323																	
Ν	eutral site-Avg/G	ame			-	0	-0																
500	ore by Periods	1s ¹	t 2nc	d 3rd	d 4t	h Totals	2																
Mia		267																					
	ponents	271																					

Miami Combined Team Statistics (as of Mar 03, 2017) All games

		RECORD: ALL GAMES CONFERENCE			OVERALL 23-7 10-6			OME		AWAY 7-5		,		NEU		۹L	_					
			_						13-2							-0						
				-					6-2			4-4				-0						
	NOI	N-CONFE	RENC	.E		13-1			7-0			3-1			3	-0						
					Total		3-Poi	nt	F-Thro	W		Rebou	inds									
##	Player	gp-gs	min	avg	fg-fga	fg%	3fg-fga	3fg%	ft-fta	ft%	off	def	tot	avg	pf	dq	а	to	blk	stl	pts	avg
23	Adrienne Motley	29-29	871	30.0	149-346	.431	54-139	.388	51-69	.739	22	60	82	2.8	61	1	80	51	10	30	403	13.9
03	Jessica Thomas	30-30	950	31.7	123-334	.368	43-148	.291	97-123	.789	2	72	74	2.5	44	0	121	80	2	48	386	12.9
20	Keyona Hayes	30-29	707	23.6	113-216	.523	6-14	.429	53-85	.624	58	117	175	5.8	66	0	36	53	21	26	285	9.5
01	Laura Cornelius	28-6	716	25.6	81-195	.415	42-106	.396	30-39	.769	23	69	92	3.3	53	1	80	69	0	34	234	8.4
30	Erykah Davenport	30-27	545	18.2	90-151	.596	0-0	.000	30-56	.536	56	85	141	4.7	80	3	13	44	20	43	210	7.0
21	Emese Hof	28-3	459	16.4	77-151	.510	0-1	.000	20-36	.556	37	81	118	4.2	75	4	25	35	30	15	174	6.2
00	Keyanna Harris	30-24	590	19.7	60-141	.426	8-31	.258	17-32	.531	46	61	107	3.6	49	0	32	44	7	43	145	4.8
05	Nigia Greene	26-0	330	12.7	37-87	.425	23-62	.371	6-9	.667	12	17	29	1.1	14	0	16	17	2	12	103	4.0
04	Shaneese Bailey	30-2	312	10.4	35-80	.438	0-10	.000	34-41	.829	20	34	54	1.8	47	1	13	33	1	14	104	3.5
12	Sarah Mortensen	28-0	213		26-69	.377	16-40	.400	4-9	.444	18	32	50	1.8	28	0	13	13	2	4	72	2.6
22	Zada Williams	13-0	47	3.6	8-10	.800	0-0	.000	3-4	.750	4	9	13	1.0	4	0	0	3	2	1	19	1.5
51	Serena-Lynn Geldo		52		7-13	.538	0-0	.000	3-3	1.000	7	9	16	1.3	11	0	0	4	4	3	17	1.4
25	Khaila Prather	27-0	220		12-43	.279	0-0	.000	9-26	.346	41	26	67	2.5	36	1	1	19	6	11	33	1.2
15	Neydja Petithomme	7-0	13		0-2	.000	0-0	.000	2-4	.500	0	2	2	0.3	1	0	3	1	0	1	2	0.3
10	Team	10	10	1.0	• -		00	.000		.000	56	70	126	0.0	•	Ū	Ū	15	Ū	•	-	0.0
	Total	30	6025		818-1838	445	192-551	348	359-536	.670	402			38.2	569	11	433		107	285	2187	72.9
	Opponents	30	6025		688-1738		149-527		358-566	.633	389	679			553	-	333				1883	62.8
	oppononto		0020		000 1100	.000	110 021	.200	000 000	.000	000	010	1000	00.0	000		000	010	101	210	1000	02.0
TE	AM STATISTICS			UM	OF	P			Date	0	ppone	ent							Scor	e		Att.
	ORING		2	187	188			@	11/11/16	at	#19/1	9 Ker	tucky				L		66-8			471
	oints per game			72.9	62	.8		-	11/13/16		a Alba		,				W		77-5			150
	coring margin			10.1	000 170	-			11/16/16	-		OTTE					W		80-4			582
	LD GOALS-ATT		818-1		688-173				11/20/16		St. Jo						W		62-5			695
	eld goal pct POINT FG-ATT		192-	445 551	.39 149-52				11/25/16			BLING		Έ			W		89-6			725
	point FG pct			348	.28				11/27/16 12/01/16			TEC⊦ Ohio (W		74-5 94-8			722 165
	pt FG made per gam	e		6.4		.0			12/04/16								Wo W	l	66-5			537
	EE THROWS-ATT		359-		358-56				12/06/16			A CHI)			Ŵ		81-4			989
F	ree throw pct			670	.63				12/16/16		FIU						W		69-4			470
	Throws made per ga	me		12.0	11			#	12/19/16	С	OPPI	N STA	TE				W		75-3	5		601
	BOUNDS			146	106				12/20/16		AINE						W		76-5			624
	ebounds per game			38.2 ⊦2.6	35	.6			12/29/16			ORID	A STA	TE			L		66-8			780
	ebounding margin SISTS			433	33	-			01/02/17		Pittst		Ctoto				W		82-5			904 574
	ssists per game			14.4	11				01/05/17 01/08/17			23 NC DTRE					W L		67-6 55-6			574 546
	RNOVERS			481	54				01/11/17			VIRGI					W		82-7			685
Т	urnovers per game		1	16.0	18	.0			01/15/17			Louisv		2011			L		59-6			016
	urnover margin			+2.0		-			01/22/17	at	RV/#	24 Syı	acuse	9			L		48-8			900
	ssist/turnover ratio			0.9		.6			01/26/17	N	ORTH	I CAR	OLINA	A			W		100-8			076
	EALS			285	21				01/29/17			N CO		E			W		58-5			868
	teals per game OCKS			9.5 107	7 10	.0			02/02/17			Fore					W		79-5			419
	locks per game			3.6		.4			02/06/17			Florida	a State	e			L		71-8			571
	TENDANCE		20	376	4261				02/09/17 02/12/17		IRGIN LEMS						W W		63-5 81-5			008 312
	ome games-Avg/Gar	ne	15-1		12-297				02/12/17			I4 Duk	ē				L		70-8			153
	eutral site-Avg/Game			-	3-229				02/23/17			nia Teo					W		79-6			377
	-								02/26/17			SIA TE					W		75-7			321
	ore by Periods	1st 2n				Total		+	03/02/17	VS	Geor	gia Te	ch				W		87-7	1	3	145
Mia		535 54				218		+	03/03/17	VS	s #8/12	2 Flori	da Sta	ate			W		56-5	4	3	600
Op	ponents	463 41	0 49	9 50	6 5	188	5	* _	Conferer	00 000	no											
								-	COMPLET	ive yall	110											

* = Conference game
@ = Kentucky Classic (Lexington, Ky.)
^ = Miami Thanksgiving Tournament (Coral Gables, Fla.)
! = ACC/Big Ten Challenge (Columbus, Ohio)
= Miami Holiday Tournament (Coral Gables, Fla.)

+ = ACC Tournament (Conway, S.C.)