

2016 MIAMI BASEBALL GAME NOTES

Miami Athletic Communications • 5821 San Amaro Drive • Coral Gables, FL 33146

HurricaneSports.com • Twitter & Instagram: @CanesBaseball • Facebook: Facebook.com/TheUBaseball Home to Four National Championships (1982, 1985, 1999, 2001) and 43 Consecutive NCAA Postseason Appearances

SERIES INFORMATION

Dates: Friday, April 15, 2016 - Sunday, April 17, 2016 Game Times: 6:00 p.m. | 1:00 p.m. | 1:00 p.m. Site: Durham, N.C. | Durham Bulls Athletic Park (10,000)

TV: ESPN3 / WatchESPN (all three games)

Student Radio: WVUM 90.5 FM | WVUM.org (all games)

Live Stats: GoDuke.com

In-Game Updates: @CanesBaseball / @MiamiHurricanes

Postgame Recap: HurricaneSports.com

Series History: Miami leads, 33-7 Coral Gables: Miami leads, 19-6 Durham: Miami leads, 13-1 Neutral: Miami leads, 1-0

First Meeting: March 28, 1966 - Miami lost, 1-3 Last Meeting: April 5, 2015 - Miami won, 10-0

Streak: Miami, eight wins

#1 MIAMI

27-4, 11-2 ACC

2015: 50-17, 22-8 ACC (first place, Coastal) April 13, 2016 (Coral Gables, Fla.) Last Game:

8-4 win, UCF

Head Coach: Jim Morris (Elon, 1973) 1,512-653-4 (35th season) DI Career: at UM: 1,008-409-3 (23rd season)

vs Duke: 31-5-0

SR LHP Thomas Woodrey (3-2, 4.89 ERA) Friday: Saturday: SOPH LHP Michael Mediavilla (6-0, 2.58 ERA) Sunday: JR LHP Danny Garcia (5-2, 2.40 ERA)

DUKE

19-15, 6-9 ACC

2015: 31-22, 19-19 ACC Last Game: April 13, 2016 (Durham, N.C.) 3-0 win, N.C. Central

Head Coach: Chris Pollard (Davidson, 1996) DI Career: 335-286-2 (12th season) 109-91 (fourth season) at Duke:

Twitter: @Duke BASE

JR RHP Bailey Clark (3-3, 5.40 ERA) Friday: Saturday: GR LHP Trent Swart (1-1, 2.45 ERA) Sunday: GR RHP Brian McAfee (5-2, 3.38 ERA)

MIAMI ATHLETICS COMMUNICATIONS

Camron Ghorbi (Miami, 2011) c.ghorbi@miami.edu | @CamronGhorbi (305) 284-3230 (office) (786-877-7329 (cell)





GAMES 32-34

DURHAM, N.C. (Durham Bulls Athletic Park)



#1 MIAMI HURRICANES (27-4, 11-2 ACC)

Head Coach: Jim Morris (Elon, 1973)

Career Division | Record: 1,512-653-4 (35th season) | Record at UM: 1,008-409-3 (23rd season)



DUKE BLUE DEVILS (19-15, 6-9 ACC)


Head Coach: Chris Pollard (Davidson, 1996)

Career Division I Record: 335-286-2 (12th season) | Record at Duke: 109-91 (fourth season)


WEEKEND STORYLINES & NEWS

- Miami is the unanimous No. 1 team across college baseball, earning the distinction for the first time since June 10, 2008.
- The Hurrricanes lead the all-time series against the Blue Devils 33-7, and have won eight straight games in the series.
- UM's current 11-game winning streak is the longest in the country; the team's 87.0 winning percentage is tops in Div. I.
- Miami's 26-4 start to the season was the Hurricanes' best through 30 games since starting 27-3 to open the 2008 season.
- . The team's 11-2 conference record is the best in the ACC Miami has won the ACC Coastal Division two straight years.
- . In the first NCAA RPI release of 2016 on April 5, UM was ranked No. 2. Miami has nine wins against the current RPI top 25. Head coach Jim Morris won his 1,000th game at the University of Miami in a 5-4 walk-off win over Clemson on March
- 26. With a 4-0 victory over FGCU on April 5, Morris moved past Larry Hays (1,508) into fifth in all-time Division I wins.
- . Miami's .983 fielding percentage to open the week was the fifth-best mark in the country and the ACC's best percentage.
- Junior Zack Collins opened the week ranked third among active Division I players in career home runs (33) and RBI (160).
- Junior Bryan Garcia sits in third place in all-time saves (35) at Miami; he is the nation's active leader in career saves.
- In a preseason poll of ACC head coaches, the Hurricanes were picked to win the ACC Coastal Division in 2016. • The Hurricanes made their 24th trip to the College World Series in 2015, finishing 50-17 overall and 22-8 in ACC play.

PROJECTED STARTERS



Game 1: Thomas Woodrey 3-2, 4.89 ERA



Game 2: Michael Mediavilla 6-0, 2.58 ERA



Game 3: Danny Garcia 5-2, 2.40 ERA

POTENTIAL STARTING LINEUP											
Pos.	#	Player	AVG	AB	R	Н	2B	3B	HR	RBI	SB-SBA
С	0	Zack Collins	.429	91	27	39	5	0	7	36	0-1
1B	17	Christopher Barr	.248	121	20	30	1	2	0	12	7-7
2B	4	Johnny Ruiz	.330	115	19	38	6	0	1	25	2-5
3B	16	Edgar Michelangeli	.312	109	17	34	4	1	0	17	1-3
SS	51	Brandon Lopez	.374	91	19	34	8	0	0	16	0-1
LF	24	Jacob Heyward	.225	102	20	23	5	0	2	16	5-7
CF	9	Carl Chester	.393	117	29	46	8	0	0	16	7-12
RF	13	Willie Abreu	.245	110	23	27	6	1	5	25	3-5
DH	2	Randy Batista	.213	47	11	10	0	0	0	4	2-3



2016 SCHEDULE (27-4, 11-2 ACC) DATE OPPONENT TIME / RESULT DAY eb. 13 Saturday FanFest & Alumni Game** W. 17-4 Feb. 19 Friday **RUTGERS** W, 4-1 Feb. 20 Saturday RUTGERS W 2-N Feb. 21 Sunday RUTGERS W, 8-1 ST. THOMAS (FL) Feb. 24 Wednesday W. 7-6 (10) Feb. 26 Friday #1 FLORIDA L. 0-5 Feh. 27 Saturday #1 FLORIDA W. 5-3 Feb. 28 Sunday #1 FLORIDA L. 3-7 March 1 Tuesday at Miami Marlins (exhibition) L, 1-5 March 2 Wednesday **FGCU** W. 6-2 March 4 Friday MANHATTAN W. 10-0 March 5 Saturday MANHATTAN W, 14-4 March 6 MANHATTAN W 7-4 Sunday March 8 Tuesday MAINE W, 6-2 March 9 Wednesday STETSON W. 4-2 March 11 Friday at Virginia Tech* 1.3-14 March 12 W, 8-6 Saturday at Virginia Tech* March 13 Sunday at Virginia Tech* W. 7-2 March 16 at UCF W. 5-2 Wednesday March 18 LOUISVILLE* W, 8-4 Friday LOUISVILLE* W. 6-3 March 19 Saturday March 20 LOUISVILLE* L, 3-4 Sunday March 23 Wednesday BETHUNE-COOKMAN W, 5-4 March 25 W. 9-8 CLEMSON* Friday March 26 Saturday **CLEMSON*** W, 5-4 March 27 Sunday **CLEMSON*** W, 10-5 March 30 Wednesday at FAU postponed April 1 **NORTH CAROLINA*** W. 10-4 Friday April 2 **NORTH CAROLINA*** W. 7-3 Saturday April 3 Sunday **NORTH CAROLINA*** W. 7-4 April 5 at FGCU W, 4-N Tuesday April 8 at Notre Dame* (1) cancelled Saturday April 9 Saturday at Notre Dame* (2) cancelled April 10 W. 10-2 Sunday at Notre Dame* April 12 Tuesday **NOVA SOUTHEASTERN** W, 8-3 April 13 Wednesday **IICF** W. 8-4 April 15 at Duke* 6:00 p.m. Friday April 16 at Duke* 1:00 p.m. Saturday April 17 Sunday at Duke* 1:00 p.m. April 20 FAU 6:00 p.m. Wednesday April 22 Friday **VIRGINIA*** 7:00 p.m. VIRGINIA* April 23 Saturday 7:00 p.m. April 24 Sunday **VIRGINIA*** 1:00 p.m. April 29 Friday FLORIDA A&M 7:00 p.m. April 30 FLORIDA A&M 7:00 p.m. Saturday May 1 Sunday FLORIDA A&M 1:00 p.m. May 4 FAU 7:00 p.m. Wednesday May 7 Saturday at Georgia Tech* 7:00 p.m. May 8 Sunday at Georgia Tech* 4:00 p.m. May 9 Monday at Georgia Tech* 7:00 p.m. May 10 BETHUNE-COOKMAN 7:00 p.m. Tuesday May 13 Friday PITTSRIIRGH* 7:00 p.m. May 14 PITTSBURGH* 7:00 p.m. Saturday May 15 PITTSBURGH* 1:00 p.m. Sunday May 17 Tuesday **FGCII** 7:00 p.m. May 19 Thursday at Florida State* 6:00 p.m. May 20 Friday at Florida State* 6:00 p.m. 1:00 p.m. May 21 Saturday at Florida State⁴ 2016 ACC Championship (Durham, N.C) May 24-29 Tues.-Sun.

Home games in CAPS, played at Mark Light Field in Coral Gables, Fla.

indicates Atlantic Coast Conference game

* indicates Atlantic Coast Conference game



UNIVERSITY INFORMATION

Location	Coral Gables, Fla.
Enrollment	15,629
Founded	1925
Nickname	Hurricanes
Colors	Orange (PMS 1665), Green (PMS 3435) and White
President	Dr. Julio Frenk
Athletics Director	Blake James
Conference	Atlantic Coast Conference
Stadium / Capacity	Alex Rodriguez Park at Mark Light Field / 4,999
Ticket Office Phone	305-284-2263

BASEBALL COACHING / SUPPORT STAFF

Head Coach	Jim Morris
Record at Miami / Seasons	1,008-409-3 (.719) / 22+
Career Division I Record / Seasons	1,512-653-4 (.695) / 34+
Career Coaching Record / Seasons	1,642-692-4 (.700) / 38+

Associate Head Coach / Hitting / Recruiting Coor. Gino DiMare (Miami, 1998) Assistant Coach / Pitching J.D. Arteaga (Miami, 2002) Assistant Coach / Catchers Norberto Lopez (Nova Southeastern, 1999)

Strength & Conditioning Coach Brian Gabriel (Incarnate Word, 1996) **Athletic Trainer** H.R. Powell (Montclair State, 2013)

Director of Baseball Operations / Camps Robert "G.M." McDaniel (FIU, 2003)

PROGRAM HISTORY

First Year of Baseball	1940
All-Time Program Record	2,479-994-18 (.708)
College World Series Appearances / Last	24 / 2015
College World Series Record	48-40 (.545)
NCAA Regional Appearances/ Last	44 / 2015
NCAA Regional Record	122-44 (.735)
NCAA Super Regional Appearances / Last	11 / 2015
NCAA Super Regional Record	16-10 (.615)
Last Postseason Opponent	Florida / 2015
	College World Series (Omaha, Neb.)
Result	Lost, 2-10

POSTSEASON HISTORY

National Championships: 4 (1982, 1985, 1999, 2001)

College World Series Appearances: 24 (1974, 1978, 1979, 1980, 1981, 1982, 1984, 1985, 1986, 1988, 1989, 1992, 1994, 1995, 1996, 1997, 1998, 1999, 2001, 2003, 2004, 2006, 2008, 2015)

Super Regional Appearances: 11 (1999, 2000, 2001, 2002, 2003, 2004, 2005, 2006, 2008, 2010, 2015)

Super Regional Titles: 7 (1999, 2001, 2003, 2004, 2006, 2008, 2015)

NCAA Regional Appearances: 44 (1971, 1973, 1974, 1975, 1976, 1977, 1978, 1979, 1980, 1981, 1982, 1983, 1984, 1985, 1986, 1987, 1988, 1989, 1990, 1991, 1992, 1993, 1994, 1995, 1996, 1997, 1998, 1999, 2000, 2001, 2002, 2003, 2004, 2005, 2006, 2007, 2008, 2009, 2010, 2011, 2012, 2013, 2014, 2015)

NCAA Regional Titles: 28 (1974, 1978, 1979, 1980, 1981, 1982, 1984, 1985, 1986, 1988, 1989, 1992, 1994, 1995, 1996, 1997, 1998, 1999, 2001, 2002, 2003, 2004, 2005, 2006, 2008, 2010, 2015)







JBaseBall

No.	Name	Pos.	B/T	HT.	WT.	Year	Hometown / High School / Previous School
0	Zack Collins	C	L/R	6-3	220	Jr.	Pembroke Pines, Fla. / American Heritage
2	Randy Batista	INF	S/R	6-0	185	Jr.	Kissimmee, Fla. / Gateway / Indian River St.
4	Johnny Ruiz	INF	L/R	5-11	195	Jr.	Coral Gables, Fla. / Westminster Christian
9	Carl Chester	OF	R/R	6-0	200	Soph.	Longwood, Fla. / Lake Brantley
10	Romy Gonzalez	INF	R/R	6-2	200	Fr.	Miami, Fla. / American Senior
13	Willie Abreu	OF	L/L	6-4	225	Jr.	Hialeah, Fla. / Mater Academy
14	Danny Garcia	LHP	L/L	6-1	195	Jr.	Miami, Fla. / Westwood Christian
16	Edgar Michelangeli	INF	R/R	6-1	210	R-Jr.	Miami, Fla. / Florida Christian
17	Christopher Barr	1B	L/L	6-1	200	R-Jr.	Royal Palm Beach, Fla. / Royal Palm Beach
18	Michael Mediavilla	LHP	L/L	6-5	225	Soph.	Hialeah, Fla. / Mater Academy
19	Bryan Garcia	RHP	R/R	6-1	205	Jr.	Miami, Fla. / Christopher Columbus
21	Isaiah Musa	RHP	R/R	6-0	170	Fr.	Miami, Fla. / Westminster Christian
24	Jacob Heyward	OF	R/R	6-3	210	Jr.	McDonough, Ga. / Eagle's Landing Christian
27	Daniel Epstein	LHP	L/L	6-0	160	R-Fr.	Weston, Fla. / University School
31	Barry Buchowski	OF	R/R	6-3	215	Jr.	Moorestown, N.J. / St. Augustine / Indian River St.
35	Devin Meyer	RHP	L/R	6-3	190	R-Fr.	Coral Springs, Fla. / Coral Springs Christian
36	Ryan Alvarez	0F	L/R	6-1	185	Fr.	Miami, Fla. / Christopher Columbus
37	Keven Pimentel	RHP	R/R	6-3	225	R-Fr.	Huntington Station, N.Y. / Montverde Academy
39	Cooper Hammond	RHP	R/R	6-3	205	Jr.	Venice, Fla. / Venice Senior
40	Joe Gomez	C	S/R	6-0	190	Jr.	Wellington, Fla. / King / Indian River St.
41	Alex MacDonagh	C	R/R	6-0	177	Fr.	Milton, Mass. / Milton Academy
43	Thomas Woodrey	LHP	L/L	6-3	205	Sr.	Lighthouse Point, Fla. / Cardinal Gibbons
44	Peter Crocitto	C/1B	R/R	6-0	205	Soph.	Palm City, Fla. / South Fork
45	Ryan Guerra	RHP	R/R	6-1	220	R-Jr.	Miami, Fla. / Christopher Columbus
47	Enrique Sosa	RHP	R/R	5-10	180	Sr.	Panama City, Panama / Academia Interamericana
51	Brandon Lopez	SS	R/R	6-1	190	Sr.	Miramar, Fla. / American Heritage
52	Frankie Bartow	RHP	R/R	6-3	180	Fr.	Miami, Fla / TERRA
53	Andrew Cabezas	RHP	R/R	6-0	180	Fr.	Miami, Fla. / Coral Gables Senior
55	Jesse Lepore	RHP	R/R	6-4	210	Soph.	Beverly Hills, Fla. / Trinity Catholic

Head Coach: Jim Morris, Elon (1973), 23rd season

Assistant Coaches: Gino DiMare, Miami (1998), 17th season

J.D. Arteaga, Miami (2002), 14th season

Norberto Lopez, Nova Southeastern (1999), first season

Strength & Conditioning Coach: Brian Gabriel, Incarnate Word (1996), third season **Director of Baseball Operations & Camps:** Robert McDaniel, FIU (2003), 14th season

Athletic Trainer: H.R. Powell, Montclair State (2013), first season Communications: Camron Ghorbi, Miami (2011), fifth season

PRONUNCIATION GUIDE

uh-BRAY-oo Willie Abreu Barry **Buchowski** buh-KOW-skee Frankie Bartow bar-TOE Andrew Cabezas kuh-BAY-suss Peter Crocitto cruh-SHEE-toe leh-POR-ee Jesse Lepore Michael Mediavilla med-EE-uh-VEE-uh my-cuh-LANJ-uh-lee Edgar Michelangeli MOOSE-uh Isaiah Musa Keven Pimentel PIM-in-tell J.D. Arteaga are-tee-AH-gah









JIM MORRIS

HEAD COACH

THE HURRICANES SKIPPER

1999 & 2001 National Coach of the Year (*Collegiate Baseball Newspaper*)
1999 & 2001 National Coach of the Year (ABCA)
1994 Coach of the Year (*Baseball America*)
2008 ACC Coach of the Year

It doesn't matter if his roster is full of rookies or veterans, University of Miami head coach Jim Morris continues to produce some of college baseball's most consistent and dominant teams in his 23rd season in Coral Gables. With a talented staff around him, Morris' Hurricanes are continually the class of collegiate baseball, having won national titles in 1999 and 2001 and the ACC Baseball Regular Season Championship in both 2008 and 2014.

In his 22-plus season tenure at Miami, no program has qualified for the College World Series as much as Morris and his Hurricanes. Miami, which has qualified for the NCAA Tournament a college baseball-record 43 consecutive years, has made it to Omaha in 12 of Morris' 22 seasons in Coral Gables - including most recently in 2015, when Miami was awarded the No. 5 national seed heading into the NCAA postseason.

Morris set an NCAA record for guiding a program to the CWS in each of his first six years at UM. In addition, Morris has won 16 of 22 NCAA Regional appearances at UM, including a record 13-straight to start his tenure in Coral Gables. His teams have qualified for NCAA Regionals for the last 31 years - 22 at Miami and nine at Georgia Tech.

A three-time national coach of the year and 2008 Atlantic Coast Conference Coach of the Year, Morris has directed the Hurricanes to a 1,008-409-3 (.709) mark since arriving in 1994. Including his 12 seasons at Georgia Tech (1982-93), Morris has forged a 1,512-653-4 (.697) Division I record in 33 years as a head coach. Overall, Morris has been the head coach at the collegiate level for 37 seasons, spending the first four at DeKalb (Ga.) C.C. from 1976-79, and has recorded a 1,642-692-4 (.700) mark.


In addition to carrying on Miami's great baseball reputation in the last 22 years, Morris personally led the charge in the construction of Alex Rodriguez Park, and logged hundreds of hours raising funds for the stadium's renovation prior to its reopening in 2009.

Morris became just the sixth coach in the history of Division I baseball to reach the 1,500win plateau when Miami topped Louisville 8-4 in dramatic fashion on March 18, 2016. A walk-off grand slam from junior Willie Abreu gave Morris his 1,500th.

In 2015, Morris led the Hurricanes to their second straight ACC Coastal Division title, the 24th College World Series appearance in program history, and reached the 50-win mark for the 12th time in his 22 seasons.

Miami captured the 2014 ACC Regular Season Championship under his watch, recording 24 wins in conference play for the first time in program history. The conference win total set a new record for the program and tied the ACC's all-time single-season win total.

Morris reached two coaching milestones in the first half of the 2014 season. He became just the eighth Division I coach to reach 1,400 wins in a 5-2 win over Boston College on March 8, and won his 900th game at Miami in a 7-1 upset of No. 3 Virginia on March 22. The Hurricanes, who have never missed the Atlantic Coast Conference Championship since joining the ACC in 2004, qualified for their 10th straight conference tournament under Morris and earned a Regional host spot for their 42nd consecutive postseason trip.



Morris has reached a number of other coaching milestones in his time in Coral Gables. His 1,000th Division-I game on April 4, 2004, at his old stomping grounds at Georgia Tech. He also achieved another milestone during the 2004 season, winning his 500th game at the helm of the Miami program. Morris' 500th win came just a few weeks following his 1,000th overall win as a Division-I head coach by beating Florida State 7-3 on April 17.

Over 150 professional baseball players have played under Morris during their college careers at Miami, Georgia Tech and DeKalb.

Among the players Morris coached at Miami that went on to play in the Major Leagues were Ryan Braun (Milwaukee), Pat Burrell (Tampa Bay), Alex Cora (New York Mets), Bobby Hill (San Diego), Aubrey Huff (Detroit), Chris Perez (Cleveland), Cesar Carrillo (San Diego), Brian Barton (St. Louis), Gaby Sanchez (Florida), Charlton Jimerson (Houston), Jay Tessmer (New York Yankees), and Danny Graves (Cincinnati) and Jason Michaels (Houston). Several more Hurricanes during the Morris tenure are right on the cusp of making the show, including Mike Rodriguez (Houston), David Gil (Cincinnati) and Jon Jay (St. Louis). Standout players under Morris from his days at Georgia Tech were Nomar Garciaparra (Los Angeles Dodgers), Jay Payton (Oakland A's) and Jason Varitek (Boston Red Sox).

Morris has also enjoyed success on the International scene. From 1989-90, Morris served as head coach of the USA Baseball team that won a Silver Medal in the 1989 Presidential Cup (Taiwan), Bronze Medal at the Goodwill Games and the 1990 International Baseball Association (IBA) World All-Star Game in Atlanta.

FAMILY MAN

Coach Morris and his wife Nhan live in Miami with their four-year old son, James W. Morris IV (Will).







WEEKEND NEWS & NOTES

CANES TRAVEL NORTH TO TOBACCO ROAD

- After capturing an 8-4 win over UCF Wednesday to extend its winning streak to 11 straight games, top-ranked Miami travels to Durham, N.C., for a weekend ACC series with host Duke.
- The Hurricanes have **swept back-to-back regular season series** against the Blue Devils, and have won **eight straight games** in the head-to-head series. UM is **33-7** all-time vs. Duke and **13-1** in Durham.
- Miami has a four-game lead in the ACC's Coastal Division with an 11-2 record, including three-game sweeps of Clemson and North Carolina. Duke is 19-15 overall and 6-9 in ACC play.
- Senior lefthander **Thomas Woodrey** (3-2, 4.89 ERA) will oppose Duke junior righthander **Bailey Clark** (3-3, 5.40 ERA) in the opener.

THE UNANIMOUS NUMBER ONE

- Miami was ranked No. 1 in every college baseball poll released Monday, April 11 marking the first time the Hurricanes have been No. 1 since June 10, 2008.
- In polls from a week prior (April 4), the Hurricanes were ranked **No. 2** by *Baseball America*, *Collegiate Baseball*, Perfect Game, NCBWA and the *USA TODAY* Coaches Poll, and were **No. 3** by D1Baseball.com.

MORRIS EARNS MILESTONE WINS IN STYLE

- With a walk-off grand slam by junior Willie Abreu vs. Louisville on March 18, Miami head coach Jim Morris became just the sixth coach in history of Division I baseball to reach the 1,500-win milestone.
- A little over a week later, Morris became the **second coach** in the history of Miami baseball to win **1,000 games** when the Hurricanes walked off against Clemson 5-4 on **March 26** (Ron Fraser 1,267).
- With a 4-0 win over FGCU on April 5, Morris moved Larry Hays (1,508) as the fifth-winningest coach in Division I history by wins.
 - Since his arrival in 1994, UM's 1,008 wins are sixth-most in D1.

USA TODAY TABS MIAMI #3 PROGRAM

- In a ranking of Division I baseball programs by athletic competitiveness, academic quality, return on investment and leadership, Miami was ranked the No. 3 program in America by USA Today.
 - Miami trailed only Vanderbilt & LSU in the list released on March 4.

CLIMBING UP THE RECORD BOOKS

- Closer Bryan Garcia entered the year with the **fifth-most saves in Miami history (25)**, and has gotten off to a hot start in 2016. His **ACC-leading 10th save** of 2016 against **UCF** last time out (April 13).
 - \bullet 35 career saves are the most by $\mbox{any active pitcher}$ in the nation.
- Garcia is chasing the all-time record for saves in a career for a Miami reliever, which is 39 held by George Huguet (2001-2004).
- Garcia moved past **Robbie Morrison** (1996-98, 34) for third in the history of Miami baseball with his 35th career save on April 13. He needs two more to tie **Rick Raether** (1984-86) for second (37) and is four behind **Huquet** to move into a tie for first (39).

COLLINS AMONG NATION'S BEST

• As of games through April 10, junior slugger **Zack Collins** ranks among the nation's **active career leaders** in a number of hitting categories: **home runs** (33, 3rd), **RBI** (160, T-3rd), **walks** (135, 2nd), and **on-base percentage** (.464, 2nd).

SERIES RESULTS: LAST 10

Miami / Duke (UM leads 8-2)

2015	4/5	Coral Gables, Fla.	W 10-0
2015	4/4	Coral Gables, Fla.	W 3-2
2015	4/3	Coral Gables, Fla.	W 4-3
2014	5/24%	Greensboro, N.C.	W 6-5
2014	5/11	Durham, N.C.	W 4-3
2014	5/10	Durham, N.C.	W 9-1
2014	5/9	Durham, N.C.	W 6-1
2013	3/11	Coral Gables, Fla.	W 5-3
2013	3/10	Coral Gables, Fla.	2-9 L
2013	3/9	Coral Gables, Fla.	2-4 L

% - 2014 ACC Championship Pool game

TEAM COMPARISON

HURRICANES		BLUE DEVILS
.299	AVG	.256
15	HR	11
202	RUNS	152
.305	<u>OBP</u>	.340
3.23	<u>ERA</u>	3.37
224	<u>so</u>	262
.233	B/AVG	.244

IN THE POLLS: APRIL 11

- Baseball America: #1
- D1Baseball.com: #1
- USA TODAY Coaches Poll: #1
- Collegiate Baseball Newspaper: #1
- Perfect Game: #1
- NCBWA: #1

WINNINGEST ACTIVE COACHES

- 1) Augie Garrido (Texas) 1,964
- 2) Mike Martin (Florida State) 1,879
- 3) Mark Marguess (Stanford) 1.570
- 4) JIM MORRIS (Miami) 1,512
- 5) Jim Gilligan (Lamar) 1,342
- 6) Mike Fox (North Carolina) 1,327
- 7) Pete Dunn (Stetson) 1,304
- 8) Paul Mainieri (LSU) 1,248
- 9) John Anderson (Minnesota) 1,189
- 10) Keith Guttin (Missouri State) 1,168

BASEBALL AMERICA TOP 25

- 1) MIAMI
- 2) Mississippi State
- 3) Florida*
- 4) Texas A&M
- 5) South Carolina
- 6) Florida State*
- 7) Texas Christian
- 8) Mississippi
- 9) Louisiana State
- 10) Oregon State
- 11) Louisville*
- 12) Vanderbilt
- 13) UC Santa Barbara
- 14) North Carolina*
- 15) Texas Tech
- 16) Kentucky
- 17) California
- 18) Long Beach State
- 19) Rice
- 20) North Carolina State
- 21) Florida Atlantic*
- 22) Michigan
- 23) South Alabama
- 24) Tulane
- 25) Southern Miss

ACC PRESEASON POLL

Atlantic Division

- 1) Louisville (14) 98
- 2) Florida State 74
- 3) NC State 72
- 4) Notre Dame 50
- 5) Clemson 46
- 6) Wake Forest 35
- 7) Boston College 17

Coastal Division

1) MIAMI (13) - 97

2) Virginia (1) - 80

3) North Carolina - 71

4) Georgia Tech - 58

5) Duke - 38

6) Virginia Tech - 30 7) Pittsburgh - 18

Overall Champion:

Louisville (14)







^{*} indicates 2016 opponent

MIDWEEK NEWS & NOTES

GOLD GLOVE DEFENSE

- In the newest NCAA Division I statistics released April 11, Miami had the fifth-best fielding percentage in the country and the best fielding percentage in the ACC at .983.
- Miami has made just 21 errors in 2016, compared to 49 by opponents. The Hurricanes had made 41 errors at this point in 2015 - a year where Miami made it to the College World Series.
- The Hurricanes' starting infield of third baseman Edgar Michelangeli (1), shortstop Brandon Lopez (4), second baseman Johnny Ruiz (3) and first baseman Christopher Barr (2) have combined for just 10 errors - good for a .983 fielding percentage.

GOING STREAKING

- Miami's 11-game winning streak is now the longest in the nation, after Lamar's 15-game streak was snapped on April 13.
 - Miami's five-game road winning streak is tied for third-longest.
- The Hurricanes 87.0 winning percentage (27-4) was tops in the nation on April 13.

BUILDING A RESUME

- In early Preseason 'Field of 64 projections' by both Baseball America and D1Baseball.com last week. Miami was projected to be the No. 2 national seed for the NCAA postseason.
- In the first NCAA RPI release of the 2016 season on April 5, Miami was No. 2, trailing only Florida. The Hurricanes have nine wins against the RPI top 25 (9-3) and are 13-3 against the RPI top 100.

HEATING UP

- Miami has won 22 of its last 24 games dating to a 6-2 win over FGCU at Mark Light Field on March 2. Key contributors over the stretch have been Zack Collins (.458, 7 HR, 31 RBI, 29 BB, .594 OBP), Carl **Chester** (.419, 6 2Bs .504 OBP) and **Brandon Lopez** (.386, 8 2Bs).
- Top players on the mound have been Michael Mediavilla (4-0, 3.15 ERA, 34.1 IP with 32 Ks), Bryan Garcia (2-0, seven saves, 31 Ks in 18.1 IP) and Jesse Lepore (5-0, 2.14 ERA, 32 Ks in 33.2 IP).

MIDWEEK WARRIORS

• Miami is a perfect 9-0 in midweek games this season, including a 7-0 home mark. Miami last beat UCF 8-4 at The Light on April 13.

MIAMI SWEEPS TAR HEELS AT THE LIGHT

- The Hurricanes captured their fourth straight series over No. 9 North Carolina and fifth straight series of 2016 from April 1-3.
- The series win was Miami's third straight over North Carolina and sixth in the last seven years dating back to 2010.
 - With a sweep, UM boosted its Coastal Division lead to four games

CANES HAND CARDS 1ST ACC SERIES LOSS

- By capturing the **first two games** of a weekend series against #4 Louisville (8-4 in Game 1, 6-3 in Game 2) from March 18-20, Miami handed UofL its first ACC series loss since joining the conference.
- UM is now 11-2 in ACC play through its first five weekends, having won all five ACC series (Va Tech, Louisville, Clemson, UNC, ND)

2015 TEAM LEADERS: RETURNERS

OFFENSE

PITCHING

Average: Jacob Heyward (.327) Games Played: Z. Collins / W. Abreu (66)

Games Started: Z. Collins / W. Abreu (66)

At Bats: Zack Collins (242) Runs: Zack Collins (61) Hits: Zack Collins (73) Doubles: Zack Collins (14) Triples: Z. Collins/C. Barr (5) Home Runs: Zack Collins (15) Runs Batted In: Zack Collins (70) Total Bases: Zack Collins (142) SLG Percent.: Zack Collins (.587) Walks: Zack Collins (57)

OB Percent.: Zack Collins (.445) Stolen Bases: Christopher Barr (14) ERA: Thomas Woodrey (2.88)

Wins: T Woodrey / D Garcia / E Sosa (7)

Losses: Enrique Sosa (5)

APP: C. Hammond / M. Mediavilla (37) Starts: T. Woodrey / E. Sosa (17) Complete Games: Thomas Woodrey (1)

Saves: Bryan Garcia (10) Innings: Thomas Woodrey (103.0) Hits Allowed: Thomas Woodrey (90) Runs Allowed: Thomas Woodrev (50) E. Runs Allowed: Enrique Sosa (39)

Walks: Enrique Sosa (31) Strikeouts: Danny Garcia (80) Wild Pitches: Enrique Sosa (8) B/AVG: Thomas Woodrey (.234)

THE LAST TIME A HURRICANE...

Led Off Game with HR....

Back-to-Back Games with Leadoff HR ... Had Six Hits in a Game...

Five Hits...

Two Hits in One Inning...

Hit Three HR's in a Game...

Two HR's...

Hit Two HR's in One Inning...

Hit Pinch Hit HR...

Hit Inside the Park HR...

Hit Grand Slam...

Hit for the Cycle...

Carl Chester (3/21/2015 vs. Wake Forest) Charlton Jimerson (6/09/2001, 6/11/2001) Mark Sobolewski (3/18/2008 vs. Cornell) George Iskenderian (6/12/2015 vs. FAU) Zack Collins (3/6/2016 vs. Manhattan) David Thompson (5/15/2015 vs. Georgia Tech) Zack Collins (3/2/2016 vs. FGCU) Kevin Brown (3/16/1999 vs. Ohio State) Sebastian Diaz (5/2/2014 vs. Alabama St.) Paco Figueroa (5/8/2005 vs. Jacksonville) David Thompson (5/15/2015 vs. Georgia Tech) Gaby Sanchez (5/2/2003 vs. Pace)

Recorded 10 RBI in One Game... Nine RBI... Eight RBI... Seven RBI... Six RBI...

Kevin Brown (5/27/2001 vs. Stetson) David Thompson (5/15/2015 vs. Georgia Tech) Danny Valencia (4/9/2005 vs. Virginia) David Thompson (3/20/2015 vs. Wake Forest) Jacob Heyward (5/16/2015 vs. Georgia Tech)

Threw Complete Game Shutout... Recorded Back-to-Back CG's... Recorded CG 1-Hit S/O... Recorded a Perfect Game... Recorded a No-Hitter (non-PG)...

Thomas Woodrey (5/14/2015 vs. Georgia Tech) David Gil (5/12/2000, 5/27/2000) Thomas Woodrey (5/14/2015 vs. Georgia Tech) Javi Salas (3/4/2014 vs. Villanova) Alex Fernandez (3/18/1989 vs. Maine)

Struck Out 10 Batters... Recorded Three-Pitch Inning...

Andrew Suarez (4/4/2015 vs. Duke) Chris Hernandez (6/2/2010 vs. Florida) Recorded Three Pickoffs in a Game... Brian Walker (3/16/2001 vs. East Carolina)







MIDWEEK NEWS & NOTES

LOOKING FOR A THREE-PEAT

- Miami won its second straight ACC Coastal Division title in 2015, posting a 22-8 record in ACC play to earn the division crown.
- The Hurricanes, who were picked to win the ACC Coastal Division once again in 2016, won 46 ACC games over the 2014-2015 seasons - the second-best two-year stretch by any program since ACC expanded to a 30-game conference schedule prior to 2005.
- Miami has won the ACC Regular Season Championship twice, most recently in 2014 when the Canes finished 24-6; the Hurricanes won the ACC regular season crown & ACC Tournament in 2008.

HIGH EXPECTATIONS

- Miami was ranked in the top 10 in preseason polls from nearly every major college baseball outlet, including a No. 4 ranking from Collegiate Baseball Newspaper and a No. 6 ranking from several outlets.
- Miami's preseason ranking of No. 4 from Collegiate Baseball Newspaper was its highest from the publication since 2005; its No. 6 ranking from Baseball America was its highest from BA since 2007.

DESTINATION: OMAHA

- Miami made its return to the College World Series in 2015, marking the program's first trip to Omaha, Neb., since 2008. Miami's 24 College World Series trips are the second-most of any program.
- The Hurricanes have won **48 games** in the College World Series, the **fourth-most** of any program nationwide; Miami's **four national championships** (1982, 1985, 1999, 2001) rank **fifth-most**.

COMEBACK CANES TOP HOKIES

- After dropping its ACC opener 14-3 on March 11 in Blacksburg, Miami came back to win the final two games of the series (11-6, 7-2).
- The road series win marked Miami's fourth in its last five ACC road trips dating to 2015. UM is 28-8 all-time against Virginia Tech.

MIAMI HANDS #1 FLORIDA FIRST LOSS

- Miami dropped **two of three** in its weekend series with No. 1 Florida at Mark Light Field from Feb. 26-28; the Hurricanes **won Game 2** by a final score of **5-3**, but dropped Games 1 and 3.
- The Hurricanes got five strong innings from lefthander Michael Mediavilla (2-0) in Game 2 and four RBI from sluger Zack Collins.
- Saturday's 5-3 win was played in front of a **sellout crowd of 4,999**; over **13,000 fans made their way through the gates** to see the annual rivalry between the Hurricanes and Gators.

CANES SWEEP JASPERS

- Miami cruised to a weekend sweep of Manhattan at Mark Light Field from March 4-6; the Hurricanes outscored the Jaspers 31-8 in the three-game series, while the staff recorded a collective 2.33 ERA.
- Among Miami's top performers **at the plate** against the Jaspers were **Edgar Michelangeli** (.750, 9-for-12, 3 RBI), junior **Zack Collins** (.625, 5-for-8, 1 HR, 5 RBI) & sophomore **Carl Chester** (.400, 4-for 10, 5 runs, 3 RBI); UM hit .371 as a team and recorded 39 hits vs. MC.
- Senior lefthander **Thomas Woodrey** delivered a brilliant start against the Jaspers in the series opener, tossing eight shutout innings, allowing two hits, one walk and striking out a career-best 10 batters.

MORRIS ERA: YEAR-BY-YEAR

2016		27-4
2015	College World Series	50-17
2014	NCAA Regional	44-19
2013	NCAA Regional	37-25
2012	NCAA Regional	36-23
2011	NCAA Regional	38-23
2010	NCAA Super Regional	43-20
2009	NCAA Regional	38-22
2008	College World Series	53-11
2007	NCAA Regional	37-24
2006	College World Series	42-24
2005	NCAA Super Regional	41-19-
2004	College World Series	50-13
2003	College World Series	45-17-
2002	NCAA Super Regional	34-29
2001	National Champions	53-12
2000	NCAA Super Regional	41-19-
1999	National Champions	50-13
1998	College World Series	51-12
1997	College World Series	51-18
1996	College World Series	40-14
1995	College World Series	48-17
1994	College World Series	49-14

ACC YEAR-BY-YEAR RECORDS

2016	11-2	First Place, Coastal			
2015	22-8	First Place, Coastal			
2014	24-6	First Place, Coastal			
2013	14-16	Fifth Place, Coastal			
2012	16-14	Third Place, Coastal			
2011	19-10	Fourth Place, Coastal			
2010	20-10	Third Place, Coastal			
2009	18-12	Third Place, Coastal			
2008	23-5	First Place, Coastal			
2007	17-13	Third Place, Coastal			
2006	17-13	Fourth Place, Coastal			
2005	19-10-1	Third Place, ACC*			

* no Atlantic / Coastal division split

GAMEWINNING HITS / RBI

2/19	Rutgers	Abreu HR (4th)
2/20	Rutgers	Chester 1B (5th)
2/21	Rutgers	Ruiz 1B (1st)
2/24	St. Thomas	Heyward E-1 (10th)
2/27	Florida	Collins 1B (3rd)
3/2	FGCU	Collins HR (5th)
3/4	Manhattan	Ruiz 1B (1st)
3/5	Manhattan	N/A (E-1, 3rd)
3/6	Manhattan	Ruiz 1B (3rd)
3/8	Maine	Batista 1B (6th)
3/9	Stetson	Abreu 1B (2nd)
3/12	at Virginia Tech	Chester 2B (7th)
3/13	at Virginia Tech	Heyward HR (1st)
3/16	at UCF	Ruiz 1B (5th)
3/18	Louisville	Abreu HR (9th)
3/19	Louisville	Heyward HR (4th)
3/23	Bethune-Cookman	Gonzalez 1B (6th)
3/25	Clemson	Abreu HR (9th)
3/26	Clemson	Michelangeli 1B (11th)
3/27	Clemson	Crocitto 1B (4th)
4/1	North Carolina	Collins 2B (5th)
4/2	North Carolina	Lopez 2B (3rd)
4/3	North Carolina	N/A (wild pitch, 5th)
4/5	at FGCU	Ruiz 1B (6th)
4/10	at Notre Dame	Collins 2B (3rd)
4/12	Nova Southeast.	Gomez sac fly (2nd)
4/13	UCF	Lopez walk (1st)
I		

HOME RUN TRACKER (15)

Date	Game	Player	RBI	INN.
2/19	Rutgers	Abreu	solo	4th
3/2	FGCU	Collins	solo	1st
3/2	FGCU	Collins	2-R	5th
3/5	Manhattan	Collins	2-R	3rd
3/9	Stetson	Abreu	3-R	4th
3/11	Va. Tech	Collins	solo	5th
3/12	Va. Tech	Ruiz	solo	2nd
3/13	Va. Tech	Heyward	2-R	1st
3/13	Va. Tech	Collins	3-R	8th
3/18	Louisville	Abreu	3-R	2nd
3/18	Louisville	Abreu	slam	9th
3/19	Louisville	Heyward	2-R	4th
3/20	Louisville	Collins	solo	6th
3/25	Clemson	Abreu	2-R	11 th
4/10	Notre Dame	Collins	3-R	6th









MIDWEEK NEWS & NOTES

ONES TO WATCH

- Two Hurricanes picked up 2016 Preseason All-America honors: junior catcher Zack Collins and junior closer Bryan Garcia.
- Collins, a unanimous Preseason All-America candidate, was among the 50 players named to the initial watch list for the Golden Spikes Award by USA Baseball. He was also named to last year's list.
- · Garcia, who was recognized by Louisville Slugger and Perfect Game, was named to the watch list for the Stopper of the Year Award by NCBWA for the second straight year.
- Both players have earned All-America recognition in their two-year Hurricane careers; Collins was a third-team ABCA/Rawlings All America choice last season, while Garcia was a NCBWA third-team All American after his freshman year in 2014.
- UM had three All-Americans in 2015: David Thompson (unanimous), George Iskenderian (NCBWA) & Collins (ABCA).

MIAMI ADDS ANOTHER MAJOR LEAGUER

- Arizona Diamondbacks slugger Peter O'Brien became the 53rd former University of Miami player to play in Major League Baseball when he was called up late in 2015.
- O'Brien joined a 2015 group that included now Oakland A's teammates Yonder Alonso and Danny Valencia, San Diego Padres outfielder Jon Jav. Dodgers All-Star catcher Yasmani Grandal, new D-Back Chris Herrmann, and Milwaukee All-Star Ryan Braun.
- Miami had five players selected in the 2015 MLB Draft; lefthander Andrew Suarez, third baseman David Thompson, infielder George Iskenderian, catcher Garrett Kennedy and outfielder Ricky Eusebio.

ESPN NETWORK TO CARRY HOME SCHEDULE

- All 37 of UM's home games will be carried on the ESPN Networks in 2016 - Miami is the only ACC school to have its entire home schedule carried.
- In total, 46 of Miami's 55 games are tentatively slated for broadcast on ESPN Networks.
- 560 WQAM, the flagship radio station for Miami Athletics, is slated to carry 15 regular season games throughout the 2016 season. WVUM 90.5 FM carries every game, home and away.

HURRICANES TOP ALUMNI IN EXHIBITION

- In its annual exhibition against the program's alumni, the 2016 Hurricanes won 17-4 on Saturday, Feb 13.
- Roughly 2,000 fans made their way thorugh the gates for Fan Fest and the Alumni Game, which featured a number of Hurricane greats taking part in pregame ceremonies.
- MLB All-Star Yasmani Grandal, former Marlins first-round Draft pick and retired number honoree Charles "CJ" Johnson and 2015 Miami staff ace **Andy Suarez**, with about 50 others, were introduced.
- Alumni taking part in the game included "Downtown" **Kevin** Brown, former MLB outfielder Brian Barton, fan favorite Jose Trujillo and sidewinder Sam Abrams, who was a key member of Miami's 2015 CWS team.
- Sophomore Carl Chester finished the Alumni game 3-for-6 with four RBI, while junior **Johnny Ruiz** went 3-for-4 with four runs scored.

D1BASEBALL POLL

- 1) MIAMI
- 2) Mississippi State
- 3) Florida*
- 4) Florida State*
- 5) Vanderbilt
- 6) Texas A&M
- 7) Oregon State
- 8) South Carolina
- 9) Louisville*
- 10) Texas Christian
- 11) Louisiana State
- 12) North Carolina State
- 13) Mississippi
- 14) Texas Tech
- 15) North Carolina*
- 116) Clemson*
- 17) California
- 18) Kentucky
- 119) **UC Santa Barbara**
- 20) Long Beach State
- 21) Rice
- 22) Tulane
- 23) East Carolina
- l24) Florida Atlantic*
- 25) South Alabama

PERFECT GAME TOP 25

- 1) MIAMI
- 2) Florida*
- 3) Mississippi State
- 4) Texas A&M
- 5) Texas Christian
- 6) Florida State*
- 7) Vanderbilt
- 8) South Carolina
- 9) Oregon State
- 10) Louisville*
- 111) Mississippi
- 12) North Carolina State
- 13) North Carolina*
- 114) Texas Tech
- 15) California
- 16) **Brigham Young**
- 17) Louisiana State
- Florida Atlantic* 18)
- 119) Coastal Carolina
- 20) **UC Santa Barbara**
- 21) Kentucky
- 22) Southern Mississippi
- 23) Clemson*
- 24) Missouri State
- 25) Houston

COLLEGIATE BASEBALL POLL

- MIAMI
- 2) South Carolina
- 3) Florida*
- 4) Florida State*
- 5) Mississippi State
- 6) Louisville*
- Vanderhilt
- 8) Texas A&M
- 9) Kentucky
- 10) Texas Tech
- 11) Texas Christian
- 12) California
- 13) UC Santa Barbara
- 14) Oregon State
- Mississippi 15)
- 16) Missouri State
- 17) North Carolina State
- 18) Southern Mississippi
- 19) North Carolina*
- 20) Louisiana State
- 21) South Alahama
- 22) Coastal Carolina
- 23) Clemson*
- 24) Florida Atlantic*
- 25) Lamar

USA TODAY COACHES POLL

- **MIAMI (26)**
- Florida* (5)
- 3) Texas A&M
- 4) Vanderbilt
- **|**5) South Carolina
- Florida State*
- **|**7) Louisville*
- 8) Mississippi State
- 9) Texas Christian
- 10) **Oregon State**
- 11) Mississippi
- 12) Louisiana State
- 13) North Carolina*
- 14) North Carolina State
- 15) California
- 16) Missouri State
- 17) Florida Atlantic*
- Clemson* 18)
- 19) UC Santa Barbara
- 20) Georgia Tech*
- 21) Texas Tech
- 22) **Brigham Young**
- 23) Kentucky
- 24) South Alabama
- Virginia* 25)







RHP

2016 MIAMI HURRICANES BASEBALL

PITCHER PROFILES

52 • FRANKIE BARTOW RHP

6-3 • 180 • FR • Miami, FL • TERRA

- · Has impressed as one of team's primary relievers in first season
- Tagged for four hits and three runs last time out vs. UCF (4/13)
- Team leader in appearances (20), been mostly used in 8th inning
- Earned W vs Clemson (3/26); 2 shutout innings, Morris' 1,000th W
- Heavy sink on fastball leads to groundball outs just 7 K's on year
- · Pitching coach JD Arteaga says freshman has "no fear on mound"
- · Sisters Ashley & Brittany are UM grads; sis Chelsey is UM student

CAREER STATISTICS

YEAR	ERA	W-L	APP	IΡ	Н	R	ER	BB	SO	SV
YEAR 2016	3.86	2-0	20	23.1	26	10	10	4	7	0

ISEASON HIGHS

Innings: 2.1, vs. Florida, 2/27/2016 Hits: 4, twice (last vs. UCF, 4/13/2016)

Runs: 3, twice (last vs. UCF, 4/13/2016) Earned Runs: 3, twice (last vs. UCF, 4/13/2016)

Strikeouts: 1, seven times (last at Notre Dame, 4/10/2016)

Valks: 1, four times (last at Notre Dame, 4/10/2016)

DATE	OPPO.	W-L	GS	IP	Н	R	ER	BB	SO	SV	NP
2/19	Rutgers			2.0	1	0	0	1	0		16
2/20	Rutgers			1.0	1	0	0	0	1		14
2/24	STU	W		2.0	0	0	0	0	0		18
2/27	Florida			2.1	3	1	1	0	1		36
3/2	FGCU			1.1	0	0	0	0	0		11
3/6	Manhattan			1.0	4	3	3	0	0		20
3/8	Maine			1.0	1	0	0	0	1		15
3/12	@Va Tech			0.0	3	1	1	0	0		10
3/13	@Va Tech			1.0	0	0	0	0	0		6
3/16	@UCF			1.0	1	0	0	0	0		10
3/19	Louisville			0.2	2	1	1	0	1		17
3/20	Louisville			1.0	0	0	0	1	0		11
3/23	Bethune			1.0	0	0	0	0	0		9
3/25	Clemson			1.0	0	0	0	1	0		21
3/26	Clemson	W		2.0	3	0	0	0	1		30
4/2	Carolina			0.2	0	0	0	0	1		6
4/3	Carolina			1.1	2	1	1	Π	1		20

53 • ANDREW CABEZAS

0

0 0

1.0

1.2

6-0 • 180 • FR • Miami Gardens, FL • Coral Gables Sr.

- Pitched one scoreless inning in team's win over UCF w/2Ks (4/13)
- Earned win vs. North Carolina (4/3) in finale 2.1 scoreless IP, 4 Ks
- 26.1 innings are tops amongst relievers; 30 strikeouts are second
- Earned first career win with 3.0 scoreless innings vs. VT (3/11)
- . Drafted in 34th round of 2015 MLB Draft by Cleveland Indians
- · Earned All-Dade recognition from Miami Herald in final three years

CAREER STATISTICS

YEAR 2016	ERA	W-L	APP	IP	Н	R	ER	BB	SO	SV
2016	5.13	2-0	14	26.1	24	15	15	12	30	0

CAREER HIGHS

4/5 4/10

4/13

@FGCU

@ND

Innings: 3.2, vs. St. Thomas, 2/24/2016 Hits: 4. vs. St. Thomas, 2/24/2016 Runs: 4, vs. St. Thomas, 2/24/2016 Earned Runs: 4, vs. St. Thomas, 2/24/2016

Strikeouts: 5, vs. Virginia Tech, 3/11/2016 Walks: 2, vs. Manhattan, 3/5/2016

DA.	TE	OPPO.	W-L	GS	IP	Н	R	ER	BB	SO	SV	NP
2/2	1	Rutgers			1.0	0	0	0	1	0		16
2/2	4	STU			3.2	4	4	4	1	2		47
2/2	8	Florida			1.2	3	3	1	1	1		36
3/5	Ma	anhattan			1.0	2	2	2	2	2		34
3/9		Stetson			1.1	3	2	2	1	3		35
3/1:	2 @	Va Tech	W		3.0	1	0	0	1	5		42
3/1	6	@UCF			2.0	0	0	0	1	2		36
3/1	8 L	ouisville.			2.1	1	0	0	1	3		34
3/2	0 L	ouisville.			3.0	1	0	0	0	2		31
3/2	5	Clemson			0.2	2	3	3	1	1		22
3/2	6	Clemson			3.0	2	0	0	0	3		42
4/3		Carolina	W		2.1	2	0	0	0	4		38
4/10)	@ND			0.1	2	1	1	1	0		16
4/1:	3	UCF			1.0	1	0	0	1	2		18

27 • DANIEL EPSTEIN

LHP

6-0 • 175 • R-FR • Weston, FL • University School

- Made career debut vs. Manhattan (3/4) and allowed just one 1B
- Four-year letterwinner at University School in Weston
- · Finished senior season with 1.40 ERA and .321 batting average

CAREER STATISTICS

YEAR	ERA	W-L	APP	IP	Н	R	ER	BB	SO	SV
2016	6.75	0.0	2	1.1	3	1	1	1	0	0

CAREER HIGHS

Innings: 1.0, vs. Manhattan, 3/4/2016 Hits: 2, at Virginia Tech, 3/11/2016 Runs: 1, at Virginia Tech. 3/11/2016 Earned Runs: 1, at Virginia Tech, 3/11/2016 Walks: 1, at Virginia Tech, 3/11/2016

DATE	OPPO.	W-L	GS	IP	Н	R	ER	BB	SO	SV	NP
3/4 Ma	anhattan			1.0	1	0	0	0	0		12
3/11 @	Va Tech			0.1	2	1	1	1	0		17

19 • BRYAN GARCIA RHP

6-1 • 205 • JR • Miami, FL • Christopher Columbus

- Picked up ACC-leading 10th save of season vs. UCF (April 13)
- · 3rd in UM history 35 saves for career, nation's active leader
- Leads ACC with 10 saves (35 Ks, 7 BBs); had just 10 in 2015
- Preseason All-America pick by Perfect Game & Louisville Slugger
- Preseason Watch List for Stopper of the Year Award (top closer)
- Refined his changeup in offseason, coaches call it "out" pitch
- 3rd-team All-ACC relief pitcher in back-to-back years (2014/2015)
- Two-year team captain, two-time ACC All-Academic Team pick

CAREER STATISTICS

YEAR	ERA	W-L	APP	IΡ	Н	R	ER	BB	SO	SV
2016	2.18	2-0	17	20.2	10	5	5	7	35	10
2015	2.50	6-2	35	39.2	29	12	11	20	38	10
2014	1.75	7-4	31	51.1	40	12	10	19	56	15
CAREER	2 00	15.6	83	111 2	70	20	26	46	120	35

BRYAN GARCIA CAREER HIGHS

Innings: 3.0. three times (last vs. Texas Tech. 6/1/2014) Hits: 3, 11 times (last vs. Clemson, 3/25/2016) Runs: 4, vs. Virginia, 4/18/2015

Earned Runs: 4, vs. Virginia, 4/18/2015

15 23

18

Strikeouts: 4. six times (last vs. UCF, 4/13/2016) Walks: 3, four times (last vs. NC State, 5/22/2015)

DATE	OPPO.	W-L	GS	IP	Н	R	ER	BB	SO	SV	NP
2/19	Rutgers			1.0	0	0	0	1	1	1	22
2/20	Rurgers			1.0	0	0	0	0	2	2	11
2 27	Florida			0.1	1	0	0	0	1	3	10
3/2	FGCU			1.0	0	0	0	0	3		17
3/6 N	1anhattan			1.0	1	1	1	0	0		16
3/9	Stetson			2.0	1	0	0	2	4	4	40
3/12	@Va Tech			2.0	0	0	0	1	4	5	30
3/13	@Va Tech			1.0	0	0	0	0	3		13
3/16	@UCF			1.0	1	0	0	0	1	6	23
3/18	Louisville	W		1.0	0	0	0	0	2		11
3/19	Louisville			1.1	2	1	1	0	3	7	28
3/23	Bethune			1.0	0	0	0	1	0	8	13
3/25	Clemson	W		2.0	3	3	3	1	3		42
4/2	Carolina			1.0	0	0	0	0	2		11
4/3	Carolina			1.1	1	0	0	0	1	9	10
4/5	@FGCU			1.0	0	0	0	0	1		13
4/13	UCF			1.2	0	0	0	1	4	10	26

45 • RYAN GUERRA RHP

6-1 • 220 • JR • Miami, FL • Christopher Columbus

- Made career debut vs. VT (3/1): 3.2 IP, 1 H, 1 ER, 2 BB, 3 Ks
- Made Miami debut in exhibition vs. Marlins, allowed 1R in 9th
- Played at Broward College in 2014-15, led team to state tourney
- Older brother Rene played at Miami in 2008-2009
- Described by coaches as having "great makeup" locker room guy

CAREER STATISTICS

YEAR	ERA	W-L	APP	IΡ	Н	R	ER	BB	SO	SV
2016	2.45	0-0	1	3.2	1	1	1	2	3	0

DATE	OPPO.	W-L	GS	IP	Н	R	ER	BB	SO	SV	NP
3/11	@Va Tech			3.2	1	1	1	2	3	0	58

39 • COOPER HAMMOND

6-3 • 205 • JR • Venice, FL • Venice

- Was pulled from game last time out vs. Maine with arm injury (3/8
- · Has served as Miami's top righthanded reliever in first two years
- Tied for team lead with 37 total appearances in 2015
- Named 2013 Sarasota-Herald Tribune 7A Player of the Year

CAREER STATISTICS

YEAR	ERA	W-L	APP	IP	Н	R	ER	BB	SO	SV
2016	3.18	0-0	7	5.2	2	2	2	0	6	0
2015	2.25	5-1	37	40.0	40	12	10	9	30	2
2014	2.29	5-2	35	35.1	32	14	9	11	37	2

CAREER 2.33 10-3 79 81.0 74 28 21 20 73

DATE OPPO. W-L GS IP H R ER BB SO SV NP

2/19	Rutgers	1.0	0	0	0	0	0	14
2/20	Rurgers	1.0	0	0	0	0	2	17
2/24	STU	0.1	0	0	0	0	0	2
2/26	Florida	1.1	1	1	1	0	3	19
3/2	FGCU	1.0	0	0	0	0	1	13
3/6 N	Manhattan	1.0	0	0	0	0	0	7
3/8	Maine	0.0	1	1	1	0	0	2

35 • DEVIN MEYER

6-3 • 190 • R-FR • Coral Springs, FL • Cor. Sp. Christian

- One scoreless inning vs. Manhattan (3/5), allowed one hit, one BB
- Was progressing well in spring 2015 before suffering nerve injury

CAREER STATISTICS

UMIL	LIIJIA	11311	uu									
YEAR	ERA	W-L	APP	IP	- 1	1	R	ER	BB	S	0	SV
2016	0.00	0-0	2	2.0	•	1	0	0	1	()	0
DATE	OPPO.	W-L	GS	IP	Н	R	Е	R	ВВ	SO	SV	NP
2/26	Florida			1.0	0	0		0	0	0		13
015 84	1			4.0		•		•				0.4

21 • ISAIAH MUSA

RHP

6-0 • 170 • FR • Miami, FL • Westminster Christian

- Has seen increased action recently; 7 appear. is T-4th in bullpen
- Threw final 1.1 scoreless innings last time out vs. Nova (4/12)
- Tossed ninth inning in only game at ND (4/10) 2 BB, 1 strikeout
- Retired CU's Seth Beer for final out of sweep vs. Tigers (3/27)
- Ranked No. 255 nationally in Perfect Game's senior rankings

CAREER STATISTICS

YEAR	ERA	W-L	APP	IP		Н	R	ER	BB	S	0	SV
2016	3.38	0-0	7	8.0		4	3	3	9	Е	6	0
DATE	OPPO.	W-L	GS	IP	Н	R		ER	ВВ	SO	SV	NP
2/28	Florida			1.0	1	0		0	1	0		13
3/5 N	Manhattan 💮			1.0	0	0		0	1	1		16
3/8	Maine			2.0	1	0		0	1	2		35
3/11	@Va Tech			1.1	2	3		3	4	1		35
3/27	Clemson			0.1	0	0		0	0	0		4
4/10	@ND			1.0	0	0		0	2	1		23
4/12	Nova			1.1	0	0		0	0	1		22

37 • KEVEN PIMENTEL

6-3 • 225 • R-FR • Huntington Station, N.Y. • Montverde

- Has been among team's top long relievers out of bullpen in 2016
- Threw 3.2 innings last time vs. Nova (4/12) 3 UER, 3 H, 59 P
- Delivered impressive first career start vs. Stetson: 5.2 IP, 2 H, 0 R Started vs. Marlins in exhibition, held his own: 4 IP, 6 H, 3 ER
- Broke arm junior year of high school; ranked #105 by Perfect Game

R ER

CAREER STATISTICS ERA W-L APP

2/21 Rutgers 1.0 1 1 2 3 28	2010	3.54	2-0	9	20.1	4	.4	11	0 0		3	U
2 28 Florida	DATE	OPPO.	W-L	GS	IP	Н	R	ER	ВВ	SO	SV	NP
Stetson W X 5.2 4 0 0 0 2 81 3 3 23 Bethune W 3.0 4 2 2 0 2 42 3 2 3 2 2 0 2 32 3 2 3 3 2 2 1 0 4 1 Carolina 2.0 3 1 1 2 3 4 3 Carolina 0.1 0 0 0 0 0 8 1 2 2 3 9 2 2 2 1 1 2 3 3 4 3 Carolina 0.1 0 0 0 0 2 3 3 4 3 Carolina 0.1 0 0 0 0 1 2 3 3 3 4 3 Carolina 0.1 0 0 0 0 1 2 3 3 3 4 3 Carolina 0.1 0 0 0 0 1 3 3 3 4 3 3 3 4 3 3 3 5 4 7 7 6 7 7 7 7 7 7 7 7 7	2/21	Rutgers			1.0	1	1	1	2	3		28
3 23 Bethune W 3.0 4 2 2 0 2 42 3 26 Clemson 2.0 3 2 2 0 2 33 3 27 Clemson 1.2 5 2 2 1 0 32 4 1 Carolina 2.0 3 1 1 2 3 3 4 3 Carolina 0.1 0 0 0 0 0 0 2	2/28	Florida			1.0	1	0	0	0	0		18
3 26 Clemson	3/9	Stetson	W	Χ	5.2	4	0	0	0	2		81
3/27 Clemson 1.2 5 2 2 1 0 32 4/1 Carolina 2.0 3 1 1 2 3 38 4/3 Carolina 0.1 0 0 0 0 0 2	3/23	Bethune	W		3.0	4	2	2	0	2		42
4 1 Carolina 2.0 3 1 1 2 3 38 4 3 Carolina 0.1 0 0 0 0 0 2	3/26	Clemson			2.0	3	2	2	0	2		33
4/3 Carolina 0.1 0 0 0 0 2	3/27	Clemson			1.2	5	2	2	1	0		32
,, ,,,,,,,,,,,,,,,,,,,,,,,,,,,,,,,,,,,,	4/1	Carolina			2.0	3	1	1	2	3		38
4/12 Nova 3.2 3 3 0 1 1 59	4/3	Carolina			0.1	0	0	0	0	0		2
	4/12	Nova			3.2	3	3	0	1	1		59









PLAYER PROFILES

HITTER PROFILES

13 • WILLIE ABREU

0F

6-4 • 225 • JR • Hialeah, FL • Mater Academy

- Had biggest hit in win over Nova (4/12) two-run 3B in sixth inning
- "Walk-Off Willie" 2nd walk-off Friday night homer vs. Clem (3/25)
- Walk-off grand slam vs. Louisville (3/18) capped 2 HR, 7 RBI game
- Two-year team captain, described as "heart & soul" of Hurricanes
- Toolset stacks up among nation's best; rocket arm & big LH power
- Ranked No. 70 Draft-eligible college prospect by D1Baseball.com
- Drafted in 14th round of 2013 MLB Draft by Cincinnati Reds

CAREER STATISTICS

YEAR	AVG	GP-GS	AB	R	Н	2B	3B	HR	RBI	SB-A
2016	.245	31-31	110	23	27	6	1	5	25	3-5
2015	.288	66-66	229	44	66	10	1	6	47	4-4
2014	.277	31-31 66-66 61-59	220	29	61	8	1	1	28	4-5
CAREER	.275	158-156	559	96	154	24	3	12	100	11-14

CAREER HIGHS

At Bats: 7, vs. North Carolina, 5/16/2014 Runs: 3, three times (last vs. Columbia, 6/1/2015) Hits: 4, twice (last at Virginia, 4/19/2015)

RBI: 7, vs. Louisville, 3/19/2016 Walks: 2, 10 times (last vs. FGCU, 3/2/2016) Steals: 1, 11 times (last at Notre Dame, 4/10/2016)

Hitting Streak: 13 games (2015)

36 • RYAN ALVAREZ

0F

6-1 • 185 • FR • Miami, FL • Christopher Columbus

- · Recorded first hit of career last time out vs. Nova 8th inning 1B
- Four-year letterman and two-time Miami Herald All-Dade honoree

CAREER STATISTICS

YEAR	AVG	GP-GS	AB	R	Н	2B	3B	HR	RBI	SB-A
2016	.143	7-0	7	0	1	0	0	0	0	0-0

17 • CHRISTOPHER BARR

- 6-1 200 R-JR Roval Palm Beach, FL R. Palm Beach
- One of six players to start all 31 games in 2016 118 career starts
- Stepped up with five hits in team's sweep of Carolina (4/1-4/3)
- Perfect 21-for-21 dating to beginning of 2015 in steal attempts Was rated No. 37 first baseman in country by D1Baseball.com
- One of best defensive first baseman in recent Miami history
- Single in ninth inning in finale broke up no-hitter by Florida (2/28)
- Father Jim won college championship w/Florida Southern in 1985
- Returned in 2015 after one-year hiatus due to shoulder injury

CAREER STATISTICS

YEAR	AVG	GP-GS	AB	R	Н	2B	3B	HR	RBI	SB-A
2016	.248	31-31	121	20	30	1	2	0	12	7-7
2015	.306	61-58	206	44	63	7	5	1	32	14-14
2013	.217	55-29	115	27	25	1	1	0	6	7-10
CARFER	261	147.118	452	91	11.8	q	8	1	50	28.31

BARR CAREER HIGHS

Hitting Streak: 11 (2015-2016)

At Bats: 6, vs. Florida State, 4/24/2015 Runs: 3, twice (last vs. NYIT, 5/10/2015) Hits: 3, three times (last vs. Maine, 3/8/2016) RBI: 3. three times (last vs. Columbia, 6/1/2015) Walks: 2, three times (last vs. UCF, 4/1/2015) Steals: 2, twice (last vs. Maine, 3/8/2016)

2 • RANDY BATISTA

5-11 • 170 • JR • Kissimmee, FL • Indian River State

- Reached base in all 4 plate appearances last time vs. UCF (4/13)
- Has started 14 games, mostly at designated hitter in 9-hole
- Had two walks, one hit and two runs in finale vs. UNC (4/3)
- Spray hitter who has shown good discipline 11 BBs in 66 PAs

CARFER STATISTICS

YEAR	AVG	GP-GS	AB	R	Н	2B	3B	HR	RBI	SB-A
2016	.213	47	11	10	0	0	0	0	4	2-3

31 • BARRY BUCHOWSKI

6-3 • 215 • JR • Moorestown, NJ • Indian River State

- Had first career RBI sacrifice fly in team's series vs. Manhattan
- Made Miami debut in finale vs. Rutgers as replacement leftfielder
- Four-year high school letterman started college career at Tulane

CAREER STATISTICS

R H 2B 3B HR RBI 0 0 3 0

9 • CARL CHESTER

CF

0F

6-0 • 200 • SO • Longwood, FL • Lake Brantley

- Hitting team-best .488 over current 11-game winning streak
- Ranks 2nd on UM with .393 average; 29 runs, 8 2Bs leads team Hit .538 in team's sweep of UNC (7-for-13) with .571 on-base %
- Reaching base at a .547 clip in ACC play with a .451 batting avg
- Reached base 13x in team's series with Clemson 5x in G2 & G3
- Showed power with five HRs in '15; also is fastest player on team
- Ranked No. 59 college prospect for 2017 Draft by D1Baseball.com Scored game-winning run as pinch runner vs. Arkansas at CWS
- Selected in 38th round of 2014 MLB Draft by Milwaukee Brewers

CAREER STATISTICS

VFΔR	ΔVG	GP-GS	ΔR	R	н	2R	3R	HR	RRI	SB-A
		31-31								7.12
										,
2015	.267	64-47	191	3/	51	IU	- 1	5	25	11-14
CAREE	R .315	95-78	308	66	97	18	1	5	41	18-26

CAREER HIGHS

At Bats: 6, vs. Wake Forest, 3/21/2015 Runs: 3, at Notre Dame, 4/10/2016 Hits: 3, six times (last at Notre Dame, 4/10/2016) RBI: 2, five times (last vs. Nova Southeastern, 4/12/2016) Walks: 3, vs. Clemson, 3/26/2016 Hitting Streak: 7 (2015)

0 • ZACK COLLINS

6-3 • 220 • JR • Pembroke Pines, Fla. • Amer Heritage

- Had 2nd 3-hit game of 2016 vs. Nova .429 AVG is 2nd in ACC
- Reached base in 26 straight; .583 OBP was 3rd in nation begin/wk
- Hitting .441 over team's current 11-game winning streak
- 138 career walks is most among active D1 players; 33 HRs is 3rd
- 5 of 7 home runs have gone opposite field; last HR vs. ND (4/10)
- Had fourth career multi-HR game vs. FGCU (3/2) 6 HRs team-high
- Returning leader in H, 2B, 3B, HR, RBI, OBP, SLG, BB, TB, runs 1 of just 50 on Golden Spikes Award Watch List by USA Baseball
- Rawlings 3T All-America in 2015; tied for sixth in nation w/70 RBI
- Rated No. 2 catcher in country entering 2016 by D1Baseball.com
- Drafted by Cincinnati Reds in 27th round of 2013 MLB Draft

CAREER STATISTICS

YEAR	AVG	GP-GS	AB	R	Н	2B	3B	HR	RBI	SB-A
2016	.429	31-31	91	27	39	5	0	7	36	0-1
2015	.302	66-66	242	61	73	14	5	15	70	7-8
2014	.298	61-58	205	32	61	14	3	11	54	0-0
CAREE	.322	158-155	538	120	173	33	8	33	160	7-9

CAREER HIGHS

At Bats: 8, vs. Florida State, 4/24/2015 Runs: 4, vs. NYIT, 5/8/2015 Hits: 4. twice (last vs. NYIT, 5/8/2015) RBI: 6, at NC State, 3/30/2014 Walks: 4, vs. Clemson, 3/26/2016 Hitting Streak: 15 games (2015)

44 • PETER CROCITTO

1B/3B

6-0 • 205 • SO • Palm City, FL • South Fork

- RBI single in finale vs. Clemson (3/27) was game-winning hit
- Will see increased role in 2016 after hitting .389 in 2015
- Swung bat well in fall and spring, impressed in practices
- Four-year letterman at South Fork; named team MVP in final year

CAREER STATISTICS

YEAR	AVG	GP-GS	AB	R	Н	2B	3B	HR	RBI	SB-A	
2016	.212	15-9	33	5	7	1	0	0	1	0-0	
2015	.389	14-0	18	4	7	4	0	0	4	0-0	
CAREER	.275	29-9	51	9	14	5	0	0	5	0-0	

CROCITTO CAREER HIGHS

At Bats: 4, vs. Rutgers, 2/19/2016

Runs: 1, three times (last vs. Florida State, 4/25/2015) Hits: 2, vs. Rutgers, 2/19/2016

RBI: 1, four times (last at Pittsburgh, 5/2/2015)

Hitting Streak: 3 games

40 • JOE GOMEZ

C

6-0 • 190 • JR • Wellington, FL • Indian River State

- . Made first start of career last time out: 2B & game winning RBI
- Saw action in all three games vs. Manahttan went went 3-for-4
- Played two seasons at Indian River State before moving to Miami
- Helped lead team to back-to-back district title at King's Academy

UNILLII UTATIOTIO												
YEAR	AVG	GP-GS	AB	R	Н	2B	3B	HR	RBI	SB-A		
2016	.556	7-1	9	5	5	2	0	0	3	0-0		

10 • ROMY GONZALEZ

3B

6-2 • 200 • FR • Miami, FL • American Senior

- Making first start since 3/9, had GWH 2-RBI single vs. Bethune
- Only freshman in Opening Day lineup starter at third base
- Heralded recruit w/RH power Miami Herald All-Dade (2013-15)
- Checked in at No. 44 in D1Baseball's college freshman rankings
- Batted .420 with four HRs and 36 RBI senior season at American

CAREER STATISTICS

YEAR	AVG	GP-GS	AB	R	Н	2B	3B	HR	RBI	SB-A
2016	.137	17-14	51	7	7	4	0	0	5	0-0

24 • JACOB HEYWARD

OF

6-3 • 210 • JR • McDonough, GA • Eagle's Landing Christian

- Reached base 3X and had 2-RBI single in win over UCF (4/13)
- Big hit in finale vs. UNC (4/3), two-run double to dead centerfield
- Ranks second on team with 27 walks; .412 OBP despite .225 BA
- 2-run HR vs. LOU (3/19) proved to be GWH; hit .400 vs. Cardinals
- Belted first home run of season (2R) in series finale vs. VT (3/13)
- Highlight reel catch was #2 on SportsCenter Top 10 on March 5 Coaches think his toolset stacks up against nation's best
- 2015 CWS All-Tourney pick: hero w/walkoff hit & HR vs. Arkansas
- Older brother is new Chicago Cubs outfielder Jason Heyward

CARE	:K O I /	4119110	٥.							
YEAR	AVG	GP-GS	AB	R	Н	2B	3B	HR	RBI	SB-A
2016	.225	31-31	102	20	23	5	0	2	16	5-7
2015	.327	56-22	110	37	36	4	0	4	24	7-9
2014	.205	24-11	44	8	9	2	0	0	4	0-1
CAREE	R .268	111-64	254	65	68	11	0	6	44	12-17

Hitting Streak: 8 games (2015)

CARFER HIGHS At Bats: 5, three times (last vs. Columbia, 6/1/2015) Runs: 3, four times (last vs. Maine, 3/8/2016) Hits: 3 four times (last vs. Maine 3/8/2016) RBI: 6, vs. Georgia Tech, 5/16/2015 Walks: 3, at UCF, 3/16/2016 Steals: 2, twice (last vs. Maine, 3/8/2016)

51 • BRANDON LOPEZ

SS

6-1 • 190 • SR • Miramar, FL • American Heritage

- Hitting .465 over team's current 11-game winning streak Has reached base in 15 straight games; 10 multi-hit games in '16
- 5 hits during team's sweep of Carolina (4/1-4/3)- .364 AVG is 3rd Batted .538 (7-for-13) in sween of Clemson - off, production is up
- Tied for team lead with 8 doubles despite missing first 6 games
- One of just 3 seniors on team (Woodrey, Sosa) four-year starter
- Has started 186 games at SS since freshman season in 2013
- Had big season for Miami in CWS run in 2015, hitting .303 Known for highlight-reel plays in infield and powerful arm at SS

LOPEZ CAREER STATISTICS

LUI LZ	. UMIIL	LIII JIF	11131	100						
YEAR	AVG	GP-GS	AB	R	Н	2B	3B	HR	RBI	SB-A
2016	.374	25-25	91	19	34	8	0	0	16	0-1
2015	.303	49-47	165	29	50	9	2	0	23	1-2
2014	.233	56-56	189	23	44	6	1	0	29	6-11
2013	.243	59-58	181	17	44	1	0	1	15	5-7
CAREE	R .270	189-186	636	88	172	24	3	1	83	12-20

@CanesBasebal @Coach3Morris





PLAYER PROFILES

LOPEZ CARFER HIGHS

At Bats: 7, vs. North Carolina, 5/16/2014 Runs: 3, vs. Louisville, 3/18/2016 Hits: 3, six times (last vs. Clemson, 3/27/2016) RBI: 4, twice (last vs. Boston College, 3/7/2014) Walks: 3, twice (last at Clemson, 4/27/2014)

Steals: 2, at Clemson, 4/27/2014 itting Streak: 7 games (2013)

41 • ALEX MACDONAGH

C

6-0 • 177 • FR • Milton, MA • Milton Academy

- Two-year letterwinner in baseball at Milton Academy
- Joined team in spring as walk-on will add to catcher depth
- · Intends to major in biochemistry

16 • EDGAR MICHELANGELI

6-1 • 210 • R-JR • Miami, FL • Florida Christian

- Hitting .333 over team's current 11-game winning streak
- . Three-run double in only game vs. Notre Dame helped clinch win
- . Went 2-for-4 with RBI 1B in team's win over FGCU last Tuesday • Turning it up of late, batted .500 vs. Clemson - fifth with .312 AVG
- Walk-off 1B vs. Clemson (3/26) in 11th was 4th hit; Morris 1K win
- Has already surpassed 2015 hitting totals in nearly every category
- Saw action in 36 games in 2015 can play both 3B and 2B
- Hit .231 with four doubles and six RBI in 65 at bats in 2015
- Saw action in two postseason games, including CWS debut vs. UF
- Sat out 2013 season due to NCAA transfer rules (Miami-Dade Coll)

CAREER STATISTICS

YEAR	AVG	GP-GS	AB	R	Н	2B	3B	HR	RBI	SB-A
2016	.312	30-30	109	17	34	4	1	0	17	1-3
2015	.231	36-10	65	10	15	4	0	0	6	1-1
2014	.196	18-10	46	4	9	3	0	0	9	SB-A 1-3 1-1 0-1
CAREER	263	84.50	220	31	58	11	1	n	32	2.5

CARFER HIGHS

At Bats: 6, vs. Clemson, 3/26/2016 Runs: 3, vs. Manhattan, 3/5/2016 Hits: 4, vs. Clemson, 3/26/2016 RBI: 3. at Notre Dame, 4/10/2016 Walks: 2, vs. Wright State, 2/26/2015

4 • JOHNNY RUIZ

litting Streak: 4 games, twice (last 2016)

5-11 • 195 • JR • Coral Gables, FL • Westminster Chr.

- Went 2-for-3 with one run in team's win over Nova on Tuesday
- Had game-winning single (1-for-3) vs. FGCU last Tuesday (4/5)
- One of team's top producers offensively .330 average, 25 RBI
- Batted .400 (4-for-10) with .538 OBP in series W over Louisville • Posted team-high .400 average vs. Gators (4-for-10) with four RBI
- Bases-clearing double in finale in ninth cut UF lead from 7-0 to 7-3
- Led UM with .667 AVG vs. Rutgers, including 4 hits in Sunday G3 • Started at SS on Opening Day, has seen most time at second
- Hit .315 sophomore year in 21 starts had 19 RBI and 16 runs
- Named 2013 4A-2A Player of the Year by Miami Herald
- . Hit .564 with five home runs and 40 RBI during senior season

CAREER STATISTICS

YEAR	AVG	GP-GS	AB	R	Н	2B	3B	HR	RBI	SB-A
2016	.330	31-31	115	19	38	6	0	1	25	2-5
2015	.315	47-21	108	16	34	3	1	0	19	0-0
YEAR 2016 2015 2014	.229	45-38	131	22	30	7	0	0	11	2-4
CAREER	.288	123-90	354	57	102	16	1	1	55	4-9

CAREER HIGHS At Bats: 5. five times (last vs.Clemson, 3/27/2016) Runs: 2. six times (last vs. Clemson, 3/26/2016) lits: 4, vs. Rutgers, 2/21/2016

RBI: 4, at Virginia Tech, 3/12/2016 Walks: 2, eight times (last vs. Duke, 4/5/2015) Steals: 1 twice (last at Virginia Tech. 4/6/2014) litting Streak: 6 games (2014)

STARTING PITCHERS: START-BY-START (2016)

#43 THOMAS WOODREY

DATE	OPP	W-L	IP	Н	R	ER	ВВ	SO	NP
2/19	Rutgers	W	5.0	4	1	1	1	4	91
2/26	Florida	L	5.0	7	5	5	2	0	81
3/4	Manhattan	W	8.0	2	0	0	1	10	95
3/11	@Va Tech	L	2.2	10	9	8	2	1	84
3/18	Louisville	ND	5.2	8	4	4	1	3	96
3/25	Clemson	ND	5.1	5	2	1	4	4	103
4/1	N. Carolina	W	7.0	4	3	2	3	2	102

#18 MICHAEL MEDIAVILLA

DATE	OPP	W-L	IP	Н	R	ER	BB	SO	NP
2/20	Rutgers	W	6.0	3	0	0	0	7	88
2 27	Florida	W	5.0	2	1	1	4	4	98
3/5	Manhattan	W	6.0	4	2	1	4	5	106
3/12	@Va Tech	ND	4.0	7	5	4	2	9	109
3/19	Louisville	W	7.0	5	1	1	1	4	87
3/26	Clemson	ND	4.0	3	2	2	4	6	100
4/2	N. Carolina	W	7.1	4	3	3	1	6	112
4/19	@Not. Dame	W	6.0	4	1	1	3	3	97

#14 DANNY GARCIA

DATE	OPP	W-L	IP	Н	R	ER	ВВ	SO	NP
2/21	Rutgers	W	7.0	2	0	0	1	4	92
2/28	Florida	L	5.1	7	4	3	2	1	91
3/6	Manhattan	W	6.0	5	0	0	0	3	75
3/13	@Va Tech	W	7.0	5	2	0	3	7	106
3/20	Louisville	L	5.0	4	4	3	4	1	76
3/27	Clemson	W	7.0	8	3	3	1	3	98
4/3	N. Carolina	ND	3.2	6	3	3	4	3	77
3/12	Nova*	W	4.0	4	0	0	1	1	49

^{*}on predetermined pitch count of 50 pitches

#55 JESSE LEPORE

DATE	OPP	W-L	IP	Н	R	ER	ВВ	SO	NP
2/24	STU	ND	4.0	6	2	2	1	1	48
2/26	Florida*		3.0	1	0	0	3	1	49
3/2	FGCU	W	5.2	6	2	2	0	7	90
3/8	Maine	W	6.0	6	1	1	1	6	84
3/16	@UCF	W	5.0	6	2	2	4	3	84
3/23	Bethune	ND	4.0	3	2	2	3	3	83
4/5	@FGCU	W	7.0	2	0	0	1	7	101
4/13	UCF	W	6.0	2	1	1	4	6	90

^{*} relief appearance - did not start game

#37 KEVEN PIMENTEL


DATE	OPP	W-L	IP	Н	R	ER	ВВ	SO	NP
3/9	Stetson	W	5.2	4	0	0	0	2	81





J,

STARTING PITCHER PROFILES



Senior (2016)...

Made first career start on Opening Day and struck out four batters over five innings to earn a victory over Rutgers (Feb. 19)..Struck out career high 10 batters over eight shutout innings last time out vs. Manhattan (March 4)...One of 30 candidates for Senior CLASS Award, recognizing excellence on & off diamond... Allowed four runs in 5.2 innings, exited with no-decision vs. Louisville (3/18)... Allowed five hits and one earned run vs. Clemson (3/25), no decision...Picked up win with 7.0 innings, allowing four hits and two earned vs. UNC (4/1).

Junior (2015)...

Stepped up in first season as starting pitcher, tossed at least 6.0 innings in every regular season start but one and earned second-team All-ACC recognition... Second among all pitchers with seven wins and first with 103.0 innings...2.88 ERA was lowest among weekend starters...Tossed first completegame, one-hit shutout by Miami pitcher since J.D. Cockroft in 2003...Moved up to Friday night role after Florida series, beginning vs Wright State (Feb. 20).

Sophomore (2014)...

Served as one of team's most reliable relievers, finishing with 31 appearances totaling 49.2 innings...Recorded 2.54 ERA – third-lowest among bullpen regulars...Made six postseason appearances.

Freshman (2013)...

Saw action in 19 games including three starts...Totaled 40.1 innings, fifth-most of any pitcher on staff...Ended season with 4-0 record and 3.12 ERA...

CAREER HIGHS

Innings: 9.0, vs. Georgia Tech, 5/14/2015
Hits Allowed: 11, vs. Louisville, 3/7/2015
Runs Allowed: 9, at Virginia Tech, 3/11/2016
Earned Runs Allowed: 8, at Virginia Tech, 3/11/2016
Strikeouts: 10, vs. Manhattan (3/4/2016)
Walks: 5, vs. FAU, 2/20/2013

CAREER STATISTICS

YEAR	ERA	W-L	APP	IP	Н	R	ER	BB	SO	B/AVG
2016	4.89	3-2	7	38.2	40	24	21	14	24	.268
2015	2.88	7-2	17	103.0	90	50	33	24	62	.234
2014	2.54	4-0	31	49.2	38	14	14	11	36	.221
2015 2014 2013										
CAREER	3.19	18-4	74	231.2	203	106	82	63	152	



Sophomore (2016)...

Dazzled in first career start, striking out seven batters over six shutout innings to earn a win over Rutgers (Feb. 20)...Earned second straight victory with five solid innings vs. No. 1 Florida (Feb. 27), allowing just one earned run...Struck out five batters in 106-pitch outing, allowing four hits, one earned run and four walks to earn third win of season over Manhattan (March 5)...Struck out nine batters but got no-decision at Virginia Tech (3/12)...Tossed seven innings, earned win vs. No. 4 Louisville (3/19)...Struggled with command last vs. Clemson (3/26), walking four in no decision...Allowed three runs in career-long 7.1 innings with five strikeouts in win over UNC (4/2)...Improved to 6-0 with 6.0 innings of one-run ball last time out at Notre Dame (4/10).

True Freshman (2015)...

Served as team's top lefthanded reliever in first season and turned in dominant campaign...Recognized with Louisville Slugger Freshman All-America honors from *Collegiate Baseball Newspaper*...Recorded 1.94 ERA in team-leading 37 appearances (lowest among qualifying relievers), totaling 53 strikeouts in 41.2 innings...Held opponents to paltry .182 batting average and finished with 3-2 record...53 strikeouts were most among all relievers and fifth-most on staff....... Saw action in all three games of team's run at College World Series...

High School/Prep...

Selected by Cincinnati Reds in 40th Round of 2014 MLB First-Year Player Draft...Ranked No. 240 national high school prospect by Perfect Game...Helped lead Mater to 2014 state championship...Finished pitching career with 25-4 record and 237 strikeouts...Hit seven home runs with 143 RBI over four seasons, including three home runs and 41 RBI in final year...

CAREER HIGHS

Innings: 7.1, vs. North Carolina, 4/1/2016 Hits Allowed: 7, at Virginia Tech, 3/12/2016 Runs Allowed: 5 at Virginia Tech, 3/12/2016 Earned Runs Allowed: 4, at Virginia Tech, 3/12/2016 Strikeouts: 9, at Virginia Tech, 3/12/2016 Walks: 4, three times (last vs. Clemson, 3/26/2016)

CAREER STATISTICS

YEAR	ERA	W-L	APP	IP	Н	R	ER	BB	SO	B/AVG
2016	2.58	6-0	8	45.1	32	15	13	19	43	.200
2016 2015	1.94	3-2	37	41.2	26	13	9	19	53	.182
CAREER	2.15	9-2	45	87.0	58	28	22	38	96	







STARTING PITCHER PROFILES



Junior (2016)...

Made first start as member of rotation against Rutgers (Feb. 21) and tossed seven shutout innings...Had strong start in win over Manhattan - 6.0 IP, 5 H, 0 R, 0 BB, 3 Ks (March 6)...Allowed two unearned runs and five hits in start at Virginia Tech (3/13) - 7 SO in 7.0 IP...Tied season-long seven innings vs. Clemson (3/27) - earned win, threw 98 pitches...Struggled with command against UNC (4/3), departed after 3.1 innings - no-decision...Earned win on 50 pitch count vs. Nova Southeastern (4/12), tossing four shutout innings.

Sophomore (2015)...

Served as one of team's top pitchers in second season, ending year as No. 4 starter and primary left-handed long reliever...Recorded 3.69 ERA and led all pitchers with 80 strikeouts...83.0 innings were third-most among all pitchers... Tied for second on team with seven wins (7-1)...Tossed 7.2 innings with one earned run and nine strikeouts vs. Barry to pick up first win of his season (Feb. 25)...Helped clinch NCAA Coral Gables Regional with 6.0 innings in finale vs. Columbia (June 1)... Made three relief appearances in College World Series (June 13-17), including 2.0 innings in CWS finale vs. Florida (June 17).

Freshman (2014)...

Saw action in 11 games, including three starts...Recorded career-first start against Villanova (March 5), allowing two runs with eight strikeouts.

High School/Prep...

Earned first-team All-Dade recognition from *Miami Herald* for final two seasons at Westwood Christian...Recorded 5-2 record with 1.85 ERA as senior, guiding WC to first state championship history...Program's all-time record in strikeouts.

CAREER HIGHS

Innings: 7.2, vs. Barry, 2/25/2015
Hits Allowed: 11, vs. FGCU, 3/25/2015
Runs Allowed: 7, vs. FGCU, 3/25/2015
Earned Runs Allowed: 5, vs. FGCU, 3/25/2015
Strikeouts: 11, vs. Stetson, 3/11/2015
Walks: 4, twice (last vs. North Carolina, 4/3/2016)

CAREER STATISTICS

YEAR	ERA	W-L	APP	IP	Н	R	ER	BB	SO	B/AVG
2016	2.40	5-2	8	45.0	41	16	12	16	23	.250
2015	3.69	7-1	23	83.0	88	37	34	17	80	.275
YEAR 2016 2015 2014	6.30	0-1	11	20.0	22	16	14	10	18	.282
CAREER	3.75	12-4	42	148.0	151	69	60	43	121	



Sophomore (2016)...

Made first career start vs. St. Thomas (Feb. 24) and allowed six hits over four innings, exited with no-decision...Tossed 5.2 innings and had career-high seven strikeouts in second start vs. FGCU (March 2), picking up first win of career... Earnd win with line of 6.0 innings, 6 H, 1 R, 1 BB, 6 Ks vs. Maine (March 8)...Won for third straight decision with 5.0+ at UCF (March 16)...Struggled with command last time out vs. Bethune-Cookman (March 23)...Delivered one of best starts of career in win over FGCU (April 5): 7.0 IP, 0 R, 7 Ks...Earned second straight win over UCF (April 13) with 6.0 IP, 2 H, 1 R, 6 Ks

Freshman (2015)...

Saw action in 10 games in first season and recorded 1.93 ERA...Struck out 10 batters in 14.0 innings...Made final appearance of season vs. NYIT (May 8), striking out career-high four batters and surrendering just one hit.

High School/Prep

Ranked No. 210 national high school prospect by Perfect Game...Four-year letterwinner at Trinity Catholic...Led team to state championship in final season... Named 2014 FACA 4A Player of the Year and 2014 Florida Dairy Farmers 4A Player of the Year..Earned Pitcher of the Year recognition from Ocala Star-Banner in 2014...Finished final season with 8-1 record...Struck out 97 batters in 55.1 innings, allowing just five earned runs with 0.63 ERA...Struck out 111 batters junior season, finishing with 1.2 ERA.

High School/Prep...

Son of John and Linda...Has two brothers, Jon (25) and Joe (23)...Won English Award and Student-Athlete Award in final year at Trinity Catholic...Boasted 4.4 cumulative GPA...Member of Spanish Honor Society...

CAREER HIGHS

Innings: 7.0, at FGCU, 4/5/2016

Hits Allowed: 6, four times (last at UCF, 3/16/2016)

Runs Allowed: 3, vs. Rutgers, 2/14/2015 (G2)

Earned Runs Allowed: 2, four times (last at UCF, 3/16/2016)

Strikeouts: 7, twice (last at FGCU, 4/5/2016)

Walks: 4, twice (last vs. UCF, 4/13/2016)

CAREER	STAT	ISTICS
--------	------	--------

OMILEELI										
YEAR	ERA	W-L	APP	IP	Н	R	ER	BB	SO	B/AVG
2016	2.21	5-0	8	40.2	32	10	10	17	34	.224
YEAR 2016 2015	1.93	0-0	10	14.0	13	5	3	7	10	.236
CAREER	2.22	5-0	18	54.2	43	15	13	24	44	









2016 Miami Hurricanes Baseball Overall Statistics for Miami (FL) (as of Apr 13, 2016) (All games Sorted by Batting avg)



Record: 27-4 Home: 22-3 Away: 5-1 ACC: 11-2

Player	avg	gp-gs	ab	r	h	2b	3b	hr	rbi	tb	slg%	bb	hp	so	gdp	ob%	sf	sh	sb-att	ро	а	e	fld%
Zack Collins	.429	31-31	91	27	39	5	0	7	36	65	.714	39	2	21	2	.588	4	0	0-1	207	10	3	.986
Carl Chester	.393	31-31	117	29	46	8	0	0	16	54	.462	13	11	19	1	.490	2	7	7-12	87	0	0	1.000
Brandon Lopez	.374	25-25	91	19	34	8	0	0	16	42	.462	9	4	13	3	.448	1	5	0-1	37	65	4	.962
Johnny Ruiz	.330	31-31	115	19	38	6	0	1	25	47	.409	16	1	24	3	.407	3	1	2-5	72	79	3	.981
Edgar Michelangeli	.312	30-30	109	17	34	4	1	0	17	40	.367	9	1	25	3	.364	2	3	1-3	25	45	1	.986
Christopher Barr	.248	31-31	121	20	30	1	2	0	12	35	.289	11	6	22	3	.336	2	8	7-7	249	22	2	.993
Willie Abreu	.245	31-31	110	23	27	6	1	5	25	50	.455	9	5	38	1	.331	0	6	3-5	74	3	0	1.000
Jacob Heyward	.225	31-31	102	20	23	5	0	2	16	34	.333	27	6	26	0	.412	1	2	5-7	45	1	1	.979
Randy Batista	.213	24-14	47	11	10	0	0	0	4	10	.213	11	3	13	2	.387	1	5	2-3	6	16	2	.917
Joe Gomez	.556	7-1	9	5	5	2	0	0	3	7	.778	0	1	2	0	.545	1	0	0-0	15	2	0	1.000
Peter Crocitto	.212	15-9	33	5	7	1	0	0	1	8	.242	2	2	6	1	.297	0	1	0-0	5	0	0	1.000
Ryan Alvarez	.143	7-0	7	0	1	0	0	0	0	1	.143	1	0	3	0	.250	0	0	0-0	1	0	0	1.000
Romy Gonzalez	.137	17-14	51	7	7	4	0	0	5	11	.216	2	1	17	1	.185	0	4	0-0	6	18	3	.889
Barry Buchowski	.000	5-0	3	0	0	0	0	0	1	0	.000	0	0	2	0	.000	1	0	0-0	2	0	0	1.000
Totals	.299	31	1006	202	301	50	4	15	177	404	.402	149	43	231	20	.405	18	42	27-44	843	316	21	.982
Opponents	.233	31	1031	113	240	38	3	25	107	359	.348	108	18	224	20	.313	12	15	17-28	785	311	53	.954

LOB - Team (272), Opp (228). DPs turned - Team (21), Opp (27). CI - Team (0), Opp (1).

(All games Sorted by Earned run avg)

Player	era	w-l	app gs	cg	sho	sv	ip	h	r	er	bb	so	2b	3b	hr	b/avg	wp	hp	bk s	sfa s	sha
Jesse Lepore	2.21	5-0	8 7	0	0/1	0	40.2	32	10	10	17	34	4	0	3	.224	1	2	0	1	2
Danny Garcia	2.40	5-2	8 8	0	0/0	0	45.0	41	16	12	16	23	5	0	4	.250	1	2	0	2	4
Michael Mediavilla	2.58	6-0	8 8	0	0/1	0	45.1	32	15	13	19	43	9	0	5	.200	1	5	0	3	1
Thomas Woodrey	4.89	3-2	7 7	0	0/1	0	38.2	40	24	21	14	24	4	0	7	.268	1	3	0	1	4
Devin Meyer	0.00	0-0	2 0	0	0/0	0	2.0	1	0	0	1	0	0	0	0	.167	0	0	0	0	0
Bryan Garcia	2.18	2-0	17 0	0	0/2	10	20.2	10	5	5	7	35	3	0	2	.139	2	0	0	0	1
Ryan Guerra	2.45	0-0	1 0	0	0/0	0	3.2	1	1	1	2	3	0	0	0	.083	0	1	0	0	0
Cooper Hammond	3.18	0-0	7 0	0	0/1	0	5.2	2	2	2	0	6	1	0	0	.100	0	0	0	0	0
Isaiah Musa	3.38	0-0	7 0	0	0/0	0	8.0	4	3	3	9	6	0	0	0	.148	0	0	0	0	0
Keven Pimentel	3.54	2-0	9 1	0	0/0	0	20.1	24	11	8	6	13	4	1	3	.286	1	1	0	1	2
Frankie Bartow	3.86	2-0	20 0	0	0/2	0	23.1	26	10	10	4	7	7	1	0	.292	0	1	1	3	1
Andrew Cabezas	5.13	2-0	14 0	0	0/0	0	26.1	24	15	15	12	30	1	1	1	.245	2	3	1	1	0
Daniel Epstein	6.75	0-0	2 0	0	0/1	0	1.1	3	1	1	1	0	0	0	0	.429	0	0	0	0	0
Totals	3.23	27-4	31 31	0	3/3	10	281.0	240	113	101	108	224	38	3	25	.233	9	18	2	12	15
Opponents	5.37	4-27	31 31	1	1/0	1	261.2	301	202	156	149	231	50	4	15	.299	35	43	2	18	42

PB - Team (1), Collins, Z. 1, Opp (4). Pickoffs - Team (12), Mediavilla 4, Garcia, D. 3, Lepore, J. 3, Woodrey, T. 1, Cabezas, A. 1, Opp (7).









2016 Miami Hurricanes Baseball Conference statistics for Miami (FL) (as of Apr 10, 2016) (ACC games only Sorted by Batting avg)



Record: 11-2 Home: 8-1 Away: 3-1 ACC: 11-2

Player	avg	gp-gs	ab	r	h	2b	3b	hr	rbi	tb	slg%	bb	hp	so (gdp	ob%	sf	sh	sb-att	ро	а	e fld%
Zack Collins	.462	13-13	39	14	18	4	0	4	21	34	.872	17	0	9	0	.583	4	0	0-0	96	3	0 1.000
Carl Chester	.451	13-13	51	13	23	3	0	0	8	26	.510	8	4	9	0	.547	1	3	3-4	42	0	0 1.000
Johnny Ruiz	.340	13-13	50	11	17	2	0	1	8	22	.440	9	0	14	3	.433	1	0	1-3	31	30	3 .953
Brandon Lopez	.333	13-13	51	10	17	4	0	0	9	21	.412	4	2	4	2	.404	0	4	0-0	14	32	2 .958
Edgar Michelangeli	.275	13-13	51	7	14	2	1	0	9	18	.353	3	0	13	0	.309	1	2	0-1	13	27	1 .976
Willie Abreu	.260	13-13	50	12	13	5	0	3	13	27	.540	3	3	18	0	.339	0	2	2-2	31	2	0 1.000
Christopher Barr	.226	13-13	53	9	12	0	1	0	4	14	.264	6	1	9	2	.317	0	6	3-3	96	9	2 .981
Jacob Heyward	.217	13-13	46	8	10	3	0	2	10	19	.413	11	3	12	0	.393	1	0	1-2	19	0	0 1.000
Randy Batista	.190	11-7	21	7	4	0	0	0	1	4	.190	5	1	6	0	.357	1	3	1-1	0	1	0 1.000
Joe Gomez	.333	3-0	3	1	1	0	0	0	0	1	.333	0	0	0	0	.333	0	0	0-0	6	0	0 1.000
Peter Crocitto	.235	7-5	17	4	4	0	0	0	1	4	.235	1	1	3	1	.316	0	0	0-0	0	0	0 .000
Romy Gonzalez	.000	3-1	5	0	0	0	0	0	1	0	.000	0	0	2	0	.000	0	1	0-0	0	1	0 1.000
Ryan Alvarez	.000	2-0	2	0	0	0	0	0	0	0	.000	0	0	1	0	.000	0	0	0-0	0	0	0 .000
Barry Buchowski	.000	1-0	1	0	0	0	0	0	0	0	.000	0	0	1	0	.000	0	0	0-0	1	0	0 1.000
Totals	.302	13	440	96	133	23	2	10	85	190	.432	67	15	101	8	.405	9	21	11-16	354	117	9 .981
Opponents	.257	13	451	63	116	23	2	16	60	191	.424	54	10	101	8	.344	8	5	7-11	336	143	27 .947

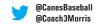
LOB - Team (120), Opp (111). DPs turned - Team (9), Opp (9).

(ACC games only Sorted by Earned run avg)

	I	_				- 1	_	_				- 1			_	1		_		_	_
Player	era	w-l	app gs	cg	sho	sv	ip	<u>h</u>	r	er	bb	so	2b	3b	hr	b/avg	wp	hp	bk s	sfa s	<u>sha</u>
Andrew Cabezas	2.45	2-0	7 0	0	0/0	0	14.2	11	4	4	4	18	0	0	0	.212	1	1	1	1	0
Michael Mediavilla	3.49	3-0	5 5	0	0/0	0	28.1	23	12	11	11	27	8	0	5	.225	0	4	0	2	1
Danny Garcia	3.57	2-1	4 4	0	0/0	0	22.2	23	12	9	12	14	4	0	4	.258	1	1	0	2	2
Thomas Woodrey	6.53	1-1	4 4	0	0/0	0	20.2	27	18	15	10	10	3	0	4	.314	1	2	0	1	2
Ryan Guerra	2.45	0-0	1 0	0	0/0	0	3.2	1	1	1	2	3	0	0	0	.083	0	1	0	0	0
Frankie Bartow	2.89	1-0	9 0	0	0/0	0	9.1	10	3	3	3	4	3	1	0	.286	0	0	1	2	0
Bryan Garcia	3.72	2-0	7 0	0	0/0	3	9.2	6	4	4	2	18	3	0	1	.171	1	0	0	0	0
Keven Pimentel	7.50	0-0	4 0	0	0/0	0	6.0	11	5	5	3	5	2	1	2	.393	0	1	0	0	0
Isaiah Musa	10.12	0-0	3 0	0	0/0	0	2.2	2	3	3	6	2	0	0	0	.222	0	0	0	0	0
Daniel Epstein	27.00	0-0	1 0	0	0/0	0	0.1	2	1	1	1	0	0	0	0	.667	0	0	0	0	0
Totals	4.27	11-2	13 13	0	0/0	3	118.0	116	63	56	54	101	23	2	16	.257	4	10	2	8	5
Opponents	6.03	2-11	13 13	0	0/0	1	112.0	133	96	75	67	101	23	2	10	.302	12	15	0	9	21

PB - Team (1), Collins, Z. 1, Opp (3). Pickoffs - Team (4), Mediavilla 3, Cabezas, A. 1, Opp (3).











2016 Miami Hurricanes Baseball Games Summary for Miami (FL) (as of Apr 13, 2016) (All games)



Score by innings	1	2	3	4	5	6	7	8	9	EX	Total
Miami (FL)	19	17	25	27	25	28	17	22	20	2	202
Opponents	18	13	11	7	8	12	13	23	8	0	113

3		10	13		′	U	12	13	23	O	U	113
	Record	when a		27-4					After	6 lea	adina	24-0
	Co	onferen		11-2						tra		2-4
		onferen		16-2							. tied	1-0
		ne game		22-3						7 lea		25-0 1-4
		ay game eutral si		5-1 0-0					• • • • •	tra	. tied	1-4
		ay game		8-3					After	8 lea		24-0
	Nig	ht game	es	19-1						tra		1-4
	vs Le	eft start	er	12-2							. tied	2-0
		ht start		15-2					11:F O I			17.2
		ın game ın game		4-1 3-0				ı	Hit 0 ا	nome home		17-2 7-2
		ın gamı		9-2					. 2+ l			3-0
		a inning		2-0				•				5 0
		Shutou	ts	3-1			Op		ent 0 l			14-1
	Cassina	0 2						• • • •	1	-		7-2
	Scoring	3-5 rui		1-1 7-3						2+	пкs	6-1
		6-9 rui	_	13-0					Mad	le 0 e	rrors	16-1
		10+ rui	-	6-0						1		6-2
_	_									2+ e	rrors	5-1
O	pponent			11-0				0		۰ ۵ ۵		1 2
		3-5 rui 6-9 rui		13-2 3-1				Opp	. mac	ie u e 1		1-2 11-0
		10+ rui		0-1								15-2
	pred in 1			11-1					ut-hit			21-0
C	pp. scoi	red in 1 cores fir		6-4 18-0			(Out-	hit by	oppo ts are		4-4 2-0
	Opp. sc			9-4					П	is are	e tieu	2-0
	орр. эс	20103 111	J.	٠,								
	າ team s					_		_	_	_	_	4.0
0)-1	1 0-0	2 1-0	3 0-3	4 3-0	1	5 4-0	3-	-	7 5-0	8 4-(10+ 6-0
)-T	0-0	T-0	0-3	5-0	,	4-0	٦-	0	5-0	4-(<i>J</i> 1-0	, 0-0

Record whe

Runs W-L								
Recor	d when	oppor	nent sc	ores:				

Record	wiieii	oppoi	ienii sc	ores:							
Runs											
W-L	3-0	2-0	6-0	4-0	8-1	1-1	2-0	0-1	1-0	0-0	0-1

Record when leading after:

Inn.	1	2	3	4	5	6	7	8
W-L	10-1	13-1	15-1	18-0	23-0	24-0	25-0	24-0

Record when trailing after:

Inn.	1	2	3	4	5	6	7	8
W-L	6-3	5-3	4-3	3-3	1-4	2-4	1-4	1-4

Record when tied after:

Inn.	1	2	3	4	5	6	7	8
W-I	11-0	9-0	8-0	6-1	3-0	1-0	1-0	2-0

Current winning streak: 11 Longest winning streak: 11 Longest losing streak: 1

Home attendance : 75284 (25 dates avg = 3011) Away attendance : 7955 (6 dates avg = 1325) Total attendance: 83239 (31 dates avg = 2685)











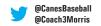
2016 Miami Hurricanes Baseball Game Results for Miami (FL) (as of Apr 13, 2016) (All games)



Date	Opponent		Score	Inns	Overall	ACC	Pitcher of record	Attend	Time
Feb 19, 2016	RUTGERS	W	4-1	9	1-0-0	0-0-0	Woodrey, T. (W 1-0)	3299	2:28
Feb 20, 2016	RUTGERS	W	2-0	9	2-0-0	0-0-0	Mediavilla (W 1-0)	3047	2:23
Feb 21, 2016	RUTGERS	W	8-1	9	3-0-0	0-0-0	Garcia, D. (W 1-0)	2888	2:52
Feb 24, 2016	ST. THOMAS	W	7-6	(10)	4-0-0	0-0-0	Bartow, F. (W 1-0)	2470	10:1
Feb 26, 2016	#1 FLORIDA	L	0-5	9	4-1-0	0-0-0	Woodrey, T. (L 1-1)	4147	2:25
Feb 27, 2016	#1 FLORIDA	W	5-3	9	5-1-0	0-0-0	Mediavilla (W 2-0)	4999	3:24
Feb 28, 2016	#1 FLORIDA	L	3-7	9	5-2-0	0-0-0	Garcia, D. (L 1-1)	4784	3:03
Mar 02, 2016	FLORIDA GULF COAST	W	6-2	9	6-2-0	0-0-0	Lepore, J. (W 1-0)	2289	2:50
Mar 04, 2016	MANHATTAN	W	10-0	9	7-2-0	0-0-0	Woodrey, T. (W 2-1)	2608	2:32
Mar 05, 2016	MANHATTAN	W	14-4	9	8-2-0	0-0-0	Mediavilla (W 3-0)	2734	3:03
Mar 06, 2016	MANHATTAN	W	7-4	9	9-2-0	0-0-0	Garcia, D. (W 2-1)	2659	2:29
Mar 08, 2016	MAINE	W	6-2	9	10-2-0	0-0-0	Lepore, J. (W 2-0)	2411	2:38
Mar 09, 2016	STETSON	W	4-2	9	11-2-0	0-0-0	Pimentel, K. (W 1-0)	2393	2:37
* Mar 11, 2016	at Virginia Tech	L	3-14	9	11-3-0	0-1-0	Woodrey, T. (L 2-2)	1053	3:03
* Mar 12, 2016	at Virginia Tech	W	11-6	9	12-3-0	1-1-0	Cabezas, A. (W 1-0)	1457	3:21
* Mar 13, 2016	at Virginia Tech	W	7-2	9	13-3-0	2-1-0	Garcia, D. (W 3-1)	357	2:36
Mar 16, 2016	at UCF	W	5-2	9	14-3-0	2-1-0	Lepore, J. (W 3-0)	2434	3:35
* Mar 18, 2016	#4 LOUISVILLE	W	8-4	9	15-3-0	3-1-0	Garcia, B. (W 1-0)	2905	3:19
* Mar 19, 2016	#4 LOUISVILLE	W	6-3	9	16-3-0	4-1-0	Mediavilla (W 4-0)	3316	3:07
* Mar 20, 2016	#4 LOUISVILLE	L	3-4	9	16-4-0	4-2-0	Garcia, D. (L 3-2)	2503	2:47
Mar 23, 2016	BETHUNE-COOKMAN	W	5-4	9	17-4-0	4-2-0	Pimentel, K. (W 2-0)	2430	2:33
* Mar 25, 2016	#17 CLEMSON	W	9-8	9	18-4-0	5-2-0	Garcia, B. (W 2-0)	2811	3:58
* Mar 26, 2016	#17 CLEMSON	W	5-4	(11)	19-4-0	6-2-0	Bartow, F. (W 2-0)	3246	4:28
* Mar 27, 2016	#17 CLEMSON	W	10-5	9	20-4-0	7-2-0	Garcia, D. (W 4-2)	2480	3:05
* Apr 01, 2016	#9 NORTH CAROLINA	W	10-4	9	21-4-0	8-2-0	Woodrey, T. (W 3-2)	3243	3:28
* Apr 02, 2016	#9 NORTH CAROLINA	W	7-3	9	22-4-0	9-2-0	Mediavilla (W 5-0)	3441	2:47
* Apr 03, 2016	#9 NORTH CAROLINA	W	7-4	9	23-4-0	10-2-0	Cabezas, A. (W 2-0)	3125	3:30
Apr 05, 2016	at Florida Gulf Coast	W	4-0	9	24-4-0	10-2-0	Lepore, J. (W 4-0)	2254	2:46
* Apr 10, 2016	at Notre Dame	W	10-2	9	25-4-0	11-2-0	Mediavilla (W 6-0)	400	3:10
Apr 12, 2016	NOVA SOUTHEASTERN	W	8-3	9	26-4-0	11-2-0	Garcia, D. (W 5-2)	2395	2:47
Apr 13, 2016	UCF	W	8-4	9	27-4-0	11-2-0	Lepore, J. (W 5-0)	2661	3:36

^{* =} Conference game







⁽⁾ extra inning game





2016 Miami Hurricanes Baseball Miscellaneous Stats for Miami (FL) (as of Apr 13, 2016) (All games)



Multiple Hit Games	2	3	4	5+	Total
Carl Chester	9	6	-	_	15
Zack Collins	13	2	_	_	15
Johnny Ruiz	7	3	1	-	11
Brandon Lopez	6	4	-	-	10
Edgar Michelangeli	4	4	1	-	9
Willie Abreu	9	-	-	-	9
Christopher Barr	7	1	-	-	8
Jacob Heyward	3	1	-	-	4
Joe Gomez	1	-	-	-	1
Randy Batista	1	-	-	-	1
Peter Crocitto	1	-	-	-	1
TEAM	61	21	2	0	84

Multiple RBI Games	2	3	4	5+	Total
Zack Collins	2	3	2	1	8
Willie Abreu	5	-	1	1	7
Brandon Lopez	3	1	-	-	4
Johnny Ruiz	1	2	1	-	4
Edgar Michelangeli	3	1	-	-	4
Jacob Heyward	4	-	-	-	4
Carl Chester	3	-	-	-	3
Romy Gonzalez	2	-	-	-	2
Christopher Barr	2	-	-	-	2
Randy Batista	1	-	-	-	1
TEAM	26	7	4	2	39

Hitting Streaks	Longest	Current
Brandon Lopez	7	4
Carl Chester	7	3
Jacob Heyward	6	1
Christopher Barr	5	1
Edgar Michelangeli	5	4
Johnny Ruiz	4	-
Romy Gonzalez	4	-
Joe Gomez	4	4
Zack Collins	4	-
Willie Abreu	2	-
Randy Batista	2	1
Peter Crocitto	2	-
Ryan Alvarez	1	-

Reached Base Streaks	Longest	Current
Zack Collins	26	26
Brandon Lopez	15	15
Carl Chester	11	11
Willie Abreu	11	3
Johnny Ruiz	10	4
Jacob Heyward	10	10
Christopher Barr	9	1
Edgar Michelangeli	7	4
Romy Gonzalez	4	-
Joe Gomez	4	4
Randy Batista	3	1
Peter Crocitto	3	-
Ryan Alvarez	2	2







2015 Miami Hurricanes Baseball Duke at #12 Miami (FL)



Apr 03, 2015 at Coral Gables, Fla. (Mark Light Field)

Duke 3 (19-11,4-9 ACC)

Miami (FL) 4 (22-9,9-4 ACC)

Player	ab	r	h	rbi	bb	so	ро	а	lob	Player		r	h	rbi	bb	so	ро	а	lob
Andy Perez 2b	4	0	1	0	0	0	0	1	2	Carl Chester If	4	0	1	1	0	3	3	0	0
Mike Rosenfeld c	3	1	0	0	1	1	13	1	0	Ricky Eusebio cf	5	0	3	0	0	1	2	0	0
Peter Zyla rf	3	1	1	1	0	1	0	0	0	David Thompson 3b	5	0	1	0	0	2	0	4	4
Cris Perez dh	4	0	0	0	0	1	0	0	0	Zack Collins dh	4	0	1	0	0	1	0	0	1
Jalen Phillips If	4	0	0	0	0	1	2	0	2	George Iskenderian 2b	5	2	3	0	0	1	0	4	0
Jack Labosky 3b	2	0	0	0	1	0	0	1	0	Willie Abreu rf	3	2	2	0	1	1	3	0	0
Grant McCabe ph	1	0	0	0	0	0	0	0	0	Jacob Heyward rf	1	0	0	0	0	1	0	0	3
Justin Bellinger 1b	4	0	1	0	0	1	5	1	0	Garrett Kennedy c	3	0	2	3	1	0	6	0	0
Michael Smiciklas cf	3	0	0	0	0	1	3	0	1	Brandon Lopez ss	2	0	0	0	2	1	1	2	2
Max Miller ss	3	1	1	0	0	0	1	2	0	Christopher Barr 1b	3	0	0	0	1	2	11	1	4
Dillon Haviland p	0	0	0	0	0	0	0	0	0	Thomas Woodrey p	0	0	0	0	0	0	1	0	0
Luke Whitten p	0	0	0	0	0	0	0	2	0	Michael Mediavilla p	0	0	0	0	0	0	0	1	0
Mitch Stallings p	0	0	0	0	0	0	0	0	0	Cooper Hammond p	0	0	0	0	0	0	0	0	0
Sarkis Ohanian p	0	0	0	0	0	0	0	0	0	Bryan Garcia p	0	0	0	0	0	0	0	0	0
Totals	31	3	4	1	2	6	24	8	5	Totals	35	4	13	4	5	13	27	12	14

Score by Innings	1	2	3	4	5	6	7	8	9	R	<u>H</u>	<u> </u>
Duke	0	0	0	2	0	0	0	1	0	3	4	1
Miami (FL)	0	2	0	0	0	0	2	0	Χ	4	13	1

E - Bellinger, J(4); Iskenderian(11). LOB - Duke 5; Miami 14. 2B - Abreu, W. 2(5). 3B - Zyla, P.(3); Collins, Z.(3). HBP - Zyla, P.; Smiciklas, M; Collins, Z.. SF - Chester, C.(1). SB - Iskenderian(11). CS - Eusebio, R.(2).

<u>Duke</u>	ip	h	r	er	bb	so	ab	bf	np	Miami (FL)	ip	h	r	er	bb	so	ab	bf	np
Dillon Haviland	2.0	4	2	2	1	3	10	12	61	Thomas Woodrey	6.0	2	2	1	1	2	20	22	92
Luke Whitten	2.0	3	0	0	2	1	7	9	40	Michael Mediavilla	1.0	0	0	0	1	1	3	4	23
Mitch Stallings	2.1	4	2	2	2	4	11	13	54	Cooper Hammond	0.1	2	1	1	0	0	3	3	16
Sarkis Ohanian	1.2	2	0	0	0	5	7	8	44	Bryan Garcia	1.2	0	0	0	0	3	5	6	34

Win - Mediavilla (1-0). Loss - Stallings, M (3-4). Save - Garcia, B. (6).

WP - Stallings, M(4); Ohanian, S.(5); Garcia, B. 2(5). HBP - by Woodrey, T. (Smiciklas, M); by Garcia, B. (Zyla, P.); by Ohanian, S. (Collins, Z.). Pitches/strikes: Haviland, D. 61/33; Whitten, L. 40/22; Stallings, M 54/30; Ohanian, S. 44/29; Woodrey, T. 92/57; Mediavilla 23/12; Hammond, C. 16/10; Garcia, B. 34/23.

Umpires - HP: Randal Dulin 1B: Daniel Collins 3B: Anthony Carilli

Start: 7:05 p.m Time: 4:03 Attendance: 2509











2015 Miami Hurricanes Baseball Duke at #12 Miami (FL)



Apr 04, 2015 at Coral Gables, Fla. (Mark Light Field)

Duke 2 (19-12,4-10 ACC)

Miami (FL) 3 (23-9,10-4 ACC)

Player	ab	r	h	rbi	bb	so	ро	а	lob	Player	ab	r
Andy Perez 2b	5	1	2	0	0	0	2	6	2	Ricky Eusebio cf	4	1
Mike Rosenfeld c	4	0	3	0	0	0	5	0	0	Garrett Kennedy dh	4	0
Peter Zyla rf	4	0	0	0	0	1	3	0	1	Jacob Heyward pr	0	0
Cris Perez dh	3	0	0	0	0	3	0	0	1	David Thompson 3b	3	0
Cameron Neal ph/dh	1	0	0	0	0	1	0	0	0	Zack Collins c	3	1
Justin Bellinger 1b	3	0	0	0	1	3	10	0	1	George Iskenderian 2b	4	0
Jack Labosky 3b	3	0	1	0	0	1	0	0	0	Willie Abreu rf	4	0
Grant McCabe ph	0	0	0	0	1	0	0	0	0	Brandon Lopez ss	2	0
Johnathan Lloyd pr	0	0	0	0	0	0	0	0	0	Christopher Barr 1b	3	0
Michael Smiciklas If	4	0	1	0	0	2	2	0	2	Carl Chester If	2	1
Evan Dougherty cf	4	0	0	0	0	1	1	0	1	Andrew Suarez p	0	0
Max Miller ss	4	1	2	0	0	0	1	3	0	Bryan Garcia p	0	0
Andrew Istler p	0	0	0	0	0	0	0	2	0	Totals	29	3
Kenny Koplove p	0	0	0	0	0	0	0	0	0			
Totals	35	2	9	0	2	12	24	11	8			

Player	ab	r	h	rbi	bb	so	ро	а	lob
Ricky Eusebio cf	4	1	1	0	0	0	1	0	0
Garrett Kennedy dh	4	0	3	2	0	0	0	0	0
Jacob Heyward pr	0	0	0	0	0	0	0	0	0
David Thompson 3b	3	0	0	0	0	0	1	0	2
Zack Collins c	3	1	1	1	1	1	10	3	0
George Iskenderian 2b	4	0	2	0	0	1	0	6	0
Willie Abreu rf	4	0	0	0	0	0	0	0	2
Brandon Lopez ss	2	0	0	0	1	2	2	2	0
Christopher Barr 1b	3	0	1	0	0	0	12	0	2
Carl Chester If	2	1	0	0	1	1	0	0	0
Andrew Suarez p	0	0	0	0	0	0	1	1	0
Bryan Garcia p	0	0	0	0	0	0	0	1	0
Totals	29	3	8	3	3	5	27	13	6

Score by Innings	1	2	3	4	5	6	7	8	9	R	Н	<u>E</u>
Duke	0	0	2	0	0	0	0	0	0	2	9	0
Miami (FL)	0	0	0	0	2	1	0	0	Χ	3	8	2

E - Thompson, D.(6); Iskenderian(12). DP - Duke 1; Miami 1. LOB - Duke 8; Miami 6. 2B - Eusebio, R.(8). HR -Collins, Z.(4). SH - Thompson, D.(3). SB - Rosenfeld, M(6). CS - Rosenfeld, M(1).

Duke	ip	h	r	er	bb	so	ab	bf	np	Miami (FL)	ip	h	r	er	bb	so	ab	bf	np
Andrew Istler	7.1	8	3	3	2	5	27	30	100	Andrew Suarez	8.0	8	2	0	1	12	31	32	105
Kenny Koplove	0.2	0	0	0	1	0	2	3	8	Bryan Garcia	1.0	1	0	0	1	0	4	5	21

Win - Suarez, A. (3-0). Loss - Istler, A. (2-2). Save - Garcia, B. (7).

WP - Suarez, A.(2). Pitches/strikes: Istler, A. 100/64; Koplove, K. 8/3; Suarez, A. 105/72; Garcia, B. 21/15.

Umpires - HP: Daniel Collins 1B: Anthony Carilli 3B: Randal Dulin

Start: 7:05 p.m Time: 2:31 Attendance: 2916

Weather: 78 Sunny ESE 12mph









2015 Miami Hurricanes Baseball Duke at #12 Miami (FL)



Apr 05, 2015 at Coral Gables, Fla. (Mark Light Field)

Duke 0 (19-13,4-11 ACC)

Miami (FL) 10 (24-9,11-4 ACC)

Player	ab	r	h	rbi	bb	so	ро	а	lob
Andy Perez 2b	3	0	0	0	0	1	0	0	0
Daniel Calabretta ph	1	0	1	0	0	0	0	0	0
Grant McCabe dh	3	0	0	0	0	0	0	0	0
Ryan Day p/ph	1	0	1	0	0	0	0	0	0
Mike Rosenfeld c	2	0	0	0	1	1	5	1	0
Cris Perez c	1	0	0	0	0	0	1	0	2
Peter Zyla rf	3	0	1	0	0	0	1	0	0
Jack Labosky 3b	3	0	0	0	0	0	2	2	0
Justin Bellinger 1b	3	0	0	0	0	0	9	0	0
Max Miller ss	3	0	0	0	0	1	0	2	1
Michael Smiciklas If	2	0	0	0	0	0	2	0	0
Johnathan Lloyd ph	1	0	0	0	0	0	0	0	0
Evan Dougherty cf	2	0	0	0	0	0	3	0	0
Cameron Neal cf	1	0	0	0	0	0	1	0	0
Bailey Clark p	0	0	0	0	0	0	0	0	0
Mitch Stallings p	0	0	0	0	0	0	0	0	0
Luke Whitten p	0	0	0	0	0	0	0	0	0
James Ziemba p	0	0	0	0	0	0	0	0	0
Karl Blum p	0	0	0	0	0	0	0	0	0
Chris McGrath p	0	0	0	0	0	0	0	0	0
Totals	29	0	3	0	1	3	24	5	3

Player	ab	r	h	rbi	bb	so	ро	а	lob
Ricky Eusebio cf	4	1	1	0	0	2	4	0	0
Jacob Heyward rf	1	0	0	0	0	1	1	0	0
Garrett Kennedy c	4	3	3	1	1	0	3	0	0
George Iskenderian ss	5	2	3	3	0	0	2	3	0
Zack Collins dh	4	0	1	0	0	1	0	0	1
Malik Rosier ph	1	0	0	0	0	0	0	0	0
David Thompson 3b	4	1	2	4	0	0	0	4	1
Edgar Michelangeli 3b	1	0	0	0	0	0	0	1	0
Willie Abreu rf	3	1	1	1	1	1	0	0	0
Carl Chester cf	1	0	0	0	0	0	1	0	0
Christopher Barr 1b	3	0	0	0	0	1	10	0	0
Peter Crocitto 1b	0	0	0	0	0	0	4	0	0
Johnny Ruiz 2b	2	1	2	1	2	0	1	3	0
Justin Smith If	3	1	0	0	1	1	1	0	6
Enrique Sosa p	0	0	0	0	0	0	0	0	0
Daniel Briggi p	0	0	0	0	0	0	0	0	0
Ryan Otero p	0	0	0	0	0	0	0	0	0
Totals	36	10	13	10	5	7	27	11	8

Score by Innings	1	2	3	4	5	6	7	8	9	R	Н	E
Duke	0	0	0	0	0	0	0	0	0	0	3	1
Miami (FL)	0	0	5	1	0	4	0	0	Χ	10	13	0

E - Labosky, J.(8). DP - Duke 1; Miami 1. LOB - Duke 3; Miami 8. 3B - Kennedy, G.(1). HR - Thompson, D.(9). HBP - Barr, C.. SB - Zyla, P.(1); Iskenderian(12).

Duke	ip	h	r	er	bb	so	ab	bf	np
Bailey Clark	2.0	4	4	3	1	1	10	11	41
Mitch Stallings	0.2	3	1	1	1	2	5	6	23
Luke Whitten	1.1	3	1	1	0	0	6	6	15
James Ziemba	1.0	0	0	0	1	2	3	4	22
Karl Blum	0.2	2	4	4	2	1	4	7	28
Chris McGrath	1.1	1	0	0	0	1	5	5	21
Ryan Day	1.0	0	0	0	0	0	3	3	13

Miami (FL)	ip	h	r	er	bb	so	ab	bf	np
Enrique Sosa	6.1	1	0	0	1	3	20	21	62
Daniel Briggi	1.2	0	0	0	0	0	4	4	17
Ryan Otero	1 0	2	Λ	Λ	Λ	Λ	5	5	12

Win - Sosa, E. (4-3). Loss - Clark, B. (2-2). Save - None.

WP - Clark, B.(2). HBP - by Blum, K. (Barr, C.). PB - Rosenfeld, M(7). Pitches/strikes: Clark, B. 41/23; Stallings, M 23/13; Whitten, L. 15/9; Ziemba, J. 22/14; Blum, K. 28/14; McGrath, C. 21/12; Day, R. 13/8; Sosa, E. 62/41; Briggi, D. 17/10; Otero, R. 12/7.

Umpires - HP: Anthony Carilli 1B: Randal Dulin 3B: Daniel Collins

Start: 1:03 p.m Time: 2:53 Attendance: 2291

Weather: Partly Cloudy 81 deg. E11mph Clark, B. faced 4 batters in the 3rd.





