

2015 Miami Baseball **Game Notes**

Miami Athletic Communications • 5821 San Amaro Drive • Coral Gables, FL 33146

HurricaneSports.com • Facebook: Facebook.com/TheUBaseball • Twitter: @CanesBaseball • Instagram: @TheUBaseball Home to Four National Championships (1982, 1985, 1999, 2001) and 42 Consecutive NCAA Postseason Appearances

GAME INFORMATION

Dates: March 10, 2015 Game Times: 6:30 p.m.

Site: Fort Myers, Fla. / Swanson Stadium (1,500)

UM Student Radio: WVUM 90.5 FM | WVUM.org (all games)

Live Stats: FGCUAthletics.com

Twitter Updates: @CanesBaseball / @MiamiHurricanes

Postgame Recap: HurricaneSports.com

Series History: Miami leads, 12-1-0 Coral Gables: Miami leads, 8-1 Fort Myers: Miami leads, 4-0

Neutral Site: N/A

First Meeting: April 8, 2008 - Miami won, 4-2 (11 innings)

Last Meeting: March 4, 2015 - Miami won 7-3

Streak: Miami, four wins

#19 MIAMI

10-6, 1-2 ACC

44-19, 24-6 ACC (first place, Coastal)

Last Game: March 8, 2015

4-5 loss, at No. 17 Louisville

Head Coach: Jim Morris (Elon, 1973) DI Career: 1,445-637-4 (34th season) at IIM: 941-370-3 (22nd season)

Projected Starter: R-JR RHP Ryan Otero (0-0, 5.23 ERA)

FGCU

8-8-1, 0-0 ASUN

2014: 39-22, 19-8 ASun (first place, conference)

Last Game: March 8, 2015


15-4 win, Western Michigan

Head Coach: Dave Tollett (Tusculum, 1998) DI Career: 442-246-2 (13th season) at FGCU: 442-246-2 (13th season)

Projected Starter: SR LHP Nick Deckert (0-0, 6.43 ERA)

UM ATHLETICS COMMUNICATIONS

Camron Ghorbi (Miami, 2011) c.ghorbi@miami.edu | @CamronGhorbi (305) 284-3230 (office) (786) 877-7329 (cell)



GAME 17

FORT MYERS, FL. (SWANSON STADIUM)



Career Division I Record: 1,445-637-4 (34th season) | Record at Miami: 941-370-3 (22nd season)



FLORIDA GULF COAST EAGLES (8-8-1, 0-0 A-Sun)

Head Coach: Dave Tollett (Tusculum, 1988)

Career Division I Record: 442-246-2 (13th season) | Record at FGCU: 442-246-2 (13th season)

MIDWEEK STORY LINES

- After dropping its opening ACC series at No. 17 Louisville, No. 19 Miami makes the short trip to Fort Myers to play FGCU.
- Miami will be playing the Eagles at Swanson Stadium on FGCU's campus for the first time; UM is 12-1 all-time vs. FGCU.
- The Canes topped the Eagles last week at Mark Light Field (March 4) by a score of 7-3. Zack Collins went 2-for-3 with a HR.
- Miami finished its recent five-game homestand with a 4-1 record, and has an 8-1 record at Mark Light Field this season. Miami is ranked in the top 25 of nearly every major college baseball poll. The Hurricanes check in at #13 in Perfect
- Game's top 25, #19 by Baseball America, #20 in the USA TODAY Coaches Poll and #23 in Collegiate Baseball Newspaper.
- Junior George Iskenderian and sophomore Zack Collins are the only two players to have reached base in all 16 games. Sophomore Willie Abreu is hitting .364 over the last five games, behind Iskenderian (.391), with a team-high seven RBI.
- Jim Morris became just the eighth coach in Division I baseball history to accumulate 1,400 wins last year. With a 25-4
- win over Rutgers in early February, Morris moved into eighth in all-time wins (1,439) for any coach at a four-year college. A number of Hurricanes have earned 2015 Preseason All-America accolades, including Zack Collins, Bryan Garcia, Andrew Suarez & David Thompson. Collins was a unanimous first-team selection on all major Preseason All-America lists.
- Miami's team batting average (.297) ranks third-best in the ACC, while its team OBP (.416) is the ACC's highest mark.
- The UM offense tagged Louisville All-American Kyle Funkhouser for a career-high five runs and eight hits on March 7.
- Miami captured the 2014 ACC Baseball Regular Season Championship, finishing atop the ACC with a 24-6 record.

PROJECTED STARTERS



Miami: RHP Ryan Otero 0-0, 5.23 ERA




FGCU: **LHP Nick Deckert** 0-0, 6.43 ERA

TOP PERFORMERS



JR 3B George Iskenderian

- Bumped average to .400 after UofL
- Finished 8-for-14 (.571) against Cards
- Has reached base in all 16 games
- . Moved from SS to 3B during UF series
- Is perfect 6-6 on steal attempts • Picked by St. Louis in 2014 Draft



FR LHP Michael Mediavilla

- Ranks second with nine appearances
- Has emerged as top lefty reliever
- Allowed just one ER so far (1.12 ERA)
- 11 strikeouts and three walks
- Changeup, low 90's FB in repertoire
- Picked by Cincinnati in 2014 Draft

P01	POTENTIAL STARTING LINEUP												
Pos.	#	Player	AVG	AB	R	Н	2B	3B	HR	RBI	SB-SBA		
С	0	Zack Collins	.232	56	12	13	3	2	2	13	5-5		
1B	8	David Thompson	.293	58	12	17	4	1	1	13	1-2		
2B	4	Johnny Ruiz	.161	31	3	5	0	1	0	6	0-0		
SS	51	Brandon Lopez	.303	33	3	10	2	1	0	6	0-0		
3B	7	George Iskenderian	.400	60	16	24	5	1	0	9	6-6		
LF	45	Carl Chester	.261	69	14	18	2	1	2	9	4-7		
CF	2	Ricky Eusebio	.353	51	16	18	5	1	0	7	7-8		
RF	13	Willie Abreu	.288	59	8	17	3	0	0	12	0-0		
DH	42	Edgar Michelangeli	.333	27	4	9	3	0	0	3	1-1		



UNIVERSITY INFORMATION

Location	Coral Gables, Fla.
Enrollment	15,629
Founded	1925
Nickname	Hurricanes
Colors	Orange (PMS 1665), Green (PMS 3435) and White
President	Donna E. Shalala
Athletics Director	Blake James
Conference	Atlantic Coast Conference
Stadium / Capacity	Alex Rodriguez Park at Mark Light Field / 4,999

BASEBALL COACHING / SUPPORT STAFF

Head Coach	Jim Morris
Record at Miami / Seasons	941-370-3 (.717) / 21
Career Division I Record / Seasons	1,445-637-4 (.694) / 33
Career Coaching Record / Seasons	1,576-677-4 (.698) / 37

Assistant Coach / Recruiting Coordinator / HittingGino DiMare (Miami, 1998)Assistant Coach / PitchingJ.D. Arteaga (Miami, 2002)Assistant Coach / CatchersMichael DeLucia (Campbell, 2013)

Strength & Conditioning Coach
Athletic Trainer
Brian Gabriel (Incarnate Word, 1996)
Kenny Johnson (FIU, 2009)
Director of Baseball Operations / Camps
Robert "G.M." McDaniel (FIU, 2003)

PROGRAM HISTORY

First Year of Baseball	1940
All-Time Program Record	2,415-979-18 (.708)
College World Series Appearances / Last	23 / 2008
College World Series Record	47-38 (.553)
NCAA Regional Appearances/ Last	43 / 2014
NCAA Regional Record	119-43 (.734)
Last Postseason Opponent	Texas Tech / 2014 Coral Gables Regional

TEAM INFORMATION

2014 Overall Record	44-19
2014 ACC Record / Finish	24 - 6 / 1st Place (Coastal Division, ACC)
Letterwinners Returning / Lost	21 / 12

POSTSEASON HISTORY

National Championships: 4 (1982, 1985, 1999, 2001)

ACC Championships: 1 (2008)

College World Series Appearances: 23 (1974, 1978, 1979, 1980, 1981, 1982, 1984, 1985, 1986, 1988, 1989, 1992, 1994, 1995, 1996, 1997, 1998, 1999, 2001, 2003, 2004, 2006, 2008)

Super Regional Appearances: 10 (1999, 2000, 2001, 2002, 2003, 2004, 2005, 2006, 2008, 2010)

Super Regional Titles: 6 (1999, 2001, 2003, 2004, 2006, 2008)

NCAA Regional Appearances: 43 (1971, 1973, 1974, 1975, 1976, 1977, 1978, 1979, 1980, 1981, 1982, 1983, 1984, 1985, 1986, 1987, 1988, 1989, 1990, 1991, 1992, 1993, 1994, 1995, 1996, 1997, 1998, 1999, 2000, 2001, 2002, 2003, 2004, 2005, 2006, 2007, 2008, 2009, 2010, 2011, 2012, 2013, 2014)

NCAA Regional Titles: 27 (1974, 1978, 1979, 1980, 1981, 1982, 1984, 1985, 1986, 1988, 1989, 1992, 1994, 1995, 1996, 1997, 1998, 1999, 2001, 2002,

2003, 2004, 2005, 2006, 2008, 2010)

2015 SCHEDULE (10-6, 1-2 ACC)

DATE	DAY	OPPONENT	TIME (ET)	RESULT
Feb. 5	Thursday	First Pitch Banquet **	6:00 p.m.	
Feb. 7	Saturday	FanFest & Alumni Game**	4:00 p.m.	W (4-1)*
Feb. 13	Friday	RUTGERS	7:00 p.m.	W (5-2)
Feb. 14	Saturday	RUTGERS (G1)	2:00 p.m.	W (9-5)
Feb. 14	Saturday	RUTGERS (G2)	7:00 p.m.	W (9-3)
Feb. 15	Sunday	RUTGERS	1:00 p.m.	W (25-4)
Feb. 18	Wednesday		6:30 p.m.	L (3-5)
Feb. 20	Friday	at Florida	7:00 p.m.	L (3-4)
Feb. 21	Saturday	at Florida	7:30 p.m.	W (7-2)
Feb. 22	Sunday	at Florida	1:00 p.m.	L (1-2)
Feb. 25	Wednesday		6:00 p.m.	W (5-3)
Feb. 27	Friday	WRIGHT STATE	7:00 p.m.	W (8-7)
Feb. 28	Saturday	WRIGHT STATE	7:00 p.m.	W (4-3)
March 1	Sunday	WRIGHT STATE	1:00 p.m.	L (6-12)
March 3	Tuesday	at Miami Marlins (exhibition)	1:05 p.m.	L (1-7)
March 4	Wednesday	FGCU	6:00 p.m.	W (7-3)
March 7	Saturday	at Louisville* (G1)	1:00 p.m.	L (6-9)
March 7	Saturday	at Louisville* (G2)	4:10 p.m.	W (9-5)
March 8	Sunday	at Louisville*	1:00 p.m.	L (4-5)
March 10	Tuesday	at FGCU	6:30 p.m.	
March 11	,	STETSON	6:00 p.m.	
March 13	,	NC STATE*	7:00 p.m.	
March 14	Saturday	NC STATE*	7:00 p.m.	
March 15	Sunday	NC STATE*	1:00 p.m.	
March 17	Tuesday	ARMY	6:00 p.m.	
March 20	Friday	at Wake Forest*	6:00 p.m.	
March 21	Saturday	at Wake Forest*	4:00 p.m.	
March 22	Sunday	at Wake Forest*	1:00 p.m.	
March 25	Wednesday	FGCU	6:00 p.m.	
March 27	Friday	at North Carolina*	6:30 p.m.	
March 28	Saturday	at North Carolina*	3:00 p.m.	
March 29	Sunday	at North Carolina*	1:00 p.m.	
April 1	Wednesday	BETHUNE-COOKMAN	6:00 p.m.	
April 3	Friday	DUKE*	7:00 p.m.	
April 4	Saturday	DUKE*	7:00 p.m.	
April 5	Sunday	DUKE*	1:00 p.m.	
April 8	Wednesday		6:00 p.m.	
April 10	Friday	VIRGINIA TECH*	7:00 p.m.	
April 11	Saturday	VIRGINIA TECH*	7:00 p.m.	
April 12	Sunday	VIRGINIA TECH*	1:00 p.m.	
April 15	Wednesday	UCF	6:00 p.m.	
April 17	Friday	at Virginia*	6:00 p.m.	
April 18	Saturday	at Virginia*	4:00 p.m.	
April 19	Sunday	at Virginia*	1:00 p.m.	
April 22	Wednesday	FAU	6:00 p.m.	
April 24	Friday	FLORIDA STATE*	7:00 p.m.	
April 25	Saturday	FLORIDA STATE*	7:00 p.m.	
April 26	Sunday	FLORIDA STATE*	1:00 p.m.	
May 2	Caturday	at Pittsburgh* (G1)	1:00 n m	
May 2	Saturday Saturday	at Pittsburgh* (G2)	1:00 p.m. 7:00 p.m.	
May 3	Sunday	at Pittsburgh	1:00 p.m.	
May 6	Wednesday	BETHUNE-COOKMAN	6:00 p.m.	
May 8	Friday	NEW YORK TECH	7:00 p.m.	
May 9	Saturday	NEW YORK TECH	7:00 p.m.	
May 10	Sunday	NEW YORK TECH	1:00 p.m.	
May 14	Thursday	GEORGIA TECH*	7:00 p.m.	
May 15	Friday	GEORGIA TECH*	7:00 p.m.	
May 16	Saturday	GEORGIA TECH*	1:00 p.m.	
,			p	
May 20-24		2015 ACC Championship (Dur	ham, N.C)	
May 30 - Ju		2015 NCAA Baseball Champio		
.,			r	

* indicates Atlantic Coast Conference game







JB35EB3U

2015 UNIVERSITY OF MIAMI BASEBALL ROSTER

No.	Name	Pos.	B/T	HT.	WT.	Year	Hometown / High School / Previous School
0	Zack Collins	C	L/R	6-3	220	Soph.	Pembroke Pines, Fla. / American Heritage
2	Ricky Eusebio	OF	R/R	5-11	195	Jr.	Homestead, Fla. / Gulliver Prep
4	Johnny Ruiz	INF	L/R	5-11	195	Soph.	Coral Gables, Fla. / Westminster Christian
7	George Iskenderian	INF	R/R	6-0	190	Jr.	Englewood Cliffs, N.J. / Don Bosco Prep (Indian River CC)
8	David Thompson	3B	R/R	6-2	220	Jr.	Miami, Fla. / Westminster Christian
9	Sebastian Diaz	INF	R/R	6-0	180	Soph.	Southwest Ranches, Fla. / University
10	Justin Smith	OF	R/R	6-2	205	Fr.	St. John's, Fla. / Bartram Trail
13	Willie Abreu	OF	L/L	6-4	225	Soph.	Hialeah, Fla. / Mater Academy
14	Danny Garcia	LHP	L/L	6-1	195	Soph.	Miami, Fla. / Westwood Christian
17	Christopher Barr	1B/0F	L/L	6-1	200	Soph.	Royal Palm Beach, Fla. / Royal Palm Beach
18	Michael Mediavilla	LHP	L/L	6-5	225	Fr.	Hialeah, Fla. / Mater Academy
19	Bryan Garcia	RHP	R/R	6-1	205	Soph.	Miami, Fla. / Christopher Columbus
22	Luke Spangler	LHP	L/L	6-0	160	Fr.	Cape Coral, Fla. / Cape Coral
24	Jacob Heyward	OF	R/R	6-3	201	Soph.	McDonough, Ga. / Eagle's Landing Christian
27	Ryan Otero	RHP	R/R	6-5	205	R-Jr.	Coral Gables, Fla. / Ransom Everglades School
28	Malik Rosier	OF	R/R	6-3	213	Fr.	Mobile, Ala. / Faith Academy
30	Andrew Suarez	LHP	L/L	6-2	205	R-Jr.	Miami, Fla. / Christopher Columbus
31	Sam Abrams	RHP	R/R	5-9	175	Sr.	Miami, Fla. / Killian
32	Andy Honiotes	RHP	R/R	6-3	190	Fr.	Geneva, III. / Geneva Community
34	Derik Beauprez	RHP	L/R	6-5	233	Soph.	Cherry Hills Village, Colo. / Cherry Creek
35	Devin Meyer	RHP	L/R	6-3	180	Fr.	Coral Springs, Fla. / Coral Springs Christian Academy
37	Keven Pimentel	RHP	R/R	6-3	224	Fr.	Huntington Station, N.Y. / Montverde Academy
38	Daniel Briggi	RHP	R/R	6-0	190	Sr.	Croton, N.Y. / Hendrick Hudson
39	Cooper Hammond	RHP	R/R	6-3	205	Soph.	Venice, Fla. / Venice Senior
40	Garrett Kennedy	C	L/R	6-1	210	Sr.	Davie, Fla. / Archbishop McCarthy
42	Edgar Michelangeli	INF	R/R	6-1	210	R-Soph.	Miami, Fla. / Florida Christian
43	Thomas Woodrey	LHP	L/L	6-3	205	Jr.	Lighthouse Point, Fla. / Cardinal Gibbons
44	Peter Crocitto	1B	R/R	6-0	205	Fr.	Palm City, Fla. / South Fork
45	Carl Chester	OF	R/R	6-0	190	Fr.	Longwood, Fla. / Lake Brantley
47	Enrique Sosa	RHP	R/R	5-10	180	Jr.	Panama City, Panama / Acad. Interamericana de Panama
49	Daniel Epstein	LHP	L/L	6-0	160	Fr.	Weston, Fla. / University School
51	Brandon Lopez	SS	R/R	6-1	190	Jr.	Miramar, Fla. / American Heritage
52	Daniel Sayles	LHP	L/L	6-4	212	Sr.	Wauwatosa, Wisc / Wauwatosa E / Sac. City College
55	Jesse Lepore	RHP	R/R	6-4	210	Fr.	Beverly Hills, Fla. / Trinity Catholic

Head Coach: Jim Morris, Elon (1973), 22nd season

Assistant Coaches: Gino DiMare, Miami (1998), 16th season

J.D. Arteaga, Miami (2002), 13th season Michael DeLucia, Campbell (2013), 1st season

Strength & Conditioning Coach: Brian Gabriel, Incarnate Word (1996), 2nd season Director of Baseball Operations & Camps: Robert McDaniel, FIU (2003), 15th season

Athletic Trainer: Kenny Johnson, FIU (2009), 3rd season

PRONUNCIATION GUIDE

uh-BRAY-00 Willie Abreu Derik Beauprez boh-PRAY Peter Crocitto cruh-SHEE-toe Ricky Eusebio you-SAY-bee-oh George Iskenderian ehsk-in-DARE-ee-an le-POOR-ee Jesse Lepore Michael Mediavilla med-ee-uh-VEE-yuh Edgar Michelangeli my-cuh-LANJ-uh-lee Keven Pimentel pim-ehn-TELL Malik Rosier ro-ZHEER



JIM MORRIS

HEAD COACH

THE HURRICANES SKIPPER

1999 & 2001 National Coach of the Year (*Collegiate Baseball*)
1999 & 2001 National Coach of the year (*ABCA*)
1994 Coach of the Year (*Baseball America*)
2008 ACC Coach of the Year

Entering his 22nd season at Miami, few programs have qualified for the College World Series as much as Jim Morris and his Hurricanes. Miami, which has qualified for the NCAA Tournament an NCAA-record 42 consecutive years, has made it to Omaha in 11 of Morris' 21 seasons in Coral Gables. Morris set an NCAA record for guiding a program to the CWS in each of his first six years at UM. In addition, Morris won a record 13 consecutive NCAA Regionals from 1994-2006.

Morris has directed the Hurricanes to a 941-370-3 (.717) mark since arriving in 1994. Including his 12 seasons at Georgia Tech (1982-93), Morris has forged a 1,445-637-4 (.694) Division I record in 33 years as a head coach. Overall, Morris has been the head coach at the collegiate level for 36 seasons, spending the first four at DeKalb (Ga.) C.C. (now Georgia Perimeter College) from 1976-79, and has recorded a 1,576-677-4 (.698) mark.

In addition to carrying on Miami's great baseball reputation in the last 20 years, Morris personally led the charge in the construction of Alex Rodriguez Park, and logged hundreds of hours raising funds for the stadium project.

MORRIS IS A REGIONAL REGULAR

Jim Morris earned his 30th consecutive NCAA regional bid in 2014 when he guided the Canes to one of 16 host spots in the tournament. He has led Miami to a regional in each of his 21 seasons (1994-2014), winning 15 of those appearances. The 13 consecutive regional championships (1994-2006) was an NCAA record. He also went to nine straight regionals from 1985-93 with Georgia Tech. Additionally, Miami has advanced to nine Super Regionals under Morris.

Affectionately known as "3" by those surrounding the UM program, Morris led the 2014 Hurricanes to their 42nd-straight NCAA Tournament. Despite six signees being drafted in the 2013 MLB Draft, the Hurricanes reeled in a top-fve recruiting class by national publications, with Zack Collins named *Baseball America* National Freshman of the Year under his direction in 2014.

MORRIS IN 36th SEASON AS HEAD COACH

Morris entered 2015 as the fourth-winningest active coach in Division I baseball with 1,435 wins. He wasted little time in moving up the record books, moving into sole possession of eighth-place in all-time wins (1,439) on Feb. 15 with a 25-4 win over Rutgers. Morris won his 1,500th game as a head coach in Miami's 4-1 upset of No. 1 North Carolina on March 15, 2013 in Chapel Hill, N.C.

Morris reached two coaching milestones in the first half of the 2014 season. He became just the eighth Division I coach to reach 1,400 wins in a 5-2 win over Boston College on March 8, and won his 900th game at Miami in a 7-1 upset of No. 3 Virginia on March 22.

Morris notched his milestone 1,000th win against Georgia Tech, with a 16-13 victory on April 4, 2004. Thirteen days later, he notched win No. 500 at Miami with a 7-3 win against Florida State on April 17. Morris' 1,000th win as a head coach, including time at DeKalb College, came in a 5-3 win over Northeastern in March 2001.



MAJOR LEAGUE GUIDANCE

Over 150 professional baseball players have played under Morris during their college careers at Miami, Georgia Tech and DeKalb.

Among the players Morris coached at Miami that went on to play in the Major Leagues were Yonder Alonso (San Diego), Ryan Braun (Milwaukee), Pat Burrell (Tampa Bay), Alex Cora (New York Mets), Yasmani Grandal (San Diego), Bobby Hill (San Diego), Aubrey Huff (Detroit), Ryan Jackson (St. Louis), Chris Perez (Cleveland), Cesar Carrillo (San Diego), Brian Barton (St. Louis), Eddy Rodriguez (San Diego), Gaby Sanchez (Florida), Blake Tekotte (Chicago White Sox), Charlton Jimerson (Houston), Jay Tessmer (New York Yankees), Danny Valencia (Minnesota Twins), Jon Jay (St. Louis), Danny Graves (Cincinnati) and Jason Michaels (Houston).

Standout players under Morris from his days at Georgia Tech were Nomar Garciaparra (Los Angeles Dodgers), Jay Payton (Oakland A's) and Jason Varitek (Boston Red Sox).

Morris has also enjoyed success on the International scene. From 1989-90, Morris served as head coach of the USA Baseball team that won a Silver Medal in the 1989 Presidential Cup (Taiwan), Bronze Medal at the Goodwill Games and the 1990 International Baseball Association (IBA) World All-Star Game in Atlanta. At the Goodwill Games, his USA squad won two of three games against Cuba, marking the first time in history a senior-level team won a series with Cuba. In 1987, Morris served as pitching coach under Ron Fraser at the Pan American Games (Silver Medal).

FAMILY MAN

Coach Morris and his wife Nhan live in Miami with their threeyear old son, James W. Morris IV (Will).







MIDWEEK NEWS & NOTES

MIAMI TO MAKE DEBUT AT SWANSON

- No. 19 Miami will travel to Swanson Stadium for its first-ever appearance on the campus of FGCU Tuesday. Game time is set for 6:30 p.m.
- The Hurricanes have a dominant 12-1 all-time record against the Eagles, including a perfect 4-0 mark in Fort Myers. All previous road games have been played at Hammond Stadium.
- Miami swept FGCU in its three-game season series in 2014, and has won four consecutive games in the head-to-head - including a 7-3 victory last week (March 4).
- Sophomore Zack Collins went 2-for-3 with a solo home run, one triple and two runs in last week's matchup. FGCU swept Western Michigan over the weekend, and is 8-8-1 entering Tuesday's game.

TIME FOR A NEW STREAK

- UM's series loss at Louisville ended a stretch of seven consecutive ACC series wins for the Hurricanes - Miami went 24-6 in ACC play in 2014.
- Miami captured its sixth straight home series victory dating back to 2014, taking **two of three** from reigning Horizon League regular season champions Wright State (Feb. 27 - March 1). UM has won 10 of its last 12 regular season series dating back to last year.
- Among Miami's top performers against the Raiders: Ricky Eusebio (5-for-10 at the plate), Carl Chester (.429, six hits, solo home run) and Willie Abreu (.429, six hits, walk-off single in game two).
- Willie Abreu is hitting .364 (8-for-22) over the last five games, including a team-high seven RBI. He has 16 straight starts in righfield.
- Freshman lefthander Michael Mediavilla has allowed just one run in his nine appearances this season (1.12 ERA), with 11 strikeouts compared to just three walks.

MILESTONES FOR MORRIS

- After leading his team to a 44-19 record in 2014, head coach Jim Morris moved into ninth place all-time in college baseball history (regardless of Division, four-year colleges) with 1,435 wins.
- Morris wasted little time in moving up that list in 2015, taking over **sole possession of eighth place** when Miami topped Rutgers 25-4 on Feb. 15, 2015 - his 1,439th win as head coach.
- Morris ranks as the fourth-winningest among active Division I coaches by career victories (1,445) and fifth in winning percentage (.694). He is also the second-winningest coach in ACC history.
- Morris became just the eighth coach in the history of Division I baseball to accumulate 1.400 wins when Miami beat Boston College 5-2 on March 8, 2014. Two weeks later, Morris won his 900th game at Miami in a 7-1 upset of No. 3 Virginia on March 22.

ONE-TWO PUNCH

- Despite the graduation of 1-2 hitters Dale Carey and Tyler Palmer - who combined in those roles in 62 of 63 games in 2014 - freshman Carl Chester and junior Ricky Eusebio haven't missed a beat.
- Chester scored three runs vs. Louisville, has two homers & the second most total bases (28), nine RBI and has five extra-base hits.
 - Eusebio has a team-high .534 on-base and OPS of 1.024.
- Chester & Eusebio give UM a speedy duo at the top of the order -Eusebio is 7-for-8 on steals, while Chester is 4-for-7.

ACC RECORDS: YEAR-BY-YEAR

Year	Record	Finish (ACC/Div.)
2014	24-6	1st / 1st Coastal
2013	14-16	8th / 5th Coastal
2012	16-14	5th / 3rd Coastal
2011	19-10	4th / 4th Coastal
2010	20-10	3rd / 3rd Coastal
2009	18-12	5th / 3rd Coastal
2008	23-5	1st / 1st Coastal
2007	17-13	5th / 3rd Coastal
2006	17-13	5th / 4th Coastal
2005	19-10-1	3rd Place (no div.)

ACC OPENING SERIES

Year	Series	Result
2015	@ Louisville	L (1-2)
2014	Boston College	W (3-0)
2013	Duke	L (1-2)
2012	Boston College	W (3-0)
2011	Virginia Tech	W (3-0)
2010	Boston College	W (2-1)
2009	NC State	W (3-0)
2008	Boston College	W (3-0)
2007	@ North Carolina	L (0-3)
2006	Virginia Tech	W (3-0)
2005	NC State	W (2-1)

IN THE POLLS

Perfect Game: #13 Baseball America: #19 NCBWA: #15

USA Today Coaches Poll: #20 Collegiate Baseball Newspaper: #25

OPENING DAY STARTERS

2015 **Andy Suarez** vs. Rutgers (ND) 2014 Chris Diaz vs. Maine (W)

2013 Chris Diaz vs. Rutgers (W)

2012 Eric Erickson vs. Rutgers (W)

2011 Bryan Radziewski vs. Rutgers (ND)

WINNINGEST ACTIVE COACHES (ENTERING 2015)

- 1) Augie Garrido (Texas) 1,920
- 2) Mike Martin (Florida State) 1,813
- 3) Mark Marguess (Stanford) 1,530
- 4) Jim Morris (Miami) 1,435
- 5) Jack Leggett (Clemson) 1,300

BASEBALL AMERICA T-25

- 1) Louisiana State (SEC)
- 2) Florida (SEC)
- 3) Virginia * (ACC)
- 4) Texas Christian (Big 12)
- 5) Vanderbilt (SEC)
- 6) *UCF (The American)*
- 7) South Carolina (SEC)
- 8) Oregon (Pac 12)
- 9) Southern California (Pac 12)
- 10) Texas A&M (SEC)
- 11) UCLA (Pac 12)
- 12) Rice (C-USA)
- 13) Louisville * (ACC)
- 14) Texas Tech (Big 12)
- 15) Mississippi State (SEC)
- 16) Arizona State (Pac 12)
- 17) North Carolina * (ACC)
- 18) Florida State * (ACC)
- 19) **MIAMI** * *(ACC)*
- 20) Dallas Baptist (MVC)
- 21) UC Santa Barbara (Big West)
- 22) Texas (Big 12)
- 23) Cal State Fullerton (Big West)
- 24) Houston (The American)
- 25) Illinois (Big 10)

PRESEASON ALL-AMERICANS

Zack Collins

- Golden Spikes Award Watch
- Baseball America (1st Team)
- Collegiate Baseball (1st)
- D1Baseball.com (1st)
- Perfect Game (1st)

Bryan Garcia

- Stopper of the Year Watch
- NCBWA (1st Team)
- Collegiate Baseball (2nd)
- Perfect Game (3rd)

Andrew Suarez

- Golden Spikes Award Watch
- Collegiate Baseball (2nd Team)

David Thompson

- Baseball America (2nd Team)







^{*}bold italics indicates 2015 opponent*



MIDWEEK NEWS & NOTES

PICKING UP WHERE HE LEFT OFF

- Then-freshman Bryan Garcia was named the team's closer just prior to the 2014 season opener and rewarded the coaching staff with an All-American campaign (NCBWA, third team).
- Garcia has four saves, eight appearances, and has allowed just one earned run in 9.2 innings. He has eight strikeouts so far, and now has 19 career saves - tied for No. 9 in UM history.
- An All-ACC Second Team selection as a reliever, Garcia set the Miami freshman saves record and tied for 11th-most saves nationally with 15 in 2014. He was a consensus Freshman All American first-team selection at reliever.
- Garcia, whose 15 saves were tied for the seventh-most in a single season in UM history, was named a 2015 Preseason All American by Collegiate Baseball Newspaper and Perfect Game.

#CARDIACCANES

- Miami picked up its first two walk-off wins of the 2015 season against Wright State, earning thrilling wins on back-to-back nights.
- Senior Garrett Kennedy connected on a two-run, two-out home run on Feb. 27, while Willie Abreu won the game on a bases-loaded single on Feb. 28.
- Miami has played five one-run games in 2015, and is 23 in those contests. The opening stretch continues a trend from last season for the Hurricanes, who were 16-3 in one-run games in 2014.

HIGH EXPECTATIONS

- After capturing the 2014 ACC Regular Season Championship, the Hurricanes entered 2015 ranked in the top 15 of every major college baseball preseason poll. Miami's highest ranking was No. 8 by Baseball America.
- Miami was also ranked No. 10 by *Perfect Game*, No. 14 by Collegiate Baseball Newspaper, No. 14 in the USA Today Coaches Poll and No. 14 by D1Baseball.com.
- The Hurricanes feature a number of **Preseason All-Americans**, including reigning 2014 ACC Freshman of the Year Zack Collins (consensus), All-ACC closer Bryan Garcia and Washington Nationals' second-rounder & staff ace Andrew Suarez.
- Miami's recruiting class was ranked No. 2 nationwide by Perfect Game, and includes MLB Draft picks: George Iskenderian (34th round), OF Carl Chester (38th) and LHP Michael Mediavilla (40th).

DEATH, TAXES & THE NCAA POSTSEASON

- The Miami Hurricanes extended their own college baseball record with their 42nd consecutive trip to the NCAA postseason in 2014. Miami has not missed the postseason since 1973.
- The Hurricanes' 42 straight trips to the NCAA postseason are the longest active postseason streak of any Division I program in any sport nationwide.
- Jim Morris has led teams to the NCAA postseason in 30 straight years - all 21 years at Miami and his final nine years at Georgia Tech.

2014 RETURNING STAT LEADERS

OFFENSE

PITCHING

ERA (50 + IP): Bryan Garcia (1.75) Average: Zack Collins (.298)

Games Played: Z. Collins / W. Abreu (61) Wins: Bryan Garcia (7) Games Started: Willie Abreu (59) Losses: Bryan Garcia (4)

At Bats: Willie Abreu (220) **Appearances:** Cooper Hammond (35) Runs: Zack Collins (32) Games Started: Andrew Suarez (16) Hits: Zack Collins / Willie Abreu (61) Complete Games: Andrew Suarez (1)

Doubles: Zack Collins (14) Saves: Bryan Garcia (15)

Triples: Zack Collins (3) **Innings Pitched:** Andrew Suarez (109.2) Home Runs: Zack Collins (11) Hits Allowed: Andrew Suarez (108) Runs Batted In: Zack Collins (54) Runs Allowed: Andrew Suarez (46) Total Bases: Zack Collins (114) Ear. Runs Allowed: Andrew Suarez (36)

SLG Percent.: Zack Collins (.556) Walks: Bryan Garcia (19) Walks: Zack Collins (42) **Strikeouts**: Andrew Suarez (87) **OB Percent.**: Zack Collins (.427) Wild Pitches: Andrew Suarez (11) Stolen Bases: R. Eusebio / B. Lopez (6) B/AVG Against: Bryan Garcia (.220)

THE LAST TIME A HURRICANE...

Led Off Game with HR....

Back-to-Back Games with Leadoff HR ...

Had Six Hits in a Game...

Five Hits...

Two Hits in One Inning...

Hit Three HR's in a Game...

Two HR's...

Hit Two HR's in One Inning...

Hit Pinch Hit HR... Hit Inside the Park HR... Hit Grand Slam... Hit for the Cycle...

Record 10 RBI in One Game...

Nine RBI... Eight RBI... Seven RBI... Six RBI...

Threw CG Shutout... Recorded Back-to-Back CG's... Recorded CG 1-Hit S/O... Recorded a Perfect Game... Recorded a No-Hitter (non-PG)... Struck Out 10 Batters... Recorded Three-Pitch Inning...

Recorded Three Pickoffs in a Game...

Zeke DeVoss (4/3/2011 vs. Boston College) Charlton Jimerson (6/09/2001, 6/11/2001) Mark Sobolewski (3/18/2008 vs. Cornell) Nathan Melendres (4/23/2011 vs. North Carolina) Jason Hagerty (3/7/2008 vs. Boston College) Scott Lawson (6/5/2010 vs. Texas A&M) Zack Collins (6/1/2014 vs. Bethune-Cookman) Kevin Brown (3/16/1999 vs. Ohio State) Sebastian Diaz (5/2/2014 vs. Alabama St.) Paco Figueroa (5/8/2005 vs. Jacksonville) Dale Carey (5/10/2014 vs. Duke) Gaby Sanchez (5/2/2003 vs. Pace) Kevin Brown (5/27/2001 vs. Stetson) Chad Rupp (4/25/1998 vs. FSU) Danny Valencia (4/9/2005 vs. Virginia) Blake Tekotte (4/12/2008 vs. Georgia Tech) Zack Collins (3/30/2014 vs. NC State)

Andrew Suarez (5/30/2014 vs. Bethune-Cookman) David Gil (5/12/2000, 5/27/2000) J.D. Cockroft (5/31/2003 vs. FAU) Javi Salas (3/4/2014 vs. Villanova) Alex Fernandez (3/18/1989 vs. Maine) Enrique Sosa (2/14/2015 vs. Rutgers) Chris Hernandez (6/2/2010 vs. Florida) Brian Walker (3/16/2001 vs. East Carolina)







MIDWEEK NEWS & NOTES

SPIKES & STOPPER WATCH LISTS

- In addition to Preseason All-America accolades, Zack Collins and Andrew Suarez were among the 50 players on the watch list for the USA Baseball Golden Spikes Award.
- Miami was one of just seven programs with multiple players on the watch list for the Golden Spikes Award. The only Spikes winner in program history is Pat Burrell (1998).
- Sophomore closer Bryan Garcia was named to NCBWA's Stopper of the Year watch list, recognizing the top closer in the country.

A WEEKEND OF FIRSTS

- A number of Hurricanes made their debuts in Miami's sweep of Rutgers, while two newcomers made their first career starts: Carl Chester (left field) and George Iskenderian (shortstop).
- Five Hurricanes recorded their first hits: Chester, Iskenderian, outfielder Malik Rosier, outfielder Justin Smith and catcher Peter Crocitto.
- Four Hurricanes made their first career appearances on the mound: Daniel Briggi, Andy Honiotes, Jesse Lepore and Michael Mediavilla. The four combined to allow just one earned run in six innings.
- Junior Enrique Sosa struck out 10 batters in his first career start against Rutgers, while Rosier connected on his first career home run - a solo blast - in Sunday's finale.

"THE LIGHT" RANKED AMONG BEST PARKS

- In recent rankings released by Stadium Journey, Alex Rodriguez at Mark Light Field was ranked the No. 27 overall experience and second-best experience in all of college baseball.
- Miami drew over 100,000 fans to "The Light" in 2014, averaging over 2,500 fans per game. The Hurricanes finished 23-10 at home last season.
- The famous "Mark Light Milkshake" stand has begun its 30th year of operation in 2015. In 2013, the 250,000th milkshake was sold - follow @MarkLightShake on Twitter and Instagram for more.

ACC TOURNEY IN DURHAM THROUGH 2018

- The ACC Championship will be held at Durham Bulls Athletic Park through the 2018 season, the conference office announced. The tournament had alternated between Greensboro and Durham in
- The ACC Baseball Championship has been held in Durham eight times previously, including three of the past six years. In 2013, tournament records for single-game attendance (11,329) and championship game attendance (8,697) were set.
- Miami was the top seed at last year's ACC Championship after finishing No. 1 in the conference with a 24-6 record in ACC play. The Hurricanes have not missed the ACC Championship since joining the conference prior to the 2005 baseball season.

Perfect Game T-25

- 1) Florida (SEC)
- 2) Virginia * (ACC)
- 3) Texas Christian (Big 12)
- 4) Louisiana State (SEC)
- 5) Vanderbilt (SEC)
- 6) Oregon (Pac 12)
- 7) South Carolina (SEC)
- 8) Louisville * (ACC)
- 9) UCLA (Pac 12)
- 10) Texas A&M (SEC)
- 11) Florida State * (ACC)
- 12) North Carolina * (ACC)
- 13) MIAMI (ACC)
- 14) UC-Santa Barbara (Big West)
- 15) UCF (The American)
- 16) Arkansas (SEC)
- 17) Oregon State (Pac 12)
- 18) Texas Tech (Big 12)
- 19) Texas (Big 12)
- 20) **FAU (C-USA)**
- 21) Houston (The American)
- 22) Mississippi State (SEC)
- 23) Southern California (Pac 12)
- 24) Rice (C-USA)
- 25) Arizona State (Pac 12)

bold italics indicates 2015 opponent

Dropped Out:

Maryland

MLB PLAYERS (since 1999)

- 1) Louisiana State 45
- 12) Stanford 41
- lT-3) Arizona State 36
- T-3) Long Beach State 36
- T-5) MIAMI 35
- T-5) Cal State Fullerton 35
- T-5) Southern California 35
- 18) UCLA 33
- 9) Florida State 30
- T-10) Arizona 28
- T-10) Texas 28

GAMEWINNING HITS / RBI

- 2/13 Johnny Ruiz (1B)
- 2/14 Zack Collins (2B)
- 2/14 None (E-4)
- 2/15 Ricky Eusebio (2B)
- 2/21 **Brandon Lopez** (1B)
- 2/25 Zack Collins (groundout)
- 2/27 **Garrett Kennedy (HR)**
- 2/28 Willie Abreu (1B)
- 3/4 **G. Iskenderian** (groundout)
- 317 Zack Collins (2B)

HOME RUN TRACKER

- 2/15 **David Thompson** (3-R)
- 2/15 Malik Rosier (solo)
- 2/19 Carl Chester (solo)
- 2/21 Zack Collins (3-R)
- 2/27 **Garrett Kennedy** (2-R)
- 3/1 Carl Chester (solo)
- 3/4 Zack Collins (solo)

ON THE AIRWAVES

WQAM 560

- 3/15 NC State* 1 p.m.
- 4/3 Duke* 7 p.m.
- 4/10 Virginia Tech* 7 p.m.
- 4/12 Virginia Tech* 1 p.m.
- 4/24 Florida State* 7 p.m.
- 4/25 Florida State* 7 p.m.
- 4/26 Florida State* 1 p.m.
- 5/8 NYIT 7 p.m.
- 5/14 Georgia Tech* 7 p.m.
- 5/15 Georgia Tech* 7 p.m.
- 5/16 Georgia Tech* 1 p.m.

WVUM 90.5 FM

Carries every Miami Hurricanes baseball game - both home & away

WHERE TO WATCH

- 3/20 @ Wake Forest* ESPN3
- 3/21 @ Wake Forest* ESPN3
- 3/22 @ Wake Forest* ESPN3
- 3/27 @ North Carolina* ESPN3
- 3/28 @ North Carolina* ESPN3
- 3/29 @ North Carolina* ESPN3
- **ESPNU** Florida State*







2015 MIAMI HURRICANES PHOTO ROSTER / SPOTTING CHART



#0 Zack Collins



#2 Ricky Eusebio



#4 Johnny Ruiz



#7 George Iskenderian #8 David Thompson






#9 Sebastian Diaz



#10 Justin Smith



#13 Willie Abreu



#14 Danny Garcia



#17 Christopher Barr



#18 Michael Mediavilla



#19 Bryan Garcia



#22 Luke Spangler



#24 Jacob Heyward



#27 Ryan Otero



#28 Malik Rosier



#30 Andrew Suarez



#31 Sam Abrams



#32 Andy Honiotes



#34 Derik Beauprez



#35 Devin Meyer



#37 Keven Pimentel



#38 Daniel Briggi




#39 Cooper Hammond



#40 Garrett Kennedy



#42 Edgar Michelangeli



#43 Thomas Woodrey




#44 Peter Crocitto




#45 Carl Chester



#47 Enrique Sosa



#49 Daniel Epstein



#51 Brandon Lopez



#52 Daniel Sayles



#55 Jesse Lepore



RHP

2015 MIAMI HURRICANES BASEBALL PLAYER PROFILES

PITCHER PROFILES

31 • SAM ABRAMS

RHP

5-9 • 185 • SR • Miami, FL • Killian

- · Has started grad school at Miami for final year of eligibility
- Provides different look out of bullpen with sidearm delivery
- Made season debut against Rutgers (2/14), allowing one BB
- · Local product, who carried a perfect 4.0 GPA in high school

CAREER STATISTICS

YEAR	ERA	W-L	APP	IP	н	R	ER	BB	SO	B/AVG
2015	0.00	0.0	2	1.1	1	0	0	2	0	.200
2014	6.75	0.0	4	2.2	3	2	2	0	3	.300
2015 2014 2013 2011	10.80	0.0	3	1.2	1	2	2	2	2	.200
2011	3.72	0.0	7	9.2	9	5	4	4	5	.243
CAREER	4 70	U-U	16	15.1	13	9	8	8	10	

CAREER HIGHS

nnings: 3.2, vs. Florida, 3/26/2011 Hits: 2. four times

Runs: 4, vs. Georgia Tech, 3/26/2011 Earned Runs: 4, vs. Georgia Tech, 3/26/2011

Strikeouts: 2, twice Walks: 2. twice

34 • DERIK BEAUPREZ

6-5 • 233 • SO • Cherry Hills Vill., CO • Cherry Creek

- · Lasted just 2.0 innings last time out vs. Louisville (3/8)
- Struggled vs. Wright State, allowed career-high 6R in 1.1IP (3/1)
- Tossed 2.1 scoreless in relief against Florida (2/21)
- Pitched two names in relief vs. Rutners, earning win on 2/15.
- Drafted in 25th round of 2013 MLB Draft by Boston Red Sox
- · Ranked No. 128 high school senior nationwide by Perfect Game
- Back-to-back first-team All-Colorado from Denver Post (2012-13)
- CAREER STATISTICS

YEAR	ERA	W-L	APP	IP	Н	R	ER	BB	SO	B/AVG
2015	11.12	1-1	6	11.1	17	14	14	9	11	.340
2014	0.83	1-0	6	21.2	13	2	2	8	17	.167
CAREER	4.36	2-1	12	33.0	30	16	16	17	28	

CAREER HIGHS

Innings: 5.0, vs. FGCU, 3/26/2014 Hits: 6, vs. FAU, 2/18/2015 Runs: 6, vs. Wright State, 3/1/2015 Earned Runs: 6, vs. Wright State, 3/1/2015 Strikeouts: 4, vs. FGCU, 3/26/2014

Walks: 4. twice

38 • DANIEL BRIGGI

6-0 • 190 • SR • Croton, N.Y. • Hendrick Hudson

- Tossed career-long 3.0 IP with career-high 4 K's vs. WSU (3/1)
- Made career debut versus RU (2/15), throwing two clean innings
- Walk-on who will see action in bullpen in first college season
- · Major is economics, planning for medical school after graduation

CAREER STATISTICS

YEAR	ERA	W-L	APP	IΡ	Н	R	ER	BB	SO	B/AV6
YEAR 2015	0.00	0.0	3	5.2	1	0	0	2	6	.059

CAREER HIGHS

Innings: 3.0, vs. Wright State, 3/1/2015 Hits: 1, vs. Louisville, 3/7/2015

Runs: N/A Earned Runs: N/A

Strikeouts: 4, vs. Wright State, 3/1/2015

Walks: 1. twice

19 • BRYAN GARCIA

RHP

- 6-1 205 SO Miami, FL Christopher Columbus
- Picked up first loss of season in walk-off 5-4 defeat vs. UofL (3/8)
- Tagged for a run but picked up third save vs. FGCU (3/4)
- Earned first win of season in 8-7 walk-off victory vs. WSU (2/28)
- Picked up second save of season with clean 9th vs. Barry (2/25)
- Named to '15 NCBWA Stopper of the Year Watch List (top closer)
- UM freshman record w/15 saves NCBWA 3rd-Team All-American
- Finished with 1.75 ERA leads all 2015 returners with seven wins 10 of 15 saves in 2014 requires more than one inning of work
- Named 2013 Class 6A-8A Pitcher of the Year by Miami Herald

CAREER STATISTICS

YEAR	ERA	W-L	APP	IP	Н	R	ER	BB	SO	B/AVG
2015	0.93	1-1	8	9.2	5	2	1	4	8	.172
2014	1.75	7-4	31	51.1	40	12	10	19	56	.220
CAREER	1.71	8-5	39	61.0	45	14	11	23	64	

CAREER HIGHS

Innings: 3.0, vs. FGCU, 3/19/2014 Hits: 3, seven times Runs: 2, vs. Virginia, 3/24/2014 Earned Runs: 2, vs. Virginia, 3/24/2014 Strikeouts: 4. twice

Walks: 3, vs. Louisville, 3/8/2015

14 • DANNY GARCIA

LHP

RHP

6-1 • 195 • SO • Miami, FL • Westwood Christian

- Dominated in 4.0 clean innings of relief last time out vs. UofL (3/8)
- Picked up second W of '15 with 5.0 IP, 2 R, 4 K's vs. FGCU (3/4)
- Earned first career win vs. Barry (2/25), career-best 7.2 IP, 9 K's
- Tossed 3.0 innings in start vs. Rutgers (2/15), exiting with ND
- Made career-first start versus Villanova (3/5/14), striking out eight
- Earned first-team All-Dade from Miami Herald last two HS seasons

CAREER STATISTICS

YEAR	ERA	W-L	APP	IP	Н	R	ER	BB	SO	B/AVG
2015	2.42	2-0	5	22.1	22	7	6	7	17	.265
2014	6.30	0-1	11	20.0	22	16	14	10	18	.282
CARFFR	4 25	2-1	16	42 1	44	23	20	17	35	

CAREER HIGHS

Innings: 7.2, vs. Barry, 2/25/2015 Hits: 9. twice Runs: 4, vs. UNC, 4/16/14 Earned Runs: 3, three times Strikeouts: 8, vs. Villanova, 3/5/2014 Walks: 2, three times

39 • COOPER HAMMOND

6-2 • 195 • SO • Venice, FL • Venice

- Team's top righthanded reliever out of pen 10 APP is team-high
- Played in all three games vs. WSU, picking up W in Game 1 (2/27)
- Tossed 2.0 scoreless innings in stint vs. Florida (2/20)
- Charged w/ loss vs. FAU (2/18), allowed 3 hits & 2 runs in 1.1 IP
- Made 2 APP vs. Rutgers: earned win on 2/13, save on 2/14
- Was one of team's top relievers, team-high 35 appearances in '14
- Named 2013 Sarasota-Herald Tribune 7A Player of the Year
- Registered 9-0 record with 0.13 FRA in 56 innings as HS senior

CARFER STATISTICS

YEAR	ERA	W-L	APP	IP	Н	R	ER	BB	SO	B/AVG
2015	3.09	2-1	10	11.2	13	5	4	3	9	.289
2014	2.29	5-2	35	35.1	32	14	9	11	37	.252
CAREER	2.48	7-3	45	47.0	45	19	13	14	46	

CAREER HIGHS

Innings: 2.1, vs. Texas Tech, 6/2/14 Hits: 4, vs. Texas Tech, 6/2/14 Runs: 2 four times Earned Runs: 2, twice Strikeouts: 3. twice Walks: 1, 12 times

32 • ANDY HONIOTES

- 6-3 190 FR Geneva, III. Geneva Community Made career debut on 2/15 vs. Rutgers, tossing one scoreless IP
- Earned MVP honors at 2011 Perfect Game National Games

CAREER STATISTICS

YEAR	ERA	W-L	APP	IP	Н	R	ER	BB	SO	B/AVG
2015	0.00	0-0	2	1.1	1	0	0	0	2	.250

55 • JESSE LEPORE

RHP

6-4 • 210 • FR • Beverly Hills, Fla. • Trinity Catholic

- Allowed two earned runs in 2.0 innings vs. Florida (2/20)
- Made career debut on 2/14 vs. Rutgers, allowing 1 ER in 1.1 IP
- Ranked No. 210 national high school prospect by Perfect Game
- Earned Pitcher of the Year from Ocala Star-Banner in 2014
- Finished final season with 8-1 record, 97 K's in 55.1 innings

CARFER STATISTICS

YEAR	ERA	W-L	APP	IP	Н	R	ER	BB	SO	B/AVG
2015	5.40	0-0	3	5.0	7	5	3	4	0	.318

CARFER HIGHS Innings: 2.0, vs. Florida, 2/20/2015 Hits: 4, vs. Wright State, 3/1/2015 Runs: 3, vs. Rutgers, 2/14/2015 (G2) Earned Runs: 2, vs. Florida, 2/20/2015 Strikeouts: N/A

Walks: 2, vs. Rutgers, 2/14/2015 (G2)

18 • MICHAEL MEDIAVILLA LHP

6-5 • 225 • FR • Hialeah, Fla. • Mater Academy

- · Has replaced Thomas Woodrey as team's go-to lefty reliever
- Low 90's fastball and excellent changeup among best pitches
- Has nine appearances out of bullpen, second-most on team
- Charged with loss despite 1.2 strong innings vs Florida (2/20)
- Selected by Cincinnati Reds in 40th Round of 2014 MLB Draft
- Ranked No. 240 national high school prospect by Perfect Game
- Led Mater to '14 state championship & back-to-back district titles
- Finished pitching career with 25-4 record and 237 strikeouts

CAREER STATISTICS

YEAR	ERA	W-L	APP	IP	Н	R	ER	BB	SO	B/AVG
2015	1.12	0-1	9	8.0	2	3	1	3	11	.077

CAREER HIGHS

Innings: 1.2. vs. Florida, 2/20/2015 Hits: 2, vs. Florida, 2/20/2015 Runs: 2, vs. Louisville, 3/7/2015 Earned Runs: 1, vs. Florida, 2/20/2015 Strikeouts: 3. vs. Florida, 2/20/2015 Walks: 1, vs. Rutgers, 2/15/2015

38 • RYAN OTERO

RHP

6-5 • 205 • JR • Coral Gables, FL • Ransom Everglades

- Emergency start vs. UE (2/20) when Andy Suarez was scratched
- Matched career-long with 3 IP vs. Gators, allowing 2 H & 1 R
- Pitched 1.1 scoreless innings in relief last time out vs. FAU (2/18)
- Went career-long 3 IP in win over Rutgers (2/14) Could factor into weekend rotation in redshirt junior season
- Led team in strikeouts during fall ball, where he impressed
- · Older brother Dan plays for Oakland Athletics

CARFER STATISTICS

YEAR	ERA	W-L	APP	ΙP	Н	R	ER	BB	SO	B/AVG
2015	5.23	0-0	5	10.1	10	6	6	3	4	.160
2014	0.00	0-0	1	0.1	1	0	0	0	1	.333
2013	13.50	0-0	4	3.1	4	7	5	5	2	.267
CAREER	6.55	0-0	10	14.0	15	13	11	8	7	

CARFER HIGHS

Innings: 3.0, twice Hits: 5, vs. Wright State, 3/1/2015 Runs: 4. vs. Virginia, 3/29/2013 Earned Runs: 3, three times Strikeouts: 2, vs. Wright State, 3/1/2015 Walks: 2, vs. Illinois State, 3/12/2013







PLAYER PROFILES

52 • DANIEL SAYLES

LHP

6-4 • 212 • Jr. • Wauwatosa, Wisc. • Sacra. City Coll.

- Made season debut on 2/14 vs. RU, tossing 0.2 scoreless innings
- Made career debut with scoreless IP in win over Villanova (3/5/14)
- Spent two seasons at Sacramento City College

CAREER STATISTICS

YEAR	ERA	W-L	APP	IP	Н	R	ER	BB	SO	B/AVG
2015	18.00	0-0	4	1.0	2	2	2	0	0	.400
2014	7.36	0-1	5	3.2	5	4	3	2	3	B/AVG .400 .385
CAREER	9.65	0-1	9	4.2	7	6	5	2	3	

CAREER HIGHS

Inninas: 1.0. twice

Hits: 2, vs. Stetson, 3/12/2014 Runs: 3, vs. Stetson, 3/12/2014 Earned Runs: 3, vs. Stetson, 3/12/2014 Strikeouts: 2, vs. UCF, 3/18/2014

47 • ENRIQUE SOSA

RHP

5-10 • 180 • JR • Panama City, Panama

- Among team's most improved players from 2014 to 2015
- Picked up second win of career last time out vs. UofL (3/7)
- Went 6.0 innings vs. WSU, striking out five & walking three (2/28)
- Pitched career-long 6.0 innings in quality start vs. Florida (2/22)
- Dominated in first career start w/10 K's and earning W in 5.2 IP
- · Set career high in strikeouts vs RU (10) W was first of his career
- True swing & miss curveball, low 90's fastball in repertoire
- Made 11 appearances out of bullpen in 2014, totaling 15.1 IP

CAREER STATISTICS

YEAR	ERA	W-L	APP	IP	Н	R	ER	BB	SO	B/AVG
2015	2.78	2-1	4	22.2	18	9	7	10	21	.214
2014	7.04	0-1	11	15.1	12	14	12	11	14	.207
YEAR 2015 2014 2013	6.43	0-0	5	7.0	8	5	5	6	3	.296
l										
CAREER	4.80	2-2	20	45.0	38	28	24	27	38	

CAREER HIGHS

nnings: 6.0, twice

its: 7, vs. Florida, 2/22/2015 Runs: 4, vs. Virginia, 3/23/2014 Earned Runs: 4, vs. Virginia. 3/23/2014

Strikeouts: 10, vs. Rutgers, 2/14/2015

30 • ANDREW SUAREZ

6-2 • 205 • R-JR. • Miami, FL • Christopher Columbus

- · Scratched from last three starts with oblique strain
- Made season debut 2/13 on Opening Day: 5.0 IP, 2ER, 3K's (ND)
- Returned to UM after being selected in MLB Draft 2nd Rd. (WAS)
- Named to '15 Golden Spikes Award watch list, honoring top player
- 2014 All-ACC Third Team selection with team-high 109.2 innings
- Missed almost all freshman season (2012) due to shoulder surgery

CAREER STATISTICS

YEAR	ERA	W-L	APP	IP	Н	R	ER	BB	SO	B/AVG
2015	3.60	0-0	1	5.0	8	2	2	2	3	.381
2014	2.95	6-3	16	109.2	108	46	36	15	87	.256
2013	3.95	3-5	15	86.2	94	47	38	19	57	.282
2015 2014 2013 2012	19.29	0-0	3	2.1	6	5	5	1	1	.462
CAREER	3.58	9-8	35	203.2	216	100	81	37	148	

CAREER HIGHS

Innings: 9.0, four times Hits: 11. twice Runs: 7, twice Earned Runs: 7, twice

Strikeouts: 10, twice Walks: 5, vs. Wake Forest, 5/12/2013

43 • THOMAS WOODREY LHP

- 6-3 205 JR. Lighthouse Point, FL Card. Gibbons Has made transition from bullpen to rotation for 2015
- Picked up first loss of career in start vs. UofL 11 H. 5 ER (3/7)
- Tagged for seven runs vs. Wright State but just one earned (2/27)
- Improved career record to 10-0 with 6.2 innings vs. Florida (2/20)
- First start since freshman YR on 2/14/2015: 6.0 IP, 2ER, 2K's (W)
- Had 31 appearances in 2014, all out of bullpen 2.54 ERA
- . Has 66 strikeouts in career, career-high 5 vs FAU (2/20/2013)

CAREER STATISTICS

YEAR	ERA	W-L	APP	IP	Н	R	ER	BB	SO	B/AVG
2015	3.28	2-1	4	24.2	30	19	9	5	13	.300
2014	2.54	4-0	31	49.2	38	14	14	11	36	.221
2013	3.12	4-0	19	40.1	35	18	14	14	30	.230
CAREER	2.90	10-1	54	114.2	103	51	37	30	79	

CAREER HIGHS

Innings: 8.0, vs. Maine, 3/5/2013 Hits: 11, vs. Louisville, 3/7/2015

Runs: 7, twice

Farned Runs: 5 vs. Louisville, 3/7/2015 Strikeouts: 5, three times Walks: 5, vs. FAU, 2/20/2013

HITTER PROFILES

13 • WILLIE ABREU

0F

6-4 • 225 • SO • Hialeah, FL • Mater Academy

- . Seven-game hitting streak was snapped in finale vs. UofL (3/8)
- Had career-high four hits (4-for-5) in finale vs Wright State (3/1)
- Delivered walk-off single bottom nine in G2 vs. WSU (2/28)
- 2014 All-ACC third-team outfielder is among team's top hitters
- Hit .277 freshman year in 59 starts, most of any freshman
- 61 hits were tied for third-most among all Hurricanes
- Drafted in 14th round of 2013 MLB Draft by Cincinnati Reds
- Ranked No. 175 Draft-eligible prosect in 2013 by Perfect Game

CAREER STATISTICS

YEAR	AVG	GP-GS	AB	R	н	2B	3B	HR	RBI	SB-A
2015	.288	16-16	59	8	17	3	0	0	12	0.0
2014	.277	61-59	220	29	61	8	1	1	28	4-5
CARFER	280	77.75	279	37	78	11	1	1	4 0	

CAREER HIGHS

LHP

At Bats: 7, vs. North Carolina, 5/16/2014

Runs: 3, twice Hits: 4, vs. Wright State, 3/1/2015

RBI: 3. vs. Virginia, 3/24/2014 Walks: 2, nine times Hitting Streak: 12 games

17 • CHRISTOPHER BARR

6-1 • 200 • SO • Royal Palm Beach, FL • RPBeach HS

- . Started first seven games of season at 1B, excels defensively
- Finished Opening Weekend .347 (5-for-14), went 1-for-4 vs. FAU
- Missed 2014 season while recovering from surgery
- Action in 55 games in freshman season (2013), including 29 starts

CARFER STATISTICS

UNITE	0 . /	1110110									
YEAR	AVG	GP-GS	AB	R	Н	2B	3B	HR	RBI	SB-A	
2015	.269	10-7	26	3	7	2	0	0	2	0-0	
2013	.217	55-29	115	27	25	1	1	0	6	7-10	
CAREE	R .227	65-36	141	30	32	3	1	n	8	7-10	

CAREER HIGHS

At Bats: 5, twice Runs: 2. twice Hits: 2, four times

RBI: 3, vs. Virginia Tech, 3/22/2013 Walks: 2, vs. Virginia Tech, 3/22/2013 Steals: 2. vs. North Carolina, 3/17/2013

Hitting Streak: 5 games

45 • CARL CHESTER

6-0 • 190 • FR. • Longwood, FL • Lake Brantley

- Five-game hitting streak was snapped in opener vs. UofL (3/7)
- Offers dynamic speed and hitting ability at top of the order
- . 14 runs are second-most on team, two home runs tied for most
- Hit second home run of season vs. Wright St. (3/1) solo shot
- Has served as leadoff hitter in every game up to this point
- Selected in 38th round of 2014 MLB Draft by Milwaukee
- Chosen by D1Baseball.com as pick for ACC Freshman of the Year

CAREER STATISTICS

YEAR	AVG	GP-GS	AB	R	Н	2B	3B	HR	RBI	SB-A
2014	.261	16-16	69	14	18	2	1	2	9	4-7

CAREER HIGHS

At Bats: 5, five times Runs: 2 three times

Hits: 3, vs. Wright State, 2/282/2015

Walks: 1, twice Hitting Streak: 7 games

0 • ZACK COLLINS

C/DH

0F

6-3 • 220 • SO • Pembroke Pines, Fla. • Amer. Heritage

- Mashed second HR and finished 2-for-3 with 3B vs. FGCU (3/4)
- One of just two players to reach base in all 13 games this season
- Connected on first HR of season 3-run-shot vs. Florida (2/21)
- 6th Baseball America National Freshman of the Year from Miami
- Named ACC Freshman of the Year and to All-ACC Third Team at C
- Ranked by Perfect Game as top 2016 Draft-eligible player in ACC
- Drafted by Cincinnati Reds in 27th round of 2013 MLB Draft

CAREER STATISTICS

YEAR	AVG	GP-GS	AB	R	Н	2B	3B	HR	RBI	SB-A	
2015	.232	16-16	56	12	13	3	2	2	13	5-5	
2014	.298	61-58	205	32	61	14	3	11	54	0-0	
CAREER	.284	77-74	261	44	74	17	5	13	67	5-5	

CARFER HIGHS

At Bats: 6, twice

Runs: 2, nine times Hits: 4, vs. Notre Dame, 4/20/2014 RBI: 6, vs. NC State, 3/30/2014

Walks: 3, three times Hitting Streak: 9 games

44 • PETER CROCITTO

C/3B

6-0 • 205 • FR. • Palm City, FL • South Fork

Recorded first career hit on single against Rutgers (2/15)

CAREER STATISTICS

1B

OAILELII OTATIOTIOO											
YEAR	AVG	GP-GS	AB	R	Н	2B	3B	HR	RBI	SB-A	
2015	.333	1-0	3	0	1	0	0	0	0	0-0	

9 • SEBASTIAN DIAZ

CAREER .231 23-8 39 11 9 2 0

INE

6-0 • 180 • S0 • Southwest Ranches, FL • University

- Started at second base in win over FGCU (3/4) went 1-for-3
- Made first start of season vs. Wright State (2/27)
- Earned 2012 second-team All-Broward honors from Miami Herald

1 6

CAREER STATISTICS										
YEAR	AVG	GP-GS	AB	R	Н	2B	3B	HR	RBI	SB-A
2015	.364	7-3	11	3	4	0	0	0	3	1-1
2014	.179	16-5	28	8	5	2	0	1	3	0-0

CAREER HIGHS

At Bats: 4, four times Runs: 2, vs. Bethune-Cookman, 4/2/2014 Hits: 1, seven times

RBI: 2, vs. Alabama State, 5/2/2014 Walks: 5, vs. Bethune-Cookman, 4/2/2014

TheUBaseball MiamiHurricanes





PLAYER PROFILES

2 • RICKY EUSEBIO

40 • GARRETT KENNEDY 0F

4 • JOHNNY RUIZ

5-11 • 195 • JR • Homestead, FL • Gulliver Prep

- Has team-high seven stolen bases, offers speed in No. 2 hole
- Ranks second in average (.353) and first in on-base percent. (.534)
- Excels on def., staff considers him among best def. UM CFs ever
- . Had five hits (5-for-10) in team's series win over Wright State
- Batted .263 with 16 runs and seven RBI sophomore year (2014)
- Named to first team All-Dade senior season by Miami Herald
- Delivered gamewinning hit in 2/15 win over RU, bases-clearing 2B

CAREER STATISTICS

YEAR	AVG	GP-GS	AB	R	Н	2B	3B	HR	RBI	SB-A
2015	.353	16-16	51	16	18	5	1	0	7	7-8
2014	.263	44-13	57	16	15	2	0	0	7	6-6
YEAR 2015 2014 2013										
CAREER	.264	107-52	203	46	54	10	1	0	22	21-22

CAREER HIGHS

At Bats: 5, three times Runs: 3, twice Hits: 3 twice RBI: 3, three times Walks: 2, three times

Steals: 2. four times Hitting Streak: 5 games CARFER STATISTICS

YEAR	AVG	GP-GS	AB	R	Н	2B	3B	HR	RBI	SB-A
2015	.333	13-11	36	10	12	4	0	1	6	0-0
2014	.231	43-38	117	14	27	3	0	2	16	1-1
2013	.282	45-39	124	17	35	4	0	3	16	0-2
2012	.165	40-31	85	6	14	0	0	0	4	0-1
CAREER	.243	141-119	362	47	88	11	0	6	42	1-4

6-1 • 210 • SR • Davie, Fla. • Archbishop McCarthy

Hit two-run walk-off home run in bottom nine vs. WSU (2/27)

One of team's most experienced players, one of four seniors

Connected in homers in back-to-back games against Florida Named to 2014 Coral Gables Regional All-Tournament Team

Has seen action in 128 games since freshman year (2012)

Finished Opening Weekend .455 (5-for-11) with 6 R, 3 2B, 3 RBI

Saw action in 43 games in 2014, including 38 starts at catcher

Batted .231 with three doubles, two HRs and 16 RBI junior year

Went 3-for-8 with three runs scored in doubleheader vs. UofL (3/7)

CAREER HIGHS

At Bats: 5, twice Runs: 5, vs. Rutgers, 2/15/2015

Hits: 3, twice

OF

RBI: 3, vs. Oklahoma State, 5/31/2013 Walks: 3, vs. St. John's, 3/5/2013 Steals: 1, vs. UCF, 4/9/2014 Hitting Streak: 4 games

51 • BRANDON LOPEZ

28 • JACOB HEYWARD

6-3 • 201 • SO • McDonough, GA • Eagle's Landing

- Made first start of season vs. Barry (2/27), had two walks
- Saw action in all four games versus Rutgers, totaling 3 R & 2 RBI
- Could see increased role in 2015 after 14 games freshman season
- Drafted in the 38th round of the 2013 MLB Draft by Atlanta
- Ranked No. 196 senior overall (No. 11 in Georgia) by Perfect Game
- Younger brother of St. Louis Cardinals' outfielder Jacob Heyward

CAREER STATISTICS

OVIILLI	REAR AVG GP-GS AB R H 2B 3B HR RBI SB-A 2015 .200 8-2 10 4 2 1 0 0 2 0-0 2014 .160 14-6 25 5 4 1 0 0 3 0-1											
YEAR	AVG	GP-GS	AB	R	Н	2B	3B	HR	RBI	SB-A		
2015	.200	8-2	10	4	2	1	0	0	2	0-0		
										0-1		
CAREER	.171	22-8	35	9	6	2	0	0	5	0-1		

CAREER HIGHS

At Bats: 4. twice Runs: 2. twice

Hits: 3, vs. Duke, 5/24/2014 RBI: 3, vs. Duke, 5/10/2014 Walks: 1. five times Steals: N/A Hitting Streak: 2 games

7 • GEORGE ISKENDERIAN INF

6-0 • 190 • JR • Englewood Cliffs, NJ • IRCC

- Had multi-hit games each game vs. UofL series: 8-for-14 (.571)
- Leads team with .400 AVG, perfect 6-for-6 on steal attempts
- Has reached base in every game one of just two players (Collins)
- Hit cleanup in G2 vs. Wright State, moved up to No. 3 in finale
- Made shift from SS to 3B in Game 2 of Florida series
- Picked by St. Louis (34th RD) in MLB Draft out of Indian River CC
- Played freshman season at South Carolina, hitting .250 with 6 RBI
- Rated No. 321 best prospect and No. 3 in NJ by Perfect Game
- Will start at shortstop to open season, could also play 3B

CAREER STATISTICS

YEAR	AVG	GP-GS	AB	R	Н	2B	3B	HR	RBI	SB-A
2015	.400	16-16	60	16	24	5	1	0	9	6-6

CAREER HIGHS

At Bats: 5. twice uns: 3, vs. Rutgers, 2/15/2015 Hits: 4, vs. Rutgers, 2/15/2015 RBI: 3. vs. Rutgers, 2/14/2015 **Walks**: 2, vs. Rutgers, 2/13/2015 Steals: 1, vs. Florida, 2/22/2015

Hitting Streak: 7 games

CAREER STATISTICS

YEAR	AVG	GP-GS	AB	R	Н	2B	3B	HR	RBI	SB-A
2015	.303	10-10	33	3	10	2	0	0	6	0.0
2014	.233	56-56	189	23	44	6	1	0	29	6-11
2013	.243	59-58	181	17	44	1	0	1	15	5.7
CAREER	.239	125-124	403	43	104	9	1	1	48	11-18

6-1 • 190 • JR • Miramar, FL • American Heritage

• Tied career high with three hits (3-for-4) in win over UofL (3/7)

• Has served as starting SS since return from suspension (2/21) One of the top defensive infielders in the conference

Has made 124 starts at shortstop in two+ seasons at Miami Hit .233 with 29 RBI and six steals as a sophomore in 2014 Drafted in 34th round of 2012 MLB Draft by Toronto

CAREER HIGHS

At Bats: 7, vs. North Carolina, 5/16/2014 Runs: 2, five times

Hits: 3, five times RRI-4 twice Walks: 3, twice

Steals: 2, vs. Clemson, 4/27/2014 Hitting Streak: 7 games

42 • EDGAR MICHELANGELI

6-1 • 210 • R-SO • Miami, FL • Florida Christian

Had career high two hits in start vs. FAU (Feb. 17)

- Riding four-game hitting streak into Friday's opener vs. UofL
- Two-run 2B on 2/14/2015 in 8th helped clinch win vs. Rutners
- Made 18 appearances in first full season in '14, including 10 GS
- Made first start of career against Stetson on 3/12/14
- Sat out 2013 season due to NCAA transfer rules (Miami-Dade JC)

CAREER STATISTICS

YEAR	AVG	GP-GS	AB	R	Н	2B	3B	HR	RBI	SB-A
2015	.333	13-7	27	4	9	3	0	0	3	1-1
2014	.209	17-10	43	4	9	3	0	0	9	0-1
CAREER	.257	30-17	70	8	18	6	0	0	12	1-2

CAREER HIGHS

At Bats: 4, six times Runs: 2, vs. Wright State, 2/27/2015 Hits: 2. vs. FAU. 2/17/2015 RBI: 2. twice

Walks: 1, five times Hitting Streak: 4 games 5-11 • 195 • SO • Coral Gables, FL • Westminster Chris

- . Connected on 3B and scored one run as substitute vs. FGCU (3/4)
- Made starts in 2 of 3 games in series versus Florida (2/20-22)
- Started Opening Weekend at 2B, finishing with 3 H & 5 RBI
- Delivered GWH on Opening Day, two-RBI single in 8th inning
- Batted .229 with seven doubles and 11 RBI in 2014 . Took over 3B midway thru '14 after Thompson suffered blood clot
- Named 2013 4A-2A Player of the Year by Miami Herald
- Hit .564 with five home runs and 40 RBI during senior season

CAREER STATISTICS

YEAR	AVG	GP-GS	AB	R	Н	2B	3B	HR	RBI	SB-A
2015	.161	12-8	31	3	5	0	1	0	6	0-0
2014	.229	45-38	131	22	30	7	0	0	11	2-4
CAREE	R .216	57-46	162	25	35	7	0	0	17	2-4

CAREER HIGHS

At Bats: 5, vs. Rutgers, 2/15/2015 Runs: 2, four times Hits: 3, twice RBI: 3, vs. Rutgers, 2/13/2015

Walks: 2, six times Steals: 1 twice Hitting Streak: 6 games

28 • MALIK ROSIER

0F

2B

6-3 • 213 • FR • Mobile, AL • Faith Academy

- . Had first career hits two-RBI 1B & solo HR 2/15/15 vs. Rutgers
- · Four-year letterman at Faith Academy, speedy & can hit for powe
- Played catcher first three seasons before switching to outfield
- Hit over .400 junior season as starting catcher for Rams
- Also playing quarterback for football team at Miami

CAREER STATISTICS

YEAR	AVG	GP-GS	AB	R	Н	2B	3B	HR	RBI	SB-A
2015	.500	3-0	4	1	2	0	0	1	3	0-0

CAREER HIGHS

Hitting Streak: N/A

SS

At Bats: 3, vs. Rutgers, 2/15/2015 Runs: 1, vs. Rutgers, 2/15/2015 Hits: 2, vs. Rutgers, 2/15/2015 RBI: 3, vs. Rutgers, 2/15/2015 Walks: N/A

8 • DAVID THOMPSON

INF

6-2 • 220 • JR • Miami, FL • Westminster Christian

- · Riding five-game hitting streak into Tuesday vs. FGCU
- Has started all 16 games of season 6 at 3B, 1 at DH, 9 at 1B
- Shifted from third base to first base during Florida series
- Preseason All-America second-team selection by Baseball America
- Enters 2015 fully healthy after injury-plagued 2014 season
- Developed blood clot in arm midway though '14, missed 32 games
- Named to prestigious Cape Cod League All-Star Game last summer Earned Freshman All-America honors from Perfect Game in 2013
- Was the first three-time Miami Herald Athlete of the Year winner
- State home run leader for single season (19) and career (55). breaking records set by Alex Rodriguez at same school/ballpark

CANEE	:n ə i <i>i</i>	1113116	· o								
YEAR	AVG	GP-GS	AB	R	Н	2B	3B	HR	RBI	SB-A	
2015	.293	16-16	58	12	17	4	1	1	13	1-2	
2014	.278	30-30	108	15	30	6	1	0	15	0-1	
2013	.286	52-51	182	22	52	14	0	6	46	3-5	
CAREE	3 .284	98-97	348	49	99	24	2	7	74	4-8	

CAREER HIGHS

At Bats: 6, vs. Rutgers, 2/15/2015

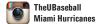
Runs: 3, twice

Hits: 3, twice RBI: 5, vs. Georgia Tech, 5/17/2013

Walks: 2, three times Steals: 1. four times Hitting Streak: 9 games









10 • JUSTIN SMITH

0F

6-2 • 205 • FR • St. John's, FL • Bartram Trail

- Did not see any game action in series versus Florida
- Had first career hit in first career at bat vs. Rutgers (2/14/2015)
- Saw action in three games vs. Rutgers, scored two runs
- Ranked No. 51 national high school prospect by Perfect Game
- Ranked No. 43 high school prospect by Baseball America
- Named Perfect Game First Team All-American from 2011-14
- All-First Coast Honorable Mention from Florida Times-Union in '13

CAREER STATISTICS

 YEAR
 AVG
 GP-GS
 AB
 R
 H
 2B
 3B
 HR
 RBI
 SB-A

 2015
 .200
 3-0
 5
 2
 1
 0
 0
 0
 0
 0
 0
 0
 0
 0
 0
 0
 0
 0
 0
 0
 0
 0
 0
 0
 0
 0
 0
 0
 0
 0
 0
 0
 0
 0
 0
 0
 0
 0
 0
 0
 0
 0
 0
 0
 0
 0
 0
 0
 0
 0
 0
 0
 0
 0
 0
 0
 0
 0
 0
 0
 0
 0
 0
 0
 0
 0
 0
 0
 0
 0
 0
 0
 0
 0
 0
 0
 0
 0
 0
 0
 0
 0
 0
 0
 0
 0
 0
 0
 0
 0
 0
 0
 0<

CAREER HIGHS

RBI: N/A

At Bats: 3, vs. Rutgers, 2/15/2015 Runs: 1, twice Hits: 1, vs. Rutgers, 2/14/2015

Walks: 1, vs. Rutgers, 2/14/2015

Steals: N/A Hitting Streak: N/A

PITCHER PROFILES START-BY-START

30 • ANDY SUAREZ

LHP

DATE OPP. W-L IP H R ER BB SO NP 2/13 Rutgers ND 5.0 8 2 2 2 3 90

43 • THOMAS WOODREY LHP

DATE OPP. W-L IP H R ER NP BB SO 2/14 Rutgers W 6.0 5 3 2 2 89 2/21 Florida W 6.2 5 2 1 2 1 84 2/27 WSU ND 6.0 8 7 1 94 1 5 3/7 UofL L 6.0 11 7 5 N 5 90

47 • ENRIQUE SOSA RHP

DATE OPP. W-L IP H R ER BB SO NP 2/14 Rutgers W 5.2 1 0 0 2 10 94 2/22 Florida L 6.0 7 2 3 87 2128 WSU ND 6.0 6 3 2 3 5 92 3/7 UofL W 5.0 4 4 3 3 3 86

14 • DANNY GARCIA LHP

 DATE
 OPP.
 W·L
 IP
 H
 R
 ER
 BB
 SO
 NP

 2/15
 Rutgers
 ND
 3.0
 3
 3
 3
 1
 2
 58

 2/25
 Barry
 W
 7.2
 6
 2
 1
 2
 9
 91

 3/4
 FGCU
 W
 5.0
 9
 2
 2
 2
 4
 92

34 • DERIK BEAUPREZ RHP

DATE OPP. W-L IP H R ER BB SO NP 2/18 FAU ND 2.0 6 3 3 44 1 1 WSU L 1.1 3 6 6 3 46 3/8 UofL ND 2.0 4 4 4 2 57

27 • RYAN OTERO RHP

DATE OPP. W-L IP H R ER BB SO NP 2/20 Florida ND 3.0+ 2 1 1 1 0 44







2015 Miami Hurricanes Baseball FGCU at #11 Miami (FL)



Mar 04, 2015 at Coral Gables, Fla. (Mark Light Field)

FGCU 3 (5-8-1)

Miami (FL) 7 (9-4)

Player	ab	r	h	rbi	bb	so	ро	а	lob	Player	ab	r	h	rbi	bb	so	ро	а	lob
NOLL, Jake 3b	5	1	1	0	0	0	0	3	0	Carl Chester If	4	2	1	1	1	0	0	0	2
BOTTOMLEY, Colton rf	5	0	1	2	0	1	4	0	3	Ricky Eusebio cf	4	0	0	0	1	0	3	0	1
RIVERA dh	4	0	1	0	0	0	0	0	0	George Iskenderian 3b	4	0	0	1	1	1	0	2	0
SELESKY, Tyler 1b	3	0	0	0	1	2	11	0	1	Zack Collins c	3	2	2	1	2	1	8	2	0
EGGNATZ, Adam cf	3	0	2	0	1	0	2	0	2	Willie Abreu rf	4	0	1	1	1	0	1	1	3
REARDON 2b	4	0	2	0	0	2	1	2	0	David Thompson 1b	3	0	1	0	1	0	10	0	0
VOELKL c	3	0	0	0	0	1	4	1	0	Edgar Michelangeli dh	3	1	1	0	0	0	0	0	4
BERGER, Blake ph/c	1	0	0	0	0	1	0	0	2	Sebastian Diaz 2b	3	1	1	0	0	1	3	1	0
SPIVEY If	4	1	3	0	0	0	2	0	0	Johnny Ruiz 2b	1	1	1	0	0	0	1	2	0
PRUETT, Brian ss	4	1	3	0	0	0	0	6	0	Brandon Lopez ss	4	0	1	1	0	1	1	4	0
KOERNER, Sterling p	0	0	0	0	0	0	0	0	0	Danny Garcia p	0	0	0	0	0	0	0	1	0
ENGLISH, Jack p	0	0	0	0	0	0	0	0	0	Michael Mediavilla p	0	0	0	0	0	0	0	0	0
DECKERT, Nick p	0	0	0	0	0	0	0	0	0	Cooper Hammond p	0	0	0	0	0	0	0	0	0
ANDERSON, B p	0	0	0	0	0	0	0	0	0	Bryan Garcia p	0	0	0	0	0	0	0	0	0
DESGUIN p	0	0	0	0	0	0	0	0	0	Totals	33	7	9	5	7	4	27	13	10
Totals	36	3	13	2	2	7	24	12	8										

Score by Innings	1	2	3	4	5	6	7	8	9	R	H	<u> </u>
FGCU	0	0	2	0	0	0	0	0	1	3	13	2
Miami (FL)	2	2	1	0	0	0	0	2	Χ	7	9	0

E - SPIVEY(1); PRUETT(4). DP - Miami 1. LOB - FGCU 8; Miami 10. 2B - BOTTOMLEY(2). 3B - Collins, Z.(2); Ruiz, J.(1). HR - Collins, Z.(2). SH - Michelangeli(2). SB - Chester, C.(4); Iskenderian(4); Collins, Z.(4); Diaz, S.(1). CS - EGGNATZ(1).

FGCU	ip	h	r	er	bb	so	ab	bf	np	Miami (FL) i	р	h	r	er	bb	so	ab	bf	np
KOERNER, Sterling	2.2	7	5	4	0	0	15	15	50	Danny Garcia 5.0	0	9	2	2	2	4	21	23	92
ENGLISH, Jack	4.0	1	0	0	1	4	13	15	72	Michael Mediavilla 1.0	0	0	0	0	0	2	3	3	14
DECKERT, Nick	0.0	0	0	0	2	0	0	2	13	Cooper Hammond 1.2	2	1	0	0	0	0	6	6	23
ANDERSON, B	0.2	1	2	1	3	0	3	6	33	Bryan Garcia 1.3	1	3	1	1	0	1	6	6	21
DESGUIN	0.2	0	0	Ω	1	0	2	3	13										

Win - Garcia, D. (2-0). Loss - KOERNER (2-2). Save - Garcia, B. (3).

WP - KOERNER(2); ANDERSON, B 3(4); Garcia, B.(1). PB - BERGER(1). Pitches/strikes: KOERNER 50/34; ENGLISH 72/48; DECKERT 13/5; ANDERSON, B 33/14; DESGUIN 13/7; Garcia, D. 92/57; Mediavilla 14/8; Hammond, C. 23/18; Garcia, B. 21/15.

Umpires - HP: Josh Miller 1B: AJ Lostaglio 3B: Marcial Santos

Start: 6:00 p.m Time: 3:18 Attendance: 1953

DECKERT faced 2 batters in the 7th.











2015 Miami Hurricanes Baseball Overall Statistics for Miami (FL) (as of Mar 08, 2015) (All games Sorted by Batting avg)



Record: 10-6 Home: 8-1 Away: 2-5 ACC: 1-2

Player	avg	gp-gs	ab	r	h	2b	3b	hr	rbi	tb	slg%	bb	hp	so	gdp	ob%	sf	sh	sb-att	ро	а	e	fld%
George Iskenderian	.400	16-16	60	16	24	5	1	0	9	31	.517	10	2	12	1	.486	2	0	6-6	12	35	6	.887
Ricky Eusebio	.353	16-16	51	16	18	5	1	0	7	25	.490	14	7	6	0	.534	1	2	7-8	40	1	0	1.000
Garrett Kennedy	.333	13-11	36	10	12	4	0	1	6	19	.528	10	0	4	1	.478	0	2	0-0	38	5	0	1.000
Edgar Michelangeli	.333	13-7	27	4	9	3	0	0	3	12	.444	6	0	7	1	.455	0	2	1-1	15	14	2	.935
David Thompson	.293	16-16	58	12	17	4	1	1	13	26	.448	13	3	5	1	.440	1	1	1-2	82	28	1	.991
Willie Abreu	.288	16-16	59	8	17	3	0	0	12	20	.339	5	2	11	2	.364	0	3	0-0	31	5	0	1.000
Carl Chester	.261	16-16	69	14	18	2	1	2	9	28	.406	7	2	16	1	.346	0	0	4-7	18	1	0	1.000
Zack Collins	.232	16-16	56	12	13	3	2	2	13	26	.464	14	4	16	1	.419	0	0	5-5	74	5	1	.988
Malik Rosier	.500	3-0	4	1	2	0	0	1	3	5	1.250	0	0	0	0	.500	0	0	0-0	3	0	0	1.000
Sebastian Diaz	.364	7-3	11	3	4	0	0	0	3	4	.364	1	0	6	0	.385	1	0	1-1	7	5	3	.800
Peter Crocitto	.333	1-0	3	0	1	0	0	0	0	1	.333	0	0	1	0	.333	0	0	0-0	0	0	0	.000
Brandon Lopez	.303	10-10	33	3	10	2	1	0	6	14	.424	3	2	6	0	.395	0	2	0-0	13	31	5	.898
Christopher Barr	.269	10-7	26	3	7	2	0	0	2	9	.346	1	2	9	1	.345	0	0	0-0	60	6	1	.985
Jacob Heyward	.200	8-2	10	4	2	1	0	0	2	3	.300	4	0	1	0	.429	0	0	0-1	2	0	0	1.000
Justin Smith	.200	3-0	5	2	1	0	0	0	0	1	.200	1	0	2	0	.333	0	0	0-0	0	0	0	.000
Johnny Ruiz	.161	12-8	31	3	5	0	1	0	6	7	.226	1	0	8	1	.188	0	1	0-0	14	26	2	.952
Totals	.297	16	539	111	160	34	8	7	94	231	.429	90	24	110	10	.416	5	13	25-31	420	181	27	.957
Opponents	.258	16	531	74	137	23	4	6	58	186	.350	54	11	105	11	.336	6	10	16-23	410	157	29	.951

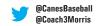
LOB - Team (152), Opp (118). DPs turned - Team (14), Opp (12). CI - Team (0), Opp (2). IBB - Team (1), Iskenderian 1, Opp (3). Picked off - Thompson, D. 1, Chester, C. 1, Michelangeli 1.


(All games Sorted by Earned run avg)

Player	era	w-I	app gs	cg	sho	sv	ip	h	r	er	bb	so	2b	3b	hr	b/avg	wp	hp	bk s	fa s	sha
Danny Garcia	2.42	2-0	5 3	0	0/0	0	22.1	22	7	6	7	17	1	1	0	.265	1	1	0	0	0
Enrique Sosa	2.78	2-1	4 4	0	0/0	0	22.2	18	9	7	10	21	4	0	2	.214	2	2	0	1	0
Thomas Woodrey	3.28	2-1	4 4	0	0/0	0	24.2	30	19	9	5	13	6	1	3	.300	0	2	1	2	2
Daniel Briggi	0.00	0-0	3 0	0	0/0	0	5.2	1	0	0	2	6	1	0	0	.059	0	0	0	0	0
Sam Abrams	0.00	0-0	2 0	0	0/0	0	1.1	1	0	0	2	0	0	0	0	.200	0	0	0	0	0
Andy Honiotes	0.00	0-0	2 0	0	0/0	0	1.1	1	0	0	0	2	0	0	0	.250	0	1	0	0	0
Bryan Garcia	0.93	1-1	8 0	0	0/0	4	9.2	5	2	1	4	8	0	0	0	.172	1	0	0	0	2
Michael Mediavilla	1.12	0-1	9 0	0	0/0	0	8.0	2	3	1	3	11	1	0	0	.077	1	1	0	1	2
Cooper Hammond	3.09	2-1	10 0	0	0/0	1	11.2	13	5	4	3	9	2	0	0	.289	0	2	0	0	3
Andrew Suarez	3.60	0-0	1 1	0	0/0	0	5.0	8	2	2	2	3	1	0	1	.381	0	0	0	0	0
Ryan Otero	5.23	0-0	5 1	0	0/0	1	10.1	10	6	6	3	4	3	1	0	.250	1	1	0	2	0
Jesse Lepore	5.40	0-0	3 0	0	0/0	0	5.0	7	5	3	4	0	1	0	0	.318	1	0	1	0	0
Derik Beauprez	11.12	1-1	6 3	0	0/0	0	11.1	17	14	14	9	11	3	0	0	.340	3	1	1	0	1
Daniel Sayles	18.00	0-0	4 0	0	0/0	0	1.0	2	2	2	0	0	0	1	0	.400	0	0	0	0	0
Totals	3.54	10-6	16 16	0	0/0	6	140.0	137	74	55	54	105	23	4	6	.258	10	11	3	6	10
Opponents	6.06	6-10	16 16	0	0/0	2	136.2	160	111	92	90	110	34	8	7	.297	24	24	1	5	13

PB - Team (3), Collins, Z. 3, Opp (4). Pickoffs - Team (5), Garcia, D. 2, Woodrey, T. 1, Suarez, A. 1, Collins, Z. 1, Opp (3).SBA/ATT - Collins, Z. (14-17), Hammond, C. (8-8), Beauprez, D. (5-5), Kennedy, G. (2-5), Sosa, E. (2-4), Woodrey, T. (2-3). Consider R. (2-1). Useriates A. (2-1). Consider R. (2-1).









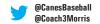
2015 Miami Hurricanes Baseball Overall Statistics for Miami (FL) (as of Mar 08, 2015) (All games Sorted by Fielding pct)



Player	С	ро	а	е	fld%	dр	sba	csb	sba%	pb	ci
Garrett Kennedy	43	38	5	0	1.000	0	2	3	.400	0	0
Ricky Eusebio	41	40	1	0	1.000	1	0	0		0	0
Willie Abreu	36	31	5	0	1.000	1	0	0		0	0
Carl Chester	19	18	1	0	1.000	0	0	0		0	0
Thomas Woodrey	6	3	3	0	1.000	0	0	2	.000	0	0
Ryan Otero	4	2	2	0	1.000	0	1	0	1.000	0	0
Cooper Hammond	3	1	2	0	1.000	0	8	0	1.000	0	0
Malik Rosier	3	3	0	0	1.000	0	0	0		0	0
Jacob Heyward	2	2	0	0	1.000	0	0	0		0	0
Michael Mediavilla	2	0	2	0	1.000	0	0	0		0	0
Daniel Briggi	1	0	1	0	1.000	0	0	0		0	0
David Thompson	111	82	28	1	.991	8	0	0		0	0
Zack Collins	80	74	5	1	.988	1	14	3	.824	3	0
Christopher Barr	67	60	6	1	.985	4	0	0		0	0
Johnny Ruiz	42	14	26	2	.952	5	0	0		0	0
Edgar Michelangeli	31	15	14	2	.935	5	0	0		0	0
Brandon Lopez	49	13	31	5	.898	7	0	0		0	0
George Iskenderian	53	12	35	6	.887	5	0	0		0	0
Danny Garcia	6	0	5	1	.833	0	0	1	.000	0	0
Sebastian Diaz	15	7	5	3	.800	2	0	0		0	0
Derik Beauprez	6	3	1	2	.667	0	5	0	1.000	0	0
Bryan Garcia	3	0	2	1	.667	0	0	1	.000	0	0
Enrique Sosa	3	2	0	1	.667	0	2	2	.500	0	0
Andrew Suarez	2	0	1	1	.500	0	0	0		0	0
Peter Crocitto	0	0	0	0	.000	0	0	0		0	0
Sam Abrams	0	0	0	0	.000	0	0	0		0	0
Andy Honiotes	0	0	0	0	.000	0	0	1	.000	0	0
Justin Smith	0	0	0	0	.000	0	0	0		0	0
Daniel Sayles	0	0	0	0	.000	0	0	0		0	0
Jesse Lepore	0	0	0	0	.000	0	0	0		0	0
Totals	628	420	181	27	.957	14	16	7	.696	3	0
Opponents	596	410	157	29	.951	12	25	6	.806	4	2

Hitting minimums - 13 Games 1 AB
Pitching minimums - 1 Games 1.0 IP/Game











2015 Miami Hurricanes Baseball Miscellaneous Stats for Miami (FL) (as of Mar 09, 2015) (All games)



STARTERS SUMMARY

						Po	sitio	n								Batti	ng O	rder			
Player	GS	р	С	1b	2b	3b	SS	lf	cf	rf	of	dh	1st	2nd	3rd	4th	5th	6th	7th	8th	9th
Willie Abreu	16									16						5	11				
Carl Chester	16							16					16								
Ricky Eusebio	16								16					16							
David Thompson	16			9		6						1				5	5	5	1		
Zack Collins	16		10									6			14	2					
George Iskenderia	16					10	6								2	4		6	4		
Garrett Kennedy	11		6									5						5	6		
Brandon Lopez	10						10												2	2	6
Johnny Ruiz	8				8															6	2
Christopher Barr	7			7																1	6
Edgar Michelangel	7				6							1							3	4	
Thomas Woodrey	4	4																			
Enrique Sosa	4	4																			
Danny Garcia	3	3																			
Sebastian Diaz	3				2							1								2	1
Derik Beauprez	3	3																			
Jacob Heyward	2											2								1	1
Ryan Otero	1	1																			
Andrew Suarez	1	1																			

Starting Lineup By Position (Team W-L record when starter)

PITCHER:

Enrique Sosa Thomas Woodrey Derik Beauprez Danny Garcia Andrew Suarez Ryan Otero CATCHER:	4 4 3 3 1 1	(3-1) (3-1) (0-3) (3-0) (1-0) (0-1)
Zack Collins Garrett Kennedy FIRST BASE:	10 6	(7-3) (3-3)
David Thompson Christopher Barr SECOND BASE:	9 7	(5-4) (5-2)
Johnny Ruiz Edgar Michelangeli Sebastian Diaz THIRD BASE:	8 6 2	(4-4) (4-2) (2-0)
George Iskenderian David Thompson SHORTSTOP:	10 6	(6-4) (4-2)
Brandon Lopez George Iskenderian LEFT FIELD:	10 6	(6-4) (4-2)
Carl Chester	16	(10-6)
CENTER FIELD: Ricky Eusebio RIGHT FIELD:	16	(10-6)
Willie Abreu DESIGNATED HITTER:	16	(10-6)
Zack Collins Garrett Kennedy Jacob Heyward David Thompson Sebastian Diaz Edgar Michelangeli	6 5 2 1 1	(3-3) (3-2) (1-1) (1-0) (1-0) (1-0)

Starting Lineup By Lineup Spot (Team W-L record when starter)

LEADOFF:		
Carl Chester 2ND SPOT:	16	(10-6)
Ricky Eusebio	16	(10-6)
3RD SPOT: Zack Collins	14	(9-5)
George Iskenderian	2	(9-5) (1-1)
CLEANUP: Willie Abreu	5	(3-2)
David Thompson	5 5 4 2	(4-1)
George Iskenderian Zack Collins	4	(2-2) (1-1)
5TH SPOT:		
Willie Abreu David Thompson	11 5	(7-4) (3-2)
6TH SPOT:	J	(3-2)
George Iskenderian	6 5 5	(3-3)
Garrett Kennedy David Thompson	5	(4-1) (3-2)
7TH SPOT:	_	(2.4)
Garrett Kennedy George Iskenderian	6 4 3 2 1	(2-4) (4-0)
Edgar Michelangeli	3	(3-0)
Brandon Lopez David Thompson	2 1	(1-1) (0-1)
8TH SPOT:	_	
Johnny Ruiz Edgar Michelangeli	6	(4-2) (2-2)
Brandon Lopez	4 2 2 1 1	(1-1)
Sebastian Diaz	2	(2-0)
Christopher Barr Jacob Heyward	1	(1-0) (0-1)
9TH SPOT:	_	, ,
Christopher Barr Brandon Lopez	6 6	(4-2) (4-2)
Johnny Ruiż	2 1	(0-2)
Sebastian Diaz Jacob Heyward	1 1	(1-0) (1-0)
Jacob Heyward	_	(1-0)







2015 Miami Hurricanes Baseball Games Summary for Miami (FL) (as of Mar 09, 2015) (All games)



Score by innings	1	2	3	4	5	6	7	8	9	Total
Miami (FL)	12	18	11	28	7	12	6	12	5	111
Opponènts	9	11	10	11	4	7	7	7	8	74

Oppone	ents		9	11	10	11	4	/	/ /	8	/4	
Record when Overall Conference Non-Conference Home games Away games Neutral site Day games Night games				10-6 1-2 9-4 8-1 2-5 0-0 3-4 7-2 5-2		After 6 leading trailing tied After 7 leading trailing tied After 8 leading trailing					7-1 2-3 1-2 7-0 2-4 1-2 8-0 2-4 0-2	
vs Left starter vs Right starter 1-Run games 2-Run games 5+Run games Extra innings Shutouts Scoring 0-2 runs 3-5 runs			5-4 2-3 1-1 3-1 0-0 0-0	1 3 1 1 0	Hit 0 home runs 1 home run 2+ home runs					6-4 3-2 1-0 5-5		
			0-1	0-1 2+ HRs 3-3					run	5-1 0-0		
6-9 runs 10+ runs			6-2 1-0)	Made 0 errors 1 error 2+ errors					1-1 3-2 6-3		
Opponent 0-2 runs 3-5 runs 6-9 runs 10+ runs				2-1 7-3 1-1 0-1	3 L	Opp. made 0 errors 1 error 2+ errors					1-2 3-2 6-2	
Scored in 1st inning Opp. scored in 1st Scores first Opp. scores first				5-2 2-3 7-3 3-3	3	Out-hit opponent Out-hit by opponent Hits are tied					7-1 3-5 0-0	
Record Runs W-L	0 0-0	1 0-1	scores: 2 0-0	3 0-2	4 1-		5 2-0	6 0-2	7	8) 1-0	9 3-0	10+ 1-0
Record Runs W-L	0 0-0	oppon 1 0-0	ent sc 2 2-1	ores: 3 4-0	4 1-		5 2-2	6 0-0	7) 1-0	8 0-0	9 0-1	10+ 0-1
Record Inn. W-L	1 wher 1 5-1	leadin 2 7-1	g after 3 7-0	** 4 7-0	5 7-		6 7-1	7 7-0	8 8-0)		
Record Inn. W-L	1 2-3	trailin 2 2-4	g after 3 2-3	4 2-4	5 3-		6 2-3	7 2-4	8 2-4	ŀ		
Record Inn. W-L	1 3-2	tied at 2 1-1	fter: 3 1-3	4 1-2	5 0-		6 1-2	7 1-2	8 . 0-2	<u>.</u>		

Current losing streak: 1 Longest winning streak: 4 Longest losing streak: 2

Home attendance : 22003 (9 dates avg = 2444) Away attendance : 19969 (7 dates avg = 2852) Total attendance: 41972 (16 dates avg = 2623)











2015 Miami Hurricanes Baseball Miscellaneous Stats for Miami (FL) (as of Mar 09, 2015) (All games)



Multiple Hit Games	2	3	4	5+	Total
George Iskenderian	2	3	1	-	6
Ricky Eusebio	4	1	-	-	5
Carl Chester	3	1	-	-	4
David Thompson	3	1	-	-	4
Zack Collins	4	-	-	-	4
Willie Abreu	3	-	1	-	4
Garrett Kennedy	2	1	-	-	3
Christopher Barr	2	-	-	-	2
Brandon Lopez	1	1	-	-	2
Edgar Michelangeli	1	-	-	-	1
Johnny Ruiz	1	-	-	-	1
Malik Rosier	1	-	-	-	1
TEAM	27	8	2	0	37

	_	_	_	_	
Multiple RBI Games	2	3	4	5+	<u>Total</u>
David Thompson	2	-	1	-	3
Willie Abreu	2	1	-	-	3
Zack Collins	-	3	-	-	3
Garrett Kennedy	2	-	-	-	2
George Iskenderian	1	1	-	-	2
Ricky Eusebio	1	1	-	-	2
Johnny Ruiz	1	1	-	_	2
Jacob Heyward	1	-	-	-	1
Brandon Lopez	-	1	-	-	1
Malik Rosier	-	1	-	-	1
Edgar Michelangeli	1	-	-	-	1
TEAM	11	9	1	0	21

Hitting Streaks	Longest	Current
Willie Abreu	7	-
George Iskenderian	7	3
Carl Chester	7	-
David Thompson	5	5
Brandon Lopez	4	2
Garrett Kennedy	4	2
Ricky Eusebio	4	3
Edgar Michelangeli	4	-
Sebastian Diaz	3	-
Christopher Barr	3	-
Zack Collins	3	-
Jacob Heyward	2	-
Johnny Ruiz	1	-
Justin Smith	1	-
Malik Rosier	1	1
Peter Crocitto	1	1

Reached Base Streaks	Longest	Current
Zack Collins	16	16
George Iskenderian	16	16
Ricky Eusebio	8	8
Willie Abreu	8	-
David Thompson	8	8
Carl Chester	8	8
Christopher Barr	7	-
Garrett Kennedy	7	7
Edgar Michelangeli	5	-
Brandon Lopez	4	4
Sebastian Diaz	3	-
Jacob Heyward	3	-
Justin Smith	2	-
Johnny Ruiz	2	-
Peter Crocitto	1	1
Malik Rosier	1	1



