

2019-20 @CANESHOOPS GAME NOTES

Miami Athletics Communications • 5821 San Amaro Drive • Coral Gables, FL 33146 • HurricaneSports.com Associate Director of Communications: Alex Schwartz • Email: alexschwartz@miami.edu • Phone: 609-802-3674/305-284-3249 Twitter: @CanesHoops | Instagram: @CanesHoops | Facebook: /CanesHoops

OVER A DECADE

Miami has seven (7) straight home victories over Wake Forest, dating back to a 79-52 win on 2/4/09 when Wake was No. 7/6.

TOUGH TESTS

The Hurricanes' strength of schedule ranks No. 8 per ESPN, through Feb. 12, with no other ACC team listed in the top 16. 8

STREAK SNAPPED

From 2014-15 to 2017-18, Miami, Duke, North Carolina and 10 Virginia were the only teams with 10-plus ACC wins each year.

QUITE THE QUARTET

Since the program rebirth (1985-86), Isaiah Wong, Marcus Barnes (2000-01), Steven Edwards (1992-93) and Eric Brown (1985-86) **20** are the lone true freshmen with 20 points in back-to-back games.

TERRIFIC TRIO

Miami is the lone team with three of the ACC's top 20 scorers **20** and the only one with three players averaging at least 13 points.

SHARPSHOOTER

With 258 made 3-pointers, DJ Vasiljevic is tied for No. **25** in ACC history and just six away from entering the top 20.

DOMINANT W

Miami's 27-point win over Boston College was its largest in ACC play since 2/22/14 when it beat the Eagles by the same margin. 27

HAPPY AT HOME

Miami has won **56** of its last 70 games at the Watsco Center, good for an .800 winning percentage. *More on page 6* 56

WINNING WAYS

With a 657-443 career record, Jim Larrañaga ranks No. 10 in victories among active DI coaches and places No. 38 all-time (min. 10 years at DI school). *More on pages 9-10* 657

2019-20 SCHEDULE

DATE	OPPONENT 1	TIME/SCORE (TV)
OCT. 30	FLAGLER (EXHIB.)	W, 86-65 (ACCNX)
NOV. 5	#5/5 LOUISVILLE*	L, 87-74 (ACCN)
NOV. 8	FLORIDA ATLANTIC	W, 74-60 (RSN)
Nov. 12	at UCF	W, 79-70 (CBSSN)
NOV. 16	QUINNIPIAC	W, 80-52 (ACCNX)
Nov. 21	vs. Missouri State [^]	W, 74-70 (ESPNU)
Nov. 22	vs. RV/RV Florida [^]	L, 78-58 (ESPN2)
Nov. 24	vs. RV/ UConn^	L, 80-55 (ESPN2)
Dec. 2	at Illinois+	W, 81-79 (ESPN2)
DEC. 14	ALABAMA A&M	W, 88-74 (ACCN)
Dec. 17	vs. Temple&	W, 78-77 (ESPNU)
DEC. 21	COPPIN STATE	W, 91-60 (ACCN)
Dec. 31	at Clemson*	W, 73-68 (OT) (ACCN)
JAN. 4	#2/2 DUKE*	L, 95-62 (ESPN)
Jan. 7	at #13/11 Louisville*	L, 74-58 (ESPN2)
JAN. 12	PITTSBURGH*	W, 66-58 (ACCN)
Jan. 15	at NC State*	L, 80-63 (RSN)
JAN. 18	#9/9 FLORIDA STATE*	L, 83-79 (OT) (ACCN)
Jan. 21	at #8 Duke*	L, 89-59 (ESPN)
Jan. 25	at North Carolina*	L, 94-71 (ESPN2)
JAN. 28	VIRGINIA TECH*	W, 71-61 (ACCN)
Feb. 2	at Pittsburgh*	L, 62-57 (ACCN)
FEB. 5	NC STATE*	L, 83-72 (ACCN)
Feb. 8	at #8/8 Florida State*	L, 99-81 (ACCN)
FEB. 12	BOSTON COLLEGE*	W, 85-58 (RSN)
FEB. 15	WAKE FOREST*	2 p.m. (RSN)
Feb. 19	at Virginia Tech*	9 p.m. (RSN)
Feb. 23	at Notre Dame*	6 p.m. (ACCN)
Feb. 29	at Georgia Tech*	6 p.m. / 8 p.m. (ACCN)
MARCH 4	VIRGINIA*	9 p.m. (ACCN)
MARCH 7	SYRACUSE*	4 p.m. (ACCN)
March 10-14	ACC Tournament (Greensboro, N.C.)	TBD (ESPN/2/ACCN)

BOLD CAPS - home game, played at the Watsco Center in Coral Gables, Fla.

- ACC game
- ^ Charleston Classic (Charleston, S.C.)
- Big Ten/ACC Challenge (Champaign, III.)
- & Air Force Reserve Basketball Hall of Fame Invitational (Brooklyn, N.Y.)

All times Eastern and subject to change

GAME 25 | FEB. 15, 2020 • 2 P.M. ET • CORAL GABLES, FLA.,



MIAMI HURRICANES (12-12, 4-10 ACC)

Head Coach: Jim Larrañaga (Providence, 1971)

Record at UM: 187-109 (ninth season), Career Record: 657-443 (36th season)



WAKE FOREST DEMON DEACONS (11-13, 4-10 ACC)

Head Coach: Danny Manning (Kansas, 1991)

Record at WF: 76-106 (sixth season), Career Record: 114-135 (eighth season)

All-Time: 11-12 (11-11 since rebirth) | Home: 8-2 | Away: 1-10 | Neutral: 2-0 | Coach L: 6-5 (6-4 at Miami) Streak: Won 1 | Last Meeting: 79-71 neutral-site win (3/12/19) | First Meeting: 46-17 road loss (2/5/40)

BROADCAST INFORMATION

RSN • Play-by-Play: Evan Lepler • Color: Mike Gminski | FOX Sports Sun | https://es.pn/3bAWpSS

WQAM 560 AM • Joe Zagacki • Danny Rabinowitz | WQAM.Radio.com

WMYM 990 AM • Broderick Zerpa • Jose Martinez • Lorenzo Berry • Daniel Ramirez | http://bit.ly/2rMyePq

WVUM 90.5 FM • Alex Bitchatchi • Cal Friedman | WVUM.org

NEWS & NOTES

BONNER BOND

Miami's Isaiah Wong and Wake Forest's Tariq Ingraham are both 2019 graduates of Monsignor Bonner High School in Philadelphia. They played there together for two years and helped the Friars to the 2019 Class 4A state title game.

WALKING WOUNDED

The Hurricanes have had eight or fewer healthy scholarship players in their last 11 games, including just six in one and only seven in two others. Six of Miami's 10 active scholarship players, including four primary starters, have missed at least one game due to injury, with four sitting out at least three outings and two missing 13-plus. In total, Deng Gak (17), Keith Stone (13), Chris Lykes (four), Kameron McGusty (three), Rodney Miller, Jr. (one) and Sam Waardenburg (one) have missed a combined 39 games due to injury. More information can be found on page six.

On Jan. 2, DJ Vasiljevic created a GoFundMe account to raise money for the New South Wales Rural Fire Service to aid its bushfire crisis relief in his home country of Australia. It has already generated over \$9,500, including \$150 from Vasiljevic, who is donating \$5 for every 3-pointer he makes in ACC play (30 in 14 outings thus far).

THE U TO THE LEAGUE

Miami is one of nine schools—just two are in the ACC—with at least one player selected in the NBA Draft each of the last three years, along with Duke, Kentucky, Michigan, Oregon, Purdue, Texas, UCLA and Villanova. Miami is also one of 11 schools with at least four total players picked in the NBA Draft over the past three years, joining Duke, Florida State, Gonzaga, Kentucky, Michigan, North Carolina, Oregon, UCLA, Villanova and Virginia. The Hurricanes are one of only seven teams on both of those lists. More information can be found on page five.

Jim Larrañaga ranks second at Miami with 187 victories and third with a .632 winning percentage. His six 20-win seasons at The U are the most of any coach and a third of the program's total. Coach L has also led Miami to all three of its 25-win campaigns, two of its three Sweet 16 berths and half of its eight NCAA Tournament trips.

The Demon Deacons, currently 11-13 (4-10 ACC), are led by senior guard Brandon Childress in points (15.0) and assists (4.8) per game. Wake Forest was picked No. 15 in the ACC preseason poll after going 11-20 (4-14) last year.

PROJECTED STARTERS

CHRIS LYKES Jr. | G | 5-7 | 165 Mitchellville, Md. 2019-20: 15.3 ppg, 1.8 rpg, 2.5 apg

CAREER HIGHS Pts: 28 Stl: 5 Reb: 6 Blk: 2 Ast: 9 Min: 42 NOTES ACC's second-leading returning scorer (16.2 ppg); Preseason Second Team All-ACC

DEJAN "DJ" VASILJEVIC Sr. | G | 6-3 | 190 Melbourne, Australia 2019-20: 14.0 ppg, 4.2 rpg, 1.1 apg

CAREER HIGHS Pts: 25 Stl: 4 Reb: 10 Blk: 1 Ast: 5 Min: 43 NOTES Led ACC in 3P% in 2017-18 (41.1%); Sits top-four all-time at Miami in 3PM and 3PA

ISAIAH WONG Fr. | G | 6-3 | 172 Piscataway, N.J. 2019-20: 6.5 ppg, 2.0 rpg, 0.9 apg

CAREER HIGHS Pts: 23 Stl: 3 Reb: 7 Blk: 1 Min: 39 Ast: 3

NOTES Started the last six games, averaging a team-high 16.7 points

on a 59.3 FG%

KEITH STONE RSr. | F | 6-8 | 244 Deerfield Beach, Fla. 2019-20: 4.1 ppg, 3.3 rpg, 0.6 apg

Stl: 3 Pts: 23 Blk: 3 Reb: 10 Ast: 3 Min: 35

CAREER HIGHS

Missed 13 games this season with knee injuries; Earned first Miami start on Feb. 8

CAREER HIGHS Pts: 28 Stl: 5 Reb: 10 Blk: 2 Ast: 6 Min: 44

NOTES

Averaged 9.4 ppg in two years at OU; Won Co-ACC Player of the Week on 12/23/19

KAMERON McGUSTY RJr. | G | 6-5 | 192 Katy, Texas

2019-20: 13.1 ppg, 4.1 rpg, 1.9 apg

ROSTER BREAKDOWN

NUMER	RICAL ROSTER					
NO.	NAME	POS	HT	WT	CL	HOMETOWN / LAST SCHOOL
0	Chris Lykes	G	5-7	165	Jr.	Mitchellville, Md. / Gonzaga College HS (D.C.)
1	Dejan "DJ" Vasiljevic	G	6-3	193	Sr.	Melbourne, Australia / Australian Institute of Sport
2	Isaiah Wong	G	6-3	170	Fr.	Piscataway, N.J. / Monsignor Bonner (Pa.)
3	Nysier Brooks	С	6-11	245	Sr.	Philadelphia, Pa. / Cincinnati / Advanced Prep International (Texas)
4	Keith Stone	F	6-8	244	RSr.	Deerfield Beach, Fla. / Florida / Zion Lutheran
5	Harlond Beverly	G	6-4	186	Fr.	Detroit, Mich. / Montverde Academy (Fla.)
11	Anthony Walker	F	6-9	208	Fr.	Baltimore, Md. / Brewster Academy (N.H.)
13	Filippos Gkogkos	G	6-3	190	Fr.	Athens, Greece / International School of Bucharest (Romania)
14	Rodney Miller, Jr.	С	7-0	238	RJr.	Laurelton, N.Y. / Oak Hill Academy (Va.)
15	Willie Herenton	G	6-1	173	Jr.	Lincolnshire, III. / Adlai Stevenson
21	Sam Waardenburg	F	6-10	215	RJr.	Auckland, New Zealand / Rangitoto College
22	Deng Gak	F	6-10	222	RSo.	Sydney, Australia / Blair Academy (N.J.)
23	Kameron McGusty	G	6-5	192	RJr.	Katy, Texas / Oklahoma / Sunrise Christian Academy (Kan.)
ALPHA	BETICAL ROSTER					
NO.	NAME	POS	HT	WT	CL	HOMETOWN / LAST SCHOOL
NO. 5		POS G	HT 6-4	WT 186	CL Fr.	HOMETOWN / LAST SCHOOL Detroit, Mich. / Montverde Academy (Fla.)
	NAME Harlond Beverly					
5	NAME Harlond Beverly Nysier Brooks	G	6-4	186	Fr.	Detroit, Mich. / Montverde Academy (Fla.)
5	NAME Harlond Beverly	G C	6-4 6-11	186 245	Fr. Sr.	Detroit, Mich. / Montverde Academy (Fla.) Philadelphia, Pa. / Cincinnati / Advanced Prep International (Texas)
5 3 22	NAME Harlond Beverly Nysier Brooks Deng Gak	G C F	6-4 6-11 6-10	186 245 222	Fr. Sr. RSo.	Detroit, Mich. / Montverde Academy (Fla.) Philadelphia, Pa. / Cincinnati / Advanced Prep International (Texas) Sydney, Australia / Blair Academy (N.J.)
5 3 22 13	NAME Harlond Beverly Nysier Brooks Deng Gak Filippos Gkogkos	G C F G	6-4 6-11 6-10 6-3	186 245 222 193	Fr. Sr. RSo. Fr.	Detroit, Mich. / Montverde Academy (Fla.) Philadelphia, Pa. / Cincinnati / Advanced Prep International (Texas) Sydney, Australia / Blair Academy (N.J.) Athens, Greece / International School of Bucharest (Romania)
5 3 22 13 15	NAME Harlond Beverly Nysier Brooks Deng Gak Filippos Gkogkos Willie Herenton	G C F G	6-4 6-11 6-10 6-3 6-1	186 245 222 193 173	Fr. Sr. RSo. Fr. Jr.	Detroit, Mich. / Montverde Academy (Fla.) Philadelphia, Pa. / Cincinnati / Advanced Prep International (Texas) Sydney, Australia / Blair Academy (N.J.) Athens, Greece / International School of Bucharest (Romania) Lincolnshire, Ill. / Adlai Stevenson
5 3 22 13 15 0	NAME Harlond Beverly Nysier Brooks Deng Gak Filippos Gkogkos Willie Herenton Chris Lykes	G C F G G	6-4 6-11 6-10 6-3 6-1 5-7	186 245 222 193 173 165	Fr. Sr. RSo. Fr. Jr.	Detroit, Mich. / Montverde Academy (Fla.) Philadelphia, Pa. / Cincinnati / Advanced Prep International (Texas) Sydney, Australia / Blair Academy (N.J.) Athens, Greece / International School of Bucharest (Romania) Lincolnshire, Ill. / Adlai Stevenson Mitchellville, Md. / Gonzaga College HS (D.C.)
5 3 22 13 15 0 23	NAME Harlond Beverly Nysier Brooks Deng Gak Filippos Gkogkos Willie Herenton Chris Lykes Kameron McGusty	G C F G G G	6-4 6-11 6-10 6-3 6-1 5-7 6-5	186 245 222 193 173 165	Fr. Sr. RSo. Fr. Jr. Jr. RJr.	Detroit, Mich. / Montverde Academy (Fla.) Philadelphia, Pa. / Cincinnati / Advanced Prep International (Texas) Sydney, Australia / Blair Academy (N.J.) Athens, Greece / International School of Bucharest (Romania) Lincolnshire, Ill. / Adlai Stevenson Mitchellville, Md. / Gonzaga College HS (D.C.) Katy, Texas / Oklahoma / Sunrise Christian Academy (Kan.)
5 3 22 13 15 0 23	NAME Harlond Beverly Nysier Brooks Deng Gak Filippos Gkogkos Willie Herenton Chris Lykes Kameron McGusty Rodney Miller, Jr.	G C F G G G C	6-4 6-11 6-10 6-3 6-1 5-7 6-5 7-0	186 245 222 193 173 165 192 238	Fr. Sr. RSo. Fr. Jr. Jr. RJr.	Detroit, Mich. / Montverde Academy (Fla.) Philadelphia, Pa. / Cincinnati / Advanced Prep International (Texas) Sydney, Australia / Blair Academy (N.J.) Athens, Greece / International School of Bucharest (Romania) Lincolnshire, Ill. / Adlai Stevenson Mitchellville, Md. / Gonzaga College HS (D.C.) Katy, Texas / Oklahoma / Sunrise Christian Academy (Kan.) Laurelton, N.Y. / Oak Hill Academy (Va.)
5 3 22 13 15 0 23	NAME Harlond Beverly Nysier Brooks Deng Gak Filippos Gkogkos Willie Herenton Chris Lykes Kameron McGusty Rodney Miller, Jr. Keith Stone	G C F G G G C	6-4 6-11 6-10 6-3 6-1 5-7 6-5 7-0 6-8	186 245 222 193 173 165 192 238 244	Fr. Sr. RSo. Fr. Jr. Jr. RJr. RJr. RSr.	Detroit, Mich. / Montverde Academy (Fla.) Philadelphia, Pa. / Cincinnati / Advanced Prep International (Texas) Sydney, Australia / Blair Academy (N.J.) Athens, Greece / International School of Bucharest (Romania) Lincolnshire, Ill. / Adlai Stevenson Mitchellville, Md. / Gonzaga College HS (D.C.) Katy, Texas / Oklahoma / Sunrise Christian Academy (Kan.) Laurelton, N.Y. / Oak Hill Academy (Va.) Deerfield Beach, Fla. / Florida / Zion Lutheran
5 3 22 13 15 0 23 14 4	NAME Harlond Beverly Nysier Brooks Deng Gak Filippos Gkogkos Willie Herenton Chris Lykes Kameron McGusty Rodney Miller, Jr. Keith Stone Dejan "DJ" Vasiljevic	G C F G G G C F	6-4 6-11 6-10 6-3 6-1 5-7 6-5 7-0 6-8 6-3	186 245 222 193 173 165 192 238 244	Fr. Sr. RSo. Fr. Jr. RJr. RJr. RSr. Sr.	Detroit, Mich. / Montverde Academy (Fla.) Philadelphia, Pa. / Cincinnati / Advanced Prep International (Texas) Sydney, Australia / Blair Academy (N.J.) Athens, Greece / International School of Bucharest (Romania) Lincolnshire, Ill. / Adlai Stevenson Mitchellville, Md. / Gonzaga College HS (D.C.) Katy, Texas / Oklahoma / Sunrise Christian Academy (Kan.) Laurelton, N.Y. / Oak Hill Academy (Va.) Deerfield Beach, Fla. / Florida / Zion Lutheran Melbourne, Australia / Australian Institute of Sport
5 3 22 13 15 0 23 14 4 1 21	NAME Harlond Beverly Nysier Brooks Deng Gak Filippos Gkogkos Willie Herenton Chris Lykes Kameron McGusty Rodney Miller, Jr. Keith Stone Dejan "DJ" Vasiljevic Sam Waardenburg	G C F G G G C F G F F F	6-4 6-11 6-10 6-3 6-1 5-7 6-5 7-0 6-8 6-3 6-10	186 245 222 193 173 165 192 238 244 190 215	Fr. Sr. RSo. Fr. Jr. RJr. RJr. RSr. RSr. Sr. RJr.	Detroit, Mich. / Montverde Academy (Fla.) Philadelphia, Pa. / Cincinnati / Advanced Prep International (Texas) Sydney, Australia / Blair Academy (N.J.) Athens, Greece / International School of Bucharest (Romania) Lincolnshire, Ill. / Adlai Stevenson Mitchellville, Md. / Gonzaga College HS (D.C.) Katy, Texas / Oklahoma / Sunrise Christian Academy (Kan.) Laurelton, N.Y. / Oak Hill Academy (Va.) Deerfield Beach, Fla. / Florida / Zion Lutheran Melbourne, Australia / Australian Institute of Sport Auckland, New Zealand / Rangitoto College

COACHES & STAFF

Head Coach: Jim Larrañaga (Providence '71, ninth season)

Associate Head Coach: Chris Caputo (Westfield State [Mass.] '02, ninth season) Assistant Coach: Adam Fisher (Penn State '06, seventh season, fifth as AC)

Assistant Coach: Bill Courtney (Bucknell '92, first season)

Director of Basketball Operations: Lamont Franklin (UNC Wilmington '97, third season) Associate Director of Basketball Operations: Jeff Dyer (Delaware '14, third season)

Athletic Trainer: Cory Kaplan (Florida '14, first season)

Strength & Conditioning Coach: Phil Baier (Springfield [Mass.] '13, first season)

RETURNERS (7)

Chris Lykes* Dejan "DJ" Vasiljevic* No 1 Rodney Miller, Jr.+ No. 14 No 15 Willie Herenton No. 21 Sam Waardenburg No. 22 Deng Gak Kameron McGusty+ No. 23

* returning starter

+ redshirted last season

NEWCOMERS (6)

No. 2 Isaiah Wong No. 3 Nysier Brooks[^] No. 4 Keith Stone No. 5 Harlond Beverly No. 11 Anthony Walker

Filippos Gkogkos

^ redshirting in 2019-20

FRESHMEN (4)

Isaiah Wong Harlond Beverly No 5 No. 11 Anthony Walker No. 13 Filippos Gkogkos

SOPHOMORES (1)

No. 22 Deng Gak (RS)

JUNIORS (5)

Chris Lykes Rodney Miller, Jr. (RS) No. 14 Willie Herenton Sam Waardenburg (RS) No. 21 No. 23 Kameron McGusty (RS)

SENIORS (3)

Dejan "DJ" Vasiljevic No 1 No. 3 Nysier Brooks[^] No. 4 Keith Stone (RS)

PRONUNCIATION GUIDE

Nysier Brooks: Nah-SEER Deng Gak: GACK

Filippos Gkogkos: Fili-EEP-Ose GO-Gose

BY STATE/COUNTRY

MARYLAND (2) No. 0 Chris Lykes No. 11 Anthony Walker

AUSTRALIA (2) No. 1 Dejan "DJ" Vasiljevic

No. 22 Deng Gak

FLORIDA (1) No. 4 Keith Stone

ILLINOIS (1)

No. 15 Willie Herenton MICHIGAN (1)

No. 5 Harlond Beverly

NEW JERSEY (1) No. 2 Isaiah Wong

NEW YORK (1) No. 14 Rodney Miller, Jr.

PENNSYLVANIA (1) Nysier Brooks

TEXAS (1)

No. 23 Kameron McGusty

GREECE (1) No. 13 Filippos Gkogkos

NEW ZEALAND (1) No. 21 Sam Waardenburg

Willie Herenton: HEHR-In-Ton Dejan Vasiljevic: DAY-On Vuh-SEE-Luh-Vitch

Sam Waardenburg: WAR-Din-Berg

Jim Larrañaga: Lare-Uh-NAY-Guh

Chris Caputo: Kuh-PEW-Toe

2

No. 13

PLAYER SPOTLIGHTS




#0 CHRIS LYKES Jr. • G • 5-7 • 165 Mitchellville, Md.

	GP-GS	PPG	RPG	APG	MPG
2019-20	20-19	15.3	1.8	2.5	30.2
CAREER	84-61	13.5	1.9	2.7	28.3



#3 NYSIER BROOKS Sr. • C • 6-11 • 245 Philadelphia, Pa.

	GP-GS	PPG	RPG	APG	MPG
2019-20	-	-	-	-	-
CAREER	103-37	4.4	4.9	0.2	13.8



#11 ANTHONY WALKER
Fr. • F • 6-9 • 208
Baltimore, Md.

	GP-GS	PPG	RPG	APG	MPG
2019-20	20-0	3.7	2.5	0.3	13.7
CAREER	20-0	3.7	2.5	0.3	13.7



#15 WILLIE HERENTON
Jr. • G • 6-1 • 173
Lincolnshire, III.

	GP-GS	PPG	RPG	APG	MPG
2019-20	11-0	0.8	0.2	0.1	2.5
CAREER	27-0	0.9	0.1	0.0	2.1



#1 DEJAN "DJ" VASILJEVIC Sr. • G • 6-3 • 190 Melbourne, Australia

	GP-GS	PPG	RPG	APG	MPG
2019-20	24-24	14.0	4.2	1.1	34.2
CAREER	121-69	9.9	3.0	0.8	26.1



#4 KEITH STONE RSr. • F • 6-8 • 244 Deerfield Beach, Fla.

	GP-GS	PPG	RPG	APG	MPG
2019-20	11-2	4.1	3.3	0.6	18.2
CAREER	96-41	5.9	3.4	0.6	18.3



#13 FILIPPOS GKOGKOS
Fr. • G • 6-3 • 193
Athens, Greece

	GP-GS	PPG	RPG	APG	MPG
2019-20	7-0	0.0	0.4	0.0	2.0
CAREER	7-0	0.0	0.4	0.0	2.0



#21 SAM WAARDENBURG

RJr. • F • 6-10 • 215

Auckland, New Zealand

	GP-GS	PPG	RPG	APG	MPG
2019-20	23-23	6.4	6.3	1.2	29.4
CAREER	76-34	5.1	4.2	1.1	23.5



#22 DENG GAK RSo. • F • 6-10 • 222 Sydney, Australia

	GP-GS	PPG	RPG	APG	MPG
2019-20	7-0	1.7	2.0	0.1	12.0
CAREER	15-1	2.1	3.1	0.4	13.4



#2 ISAIAH WONG Fr. • G • 6-3 • 172 Piscataway, N.J.

	GP-GS	PPG	RPG	APG	MPG
2019-20	24-6	6.5	2.0	0.9	18.0
CAREER	24-6	6.5	2.0	0.9	18.0



#5 HARLOND BEVERLY Fr. • G • 6-4 • 186 Detroit, Mich.

	GP-GS	PPG	RPG	APG	MPG
2019-20	24-5	8.0	2.3	2.5	21.7
CAREER	24-5	8.0	2.3	2.5	21.7



#14 RODNEY MILLER, JR. RJr. • C • 7-0 • 238 Laurelton, N.Y.

	GP-GS	PPG	RPG	APG	MPG
2019-20	23-22	7.6	5.7	0.4	24.8
CAREER	53-22	3.9	2.8	0.2	12.8



#23 KAMERON McGUSTY

RJr. • G • 6-5 • 192

Katy, Texas

	GP-GS	PPG	RPG	APG	MPG
2019-20	21-19	13.1	4.1	1.9	29.8
CAREER	84-44	10.3	2.6	0.9	23.7



Player Scored 40+ Points

Miami Darius Rice (43), vs. Connecticut, 1/20/03 Opponent Sean Singletary (41), vs. Virginia, 3/1/08

Player Scored 35+ Points

Miami Jack McClinton (35), vs. North Carolina, 3/15/09
Opponent Xavier Rathan-Mayes (35), vs. Florida State, 2/25/15

Player Scored 30+ Points

Miami Bruce Brown, Jr. (30), vs. North Carolina, 1/28/17 Opponent Coby White (33), at North Carolina, 2/9/19

Two Players Scored 20 Points

Miami Chris Lykes (28), DJ Vasiljevic (20), at Illinois, 12/2/19
Opponent Vernon Carey, Jr. (24), Cassius Stanley (20), vs. Duke, 1/4/20

Three Players Scored 20+ Points

Miami Dwayne Colins (23), Brian Asbury (21), Jack McClinton (20), vs. Virginia Tech,

1/25/09

Opponent Travis Mays (40), Alvin Heggs (22), Lance Blanks (21), Texas, 2/22/89

Five (not 5+) Players Scored in Double Figures

Miami Chris Lykes (17), Keith Stone (13), Kameron McGusty (12), Rodney Miller, Jr. (11), DJ Vasiljevic (11), vs. Temple, 12/17/19 (Note: second consecutive game

with five players in double figures)

Opponent MJ Walker (14), Patrick Williams (14), Devin Vassell (13), Wyatt Wilkes (11),

Trent Forrest (10), at Florida State, 2/8/20

Six (not 6+) Players Scored in Double Figures

Miami Chris Lykes (18), Ja'Quan Newton (15), Dewan Huell (14), Lonnie Walker IV

(13), Ebuka Izundu (12), DJ Vasiljevic (10), at North Carolina, 2/27/18

Opponent Phil Cofer (21), Braian Angola (18), CJ Walker (17), Terance Mann (14), MJ

Walker (13), Christ Koumadje (13), at Florida State, 1/27/18

Seven+ Players Scored in Double Figures

Miami Sheldon McClellan (18), Ja Quan Newton (15), James Palmer (14), Ebuka Izundu (11) Angel Rodriguez (11), Ivan Cruz Uceda (10), Anthony Lawrence II

(10), vs. Mississippi State 11/19/15

Player Grabbed 15+ Rebounds

Miami Ebuka Izundu (19), vs. Stephen F. Austin, 11/13/18
Opponent Tulio Da Silva (17), vs. Missouri State, 11/21/19

Player Grabbed 20+ Rebounds

Miami Reggie Johnson (20), vs. Florida Atlantic, 3/16/11
Opponent Kelly Wise (21), vs. Memphis, 12/21/00

Two Players Grabbed 10+ Rebounds

Miami Ebuka Izundu (14) & Anthony Lawrence II (11), vs. Pittsburgh, 3/5/19
Opponent Steven Enoch (12) & Jordan Nwora (12), vs. Louisville, 11/5/19

Three Players Grabbed 10+ Rebounds

Miami Mark Richardson (11), Eric Brown (10), Joe Wylie (10) vs. FIU, 3/6/89

Opponent Matt Harpring (12), Dion Glover (10), Michael Maddox (10), Georgia Tech,

12/27/97

Player Had 10+ Assists

Miami Bruce Brown, Jr. (10), vs. Gardner-Webb, 11/10/17

Opponent Markell Johnson (12), NC State, 2/5/20

Player Had 10+ Blocks

Miami Anthony King (10) vs. Florida Atlantic, 11/29/04 Opponent Jarvis Varnado (10), Mississippi State, 12/13/07

Player Had a Double-Double

Miami Rodney Miller, Jr. (13 pts, 13 reb), at Duke, 1/21/20

Opponent CJ Bryce (22 pts, 11 reb) & Markell Johnson (19 pts, 12 ast), NC State, 2/8/20

Player Had a Triple-Double

Miami Bruce Brown, Jr. (10 pts, 11 reb, 11 ast), vs. Gardner-Webb, 11/10/17 Opponent Brendan Haywood (18 pts, 14 reb, 10 blk), North Carolina, 12/4/00

Hit Last-Second Shot to Win

Miami Zach Johnson, jumper with 0.4 secs remaining vs. Clemson to win, 65-64, 2/13/19
Opponent Donte Ingram, Loyola Chicago, 3-pointer with 0.3 secs remaining to win, 64-62,

in NCAA Tournament, 3/15/18

Two Players Had Double-Doubles

Miami Anthony Lawrence II (27 pts, 11 reb) & Ebuka Izundu (14 pts, 14 reb), vs.

Pittsburgh, 3/5/19

Opponent CJ Bryce (22 pts. 11 reb) & Markell Johnson (19 pts. 12 ast), NC State, 2/8/20

Team Scored 100+ Points

Miami 105, vs. Mississippi State, 11/19/15 Opponent 103, at Florida State, 1/27/18

Team Scored 90-99 Points

Miami 91, vs. Coppin State, 12/21/19
Opponent 99, at Florida State, 2/8/20

Team Scored 50 Points in a Half

Miami 50, first half, at Illinois, 12/2/19
Opponent 50, first half, at Florida State, 2/8/20

Team Shot 50 Percent in Both Halves

Miami .556 (15-27) / .600 (15-25), vs. Boston College, 2/12/20 **Opponent** .550 (22-40) / .621 (18-29), at North Carolina, 1/25/20

Team Shot 60 Percent in a Half

Miami .600 (15-25), second half, vs. Boston College, 2/12/20

Opponent .621 (18-29), at North Carolina, 1/25/20

Team Shot 70 Percent in a Half

Miami .720 (18-25), second half, vs. Middle Tennessee, 12/25/17

Team Shot 60 Percent in a Game

Miami .600 (30-50), vs. Middle Tennessee, 12/25/17 **Opponent** .600 (33-55), at Florida State, 1/27/18

Team Shot Under 30 Percent in a Game

Miami .279 (17-61), at Louisville, 1/7/20 **Opponent** .288 (15-52), vs. La Salle, 11/22/17

Team Won by 50+ Points

Miami 50, vs. Nova Southeastern (108-58), 11/16/09 **Opponent** 53, vs. Notre Dame (126-73), 2/22/86

Team won by 40-49 Points

Miami 49, vs. Western Carolina (92-43), 11/11/16 Opponent 41, at North Carolina (105-64), 1/31/07

Team Won by 30-39 Points

Miami 31, vs. Coppin State (91-60), 12/21/19
Opponent 33, vs. Duke (95-62), 1/4/20

Overtime

Miami won in overtime 73-68 (OT), at Clemson, 12/31/19 Miami lost in overtime 83-79 (OT), vs. Florida State, 1/18/20

Rankings

Miami defeated a ranked opponent
Miami lost to a ranked opponent
Miami defeated a top-10 opponent
Miami lost to a top-10 opponent
Miami defeated a top-five opponent
Miami lost to a top-five opponent

THE LAST TIME A MIAMI FRESHMAN...

Scored 30 Points: Bruce Brown, Jr. (30), vs. North Carolina, 1/28/17 Scored 20+ Points: Isaiah Wong (21), vs. Boston College, 2/12/20

Perfect from Field (5+ att): Reggie Johnson (RS), 8-of-8, vs. Wake Forest, 3/11/10
Perfect from 3-Pt (3+ att): Anthony Lawrence II, 4-of-4, vs. Notre Dame, 2/3/16
Perfect from FT Line (5+ att): Anthony Walker, 5-of-5, at North Carolina, 1/25/20

Isaiah Wong, 5-of-5, at North Carolina, 1/25/20 **10+ Rebounds:** Bruce Brown, Jr., 12, vs. George Washington, 12/22/16

10+ Assists: Bruce Brown, Jr., 10, vs. South Carolina State, 12/6/16 5-9 Assists: Harlond Beverly, 6, vs. Boston College, 2/12/20 5+ Steals: Shane Larkin, 6, vs. North Carolina, 1/10/12

4+ Blocks: Raphael Akpejiori, 4, McNeese State, 11/24/10

Double-Double: Bruce Brown, Jr. (14 pts, 12 reb), vs. George Washington, 12/22/16

Triple-Double: Bruce Brown, Jr. (11 pts, 11 reb, 10 ast), vs. South Carolina State, 12/6/16

@CANESHOOPS GAME 25

UPCOMING CAREER MILESTONES

Harlond Beverly is one game played from 50 and seven points from 200 ... Chris Lykes is two free-throw attempts from 300, four made 3-pointers from 150 and 20 points from 1,150 ... Kameron McGusty is 12 minutes from 2,000 ... Rodney Miller, Jr., is three rebounds from 150 ... Keith Stone is one block from 50 ... DJ Vasiljevic is three points from 1,200 and three shots from 1,000 ... Sam Waardenburg is 13 points from 400 ... Anthony Walker is one rebound from 50 ... Isaiah Wong is one rebound from 50 and one game played from 25.

STARTING LINEUPS

Miami has used just four starting fives thus far, going with the same one in the first 18 games.

- ~ Lykes/McGusty/Miller/Vasiljevic/Waardenburg: 18x, 10-8 record, most recent: 1/21/20
- ~ Beverly/Miller/Vasiljevic/Waardenburg/Wong: 4x, 1-3 record, most recent: 2/5/20
- ~ Beverly/Stone/Vasiljevic/Waardenburg/Wong: 1x, 0-1 record, most recent: 2/8/20
- ~Lykes/McGusty/Stone/Vasiljevic/Wong: 1x, 1-0 record, most recent: 2/12/20

EXCEEDING EXPECTATIONS

In seven of Jim Larrañaga's eight seasons at Miami, the Hurricanes have finished higher in the final ACC standings than they were picked in the preseason poll.

Year	Pre	Final	Margin	Year	Pre	Final	Margin
2011-12	5th	t-4th	+1	2015-16	5th	t-2nd	+3
2012-13	5th	1st	+4	2016-17	9th	t-7th	+2
2013-14	12th	10th	+2	2017-18	4th	t-3rd	+1
2014-15	10th	t-6th	+4	2018-19	10th	t-11th	-1

BEATING THE BLUE BLOODS

During Jim Larrañaga's eight seasons at Miami, the Hurricanes have an 11-16 combined record against Duke (5-7) and North Carolina (6-9), good for the third-most wins—trailing only Duke and Virginia's 12—by any school against those two programs since 2011-12. They defeated at least one of the two in each of Coach L's first seven years, topping both in 2012-13 (four total wins) and 2016-17 (two). Prior to Jim Larrañaga's arrival, Miami was 4-31 all-time against the Blue Devils and Tar Heels. The Hurricanes are the only school with at least five victories by double digits, posting six. Miami and Duke are the only teams in the country with five road wins against those two schools since 2011-12. Additionally, Miami is the lone team with at least three triumphs by 15-plus, owning four, and joins Ohio State as the only schools with two decisions by 20-plus. Duke's most lopsided loss of the last eight years is to Miami (90-63 on 1/23/13) and North Carolina's second-most lopsided loss of that stretch is to the Hurricanes (87-61 on 2/9/13). In 2012-13, Miami became the first team to top both Duke and North Carolina by 20-plus since Maryland in 1974-75.

QUITE THE COACH

Jim Larrañaga is one of 20 active coaches with 650 career wins, including one of 11 at the DI level. He is the 64th of 66 NCAA coaches all-time to reach 650, including the 39th of 40 with DI experience and the 38th of 39 with at least 10 years at that level. Coach L ranks No. 16 all-time in ACC victories (regular season and ACC Tournament) with 93, including fifth among active coaches. He is also No. 20 all-time in total victories while serving as an ACC coach with 187, good for fifth-most among active coaches. In addition, Larrañaga is one of 17 coaches with 100-plus wins at three DI schools and one of just four such active coaches, alongside Nevada's Steve Alford, Kentucky's John Calipari and Oklahoma's Lon Kruger.

HEART OVER HEIGHT

Chris Lykes is one of just 13 recruited scholarship players under 6'0 at a high-major program (Power Five and BIG EAST), five of whom are in the ACC. Only 11 of them are competing in 2019-20 and just nine began college at a high-major school. Standing 5'7, Lykes is the shortest of the bunch, with 5'9 Kihei Clark of Virginia the lone other one under 5'10. At 16.2 points per game, Lykes was the second-leading scorer in 2018-19 of high-major players under 6'0, trailing only 5'11 Markus Howard of Marquette (25.0), and No. 12 among all DI players under 6'0. Of the six high-major starters under 6'0 last season, Lykes and Howard are the lone returnees.

MIAMI'S RECORD WHEN...

	2019-2	.0	Larrañaga
Record	All	ACC	At UM ACC
All games	12-12	4-10	187-109 84-72
Home	7-4	3-4 1-6	106-34 52-26 51-52 32-46
Away Neutral	3-6 2-2	1 - 0	31-23 -
November	4-3	0-1	44-14 0-1
December	5-0	1-0	41-12 3-1
January	2-6	2-6	33-35 31-35
February March	1-3	1-3	42-28 42-28 27-19 9-7
April	-	-	0-1 0-0
vs. Top-10 opponents	0-5	0-5	8-23 7-20
vs. Top-25 (includes Top-10)	0-5	0-5	19-50 13-39
vs. RV opponents (either poll)	0-2	-	15-10 8-4
vs. Teams over .500 on gameday	7-10	3-8	116-97 61-63
vs. Teams under .500 on gameday vs. Teams at .500 on gameday	3-1 2-1	0-1 1-1	43-9 17-8 24-3 6-1
While UM in Top 25	_	-	58-25 29-17
While UM is RV (only)	-	-	50-18 20-9
Leading at halftime	11-0	3-0	142-21 59-17
Trailing at halftime	0-12	0-10	35-80 20-50
Tied at halftime	1-0	1-0	10-8 4-5
In overtime games Single overtime	1-1 1-1	1-1 1-1	9-9 6-5 6-8 4-4
Double overtime	-	-	3-1 2-1
Leading w/2:00 left in regulation	12-1	4-1	173-12 76-7
Trailing w/2:00 left in regulation	0-11	0-9	11-93 6-74
Tied w/2:00 left in regulation	-	-	3-2 1-1
UM shoots 50% or better from field	6-0	2-0	78-8 26-3
UM shoots 40-49% from field	6-7	2-5	89-41 48-33
UM shoots under 40% from field Opp. shoots 50% or better from field	0-5 2-8	0-5 0-6	21-60 10-36 16-42 9-26
Opp. shoots 40-49% from field	5-3	2-3	81-46 42-31
Opp. shoots under 40% from field	5-1	2-1	92-19 34-13
UM shoots 70% or better from line	8-7	3-7	117-59 54-41
UM shoots under 70% from line UM makes more 3-point FGs	4-5 8-3	1-3 3-3	70-49 39-29 103-41 47-32
UM makes fewer 3-point FGs	4-9	1-7	53-52 26-34
3-point FGs are even	-	-	22-9 11-6
4+ Canes in double figures	8-2	1-2	100-29 40-21
3 Canes in double figures 2 or fewer Canes in double figures	4-7 0-3	2-7 0-1	66-40 35-24 21-40 9-27
Outrebounding opponent	4-2	2-2	117-32 47-22
Opponent outrebounds UM	7-10	1-8	60-76 33-48
Tied in rebounds	1-0	1-0	8-1 4-1
UM records 10 or more steals	0-1	0-1	25-10 9-7
UM records 15 or more assists UM commits fewer than 15 turnovers	4-0 9-9	1-0 2-7	62-7 27-6 156-85 69-58
UM commits 15 or more turnovers	2-3	1-3	27-17 11-14
UM commits fewer turnovers than opp		2-5	108-43 47-28
UM commits more turnovers than opp.	3-7	2-5	61-47 28-32
Tied in turnovers	-	-	15-18 9-12
UM scores 59 points or fewer UM scores 60-69 points	0-5 1-2	0-3 1-2	13-49 7-31
UM scores 70-79 points	6-4	2-4	45-30 26-16 75-24 32-20
UM scores 80-89 points	4-1	1-1	39-5 14-4
UM scores 90-99 points	1-0	-	14-1 4-1
UM scores 100 or more points	- 1 0	-	1-0 0-0
Playing in morning Playing in afternoon (12-4:59 p.m.)	1-0 4-6	1-4	4-1 – 62-40 34-29
Playing in evening (5 p.m. or later)	7-6	3-6	119-67 50-43
Games decided by 3 points or fewer	2-0	-	26-19 15-12
Games decided by 4-10 points	5-2	3-2	58-41 31-32
Games decided by 11-19 points Games decided by 20+ points	2-5 3-5	0-5 1-3	60-33 26-18 43-14 12-9
Carries decided by 20+ politic	U-U	1-0	TU-1T 12-3

THE U TO THE LEAGUE (CONTINUED FROM PAGE 1)

Four Hurricanes have been selected in the NBA Draft over the past three years. In 2017, Davon Reed went No. 32 to the Phoenix Suns. In 2018—the third time Miami has had two players picked (1968 and 1970)—Lonnie Walker IV went No. 18 to the San Antonio Spurs and Bruce Brown, Jr., went No. 42 to the Detroit Pistons. Most recently, in 2019, Dewan Hernandez went No. 59 to the Toronto Raptors, the reigning NBA champions.

HAPPY AT HOME

The Hurricanes are 106-34 (.757) at the Watsco Center in Jim Larrañaga's nine seasons at the helm, including 56-14 (.800) over their last 70 outings. As a whole, Miami is 201-78 (.720) at the Watsco Center, which opened as the BankUnited Center Jan. 4, 2003. Prior to Coach L's arrival, the Hurricanes were 95-44 (.683) there.

Miami at the Watsco Center under Jim Larrañaga

Year	Overall	Non-Conf	ACC
2011-12	14-4	8-2	6-2
2012-13	14-1	6-0	8-1
2013-14	8-8	5-2	3-6
2014-15	12-6	7-2	5-4
2015-16	15-1	6-1	9-0
2016-17	14-2	7-0	7-2
2017-18	11-3	5-0	6-3
2018-19	11-5	6-1	5-4
2019-20	7-4	4-0	3-4
Totals	106-34	54-8	52-26

CURRENT PRO CANES (23)

NBA (3)

Name	Letter Years	Team
Bruce Brown, Jr.	2016-18	Detroit Pistons
Dewan Hernandez	2016-18	Toronto Raptors (two-way contract)
Lonnie Walker IV	2017-18	San Antonio Spurs

NFL (1)

Name	Letter Years	Team
Jimmy Graham	2005-09	Green Bay Packers

NBA G League (4)

Name	Letter Years	Team
Anthony Lawrence II	2015-19	Northern Arizona Suns
Sheldon Mac	2014-16	Canton Charge
Davon Reed	2015-18	Sioux Falls Skyforce
Angel Rodriguez	2014-16	Rio Grande Valley Vipers

International (15)

Name	Letter Years	Team	Country
Brian Asbury	2005-09	Naturtex-SZTE-Szedeak	Hungary
Rion Brown	2010-14	Panathinaikos BC OPAP	Greece
Ivan Cruz Uceda	2014-16	RETAbet Bilbao Basket	Spain
Guillermo Diaz	2003-06	Plateados de Fresnillo	Mexico
Julian Gamble	2008-11; 12-13	Virtus Pallacanestro Bologna	Italy
Malcolm Grant	2009-12	BC Pieno Žvaigždės	Lithuania
Gary Hamilton	2002-06	Saga Ballooners	Japan
Ebuka Izundu	2015-19	Real Betis	Spain
Tonye Jekiri	2012-16	ASVEL	France
DeQuan Jones	2008-12	Pallacanestro Trieste	Italy
Kenny Kadji	2011-13	Movistar Estudiantes	Spain
Anthony King	2003-08	Keravnos Strovolou B.C.	Cyprus
Shane Larkin	2011-13	Anadolu Efes	Turkey
Trey McKinney Jones	2011-13	Telekom Baskets Bonn	Germany
Kamari Murphy	2015-17	SC Rasta Vechta	Germany

TOP TOTALS

On Dec. 21, Hurricanes set program records in both 3-pointers made and attempted in their 91-60 victory over Coppin State at the Watsco Center. Miami went 18-of-38 from long range in the triumph, good for a stellar 47.4 shooting percentage.

PRIME PROGRAM

Through Jim Larrañaga's first eight seasons at Miami (2011-19), the Hurricanes had the fifth-most victories (175) of any team in the ACC for that full stretch. In addition, Miami matched Duke for the third-most road victories (47) and had the fourth-most wins away from home (97) of any such program. In ACC play only, the Hurricanes tied for the fourth-most victories (80) and registered the fourth-most road triumphs (31).

SHORT BENCH

With Deng Gak out for the remainder of the 2019-20 campaign, Miami has only nine available scholarship players. The Hurricanes had just eight to start the 2018-19 season and then played with only seven in the final 24 games, following Gak's previous injury. The last time Miami used double-digit scholarship players in the same game was Dec. 23, 2017, against New Mexico State in the Diamond Head Classic semifiinals in Honolulu. Miami had just six scholarship players for its game at North Carolina (Jan. 25), as Chris Lykes, Kameron McGusty and Keith Stone all sat out due to injury.

MAJOR MINUTES

In Miami's 73-68 overtime victory at Clemson Dec. 31, four Hurricanes played 40-plus minutes. It marked the first time since Miami joined the ACC (2004-05) that a quartet of Hurricanes reached that mark in the same game and the first time even three did so since Jan. 3, 2015, in an 89-80 double overtime loss at third-ranked Virginia. DJ Vasiljevic played a career-high 43 minutes in the victory, Chris Lykes logged a career-high-tying 41 minutes, Kameron McGusty posted a season-best 41 minutes and Sam Waardenburg notched a career-high 40 minutes.

Vasiljevic and Waardenburg played all 40 minutes Jan. 12 in Miami's 66-58 win over Pittsburgh. Prior to that, the last time even one Hurricane played a full game was McClellan's 50 minutes of action on Jan. 3, 2015. Two Hurricanes–Vasiljevic and Harlond Beverly–repeated the feat Feb. 5, 2020, in an 83-72 setback versus NC State.

From the final 7:51 of the first half at No. 13/11 Louisville (1/7) through the full 40 minutes against Pittsburgh (1/12) and the first 5:54 versus NC State (1/15), Vasiljevic played 73 minutes and 45 seconds of consecutive action across three games. Against the Panthers and Wolfpack, he also became the first Hurricane to log 79 minutes in a two-game, non-overtime stretch since Shane Larkin did so March 16-17, 2013, against NC State and North Carolina in Miami's ACC Tournament semifinal and championship wins.

WELCOME TO THE CLUB

Two Hurricanes have eclipsed 1,000 points during the 2019-20 season. DJ Vasiljevic did so in Miami's 78-77 triumph over Temple Dec. 17 in Brooklyn, N.Y., while Chris Lykes did so Dec. 31 in the win at Clemson. They are the 40th and 41st quadruple-digit scorers in program history, including the ninth and 10th to reach 1,000 in Jim Larrañaga's nine-year tenure. Lykes is the 26th Hurricane to hit that mark in fewer than four seasons.

BALLIN' ABROAD

Former Miami star Shane Larkin set the EuroLeague scoring record Nov. 29, 2019, tallying 49 points in Anadolu Efes' 103-75 victory over FC Bayern Munich. The 2013 ACC Player of the Year, as voted by the league coaches, Larkin took just 19 shots to amass his total and went 10-of-12 from 3-point range in the record-setting performance. Larkin also owns the EuroLeague championship game scoring record of 29 points, which he set May 19, 2019, in Anadolu Efes' 91-83 loss to CSKA Moscow. In addition, the Orlando, Fla., native holds the EuroLeague record for most points in a Final Four with 59 in 2019, as he tallied 30 in his team's 92-73 semifinal win over Lokomotiv Kuban Krasnodar two days before posting 29 in the title game, both in Vitoria-Gasteiz, Spain. The No. 18 pick in the 2013 NBA Draft, Larkin has played four seasons in the NBA (2013-16 and 2017-18) with four franchises.

TRACKING VASILJEVIC

Below is DJ Vasiljevic's place on several Miami career leaderboard lists, as well as the all-time record-holder and those he is closing in on catching.

3-Pointers	Made		
Rank	Name	Years	Total
1.	Jack McClinton	2006-09	286
3.	Darius Rice	2000-04	260
4.	DJ Vasiljevic	2016-pres.	258
3-Pointers	•	V	T-4-1
Rank	Name	Years	Total
1.	Steven Edwards	1992-96	766 755
2.	Darius Rice	2000-04	755
3.	DJ Vasiljevic	2016-pres.	693
3-Point Per	centage (min. 75 3PA)		
Rank	Name	Years	Total
1.	Jack McClinton	2006-09	.440 (286-650)
12.	Anthony Lawrence II	2015-19	.3776 (142-376)
13.	Samarr Logan	1989-92	.3773 (100-265)
14.	Kevin Presto	1985-89	.375 (170-453)
15.	DJ Vasiljevic	2016-pres.	.372 (258-693)
16.	Doug Elliott	1989-91	.370 (50-135)
			(00 100)
ACC-Only S	Scoring		
Rank	Name	Years	Total
1.	Jack McClinton	2006-09	888 (18.7)
5.	Guillermo Diaz	2004-06	629 (19.7)
6.	Dwayne Collins	2006-10	613 (9.9)
7.	DJ Vasiljevic	2016-pres.	605 (8.9)
ACC-Only 3	3-Pointers Made		
Rank	Name	Years	Total
1.	Jack McClinton	2006-09	150
2.	DJ Vasiljevic	2016-pres.	128
۷.	DJ vasnjevic	2010-ρι63.	120
ACC-Only 3	3-Pointers Attempted		
Rank	Name	Years	Total
1.	DJ Vasiljevic	2016-pres.	387
2.	Jack McClinton	2006-09	357
400 0 1 3	N Data (Dana) () ()	400 004)	
-	3-Point Percentage (mir	•	Total
Rank	Name	Years	Total
1.	Kenny Kadji	2011-13	.437 (52-119)
10.	Sheldon McClellan	2014-16	.348 (55-158)
11.	Shane Larkin	2011-13	.3359 (43-128)
12.	Rion Brown	2010-14	.3357 (91-271)
	DJ Vasiljevic	2016-pres.	.331 (128-387)
ACC-Only I	Minutes Played		
Rank	Name	Years	Total (Avg.)
1.	Durand Scott	2009-13	2,155 (32.7)
3.	Anthony Lawrence II	2015-19	1,835 (25.8)
4.	DJ Vasiljevic	2016-pres.	1,732 (25.5)
		T THE II	. ,

NEW AT THE U

The Hurricanes have three scholarship freshmen on the roster in guard Harlond Beverly (No. 54 in 247Sports' Composite rankings), forward Anthony Walker (No. 225) and guard Isaiah Wong (No. 79). The group placed No. 30 nationally in 247Sports' Composite rankings, including third among three-player classes and sixth in the ACC.

TRACKING LYKES

Below is Chris Lykes' place on several Miami career leaderboard lists, as well as the all-time record-holder and those he is closing in on catching.

ACC-Only S	Scoring		
Rank	Name	Years	Total (Avg.)
1.	Jack McClinton	2006-09	· • /
			888 (18.7)
3.	Davon Reed	2013-17	752 (10.4)
4.	Chris Lykes	2017-pres.	661 (14.4)
ACC-Only F	Field Goals Made		
Rank	Name	Years	Total
1.	Durand Scott	2009-13	293
4.	Dwayne Collins	2006-10	236
5.	Chris Lykes	2017-pres.	214
ACC-Only F	Free Throws Made		
Rank	Name	Years	Total
T1.	Jack McClinton	2006-09	170
T1.	Durand Scott	2009-13	170
3.	Chris Lykes	2017-pres.	148
0.	Omio Lynos	2011 pres.	140
	Free Throws Attempted		
Rank	Name	Years	Total
1.	Dwayne Collins	2006-10	249
3.	Reggie Johnson	2009-13	195
4.	Jack McClinton	2006-09	188
5.	Chris Lykes	2017-pres.	187
ACC-Only F	Free Throw Percentage	(min. 1 FTM per gar	ne)
Rank	Name	Years	Total
l ₁	Jack McClinton	2006-09	904 (170-188)
1.	Jack McClinton	2006-09	.904 (170-188)
6.	Brian Asbury	2005-09	.806 (112-139)
6. 7.	Brian Asbury Davon Reed	2005-09 2013-17	.806 (112-139) .805 (128-159)
6. 7. 8.	Brian Asbury Davon Reed Malcolm Grant	2005-09 2013-17 2009-12	.806 (112-139) .805 (128-159) .804 (82-102)
6. 7. 8. 9.	Brian Asbury Davon Reed Malcolm Grant <i>Chris Lykes</i>	2005-09 2013-17 2009-12 2017-pres .	.806 (112-139) .805 (128-159) .804 (82-102) . 791 (148-187)
6. 7. 8. 9. 10.	Brian Asbury Davon Reed Malcolm Grant Chris Lykes Lance Hurdle	2005-09 2013-17 2009-12 2017-pres. 2007-09	.806 (112-139) .805 (128-159) .804 (82-102) . 791 (148-187) .786 (77-98)
6. 7. 8. 9.	Brian Asbury Davon Reed Malcolm Grant <i>Chris Lykes</i>	2005-09 2013-17 2009-12 2017-pres .	.806 (112-139) .805 (128-159) .804 (82-102) . 791 (148-187)
6. 7. 8. 9. 10. 11.	Brian Asbury Davon Reed Malcolm Grant Chris Lykes Lance Hurdle Manu Lecomte	2005-09 2013-17 2009-12 2017-pres . 2007-09 2013-15	.806 (112-139) .805 (128-159) .804 (82-102) . 791 (148-187) .786 (77-98) .784 (58-74)
6. 7. 8. 9. 10. 11. ACC-Only 3	Brian Asbury Davon Reed Malcolm Grant Chris Lykes Lance Hurdle Manu Lecomte 8-Pointers Made Name	2005-09 2013-17 2009-12 2017-pres . 2007-09 2013-15	.806 (112-139) .805 (128-159) .804 (82-102) . 791 (148-187) .786 (77-98) .784 (58-74)
6. 7. 8. 9. 10. 11. ACC-Only 3 Rank 1.	Brian Asbury Davon Reed Malcolm Grant Chris Lykes Lance Hurdle Manu Lecomte B-Pointers Made Name Jack McClinton	2005-09 2013-17 2009-12 2017-pres. 2007-09 2013-15 Years 2006-09	.806 (112-139) .805 (128-159) .804 (82-102) . 791 (148-187) .786 (77-98) .784 (58-74) Total 170
6. 7. 8. 9. 10. 11. ACC-Only 3	Brian Asbury Davon Reed Malcolm Grant Chris Lykes Lance Hurdle Manu Lecomte 3-Pointers Made Name Jack McClinton Rion Brown	2005-09 2013-17 2009-12 2017-pres. 2007-09 2013-15 Years 2006-09 2010-14	.806 (112-139) .805 (128-159) .804 (82-102) . 791 (148-187) .786 (77-98) .784 (58-74)
6. 7. 8. 9. 10. 11. ACC-Only 3 Rank 1.	Brian Asbury Davon Reed Malcolm Grant Chris Lykes Lance Hurdle Manu Lecomte B-Pointers Made Name Jack McClinton	2005-09 2013-17 2009-12 2017-pres. 2007-09 2013-15 Years 2006-09	.806 (112-139) .805 (128-159) .804 (82-102) . 791 (148-187) .786 (77-98) .784 (58-74) Total 170
6. 7. 8. 9. 10. 11. ACC-Only 3 Rank 1. 6. T7.	Brian Asbury Davon Reed Malcolm Grant Chris Lykes Lance Hurdle Manu Lecomte 3-Pointers Made Name Jack McClinton Rion Brown Chris Lykes	2005-09 2013-17 2009-12 2017-pres. 2007-09 2013-15 Years 2006-09 2010-14	.806 (112-139) .805 (128-159) .804 (82-102) . 791 (148-187) .786 (77-98) .784 (58-74) Total 170 91
6. 7. 8. 9. 10. 11. ACC-Only 3 Rank 16. 77. ACC-Only 3	Brian Asbury Davon Reed Malcolm Grant Chris Lykes Lance Hurdle Manu Lecomte 8-Pointers Made Name Jack McClinton Rion Brown Chris Lykes 8-Pointers Attempted	2005-09 2013-17 2009-12 2017-pres. 2007-09 2013-15 Years 2006-09 2010-14 2017-pres.	.806 (112-139) .805 (128-159) .804 (82-102) . 791 (148-187) .786 (77-98) .784 (58-74) Total 170 91 .85
6. 7. 8. 9. 10. 11. ACC-Only 3 Rank 16. T7. ACC-Only 3 Rank	Brian Asbury Davon Reed Malcolm Grant Chris Lykes Lance Hurdle Manu Lecomte 8-Pointers Made Name Jack McClinton Rion Brown Chris Lykes 8-Pointers Attempted Name	2005-09 2013-17 2009-12 2017-pres. 2007-09 2013-15 Years 2006-09 2010-14 2017-pres.	.806 (112-139) .805 (128-159) .804 (82-102) . 791 (148-187) .786 (77-98) .784 (58-74) Total 170 91 .85
6. 7. 8. 9. 10. 11. ACC-Only 3 Rank 16. 77. ACC-Only 3 Rank 1.	Brian Asbury Davon Reed Malcolm Grant Chris Lykes Lance Hurdle Manu Lecomte B-Pointers Made Name Jack McClinton Rion Brown Chris Lykes B-Pointers Attempted Name Jack McClinton	2005-09 2013-17 2009-12 2017-pres. 2007-09 2013-15 Years 2006-09 2010-14 2017-pres.	.806 (112-139) .805 (128-159) .804 (82-102) . 791 (148-187) .786 (77-98) .784 (58-74) Total 170 91 .85
6. 7. 8. 9. 10. 11. ACC-Only 3 Rank 16. 77. ACC-Only 3 Rank 15.	Brian Asbury Davon Reed Malcolm Grant Chris Lykes Lance Hurdle Manu Lecomte 3-Pointers Made Name Jack McClinton Rion Brown Chris Lykes 3-Pointers Attempted Name Jack McClinton Rion Brown Chris Lykes	2005-09 2013-17 2009-12 2017-pres. 2007-09 2013-15 Years 2006-09 2010-14 2017-pres. Years 2006-09 2010-14	.806 (112-139) .805 (128-159) .804 (82-102) . 791 (148-187) .786 (77-98) .784 (58-74) Total 170 91 .85
6. 7. 8. 9. 10. 11. ACC-Only 3 Rank 16. 77. ACC-Only 3 Rank 15. T6.	Brian Asbury Davon Reed Malcolm Grant Chris Lykes Lance Hurdle Manu Lecomte 3-Pointers Made Name Jack McClinton Rion Brown Chris Lykes 3-Pointers Attempted Name Jack McClinton Rion Brown Adrian Thomas	2005-09 2013-17 2009-12 2017-pres. 2007-09 2013-15 Years 2006-09 2010-14 2017-pres. Years 2006-09 2010-14 2005-11	.806 (112-139) .805 (128-159) .804 (82-102) .791 (148-187) .786 (77-98) .784 (58-74) Total 170 91 .85 Total 357 271 258
6. 7. 8. 9. 10. 11. ACC-Only 3 Rank 16. 77. ACC-Only 3 Rank 15.	Brian Asbury Davon Reed Malcolm Grant Chris Lykes Lance Hurdle Manu Lecomte 3-Pointers Made Name Jack McClinton Rion Brown Chris Lykes 3-Pointers Attempted Name Jack McClinton Rion Brown Chris Lykes	2005-09 2013-17 2009-12 2017-pres. 2007-09 2013-15 Years 2006-09 2010-14 2017-pres. Years 2006-09 2010-14	.806 (112-139) .805 (128-159) .804 (82-102) . 791 (148-187) .786 (77-98) .784 (58-74) Total 170 91 85
6. 7. 8. 9. 10. 11. ACC-Only 3 Rank 16. 77. ACC-Only 3 Rank 15. T6.	Brian Asbury Davon Reed Malcolm Grant Chris Lykes Lance Hurdle Manu Lecomte 3-Pointers Made Name Jack McClinton Rion Brown Chris Lykes 3-Pointers Attempted Name Jack McClinton Rion Brown Adrian Thomas Chris Lykes	2005-09 2013-17 2009-12 2017-pres. 2007-09 2013-15 Years 2006-09 2010-14 2017-pres. Years 2006-09 2010-14 2005-11	.806 (112-139) .805 (128-159) .804 (82-102) .791 (148-187) .786 (77-98) .784 (58-74) Total 170 91 .85 Total 357 .271 .258
6. 7. 8. 9. 10. 11. ACC-Only 3. Rank 16. T7. ACC-Only 3. Rank 15. T6.	Brian Asbury Davon Reed Malcolm Grant Chris Lykes Lance Hurdle Manu Lecomte 3-Pointers Made Name Jack McClinton Rion Brown Chris Lykes 3-Pointers Attempted Name Jack McClinton Rion Brown Adrian Thomas Chris Lykes	2005-09 2013-17 2009-12 2017-pres. 2007-09 2013-15 Years 2006-09 2010-14 2017-pres. Years 2006-09 2010-14 2005-11	.806 (112-139) .805 (128-159) .804 (82-102) .791 (148-187) .786 (77-98) .784 (58-74) Total 170 91 .85 Total 357 .271 .258
6. 7. 8. 9. 10. 11. ACC-Only 3 Rank 16. T7. ACC-Only 3 Rank 15. T6. T6. ACC-Only 4	Brian Asbury Davon Reed Malcolm Grant Chris Lykes Lance Hurdle Manu Lecomte 3-Pointers Made Name Jack McClinton Rion Brown Chris Lykes 3-Pointers Attempted Name Jack McClinton Rion Brown Adrian Thomas Chris Lykes Assists	2005-09 2013-17 2009-12 2017-pres. 2007-09 2013-15 Years 2006-09 2010-14 2017-pres. Years 2006-09 2010-14 2005-11 2017-pres.	.806 (112-139) .805 (128-159) .804 (82-102) .791 (148-187) .786 (77-98) .784 (58-74) Total 170 91 .85 Total 357 271 258 258
6. 7. 8. 9. 10. 11. ACC-Only 3. Rank 16. T7. ACC-Only 3. Rank 15. T6. ACC-Only 4. Rank	Brian Asbury Davon Reed Malcolm Grant Chris Lykes Lance Hurdle Manu Lecomte 8-Pointers Made Name Jack McClinton Rion Brown Chris Lykes 8-Pointers Attempted Name Jack McClinton Rion Brown Adrian Thomas Chris Lykes Assists Name	2005-09 2013-17 2009-12 2017-pres. 2007-09 2013-15 Years 2006-09 2010-14 2017-pres. Years 2006-09 2010-14 2005-11 2017-pres.	.806 (112-139) .805 (128-159) .804 (82-102) .791 (148-187) .786 (77-98) .784 (58-74) Total 170 91 .85 Total 357 .271 .258 .258 Total (Avg.) .187 (3.9)
6. 7. 8. 9. 10. 11. ACC-Only 3. Rank 16. T7. ACC-Only 3. Rank 15. T6. ACC-Only 4. Rank 15.	Brian Asbury Davon Reed Malcolm Grant Chris Lykes Lance Hurdle Manu Lecomte 8-Pointers Made Name Jack McClinton Rion Brown Chris Lykes 8-Pointers Attempted Name Jack McClinton Rion Brown Adrian Thomas Chris Lykes Assists Name Anthony Harris	2005-09 2013-17 2009-12 2017-pres. 2007-09 2013-15 Years 2006-09 2010-14 2017-pres. Years 2006-09 2010-14 2017-pres.	.806 (112-139) .805 (128-159) .804 (82-102) .791 (148-187) .786 (77-98) .784 (58-74) Total 170 91 .85 Total .357 .271 .258 .258 .258 Total (Avg.) .187 (3.9) .145 (2.0)
6. 7. 8. 9. 10. 11. ACC-Only 3. Rank 16. T7. ACC-Only 3. Rank 15. T6. ACC-Only 4. Rank 14.	Brian Asbury Davon Reed Malcolm Grant Chris Lykes Lance Hurdle Manu Lecomte 8-Pointers Made Name Jack McClinton Rion Brown Chris Lykes 8-Pointers Attempted Name Jack McClinton Rion Brown Adrian Thomas Chris Lykes Assists Name Anthony Harris Anthony Lawrence II	2005-09 2013-17 2009-12 2017-pres. 2007-09 2013-15 Years 2006-09 2010-14 2017-pres. Years 2006-09 2010-14 2017-pres.	.806 (112-139) .805 (128-159) .804 (82-102) .791 (148-187) .786 (77-98) .784 (58-74) Total 170 91 .85 Total 357 .271 .258 .258 Total (Avg.) .187 (3.9)

STANDING ALONE

Miami was home to the ACC's only candidate for the Senior CLASS Award in both men's (DJ Vasiljevic) and women's basketball (Beatrice Mompremier).

10 COMMITMENTS OF MIAMI BASKETBALL

Prior to each practice, 10 poster boards are placed on the baseline, each featuring one commitment of Miami basketball. The 10 are as follows:

- ~ We will set our defense every time.
- ~ We will pressure the man with the ball.
- ~ We will pack the lane to prevent penetration.
- ~ We will contest all shots, hands high. Without fouling.
- ~ We will block out, rebound and run.
- ~ We will run for layups and open threes.
- ~ We will share the ball.
- ~ We will penetrate the defense.
- ~ We will create good shots both inside and outside.
- ~ We will attack the offensive boards.

PERFECTION

The Miami men's basketball team posted its first perfect Graduate Success Rate (GSR) in 2018 and then repeated the feat in 2019. The Hurricanes' 100 score was 12 points above the national average in 2019 (88) and 13 above it in 2018 (87). In addition, University of Miami studentathletes as a whole tallied a 92 in 2019, the top mark of any DI school in Florida and tied for No. 20 of all Football Bowl Subdivision (FBS) schools.

HURRICANES GO ABROAD

Miami went on a 10-day, eight-night foreign tour to Italy this past summer. From Aug. 9-18, the Hurricanes spent time sightseeing and exploring in Rome, Florence and Como, while also stopping in cities such as Lucca and Pisa. The team went 3-0 on the court during the trip, winning by an average of 18.0 points per game. DJ Vasiljevic led Miami in scoring (16.3), while Sam Waardenburg paced Miami in rebounding (10.0), Kameron McGusty did so in assists (4.3) and Chris Lykes did so in steals (3.0).

COACHING CONTINUITY

Miami's three assistant coaches are in the 35th combined season working for Jim Larrañaga. Associate head coach Chris Caputo is in his 18th year (nine at Miami, nine at George Mason), Bill Courtney is in his 10th (one at Miami, eight at George Mason, one at Bowling Green) and Adam Fisher is in his seventh (all at Miami). That is the second-highest total in the ACC, behind only the 40-year tally from North Carolina's three assistants. Florida State (31) is the lone other ACC school at the three-decade mark.

PRESEASON PICK

Chris Lykes earned 2019-20 Preseason Second Team All-ACC accolades. He is the fourth ACC preseason honoree in program history, joining fellow guards Jack McClinton (2008-09), Malcolm Grant (2011-12) and Bruce Brown, Jr., (2017-18) on the list.

ATTENDANCE INCREASE

Miami has sold over 5,400 season tickets at the Watsco Center in each of the past four years, fulling selling out the season ticket allotment in three of them (noted with asterisks). The 22,962 season tickets sold over the last four years (2015-19) is good for a 95.9 percent increase over the 11,724 sold in Coach L's first four seasons (2011-15).

2018-19: 5,461 **2017-18:** 5,986* **2016-17:** 5,965* **2015-16:** 5,550* **2014-15:** 3,427 **2013-14:** 3,674 **2012-13:** 2,372 **2011-12:** 2,251

COACHING COORDINATORS

Jim Larrañaga's assistant coaching staff is set up in a coordinator system. Associate head coach Chris Captuo, in his ninth year with the Hurricanes, is the defensive coordinator. Adam Fisher, in his seventh season at Miami (fifth as a coach) is the offensive coordinator. Bill Courtney, in his first year with the Hurricanes, handles the scout for every opponent.

AP PRESEASON POLL

The Hurricanes will play at least seven games this year against teams in the preseason Associated Press Poll, all of which started in the top 11. Below is the full poll with the Hurricanes' 2019-20 opponents in bold.

1. Michigan State 2. Kentucky 3. Kansas 4. Duke (2x) 5. Louisville (2x) 6. Florida 7. Maryland 8. Gonzaga 9. North Carolina 10. Villanova 11. Virginia 12. Seton Hall 13. Texas Tech 14. Memphis 15. Oregon 16. Baylor 17. **Utah State**

18. Ohio State 19. Xavier 20. St. Mary's 21. Arizona 22. LSU 23. Purdue 24. Auburn 25. VCU

Miami has also has seven games against teams that received votes in the preseason AP Poll: Florida State (twice), Illinois, NC State (twice), Notre Dame and Syracuse.

FAMILIAR FACES

Associate head coach Chris Caputo is in his 18th season as a member of Jim Larrañaga's coaching staff, dating back to the 2002-03 campaign at George Mason. Only three assistants in the ACC have worked for their current head coach longer: North Carolina's Steve Robinson (25), Florida State's Stan Jones (23) and Notre Dame's Rod Balanis (20). In addition, Caputo and Larrañaga are both New York natives and graduates of Archbishop Molloy High School, where they played for the legendary Jack Curran. The only other Division I staffs in the country with two coaches who attended the same high school are East Tennessee, Southern Illinois and St. Mary's. The Salukis, with brothers Bryan and Brendan Mullins, are the lone other team in which the head coach is a part of the duo.

ACC POLL

Miami was picked to finish ninth in the ACC this year, two positions above where it finished the 2018-19 season. Below is the predicted order of finish with each team's point total and number of first-place votes.

1. Duke (1564, 51)

2. North Carolina (1493, 19)

3. Louisville (1448, 29)

4. Virginia (1405, 12)

5. Florida State (1157)

6. NC State (1038)

7. Notre Dame (915)

8. Syracuse (910)

9. Miami (768)

10. Pittsburgh (577)

11. Clemson (564)

12. Georgia Tech (437)

13. Boston College (382)

14. Virginia Tech (334)

14. Virginia iech (334)

15. Wake Forest (328)

20-GAME SLATE

This season, 2019-20, is the first of the 20-game ACC schedule. Miami still has the same two primary rivals (Florida State and Virginia Tech) it plays twice each year, while its other repeats are Duke, Louisville, NC State and Pittsburgh. Four of those six were picked top-six in the ACC preseason poll, including two in the top three. Next year, in 2020-21, the Hurricanes' repeat foes will be Boston College, Clemson, Florida State, North Carolina, Notre Dame and Virginia Tech.

WELCOME TO THE U

The Hurricanes inked one recruit, Matt Cross, during the early signing period in November. A 6-foot-6, 225-pound forward from Beverly, Mass., Cross attends Brewster Academy in Wolfeboro, N.H., the alma mater of Miami freshman forward Anthony Walker. The consensus four-star, top-100 recruit checks in at No. 80 in the 247 Sports Composite rankings for the class of 2020. Cross chose Miami over schools such as Butler, Florida, Indiana. Iowa and Texas A&M.

HALL CALL

In 2020, Johnny Hemsley (1996-00) will become the 22nd Miami men's basketball player in the UM Sports Hall of Fame, joining a group that includes standouts such as Rick Barry, James Jones and John Salmons.

QUICK FACTS

UNIVERSITY INFORMATION	
Location	Coral Gables, Fla.
Enrollment	17,840
Founded	1925
Nickname	Hurricanes
Colors	Orange (PMS 1665), Green (PMS 3435) and White
President	Dr. Julio Frenk
Director of Athletics	Blake James
Faculty Athletics Representative	Dr. Marvin Dawkins
Conference	Atlantic Coast Conference (joined in 2004)
Arena / Capacity	Watsco Center / 7,972
Ticket Office Phone	1-800-GO-CANES
Press Row Phone	305 - 284-2111
Website	HurricaneSports.com
Mailing Address	5821 San Amaro Drive, Coral Gables, FL 33146
COACHING STAFF	
Head Coach	Jim Larrañaga (Providence, 1971)
Record at Miami	187-109, 84-72 ACC (ninth season)
Career Record	657-443 (36th season)
Associate Head Coach	Chris Caputo (Westfield State [Mass.] '02, ninth season)
Assistant Coach	Bill Courtney (Bucknell '92, first season)
Assistant Coach	Adam Fisher (Penn State '06, seventh season, fifth as AC)
Director of Basketball Operations	Lamont Franklin (UNC Wilmington '97, third season)
Associate Director of Basketball Operat	ions Jeff Dyer (Delaware '14, third season)
Athletic Trainer	Cory Kaplan (Florida '14, first season)
Strength & Conditioning Coach	Phil Baier (Springfield [Mass.] '13, first season)

PROGRAM INFORMATION

First Year of Basketball All-Time Record All-Time ACC Record NCAA Tournament Appearance Last NCAA Tournament Oppon NIT Appearances Last NIT Opponent	ent	0, '98, '99, 2000,	, '02, '08, '13, '1 la Chicago, 201 '05, '06, '09, '11	127- 6, '17, '18 8- 8 (L, 64-62, Fir	779 (.576) 141 (.474) 10 record) rst Round) 12 record)
2018-19 Overall Record Home / Away / Neutral ACC Record / Finish Letter Winners Returning / Los Starters Returning / Lost Newcomers	t		6		14-18 0-10 / 3-3 13 / T-11th 6 / 6 2 / 3 e transfer)
RETURNING STARTERS	CL	POS	PPG	RPG	APG
Chris Lykes	Jr.	G	16.2	2.7	3.2
Dejan "DJ" Vasiljevic	Sr.	G	11.8	4.5	1.2
KEY LOSSES (5.0+ PPG)		POS	PPG	RPG	APG
Ebuka Izundu (graduation)		С	10.9	8.3	1.0
Anthony Lawrence II (graduation)		G G	12.6 11.8	6.7 2.8	3.1 2.4
Zach Johnson (graduation)		-			2.4
RETURNING NUMBERS		AVG/NUN		PCT	
Points Rebounds (excludes team rebour	a da l	34.3 11.8		.478 .387	
Assists	108)	5.7		.307	
Blocks		0.7		.220	
Steals		2.6		.387	
Starts		69 of 160		.431	
NEWCOMERS		POS	HT	WT	CL
Harlond Beverly		G	6-4	170	Fr.
Nysier Brooks (redshirting)		С	6-11	240	Sr.
Filippos Gkogkos (walk-on)		G	6-3	190	Fr.
Kameron McGusty (redshirted las	st year)	G	6-5	192	RJr.
Keith Stone		F	6-8	253	RSr.
Anthony Walker		F G	6-9 6-3	210	Fr. Fr.
Isaiah Wong		G	D-3	170	Fr.

ELITE EIGHT SEASONS

In his first eight seasons, Jim Larrañaga has led Miami to 20 more wins (175) than it had in any prior eight-year stretch (155 from 1958-66). The six 20-win campaigns in Coach L's tenure are over half of the program's previous total (11) and match the full prior total since the reberth (1985-86). Miami's four NCAA Tournament trips under Larrañaga are two shy of its previous total and one short of its prior post-reberth total. The Hurricanes' six postseason trips under Coach L are one shy of their record for an eight-year stretch (seven from 1994-02 and 2010-18), the latter of which features Coach L's first seven years.

2011-12: 20-13 (9-7 ACC; T4th); NIT Second Round **2012-13:** 29-7 (15-3 ACC; 1st), NCAA Tournament Sweet 16

2013-14: 17-16 (7-11 ACC; 10th), no postseason **2014-15:** 25-13 (10-8 ACC; T6th), NIT Final

2015-16: 27-8 (13-5 ACC; T2nd), NCAA Tournament Sweet 16 2016-17: 21-12 (10-8; T7th), NCAA Tournament First Round 2017-18: 22-10 (11-7; T3rd), NCAA Tournament First Round 2018-19: 14-18 (5-13 ACC; T11th), no postseason

WINNINGEST COACHES OF ALL-TIME

All co	aches with 600+ o	hing seasons in Division I career victories are listed; Coaches in bold are still ac	tive
	Name	yed through Feb. 12, 2020 Schools	Wins
1.		Army West Point, Duke	1,153
2.	Jim Boeheim	Syracuse	960
3.	Jim Calhoun	Northeastern, UConn, St. Joseph (CT)	909
4.	Bob Knight	Army West Point, Indiana, Texas Tech	902
5.	Roy Williams	Kansas, North Carolina	881
6.	Dean Smith	North Carolina	879
7.	Bob Huggins	Walsh (OH), Akron, Cincinnati, Kansas St., West Virginia	
8.	Adolph Rupp	Kentucky (2x)	876
9.	Jim Phelan	Mount St. Mary's	830
10.		Stony Brook, Villanova, UNLV, Cleveland St., Keiser (FL)	
11.	Eddie Sutton	Creighton, Arkansas, Kentucky, Oklahoma St., San Francisco	
12.	Rick Byrd	Maryville (TN), Lincoln Memorial, Belmont	805
13.	Lefty Driesell	Davidson, Maryland, James Madison, Georgia State	
14.	Lute Olson	Long Beach State, Iowa, Arizona	781
15.	Lou Henson		779
16.	Cliff Ellis	South Alabama, Clemson, Auburn, Coastal Carolina	777
17.	Bo Ryan	Wisconsin-Platteville, Milwaukee, Wisconsin	762
18.	Ed Diddle	Western Kentucky	759
19.	Henry Iba	Northwest Missouri State, Colorado, Oklahoma State	755
20.	John Beilein	six schools	753
21.	Phog Allen	Baker (KS) (2x), Kansas (3x), Haskell (KS), Central Missouri	746
22.	John Chaney	Cheyney (PA), Temple	741
23.	Norm Stewart	Northern Iowa, Missouri	729
	Jerry Tarkanian	Long Beach State, UNLV, Fresno State	729
25.	John Calipari	UMass, Memphis, Kentucky	727
26.	Ray Meyer	DePaul	724
27.	Jerry Slocum	Nyack (NY), Geneva (PA), Gannon (PA), Youngstown St.	
28.	Don Haskins	UTEP	719
29.	Rick Barnes	George Mason, Providence, Clemson, Texas, Tennessee	
30.	Larry Hunter	Wittenberg, Ohio, Western Carolina	702
31.	Bill Self	Oral Roberts, Tulsa, Illinois, Kansas	701
32.		Montana, Stanford, California	677
33.	Denny Crum	Louisville	675
34. 35.	Gary Williams	American, Boston College, Ohio State, Maryland	668 664
	John Wooden	Indiana State, UCLA	663
36. 37.	Dana Altman Jim Larrañaga	Marshall, Kansas State, Creighton, Oregon American Int'l (MA), Bowling Green, George Mason, Miami	
37.	Ralph Miller	Wichita State, Iowa, Oregon State	657
39.	Lon Kruger	six schools (currently at Oklahoma)	655
40.	Tom Penders	seven schools	649
41.	Gene Bartow	six schools	647
	Rick Pitino	Hawai'i, Boston U., Providence, Kentucky, Louisville	
43.	Billy Tubbs	Southwestern (TX), Lamar (2x), Oklahoma, TCU	641
44	Homer Drew	Bethel (IN), Indiana-South Bend, Valparaiso	640
45.		Pacific Lutheran (WA), Washington St., Washington	
46.	Kelvin Sampson	Montana Tech, Washington St. Oklahoma, Indiana, Houston	
47.	Hugh Durham	Florida State, Georgia, Jacksonville	633
48.	Tom Izzo	Michigan State	624
	Greg Kampe	Oakland	624
	Norm Sloan	Presbyterian, The Citadel, Florida (2x), NC State	624
51.	Tubby Smith	seven schools (currently at High Point)	620
	Stew Morrill	Montana, Colorado State, Utah State	620
53.	Ben Braun	Siena Heights (MI), Eastern Michigan, California, Rice	
54.	Steve Alford	six schools (currently at Nevada)	603

ATHLETICS COMMUNICATIONS

Associate Director of Communications (MBB Primary)
Phone
Email
Twitter
Communications Assistant (MBB Co-Secondary)

Phone / Email
Communications Assistant (MBB Co-Secondary)

Phone / Email Twitter

Instagram Facebook

Coach Larrañaga & Blake James Twitter

y) Alex Schwartz
C: 609-802-3674 / O: 305-284-3249
alexschwartz@miami.edu
@AlexJSchwartz
Ashleigh Young
C: 786-423-1320 / ashleigh.young@miami.edu
Kevin Ivany
C: 305-389-6612 / ksi9@miami.edu
@CanesHoops | @MiamiHurricanes
@CanesHoops | MiamiHurricanes
/CanesHoops | /MiamiHurricanes
@CanesHoops | /MiamiHurricanes
@CanesCoachL | @CanesAllAccess



HEAD COACH JIM LARRAÑAGA

NINTH SEASON AT MIAMI | 36TH SEASON OVERALL

Alma Mater: Providence, 1971 | Hometown: Bronx, N.Y.

LARRAÑAGA'S CAREER

1971-76	Davidson Assistant Coach
1976-77	Geronemo BC Player/Coach
1977-79	American Int'l Head Coach
1979-86	Virginia Assistant Coach
1986-97	Bowling Green Head Coach
1997-2011	George Mason Head Coach
2011-pres.	Miami Head Coach

EDUCATION

Archbishop Molloy High School, 1967 Providence College, 1971 (B.A. Economics)

NCAA APPEARANCES

1999 - George Mason - First Round 2001 - George Mason - First Round 2006 - George Mason - First Round 2008 - George Mason - First Round 2011 - George Mason - Second Round 2013 - Miami - Sweet 16 2016 - Miami - Sweet 16 2017 - Miami - First Round

NIT APPEARANCES

2018 - Miami - First Round

1990 - Bowling Green - First Round 1991 - Bowling Green - First Round 1997 - Bowling Green - First Round 2002 - George Mason - Opening Round 2004 - George Mason - Round of 16 2009 - George Mason - First Round 2012 - Miami - Round of 16 2015 - Miami - Final

CIT APPEARANCES

2010 - George Mason - First Round

PLAYING CAREER

Archbishop Molloy High School, 1963-67 Providence College, 1968-71 1971 NBA Draft sixth-round pick (Detroit) Geronemo BC (Belgium), 1976-77

NATIONAL COACHING HONORS

Associated Press - 2013 Naismith - 2013 Rupp - 2013 USBWA Henry Iba - 2013 Clair Bee - 2006

REGION COACHING HONORS

USBWA District IV - 2016, 2013 (2x) NABC All-District II - 2013

CONFERENCE COACHING HONORS

ACC - 2016, 2013 (2x) CAA - 2011, 1999 (2x) MAC - 1997

TEAM SUCCESS

18 postseason appearances (six at Miami) Nine NCAA Tournament beths (four at Miami) Eight NIT appearances (two at Miami) 12 20-win campaigns (six at Miami) 21 10-win conference seasons (six at Miami) In his eight seasons at the University of Miami, head coach Jim Larrañaga has led the Hurricanes to four NCAA Tournament appearances, including two trips to the Sweet 16, and won the 2013 ACC regular-season and tournament titles. He has been named the Associated Press, Naismith, USBWA and Henry Iba National Coach of the Year, twice was both the ACC and USBWA District Coach of the Year and was the 2013 NABC District Coach of the Year.

LARRAÑAGA'S CAREER RECORDS											
School	Years	Overall	Conf.								
American International	1977-79 (2)	27-26	n/a								
Bowling Green	1986-97 (11)	170-144	101-85								
George Mason	1997-2011 (14)	273-164	165-79								
Miami	2011-pres. (9)	187-109	84-72								
Overall	36	657-443	350-236								

Larrañaga has posted three 25-win seasons at UM – the only Miami coach to do so – and five in his career. He also has recorded six 20-win campaigns at Miami and 12 in his career. In conference action, the Canes have won nine or more league games in six of eight seasons, while prior to Larrañaga's arrival, Miami had never won more than eight ACC games in a season. Larrañaga has helped the Canes to 18 postseason victories, including four in the NCAA Tournament (three appearances), nine in the ACC Tournament (eight) and five in the NIT (two).

Miami's 47 total road wins in the past seven seasons are tied for the third-most among league teams and in that time the Canes are tied for fourth in conference wins (80), fourth in ACC road victories (31) and fifth in ACC home victories (49). In the six years prior to Larrañaga's arrival, when the ACC had only 12 teams, Miami was tied for ninth in ACC victories (36) and won just 10 total ACC road games.

Miami has seen unprecedented fan interest in the program under Larrañaga. For the third straight season in 2017-18, Miami sold out its season-ticket allotment at the Watsco Center. The 2015-16 season marked the first time in Miami Hurricanes' history that any team sold out of season tickets.

Miami played in its fourth NCAA Tournament in the past six years in 2017-18, claiming a No. 6 seed in the South Region. The Hurricanes tied for third in the ACC and finished the season with a 22-10 mark, including an 11-7 record in conference play. The Canes were nationally ranked for 15 weeks, reaching as high as No. 6 in the polls.

Freshman Lonnie Walker IV was named Honorable Mention All-ACC, becoming the first freshman all-conference honoree in program history. He also was named to the ACC All-Freshman Team. Miami earned road wins over then-No. 12 Minnesota and then-No. 9 North Carolina, the fourth straight year and the sixth time in Larrañaga's seven seasons that the Canes defeated two or more top-15 teams.

The 2015-16 Hurricanes played their way into the NCAA Tournament's Sweet 16 for the second time in four seasons, and just the third time in school history.

In 2012-13, Larrañaga helped Miami to a No. 2 national ranking by both the AP and USA TODAY and a No. 2 seed in the NCAA tournament. At the time, he was the 10th coach in the last 10 years to lead two top-10 programs, as Miami was No. 2 on Feb. 18, 2013, and George Mason was No. 8 in the final Top 25 poll in 2006.

Individually, Shane Larkin earned the ACC Player of the Year and Lute Olson National Player of the Year awards, as well as All-American status and finalist nods for the Bob Cousy, John Wooden and James Naismith player of the year honors before declaring early for the 2013 NBA Draft. Larkin was also the ACC Tournament MVP, on the ACC All-Defensive Team and a Defensive All-American. Durand Scott was the ACC Defensive Player of the Year.

Larrañaga came to Miami after serving as the head coach at George Mason for 14 seasons. He guided the program to five NCAA Tournament appearances (1999, 2001, 2006, 2008, 2011), including an unprecedented run to the 2006 Final Four that captured the nation's attention, as the Patriots defeated Michigan State, North Carolina, Wichita State and UConn along the way. Following that run, Larrañaga was selected the 2006 Clair Bee National Coach of the Year.

Larrañaga built the George Mason program

WINNINGEST ACTIVE COACHES AT MAJOR SCHOOLS (600+ VICTORIES)

Name	School	Wins
Mike Krzyzewski	Duke	1,153
Jim Boeheim	Syracuse	960
Roy Williams	North Carolina	881
Bob Huggins	West Virginia	878
Cliff Ellis	Coastal Carolina	777
John Calipari	Kentucky	727
Rick Barnes	Tennessee	706
Bill Self	Kansas	701
Dana Altman	Oregon	663
Jim Larrañaga	Miami	657
Lon Kruger	Oklahoma	655
Kelvin Sampson	Houston	636
Tom Izzo	Michigan State	624
Greg Kampe	Oakland	624
Tubby Smith	High Point	620
Steve Alford	Nevada	603
des games played th	rough Feb. 12, 2020	
	Mike Krzyzewski Jim Boeheim Roy Williams Bob Huggins Cliff Ellis John Calipari Rick Barnes Bill Self Dana Altman Jim Larrañaga Lon Kruger Kelvin Sampson Tom Izzo Greg Kampe Tubby Smith Steve Alford	Mike Krzyzewski Jim Boeheim Roy Williams Bob Huggins Cliff Ellis John Calipari Rick Barnes Bill Self Dana Altman Jim Larrañaga Lon Kruger Kelvin Sampson Tom Izzo Greg Kampe Tubby Smith Duke Syracuse North Carolina West Virginia Coastal Carolina Kentucky Tennessee Kansas Oregon Miami Oklahoma Houston Michigan State Oakland High Point

into a perennial contender in the highly-regarded Colonial Athletic Association, winning more games than any other coach in program and conference history (273) en route to three conference titles (1999, 2001, 2008).

In 2006, Larrañaga became the first coach at a mid-major school to take his team to the Final Four in 27 years and earned the CAA's first NCAA tournament at-large berth in 20 years. Along the way, he led Mason to a school record in wins, its first-ever national ranking, its first-ever appearance in the Top 10 and its first wins over Top 10 teams.

Larrañaga served as the head coach at Bowling Green for 11 seasons (1986-1997) and at Division II American International for two seasons (1977-79).

At Bowling Green, he made an immediate impact in his first season. In 1986-87, the Falcons were the nation's most improved team under a first-year head coach that took over a program with a losing record, posting a 15-14 record for an eight-game improvement over the previous season. Larrañaga went on to record a 170-144 mark in 11 years at Bowling Green, earning 1997 Mid-American Conference Coach of the Year honors after leading Bowling Green to a 22-10 record, a conference regular season co-championship and a berth in the NIT. The 22 victories were the most by a Bowling Green team in 47 years and the 13 conference wins were the second- highest total in BGSU history.

Larrañaga's 170 victories at Bowling Green ranked second all-time on the Falcons' coaching list and he was only the second coach to record consecutive postseason appearances. Larrañaga led his squad to NIT berths in 1990 (18-11) and again in 1991 (17-13), the first time the Falcons enjoyed back-to-back postseason appearances since the early '60s. Bowling Green won better than 60 percent of its games in Larrañaga's last four years, recording a 70-44 mark during that stretch. The Falcons finished fourth or better in the MAC in five of Larrañaga's 11 seasons and he is among the winningest coaches in MAC history.

Larrañaga received his first head coaching position in 1977 when he was named to the post at American International, a Division II program in Springfield, Mass. Taking over a team that had suffered through five consecutive losing seasons prior to his arrival, Larrañaga turned AIC into a winning program in his first year and compiled a 28-25 mark in two seasons.

Larrañaga's first coaching opportunity came at Davidson College from 1971-76, serving as an assistant coach to Terry Holland. Davidson captured three Southern Conference regular-season championships and an NIT berth in his five years there, and he compiled a 47-12 record doubling as the freshman team coach. In 1976, he left Davidson and spent one season as player-coach for the Geronemo Basketball Club in Belgium.

After his two-year stint at American International, Larrañaga was reunited with Holland at the University of Virginia in April 1979. An assistant coach under Holland at UVA for seven seasons from 1979-86, he helped the Cavaliers reach the NCAA Final Four

on two occasions (1981 and 1984), finish in the top five of the AP and UPI polls and average more than 24 victories per season. The Cavaliers were 169-62, won three regular-season Atlantic Coast Conference championships and made four NCAA Tournament appearances in that span. Virginia also made a pair of NIT appearances.

NOTABLE NBA PLAYERS COACHED

Name School Lee Blanks Virginia Frank Booker **Bowling Green** Bruce Brown, Jr. Miami Rick Carlisle Virginia Antonio Daniels **Bowling Green** Dewan Hernandez Miami DeQuan Jones Miami Jeff Jones Virginia Virginia Andrew Kennedy Jeff Lamp Virginia Shane Larkin Miami Lewis Latimore Virginia Sheldon Mac Miami Trey McKinney Jones Miami Jason Miskiri George Mason Olden Polynice Virginia Lee Raker Virginia Davon Reed Miami Ralph Sampson Virginia Tom Sheehey Virginia **Bowling Green** Clinton Venable Lonnie Walker IV Miami Othell Wilson Virginia

winning the NIT Championship in 1980. Larrañaga was on the staff during the careers of three-time National Player of the Year Ralph Sampson and NBA first-round draft choice Olden Polynice.

A 1971 graduate of Providence College with a degree in economics, Larrañaga was a four-year letterman for the Friars. As the team captain in his senior season, he led Providence to a 20-8 record and an NIT appearance. He graduated as the school's fifth all-time leading scorer with 1,258 points and was selected in the sixth round of the draft by the Detroit Pistons of the National Basketball Association. He was the team's top scorer as a sophomore and junior and was named New England's Division I Sophomore of the Year in 1969. He was inducted into the Providence College Hall of Fame in 1991.

Larrañaga and his wife, Liz, have two sons and four grandchildren. Their son, Jay, played for his father at Bowling Green, was the head coach of the NBDL's Erie Bayhawks and is now an assistant coach with the Boston Celtics. Jon was a member of his father's George Mason teams from 1999-2003, earning first team Academic All-America honors for NCAA Division I-AAA schools.

		Overall	Conf.		Post-
Year	School	W-L	W-L	Finish	Season
1977-78	American Int'l	14-13			
1978-79	American Int'l	13-13			
1986-87	Bowling Green	15-14	10-6	3	
1987-88	Bowling Green	12-16	7-9	t-5	
1988-89	Bowling Green	13-15	6-10	t-6	
1989-90	Bowling Green	18-11	9-7	t-3	NIT 0-1
1990-91	Bowling Green	17-13	9-7	t-4	NIT 0-1
1991-92	Bowling Green	14-15	8-8	5	
1992-93	Bowling Green	11-16	8-10	t-6	
1993-94	Bowling Green	18-10	12-6	t-2	
1994-95	Bowling Green	16-11	10-8	t-5	
1995-96	Bowling Green	14-13	9-9	t-6	
1996-97	Bowling Green	22-10	13-5	t-1	NIT 0-1
1997-98	George Mason	9-18	6-10	6	
1998-99	George Mason	19-11	13-3	1	NCAA 0-1
1999-2000	George Mason	19-11	12-4	t-1	
2000-01	George Mason	18-12	11-5	3	NCAA 0-
2001-02	George Mason	19-10	13-5	2	NIT 0-1
2002-03	George Mason	16-12	11-7	4	
2003-04	George Mason	23-10	12-6	3	NIT 2-1
2004-05	George Mason	16-13	10-8	6	
2005-06	George Mason	27-8	15-3	t-1	NCAA 4-1
2006-07	George Mason	18-15	9-9	5	
2007-08	George Mason	23-11	12-6	2	NCAA 0-1
2008-09	George Mason	22-11	13-5	2	NIT 0-1
2009-10	George Mason	17-15	12-6	4	CIT 0-1
2010-11	George Mason	27-7	16-2	1	NCAA 1-1
2011-12	Miami	20-13	9-7	t-4	NIT 1-1
2012-13	Miami	29-7	15-3	1	NCAA 2-1
2013-14	Miami	17-16	7-11	10	
2014-15	Miami	25-13	10-8	t-6	NIT 4-1
2015-16	Miami	27-8	13-5	t-2	NCAA 2-
2016-17	Miami	21-12	10-8	t-7	NCAA 0-
2017-18	Miami	22-10	11-7	t-3	NCAA 0-
2018-19	Miami	14-18	5-13	t-11	
2019-20	Miami	12-12	4-10		
	Overall	657-443	350-2	36	16-18

STUDENT-ATHLETE HONORS

AT MIAMI

One All-American One USBWA District IV selection One Basketball Times All-District honoree One ACC Player of the Year One ACC Defensive Player of the Year One ACC Skip Prosser Award winner One ACC Tournament MVP Two ACC All-Rookie Team selections Three NABC Honors Court designees Four Preseason All-ACC Team choices Five ACC All-Defensive Team honorees Five ACC Rookies of the Week Six ACC All-Tournament picks Seven ACC Players of the Week Eight NBA players (five drafted) 15 All-ACC Team selections

PRIOR TO MIAMI

Two All-Americans
Two MAC Freshman of the Year honorees
Three Dean Ehlers Award winners
Four MAC All-Freshman Team picks
Eight CAA All-Rookie Team choices
Nine CAA All-Defensive Team picks
12 All-MAC Team selections
28 All-CAA Team designees





HARLOND BEVERLY

Freshman | Guard | 6-4 | 186



Detroit, Mich. | Montverde Academy (Fla.)

- 20-Point Games: One (one in 2019-20) - 10-Point Games: Eight (all in 2019-20) - Five-Assist Games: Four (all in 2019-20)
- Size, skill and versatility give Miami the flexibility to play him at multiple positions on
- both offense and defense - Brings a genuine, youthful enthusiam to the team and is fun for everyone to be around and play basketball with
- Logged 15 points on 6-of-11 shooting at UCF (11/12) in the first road game of his college career
- One of two players at the Charleston Classic to attempt six-plus free throws and make all of them, along with UConn's Christian Vital
- With six assists against Coppin State (12/21), became the first Miami freshman to tally at least five in a game since Chris Lykes did so against Pittsburgh on 1/31/18
- Limited to three minutes at No. 13/11 Louisville (1/7) due to upper back spasms
- Earned his first collegiate start at North Carolina (1/25) in place of the injured Chris Lykes
- In his first home start, scored six points in the final 42 seconds to help Miami to a win over Virginia Tech (1/28), tied his career highs in assists (six) and steals (three), plus set a new top mark in ACC points (13)
- Logged 20 points on 7-of-12 shooting in 40 minutes of action against NC State (2/5), becoming the first Miami freshman to tally 20 points in a game since 1/27/18 when Lonnie Walker IV had 23 versus Florida
- Became the fifth Miami true freshmen-then-11th total showing-with a 20-point game in the program's ACC era (2004-05 to present), joining Lonnie Walker IV (three), Bruce Brown, Jr., (three), Durand Scott (three) and Dwayne Collins (one)
- Including redshirt freshmen, was the seventh-then-13th total performance-rookie to post a 20-point game since Miami joined the ACC, as Deandre Burnett (one) and Reggie Johnson (one) also did so
- Stuffed the stat sheet in the win over Boston College (2/12), posting nine points, a career-high seven rebounds and career-high-tying six assists, while making all of his shots from the floor and the line

High School: Graduated from Montverde Academy (Fla.) ... Consensus four-star recruit ... Tabbed as the No. 42 recruit nationally by Rivals, including ninth among shooting guards ... Ranked No. 69 in the country by 247Sports and No. 55 by ESPN ... Averaged 14.0 points per game in his lone year at Montverde, aiding the team to a 22-3 record and a No. 4 spot in the USA TODAY Super 25 Expert Rankings ... Scored a team-high 23 points in the GEICO Nationals semifinals against national champion IMG Academy ... Led

9 14 15 10 6 2 7	3 1 3 1 2 3 0	A 2 4 4 3 1 1 3
14 15 10 6 2 7	3 1 3 1 2 3 0	4 3 1
15 10 6 2 7	3 1 3 1 2 3 0	4 3 1
10 6 2 7	3 1 2 3	3 1 1
6 2 7 2	1 2 3 0	1
2 7 2	2 3 0	1
7 2	3	
2	0	3
12		0
	4	3
6	0	1
3	4	6
3	3	1
6	1	1
	0	0
6	1	5
6	0	0
8	3	3
0	2	3 2
9	3	2
13	4	6
11	5	2
20	3	3
		1
9	7	6
-	-	-
-	-	-
-	-	-
-	-	-
-	-	-
-	-	-
	3 3 3 3 6 6 6 6 6 6 8 8 9 9 13 11	3 4 3 3 3 6 1 2 0 0 6 1 6 0 0 8 3 0 2 9 3 3 13 4 11 5 20 3

BEVERI	LY CAREER / SEASON HIGHS
Points	
Career	20 vs NC State 2/5/20

Season: 20, vs. NC State, 2/5/20 ACC: 20, vs. NC State, 2/5/20

Rebounds

Career: 7, vs. Boston College, 2/12/20 Season: 7, vs. Boston College, 2/12/20 7, vs. Boston College, 2/12/20

Career: 6*, vs. Boston College, 2/12/20 Season: 6*, vs. Boston College, 2/12/20 6*, vs. Boston College, 2/12/20

Steals

Career: 3*, vs. Virginia Tech, 1/28/20 Season: 3*, vs. Virginia Tech, 1/28/20 3*, vs. Virginia Tech, 1/28/20

Blocked Shots

Career: 2, vs. Pittsburgh, 1/12/20 Season: 2, vs. Pittsburgh, 1/12/20 ACC: 2, vs. Pittsburgh, 1/12/20 Field Goals Made

Career: 7, vs. NC State, 2/5/20 Season: 7, vs. NC State, 2/5/20 ACC: 7, vs. NC State, 2/5/20

Field Goal Attempts

Career: 13*, at Florida State, 2/8/20 Season: 13*, at Florida State, 2/8/20 ACC: 13, at Florida State, 2/8/20

Free Throws Made

Career: 8, at Florida State, 2/8/20 Season: 8, at Florida State, 2/8/20 ACC: 8, at Florida State, 2/8/20

Free Throw Attempts

Career: 10, at Florida State, 2/8/20 Season: 10, at Florida State, 2/8/20 10, at Florida State, 2/8/20

3-Point Field Goals Made

Career: 2*, vs. Quinnipiac, 11/16/19 Season: 2*, vs. Quinnipiac, 11/16/19 ACC: 1*, vs. Boston College, 2/12/20
3-Point Field Goal Attempts

Career: 7, at Pittsburgh, 2/2/20 Season: 7, at Pittsburgh, 2/2/20

7, at Pittsburgh, 2/2/20

Minutes Career: 40, vs. NC State, 2/5/20 Season: 40, vs. NC State, 2/5/20 40, vs. NC State, 2/5/20

* Recorded more than once with most recent listed

Southfield Christian (Mich.) to the Class D state championship during his junior season, tallying 23 points, seven rebounds, four assists, eight blocks and six steals in the title game ... Earned Associated Press Class D Player of the Year honors after averaging 16 points, six rebounds, six assists and three steals per game ... Helped his team to the Class D semifinals as a sophomore .. Attended University of Detroit Jesuit as a freshman and scored 51 points in a junior varsity game... Former Montverde basketball players include RJ Barrett, Jordan Caroline, Joel Embiid, Dakari Johnson, Luc Richard Mbah a Moute, D'Angelo Russell and Ben Simmons.

Personal: Full name is Harlond Terrill Beverly ... Goes by "H" ... Born May 31, 2001 ... Parents are Clayton and Rebecca Holmes ... Father works for an energy company and mother works in a senior citizen community ... Has a younger sister, Madison ... Majoring in finance ... Favorite athlete is CJ McCollum ... Best sports memory is playing in the 2019 GEICO Nationals ... Committed to Miami over Georgia, Indiana, Kansas and Michigan State.

CAREER	STAT	ISTIC	cs		Tota			3-Po	int		Free	Throws	s		Rebo	ounds							Sco	ring	
Year	GP	GS	Min	Avg	FG	FGA	Pct	FG	FGA	Pct	FT	FTA	Pct	Off	Def	Tot	Avg	PF	FO	Ast	TO	Blk	StI	Pts	Avg
2019-20	24	5	521	21.7	70	169	.414	14	53	.264	39	51	.765	9	47	56	2.3	44	0	61	66	5	19	193	8.0
TOTAL	24	5	521	21.7	70	169	.414	14	53	.264	39	51	.765	9	47	56	2.3	44	0	61	66	5	19	193	8.0





Nysier Brooks

SENIOR | CENTER | 6-11 | 245



Philadelphia, Pa. | Cincinnati | Advanced Prep International (Texas)

2017-18 (at Cincinnati

- 10-Point Games: 14 (13 in 2018-19 at Cincinnati)
- 10-Rebound Games: Six (six in 2018-19 at Cincinnati)
- As big and strong as he is, his greatest attribute is his ability to communicate and make teammates/team better
- once eligible
- 12/9/18 when Brooks was at Cincinnati and Stone was at Florida

As a Junior at Cincinnati (2018-19): Started all 35 games, averaging 8.1 points, 6.3 rebounds and 1.5 blocks in 22.9 minutes ... Ranked among the AAC leaders in blocks (third at 1.5), offensive rebounds (fourth at 2.7) and rebounds (11th at 6.3) ... Posted three double-doubles ... Led the Bearcats in rebounds in 15 games ... Recorded at least two blocks in 17 games ... Scored 17 points on 5-of-8 shooting from the field and 7-of-8 shooting from the free throw line with eight rebounds against South Carolina State (12/22) ... Matched a career high, scoring 17 points on 6-of-8 shooting against UConn (1/12) ... Matched a career high with five blocks against Wichita State (2/17) ... Grabbed a careerhigh 12 rebounds against SMU (2/27) and Memphis (3/2) ... Tallied 16 points on 6-of-8 shooting with six rebounds and two blocks against Houston (3/10) ... Scored a team-high 13 points to go with a game-high nine rebounds against Wichita State (3/16) in the semifinals of the AAC Tournament ... Aided the Bearcats to a 28-7 (14-4 AAC) finish, including

2018-19 (at Cinc	inna	ti)	
Opposition	P	"R	A
Ohio State	7	6	C
North Carolina Central	5	7	1
Milwaukee	12	10	0
Western Michigan	15	10	1
vs. George Mason	3	3	0
vs. Ole Miss	4	4	1
Arkansas-Pine Bluff	6	3	0
at UNLV	9	4	0
Northern Kentucky	10	2	0
Xavier	4	4	0
at Mississippi State	9	8	0
UCLA	14	6	3
South Carolina State	17	8	0
Tulane	0	2	1
at East Carolina	15	5	0
at Tulsa	2	4	1
UConn	17	6	1
USF	10	6	1
at Wichita State	8	10	0
Tulsa	8	7	0
at Temple	2	6	0
SMU	10	5	1
at Memphis	0	5	1
at Houston	7	10	0
Wichita State	3	6	0
UCF	9	7	0
at UConn	4	5	0
at SMU	8	12	0
Memphis	13	12	0
at UCF	2	3	0
Houston	16	6	1
vs. SMU	7 13	8	1
vs. Wichita State vs. Houston	13	9	0
vs. Houston vs. lowa	11	5	0
vs. iowa	11	5	U

Opposition	P	R	A	Opposition	P	R	Α
Savannah State	3	7	0	Brown	1	1	0
Western Carolina	4	8	2	Albany	1	1	-1
Coppin State	2	2	1	vs. Rhode Island	1	0	0
vs. Buffalo	2	2	0	vs. Penn State	0	1	0
vs. Richmond	2	1	0	Samford	10	4	0
vs. Wyoming	2	2	0	Lipscomb	5	0	0
Alabama State	9	1	0	at Iowa State	2	4	0
at Xavier	0	0	0	Bowling Green	6	1	0
vs. Florida	2	2	0	at Butler	0	0	0
Mississippi State	0	1	0	Texas Southern	6	2	0
at UCLA	2	1	0	Farleigh Dickinson	8	3	0
Arkansas-Pine Bluff	7	1	0	Marshall	2	0	0
Cleveland State	8	2	1	at Temple	0	2	0
Memphis	6	3	0	Tulane	5	1	0
at Temple	2	7	0	at Houston	0	1	0
SMU	0	2	0	SMU	0	0	0
at USF	6	2	0	at East Carolina	2	4	0
at UCF	2	0	0	Temple	2	1	0
East Carolina	8	5	1	at Tulane	0	3	-1
Temple	0	2	0	Xavier	4	3	0
at Memphis	0	2	0	USF	-	-	-
Houston	6	0	0	at Tulsa	-	-	-
at UConn	0	0	0	UConn	-	-	-
UCF	3	6	0	UCF	8	1	0
at SMU	4	5	1	at SMU	0	0	0
at Houston	0	5	0	at USF	1	1	0
Wichita State	0	0	0	Tulsa	3	2	0
UConn	2	3	1	Memphis	4	2	0
Tulsa	0	0	0	at UCF	2	1	0
at Tulane	4	3	0	Houston	0	2	0
at Wichita State	0	3	0	at UConn	0	0	0
vs. SMU	6	1	0	vs. Tulsa	0	3	0
vs. Memphis	0	0	0	at UConn	3	5	0
vs. Houston	0	1	0	vs. SMU	0	2	0
vs. Georgia State	0	1	1	vs. Kansas State	1	1	0
vs. Nevada	-	-	-	vs. UCLA	2	1	0

	Brown	1	- 1	0	L
	Albany	1		- 1	L
	vs. Rhode Island	1			L
	vs. Penn State	0			L
	Samford	10		0	L
	Lipscomb	5			L
	at Iowa State	2			L
	Bowling Green	6			L
	at Butler	0			L
	Texas Southern	6		0	L
	Farleigh Dickinson	8			L
	Marshall	2		0	L
	at Temple	0		0	L
	Tulane	5		0	L
	at Houston	0		0	L
	SMU	0			L
	at East Carolina	2			L
	Temple	2		0	L
	at Tulane	0			L
	Xavier	4	- 3	0	L
	USF	-	-	-	L
	at Tulsa	-	-	-	L
	UConn	-	-	-	L
	UCF	8		0	L
	at SMU	0		0	L
	at USF	1		0	L
	Tulsa	3		0	L
	Memphis	4		0	L
	at UCF	2		0	L
	Houston	0			L
	at UConn	0			ı
	vs. Tulsa	0			ı
	at UConn	3			ı
	vs. SMU	0		0	ı
	ue Kaneae State	- 1	- 1	Λ	1

2016-17 (at Cincinnati)

BROOKS CAREER / SEASON HIGHS (Recorded at University of Cincinnati)

Career: 17*, vs. UConn, 1/13/19

Season: N/A N/A Rebounds

Career: 12*, vs. Memphis, 3/3/19

Season: N/A Assists

3, vs. UCLA, 12/20/18 Career:

Season: N/A ACC: N/A Steals

Career: 3, at Tulsa, 1/10/19

Season: N/A ACC:

Blocked Shots

Career: 5, vs. Wichita State, 2/17/19 Season: N/A N/A ACC:

Field Goals Made

Career: 6*, vs. Houston, 3/10/19 Season: N/A N/A

Field Goal Attempts Career: 12, at SMU, 2/27/19

Season: N/A ACC: N/A Free Throws Made

Career: 7, vs. South Carolina State, 12/22/18

Season: N/A ACC: N/A

Free Throw Attempts

Career: 9, at East Carolina, 1/5/19 Season: N/A

3-Point Field Goals Made

Career: N/A Season: N/A

3-Point Field Goal Attempts

Career: N/A Season: N/A ACC:

Minutes

Career: 36[^], vs. Houston, 3/17/19

Season: N/A ACC:

* Recorded more than once with most recent listed ^ AAC Tournament

- Expected to help elevate the Hurricanes on a national level - Played against current Miami teammate Keith Stone on

winning the AAC Tournament and reaching the NCAA Tournament.

As a Sophomore at Cincinnati (2017-18): Started two of 35 games played, averaging 2.6 points, 2.3 rebounds and 0.6 blocks in 9.7 minutes . Pulled down three or more rebounds in 11 games ... Recorded at least one block in 10 conference games ... Blocked two shots each at No. 21 Xavier (12/2), at USF (1/13) and at Wichita State (3/4) ... Scored a season-high nine points on 3-of-3 shooting from the field in 13 minutes against Alabama State (11/27) ... Netted eight points on 4-of-5 shooting with two rebounds, a block and a steal in 12 minutes against Cleveland State (12/21) ... Tallied eight points with five rebounds in 11 minutes against ECU (1/20) ... Made his first collegiate start, pulling down a season-best eight rebounds with four points and two assists in 12 minutes against Western Carolina (11/13) ... Grabbed a team-high seven rebounds at Temple (1/4) ... Helped the Bearcats go 31-5 (16-2 AAC), sweep the AAC championships and make the NCAA Tournament Round of 32.

As a Freshman at Cincinnati (2016-17): Played in 33 games as a reserve, averaging 2.4 points, 1.6 rebounds and 0.7 blocks in 8.5 minutes ... Scored 10 points on 4-of-5 shooting with four rebounds and three blocks against Samford (11/23) ... Had eight points with three rebounds against Fairleigh Dickinson (12/17) ... Recorded a season-best five blocks with four rebounds at East Carolina (1/15) ... Tallied eight points in a season-high 16 minutes against USF (1/29) ... Grabbed a season-high five rebounds at UConn (3/5) ... Earned the Legion of Excellence award for the highest GPA (3.5) on the men's basketball team ... Cincinnati finished 30-6 (16-2 AAC) and advanced to the second round of the NCAA Tournament

High School: Graduated from Advanced Prep International (API) in Dallas ... Tabbed as a three-star prospect by 247Sports. ESPN and Rivals ... Considered the No. 207 recruit nationally by 247Sports, as well as No. 213 on its composite list ... Averaged eight points, eight rebounds and two blocks in his lone year at API, helping the team go 34-7 and win the league title ... Helped the team finish No. 24 in the USA TODAY Super 25 Expert Rankings, alongside teammate Terrance Ferguson, the No. 21 pick in the 2017 NBA Draft ... Attended Life Center Academy (N.J.) as a

junior, tallying 12 points and eight rebounds per game while playing for the No. 1 pick in the 1989 NBA Draft, Pervis Ellison ... Went to Archbishop Carroll (Pa.) as a sophomore and Imhotep Charter (Pa.) as a freshman, claiming the Class AAA state title at the latter.

Personal: Full name is Nysier Ta-Jhon Brooks ... Goes by Nas ... First name is pronounced Nah-SEER... Born Dec. 5, 1996 ... Parents are John Walter Mitchell and Monique Brooks ... Guardian is James Johns ... Has 10 siblings (two older sisters, three younger sisters and five younger brothers) ... Majoring in criminology with a minor in sociology ... Career goal is to be a children's psychologist ... Enjoys giving back to the youth in his community ... Made the Dean's List in two of his three years at Cincinnati ... Favorite athlete is Russell Westbrook because of his activity on the court and determination to be the best ... Best sports memory is getting a late-game stop at Wichita State in 2018 to clinch the AAC regular season title with the Bearcats ... Chose Miami because he felt it would help him get better on and off the court, as well as allow him to build a resume and gain the tools he needs for the workplace when he is done with basketball ... Committed to Miami over Baylor, Georgia, LSU, Texas Tech, UCLA, Virginia Tech and West Virginia.

CAREER	STAT	ISTIC	cs		Total			3-Po	int		Free	Throws	5		Rebo	ounds							Scor	ring	
Year	GP	GS	Min	Avg	FG	FGA	Pct	FG	FGA	Pct	FT	FTA	Pct	Off	Def	Tot	Avg	PF	FO	Ast	TO	Blk	StI	Pts	Avg
2016-17*	33	0	279	8.5	28	53	.528	0	0	.000	23	40	.575	20	33	53	1.6	55	1	2	19	22	4	79	2.4
2017-18*	35	2	340	9.7	38	77	.494	0	0	.000	16	29	.552	32	49	81	2.3	54	0	8	22	20	12	92	2.6
2018-19*	35	35	802	22.9	99	185	.535	0	0	.000	84	133	.632	94	127	221	6.3	114	6	14	31	51	13	282	8.1
2019-20																									
TOTAL	103	37	1421	13.8	165	315	.524	0	0	.000	123	202	.609	146	355	501	4.9	223	7	24	72	93	29	453	4.4
* - at Univ	/ersit	y of C	Cincinn	ati																					



DENG GAK

REDSHIRT SOPHOMORE | FORWARD | 6-10 | 222

Sydney, Australia | Blair Academy (N.J.)

- Suffered a season-ending injury to his right knee in practice the week before the Illinois (12/2) game and will miss the remainder of the 2019-20 season
- Missed the final 24 games of the 2018-19 season due to a serious left knee injury that needed surgery
- Height and length are exactly what Miami needs to protect the rim when the defense breaks down
- Offensive game is steadily improving
- Played against his brother, Gorjok, a redshirt junior center, in a competitive game for the first time in his life when Miami met Florida (11/22) in the Charleston Classic

As a Redshirt Freshman (2018-19): Played in eight games, including making one start ... Suffered season-

ending left knee injury on Dec. 1 against Yale ... Played at least 11 minutes

off the bench in each of his eight games ... Recorded six rebounds and three blocks in 14 minutes of action in his Miami debut against Lehigh (11/9) ... Scored first college points in win over Stephen F. Austin (11/13) ... Made first college start against Yale (12/1), scored five points in season-high 19 minutes.

As a Freshman (2017-18): Redshirted and did not compete.

High School: 2017 Jordan Brand Classic Regional Team ... Ranked No. 91 nationally by ESPN, including No. 16 among power forwards and first in New Jersey ... Joined current Hurricane Dejan Vasilievic on the Australian U19 team, averaging 4.0 points, 4.1 rebounds and 0.7 blocks for the Emus at the 2015 FIBA World Championship ... Played high school basketball at Australia's Centre of Excellence before attending Blair Academy in New Jersey ... Other Blair grads include NBA players Luol Deng, Charlie Villanueva and Royal Ivey ... Played on the AAU circuit for the PSA Cardinals ... Pangos All-American Camp Top 30 Cream of the Crop Game ... A long shot blocker who protects the rim with his

7-foot-5-inch wingspan ... A versatile big man who can run the floor and hit the mid-range jump shot ... Chose Miami over Connecticut, Florida and Kansas.

Personal: Born in Cairo and moved to Australia at three months old ... Of Dinka descent ... Older brother, Gorjok, plays basketball at Florida ... Moved to New Jersey in the fall of 2015 to begin his career at Blair Academy ... Majoring in sociology with a minor in sport administration.

CAREER	STA	TISTI	cs		Tota	l		3-Pc	oint		Free	Throws	S		Reb	ounds							Sco	ring	
Year	GP	GS	Min	Avg	FG	FGA	Pct	FG	FGA	Pct	FT	FTA	Pct	Off	Def	Tot	Avg	PF	FO	Ast	TO	Blk	Stl	Pts	Avg
2017-18	DN	P																							
2018-19	8	1	117	14.6	8	24	.333	0	1	.000	4	10	.400	16	17	33	4.1	15	0	5	3	9	1	20	2.5
2019-20	7	0	84	12.0	5	8	.625	0	0	.000	2	6	.333	4	10	14	2.0	7	0	1	2	4	4	12	1.7
TOTAL	15	1	201	13.4	13	32	.406	0	1	.000	6	16	.375	20	27	47	3.1	22	0	6	5	13	5	32	2.1

2019-20 2018-19 Opposition Louisville Florida Atlantic at UCF Opposition Bethune-Cookman vs. La Salle
vs. Fresno State
vs. Seton Hall
Rutgers
vs. Yale
at Penn
Houston Bantist Quinnipiac vs. Missouri State vs. Florida vs. UConn at Illinois Alabama A&M Houston Baptist vs. Temple Coppin State at Clemson Duke Florida Atlantic Campbell NC State at Louisville at Louisville Pittsburgh at NC State at Florida State Wake Forest North Carolina Florida State at Duke at Syracuse at North Carolina Virginia Tech Florida State Virginia Tech at Pittsburgh at Virginia NC State at Florida State Boston College Notre Dame at North Carolina Clemson at Boston College Wake Forest at Virginia Tech at Notre Dame at Georgia Tech Georgia Tech at Wake Forest at Duke Pittsburgh at Virginia Tech vs. Wake Forest vs. Virginia Tech

GAK CAREER / SEASON HIGHS Career: 5~, vs. Yale, 12/1/18 Season: 4~*, vs. Florida, 11/22/19 ACC: 2, vs. Louisville, 11/5/19 Rebounds Career: 7~, vs. La Salle, 11/25/18 Season: 4, vs. Quinnipiac, 11/16/19 2, vs. Louisville, 11/5/19 Assists Career: 1~*, vs. UConn, 11/24/19 Season: 1~, vs. UConn, 11/24/19 N/Á Steals Career: 2, vs. Louisville, 11/5/19 Season: 2, vs. Louisville, 11/5/19 2, vs. Louisville, 11/5/19 Blocked Shots Career: 3, vs. Lehigh, 11/9/18 Season: 2*, vs. Quinnipiac, 11/16/19 ACC: 2, vs. Louisville, 11/5/19

Field Goals Made Career: 2~*, vs. Florida, 11/22/19 Season: 2~*, vs. Florida, 11/22/19 N/A ACC: Field Goal Attempts

Career: 6, vs. Stephen F. Austin, 1/13/18 Season: 3, vs. Quinnipiac, 11/16/19

ACC: N/A Free Throws Made

Career: 3~, vs. Yale, 12/1/18 Season: 2, at UCF, 11/12/19 ACC: N/A

Free Throw Attempts

Career: 4~, vs. Yale, 12/1/18 Season: 3, at UCF, 11/12/19 1, vs. Louisville, 11/5/19 3-Point Field Goals Made

Career: N/A Season: N/A

3-Point Field Goal Attempts Career: 1, vs. Lehigh, 11/9/18

Season: N/A ACC: N/A Minutes

Career: 20~, vs. UConn, 11/24/19 Season: 20~, vs. UConn, 11/24/19 12, vs. Louisville, 11/5/19

^{*} Recorded more than once with most recent listed

[~] Regular season game at neutral site





FILIPPOS GKOGKOS

#13

FRESHMAN | GUARD | 6-3 | 193

Athens, Greece | International School of Bucharest (Romania)

- A brilliant student who has added an energetic personality to the team
- Solid shooter and ball-handler
- After playing five total minutes in the first 18 games of his career, saw six minutes of action at North Carolina (1/25)

High School: Graduated from the International School of Bucharest in Romania ... Played for Ka Sam Basketball Club ... Aided his team to a third-place finish in the Romanian Basketball Federation tournament in 2019 ... Ranked as a top-five player in the league after averaging 23 points, 12 rebounds and four assists per game ... Helped his team finish second in 2018 after tallying 20 points, 11 boards and five assists per contest ... Finished in fourth place in Romania in 2017 and took second in 2016 ... Competed in national and international fencing tournaments, including winning the Romanian U16 title in 2017 and U17 crown in 2018, as well as the Greek U20 championship in 2018 ... High school prefect and high honors receipt for his academic success.

2019-20			
Opposition	Ρ	R	Α
Louisville	-	-	- 1
Florida Atlantic	-	-	-
at UCF	-	-	-
Quinnipiac	0	0	0
vs. Missouri State	-	-	-
vs. Florida	-	-	-
vs. UConn	-	-	-
at Illinois	-	-	-
Alabama A&M	-	-	-
vs. Temple	-	-	- 0
Coppin State	0	2	0
at Clemson	-	-	-
Duke	-	-	-
at Louisville	-	-	-
Pittsburgh	-	-	-
at NC State	0	0	0
Florida State	-	-	-
at Duke	0	0	0
at North Carolina	0	0	0
Virginia Tech	-	-	-
at Pittsburgh	-	-	-
NC State	-	-	-
at Florida State	0	1	0
Boston College	0	0	0
Wake Forest	-	-	-
at Virginia Tech	-	-	-
at Notre Dame	-	-	-
at Georgia Tech	-	-	-
Virginia	-	-	-
Syracuse	-	-	-

Personal: Full name is Filippos Gkogkos ... Name is pronounced Fill-EEP-Ose GO-Gose ... Goes by Filip ... Born June 16, 2001 ... Parents are Anargyros Gkogkos and Theano Milla ... Father is a business executive and mother owns a company ... Has an older brother, Alexandros ... Intends to major in finance ... Favorite athlete is LeBron James because of his athletic ability, accomplishments, community involvement and personality ... Best sports memory is winning the Romanian national title in 2015, the year before starting high school ... Chose Miami because of its great business school, receiving an academic scholarship and the opportunities the University provides ... Also considered attending Drexel, Hofstra, North Carolina and San Diego.

Points	NI/A
Career:	N/A
Season:	
ACC:	N/A
Reboun	as
Career:	
Season:	2, vs. Coppin State, 12/21/19
ACC:	1, at Florida State, 2/8/20
Assists	NI/A
Career:	N/A
Season:	
ACC:	N/A
Steals	1 at North Carolina 1/25/20
Caleel. Coocon	1, at North Carolina, 1/25/20 1, at North Carolina, 1/25/20
ACC: Blocke d	1, at North Carolina, 1/25/20
	N/A
Career. Season:	
	N/A N/A
ACC:	pals Made
Career:	N/A
Career. Season:	
ACC:	N/A
	pal Attempts
Career:	
Season.	2, at North Carolina, 1/25/20
ACC:	2, at North Carolina, 1/25/20
Free Th	rows Made
	N/A
Season:	
ACC:	N/A
	row Attempts
Career:	N/A
Season:	
ACC:	N/A
	Field Goals Made
Career:	
Season:	
	N/A
	Field Goal Attempts
Career:	
Season:	
ACC:	N/A
Minutes	
Career:	6, at North Carolina, 1/25/20
	6, at North Carolina, 1/25/20
	6, at North Carolina, 1/25/20

CAR	REER	STAT	istic	CS		Tota			3-Po	int		Free	Throws	S		Rebo	ounds							Scor	ring	
Year	r	GP	GS	Min	Avg	FG	FGA	Pct	FG	FGA	Pct	FT	FTA	Pct	Off	Def	Tot	Avg	PF	FO	Ast	TO	Blk	Stl	Pts	Avg
2019	9-20	7	0	14	2.0	0	3	.000	0	0	.000	0	0	.000	1	2	3	0.4	1	0	0	0	0	1	0	0.0
TOT	AL	7	0	14	2.0	0	3	.000	0	0	.000	0	0	.000	1	2	3	0.4	1	0	0	0	0	1	0	0.0





WILLIE HERENTON

JUNIOR | GUARD | 6-1 | 173

Lincolnshire, III. | Adlai Stevenson

- Has created a solid role within the program
- Terrific practice player who may earn some playing
- Wore No. 2 as a sophomore in 2018-19

As a Sophomore (2018-19): Joined team as walkon, but was awarded scholarship for remainder of season on Jan. 18 ... Played in 16 games, including 11 in conference action ... Hit 3-pointers in ACC play at Syracuse (1/24), Boston College (2/17) and Duke (3/2) ... Saw his first playing time in final minute of season opener against Lehigh (11/9) ... Scored first five Miami points against La Salle (11/22) ... Played two minutes, including final minute of first half, at Louisville (1/6) ...

Opposition Louisville Florida Atlantic at UCF Quinnipiac vs. Missouri State vs. Florida vs. UConn at Illinois Alabama A&M vs. Temple Coppin State at Clemson Duke at Louisville Florida State at Duke at North Carolina Virginia Tech at Pittsburgh NC State at Florida State Boston College Wake Forest at Virginia Tech at Notre Dame at Georgia Tech Virginia Syracuse

Opposition Bethune-Cookman vs. La Salle
vs. Fresno State
vs. Seton Hall
Rutgers
vs. Yale
at Penn
Houston Bantist 0 Houston Baptist Florida Atlantic 0 Campbell NC State 0 at Louisville at Florida State Wake Forest North Carolina at Syracuse Florida State Virginia Tech 0 at Virginia Notre Dame at North Carolina Clemson at Boston College Georgia Tech at Wake Forest at Duke Pittsburgh 0 1 0 vs. Virginia Tech

Season: 6, at North Carolina, 1/25/20 ACC: 6, at North Carolina, 1/25/20 Rebounds Career: 2, at North Carolina, 1/25/20 Season: 2, at North Carolina, 1/25/20 2, at North Carolina, 1/25/20 Assists Career: 1, at North Carolina, 1/25/20 Season: 1, at North Carolina, 1/25/20 1, at North Carolina, 1/25/20 Steals Career: 1*, at North Carolina, 1/25/20 Season: 1*, at North Carolina, 1/25/20 1, at North Carolina, 1/25/20 Blocked Shots Career: N/A Season: N/A ACC: N/A Field Goals Made Career: 2, at North Carolina, 1/25/20 Season: 2, at North Carolina, 1/25/20 ACC: 2, at North Carolina, 1/25/20

HERENTON CAREER / SEASON HIGHS

Career: 6, at North Carolina, 1/25/20

Season: 3, at North Carolina, 1/25/20 ACC: 3, at North Carolina, 1/25/20 Free Throws Made Career: 2~, vs. La Salle, 11/22/18

Career: 3*, at North Carolina, 1/25/20

Season: 1*, at Florida State, 2/8/20 ACC: 1*, at Florida State, 2/8/20 Free Throw Attempts

Field Goal Attempts

Career: 2~, vs. La Salle, 11/22/18 Season: 1*, at Florida State, 2/8/20 ACC: 1*, at Florida State, 2/8/20

3-Point Field Goals Made

Career: 1*, at North Carolina, 1/25/20 Season: 1, at North Carolina, 1/25/20 1*, at North Carolina, 1/25/20

3-Point Field Goal Attempts Career: 2, vs. Coppin State, 12/21/19 Season: 2, vs. Coppin State, 12/21/19 1*, at North Carolina, 1/25/20

Minutes

Career: 10, at North Carolina, 1/25/20 Season: 10, at North Carolina, 1/25/20 10, at North Carolina, 1/25/20

* Recorded more than once with most recent listed

~ Regular season game at neutral site

time because of his tenacious defense and 3-point shooting ability

Played season-high four minutes at Boston College (2/17).

High School: Graduated from Adlai Stevenson High School ... Named First Team All-Area and First Team All-Conference by the Daily Herald in 2017 ... Finished as one of the top 10 scorers in Stevenson history despite only playing one year as a full-time starter (2016-17) ... Averaged 17.2 ppg during his senior season, including 19.8 ppg during conference play ... Also averaged 1.8 spg ... Shot 51.0 percent from the field and 80.0 percent at the charity stripe during his senior campaign ... Went to Whitney Young Magnet High School in Chicago his first two years of high school ... Once named Prep Hoops Player of the Week for Illinois ... Played in every AAU Basketball National since the second grade ... Was home schooled up until high school.

Personal: Parents are Rodney and Andrea Herenton, both of whom attended Harvard University ... Has two brothers, Rodney and Samuel ... Rodney is a senior on the Stanford basketball team ... Named after his grandfather, Dr. Willie Herenton, who was a five-time Golden Glove Boxing Champion and whose jersey is retired at Lemoyne-Owen College

... His grandfather was also a five-term mayor of Memphis and the first African-American mayor in the state of Tennessee ... Enjoys international travel and entrepreneurialism ... Chose Miami because it was his dream school ... Majoring in economics with a minor in marketing.

CAREER	STAT	ISTIC	cs		Total			3-Po	int		Free	Throws	s		Rebo	ounds							Scor	ring	
Year	GP	GS	Min	Avg	FG	FGA	Pct	FG	FGA	Pct	FT	FTA	Pct	Off	Def	Tot	Avg	PF	FO	Ast	TO	Blk	StI	Pts	Avg
2018-19	16	0	30	1.9	4	11	.364	4	8	.500	2	2	1.000	1	1	2	0.1	2	0	0	0	0	0	14	0.9
2019-20	11	0	28	2.5	3	7	.429	1	4	.250	2	2	1.000	0	2	2	0.2	2	0	1	2	0	3	9	8.0
TOTAL	27	0	58	2.1	7	18	.389	5	12	.417	4	4	1.000	1	3	4	0.1	4	0	1	2	0	3	23	0.9



CHRIS LYKES

JUNIOR | GUARD | 5-7 | 165



Mitchellville, Md. | Gonzaga College HS (D.C.)

2019-20

Opposition

Louisville Florida Atlantic

at UCF Quinnipiac vs. Missouri State vs. Florida vs. UConn at Illinois Alabama A&M

vs. Temple Coppin State at Clemson Duke

at Louisville

Pittsburgh at NC State Florida State

at Duke at North Carolina Virginia Tech at Pittsburgh

NC State at Florida State Boston College

Wake Forest

at Virginia Tech at Notre Dame at Georgia Tech

at UCF

- 20-Point Games: 14 (four in 2019-20)
- 10-Point Games: 59 (16 in 2019-20)
- Five-Assist Games: 15 (three in 2019-
- An offensive dynamo with the ability to get in the paint repeatedly against anybody
- Expected to be one of the top scorers in the ACC, but for the Hurricanes to excel, needs to distribute and make others better
- Wore No. 2 as a freshman in 2017-18
- Fourth player in Miami history to garner Preseason All-ACC honors, joining Jack McClinton (2008-09), Malcolm Grant (2011-12) and Bruce Brown, Jr. (2017-18)
- Second-leading returning scorer in the ACC (16.2 ppg)
- Placed No. 12 nationally in 2018-19 among players under
- 6-foot, including second among players in a high-major league (ACC, Big 12, BIG EAST, Big Ten, Pac-
- Shortest of the 13 recruited scholarship players at a high-major program this season
- Tied a career high with 28 points in Miami's win at Illinois (12/2), as well as set career bests in made field goals (11) and steals (four), finishing 11-of-15 from the floor after starting 9-of-11
- Scored 18 points on 7-of-9 shooting in the first half at Illinois, good for a career-best before the break the third-most of his career in any half, one shy of the 19 he posted twice in the second stanza against both Bethune-Cookman (11/17/18) and Wake Forest (1/12/19) last season
- Named MVP in Miami's victory over Temple (12/17) in the Air Force Reserve Basketball HOF Invitational at the Barclays Center after posting 17 points, a season-high six assists and a career-best five steals, as well as making the game-winning free throws with 4.4 seconds left
- Scored 27 points, one shy of his career best, in the overtime victory at Clemson (12/31), to eclipse 1,000 in his career, becoming the 41st Hurricane to reach quadruple digits, including the 26th in fewer than four years and the 10th under Jim Larrañaga
- Needed just 43 games to enter the top five on Miami's all-time ACC-only scoring list, doing so against Florida State (1/18) when he passed Dwayne Collins
- Tallied 24 points and set career highs in minutes (42) and blocks (two), plus tied his career high in made 3-pointers (six), in the Hurricanes' overtime setback versus ninth-ranked Florida State (1/18)
- After appearing in the first 82 contests of his career and making 52 consecutive starts, missed Miami's games versus North Carolina (1/25), Virginia Tech (1/28), Pittsburgh (2/2) and NC State (2/5) with a groin injury, then returned to action with 21 minutes off the bench at eighthranked Florida State (2/8)

As a Junior (2019-20): Preseason Second Team All-ACC ... Air Force Reserve Basketball HOF Invitational Game MVP (12/17)

As a Sophomore (2018-19): All-ACC Academic Team

Played and started in all 32 games ... Ranked ninth in ACC in overall scoring (16.2) and eighth in league play (15.9) ... was fifth in conference in free-throw shooting in ACC play at 80.8 percent (63-78) ... Racked up 10 games of 20 or more points, including six in conference action ... Scored in double figures in all but five games and 16 or more points in 20 games ... Upped his scoring average by 6.6 ppg (9.6 to 16.2), which was third highest among ACC players ... Played at least 30 minutes in 26 of 32 games ... Ranked No. 14 in ACC in minutes per game (33.8) and No. 16 in league-only action (34.8) ... Ranked fifth in ACC in free-throw shooting in conference games (63-78,

	2018-19				2017-18			
<u>A</u>	Opposition	Р	R	<u>A</u>	Opposition	Р	R	<u>A</u>
5	Lehigh	22	5	4	Gardner-Webb	3	1	1
2	Stephen F. Austin	20	2	6	Navy	8	1	2
3	Bethune-Cookman	21	2	6	Florida A&M	13	1	4
1	vs. La Salle	18	1	0	vs. La Salle	0	1	0
1	vs. Fresno State	17	5	2	North Florida	10	0	4
2	vs. Seton Hall	18	4	2	at Minnesota	10	1	0
1	Rutgers	8	2	4	vs. Princeton	5	1	2
2	vs. Yale	12	0	3	Boston University	8	0	0
5	at Penn	16	4	5	at George Washington	3	0	1
6	Houston Baptist	14	5	4	at Hawai'i	7	5	0
3	Florida Atlantic	12	1	7	vs. New Mexico State	1	1	0
2	Campbell	21	2	2	vs. Middle Tennessee	8	0	2
4	NC State	28	0	2	at Pittsburgh	10	1	0
2	at Louisville	18	4	4	at Georgia Tech	8	0	5
4	at Florida State	17	3	2	Florida State	18	1	2
1	Wake Forest	25	2	4	at Clemson	13	1	1
2	North Carolina	20	3	6	Duke	13	1	2
0	at Syracuse	8	3	2	at NC State	6	2	5
-	Florida State	1	2	2	Louisville	9	0	4
-	Virginia Tech	19	0	4	at Florida State	0	0	5
-	at Virginia	16	4	1	Pittsburgh	13	3	5
-	Notre Dame	11	3	1	at Virginia Tech	6	2	0
0	at North Carolina	27	2	4	Wake Forest	13	2	5
3	Clemson	21	4	2	at Boston College	16	3	2
-	at Boston College	10	2	4	Virginia	19	1	1
-	Georgia Tech	11	2	0	Syracuse	14	0	4
-	at Wake Forest	26	4	1	at Notre Dame	9	1	1
-	at Duke	4	3	2	Boston College	15	0	3
-	Pittsburgh	8	2	3	at North Carolina	18	1	4
-	at Virginia Tech	16	3	9	Virginia Tech	15	1	7
	vs. Wake Forest	13	5	4	vs. North Carolina	6	1	1
	vs. Virginia Tech	19	2	1	vs. Loyola Chicago	10	6	2

9				2017-18			
	Р	R	<u>A</u>	Opposition	Р	R	Α
	22	5	4	Gardner-Webb	3	1	1
	20	2	6	Navy	8	1	2
	21	2	6	Florida A&M	13	1	4
	18	1	0	vs. La Salle	0	1	0
	17	5	2	North Florida	10	0	4
	18	4	2	at Minnesota	10	1	0
	8	2	4	vs. Princeton	5	1	2
	12	0	3	Boston University	8	0	0
	16	4	5	at George Washington	3	0	-1
	14	5	4	at Hawai'i	7	5	0
	12	1	7	vs. New Mexico State	1	1	0
	21	2	2	vs. Middle Tennessee	8	0	2
	28	0	2	at Pittsburgh	10	1	0
	18	4	4	at Georgia Tech	8	0	5
	17	3	2	Florida State	18	1	2
	25	2	4	at Clemson	13	1	-1
	20	3	6	Duke	13	1	2
	8	3	2	at NC State	6	2	5
	1	2	2	Louisville	9	0	4
	19	0	4	at Florida State	0	0	5
	16	4	1	Pittsburgh	13	3	5
	11	3	1	at Virginia Tech	6	2	0
	27	2	4	Wake Forest	13	2	5
	21	4	2	at Boston College	16	3	2
	10	2	4	Virginia	19	1	-1
	11	2	0	Syracuse	14	0	4
	26	4	1	at Notre Dame	9	1	-1
	4	3	2	Boston College	15	0	3
	8	2	3	at North Carolina	18	1	4
	16	3	9	Virginia Tech	15	1	7
	13	5	4	vs. North Carolina	6	1	1
	10	2	4	Ila Obiana	10	0	2

LYKES CAREER / SEASON HIGHS **Points**

Career: 28*, at Illinois, 12/2/19 Season: 28, at Illinois, 12/2/19

ACC: 28, vs. NC State, 1/3/19

Rebounds

Career: 6!, vs. Loyola Chicago, 3/15/18 Season: 4*, at NC State, 1/15/20 4*, at NC State, 1/15/20

Assists

Career: 9, at Virginia Tech, 3/8/19 Season: 6~, vs. Temple, 12/17/19 9, at Virginia Tech, 3/8/19

Steals

Career: 5~, vs. Temple, 12/17/19 Season: 5~, vs. Temple, 12/17/19 3, at Virginia Tech, 3/8/19

Blocked Shots

Career: 2, vs. Florida State, 1/18/20 Season: 2, vs. Florida State, 1/18/20 2, vs. Florida State, 1/18/20

Field Goals Made

Career: 11, at Illinois, 12/2/19 Season: 11, at Illinois, 12/2/19 ACC: 10*, at Clemson, 12/31/19

Field Goal Attempts

Career: 23, at North Carolina, 2/9/19 Season: 18, vs. Florida State, 1/18/20 ACC: 23, at North Carolina, 2/9/19

Free Throws Made

Career: 14, vs. Wake Forest, 1/12/19 Season: 8, at Louisville, 1/7/20 ACC: 14, vs. Wake Forest, 1/12/19

Free Throw Attempts

Career: 14, vs. Wake Forest, 1/12/19 Season: 9, at Illinois, 12/2/19

14, vs. Wake Forest, 1/12/19 3-Point Field Goals Made

Career: 6*, vs. Florida State, 1/18/20 Season: 6, vs. Florida State, 1/18/20 6*, vs. Florida State, 1/18/20

3-Point Field Goal Attempts Career: 11, at North Carolina, 2/9/19 Season: 10, vs. Florida State, 1/18/20 11, at North Carolina, 2/9/19

Minutes

Career: 42, vs. Florida State, 1/18/20 Season: 42, vs. Florida State, 1/18/20 42, vs. Florida State, 1/18/20 ACC:

Recorded more than once with most recent listed ! NCAA Tournament

~ Regular season game at neutral site

CHRIS LYKES



80.8 percent) ... First Miami player to record three straight 20-point efforts since Shane Larkin in March 2013 ... Scored 20 or more points in each of the first three games this season, becoming first UM player since Joe Wylie in 1989 to do so ... Scored 22 points and also played then-career-best 39 minutes in season opener against Lehigh (11/9) ... Averaged 17.7 ppg in three games at Wooden Legacy ... Scored career-high 28 points on 10-of-15 shooting in ACC opener against NC State (1/3) ... Scored 25 points against Wake Forest (1/12), including 14-of-14 from free-throw line which is second-best FT performance in program history (Jack McClinton, 16-16 vs. NC State, March 7, 2009) ... Recorded 27 points in career-high 41 minutes at North Carolina (2/9), including 19 points in second half and overtime ... Scored 21 points in win over Clemson (2/13) ... Scored 26 points and hit career-high six 3-pointers at Wake Forest (2/26) ... Had streak of 21 straight made free throws snapped against Florida State (1/27) ... Scored 16 points and dished out career-high nine assists at Virginia Tech (3/8) ... Totaled 19 points and hit 3-pointers against Virginia Tech in ACC Tournament (3/13).

As a Freshman (2017-18): All-ACC Academic Team ... ACC Rookie of the Week (1/8)

Played in all 32 games, with 10 starts ... Averaged 9.6 points and 2.3 assists per game ... Shot 72 percent (59-82) from free-throw line ... Averaged 11.9 points per game in ACC play (second on team) ... Scored in double figures in 12 ACC games, including eight of last 10 in regular season ... Averaged team-high 12.8 points per game in the 12 games after Bruce Brown Jr.'s injury ... Averaged 12.1 ppg in his 10 starts ... Hit at least one 3-pointer in 26 of 32 games, including two or more in 17 contests ... Hit a 3-pointer and played 18 minutes in college debut against Gardner-Webb (11/10) ... Scored 13 points and dished out four assists in win over Florida A&M (11/16) ... Scored 10 points and added three steals in win at No. 12 Minnesota (11/29) ... Recorded 10 points (2-3 3FG) in ACC opener at Pitt (12/30) ... Scored eight points and handed out five assists at Georgia Tech (1/3) ... Recorded 18 points on 6-of-10 shooting in 25 minutes in win over Florida State (1/7) ... Named ACC Rookie of Week on Jan. 8 after GT/FSU performances ... Scored 13 points (3-5 3FG) at Clemson (1/13) ... Made first college start at NC State (1/21) ... Started and played season-high 33 minutes against Pitt, scoring 13 points and dishing out five assists (1/31) ... Scored 16 points at Boston College (2/10) ... Scored career-high 19 points (17 in second half) against Virginia (2/13) ... Scored 15 points, including 11 in the game's final four minutes, in comeback win over Boston College (2/24) ... Recorded team-high 18 points, including four 3-pointers, in victory at UNC (2/27) ... Scored 15 points and dished out season-high seven assists against Virginia Tech (3/3); hit goahead free throw with three seconds remaining.

High School: 2017 Jordan Brand Classic Regional Team ... Ranked No. 45 in the ESPN Top 100, No. 12 at his position and first in Maryland ... 2017 All-Met Player of the Year ... 2017 DC State Athletic Association MVP... 2016 Washington, D.C. Gatorade Player of the Year ... 2017 American Family Insurance third team ALL-USA Boys Basketball Team ... 2017 Max Preps All-American, fifth team ... Two-time Washington Catholic Athletic Conference (WCAC) Player of the Year ... As a senior, set school's career scoring record with 2,266 points ... Won 2017 Triple Crown of WCAC Championship, DC State Athletic Association (DCSAA) Championship and Alhambra Catholic Invitational Tournament ... Also won Gonzaga D.C. Classic and took third at Les Schwab Invitational (Ore.) ... Eagles finished No. 1 in D.C. area, according to *The Washington Post final* rankings ... Averaged 17.6 points, 4.2 assists and 2.9 rebounds while leading Gonzaga to a 32-5 overall and 15-3 region record ... As a junior, averaged 22.0 points, 4.3 assists, 3.7 rebounds and 2.7 steals. Knocked down 47.3 percent of shots from three and hit 74.9 percent at the line ... Led Eagles (24-10) to the semifinals in both the WCAC and DCSAA ... As a sophomore won the WCAC Championship ... Skilled ball-handler with a dynamic combination of quickness and shooting ability who can finish in traffic with contact or hit long-range threes ... Played AAU ball for Team Takeover on the EYBL circuit ... Chose Miami over offers from Villanova, Georgetown, Notre Dame and Stanford.

Personal: Born July 22, 1998, in Mitchellville, Md. ... Parents are Marvin and Vanessa Lykes ... Sport administration major with a marketing minor ... Has donated his time as a youth basketball instructor, as well as volunteering both at his church and the National Foundation for Cancer Research as a peer tutor.

CAREER	STAT	ISTIC	cs		Total			3-Po	int		Free	Throw	s		Rebo	unds							Scor	ing	
Year	GP	GS	Min	Avg	FG	FGA	Pct	FG	FGA	Pct	FT	FTA	Pct	Off	Def	Tot	Avg	PF	FO	Ast	TO	Blk	Stl	Pts	Avg
2017-18	32	10	690	21.6	100	249	.402	48	139	.345	59	82	.720	3	36	39	1.2	70	0	75	58	1	25	307	9.6
2018-19	32	32	1082	33.8	171	421	.406	61	192	.318	114	146	.781	14	72	86	2.7	72	0	103	93	1	43	517	16.2
2019-20	20	19	604	30.2	106	246	.431	37	98	.378	57	70	.814	4	32	36	1.8	51	1	49	41	7	21	306	15.3
TOTAL	84	61	2376	28.3	377	916	.412	146	429	.340	230	298	.772	21	140	161	1.9	193	1	227	192	9	89	1130	13.5



KAMERON McGusty

#23

REDSHIRT JUNIOR | GUARD | 6-5 | 192

Katy, Texas | Oklahoma | Sunrise Christian Academy (Kan.)

- 20-Point Games: Nine (three in 2019-20)
- 10-Point Games: 44 (16 in 2019-20)
- 10-Rebound Games: Two (both in 2019-20)
- Double-Doubles: Two (both in 2019-20)
- Multi-dimensional offensive player adds experience to the backcourt
- Improved his strength, ball handling and 3-point shooting while redshirting in 2018-19
- A quality complement to Chris Lykes and DJ Vasiljevic with the ability to help bring out the best in them
- Wore No. 20 both years at Oklahoma
- Played against current Miami teammate Keith Stone on 1/28/17 when McGusty was at Oklahoma and Stone was at Florida
- Recorded the first double-digit rebounding output (10) and first double-double of his career in his first road game at Miami, a victory at UCF (11/12) in which he also paced the team in scoring (17) and tied his career best in assists (three)
- Scored exactly 22 points for the fifth time in his career in Miami's win over Quinnipiac (11/16)
- Recorded three-plus assists in six of his first nine games as a Hurricane after doing so twice in two seasons at Oklahoma
- Tallied five-plus rebounds in eight of his first 17 games at Miami after doing so three times in two years as a Sooner
- Twice connected on buzzer-beating jump-shots to end the first half this season, doing so both at UCF (11/12/19) and against Florida (11/22/19)
- Set career highs in points (28) and made 3-pointers (nine) versus Coppin State (12/23), tied his top career mark in made field goals (nine) and set a season high in steals (three), plus equaled his best marks of the year in free throws made (five) and attempted (six)
- 2019-20 Opposition 2 3 10 Florida Atlantic at UCF Quinnipiac vs. Missouri State vs. Florida vs. UConn at Illinois Alabama A&M 13 21 12 3 6 10 3 0 2 1 0 vs. Temple Coppin State at Clemson Duke at Louisville Pittsburgh at NC State Florida State 19 2 15 13 at Duke at North Carolina Virginia Tech at Pittsburgh NC State at Florida State Boston College Wake Forest at Virginia Tech at Notre Dame at Georgia Tech Virginia Syracuse

2017-18 (at Okl	ahom		
Opposition	P	R	Α
Omaha	9	3	0
Ball State	8	3	1
vs. Arkansas	7	2	1
vs. Portland	7	2	2
vs. Oregon	5	0	0
North Texas	6	2	1
UTSA	3	4	0
vs. USC	8	1	1
at Wichita State	13	1	0
Northwestern State	15	6	0
Northwestern	11	2	0
at TCU	22	2	0
Oklahoma State	15	2	1
at West Virginia	10	4	1
Texas Tech	5	4	0
TCU	3	0	0
at Kansas State	0	1	0
at Oklahoma State	5	2	0
Kansas	5	1	0
at Alabama	3	2	0
Baylor	5	2	0
at Texas	4	1	0
West Virginia	0	0	0
at Iowa State	0	0	0
at Texas Tech	13	1	0
Texas	9	0	0
at Kansas	22	3	0
Kansas State	4	2	0
at Baylor	6	4	1
Iowa State	18	2	0
vs. Oklahoma State	6	2	0
vs. Rhode Island	9	1	2

	vs. Tulane	4	2	2
	vs. Northern Iowa	3	1	0
	vs. Clemson	14	1	0
	Abilene Christian	6		3
	Northern Colorado	6	3	1
	at Wisconsin	11	1	0
	Oral Roberts	8	3	2
	Wichita State	0	0	0
	Memphis	0	0	1
	vs. Auburn	4		1
	Baylor	9	2	0
	at TCU	11	3	3
	at Kansas State	20		0
	Kansas	13		1
	Texas Tech	10		1
	at West Virginia	17		1
	Iowa State	19		0
	at Texas	21		1
	Florida	10		0
	Oklahoma State	22		2
	at Texas Tech	16		1
	West Virginia	11		1
	at Iowa State	13		0
	Texas	11		1
	at Oklahoma State	10		1
	at Baylor	13		2
	Kansas State	7		0
	at Kansas	14		0
	TCU	22		0
	vs. TCU	9	7	1

2016-17 (at Oklahoma, Opposition P Northwestern State 3

marks of the year in free throws made (five) and attempted (six)
- Earned Co-ACC Player of the Week distinction on 12/23 after averaging 20.0 points on 58.3 percent shooting to go along with 7.5 boards in Miami's wins over Temple
(12/17) and Coppin State (12/23), becoming the 10th Hurricane—13th total honor—to claim the award, including the first since Tonye Jekiri on 11/23/15

- After totaling five assists in his first six ACC games, amassed six, to go along with 15 points, in the overtime setback versus ninth-ranked Florida State (1/18)

- Did not play in the Hurricanes' game at North Carolina (1/25) due to back spasms, came off the bench for the first time against Virginia Tech (1/28) and then missed the contests versus Pittsburgh (2/2) and NC State (2/5) again due to back spasms, before returning at eighth-ranked Florida State (2/8) with eight minutes of play off the bench

As a Redshirt Junior (2019-20): Co-ACC Player of the Week (12/23)

As a Junior (2018-19): Transferred from the University of Oklahoma ... Sat out season in accordance with NCAA transfer rules.

As a Sophomore at the University of Oklahoma (2017-18): Preseason All-Big 12 Team Honorable Mention

Played in 32 games, making eight starts ... Averaged 8.0 points per game in 18.5 minutes per game ... Shot 42.3 percent from field, 33.3 percent from 3-point range and 75.0 percent from free-throw line ... Averaged 8.1 points and shot 40.0 percent (20-50) from 3-point range in Big 12 play ... Had nine games of double-digit scoring, including two games with 20-plus points ... Shot 4-of-6 from the field to score nine points against Omaha (11/12) ... Sunk a pair of 3-pointers and scored eight points against USC (12/8) ... Led Oklahoma reserves with a then-season-high 13 points at Wichita State (12/16), making 3-of-6 attempts from behind the arc ... Produced a career-high-tying 22 points against TCU (12/30) ... Came off bench to shoot 3-of-3 from deep and score 13 points at Texas Tech (2/13) ... Tied his career high with 22 points at Kansas (2/19) ... Scored 18 points with 4-of-7 3-point shooting against lowa State (3/2) Started and scored nine points in the NCAA Tournament Round of 64 against Rhode Island (3/15).

As a Freshman at the University of Oklahoma (2016-17): All Big-12 Team Honorable Mention ... Big 12 All-Newcomer Team ... Big 12 Newcomer of the Week (3/5)

Played in all 31 games with 17 starts ... Averaged 10.9 points and 2.2 rebounds in 24.9 minutes ... Shot 43.0 percent from the field, 35.2 percent from 3-point range and 77.8 percent from the line ... During conference play, led the Sooners with 14.4 points (No. 12 in Big 12), 2.3 rebounds and 1.0 steal in 30.7 minutes per game ... Shot 30-of-79 (38.0 percent) from 3-point range in Big 12 games (No. 11 in Big 12) ... First Oklahoma freshman to earn All-Big 12 honors and All-Newcomer status since Tommy Mason-Griffin in 2009-10 ... Finished third in conference scoring among freshmen ... Had a double-figure scoring streak of 15 consecutive outings (Jan. 3-Feb. 21), the longest streak by a Sooner freshman since Jeff Webster (22) in 1990-91 and longest by any Big 12 freshman on the season ... Shot 4-of-4 from the field to score 11 points in first true road game at Wisconsin (12/3) ... Logged 20 points, shooting 5-of-9 from the field and 2-of-3 from 3-point range while making 8-of-9 foul shots, against Kansas State (1/7) ... Made his starting debut versus Kansass (1/10), scoring a team-best 13 points ... Notched 17 points at seventh-ranked West Virginia (1/18) ... Tallied 21 points at Texas (1/23) ... Posted 19 points against lowa State (1/21) ... Recorded a career-high 22 points against Oklahoma State (1/30) ... Scored 14 points against Kansas (2/27) ... Tied a career best with 22 points versus TCU (3/4).

McGUSTY CAREER / SEASON HIGHS (Includes two years at University of Oklahoma)

Career: 28, vs. Coppin State, 12/21/19 Season: 28, vs. Coppin State, 12/21/19 ACC: 19, vs. Pittsburgh, 1/12/20

Rebounds

Career: 10~*, vs. Temple, 12/17/19 Season: 10~*, vs. Temple, 12/17/19 ACC: 8, at NC State, 1/15/20

Assists

Career: 6, vs. Florida State, 1/18/20 Season: 6, vs. Florida State, 1/18/20 ACC: 6, vs. Florida State, 1/18/20

Steals

Career: 5, vs. Texas, 2/14/17 Season: 3, vs. Coppin State, 12/21/19 ACC: 1*, at Louisville, 1/7/20

Blocked Shots

Career: 2, vs. Northern Colorado, 11/29/16 Season: 1, vs. Florida Atlantic, 11/8/19 ACC: N/A

Field Goals Made

Career: 9*, vs. Coppin State, 12/21/19 Season: 9*, vs. Coppin State, 12/21/19 ACC: 8, vs. Pittsburgh, 1/12/20

Field Goal Attempts

Career: 18, at Clemson, 12/31/19 Season: 18, at Clemson, 12/31/19 ACC: 18, at Clemson, 12/31/19

Free Throws Made

Career: 8, at Kansas State, 1/7/17 Season: 5*, vs. Coppin State, 12/21/19 ACC: 3*, vs. Florida State, 1/18/20

Free Throw Attempts

Career: 9, at Kansas State, 1/7/17 Season: 6*, vs. Coppin State, 12/21/19 ACC: 5*, vs. Florida State, 1/18/20

3-Point Field Goals Made

Career: 5, vs. Coppin State, 12/21/19
Season: 5, vs. Coppin State, 12/21/19
ACC: 3, at Louisville, 1/7/20

3-Point Field Goal Attempts

Career: 8, at Kansas, 2/9/18 Season: 7*, vs. Coppin State, 12/21/19 ACC: 7, at Louisville, 1/7/20

Minutes

Career: 44, vs. Iowa State, 1/21/17 Season: 41, at Clemson, 12/31/19 ACC: 41, at Clemson, 12/31/19

~ Regular season game at neutral site

High School: Graduated from Sunrise Christian Academy (Kan.) ... Consensus four-star, top-55 recruit ... Ranked as the No. 46 prospect, including the No. 10 shooting guard, by ESPN ... Tabbed as the No. 47 overall player, including seventh among shooting guards, by 247Sports, which placed him No. 41 on its composite list ... Listed as the nation's No. 51 recruit by Rivals ... Attended Seven Lakes High School (Texas) the first three years of his high school tenure ... Averaging 22 points, five rebounds and three rebounds as a junior, winning district offensive player of the year honors and helping team reach the third round of the state playoffs ... Became the first player in his district to win MVP as a sophomore after leading Seven Lakes to a perfect 14-0 mark in district play ... NBA standout Buddy Hield and former Miami basketball player Raphael Akpieiori also attended Sunrise Christian Academy.

Personal: Full name is Kameron Alexander McGusty ... Goes by Kam ... Born Sept. 9, 1997 ... Parents are Kerol McGusty and Julie Winn ... Father played basketball at Stephen F. Austin ... Mother is a talent acquisition manager ... Has a younger half-sister, Kylie, a younger stepsister, Jayden, and a younger stepbrother, Jackson ... Majoring in sport administration with a minor in sociology ... Favorite athlete is LeBron James because of his influence ... Chose Miami because of the opportunity to play and accomplish his goals ... Committed to Miami over Houston and Virginia Tech.

CAREER	STAT	ISTIC	cs		Total			3-Po	int		Free	Throw	s		Rebo	ounds							Sco	ring	
Year	GP	GS	Min	Avg	FG	FGA	Pct	FG	FGA	Pct	FT	FTA	Pct	Off	Def	Tot	Avg	PF	F0	Ast	TO	Blk	StI	Pts	Avg
2016-17*	31	17	771	24.9	125	291	.430	38	108	.352	49	63	.778	12	55	67	2.2	41	0	27	48	8	24	337	10.9
2017-18*	32	8	592	18.5	90	213	.423	34	102	.333	42	56	.750	12	50	62	1.9	34	0	11	26	1	11	256	8.0
2018-19	DNF)																							
2019-20	21	19	625	29.8	103	232	.444	30	90	.333	40	53	.755	7	79	86	4.1	26	0	39	49	2	16	276	13.1
TOTAL	84	44	1988	23.7	318	736	.432	102	300	.340	131	172	.762	31	184	215	2.6	101	0	77	123	11	51	869	10.3
* - at Univ	ersit/	v of C	Oklahoi	ma																					

^{*} Recorded more than once with most recent listed





RODNEY MILLER, JR.

#14

REDSHIRT JUNIOR | CENTER | 7-0 | 238

Laurelton, N.Y. | Oak Hill Academy (Va.)

- 10-Point Games: Nine (all in 2019-20)
- 10-Rebound Games: One (one in 2019-20)
- Double-Doubles: One (one in 2019-20)
- Expected to have a strong season as one of the most improved players in the ACC
- Back-to-the-basket game is extremely fundamental
- Both left and right jump hooks are very difficult to
- In Miami's season opener against No. 5 Louisville (11/5), earned his first collegiate start and set thencareer highs in points (six), rebounds (nine) and minutes (20), as well as field goals made (three) and attempted (five)
- In the next game, against Florida Atlantic (11/8), logged his first double-digit point total, first two assists and first two steals as a Hurricane, while also setting new highs in field goals made (five) and attempted (six), plus minutes (32)
- Placed ninth in field goal percentage at the Charleston Classic with a 55.0 percent clip (11-of-20)
- Playing in his home state of New York, logged 11 points, a career-high-tying nine boards and a careerhigh-tying five made field goals in the Hurricanes'
- Opposition Louisville Florida Atlantic at UCF Quinnipiac vs. Missouri State vs. Florida vs. UConn at Illinois Alabama A&M vs. Temple Coppin State at Clemson at Louisville 3 6 7 8 13 4 8 4 3 Pittsburgh 0 0 0 0 0 0 1 at NC State at Duke at North Carolina Virginia Tech at Pittsburgh NC State at Florida State Boston College Wake Forest at Virginia Tech

2017-18			
Opposition	Р	R	F
Gardner-Webb	0	1	(
Navy	4	0	(
Florida A&M	2	1	(
vs. La Salle	0	0	(
North Florida	-	-	
at Minnesota	-	-	
vs. Princeton	2	0	(
Boston University	-	-	
at George Washington	-	-	
at Hawai'i	-	-	
vs. New Mexico State	0	1	(
vs. Middle Tennessee	2	0	(
at Pittsburgh	0	0	(
at Georgia Tech	0	0	(
Florida State	-	-	
at Clemson	-	-	
Duke	-	-	
at NC State	-	-	
Louisville	-	-	
at Florida State	-	-	
Pittsburgh	-	-	
at Virginia Tech	2	3	(
Wake Forest	1	0	(
at Boston College	0	0	(
Virginia	-	-	
Syracuse	-	-	
at Notre Dame	0	0	(
Boston College	-	-	
at North Carolina	-	-	
Virginia Tech	2	0	(
vs. North Carolina	3	1	(
vs. Loyola Chicago	-	-	

2016-17 Opposition	Р	R	Α
Western Carolina	5	2	0
at North Florida	4	3	0
Penn	2	0	0
vs. Stanford	-	-	-
vs. Iowa State	-	-	-
vs. Florida	0	0	0
Rutgers	0	0	0
vs. Wofford	-	-	-
South Carolina State	0	2	0
Florida Atlantic	0	0	0
George Washington	-	-	-
Columbia	-	-	-
NC State	0	0	0
at Syracuse	0	0	0
Notre Dame	-	-	-
at Pittsburgh	0	0	0
at Wake Forest	1	0	0
at Duke	-	-	-
Boston College	-	-	-
North Carolina	-	-	-
Florida State	0	0	0
at NC State	-	-	-
Virginia Tech	-	-	-
at Louisville	0	0	0
Georgia Tech	-	-	-
Clemson	-	-	-
at Virginia	-	-	-
Duke	-	-	-
at Virginia Tech	-	-	-
at Florida State	-	-	-
vs. Syracuse	-	-	-
vs. North Carolina	2	1	0
vs. Michigan State	0	1	0

MILLER, JR. CAREER / SEASON HIGHS Career: 16*, at Pittsburgh, 2/2/20 Season: 16*, at Pittsburgh, 2/2/20

ACC: 16*, at Pittsburgh, 2/2/20 Rebounds

Career: 13, at Duke, 1/21/20 Season: 13, at Duke, 1/21/20 13, at Duke, 1/21/20

Assists

Career: 2*, at Illinois, 12/2/19 Season: 2*, at Illinois, 12/2/19 1*, at Pittsburgh, 2/2/20

Steals

Career: 2*, vs. NC State, 2/5/20 Season: 2*, vs. NC State, 2/5/20 ACC: 2*, vs. NC State, 2/5/20

Blocked Shots

Career: 2*, at North Carolina, 1/25/20 Season: 2*, at North Carolina, 1/25/20 ACC: 2*, at North Carolina, 1/25/20

Field Goals Made

Career: 6*, at Pittsburgh, 2/2/20 Season: 6*, at Pittsburgh, 2/2/20 ACC: 6*, at Pittsburgh, 2/2/20

Field Goal Attempts
Career: 9*, at Pittsburgh, 2/2/20 Season: 9*, at Pittsburgh, 2/2/20 ACC: 9, at Pittsburgh, 2/2/20

Free Throws Made

Career: 5, at Duke, 1/21/20 Season: 5, at Duke, 1/21/20 ACC: 5, at Duke, 1/21/20

Free Throw Attempts

Career: 6*, at Duke, 1/21/20 Season: 6, at Duke, 1/21/20 6, at Duke, 1/21/20

3-Point Field Goals Made Career: N/A

Season: N/A

3-Point Field Goal Attempts

Career: N/A Season: N/A ACC: N/A

Minutes Career: 36, vs. Pittsburgh, 1/12/20 Season: 36, vs. Pittsburgh, 1/12/20 36, vs. Pittsburgh, 1/12/20

* Recorded more than once with most recent listed

victory over Temple (12/17) at the Barclays Center - Set career highs in points (16), made field goals (six) and made free throws (four), the latter since surpassed, at NC State (1/15)

- In his first game action at Cameron Indoor Stadium, logged his first double-digit rebounding game and first double-double, finishing with 13 points and 13 rebounds, the latter the most by a Hurricane in 2019-20, in the setback versus eighth-ranked Duke (1/21)

at Notre Dame at Georgia Tech

Syracuse

- After notching double-digit points three previous times in his career, did so five times in a six-game span from 1/15/20 to 2/2/20, including hitting that mark in four consecutive outings
- Suffered a left ankle injury versus NC State (2/5) that limited him to just 21 minutes and, after starting the first 22 games, then kept him out of action at eighth-ranked Florida State (2/8) and had him come off the bench against Boston College (2/12)

As a Junior (2018-19): Redshirted and did not compete.

As a Sophomore (2017-18): Played in 15 games off bench, including seven in ACC play ... Averaged 1.1 points and 0.5 rebounds per game ... Scored four points in five minutes of action against Navy (11/12) ... Played season-high six minutes against Middle Tennessee (12/25) ... Scored two points and matched career high with three rebounds at Virginia Tech (2/3) ... Recorded three points in five minutes of action in ACC tournament against North Carolina (3/8).

As a Freshman (2016-17): Played 15 games ... Averaged 0.9 points, 0.6 rebounds, 0.1 blocks in 3.8 minutes per game ... Totaled 14 points, nine rebounds and one block in 57 minutes ... Hit 45.5 percent (5-of-11) from the field, and 44.4 percent (4of-9) at the line ... Season highs: 5 points vs. Western Carolina (11/11); 3 rebounds at North Florida (11/16); 1 blocked shot vs. NC State (12/31); 11 minutes at North Florida

(11/16) ... Played in six ACC games ... In ACC play, totaled one point in 10 minutes.

High School: Consensus four-star recruit, ranked No. 90 overall by Scout.com and No. 96 by 247.com ... As a center, was ranked No. 15 by ESPN and No. 17 by Scout.com ... Has a 7-foot-1-inch wingspan ... In 2014 participated in the Nike Elite 100 ... Played AAU ball for the NY Lightning ... Played freshman season at St. Benedict's (N.J.) ... On Oak Hill's Honor Court, a leadership committee where student members are chosen by the administration for their citizenship and sound ethical and moral judgment.

Personal: Born Dec. 29, 1996 ... Parents are Rodney, Sr., and Maria ... Has a sister, Sasha ... Majoring in sport administration ... Started playing basketball at age 11 and first dunk was at age 12, in the Rucker League ... While attending Eaglebrook School (Mass.) in seventh and eighth grade, also competed in middle school baseball and water polo.

CAREER	STAT	ISTIC	cs		Total			3-Po	int		Free	Throw	S		Rebo	ounds							Scor	ing	
Year	GP	GS	Min	Avg	FG	FGA	Pct	FG	FGA	Pct	FT	FTA	Pct	Off	Def	Tot	Avg	PF	F0	Ast	TO	Blk	StI	Pts	Avg
2016-17	15	0	57	3.8	5	11	.455	0	0	.000	4	9	.444	4	5	9	0.6	6	0	0	1	1	0	14	0.9
2017-18	15	0	52	3.5	8	14	.571	0	0	.000	2	12	.167	3	4	7	0.5	7	0	0	3	1	0	18	1.2
2018-19	DN)																							
2019-20	23	22	571	24.8	75	125	.600	0	0	.000	25	42	.595	43	88	131	5.7	56	0	9	17	17	13	175	7.6
TOTAL	53	22	680	12.8	88	150	.587	0	0	.000	31	63	.492	50	97	147	2.8	69	0	9	21	19	13	207	3.9



KEITH STONE



REDSHIRT SENIOR | FORWARD | 6-8 | 244

Deerfield Beach, Fla. | Florida | Zion Lutheran

- 20-Point Games: Three (zero in 2019-20)
- 10-Point Games: 20 (one in 2019-201
- 10-Rebound Games: One (zero in 2019-20)
- A consistent threat from 3-point
- Has the ability to switch all screens and guard smaller players
- Wore No. 25 his final three years at Florida after donning No. 23 during his redshirt season in 2015-16
- On 1/28/17, helped Florida to an 84-52 road win over current Miami teammate Kameron McGustv when he was at Oklahoma
- Also helped the Gators to a 66-60 victory in Newark, N.J., over current Miami teammate Nysier Brooks on 12/9/18 when Brooks was at Cincinnati
- Twice competed against Miami while at Florida, the first during his redshirt year when the Gators lost, 66-55, on 12/8/15 and the second

the Barclays Center

- in a 65-56 victory on 11/27/16 in Orlando, Fla., a game in which he logged his first double-digit point total (15)
- Played 14 minutes in his Miami debut in the victory at Illinois (12/2/19), his first action in 317 days after missing 26 games (19 at Florida and seven at Miami) due to a right knee injury suffered on 1/19/19 while with the Gators
- PRA Opposition Florida Atlantic at UCF at UCF Quinnipiac vs. Missouri State vs. Florida vs. UConn at Illinois Alabama A&M vs. Temple Coppin State at Clemson Duke at Louisville Pittsburgh at NC State Florida State at Duke at North Carolina at Pittsburgh NC State at Florida State Boston College Wake Forest at Georgia Tech
- 2018-19 (at Florida Opposition
 at Florida State
 Charleston Southern La Salle vs. Oklahoma
 vs. Stanford
 vs. Butler
 North Florida
 vs. West Virginia
 Michigan State vs. FGCU at Arkansas Tennessee at Mississippi State at Georgia Texas A&M at TCU Ole Miss at Aubum at Tennessee Vanderbilt at Alabama at LSU Missouri at Vanderbilt Georgia LSU vs. Arkansas

2017-18 (at Fi	orida)		2016-17 (at Florida)	
Opposition `	P´	R	<u>A</u>	Opposition P'R	
Gardner-Webb	3	2	3	vs. FGCU 0 2	
North Florida	14	3	1	vs. Mercer 2 3	
New Hampshire	2	1	0	vs. St. Bonaventure 0 0	
vs. Stanford	5	3	1	vs. Belmont 4 1	
vs. Gonzaga	9	4	2	vs. Seton Hall 0 0	
vs. Duke	2	1	0	vs. Gonzaga 0 0	
Florida State	5	3	0	vs. Miami 15 8	
Loyola Chicago	8	5	0	at North Florida 8 1	
vs. Cincinnati	5	3	0	vs. Duke 3 1	
vs. Clemson	3	3	1	at Florida State 2 3	
James Madison	7	4	0	vs. Charlotte 10 4	
Incamate Word	6	4	0	Arkansas-Little Rock 5 2	
Vanderbilt	6	6	1	at Arkansas 5 0	
at Texas A&M	18	5	1	Ole Miss 0 1	
at Missouri	13	6	1	Tennessee 5 1	
Mississippi State	10	8	0	at Alabama 14 2	
at Ole Miss	23	8	2	Georgia 17 2	
Arkansas	7	3	0	at South Carolina 1 6	
at Kentucky	14	3	1	Vanderbilt 0 0	
South Carolina	2	2	1	at LSU 0 5	
Baylor	9	1	1	at Oklahoma 0 3	
at Georgia	5	6	1	Missouri	
Alabama	12	5	1	Kentucky	
LSU	15	3	0	at Georgia 0 5	
at South Carolina	3	6	0	Texas A&M 0 2	
Georgia	7	6	0	at Auburn 0 0	
at Vanderbilt	20	6	0	at Mississippi State 0 1	
at Tennessee	11	3	0	South Carolina 2 3	
Auburn	0	2	1	at Kentucky 0 1	
at Alabama	8	3	1	Arkansas 8 3	
Kentucky	10	6	2	at Vanderbilt 6 4	
vs. Arkansas	22	5	1	vs. Vanderbilt 6 5	
vs. St. Bonaventure	9	8	1	vs. East Tenn. State 0 3	
vs. Texas Tech	7	10	0	vs. Virginia 3 0	
				vs. Wisconsin 5 1	
				vs. South Carolina 2 1	

	Opposition		л		
	vs. FGCU	0	2	0	
	vs. Mercer	2	3	2	
	vs. St. Bonaventure	0	0	0	
	vs. Belmont	4	1	2	
	vs. Seton Hall	0	0	0	
	vs. Gonzaga	0	0		
	vs. Miami	15	8		
	at North Florida	8	1	1	
	vs. Duke	3	1	0	
	at Florida State	2	3	0	
	vs. Charlotte	10	4	0	
	Arkansas-Little Rock		2	0	
	at Arkansas	5	0	0	
	Ole Miss	0	1	1	
	Tennessee	5	1	1	
	at Alabama	14	2	2	
	Georgia	17	2	1	
	at South Carolina	1	6		
	Vanderbilt	0	0		
	at LSU	0	5		
	at Oklahoma	0	3	0	
	Missouri	-	-	-	
	Kentucky	-	-	-	
	at Georgia	0		1	
	Texas A&M	0	2	0	
	at Auburn	0	0	0	
	at Mississippi State	0	1	0	
	South Carolina	2	3	2	
	at Kentucky	0	1	0	
	Arkansas	8	3	0	
	at Vanderbilt	6	4	3	
	vs. Vanderbilt	6	5	0	
	vs. East Tenn. State		3	0	
	vs. Virginia	3	0	0	
	vs. Wisconsin	5	1	0	
	vs. South Carolina	2	1	0	

STONE CAREER / SEASON HIGHS (includes three years at University of Florida)

Career: 23, at Ole Miss, 1/13/18 Season: 13~, vs. Temple, 12/17/19 6, at Clemson, 12/31/19

Rebounds

Career: 10!, vs. Texas Tech, 3/17/18 Season: 9, at Clemson, 12/31/19 9, at Clemson, 12/31/19

Assists

Career: 3*, vs. Gardner-Webb, 11/3/17 Season: 2, at Clemson, 12/31/19 2, at Clemson, 12/31/19 ACC:

Steals

Career: 3*, vs. Duke, 1/4/20 Season: 3, vs. Duke, 1/4/20 3, vs. Duke, 1/4/20 ACC:

Blocked Shots

Career: 3!*, vs. St. Bonaventure, 3/15/18 Season: 1*, vs. Boston College, 2/12/20 1*, vs. Boston College, 2/12/20

Field Goals Made

Career: 8° , vs. Arkansas, 3/9/18 Season: 4° , vs. Temple, 12/17/193, at Clemson, 12/31/19

Field Goal Attempts

Career: 14, at Texas A&M, 1/2/18 Season: 6, at Clemson, 12/31/19 6, at Clemson, 12/31/19

Free Throws Made

Career: 13, at Ole Miss, 1/13/18 Season: 5~, vs. Temple, 12/17/19 ACC: 4, vs. NC State, 2/5/20

Free Throw Attempts

Career: 18, at Ole Miss, 1/13/18 Season: 7~, vs. Temple, 12/17/19 4, vs. NC State, 2/5/20

3-Point Field Goals Made Career: 8^{*}, vs. Arkansas, 3/9/18 Season: 1*, at Florida State, 2/8/20 1, at Florida State, 2/8/20

3-Point Field Goal Attempts Career: 6*, vs. Tennessee, 2/21/18 Season: 4, at Pittsburgh, 2/2/20 4, at Pittsburgh, 2/2/20

Minutes

Career: 35, at Ole Miss, 1/13/18 Season: 27, at Clemson, 12/31/19 27, at Clemson, 12/31/19

- * Recorded more than once with most recent listed
- ~ Regular season game at neutral site
- I NCAA Tournament
- ^ SEC Tournament

vs. LSU vs. Auburn vs. Nevada vs. Michigan

- Earned his first start as a Hurricane, in place of the injured Rodney Miller, Jr., at eighth-ranked Florida State (2/8) As a Redshirt Junior at Florida (2018-19): Averaged 6.1 points and 3.9 rebounds in 17 games with 13 starts ... Suffered a season-ending left knee injury at Georgia (1/19) ... Scored in double figures three times in non-conference play ... Posted nine points and eight boards in the victory over West Virginia (12/4) in the Jimmy V Classic at Madison Square Garden ... Logged a season-high 12 points in a win at Butler (12/29) ... Scored eight points in nine minutes in the aforementioned game

Suffered a left knee injury in advance of Miami's game at No. 13/11 Louisville (1/7) and missed six games before returning to action against Virginia Tech (1/28)

- In just his third game playing for Miami, scored 13 points on 4-of-5 shooting from the field and 5-of-7 shooting from the line to help the team defeat Temple (12/17) at

- Logged six points, a game-high nine rebounds and two assists in 27 minutes of action—the latter three marks all season highs—at Clemson (12/31) in his first

against Georgia ... Gators went 20-16 (9-9 SEC) and advanced to the NCAA Tournament Round of 32. As a Redshirt Sophomore at Florida (2017-18): Averaged 8.8 points and 4.3 rebounds per game, starting 26 games and appearing in all 34 ... Scored 20-plus points three times ... Scored a then-career-high 18 points and set new career highs in made field goals (seven) and 3-pointers (four) in a win at No. 11 Texas A&M (1/2) ... Tallied a career-high 23 points at Ole Miss (1/13) and shot 13-of-18 from the line, good for the most attempts by a Gator since Joakim Noah (22) in 2006 ... Led the team with 22 points in the SEC Tournament game against Arkansas (3/9) ... Posted his first 10-rebound game versus Texas Tech (3/17) in the NCAA Tournament Round

As a Redshirt Freshman at Florida (2016-17): Averaged 3.6 points and 2.2 rebounds in 34 appearances, all off the bench ... Tallied 15 points and eight rebounds against Miami (11/27) at the AdvoCare Invitational ... Led the team with 14 points in a win at Alabama (1/10) ... Scored 17 points in a victory at Georgia (1/14), including making a go-ahead 3-pointer in overtime to give Florida the lead for good ... Helped the Gators go 27-9 (14-4 SEC) and reach the NCAA Tournament Elite Eight.

As a Freshman at Florida (2015-16): Redshirted and did not compete ... Gators finished 21-15 (9-9 SEC) and made the NIT quarterfinals.

of 32 ... Helped the team finish 21-13 (11-7) and make the second round of the NCAA Tournament.

High School: Graduated from Zion Lutheran ... Considered a four-star recruit by both ESPN and Rivals, as well as a three-star prospect by 247Sports ... Ranked No. 82 nationally, including seventh in the state and No. 13 nationally by ESPN ... Tabbed No. 94 overall by Rivals and No. 148 by 247Sports, placing No. 82 on the latter's composite list ... Named an FACA 2A All-State honoree as a senior ... Led his team to a 20-8 mark and an appearance in the 2A regional semifinals that year.

Personal: Full name is Keith Martin Stone ... Nicknames are K-Stone and K-Smooth ... Born Aug. 25, 1997 ... Parents are William Stone and Julia Nero ... Has an older brother, Jeremy, and a older sister, Kira ... Wears No. 4 because it was his number his last year of AAU basketball and as a dedication to someone close to him ... Graduated from the University of Florida in May 2018 and pursuing a master's degree in liberal arts at Miami . Favorite athletes are Carmelo Anthony and Jamal Mashburn ... Best sports memory is hitting a game winner against Ocala High School ... Chose Miami because it is close to home and he loved both the staff and the players .. Committed to Miami over Arizona, Arkansas, Maryland, Nevada, USC and others,

CAREER	STAT	ISTIC	cs		Tota			3-Po	int		Free	Throw	s		Rebo	unds							Sco	ring	
Year	GP	GS	Min	Avg	FG	FGA	Pct	FG	FGA	Pct	FT	FTA	Pct	Off	Def	Tot	Avg	PF	FO	Ast	TO	Blk	Stl	Pts	Avg
2015-16*	DNI)																							
2016-17*	34	0	410	12.1	44	104	.423	15	46	.326	20	31	.645	29	45	74	2.2	46	1	18	23	7	11	123	3.6
2017-18*	34	26	817	24.0	98	224	.438	39	92	.424	65	90	.722	53	94	147	4.3	91	1	24	46	29	20	300	8.8
2018-19*	17	13	326	19.2	34	87	.391	15	37	.405	20	33	.606	21	46	67	3.9	34	0	10	24	9	14	103	6.1
2019-20	11	2	200	18.2	14	41	.341	2	16	.125	15	19	.789	16	20	36	3.3	31	2	7	8	4	11	45	4.1
TOTAL	96	41	1753	18.3	190	456	.417	71	191	.372	120	173	.694	119	205	324	3.4	202	4	59	101	49	56	571	5.9
* - at Uni	versit	v of F	lorida																						





DEJAN "DJ" VASILJEVIC

SENIOR | GUARD | 6-3 | 190

Melbourne, Australia | Australian Institute of Sport

- 20-Point Games: Nine (three in 2019-
- 10-Point Games: 61 (19 in 2019-20)
- 10-Rebound Games: Two (one in 2019-20)
- Five-Assist Games:
- Double-Doubles: Two (one in 2019-20)
- Considered by Jim Larrañaga to be one of the best 3-point shooters he has coached

Opposition Louisville Florida Atlantic 4 10 2 at UCF at UCF Quinnipiac vs. Missouri State vs. Florida vs. UConn at Illinois Alabama A&M vs. Temple Coppin State at Clemson Duke at Louisville Pittsburgh at NC State Florida State at Duke at North Carolina Virginia Tech at Pittsburgh NC State at Florida State Boston College Wake Forest at Georgia Tech

Opposition
Lehigh
Stephen F. Austin Bethune-Cookman 20 vs. La Salle
vs. Fresno State
vs. Seton Hall
Rutgers
vs. Yale
at Penn
Houston Bantist 17 10 13 Houston Baptist Florida Atlantic Campbell NC State 6 19 1 at Louisville at Florida State Wake Forest North Carolina at Syracuse Florida State Virginia Tech at Virginia Notre Dame at North Carolina Clemson 10 7 3 at Boston College Georgia Tech at Wake Forest at Duke 5 6 5 4 6 6 3 4 0 0 0 13 Pittsburgh at Virginia Tech vs. Wake Forest vs. Virginia Tech

2017-18 Opposition Gardner-Webb Navy Florida A&M 15 vs. La Salle North Florida at Minnesota vs. Princeton
Boston University
at George Washington 20 vs. New Mexico State vs. Middle Tennessee at Pittsburgh at Georgia Tech Florida State at Clemson Duke at NC State Louisville at Florida State Pittsburgh at Virginia Tech Wake Forest at Boston College 8 14 Virginia Syracuse at Notre Dame 3 at North Carolina 10 16 vs. Loyola Chicago

Western Carolina at North Florida Penn vs. Stanford vs. Iowa State vs. Florida Rutgers vs. Wofford South Carolina State Florida Atlantic George Washington Columbia NC State at Syracuse Notre Dame at Pittsburgh at Wake Forest at Duke Boston College North Carolina Florida State at NC State Virginia Tech at Louisville Georgia Tech Clemson at Virginia Duke at Virginia Tech at Florida State vs. Syracuse vs. North Carolina vs. Michigan State

2016-17

Opposition

VASILJEVIC CAREER / SEASON HIGHS

25~, vs. Missouri State, 11/21/19 Season: 25~, vs. Missouri State, 11/21/19 ACC: 22, vs. Clemson, 2/13/19

Rebounds

Career: 10*, vs. Quinnipiac, 11/16/19 Season: 10, vs. Quinnipiac, 11/16/19 10, vs. Notre Dame, 2/6/19

Career: 5~, vs. Seton Hall, 11/25/18 Season: 4, at UCF, 11/12/19 4*, vs. Georgia Tech, 2/23/19

Steals

Career: 4, vs. Pittsburgh, 3/5/19 Season: 2*, vs. Florida State, 1/18/20 4, vs. Pittsburgh, 3/5/19

Blocked Shots

Career: 1*, vs. Clemson, 2/13/19

Season: N/A

1, vs. Clemson, 2/13/19

Field Goals Made

Career: 9,~ vs. Missouri State, 11/21/19 Season: 9~, vs. Missouri State, 11/21/19 ACC: 7*, vs. Virginia Tech, 1/28/20

Field Goal Attempts

Career: 22, vs. NC State, 2/5/20 Season: 22, vs. NC State, 2/5/20 ACC: 22, vs. NC State, 2/5/20

Free Throws Made

Career: 8, vs. Coppin State, 12/21/19 Season: 8, vs. Coppin State, 12/21/19 ACC: 6, at NC State, 1/15/20

Free Throw Attempts

Career: 8, vs. Coppin State, 12/21/19 Season: 8, vs. Coppin State, 12/21/19 5, at Clemson, 12/31/19

3-Point Field Goals Made

Career: 6*, at Illinois, 12/2/19 Season: 6, at Illinois, 12/2/19 6*, at Florida State, 1/27/18 3-Point Field Goal Attempts

Career: 14, vs. NC State, 2/5/20 Season: 14, vs. NC State, 2/5/20 14, vs. NC State, 2/5/20

Minutes

Career: 43, at Clemson, 12/31/19 Season: 43, at Clemson, 12/31/19 43, at Clemson, 12/31/19

* Recorded more than once with most recent listed

~ Regular season game at neutral site

- One (zero in 2019-20)
- Long-range shooting ability is his most

consistent asset, but is also very effective

getting in the paint and then making runners, floaters and a variety of layups

- Wore No. 4 as a freshman in 2016-17
- Led the ACC with a 41.1 percent 3-point mark in 2017-18, becoming the fifth Hurricane to pace the league and the first since Malcolm Grant in 2010-11
- Set new career highs in points (25) and made field goals (nine) in the win over Missouri State (11/21), starting 9-of-11 from the floor before finishing 9-of-13
- Finished tied for first at the Charleston Classic in 3-point percentage (50.0, 7-of-14), as well as eighth in scoring (14.7) and No. 10 in field goal percentage (54.8, 17-of-31)
- In the Hurricanes' win over Temple (12/17) at the Barclays Center, became the 40th player in program history to reach 1,000 career points, including the ninth under Jim Larrañaga
- Went 8-of-8 from the line against Coppin State (12/21), setting career highs in both makes and attempts
- Connected on at least one 3-pointer in the first 20 contests of both his junior and senior campaigns before going without a make in the 21st-snapping 33- and 22-game streaks-both years
- Selected as one of 30 Senior CLASS Award candidates in the country, including the only representative from the ACC
- Tabbed as one of 10 ACC players on the Dos Equis 3X3U National Championship Watch List
- One of four Hurricanes with at least 250 made 3-pointers and one of four with at least 100 makes in ACC play, joining Jack McClinton as the lone players in both groups
- Ranks third all-time at Miami in 3-pointers attempted (693), fourth in 3-pointers made (258) and No. 15 in 3-point percentage (37.2)
- Tied with Georgia Tech's Travis Best and Anthony Morrow for No. 25 in ACC history in made 3-pointers
- Started a GoFundMe page on 1/2 to raise money for the New South Wales Fire Service for its bushfire crisis relief efforts in his home country of Australia and is donating \$5 for every 3-pointer he makes in ACC play-currently at \$150 from 30 makes in 14 games-in a pledge that ESPN's Jay Bilas, Holly Rowe and Dan Shulman all matched on 1/4 before Miami's game against Duke

As a Senior (2019-20): Senior CLASS Award candidate, Dos Equis 3X3U National Championship Watch List

As a Junior (2018-19): Played in all 32 games, with 25 starts ... Finished sixth in ACC in 3-point field goals made (2.53/game) ... Hit three or more 3-pointers in 16 games ... Had streak of 33 consecutive games with at least one 3-pointer made snapped on Feb. 2 at Virginia (at the time, was longest active streak in ACC, third-longest in program history and 20th-longest in ACC history) ... Placed No. 21 in the ACC in minutes per game (32.0) ... Hit four 3-pointers and scored 16 points in season opener against Lehigh (11/9) ... Averaged 11.7 ppg and 5.7 rpg in three games at Wooden Legacy ... Hit season-high five 3-pointers and scored 19 points at Louisville (1/6) ... Recorded first-career double-double with 15 points

DEJAN "DJ" VASILJEVIC



and 10 rebounds against Notre Dame (2/6) ... Scored career-high 22 points in win over Clemson (2/13) and hit his first five 3-point attempts to start the second half ... Posted 21 points, including five 3-pointers, against Georgia Tech (2/23) ... Scored 21 points against Wake Forest (3/12) and 17 versus Virginia Tech (3/13) in ACC Tournament, finishing 8-of-17 overall from 3-point range ... Played all 40 minutes for first time in career in the contest against the Hokies.

As a Sophomore (2017-18): All-ACC Academic Team

Played in all 32 games, with 20 starts ... Averaged 9.0 points and 2.5 rebounds per game ... Led ACC in 3-point FG percentage at 41.1 percent (67-163) ... Led team in 3-point field goals (67) ... Hit at least one 3-pointer in 29 of 32 games, including 20 games with two or more ... Hit at least one 3-pointer in 13 straight games to end season ... Connected 32-of-66 3-point attempts over last 11 games of season (.485) ... Made first college start in 2017-18 season opener against Gardner-Webb after coming off bench in all 33 games his freshman year ... After tough shooting night in opener, bounced back to score 16 points against Navy and 15 against Florida A&M ... Hit 3-of-5 from 3-point range and scored 11 points in win at No. 12 Minnesota (11/29) ... Scored career-high 20 points and hit 5-of-7 3-pointers in win over Princeton (12/2) ... Recorded 15 points and hit 3-of-6 3-pointers in win over Boston U. (12/5) ... Averaged 11.3 points and 4.3 rebounds in three games at Diamond Head Classic ... Hit six 3-pointers (five in second half) and matched career high with 20 points at Florida State (1/27) ... Scored 14 points, including nine in the first 5:26, in win at Virginia Tech (2/3) ... Scored 17 points at Boston College, including 11 of Miami's first 16 points (2/10) ... Perfect from field in win at UNC: 4-4 FG, 2-2 3FG, 10 points (2/27) ... Scored team-high 16 points, including 4-6 from 3-point range, in win over Virginia Tech (3/3) ... Hit 4-of-5 field-goal attempts and scored nine points with five rebounds in NCAA Tournament against Loyola Chicago (3/15).

As a Freshman (2016-17):

Miami Record Book Listings: Freshman – Season (since 2004-05): No. 1 3-point field goals made (51), No. 1 3-point field goals attempted (146), No. 5 3-point field goal percentage (34.9% / 51-146).

Freshman – Game (since 2004-05): T-No. 1 3-point field goals made (6), T-No. 1 3-point field goal attempts (12), No. 3 3-point field goal attempts (11).

Season: Played in all 33 games ... Averaged 6.0 points, 1.3 rebounds, 0.5 assists, 0.3 steals in 17.5 minutes per game ... Totaled 197 points, 44 rebounds, 15 assists, 11 steals in 577 minutes ... Hit 35.7 percent (65-182) from the field, 34.9 percent (51-146) from three and 80.0 percent (16-20) at the line ... Led or tied for team high in scoring once and steals twice ... Scored in double digits in eight games ... Notched 3-pointer in 26 outings ... Hit multiple 3-pointers in 13 games ... Multiple assists twice ... Season highs: 18 points at Syracuse, 1/4; 4 rebounds at Virginia, 2/20; 2 assists, twice; 1 steal, 10 times; 1 blocked shot vs. Stanford, 11/24; 29 minutes at Virginia, 2/20 ... Played in all 18 ACC games ... In ACC play averaged 5.3 points, 1.4 rebounds, 0.2 assists, 0.2 steals in 16.7 minutes ... In ACC play totaled 96 points, 25 rebounds, 4 assists and 4 steals in 301 minutes ... Connected on 34.4 percent (32-93) from the field, 33.3 percent (26-78) from three and 60.0 percent (6-10) at the line ... In two ACC Tournament games, averaged 9.5 points, 1.0 rebounds, 1.0 assists and 1.0 steals in 20.5 minutes per game ... Shot 6-18 from the field, 4-14 from three and 3-3 at the line ... In one NCAA Tournament game, had two points, two rebounds, one assist and one steal in 16 minutes ... Hit 1-3 from the field.

High School: Experience of playing in FIBA World Championships ... At 2015 FIBA U19 World Championships in Greece, averaged 13.3 points, 3.1 rebounds and 1.0 assists per game ... At 2014 FIBA U18 Oceania Championships, averaged of 12.6 points, 4.6 rebounds and 4.2 assists per game ... All-tournament team at the 2014 U17s, where he averaged 17.4 points, 6.6 rebounds and 1.3 assists per game and led team to silver medal ... Leading scorer at the 2013 FIBA Oceania U16 Championships, putting up 19.3 points, 3.7 rebounds and 1.0 assists per game ... Won national title with Victorian U18s team ... Captain of the U17 Australian team ... Played in the 2015 Basketball Without Borders Camp ... Participated in adidas Nations Tournament in Los Angeles ... Played at the Australian Institute of Sport (AIS) ... Played in U20 National Championships in Ipswich, averaging 16.3 points, 3.9 rebounds and 1.9 assists, hitting 48 percent of his shots, while notching 20-plus points in three games, with a high of 25 in his first outing.

Personal: Name is pronounced DAY-On Vuh-SEE-Luh-Vitch ... Goes by DJ ... Born April 26, 1997 in Calgary, Alberta, Canada, but moved to Melbourne, Australia, at age six ... Of Serbian descent ... Parents are Todor and Danijela Vasiljevic ... Both parents played semi-pro handball ... Has a younger sister, Ivana ... Started playing basketball at age 12 ... Shaping his game into the mold of Croatian scoring legend, Drazen Petrovic ... Chose to attend Miami over offers from LSU, Louisville and Stanford, among others ... Graduated in May 2019 after majoring in management and minoring in economics ... Enrolled in Miami's graduate sport administration program.

CAREER	STAT	ISTIC	cs		Total			3-Po	int		Free	Throws	6		Rebo	ounds							Scor	ring	
Year	GP	GS	Min	Avg	FG	FGA	Pct	FG	FGA	Pct	FT	FTA	Pct	Off	Def	Tot	Avg	PF	FO	Ast	TO	Blk	StI	Pts	Avg
2016-17	33	0	577	17.5	65	182	.357	51	146	.349	16	20	.800	5	39	44	1.3	31	0	15	13	1	11	197	6.0
2017-18	32	20	731	22.8	104	231	.450	67	163	.411	14	16	.875	15	65	80	2.5	49	0	14	16	2	13	289	9.0
2018-19	32	25	1024	32.0	125	312	.401	81	221	.367	45	49	.918	33	111	144	4.5	50	0	37	27	1	22	376	11.8
2019-20	24	24	822	34.2	115	272	.423	59	163	.362	46	51	.902	7	93	100	4.2	32	0	26	26	2	15	335	14.0
TOTAL	121	69	3154	26.1	409	997	.410	258	693	.372	121	136	.890	60	308	368	3.0	162	0	92	82	6	61	1197	9.9





SAM WAARDENBURG

REDSHIRT JUNIOR | FORWARD | 6-10 | 215

Auckland, New Zealand | Rangitoto College

- 10-Point Games: 12 (five in 2019-20)
- 10-Rebound Games: Five (all in 2019-20)
- Has the potential to be Miami's best defender and is both bigger and stronger than he was the past two
- A quality 3-point shooter who can also drive to the rim and finish strong
- One of four players, just three of whom are on scholarship, from New Zealand in a high-major league (ACC, Big 12, BIG EAST, Big Ten, Pac-12 and SEC), along with DePaul's Flynn Cameron (Auckland), Washington's Sam Timmins (Dunedin) and TCU walk-on Harrison Young (Auckland)
- Logged his first-career double-digit rebounding game by tallying 11 against Florida Atlantic (11/8) and finished one point shy of a double-double
- In the win over Alabama A&M (12/14), recorded a second straight double-digit scoring game for the first time in his career, as well as set career bests in both free throws made (five) and attempted (nine)
- Notched his first-career double-double in the win over Coppin State (12/23), posting a career-high 15 points and co-career-best 11 rebounds, as well as setting new top

3-pointer and all six of his free throws

marks in made field goals (six) and 3-point attempts (five), plus matching his top total

Opposition Louisville Florida Atlantic at UCF Quinnipiac vs. Missouri State vs. Florida vs. UConn at Illinois Alabama A&M vs. Temple Coppin State at Clemson Duke 6 6 10 at Louisville 10 3 11 Pittsburgh at NC State Florida State at Duke at North Carolina Virginia Tech at Pittsburgh NC State at Florida State Boston College Wake Forest at Virginia Tech at Notre Dame at Georgia Tech

2018-19				201
Opposition	Р	R	<u>A</u>	Opposition
Lehigh	11	5	2	Gardner-Webb
Stephen F. Austin	2	4	5	Navy
Bethune-Cookman	8	4	1	Florida A&M
vs. La Salle	10		2	vs. La Salle
vs. Fresno State	6	4	0	North Florida
vs. Seton Hall	5	5	0	at Minnesota
Rutgers	2	3	0	vs. Princeton
vs. Yale	0	0	0	Boston University
at Penn	14	3	0	at George Washin
Houston Baptist	6	3	1	at Hawai'i
Florida Atlantic	4	2	1	vs. New Mexico S
Campbell	2	4	1	vs. Middle Tennes
NC State	0	0	0	at Pittsburgh
at Louisville	2	8	1	at Georgia Tech
at Florida State	4	0	0	Florida State
Wake Forest	6	9	3	at Clemson
North Carolina	5	3	3	Duke
at Syracuse	0	3	1	at NC State
Florida State	13	2	1	Louisville
Virginia Tech	9	6	3	at Florida State
at Virginia	10	3	0	Pittsburgh
Notre Dame	2	5	0	at Virginia Tech
at North Carolina	8	3	1	Wake Forest
Clemson	6	2	0	at Boston College
at Boston College	10	5	2	Virginia
Georgia Tech	7	2	1	Syracuse
at Wake Forest	4	1	3	at Notre Dame
at Duke	6	3	2	Boston College
Pittsburgh	0	1	2	at North Carolina
at Virginia Tech	0	5	0	Virginia Tech
vs. Wake Forest	6	5	1	vs. North Carolina
vs. Virginia Tech	2	6	1	vs. Lovola Chicag

	2017-18			
l	Opposition	Ρ	R	<u>A</u>
	Gardner-Webb	-	-	-
	Navy	-	-	-
	Florida A&M	-	-	-
	vs. La Salle	7	2	0
	North Florida	9	6	1
	at Minnesota	0	1	0
П	vs. Princeton	0	4	0
	Boston University	0	2	0
	at George Washington	-	-	-
	at Hawai'i	-	-	- 0
	vs. New Mexico State	0	0	0
	vs. Middle Tennessee	-	-	-
	at Pittsburgh	-	-	-
	at Georgia Tech	-	-	-
	Florida State	-	-	-
	at Clemson	-	-	-
	Duke	-	-	-
	at NC State	0	0	0
	Louisville	0	7	1
	at Florida State	5	1	0
П	Pittsburgh	4	4	1
П	at Virginia Tech	3	5	0
	Wake Forest	12	3	1
П	at Boston College	6	0	0
	Virginia	6	0	0
	Syracuse	2	4	0
	at Notre Dame	6	2	0
	Boston College	4	6	1
	at North Carolina	3	2	4
	Virginia Tech	0	5	1
	vs. North Carolina	2	3	3
	vs. Loyola Chicago	0	2	4

- in made 3-pointers (three) - Tied his career best and set a new ACC high with 15 points at eighth-ranked Florida State (2/8), making all four of his field goals, his lone
- After starting the first 23 contests of the year, did not play against Boston College (2/12) due to an injury sustained from getting elbowed in the face in practice the day before the game

As a Redshirt Sophomore (2018-19): Played in all 32 games, with 11 starts ... Scored 10 points on perfect shooting (3-3 FG, 2-2 3FG, 2-2 FT) at Boston College (2/17) ... Scored 10 points in 36 minutes at Virginia (2/2) ... Recorded nine points in 30 minutes against Virginia Tech (1/30) ... Scored 13 points on 4-for-4 shooting against Florida State (1/27) ... Grabbed career-high nine rebounds and added six points and three assists in 26 minutes against Wake Forest (1/12) ... Recorded eight rebounds at Louisville (1/6) ... Scored career-high 14 points in 37 minutes at Penn (12/4) ... Averaged 7.0 ppg and 4.3 rpg in three games at Wooden Legacy ... Made first-career start and scored 11 points with career-high five rebounds in career-high 28 minutes in season opener against Lehigh (11/9).

As a Redshirt Freshman (2017-18): Played in 21 games off bench, including each of last 15 contests ... Averaged 3.3 points and 2.8 rebounds per game ... Shot 43.8 percent (14-32) from 3-point range ... Averaged 16.7 minutes per game in conference play ... Did not play in first three games of season (back) ... Made solid Miami debut with seven points and two rebounds in 12 minutes of action vs. La Salle (11/22) ... Scored nine points and added six rebounds against North Florida (11/25) ... Saw first action in ACC play in final minute of first half at NC State (1/21) ... Played 13 minutes off bench against Louisville and recorded career-high seven rebounds (1/24) ... Hit three straight 3-pointers in second half and scored career-high 12 points in win over Wake Forest (2/7) ... Nailed pair of 3-pointers and racked up three steals at Boston College (2/10) ... Played season-high 23 minutes and pulled down six rebounds in comeback win over Boston College (2/24).

As a Freshman (2016-17): Enrolled at Miami at the semester break ... Did not compete and redshirted.

WAARDENBURG CAREER / SEASON HIGHS 15*, at Florida State, 2/8/20 Season: 15*, at Florida State, 2/8/20 ACC: 15, at Florida State, 2/8/20 Rebounds Career: 11*, vs. Florida State, 1/18/20 Season: 11*, vs. Florida State, 1/18/20 11, vs. Florida State, 1/18/20 Career: 5, vs. Stephen F. Austin, 11/13/18 Season: 2*, at Pittsburgh, 2/2/20 4, at North Carolina, 2/27/18 Steals Career: 3, at Boston College, 2/10/18 Season: 2*, at Duke, 1/21/20 3, at Boston College, 2/10/18 Blocked Shots Career: 3~, vs. Temple, 12/17/19 Season: 3~, vs. Temple, 12/17/19 ACC: 2*, vs. Pittsburgh, 1/12/20

Field Goals Made Career: 6, vs. Coppin State, 12/21/19

Season: 6, vs. Coppin State, 12/21/19 ACC: 4*, at Florida State, 2/8/20 Field Goal Attempts

Career: 10~, vs. La Salle, 11/22/18 Season: 9*, vs. Pittsburgh, 1/12/20 9*, vs. Pittsburgh, 1/12/20 ACC:

Free Throws Made

Career: 6, at Florida State, 2/8/20 Season: 6, at Florida State, 2/8/20 ACC: 6, at Florida State, 2/8/20

Free Throw Attempts

Career: 9, vs. Alabama A&M, 12/14/19 Season: 9, vs. Alabama A&M, 12/14/19 6, at Florida State, 2/8/20

3-Point Field Goals Made

Career: 3*, vs. Coppin State, 12/21/19 Season: 3, vs. Coppin State, 12/21/19 3, vs. Wake Forest, 2/7/18

3-Point Field Goal Attempts Career: 5*, at Clemson, 12/31/19 Season: 5*, at Clemson, 12/31/19 5, at Clemson, 12/31/19

Minutes

Career: 41, vs. Florida State, 1/18/20 Season: 41, vs. Florida State, 1/18/20 41, vs. Florida State, 1/18/20

- * Recorded more than once with most recent listed
- ~ Regular season game at neutral site

High School: Won tournament MVP honors when he helped Rangitoto College win the SAS Secondary Schools National Championship. In the final game, he had 18 points, eight rebounds and four blocks ... Internationally, has represented New Zealand in the FIBA 3x3 U18 World Championship in Kazakhstan ... On the U17 team that won silver at the age-groups FIBA Oceania Championships ... Member of the U16 team that won bronze at the Australian State Championships ... Played in adidas Nations Tournament in Los Angeles, averaging 13.4 points and 6.4 rebounds in five outings, finishing 7-of-11 from long range in the event and to be named one of the top 10 players of the camp ... Played in the National Basketball Players Association (NBPA) Top 100 High School Basketball Camp in Charlottesville, Va. ... Named the most outstanding player at both the Nike All Asia Camp in Beijing and the Basketball Without Borders Camp in Australia ... Spent time with the Supercity Rangers and the Breakers Academy, which led him to a role as a development player for the SKYCITY Breakers ... Played games in the United States with Harbour Basketball.

Personal: Joins Hurricanes DJ Vasiljevic and Deng Gak, both of Australia, as the third player from the Australasia region of the South Pacific ... Majoring in geography with a minor in sociology ... Chose Miami over offers from Virginia, SMU and Utah.

CAREER	STAT	ISTIC	cs		Total			3-Po	int		Free	Throws	5		Rebo	unds							Sco	ring	
Year	GP	GS	Min	Avg	FG	FGA	Pct	FG	FGA	Pct	FT	FTA	Pct	Off	Def	Tot	Avg	PF	F0	Ast	TO	Blk	StI	Pts	Avg
2016-17	DNI	P																							
2017-18	21	0	310	14.8	24	58	.414	14	32	.438	7	8	.875	26	33	59	2.8	31	0	17	14	9	10	69	3.3
2018-19	32	11	798	24.9	56	134	.418	19	54	.352	39	52	.750	35	78	113	3.5	71	0	38	37	11	16	170	5.3
2019-20	23	23	677	29.4	52	118	.441	10	39	.256	34	51	.667	40	104	144	6.3	39	0	27	26	23	17	148	6.4
TOTAL	76	34	1785	23.5	132	310	.426	43	125	.344	80	111	.721	101	215	316	4.2	141	0	82	77	43	43	387	5.1





ANTHONY WALKER

Freshman | Forward | 6-9 | 208

#11

Baltimore, Md. | Brewster Academy (N.H.)

- 10-Point Games: One (one in 2019-20)
- Possesses tremendous long-term potential
- Expected to make an impact as a freshman, but will improve as he gains valuable experience
- Logged nine points and five rebounds versus fifth-ranked Louisville (11/5) in the first game of his career
- After playing 11 total minutes and logging three "DNPs" in the prior five games, saw 13 minutes of action in the game against Florida State (1/18) and followed that with a then-career-high 24 at Duke (1/21) in the Hurricanes' next outing
- Set career highs in points (14), field goals made (four) and attempted (eight), free throws made (five) and attempted (five), 3-point attempts (four) and minutes (25) at North Carolina (1/25), plus tied his high in made 3-pointers (one)
- In the win over Boston College (2/12), finished with nine points, tying his second-highest mark in a game, on 4-of-7 shooting, matching his most makes in a contest

High School: Graduated from Brewster Academy (N.H.) ... Listed as a four-star prospect by ESPN, as well as a three-star recruit by 247Sports and Rivals ... Tabbed as the No. 33 power forward in the country by both 247Sports and Rivals ... McDonald's All-American Game nominee ... Helped Brewster win the National Prep Championships and a region championship, as well as reach the NEPSAC AAA title game, during his lone year with the team ... Led Perry Hall (Md.) to 4A state crowns, the first two in school history, as a junior and sophomore ... Attended Hope Academy (Ga.) as a freshman and did not play basketball ... Member of multiple high schools honor rolls ... Numerous NBA players have attended Brewster, including Will Barton, Donovan Mitchell, Thomas Robinson and TJ Warren.

Personal: Full name is Anthony Edward Walker III ... Born Feb. 9, 2001 ... Parents are Anthony Walker, Jr., and Towanda Hayes ... Has a younger brother, Darius ... Majoring in sociology ... Started playing competitive basketball as a 15-year-old sophomore ... Favorite athlete is Giannis Antetokounmpo ... Best sports memory is making a game-winning shot

 WALKER CAREER / SEASON HIGHS

Career: 14, at North Carolina, 1/25/20 Season: 14, at North Carolina, 1/25/20 ACC: 14, at North Carolina, 1/25/20

Rebounds

Career: 7, vs. NC State, 2/5/20 Season: 7, vs. NC State, 2/5/20 ACC: 7, vs. NC State, 2/5/20

Assists

Career: 2, at Florida State, 2/8/20 Season: 2, at Florida State, 2/8/20 ACC: 2, at Florida State, 2/8/20

Steals

Career: 2, at UCF, 11/12/19 Season: 2, at UCF, 11/12/19

CC: 1*, vs. Boston College, 2/12/20

Blocked Shots

Career: 3~, vs. UConn, 11/24/19 Season: 3~, vs. UConn, 11/24/19 ACC: 2, vs. Virginia Tech, 1/28/20

Field Goals Made

Career: 4*, vs. Boston College, 2/12/20 Season: 4*, vs. Boston College, 2/12/20 ACC: 4*, vs. Boston College, 2/12/20

Field Goal Attempts

Career: 8, at North Carolina, 1/25/20 Season: 8, at North Carolina, 1/25/20 ACC: 8, at North Carolina, 1/25/20

Free Throws Made

Career: 5, at North Carolina, 1/25/20 Season: 5, at North Carolina, 1/25/20 ACC: 5, at North Carolina, 1/25/20

Free Throw Attempts

Career: 5, at North Carolina, 1/25/20 Season: 5, at North Carolina, 1/25/20 ACC: 5, at North Carolina, 1/25/20

3-Point Field Goals Made

Career: 1*, at North Carolina, 1/25/20 Season: 1*, at North Carolina, 1/25/20 ACC: 1*, at North Carolina, 1/25/20

3-Point Field Goal Attempts

Career: 4, at North Carolina, 1/25/20 Season: 4, at North Carolina, 1/25/20 ACC: 4, at North Carolina, 1/25/20

Minutes
Career: 2

Career: 25, at North Carolina, 1/25/20 Season: 25, at North Carolina, 1/25/20 ACC: 25, at North Carolina, 1/25/20

* Recorded more than once with most recent listed

~ Regular season game at neutral site

in the state playoffs as a junior ... Chose Miami because he felt was a great fit both basketball-wise and academically ... Committed to Miami over Kansas, Maryland, Pittsburgh, Seton Hall and VCU.

CAREE	R STAT	ristic	cs		Tota			3-Po	int		Free	Throws	5		Rebo	unds							Scor	ring	
Year	GP	GS	Min	Avg	FG	FGA	Pct	FG	FGA	Pct	FT	FTA	Pct	Off	Def	Tot	Avg	PF	FO	Ast	TO	Blk	Stl	Pts	Avg
2019-20	20	0	274	13.7	28	68	.412	3	18	.167	15	21	.714	23	26	49	2.5	27	0	5	14	15	13	74	3.7
TOTAL	20	0	274	13.7	28	68	.412	3	18	.167	15	21	.714	23	26	49	2.5	27	0	5	14	15	13	74	3.7



ISAIAH WONG

Freshman | Guard | 6-3 | 172



Piscataway, N.J. | Monsignor Bonner (Pa.)

- 20-Point Games: Two (both in 2019-20)
- 10-Point Games: Six (all in 2019-20)
- High-octane scorer who is consistently in attack mode
- Aggressive player at both ends of the court
- After scoring 12 points in the prior eight games combined, logged a then-career-high eight at eighth-ranked Duke (1/21), adding then-career bests in free throws made (four) and attempted (six), plus steals (two)
- At North Carolina (1/25), finished with then-career highs in points (19), field goals made (six) and attempted (11), 3-pointers made (two) and attempted (six), made free throws (five) and minutes (35), plus tied his top marks in assists (three)
- His 19 points versus the Tar Heels, which came in his first collegiate start in place of the injured Kameron McGusty, were the most by a Miami freshman since Lonnie Walker IV had the same total on 2/19/18 versus Notre Dame
- Scored in double figures in each of his first six starts after not tallying even nine points in a game through the first 18 outings of his career
- Set career highs in points (23), made field goals (eight) and field goals attempted (12), as well as tied his top mark in made free throws (five), at eighth-ranked Florida State (2/8)
- Against the Seminoles, became the eighth Miami freshman, including the sixth true freshman, to record a 20-point performancein the ACC era (2004-05) and just the third of that group to do so on the road
- Posted 21 points, five rebounds, three assists and zero turnovers in the win over Boston College (2/12), finishing 7-of-10 from the floor, 2-of-2 on 3-pointers and 5-of-6 at the line
- First Miami freshman in the ACC era with back-to-back 20-point games and the first overall since Marcus Barnes, who did so in January 2001
- One of four Miami true freshmen with back-to-back 20-point games since the program rebirth in 1985-86, joining Barnes, Steven Edwards (1992-93) and Eric Brown (1985-86), and the fifth including redshirt freshmen (Dennis Burns, 1985-86)
- Fourth Miami freshmen in the ACC era with multiple 20-point games, joining Lonnie Walker IV (2017-18), Bruce Brown, Jr. (2016-17) and Durand Scott (2009-10)

High School: Graduated from Monsignor Bonner (Pa.) ... Consensus top-90, four-star recruit ... Ranked No. 78 nationally, including No. 12 among point guards, by Rivals ... Tabbed No. 83 in the country and No. 16 among shooting guards by ESPN ... Listed No. 87 overall, including No. 13 among combo guards, by 247Sports, as well as No. 79 nationally in its composite rankings ... McDonald's All-American Game

Opposition Louisville Florida Atlanti at UCF Quinnipiac vs. Missouri State vs. Florida vs. UConn at Illinois Alabama A&M vs. Temple Coppin State at Clemson Duke at Louisville Pittsburgh at NC State Florida State at Duke at North Carolina Virginia Tech at Pittsburgh NC State at Florida State Boston College Wake Forest at Virginia Tech at Notre Dame at Georgia Tech

WONG	CAREER /	SEASON	HIGHS
Points			

Career: 23, at Florida State, 2/8/20 Season: 23, at Florida State, 2/8/20 ACC: 23, at Florida State, 2/8/20

Rebounds

Career: 7, vs. NC State, 2/5/20 Season: 7, vs. NC State, 2/5/20 ACC: 7, vs. NC State, 2/5/20

Assists

Career: 3*, vs. Boston College, 2/12/20 Season: 3*, vs. Boston College, 2/12/20 ACC: 3*, vs. Boston College, 2/12/20

Steals

Career: 3, vs. NC State, 2/5/20 Season: 3, vs. NC State, 2/5/20 ACC: 3, vs. NC State, 2/5/20

Blocked Shots

Career: 1*, at Pittsburgh, 2/2/20 Season: 1*, at Pittsburgh, 2/2/20 ACC: 1*, at Pittsburgh, 2/2/20

Field Goals Made

Career: 8, at Florida State, 2/8/20 Season: 8, at Florida State, 2/8/20 ACC: 8, at Florida State, 2/8/20

Field Goal Attempts

Career: 12, at Florida State, 2/8/20 Season: 12, at Florida State, 2/8/20 ACC: 12, at Florida State, 2/8/20

Free Throws Made

Career: 5*, at Florida State, 2/8/20 Season: 5*, at Florida State, 2/8/20 ACC: 5*, at Florida State, 2/8/20

Free Throw Attempts

Career: 6*, vs. NC State, 2/5/20 Season: 6*, vs. NC State, 2/5/20 ACC: 6*, vs. NC State, 2/5/20

3-Point Field Goals Made

Career: 2*, at Florida State, 2/8/20 Season: 2*, at Florida State, 2/8/20 ACC: 2*, at Florida State, 2/8/20

3-Point Field Goal Attempts

Career: 6, at North Carolina, 1/25/20 Season: 6, at North Carolina, 1/25/20 ACC: 6, at North Carolina, 1/25/20

Minutes

Career: 39*, vs. NC State, 2/5/20 Season: 39*, vs. NC State, 2/5/20 ACC: 39*, vs. NC State, 2/5/20

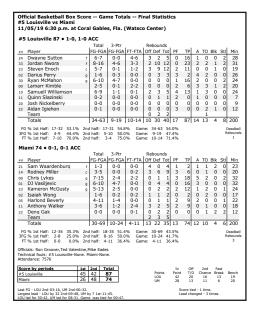
* Recorded more than once with most recent listed

nominee ... Helped Bonner go 22-6 and reach the 4A state finals his senior season, logging 29 points and eight rebounds in the title game ... Averaged 22.0 points and 7.4 rebounds per game, claiming a second straight Philadelphia Catholic League MVP distinction ... Posted 22.3 points and 6.9 boards per game as a junior, winning his first PCL MVP award ... Attended Notre Dame (N.J.) the first two years of his high school tenure ... Won the Mercer County Tournament title as a freshman ... Notable Bonner alums include former NBA general managers John Nash and Ed Stafanski, La Salle head men's basketball coach Ashley Howard, Villanova head women's basketball coach Harry Perretta, 1973 Heisman Trophy winner John Cappelletti and 12-year NFL veteran Anthony Becht.

Personal: Full name is Isaiah Robert-Johan Wong ... Nickname is Zay ... Born Jan. 28, 2001 ... Parents are Terrence and Lachelle Wong ... Has two older brothers, Brian and Tyler, and a younger brother, Elijah ... Majoring in sport administration ... Favorite athlete is Kobe Bryant ... Best sports memory is making a game-winning shot against Roman Catholic in a league game as a senior ... Chose Miami because he felt it was a great opportunity and he could have a big role ... Committed to Miami over Clemson, Connecticut, Pittsburgh and Villanova.

CAREER	STAT	ISTIC	cs		Total			3-Po	int		Free	Throws	3		Rebo	ounds							Scor	ring	
Year	GP	GS	Min	Avg	FG	FGA	Pct	FG	FGA	Pct	FT	FTA	Pct	Off	Def	Tot	Avg	PF	FO	Ast	TO	Blk	StI	Pts	Avg
2019-20	24	6	433	18.0	51	118	.432	14	29	.483	40	53	.755	16	33	49	2.0	30	0	21	32	7	8	156	6.5
TOTAL	24	6	433	18.0	51	118	.432	14	29	.483	40	53	.755	16	33	49	2.0	30	0	21	32	7	8	156	6.5

BOX SCORES



Florida Atlantic vs Miami 11/08/19 7:00 p.m. at C		e Gai I Gable						cs						
Florida Atlantic 60 • 1-1	. 0-	o c-us	Δ.				•							
	, -	Total	3-Ptr		Reb	oune	ds							
a Player		FG-FGA	FG-FGA	FT-FTA	Off	Def	Tot	PF	TP	Α	TΩ	Blk	Stil	Min
n Madiaw Niang	ſ	2-7	0-2	3-4	4	8	12	2	7	0	1	3	1	23
3 Javlen Sebree	1	1-10	0-6	1-2	1	3	4	0	3	1	0	1	0	24
s Karlis Silins		4-8	2-4	2-2	2	3	5	4	12	0	1	0	0	14
Michael Forrest	0	1-4	1-3	0-0	2	0	2	1	3	2	3	0	1	23
3 Richardson Maitre		1-4	0-0	0-0	0	2	2	0	2	3	1	1	1	18
o Cornelius Taylor	-	4-9	2-4	0-0	1	1	2	1	10	1	2	0	0	20
2 Everett Winchester		1-4	0-1	1-2	0	0	0	0	3	1	1	0	1	16
A D.1. Robertson		0-2	0-0	0-0	0	1	1	1	0	2	1	1	0	7
s Carrington McCaskill		2-2	0-0	1-2	ō	0	ol	0	5	0	0	0	Ö	7
2 Aleksandar Zecevic		3-5	0-1	0-0	1	3	4	1	6	1	1	1	0	19
3 Kenan Blackshear		1-3	0-0	0-0	1	1	2	1	2	0	2	0	ō	13
s Jailyn Ingram		3-7	1-1	0-0	2	4	6	1	7	0	1	0	0	12
s Dardan Kapiti		0-1	0-0	0-0	1	0	1	2	0	0	0	0	0	4
Team					2	1	3				1			
Totals		23-66	6-22	8-12	17	27	44	14	60	11	15	7	4	200
	2nd		-10 70.0	% Gan	ne: I			.7%						2
Miami 74 • 1-1, 0-1 ACC		Total FG-FGA	3-Ptr FG-FGA	FT-FTA	Ret	oun Def	ds Tot	PF	TP		то		Sti	2 Mir
Miami 74 • 1-1, 0-1 ACC	r	Total FG-FGA 4-9	3-Ptr FG-FGA 0-1	FT-FTA	Ret Off	oun Def	ds Tot	PF 4	9	2	1	1	Sti	Mir 29
Miami 74 • 1-1, 0-1 ACC Player Sam Waardenburd Rodney Miller	f	Total FG-FGA 4-9 5-6	3-Ptr FG-FGA 0-1 0-0	FT-FTA 1-2 2-2	Ret Off 5	Def 6 4	ds Tot 11 5	PF 4 2	9	2	1	1	Stl 1 2	Mir 29 32
Player Sam Waardenburg Rodney Miller Ohris Lykes	f c	Total FG-FGA 4-9 5-6 6-14	3-Ptr FG-FGA 0-1 0-0 1-6	FT-FTA 1-2 2-2 2-2	Ret Off 5	Def 6	ds Tot 11 5	PF 4 2 3	9 12 15	2 2 2	1 0	1 0 0	Stl 1 2 2	Mir 29 32 28
Player Sam Waardenburg Rodney Miller Chris Lykes D J Vasiljevic	f c 9	Total FG-FGA 4-9 5-6 6-14 3-8	3-Ptr FG-FGA 0-1 0-0 1-6 2-4	FT-FTA 1-2 2-2 2-2 0-0	Ret Off 5 1 0	Def 6 4 3	fot 11 5 3	PF 4 2 3 0	9 12 15 8	2 2 2 1	1 1 0 0	1 0 0	Stl 1 2 2 0	Mir 29 32 28 27
Miami 74 • 1-1, 0-1 ACC Player Sam Waardenburg Rodney Miller Orhris Lykes Di DJ Vasiljevic Kameron McGusty	f c	Total FG-FGA 4-9 5-6 6-14 3-8 4-12	3-Ptr FG-FGA 0-1 0-0 1-6 2-4 0-4	FT-FTA 1-2 2-2 2-2 0-0 0-0	Ret Off 5 1 0 0	00uni Def 6 4 3 3	ds Tot 11 5 3 3	PF 4 2 3 0 0 0	9 12 15 8	2 2 2 1	1 0 0 0	1 0 0 0	Stl 1 2 2 0 1	Mir 29 32 28 27 28
Aliami 74 • 1-1, 0-1 ACC Player Sam Waardenburq Rodney Miller Chris Lykes DJ Vasiljevic Kameron McGusty Isaiah Wong	f c 9	Total FG-FGA 4-9 5-6 6-14 3-8 4-12 1-3	3-Ptr FG-FGA 0-1 0-0 1-6 2-4 0-4 0-0	FT-FTA 1-2 2-2 2-2 0-0 0-0 2-2	Ret Off 5 1 0 0 0	00uni 6 4 3 3 3	ds Tot 11 5 3 3	PF 4 2 3 0 0 0 0	9 12 15 8 8 4	2 2 2 1 1	1 1 0 0 0	1 0 0 0 1	Stl 1 2 2 0 1 0	Mir 29 32 28 27 28
Miami 74 • 1-1, 0-1 ACC Player Sam Waardenburq Rodney Miller Chris Lykes Di Vasiljevic Kameron McGusty Saiah Wong Harlond Bewerly	f c 9	Total FG-FGA 4-9 5-6 6-14 3-8 4-12 1-3 6-9	3-Ptr FG-FGA 0-1 0-0 1-6 2-4 0-4 0-0 2-3	FT-FTA 1-2 2-2 2-2 0-0 0-0 2-2 0-2	Ret Off 5 1 0 0 0 1	00uni 6 4 3 3 3 0	ds Tot 11 5 3 3 1	PF 4 2 3 0 0 0 1	9 12 15 8 8 4 14	2 2 2 1 1 0 4	1 1 0 0 0 1 2	1 0 0 0 1 0	Stl 2 2 0 1 0 1	Mir 29 32 28 27 28 13 28
Alami 74 • 1-1, 0-1 ACC Player Sam Waardenburq Rodney Miller Orhis Lykes Di Vasiljevic Kameron McGusty Isaiah Wong Harlond Beverly Anthony Walker	f c 9	Total FG-FGA 4-9 5-6 6-14 3-8 4-12 1-3 6-9 1-5	3-Ptr FG-FGA 0-1 0-0 1-6 2-4 0-4 0-0 2-3 0-0	FT-FTA 1-2 2-2 2-2 0-0 0-0 2-2 0-2 2-4	Ret Off 5 1 0 0 0 1	Def 6 4 3 3 3 0 3 1	11 5 3 3 1 3	PF 4 2 3 0 0 0 1 0 0	9 12 15 8 8 4 14 4	2 2 2 1 1 0 4	1 1 0 0 0 1 2	1 0 0 0 1 0 0	Stl 1 2 2 0 1 0 1	Mir 29 32 28 27 28 13 28
Alami 74 • 1-1, 0-1 ACC Player Sam Waardenburg Rodney Miller O this Lykes DI Vasiljevic Samenon McGusty Isaiah Wong Harlond Beverly Anthony Walker Deng Gake	f c 9	Total FG-FGA 4-9 5-6 6-14 3-8 4-12 1-3 6-9	3-Ptr FG-FGA 0-1 0-0 1-6 2-4 0-4 0-0 2-3	FT-FTA 1-2 2-2 2-2 0-0 0-0 2-2 0-2	Ret Off 5 1 0 0 0 1 0	Def 6 4 3 3 3 0 3	ds Tot 11 5 3 3 1 3 2 0	PF 4 2 3 0 0 0 1	9 12 15 8 8 4 14	2 2 2 1 1 0 4	1 1 0 0 0 1 2 0	1 0 0 0 1 0	Stl 2 2 0 1 0 1	Mir 29 32 28 27 28 13 28
### Individual Accument of the Control of the Contr	f c 9	Total FG-FGA 4-9 5-6 6-14 3-8 4-12 1-3 6-9 1-5 0-0	3-Ptr FG-FGA 0-1 0-0 1-6 2-4 0-4 0-0 2-3 0-0 0-0	1-2 2-2 2-2 2-2 0-0 0-0 2-2 0-2 2-4 0-0	Ret Off 5 1 0 0 0 1 0 1 0 3	Def 6 4 3 3 3 0 3 1 0 5	ds Tot 11 5 3 3 3 1 3 2 0 8	PF 4 2 3 0 0 0 1 0 0 0	9 12 15 8 8 4 14 4 0	2 2 2 1 1 0 4 1	1 1 0 0 0 1 2 0 0	1 0 0 0 1 0 0 1	Stl 1 2 2 0 1 0 1 1 1 0	29 32 28 27 28 13 28
### A * 1-1, 0-1 ACC ### Player Sam Waardenburg Rodney Miller Rodney Miller Chris Lykes DJ Vasiljevic Kameron McGusty Isalah Woog Harlond Beverty Anthony Walker Deng Gak Totals	r c g g	Total FG-FGA 4-9 5-6 6-14 3-8 4-12 1-3 6-9 1-5 0-0	3-Ptr FG-FGA 0-1 0-0 1-6 2-4 0-0 2-3 0-0 0-0	FT-FTA 1-2 2-2 2-2 0-0 0-0 2-2 0-2 2-4 0-0	Ret Off 5 1 0 0 0 1 0 1 0 3	00uni Def 6 4 3 3 3 0 3 1 0 5	ds Tot 11 5 3 3 1 1 3 2 0 8	PF 4 2 3 0 0 0 1 0 0 0 1 0 0 0 1 0 0 0 1 0 0 0 0 1 0	9 12 15 8 8 4 14 4	2 2 2 1 1 0 4	1 1 0 0 0 1 2 0	1 0 0 0 1 0 0	Sti 1 2 2 0 1 0 1 1 0 0 8	Mir 29 32 28 27 28 13 28 12 3
Miami 74 • 1-1, 0-1 ACC Player Sam Waardenburg Rodney Miller Chris Lykes Di Vasiljevicus Kameron McGusty Lasiah Wong Harlond Beverty Anthony Walker Deng Gak Team Totals Totals Totals Totals	r c g g g q	Total FG-FGA 4-9 5-6 6-14 3-8 4-12 1-3 6-9 1-5 0-0	3-Ptr FG-FGA 0-1 0-0 1-6 2-4 0-4 0-0 2-3 0-0 0-0	FT-FTA 1-2 2-2 2-2 0-0 0-0 2-2 0-2 2-4 0-0 9-14	Ret Off 5 1 0 0 0 1 0 1 0 3 11	00unn Def 6 4 3 3 3 0 3 1 0 5 28	ds Tot 11 5 3 3 1 1 3 2 0 8 39	PF 4 2 3 0 0 0 1 0 0 10 .5%	9 12 15 8 8 4 14 4 0	2 2 2 1 1 0 4 1	1 1 0 0 0 1 2 0 0	1 0 0 0 1 0 0 1	Stl 1 2 2 0 1 0 0 1 1 1 0 8	Mir 29 32 28 27 28 13 28 12 20 20 20 20 20
Hami 74 • 1-1, 0-1 ACC Player Sam Waardenburg Rodney Miller Chris Lykes Jo Wassign Wasser Kameron McGusty Kameron McGusty Kameron McGusty Kameron McGusty Kameron McGusty Kameron McGusty Tarihony Walker Zo Denn Gak Team Totals Fo % 11 Half: 14-33 42-4% Fo % 18 Half: 16-31 12-5%	r c g g q	Total FG-FGA 4-9 5-6 6-14 3-8 4-12 1-3 6-9 1-5 0-0	3-Ptr FG-FGA 0-1 0-0 1-6 2-4 0-0 2-3 0-0 0-0 5-18	FT-FTA 1-2 2-2 2-2 0-0 0-0 2-2 0-2 2-4 0-0 9-14	Ret Off 5 1 0 0 0 1 0 1 0 3	000uni 000ooi 000uni 00	ds Tot 11 5 3 3 3 1 3 2 0 8 39	PF 4 2 3 0 0 0 1 0 0 0 1 0 0 0 1 0 0 0 1 0 0 0 0 1 0	9 12 15 8 8 4 14 4 0	2 2 2 1 1 0 4 1	1 1 0 0 0 1 2 0 0	1 0 0 0 1 0 0 1	Stl 1 2 2 0 1 0 0 1 1 1 0 8	Mir 29 32 28 27 28 13 28 12 20 20 20 20 20
Miami 74 • 1-1, 0-1 ACC 2- Player 2- Player 2- San Waardenburg 3- San Waardenburg 4- Rodeney Miller 4- Rodeney Miller 5- Christ Lykes 5- DJ Vasiljevic 5- Harfond Beverly 2- Isaalah Wong 5- Harfond Beverly 2- Beng Miller 7- Christ Lykes 7- Christ Lykes 7- Christ Learn 7- Land 7- San Land	f c g g g g 2nc 2nc 2nc 2nc	Total FG-FGA 4-9 5-6 6-14 3-8 4-12 1-3 6-9 1-5 0-0 30-66 half: 16 half: 4 half: 3	3-Ptr FG-FGA 0-1 0-0 1-6 2-4 0-0 2-3 0-0 0-0 5-18 1-33 48.5 10 40.6 1-4 75.6	FT-FTA 1-2 2-2 2-2 0-0 0-0 2-2 0-2 2-4 0-0 9-14 5% Gam 6an	Ret Off 5 1 0 0 0 1 0 1 0 3 11	000uni 000ooi 000uni 00	ds Tot 11 5 3 3 3 1 3 2 0 8 39	PF 4 2 3 0 0 0 1 0 0 10 10 .5% .8%	9 12 15 8 8 4 14 4 0	2 2 2 1 1 0 4 1	1 1 0 0 0 1 2 0 0	1 0 0 0 1 0 0 1	Stl 1 2 2 0 1 0 0 1 1 1 0 8	29 32 28 27 28 13 28 12 3
Miami 74 • 1-1, 0-1 ACC *** Player ** Player ** Sam Waardenburq ** Rodney Miller ** Rodney Miller ** Christ Lykes ** Di Vasiljevic ** Christ Lykes ** Di Vasiljevic ** Ameron McGusty ** March McGusty ** Harlond Beverly ** Harlond Beverly ** Anthony Walker ** Tearn ** Totals ** Tot	f c g g g g 2nc 2nc 2nc Gaffi	Total FG-FGA 4-9 5-6 6-14 3-8 4-12 1-3 6-9 1-5 0-0 30-66 i half: 16 i half: 4 i half: 4	3-Ptr FG-FGA 0-1 0-0 1-6 2-4 0-0 2-3 0-0 0-0 5-18 i-33 48.5 i-33 48.5 i-34 48.5 i-4 75.0	FT-FTA 1-2 2-2 2-2 0-0 0-0 2-2 0-2 2-4 0-0 9-14 5% Gam 6an	Ret Off 5 1 0 0 0 1 0 1 0 3 11	000uni 000ooi 000uni 00	ds Tot 11 5 3 3 3 1 3 2 0 8 39	PF 4 2 3 0 0 0 1 0 0 10 10 .5% .8%	9 12 15 8 8 4 14 4 0	2 2 2 1 1 0 4 1	1 1 0 0 0 1 2 0 0	1 0 0 0 1 0 0 1	Stl 1 2 2 0 1 0 0 1 1 1 0 8	29 32 28 27 28 13 28 12 3
Mami 74 • 1-1, 0-1 ACC Jayer Sam Waardenburg Rodney Miller Rodney Miller Rodney Miller Rodney Miller Rodney Miller Samenon McGusty Isalai Wong Samenon McGusty Isalai Wong Samenon McGusty Isalai Wong Totals Common McGusty Totals T	f c g g g g 2nc 2nc 2nc Gaffi	Total FG-FGA 4-9 5-6 6-14 3-8 4-12 1-3 6-9 1-5 0-0 30-66 i half: 16 i half: 4 i half: 4	3-Ptr FG-FGA 0-1 0-0 1-6 2-4 0-0 2-3 0-0 0-0 5-18 i-33 48.5 i-33 48.5 i-34 48.5 i-4 75.0	FT-FTA 1-2 2-2 2-2 0-0 0-0 2-2 0-2 2-4 0-0 9-14 5% Gam 6an	Ret Off 5 1 0 0 0 1 0 1 0 3 11	000uni 000ooi 000uni 00	ds Tot 11 5 3 3 3 1 3 2 0 8 39	PF 4 2 3 0 0 0 1 0 0 10 10 .5% .8%	9 12 15 8 8 4 14 4 0	2 2 2 1 1 0 4 1	1 1 0 0 0 1 2 0 0	1 0 0 0 1 0 0 1	Stl 1 2 2 0 1 0 0 1 1 1 0 8	29 32 28 27 28 13 28 12 3
Miami 74 • 1-1, 0-1 ACC *** Player *** Player *** Sam Waardenburg *** Sam Waardenburg *** Sam Waardenburg *** Rodney Miller *** Ornis Lykes ** Ornis Lykes *** Ornis Lykes ** Ornis Lykes *** Ornis Lyk	f c g g g g g g g g g g g g g g g g g g	Total FG-FGA 4-9 5-6 6-14 3-8 4-12 1-3 6-9 1-5 0-0 30-66 i half: 16 i half: 3 ney,Tony Miami-No	3-Ptr FG-FGA 0-1 0-0 1-6 2-4 0-4 0-0 2-3 0-0 0-0 5-18 i-33 48.5 i-33 48.5 i-4 75.0 i-4 75.0	FT-FTA 1-2 2-2 2-2 0-0 0-0 2-2 0-2 2-4 0-0 9-14 5% Gam 6an	Ret Off 5 1 0 0 0 1 0 1 0 3 11	00uni 06 4 3 3 3 0 3 1 0 5 28 0-66 5-18 9-14	ds Tot 11 5 3 3 1 3 2 0 8 39 45 27 64	PF 4 2 3 0 0 0 0 1 1 0 0 0 1 1 1 1 1 1 1 1 1 1	9 12 15 8 8 4 14 4 0	2 2 2 1 1 0 4 1 0	1 1 0 0 0 1 2 0 0 1 1 6	1 0 0 0 1 0 0 1 0 3	Stil 1 2 2 0 0 1 1 0 0 8 R	29 32 28 27 28 13 28 12 3
Miami 74 • 1-1, 0-1 ACC **** Pilyare *** Pilyare *** Siny Waardenburg *** Siny Waardenburg *** Roden Willier *** Or Chris Lykes *** Di Vasiljevic *** Siny Walker *** Siny Walker ** Siny Walker *** Siny Walker *** Siny Walker *** Siny Walker *** Team *** Totals *** For % 1st Haif: 14-33 42-4% *** For % 1st Haif: 14-31 43-43 *** Walker *** Team *** Totals *** Team *** Totals *** Team *** Totals *** Team ** Team *** Team ** Team *** Team ** Team *** Team ** Team *** Team	g g g g g g g g g g g g g g g g g g g	Total FG-FGA 4-9 5-6 6-14 3-8 4-12 1-3 6-9 1-5 0-0 30-66 d half: 16 half: 4	3-Ptr FG-FGA 0-1 0-0 1-6 2-4 0-0 2-3 0-0 0-0 5-18 i-33 48.5 10 40.0 i-33 48.5 10 40.0 i-4 75.0 Hendersoone.	FT-FTA 1-2 2-2 2-2 0-0 0-0 2-2 0-2 2-4 0-0 9-14 5% Gam 6an	Ret Off 5 1 0 0 0 1 0 1 0 3 11	000uni 000ooi 000uni 00	ds Tot 11 5 3 3 1 3 2 0 8 39 45 27 64	PF 4 2 3 0 0 0 0 1 1 0 0 0 1 1 0 1 5 5 % 8 % 3 3 %	9 12 15 8 8 4 14 4 0	2 2 2 1 1 0 4 1 0	1 1 0 0 0 1 2 0 0 1 1 6	1 0 0 0 1 0 0 1 0 3	Stil 1 2 2 0 0 1 1 0 0 8 R	Min 29 32 28 27 28 13 28 12 3
Miami 74 • 1-1, 0-1 ACC	f c g g g g g g g g g g g g g g g g g g	Total FG-FGA 4-9 5-6 6-14 3-8 4-12 1-3 6-9 1-5 0-0 30-66 d half: 16 half: 4	3-Ptr FG-FGA 0-1 0-0 1-6 2-4 0-4 0-0 2-3 0-0 0-0 5-18 i-33 48.5 i-33 48.5 i-4 75.0 i-4 75.0	FT-FTA 1-2 2-2 2-2 0-0 0-0 2-2 0-2 2-4 0-0 9-14 5% Gam 6an	Ret Off 5 1 0 0 0 1 0 1 0 3 11	Def 6 4 3 3 3 0 3 1 0 5 28 0-66 5-18 9-14	ds Tot 11 5 3 3 1 3 2 0 8 39 45 27 64	PF 4 2 3 0 0 0 0 1 1 0 0 0 10 10 10 Paint	9 12 15 8 8 8 4 14 4 0	2 2 2 2 1 1 0 4 4 1 0	1 1 0 0 0 1 2 0 0 1 1 6	1 0 0 0 0 1 0 0 1 0 0 3	Sti 1 2 2 0 1 1 0 0 1 1 1 0 R	2 Min 29 32 28 27 28 13 28 12 3 200 Deadbin 3
Miami 74 • 1-1, 0-1 ACC 22. Player 23. Sam Waardenburg 24. Rodeney Miller 24. Rodeney Miller 25. Chris Lykes 26. Usalijevic 26. Lasilievic 27. Lasilievic 27. Lasilievic 28. Lasilievic 29. Lasilievic 29. Lasilievic 29. Lasilievic 20. Lasilie	g g g g g g g g g g g g g g g g g g g	Total FG-FGA 4-9 5-6 6-14 3-8 4-12 1-3 6-9 1-5 0-0 30-66 lhalf: 16 lhalf: 3 sey, Tony Miami-No.	3-Ptr FG-FGA 0-1 0-0 1-6 2-4 0-4 0-4 0-0 2-3 0-0 0-0 5-18 i-33 48.5 i-10 40.6 i-4 75.0 i-4 75.0	FT-FTA 1-2 2-2 2-2 0-0 0-0 2-2 0-2 2-4 0-0 9-14 5% Gam 6an	Ret Off 5 1 0 0 0 1 0 1 0 3 11	00uni 06 4 3 3 3 3 0 3 1 0 5 5 28 0-66 5-18 9-14	ds Tot 11 5 3 3 1 3 2 0 8 39 45 27 64	PF 4 2 3 0 0 0 1 1 0 0 0 1 1 0 1 1 0 1 1 0 1 1 0 1	9 12 15 8 8 4 14 4 0	2 2 2 2 1 1 0 4 4 1 0 1 3	1 1 0 0 0 1 2 0 0 1 1 6	1 0 0 0 0 1 0 0 1 0 3 3 Fa	Stil 1 2 2 0 0 1 1 1 0 0 8 Rest salk	2 Min 29 32 28 27 28 13 28 12 3 200 Deadb. ebour 3

Mia	icial Basketball Box ımi vs UCF /12/19 9:00 p.m. at														
Mia	ami 79 • 2-1, 0-1 AC	С													
			Total	3-Ptr		Reb	oun	ds .							
	Player		FG-FGA	FG-FGA	FT-FTA	Off I	Def	Tot	PF	TP	Α	TO	Blk	Stl	Min
21	Sam Waardenburg	f	1-4	0-1	0-1	1	1	2	3	2	1	1	0	0	18
14	Rodney Miller	c	4-5	0-0	0-0	3	3	6	4	8	0	0	0	0	21
00	Chris Lykes	q	2-6	1-2	6-7	0	1	1	4	11	3	5	0	1	30
01	DJ Vasiljevic	g	6-12	2-7	2-2	1	3	4	2	16	4	1	0	2	34
23	Kameron McGusty	9	6-17	1-7	4-5	1	9	10	0	17	3	0	0	1	35
02	Isaiah Wong		0-0	0-0	0-0	1	0	1	0	0	0	0	0	0	7
05	Harlond Beverly		6-11	1-2	2-4	0	1	1	0	15	4	2	0	0	25
1	Anthony Walker		3-6	0-1	0-0	1	1	2	1	6	1	0	2	2	18
22	Deng Gak		1-1	0-0	2-3	1	1	2	2	4	0	0	0	1	12
	Team					3	1	4							
	Totals		29-62	5-20	16-22	12	21	33	16	79	16	9	2	7	200
	% 1st Half: 4-6 66.79 F 70 • 1-1, 0-0 AAC	ь 2n	d half: 12	9-16 75.0	J% Gar	ne: 1	6-22 oun		. /%						3,1
	Plaver				FT-FTA				PF	TP		то	DII.	Cul	Min
25	Collin Smith	f	4-6	0-0	0-2	1	2	3	5	8	1	7	n N	0	22
12	Matt Milon		2-10	1-7	1-2	3	2	5	0	6	0	1	0	3	23
14	Ceasar Delesus	9	4-12	0-3	3-4	0	3	3	3	11	2	4	0	0	31
12	Dazon Ingram	9	4-6	0-0	1-3	2	4	6	4	9	4	4	1	0	30
20	Frank Bertz	9	5-7	3-5	0-0	3	2	5	0	13	4	0	0	0	30
13	Dre Fuller Jr.	9	0-0	0-0	0-0	0	1	1	0	10	1	0	0	0	4
15	Avery Diggs		3-5	0-0	0-0	1	4	5	2	6	1	3	0	0	23
12	Brandon Mahan		1-4	0-2	0-0	1	0	1	0	2	0	1	1	0	8
14	Ibrahim Famo Doumb	ia	1-3	0-0	0-0	3	4	7	2	2	1	5	î	0	9
22	Darin Green 1r.		5-9	3-7	0-1	1	2	3	2	13	0	0	0	1	20
	Team					1	0	1	_		-	-	-	_	
	Totals		29-62	7-24	5-12	16	24	40	18	70	14	17	3	4	200
FT	6 % 1st Half: 11-26 42.39 6 % 1st Half: 4-10 40.09 7 % 1st Half: 3-5 60.09 6 dists: William Covington, Chu	6 2n		-14 21.4 !-7 28.6	4% Gan	ne: 2 ne: 3 ne: 5	7-24	29	.8% .2% .7%						leadball ebounds 2
Tech Atte	inical fouls: Miami-Chris Lyl ndance: 7514	ces. U	CF-None.												
	re by periods	1st 30		otal 79			Point		In Paint	Of T/I		2nd hann	Fa Bro		Rench
Mia: UCF		29		79 70			UM UCF	-	38 42	21	1	8	1	3	25 23
ast	FG - UM 2nd-03:15, UCF 2nd- est lead - UM by 15 2nd-06:06	20-00								core ti	ad - ·	1 time			

Quinnipiac 52 • 0-2, 0-0	м	AC												
Quiiiiipiac 52 - 0 2, 0 0		Total	3-Ptr		Reh	noune	ds							
# Player				FT-FTA				PF	TP	А	то	Blk	Stil	Min
3 Aaron Falzon	f	1-6	1-6	0-0	0	0	0	2	3	1	3	0	1	25
25 Jacob Rigoni	f	5-12	3-8	0-0	0	3	3	1	13	1	1	0	ô	27
45 Kevin Marfo	f	2-6	0-0	5-8	3		13	1	9	1	1	3	1	30
5 Tyrese Williams	g	2-7	0-4	0-0	1	4	5	3	4	2	2	1	1	26
22 Rich Kelly	9	2-12	1-8	2-2	1	3	4	1	7	0	3	0	0	32
natt Balanc		0-6	0-4	0-0	0	4	4	1	0	2	1	0	0	24
3 Savion Lewis		8-13	0-0	0-0	0	3	3	2	16	1	1	0	0	26
o4 Seth Pinkney		0-1	0-0	0-0	2	4	6	1	0	1	0	0	0	10
Team					1	2	3							
Totals		20-63	5-30	7-10	8	33	41	12	52	9	12	4	3	200
FT % 1st Half: 4-6 66.7% Miami 80 • 3-1, 0-1 ACC		I half: 3	-4 75.0	ove Gan	ne: 7	7-1U		.0%						2
## Player				FT-FTA		Def '		PF	TP	Α	то	Blk	Stl	Min
	f			FT-FTA 0-0				PF 0	TP 4	A 1	TO 1	Blk 1	Stl 1	Min 21
21 Sam Waardenburg	f	FG-FGA	FG-FGA		Off	Def '	Tot							
21 Sam Waardenburg 14 Rodney Miller		FG-FGA 2-6 2-5 5-12	FG-FGA 0-0 0-0 2-6	0-0 0-0 0-0	Off 5 3 0	Def 0 4 4	Tot 5 7 4	0 3 2	4 4 12	1 0 1	1 1 0	1 1 1	1 0 1	21 21 28
21 Sam Waardenburg 14 Rodney Miller 10 Chris Lykes 11 DJ Vasiljevic	c	2-6 2-5 5-12 4-11	FG-FGA 0-0 0-0 2-6 3-9	0-0 0-0 0-0 2-2	Off 5 3 0	Def 0 4 4 4	Tot 5 7 4 10	0 3 2 1	4 4 12 13	1 0 1	1 1 0 1	1 1 1 0	1 0 1 0	21 21 28 28
Sam Waardenburg Rodney Miller Chris Lykes DJ Vasiljevic Kameron McGusty	c q	2-6 2-5 5-12 4-11 7-11	0-0 0-0 2-6 3-9 4-6	0-0 0-0 0-0 2-2 4-4	Off 5 3 0 0	Def 0 4 4 10 3	Tot 5 7 4 10 3	0 3 2 1	4 12 13 22	1 0 1 1 3	1 0 1 2	1 1 1 0 0	1 0 1 0	21 21 28 28 33
Sam Waardenburg Rodney Miller Chris Lykes DJ Vasiljevic Kameron McGusty Isaiah Wong	q 9	FG-FGA 2-6 2-5 5-12 4-11 7-11 2-8	FG-FGA 0-0 0-0 2-6 3-9 4-6 1-1	0-0 0-0 0-0 2-2 4-4 2-2	Off 5 3 0 0 0	Def 0 4 4 10 3 0	Tot 5 7 4 10 3	0 3 2 1 0	4 4 12 13 22 7	1 0 1 1 3 2	1 1 0 1 2 0	1 1 1 0 0	1 0 1 0 1	21 21 28 28 33 15
Sam Waardenburg Rodney Miller Chris Lykes DJ Vasiljevic Kameron McGusty Isaiah Wong Harlond Beverly	q 9	FG-FGA 2-6 2-5 5-12 4-11 7-11 2-8 4-13	FG-FGA 0-0 0-0 2-6 3-9 4-6 1-1 2-4	0-0 0-0 0-0 2-2 4-4 2-2 0-1	Off 5 3 0 0 0 1	0 4 4 10 3 0 3	Tot 5 7 4 10 3 1	0 3 2 1 0 0	4 4 12 13 22 7 10	1 0 1 1 3 2 3	1 0 1 2 0 2	1 1 0 0 0	1 0 1 0 1 0 2	21 21 28 28 33 15 21
21 Sam Waardenburg 22 Sam Waardenburg 23 Chris Lykes 24 Rodney Miller 25 DJ Vasiljevic 26 Kameron McGusty 26 Isalah Wong 27 Harlond Beverly 28 Anthony Walker	q 9	FG-FGA 2-6 2-5 5-12 4-11 7-11 2-8 4-13 2-3	FG-FGA 0-0 0-0 2-6 3-9 4-6 1-1 2-4 0-0	0-0 0-0 0-0 2-2 4-4 2-2 0-1 0-0	5 3 0 0 0 1	Def 0 4 4 10 3 0 3	Tot 5 7 4 10 3 1 3	0 3 2 1 0 0 3 1	4 4 12 13 22 7 10 4	1 0 1 1 3 2 3	1 0 1 2 0 2	1 1 0 0 0 0	1 0 1 0 1 0 2	21 21 28 28 33 15 21
21 Sam Waardenburg 42 Rodney Miller 43 Rodney Miller 54 Chris Lykes 55 DJ Vasiljevic 52 Kameron McGusty 52 Isaiah Wong 53 Harlond Beverly 64 Anthony Walker 65 Flippos Gkogkos	q 9	FG-FGA 2-6 2-5 5-12 4-11 7-11 2-8 4-13 2-3 0-0	FG-FGA 0-0 0-0 2-6 3-9 4-6 1-1 2-4 0-0 0-0	0-0 0-0 0-0 2-2 4-4 2-2 0-1 0-0	Off 5 3 0 0 0 1 0	Def 0 4 4 10 3 0 3 2	Tot 5 7 4 10 3 1 3 0	0 3 2 1 0 0 3 1	4 4 12 13 22 7 10 4 0	1 0 1 1 3 2 3 1	1 0 1 2 0 2 0 0	1 1 0 0 0 0 0	1 0 1 0 1 0 2 0	21 21 28 28 33 15 21 15
21 Sam Waardenburg 21 Sam Waardenburg 22 Rodney Miller 23 U Vasiljevic 22 I Sameron McGusty 22 I Saiah Wong 23 Harlond Beverly 24 Anthony Walker 25 Willie Herenton	q 9	FG-FGA 2-6 2-5 5-12 4-11 7-11 2-8 4-13 2-3 0-0 0-0	FG-FGA 0-0 0-0 2-6 3-9 4-6 1-1 2-4 0-0 0-0	0-0 0-0 0-0 2-2 4-4 2-2 0-1 0-0 0-0	Off 5 3 0 0 0 1 0 1 0	0 4 4 10 3 0 3 2 0	Tot 5 7 4 10 3 1 3 0 0	0 3 2 1 0 0 3 1 0	4 4 12 13 22 7 10 4 0	1 0 1 1 3 2 3 1 0	1 0 1 2 0 2 0 0 1	1 1 0 0 0 0 0 0	1 0 1 0 1 0 2 0 0	21 21 28 28 33 15 21 15 1 2
21 Sam Waardenburg 22 Andrey Miller 23 Chris Lykes 25 Di JVasiljevic 26 Kameron McGusty 26 Isalah Wong 27 Isalah Wong 28 Harlond Beverly 28 Anthony Walker 29 Filippos Gkogkos 29 Willie Herenton 20 Deng Gak	q 9	FG-FGA 2-6 2-5 5-12 4-11 7-11 2-8 4-13 2-3 0-0	FG-FGA 0-0 0-0 2-6 3-9 4-6 1-1 2-4 0-0 0-0	0-0 0-0 0-0 2-2 4-4 2-2 0-1 0-0	Off 5 3 0 0 0 1 0 1 0 0	Def 0 4 4 10 3 0 3 2 0 0 4	Tot 5 7 4 10 3 1 3 0 0 4	0 3 2 1 0 0 3 1	4 4 12 13 22 7 10 4 0	1 0 1 1 3 2 3 1	1 1 0 1 2 0 2 0 0 1	1 1 0 0 0 0 0	1 0 1 0 1 0 2 0	21 21 28 28 33 15 21 15
21 Sam Waardenburg 21 Sam Waardenburg 22 Rodney Miller 23 U Vasiljevic 22 I Sameron McGusty 22 I Saiah Wong 23 Harlond Beverly 24 Anthony Walker 25 Willie Herenton	q 9	FG-FGA 2-6 2-5 5-12 4-11 7-11 2-8 4-13 2-3 0-0 0-0	FG-FGA 0-0 0-0 2-6 3-9 4-6 1-1 2-4 0-0 0-0	0-0 0-0 0-0 2-2 4-4 2-2 0-1 0-0 0-0	Off 5 3 0 0 0 1 0 1 0	Def '0 4 4 10 3 0 3 2 0 0 4 5	Tot 5 7 4 10 3 1 3 0 0	0 3 2 1 0 0 3 1 0	4 4 12 13 22 7 10 4 0 0 4	1 0 1 1 3 2 3 1 0 0	1 0 1 2 0 2 0 0 1	1 1 0 0 0 0 0 0	1 0 1 0 1 0 2 0 0	21 21 28 28 33 15 21 15 1 2
21 Sam Waardenburg 41 Rodney Miller 42 Rodney Miller 52 Chris Lykes 53 DJ Vasiljevic 53 Kameron McGusty 54 Harlond Beverly 54 Harlond Beverly 55 Harlond Beverly 56 Miller Herenton 57 United States 56 Willer Herenton 57 Totals 57 Totals 57 Willer Herit 12-37 32.4%	g g g g	FG-FGA 2-6 2-5 5-12 4-11 7-11 2-8 4-13 2-3 0-0 0-0 2-3 30-72 half: 18 half: 14 Brian Doi	FG-FGA 0-0 0-0 2-6 3-9 4-6 1-1 2-4 0-0 0-0 0-0 12-26 -35 51.4 -15 73.3 -5 80.0	0-0 0-0 0-0 2-2 4-4 2-2 0-1 0-0 0-0 0-0 0-0 8-9	Off 5 3 0 0 0 1 0 0 1 0 0 1 0 1 0 1 0 0	Def 0 4 4 10 3 0 3 2 0 0 4 5	Tot 5 7 4 10 3 1 1 3 3 0 0 4 5 45 45 46	0 3 2 1 0 0 3 1 0 1 1	4 4 12 13 22 7 10 4 0 0 4	1 0 1 1 3 2 3 1 0 0	1 0 1 2 0 2 0 0 1 0 1	1 1 0 0 0 0 0 0 0 2	1 0 1 0 1 0 2 0 0 0 1 0	21 21 28 28 33 15 21 15 1 2 15
21 Sam Waardenburg 32 Rodney Miller 30 Christ Lykes 30 Christ Lykes 31 Di Vasiljevic 31 Kameron McGusty 22 Isalah Wonger 55 Harkond Beverty 56 Harkond Beverty 57 Hillpon Gkorkor 57 Willer Herenton 57 Willer Herenton 57 Willer Herenton 57 Willer Herenton 58 Totals 59 Willer Herenton 59 Totals 50 Hill 12-37 32-4% 57 Hillpon State 57 Willer Harti 4-4 100.0 58 Willer Harti 4-4 100.0 58 Willer Harting	g g g g	FG-FGA 2-6 2-5 5-12 4-11 7-11 2-8 4-13 2-3 0-0 0-0 2-3 30-72 8 half: 18 half: 18 half: 48 Brian Doi mi-None.	FG-FGA 0-0 0-0 2-6 3-9 4-6 1-1 2-4 0-0 0-0 0-0 0-0 12-26 -35 51.4 -15 73.3 -5 80.0	0-0 0-0 0-0 2-2 4-4 2-2 0-1 0-0 0-0 0-0 0-0 8-9	Off 5 3 0 0 0 1 0 0 1 0 0 1 0 1 0 1 0 0	Def 0 4 4 10 3 0 0 0 4 5 35 10-72 2-26	Tot 5 7 4 10 3 1 1 3 3 0 0 4 5 45 45 46	0 3 2 1 0 0 3 1 0 1 1 1 1 1 2,7%	4 4 12 13 22 7 10 4 0 0 4 80	1 0 1 1 3 2 3 1 0 0 0	1 1 0 1 2 0 2 0 0 1 0 1 0 1 9	1 1 0 0 0 0 0 0 0 0 2	1 0 1 0 1 0 2 0 0 0 1 0	21 21 28 28 33 15 21 15 1 2 15
21 Sam Waardenburg 21 Sam Waardenburg 21 Rodney Miller 21 Rodney Miller 21 Di Vastijevic 21 Kameron NcGusty 21 Kameron NcGusty 21 Kameron NcGusty 21 Harlond Bewerly 21 Anthony Walker 21 Filippos Rodyos 21 Denig Gak Team 21 Denig Gak Team 21 Tolala 21 Sent Halt 1-3-7 32.4%, 21 Sent Halt 1-1 1 51.4%, 21 Sent Halt 1-1 5	g g g g	FG-FGA 2-6 2-5 5-12 4-11 7-11 2-8 4-13 2-3 0-0 2-3 30-72 I half: 18 balf: 11 balf: 4 Brian Doi mi-None.	FG-FGA 0-0 0-0 2-6 3-9 4-6 1-1 2-4 0-0 0-0 0-0 12-26 -35 51.4 -15 73.3 -5 80.0	0-0 0-0 0-0 2-2 4-4 2-2 0-1 0-0 0-0 0-0 0-0 8-9	Off 5 3 0 0 0 0 1 0 0 0 0 10 nee: 3 nee: 1	Def 0 4 4 10 3 0 0 0 4 5 35 10-72 2-26	Tot 5 7 4 10 3 1 3 3 0 0 4 5 45 45 88	0 3 2 1 0 0 3 1 0 1 1 1	4 4 12 13 22 7 10 4 0 0 4	1 0 1 1 3 2 3 1 0 0 0	1 1 0 1 2 0 0 2 0 0 1 0 1 1 9	1 1 0 0 0 0 0 0 0 2	1 0 1 0 1 0 2 0 0 0 1 0 0 1 0	21 21 28 28 33 15 21 15 1 2 15

	/21/19 11:30 a.m. at ssouri State 70 • 2-3.			ı, S.C. (ID Are	na)									
			Total	3-Ptr			oun								
00	Player				FT-FTA					TP			Blk	Stl	Mi
15	Lamont West	f	4-9	1-5	4-4	3	4	7	1	13	1	1	0	0	2
23	Kabir Mohammed	f	2-3	0-0	0-1 2-2	7	0	3	2	4	3	1	0	1	1
30	Tulio Da Silva	f	5-15 2-4	0-2	0-0	2	10	17 4	3	12	4	5	0	0	3
00	Tyrik Dixon Keandre Cook	9	4-13	2-6	2-3	1	6	7	3	12	1	3	0	1	3
01	la'Monta Black	9	0-0	0-0	0-0	0	0	0	0	12	0	0	0	0	3
11	Isiaih Moslev		1-1	0-0	0-0	0	0	0	0	2	0	0	0	0	
24	Ford Cooper.Jr.		1-1	1-1	0-0	0	0	0	2	3	0	2	0	0	
33	losh Hall		1-4	0-1	0-0	1	0	1	2	2	1	0	0	0	1.
44	Gaige Prim		8-15	0-0	2-3	1	2	3	3	18	2	2	2	0	2
	Team		0 13	0.0	2.5	5	1	3	,	-0	- 2	-	-	- 0	-
_	Totals		28-65	4-15	10-13			45	16	70	13	16	2	2	20
	ami 74 • 4-1, 0-1 ACC	•	Total	3-Ptr			oun								
	Player		FG-FGA	FG-FGA	FT-FTA	Off	Def	Tot		TP			Blk		
## 21	Player Sam Waardenburg	f	FG-FGA 0-1	FG-FGA 0-0	0-0	Off 1	Def	Tot 5	4	0	1	2	2	2	2
21 14	Player Sam Waardenburq Rodney Miller	f c	FG-FGA 0-1 4-8	FG-FGA 0-0 0-0	0-0 0-0	Off 1 3	Def 4 5	Tot 5	4	0	1	2	2	2	2
21 14 00	Player Sam Waardenburg Rodney Miller Chris Lykes	f c g	FG-FGA 0-1 4-8 3-14	FG-FGA 0-0 0-0 2-6	0-0 0-0 3-4	Off 1 3 0	Def '	5 8 1	4 3 3	0 8 11	0	1 0	2 1 0	2 1 1	3
21 14 00 01	Player Sam Waardenburg Rodney Miller Chris Lykes DJ Vasiljevic	f c 9	0-1 4-8 3-14 9-13	0-0 0-0 0-0 2-6 4-7	0-0 0-0 3-4 3-3	Off 1 3 0 0	Def 4 5 1 2	5 8 1 2	4 3 3 3	0 8 11 25	1 0 1	2 1 0	2 1 0 0	1 1 1	3 3
21 14 00 01 23	Player Sam Waardenburg Rodney Miller Chris Lykes DJ Vasiljevic Kameron McGusty	f c g	0-1 4-8 3-14 9-13 6-14	FG-FGA 0-0 0-0 2-6 4-7 2-7	0-0 0-0 3-4 3-3 5-6	Off 1 3 0 0	Def 4 5 1 2	5 8 1 2	4 3 3 3	0 8 11 25 19	1 0 1 1	2 1 0 1	2 1 0 0	1 1 1	3 3 3
21 14 00 01 23 02	Player Sam Waardenburg Rodney Miller Chris Lykes DJ Vasiljevic Kameron McGusty Isaiah Wong	f c 9	FG-FGA 0-1 4-8 3-14 9-13 6-14 2-3	FG-FGA 0-0 0-0 2-6 4-7 2-7 1-1	0-0 0-0 3-4 3-3 5-6 0-0	Off 1 3 0 0 0	Def 5 1 2 5 0	5 8 1 2 5	4 3 3 3 1	0 8 11 25 19 5	1 0 1 1 1 2	2 1 0 1 1	2 1 0 0 0	1 1 1 1 0	2 3 3 3 1
21 14 00 01 23	Player Sam Waardenburg Rodney Miller Chris Lykes DJ Vasiljevic Kameron McGusty Isaiah Wong Harlond Beverly	f c 9	0-1 4-8 3-14 9-13 6-14	FG-FGA 0-0 0-0 2-6 4-7 2-7	0-0 0-0 3-4 3-3 5-6	Off 1 3 0 0	Def 4 5 1 2	5 8 1 2	4 3 3 3	0 8 11 25 19	1 0 1 1	2 1 0 1	2 1 0 0	1 1 1	2 3 3 3 3 1 1
21 14 00 01 23 02 05	Player Sam Waardenburg Rodney Miller Chris Lykes DJ Vasiljevic Kameron McGusty Isaiah Wong	f c 9	FG-FGA 0-1 4-8 3-14 9-13 6-14 2-3 1-4	FG-FGA 0-0 0-0 2-6 4-7 2-7 1-1 0-1	0-0 0-0 3-4 3-3 5-6 0-0 4-4	Off 1 3 0 0 0 0	Def 5 1 2 5 0 1	5 8 1 2 5 0	4 3 3 3 1 1	0 8 11 25 19 5 6	1 0 1 1 1 2	2 1 0 1 1 1 2	2 1 0 0 0 0	1 1 1 1 0 0	2 3 3 3 1 1
21 14 00 01 23 02 05	Player Sam Waardenburg Rodney Miller Chris Lykes DJ Vasiljevic Kameron McGusty Isaiah Wong Harlond Beverly Anthony Walker	f c 9	FG-FGA 0-1 4-8 3-14 9-13 6-14 2-3 1-4 0-0	FG-FGA 0-0 0-0 2-6 4-7 2-7 1-1 0-1 0-0	0-0 0-0 3-4 3-3 5-6 0-0 4-4 0-0	Off 1 3 0 0 0 0 0	Def 4 5 1 2 5 0 1 0	Tot 5 8 1 2 5 0 1	4 3 3 3 1 1 1	0 8 11 25 19 5 6	1 0 1 1 1 2 1 0	2 1 0 1 1 1 2	2 1 0 0 0 0 0	1 1 1 0 0	2 3 3 3 1 1
21 14 00 01 23 02 05	Player Sam Waardenburg Rodney Miller Chris Lykes DJ Vasiljevic Kameron McGusty Isaiah Wong Harlond Beverly Anthony Walker Deng Gak	f c 9	FG-FGA 0-1 4-8 3-14 9-13 6-14 2-3 1-4 0-0	FG-FGA 0-0 0-0 2-6 4-7 2-7 1-1 0-1 0-0 0-0	0-0 0-0 3-4 3-3 5-6 0-0 4-4 0-0	Off 1 3 0 0 0 0 0 0	Def 4 5 1 2 5 0 1 0 0 0 0	Tot 5 8 1 2 5 0 1 1	4 3 3 3 1 1 1	0 8 11 25 19 5 6	1 0 1 1 1 2 1 0	2 1 0 1 1 1 2	2 1 0 0 0 0 0	1 1 1 0 0	2 3 3 3 1 1
21 14 00 01 23 02 05 11 22 FC 3FC	Player Sam Waardenburg Rodney Miller Chris Lykes DJ Wasiljevic Kameron McGusty Isaiah Wong Harlond Beverly Anthony Walker Deng Gak Team Totals % 1st Half: 12-25 48.0% % 1st Half: 5-10 50.0% 1st Half: 9-9 100.0	f c g g g q Q	FG-FGA 0-1 4-8 3-14 9-13 6-14 2-3 1-4 0-0 0-0 25-57 3 half: 13 half: 4 half: 6	FG-FGA 0-0 0-0 2-6 4-7 2-7 1-1 0-1 0-0 0-0 9-22 -32 40.6 -12 33.5 -8 75.6	0-0 0-0 3-4 3-3 5-6 0-0 4-4 0-0 0-0	Off 1 3 0 0 0 0 0 0 1 0 2 7	Def 4 5 1 2 5 0 1 0 0 0 0	Tot 5 8 1 2 5 0 1 1 0 2 25 43 40	4 3 3 3 1 1 1 1 1 1 1 1 1 1 9%	0 8 11 25 19 5 6 0	1 0 1 1 1 2 1 0 0	2 1 0 1 1 1 2 1 0	2 1 0 0 0 0 0 0	1 1 1 0 0 0 0	2 3 3 3 1 1 1
21 14 00 01 23 02 05 11 22 FC 3FC F Offii Tecl Atte	Player Sam Waardenburg Rodney Miller Chris Lykes Dy Wasiljevel Laslah Wong Harlond Beverly Anthony Walker Deng Gak Team Totals 12.25 48.5%, 19.91 10.01 10.11 12.25 48.5%, 19.91 10.01 10.	f c g g g q 2nc	FG-FGA 0-1 4-8 3-14 9-13 6-14 2-3 1-4 0-0 0-0 25-57 3 half: 13 4 half: 6 Antinio P Miami-Antinio P	FG-FGA 0-0 0-0 2-6 4-7 1-1 0-1 0-0 0-0 9-22 33.3 8 75.0 etty thony Wa	0-0 0-0 3-4 3-3 5-6 0-0 4-4 0-0 0-0 15-17 5% Gan	Off 1 3 0 0 0 0 0 0 1 0 2 7	Def 4 5 1 2 5 0 1 0 0 0 18 15-57 9-22	Tot 5 8 1 2 5 0 1 1 0 2 25 43 40	4 3 3 3 1 1 1 1 1 1 1 1 1 1 1 2 9%	0 8 11 25 19 5 6 0 0	1 0 1 1 1 1 2 1 0 0	2 1 0 1 1 1 1 2 1 0	2 1 0 0 0 0 0 0 1 0	2 1 1 1 0 0 0 0	2 3 3 3 1 1 1 20 Deadli
21 14 00 01 23 02 05 11 22 FC 3FC FC Cha	Player Sam Waardenburg Rodney Miller Chris Lykes DJ Vasiljevic Kameron McGusty Kameron McGusty Kameron McGusty Harfond Beveriy Maler Agony Walker Agony Walker Sey Walker Sey Maler Sey 100, 100, 100, 100, 100, 100, 100, 100	f c g g g q 2nc 2nc 2nc 2nc 2nc 1st	FG-FGA 0-1 4-8 3-14 9-13 6-14 2-3 1-4 0-0 0-0 25-57 3 half: 13 6 half: 6 Antinio P Miami-An	FG-FGA 0-0 0-0 2-6 4-7 2-7 1-1 0-1 0-0 0-0 9-22 12 33.3 1-8 75.0 etty thony Wa	0-0 0-0 3-4 3-3 5-6 0-0 4-4 0-0 0-0 15-17 5% Gan	Off 1 3 0 0 0 0 0 0 1 0 2 7	Def 4 5 1 2 5 0 1 1 0 0 0 18 18:5-57 9-22 5-17	Tot 5 8 1 2 5 0 1 1 0 2 25 43 40 88	4 3 3 3 1 1 1 1 1 1 1 1 1 1 1 1 1 1 1 1	0 8 11 25 19 5 6 0 0	1 0 1 1 1 1 2 1 0 0	2 1 0 1 1 1 1 2 1 0	2 1 0 0 0 0 0 0 1 0	2 1 1 1 1 0 0 0 0 6	2 3 3 3 3 1 1 1 20 Deadli sebou 0
21 14 00 01 23 02 05 11 22 FC 3FC F Cha	Player Sam Waardenburg Rodney Miller Chris Lykes DU Vasijevic Namerom McGsty Kamerom McGsty Harlond Beverty Anthony Walker Deng Gak Team Totals % to 14 hai: 12-25 48.0% % to 14 hai: 12-35 48.0% % to 14 hai: 12-35 48.0% his to 14 hai: 12	f c g g g q 2nc	FG-FGA 0-1 4-8 3-14 9-13 6-14 2-3 1-4 0-0 0-0 25-57 3 half: 13 4 half: 6 Antinio P Miami-Ant	FG-FGA 0-0 0-0 2-6 4-7 2-7 1-1 0-1 0-0 0-0 9-22 -32 40.6 12 33.3 -8 75.0 etty thony Wa	0-0 0-0 3-4 3-3 5-6 0-0 4-4 0-0 0-0 15-17 5% Gan	Off 1 3 0 0 0 0 0 0 1 0 2 7	Def 4 5 1 2 5 0 1 1 0 0 0 18 15-57 9-22 5-17	Tot 5 8 1 2 5 0 1 1 0 2 25 43 40 88	4 3 3 3 1 1 1 1 1 1 1 1 1 1 1 1 1 1 1 1	0 8 11 25 19 5 6 0 0 74	1 1 1 2 1 0 0 0	2 1 0 1 1 1 1 2 1 0 9	2 1 0 0 0 0 0 1 0 0	2 1 1 1 1 0 0 0 0 0 6 I R	20 3 3 3 3 1 1 1 20 0 0 Bence 25
21 14 00 01 23 02 05 11 22 FC 3FC FC Charles	Player Sam Waardenburg Rodney Miller Chris Lykes DU Vasijevic Namerom McGsty Kamerom McGsty Harlond Beverty Anthony Walker Deng Gak Team Totals % to 14 hai: 12-25 48.0% % to 14 hai: 12-35 48.0% % to 14 hai: 12-35 48.0% his to 14 hai: 12	f c g g g q 2nc 2nc 2nc 2nc 2nc 1st	FG-FGA 0-1 4-8 3-14 9-13 6-14 2-3 1-4 0-0 0-0 25-57 3 half: 13 4 half: 6 Antinio P Miami-Ant	FG-FGA 0-0 0-0 2-6 4-7 2-7 1-1 0-1 0-0 0-0 9-22 12 33.3 1-8 75.0 etty thony Wa	0-0 0-0 3-4 3-3 5-6 0-0 4-4 0-0 0-0 15-17 5% Gan	Off 1 3 0 0 0 0 0 0 1 0 2 7	Def 4 5 1 2 2 5 0 1 0 0 0 18 15-57 9-22 5-17	Tot 5 8 1 2 5 0 1 1 0 2 25 43 40 88	4 3 3 3 1 1 1 1 1 1 1 1 1 1 1 1 1 1 1 1	0 8 11 25 19 5 6 0 0	1 1 1 2 1 0 0 0	2 1 0 1 1 1 1 2 1 0	2 1 0 0 0 0 0 1 0 0	2 1 1 1 1 0 0 0 0 0 6 F	2 3 3 3 3 1 1 1 20 0 ebot 0

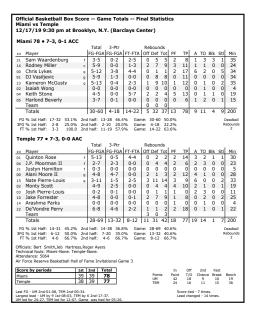
Mia	icial Basketball Box So mi vs Florida /22/19 12:00 p.m. at (Stat	isti	cs						
Mia	ami 58 • 4-2, 0-1 ACC														
			Total	3-Ptr			oun								.
**	Player				FT-FTA					TP		TO			Min
21	Sam Waardenburg	f	2-4	1-2	0-0	0	5	5	2	5	1	1	1	0	22
14	Rodney Miller	c	2-4	0-0	0-4	3	1	4	1	4	1	1	2	2	28
00	Chris Lykes	g	7-12	2-4	0-0	0	0	0	2	16	2	6	0	1	30
01	DJ Vasiljevic	g	3-9	2-5	0-0	0	1	1	0	8	1	1	0	0	34
23	Kameron McGusty	g	3-12	2-3	2-2	0	5	5	3	10	3	1	0	1	30
02	Isaiah Wong		2-4	0-2	1-1	0	3	3	0	5	1	1	0	0	11
05	Harlond Beverly		0-3	0-2	2-2	1	1	2	2	2	1	2	0	0	13
11	Anthony Walker		2-5	0-1	0-0	0	1	1	2	4	0	0	1	1	19
15	Willie Herenton		0-0	0-0	0-0	0	0	0	0	0	0	0	0	0	2
22	Deng Gak		2-2	0-0	0-2	2	1	3	1	4	0	1	0	1	11
	Team					1	3	4							
	Totals		23-55	7-19	5-11	7	21	28	13	58	10	14	4	6	200
3FG FT	% 1st Half: 5-10 50.0%	2nc	I half: 2 I half: 5	-27 33.3 -9 22.2 -9 55.6	2% Gan	ne: 2 ne: ne:	7-19 5-11	36 45	.8%						Deadball sebounds 3
			Total	3-Ptr			oun								
**	Player				FT-FTA					TP		TO	Blk	Stl	Min
11	Johnson, Keyontae	f	5-8	1-2	1-1	1	6	7	4	12	2	2	0	1	29
24	Blackshear, Kerry	f	6-12	3-4	5-6	3	8	11	1	20	5	2	1	1	35
02	Nembhard,Andrew	g	3-8	2-5	0-1	0	3	3	2	8	9	4	0	4	32
10	Locke,Noah	g	2-4	2-4	0-0	0	2	2	0	6	0	0	0	0	29
23	Lewis, Scottie	g	5-10	1-2	2-2	4	4	8	1	13	0	0	3	2	36
00	Glover,Ques		5-6	1-2	0-0	0	1	1	2	11	2	3	0	0	17
05	Payne,Omar		3-6	0-0	0-1	1	4	5	2	6	0	0	1	0	14
21	Bassett, Dontay		0-0	0-0	0-0	0	0	0	2	0	0	0	0	0	3
33	Jitoboh, Jason		1-2	0-0	0-2	0	0	0	0	2	0	0	0	0	5
	Team					0	0	0				1			
	Totals		30-56	10-19	8-13	9	28	37	14	78	18	12	5	8	200
3FG FT	% 1st Half: 7-12 58.3%	2nc	half: 7-	-29 51.7 -7 42.9 -12 58.3	7% Gan 9% Gan	ne: 3 ne: 1 ne: 1	0-19	52	.6% .6% .5%						Deadball lebounds 1
Tech Atte	nical fouls: Miami-None. Flori ndance: 3245 Heston Classic Semifinal 1	da-h	ione.	icy											
				otal					In	0		2nd	Fa		
Miar		3		8			Point	ts	Paint 26	T/		hano 10	Bre		Bench 15
Flor	ida 3	8	40 7	78			UF		30	2		11	í		19
Large	FG - UM 2nd-00:34, UF 2nd-00:4 est lead - UM by 6 1st-14:28, UF ed for 03:28. UF led for 34:27. G	by 2							Si	ore t	led - :	3 time d - 4	15.		

Mi-	ami 55 • 4-3, 0-1 AC	_													
	aiiii 33 • 4-3, 0-1 AC	_	Total	3-Ptr		Dak	oun	de							
	Player				FT-FTA				DE	TP	۱ ۵	то	RIV	Stil	Min
21	Sam Waardenburg	f	3-6	0-0	0-0	2	3	5	1	6	0	2	0	1	23
14	Rodnev Miller	c	5-8	0-0	0-0	0	1	1	2	10	0	1	0	ô	17
00	Chris Lykes	9	3-6	0-2	1-1	0	î	î	3	7	1	î	0	ŏ	22
01	DJ Vasilievic	9	5-9	1-2	0-0	0	3	3	1	11	1	0	0	0	32
23	Kameron McGustv	9	2-8	1-2	0-0	Ö	3	3	0	5	4	0	0	2	28
02	Isaiah Wong		3-5	1-2	0-0	0	1	1	1	7	3	1	1	0	20
05	Harlond Beverly		3-6	1-1	0-0	0	3	3	4	7	3	3	0	0	17
11	Anthony Walker		1-4	0-1	0-1	1	1	2	0	2	0	3	3	1	20
15	Willie Herenton		0-0	0-0	0-0	0	0	0	0	0	0	0	0	0	1
22	Deng Gak		0-2	0-0	0-0	1	2	3	2	0	1	0	0	0	20
	Team					3	1	4				1			
	Totals		25-54	4-10	1-2	7	19	26	14	55	13	12	4	4	200
	3 % 1st Half: 2-5 40.0% T % 1st Half: 1-2 50.0%	2n		-27 48.1 -5 40.0 -0 0.0	% Gar	ne: 4			.0%						Deadball ebounds 0,1
FI	T % 1st Half: 1-2 50.0% Conn 80 • 4-2, 0-0 AA	2ni 2ni	d half: 2 d half: 0	-5 40.0 -0 0.0	1% Gar 1% Gar	ne: 4	1-10 1-2	40 50 ds	.0% .0%					R	ebounds 0,1
UC	T % 1st Half: 1-2 50.0% Conn 80 • 4-2, 0-0 AA Player	2ni 2ni C	t half: 2 d half: 0 Total FG-FGA	-5 40.0 -0 0.0 3-Ptr FG-FGA	9% Gar 9% Gar FT-FTA	Reb	1-10 1-2 ioun	40 50 ds Tot	.0% .0%	TP		то		StI	ebounds 0,1 Min
UC ##	T % 1st Half: 1-2 50.0% Conn 80 • 4-2, 0-0 AA Player Tyler Polley	C 2ni	Total FG-FGA	-5 40.0 -0 0.0 3-Ptr FG-FGA 0-2	9% Gar 9% Gar FT-FTA 0-0	Reti	1-10 1-2 iouni Def	40 50 ds Tot	.0% .0% PF 2	4	1	1	0	Sti 0	Min 15
## 12 23	T % 1st Half: 1-2 50.0% Conn 80 • 4-2, 0-0 AA Player Tyler Polley Akok Akok	2ni 2ni iC	Total FG-FGA 2-4 2-6	3-Ptr FG-FGA 0-2 1-2	0% Gar 0% Gar FT-FTA 0-0 0-0	Reti	i-10 1-2 iouni Def 1 6	ds Tot 1	.0% .0% PF 2 0	4 5	1	1	0	Sti 0	Min 15 25
## 12 23 25	Conn 80 • 4-2, 0-0 AA Player Tyler Polley Akok Akok Josh Carlton	C r	Total FG-FGA 2-4 2-6 7-8	3-Ptr FG-FGA 0-2 1-2 0-0	FT-FTA 0-0 0-0 2-4	Reti Off 0	1-10 1-2 iouni Def 1 6 2	40 50 ds Tot 1 7	.0% .0% PF 2 0 1	4 5 16	0 3	1 0	0 6 0	Sti 0 0 2	Min 15 25 29
12 23 25 01	T % 1st Half: 1-2 50.0% Conn 80 • 4-2, 0-0 AA Player Tyler Polley Akok Akok Josh Carlton Christian Vital	C Proceedings of the control of the	Total FG-FGA 2-4 2-6 7-8 5-10	3-Ptr FG-FGA 0-2 1-2 0-0 2-4	FT-FTA 0-0 0-0 2-4 2-2	Reti Off 0 1 3	1-10 1-2 iouni Def 1 6 2	40 50 ds Tot 1 7 5	.0% .0% PF 2 0 1	4 5 16 14	1 0 3 0	1 1 0 0	0 6 0	Sti 0 0 2 1	Min 15 25 29 24
## 12 23 25 01 03	T % 1st Half: 1-2 50.0% Conn 80 • 4-2, 0-0 AA Player Tyler Polley Akok Akok Josh Carlton Christian Vital Alterique Gilbert	C r	Total FG-FGA 2-4 2-6 7-8 5-10 2-5	3-Ptr FG-FGA 0-2 1-2 0-0 2-4 0-3	FT-FTA 0-0 0-0 2-4 2-2 0-1	Reti Off 0 1 3 0	1-10 1-2 10uni Def 1 6 2 5	40 50 ds Tot 1 7 5 5	.0% .0% PF 2 0 1 1	4 5 16 14 4	1 0 3 0 7	1 0 0 2	0 6 0 0 0	Sti 0 0 2 1 0	Min 15 25 29 24 27
## 12 23 25 01 03 00	T % 1st Half: 1-2 50.0% conn 80 • 4-2, 0-0 AA Player Tyler Polley Akok Akok Josh Carlton Christian Vital Alterique Gilbert Jalen Gaffney	C Proceedings of the control of the	Total FG-FGA 2-4 2-6 7-8 5-10	3-Ptr FG-FGA 0-2 1-2 0-0 2-4	FT-FTA 0-0 0-0 2-4 2-2	Reti Off 0 1 3	1-10 1-2 10um Def 1 6 2 5 3 1	40 50 ds Tot 1 7 5 5 3	.0% .0% PF 2 0 1	4 5 16 14 4 3	1 0 3 0 7	1 1 0 0	0 6 0	Sti 0 0 2 1	Min 15 25 29 24
## 12 23 25 01 03 00 02	T % 1st Half: 1-2 50.0% conn 80 • 4-2, 0-0 AA Player Tyler Polley Akok Akok Josh Carlton Christian Vital Alterique Gilbert Jalen Gaffney James Bouknight	C Proceedings of the control of the	Total FG-FGA 2-4 2-6 7-8 5-10 2-5 1-4 6-7	3-Ptr FG-FGA 0-2 1-2 0-0 2-4 0-3 1-2 1-1	FT-FTA 0-0 0-0 0-0 2-4 2-2 0-1 0-0 0-0	Ret: 0 0 1 3 0 0 1 1	1-10 1-2 nound Def 1 6 2 5 3 1 2	40 50 ds Tot 1 7 5 3	.0% .0% PF 2 0 1 1 1 0 1	4 5 16 14 4 3 13	1 0 3 0 7 1 2	1 0 0 2 0	0 6 0 0 0	Sti 0 0 2 1 0 0 1	Min 15 25 29 24 27
## 12 23 25 01 03 00 02	T % 1st Half: 1-2 50.0% conn 80 • 4-2, 0-0 AA Player Tyler Polley Akok Akok Josh Carlton Christian Vital Alterique Gilbert Jalen Gaffney James Bouknight Isaiah Whaley	C Proceedings of the control of the	Total FG-FGA 2-4 2-6 7-8 5-10 2-5 1-4	3-Ptr FG-FGA 0-2 1-2 0-0 2-4 0-3 1-2	FT-FTA 0-0 0-0 2-4 2-2 0-1 0-0	Reb Off 0 1 3 0 0	1-10 1-2 10um Def 1 6 2 5 3 1	40 50 ds Tot 1 7 5 5 3 1 3	.0% .0% PF 2 0 1 1 1 0	4 5 16 14 4 3 13	1 0 3 0 7	1 0 0 2 0	0 6 0 0 0	Stl 0 0 2 1 0 0 0	Min 15 25 29 24 27 13
## 12 23 25 01 03 00 02 05 10	T % 1st Half: 1-2 50.0% conn 80 • 4-2, 0-0 AA Player Tyler Polley Akok Akok Josh Carlton Christian Vital Alterique Gilbert Jalen Gaffney James Bouknight Isaiah Whaley Brendan Adams	C Proceedings of the control of the	Total FG-FGA 2-4 2-6 7-8 5-10 2-5 1-4 6-7 2-5	3-Ptr FG-FGA 0-2 1-2 0-0 2-4 0-3 1-2 1-1 0-0	FT-FTA 0-0 0-0 2-4 2-2 0-1 0-0 0-0 0-0	Ret: 0 0 1 3 0 0 0 1 2	1-10 1-2 10 10 10 10 10 10 10 10 10 10 10 10 10	40 50 ds Tot 1 7 5 3	.0% .0% PF 2 0 1 1 1 0 1 2	4 5 16 14 4 3 13	1 0 3 0 7 1 2	1 1 0 0 2 0 1	0 6 0 0 0 0 0	Sti 0 0 2 1 0 0 1 0	Min 15 25 29 24 27 13 19
## 12 23 25 01 03 00 02 05 10 15	T % 1st Half: 1-2 50.0% conn 80 • 4-2, 0-0 AA Player Tyler Polley Akok Akok Josh Carlton Christian Vital Alterique Gilbert Jalen Gaffney James Bouknight Isaiah Whaley	C Proceedings of the control of the	Total FG-FGA 2-4 2-6 7-8 5-10 2-5 1-4 6-7 2-5 4-9	3-Ptr FG-FGA 0-2 1-2 0-0 2-4 0-3 1-2 1-1 0-0 2-5	FT-FTA 0-0 0-0 2-4 2-2 0-1 0-0 0-0 3-3 2-2 0-0	Reb Off 0 1 3 0 0 0 1 2	1-10 1-2 round Def 1 6 2 5 3 1 2 1 0 2	40 50 ds Tot 7 5 3 1 3 3	.0% .0% PF 2 0 1 1 1 0 1 2	4 5 16 14 4 3 13 4 13	1 0 3 0 7 1 2 0 2	1 1 0 0 2 0 1 0	0 6 0 0 0 0 0	Sti 0 0 2 1 0 0 1 0 0 0	Min 15 25 29 24 27 13 19 11 21
## 12 23 25 01 03 00 02 05 10 15 41	7 % ist Half: 1-2 50.0% Conn 80 4-2, 0-0 AA Player Tyler Polley Akok Akok Josh Carlton Christlan Vital Alterique Gilbert Jalen Gaffney James Bouknight Isaiah Whaley Brendan Adams Sidney Wilson	C Proceedings of the control of the	Total FG-FGA 2-4 2-6 7-8 5-10 2-5 1-4 6-7 2-5 4-9 1-2	3-Ptr FG-FGA 0-2 1-2 0-0 2-4 0-3 1-2 1-1 0-0 2-5 0-0	FT-FTA 0-0 0-0 2-4 2-2 0-1 0-0 0-0 0-0 3-3 2-2	Reb Off 0 1 3 0 0 0 1 2 1 2 0	1-10 1-2 round Def 1 6 2 5 3 1 2 1 0 2 0	40 50 ds Tot 1 7 5 5 3 1 3 3 1 4 0 0	.0% .0% PF 2 0 1 1 1 0 1 2 1	4 5 16 14 4 3 13 4 13 4	1 0 3 0 7 1 2 0 2	1 0 0 2 0 1 0 0	0 6 0 0 0 0 0 1	Sti 0 0 0 2 1 0 0 0 1 0 0 1	Min 15 25 29 24 27 13 19 11 21 14
## 12 23 25 01 03 00 02 05 10 15 41	r % izt half: 1-2 50.0% conn 80 • 4-2, 0-0 AA conn 80 • 4-2, 0-0 AA layer Tyler Polley Akok Akok Josh Carlton Christian Vital Alterique Gilbert Jalen Gaffney James Bouknight Isaiah Whaley Berendan Adams Berendan Adams Matt Garry Temi Alyegbusi Team	C Proceedings of the control of the	Total FG-FGA 2-4 2-6 7-8 5-10 2-5 1-4 6-7 2-5 4-9 1-2 0-0	3-Ptr FG-FGA 0-2 1-2 0-0 2-4 0-3 1-2 1-1 0-0 2-5 0-0 0-0	0% Gar 0-0 0-0 2-4 2-2 0-1 0-0 0-0 3-3 2-2 0-0 0-0	Reb Off 0 1 3 0 0 0 1 2 1 2 0 0	1-10 1-2 100uni Def 1 6 2 5 3 1 2 1 0 2 0 0	40 50 ds Tot 1 7 5 5 3 1 3 3 1 4 0 0 1	PF 2 0 1 1 1 1 0 1 2 1 1 0 0 0	4 5 16 14 4 3 13 4 13 4 0 0	1 0 3 0 7 1 2 0 2 1 0	1 0 0 2 0 1 0 0 1	0 6 0 0 0 0 0 1 0 2 0	Stil 0 0 2 1 0 0 0 1 0 0 0 0 0	Min 15 25 29 24 27 13 19 11 21 14
## 12 23 25 01 03 00 02 05 10 15 41	17 % Izt Half: 1-2 50.0% Conn 80 * 4-2, 0-0 AA Player Tyler Polley Akok Akok Josh Carlon Christlan Vital Christlan Vital Christlan Vital Christlan Vital Laien Gaffner Jalen Gaffner Jalen Gaffner James Bouknight Isaiah Whaley Brendan Adams Sidney Wilson Matt Garry Teml Alyegbusi	C Proceedings of the control of the	Total FG-FGA 2-4 2-6 7-8 5-10 2-5 1-4 6-7 2-5 4-9 1-2 0-0	3-Ptr FG-FGA 0-2 1-2 0-0 2-4 0-3 1-2 1-1 0-0 2-5 0-0 0-0	0% Gar 0-0 0-0 2-4 2-2 0-1 0-0 0-0 3-3 2-2 0-0	Reb Off 0 1 3 0 0 0 1 2 1 2 0 0	1-10 1-2 round Def 1 6 2 5 3 1 2 1 0 2 0	40 50 ds Tot 1 7 5 5 3 1 3 3 1 4 0 0 1	.0% .0% PF 2 0 1 1 1 0 1 2 1 1 0	4 5 16 14 4 3 13 4 13 4 0 0	1 0 3 0 7 1 2 0 2 1 0	1 0 0 2 0 1 0 0 1	0 6 0 0 0 0 0 1 0 2	Stil 0 0 2 1 0 0 0 1 0 0 0 0 0	Min 15 25 29 24 27 13 19 11 21 14
## 12 23 25 01 03 00 02 05 15 45 FG 3FG FT	Twi 12 Hart 1-2 50.0% Com 80 • 4-2, 0-0 AA Player Tyler Polley Akok Akok Josh Carlton Christian Vital Alkerique Gilbert Alkerique Gilbert Alkerique Gilbert James Bouknight Lsaiah Whaley Brendan Adams Sidney Wilson Matt Garry Temi Alyegbusi Temi Alyegbusi Temi Alyegbusi 1-9 12 Hart 15-29 5.17% % 12 Hart 15-29 5.17% % 12 Hart 15-29 5.17% % 12 Hart 13-29 5.17% % 12 Hart 13-39 5.17% % 12 Hart 13-39 5.17%	200 200 200 200 200 200 200 200 200 200	Total FG-FGA 2-4 2-6 7-8 5-10 2-5 1-4 6-7 2-5 4-9 1-2 0-0 0-0 32-60 d half: 17 d half: 4 d half: 6 d half: 6 d half: 6 d	3-Ptr FG-FGA 0-2 1-2 0-0 2-4 0-3 1-2 1-1 0-0 2-5 0-0 0-0 7-19 -31 54.8 -9 44.4,-9	9% Gar Gar FT-FTA 0-0 0-0 2-4 2-2 0-1 0-0 0-0 3-3 2-2 0-0 0-0 9-12	Ret: Off 0	1-10 1-2 1-2 10 10 10 10 10 10 10 10 10 10 10 10 10	40 50 ds Tot 1 7 5 5 3 1 3 3 1 4 0 0 1 3 3 3 3 3 3 3 3 4 5 5 3 3 6 5 7 7 8 7 8 8 7 8 7 8 8 8 8 8 8 8 8 8 8	PF 2 0 1 1 1 1 0 0 0 10 0 0 10 0 10 0 10	4 5 16 14 4 3 13 4 13 4 0 0	1 0 3 0 7 1 2 0 2 1 0	1 0 0 2 0 1 0 0 1 0	0 6 0 0 0 0 0 1 0 2 0	Stil 0 0 0 2 1 0 0 0 1 0 0 0 5	Min 15 25 29 24 27 13 19 11 21 14
## 12 23 25 01 03 00 02 05 10 15 41 45 FG 3FG FT Office Chair	Twi sit west - 1-2 50.0% Comm 80 • 4-2, 0-0 AA Player Tyler Polley Akok Akok Akok Akok Akok Akok Akok Ako	r 2ni C r f c g g g 2 2ni 2	Total FG-FGA 2-4 2-6 7-8 5-10 2-5 1-4 6-7 2-5 4-9 1-2 0-0 0-0 32-60 d half: 17 d half: 4 d half: 6 d half: 6 d half: 6 d	3-Ptr FG-FGA 0-2 1-2 0-0 2-4 0-3 1-2 1-1 0-0 2-5 0-0 0-0 0-0 7-19 -31 54.8 -9 44.4 -6 100 freey	9% Gar Gar FT-FTA 0-0 0-0 2-4 2-2 0-1 0-0 0-0 3-3 2-2 0-0 0-0 9-12	Reb Off 0 1 3 0 0 0 1 2 1 2 0 0 1 1 1 2 1 1 1 1 1 1 1 1 1 1 1 1 1	1-10 1-2 1-2 10 10 10 10 10 10 10 10 10 10 10 10 10	40 50 ds Tot 1 7 5 5 3 1 3 3 1 4 0 0 1 3 3 3 3 3 3 3 3 4 5 5 3 3 6 5 7 7 8 7 8 8 7 8 7 8 8 8 8 8 8 8 8 8 8	.0% .0% PFF 2 0 1 1 1 0 0 1 2 1 1 0 0 0	4 5 16 14 4 3 13 4 13 4 0 0	1 0 3 0 7 1 2 0 2 1 0 0	1 1 0 0 0 2 0 1 0 0 0 1 0 0 0 0 0 6 6	0 6 0 0 0 0 0 0 0 0 2 0 0	Sti 0 0 0 2 1 0 0 0 1 0 0 0 5 R	Min 15 25 29 24 27 13 19 11 21 14 1 1 200 200 200 200 200 200 200 200 200
## 12 23 25 01 03 00 02 05 10 15 41 45 FG 3FG FT Office Chair	Twi siz Hari 1-2 50.0% Comm 80 • 4-2, 0-0 AA Player Tyler Polley Adok Azok Akok Axok Atherique Gilbert Jalen Gaffrey James Boulnight James Boulnight James Boulnight James Boulnight Temil Alyepbus Berendan Adams Stidney Wilson Matt Garry Temil Alyepbus Totals Totals Val 14 Hari 1-5-20 517% % 14 Hari 1-5-10 200% White Land 1-10 1-10 1-10 1-10 1-10 1-10 1-10 1-1	r 2ni C r f c g g g 2 2ni 2	Total FG-FGA 2-4 2-6 7-8 5-10 2-5 1-4 6-7 2-5 4-9 1-2 0-0 0-0 32-60 32-60 32-60 7-8 1-3 1-3 1-3 1-3 1-3 1-3 1-3 1-3 1-3 1-3	3-Ptr FG-FGA 0-2 1-2 0-0 2-4 0-3 1-2 1-1 0-0 2-5 0-0 0-0 7-19 -31 54.8 -9 44.4,-9	9% Gar Gar FT-FTA 0-0 0-0 2-4 2-2 0-1 0-0 0-0 3-3 2-2 0-0 0-0 9-12	Reb Off 0 1 3 0 0 0 0 1 1 2 0 0 0 1 1 1 1 1 1 1 1 1 1	1-10 1-2 1-2 10 10 10 10 10 10 10 10 10 10 10 10 10	400 500 dds Tot 1 7 5 5 3 1 1 4 0 0 0 1 3 4 5 3 3 6 7 5	PF 2 0 1 1 1 0 0 1 2 1 1 1 0 0 0 10 33% 88%	4 5 16 14 4 3 13 4 13 4 0 0	1 0 3 0 7 1 2 0 2 1 0 0	1 0 0 2 0 1 0 0 1 0	0 6 0 0 0 0 0 0 1 0 2 0 0	Stt 0 0 0 2 1 0 0 0 1 0 0 0 5 E R	Min 15 25 29 24 27 13 19 11 21 14 1 1 200 200 200 200 200 200 200 200 200

Official Basketball Box Scor Miami vs Illinois	e Gai	ne Tota	ıls Fi	nal :	Stat	isti	cs						
12/02/19 7:00 p.m. at Chai	mpaign	III. (S	tate Fai	rm C	ent	er)							
, , ,						•							
Miami 81 • 5-3, 0-1 ACC													
	Total	3-Ptr			oun								
** Player		FG-FGA					PF	TP		TO			Min
21 Sam Waardenburg f	4-7	2-4	2-2	1	7	8	2	12	1	1	0	1	34
14 Rodney Miller c	1-2	0-0	0-0	1	1	2	3	2	2	0	1	0	25
00 Chris Lykes g	11-17	1-3	5-9	0	0	0	4	28	2	0	0	4	27
01 DJ Vasiljevic g	7-11	6-9	0-0	0	3	3	2	20	0	1	0	0	37
23 Kameron McGusty g	6-13	1-2	0-2	1	2	3	1	13	3	3	0	0	35
02 Isaiah Wong	1-2	0-0	0-0	0	2	2	3	2	0	2	1	0	18
04 Keith Stone	1-1	0-0	0-0	1	2	3	3	2	1	0	0	1	15
os Harlond Beverly	1-1	0-0	0-0	0	0	0	3	2	0	3	0	0	5
11 Anthony Walker	0-0	0-0	0-0	0	0	0	0	0	0	0	0	1	4
Team				0	2	2				1			
Totals	32-54	10-18	7-13	4	19	23	21	81	9	11	2	7	200
3FG % 1st Half: 6-12 50.0% 2nd		-24 50.0 -6 66.7 -6 50.0	1% Gan		12-54 .0-18 7-13	55	.3% .6% .8%						Deadball ebounds 2
	Total	3-Ptr		Ret	oune	ds							
## Player	FG-FGA	FG-FGA	FT-FTA				PF	TP	Δ.	то	RIL	SH	Min
15 Gjorgi Bezhanishvili f	3-5	0-0	0-2	4	4	8	3	6	5	1	2	0	32
21 Kofi Cockburn c	8-8	0-0	7-8	2	2	4	3	23	0	3	0	0	23
01 Trent Frazier a	4-7	4-5	2-2	0	2	2	2	14	2	2	0	0	34
10 Andres Feliz g	4-8	0-1	3-5	0	6	6	1	11	3	3	0	0	25
11 Ayo Dosunmu g	5-14	0-4	2-2	0	0	0	3	12	4	2	0	2	36
00 Alan Griffin	2-4	2-4	2-2	1	2	3	3	8	0	1	2	0	15
02 Kipper Nichols	0-1	0-1	0-0	0	0	0	1	0	0	1	0	0	4
13 Benjamin Bosmans-Ver	0-0	0-0	0-0	0	0	0	0	0	0	0	0	0	4
20 Da'Monte Williams	2-6	0-2	1-2	1	6	7	1	5	2	0	0	2	27
Team				2	0	2							
Totals	28-53	6-17	17-23	10	22	32	17	79	16	13	4	4	200
3FG % 1st Half: 3-8 37.5% 2ni FT % 1st Half: 6-8 75.0% 2ni	d half: 11	-9 33.3 -15 73.3	1% Gan	ne:	8-53 6-17 7-23	35	.8% .3% .9%						Deadball ebounds 2
Officials: Chris Beaver, Larry Scirotto, Technical fouls: Miami-Chris Lykes. II Attendance: 11819	linois-Alan	Griffin.											
Score by periods 1st		otal			Point		In	0		2nd	Fa		Rench
Miami 50		31			Point	5	Paint 28	T/ 2		hance 5	Bro		Bench 6
Illinois 31	48 7	79			ILLIN	IOI	36	1		10	1		13
Last FG - UM 2nd-03:17, ILLINOIS 2nd-01 Largest lead - UM by 27 1st-04:33, ILLINI UM led for 38:08. ILLINOIS led for 01:05.	DIS by 3 1s		0:47.							1 time d - 1 t			

۸1-	sbama A&M 74 • 2-6.	0-0	SWAC												
*10	iballia Adili 74 • 2-0,	0-0	Total	3-Ptr		Ret	oun	ds							
	Player				FT-FTA				PF	TP	A	то	Blk	Stl	Min
0	TJ Parham	f	4-13	1-6	2-2	1	4	5	4	11	4	0	0	1	27
5	EJ Williams	c	4-6	0-0	1-2	0	4	4	1	9	0	0	0	2	18
3	Cameron Tucker	g	3-6	1-3	0-0	1	4	5	3	7	5	3	0	0	33
0	Garrett Hicks	9	5-12	2-6	0-0	0	5	5	4	12	2	1	0	1	28
3	Cameron Alford	9	4-8	2-4	0-0	0	2	2	4	10	4	3	0	0	26
2	Brandon Miller		1-3	1-2	0-0	0	1	1	2	3	4	1	0	1	18
	Jalen Johnson		7-9	0-0	0-2	1	0	1	1	14	0	0	0	0	24
2	Gerron Scisssum		1-1	0-0	0-0	1	1	2	2	2	0	2	2	0	6
	Evan Wiley		0-0	0-0	0-0	0	0	0	0	0	0	0	0	0	3
	Brandon Houston		1-1	0-0	0-0	0	0	0	1	2	0	1	0	0	6
4	Walter Jones Jr.		1-1	0-0	2-2	0	1	1	1	4	1	0	0	0	11
	Team					3	0	3							
FG	Totals 5 % 1st Half: 15-26 57.7% 6 % 1st Half: 3-9 33.3% 7 % 1st Half: 2-4 50.0%	2nd 2nd	31-60 i half: 16 i half: 4 i half: 3		8% Gan	ne: 3 ne: ine:		33	.7% .3% .5%	74	20	11	2		200 Deadball ebounds 2
fi fi fi fi fi fi fi fi fi fi fi fi fi f	Totals 5 % 1st Half: 15-26 57.7% 5 % 1st Half: 3-9 33.3% 7 % 1st Half: 2-4 50.0% ami 88 • 6-3, 0-1 ACC	2nd 2nd	i half: 16 i half: 4 i half: 3	i-34 47.1 -12 33.3 I-4 75.0	1% Gan 3% Gan	ne: 3 ne: ne:	1-60 7-21 5-8	51 33 62 ds	.7% .3% .5%	74 11 6 13 17		TO 0 0 1 1 1	-	R	Deadball
fii fii fii fii	Totals % 1st Half: 15-26 57.7% % 1st Half: 3-9 33.3% 7 % 1st Half: 2-4 50.0% ami 88 ● 6-3, 0-1 ACC Player Sam Waardenburg Rodney Miller Chris Lykes	2nd 2nd f c	Total FG-FGA 3-5 2-2 5-12 5-6 9-15	3-Ptr FG-FGA 0-0 1-3	FT-FTA 5-9 2-2 2-2 2-3	Ret Off 1 2 0 1	1-60 7-21 5-8 00un Def 8 1 3	51 33 62 ds Tot 9 3 3 1 6	.7% .3% .5% PF 0 1 2 3 2	TP 11 6 13 17 21	A 1 1 5 1 3	TO 0 0 1 1 5	Blk 2 2 1 1 0	Sti 0 1 1 0 0 0	Min 29 16 33
# 1 4 0 1 3 2	Totals % 1st Half: 15-26 57.7% % 1st Half: 3-9 33.3% % 1st Half: 3-9 33.3% % 1st Half: 2-4 50.0% ami 88 • 6-3, 0-1 ACC Player Sam Waardenburg Rodney Miller Chris Lykes Di Vasiljevic Kameron McGusty Isaiah Wong	f c g	Total FG-FGA 3-5 2-2 5-12 5-6 9-15 1-7	3-Ptr FG-FGA 0-0 1-3 5-6 1-6 0-1	5-9 2-2 2-2 2-3 2-2	Ret Off 1 2 0 0 1 1 1	1-60 7-21 5-8 00un Def 8 1 3 1 5	51 33 62 ds Tot 9 3 3 1 6 2	.7% .3% .5% PF 0 1 2 3 2	TP 11 6 13 17 21 4	A 1 1 5 1 3	TO 0 0 1 1 5 0	Blk 2 2 1 1 0	Sti 0 1 1 0 0 1 1	Min 29 16 33 34 30 16
# 1 4 0 1 3 2 4	Totals 5% 1st Half: 15-26 57.7% 15-26 57.7% 15-26 57.7% 15-24 50.6% 15-24 50	f c g	Total FG-FGA 3-5 2-2 5-12 5-6 9-15 1-7 1-3	3-Ptr FG-FGA 0-0 1-3 5-6 1-6 0-1 1-2	FT-FTA 5-9 2-2 2-2 2-2 2-3 2-2 1-2	Ret Off 1 2 0 0 1 1 1 1	1-60 7-21 5-8 00un Def 8 1 3 1 5	51 33 62 ds Tot 9 3 3 1 6 2 3	.7% .3% .5% PF 0 1 2 3 2 0 2	TP 11 6 13 17 21 4	A 1 1 5 1 3 1	TO 0 0 1 1 5 0 2	Blk 2 2 1 1 0 0 0 0	Stl 0 1 1 0 0 1 0 0	Min 29 16 33 34 30 16 13
# 1 4 0 1 3 2 4 5 5	Totals % Let Half: 15-26 57.7% % Let Half: 15-26 57.7% % Let Half: 3-3 33.3% % Let Half: 3-4 50.0% Amni 88 • 6-3, 0-1 ACC Player Sam Waardenburq Rodney Miller Chris Lykes DJ Vasiljevic Kameron McGusty Isaiah Wong Keith Stone Harlond Beverly	f c g	Total FG-FGA 3-5 2-2 5-16 9-15 1-7 1-3 3-6	3-Ptr FG-FGA 0-0 0-0 1-3 5-6 1-6 0-1 1-2 0-1	FT-FTA 5-9 2-2 2-2 2-2 2-3 2-2 1-2 6-8	Ret Off 1 2 0 0 1 1 1 2 2	1-60 7-21 5-8 00un Def 8 1 3 1 5	51 33 62 ds Tot 9 3 3 1 6 2 3 4	.7% .3% .5% PF 0 1 2 3 2 0 2	TP 11 6 13 17 21 4 4 12	A 1 1 5 1 3 1 1 3	TO 0 0 1 1 5 0 2	Blk 2 2 1 1 1 0 0 0 1 1	Sti 0 1 1 0 0 1 0 0 0 0	Min 29 16 33 34 30 16 13 26
FG FT 1ia 1 1 1 3 2 4 5	Totals (%) tat Maff. 15-26. 57.7% (%) tat Maff. 15-26. 57.7% (%) tat Maff. 29. 33.3% (%) tat Maff. 24. 50.0% (ami 88 • 6-3, 0-1 ACC Player Sam Waardenburg Rodney Miller Rodney Miller (%) tat Market Market (%) tat Mar	f c g	Total FG-FGA 3-5 2-2 5-12 5-6 9-15 1-7 1-3	3-Ptr FG-FGA 0-0 1-3 5-6 1-6 0-1 1-2	FT-FTA 5-9 2-2 2-2 2-2 2-3 2-2 1-2	Ret Off 1 2 0 0 1 1 1 2 0 0	11-60 7-21 5-8 00un Def 8 1 3 1 5 1 2 2	51 33 62 ds Tot 9 3 3 1 6 2 3 4 0	.7% .3% .5% PF 0 1 2 3 2 0 2	TP 11 6 13 17 21 4	A 1 1 5 1 3 1	TO 0 0 1 1 5 0 2	Blk 2 2 1 1 0 0 0 0	Stl 0 1 1 0 0 1 0 0	Min 29 16 33 34 30 16 13
# 1 4 0 1 3 2 4 5 5	Totals % Let Half: 15-26 57.7% % Let Half: 15-26 57.7% % Let Half: 3-3 33.3% % Let Half: 3-4 50.0% ami 88 • 6-3, 0-1 ACC Player Sam Waardenburg Rodney Miller Chris Lykes DJ Vasiljevic Kameron McGusty Isaiah Wong Keith Stone Hardond Beverly Anthony Walker Team	f c g	Total FG-FGA 3-5 2-2 5-12 5-6 9-15 1-7 1-3 3-6 0-0	3-Ptr FG-FGA 0-0 1-3 5-6 1-6 0-1 1-2 0-1 0-0	FT-FTA 5-9 2-2 2-2 2-3 2-2 1-2 6-8 0-0	Ret Off 1 2 0 0 1 1 1 1 2 0 2	00un 00un 00un 00un 00un 00un 00un 00un	51 33 62 ds Tot 9 3 3 1 6 2 3 4 0 2	.7% .3% .5% PF 0 1 2 3 2 0 2 2	TP 11 6 13 17 21 4 4 12 0	A 1 1 5 1 3 1 1 3 0	TO 0 0 1 1 5 0 2 1 0 0	Blk 2 2 1 1 0 0 0 0 1 0 0	Stil 0 1 1 1 0 0 0 0 0 0	Min 29 16 33 34 30 16 13 26 3
fig fit fit fit fit fit fit fit fit	Totals % is the Mail: 15-26 57.7%, % is the Mail: 3-9 33.5%, % is the Mail: 3-9 33.5%, % is the Mail: 3-9 33.5%, mail: 88 • 6-3, 0-1 ACC Player Rodney Miller Chris Lykes Kameron McGusty Isaiah Wong Kath Stone Harlond Beverly Anthony Walker Team Totals Totals % is the Mail: 45-31 51.6%, % is the Mail: 45-11 72.7%, which Team Totals Totals **Green McGusty **Green	f c g g q 2nc	Total FG-FGA 3-5 2-2 5-12 5-6 9-15 1-7 1-3 3-6 0-0 29-56 i half: 13 i half: 4	3-Ptr FG-FGA 0-0 0-0 1-3 5-6 1-6 0-1 1-2 0-1 0-0 8-19 1-25 52.0-9 44.4.1-19 73.7	FT-FTA 5-9 2-2 2-2 2-3 2-2 1-2 6-8 0-0 22-30	Ret Off 1 2 0 0 1 1 1 1 2 0 2	01-60 7-21 5-8 00un Def 8 1 3 1 5 1 2 2 0 0 23	51 33 62 ds Tot 9 3 3 1 6 2 3 4 0 2 3 3 5 1 4 0 2	7% 3% 5% PF 0 1 2 3 2 0 2 2 0	TP 11 6 13 17 21 4 4 12 0	A 1 1 5 1 3 1 1 3	TO 0 0 1 1 5 0 2 1 0 0	Blk 2 2 1 1 1 0 0 0 1 1	Stil 0 1 1 1 0 0 0 0 0 0 0 0 0 0 0 0 0 0 0	Min 29 16 33 34 30 16 13 26 3
FG FT 1 4 0 1 3 2 4 5 1 1 FG FT FT	Totals Wiss Half: 15-26 57.7% % 1st Half: 3-9 33.3% % 1st Half: 3-9 33.3% Wiss Half: 3-9 3.3% Miss Be 6-3, 0-1 ACC Player Sam Waarderburg Sam Waarderburg Sam Waarderburg Sam Waarderburg Sam Waarderburg Kameron McGusty Isaaih Wong Kelth Store Kameron McGusty Isaaih Wong Kelth Store Totals Wiss Half: 16-31 15.6% % 1st Half: 16-31 15.15% Sub St Half: 1	f c g g q 2nc	Total FG-FGA 3-5 2-2 5-12 5-6 9-15 1-7 1-3 3-6 0-0 29-56 i half: 13 i half: 4	3-Ptr FG-FGA 0-0 0-0 1-3 5-6 1-6 0-1 1-2 0-1 0-0 8-19 1-25 52.0-9 44.4.1-19 73.7	FT-FTA 5-9 2-2 2-2 2-3 2-2 1-2 6-8 0-0 22-30	Ret Off 1 2 0 0 1 1 1 2 0 2 10 ne: 2 2 ne: 2	01-60 7-21 5-8 00un Def 8 1 3 1 5 1 2 2 0 0 23	51 33 62 ds Tot 9 3 3 1 6 2 3 4 0 2 3 3 5 1 4 0 2	7% 3% 5% PF 0 1 2 3 2 0 2 2 0	TP 11 6 13 17 21 4 4 12 0	A 1 1 5 1 3 1 1 3 0	TO 0 0 1 1 5 0 2 1 0 0	Blk 2 2 1 1 0 0 0 0 1 0 0	Stil 0 1 1 1 0 0 0 0 0 0 0 0 0 0 0 0 0 0 0	Min 29 16 33 34 30 16 13 26 3 200 Decadball ebounds
FG FT 1 4 0 1 3 2 4 5 1 1 FG FT FT	Totals % is the Mail: 15-26 57.7%, % is the Mail: 3-9 33.5%, % is the Mail: 3-9 33.5%, % is the Mail: 3-9 33.5%, mail: 88 • 6-3, 0-1 ACC Player Rodney Miller Chris Lykes Kameron McGusty Isaiah Wong Kath Stone Harlond Beverly Anthony Walker Team Totals Totals % is the Mail: 45-31 51.6%, % is the Mail: 45-11 72.7%, which Team Totals Totals **Green McGusty **Green	f c g g q 2nc	Total FG-FGA 3-5 2-2 5-12 5-6 9-15 1-7 1-3 3-6 0-0 29-56 i half: 13 i half: 4	3-Ptr FG-FGA 0-0 0-0 1-3 5-6 1-6 0-1 1-2 0-1 0-0 8-19 1-25 52.0-9 44.4.1-19 73.7	FT-FTA 5-9 2-2 2-2 2-3 2-2 1-2 6-8 0-0 22-30	Ret Off 1 2 0 0 1 1 1 2 0 2 10 ne: 2 2 ne: 2	01-60 7-21 5-8 00un Def 8 1 3 1 5 1 2 2 0 0 23	51 33 62 ds Tot 9 3 3 1 6 2 3 4 0 2 3 3 5 1 4 0 2	7% 3% .5% PF 0 1 2 3 2 0 2 2 0	TP 11 6 13 17 21 4 4 12 0	A 1 1 5 1 3 1 1 3 0	TO 0 0 1 1 5 0 2 1 0 0	Blk 2 2 1 1 0 0 0 0 1 0 0	Stil 0 1 1 1 0 0 0 0 0 0 0 0 0 0 0 0 0 0 0	Min 29 16 33 34 30 16 13 26 3 200 Decadball ebounds
Mia 11 14 10 11 12 14 15 17 18 19 19 19 19 19 19 19 19 19	Totals (% star Haif: 15-26 57.7%, % star Haif: 3-9 33.7%, % star Haif: 16-31 51.6%, % star Haif: 8-11 22.7%, % star Haif: 8-11 32.7%, % star Haif: 8-11 3	f c g g q 2nc	Total FG-FGA 3-5 2-2 5-12 5-6 9-15 1-7 1-3 3-6 0-0 29-56 d half: 14 half: 14 half: 15 half: 14 half: 14 half: 14 half: 14 half: 14 half: 15 half: 15 half: 15 half: 16 half: 17 half: 17 half: 17 half: 18 half: 1	3-Ptr FG-FGA 0-0 0-0 1-3 5-6 1-6 0-1 1-2 0-1 0-0 8-19 1-25 52.0-9 44.4.1-19 73.7	FT-FTA 5-9 2-2 2-2 2-3 2-2 1-2 6-8 0-0 22-30	Ret Off 1 2 0 0 1 1 1 2 0 2 10 ne: 2 2 ne: 2	01-60 7-21 5-8 00un Def 8 1 3 1 5 1 2 2 0 0 23	51 33 62 ds Tot 9 3 3 1 6 2 3 4 0 2 73	7% 3% .5% PF 0 1 2 3 2 0 2 2 0	TP 111 6 13 17 21 4 4 12 0	A 1 1 5 1 3 1 1 3 0 16	TO 0 0 1 1 5 0 2 1 0 0	Blk 2 2 1 1 0 0 0 1 0 7 7	Stil 0 1 1 1 0 0 0 0 0 0 0 0 R	Min 29 16 33 34 30 16 13 26 3 200 Decadball ebounds

BOX SCORES



Official Basketball Box Sc Coppin State vs Miami 12/21/19 2:00 p.m. at Co								cs						
			s, 11a. (watsco	, се	iicei	,							
Coppin State 60 • 4-9, 0-	U	Total	3-Ptr		0-6	nounc								
			FG-FGA						ТР				اا	
Player Player	-	4-10	0-1	4-6	3			PF 3	12	A_	TO 1	U	Sti	Min 33
to Koby Thomas Brendan Medley-Bacon	f	1-3	0-0	0-0	1	2	10	2	2	1	1	1	0	15
Brendan Medley-Bacon Aaron Robinson	c	0-6	0-0	0-0	2	0	2	1	0	1	1	0	1	23
3 Deiuan Clavton	9	5-13	0-5	0-0	0	5	5	3	10	4	5	0	3	33
4 Andrew Robinson	9	1-12	1-6	4-5	3	2	5	1	7	0	3	0	0	25
1 Thn Williams	9	4-10	3-7	0-1	0	1	1	3	11	2	1	0	1	23
3 Giir Ring		3-7	3-6	4-6	1	1	2	1	13	0	Ô	0	1	20
s Reggie James		1-2	0-0	1-1	1	1	2	0	3	2	1	0	2	17
Jordan Hardwick		1-3	0-0	0-0	î	î	2	ō	2	ō	î	ō	ô	11
Team			1		3	5	8	-	-	_	-	-		
Totals		20-66	7-30	13-19	15	25	40	14	60	11	14	1	8	200
Miami 91 • 8-3, 0-1 ACC		Total	3-Ptr			ouno								
# Player		FG-FGA	FG-FGA	FT-FTA	Off	Def '	Tot	PF	TP	Α	то	Blk	Stl	Min
1 Sam Waardenburg	f	6-8	3-5	0-0	4	7	11	1	15	1	2	2	0	29
4 Rodney Miller	c	0-1	0-0	0-0	0	5	5	2	0	1	0	1	0	21
o Chris Lykes	q	5-8	4-7	2-4	0	4	4	1	16	3	4	0	0	26
DJ Vasiljevic	9	5-15	3-11	8-8	0	1	1	1	21	1	1	0	2	27
3 Kameron McGusty	9	9-11	5-7	5-6	0	5	5	2	28	2	4	0	3	29
2 Isaiah Wong		1-3	1-2	0-0	0	2	2	1	3	2	2	1	0	14
4 Keith Stone		0-2	0-1	2-2	0	1	1	2	2	0	0	1	1	17
s Harlond Beverly		1-3	1-1	0-0	0	4	4	1	3	6	1	0	1	20
Anthony Walker Filippos Gkogkos		1-2 0-0	0-0	0-0	0	2	2	1	3	0	0	0	0	3
3 Filippos Gkogkos 5 Willie Herenton		0-0	0-0	0-0	0	0	6	0	0	0	0	0	0	6
Team		0-2	0.2	0-0	0	1	1	J	·	U	J	J	0	
Totals	_	28-55	18-38	17-20	4		38	13	91	16	17	6	7	200
3FG % 1st Half: 6-17 35.3%	2nd 2nd Schr	I half: 12 I half: 9 iur,Jamie		1% Gan 1% Gan	ne: 2 ne: 1 ne: 1	8-38 7-20	47		•					leadb ebour 1
ttendance: 4963														
	st		otal					In	01		2nd	Fas		
	0		50			Point		Paint 24	T/\		hance 14	Bre 6		Bench 29
Miami 3	4	57 9	91			UM		16	2		4	1		11

Official Basketball Box Miami vs Clemson 12/31/19 4:00 p.m. a						cs			
		.c. (Litt	ejoiiii	Consei	,				
Miami 73 • 9-3, 1-1 A									
	Total	3-Ptr		Rebou					
## Player		FG-FGA						Blk Stl	
21 Sam Waardenburg	f 3-8	1-5	0-0	1 5		0 7	2 1		40
14 Rodney Miller	c 0-0	0-0	0-0	0 2		1 0			
00 Chris Lykes	q 10-16		4-5	0 2		2 27	2 1		41
01 DJ Vasiljevic	g 4-11	2-5	5-5	1 6		3 15	1 1		43
23 Kameron McGusty	g 7-18	1-4	0-0	0 3		1 15	1 2		41
02 Isaiah Wong	0-0	0-0	0-0	0 1		2 0			
04 Keith Stone	3-6	0-2	0-0	6 3		5 6	2 0		27
os Harlond Beverly	1-5	1-3	0-0			2 3	1 5	0 3	16
Team Totals	28-64	8-25	9-10	0 3 8 28		16 73	9 12	2 7	225
FG % 1st Half: 11-28 39.3 3FG % 1st Half: 3-12 25.0 FT % 1st Half: 1-1 101 Clemson 68 • 6-7, 0-3	1% 2nd half: 0.0 2nd half:	4-32 43.8 4-12 33.3 4-4 100	% OT:	1-1	75.0% 100.0 80.0%	Game:			Deadball Rebounds 0
	Total	3-Ptr		Rehou	nds				
## Plaver	FG-FG	AFG-FGA	FT-FTA	Off De	f Tot	PF TP	I а то	Blk Stl	Min
25 Aamir Simms	f 8-14	1-2	4-5	4 4		0 21	4 1		41
00 Clyde Trapp	g 4-8	3-5	2-3	0 5	5	3 13	1 2		35
10 Curran Scott	a 5-9	0-3	0-0	1 2	3	3 10	2 2	0 2	42
13 Tevin Mack	g 4-11	0-3	0-0	0 4	4	2 8	1 1	0 0	26
15 John Newman III	g 3-9	0-2	1-1	1 6		0 7	2 2		29
02 Al-Amir Dawes	2-7	2-4	0-0	0 1		4 6	4 4	0 1	32
os Hunter Tyson	1-4	0-3	1-1	0 3		0 3	1 0	0 0	16
55 Trev Jemison	0-0	0-0	0-2	2 (2 0	0 0	0 0	4
Team				2 3	5		1		
Totals	27-62	6-22	8-12	10 28	38	14 68	15 13	2 7	225
FG % 1st Half: 11-26 42.: 3FG % 1st Half: 4-11 36.4 FT % 1st Half: 0-2 0.0 Officials: Bert Smith, Bill Covir Technical fouls: Miami-None. Attendance: 5549	1% 2nd half: 1% 2nd half: 1gton Jr.,Ted Val	2-7 28.6 6-8 75.0	% OT:	2-8 0-4 2-2	25.09 0.09 100.0	Game:			Deadball Rebounds 1,1
Score by periods	1st 2nd C	T Total	7			In (off 2nd	Fast	
Miami	26 36 1		7		nts	Paint T	/O Chan	ce Break	Bench
Clemson	26 36 6	68		CU			8 10 6 11	6	9
Last FG - UM OT-00:59, CU OT-0: Largest lead - UM by 5 OT-00:01, UM led for 05:45. CU led for 32:0	CU by 10 2nd-12						tied - 7 tim hanged - 1		

#2	Duke 95 • 13-1, 3-0	ACC	:												
			Total	3-Ptr		Reb	ounc	ds							
	Player		FG-FGA	FG-FGA	FT-FTA	Off I	Def 1	Tot	PF	TP	Α	то	Blk	Sti	Min
21	Matthew Hurt	f	6-8	1-2	0-0	2	4	6	0	13	4	2	2	3	27
01	Vernon Carev	c	11-14	0-0	2-4	2	7	9	2	24	2	2	1	1	25
	Cassius Stanley		8-11	2-2	2-4	2	3	5	2	20	2	1	0	1	26
13	Tre lones	9	4-7	0-1	1-2	0	2	2	3	9	5	3	0	2	22
	Alex O'Connell	9	2-6	0-2	0-0	0	2	2	1	4	ő	ő	0	1	10
	Wendell Moore	9	3-7	0-0	0-0	3	1	4	1	6	2	3	0	Ô	21
	lavin Del aurier		1-2	0-0	4-4	2	î	3	2	6	ĩ	ő	ō	0	13
	Joev Baker		2-5	0-0	0-0	0	2	2	3	4	3	2	1	0	15
	Jordan Goldwire		1-3	1-2	0-0	0	1	1	0	3	4	0	1	1	26
	lack White		1-3	1-2	0-0	1	2	3	2	3	0	1	0	0	13
	Justin Robinson		1-1	1-1	0-0	Ô	1	1	ñ	3	0	Ô	0	0	2
50	Team		1-1	1-1	0-0	1	5	3	0	- 7	0	0	0		- 1
	Totals		40-67	6-14	9-14				16	95	23	14	5	9	200
3FG FT	% 1st Half: 21-34 61.8% % 1st Half: 4-9 44.4% % 1st Half: 4-8 50.0% ami 62 • 9-4, 1-2 ACC	2nd	t half: 5	9-5 40.0 i-6 83.3 3-Ptr	0% Gan 8% Gan		i-14 I-14 ounc	42. 64.	.9% .3%						
3FG FT Mia	% 1st Half: 4-9 44.4% % 1st Half: 4-8 50.0% ami 62 • 9-4, 1-2 ACC	2nd 2nd	Total	3-Ptr	9% Gan 8% Gan	Reb Off I	ounc	42. 64. ds	.9% .3% PF	TP	A	то		Sti	ebour 3
3FG FT Mia	% 1st Half: 4-9 44.4% % 1st Half: 4-8 50.0% ami 62 • 9-4, 1-2 ACC Player Sam Waardenburg	2nd	Total FG-FGA	3-Ptr FG-FGA	FT-FTA	Reb Off I	ounc	42. 64. ds Tot	.9% .3% PF 0	11	0	1	1	Sti 1	Min 28
3FG FT Mia	% 1st Half: 4-9 44.4% % 1st Half: 4-8 50.0% ami 62 • 9-4, 1-2 ACC Player Sam Waardenburg Rodney Miller	2nd 2nd	Total FG-FGA 4-6 4-8	3-Ptr FG-FGA 0-1 0-0	FT-FTA 3-4 0-0	Reb Off I	ounc Def 5	42. 64. ds Tot 6	.9% .3% PF 0 3	11	0	1	1	Sti 1	Min 28 29
3FG FT Mia 21 14	% 1st Half: 4-9 44.4% % 1st Half: 4-8 50.0% ami 62 • 9-4, 1-2 ACC Player Sam Waardenburg Rodney Miller Chris Lykes	c 2nd	Total FG-FGA 4-6 4-8 2-15	3-Ptr FG-FGA 0-1 0-0 0-3	FT-FTA 3-4 0-0 4-4	Reb Off I	ounc Def 5 2	42. 64. 1s Tot 6 3	.9% .3% PF 0 3	11 8 8	0 0 4	1 1 1	1 0	Sti 1 0	Min 28 29 33
3FG FT Mia 21 21 14	% 1st Half: 4-9 44.4% % 1st Half: 4-8 50.0% ami 62 • 9-4, 1-2 AC Player Sam Waardenburg Rodney Miller Chris Lykes DJ Vasiljevic	2nd	Total FG-FGA 4-6 4-8 2-15 3-9	3-Ptr FG-FGA 0-1 0-0 0-3 1-3	FT-FTA 3-4 0-0 4-4 2-2	Reb Off I 1 0	ound Def 1 5 2 1	42. 64. ds Tot 6 3 1 4	.9% .3% PF 0 3 2 1	11 8 8 9	0 0 4 1	1 1 1 2	1 0 0	Stl 1 0 0 2	Min 28 29 33 34
3FG FT Mia 21 14 00 01 23	% 1st Half: 4-9 44.4% % 1st Half: 4-8 50.0% ami 62 • 9-4, 1-2 ACC Player Sam Waardenburg Rodney Miller Chris Lykes DJ Vasiljevic Kameron McGusty	c 2nd	Total FG-FGA 4-6 4-8 2-15 3-9 4-7	3-Ptr FG-FGA 0-1 0-0 0-3 1-3 1-3	FT-FTA 3-4 0-0 4-4 2-2 3-5	Reb Off I 1 0 1	ounc Def 5 2 1 3	42. 64. 1s Tot 6 3 1 4	9% .3% PF 0 3 2 1 2	11 8 8 9	0 0 4 1	1 1 1 2 6	1 0 0 0	Stl 1 0 0 2 0	Mir 28 29 33 34 26
3FG FT Mia 21 14 00 01 23 02	% 1st Half: 4-9 44.4% % 1st Half: 4-8 50.0% ami 62 • 9-4, 1-2 ACI Player Sam Waardenburg Rodney Miller Chris Lykes DJ Vasiljevic Kameron McGusty Isaiah Wong	2nd	Total FG-FGA 4-6 4-8 2-15 3-9 4-7 1-2	3-Ptr FG-FGA 0-1 0-0 0-3 1-3 1-3 0-0	FT-FTA 3-4 0-0 4-4 2-2 3-5 0-1	Reb Off I 1 0 1 0	ound Def 1 5 2 1 3 0	42. 64. 1s Tot 6 3 1 4 0	9% .3% PF 0 3 2 1 2 0	11 8 8 9 12 2	0 0 4 1 0	1 1 2 6 1	1 0 0 0	Stl 1 0 0 2 0 0 0	Min 28 29 33 34 26
3FG FT Mia 21 14 00 01 23 02 04	% 1st Half: 4-9 44.4% % 1st Half: 4-8 50.0% ami 62 • 9-4, 1-2 AC Player Sam Waardenburg Rodney Miller Chris Lykes DJ Vasiljevic Kameron McGusty Isaiah Wong Keith Stone	2nd	Total FG-FGA 4-6 4-8 2-15 3-9 4-7 1-2 2-5	3-Ptr FG-FGA 0-1 0-0 0-3 1-3 1-3 0-0 0-1	FT-FTA 3-4 0-0 4-4 2-2 3-5 0-1 2-2	Reb Off I 1 0 1 0 2	ounc Def 1 5 2 1 3 0	42. 64. fs Tot 6 3 1 4 0 1 3	PF 0 3 2 1 2 0 4	11 8 8 9 12 2 6	0 0 4 1 0 0	1 1 2 6 1	1 0 0 0 0	Sti 1 0 0 2 0 0 3	Min 28 29 33 34 26 8
3FG FT Mia 21 21 14 00 01 23 02 04 05	% ist Half: 4-9 44.4% % ist Half: 4-8 50.0% min 62 • 9-4, 1-2 ACt Player Sam Waardenburg Rodney Miller Chris Lykes DJ Wasiljevic Kameron McGusty Isaiah Wong Keith Stone Harlond Beverly	2nd	Total FG-FGA 4-6 4-8 2-15 3-9 4-7 1-2 2-5 3-6	3-Ptr FG-FGA 0-1 0-0 0-3 1-3 1-3 0-0 0-1 0-1	FT-FTA 3-4 0-0 4-4 2-2 3-5 0-1 2-2 0-0	Reb Off I 1 0 0 0 2	ounc Def 1 5 2 1 3 0 1	42. 64. dis Tot 6 3 1 4 0 1 3 1	PF 0 3 2 1 2 0 4 1	11 8 8 9 12 2 6 6	0 0 4 1 0 0 0	1 1 2 6 1 0 3	1 0 0 0 0 0	Sti 1 0 0 2 0 0 3 0	Min 28 29 33 34 26 8 17
3FG FT Mia 21 21 14 00 01 23 02 04 05	% ist half: 4-9 44.4% ist half: 4-9 44.4% ist half: 4-8 50.0% ami 62 • 9-4, 1-2 ACr Player Sam Waardenburg Rodney Miller Chris Lykes Di Vasiljevic Kameron McGusty Isaiah Wong Keith Stone Harlond Beverly Anthony Walker	2nd	Total FG-FGA 4-6 4-8 2-15 3-9 4-7 1-2 2-5	3-Ptr FG-FGA 0-1 0-0 0-3 1-3 1-3 0-0 0-1	FT-FTA 3-4 0-0 4-4 2-2 3-5 0-1 2-2	Reb Off I 1 0 1 0 2 1	ounc Def 5 2 1 3 0 1 1 0	42. 64. 1s Tot 6 3 1 4 0 1 3 1	PF 0 3 2 1 2 0 4	11 8 8 9 12 2 6	0 0 4 1 0 0	1 1 2 6 1	1 0 0 0 0	Sti 1 0 0 2 0 0 3	Min 28 29 33 34 26 8 17
3FG FT Mia 21 14 00 00 12 3 23 24 35	% 1st Haff: 4-9 44.4% 50.0% ist Haff: 4-8 50.0% ami 62 • 9-4, 1-2 ACt Player Sam Waardenburg Rodney Miller Chris Lykes DJ Vasiljewic Kameron McGusty Isaiah Wong Keith Stone Harlond Beverly Anthony Walker Team	2nd	Total FG-FGA 4-6 4-8 2-15 3-9 4-7 1-2 2-5 3-6 0-0	3-Ptr FG-FGA 0-1 0-0 0-3 1-3 1-3 0-0 0-1 0-1	FT-FTA 3-4 0-0 4-4 2-2 3-5 0-1 2-2 0-0 0-0	Reb Off I 1 0 1 0 2 1 0 3	ounce 5 2 1 3 0 1 1 0 0 2	42.64.ds	PF 0 3 2 1 2 0 4 1 0	11 8 8 9 12 2 6 6	0 0 4 1 0 0 0 1	1 1 2 6 1 0 3	1 0 0 0 0 0 0	Sti 1 0 0 2 0 0 3 0 1	Min 28 29 33 34 26 8 17
3FG FT Mia 21 21 22 21 22 23 23 24 25 21	% 1st Haff: 4-9 44.4% ist Haff: 4-9 46.4% ist Haff: 4-8 50.0% ami 62 • 9-4, 1-2 ACc Player Sam Waardenburg Rodney Miller Chris Lykes DJ Vasiljevic Kameron McGusty Isaiah Wong Keith Stone Hartond Beverly Anthony Walker Team	f c g g g	Total FG-FGA 4-6 4-8 2-15 3-9 4-7 1-2 2-5 3-6 0-0	3-Ptr FG-FGA 0-1 0-0 0-3 1-3 1-3 0-0 0-1 0-0 2-12	FT-FTA 3-4 0-0 4-4 2-2 3-5 0-1 2-2 0-0 0-0	Reb Off I 1 1 0 1 0 2 1 0 3	ound Def 1 5 2 1 3 0 1 1 0 0 2	42.64 fs Tot 6 3 1 4 0 1 3 1 0 5	PF 0 3 2 1 2 0 4 1 0 0 13	11 8 8 9 12 2 6 6	0 0 4 1 0 0 0	1 1 2 6 1 0 3	1 0 0 0 0 0	Stil 1 0 0 2 0 0 3 0 1 7	Min 28 29 33 344 266 8 17 19 6
Mia Mia Mia Pi 14 100 11 123 124 125 14 160 17 18 18 18 18 18 18 18 18 18	% ist haff: 4-9 44.4% ist haff: 4-9 44.4% solve ist haff: 4-8 50.0% ist haff: 4-8 50.0% ist haff: 4-8 50.0% ist haff: 4-8 50.0% ist haff: 4-9 44.1-2 ACI Player Di Vasiljevic Kameron McGusty Isaiah Wong Keith Stone Harfond Beverly Anthony Walker Team Totals % ist haff: 14-33 42.4% % ist haff: 2-8 25.0%	f c q g g g	Total FG-FGA 4-6 4-8 2-15 3-9 4-7 1-2 2-5 3-6 0-0 23-58 half: 9 half: 9	3-Ptr FG-FGA 0-1 0-0 0-3 1-3 1-3 0-0 0-1 0-1 0-0 2-12	FT-FTA 3-4 0-0 4-4 2-2 3-5 0-1 2-2 0-0 0-0 14-18 Gan	Reb Off I 1 1 0 1 0 0 2 1 0 3 9	ounce Oper 5 2 1 3 0 1 1 0 0 2 2 15 3-58	42.64. ds Tot 6 3 1 4 0 0 1 3 1 0 5 24 39.16.	9% 33% PF 0 3 2 1 2 0 4 1 0	11 8 8 9 12 2 6 6	0 0 4 1 0 0 0 1	1 1 2 6 1 0 3	1 0 0 0 0 0 0	Stil 1 0 0 2 0 0 3 0 1 7	Min 28 29 33 34 26 8 177 19 6 200 Deadb
3FG FT Mia 21 21 14 00 01 23 02 04 05 11 FG 3FG	% ist haff: 4-9 44.4% ist haff: 4-8 50.0% ist haff: 5-8 50.0% ist haff: 5-8 50.0% ist haff: 5-8 50.0% ist haff: 1-8 50.0% ist haff: 1-8 50.0% ist haff: 14-33 42.4% ist haff: 14-33 42.4%	f c q g g g	Total FG-FGA 4-6 4-8 2-15 3-9 4-7 1-2 2-5 3-6 0-0 23-58 half: 9 half: 9	3-Ptr FG-FGA 0-1 0-0 0-3 1-3 1-3 0-0 0-1 0-0 2-12	FT-FTA 3-4 0-0 4-4 2-2 3-5 0-1 2-2 0-0 0-0 14-18 Gan	Reb Off I 1 1 0 0 0 2 1 0 0 3	ounce Oper 5 2 1 3 0 1 1 0 0 2 2 15 3-58	42.64. ds Tot 6 3 1 4 0 0 1 3 1 0 5 24 39.16.	9% 33% PF 0 3 2 1 2 0 4 1 0	11 8 8 9 12 2 6 6	0 0 4 1 0 0 0 1	1 1 2 6 1 0 3	1 0 0 0 0 0 0	Stil 1 0 0 2 0 0 3 0 1 7	Min 28 29 33 344 26 8 17 19 6
3FG FT Mia 221 14 000 101 223 02 04 05 11 FG 3FG FT	% 1st Haff: 4-9 44.4% 50.0% Int Haff: 4-9 46.4% 50.0% Int Haff: 4-8 42.4% % 1st Haff: 4-8 25.0% Int Haff: 4-8 66.7% Not that Haff: 4-8 65.0% Int Haff: 4-9 66.7%	2nc	Total FG-FGA 4-6 4-8 2-15 3-9 4-7 1-2 2-5 3-6 0-0 23-58 half: 9 half: 6 half: 8	3-Ptr FG-FGA 0-1 0-0 0-3 1-3 1-3 0-0 0-1 0-0 2-12 -25 36.0.1-9 88.5	FT-FTA 3-4 0-0 4-4 2-2 3-5 0-1 2-2 0-0 0-0 14-18 Gan	Reb Off I 1 1 0 1 0 0 2 1 0 3 9	ounce Oper 5 2 1 3 0 1 1 0 0 2 2 15 3-58	42.64. ds Tot 6 3 1 4 0 0 1 3 1 0 5 24 39.16.	9% 33% PF 0 3 2 1 2 0 4 1 0	11 8 8 9 12 2 6 6	0 0 4 1 0 0 0 1	1 1 2 6 1 0 3	1 0 0 0 0 0 0	Stil 1 0 0 2 0 0 3 0 1 7	Min 28 29 33 34 26 8 177 19 6
FG FG FT Office feech	% 1st Haif: 4-9 44.54% Nat Haif: 4-9 45.04% Imi 62 • 9-4, 1-2 ACI Player Sam Waardenburg Rodney Miller Chris Lykes DJ Vasiljevic Kameron McGusty Isaiah Wong Keth Stone Harfond Bewerly Harfon	f c g g g g g	Total FG-FGA 4-6 4-8 2-15 3-9 4-7 1-2 2-5 3-6 0-0 23-58 half: 9 half: 0 half: 6 half: 6	3-Ptr FG-FGA 0-1 0-0 0-3 1-3 1-3 0-0 0-1 0-0 2-12 -25 36.0.1-9 88.5	FT-FTA 3-4 0-0 4-4 2-2 3-5 0-1 2-2 0-0 0-0 14-18 Gan	Reb Off I 1 1 0 1 0 0 2 1 0 3 9	ounce Oper 5 2 1 3 0 1 1 0 0 2 2 15 3-58	42.64. ds Tot 6 3 1 4 0 0 1 3 1 0 5 24 39.16.	9% 33% PF 0 3 2 1 2 0 4 1 0	11 8 8 9 12 2 6 6	0 0 4 1 0 0 0 1	1 1 2 6 1 0 3	1 0 0 0 0 0 0	Stil 1 0 0 2 0 0 3 0 1 7	Min 28 29 33 34 26 8 177 19 6 200 Deadb
3FG FT Mia 21 14 00 01 23 02 11 FG 3FG FT Office feech	% 1st Haif: 4-9 44.44% his Haif: 4-9 44.44% his Haif: 4-9 44.44% him 62 • 9-4, 1-2 ACI Player Rodney Miller Chris Lykes DJ Vasiljevic Kameron McGusty Isaiah Wong Keth Stone Harlond Beverly Anthony Walker Team Totals % 1st Haif: 14-33 42.44% % 1st Haif: 6-9 66.7% % 1st Haif: 6-9 66.7%	f c g g g g g	Total FG-FGA 4-6 4-8 2-15 3-9 4-7 1-2 2-5 3-6 0-0 23-58 half: 9 half: 0 half: 6 half: 6	3-Ptr FG-FGA 0-1 0-0 0-3 1-3 1-3 0-0 0-1 0-0 2-12 -25 36.0.1-9 88.5	FT-FTA 3-4 0-0 4-4 2-2 3-5 0-1 2-2 0-0 0-0 14-18 Gan	Reb Off I 1 1 0 1 0 0 2 1 0 3 9	ounce Oper 5 2 1 3 0 1 1 0 0 2 2 15 3-58	42.64. ds Tot 6 3 1 4 0 0 1 3 1 0 5 24 39.16.	9% 33% PF 0 3 2 1 2 0 4 1 0	11 8 8 9 12 2 6 6	0 0 4 1 0 0 0 1	1 1 2 6 1 0 3	1 0 0 0 0 0 0	Stil 1 0 0 2 0 0 3 0 1 7	Min 28 29 33 34 26 8 177 19 6 200 Deadb
3FG FT Mia ## 21 14 00 01 23 02 04 05 FT Office feech atternal	% 1st haif: 4-9 4.4.5 S0.00 mml 62 9-4, 1-2 ACI Mml 62 9-4, 1-2 AC	f c g g g g Miam Miam Miam	Total FG-FGA 4-6 4-8 2-15 3-9 4-7 1-2 2-5 3-6 0-0 23-58 half: 8 half:	3-Ptr FG-FGA 0-1 0-0 0-3 1-3 1-3 0-0 0-1 0-1 0-1 0-1 0-1 0-1 0-1 0-9 88.9	FT-FTA 3-4 0-0 4-4 2-2 3-5 0-1 2-2 0-0 0-0 14-18 Gan	Reb Off I 1 1 0 1 0 0 2 1 0 3 9	ounce Oper 5 2 1 3 0 1 1 0 0 2 2 15 3-58	42.64. ds Tot 6 3 1 4 0 0 1 3 1 0 5 24 39.16.	9% 3% PF 0 3 2 1 2 0 4 1 0 13 7% 8%	11 8 8 9 12 2 6 6 0	0 0 4 1 0 0 0 0 1 0	1 1 2 6 1 0 3 0	1 0 0 0 0 0 0 1 0	Stl 1 0 0 2 0 0 3 0 1 1 R	Min 28 29 33 34 26 8 177 19 6
3FG FT 221 14 000 1223 004 11 FG 3FG FT Office Atter	% 1st Haif: 4-9 44.54% Nat Haif: 4-9 45.04% Imi 62 • 9-4, 1-2 ACI Player Sam Waardenburg Rodney Miller Chris Lykes DJ Vasiljevic Kameron McGusty Isaiah Wong Keth Stone Harfond Bewerly Harfon	f c g g g g g	Total FG-FGA 4-6 4-8 2-15 3-9 4-7 1-2 2-5 3-6 0-0 23-58 half: 9 half: 8 half:	3-Ptr FG-FGA 0-1 0-0 0-3 1-3 1-3 0-0 0-1 0-0 2-12 -25 36.0.1-9 88.5	FT-FTA 3-4 0-0 4-4 2-2 3-5 0-1 2-2 0-0 0-0 14-18 Gan	Reb Off I 1 0 1 0 0 2 1 0 3 9	ounce Oper 5 2 1 3 0 1 1 0 0 2 15 3-58	42.64. ds Tot 6 3 1 4 0 1 3 1 0 5 24 39.16. 77.	9% 33% PF 0 3 2 1 2 0 4 1 0	11 8 8 9 12 2 6 6 0	0 0 4 1 0 0 0 0 1 0	1 1 2 6 1 0 3	1 1 0 0 0 0 0 0 1 0	Stil 1 0 0 2 0 0 3 0 1 7 R	Min 28 29 33 34 26 8 17 19 6

		sville, I	(y. (KF	Yum!	Cen	ter))							
Miami 58 • 9-5, 1-3 ACC		Total	3-Ptr			noun								
								PF	well				انیم	
ss Player			FG-FGA			Der 8			TP 5	2 2	TO 2		Stl 1	Min
21 Sam Waardenburg	f	1-4	1-3	2-2	2		10	4				1		
14 Rodney Miller 10 Chris Lykes	С	0-3 4-16	0-0 2-6	0-1 8-8	0	6	6	2	18	0	0	0	1	21
	9	4-16	2-6	2-2	0	5	5	1	12	0	0	0	1	38
DJ Vasiljevic Kameron McGustv	9	6-13	3-7	3-5	2	5	7	2	18	1	1	0	1	37
23 Kameron McGusty 22 Isaiah Wong	q	1-6	0-2	1-1	1	1	2	3	3	0	0	0	0	26
55 Harlond Beverly		1-0	0-1	0-0	0	0	0	0	2	0	1	0	0	3
11 Anthony Walker		0-1	0-1	0-0	0	0	0	1	0	0	0	0	1	
15 Willie Herenton		0-0	0-0	0-0	0	0	0	0	0	0	0	0	0	-
Team		3.0	0.0	5.0	1	2	3	3	,	J	,	,	٦	-
Totals	_	17-61	8-31	16-19	7	30	37	16	58	5	5	2	5	200
#13/11 Louisville 74 • 1	•	Total	3-Ptr	FT-FTA		oun Def		PF	TP	A	то	RIL	Stil	Mir
24 Dwavne Sutton	f	4-9	0-2	1-7	0	13	13	2	9	3	2	2	1	35
33 Jordan Nwora	f	6-12	3-5	4-4	1	11	12	3	19	4	1	0	1	37
33 Steven Fnoch		4-12	0-1	4-6	3	7	10	1	12	1	0	1	ô	27
no Lamarr Kimble	g	0-4	0-0	0-0	1	1	2	1	0	0	0	0	0	21
Darius Perry	9	4-7	1-2	1-1	0	2	2	3	10	3	0	0	ō	25
	_	4-8	0-1	2-4	2	4	6	2	10	1	0	2	0	18
os Malik Williams						0	1	3	6	0	2	0	0	9
ns Malik Williams Samuell Williamson		3-3	0-0	0-1	1								0	11
		3-3 1-2	0-0 0-0	0-1 0-0	0	0	0	0	2	0	2	1	υĮ	
Samuell Williamson David Johnson							0	0	6	0	0	0	0	22
Samuell Williamson David Johnson Ryan McMahon Team		1-2 2-5	0-0 2-4	0-0	0 0	0 1 0	1	1	6	1	ō	ō	0	
10 Samuell Williamson 13 David Johnson 30 Ryan McMahon Team Totals FG % 1st Half: 16-33 48.5% 13FG % 1st Half: 5-10 50.0% FT % 1st Half: 6-9 66.7%	2nd 2nd	1-2 2-5 28-62 half: 12 half: 1 half: 6	0-0 2-4 6-15 -29 41.4 -5 20.0 -9 66.7	0-0 0-0 12-18 % Gan % Gan	0	0 1 0 39 8-62 6-15	1 48 45 40	1 16 .2%	6				2	200 leadb
Samuell Williamson Daniel Samuell Williamson Ryan McMahon Team Totals FG % 1st Half: 16-33 48.5% FG % 1st Half: 5-10 50.0% FF % 1st Half: 6-9 66.7% Officials: Matt Potter, Brent Hamprechnical fouls: Miami-None. #13 ttendance: 14980	2nd 2nd oton, 3/11	1-2 2-5 28-62 I half: 12 I half: 6 Brian O'C Louisville	0-0 2-4 6-15 -29 41.4 -5 20.0 i-9 66.7 onnell	0-0 0-0 12-18 % Gan % Gan	0 0 1 9	0 1 0 39 8-62 6-15	1 48 45 40	1 16 .2% .0% .7%	74	1	7	6	0 2 R	200 leadburn 1
10 Samuell Williamson 13 David Johnson 10 Ryan McMahon Team Totals FG % 1st Half: 16-33 48.5% 3FG % 1st Half: 5-10 50.0% FT % 1st Half: 6-9 66.7% Officials: Math Potter Brent Hamy rechnical routs: Mami-None. #1 ttendance: 14980	2nd 2nd oton, 3/11	1-2 2-5 28-62 half: 12 half: 6 Brian O'C Louisville	0-0 2-4 6-15 -29 41.4 -5 20.0 i-9 66.7 onnell -None.	0-0 0-0 12-18 % Gan % Gan	0 0 1 9	0 1 0 39 8-62 6-15 2-18	1 48 48 40 66	1 16 .2% .0% .7%	6 74 off	1	7 7	0 6	0 2 R	200 leadba
10 Samuell Williamson 13 David Johnson 10 Ryan McMahon 10	2nd 2nd oton, 3/11	1-2 2-5 28-62 half: 12 half: 6 Brian O'C Louisville	0+0 2-4 6-15 -29 41.4 -5 20.6 -9 66.7 onnell None.	0-0 0-0 12-18 % Gan % Gan	0 0 1 9	0 1 0 39 8-62 6-15	1 48 48 40 66	1 16 .2% .0% .7%	74	13	7	0 6	2 Ro	200 leadb
10 Samuell Williamson 13 David Johnson 10 David Johnson 10 Ryan McMahon Team Totals FG % 1st Half: 5-10 50.0% Ff % 1st Half: 5-10 50.0% Ff % 1st Half: 6-9 66.7% Totals Half: 5-10 So.0% Ff % 1st Half: 6-9 66.7% Totals Math Potter, florent Hangleichincal fouls: Miami-None. #12 tendence: 140 10 Score by periods Miami Miami Miam	2nd 2nd oton, 3/11	1-2 2-5 28-62 half: 12 half: 6 Brian O'C Louisville	0-0 2-4 6-15 -29 41.4 -5 20.0 i-9 66.7 onnell -None.	0-0 0-0 12-18 % Gan % Gan	0 0 1 9	0 1 0 39 8-62 6-15 2-18	1 48 48 40 66	1 16 .2% .0% .7%	6 74 off	13	7	6	2 Ro	200 leadb ebour 1

Official Basketball Box Sc Pittsburgh vs Miami 01/12/20 6:00 p.m. at Co							s						
Pittsburgh 58 • 11-5, 2-3	ACC												
	Total	3-Ptr		Ret	oounc	1s							
## Plaver	FG-FGA	FG-FGA	FT-FTA	Off	Def 1	Tot	PF	TP	Α	то	Blk	Stil	Min
00 Fric Hamilton	f 0-2	0-0	0-0	1	2	3	1	0	0	0	0	0	14
11 Justin Champagnie	f 3-16	0-4	2-2	6		11	2	8	0	1	1	3	38
os Xavier Johnson	q 1-5	0-2	2-2	1	1	2	3	4	3	4	0	1	24
02 Trey McGowens	g 6-16	1-3	5-5	Ô	3	3	2	18	7	3	0	1	39
24 Ryan Murphy	g 4-12	1-5	0-0	1	3	4	2	9	0	1	0	Ô	36
os Au'Diese Tonev	4-7	1-2	0-2	3	2	5	0	9	1	0	0	0	23
21 Terrell Brown	5-6	0-0	0-2	2	2	4	3	10	0	0	1	0	26
Team	3.0	0.0	0.0	2	0	2	,	10		2	-	۰	20
Totals	23-64	3-16	9-11	16			13	58	11	11	2	5	200
	1-0-0							50			-		
3FG % 1st Half: 1-8 12.5%		-37 40.5 -8 25.0	0% Gan	ne:	23-64 3-16 9-11	18.8	3%						ebounds 2
			70 001			01.0							
Miami 66 • 10-5, 2-3 ACC	Total	3-Ptr		Rol	nounc	4c							
## Plaver		FG-FGA	ET-ETA				PF	TP		то	BIL	CHI	Min
21 Sam Waardenburg	f 3-9	0-4	1-1	2		10	1	7	3	2	2	0	40
14 Rodney Miller		0-4	1-3	1	6	7	0	7	0	0	2	1	36
		0-0	2-2	0	2	2	5	12	4	4	0	0	19
00 Chris Lykes	7	3-9	2-2	0	1	1	1	13	1	1	0	1	40
01 DJ Vasiljevic	9	3-9	0-0	0	3		1		1	3	1	0	37
23 Kameron McGusty	g 8-12		0.0			3		19					
02 Isaiah Wong	1-2	0-0	0-2	2	1	3	1	2	0	1	0	0	10
os Harlond Beverly	3-5	0-2	0-0	0	1	1	3	6	5	3	2	1	18
Team				4	3	7				2	_	_	
Totals FG % 1st Half: 13-25 52.0%	27-51 2nd half: 14	6-24	6-10	9 ^	25		12	66	14	16	7	3	200 leadhall
		-20 55.0 -12 16.7		ne: 2		25.0							ehounds
		-7 71.4			6-10								1
Officials: Jeffrey Anderson,Pat Dris		ıckie											
Technical fouls: Pittsburgh-None. M Attendance: 6387	liami-None.												
Score by periods 1s	t 2nd Te	otal					In	0	ff	2nd	Fa	st	
Pittsburgh 2:	2 36 !	58			Points	s	Paint	T/		hance			Bench
Miami 3		56			UP UM		28 32	1		10 7	9		19 8
Last FG - UP 2nd-00:06. UM 2nd-01:09					011					l time			
Largest lead - UP None, UM by 20 2nd-							Lea	ed ch	ange	1-01			
	13:59.	for 00:42.					Lei	ed ch	ange	d - 0 t			

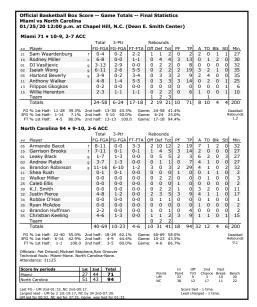
Mi	ami 63 • 10-6, 2-4 ACC													
		Total	3-Ptr			oun								
0.0				FT-FTA	Off				TP		TO	Blk		Min
21	Sam Waardenburg f	0-2	0-0	1-2	1	2	3	3	1	0	0	1	1	27
14		6-8	0-0	4-5	4	3	7	4	16	0	1	0	1	31
00		6-14	1-5	7-7	3	1	4	3	20	1	5	0	0	35
	DJ Vasiljevic 9		2-5	6-7	1	6	7	2	16	1	1	0	0	39
23		1-9	0-4	0-0	0	8	8	0	2	1	5	0	0	30
	Isaiah Wong	0-6	0-0	2-4	4	2	6	2	2	0	0	0	1	20
05		3-7	0-2	0-0	0	0	0	2	6	0	3	0	0	18
13	Filippos Gkogkos Willie Herenton	0-0	0-0	0-0	0	0	0	0	0	0	0	0	0	0+
15	Team	0-0	0-0	0-0	4	1	5	U	U	U	U	U	۷	UŦ
_	Totals	20-55	2-16	20-25			40	16	63	-	15	2	3	200
	F % 1st Half: 7-9 77.8% 2nd	d half: 13 d half: 13			ne: 2									2,1
NC	State 80 • 12-5, 3-3 ACC													
NC	State 80 • 12-5, 3-3 AC	Total	3-Ptr			oun								
NC	Player	Total FG-FGA	FG-FGA	FT-FTA	Off	Def	Tot		ТР		то	Blk		Min
##	Player DJ Funderburk r	Total FG-FGA 5-12	FG-FGA 1-2	8-11	Off 4	Def 4	Tot 8	3	19	1	2	1	0	32
## 00 15	Player DJ Funderburk f Manny Bates f	Total FG-FGA 5-12 1-1	FG-FGA 1-2 0-0	8-11 2-2	Off 4	Def 4 2	Tot 8 3	3	19 4	1	0	1 3	0	32 21
00 15 10	Player D.J Funderburk f Manny Bates f Braxton Beverly g	Total FG-FGA 5-12 1-1 2-10	FG-FGA 1-2 0-0 2-8	8-11 2-2 0-0	Off 4 1 0	Def 4 2 2	Tot 8 3 2	3 1 1	19 4 6	1 0 1	0	1 3 0	0	32 21 29
00 15 10	Player DJ Funderburk r Manny Bates r Braxton Beverly g Markell Johnson g	Total FG-FGA 5-12 1-1 2-10 4-10	1-2 0-0 2-8 1-1	8-11 2-2 0-0 1-1	Off 4 1 0	Def 4 2 2 4	Tot 8 3 2 4	3 1 1	19 4 6 10	1 0 1 4	2 0 0	1 3 0 1	0 0 0 4	32 21 29 35
00 15 10 11 24	Player DJ Funderburk f Manny Bates f Braxton Beverly 9 Markell Johnson 9 Devon Daniels 9	Total FG-FGA 5-12 1-1 2-10 4-10 7-11	1-2 0-0 2-8 1-1 1-2	8-11 2-2 0-0 1-1 0-0	Off 4 1 0 0	Def 4 2 2 4 4	Tot 8 3 2 4 2	3 1 1 1 4	19 4 6 10 15	1 0 1 4	2 0 0 1 1	1 3 0 1	0 0 0 4 2	32 21 29 35 29
00 15 10 11 24	Player DJ Funderburk r Manny Bates r Braxton Beverly g Markell Johnson g Devon Daniels g Chase Graham	Total FG-FGA 5-12 1-1 2-10 4-10 7-11 0-0	FG-FGA 1-2 0-0 2-8 1-1 1-2 0-0	8-11 2-2 0-0 1-1 0-0 0-0	Off 4 1 0 0 0	Def 4 2 2 4 2 4 2	Tot 8 3 2 4 2 0	3 1 1 1 4 0	19 4 6 10 15 0	1 0 1 4 1	2 0 0 1 1	1 3 0 1 0 0	0 0 0 4 2	32 21 29 35 29 0+
00 15 10 11 24 02	Player DJ Funderburk r Manny Bates r Braxton Beverly 9 Markell Johnson 9 Devon Daniels 9 Chase Graham Jericole Hellems	Total FG-FGA 5-12 1-1 2-10 4-10 7-11 0-0 4-7	FG-FGA 1-2 0-0 2-8 1-1 1-2 0-0 2-3	8-11 2-2 0-0 1-1 0-0 0-0 1-3	Off 4 1 0 0 0 0	Def 4 2 2 4 2 0 2	Tot 8 3 2 4 2 0 3	3 1 1 1 4 0 4	19 4 6 10 15 0	1 0 1 4 1 0 2	2 0 0 1 1 0 2	1 3 0 1 0 0	0 0 0 4 2 0	32 21 29 35 29 0+ 22
00 15 10 11 24 02 04 13	Player DJ Funderburk r Manny Bates r Braxton Beverly g Markell Johnson g Devon Daniels g Chase Graham Jericole Hellems C.J. Bryce	Total FG-FGA 5-12 1-1 2-10 4-10 7-11 0-0 4-7 3-5	FG-FGA 1-2 0-0 2-8 1-1 1-2 0-0 2-3 0-2	8-11 2-2 0-0 1-1 0-0 0-0 1-3 0-0	Off 4 1 0 0 0 0 1	Def 4 2 2 4 2 0 2	Tot 8 3 2 4 2 0 3	3 1 1 1 4 0 4 3	19 4 6 10 15 0 11 6	1 0 1 4 1 0 2 5	2 0 0 1 1 0 2	1 3 0 1 0 0 1 1	0 0 0 4 2 0 0	32 21 29 35 29 0+ 22 21
00 15 10 11 24 02 04 13 21	Player DJ Funderburk r Manny Bates r Braxton Beverly 9 Markell Johnson 9 Devon Daniels 9 Chase Graham Jericole Hellems C.J. Bryce Danny Dixon	Total FG-FGA 5-12 1-1 2-10 4-10 7-11 0-0 4-7 3-5 1-1	FG-FGA 1-2 0-0 2-8 1-1 1-2 0-0 2-3 0-2 0-0	8-11 2-2 0-0 1-1 0-0 0-0 1-3 0-0 0-0	Off 4 1 0 0 0 0 1 1	Def 4 2 2 4 2 0 2 1	Tot 8 3 2 4 2 0 3 2	3 1 1 1 4 0 4 3 3	19 4 6 10 15 0 11 6 2	1 0 1 4 1 0 2 5 0	2 0 0 1 1 0 2 1 0	1 3 0 1 0 0 1 1 1	0 0 4 2 0 0 2	32 21 29 35 29 0+ 22 21 4
00 15 10 11 24 02 04 13 21 22	Player DJ Funderburk r Manny Bates r Braxton Beverly g Markell Johnson g Devon Daniels g Chase Graham Jericole Hellems C.J. Bryce	Total FG-FGA 5-12 1-1 2-10 4-10 7-11 0-0 4-7 3-5	FG-FGA 1-2 0-0 2-8 1-1 1-2 0-0 2-3 0-2	8-11 2-2 0-0 1-1 0-0 0-0 1-3 0-0	Off 4 1 0 0 0 0 1	Def 4 2 2 4 2 0 2	Tot 8 3 2 4 2 0 3	3 1 1 1 4 0 4 3	19 4 6 10 15 0 11 6	1 0 1 4 1 0 2 5	2 0 0 1 1 0 2	1 3 0 1 0 0 1 1	0 0 0 4 2 0 0	32 21 29 35 29 0+ 22 21
00 15 10 11 24 02 04 13 21 22	Player DJ Funderburk r Manny Bates r Braxton Beverly 9 Markell Johnson 9 Devon Daniels 9 Chase Graham Jericole Hellems C.J. Bryce Danny Dixon Max Farthing	Total FG-FGA 5-12 1-1 2-10 4-10 7-11 0-0 4-7 3-5 1-1 1-1	FG-FGA 1-2 0-0 2-8 1-1 1-2 0-0 2-3 0-2 0-0 1-1	8-11 2-2 0-0 1-1 0-0 0-0 1-3 0-0 0-0 0-0	Off 4 1 0 0 0 0 1 1 1	Def 4 2 2 4 2 0 2 1 0	Tot 8 3 2 4 2 0 3 2 1	3 1 1 1 4 0 4 3 3	19 4 6 10 15 0 11 6 2	1 0 1 4 1 0 2 5 0	2 0 0 1 1 0 2 1 0 0	1 3 0 1 0 0 1 1 1 0	0 0 4 2 0 0 2 0	32 21 29 35 29 0+ 22 21 4
00 15 10 11 24 02 04 13 21 22	Player DJ Funderburk r Manny Bates r Braxton Beverly 9 Markell Johnson 9 Devon Daniels 9 Chase Graham Jericole Hellems C.J. Bryce Danny Dixon Max Farthing Pat Andree	Total FG-FGA 5-12 1-1 2-10 4-10 7-11 0-0 4-7 3-5 1-1 1-1	FG-FGA 1-2 0-0 2-8 1-1 1-2 0-0 2-3 0-2 0-0 1-1 1-1	8-11 2-2 0-0 1-1 0-0 0-0 1-3 0-0 0-0 0-0	Off 4 1 0 0 0 0 1 1 1 1 4	Def 4 2 2 4 2 0 2 1 0 0 2 2	Tot 8 3 2 4 2 0 3 2 1 0 3 6	3 1 1 1 4 0 4 3 3 0 0	19 4 6 10 15 0 11 6 2	1 0 1 4 1 0 2 5 0 0	2 0 0 1 1 0 2 1 0 0	1 3 0 1 0 0 1 1 1 0	0 0 4 2 0 0 2 0 1	32 21 29 35 29 0+ 22 21 4
00 15 10 11 24 02 04 13 21 22 31 FC 3FC Tecl	Player Di Funderburk Manny Bates F Braxton Beverly Markell Johnson Devon Daniels Chase Graham Jericole Hellems C.J. Bryce Danny Dixon Max Farthing Pat Andree Team Totals We ste Hell: 11-33 33.3% 2m.	Total FG-FGA 5-12 1-1 2-10 4-10 7-11 0-0 4-7 3-5 1-1 1-1 1-3 29-61 d half: 18 d half: 6 d half: 6	FG-FGA 1-2 0-0 2-8 1-1 1-2 0-0 2-3 0-2 0-0 1-1 1-1 9-20 1-28 64.3 1-3 1-3 1-4 1-5 1-6 1-6 1-6 1-6 1-7 1-7 1-7 1-7 1-7 1-7 1-7 1-7	8-11 2-2 0-0 1-1 0-0 0-0 1-3 0-0 0-0 0-0 1-2	Off 4 1 0 0 0 0 1 1 1 0 1 4 1 3 1 4 1 1 3	Def 4 2 2 4 2 0 2 1 0 0 2 2 2 1 0 2 2 2 1 9 9 9 9 9 9 9 9 9 9 9 9 9 9 9 9	Tot 8 3 2 4 2 0 3 2 1 0 3 6 34	3 1 1 1 4 0 4 3 3 0 0	19 4 6 10 15 0 11 6 2 3 4	1 0 1 4 1 0 2 5 0 0	2 0 0 1 1 0 2 1 0 0	1 3 0 1 0 0 1 1 0 0	0 0 0 4 2 0 0 0 2 0 0 1	32 21 29 35 29 0+ 22 21 4 0+ 7
00 15 10 11 24 02 04 13 21 22 31 FC 3FC FC Tecl Atte	Player DJ Funderburk I DJ Funderburk I Manny Bates I Manny Bates I Markell Johnson Devon Daniels Ochase Graham Jericole Hellems Ochase Graham Jericole Hellems Danny Dixon Max Farthing Pat Andree Team Totals I Markell 11:33 33.36, 7m Was 18thill 13:31 33.36, 7m Was 18thill 13:31 33.36, 7m Was 18thill 13:31 33.36, 7m Was 18thill 18thill 13:31 33.36, 7m Was 18thill 18thill 18thill 127.76, 7m Was 18thill 18thill 18thill 18thill 18thill 18thill Was 18thill 18thill 18thill Was 18thill 18thill 18thill Was 18thill 18thill Was 18thill 18thill Was 18	Total FG-FGA 5-12 1-1 2-10 4-10 7-11 0-0 4-7 3-5 1-1 1-1 1-3 29-61 di half: 18 di half: 6 di half: 5, Mike Eace-None.	FG-FGA 1-2 0-0 2-8 1-1 1-2 0-0 2-3 0-2 0-0 1-1 1-1 9-20 1-28 64.3 1-8 62.5 8es	8-11 2-2 0-0 1-1 0-0 0-0 1-3 0-0 0-0 0-0 1-2 13-19	Off 4 1 0 0 0 0 1 1 1 0 1 4 1 3 1 4 1 1 3	Def 4 2 2 4 2 0 2 1 0 0 2 2 2 1 0 2 2 2 1 9 9 9 9 9 9 9 9 9 9 9 9 9 9 9 9	Tot 8 3 2 4 2 0 3 2 1 0 3 6 34	3 1 1 1 4 0 4 3 3 0 0 0	19 4 6 10 15 0 11 6 2 3 4	1 0 1 4 1 0 2 5 0 0 0	2 0 0 1 1 0 2 1 0 0 0 7	1 3 0 1 0 0 1 1 0 0 0 7	0 0 0 4 2 0 0 2 0 0 1	32 21 29 35 29 0+ 22 21 4 0+ 7
00 15 10 11 24 02 04 13 21 22 31 FC 3FC FC Tecl Atte	Player DJ Funderburk f Manny Bates r Braxton Beverty Manny Bates r Braxton Beverty Refriell Johnson G Marker Johnson Chase Graham Jenicole Hellems C.J. Bryce Danny Dixon Max Farthtin Park Andree Totals Totals W 18th 18th: 3-10 30.0% 20.0% W 18th: 3-10 30.0% 20.0% Substitute Sub	Total FG-FGA 5-12 1-1 2-10 4-10 7-11 1-1 1-3 1-1 1-3 1-1 1-3 1-1 1-1 1-3 1-1 1-1	FG-FGA 1-2 0-0 2-8 1-1 1-2 0-0 2-3 0-2 0-0 1-1 1-1 9-20 1-28 64.3 1-3 1-3 1-4 1-5 1-6 1-6 1-6 1-6 1-7 1-7 1-7 1-7 1-7 1-7 1-7 1-7	8-11 2-2 0-0 1-1 0-0 0-0 1-3 0-0 0-0 0-0 1-2 13-19	Off 4 1 0 0 0 0 0 1 1 1 1 0 1 1 4 1 1 3 me: 2	Def 4 2 2 4 2 0 2 1 0 0 2 2 2 1 0 2 2 2 1 9 9 9 9 9 9 9 9 9 9 9 9 9 9 9 9	Tot 8 3 2 4 2 0 3 2 1 0 3 6 3 4 4 2 0 3 3 2 1 6 6 6 8 6 8 8 8 8 8 8 8 8 8 8 8 8 8 8	3 1 1 1 4 0 4 3 3 0 0	19 4 6 10 15 0 11 6 2 3 4	1 0 1 4 1 0 2 5 0 0 0	2 0 0 1 1 0 2 1 0 0	1 3 0 1 0 0 1 1 1 0 0 0 7	0 0 0 4 2 0 0 2 0 0 1	32 21 29 35 29 0+ 22 21 4 0+ 7

01/	18/20 12:00 p.m. a	t Co	ral Gab	les, Fla.	(Wats	co Ce	enter)						
#9	Florida State 83 • 1	6-2,	6-1 AC	cc									
			Total	3-Ptr			ounds						
8.8	Player			FG-FGA					TP		O Blk		
01	RaiQuan Gray	f	1-2	0-0	0-0	1	2 3	4	2	0	2 0	2	14
10	Malik Osborne	f	2-4	0-1	2-3	1	4 5	3	6		0 1	1	31
03	Trent Forrest	9	4-9	0-0	4-4	2	1 3	1	12	5	3 1	2	39
23	M.J. Walker	9	6-15	4-9	3-3	0	0 0	3	19	2	1 1	1	23
24	Devin Vassell	9	9-16	2-5	3-4	3	8 11	1	23		4 2	3	37
00	RayQuan Evans		1-4	1-2	1-2	1 2	0 1	2	10	4	0 0	0	12
02	Anthony Polite Patrick Williams		0-4	2-6 0-2	0-0 2-2	0	2 2	3	2	1	2 4	1	17
11	Nathanael Jack		0-0	0-2	0-0	0	0 0	1	0	0	1 0	0	1/
15	Dominik Oleiniczak		1-2	0-0	0-0	0	0 0	0	2		0 1	0	9
31	Wyatt Wilkes		1-4	1-3	0-0	0	1 1	1	3		0 0	0	11
31	Team		1-4	1-3	0-0	3	2 5		- 1		1		11
_	Totals		29-69	10-28	15-18		23 36	20	83	21 1	6 10	15	225
	% 1st Half: 12-30 40.09	. 20.	d half: 1	3-33 39.4	1% OT:	4-6	66.79			20 60	42.09		Deadhall
	% 1st Half: 4-11 36.49			i-14 35.7		1-3	33.39				35.79		ebounds
FT	% 1st Half: 3-6 50.09	6 2n	d half:	7-7 100	0.0 OT:	5-5	100.	0 G	ame:	15-18	83.39	6	3
	ami 79 • 10-7, 2-5 A	~											
MIG	iiii 79 ♥ 10-7, 2-5 A	cc	Total	3-Ptr		Reb	ounds						
	Player		FG-FGA	FG-FGA	FT-FTA	Off t	Def Tot	PF	TP	АТ	O Blk	Stl	Min
21	Sam Waardenburg	f	3-9	0-2	1-2	3	8 11	4	7	1	0 1	1	41
14	Rodney Miller	с	2-4	0-0	0-0	3	5 8	4	4	0	1 0	0	25
00	Chris Lykes	9	9-18	6-10	0-3	0	0 0	1	24		6 2	1	42
01	DJ Vasiljevic	g	6-11	4-6	3-3	0	3 3	1	19	1	2 0	2	40
23	Kameron McGusty	q	6-10	0-2	3-5	0	1 1	2	15		4 0	1	36
	Isaiah Wong		0-0	0-0	0-0	0	2 2	0	0		2 0	0	2
05	Harlond Beverly		3-7	1-2	1-2	1	2 3	4	8		5 0	2	26
11	Anthony Walker Team		0-3	0-2	2-2	2	1 3	2	2	0	1 1	0	13
_	Totals		29-62	11-24	10-17			18	79	13 2	24 4	7	225
												- 1	
	% 1st Half: 11-29 37.99 % 1st Half: 4-11 36.49		d half: 1- d half: 5	4-27 51.9 i-10 50.0		4-6 2-3	66.79				46.89		Deadball ebounds
	% 1st Half: 4-8 50.09			6-9 66.7		0-0	0.09				58.89		3
	ials: Mike Roberts, Tony Her inical fouls: #9 Florida Stati												
	ndance: 6212	E-IVOII	e. Mailli	wone.									
Sco	re by periods	1st	2nd O	T Total	7			In	01	¥ 2	nd Fa	st	
	Florida State	31	38 1	4 83	7		Points	Paint	T/		nce Bn		Bench
Mian	ni	30	39 1	79			FSU UM	30 28	2:		7 1 9 1		21 10
Lart					_				-				
	FG - FSU OT-00:13, UM OT-00							S	core ti	ed - 6 t	imes.		

Official Basketball Box Score -- Game Totals -- Final Statistics #9 Florida State vs Miami

Mia	icial Basketball Box : ami vs #8 Duke /21/20 9:00 p.m. at								1)					
Mi	ami 59 • 10-8, 2-6 A	сс												
			Total	3-Ptr		Ret	ounds							
	Plaver		FG-FGA	FG-FGA	FT-FTA	Off	Def To	t PF	TP	A	то	Blk	Sti	Min
21	Sam Waardenburg	f	0-2	0-1	0-0	2		5 0	0	2	0	0	2	29
14	Rodnev Miller		4-8	0-0	5-6	4	9 1		13	0	1	0	0	27
00	Chris Lykes	9	3-13	1-4	2-2	0		1 1	9	0	1	0	1	26
01	DJ Vasilievic	9	5-11	2-6	0-0	0	3	3 0	12	0	3	0	0	28
23	Kameron McGustv	9	3-10	1-3	6-6	ő		4 1	13	1	3	0	1	27
	Isaiah Wong	9	2-7	0-0	4-6	1		1 1	8	0	1	0	2	15
05	Harlond Beverly		0-6	0-3	0-0	ı		2 2	0	3	3	0	ñ	21
11	Anthony Walker		1-3	0-1	2-2	3		4 2	4	0	0	1	1	24
13	Filippos Gkogkos		0-0	0-0	0-0	ő		0 0	0	0	0	ô	Ô	1
15	Willie Herenton		0-0	0-0	0-0	0		0 0	0	0	1	0	0	2
15	Team		0-0	0-0	0-0	1		5	- 0	- 0	-	0	0	- 4
_	Totals		18-60	4-18	19-22			5 10	59	6	13	1	7	200
						•			25		13	-		
FT	6 % 1st Half: 10-36 27.8% 6 % 1st Half: 1-10 10.0% 7 % 1st Half: 3-4 75.0% Duke 89 • 16-3, 6-2	6 2nd	half: 16	-8 37.5 -18 88.9	5% Gan	ne:	8-60 3 4-18 2 9-22 8	22.2%						Deadball ebounds 3
			Total	3-Ptr		Ret	ounds							
	Player		FG-FGA	FG-FGA	FT-FTA	Off	Def To	t PF	TP	A	то	Blk	Stl	Min
21	Matthew Hurt	f	8-11	4-7	2-3	1	5 (5 3	22	1	0	3	0	24
01	Vernon Carev	c	3-9	0-1	5-7	1		5 3	11	3	1	0	0	24
12	Cassius Stanley	g	4-10	1-4	0-0	1	0	1 3	9	2	3	0	0	31
03	Tre Jones	9	6-13	2-4	2-2	0	6 (5 1	16	6	1	0	1	35
14	Jordan Goldwire	9	2-3	0-1	0-0	3		5 3	4	5	0	0	2	34
12	Javin DeLaurier		2-2	0-0	1-1	2		9 3	5	0	4	2	0	14
13	Joev Baker		3-8	3-5	0-0	1		5 5	9	0	0	0	0	12
15			4-5	0-1	0-0	0	0 (0 0	8	0	1	0	1	5
41	lack White		2-3	1-2	0-0	0		1 2	5	0	ô	2	1	18
50	Justin Robinson		0-0	0-0	0-0	0		1 0	0	1	0	0	Ô	2
51	Mike Buckmire		0-0	0-0	0-0	0	0 (0 0	0	0	0	0	0	1
	Team					0	2 :	2						
_	Totals		34-64	11-25	10-13	9	30 3		89	18	10	7	5	200
3FC FT	6 % 1st Half: 17-33 51.5% 6 % 1st Half: 9-17 52.9% 7 % 1st Half: 5-7 71.4% cials: Ted Valentine, Jeff And	6 2nd 6 2nd lerson,	I half: 5 Roger Ay	-8 25.0 -6 83.3	0% Gan	ne: 1	4-64 5 1-25 4 0-13 7	4.0%						Deadball ebounds 1
Atte	ndance: 9314	1st		otal				In		,	2nd	E-	et	
Mia		24		59			Points	Pain	t T/	0 0	hano	e Br	sak	Bench
	Duke	48		39			UM	18	1		7		1	12
Last	FG - UM 2nd-02:31, DUKE 2nd est lead - UM None, DUKE by 3 ed for 00:00. DUKE led for 39:	1-00:31 3 2nd-	08:22.		4.		DUKE		Ecore t Lead ch	ied -		15.		27

BOX SCORES



Official Basketball Box	Scor	e Ga	me Tota	ıls Fi	nal :	Stati	stics					
Virginia Tech vs Miami 01/28/20 8:00 pm at C	oral	Gables	, Fla. (\	Vatsco	Cen	ter)						
Virginia Tech 61 • 14-7	7 5-5	. ACC										
*ga .cc 01 - 14 .	, , ,	Total	3-Ptr		Ref	nound	İs					
## Player		FG-FG4	IFG-FGA	FT-FTA	Off	Dof T	ot PF	TP	Α	то і	Blk S	tl Min
02 Landers Nolley II	f	6-15	2-6	0-0	1	4	5 3	14	2	1		1 27
14 P.J. Horne	f	2-7	2-3	0-0	1	3	4 2	6	1	1		1 37
03 Wahissa Bede	9	0-5	0-1	1-4	1	1	2 1	1	8	6		2 37
04 Nahiem Allevne	9	3-4	1-2	0-0	0	2	2 2	7	0	0		1 17
23 Tyrece Radford	q	10-13	0-0	4-5	3	5	8 4	24	1	1		3 27
00 Hunter Cattoor	,	2-3	2-3	0-0	1	3	4 3	6	1	0		1 24
01 Isajah Wilkins		1-8	1-5	0-0	0	1	1 0	3	1	0	0	2 13
15 Talen Cone		0-2	0-2	0-0	0	2	2 3	0	0	1		0 15
21 John Otiako		0-2	0-0	0-0	0	ĩ	1 1	0	0	1		0 3
Team		1	1 .	- 0	0	2	2	Ŭ	Ŭ	1	-	1
Totals		24-59	8-22	5-9	7	24 3	31 19	61	14	12	5 1	1 200
FG % 1st Half: 9-26 34.69		half: 1	5-33 45 5	· · ·	ne: 7	4 50	40.7%					Deadball
3FG % 1st Half: 9-26 34.69 3FG % 1st Half: 4-9 44.49			5-33 45.5 I-13 30.8		ne: 2		36.4%					Rebounds
FT % 1st Half: 3-3 100.			2-6 33.3			5-9	55.6%					2
Miami 71 • 11-9, 3-7 A	CC											
		Total	3-Ptr			ound						
## Player		FG-FGA	FG-FGA	FT-FTA	Off	Def T	ot PF	TP	Α	TO I	Blk S	tl Min
21 Sam Waardenburg	f	3-4	1-1	2-3	0	6	6 2	9	1	2		1 33
14 Rodney Miller	c	5-6	0-0	1-1	1	7	8 3	11	0	2		0 26
01 DJ Vasiljevic	g	7-16	2-8	2-4	0	7	7 1	18	1	2		1 37
02 Isaiah Wong	9	3-7	1-2	3-3	1	0	1 1	10	1	1		0 29
os Harlond Beverly	9	4-8	1-1	4-4	0	4	4 2	13	6	4		3 31
04 Keith Stone		0-3	0-1	0-0	0	1	1 1	0	0	0		0 9
11 Anthony Walker		3-6	0-0	1-1	2	2	4 1	7	0	0		0 13
23 Kameron McGusty		1-3	1-2	0-0	1	1	2 1	3	1	4	0	0 22
Team					1	2	3			1		
Totals		26-53	6-15	13-16	6	30 3	36 12	71	10	16	4	5 200
FG % 1st Half: 16-28 57.19	6 2nd	half: 1	n-25 4n r	196 Gan	ne: 7	6-53	49.1%					Deadhall
3FG % 1st Half: 4-8 50.09			2-7 28.6		ne:		40.0%					Rebounds
FT % 1st Half: 8-9 88.99	6 2nd	half:	5-7 71.4	1% Gan	ne: 1	3-16	81.3%					0
Officials: Clarence Armstrong.A	1 Do	ni Brian	Dorcou									
Technical fouls: Virginia Tech-N												
Attendance: 5197												
	_											
Score by periods	1st 25		otal			Points	In Paint	. T		2nd	Fast Break	Bench
Virginia Tech	44		61 71			VT	24	1	9	10	4	9
Miami	44	21	/1			UM	36	1	8	13	8	10
Last FG - VT 2nd-00:27. UM 2nd-00	1-05							icore t	ied - 3	times		
Largest lead - VT by 3 1st-16:13, U	M by 2								nangeo			
VT led for 01:55. UM led for 36:21.	Game	was tied	for 01:44.									

02/02/20 12:00 p.m. at		tsburgh	(Peter	sen Ev	ents	Cer	ntei	-)						
Miami 57 • 11-10, 3-8 A	cc	Total	3-Ptr		Rot	noun	de							
## Player			FG-FGA	FT-FTA		Def		PF	TP	Α	TO	RII	Stil	Min
21 Sam Waardenburg	f	1-6	0-4	3-4	1	4	5	0	-5	2	2	1	0	37
14 Rodnev Miller		6-9	0-0	4-4	2	2	4	3	16	1	2	1	2	33
01 DJ Vasilievic	a	3-11	0-4	4-5	1	8	9	1	10	1	2	0	0	39
02 Isajah Wong	a	5-6	2-2	3-4	1	1	2	4	15	0	3	1	1	39
os Harlond Beverly	9	4-12	1-7	2-2	0	5	5	4	11	2	2	0	0	35
04 Keith Stone		0-4	0-4	0-0	1	2	3	1	0	1	1	1	1	14
11 Anthony Walker		0-1	0-1	0-0	1	1	2	1	0	0	1	0	0	6
15 Willie Herenton		0-0	0-0	0-0	0	0	0	1	0	0	0	0	0	0+
Team					0	1	1							
Totals		19-49	3-22	16-19	7	24	31	15	57	7	13	4	4	203
3FG % 1st Half: 2-10 20.0% FT % 1st Half: 2-4 50.0% Pittsburgh 62 • 14-8, 5-	2n		-12 8.3 I-15 93.3		ne: 1		84						R	eboun 2
			3-Ptr FG-FGA			Def		PF	трІ		TO		1	
## Player	f	2-2	0-0	0-0	Off O	Der 1	101	1	4	A 1	0	U BIK	StI	Min 14
00 Eric Hamilton 11 Justin Champagnie	f	3-9	0-0	3-4	5	4	9	4	9	2	1	0	1	37
11 Justin Champagnie 11 Xavier Johnson		6-18	1-7	0-0	1	1	2	1	13	6	2	0	3	39
02 Trev McGowens	9	5-16	3-10	4-4	0	4	4	2	17	4	4	0	0	34
os Au'Diese Toney	9	6-15	1-5	2-3	5	5	10	2	15	0	0	0	2	40
04 Gerald Drumgoole Jr.	,	0-0	0-0	0-0	0	1	1	0	0	0	0	0	0	3
12 Abdoul Karim Couliba		1-3	0-0	0-0	1	0	1	0	2	0	0	0	ō	10
21 Terrell Brown		1-3	0-0	0-0	3	3	6	3	2	0	1	1	0	16
31 Onyebuchi Ezeakudo Team		0-0	0-0	0-0	0	2	2	0	0	2	1 2	0	0	7
Totals		24-66	5-23	9-11	17	23	40	13	62	15	11	1	6	200
FG % 1st Half: 13-28 46.4% 3FG % 1st Half: 2-7 28.6% FT % 1st Half: 5-7 71.4% Officials: Jeffrey Clark, Ted Valent Technical fouls: Miami-Anthony Nattendance: 9759	2n 2n ine,	lames Bre	-16 18.8 I-4 100 eding	1% Gan 0.0 Gan	ne: 2 ne: : ne: !	5-23	21	.4% .7% .8%						Deadba ebound 3,1
	1st		otal			Point	_	In Paint	Of T/		2nd	Fa	st	Bench
	24 33		57			UM	>	28	6		12			0
Pittsburgh	55	29 (02			PIT		34	2	2	8	1)	4
ast FG - UM 2nd-01:55. PIT 2nd-00		10 1st-05:4								ed - 4	4 time			

NC State 83 • 15-8, 6-6													
NC State 65 • 15-6, 6-6	ACI	Total	3-Ptr		Reh	ounc	le						
## Plaver			FG-FGA	CT.CTA				- ТР	١.	то	DIL	StI	Min
no D1 Funderburk	f	1-3	0-1	0-0	011 1	2		2 2	0	1	0	1	14
15 Manny Bates	f	5-5	0-1	0-0	4	3		3 10	1	1	4	2	29
11 Markell Johnson	q	6-12	0-0	7-8	1	4		1 19		4	0	0	36
13 C.J. Bryce	9	8-16	2-6	4-5				1 22	0	4	1	1	39
24 Devon Daniels	9	5-14	3-6	1-1	1	3		14	2	4	0	î	36
2 Chase Graham	,	0-0	0-0	0-0	0	0	0) (0	0	0	1	1
o Braxton Beverly		5-9	4-7	0-0	0	2		2 14	1	2	0	2	29
21 Danny Dixon		1-1	0-0	0-1	0	0		3 2		0	0	0	3
31 Pat Andree		0-2	0-2	0-0	0	1	1	2 0	0	0	0	0	13
Team					2	1	3			1			
Totals		31-62	9-22	12-17	9	26	35 2	83	16	17	5	8	200
FT % 1st Half: 6-10 60.0%	2n		i-7 85.7	1% Gar	ne: 9	1-22 2-17	50.09 40.99 70.69	6				R	ebounds 2
FT % 1st Half: 6-10 60.0% Miami 72 • 11-11, 3-9 A	2n	d half: 6		1% Gar 1% Gar	ne: 9 ne: 1	0-22 2-17 ounc	40.99 70.69	6	ΙA	то	Blk	R	ebounds 2
FT % 1st Half: 6-10 60.0% Miami 72 • 11-11, 3-9 A Player	2n	d half: 6	i-7 85.7	1% Gar 1% Gar	ne: 9 ne: 1	0-22 2-17 ounc	40.99 70.69 Is	6	A	TO 1	Blk 0	R	ebounds 2
FT % 1st Half: 6-10 60.0% Miami 72 • 11-11, 3-9 A *** Player *** Sam Waardenburg	2ni	Total	3-Ptr FG-FGA	% Gar % Gar	ne: 9 ne: 1 Reb	0-22 2-17 ound	40.99 70.69 Is Fot P	6 6 F TP	0			Sti	ebounds 2
FT % 1st Half: 6-10 60.0% Miami 72 • 11-11, 3-9 A ## Player 11 Sam Waardenburg 14 Rodney Miller	2ni	Total FG-FGA	3-Ptr FG-FGA 0-0	% Gar % Gar FT-FTA 3-6 1-4 1-2	Reb Off I	0 ounc 0 ounc	40.99 70.69 Is Fot P	F TP B 5 D 5 4 18	0 0 1	1 2	0 1 0	Stl 0 2 1	Min 23 21 40
FT % 1st Half: 6-10 60.0% Miami 72 • 11-11, 3-9 A Player Sam Waardenburg Rodney Miller D Vasiljevic	ACC f	Total FG-FGA 1-2 2-6	3-Ptr FG-FGA 0-0 0-0	% Gar % Gar FT-FTA 3-6 1-4	Reb Off I	0 ounc 0 ounc 0 ounc 0 ounc 0 ounc 0 ounc	40.99 70.69 Is Fot P	F TP 3 5	0 0 1 2	1 2 2	0	Sti 0 2	Min 23 21
Miami 72 • 11-11, 3-9 A ### Player Sam Waardenburg Rodney Miller D J Vasiljevic I Sala Wong	ACC f	Total FG-FGA 1-2 2-6 7-22 3-8 7-12	3-Ptr FG-FGA 0-0 0-0 3-14 1-2 1-6	% Gar % Gar FT-FTA 3-6 1-4 1-2	Reb Off I 1 3 0 1 2	0 ounc 0 ounc	40.99 70.69 Is Fot P 7 3 6 7	F TP B 5 D 5 H 18 B 12 L 20	0 0 1 2 3	1 2 2 5	0 1 0 0	Sti 0 2 1 3 1	Min 23 21 40 39 40
FT % 1st Half: 6-10 60.0% Miami 72 • 11-11, 3-9 A Player Sam Waardenburg A Rodney Miller D Vasiljevic Isaiah Wong Harlond Beverly Kelth Stone	ACC f c	Total FG-FGA 1-2 2-6 7-22 3-8 7-12 1-5	3-Ptr FG-FGA 0-0 0-0 3-14 1-2 1-6 0-1	% Gar % Gar 3-6 1-4 1-2 5-6 5-6 4-4	Reb Off I 3 0 1 2	ounc Def 1 6 0 6 1	40.99 70.69 Is Fot P 7 3 6 7	F TP 3 5 5 1 1 18 3 12 1 20 3 6	0 0 1 2 3	1 1 2 2 5	0 1 0 0 0	Stl 0 2 1 3 1 2	Min 23 21 40 39 40 15
FT % 1st Half: 6-10 60.0% Miami 72 • 11-11, 3-9 A Player 11 Sam Waardenburg 14 Rodney Miller 10 DJ Vasiljevic 22 Isaiah Wong 15 Harlond Beverly 16 Keith Stone 11 Anthony Walker	ACC f c	Total FG-FGA 1-2 2-6 7-22 3-8 7-12 1-5 3-5	3-Ptr FG-FGA 0-0 0-0 3-14 1-2 1-6 0-1 0-0	% Gar % Gar 3-6 1-4 1-2 5-6 5-6 4-4 0-0	Reb Off I 3 0 1 2 0 3	0 0 0 6 0 6 1 1 4	40.99 70.69 Is Fot P 7 3 6 7 3	F TP 3 5 5 18 4 18 3 12 1 20 3 6 3 6	0 0 1 2 3 1	1 2 2 5 1	0 1 0 0 0 0	Stl 0 2 1 3 1 2 1	Min 23 21 40 39 40 15 21
FT % 1st Half: 6-10 60.0% Miami 72 • 11-11, 3-9 A Is Sam Waardenburg Rodney Miller D J Vasiljevic I Isalah Wong Harlond Beverly Keith Stone Harlony Walker S Willie Herenton	ACC f c	Total FG-FGA 1-2 2-6 7-22 3-8 7-12 1-5	3-Ptr FG-FGA 0-0 0-0 3-14 1-2 1-6 0-1	% Gar % Gar 3-6 1-4 1-2 5-6 5-6 4-4	Reb Off I 1 3 0 1 2 0 3	0 0 0 0 0 0 0 0 0 0 0 0 0 0 0 0 0 0 0	40.95 70.65 Is Fot P 7 3 6 7 3 1 7	F TP 3 5 5 1 1 18 3 12 1 20 3 6	0 0 1 2 3 1	1 1 2 2 5 1 1	0 1 0 0 0	Stl 0 2 1 3 1 2	Min 23 21 40 39 40 15
FT % 1st Half: 6-10 60.0% Miami 72 • 11-11, 3-9 A Player Sam Waardenburg A Rodney Miller D Vasiljevic Isaiah Wong Harlond Beverly Kelth Stone	ACC f c	Total FG-FGA 1-2 2-6 7-22 3-8 7-12 1-5 3-5	3-Ptr FG-FGA 0-0 0-0 3-14 1-2 1-6 0-1 0-0 0-0	% Gar % Gar 3-6 1-4 1-2 5-6 5-6 4-4 0-0	Reb Off I 3 0 1 2 0 3 0 5	00000000000000000000000000000000000000	40.99 70.69 Is Fot P 7 3 6 7 3	F TP 3 5 5 18 3 12 1 20 3 6 3 6 0 0	0 0 1 2 3 1 0	1 2 2 5 1	0 1 0 0 0 0	Stil 0 2 1 3 1 2 1 0	Min 23 21 40 39 40 15 21 1
FT % 1st Hatf. 6-10 60.0% Miami 72 • 11-11, 3-9 Å F Player 22 Sam Waardenburg 34 Rodney Miller 31 DI Vasiljevic 35 Harlond Beverly 36 Keith Stone 11 Anthony Walker 55 Willie Herenton Team Totals Totals 67 % 1st Hatf. 13-30 43.3%	f c g g g g	Total FG-FGA 1-2 2-6 7-22 3-8 7-12 1-5 3-5 0-0 24-60 thalf: 11	3-Ptr FG-FGA 0-0 0-0 3-14 1-2 1-6 0-1 0-0 0-0	FT-FTA 3-6 1-4 1-2 5-6 5-6 4-4 0-0 0-0	Reb Off I 1 3 0 1 2 0 3 0 5	0 0 0 0 0 0 0 0 0 0 0 0 0 0 0 0 0 0 0	40.95 70.65 Is Fot P 7 3 6 7 3 1 7 0 6	F TPF 3 50 50 50 188 120 188 63 66 60 0	0 0 1 2 3 1 0	1 1 2 2 5 1 1 0	0 1 0 0 0 0 1	Stil 0 2 1 3 1 2 1 0 0 10 10	Min 23 21 40 39 40 15 21 1 200 Deadball ebounds
FT % 1st hait: 6-10 60.0% Miami 72 • 11-11, 3-9 Å *** Player* 12 Sam Waardenburg 13 Sam Waardenburg 14 Rodney Miller 10 JV Aslijevic 23 Isaiah Wong 15 Harlond Beverly 16 Keith Stone 15 Anthony Walker 15 Willie Herenton Team Totals Totals 6 % 1st Haif: 13-30 43.3%	f c g g g g	Total FG-FGA 1-2 2-6 7-22 3-8 7-12 1-5 3-5 0-0 24-60 d half: 11 d half: 4-	3-Ptr FG-FGA 0-0 0-0 3-14 1-2 1-6 0-1 0-0 5-23	FT-FTA 3-6 1-4 1-2 5-6 4-4 0-0 0-0 19-28	Reb Off I 1 3 0 1 2 0 3 0 5 15	0 0 0 0 0 0 0 0 0 0 0 0 0 0 0 0 0 0 0	40.95 70.65 Is Fot P 7 3 6 7 7 0 6 40 1	F TP 3 5 5 5 4 18 3 12 1 20 6 6 6	0 0 1 2 3 1 0	1 1 2 2 5 1 1 0	0 1 0 0 0 0 1	Stil 0 2 1 3 1 2 1 0 0 10 10	Min 23 21 40 39 40 15 21 1
"F" % is that: 6-10 60.0% Miami 72 • 11-11, 3-9 Å se Player Sam Waardenburg Sam Waardenb	f c g g g g	Total FG-FGA 1-2 2-6 7-22 3-8 7-12 1-5 3-5 0-0 24-60 14 half: 14 h	3-Ptr FG-FGA 0-0 0-0 3-14 1-2 1-6 0-1 0-0 0-0 5-23 -30 36.7 17 23.5 1-16 87.5	FT-FTA 3-6 1-4 1-2 5-6 5-6 4-4 0-0 0-0 19-28 Gar % Gar	Reb Off I 1 3 0 1 2 0 3 0 5 15 ne: 24 ne: 5 ne: 19	0 0 6 6 1 1 4 0 1 25 4-60 i-23 9-28	40.95 70.65 Is Fot P 7 3 6 7 3 1 7 0 6 40.05 21.75	F TP 3 5 5 5 4 18 3 12 1 20 6 6 6	0 0 1 2 3 1 0	1 1 2 2 5 1 1 0	0 1 0 0 0 0 1	Stil 0 2 1 3 1 2 1 0 0 10 10	Min 23 21 40 39 40 15 21 1 200 Deadball ebounds
"F" % is Haif. 6-10 60.0% Miami 72 • 11-11, 3-9 Å *** Player 11 Sam Waardenburg 12 Sam Waardenburg 13 Sam Waardenburg 14 Rodney Miller 10 10 Vasiljevic 21 Saiah Wong 15 Harlond Beverly 16 Keith Stone 11 Anthony Walker 17 Class Heith 17 Class Heith 18 Class Haif. 13-30 43.3% 17 Willer Herston 18 Willer	f c g g g g	Total FG-FGA 1-2 2-6 7-22 3-8 7-12 1-5 3-5 0-0 24-60 14 half: 14 h	3-Ptr FG-FGA 0-0 0-0 3-14 1-2 1-6 0-1 0-0 0-0 5-23 -30 36.7 17 23.5 1-16 87.5	FT-FTA 3-6 1-4 1-2 5-6 5-6 4-4 0-0 0-0 19-28 Gar % Gar	Reb Off I 1 3 0 1 2 0 3 0 5 15 ne: 24 ne: 5 ne: 19	0 0 6 6 1 1 4 0 1 25 4-60 i-23 9-28	40.95 70.65 Is Fot P 7 3 6 7 3 1 7 0 6 40.05 21.75	F TP 3 5 5 5 4 18 3 12 1 20 6 6 6	0 0 1 2 3 1 0	1 1 2 2 5 1 1 0	0 1 0 0 0 0 1	Stil 0 2 1 3 1 2 1 0 0 10 10	Min 23 21 40 39 40 15 21 1 200 Deadball ebounds
FT % 1st Half: 6-10 60.0% Miami 72 • 11-11, 3-9 Å ### Player 21 Sam Waardenburg 14 Rodney Miller 15 D Vasiljevic 22 Isalah Wong 25 Harlond Beverly 36 Keith Stone 11 Anthony Walker 15 Willie Herenton Team Totals 76 % 1st Half: 13-30 43.3% 376 % 1st Half: 15-12 41.7%	f c g g g g	Total FG-FGA 1-2 2-6 7-22 3-8 7-12 1-5 3-5 0-0 24-60 d half: 11 half: 4-d half: 14 on, Ron Greerly. Miar	3-Ptr FG-FGA 0-0 0-0 3-14 1-2 1-6 0-1 0-0 0-0 5-23 -30 36.7 17 23.5 1-16 87.5	FT-FTA 3-6 1-4 1-2 5-6 5-6 4-4 0-0 0-0 19-28 Gar % Gar	Reb Off I 1 3 0 1 2 2 0 3 0 5 15 15 ne: 24 ne: 5 ne: 19 TE	0 0 6 6 1 1 4 0 1 25 4-60 i-23 9-28	40.94 70.64 15 Fot P 7 3 6 7 3 1 7 7 0 6 40 1 40.04 67.94	F TP	0 0 1 2 3 1 0 0	1 1 2 2 5 1 1 0	0 1 0 0 0 0 0 1 0	Stil 0 2 1 3 1 1 2 1 0 0 10 R	Min 23 21 40 39 40 15 21 1 200 Deadball ebounds

Mia	icial Basketball Box S ami vs #8 Florida Stat	te												
	/08/20 12:00 p.m. at			e, Fla.	(Donal	d L. 1	Tucke	r CC)						
Mia	ami 81 • 11-12, 3-10	ACC												
			Total	3-Ptr			ounds							
	Player			FG-FGA					TP		TO		StI	
04	Keith Stone	f	2-5	1-3	1-2	2	1 3		6	0	2	0	2	29
21	Sam Waardenburg	- f	4-4	1-1	6-6	1	2 3		15	1	0	0	1	30
01	D3 Vasiljevic	9	5-13	2-8	0-0	2	1 3		12	2	0	0	0	30
	Isaiah Wong	9	8-12	2-2 0-2	5-6 8-10	0	1 1		23	1	6	0	0	29 28
05	Harlond Beverly	9	3-13	2-3	0-0	0	1 1			0	3	0	1	28
00	Chris Lykes Anthony Walker		0-3	0-2	0-0	1	4 5	2	8	2	0	1	1	21
13	Filippos Gkogkos		0-3	0-2	0-0	1	0 1		0	0	0	0	0	21
15	Willie Herenton		1-2	0-0	1-1	0	0 0		3	0	0	0	1	2
23	Kameron McGusty		0-2	0-2	0-0	0	2 2		0	1	1	0	Ô	8
23	Team		0 2	0 2		1	5 5		-				-	
	Totals		26-64	8-24	21-25	9	15 24	17	81	8	13	- 1	- 6	200
	6 % 1st Half: 16-31 51.6% 6 % 1st Half: 4-10 40.0%		half: 10			ne: 2		0.6%						Deadball ebound:
	% 1st Half: 11-12 91.7%		half: 10				1-25 8							3,1
	Player		Total FG-FGA	3-Ptr FG-FGA	FT-FTA		ounds Def To	PF	TP	Α	то	Blk	StI	Min
01	RaiQuan Gray	r	FG-FGA 1-3	FG-FGA 0-0	0-0	Off 0	Def To	1	2	1	0	0	0	12
01 10	RaiQuan Gray Malik Osborne	f	FG-FGA 1-3 2-3	FG-FGA 0-0 2-2	0-0 0-0	Off I	0ef To 4 4 2 3	1 2	2 6	1	0	0	0	12 12
01 10 03	RaiQuan Gray Malik Osborne Trent Forrest	f	FG-FGA 1-3 2-3 3-6	0-0 2-2 0-1	0-0 0-0 4-4	Off 0 1 2	9 4 4 2 3 4 6	1 2 1	2 6 10	1 0 6	0	0	0 0 2	12 12 23
01 10 03 23	RaiQuan Gray Malik Osborne Trent Forrest M.J. Walker	9	FG-FGA 1-3 2-3 3-6 4-10	0-0 2-2 0-1 2-4	0-0 0-0 4-4 4-4	0 1 2 0	2 3 4 6 1 1	1 2 1	6 10 14	1 0 6 2	0 0 3 2	0 0 0	0 0 2	12 12 23 30
01 10 03 23 24	RaiQuan Gray Malik Osborne Trent Forrest M.J. Walker Devin Vassell	f	1-3 2-3 3-6 4-10 5-9	0-0 2-2 0-1 2-4 1-4	0-0 0-0 4-4 4-4 2-2	Off 0 1 2 0 2	0ef To 4 4 2 3 4 6 1 1	1 2 1 4	6 10 14 13	1 0 6 2 3	0 0 3 2	0 0 0 0	0 0 2 1	12 12 23 30 24
01 10 03 23 24 00	RaiQuan Gray Malik Osborne Trent Forrest M.J. Walker Devin Vassell RayQuan Evans	9	1-3 2-3 3-6 4-10 5-9 3-5	0-0 2-2 0-1 2-4 1-4 1-1	0-0 0-0 4-4 4-4 2-2 1-2	Off I	0ef To 4 4 2 3 4 6 1 1 3 5 2 4	1 2 1 4 1	6 10 14 13 8	1 0 6 2 3	0 0 3 2 1 0	0 0 0 0	0 2 1 0	12 12 23 30 24 17
01 10 03 23 24 00	RaiQuan Gray Malik Osborne Trent Forrest M.J. Walker Devin Vassell RayQuan Evans Anthony Polite	9	FG-FGA 1-3 2-3 3-6 4-10 5-9 3-5 1-2	FG-FGA 0-0 2-2 0-1 2-4 1-4 1-1 0-1	0-0 0-0 4-4 4-4 2-2 1-2 0-0	Off I	0ef To 4 4 2 3 4 6 1 1 3 5 2 4	1 2 1 4 1 0	2 6 10 14 13 8	1 0 6 2 3 3	0 0 3 2 1 0 3	0 0 0 0 1 0	0 2 1 0 0	12 12 23 30 24 17
01 10 03 23 24 00 02 04	RaiQuan Gray Malik Osborne Trent Forrest M.J. Walker Devin Vassell RayQuan Evans Anthony Polite Patrick Williams	9	FG-FGA 1-3 2-3 3-6 4-10 5-9 3-5 1-2 5-9	FG-FGA 0-0 2-2 0-1 2-4 1-4 1-1 0-1 2-3	0-0 0-0 4-4 4-4 2-2 1-2 0-0 2-2	Off I 0 1 2 0 2 2 2 1 3	2 3 4 6 1 1 1 3 5 2 4 7 8 2 5	1 2 1 4 1 0 1	2 6 10 14 13 8 2 14	1 0 6 2 3 3 0	0 0 3 2 1 0 3 3	0 0 0 0 1 0 0	0 0 2 1 0 0	12 12 23 30 24 17 17 20
01 10 03 23 24 00 02 04 05	RaiQuan Gray Malik Osborne Trent Forrest M.J. Walker Devin Vassell RayQuan Evans Anthony Polite Patrick Williams Balsa Koprivica	9	FG-FGA 1-3 2-3 3-6 4-10 5-9 3-5 1-2 5-9 1-3	FG-FGA 0-0 2-2 0-1 2-4 1-4 1-1 0-1 2-3 0-0	0-0 0-0 4-4 4-4 2-2 1-2 0-0 2-2 1-1	Off I	2 3 4 6 1 1 3 5 2 4 7 8 2 5 4 5	1 2 1 4 1 0 1 4	2 6 10 14 13 8 2 14 3	1 0 6 2 3 3 0 1	0 0 3 2 1 0 3 3	0 0 0 0 1 0 0	0 0 2 1 0 0 1 1	12 12 23 30 24 17 17 20 9
01 10 03 23 24 00 02 04 05 11	RaiQuan Gray Malik Osborne Trent Forrest M.J. Walker Devin Vassell RayQuan Evans Anthony Polite Patrick Williams Balsa Koprivica Nathanael Jack	9	FG-FGA 1-3 2-3 3-6 4-10 5-9 3-5 1-2 5-9 1-3 0-2	FG-FGA 0-0 2-2 0-1 2-4 1-4 1-1 0-1 2-3 0-0 0-2	0-0 0-0 4-4 4-4 2-2 1-2 0-0 2-2 1-1 0-0	Off I	Def To 4 4 2 3 4 6 1 1 3 5 2 4 7 8 2 5 4 6 0 0	1 2 1 4 1 0 1 4 1	2 6 10 14 13 8 2 14 3 0	1 0 6 2 3 3 0 1 0	0 0 3 2 1 0 3 3 2	0 0 0 0 1 0 0 1 0	0 0 2 1 0 0 1 1 0	12 12 23 30 24 17 17 20 9
01 10 03 23 24 00 02 04 05	RaiQuan Gray Malik Osborne Trent Forrest M.J. Walker Devin Vassell RayQuan Evans Anthony Polite Patrick Williams Balsa Koprivica	9	FG-FGA 1-3 2-3 3-6 4-10 5-9 3-5 1-2 5-9 1-3	FG-FGA 0-0 2-2 0-1 2-4 1-4 1-1 0-1 2-3 0-0	0-0 0-0 4-4 4-4 2-2 1-2 0-0 2-2 1-1	Off I	2 3 4 6 1 1 3 5 2 4 7 8 2 5 4 5	1 2 1 4 1 0 1 4 1 1 1	2 6 10 14 13 8 2 14 3	1 0 6 2 3 3 0 1	0 0 3 2 1 0 3 3	0 0 0 0 1 0 0	0 0 2 1 0 0 1 1	12 12 23 30 24 17 17 20 9
01 10 03 23 24 00 02 04 05 11	RaiQuan Gray Malik Osborne Trent Forrest M.J. Walker Devin Vassell RayQuan Evans Anthony Polite Patrick Williams Balsa Koprivica Nathanael Jack Justin Lindner	9	FG-FGA 1-3 2-3 3-6 4-10 5-9 3-5 1-2 5-9 1-3 0-2 0-0	FG-FGA 0-0 2-2 0-1 2-4 1-4 1-1 0-1 2-3 0-0 0-2 0-0	0-0 0-0 4-4 4-4 2-2 1-2 0-0 2-2 1-1 0-0 0-0	Off I	Def To 4 4 2 3 4 6 1 1 3 5 2 4 7 8 2 5 4 5 0 0	1 2 1 4 1 0 1 4 1 1 1 1 1 1	2 6 10 14 13 8 2 14 3 0	1 0 6 2 3 3 0 1 0 0	0 0 3 2 1 0 3 3 2 0	0 0 0 0 1 0 0 1 0	0 0 2 1 0 0 1 1 0 0	12 12 23 30 24 17 17 20 9
01 10 03 23 24 00 02 04 05 11 12	RaiQuan Gray Malik Osborne Trent Forrest M.J. Walker Devin Vassell RayQuan Evans Anthony Polite Patrick Williams Balsa Koprivica Nathanael Jack Justin Lindner Dominik Olejniczak	9	FG-FGA 1-3 2-3 3-6 4-10 5-9 3-5 1-2 5-9 1-3 0-2 0-0 3-4	FG-FGA 0-0 2-2 0-1 2-4 1-4 1-1 0-1 2-3 0-0 0-2 0-0	0-0 0-0 4-4 4-4 2-2 1-2 0-0 2-2 1-1 0-0 0-0 2-2	Off I	Def To 4 4 2 3 4 6 1 1 3 5 2 4 7 8 2 5 4 5 0 0 1 1 0 2	1 2 1 4 1 0 1 4 1 1 1 1 1 1	2 6 10 14 13 8 2 14 3 0 0 8	1 0 6 2 3 3 0 1 0 0 2	0 0 3 2 1 0 3 3 2 0 1 3	0 0 0 0 1 0 0 1 0 0 2	0 0 2 1 0 0 1 1 0 0	12 12 23 30 24 17 17 20 9 3 2
01 10 03 23 24 00 02 04 05 11 12 15 20 30 31	RaiQuan Gray Malik Osborne Trent Forrest M.J. Walker Devin Vassell RayQuan Evans Anthony Polite Patrick Williams Batsa Koprivica Nathanael Jack Justin Linder Travis Light Harrison Prieto Wyatt Wilkes	9	FG-FGA 1-3 2-3 3-6 4-10 5-9 3-5 1-2 5-9 1-3 0-2 0-0 3-4 2-2 1-1 4-7	FG-FGA 0-0 2-2 0-1 2-4 1-4 1-1 0-1 2-3 0-0 0-2 0-0 0-0 2-2 0-0 3-6	0-0 0-0 4-4 4-4 2-2 1-2 0-0 2-2 1-1 0-0 0-0 2-2 0-0 0-0	Off I	Def To 4 4 2 3 4 6 1 1 3 5 2 4 7 8 2 5 4 6 0 0 1 1 0 0 0 1	1 2 1 4 1 1 1 1 1 1 1 0 0 2	2 6 10 14 13 8 2 14 3 0 0 8 6 2	1 0 6 2 3 3 0 1 0 0 0 0	0 0 3 2 1 0 3 3 2 0 1 3 0 1 3 0 0	0 0 0 0 1 0 0 0 1 0 0 0 0	0 0 2 1 0 0 1 1 0 0 0 0 0	12 12 23 30 24 17 17 20 9 3 2 13 1 2
01 10 03 23 24 00 02 04 05 11 12 15 20 30 31	RaiQuan Gray Mailk Osborne Trent Forrest M.J. Walker Devin Vassell RayQuan Evans Anthony Polite Patrick Williams Balsa Koprivica Nathanael Jack Justin Lindner Dominik Olejniczak Travis Light Harrison Prieto Wyatt Wilkes Will Miles	9	FG-FGA 1-3 2-3 3-6 4-10 5-9 3-5 1-2 5-9 1-3 0-2 0-0 3-4 2-2 1-1	FG-FGA 0-0 2-2 0-1 2-4 1-4 1-1 0-1 2-3 0-0 0-2 0-0 0-2 0-0	0-0 0-0 4-4 4-4 2-2 1-2 0-0 2-2 1-1 0-0 0-0 2-2 0-0	Off I	Def To 4 4 2 3 4 6 1 1 3 5 2 4 7 8 2 6 0 0 1 1 0 0 0 1 0 0	1 2 1 4 1 0 1 4 1 1 1 1 0 0 2 0	2 6 10 14 13 8 2 14 3 0 0 8 6 2	1 0 6 2 3 3 0 1 0 0 0 2 0	0 0 3 2 1 0 3 3 2 0 1 3 0 0	0 0 0 0 1 0 0 0 0 2 0	0 2 1 0 0 1 1 0 0 0 0	12 12 23 30 24 17 17 20 9 3 2 13 1
01 10 03 23 24 00 02 04 05 11 12 15 20 30 31	RaiOuan Gray Mailk Osborne Trent Forrest M.J. Walker Devin Vassell RayQuan Evans Anthony Polite Patrick Williams Balsa Koprivica Nathanael Jack Justin Lindner Dominik Olejniczak Harrison Prieto Wyatt Wilkes Wilkes Wilkes	9	FG-FGA 1-3 2-3 3-6 4-10 5-9 3-5 1-2 5-9 1-3 0-2 0-0 3-4 4-7 0-0	FG-FGA 0-0 2-2 0-1 2-4 1-4 1-1 0-1 2-3 0-0 0-2 0-0 0-0 2-2 0-0 3-6 0-0	0-0 0-0 4-4 4-4 2-2 1-2 0-0 2-2 1-1 0-0 0-0 0-0 0-0	Off E	Def To 4 4 6 1 1 3 5 2 4 7 8 2 5 4 0 0 0 0 1 0 0 0 0 0 0 0	1 2 1 4 1 0 1 4 1 1 1 1 0 0 2 0 0	2 6 10 14 13 8 2 14 3 0 0 8 6 2 11 0	1 0 6 2 3 3 0 1 0 0 2 0 0 0	0 0 3 2 1 0 3 3 2 0 1 3 0 0 1 0 0 0	0 0 0 0 1 0 0 0 1 0 0 0 2 0 0	0 0 2 1 0 0 1 1 1 0 0 0 0 0 0 0 0 0 0 0	12 12 23 30 24 17 17 20 9 3 2 13 1 2
01 10 03 23 24 00 02 04 05 11 12 15 20 30 31 33	RaiQuan Gray Mailix Osborne Trent Forrest M.J. Walker RayQuan Fall RayQuan Sala RayQuan Sala RayQuan Sala RayQuan Sala RayQuan Sala RayQuan Sala RayQuan Balsa Koprivica Nathanael Jack Justin Linden Dominik Olejiniczak Harrison Prieto Wyatt Vilikes Wyatt Wilkes Will Milles Todalis Todalis	r a g a	FG-FGA 1-3 2-3 3-6 4-10 5-9 3-5 1-2 5-9 1-3 0-2 0-0 3-4 2-2 1-1 4-7 0-0 35-66	FG-FGA 0-0 2-2 0-1 2-4 1-4 1-1 0-1 2-3 0-0 0-2 0-0 0-2 0-0 3-6 0-0 13-26	0-0 0-0 4-4 4-4 2-2 1-2 0-0 2-2 1-1 0-0 0-0 2-2 0-0 0-0 0-0	Off I	Def To 4 4 2 3 4 6 1 1 3 5 2 4 7 8 2 6 0 0 0 0 0 0 0 0 30 46	1 2 1 4 1 0 1 1 4 1 1 1 0 0 2 0	2 6 10 14 13 8 2 14 3 0 0 8 6 2	1 0 6 2 3 3 0 1 0 0 2 0 0 0	0 0 3 2 1 0 3 3 2 0 1 3 0 1 3 0 0	0 0 0 0 1 0 0 0 1 0 0 0 0	0 0 2 1 0 0 1 1 1 0 0 0 0 0 0 0 0 0 0 0	12 12 23 30 24 17 20 9 3 2 13 1 2 14 1
01 10 03 23 24 00 02 04 05 11 12 15 20 30 31 33	RaiQuan Gray Mailix Osborne Trent Forrest M.J. Walker I Forrest M.J. Walker M.	g g g	FG-FGA 1-3 2-3 3-6 4-10 5-9 3-5 1-2 5-9 1-3 0-2 0-0 3-4 2-2 1-1 4-7 0-0 35-66	FG-FGA 0-0 2-2 0-1 2-4 1-4 1-1 0-1 2-3 0-0 0-2 0-0 0-0 3-6 0-0 13-26	0-0 0-0 4-4 4-4 2-2 1-2 0-0 2-2 1-1 0-0 2-2 0-0 0-0 0-0 0-0 16-17	Off I	Def To 4 4 4 6 1 1 3 5 2 4 7 8 2 5 4 5 0 0 0 1 0 0 0 0 30 46 5-66 5	1 2 1 4 1 1 1 1 1 1 1 1 1 1 1 1 2 0 0 2 0 0 1 20 3.0%	2 6 10 14 13 8 2 14 3 0 0 8 6 2 11	1 0 6 2 3 3 0 1 0 0 2 0 0 0	0 0 3 2 1 0 3 3 2 0 1 3 0 0 1 0 0 0	0 0 0 0 1 0 0 0 1 0 0 0 2 0 0	0 0 2 1 0 0 1 1 1 0 0 0 0 0 0 0 0	12 12 23 30 24 17 17 20 9 3 2 13 1 2 14 1
01 10 03 23 24 00 02 04 05 11 12 15 20 30 31 33	RaiQuan Gray Mailik Osborne Trent Forrest M.J. Walker Devin Vassell RayQuan Evans Anthony Politie RayQuan Evans Anthony Politie Balsa Koprivica Nathanael Jack Justin Lindner Dominik Olejniczak Travis Light Harrison Pieto Will Miles Team Team Will Miles Team 4% 1st Haif: 18-31 58.1% % 1st Haif: 18-31 58.1% 58.15 50.0%	f q q g q q	FG-FGA 1-3 2-3 3-6 4-10 5-9 3-5 1-2 5-9 1-3 0-2 0-0 3-4 2-2 1-1 4-7 0-0 35-66 i half: 17	FG-FGA 0-0 2-2 0-1 2-4 1-4 1-1 0-1 2-3 0-0 0-2 0-0 0-0 3-6 0-0 13-26	0-0 0-0 4-4 4-4 2-2 1-2 0-0 2-2 1-1 0-0 2-2 0-0 0-0 0-0 0-0	Off I 0 1 2 0 2 2 1 3 1 0 0 2 0 1 1 1 0 0 16 ne: 3:	Def To 4 4 2 3 4 6 1 1 3 5 2 4 7 8 2 5 4 0 0 0 1 0 0 0 0 0 30 46 5-66 5 3-26 5	1 2 1 4 1 1 1 1 1 1 1 1 0 0 2 0 0 0 0 0 0 0 0 0	2 6 10 14 13 8 2 14 3 0 0 8 6 2 11	1 0 6 2 3 3 0 1 0 0 2 0 0 0	0 0 3 2 1 0 3 3 2 0 1 3 0 0 1 0 0 0	0 0 0 0 1 0 0 0 1 0 0 0 2 0 0	0 0 2 1 0 0 1 1 1 0 0 0 0 0 0 0 0	12 12 23 30 24 17 17 20 9 3 2 13 1 2 14 1
01 10 03 23 24 00 02 04 05 11 12 15 20 30 31 33 FG	RaiQuan Gray Mailix Osborne Trent Forrest M.J. Walkeri M.J. Walkeri M.J. Walkeri M.J. Walkeri RayQuan Evans RayQuan RayQuan Delia RayQuan Delia RayQuan Delia RayQuan	g g q	FG-FGA 1-3 2-3 3-6 4-10 5-9 3-5 1-2 5-9 1-3 0-2 0-0 3-4 2-2 1-1 4-7 0-0 35-66 i half: 17 i half: 17 i half: 10	FG-FGA 0-0 2-2 0-1 2-4 1-4 1-1 0-1 2-3 0-0 0-2 0-0 0-2 0-0 3-6 0-0 13-26 -35 48.6 10 50.6 -11 90.6	0-0 0-0 4-4 4-4 2-2 1-2 0-0 2-2 1-1 0-0 2-2 0-0 0-0 0-0 0-0	Off I 0 1 2 0 2 2 1 3 1 0 0 2 0 1 1 1 0 0 16 ne: 3:	Def To 4 4 4 6 1 1 3 5 2 4 7 8 2 5 4 5 0 0 0 1 0 0 0 0 30 46 5-66 5	1 2 1 4 1 1 1 1 1 1 1 1 0 0 2 0 0 0 0 0 0 0 0 0	2 6 10 14 13 8 2 14 3 0 0 8 6 2 11	1 0 6 2 3 3 0 1 0 0 2 0 0 0	0 0 3 2 1 0 3 3 2 0 1 3 0 0 1 0 0 0	0 0 0 0 1 0 0 0 1 0 0 0 2 0 0	0 0 2 1 0 0 1 1 1 0 0 0 0 0 0 0 0	12 12 23 30 24 17 17 20 9 3 2 13 1 2 14 1
01 10 03 23 24 00 02 04 05 11 12 15 20 30 31 33	RaifQuan Gray Mails Osborne Trent Forrest Mo.J. Walled Mo.J. Walled RayQuan Evans Anthony Polite Patrick Williams Nathanael Jack Justin Lindner Dominik Clejniczak Wyatt Willes Wyatt Willes Wyatt Willes Will Miles Town Mo.J. 18, 11, 15, 18, 18, 18, 18, 18, 18, 18, 18, 18, 18	f q g g q q	FG-FGA 1-3 2-3 3-6 4-10 5-9 3-5 1-2 5-9 1-3 0-2 0-0 3-4 2-2 1-1 4-7 0-0 35-66 d half: 17 d half: 5-66 d half: 18 d half: 9-66 d half: 17 d half: 9-66 d half: 9-	FG-FGA 0-0 2-2 0-1 2-4 1-1 0-1 2-3 0-0 0-2 0-0 0-2 0-0 0-2 0-0 3-6 0-0 13-26 -35 48.6 10 50.6 -11 90.5 Styons	0-0 0-0 4-4 4-4 2-2 1-2 0-0 2-2 1-1 0-0 2-2 0-0 0-0 0-0 0-0	Off I 0 1 2 0 2 2 1 3 1 0 0 2 0 1 1 1 0 0 16 ne: 3:	Def To 4 4 2 3 4 6 1 1 3 5 2 4 7 8 2 5 4 0 0 0 1 0 0 0 0 0 30 46 5-66 5 3-26 5	1 2 1 4 1 1 1 1 1 1 1 1 0 0 2 0 0 0 0 0 0 0 0 0	2 6 10 14 13 8 2 14 3 0 0 8 6 2 11	1 0 6 2 3 3 0 1 0 0 2 0 0 0	0 0 3 2 1 0 3 3 2 0 1 3 0 0 1 0 0 0	0 0 0 0 1 0 0 0 1 0 0 0 2 0 0	0 0 2 1 0 0 1 1 1 0 0 0 0 0 0 0 0	12 12 23 30 24 17 17 20 9 3 2 13 1 2 14 1
01 10 03 23 24 00 02 04 05 11 12 15 20 30 31 33 FG Tech	RaiQuan Gray Mailix Osborne Trent Forrest M.J. Walkeri M.J. Walkeri M.J. Walkeri M.J. Walkeri RayQuan Evans RayQuan RayQuan Delia RayQuan Delia RayQuan Delia RayQuan	f q g g q q	FG-FGA 1-3 2-3 3-6 4-10 5-9 3-5 1-2 5-9 1-3 0-2 0-0 3-4 2-2 1-1 4-7 0-0 35-66 d half: 17 d half: 5-66 d half: 18 d half: 9-66 d half: 17 d half: 9-66 d half: 9-	FG-FGA 0-0 2-2 0-1 2-4 1-1 0-1 2-3 0-0 0-2 0-0 0-2 0-0 0-2 0-0 3-6 0-0 13-26 -35 48.6 10 50.6 -11 90.5 Styons	0-0 0-0 4-4 4-4 2-2 1-2 0-0 2-2 1-1 0-0 2-2 0-0 0-0 0-0 0-0	Off I 0 1 2 0 2 2 1 3 1 0 0 2 0 1 1 1 0 0 16 ne: 3:	Def To 4 4 2 3 4 6 1 1 3 5 2 4 7 8 2 5 4 0 0 0 1 0 0 0 0 0 30 46 5-66 5 3-26 5	1 2 1 4 1 1 1 1 1 1 1 1 0 0 2 0 0 0 0 0 0 0 0 0	2 6 10 14 13 8 2 14 3 0 0 8 6 2 11	1 0 6 2 3 3 0 1 0 0 2 0 0 0	0 0 3 2 1 0 3 3 2 0 1 3 0 0 1 0 0 0	0 0 0 0 1 0 0 0 1 0 0 0 2 0 0	0 0 2 1 0 0 1 1 1 0 0 0 0 0 0 0 0	12 12 23 30 24 17 17 20 9 3 2 13 1 2 14 1
01 10 03 23 24 00 02 04 05 11 12 15 20 30 31 33 37 60 FI	RaiQuan Gray Mullik Gaborne Trent Forest Mullik Gaborne Trent Forest Mullik Gaborne Trent Forest Mullik Gaborne Trent Forest RayQuan Evans Anthony Polite RayQuan Evans Anthony Polite RayQuan Evans Anthony Polite Patrick Williamm Anthony Polite Patrick Williamm Anthony Polite Patrick Williamm Mulli Carlon Mulliamm Mul	f q g g q q	FG-FGA 1-3 2-3 3-6 4-10 5-9 3-5 1-2 5-9 1-3 0-2 0-0 3-4 2-2 1-1 4-7 0-0 35-66 i half: 17	FG-FGA 0-0 2-2 0-1 2-4 1-1 0-1 2-3 0-0 0-2 0-0 0-2 0-0 0-2 0-0 3-6 0-0 13-26 -35 48.6 10 50.6 -11 90.5 Styons	0-0 0-0 4-4 4-4 2-2 1-2 0-0 2-2 1-1 0-0 2-2 0-0 0-0 0-0 0-0	Off E 0 1 1 2 0 0 2 2 1 3 3 1 0 0 0 1 1 1 0 0 0 1 6 ne: 3: ne: 1 1 ne: 1 1 ne: 1 1 1	Def To 4 4 4 4 4 4 4 4 4 4 4 4 4 4 4 4 4 4	1 2 1 4 1 1 0 0 2 0 0 20 0 0 0 % 4.1%	2 6 10 14 13 8 2 14 3 0 0 8 6 2 11	1 0 6 2 3 3 0 1 0 0 0 0 0 0 0 0	0 0 3 2 1 0 3 3 2 0 1 3 0 0 1 1 0 0	0 0 0 0 1 0 0 0 0 1 0 0 0 0 0 0 0 0 0 0	0 0 2 1 0 0 0 0 0 0 0 0 0 0 0 0 0 0 0 0	12 12 23 30 24 17 17 20 9 3 2 13 1 2 14 1
01 10 03 23 24 00 02 04 05 11 12 20 37 37 37 37 37 4 Tech	RadQuan Gray Malik Gaborne Trent Forest Trent Forest Trent Forest RavQuan Evans Anthony Folia RavQuan Evans Anthony Folia RavQuan Evans Anthony Folia Balsa Koprivica Nathanael Jack Jackin Lindher Traval Light Harrison Pieto Harrison Pieto Harrison Pieto Harrison Pieto Totals Traval Light Team Totals Totals Totals Team Totals Team Totals Team Totals Team Totals Totals Team Totals Team Totals Team Totals Team Totals Team Totals Team Totals Totals Team Totals Totals Team Totals Total	g g g q	FG-FGA 1-3 2-3 3-6 4-10 5-9 3-5 1-2 0-0 3-5 1-2 0-0 3-4 4-7 0-0 35-66 d half: 17 i half: 15-i half: 5-i h	FG-FGA 0-0 2-2 0-1 2-4 1-4 1-1 0-1 1-2-3 0-0 0-2 0-0 0-0 3-6 0-0 13-26 -35 48.6 10 50.6 -11 90.5 Styons lone.	0-0 0-0 4-4 4-4 2-2 1-2 0-0 2-2 1-1 0-0 2-2 0-0 0-0 0-0 0-0	Off I 0 1 1 2 0 2 2 1 3 1 0 0 1 1 1 0 0 1 1 1 0 0 1 1 1 0 0 0 1 1 1 0 0 0 1 1 1 0 0 0 1 1 0 0 0 1 1 0 0 0 0 1 1 0 0 0 0 1 1 0 0 0 0 1 1 0	Def To 4 4 2 3 4 6 1 1 3 5 2 4 7 8 2 5 4 0 0 0 1 0 0 0 0 0 30 46 5-66 5 3-26 5	1 2 1 4 1 1 0 1 1 1 1 1 1 1 0 0 0 0 0 0 0 0	2 6 10 14 13 8 2 14 3 0 0 8 6 6 2 11 0	1 0 6 2 3 3 0 0 0 0 0 0 0 0 0	0 0 3 2 1 0 3 3 2 0 0 1 3 0 0 1 0 0 1	0 0 0 0 1 0 0 0 0 0 0 0 0 0 0 0 0 0 0 0	0 0 2 1 0 0 0 0 0 0 0 0 0 0 0 0 0 0 0 0	12 12 23 30 24 17 17 20 9 3 2 13 1 2 14 1

Official Basketball Box S Boston College vs Miami 02/12/20 7:00 p.m. at C								ics						
Boston College 58 • 12-	13,	6-8 AC	С											
=		Total	3-Ptr		Rel	ooun	ds							
## Plaver		FG-FGA	FG-FGA	FT-FTA	Off	Def	Tot	PF	TP	A	то	Blk	Stl	Min
on C1 Felder	f	2-3	0-0	1-2	1	0	1	4	5	0	0	0	0	20
01 Jairus Hamilton	f	1-5	0-1	2-3	1	3	4	1	4	1	1	0	0	24
41 Steffon Mitchell	f	4-6	0-1	1-1	3	3	6	1	9	1	0	0	2	31
os Jav Heath	q	4-17	2-8	0-0	0	3	3	5	10	0	5	1	0	30
11 Derryck Thornton	g	2-11	0-3	2-3	1	1	2	1	6	4	2	0	0	31
02 Julian Rishwain		0-4	0-3	0-0	0	1	1	0	0	4	1	0	0	17
14 Kamari Williams		6-10	2-3	0-0	1	0	1	2	14	0	0	0	0	22
21 Nik Popovic		4-6	0-0	2-5	3	3	6	2	10	6	3	0	3	25
Team					5	1	6							
Totals		23-62	4-19	8-14	15	15	30	16	58	16	12	1	5	200
FG % 1st Half: 10-34 29.4% 3FG % 1st Half: 1-10 10.0% FT % 1st Half: 2-4 50.0% Miami 85 • 12-12, 4-10	2nd	half: 6	1-9 33.3 -10 60.0	3% Gan	ne: 2 ne: ne:	4-19	21	7.1% 1.1% 7.1%						Deadball ebounds 2
		Total	3-Ptr			ooun								
## Player		FG-FGA	FG-FGA	FT-FTA	Off	Def			TP		TO	Blk	Stl	Min
04 Keith Stone	f	0-2	0-1	0-0	1	4	5	3	0	1	1	1	0	25
00 Chris Lykes	9	5-10	3-8	3-4	0	2	2	2	16	3	0	1	0	29
01 DJ Vasiljevic	g	2-7	1-5	2-2	0	3	3	1	7	2	3	1	1	27
02 Isaiah Wong	g	7-10	2-2	5-6	0	5	5	2	21	3	0	1	0	30
23 Kameron McGusty	g	5-9	1-3	1-1	0	1	1	4	12	2	1	0	0	22
os Harlond Beverly		3-3	1-1	2-2	0	7	7	1	9	6	5	0	2	26
11 Anthony Walker		4-7	0-0	1-2	3	0	3	4	9	0	1	0	1	16
13 Filippos Gkogkos		0-0	0-0	0-0	0	0	0	0	0	0	0	0	0	1
14 Rodney Miller		4-4	0-0	3-4	3	4	7	2	11	0	0	1	0	24
Team					0	2	2					_		
Totals		30-52	8-20	17-21	7	28	35	19	85	17	11	5	4	200
FG % 1st Half: 15-27 55.6% 3FG % 1st Half: 4-10 40.0% FT % 1st Half: 4-7 57.1%	2nd	i half: 4 i half: 13	i-25 60.0 -10 40.0 I-14 92.9	9% Gan	ne: 3 ne: 1	8-20	40	0.0%						Deadball ebounds 4
Officials: Doug Shows,Tony Hend Technical fouls: Boston College-J Attendance: 5465				ykes.										
Boston College	1st 23 38	35 !	otal 58			Point BC UM	ts	In Paint 38 38	0 T/ 1	0 0	2nd hanc 12 13	1		Bench 24 29
Last FG - BC 2nd-00:21, UM 2nd-00: Largest lead - BC by 5 1st-17:32, UN BC led for 05:37 UM led for 31:20	32. I by 2	19 2nd-00:	32.			uM		s	core t	ied - :	3 time	es		27



Miami Player High/Low Analysis (as of Feb 12, 2020) All games

Miami - INDIVIDUAL GAME HIGHS

Points	28		Kameron McGusty vs Coppin State (12/21/19)
Tomes	28		Chris Lykes at Illinois (12/02/19)
	27		Chris Lykes at Clemson (12/31/19)
	25		DJ Vasiljevic vs Missouri State (11/21/19)
	24		Chris Lykes vs #9 Florida State (01/18/20)
Field Goals Made	11		Chris Lykes at Illinois (12/02/19)
ricia esais riade	10		Chris Lykes at Clemson (12/31/19)
Field Goal Att.	22		DJ Vasiljevic vs NC State (02/05/20)
	18		Chris Lykes vs #9 Florida State (01/18/20)
	18		Kameron McGusty at Clemson (12/31/19)
FG Pct (min 5 made)	.833	(5-6)	Isaiah Wong at Pittsburgh (02/02/20)
,	.833	(5-6)	Rodney Miller vs Virginia Tech (01/28/20)
	.833	(5-6)	DJ Vasiljevic vs Alabama A&M (12/14/19)
	.833	(5-6)	Rodney Miller vs Florida Atlantic (11/08/19)
3-Point FG Made	6	, ,	Chris Lykes vs #9 Florida State (01/18/20)
	6		DJ Vasiljevic at Illinois (12/02/19)
3-Point FG Att.	14		DJ Vasiljevic vs NC State (02/05/20)
	11		DJ Vasiljevic at #13/11 Louisville (01/07/20)
	11		DJ Vasiljevic vs Coppin State (12/21/19)
3-Pt FG Pct (min 2 made)	1.000	(2-2)	Isaiah Wong vs Boston College (02/12/20)
	1.000	(2-2)	Isaiah Wong at #8 Florida State (02/08/20)
	1.000	(2-2)	Isaiah Wong at Pittsburgh (02/02/20)
Free Throws Made	8		Harlond Beverly at #8 Florida State (02/08/20)
	8		Chris Lykes at #13/11 Louisville (01/07/20)
	8		DJ Vasiljevic vs Coppin State (12/21/19)
Free Throw Att.	10		Harlond Beverly at #8 Florida State (02/08/20)
	9		Sam Waardenburg vs Alabama A&M (12/14/19)
	9		Chris Lykes at Illinois (12/02/19)
FT Pct (min 5 made)	1.000	(8-8)	Chris Lykes at #13/11 Louisville (01/07/20)
	1.000	(8-8)	DJ Vasiljevic vs Coppin State (12/21/19)
	1.000	(7-7)	Chris Lykes at NC State (01/15/20)
	1.000	(6-6)	Sam Waardenburg at #8 Florida State (02/08/20)
	1.000	(6-6)	Kameron McGusty at #8 Duke (01/21/20)
	1.000	(5-5)	Anthony Walker at North Carolina (01/25/20)
	1.000	(5-5)	Isaiah Wong at North Carolina (01/25/20)
	1.000	(5-5)	DJ Vasiljevic at Clemson (12/31/19)
Rebounds	13		Rodney Miller at #8 Duke (01/21/20)
	11		Sam Waardenburg vs #9 Florida State (01/18/20)
	11		Sam Waardenburg vs Coppin State (12/21/19)
Anaista	11		Sam Waardenburg vs Florida Atlantic (11/08/19)
Assists	6		Harland Beverly vs Boston College (02/12/20)
	6		Harlond Beverly vs Virginia Tech (01/28/20)
	6		Kameron McGusty vs #9 Florida State (01/18/20)
	6		Harlond Beverly vs Coppin State (12/21/19)
Chaple	6		Chris Lykes vs Temple (12/17/19)
Steals	5 4		Chris Lykes vs Temple (12/17/19) Chris Lykes at Illinois (12/02/19)
Blocked Shots			Sam Waardenburg vs Temple (12/17/19)
DIOCKEU SHOUS	3		Anthony Walker vs UConn (11/24/19)
Turnovers	6		Isaiah Wong at #8 Florida State (02/08/20)
TUTTOVELS	6		Chris Lykes vs #9 Florida State (02/06/20)
	6		Kameron McGusty vs #2 Duke (01/10/20)
	6		Chris Lykes vs Florida (11/22/19)
	U		Citi 5 Lyncs vs Florida (11/22/19)

Fouls	5	Chris Lykes vs Pittsburgh (01/12/20)
	5	Keith Stone at Clemson (12/31/19)
	5	Keith Stone vs Temple (12/17/19)
Minutes	43	DJ Vasiljevic at Clemson (12/31/19)
	42	Chris Lykes vs #9 Florida State (01/18/20)
	41	Sam Waardenburg vs #9 Florida State (01/18/20)
	41	Chris Lykes at Clemson (12/31/19)
	41	Kameron McGusty at Clemson (12/31/19)

Miami Team High/Low Analysis (as of Feb 12, 2020) All games

Miami - TEAM GAME HIGHS

POINTS	91		COPPIN STATE (12/21/19)
	88		ALABAMA A&M (12/14/19)
	85		BOSTON COLLEGE (02/12/20)
	81		at #8 Florida State (02/08/20)
	81		at Illinois (12/02/19)
FIELD GOALS MADE	32		at Illinois (12/02/19)
	30		BOSTON COLLEGE (02/12/20)
	30		vs Temple (12/17/19)
	30		QUINNIPIAC (11/16/19)
	30		FLORIDA ATLANTIC (11/08/19)
	30		#5 LOUISVILLE (11/05/19)
FIELD GOAL ATTEMPTS	72		QUINNIPIAC (11/16/19)
	69		#5 LOUISVILLE (11/05/19)
FIELD GOAL PERCENTAGE	.593	(32-54)	at Illinois (12/02/19)
	.577	(30-52)	BOSTON COLLEGE (02/12/20)
3 PT FIELD GOALS MADE	18		COPPIN STATE (12/21/19)
	12		QUINNIPIAC (11/16/19)
3 PT FG ATTEMPTS	38		COPPIN STATE (12/21/19)
	31		at #13/11 Louisville (01/07/20)
3 PT FG PERCENTAGE	.556	(10-18)	at Illinois (12/02/19)
	.474	(18-38)	COPPIN STATE (12/21/19)
	.462	(12-26)	QUINNIPIAC (11/16/19)
FREE THROWS MADE	22		ALABAMA A&M (12/14/19)
	21		at #8 Florida State (02/08/20)
FREE THROW ATTEMPTS	30		ALABAMA A&M (12/14/19)
	28		NC STATE (02/05/20)
FREE THROW PERCENTAGE	.944	(17-18)	at North Carolina (01/25/20)
	.900	(9-10)	at Clemson (12/31/19)
REBOUNDS	45		QUINNIPIAC (11/16/19)
	41		#9 FLORIDA STATE (01/18/20)
ASSISTS	17		BOSTON COLLEGE (02/12/20)
	16		COPPIN STATE (12/21/19)
	16		ALABAMA A&M (12/14/19)
	16		at UCF (11/12/19)
STEALS	10		NC STATE (02/05/20)
	9		vs Temple (12/17/19)
BLOCKED SHOTS	7		PITTSBURGH (01/12/20)
	7		ALABAMA A&M (12/14/19)
TURNOVERS	24		#9 FLORIDA STATE (01/18/20)
	17		COPPIN STATE (12/21/19)
FOULS	21		at Illinois (12/02/19)
	19		BOSTON COLLEGE (02/12/20)



Miami Season Schedule/Results & Leaders (as of Feb 12, 2020) All games

RECORD:	OVERALL	HOME	AWAY	NEUTRAL
ALL GAMES	12-12	7-4	3-6	2-2
CONFERENCE	4-10	3-4	1-6	0-0
NON-CONFERENCE	8-2	4-0	2-0	2-2

<u>Date</u>	Opponent		Score		Att.	High Points	High Rebounds
11/05/19	*#5 LOUISVILLE		74-87	L	7576	(18)Chris Lykes	(9)Rodney Miller
11/08/19	FLORIDA ATLANTIC	W	74-60		5168	(15)Chris Lykes	(11)Sam Waardenburg
11/12/19	at UCF	W	79-70		7514	(17)Kameron McGusty	(10)Kameron McGusty
11/16/19	QUINNIPIAC	W	80-52		4882	(22)Kameron McGusty	(10)DJ Vasiljevic
11/21/19	#vs Missouri State	W	74-70		2914	(25)DJ Vasiljevic	(8)Rodney Miller
11/22/19	#vs Florida		58-78	L	3245	(16)Chris Lykes	(5)Sam Waardenburg
							(5)Kameron McGusty
11/24/19	#vs UConn		55-80	L	3122	(11)DJ Vasiljevic	(5)Sam Waardenburg
12/02/19	+at Illinois	W	81-79		11819	(28)Chris Lykes	(8)Sam Waardenburg
12/14/19	ALABAMA A&M	W	88-74		4649	(21)Kameron McGusty	(9)Sam Waardenburg
12/17/19	&vs Temple	W	78-77		5064	(17)Chris Lykes	(10)Kameron McGusty
12/21/19	COPPIN STATE	W	91-60		4963	(28)Kameron McGusty	(11)Sam Waardenburg
12/31/19	*at Clemson	Wot	73-68		5549	(27)Chris Lykes	(9)Keith Stone
01/04/20	*#2 DUKE		62-95	L	7049	(12)Kameron McGusty	(6)Sam Waardenburg
01/07/20	*at #13/11 Louisville		58-74	L	14980	(18)Kameron McGusty	(10)Sam Waardenburg
						(18)Chris Lykes	
01/12/20	*PITTSBURGH	W	66-58		6387	(19)Kameron McGusty	(10)Sam Waardenburg
01/15/20	*at NC State		63-80	L	15801	(20)Chris Lykes	(8)Kameron McGusty
01/18/20	*#9 FLORIDA STATE		79-83	Lot	6212	(24)Chris Lykes	(11)Sam Waardenburg
01/21/20	*at #8 Duke		59-89	L	9314	(13)Rodney Miller	(13)Rodney Miller
						(13)Kameron McGusty	
01/25/20	*at North Carolina		71-94	L	21125	(19)Isaiah Wong	(4)Rodney Miller
01/28/20	*VIRGINIA TECH	W	71-61		5197	(18)DJ Vasiljevic	(8)Rodney Miller
02/02/20	*at Pittsburgh		57-62	L	9759	(16)Rodney Miller	(9)DJ Vasiljevic
02/05/20	*NC STATE		72-83	L	5164	(20)Harlond Beverly	(7)Anthony Walker
							(7)Isaiah Wong
							(7)Sam Waardenburg
02/08/20	*at #8 Florida State		81-99	L	11500	(23)Isaiah Wong	(5)Anthony Walker
02/12/20	*BOSTON COLLEGE	W	85-58		5465	(21)Isaiah Wong	(7)Harlond Beverly
							(7)Rodney Miller

^{* =} Conference game

[&]amp; = Air Force Reserve Basketball Hall of Fame Invitational (Brooklyn, N.Y.)

Attendance Summary	Games	Attend	Avg/Game
Home	11	62712	5701
Away	9	107361	11929
Neutral	4	14345	3586
Total	24	184418	7684

Miami Individual Double-Doubles (as of Feb 12, 2020) All games

Kameron McGusty
Kameron McGusty
Rodney Miller
DJ Vasiljevic
Sam Waardenburg
17 pts, 10 reb; at UCF, 11/12/19
12 pts, 10 reb; vs Temple, 12/17/19
13 pts, 13 reb; at #8 Duke, 01/21/20
13 pts, 10 reb; QUINNIPIAC, 11/16/19
15 pts, 11 reb; COPPIN STATE, 12/21/19

^{# =} Charleston Classic (Charleston, S.C.)

^{+ =} Big Ten/ACC Challenge (Champaign, Ill.)



Miami Team Game-by-Game (as of Feb 12, 2020) All games

TEAM STATISTICS

				Total		3-Point	ers	Free thro	ows		Rebou	nds								
Opponent	Date	Score		fg-fga	pct	3fg-fga	pct	ft-fta	pct	off	def	tot	avg	pf	а	t/o	blk	stl	pts	avg
#5 LOUISVILLE	11/05/19	74-87	L	30-69	.435	10-24	.417	4-11	.364	13	22	35	35.0	13	12	10	4	6	74	74.0
FLORIDA ATLANTIC	11/08/19	74-60	W	30-66	.455	5-18	.278	9-14	.643	11	28	39	37.0	10	13	6	3	8	74	74.0
at UCF	11/12/19	79-70	W	29-62	.468	5-20	.250	16-22	.727	12	21	33	35.7	16	16	9	2	7	79	75.7
QUINNIPIAC	11/16/19	80-52	W	30-72	.417	12-26	.462	8-9	.889	10	35	45	38.0	12	12	9	5	6	80	76.8
vs Missouri State	11/21/19	74-70	W	25-57	.439	9-22	.409	15-17	.882	7	18	25	35.4	18	7	9	4	6	74	76.2
vs Florida	11/22/19	58-78	L	23-55	.418	7-19	.368	5-11	.455	7	21	28	34.2	13	10	14	4	6	58	73.2
vs UConn	11/24/19	55-80	L	25-54	.463	4-10	.400	1-2	.500	7	19	26	33.0	14	13	12	4	4	55	70.6
at Illinois	12/02/19	81-79	W	32-54	.593	10-18	.556	7-13	.538	4	19	23	31.8	21	9	11	2	7	81	71.9
ALABAMA A&M	12/14/19	88-74	W	29-56	.518	8-19	.421	22-30	.733	10	23	33	31.9	12	16	10	7	3	88	73.7
vs Temple	12/17/19	78-77	W	30-60	.500	4-18	.222	14-22	.636	5	32	37	32.4	13	9	11	4	9	78	74.1
COPPIN STATE	12/21/19	91-60	W	28-55	.509	18-38	.474	17-20	.850	4	34	38	32.9	13	16	17	6	7	91	75.6
at Clemson	12/31/19	73-68	Wot	28-64	.438	8-25	.320	9-10	.900	8	28	36	33.2	16	9	12	2	7	73	75.4
#2 DUKE	01/04/20	62-95	L	23-58	.397	2-12	.167	14-18	.778	9	15	24	32.5	13	6	15	3	7	62	74.4
at #13/11 Louisville	01/07/20	58-74	L	17-61	.279	8-31	.258	16-19	.842	7	30	37	32.8	16	5	5	2	5	58	73.2
PITTSBURGH	01/12/20	66-58	W	27-51	.529	6-24	.250	6-10	.600	9	25	34	32.9	12	14	16	7	3	66	72.7
at NC State	01/15/20	63-80	L	20-55	.364	3-16	.188	20-25	.800	17	23	40	33.3	16	3	15	2	3	63	72.1
#9 FLORIDA STATE	01/18/20	79-83	Lot	29-62	.468	11-24	.458	10-17	.588	14	27	41	33.8	18	13	24	4	7	79	72.5
at #8 Duke	01/21/20	59-89	L	18-60	.300	4-18	.222	19-22	.864	12	23	35	33.8	10	6	13	1	7	59	71.8
at North Carolina	01/25/20	71-94	L	24-58	.414	6-24	.250	17-18	.944	2	19	21	33.2	10	8	10	4	4	71	71.7
VIRGINIA TECH	01/28/20	71-61	W	26-53	.491	6-15	.400	13-16	.813	6	30	36	33.3	12	10	16	4	5	71	71.7
at Pittsburgh	02/02/20	57-62	L	19-49	.388	3-22	.136	16-19	.842	7	24	31	33.2	15	7	13	4	4	57	71.0
NC STATE	02/05/20	72-83	L	24-60	.400	5-23	.217	19-28	.679	15	25	40	33.5	17	7	14	2	10	72	71.0
at #8 Florida State	02/08/20	81-99	L	26-64	.406	8-24	.333	21-25	.840	9	15	24	33.1	17	8	13	1	6	81	71.5
BOSTON COLLEGE	02/12/20	85-58	W	30-52	.577	8-20	.400	17-21	.810	7	28	35	33.2	19	17	11	5	4	85	72.0
Miami		1729		622-1407	.442	170-510	.333	315-419	.752	212	584	796	33.2	346	246	295	86	141	1729	72.0
Opponents		1791		690-1516	.455	181-523	.346	230-327	.703	291	626	917	38.2	398	388	304	101	151	1791	74.6

Games played: 24 Points/game: 72.0 FG Pct: 44.2 3FG Pct: 33.3 FT Pct: 75.2 Rebounds/game: 33.2 Assists/game: 10.3 Turnovers/game: 12.3 Assist/turnover ratio: 0.8 Steals/game: 5.9 Blocks/game: 3.6



Miami Combined Team Statistics (as of Feb 12, 2020) Conference games only

RECORD:	OVERALL	HOME	AWAY	NEUTRAL
ALL GAMES	4-10	3-4	1-6	0-0
CONFERENCE	4-10	3-4	1-6	0-0
NON-CONFERENCE	0-0	0-0	0-0	0-0

					Total		3-Poir	nt	F-Thro	W		Rebou	ınds									
##	Player	gp-gs	min	avg	fg-fga	fg%	3fg-fga	3fg%	ft-fta	ft%	off	def	tot	avg	pf	dq	а	to	blk	stl	pts	avg
00	Chris Lykes	10-9	316	31.6	54-133	.406	20-51	.392	32-37	.865	4	14	18	1.8	25	1	23	22	5	5	160	16.0
01	DJ Vasiljevic	14-14	499	35.6	63-169	.373	30-100	.300	29-34	.853	6	58	64	4.6	19	0	15	19	1	10	185	13.2
23	Kameron McGusty	11-9	310	28.2	46-106	.434	13-42	.310	16-22	.727	3	30	33	3.0	16	0	16	32	1	4	121	11.0
02	Isaiah Wong	14-6	304	21.7	38-83	.458	10-20	.500	33-46	.717	12	24	36	2.6	24	0	10	23	4	7	119	8.5
14	Rodney Miller	13-12	335	25.8	45-75	.600	0-0	.000	20-31	.645	25	57	82	6.3	32	0	1	11	9	7	110	8.5
05	Harlond Beverly	14-5	338	24.1	42-106	.396	7-37	.189	25-30	.833	6	28	34	2.4	27	0	35	46	4	14	116	8.3
21	Sam Waardenburg	13-13	408	31.4	24-63	.381	4-24	.167	24-32	.750	20	58	78	6.0	20	0	17	12	11	10	76	5.8
11	Anthony Walker	11-0	168	15.3	18-43	.419	2-13	.154	13-16	.813	18	18	36	3.3	21	0	2	7	6	7	51	4.6
04	Keith Stone	7-2	136	19.4	8-30	.267	1-13	.077	7-8	.875	12	13	25	3.6	19	1	5	5	2	9	24	3.4
15	Willie Herenton	7-0	17	2.4	3-5	.600	1-2	.500	2-2	1.000	0	2	2	0.3	1	0	1	1	0	2	9	1.3
13	Filippos Gkogkos	5-0	10	2.0	0-3	.000	0-0	.000	0-0	.000	1	0	1	0.2	0	0	0	0	0	1	0	0.0
22	Deng Gak	1-0	12	12.0	0-0	.000	0-0	.000	0-1	.000	0	2	2	2.0	0	0	0	1	2	2	0	0.0
	Team										28	30	58					8				
	Total	14	2853		341-816	.418	88-302	.291	201-259	.776	135	334	469	33.5	204	2	125	187	45	78	971	69.4
	Opponents	14	2850		421-896	.470	109-294	.371	140-193	.725	167	366	533	38.1	242	1	240	174	63	101	1091	77.9

TEAM STATISTICS	UM	OPP
SCORING	971	1091
Points per game	69.4	77.9
Scoring margin	-8.6	-
FIELD GOALS-ATT	341-816	421-896
Field goal pct	.418	.470
3 POINT FG-ATT	88-302	109-294
3-point FG pct	.291	.371
3-pt FG made per game	6.3	7.8
FREE THROWS-ATT	201-259	140-193
Free throw pct	.776	.725
F-Throws made per game	14.4	10.0
REBOUNDS	469	533
Rebounds per game	33.5	38.1
Rebounding margin	-4.6	-
ASSISTS	125	240
Assists per game	8.9	17.1
TURNOVERS	187	174
Turnovers per game	13.4	12.4
Turnover margin	-0.9	-
Assist/turnover ratio	0.7	1.4
STEALS	78	101
Steals per game	5.6	7.2
BLOCKS	45	63
Blocks per game	3.2	4.5
ATTENDANCE	43050	88028
Home games-Avg/Game	7-6150	7-12575
Neutral site-Avg/Game	-	0-0

Score by Periods	1st	2nd	OT	Totals
Miami	442	508	21	971
Opponents	524	547	20	1091

	Date	Opponent		Score	Att.
*	11/05/19	#5 LOUISVILLE	L	74-87	7576
*	12/31/19	at Clemson	Wot	73-68	5549
*	01/04/20	#2 DUKE	L	62-95	7049
*	01/07/20	at #13/11 Louisville	L	58-74	14980
*	01/12/20	PITTSBURGH	W	66-58	6387
*	01/15/20	at NC State	L	63-80	15801
*	01/18/20	#9 FLORIDA STATE	Lot	79-83	6212
*	01/21/20	at #8 Duke	L	59-89	9314
*	01/25/20	at North Carolina	L	71-94	21125
*	01/28/20	VIRGINIA TECH	W	71-61	5197
*	02/02/20	at Pittsburgh	L	57-62	9759
*	02/05/20	NC STATE	L	72-83	5164
*	02/08/20	at #8 Florida State	L	81-99	11500
*	02/12/20	BOSTON COLLEGE	W	85-58	5465

^{* =} Conference game

^{# =} Charleston Classic (Charleston, S.C.) + = Big Ten/ACC Challenge (Champaign, III.)

[&]amp; = Air Force Reserve Basketball Hall of Fame Invitational (Brooklyn, N.Y.)



Miami Combined Team Statistics (as of Feb 12, 2020) All games

RECORD:	OVERALL	HOME	AWAY	NEUTRAL
ALL GAMES	12-12	7-4	3-6	2-2
CONFERENCE	4-10	3-4	1-6	0-0
NON-CONFERENCE	8-2	4-0	2-0	2-2

					Total		3-Poir	nt	F-Thro	W		Rebou	ınds									
##	Player	gp-gs	min	avg	fg-fga	fg%	3fg-fga	3fg%	ft-fta	ft%	off	def	tot	avg	pf	dq	а	to	blk	stl	pts	avg
00	Chris Lykes	20-19	604	30.2	106-246	.431	37-98	.378	57-70	.814	4	32	36	1.8	51	1	49	41	7	21	306	15.3
01	DJ Vasiljevic	24-24	822	34.2	115-272	.423	59-163	.362	46-51	.902	7	93	100	4.2	32	0	26	26	2	15	335	14.0
23	Kameron McGusty	21-19	625	29.8	103-232	.444	30-90	.333	40-53	.755	7	79	86	4.1	26	0	39	49	2	16	276	13.1
05	Harlond Beverly	24-5	521	21.7	70-169	.414	14-53	.264	39-51	.765	9	46	55	2.3	44	0	61	66	5	19	193	8.0
14	Rodney Miller	23-22	571	24.8	75-125	.600	0-0	.000	25-42	.595	43	89	132	5.7	56	0	9	17	17	13	175	7.6
02	Isaiah Wong	24-6	433	18.0	51-118	.432	14-29	.483	40-53	.755	16	33	49	2.0	30	0	21	32	7	8	156	6.5
21	Sam Waardenburg	23-23	677	29.4	52-118	.441	10-39	.256	34-51	.667	40	104	144	6.3	39	0	27	26	23	17	148	6.4
04	Keith Stone	11-2	200	18.2	14-41	.341	2-16	.125	15-19	.789	16	20	36	3.3	31	2	7	8	4	11	45	4.1
11	Anthony Walker	20-0	274	13.7	28-68	.412	3-18	.167	15-21	.714	23	26	49	2.5	27	0	5	14	15	13	74	3.7
22	Deng Gak	7-0	84	12.0	5-8	.625	0-0	.000	2-6	.333	4	10	14	2.0	7	0	1	2	4	4	12	1.7
15	Willie Herenton	11-0	28	2.5	3-7	.429	1-4	.250	2-2	1.000	0	2	2	0.2	2	0	1	2	0	3	9	8.0
13	Filippos Gkogkos	7-0	14	2.0	0-3	.000	0-0	.000	0-0	.000	1	2	3	0.4	1	0	0	0	0	1	0	0.0
	Team										42	48	90					12				
	Total	24	4853		622-1407	.442	170-510	.333	315-419	.752	212	584	796	33.2	346	3	246	295	86	141	1729	72.0
	Opponents	24	4850		690-1516	.455	181-523	.346	230-327	.703	291	626	917	38.2	398	2	388	304	101	151	1791	74.6

TEAM STATISTICS	UM	OPP
SCORING	1729	1791
Points per game	72.0	74.6
Scoring margin	-2.6	-
FIELD GOALS-ATT	622-1407	690-1516
Field goal pct	.442	.455
3 POINT FG-ATT	170-510	181-523
3-point FG pct	.333	.346
3-pt FG made per game	7.1	7.5
FREE THROWS-ATT	315-419	230-327
Free throw pct	.752	.703
F-Throws made per game	13.1	9.6
REBOUNDS	796	917
Rebounds per game	33.2	38.2
Rebounding margin	-5.0	-
ASSISTS	246	388
Assists per game	10.3	16.2
TURNOVERS	295	304
Turnovers per game	12.3	12.7
Turnover margin	+0.4	-
Assist/turnover ratio	0.8	1.3
STEALS	141	151
Steals per game	5.9	6.3
BLOCKS	86	101
Blocks per game	3.6	4.2
ATTENDANCE	62712	121706
Home games-Avg/Game	11-5701	9-11929
Neutral site-Avg/Game	-	4-3586

Score by Periods	1st	2nd	OT	Totals
Miami	801	907	21	1729
Opponents	831	940	20	1791

Date	Opponent		Score	Att.
11/05/19	#5 LOUISVILLE	L	74-87	7576
11/08/19	FLORIDA ATLANTIC	W	74-60	5168
11/12/19	at UCF	W	79-70	7514
11/16/19	QUINNIPIAC	W	80-52	4882
11/21/19	vs Missouri State	W	74-70	2914
11/22/19	vs Florida	L	58-78	3245
11/24/19	vs UConn	L	55-80	3122
12/02/19	at Illinois	W	81-79	11819
12/14/19	ALABAMA A&M	W	88-74	4649
12/17/19	vs Temple	W	78-77	5064
12/21/19	COPPIN STATE	W	91-60	4963
12/31/19	at Clemson	Wot	73-68	5549
01/04/20	#2 DUKE	L	62-95	7049
01/07/20	at #13/11 Louisville	L	58-74	14980
01/12/20	PITTSBURGH	W	66-58	6387
01/15/20	at NC State	L	63-80	15801
01/18/20	#9 FLORIDA STATE	Lot	79-83	6212
01/21/20	at #8 Duke	L	59-89	9314
01/25/20	at North Carolina	L	71-94	21125
01/28/20	VIRGINIA TECH	W	71-61	5197
02/02/20	at Pittsburgh	L	57-62	9759
02/05/20	NC STATE	L	72-83	5164
02/08/20	at #8 Florida State	L	81-99	11500
02/12/20	BOSTON COLLEGE	W	85-58	5465
	11/05/19 11/08/19 11/12/19 11/16/19 11/21/19 11/22/19 11/24/19 12/02/19 12/14/19 12/17/19 12/21/19 12/31/19 01/04/20 01/07/20 01/15/20 01/15/20 01/18/20 01/25/20 01/28/20 02/02/20 02/05/20 02/08/20	11/05/19 #5 LOUISVILLE 11/08/19 FLORIDA ATLANTIC 11/12/19 at UCF 11/16/19 QUINNIPIAC 11/21/19 vs Missouri State 11/22/19 vs Florida 11/24/19 vs UConn 12/02/19 at Illinois 12/14/19 ALABAMA A&M 12/17/19 vs Temple 12/21/19 COPPIN STATE 12/31/19 at Clemson 01/04/20 #2 DUKE 01/07/20 at #13/11 Louisville 01/12/20 PITTSBURGH 01/15/20 at NC State 01/18/20 #9 FLORIDA STATE 01/21/20 at #8 Duke 01/25/20 at North Carolina 01/28/20 VIRGINIA TECH 02/02/20 at #8 Florida State	11/05/19 #5 LOUISVILLE L 11/08/19 FLORIDA ATLANTIC W 11/12/19 at UCF W 11/16/19 QUINNIPIAC W 11/21/19 vs Missouri State W 11/22/19 vs Florida L 11/24/19 vs UConn L 12/02/19 at Illinois W 12/14/19 ALABAMA A&M W 12/17/19 vs Temple W 12/21/19 COPPIN STATE W 12/31/19 at Clemson Wot 01/04/20 #2 DUKE L 01/07/20 at #13/11 Louisville L 01/12/20 PITTSBURGH W 01/15/20 at NC State L 01/18/20 #9 FLORIDA STATE Lot 01/12/20 at #8 Duke L 01/25/20 at North Carolina L 01/28/20 VIRGINIA TECH W 02/05/20 NC STATE L 02/08/20 at #8 Florida State	11/05/19 #5 LOUISVILLE L 74-87 11/08/19 FLORIDA ATLANTIC W 74-60 11/12/19 at UCF W 79-70 11/16/19 QUINNIPIAC W 80-52 11/21/19 vs Missouri State W 74-70 11/22/19 vs Florida L 58-78 11/24/19 vs UConn L 55-80 12/02/19 at Illinois W 81-79 12/14/19 ALABAMA A&M W 88-74 12/17/19 vs Temple W 78-77 12/21/19 COPPIN STATE W 91-60 12/31/19 at Clemson Wot 73-68 01/04/20 #2 DUKE L 62-95 01/07/20 at #13/11 Louisville L 58-74 01/12/20 pITTSBURGH W 66-58 01/15/20 at NC State L 63-80 01/18/20 #9 FLORIDA STATE Lot 79-83 01/25/20 at Worth Ca

^{* =} Conference game

^{# =} Charleston Classic (Charleston, S.C.)

^{+ =} Big Ten/ACC Challenge (Champaign, III.)

[&]amp; = Air Force Reserve Basketball Hall of Fame Invitational (Brooklyn, N.Y.)