

2015-16 @CANESWBB GAME NOTES

Miami Athletics Communications • 5821 San Amaro Drive • Coral Gables, FL 33146 • HurricaneSports.com Assistant Director of Communications: Alex Schwartz • Email: alexschwartz@miami.edu • Phone: 609-802-3674/305-284-3249 Twitter: @CanesWBB | Instagram: @CanesWBB | Facebook: /CanesWBB | Team Website: CanesWBB.com

THE TWO H'S

Two (2) Hurricanes rank top-10 in the ACC in FG%: No. 6 Emese Hof (54.7%) and T-No. 10 Keyona Hayes (51.8%).

LOCKDOWN D

In three of Miami's last four games, it has held its opponent without a point for at least $\sin(6)$ minutes in a row. 6

EIGHT AGAIN

Miami has now won at least eight (8) games in ACC play six-8 straight years after never winning greater than six previously.

DAVENPORT DOWN LOW

Erykah Davenport has seven-plus boards four-straight games after logging at least seven three prior times in 2015-16. She 9.8 is averaging **9.8** boards the last four games (3.9 prior 11).

CANES' COMEBACK

Down by 10 with just 4:17 left last year against Georgia Tech, Miami closed the game on a **15**·0 run to earn the win. 15

VICTORIES

The Hurricanes have tallied **20**-plus wins for the sixth time in 20 the past seven seasons after doing so once in the prior 17.

LONG RANGE LAURA

43.8 Laura Cornelius' 43.8 percent clip from 3-point range is third in the ACC and her 48.8 mark in conference play is second.

ACC Success

DATE

The Hurricanes' 61 wins in ACC play since the start of 2010-61 11 rank second in the conference, behind only Duke (73).

CONSISTENT CANES

OPPONENT

At130-54 since the start of 2010-11, Miami's .708 winning percentage is third among the 11 ACC schools in the league that entire time (1. Duke-.804, 2. North Carolina-.711).

2015-16 SCHEDULE

Nov. 4	NOVA SOUTHEASTERN (exh.)	W, 83-53 (ESPN3)
Nov. 13	WRIGHT STATE	W, 80-67 (ESPN3)
Nov. 15	BETHUNE-COOKMAN	W, 55-47 (ESPN3)
Nov. 17	at Old Dominion	W, 61-35
Nov. 21	at Loyola Chicago	W, 77-50 (ESPN3)
Nov. 23	at Charlotte	W, 77-70
Nov. 27	MILWAUKEE^	W, 77-38 (ESPN3)
Nov. 29	LA SALLE^	W, 86-58 (ESPN3)
Dec. 2	ILLINOIS!	W, 73-64 (ESPN3)
Dec. 4	COPPIN STATE	W, 78-59 (ESPN3)
Dec. 6	UMASS LOWELL	W, 84-53 <i>(ESPN3)</i>
Dec. 19	[23/21] vs. No. 4/4 Baylor#	L, 88-81
Dec. 20	[23/21] vs. Indiana#	W, 89-75
Dec. 22	[23/20] FIU	W, 83-55 <i>(ESPN3)</i>
Dec. 30	[22/20] NC STATE*	W, 73-44 (<i>ESPN3</i>)
Jan. 3	[22/20] at Virginia*	L, 76-56 (RSN/ESPN3)
Jan. 7	PITTSBURGH*	W, 79-55 (ESPN3)
Jan. 10	at Clemson*	W, 83-49 (ESPN3)
Jan. 14	[21/20] WAKE FOREST*	W, 71-60 (ESPN3)
Jan. 17	[21/20] at/RV North Carolina*	W, 76-61 (RSN/ESPN3)
Jan. 24	[16/16] 14/13 FLORIDA STATE*	,
Jan. 28	[17/17] at Virginia Tech*	W, 57-45 (ESPN3)
Feb. 1		L, 57-51 (RSN/ESPN3)
Feb. 4	[16/20] at Boston College*	W, 67-62
Feb. 7		V, 61-53 (RSN/ESPN3)
Feb. 11	[19/17] at Georgia Tech*	7 p.m. (ESPN3)
Feb. 14	[19/17] at 3/3 Notre Dame*	1 p.m. (RSN/ESPN3)
Feb. 21	VIRGINIA TECH*	4 p.m. (ESPN3)
Feb. 25	LOUISVILLE*	7 p.m. (ESPN3)
Feb. 28	at Florida State*	TBA (ESPN2 or ESPN3)
March 2-6	ACC Tournament (Greensboro, N.C) RSN/ESPNU/ESPN

BOLD CAPS - home game, played at the BankUnited Center in Coral Gables, Fla.

[#/#] - Miami's Associated Press Poll/USA TODAY Coaches Poll rankings

* - ACC game

^ - Miami Thanksgiving Classic (Coral Gables, Fla.)

! - Big Ten/ACC Challenge # - Florida Sunshine Classic (Winter Park, Fla.)

GAME 25 FEB. 11, 2016 • 7:00 P.M. ET • ATLANTA, GA.



19/17 **MIAMI HURRICANES** (20-4, 8-3 ACC)

Head Coach: Katie Meier (Duke, 1989 [B.A], 1990 [M.A.]) Record at UM: 202-138 (11th season), Career Record: 278-183 (15th season)

GEORGIA TECH YELLOW JACKETS (14-10, 4-7 ACC)

Head Coach: MaChelle Joseph (Purdue, 1992)

Record at GT: 246-159 (13th season), Career Record: 246-159 (13th season)

Georgia Tech holds a 13-12 edge in the all-time series against the Hurricanes, but Miami has won five of the past seven meetings. In the most recent matchup, the Hurricanes picked up a 64-59 home victory on Feb. 15, 2015.

ESPN3 • Play-by-Play: Nate McCreary • Color: Angel Gray | http://es.pn/1PwGvq3 WVUM 90.5 FM • Matt Walter | WVUM.org

NEWS & NOTES

DOMINANT DEFENSIVE DISPLAY

The Hurricanes put forth an elite defensive performance in the first half against Duke Sunday, limiting the Blue Devils to just 11 points, their fewest before the break in program history. The 11 points, four made field goals and 12.1 field goal percentage (4-of-33) are all season lows for a half by a Miami opponent, while two assists matched the lowest total. The Hurricanes allowed just two points in the second period, the fewest it has conceded in a quarter. In addition, Miami held Duke without a field goal for a stretch of 15 minutes and 40 seconds, as the Blue Devils missed 24-straight shots. During that time, Duke went 11 minutes and 37 seconds without scoring a point.

MAKE IT 20

With its 61-53 victory over Duke Sunday, Miami moved to 20-4 on the year. The Hurricanes have already matched their win total from the entire 33-game season in 2014-15. Additionally, 24 games ties the fifth-fastest mark in program history to reach 20 victories. Miami has now won at least 20 games for the sixth time in seven years.

TIME/SCORE (TV)

Miami has at least seven road wins in a season for the ninth time, including the third time in the last seven years. The Hurricanes also have eight victories away from home for the 14th time and fourth in the last seven seasons.

The Hurricanes' game at Georgia Tech will be a homecoming for a trio of Miami players. Sophomore Erykah Davenport, redshirt sophomore Nicia Greene and redshirt iunior Kevona Haves are all from the Atlanta area.

CRASHING THE GLASS

Miami ranks third in the ACC in rebounds per game (42.1), fourth in offensive boards per game (15.5), rebounding margin (+5.9) and defensive boards per game (26.6), plus fifth in offensive rebounding percentage (39.1%). Also, the Hurricanes are one of three teams to outrebound Florida State this season and one of five to outrebound Duke.

Miami has made a postseason tournament each of the last six seasons, doubling the previous program record (2002-04) and matching its total from the prior 16 years. Additionally, the Hurricanes have been selected for the NCAA Tournament four times in the last five years after making three appearances in the previous 17 seasons.

The Yellow Jackets, at 14-10 (4-7 ACC), feature the ACC's leading scorer, senior guard/forward Aaliyah Whiteside (20.5 ppg). Georgia Tech was picked No. 11 in the ACC preseason poll after going 19-15 (7-9 ACC) last year.

PROJECTED STARTERS

	5-6 G Jr. Gainesville, Fla.	
n	Michelle Woods 5-8 G RSr.	

Jessica Thomas

CAREER HIGHS Points: 24 Rebounds: 9 Assists: 7

Steals: 5 Blocks: 2 Minutes: 38

Naples, Fla.

CAREER HIGHS Points: 20 Rebounds: 10 Assists: 9

Steals: 6 Blocks: 2 Minutes: 36

Keyona Hayes 6-1 | F | RJr. Marrieta, Ga.

CAREER HIGHS Points: 22 Rebounds: 15 Assists: 5

Steals: 3 Blocks: 4 Minutes: 36

Adrienne Motley 5-9 | G | Jr. Newport News, Va.

30

Points: 32 Rebounds: 8 Assists: 8

CAREER HIGHS

Steals: 5 Blocks: 1 Minutes: 37

Erykah Davenport 6-2 | F/C | So. Tucker, Ga.

CAREER HIGHS Points: 13 Rebounds: 15 Assists: 2

Steals: 4 Blocks: 5 Minutes: 25

ROSTER BREAKDOWN

NUNERI	CAL ROSTER				
NO.	NAME	POS	HT	CL	HOMETOWN / LAST SCHOOL
0	Keyanna Harris	F	6-0	So.	Riviera Beach, Fla. / William T. Dwyer
1	Laura Cornelius	G	5-8	Fr.	Groningen, Netherlands / Caland Lyceum
3	Jessica Thomas	G	5-6	Jr.	Gainesville, Fla. / Buchholz
4	Shaneese Bailey	G/F	5-9	Jr.	Callahan, Fla. / Florida Atlantic / University Christian School
5	Nigia Greene	G	5-10	RSo.	Atlanta, Ga. / St. Francis
10	Michelle Woods	G	5-8	RSr.	Naples, Fla. / Community
15	Neydja Petithomme	G	5-8	So.	Boca Raton, Fla. / Auburn / Grandview Prep
20	Keyona Hayes	F	6-1	RJr.	Marietta, Ga. / St. Francis
21	Emese Hof	F/C	6-3	Fr.	Utrecht, Netherlands / Caland Lyceum
22	Zada Williams	F/C	6-2	Fr.	Babson Park, Fla. / Lake Wales
23	Adrienne Motley	G	5-9	Jr.	Newport News, Va. / Woodside
25	Khaila Prather	F	6-1	So.	Upper Marlboro, Md. / Riverdale Baptist
30	Erykah Davenport	F/C	6-2	So.	Tucker, Ga. / Tucker
AI DH AR	ETICAL ROSTER				
				01	HOMETOWN / LAST SCHOOL
////	NAME	PNS	HI	1.1	
<i>NO.</i>	NAME Shaneese Bailev	<i>POS</i>	<i>HT</i> 5-9	<i>CL</i> Jr.	
1 1	Shaneese Bailey	<i>POS</i> G/F G	5-9		Callahan, Fla. / Florida Atlantic / University Christian School
1	Shaneese Bailey Laura Cornelius	G/F		Jr.	Callahan, Fla. / Florida Atlantic / University Christian School Groningen, Netherlands / Caland Lycecum
1 30 5	Shaneese Bailey Laura Cornelius Erykah Davenport	G/F G	5-9 5-8	Jr. Fr.	Callahan, Fla. / Florida Atlantic / University Christian School Groningen, Netherlands / Caland Lycecum Tucker, Ga. / Tucker
1	Shaneese Bailey Laura Cornelius Erykah Davenport Nigia Greene	G/F G F/C	5-9 5-8 6-2	Jr. Fr. So.	Callahan, Fla. / Florida Atlantic / University Christian School Groningen, Netherlands / Caland Lycecum Tucker, Ga. / Tucker Atlanta, Ga. / St. Francis
4 1 30 5 0	Shaneese Bailey Laura Cornelius Erykah Davenport Nigia Greene Keyanna Harris	G/F G F/C	5-9 5-8 6-2 5-10	Jr. Fr. So. RSo.	Callahan, Fla. / Florida Atlantic / University Christian School Groningen, Netherlands / Caland Lycecum Tucker, Ga. / Tucker
4 1 30 5	Shaneese Bailey Laura Cornelius Erykah Davenport Nigia Greene	G/F G F/C	5-9 5-8 6-2 5-10 6-0	Jr. Fr. So. RSo. So.	Callahan, Fla. / Florida Atlantic / University Christian School Groningen, Netherlands / Caland Lycecum Tucker, Ga. / Tucker Atlanta, Ga. / St. Francis Riviera Beach, Fla. / William T. Dwyer Marietta, Ga. / St. Francis
4 1 30 5 0 20 21	Shaneese Bailey Laura Cornelius Erykah Davenport Nigia Greene Keyanna Harris Keyona Hayes Emese Hof	G/F G F/C G F	5-9 5-8 6-2 5-10 6-0 6-1	Jr. Fr. So. RSo. So. RJr.	Callahan, Fla. / Florida Atlantic / University Christian School Groningen, Netherlands / Caland Lycecum Tucker, Ga. / Tucker Atlanta, Ga. / St. Francis Riviera Beach, Fla. / William T. Dwyer Marietta, Ga. / St. Francis Utrecht, Netherlands / Caland Lyceum
4 1 30 5 0 20 21 23	Shaneese Bailey Laura Cornelius Erykah Davenport Nigia Greene Keyanna Harris Keyona Hayes Emese Hof Adrienne Motley	G/F G F/C G F F	5-9 5-8 6-2 5-10 6-0 6-1 6-3	Jr. Fr. So. RSo. So. RJr. Fr.	Callahan, Fla. / Florida Atlantic / University Christian School Groningen, Netherlands / Caland Lycecum Tucker, Ga. / Tucker Atlanta, Ga. / St. Francis Riviera Beach, Fla. / William T. Dwyer Marietta, Ga. / St. Francis Utrecht, Netherlands / Caland Lyceum Newport News, Va. / Woodside
4 1 30 5 0 20 21	Shaneese Bailey Laura Cornelius Erykah Davenport Nigia Greene Keyanna Harris Keyona Hayes Emese Hof	G/F G F/C G F F F/C	5-9 5-8 6-2 5-10 6-0 6-1 6-3 5-9	Jr. Fr. So. RSo. So. RJr. Fr.	Callahan, Fla. / Florida Atlantic / University Christian School Groningen, Netherlands / Caland Lycecum Tucker, Ga. / Tucker Atlanta, Ga. / St. Francis Riviera Beach, Fla. / William T. Dwyer Marietta, Ga. / St. Francis Utrecht, Netherlands / Caland Lyceum Newport News, Va. / Woodside Boca Raton, Fla. / Auburn / Grandview Prep
4 1 30 5 0 20 21 23	Shaneese Bailey Laura Cornelius Erykah Davenport Nigia Greene Keyanna Harris Keyona Hayes Emese Hof Adrienne Motley Neydja Petithomme	G/F G F/C G F F F/C	5-9 5-8 6-2 5-10 6-0 6-1 6-3 5-9 5-8	Jr. Fr. So. RSo. So. RJr. Fr. Jr.	Callahan, Fla. / Florida Atlantic / University Christian School Groningen, Netherlands / Caland Lycecum Tucker, Ga. / Tucker Atlanta, Ga. / St. Francis Riviera Beach, Fla. / William T. Dwyer Marietta, Ga. / St. Francis Utrecht, Netherlands / Caland Lyceum Newport News, Va. / Woodside
4 1 30 5 0 20 21 23 15 25	Shaneese Bailey Laura Cornelius Erykah Davenport Nigia Greene Keyanna Harris Keyona Hayes Emese Hof Adrienne Motley Neydja Petithomme Khaila Prather	G/F G F/C G F F F/C G G	5-9 5-8 6-2 5-10 6-0 6-1 6-3 5-9 5-8 6-1	Jr. Fr. So. RSo. So. RJr. Fr. Jr. So.	Callahan, Fla. / Florida Atlantic / University Christian School Groningen, Netherlands / Caland Lycecum Tucker, Ga. / Tucker Atlanta, Ga. / St. Francis Riviera Beach, Fla. / William T. Dwyer Marietta, Ga. / St. Francis Utrecht, Netherlands / Caland Lyceum Newport News, Va. / Woodside Boca Raton, Fla. / Auburn / Grandview Prep Upper Marlboro, Md. / Riverdale Baptist

Head Coach: Katie Meier (Duke '89 [B.A] & '90 [M.A.], 11th season)

Assistant Coach: Octavia Blue (Miami '98, fourth season) Assistant Coach: Tia Jackson (lowa '95, first season)

Assistant Coach: Fitzroy Anthony (Palm Beach Atlantic '08, first season)

Director of Operations / Recruiting: Lonnette Hall (Cal State Northridge '94, ninth season)

Director of Operations / Assistant to HC: Margie Gill (Florida '03, second season) Director of Video Operations: Sarah Smoak (Lynchburg '06, first season)

Athletic Trainer: Alana Brown (UCF '03, seventh season) Athletic Trainer: Natalie Fontela (Miami '13, first season)

Strength & Conditioning Coach: Tyler Farwell (Illinois State '10, first season)

RETURNEES

Keyanna Harris No. 0

No. 3 Jessica Thomas

Nigia Greene No. 5

No. 10 Michelle Woods

No. 20 Keyona Hayes (redshirted last year)

No. 23 Adrienne Motlev

No. 25 Khaila Prather

Erykah Davenport

FRESHMEN

Laura Cornelius No. 1

No. 21 Emese Hof

No. 22 Zada Williams

JUNIORS

No. 3 Jessica Thomas

No. 4 Shaneese Bailey

Keyona Hayes (redshirt) No. 20

No. 23 Adrienne Motley

NEWCOMERS

Laura Cornelius

No. 4 Shaneese Bailey

No. 15 Neydja Petithomme

No. 21 Emese Hof

No. 22 Zada Williams

SOPHOMORES

Keyanna Harris No. 0

No. 5 Nigia Greene (redshirt)

No. 15 Nevdja Petithomme

Khaila Prather No. 25

Erykah Davenport

SENIORS

No. 10 Michelle Woods (redshirt)

GEOGRAPHIC BREAKDOWN

FLORIDA

Keyanna Harris No. O

Jessica Thomas No. 3

Shaneese Bailey

No. 10 Michelle Woods

No. 15 Neydja Petithomme

No. 22 Zada Williams

GEORGIA

No. 5 Nigia Greene

No. 20 Keyona Hayes

No. 30 Erykah Davenport

THE NETHERLANDS

No. 1 Laura Cornelius No. 21 Emese Hof

MARYLAND

No. 25 Khaila Prather

VIRGINIA

No. 23 Adrienne Motley

PRONUNCIATION GUIDE

Coach Katie Meier: MY-Urr No. O Keyanna Harris: Key-AH-Nuh No. 4 Shaneese Bailey: Shuh-NEESE

No. 5 Nigia Greene: Nye-ZHEE-Uh

No. 15 Neydja Petithomme: NEE-Zhuh PET-Ee-Home

No. 20 Keyona Hayes: Key-AH-Nuh No. 21 Emese Hof: Uh-MASE-Uh HOFF

No. 22 Zada Williams: ZAY-Duh

No. 25 Khaila Prather: KAY-Luh PRAY-Thur

PLAYER SPOTLIGHTS



0 • KEYANNA HARRIS• SO • F

	GP-GS	PPG	RPG	APG	MIN	
2015-16	24-0	2.9	2.0	0.7	11.5	
CAREER	47-0	2.0	1.3	0.5	9.0	



1 • LAURA CORNELIUS • FR • G

	GP-GS	PPG	RPG	APG	MIN
2015-16	24-0	6.3	2.3	2.8	22.7
CAREER	24-0	6.3	2.3	2.8	22.7



3 • JESSICA THOMAS • JR • G

	GP-GS	PPG	RPG	APG	MIN
2015-16	24-24	11.8	3.6	3.5	31.3
CAREER	88-58	8.5	2.6	2.4	24.6



5 • NIGIA GREENE • RSO • G

	GP-GS	PPG	RPG	APG	MIN	
2015-16	8-0	3.6	1.1	0.4	12.8	
CAREER	41-4	4.8	1.3	0.4	14.6	



10 • MICHELLE WOODS • RSR • G

	GP-GS	PPG	RPG	APG	MIN
2015-16	24-24	6.3	4.2	3.0	25.4
CAREER	119-54	6.0	3.0	2.0	21.1



20 • KEYONA HAYES • RJR • F

	GP-GS	PPG	RPG	APG	MIN
2015-16	24-24	9.5	6.0	1.7	24.9
CAREER	87-47	8.4	5.9	1.0	20.6



21 • EMESE HOF • FR • F/C

	GP-GS	PPG	RPG	APG	MIN
2015-16	24-12	8.1	5.8	0.9	18.4
CAREER	24-12	8.1	5.8	0.9	18.4



23 • ADRIENNE MOTLEY • JR • G

	GP-GS	PPG	RPG	APG	MIN
2015-16	24-24	16.5	3.6	2.6	29.7
CAREER	88-85	14.7	3.9	2.4	30.2



25 • KHAILA PRATHER • SO • F

	GP-GS	PPG	RPG	APG	MIN
2015-16	24-0	2.3	3.0	0.2	11.3
CAREER	57-0	2.0	3.1	0.2	11.7



30 • ERYKAH DAVENPORT • SO • F/C

	GP-GS	PPG	RPG	APG	MIN
2015-16	24-12	6.2	5.5	0.5	17.2
CAREER	57-12	4.6	4.4	0.2	14.4



22 • ZADA WILLIAMS • FR • F/C

	GP-GS	PPG	RPG	APG	MIN
2015-16	16-0	1.7	1.8	0.3	5.1
CAREER	16-0	1.7	1.8	0.3	5.1



STELLAR START

Miami opened the 2015-16 season by winning its first 10 games, good for the second-best start in program history. It was the second time the team has logged double-digit wins before recording a loss, joining a 12-0 beginning to the 2003-04 campaign.

When Miami beat UMass Lowell 84-53 on Dec. 6 for its 10th victory of the year, it became the first Division I team with double-digit wins in 2015-16. The Hurricanes were one of the final 13 remaining undefeated Division I teams this season before falling 88-81 to fourth-ranked Baylor, also among the unbeatens then, on Dec. 19. The other schools were Connecticut, Kentucky, Maryland, Missouri, Northwestern, Oklahoma State, Oregon, Oregon State, USC, South Carolina and Texas. Two of those teams, Oregon State and Northwestern, also suffered their first loss the same day as Miami.

STARTING LINEUPS

Miami has used just two starting lineups this season and four players have been on the court to open every game. Below is each lineup, the Hurricanes' record with that starting five and the most recent game it was used. Davenport/Hayes/Motley/Thomas/Woods – 11-1 (most recently on 2/8/16) Hof/Hayes/Motley/Thomas/Woods – 9-3 (most recently on 2/4/16)

TOP-25 ONCE AGAIN

Miami entered the Top 25 of both The Associated Press Poll and USA TODAY Coaches Poll this season for the first time since the week of Jan. 7, 2013. Below is Miami's ranking (points received in parenthesis) by week this season, with the AP Poll listed first and then the Coaches Poll.

Preseason: RV (1) / RV (11) ... Week 2: RV (1) / RV (6) ... Week 3: RV (1) / RV (17) ... Week 4: RV (13) / RV (50) ... Week 5: RV (78) / 22 (118) ... Week 6: 23 (98) / 21 (138) ... Week 7: 23 (124) / 20 (180) ... Week 8: 22 (119) / 20 (165) ... Week 9: RV (43) / RV (62) ... Week 10: 21 (121) / 20 (150) ... Week 11: 16 (267) / 16 (318) ... Week 12: 17 (240) / 17 (255) ... Week 13: 16 (292) / 20 (210) ... Week 14: 19 (219) / 17 (265).

1,000 POINTS CLUB

Junior guard Adrienne Motley entered 2015-16 with exactly 900 points and reached 1,000 with her first basket in the season's seventh game. She is the 24th Hurricane to score quadruple digits and the 13th to do so in fewer than four years of play. Motley currently ranks No. 14 on the program's all-time scoring list with 1,295 points. The next three players just above Motley are listed below.

- 13. Robin Harmony (1980-84) 1,308
- 12. Morgan Stroman (2009-13) 1,371
- 11. Vicki Plowden (1990-93) 1,462

EXTENSION, DONATION, CHALLENGE

On Oct. 13, 2014, head coach Katie Meier received a contract extension from Miami that runs through the 2021 season. Upon signing the deal, Meier announced plans to contribute \$75,000 back to the school, to go towards women's athletics. Meier also issued a challenge to the UM and south Florida communities to donate, too.

WELCOME TO THE U

Head coach Katie Meier announced on Dec. 17 the signing of Auburn transfer Neydja Petithomme. A 5-foot-8-inch guard from nearby Boca Raton, Fla., Petithomme led the Tigers in assists as a freshman in 2014-15, posting 3.2 per game. A graduate of Grandview Prep (Fla.), where she won MVP honors in the state title game victory as a senior, Petithomme joined Miami for the spring semester. In accordance with NCAA transfer rules, she will be eligible to begin playing for the Hurricanes after final exams in December of 2016.

RECORD AGAINST 2015-16 OPPONENTS

Prior to the start of the season, the Hurricanes were 186-192 all-time against their 2015-16 opponents. Below are Miami's records against those teams, as well as the current streak and result of their last meetings. Games this season are not included.

OPPONENT	RECORD	STREAK	LAST MEETING
Wright State	n/a	n/a	n/a
Bethune-Cookman	7-1	W5	11/18/09, W, 88-46, home
Old Dominion	0-3	L3	12/1/96, L, 94-55, away
Loyola Chicago	n/a	n/a	n/a
Charlotte	0-1	L1	3/24/90, L, 82-80, neutral (WNIT)
Milwaukee	2-0	W2	11/28/07, W, 73-70 (OT), away
La Salle	n/a	n/a	n/a
Illinois	0-2	L2	12/30/87, L, 85-83, home
Coppin State	2-0	W2	12/13/14, W, 70-54, home
UMass Lowell	n/a	n/a	n/a
Baylor	1-0	W1	11/30/85, W, 64-55, neutral
Indiana	1-1	L1	12/5/08, L, 69-54, home
FIU	33-22	W1	11/25/08, W, 66-49, away
NC State	8-10	L1	2/19/15, L, 68-65, away
Virginia	7-8	W3	3/5/15, W, 62-52, neutral (ACCT)
Pittsburgh	17-9	L1	2/1/15, L, 81-66, away
Clemson	8-6	W1	1/15/15, W, 79-42, home
Wake Forest	8-8	L1	2/26/15, L, 60-59, away
North Carolina	6-13	L1	2/22/15, L, 66-65, home
Florida State	12-37	L3	3/1/15, L, 69-55, home
Virginia Tech	14-6	W8	2/5/15, W, 42-39, home
Syracuse	18-7	W1	2/12/15, W, 85-71, away
Boston College	24-17	W1	1/4/15, W, 74-53, home
Duke	1-12	L2	1/18/15, L, 68-55, away
Georgia Tech	12-13	W1	2/15/15, W, 64-59, home
Notre Dame	4-15	L1	3/6/15, L, 77-61, neutral (ACCT)
Louisville	1-1	L1	1/25/15, L, 68-55, away

UPCOMING CAREER MILESTONES

Nigia Greene is four points away from 200 ... Keyanna Harris is six points away from 100 ... Keyona Hayes is three steals away from 100, six blocks from 50, seven field goals made from 300 and 20 points from 750 ... Emese Hof is five points away from 200 ... Adrienne Motley is two 3-pointers made away from 100, three rebounds from 350, five points from 1,300 and nine field goals made from 500 ... Jessica Thomas is one point away from 750 ... Michelle Woods is one 3-pointer made away from 100 and nine assists from 250.

200 WINS AT THE U

With a 76-61 victory at North Carolina on Jan. 17, Katie Meier became the second head coach to win 200 games at the helm of the Hurricanes. Meier has led Miami to a 153-68 (.692) record since the start of the 2009-10 season.

SENIOR CLASS AWARD

On Jan. 19, redshirt senior Michelle Woods was announced as one of 30 candidates for the 2015-16 women's basketball Senior CLASS Award. The guard from Naples, Fla., is one of two ACC players on the list, along with Adut Bulgak of Florida State. The award recognizes Division I seniors with notable achievements in four areas of excellence: community, classroom, character and competition.

MOTLEY ON WATCH LISTS

Junior guard Adrienne Motley was announced on Dec. 9 as one of 50 players on the Naismith Trophy Women's College Player of the Year Early Season Watch List. She is one of seven ACC players on the list and one of 26 non-seniors among the group. On Jan. 28, Motley was one of 18 players—just three are from the ACC—named to The Dawn Staley Award Mid-Season Watch List of the nation's best guards.

2014-15 SEASON RESULTS

	ZUT4-TJ SLASUN NLSULTS	
DATE	<i>OPPONENT</i>	RESULT
Nov. 14	OAKLAND	W, 66-53
Nov. 17	at Middle Tennessee	L, 53-48
Nov. 21	NORTH FLORIDA	W, 81-53
Nov. 25	RV/RV ARIZONA STATE	L, 65-61
Nov. 28	ILLINOIS STATE @	W, 95-44
Nov. 29	TULSA @	W, 69-57
Dec. 4	WISCONSIN#	W, 66-54
Dec. 6	JACKSONVILLE	W, 65-36
Dec. 13	COPPIN STATE	W, 70-54
Dec. 18	vs. UCLA ^	W, 74-67
Dec. 19	at/RV Tulane ^	L, 70-65
Dec. 28	FLORIDA A&M!	W, 83-47
Dec. 29	LSU!	W, 76-71
Jan. 4	BOSTON COLLEGE *	W, 74-53
Jan. 8	4/4 NOTRE DAME *	W, 78-63
Jan. 11	at Virginia Tech *	W, 62-45
Jan. 15	CLEMSON *	W, 79-42
Jan. 18	at 16/14 Duke *	L, 68-53
Jan. 21	VIRGINIA	W, 67-58
Jan. 25	at 4/4 Louisville *	L, 68-55
Feb. 1	at Pittsburgh *	L, 81-66
Feb. 5	VIRGINIA TECH *	W, 42-39
Feb. 8	at 9/8 Florida State *	L, 80-60
Feb. 12	at 23/22 Syracuse *	W, 85-71
Feb. 15	GEORGIA TECH *	W, 64-59
Feb. 19	at NC State *	L, 68-65
Feb. 22	17/14 NORTH CAROLINA *	L, 66-65
Feb. 26	at Wake Forest	L, 60-59
March 1	9/8 FLORIDA STATE *	L, 69-55
March 5	vs. Virginia %	W, 62-52
March 6	vs. 2/2 Notre Dame %	L, 77-61
March 20	vs. Washington +	W, 86-80
March 22	at 18/15 lowa +	L, 88-70

BOLD CAPS - home game, played at the BankUnited Center in Coral Gables, Fla.

- * ACC game
- @ Miami Thanksgiving Tournament (Coral Gables, Fla.)
- # ACC/Big Ten Challenge
- ^ Tulane/DoubleTree Classic (New Orleans, La.)
- ! Miami Holiday Tournament (Coral Gables, Fla.)
- % ACC Tournament (Greensboro, N.C.)
- + NCAA Tournament (Iowa City, Iowa)

RETURNING NUMBERS FROM 2014-15

CATEGORY	AVG.	PCT.
Points	45.8	.679
Rebounds	23.9	.613
Assists	7.5	.703
Blocks	1.4	.326
Steals	6.1	.662
Starts	84 of 165	.509

AP PRESEASON POLL

The Hurricanes are scheduled to play eight games this season against teams ranked in the Associated Press preseason poll. Four of those contests will come away from the BankUnited Center, with three of them being true road games. Below is the preseason AP Poll, with Miami's 2015-16 opponents listed in bold.

1.	Connecticut
2.	South Carolina
3.	Notre Dame
4.	Tennessee
5.	Baylor
6.	Ohio State
7.	Florida State (two meetings)
8.	Louisville
9.	Maryland

10. Oregon State
11. Mississippi State
12. Texas
13. Texas A&M

14. Duke
15. Arizona State
16. Stanford
17. Oklahoma
18. Kentucky

31-66 19. Northwestern USF

21. George Washington
22. North Carolina

23. Syracuse24. Michigan State25. Chattanooga

Although it did not receive votes in the AP Poll, Virginia did earn votes in the preseason USA TODAY Coaches Poll and the Hurricanes will face the Cavaliers this year, too.

NEW AT THE U

Miami has two new assistant coaches this season in Tia Jackson and Fitzroy Anthony. Jackson has 19 years of coaching experience, including four as the head coach at the University of Washington, and was an assistant at Rutgers University for the last four seasons. Anthony spent three years as an assistant coach at Florida Atlantic University and was the head coach at Coral Springs (Fla.) Charter School prior to that. In addition to Jackson and Anthony, Sarah Smoak (director of video operations), Natalie Fontela (athletic trainer) and Tyler Farwell (strength & conditioning coach) are also new members of the Hurricanes' staff this season.

2014-15 STANDINGS

Miami finished in eighth place in the ACC last season, the same spot it was picked in the preseason poll by both the Blue Ribbon Panel and the ACC Coaches. It marked the fifth-consecutive year the Hurricanes went at least .500 in ACC play and ended the season top eight of the conference standings.

1.	Notre Dame	15-1
2.	Florida State	14-2
3.	Louisville	12-4
4.	Duke	11-5
5.	Syracuse	11-5
6.	North Carolina	10-6
7.	Pittsburgh	9-7
8.	Miami	8-8
9.	Virginia	7-9
10.	NC State	7-9
11.	Georgia Tech	7-9
12.	Boston College	5-11
13.	Wake Forest	2-14
14.	Clemson	1-15
15.	Virginia Tech	1-15

ACC PRESEASON POLL

Miami was picked to finish sixth in the ACC this year by the Blue Ribbon Panel and the ACC Coaches. It is the highest the team has been tabbed since 2012-13, when it was also sixth and went on to finish tied for fourth. Below are the preseason polls from both outlets, with the number of points and first place votes (in parenthesis) received.

No.	Team	BRP	COACH
1.	Notre Dame	753 (41)	221 (11)
2.	Florida State	695 (8)	212 (4)
3.	Louisville	649 (2)	190
4.	Duke	638	185
5.	Syracuse	544	162
6.	Miami	477	146
7.	North Carolina	435	118
8.	Virginia	364	113
9.	NC State	336	105
10.	Pittsburgh	329	93
11.	Georgia Tech	328	85
12.	Boston College	204	57
13.	Virginia Tech	148	52
14.	Wake Forest	139	43
15.	Clemson	81	18

BIG YEAR AT THE BUC

Miami was one of just three schools predicted to finish in the top six of the ACC preseason poll in both men's and women's basketball, along with Duke and Notre Dame. The Hurricane men were selected fifth in the voting.

QUICK FACTS

UNIVERSITY INFORMATION	
Location	Coral Gables, Fla.
Enrollment	16,188
Founded	1925
Nickname	Hurricanes
Colors	Orange (PMS 1665), Green (PMS 3435) and White
President	Dr. Julio Frenk
Director of Athletics	Blake James
Conference	Atlantic Coast Conference
Arena / Capacity	BankUnited Center / 7,972
Ticket Office Phone	305-284-2263

COACHING STAFF

201/L15 Overall Record

Press Row

Katie Meier (Duke, 1989 [B.A.], 1990 [M.A.]) **Head Coach** 203-138 (11th season) Record at Miami Career Record 279-183 (15th season) **Assistant Coach** Octavia Blue (Miami '98, fourth season) **Assistant Coach** Tia Jackson (Iowa '95, first season) Fitzroy Anthony (Palm Beach Atlantic '08, first season) Assistant Coach Lonnette Hall (Cal State Northridge '94, ninth season) **Director of Operations / Recruiting** Director of Operations / Assistant to HC Margie Gill (Florida '03, second season) **Director of Video Operations** Sarah Smoak (Lynchburg '06, first season) **Athletic Trainer** Alana Brown (UCF '03, seventh season) **Athletic Trainer** Natalie Fontela (Miami '13, first season) **Strength & Conditioning Coach** Tyler Farwell (Illinois State '10, first season)

IGRAM INFORMATIO

2014-15 Overall Record				20-13
Home / Away / Neutral			15-3	1 2-9 3-1
ACC Record / Finish				8-8 / 8th
Letterwinners Returning / Lost				8 / 4
Newcomers				5
RETURNING STARTERS	YEAR	POS	PPG	RPG
Adrienne Motley	Jr.	G	16.9	4.2
Jessica Thomas	Jr.	G	9.3	2.7
Michelle Woods	RSr.	G	8.5	3.8
KEY LOSSES		POS	PPG	RPG
Suriya McGuire		G	6.5	4.3
Necole Sterling		F	7.2	2.7
Jassany Williams		F	5.5	6.0
PROGRAM HISTORY				
First Year of Basketball				1972-73
All-Time Record			709-	512 (.581)
All-Time ACC Record			81	1-94 (.463)
NCAA Tournament Appearances	10 (198	9, '92, '93, '98,	2003, '04, '11, '12	2, '13, '15)

NCAA Tournament Appearances 10 (1989, '92, '93, '98, 2003, '04, '11, '12, '13, '15)
Last NCAA Tournament Opponent 10 (1989, '92, '93, '98, 2003, '04, '11, '12, '13, '15)
Result: L, 88-70 (Second Round)
WNIT Appearances Six (1990, '99, 2002, '06, '10, '14)

Last WNIT Opponent Statison (2014)

Result: L, 70-63 (First Round)

ATHLETICS COMMUNICATIONS

Assistant Director of Communications (Women's Basketball) Alex Schwartz Cell 609-802-3674 Office 305-284-3249 alexschwartz@miami.edu **Email** Twitter @AlexJSchwartz **Athletics Website** HurricaneSports.com **Team Website** CanesWBB.com **Twitter** @CanesWBB **Coach Meier Twitter** @CoachKatieMeier **Facebook** /CanesWBB Instagram @CanesWBB 5821 San Amaro Drive, Coral Gables, FL 3314 **Mailing Address**

THE LAST TIME IT HAPPENED...

TEAM SCORING

 Miami scored 100 + points
 103 vs. Louisiana-Monroe (12/16/11)

 An opponent scored 100 + points
 111 by [1/1] Maryland (1/10/07)

 Miami scored 90-99 points
 95 vs. Illinois State (11/28/14)

 An opponent scored 90-99 points
 93 by [19/20] Florida State (2/10/13)

 Miami scored 80-89 points
 83 at Clemson (1/10/16)

 An opponent scored 80-89 points
 88 by [4/4] Baylor (12/19/15)

MARGIN OF VICTORY

 Miami won by 50 + points
 51 vs. Illinois State (11/28/14)

 An opponent won by 50 + points
 58 by Maryland (1/10/07)

 Miami won by 40-49 points
 40 vs. North Florida (11/8/13)

 An opponent won by 40-49 points
 40 by Maryland (1/31/08)

 Miami won by 30-39 points
 34 at Clemson (1/10/16)

 An opponent won by 30-39 points
 39 by [5/4] Duke (1/31/13)

OVERTIME

305-284-2111

Miami won in overtime 91-82 (20T) vs. [11/11] Rutgers (12/5/11)
Miami lost in overtime 72-67 (0T) vs. Florida State (3/6/14)

RANKINGS

Miami defeated a ranked opponent 85-71 at [23/22] Syracuse (2/12/15) Miami lost to a ranked opponent 69-58 vs. [14/13] Florida State (1/24/16) Miami defeated a top 11-15 opponent 92-81 vs. [11/11] Rutgers (12/15/11) Miami lost to a top 11-15 opponent 69-58 vs. [14/13] Florida State (1/24/16) 83-80 at [6/6] North Carolina (2/2/14) Miami defeated a top 6-10 opponent 69-55 vs. [9/8] Florida State (3/1/15) Miami lost to a top 6-10 opponent 78-63 vs. [4/4] Notre Dame (1/8/15) Miami defeated a top 5 opponent Miami lost to a top 5 opponent 88-81 vs. [4/4] Baylor (12/19/15)

POINTS

20 13

A UM player scored 40 + points
An opponent scored 40 + points
A UM player scored 30-39 points
An opponent scored 30-39 points

REBOUNDS

A UM player had 20+ rebounds
An opponent had 20+ rebounds
A UM player had 15-19 rebounds
An opponent 15-19 rebounds

Assists

A UM player had 10 + assists 10 by Riquna Williams at Cornell (12/21/09) An opponent had 10 + assists 11 by Emily Pollock of Austin Peay (11/28/08)

STEALS

A UM player had 5+ steals 5 by Jessica Thomas vs. Illinois (12/2/15)
An opponent had 5+ steals 5 by Kyley Simmons of Illinos (12/2/15)

BLOCKED SHOTS

A UM player had 5+ blocks 5 by Erykah Davenport at Loyola Chicago (11/21/15) An opponent had 5+ blocks 5 by Monica Wignot & Stasha Carey of Pitt (2/1/15)

SIX-STRAIGHT YEARS OF POSTSEASON PLAY

Miami has made the postseason each of the last six years, doubling the program's prior top streak. Below are the results from each of those tournaments and the team's final records.

2009-10: WNIT Finals (22-14, 4-10 ACC) 2010-11: NCAA Tournament Second Round (28-5, 12-2 ACC)

2011-12: NCAA Tournament Second Round (26-6, 14-2 ACC) **2012-13:** NCAA Tournament First Round (21-11, 11-7 ACC)

2013-14: WNIT First Round (16-15, 8-8 ACC)

2014-15: NCAA Tournament Second Round (20-13, 8-8 ACC)



HEAD COACH KATIE MEIER

11th Season | Duke, 1989 (B.A.) | Duke, 1990 (M.A.)

Hometown: Wheaton, III. | Head Coach: Charlotte, 2001-05 | Miami, 2005-present

MEIER'S CAREER

Assistant 1993-94

UNC Asheville

1994-99 Tulane

Associate Head Coach

1999-2001 Tulane

Head Coach 2001-05

Charlotte

2005-pres. Miami

EDUCATION

Wheaton (III.) High School, 1985 Duke University, 1989 B.A. English (Literature)

Duke University, 1990

M.A. English (Teaching English)

NCAA APPEARANCES

2003 - Charlotte

2011 - Miami

2012 - Miami

2013 - Miami

2015 - Miami

WNIT APPEARANCES

2004 - Charlotte

2005 - Charlotte

2006 - Miami

2010 - Miami

2014 - Miami

PLAYING CAREER

Wheaton High School, 1981-85 Duke University, 1985-90 BBC Mini-Flat Waregem (Belgium), 1990-93

MISCELLANEOUS

ACC Rookie of the Year, 1986
GTE Academic All-American, 1988
First Team All-ACC, 1990
Kodak/WBCA District All-American, 1990
Duke Hall of Honor Inductee, 2002
ACC Tournament Legend, 2006
ACC Coach of the Year, 2011
AP National Coach of the Year, 2011
USA Basketball Coach of the Year, 2013

PERSONAL

Hometown: Wheaton, III.

Katie Meier completed her 10th season as the head coach of the Hurricanes' women's basketball program in 2014-15. A well-known and respected figure in women's basketball, Meier has worked tirelessly to put her mark on Miami's program and to build a winning tradition. In 2014-15, Meier guided her team to a sixth-consecutive postseason, a fourth trip to the NCAA Tournament in the last five years, and a fifth 20-plus win season in the last six years, all program records.

In January 2014, Meier was named a co-recipient of the 2013 USA Basketball National Coach of the Year award after leading the USA U-19 team to a gold medal and perfect 9-0 record at the 2013 FIBA U-19 World Championship.

All of her hard work was rewarded after the 2010-11 season when she was named the Associated Press National Coach of the Year-sharing the award with Connecticut's Geno Auriemma and Stanford's Tara VanDerveer.

That season, Meier led the Hurricanes into the NCAA tournament for the first time since 2004 and their win over Gardner-Webb in the first round was the first tournament win for Miami since 1993. The Canes entered the 2010-11 season with high internal expectations, but were picked eighth in the Preseason ACC Poll after a season in which they were the No. 12 seed in the ACC Tournament.

However, the Hurricanes exceeded all of the outside expectations and, at one point, won 17-straight games. They were a perfect 20-0 inside the BankUnited Center and finished 12-2 in ACC play - earning their first regular season conference title since joining the league in 2004. As a reward, Meier was named the ACC Coach of the Year and later would be selected as the WBCA/RUSSELL ATHLETIC Region 2 Coach of the Year, as voted on by her peers.

Meier continued that success into the 2011-12 season, a year in which the Canes accomplished many firsts for the program.

Miami defeated Maryland - the eventual ACC Tournament champ - twice during the regular season, the first when the Terrapins were ranked fifth in the nation. It was the first time in program history that the Hurricanes had defeated a top-five team. Later in the year, UM ascended to its highest ranking ever, also at No. 5.

The Hurricanes have proved to be formidable on the court in the BankUnited Center, as the 2011-12 season saw Miami go undefeated at home for the second-consecutive season. Their 16-0 mark on the year pushed the Canes record home win streak to 40-straight games. Only Stanford ended the season with a longer active streak.

For her dedication to the University of Miami and the athletic department, Meier was signed to a two-year contract extension, securing the Wheaton, Ill., native through the 2017-18 season. Prior to the 2014-15 season, Meier received another extension, through the 2020-21 campaign, and donated \$75,000 back to the school to go towards women's athletics as well as challenged to community to contribute too.

Five people who have been assistants for Meier during her head coaching career have gone on to earn Division I head coaching positions: Lynn Bria (Stetson), Amanda Butler (Florida), Darrick Gibbs (North Florida), Carolyn Kieger (Marquette) and Stephanie McCormick (Western Carolina).

Through the 2014-15 season, Meier has a career record of 259-179, including a 183-134 mark at Miami.

A New Era

Hired April 19, 2005, Meier was appointed by then-Miami AD Paul Dee in front of national and local media, fans, alumni and support staff, signifying the beginning of a new era.

Following an unprecedented career as one of the greatest athletes to ever play in the Atlantic Coast Conference, Meier quickly established herself in the coaching ranks. Following an impressive four-year tenure as the head coach at Charlotte where she helped bring the 49er program into national prominence, Meier made it clear that her goal was to make Miami one of the premier women's basketball programs in the country.

MEIER'S CAREER RECORDS			
School	Years	Overall	Conference
Charlotte	2001-05	76-45	36-20
Miami	2005-pres.	203-138	77-84
Overall	15	279-183	113-104

Creating a Winning Program

In her first season, Meier wasted little time in making the first steps towards those goals. After receiving little attention in the ACC preseason polls, the Hurricanes posted an impressive overall record of 17-13. They fought through a conference that would send nine teams to the postseason, including three to the NCAA Final Four. Miami finished with a sixth-place, 6-8 record in ACC play en route to earning a berth into the second round of the 2006 Women's National Invitation Tournament.

During the season, Miami posted wins over ranked teams such as No. 25 Mississippi, No. 21 Boston College and No. 25 Virginia Tech, and nearly knocked off then-No. 1 Duke in double overtime. The Hurricanes also recorded wins over two eventual conference champions in Hartford (America East) and Oakland (Mid-Continent). Under Meier's direction, in 2005-06, standout Tamara James produced one of the greatest seasons ever seen by a UM player, becoming the Miami's all-time leading scorer. James was selected with the eighth overall pick in the 2006 WNBA Draft by the Washington Mystics.

In Meier's second season in 2006-07, the Hurricanes got off to a strong start, winning seven of their first eight games-including a 79-70 win over Indiana to claim the UM Thanksgiving Tournament title. On Dec. 1, Meier picked up her 100th career victory as the Hurricanes defeated Jackson State, 77-50. However, with only eight healthy players to call upon by the start of the ACC schedule, Miami faced challenge after challenge competing in a league that ranked among the top-three strongest women's basketball conferences nationally and produced two of the NCAA Tournament's four No. 1 seeds in 2006-07.

Renee Taylor emerged as the ACC's leading scorer-upholding Miami's streak of producing the league's leading scorer in all three years it had been a member. The All-ACC Second Team selection set school records in single-game scoring with 42 points at Houston and becoming the 19th Hurricane to score at least 1,000 points-and just the sixth to do so in her first two seasons. In addition, transfer Maurita Reid emerged as a defensive threat, tying the school record with 10 steals versus Wake Forest and finishing among the ACC's leaders and NCAA's top 10 in steals per game.

The 2007-08 season, Meier's third with the Hurricanes, saw Maurita Reid continue her rise among the ACC elite. The senior was nothing short of impressive shooting beyond the arc and picking opponent's pockets. She hit four or more 3-pointers on 10 different occasions and finished the season with 110 steals, good for second in the conference and fifth in the NCAA. The Queens, N.Y. native led the team in points (15.3 ppg) and rebounding (5.6 rpg) and was named to the All-ACC Defensive Team.

With the No. 21-ranked incoming recruiting class, Meier and the Hurricanes saw significant improvement during the 2008-09 season. The freshman class was highlighted by McDonald's All-American Shenise Johnson - out of Henrietta, N.Y. - and Riguna Williams - from nearby Pahokee, Fla.

Johnson lived up to the hype, as she was the team leader on the season in points, rebounds, assists and steals. Under Meier's guidance, Johnson was named the ACC Rookie of the Week on three occasions and was named to the ACC All-Freshmen team as well as ACC Honorable Mention. The versatile guard/forward also led the U19 USA team to a gold medal finish in the 2009 World Championships in Bangkok, Thailand

The 2009-10 season was one of the most successful in program history. Under Meier's vision, the Hurricanes advanced to the WNIT Championship game. Miami posted a 22-14 overall record - the first 20-win campaign since the 2002-03 season and just the eighth all-time in history.

In her sophomore season, Johnson was joined by a healthy Riquna Williams and the duo racked up accolades throughout the season. Johnson was named first team All-ACC, while Williams garnered second-team honors. The tandem led Miami to a 5-1 WNIT record - the deepest postseason run in team history - with both earning all-tournament honors along the way.

Following the 2009-10 campaign, then-Miami AD Kirby Hocutt announced that Meier signed a contract extension through 2015.

"We are excited about the tremendous progress our women's basketball team achieved this past season," said Hocutt. "Coach Meier continues to assemble a special group of talented young women at the University of Miami and we look forward to the future success of our program."

Miami's success proved to be immediate, as it earned a conference regular season title in 2010-11 and returned to the NCAA Tournament for the first time in seven seasons.

Johnson and Williams proved to be the All-America candidates that they were expect to come. In fact, Johnson was named to four different All-America squads, including the prestigious WBCA/State Farm Coaches' All-America Team. She also earned AP, USBWA and Full Court Press honors and became the

second player in program history to be named the conference player of the year (Frances Savage - BIG EAST - 1992). Johnson also garnered All-ACC Defensive Team honors for the second-straight season and was named to the ACC Tournament Team. Williams, along with Johnson, was named first team All-ACC and was the conference scoring champion, pouring in 21.7 points per game.

The duo combined for seven ACC Player of the Week accolades on the season as Williams took home the award on four occasions. No other team in the league was recognized more than twice for the weekly honor.

The season also saw the emergence of sophomore forward Morgan Stroman. The 6-foot-1, 2009 McDonald's All-American matched Johnson for the team lead with 11 double-doubles on the season, as she scored 13.6 points and grabbed 8.2 rebounds per game. For her efforts she was named third team All-ACC.

Miami's success continued into the 2011-12 season. The Canes finished second in the conference standings with a record of 14-2 and were 26-6 overall. UM also defeated the eventual conference tournament champion - Maryland - both times they battled in the regular season.

Seniors Shenise Johnson and Riquna Williams continued to live up to the hype of being the nation's top backcourt duo as they were second and third in the league in scoring and each were again named first team All-ACC. The accolade was the third-straight honor for Johnson and the second for Williams. Johnson was also named to the All-ACC Defensive Team for the third-consecutive season. Johnson earned a place on five different All-America teams, including the WBCA squad for the second-straight year. Williams earned AP All-America third team recognition in her final collegiate campaign as well.

Unfortunately, Morgan Stroman suffered a season-ending injury midway through the conference schedule, leaving a seemingly insurmountable void in the lineup. However, junior guard Stefanie Yderstrom stepped up to the occasion. The native of Sweden ended the season with more 3-pointers than any other player in the league as was rewarded with a Third Team All-ACC selection.

Miami once again advanced to the NCAA Tournament as a No. 3 seed. The Canes traveled to Spokane, Wash., and defeated the No. 14 seed, Idaho State in the first round, but fell to host Gonzaga in the second.

The Hurricanes went to a school record third-straight NCAA Tournament in 2012-13, earning a No. 8 seed. Miami dropped its first round contest to ninth-seeded lowa, the host school, but picked up two top-10 wins during the season. Meier's Hurricanes defeated No. 6/7 Penn State and knocked off No. 5/4 Duke on senior day, marking the first win over a team in the top four of either poll in program history and the school's first win over the Blue Devils, who went 20-1 against ACC opponents that season, including winning the ACC Tournament. Stroman averaged 12.9 points and 8.8 rebounds, while Yderstrom posted 11.7 points per game, and both received First Team All-ACC honors.

After reaching the WNIT in 2014, Meier guided the Hurricanes back to the NCAA Tournament in 2015 and the 11th-seeded Hurricanes defeated No. 6 seed Washington in the first round, before dropping their second round matchup against third-seeded lowa, the host school. The victory over the Huskies made Meier the first coach in program history to win an NCAA Tournament game in three different years.

Earlier in the 2014-15 season, Meier also led the Hurricanes to the program's first win over a team in the top four of the AP Poll. They defeated No. 4/4 Notre Dame, 78-63, the Fighting Irish's only loss in their first two years in the ACC. Sophomore guard Adrienne Motley scored 32 points in the game and went on to be named First Team All-ACC by both the Blue Ribbon Panel and the ACC Coaches after averaging 16.9 points on 49.2 percent shooting. Meier also earned her 250th career win during the season.

Establishing Her Legacy as a Player

Meier's success as a coach is a direct reflection of her playing career as a standout at Duke University. A four-year letter winner for the Blue Devils under head coach Debbie Leonard from 1986-90, Meier's name is scattered throughout the Duke record books.

She currently ranks among the school's all-time career leaders in scoring average (16.2 points per game), steals (232), free throws made (447) and free throws attempted (624). She is also listed among Duke's leaders in career points (1,761), field goals made (653), field goals attempted (1,283), assists (409) and rebounding average (6.1 rebounds per game).

Meier wasted no time making her mark at Duke, earning ACC Rookie of the Year and Basketball Yearbook Freshman All-America honors in 1986. Meier injured her knee in 1988 during her junior season and ultimately missed the entire 1988-89 campaign while recovering.

Meier returned to Duke for her senior season in 1990 without missing a beat, earning Kodak/WBCA District 2 All-America and All-ACC first team accolades while being named the Blue Devils'

In 2002, Meier was honored by Duke for her efforts as a player when she was named to the inaugural induction class in the Blue Devils' Hall of Honor. That same year Meier was named to the Atlantic Coast Conference's 50th Anniversary Team. In 2006, she was once again honored by the conference when she was named one of 12 ACC Tournament Legends at the 2006 ACC Women's Basketball Tournament.

Meier's success on the court was only outdone by her accomplishments in the classroom. She was named to the Dean's List from 1986-88. In 1988 she also earned GTE Academic All-America Second Team honors.

After receiving a bachelor's degree in English literature with cum laude honors in 1989, Meier went on to earn a master's degree in teaching English from Duke in 1990.

Following her career at Duke, Meier moved overseas to play three seasons with BBC Mini-Flat Waregem in Belgium from 1990-93. There, she helped lead her team to three First Division regular season titles and one Belgian Cup Championship. While in Belgium, Meier also spent time teaching classes of conversational English while coaching teams of 15- to 17-year-olds.

A native of Wheaton, Ill., Meier graduated from Wheaton High School in 1985 and in October 2009 was inducted into her high school's athletic hall of fame.

MEIER Y	/EAR-BY-YEAR				
		Overall	Confe	erence	Post-
Year	School	W-L	W-L	Finish	Season
2001-02	Charlotte	16-13	7-7	t-7	
2002-03	Charlotte	21-9	12-2	1	NCAA 0-1
2003-04	Charlotte	17-14	8-6	7	WNIT 1-1
2004-05	Charlotte	22-9	9-5	t-5	WNIT 0-1
2005-06	Miami	17-13	6-8	6	WNIT 1-1
2006-07	Miami	11-19	2-12	11	
2007-08	Miami	9-21	2-12	12	
2008-09	Miami	13-17	2-12	t-10	
2009-10	Miami	22-14	4-10	t-10	WNIT 5-1
2010-11	Miami	28-5	12-2	t-1	NCAA 1-1
2011-12	Miami	26-6	14-2	2	NCAA 1-1
2012-13	Miami	21-11	11-7	t-4	NCAA 0-1
2013-14	Miami	16-15	8-8	8	WNIT 0-1
2014-15	Miami	20-13	8-8	8	NCAA 1-1
2015-16	Miami	20-4	8-3		
	Overall	279-183	113-1	04	10-10



SHANEESE BAILEY

Junior | Guard/Forward | 5-9

Callahan. Fla. 🛚 Florida Atlantic **University Christian School**

- Sitting out the 2014-15 season in accordance with NCAA transfer rules and then will have two seasons of eligibility left beginning in 2015-16
- One of four Floridians from the Orlando area and above to play for Katie Meier at Miami
- Had the highest single game rebounding total at Florida Atlantic in both of her seasons there (15 as a freshman, 17 as a sophomore)
- Listed by Katie Meier as possibly the most athletic player she has ever coached
- Explosive, can make plays in the air and a versatile defender

As a Sophomore at Florida Atlantic (2014-15): 2014-15 First Team All-C-USA ... C-USA Co-Player of the Week (12/1/14)

Played in 29 of 30 games with 28 starts and scored in double figures 25 times, including 16 games in a row ... Posted 15-plus points on 16 occasions and had a stretch of three-straight games with 27-plus points ... Led the team in points per game (16.2), steals (34), field goal percentage (51.3), field goals made (175), free throws made (107) and free throws attempted (138) ... Ranked second on Florida Atlantic in rebounds per game (5.3), 3-point field goal percentage (min. 1 3PA per game, 35.3) and free throw percentage (77.5), as well as third in offensive rebounds (42) ... Finished fifth in Conference USA in field goal percentage, seventh in scoring and seventh in free throw percentage, one of just two players in the top seven of all three categories ... Set a career high with 37 minutes played in the season opener at UCF (11/14) and scored 10 points ... Tallied 16 points and seven rebounds in a victory at Bethune-Cookman (11/16) ...

Posted a double-double with 26 points on 11-of-21 shooting and a career-high 17 rebounds, the most by an Owl all season, against NJIT (11/28), while setting a career high with three assists ... Scored 21 points and tied her career high with three assists in a win over Northeastern (11/29) ... Logged 17 points on 7-of-11 shooting in only 15 minutes in a victory over Webber International (12/6) ... Netted 16 points on 7 of 9 shooting against Long Beach State (12/19) and set a career high with five steals ... Recorded a double-double against New Mexico State (12/20) with 12 points and 12 rebounds ... Poured in a career-high 29 points on a career-best 12 made field goals (12-of-18) in a victory at FIU (1/4) ... Matched her career highs in minutes (37) and points (29) on 11-of-21 shooting in a win against UAB (1/8) and also had 11 rebounds for a double-double ... Tallied 27 points and seven rebounds against Middle Tennessee State (1/10) ... Logged 14 points and nine rebounds at Western Kentucky (1/15) ... Scored 16 points and shot 10-of-13 at the free throw line at Marshall (1/17) ... Had 25 points on 11-of-16 shooting to go along with four steals in only 18 minutes in a win over FIU (1/24) ... Netted 15 points on 7 of 11 shooting and had seven rebounds in just 18 minutes against Old Dominion (1/31) ... Recorded 24 points on 9-of-17 shooting against Louisiana Tech (2/12) ... Posted 17 points and shot 7 of 10 at the free throw line at North Texas (2/19) ... Tallied 19 points, seven rebounds and a career-high-tying three assists against Western Kentucky (2/26), while shooting 7 of 9 at the free throw line ... Had 19 points and seven rebounds in 34 minutes in a victory over Marshall (2/28) ... Scored 19 points in the C-USA Tournament opener against Louisiana Tech (3/11).

2014-15 (at Florida			
pposition	P	R	<u>A</u>
t UCF	10	5	1
t Bethune-Cookman			0
leveland State	9		1
Vestern Illinois	6		0
IJIT	26		3
lortheastern	21		3
Vebber International			2
t Colorado State	11		1
t Long Beach State		1	1
s. New Mexico State	12	12	0
INC-Wilmington	12	3	2
t FIU	29	4	1
IAB	29	11	0
Middle Tennessee	27	7	0
t Western Kentucky	14	9	1
t Marshall	16	5	1
IU	25	4	0
harlotte	10	6	1
Ild Dominion	15	7	1
t UTEP	12	5	0
t UTSA	9	2	0
ouisiana Tech	24	3	2
outhern Miss	11	3	0
t North Texas	17	5	1
t Rice			
lestern Kentucky	19	4	3
larshall	19		1
t UAB	13	3	2
t Middle Tennessee	5	2	0
. Laudalana Taab	10	0	4

Bailey Season / Career Highs (Recorded at Florida Atlantic University)

Points

Season: N/A

Career: 29, vs. UAB, 1/8/15

Rebounds

Season: N/A

Career: 17, vs. NJIT, 11/28/14 Assists

Season: N/A

Career: 3*, vs. Western Kentucky, 2/26/15

Career: 5, at Long Beach State, 12/19/14
Blocked Shots

Season: N/A

Career: 1*, at Middle Tennessee, 3/7/15 Field Goals Made

Season: N/A Career: 12, at FIU, 1/4/15

Field Goal Attempts

Season: N/A

Career: 21*, vs. UAB, 1/8/15 Free Throws Made

Season: N/A

Career: 10, at Marshall, 1/17/15

Free Throw Attempts

Season: N/A

Career: 13, at Marshall, 1/17/15
3-Point Field Goals Made

Season: N/A

Career: 2, vs. UAB, 1/8/15 3-Point Field Goal Attempts

Season: N/A

Career: 4, vs. UAB, 1/8/15

Minutes Season: N/A

Career: 37*, vs. UAB, 1/8/15

*Recorded more than once with most recent listed

As a Freshman at Florida Atlantic (2013-14): C-USA Freshman of the Week (3/3/14)

Played in all 30 games with five starts and scored double digits seven times, including in three of the final five games of the season ... Finished second on the team in field goal percentage (48.6), third in offensive rebounds (50), fourth in rebounds per game (3.6), fourth in free throws attempted (64) and fifth in free throws made (41) ... Made her college debut at Akron (11/8), scoring two points in five minutes ... Poured in 15 points on 6-of-9 shooting in just 15 minutes in a win over Florida Memorial (11/16), also recording her first career blocked shot ... Logged nine points, nine rebounds and a season-high four steals in a double overtime victory against UCF (12/13) ... Scored eight points in her first career start, a win over Bethune-Cookman (1/2) ... Started and posted 11 points in a win against Rice (1/11) ... Tallied 11 points in only 13 minutes in a victory over North Texas (1/25) ... Recorded her first career double-double with 14 points on 7-of-13 shooting and 10 rebounds at FIU (2/1) ... Scored a season-high 18 points on 6-of-9 shooting in just 20 minutes against Southern Miss (2/22), while also tying her season high with four steals and making the first 3-pointer of her career ... Played a season-high 24 minutes and logged a doubledouble with 13 points and a season-best 15 rebounds, the highest total by an Owl all season, in a win at Marshall (2/26), while also shooting 7-of-10 at the free throw line, both season highs ... Netted 11 points and pulled down seven rebounds in the first round of the C-USA Tournament against Marshall (3/11).

High School: Graduated from University Christian School ... Ranked among the top 250 prospects in her class by Collegiate Girls Basketball Report ... Listed as a three-star recruit by espnW HoopGurlz ... Scored over 1,000 points in her career ... Selected to the FABC/Source Hoops 3A All-State Team as a senior ... Named to the Florida Times Union All-First Coast First Team as a senior, the second team as a junior and the third team as a sophomore and freshman ... Helped team to a 44-8 record over her final two seasons and won the district title both years ... Attended West Nassau High School as a freshman and led the 3A state classification in scoring ... Lettered in track and field all four years of high school and finished fourth in the 2A state high jump finals as a sophomore ... Earned a letter in volleyball as a freshman ... Member of the National Honor Society.

Personal: Full name is Shaneese Renae Bailey ... Born Sept. 15, 1994 ... Parents are Ken and Alma Bailey ... Mother is a physical education teacher ... Has an older sister, Shayla, and an older brother, Shannon ... Cousin of former NFL players Champ Bailey, a 12-time Pro Bowl selection, and Boss Bailey ... Intends to major in communication studies ... Favorite athlete is Kobe Bryant because he will do whatever it takes to win ... Best sports memory is signing with Miami ... Chose Miami because of its atmosphere of both family and competition on the court and in the classroom ... Committed to Miami over Auburn, St. John's, USF and Temple.

CAREER	R STA	TIS	ΓICS		Tota	ı		3-Po	oint		Free	Throw	S		Rebo	unds								Scor	ing
Year	GP	GS	Min	Avg	FG	FGA	Pct	FG	FGA	Pct	FT	FTA	Pct	Off	Def	Tot	Avg	PF	F0	Ast	TO	Blk	Stl	Pts	Āvg
2013-14*	30	5	421	14.0	70	144	.486	1	12	.083	41	64	.640	50	59	109	3.6	72	2	15	27	2	37	182	6.1
2014-15*	29	28	730	25.2	175	341	.513	12	34	.353	107	138	.775	42	112	154	5.3	80	2	29	59	1	34	469	16.2
2015-16	0	0	0	0.0	0	0	.000	0	0	.000	0	0	.000	0	0	0	0.0	0	0	0	0	0	0	0	0.0
TOTAL	59	33	1151	19.5	245	485	.505	13	46	.283	148	202	.733	92	171	263	4.6	152	4	44	86	3	71	651	11.0
* - at Florid	da Atl	antic l	Universit	ty																					



Laura Cornelius

1

Freshman | Guard | 5-8

Groningen, Netherlands | Caland Lyceum

- Shot 6-of-6 from 3-point range in her first-career ACC game (vs. NC State, 12/30/15), making her the first-ever Hurricane to connect on six long range shots in a game without a miss and the eighth (16th occurrence) with at least six threes in a game
- As natives of the Netherlands, she and fellow Miami freshman Emese Hof represent the seventh different country outside the United States Katie Meier has signed a recruit from
- Verbally committed to Gonzaga as a class of 2014 prospect, but reopened her recruitment after a right knee injury
- True court leader who possesses elite court vision and basketball IQ
- Excels in the pick and roll game

from 2010-15, for a total of eight.

High School: Graduated from Caland Lyceum ... Played for CTO Amsterdam in Women's First Division in the Netherlands ... Averaged 15.8 points, 6.1 rebounds, 3.3 assists and 2.7 steals per game in 2013-14 ... Listed by ProspectsNation.com as a five-star prospect and the third-best international prospect in her class, including the top point guard ... Named to the Women's First Division All-Star Team in 2014 and helped her team reach the playoff semifinals ... Set the CTO Amsterdam career records for points, assists and steals, as well as ranked third in rebounds ... Named the Rookie of the Year in the Dutch Fredivisie in 2012-13 after nosting 12 0 points 4.3 rehounds

for points, assists and steals, as well as ranked third in rebounds ... Named the Rookie of the Year in the Dutch Eredivisie in 2012-13 after posting 12.0 points, 4.3 rebounds, 4.0 assists and 1.6 steals per game ... Helped her team advance to the playoff semifinals that season ... Recorded 6.7 points, 3.3 rebounds, 2.8 assists and 1.0 steal per game in 2011-12 ... In July 2015, led the FIBA U-19 World Championship in assists (6.7) and ranked fifth in average efficiency rating (18.1) ... Part of the first Dutch team regardless of age or gender to win a top-flight medal at a European Championship, earning bronze at the FIBA U-20 European Championship in July 2015 ... Ranked eighth in the tournament in 3-point percentage (42.9) and ninth in assists (2.9) ... Averaged 11.4 points per game at the FIBA U-19 World Championship in July 2013 ... Selected to the All-Star Five at the FIBA U-18 European Championship Division A in July 2013 after finishing first in free throw percentage (85.2), seventh in 3-point percentage (40.0), eighth in field goal percentage (42.7) and ninth in assists (3.0) ... Also played in four other FIBA competitions

Personal: Full name is Laura Cornelius ... Born Feb. 8, 1996 ... Parents are Ernst-Jan Cornelius and Marie-Louise Cornelius-DeJonge ... Father is an agriculture official and mother works at a law firm ... Has a younger brother, Stefan ... Intends to major in public health ... Favorite athletes are Stephen Curry because of his shooting ability and great skills, and LeBron James because of his strong mentality and athleticism ... Best sports memory is winning the bronze medal at the 2015 U-20 FIBA European Championship Division A ... Chose Miami because of its basketball program and high-level academics ... Committed to Miami over Duke, Gonzaga, Iowa State and Kansas State.

2015-1 Opposition	Р	R	
Wright State	6	4	_
Bethune-Cookman	6	1	
at Old Dominion	8	4	
at Loyola Chicago	5	0	
at Charlotte	2	1	
Milwaukee	10	3	
La Salle	2	1	
Illinois	0	2	
Coppin State	3	2	
UMass Lowell	3	4	
vs. Baylor	7	1	
vs. Indiana	12	1	
FIU	6	1	
NC State	20	1	
at Virginia	7	4	
Pittsburgh	4	2	
at Clemson	17	1	
Wake Forest	0	3	
at North Carolina	13	8	
Florida State	0	2	
at Virginia Tech	3	2	
Syracuse	8	2	
at Boston College	6	0	
Duke	3	5	
at Georgia Tech			
at Notre Dame			
Virginia Tech			
Louisville			
at Florida State			

Cornelius Season / Career Highs Points Season: 20, vs. NC State, 12/30/15 Career: 20, vs. NC State, 12/30/15

Career: 20, vs. NC State, 12/30/15 ACC: 20, vs. NC State, 12/30/15

Rebounds

Season: 8, at North Carolina, 1/17/16 Career: 8, at North Carolina, 1/17/16 ACC: 8, at North Carolina, 1/17/16

Assists

Season: 7, at North Carolina, 1/17/16 Career: 7, at North Carolina, 1/17/16 ACC: 7, at North Carolina, 1/17/16

Steals

Season: 3, vs. Pittsburgh, 1/7/16 Career: 3, vs. Pittsburgh, 1/7/16 ACC: 3, vs. Pittsburgh, 1/7/16

Blocked Shots
Season: N/A
Career: N/A
ACC: N/A

Field Goals Made

Season: 6, vs. NC State, 12/30/15 Career: 6, vs. NC State, 12/30/15 ACC: 6, vs. NC State, 12/30/15

Field Goal Attempts

Season: 10, at North Carolina, 1/17/16 Career: 10, at North Carolina, 1/17/16 ACC: 10, at North Carolina, 1/17/16

Free Throws Made

Season: 2*, at Clemson, 1/10/16 Career: 2*, at Clemson, 1/10/16 ACC: 2*, at Clemson, 1/10/16

Free Throw Attempts

Season: 2*, at Clemson, 1/10/16 Career: 2*, at Clemson, 1/10/16 ACC: 2*, at Clemson, 1/10/16

3-Point Field Goals Made

Season: 6, vs. NC State, 12/30/15 Career: 6, vs. NC State, 12/30/15 ACC: 6, vs. NC State, 12/30/15

3-Point Field Goal Attempts

Season: 8*, at North Carolina, 1/17/16 Career: 8*, at North Carolina, 1/17/16 ACC: 8*, at North Carolina, 1/17/16

Minutes

Minutes Season: 34, at North Carolina, 1/17/16 Career: 34, at North Carolina, 1/17/16 ACC: 34, at North Carolina, 1/17/16

* Recorded more than once with most recent listed

CAREER	R STA	NTIS 1	ΓICS		Tota	ı		3-Po	int		Free	Throws	5		Rebo	unds								Scori	ing
Year	GP	GS	Min	Avg	FG	FGA	Pct	FG	FGA	Pct	FT	FTA	Pct	0ff	Def	Tot	Avg	PF	F0	Ast	TO	Blk	Stl	Pts	Āvg
2015-16	24	0	544	22.7	53	130	.408	39	89	.438	6	6	1.000	11	44	55	2.3	38	0	68	41	0	19	151	6.3
TOTAL	24	0	544	22.7	53	130	.408	39	89	.438	6	6	1.000	11	44	55	2.3	38	0	68	41	0	19	151	6.3



ERYKAH DAVENPORT

SOPHOMORE | FORWARD/CENTER | 6-2

Tucker, Ga. | **Tucker**

- First Hurricane freshman in the Meier era to record 13 rebounds in a game away from home, with Shenise Johnson (12 at FIU, 11/25/08) the only prior one with even 12
- One of three Hurricanes from the Atlanta area, along with Nigia Greene (Atlanta) and Keyona Hayes (Marietta)
- Might be the most improved player on the team after giving full commitment to conditioning in the offseason
- Possesses tremendous athleticism, as well as quality composure and leadership

As a Freshman (2014-15): Played in all 33 games, twice scored double figures and finished second on Miami with 18 blocks ... Ranked fifth on the team with 121 rebounds on the season and had the most boards of any Hurricane in a single game with 13 in the first round of the NCAA Tournament ... Had six points, two rebounds and one block in her Hurricane debut against Oakland (11/14) ... Recorded a block in each of the first five games of her career ... Set then-career bests in points (nine), rebounds (five), field goals (four) and field goal attempts (six) in the win

over Jacksonville (12/6), with her five boards tying for the team lead ... Scored seven points, pulled down four rebounds and recorded multiple blocks for the first time in

her career in Miami's win over Boston College (1/4) ... Set a career high with three steals at Virginia Tech (1/11) and also equaled her then career best with five rebounds ... Set a then career best with a team-high seven rebounds and also played a career-high 24 minutes at fourth-ranked Duke (1/18) ... Set a new career high in rebounds for the second-consecutive game, this time grabbing nine to tie for the game's top mark in the win over Virginia (1/21) ... Recorded a career-high 13 points and pulled down eight rebounds, including a career-high six on the offensive end, at Pittsburgh (2/1), while also equaling her career best with two blocks ... Had seven rebounds in the win over Virginia Tech (2/5), the fourth time in a five-game stretch she had seven-plus boards ... Posted eight points, five rebounds and a career-high-tying three steals in the victory at No. 23/22 Syracuse (2/12) ... Scored in double figures for the second time in her career with 10 points against No. 17/14 North Carolina (2/22), giving her 100 points as a Hurricane ... Scored six points and led all players with a career-high 13 rebounds in the win over No. 6 seed Washington (3/20) in the first round of the NCAA Tournament, with the 13 boards placing her tied for seventh in program history in NCAA Tournament action, her five offensive rebounds tied for eighth and eight defensive boards tied for sixth ... Became the eighth player in program history with a block in multiple NCAA Tournament games when she recorded one in the second round against third-seeded lowa (3/22).

High School: Graduated from Tucker High School ... Averaged 15.0 points, 10.0 rebounds, 6.0 assists and 4.0 steals per game as a senior, leading her team in scoring, rebounding and steals ... Ranked as a three-star

prospect and top-25 forward recruit by ESPN HoopGurlz ... Selected as the 5A Georgia Player of the Year as a senior ... Team captain and team MVP as both a junior and senior ... Won the first state title in school history as a senior, finishing the season with a 27-4 record ... Averaged 16 points and nine rebounds as a junior ... Named all-state as a sophomore and junior ... Received a varsity letter in basketball all four years of high school ... Played on the volleyball team as a junior and senior ... Junior class president ... Graduated with honors distinction ... Member of the beta club ... Part of the Cupcake Kids, a volunteer organization ... High school prom queen ... Notable Tucker alumni in athletics include Dwayne Harris of the New York Giants and former NBA player MarShon Brooks, who now plays in China.

Personal: Full name is Erykah Joyn'e Davenport ... Nickname is "E" ... Born July 24, 1996 ... Mother is Quovadis Davenport ... Has an older brother, Erus ... Majoring in business ... Enjoys singing and taking pictures ... Favorite athlete is Érika de Souza of the Atlanta Dream.

2015-16	Р	0		2014-15	Р		
Opposition	2	R A	_ <u>A</u>	Opposition Dakland	_	2 R	<u>A</u>
Wright State	_		1		6	2	U N
Bethune-Cookman	6	6	n	at Middle Tennessee	0	4	U N
at Old Dominion	10	9		North Florida	2		
at Loyola Chicago	6	9	2	Arizona State	4	2	0
at Charlotte	3	4	0	Illinois State	5	2	0
Milwaukee	8	6	0	Tulsa	0	0	0
La Salle	12	3	-1	Wisconsin	0	2	0
Illinois	6	1	0	Jacksonville	9	5	1
Coppin State	10	7	0	Coppin State	5	5	0
UMass Lowell	10	5	0	vs. UCLA	4	4	0
vs. Baylor	2	2	0	at Tulane	4	0	0
vs. Indiana	2	5	0	Florida A&M	1	5	0
FIU	11	4	-1	LSU	0	1	0
NC State	0	5	0	Boston College	7	4	0
at Virginia	9	5	0	Notre Dame	0	0	0
Pittsburgh	6	4	1	at Virginia Tech	2	5	0
at Clemson	12	4	0	Clemson	2	2	0
Wake Forest	2	2	0	at Duke	4	7	1
at North Carolina	4		1	Virginia	3	9	0
Florida State	2	2	2	at Louisville	0	2	0
at Virginia Tech	9	7	0	at Pittsburgh	13	8	0
Syracuse	2	8	0	Virginia Tech	5	7	0
at Boston College	8	9	-1	at Florida State	2	3	0
Duke	6	15	-1	at Syracuse	8	5	0
at Georgia Tech				Georgia Tech	0	3	0
at Notre Dame				at NC State	4	3	1
Virginia Tech				North Carolina	10	3	0
Louisville				at Wake Forest	4	2	0
at Florida State				Florida State	5	3	0
				vs. Virginia	0	2	0
				vs. Notre Dame	1	3	0
				W 12 .	_	40	

		2014-15				
4		Opposition	Р	R	_ <u>A</u>	
Ō		Oakland	6	2		
1		at Middle Tennessee	0	2	0	
0		North Florida	2	4	0	
2		Arizona State	4	2	0	
0		Illinois State	5	2	0	
0		Tulsa	0	0	0	
1		Wisconsin	0	2	0	
0		Jacksonville	9	5	1	
0		Coppin State	5	5	0	
0		vs. UCLA	4	4	0	
0		at Tulane	4	0	0	
0		Florida A&M	1	5	0	
1		LSU	0	1	0	
0		Boston College	7	4	0	
0		Notre Dame	0	0	0	
1		at Virginia Tech	2	5	0	
0		Clemson	2	2	0	
0		at Duke	4	7	1	
1		Virginia	3	9	0	
2		at Louisville	0	2	0	
0		at Pittsburgh	13	8	0	
0		Virginia Tech	5	7	0	
1		at Florida State	2	3	0	
1		at Syracuse	8	5	0	
		Georgia Tech	0	3	0	
		at NC State	4	3	1	
		North Carolina	10	3	0	
		at Wake Forest	4	2	0	
		Florida State	5	3	0	
		vs. Virginia	0	2	0	
	٠	vs. Notre Dame	1	3	0	
		vs. Washington	6	13	1	
n		at lowa	0	3	0	
٠.						1

Davenport Season / Career Highs Points Season: 12*, at Clemson, 1/10/16 Career: 13, at Pittsburgh, 2/1/15 Rebounds Season: 15, vs. Duke, 2/7/16 Career: 15, vs. Duke, 2/7/16

Season: 2*, vs. Florida State, 1/24/16 Career: 2*, vs. Florida State, 1/24/16 2, vs. Florida State, 1/24/16 Steals Season: 4, vs. La Salle, 11/29/15 Career: 4, vs. La Salle, 11/29/15 ACC: 3*, at Syracuse, 2/12/15

Blocked Shots Season: 5, at Loyola Chicago, 11/21/15 Career: 5, at Loyola Chicago, 11/21/15 ACC: 2*, at Pittsburgh, 2/1/15 Field Goals Made Season: 5*, vs. FIU, 12/22/15 Career: 6, at Pittsburgh, 2/1/15 6, at Pittsburgh, 2/1/15 Field Goal Attempts Season: 10, vs. UMass Lowell, 12/6/15 Career: 10*, vs. UMass Lowell, 12/6/15 10, at Pittsburgh, 2/1/15 Free Throws Made Season: 6, vs. Pittsburgh, 1/7/16 Career: 6, vs. Pittsburgh, 1/7/16 ACC: 6, vs. Pittsburgh, 1/7/16 Free Throw Attempts Season: 8, vs. Pittsburgh, 1/7/16 Career: 8, vs. Pittsburgh, 1/7/16 8, vs. Pittsburgh, 1/7/16 3-Point Field Goals Made Season: N/A

13, at Pittsburgh, 2/1/15

15, vs. Duke, 2/7/16

Career: N/A 3-Point Field Goal Attempts Season: N/A

Career: N/A ACC: N/A Minutes

Season: 25*, vs. FIU, 12/22/15 Career: 25*, vs. FIU, 12/22/15 ACC: 24, at Duke, 1/18/15

CAREER	R STA	TIST	ΓICS		Tota	ı		3-Po	int		Free	Throws	;		Rebo	unds								Scoring
Year	GP	GS	Min	Avg	FG	FGA	Pct	FG	FGA	Pct	FT	FTA	Pct	Off	Def	Tot	Avg	PF	F0	Ast	TO	Blk	Stl	Pts Avg
2014-15	33	0	409	12.4	50	114	.439	0	0	.000	16	37	.432	47	74	121	3.7	76	2	4	48	18	21	116 3.5
2015-16	24	12	412	17.2	61	120	.508	0	0	.000	26	49	.531	43	88	131	5.5	55	1	11	34	16	21	148 6.2
TOTAL	57	12	821	14.4	111	234	.474	0	0	.000	42	86	.488	90	162	252	4.4	131	3	15	82	34	42	264 4.6

^{*} Recorded more than once with most recent listed



NIGIA GREENE

#5

RS SOPHOMORE | GUARD | 5-10

Atlanta, Ga. | St. Francis

- Spent one year, 2011-12, as a high school teammate of fellow Hurricane Keyona Hayes
- As a redshirt freshman, one of her two ACC contests with double-digit points and three of her season highs came in her first-career game against her hometown school, Georgia Tech
- Working her way back to being a complete player after knee injuries and used the 3-point shot to help keep her game at a high level in 2014-15
- Taken on the role as a tough on-ball defender

As a Redshirt Freshman (2014-15): Played in all 33 games with four starts and scored double digits seven times ... Shot 81.8 percent (18-of-22) from the free throw line, the best mark of any Hurricane, and also finished third on the team in total steals (35) ... Scored eight points and shot 2-of-3 from 3-point range in her Miami debut against Oakland (11/14) ... Scored 10 points in her first career road game at Middle Tennessee (11/17) ... Posted seven points in the first start of her career in Miami's win over North Florida (11/21) ... Tied for the team lead with a

career-high 16 points against Illinois State (11/28) and also posted multiple steals for third-straight game, leading or sharing the team lead each time ... Had 12 points in

the Hurricanes' win over Jacksonville (12/6) ... Scored a game-high 11 points against Coppin State (12/13), giving her double digits for the fourth time in her first nine career games ... Had eight points and hit two 3-pointers in Miami's win over UCLA (12/18) ... Posted 14 points and set career highs in made 3-pointers (three) and minutes played (27) against Florida A&M (12/28) ... Recorded 12 points, the second most on the team, in a victory at Virginia Tech (1/11) ... Scored 11 points, tied a career best with a team-high three steals and set career highs in free throws made (three) and attempted (four) against Georgia Tech (2/15).

As a Freshman (2013-14): Redshirted due to right knee injury.

High School: Graduated from St. Francis High School ... Ranked No. 41 overall in the nation and eighth at position according to ESPN HoopGurlz ... Averaged 18.0 points per game while leading St. Francis to a 25-6 record ... Played for Peak Performance National ... Named to North Fulton All-Metro Honorable Mention ... As a sophomore was named Georgia All-State Class A Second Team.

Personal: Full name is Nigia Greene ... First name is pronounced Nye-ZHEE-Uh ... Goes by Gia ... Born on Oct. 5, 1994, in Chesapeake, Va. ... Majoring in communication ... Hobbies include shopping and listening to music ... Daughter of Shikena Greene.

2015-16 Opposition	Р	R	Α	0
Wright State			-	ō
Bethune-Cookman				at
at Old Dominion				N
at Loyola Chicago	3	1	0	Α
at Charlotte	3	0	1	II
Milwaukee	3	1	0	Т
La Salle	5	1	0	V
Illinois	2	1	1	J
Coppin State	3	2	0	C
UMass Lowell	10	1	1	V
vs. Baylor	0	2	0	a
vs. Indiana				F
FIU				Ľ
NC State				В
at Virginia				N
Pittsburgh				a
at Clemson				C
Wake Forest				a
at North Carolina				٧
Florida State				a
at Virginia Tech				a
Syracuse				٧
at Boston College				a
Duke				a
at Georgia Tech				G
at Notre Dame				a
Virginia Tech				N
Louisville				a
at Florida State				F
				V

2014-1	5		
Opposition	Р	R	Α
Oakland	8	1	0
at Middle Tennessee	10	3	0
North Florida	7	2	2
Arizona State	0	1	0
Illinois State	16	2	0
Tulsa	3	2	0
Wisconsin	3	0	0
Jacksonville	12	1	1
Coppin State	11	3	0
vs. UCLA	8	1	1
at Tulane	0	0	0
Florida A&M	14	3	2
LSU	7	1	0
Boston College	2	3	0
Notre Dame	2	0	0
at Virginia Tech	12	2	0
Clemson	4	3	1
at Duke	6	0	0
Virginia	7	0	1
at Louisville	0	1	1
at Pittsburgh	0	0	0
Virginia Tech	0	1	0
at Florida State	2	0	0
at Syracuse	5	4	1
Georgia Tech	-11	2	1
at NC State	0	0	0
North Carolina	0	0	1
at Wake Forest	4	1	0
Florida State	4	2	0
vs. Virginia	4	3	0
vs. Notre Dame	2	2	1
vs. Washington	0	0	1
at laws	9	2	0

Greene Season / Career Highs

Season: 10, vs. UMass Lowell, 12/6/15 Career: 16, vs. Illinois State, 11/28/14

12, at Virginia Tech, 1/11/15

Rebounds

ACC:

Season: 2, vs. Coppin State, 12/4/15 Career: 4, at Syracuse, 2/12/15 ACC: 4, at Syracuse, 2/12/15

Assists

Season: 1*, vs. UMass Lowell, 12/6/15 Career: 2*, vs. Florida A&M, 12/28/14 ACC: 1*, vs. North Carolina, 2/22/15

Steals

Season: 2, vs. UMass Lowell, 12/6/15 Career: 3*, vs. Georgia Tech, 2/15/15 ACC: 3, vs. Georgia Tech, 2/15/15

Blocked Shots Season: N/A Career: N/A ACC: N/A

ACC: N/A Field Goals Made

Season: 4, vs. UMass Lowell, 12/6/15 Career: 6, vs. Illinois State, 11/28/14 ACC: 4, at Virginia Tech, 1/11/15

Field Goal Attempts

Season: 10, vs. UMass Lowell, 12/6/15 Career: 15, vs. Illinois State, 11/28/14 ACC: 8, vs. Boston College, 1/4/15

Free Throws Made

Season: 2, vs. Illinois, 12/2/15 Career: 3, vs. Georgia Tech, 2/15/15 ACC: 3, vs. Georgia Tech, 2/15/15

Free Throw Attempts

Season: 4, vs. Milwaukee, 11/27/15 Career: 4*, vs. Milwaukee, 11/27/15 ACC: 4, vs. Georgia Tech, 2/15/15

3-Point Field Goals Made

Season: 2, vs. UMass Lowell, 12/6/15 Career: 3, vs. Florida A&M, 12/28/14 ACC: 2*, vs. Georgia Tech, 2/15/15

3-Point Field Goal Attempts

Season: 7, vs. Coppin State, 12/4/15 Career: 8, vs. Coppin State, 12/13/14

ACC: 6, at Duke, 1/18/15

Minutes

Season: 18, vs. Coppin State, 12/4/15 Career: 27, vs. Florida A&M, 12/28/14 ACC: 23, at Virginia Tech, 1/11/15

* Recorded more than once with most recent listed

CAREE	R STA	TIS"	TICS		Tota	ıl		3-Po	int		Free	Throw:	s		Rebo	unds								Scor	ing
Year	GP	GS	Min	Avg	FG	FGA	Pct	FG	FGA	Pct	FT	FTA	Pct	Off	Def	Tot	Avg	PF	F0	Ast	TO	Blk	Stl	Pts	Āvg
2014-15	33	4	497	15.1	60	155	.387	29	103	.282	18	22	.818	12	34	46	1.4	24	0	14	27	0	35	167	5.1
2015-16	8	0	102	12.8	10	40	.250	6	27	.222	3	6	.500	1	8	9	1.1	2	0	3	5	0	7	29	3.6
TOTAL	41	4	599	14.6	70	195	.359	35	130	.269	21	28	.750	13	42	55	1.3	26	0	17	32	0	42	196	4.8



KEYANNA HARRIS

SOPHOMORE | FORWARD | 6-0

Riviera Beach, Fla. William T. Dwyer

- Went to high school with Gage Batten, a fullback on the Miami football team
- High energy player who excels in pressing situations
- Has greatly improved her shot from 3-point range

As a Freshman (2014-15): Played in 23 games and finished the season with 25 points, 15 rebounds, 14 steals and eight assists ... Connected on 8-of-11 free throws in her first season at Miami ... Made her Hurricane debut against Oakland (11/14), recording two steals ... Posted the first points, rebound and assist of her career in the win over North Florida (11/21) ... Set several career highs against Illinois State (11/28), including minutes (17), points (nine), assists (three), field goals (four) and field goal attempts (five), as well recorded her first block and made 3-pointer ... Scored her first career points in ACC play at No. 9/8 Florida State (2/8) ... Scored five points, the second most of her career, to help Miami to a win at No. 23/22 Syracuse (2/12) ... Had three assists at Wake Forest (2/26), tying for the team lead and matching her career high, while also setting career bests in free throws made (three) and attempted (three).

2015-16 Opposition	Р	R	
Wright State	4	1	
Bethune-Cookman	0	1	
at Old Dominion	2	1	
at Loyola Chicago	2	2	
at Charlotte	10	3	
Milwaukee	4	5	
La Salle	3	2	
Illinois	0	0	
Coppin State	10	5	
UMass Lowell	8	2	
vs. Baylor	0	0	
vs. Indiana	2	0	
FIU	4	4	
NC State	2	2	
at Virginia	0	2	
Pittsburgh	5	4	
at Clemson	0	3	
Wake Forest	0	1	
at North Carolina	5	2	
Florida State	1	0	
at Virginia Tech	3	0	
Syracuse	2	3	
at Boston College	2	2	
Duke	0	3	
at Georgia Tech			
at Notre Dame			
Virginia Tech			
Louisville			
at Florida State			

2014-15			
Opposition	Р	R	A
Oakland	0	0	0
at Middle Tennessee	0	0	0
North Florida	2	1	-1
Arizona State			
Illinois State	9	2	3
Tulsa	0	1	0
Wisconsin	0	0	0
Jacksonville	2	2	0
Coppin State	2	0	-1
vs. UCLA			
at Tulane	0	0	0
Florida A&M	0	2	0
LSU			
Boston College	0	0	0
Notre Dame			
at Virginia Tech	0	0	0
Clemson	0	1	0
at Duke	0	1	0
Virginia	0	0	0
at Louisville			
at Pittsburgh	0	1	0
Virginia Tech	0	1	0
at Florida State	2	1	0
at Syracuse	5	0	0
Georgia Tech	0	0	0
at NC State	0	1	0
North Carolina			
at Wake Forest	3	0	3
Florida State	0	0	0
vs. Virginia			
vs. Notre Dame			
vs. Washington	-		
at lowa			

High School: Graduated from William T. Dwyer High School ... Averaged 20.4 points, 9.3 rebounds, 4.1 assists and 5.3 steals as a senior ... Ranked as a three-star prospect and a top-25 forward recruit by ESPN HoopGurlz ... McDonald's All-American Game nominee ... Named the Palm Beach Post Large Schools Player of the Year as a junior, as well as the Sun Sentinel 8A Player of the Year ... Palm Beach County Athletic Association First Team selection as a junior ... Won a district title and finished as the state runner-up her junior year ... First team all-conference as a sophomore ... Second team all-county and Outstanding Rookie of the Year as a freshman ... Member of the track and field team ... Set the school record in the high jump and made regionals ... Named to the honor roll ... Notable Dwyer alumni in athletics include Alonzo Gee of the New Orleans Pelicans and Matt Elam of the Baltimore Ravens.

Personal: Full name is Keyanna Renika Harris ... Nickname is Keke ... Born Feb. 14, 1995 ... Parents are Lamar and Beverly Harris ... Has an older sister, Shamar, and an older brother, Chris ... Sister played basketball at Lynn University ... Cousin of former NBA player Jumaine Jones ... Majoring in communication ... Loves to dance ... Lists former Miami All-American Shenise Johnson as her role model and favorite athlete.

Harris Season / Career Highs
Points
Season: 10*, vs. Coppin State, 12/4/15
Career: 10*, vs. Coppin State, 12/4/15
ACC: 5*, at North Carolina, 1/17/16
Rebounds
Season: 5*, vs. Coppin State, 12/4/15
Career: 5*, vs. Coppin State, 12/4/15
ACC: 4, vs. Pittsburgh, 1/7/16
Assists
Season: 4, vs. FIU, 12/22/15
Career: 4, vs. FIU, 12/22/15
ACC: 3*, at Wake Forest, 2/26/15
Steals
Season: 2*, at Clemson, 1/10/16
Career: 2*, at Clemson, 1/10/16

ACC: 2*, at Clemson, 1/10/16

Blocked Shots Season: 1*, at Virginia, 1/3/16 Career: 1*, at Virginia, 1/3/16 ACC: 1, at Virginia, 1/3/16

Field Goals Made Season: 5. at Charlotte, 11/23/15

Career: 5, at Charlotte, 11/23/15 ACC: 2*, at North Carolina, 1/17/16 Field Goal Attempts

Season: 6*, vs. UMass Lowell, 12/6/15 Career: 6*, vs. UMass Lowell, 12/6/15 ACC: 5*, at Boston College, 2/4/16 Free Throws Made

Season: 4*, vs. FIU, 12/22/15 Career: 4*, vs. FIU, 12/22/15 3, at Wake Forest, 2/26/15 Free Throw Attempts

Season: 5, vs. Coppin State, 12/4/15 Career: 5, vs. Coppin State, 12/4/15 4, at Wake Forest, 2/26/15 3-Point Field Goals Made

Season: 1, at North Carolina, 1/17/16 Career: 1*, at North Carolina, 1/17/16 1, at North Carolina, 1/17/16 3-Point Field Goal Attempts

Season: 3, at Old Dominion, 11/17/15 Career: 3, at Old Dominion, 11/17/15 2*, at Boston College, 2/4/16

Minutes Season: 21, vs. FIU, 12/22/15 Career: 21, vs. FIU, 12/22/15 16, at Clemson, 1/10/16

*Recorded more than once with most recent listed

CAF	REER	STA	TIST	rics		Tota	ı		3-Po	int		Free	Throw	s		Rebo	ounds								Scor	ring
Year		GP	GS	Min	Avg	FG	FGA	Pct	FG	FGA	Pct	FT	FTA	Pct	0ff	Def	Tot	Avg	PF	F0	Ast	TO	Blk	Stl	Pts	Āvg
2014	l-15	23	0	148	6.4	8	23	.348	1	5	.200	8	11	.727	6	9	15	0.7	24	0	8	14	2	14	25	1.1
2015	5-16	24	0	275	11.5	25	69	.362	1	16	.063	18	27	.667	20	28	48	2.0	37	0	17	24	5	17	69	2.9
TOTA	L	47	0	423	9.0	33	92	.359	2	21	.095	26	38	.684	26	37	63	1.3	61	0	25	38	7	31	94	2.0



Keyona Hayes

RS JUNIOR | FORWARD | 6-1

Marietta, Ga. St. Francis

- Recorded nine double-doubles in her career, including eight in her first two seasons, and has come within one rebound or one made field goal (two points) eight other times
- Pulled down eight rebounds in Miami's 2014 exhibition game before missing the season due to an injury to her right ankle
- One of five Hurricanes to ever be named ACC Rookie of the Week
- Possesses the best hands on the team and loves to finish with contact
- Has extended her game to the 3-point line

As a Junior (2014-15): Redshirted due to right ankle injury.

As a Sophomore (2013-14): Started 28 of 31 games ... Averaged 10.5 points, 6.5

game ... Totaled 327 points, 203 rebounds, 34 assists and 734 minutes ... Hit 50.6 percent (127-251) shots from field, 27.3 (38-

rebounds, 1.1 assists in 23.7 minutes per

Opposition
Wright State Bethune-Cookmar 12 11 4 8 at Old Dominion at Loyola Chicago at Charlotte Milwaukee La Salle Coppin State UMass Lowell vs. Baylor vs. Indiana NC State at Virginia Pittsburgh at Clemson Wake Forest at North Carolina Florida State at Virginia Tech Syracuse at Boston College at Georgia Tech at Notre Dame Virginia Tech at Florida State

2013-14				2012-13
Opposition	Р	R	Α	Opposition
North Florida	13	9	2	North Florida
Richmond	2	6	0	at Richmond
Middle Tennessee	12	1	0	Tennessee
at Oakland	15	5	2	Florida Atlantic
Yale	17	7	0	Radford
St. Francis Brooklyn	15	5	0	Penn State
Missouri	0	8	2	Alcorn State
at Minnesota	20	6	2	Davidson
Coppin State	8	12	0	at Rutgers
at Arizona State	15	6	2	NC State
Morgan State	17	10	4	Central Conn. State
New Mexico	12	8	2	Wisconsin
Penn	3	1	1	Clemson
at Wake Forest	8	4	0	Virginia
Florida State	2	3	1	at Maryland
at Virginia Tech	6	12	0	at Florida State
at Boston College	11	13	1	Georgia Tech
NC State	4	3	1	at Virginia
at Notre Dame	0	7	0	at Wake Forest
at Clemson	11	7	0	North Carolina
Duke	2	2	0	at Duke
at North Carolina	14	3	0	Virginia Tech
Georgia Tech	14	7	2	at Clemson
Maryland	2	1	0	Florida State
at Florida State	22	8	3	Boston College
Syracuse	6	7	1	at NC State
Wake Forest	12	4	0	at Georgia Tech
at Virginia	22		2	Duke
Pittsburgh	19		1	at Virginia Tech
vs. Florida State	10	7	4	vs. Virginia Tech
Stetson	13	15	1	vs. Florida State
				at Inwa

		2012-13			
Α		Opposition	Р	R	<u>A</u>
<u>A</u> 2 0 0 2		North Florida	4	2	0
0		at Richmond	10		2
0		Tennessee	7	6	1
2		Florida Atlantic	14		0
0		Radford	0	5	0
0		Penn State	4	6	0
2		Alcorn State	3	0	0
2		Davidson	12		
0		at Rutgers	0	3	1
2		NC State	10		0
4		Central Conn. State	11	15	0
2		Wisconsin	6	9	0
1		Clemson	5	1	0
0		Virginia	4	1	0
1		at Maryland	2	3	0
0		at Florida State	7	3	2
1		Georgia Tech	2	1	0
1		at Virginia	8	5	0
0		at Wake Forest	3	2	0
0		North Carolina	0	1	0
0		at Duke	2	8	0
0		Virginia Tech	8	11	0
2		at Clemson	12	10	0
0		Florida State	8	10	1
3		Boston College	7	9	1
1		at NC State	4	6	1
0		at Georgia Tech	14	11	1
2		Duke	2	2	1
1		at Virginia Tech	2	3	0
4		vs. Virginia Tech	2	1	0
1		vs. Florida State	1	1	1
	l	at lowa	n	1	n

3

115) shots from three and 67.3 (70 104) of shots at free throw line ... Started 11 of 16 ACC games ... In ACC play averaged 9.7 points and 6.1 rebounds in 22.1 minutes ... Totaled 155 points, 12 assists and 97 rebounds ... Connected on 51.7 percent (60-116) from field, 33.3 percent (33-46) from three and 71.7 percent (33-46) at free throw line ... Scored in double-figures in 19 games ... Led Canes in scoring in seven games ... Averaged team-high 14 ppg over last three games while shooting team-best 58 percent ... Finished season with team-high three double-doubles (12/28/13 vs Morgan State, 1/16/14 at Boston College, 3/20/14 vs. Stetson) ... Season highs: 22 points at Virginia, 02/27/14; 13 rebounds at Boston College, 01/16/14; 4 assists vs. Morgan State, 12/28/13; 32 minutes vs. Wake Forest, 02/23/14.

As a Freshman (2012-13): ACC Rookie of the Week (1/11/13) ... Miami Holiday Tournament All-Tournament Team

Scored four points and grabbed two rebounds in collegiate debut vs. North Florida (11/9) ... Recorded first double-double of collegiate career with 10 points and 11 rebounds at Richmond (11/12) ... Second doubledouble came vs. Florida Atlantic, scored new career-high 14 points and grabbed 14 boards (11/23) ... Pulled down six rebounds in win over No. 6 Penn State (11/29) ... Scored 12 points to go with four rebounds and a season-best four block vs. Davidson (12/8) ... Poured in 10 points in ACC opener against NC State (12/20) ... Third double-double came with 11 points and 15 rebounds vs. Central Connecticut State (12/28) ... Scored seven points at Florida State (1/13) ... Led Miami with 11 rebounds vs. Virginia Tech (2/3), also scored eight points ... Netted fourth double-double of season with 12 points and 10 rebounds at Clemson (2/7) ... Pulled down nine rebounds and scored seven points vs. Boston College (2/17) ... Recorded her fifth double-double of the season with 14 points and 11 rebounds at Georgia Tech (2/24).

Hayes Season / Career Highs

Points Season: 22, vs. Wake Forest, 1/14/16 Career: 22*, vs. Wake Forest, 1/14/16 ACC: 22*, vs. Wake Forest, 1/14/16

Rebounds

Season: 11, vs. Bethune-Cookman, 11/15/15 Career: 15#*, vs. Stetson, 3/20/14 13, at Boston College, 1/16/14

Season: 5, vs. UMass Lowell, 12/6/15 Career: 5, vs. UMass Lowell, 12/6/15 3, at Florida State, 2/16/14

Steals

Season: 3*, vs. Florida State, 1/24/16 Career: 3*, vs. Florida State, 1/24/16 ACC: 3*, vs. Florida State, 1/24/16 Blocked Shots

Season: 3, at Loyola Chicago, 11/21/15 Career: 4, vs. Davidson, 12/8/12 ACC: 2*, vs. Wake Forest, 1/14/16
Field Goals Made

Season: 8, vs. Wake Forest, 1/14/16 Career: 10, at Virginia, 2/27/14 10, at Virginia, 2/27/14

Field Goal Attempts

Season: 12, vs. Wright State, 11/13/15 Career: 16*, at Florida State, 2/16/14 16, at Florida State, 2/16/14

Free Throws Made

Season: 6, vs. Wake Forest, 1/14/16 Career: 10, vs. Georgia Tech, 2/9/14 10, vs. Georgia Tech, 2/9/14

Free Throw Attempts

Season: 7, vs. Wake Forest, 1/14/16 Career: 10, vs. Georgia Tech, 2/9/14 10, vs. Georgia Tech, 2/9/14

3-Point Field Goals Made Season: 1*, at North Carolina, 1/17/16 Career: 1*, at North Carolina, 1/17/16 ACC: 1*, at North Carolina, 1/17/16

3-Point Field Goal Attempts

Season: 2*, at North Carolina, 1/17/16 Career: 2*, at North Carolina, 1/17/16 ACC: 2*, at North Carolina, 1/17/16

Minutes

Season: 33*, vs. Florida State, 1/24/16 Career: 36!, vs. Florida State, 3/6/14 33*, vs. Florida State, 1/24/16

* Recorded more than once with most recent listed ! ACC Tournament game # WNIT game

High School: Graduated from St. Francis High School ... Ranked as high as No. 31 overall prospect by Blue Star Basketball ... ESPN HoopGurlz ranked her as the No. 11 forward in nation ... Named to 2012 GSWA Class A All-State First Team and 2012 Atlanta Journal-Constitution Class A All-State First Team averaging 16.0 points and 6.0 rebounds per game as a senior ... Averaged 18.0 points, 12.0 rebounds, 6.0 assists and 5.0 blocks a game as junior ... Posted 19.0 points and 13.0 rebounds per game as sophomore.

CAREER	R STA	TIST	TICS		Total			3-Po	int		Free	Throws	5		Rebo	unds								Scor	ing
Year	GP	GS	Min	Avg	FG	FGA	Pct	FG	FGA	Pct	FT	FTA	Pct	0ff	Def	Tot	Avg	PF	F0	Ast	TO	Blk	Stl	Pts	Āvg
2012-13	32	0	458	14.3	67	154	.435	0	1	.000	40	59	.678	65	101	166	5.2	45	0	12	41	18	25	174	5.4
2013-14	31	23	734	23.7	127	251	.506	3	11	.273	70	104	.673	72	131	203	6.5	86	3	34	68	18	39	327	10.5
2014-15	0	0	0	0.0	0	0	.000	0	0	.000	0	0	.000	0	0	0	0.0	0	0	0	0	0	0	0	0.0
2015-16	24	24	597	24.9	99	191	.518	3	13	.231	28	43	.651	55	88	143	6.0	44	0	40	41	8	33	229	9.5
TOTAL	87	47	1789	20.6	293	596	.491	6	25	.240	138	206	.670	192	320	512	5.9	175	3	86	150	44	97	730	8.4



EMESE **H**OF

Freshman | Forward/Center | 6-3



Utrecht, Netherlands **Caland Lyceum**

- Logged 15 rebounds in the fifth game of her career, two more than any Hurricane had in any contest during the 2014-15 season and the most by a Miami freshman in a game away from home during the Meier era
- Tallest player Miami has signed out of high school since 2010
- Played with fellow Hurricane freshman Laura Cornelius in the Netherlands, but the two made independent decisions to attend Miami
- Has tremendous touch for a post player and shares the ball as well as anyone on the team
- Plays with great flow to her game

High School: Graduated from Caland Lyceum ... Played for CTO Amsterdam in the Women's First Division in the Netherlands ... Listed by ProspectsNation.com as a fourstar recruit and the No. 14 international prospect in her class, including fifth among post players ... Named to the Women's First Division All-Star Team in 2015 and helped lead the team to the playoff semifinals ... Set the CTO Amsterdam career records for rebound and blocks, while ranking second in points and steals, as well as fourth in assists ... At the FIBA U-19 World Championship in July 2015, ranked in the top five of the tournament in six different categories, finishing second in average efficiency rating (24.4) and free throw percentage (83.3), third in field goal percentage (51.8),

fourth in both scoring (16.9) and rebounding (10.0) and fifth in blocks (2.1) ... Selected to the All-Star Five at the 2015 FIBA U-20 European Championship Division A in July 2015 after helping the Netherlands win the bronze medal, the nation's first top-flight medal at the European Championship, regardless of age or gender ... Led all players in the tournament in field goal percentage (55.0), tied for third in double-doubles (three), ranked fourth in scoring (14.8) and finished fifth in both rebounding (7.9) and blocks (1.4) ... Finished fifth in blocks (1.1) and sixth in rebounding (7.9) at the FIBA U-18 European Championship Division A in July 2014 ... Ranked fourth in field goal percentage (43.2), sixth in blocks (1.2) and seventh in offensive rebounds (3.0) at the FIBA U-18 European Championship Division A in July 2013 ... Averaged a double-double with 13.7 points and 11.7 rebounds in the FIBA U-16 European Championship in July 2012 ... Also participated in four other FIBA competitions from 2011-15, for a total of nine.

Personal: Full name is Emese Eva Hof ... Name is pronounced Uh-MASE-Uh HOFF ... Nickname is Mese ... Born May 29, 1996 ... Parents are Ed Hof and Lia Mourits ... Father is an ICT system analyst and mother runs a physiotherapy practice ... Has an older sister, Roos, and a younger brother, Rik ... Parents both played basketball and sister plays professionally in the Netherlands ... Major is undecided ... Favorite athlete is Elena Delle Donne of the Chicago Sky ... Best sports memory is winning the bronze medal at the 2015 U-20 FIBA European Championship Division A ... Chose Miami because she felt it would help her grow on and off the court, as well as its academic quality and scenic campus ... Committed to Miami over Syracuse and Vanderbilt.

2015-16			
Opposition	Р	R	<u>A</u>
Wright State	6	8	-1
Bethune-Cookman	0	1	0
at Old Dominion	8	8	-1
at Loyola Chicago	14	7	2
at Charlotte	11	15	2
Milwaukee	6	7	0
La Salle	12	6	4
Illinois	13	6	0
Coppin State	9	5	-1
UMass Lowell	11	3	-1
vs. Baylor	9	4	0
vs. Indiana	26	14	-1
FIU	4	2	0
NC State	8	6	-1
at Virginia	8	3	-1
Pittsburgh	8	8	0
at Clemson	7	5	-1
Wake Forest	4	5	0
at North Carolina	10	4	2
Florida State	6	4	0
at Virginia Tech	0	2	-1
Syracuse	6	7	0
at Boston College	6	2	0
Duke	3	6	2
at Georgia Tech			
at Notre Dame			
Virginia Tech			
Louisville			
at Florida State			

Hof Season / Career Highs

Season: 26, vs. Indiana, 12/20/15 Career: 26, vs. Indiana, 12/20/15 10, at North Carolina, 1/17/16

Rebounds

Season: 15, at Charlotte, 11/23/15 Career: 15. at Charlotte. 11/23/15 8, vs. Pittsburgh, 1/7/16

Assists

Season: 4, vs. La Salle, 11/29/15 Career: 4, vs. La Salle, 11/29/15 ACC: 2*, vs. Duke, 2/7/16

Steals

Season: 4, vs. La Salle, 11/29/15 Career: 4, vs. La Salle, 11/29/15 ACC: 1*, at North Carolina, 1/17/16

Blocked Shots

Season: 4, vs. Pittsburgh, 1/7/16 Career: 4, vs. Pittsburgh, 1/7/16 ACC: 4, vs. Pittsburgh, 1/7/16

Field Goals Made

Season: 6*, vs. Illinois, 12/2/15 Career: 6*, vs. Illinois, 12/2/15 ACC: 5, at North Carolina, 1/17/16

Field Goal Attempts

Season: 10*, vs. Pittsburgh, 1/7/16 Career: 10*, vs. Pittsburgh, 1/7/16 10, vs. Pittsburgh, 1/7/16

Free Throws Made

Season: 6, vs. Indiana, 12/20/15 Career: 6, vs. Indiana, 12/20/15 4, vs. Florida State, 1/24/16

Free Throw Attempts

Season: 8, vs. Florida State, 1/24/16 Career: 8, vs. Florida State, 1/24/16 8, vs. Florida State, 1/24/16

3-Point Field Goals Made

Season: N/A Career: N/A ACC:

3-Point Field Goal Attempts

Season: N/A Career: N/A N/A ACC: Minutes

Season: 28, vs. Indiana, 12/20/15 Career: 28. vs. Indiana, 12/20/15 22. vs. NC State, 12/30/15

*Recorded more than once with most recent listed

CAREER	R STA	TIST	rics		Tota	ı		3-Pc	oint		Free	Throws	5		Rebo	unds								Scori	ing
Year	GP	GS	Min	<mark>lin Avg FG FGA Pct FG FGA Pct</mark> 42 18.4 82 150 .547 0 0 .00			Pct							Avg	PF	F0	Ast	TO	Blk	Stl	Pts	Āvg			
2015-16	24	12	442	18.4	82	150	.547	0	0	.000	31	55	.564	60	78	138	5.8	62	1	21	41	25	20	195	8.1
TOTAL	24	12	442	18.4	82	150	.547	0	0	.000	31	55	.564	60	78	138	5.8	62	1	21	41	25	20	195	8.1



ADRIENNE MOTLEY

JUNIOR | GUARD | 5-9

Newport News, Va. Woodside

- Team co-captain
- In the seventh game of 2015-16, became the 24th Hurricane to reach 1,000 points and the 13th to do so in fewer than four years ACC's leading returning scorer posted fewer than eight points just
- twice as a sophomore
 One of three Hurricanes born in the Netherlands, as her parents were both stationed there at the time with the United States Military
- (father with Air Force, mother with Army)
 Katie Meier's first recruit at Miami from the state of Virginia
- Consistently hits the difficult midrange jump shot and has now
- improved her 3-point shooting and passing Steadying force on the team who shines in big-time moments

As a Junior (2015-16): 2015-16 Blue Ribbon Panel Preseason All-ACC Team & ACC Coaches Preseason All-ACC Team ... 2015-16 College Sports Madness Preseason First Team All-ACC ... Naismith Trophy Player of the Year Early Season Watch List ... The Dawn Staley Award Mid-Season Watch List ... Florida Sunshine Classic All-Tournament Team

As a Sophomore (2014-15): 2014-15 Blue Ribbon Panel First Team All-ACC & Coaches First Team All-ACC ... 2014-15 College Sports Madness First Team All-ACC ... espnW National Player of the Week (1/12/15) ... ACC Player of the Week (1/12/15) ... Miami Thanksgiving Tournament MVP ... Tulane/ DoubleTree Classic MVP ... Miami Holiday Tournament MVP One of two Hurricanes to start all 33 games and posted double figures 29 times, with 15-plus on 24 occassions ... Led the team in field goals made (214), field goal percentage (49.2), free throws made (94), free throw percentage (min. 1 FTA per game, 76.4) and

Tournament play in program history.

made (94), free throw percentage (min. 1 FTA per game, 70-4) and steals (47) ... Ranked first on Miami in points (16.9) and minutes (31.4) per game, as well as third in rebounds (4.2) and assists (2.1) ... Finished fifth in the ACC in scoring, 11th in free throw percentage, 12th in field goal percentage and 15th in 3-point percentage, as the only player in the conference top 12 in the first three categories or top 15 in all four ... Ranked eighth in the NCAA among guards in field goal percentage and 11th among players under six-foot ... Scored 12 in the categories or top 15 in all four ... Ranked eighth in the NCAA among guards in field goal percentage and 11th among players under six-foot ... Scored

12 in the first three categories or top 15 in all four ... Hanked eighth in the NCAA among guards in field goal percentage and 11th among players under six-foot ... Scored a team-high 21 points, grabbed six rebounds and tied for a game-best three steals in the season-opening win over Oakland (11/14) ... Led all players with 21 points in just 22 minutes on 8-of-10 shooting against North Florida (11/21) ... Scored a game-high 21 points against Arizona State (11/25) ... Tied for the game lead with 16 points in only 18 minutes on 7-of-9 shooting in Miami's victory over Illinois State (11/28) ... Tied for a game-high 17 points in the Miami Thanksgiving Tournament championship game win against Tulsa (11/29) ... Led all players in points (21), rebounds (seven) and assists (six) in the ACC/Big Ten Challenge win over Wisconsin (12/4) ... Posted game highs in points (17) and assists (three) against Jacksonville (12/6) ... In the win over Coppin State (12/13), tied for game highs with five assists and three steals ... Scored 23 points and shot 7-of-7 at the free throw line in Miami's victory against UCLA (12/18) ... Posted 17 points at Tulane (12/19), scoring in double digits for the 10th-straight game ... Recorded five assists in the win over Florida A&M (12/28) ... Posted a team-high 16 points in the Miami Holiday Tournament championship game win over LSU (12/29) ... Recorded 16 points and a career-high five steals against Boston College (1/4) ... Set career high in points (32), field goals attempted (19) and free throws attempted (10) in Miami's win over fourth-ranked Notre Dame (1/8), and also matched her then-career high in minutes (36) and then-season high in rebounds (seven) as well as led the team with four assists ... Scored a game-high 22 points and equaled a career high with eight rebounds at Virginia Tech (1/11) ... Scored 15 points in Miami's win over Clemson (1/15), her fifth-consecutive game with 15-plus points ... Led the team with 18 points on 8-of-12 shooting at fourth-ranked Louisville (1/25) ... Netted 17 points and grabbed seven rebounds at Pittsburgh (2/1) ... Scored a game-high 16 points in the win over Virginia Tech (2/5) ... Had a team-high four assists and a game-high three steals at No. 9/8 Florida State (2/8) ... Posted 14 points in the victory at No. 23/22 Syracuse (2/12) ... Led all players with 18 points against Georgia Tech (2/15) and tied for the team high with six rebounds ... Scored a game-high 27 points, including 17 in the first half, on 11-of-16 shooting at NC State (2/19) and equaled her career bests with three made 3-pointers, 37 minutes played and a team-high-tying eight rebounds ... Scored 13 points against No. 17/14 North Carolina (2/22) and also played a career-high-tying 37 minutes for the third game in a row ... Poured in a game-high 19 points at Wake Forest (2/26), plus set a career high with four made 3-pointers and tied for the team lead with three assists ... Led all scorers with 20 points against No. 9/8 Florida State (3/1), her 10th game with 20-plus points on the season ... Scored a game-high 15 points, her 28th-straight outing with eight-plus points, and tied for the game lead with three assists in the victory over Virginia (3)(5) in the ACC Tournament ... Garnered "Performance of the Day" honors from esphW on the first day of the NCAA Tournament after scoring a school NCAA Tournament record 30 points in Miami's first round victory against sixth-seeded Washington (3)(20) to lead all scorers across all games on the day, and also shot 8-of-10 at the free throw line, both marks tying career highs ... Made her mark in Miami's NCAA Tournament record books against Washington, finishing tied for second in field goals made with 10 and free throws made, tied for fifth in free throws attempted, seventh in field goal percentage (min. 10 FGA) at 55.6 percent (10-of-18), ninth in free

at Florida State

As a Freshman (2013-14): 2013-14 Blue Ribbon Panel ACC All-Freshman Team & Coaches ACC All-Freshman Team ... 2013-14 All-ACC Academic Team ACC Rookie of the Week (2/3/14) Started 28 of 31 games played ... Averaged team-leading 11.1 points, 3.9 rebounds, 2.6 assists in 29.3 minutes per game ... Totaled 343 points, 122 rebounds, 82 assists

throw percentage (min. 6 FTA), and becoming one of three players to make multiple 3-pointers without a miss ... Scored 18 points, including 14 in a stretch of six and a half minutes in the second half, in the second round of the NCAA Tournament at No. 3 seed lowa (3/22) and her eight made field goals tied for the ninth most in NCAA

and 908 minutes ... Hit 44.4 percent of shots from field, 30.0 percent (21-70) of shots from three and 72.5 percent (66-91) of shots after throw line ... Started all 16 ACC games ... In ACC play averaged team-best 13.2 points and 4.3 rebounds in 31.1 minutes ... Totaled 211 points, team-high 43 assists and 68 rebounds ... Connected on 48.5 percent (79-of-163) from field, 38.9 percent (14-of-36) from three and 70.9 percent (39-of-55) at free throw line ... Reached double-figures in 10-straight ACC games from 1/9/14 to 1/16/14 ... Reached double-figures scoring in all but three ACC games ... Led the team in scoring in nine games ... Finished fifth among freshman in ACC play with 13.2 ppg ... Averaged impressive 15.8 ppg against top-10 opponents (Notre Dame, Duke, North Carolina, Maryland) ... Season highs: 26 points at No. 6 North Carolina, 2/2/14; 8 rebounds at No. 6 North Carolina, 2/2/14; 4 steals vs. Wake Forest 2/23/14; 36 minutes vs. Georgia Tech, 2/9/14.

High School: Graduated from Woodside High School ... Ranked as the No. 27 overall player in the nation and seventh at her position by ESPN HoopGurlz ... TCIS Player of the Year ... Named TCIS First Team All-Conference ... Named 2011, 2012 and 2013 Peninsula District Player of the Year ... 2012 and 2013 Gatorade Player of the Year Finalist ... 2012 and 2013 first team all-state ... Nominee for 2013 McDonald's All-American Game ... Rated No. 27 overall and No. 7 guard in 2013 ESPN HoopGurlz rankings ... Recipient of 2013 Peninsula Sports Club Award, Outstanding High School Female Athlete of the Year ... 2012 Virginia Co-Player of the Year ... 2011-12 Eastern

Personal: Born Sept. 27, 1995, in Amsterdam, Netherlands ... Moved to the United States at age two ... Hobbies include listening to music ... Majoring in communication ... Held summer jobs at Hampton University communications program and as youth league coach ... Names Rajon Rondo as athletic role model ... Her uncle, Kenny Harris, played basketball at VCU ... Daughter of Adrian and Norma Motley ... Has two sisters, Nikesha Williams and Dominique

CAREER					Tota	•		3-Po				Throw				unds								Scori	
Year	GP	GS	Min	Avg	FG	FGA	Pct	FG	FGA	Pct	FT	FTA	Pct	Off	Def	Tot	Avg	PF	F0	Ast	TO	Blk	Stl	Pts	Avg
2013-14	31	28	908	29.3	128	288	.444	21	70	.300	66	91	.725	49	73	122	3.9	69	1	82	64	5	39	343	11.1
2014-15	33	33	1035	31.4	214	435	.492	35	99	.354	94	123	.764	43	96	139	4.2	56	0	68	55	3	47	557	16.9
2015-16	24	24	713	29.7	149	324	.460	42	114	.368	55	72	.764	45	41	86	3.6	33	0	62	38	1	36	395	16.5
TOTAL	88	85	2656	30.2	491	1047	.469	98	283	.346	215	286	.752	137	210	347	3.9	158	1	212	158	9	122	1295	14.7

2045.40			
2015-16 Opposition	Р	R	1
Wright State	13	3	<u>A</u>
Bethune-Cookman	7	3	4
at Old Dominion	22	4	2
at Loyola Chicago	17	3	4
at Charlotte	22	5	4
Milwaukee	17	5	3
La Salle	14	7	5
Illinois	24	6	4
Coppin State	7	2	3
UMass Lowell	18	5	2
vs. Baylor	24	1	2
vs. Indiana	18	5	4
FIU	19	3	1
NC State	5	4	2
	5	3	1
at Virginia	20	2	1
Pittsburgh at Clemson	18	4	4
Wake Forest	18	5	2
at North Carolina	20	2	3
Florida State	20	3	1
at Virginia Tech	17	6	-1
Syracuse	16	4	4
at Boston College	13	0	1
Duke	21	1	-1
at Georgia Tech			
at Notre Dame			
Virginia Toch			

				2040.4			
2014-15 Opposition	Р	R	А	2013-1 Opposition	4 P	R	А
Oakland	21	6	3	North Florida	9	8	- 2
at Middle Tennessee	0	3	0	Richmond	n	3	3
North Florida	21	4	1	Middle Tennessee	2	3	4
Arizona State	21	3	n	at Oakland	8	3	3
Illinois State	16	4	2	Yale	4	4	2
Tulsa	17	5	0	St. Francis Brooklyn	9	4	2
Wisconsin	21	7	6	Missouri	12	4	3
Jacksonville	17	1	3	at Minnesota	2	0	1
Coppin State	10	3	5	Coppin State	8	1	5
vs. UCLA	23	3	3	at Arizona State	6	1	2
at Tulane	17	3	1	Morgan State	10	4	2
Florida A&M	12	4	5	New Mexico	18	3	2
LSU	16	5	1	Penn	17	6	2
Boston College	16	4	3	at Wake Forest	10	6	1
Notre Dame	32	7	4	Florida State	8	4	5
at Virginia Tech	22	8	0	at Virginia Tech	11	3	3
Clemson	15	4	0	at Boston College	11	5	0
at Duke	8	3	1	NC State	14	2	3
Virginia	8	3	2	at Notre Dame	10	5	1
at Louisville	18	4	2	at Clemson	14	3	1
at Pittsburgh	17	7	2	Duke	15	7	6
Virginia Tech	16	5	1	at North Carolina	27	8	2
at Florida State	14	3	4	Georgia Tech	26	3	8
at Syracuse	14	3	3	Maryland	12	2	0
Georgia Tech	18	6	1	at Florida State	10	3	0
at NC State	27	8	2	Syracuse	5	1	3
North Carolina	13	2	1	Wake Forest	15	3	4
at Wake Forest	19	3	3	at Virginia	21	7	4
Florida State	20	5	2	Pittsburgh	2	6	2
vs. Virginia	15	5	3	vs. Florida State	11	5	3
vs. Notre Dame	5	2	2	Stetson	16	5	3
vs. Washington	30	4	1				
at lowa	18	2	1				

2013-1			
Opposition	Р	R	Α
North Florida	9	8	2
Richmond	0	3	
Middle Tennessee	2	3	4
at Oakland	8		
Yale	4		
St. Francis Brooklyn			
Missouri	12		
at Minnesota	2		
	8		
at Arizona State	6	1	
Morgan State	10	4	2
New Mexico	18	3	2
Penn	17	6	2
at Wake Forest	10	6	1
Florida State	8	4	5
at Virginia Tech	11	3	3
at Boston College	11	5	0
NC State	14	2	3
at Notre Dame	10	5	1
at Clemson	14	3	1
Duke	15	7	6
at North Carolina	27	8	2
Georgia Tech	26	3	8
Maryland	12	2	0
at Florida State	10	3	0
Syracuse	5	1	3
Wake Forest	15	3	4
at Virginia	21	7	4
Pittsburgh	2	6	2
vs. Florida State	11	5	3
Stetson	16	5	3

Motley Season / Career Highs

Points Season: 24*, vs. Baylor, 12/19/15 Career: 32, vs. Notre Dame, 1/8/15 ACC: 32, vs. Notre Dame, 1/8/15

Rehounds

Season: 7, vs. La Salle, 11/29/15 Career: 8*, at NC State, 2/19/15 ACC: 8*, at NC State, 2/19/15

Assists

Season: 5, vs. La Salle, 11/29/15 Career: 8, vs. Georgia Tech, 2/9/14 8, vs. Georgia Tech, 2/9/14

Season: 3*, vs. Pittsburgh, 1/7/16 Career: 5, vs. Boston College, 1/4/15 ACC: 5, vs. Boston College, 1/4/15
Blocked Shots

Season: N/A

Career: 1*, at Wake Forest, 2/26/15 ACC: 1*, at Wake Forest, 2/26/15 Field Goals Made

Season: 11, vs. Illinois, 12/2/15 Career: 13, vs. Notre Dame, 1/8/15 13, vs. Notre Dame, 1/8/15

Field Goal Attempts

Season: 18*, vs. Duke, 2/7/16 Career: 19, vs. Notre Dame, 1/8/15 19, vs. Notre Dame, 1/8/15

Free Throws Made

Season: 7, at North Carolina, 1/17/16 Career: 8 + *, vs. Washington, 3/20/15 8, at Virginia Tech, 1/11/15

Free Throw Attempts

Season: 9, vs. Duke, 2/7/16 Career: 10+*, vs. Washington, 3/20/15 ACC: 10, vs. Notre Dame, 1/8/15

3-Point Field Goals Made

Season: 5, vs. Baylor, 12/19/15 Career: 5, vs. Baylor, 12/19/15 ACC: 4*, at Clemson, 1/10/16 3-Point Field Goal Attempts

Season: 7*, vs. Syracuse, 2/1/16 Career: 8, at Wake Forest, 2/26/15 ACC: 8, at Wake Forest, 2/26/15

Minutes

Season: 37, at Virginia Tech, 1/28/16 Career: 37*, at Virginia Tech, 1/28/16 ACC: 37*, at Virginia Tech, 1/28/16

*Recorded more than once with most recent listed + NCAA Tournament game



NEYDJA PETITHOMME

#15

SOPHOMORE | GUARD | 5-8

Boca Raton, Fla. | Auburn | Grandview Prep

- Joined Miami for the 2016 spring semester and, in accordance with NCAA transfer rules, will be eligible to begin playing after final exams in December of 2016
- Most local player on the Miami roster, hailing from Palm Beach County
- A competitor at the point guard position who plays at a great pace and excels in the transition game
- Defends with toughness and effort

As a Freshman at Auburn (2014-15): Played in all 31 games, starting the final 16 ... Scored in double digits five times ... Led the Tigers in assists per game (3.2) and finished third in steals (38) ... Also ranked fifth on the team in points per game (5.5) ... Made her college debut against Troy (11/14), tallying six points, five assists and four rebounds in 21 minutes ... Recorded 11 points and connected on a season-high three 3-pointers against Southeastern Louisiana (12/4) ... Scored 10 points and tallied a season-best eight assists at FIU (12/29) ... Posted 10 points her first-career conference game at top-ranked South Carolina (1/2) ... Logged five assists in the first start of her career at No. 10/11 Kentucky (1/8) ... Scored 11 points against No. 18/20 Mississippi State (1/26) ... Posted eight points and pulled down a season-high nine rebounds at Missouri (2/8) ... Tallied nine points in a season-high-tying 30 minutes of action at Vanderbilt (2/26) ... Notched a season-high 12 points at Alabama (3/1).

2014-15 (at Au			
Opposition	Р	R	<u>A</u>
Troy	6	4	5
Grambling State	4	3	5
FGCU	7	0	-1
at Virginia	5	1	2
at Winthrop	0	2	4
Marquette	8	1	3
Southeastern Louisiana	11	3	6
Samford	9	-1	-1
Savannah State	4	1	-1
at St. John's	0	0	0
at SMU	0	0	4
at FIU	10	4	8
vs. Hampton	0	1	-1
at South Carolina	10	4	3
Florida	7	1	3
at Kentucky	4	3	5
Georgia	9	2	4
Tennessee	0	1	3
at Alabama	5	3	3
Mississippi State	11	0	3
at Arkansas	-1	0	3
at Texas A&M	6	1	2
LSU	0	2	0
at Missouri	8	9	5
Arkansas	7	2	-1
Ole Miss	2	4	2
at Georgia	4	5	6
at Vanderbilt	9	3	3
Alabama	12	3	5
vs. Florida	8	1	4
vs. Texas A&M	4	1	2

High School: Graduated from Grandview Prep ... Rated as a three-star prospect by ESPN and ProspectsNation. com ... Ranked as the No. 19 guard nationally by ESPN ... Finalist for selection consideration as a McDonald's All-American ... Played at Grandview Preparatory School ... School's all-time leader in points, assists and steals ... Scored greater than 1,800 points in her career ... Helped team to class 2A state title as a senior ... Named MVP of state championship game ... Helped team to four-straight district titles and three-straight state semifinal appearances ... Three-time first team all-state selection ... As a junior in 2013, was named the FACA Player of the Year and the *Palm Beach Post* Small Schools Player of the Year ... Named the Miss Florida Basketball runner-up as a junior, too ... *Sun Sentinel* Player of the Year as a sophomore ... Team captain all four years ... Four-time all-county selection ... Also ran track and played tennis.

Personal: Full name is Neydja D'Jenay Petithomme ... Name is pronounced NEE-Zhuh PET-Ee-Home ... Parents are Dr. Yveny Petithomme II and Junette Petithomme ... Has a brother, Yveny III ... Plays the piano.

i dittionimo doddon dardon	90
(Recorded at Auburn University)	
Points	
Season: N/A	
Career: 12, at Vanderbilt, 2/26/15	
Rebounds	
Season: N/A	
Career: 9, at Missouri, 2/8/15	
Assists	
Season: N/A	
Career: 8, at FIU, 12/29/14	
Steals	
Season: N/A	
Career: 4, vs. Grambling State, 11/1	7/14
Blocked Shots	
Season: N/A	
Career: 1*, at Missouri, 2/8/15	
Field Goals Made	
Season: N/A	
Career: 5, vs. Mississippi State, 1/2	6/15
Field Goal Attempts	
Season: N/A	
Career: 13, vs. Mississippi State, 1/	26/15
Free Throws Made	
Season: N/A	
Career: 4=, vs. Florida, 3/4/15	
Free Throw Attemnts	

Petithomme Season / Career Highs

Career: 3, vs. SE Lousiana, 12/4/14 3-Point Field Goal Attempts Season: N/A

Career: 7, vs. Alabama, 3/1/15 3-Point Field Goals Made

Career: 5*, vs. Arkansas, 2/15/15 Minutes

Season: N/A

Season: N/A

Nimutes Season: N/A Career: 30*, at Vanderbilt, 2/26/15

*Recorded more than once with most recent listed = SEC Tournament game

CARE	R ST/	ATIS'	TICS		Tota	ı		3-Po	int		Free	Throw	s		Rebo	unds								Scor	ing
Year	GP	GS	Min	Avg	FG	FGA	Pct	FG	FGA	Pct	FT	FTA	Pct	Off	Def	Tot	Avg	PF	F0					Pts	Āvg
2014-15	* 31	16	683	22.0	67	206	.325	19	66	.288	18	39	.462	13	53	66	2.1	40	0	98	87	3	38	171	5.5
2015-16	0	0	0	0.0	0	0	.000	0	0	.000	0	0	.000	0	0	0	0.0	0	0	0	0	0	0	0	0.0
TOTAL	31	16	683	22.0	67	206	.325	19	66	.288	18	39	.462	13	53	66	2.1	40	0	98	87	3	38	171	5.5
* - at Au	burn Ur	niversi	ity																						



KHAILA PRATHER

#25

SOPHOMORE | FORWARD | 6-1

Upper Marlboro, Md. | Riverdale Baptist

- Katie Meier's first recruit at Miami from the state of Maryland
- Member of the UM Student-Athlete Advisory Committee
- Possesses the length and energy typically seen on successful Miami teams
- Incredibly intelligent, plays with high mental energy and can defend anywhere on the floor

As a Freshman (2014-15): Played in all 33 games and ranked third on the team with 15 blocked shots ... Grabbed 105 rebounds on the season ... Made her Miami debut against Oakland (11/14), scoring four points in the game ... Had a then-career-best six rebounds in 13 minutes in the win over North Florida (11/21) to tie for the game high ... Grabbed five rebounds against Illinois State (11/28) ... Her five rebounds in 11 minutes against Jacksonville (12/6) tied for the game high ... Set career highs with six points and three made field goals against Florida A&M (12/28), also grabbing five rebounds in the game ... Matched career highs with six points, a team-high six rebounds, three made field goals and two steals in the Miami Holiday Tournament championship game

against LSU (12/29) ... Blocked multiple shots for the first time in her career in the win over Boston College (1/4) ... Matched a career high with six rebounds in 20 minutes of

action at Virginia Tech (1/11) ... Set a then-career high with 23 minutes played against Virginia (1/21) and also equaled her then-career best with six rebounds ... Blocked two shots at fourth-ranked Louisville (1/25), tying her career best ... Recorded multiple assists for the first time in her career against Virginia Tech (2/5) and also equaled her career high with two blocks ... Grabbed a team-leading, career-high 10 rebounds at No. 9/8 Florida State (2/8) and also played a career-high 27 minutes in the game.

High School: Graduated from Riverdale Baptist School ... Averaged 12 points, 12 rebounds and 2.5 blocks as a senior, and her team was ranked No. 10 by ESPN ... Won the Dick's Sporting Goods High School National Tournament at Madison Square Garden as a senior and the National Association of Christian Athletes championship ... McDonald's All-American Game nominee and MVP of the 2014 Roundball Classic ... Selected to the All-*Gazette* Second Team as a senior ... As a junior at North Point High School, helped the team to a 4A state title and the first undefeated season in school history at 27-0, finishing No. 25 in the ESPN rankings ... Started every game of her high school basketball career ... Received two varsity letters in cross country and two in track and field ... Won the Minds in Motion Scholar Award and the Scholar Athlete Award at North Point ... Riverdale Baptist Distinguished Honor Roll as a senior, North Point Highest Honors and Honor Roll the prior three years ... Member of the National Honor Society ... Tianna Hawkins of the Washington Mystics also attended Riverdale Baptist.

2015-16				2014-15			
pposition	Р	R	Α	Opposition	Р	R	Α
right State	4	1	0	Oakland	4	1	0
ethune-Cookman	4	6	0	at Middle Tennessee	0	3	0
t Old Dominion	2	5	0	North Florida	3	6	0
t Loyola Chicago	0	3	0	Arizona State	0	0	0
t Charlotte	0	3	0	Illinois State	2	5	0
lilwaukee	6	2	-1	Tulsa	2	4	-1
a Salle	- 1	3	0	Wisconsin	0	2	0
linois	0	2	0	Jacksonville	2	5	0
oppin State	5	2	0	Coppin State	5	4	-1
Mass Lowell	3	8	0	vs. UCLA	0	0	0
s. Baylor	4	2	0	at Tulane	0	0	0
s. Indiana	0	2	0	Florida A&M	6	5	-1
U	3	6	-1	LSU	6	6	0
C State	3	5	0	Boston College	4	2	0
t Virginia	4	4	0	Notre Dame	2	3	0
ittsburgh	-1	2	0	at Virginia Tech	4	6	-1
t Clemson	0	1	0	Clemson	2	5	0
lake Forest	4	2	0	at Duke	2	3	0
t North Carolina	2	7	-1	Virginia	2	6	-1
orida State	0	0	-1	at Louisville	2	3	0
t Virginia Tech	4	2	0	at Pittsburgh	0	6	0
yracuse	0	1	0	Virginia Tech	0	2	2
t Boston College	2	2	0	at Florida State	2	10	0
uke	2	0	2	at Syracuse	2	3	0
t Georgia Tech				Georgia Tech	1	1	0
t Notre Dame				at NC State	0	1	0
irginia Tech				North Carolina	1	2	0
ouisville				at Wake Forest	0	2	0
t Florida State				Florida State	2	2	0
				vs. Virginia	0	0	0
				vs. Notre Dame	2	3	0
				vs. Washington	1	1	0

Prather Season Career Highs
Points
Season: 6, vs. Milwaukee, 11/27/15
Career: 6*, vs. Milwaukee, 11/27/15
ACC: 4*, at Virginia Tech, 1/28/16
Rebounds
Season: 8, vs. UMass Lowell, 12/6/15

Season: 8, vs. UMass Lowell, 12/6/15 Career: 10, at Florida State, 2/8/15 ACC: 10, at Florida State, 2/8/15 Assists

Season: 1*, at North Carolina, 1/17/16 Career: 2, vs. Virginia Tech, 2/5/15 ACC: 2, vs. Virginia Tech, 2/5/15 Steals

Season: 1*, vs. UMass Lowell, 12/6/15 Career: 2*, vs. LSU, 12/29/14 ACC: 1*, vs. Florida State, 3/1/15 Blocked Shots

Blocked Shots
Season: 2, at Boston College, 2/4/16
Career: 2*, at Boston College, 2/4/16
ACC: 2*, at Boston College, 2/4/16

Field Goals Made
Season: 3, vs. Milwaukee, 11/27/15
Career: 3*, vs. Milwaukee, 11/27/15
ACC: 2*, at Virginia Tech, 1/28/16
Field Goal Attempts

Field Goal Attempts Season: 7, at Old Dominion, 11/17/15 Career: 7, at Old Dominion, 11/17/15 ACC: 5, at North Carolina, 1/17/16

Free Throws Made
Season: 3*, vs. NC State, 12/30/15
Career: 3*, vs. NC State, 12/30/15
ACC: 3, vs. NC State, 12/30/15

Free Throw Attempts Season: 6, vs. FIU, 12/22/15 Career: 6, vs. FIU, 12/22/15 ACC: 4*, vs. Pittsburgh, 1/7/16 3-Point Field Goals Made

Season: N/A Career: N/A

2 3 0

3-Point Field Goal Attempts

Season: N/A Career: N/A ACC: N/A Minutes

Season: 21, at North Carolina, 1/17/16 Career: 27, at Florida State, 2/8/15 ACC: 27, at Florida State, 2/8/15

* Recorded more than once with most recent listed

Personal: Full name is Khaila Alese Prather ... Name is pronounced KAY-Luh PRAY-Thur ... Nicknames are "KP" and "KK" ... Born June 21, 1996 ... Parents are Craig and Susan Prather ... Has an older brother, Craig, Jr. ... Father is a captain in the U.S. Navy and played basketball at the U.S. Naval Academy, where he was a teammate of eventual NBA Hall of Famer David Robinson on the 1986-87 team that went 30-5 ... Majoring in arts and sciences (pre-health) ... Career goal is to be a pediatrician ... Enjoys writing poetry and reading ... Athletic role models are Elena Delle Donne of the Chicago Sky and Candace Parker of the Los Angeles Sparks.

CAREER	R STA	TIST	TICS		Tota	ı		3-Pc	int		Free	Throw	5		Rebo	unds								Scor	ing
Year	GP	GS	Min	Avg	FG	FGA	Pct	FG	FGA	Pct	FT	FTA	Pct	Off	Def	Tot	Avg	PF	FO	Ast	TO	Blk	Stl	Pts	Āvg
2014-15	33	0	393	11.9	22	69	.319	0	0	.000	17	36	.472	41	64	105	3.2	61	0	7	30	15	11	61	1.8
2015-16	24	0	272	11.3	20	60	.333	0	0	.000	14	28	.500	31	40	71	3.0	35	0	4	28	5	7	54	2.3
TOTAL	57	0	665	11.7	42	129	.326	0	0	.000	31	64	.484	72	104	176	3.1	96	0	11	58	20	18	115	2.0



JESSICA THOMAS

JUNIOR | GUARD | 5-6



Gainesville, Fla. **Buchholz**

- Team co-captain
- Holds the program record for 3-point field goal attempts in an NCAA Tournament game with 11 at lowa (3/22/15)
- Motor of the team who provides the fuel and the spark, and challenges her teammates vocally
- Has developed into a triple-threat point guard

As a Junior (2015-16): Florida Sunshine Classic All-Tournament Team

As a Sophomore (2014-15): Started 32 of 33 games and led Miami in total assists (74) and made 3-pointers (45) ... Finished second on the team in points (9.3), steals (1.2) and minutes (26.3) per game ... Posted double figures 13 times, ending the season with the three highest points totals of her career in the final three games ... Pulled down five-plus rebounds four times in the final seven games of the year after doing so just twice in the first 57 games of her career ... Recorded a game-high four assists in the season opener against Oakland (11/14) ... Led the team with a then-career-high 17 points and three made 3-pointers at Middle Tennessee (11/17)

... Scored 11 points and had a game-high five assists in the win over North

Florida (11/21) ... Had 14 points and a game-high five assists against Illinois

2015-16			
Opposition	Р	R	
Wright State	17	3	
Bethune-Cookman	3	4	
at Old Dominion	1	3	
at Loyola Chicago		5	
at Charlotte	11	3	
Milwaukee	9	3	
La Salle	12	0	
Illinois	15	4	
Coppin State	16	0	
UMass Lowell	8	1	
vs. Baylor	18	4	
vs. Indiana	14	2	
FIU	15	6	
NC State	14	5	
at Virginia	12	2	
Pittsburgh	9	4	
at Clemson	13	4	
Wake Forest	12	2	
at North Carolina	13	5	
Florida State	9	3	
at Virginia Tech	14	7	
Syracuse	5	5	
at Boston College	14	6	
Duke	13	5	
at Georgia Tech			
at Notre Dame			
Virginia Tech			
Louisville			
at Florida State			

2014-15			
Opposition	Р	R	А
Oakland	7	2	4
at Middle Tennessee	17	2	0
North Florida	11	3	5
Arizona State	5	0	2
Illinois State	14	1	5
Tulsa	10	4	3
Wisconsin	5	1	1
Jacksonville	13	5	1
Coppin State	8	2	5
vs. UCLA	0	2	1
at Tulane	5	3	-1
Florida A&M	11	0	3
LSU	9	1	2
Boston College	12	4	3
Notre Dame	2	2	0
at Virginia Tech	9	1	-1
Clemson	9	2	2
at Duke	8	2	3
Virginia	18	0	2
at Louisville	8	3	4
at Pittsburgh	7	3	0
Virginia Tech	2	3	0
at Florida State	14	3	-1
at Syracuse	8	4	7
Georgia Tech	5	3	2
at NC State	0	2	5
North Carolina	12	9	-1
at Wake Forest	4	5	3
Florida State	3	0	0
vs. Virginia	8	5	3
vs. Notre Dame	24	3	-1
vs. Washington	19	6	1
at lowa	20	1	3

Opposition P R A North Florida 13 2 2 Richmond 10 4 1 Middle Tennessee 11 4 2 at Oakland 15 5 6 Yale 10 2 3 St. Francis Brooklyn 7 2 2 Missouri 3 1 0 at Minnesota 0 1 0 1 Coppin State 4 2 0 1 1 4 2 1 Al Arizona State 2 4 3 1 2 1 1 1 4 4 0 1 1 4 4 0 1 2 2	2013-14			
Richmond	Opposition	Р	R	
Middle Tennessee				_
at Oakland 15 5 6 6 Yale xi Oakland 15 5 6 6 Yale xi Oakland 15 5 6 6 Yale xi Oakland xi				
Yale 10 2 3 St. Francis Brooklyn 7 2 2 St. Francis Brooklyn 3 1 0 at Minssouri 3 1 0 at Minssouri 4 2 0 at Afrizona State 10 2 1 Morgan State 2 4 3 New Mexico 2 1 1 Penn 3 1 2 at Wake Forest 4 4 4 Horida State 0 1 1 at Virginia Tech 9 3 2 1 NC State 5 0 1 1 NC State 5 0 1 1 NC State 7 2 3 at Clemson 11 3 2 Duke 0 2 2 at North Carolina 4 3 6 Georgia Tech 11 3 4 Make Fo	Middle Tennessee	11	4	2
St. Francis Brooklyn 7 2 2 2 Missauri 3 1 0 0 1 0 0 0 0 0 0 0 0 0 0 0 0 0 0 0				
Missouri 3 1 0 at Minnesota 0 1 0 Coppins State 4 2 0 A Fizona State 2 4 3 New Mexico 2 1 1 Penn 3 1 2 4 4 0 Horida State 0 1 1 1 1 1 1 1 1 1 1 1 1 1 1 1 3 2 2 4 0 0 1 1 1 1 1 1 1 1 1 1 1 2 2 2 4 0 1 1 3 2 1 1 1 3 2 1 1 3 2 1 1 1 3 2 1 1 1 3 4 1 1 1 3 2 1 1 3				
at Minnesota 0 1 0 Coppin State 4 2 0 Coppin State 4 2 0 Morgan State 10 2 1 Morgan State 2 4 3 New Mexico 2 1 1 Penn 3 1 2 Penn 3 1 2 at Wake Forest 4 4 0 Indida State 0 1 1 RUS State 0 1 1 RUS State 5 0 1 1 RUS State 5 0 1 RUS State 6 1 1 RUS State 6 1 1 RUS State 7 2 2 RUS RUS STATE 7 2 RUS		-	_	
Coppin State 4 2 0 at Arizona State 1 2 4 Morgan State 2 4 3 New Mexico 2 1 1 Penn 3 1 2 at Wake Forest 4 4 0 I Florida State 9 3 2 at Boston College 4 0 1 at Boston College 5 0 1 at Clemson 7 2 3 at Clemson 11 3 2 Duke 0 2 2 2 at North Carolina 4 3 3 5 Georgia Tech 11 3 4 Maryland 0 0 0 0 Syracuse 2 0 0 Wake Forest 0 0 0 at Viriginia 3 2 0 viviginia 3 2 <t< td=""><td></td><td></td><td>•</td><td>0</td></t<>			•	0
at Arizona State 10 2 1 1 Morgan State 2 4 3 1 1 Norgan State 2 4 3 1 1 Penn 3 1 2 2 1 1 Washes Forest 4 4 4 0 0 1 1 1 1 1 1 1 1 1 1 1 1 1 1 1		•	•	•
Morgan State 2 4 3 New Mexico 2 1 1 Penn 3 1 2 at Wake Forest 4 4 0 I Chrida State 0 1 at Virginia Tech 9 3 2 at Not State 5 0 1 3 2 at A Notre Dame 7 2 3 at Clemson 11 3 2 2 2 2 Duke 0 2 2 2 2 2 4 North Carolina 4 3 3 4 3 4 3 5 6 6 0				
New Mexico	at Arizona State			1
Penn 3 1 2 at Wake Forest 4 4 0 1 Indrass 1 1 1 1 Indrass 0 1 1 at Virginia Tech 9 3 2 1 NC State 5 0 1 1 A Notre Dame 7 2 3 2 Les 0 2 2 2 2 Louke 0 2 2 2 2 3 Louke 0 2 2 2 5 Georgia Tech 11 3 4 4 3 4 Maryland 0 0 0 0 0 0 0 1 0 3 2 0 0 0 0 0 1 0 0 0 0 0 0 0 0 0 0 0 1 0 0 0 0 0 0 0 0	Morgan State	2	4	3
at Wake Forest 4 4 4 0 1 1 1 1 1 1 1 1 1 1 1 1 1 1 1 1	New Mexico	2	1	1
Florida State	Penn	3	1	2
at Virginia Tech 9 3 2 2 at Boston College 4 0 1 1 NC State 5 0 1 at Notre Dame 7 2 3 at Clemson 111 3 2 at Clemson 11 3 2 2 Duke 0 2 2 2 at North Carolina 4 3 5 Georgia Tech 11 3 4 Maryland 0 0 0 0 at 1 Virginia 2 0 0 0 0 at Virginia 3 2 0 0 at Virginia 3 2 0 0 at Virginia 3 2 0 0 Titsburgh 3 1 2 0 0 0 1 at Virginia 3 2 0 0 1 Titsburgh 3 1 2 0 0 0 1 at Virginia 3 2 0 0 1 Titsburgh 3 1 2 0 0 0 1 at Virginia 3 2 0 0 1 Titsburgh 3 1 2 0 0 0 1 1 virginia 6 1 1 2	at Wake Forest	4	4	0
at Boston College 4 0 1 NC State 5 0 1 NC State 7 2 3 at Clemson 11 3 2 Duke 1 North Carolina 4 3 5 Georgia Tech 11 3 4 Maryland 0 0 1 at Florida State 0 1 0 Triginia 3 2 0 Tritsburgia 3 2 0 Tritsburgia 5 0 0 1 1	Florida State	0	1	1
NC State 5 0 1 1 at Notre Dame 7 2 3 3 can defense 11 3 2 2 Duke 0 2 2 2 at North Carolina 4 3 5 Georgia Tech 11 3 4 4 Maryland 0 0 0 0 1 5 Yaracuse 2 0 0 0 at Virginia 3 2 0 Pittsburgh 3 2 0 Pittsburgh 3 2 0 0 1 1 3 4 5 1 5 1 5 1 5 1 5 1 5 1 5 1 5 1 5 1 5	at Virginia Tech	9	3	2
at Notro Dame 7 2 3 3 at Clemson 11 3 2 2 Duke 0 2 2 2 at Notrh Carolina 4 3 5 Georgia Tech 11 3 4 Maryland 0 0 0 0 Syracuse 2 0 0 Syracuse 2 0 0 at Virginia 3 2 0 at Virginia 3 2 0 at Virginia 3 2 0 at Virginia 6 1 1	at Boston College		0	1
at Clemson 11 3 2 2 Duke 0 2 2 5 4 Clemson 4 3 5 6 Georgia Tech 11 3 4 4 Maryland 0 0 0 0 0 0 1 4 Florida State 0 1 0 0 5 Varcesse 2 0 0 0 4 Virginia 3 2 0 0 7 Ertsburgh 3 3 2 0 0 Flitsburgh 3 5 6 6 1 2	NC State	5	0	1
Duke 0 2 2 2 at Morth Carolina 4 3 5 6 6 6 6 6 6 7 8 6 7 8 7 8 7 8 7 8 7 8 7 8 7 8 7 8 7 8 7 8 8 7 8 8 7 8 8 7 8 8 8 7 8 8 8 1 2 9 9 8 8 9 8 8 9 8 8 9 8 9 8 9 8 9 8 9 9 8 9 9 8 9 9 8 9	at Notre Dame	7	2	3
at North Carolina 4 3 5 6 6 orqui Tech 11 3 4 Maryland 0 0 0 4 Maryland 0 0 1 1 0 Syracuse 2 0 0 0 1 at Virginia 3 2 0 Pritsburgh 0 0 1 1 vs. Florida State 6 1 2	at Clemson	11	3	2
Georgia Tech	Duke	0	2	2
Maryland 0 0 0 at Florida State 0 1 0 Syracuse 2 0 0 Wake Forest 0 0 0 at Virginia 3 2 0 Pittsburgh 0 0 1 vs. Florida State 6 1 2	at North Carolina	4	3	5
at Florida State 0 1 0 Syracuse 2 0 0 Wake Forest 0 0 0 at Virginia 3 2 0 Pittsburgh 0 0 1 vs. Florida State 6 1 2	Georgia Tech	11	3	4
Syracuse 2 0 0 Wake Forest 0 0 0 at Virginia 3 2 0 Pittsburgh 0 0 1 vs. Florida State 6 1 2	Maryland	0	0	0
Wake Forest 0 0 0 at Virginia 3 2 0 Pittsburgh 0 0 1 vs. Florida State 6 1 2	at Florida State	0	1	0
at Virginia 3 2 0 Pittsburgh 0 0 1 vs. Florida State 6 1 2	Syracuse	2	0	0
Pittsburgh 0 0 1 vs. Florida State 6 1 2	Wake Forest	0	0	0
vs. Florida State 6 1 2	at Virginia	3	2	0
	Pittsburgh	0	0	1
Stetson 2 2 3	vs. Florida State	6	1	2
	Stetson	2	2	3

Thomas Season / Career Highs

Season: 18, vs. Baylor, 12/19/15 Career: 24!, vs. Notre Dame, 3/6/15

Rebounds

Season: 7, at Virginia Tech, 1/28/16 Career: 9, vs. North Carolina, 2/22/15 9, vs. North Carolina, 2/22/15

18, vs. Virginia, 1/21/15

Assists

Season: 7, at Clemson, 1/10/16 Career: 7*, at Clemson, 1/10/16 7*, at Clemson, 1/10/16

Steals

Season: 5, vs. Illinois, 12/2/15 Career: 5*, vs. Illinois, 12/2/15 ACC: 4, vs. Virginia, 1/21/15

Blocked Shots

Season: 2, vs. Illinois, 12/2/15 Career: 2, vs. Illinois, 12/2/15

ACC: 1*, vs. North Carolina, 2/22/15 Field Goals Made

Season: 7* vs. Baylor, 12/19/15 Career: 9!, vs. Notre Dame, 3/6/15 ACC: 6, vs. Virginia
Field Goal Attempts 6, vs. Virginia, 1/21/15

Season: 17, at North Carolina, 1/17/16 Career: 22+, at lowa, 3/22/15

17, at North Carolina, 1/17/16

Free Throws Made Season: 8, at Boston College, 2/4/16 Career: 8, at Boston College, 2/4/16 8, at Boston College, 2/4/16

Free Throw Attempts

Season: 9, at Boston College, 2/4/16 Career: 10, vs. Washington, 3/20/15 9, at Boston College, 2/4/16

3-Point Field Goals Made Season: 3*, at North Carolina, 1/17/16

Career: 4, at Oakland, 11/19/13 3*, at North Carolina, 1/17/16 **3-Point Field Goal Attempts**

Season: 10, at North Carolina, 1/17/16 Career: $11 + \sim$, at Iowa, 3/22/15ACC: 10, at North Carolina, 1/17/16

Minutes

Season: 38, vs. Duke, 2/7/16 Career: 38, vs. Duke, 2/7/16 38. vs. Duke. 2/7/16

- * Recorded more than once with most recent listed ! ACC Tournament game
- + NCAA Tournament game
- ~ Program NCAA Tournament record

while tying for the team lead in assists and steals with three each ... Posted 14 points at No. 9/8 Florida State (2/8) to tie for the team lead ... Had a career-high seven assists and just two turnovers in a then career high tying 35 minutes of play in the win at No. 23/22 Syracuse (2/12) ... Dished out a game-high-tying five assists at NC State (2/19), her fifth game of the season with five-plus assists ... Scored 12 points and tied for the team lead with a career-high nine rebounds against No. 17/14 North Carolina (2/22) ... Posted five rebounds and tied for the game high with three assists in the win over Virginia (3/5) in the second round of the ACC Tournament ... Scored a career-high 24 points on 9-of-14 shooting to lead all players in scoring against second ranked Notre Dame (3/6) in the ACC Tournament quarterfinals, while also setting career bests in field goals made (nine) and minutes played (36) ... Posted 19 points and six rebounds in Miami's win over No. 6 seed Washington (3/20) in the first round of the NCAA Tournament and also set career highs in free throws made (six) and attempted (10), with the six makes tied for ninth in an NCAA Tournament game in program history and the 10 attempts tied for fifth ... Scored a team-high 20 points to become the 16th Hurricane to reach 20 in an NCAA Tournament game, tied for the team lead with three assists and played a career-high 37 minutes in the second round against third seeded lowa (3/22), with her 11 3-point attempts the most in an NCAA Tournament contest in program history, her 22 field goal attempts tied for fourth and her three made 3-pointers tied for third.

State (11/28) ... Posted 10 points and tied for a game-high three assists in the Miami Thanksgiving Tournament championship win over

Tulsa (11/29) ... Scored 13 points, hit three shots from 3-point range and tied for a game-high five rebounds against Jacksonville (12/6)

... Tied game highs with five assists, matching her season best, and three steals, equaling her then-career high, in the win over Coppin State (12/13) ... Scored 11 points in the victory against Florida A&M (12/28) and set a new career high in steals with five ... Finished

with 12 points, four rebounds and three assists against Boston College (1/4) ... Netted a then career high 18 points and matched her

then-career best with six made field goals in the victory over Virginia (1/21), while also committing just one turnover in 25 minutes and

making all four of her free throw attempts ... Had zero turnovers in a then-career-high 35 minutes at fourth-ranked Louisville (1/25),

As a Freshman (2013-14): Played in all 31 games, starting two ... Averaged 5.1 points, 1.9 rebounds and 1.6 assists in 17.2 minutes per game ...Totaled 158 points, 58 rebounds and 50 assists in 533 minutes ... Hit 34.2 percent (52 of 152) of shots from field, 26.1 percent (24-of-92) from 3-point range and 73.2 percent (30-of-41) at free throw line ... Appeared in every ACC game where she averaged 3.8 points and 1.5 rebounds in 14.7 minutes ... Totaled 60 points, 22 assists and 24 rebounds... Hit 29.9 percent (20-67) shots from field, 17.5 percent (7-of-40) from three and 92.9 percent (13-of-14) at free throw line ... Scored in double figures in first five

games of career ... Finished the year with eight double-digit scoring games ... Season highs: 15 points at Oakland, 11/19/13; 5 rebounds at Oakland, 11/19/13; 6 assists at Oakland, 11/19/13; 3 steals vs. Yale, 11/25/13; 29 minutes played vs. North Florida, 11/8/13.

High School: Graduated from Buchholz High School ... Named 2013 Florida Miss Basketball ... Named all-state, first team all-area, 7A MVP and Father Lopez Christmas Tournament MVP ... Named team captain and Queen of the Court ... Averaged 32.0 points, 6.0 assists and 3.0 steals in senior season ... Team won class 7A State Championship ... Also member of the golf team ... Member of National Honor Society and was named Scholar-Athlete of the Year.

Personal: Full name is Jessica Lauren Thomas ... Goes by "JT" ... Born Oct. 27, 1994, in Gainesville, Fla. ... Majoring in communications ... Daughter of Tara and Larone Thomas ... Has three older brothers, Eric, Daren and Lamar, who played football at Miami and in the NFL.

CAREEF	R STA	TIST	TICS		Total			3-Po	int		Free	Throws	;		Rebo	unds								Scori	ing
Year	GP	GS	Min	Avg	FG	FGA	Pct	FG	FGA	Pct	FT	FTA	Pct	0ff	Def	Tot	Avg	PF	F0	Ast	TO	Blk	Stl	Pts	Āvg
2013-14	31	2	533	17.2	52	152	.342	24	92	.261	30	41	.732	11	47	58	1.9	50	1	50	57	3	27	158	5.1
2014-15	33	32	868	26.3	106	309	.343	45	155	.290	50	68	.735	9	79	88	2.7	64	0	74	67	2	41	307	9.3
2015-16	24	24	752	31.3	101	264	.383	44	133	.331	38	55	.691	8	78	86	3.6	32	0	85	43	2	40	284	11.8
TOTAL	88	58	2163	24.6	259	725	.357	113	380	.297	119	164	.726	28	204	232	2.6	146	1	209	167	7	108	749	8.5



ZADA WILLIAMS

#22

Freshman | Forward/Center | 6-2

Babson Park, Fla. | Lake Wales

- Set career highs in seven statistical categories and tied her top mark in an eighth in Miami's win over FIU (12/22/15)
- Lone first-year player to go with the Hurricanes on their European tour in the summer of 2015
- Great defensive rebounder who will put a body on someone
- Especially good pinch post player

High School: Graduated from Lake Wales High School ... Ranked as a three-star recruit by espnW HoopGurlz ... FABC/Source Hoops 6A Second Team All-State and PolkPreps.com First Team All-County as a senior ... McDonald's All-American Game nominee ... As a team captain, led her team to a 19-4 record as a senior, including 9-3 in conference play ... Named First Team All-County by PolkPreps.com as a junior after averaging 16.2 points, 10.0 rebounds and 4.0 assists per game and was selected to the second team as a sophomore ... Helped her team to a regional championship game appearance as a sophomore ... Tabbed as the Region 13 5A Player of the Year as a freshman ... Earned one varsity letter in volleyball and one in track and field ... Named to the honor roll.

Personal: Full name is Zada Keandre Williams ... First name is pronounced ZAY-Duh ... Born Dec. 12, 1996 ... Parents are Kindreek and Andrea Williams ... Father is a teacher and mother is a guidance counselor ... Has a younger sister, Zaria ... Intends to major in chemistry on a pre-med track ... Career goal is to work in forensic science ... Favorite athlete is LeBron James ... Best sports memory is making the regional finals as a sophomore ... Chose Miami because of its blend of great academics and a great basketball experience ... Committed to Miami over Auburn, LIU. Southern Miss and Virginia Tech.

Opposition
Wright State Bethune-Cookma at Old Dominion at Charlotte Milwaukee La Salle Illinois Coppin State UMass Lowell vs. Indiana 6 NC State at Virginia Pittsburgh at Clemson Wake Forest at North Carolina Florida State 0 at Virginia Tech 0 Syracuse at Boston College 2 0 at Georgia Tech Virginia Tech at Florida State

Williams Season / Career Highs Season: 7, vs. FIU, 12/22/15 Career: 7, vs. FIU, 12/22/15 ACC: 3, at Clemson, 1/10/16 Rebounds Season: 6, vs. FIU, 12/22/15 Career: 6, vs. FIU, 12/22/15 3*, vs. Wake Forest, 1/14/16 Season: 2, vs. FIU, 12/22/15 Career: 2, vs. FIU, 12/22/15 ACC: N/A Steals Season: 2, vs. La Salle, 11/29/15 Career: 2, vs. La Salle, 11/29/15 at North Carolina, 1/17/16 **Blocked Shots** Season: 1, vs. NC State, 12/30/15 Career: 1, vs. NC State, 12/30/15 ACC: 1, vs. NC S Field Goals Made 1, vs. NC State, 12/30/15 Season: 3, vs. FIU, 12/22/15 Career: 3, vs. FIU, 12/22/15 ACC: 1*, vs. Wake Forest, 1/14/16 Field Goal Attempts Season: 6, vs. FIU, 12/22/15 Career: 6, vs. FIU, 12/22/15 1*, vs. Wake Forest, 1/14/16 ACC: Free Throws Made Season: 3, at Clemson, 1/10/16 Career: 3, at Clemson, 1/10/16 3, at Clemson, 1/10/16 Free Throw Attempts Season: 8, at Clemson, 1/10/16 Career: 8, at Clemson, 1/10/16 ACC: 8, at Clemson, 1/10/16 3-Point Field Goals Made Season: N/A Career: N/A 3-Point Field Goal Attempts Season: N/A Career: N/A ACC: N/A Minutes Season: 12, at Clemson, 1/10/16 Career: 12, at Clemson, 1/10/16 12, at Clemson, 1/10/16

* Recorded more than once with most recent listed

CAREER STATISTICS **Total** 3-Point **Free Throws** Rebounds Scoring Year GP GS FG Pct Min FG Pct FTA Def Tot Pts Avo 81 .000



MICHELLE WOODS

RS SENIOR | GUARD | 5-8

Naples, Fla. Community

- Team co-captain
- Began playing high school basketball in eighth grade
- After returning from injury, averaged 4.6 points and 1.4 assists per game in the first nine games of 2014-15 and then 9.9 points and 2.5 assists in the final 24
- Team's most reliable player utilizes her strength well on the defensive end
- Uses strong cutbacks and slashes to complement a very accurate 3-point shot

a Redshirt Senior (2015-16): 2015-16 Senior **CLASS Award candidate**

As a Redshirt Junior (2014-15): Played in all 33 games with 15 starts and posted double figures in points 13 times, with 10 in the final 17 games ... Ranked second on the team in total assists (73),

free throws made (77) and free throws attempted (112), plus third in made 3-pointers (36) ... Finished third on Miami

Wright State Bethune-Cookmar 17 at Old Dominion at Loyola Chicago at Charlotte Milwaukee La Salle Coppin State 5 2 3 3 UMass Lowell 0 4 3 vs. Indiana 10 2 3 9 0 5 1 5 7 6 0 NC State 11 0 11 at Virginia Pittsburgh at Clemson 0 3 2 Wake Forest at North Carolina Florida State at Virginia Tech Syracuse at Boston College at Georgia Tech at Notre Dame Virginia Tech at Florida State

Opposition Oakland at Middle Ten 0 North Florida Arizona State Illinois State Tulsa 5 4 2 5 2 5 Wisconsin Jacksonville Coppin State 17 5 17 vs. UCLA at Tulane Florida A&M LSU Boston College at Virginia Tech 12 at Duke Virginia at Louisville 10 at Pittsburgh Virginia Tech at Florida State at Syracuse 15 Georgia Tech at NC State 6 5 6 0 3 4 3 North Carolina 18 at Wake Forest Florida State vs. Virginia vs. Notre Dame vs. Washington 17

in both points (8.5) and minutes (25.9) per game ... Started the season opener against Oakland (11/14) in her return to the court after missing 2013-14

due to injury ... Scored 11 points in the road opener at Middle Tennessee (11/17), setting then career highs in free throws made (seven) and attempted

(13) ... Scored a then-season-high 17 points against UCLA (12/18), connecting on three shots from 3-point range to also set a then-season best ... Led all

scorers by tying her then-season best with 17 points in Miami's victory over Florida A&M (12/28) and also set new then-season bests in assists (four),

made 3-pointers (four) and made field goals (six), and her 80 percent shooting from beyond the arc tied the eighth-best mark in program history (min. 4 3PA) ... Matched her then season high with a game-high four assists in the Miami Holiday Tournament championship game win over LSU (12/29) ...

Recorded four assists for the third-straight game and also set a then-season best with seven rebounds against Boston College (1/4) ... Scored nine points

in the victory over fourth-ranked Notre Ďame (1/8) ... Netted 12 points in the win against Clemson (1/15) ... Scored 12 points and dished out a game-high

five assists, good for a then-season best, in Miami's win against Virginia (1/21) ... Posted 10 points at fourth-ranked Louisville (1/25) and also tied for the

team lead in assists (three) and steals (three) ... Scored double digits for the third-consecutive game, recording 11 points at Pittsburgh (2/1), and also tied

for the team lead with three assists ... Matched her career best with a team-high eight rebounds in the win over Virginia Tech (2/5) ... Scored 15 points

and grabbed a team-high six rebounds in the victory at No. 23/22 Syracuse (2/12), while setting career highs in free throws made (13) and attempted

(15) ... Had 13 points, with 10 in the final four minutes, including the go-ahead 3-pointer with 33 seconds left, against Georgia Tech (2/15) and also tied

for the team lead with six rebounds ... Tied career highs in points (20) and field goals made (seven) at NC State (2/19), as well as matched her season

high in 3-pointers made (four) ... Poured in a game-high 18 points and grabbed six rebounds against No. 17/14 North Carolina (2/22), her fourth-straight

game with 13-plus points and five-plus rebounds ... Played a career-high 36 minutes, scored 12 points and matched a career best with six assists to tie for the game high against No. 9/8 Florida State (3/1) ... Recorded 17 points and shot 7-of-11 at the free throw line in the victory over sixth-seeded

Washington (3/20) in the first round of the NCAA Tournament, with the seven makes tied for fifth in program history in an NCAA Tournament game and

the 11 attempts tied for second ... Her game-high three steals against lowa (3/22) in the second round of the NCAA Tournament tied for the ninth-most

North Florida at Richmond 20 Radford Penn State 5 3 4 1 Alcorn State at Rutgers Wisconsin Clemson 3 2 0 at Florida State Georgia Tech 0 1 1 3 5 2 North Carolina at Duke Virginia Tech at Clemson Florida State Roston College at Georgia Tech Duke 3 1 8 2 7 at Virginia Tech vs. Virginia Tech vs. Florida State

Opposition Texas Pan-Amer at Tennessee Prairie View A&M at Alaska-Anchorage vs. USF Longwood at Michigan State Rutgers Mississipp Louisiana-Monroe 3 1 4 0 0 0 0 at Georgetown Holy Cross VCU at North Carolina NC State at Georgia Tech Maryland at Florida State 0 0 2 3 0 4 5 2 1 0 at Virginia Virginia Tech Wake Forest at Boston College North Carolina at Maryland at NC State Florida State at Duke 0 2 1 Boston College vs. Wake Forest vs. Idaho State 0 at Gonzaga

Woods Season / Career Highs Season: 17*, vs. La Salle, 11/29/15

Career: 20*, at NC State, 2/19/15 20, at NC State, 2/19/15 ACC:

Season: 10, vs. FIU, 12/22/15 Career: 10, vs. FIU, 12/22/15 9, vs. Pittsburgh, 1/7/16

Season: 9, vs. Pittsburgh, 1/7/16 Career: 9, vs. Pittsburgh, 1/7/16 9, vs. Pittsburgh, 1/7/16

Steals

Season: 4, at Boston College, 2/4/16 Career: 6, vs. Prairie View A&M, 11/17/11 4, at Boston College, 2/4/16

Blocked Shots

Season: 2, vs. FIU, 12/22/15 Career: 2*, vs. FIU, 12/22/15 ACC: 2, at Wake Forest, 2/26/15

Field Goals Made

Season: 6*, vs. La Salle, 11/29/15 Career: 7*, at NC State, 2/19/15 ACC: 7, at NC State, 2/19/15

Field Goal Attempts

Season: 14, vs. Bethune-Cookman, 11/15/15 Career: 14*, vs. Bethune-Cookman, 11/15/15

14, at NC State, 2/19/15 Free Throws Made

Season: 2*, vs. FIU, 12/22/15 Career: 13, at Syracuse, 2/12/15 13, at Syracuse, 2/12/15

Free Throw Attempts Season: 2*, vs. FIU, 12/22/15 Career: 15, at Syracuse, 2/12/15 15, at Syracuse, 2/12/15

3-Point Field Goals Made

Season: 4*, vs. Bethune-Cookman, 11/15/15 Career: 5, vs. North Florida, 11/9/12 4, at NC State, 2/19/15 3-Point Field Goal Attempts

Season: 10, vs. Bethune-Cookman, 11/15/15 Career: 10, vs. Bethune-Cookman, 11/15/15 9, at NC State, 2/19/15

Season: 34*, vs. Indiana, 12/20/15 Career: 36, vs. Florida State, 3/1/15 36, vs. Florida State, 3/1/15

*Recorded more than once with most recent listed

As a Junior (2013-14): Redshirted due to chest injury.

in an NCAA Tournament game in program history.

As a Sophomore (2012-13): Scored career-best 19 points while hitting 5-of-7 3-pointers, also added four rebounds vs. North Florida (11/9) ... For second-straight game, scored a new career best, pouring in 20 at Richmond (11/12) ... Scored 11 points and grabbed five rebounds in Miami's win over No. 6 Penn State (11/29) ... Dished out a career-best six assists to go with nine points vs. Alcorn State (12/3) ... Scored 15 points to go with five

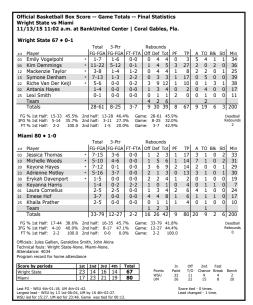
rebounds and four assists vs. NC State (12/20) ... Poured in 15 points, grabbed five rebounds and dished out six assists vs. Virginia Tech (2/3) ... Scored nine points vs. Florida State (2/10) ... Grabbed a career-best eight rebounds vs. Virginia Tech in the first round of the ACC Tournament (3/7).

As a Freshman (2011-12): In collegiate debut against Texas-Pan American (11/11), scored seven points and hit one of three UM 3-pointers, to go along with three steals ... Had six steals to go with five points and three assists against Prairie View A&M (11/17) ... Scored seven points with pair of assists vs. USF (11/24) ... Scored freshman season-high 13 points vs. Louisiana-Monroe (12/16) to go along with five assists and three steals ... In only 11 minutes at Georgetown (12/21), hit three 3-pointers in seven attempts, for all nine of her points ... Grabbed season-best four rebounds vs. Holy Cross (12/28) .Scored nine points and grabbed three rebounds vs. Wake Forest (1/26) ... Dished out team-high four assists at Boston College (1/29) ... Scored eight points to go with three assists vs. Clemson (2/5) ... Grabbed season-best five rebounds vs. North Carolina (2/8).

High School: Graduated from Community School of Naples ... Ranked as high as No. 44 overall prospect by ESPN HoopGurlz and No. 10 best shooting guard by AllStarGirlsReport.com ... Finished high school with 2,365 career points ... Averaged 18 points, 5.5 rebounds and 4.0 assists per game at Naples Community School ... Named 2A State Player of the Year during sophomore and senior years ... Led team to two state championships and five district championships.

CAREER	STA	1112			Tota			3-Po	int		Free	Throws	5		Rebo	unds								Scoring
Year	GP	GS	Min	Avg	FG	FGA	Pct	FG	FGA	Pct	FT	FTA	Pct	0ff	Def	Tot	Avg	PF	F0	Ast	TO	Blk	Stl	Pts Ávg
2011-12	31	0	350	11.3	29	92	.315	15	58	.259	24	33	.727	17	27	44	1.4	48	0	30	31	0	31	97 3.1
2012-13	31	15	698	22.5	62	183	.339	24	83	.289	36	62	.581	32	56	88	2.8	67	0	67	85	7	35	184 5.9
2013-14	0	0	0	0.0	0	0	.000	0	0	.000	0	0	.000	0	0	0	0.0	0	0	0	0	0	0	0.0
2014-15	33	15	856	25.9	83	240	.346	36	114	.316	77	112	.688	31	95	126	3.8	90	3	73	66	5	31	279 8.5
2015-16	24	24	610	25.4	54	163	.331	24	91	.264	20	25	.800	17	84	101	4.2	52	0	71	53	7	28	152 6.3
TOTAL	119	54	2514	21.1	228	678	.336	99	346	.286	157	232	.677	97	262	359	3.0	257	3	241	235	19	125	712 6.0

BOX SCORES



Bethune-Cookman 47 •	0-2	Total	3-Ptr			nun								
			FG-FGA					PF	трІ		то		اسم	
## Player	-							3	0	A 3			Stl	Min
11 Ashanti Hunt 21 Jasmine Knowles		0-1	0-0 3-5	0-2	0	2	2	4	11	3	6	0	2	28
	- :	1-4	1-2	0-2	1	3	4	2	3	1	2	0	0	27
22 Lyndsey Edwards 30 Kailvn Williams	- :	2-5	0-0	1-1	2	6	8	1	5	1	1	0	3	39
35 Taylor Houston	- :	6-9	1-2	2-2	1	3	4	2	15	0	2	0	0	38
33 Taylor Houston		0-1	0-0	0-0	0	0	0	0	0	2	1	0	0	4
12 Chasimmie Brown		0-0	0-0	0-0	0	0	0	0	0	0	0	0	0	1
24 Angel Golden		4-9	4-6	1-2	1	3	4	0	13	1	0	0	1	27
Team		. 9	0	1.2	1	2	3	3	-3	-	5	3		21
Totals	_	17-41	9-15	4-11	6	20	26	12	47	12	17	0	7	200
Miami 55 • 2-0														
		Total	3-Ptr	i		oun								
## Player		FG-FGA	FG-FGA		Off	Def	Tot		TP		то			
## Player 33 Jessica Thomas		FG-FGA 0-7	FG-FGA 0-6	3-4	Off 2	Def 2	Tot 4	1	3	1	1	0	0	26
Player Jessica Thomas Michelle Woods	*	0-7 6-14	FG-FGA 0-6 4-10	3-4 1-2	Off 2 0	Def 2 3	Tot 4 3	1	3 17	1	1 2	0	0	26 27
Player 33 Jessica Thomas 40 Michelle Woods 40 Keyona Hayes		FG-FGA 0-7 6-14 5-8	FG-FGA 0-6 4-10 0-0	3-4 1-2 2-4	Off 2 0 7	2 3 4	Tot 4 3 11	1 1 1	3 17 12	1 3 2	1 2 1	0	0 3	26 27 28
Player Pl	•	0-7 6-14 5-8 3-10	FG-FGA 0-6 4-10 0-0 1-4	3-4 1-2 2-4 0-0	Off 2 0 7	2 3 4 2	Tot 4 3 11 3	1 1 1	3 17 12 7	1 3 2 4	1 2 1 2	0 0 0	0 3 1	26 27 28 34
Player Jessica Thomas Michelle Woods Keyona Hayes Adrienne Motley Frykah Davenport		0-7 6-14 5-8 3-10 3-7	FG-FGA 0-6 4-10 0-0 1-4 0-0	3-4 1-2 2-4 0-0 0-0	Off 2 0 7 1 4	Def 2 3 4 2 2	Tot 4 3 11 3 6	1 1 1 1 2	3 17 12 7 6	1 3 2 4 1	1 2 1 2 3	0 0 0 0	0 3 1 1 0	26 27 28 34 16
Player Pl	•	FG-FGA 0-7 6-14 5-8 3-10 3-7 0-0	FG-FGA 0-6 4-10 0-0 1-4 0-0 0-0	3-4 1-2 2-4 0-0 0-0	Off 2 0 7 1 4	Def 2 3 4 2 2 0	Tot 4 3 11 3 6 1	1 1 1 2 2	3 17 12 7 6 0	1 3 2 4 1	1 2 1 2 3	0 0 0 0 1	0 3 1 1 0	26 27 28 34 16 20
Player Jos Jessica Thomas Michelle Woods Keyona Hayes Adrienne Motley Frykah Davenport Keyanna Harris Laura Cornelius	•	FG-FGA 0-7 6-14 5-8 3-10 3-7 0-0 2-7	FG-FGA 0-6 4-10 0-0 1-4 0-0 0-0 2-6	3-4 1-2 2-4 0-0 0-0 0-0 0-0	Off 2 0 7 1 4 1	Def 2 3 4 2 2 0 1	Tot 4 3 11 3 6 1	1 1 1 1 2 2 2	3 17 12 7 6 0 6	1 3 2 4 1 2	1 2 1 2 3 1 1	0 0 0 0 1 0	0 3 1 1 0 1 0	26 27 28 34 16 20 19
Player Jay Player Michelle Woods Veyona Hayes Adrienne Motley Frykah Davenport Keyanna Harris Laura Cornelius Emese Hof	•	FG-FGA 0-7 6-14 5-8 3-10 3-7 0-0	FG-FGA 0-6 4-10 0-0 1-4 0-0 0-0	3-4 1-2 2-4 0-0 0-0	Off 2 0 7 1 4	Def 2 3 4 2 2 0	Tot 4 3 11 3 6 1	1 1 1 2 2	3 17 12 7 6 0	1 3 2 4 1	1 2 1 2 3	0 0 0 0 1	0 3 1 1 0	26 27 28 34 16 20 19
Player Jay Player Michelle Woods Keyona Hayes Adrienne Motley Frykah Davenport Keyanna Harris Laura Comelius Emese Hof	•	FG-FGA 0-7 6-14 5-8 3-10 3-7 0-0 2-7 0-2	FG-FGA 0-6 4-10 0-0 1-4 0-0 0-0 2-6 0-0	3-4 1-2 2-4 0-0 0-0 0-0 0-0 0-0	Off 2 0 7 1 4 1 0	Def 2 3 4 2 2 0 1 1	Tot 4 3 11 3 6 1 1	1 1 1 1 2 2 2 4	3 17 12 7 6 0 6	1 3 2 4 1 2 2 0	1 2 1 2 3 1 1	0 0 0 0 0 1 0 0	0 3 1 1 0 1 0 0	26 27 28 34 16 20 19
Player Jessica Thomas Michelle Woods Keyona Hayes Adrienne Motley Erykah Davenport Keyanna Harris Laura Cornelius Emese Hof Skhalla Prather	•	FG-FGA 0-7 6-14 5-8 3-10 3-7 0-0 2-7 0-2	FG-FGA 0-6 4-10 0-0 1-4 0-0 0-0 2-6 0-0	3-4 1-2 2-4 0-0 0-0 0-0 0-0 0-0	Off 2 0 7 1 4 1 0 0 2	Def 2 3 4 2 2 0 1 1 4 3	Tot 4 3 11 3 6 1 1 1 6	1 1 1 1 2 2 2 4 2	3 17 12 7 6 0 6	1 3 2 4 1 2 2 0	1 2 1 2 3 1 1 1	0 0 0 0 0 1 0 0	0 3 1 1 0 1 0 0	26 27 28 34 16 20 19 10 20
Player 33 Jessica Thomas 33 Jessica Thomas 34 Jessica Thomas 36 Mirhelle Woods 36 Keyona Hayes 32 Adrienne Mottey 30 Erykah Davenport 30 Evana Harris 31 Laura Cornelius 31 Emese Hof 35 Khalia Prather Team Totals 57 6% 1st Haif: 1-13 7.7% 376 % 1st Haif: 1-13 7.7% 376 fixed Haif: 1-12 7.7% 376 Mirchia Haif: 1-13 7.7% 376 Mirchia Haif: 1-13 7.7% 376 Mirchia Limpson Newton, Nation	2nd 2nd 2nd ha Ha	FG-FGA 0-7 6-14 5-8 3-10 3-7 0-0 2-7 0-2 2-3 21-58 half: 12 half: 6- half: 6-	FG-FGA 0-6 4-10 0-0 1-4 0-0 0-0 2-6 0-0 0-0 7-26 -29 41.4 13 46.2 10 60.0 Miles	3-4 1-2 2-4 0-0 0-0 0-0 0-0 0-2 6-12	Off 2 0 7 1 4 1 0 0 2 4	Def 2 3 4 2 2 0 1 1 4 3 22 1-58 7-26	Tot 4 3 11 3 6 1 1 1 1 6 7 43	1 1 1 1 2 2 2 4 2	3 17 12 7 6 0 6 0 4	1 3 2 4 1 2 2 0	1 2 1 2 3 1 1 1 1	0 0 0 0 1 0 0 0	0 3 1 1 0 0 1 0 0 1	26 27 28 34 16 20 19 10 20
Player 33 Jessica Thomas 34 Jessica Thomas 36 Michelle Woods 36 Keyona Hayes 32 Adrienne Motley 36 Frykah Davenport 37 Keyanna Harris 38 Emses Hof 38 Harris 38 Khalia Prather 38 Totals 57 Wis Hair. 9-29 31.0% 57 Wis Hair. 13 7.7% 57 His Hair. 9-20 31.0% 57 His Hair. 9-20 31.0% 57 His Hair. 9-20 31.0% 58 Chinding Hair. 9-20 31.0% 58 C	2nd	FG-FGA 0-7 6-14 5-8 3-10 3-7 0-0 2-7 0-2 2-3 21-58 half: 12 half: 6- rris, Linda ne. Miam	FG-FGA 0-6 4-10 0-0 1-4 0-0 0-0 2-6 0-0 0-0 7-26 -29 41.4 13 46.2 10 60.0 a Miles i-None.	3-4 1-2 2-4 0-0 0-0 0-0 0-0 0-0 0-2 6-12 % Gar	Off 2 0 7 1 4 1 0 0 2 4 21 ne: 2 ne: 2	Def 2 3 4 2 2 0 1 1 4 3 22 1-58 7-26	Tot 4 3 11 3 6 1 1 1 1 6 7 43	1 1 1 1 1 2 2 2 4 2 2 4 2 16 .2% .9%	3 17 12 7 6 0 6 0 4	1 3 2 4 1 2 2 0 0	1 2 1 2 3 1 1 1 1 1 1 1	0 0 0 0 0 1 0 0 0 0	0 3 1 1 0 0 0 1	26 27 28 34 16 20 19 10 20 200
22 Player 33 Jessica Thomas 34 Michelle Woods 35 Michelle Woods 36 Keyona Hoydes 36 Aleineme Motles 36 Erykah Davenport 36 Keyanna Harris 31 Laura Comelius 32 Emese Hof 32 Khaila Prather Team Totals 56 % 1st Haif: 9-29 31.0%	2nd 2nd 2nd ha Ha	FG-FGA 0-7 6-14 5-8 3-10 3-7 0-0 2-7 0-2 2-3 21-58 half: 12 half: 6- half: 6-	FG-FGA 0-6 4-10 0-0 1-4 0-0 0-0 2-6 0-0 0-0 7-26 -29 41.4 13 46.2 10 60.0 s Miles i-None.	3-4 1-2 2-4 0-0 0-0 0-0 0-0 0-2 6-12	Off 2 0 7 1 4 1 0 0 2 4 21 ne: 2 ne: 2	Def 2 3 4 2 2 0 1 1 4 3 22 1-58 7-26	Tot 4 3 11 3 6 1 1 1 1 6 7 43 36 50	1 1 1 1 2 2 2 2 4 2 4 2	3 17 12 7 6 0 6 0 4	1 3 2 4 1 2 2 0 0	1 2 1 2 3 1 1 1 1	0 0 0 0 0 1 0 0 0 0	0 3 1 1 0 0 1 0 0 1	26 27 28 34 16 20 19 10 20 200

	ami 61 • 3-0														
••••	01 - 5 0		Total	3-Ptr		Rel	noun	19							
	Player				Let-eta		Def :		PF	TP	Α	то	RIL	stil	Min
20	Kevona Haves	f	2-6	0-0	2-2	2	2	4	2	6	0	0	0	2	23
an	Erykah Davenport	r	5-6	0-0	0-2	2	7	9	3	10	0	1	0	1	25
13	Jessica Thomas	9	0-9	0-6	1-4	0	3	3	3	1	2	3	0	5	31
0	Michelle Woods	9	0-5	0-3	2-2	1	6	7	3	2	4	1	0	1	30
3	Adrienne Motley	9	10-17	2-5	0-0	3	1	4	1	22	2	ô	ő	î	34
0	Kevanna Harris	-	1-4	0-3	0-0	0	1	1	4	2	1	0	0	0	9
1	Laura Cornelius		3-7	2-4	0-0	ō	4	4	2	8	5	4	0	1	14
1	Emese Hof		4-7	0-0	0-0	3	5	8	2	8	1	1	2	3	16
2	Zada Williams		0-0	0-0	0-0	1	0	1	0	0	0	0	0	0	3
5	Khaila Prather		1-7	0-0	0-0	3	2	5	1	2	0	0	0	0	15
	Team					4	2	6				2			
	Totals		26-68	4-21	5-10	19	33	52	21	61	15	12	2	11	200
ole	d Dominion 35 • 1-2		Total	3-Ptr			oun								
	Player		FG-FGA	FG-FGA	FT-FTA	Off	Def :	Tot	PF	TP	Α	TO	Blk	Sti	Min
3	Ije Ajemba	f	2-4	0-0	4-6	3	4	7	1	8	0	2	0	1	32
0	Destinee Young	f	2-6	0-0	0-0	0	4	4	0	4	0	1	1	0	35
2	Makayla Timmons	9	0-1	0-1	0-0	0	1	1	1	0	1	1	0	0	19
94	Laquanda Younger	9	1-4	1-2	2-2	0	2	2	1	5	0	2	0	0	28
5	Jennie Simms	q	5-19	2-7	4-11	1	8	9	2	16	2	7	1	1	37
0	Rhaven Kemp Carolina Bernardeco		1-5	0-3	0-0	0	0	0	3	2	3	2	0	1	11
13	Carolina Bernardeco Gianna Smith		0-0	0-0	0-0	0	0	1	1	0	0	2	0	0	3
15			0-1	0-1	0-0	0			2	0	0	0	0	0	12
4	Annika Holopainen Kevana Brown		0-3	0-1	0-0	0	2	2	0	0	0	0	0	0	5
	Ashlev Jackson		0-3	0-2	0-0	1	1	2	1	0	0	0	0	0	13
	Team		0-1	0-0	0-0	3	2	5		۷	0	0	0	۷	13
	Totals	_	11-47	3-17	10-19	8	25	33	12	35	6	19	2	3	200
			half- 6-	25 24.		ne: 1	3-17	17	.6%						eadball ebounds 4
FC SFC FI officed atte	6 % 1st Half: 5-22 22.7% 6 % 1st Half: 2-8 25.0% 6 % 1st Half: 8-16 50.0% 6 % 1st Half: 8-16 50.0% 6 isls: Sue Blauch, Angelica S onical fouls: Miami-None. Old ordance: 2576	2nd 2nd uffred	n. Frank S	-3 66. teratore	7% Ga	ne: 1	.0-19	32							
FC FT editte	3 % 1st Half: 2-8 25.0% 1 % 1st Half: 8-16 50.0% ials: Sue Blauch, Angelica S inical fouls: Miami-None. Old indance: 2576	2nd 2nd uffred I Don	d half: 2 n, Frank S ninion-Nor	-3 66. teratore ne.		ne: 1	.0-19	-	To.	01	,	Test		urt.	
FG FG FT ech ech tte :4:	3 % 1st Half: 2-8 25.0% 1 % 1st Half: 8-16 50.0% cials: Sue Blauch, Angelica S inical fouls: Miami-None. Old ndance: 2576 7	2nd 2nd uffred I Don	d half: 2 n, Frank S ninion-Nor	-3 66. teratore ne.	7% Ga	ne: 1	Point		Paint		0 0	2nd Thanc	e Bri	ak	Bench
FC SFC Officient (tte	3 % 1st Half: 2-8 25.0% 1 % 1st Half: 8-16 50.0% cials: Sue Blauch, Angelica S inical fouls: Miami-None. Old ndance: 2576 7	2nd 2nd uffred Don	d half: 2 n, Frank S ninion-Nor	-3 66. teratore ne.	Total	ne: 1					0 0		e Bri	ak 4	Bench 20 2

Miami vs Loyola Chicaç L1-21-15 1:30 p.m. at		ile Arei												
Miami 77 • 4-0														
		Total	3-Ptr			ound								
* Player		FG-FGA	FG-FGA	FT-FTA	Off I	Def 1	Tot	PF	TP	Α	TO	Blk	Stl	Min
3 Jessica Thomas	×	7-11	2-4	1-2	0	5	5	1	17	2	0	0	2	27
o Michelle Woods	×	2-9	1-6	0-0	0	1	1	2	5	2	1	0	0	25
No Keyona Hayes	*	3-8	0-0	2-3	2	6	8	3	8	3	4	3	2	21
3 Adrienne Motley	*	8-17	1-7	0-0	2	1	3	3	17	4	0	0	3	27
Erykah Davenport		3-7	0-0	0-3	1	8	9	2	6	2	0	5	2	21
o Keyanna Harris		0-2	0-0	2-2	1	1	2	2	2	0	3	0	1	13
1 Laura Cornelius		2-5	1-3	0-0	0	0	0	1	5	4	1	0	0	26
s Nigia Greene		1-5	1-4	0-0	0	1	1	0	3	0	1	0	0	15
Emese Hof		6-6	0-0	2-2	3	4	7	3	14	2	2	0	0	13
2 Zada Williams		0-1	0-0	0-0	0	0	0	0	0	0	0	0	0	3
S Khaila Prather		0-2	0-0	0-0	1 5	2	7	2	0	0	0	0	0	9
Team Totals		32-73	6-24	7-12			46	19	77	19	12	8	10	200
		d half: 6	-11 54.	5% Gan	ne: 6	-12		.0% .3%					R	1
oyola Chicago 50 • 1-		Total	3-Ptr		ne: 7	ound	58. is	.3%						
Loyola Chicago 50 • 1	-2	Total FG-FGA	3-Ptr FG-FGA	FT-FTA	Reb Off I	ound	58. Is	.3% PF	TP		то		Sti	Min
Loyola Chicago 50 • 1	-2	Total FG-FGA 1-7	3-Ptr FG-FGA 0-4	FT-FTA 2-3	Reb Off I	0und	ss fot	.3% PF 2	4	1	1	1	Sti 0	Min 24
Loyola Chicago 50 • 1-	-2	Total FG-FGA 1-7 2-3	3-Ptr FG-FGA 0-4 0-0	FT-FTA 2-3 0-0	Reb Off I	ound Def 1	58. Is Fot 5	PF 2 1	4	1	1	1 2	Stl 0 2	Min 24 22
Loyola Chicago 50 • 1- Player Dakota Vann Ryaen Johnson Taylor Johnson	-2 * *	Total FG-FGA 1-7 2-3 5-11	3-Ptr FG-FGA 0-4 0-0 0-1	FT-FTA 2-3 0-0 0-0	Reb Off I	ound Def 1 4 5	58. Is Fot 5 6	PF 2 1 3	4 4 10	0 2	0	1 2 2	Stl 0 2 2	Min 24 22 25
Player Dakota Vann Ryaen Johnson Taylor Johnson Nieka Wheeler	-2	Total FG-FGA 1-7 2-3 5-11 2-7	3-Ptr FG-FGA 0-4 0-0 0-1 0-2	FT-FTA 2-3 0-0 0-0 4-6	Reb Off I 1 1 1	ound Def 1 4 5 2	58. fot 5 6 3	PF 2 1 3 3 3	4 4 10 8	1 0 2 0	1 0 6 3	1 2 2 0	Sti 0 2 2 1	Min 24 22 25 28
Loyola Chicago 50 • 1- Player Dakota Vann Ryaen Johnson Taylor Johnson Nieka Wheeler Taylor Manuel	-2 * * *	Total FG-FGA 1-7 2-3 5-11	3-Ptr FG-FGA 0-4 0-0 0-1	FT-FTA 2-3 0-0 0-0	Reb Off I	ound Def 1 4 5	58. Fot 5 6 3 10 3	PF 2 1 3	4 4 10	0 2	0	1 2 2	Stl 0 2 2 1	Min 24 22 25 28 26
Loyola Chicago 50 • 1- Player Dakota Vann Ryaen Johnson Taylor Johnson Nieka Wheeler Taylor Manuel Whisper Fisher	-2 * * *	Total FG-FGA 1-7 2-3 5-11 2-7 4-11	3-Ptr FG-FGA 0-4 0-0 0-1 0-2 0-0	FT-FTA 2-3 0-0 0-0 4-6 3-3	Reb Off 1 1 1 5	ound Def 1 4 5 2 5	58. fot 5 6 3	PF 2 1 3 3 2	4 4 10 8 11	1 0 2 0 2	1 0 6 3 4	1 2 2 0 1	Sti 0 2 2 1	Min 24 22 25 28
Loyola Chicago 50 • 1- Player A Dakota Vann Ryaen Johnson Taylor Johnson Taylor Johnson Taylor Manuel Taylor Manuel Taylor Manuel Taylor Manuel Taylor Manuel Taylor Manuel	-2 * * *	Total FG-FGA 1-7 2-3 5-11 2-7 4-11 0-0	3-Ptr FG-FGA 0-4 0-0 0-1 0-2 0-0 0-0	FT-FTA 2-3 0-0 0-0 4-6 3-3 0-0	Reb Off 1 1 1 5 0	ound Def 1 4 5 2 5 3	58 fot 5 6 3 10 3	PF 2 1 3 3 2 0	4 4 10 8 11 0	1 0 2 0 2 0	1 0 6 3 4 0	1 2 2 0 1	Stl 0 2 2 1 1	Min 24 22 25 28 26 8
Loyola Chicago 50 • 1- Player Dakota Vann Ryaen Johnson Taylor Johnson Neka Wheeler Taylor Manuel Whisper Fisher Brandl Segars Citiana Negatu	-2 * * *	Total FG-FGA 1-7 2-3 5-11 2-7 4-11 0-0 3-5	3-Ptr FG-FGA 0-4 0-0 0-1 0-2 0-0 0-0 0-0	FT-FTA 2-3 0-0 0-0 4-6 3-3 0-0 2-4	Reb Off 1 1 1 5 0	ound Def 1 4 5 2 5 3 1	58 fot 5 6 3 10 3 2	PF 2 1 3 3 2 0 0 0	4 4 10 8 11 0 8	1 0 2 0 2 0 0	1 0 6 3 4 0	1 2 2 0 1 0	Stl 0 2 2 1 1 0 0	Min 24 22 25 28 26 8
Loyola Chicago 50 • 1- Player Dakota Vann Read Johnson Taylor Johnson Kana Johnson Neka Wheeler Taylor Manuel Whisper Fisher Brandl Segars Citiana Negatu Katie Salmon	-2 * * *	Total FG-FGA 1-7 2-3 5-11 2-7 4-11 0-0 3-5 0-2	3-Ptr FG-FGA 0-4 0-0 0-1 0-2 0-0 0-0 0-0 0-1	FT-FTA 2-3 0-0 0-0 4-6 3-3 0-0 2-4 0-0	Reb Off 1 1 1 5 0 1 0	ound Def 1 4 5 2 5 3 1 1	58 fot 5 6 3 10 3 2 1	PF 2 1 3 3 2 0 0 1	4 4 10 8 11 0 8	1 0 2 0 2 0 0 1	1 0 6 3 4 0 1	1 2 2 0 1 0 0	Stl 0 2 2 1 1 0 0 0 0	Min 24 22 25 28 26 8 11 9
Loyola Chicago 50 • 1- Player Dakota Vann Royaen Johnson Nayean Johnson N	-2 * * *	Total FG-FGA 1-7 2-3 5-11 2-7 4-11 0-0 3-5 0-2 0-3	3-Ptr FG-FGA 0-4 0-0 0-1 0-2 0-0 0-0 0-0 0-1 0-0	FT-FTA 2-3 0-0 0-0 4-6 3-3 0-0 2-4 0-0 0-0	Reb Off 1 1 1 5 0 1 0 0 1	0und 0ef 1 4 5 2 5 3 1 1 1 2 2	58 fot 5 6 3 10 3 2 1 1 2 2 2	PF 2 1 3 3 2 0 0 1 1 1	4 4 10 8 11 0 8 0 0	1 0 2 0 2 0 0 1	1 0 6 3 4 0 1 0	1 2 2 0 1 0 0 0	Stl 0 2 2 1 1 0 0 0 0 0	Min 24 22 25 28 26 8 11 9 7
oyola Chicago 50 • 1- Player Description Player Description Description Description Player Description Descriptio	-2 * * *	Total FG-FGA 1-7 2-3 5-11 2-7 4-11 0-0 3-5 0-2 0-3 0-8 2-4	3-Ptr FG-FGA 0-4 0-0 0-1 0-2 0-0 0-0 0-0 0-0 0-1 0-0 1-1	FT-FTA 2-3 0-0 0-0 4-6 3-3 0-0 2-4 0-0 0-0 0-0	Reb Off 1 1 1 5 0 1 0 0 1 0 0 3	ound Def 1 4 5 2 5 3 1 1 1 1 2 2 3	58 fot 5 6 3 10 3 2 1 1 2 2 2 6	PF 2 1 3 3 2 0 0 1 1 0 1	4 4 10 8 11 0 8 0 0 0 5	1 0 2 0 2 0 0 1 1 1	1 0 6 3 4 0 1 0 0 2 2	1 2 2 0 1 0 0 0 0 0	Stil 0 2 2 1 1 1 0 0 0 0 0 0 0 0	Min 24 22 25 28 26 8 11 9 7 17 23
oyola Chicago 50 • 1- Player Dakota Vann Dakota Vann Ryaen Johnson Taylor Johnson Nieka Wheeler Taylor Johnson Hikka Wheeler Daylor Manuel Whisper Fisher Brandi Segars Citiana Negatu Skate Salmon Grace Goodhart Becca Smith	-2 * * *	Total FG-FGA 1-7 2-3 5-11 2-7 4-11 0-0 3-5 0-2 0-3 0-8	3-Ptr FG-FGA 0-4 0-0 0-1 0-2 0-0 0-0 0-0 0-1 0-0	2-3 0-0 0-0 4-6 3-3 0-0 2-4 0-0 0-0	Reb Off 1 1 1 5 0 1 0 0 1 0 0 3	ound Def 1 4 5 2 5 3 1 1 1 1 2 2 3	58 fot 5 6 3 10 3 2 1 1 2 2 2	PF 2 1 3 3 2 0 0 1 1 0	4 4 10 8 11 0 8 0 0	1 0 2 0 2 0 0 1 1 1	1 0 6 3 4 0 1 0 0 2	1 2 2 0 1 0 0 0 0	Stl 0 2 2 1 1 0 0 0 0 0 0 0	Min 24 22 25 28 26 8 11 9 7 17 23
Loyola Chicago 50 • 1. Je Player Dakota Vann Dakota Vann Dakota Shinson Saylor Johnson Nieka Wheeler Daylor Manuel Hista Wheeler Daylor Manuel Whisper Fisher Histand Segars Citiana Negatu Citiana Negatu Citiana Negatu Citiana Negatu Totals Grace Goodhart Team Totals Totals Totals Totals Totals Totals Totals Totals	-2 * * * * * * * * * * * * * * * * * * *	Total FG-FGA 1-7 2-3 5-11 2-7 4-11 0-0 3-5 0-2 0-3 0-8 2-4 19-61 i half: 1:	3-Ptr FG-FGA 0-4 0-0 0-1 0-2 0-0 0-0 0-0 0-0 0-1 0-0 1-1	FT-FTA 2-3 0-0 0-0 4-6 3-3 0-0 2-4 0-0 0-0 0-0 11-16	Reb Off 1 1 1 5 0 1 0 0 1 0 0 3	ound Def 1 4 5 2 5 3 1 1 1 1 2 2 3 3 0 9-61	58. Is Fot 5 6 3 10 3 2 1 1 2 2 2 6 43	PF 2 1 3 3 2 0 0 1 1 1 0 1 1 1 1 1 1 1 1 1 1 1 1 1	4 4 10 8 11 0 8 0 0 0 5	1 0 2 0 2 0 0 1 1 1	1 0 6 3 4 0 1 0 0 2 2	1 2 2 0 1 0 0 0 0 0	Stil 0 2 2 1 1 0 0 0 0 0 0 0 0 0 0 0 0 0 0 0	Min 24 22 25 28 26 8 11 9 7 17 23
Loyola Chicago 50 • 1 22 Player 23 Dispersion of the Chicago 50 • 1 24 Player 25 Taylor Johnson 26 Nieka Wheeler 26 Taylor Johnson 27 Nieka Wheeler 27 Taylor Johnson 28 Nieka Wheeler 28 Taylor Johnson 29 Taylor Manuel 20 Citiana Negatu 21 Citiana Negatu 23 Katle Salmon 26 Grace Goodhart 27 Totals 27 Totals 27 Totals 27 Totals 27 Totals 28 Totals 28 Totals 29 24.17 21 Totals 28 Totals 29 24.17 29 24.17 20	-2 x x x x x x x x x x x x x x x x x x	Total FG-FGA 1-7 2-3 5-11 2-7 4-11 0-0 3-5 0-2 0-3 0-8 2-4 19-61 half: 1 i half: 1 i half: 6 i half: 6 er, David er, David	3-Ptr FG-FGA 0-4 0-0 0-1 0-2 0-0 0-0 0-1 0-0 0-4 1-1 1-13 2-32 37.9 0-4 0.6 1-6 66.3 Stewart	FT-FTA 2-3 0-0 0-0 4-6 3-3 0-0 2-4 0-0 0-0 0-0 11-16	Reb Off I 1 1 1 5 0 0 1 0 0 0 1 3 13	ound Def 1 4 5 2 5 3 1 1 1 1 2 2 3 3 0 9-61	58. Is Fot 5 6 3 10 3 2 1 1 2 2 2 6 43	PF 2 1 3 3 2 0 0 1 1 1 0 1 1 1 1 1 1 1 1 1 1 1 1 1	4 4 10 8 11 0 8 0 0 0 5	1 0 2 0 2 0 0 1 1 1	1 0 6 3 4 0 1 0 0 2 2	1 2 2 0 1 0 0 0 0 0	Stil 0 2 2 1 1 0 0 0 0 0 0 0 0 0 0 0 0 0 0 0	Min 24 22 25 28 26 8 11 9 7 17 23 200 Decadball
Loyola Chicago 50 • 1 2 Flayer 30 Dalota Vann 10 Ryaden Johnson 10 Ryaden 11 Ryaden 12 Citiana Negatu 13 Katle Salmon 15 Grace Goodhart 15 Grace Goodhart 16 Grace Harliff 17 Ryaden 17 Ryaden 18 Ryaden 19 Ryaden 10 R	× × × × × × × × × × × × × × × × × × ×	Total FG-FGA 1-7 2-3 5-11 2-7 4-11 0-0 3-5 0-2 0-3 0-8 2-4 19-61 d half: 1 d half: 6 d	3-Ptr FG-FGA 0-4 0-0 0-1 0-2 0-0 0-0 0-1 1-13 2-32 37.9 3-4 0.6 4-6 66.3 Stewart one.	2-3 0-0 0-0 4-6 3-3 0-0 2-4 0-0 0-0 0-0 0-0 11-16 5% Gam	Reb Off 1 1 1 1 5 0 0 1 0 0 0 3 13	ound Def 1 4 5 2 5 3 1 1 1 2 2 3 30 9-61 1-13 1-16	58. Is Fot 5 6 3 10 3 2 1 1 2 2 6 43 31. 7 68.	PF 2 1 3 3 3 2 0 0 1 1 1 0 1 1 1 1 1 1 1 1 1 1 1 1 1	4 4 4 10 8 11 0 8 0 0 0 0 5	1 0 2 0 2 0 0 1 1 1 1	1 0 6 3 4 0 1 0 0 2 2 2	1 2 2 0 0 1 0 0 0 0 0 0	Stil 0 2 2 1 1 0 0 0 0 0 0 0 6 Rest	Min 24 22 25 28 26 8 11 9 7 7 23 200 Deadbal 3
Loyola Chicago 50 • 1- Player Davida Chicago 50 • 1- Player Davida Chicago 50 • 1- Player Davida Chicago Davida Chicago	× × × × × × × × × × × × × × × × × × ×	Total FG-FGA 1-7 2-3 5-11 2-7 4-11 0-0 3-5 0-2 0-3 0-8 2-4 19-61 d half: 1: d half: 6: d	3-Ptr FG-FGA 0-4 0-0 0-1 0-2 0-0 0-0 0-1 0-0 0-1 1-1 1-13 2-32 37.9 1-6 66.3 Stewart one.	2-3 0-0 0-0 4-6 3-3 0-0 2-4 0-0 0-0 0-0 0-0 11-16	Reb Off I 1 1 1 5 0 0 0 1 1 0 0 0 3 13 ne: 1	ound Def 1 4 5 2 5 3 1 1 1 1 2 2 3 3 0 9-61	58. Is Fot 5 6 3 10 3 2 1 1 2 2 6 43 31. 7 68.	PF 2 1 3 3 2 0 0 1 1 1 0 1 1 1 1 1 1 1 1 1 1 1 1 1	4 4 4 10 8 11 0 8 0 0 0 0 5	1 0 2 0 0 2 0 0 0 1 1 1 1	1 0 6 3 4 0 1 0 0 2 2	1 2 2 0 0 1 0 0 0 0 0 0	Stil 0 2 2 2 1 1 1 0 0 0 0 0 0 0 0 6 Rest	Min 24 22 25 28 26 8 11 9 7 17 23 200 Decadball

,,	aito	n Are	na											
Miami 77 • 5-0														
		Tota				ooun								
## Player				A FT-FTA		Def			TP		TO		Stl	
20 Keyona Hayes	f	5-8	0-0	0-0	4	5	9	2	10	0	1	0	1	26
30 Erykah Davenport	f	1-5		1-2	2	2	4	1	3	0	1	0	1	13
3 Jessica Thomas	9	3-10		3-5	0	3	3	1	11	4	2	0	1	31
10 Michelle Woods	9	2-5		0-0	0	4	4	4	5	3	2	0	1	20
23 Adrienne Motley	9	8-1		5-6	2	3	5	0	22	4	2	0	3	35
o Keyanna Harris		5-6		0-1	1	2	3	2	10	0	0	0	1	12
1 Laura Cornelius		1-6		0-0	1	0	1	1	2	2	1	0	0	24
ns Nigia Greene		1-4 5-9		1-3	9	6	15	2	11	2	1 2	0	1	10 24
		0-0		0-0	0	3	15	3	11	0	1	0	0	24 5
		0-0	0-0	0-0	0	0	0	3	0	0	- 1	0	0	- 5
Team Totals		31-6	9 5-19	10-17		28	47	16	77	16		1	_	200
lotais		31-6	a 2-1a	10-17	119	28	4/	10	//	10	13	1	9	200
FG % 1st Half: 15-38 39.5%			16-31 51		me: 3			.9%						Deadba
FG % 1st Half: 3-10 30.0% FT % 1st Half: 2-5 40.0%		d half:	2-9 22 8-12 66		me: me: 1			.3%						lebound 1
F1 % 15CHBH. 2-3 40.0%	2111	ı ııaıı.	0-12 UL	1.770 Ga	ne. i	0-17	, 30	.070						
Charlotte 70 • 2-2		Tota	I 3-Ptr			חווחר								
P.I				ALET-ETA				PF	TP	٠.		Blk		Min
## Player			A FG-FG											
					-	_								
	f	7-9		7-9	2	8	10	1	24	0	1	0	0	36
32 Alexis Alexander	f	7-1	1 0-0	3-4	4	6	10	2	24 17	0	1	0	0	29
2 Alexis Alexander 21 Ciara Gregory	f g	7-1-	1 0-0 2-4	3-4 0-0	4	6	10	2	24 17 6	0 1 1	1 1 5	0 1 0	0 1 1	29 25
Alexis Alexander Ciara Gregory Laia Raventos	f 9	7-1- 2-5 3-8	1 0-0 2-4 0-1	3-4 0-0 0-0	0 0	0	10 0 0	3 2	24 17 6 6	0 1 1 6	1 1 5	0 1 0 0	0 1 1 3	29 25 36
Alexis Alexander Ciara Gregory Alexis Laia Raventos Lefty Webster	f g	7-1- 2-5 3-8 4-1	1 0-0 2-4 0-1 5 0-3	3-4 0-0 0-0 2-2	0 0 1	6 0 0 3	10 0 0 4	2 3 2 2	24 17 6 6 10	0 1 1 6 2	1 1 5 1 2	0 1 0 0	0 1 1 3	29 25 36 34
Alexis Alexander Ciara Gregory Laia Raventos Lefty Webster Amaya Ransom	f 9	7-1- 2-5 3-8 4-1: 0-0	0-0 2-4 0-1 5 0-3 0-0	3-4 0-0 0-0 2-2 0-0	4 0 0 1	6 0 0 3 1	10 0 0 4 1	2 3 2 2 0	24 17 6 6 10 0	0 1 1 6 2 0	1 1 5 1 2	0 1 0 0 0	0 1 1 3 1 0	29 25 36 34 10
Alexis Alexander Ciara Gregory Laia Raventos Lefty Webster Amaya Ransom Kenya Olley	f 9	7-1- 2-5 3-8 4-1: 0-0 2-4	0-0 2-4 0-1 0-3 0-0 0-0	3-4 0-0 0-0 2-2 0-0 0-0	4 0 0 1 0 0	6 0 0 3 1 3	10 0 0 4 1 3	2 3 2 2 0 4	24 17 6 6 10 0 4	0 1 1 6 2 0	1 1 5 1 2 1 0	0 1 0 0 0 0 0	0 1 1 3 1 0	29 25 36 34 10 18
Alexis Alexander Ciara Gregory Laia Raventos Lefty Webster Amaya Ransom Kenya Olley Grace Hunter	f 9	7-1- 2-5 3-8 4-1: 0-0	0-0 2-4 0-1 5 0-3 0-0	3-4 0-0 0-0 2-2 0-0	4 0 0 1 0 0	6 0 0 3 1 3 3	10 0 0 4 1 3 4	2 3 2 2 0	24 17 6 6 10 0	0 1 1 6 2 0	1 1 5 1 2	0 1 0 0 0	0 1 1 3 1 0	29 25 36 34 10
Alexis Alexander Ciara Gregory Laia Raventos Lefty Webster Amaya Ransom Kenya Olley	f 9	7-1- 2-5 3-8 4-1: 0-0 2-4	0-0 2-4 0-1 5 0-3 0-0 0-0 0-1	3-4 0-0 0-0 2-2 0-0 0-0 1-2	4 0 0 1 0 0	6 0 0 3 1 3	10 0 0 4 1 3	2 3 2 2 0 4	24 17 6 6 10 0 4	0 1 1 6 2 0	1 1 5 1 2 1 0	0 1 0 0 0 0 0	0 1 1 3 1 0	29 25 36 34 10 18 12
Alexis Alexander Ciara Gregory Laia Raventos	f 9 9	7-1- 2-5 3-8 4-1! 0-0 2-4 1-5	0-0 2-4 0-1 5 0-3 0-0 0-0 0-1 0 5-13	3-4 0-0 0-0 2-2 0-0 0-0 1-2	4 0 0 1 0 0 1 1 1 9	6 0 0 3 1 3 3 1 25	10 0 0 4 1 3 4 2	2 3 2 2 0 4 0	24 17 6 6 10 0 4	0 1 1 6 2 0 0	1 1 5 1 2 1 0	0 1 0 0 0 0 4	0 1 1 3 1 0 1 0	29 25 36 34 10 18 12
Alexis Alexander Alexander Ciara Gregory Laia Rayentos Lefty Webster Amaya Ransom Kenya Olley Grace Hunter Team Totals FG % 1st Half: 14-35 40.0%	f g g g	7-1- 2-5 3-8 4-1: 0-0 2-4 1-5	4 0-0 2-4 0-1 5 0-3 0-0 0-0 0-1 0 5-13	3-4 0-0 0-0 2-2 0-0 0-0 1-2 13-17	4 0 0 1 0 0 1 1	6 0 3 1 3 3 1 25	10 0 0 4 1 3 4 2 34	2 3 2 2 0 4 0	24 17 6 6 10 0 4	0 1 1 6 2 0 0	1 1 5 1 2 1 0	0 1 0 0 0 0 4	0 1 1 3 1 0 1 0	29 25 36 34 10 18 12 200
Alexis Alexander Clara Gregory Laia Raventos Lefty Webster Manya Ransom Kenya Olley Grace Hunter Team Totals FG % 1st Half: 14-35 40.0%	f g g g	7-1- 2-5 3-8 4-1: 0-0 2-4 1-5	4 0-0 2-4 0-1 5 0-3 0-0 0-0 0-1 0 5-13	3-4 0-0 0-0 2-2 0-0 0-0 1-2 13-17	4 0 0 1 0 0 1 1 1 9	6 0 0 3 1 3 1 25	10 0 0 4 1 3 4 2 34 2 34	2 3 2 2 0 4 0	24 17 6 6 10 0 4	0 1 1 6 2 0 0	1 1 5 1 2 1 0	0 1 0 0 0 0 4	0 1 1 3 1 0 1 0	29 25 36 34 10 18 12
122 Alexis Alexander	f g g g g 2ni 2ni 2ni 2ni	7-1- 2-5 3-8 4-1! 0-0 2-4 1-5 26-6 4 half: 4 half:	4 0-0 2-4 0-1 5 0-3 0-0 0-0 0-1 0 5-13 12-25 48 2-6 33 5-8 62	3-4 0-0 0-0 2-2 0-0 0-0 1-2 13-17	4 0 0 1 0 0 1 1 1 1 9	6 0 0 3 1 3 1 25	10 0 0 4 1 3 4 2 34 2 34	2 3 2 2 0 4 0	24 17 6 6 10 0 4	0 1 1 6 2 0 0	1 1 5 1 2 1 0	0 1 0 0 0 0 4	0 1 1 3 1 0 1 0	29 25 36 34 10 18 12 200 Deadba
122 Alexis Alexander	f g g g g	7-1- 2-5 3-8 4-1: 0-0 2-4 1-5 26-6 4 half: 4 half: 6 half:	4 0-0 2-4 0-1 5 0-3 0-0 0-0 0-1 0 5-13 12-25 48 2-6 33 5-8 62	3-4 0-0 0-0 2-2 0-0 0-0 1-2 13-17	4 0 0 1 0 0 1 1 1 1 9	6 0 0 3 1 3 1 25	10 0 0 4 1 3 4 2 34 2 34	2 3 2 2 0 4 0	24 17 6 6 10 0 4	0 1 1 6 2 0 0	1 1 5 1 2 1 0	0 1 0 0 0 0 4	0 1 1 3 1 0 1 0	29 25 36 34 10 18 12 200 Deadba
Alexis Alexander Alexis Alexander Alexis Alexander Alexis Alexander	f g g g g	7-1- 2-5 3-8 4-1: 0-0 2-4 1-5 26-6 4 half: 4 half: 6 half:	4 0-0 2-4 0-1 5 0-3 0-0 0-0 0-1 0 5-13 12-25 48 2-6 33 5-8 62	3-4 0-0 0-0 2-2 0-0 0-0 1-2 13-17	4 0 0 1 0 0 1 1 1 1 9	6 0 0 3 1 3 1 25	10 0 0 4 1 3 4 2 34 2 34	2 3 2 2 0 4 0	24 17 6 6 10 0 4	0 1 1 6 2 0 0	1 1 5 1 2 1 0	0 1 0 0 0 0 4	0 1 1 3 1 0 1 0	29 25 36 34 10 18 12 200 Deadba
122 Alexis Alexander 125 Clara Gregory 126 Laia Raventos 12 Lefty Webster 126 Alexis Alexis Alexis 126 Alexis Alexis 127	f g g g g g 2nn 2nn 2nn 2nn 2nn 2nn 2nn 2	7-1- 2-5 3-8 4-1! 0-0 2-4 1-5 26-6 d half: d half: d half:	4 0-0 2-4 0-1 5 0-3 0-0 0-0 0-1 0 5-13 12-25 48 2-6 33 5-8 62	3-4 0-0 0-0 2-2 0-0 0-0 1-2 13-17 1.0% Ga 1.3% Ga	4 0 0 1 0 0 1 1 1 1 9	6 0 0 3 1 3 1 25	10 0 0 4 1 3 4 2 34 2 34	2 3 2 2 0 4 0 14 .5%	24 17 6 6 10 0 4 3	0 1 1 6 2 0 0 2	1 1 5 1 2 1 0 1	0 1 0 0 0 0 0 4 0	0 1 1 3 1 0 1 0	29 25 36 34 10 18 12 200 Deadba
22. Alexis Alexander 23. Claris Gregory 24. Laia Raventos 25. Lefty Webster 26. Amaya Ransom 27. Kenya Olley 26. Grace Hunter Team Totals 27. For % 1st Half: 14-35 40.0% 27. For % 1st Half: 3-7 42.9% 27. For % 1st Half: 3-8 8.5% 27. Claris Eleuch, Dawn Mare Centrola (Fouls: Webster) 27. Claris Gregory 28. Claris Gregory 28. Claris Gregory 28. Claris Alexis Alexis Alexis Gregory 28. Claris Alexis Ale	f g g g g g g s 2nn 2nn 2nn 2nn 2nn 2nn 2nn 2nn 2nn 2	7-1- 2-5 3-8 4-1! 0-0 2-4 1-5 26-6 4 half: 4 half: 6 half: 9 half: 9 half:	4 0-0 2-4 0-1 5 0-3 0-0 0-0 0-1 0 5-13 12-25 48 2-6 33 5-8 62	3-4 0-0 0-0 2-2 0-0 0-0 1-2 13-17 8.0% Ga 1.3% Ga	4 0 0 1 0 0 1 1 1 1 9	6 0 0 3 1 3 3 1 25 26-66 5-13 13-17	10 0 0 4 1 3 4 2 34 2 34 7 76	2 3 2 2 0 4 0 14 .5%	24 17 6 6 10 0 4 3	0 1 1 6 2 0 0 2	1 1 5 1 2 1 0 1 1	0 1 0 0 0 0 0 4 0	0 1 1 3 1 0 1 0 7	29 25 36 34 10 18 12 200 Desadbat tebounce
122 Alexis Alexander 125 Clara Gregory 126 Laia Raventos 12 Lefty Webster 126 Annya Ransom 127 Kenya Olley 126 Grace Hunter 126 March Harls 14-35 40 00 1376 % 1st Harls 14-35 40 00 1376 % 15 Harls 1	f g g g g g g g s 2nn 2nn 2nn 2nn 2nn 2nn 2nn 2nn 2nn 2	7-1- 2-5 3-8 4-1: 0-0 2-4 1-5 26-6 d half: d half: d half: d half: d half:	4 0-0 2-4 0-1 5 0-3 0-0 0-0 0-1 0 5-13 12-25 48 2-6 33 5-8 62 een	3-4 0-0 0-0 2-2 0-0 0-0 1-2 13-17 1.0% Ga 3.3% Ga 5.5% Ga	4 0 0 1 0 0 1 1 1 1 9	6 0 0 3 1 3 3 1 25 26-60 5-13 3-17	10 0 0 4 1 3 4 2 34 2 34 7 76	2 3 2 2 0 4 0 14 3.3% i.5% i.5%	24 17 6 6 10 0 4 3	0 1 1 6 2 0 0 2 12	1 1 5 1 2 1 0 1 1 12	0 1 0 0 0 0 0 4 0	0 1 1 3 1 0 1 0 7	29 25 36 34 10 18 12 200 Deadbail 200 Deadbail 1
122 Alexis Alexander 125 Clara Gregory 126 Laia Raventos 12 Lefty Webster 126 Alexis Alexis Alexis 126 Alexis Alexis 127	f g g g g g g s 2nn 2nn 2nn 2nn 2nn 2nn 2nn 2nn 2nn 2	7-1- 2-5 3-8 4-1: 0-0 2-4 1-5 26-6 d half: d half: d half: d half: d half:	4 0-0 2-4 0-1 5 0-3 0-0 0-0 0-1 0 5-13 12-25 48 2-6 33 5-8 62	3-4 0-0 0-0 2-2 0-0 0-0 1-2 13-17 8.0% Ga 1.3% Ga	4 0 0 1 0 0 1 1 1 1 9	6 0 0 3 1 3 3 1 25 26-66 5-13 13-17	10 0 0 4 1 3 4 2 34 2 34 7 76	2 3 2 2 0 4 0 14 .5% .5%	24 17 6 6 10 0 4 3	0 1 1 6 2 0 0 2 12	1 1 5 1 2 1 0 1 1 12	0 1 0 0 0 0 0 4 0	0 1 1 3 1 0 1 0 7	29 25 36 34 10 18 12 200 Deadbatebound 1
122 Alexis Alexander 125 Clara Gregory 126 Laia Raventos 12 Lefty Webster 126 Annya Ransom 127 Kenya Olley 126 Grace Hunter 126 March Harls 14-35 40 00 1376 % 1st Harls 14-35 40 00 1376 % 15 Harls 1	g g g g g g g s s s s s s s s s s s s s	7-1- 2-5 3-8 4-1: 0-0 2-4 1-5 26-6 d half: d half: d half: d half: d half:	4 0-0 2-4 0-1 5 0-3 0-0 0-0 0-1 0 5-13 12-25 48 2-6 33 5-8 62 een	3-4 0-0 0-0 2-2 0-0 0-0 1-2 13-17 1.0% Ga 3.3% Ga 5.5% Ga	4 0 0 1 0 0 1 1 1 1 9	6 0 0 3 1 3 3 1 25 26-60 5-13 3-17	10 0 0 4 1 3 4 2 34 2 34 7 76	2 3 2 2 0 4 0 14 3.3% 5.5% In Paint 42 32	24 17 6 6 10 0 4 3	0 1 1 6 2 0 0 2 1 1 1 6 7	1 1 5 1 2 1 0 1 1 12 2 1 1 2 1 1 2 1 1 1 1 1	0 1 0 0 0 0 0 4 0 5	0 1 1 3 1 0 1 0 7	29 25 36 34 10 18 12 200 Deadbail 200 Deadbail 1

Official Basketball Box Milwaukee vs Miami 11/27/15 1:00 p.m. at														
Milwaukee 38 • 1-2				,										
		Total	3-Ptr			boun								.
es Player		FG-FGA	FG-FGA	FT-FTA	Off	Def	Tot	PF	TP	A	TO	Blk	Sti	Min
os Alexis Lindstrom		3-6	1-3	0-0	1	0	1	1	7	1	1	0	0	21
15 Sydney Howard	×	2-5	2-3	0-0	1	1	2	3	6	2	1	0	0	24
20 Jenny Lindner	*	4-10	1-6	3-4	1	5	6	2	12	0	2	0	0	28
30 S. Ford-Washington	×	1-6	0-1	2-2	1	1	2	0	4	1	3	0	1	18
32 Steph Kostowicz		2-12	0-0	3-4	7	6	13	2	7	2	6	2	0	26
02 Akaylah Hayes		0-2	0-0	0-0	1	1	2	0	0	0	2	1	0	7
12 Kelsey Cunningham		1-5	0-1	0-0	0	2	2	0	2	0	2	0	1	16
14 Alba Izquierdo		0-3	0-0	0-0	0	1	1	0	0	0	2	0	0	13
21 Alyssa Fischer		0-5	0-1	0-0	1	2	3	0	0	0	2	0	0	15
23 Taylor Baker		0-1	0-1	0-0	0	0	0	1	0	0	0	0	0	5
40 Emma Dau		0-1	0-1	0-0	1	2	3	1	0	0	1	0	0	12
43 Christina Wakeman		0-2	0-0	0-2	0	0	7	1	0	0	0	0	0	15
Team		40.50	4 4 7	0.40		25	42		38	_	23	3	-	200
Totals		13-58	4-17	8-12	17	25	42	11	38	6	23	3	2	200
FG % 1st Half: 6-30 20.0% 3FG % 1st Half: 3-6 50.0% FT % 1st Half: 4-8 50.0% Miami 77 • 6-0	2no	half: 1-	28 25.0 -11 9.1 -4 100	% Gar	ne: I ne: ne:	4-17	23	.4% .5% .7%						Deadball sebounds 2
Maiii 77 • 0-0		Total	3-Ptr		Del	houn	do							
** Player			FG-FGA	ET ETA		Def		PF	тр	Α	то	DII	SH	Min
03 Jessica Thomas		4-10	1-2	0-0	011	3	3	1	9	6	0	0	3u	27
10 Michelle Woods		2-10	0-4	0-0	1	3	4	1	4	4	2	1	3	28
20 Kevona Haves		4-11	0-0	0-0	4	3	7	0	8	0	2	0	1	23
23 Adrienne Motlev	×	7-12	2-4	1-2	2	3	5	0	17	3	0	0	2	25
30 Erykah Davenport	-	4-6	0-0	0-0	4	2	6	3	8	0	1	0	1	14
00 Kevanna Harris		2-5	0-1	0-2	0	5	5	2	4	0	2	0	0	17
or Laura Cornelius		4-4	2-2	0-0	1	2	3	2	10	2	1	0	1	20
os Nigia Greene		1-7	0-5	1-4	0	1	1	1	3	0	0	0	1	16
21 Emese Hof		2-4	0-0	2-2	3	4	7	3	6	0	1	2	1	13
22 Zada Williams		1-2	0-0	0-0	2	1	3	1	2	1	0	0	0	4
25 Khaila Prather		2-4	0-0	2-2	2	0	2	2	6	1	0	1	1	13
Team					2	3	5	-	-	-	1	-	-	
Totals		33-75	5-18	6-13	21	30	51	16	77	17	10	4	15	200
FG % 1st Half: 16-38 42.19 3FG % 1st Half: 3-9 33.39 FT % 1st Half: 0-3 0.09	2no		-37 45.9 -9 22.2 -10 60.0	% Gar	ne: 3 ne: ne:	5-18	27	.0% .8% .2%						Deadball sebounds 3
Officials: Joe Cunningham, Deni Technical fouls: Milwaukee-Non- Attendance: 631			sti Vera											
Score by periods	1st	2nd 3rd		Total				In	0		2nd		ist	
Milwaukee	9	10 15		38		Point	s	Paint 8	T/	0 0	hance	Br	ak	Bench 2
Miami	19	16 16	26	77		UMN		44	3		21		4	31
Last FG - UWM 4th-03:52, UM 4th-1 Largest lead - UWM by 1 1st-08:36, UWM led for 00:15. UM led for 38:5	UM be	y 39 4th-00 ne was tie	l:41. d for 00:31						core ti					

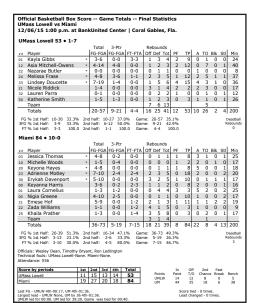
	Salle vs Miami /29/15 1:00 p.m. at	Ban	kUnite	d Cente	r Cora	ıl Ga	ble	5, r	ıa.						
La	Salle 58 • 0-6														
			Total	3-Ptr			oun								
	Player		FG-FG	FG-FGA	FT-FTA	Off	Def	Tot	PF	TP	Α	TO	Blk	Stl	Min
11	Jasmine Alston	*	1-7	1-3	0-0	2	3	5	3	3	9	6	1	3	37
15	Adreana Miller	*	3-9	2-5	0-0	0	3	3	4	8	0	4	0	0	39
22	Deja Bullock	*	1-5	0-0	0-0	0	0	0	3	2	1	7	2	0	28
34	Micahya Owens	*	9-17	3-8	2-3	1	4	5	0	23	3	3	0	4	37
44	Ashanti Freeland	*	7-12	0-0	0-0	3	1	4	4	14	0	0	2	0	31
04	Jordan Williams		0-0	0-0	0-0	0	0	0	0	0	1	0	0	0	3
	Iyonna Crenshaw		1-2	0-0	0-1	2	2	4	0	2	0	0	1	1	12
31	Ebony Wells		3-6	0-0	0-0	1	3	4	3	6	1	5	1	0	13
	Team					1	3	4				1			
	Totals		25-58	6-16	2-4	10	19	29	17	58	15	26	7	8	200
	ami 86 • 7-0		Total	3-Ptr	l		oun								١
	Player		FG-FG	FG-FGA		Off	Def	Tot		TP		то			
##	Player Jessica Thomas		FG-FG	FG-FGA 2-2	0-2	Off 0	Def 0	Tot 0	1	12	2	3	0	2	25
## 03 10	Player Jessica Thomas Michelle Woods		FG-FG 5-7 6-10	2-2 3-4	0-2 2-2	Off 0 3	Def 0 4	Tot 0 7	1	12 17	2	3	0	2	25 25
## 03 10 20	Player Jessica Thomas Michelle Woods Keyona Hayes		FG-FG 5-7 6-10 3-6	2-2 3-4 0-0	0-2 2-2 0-0	Off 0 3 2	0 4 2	Tot 0 7 4	1 0 1	12 17 6	2 3 1	3 1 1	0 1 0	2 0 1	25 25 21
## 03 10 20 23	Player Jessica Thomas Michelle Woods Keyona Hayes Adrienne Motley	*	5-7 6-10 3-6 5-9	2-2 3-4 0-0 1-2	0-2 2-2 0-0 3-3	Off 0 3 2 4	0 4 2 3	Tot 0 7 4	1 0 1 2	12 17 6 14	2 3 1 5	3 1 1 3	0 1 0	2 0 1 2	25 25 21 25
## 03 10 20 23	Player Jessica Thomas Michelle Woods Keyona Hayes Adrienne Motley Erykah Davenport		5-7 6-10 3-6 5-9 5-8	2-2 3-4 0-0	0-2 2-2 0-0 3-3 2-5	Off 0 3 2	0 4 2	Tot 0 7 4	1 0 1	12 17 6 14 12	2 3 1	3 1 1	0 1 0	2 0 1	25 25 21
03 10 20 23 30	Player Jessica Thomas Michelle Woods Keyona Hayes Adrienne Motley Erykah Davenport Keyanna Harris		5-7 6-10 3-6 5-9 5-8 1-5	2-2 3-4 0-0 1-2 0-0 0-0	0-2 2-2 0-0 3-3 2-5 1-2	Off 0 3 2 4 0	0 4 2 3 3	Tot 0 7 4 7 3	1 0 1 2 0	12 17 6 14 12 3	2 3 1 5 1 0	3 1 1 3 2 2	0 1 0 0 2	2 0 1 2 4	25 25 21 25 16 14
## 03 10 20 23 30 00 01	Player Jessica Thomas Michelle Woods Keyona Hayes Adrienne Motley Erykah Davenport Keyanna Harris Laura Cornelius		5-7 6-10 3-6 5-9 5-8	2-2 3-4 0-0 1-2 0-0	0-2 2-2 0-0 3-3 2-5	Off 0 3 2 4 0	0 4 2 3	Tot 0 7 4 7 3	1 0 1 2 0	12 17 6 14 12 3	2 3 1 5	3 1 1 3 2	0 1 0 0 2	2 0 1 2 4	25 25 21 25 16
## 03 10 20 23 30 00 01 05	Player Jessica Thomas Michelle Woods Keyona Hayes Adrienne Motley Erykah Davenport Keyanna Harris		5-7 6-10 3-6 5-9 5-8 1-5 1-3	2-2 3-4 0-0 1-2 0-0 0-0 0-2	0-2 2-2 0-0 3-3 2-5 1-2 0-0	Off 0 3 2 4 0 1	Def 0 4 2 3 3 1	Tot 0 7 4 7 3 2	1 0 1 2 0 1	12 17 6 14 12 3	2 3 1 5 1 0 3	3 1 1 3 2 2	0 1 0 0 2 1	2 0 1 2 4 1	25 25 21 25 16 14 19
98 03 10 20 23 30 00 01 05 21	Player Jessica Thomas Michelle Woods Keyona Hayes Adrienne Motley Erykah Davenport Keyanna Harris Laura Cornelius Nigia Greene Ernese Hof		5-7 6-10 3-6 5-9 5-8 1-5 1-3 2-4	2-2 3-4 0-0 1-2 0-0 0-0 0-2 1-2	0-2 2-2 0-0 3-3 2-5 1-2 0-0 0-0	0 3 2 4 0 1 0	Def 0 4 2 3 3 1 1	Tot 0 7 4 7 3 2 1	1 0 1 2 0 1 1	12 17 6 14 12 3 2	2 3 1 5 1 0 3	3 1 1 3 2 2 1	0 1 0 0 2 1 0	2 0 1 2 4 1 1	25 25 21 25 16 14 19 13
## 03 10 20 23 30 00 01 05 21	Player Jessica Thomas Michelle Woods Keyona Hayes Adrienne Motley Erykah Davenport Keyanna Harris Laura Cornelius Nigia Greene Emese Hof		FG-FG. 5-7 6-10 3-6 5-9 5-8 1-5 1-3 2-4 4-6	A FG-FGA 2-2 3-4 0-0 1-2 0-0 0-0 0-2 1-2 0-0	0-2 2-2 0-0 3-3 2-5 1-2 0-0 0-0 4-4	Off 0 3 2 4 0 1 0 0 2	Def 0 4 2 3 3 1 1 1	Tot 0 7 4 7 3 2 1 1 6	1 0 1 2 0 1 1 0 1	12 17 6 14 12 3 2 5	2 3 1 5 1 0 3 0 4	3 1 1 3 2 2 1 1 2	0 1 0 0 2 1 0 0	2 0 1 2 4 1 1 1	25 25 21 25 16 14 19 13 23
## 03 10 20 23 30 00 01 05 21 22	Player Jessica Thomas Michelle Woods Keyona Hayes Adrienne Motley Erykah Davenport Keyanna Harris Laura Cornelius Nigia Greene Emese Hof Zada Williams		FG-FG. 5-7 6-10 3-6 5-9 5-8 1-5 1-3 2-4 4-6 1-4	A FG-FGA 2-2 3-4 0-0 1-2 0-0 0-0 0-2 1-2 0-0 0-0	0-2 2-2 0-0 3-3 2-5 1-2 0-0 0-0 4-4 0-0	Off 0 3 2 4 0 1 0 0 2	Def 0 4 2 3 3 1 1 1 4	Tot 0 7 4 7 3 2 1 1 6	1 0 1 2 0 1 1 0 1	12 17 6 14 12 3 2 5 12	2 3 1 5 1 0 3 0 4	3 1 1 3 2 2 1 1 2 2	0 1 0 0 2 1 0 0 0	2 0 1 2 4 1 1 1 4 2	25 25 21 25 16 14 19 13 23
## 03 10 20 23 30 00 01 05 21	Player Jessica Thomas Michelle Woods Keyona Hayes Adrienne Motley Erykah Davenport Keyanna Harris Laura Cornelius Nigia Greene Emese Hof Zada Williams Khaila Prather		FG-FG. 5-7 6-10 3-6 5-9 5-8 1-5 1-3 2-4 4-6 1-4	2-2 3-4 0-0 1-2 0-0 0-0 0-2 1-2 0-0 0-0 0-0	0-2 2-2 0-0 3-3 2-5 1-2 0-0 0-0 4-4 0-0	Off 0 3 2 4 0 1 0 0 2 0 1 4	Def 0 4 2 3 3 1 1 1 4 0 2	Tot 0 7 4 7 3 2 1 6 0 3	1 0 1 2 0 1 1 0 1	12 17 6 14 12 3 2 5 12 2	2 3 1 5 1 0 3 0 4	3 1 1 3 2 2 1 1 2 2	0 1 0 0 2 1 0 0 0	2 0 1 2 4 1 1 1 4 2 0	25 25 21 25 16 14 19 13 23 4 15
03 10 20 23 30 00 01 05 21 22 25	Player Jessica Thomas Michelle Woods Keyona Hayes Adrienne Motley Erykah Davenport Keyanna Harris Laura Cornelius Nigia Greene Emese Hof Zada Williams Kahalle Prather Team	:	FG-FG 5-7 6-10 3-6 5-9 5-8 1-5 1-3 2-4 4-6 1-4 0-2	A FG-FGA 2-2 3-4 0-0 1-2 0-0 0-0 0-2 1-2 0-0 0-0 0-0 0-0	0-2 2-2 0-0 3-3 2-5 1-2 0-0 0-0 4-4 0-0 1-2	Off 0 3 2 4 0 1 0 0 2 0 1 4	Def 0 4 2 3 3 1 1 1 4 0 2 3 3	Tot 0 7 4 7 3 2 1 1 6 0 3 7 41	1 0 1 2 0 1 1 0 1 0 2	12 17 6 14 12 3 2 5 12 2	2 3 1 5 1 0 3 0 4 0	3 1 1 3 2 2 1 1 2 2	0 1 0 0 2 1 0 0 0 0	2 0 1 2 4 1 1 1 4 2 0	25 25 21 25 16 14 19 13 23 4 15
## 03 10 20 23 30 00 01 05 21 22 25	Player Jessica Thomas Michelle Woods Keyona Hayes Adrienne Motley Erykah Davenport Keyanna Harris Laura Cornelius Nigia Greene Ermese Hof Zada Williams Teams Totals % 1st Half: 19-33 57.6% % 1st Half: 19-39 66.7% % 1st Half: 9-3 66.7%	* * * * * * * * * * * * * * * * * * *	FG-FG 5-7 6-10 3-6 5-9 5-8 1-5 1-3 2-4 4-6 1-4 0-2 33-6 ²	A FG-FGA 2-2 3-4 0-0 1-2 0-0 0-2 1-2 0-0 0-0 0-2 1-2 1-2 1-2 1-2 1-3 33.3	0-2 2-2 0-0 3-3 2-5 1-2 0-0 0-0 4-4 0-0 1-2 13-20 2% Gar 3% Gar	Off 0 3 2 4 0 1 0 0 2 0 1 4 1 7 ne: 3	Def 0 4 2 3 3 1 1 4 0 2 3 24 3-64 7-12	Tot 0 7 4 7 3 2 1 1 6 0 3 7 41 51 58	1 0 1 2 0 1 1 0 1 0 2	12 17 6 14 12 3 2 5 12 2	2 3 1 5 1 0 3 0 4 0	3 1 1 3 2 2 1 1 2 2	0 1 0 0 2 1 0 0 0 0	2 0 1 2 4 1 1 1 4 2 0	25 25 21 25 16 14 19 13 23 4 15
## 03 10 20 23 30 00 01 05 21 22 25	Player Jessica Thomas Michelle Woods Keyona Hayes Adrienne Motley Erykah Davenport Keyanna Harris Laura Cornelius Nigia Greene Ermese Hof Zada Williams Teams Totals % 1st Half: 19-33 57.6% % 1st Half: 19-39 66.7% % 1st Half: 9-3 66.7%	* * * * * * * * * * * * * * * * * * *	FG-FG 5-7 6-10 3-6 5-9 5-8 1-5 1-3 2-4 4-6 1-4 0-2 33-6 ²	A FG-FGA 2-2 3-4 0-0 1-2 0-0 0-2 1-2 0-0 0-0 0-2 1-2 4-31 45 4-31 45	0-2 2-2 0-0 3-3 2-5 1-2 0-0 0-0 4-4 0-0 1-2 13-20 2% Gar 3% Gar	Off 0 3 2 4 0 1 0 0 2 0 1 4 1 7	Def 0 4 2 3 3 1 1 4 0 2 3 24 3-64 7-12	Tot 0 7 4 7 3 2 1 1 6 0 3 7 41 51 58	1 0 1 2 0 1 1 0 1 0 2	12 17 6 14 12 3 2 5 12 2	2 3 1 5 1 0 3 0 4 0	3 1 1 3 2 2 1 1 2 2	0 1 0 0 2 1 0 0 0 0	2 0 1 2 4 1 1 1 4 2 0	25 25 21 25 16 14 19 13 23 4 15
03 10 20 23 30 00 01 05 21 22 25 FC 3FC F	Player Jessica Thomas Michelle Woods Keyona Hayes Michelle Woods Keyona Hayes Adrienne Motley Erykah Davenport Keyanna Harris Laura Cornelius Nigia Greene Ermese Hof Zada Williams Khaila Prather Team Totals % 1st Half: 19-33 57.6% % 1st Half: 69 66.7% % 1st Half: 63 33.5%	* * * * * * * * * * * * * * * * * * *	FG-FG 5-7 6-10 3-6 5-9 5-8 1-5 1-3 2-4 4-6 1-4 0-2 33-64 i half:	A FG-FGA 2-2 3-4 0-0 1-2 0-0 0-0 0-2 1-2 1-2 0-0 0-0 0-0 0-0 1-2 1-2 1-2 1-2 1-2 1-2 1-2 1-2 1-2 1-2	0-2 2-2 0-0 3-3 2-5 1-2 0-0 0-0 4-4 0-0 1-2 13-20 2% Gar 3% Gar	Off 0 3 2 4 0 1 0 0 2 0 1 4 1 7 ne: 3	Def 0 4 2 3 3 1 1 4 0 2 3 24 3-64 7-12	Tot 0 7 4 7 3 2 1 1 6 0 3 7 41 51 58	1 0 1 2 0 1 1 0 1 0 2	12 17 6 14 12 3 2 5 12 2	2 3 1 5 1 0 3 0 4 0	3 1 1 3 2 2 1 1 2 2	0 1 0 0 2 1 0 0 0 0	2 0 1 2 4 1 1 1 4 2 0	25 25 21 25 16 14 19 13 23 4 15
03 10 20 23 30 00 01 05 21 22 25 F(3F(F	Player Jessica Thomas Michelle Woods Keyona Hayes Adrienne Motley Erykah Davenport Keyanna Harris Laura Cornelius Nigia Greene Ermese Hof Zada Williams Teams Totals % 1st Half: 19-33 57.6% % 1st Half: 19-39 66.7% % 1st Half: 9-3 66.7%	2nn 2nn Span	FG-FG. 5-7 6-10 3-6 5-9 5-8 1-5 1-3 2-4 4-6 1-4 0-2 33-64 d half: 1 d half: 1 cock, Jeff	A FG-FGA 2-2 3-4 0-0 1-2 0-0 0-0 0-2 1-2 1-2 0-0 0-0 0-0 0-0 1-2 1-2 1-2 1-2 1-2 1-2 1-2 1-2 1-2 1-2	0-2 2-2 0-0 3-3 2-5 1-2 0-0 0-0 4-4 0-0 1-2 13-20 2% Gar 3% Gar	Off 0 3 2 4 0 1 0 0 2 0 1 4 1 7 ne: 3	Def 0 4 2 3 3 1 1 4 0 2 3 24 3-64 7-12	Tot 0 7 4 7 3 2 1 1 6 0 3 7 41 51 58	1 0 1 2 0 1 1 0 1 0 2	12 17 6 14 12 3 2 5 12 2	2 3 1 5 1 0 3 0 4 0	3 1 1 3 2 2 1 1 2 2	0 1 0 0 2 1 0 0 0 0	2 0 1 2 4 1 1 1 4 2 0	25 25 21 25 16 14 19 13 23 4 15
03 10 20 23 30 00 01 05 21 22 25 FC 3FC FC Offi Fec Atte	Player Jessica Thomas Mitchelle Woods Keyona Hayes Adrienne Motley Erykah Davenport Keyanna Harris Laura Cornelius Laura Cornelius Ermese Hof Zada Williams Khaila Prather Team Totals % 1st Haif: 6-66,7% % 1st Haif: 2-6 66,7% % 1st Haif: 2-4 33,3% sold Sadas Evyan Erterlia La Salle-None.	2nn 2nn 2nn 2nn Sparr Miami	FG-FG 5-7 6-10 3-6 5-9 5-8 1-5 1-3 2-4 4-6 1-4 0-2 33-6 ⁴ d half: 1 d half: 1 ock, Jeff-None.	A FG-FGA 2-2 3-4 0-0 1-2 0-0 0-2 1-2 0-0 0-0 0-0 1-7-12 4-31 45. 1-3 33. 1-14 78.	0-2 2-2 0-0 3-3 2-5 1-2 0-0 0-0 4-4 0-0 1-2 13-20 2% Gar 3% Gar	Off 0 3 2 4 0 1 0 0 2 0 1 4 1 7 ne: 3	Def 0 4 2 3 3 1 1 4 0 2 3 24 3-64 7-12	Tot 0 7 4 7 3 2 1 1 6 0 3 7 41 51 58	1 0 1 2 0 1 1 0 1 0 2	12 17 6 14 12 3 2 5 12 2	2 3 1 5 1 0 3 0 4 0 0	3 1 1 3 2 2 1 1 2 2	0 1 0 0 2 1 0 0 0 0	2 0 1 2 4 1 1 1 4 2 0	25 25 21 25 16 14 19 13 23 4 15
9 8 9 03 10 20 23 30 00 01 05 21 22 25 FG 3FG F COffi Tecc Atte	Player Jessica Thomas Michelle Woods Keyona Hayes Adrienne Mottey Erykah Davenport Erykah Davenport Laura Cornellius Nigia Greene Ermese Hof Zada Williams Khaila Prather Team 7 totals % 1st Half: 19-31 67,674 W1 1st Half: 19-36 66,774 Stalk Half:	2nn 2nn 2nn 2nn Sparr Miami	FG-FG. 5-7 6-10 3-6 5-9 5-8 1-5 1-3 2-4 4-6 1-4 0-2 33-64 d half: 1	A FG-FGA 2-2 3-4 0-0 1-2 0-0 0-2 1-2 0-0 0-0 0-0 7-12 4-31 45. 1-3 33. 1-14 78. rey Smith	0-2 2-2 0-0 3-3 2-5 1-2 0-0 0-0 4-4 0-0 1-2 13-20 Gar 5% Gar	Off 0 3 2 4 0 0 1 1 0 0 2 0 1 1 4 1 17 nne: 3 nne: 1 1 nne: 1 1	Def 0 4 2 3 3 1 1 4 0 2 3 24 3-64 7-12	Tot 0 7 4 7 7 3 2 1 1 6 0 3 7 41 58 65	1 0 1 2 0 1 1 0 1 0 2 9	12 17 6 14 12 3 2 5 12 2 1	2 3 1 5 1 0 3 0 4 0 0 0	3 1 1 3 2 2 1 1 2 2 1 1 19	0 1 0 0 2 1 0 0 0 0 0 0 0	2 0 1 2 4 1 1 1 1 4 2 0	25 25 21 25 16 14 19 13 23 4 15

Illinois vs Miami 12/02/15 7:04 p.m. at			Cente	r Cora	ıl Gab	les, F	la.						
Illinois 64 • 4-1													
1013 04 4 4 1		Total	3-Ptr		Rebo	unde							
## Player			FG-FGA	FT-FTA			PF	TP	Δ	то	RIL	Sti	Min
32 Chatrice White	c	2-9	1-4	1-2		4 7	3	6	1	3	1	3	35
oo Sarah Hartwell		3-6	2-2	0-0		3 5	2	8	1	4	0	3	34
os Cierra Rice	9	8-14	1-2	5-6		4 7	2	22	1	3	0	1	35
15 Kyley Simmons	9	4-11	2-9	0-0		1 1	5	10	5	3	0	5	34
25 Kennedy Cattenhead	9	3-8	0-0	3-6		4 6	4	9	0	2	0	0	24
21 Brooke Kissinger	9	2-5	2-5	0-0		2 2	0	6	3	2	0	0	17
23 Jaelyne Kirkpatrick		1-3	1-2	0-0		1 1	1	3	0	3	0	0	8
35 Alex Wittinger		0-1	0-0	0-0		2 3	1	0	0	2	0	0	13
Team		0-1	0-0	0-0		3 5	-	- 0	U	4	U	- 0	13
Totals		23-57	9-24	9-14		4 37	18	64	11	26	1	12	200
					113 2	4 3/	10	04	11	20	1	12	200
FG % 1st Half: 13-27 48.19 3FG % 1st Half: 5-13 38.59 FT % 1st Half: 4-6 66.79	2nd	half: 10 half: 4 half: 5		1% Gar	ne: 23- ne: 9- ne: 9-	24 37	.4% .5% .3%						Deadball ebounds 2
Miami 73 • 8-0													
		Total	3-Ptr		Rebo								
## Player		FG-FGA	FG-FGA	FT-FTA	Off De	ef Tot	PF	TP	Α	TO	Blk	Stl	Min
20 Keyona Hayes	f	3-8	0-1	0-0	2	3 5	2	6	3	0	1	1	31
30 Erykah Davenport	c	2-6	0-0	2-3	0	1 1	3	6	0	0	0	0	14
03 Jessica Thomas	9	6-14	1-6	2-2	0	4 4	1	15	5	1	2	5	37
10 Michelle Woods	9	2-6	1-4	2-2		8 8	3	7	5	7	0	2	29
23 Adrienne Motley	9	11-18	2-4	0-0	5	1 6	1	24	4	1	0	1	36
oo Keyanna Harris		0-1	0-1	0-0		0 0	0	0	0	1	0	1	2
01 Laura Cornelius		0-3	0-2	0-0		2 2	1	0	2	2	0	0	15
os Nigia Greene		0-1	0-1	2-2	0	1 1	0	2	1	0	0	1	5
21 Emese Hof		6-10	0-0	1-2		2 6	5	13	0	4	1	0	26
25 Khaila Prather		0-0	0-0	0-0	1	1 2	0	0	0	2	1	1	5
Team					3	1 4		- 1					
Totals		30-67	4-19	9-11	15 2	4 39	16	73	20	18	5	12	200
FG % 1st Half: 13-35 37.19 3FG % 1st Half: 1-10 10.09 FT % 1st Half: 1-1 100.0	2nd	half: 8	-9 33.3 -10 80.0	8% Gar	ne: 30- ne: 4- ne: 9-	19 21	.8% .1% .8%						Deadball ebounds 0
Officials: Denise Brooks, Billy St Technical fouls: Illinois-None. M Attendance: 910 Program record for student atte	iami-f ndanc	ione. e (284)											
Score by periods		2nd 3rd		Total	_		In	0		2nd	Fa		
Illinois	21	14 17		64	Pi Ti	oints	Paint 16	T/		hance 12	Bre f		Bench
Miami	18	10 21	24	73	Ü		34	3		6	1		15
Last FG - ILL 4th-00:32, UM 4th-00 Largest lead - ILL by 13 2nd-08:03, ILL led for 28:34. UM led for 08:28.	UM by	9 4th-03: was tied	11. for 02:30.					core ti					

Official Basketball Box Score -- Game Totals -- Final Statistics

Official Basketball Box Sco Coppin State vs Miami 12/04/15 7:02 p.m. at Bai													
Coppin State 59 • 2-5	ikoiiitet	Cente	1 CO12	11 00	Dies	, .	ıa.						
Coppin State 59 • 2-5	Total	3-Ptr		n - 1	noun								
			ET-ETA				PF	TP	Ι Δ	то		Stil	
ee Player		n-n	0-0	Off	Def 2	1ot 2	4	2	A 0	10	BIK	Sti	Min
	3-12	0-0	6-6	0	5	5	3	12	2	6	0	2	33
02 Genesis Lucas 10 Amber Griffin		0-4	2-2	0	2	2	3	10	5	3	0	0	38
	4-12	0-0	0-0	0	0	0	2	8	0	3	0	2	27
23 Jordan Swails		2-2	4-6	0	3	3	3	10	1	4	0	2	32
3 Tanavsa Henderson	2-3	0-0	0-0	0	1	1	0	4	0	2	0	1	6
D'Aiahnae Smith	0-1	0-0	0-0	0	1	1	0	0	0	0	0	Ô	3
1 Candice Beverly	1-2	0-0	2-2	1	2	3	2	4	0	0	0	0	13
NEAL.VANESSA	0-0	0-0	0-0	0	0	0	0	0	0	0	0	0	1
MERCHANIS	0-0	0-0	0-0	0	0	0	0	0	0	0	0	0	0+
2 Omaah Tayong	4-12	0-0	1-4	5		10	3	9	2	2	0	0	25
34 Oluwaseun Adeiini	0-1	0-0	0-0	0	0	0	3	0	0	2	0	0	13
Team	1 0 1		0.0	7		11		-	-	-	-	-	13
Totals	21-59	2-7	15-20	13		38	21	59	10	23	0	7	200
Miami 78 • 9-0	Total	3-Ptr		Rel	nouni	ds							
es Plaver	IFG-FGA	FG-FGA	FT-FTA	Off	Def	Tot	PF	TP	l A	то	Blk	Stil	Min
20 Kevona Haves	4-6	0-0	0-0	2	7	9	4	8	1	1	0	3	22
30 Erykah Davenport	4-6	0-0	2-3	2	5	7	2	10	0	2	1	2	17
3 Jessica Thomas	5-12	3-7	3-4	0	0	0	2	16	5	2	0	2	28
10 Michelle Woods	1-5	1-5	0-0	0	4	4	1	3	5	3	0	0	21
	3-8	0-3	1-3	2	0	2	2	7	3	3	0	1	21
o Keyanna Harris	3-6	0-1	4-5	3	2	5	3	10	1	1	0	1	17
1 Laura Cornelius	1-4	1-4	0-0	1	1	2	0	3	3	1	0	1	24
os Nigia Greene	1-8	1-7	0-0	1	1	2	1	3	0	2	0	0	18
21 Emese Hof	4-6	0-0	1-4	1	4	5	3	9	1	1	2	1	16
22 Zada Williams	2-2	0-0	0-0	1	1	2	0	4	0	0	0	0	4
25 Khaila Prather	1-2	0-0	3-4	0	2	2	1	5	0	3	0	0	12
Team				4	0	4				1	_		
Totals	29-65	6-27	14-23	17	27	44	19	78	19	20	3	11	200
				ne: :	9-65	44	.6%						Deadball
3FG % 1st Half: 3-11 27.3% 2		-34 50.0 -16 18.8 -7 57.1	8% Gar	ne:	5-27	22	.2% .9%					R	ebounds 3
3FG % 1st Half: 3-11 27.3% 2 FT % 1st Half: 10-16 62.5% 2 Officials: Angela Lewis, Rachelle Jon Technical fouls: Coppin State-None.	nd half: 3 nd half: 4 es, Fatou C	-16 18.8 I-7 57.1 Issoko-St	8% Gar 1% Gar	ne:	5-27	22						R	
3FG % 1st Half: 3-11 27.3% 2 FT % 1st Half: 10-16 62.5% 2 Officials: Angela Lewis, Rachelle Jon Technical fouls: Coppin State-None. Attendance: 616	nd half: 3 nd half: 4 es, Fatou C Miami-Non	-16 18.8 I-7 57.1 Issoko-St e.	8% Gar 1% Gar	ne:	5-27 4-23	22 60	.9% In	0		2nd		ıst	3
3FG % 1st Half: 3-11 27.3% 2 FT % 1st Half: 10-16 62.5% 2 Officials: Angela Lewis, Rachelle Jon Technical fouls: Coppin State-None. Attendance: 616	nd half: 3 nd half: 4 es, Fatou C Miami-Non 2nd 3re 15 12	-16 18.8 i-7 57.1 issoko-St e.	3% Gar 1% Gar ephens Total 59	ne:	6-27 4-23	22 60	.9% In Paint	T/	0 0	Chano	e Bre	ist aak	3 Bench
3FG % 1st Half: 3-11 27.3% 2 FT % 1st Half: 10-16 62.5% 2 Officials: Angela Lewis, Rachelle Jon Technical fouls: Coppin State-None. Attendance: 616	nd half: 3 nd half: 4 es, Fatou C Miami-Non	-16 18.8 i-7 57.1 issoko-St e.	8% Gar 1% Gar ephens	ne:	5-27 4-23	22 60	.9% In		5		e Br	ist aak	3

BOX SCORES



#4/4 Baylor vs #23/21 12/19/15 7:00 p.m. at V		er Park	c, Fla -	waruei	1 Are	illa								
#4/4 Baylor 88 • 12-0														
		Total	3-Ptr			ound								
** Player		FG-FGA	FG-FGA	FT-FTA	Off	Def :	Tot	PF	TP	A	TO	Blk	Stl	Min
13 Nina Davis	f	10-17	0-0	5-5	4	3	7	2	25	3	0	1	3	40
2 Beatrice Mompremier	f	2-4	0-0	1-2	2	5	7	1	5	0	3	0	0	12
4 Kristina Higgins	f	5-8	0-0	1-2	4		13	1	11	1	2	0	0	28
2 Niya Johnson	9	4-6	0-0	3-3	1	3	4	3	11	4	5	1	0	33
30 Alexis Jones	9	8-20	2-7	6-8	1	0	1	3	24	6	3	0	1	31
Dekeiya Cohen		0-0	0-0	0-0	0	0	0	0	0	0	0	0	0	2
4 Kristy Wallace		0-5	0-2	0-2	0	2	2	1	0	4	2	1	2	28
1 Kalani Brown		1-2	0-0	0-0	1	1	2	2	2	0	1	0	0	5
s Khadijiah Cave		5-9	0-0	0-0	5	3	8	1	10	2	1	0	0	21
Team					2	1	3							
Totals		35-71	2-9	16-22	20	27	47	14	88	20	17	3	6	200
#23/21 Miami 81 • 10-1	L													
		Total	3-Ptr			ound								
Player			3-Ptr FG-FGA	FT-FTA				PF	тр	А	то	Blk	Sti	Min
	f			FT-FTA 0=2			Tot 5	3	7	A 2	TO 2	Blk 0	Sti	
o Keyona Hayes o Erykah Davenport	f	FG-FGA 3-9 1-1	FG-FGA 1-2 0-0	0-2	Off 2	Def 3	Tot 5	3	7	2	2	0	1	24
Keyona Hayes Erykah Davenport Jessica Thomas		7-14	FG-FGA 1-2 0-0 3-7	0-2 0-0 1-1	Off 2 1	3 1 3	Tot 5 2 4	3 3	7 2 18	0 6	1	0	1 0 1	24 10 33
Keyona Hayes Erykah Davenport Jessica Thomas Michelle Woods	c	7-14 3-9 3-1 7-14	FG-FGA 1-2 0-0 3-7 1-5	0-2 0-0 1-1 3-6	Off 2 1 1	Def 3 1 3 4	Tot 5 2 4 4	3 3 3	7 2 18 10	0 6 3	2 1 1 2	0 0 0	1 0 1 0	24 10 33 34
Keyona Hayes Erykah Davenport Jessica Thomas Michelle Woods	c g	7-14	FG-FGA 1-2 0-0 3-7	0-2 0-0 1-1 3-6 1-1	Off 2 1 1 0 0	3 1 3 4 1	Tot 5 2 4 4	3 3 3 2 2	7 2 18 10 24	2 0 6 3 2	1	0 0 0	1 0 1 0 2	24 10 33 34 31
0 Keyona Hayes 0 Erykah Davenport 3 Jessica Thomas 0 Michelle Woods 3 Adrienne Motley 0 Keyanna Harris	g 9	FG-FGA 3-9 1-1 7-14 3-9 9-16 0-0	FG-FGA 1-2 0-0 3-7 1-5 5-7 0-0	0-2 0-0 1-1 3-6 1-1 0-0	Off 2 1 1 0 0	3 1 3 4 1 0	Tot 5 2 4 4 4 1 0	3 3 2 2 0	7 2 18 10 24 0	2 0 6 3 2 0	2 1 1 2 4 0	0 0 0 0	1 0 1 0 2	24 10 33 34 31
0 Keyona Hayes 0 Erykah Davenport 3 Jessica Thomas 0 Michelle Woods 3 Adrienne Motley 0 Keyanna Harris 1 Laura Cornelius	g 9	FG-FGA 3-9 1-1 7-14 3-9 9-16 0-0 3-5	FG-FGA 1-2 0-0 3-7 1-5 5-7 0-0 1-1	0-2 0-0 1-1 3-6 1-1 0-0 0-0	Off 2 1 1 0 0 0 0 0 0	3 1 3 4 1 0	Tot 5 2 4 4 1 0 1	3 3 3 2 2 0	7 2 18 10 24 0 7	2 0 6 3 2 0 2	2 1 1 2 4 0	0 0 0 0 0	1 0 1 0 2 0 2	24 10 33 34 31 6
0 Keyona Hayes 0 Erykah Davenport 10 Sesica Thomas 10 Michelle Woods 11 Adrienne Motley 12 Laura Cornelius 15 Nigia Greene	g 9	FG-FGA 3-9 1-1 7-14 3-9 9-16 0-0 3-5 0-1	FG-FGA 1-2 0-0 3-7 1-5 5-7 0-0 1-1 0-0	0-2 0-0 1-1 3-6 1-1 0-0 0-0	0 0 0 0 0 0 0	Def 3 1 3 4 1 0 1	Tot 5 2 4 4 1 0 1 2	3 3 2 2 0 1	7 2 18 10 24 0 7	2 0 6 3 2 0 2	2 1 1 2 4 0 0	0 0 0 0 0 0	1 0 1 0 2 0 2	24 10 33 34 31 6 18
termina (New York) Keyona Hayes Keykah Davenport Jessica Thomas Michelle Woods Adrienne Motley Keyanna Harris Laura Cornelius Nigia Greene Emese Hof	g 9	FG-FGA 3-9 1-1 7-14 3-9 9-16 0-0 3-5 0-1 3-5	FG-FGA 1-2 0-0 3-7 1-5 5-7 0-0 1-1 0-0 0-0	0-2 0-0 1-1 3-6 1-1 0-0 0-0 0-0 3-4	0 0 0 0 0 3	Def 3 1 3 4 1 0 1 2	Tot 5 2 4 4 1 0 1 2 4	3 3 3 2 2 0 1 0 4	7 2 18 10 24 0 7 0 9	2 0 6 3 2 0 2 0	2 1 1 2 4 0 0 0	0 0 0 0 0 0 0	1 0 1 0 2 0 2 1 1	24 10 33 34 31 6 18 8 23
6 Keyona Hayes Erykah Davenport 3 Jessica Thomas 6 Michelle Woods 3 Adrienne Motley 6 Keyanna Harris 1 Laura Comelius 5 Nigia Greene 1 Emese Hof 2 Zada Williams	g 9	FG-FGA 3-9 1-1 7-14 3-9 9-16 0-0 3-5 0-1 3-5 0-0	FG-FGA 1-2 0-0 3-7 1-5 5-7 0-0 1-1 0-0 0-0	0-2 0-0 1-1 3-6 1-1 0-0 0-0 0-0 3-4 0-0	0 0 0 0 0 3 0 0	Def 3 1 3 4 1 0 1 2 1	Tot 5 2 4 4 1 0 1 2 4 0	3 3 3 2 2 0 1 0 4	7 2 18 10 24 0 7 0 9	2 0 6 3 2 0 2 0 0	2 1 1 2 4 0 0 0 2 0	0 0 0 0 0 0 0 0	1 0 1 0 2 0 2 1 1	24 10 33 34 31 6 18 23
o Keyona Hayes Jessica Thomas Jessica Thomas Michelle Woods Adrienne Motley Keyanna Harris Laura Cornelius S Nigia Greene Emese Hof Zada Williams Khaila Pratther	g 9	FG-FGA 3-9 1-1 7-14 3-9 9-16 0-0 3-5 0-1 3-5	FG-FGA 1-2 0-0 3-7 1-5 5-7 0-0 1-1 0-0 0-0	0-2 0-0 1-1 3-6 1-1 0-0 0-0 0-0 3-4	Off 2 1 1 0 0 0 0 0 0 0 2	Def 3 1 3 4 1 0 1 2 1 0	Tot 5 2 4 4 1 0 1 2 4 0 2	3 3 3 2 2 0 1 0 4	7 2 18 10 24 0 7 0 9	2 0 6 3 2 0 2 0	2 1 1 2 4 0 0 0	0 0 0 0 0 0 0	1 0 1 0 2 0 2 1 1	24 10 33 34 31 6 18 23
o Keyona Hayes o Erykah Davenport Jessica Thomas o Michelle Woods Adrienne Motley o Keyanna Harris Laura Cornelius S Nigia Greene Ernese Hof Zada Williams S Khalia Prather Team	g 9	FG-FGA 3-9 1-1 7-14 3-9 9-16 0-0 3-5 0-1 3-5 0-0 2-5	FG-FGA 1-2 0-0 3-7 1-5 5-7 0-0 1-1 0-0 0-0 0-0	0-2 0-0 1-1 3-6 1-1 0-0 0-0 0-0 3-4 0-0 0-0	Off 2 1 1 0 0 0 0 0 0 2 2 0 0 0 0 0 0 0 0 0	Def 3 1 3 4 1 0 1 2 1 0 0 3	Tot 5 2 4 4 1 0 1 2 4 0 2 3	3 3 3 2 2 0 1 0 4 0 3	7 2 18 10 24 0 7 0 9 0 4	2 0 6 3 2 0 2 0 0 0	2 1 1 2 4 0 0 0 2 0 2	0 0 0 0 0 0 0 0 0	1 0 1 0 2 0 2 1 1 0 0	24 10 33 34 31 6 18 23 2
o Keyona Hayes o Erykah Davenport so Jessica Thomas o Michelle Woods a Adrienne Motley Keyanna Harris Laura Cornelius Nigla Greene 1 Emese Hof 2 Zada Williams s Khalia Pratther Team Totalis 6% 1st Haif: 6-30 53.3% 16% 1st Haif: 7-12 58.3%	c g g g g	FG-FGA 3-9 1-1 7-14 3-9 9-16 0-0 3-5 0-1 3-5 0-0 2-5 31-65 half: 15 half: 4-1 half: 3	FG-FGA 1-2 0-0 3-7 1-5 5-7 0-0 1-1 0-0 0-0 0-0 11-22 -35 42.9 10 40.0 -6 50.0	0-2 0-0 1-1 3-6 1-1 0-0 0-0 0-0 3-4 0-0 0-0 0-0	Off 2 1 1 0 0 0 0 0 0 2 2 0 0 0 0 0 0 0 0 0	Def 3 1 3 4 1 0 1 2 1 0 0 3 19 1-65 1-22	Tot 5 2 4 4 1 0 1 1 2 4 0 2 3 28 47.	3 3 3 2 2 0 1 0 4 0 3	7 2 18 10 24 0 7 0 9	2 0 6 3 2 0 2 0 0 0	2 1 1 2 4 0 0 0 2 0 2	0 0 0 0 0 0 0 0	1 0 1 0 2 0 2 1 1 0 0 0 2 1 1 0 0 8	24 10 33 34 31 6 18 23 2 11
Io Keyona Hayes Io Erykah Davenport Io Jessica Thomas Io Hichele Woods Michelle Woods Michelle Woods Michelle Woods Io Laura Comelius Io Silvana Harris Io Laura Comelius Io Nigla Greene I Emese Hof Io Zada Williams Totals For Nast Hair: 16-10 S3.3% For Nast Hair: 16-30 S3.3% Ifficials: Pusalani Spuriok, Erick Kernical Houle: 484 Baylor-None	g g g g g	FG-FGA 3-9 1-1 7-14 3-9 9-16 0-0 3-5 0-1 3-5 0-0 2-5 31-65 half: 15 half: 4-1 half: 3 Kelly John 33/21 Mia	FG-FGA 1-2 0-0 3-7 1-5 5-7 0-0 1-1 0-0 0-0 0-0 0-0 11-22 -35 42.9 10 40.0 -6 50.0	0-2 0-0 1-1 3-6 1-1 0-0 0-0 0-0 3-4 0-0 0-0 0-0	Off 2 1 1 0 0 0 0 0 3 0 2 0 9 ne: 3 ne: 1	Def 3 1 3 4 1 0 1 2 1 0 0 3 19 1-65 1-22	Tot 5 2 4 4 1 0 1 1 2 4 0 2 3 28 47.50	3 3 3 2 2 0 1 0 4 0 3	7 2 18 10 24 0 7 0 9 0 4	2 0 6 3 2 0 2 0 0 0	2 1 1 2 4 0 0 0 2 0 2	0 0 0 0 0 0 0 0 0	1 0 1 0 2 0 2 1 1 0 0 0 2 1 1 0 0 8	24 10 33 34 31 6 18 8 23 2 11
to Keyona Hayes De Frykah Davenport De Frykah Davenport De State Thomas Arisen Holdey De State Thomas	c g g g g g	FG-FGA 3-9 1-1 7-14 3-9 9-16 0-0 3-5 0-1 3-5 0-0 2-5 31-65 half: 14-1 half: 3 Kelly Johr 23/21 Mia	FG-FGA 1-2 0-0 3-7 1-5 5-7 0-0 1-1 0-0 0-0 0-0 11-22 -35 42.9 10 40.0 -6 50.0	0-2 0-0 1-1 3-6 1-1 0-0 0-0 3-4 0-0 0-0 8-14	Off 2 1 1 0 0 0 0 0 3 0 2 0 9 ne: 3 ne: 1	Def 3 1 3 4 1 0 1 2 1 0 0 3 19 1-65 1-22	Tot 5 2 4 4 1 0 1 1 2 4 0 2 3 28 47.50	3 3 3 3 2 2 0 1 0 4 0 3 2 2 1 7% 0 9% 1 1 1 1	7 2 18 10 24 0 7 0 9 0 4	2 0 6 3 2 0 2 0 0 0 0	2 1 1 2 4 0 0 0 2 0 2	0 0 0 0 0 0 0 0 0 0 0 0 0 0 0 0 0 0 0 0	1 0 1 0 2 0 2 1 1 0 0 0 8	24 10 33 34 31 6 18 8 23 2 11
to Keyona Hayes De Frykah Davenport De Frykah Davenport De State Thomas Michelle Woods Michelle Woods Michelle Woods Keyanna Harris Laura Comelius Si Nigia Greene I Emese Holf Z Zada Williams Totals Team Totals For % 1st Hair: 16-30 \$3.3% For % 1st Hair: 16-30 \$3.3% For % 1st Hair: 5-30 \$3.3% For % 1st Hair: 5-30 \$3.3% For % 1st Hair: 5-30 \$3.3% De State Hair: 16-30 \$3.3% Totals To	c g g g g g	FG-FGA 3-9 1-1 7-14 3-9 9-16 0-0 3-5 0-1 3-5 0-0 2-5 31-65 1 half: 15 half: 15 half: 3 Kelly John 23/21 Mia	FG-FGA 1-2 0-0 3-7 1-5 5-7 0-0 1-1 0-0 0-0 0-0 0-0 11-22 -35 42.9 10 40.0 -6 50.0 11 -5 -6 50.0	0-2 0-0 1-1 3-6 1-1 0-0 0-0 0-0 3-4 0-0 0-0 0-0	Off 2 1 1 0 0 0 0 0 3 0 2 0 9 ne: 3 ne: 1	Def 3 1 3 4 1 0 1 2 1 0 0 3 19 1-65 1-22	Tot 5 2 4 4 1 1 0 1 1 2 4 4 0 2 2 3 28 47.50.57.	3 3 3 2 2 0 1 0 4 0 3	7 2 18 10 24 0 7 0 9 0 4	2 0 6 3 2 0 0 0 0 0 0	2 1 1 2 4 0 0 0 2 0 2	0 0 0 0 0 0 0 0 0 0 0 0 0 0 0 0 0 0	1 0 1 0 2 0 2 1 1 0 0 0 8	34 31 6 18 8 23 2 11 200

Official Basketball Box #23/21 Miami vs India 12/20/15 7:15 p.m. at	ına							ics						
#23/21 Miami 89 • 11	-1													
		Total	3-Ptr			oun								
## Player				FT-FTA				PF	TP		TO		Stl	Min
20 Keyona Hayes	f	5-9	0-2	0-0	3	6	9	1	10	2	1	1	1	30
21 Emese Hof	c	10-13	0-0	6-7	5	9	14	1	26	1	1	1	2	28
03 Jessica Thomas	9	6-12	2-5	0-0	0	2	2	3	14	4	3	0	3	31
10 Michelle Woods	9	2-12	1-6	0-0	0	3	3	3	5	3	1	0	2	34
23 Adrienne Motley	9	8-14	1-4	1-2	3	2	5	1	18	4	1	0	2	29
oo Keyanna Harris		1-3	0-1	0-1	0	0	0	4	2	0	2	0	0	8
01 Laura Cornelius		4-7	4-5	0-0	0	1	1	1	12	3	2	0	0	21
25 Khaila Prather		0-1	0-0	0-0	0	2	2	1	0	0	1	0	0	4
30 Erykah Davenport		1-2	0-0	0-0	1	4	5	1	2	0	0	1	0	15
Team					3	0	3							
Totals		37-73	8-23	7-10	15	29	44	16	89	17	12	3	10	200
FG % 1st Half: 16-35 45.7% 3FG % 1st Half: 4-14 28.6% FT % 1st Half: 3-5 60.0% Indiana 75 • 7-3	% 2nd	I half: 4	-9 44.4 -5 80.0	1% Gar	ne: 3 ne: 8 ne: 7	3-23 7-10	34 70	1.7% 1.8% 1.0%						Deadball ebounds 0
		Total	3-Ptr			oun								
## Player		FG-FGA	FG-FGA	FT-FTA	Off	Def	Tot	PF	TP	Α	TO	Blk	Stl	Min
33 Amanda Cahill	f	6-13	3-5	0-2	3	3	6	2	15	0	6	0	2	31
43 Jenn Anderson	c	3-6	0-0	2-2	1	1	2	2	8	2	0	0	0	24
03 Tyra Buss	g	10-18	3-4	5-7	1	6	7	2	28	4	2	0	2	36
23 Alexis Gassion	9	8-17	2-3	1-2	0	3	3	1	19	0	1	1	3	36
24 Tyshee Towner	9	0-2	0-2	0-0	0	0	0	1	0	1	0	0	0	16
nz Tess Walter		0-5	0-3	0-0	0	1	1	1	0	0	0	0	0	23
11 Kym Royster		0-1	0-0	0-0	1	0	1	0	0	0	2	0	0	- 5
21 Karlee McBride		0-0	0-0	2-2	0	0	0	1	2	0	1	0	0	8
40 Lyndsay Leikem		1-1	1-1	0-0	1	6	7	0	3	3	0	1	1	21
Team					2	2	4	1		_		-	- 1	
Totals		28-63	9-18	10-15	9	22	31		75	10	12	2	8	200
FG % 1st Half: 15-35 42.94 3FG % 1st Half: 6-11 54.55 FT % 1st Half: 4-7 57.15 Officials: Ed Sidlasky, Pualani S Technical fouls: #23/21 Miami- Attendance: 1367 2015 Florida Sunshine Classic 6	% 2nd % 2nd Spurlod None.	l half: 6 k, Luis Go Indiana-T	-7 42.9 -8 75.0 nzalez	9% Gar	ne: 2 ne: 9 ne: 1	9-18	50	1.0%						Deadball ebounds 2,2
2023 Florido Salisilile Classic (Junite 1													
Score by periods	1st			Total				In	0		2nd	Fa		
#23/21 Miami	18	21 30		89		Point	s	Paint 44	T/		hance 14	Bri		Bench 16
Indiana	24	16 15	20	75		IND		32	1		7	1		16 5
Last FG - UM 4th-00:44, IND 4th-0 Largest lead - UM by 18 4th-00:44 UM led for 21:36. IND led for 17:2	, IND by								core ti				s.	

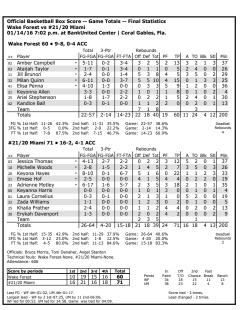
	icial Basketball Box : J vs #23/20 Miami	Score	e Gar	ne Tota	als Fi	nal S	Stat	isti	cs						
	/22/15 2:02 p.m. at	Bank	United	Center	r Cora	l Ga	ble	s, F	la.						
FIL	J 55 • 2-7														
			Total	3-Ptr		Reb	oun	ds							
	Player		FG-FGA	FG-FGA	FT-FTA	Off I	Def	Tot	PF	TP	Α	TO	Blk	Stl	Min
)2	Jade Cheek		0-0	0-0	0-0	0	0	0	0	0	0	0	0	0	10
	Taylor Shade		5-12	3-6	2-2	0	3	3	2	15	3	2	0	4	37
	Janka Hegedus		3-9	0-1	1-2	2	2	4	5	7	1	4	1	0	32
	Kristian Hudson	٠	7-14	2-6	4-4	1	6	7	3	20	3	8	0	1	38
	Destini Feagin	٠	4-10	2-3	0-0	2	5	7	3	10	2	1	0	0	36
	Nikolina Todorovic		1-2	1-1	0-0	0	1	1	3	3	2	0	0	0	35
	Soraya Page		0-5	0-1	0-0	0	1	1	1	0	0	0	0	0	12
	Team					3	2	5							
	Totals		20-52	8-18	7-8	8	20	28	17	55	11	15	1	5	200
FT	i % 1st Half: 5-11 45.5% i % 1st Half: 2-2 100.0 3/20 Miami 83 • 12-	2nd		-7 42.9 -6 83.3			7-8	87	.4% .5%						eboun 0
	Plaver				FT-FTA				PF	TP	Α	то	RIL	Stil	Min
13	lessica Thomas		6-16	3-8	0-0	1	5	6	1	15	3	0	0	2	29
	Michelle Woods		3-8	2-5	2-2	3	7	10	1	10	3	1	2	1	30
	Keyona Hayes		2-7	0-0	0-0	1	3	4	0	4	4	2	0	1	23
	Emese Hof		2-3	0-0	0-0	2	0	2	0	4	0	0	0	0	7
23	Adrienne Motley		9-14	0-1	1-1	3	0	3	0	19	1	2	0	0	22
00	Keyanna Harris		0-3	0-1	4-4	3	1	4	4	4	4	1	0	0	21
	Laura Cornelius		2-7	2-6	0-0	0	1	1	2	6	1	1	0	1	21
22	Zada Williams		3-6	0-0	1-3	4	2	6	0	7	2	0	0	0	11
	Khaila Prather		0-2	0-0		5	1	6		3	1	0	0	0	11
					3-6				0						
	Erykah Davenport		5-8	0-0	1-2	2	2	4	3	11	1	2	0	1	
	Erykah Davenport Team		5-8	0-0	1-2	2	2	4	3	11	1	2	Ö	1	25
	Erykah Davenport			0-0		2	2	4			1			1	25
FG 3FG	Erykah Davenport Team Totals % 1st Half: 18-39 46.2% % 1st Half: 4-12 33.3%	2nd	5-8 32-74 half: 14	7-21 -35 40.0	1-2 12-18 1% Gan	2	2 25 2-74 7-21	5 51 43 33	3 11 .2% .3%	11	1	2	Ö	6	25 200 eadb
FG 3FG FT Offic Fech	Erykah Davenport Team Totals % 1st Half: 18-39 46.2% % 1st Half: 4-12 33.3% % 1st Half: 4-6 66.7% (alsis: Joseph Vaszily, Carla Finical fouls: FIU-None. #23/ndance: 650	2nd 2nd ounta	5-8 32-74 half: 14 half: 3 half: 8-	7-21 -35 40.0 -9 33.3 -12 66.7 4cClenney	1-2 12-18 1% Gan 1% Gan	2 26 ne: 3	2 25 2-74 7-21	5 51 43 33	3 11 .2% .3%	11	1	2	Ö	6	200 Deadbourn
FG 3FG FT Offic Fech Atter	Erykah Davenport Team Totals '% 1st Half: 18-39 46.2% % 1st Half: 4-12 33.3% % 1st Half: 4-6 66.7% ials: Joseph Vaszily, Carla F inical fouls: FIU-None. #23/	o 2nd o 2nd ounta 20 Mia	5-8 32-74 half: 14 half: 3 half: 8- in, Mark Nami-None.	0-0 7-21 -35 40.0 -9 33.3 -12 66.7 4cClenney	1-2 12-18 1% Gan 1% Gan	2 26 ne: 3 ne: 1	2 3 25 2-74 7-21 2-18	4 5 51 43 33 66	3 11 .2% .3% .7%	11 83	20	9 2nd	0 2	1 6 R	200 Deadbarebourn 2
FG 3FG FT Office Fech Atter	Erykah Davenport Team Totals % 1st Half: 18-39 46.2% % 1st Half: 4-12 33.3% % 1st Half: 4-6 66.7% lais: Joseph Vaszily, Carla Funcial fouls: FIU-None. #23/ ndance: 650 re by periods	o 2nd o 2nd ounta 20 Min	5-8 32-74 half: 14 half: 3 half: 8- in, Mark N mi-None. 2nd 3rd 15 16	7-21 -35 40.0 -9 33.3 -12 66.7 4cClenney	1-2 12-18 1% Gan 1% Gan 7% Gan	2 26 ne: 3 ne: 1	2 3 25 2-74 7-21 2-18	4 5 51 43 33 66	3 11 .2% .3% .7%	11 83	20	2 9	0 2	1 6 E R	200 Deadbueboun 2
FG 3FG FT Office ech Mtter	Erykah Davenport Team Totals % 1st Half: 18-39 46.2% % 1st Half: 4-12 33.3% % 1st Half: 4-6 66.7% (alsis: Joseph Vaszily, Carla Finical fouls: FIU-None. #23/ndance: 650	o 2nd o 2nd ounta 20 Mia	5-8 32-74 half: 14 half: 3 half: 8- in, Mark Nami-None.	7-21 -35 40.0 -9 33.3 -12 66.7 4cClenney	1-2 12-18 1% Gan 1% Gan	2 26 ne: 3 ne: 1	2 3 25 2-74 7-21 2-18	4 5 51 43 33 66	3 11 .2% .3% .7%	11 83	20 f	9 2nd	0 2	1 6 E R	200 Deadbarebourn 2

Official Basketball Box 5 NC State vs #22/20 Mia		e Ga	me Tot	als Fi	nal :	Stat	isti	C5						
12/30/15 7:02 p.m. at		kUnited	Cente	r Cora	ıl Ga	bles	, F	la.						
NC State 44 • 9-5, 0-1	ACC													
Di		Total	3-Ptr	I FT-FTA		ound		PF	трІ		то	ъ	Stil	Mir
Player			0-5				9	4					O O	24
Jennifer Mathurin S Carlee Schuhmacher	f	1-10	0-5	0-0	2	6	2	1	2	0	1	0	0	11
Miah Spencer	c q	4-11	1-1	2-3	0	2	2	4	11	4	5	0	0	3
Ashlev Williams	9	2-5	2-5	1-2	1	1	2	2	7	1	3	0	1	2
2 Dominique Wilson	9	3-9	2-6	3-4	î	5	6	1	11	ô	2	0	ô	2
o Camille Anderson		1-3	1-3	0-0	0	0	0	0	3	0	0	0	0	1
s Chelsea Nelson		2-4	0-0	3-11	2	5	7	2	7	1	1	0	1	13
o Ashley Eli		0-0	0-0	0-0	0	1	1	0	0	0	1	0	0	
s Sara Boric		0-1	0-0	0-0	0	0	0	0	0	0	0	0	0	
1 DD Rogers		0-2	0-0	0-0	2	0	2	0	0	0	1	1	1	1
3 Amber Richardson		1-6	1-3	0-2	3	0	3	2	3	1	1	0	0	1
4 Lena Niang		0-1	0-0	0-0	0	0	0	0	0	0	0	0	1	
2 Akela Maize		0-0	0-0	0-0	0	0	0	0	0	0	0	0	0	- 1
4 Nae Nae Cole Team		0-1	0-0	0-0	3	4	0	0	0	0	1	0	U	
Totals		14-57	7-24	9-22	17		41	10	44	8	17	1	-	20
		d half: 3	10 30.0	1% Gan		1-24	29	.6% .2%						Rebou
FT % 1st Half: 3-8 37.5%	2nd	half: 3 half: 6	-10 30.0 -14 42.5	1% Gan	ne:	7-24 3-22	29 40							Deadt Rebou 7
FT % 1st Half: 3-8 37.5% #22/20 Miami 73 • 13-	2nd	half: 3 half: 6 -0 ACC Total	-10 30.6 -14 42.5 3-Ptr	9% Gan 9% Gan	ne:	7-24 3-22 sound	29 40 is	.2% .9%					R	Rebou 7
FT % 1st Half: 3-8 37.5% #22/20 Miami 73 • 13-	2nd	half: 3 half: 6 -0 ACC Total FG-FGA	3-Ptr	9% Gan	Ret	7-24 9-22 ound	29 40 Is	.2% .9% PF	TP		то		StI	Rebou 7
FT % 1st Half: 3-8 37.5% #22/20 Miami 73 • 13- *** Player **** Keyona Hayes	2nd	half: 3 half: 6 -O ACC Total FG-FGA 3-7	3-Ptr FG-FGA	% Gan	Ret Off	0-24 0-22 ound	29 40 is Tot	.2% .9% PF	8	1	2	0	Sti 2	Mi 2:
FT % 1st Half: 3-8 37.5% #22/20 Miami 73 • 13	2nd	half: 3- half: 6 -0 ACC Total FG-FGA 3-7 4-8	3-Ptr FG-FGA 0-1 0-0	FT-FTA 2-2 0-0	Ret Off	7-24 9-22 sound Def 6 3	29 40 is Tot 7	.2% .9% PF 3	8	1	2	0	Sti 2	Mi 2:
FT % 1st Half: 3-8 37.5% #22/20 Miami 73 • 13- ## Player ## Keyona Hayes ## Emese Hof ## Jessica Thomas	1, 1	half: 3 half: 6 Total FG-FGA 3-7 4-8 4-10	3-Ptr FG-FGA 0-1 0-0 1-5	FT-FTA 2-2 0-0 5-8	Ret Off 1 3 1	7-24 3-22 sound Def 6 3	29 40 is Tot 7 6	.2% .9% PF 3 3 0	8 8 14	1 1 4	2 2 2	0	Stl 2 1 2	Mi 2:
FT % 1st Half: 3-8 37.5% #22/20 Miami 73 • 13- #2 Player #2 Keyona Hayes #2 Emese Hof #3 Jessica Thomas #3 Michelle Woods	2nd	half: 3 half: 6 -0 ACC Total FG-FGA 3-7 4-8 4-10 4-7	3-Ptr FG-FGA 0-1 0-0	FT-FTA 2-2 0-0	Ret Off	7-24 9-22 sound Def 6 3	29 40 is Tot 7	.2% .9% PF 3	8	1	2	0	Sti 2	Mi 2: 2: 2: 2: 2:
FT % 1st Half: 3-8 37.5% #22/20 Miami 73 • 13- # Player 10 Keyona Hayes 11 Emese Hof 12 Jessica Thomas 13 Adrienne Motley 13 Adrienne Motley	1, 1	half: 3 half: 6 Total FG-FGA 3-7 4-8 4-10	3-Ptr FG-FGA 0-1 0-0 1-5 2-3	FT-FTA 2-2 0-0 5-8 1-1	Ret Off 1 3 1 0	7-24 9-22 sound Def 6 3 4 2	29 40 is Tot 7 6 5 2	.2% .9% PF 3 3 0	8 8 14 11	1 4 3	2 2 2 2	0 0 0	Stl 2 1 2 1	Mi 2: 2: 2: 2: 2: 2:
FT % 1st half: 3-8 37.5% #22/20 Miami 73 • 13- ## Player Emese Hof 33 Jessica Thomas Michelle Woods 43 Adrienne Motley 50 Keyanna Harris	1, 1	half: 3 half: 6 -0 ACC Total FG-FGA 3-7 4-8 4-10 4-7 2-10	3-Ptr FG-FGA 0-1 0-0 1-5 2-3 0-2	FT-FTA 2-2 0-0 5-8 1-1 1-2	Ret Off 1 3 1 0 1	7-24 9-22 sound Def 6 3 4 2 3	29 40 is Tot 7 6 5 2 4	.9% .9% PF 3 3 0 3	8 8 14 11 5	1 4 3 2	2 2 2 2	0 0 0 0	Sti 2 1 2 1 1 1	Mi 2: 2: 2: 2: 2: 1:
FF % 1st Half: 3-8 37.5% #22/20 Miami 73 • 13- #2 Player 10 Keyona Hayes #1 Emese Hof #3 Jessica Thomas #3 Adrienne Motley #3 Keyana Harris #3 Laura Comellus #2 Zada Williams	1, 1	Half: 3 Half: 6 FG-FGA 3-7 4-8 4-10 4-7 2-10 1-3 6-7 1-1	3-Ptr FG-FGA 0-1 0-0 1-5 2-3 0-2 0-0 6-6 0-0	FT-FTA 2-2 0-0 5-8 1-1 1-2 0-0 2-2 0-0	Ret Off 1 3 1 0 0 0 0 0	7-24 9-22 nounce Def 6 3 4 2 3 2	29 40 is Tot 7 6 5 2 4 2 1 3	.2% .9% PF 3 3 0 0 2 2	8 8 14 11 5 2 20 2	1 1 4 3 2 1 0	2 2 2 2 2 1 2 0	0 0 0 0 0 0 0	Sti 2 1 1 0 0 0 0	Mi 2: 2: 2: 2: 2: 1: 2:
FF% Lat Half: 3-8 37.5% #22/20 Miami 73 • 13- # Player	1, 1	Half: 3 half: 6 half:	3-Ptr FG-FGA 0-1 0-0 1-5 2-3 0-2 0-0 6-6 0-0	FT-FTA 2-2 0-0 5-8 1-1 1-2 0-0 2-2 0-0 3-4	Ret Off 1 3 1 0 0 0 0 3	7-24 9-22 sound Def 6 3 4 2 3 2 1 3	29 40 is 7 6 5 2 4 2 1 3 5	.2% .9% PF 3 3 0 0 0 2 2	8 8 14 11 5 2 20 2 3	1 4 3 2 1 0 0	2 2 2 2 2 2 1 2 0 0	0 0 0 0 0 0 0	Sti 2 1 2 1 1 0 0 0 0 0	Mi 2: 2: 2: 2: 2: 1: 2: 1: 1: 1: 1: 1: 1: 1: 1: 1: 1: 1: 1: 1:
FF% 1st Half: 3-8 37.5% #22/20 Miami 73 • 13- #22/20 Keyona Hayes #23/20 Keyana Harris #24/20 Laura Cornellus #24/20 Zada Williams #25/20 Kayana Harris #25/20 Kayana Harris #26/20 Kayana	1, 1	Half: 3 Half: 6 FG-FGA 3-7 4-8 4-10 4-7 2-10 1-3 6-7 1-1	3-Ptr FG-FGA 0-1 0-0 1-5 2-3 0-2 0-0 6-6 0-0	FT-FTA 2-2 0-0 5-8 1-1 1-2 0-0 2-2 0-0	Ret Off 1 3 1 0 1 0 0 3 2	7-24 9-22 nound Def 6 3 4 2 3 2 1 3 2	29 40 fs 7 6 5 2 4 2 1 3 5	.2% .9% PF 3 3 0 0 2 2	8 8 14 11 5 2 20 2	1 1 4 3 2 1 0	2 2 2 2 2 1 2 0	0 0 0 0 0 0 0	Sti 2 1 1 0 0 0 0	Mi 2: 2: 2: 2: 2: 1: 2: 1: 1: 1: 1: 1: 1: 1: 1: 1: 1: 1: 1: 1:
FT% Lt Half: 3-8 37.5% #22/20 Miami 73 • 13- # Player	1, 1	half: 3 half: 6 half:	3-Ptr FG-FGA 0-1 0-0 1-5 2-3 0-2 0-0 6-6 0-0 0-0	9% Gar 9% Gar 2-2 0-0 5-8 1-1 1-2 0-0 2-2 0-0 3-4 0-2	Ret Off 1 3 1 0 1 0 0 3 2 2	7-24 3-22 sound Def 1 6 3 4 2 3 2 1 3 2 3 3	29 40 fis 7 6 5 2 4 2 1 3 5 5	.2% .9% .9% 3 0 0 2 2 2	8 8 14 11 5 2 20 2 3 0	1 4 3 2 1 0 0 0	2 2 2 2 2 2 1 2 0 0	0 0 0 0 0 0 0 0	Sti 2 1 2 1 1 0 0 0 0 0 0 0	Mii 2: 2: 2: 2: 1: 1: 1:
Ff % Let Halt: 2-8 37.5% Ye2/20 Miami 73 • 13- Pilayer Keyson Hayes Keyson Hoft Selection Michele Woods Adrienne Motley Keyanna Harris Laura Cornellus Zada Williams Khalia Prather Erykah Davenport Team	2nd	half: 3 half: 6 half:	3-Ptr FG-FGA 0-1 0-0 1-5 2-3 0-2 0-0 6-6 0-0 0-0 9-17	FT-FTA 2-2 0-0 5-8 1-1 1-2 0-0 2-2 0-0 3-4 0-2	Retb. Off 1 3 1 0 0 0 0 3 2 2 1 1 3	7-24 3-22 sound Def - 6 3 4 2 3 2 1 3 2 1 3 3 3 3 3	29 40 7 6 5 2 4 2 1 3 5 5 5	PF 3 3 0 0 0 2 2 2 3 3 18	8 8 14 11 5 2 20 2 3 0	1 4 3 2 1 0 0	2 2 2 2 2 2 1 2 0 0	0 0 0 0 0 0 0	Stl 2 1 2 1 1 0 0 0 0 0 7	Mi 2 2 2 2 2 2 1 1 2 2 2 2 2 2 2 2 2 2 2
FT % Let half: 3-8 37.5% \$22/20 Miami 73 - 83- \$22/20 Miami 73 - 13- \$22/20 Miami 73 - 13- \$22/20 Miami 73 - 13- \$22/20 Michaelle Woods \$23/20 Michaelle Woods \$24/20 Michaelle Woods \$24/20 Michaelle Woods \$24/20 Millams \$24/20 M	f f g g g q	d half: 3 d half: 6 -0 ACC Total FG-FGA 3-7 4-8 4-10 1-3 6-7 1-1 0-1 0-3 25-57 d half: 12 d half: 8 ma Jones ma Jones	3-Ptr FG-FGA 0-1 0-0 1-5 2-3 0-2 0-0 6-6 0-0 0-0 9-17 1-26 46.3 1-3 1-3 1-3 1-3 1-3 1-3 1-3 1-3 1-3 1-	9% Gar FT-FTA 2-2 0-0 5-8 1-1 1-2 0-0 2-2 0-0 3-4 0-2 14-21 2% Gar 8% Gar	Ret Off 1 3 1 0 1 0 0 3 2 2	7-24 3-22 sound Def 6 3 4 2 3 2 1 3 2 3 3 3 3 3 5 5-57 3-17	29 40 fs 7 6 5 2 4 2 1 3 5 5 5 5 4 2 4 2 4 4 4 4 5 5 5 5 5 5 5 5	2% 9% PF 3 3 0 0 0 2 2 2 3 18	8 8 14 11 5 2 20 2 3 0	1 4 3 2 1 0 0 0	2 2 2 2 2 2 1 2 0 0	0 0 0 0 0 0 0 0	Stl 2 1 2 1 1 0 0 0 0 0 0 7	Mii 2: 2: 2: 2: 1: 1: 1: 2: 0: Dead!
FF % Let Malt: 3-8 37.5% 22.2/20 Miam 73 • 13- 22.2/20 Miam 73 • 13- 23.2/20 Miam 73 • 13- 24. Player 0 Keyona Hayes 0 Keyona Hayes 0 Jessica Thomas 0 Michelle Woods 0 Adrienne Mottey 10 Laura Comelius 2 Zada Williams 10 Khalia Prather 10 Kalia Prather 10 Keyona Hayes 10 Kalia Prather	f f g g q a 2ncc 2ncc 2ncc 2ncc 2ncc 2ncc 2ncc 2n	d half: 3 d half: 3 d half: 6 -0 ACC Total FG-FGA 3-7 4-8 4-10 4-7 2-10 1-3 6-7 1-1 0-1 0-3 d half: 12 d half: 8 ma Jones 20 Miami-	3-Ptr FG-FGA 0-1 0-0 1-5 2-3 0-2 0-0 6-6 0-0 0-0 9-17 1-26 46.1 1-9 33.1 1-3 61.1	9% Gar 9% Gar 2-2 0-0 5-8 1-1 1-2 0-0 2-2 0-0 3-4 0-2 14-21 14-21 14-21 5% Gar 5% Gar	Ret Off 1 3 1 0 0 0 0 3 2 2 13 ne: 2 2 ne:	7-24 3-22 sound Def 6 3 4 2 3 2 1 3 2 3 3 3 3 3 5 5-57 3-17	29 40 fs 7 6 5 2 4 2 1 3 5 5 5 5 4 2 4 2 4 4 4 4 5 5 5 5 5 5 5 5	2% 9% PF 3 3 0 0 0 2 2 2 3 18 9%	8 8 8 14 111 5 2 20 2 3 0 0 73	1 1 4 3 2 1 0 0 0 0	2 2 2 2 2 2 2 2 1 2 0 0 0	0 0 0 0 0 0 0 0 0 0 0 0 1 1	Stl 2 1 1 2 1 1 1 0 0 0 0 0 0 7 R	Mi 2: 2: 2: 2: 2: 1: 1: 1: 1: 2: 0: Dead!
FT % Let kalf: 3-8 37.5% \$22 / 20 Miami 73 - 13- 19 Player 10 Keyona Hayes 10 Evona Hayes 10 Evona Hayes 10 Evona Hayes 10 Michelle Woods 10 Adrienne Motley 10 Evona Harris 10 Laura Comelius 10 Zada Williams 10 Zada Williams 10 Erykah Davenport Team 10 Totals 10 Totals 10 Totals 10 Hayes 10 Let Half: 13-31 41.9% 10 Hayes 10	f f g g g q 2ncc 2ncc 2ncc 2ncc 2ncc 2ncc 2ncc 2n	d half: 3 d half: 6 -O ACC Total FG-FGA 3-7 4-8 4-10 4-7 2-10 1-3 6-7 1-1 0-1 0-3 25-57 d half: 12 d half: 3 d half	3-Ptr FG-FGA 0-1 0-0 1-5 2-3 0-2 0-0 6-6 0-0 0-0 0-0 9-17 1-9 33 13 61	9% Gar 9% Gar 2-2 0-0 5-8 1-1 1-2 0-0 2-2 0-0 3-4 0-2 14-21 9% Gar 9% Gar 9% Gar	Ret Off 1 3 1 0 0 0 0 3 2 2 13 ne: 2 2 ne:	7-24 3-22 sound Def 6 3 4 2 3 2 1 3 2 3 3 3 3 3 5 5-57 3-17	29 40 7 6 5 2 4 2 1 3 5 5 5 4 4 4 5 4 4 4 5 4 6 6 6 6 6 6 6 6	2% 9% PF 3 3 0 0 0 2 2 2 3 18	8 8 8 14 11 5 2 20 2 2 3 0 0 73	1 1 4 3 2 1 0 0 0 0	2 2 2 2 2 2 1 2 0 0	0 0 0 0 0 0 0 0 0 1 0 0	Sti 2 1 2 1 1 0 0 0 0 0 7 1 R	Mi 2: 2: 2: 2: 2: 1: 1: 1: 1: 2: 0: Dead!
FT % Let half: 3-8 37.5% 222/20 Miami 73 • 13- 24 Player 0 Keyona Hayes 0 Keyona Hayes 0 Keyona Hayes 10 Jessica Thomas 0 Michelle Woods 10 Adrienne Motley 10 Keyanna Harris	f f g g g g q 2ncc 2ncc 2ncc 2ncc 2ncc 2ncc 2ncc 2n	d half: 3 d half: 8 d half	3-Ptr FG-FGA 0-1 0-0 1-5 2-3 0-2 0-0 0-0 0-0 0-0 0-0 0-0 0-0 0-0 0-0	9% Gar FT-FTA 2-2 0-0 5-8 1-1 1-2 0-0 2-2 0-0 3-4 0-2 14-21 14-21 9% Gar 5% Gar	Ret Off 1 3 1 0 0 0 0 3 2 2 13 ne: 2 2 ne:	7-24 3-22 3-20 6 3 4 2 3 2 1 3 2 2 3 3 3 3 3 2 5-57 3-17 4-21	29 40 7 6 5 2 4 2 1 3 5 5 5 4 4 4 5 4 4 4 5 4 6 6 6 6 6 6 6 6	2% 9% 9% 3 3 0 0 2 2 2 3 18 18 18 19%	8 8 8 14 11 5 2 20 2 2 3 0 0 73	1 1 4 3 2 1 0 0 0 0	2 2 2 2 2 2 2 1 2 0 0 0 0	0 0 0 0 0 0 0 0 0 0 0 1	Stl 2 1 1 2 2 1 1 1 0 0 0 0 0 7 7 R	Mii 2: 2: 2: 2: 1: 1: 1: 2: 2: 2: 2: 2: 2: 2: 2: 2: 2: 2: 2: 2:
FT % Let kalf: 3-8 37.5% \$22 / 20 Miami 73 - 13- 19 Player 10 Keyona Hayes 10 Evona Hayes 10 Evona Hayes 10 Evona Hayes 10 Michelle Woods 10 Adrienne Motley 10 Evona Harris 10 Laura Comelius 10 Zada Williams 10 Zada Williams 10 Erykah Davenport Team 10 Totals 10 Totals 10 Totals 10 Hayes 10 Let Half: 13-31 41.9% 10 Hayes 10	f f g g g q 2ncc 2ncc 2ncc 2ncc 2ncc 2ncc 2ncc 2n	d half: 3 d half: 6 -O ACC Total FG-FGA 3-7 4-8 4-10 4-7 2-10 1-3 6-7 1-1 0-1 0-3 25-57 d half: 12 d half: 3 d half	3-Ptr FG-FGA 0-1 0-0 1-5 2-3 0-2 0-0 0-0 0-0 0-0 0-0 0-0 0-0 0-0 0-0	9% Gar 9% Gar 2-2 0-0 5-8 1-1 1-2 0-0 2-2 0-0 3-4 0-2 14-21 9% Gar 9% Gar 9% Gar	Ret Off 1 3 1 0 0 0 0 3 2 2 13 ne: 2 2 ne:	7-24 9-22 sound Def 6 3 4 2 3 2 1 3 2 3 3 3 3 3 3 7 9-17 4-21	29 40 7 6 5 2 4 2 1 3 5 5 5 4 4 4 5 4 4 4 5 4 6 6 6 6 6 6 6 6	2% 9% PF 3 3 0 0 2 2 2 3 18 9% 9% -7%	8 8 8 14 11 5 2 20 2 2 3 0 0 73	1 1 4 3 2 1 0 0 0 0	2 2 2 2 2 2 2 1 2 0 0 0 0	0 0 0 0 0 0 0 0 0 0 0 0 0 1	Stl 2 1 1 2 2 1 1 1 0 0 0 0 0 7 7 R	Mil 2: 2: 2: 2: 2: 2: 2: 1: 1: 1: 1: 1: 2: 2: 2: 2: 2: 2: 2: 2: 2: 2: 2: 2: 2:

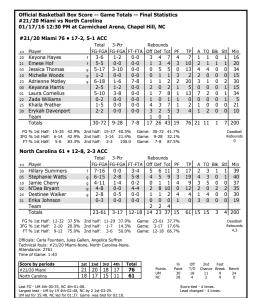
#22/20 Miami vs Virgii 01/03/16 1 p.m. at JPJ	nia			als Fi ville, Va		Stat	isti	cs						
#22/20 Miami 56 • 13	-2, 1	-1 ACC												
		Total	3-Ptr			oun								
## Player		FG-FGA	FG-FGA	FT-FTA	Off	Def	Tot	PF	TP	Α	TO	Blk	Stl	Min
20 Keyona Hayes	f	3-4	0-0	3-5	1	4	5	1	9	2	3	0	0	21
21 Emese Hof	c	4-6	0-0	0-0	1	2	3	1	8	1	4	0	1	20
03 Jessica Thomas	9	4-11	2-6	2-2	1	1	2	1	12	3	5	0	3	35
10 Michelle Woods	9	0-5	0-2	0-0	1	2	3	3	0	1	4	0	2	26
23 Adrienne Motley	9	0-9	0-3	5-6	2	1	3	3	5	1	3	0	0	23
oo Keyanna Harris		0-1	0-0	0-0	0	2	2	1	0	1	1	1	2	11
01 Laura Cornelius		3-6	1-3	0-0	0	4	4	4	7	2	3	0	0	28
22 Zada Williams		1-1	0-0	0-0	1	0	1	1	2	0	0	0	0	3
25 Khaila Prather		2-4	0-0	0-0	2	2	4	0	4	0	3	0	0	12
30 Erykah Davenport		4-7	0-0	1-4	2	3	5	5	9	0	1	0	1	21
Team Totals		21-54	3-14	11-17	3 14	4 25	7 39		56		28	1	9	200
3FG % 1st Half: 1-6 16.79 FT % 1st Half: 5-6 83.39 Virginia 76 ● 11-4, 1-0	6 2nd	I half: 2 I half: 6-			ne: 1	1-17	64							eboun 2
		Total		FT-FTA		oun Def		PF					اسم	
## Player 21 Lauren Moses	f	7-11	n-n	7-4	2	Der 4	10t 6	4	TP 16	A 0	TO 3	2 2	Stl 3	Min 32
		/-II												
		1-4	0-0			1	1	2	2	- 1	- 1	- 1	- 1	
44 Sydney Umeri	f	1-4	0-0	0-0	0	1	1	3	12	1 5	1 5	1	1	18
44 Sydney Umeri 01 Mikayla Venson	g	4-12	1-2	0-0 3-4	0	0	0	2	12	5	5	0	1	36
44 Sydney Umeri 01 Mikayla Venson 12 Breyana Mason	9			0-0	0									36
Sydney Umeri Mikayla Venson Breyana Mason Faith Randolph	g	4-12 7-11	1-2	0-0 3-4 0-0	0 0	6	0 7	0	12 14	5	5	0	1	36 33
Sydney Umeri Mikayla Venson Breyana Mason Faith Randolph J'Kyra Brown	9	4-12 7-11 5-11	1-2 0-0 1-3	0-0 3-4 0-0 5-6	0 0 1 1	6	0 7 4	0 2	12 14 16	5 3 8	2	0	1 1 4	36 33 32
Sydney Umeri Mikayla Venson Breyana Mason Faith Randolph J'Kyra Brown Aliyah Huland El	9	4-12 7-11 5-11 1-2	1-2 0-0 1-3 1-1	0-0 3-4 0-0 5-6 0-0	0 0 1 1	0 6 3 1	0 7 4 1	2 0 2 1	12 14 16 3	5 3 8 1	5 2 1	0 0 0	1 1 4 0	36 33 32 11 27
Sydney Umeri Mikayla Venson Breyana Mason Faith Randolph J'Kyra Brown Aliyah Huland El	9	4-12 7-11 5-11 1-2 3-6	1-2 0-0 1-3 1-1 3-3	0-0 3-4 0-0 5-6 0-0 2-2	0 0 1 1 0 0	0 6 3 1 2	0 7 4 1 2	2 0 2 1 3	12 14 16 3 11	5 3 8 1	5 2 1 1	0 0 0 0 3	1 4 0 0	36 33 32 11 27
Sydney Umeri Mikayla Venson Breyana Mason Faith Randolph J'Kyra Brown Aliyah Huland El Mone Jones	9	4-12 7-11 5-11 1-2 3-6	1-2 0-0 1-3 1-1 3-3	0-0 3-4 0-0 5-6 0-0 2-2	0 0 1 1 0 0 0 4	0 6 3 1 2	0 7 4 1 2	2 0 2 1 3	12 14 16 3 11	5 3 8 1 1 0	5 2 1 1 1 2	0 0 0 0 3	1 4 0 0	36 33 32 11 27
Sydney Umeri Mikayla Venson Mikayla Venson Fath Randolph Fath Randolph Mikyra Brown Aliyah Huland El Mone Jones Team Totals FG % 1st Helf: 17-33 51.59 FG % 1st Helf: 2-2 100. Middle Brooks, Denib	9 9 9 9 0 2nd 0 2nd 0 2nd	4-12 7-11 5-11 1-2 3-6 1-3 29-60 half: 12 half: 2 half: 10 nyo, Jennii	1-2 0-0 1-3 1-1 3-3 0-0 6-9 -27 44.6 -5 40.0 -14 71.6	0-0 3-4 0-0 5-6 0-0 2-2 0-0 12-16	0 0 1 1 0 0 0 4	0 6 3 1 2 1 5 23	0 7 4 1 2 1 9 31	2 0 2 1 3 1	12 14 16 3 11 2	5 3 8 1 1 0	5 2 1 1 1 2 1	0 0 0 0 3 1	1 4 0 0 0	36 33 32 11 27 11 200
44 Sydney Umeri oi Mikayla Venson 12 Breyana Mason 12 Breyana Mason 12 Breyana Mason 10 Jikyra Brown 10 Jikyra	g g g 6 2nd 0 2nd 0 2nd s DeMa None.	4-12 7-11 5-11 1-2 3-6 1-3 29-60 1 half: 12 1 half: 2 1 half: 10 1 hyo, Jennil Virginia-N	1-2 0-0 1-3 1-1 3-3 0-0 6-9 -27 44.4 -5 40.0 -14 71.4 fer Rezactione.	0-0 3-4 0-0 5-6 0-0 2-2 0-0 12-16 1% Gan 1% Gan	0 0 1 1 0 0 0 4 8	0 6 3 1 2 1 5 23	0 7 4 1 2 1 9 31	2 0 2 1 3 1 16 .3% .7%	12 14 16 3 11 2	5 3 8 1 1 0	5 2 1 1 1 2 2 1 17	0 0 0 0 3 1 7	1 4 0 0 0 10	36 33 32 11 27 11 200 Deadba
sa Sydney Umeri o Mikayla Venson 12 Breyana Mason 21 Breyana Mason 21 Breyana Mason 21 Breyana Mason 21 Breyana Mason 22 Aliyah Huland El 23 Miyone Jones 21 Aliyah Huland El 25 Mone Jones 25 Miyone Jones 26 Sept Huland 12 10 10 10 10 10 10 10 10 10 10 10 10 10	9 9 9 9 6 2nd 0 2nd 0 2nd s DeMa None.	4-12 7-11 5-11 1-2 3-6 1-3 29-60 8 half: 12 8 half: 12 9 half: 12 9 half: 12 10 half: 12 11 half: 12 12 half: 12 13 half: 12 14 half: 12 15 half: 12 16 half: 12 17 half: 12 18 half:	1-2 0-0 1-3 1-1 3-3 0-0 6-9 -27 44.4 -5 40.0 -14 71.4 fer Rezacione.	0-0 3-4 0-0 5-6 0-0 2-2 0-0 12-16	0 0 1 1 0 0 0 4 8	0 6 3 1 2 1 5 23	0 7 4 1 2 1 9 31 48 66 75	2 0 2 1 3 1 16 3% .7% .0%	12 14 16 3 11 2 76	5 3 8 1 1 0	5 2 1 1 1 2 1 17	0 0 0 0 3 1	1 1 4 0 0 0 10	36 33 32 11 27 11 200 Deadba
sse Sydney Umeri oi Mikayla Verson i Breyana Mason oo Faith Randolph io J'Kyra Brown io J'Kyra Brown Totals io Mone Jones Team Totals JFG % 1st Half: 17-33 51.59 JFG % 1st Half: 2-2 100. Officials: Denise Brooks, Denish ttendance: 3556 dami: Erykah Devenport foules Score by periods 22/270 Mami-	9 9 9 9 6 2nd 0 2nd 0 2nd s DeMa None.	4-12 7-11 5-11 1-2 3-6 1-3 29-60 8 half: 12 8 half: 2 9 half: 10 10 half: 10 11 half: 10 12 half: 10 13 half: 10 14 half: 10 15 half: 10 16 half: 10 17 half: 10 18 half: 10 19 half: 10 10 half: 10 half: 10 10 half: 10 ha	1-2 0-0 1-3 1-1 3-3 0-0 6-9 -27 44,6 -5 40,6 -14 71,6 fer Rezacione.	0-0 3-4 0-0 5-6 0-0 2-2 0-0 12-16 196 Gan 196 Gan	0 0 1 1 1 0 0 0 4 8 ne: 2	0 6 3 1 2 1 5 23 29-60 6-9 2-16	0 7 4 1 2 1 9 31 48 66 75	2 0 2 1 3 1 16 .3% .7% .0%	12 14 16 3 11 2 76	5 3 8 1 1 0	5 2 1 1 1 2 1 17	0 0 0 0 3 1	1 1 4 0 0 0 0 10	36 33 32 11 27 11 200 Deadba ebouni 2
48 Sydney Umeri 50 Mikayla Verson 12 Breyana Mason 50 Faith Randolph 10 Fayra Brown 10 JRyra Brown <	9 9 9 9 6 2nd 0 2nd 0 2nd s DeMa None.	4-12 7-11 5-11 1-2 3-6 1-3 29-60 8 half: 12 8 half: 12 9 half: 12 9 half: 12 10 half: 12 11 half: 12 12 half: 12 13 half: 12 14 half: 12 15 half: 12 16 half: 12 17 half: 12 18 half:	1-2 0-0 1-3 1-1 3-3 0-0 6-9 -27 44,6 -5 40,6 -14 71,6 fer Rezacione.	0-0 3-4 0-0 5-6 0-0 2-2 0-0 12-16	0 0 1 1 1 0 0 0 4 8 ne: 2	0 6 3 1 2 1 5 23 29-60 6-9 2-16	0 7 4 1 2 1 9 31 48 66 75	2 0 2 1 3 1 16 3% .7% .0%	12 14 16 3 11 2 76	5 3 8 1 1 0	5 2 1 1 1 2 1 17	0 0 0 0 0 3 1	1 1 4 0 0 0 0 10	36 33 32 11 27 11 200 Deadban 2

	ficial Basketball Box S tsburgh vs Miami	cor	e Ga											
	/07/16 7:02 p.m. at E	Bank	United	Cente	r Cora	ıl Ga	bles,	Fla.						
Pit	tsburgh 55 • 8-7, 0-2	2 AC	С											
			Total	3-Ptr			oound:							
	Player		FG-FGA	FG-FGA	FT-FTA	Off			TP			Blk		
12	Yacine Diop	r	4-13	0-2	0-0	2	3	5 2	8	3	3	0	0	2
32	Kalista Walters	r	5-11	0-0	1-1	1	0	1 2	11	0	1	1	2	1
35	Stasha Carey	f	1-10	0-3	1-2	3	6	9 1	3	1	5	0	4	3
02	Aysia Bugg	9	1-3	0-1	0-0	0	1	1 1	2	3	6	0	0	2
50	Brenna Wise	q	7-13	0-1	1-2	2	4	6 4	15	2	2	1	0	3
04	Tania Lamb		4-5	3-4	1-3	0	0	0 1	12	0	0	0	0	
05	Kauai Bradley		1-2	0-1	0-2	0	1	1 0	2	1	1	0	0	1
10	Cassidy Walsh		0-4	0-2	0-0	2	0	2 1	0	2	0	0	2	1
14	Fred Potvin		0-1	0-1	0-0	0	0	0 0	0	0	0	0	0	
22	Destinie Gibbs		0-2	0-0	0-0	1	1	2 2	0	0	0	0	0	
24	SERIO, MADISON		0-0	0-0	0-0	0	0	0 0	0	0	0	0	0	
25	Brittany Gordon		1-2	0-0	0-0	1	0	1 1	2	3	1	1	2	1
	Team		24-66	3-15		1	4	5			1			_
	Totals 3 % 1st Half: 10-30 33.3% 3 % 1st Half: 0-5 0.0%	2nd	half: 14 half: 3	4-36 38.9 -10 30.0	9% Gan 1% Gan	13 ne: 2 ne:	4-66 3-15	3 15 36.4% 20.0%	55	15	20	3		Dead
3FG FT	G % 1st Half: 10-30 33.3% G % 1st Half: 0-5 0.0% T % 1st Half: 2-5 40.0%	2nd 2nd	half: 14 half: 3	1-36 38.9	9% Gan 9% Gan	ne: 2	4-66	36.4% 20.0%	55	15	20	3		Dead
3FG FT	3 % 1st Half: 10-30 33.3% 3 % 1st Half: 0-5 0.0%	2nd 2nd	half: 14 half: 3	4-36 38.9 -10 30.0	9% Gan 9% Gan	ne: 2 ne: :	4-66 3-15	36.4% 20.0% 40.0%	55	15	20	3		Dead
3FG FT	G % 1st Half: 10-30 33.3% G % 1st Half: 0-5 0.0% T % 1st Half: 2-5 40.0%	2nd 2nd	half: 1e half: 3 half: 3	4-36 38.9 -10 30.0 2-5 40.0 3-Ptr	9% Gan 1% Gan 1% Gan	ne: 2 ne: ne: Ret	4-66 3-15 4-10 oound:	36.4% 20.0% 40.0%	TP	LA	то	Blk	Sti	Dead Rebox 3
3FG FT Mia	6 % 1st Half: 10-30 33.3% 6 % 1st Half: 0-5 0.0% 7 % 1st Half: 2-5 40.0% ami 79 • 14-2, 2-1 AC	2nd 2nd	half: 14 half: 3 half: 3	4-36 38.5 -10 30.0 2-5 40.0 3-Ptr FG-FGA 0-0	9% Gan 1% Gan 1% Gan 1 FT-FTA 1-3	ne: 2 ne: ne: Ret	24-66 3-15 4-10 bound:	36.4% 20.0% 40.0%	TP 15		TO 2	Blk 0	Sti 1	Dead teboi 3
3FG FT Mia	G % 1st Half: 10-30 33.3% G % 1st Half: 0-5 0.0% I % 1st Half: 2-5 40.0% ami 79 • 14-2, 2-1 AC	2nd 2nd	half: 1e half: 3 half: 3	4-36 38.9 -10 30.0 2-5 40.0 3-Ptr	9% Gan 1% Gan 1% Gan	ne: 2 ne: ne: Ret	24-66 3-15 4-10 bound:	36.4% 20.0% 40.0% bt PF 5 2	TP 15	LA	то	Blk 0 4	Sti 1	Dead Rebox 3
Mii Mii 20	3 % 1st Half: 10-30 33.3% 3 % 1st Half: 0-5 0.0% 7 % 1st Half: 0-5 0.0% ami 79 • 14-2, 2-1 AC Player Keyona Hayes Emese Hof Jessica Thomas	2nd 2nd	half: 14 half: 3 half: 3 Total FG-FGA 7-7 4-10 3-8	4-36 38.9 -10 30.0 2-5 40.0 3-Ptr FG-FGA 0-0 0-0 3-4	9% Gan 9% Gan 9% Gan 1% Gan 1-3 1-3 0-0 0-0	Ret Off	24-66 3-15 4-10 bound: Def T 2 6 4	36.4% 20.0% 40.0% 5 2 8 1 4 0	TP 15	A 0 0 2	TO 2 4 0	Blk 0 4 0	Sti 1 0 3	Dead Rebox
3FG FT Mia 20 21 03 10	3 % 1st Half: 10-30 33.3% 3 % 1st Half: 0-5 0.0% 7 % 1st Half: 0-5 40.0% ami 79 • 14-2, 2-1 AC Player Keyona Hayes Emese Hof Jessica Thomas Michelle Woods	2nd 2nd CC	Total FG-FGA 7-7 4-10 3-8 5-9	3-Ptr FG-FGA 0-0 3-4 1-4	9% Gan 0% Gan 0% Gan 1-3 0-0 0-0 0-0	Rel Off 3 2 0	24-66 3-15 4-10 bound: Def T 2 6 4 7	36.4% 20.0% 40.0% 5 PF 5 2 8 1 4 0 9 3	TP 15 8 9	A 0 0 2 9	TO 2 4 0 5	Blk 0 4 0	Sti 1 0 3 1	M 2 2 3
3FG FT Mia 20 21 03 10	3 % 1st Half: 10-30 33.3% % 1st Half: 0-5 0.0% 1% 1st Half: 2-5 40.0% ami 79 ● 14-2, 2-1 AC Player Keyona Hayes Emese Hof Jessica Thomas Michelle Woods Adrienne Motley	2nd 2nd 2nd CC	Total FG-FGA 7-7 4-10 3-8 5-9 8-11	3-Ptr FG-FGA 0-0 3-4 1-4 4-4	9% Gan 0% Gan 0% Gan 0% Gan 0 Gan 0 Gan 0 Gan 0 Gan 0 Gan 0 Gan 0 Gan 0 Gan 0 Gan	Ret Off 3 2 0 0 2 0	24-66 3-15 4-10 Def T 2 6 4 7	36.4% 20.0% 40.0% 5 2 8 1 4 0 9 3 2 1	TP 15 8 9 11 20	A 0 0 2 9	TO 2 4 0 5 0	Blk 0 4 0 1	Sti 1 0 3 1 3	Dead Rebox 3
3FG FT Mia 20 21 03 10	3 % 1st Helf: 10-30 33.3% % 1st Helf: 0-5 0.0% % 1st Helf: 2-5 40.0% ami 79 • 14-2, 2-1 AC Player Keyona Hayes Emese Hof Jessica Thomas Michelle Woods Adrienne Motley Keyanna Harris	2nd 2nd 2nd CC	Total FG-FGA 7-7 4-10 3-8 5-9 8-11 2-4	4-36 38.5 -10 30.0 2-5 40.0 3-Ptr FG-FGA 0-0 0-0 3-4 1-4 4-4 0-0	FT-FTA 1-3 0-0 0-0 0-0 0-0 1-2	Ret Off 3 2 0 2 0 2 2	24-66 3-15 4-10 bound: Def T 2 6 4 7 2 2	36.4% 20.0% 40.0% 5 2 8 1 4 0 9 3 2 1 4 3	TP 15 8 9 11 20 5	A 0 0 2 9 1	TO 2 4 0 5 0 3	Blk 0 4 0 1 0	Sti 1 0 3 1 3 1	M 2 2 3 3 2 1 1
3FG FT Mia 20 21 03 10 23 00 01	3 % 1st Half: 10-30 33.3% % 1st Half: 0-5 0.0% % 1st Half: 2-5 40.0% ami 79 ● 14-2, 2-1 AC Player Keyona Hayes Emese Hof Jessica Thomas Michelle Woods Adrienne Mottey Keyanna Harris Laura Cornelius	2nd 2nd 2nd CC	Total FG-FGA 7-7 4-10 3-8 5-9 8-11 2-4 2-5	3-Ptr FG-FGA 0-0 3-Ptr FG-FGA 0-0 0-0 3-4 1-4 4-4 0-0 0-1	9% Gam 9% Gam 9% Gam 9% Gam 900 Gam 1-3 0-0 0-0 0-0 0-0 1-2 0-0	Ret Off 3 2 0 2 0 2 0 0	24-66 3-15 4-10 bound: Def T 2 6 4 7 2 2	36.4% 20.0% 40.0% 5 2 8 1 4 0 9 3 2 1 4 3 2 1	TP 15 8 9 11 20 5	A 0 0 2 9 1 0 5	TO 2 4 0 5 0 3 1	Blk 0 4 0 1 0 0	Sti 1 0 3 1 3 1 3	M 2 2 2 3 3 2 1 1 2 2
3FG FT Mia 20 21 03 10 23 00 01 22	3 % 1st Half: 10-30 33.3 % % 1st Half: 0-5 0.0 % 31 % % 1st Half: 0-5 0.0 % 31 % 31 % 31 % 31 % 31 % 31 % 31 % 3	2nd 2nd 2nd CC	Total FG-FGA 7-7 4-10 3-8 5-9 8-11 2-4 2-5 0-1	3-Ptr FG-FGA 0-0 0-0 3-4 1-4 4-4 0-0 0-1 0-0	9% Gan 9% Gan 9% Gan 9% Gan 1-3 0-0 0-0 0-0 1-2 0-0 0-0	Ret Off 3 2 0 2 0 0 0 0	24-66 3-15 4-10 bound: Def T 2 6 4 7 2 2 2	36.4% 20.0% 40.0% 5 2 8 1 4 0 9 3 2 1 4 3 2 1 0 2	TP 15 8 9 11 20 5 4	A 0 0 2 9 1 0 5 0	TO 2 4 0 5 0 3 1 0	Blk 0 4 0 1 0 0	Stil 1 0 3 1 1 3 1 3 0	M 2 2 2 3 3 2 1 1 2
3FG FT Mia 20 21 03 10 23 00 01 22 25	5 %, 1st Heif: 10-30 32 32 % 5 % 1st Heif: 0.5 10.0% 6 % 1st Heif: 2-5 40.0% ami 79 • 14-2, 2-1 AC Player Keyona Hayes Emese Hof Jessica Thomas Michelle Woods Adrienne Motley Keyana Harris Laura Cornellus Zada Williams	2nd 2nd 2nd CC	Total FG-FGA 7-7 4-10 3-8 5-9 8-11 2-4 2-5 0-1 0-3	3-Ptr FG-FGA 0-0 0-0 3-Ptr FG-FGA 0-0 0-0 3-4 1-4 4-4 0-0 0-1 0-0	9% Gan 9% Gan 9% Gan 9% Gan 1-3 0-0 0-0 0-0 1-2 0-0 1-4	Rel Off 3 2 0 2 0 2 0 0	24-66 3-15 4-10 bound: Def T 2 6 4 7 2 2 2 2 0 2	36.4% 20.0% 40.0% 5 2 8 1 4 0 9 3 2 1 4 3 2 1 0 2 2 2	TP 15 8 9 11 20 5 4 0	A 0 0 2 9 1 0 5 0 0	TO 2 4 0 0 5 0 3 1 0 0 2	Blk 0 4 0 1 0 0 0 0 0 0 0 0	Stil 1 0 3 1 3 1 3 0 0 0	M 2 2 2 3 3 2 1 1 2
3FG FT Mia 20 21 03 10 23 00 01 22 25	1% tet Heff 10-30 33 32 % 18 Heff 10-30 33 32 % 18 Heff 10-5 10.0% 10-5 10.0% 10-5 10.0% 19 Heff 10-5 10.0%	2nd 2nd 2nd CC	Total FG-FGA 7-7 4-10 3-8 5-9 8-11 2-4 2-5 0-1	3-Ptr FG-FGA 0-0 0-0 3-4 1-4 4-4 0-0 0-1 0-0	9% Gan 9% Gan 9% Gan 9% Gan 1-3 0-0 0-0 0-0 1-2 0-0 0-0	Ret Off 3 2 0 0 2 0 0 0 1	24-66 3-15 4-10 bound: Def T 2 6 4 7 2 2 2 2 0 2	36.4% 20.0% 40.0% 5 2 8 1 4 0 9 3 2 1 4 3 2 1 0 2 2 2 4 3	TP 15 8 9 11 20 5 4	A 0 0 2 9 1 0 5 0	TO 2 4 0 0 5 0 3 1 0 0 2 3	Blk 0 4 0 1 0 0	Stil 1 0 3 1 1 3 1 3 0	M 2 2 2 3 3 2 1 1 2
3FG FT Mia 20 21 03 10 23 00 01 22	19 st st Haff: 10-30 33 33 % st Haff: 10-50 30 35 % st Haff: 10-5 10.0% st Later Haff: 2-5 40.0% ami 79 e 14-2, 2-1 AC Player Keyona Hayes Emses Hof Jessica Thomas Michelle Woods Adrienne Mottey Keyanna Harris Laura Comellus Keyanna Harris Laura Comellus Keyanna Harris Laura Comellus Fathalla Prather Erykah Dawenport Team	2nd 2nd 2nd CC	Total FG-FGA 7-7 4-10 3-8 5-9 8-11 2-4 2-5 0-1 0-3 0-1	3-Ptr FG-FGA 0-0 3-4 1-4 4-4 0-0 0-1 0-0 0-0 0-0	PM Gam PT-FTA 1-3 0-0 0-0 0-0 1-2 0-0 1-4 6-8	Ret Off 3 2 0 0 2 2 0 0 0 1 4	24-66 3-15 4-10 Doound: Def T 2 6 4 7 2 2 2 2 0 2	36.4% 20.0% 40.0% 5 PF 5 2 8 1 4 0 9 3 2 1 4 3 2 1 2 2 2 2 2 2 4 3	TP 15 8 9 11 20 5 4 0 1 6	A 0 0 2 9 1 0 5 0 0	TO 2 4 0 0 5 0 3 1 0 0 2 3 3 3 3	Blk 0 4 0 1 0 0 0 0 0 0 0 0 0	Stil 1 0 3 1 1 3 1 2 3 0 0 0 0	Dead Rebox 3 3 2 2 2 2 2 1 1 1 1
3FG FT Mia 20 21 03 10 23 00 01 22 25 30	18 tet Heff 10-30 33 32 38 58 18 Heff 10-30 33 38 58 18 Heff 10-5 10.0% 10-5	2nd 2nd CCC	Total FG-FGA 7-7 4-10 3-8 5-9 8-11 2-4 2-5 0-1 0-3 0-1 31-59	1-36 38.5 -10 30.6 2-5 40.0 3-Ptr FG-FGA 0-0 0-0 3-4 1-4 4-4 0-0 0-1 0-0 0-0 0-0 8-13	FT-FTA 1-3 0-0 0-0 0-0 0-0 1-2 0-0 1-4 6-8	Ret 2 0 0 0 0 1 1 4 14	24-66 3-15 4-10 Def T 2 6 4 7 2 2 2 2 0 2 3 32 4	36.4% 20.0% 40.0% 40.0% 5 2 8 1 4 0 9 3 2 1 4 3 2 1 0 2 2 2 2 4 3 6 18	TP 15 8 9 11 20 5 4 0	A 0 0 2 9 1 0 5 0 0	TO 2 4 0 0 5 0 3 1 0 0 2 3	Blk 0 4 0 1 0 0 0 0 0 0 0 0	Stil 1 0 3 1 3 1 3 0 0 0 0 12	M 2 2 2 2 1 1 1 2 2 0
3FG F1 Mia 20 21 03 10 23 00 01 22 25 30	1% ist Half: 10-30 33.3% is 14 Half: 05 5 0.0% is 14 Half: 05 0.0% is 15 14 Half: 2-5 40.0% ami 79 % 14 Half: 2-5 40.0% ami 79 % 14-2, 2-1 AC Player Keyona Hayes Emese Hof Jessica Thomas Michelle Woods Michelle Woods Half: 10-20 Half:	2nd 2nd CCC	Total FG-FGA 7-7 4-10 3-8 5-9 8-11 2-4 2-5 0-1 31-59 half: 11 half: 11 half: 11 half: 11 half: 11 half: 11	3-Ptr FG-FGA 0-0 0-1 0-1 0-0 0-0 0-1 0-0 0-0 0-0 0-0	FT-FTA 1-3 0-0 0-0 1-2 0-0 1-4 6-8 9-17 Garn 19%	Red Off 3 2 0 0 2 2 0 0 0 1 1 4 1 1 4 1 1 4 1 1 4 1 1 1 1 1	24-66 3-15 4-10 Dound: 2 6 4 7 2 2 2 2 0 2 32 4 11-59 8-13	36.4% 20.0% 40.0% 40.0% 55 2 8 1 4 0 9 3 2 1 4 3 2 1 0 2 2 2 4 3 6 18 52.5% 61.5%	TP 15 8 9 11 20 5 4 0 1 6	A 0 0 2 9 1 0 5 0 0	TO 2 4 0 0 5 0 3 1 0 0 2 3 3 3 3	Blk 0 4 0 1 0 0 0 0 0 0 0 0 0	Stil 1 0 3 1 3 1 3 0 0 0 0 12	M 2 2 2 3 3 2 2 1 1 1 2 0 Dead Reboi
3FG F1 Mia 20 21 03 10 23 00 01 22 25 30	19 is the Haff: 10-30 33 33 % is the Haff: 0.5 0.0% of the Haff: 2.5 40.0% and 79 e 14-2, 2-1 AC Player Keyona Hayes Emese Hof Jessica Thomas Michelle Woods Adrienne Mottey Keyanna Harris Laura Cornellus Keyanna Harris Laura Cornellus Thamas Totals 10-30 ftm 10-30 f	2nd 2nd CCC	Total FG-FGA 7-7 4-10 3-8 5-9 8-11 2-4 2-5 0-1 31-59 half: 11 half: 11 half: 11 half: 11 half: 11 half: 11	3-Ptr FG-FGA 0-0 0-0 3-4 1-4 0-0 0-1 0-0 0-0 8-13 5-25 64.0	FT-FTA 1-3 0-0 0-0 1-2 0-0 1-4 6-8 9-17 Garn 19%	Ret Off 3 2 0 0 0 0 1 4 4 14 ne: 3	24-66 3-15 4-10 Dound: 2 6 4 7 2 2 2 2 0 2 32 4 11-59 8-13	36.4% 20.0% 40.0% 40.0% 55 2 8 1 4 0 9 3 2 1 4 3 2 1 2 1 0 2 2 2 4 3 6 18 52.5%	TP 15 8 9 11 20 5 4 0 1 6	A 0 0 2 9 1 0 5 0 0	TO 2 4 0 0 5 0 3 1 0 0 2 3 3 3 3	Blk 0 4 0 1 0 0 0 0 0 0 0 0 0	Stil 1 0 3 1 3 1 3 0 0 0 0 12	Dead Rebox 3 3 2 2 2 2 1 1 1 1 2 0 Dead
3FG FI Mia 20 21 03 10 23 00 01 22 25 30 FI	18 ist Half: 10-30 33 33: 89 ist Half: 05 0.00% 10: 18: 18: 16: 5 0.00% 10: 18: 18: 18: 5 0.00% 10: 18: 18: 18: 18: 18: 18: 18: 18: 18: 18	2nd 2nd 2nd CCC	Total FG-FGA 7-7 4-10 3-8 5-9 8-11 2-4 2-5 0-1 31-59 i half: 16 half: 16 half: 7 16 half	3-Ptr FG-FGA 0-0 0-0 3-4 1-4 4-4 0-0 0-1 0-0 0-0 8-13 8-25 64.0 3-8 1-4 4-4 0-0 0-1 0-0 0-1 0-0	FT-FTA 1-3 0-0 0-0 1-2 0-0 1-4 6-8 9-17 Garn 19%	Red Off 3 2 0 0 2 2 0 0 0 1 1 4 1 1 4 1 1 4 1 1 4 1 1 1 1 1	24-66 3-15 4-10 Dound: 2 6 4 7 2 2 2 2 0 2 32 4 11-59 8-13	36.4% 20.0% 40.0% 40.0% 55 2 8 1 4 0 9 3 2 1 4 3 2 1 0 2 2 2 4 3 6 18 52.5% 61.5%	TP 15 8 9 11 20 5 4 0 1 6	A 0 0 2 9 1 0 5 0 0	TO 2 4 0 0 5 0 3 1 0 0 2 3 3 3 3	Blk 0 4 0 1 0 0 0 0 0 0 0 0	Stil 1 0 3 1 3 1 3 0 0 0 0 12	M 2 2 2 3 3 2 2 1 1 1 2 0 Dead Reboi
96 F1 P2 P3 P4	1% ist Half: 10-30 33.3% is 14 Half: 05 5 0.0% is 14 Half: 05 0.0% is 15 14 Half: 2-5 40.0% ami 79 % 14 Half: 2-5 40.0% ami 79 % 14-2, 2-1 AC Player Keyona Hayes Emese Hof Jessica Thomas Michelle Woods Michelle Woods Half: 10-20 Half:	2nd 2nd 2nd CCC f f f g g g	Total FG-FGA 7-7 4-10 3-8 5-9 8-11 2-4 2-5 0-1 0-3 1-59 half: 10 h	3-Ptr FG-FGA 0-0 0-0 3-4 1-4 4-4 0-0 0-1 0-0 0-0 8-13 8-25 64.0 3-8 1-4 4-4 0-0 0-1 0-0 0-1 0-0	FT-FTA 1-3 0-0 0-0 1-2 0-0 1-4 6-8 9-17 Garn 19%	Red Off 3 2 0 0 2 2 0 0 0 1 1 4 1 1 4 1 1 4 1 1 4 1 1 1 1 1	24-66 3-15 4-10 Dound: 2 6 4 7 2 2 2 2 0 2 32 4 11-59 8-13	36.4% 20.0% 40.0% 40.0% 55 2 8 1 4 0 9 3 2 1 4 3 2 1 0 2 2 2 4 3 6 18 52.5% 61.5%	TP 15 8 9 11 20 5 4 0 1 6	A 0 0 2 9 1 0 5 0 0	TO 2 4 0 0 5 0 3 1 0 0 2 3 3 3 3	Blk 0 4 0 1 0 0 0 0 0 0 0 0	Stil 1 0 3 1 3 1 3 0 0 0 0 12	M 2 2 2 3 3 2 2 1 1 1 2 0 Dead Reboi
## 20 21 03 10 23 00 01 22 25 30 FG 3FG FT Atte	1% 1st Neft 1-9-30 33.3% Ne 1st Neft 1-9-30 33.3% Ne 1st Neft 1-9-5 40.0% amil 19 • 14-2, 2-1 AC Player Keyona Hayes Emese Hol Emese Hol House Mechanism Nethelle Woods Wellington House State New York N	2nd 2nd 2nd CCC f f f g g g	Total FG-FGA 7-7 4-10 3-8 5-9 8-11 2-4 2-5 0-1 31-59 half: 1 half: 2 half: 7-7 1 half: 7-7	3-Ptr FG-FGA 0-0 3-4 1-4 4-4 0-0 0-0 0-0 8-13 5-25 64.6 64.6 64.6 64.6 64.6 64.6 64.6 64.6 64.6 64.6 64.6 64.6 64.6 64.6	FT-FTA 1-3 0-0 0-0 1-2 0-0 1-4 6-8 9-17 Garn 19%	Red Off 3 2 0 0 2 2 0 0 0 1 1 4 1 1 4 1 1 4 1 1 4 1 1 1 1 1	24-66 3-15 4-10 20 20 32 4 7 7 2 2 2 0 2 3 2 3 2 4 11-59 8-13 9-17	36.4% 20.0% 40.0% 50t PF 25 88 1 4 0 0 2 2 1 1 4 3 2 1 1 7 3 2 1 8 52.5% 6 1.5% 6 18 52.5%	TP 155 8 9 9 111 200 5 4 4 0 0 1 6 6 7 9	A 0 0 2 9 1 0 5 0 0 1 1 18	TO 2 4 4 0 5 0 0 3 1 1 0 0 2 3 3 3 2 3	Blk 0 4 0 0 1 0 0 0 0 0 0 5	Stil 1 0 3 1 3 1 3 0 0 0 0 1 1 2	Dead Rebox 3 3 2 2 2 2 1 1 1 1 2 0 Dead Rebox 2
## 20 21 03 10 01 22 25 30 FG FT Cert Atte	1% 1st Heft 1-0-20 33.3 h/s 1st Heft 1-0-20 33.3 h/s 1st Heft 1-0-2 40.0 h/s 1st Heft 2-5 40.0 h/s 1st Heft 1-5 40.0 h/s 1st Heft 1-	2nd 2nd 2nd r r r g g g g	Total FG-FGA 7-7 4-10 3-8 5-9 8-11 2-4 2-5 0-1 31-59 half: 1 half: 2 half: 7-7 1 half: 7-7	3-Ptr FG-FGA 0-0 0-0 3-4 1-4 4-4 0-0 0-0 0-0 8-13 5-25 64.6 3-5 64.6 3-5 64.6 3-5 65.6 65 18	9% Gan 9% Gan 9% Gan 1-3 0-0 0-0 0-0 0-0 1-2 0-0 1-4 6-8 9-17 9% Gan 9% Gan	Red Off 3 2 0 0 2 2 0 0 0 1 1 4 1 1 4 1 1 4 1 1 4 1 1 1 1 1	24-66 3-15 4-10 Dound: 2 6 4 7 2 2 2 2 0 2 32 4 11-59 8-13	36.4% 220.0% 40.0% bt PFF 5 2 2 8 1 4 0 0 9 3 2 1 1 4 3 2 1 1 0 2 2 2 4 3 6 6 18 52.5%	TP 155 88 99 111 200 55 44 00 16 66 79	A 0 0 2 9 1 0 5 0 0 1 1 18	TO 2 4 4 0 5 0 0 3 1 1 0 0 2 3 3 3 2 3	Blk 0 4 4 0 1 1 0 0 0 0 0 0 0 5 5	Stil 1 0 3 1 3 1 3 0 0 0 0 1 1 2	Dead Rebot 3 3 2 2 2 2 1 1 1 2 0 Dead Rebot 2 2 2 2 2 2 2 2 2 2 2 2 2 2 2 2 2 2 2

Official Basketball Box Miami vs Clemson 01/10/16 4:00 PM at C						Stati	isti	ics						
Miami 83 • 15-2, 3-1 A	сс													
		Total	3-Ptr			oound								
## Player			FG-FGA			Def 1		PF	TP		TO		Stl	Min
03 Jessica Thomas	*	5-11	3-7	0-0	0	4	4	1	13	7	2	0	1	32
10 Michelle Woods	*	2-5	0-2	1-1	0	0	0	2	5	0	2	1	2	24
20 Keyona Hayes	*	3-7	0-0	2-3	1	2	3	3	8	2	2	0	1	23
21 Emese Hof	*	3-3	0-0	1-3	2	3	5	3	7	1	0	0	0	19
23 Adrienne Motley	*	5-8	4-6	4-4	1	3	4	1	18	4	1	0	2	23
oo Keyanna Harris		0-1	0-0	0-0	1	2	3	0	0	2	3	0	2	16
01 Laura Cornelius		5-9	5-8	2-2	0	1	1	1	17	2	0	0	2	25
22 Zada Williams		0-2	0-0	3-8	1	1	2	3	3	0	0	0	1	12
25 Khaila Prather		0-1	0-0	0-0	0	1	1	1	0	0	1	0	0	7
30 Erykah Davenport		4-8	0-0	4-6	2	2	4	1	12	0	0	1	1	19
Team					1	1	2				1			
Totals		27-55	12-23	17-27	9	20	29	16	83	18	12	2	12	200
FG % 1st Half: 15-28 53.69		i half: 12			ne: 2			.1%						Deadball
3FG % 1st Half: 10-15 66.79			-8 25.0			2-23		.2%					R	ebounds
FT % 1st Half: 7-13 53.89	2no	d half: 10	-14 71.4	1% Gan	ne: 1	7-27	63	.0%						ь
Clemson 49 • 4-11, 0-2	AC													
		Total	3-Ptr			oound								
## Player			FG-FGA			Def 1		PF	TP	Α	TO		Stl	Min
oo Nelly Perry	*	4-9	1-4	5-5	2	1	3	1	14	4	2	0	1	33
os Danielle Edwards	*	2-4	0-1	0-0	0	2	2	3	4	1	1	0	1	21
14 Paige Mosley	*	2-4	0-0	0-0	0	5	5	3	4	0	3	0	0	24
33 Alexis Carter	*	4-6	0-0	1-2	0	1	1	1	9	1	4	0	0	31
34 Justice Wright	*	1-4	0-0	0-4	0	0	0	1	2	0	0	0	0	7
03 Victoria Cardaci		0-1	0-1	0-0	0	0	0	3	0	2	1	0	3	19
12 Aliyah Collier		4-8	0-0	0-2	2	6	8	3	8	3	9	1	0	32
20 Sirah Diarra		3-4	0-0	0-0	2	3	5	1	6	0	4	0	1	22
21 Makayla Johnson		0-0	0-0	1-2	0	3	3	3	1	0	1	0	1	7
32 Morgan Roos		0-0	0-0	1-2	0	0	0	1	1	0	0	0	1	4
Team					0	1	1				1			
Totals		20-40	1-6	8-17	6	22	28	20	49	11	26	1	8	200
FG % 1st Half: 6-16 37.59	2	d half: 14	-24 58.3	10/ Can	ne: 2	0 40	E0	0%						Deadball
3FG % 1st Half: 0-2 0.09			-24 58.3 -4 25.0			1-6		.7%						ebounds
FT % 1st Half: 3-7 42.99			10 50.0		ne:		47	.1%						4
Officials:														
Officials: Technical fouls: Miami-None, Cl	meor	-None												
Attendance: 733	501	recell.												
Score by periods		2nd 3rd		Total				In	0		2nd	Fa		
Miami	26	21 22		83		Points		Paint 22	T/ 3		hanci 10	Bro		Bench 32
Clemson	4	11 20	14	49		CU		24	7	7	4	- 2		16
								_						
Last FG - UM 4th-01:53, CU 4th-03 Largest lead - UM by 40 3rd-06:45.		ine							core t					
UM led for 39:42. CU led for 00:00.			or 00:18.							ye				
							_							



BOX SCORES



#14/13 Florida State 69	• 1	16-4, 6-	-1 ACC											
		Total	3-Ptr		Reb	oun	ds .							
## Player		FG-FGA	FG-FGA	FT-FTA	Off	Def	Tot	PF	TP	Α	TO	Blk	Stl	Min
02 Adut Bulgak		3-5	1-2	3-4	2	3	5	4	10	2	2	0	1	19
03 Emiah Bingley		0-3	0-0	1-2	0	0	0	5	1	1	1	0	2	28
10 Leticia Romero		6-10	1-1	6-6	2	3	5	3	19	6	6	0	3	36
12 Brittany Brown	*	3-7	2-3	0-2	1	3	4	2	8	4	2	0	2	38
23 Ivey Slaughter		3-7	0-1	4-4	1	4	5	2	10	1	3	1	4	35
11 Maria Conde		0-0	0-0	0-0	0	0	0	0	0	0	1	0	0	1
20 Shakayla Thomas		6-14	0-0	3-4	2	6	8	3	15	0	1	0	1	31
42 Kai James		3-5	0-0	0-0	1	0	1	4	6	0	1	0	0	12
Team					0	4	4							
Totals		24-51	4-7	17-22	9	23	32	23	69	14	17	1	13	200
#16/16 Miami 58 • 17-3	3, D	-2 ACC												
	3, 5	Total	3-Ptr	ET-ETA		Dof		DE	тр		TO	DIIL	C+I	Min
** Player	3, 5	Total FG-FGA	FG-FGA		Off	Def	Tot		TP		TO 1		Stl	
## Player 03 Jessica Thomas		Total FG-FGA 3-9	FG-FGA 1-4	2-4	Off 0	Def	Tot 3	1	9	1	1	0	0	35
## Player 03 Jessica Thomas 10 Michelle Woods		Total FG-FGA	FG-FGA		Off	Def	Tot							35 25
## Player 103 Jessica Thomas 10 Michelle Woods 104 Keyona Hayes		Total FG-FGA 3-9 1-3	FG-FGA 1-4 0-2	2-4 0-0	Off 0 2	Def 3	Tot 3	1	9	1	1	0	0	35 25 33
Player pl		Total FG-FGA 3-9 1-3 7-11	FG-FGA 1-4 0-2 0-0	2-4 0-0 4-5	Off 0 2 0	Def 3 3 7	Tot 3 5 7	1 1 3	9 2 18	1 2	1 3 2	0 0	0	35 25 33 20
Player Jessica Thomas Michelle Woods Keyona Hayes Emese Hof Adrienne Motley		Total FG-FGA 3-9 1-3 7-11 1-6	FG-FGA 1-4 0-2 0-0 0-0	2-4 0-0 4-5 4-8	Off 0 2 0 2	Def 3 3 7 2	Tot 3 5 7 4	1 1 3 4	9 2 18 6	1 1 2 0	1 3 2 2	0 0 0	0 3 1	35 25 33 20 35
Jessica Thomas Michelle Woods Keyona Hayes Emese Hof Adrienne Motley		Total FG-FGA 3-9 1-3 7-11 1-6 7-15	1-4 0-2 0-0 0-0 3-5	2-4 0-0 4-5 4-8 3-4	Off 0 2 0 2 3	Def 3 3 7 2	Tot 3 5 7 4 3	1 1 3 4 3 1	9 18 6 20	1 1 2 0	1 3 2 2 3	0 0 0 1	0 3 1	35 25 33 20 35 5
Player Jessica Thomas Michelle Woods Keyona Hayes Emese Hof Adrienne Motley Keyanna Harris Laura Cornelius		Total FG-FGA 3-9 1-3 7-11 1-6 7-15 0-0	FG-FGA 1-4 0-2 0-0 0-0 3-5 0-0	2-4 0-0 4-5 4-8 3-4 1-2	Off 0 2 0 2 3 0	Def 3 3 7 2 0	Tot 3 5 7 4 3 0	1 1 3 4 3 1	9 2 18 6 20 1	1 1 2 0 1 2	1 3 2 2 3 1	0 0 0 1 0	0 0 3 1 1	35 25 33 20 35 5 25
Player Jessica Thomas Michelle Woods Keyona Hayes Emese Hof Adrienne Motley Keyanna Harris Laura Cornelius Khaila Prather		Total FG-FGA 3-9 1-3 7-11 1-6 7-15 0-0 0-4	FG-FGA 1-4 0-2 0-0 0-0 3-5 0-0 0-3	2-4 0-0 4-5 4-8 3-4 1-2 0-0	0 2 0 2 3 0 1 0	Def 3 3 7 2 0 0 1 0	Tot 3 5 7 4 3 0 2 0 2	1 1 3 4 3 1	9 2 18 6 20 1 0	1 1 2 0 1 2	1 3 2 2 2 3 1	0 0 0 1 0 0	0 0 3 1 1 0	35 25 33 20 35 5 25
Player Jessica Thomas Jessica Thomas Michelle Woods Keyona Hayes Emese Hof Adrienne Motley Keyanna Harris Laura Cornellus Schalla Prather Derykah Davenport Team		Total FG-FGA 3-9 1-3 7-11 1-6 7-15 0-0 0-4 0-1 1-2	FG-FGA 1-4 0-2 0-0 0-0 3-5 0-0 0-3 0-0 0-0	2-4 0-0 4-5 4-8 3-4 1-2 0-0 0-0	0 2 0 2 3 0 1 0 2 3	3 3 7 2 0 0 1 0 6	Tot 3 5 7 4 3 0 2 0 2	1 1 3 4 3 1 3 2 2	9 2 18 6 20 1 0 0	1 1 2 0 1 2 1 1 2	1 3 2 2 3 1 4 2 2	0 0 0 1 0 0 0 0	0 0 3 1 1 0 1 0	35 25 33 20 35 5 25 14 8
Player Jessica Thomas Michelle Woods Keyona Hayes Emese Hof Adrienne Motley Keyanna Harris Laura Cornelius Khalia Prather De Erykah Davenport		Total FG-FGA 3-9 1-3 7-11 1-6 7-15 0-0 0-4 0-1	FG-FGA 1-4 0-2 0-0 0-0 3-5 0-0 0-3 0-0	2-4 0-0 4-5 4-8 3-4 1-2 0-0 0-0	0 2 0 2 3 0 1 0	Def 3 3 7 2 0 0 1 0	Tot 3 5 7 4 3 0 2 0 2	1 1 3 4 3 1 3 2 2	9 2 18 6 20 1 0 0	1 1 2 0 1 2 1	1 3 2 2 3 1 4 2	0 0 0 1 0 0 0	0 3 1 1 0 1	35 25 33 20 35 5 25 14
Player Jessica Thomas Jessica Thomas Michelle Woods Keyona Hayes Emese Hof Adrienne Motley Keyanna Harris Laura Cornellus Schalla Prather Derykah Davenport Team		Total FG-FGA 3-9 1-3 7-11 1-6 7-15 0-0 0-4 0-1 1-2	FG-FGA 1-4 0-2 0-0 0-0 3-5 0-0 0-3 0-0 0-0	2-4 0-0 4-5 4-8 3-4 1-2 0-0 0-0 0-0	0 2 0 2 3 0 1 0 2 3	Def 3 3 7 2 0 0 1 0 6	Tot 3 5 7 4 3 0 2 0 2 9	1 1 3 4 3 1 3 2 2	9 2 18 6 20 1 0 0	1 1 2 0 1 2 1 1 2	1 3 2 2 3 1 4 2 2	0 0 0 1 0 0 0 0	0 0 3 1 0 1 0 1	35 25 33 20 35 5 25 14 8
pre Player 23 Jessica Thomas 24 Michelle Woods 25 Meyona Hayes 26 Ernese Hof 27 Adrienne Motley 28 Keyana Harris 28 Khalia Pratther 29 Erykah Davenport Team 70 Totals 76 % 1st Half: 13-75 44.0%	* * * * * * * * * * * * * * * * * * *	Total FG-FGA 3-9 1-3 7-11 1-6 7-15 0-0 0-4 0-1 1-2 20-51 half: 9-	FG-FGA 1-4 0-2 0-0 0-0 3-5 0-0 0-0 0-0 4-14 26 34.6 -7 14.3	2-4 0-0 4-5 4-8 3-4 1-2 0-0 0-0 0-0	Off 0 2 0 2 3 0 1 0 2 3 13	Def 3 3 7 2 0 0 1 0 6 22 0-51 4-14	Tot 3 5 7 4 3 0 2 0 2 9 35	1 1 3 4 3 1 3 2 2 2	9 2 18 6 20 1 0 0	1 1 2 0 1 2 1 1 2	1 3 2 2 3 1 4 2 2	0 0 0 1 0 0 0 0	0 0 3 1 1 0 1 0 1	35 25 33 20 35 5 25 14 8 200 200 200 200
property Player 23 Jessica Thomas 24 Michelle Woods 25 Keyona Hayes 26 Emese Hof 27 Adrienne Motley 28 Keyona Harris 29 Laura Cornelius 25 Khaila Prather 20 Erykah Davenport Team Team Todo For % 1st Half: 11-25 44.0%	* * * * * * * * * * * * * * * * * * *	Total FG-FGA 3-9 1-3 7-11 1-6 7-15 0-0 0-4 0-1 1-2 20-51	FG-FGA 1-4 0-2 0-0 0-0 3-5 0-0 0-0 0-0 4-14 26 34.6 -7 14.3	2-4 0-0 4-5 4-8 3-4 1-2 0-0 0-0 0-0	Off 0 2 0 2 3 0 1 0 2 3 13	Def 3 3 7 2 0 0 1 0 6 22 0-51 4-14	Tot 3 5 7 4 3 0 2 0 2 9 35	1 1 3 4 3 1 3 2 2 2	9 2 18 6 20 1 0 0	1 1 2 0 1 2 1 1 2	1 3 2 2 3 1 4 2 2	0 0 0 1 0 0 0 0	0 0 3 1 1 0 1 0 1	35 25 33 20 35 5 25 14 8
Jas Player 30 Jessica Thomas 30 Jessica Thomas 30 Michelle Woods 30 Keyona Hayes 30 Keyana Hoff 31 Emese Hof 32 Adrienne Motley 32 Adrienne Motley 33 Keyana Harris 34 Khalla Prather 35 Khalla Prather 35 Khalla Prather 36 Was Half: 11-25 44.0% 37 Was Half: 13-27 42.9% 37 F Was Half: 6-9 66.7%	2nd 2nd 2nd 2nd	Total FG-FGA 3-9 1-3 7-11 1-6 7-15 0-0 0-4 0-1 1-2 20-51 half: 9- half: 9- half: 8-	FG-FGA 1-4 0-2 0-0 0-0 3-5 0-0 0-3 0-0 0-3 0-0 4-14 -26 34.6 -7 14.3 -14 57.1	2-4 0-0 4-5 4-8 3-4 1-2 0-0 0-0 0-0 14-23	Off 0 2 0 2 3 0 1 0 2 3 13	Def 3 3 7 2 0 0 1 0 6 22 0-51 4-14	Tot 3 5 7 4 3 0 2 0 2 9 35	1 1 3 4 3 1 3 2 2 2	9 2 18 6 20 1 0 0	1 1 2 0 1 2 1 1 2	1 3 2 2 3 1 4 2 2	0 0 0 1 0 0 0 0	0 0 3 1 1 0 1 0 1	35 25 33 20 35 5 25 14 8 200 200 200 200
Jes Player 30 Jessica Thomas 30 Jessica Thomas 30 Michelle Woods 30 Keyona Hayes 32 Emese Hof 32 Adrienne Motley 32 Adrienne Motley 32 Kaplan Harris 30 Laura Cornelius 32 Khalla Prather 30 Enylah Davenport Team Totals 70 No 18 Haif: 11-25 44.0% 376 % Ist Haif: 11-25 46.0% 376 % Ist Haif: 37- 42.9% 376 Mist Pair 11-25 66.67% 376 Mist Haif: 37- 42.9%	2nd 2nd 2nd 2nd	Total FG-FGA 3-9 1-3 7-11 1-6 7-15 0-0 0-4 0-1 1-2 20-51 half: 9- half: 9- half: 8-	FG-FGA 1-4 0-2 0-0 0-0 3-5 0-0 0-3 0-0 0-3 0-0 4-14 -26 34.6 -7 14.3 -14 57.1	2-4 0-0 4-5 4-8 3-4 1-2 0-0 0-0 0-0 14-23	Off 0 2 0 2 3 0 1 0 2 3 13	Def 3 3 7 2 0 0 1 0 6 22 0-51 4-14	Tot 3 5 7 4 3 0 2 0 2 9 35	1 1 3 4 3 1 3 2 2 2	9 2 18 6 20 1 0 0	1 1 2 0 1 2 1 1 2	1 3 2 2 3 1 4 2 2	0 0 0 1 0 0 0 0	0 0 3 1 1 0 1 0 1	35 25 33 20 35 5 25 14 8 200 200 200 200
Player 33 Jessica Thomas 30 Jessica Thomas 30 Michelle Woods 30 Keyona Hayes 31 Emese Hof 32 Adrienne Motley 32 Adrienne Motley 32 Adrienne Motley 33 Keyana Harris 31 Laura Cornelius 32 Khalle Partage 35 Khalle Partage 36 Harris 37 Team 37 Totals 37 Till Half: 1-25 44,0% 37 Till Half: 1-25 44,0% 37 Till Half: 1-25 44,0% 37 Till Half: 1-29 45,7% 38 Half: 1-29 45,7% 39 Half: 1-29 45,7% 39 Half: 1-29 45,7% 39 Half: 1-29 45,7% 30 Half: 1-29 45,7	2nd 2nd 2nd 2nd 2nd	Total FG-FGA 3-9 1-3 7-11 1-6 7-15 0-0 0-4 0-1 1-2 20-51 half: 9-half: 1-half: 8-t, Norma: None. #1	FG-FGA 1-4 0-2 0-0 0-0 3-5 0-0 0-3 0-0 0-3 0-0 4-14 -26 34.6 -7 14.3 -14 57.1	2-4 0-0 4-5 4-8 3-4 1-2 0-0 0-0 0-0 14-23	Off 0 2 0 2 3 0 1 0 2 3 13	Def 3 3 7 2 0 0 1 0 6 22 0-51 4-14	Tot 3 5 7 4 3 0 2 0 2 9 35	1 1 3 4 3 1 3 2 2 2	9 2 18 6 20 1 0 0	1 1 2 0 1 2 1 1 2	1 3 2 2 3 1 4 2 2	0 0 0 1 0 0 0 0	0 0 3 1 1 0 1 0 1	35 25 33 20 35 5 25 14 8 200 200 200 200
Player 33 Jessica Thomas 30 Jessica Thomas 30 Michelle Woods 30 Keyona Hayes 31 Emese Hof 32 Adrienne Motley 32 Adrienne Motley 32 Adrienne Motley 33 Keyana Harris 31 Laura Cornelius 32 Khalle Partage 35 Khalle Partage 36 Harris 37 Team 37 Totals 37 Till Half: 1-25 44,0% 37 Till Half: 1-25 44,0% 37 Till Half: 1-25 44,0% 37 Till Half: 1-29 45,7% 38 Half: 1-29 45,7% 39 Half: 1-29 45,7% 39 Half: 1-29 45,7% 39 Half: 1-29 45,7% 30 Half: 1-29 45,7	2nd 2nd 2nd 2nd 2nd	Total FG-FGA 3-9 1-3 7-11 1-6 7-15 0-0 0-4 0-1 1-2 20-51 half: 9-half: 1-half: 8-t, Norma: None. #1	FG-FGA 1-4 0-2 0-0 0-0 3-5 0-0 0-3 0-0 0-3 0-0 4-14 -26 34.6 -7 14.3 -14 57.1	2-4 0-0 4-5 4-8 3-4 1-2 0-0 0-0 0-0 14-23	Off 0 2 0 2 3 0 1 0 2 3 13	Def 3 3 7 2 0 0 1 0 6 22 0-51 4-14	Tot 3 5 7 4 3 0 2 0 2 9 35	1 1 3 4 3 1 3 2 2 2	9 2 18 6 20 1 0 0	1 1 2 0 1 2 1 1 2	1 3 2 2 3 1 4 2 2	0 0 0 1 0 0 0 0	0 0 3 1 1 0 1 0 1	35 25 33 20 35 5 25 14 8 200 200 200 200
Jas Player 30 Jessica Thomas 30 Michelle Woods 30 Keyona Hayes 32 Emese Hof 32 Adrienne Motley 32 Adrienne Motley 33 Adrienne Motley 34 Adrienne Motley 35 Khalis Pratig 36 Laura Cornelius 35 Khalis Pratig 36 Total 37 Total 37 Total 37 Total 37 Total 38 Total	2nd 2nd 2nd 2nd 2nd 2nd 1st	Total FG-FGA 3-9 1-3 7-11 1-6 7-15 0-0 0-4 1-2 20-51 half: 9-1 half: 8-2, Norma: None. #1 e (334) 2nd 3rd 3rd	FG-FGA 1-4 0-2 0-0 0-0 3-5 0-0 0-3 0-0 0-0 4-14 4-14 57.1 3ones 6/16 Miar	2-4 0-0 4-5 4-8 3-4 1-2 0-0 0-0 0-0 14-23 1% Gan % Gan ni-None.	Off 0 2 0 2 3 0 1 0 2 3 13	Def 3 3 7 2 0 0 1 0 6 22 0-51 4-14 4-23	Tot 3 5 7 4 3 0 2 0 2 9 35 35 7 4 3 6 6 6 6 6 6 6 6 6 6 6 6 7 8 7 8 8 8 8 8	1 1 3 4 3 1 3 2 2 2 20 20 6% 6%	9 2 18 6 20 1 0 0 2 2 58	1 1 2 0 1 2 1 1 2 1	1 3 2 2 3 1 4 2 2 1 21	0 0 0 1 0 0 0 0 0	0 0 3 1 1 0 1 0 1 7	35 25 33 200 35 5 5 25 144 8 200 0eadba
sz Player sz Player sz Player sz Jessica Thomas sz Kerker sz Kerke	2nd 2nd 2nd 2nd dano	Total FG-FGA 3-9 1-3 7-11 1-6 7-15 0-0 0-4 0-1 1-2 20-51 half: 9-1 half: 8-2, Norma: None. #1	FG-FGA 1-4 0-2 0-0 0-0 3-5 0-0 0-3 0-0 0-0 4-14 -26 34.6 -7 14.3 14.5	2-4 0-0 4-5 4-8 3-4 1-2 0-0 0-0 0-0 14-23 % Gan % Gan mi-None.	Off 0 2 0 2 3 0 1 0 2 2 3 13 ne: 2 2 ne: 1	Def 3 3 7 2 0 0 1 0 6 22 0-51 4-14	Tot 3 5 7 4 3 0 2 0 2 9 35 35 7 4 3 6 6 6 6 6 6 6 6 6 6 6 6 7 8 7 8 8 8 8 8	1 1 3 4 3 1 3 2 2 2 2 20 .2%	9 2 18 6 20 1 0 0 2	1 1 2 0 1 2 1 1 2 1 1	1 3 2 2 3 1 4 2 2 1 21	0 0 0 1 0 0 0 0 0	0 0 3 1 1 0 1 0 1 7	Deadba

#1	7/17 Miami 57 • 18	-3, 6	-2												
			Total	3-Ptr		Reb	oun	ds							
	Player		FG-FGA	FG-FGA	FT-FTA	Off	Def	Tot	PF	TP	Α	то	Blk	Stl	Min
20	Kevona Haves	f	3-10	1-2	0-0	3	4	7	0	7	1	3	1	1	25
21	Emese Hof	c	0-2	0-0	0-0	0	2	2	1	0	1	2	0	0	15
03	lessica Thomas	g	4-13	2-7	4-4	0	7	7	2	14	4	4	0	0	36
10	Michelle Woods	9	0-2	0-1	0-0	1	6	7	4	0	2	1	0	0	18
23	Adrienne Motlev	g	6-14	1-5	4-4	2	4	6	1	17	1	1	0	2	37
00	Kevanna Harris	,	1-1	0-0	1-1	0	0	0	2	3	0	0	1	0	6
01	Laura Cornelius		1-7	1-3	0-0	1	1	2	2	3	2	2	0	1	24
22	Zada Williams		0-0	0-0	0-0	0	0	0	0	0	0	0	0	0	2
25	Khaila Prather		2-2	0-0	0-0	0	2	2	1	4	0	1	0	0	14
30	Erykah Davenport Team		4-7	0-0	1-3	1 2	6	7	1	9	0	3	1	1	23
	Totals		21-58	5-18	10-12			44	14	57	11	17	3	5	200
	Player		Total FG-FGA	3-Ptr FG-FGA	ET.ETA		oun								Min
						Off	Der	Tot	PF	TP	A	TO	Blk		
04	Hannah Young	f	1-9	1-6	1-2	Off 1	8	9	1	TP 4	1	0	Blk 0	0	30
04 11	Hannah Young Regan Magarity	f f	1-9 4-8					9	1 2	4 11				0	
				1-6	1-2	1	8 1 5	9 5 7	1 2 2	4 11 5	1 0 3	0 5 2	0	0 1	30 28 28
11	Regan Magarity Dominique Powell Vanessa Panousis	f	4-8 2-7 2-12	1-6 2-3 0-0 1-6	1-2 1-2 1-2 3-3	1 4 2 0	8 1 5 4	9 5 7 4	1 2 2 5	4 11 5 8	1 0 3 0	0 5 2 3	0 0 1	0 1 1 0	30 28 28 31
11 40	Regan Magarity Dominique Powell Vanessa Panousis Chanette Hicks	f	4-8 2-7 2-12 2-3	1-6 2-3 0-0 1-6 0-0	1-2 1-2 1-2 3-3 1-2	1 4 2 0 0	8 1 5 4 2	9 5 7 4 2	1 2 2 5 4	4 11 5 8 5	1 0 3 0 3	0 5 2 3 2	0 0 1 0 2	0 1 1 0 3	30 28 28 31 32
11 40 05 12 02	Regan Magarity Dominique Powell Vanessa Panousis Chanette Hicks Sidney Cook	f f g	4-8 2-7 2-12 2-3 4-10	1-6 2-3 0-0 1-6 0-0 0-3	1-2 1-2 1-2 3-3 1-2 0-0	1 4 2 0 0	8 1 5 4 2	9 5 7 4 2 4	1 2 2 5 4	4 11 5 8 5 8	1 0 3 0 3 0	0 5 2 3 2	0 0 1 0 2	0 1 1 0 3	30 28 28 31 32 22
11 40 05 12 02 22	Regan Magarity Dominique Powell Vanessa Panousis Chanette Hicks Sidney Cook Alana Gilmer	f f g	4-8 2-7 2-12 2-3 4-10 0-1	1-6 2-3 0-0 1-6 0-0 0-3 0-0	1-2 1-2 1-2 3-3 1-2 0-0 0-0	1 4 2 0 0 1	8 1 5 4 2 3 0	9 5 7 4 2 4 0	1 2 2 5 4 1	4 11 5 8 5 8 0	1 0 3 0 3 0 0	0 5 2 3 2 0 0	0 0 1 0 2 1 0	0 1 1 0 3 1	30 28 28 31 32 22
11 40 05 12 02 22 23	Regan Magarity Dominique Powell Vanessa Panousis Chanette Hicks Sidney Cook Alana Gilmer Rachel Camp	f f g	4-8 2-7 2-12 2-3 4-10 0-1 1-3	1-6 2-3 0-0 1-6 0-0 0-3 0-0 0-1	1-2 1-2 1-2 3-3 1-2 0-0 0-0 2-4	1 4 2 0 0 1 0	8 1 5 4 2 3 0	9 5 7 4 2 4 0 1	1 2 2 5 4 1 0 2	4 11 5 8 5 8 0 4	1 0 3 0 3 0 0 0	0 5 2 3 2 0 0	0 0 1 0 2 1 0 0	0 1 1 0 3 1 0 0	30 28 28 31 32 22 1
11 40 05 12 02 22 23	Regan Magarity Dominique Powell Vanessa Panousis Chanette Hicks Sidney Cook Alana Gilmer Rachel Camp Samantha Hill	f f g	4-8 2-7 2-12 2-3 4-10 0-1	1-6 2-3 0-0 1-6 0-0 0-3 0-0	1-2 1-2 1-2 3-3 1-2 0-0 0-0	1 4 2 0 0 1 0 0	8 1 5 4 2 3 0 1	9 5 7 4 2 4 0 1	1 2 2 5 4 1	4 11 5 8 5 8 0	1 0 3 0 3 0 0	0 5 2 3 2 0 0 1	0 0 1 0 2 1 0	0 1 1 0 3 1	30 28 28 31 32 22
11 40 05 12 02 22 23	Regan Magarity Dominique Powell Vanessa Panousis Chanette Hicks Sidney Cook Alana Gilmer Rachel Camp Samantha Hill Team	f f g	4-8 2-7 2-12 2-3 4-10 0-1 1-3 0-4	1-6 2-3 0-0 1-6 0-0 0-3 0-0 0-1 0-2	1-2 1-2 1-2 3-3 1-2 0-0 0-0 2-4 0-2	1 4 2 0 0 1 0 0 0	8 1 5 4 2 3 0 1 0 3	9 5 7 4 2 4 0 1 0 3	1 2 2 5 4 1 0 2 3	4 11 5 8 5 8 0 4 0	1 0 3 0 3 0 0 0	0 5 2 3 2 0 0 1 0	0 0 1 0 2 1 0 0 2	0 1 1 0 3 1 0 0	30 28 28 31 32 22 1 13 15
11 40 05 12 02 22 23 25 FG 3FG	Regan Magarity Dominique Powell Vanessa Panousis Chanette Hicks Sidney Cook Alana Gilmer Rachel Camp Samantha Hill Team 7-totals % 1st Half: 9-29 31,00 % 1st Half: 9-10 20,00 % 1st Half: 3-8 37.5%	f f g g g	4-8 2-7 2-12 2-3 4-10 0-1 1-3 0-4 16-57 1 half: 7 5 half: 2 5 half: 6	1-6 2-3 0-0 1-6 0-0 0-3 0-0 0-1 0-2 4-21 28 25.0 11 18.2 -9 66.7	1-2 1-2 1-2 3-3 1-2 0-0 0-0 2-4 0-2 9-17	1 4 2 0 0 1 0 0 0	8 1 5 4 2 3 0 1 0 3 27 6-57 4-21	9 5 7 4 2 4 0 1 0 3 35 19	1 2 2 5 4 1 0 2 3	4 11 5 8 5 8 0 4	1 0 3 0 3 0 0 0	0 5 2 3 2 0 0 1	0 0 1 0 2 1 0 0	0 1 1 0 3 1 0 0 1	30 28 28 31 32 22 1 13 15
11 40 05 12 02 22 23 25 FG 3FG FI Offici Atte	Regan Magarity Dominique Powell Vanessa Panousis Chanette Hicks Sidney Cook Alana Gilmer Rachel Camp Samantha Hill Team Totals % ist Half: 9-29 31.09 % ist Half: 2-10 20.09 % ist Half: 3-8 37.59 ciaks: Joseph Vaszily, Weslenhical fools: \$417/17 Mamindal fools: \$417/17 M	f f g g g g G 2nd 6 2nd 6 2nd 6 2nd None.	4-8 2-7 2-12 2-3 4-10 0-1 1-3 0-4 16-57 5 half: 2 5 half: 6 6, Rachelli	1-6 2-3 0-0 1-6 0-0 0-3 0-0 0-1 0-2 4-21 2-8 25.0 11 18.2 -9 66.7	1-2 1-2 1-2 3-3 1-2 0-0 0-0 2-4 0-2 9-17 9-17 % Gan	1 4 2 0 0 1 0 0 0 0 8	8 1 5 4 2 3 0 1 0 3 27 6-57 4-21	9 5 7 4 2 4 0 1 0 3 35 19	1 2 2 5 4 1 0 2 3	4 11 5 8 5 8 0 4 0	1 0 3 0 3 0 0 0	0 5 2 3 2 0 0 1 0	0 0 1 0 2 1 0 0 2	0 1 1 0 3 1 0 0 1	30 28 28 31 32 22 1 13 15 200 Deadbal
11 40 05 12 02 22 23 25 FG 3FG FI Offici Atte	Regan Magarity Dominique Powell Vanessa Panousis Chanette Hicks Sidney Cook Alana Gilmer Rachel Camp Samantha Hill Team Totals 5% 1st Half: 9-29 31,00 % 1st Half: 1-20 20,09 % 1st Half: 3-8 37,59 % 1st Half: 3-8 37,57 mindane:: 1447/17 Mamindane:: 1447	f f g g g g g g g g g g g g g g g g g g	4-8 2-7 2-12 2-3 4-10 0-1 1-3 0-4 16-57 5 half: 2 5 half: 2 6 half: 2 7 half: 2 7 half: 2 8 half: 2	1-6 2-3 0-0 1-6 0-0 0-3 0-0 0-1 0-2 4-21 4-21 18.2 -9 66.7 s Jones ech-None	1-2 1-2 1-2 3-3 1-2 0-0 0-0 2-4 0-2 9-17 1% Gan 9% Gan	1 4 2 0 0 1 0 0 0 0 8	8 1 5 4 2 3 0 1 0 3 27 6-57 4-21 9-17	9 5 7 4 2 4 0 1 0 3 3 35 19 52	1 2 2 5 4 1 0 2 3 20 1.1%	4 11 5 8 5 8 0 4 0	1 0 3 0 3 0 0 0 0 0	0 5 2 3 2 0 0 1 0 1 14	0 0 1 0 2 1 0 0 2 2	0 1 1 0 3 1 0 0 1	30 28 28 31 32 22 1 13 15 200 Deadbal
11 40 05 12 02 22 23 25 FG 3FG FI Officed Atte	Regan Magarity Dominique Powell Vanessa Panousis Chanette Hicks Sidney Cook Alana Gilmer Rachel Camp Samantha Hill Team Totals % 1st Half: 2-10 20.09 % 1st Half: 2-10 20.09 % 1st Half: 2-10 31.09 inicial Foots # 27/17 Miamindance: 1447 rore by periods	f f f g g g g g g g g g g g g g g g g g	4-8 2-7 2-12 2-3 4-10 0-1 1-3 0-4 16-57 1 half: 2 1 half: 6 1, Rachelli Virginia T	1-6 2-3 0-0 1-6 0-0 0-3 0-0 0-1 0-2 4-21 28 25.0 11 18.2 -9 66.7 2 Jones ech-None	1-2 1-2 1-2 3-3 1-2 0-0 0-0 2-4 0-2 9-17 % Gan 9-1% Gan	1 4 2 0 0 1 0 0 0 0 8	8 1 5 4 2 3 0 1 0 3 27 6-57 4-21 9-17	9 5 7 4 2 4 0 1 0 3 3 35 19 52	1 2 2 5 4 1 0 2 3 20 1.1% 1.0%	4 11 5 8 8 5 8 0 4 0 45	1 0 3 0 0 0 0 0 0	0 5 2 3 2 2 0 0 1 1 0 1 1 1 4	0 0 1 0 2 1 0 0 2 2 6	0 1 1 0 3 1 0 0 1 7	30 28 28 31 32 22 1 13 15 200 Deadbal sebound 7
11 40 05 12 02 22 23 25 FG 3FG FI Officed Atte	Regan Magarity Dominique Powell Vanessa Panousis Chanette Hicks Sidney Cook Alana Gilmer Rachel Camp Samantha Hill Team Totals 5% 1st Half: 9-29 31,00 % 1st Half: 1-20 20,09 % 1st Half: 3-8 37,59 % 1st Half: 3-8 37,57 mindane:: 1447/17 Mamindane:: 1447	f f g g g g g g g g g g g g g g g g g g	4-8 2-7 2-12 2-3 4-10 0-1 1-3 0-4 16-57 5 half: 2 5 half: 2 6 half: 2 7 half: 2 7 half: 2 8 half: 2	1-6 2-3 0-0 1-6 0-0 0-3 0-0 0-1 0-2 4-21 4-21 18.2 -9 66.7 s Jones ech-None	1-2 1-2 1-2 3-3 1-2 0-0 0-0 2-4 0-2 9-17 1% Gan 9% Gan	1 4 2 0 0 1 0 0 0 0 8	8 1 5 4 2 3 0 1 0 3 27 6-57 4-21 9-17	9 5 7 4 2 4 0 1 0 3 3 35 19 52	1 2 2 5 4 1 0 2 3 20 1.1%	4 11 5 8 5 8 0 4 0	1 0 3 0 0 0 0 0 7	0 5 2 3 2 0 0 1 0 1 14	0 0 1 0 2 1 0 0 2 2 6	0 1 1 0 3 1 0 0 0 1 7	30 28 28 31 32 22 1 13 15 200 Deadbal

	racuse 57 • 16-6, 6-														
Эуі	racuse 57 • 10-0, 0-	3 AC	Total	3-Ptr		Reb	oun	ds							
	Player		FG-FGA	FG-FGA	FT-FTA	Off	Def '	Tot	PF	TP	А	то	Blk	Stil	Min
	Isahella Slim	f	1-2	1-2	0-0	0	4	4	0	3	0	0	0	1	17
	Briana Day	c	3-6	0-0	0-0	3	4	7	5	6	0	1	1	2	22
	Alexis Peterson		5-15	0-2	6-8	0	3	3	3	16	3	5	0	4	32
	Brianna Butler	9	3-19	3-14	0-0	0	4	4	2	9	2	3	0	1	33
20	Brittney Sykes		3-9	0-4	2-4	2	3	5	1	8	0	2	0	3	32
03	Julia Chandler		0-2	0-1	0-0	0	0	0	0	0	0	0	0	0	5
04	Maggie Morrison		0-2	0-1	0-0	0	0	0	0	0	0	0	0	0	6
11	Cornelia Fondren		3-10	0-0	4-4	4	3	7	1	10	3	2	0	1	26
22	Taylor Ford		0-3	0-3	0-0	0	2	2	1	0	0	1	0	1	14
55	Bria Day		2-2	0-0	1-2	3	2	5	0	5	0	0	0	0	13
	Team					6	1	7				1			
	Totals		20-70	4-27	13-18	18	26	44	13	57	8	15	1	13	200
	6% 1st Half: 11-35 31.49 6% 1st Half: 3-15 20.09 6% 1st Half: 5-6 83.39	6 2nd	i half: 9 i half: 1 i half: 8	-12 8.3	3% Gar	ne: 2 ne: 4 ne: 1	1-27	14	.8%						Peadball ebounds 2
FT	% 1st Half: 3-15 20.09	6 2nd	i half: i i half: 8	-12 8.3 I-12 66.3	3% Gar	ne: 4	I-27 3-18	72	.8%						ebounds
#1	6 % 1st Half: 3-15 20.09 6 % 1st Half: 5-6 83.39 6/17 Miami 51 • 18	6 2nd	thaif: 1 thaif: 8 -3 ACC Total	-12 8.3 I-12 66.3 3-Ptr	3% Gar 7% Gar	ne: 4 ne: 1 Reb	1-27 3-18 ouni	14 72 ds	.8% .2%	трІ	A	то	Blk	R	ebounds
#1	% 1st Half: 3-15 20.09 % 1st Half: 5-6 83.3% 6/17 Miami 51 • 18 - Player	6 2nd 6 2nd -4, 6	half: 1 half: 8 -3 ACC Total FG-FGA	-12 8.: -12 66.: -13 66.: 3-Ptr FG-FGA	3% Gar 7% Gar	ne: 4 ne: 1 Reb	0uni Def	14 72 ds Tot	.8% .2%			TO 5		Sti	ebounds 2
#1	6 % 1st Half: 3-15 20.09 6 % 1st Half: 5-6 83.39 6/17 Miami 51 • 18	6 2nd 6 2nd -4, 6	thaif: 1 thaif: 8 -3 ACC Total	-12 8.3 I-12 66.3 3-Ptr	3% Gar 7% Gar	ne: 4 ne: 1 Reb	0uni 0uni 0ef	14 72 ds Tot 2	.8% .2%	4	A 2	5	Blk 0	R	ebounds 2
#1 #2 20 21	% 1st Half: 3-15 20.09 % 1st Half: 5-6 83.39 6/17 Miami 51 • 18 - Player Keyona Hayes	6 2nd 6 2nd -4, 6	half: 1 half: 8 -3 ACC Total FG-FGA 2-8	3-Ptr FG-FGA	FT-FTA	Reb	0uni Def	14 72 ds Tot	.8% .2% PF 2		2		0	Sti 0	ebounds 2 Min 24
#1 20 21	9% 1st Half: 3-15 20.09 1% 1st Half: 5-6 83.39 6/17 Miami 51 ● 18- Player Keyona Hayes Emese Hof	6 2nd 6 2nd -4, 6	half: 1 half: 8 -3 ACC Total FG-FGA 2-8 2-7	3-Ptr FG-FGA 0-1 0-0	6% Gar 67% Gar 67% Gar 67% Gar 67% Gar 67% Gar 67% Gar 67% Gar 67% Gar	Reb Off I	0uni 0uni 2 5	14 72 ds Tot 2 7	.8% .2% PF 2 4	4	2	5 2	0	Stl 0	Min 24
#1 #2 20 21 03 10	% 1st Half: 3-15 20.09 % 1st Half: 5-6 83.39 6/17 Miami 51 • 18- Player Keyona Hayes Emese Hof Jessica Thomas	6 2nd 6 2nd -4, 6	-3 ACC Total FG-FGA 2-8 2-7 2-8	3-Ptr FG-FGA 0-1 0-0 1-5	FT-FTA 0-0 2-4 0-0	Reb Off I	0uni Def 2 5	14 72 ds Tot 2 7	.8% .2% PF 2 4 2	4 6 5	2 0 2	5 2 4	0 1 0	Sti 0 0 2	Min 24 18 34
#1 20 21 03 10 23	% 1st Half: 3-15 20.09 % 1st Half: 5-6 83.39 6/17 Miami 51 • 18- Player Keyona Hayes Emese Hof Jessica Thomas Michelle Woods	6 2nd 6 2nd -4, 6	-3 ACC Total FG-FGA 2-8 2-7 2-8 3-7	3-Ptr FG-FGA 0-1 0-0 1-5 0-4	FT-FTA 0-0 2-4 0-0 2-2	Reb Off I 0 2 0	0uni 0ef 2 5 5	14 72 ds Tot 2 7 5 6	.8% .2% PF 2 4 2	4 6 5 8	2 0 2	5 2 4 5	0 1 0	Sti 0 0 2 0	Min 24 18 34 33
#1 20 21 03 10 23 00 01	1% 1st Haff: 3-15 20.09 % 1st Haff: 5-6 83.39 6/17 Miami 51 • 18- Player Keyona Hayes Emese Hof Jessica Thomas Michelle Woods Adrienne Motley Keyanna Harris Laura Cornelius	6 2nd 6 2nd -4, 6	Total FG-FGA 2-8 2-7 2-8 3-7 6-15 1-3 2-3	3-Ptr FG-FGA 0-1 0-0 1-5 0-4 2-7 0-0 2-3	63% Gar FT-FTA 0-0 2-4 0-0 2-2 2-2 0-0 2-2	Reb Off I 0 2 0 1 1 2	0uni 0ef 2 5 5 5 3	14 72 ds Tot 2 7 5 6 4 3 2	PF 2 4 2 1 4 0 2	4 6 5 8 16 2 8	2 0 2 1 4 0 2	5 2 4 5 3 0 3	0 1 0 0 0 0	Stl 0 0 2 0 0 1 0 0	Min 24 18 34 33 36 12 18
#1 20 21 03 10 23 00 01	1% 1st Haff: 3-15 20.09 % 1st Haff: 5-6 83.39 6/17 Miami 51 • 18- Player Keyona Hayes Emese Hof Jessica Thomas Michelle Woods Adrienne Motley Keyanna Harris	6 2nd 6 2nd -4, 6	Total FG-FGA 2-8 2-7 2-8 3-7 6-15 1-3	3-Ptr FG-FGA 0-1 0-0 1-5 0-4 2-7 0-0	FT-FTA 0-0 2-4 0-0 2-2 2-2 0-0	Reb Off I 0 2 0 1 1	0uni 0ef 2 5 5 5 3	14 72 ds Tot 2 7 5 6 4	PF 2 4 2 1 4 0	4 6 5 8 16 2	2 0 2 1 4	5 2 4 5 3	0 1 0 0 0	Stl 0 0 2 0 0 1	Min 24 18 34 33 36 12 18 3
#10 20 21 03 10 23 00 01 25	1% 1st Haff: 3-15 20.09 % 1st Haff: 5-6 83.39 6/17 Miami 51 • 18- Player Keyona Hayes Emese Hof Jessica Thomas Michelle Woods Adrienne Motley Keyanna Harris Laura Cornelius	6 2nd 6 2nd -4, 6	Total FG-FGA 2-8 2-7 2-8 3-7 6-15 1-3 2-3	3-Ptr FG-FGA 0-1 0-0 1-5 0-4 2-7 0-0 2-3	63% Gar FT-FTA 0-0 2-4 0-0 2-2 2-2 0-0 2-2	Reb Off I 0 2 0 1 1 2 1 0	ound Def 2 5 5 5 5 1 1 8	14 72 ds Tot 2 7 5 6 4 3 2 1 8	PF 2 4 2 1 4 0 2	4 6 5 8 16 2 8	2 0 2 1 4 0 2	5 2 4 5 3 0 3	0 1 0 0 0 0	Stl 0 0 2 0 0 1 0 0	Min 24 18 34 33 36 12 18
#1 20 21 03 10 23 00 01 25 30	% ist Half: 3-15 20,09 % ist Half: 5-6 83.39 % fold 17 Miami 51 • 18-Player Keyona Hayes Emese Hof Jessica Thomas Michelle Woods Adrienne Motley Keyanna Harris Laura Cornelius Khaila Prather	6 2nd 6 2nd -4, 6	Total FG-FGA 2-8 2-7 2-8 3-7 6-15 1-3 2-3 0-0	3-Ptr FG-FGA 0-1 0-0 1-5 0-4 2-7 0-0 2-3 0-0 0-0	FT-FTA 0-0 2-4 0-0 2-2 2-2 0-0 2-2 0-0	Reb Off I 0 2 0 1 1 2 1 0	0uni 0uni 0uni 2 5 5 5 3 1 1 1 8 4	14 72 1s Tot 2 7 5 6 4 3 2 1 8 5	PF 2 4 2 1 4 0 2 1 1	4 6 5 8 16 2 8 0 2	2 0 2 1 4 0 2 0	5 2 4 5 3 0 3	0 1 0 0 0 0	Sti 0 0 0 2 0 0 0 0 0 0 0 0	Min 24 18 34 33 36 12 18 3 22
#10 20 21 03 10 23 00 01 25 30 FG FT Office	% 1st Hair 3-15 20.09 6/17 Miami 51 • 18 Player 19 19 19 19 19 19 19 19 19 19 19 19 19 1	f c 2nd 6 2n	## description of the control of the	-12 8.3 -12 66.3 3-Ptr FG-FGA 0-1 0-0 1-5 0-4 2-7 0-0 2-3 0-0 0-0 5-20 1-10 30.6 1-10 80.6	9% Gar FT-FTA 0-0 2-4 0-0 2-2 2-2 0-0 0-0 8-10 8-10	Reb Off I 0 2 0 1 1 2 1 0 0	0uni 0uni 0uni 0ef 2 5 5 5 5 3 1 1 1 8 4 35	14 72 ds Tot 2 7 5 6 4 3 2 1 8 5 43	PF 2 4 2 1 4 0 2 1 1 1 17 .5% .0%	4 6 5 8 16 2 8 0 2	2 0 2 1 4 0 2 0	5 2 4 5 3 0 3 0 3	0 1 0 0 0 0 0	Stl 0 0 0 2 0 0 0 0 0 0 0 3	Min 24 18 34 33 36 12 18 3
#1 20 21 03 10 23 00 01 25 30 FG 3FG FT Office Technology	% 1st Hair 3-15 20.09 (f.17 Miami 51 - 18-0	f c 9 9 9 9 6 2ntreato, . #16/	### ### ##############################	3-Ptr FG-FGA 0-1 0-0 1-5 0-4 2-7 0-0 0-0 1-5-20 30.8 1-10 80.6 thell-None.	FT-FTA 0-0 2-4 0-0 2-2 2-2 0-0 0-0 8-10 8-10 6Gar	Reb Off I 0 2 0 1 1 2 1 0 0 1 1 8	0uni 0uni 0uni 0ef 2 5 5 5 5 3 1 1 1 8 4 35	14 72 ds Tot 2 7 5 6 4 3 2 1 8 5 43	PF 2 4 2 1 4 0 2 1 1 1 17 .5% .0%	4 6 5 8 16 2 8 0 2	2 0 2 1 4 0 2 0 0	5 2 4 5 3 0 3 0 3 1 26	0 1 0 0 0 0 0 0 0 1	Stil 0 0 2 0 0 0 1 0 0 0 0 1 R	Min 24 18 34 33 36 12 18 3 22 200 Deadball ebounds
#1 20 21 03 10 23 00 01 25 30 FG 3FG FT Office Technology	'% ist Meil' 3-15 20,00 6/17 Miami 51 • 18 Player Keyona Hayes Emese Hof Jessica Thomas Michelle Woods Adrienne Motley Keyanan Harris Laura Cornelius Khalle Prather Toam Totals (% ist Meil' 2-10 20,00 % ist Meil' 2-10 20,00 ists: Bunck Merik, Kerpe Noisel State Meil' 2-10 20,00 ists: Bunck Merik, Kerpe Noisel State Meil' 2-10 20,00 ists: State Merik, Kerpe Noisel State Meil' 2-10 20,00 ists: State Merik, Kerpe Noisel State Meil' 2-10 20,00 ists: State Merik, Kerpe Noisel State Meil' 2-10 20,00 ists: State Merik, Kerpe Noisel State Meil' 2-10 20,00 ists: State Merik, Kerpe Noisel State Meil' 2-10 20,00 ists: State Merik, Kerpe Noisel State Meil' 2-10 20,00 ists: State Merik, Kerpe Noisel State Meil' 2-10 20,00 ists: State Merik, Kerpe Noisel State Meil' 2-10 20,00 ists: State Merik, Kerpe Noisel State Meil' 2-10 20,00 ists: State Meil' 2-10 20,00	f c 9 9 9 9 6 2ntreato, . #16/	## description of the control of the	-12 8.3 -12 66.3 3-Ptr FG-FGA 0-1 0-0 1-5 0-4 2-7 0-0 2-3 0-0 0-0 5-20 80.6 -10 80.6 theli-None.	9% Gar FT-FTA 0-0 2-4 0-0 2-2 2-2 0-0 0-0 8-10 8-10	Reb Off I 0 2 0 1 1 1 0 0 0 1 1 8	0uni 0uni 0uni 0ef 2 5 5 5 5 3 1 1 1 8 4 35	14 72 ds Tot 2 7 5 6 4 3 2 1 8 5 43 3 6 43 8 8 8 8 8 8 8 8 8 8 8 8 8 8 8 8 8 8	PF 2 4 2 1 4 0 2 1 1 1 17 .5% .0%	4 6 5 8 16 2 8 0 2	2 0 2 1 4 0 2 0 0	5 2 4 5 3 0 3 0 3 1 26	0 1 0 0 0 0 0 0 0 1	Stl 0 0 0 0 1 0 0 0 0 3 1 R	Min 24 18 34 33 36 12 18 3 22 200 Deadball ebounds

Official Basketball Box #16/20 Miami vs Bosto 02/04/16 7:05 p.m. at	n Co	llege												
#16/20 Miami 67 • 19	4. 7	-3 ACC												
		Total	3-Ptr		Reb	ound	1s							
## Plaver		FG-FGA	FG-FGA	FT-FTA	Off	Def :	Tot	PF	TP	А	TO	Blk	Sti	Min
20 Kevona Haves	f	5-9	0-0	1-1	0	2	2	2	11	1	3	0	- 2	24
21 Emese Hof	c	2-6	0-0	2-4	1	1	2	4	6	0	1	1	2	15
3 lessica Thomas	9	3-9	0-4	8-9	0	6	6	0	14	3	1	0	1	33
o Michelle Woods	9	1-4	1-2	2-2	0	0	0	3	5	1	1	0	4	18
23 Adrienne Motlev	9	4-12	2-5	3-4	0	0	0	1	13	1	2	0	1	34
o Kevanna Harris		1-5	0-2	0-0	0	2	2	1	2	1	0	1	2	11
1 Laura Cornelius		2-7	2-4	0-0	ō	0	0	2	6	1	0	0	2	31
22 Zada Williams		0-1	0-0	0-0	ō	2	2	0	0	0	1	0	0	4
s Khaila Prather		1-1	0-0	0-0	1	1	2	1	2	0	2	2	ō	7
30 Ervkah Davenport		3-4	0-0	2-2	1	8	9	3	8	1	2	1	2	23
Team		,			7	o	7	-			1		_	
Totals		22-58	5-17	18-22	10	22		17	67	9	14	5	16	200
FG % 1st Half: 8-27 29.69 8FG % 1st Half: 2-8 25.09 FT % 1st Half: 9-9 100.0 Boston College 62 • 13	2ni	half: 9	3-9 33.3 -13 69.2	% Gan	ne: 2 ne: 5 ne: 1	5-17	37. 29. 81.	4%						Deadbai ebound 1
Boston College 62 • 13	-9, 1	Total	3-Ptr		0-6	nun								
Discourse			FG-FGA	l				PF	TP		то	DII.	StI	Min
Player Alexa Coulombe	f	3-4	0-0	2-2	1	4	5	1	8	2	3	1	0	22
Mariella Fasoula		7-15	0-0	5-5	2	4	6	3	19	2	0	1	0	32
11 Nicole Boudreau	9	3-5	2-2	0-0	0	4	4	1	8	3	0	3	2	31
Martina Mosetti	9	1-4	0-0	0-0	0	1	1	4	2	2	6	1	2	24
23 Kelly Hughes	9	4-14	1-5	3-3	0	6	6	1	12	õ	1	1	ñ	34
1 Stephanie Jones	9	0-2	0-2	2-4	0	1	1	3	2	1	4	1	0	16
io Ella Awobaio		3-4	0-0	0-0	2	3	5	3	6	1	1	0	1	15
14 Kailev Edwards		1-1	0-0	0-0	0	0	0	2	2	0	2	0	1	16
22 Emilee Dalev		0-1	0-0	2-2	0	1	1	0	5	0	2	0	1	2
12 Katie Ouandt		0-2	0-0	1-2	0	1	1	2	1	0	0	0	1	8
Team			- 0		4	4	8	_	-1				-	-
Totals		22-52	3-9	15-18	9	29		20	62	11	19	8	8	200
FG % 1st Half: 12-25 48.09 SFG % 1st Half: 2-5 40.09 FT % 1st Half: 3-4 75.09 officials: Maj Forsberg, Mark Hallen Hal	2ni 2ni rdcas	i half: 1. de, Mark	l-4 25.0 2-14 85.7 Resch	9% Gan 9% Gan	ne: 2 ne: ne: 1	3-9	33.	3%						Deadbai ebound 2
ttendance: 406		2nd 3n		Total				In	O	T .	2nd	Fa	ıst	
#16/20 Miami	13	14 20		67		Point	s	Paint	T/		hano	e Bre	aak	Bench
Boston College	21	8 1		62		UM BC		24 34	11		12		2	18 13
ast FG - UM 4th-00:32, BC 4th-00 aroest lead - UM by 9 3rd-01:57.		0 1st-01:	39.						ore ti			15.		

Official Basketball Box S Duke vs #16/20 Miami 02/07/16 1:00 p.m. at E														
Duke 53 • 17-8, 6-5 ACC	-													
	_	Total	3-Ptr		Pol	houn	de							
## Plaver			FG-FGA			Def		PF	TP		то	nu.	Stl	Min
	f	6-12	n-n	6-9	1	4	5	5	18	0	1	2	5u	34
		3-10	1-2	2-2	2	3	5	3	9	2	2	3	2	31
30 Amber Henson 03 Angela Salvadores	С	1-8	0-3	1-2	1	4	5	2	3	3	1	0	1	28
15 Kvra Lambert	9	0-5	0-3	0-0	0	1	1	3	0	2	2	0	0	28
	9	4-14	2-6	6-7	2	5	7	4	16	1	3	0	2	37
	q	0-0	0-0	0-0	0	0	0	1	10	0	0	0	0	3/
12 Mercedes Riggs 13 Crystal Primm		3-9	0-0	1-2	2	3	5	3	7	0	0	0	2	26
14 Faith Suggs		0-2	0-0	0-2	1	4	5	1	0	0	2	0	0	5
34 Lynee Belton		0-2	0-2	0-2	1	1	2	1	0	0	1	0	0	5
35 Frin Mathias		0-0	0-0	0-0	0	0	0	0	0	0	1	1	0	5
Team		0-1	0-0	0-0	5	1	6	U	U	U	1	1	U	- 3
Totals	_	17-61	3-15	16-24	15	26	41	23	53	8	13	6	0	200
		1							22	0	13	О	-	
FG % 1st Half: 4-33 12.1% 3FG % 1st Half: 0-9 0.0% FT % 1st Half: 3-8 37.5% #16/20 Miami 61 • 20-4	2nd 2nd	half: 13	-6 50.0	1% Gar	ne: 1 ne: ne: 1	3-15	20	1.9% 1.0% i.7%						Deadball sebounds 3
#16/20 Miami 61 • 20-4	+, 8	Total	3-Ptr		Pol	houn	de							
## Plaver			FG-FGA	FT-FTA				PF	TP	Α	то	Blk	StI	Min
20 Kevona Haves	f	5-6	0-0	3-6	4	3	7	2	13	2	2	0	2	31
30 Erykah Davenport	c	1-5	0-0	4-4	3	12	15	4	6	1	3	1	0	22
03 Jessica Thomas	g	4-10	4-7	1-2	1	4	5	2	13	4	ō	Ô	0	38
10 Michelle Woods	9	0-3	0-2	0-0	0	2	2	4	0	1	1	0	0	15
23 Adrienne Motley	9	6-18	3-9	6-9	1	ñ	1	1	21	1	ż	1	2	34
oo Kevanna Harris	- 7	0-1	0-0	0-0	0	3	3	1	0	0	0	0	0	10
01 Laura Cornelius		1-3	1-3	0-0	1	4	5	Ô	3	3	4	0	0	23
21 Emese Hof		1-5	0-0	1-6	1	5	6	4	3	2	2	1	0	18
25 Khaila Prather		1-2	0-0	0-0	0	0	0	2	2	0	1	1	1	9
Team					3	1	4			Ť	2	-	-	
Totals		19-53	8-21	15-27	14	34	48	20	61	14	17	4	5	200
FG % 1st Half: 8-23 34.8% 3FG % 1st Half: 5-10 50.0% FT % 1st Half: 6-12 50.0% Officials: Eric Brewton, Bryan Bru- cethnical fouls: Duke-None. #16, kttendance: 1293	2nd 2nd inett	i half: 9 e, Daryl H	11 27.3 15 60.0 umphrey	% Gar	ne: 1 ne: ne: 1	8-21	38	.8% I.1% I.6%						Deadball ebounds 6
Score by periods	1st	2nd 3re	I ath I	Total				In	Off		2nd	Fa	st	
Duke	9	2 25		53		Point	s	Paint	T/C	0	hance	Bro	ak	Bench
	15	12 17	17	61		DU		20 18	12		15 16	1		7
Last FG - DU 4th-00:07, UM 4th-01:1 Largest lead - DU by 2 1st-09:09, UN DU led for 00:14. UM led for 36:03. C	by I								core tie					

Miami Combined Team Statistics (as of Feb 07, 2016) All games

L

W

W

51-57

67-62

61-53

745

406

1293

	R	ECORD:			٥١	/ERA	LL	Н	OME		ΑV	WAY	,		NEU	ΓRA	۸L					
	Al	LL GAMES				20-4			12-2			7-1			1-	-1		_				
	C	ONFERENC	Œ			8-3			4-2			4-1			0-	-0						
	N	ON-CONFE	RENC	Œ		12-1			8-0		:	3-0			1-	-1						
					Tota		3-Poir		F-Thro			Rebou	ınds									
##	Player	gp-gs				- '	3fg-fga	3fg%		ft%	off	def	tot	avg		dq	а			stl	pts	avg
23	Adrienne Motley	24-24			149-324	.460		.368	55-72	.764	45	41	86	3.6	33	0	62	38	1	36	395	16.5
03	Jessica Thomas	24-24			101-264		44-133	.331	38-55	.691	8	78	86	3.6	32	0	85	43		40	284	11.8
20	Keyona Hayes	24-24			99-191	.518	3-13	.231	28-43	.651	55	88	143	6.0	44	0	40	41		33	229	9.5
21	Emese Hof	24-12	442	18.4	82-150	.547	0-0	.000	31-55	.564	60	78	138	5.8	62	1	21	41	25	20	195	8.1
10	Michelle Woods	24-24	610	25.4	54-163	.331	24-91	.264	20-25	.800	17	84	101	4.2	52	0	71	53	7	28	152	6.3
01	Laura Cornelius	24-0	544	22.7	53-130	.408	39-89	.438	6-6	1.000	11	44	55	2.3	38	0	68	41	0	19	151	6.3
30	Erykah Davenpor	t 24-12	412	17.2	61-120	.508	0-0	.000	26-49	.531	43	88	131	5.5	55	1	11	34	16	21	148	6.2
05	Nigia Greene	8-0	102	12.8	10-40	.250	6-27	.222	3-6	.500	1	8	9	1.1	2	0	3	5	0	7	29	3.6
00	Keyanna Harris	24-0	275	11.5	25-69	.362	1-16	.063	18-27	.667	20	28	48	2.0	37	0	17	24	5	17	69	2.9
25	Khaila Prather	24-0		11.3		.333	0-0	.000	14-28	.500	31	40	71	3.0	35	0	4	28	5	7	54	2.3
22	Zada Williams	16-0	81			.440	0-0	.000	5-13	.385	16	13	29	1.8	10	0	4	4	1	4	27	1.7
	Team	,,,,,									64	49	113				•	18	•			
	Total	24	4800		665-1536	433	159-483	329	244-379	.644	371		1010	42 1	400	2	386		70	232	1733	72.2
	Opponents	24	4800		517-1377		115-377		241-374	.644			868			-					1390	57.9
	оррополю	21	1000		017 1077	.070	110 011	.000	211 07 1	.011	200	0,0	000	00.2	001		200	101	70	170	1000	01.0
TF	AM STATISTICS			UM	OF)P			Date	0	ppone	nt						(Scor	· P		Att.
	CORING			733	13			_	11/13/15		RIGH		TF				W		80-6			034
Р	oints per game			72.2	57	.9			11/15/15		ETHUI			IAN			W		55-4°			718
S	coring margin		+′	14.3		-			11/17/15		Old D						W		61-3			576
	ELD GOALS-ATT		665-1		517-13				11/21/15	at	Loyol	a Chi	cago				W		77-5	0		221
	ield goal pct			433		75			11/23/15		Charl						W		77-7			720
_	POINT FG-ATT		159-		115-3				11/27/15		ILWAL						W		77-3			631
	-point FG pct	ama	•	329 6.6	.3	J5 8			11/29/15		SALI						W		86-5			570
	-pt FG made per ga REE THROWS-ATT		244-		241-3			٨	12/02/15		LINOI		TE				W		73-6			910 616
	ree throw pct			644		1 4 44			12/04/15 12/06/15		OPPIN MASS						W		78-5 84-5			616 556
	-Throws made per	game		10.2	10			@	12/19/15		WASS : #4/4						L VV		81-8			789
	BOUNDS	J		010	8	68			12/20/15		India	•					W		89-7			367
R	lebounds per game)		12.1	36	5.2		•	12/22/15	FI							W		83-5			650
	lebounding margin			+5.9		-		*	12/30/15	N	C STA	TE					W		73-4			857
_	SSISTS			386		68		*	01/03/16	at	Virgin	ia					L		56-7			656
	ssists per game			16.1	11			*	01/07/16		TTSB	-	ł				W		79-5			629
	JRNOVERS			370	4:			*	01/10/16		Clem						W		83-4			733
	urnovers per game urnover margin	;		15.4 +3.4	18	0.0		*	01/14/16		AKE F		-				W		71-6			606 704
	umover margin .ssist/turnover ratio		7	1.0	٢	.6		*	01/17/16 01/24/16		North 14/13 F			TATE			W		76-6 58-6			761 313
	EALS			232		75		*	01/24/16		ا کا رائا Virgin			IAIE			L W		50-0 57-4			313 447
	toals nor game			0.7		3			00/04/40	01	viigili	וטר	J1 1				٧٧		51 -4			741 715

338 337 364

9.7

70

2.9

351

15128

14-1081

7.3

79

3.3

15676

8-1565

2-1578

1390

Steals per game

Blocks per game

Home games-Avg/Game

Neutral site-Avg/Game

ATTENDANCE

BLOCKS

Opponents

DUKE

02/01/16

* 02/04/16

* 02/07/16

SYRACUSE

at Boston College

Score by Periods 2nd 3rd 4th Totals Miami 409 439 464 421 1733

^{* =} Conference game % = Miami Thanksgiving Classic (Coral Gables, Fla.)
^ = Big Ten/ACC Challenge

^{@ =} Florida Sunshine Classic (Winter Park, Fla.)

Miami Combined Team Statistics (as of Feb 07, 2016) **Conference games**

RECORD:	OVERALL	HOME	AWAY	NEUTRAL
ALL GAMES	8-3	4-2	4-1	0-0
CONFERENCE	8-3	4-2	4-1	0-0
NON-CONFERENCE	0-0	0-0	0-0	0-0

					Total		3-Poi	nt	F-Thro	W		Rebou	ınds									
##	Player	gp-gs	min	avg	fg-fga	fg%	3fg-fga	3fg%	ft-fta	ft%	off	def	tot	avg	pf	dq	а	to	blk	stl	pts	avg
23	Adrienne Motley	11-11	344	31.3	56-147	.381	21-58	.362	40-50	.800	14	20	34	3.1	20	0	21	19	1	15	173	15.7
03	Jessica Thomas	11-11	369	33.5	41-119	.345	22-66	.333	24-31	.774	3	45	48	4.4	12	0	39	25	0	13	128	11.6
20	Keyona Hayes	11-11	278	25.3	49-85	.576	2-7	.286	22-32	.688	21	37	58	5.3	22	0	15	26	3	16	122	11.1
01	Laura Cornelius	11-0	274	24.9	27-64	.422	21-43	.488	6-6	1.000	7	23	30	2.7	19	0	30	23	0	10	81	7.4
21	Emese Hof	11-10	207	18.8	28-63	.444	0-0	.000	10-25	.400	19	33	52	4.7	32	0	8	22	11	6	66	6.0
30	Erykah Davenport	11-1	190	17.3	21-43	.488	0-0	.000	18-29	.621	19	47	66	6.0	30	1	6	19	5	8	60	5.5
10	Michelle Woods	11-11	259	23.5	19-55	.345	5-27	.185	8-8	1.000	8	32	40	3.6	29	0	24	29	2	13	51	4.6
25	Khaila Prather	11-0	125	11.4	9-24	.375	0-0	.000	4-8	.500	11	15	26	2.4	17	0	2	14	3	3	22	2.0
00	Keyanna Harris	11-0	113	10.3	8-24	.333	1-4	.250	3-5	.600	8	14	22	2.0	13	0	7	10	3	10	20	1.8
22	Zada Williams	8-0	41	5.1	3-9	.333	0-0	.000	3-8	.375	4	8	12	1.5	9	0	0	2	1	2	9	1.1
	Team										29	26	55					11				
	Total	11	2200		261-633	.412	72-205	.351	138-202	.683	143	300	443	40.3	203	1	152	200	29	96	732	66.5
	Opponents	11	2200		231-632	.366	40-164	.244	129-205	.629	139	261	400	36.4	200	-	127	197	41	97	631	57.4

TEAM STATISTICS	UM	OPP
SCORING	732	631
Points per game	66.5	57.4
Scoring margin	+9.2	-
FIELD GOALS-ATT	261-633	231-632
Field goal pct	.412	.366
3 POINT FG-ATT	72-205	40-164
3-point FG pct	.351	.244
3-pt FG made per game	6.5	3.6
FREE THROWS-ATT	138-202	129-205
Free throw pct	.683	.629
F-Throws made per game	12.5	11.7
REBOUNDS	443	400
Rebounds per game	40.3	36.4
Rebounding margin	+3.9	-
ASSISTS	152	127
Assists per game	13.8	11.5
TURNOVERS	200	197
Turnovers per game	18.2	17.9
Turnover margin	-0.3	-
Assist/turnover ratio	0.8	0.6
STEALS	96	97
Steals per game	8.7	8.8
BLOCKS	29	41
Blocks per game	2.6	3.7
ATTENDANCE	6443	9003
Home games-Avg/Game	6-1074	5-1801
Neutral site-Avg/Game	-	0-0

Score by Periods	1st	2nd	3rd	4th	<u>Totals</u>
Miami	172	193	188	179	732
Opponents	142	146	171	172	631

	Date	Opponent		Score	Att.
*	12/30/15	NC STATE	W	73-44	857
*	01/03/16	at Virginia	L	56-76	3656
*	01/07/16	PITTSBURGH	W	79-55	629
*	01/10/16	at Clemson	W	83-49	733
*	01/14/16	WAKE FOREST	W	71-60	606
*	01/17/16	at North Carolina	W	76-61	2761
*	01/24/16	#14/13 FLORIDA STATE	L	58-69	2313
*	01/28/16	at Virginia Tech	W	57-45	1447
*	02/01/16	SYRACUSE	L	51-57	745
*	02/04/16	at Boston College	W	67-62	406
*	02/07/16	DUKE	W	61-53	1293

^{* =} Conference game
% = Miami Thanksgiving Classic (Coral Gables, Fla.)
^ = Big Ten/ACC Challenge
@ = Florida Sunshine Classic (Winter Park, Fla.)

Miami Player High/Low Analysis (as of Feb 07, 2016) All games

Miami - INDIVIDUAL GAME HIGHS

Points	26		Emese Hof vs Indiana (12/20/15)
Tomes	24		Adrienne Motley vs #4/4 Baylor (12/19/15)
	24		Adrienne Motley vs Illinois (12/02/15)
	22		Keyona Hayes vs Wake Forest (01/14/16)
	22		Adrienne Motley at Charlotte (11/23/15)
	22		Adrienne Motley at Old Dominion (11/17/15)
Field Goals Made	11		Adrienne Motley vs Illinois (12/02/15)
ricia dodis ridac	10		Emese Hof vs Indiana (12/20/15)
	10		Adrienne Motley at Old Dominion (11/17/15)
Field Goal Att.	18		Adrienne Motley vs Duke (02/07/16)
i leiu Goal Att.	18		Adrienne Motley at North Carolina (01/17/16)
	18		Adrienne Motley vs Illinois (12/02/15)
FG Pct (min 5 made)	1.000	(7-7)	Keyona Hayes vs Pittsburgh (01/07/16)
1 G FCC (IIIII 3 IIIade)	1.000	(6-6)	
			Emese Hof at Loyola Chicago (11/21/15)
2 Doint FC Made	1.000	(5-5)	Emese Hof at North Carolina (01/17/16)
3-Point FG Made	6		Laura Cornelius vs NC State (12/30/15)
	5		Laura Cornelius at Clemson (01/10/16)
2 Daint FC Att	5		Adrienne Motley vs #4/4 Baylor (12/19/15)
3-Point FG Att.	10		Jessica Thomas at North Carolina (01/17/16)
2 Pt FC Pet (***; 2 *** de)	10	((()	Michelle Woods vs Bethune-Cookman (11/15/15)
3-Pt FG Pct (min 2 made)	1.000	(6-6)	Laura Cornelius vs NC State (12/30/15)
	1.000	(4-4)	Adrienne Motley vs Pittsburgh (01/07/16)
	1.000	(2-2)	Jessica Thomas vs La Salle (11/29/15)
	1.000	(2-2)	Laura Cornelius vs Milwaukee (11/27/15)
Free Throws Made	8		Jessica Thomas at Boston College (02/04/16)
	7		Adrienne Motley at North Carolina (01/17/16)
Free Throw Att.	9		Adrienne Motley vs Duke (02/07/16)
	9		Jessica Thomas at Boston College (02/04/16)
FT Pct (min 3 made)	1.000	(4-4)	Erykah Davenport vs Duke (02/07/16)
	1.000	(4-4)	Jessica Thomas at Virginia Tech (01/28/16)
	1.000	(4-4)	Adrienne Motley at Virginia Tech (01/28/16)
	1.000	(4-4)	Adrienne Motley at Clemson (01/10/16)
	1.000	(4-4)	Keyanna Harris vs FIU (12/22/15)
	1.000	(4-4)	Emese Hof vs La Salle (11/29/15)
	1.000	(3-3)	Adrienne Motley vs La Salle (11/29/15)
Rebounds	15		Erykah Davenport vs Duke (02/07/16)
	15		Emese Hof at Charlotte (11/23/15)
Assists	9		Michelle Woods vs Pittsburgh (01/07/16)
	7		Laura Cornelius at North Carolina (01/17/16)
	7		Jessica Thomas at Clemson (01/10/16)
	7		Michelle Woods vs Wright State (11/13/15)
Steals	5		Jessica Thomas vs Illinois (12/02/15)
	4		Michelle Woods at Boston College (02/04/16)
	4		Emese Hof vs La Salle (11/29/15)
	4		Erykah Davenport vs La Salle (11/29/15)
	4		Jessica Thomas vs Milwaukee (11/27/15)
Blocked Shots	5		Erykah Davenport at Loyola Chicago (11/21/15)
	4		Emese Hof vs Pittsburgh (01/07/16)
Turnovers	7		Michelle Woods vs Illinois (12/02/15)
	5		Michelle Woods vs Syracuse (02/01/16)
	5		Keyona Hayes vs Syracuse (02/01/16)
	5		Michelle Woods vs Wake Forest (01/14/16)
	5		Michelle Woods vs Pittsburgh (01/07/16)

	5	Jessica Thomas at Virginia (01/03/16)
Fouls	5	Erykah Davenport at Virginia (01/03/16)
	5	Emese Hof vs Illinois (12/02/15)
Minutes	38	Jessica Thomas vs Duke (02/07/16)
	37	Adrienne Motley at Virginia Tech (01/28/16)
	37	Jessica Thomas vs Wake Forest (01/14/16)
	37	Jessica Thomas vs Illinois (12/02/15)
	36	Adrienne Motley vs Syracuse (02/01/16)
	36	Jessica Thomas at Virginia Tech (01/28/16)
	36	Adrienne Motley vs Illinois (12/02/15)

Miami Team High/Low Analysis (as of Feb 07, 2016) All games

Miami - TEAM GAME HIGHS

POINTS	89		vs Indiana (12/20/15)
	86		LA SALLE (11/29/15)
	84		UMASS LOWELL (12/06/15)
	83		at Clemson (01/10/16)
	83		FIU (12/22/15)
FIELD GOALS MADE	37		vs Indiana (12/20/15)
	36		UMASS LOWELL (12/06/15)
FIELD GOAL ATTEMPTS	79		WRIGHT STATE (11/13/15)
	75		MILWAUKEE (11/27/15)
FIELD GOAL PERCENTAGE	.525	(31-59)	PITTSBURGH (01/07/16)
	.516	(33-64)	LA SALLE (11/29/15)
3 PT FIELD GOALS MADE	12	(at Clemson (01/10/16)
	12		WRIGHT STATE (11/13/15)
3 PT FG ATTEMPTS	28		at North Carolina (01/17/16)
	27		COPPIN STATE (12/04/15)
	27		WRIGHT STATE (11/13/15)
3 PT FG PERCENTAGE	.615	(8-13)	PITTSBURGH (01/07/16)
	.583	(7-12)	LA SALLE (11/29/15)
FREE THROWS MADE	18	,	at Boston College (02/04/16)
	17		at Clemson (01/10/16)
FREE THROW ATTEMPTS	27		DUKE (02/07/16)
	27		at Clemson (01/10/16)
FREE THROW PERCENTAGE	1.000	(2-2)	WRIGHT STATE (11/13/15)
	.875	(7-8)	at North Carolina (01/17/16)
REBOUNDS	52	,	at Old Dominion (11/17/15)
	51		FIU (12/22/15)
	51		MILWAUKEE (11/27/15)
ASSISTS	22		UMASS LOWELL (12/06/15)
	21		at North Carolina (01/17/16)
STEALS	18		LA SALLE (11/29/15)
	16		at Boston College (02/04/16)
BLOCKED SHOTS	8		at Loyola Chicago (11/21/15)
	5		at Boston College (02/04/16)
	5		PITTSBURGH (01/07/16)
	5		ILLINOIS (12/02/15)
TURNOVERS	28		at Virginia (01/03/16)
	26		SYRACUSE (02/01/16)
FOULS	24		WAKE FOREST (01/14/16)
	21		vs #4/4 Baylor (12/19/15)
	21		at Old Dominion (11/17/15)

Miami Season Schedule/Results & Leaders (as of Feb 07, 2016) All games

RECORD:	OVERALL	HOME	AWAY	NEUTRAL
ALL GAMES	20-4	12-2	7-1	1-1
CONFERENCE	8-3	4-2	4-1	0-0
NON-CONFERENCE	12-1	8-0	3-0	1-1

Date	Opponent		Score		Att.	High Points	High Rebounds
11/13/15	WRIGHT STATE	W	80-67		4034	(17)Jessica Thomas	(9)Keyona Hayes
11/15/15	BETHUNE-COOKMAN	W	55-47		718	(17)Michelle Woods	(11)Keyona Hayes
11/17/15	at Old Dominion	W	61-35		2576	(22)Adrienne Motley	(9)Erykah Davenport
11/21/15	at Loyola Chicago	W	77-50		221	(17)Jessica Thomas	(9)Erykah Davenport
						(17)Adrienne Motley	
11/23/15	at Charlotte	W	77-70		720	(22)Adrienne Motley	(15)Emese Hof
11/27/15	%MILWAUKEE	W	77-38		631	(17)Adrienne Motley	(7)Emese Hof
							(7)Keyona Hayes
11/29/15	%LA SALLE	W	86-58		570	(17)Michelle Woods	(7)Adrienne Motley
							(7)Michelle Woods
12/02/15	^ILLINOIS	W	73-64		910	(24)Adrienne Motley	(8)Michelle Woods
12/04/15	COPPIN STATE	W	78-59		616	(16)Jessica Thomas	(9)Keyona Hayes
12/06/15	UMASS LOWELL	W	84-53		556	(18)Adrienne Motley	(8)Khaila Prather
12/19/15	@vs #4/4 Baylor		81-88	L	1789	(24)Adrienne Motley	(5)Keyona Hayes
12/20/15	@vs Indiana	W	89-75		1367	(26)Emese Hof	(14)Emese Hof
12/22/15	FIU	W	83-55		650	(19)Adrienne Motley	(10)Michelle Woods
12/30/15	*NC STATE	W	73-44		857	(20)Laura Cornelius	(7)Keyona Hayes
01/03/16	*at Virginia		56-76	L	3656	(12)Jessica Thomas	(5)Erykah Davenport
							(5)Keyona Hayes
01/07/16	*PITTSBURGH	W	79-55		629	(20)Adrienne Motley	(9)Michelle Woods
01/10/16	*at Clemson	W	83-49		733	(18)Adrienne Motley	(5)Emese Hof
01/14/16	*WAKE FOREST	W	71-60		606	(22)Keyona Hayes	(6)Keyona Hayes
01/17/16	*at North Carolina	W	76-61		2761	(20)Adrienne Motley	(8)Laura Cornelius
01/24/16	*#14/13 FLORIDA STATE		58-69	L	2313	(20)Adrienne Motley	(7)Keyona Hayes
01/28/16	*at Virginia Tech	W	57-45		1447	(17)Adrienne Motley	(7)Keyona Hayes
							(7)Jessica Thomas
							(7)Michelle Woods
02/01/16	*SYRACUSE		51-57	L	745	(16)Adrienne Motley	(8)Erykah Davenport
02/04/16	*at Boston College	W	67-62		406	(14)Jessica Thomas	(9)Erykah Davenport
02/07/16	*DUKE	W	61-53		1293	(21)Adrienne Motley	(15)Erykah Davenport

^{* =} Conference game

Attendance Summary	Games	Attend	Avg/Game
Home	14	15128	1081
Away	8	12520	1565
Neutral	2	3156	1578
Total	24	30804	1284

^{% =} Miami Thanksgiving Classic (Coral Gables, Fla.)
^ = Big Ten/ACC Challenge
@ = Florida Sunshine Classic (Winter Park, Fla.)

Miami Team Game-by-Game (as of Feb 07, 2016) All games

TEAM STATISTICS

				Total	ĺ	3-Point	ers	Free thr	ows		Rebou	ınds								
Opponent	Date	Score		fg-fga	pct	3fg-fga	pct	ft-fta	pct	off	def	tot	avg	pf	а	t/o	blk	stl	pts	avg
WRIGHT STATE	11/13/15	80-67	W	33-79	.418	12-27	.444	2-2	1.000	16	26	42	42.0	9	20	9	2	6	80	80.0
BETHUNE-COOKMAN	11/15/15	55-47	W	21-58	.362	7-26	.269	6-12	.500	21	22	43	42.5	16	15	14	1	7	55	67.5
at Old Dominion	11/17/15	61-35	W	26-68	.382	4-21	.190	5-10	.500	19	33	52	45.7	21	15	12	2	11	61	65.3
at Loyola Chicago	11/21/15	77-50	W	32-73	.438	6-24	.250	7-12	.583	15	31	46	45.8	19	19	12	8	10	77	68.2
at Charlotte	11/23/15	77-70	W	31-69	.449	5-19	.263	10-17	.588	19	28	47	46.0	16	16	13	1	9	77	70.0
MILWAUKEE	11/27/15	77-38	W	33-75	.440	5-18	.278	6-13	.462	21	30	51	46.8	16	17	10	4	15	77	71.2
LA SALLE	11/29/15	86-58	W	33-64	.516	7-12	.583	13-20	.650	17	24	41	46.0	9	19	19	4	18	86	73.3
ILLINOIS	12/02/15	73-64	W	30-67	.448	4-19	.211	9-11	.818	15	24	39	45.1	16	20	18	5	12	73	73.2
COPPIN STATE	12/04/15	78-59	W	29-65	.446	6-27	.222	14-23	.609	17	27	44	45.0	19	19	20	3	11	78	73.8
UMASS LOWELL	12/06/15	84-53	W	36-73	.493	5-19	.263	7-15	.467	18	21	39	44.4	8	22	8	4	13	84	74.8
vs #4/4 Baylor	12/19/15	81-88	L	31-65	.477	11-22	.500	8-14	.571	9	19	28	42.9	21	15	14	2	8	81	75.4
vs Indiana	12/20/15	89-75	W	37-73	.507	8-23	.348	7-10	.700	15	29	44	43.0	16	17	12	3	10	89	76.5
FIU	12/22/15	83-55	W	32-74	.432	7-21	.333	12-18	.667	26	25	51	43.6	11	20	9	2	6	83	77.0
NC STATE	12/30/15	73-44	W	25-57	.439	9-17	.529	14-21	.667	13	32	45	43.7	18	12	13	1	7	73	76.7
at Virginia	01/03/16	56-76	L	21-54	.389	3-14	.214	11-17	.647	14	25	39	43.4	20	11	28	1	9	56	75.3
PITTSBURGH	01/07/16	79-55	W	31-59	.525	8-13	.615	9-17	.529	14	32	46	43.6	18	18	23	5	12	79	75.6
at Clemson	01/10/16	83-49	W	27-55	.491	12-23	.522	17-27	.630	9	20	29	42.7	16	18	12	2	12	83	76.0
WAKE FOREST	01/14/16	71-60	W	26-64	.406	4-20	.200	15-18	.833	21	18	39	42.5	24	16	18	4	13	71	75.7
at North Carolina	01/17/16	76-61	W	30-72	.417	9-28	.321	7-8	.875	17	26	43	42.5	19	21	11	1	7	76	75.7
#14/13 FLORIDA STATE	01/24/16	58-69	L	20-51	.392	4-14	.286	14-23	.609	13	22	35	42.2	20	11	21	1	7	58	74.8
at Virginia Tech	01/28/16	57-45	W	21-58	.362	5-18	.278	10-12	.833	10	34	44	42.2	14	11	17	3	5	57	74.0
SYRACUSE	02/01/16	51-57	L	19-52	.365	5-20	.250	8-10	.800	8	35	43	42.3	17	11	26	2	3	51	73.0
at Boston College	02/04/16	67-62	W	22-58	.379	5-17	.294	18-22	.818	10	22	32	41.8	17	9	14	5	16	67	72.7
DUKE	02/07/16	61-53	W	19-53	.358	8-21	.381	15-27	.556	14	34	48	42.1	20	14	17	4	5	61	72.2
Miami		1733		665-1536	.433	159-483	.329	244-379	.644	371	639	1010	42.1	400	386	370	70	232	1733	72.2
Opponents		1390		517-1377	.375	115-377	.305	241-374	.644	290	578	868	36.2	381	268	451	79	175	1390	57.9

Games played: 24 Points/game: 72.2 FG Pct: 43.3 3FG Pct: 32.9 FT Pct: 64.4 Rebounds/game: 42.1 Assists/game: 16.1 Turnovers/game: 15.4 Assist/turnover ratio: 1.0 Steals/game: 9.7 Blocks/game: 2.9