

### 2017-18 @CANESWBB GAME NOTES

Miami Athletics Communications • 5821 San Amaro Drive • Coral Gables, FL 33146 • HurricaneSports.com Assistant Director of Communications: Alex Schwartz • Email: alexschwartz@miami.edu • Phone: 609-802-3674/305-284-3249 Twitter: @CanesWBB | Instagram: @CanesWBB | Facebook: /CanesWBB

#### CENTURY MARK

Miami was one of two (2) ACC teams to score 100 points in a conference game last year, its most ever in an ACC outing.

Three (3) of Miami's nine returners missed time this fall due to injury: Laura Cornelius, Emese Hof and Khaila Prather.

Following the 2016-17 campaign, Katie Meier's contract was extended three (3) years, through the 2023-24 season.

#### **UNFAMILIAR FOES**

The Hurricanes are set to play four (4) teams this year they have not previously met: Vermont (11/12), Colorado (11/18), Alabama State (12/15) and Sacramento State (12/19).

#### DOUBLE-DIGIT W'S

Miami, Duke and Florida State are the only schools with **10**-plus ACC victories in at least five of the past seven seasons.

#### BACK IN THE 305

Beatrice Mompremier, espnW HoopGurlz's No. 11 recruit in 2015, transferred to Miami after two seasons at Baylor.

Miami has recorded **20**-plus wins in seven of the past eight 20 seasons after doing so once in the prior 16 years.

The Hurricanes are ranked in the preseason USA TODAY Coaches Poll for the second year in a row, placing No. **24**.

#### CONSISTENT CANES

With a 159-68 record since the start of the 2010-11 season, Miami is tied with North Carolina for the third-most wins of any team that has been in the ACC for that entire stretch.

#### **2017-18 SCHEDULE**

DATE	ODDONENT	TIME/SCODE (TIV)
DATE OCT. 31	OPPONENT NOVA SOUTHEASTERN (EXHIB.)	TIME/SCORE (TV)
NOV. 10	FIU	7 p.m. (ACCN Extra) 6 p.m. (ACCN Extra)
NOV. 10	VERMONT	2 p.m. (ACCN Extra)
Nov. 18	at Colorado	3 p.m. (Pac-12 Plus)
NOV. 10	NEW ORLEANS	11 a.m. (ACCN Extra)
NOV. 24	MAINE^	TBA (ACCN Extra)
NOV. 26	KENNESAW STATE/MARYLAND^	TBA (ACCN Extra)
NOV. 30	MICHIGAN STATE!	7 p.m. (ACCN Extra)
DEC. 3	ST. JOHN'S	1 p.m. (ACCN Extra)
DEC. 10	KENTUCKY	1 p.m. (ACCN Extra)
DEC. 15	ALABAMA STATE	7 p.m. (ACCN Extra)
Dec. 19	vs. Sacramento State%	6 p.m. (FloHoops)
Dec. 20	vs. Western Michigan%	6 p.m. (FloHoops)
<b>DEC. 28</b>	BETHUNE-COOKMAN	7 p.m. (ACCN Extra)
DEC. 31	DUKE*	12:30 p.m. (RSN)
Jan. 4	at Notre Dame*	7 p.m. (ACCN Extra)
JAN. 7	WAKE FOREST*	12 p.m. (ACCN Extra)
Jan. 11	at Florida State*	7 p.m. (RSN)
Jan. 14	at Clemson*	2 p.m. (ACCN Extra)
JAN. 18	SYRACUSE*	7 p.m. (RSN)
Jan. 21	at Boston College*	1 p.m. (ACCN Extra)
JAN. 25	LOUISVILLE*	11 a.m. (ACCN Extra)
Jan. 28	at Virginia Tech*	2 p.m. (ACCN Extra)
Feb. 4	at North Carolina*	2 p.m. (ACCN Extra)
FEB. 8	NC STATE*	7 p.m. (ACCN Extra)
FEB. 11 FEB. 15	FLORIDA STATE* PITTSBURGH*	4 p.m. (ESPN2) 7 p.m. (ACCN Extra)
Feb. 18	at Virginia*	12:30 p.m. (RSN)
Feb. 22	at Georgia Tech*	7 p.m. (RSN)
Feb. 25	VIRGINIA TECH*	4 p.m. (ACCN Extra)
100.25	THOMA ILCH	T p.iii. (Accid Extra)

BOLD CAPS - home game, played at the Watsco Center in Coral Gables, Fla.

[#/#] - Miami's Associated Press Poll/USA TODAY Coaches Poll rankings

- ACC game

- Miami Thanksgiving Tournament (Coral Gables, Fla.)

! - Big Ten/ACC Challenge (Coral Gables, Fla.)

% - Puerto Rico Classic (San Juan, Puerto Rico)

All times Eastern and subject to change

### EXHIBITION OCT. 31, 2017 • 7 P.M. ET • CORAL GABLES, FLA.



#### MIAMI HURRICANES

**Head Coach:** Katie Meier (Duke, 1989 [B.A.], 1990 [M.A.]) **Record at UM:** 231-152 (13th season), **Career Record:** 307-197 (17th season)



#### Nova Southeastern Sharks

Head Coach: LeAnn Freeland (Southern Indiana, 1997) Record at NSU: 137-50 (seventh season), Career Record: 226-85 (11th season)

The Hurricanes and Sharks have never met in the regular season, but have squared off in exhibition games multiple times. In the most recent such meeting, Miami logged an 83-53 home victory on Nov. 4, 2015.

#### **BROADCAST INFORMATION**

ACC Network Extra • Play-by-Play: Kyle Sielaff • Color: Megan Perry | http://es.pn/2iK2q8T WVUM 90.5 FM • Carson Coudriet | Maxwell Trink | WVUM.org

#### **NEWS & NOTES**

#### CHANGING OF THE GUARDS

Miami's four most experienced guards last year will not be playing in 2017-18, as Adrienne Motley and Jessica Thomas graduated, Nigia Greene transferred for her fifth year and Laura Cornelius is injured. The lone returning guard is Neydja Petithomme, who has played in seven games at Miami, while Shaneese Bailey and Sarah Mortensen are returning guard/forwards. Miami's freshman class includes four guards and a guard/forward.

#### FLORIDA-GEORGIA LINE

Of Miami's six newcomers, two are from Florida and two are from Georgia. Overall, eight of the Hurricanes' 11 American players hail from either the Sunshine State or the Peach State, with five and three, respectively.

The Hurricanes' top three scorers each of the last two seasons—Keyona Hayes, Adrienne Motley and Jessica Thomas—graduated after the 2016-17 campaign. They combined to average 36.6 points per game last year and 36.5 the prior season. In addition, the trio combined for 194 of a possible 198 starts over the past two years.

Last year was the first time since the 2010-11 campaign the Hurricanes registered at least four top-25 victories in a season and the first time since 2003-04 they won multiple top-25 road games in a campaign. It was also the first time in the ACC era (since 2004-05), Miami logged three ranked wins away from home in a season.

In 26 of 33 games last season, the Hurricanes led their opponent in bench scoring, posting a differential of plus-10 or better 17 times, including at least plus-28 four times. On the season, Miami registered 756 bench points and allowed just 465, good for a margin of plus-291 (8.8 per game). In total, 31.8 percent of the Hurricanes' points came from the bench, while opponents scored only 22.3 percent of points from the bench.

Miami has made the postseason in eight straight seasons, far more than doubling the previous program record (2002-04) and surpassing its total (six) from the prior 16 years. Additionally, the Hurricanes have reached the NCAA Tournament six times in the last seven years after making three appearances in the previous 17 seasons.

The Sharks' leading returning scorer is junior guard Megan Piggott, who posted 9.3 points per game in 2016-17. Picked second in the SSC, Nova Southeastern went 17-12 (12-6 SSC) and made the NCAA Tournament last year.

#### PROJECTED STARTERS

Kevanna Harris 6-0 | F | Sr. Riviera Beach, Fla.

> **Endia Banks** 5-9 | G | Fr. Duluth. Fla.

Sarah Mortensen

Copenhagen, Denmark

6-1 | G/F | So.

**Kelsey Marshall** 



**CAREER HIGHS** Points: 17 Rebounds: 9 Assists: 4

Steals: 5 Blocks: 2 Minutes: 29

**CAREER HIGHS** 

Points: 0 Steals: 0 Rebounds: 0 Blocks: 0 Minutes: 0 Assists: 0

**CAREER HIGHS** Points: 12

Steals: 1 Rebounds: 7 Blocks: 1 Minutes: 20 Assists: 3

**CAREER HIGHS** Points: 0 Rebounds: 0

Steals: 0 Blocks: 0 Minutes: 0

**Erykah Davenport** 6-2 | F/C | Sr. Decatur, Ga.

5-9 | G | Fr.

Davie. Fla.



**CAREER HIGHS** Points: 16 Rebounds: 15 Assists: 2

Assists: 0

Steals: 5 Blocks: 5 Minutes: 34

### Roster Breakdown

MIIMED		ROSTER
NUMER	IL.AL	KUSIEK

NO.	NAME	POS	HT	CL	HOMETOWN / LAST SCHOOL
0	Keyanna Harris	F	6-0	Sr.	Riviera Beach, Fla. / William T. Dwyer
1	Laura Cornelius	G	5-8	Jr.	Groningen, Netherlands / Caland Lyceum
3	Endia Banks	G	5-9	Fr.	Duluth, Ga. / Duluth
4	Shaneese Bailey	G/F	5-9	RSr.	Callahan, Fla. / Florida Atlantic / University Christian School
5	Mykea Gray	G	5-4	Fr.	Upper Marlboro, Md. / National Christian Academy
12	Sarah Mortensen	G/F	6-1	So.	Copenhagen, Denmark / Long Island Luthern (N.Y.)
13	Taylor Mason	G	5-9	Fr.	Decatur, Ga. / Norcross
15	Neydja Petithomme	G	5-8	Sr.	Boca Raton, Fla. / Auburn / Grandview Prep
20	Kelsey Marshall	G	5-9	Fr.	Davie, Fla. / Miami Country Day School
21	Emese Hof	F/C	6-3	Jr.	Utrecht, Netherlands / Caland Lyceum
23	Rebecca Ripley	G/F	6-0	Fr.	Stratham, N.H. / New Hampton School
25	Khaila Prather	F	6-1	Sr.	Upper Marlboro, Md. / Riverdale Baptist
30	Erykah Davenport	F/C	6-2	Sr.	Decatur, Ga. / Tucker
32	Beatrice Mompremier	F	6-4	Jr.	Miami, Fla. / Baylor / Miami Senior
51	Serena-Lynn Geldof	С	6-6	So.	Ostend, Belgium / KA Redingenhof Leuven
AI PHARF	TICAL ROSTER				
NO.	NAME	200	ШΤ	CI	HOMETOWN / LAST SCHOOL

NO.	NAME	POS	HT	CL	HOMETOWN / LAST SCHOOL
4	Shaneese Bailey	G/F	5-9	RSr.	Callahan, Fla. / Florida Atlantic / University Christian School
3	Endia Banks	G	5-9	Fr.	Duluth, Ga. / Duluth
1	Laura Cornelius	G	5-8	Jr.	Groningen, Netherlands / Caland Lycecum
30	Erykah Davenport	F/C	6-2	Sr.	Decatur, Ga. / Tucker
51	Serena-Lynn Geldof	C	6-6	So.	Ostend, Belgium / KA Redingenhof Leuven
5	Mykea Gray	G	5-4	Fr.	Upper Marlboro, Md. / National Christian Academy
0	Keyanna Harris	F	6-0	Sr.	Riviera Beach, Fla. / William T. Dwyer
21	Emese Hof	F/C	6-3	Jr.	Utrecht, Netherlands / Caland Lyceum
20	Kelsey Marshall	G	5-9	Fr.	Davie, Fla. / Miami Country Day School
13	Taylor Mason	G	5-9	Fr.	Decatur, Ga. / Norcross
32	Beatrice Mompremier	F	6-4	Jr.	Miami, Fla. / Baylor / Miami Senior
12	Sarah Mortensen	G/F	6-1	So.	Copenhagen, Denmark / Long Island Luthern (N.Y.)
15	Neydja Petithomme	G	5-8	Sr.	Boca Raton, Fla. / Auburn / Grandview Prep
25	Khaila Prather	F	6-1	Sr.	Upper Marlboro, Md. / Riverdale Baptist
23	Rebecca Ripley	G/F	6-0	Fr.	Stratham, N.H. / New Hampton School

Head Coach: Katie Meier (Duke '89 [B.A] & '90 [M.A.], 13th season)

Assistant Coach: Octavia Blue (Miami '98, sixth season) Assistant Coach: Tia Jackson (Iowa '95, third season)

Assistant Coach: Fitzroy Anthony (Palm Beach Atlantic '08, third season))

Director of Basketball Operations & Special Projects: Margie Gill (Florida '03, fourth season)

Director of Basketball Operations / Coordinator of Recruiting: Lonnette Hall (Cal State Northridge '94, 11th season)

Coordinator of Video Operations: Michael Whalen (Ohio State '16, second season) Assistant Video Coordinator: Jay Carroll (North Carolina '16, first season)

Coordinator of Program & Player Development: Sakellie Daniels (Charlotte '06, first season)

Athletic Trainer: Natalie Fontela (Miami '13, third season)

Strength & Conditioning Coach: Kristin Zdanczewicz (UW-Whitewater '03, first season)

#### RETURNEES (9)

No. 0	Keyanna Harris
No. 1	Laura Cornelius
No. 4	Shaneese Bailey
No. 12	Sarah Mortensen
No. 15	Neydja Petithomme
No. 21	Emese Hof
No. 25	Khaila Prather
No. 30	Erykah Davenport
No. 51	Serena-Lynn Geldof

#### FRESHMEN (5)

No. 3	Endia Banks
No. 5	Mykea Gray
No. 13	Taylor Mason
No. 20	Kelsey Marshall
No. 23	Rebecca Ripley

### **SOPHOMORES (2)**

No. 12	Sarah Mortensen
No. 51	Serena-Lynn Geldof

### JUNIORS

No. 1	Laura Corneliu
No. 21	Emese Hof

Beatrice Mompremier (redshirting as a transfer)

### SENIORS

No. 0	Keyanna Harris
No. 4	Shaneese Bailey (redshi
No. 15	Neydja Petithomme
No. 25	Khaila Prather
No. 30	Erykah Davenport

### **GEOGRAPHIC BREAKDOWN**

#### FLORIDA (5)

LONIDA	(3)
No. 0	Keyanna Harris
No. 4	Shaneese Bailey
No. 15	Neydja Petithomme
No. 20	Kelsey Marshall
No. 32	Beatrice Mompremier

#### GEORGIA (3)

	/· (a)
No. 3	Endia Banks
No. 13	Taylor Mason
No. 30	Erykah Davenport

#### MARYLAND (2)

No. 5	Mykea Gray
No. 25	Khaila Prathe

#### NETHERI ANDS (2)

No. 1	Laura Cornelius
No. 21	Emese Hof

#### BELGIUM (1)

Serena-Lynn Geldof

#### DENMARK (1)

No. 12 Sarah Mortensen

#### **NEW HAMPSHIRE (1)**

No. 23 Rebecca Ripley

### PRONUNCIATION GUIDE

Katie **Meier**: MY-Urr **Sakellie** Daniels: Suh-KELLY Kristin **Zdanczewicz**: Zuh-DAN-Sih-Vich **Shaneese** Bailey: Shuh-NEESE

Beatrice Mompremier (redshirting as a transfer)

**NEWCOMERS (6)** 

Endia Banks

Mykea Gray

Taylor Mason

Kelsey Marshall

Rebecca Ripley

**Endia** Banks: ENN-Dee-Uh **Erykah** Davenport: Erica Mykea Gray: My-KEY-Uh **Keyanna** Harris: Key-AH-Nuh Emese Hof: Uh-MASE-Uh HOFF

Neydja Petithomme: NEE-Zhuh PET-Ee-Home

Khaila Prather: KAY-Luh PRAY-Thur

Beatrice Mompremier: BEE-Uh-Triss MOM-Prih-Meer

No. 3

No. 5

No. 13 No. 20

No. 23

### **PLAYER SPOTLIGHTS**



#O KEYANNA HARRIS SR • F • 6-0 • Riviera Beach, Fla.

	GP-GS	PPG	RPG	APG	MPG
2016-17	33-27	4.8	3.5	1.0	20.1
CAREER	88-27	3.1	2.2	0.7	13.3



#1 LAURA CORNELIUS
JR • G • 5-8 • Groningen, Netherlands

	GP-GS	PPG	RPG	APG	MPG	
2016-17	31-6	8.0	3.3	2.8	25.8	
CAREER	64-6	6.8	2.6	2.7	24.0	



#3 ENDIA BANKS FR • G • 5-9 • Duluth, Ga.

	GP-GS	PPG	RPG	APG	MPG
2016-17	0-0	0-0	0-0	0-0	0-0
CAREER	0-0	0-0	0-0	0-0	0-0



#4 SHANEESE BAILEY RSR • G/F • 5-9 • Callahan, Fla.

	GP-GS	PPG	RPG	APG	MPG
2016-17	33-2	3.3	1.7	0.4	10.1
CAREER	92-35	8.3	3.5	0.6	16.1



#5 MYKEA GRAY
FR • G • 5-4 • Upper Marlboro, Md.

	GP-GS	PPG	RPG	APG	MPG
2016-17	0-0	0-0	0-0	0-0	0-0
CAREER	0-0	0-0	0-0	0-0	0-0



#12 SARAH MORTENSEN SO • G/F • 6-1 • Copenhagen, Denmark

	GP-GS	PPG	RPG	APG	MPG
2016-17	30-0	2.4	1.7	0.4	7.2
CAREER	30-0	2.4	1.7	0.4	7.2



#13 TAYLOR MASON SO • G • 5-9 • Decatur, Ga.

	GP-GS	PPG	RPG	APG	MPG
2016-17	0-0	0-0	0-0	0-0	0-0
CAREER	0-0	0-0	0-0	0-0	0-0



#15 NEYDJA PETITHOMME SR • G • 5-8 • Boca Raton, Fla.

	GP-GS	PPG	RPG	APG	MPG
2016-17	7-0	0.3	0.3	0.4	1.9
CAREER	38-16	4.6	1.8	2.7	18.3



#20 KELSEY MARSHALL SO • G • 5-9 • Davie, Fla.

	GP-GS	PPG	RPG	APG	MPG	
2016-17	0-0	0-0	0-0	0-0	0-0	
CAREER	0-0	0-0	0-0	0-0	0-0	



#21 EMESE HOF
JR • F/C • 6-3 • Utrecht, Netherlands

		GP-GS	PPG	RPG	APG	MPG
2016-	-17	31-3	6.5	4.1	0.8	16.5
CARE	ER	64-15	7.6	4.8	0.8	17.8



FR • G/F • 6-0 • Stratham, N.H.

	GP-GS	PPG	RPG	APG	MPG
2016-17	0-0	0-0	0-0	0-0	0-0
CAREER	0-0	0-0	0-0	0-0	0-0



#25 KHAILA PRATHER
SR • F • 6-1 • Upper Mariboro, Md.

	GP-GS	PPG	RPG	APG	MPG
2016-17	27-0	1.2	2.5	0.0	8.1
CAREER	93-2	1.7	2.8	0.1	10.4



#30 ERYKAH DAVENPORT SR • F/C • 6-2 • Decatur, Ga.

	GP-GS	PPG	RPG	APG	MPG
2016-17	33-30	6.8	4.9	0.4	18.5
CAREER	99-51	5.5	4.6	0.3	16.2



#32 BEATRICE MOMPREMIER JR • F • 6-4 • Miami, Fla.

	GP-GS	PPG	RPG	APG	MPG
2016-17	32-10	8.3	6.5	0.5	14.5
CAREER	70-36	7.7	6.3	0.6	14.7



#51 SERENA-LYNN GELDOF SO • C • 6-6 • Ostend, Belgium

	GP-GS	PPG	RPG	APG	MPG
2016-17	12-0	1.4	1.3	0.0	4.3
CAREER	12-0	1.4	1.3	0.0	4.3



#### **UPCOMING CAREER MILESTONES**

**Shaneese Bailey** is five free throw attempts away from 250 and 16 minutes played from 1,500 . . . **Erykah Davenport** is one game played away from 100, three steals from 100 and eight points from 550 . . . **Keyanna Harris** is six rebounds away from 200 ... **Emese Hof** is 15 points away from 500 ... **Khaila Prather** is three free throw attempts away from 100.

#### **ALL IN THE FAMILY**

Four Hurricanes, three of whom are newcomers, have older brothers who play(ed) college basketball. Kelsey Marshall's brother, Khyle, was a three-year starter at Butler and made the 2011 NCAA title game. Taylor Mason's brother, Nate, is a senior at Minnesota and was a First Team All-Big Ten pick in 2016-17. Beatrice Mompremier's brother, Wadly, is a senior at Arkansas-Little Rock after playing three seasons at Ohio. Sarah Mortensen's brother, Daniel, is a junior at Barry and made the SSC All-Newcomer Team last year after transferring from Wright State. Both of Mortensen's parents also played basketball growing up. In addition to that quartet, four other Miami players have direct relatives who play(ed) basketball, Kevanna Harris' sister, Shamar, played at Lynn, Emese Hof's parents both played and her sister, Roos, is a professional player in the Netherlands. Khaila Prather's father, Craig, was a teammate of David Robinson at Navy and was on the 1986-87 team that went 30-5. Rebecca Ripley's mother, Jen, played at UMass Dartmouth. In total, eight of the 15 Hurricanes have a sibling and/or parent who played basketball in college and/or professionally.

#### **LOCAL FLAVOR**

Miami has four players from South Florida on its roster in Keyanna Harris (Riviera Beach), Kelsey Marshall (Davie), Beatrice Mompremier (Miami) and Neydja Petithomme (Boca Raton). The Hurricanes also have a fifth in-state player in Shaneese Bailey (Callahan).

#### FROM OVERSEAS TO THE U

The Hurricanes have four players on their roster born outside the United States in Laura Cornelius (Netherlands), Serena-Lynn Geldof (Belgium), Emese Hof (Netherlands) and Sarah Mortensen (Denmark).

#### **MAYOR JAMES**

Miami's all-time leading scorer, Tamara James, was elected as the mayor of Dania Beach, Fla., on Nov. 6, 2016. A three-time conference scoring champion and four-time all-conference pick, James scored 2,406 points from 2002-06. A member of the UM Sports Hall of Fame and an ACC Legend, James was a 2006 Women's Basketball News Service Second Team All-American. One of two players in program history to lead the Hurricanes in scoring four times, James was the eighth overall pick in the 2006 WNBA Draft by the Washington Mystics.

#### **TV TIME**

For the third consecutive season, all of Miami's home games are scheduled to be televised. This year, every one of its games—home, away and neutral—will be broadcast live. Miami will have five regular season games on RSN and one on ESPN2.

#### PRESEASON PICKS

Miami was one of seven schools, four of which are in the ACC, with both its men's and women's basketball teams ranked in the preseason USA TODAY Coaches Poll. The others on the list were Baylor, Duke, Louisville, Notre Dame, UCLA and West Virginia.

#### **RECORDS AGAINST 2017-18 OPPONENTS**

OPPONENT	RECORD	STREAK	LAST MEETING
FIU	35-22	W3	12/16/16, W, 69-49, away
Vermont	n/a	n/a	n/a
Colorado	n/a	n/a	n/a
New Orleans	1-0	W1	11/26/84, W, 77-57, neutral
Maine	2-2	W1	12/20/16, W, 76-51, home
Kennesaw State*	1-0	W1	11/12/10, W, 93-39, home
Maryland*	5-10	L2	2/13/14, L, 67-52, home
Michigan State	2-2	W1	12/1/11, W, 76-60, away
St. John's	19-6	W9	11/20/16, W, 62-50, away
Kentucky	1-6	L2	11/11/16, L, 82-66, away
Alabama State	n/a	n/a	n/a
Sacramento State	n/a	n/a	n/a
Western Michigan	2-0	W2	12/29/00, W, 64-51, home
Bethune-Cookman	8-1	W6	11/15/15, W, 55-47, home
Duke	2-14	L2	3/4/17, L, 57-52, neutral (ACCT)
Notre Dame	4-18	L4	1/8/17, L, 67-55, home
Wake Forest	10-8	W2	2/2/17, W, 79-56, away
Florida State	14-41	W1	3/3/17, W, 56-54, neutral (ACCT)
Clemson	10-6	W3	2/12/17, W, 81-57, home
Syracuse	18-9	L2	1/22/17, L, 81-48, away
Boston College	26-17	W3	1/29/17, W, 58-51, home
Louisville	1-3	L3	1/15/17, L, 63-59, away
Virginia Tech	18-7	W12	2/23/17, W, 79-68, away
North Carolina	8-13	W2	1/26/17, W, 100-88, home
NC State	10-10	W2	1/5/17, W, 67-64, away
Pittsburgh	20-9	W3	1/2/17, W, 82-50, away
Virginia	8-9	W1	2/9/17, W, 63-52, home
Georgia Tech	15-13	W4	3/2/17, W, 87-71, neutral (ACCT)

\* - Miami will play Kennesaw State OR Maryland All information is as of the start of the 2016-17 season

#### **MEIER AT MIAMI**

One of two coaches with over 200 wins at Miami, Katie Meier has led the team to a 181-82 (.688) mark since 2009-10, including 159-68 (.700) since 2010-11. Her nine postseason appearances in 12 seasons with the Hurricanes are two fewer than the program's six other coaches combined for in 33 years.

#### WELCOME TO THE HALL

Katie Meier was a part of the University of Miami Sports Hall of Fame's Class of 2017. The fourth Miami basketball coach, male or female, to be in inducted, Meier was joined by Ryan Braun, Steve Edwards, James Jackson, Jeremy Shockey and four others in the class. She is one of five female coaches in the UMSHoF, three of whom are still active at Miami.

#### **MEIER'S PROCANES**

Twenty of Katie Meier's players at Miami have played professionally: Diane Barnes, Maria Brown, Charmaine Clark, LaToya Drake, Keyona Hayes, Tamara James, Shenise Johnson, Suriya McGuire, Adrienne Motley, Laura Quevedo, Maurita Reid, Necole Sterling, Morgan Stroman, Renee Taylor, Jessica Thomas, Carla Williams, Jassany Williams, Riquna Williams, Shawnice Wilson and Stefanie Yderstrom. Of those 20, James, Johnson and Williams have all played in WNBA regular season games. Motley was also a WNBA draftee, while Hayes, Thomas and Wilson signed WNBA contracts.

#### **DIFFERENT DYNAMIC**

Last season, Miami brought back over 90 percent of its scoring, rebounding and blocks from 2015-16 and at least 80 percent of its assists, steals and starts. This year, the Hurricanes returned under 70 percent in all those categories, including below 45 percent in half of them.

#### TREMENDOUS TRIO

Three members of Miami's 2016-17 senior class—Keyona Hayes, Adrienne Motley and Jessica Thomas—signed WNBA contracts, becoming the first graduating trio in program history to do so. In addition, they were the second trio of active Hurricanes to all have 1,000 points, finishing their careers with a combined total of 4,266. Motley and Thomas, All-ACC honorees who went on to be teammates in Sweden, placed sixth and No. 16, respectively, on the Hurricanes' all-time scoring list. Meanwhile, Hayes concluded her career at No. 21 on the Hurricanes' leaderboard. Each finished top-10 all-time at Miami in at least three statistical categories.

#### TWO YEARS TO REMEMBER

During the 2015-16 and 2016-17 seasons, the Miami men's and women's basketball teams combined to go 96-38, good for a .716 winning percentage. The 96 victories tied with 2011-12 and 2012-13 for the most the two teams have combined to post in a two-year span. The .716 mark ranks second behind 2011-12 and 2013-13 (.722) for the best two-year winning percentage between the two teams. In addition, 2015-16 and 2016-17 was the first time both Miami teams reached the NCAA Tournament in back-to-back campaigns.

#### **WATSCO CENTER**

After 13-plus years as the BankUnited Center, Miami's on-campus arena is now the Watsco Center. Watsco, Inc., based in Miami, is traded on the NYSE and is the largest distributor of air conditioning, heating and refrigeration products with annual sales of more than \$4 billion, 5,000 employees and 563 locations in North America. Watsco has provided funding to Miami since the 1990s through its "Watsco's Kids" program, giving kids in the community free access to performance arts, sports and other events at UM.

#### **FACILITY UPGRADES**

The Miami basketball facility has undergone a multimillion-dollar renovation. The project featured upgrades to the locker rooms, student-athlete lounges, office spaces, weight room, practice facility hallways and concourse. The coaches' offices and hallways of the facility now showcase highlights from great moments in program history, plus photos of select stars from both the men's and women's teams. Also on display are large-scale images of UM's ProCanes, as well as the newest Miami adidas gear. The players' lounge has a gaming center with couches and televisions. The walls of the practice facility show photos of celebrity Canes fans throwing up the U. Student-athletes have custom lockers and the sound system in the locker room, film room, lounges and coaches' offices were upgraded, too. The concourse features a variety of changes and has new displays.

#### **EXTENSION, DONATION, CHALLENGE**

Prior to the contract extension she received this past offseason, Katie Meier earned one on Oct. 13, 2014. Upon signing that deal, Meier announced plans to contribute \$75,000 back to the school towards women's athletics and she challenged the UM and South Florida communities to donate, too.

#### PRESEASON POLL

The Hurricanes will play at least five games this season against teams in the top 15 of the preseason USA TODAY Coaches Poll. Below is the full preseason poll, with Miami's 2017-18 opponents listed in bold.

- 1. Connecticut
- 2. South Carolina
- 3. Baylor
- 4. Mississippi State
- 5. Notre Dame
- 6. Texas
- 7. UCLA
- 3. Ohio State
- 9. Stanford
- 10. Louisville
- 11. Oregon
- 12. Duke
- 13. Maryland (possible meeting)
- 14. Florida State (two meetings)
- 15. West Virginia
- 16. Missouri17. Oregon St
- 17. Oregon State18. Tennessee
- 19. Marquette
- is. Marquette
- 20. DePaul
- 21. Oklahoma
- 22. USF
- 23. Michigan
- 24. Miami
- T- 25. California
- T-25. Washington

Miami has also has eight games against teams that received votes in the preseason USA TODAY Coaches Poll: Georgia Tech, Kentucky, Michigan State, NC State, Syracuse, Virginia and Virginia Tech (two meetings).

#### **NEW AT THE U**

Miami has three newcomers on its staff this year. Jay Carroll joins the fold as the assistant video coordinator, while Sakellie Daniels, who played for Katie Meier at Charlotte, is now the coordinator of program & player development and Kristin Zdanczewicz is the strength & conditioning coach.

#### **FINAL ACC STANDINGS**

Miami finished in seventh place in the ACC this season. It marked the seventh straight year the Hurricanes went at least .500 in ACC play and ended the season top eight of the standings. It was also the fifth time in the last seven seasons Katie Meier directed Miami to 10-plus ACC wins.

1.	Notre Dame	15-1
2.	Florida State	13-3
3.	Duke	13-3
4.	NC State	12-4
5.	Louisville	12-4
6.	Syracuse	11-5
7.	Miami	10-6
8.	Virginia	7-9
9.	Wake Forest	6-10
10.	Georgia Tech	5-11
11.	Pittsburgh	4-12
12.	Virginia Tech	4-12
13.	Clemson	3-13
14.	North Carolina	3-13
15.	Boston College	2-14

#### **ACC PRESEASON POLL**

Miami was picked to finish fifth in the ACC this year by the Blue Ribbon Panel and eighth by the ACC Coaches. It marked the second straight year the Hurricanes were voted fifth by the Blue Ribbon Panel. Below are the preseason polls from both outlets, with the number of points and first place votes received.

#	BRP	COACH
1.	ND (858, 35)	ND (212, 8)
2.	UL (809, 5)	UL (205, 1)
3.	DU (799, 10)	DU (200, 3)
4.	FS (752, 10)	FS (188, 3)
5.	UM (515)	VA (148)
6.	VA (505)	GT (141)
7.	SU (497)	SU (122)
8.	ST (463)	UM (113)
9.	GT (456)	NC (103)
10.	NC (434)	ST (97)
11.	VT (334)	WF (90)
12.	WF (316)	VT (82)
13.	UP (193)	CU (43)
14.	CU (164)	UP (37)
15.	BC (86)	BC (19)

#### LONG-RANGE LAURA

Laura Cornelius has shot 6-of-6 from 3-point range twice in her career, something no other player in program history has done once. Three of the 17 instances of a Hurricane making sixplus threes have been by Cornelius.

#### **FIVE FANTASTIC FRESHMEN**

Miami's 2017 signing class was one of the best in program history and includes five talented prospects. The group was ranked as a top-20 class by both ProspectsNation.com and espnW HoopGurlz. Four of Miami's signees were at least four-star, top-70 recruits according to both outlets, while all were four-star, top-125 players on at least one site.

- ~ Endia Banks, 5-9, Guard, Duluth, Ga.: ProspectsNation: 4 stars, No. 53 . . . espnW: 3 stars, unranked
- ~ Mykea Gray, 5-4, Guard, Upper Marlboro, Md.: ProspectsNation: 4 stars, No. 60 . . . espnW: 4 stars, No. 69
- ~ Kelsey Marshall, 5-9, Guard, Davie, Fla.: ProspectsNation: 4 stars, No. 90 . . . espnW: 5 stars, No. 44
- ~ Taylor Mason, 5-9, Guard, Decatur, Ga.: ProspectsNation: 4 stars, No. 82 . . . espnW: 4 stars, No. 66
- ~ Rebecca Ripley, 6-0, Guard/Forward, Stratham, N.H.: ProspectsNation: 4 stars, No. 125 . . . espnW: 3 stars, unranked

#### **QUICK FACTS**

**UNIVERSITY INFORMATION** Coral Gables, Fla. Location **Enrollment** 17,021 Founded 1925 Nickname Hurricanes Colors Orange (PMS 1665), Green (PMS 3435) and White President Dr. Julio Frenk **Director of Athletics** Blake James Conference Atlantic Coast Conference Arena / Capacity Watsco Center / 7.972 Ticket Office / Press Row 1-800-GO-CANES / 305-284-2111

**COACHING STAFF** Katie Meier (Duke, 1989 [B.A.], 1990 [M.A.]) **Head Coach** Record at Miami 231-152 (13th season) 307-197 (17th season) Career Record **Assistant Coach** Octavia Blue (Miami '98, sixth season) **Assistant Coach** Tia Jackson (Iowa '95, third season) Fitzroy Anthony (Palm Beach Atlantic '08, third season) **Assistant Coach Director of Ops / Coordinator of Recruiting** Lonnette Hall (Cal State Northridge '94, 11th season) **Director of Ops & Special Projects** Margie Gill (Florida '03, fourth season) Michael Whalen (Ohio State '16, second season) Coordinator of Video Operations **Assistant Video Coordinator** Jay Carroll (North Carolina '16, first season Coordinator of Program & Player Development Sakellie Daniels (Charlotte '06, first season) Athletic Trainer Natalie Fontela (Miami '13. third season) **Strength & Conditioning Coach** Kristin Zdanczewicz (UW-Whitewater '03, first season)

#### PROGRAM INFORMATION

First Year of Basketball					1972-73		
All-Time Record				737-52	26 (.584)		
All-Time ACC Record		93-103 (.474)					
NCAA Tournament Appearance	<b>:es</b> 12 (	(1989, '92, '93, '	98, 2003, '04	1, '11, '12, '13, '15	5, '16, '17)		
Last NCAA Tournament Oppor	nent	Quinni	piac, 2017 (L,	85-78, Second	d Round)		
WNIT Appearances			Six (1990,	'99, 2002, '06	, '10, '14)		
Last WNIT Opponent		9	Stetson, 2014	(L, 70-63, Firs	t Round)		
2016-17 Overall Record					24-9		
Home / Away / Neutral				15-2 /	7-5 / 3-2		
ACC Record / Finish				1	0-6 / 7th		
Letter Winners Returning / Lo	st				9/5		
Starters Returning / Lost					2/3		
Newcomers					6		
RETURNING STARTERS	CL	POS	PPG	RPG	APG		
Erykah Davenport	Sr.	F/C	6.8	4.9	0.4		
Keyanna Harris	Sr.	F	4.8	3.5	1.0		
KEY LOSSES (5.0+PPG)		POS	PPG	RPG	APG		
Keyona Hayes (graduation)		F	10.3	6.1	1.2		
Adrienne Motley (graduation)		G	13.3	12.9	2.7		
Jessica Thomas (graduation)		G	13.0	2.4	3.9		
RETURNING NUMBERS		AVG/NUN	1	PCT			
Points		32.2		.447			
Rebounds		25.5		.669			
Assists		5.8		.414			
Blocks		2.4		.661			
Steals		5.5		.586			
Starts		68 of 165		.412			
NEWCOMERS		POS	HT	CL			
Endia Banks		G	5-9	Fr.			
Mykea Gray		G	5-4	Fr.			
Kelsey Marshall		G	5-9	Fr.			
Taylor Mason		G	5-9	Fr.			
Beatrice Mompremier (redshirtin	g as a transfer		6-4	Jr.			
Rebecca Ripley		G/F	6-0	Fr.			

#### EIGHT STRAIGHT POSTSEASON BERTHS

Miami has now made the postseason in each of the last eight years, far more than doubling the program's prior top streak of three, which was set from 2002 to 2004.

2009-10: WNIT Finals (22-14, 4-10 ACC)

**2010-11:** NCAA Tournament Second Round (28-5, 12-2 ACC) **2011-12:** NCAA Tournament Second Round (26-6, 14-2 ACC)

**2012-13:** NCAA Tournament First Round (21-11, 11-7 ACC)

2013-14: WNIT First Round (16-15, 8-8 ACC)

**2014-15:** NCAA Tournament Second Round (20-13, 8-8 ACC) **2015-16:** NCAA Tournament First Round (24-9, 10-6 ACC) **2016-17:** NCAA Tournament Second Round (24-9, 10-6 ACC)

#### THE LAST TIME IT HAPPENED...

_	•		
TFΔM	Sco	RI	NG

 Miami scored 100+ points
 100 vs. North Carolina (1/26/17)

 An opponent scored 100+ points
 111 by [1/1] Maryland (1/10/07)

 Miami scored 90-99 points
 94 at [9/10] Ohio State (12/1/16)

 An opponent scored 90-99 points
 90 by [3/3] Notre Dame (2/14/16)

 Miami scored 80-89 points
 87 vs. Georgia Tech (3/2/17)

 An opponent scored 80-89 points
 83 by [13/14] Duke (2/19/17)

#### MARGIN OF VICTORY

 Miami won by 50+ points
 51 vs. Illinois State (11/28/14)

 An opponent won by 50+ points
 58 by [1/1] Maryland (1/10/07)

 Miami won by 40-49 points
 40 vs. Coppin State (12/19/16)

 An opponent won by 40-49 points
 40 by [5/5] Maryland (1/31/08)

 Miami won by 30-39 points
 32 at Pittsburgh (1/2/17)

 An opponent won by 30-39 points
 33 by [RV/24] Syracuse (1/22/17)

#### **O**VERTIME

Miami won in overtime 94-89 (OT) at [9/10] Ohio State (12/1/16)

Miami lost in overtime 72-67 (OT) vs. Florida State (3/6/14)

#### RANKINGS

Miami defeated a ranked opponent 56-54 vs. [8/12] Florida State (3/3/17) Miami lost to a ranked opponent 57-52 vs. [13/11] Duke (3/4/17) 82-75 vs. [15/16] Virginia Tech (1/11/17) Miami defeated a top 11-15 opponent Miami lost to a top 11-15 opponent 57-52 vs. [13/11] Duke (3/4/17) Miami defeated a top 6-10 opponent 56-54 vs. [8/12] Florida State (3/3/17) 63-59 at [9/8] Louisville (1/15/17) Miami lost to a top 6-10 opponent 78-63 vs. [4/4] Notre Dame (1/8/15) Miami defeated a top 5 opponent Miami lost to a top 5 opponent 80-71 at [5/5] Florida State (2/6/17)

#### POINT

A UM player scored 40+ points
An opponent scored 40+ points
A UM player scored 30-39 points
A UM player scored 30-39 points
An opponent scored 30-39 points
An opponent scored 30-39 points
Ty Marshall of Georgia Tech (2/24/13)

#### REBOUND

A UM player had 20+ rebounds
An opponent had 20+ rebounds
A UM player had 15-19 rebounds
An opponent 15-19 rebounds

#### Assists

A UM player had 10+ assists 10 by Riquna Williams at Cornell (12/21/09) An opponent had 10+ assists 11 by Emily Pollock of Austin Peay (11/28/08)

#### STEAL

A UM player had 5+ steals 5 by Erykah Davenport vs. Clemson (2/12/17) An opponent had 5+ steals 5 by Kyley Simmons of Illinois (12/2/15)

#### **BLOCKED SHOTS**

A UM player had 5+ blocks 5 by Erykah Davenport at Loyola Chicago (11/21/15) An opponent had 5+ blocks 6 by Brianna Turner of Notre Dame (2/14/16)

#### ATHLETICS COMMUNICATIONS

Assistant Director of Communications (Women's Basketball Primary) Alex Schwartz Phone C: 609-802-3674 / O: 305-284-3249 **Fmail** alexschwartz@miami.edu Twitter @AlexJSchwartz Communications Assistant (Women's Basketball Secondary) Teodor Handarov Phone / Email C: 757-332-1542 / txh480@miami.edu **Athletics Website** HurricaneSports.com Twitter @CanesWBB | @MiamiHurricanes **Coach Meier Twitter** @CoachKatieMeier Instagram @CanesWBB | @Miami Hurricanes /CanesWBB | /MiamiHurricanes Facebook **Mailing Address** 5821 San Amaro Drive, Coral Gables, FL 3314



# HEAD COACH KATIE MEIER

13th Season | Duke, 1989 (B.A.) | Duke, 1990 (M.A.)

#### Hometown: Wheaton, III. | Head Coach: Charlotte, 2001-05 | Miami, 2005-present

#### **MEIER'S CAREER**

**Assistant Coach** 

1993-94 **UNC** Asheville 1994-99 Tulane Associate Head Coach

1999-2001

Tulane

**Head Coach** 

2001-05 Charlotte 2005-pres. Miami

#### **EDUCATION**

Wheaton Central High School, 1985 Duke University, 1989 B.A. English (Literature) Duke University, 1990

M.A. English (Teaching English)

#### **NCAA APPEARANCES**

2003 - Charlotte

2011 - Miami

2012 - Miami

2013 - Miami

2015 - Miami

2016 - Miami 2017 - Miami

**WNIT APPEARANCES** 

2004 - Charlotte

2005 - Charlotte

2006 - Miami

2010 - Miami

2014 - Miami

#### **PLAYING CAREER**

Wheaton Central High School, 1981-85 Duke University, 1985-90 BBC Mini-Flat Waregem (Belgium), 1990-93

#### **MISCELLANEOUS**

ACC Rookie of the Year, 1986 GTE Academic All-American, 1988 First Team All-ACC, 1990 Kodak/WBCA District All-American, 1990 Duke Hall of Honor Inductee, 2002 C-USA Coach of the Year. 2003 WBCA Region 4 Coach of the Year, 2003 ACC Tournament Legend, 2006 ACC Coach of the Year, 2011 WBCA Region 2 Coach of the Year, 2011 AP National Coach of the Year, 2011 USA Basketball Coach of the Year, 2013

#### **PERSONAL**

Hometown: Wheaton, III.

Katie Meier completed her 12th season at the helm of the Hurricanes' women's basketball program in 2016-17. A well-known and respected figure in women's basketball with 16 years of head coaching experience, Meier has worked tirelessly to put her mark on Miami's program and to build a winning tradition.

In 2016-17, Meier guided her team to an eighth consecutive postseason, a sixth trip to the NCAA Tournament in the last seven years, and a seventh 20-plus win season in the last eight years, all extending program records. The Hurricanes finished with a 24-9 record, tied for the fifth-most wins in a single campaign in program history, and made the ACC Tournament semifinals for the second straight year.

Following the season, Meier was indcuted into the University of Miami Sports Hall of Fame, becoming the fourth basketball coach, male or female, to garner the prestigious honor.

In January 2014, Meier was named a co-recipient of the 2013 USA Basketball National Coach of the Year award after leading the USA U19 team to a gold medal and perfect 9-0 record at the 2013 FIBA U19 World Championship.

All of her hard work was rewarded after the 2010-11 season when she was named the Associated Press National Coach of the Year - sharing the award with Connecticut's Geno Auriemma and Stanford's Tara VanDerveer.

That season, Meier led the Hurricanes into the NCAA tournament for the first time since 2004 and their win over Gardner-Webb in the first round was the first tournament win for Miami since 1993. The Canes entered the 2010-11 season with high internal expectations, but were picked eighth in the Preseason ACC Poll after a season in which they were the No. 12 seed in the Atlantic Coast Conference Tournament.

However, the Hurricanes exceeded all of the outside expectations and, at one point, won 17 straight games. They were a perfect 20-0 inside the BankUnited Center and finished 12-2 in ACC play - earning their first regular season conference title since joining the league in 2004. As a reward, Meier was named the ACC Coach of the Year and later would be selected as the WBCA/RUSSELL ATHLETIC Region 2 Coach of the Year, as voted on by her peers.

Meier continued that success into the 2011-12 season, a year in which the Canes accomplished many firsts for the program. Miami defeated Maryland - the eventual ACC Tournament champ - twice during the regular season, the first when the Terrapins were ranked fifth in the nation. It was the first time in program history that the Hurricanes had defeated a top-five

team. Later in the year, UM ascended to its highest ranking ever, also at No. 5.

The Hurricanes have proved to be formidable on the court in the BankUnited Center, as the 2011-12 season saw Miami go undefeated at home for the second consecutive season. Their 16-0 mark on the year pushed the Canes record home win streak to 40 straight games. Only Stanford ended the season with a longer active streak.

For her dedication to the University of Miami and the athletic department, Meier was signed to a two-year contract extension, securing the Wheaton, III., native through the 2017-18 season. Prior to the 2014-15 season, Meier received another extension, through the 2020-21 campaign, and donated \$75,000 back to the school to go towards women's athletics as well as challenged to community to contribute as well.

Meier earned another well-deserved extension after a 2016-17 season that included the Hurricanes hosting NCAA Tournament play for the first time since 1993. The new deal added three years to her contract, which now runs through the 2023-24 season.

Five people who have been assistants for Meier during her head coaching career have gone on to earn Division I head coaching positions: Lynn Bria (Stetson), Amanda Butler (Florida), Darrick Gibbs (North Florida), Carolyn Kieger (Marquette) and Stephanie McCormick (Western Carolina). Additionally, 20 of Meier's players at Miami have signed professional contracts after their college careers.

Through the 2016-17 campaign, Meier has a career record of 307-197, including a 231-152 mark at Miami.

#### A New Era

Hired April 19, 2005, Meier was appointed by then-Miami AD Paul Dee in front of national and local media, fans, alumni and support staff, signifying the beginning of

Following an unprecedented career as one of the greatest athletes to ever play in the Atlantic Coast Conference, Meier quickly established herself in the coaching ranks. Following an impressive four-year tenure as the head coach at Charlotte where she helped bring the 49er program into national prominence, Meier made it clear that her goal was to make Miami one of the premier women's basketball programs in the country.

School

Miami

Overall

Charlotte

**MEIER'S CAREER RECORDS** 

**Years** 

2001-05

Overall

76-45

307-197

2005-pres. 231-152

Conference

36-20

89-93

125-113

#### **Creating a Winning Program**

In her first season, Meier wasted little time in making the first steps towards those goals. After receiving little attention in the ACC preseason polls, the Hurricanes posted an impressive overall record of 17-13. They fought through a conference that would send nine teams to the postseason, including three to the NCAA Final Four. Miami finished with a sixth-place, 6-8 record

in ACC play en route to earning a berth into the second round of the 2006 Women's National Invitation Tournament.

During the season, Miami posted wins over ranked teams such as No. 25 Mississippi, No. 21 Boston College and No. 25 Virginia Tech, and nearly knocked off then-No. 1 Duke in double overtime. The Hurricanes also recorded wins over two eventual conference champions in Hartford (America East) and Oakland (Mid-Continent). Under Meier's direction, in 2005-06, standout Tamara James produced one of the greatest seasons ever seen by a UM player, becoming the Miami's all-time leading scorer. James was selected with the eighth overall pick in the 2006 WNBA Draft by the Washington Mystics.

In Meier's second season in 2006-07, the Hurricanes got off to a strong start, winning seven of their first eight games-including a 79-70 win over Indiana to claim the UM Thanksgiving Tournament title. On Dec. 1, Meier picked up her 100th career

victory as the Hurricanes defeated Jackson State, 77-50.

Renee Taylor emerged as the ACC's leading scorer, upholding Miami's streak of producing the league's leading scorer in all three years it had been a member. The All-ACC Second Team selection a set school records in single-game scoring with 42 points at Houston. In addition, transfer Maurita Reid emerged as a defensive threat, tying the school record with 10 steals versus Wake Forest and finishing among the ACC's leaders and NCAA's top 10 in steals per game.

The 2007-08 season, Meier's third with the Hurricanes, saw Maurita Reid continue her rise among the ACC elite. The senior was nothing short of impressive shooting beyond the

arc and picking opponent's pockets. She hit four or more 3-pointers on 10 different occasions and finished the season with 110 steals, good for second in the conference and fifth in the NCAA. The Queens, N.Y. native led the team in points (15.3 ppg) and rebounding (5.6 rpg) and was named to the All-ACC Defensive Team.

With the No. 21-ranked incoming recruiting class, Meier and the Hurricanes saw significant improvement during the 2008-09 season. The freshman class was highlighted by McDonald's All-American Shenise Johnson of Henrietta, N.Y., and Riquna Williams from nearby Pahokee, Fla.

Johnson lived up to the hype, as she was the team leader on the season in points, rebounds, assists and steals. Under Meier's guidance, Johnson was named the ACC Rookie of the Week on three occasions and was named to the ACC All-Freshmen team as well as ACC Honorable Mention. The versatile guard/forward also led the U19 USA team to a gold medal finish in the 2009 World Championships in Bangkok, Thailand.

The 2009-10 season was one of the most successful in program history. Under Meier's vision, the Hurricanes advanced to the WNIT Championship game. Miami posted a 22-14 overall record - the first 20-win campaign since the 2002-03 season and just the eighth all-time in history.

In her sophomore season, Johnson was joined by a healthy Riquna Williams and the duo racked up accolades throughout the season. Johnson was named first team All-ACC, while Williams garnered second-team honors. The tandem led Miami to a 5-1 WNIT record - the deepest postseason run in team history, with both earning all-tournament honors along the way.

Following the 2009-10 campaign, then-Miami AD Kirby Hocutt announced that Meier signed a contract extension through 2015.

Miami's success proved to be immediate, as it earned a conference regular season title in 2010-11 and returned to the NCAA Tournament for the first time in seven seasons.

Johnson and Williams turned out to be the All-America candidates that they were expected to become. In fact, Johnson was named to four different All-America squads and became the second player in program history to be named the conference player of the year (Frances Savage - BIG EAST - 1992). Johnson also garnered All-ACC Defensive Team honors for the second straight season and was named to the ACC All-Tournament Team. Williams, along with Johnson, was named First Team All-ACC and was the conference scoring leader, posting 21.7 points per game.

The duo combined for seven ACC Player of the Week accolades on the season as Williams took home the award on four occasions. No other team in the league was recognized more than twice for the weekly honor.

Miami's success continued into the 2011-12 season. The Canes finished second in the conference standings with a record of 14-2 and were 26-6 overall. UM also defeated the eventual conference tournament champion, Maryland, both times they played in the regular season.

Seniors Shenise Johnson and Riquna Williams continued to live up to the hype of being the nation's top backcourt duo as they were second and third in the league in scoring and each were again named First Team All-ACC. The accolade was the third straight honor for Johnson and the second for Williams. Johnson was also named to the All-ACC Defensive Team for the third consecutive season. Johnson earned a place on five different All-America teams, including the WBCA squad for the second straight year. Williams eanred AP All-America third team recognition in her final collegiate campaign as well.

Unfortunately, junior forward Morgan Stroman, a former McDonald's All-American who was a Third Team All-ACC pick in 2010-11 after posting a team-best 11 double-doubles, suffered a season-ending injury midway through the conference schedule. However, junior guard Stefanie Yderstrom stepped up and ended the season with more 3-pointers than any other player in the league and was rewarded with a Third Team All-ACC nod.

Miami once again advanced to the NCAA Tournament as a No. 3 seed. The Canes traveled to Spokane, Wash., and defeated the No. 14 seed, Idaho State in the first round, but fell to host Gonzaga in the second.

The Hurricanes went to a school record third straight NCAA Tournament in 2012-13, earning a No. 8 seed. Miami dropped its first round contest to ninth-seeded lowa, the host school, but picked up two top-10 wins during the season. Meier's Hurricanes defeated No. 6/7 Penn State and knocked off No. 5/4 Duke on senior day, marking the first win over a team in the top four of either poll in program history and the school's first win over the Blue Devils, who went 20-1 against ACC opponents that season, including winning the ACC Tournament. Stroman averaged 12.9 points and 8.8 rebounds, while Yderstrom posted 11.7 points per game, and both received First Team All-ACC honors.

After reaching the WNIT in 2014, Meier guided the Hurricanes back to the NCAA Tournament in 2015 and the 11th-seeded Hurricanes defeated No. 6 seed Washington in the first round, before dropping their second round matchup against third-seeded lowa, the host school. The victory over the Huskies made Meier the first coach in program history to win an NCAA Tournament game in three different years.

Earlier in the 2014-15 season, Meier also led the Hurricanes to the program's first win over a team in the top four of the AP Poll. They defeated No. 4/4 Notre Dame, 78-63, the Fighting Irish's only loss in their first two years in the ACC. Sophomore guard Adrienne Motley went on to be named a consensus First Team All-ACC pick after averaging 16.9 points on 49.2 percent shooting. Meier also earned her 250th career win during the season.

In 2015-16, Meier led Miami to a 24-9 record to tie for the fifth-most wins in a season in program history. The Hurricanes defeated No. 14/10 Florida State, 74-56, to reach the ACC Tournament semifinals for the second time. Miami received a No. 5 seed the NCAA Tournament and made its fifth appearance in the field in the past six years.

The 2015-16 campaign also saw the Hurricanes beat both Duke and North Carolina in the same year for the first time. The victory at North Carolina was good for the 200th of Meier's tenure at Miami. Adrienne Motley was also tabbed as a consensus First Team All-ACC honoree for the second straight year, in addition to garnering WBCA All-America Team Honorable Mention recognition.

In 2016-17, Meier guided the Hurricanes to a second straight 24-9 record. In the quarterfinals of the ACC Tournament, Miami again defeated a Florida State team ranked in the top 10, downing the No. 8/12 Seminoles, 56-54, to earn back-to-back semifinal appearances for the first time. The Hurricanes beat four top-25 teams, defeating three ranked teams – two of which were in the top 10 – away from home for the first time in the ACC era. Miami earned a No. 4 seed in the NCAA Tournament, hosting the first two rounds of play, and reached the second round for the fourth time in seven years.

Adrienne Motley and Jessica Thomas were both consensus Second Team All-ACC picks in 2016-17, with Motley becoming Miami's fifth WNBA Draft pick. In addition, Motley, Thomas and Keyona Hayes formed the second Miami teammate trio to all reach 1,000 points and each signed a WNBA contract, the first time three Hurricanes in the same class did so.

#### Establishing Her Legacy as a Player

Meier's success as a coach is a direct reflection of her playing career as a standout at Duke University. A four-year letter winner for the Blue Devils under head coach Debbie Leonard from 1986-90, Meier's name is scattered throughout the Duke record books.

She currently ranks among the school's all-time career leaders in scoring average (16.2 points per game), steals (232), free throws made (447) and free throws attempted (624). She is also listed among Duke's leaders in career points (1,761), field goals made (653), field goals attempted (1,283), assists (409) and rebounding average (6.1 rebounds per game). Meier wasted no time making her mark at Duke, earning ACC Rookie of the Year and Basketball Yearbook Freshman All-America honors in 1986. Meier injured her knee in 1988 during her junior season and ultimately missed the entire 1988-89 campaign while recovering.

Meier returned to Duke for her senior season in 1990 without missing a beat, earning Kodak/WBCA District 2 All-America and All-ACC first team accolades while being named the Blue Devils' most valuable player.

In 2002, Meier was honored by Duke for her efforts as a player when she was named to the inaugural induction class in the Blue Devils' Hall of Honor. That same year, Meier was named to the ACC's 50th Anniversary Team. In 2006, she was once again honored by the conference when she was named an ACC Legend at the 2006 ACC Women's Basketball Tournament.

Meier's success on the court was only outdone by her accomplishments in the classroom. She was named to the Dean's List from 1986-88. In 1988 she also earned GTE Academic All-America Second Team honors.

After receiving a bachelor's degree in English literature with cum laude honors in 1989, Meier went on to earn a master's degree in teaching English from Duke in 1990.

Following her career at Duke, Meier moved overseas to play three seasons with BBC Mini-Flat Waregem in Belgium from 1990-93. There, she helped lead her team to three First Division regular season titles and one Belgian Cup Championship. While in Belgium, Meier also spent time teaching classes of conversational English while coaching teams of 15- to 17-year-olds.

A native of Wheaton, Ill., Meier graduated from Wheaton Central High School in 1985 and in October 2009 was inducted into her high school's athletic hall of fame.

<b>MEIER Y</b>	EAR-BY-YEAR				
		Overall	Confe	erence	Post-
Year	School	W-L	W-L	Finish	Season
2001-02	Charlotte	16-13	7-7	t-7	
2002-03	Charlotte	21-9	12-2	1	NCAA 0-1
2003-04	Charlotte	17-14	8-6	7	WNIT 1-1
2004-05	Charlotte	22-9	9-5	t-5	WNIT 0-1
2005-06	Miami	17-13	6-8	6	WNIT 1-1
2006-07	Miami	11-19	2-12	11	
2007-08	Miami	9-21	2-12	12	
2008-09	Miami	13-17	2-12	t-10	
2009-10	Miami	22-14	4-10	t-10	WNIT 5-1
2010-11	Miami	28-5	12-2	t-1	NCAA 1-1
2011-12	Miami	26-6	14-2	2	NCAA 1-1
2012-13	Miami	21-11	11-7	t-4	NCAA 0-1
2013-14	Miami	16-15	8-8	8	WNIT 0-1
2014-15	Miami	20-13	8-8	8	NCAA 1-1
2015-16	Miami	24-9	10-6	t-5	NCAA 0-1
2016-17	Miami	24-9	10-6	7	NCAA 1-1
	Overall	307-197	125-1	13	11-12



# SHANEESE BAILEY

REDSHIRT SENIOR | GUARD/FORWARD | 5-9

#### Callahan, Fla. | Florida Atlantic | University Christian School

- Earned the first start of her Miami career against North Carolina (1/26/17) and set a new season high in points (17), matching her total from the prior 12 games, as well as in rebounds (six), field goals made (seven) and minutes (24)
- One of four Floridians from the Orlando area and above to play for Katie Meier at Miami
- Recorded the highest single-game rebounding total at Florida Atlantic in of both her seasons there (15 as a freshman, 17 as a sophomore)
- Listed by Katie Meier as possibly the most athletic player she has ever coached
- Explosive, can make plays in the air and a versatile defender

As a Redshirt Junior (2016-17): Played in all 33 games and earned a pair of starts ... Averaged 3.3 points and 1.7 rebounds in

2016-17 Opposition at Kentucky vs. Albany Charlotte 2 0 0 0 0 2 0 at St. John's Texas Tech at Ohio State Old Dominion Loyola Chicago at FIU Coppin State Maine Florida State at Pittsburgh at NC State Notre Dame Virginia Tech at Louisville Boston College at Wake Forest at Florida State Virginia Clemson at Duke at Virginia Tech Georgia Tech vs. Georgia Tech vs. Florida State vs. Duke FGCU 4 0 Quinnipiac 2

Opposition	Р	R	- /
at UCF	10	5	
at Bethune-Cookman	16	7	(
Cleveland State	9	4	
Western Illinois	6	1	(
NJIT	26	17	-
Northeastern	21	6	100
Webber International	17	3	- 2
at Colorado State	11	5	1
at Long Beach State	16	1	1
vs. New Mexico State	12	12	(
UNC-Wilmington	12	3	2
at FIU	29	4	
UAB	29	11	(
Middle Tennessee	27	7	(
at Western Kentucky	14	9	
at Marshall	16	5	
FIU	25	4	(
Charlotte	10	6	
Old Dominion	15	7	
at UTEP	12	5	(
at UTSA	9	2	(
Louisiana Tech	24	3	2
Southern Miss	11	3	(
at North Texas	17	5	1
at Rice	-	-	
Western Kentucky	19	4	- 3
Marshall	19	7	
at UAB	13	3	2
at Middle Tennessee	5	2	(
vs. Louisiana Tech	19	3	

2014-15 (at Florida Atlantic)

	2013-14 (at Flori	da Ati	antic	:)	
4	Opposition	Р	R	<u>A</u>	
1	at Akron	2	1	0	
0	at Ohio State	4	1	2	
1	Florida Memorial	15	5	1	
0	at Western Illinois	0	1	0	
4 1 1 1 1 1 1 1 1 1 1 1 1 1 1 1 1 1 1 1	at Cleveland State	6	4	0	
3	Georgia Southern	6	6	1	
2	Rhode Island	4	0	0	
1	UCF	9	9	2	
1	vs. Abilene Christian	5	1	1	
0	at Texas Tech	0	4	0	
2	vs. Jacksonville	0	0	0	
1	at UNC-Wilmington	3	3	0	
0	Bethune-Cookman	8	4	0	
0	at East Carolina	0	1	0	
1	Rice	11	5	0	
1	FIU	5	3	2	
0 1 1	at Old Dominion	9	4	0	
1	at Louisiana Tech	0	0	0	
1	North Texas	11	4	0	
0	at FIU	14	10	1	
0	UAB	4	2	0	
2	at Tulsa	9	4	1	
0	Tulane	2	0	0	
1	Middle Tennessee	0	0	0	
-	at Charlotte	4	1	0	
3 1 2 0	Southern Miss	18	4	0	
1	at Marshall	13	15	0	
2	at UTSA	7	8	1	
	UTEP	2	2	1	
1	vs. Marshall	11	7	2	
_					

#### **Bailey Season / Career Highs**

(Career includes two years at Florida Atlantic) **Points** 

Season: 17, vs. North Carolina, 1/26/17 Career: 29, vs. UAB, 1/8/15 17, vs. North Carolina, 1/26/17

Rebounds

Season: 6, vs. North Carolina, 1/26/17 Career: 17, vs. NJIT, 11/28/14 6, vs. North Carolina, 1/26/17

Assists

Season: 2!\*, vs. Georgia Tech, 3/2/17 Career: 3\*, vs. Western Kentucky, 2/26/15 2, vs. North Carolina, 1/26/17

Season: 2\*, at Duke, 2/19/17 Career: 5, at Long Beach State, 12/19/14

, at Duke, 2/19/17

Blocked Shots

Season: 1, at St. John's, 11/20/16 Career: 1\*, at St. John's, 11/20/16

Field Goals Made

Season: 7. vs. North Carolina, 1/26/17 Career: 12, at FIU, 1/4/15

7, vs. North Carolina, 1/26/17

Field Goal Attempts

Season: 10, vs. North Carolina, 1/26/17 Career: 21\*, vs. UAB, 1/8/15

10, vs. North Carolina, 1/26/17 ACC:

Free Throws Made

Season: 4\*, vs. Georgia Tech, 2/26/17 Career: 10, at Marshall, 1/17/15 4\*, vs. Georgia Tech, 2/26/17

Free Throw Attempts

Season: 4\*, vs. Georgia Tech, 2/26/17 Career: 13, at Marshall, 1/17/15 4\*, vs. Georgia Tech, 2/26/17

3-Point Field Goals Made

Season: N/A

Career: 2, vs. UAB, 1/8/15

N/A

3-Point Field Goal Attempts

Season: 1\*, vs. Georgia Tech, 2/26/17 Career: 4, vs. UAB, 1/8/15

1\*, vs. Georgia Tech, 2/26/17 Minutes

Season: 24, vs. North Carolina, 1/26/17 Career: 37\*, vs. UAB, 1/8/15 24, vs. North Carolina, 1/26/17

\* Recorded more than once with most recent listed I ACC Tournament game

10.1 minutes per game ... Shot 36-of-43 from the free throw line to post a team-best (no min.) clip of 83.7 percent and rank fourth in makes ... Co-led Miami in rebounding on one occasion ... Notched a pair of rebounds in seven minutes of action her Miami debut at No. 19/19 Kentucky (11/11) ... Scored her first three points as a Hurricane and logged a co-season-high two steals versus Albany (11/13) ... Registered four points, three rebounds and her first two assists as a Hurricane in the home opener against Charlotte (11/16) ... Notched four points and the first blocked shot of her career at St. John's (11/20) ... Logged nine points on 4-of-5 shooting and a season-high-tying two steals versus Grambling State (11/25) ... Registered seven points and a season-high-tying two assists against Loyola Chicago (12/6) ... Scored six points in her first ACC road game at Pittsburgh (1/2) ... In her first start as a Hurricane versus North Carolina (1/26), set season highs in points (17), rebounds (six), minutes (24), field goals made (seven) and field goals attempted (10), plus tied her season best with two assists ... Scored Miami's first nine points against the Tar Heels, matching her highest mark in any other full game all season ... Also earned the starting nod against Boston College (1/29), logging four points ... Posted six points and made all four of her free throw attempts at fifth-ranked Florida State (2/6) ... Registered eight points and went 4-of-4 from the stripe in the regular season finale against Georgia Tech (2/26) ... Totaled eight points, a co-game-high five rebounds and a season-high-tying two assists versus Georgia Tech (3/2) in the ACC Tournament opener.

As a Junior (2015-16): Transferred from Florida Atlantic University ... Sat out season due to NCAA transfer rules.

#### As a Sophomore at Florida Atlantic (2014-15): First Team All-C-USA ... C-USA Co-Player of the Week (12/1/14)

Played in 29 of 30 games with 28 starts and scored in double figures 25 times, including 16 games in a row ... Posted 15-plus points on 16 occasions and had a stretch of three straight games with 27-plus points ... Led the team in points per game (16.2), steals (34), field goal percentage (51.3), field goals made (175), free throws made (107) and free throws attempted (138) ... Ranked second on Florida Atlantic in rebounds per game (5.3), 3-point field goal percentage (min. 1 3PA per game, 35.3) and free throw percentage (77.5), as well as third in offensive rebounds (42) ... Finished fifth in Conference USA in field goal percentage, seventh in scoring and seventh in free throw percentage, one of just two players in the top seven of all three categories ... Set a career high with 37 minutes played in the season opener at UCF (11/14) and scored 10 points ... Tallied 16 points and seven rebounds in a victory at Bethune-Cookman (11/16) ... Posted a doubledouble with 26 points on 11-of-21 shooting and a career-high 17 rebounds, the most by an Owl all season, against NJIT (11/28), while setting a career high with three assists ... Scored 21 points and tied her career high with three assists in a win over Northeastern (11/29) ... Logged 17 points on 7-of-11 shooting in only 15 minutes in a victory over Webber International (12/6) ... Netted 16 points on 7-of-9 shooting

# SHANEESE BAILEY



against Long Beach State (12/19) and set a career high with five steals ... Recorded a double-double against New Mexico State (12/20) with 12 points and 12 rebounds ... Poured in a career-high 29 points on a career-best 12 made field goals (12-of-18) in a victory at FIU (1/4) ... Matched her career highs in minutes (37) and points (29) on 11-of-21 shooting in a win against UAB (1/8) and also had 11 rebounds for a double-double ... Tallied 27 points and seven rebounds against Middle Tennessee State (1/10) ... Logged 14 points and nine rebounds at Western Kentucky (1/15) ... Scored 16 points and shot 10-of-13 at the free throw line at Marshall (1/17) ... Had 25 points on 11-of-16 shooting to go along with four steals in only 18 minutes in a win over FIU (1/24) ... Netted 15 points on 7-of-11 shooting and had seven rebounds in just 18 minutes against Old Dominion (1/31) ... Recorded 24 points on 9-of-17 shooting against Louisiana Tech (2/12) ... Posted 17 points and shot 7-of-10 at the free throw line at North Texas (2/19) ... Tallied 19 points, seven rebounds and a career-high-tying three assists against Western Kentucky (2/26), while shooting 7-of-9 at the free throw line ... Had 19 points and seven rebounds in 34 minutes in a victory over Marshall (2/28) ... Scored 19 points in the C-USA Tournament opener against Louisiana Tech (3/11).

#### As a Freshman at Florida Atlantic (2013-14): C-USA Freshman of the Week (3/3/14)

Played in all 30 games with five starts and scored double digits seven times, including in three of the final five games of the season ... Finished second on the team in field goal percentage (48.6), third in offensive rebounds (50), fourth in rebounds per game (3.6), fourth in free throws attempted (64) and fifth in free throws made (41) ... Made her college debut at Akron (11/8), scoring two points in five minutes ... Poured in 15 points on 6-of-9 shooting in just 15 minutes in a win over Florida Memorial (11/16), also recording her first blocked shot ... Logged nine points, nine rebounds and a season-high four steals in a double overtime victory against UCF (12/13) ... Scored eight points in her first start, a win over Bethune-Cookman (1/2) ... Started and posted 11 points in a win against Rice (1/11) ... Tallied 11 points in only 13 minutes in a victory over North Texas (1/25) ... Tallied her first double-double with 14 points on 7-of-13 shooting and 10 rebounds at FIU (2/1) ... Scored a season-high 18 points on 6-of-9 shooting in just 20 minutes against Southern Miss (2/22), while also tying her season high with four steals and making the first 3-pointer of her career ... Played a season-high 24 minutes and logged a double-double with 13 points and a season-best 15 rebounds, the highest total by an Owl all season, in a win at Marshall (2/26), while also shooting 7-of-10 at the free throw line, both season highs ... Netted 11 points and pulled down seven rebounds in the first round of the C-USA Tournament against Marshall (3/11).

**High School:** Graduated from University Christian School ... Ranked among the top 250 prospects in her class by Collegiate Girls Basketball Report ... Listed as a three-star recruit by espnW HoopGurlz ... Scored over 1,000 points in her career ... Selected to the FABC/Source Hoops 3A All-State Team as a senior ... Named to the Florida Times-Union All-First Coast First Team as a senior, the second team as a junior and the third team as a sophomore and freshman ... Helped team to a 44-8 record over her final two seasons and won the district title both years ... Attended West Nassau High School as a freshman and led the 3A state classification in scoring ... Lettered in track and field all four years of high school and finished fourth in the 2A state high jump finals as a sophomore ... Earned a letter in volleyball as a freshman ... Member of the National Honor Society.

**Personal:** Full name is Shaneese Renae Bailey ... First name is pronounced Shuh-NEESE ... Born Sept. 15, 1994 ... Parents are Ken and Alma Bailey ... Mother is a physical education teacher ... Has an older sister, Shayla, and an older brother, Shannon ... Cousin of former NFL players Champ Bailey, a 12-time Pro Bowl selection, and Boss Bailey ... Majoring in communication studies ... Favorite athlete is Kobe Bryant because he will do whatever it takes to win ... Best sports memory is signing with Miami ... Chose Miami because of its atmosphere of both family and competition on the court and in the classroom ... Committed to Miami over Auburn, St. John's, USF and Temple.

CARE	ER ST	'ATIS	STICS		Tota	ı		3-Pc	oint		Free	Throw	s		Rebo	ounds								Scori	ng
Year	GP	GS	Min	Avg	FG	FGA	Pct	FG	FGA	Pct	FT	FTA	Pct	Off	Def	Tot	Avg	PF	FO	Ast	TO	Blk	Stl	Pts .	Avg
2013-14	* 30	5	421	14.0	70	144	.486	1	12	.083	41	64	.640	50	59	109	3.6	72	2	15	27	2	37	182	6.1
2014-15	* 29	28	730	25.2	175	341	.513	12	34	.353	107	138	.775	42	112	154	5.3	80	2	29	59	1	34	469	16.2
2015-16	DN	P																							
2016-17	33	2	333	10.1	36	86	.419	0	10	.000	36	43	.837	21	36	57	1.7	50	1	14	36	1	15	108	3.3
TOTAL	92	35	1484	16.1	281	571	.492	13	56	.232	184	245	.751	113	207	320	3.5	202	5	58	122	4	86	759	8.3
* - at Fl	orida i	Atlant	tic Univ	ersity																					



# **ENDIA BANKS**

#3

FRESHMAN | GUARD | 5-9

#### Duluth, Ga. | Duluth

- One of three Miami players from the Atlanta area, along with fellow freshman Taylor Mason (Decatur) and senior Erykah Davenport (Decatur)
- Of Miami's five freshmen, she is one of three who are 5-foot-9

**High School:** Graduated from Duluth High School ... Listed by ProspectsNation.com as a four-star recruit and the No. 53 player in the country, including the No. 13 guard and the eighth-best player in Georgia ... McDonald's All-American Game nominee ... As a senior, named the Region 6-7A Player of the Year by the league's coaches and a *Gwinnett Daily Post* Super Six selection ... Helped lead her team to the state Sweet 16 while serving as a captain ... Tabbed as a Second Team All- Region 7-6A pick following a junior year in which she averaged 13.6 points, 7.0 rebounds, 3.9 assists, 2.4 steals and 1.3 blocks per game ... Also chosen as a Second Team All-Region 6-7A pick as a sophomore ... George Rogers, the 1980 Heisman Trophy winner and first pick in the 1981 NFL Draft, also attended Duluth, as did Brian McCann of the Houston Astros and former MLB player Nick Green.

**Personal:** Full name is Endia Nakyra Banks ... First name is pronounced ENN-Dee-Uh ... Born Feb. 9, 1999 in Starkville, Miss. ... Parents are Dewitt Banks and Yalunda Winters ... Has two younger sisters, Olivia and London ... Intends to major in physical therapy ... Enjoys playing the piano and drawing ... Favorite athlete is LeBron James because he is a champion and it is so rare it is to find a player with his size and athleticism ... Best sports memory is defeating her top rival, Norcross High School, as a freshman ... Chose Miami because of the way the coaches treated her and the family-oriented nature of the program ... Committed to Miami over Auburn, Cincinnati and Georgia Tech.



# LAURA CORNELIUS

JUNIOR | GUARD | 5-8

#### Groningen, Netherlands | Caland Lyceum

- In her first 45 games at Miami, recorded three of the 18 occurrences in program history of a player making at least six 3-pointers
- Has twice shot 6-of-6 from 3-point range, something no other Hurricane has done even once, doing so against NC State (12/30/15) in her first-career ACC game and at Pittsburgh (1/2/17)
- Missed Miami's game at St. John's last season due her to participation in the 2017 FIBA EuroBasket Qualifiers with the Dutch National Team and then did not play in the next game versus Grambling State as a coach's decision
- Upon returning to the court after not playing in back-toback games, scored a then-career-high 22 points versus Texas Tech and shot 6-of-10 from 3-point range, marking her second-career outing with six made 3-pointers
- Verbally committed to Gonzaga as a class of 2014 prospect, but reopened her recruitment after a right knee injury
- True court leader who excels in the pick and roll game and possesses both elite court vision and basketball IQ

2016-17				2015-16		
<u>Opposition</u>	Р	R	<u>A</u>	Opposition P	R	_ A
at Kentucky	5	5	7	Wright State 6	4	4
vs. Albany	12	4	2	Bethune-Cookman 6	1	2
Charlotte	6	4	4	at Old Dominion 8	4	5
at St. John's	-	-	-	at Loyola Chicago 5	0	4
Grambling State	-	-	-	at Charlotte 2	1	2
Texas Tech	22	1	0	Milwaukee 10	3	2
at Ohio State	11	5	3	La Salle 2	1	3
Old Dominion	3	0	0	Illinois 0	2	2
Loyola Chicago	13	0	2	Coppin State 3	2	3
at FIU	4	6	1	UMass Lowell 3	4	5
Coppin State	5	4	3	vs. Baylor 7	1	2
Maine	6	2	2	vs. Indiana 12	1	3
Florida State	2	5	2	FIU 6	1	- 1
at Pittsburgh	24	2	3	NC State 20	1	0
at NC State	9	4	5	at Virginia 7	4	2
Notre Dame	2	3	6	Pittsburgh 4	2	5
Virginia Tech	13	6	2	at Clemson 17	1	2
at Louisville	8	3	1	Wake Forest 0	3	5
at Syracuse	0	0	2	at North Carolina 13	8	7
North Carolina	19	6	4	Florida State 0	2	- 1
Boston College	15	3	1	at Virginia Tech 3	2	2
at Wake Forest	8	4	5	Syracuse 8	2	2
at Florida State	0	3	2	at Boston College 6	0	- 1
Virginia	0	2	2	Duke 3	5	3
Clemson	14	4	3	at Georgia Tech 3	1	2
at Duke	10	4	5	at Notre Dame 0	2	0
at Virginia Tech	6	6	2	Virginia Tech 3	2	- 1
Georgia Tech	0	0	4	Louisville 3	1	5
vs. Georgia Tech	8	5	3	at Florida State 3	1	2
vs. Florida State	9	1	4	vs. Pittsburgh 4	2	3
vs. Duke	6	1	3	vs. Florida State 0	2	1
FGCU	7	7	2	vs. Notre Dame 2	1	- 1
			-	Z		

2 2 3

		2015-16			
R	A	Opposition	Р	R	A
5	_ <u>A</u> 7	Wright State	6	4	4
4	2	Bethune-Cookman	6	1	2
4	4	at Old Dominion	8	4	2 5
-	-	at Loyola Chicago	5	0	4 2 2 3 2 3 5 2 3
-	-	at Charlotte	2	1	2
1	0	Milwaukee	10	3	2
5	3	La Salle	2	1	3
0	0	Illinois	0	2	2
0	2	Coppin State	3	2	3
6	1	UMass Lowell	3	4	5
4	3	vs. Baylor	7	1	2
2	2	vs. Indiana	12	1	
5	2	FIU	6	1	1
2	3	NC State	20	1	0
4	5	at Virginia	7	4	2 5
3	6	Pittsburgh	4	2	5
6	2	at Clemson	17	1	2
3	1	Wake Forest	0	3	5
0	2	at North Carolina	13	8	7
6	4	Florida State	0	2	1
3	1	at Virginia Tech	3	2	2
4	5	Syracuse	8	2	2
3	2	at Boston College	6	0	1
2	2	Duke	3	5	3
4	3	at Georgia Tech	3	1	2
4	5	at Notre Dame	0	2	0
6	2	Virginia Tech	3	2	1
0	4	Louisville	3	1	5
5	3	at Florida State	3	1	2
1	4	vs. Pittsburgh	4	2	
1	3	vs. Florida State	0	2	1

vs. South Dakota State 18 0 1

#### Cornelius Season / Career Highs

Points

Season: 24, at Pittsburgh, 1/2/17 Career: 24, at Pittsburgh, 1/2/17 24, at Pittsburgh, 1/2/17

Rebounds

Season: 7+, FGCU, 3/18/17 Career: 8, at North Carolina, 1/17/16 8, at North Carolina, 1/17/16

Assists

Season: 7, at Kentucky, 11/11/16 Career: 7\*, at Kentucky, 11/11/16 7, at North Carolina, 1/17/16

Steals

Season: 3\*, at Wake Forest, 2/2/17 Career: 3\*, at Wake Forest, 2/2/17 ACC: 3\*, at Wake Forest, 2/2/17

**Blocked Shots** 

Season: N/A Career: 1, at Georgia Tech, 2/11/16 1, at Georgia Tech, 2/11/16

Field Goals Made

Season: 8\*, at Pittsburgh, 1/2/17 Career: 8\*, at Pittsburgh, 1/2/17 8, at Pittsburgh, 1/2/17

Field Goal Attempts

Season: 14, vs. North Carolina, 1/26/17 Career: 14, vs. North Carolina, 1/26/17 14. vs. North Carolina, 1/26/17

Free Throws Made

Season: 4!\*, vs. Georgia Tech, 3/2/17 Career: 4!\*, vs. Georgia Tech, 3/2/17 ACC: 3\*, at Duke, 2/19/17

Free Throw Attempts

Season: 6. at Ohio State. 12/1/16 Career: 6, at Ohio State, 12/1/16

4\*, at Duke, 2/19/17 3-Point Field Goals Made

Season: 6\*, at Pittsburgh, 1/2/17 Career: 6\*, at Pittsburgh, 1/2/17 , at Pittsburgh, 1/2/17

3-Point Field Goal Attempts

Season: 10, vs. Texas Tech, 11/27/16 Career: 10, vs. Texas Tech, 11/27/16 8\*, vs. North Carolina, 1/26/17

Minutes

Season: 36, vs. North Carolina, 1/26/17 Career: 36, vs. North Carolina, 1/26/17 36, vs. North Carolina, 1/26/17

\* Recorded more than once with most recent listed ! ACC Tournament game

#### As a Sophomore (2016-17): All-ACC Academic Team ... Miami Thanksgiving Tournament All-Tournament Team

Played in 31 of 33 games and earned six starts ... Scored in double figures 10 times, including posting 20plus twice ... Led Miami in 3-point percentage (min. 13PM per game, 37.3) and placed second in assists (2.8) ... Ranked third on the team in minutes (25.8) and 3-pointers made (44) ... Finished fourth among Hurricanes in scoring (8.0), steals (1.2) and defensive rebounding (2.5), as well as tied for fifth in field goals made (87) ... Recorded the most 3-pointers made (six), 3-pointers made without a miss (six) and field goals made without a miss (eight) by a Hurricane all season ... Led or co-led Miami in scoring four times, in rebounding twice and in assists eight times ... Posted a top-10 single-season 3-point percentage for the second year in a row, tying for No. 10 in the Miami record book ... Connected on six 3-pointers in a game without a miss for the second straight season, something no other Hurricane has done even once ... Logged the 17th and 18th occurences in program history of a Miami player making at least six 3-pointers in a game ... Lone player in the ACC all season to make eight field goals in a game without a miss and to make six 3-pointers without a miss ... Ranked No. 14 in the conference in 3-point percentage and placed No. 10 in ACC-only play (39.1) ... In conference action only, also finished No. 11 in assist/turnover ratio (1.26:1) and No. 13 in assists (3.1) ... Making her first start as a collegian, logged a career-high-tying seven assists, good for a game best, at No. 19/19 Kentucky (11/11) in the season opener ... Had a team-best 12 points on 5-of-7 shooting, plus a co-season-high three steals, tying for the game lead, in a team-high 27 minutes versus Albany (11/13) ... Missed Miami's game at St. John's (11/20) due to her participation in the 2017 FIBA EuroBasket Qualifiers with the Dutch National Team

and then did not play in the following game versus Grambling State (11/25) due to a coach's decision ... Upon returning to the court, scored a game-high 22 points, then a career best, against Texas Tech (11/27), shooting 8-of-13 from the field, including 6-of-10 from long range, with both marks co-career-highs in makes ... Logged 11 points and three assists in the overtime triumph at No. 9/10 Ohio State (12/1) ... Scored 13 points versus Loyola Chicago (12/6) ... Pulled down a team-best six boards at FIU (12/16) ... Tallied a season- and game-high 24 points in just 21 minutes at Pittsburgh (1/2), hitting all eight of her field goal attempts, including finishing 6-of-6 from beyond the arc Scored nine points and dished out a co-game-high five assists, with just one turnover, in 34 minutes in the win at RV/No. 23 NC State (1/5) ... Posted eight points at No. 9/8 Louisville (1/15) ... Recorded a team-best six assists versus No. 7/6 Notre Dame (2/8) ... Finished with 13 points and six rebounds against No. 15/16 Virginia Tech (1/11) ... Playing a career- and game-high 36 minutes, registered 19 points, shooting 5-of-8 from 3-point range, and grabbed six boards versus North Carolina (1/26) ... Notched 15 points, tying for the team lead, against Boston College (1/29), shooting 5-of-6 from the floor, including 3-of-4 from beyond the arc ... At Wake Forest (2/2), logged eight points, a co-team-best five assists and a season-high-tying three steals ... Scored 14 points against Clemson (2/12) ... Had 10 points and a game-leading five assists at No. 13/14 Duke ... Tallied six boards at Virginia Tech (2/23) ... Scored eight points, grabbed a co-game-best five boards and tied her career high in free throws made by finishing 4-of-4 at the line versus Georgia Tech (3/2) in the ACC Tournament opener

Quinnipiac

### Laura Cornelius



... Logged nine points and a team-high four assists in the ACC Tournament quarterfinal win over No. 8/12 Florida State (3/3) ... Pulled down a season-best seven rebounds against FGCU (3/18) in the first round of the NCAA Tournament.

As a Freshman (2015-16): Played in all 33 games, logging double-digit points in six of them ... Led the team in 3-point percentage (42.3) and finished third in 3-pointers made (47) ... Also tied for third on the team in assists (2.5) and ranked fifth in minutes (22.4) ... Posted the third-best 3-point percentage in a single season in program history ... Tied the school record with four 3-pointers made in an NCAA Tournament game ... Became the first Hurricane to make six 3-pointers in a game without a miss and was the eighth (16th occurrence) with at least a half-dozen 3-pointers in a contest ... Finished third in the ACC in 3-point percentage and also ranked third in conference-only games with a 43.6 percent clip ... Ranked fourth among ACC freshmen in assists ... One of two ACC players to make six 3-pointers in game without a miss and the only one to do so in an ACC contest ... Made her Hurricane debut against Wright State (11/13), finishing with six points and four assists in 24 minutes ... Scored eight points and dished out a game-high five assists at Old Dominion (11/17) ... Logged her first double-digit scoring game with 10 points against Milwaukee (11/27), shooting 4-of-4 from the floor and 2-of-2 at the stripe ... Tallied a co-game-high five assists to go along with two assists, her first-career multi-steal game, versus UMass Lowell (12/6) ... Scored 12 points in the win over Indiana (12/20) ... In the first ACC game of her career, shot 6-of-6 from 3-point range and 2-of-2 at the line to tally a seasonhigh 20 points in the victory against NC State (12/30) ... Posted five assists and a season-high three steals versus Pittsburgh (1/7) ... Poured in 17 points and shot 5-of-8 from 3-point range at Clemson (1/10) ... Filled the stat sheet in Miami's win at North Carolina (1/17), tallying 13 points, a team-best eight rebounds and a season- and game-high seven assists in a season-high 34 minutes ... Registered co-game-high five assists versus No. 10/10 Louisville (2/25) ... Scored 18 points on 7-of-11 shooting from the floor, including 4-of-6 from beyond the arc, in the NCAA Tournament against South Dakota State (3/19).

**High School/Prior to Miami:** Graduated from Caland Lyceum ... Played for CTO Amsterdam in Women's First Division in the Netherlands ... Averaged 15.8 points, 6.1 rebounds, 3.3 assists and 2.7 steals per game in 2013-14 ... Listed by ProspectsNation.com as a five-star prospect and the third-best international prospect in her class, including the top point guard ... Named to the Women's First Division All-Star Team in 2014 and helped her team reach the playoff semifinals ... Set the CTO Amsterdam career records for points, assists and steals, as well as ranked third in rebounds ... Named the Rookie of the Year in the Dutch Eredivisie in 2012-13 after posting 12.0 points, 4.3 rebounds, 4.0 assists and 1.6 steals per game ... Helped her team advance to the playoff semifinals that season ... Recorded 6.7 points, 3.3 rebounds, 2.8 assists and 1.0 steal per game in 2011-12 ... In July 2015, led the FIBA U19 World Championship in assists (6.7) and ranked fifth in average efficiency rating (18.1) ... Part of the first Dutch team regardless of age or gender to win a top-flight medal at a European Championship, earning bronze at the FIBA U20 European Championship in July 2015 ... Ranked eighth in the tournament in 3-point percentage (42.9) and ninth in assists (2.9) ... Averaged 11.4 points per game at the FIBA U19 World Championship in July 2013 ... Selected to the All-Star Five at the FIBA U18 European Championship Division A in July 2013 after finishing first in free throw percentage (85.2), seventh in 3-point percentage (40.0), eighth in field goal percentage (42.7) and ninth in assists (3.0) ... Also played in four other FIBA competitions from 2010-15, for a total of eight.

**Personal:** Full name is Laura Cornelius ... Born Feb. 8, 1996 ... Parents are Ernst-Jan Cornelius and Marie-Louise Cornelius-DeJonge ... Father is an agriculture official and mother works at a law firm ... Has a younger brother, Stefan ... Intends to major in public health ... Favorite athletes are Stephen Curry because of his shooting ability and great skills, and LeBron James because of his strong mentality and athleticism ... Best sports memory is winning the bronze medal at the 2015 U20 FIBA European Championship Division A ... Chose Miami because of its basketball program and high-level academics ... Committed to Miami over Duke, Gonzaga, lowa State and Kansas State.

CAREE	R ST	ATIS	STICS		Tota	ıl		3-P	oint		Free	Throw	S		Rebo	ounds								Scor	ing
Year																									
2015-16	33	0	738	22.4	66	167	.395	47	111	.423	8	10	.800	14	53	67	2.0	55	1	84	56	1	23	187	5.7
2016-17	31	6	799	25.8	87	215	.405	44	118	.373	31	41	.756	25	77	102	3.3	59	1	88	77	0	38	249	8.0
TOTAL	64	6	1537	24.0	153	382	.401	91	229	.397	39	51	.765	39	130	169	2.6	114	2	172	133	1	61	436	6.8





### ERYKAH DAVENPORT

Senior | Forward/Center | 6-2

#### Decatur, Ga. | Tucker

- Has two double-doubles in her career, logging the first in Miami's overtime win at No. 9/10 Ohio State (12/1/16), as she finished with 10 points and 10 rebounds
- First Hurricane freshman in the Meier era to record 13 rebounds in a game away from home, with Shenise Johnson (12 at FIU, 11/25/08) the only prior one with even 12
- Represented Miami at 2017 ACC Women's Basketball Media Day
- Possesses tremendous athleticism, as well as quality composure and leadership - Runs the floor well and has great speed

#### As a Junior (2016-17): Miami Holiday Tournament All-Tournament Team

Played in all 33 games, starting the first 18 outings and the final 12 for a total of 30 ... Scored double-digit points nine times, including eight times in the first 12

2016-17 Opposition at Kentucky vs. Albany Charlotte at St. John's Grambling State
Texas Tech
at Ohio State 0 Old Dominion 5 9 5 4 10 1 6 Loyola Chicago at FIU Coppin State Florida State at NC State Notre Dame Virginia Tech at Louisville at Syracuse North Carolina Boston College at Wake Forest at Florida State Virginia Clemson 0 at Duke at Virginia Tech Georgia Tech vs. Georgia Tech vs. Florida State 2 5 8 8 vs. Duke Quinnipiac

Opposition Wright State Bethune-Cookman at Old Dominion at Middle Tenn 0 2 0 0 North Florida at Lovola Chicago Arizona State at Charlotte Milwaukee La Salle Illinois State Tulsa Wisconsin Illinois Jacksonville Coppin State UMass Lowell Coppin State vs. UCLA vs. Baylor at Tulane vs. Indiana 0 Florida A&M LSII NC State Boston College at Virginia Notre Dame Pittsburgh at Clemson Wake Forest at Virginia Tech Clemson at Duke at North Carolina Virginia Florida State at Virginia Tech Virginia Tech at Boston College at Florida State at Syracuse Georgia Tech at NC State 15 4 2 7 2 7 at Georgia Tech at Notre Dame Virginia Tech Louisville at Florida State North Carolina 10 at Wake Forest Florida State vs. Pittsburgh vs. Virginia vs. Florida State vs. Notre Dame vs. Notre Dame 8 vs. South Dakota State 0 vs. Washington 6 0 at Iowa

Davenport Season / Career Highs

Season: 16, at St. John's, 11/20/16 Career: 16, at St. John's, 11/20/16 13, at Pittsburgh, 2/1/15

Rebounds

Season: 10\*. vs. Maine. 12/20/16 Career: 15, vs. Duke, 2/7/16 15, vs. Duke, 2/7/16

Assists

Season: 2\*, vs. Georgia Tech, 2/26/17 Career: 2\*, vs. Georgia Tech, 2/26/17 2\*, vs. Georgia Tech, 2/26/17

Steals

Season: 5\*, vs. Clemson, 2/12/17 Career: 5\*, vs. Clemson, 2/12/17 ACC: 5\*, vs. Clemson, 2/12/17

**Blocked Shots** 

Season: 2!\*, vs. Duke, 3/4/17 Career: 5, at Loyola Chicago, 11/21/15 ACC: 2\*, vs. Virginia, 2/9/17

**Field Goals Made** 

Season: 6\*, vs. Coppin State, 12/19/16 Career: 6\*, vs. Coppin State, 12/19/16 6, at Pittsburgh, 2/1/15

**Field Goal Attempts** 

Season: 10!\*, vs. Duke, 3/4/17 Career: 10!\*, vs. Duke, 3/4/17 10, at Pittsburgh, 2/1/15

Free Throws Made

Season: 4\*, at Duke, 2/19/17 Career: 6, vs. Pittsburgh, 1/7/16 6, vs. Pittsburgh, 1/7/16

**Free Throw Attempts** 

Season: 8, at St. John's, 11/20/16 Career: 8\*, at St. John's, 11/20/16 8, vs. Pittsburgh, 1/7/16

3-Point Field Goals Made

Season: N/A Career: N/A

3-Point Field Goal Attempts

Season: N/A

Career: 1, vs. Virginia Tech, 2/21/16 1, vs. Virginia Tech, 2/21/16

Minutes

Season: 34, at St. John's, 11/20/16 Career: 34, at St. John's, 11/20/16 30. at Florida State. 2/28/16

\* Recorded more than once with most recent listed ! ACC Tournament game

games of the season ... Posted 10 rebounds twice and had five steals three times ... Finished with two double-doubles ... Led the Hurricanes in field goal percentage (min. 1 FGM per game, 56.5) ... Ranked second on the team in blocked shots (23), rebounding (4.9), offensive rebounding (2.0) and defensive rebounding (2.9) ... Placed third among Hurricanes in steals (1.4), fourth in field goals made (95) and fifth in both scoring (6.8) and free throws made (33) ... Paced Miami in scoring twice and led or coled the team in rebounding seven times ... Just missed qualifying for the ACC field goal percentage leaderboard and would have finished fifth if eligible ... Had 10 points and five rebounds in the season opener at No. 19/19 Kentucky (11/11) ... Posted 10 points and a co-game-high three steals versus Albany (11/13), finishing 4-of-5 at the line ... Notched 11 points on 5-of-5 shooting to go along with a gameleading four steals and a career-high-tying two assists against Charlotte (11/16) ... Set career highs in points (team-high 16) and minutes (34) at St. John's (11/20), as well as posted co-season-highs in field goals made (six), free throws made (four) and blocks (co-game-high two), plus grabbed nine rebounds ... Marked the fourth game in a row she scored in double figures ... Shot 3-of-3 from the field and from the line to finish with nine points against Grambling State (11/25) ... Logged eight points and eight rebounds versus Texas Tech (11/27) ... Posted 10 points on 5-of-7 shooting and a co-season-high 10 rebounds, good for the team lead, in the overtime victory at No. 9/10 Ohio State (12/1), earning her first double-double in 32 minutes of action ... Totaled eight points, five rebounds, a co-season-high five steals and a co-season-high two blocks, leading all players in the latter two categories, versus Old Dominion (12/4) ... Finished with 10 points on 5-of-6 shooting to go along with a game-best nine

rebounds against Loyola Chicago (12/6) ... Scored a co-game-high 15 points on 6-of-7 shooting from the field versus Coppin State (12/19) ... Registered her second double-double against Maine, tallying 10 points on 5-of-7 shooting and a game-best 10 boards, tying her season high ... Recorded eight points and a team-leading six rebounds to go along with a co-game-high two steals at Pittsburgh (1/2) ... Had a co-game-high three steals versus No. 7/6 Notre Dame (1/8) ... Grabbed eight rebounds in the win at RV/No. 23 NC State (1/5) ... Logged a season-high-tying five steals, tied for the game lead, against Boston College (1/29) ... At Wake Forest (2/2), had eight points and a coseason-high two blocked shots, tying for the game high ... Posted nine points, a team-high-tying five rebounds and a co-season-best two blocks, good for the game lead, at fifth-ranked Florida State (2/6) ... Against Virginia (2/9), led the team with a pair of blocks, notching two for the third game in a row ... Tallied 10 points, a co-team-high five boards and a game-best five steals, tying a season high, versus Clemson (2/12) ... Finished with eight points and a career-high-tying two steals against Georgia Tech (2/26) ... Co-led all players with five rebounds versus Georgia Tech (3/2) in the ACC Tournament opener ... Notched eight rebounds in both of Miami's NCAA Tournament games, against FGCU (3/18) and Quinnipiac (3/20), tying for the team lead in the latter.

As a Sophomore (2015-16): Played in all 33 games, starting the first 11 contests and the final 10 for a total of 21 ... Scored in double figures seven times ... Lone Hurricane to tally five blocked shots in a game and tied for the most rebounds (15) and steals (five) on the team in a

### ERYKAH DAVENPORT

game all season ... Led Miami in defensive rebounds (3.6) and finished second in blocked shots (25) ... Ranked third on the team in field goal percentage (51.2) and rebounding (5.2) ... Fourth among Hurricanes in offensive rebounding (1.6) and free throws attempted (72), as well as fifth in steals (31) ... Averaged 6.2 points, scoring a total of 203 points on the season ... Made her first-career start in the season opener against Wright State (11/13) ... Nearly recorded a double-double with 10 points on 5-of-6 shooting and a co-game-high nine rebounds at Old Dominion (11/17) ... Led the Hurricanes in rebounding for the second game in a row with nine at Loyola Chicago (11/21) ... Scored 12 points, recorded four steals and blocked two shots versus La Salle (11/29) ... Recorded double-digit points in back-to-back games for the first time in her career with 10 against both Coppin State (12/4) and UMass Lowell (12/6) ... Posted 11 points in Miami's victory over FIU (12/22) ... Tallied 12 points at Clemson (1/10) ... Finished with nine points and a co-team-high seven boards at Virginia Tech (1/28) ... Led all players with eight rebounds against eventual NCAA runner-up Syracuse (2/1) ... Scored eight points and grabbed a game-high nine rebounds versus Boston College (2/4) ... Set a career best with a game-high 15 rebounds in the Hurricanes' victory over Duke (2/7), marking her fourth straight game with at least seven boards ... Logged 12 points on 5-of-7 shooting blocked a pair of shots in her first-career game in her home state when Miami won at Georgia Tech (2/11) ... Tied for the team lead with seven rebounds against Virginia Tech (2/21) ... Registered nine points, seven rebounds, a game- and career-high five steals and two blocks at No. 12/12 Florida State (2/28).

As a Freshman (2014-15): Played in all 33 games, twice scored double figures and finished second on Miami with 18 blocks ... Ranked fifth on the team with 121 rebounds on the season and had the most boards of any Hurricane in a single game with 13 in the first round of the NCAA Tournament ... Had six points, two rebounds and one block in her Hurricane debut against Oakland (11/14) ... Recorded a block in each of the first five games of her career ... Set then-career bests in points (nine), rebounds (five), field goals (four) and field goal attempts (six) in the win over Jacksonville (12/6), with her five boards tying for the team lead ... Recorded multiple blocks for the first time in her career in Miami's win over Boston College (1/4) ... Set a season high with three steals at Virginia Tech (1/11) and also had five rebounds ... Set a then-career best with a team-high seven rebounds and also played a season-high 24 minutes at No. 16/14 Duke (1/18) ... Set a new career high in rebounds for the second consecutive game, this time grabbing nine to tie for the game's top mark in the win over Virginia (1/21) ... Recorded a season-high 13 points and pulled down eight rebounds, including a career-high six on the offensive end, at Pittsburgh (2/1), while also equaling her career best with two blocks ... Had seven rebounds in the win over Virginia Tech (2/5), the fourth time in a fivegame stretch she had seven-plus boards ... Posted eight points and a season-high-tying three steals in the victory at No. 23/22 Syracuse (2/12) ... Scored in double figures for the second time in her career with 10 points against No. 17/14 North Carolina (2/22), giving her 100 points as a Hurricane ... Led all players with a season-high 13 rebounds in the win over No. 6 seed Washington (3/20) in the first round of the NCAA Tournament, with the 13 boards placing her tied for seventh in program history in NCAA Tournament action, her five offensive rebounds tied for eighth and eight defensive boards tied for sixth ... Became the eighth player in program history with a block in multiple NCAA Tournament games when she recorded one in the second round against third-seeded lowa (3/22).

**High School:** Graduated from Tucker High School ... Averaged 15.0 points, 10.0 rebounds, 6.0 assists and 4.0 steals per game as a senior, leading her team in scoring, rebounding and steals ... Ranked as a three-star prospect and top-25 forward recruit by ESPN HoopGurlz ... Selected as the 5A Georgia Player of the Year as a senior ... Team captain and team MVP as both a junior and senior ... Won the first state title in school history as a senior, finishing the season with a 27-4 record ... Averaged 16 points and nine rebounds as a junior ... Named all-state as a sophomore and junior ... Received a varsity letter in basketball all four years of high school ... Played on the volleyball team as a junior and senior ... Junior class president ... Graduated with honors distinction ... Member of the beta club ... Part of the Cupcake Kids, a volunteer organization ... High school prom queen ... Notable Tucker alumni in athletics include Dwayne Harris of the New York Giants and former NBA player MarShon Brooks, who now plays in China.

**Personal:** Full name is Erykah Joyn'e Davenport ... First name is pronounced like Erica ... Nickname is "E" ... Born July 24, 1996 ... Mother is Quovadis Davenport ... Has an older brother, Erus ... Majoring in broadcast journalism ... Enjoys singing and taking pictures ... Favorite athlete is Érika de Souza of the Atlanta Dream.

CAREE	R ST	ATIS	STICS		Tota	ı		3-Pc	oint		Free	Throw	'S		Rebo	ounds								Scoring
Year	GP	GS	Min	Avg	FG	FGA	Pct	FG	FGA	Pct	FT	FTA	Pct	Off	Def	Tot	Avg	PF	FO	Ast	TO	Blk	Stl	Pts Avg
2014-15	33	0	409	12.4	50	114	.439	0	0	.000	16	37	.432	47	74	121	3.7	76	2	4	48	18	21	116 3.5
2015-16	33	21	591	17.9	83	162	.512	0	1	.000	37	72	.514	53	119	172	5.2	80	3	14	53	25	31	203 6.2
2016-17	33	30	609	18.5	95	168	.565	0	0	.000	33	60	.550	65	97	162	4.9	86	3	13	50	23	45	223 6.8
TOTAL	99	51	1609	16.3	228	444	.514	0	1	.000	86	169	.521	165	290	455	4.6	242	8	31	151	66	97	542 5.5





# SERENA-LYNN GELDOF

#51

SOPHOMORE | CENTER | 6-6

#### Ostend, Belgium | KA Redingenhof Leuven

- Tallest player Miami has signed out of high school under Katie Meier
- Joins fellow 6-foot-6 center Shawnice "Pepper" Wilson as the two tallest Hurricanes to play for Meier
- Highly-skilled post player with great fluidity and dexterity for her size, allowing her to play in Miami's system
- A player whose potential and development the staff is excited about

**As a Freshman (2016-17):** Played in 12 games and ended the year with 17 points, 16 rebounds and four blocked shots ... Shot 53.8 percent from the floor, connecing on seven of her 13 field goal attempts ... Made all three of her free throws ... Debuted with a co-season-high three rebounds and one blocked shot against Albany (11/13) ... Notched her first three points, plus two rebounds, versus Grambling State (11/25) in her first home appearance ... Logged two points and two rebounds in a season-high eight minutes against Coppin State (12/19) ... Had two points and one rebound at Pittsburgh (1/2) in her first ACC action ... Scored a season-best four points and pulled down a pair of rebounds at RV/No. 24 Syracuse (1/22) ... Recorded two points and season-high-tying three boards against Clemson (2/12).

2016-17	_		
<u>Opposition</u>	Р		_A
at Kentucky	-	-	-
vs. Albany	0	3	0
Charlotte	0	1	0
at St. John's	3	2	0
Grambling State	-	-	0
Texas Tech	-	-	-
at Ohio State	-	-	-
Old Dominion	2	-	-
Loyola Chicago	2	0	
at FIU	2	2	0
Coppin State	2	-1	0
Maine	0	1	0
Florida State	-	-	-
at Pittsburgh	2	1	0
at NC State	-	-	-
Notre Dame	-	-	0
Virginia Tech	-	-	-
at Louisville	-	-	
at Syracuse	4	2	0
North Carolina	-	-	-
Boston College	-	-	-
at Wake Forest	0	0	0
at Florida State	-	-	
Virginia			- 0
Clemson	2	3	0
at Duke		-	-
at Virginia Tech			-
Georgia Tech	0	0	- 0
vs. Georgia Tech		į.	Ĭ.
vs. Florida State			-
vs. Duke			
FGCU			-
Quinnipiac			-

# Geldof Season / Career Highs Points Season: 4, at Syracuse, 1/22/17 Career: 4, at Syracuse, 1/22/17 ACC: 4, at Syracuse, 1/22/17 Rebounds Season: 3\*, vs. Clemson, 2/12/17 Career: 3\*, vs. Clemson, 2/12/17 ACC: 3, vs. Clemson, 2/12/17

Acc: 3, vs. ciem:
Assists
Season: N/A
Career: N/A
ACC: N/A

Steals Season: 1\*, at Syracuse, 1/22/17 Career: 1\*, at Syracuse, 1/22/17

ACC: 1, at Syracuse, 1/22/17 **Blocked Shots** Season: 1\*, at FIU, 12/16/16 Career: 1\*, at FIU, 12/16/16

ACC: N/A

Field Goals Made

Season: 2 at Syracuse. 1/22/1

Season: 2, at Syracuse, 1/22/17 Career: 2, at Syracuse, 1/22/17 ACC: 2, at Syracuse, 1/22/17 **Field Goal Attempts** 

Season: 2\*, vs. Clemson, 2/12/17 Career: 2\*, vs. Clemson, 2/12/17 ACC: 2\*, vs. Clemson, 2/12/17

Free Throws Made
Season: 2, vs. Clemson, 2/12/17
Career: 2, vs. Clemson, 2/12/17
ACC: 2, vs. Clemson, 2/12/17

Free Throw Attempts
Season: 2, vs. Clemson, 2/12/17
Career: 2, vs. Clemson, 2/12/17
ACC: 2, vs. Clemson, 2/12/17

ACC: 2, vs. Clemson, 2/12/1 **3-Point Field Goals Made** Season: N/A

ACC: N/A **3-Point Field Goal Attempts** Season: N/A

Season: N/A Career: N/A ACC: N/A **Minutes** 

Career: N/A

Season: 8, vs. Coppin State, 12/19/16 Career: 8, vs. Coppin State, 12/19/16 ACC: 6. at Pittsburgh, 1/2/17

\* Recorded more than once with most recent listed

High School/Prior to Miami: Graduated from KA Redingenhof Leuven ...

Ranked by ProspectsNation.com as a four-star recruit and the No. 18 international player in her class, including fifth among post players ... Averaged 8.1 points and 8.3 rebounds per game at the U20 FIBA European Championship Division A in July 2016 ... Tallied 10.2 points, 8.1 rebounds and 2.1 blocks per contest at the FIBA U18 European Championship Division A in August 2015 ... Led all players in the event in blocks per game and single-game blocks (five), plus ranked ninth in defensive rebounds per contest (5.9) ... Notched 8.7 points and 6.1 rebounds a game at the FIBA U19 World Championship in July 2015 ... Averaged 10.8 points, 6.8 rebounds and 3.8 blocks an outing at the FIBA U16 European Championship Division A in July 2013 ... Logged two double-doubles in the tournament, led all players in blocks per game and single-game blocks (10), as well as finished fourth in field goal percentage (45.7) ... Also played in three other FIBA tournaments with Belgium from 2012-16 for a total of seven ... Participated in the EuroCup with the Lotto Young Cats in both 2014 and 2015 ... Soccer player Dries Mertens of the Belgian Men's National Team and former Alabama men's basketball player Retin Obasohan also attended KA Redingenhof Leuven.

**Personal:** Full name is Serena-Lynn Petra G Geldof ... The "G" in her middle name is for her godfather, whose name is Guy ... Goes by Serena ... Born March 2, 1997 ... Parents are Paul Covemaecker and Sandra Geldof ... Father is a mechanist and mother is a physiotherapist ... Has an older stepbrother, Vic ... Intends to major in forensic science ... Career goal is to be a forensic scientist for the police ... Enjoys swimming, lifeguarding and reading ... Favorite athletes are Ann Wauters and Emma Meesseman because they are Belgian centers who played in the WNBA ... Best sports memory is winning a tournament in Vienna ... Chose Miami because of the coaching staff, the vibe of the team and Katie Meier's familiarity with playing overseas ... Committed to Miami over Illinois.

CAREE	R ST	ATIS	STICS		Tota	I		3-Pc	oint		Free	Throw	s		Rebo	ounds								Sco	ring
Year	GP	GS	Min	Avg	FG	FGA	Pct	FG	FGA	Pct	FT	FTA	Pct	Off	Def	Tot	Avg	PF	FO	Ast	TO	Blk	Stl	Pts	Avg
2016-17	12	0	52	4.3	7	13	.538	0	0	.000	3	3	1.000												
TOTAL	12	0	52	4.3	7	13	.538	0	0	.000	3	3	1.000	7	9	16	1.3	11	0	0	4	4	3	17	1.4



# MYKEA GRAY FRESHMAN | GUARD | 5-4



#### Upper Marlboro, Md. | National Christian Academy

- Third player 5-foot-4 or shorter whom Katie Meier has coached at Miami, along with 5-foot-2-inch Rene Taylor (2005-07), 5-foot-3-inch Lee Anna Osei (2009-10) and 5-foot-4-inch Tara Schwitter (2013-14)
- Meier's second recruit at Miami from Maryland, following teammate Khaila Prather, who is also from Upper Marlboro

**High School:** Graduated from SHABACH! Christian Academy Homeschool and played basketball for National Christian Academy ... Listed by ProspectsNation.com as a four-star recruit, the No. 60 overall player and the No. 16 point guard ... Ranked as a four-star prospect and the No. 69 prospect in the country by espnW HoopGurlz, as well as the No. 14 point guard and third-best player in Maryland ... Two-time *Washington Post* First Team All-Met selection and a McDonald's All-American Game nominee ... Averaged 18.9 points per game as a senior, helping her team to a 25-7 record and a No. 3 finish in the *Washington Post*'s area rankings ... Tabbed as the Maryland Gatorade Player of the Year and a *USA TODAY* First Team All-State pick as a junior ... Logged 18.1 points, 4.2 assists and 2.9 assists, as her team finished a perfect 30-0 ... Attended Capital Christian Academy as a freshman ... Member of the honor society ... Played on the AAU circuit with the Fairfax Stars and won the Nike EYBL championship in 2015 ... Dante Taylor, a 2013 McDonald's All-American, also played for National Christian Academy, as did Kevin Durant for his first two years of high school.

**Personal:** Full name is Mykea Denise Gray ... First name is pronounced My-KEY-Uh ... Nickname is Kea ... Born May 19, 1998 ... Parents are Michael II and Nakia Gray ... Father is a realtor and mother is a lawyer ... Has a younger brother, Michael III ... Intends to major in criminal justice ... Career goal is to be an FBI agent ... Enjoys dancing and listening to music ... Favorite athlete is Kyrie Irving because of how difficult he is to guard ... Best sports memory is hitting a game-winning shot at the buzzer while playing up in age as a seventh grader and hugging her dad afterwards ... Chose Miami because it was the best school she visited in terms of the combination of academics and basketball ... Committed to Miami over DePaul, George Washington, Georgia, Penn State, Rhode Island, Seton Hall, USF and Temple.



# KEYANNA HARRIS

SENIOR | FORWARD | 6-0



#### Riviera Beach, Fla. | William T. Dwyer

- Started 27 of 33 games as a junior after starting none in her first two years as a Hurricane
- Went to high school with Gage Batten, a fullback on the Miami football team in 2015 and 2016
- High energy player who excels in pressing situations
- Really active and makes hustle plays

co-game-high two steals.

As a Junior (2016-17): Played in all 33 games and started 27, including each of the final 12 ... Averaged 4.8 points, 3.5 rebounds, 1.0 assist and 1.8 steals in 20.1 minutes per game ... Recorded double-digit points four times ... Placed second on the team in steals, plus fourth in rebounding and offensive rebounding (1.5) ... Ranked fifth on Miami in both assists, blocks and minutes ... Led or co-led the Hurricanes in rebounding five times and co-led the team in assists once ... Became the fourth player in program history to make multiple 3-pointers in an NCAA Tournament game without a miss ... Scored 11 points on 5-of-10 shooting and grabbed four rebounds versus Albany (11/13) ... Registered a game- and careerhigh nine rebounds and a co-season-high three assists in a team-best 27 minutes against Charlotte (11/16) in the home opener ... Grabbed five rebounds and a cogame-high two steals at St. John's (11/20) in the first start of her career ... Posted seven points, a game-high eight rebounds and a game-best four steals in 26 minutes versus Grambling State (11/25) ... Had eight points, six boards in the overtime victory at No. 9/10

2016-17				2015-16			
<u>Opposition</u>	Р	R	<u>A</u>	<u>Opposition</u>	Р	R	-
at Kentucky	4	3	0	Wright State	4	1	(
vs. Albany	11	4	0	Bethune-Cookman	0	1	2
Charlotte	2	9	3	at Old Dominion	2	1	
at St. John's	2	5	0	at Loyola Chicago	2	2	(
Grambling State	7	8	3	at Charlotte	10	3	(
Texas Tech	4	5	1	Milwaukee	4	5	(
at Ohio State	8	6	1	La Salle	3	2	(
Old Dominion	2	3	3	Illinois	0	0	(
Loyola Chicago	4	3	1	Coppin State	10	5	
at FIU	6	5	1	UMass Lowell	8	2	2
Coppin State	6	4	2	vs. Baylor	0	0	(
Maine	9	2	0	vs. Indiana	2	0	(
Florida State	5	4	3	FIU	4	4	4
at Pittsburgh	2	6	1	NC State	2	2	1
at NC State	6	3	0	at Virginia	0	2	1
Notre Dame	2	2	3	Pittsburgh	5	4	(
Virginia Tech	3	2	1	at Clemson	0	3	2
at Louisville	0	0	0	Wake Forest	0	1	(
at Syracuse	0	0	0	at North Carolina	5	2	(
North Carolina	17	1	2	Florida State	1	0	2
Boston College	0	4	2	at Virginia Tech	3	0	(
at Wake Forest	10	3	1	Syracuse	2	3	(
at Florida State	0	1	0	at Boston College	2	2	1
Virginia	8	5	1	Duke	0	3	(
Clemson	6	5	1	at Georgia Tech	2	1	1
at Duke	6	2	0	at Notre Dame	3	1	(
at Virginia Tech	5	6	0	Virginia Tech	2	1	(
Georgia Tech	3	2	0	Louisville	5	4	(
vs. Georgia Tech	3	1	0	at Florida State	-	-	
vs. Florida State	4	3	2	vs. Pittsburgh	2	1	(
vs. Duke	0	2	1	vs. Florida State	0	2	(
FGCU	4	3	1	vs. Notre Dame	4	1	(
Quinnipiac	10	5	0	vs. South Dakota State	6	3	

2014-15			
<u>Opposition</u>	Р	R	_A
Oakland	0	0	C
at Middle Tennessee	0	0	C
North Florida	2	1	1
Arizona State	-	-	-
Illinois State	9	2	3
Tulsa	0	1	C
Wisconsin	0	0	C
Jacksonville	2	2	C
Coppin State	2	1	1
vs. UCLA	-	-	
at Tulane	0	0	C
Florida A&M	0	2	C
LSU	-	-	
Boston College	0	0	C
Notre Dame	-	-	-
at Virginia Tech	0	0	(
Clemson	0	1	C
at Duke	0	1	C
Virginia	0	0	C
at Louisville	-	-	
at Pittsburgh	0	1	(
Virginia Tech	0	1	(
at Florida State	2	1	(
at Syracuse	5	0	(
Georgia Tech	0	0	C
at NC State	0	1	C
North Carolina	-	-	
at Wake Forest	3	0	3
Florida State	0	0	C
vs. Virginia	-	-	
vs. Notre Dame	-	-	
vs. Washington	-	-	
at Iowa			

2014-15 Opposition	Р	R	Α
Oakland	0	0	0
at Middle Tennessee	0	0	0
North Florida	2	1	1
Arizona State	-		
Illinois State	9	2	3
Tulsa	0	1	0
Wisconsin	0	0	0
Jacksonville	2	2	0
Coppin State	2	1	1
vs. UCLA	-		-
at Tulane	0	0	0
Florida A&M	0	2	0
I SU	•	2	U
	- 0	0	0
Boston College Notre Dame	-	-	0
	- 0	-	- 0
at Virginia Tech		0	
Clemson	0		0
at Duke	0	1	0
Virginia	0	0	0
at Louisville	-	- 1	-
at Pittsburgh	0	1	0
Virginia Tech	0	1	0
at Florida State	2	1	0
at Syracuse	5	0	0
Georgia Tech	0	0	0
at NC State	0	1	0
North Carolina	-	-	-
at Wake Forest	3	0	3
Florida State	0	0	0
vs. Virginia	-	-	-
vs. Notre Dame	-	-	-
vs. Washington	-	-	-
at Iowa	-	-	

Ohio State (12/1), shooting 2-of-2 from beyond the arc for her first outing with multiple made 3-pointers ... Notched six points and five rebounds ar FIU (12/16) ... Totaled six points, four rebounds and a co-game-high three steals versus Coppin State (12/19) ... Tallied nine points against Maine (12/20) ... Posted five points, four rebounds, a season-high-tying three assists, good for the team lead, and a co-team-high two steals versus seventh-ranked Florida (12/29) ... Grabbed a co-team-best six rebounds at Pittsburgh (1/2) ... Set career highs in points (17), field goals made (six) and free throws made (four) versus North Carolina (1/26), finishing 6-of-9 from the field and 4-of-4 at the line in 27 minutes of court time ... Logged four rebounds and a game-high-tying five steals against Boston College (1/29) ... Put up 10 points at Wake Forest (2/2) ... Tallied eight points, five rebounds and a game-leading five steals versus Virginia (2/9) ... Recorded six points and a co-team-high five rebounds against Clemson (2/12) ... Registered five points and six boards at Virginia Tech (2/23) ... Tied a career best with a game-high two blocked shots in a career-high 29 minutes versus FGCU (3/18) in the opening round of the NCAA Tournament, also tying for the game lead with two steals ... Finished with 10 points on 4-of-5 shooting, including making both of her 3-pointers, against Quinnipiac (3/20) in the second round of the NCAA Tournament, plus tallied a

As a Sophomore (2015-16): Played in 32 of 33 games ... Averaged 2.9 points and 1.9 rebounds ... Tallied 22 steals ... Shot 26-of-39 at the free throw line ... Ranked fourth on the team in free throw percentage (min. 1FTA per game, 66.7) ... Recorded her first double-digit scoring game with 10 points on a career-high five made field goals at Charlotte (11/23) ... Set a career best with five rebounds against Milwaukee (11/27) ... Posted 10 points for the second time in her career a win against Coppin State (12/4), while also matching her career best with five rebounds and shooting 4-of-5 at the stripe... Scored eight points against UMass Lowell (12/6) ... Logged a career-high and co-game-high four assists in a career-best 21 minutes the Hurricanes' victory over FIU (12/22) and also shot 4-of-4 at the line ... Posted three steals in a game for the first time against No. 10/10 Louisville (2/25), while also setting a career high with six free throws attempted ... Scored six points in Miami's NCAA Tournament game versus South Dakota State (3/19).

As a Freshman (2014-15): Played in 23 games and finished the season with 25 points, 15 rebounds, 14 steals and eight assists ... Connected on 8-of-11 free throws in her first season at Miami ... Made her Hurricane debut against Oakland (11/14), recording two steals ... Posted the first points, rebound and assist of her career in the win over North Florida (11/21) ... Set several season highs against Illinois State (11/28), including minutes (17), points (nine), assists (three), field goals made (four) and field goal attempts (five), as well recorded her first block

and made 3-pointer ... Scored her first career points in ACC play at No. 9/8 Florida State (2/8) ... Scored five points, the second-most of her season, to help Miami to a win at No. 23/22 Syracuse (2/12) ... Had three assists at Wake Forest (2/26), tying for the team lead and matching her season high, while also setting season bests in free throws made (three) and attempted (three).

... Named to the honor roll ... Notable Dwyer alumni in athletics include Alonzo Gee of the New Orleans Pelicans and Matt Elam of the Baltimore Ravens.

Season: 17, vs. North Carolina, 1/26/17 Career: 17, vs. North Carolina, 1/26/17 17, vs. North Carolina, 1/26/17 Rebounds Season: 9, vs. Charlotte, 11/16/16 Career: 9, vs. Charlotte, 11/16/16 6\*, at Virginia Tech, 2/23/17 Assists Season: 3\*, vs. Notre Dame, 1/8/17 Career: 4, vs. FIU, 12/22/15 3\*, vs. Notre Dame, 1/8/17 Steals Season: 5\*, vs. Virginia, 2/9/17 Career: 5\*, vs. Virginia, 2/9/17 ACC: 5\*, vs. Virginia, 2/9/17 **Blocked Shots** Season: 2+, FGCU, 3/18/17 Career: 2+\*, FGCU, 3/18/17 ACC: 1\*, vs. Georgia Tech, 2/26/17 Field Goals Made Season: 6, vs. North Carolina, 1/26/17 Career: 6, vs. North Carolina, 1/26/17 ACC: 6, vs. North Carolina, 1/26/17 Field Goal Attempts Season: 12. at Wake Forest, 2/2/17 Career: 12, at Wake Forest, 2/2/17 12, at Wake Forest, 2/2/17 Free Throws Made Season: 4, vs. North Carolina, 1/26/17 Career: 4\*, vs. North Carolina, 1/26/17 ACC: 4, vs. North Carolina, 1/26/17 Free Throw Attempts Season: 4\*, vs. North Carolina, 1/26/17 Career: 6, vs. Louisville, 2/25/16 6, vs. Louisville, 2/25/16 3-Point Field Goals Made Season: 2+\*, vs. Quinnipiac, 3/20/17 Career: 2+\*, vs. Quinnipiac, 3/20/17 ACC: 1\*, vs. Georgia Tech, 2/26/17 3-Point Field Goal Attempts Season: 4, vs. Albany, 11/13/16 Career: 4, vs. Albany, 11/13/16 ACC: 2\*, vs. Georgia Tech, 2/26/17

Harris Season / Career Highs

**High School:** Graduated from William T. Dwyer High School ... Averaged 20.4 points, 9.3 rebounds, 4.1 assists and 5.3 steals as a senior ... Ranked as a three-star prospect and a top-25 forward recruit by ESPN HoopGurlz ... McDonald's All-American Game nominee ... Named the *Palm Beach Post* Large Schools Player of the Year as a junior, as well as the *Sun Sentinel* 8A Player of the Year ... Palm Beach County Athletic Association First Team selection as a junior ... Won a district title and finished as the state runner-up her junior year ... First team all-conference as a

28. vs. Georgia Tech. 2/26/17

\* Recorded more than once with most recent listed

Personal: Full name is Keyanna Renika Harris ... Nickname is Keke ... Born Feb. 14, 1995 ... Parents are Lamar and Beverly Harris ... Has an older sister, Shamar, and an older brother, Chris ... Sister played basketball at Lynn University ... Cousin of former NBA player Jumaine Jones ... Majoring in criminology ... Loves to dance ... Lists former Miami All-American Shenise Johnson, a current standout with the Indiana Fever, as her role model and favorite athlete.

sophomore ... Second team all-county and Outstanding Rookie of the Year as a freshman ... Member of the track and field team ... Set the school record in the high jump and made regionals

CAR	EER S	STA	ATIS	TICS		Tota			3-Pc	oint		Free	Throw	s		Rebo	ounds								Scor	ring
Year	(	GΡ	GS	Min	Avg	FG	FGA	Pct	FG	FGA	Pct	FT	FTA	Pct	Off	Def	Tot	Avg	PF	FO	Ast	TO	Blk	Stl	Pts	Avg
2014-	15 2	23	0	148	6.4	8	23	.348	1	5	.200	8	11	.727	6	9	15	0.7	24	0	8	14	2	14	25	1.1
2015-1	16 3	32	0	361	11.3	33	87	.379	1	18	.056	26	39	.667	25	37	62	1.9	45	0	19	27	7	22	93	2.9
2016-	17 3	33	27	662	20.1	65	153	.425	10	37	.270	19	35	.543	48	69	117	3.5	56	1	34	49	11	48	159	4.8
TOTAL	L 8	38	27	1171	13.3	106	263	.403	12	60	.200	53	85	.624	79	115	194	2.2	125	1	61	90	20	84	277	3.1

Minutes

Season: 29+, FGCU, 3/19/17 Career: 29+, FGCU, 3/19/17

+ NCAA Tournament game



# **EMESE HOF**

JUNIOR | FORWARD/CENTER | 6-3



#### Utrecht, Netherlands | Caland Lyceum

- Did not play in Miami's game at St. John's last year due her to participation in the 2017 FIBA EuroBasket Qualifiers with the Dutch National Team and then missed the following game against Grambling State due to injury
- Tied for the third-best field goal percentage at the 2016 ACC Tournament (71.4 percent, 15-of-21)
- Logged 15 rebounds in the fifth game of her career, the most by a Miami freshman in a game away from home during the Meier era
- Played with fellow Hurricane freshman Laura Cornelius in the Netherlands, but the two made independent decisions to attend Miami
- Has tremendous touch for a post player, shares the ball as well as anyone on the team and plays with great flow to her game

#### As a Sophomore (2016-17): All-ACC Academic Team

Played in 31 of 33 games, making three starts ... Registered double-digit points eight times ... Led Miami in blocked shots (31) ... Placed third in field goal percentage (min. 1 FGM per game, 51.5), rebounding (4.1) and defensive rebounding

(2.8) ... Also ranked fifth on the team in offensive rebounding (1.4) and free throws attempted (45), plus tied for fifth in field goals made (87) ... Topped Miami in scoring once, led or co-led the Hurricanes in rebounding seven times and tied for the lead in assists once ... Tied for No. 13 in the ACC in blocks per game (1.0) ... In ACC play only, shot 53.8 percent, good for the seventh-best mark in the conference ... Also tied for No. 13 in ACC-only acion with 1.1 blocks per outing ... Logged eight points and five rebounds in the home opener against Charlotte (11/16) ... Missed Miami's game at St. John's (11/20) due to her participation in the 2017 FIBA EuroBasket Qualifiers with the Dutch National Team and then did not play in the following game versus Grambling State (11/25) due to injury ... Recorded a coseason-high three blocked shots, good for the game lead, against Loyola Chicago (12/6) ... Had eight points and six rebounds versus Coppin State (12/19) ... Registered 12 points on 5-of-7 shooting to go along with six rebounds and a game-best two blocks against seventh-ranked Florida State (12/29) ... Notched eight points and a career-high-tying four assists, matching the team high, at Pittsburgh (1/2) ... Posted 11 points and a team-leading six rebounds in a co-season-best 26 minutes versus No. 7/6 Notre Dame (1/8) ... Logged a co-season-best 14 points to go along with a team- and season-high seven rebounds against No. 15/16 Virginia Tech (1/11), connecing on a season-high seven field goals ... Totaled 10 points on 5-of-7 shooting, plus five rebounds, in a season-high-tying 26 minutes of action at No. 9/8 Louisville (1/15) ... Scored in double figures for the fourth straight game with a co-team-best 12 points at RV/No. 24 Syracuse (1/22) in her first start of the year ... Started against North Carolina

(1/26) and finished with eight points, five rebounds and a game-high two blocked shots ... Pulled

2016 17				2015 10			
2016-17 Opposition	Р	R	Α	2015-16 Opposition	Р	R	Α
at Kentucky	2	0	0	Wright State	6	8	1
vs. Albany	4	5	1	Bethune-Cookman	0	1	0
Charlotte	8	5	1	at Old Dominion	8	8	1
at St. John's	-	-	-	at Lovola Chicago	14	7	2
Grambling State		-		at Charlotte	11	15	2
Texas Tech	2	2	0	Milwaukee	6	7	0
at Ohio State	5	3	0	La Salle	12	6	4
Old Dominion	3	6	1	Illinois	13	6	0
Loyola Chicago	2	3	1	Coppin State	9	5	-1
at FIU	1	3	0	UMass Lowell	11	3	1
Coppin State	8	6	1	vs. Baylor	9	4	0
Maine	6	2	1	vs. Indiana	26	14	-1
Florida State	12	6	2	FIU	4	2	0
at Pittsburgh	8	1	4	NC State	8	6	-1
at NC State	6	2	0	at Virginia	8	3	-1
Notre Dame	11	6	0	Pittsburgh	8	8	0
Virginia Tech	14	7	1	at Clemson	7	5	-1
at Louisville	10	5	1	Wake Forest	4	5	0
at Syracuse	12	4	2	at North Carolina	10	4	2
North Carolina	8	5	2	Florida State	6	4	0
Boston College	0	3	0	at Virginia Tech	0	2	-1
at Wake Forest	4	9	0	Syracuse	6	7	0
at Florida State	4	5	0	at Boston College	6	2	0
Virginia	0	1	0	Duke	3	6	2
Clemson	5	1	0	at Georgia Tech	2	3	-1
at Duke	4	5	3	at Notre Dame	12	5	0
at Virginia Tech	12	6	2	Virginia Tech	15	7	0
Georgia Tech	3	6	0	Louisville	4	3	0
vs. Georgia Tech	14	5	2	at Florida State	5	3	0
vs. Florida State	6	6	0	vs. Pittsburgh	11	5	-1
vs. Duke	7	3	0	vs. Florida State	15	4	0
FGCU	14	5	1	vs. Notre Dame	8	3	0
Quinnipiac	6	2	0	vs. South Dakota State	17	9	- 1

Hof Season / Career Highs **Points** Season: 14+\*, FGCU, 3/18/17 Career: 26, vs. Indiana, 12/20/15 15, vs. Virginia Tech, 2/21/16 Rebounds Season: 9, at Wake Forest, 2/2/17 Career: 15, at Charlotte, 11/23/15 9, at Wake Forest, 2/2/17 Assists Season: 4, at Pittsburgh, 1/2/17 Career: 4\*, at Pittsburgh, 1/2/17 4, at Pittsburgh, 1/2/17

Season: 3, vs. Georgia Tech, 2/26/17 Career: 4, vs. La Salle, 11/29/15 vs. Georgia Tech, 2/26/17

Blocked Shots Season: 3!\*, vs. Georgia Tech, 3/2/17

Career: 4\*, vs. South Dakota State, 3/19/16 4, vs. Pittsburgh, 1/7/16 Field Goals Made

Season: 7!\*, vs. Georgia Tech, 3/2/17 Career: 10, vs. Indiana, 12/20/15 7. vs. Virginia Tech. 1/11/17 Field Goal Attempts

Season: 13. vs. Virginia Tech. 1/11/17 Career: 14+, vs. South Dakota State, 3/19/16

ACC: 13, vs. Virginia Tech, 1/11/17
Free Throws Made Season: 4+, FGCU, 3/18/17

Career: 9, vs. Virginia Tech, 2/21/16 9, vs. Virginia Tech, 2/21/16 Free Throw Attempts

Season: 6+, FGCU, 3/18/17 Career: 11, vs. Virginia Tech, 2/21/16 11, vs. Virginia Tech, 2/21/16

**3-Point Field Goals Made** Season: N/A

Career: N/A

ACC: N/A
3-Point Field Goal Attempts

Season: N/A

Career: 1+, vs. South Dakota State, 3/19/16

Minutes

Season: 26\*, at Louisville, 1/15/17 Career: 32!, vs. Florida State, 3/4/16 31, vs. Virginia Tech, 2/21/16

\* Recorded more than once with most recent listed ! ACC Tournament game

+ NCAA Tournament game

down a season-best nine rebounds at Wake Forest (2/2) to lead all Hurricanes ... Tied for the team lead with five boards at fifth-ranked Florida State (2/6) ... Posted a team-high five rebounds and season-best three steals, tied for the game lead, at No. 13/14 Duke (2/19) ... Recorded 12 points, six rebounds and a co-game-high two blocks at Virginia Tech (2/23) ... Blocked a co-season-high three shots, good for the game lead, and grabbed six boards against Georgia Tech (2/26) ... Shot 7-of-11 in the ACC Tournament opener versus Georgia Tech (3/2), tying season bests in field goals made, points (14) and blocked shots (three), leading all players in blocks ... Tallied a season-hightying 14 points against FGCU (3/18) in the opening round of the NCAA Tournament.

#### As a Freshman (2015-16): All-ACC Academic Team

Played in 33 games, starting 12 of them ... Scored in double figures 12 times and tallied a pair of double-doubles ... Led the Hurricanes in field goal percentage (54.2), offensive rebounding (2.2) blocked shots (42) ... Ranked second on the team in rebounding (5.5), free throws made (50) and free throws attempted (81) ... Fourth on Miami in scoring (8.6) and field goals made (117) ... Scored the most points (26) and tied for the most rebounds (15) by a Hurricane all season ... Recorded the fourth-best single-season field goal percentage in program history, as well as the No. 10 single-season blocks total ... Tied the program record with four blocked shots in an NCAA Tournament game ... Became the first Hurricane in the Katie Meier era to log 15 rebounds in a game away from home ... Ranked fifth in the ACC in field goal

# **E**MESE HOF

percentage ... Also finished No. 11 in the ACC in blocked shots (1.3) and tied for No. 12 in conference-only games (1.1) ... Ranked second among ACC freshmen in both field goal percentage and blocked shots ... Also finished sixth among ACC freshmen in rebounding and No. 12 (min. 10 games played) in scoring ... Tied for the third-best field goal percentage at the 2016 ACC Tournament (71.4, 15-of-21) ... Made her Miami debut with six points and eight rebounds versus Wright State (11/13) ... Recorded eight points, the first three steals of her career and her first multi-block game at Old Dominion (11/17) ... Tallied her first double-digit scoring game with 14 points at Loyola Chicago (11/21), shooting 6-of-6 from the floor and 2-of-2 at the line, to go along with seven rebounds ... Registered her first double-double with 11 points and a season- and game-high 15 rebounds at Charlotte (11/23) ... Against La Salle (11/29), scored 12 points, shot 4-of-4 at the stripe and set season highs in assists (four) and steals (four) ... Logged 13 points on 6-of-10 shooting in the win over Illinois (12/2) ... Posted 11 points versus UMass Lowell (12/6) ... In the first start of her career, against Indiana (12/20), poured in a team-high 26 points and a game-high 14 rebounds for her second-career double-double, while shooting 10-of-13 from the floor and 6-of-7 from the line ... Recorded eight points, eight rebounds and a game-high four steals against Pittsburgh (1/7) ... Shot 5-of-5 in the victory at North Carolina (1/17) to finish with 10 points ... Tallied 12 points at third-ranked Notre Dame (2/14) ... Scored 15 points, pulled down a co-team-high seven boards and set season bests in free throws made (nine) and attempted (11) ... Registered 11 points in the ACC Tournament against Pittsburgh (3/3) ... Scored 15 points and tied her season high with four blocks in the NCAA Tournament against South Dakota State (3/19).

**High School/Prior to Miami:** Graduated from Caland Lyceum ... Played for CTO Amsterdam in the Women's First Division in the Netherlands ... Listed by ProspectsNation.com as a four-star recruit and the No. 14 international prospect in her class, including fifth among post players ... Named to the Women's First Division All-Star Team in 2015 and helped lead the team to the playoff semifinals ... Set the CTO Amsterdam career records for rebound and blocks, while ranking second in points and steals, as well as fourth in assists ... At the FIBA U19 World Championship in July 2015, ranked in the top five of the tournament in six different categories, finishing second in average efficiency rating (24.4) and free throw percentage (83.3), third in field goal percentage (51.8), fourth in both scoring (16.9) and rebounding (10.0) and fifth in blocks (2.1) ... Selected to the All-Star Five at the FIBA U20 European Championship Division A in July 2015 after helping the Netherlands win the bronze medal, the nation's first top-flight medal at the European Championship, regardless of age or gender ... Led all players in the tournament in field goal percentage (55.0), tied for third in double-doubles (three), ranked fourth in scoring (14.8) and finished fifth in both rebounding (7.9) and blocks (1.4) ... Finished fifth in blocks (1.1) and sixth in rebounding (7.9) at the FIBA U18 European Championship Division A in July 2014 ... Ranked fourth in field goal percentage (43.2), sixth in blocks (1.2) and seventh in offensive rebounds (3.0) at the FIBA U18 European Championship Division A in July 2012 ... Also participated in four other FIBA competitions from 2011-15, for a total of nine.

**Personal:** Full name is Emese Eva Hof ... Name is pronounced Uh-MASE-Uh HOFF ... Nickname is Mese ... Born May 29, 1996 ... Parents are Ed Hof and Lia Mourits ... Father is an ICT system analyst and mother runs a physiotherapy practice ... Has an older sister, Roos, and a younger brother, Rik ... Parents both played basketball and sister plays professionally in the Netherlands ... Major is undecided ... Favorite athlete is Elena Delle Donne of the Chicago Sky ... Best sports memory is winning the bronze medal at the 2015 U20 FIBA European Championship Division A ... Chose Miami because she felt it would help her grow on and off the court, as well as its academic quality and scenic campus ... Committed to Miami over Syracuse and Vanderbilt.

CAREE	R ST	ATIS	STICS		Tota	ı		3-Pc	oint		Free	Throw	s		Rebo	ounds								Scor	ing
Year																									
2015-16	33	12	631	19.1	117	216	.542	0	1	.000	50	81	.617	73	107	180	5.5	88	1	24	57	42	25	284	8.6
2016-17	31	3	510	16.5	87	169	.515	0	1	.000	27	45	.600	42	86	128	4.1	84	4	26	41	31	15	201	6.5
TOTAL	64	15	1141	17.8	204	385	.530	0	2	.000	77	126	.611	115	193	308	4.8	172	5	50	98	73	40	485	7.6





# KELSEY MARSHALL

#20

Freshman | Guard | 5-9

#### Davie, Fla. | Miami Country Day School

- One of four Hurricanes from South Florida, including the only one from Broward County
- Miami's first player from Broward County since fellow Davie native Jassany Williams (2013-15)

**High School:** Graduated from Miami Country Day School ... Listed by espnW HoopGurlz as a five-star prospect and the No. 44 player in the nation, including the No. 13 guard and third-best Floridian ... Considered a four-star recruit by ProspectsNation.com, which ranked her No. 90 overall, No. 20 among guards and eighth in the state ... Four-year starter, three-time *Miami Herald* First Team All-Dade selection and a McDonald's All-American Game nominee ... Aided her team to four state titles and the DICK's Nationals crown as both a senior and sophomore ... Served as a captain as a senior and averaged 18.5 points, 7.5 rebounds and 4.5 assists ... Led her team to a 29-1 and No. 1 national ranking in the *USA TODAY* Super 25 Expert Rankings in 2016-17 ... Posted 17.5 points, 6.2 rebounds and 4.7 assists per outing during a 21-6 junior campaign ... Member of the honor roll her senior year ... Manny Diaz, the defensive coordinator of the Miami football team, also attended MCDS, as did singer Emily Estefan and actresses Zoë Kravitz and Navi Rawat.

**Personal:** Full name is Kelsey Allysandra Marshall ... Nickname is Kels ... Born Feb. 26, 1999 ... Parents are Joseph and Myrline Marshall ... Father is a teacher chief and mother is the head manager of a hospital ... Has two older brothers, Khyle and Brandon ... Khyle, a professional basketball in France, was a three-year starter at Butler and played in the 2011 national title game ... Major is undecided ... Enjoys listening to music ... Favorite athlete is LeBron James because he is so versatile and is a hard worker ... Best sports memory is winning the DICK's Nationals title at Madison Square Garden in 2015 ... Chose Miami because of how much she liked the coaches and players when she visited ... Committed to Miami over Illinois and USF.





### Taylor Mason

#13

FRESHMAN | GUARD | 5-9

Decatur, Ga. | Norcross

- One of two Decatur natives on Miami's roster, along with senior Erykah Davenport
- Attended the rival high school of fellow Miami freshman Taylor Mason

**High School:** Graduated from Norcross High School ... Tabbed by espnW HoopGurlz as a four-star prospect and the nation's No. 66 recruit, including No. 21 among guards and sixth in Georgia ... Ranked as a four-star player by ProspectsNation.com, which ranks her No. 82 overall, No. 18 at the guard position and No. 13 among Georgians ... McDonald's All-American Game nominee ... Aided her team to the region title every year and earned all-county honors three times ... As a senior, selected as a 7A North All-State pick and First Team All-Region 7-7A choice by the coaches ... Also tabbed as a *Gwinnett Daily Post* First Team All-County and Super Six honoree ... Served as a captain and helped her team to the 7A state championship game, while finishing 29-3 ... Posted 17 points and eight rebounds in the state final ... As a junior, chosen as a *Gwinnett Daily Post* Second Team All-County pick, as well as a *The Atlanta Journal Constitution* Class 6A all-state honorable mention ... Team captain as a junior and led her team to a 25-5 record ... Averaged 10.8 points, 6.4 rebounds and 2.4 assists per outing ... *Gwinnett Daily Post* Third Team All-County choice as a sophomore ... Reached the 6A state championship game ... Teammate of Diamond DeShields as a freshman ... Won the 2016 Nike EYBL title with Team Elite ... NBA players Al-Farouq Aminu, Jeremy Lamb, Gani Lawal and Jodie Meeks also attended Norcross, as did NFL players Jeff Backus, Brice Butler, Geremy Davis, Max Garcia, Larry Grant and Alvin Kamara.

**Personal:** Full name is Taylor Symone Mason ... Nickname is Taymay ... Born Sept. 8, 1998 in Baltimore ... Parents are Nate and LaTonya Mason ... Father is a car dealer and mother is a letter carrier ... Has an older brother, Nate, who plays basketball at Minnesota and was a First Team All-Big Ten pick in 2016-17 ... Intends to major in human development ... Career goal is play basketball and be an entrepreneur ... Enjoys running, writing poetry, meditating and listening to music ... Favorite athlete is Maya Moore because she is an all-around player who never quits or shows weakness ... Chose Miami because of the coaching staff, the genuine love the school is filled with and the family feeling of the basketball program ... Committed to Miami over Auburn, Georgia, Ole Miss and Virginia.



# BEATRICE MOMPREMIER

Junior | Forward | 6-4

Miami, Fla. | Baylor | Miami Senior

- Fromer top-20 prospect is of the most highly-recruited players to ever attend Miami
- In her 12th game as a freshman at Baylor, earned her third collegiate start versus the Hurricanes, finishing with five points and seven rebounds in 12 minutes of action in a neutral site contest in Winter Park. Fla.

As a Junior (2017-18): Transferred from Baylor University ... Sitting out season due to NCAA transfer rules.

As a Sophomore at Baylor (2016-17): Played in 32 of 37 games and started 10, all consecutively to open the season ... Scored double-digit points 13 times, doing so in 10 of the first 16 games and tallying 15-plus three times ... Finished with double figures in the rebounding column eight times, including 15-plus twice ... Recorded six double-doubles ... Ranked second on the team in rebounds per game (6.5), as well as third in both offensive (2.2) and defensive (4.3) board per game ... Also ranked third in blocks (47) and free throw attempts (102) ... Placed fourth in field goal percentage (55.0) and free throws made (59), plus fifth in points per game (8.3) and field goals made (104) ... Opened the year with 14 points

on 7-of-11 shooting and seven rebounds against Houston

Baptist (11/11) ... Pulled down 10 boards at top-ranked Connecticut (11/17) ... Notched 11 points and 15 rebounds against Mississippi Valley State (11/20), shooting 7-of-10 at the line and blocking three shots ... Scored 18 points on 8-of-9 shooting against Southeastern Louisiana (11/22) ... Registered 14 points on 6-of-9 shooting in a season-high 26 minutes versus No. 18/17 DePaul (11/26) ... Posted 13 points. 14 rebounds and a co-season-best four blocks in a win over eighth-ranked Ohio State (11/27) ... Scored 12 points against Texas State (12/6) ... Tallied nine points, a season-best 17 boards and a season-high-tying four blocks versus Winthrop (12/15) ... Had 15 points, 10 rebounds and a co-seasonhigh four blocked shots against Kansas (1/1) and went 9-of-12 at the line, both career bests ... Recorded

2016-17 (at Baylor) UT Arlington Houston Baptist UCLA at Connecticut USF 0 Mississippi Valley State Southeastern Louisiana DePaul vs. Cincinnati vs. Michigan State vs. Kent State vs DePaul Rice 0 vs. Ohio State 13 Abilene Christian Grambling State at Tennessee McNeese State 13 Texas State Oral Roberts Winthrop Kansas State vs. Miami vs. James Madison Kansas 15 10 at Oklahoma State 10 at West Virginia Oklahoma at Oklahoma State at Kansas TCU at Kansas West Virginia 0 Iowa State West Virginia at Texas at Iowa State at Kansas State Texas Tech Oklahoma at Iowa State at Texas Tech at West Virginia Kansas State 15 6 12 Texas at TCU 0 at TCU 0 6 2 at Texas Tech Oklahoma State Oklahoma Stati at Texas Iowa State Texas Tech at Oklahoma at Oklahoma vs. Texas Tech at Kansas State vs. Texas Tech vs. Kansas State vs. West Virginia Texas Southern California vs. Oklahoma 0 2 0 Idaho vs. Louisville vs. Mississippi State 13 Auburn vs. Florida State

2015-16 (at Baylor)

Mompremier Season / Career Highs (Recorded at Baylor University)

Points

Season: 22+, vs. Texas Southern, 3/18/17 Career: 22+, vs. Texas Southern, 3/18/17

Rebounds

Season: 17, vs. Winthrop, 12/15/16 Career: 17\*, vs. Winthrop, 12/15/16

Assists

Season: 4+, vs. Texas Southern, 3/18/17 Career: 4+\*, vs. Texas Southern, 3/18/17

Season: 1!\*, vs. Louisville, 3/24/17 Career: 3\*, at Kansas State, 2/27/16

**Blocked Shots** 

Season: 4\*, vs. Kansas, 1/1/17

Career: 5, vs. Oklahoma State, 2/17/16

Field Goals Made

Season: 10+, vs. Texas Southern, 3/18/17 Career: 10+, vs. Texas Southern, 3/18/17

**Field Goal Attempts** Season: 14!, vs. Texas Southern, 3/18/17

Career: 15, at West Virginia, 1/30/16

Free Throws Made

Season: 9, vs. Kansas, 1/1/17

Career: 9, vs. Kansas, 1/1/17 Free Throw Attempts

Season: 12, vs. Kansas, 1/1/17 Career: 13. vs. TCU, 1/9/16.

3-Point Field Goals Made

Season: N/A

Career: N/A

3-Point Field Goal Attempts

Season: N/A Career: N/A

Minutes

Season: 26, vs. DePaul, 11/26/16 Career: 26\*, vs. DePaul, 11/26/16

\* Recorded more than once with most recent listed

12 points and eight rebounds in the victory at No. 17/16 West Virginia (1/4) ... Scored 12 points at Oklahoma State (1/7) ... Logged 11 points and 11 rebounds versus Texas Tech (2/25) ... Registered nine points and eight boards in the win at No. 19/16 Oklahoma (2/27) ... Tallied a career-high 22 points on 10-of-14 shooting, both season bests, and added 11 rebounds, a season-high four assists and three blocks in just 21 minutes versus Texas Southern (3/18) in the opening round of the NCAA Tournament ... Posted 14 points and 13 rebounds in the victory over No. 13/12 Louisville (3/24) in the Sweet 16.

### As a Freshman at Baylor (2015-16): Big 12 All-Freshman Team (unanimous) ... Two-time Big 12 Freshman of the Week (12/28/15,

One of five Lady Bears to play in all 38 games ... Earned 26 starts, including each of the final 22 ... Scored in double figures nine times, including 15-plus on five occasions ... Grabbed double-digit rebounds in five outings, recording 15-plus twice ... Tallied four double-doubles ... Notched three-plus blocks 10 times ... Co-led the team in rebounds (6.1) and offensive rebounds per game (2.3), as well as placed second in defensive rebounds per game (3.9) ... Also paced Baylor in blocked shots (60) ... Ranked fourth in field goal percentage (53.5), field goals made (116) and free throws attempted (101), as well as fifth in points per game (7.2) and steals (25) ... Posted eight points and six rebounds in 14 minutes in her college debut against UT Arlington (11/13) ... Notched nine points, seven boards and her first two collegiate blocks and steals versus Southern Miss (11/16) ... Tallied a co-season-best four assists versus Cincinnati (11/26) ... Registered 12 points of 6-of-7 shooting to go along with seven rebounds against Northwestern State (12/4) ... Posted co-season-highs in points and field goals made against Grambling State (12/6), finishing with 18 points on 8-of-11 shooting and adding eight rebounds ... Recorded her first doubledouble with 15 points and 13 boards in her opening start against McNeese State (12/13), going 7-of-9 from the floor and posting a trio of both assists and blocks ... Playing against No. 23/21 Miami (12/19), had five points and seven rebounds ... In a co-season-high 26 minutes versus James Madison (12/21), tallied 14 points and a season-best 17 rebounds ... Logged 10 points and seven boards at Oklahoma State (12/30) in her first conference game ... Scored a season-high-tying 18 points on a co-season-best eight made field goals against TCU (1/9) and set a season high with 13 free throw attempts ... Registered 16 points and 15 rebounds at No. 24/RV West Virginia (1/30) and set or tied

### BEATRICE MOMPREMIER

season highs in minutes (26), field goals made (eight) and field goal attempts (15) ... Notched 14 points and 12 rebounds against Kansas (2/6) and made a season-best four free throws on five attempts ... Set a season high with five blocks in the win over No. 17/24 Oklahoma State (2/17) ... Finished with nine points and nine rebounds at No. 20/21 Oklahoma (2/22) ... Against No. 6/8 Texas (2/29), notched nine points, 10 rebounds and three blocked shots ... Tied a season high with four assists in the Big 12 Tournament quarterfinals versus Texas Tech (3/5) ... Blocked four shots in the semifinals in a win over No. 24/22 Oklahoma (3/6) ... Tallied 15 points on 6-of-10 shooting and added nine boards versus seventh-ranked Texas (3/7) to help the Lady Bears win the conference title ... Started all four of Baylor's NCAA Tournament games.

High School: Graduated from Miami Senior High School ... Started in the McDonald's All-American Game and also made the Jordan Brand Classic ... Ranked as a four-star prospect and the No. 11 player in the country, including third-best post recruit and top Floridian, by ProspectsNation.com ... Tabbed by espnW HoopGurlz as a five-star recruit, the No. 20 overall prospect, third-ranked post player and second-best Floridian ... Helped the USA U18 National Team to a FIBA Americas Championship gold medal in 2014 ... Played in all five games in the tournament, averaging 9.0 points and 5.4 rebounds, shooting 58.1 percent from the field, fourth-best among all players ... Two-time Florida Gatorade Player of the Year, three-time first team all-state pick and the 2015 Miss Florida Basketball honoree ... Two-time South Florida player of the year and three-time Miami Herald First Team All-Dade selection ... Named the Miami Herald All-Dade 8A-6A Girls' Athlete of the Year as a senior, becoming the first Miami High athlete to win the award in any classification ... Also tabbed as the 8A-6A Player of the Year as a senior ... Garnered 8A state tournament MVP honors and USA TODAY Florida Player of the Year recognition as a junior ... Won back-to-back 8A state titles to conclude her career after finishing as the runner-up her sophomore season ... Averaged a double-double all four years ... Posted 25.2 points, 15.2 rebounds, 5.0 blocks, 3.5 steals and 2.6 assists per game as a senior, shooting 63.2 percent and helping the team finish 29-3 ... As a junior, logged 14.2 points and 13.6 rebounds per outing, as the team went 31-1 ... Averaged 11.9 points and 14.5 rebounds per game in a 25-7 campaign as a sophomore ... Tallied 10.5 points and 13.5 rebounds per game her freshman year ... Also competed in volleyball and cross country ... Volunteered as a youth basketball instructor and scorekeeper with the school's special education program, as well as with Key Club International and Kiwanis International ... Among the many notable Miami High alumni are former University of Miami stars Eddie Brown, Doug Edwards, Andre Johnson Gardnar Mulloy and Roscoe Parrish, basketball coaches Anthony Grant and Frank Martin, Udonis Haslem of the Miami HEAT, Atlanta Falcons defensive coordinator Marquand Manuel, 1953 American League MVP AI Rosen, Pulitzer Prize-winning poet Donald Justice and 18-year U.S. Senator George Smathers.

**Personal:** Full name is Beatrice Mompremier ... Name is pronounced BEE-Uh-Triss MOM-Prih-Meer ... Nickname is "Born Aug. 8, 1996 ... Parents are Madilien Mompremier and Marie Claude Edouard ... Has three older brothers, Clifford, Wadly and Claudy, a younger brother, Rodney, and a younger sister, Marilyn ... Wadly plays basketball at Arkansas-Little Rock ... Intends to major within the business school ... Enjoys singing, reading comic books and doing yoga ... Speaks Creole ... Favorite athlete is Chris Bosh because he is a great athlete and she would like to expand her game like his ... Best sports memories are winning two state titles in high school ... Chose Miami because of the environment, the proximity to home and the quality of business school ... Committed to Miami over Florida State.

CAREE	R ST	ATIS	STICS		Tota	l		3-Pc	oint		Free	Throw	S		Rebo	ounds								Scoring	ıg
Year																								Pts A	
2015-16*	38	26	568	14.9	116	217	.535	0	0	.000	41	101	.406	86	147	233	6.1	66	0	25	69	60	25	273 7.	.2
2016-17*	32	10	464	14.5	104	189	.550	0	0	.000	59	102	.578	69	139	208	6.5	52	1	17	55	47	3	267 8.	3.3
TOTAL	70	36	1032	14.7	220	406	.542	0	0	.000	100	203	.493	155	286	441	6.3	118	1	42	124	107	28	540 7.	'.7
* - at Bay	lor U	niver	sity																						





# SARAH MORTENSEN

SOPHOMORE | GUARD/FORWARD | 6-1

#### Copenhagen, Denmark | Long Island Lutheran (N.Y.)

- Made all three of her field goal attempts in the first ACC Tournament game of her career, a win over Georgia Tech (3/2/17)
- The Denmark native and Belgian freshman Serena-Lynn Geldof represent the eighth and ninth different nations Katie Meier has had a player from at Miami (Belgium, Canada, Denmark, England, Jamaica, Lithuania, the Netherlands, Sweden and the USA)
- Swing player with deep 3-point range and a great nose for the ball
- Highly coachable, has great fundamentals and does things the right way on the court

**As a Freshman (2016-17):** Played in 30 of 33 games ... Averaged 2.4 points and 1.7 rebounds per outing ... Twice scored in double figures ... Shot 40.0 percent from 3-point range, the best mark on the team (no min.) ... Ranked fifth on Miami in 3-pointers made (16) ... Led the Hurricanes in rebounding on one occasion and tied for the lead in assists once ... Made her collegiate debut with one assist in five minutes of play at No. 19/19 Kentucky (11/11) ... Pulled down the first four rebounds of her career versus Albany (11/13) ... Got in the scoring column for the first time by posting two points in the home opener against Charlotte (11/16) ... Recorded six points, four rebounds and the first steal of her career in a season-high 20 minutes versus Grambling State (11/25) ... Posted six points, six rebounds and a co-season-best three assists against Lovola Chicago (12/6) ... Scored a season-high 12 points in 12 minutes at FIU (12/16), shooting 4-of-5 from the field, including 3-of-3 from beyond the arc ... Notched six points and a season-best seven rebounds, good for a game high, versus Coppin State (12/19) ... Tied her season high with a co-team-leading three assists against seventh-ranked Florida State (12/29)

... Registered 10 points in 15 minutes against No. 15/16 Virginia Tech (1/11), tying a season high with four made field goals and recording her first blocked shot ... Grabbed four rebounds at RV/No. 24 Syracuse (1/22) ... Totaled six points at fifth-ranked Florida State (2/6), making both of her shots from 3-point range ... Scored six points, connecting on both of her long range attempts, at No. 13/14 Duke (2/19) ... Logged seven points in the ACC Tournament opener against Georgia Tech (3/2), hitting all three of her shots from the floor.

High School: Attended Long Island Lutheran (N.Y.) High School as a senior ... Went to Falkonergården in Denmark prior to coming to the United States ... Ranked by ProspectsNation.com as a four-star recruit and the No. 15 international player in her class, including third among wings ... Led Long Island Lutheran to the AA state title game as a senior in 2015-16, as the team finished 19-5 and ranked third in the MSG Varsity tri-state (CT/NJ/ NY) rankings ... Named by MSG Varsity as the Long Island Player of the Year and an All-Metro First Team pick as a senior ... Also selected as the team MVP after averaging 22.5 points, 9.5 rebounds and 3.0 assists, while shooting 57.0 percent from the field ... Averaged 14.0 points, 8.4 rebounds and 2.6 assists at the U18 European Championship Division B in July 2015 ... Recorded two double-doubles in the tournament, including posting 26 points and 13 rebounds against the host nation of Romania ... Led all players in the tournament in free throw percentage (85.7), while ranking fourth in free throws made per game (3.6), eighth in scoring and ninth in rebounding ... Tallied 14.3 points and 8.9 rebounds per game at the U16 European Championship Division B in July 2013 ... Averaged 13.7 points and 11.1 rebounds at the U16 European Championship Division B in July 2012 ... Led Denmark to the U-18 Nordic Championship title in May 2015 and was selected as the tournament MVP ... Played club basketball with BMS at both the senior and U-19 level in 2014-15 ... Named tournament MVP after

Opposition at Kentucky vs. Albany Charlotte at St. John's Grambling State 4 Texas Tech at Ohio State Old Dominion Loyola Chicago at FIU Coppin State Maine Florida State 0 at Pittsburgh at NC State Virginia Tech at Louisville at Syracuse North Carolina Boston College at Wake Forest 1 2 0 1 Virginia at Duke 0 4 1 1 0 0 at Virginia Tech Georgia Tech vs. Georgia Tech vs. Florida State vs. Duke FGCU

#### Mortensen Season / Career Highs **Points**

Season: 12, at FIU, 12/16/16 Career: 12, at FIU, 12/16/16 10, vs. Virginia Tech, 1/11/17

#### Rebounds

Season: 7, vs. Coppin State, 12/19/16 Career: 7, vs. Coppin State, 12/19/16 4\*, at Virginia Tech, 2/23/17

Season: 3\*, vs. Florida State, 12/29/16 Career: 3\*, vs. Florida State, 12/29/16 3, vs. Florida State, 12/29/16

Season: 1\*, at Louisville, 1/15/17 Career: 1\*, at Louisville, 1/15/17 ACC: 1\*, at Louisville, 1/15/17

#### **Blocked Shots**

Season: 1\*, at Virginia Tech, 2/23/17 Career: 1\*, at Virginia Tech, 2/23/17 ACC: 1\*, at Virginia Tech, 2/23/17

#### Field Goals Made

Season: 4\*, vs. Virginia Tech, 1/11/17 Career: 4\*, vs. Virginia Tech, 1/11/17 ACC: 4, vs. Virginia Tech, 1/11/17

#### Field Goal Attempts

Season: 7\*, vs. Virginia Tech, 1/11/17 Career: 7\*, vs. Virginia Tech, 1/11/17 7, vs. Virginia Tech, 1/11/17

#### Free Throws Made

Season: 1\*, vs. Boston College, 1/29/17 Career: 1\*, vs. Boston College, 1/29/17 1\*, vs. Boston College, 1/29/17

#### Free Throw Attempts

Season: 2\*, at Syracuse, 1/22/17 Career: 2\*, at Syracuse, 1/22/17 ACC: 2\*, at Syracuse, 1/22/17

#### 3-Point Field Goals Made Season: 3, at FIU, 12/16/16

Career: 3, at FIU, 12/16/16 ACC: 2\*, at Duke, 2/19/17

#### 3-Point Field Goal Attempts

Season: 4\*, vs. Virginia Tech, 1/11/17 Career: 4\*, vs. Virginia Tech, 1/11/17 4, vs. Virginia Tech, 1/11/17

Season: 20, vs. Grambling State, 11/25/16 Career: 20, vs. Grambling State, 11/25/16

15, vs. Virginia Tech, 1/11/17

\* Recorded more than once with most recent listed

the U-19 team won the Nordic Championship ... In the senior age group, averaged 18.1 points, 9.3 rebounds, 2.3 assists and shot 45.8 percent from the field, en route to earning the Talent of the Year award, given to the top young player ... Played in the Eastern European Basketball League with BMS at the U-18 level in 2013-14 and the U-17 level in 2012-13 ... Selected as an all-star both years after leading the league in scoring ... Named to the honor roll her senior year ... Three-time NBA champion Bill Wennington also attended Long Island Lutheran.

Personal: Full name is Sarah Sofie Mortensen ... Nickname is Sosa ... Born May 5, 1997 ... Parents are René and Pia Mortensen ... Father is an appraiser and mother is a secretary ... Both parents played basketball growing up ... Has an older brother, Daniel, and a younger sister, Josefine ... Brother plays basketball at Barry ... Intends to major within the arts and sciences department ... Enjoys cooking and baking ... Favorite athlete is Maya Moore because of how she plays the game and how humble and likeable she is ... Best sports memories are winning Nordic Championships with both her club team and national team ... Chose Miami because of the coaching staff, family atmosphere and the hard competition in the ACC ... Committed to Miami over Boston College, George Washington and Virginia Tech.

CAREE	R ST	ATIS	STICS		Tota	I		3-Pc	oint		Free	Throw	s		Rebo	ounds								Scor	ing
Year																									
2016-17	30	0	217	7.2	26	69	.377	16	40	.400	4	9	.444	18	32	50	1.7	28	0	13	13	2	4	72	2.4
TOTAL	30	0	217	7.2	26	69	.377	16	40	.400	4	9	.444	18	32	50	1.7	28	0	13	13	2	4	72	2.4



# **N**EYDJA **P**ETITHOMME

SENIOR | GUARD | 5-8

Boca Raton, Fla. | Auburn | Grandview Prep

- Joined Miami for the 2016 spring semester and, in accordance with NCAA transfer rules, was eligible to begin competing for the Hurricanes following the 2016 fall semester when they played at
- Hails from Palm Beach County and is one of four South Florida natives on Miami's roster
- Speedy guard who plays the game at a great pace
- Defends with toughness and effort

As a Junior (2016-17): Sat out the first nine games of the season during the fall semester in accordance with NCAA transfer rules ... Played in seven games, finishing the year with two points, two rebounds and three assists ... Committed just one turnover ... Made her Miami debut at FIU (12/16) ... Tallied a pair of assists in the first home outing of her career against Coppin State (12/19) ... Notched her first point and rebound as a Hurricane in a season-high five minutes at Pittsburgh (1/2) in the first ACC playing time of her career ... Registered one point at RV/No. 24 Syracuse (1/22).

As a Sophomore (2015-16): Transferred from Auburn University after the fall semester ... Sat out season due to NCAA transfer rules.

As a Freshman at Auburn (2014-15): Played in all 31 games, starting the final 16 ... Scored in double digits five times ... Led the Tigers in assists per game (3.2) and finished third in steals (38) ... Also ranked fifth on the team in points per game (5.5) ... Made her college debut against Troy (11/14), tallying six points, five assists and four rebounds in 21 minutes ... Recorded 11 points and connected on a season-high three 3-pointers against Southeastern Louisiana (12/4) ... Scored 10 points and tallied a season-best eight assists at FIU (12/29) ... Posted 10 points her first-career conference game at top-ranked South Carolina (1/2) ... Logged five assists in the first start of her career at No. 10/11 Kentucky (1/8) ... Scored 11 points against No. 18/20 Mississippi State (1/26) ... Posted eight points and pulled down a season-high nine rebounds at Missouri (2/8) ... Tallied nine points in a season-high-tying 30 minutes of action at Vanderbilt (2/26) ... Notched a season-high 12 points at Alabama (3/1).

High School: Graduated from Grandview Preparatory School ... Played varsity basketball at American Heritage (Delray Beach) School in eighth and ninth grade ... Rated as a three-star prospect and a top-20 guard recruit by ESPN HoopGurlz ... McDonald's All-American Game nominee ... Grandview Prep's all-time leader in points, assists and steals ... Scored over 1,800 points in her career ... Four-time team captain and four-time district champion ... As a senior year, helped team to the class 2A state title, the first in school history ... Named MVP of the state final ... Tabbed as an FABC First Team All-State selection as a senior ... Chosen as the Palm Beach Post Small Schools Player of the Year as a junior ... Selected as the Sun Sentinel 5A-2A Player of the Year as a sophomore after leading the team to the first of three consecutive 2A state semifinal trips ... Four-time Sun

Sentinel All-County selection, including as an eighth grader ... Participated in the 2011 USA U16 National Team Trials in Colorado Springs, Colo. ... Member of the Spanish National Honor Society, chess club and debate club.

Personal: Full name is Neydja D'Jenay Petithomme ... Name is pronounced NEE-Zhuh PET-Ee-Home ... Parents are Dr. Yveny Petithomme II and Junette Petithomme ... Father is a doctor and mother is a nurse ... Has a younger brother, Yveny III ... Majoring in broadcast journalism ... Career goal is to be a television anchor or broadcaster ... Enjoys playing the piano and volunteering at her church ... Favorite athlete is Chris Paul because of his finesse, smooth style of play ... Best sports memory is winning the state championship as a high school senior ... Chose Miami because of its great academics, quality of its conference and the coaching staff.

CAREE! Year			STICS Min		Tota FG	l FGA	Pct	3-Po FG	oint FGA	Pct	Free FT	Throw FTA	s Pct	Off		ounds Tot	Avg	PF	FO	Ast	то	Blk	Stl	Sco Pts	
2014-15*			683	22.0	67	206	.325	19	66	.288	18	39	.462	13	53	66	2.1	40	0	98	87	3	38	171	5.5
2015-16	DN		17	1.0	^	2	000	^	^	000	2		F00	^	2	2	0.7	,	^	7	1	^	1	2	0.7
2016-17	/	0	15	1.9	0	2	.000	0	U	.000	7	4	.500	U	2	2	0.3		U	3		0	- 1	7	0.3
TOTAL * - at Auk		16 Unive	696 ersity	18.3	67	208	.322	19	66	.288	20	43	.465	13	55	68	1.8	41	0	101	88	3	39	173	4.6

at Kentucky vs. Albany Charlotte at St. John's Grambling State Texas Tech at Ohio State Old Dominion Loyola Chicago at FIU 0 0 Coppin State 0 2 Florida State at Pittsburgh at NC State Notre Dame Virginia Tech at Louisville 0 at Syracuse 0 at Florida State at Duke at Virginia Tech Georgia Tech vs. Georgia Tech vs. Florida State vs. Duke FGCU Quinnipiac

Opposition Troy Grambling State FGCU at Virginia at Winthro Southeastern Louisiana 11 Samford Savannah State at St. John's at SMU at FIU vs. Hampton at South Carolina at Kentucky Georgia Tennessee at Alabama Mississippi State at Arkansas at Texas A&M LSU at Missouri Arkansas Ole Miss at Georgia at Vanderbilt Alabama vs. Florida vs. Texas A&M

Petithomme Season / Career Highs

(Career includes one year at Auburn)

Season: 1\*, at Syracuse, 1/22/17 Career: 12, vs. Alabama, 3/1/15 ACC: 1\*, at Syracuse, 1/22/17

Rebounds

Season: 1\*, at Wake Forest, 2/2/17 Career: 9, at Missouri, 2/8/15

1\*, at Wake Forest, 2/2/17 ACC: **Assists** 

Season: 2, vs. Coppin State, 12/19/16 Career: 8, at FIU, 12/29/14

ACC. 1, at Syracuse, 1/22/17 Steals

Season: 1, at Pittsburgh, 1/2/17 Career: 4, vs. Grambling State, 11/17/14 1, at Pittsburgh, 1/2/17

Blocked Shots Season: N/A Career: 1\*, at Missouri, 2/8/15

ACC: N/A Field Goals Made

Season: N/A Career: 5, vs. Mississippi State, 1/26/15

N/A Field Goal Attempts

Season: 1\*, vs. Clemson, 2/12/17 Career: 13, vs. Mississippi State, 1/26/15 1\*, vs. Clemson, 2/12/17

Free Throws Made

Season: 1\*, at Syracuse, 1/22/17 Career: 4=, vs. Florida, 3/4/15 1\*, at Syracuse, 1/22/17

Free Throw Attempts

Season: 2\*, at Syracuse, 1/22/17 Career: 7, vs. Alabama, 3/1/15 ACC: 2\*, at Syracuse, 1/22/17 **3-Point Field Goals Made** 

Season: N/A

Career: 3, vs. SE Lousiana, 12/4/14 ACC: N/A

3-Point Field Goal Attempts

Season: N/A Career: 5\*, vs. Arkansas, 2/15/15

ACC: N/A

Minutes Season: 5, at Pittsburgh, 1/2/17 Career: 30\*, at Vanderbilt, 2/26/15 5, at Pittsburgh, 1/2/17

\* Recorded more than once with most recent listed = SEC Tournament game



# KHAILA PRATHER

Junior | Forward | 6-1



#### Upper Marlboro, Md. | Riverdale Baptist

- Member of the UM Student-Athlete Advisory Committee (SAAC) Executive Board
- Missed the ACC Tournament and NCAA Tournament as a junior due to a left leg injury
- Katie Meier's first recruit at Miami from Maryland
- Possesses the length and energy typically seen on successful Miami teams
- A tremendous leader who is incredibly intelligent, plays with high mental energy and can defend anywhere on the floor

### As a Junior (2016-17): Allstate WBCA Good Works

Played in 27 games ... Missed the final five games of the season with a left leg injury ... Averaged 1.2 points and 2.5 rebounds ... Ranked third among Hurricanes in offensive rebounding (1.5) ... Co-led the team in rebounding one time ... Registered a co-season-high five points to go along with four rebounds against Charlotte (11/16) ... Posted a season-high-tying five points versus Grambling State (11/25), also pulling down five rebounds ... Notched two points and five rebounds against Loyola Chicago (12/6) ... Blocked a season-best two shots, good for a game high, and had two rebounds at FIU (12/16) ... Posted two points and four rebounds against No. 15/16 Virginia Tech (1/11) ... Tallied a season-high six rebounds, tied for the most

2016-17		
<u>Opposition</u>	Р	R
at Kentucky	0	0
vs. Albany	2	1
Charlotte	5	4
at St. John's	1	4
Grambling State	5	5
Texas Tech	0	0
at Ohio State	0	0
Old Dominion	0	0
Loyola Chicago	2	5
at FIU	0	2
Coppin State	0	5
Maine	0	0
Florida State	-	-
at Pittsburgh	0	2
at NC State	0	0
Notre Dame	2	2
Virginia Tech	2	4
at Louisville	0	6
at Syracuse	0	1
North Carolina	0	4
Boston College	2	2
at Wake Forest	2	5
at Florida State	4	2
Virginia	0	2
Clemson	2	1
at Duke	4	4
at Virginia Tech	0	5
Georgia Tech	0	1
vs. Georgia Tech	-	-
vs. Florida State	-	-
vs. Duke	-	-
FGCU	-	-

2015-10				2014-13		
<u>Opposition</u>	Р	R	Α	<u>Opposition</u>	Р	R
Wright State	4	1	0	Oakland	4	1
Bethune-Cookman	4	6	0	at Middle Tennessee	0	3
at Old Dominion	2	5	0	North Florida	3	6
at Loyola Chicago	0	3	0	Arizona State	0	0
at Charlotte	0	3	0	Illinois State	2	5
Milwaukee	6	2	1	Tulsa	2	4
La Salle	1	3	0	Wisconsin	0	2
Illinois	0	2	0	Jacksonville	2	5
Coppin State	5	2	0	Coppin State	5	4
UMass Lowell	3	8	0	vs. UCLA	0	0
vs. Baylor	4	2	0	at Tulane	0	0
vs. Indiana	0	2	0	Florida A&M	6	5
FIU	3	6	1	LSU	6	6
NC State	3	5	0	Boston College	4	2
at Virginia	4	4	0	Notre Dame	2	3
Pittsburgh	1	2	0	at Virginia Tech	4	6
at Clemson	0	1	0	Clemson	2	5
Wake Forest	4	2	0	at Duke	2	3
at North Carolina	2	7	1	Virginia	2	6
Florida State	0	0	1	at Louisville	2	3
at Virginia Tech	4	2	0	at Pittsburgh	0	6
Syracuse	0	1	0	Virginia Tech	0	2
at Boston College	2	2	0	at Florida State	2	10
Duke	2	0	0	at Syracuse	2	3
at Georgia Tech	0	2	0	Georgia Tech	1	1
at Notre Dame	6	6	1	at NC State	0	1
Virginia Tech	2	1	0	North Carolina	1	2
Louisville	0	5	0	at Wake Forest	0	2
at Florida State	0	0	0	Florida State	2	2
vs. Pittsburgh	0	1	0	vs. Virginia	0	0
vs. Florida State	0	1	0	vs. Notre Dame	2	3
vs. Notre Dame	0	1	0	vs. Washington	1	1
vs. South Dakota State	0	0	0	at Iowa	2	3

		2014-15			
<u>A</u>		Opposition	Р	R	<u>A</u>
0		Oakland	4	1	0
0		at Middle Tennessee	0	3	0
0		North Florida	3	6	0
0		Arizona State	0	0	0
0		Illinois State	2	5	0
1		Tulsa	2	4	1
0		Wisconsin	0	2	0
0		Jacksonville	2	5	0
0		Coppin State	5	4	1
0		vs. UCLA	0	0	0
0		at Tulane	0	0	0
0		Florida A&M	6	5	1
1		LSU	6	6	0
0		Boston College	4	2	0
0		Notre Dame	2	3	0
0		at Virginia Tech	4	6	1
0		Clemson	2	5	0
0		at Duke	2	3	0
1		Virginia	2	6	1
1		at Louisville	2	3	0
0		at Pittsburgh	0	6	0
0		Virginia Tech	0	2	2
0		at Florida State	2	10	0
0		at Syracuse	2	3	0
0		Georgia Tech	1	1	0
1		at NC State	0	1	0
0		North Carolina	1	2	0
0		at Wake Forest	0	2	0
0		Florida State	2	2	0
0		vs. Virginia	0	0	0
Λ	1	us Notro Damo	2	7	0

### Prather Season / Career Highs

Season: 5\*, vs. Grambling State, 11/25/16 Career: 6\*, at Notre Dame, 2/14/16

6, at Notre Dame, 2/14/16 Rebounds

Season: 6, at Louisville, 1/15/17 Career: 10, at Florida State, 2/8/15 10, at Florida State, 2/8/15

Season: 1, vs. Virginia Tech, 1/11/17 Career: 2, vs. Virginia Tech, 2/5/15 2, vs. Virginia Tech, 2/5/15

Steals

Season: 2, at Florida State, 2/6/17 Career: 3, at Notre Dame, 2/14/16 ACC: 3, at Notre Dame 2/14/16 at Notre Dame, 2/14/16

Blocked Shots

Season: 2, at FIU, 12/16/16 Career: 3, at Notre Dame, 2/14/16 ACC: 3, at Notre Dame, 2/14/16

Field Goals Made

Season: 2\*, at Duke, 2/19/17 Career: 3\*, at Notre Dame, 2/14/16 ACC: 3, at Notre Dame, 2/14/16

Field Goal Attempts

Season: 6, vs. Charlotte, 11/16/16 Career: 7, at Old Dominion, 11/17/15 ACC: 5, at North Carolina, 1/17/16

Free Throws Made

Season: 3, vs. Grambling State, 11/25/16 Career: 3\*, vs. Grambling State, 11/25/16 ACC: 3, vs. NC State, 12/30/15

Free Throw Attempts

Season: 6, vs. Loyola Chicago, 12/6/16 Career: 6, vs. Loyola Chicago, 12/6/16 4\*, at Virginia Tech, 2/23/17

3-Point Field Goals Made

Season: N/A Career: N/A

3-Point Field Goal Attempts

Season: N/A Career: N/A N/A

Minutes

Season: 17, at Duke, 2/19/17 Career: 27, at Florida State, 2/8/15 27, at Florida State, 2/8/15

\* Recorded more than once with most recent listed

### Team Nominee

on the team, at No. 9/8 Louisville (1/15) ... Registered

**As a Sophomore (2015-16):** Played in all 33 games and earned a pair of starts ... Averaged 1.9 points and 2.7 rebounds ... Finished fifth on the team in both blocked shots (nine) and offensive rebounds (38) ... Scored four points and grabbed six rebounds in 20 minutes against Bethune-Cookman (11/15) ... Tallied six points and made both of her free throw attempts versus Milwaukee (11/27) ... Led all players with eight rebounds in Miami's win over UMass Lowell (12/6) ... Recorded six boards and attempted a career-high six free throws against FIU (12/22) ... Pulled down seven rebounds in a co-season-high 21 minutes in the Hurricanes' victory at North Carolina (1/17) ... Blocked two shots at Boston College (2/4) ... Logged six points on 3-of-4 shooting to go along with a team-best six rebounds, a game- and careerhigh three blocked shots and a co-game-high, career-high-tying three steals at third-ranked Notre Dame (3/5) ... Made the first start of her career in an overtime win versus Virginia Tech (2/21) ... Also received the starting nod against No. 10/10 Louisville (2/25).

two points and five boards at Wake Forest (2/2) ... Finished with four points, two rebounds and a season-high two steals, tied for the

game lead, at fifth-ranked Florida State (2/6) ... Recorded four points and four rebounds in a season-high 17 minutes at No. 13/14 Duke

Quinnipiac

(2/19) ... Suffered a season-ending injury in Miami's regular season finale versus Georgia Tech (2/26).

As a Freshman (2014-15): Played in all 33 games and ranked third on the team with 15 blocked shots ... Grabbed 105 rebounds on the season ... Made her Miami debut against Oakland (11/14), scoring four points in the game ... Had a then-career-best six rebounds in 13 minutes in the win over North Florida (11/21) to tie for the game high ... Grabbed five rebounds against Illinois State (11/28) ... Her five rebounds in 11 minutes against Jacksonville (12/6) tied for the game high ... Set career highs with six points and three made field goals against Florida A&M (12/28), also grabbing five rebounds in the game ... Matched career highs with six points, a team-high six rebounds, three made field goals and two steals in the Miami Holiday Tournament championship game against LSU (12/29) ... Blocked multiple shots for the first time in her career in the win over Boston College (1/4) ... Matched a then-career high with six rebounds in 20 minutes of action at Virginia Tech (1/11) ... Set a then-career high with 23 minutes played against Virginia (1/21) and also equaled her then-career best with six rebounds ... Blocked two shots at fourth-ranked Louisville (1/25), tying her season best ... Recorded multiple assists for the first time in her career against Virginia Tech (2/5) and also equaled her season high with two blocks ... Grabbed a team-leading, career-high 10 rebounds at No. 9/8 Florida State (2/8) and also played a career-high 27 minutes in the game.

High School: Graduated from Riverdale Baptist School ... Averaged 12 points, 12 rebounds and 2.5 blocks as a senior, and her team was ranked No. 10 by ESPN ... Won the Dick's Sporting Goods High School National Tournament at Madison Square Garden as a senior and the National Association of Christian Athletes championship ... McDonald's All-American Game nominee and MVP of the 2014 Roundball Classic ... Selected to the All-Gazette Second Team as a senior ... As a junior at North Point High School, helped the team to a 4A state title and the first undefeated season in school history at 27-0, finishing No. 25 in the ESPN rankings ... Started every game of her high school basketball career ... Received two varsity letters in cross country and two in track and field ... Won the Minds in Motion Scholar Award and the Scholar Athlete Award at North Point ... Riverdale Baptist Distinguished Honor Roll as a senior, North Point Highest Honors and Honor Roll the prior three years ... Member of the National Honor Society ... Three-year WNBA veteran Tianna Hawkins also attended Riverdale Baptist.

Personal: Full name is Khaila Alese Prather ... Name is pronounced KAY-Luh PRAY-Thur ... Nicknames are "KP" and "KK" ... Born June 21, 1996 ... Parents are Craig and Susan Prather ... Has an older brother, Craig, Jr. ... Father is a captain in the U.S. Navy and played basketball at the U.S. Naval Academy, where he was a teammate of eventual NBA Hall of Famer David Robinson on the 1986-87 team that went 30-5 ... Career goal is to be a pediatrician ... Enjoys writing poetry and reading ... Athletic role models are Elena Delle Donne of the Chicago Sky and Candace Parker of the Los Angeles Sparks.

CAREE	R ST	ATIS	STICS		Tota	ıl		3-Pc	oint		Free	Throw	S		Rebo	ounds								Scor	ing
Year	GP	GS	Min	Avg	FG	FGA	Pct	FG	FGA	Pct	FT	FTA	Pct	Off	Def	Tot	Avg	PF	FO	Ast	TO	Blk	Stl	Pts	Avg
2014-15	33	0	393	11.9	22	69	.319	0	0	.000	17	36	.472	41	64	105	3.2	61	0	7	30	15	11	61	1.8
2015-16	33	2	351	10.6	24	67	.358	0	0	.000	14	35	.400	38	50	88	2.7	48	0	5	40	9	16	62	1.9
2016-17	27	0	220	8.1	12	43	.279	0	0	.000	9	26	.346	41	26	67	2.5	36	1	1	19	6	11	33	1.2
TOTAL	93	2	964	10.4	58	179	.324	0	0	.000	40	97	.412	120	140	260	2.8	145	1	13	89	30	38	156	1.7





### REBECCA RIPLEY

#23

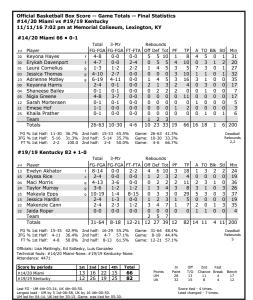
Freshman | Guard/Forward | 6-0

#### Stratham, N.H. | New Hampton School

- The first player from New England whom Meier has signed in her tenure at Miami
- Only member of Miami's five-player freshman class who is not a pure guard and is over 5-foot-9

**High School:** Graduated from New Hampton School ... Ranked by ProspectsNation.com as a four-star recruit and the No. 125 player in the nation, including No. 21 among wings ... Four-year high school starter competed in the 2017 Rose Classic and was a McDonald's All-American Game nominee ... Averaged 20.0 points, 10.0 rebounds and 2.0 assists per game as a senior ... Garnered MVP honors and All-NEPSAC distinction for the second year in a row ... Aided her team to a 20-7 record and a berth in the NEPSAC AA championship game ... Named the New Hampshire Gatorade Player of the Year as a junior ... Posted 15.2 points, 10.5 points, 1.9 assists and 1.3 blocks per game ... Helped her team to a 21-7 mark and a NEPSAC AA semifinals appearance ... Averaged 15.0 points and 9.0 rebounds per game as a sophomore ... Logged 13.0 points and 8.0 rebounds an outing during her freshman season ... Member of the high honor roll her final three years of high school ... For her AAU basketball, played with the New York Gauchos on the Nike EYBL circuit ... Current NBA players Tyler Lydon and Noah Vonleh also attended New Hampton, as did former NBA players Rashad McCants and Darius Songaila, two-time MLB All-Star Roberto Hernandez, former U.S. Supreme Court justice Nathan Clifford and three ex-governors.

**Personal:** Full name is Rebecca Rae Ripley ... Goes by Becca ... Born Nov. 11, 1998 ... Parents are Jen and Bill Ripley ... Mother, a teacher, played Division III basketball at UMass Dartmouth ... Has an older brother, Neil ... Intends to major in marketing ... Career goal is to own a business or work at a large corporation ... Enjoys surfing, swimming and doing community service ... Favorite athlete is LeBron James because of his relentlessness, effort and ability ... Best sports memory is defeating the top team her league, Worcester Academy, to reach the championship game as a senior ... Chose Miami because of its location, the quality of the ACC and the coaching staff, with whom she formed a great bond ... Committed to Miami over Ohio State, St. John's and Syracuse.



11/13/16 7:00 pm at M														
#14/20 Miami 77 • 1-1		Total	3-Ptr		D - 1	nun								
			FG-FGA	l				PF		Α			1	
** Player	-	7-4	0-0	0-0	1	Det 6	7	0	TP 6	_ A	TO 2	2 BIK	StI	Mir 20
20 Keyona Hayes 30 Erykah Davennort	r	3-4	0-0	4-5	2	2	4	3	10	1	2	1	3	16
	f	5-7	2-4	0-0	2	2	4	1	12	2	4	0	3	27
01 Laura Cornelius 03 Jessica Thomas	q	4-11	3-7	0-0	0	0	0	1	11	5	3	0	2	26
03 Jessica Inomas 23 Adrienne Motlev	9	3-9	3-7	0-0	1	3	4	1	11	7	5	0	1	25
00 Kevanna Harris	9	5-10	1-4	0-0	3	1	4	1	11	0	1	0	2	17
04 Shaneese Bailey		0-2	0-1	3-4	1	1	2	4	3	0	3	0	2	12
		3-4	3-4	0-0	1	0	1	1	9	3	3	0	0	18
os Nigia Greene 12 Sarah Mortensen		0-5	0-3	0-0	3	1	4	1	0	0	2	0	0	18
21 Emese Hof		2-4	0-3	0-0	3	2	5	2	4	1	3	0	1	9
22 Zada Williams		0-1	0-0	0-2	2	1	3	0	0	0	0	0	1	5
22 Zdud Willidins 25 Khaila Prather		1-1	0-0	0-0	1	0	1	2	2	0	1	0	0	9
51 Serena-Lynn Geldof		0-2	0-0	0-0	1	2	3	0	6	0	0	1	0	7
Team		0-2	0-0	0-0	1	3	4		۳		1	-		- '
Totals		29-64	12-30	7-12					_			4	4.5	200
FG % 1st Half: 18-35 51.4% 3FG % 1st Half: 6-16 37.5% FT % 1st Half: 4-5 80.0%	2nd	half: 11 half: 6		9% Gan	ne: 2 ne: 1 ne: 1	9-64 2-30	40 58		77	20	30	4		Deadb
FG % 1st Half: 18-35 51.4% 3FG % 1st Half: 6-16 37.5% FT % 1st Half: 4-5 80.0% Albany 53 • 0-2	2nd 2nd	half: 11 half: 6 half: 3 Total FG-FGA	-29 37.9 -14 42.9 -7 42.9 3-Ptr FG-FGA	9% Gan 9% Gan 9% Gan	ne: 2 ne: 1 ne: 7	9-64 2-30 7-12 iouni	45 40 58 ds	.3% .0% .3%	те	A	то	Blk	R Sti	Deadb ebour 4,1
FG % 1st Half: 18-35 51.4% 3FG % 1st Half: 6-16 37.5% FT % 1st Half: 4-5 80.0% Albany 53 • 0-2	2nd 2nd	half: 11 half: 6 half: 3 Total FG-FGA 2-6	-29 37.5 -14 42.5 -7 42.5 3-Ptr FG-FGA 1-4	9% Gan 9% Gan 9% Gan FT-FTA 0-0	ne: 2 ne: 1 ne: 1	9-64 2-30 7-12 nouni	45 40 58 ds Tot	.3% .0% .3% PF 0	TP 5	A 0	TO 3	Blk 0	Stl 0	Deadb. ebour 4,1 Mir 21
FG % 1st Half: 18-35 51.4% 3FG % 1st Half: 6-16 37.5% FT % 1st Half: 4-5 80.0% Albany 53 • 0-2  ** Player 10 Bailey Hixson 15 Jessica Fequiere	2nd 2nd	Total FG-FGA 2-6 2-8	-29 37.9 -14 42.9 -7 42.9 3-Ptr FG-FGA 1-4 1-4	9% Gar 9% Gar 9% Gar 9% Gar FT-FTA 0-0	Reb Off	9-64 2-30 7-12 sound Def	45 40 58 ds Tot 0	.3% .0% .3% PF 0	TP 5	A 0 1	TO 3 1	Blk 0 0	Sti 0	Mir 21
FG % 1st Half: 18-35 51.4% 3FG % 1st Half: 6-16 37.5% FT % 1st Half: 4-5 80.0%  Albany 53 • 0-2  ** Player  10 Balley Hixson 15 Jessica Fequiere 2 Heather Forster	2nd 2nd	Total FG-FGA 2-6 2-8 1-2	-29 37.9 -14 42.9 -7 42.9 3-Ptr FG-FGA 1-4 1-4 0-0	9% Gar 9% Gar 9% Gar 9% Gar 1-2	Reti Off 0	9-64 2-30 7-12 sound Def 0 1	45 40 58 ds Tot 0 3	.3% .0% .3% PF 0 2	TP 5 5 3	A 0 1	TO 3 1 1 1	0 0 0	Sti 0 0 2	Mir 21 32
FG % 1st Half: 18-35 51.4% 37G % 1st Half: 6-16 37.5% FT % 1st Half: 4-5 80.0%  Albany 53 • 0-2  Player  Player  Jessica Fequiere 22 Heather Forster 00 Mackenzie Trpcic 00 Mackenzie Trpcic	f f f	Total FG-FGA 2-6 2-8 1-2 1-5	3-Ptr FG-FGA 1-4 0-0 1-4	FT-FTA 0-0 0-0 1-2 0-0	Ret: 0 0 2 0 2	9-64 2-30 7-12 sound Def 0 1 0	45 40 58 ds Tot 0 3 0 4	.3% .0% .3% PF 0 2 4	TP 5 5 3 3 3	A 0 1 0 5	TO 3 1 1 4	Blk 0 0 0	Stl 0 0 2 0	Mir 21 32 27
FG % 1st Half: 18-35 51.4% 3FG % 1st Half: 6-16 37.5% FT % 1st Half: 4-5 80.0% Albany 53 • 0-2	2nd 2nd	Total FG-FGA 2-6 2-8 1-2 1-5 10-17	3-Ptr FG-FGA 1-4 0-0 1-4 0-1	FT-FTA 0-0 0-0 1-2 0-0 3-3	Ret Off 0 2 0 2 3	9-64 2-30 7-12 sound Def 0 1 0 2	45 40 58 ds Tot 0 3 0 4 6	.3% .0% .3% PF 0 2 4 1 2	TP 5 5 3 3 23	A 0 1 0 5 2	TO 3 1 1 4 4 4	0 0 0 0	Sti 0 0 2 0 3	Mir 21 32 13 27
FG % 1st Half: 18-35 51.4% 3FG % 1st Half: 6-16 37.5% FT % 1st Half: 4-5 80.0% Albany 53 • 0-2 #Player 10 Balley Hixson 15 Jessica Fequiere 22 Heather Forster 24 Heather Forster 26 Mackenzie Trpcic 21 Imani Tate 20 Khepera Stokes	f f f	Total FG-FGA 2-6 2-8 1-2 1-5 10-17	3-Ptr FG-FGA 1-4 0-0 1-4 0-1 0-1	FT-FTA 0-0 0-0 1-2 0-0 3-3 0-0	Ret: 0 0 2 0 2 3 0	9-64 2-30 7-12 sound Def 0 1 0 2 3	45 40 58 ds Tot 0 3 0 4 6 2	.3% .0% .3% PF 0 2 4 1 2 0	TP 5 5 3 3 23 23 2	A 0 1 0 5 2	TO 3 1 1 4 4 4 4	0 0 0 0 0	Stl 0 0 2 0 3 2	Mir 21 32 13 27 35
FG % 1st Half: 18-35 51.4% 3FG % 1st Half: 6-16 37.5% FT % 1st Half: 4-5 80.0% Albany 53 • 0-2 Player  10 Balley Hixson  15 Jessica Fequiere  22 Heather Forster  10 Mackenzie Trpcic  21 Imani Tate  10 Khepera Stokes  1 Bose Alyalogbe	f f f	Total FG-FGA 2-6 2-8 1-2 1-5 10-17 1-5 2-6	3-Ptr FG-FGA 1-4 1-4 1-4 0-0 1-4 0-1 0-1 0-1	FT-FTA 0-0 0-0 1-2 0-0 3-3 0-0 0-0	Ret: 0 0 2 0 2 3 0 2	9-64 2-30 7-12 sound Def 0 1 0 2 3 2 4	45 40 58 Tot 0 3 0 4 6 2 6	.3% .0% .3% PF 0 2 4 1 2 0 2	TP 5 5 3 23 2 4	A 0 1 0 5 2 1 0	TO 3 1 1 4 4 4 5	Blk 0 0 0 0 0 0 0 0 0 0	Sti 0 0 2 0 3 2 1	Mir 21 32 13 27 35 16
FG % 1st Half: 18-35 51.4% 37G % 1st Half: 6-16 37.5% FT % 1st Half: 4-5 80.0% Albany 53 • 0-2  ## Player 10 Balley Hixson 15 Jessica Fequiere 22 Heather Forster 20 Mackenzie Trpcic 12 Imani Tate 21 Khepera Stokes 23 Kose Alyalogbe 24 Alexi Schecter	f f f	Total FG-FGA 2-6 2-8 1-2 1-5 10-17 1-5 2-6 1-2	-29 37.5 14 42.5 -7 42.5 3-Ptr FG-FGA 1-4 1-4 0-0 1-4 0-1 0-1 0-0	FT-FTA 0-0 0-0 1-2 0-0 3-3 0-0 2-4	Reb Off 0 2 0 2 3 0 2	9-64 2-30 7-12 sounn Def 0 1 0 2 3 2 4 1	45 40 58 ds Tot 0 3 0 4 6 2 6	.3% .0% .3% PF 0 2 4 1 2 0 2	TP 5 5 3 3 23 2 4 4	A 0 1 0 5 2 1 0 0	TO 3 1 1 4 4 4 5 3	Blk 0 0 0 0 0 0 0 0 3	Sti 0 0 2 0 3 2 1 0	Min 21 32 13 27 35 16 23
FO % 1st Half: 18-35 51.46 JG % 1st Half: 18-35 51.46 JG % 1st Half: 6-16 37.5% Albany 53 • 0-2  Albany 53 • 0-2  JE Player  JE Balley Hixson	2nd 2nd f f	Total FG-FGA 2-6 2-8 1-2 1-5 10-17 1-5 2-6	3-Ptr FG-FGA 1-4 1-4 1-4 0-0 1-4 0-1 0-1 0-1	FT-FTA 0-0 0-0 1-2 0-0 3-3 0-0 0-0	Ret: 0 0 2 0 2 3 0 2	9-64 2-30 7-12 sound Def 0 1 0 2 3 2 4	45 40 58 Tot 0 3 0 4 6 2 6	.3% .0% .3% PF 0 2 4 1 2 0 2	TP 5 5 3 3 23 2 4	A 0 1 0 5 2 1 0	TO 3 1 1 4 4 4 5	Blk 0 0 0 0 0 0 0 0 0 0	Sti 0 0 2 0 3 2 1	Min 21 32 13 27 35 16 23
FG % 1st Half: 18-35 51.4% 37G % 1st Half: 6-16 37.5% FT % 1st Half: 4-5 80.0% Albany 53 • 0-2  ## Player 10 Balley Hixson 15 Jessica Fequiere 22 Heather Forster 20 Mackenzie Trpcic 12 Imani Tate 21 Khepera Stokes 23 Kose Alyalogbe 24 Alexi Schecter	2nd 2nd f f	Total FG-FGA 2-6 2-8 1-2 1-5 10-17 1-5 2-6 1-2	-29 37.5 14 42.5 -7 42.5 3-Ptr FG-FGA 1-4 1-4 0-0 1-4 0-1 0-1 0-0	FT-FTA 0-0 0-0 1-2 0-0 3-3 0-0 0-0 2-4 2-2	Reb 0 2 0 2 0 2 0 2 0 1	9-64 2-30 7-12 sound Def 0 1 0 2 3 2 4 1	45 40 58 ds Tot 0 3 0 4 6 2 6 1 2	.3% .0% .3% PF 0 2 4 1 2 0 2 3	TP 5 5 3 3 23 2 4 4 4 4	A 0 1 0 5 2 1 0 0	TO 3 1 1 4 4 4 5 3 0	Blk 0 0 0 0 0 0 0 0 3	Sti 0 0 2 0 3 2 1 0	Mir 21 32 27 35 16 23 18
16 % 1st helf: 18-35 51.46 17 % 1st helf: 6-16 37.5% 17 % 1st helf: 4-5 80.0% Albany 53 e 0-2 18 Balley Hixson 19 Balley Hixs	f f f g q	Total FG-FGA 2-6 2-8 1-2 1-5 1-2 1-4 21-55 1balf: 9	3-Ptr FG-FGA 1-4 0-0 1-4 0-1 0-0 0-0 3-14	FT-FTA 0-0 0-0 1-2 0-0 0-0 2-4 2-2 8-11	Reb Off 0 2 0 2 0 10 ne: 2	9-64 2-30 7-12 sounn Def 0 1 0 2 3 2 4 1 1 0 14 1-55	45 40 58 ds Tot 0 3 0 4 6 2 6 1 2 0 24	.3% .0% .3% PF 0 2 4 1 2 0 2 3 1	TP 5 5 3 3 23 2 4 4 4 4	A 0 1 0 5 2 1 0 0	TO 3 1 1 4 4 4 5 3 0 1	Blk 0 0 0 0 0 0 0	Stil 0 0 2 0 3 2 1 0 0 0 8	Min 21 32 13 27 35 166 23 188 15
\$6 % 12 telsf: 18-35 51.46 \$75 % 15 telsf: 4-5 80.0 %  Albany 53 • 0-2  **Player**  18 Bailey Hixson 19 Jessica Fequiere 28 Heater Forster 29 Heater Forster 20 Mackenzie Trycic 21 Imani Tate 21 Khepera Stokes 21 Bosch Schecker 22 Heater Horster 23 Heater Forster 24 Heater Forster 25 Mackenzie Trycic 26 Mackenzie Trycic 27 Mackenzie Trycic 27 Mackenzie Trycic 28 Alexi Schecker 28 Telsf: 12-32 37.46  Totals  66 % 15 telsf: 12-32 37.56  67 % 15 telsf: 12-32 37.56  68 15 telsf: 12-32 37.56  68 15 telsf: 12-32 37.56	f f f g q	Total FG-FGA 2-6 2-8 1-2 1-5 10-17 1-5 2-6 1-2 1-4 21-55 1 half: 9 1 half: 9	3-Ptr FG-FGA 1-4 0-0 1-4 0-1 0-0 0-0 3-14 1-4 0-1 0-1 0-1 0-0 0-0 3-14 1-4 1-4 0-1 0-1 0-1 0-0 1-4 0-1 0-1 0-0	P% Gar PT-FTA 0-0 0-0 1-2 0-0 3-3 0-0 0-0 2-4 2-2 8-11	Reb Off 0 2 0 2 3 0 10 10	9-64 2-30 7-12 sound Def 0 1 0 2 3 2 4 1 1 0 14 1-55 3-14	45 40 58 ds Tot 0 3 0 4 6 2 6 1 2 0 24	.3% .0% .3% PF 0 2 4 1 2 0 2 3 1	TP 5 5 3 3 23 2 4 4 4 4	A 0 1 0 5 2 1 0 0	TO 3 1 1 4 4 4 5 3 0 1	Blk 0 0 0 0 0 0 0	Stil 0 0 2 0 3 2 1 0 0 0 8	Min 21 32 735 16 23 18 15 2000 Seadb.
FG % stated: 18-35 51-46 13-75 51-75 61-63 72-75 72-75	f f f g q	Total FG-FGA 2-6 2-8 1-2 1-5 2-6 1-2 1-4 21-55 inalf: 9 i	3-Ptr FG-FGA 1-4 0-0 1-4 0-1 0-0 0-0 3-14	P% Gar PT-FTA 0-0 0-0 1-2 0-0 3-3 0-0 0-0 2-4 2-2 8-11	Reb Off 0 2 0 2 0 10 ne: 2	9-64 2-30 7-12 sound Def 0 1 0 2 3 2 4 1 1 0 14 1-55 3-14	45 40 58 ds Tot 0 3 0 4 6 2 6 1 2 0 24	.3% .0% .3% PF 0 2 4 1 2 0 2 3 1	TP 5 5 3 3 23 2 4 4 4 4	A 0 1 0 5 2 1 0 0	TO 3 1 1 4 4 4 5 3 0 1	Blk 0 0 0 0 0 0 0	Stil 0 0 2 0 3 2 1 0 0 0 8	Min 21 32 13 27 35 166 23 188 15
FG % sat half: 18-35 51-46 FT % is theif: 6-16 37.5% FT % is theif: 4-5 80.00% Albany 53 6-16 37.5% FT % is theif: 4-5 80.00% Albany 53 6-26 FT % is theif: 4-5 80.00% Albany 53 6-26 FT % is theif: 18-30 FT % is theif: 3-30 FT % is theif: 3-3	f f f g q 2ncc2ncc2ncc2nccx, i	Total FG-FGA 2-6 2-8 1-2 1-5 1-4 21-55 1 half: 9 half:	3-Ptr FG-FGA 1-4 1-4 0-0 0-0 0-0 3-14 -23 39.1 -8 62.5	P% Gar PT-FTA 0-0 0-0 1-2 0-0 3-3 0-0 0-0 2-4 2-2 8-11	Reb Off 0 2 0 2 3 0 10 10	9-64 2-30 7-12 sound Def 0 1 0 2 3 2 4 1 1 0 14 1-55 3-14	45 40 58 ds Tot 0 3 0 4 6 2 6 1 2 0 24	.3% .0% .3% PF 0 2 4 1 2 0 2 3 1	TP 5 5 3 3 23 2 4 4 4 4	A 0 1 0 5 2 1 0 0	TO 3 1 1 4 4 4 5 3 0 1	Blk 0 0 0 0 0 0 0	Stil 0 0 2 0 3 2 1 0 0 0 8	Min 21 32 735 16 23 18 15 2000 Seadb.
16 % 12 talsf: 18-35 51.46 17 % 12 talsf: 18-35 51.46 17 % 12 talsf: 4-5 80.0% 18 talsf: 18 tals	f f f g q 2ncc2ncc2ncc2nccx, i	Total FG-FGA 2-6 2-8 1-2 1-5 1-4 21-55 1 half: 9 half:	3-Ptr FG-FGA 1-4 1-4 0-0 0-0 0-0 3-14 -23 39.1 -8 62.5	P% Gar PT-FTA 0-0 0-0 1-2 0-0 3-3 0-0 0-0 2-4 2-2 8-11	Reb Off 0 2 0 2 3 0 10 10	9-64 2-30 7-12 sound Def 0 1 0 2 3 2 4 1 1 0 14 1-55 3-14	45 40 58 ds Tot 0 3 0 4 6 2 6 1 2 0 24	.3% .0% .3% PF 0 2 4 1 2 0 2 3 1	TP 5 5 3 3 23 2 4 4 4 4	A 0 1 0 5 2 1 0 0	TO 3 1 1 4 4 4 5 3 0 1	Blk 0 0 0 0 0 0 0	Stil 0 0 2 0 3 2 1 0 0 0 8	Min 21 32 735 16 23 18 15 2000 Seadb.
FG % as talef. 18-35 51-46 FT % 1s talef. 16-16 37.5% FT % 1s talef. 4-5 80.00% Albany 53 6-16 37.5% FT % 1s talef. 4-5 80.00% Albany 53 6-16 37.5% FT % 1s talef. 4-5 80.00% Albany 53 6-16 37.5% FT % 1s talef. 15-16 18-16	f f f g q 2ncc2ncc2ncc2nccx, i	Total FG-FGA 2-6 2-8 1-2 1-5 1-4 21-55 1 half: 9 half:	3-Ptr FG-FGA 1-4 1-4 1-4 0-0 1-4 0-1 0-0 0-0 3-14 2-3 3-9.1 1-4 0-0 1-4 0-1 0-0 0-0 0-0	P% Gar PT-FTA 0-0 0-0 1-2 0-0 3-3 0-0 0-0 2-4 2-2 8-11	Reb Off 0 2 0 2 3 0 10 10	9-64 2-30 7-12 0 0 1 1 0 2 3 2 4 1 1 0 14 1-55 3-14	45 40 58 ds Tot 0 3 0 4 6 2 6 1 2 0 24 3 8 21 72	.3% .0% .3% PF 0 2 4 1 2 0 2 3 1	TP 5 5 3 3 23 2 4 4 4 4 5 5 3	A 0 1 0 5 2 1 0 0 1	TO 3 1 1 4 4 4 4 5 5 3 0 1 1 226	Blk 0 0 0 0 0 0 0 3 0 Fa	Stil 0 0 2 0 3 2 1 0 0 0 8 8	Min 21 32 13 27 35 16 23 18 15 200 Deadb.
FG % act helf: 18-35 51-46 FT % lact helf: 4-5 80.0 % Albany 53 • 0-2  ### Object helf: 4-5 80.0 % Albany 53 • 0-2  ### Player 10 Balley Hixson 11 Balley Hixson 11 Balley Hixson 12 Balley Hixson 12 Balley Hixson 13 Balley Hixson 14 Balley Hixson 15 Balley Hixson 16 Balley Hixson 17 Balley 18 Balley	f f f g q 2nc	Total FG-FGA 2-6 2-8 1-2 1-5 10-17 1-5 2-6 1-2 1-4 21-55 i half: 9	3-Ptr FG-FGA 1-4 0-0 1-4 0-1 0-1 0-0 0-0 3-14 -23 39.1 3-9tr FG-FGA 1-4 0-1 0-1 0-0 0-1 0-0 0-0 0-0	9% Gar 9% Gar 9% Gar 9% Gar 0-0 1-2 0-0 1-2 0-0 2-4 2-2 8-11 9% Gar 9% Gar 9% Gar	Reb Off 0 2 0 2 3 0 2 0 1 10 ne: 2	9-64 2-30 7-12 sound Def 0 1 0 2 3 2 4 1 1 0 14 1-55 3-14	45 40 58 ds Tot 0 3 0 4 6 2 6 1 2 0 24 3 8 21 72	.3% .0% .3% PF 0 2 4 1 2 0 2 3 1 1 15 .2%	TP 5 5 3 3 23 2 4 4 4 4 5 5 3	A 0 1 1 0 0 5 2 1 1 0 0 1 1 1 0	TO 3 1 1 4 4 4 5 3 0 1 1 26	Blk 0 0 0 0 0 0 0 3 0 Fa	Sti 0 0 2 0 3 2 1 0 0 8 8	Min 21 32 735 16 23 18 15 2000 Seadb.

Ch	arlotte 46 • 2-1														
			Total	3-Ptr			oun								
••	Player				FT-FTA		Def			TP		TO			
01	Ciara Gregory	×	2-12	1-8	0-0	2	0	2	3	5	3	2	0	1	25
04	Laia Raventos	×	1-6	0-1	1-2	1	2	3	2	3	4	8	0	3	34
21	Lefty Webster	×	2-11	0-4	3-4	1	3	4	3	7	2	3	0	2	32
23	Kenya Olley	×	2-2	0-0	0-0	0	1	1	2	4	0	0	0	0	9
44	Amaya Ransom	$\times$	3-6	2-4	0-0	1	4	5	1	8	0	0	0	0	26
15	Nyilah Jamison-Myers		2-9	0-0	4-10	3	0	3	2	8	0	0	2	1	19
22	Lauren Harley		0-2	0-0	2-4	4	1	5	0	2	2	1	0	1	18
30	Jaida Robinson		1-4	0-2	1-4	0	5	5	0	3	0	2	1	0	18
34	Dara Pearson		3-5	0-0	0-0	1	3	4	1	6	0	0	1	2	19
	Team					3	4	7				2			
	Totals		16-57	3-19	11-24	16	23	39	14	46	11	18	4	10	200
	T % 1st Half: 4-10 40.0% ami 80 • 2-1		i haif: 7-	3-Ptr		ne: 1	noun								
	Player				FT-FTA		Def		PF	те	Δ	то	RIV	Sti	Min
01	Laura Cornelius		2-5	2-4	0.0	011	4	4	1	6	4	1	0	2	21
01	lessica Thomas	×	7-9	3-5	1-1	0	1	1	0	18	5	3	0	1	24
20	Kevona Haves		1-1	0-0	0-0	0	6	6	1	2	1	2	0	1	16
23	Adrienne Motlev	×	4-9	3-4	1-2	0	2	2	3	12	2	1	0	0	25
30	Erykah Davenport		5-5	0-0	1-2	2	2	4	4	11	2	î	0	4	13
00	Kevanna Harris		1-6	0-0	0-0	4	5	9	2	2	3	2	0	1	27
04	Shaneese Bailey		2-3	0-0	0-0	0	3	3	1	4	2	2	0	0	13
05	Nigia Greene		2-8	2-5	0-0	0	0	0	0	6	1	1	0	2	19
12	Sarah Mortensen		1-4	0-1	0-0	0	1	1	2	2	0	1	0	0	10
21	Emese Hof		3-6	0-0	2-2	0	5	5	1	8	1	0	1	1	11
22	Zada Williams		1-1	0-0	2-2	0	1	1	0	4	0	0	0	0	4
25			2-6	0-0	1-2	1	3	4	3	5	0	0	0	1	14
51	Serena-Lynn Geldof		0-0	0-0	0-0	1	0	1	3	0	0	0	1	1	3
	Team					3	0	3				2			
	Totals		31-63	10-19	8-11	11	33	44	21	80	21	16	2	14	200
3F0	3 % 1st Half: 9-17 52.9%	2nc	half: 13 half: 1 half: 6		1% Gan	ne: 3 ne: 1 ne: 8	0-19	52	.6%						Deadbal sebound 1
Ted	cials: Dee Kanter, Jennifer Rez hnical fouls: Charlotte-None. M endance: 582			riman-Car	narota										
		st	2nd 3rd		Total				In	0		2nd		ist	
	arlotte 1		10 13		46		Point	s	Paint 18	T/		hance	Bry		Bench 19
Mia	ımi 3	0	17 20	13	80		UM		36	1		12	- 7		31
	FG - CHA 4th-00:05. UM 4th-01:4								5	one ti	ied - I	0 time			

Official Basketball Box S #22/22 Miami vs St. Joh		e Gai	me Tota	als Fi	nal s	Statist	ics						
11/20/16 7:00 p.m. at (		ens, N.	Y. (Carı	nesecca	Are	na)							
#22/22 Miami 62 • 3-1													
		Total	3-Ptr		Reh	ounds							
* Player		FG-FGA	FG-FGA	FT-FTA	Off	Def Tot	PF	TP	А	то	Blk	Stil	Min
00 Kevanna Harris	f	1-4	0-0	0-2	2	3 5	3	2	0	2	0	2	20
20 Kevona Haves	f	5-12	2-3	1-1	0	11 11	2	13	4	2	2	1	33
30 Erykah Davenport		6-10	0-0	4-8	4	5 9		16	1	3	2	-1	34
3 Jessica Thomas	a	1-10	0-2	13-15	1	4 5		15	4	6	0	- 1	35
23 Adrienne Motley	9	1-7	0-3	3-4	0	3 3		5	0	5	1	-1	24
94 Shaneese Bailey	-	1-3	0-0	2-2	2	0 2		4	0	2	1	0	10
s Nigia Greene		2-3	0-0	1-3	2	0 2		5	0	1	1	2	33
12 Sarah Mortensen		0-0	0-0	1-2	0	1 1		1	0	ō	Ô	0	2
25 Khaila Prather		0-0	0-0	1-2	3	1 4		1	0	1	o	0	9
Team		- 0	- 0		0	6 6		-		-	Ŭ	ŭ	
Totals		17-49	2-8	26-39	14	34 48	20	62	9	22	7	8	200
					٠.								
FG % 1st Half: 9-20 45.0% 3FG % 1st Half: 1-1 100.0		half: 8-	-29 27.6 -7 14 3		ne: 1		4.7% 5.0%						Peadball ebounds
		half: 17				6-39 6							8
St. John's 50 • 1-2													
		Total	3-Ptr		Reb	ounds							
* Plaver		FG-FGA	FG-FGA	FT-FTA	0# 1	nef Tot	PF	TP	Δ	TO	Blk	Stil	Min
20 Akina Wellere	f	7-12	5-7	0-0	0	1 1	5	19	1	6	1	2	31
	f	7-12 0-2					5			6			31 10
24 Jade Walker			5-7	0-0	0	1 1	5 5	19	1		1	2	
Jade Walker Imani Littleton	f	0-2	5-7 0-0	0-0 2-2	0	1 1	5 5 3	19 2	1	3	1	2	10
Jade Walker Imani Littleton Alisha Kebbe	f f	0-2 1-2	5-7 0-0 0-0	0-0 2-2 1-4	0 1 3	1 1 4 5 5 8	5 5 3 4	19 2 3	1 0 2	3	1 0 2	2 0 0	10 22
24 Jade Walker 35 Imani Littleton 30 Alisha Kebbe 34 Aaliyah Lewis	f f g	0-2 1-2 0-5	5-7 0-0 0-0 0-2	0-0 2-2 1-4 1-2	0 1 3 1	1 1 4 5 5 8 0 1	5 5 3 4 5	19 2 3 1	1 0 2 0	1 1	1 0 2 0	0 0 1	10 22 10
Jade Walker Jimani Littleton Alisha Kebbe Aaliyah Lewis Tamesha Alexander	f f g	0-2 1-2 0-5 2-13	5-7 0-0 0-0 0-2 0-6	0-0 2-2 1-4 1-2 0-0	0 1 3 1 0	1 1 4 5 5 8 0 1 7 7	5 5 3 4 5	19 2 3 1 4	1 0 2 0 4	3 1 1 3	1 0 2 0 0	2 0 0 1	10 22 10 36
Jade Walker Jimani Littleton Alisha Kebbe Aaliyah Lewis Tamesha Alexander Kendyl Nunn	f f g	0-2 1-2 0-5 2-13 0-0 0-0	5-7 0-0 0-0 0-2 0-6 0-0	0-0 2-2 1-4 1-2 0-0 0-2	0 1 3 1 0 0	1 1 4 5 5 8 0 1 7 7 1 1	5 3 4 5 0	19 2 3 1 4 0	1 0 2 0 4	3 1 1 3 3	1 0 2 0 0	2 0 0 1 0	10 22 10 36 3
Jade Walker Imani Littleton Alisha Kebbe Aliyah Lewis Tamesha Alexander Kendyl Nunn Crystal Simmons	f f g	0-2 1-2 0-5 2-13 0-0	5-7 0-0 0-0 0-2 0-6 0-0	0-0 2-2 1-4 1-2 0-0 0-2 0-0	0 1 3 1 0 0	1 1 4 5 5 8 0 1 7 7 1 1 0 1	5 3 4 5 0 0	19 2 3 1 4 0	1 0 2 0 4 0	3 1 1 3 3 0	1 0 2 0 0 0	2 0 0 1 0 0	10 22 10 36 3
Jade Walker Imani Littleton Alisha Kebbe Aaliyah Lewis Immesha Alexander Kendyl Nunn Crystal Simmons Andrayah Adams	f f g	0-2 1-2 0-5 2-13 0-0 0-0 2-3	5-7 0-0 0-0 0-2 0-6 0-0 0-0	0-0 2-2 1-4 1-2 0-0 0-2 0-0 1-4	0 1 3 1 0 0 1 1	1 1 4 5 5 8 0 1 7 7 1 1 0 1 0 1	5 5 3 4 5 0 0 2 2	19 2 3 1 4 0 0	1 0 2 0 4 0 0 2	3 1 1 3 3 0 1	1 0 2 0 0 0 0	2 0 0 1 0 0 0	10 22 10 36 3 1 32
Jade Walker Imani Littleton Jisha Kebbe Aliyah Lewis Tamesha Alexander Kendyl Nunn Kerystal Simmons Andrayah Adams Jordan Agustus	f f g	0-2 1-2 0-5 2-13 0-0 0-0 2-3 1-8	5-7 0-0 0-0 0-2 0-6 0-0 0-0 0-0	0-0 2-2 1-4 1-2 0-0 0-2 0-0 1-4 3-4	0 1 3 1 0 0 1 1	1 1 4 5 5 8 0 1 7 7 1 1 0 1 0 1 1 1	5 5 3 4 5 0 0 2 2	19 2 3 1 4 0 0 5	1 0 2 0 4 0 0 2 0	3 1 1 3 3 0 1 0	1 0 2 0 0 0 0	2 0 0 1 0 0 0 1	10 22 10 36 3 1 32
24 Jade Walker 3 Imani Littleton 30 Alisha Kebbe 4 Aaliyah Lewis 50 Tamesha Alexander 62 Kendyl Nunn 13 Crystal Simmons 14 Andrayah Adams 15 Andrayah Adams 16 Jordan Agustus 17 Jordan Agustus 18 Jandra Udobi	f f g	0-2 1-2 0-5 2-13 0-0 0-0 2-3 1-8 0-3	5-7 0-0 0-0 0-2 0-6 0-0 0-0 0-0 0-4 0-0	0-0 2-2 1-4 1-2 0-0 0-2 0-0 1-4 3-4 1-2	0 1 3 1 0 0 1 1 0	1 1 4 5 5 8 0 1 7 7 1 1 0 1 0 1 1 1 0 1	5 5 3 4 5 0 0 2 2 0	19 2 3 1 4 0 0 5 5	1 0 2 0 4 0 0 2 0	3 1 1 3 3 0 1 0 2	1 0 2 0 0 0 0 0	2 0 0 1 0 0 0 1 0	10 22 10 36 3 1 32 13 9
24 Jade Walker 3 Imani Littleton 30 Alisha Kebbe 4 Aaliyah Lewis 50 Tamesha Alexander 62 Kendyl Nunn 13 Crystal Simmons 14 Andrayah Adams 15 Andrayah Adams 16 Jordan Agustus 17 Jordan Agustus 18 Jandra Udobi	f f g	0-2 1-2 0-5 2-13 0-0 0-0 2-3 1-8 0-3 1-3	5-7 0-0 0-0 0-2 0-6 0-0 0-0 0-0 0-4 0-0	0-0 2-2 1-4 1-2 0-0 0-2 0-0 1-4 3-4 1-2 0-0	0 1 3 1 0 0 1 1 0	1 1 4 5 5 8 0 1 7 7 1 1 0 1 0 1 1 1 0 1 0 0	5 5 3 4 5 0 0 2 2 0 2	19 2 3 1 4 0 0 5 5 1 2	1 0 2 0 4 0 0 2 0	3 1 1 3 3 0 1 0 2	1 0 2 0 0 0 0 0 0	2 0 0 1 0 0 0 1 0 0	10 22 10 36 3 1 32 13 9
As Jade Walker  I Mani Littleton  Alisha Kebbe  Aliyah Lewis  I Tamesha Alexander  Kendyl Nunn  Keryatal Simmons  Andrayah Adams  Jamesha Alexander  Andrayah Adams  Andra Udobi  Maya Singleton	f f g	0-2 1-2 0-5 2-13 0-0 0-0 2-3 1-8 0-3 1-3	5-7 0-0 0-2 0-6 0-0 0-0 0-0 0-4 0-0 0-0	0-0 2-2 1-4 1-2 0-0 0-2 0-0 1-4 3-4 1-2 0-0	0 1 3 1 0 0 1 1 0 1 0 2 4	1 1 4 5 5 8 0 1 7 7 1 1 0 1 0 1 1 1 0 0 2 4 2 6	5 5 3 4 5 0 0 2 2 0 2	19 2 3 1 4 0 0 5 5 1 2	1 0 2 0 4 0 0 2 0	3 1 1 3 3 0 1 0 2 1	1 0 2 0 0 0 0 0 0	2 0 0 1 0 0 0 1 0 0 0 2	10 22 10 36 3 1 32 13 9
24 Jade Walker 35 Imani Utleton 30 Alisha Kebbe 40 Aaliyah Lewis 31 Tamesha Alexander 20 Kendyl Nunn 31 Crystal Simmons 34 Organ Agustus 35 Andrayah Adams 36 Sandra Udobi 41 Maya Singleton 42 Totals 43 Totals	f g g	0-2 1-2 0-5 2-13 0-0 0-0 2-3 1-8 0-3 1-3 4-9	5-7 0-0 0-0 0-2 0-6 0-0 0-0 0-0 0-4 0-0 0-0 0-0	0-0 2-2 1-4 1-2 0-0 0-2 0-0 1-4 3-4 1-2 0-0 0-0	0 1 3 1 0 0 1 1 0 1 0 2 4	1 1 4 5 5 8 0 1 7 7 1 1 0 1 0 1 1 1 0 0 2 4 2 6 23 37	5 5 3 4 5 0 0 2 2 0 2 4	19 2 3 1 4 0 0 5 5 1 2 8	1 0 2 0 4 0 0 2 0 0 0 0 0	3 1 1 3 3 0 1 0 2 1	1 0 2 0 0 0 0 0 0	2 0 0 1 0 0 0 1 0 0 0 0 2	10 22 10 36 3 1 32 13 9 11 22
249 Jade Walker 35 Imani Littleton 30 Alisha Kebbe 30 Alisha Lewis 31 Tamesha Alexander 32 Kendyl Nunn 31 Crystal Simmons 34 Adraya Adams 32 Jordan Agustus 35 Sandra Udobi 34 Maya Singleton Team Totals 57 % 1st Helf: 8-30 26.7%	f f g g	0-2 1-2 0-5 2-13 0-0 0-0 2-3 1-8 0-3 1-3 4-9	5-7 0-0 0-0 0-2 0-6 0-0 0-0 0-0 0-4 0-0 0-0 0-0	0-0 2-2 1-4 1-2 0-0 0-2 0-0 1-4 3-4 1-2 0-0 0-0	0 1 3 1 0 0 1 1 0 1 0 2 4 14	1 1 4 5 5 8 0 1 7 7 1 1 0 1 0 1 1 1 0 0 2 4 2 6 23 37 8-60 3	5 5 3 4 5 0 0 2 2 0 2 4	19 2 3 1 4 0 0 5 5 1 2 8	1 0 2 0 4 0 0 2 0 0 0 0 0	3 1 1 3 3 0 1 0 2 1	1 0 2 0 0 0 0 0 0	2 0 0 1 0 0 0 0 1 0 0 0 2	10 22 10 36 3 1 32 13 9 11 22 200
24 Jade Walker 25 Imani Utileton 26 Alisha Kebbe 26 Aaliyah Lewis 27 Tamesha Alexander 27 Kendyl Nunn 28 Crystal Simmons 29 Jordan Agustus 20 Tamesha Agustus 20 Jordan Agustus 20 Jordan Agustus 20 Jordan Agustus 20 Jordan Agustus 26 Jordan Agustus 27 Jordan Agustus 27 Jordan Agustus 28 Jordan Agustu	2nc 2nc 2nc	0-2 1-2 0-5 2-13 0-0 0-0 2-3 1-8 0-3 1-3 4-9	5-7 0-0 0-0 0-2 0-6 0-0 0-0 0-0 0-4 0-0 0-0 0-0 5-19	0-0 2-2 1-4 1-2 0-0 0-2 0-0 1-4 3-4 1-2 0-0 0-0	0 1 3 1 0 0 1 1 0 1 0 2 4 14	1 1 4 5 5 8 0 1 7 7 1 1 0 1 0 1 1 1 0 0 2 4 2 6 23 37 8-60 3	5 5 3 4 5 0 0 2 2 0 2 4 32 0.0% 6.3%	19 2 3 1 4 0 0 5 5 1 2 8	1 0 2 0 4 0 0 2 0 0 0 0 0	3 1 1 3 3 0 1 0 2 1	1 0 2 0 0 0 0 0 0	2 0 0 1 0 0 0 0 1 0 0 0 2	10 22 10 36 3 1 32 13 9 11 22 200
24 Jade Walker  35 Imani Uttleton  26 Alisha Kebbe  26 Alisha Kebbe  27 Amesha Alexander  28 Kendyl Nun  28 Cendyl Nun  29 Cendyl Nun  29 Cystal Simmons  29 Jordan Agustus  20 Jordan Agustus  21 Jordan Agustus  21 Jordan Agustus  21 Jordan Agustus  21 Jordan Agustus  22 Jordan Agustus  23 Jordan Agustus  24 Jordan Agustus  26 Jordan Agustus  26 Jordan Agustus  27 Jordan Agustus  27 Jordan Agustus  28 Jordan Agustus  29 Jordan Agustus  29 Jordan Agustus  20 Jordan Agustus  21 Jordan Agustus  21 Jordan Agustus  22 Jordan Agustus  22 Jordan Agustus  23 Jordan Agustus  24 Jordan Agustus  24 Jordan Agustus  25 Jordan Agustus  26 Jordan Agustus  26 Jordan Agustus  27 Jordan Agustus  27 Jordan Agustus  27 Jordan Agustus  28 Jordan A	r r g g g	0-2 1-2 0-5 2-13 0-0 0-0 2-3 1-8 0-3 1-3 4-9 18-60 8 half: 10 9 half: 2 9 half: 5	5-7 0-0 0-0 0-2 0-6 0-0 0-0 0-0 0-0 0-0 5-19	0-0 2-2 1-4 1-2 0-0 0-2 0-0 1-4 3-4 1-2 0-0 0-0	0 1 3 1 0 0 1 1 0 1 0 2 4 14	1 1 1 4 5 5 8 0 1 7 7 7 1 1 1 0 1 1 1 1 0 1 0 0 0 2 4 2 6 23 37 8-60 3 3 5-19 2	5 5 3 4 5 0 0 2 2 0 2 4 32 0.0% 6.3%	19 2 3 1 4 0 0 5 5 1 2 8	1 0 2 0 4 0 0 2 0 0 0 0 0	3 1 1 3 3 0 1 0 2 1	1 0 2 0 0 0 0 0 0	2 0 0 1 0 0 0 0 1 0 0 0 2	10 22 10 36 3 1 32 13 9 11 22 200
24 Jade Walker  25 Imani Uttleton  26 Alisha Kebbe  26 Alisha Kebbe  27 Alisha Kebbe  28 Tamesha Alexander  29 Kendyl Namona  30 Crystal Simmona  30 Grystal Simmona  31 Grystal Simmona  31 Grystal Simmona  32 Jordan Agustus  33 Sandra Udobl  76 Was Helf: 8-30 26.7%  76 Was Helf: 8-30 26.7%  76 Was Helf: 8-30 26.7%  76 Was Helf: 8-48 50.0%	r r g g g	0-2 1-2 0-5 2-13 0-0 0-0 2-3 1-8 0-3 1-3 4-9 18-60 8 half: 10 8 half: 5 Keith Mill	5-7 0-0 0-0 0-2 0-6 0-0 0-0 0-0 0-0 0-0 0-0 5-19	0-0 2-2 1-4 1-2 0-0 0-2 0-0 1-4 3-4 1-2 0-0 0-0	0 1 3 1 0 0 1 1 0 1 0 2 4 14	1 1 1 4 5 5 8 0 1 7 7 7 1 1 1 0 1 1 1 1 0 1 0 0 0 2 4 2 6 23 37 8-60 3 5-19 2	5 5 3 4 5 0 0 2 2 0 2 4 32 0.0% 6.3%	19 2 3 1 4 0 0 5 5 1 2 8	1 0 2 0 4 0 0 2 0 0 0 0 0	3 1 1 3 3 0 1 0 2 1	1 0 2 0 0 0 0 0 0	2 0 0 1 0 0 0 0 1 0 0 0 2	10 22 10 36 3 1 32 13 9 11 22 200
24 Jade Walker  25 Imani Ultideton  26 Alisha Kebbe  26 Alisha Kebbe  26 Alisha Kebbe  26 Alisha Kebbe  27 Alisha Kebbe  28 Alisha Kebbe  28 Alisha Kebbe  28 Alisha Kebbe  29 Alisha Kebbe  20 Tamesha Alexander  20 Cystal Simmons  20 Chystal Simmons  20 Alisha Kebbe  20 Jordan Agustus  20 Jordan Ag	r r g g g	0-2 1-2 0-5 2-13 0-0 0-0 2-3 1-8 0-3 1-3 4-9 18-60 8 half: 10 8 half: 5 Keith Mill	5-7 0-0 0-0 0-2 0-6 0-0 0-0 0-0 0-0 0-0 0-0 5-19	0-0 2-2 1-4 1-2 0-0 0-2 0-0 1-4 3-4 1-2 0-0 0-0	0 1 3 1 0 0 1 1 0 1 0 2 4 14	1 1 1 4 5 5 8 0 1 7 7 7 1 1 1 0 1 1 1 1 0 1 0 0 0 2 4 2 6 23 37 8-60 3 5-19 2	5 5 3 4 5 0 0 2 2 0 2 4 32 0.0% 6.3%	19 2 3 1 4 0 0 5 5 1 2 8	1 0 2 0 4 0 0 2 0 0 0 0 0	3 1 1 3 3 0 1 0 2 1	1 0 2 0 0 0 0 0 0	2 0 0 1 0 0 0 0 1 0 0 0 2	10 22 10 36 3 1 32 13 9 11 22 200
24 Jade Walker  25 Imani Ultideton  26 Alisha Kebbe  26 Alisha Kebbe  26 Alisha Kebbe  26 Alisha Kebbe  27 Alisha Kebbe  28 Alisha Kebbe  28 Alisha Kebbe  28 Alisha Kebbe  29 Alisha Kebbe  20 Tamesha Alexander  20 Cystal Simmons  20 Chystal Simmons  20 Alisha Kebbe  20 Jordan Agustus  20 Jordan Ag	r r g g g	0-2 1-2 0-5 2-13 0-0 0-0 2-3 1-8 0-3 1-3 4-9 18-60 8 half: 10 8 half: 5 Keith Mill	5-7 0-0 0-0 0-2 0-6 0-0 0-0 0-0 0-0 0-0 0-0 5-19	0-0 2-2 1-4 1-2 0-0 0-2 0-0 1-4 3-4 1-2 0-0 0-0	0 1 3 1 0 0 1 1 0 1 0 2 4 14	1 1 1 4 5 5 8 0 1 7 7 7 1 1 1 0 1 1 1 1 0 1 0 0 0 2 4 2 6 23 37 8-60 3 5-19 2	5 5 3 4 5 0 0 2 2 0 2 4 32 0.0% 6.3%	19 2 3 1 4 0 0 5 5 1 2 8	1 0 2 0 4 0 0 2 0 0 0 0 0	3 1 1 3 3 0 1 0 2 1	1 0 2 0 0 0 0 0 0	2 0 0 1 0 0 0 0 1 0 0 0 2	10 22 10 36 3 1 32 13 9 11 22 200
24 Jade Walker  25 Imani Utiteton  20 Alisha Kebbe  20 Alisha Kebbe  20 Alisha Kebbe  21 Alisha Kebbe  22 Imani Utiteton  23 Imani Utiteton  24 Alisha Lewis  25 Androyla Min  26 Alisha Min  26 Alisha Min  27 Alisha Min  27 Alisha Min  28 Alisha M	f f g g g g g g g g g g g g g g g g g g	0-2 1-2 0-5 2-13 0-0 0-0 2-3 1-8 0-3 1-3 4-9 18-60 8 half: 10 8 half: 5 Keith Mill St. John's	5-7 0-0 0-0 0-2 0-6 0-0 0-0 0-0 0-0 0-0 5-19 1-30 33.3 1-8 25.6 12 41.7	0-0 2-2 1-4 1-2 0-0 0-2 0-0 1-4 3-4 1-2 0-0 0-0 9-20 9-20 Fig. Gan	0 1 3 1 0 0 1 1 0 1 0 2 4 14	1 1 4 5 5 8 8 0 1 7 7 7 1 1 1 0 1 0 1 0 1 2 4 2 6 23 37 8-60 36-19 20 4	5 5 3 4 5 0 0 2 2 0 2 4 32 32 8 5.0%	19 2 3 1 4 0 0 5 5 1 1 2 8	1 0 2 0 4 0 0 0 0 0 0 0 0 0 0 0	3 1 1 3 3 0 1 0 2 1 0	1 0 2 0 0 0 0 0 0 0 0 0 0 4	2 0 0 1 0 0 0 1 0 0 0 2 6	10 22 10 36 3 1 32 13 9 11 22 200 Deadball ebounds 5
24 Jade Walker 31 Imani Uttleton 20 Alisha Kebba 20 Alisha Kebba 21 Tamesha Alexander 22 Kendyl Nunn 23 Crystal Simmons 23 Andrayah Adams 23 Jordan Agustus 24 Jordan Agustus 24 Maya Singleton Team Totals 76 % 1st Heft 8-30 26.7% 76 % 1st Heft 3-31 27.7% 76 % 1st Heft 3-31 27.7% 76 % 1st Heft 3-31 27.7% 76 Singleton Team Totals 76 % 1st Heft 3-31 27.7% 76 % 1st Heft 3-3	f f g g g g g g g g g g g g g g g g g g	0-2 1-2 0-5 2-13 0-0 0-0 2-3 1-8 0-3 1-3 4-9 18-60 8 half: 10 balf: 2 kalf: 5 Keith Mill St. John's	5-7 0-0 0-0 0-2 0-6 0-0 0-0 0-0 0-0 0-0 0-0 5-19 1-30 33.2 1-8 25.6 12 41.7	0-0 2-2 1-4 1-2 0-0 0-2 0-0 1-4 3-4 1-2 0-0 0-0 9-20	0 1 3 1 0 0 1 1 0 1 0 1 0 1 1 0 2 4 14 1 1 1 1 1 1 1 1 1 1 1 1 1 1 1 1	1 1 1 4 5 5 8 0 1 7 7 7 1 1 1 0 1 1 1 1 0 1 0 0 0 2 4 2 6 23 37 8-60 3 5-19 2	5 5 3 4 5 0 0 2 2 2 0 2 4	19 2 3 1 4 0 0 5 5 1 1 2 8	1 0 2 0 4 0 0 0 0 0 0 0 0 0 0 0 0	3 1 1 3 3 0 1 0 2 1 0	1 0 2 0 0 0 0 0 0 0 0 0 0 4	2 0 0 1 0 0 0 0 1 0 0 0 2 6	10 22 10 36 3 1 32 13 9 11 22 200

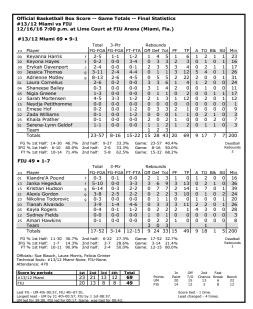
	mbling State vs #21 25/16 4:29 p.m. at			iter (Co	ral Gal	oles,	Fla	.)							
Gra	mbling State 61 • 1	-4													
			Total	3-Ptr			ound								
**	Player			FG-FGA			Def :		PF	TP		TO		StI	Min
04	Monisha Neal		4-10	0-1	0-2	2	4	6	3	8	1	2	0	1	38
05	Shakyla Hill		7-13	0-1	2-4	3	3	6	4	16	1	6	0	2	35
13	Jazmin Boyd		3-10	2-7	3-4	0	2	3	2	11	1	1	0	2	32
20	Jazmine Torian		4-11	0-1	2-2		2		1	10	1	4	0	0	33
30 n3	Bre'Nae Andrews Takerra Parsons		3-5	3-5 0-0	1-2	0	0	3	1	10	2	1	0	0	34
10	Kiana Jones		0-2	0-0	0-0	0	0	0	0	0	1	1	0	0	,
10	Khadiiah Pearson		0-2	0-2	0-0	0	0	0	1	0	0	0	0	0	2
23	Darae Taylor		0-0	0-0	0-0	0	1	1	0	0	0	0	0	0	- 6
24	Chantiara Lewis		1-1	0-0	0-0	1	0	1	1	2	0	0	0	0	- 3
25	Aliah Kennedy		1-2	0-0	0-0	0	1	1	1	2	0	0	0	0	3
	Team		1.2	0-0	0-0	3		10	•	-		J	J	٥	-
	Totals		24-62	5-17	8-14	12		36	15	61	9	16	1	6	200
FT	% 1st Half: 0-8 0.0% % 1st Half: 2-4 50.0% 1/22 Miami 89 • 4-1	6 2nd	half: 6	-9 55.6 -10 60.0	% Gan	ne:		57.	4% 1%						3
			Total	3-Ptr			ound								
	Player		FG-FGA	FG-FGA		Off	Def :	Tot	PF	ТР		то		Sti	
00	Keyanna Harris		FG-FGA 3-8	FG-FGA 0-2	1-1	Off 3	Def 5	Tot 8	1	7	3	1	0	4	26
00	Keyanna Harris Jessica Thomas		7-12 3-8 5-12	FG-FGA 0-2 4-7	1-1 0-0	Off 3 0	Def 5	Tot 8 0	1	7	3	1 0	0	4	26
00 03 20	Keyanna Harris Jessica Thomas Keyona Hayes	*	3-8 5-12 3-6	FG-FGA 0-2 4-7 1-1	1-1 0-0 1-2	0ff 3 0 1	Def 5 0 6	Tot 8 0 7	1 0 2	7 14 8	3 5 0	1 0 2	0 0 1	4 2 0	29
00 03 20 23	Keyanna Harris Jessica Thomas Keyona Hayes Adrienne Motley		3-8 5-12 3-6 5-13	FG-FGA 0-2 4-7 1-1 2-7	1-1 0-0 1-2 0-0	0 1 1	Def 5 0 6 2	Tot 8 0 7	1 0 2 3	7 14 8 12	3 5 0 5	1 0 2 2	0 0 1	4 2 0	26 29 20 28
00 03 20 23 30	Keyanna Harris Jessica Thomas Keyona Hayes Adrienne Motley Erykah Davenport	*	3-8 5-12 3-6 5-13 3-3	FG-FGA 0-2 4-7 1-1 2-7 0-0	1-1 0-0 1-2 0-0 3-3	3 0 1 1	5 0 6 2	Tot 8 0 7 3	1 0 2 3 4	7 14 8 12 9	3 5 0 5	1 0 2 2	0 0 1 0	4 2 0 0	26 29 20 28 12
00 03 20 23 30 04	Keyanna Harris Jessica Thomas Keyona Hayes Adrienne Motley Erykah Davenport Shaneese Bailey		FG-FGA 3-8 5-12 3-6 5-13 3-3 4-5	FG-FGA 0-2 4-7 1-1 2-7 0-0 0-0	1-1 0-0 1-2 0-0 3-3 1-3	0 1 1 0 0	5 0 6 2 2	Tot 8 0 7 3 2 2	1 0 2 3 4	7 14 8 12 9	3 5 0 5 0	1 0 2 2 1	0 0 1 0 1 0	4 2 0 0 0 2	26 29 20 28 12
00 03 20 23 30 04 05	Keyanna Harris Jessica Thomas Keyona Hayes Adrienne Motley Erykah Davenport Shaneese Bailey Nigia Greene		FG-FGA 3-8 5-12 3-6 5-13 3-3 4-5 3-8	FG-FGA 0-2 4-7 1-1 2-7 0-0 0-0 2-7	1-1 0-0 1-2 0-0 3-3 1-3 0-0	0 1 1 0 0 0 0	5 0 6 2 2 2	Tot 8 0 7 3 2 2	1 0 2 3 4 1	7 14 8 12 9 9	3 5 0 5 0 0 3	1 0 2 2 1 2 0	0 0 1 0 1 0	4 2 0 0 0 2 0	26 29 20 28 12 14
00 03 20 23 30 04 05	Keyanna Harris Jessica Thomas Keyona Hayes Adrienne Motley Erykah Davenport Shaneese Bailey		FG-FGA 3-8 5-12 3-6 5-13 3-3 4-5	FG-FGA 0-2 4-7 1-1 2-7 0-0 0-0	1-1 0-0 1-2 0-0 3-3 1-3	0 1 1 0 0	5 0 6 2 2	Tot 8 0 7 3 2 2	1 0 2 3 4	7 14 8 12 9	3 5 0 5 0	1 0 2 2 1	0 0 1 0 1 0	4 2 0 0 0 2	26 29 20 28 12 14 19
00 03 20 23 30 04 05 12 22	Keyanna Harris Jessica Thomas Keyona Hayes Adrienne Motley Erykah Davenport Shaneese Bailey Nigia Greene Sarah Mortensen		FG-FGA 3-8 5-12 3-6 5-13 3-3 4-5 3-8 3-7	FG-FGA 0-2 4-7 1-1 2-7 0-0 0-0 2-7 0-1	1-1 0-0 1-2 0-0 3-3 1-3 0-0 0-0	3 0 1 1 0 0 0 0	5 0 6 2 2 2 0	Tot 8 0 7 3 2 2 0 4	1 0 2 3 4 1 0 2	7 14 8 12 9 9 8 6	3 5 0 5 0 0 3 2	1 0 2 2 1 2 0 0	0 0 1 0 1 0 0 0	4 2 0 0 0 2 0	26 29 20 28 12 14 19 20 12
00 03 20 23 30 04 05 12 22	Keyanna Harris Jessica Thomas Keyona Hayes Adrienne Motley Erykah Davenport Shaneese Bailey Nigia Greene Sarah Mortensen Zada Williams		FG-FGA 3-8 5-12 3-6 5-13 3-3 4-5 3-8 3-7 4-4	FG-FGA 0-2 4-7 1-1 2-7 0-0 0-0 2-7 0-1 0-0	1-1 0-0 1-2 0-0 3-3 1-3 0-0 0-0	0 1 1 0 0 0 0 2 1	5 0 6 2 2 2 2 0 2	Tot 8 0 7 3 2 2 0 4 4	1 0 2 3 4 1 0 2	7 14 8 12 9 9 8 6	3 5 0 5 0 0 3 2	1 0 2 2 1 2 0 0	0 0 1 0 1 0 0 0 0	4 2 0 0 0 2 0 1	26 29 20 28 12 14 19 20 12
00 03 20 23 30 04 05 12 22	Keyanna Harris Jessica Thomas Keyona Hayes Adrienne Motley Erykah Davenport Shaneese Bailey Nigia Greene Sarah Mortensen Zada Williams Khaila Prather Serena-Lynn Geldof		FG-FGA 3-8 5-12 3-6 5-13 3-3 4-5 3-8 3-7 4-4 1-2	FG-FGA 0-2 4-7 1-1 2-7 0-0 0-0 2-7 0-1 0-0 0-0	1-1 0-0 1-2 0-0 3-3 1-3 0-0 0-0 0-0 3-4	0 1 1 0 0 0 0 2 1 2	5 0 6 2 2 2 0 2 3	Tot 8 0 7 3 2 2 0 4 4 5	1 0 2 3 4 1 0 2 1	7 14 8 12 9 9 8 6 8 5	3 5 0 5 0 0 3 2 0	1 0 2 2 1 2 0 0	0 0 1 0 1 0 0 0 0	4 2 0 0 0 2 0 1 0	26 29 20 28 12 14 19 20 12
00 03 20 23 30 04 05 12 22	Keyanna Harris Jessica Thomas Keyona Hayes Adrienne Motley Erykah Davenport Shaneese Bailey Nigla Greene Sarah Mortensen Zada Williams Khaila Prather		FG-FGA 3-8 5-12 3-6 5-13 3-3 4-5 3-8 3-7 4-4 1-2	FG-FGA 0-2 4-7 1-1 2-7 0-0 0-0 2-7 0-1 0-0 0-0	1-1 0-0 1-2 0-0 3-3 1-3 0-0 0-0 0-0 3-4	Off 3 0 1 1 0 0 0 2 1 2 1 3	5 0 6 2 2 2 0 2 3 3 1 3	Tot 8 0 7 3 2 2 2 0 4 4 5 2	1 0 2 3 4 1 0 2 1	7 14 8 12 9 9 8 6 8 5	3 5 0 5 0 3 2 0 0	1 0 2 2 1 2 0 0	0 0 1 0 1 0 0 0 0	4 2 0 0 0 2 0 1 0	26 29 20 28 12 14 19 20 12
00 03 20 23 30 04 05 12 22 25 51 FG 3FG FT	Keyanna Harris Jessica Thomas Keyona Hayes Adrienne Motley Erykah Davenport Shaneese Bailey Nigia Greene Sarah Mortensen Zada Williams Khaila Prather Serena-Lynn Geldof Team	s 2no 2no 2no 4 2n	FG-FGA 3-8 5-12 3-6 5-13 3-3 4-5 3-8 3-7 4-4 1-2 1-2 35-70 half: 16 half: 6 half: 6	FG-FGA 0-2 4-7 1-1 2-7 0-0 0-0 2-7 0-1 0-0 0-0 0-0 9-25 -32 50.0 166.3	1-1 0-0 1-2 0-0 3-3 1-3 0-0 0-0 0-0 3-4 1-1 10-14 9% Gar	Off 3 0 1 1 0 0 0 2 1 2 1 3	5 0 6 2 2 2 0 2 3 3 1 3 29	Tot 8 0 7 3 2 2 0 4 4 5 5 2 6 43 50 36 36	1 0 2 3 4 1 0 2 1 1 1 1	7 14 8 12 9 9 8 6 8 5 3	3 5 0 5 0 3 2 0 0	1 0 2 2 1 2 0 0 1 2	0 0 1 0 1 0 0 0 0 0	4 2 0 0 0 2 0 1 0 1 0	Min 26 29 20 28 12 14 19 20 12 13 7
00 03 20 23 30 04 05 12 22 25 51 FG Office feech	Keyanna Harris Jessica Thomas Keyona Hayes Keyona Hayes Adrienne Motley Erykah Davenport Shaneese Balley Nigia Greene Nigia Greene Nigia Greene Serena-Lynn Geldof Team Serena-Lynn Geldof Team % 1st Half: 19-38 50.0% % 1st Half: 39-3 33.3% % 1st Half: 45-80.0% int Half: 45-80.0%	6 2nc	FG-FGA 3-8 5-12 3-6 5-13 3-3 4-5 3-7 4-4 1-2 1-2 35-70 I half: 16 I half: 6 I half: 7 I half: 6 I half: 6	FG-FGA 0-2 4-7 1-1 2-7 0-0 0-0 2-7 0-1 0-0 0-0 9-25 i-32 50.0 16 37.5 i-9 66.2 titles Miami-No	1-1 0-0 1-2 0-0 3-3 1-3 0-0 0-0 0-0 3-4 1-1 10-14 0% Gar 9% Gar	Off 3 0 1 1 0 0 0 2 1 2 1 3 14	5 0 6 2 2 2 0 2 3 3 1 3 29	Tot 8 0 7 3 2 2 0 4 4 5 5 2 6 43 50 36 36	1 0 2 3 4 1 0 2 1 1 1 1 1 1 6 0 9%	7 14 8 12 9 9 8 6 8 8 5 3	3 5 0 5 0 0 3 2 0 0 0	1 0 2 2 1 2 0 0 1 1 2 0	0 0 1 0 1 0 0 0 0 0 0 1 1 4	4 2 0 0 0 2 0 1 0 1 0	26 29 20 28 12 14 19 20 12 13 7
00 03 20 23 30 04 05 12 22 25 51 FG FT Office feech	Keyanna Harris Jessica Thomas Keyona Hayes Keyona Hayes Adrienne Motley Erykah Davenport Keyhan Davenport Keyhan Davenport Keyhan Barene Sarah Mortensen Khalia Prather Sarah Sa	*  *  *  *  *  *  *  *  *  *  *  *  *	FG-FGA 3-8 5-12 3-6 5-13 3-3 4-5 3-8 3-7 4-4 1-2 1-2 35-70 half: 16 half: 6 half: 6 half: 6	FG-FGA 0-2 4-7 1-1 2-7 0-0 0-0 2-7 0-1 0-0 0-0 0-0 9-25 i-16 37.5 i-9 66.2 illes Miami-Ne	1-1 0-0 1-2 0-0 3-3 1-3 0-0 0-0 0-0 3-4 1-1 10-14 10-14 10-14 10-16 Gar	Off 3 0 1 1 0 0 0 2 1 2 1 3 14	Def 5 0 6 2 2 2 2 0 2 3 3 1 3 29 5-70 9-25 0-14	Tot 8 0 7 3 2 2 2 0 4 4 5 5 2 6 4 3 5 5 0 3 6 6 7 1	1 0 2 3 4 1 0 2 1 1 1 1 1 6 0 0 6 0 0 0 0 0 0 0 0 0 0 0	7 14 8 12 9 9 8 6 8 5 3	3 5 0 5 0 0 3 2 0 0 0	1 0 2 2 1 2 0 0 1 1 2 0	0 0 1 0 1 0 0 0 0 0 1 1 4	4 2 0 0 0 0 2 0 1 1 0 10 10 10 R	26 29 20 28 12 14 19 20 12 15 7
00 003 20 223 30 004 005 112 222 225 51 FG Office feech Atten	Keyanna Harris Jessica Thomas Keyona Hayes Keyona Hayes Adrienne Motley Erykah Davenport Shaneese Balley Nigia Greene Nigia Greene Nigia Greene Serena-Lynn Geldof Team Serena-Lynn Geldof Team % 1st Half: 19-38 50.0% % 1st Half: 39-3 33.3% % 1st Half: 45-80.0% int Half: 45-80.0%	6 2nc	FG-FGA 3-8 5-12 3-6 5-13 3-3 4-5 3-7 4-4 1-2 1-2 35-70 I half: 16 I half: 6 I half: 7 I half: 6 I half: 6	FG-FGA 0-2 4-7 1-1 2-7 0-0 0-0 2-7 0-1 0-0 0-0 0-0 9-25 i-32 50.0 16 37.5 i-9 66.2 tiles	1-1 0-0 1-2 0-0 3-3 1-3 0-0 0-0 0-0 3-4 1-1 10-14 0% Gar 9% Gar	Off 3 0 1 1 0 0 0 2 1 2 1 3 14	Def 5 0 6 2 2 2 0 2 3 3 1 3 29 (5-70 9-25 0-14	Tot 8 0 7 3 2 2 2 0 4 4 5 5 2 6 4 3 5 5 0 3 6 6 7 1	1 0 2 3 4 1 0 2 1 1 1 1 16 0 0 9 6 0 9 6 9 6 9 6 9 6 9 6 9 6 9 6	7 14 8 12 9 9 8 6 8 8 5 3	3 5 0 0 0 0 3 2 0 0 0	1 0 2 2 1 2 0 0 1 1 2 0	0 0 1 0 1 0 0 0 0 0 1 1 4	4 2 0 0 0 2 0 1 0 1 0 1 0 1 0 1 0 1 0 1 0	26 29 20 28 12 14 19 20 12 15 7

	_				_			_						
Official Basketball Box S			ne Tota	als Fi	nal	Staf	tist	ics						
Texas Tech vs #21/22 N														
11/27/16 12:00 p.m. at	Wa	tsco Ce	enter (0	Coral G	ble	s, F	la.)							
Texas Tech 56 • 3-2														
		Total	3-Ptr		Rel	boun	ds							
## Plaver		FG-FGA	FG-FGA	FT-FTA	Off	Def	Tot	PF	TP	А	TO	Blk	Sti	Min
02 Ivonne CookTaylor	*	4-7	0-0	0-0	0	5	- 5	0	8	0	3	0	2	30
04 Recee Caldwell	*	2-12	2-9	2-2	0	2	2	1	8	2	2	0	1	35
os Larryn Brooks		2-6	2-4	0-0	1	0	1	1	6	3	2	0	0	30
12 Jada Terry	*	4-5	0-0	3-6	1	5	6	4	11	0	0	1	0	26
23 Arella Guirantes		6-16	1-5	1-2	Ô	3	3	1	14	2	3	Ô	1	36
10 Grayson Bright		0-0	0-0	0-2	1	0	1	0	0	1	0	1	1	10
20 Brittany Brewer		2-4	0-0	1-2	3	1	4	3	5	Ô	4	1	Ô	17
32 Dayo Olabode		1-2	1-1	1-2	1	2	3	2	4	0	1	0	0	13
42 Ionna McKenzie		0-0	0-0	0-0	0	0	0	0	ó	0	0	0	0	3
Team					3	5	8		-					
Totals		21-52	6-19	8-16	10	23	33	12	56	8	15	3	5	200
FG % 1st Half: 10-26 38.5% 3FG % 1st Half: 2-7 28.6% FT % 1st Half: 1-4 25.0% #21/22 Miami 74 • 5-1	2n		-26 42.1 -12 33.1 -12 58.1	3% Gar		21-52 6-19 8-16	31	1.4% 1.6% 1.0%						Deadball ebounds 5
#21/22 Miami /4 • 5-1														
		Total	3-Ptr			boun								
## Player				FT-FTA					TP		TO			Min
00 Keyanna Harris	*	2-5	0-1	0-1	2	3	5	2	4	1	3	0	1	23
03 Jessica Thomas	*	3-12	0-7	4-6	0	3	3	0	10	4	1	0	0	37
20 Keyona Hayes	*	5-12	0-0	2-2	6	4	10	3	12	3	2	2	2	27
23 Adrienne Motley	*	6-11	2-4	0-0	1	3	4	1	14	3	0	3	2	33
30 Erykah Davenport	*	4-6	0-0	0-0	4	4	8	2	8	1	0	0	0	26
01 Laura Cornelius		8-13	6-10	0-0	0	1	1 4	1	22	0	1	0	1	12
04 Shaneese Bailey		1-2	0-1	0-0	1	0	0	1	2	0	1	0	0	10
os Nigia Greene 12 Sarah Mortensen		0-2	0-2	0-0	0	0	0	0	0	0	0	0	0	10
21 Emese Hof		1-3	0-0	0-0	1	1	2	2	2	0	0	1	0	6
25 Khaila Prather		0-0	0-0	0-0	0	0	0	0	6	0	0	0	0	3
		0-0	0-0	0-0	0	2	2	U	۰	U	U	U	U	3
Team Totals		30-66	8-25	6-9	15	24	39	12	74	12	9	6	6	200
FG % 1st Half: 14-32 43.8% 3FG % 1st Half: 3-11 27.3% FT % 1st Half: 0-1 0.0% Officials: Billy Smith, Carla Fount Technical fouls: Texas Tech-None Attendance: 722	2ni 2ni ain,	I half: 16 I half: 5 I half: 6	i-34 47.: -14 35.: i-8 75.0	1% Gar 7% Gar 1% Gar	ne: 3		45	i.5% !.0% i.7%	7-71	12	9	0		Deadball ebounds 1
Score by periods	1st	2nd 3rd	4th	Total				In	Of	¥	2nd	Fi	set	
Texas Tech	9	14 20		56		Point	s	Paint	T/1	o c	hance	Bn	aak	Bench
#21/22 Miami	13	18 19	24	74		TTU		22 30	5 19		12		0	9 26
Last FG - TTU 4th-00:42, UM 4th-01 Largest lead - TTU by 1 3rd-06:17, L TTU led for 00:08. UM led for 39:17.	M by	21 4th-01: was tied	50. for 00:35.			UN		5	core ti	ed - 2	2 time	ıs.		20

00 20	Player													
00 20	Player		Total	3-Ptr			ound							
20			FG-FGA	FG-FGA	FT-FTA	Off [	Def T		TP	Α	TO	Blk	Stl	Mir
	Keyanna Harris	f	3-8	2-2	0-0	1	5	6 1	8	1	1	0	0	23
	Keyona Hayes	f	9-14	1-1	4-7	1	5	6 4	23	1	2	0	0	35
	Erykah Davenport	f	5-7	0-0	0-0	3		10 5		0	0	0	0	32
	Jessica Thomas	9	4-8	1-1	7-8	0	3	3 2		5	1	0	1	42
	Adrienne Motley	9	1-11	0-4	6-6	0	1	1 2	8	8	2	0	0	28
	Laura Cornelius		3-7	1-3	4-6	1	4	5 4		3	1	0	1	31
	Shaneese Bailey		1-1	0-0	2-2	0	0	0 2	4	0	1	0	1	- 7
	Nigia Greene		3-7	2-4	1-2	1	1	2 0	9	0	0	0	2	17
	Emese Hof		2-4	0-0	1-1	2	1	3 3	5	0	2	0	0	9
	Khaila Prather		0-0	0-0	0-0	0	0	0 1	0	0	2	0	0	- 3
	Team			7-15	25-32	1	30 4	40 24	94		1	_	5	225
FG 3FG FT	Totals % 1st Half: 13-33 39.4% % 1st Half: 3-6 50.0% % 1st Half: 12-14 85.7% /10 Ohio State 89 •	6 2nd	I half: 8	i-31 51.6 i-8 37.5 -12 66.7	5% OT:	2-3 1-1 5-6	66 10 83	.7% 00.0 .3%	Game: Game: Game:	7-1	5 4	6.79	b E	Deadh ebour 4
FG 3FG FT #9,	Totals % 1st Half: 13-33 39.4% % 1st Half: 3-6 50.0% % 1st Half: 12-14 85.7% /10 Ohio State 89 •	6 2nd	half: 16 half: 3 half: 8	i-31 51.6 i-8 37.5 -12 66.7	5% OT: 5% OT: 7% OT:	2-3 1-1 5-6 Reb	66 10 83 ound	.7% 00.0 .3%	Game: Game: Game:	31-1 7-1 25-	57 4 5 4 32 7	6.39 6.79 8.19	b E	Deadb ebour 4
FG 3FG FT #9,	Totals % 1st Half: 13-33 39.4% % 1st Half: 3-6 50.0% % 1st Half: 12-14 85.7% /10 Ohio State 89 • Player	6 2nd	I half: 16 I half: 3 I half: 8 Total FG-FGA	i-31 51.6 i-8 37.5 -12 66.7 3-Ptr FG-FGA	5% OT: 5% OT: 7% OT:	2-3 1-1 5-6 Reb Off I	66 10 83 ound	.7% 00.0 .3% Is	Game: Game: Game:	31-1 7-1 25-	57 4 5 4 32 7	6.39 6.79 8.19	Stl	Deadb ebour 4
FG 3FG FT #9,	Totals % 1st Half: 13-33 39.4% % 1st Half: 3-6 50.0% % 1st Half: 12-14 85.7% /10 Ohio State 89 • Player Alexa Hart	5 2nd 5 2nd 5-3	Total FG-FGA	i-31 51.6 i-8 37.5 -12 66.7 3-Ptr FG-FGA 0-0	5% OT: 5% OT: 7% OT: FT-FTA 1-3	2-3 1-1 5-6 Reb Off I	66 10 83 ound Def T	.7% 00.0 .3% Is ot PF	Game: Game: Game:	31-1 7-1 25-1	57 4 5 4 32 7	6.39 6.79 8.19 Blk 3	Sti	Mir 3
FG 3FG FT #9,	Totals % 1st Half: 13-33 39.4% % 1st Half: 3-6 50.0% % 1st Half: 12-14 85.7% /10 Ohio State 89 •  Player Alexa Hart Shayla Cooper	5 2nd 5 2nd 5-3	Total FG-FGA 5-6 6-11	3-Ptr FG-FGA 0-0 1-4	5% OT: 5% OT: 7% OT: FT-FTA 1-3 4-6	2-3 1-1 5-6 Reb Off I	66 10 83 ound Def T 3 7	.7% 00.0 .3% s ot PF 5 2	Game: Game: TP	31-1 7-1 25-1	57 4 5 4 32 7	6.39 6.79 8.19 Blk 3	Stl 0	Mir 33
FG 3FG FT #9, #8 22 32 03	Totals % 1st Half: 13-33 39.4% % 1st Half: 3-6 50.0% % 1st Half: 12-14 85.7% /10 Ohio State 89 • Player Alexa Hart Shayla Cooper Kelsey Mitchell	5 2nd 5 2nd 5-3	Total FG-FGA 5-6 6-11 9-21	i-31 51.6 i-8 37.5 -12 66.7 3-Ptr FG-FGA 0-0 1-4 5-11	5% OT: 5% OT: 7% OT: FT-FTA 1-3 4-6 6-7	2-3 1-1 5-6 Reb Off I 2 4	66 10 83 ound Def T 3 7	.7% 00.0 .3% s ot PF 5 2 11 4 4 4	Game: Game: TP 11 17 29	31-1 7-1 25-:	57 4 5 4 32 7 TO 0 8 5	6.39 6.79 8.19 Blk 3 0	Stl 0	Mir 3:
FG 3FG FT #9, #8 22 32 03 04	Totals % 1st Half: 13-33 39.4% % 1st Half: 3-6 50.0% % 1st Half: 12-14 85.7% /10 Ohio State 89 •  Player Alexa Hart Shayla Cooper Kelsey Mitchell Sierra Calhoun	5-3 f f g	Total FG-FGA 5-6 6-11 9-21 3-13	i-31 51.6 i-8 37.5 -12 66.7 3-Ptr FG-FGA 0-0 1-4 5-11 1-7	5% OT: 5% OT: 7% OT: FT-FTA 1-3 4-6 6-7 1-2	2-3 1-1 5-6 Reb Off I 2 4 0	66 10 83 ound Def T 3 7 :	.7% 00.0 .3% s ot PF 5 2 11 4 4 4 3 1	Game: Game: TP 11 17 29 8	31-1 7-1 25-1 A 1 3 2	57 4 5 4 32 7 TO 0 8 5	6.39 6.79 8.19 Blk 3 0 0	Stl 0 1 1 0	Mir 33 30 45
FG 3FG FT #9, #8 22 32 03 04 20	Totals % ist Half: 13-33 39.4% % ist Half: 3-6 50.0% % ist Half: 12-14 85.7% //10 Ohio State 89 • Player Alexa Hart Shayla Cooper Kelsey Mitchell Sierra Calhoun Asia Doss	5-3 f f	Total FG-FGA 5-6 6-11 9-21 3-13 1-6	3-Ptr FG-FGA 0-0 1-4 5-11 1-7 0-3	5% OT: 5% OT: 7% OT: 1-3 4-6 6-7 1-2 2-2	2-3 1-1 5-6 Reb Off I 2 4 0 2	66 10 83 ound Def T 3 7 4 1 4	.7% 00.0 .3% s ot PF 5 2 11 4 4 4 3 1 5 5	Game: Game: TP 11 17 29 8	31-1 7-1 25-3 A 1 3 2 0 2	57 4 5 4 32 7 TO 0 8 5 0	6.39 6.79 8.19 Blk 3 0 0	Stl 0 1 1 0 0	Mir 33 30 45 32
FG 3FG FT #9, ## 22 32 03 04 20 00 00	Totals % 1st Half: 13-33 39.4% % 1st Half: 3-6 50.0% % 1st Half: 12-14 85.7% /10 Ohio State 89 •  Player Alexa Hart Shayla Cooper Kelsey Mitchell Sierra Calihoun Asia Doss Tori Mccoy	5-3 f f g	Total FG-FGA 5-6 6-11 9-21 3-13 1-6 2-2	3-Ptr FG-FGA 0-0 1-4 5-11 1-7 0-3 0-0	5% OT: 5% OT: 7% OT: 1-3 4-6 6-7 1-2 2-2 1-2	2-3 1-1 5-6 Reb Off I 2 4 0 2 1	66 10 83 ound Def T 3 7: 4 1 4	.7% 00.0 .3% s ot PF 5 2 11 4 4 4 3 1 5 5 4 3	TP 11 17 29 8 4	31-1 7-1 25-1 A 1 3 2 0 2	57 4 5 4 32 7 TO 0 8 5 0 1	6.39 6.79 8.19 Blk 3 0 0 0	Stl 0 1 1 0 0 0 0	Mir 33 30 45 32 40
FG 3FG FT #9, ## 22 32 03 04 20 00 23	Totals % ist Half: 13-33 39.4% % ist Half: 3-6 50.0% % ist Half: 22-14 85.7% /10 Ohio State 89 • Player Alexa Hart Shayla Cooper Kelsey Mitchell Sierra Calhoun Asia Doss Tori Mccoy Kiara Lewis	5-3 f f g	Total FG-FGA 5-6 6-11 9-21 3-13 1-6 2-2 5-8	3-Ptr FG-FGA 0-0 1-4 5-11 1-7 0-3 0-0 1-3	5% OT: 5% OT: 7% OT: 1-3 4-6 6-7 1-2 2-2 1-2 0-0	2-3 1-1 5-6 Reb Off I 2 4 0 2 1 1	66 10 83 ound Def T 3 7 4 1 4 3	.7% 00.0 .3% Is fot PF 5 2 11 4 4 4 3 1 5 5 4 3 1 2	TP 11 17 29 8 4 5 11	31-1 7-1 25-1 A 1 3 2 0 2 0	57 4 5 4 32 7 TO 0 8 5 0 1 1	6.39 6.79 8.19 Blk 3 0 0 0 0 1	Stl 0 1 1 0 0 0 0 0 0	Mirror 33 30 45 32 40 14 16
FG 3FG FT #9, ## 22 32 03 04 20 00 23 24	Totals % 1st Half: 13-33 39.4% % 1st Half: 3-6 50.0% % 1st Half: 12-14 85.7% /10 Ohio State 89 •  Player Alexa Hart Shayla Cooper Kelsey Mitchell Sierra Calihoun Asia Doss Tori Mccoy	5-3 f f g	Total FG-FGA 5-6 6-11 9-21 3-13 1-6 2-2	3-Ptr FG-FGA 0-0 1-4 5-11 1-7 0-3 0-0	5% OT: 5% OT: 7% OT: 1-3 4-6 6-7 1-2 2-2 1-2	2-3 1-1 5-6 Reb Off I 2 4 0 2 1	66 10 83 ound Def T 3 7: 4 1 4	.7% 00.0 .3% s ot PF 5 2 11 4 4 4 3 1 5 5 4 3	TP 11 17 29 8 4 5 11	31-1 7-1 25-1 A 1 3 2 0 2	57 4 5 4 32 7 TO 0 8 5 0 1	6.39 6.79 8.19 Blk 3 0 0 0	Stl 0 1 1 0 0 0 0	Mir 33 30 45 32 40

Official Basketball Box Sco Old Dominion vs #18/16 M 12/04/16 2:02 p.m. at Cor	liami												
Old Dominion 56 • 3-3	ai Gabie	.s, r.a.	( watst	o cei	iicei	,							
Old Dominion 56 • 3-3	Total	3-Ptr		Dob	ounc	de							
** Plaver		FG-FGA	ET-ETA				PF	TP	Α	то	RIV	StI	Min
oi Manava Jones		0-0	1-4	3	6	9	3	9	0	2	1	1	30
	1-5	0-0	0-0	0	1	1	3	2	2	5	0	0	21
25 Jennie Simms		3-5	5-6	1	4	5	4	24	3	4	0	3	37
30 Ashley Jackson		0-1	2-2	0	3	3	3	4	1	1	1	0	16
40 Destinee Young		0-0	0-1			13	4	12	3	3	1	1	36
00 Rhaven Kemp	0-2	0-1	0-0	0	1	1	1	0	3	5	0	2	16
04 Jessica Munoz	0-0	0-0	0-0	0	Ô	ô	ô	ő	0	0	0	o o	5
os Gianna Smith	1-4	1-2	2-4	1	0	1	2	5	0	1	0	1	22
14 Annika Holopainen	0-0	0-0	0-0	ô	0	ô	õ	ő	0	ô	0	ô	0+
20 Kevana Brown	0-2	0-2	0-2	0	0	0	0	o l	0	0	0	0	8
34 Odequa Oigbokie	0-1	0-0	0-0	0	1	1	1	ő	0	0	0	0	9
Team	0.1	0.0		2	3	5	-	ď		1		ŭ	_
Totals	21-55	4-13	10-19			39	21	56	12	22	3	8	200
		2-6 33.1 -11 45.1		ne: 4			.8%					R	ebounds 4
	nd half: 5	-11 45.		ne: 10	0-19	52						R	
FT % 1st Half: 5-8 62.5% 2 #18/16 Miami 66 • 7-1	nd half: 5	-11 45.	% Gan	ne: 10	0-19 ounc	52 ds .	.6%						4
FT % 1st Half: 5-8 62.5% 2: #18/16 Miami 66 • 7-1	Total	3-Ptr	% Gar	Reb Off I	ounc	52 ds Tot	.6% PF	ТР		то		Sti	4 Min
#18/16 Miami 66 • 7-1  ## Player    O Keyanna Harris	Total FG-FGA	3-Ptr FG-FGA 0-2	FT-FTA	Reb Off I	ounc	ds Tot 3	.6% PF	2	3	1	0	Stl 2	Min 23
#18/16 Miami 66 • 7-1  #8 Player  O Keyanna Harris  O Jessica Thomas	Total   FG-FGA   0-5   6-12	3-Ptr FG-FGA 0-2 2-4	FT-FTA 2-2 7-10	Reb Off I	ounc	ds Tot 3	PF 1 3	2 21	3	1 4	0	Stl 2 3	Min 23 34
FT % 1st Half: 5-8 62.5% 2: #18/16 Miami 66 • 7-1  ** Player  00 Keyanna Harris  03 Jessica Thormas  20 Keyona Hayes	Total FG-FGA 0-5 6-12	3-Ptr FG-FGA 0-2 2-4 0-1	FT-FTA 2-2 7-10 6-7	Reb Off I	0-19 ounc Def 1 1 3	ds Tot 3	PF 1 3 3 3	2 21 18	3 5 2	4 2	0	Stl 2 3	Min 23 34 28
FT % 1st Half: 5-8 62.5% 23 #18/16 Miami 66 • 7-1  ** Player  00 Keyanna Harris 03 Jessica Thomas 20 Keyona Hayes 23 Adrienne Motley	Total FG-FGA 0-5 6-12 6-12 1-6	3-Ptr FG-FGA 0-2 2-4 0-1 0-1	FT-FTA 2-2 7-10 6-7 0-0	Reb Off I 2 0 2	0-19 ounc Def 1 3 5	52 ds Tot 3 3 7 2	PF 1 3 3 3 3	2 21 18 2	3 5 2 2	1 4 2	0 0 1	Stl 2 3 1 0	Min 23 34 28 23
#18/16 Miami 66 • 7-1  # Player    Keyanna Harris	Total FG-FGA 0-5 6-12 1-6 4-8	3-Ptr FG-FGA 0-2 2-4 0-1 0-1 0-0	FT-FTA 2-2 7-10 6-7 0-0 0-2	Reb Off I 2 0 2 1	0-19 ounc Def 1 3 5 1	52 ds Tot 3 3 7 2	PF 1 3 3 3 3 3 3	2 21 18 2 8	3 5 2 2 0	1 4 2 1 0	0 0 1 0 2	Stl 2 3 1 0 5	Min 23 34 28 23 24
FT % 1st telf: 5-8 62.5% 2 #18/16 Miami 66 • 7-1  ## Player  05 Keyona Harris  10 Jessica Thomas  10 Keyona Hayes  10 Eyrkah Davenport  10 Laura Cornelius	Total FG-FGA 0-5 6-12 6-12 1-6 4-8 1-3	3-Ptr FG-FGA 0-2 2-4 0-1 0-1 0-0 1-1	FT-FTA 2-2 7-10 6-7 0-0 0-2 0-0	Reb Off I 2 0 2 1 1	0-19 ounc Def 1 3 5 1 4 0	52 ds Tot 3 3 7 2 5	PF 1 3 3 3 3 1	2 21 18 2 8 3	3 5 2 2 0 0	1 4 2 1 0 3	0 0 1 0 2	Stl 2 3 1 0 5 2	Min 23 34 28 23 24 22
FT % lat Half: 5-8 62.5% 2 #18/16 Miami 66 • 7-1  ## Player  ## Pl	Total FG-FGA 0-5 6-12 1-6 4-8 1-3 0-2	3-Ptr FG-FGA 0-2 2-4 0-1 0-1 0-0 1-1 0-1	FT-FTA 2-2 7-10 6-7 0-0 0-2 0-0 0-0	Reb Off I 2 0 2 1 1 0 0	0-19 ounc Def 1 3 5 1 4 0 3	52 ds Tot 3 7 2 5 0 3	PF 1 3 3 3 3 1 0	2 21 18 2 8 3 0	3 5 2 2 0 0	1 4 2 1 0 3	0 0 1 0 2 0	Stl 2 3 1 0 5 2 0	Min 23 34 28 23 24 22 9
FT % 1st Half: 5-8 62.5% 2 #18/16 Miami 66 • 7-1 #5 Player  50 Kevanna Harris  50 Jessica Thomas  52 Adrienne Motley  50 Erykah Davenport  51 Laura Cornelius  53 Nigla Greene	Total FG-FGA 0-5 6-12 6-12 1-6 4-8 1-3 0-2 3-3	3-Ptr FG-FGA 0-2 2-4 0-1 0-1 0-0 1-1 0-1 1-1	FT-FTA 2-2 7-10 6-7 0-0 0-2 0-0 0-0 2-2	Reb Off I 2 0 2 1 1 0 0	0-19 ounc Def 1 3 5 1 4 0 3	52 ds Tot 3 7 2 5 0 3	PF 1 3 3 3 3 1 0 1	2 21 18 2 8 3 0	3 5 2 2 0 0 0	1 4 2 1 0 3 1	0 0 1 0 2 0 0	Stl 2 3 1 0 5 2 0 1	Min 23 34 28 23 24 22 9
FT % 1st Half: 5-8 62.5% 2 #18/16 Miami 66 • 7-1  ## Player  09 Keyanna Harris 103 Jessica Thomas 104 Keyanna Hayes 105 Keyona Hayes 105 Kardienne Motley 105 Frykah Davenport 105 Laura Cornellius 106 Shaneese Balley 107 Niglia Greene 108 Sarah Motresen	Total FG-FGA 0-5 6-12 1-6 4-8 1-3 0-2 3-3 0-0	3-Ptr FG-FGA 0-2 2-4 0-1 0-1 0-0 1-1 0-1 1-1	FT-FTA 2-2 7-10 6-7 0-0 0-2 0-0 2-2 0-0	Reb Off I 2 0 2 1 1 0 0	0-19 ounc Def 1 3 5 1 4 0 3 2	52 ds Tot 3 7 2 5 0 3 2 0	PF 1 3 3 3 1 0 1 0 1 0	2 21 18 2 8 3 0 9	3 5 2 2 0 0 0 0	1 4 2 1 0 3 1 1	0 0 1 0 2 0 0 0	Stl 2 3 1 0 5 2 0 1 0 0	Min 23 34 28 23 24 22 9 17 2
FF % 1st Half: 5-8 62.5% 2 #18/16 Miami 66 • 7-1 ## Player  O Keyanna Harris B) Jessica Thomas C) Keyona Halfes B) H	Total FG-FGA 0-5 6-12 1-6 4-8 1-3 0-2 3-3 0-0 1-6	3-Ptr FG-FGA 0-2 2-4 0-1 0-1 0-0 1-1 0-1 1-1 0-0 0-0	FT-FTA  2-2  7-10  6-7  0-0  0-2  0-0  0-2  1-2	Reb Off I 2 0 2 1 1 0 0 0 2	0-19 ounc Def 1 3 5 1 4 0 3 2 0 4	52 ds Tot 3 3 7 2 5 0 3 2 0 6	PF 1 3 3 3 1 0 1 0 2	2 21 18 2 8 3 0 9	3 5 2 2 0 0 0 0 0	1 4 2 1 0 3 1 1 0	0 0 1 0 2 0 0 0 0	Stil 2 3 1 0 5 2 0 1 0 0 0	Min 23 34 28 23 24 22 9 17 2
FF % 1st Half: 5-8 6.2.5% 2 H8/16 Miami 66 • 7-1  ## Player  0 Keyanna Harris  10 Jessica Thomas  20 Keyona Hayes  20 Adrienne Motley  30 Erykah Davenport  11 Laura Cornelius  30 Shaneese Balley  31 Sarah Mortensen  22 Emses Hof  23 Khalla Parther	Total FG-FGA 0-5 6-12 1-6 4-8 1-3 0-2 3-3 0-0	3-Ptr FG-FGA 0-2 2-4 0-1 0-1 0-0 1-1 0-1 1-1	FT-FTA 2-2 7-10 6-7 0-0 0-2 0-0 2-2 0-0	Reb Off I 2 0 2 1 1 0 0 0 2	0-19  ounc  Def 1  3  5  1  4  0  3  2  0  4  0	52 ds Tot 3 3 7 2 5 0 3 2 0 6	PF 1 3 3 3 1 0 1 0 1 0	2 21 18 2 8 3 0 9	3 5 2 2 0 0 0 0	1 4 2 1 0 3 1 1	0 0 1 0 2 0 0 0	Stl 2 3 1 0 5 2 0 1 0 0	Min 23 34 28 23 24 22 9 17 2
FF % 1st Half: 5-8 62.5% 2 #18/16 Miami 66 • 7-1 ## Player  O Keyanna Harris B) Jessica Thomas C) Keyona Halfes B) H	Total FG-FGA 0-5 6-12 1-6 4-8 1-3 0-2 3-3 0-0 1-6	3-Ptr FG-FGA 0-2 2-4 0-1 0-1 0-0 1-1 0-1 1-1 0-0 0-0	FT-FTA  2-2  7-10  6-7  0-0  0-2  0-0  0-2  1-2	Reb Off I 2 0 2 1 1 0 0 0 0 2	0-19 ounc Def 1 3 5 1 4 0 3 2 0 4 0 6	52 ds Tot 3 3 7 2 5 0 3 2 0 6	PF 1 3 3 3 1 0 1 0 2	2 21 18 2 8 3 0 9 0 3 0	3 5 2 2 0 0 0 0 0	1 4 2 1 0 3 1 1 0	0 0 1 0 2 0 0 0 0	Stil 2 3 1 1 0 5 2 0 1 1 0 0 1 1	Min 23 34 28 23 24 22 9 17 2 15 3
FT % 1st Half: 5-8 6.2,5% 2 H8/16 Miami 66 • 7-1  ## Player  0 Keyanna Harris  10 Jessica Thomas  0 Keyona Hayes  20 Adrienne Motley  10 Laura Cornelius  10 Laura Cornelius  10 Laura Cornelius  10 Laura Cornelius  10 Kinjia Greene  12 Sarah Mortensen  13 Emese Hof  25 Khalia Parther  Team  Totals	Total FG-FGA 0-5 0-5 0-12 0-12 0-2 3-3 0-0 1-6 0-1 22-58	3-Ptr FG-FGA 0-2 2-4 0-1 0-1 0-0 1-1 0-0 1-1 0-0 4-11	FT-FTA 2-2 7-10 6-7 0-0 0-2 0-0 0-0 2-2 0-0 1-2 0-0	Reb Off I 2 0 2 1 1 0 0 0 2 2 1 0 0 2 1 0 0 0 0 0	0-19 0-19 0-19 0-19 1 3 5 1 4 0 3 2 0 4 0 6	52 ds Tot 3 7 2 5 0 3 2 0 6 0 6	PF 1 3 3 3 3 1 0 0 1 0 2 1 1 18	2 21 18 2 8 3 0 9	3 5 2 2 0 0 0 0 0	1 4 2 1 0 3 1 1 0 1	0 0 1 0 2 0 0 0 0 0	Stl 2 3 1 0 5 2 0 1 1 0 0 1 1 15	Min 23 34 28 23 24 22 9 17 2 15 3
## Player  ## Player  5.8 (1.5 Miami 66 • 7-1  ## Player  5.0 Keyanna Harris  5.0 Jessica Thomas  5.1 Jessica Thomas  5.2 Adrienne Motley  5.2 Adrienne Motley  5.2 Fixha Davenport  5.1 Laura Cornellus  5. Shanease Balley  5. Shanease Balley  5. Shania Prather  5. Khalia Prather  6. Khalia Prather  6. Khalia Prather  6. Khalia Prather  6. Khalia Prather  7. Khalia Prather  7. Khalia Prather  8. Khalia Prather  8. Khalia Prather  9. Khalia Prather	Total FG-FGA 6-12 - 6-12 - 1-6 - 4-8 1-3 0-2 3-3 0-0 1-6 0-1 22-58 and half: 1!	3-Ptr FG-FGA 0-2 2-4 0-1 0-1 0-1 1-1 0-0 0-0 4-11 3-3 45.3	FT-FTA 2-2 7-10 6-7 0-0 0-2 0-0 1-2 0-0 1-2 0-0 18-25 6% Gar	Reb Off I 2 0 2 1 1 0 0 0 0 2	0-19  ounce Def 1  3  5  1  4  0  3  2  0  4  0  6  29  2-58	52 ds Tot 3 3 7 2 5 0 3 2 0 6 0 6 0 6 3 7	PF 1 3 3 3 3 1 0 0 1 1 0 2 1 1 18 9% 4%	2 21 18 2 8 3 0 9 0 3 0	3 5 2 2 0 0 0 0 0	1 4 2 1 0 3 1 1 0 1	0 0 1 0 2 0 0 0 0 0	Stl 2 3 1 1 0 5 2 0 1 1 0 0 1 1 1 5	Min 23 34 28 23 24 22 9 17 2 15 3
## Player  ## Player  5.8 (1.5 Miami 66 • 7-1  ## Player  5.0 Keyanna Harris  5.0 Jessica Thomas  5.1 Jessica Thomas  5.2 Adrienne Motley  5.2 Adrienne Motley  5.2 Fixha Davenport  5.1 Laura Cornellus  5. Shanease Balley  5. Shanease Balley  5. Shania Prather  5. Khalia Prather  6. Khalia Prather  6. Khalia Prather  6. Khalia Prather  6. Khalia Prather  7. Khalia Prather  7. Khalia Prather  8. Khalia Prather  8. Khalia Prather  9. Khalia Prather	Total FG-FGA 0-5 6-12 1-6 12 1-6 12 1-6 12 1-6 12 1-6 12 1-6 12 1-6 12 1-6 12 1-6 12 1-6 14 1-1 12 12 12 12 12 12 12 12 12 12 12 12 12	3-Ptr FG-FGA 0-2 2-4 0-1 0-1 0-1 1-1 0-0 0-0 0-0 4-11 5-33 45.:	FT-FTA 2-2 7-10 6-7 0-0 0-2 0-0 1-2 0-0 1-2 0-0 18-25 6 Gar	Reb Off E 2 0 2 1 1 0 0 0 0 2 2 0 0 8 8 ne: 23 1 1 1 1 1 1 1 1 1 1 1 1 1 1 1 1 1 1	0-19  ounce Def 1  3  5  1  4  0  3  2  0  4  0  6  29  2-58	52 ds Tot 3 3 7 2 5 0 3 2 0 6 0 6 0 6 3 7	PF 1 3 3 3 3 1 0 0 1 1 0 2 1 1 18 9% 4%	2 21 18 2 8 3 0 9 0 3 0	3 5 2 2 0 0 0 0 0	1 4 2 1 0 3 1 1 0 1	0 0 1 0 2 0 0 0 0 0	Stl 2 3 1 1 0 5 2 0 1 1 0 0 1 1 1 5	Min 23 34 28 23 24 22 9 17 2 15 3 200 Deadball ebounds
FF % 1st Half: 5-8 6.2.5% 2  FIB/16 Miami 66 • 7-1  ** Player  O Keyanna Harris  Adrienne Motley  Fricka Davenport  I Laura Cornellus  Nigla Greene  S Sarah Mortensen  S Nigla Greene  S Sarah Mortensen  Totals  FG % 1st Half: 7-25 20.0% 2  Adrick 1st Half: 7-25 20.0% 2  Adrick 1st Half: 7-25 20.0% 2  Officialist Half February  FG % 1st Half: 7-25 20.0% 2  Officialist Half February  FE STAN STAN STAN STAN STAN STAN STAN STAN	Total FG-FGA 0-5 6-12 6-12 1-6 1-8 1-3 0-2 3-3 0-0 1-6 0-1 22-58 dhalf: 11 d	3-Ptr FG-FGA 0-2 2-4 0-1 0-0 1-1 0-0 1-1 1-1 0-0 0-0 4-11 3-33 45.9 3-7 42.9 3-7 42.9 3-7 42.9	FT-FTA 2-2 7-10 6-7 0-0 0-2 0-0 1-2 0-0 1-2 0-0 18-25 6 Gar	Reb Off E 2 0 2 1 1 0 0 0 0 2 2 0 0 0 8 8 ne: 22 ne: 4 4 ne: 18	ounce ounce ounce ounce ounce 1 3 5 1 4 0 3 2 0 4 0 6 29 	52 ds Tot 3 7 2 5 0 3 2 0 6 0 6 0 6 7 3 7 7 7 7 7 7 7 7 7 7 7 7 7 7 7 7 7	PF 1 3 3 3 3 1 0 1 0 2 1 1 18 18 19%	2 21 18 2 8 3 0 9 0 3 3 0	3 5 2 2 0 0 0 0 0 1 0	1 4 2 1 0 3 1 1 1 0 1 1 1	0 0 1 0 2 0 0 0 0 0 1 0 0 4	Stil 2 3 1 0 0 5 2 0 0 1 1 15 R	Min 23 34 28 23 24 22 9 17 2 15 3 200 Assadball ebounds 6
FF % 1st Half: 5-8 6.2,5% 2 F18/16 Miami 66 • 7-1 F18/16 Miami 66 • 7-1 Seyanna Harris Sessaria Harris Sessaria Harris Jessaria Harris Jessari	Total FG-FGA 0-5 6-12 1-6 1-6 1-6 1-6 1-6 1-6 1-6 1-6 1-6 1-6	3-Ptr FG-FGA 0-2 2-4 0-1 0-1 0-1 1-1 0-0 0-0 0-0 0-0 0-0 0-0	FT-FTA  2-2  7-10  6-7  0-0  0-2  0-0  2-2  0-0  1-2  0-0  18-25  Gar  Gar	Reb Off I 2 0 2 1 1 0 0 0 0 2 2 0 0 0 8 8 nee: 21 1 1 1 1 1 1 1 1 1 1 1 1 1 1 1 1 1 1	0-19  ounce Def 1  3  5  1  4  0  3  2  0  4  0  6  29  2-58	52 ds Tot 3 7 2 5 0 3 2 0 6 0 6 0 6 7 3 7 7 7 7 7 7 7 7 7 7 7 7 7 7 7 7 7	PF 1 3 3 3 3 1 0 0 1 1 0 2 1 1 18 .9% .4% .0%	2 21 18 2 8 3 0 9 0 3 0	3 5 2 2 0 0 0 0 0 0 1 0	1 4 2 1 0 3 3 1 1 0 1 1 1	0 0 1 0 2 0 0 0 0 0 1 0 0 4	Stil 2 3 1 1 0 5 2 0 1 1 0 0 1 1 1 5 R	Min 23 34 28 23 24 22 9 17 2 15 3 200 Okaadball sebounds

Loyola Chicago vs #14/ 12/06/16 11:00 a.m. a			es. Fla	. (Wats	co C	ent	er)							
Lovola Chicago 43 • 0-			,	(			,							
Loyola Cilicago 43 V 0-		Total	3-Ptr		n - 1	noun								
Discourse				FT-FTA		Def		PF	TP	١.	то	nu.	CH	
** Player		5-13	n-2	2-4	Off	Der 4	1 ot	PF 1	12	A 1	4	BIK	Stl	Min 34
13 Katie Salmon	f	1-3	0-2	0-0	3	4	7	2	2	1	0	0	0	19
33 Lee Williams 10 Kaitlyn Williams	f	2-8	2-6	0-0	0	0	0	0	6	0	2	0	1	31
12 Citiana Negatu	q	1-5	0-0	3-5	1	0	1	0	5	0	4	0	1	31
31 Miva Williams		0-2	0-0	0-0	0	2	2	0	0	0	1	0	0	11
03 Kianna Mavers	9	0-0	0-2	0-0	0	1	1	0	0	0	0	1	0	3
os Tiara Wallace		3-5	1-1	0-0	0	1	1	2	7	4	2	0	1	19
11 Brandi Segars		1-10	0-1	1-2	1	3	4	1	3	3	2	1	2	28
22 Kiana Coomber		3-6	1-2	1-2	0	4	4	1	8	0	4	0	0	24
Team					3	4	7	-	-	-	2	-	_	
Totals		16-52	4-14	7-13	8	23	31	7	43	9	21	2	5	200
FG % 1st Half: 8-23 34.89			-29 27 (		ne: 1	6 52		00/					-	Deadball
3FG % 1st Half: 8-23 34.89			-29 27.0 -7 28.6		ne: i			6%						ebounds
FT % 1st Half: 4-6 66.79			-7 42.9		ne:									3
#14/16 Miami 81 • 8-1	L													
		Total	3-Ptr			oun								
* Player				FT-FTA		Def		PF	TP	A	TO			Min
oo Keyanna Harris	f	2-3	0-1	0-0	0	3	ы	2	4	1	0	0	2	18
20 Keyona Hayes	f	2-2	0-0	1-2	1	5	6	2	5	1	0	1	1	18
	r	5-6	0-0	0-0	5	4	9	2	10	0	1	1	0	14
3 Jessica Thomas	9	2-9	0-5	0-0	0	4	4	0	4	5	2	0	2	26
Jessica Thomas Adrienne Motley		2-9 5-14	0-5 2-7	0-0 0-0	0	4	4	0	4	5	2	0	2	26 26
Jessica Thomas Adrienne Motley Laura Cornelius	9	2-9 5-14 5-8	0-5 2-7 2-5	0-0 0-0 1-1	0 1 0	1 0	4 2 0	0 0 2	4 12 13	5 3 2	1	0 2 0	2 2	26 26 18
Jessica Thomas Adrienne Motley Laura Cornelius Shaneese Bailey	9	2-9 5-14 5-8 3-5	0-5 2-7 2-5 0-1	0-0 0-0 1-1 1-1	0 1 0 0	4 1 0 3	2 0 3	0 0 2 0	12 13 7	5 3 2 2	1 1 1	0 2 0 0	2 2 1	26 26 18 16
Jessica Thomas Adrienne Motley Laura Cornelius Shaneese Bailey Nigia Greene	9	2-9 5-14 5-8 3-5 5-9	0-5 2-7 2-5 0-1 4-8	0-0 0-0 1-1 1-1 0-0	0 1 0 0 1	4 1 0 3 3	4 2 0 3 4	0 0 2 0 1	4 12 13 7 14	5 3 2 2 2	1 1 1	0 2 0 0 0	2 2 1 3	26 26 18 16 22
Jessica Thomas Adrienne Motley Laura Cornelius Shaneese Bailey Nigia Greene Sarah Mortensen	9	2-9 5-14 5-8 3-5 5-9 2-6	0-5 2-7 2-5 0-1 4-8 2-4	0-0 0-0 1-1 1-1 0-0 0-0	0 0 0 1 3	4 1 0 3 3 3	4 2 0 3 4 6	0 0 2 0 1 3	4 12 13 7 14 6	5 3 2 2 2 3	1 1 1 1	0 0 0 0	2 2 2 1 3 0	26 26 18 16 22 12
Jessica Thomas Adrienne Motley Laura Cornelius Shaneese Bailey Nigia Greene Sarah Mortensen Emese Hof	9	2-9 5-14 5-8 3-5 5-9 2-6 1-5	0-5 2-7 2-5 0-1 4-8 2-4 0-0	0-0 0-0 1-1 1-1 0-0 0-0	0 1 0 0 1 3 2	4 1 0 3 3 3 1	4 2 0 3 4 6 3	0 0 2 0 1 3	4 12 13 7 14 6	5 3 2 2 2 3 1	1 1 1 1 1 3	0 2 0 0 0 0 3	2 2 2 1 3 0	26 26 18 16 22 12
Jessica Thomas Adrienne Motley Laura Cornelius Shaneese Bailey Nigia Greene Sarah Mortensen Emese Hof Khaila Prather	9	2-9 5-14 5-8 3-5 5-9 2-6 1-5 0-3	0-5 2-7 2-5 0-1 4-8 2-4 0-0 0-0	0-0 0-0 1-1 1-1 0-0 0-0 0-0 2-6	0 1 0 0 1 3 2	4 1 0 3 3 3 1 2	4 2 0 3 4 6 3 5	0 0 2 0 1 3 2	4 12 13 7 14 6 2	5 3 2 2 2 3 1 0	1 1 1 1 1 3	0 2 0 0 0 0 0 3	2 2 2 1 3 0 1	26 26 18 16 22 12 13 10
Jessica Thomas Adrienne Motley Laura Cornellius Shaneese Bailey Siglia Greene Sarah Mortensen Emese Hof Khaila Prather Serena-Lynn Geldof	9	2-9 5-14 5-8 3-5 5-9 2-6 1-5	0-5 2-7 2-5 0-1 4-8 2-4 0-0	0-0 0-0 1-1 1-1 0-0 0-0	0 1 0 0 1 3 2 3	4 1 0 3 3 3 1 2 0	4 2 0 3 4 6 3 5 0	0 0 2 0 1 3	4 12 13 7 14 6	5 3 2 2 2 3 1	1 1 1 1 1 3	0 2 0 0 0 0 3	2 2 2 1 3 0	26 26 18 16 22 12
23 Jessica Thomas 24 Adrienne Motley 25 Adrienne Motley 26 Shaneese Bailey 27 Nigia Greene 28 Sarah Mortensen 28 Emese Hof 29 Khaila Prather 21 Serena-Lynn Geldof Team	9	2-9 5-14 5-8 3-5 5-9 2-6 1-5 0-3 1-1	0-5 2-7 2-5 0-1 4-8 2-4 0-0 0-0	0-0 0-0 1-1 1-1 0-0 0-0 0-0 2-6 0-0	0 1 0 0 1 3 2 3 0	4 1 0 3 3 3 1 2 0 2	4 2 0 3 4 6 3 5 0 3	0 0 2 0 1 3 2 1	4 12 13 7 14 6 2 2	5 3 2 2 2 2 3 1 0	1 1 1 1 1 3 1	0 2 0 0 0 0 3 0	2 2 2 1 3 0 1 0	26 26 18 16 22 12 13 10
Jessica Thomas Adrienne Motley Laura Cornellius Shaneese Bailey Siglia Greene Sarah Mortensen Emese Hof Khaila Prather Serena-Lynn Geldof	9	2-9 5-14 5-8 3-5 5-9 2-6 1-5 0-3 1-1	0-5 2-7 2-5 0-1 4-8 2-4 0-0 0-0	0-0 0-0 1-1 1-1 0-0 0-0 0-0 2-6	0 1 0 0 1 3 2 3	4 1 0 3 3 3 1 2 0	4 2 0 3 4 6 3 5 0	0 0 2 0 1 3 2 1	4 12 13 7 14 6 2 2	5 3 2 2 2 3 1 0	1 1 1 1 1 3	0 2 0 0 0 0 0 3	2 2 2 1 3 0 1 0	26 26 18 16 22 12 13 10
as Jessica Thomas as Adrienne Motley Laura Cornelius Shaneese Balley Sigia Greene Essen Mortensen Emesse Hof Stalla Prather Essen Hof Team Totals FG % 1st Half: 13-37 35.19	9 9	2-9 5-14 5-8 3-5 5-9 2-6 1-5 0-3 1-1 33-71	0-5 2-7 2-5 0-1 4-8 2-4 0-0 0-0 0-0 10-31	0-0 0-0 1-1 1-1 0-0 0-0 0-0 2-6 0-0 5-10	0 1 0 0 1 3 2 3 0 1 17	4 1 0 3 3 3 1 2 0 2 31	4 2 0 3 4 6 3 5 0 3 48	0 0 2 0 1 3 2 1 2	4 12 13 7 14 6 2 2	5 3 2 2 2 2 3 1 0	1 1 1 1 1 3 1	0 2 0 0 0 0 3 0	2 2 2 1 3 0 1 0 1	26 26 18 16 22 12 13 10 7
os Jessica Thomas 23 Adrienne Motley 10 Laura Cornelius 11 Saura Cornelius 12 Sarah Mortensen 12 Sarah Mortensen 12 Sarah Mortensen 15 Ermes Hoffer 15 Kenala Prather 15 Serena-Lynn Geldof Team 17 Totals 17 Signa 18 Sign	g g g	2-9 5-14 5-8 3-5 5-9 2-6 1-5 0-3 1-1 33-71 6 half: 20	0-5 2-7 2-5 0-1 4-8 2-4 0-0 0-0 0-0 10-31	0-0 0-0 1-1 1-1 0-0 0-0 2-6 0-0 5-10	0 1 0 0 1 3 2 3 0 1 17	4 1 0 3 3 3 1 2 0 2 31 3-71	4 2 0 3 4 6 3 5 0 3 4 4 6 3 4 8 4 8 4 8 8 8 8 8 8 8 8 8 8 8 8 8 8	0 0 2 0 1 3 2 1 2 17 .5%	4 12 13 7 14 6 2 2	5 3 2 2 2 2 3 1 0	1 1 1 1 1 3 1	0 2 0 0 0 0 3 0	2 2 2 1 3 0 1 0 1	26 26 18 16 22 12 13 10 7
03 Jessica Thomas 23 Adrienne Motley 01 Laura Cornellus 05 Shanesee Bailey 05 Nigia Greene 12 Ermese Hof 15 Khaila Prather 15 Serena-Lynn Geldof 16 18 18 18 18 18 18 18 18 18 18 18 18 18	g g g	2-9 5-14 5-8 3-5 5-9 2-6 1-5 0-3 1-1 33-71 8 half: 20 8 half: 7-9 9 half: 7-9 9 half: 7-9	0-5 2-7 2-5 0-1 4-8 2-4 0-0 0-0 0-0 10-31 1-34 58.8 1-5 46.1 1-4 50.6	0-0 0-0 1-1 1-1 0-0 0-0 2-6 0-0 5-10	0 1 0 0 1 3 2 3 0 1 17	4 1 0 3 3 3 1 2 0 2 31 3-71	4 2 0 3 4 6 3 5 0 3 4 4 6 3 4 8 4 8 4 8 8 8 8 8 8 8 8 8 8 8 8 8 8	0 0 2 0 1 3 2 1 2 17 .5%	4 12 13 7 14 6 2 2	5 3 2 2 2 2 3 1 0	1 1 1 1 1 3 1	0 2 0 0 0 0 3 0	2 2 2 1 3 0 1 0 1	26 26 18 16 22 12 13 10 7
03 Jessica Thomas 22 Adrienne Motley 01 Laura Cornelius 04 Shaneese Bailey 05 Nigia Greene 12 Ernese Hof 25 Khaila Prather 15 Serena-Lynn Geldof Team  Totals FG % 1st Helf: 13-37 35.19 FG % 1st Helf: 3-16 18.89 FT % 1st Helf: 3-6 50.09	is 2nd	2-9 5-14 5-8 3-5 5-9 2-6 1-5 0-3 1-1 33-71 6 half: 20 6 half: 7-1 1 half: 20 6 kg, Tim D	0-5 2-7 2-5 0-1 4-8 2-4 0-0 0-0 0-0 10-31 10-31 15 46.: 15 46.:	0-0 0-0 1-1 1-1 0-0 0-0 0-0 2-6 0-0 5-10 5-10 Gar	0 1 0 0 1 3 2 3 0 1 17	4 1 0 3 3 3 1 2 0 2 31 3-71	4 2 0 3 4 6 3 5 0 3 4 4 6 3 4 8 4 8 4 8 8 8 8 8 8 8 8 8 8 8 8 8 8	0 0 2 0 1 3 2 1 2 17 .5%	4 12 13 7 14 6 2 2	5 3 2 2 2 2 3 1 0	1 1 1 1 1 3 1	0 2 0 0 0 0 3 0	2 2 2 1 3 0 1 0 1	26 26 18 16 22 12 13 10 7
oz Jessica Thomas 22 Adrienne Mottey 01 Laura Cornelius 02 Shaneses Bailey 03 Nigla Greene 12 Sarah Mortensen 12 Emese Hof 15 Khalla Prather 15 Serena-Lynn Geldof Team Totals 76 % 1st Half: 13-17 15.19 1376 % 1st Half: 3-16 18.99 1376 % 1st Half: 3-3 - 50.09 1376 % 1st Mark 13-37 0.50 1376	is 2nd	2-9 5-14 5-8 3-5 5-9 2-6 1-5 0-3 1-1 33-71 6 half: 20 6 half: 7-1 1 half: 20 6 kg, Tim D	0-5 2-7 2-5 0-1 4-8 2-4 0-0 0-0 0-0 10-31 10-31 15 46.: 15 46.:	0-0 0-0 1-1 1-1 0-0 0-0 0-0 2-6 0-0 5-10 5-10 Gar	0 1 0 0 1 3 2 3 0 1 17	4 1 0 3 3 3 1 2 0 2 31 3-71	4 2 0 3 4 6 3 5 0 3 4 4 6 3 4 8 4 8 4 8 8 8 8 8 8 8 8 8 8 8 8 8 8	0 0 2 0 1 3 2 1 2 17 .5%	4 12 13 7 14 6 2 2	5 3 2 2 2 2 3 1 0	1 1 1 1 1 3 1	0 2 0 0 0 0 3 0	2 2 2 1 3 0 1 0 1	26 26 18 16 22 12 13 10 7
03 Jessica Thomas 22 Adrienne Motley 01 Laura Cornelius 04 Shaneese Bailey 05 Nigia Greene 12 Ernese Hof 25 Khaila Prather 15 Serena-Lynn Geldof Team  Totals FG % 1st Helf: 13-37 35.19 FG % 1st Helf: 3-16 18.89 FT % 1st Helf: 3-6 50.09	g g g is 2nd is 2nd is 2nd is 2nd is 2nd	2-9 5-14 5-8 3-5 5-9 2-6 1-5 0-3 1-1 33-71 6 half: 20 6 half: 7-1 1 half: 20 6 kg, Tim D	0-5 2-7 2-5 0-1 4-8 2-4 0-0 0-0 0-0 10-31 10-31 15 46.: 15 46.:	0-0 0-0 1-1 1-1 0-0 0-0 0-0 2-6 0-0 5-10 5-10 Gar	0 1 0 0 1 3 2 3 0 1 17	4 1 0 3 3 3 1 2 0 2 31 3-71	4 2 0 3 4 6 3 5 0 3 4 4 6 3 4 8 4 8 4 8 8 8 8 8 8 8 8 8 8 8 8 8 8	0 0 2 0 1 3 2 1 2 17 .5%	4 12 13 7 14 6 2 2	5 3 2 2 2 2 3 1 0	1 1 1 1 1 3 1	0 2 0 0 0 0 3 0	2 2 2 1 3 0 1 0 1	26 26 18 16 22 12 13 10 7
ou Jessica Thomas 22 Adrienne Mottley 32 Laura Cornelius 32 Shanesse Balley 33 Shanesse Balley 34 Shanesse Balley 34 Shanesse Balley 35 Sarah Mortensen 35 Seran-1, 17 Sarah 36 Shanesse Balley 36 Shanesse Balley 36 Shanesse Balley 36 Shanesse Balley 37 Shanesse 37 Shanesse 38 Shanes	g g g g g g g g g g g g g g g g g g g	2-9 5-14 5-8 3-5 5-9 2-6 1-5 0-3 1-1 33-71 8 half: 20 6 half: 7 6 half: 2 ck, Tim D #14/16	0-5 2-7 2-5 0-1 4-8 2-4 0-0 0-0 0-0 10-31 1-34 58.8 1-15 46.3 1-4 50.6 valey Miami-Noo	0-0 0-0 1-1 1-1 1-1 0-0 0-0 0-0 2-6 0-0 5-10 3% Gar 7% Gar	0 1 0 0 1 3 2 3 0 1 17	4 1 0 3 3 3 1 2 0 2 31 3-71	4 2 0 3 4 6 3 5 0 3 4 4 6 3 4 8 4 8 4 8 8 8 8 8 8 8 8 8 8 8 8 8 8	0 0 2 0 1 3 2 1 2 17 .5%	4 12 13 7 14 6 2 2 2 2	5 3 2 2 2 3 1 0 0	2 1 1 1 1 1 1 3 1 1 1 1 1 1 1 1 1 1 1 1	0 2 0 0 0 0 0 3 0 0	2 2 2 1 3 0 1 0 1	26 26 18 16 22 12 13 10 7
ou Jessica Thomas 22 Adrienne Mottey 01 Laura Cornelius 02 Shaneese Bailey 03 Nigila Greene 12 Sarah Mortensen 12 Ernese Hof 13 Seemal-Lynn Geldof 15 Totals 16 % 1s Linkii: 13-37 35; 19 17 % 1s Thist 7: 3-5 50; 9 18 % 15 % 15 % 15 % 15 % 15 % 15 % 15 %	9 9 9 is 2nn is	2-9 5-14 5-8 3-5 5-9 2-6 1-5 0-3 1-1 33-71 i half: 20 i half: 20 i half: 2 i half: 2 i half: 2 i half: 2	0-5 2-7 2-5 0-1 4-8 2-4 0-0 0-0 0-0 10-31 1-34 58.8 1-34 58.8 1-34 50.6 10-31	0-0 0-0 1-1 1-1 0-0 0-0 0-0 2-6 0-0 5-10	0 1 0 0 1 3 2 3 0 1 17	4 1 0 3 3 3 1 2 0 2 31 13-71 0-31 5-10	4 2 0 3 4 6 3 5 0 3 4 8 4 8 8 8 9 9 9 9 9 9 9 9 9 9 9 9 9 9	0 0 2 0 1 3 2 1 2 1 2 1 7 5% 5% 5%	4 12 13 7 14 6 2 2 2 2	5 3 2 2 2 3 1 0 0	2 1 1 1 1 1 1 1 1 1 1 1 1 1 1 1 1	0 2 0 0 0 0 0 3 0 0	2 2 2 2 1 3 0 1 0 1 1 15	26 26 18 16 22 12 13 10 7 200 Deadball ebounds 3
ou Jessica Thomas 22 Adrienne Mottley 32 Laura Cornelius 32 Shanesse Balley 33 Shanesse Balley 34 Shanesse Balley 34 Shanesse Balley 35 Sarah Mortensen 35 Seran-1, 17 Sarah 36 Shanesse Balley 36 Shanesse Balley 36 Shanesse Balley 36 Shanesse Balley 37 Shanesse 37 Shanesse 38 Shanes	g g g g g g g g g g g g g g g g g g g	2-9 5-14 5-8 3-5 5-9 2-6 1-5 0-3 1-1 33-71 8 half: 20 6 half: 7 6 half: 2 ck, Tim D #14/16	0-5 2-7 2-5 0-1 4-8 2-4 0-0 0-0 10-31 10-31 58.8 1-34 50.6 saley Miami-Nor	0-0 0-0 1-1 1-1 1-1 0-0 0-0 0-0 2-6 0-0 5-10 3% Gar 7% Gar	0 1 0 0 1 3 2 3 0 1 17	4 1 0 3 3 3 1 2 0 2 31 3-71	4 2 0 3 4 6 3 5 0 3 4 8 4 8 8 8 9 9 9 9 9 9 9 9 9 9 9 9 9 9	0 0 2 0 1 3 2 1 2 1 2 17 .5% .3% .0%	4 12 13 7 14 6 2 2 2 2	5 3 2 2 2 3 1 0 0	2 1 1 1 1 1 1 3 1 1 1 1 1 1 1 1 1 1 1 1	0 2 0 0 0 0 0 3 0 0 7	2 2 2 2 1 3 0 1 0 1 1 15	26 26 18 16 22 12 13 10 7



Min 32 18 31 29 36 16 9 25 2 2 2 200 Deadbin 5
32 18 31 29 36 16 9 25 2 2 200 Deadbir Reboun
18 31 29 36 16 9 25 2 2 200 Deadbir Reboun
31 29 36 16 9 25 2 2 2 200 Deadb
29 36 16 9 25 2 2 2 2 200 Deadb
36 16 9 25 2 2 2 200 Deadb
16 9 25 2 2 2 200 Deadb
25 2 2 200 Deadb
25 2 2 200 Deadb
200 Deadb
200 Deadb
200 Deadb
Deadb
Deadb
Rebour
Mir
17
17
18
24
21
21
14
19
14
3
15
3
6
8
-

Ма	ine 51 • 7-6													
			Total	3-Ptr		Rebo	ounds							
••	Player		FG-FG/	FG-FGA	FT-FTA	Off D	ef To	ot PF	TP	Α	TO	Blk	Sti	Min
13	Laia Sole	f	3-4	0-0	0-0	0	1	1 1	6	0	2	0	0	17
51	Fanny Wadling	f	1-2	0-1	1-3	0	1	1 1	3	3	0	1	1	32
22	Blanca Millan	9	0-3	0-2	0-0	0		0 2	0	0	0	0	1	11
23	Tanesha Sutton	9	3-6	1-2	6-7	3		6 3	13	2	2	0	0	30
42	Sigi Koizar	q	2-13	1-10	2-2	0	2	2 1	7	4	3	0	0	28
03	Naira Caceres		0-3	0-0	0-0	0		0 1	0	0	2	0	2	24
04	Maddy Mcvicar		0-0	0-0	0-0	0		0 1	0	0	0	0	0	3
05	T. Stojsavljevic		1-1	0-0 2-6	0-0	0		0 0	2	0	1	0	1	21
10 21	Julie Brosseau Sheraton Jones		4-11	0-0	2-4	3		0 2	10 4	0	0	0	1	11
21	Sheraton Jones Anita Kelaya		1-3	0-0	2-4	0	2	2 1	4	0	1	0	0	12
32	I. Hernandez Pepe		1-2	0-0	0-0	1	0	1 0	2	0	0	0	0	2
33	Kirsten Johnson		0-0	0-0	0-0	0		0 0	0	0	1	0	0	3
	Team		0-0	1 3-0	0.0	2	3	5			3			,
_	Totals	_	17-49	4-22	13-18			3 13	51	9	15	1	6	200
#1	1/11 Miami 76 • 11-	-1												
	,	-1	Total	3-Ptr	let-eta		ounds		TP	l a	то	Blk	Sti	l Min
#1	1/11 Miami 76 • 11- Player Keyanna Harris	- <b>1</b>			FT-FTA		ef To		TP	A 0	TO 3	Blk 0	Stl	Min 24
**	Player		FG-FG/	FG-FGA		Off D	ef To	ot PF						
00 20 30	Player Keyanna Harris Keyona Hayes Erykah Davenport	f f	FG-FG/ 4-6 2-7 5-7	FG-FGA 1-1 0-0 0-0	0-0 2-2 1-2	Off D	1 3 5 1	ot PF 2 2 9 3 0 2	9 6 11	0 1 1	3 2 2	0 1 0	1 0	24 24 23
00 20 30 03	Player Keyanna Harris Keyona Hayes Erykah Davenport Jessica Thomas	r r	FG-FG/ 4-6 2-7 5-7 5-14	1-1 0-0 0-0 1-6	0-0 2-2 1-2 1-1	Off D	1 3 5 1 5	ot PF 2 2 9 3 0 2 5 0	9 6 11 12	0 1 1 7	3 2 2 0	0 1 0 0	1 0 0	24 24 23 31
00 20 30 03 23	Player Keyanna Harris Keyona Hayes Erykah Davenport Jessica Thomas Adrienne Motley	f f	FG-FG/ 4-6 2-7 5-7 5-14 8-9	FG-FGA 1-1 0-0 0-0 1-6 3-3	0-0 2-2 1-2 1-1 2-2	Off D 1 6 5 0	1 3 5 1 5	ot PF 2 2 9 3 0 2 5 0 1 1	9 6 11 12 21	0 1 1 7 3	3 2 2 0	0 1 0 0	1 0 0 1	24 24 23 31 29
00 20 30 03 23	Player Keyanna Harris Keyona Hayes Erykah Davenport Jessica Thomas Adrienne Motley Laura Cornelius	f f g	FG-FG/ 4-6 2-7 5-7 5-14 8-9 2-6	FG-FGA 1-1 0-0 0-0 1-6 3-3 0-1	0-0 2-2 1-2 1-1 2-2 2-2	Off D 1 6 5 0 0	1 3 5 1 5	ot PF 2 2 9 3 0 2 5 0 1 1 2 3	9 6 11 12 21 6	0 1 1 7 3	3 2 2 0 1	0 1 0 0 0	1 0 0 1 0	24 24 23 31 29
00 20 30 03 23 01	Player Keyanna Harris Keyona Hayes Erykah Davenport Jessica Thomas Adrienne Motley Laura Cornelius Shaneese Bailey	f f g	FG-FG/ 4-6 2-7 5-7 5-14 8-9 2-6 0-1	FG-FGA 1-1 0-0 0-0 1-6 3-3 0-1 0-0	0-0 2-2 1-2 1-1 2-2 2-2 0-0	Off D 1 6 5 0 0 2	1 3 5 1 5 1 0	ot PF 2 2 9 3 0 2 5 0 1 1 2 3 1 0	9 6 11 12 21 6	0 1 1 7 3 2	3 2 2 0 1 2	0 1 0 0 0	1 0 0 1 0 1	24 24 23 31 29 19 8
00 20 30 03 23 01 04 05	Player Keyanna Harris Keyona Hayes Erykah Davenport Jessica Thomas Adrienne Motley Laura Cornelius Shaneese Bailey Nigia Greene	f f g	FG-FG/ 4-6 2-7 5-7 5-14 8-9 2-6 0-1 2-3	FG-FGA 1-1 0-0 0-0 1-6 3-3 0-1 0-0 1-2	0-0 2-2 1-2 1-1 2-2 2-2 0-0 0-0	Off D  1  6  5  0  2  0  1	1 3 5 1 5 1 0	ot PF 2 2 9 3 0 2 5 0 1 1 2 3 1 0 3 2	9 6 11 12 21 6 0	0 1 1 7 3 2 1	3 2 2 0 1 2 1	0 1 0 0 0 0	1 0 0 1 0 1 1	24 24 23 31 29 19 8 11
00 20 30 03 23 01 04 05	Player Keyanna Harris Keyona Hayes Erykah Davenport Jessica Thomas Adrienne Motley Laura Comelius Shaneese Bailey Nigia Greene Sarah Mortensen	f f g	FG-FG/ 4-6 2-7 5-7 5-14 8-9 2-6 0-1 2-3 0-2	FG-FGA 1-1 0-0 0-0 1-6 3-3 0-1 0-0 1-2 0-2	0-0 2-2 1-2 1-1 2-2 2-2 0-0	Off D 1 6 5 0 0 2	1 3 5 1 5 1 0 1 2	ot PF 2 2 9 3 0 2 5 0 1 1 2 3 1 0	9 6 11 12 21 6 0 5	0 1 1 7 3 2	3 2 2 0 1 2	0 1 0 0 0	1 0 0 1 0 1	24 24 23 31 29 19 8 11
00 20 30 03 23 01 04 05 12	Player Keyanna Harris Keyona Hayes Erykah Davenport Jessica Thomas Adrienne Motley Laura Cornelius Shaneese Bailey Nigia Greene	f f g	FG-FG/ 4-6 2-7 5-7 5-14 8-9 2-6 0-1 2-3 0-2 0-0	FG-FGA 1-1 0-0 0-0 1-6 3-3 0-1 0-0 1-2 0-2 0-0	0-0 2-2 1-2 1-1 2-2 2-2 0-0 0-0	Off D  1  6  5  0  2  0  1	1 3 5 1 5 1 0 1 2 0 0 0	ot PF 2 2 2 9 3 0 2 5 0 1 1 1 2 3 1 0 3 2 0 1 0 0	9 6 11 12 21 6 0 5 0	0 1 1 7 3 2 1 0	3 2 2 0 1 2 1 0 2	0 1 0 0 0 0 0	1 0 0 1 0 1 1 0 0 0	24 24 23 31 29 19 8 11 11
00 20 30 03 23 01 04 05 12 15	Player Keyanna Harris Keyona Hayes Erykah Davenport Jessica Thomas Adrienne Motley Laura Cornelius Shaneese Bailey Nigia Greene Sarah Mortensen Neydja Petithomme	f f g	FG-FG/ 4-6 2-7 5-7 5-14 8-9 2-6 0-1 2-3 0-2	FG-FGA 1-1 0-0 0-0 1-6 3-3 0-1 0-0 1-2 0-2	0-0 2-2 1-2 1-1 2-2 2-2 0-0 0-0 0-0	Off D  1 6 5 0 2 0 1 0 0 0 0	1 3 5 1 5 1 0 1 2 0 0 2	ot PF 2 2 2 9 3 0 2 5 0 1 1 1 2 3 1 0 3 2 0 1 0 0	9 6 11 12 21 6 0 5	0 1 1 7 3 2 1 0	3 2 2 0 1 2 1 0 2	0 1 0 0 0 0 0	1 0 0 1 0 1 1 0	24 24 23 31 29 19 8 11
99 00 20 30 03 23 01 04 05 12 15 21 22	Player Keyanna Harris Keyona Hayes Erykah Davenport Jessica Thomas Adrienne Motley Laura Cornelius Shaneese Bailey Nigia Greene Sarah Mortesen Neydja Petithomme Emese Hof Zada Williams Khaila Prather	f f g	FG-FG/ 4-6 2-7 5-7 5-14 8-9 2-6 0-1 2-3 0-2 0-0 3-5 0-0	FG-FGA 1-1 0-0 0-0 1-6 3-3 0-1 0-0 1-2 0-2 0-0 0-0	0-0 2-2 1-2 1-1 2-2 2-2 0-0 0-0 0-0 0-0 0-0 0-0	Off D  1 6 5 0 0 2 0 1 0 0 0 0 0 0 0	9 Pef To	bt PF 2 2 2 9 3 0 2 5 0 1 1 1 2 1 0 3 2 0 1 0 0 2 3 0 0 1	9 6 11 12 21 6 0 5 0 0 6	0 1 1 7 3 2 1 0 1 0 0	3 2 2 0 1 2 1 0 2 0 0 0	0 1 0 0 0 0 0 0 0 0	1 0 0 1 0 1 1 1 0 0 0 0 0	24 24 23 31 29 19 8 11 11 1 14
00 20 30 30 30 30 30 30 30 30 30 30 30 30 30	Player Keyona Harris Keyona Hayes Keyona Hayes Keyona Hayes Frykah Davenport Jessica Thomas Jessica Thomas Lessica Thomas Lessica Thomas Lessica Thomas Shanese Bailey Nigia Greene Sarah Mortensen Neydia Petithomme Emese Hof Zada Williams Khaila Prather Serena-Lynn Geldof	f f g	FG-FG/ 4-6 2-7 5-7 5-14 8-9 2-6 0-1 2-3 0-2 0-0 3-5 0-0	FG-FGA 1-1 0-0 0-0 1-6 3-3 0-1 0-0 1-2 0-2 0-0 0-0 0-0	0-0 2-2 1-2 1-1 2-2 2-2 0-0 0-0 0-0 0-0 0-0	Off D  1 6 5 0 0 2 0 1 0 0 0 0 0 0 0	9 Pef To 1 3 5 1 5 1 5 1 2 0 0 0 2 0 0 1 1	bt PF 2 2 2 9 3 0 2 5 0 1 1 2 3 1 0 3 2 0 1 0 0 0 2 3 0 0 1 1 0	9 6 11 12 21 6 0 5 0 0 6	0 1 1 7 3 2 1 0 1 0	3 2 2 0 1 2 1 0 2 0 0 0 0	0 1 0 0 0 0 0 0 0 0	1 0 0 1 0 1 1 0 0 0 0	24 24 23 31 29 19 8 11 11 11
00 20 30 03 23 01 04 05	Player Keyanna Harris Keyona Hayes Erykah Davenport Erykah Davenport Ledriam Hotley Laura Comelius Shaneese Bailey Nigia Greene Sarah Mortensen Neydja Petithomme Emese Hof Zada Williams	f f g	FG-FG/ 4-6 2-7 5-7 5-14 8-9 2-6 0-1 2-3 0-2 0-0 3-5 0-0	FG-FGA 1-1 0-0 0-0 1-6 3-3 0-1 0-0 1-2 0-2 0-0 0-0 0-0	0-0 2-2 1-2 1-1 2-2 2-2 0-0 0-0 0-0 0-0 0-0	Off D  1 6 5 0 2 0 1 0 0 0 0 0 0 0	9 Pef To	bt PF 2 2 2 9 3 0 2 5 0 1 1 2 3 1 0 3 2 0 1 0 0 2 3 0 0	9 6 11 12 21 6 0 5 0 0 6	0 1 1 7 3 2 1 0 1 0	3 2 2 0 1 2 1 0 2 0 0 0	0 1 0 0 0 0 0 0 0 0	1 0 0 1 0 1 1 0 0 0 0	2 2 2 3 2 1
00 20 30 30 30 30 30 30 30 30 30 30 31 31 32 31 32 31 32 32 32 32 32 32 32 32 32 32 32 32 32	Player Keyana Harris Keyana Harris Keyana Hayes Erykah Davenport Jessica Thomas Adrienne Motley Laura Cornelius Shaneese Bailey Nigia Greene Sarah Mortensen Sarah Mortensen Emese Hof Zada Williams Khaila Prather Serena-Lynn Geldof Team Totals  **Mat Hat Hatf: 17-30 56.7% ** 1st Hatf: 17-30 56.7% *** 1st Hatf: 17-30 56.7% ***List Hatf: 17-30 56.7%	r r r g q	FG-FG/ 4-6 2-7 5-7 5-14 8-9 2-6 0-1 2-3 0-2 0-0 3-5 0-0 0-0 3-5 0-0 0-0	FG-FGA 1-1 0-0 0-0 1-6 3-3 0-1 0-0 1-2 0-2 0-0 0-0 0-0 0-0 6-15	0-0 2-2 1-2 1-2 1-2 2-2 2-2 0-0 0-0 0-0 0-0 0-0 0-0 0-0 0	Off D  1 6 5 0 0 2 0 1 0 0 0 0 0 0 0 0	9ef To 1 3 5 1 0 1 2 0 0 2 0 0 1 4	bt PF 2 2 2 9 3 0 2 5 0 1 1 1 2 1 0 3 2 0 1 0 0 2 3 0 0 1	9 6 11 12 21 6 0 5 0 0 6	0 1 1 7 3 2 1 0 1 0 0	3 2 2 0 1 2 1 0 2 0 0 0	0 1 0 0 0 0 0 0 0 0	1 0 0 1 0 1 1 1 0 0 0 0 0 0 0 0 0 0 0 0	24 24 23 31 29 19 8 11 11 1 1 1 2 2 200 Deadbu
99 00 20 30 03 23 01 04 05 12 21 51 FG 3FG FT Office Fed Atte	Player Keyanna Harris Keyana Harris Keyana Hayes Keyana Hayes Keyana Hayes Keyana Hayes Keyana Hayes Lessed Thomas Adrienne Motley Laura Cornelius Laura Corne	f f f f g g g g g g g g g g g g g g g g	FG-FG/ 4-6 2-7 5-7 5-14 8-9 2-6 0-1 2-3 0-2 0-0 3-5 0-0 0-0 31-60 i half: 1 i half: 1 i half: 1	FG-FGA 1-1 0-0 0-0 1-6 3-3 0-1 0-0 1-2 0-2 0-0 0-0 0-0 0-0 0-0 0-0 1-2 0-2 0-2 0-3 0-4 0-4 0-4 0-4 0-4 0-4 0-6 0-6 0-7 0-9 0-9 0-9 0-9 0-9 0-9 0-9 0-9 0-9 0-9	0-0 2-2 1-2 1-1 2-2 2-2 0-0 0-0 0-0 0-0 0-0 0-0 0-0 0-0	Off D  1  6 5 0 2 0 1 0 0 0 0 0 15 2 nee: 31 nee: 6-nee: 8	9ef To 1 3 5 1 0 1 2 0 0 2 0 0 1 4 25 4	bt PF 2 2 2 9 3 0 2 5 0 1 1 1 2 3 1 0 0 3 2 0 0 1 0 0 0 2 3 0 0 0 1 1 0 0 18 51.7%	9 6 11 12 21 6 0 0 0 0 0 0 0 76	0 1 1 7 3 2 1 0 0 1 0 0 0 0	3 2 2 0 1 2 1 0 0 0 0 0 0 0 1 1 4	0 1 0 0 0 0 0 0 0 0 0 0 0 0 0 0 0 0 0 0	1 0 0 1 0 1 1 1 0 0 0 0 0 0 0 0 0 0 0 0	24 24 23 31 29 19 8 11 11 1 1 4 1 2 2
00 20 30 30 30 30 30 30 10 4 00 5 12 12 22 25 51 FG 3FG FT Office Feeth	Player Keyanna Harris Keyana Harris Keyana Harris Keyana Harris Keyana Harris Keyana Harris Keyana Harris Lesara Carmelian Lesara Lesar	f f f f g g q q q q q q q q q q q q q q	FG-FG/ 4-6 2-7 5-7 5-14 8-9 2-6 0-1 2-3 0-2 0-0 3-5 0-0 0-0 31-60 (half: 1 half: bko-Step Miami-No	FG-FGA 1-1 0-0 0-0 1-6 3-3 0-1 0-0 1-2 0-2 0-0 0-0 0-0 0-0 0-0 0-0 6-15 4-30 46.3 4-9 44.3 4-9 44.3 4-9 44.6 hens, Michane.	0-0 2-2 1-2 1-2 1-1 2-2 2-2 0-0 0-0 0-0 0-0 0-0 0-0 0-0 0-0	Off D  1 6 5 0 0 2 0 1 1 0 0 0 0 1 1 5 1 0 0 0 0 0 1 1 1 0 0 0 0	ef To 3 5 1 5 1 0 1 2 0 0 0 2 0 0 1 4 25 4	bt PF 2 2 2 9 3 3 0 2 2 5 0 0 1 1 1 1 2 3 3 3 2 2 0 0 1 1 1 1 1 2 2 3 3 0 0 0 1 1 1 1 0 0 1 1 1 0 0 1 1 1 0 0 1 1 1 1 0 0 1 1 1 1 0 0 1 1 1 1 0 0 1 1 1 1 0 0 1 1 1 1 0 0 1 1 1 1 0 0 1 1 1 1 0 0 1 1 1 1 0 0 1 1 1 1 0 0 1 1 1 1 0 0 1 1 1 1 0 0 1 1 1 1 0 0 1 1 1 1 0 0 1 1 1 1 1 0 0 1	9 6 11 12 21 6 0 0 0 0 0 0 0 0	0 1 1 7 3 2 1 0 0 1 0 0 0 0	3 2 2 0 1 1 2 1 0 0 0 0 0 0 0 0 1 1 4	0 1 0 0 0 0 0 0 0 0 0 0 0 0 0 0 0 0 0 0	1 0 0 1 1 1 0 0 0 0 0 1 1 1 1 1 1 1 1 1	24 24 23 31 29 19 8 8 11 11 11 14 1 2 2 2 2 200 Deadba tebounce 1
00 20 30 30 30 30 30 30 10 4 05 12 12 22 25 51 FG 3FG FT Atte	Player Keyanna Harris Keyana Harris Keyana Harris Keyana Harris Keyana Harris Keyana Harris Keyana Harris Lesara Carmelian Lesara Lesar	f f f f g g g g g g g g g g g g g g g g	FG-FG/ 4-6 2-7 5-7 5-14 8-9 2-6 0-1 2-3 0-2 0-0 3-5 0-0 0-0 31-60 i half: 1 i half: 1 i half: 1	FG-FGA  1-1 0-0 0-0 1-6 3-3 0-1 0-0 1-2 0-2 0-2 0-0 0-0 0-0 0-0 0-0 0-0 0-0 0	0-0 2-2 1-2 1-1 2-2 2-2 0-0 0-0 0-0 0-0 0-0 0-0 0-0 0-0	Off D  1 6 5 0 0 2 0 1 0 0 0 1 1 0 0 0 1 5 6 6 6 6 6 6 6 6 6 6 6 6 6 6 6 6 6 6	9ef To 1 3 5 1 0 1 2 0 0 2 0 0 1 4 25 4	bt PF 2 2 9 3 0 2 5 0 1 1 1 2 3 1 0 0 3 2 0 1 0 0 0 1 1 0 18 51.7% 88.9%	9 6 11 12 21 6 0 0 0 0 0 0 0 0	0 1 1 7 3 2 1 0 0 1 0 0 0	3 2 2 0 1 2 1 0 0 0 0 0 0 0 1 1 4	0 1 0 0 0 0 0 0 0 0 0 0 0 0 0 0 0 0 0 0	1 0 0 0 1 1 1 0 0 0 0 0 0 0 0 0 0 0 0 0	24 24 23 31 29 19 8 11 11 14 1 2 2

	icial Basketball Box 5	Score	e Gar	ne Tota	ıls Fi	nal :	Stat	isti	cs	_				_	
#7,	/7 Florida State vs #	11/	11 Mian	ni					-						
	.,				Irdi Gau	nes,	Fia	.,							
#7	/7 Florida State 81	13-				D - 1									
			Total	3-Ptr	FT-FTA		oun		25						
	Player The		FG-FGA	n-n	4-6	Off 6		Tot 11	PF 3	TP 14	A	TO 2	Blk 0	Stl 1	Min 27
20	Shakayla Thomas			0-0	1-2	1	1	11	5	14	3	3	0	2	27
10	Ivey Slaughter Leticia Romero	f	1-3 7-11	3-6	2-2	0	3	3	0	19	6	2	0	4	30
12		9	3-8	0-2	4-5	4	3	7	1	10	4	3	0	1	35
	Imani Wright	9	7-13	4-7	1-1	0	4	4	2	19	1	0	0	1	36
01	A'Tvanna Gaulden	9	0-0	0-0	1-2	0	0	0	1	19	0	0	0	0	2
11	Maria Conde		1-3	0-0	0-0	0	1	1	1	2	1	0	0	0	14
13	Nausia Woolfolk		0-0	0-2	0-0	0	0	0	0	0	0	1	0	0	14
24	Nicole Ekhomu		0-0	0-0	0-0	0	0	0	1	0	0	0	0	0	2
	Ama Degbeon	- 1	0-0	0-0	0-0	0	0	0	2	0	0	2	0	0	4
12	Kai James		0-0	0-0	0-0	2	2	4	0	0	0	0	0	0	5
	Chatrice White		5-11	0-3	3-3	6		10	2	13	0	1	1	0	22
6	Team		5	0.5	33	1	0	1	-		-	-		-	-
_	Totals	$\neg$	29-66	7-21	16-21			43	18	81	15	14	1	9	200
	% 1st Half: 14-33 42.4%		half: 15			ne: 2						-			Deadb
#1	1/11 Miami 66 • 11-	2, 0													
			Total	3-Ptr			oun								
	Player		FG-FGA	FG-FGA	FT-FTA	Off	Def	Tot	PF	TP		то			
00	Keyanna Harris	f	FG-FGA 1-2	FG-FGA 0-0	3-4	Off 2	Def 2	Tot 4	1	5	3	1	0	2	18
00 20	Keyanna Harris Keyona Hayes	f	FG-FGA 1-2 1-4	0-0 0-1	3-4 0-2	Off 2	Def 2 0	Tot 4 1	0	5 2	3	1 2	0	2	18 18
00 20 30	Keyanna Harris Keyona Hayes Erykah Davenport	f	1-2 1-4 0-3	0-0 0-1 0-0	3-4 0-2 0-0	Off 2 1 0	Def 2 0 1	Tot 4 1	1 0 1	5 2 0	3 0 1	2 2	0	2 1 0	18 18
00 20 30 03	Keyanna Harris Keyona Hayes Erykah Davenport Jessica Thomas	f f g	1-2 1-4 0-3 7-12	0-0 0-1 0-0 4-6	3-4 0-2 0-0 2-3	Off 2 1 0	Def 2 0 1 3	Tot 4 1 1 3	1 0 1	5 2 0 20	3 0 1	1 2 2 6	0 0 0	2 1 0	18 18 17 36
00 20 30 03 23	Keyanna Harris Keyona Hayes Erykah Davenport Jessica Thomas Adrienne Motley	f	1-2 1-4 0-3 7-12 6-11	FG-FGA 0-0 0-1 0-0 4-6 4-7	3-4 0-2 0-0 2-3 2-4	Off 2 1 0 0	Def 2 0 1 3	Tot 4 1 1 3	1 0 1 1 2	5 2 0 20 18	3 0 1 1	1 2 2 6	0 0 0	2 1 0 1	18 18 17 36 35
00 20 30 03 23	Keyanna Harris Keyona Hayes Erykah Davenport Jessica Thomas Adrienne Motley Laura Cornelius	f f g	FG-FGA 1-2 1-4 0-3 7-12 6-11 0-4	FG-FGA 0-0 0-1 0-0 4-6 4-7 0-1	3-4 0-2 0-0 2-3 2-4 2-2	Off 2 1 0 0 0	Def 2 0 1 3 1 4	Tot 4 1 1 3 1 5	1 0 1 1 2 3	5 0 20 18 2	3 0 1 1 1 2	1 2 2 6 1 3	0 0 0 0	2 1 0 1 0 2	18 18 17 36 35 23
00 20 30 03 23 01	Keyanna Harris Keyona Hayes Erykah Davenport Jessica Thomas Adrienne Motley Laura Cornelius Shaneese Bailey	f f g	FG-FGA 1-2 1-4 0-3 7-12 6-11 0-4 0-0	FG-FGA 0-0 0-1 0-0 4-6 4-7 0-1 0-0	3-4 0-2 0-0 2-3 2-4 2-2 0-0	Off 2 1 0 0 0 1 1 0	Def 2 0 1 3 1 4 0	Tot 4 1 1 3 1 5	1 0 1 1 2 3 2	5 0 20 18 2	3 0 1 1 1 2 0	1 2 2 6 1 3 0	0 0 0 0 0 0	2 1 0 1 0 2	18 18 17 36 39 23
00 20 30 03 23 01 04	Keyanna Harris Keyona Hayes Erykah Davenport Jessica Thomas Adrienne Motley Laura Cornellus Shaneese Bailey Nigia Greene	f f g	FG-FGA 1-2 1-4 0-3 7-12 6-11 0-4 0-0 1-3	FG-FGA 0-0 0-1 0-0 4-6 4-7 0-1 0-0 1-3	3-4 0-2 0-0 2-3 2-4 2-2 0-0 0-0	Off 2 1 0 0 0 1 0	Def 2 0 1 3 1 4 0 1	Tot 4 1 1 3 1 5 0	1 0 1 1 2 3 2	5 2 0 20 18 2 0 3	3 0 1 1 1 2 0	1 2 2 6 1 3 0 2	0 0 0 0 0 0 0	2 1 0 1 0 2 0	18 18 17 36 39 23
00 20 30 03 23 01 04 05	Keyanna Harris Keyona Hayes Erykah Davenport Jessica Thomas Adrienne Motley Laura Cornelius Shaneese Bailey Nigia Greene Sarah Mortensen	f f g	FG-FGA 1-2 1-4 0-3 7-12 6-11 0-4 0-0 1-3 0-1	FG-FGA 0-0 0-1 0-0 4-6 4-7 0-1 0-0 1-3 0-1	3-4 0-2 0-0 2-3 2-4 2-2 0-0 0-0	Off 2 1 0 0 0 1 0 0	Def 2 0 1 3 1 4 0 1 1 1	Tot 4 1 1 3 1 5 0 1	1 0 1 1 2 3 2 1	5 2 0 20 18 2 0 3	3 0 1 1 1 2 0 1 3	1 2 2 6 1 3 0 2	0 0 0 0 0 0 0 0	2 1 0 1 0 2 0 0	18 18 17 36 35 25 17
00 20 30 03 23 01 04 05	Keyanna Harris Keyona Hayes Erykah Davenport Jessica Thomas Adrienne Motley Laura Cornelius Shaneese Balley Nigla Greene Sarah Mortensen Emese Hof	f f g	FG-FGA 1-2 1-4 0-3 7-12 6-11 0-4 0-0 1-3 0-1 5-7	FG-FGA 0-0 0-1 0-0 4-6 4-7 0-1 0-0 1-3 0-1 0-0	3-4 0-2 0-0 2-3 2-4 2-2 0-0 0-0 0-0 2-4	Off 2 1 0 0 0 1 0 0 0	Def 2 0 1 3 1 4 0 1 1 6	Tot 4 1 3 1 5 0 1	1 0 1 1 2 3 2 1 1 5	5 2 0 20 18 2 0 3 0 12	3 0 1 1 1 2 0 1 3 2	1 2 2 6 1 3 0 2 1	0 0 0 0 0 0 0 0	2 1 0 1 0 2 0 0 0	18 18 17 36 39 23 11 8
00 00 03 03 01 04 05	Keyanna Harris Keyona Hayes Erykah Davenport Jessica Thomas Adrienne Motley Laura Cornelius Shaneese Bailey Nigia Greene Sarah Mortensen Emese Hof Zada Williams	f f g	FG-FGA 1-2 1-4 0-3 7-12 6-11 0-4 0-0 1-3 0-1	FG-FGA 0-0 0-1 0-0 4-6 4-7 0-1 0-0 1-3 0-1	3-4 0-2 0-0 2-3 2-4 2-2 0-0 0-0	Off 2 1 0 0 0 1 0 0 0 0 0 0 0 0	Def 2 0 1 3 1 4 0 1 1 6 0	Tot 4 1 3 1 5 0 1 1 6	1 0 1 1 2 3 2 1	5 2 0 20 18 2 0 3	3 0 1 1 1 2 0 1 3	1 2 2 6 1 3 0 2	0 0 0 0 0 0 0 0	2 1 0 1 0 2 0 0	18 18 17 36 35 21 11 8
00 00 03 03 01 04 05	Keyanna Harris Keyana Hayes Erykah Davenport Jessica Thomas Adrienne Motley Laura Cornellius Shaneese Bailey Nigia Greene Sarah Mortensen Emese Hof Zada Williams Team	f f g	FG-FGA 1-2 1-4 0-3 7-12 6-11 0-4 0-0 1-3 0-1 5-7 2-2	FG-FGA 0-0 0-1 0-0 4-6 4-7 0-1 0-0 1-3 0-1 0-0 0-0	3-4 0-2 0-0 2-3 2-4 2-2 0-0 0-0 0-0 2-4 0-0	Off 2 1 0 0 0 1 0 0 0 0 0 2	2 0 1 3 1 4 0 1 1 6 0	Tot 4 1 3 1 5 0 1 1 6 0 2	1 0 1 1 2 3 2 1 1 5	5 2 0 20 18 2 0 3 0 12 4	3 0 1 1 1 2 0 1 3 2	1 2 2 6 1 3 0 2 1 0 0	0 0 0 0 0 0 0 0 0	2 1 0 1 0 2 0 0 0	18 18 17 36 35 22 11 8 25
00 00 00 03 03 03 04 04 05 12 21	Keyanna Harris Keyona Hayes Erykah Davenport Jessica Thomas Adrienne Motley Laura Cornelius Shaneese Bailey Nigia Greene Sarah Mortensen Emese Hof Zada Williams Team Totals	r 9 9	FG-FGA 1-2 1-4 0-3 7-12 6-11 0-4 0-0 1-3 0-1 5-7 2-2 23-49	FG-FGA 0-0 0-1 0-0 4-6 4-7 0-1 1-3 0-1 0-0 0-0 9-19	3-4 0-2 0-0 2-3 2-4 2-2 0-0 0-0 2-4 0-0	Off 2 1 0 0 0 1 0 0 0 0 2 6	Def 2 0 1 3 1 4 0 1 1 6 0 0 19	Tot 4 1 1 3 1 5 0 1 1 1 6 0 2 25	1 0 1 1 2 3 2 1 1 5 0	5 2 0 20 18 2 0 3 0 12 4	3 0 1 1 1 2 0 1 3 2	1 2 2 6 1 3 0 2 1	0 0 0 0 0 0 0 0	2 1 0 1 0 2 0 0 0 0 1 0 7	18 18 17 36 35 25 11 8 25
00 00 00 00 00 00 00 01 04 05 12 12 12 12 12 12	Keyana Harris Keyona Hayes Erykah Davenport Jessika Thomas Adrienne Motley Laura Cornelius Shaneese Balley Nigia Greene Sarah Mortensen Emese Hof Zada Williams Team Totals	f f g q	FG-FGA 1-2 1-4 0-3 7-12 6-11 0-4 0-0 1-3 0-1 5-7 2-2 23-49	FG-FGA 0-0 0-1 0-0 4-6 4-7 0-1 0-0 1-3 0-1 0-0 0-0 9-19	3-4 0-2 0-0 2-3 2-4 2-2 0-0 0-0 0-0 2-4 0-0	Off 2 1 0 0 0 1 0 0 0 0 0 0 0 0 0 0 0 0 0 0	Def 2 0 1 3 1 4 0 1 1 6 0 0 19 13-49	Tot 4 1 1 3 1 5 0 1 1 1 6 0 2 25	1 0 1 1 2 3 2 1 1 5 0	5 2 0 20 18 2 0 3 0 12 4	3 0 1 1 1 2 0 1 3 2	1 2 2 6 1 3 0 2 1 0 0	0 0 0 0 0 0 0 0 0	2 1 0 1 0 2 0 0 0 1 0 7	11 11 31 31 21 11 12 21
000 200 300 300 303 23 001 004 005 112 221 222 FG 33FG	Keyana Harris Keyona Hayes Erykah Davenport Jessica Thomas Adrienne Motley Laura Comelius Shaneese Bailey Nigia Greene Sarah Mortensen Ermese Hof Zada Williams Team % 1st Half: 12-26 46.2% % 1st Half: 12-25 50.0%	f f g g g	FG-FGA 1-2 1-4 0-3 7-12 6-11 0-4 0-0 1-3 0-1 5-7 2-2 23-49	FG-FGA 0-0 0-1 0-0 4-6 4-7 0-1 0-0 1-3 0-1 0-0 0-0 9-19 -23 47.8 -7 42.9	3-4 0-2 0-0 2-3 2-4 2-2 0-0 0-0 0-0 2-4 0-0 11-19	Off 2 1 0 0 0 1 0 0 0 0 2 6	Def 2 0 1 3 1 4 0 1 1 6 0 0 19	Tot 4 1 1 3 1 5 0 1 1 1 6 0 2 25 46 47	1 0 1 1 2 3 2 1 1 5 0	5 2 0 20 18 2 0 3 0 12 4	3 0 1 1 1 2 0 1 3 2	1 2 2 6 1 3 0 2 1 0 0	0 0 0 0 0 0 0 0 0	2 1 0 1 0 2 0 0 0 1 0 7	18 18 17 36 35 25 11 8 25 4
000 200 330 330 330 330 301 304 305 12 221 222 FG 37FG FT	Keyana Harris Keyona Hayes Erykah Davenport Jessica Thomas Adrienne Motley Laura Cornelius Shaneese Bailey Nigla Greene Sarah Mortensen Ermese Hof Zada Williams Team Totals % 1st Half: 12-26 46.2% % 1st Half: 612 50.0% % 1st Half: 612 50.0%	f f g g q 2nd 2nd 2nd 2nd	FG-FGA 1-2 1-4 0-3 7-12 6-11 0-4 0-0 1-3 0-1 5-7 2-2 23-49 half: 11 half: 3 half: 10	FG-FGA 0-0 0-1 0-0 4-6 4-7 0-1 0-0 1-3 0-1 0-0 0-0 9-19 -23 47.8 -7 42.9 -15 66.7	3-4 0-2 0-0 2-3 2-4 2-2 0-0 0-0 0-0 2-4 0-0 11-19	Off 2 1 0 0 0 1 0 0 0 0 0 2 6 ne: 2 ne: 2	Def 2 0 1 3 1 4 0 1 1 6 0 0 19	Tot 4 1 1 3 1 5 0 1 1 1 6 0 2 25 46 47	1 0 1 1 2 3 2 1 1 5 0	5 2 0 20 18 2 0 3 0 12 4	3 0 1 1 1 2 0 1 3 2	1 2 2 6 1 3 0 2 1 0 0	0 0 0 0 0 0 0 0 0	2 1 0 1 0 2 0 0 0 1 0 7	18 18 17 36 35 21 11 8 25 20 20 20 20 20 20 20 20 20 20 20 20 20
00 20 30 30 33 23 30 10 4 05 12 21 22 FG 3FG FT	Keyana Harris Keyona Hayes Erykah Davenport Jessica Thomas Adrienne Motley Laura Cornelius Shaneese Bailey Nigla Greene Sarah Mortensen Ernese Höf Zada Williams Team Totals % 1st Half: 12-26 46.2% % 1st Half: 6-12 50.0% % 1st Half: 6-12 50.0%	f f g g g g g g g g g g g g g g g g g g	FG-FGA 1-2 1-4 0-3 7-12 6-11 0-4 0-0 1-3 0-1 5-7 2-2 23-49 I half: 13 I half: 3 I half: 4 I ha	FG-FGA 0-0 0-1 0-0 4-6 4-7 0-1 0-0 1-3 0-1 0-0 0-0 9-19 -23 47.8 -7 42.9 -7 42.9 -7 42.9	3-4 0-2 0-0 2-3 2-4 2-2 0-0 0-0 2-4 0-0 11-19 Gan	Off 2 1 0 0 0 1 0 0 0 0 0 2 6 ne: 2 ne: 2	Def 2 0 1 3 1 4 0 1 1 6 0 0 19	Tot 4 1 1 3 1 5 0 1 1 1 6 0 2 25 46 47	1 0 1 1 2 3 2 1 1 5 0	5 2 0 20 18 2 0 3 0 12 4	3 0 1 1 1 2 0 1 3 2	1 2 2 6 1 3 0 2 1 0 0	0 0 0 0 0 0 0 0 0	2 1 0 1 0 2 0 0 0 1 0 7	18 18 17 36 35 21 11 8 25 20 20 20 20 20 20 20 20 20 20 20 20 20
00 20 30 30 33 23 01 04 05 12 21 22 FG 3FG FT	Keyana Harris Keyona Hayes Erykah Davenport Jessica Thomas Adrienne Motley Laura Cornelius Shaneese Balley Nigla Greene Sarah Mortensen Ermese Hof Zada Williams Team Totals % 1st Half: 12-26 46.2% % 1st Half: 612 50.0% % 1st Half: 612 50.0%	f f g g g g g g g g g g g g g g g g g g	FG-FGA 1-2 1-4 0-3 7-12 6-11 0-4 0-0 1-3 0-1 5-7 2-2 23-49 I half: 13 I half: 3 I half: 4 I ha	FG-FGA 0-0 0-1 0-0 4-6 4-7 0-1 0-0 1-3 0-1 0-0 0-0 9-19 -23 47.8 -7 42.9 -7 42.9 -7 42.9	3-4 0-2 0-0 2-3 2-4 2-2 0-0 0-0 2-4 0-0 11-19 Gan	Off 2 1 0 0 0 1 0 0 0 0 0 2 6 ne: 2 ne: 2	Def 2 0 1 3 1 4 0 1 1 6 0 0 19	Tot 4 1 1 3 1 5 0 1 1 1 6 0 2 25 46 47	1 0 1 1 2 3 2 1 1 5 0	5 2 0 20 18 2 0 3 0 12 4	3 0 1 1 1 2 0 1 3 2	1 2 2 6 1 3 0 2 1 0 0	0 0 0 0 0 0 0 0 0	2 1 0 1 0 2 0 0 0 1 0 7	18 18 17 36 35 21 11 8 25 20 20 20 20 20 20 20 20 20 20 20 20 20
00 20 30 03 23 01 04 05 12 21 22 FG FT Office Fech	Keyana Harris Keyona Hayes Erykah Davenpor Jessica Thomas Adrienne Mottley Adrienne Mottley Sarah Mortensen Emese Hof Zada Williams Todal Wil	f f f g g g 2ndd s 1st l s t l s	FG-FGA  1-2  1-4  0-3  7-12  6-11  0-4  0-0  1-3  0-1  5-7  2-2  23-49  Bhalf: 11  bhalf: 3  half: 10  ez, Tiara Cone. #11/1  2nd 3rd  3rd  3rd	FG-FGA 0-0 0-1 0-0 4-6 4-7 0-1 0-0 1-3 0-1 0-0 0-0 9-19 9-19 1-3 7-42.9 1-3 1-3 1-3 1-3 1-3 1-3 1-3 1-3	3-4 0-2 0-0 2-3 2-4 2-2 0-0 0-0 0-0 2-4 0-0 11-19 146 Gan	Off 2 1 0 0 0 1 0 0 0 0 0 2 6 ne: 2 ne: 2	Def 2 0 1 3 1 4 0 1 1 6 6 0 0 19 13-49 9-19 1-19	Tot 4 1 1 3 1 5 0 1 1 6 0 2 25 46 47 57	1 0 1 1 2 3 2 1 1 5 0	5 2 0 20 18 2 0 3 0 12 4	3 0 1 1 1 2 0 1 3 2 0	1 2 2 6 1 3 0 2 1 0 0 0	0 0 0 0 0 0 0 0 0 2 0	2 1 0 1 0 2 0 0 0 0 1 0 7	18 18 17 36 35 22 11 8 25 4 200 200 200 200 200 200 200 200 200 2
00 20 30 30 33 30 31 30 4 005 12 22 FG 3FG FT Office Fech Atter	Keyana Harris Keyana Hayes Erykah Davenport Jessika: Thomas Jessika: Thomas Jessika: Thomas Laura Cornelius Shaneese Balley Nigia Greene Sarah Mortensen Jada Williams Team Totals W 1st Half: 6-12 50,0% W 1st Half: 6-12 50,0% Sels: Byan Burnette, List G S	f f g g g g g g g g g g g g g g g g g g	FG-FGA  1-2  1-4  0-3  7-12  6-11  0-4  0-0  1-3  0-1  5-7  2-2  23-49    half: 11   half: 3   ihalf: 3   thalf: 3   thal	FG-FGA 0-0 0-1 0-0 4-6 4-7 0-1 0-0 1-3 0-1 0-0 0-0 9-19 -23 47.8 -7 42.9 -15 66.7 -7 42.9 -15 66.7 -7 42.9 -1 15 66.7	3-4 0-2 0-0 2-3 2-4 2-2 0-0 0-0 0-0 2-4 0-0 11-19 % Gan % Gan None.	Off 2 1 0 0 0 1 0 0 0 0 0 2 6 ne: 2 ne: 2	Def 2 0 1 3 1 4 0 1 1 6 0 0 19	Tot 4 1 1 3 1 5 0 1 1 6 0 2 25 46 47 57	1 0 1 1 1 2 3 2 1 1 5 0	5 2 0 20 18 2 0 3 0 12 4	3 0 1 1 1 1 2 0 1 3 2 0	1 2 2 6 1 3 0 2 1 0 0	0 0 0 0 0 0 0 0 0 2 0	2 1 0 1 0 2 0 0 0 0 1 0 7	18 18 17 36 35 21 11 8 25 20 20 20 20 20 20 20 20 20 20 20 20 20
3FG FT Offic Tech Atter Sco #7/	Keyana Harris Keyona Hayes Erykah Davenpor Jessica Thomas Adrienne Mottley Adrienne Mottley Sarah Mortensen Emese Hof Zada Williams Todal Wil	f f f g g g 2ndd s 1st l s t l s	FG-FGA  1-2  1-4  0-3  7-12  6-11  0-4  0-0  1-3  0-1  5-7  2-2  23-49  Bhalf: 11  bhalf: 3  half: 10  ez, Tiara Cone. #11/1  2nd 3rd  3rd  3rd	FG-FGA 0-0 0-1 0-0 4-6 4-7 0-1 0-0 1-3 0-1 0-0 0-0 9-19 -23 47.8 -7 42.9 -15 66.7 -7 42.9 -15 66.7 -7 42.9 -1 15 66.7	3-4 0-2 0-0 2-3 2-4 2-2 0-0 0-0 0-0 2-4 0-0 11-19 146 Gan	Off 2 1 0 0 0 0 1 1 0 0 0 0 0 0 0 2 6 ne: 2 ne: 1	Def 2 0 1 3 1 4 0 1 1 1 6 0 0 19 13-49 9-19 1-19	Tot 4 1 1 3 1 5 0 1 1 6 0 2 25 46 47 57	1 0 1 1 2 3 2 1 1 5 0	5 2 0 20 18 2 0 3 0 12 4	3 0 1 1 1 2 0 1 3 2 0	1 2 2 6 1 3 0 2 1 0 0 0	0 0 0 0 0 0 0 0 0 0 0 2 2	2 1 0 1 0 2 0 0 0 1 0 7	11 1 1 1 3 3 3 2 2 1 1 1 2 2 1 4 4 2 2 1 4 1 2 1 2

#14/11 Miami vs Pittsb	urgi													
01/02/17 7:00 PM at P	eter	sen Eve	ents Cei	nter (Pi	ttsb	urgi	h, F	a.)						
#14/11 Miami 82 • (12	-2,													
		Total	3-Ptr			ound								
Player				FT-FTA				PF	TP		TO		Stl	Mir
o Keyanna Harris	f	1-4	0-2	0-0	1	5	6	2	2	1	1	0	1	22
Keyona Hayes	f	3-7 4-7	0-1	0-2	1 5	3	4	2	6	2	0	1	2	1!
Erykah Davenport	c	3-7	0-0	4-4	0	3	6	0	10	3	3	0	2	2:
3 Jessica Thomas 3 Adrienne Motley	9	3-7	1-3	0-2	0	2	2	3	7	4	0	0	1	2
Laura Cornelius	q	8-8	6-6	2-2	0	2	2	0	24	3	5	0	0	2
4 Shaneese Bailey		2-2	0-0	2-2	1	0	1	1	6	0	1	0	1	-
s Nigia Greene		1-4	1-4	2-2	2	1	3	0	5	1	1	0	1	- 11
2 Sarah Mortensen		1-4	0-2	1-2	0	1	1	2	3	0	0	0	1	1
s Nevdia Petithomme		0-1	0-0	1-2	0	1	1	1	1	0	0	0	1	
1 Emese Hof		4-6	0-0	0-1	1	0	1	1	8	4	1	0	0	1
2 Zada Williams		0-0	0-0	0-0	0	0	0	0	0	0	0	0	0	
s Khaila Prather		0-1	0-0	0-0	1	1	2	0	0	0	1	0	1	
Serena-Lynn Geldof		1-1	0-0	0-0	0	1	1	1	2	0	1	0	0	
Team					0	3	3					_		
Totals		31-59	8-19	12-19	12	24	36	16	82	19	15	2	12	20
FT % 1st Half: 6-8 75.0%	2nd	half: 6	-5 40.0 -11 54.5	9% Gan	ne: 1	3-19 2-19	42 63	.5% .1% .2%						
BFG % 1st Half: 6-14 42.9% FT % 1st Half: 6-8 75.0% Pittsburgh 50 • (9-5, 0-	2nd	half: 2 half: 6 CC) Total FG-FGA	3-Ptr	% Gan % Gan	Ret	3-19 2-19 ound	42 63 Is	1% 2% PF	тр	A	то		Sti	S Mi
Player  2 Destinie Gibbs  2 Destinie Gibbs	2nd 2nd	t half: 2 t half: 6 CC) Total FG-FGA 3-7	3-Ptr FG-FGA 0-2	% Gan	Reb	2-19 2-19 ound	42 63 is Tot	1% 2% PF 0	6	2	5	0	Stl 0	Mi 3:
PRG % 1st Half: 6-14 42.9% FT % 1st Half: 6-8 75.0% Pittsburgh 50 ● (9-5, 0- Player Destinie Gibbs Brenna Wise	2nd 2nd -1 A	half: 2 half: 6 CC) Total FG-FGA 3-7 1-6	3-Ptr FG-FGA 0-2 0-3	% Gar % Gar FT-FTA 0-0 5-6	Reb Off	3-19 2-19 sound Def 3 4	42 63 is Tot 3	2% PF 0	6	2	5	0	Sti 0	Mi 3:
FIFG % 1st Half: 6-14 42.9% FT % 1st Half: 6-8 75.0% Pittsburgh 50 ● (9-5, 0-14) 	2nd 2nd -1 A	thalf: 2 thalf: 6 CC) Total FG-FGA 3-7 1-6 6-10	3-Ptr FG-FGA 0-2 0-3 1-3	FT-FTA 0-0 5-6 1-1	Reti	3-19 2-19 sound Def 3 4 2	42 63 is Tot 3 8	PF 0 0 3	6 7 14	1 2	5 4 2	0 1 0	Stl 0 0 1	Mi 3:
RFG % 1st Half: 6-14 42.9% FT % 1st Half: 6-8 75.0% Pittsburgh 50 ◆ (9-5, 0- 12 Destinie Gibbs Brenna Wise Harndi Harvey-Carr 22 Aysia Bugg	2nd	thalf: 2 thalf: 6 CC) Total FG-FGA 3-7 1-6 6-10 1-10	3-Ptr FG-FGA 0-2 0-3 1-3 1-2	FT-FTA 0-0 5-6 1-1 0-0	Ret 0 4 4 0	3-19 2-19 sound Def 3 4 2	42 63 is Tot 3 8 6	PF 0 0 3 2	6 7 14 3	2 1 2 3	5 4 2 4	0 1 0	Stl 0 0 1 0 0	Mi 3: 2: 2:
Player  2 Destinie Gibbs  Berna Wise  Brena Wise  Brena Wise  Brand Harvey-Carr  2 Aysia Bugg  3 Jasmine Whitney	2nd 2nd -1 A	thalf: 2 thalf: 6 CC) Total FG-FGA 3-7 1-6 6-10 1-10 3-8	3-Ptr FG-FGA 0-2 0-3 1-3 1-2 1-3	FT-FTA 0-0 5-6 1-1 0-0 1-2	Reb Off 0 4 4 0	3-19 2-19 sound Def 3 4 2 1	42 63 is Tot 3 8 6 1 4	PF 0 0 3 2 2 2	6 7 14 3 8	2 1 2 3 5	5 4 2 4 4	0 1 0 1	Sti 0 0 1 0 2	Mi 3: 2: 2: 2: 3:
IFG % 1st Half: 6-14 42.9% FT % 1st Half: 6-8 75.0% Pittsburgh 50 ● (9-5, 0-1) If year 1	2nd	thalf: 2 thalf: 6 CC) Total FG-FGA 3-7 1-6 6-10 1-10 3-8 1-2	3-Ptr FG-FGA 0-2 0-3 1-3 1-2 1-3 0-1	FT-FTA 0-0 5-6 1-1 0-0 1-2 0-0	Ret Off 0 4 4 0 1 0 0	3-19 2-19 sound Def 3 4 2 1 3	42 63 is Tot 3 8 6 1 4	PF 0 0 3 2 2 3	6 7 14 3 8 2	2 1 2 3 5	5 4 2 4 4 3	0 1 0 1 1	Stl 0 0 1 0 2 1	Mi 3: 2: 2: 2: 3: 1:
976 % Ist Half: 6-14 42.9% F1% Ist Half: 6-8 75.0% Pittsburgh 50 ● (9-5, 0- 14 Player 12 Destinie Gibbs Brenna Wise 14 Brandi Harvey-Carr 12 Aysia Bugg 13 Jasmine Whitney 15 Kauai Bradley 10 Cassidy Walsh	2nd	thalf: 2 thalf: 6 CC) Total FG-FGA 3-7 1-6 6-10 1-10 3-8	3-Ptr FG-FGA 0-2 0-3 1-3 1-2 1-3	FT-FTA 0-0 5-6 1-1 0-0 1-2	Reb Off 0 4 4 0	3-19 2-19 sound Def 3 4 2 1	42 63 is Tot 3 8 6 1 4	PF 0 0 3 2 2 2	6 7 14 3 8	2 1 2 3 5	5 4 2 4 4	0 1 0 1	Sti 0 0 1 0 2	Mi 3: 2: 2: 2: 3: 1: 1
Please Age of the Carlo	2nd	Total FG-FGA 3-7 1-6 6-10 1-10 3-8 1-2 2-4	3-Ptr FG-FGA 0-2 0-3 1-3 1-2 1-3 0-1 2-4	FT-FTA 0-0 5-6 1-1 0-0 1-2 0-0 0-2	Ret Off 0 4 4 0 1 0 1	3-19 2-19 sound Def 3 4 2 1 3 1	42 63 is Tot 3 8 6 1 4 1 2	PF 0 0 3 2 2 3 3 3	6 7 14 3 8 2 6	2 1 2 3 5 0 2	5 4 2 4 4 3 2	0 1 0 1 1 0 0	Stl 0 0 1 0 2 1 1 1	Mi 3: 2: 2: 3: 1: 1
PIG® 1st Half: 6-14 42.9% FT% 1st Half: 6-8 75.0% Pittsburgh 50 • (9-5, 0  pittsburgh 50 • (9-5,	2nd	Total FG-FGA 3-7 1-6 6-10 1-10 3-8 1-2 2-4 0-2	3-Ptr FG-FGA 0-2 0-3 1-3 1-2 1-3 0-1 2-4 0-2	FT-FTA 0-0 5-6 1-1 0-0 1-2 0-0 0-2 0-0	Ret Off 0 4 4 0 1 0 1 0 0	3-19 2-19 sound Def 3 4 2 1 3 1 1	42 63 fot 3 8 6 1 4 1 2 0 0	PF 0 0 3 2 2 3 3 0	6 7 14 3 8 2 6	2 1 2 3 5 0 2	5 4 2 4 4 3 2 0	0 1 0 1 1 0 0	Stl 0 0 1 1 0 2 1 1 0 0	Mi 3: 2: 2: 3: 1: 1
FIG % 1st Half: 6-14 42,9%  FIF % 1st Half: 6-8 75,0%  Pittsburgh 50 • (9-5, 0	2nd	thalf: 2 thalf: 6 Total FG-FGA 3-7 1-6 6-10 1-10 3-8 1-2 2-4 0-2 0-0 2-3	3-Ptr FG-FGA 0-2 0-3 1-3 1-2 1-3 0-1 2-4 0-2 0-0	FT-FTA 0-0 5-6 1-1 0-0 1-2 0-0 0-2 0-0 0-0 0-0	Ret: 0 0 4 4 4 0 1 0 0 1 0 0 0	3-19 2-19 sound Def : 3 4 2 1 3 1 1 0 0 2	42 63 fs Tot 3 8 6 1 4 1 2 0 0 2 2	PF 0 0 3 2 2 3 3 0 2 2 2	6 7 14 3 8 2 6 0 0	2 1 2 3 5 0 2 0 0	5 4 2 4 4 3 2 0 1	0 1 0 1 1 0 0 0 0	Stil 0 0 0 1 1 0 0 0 1 1 1 0 0 0 1 1	Mii 3. 2. 2. 2. 3. 1. 1. 1. 2.
IFG % 1st Half: 6-14 42.9% FT % 1st Half: 6-8 75.0% Pittsburgh 50 ● (9-5, 0-14) Player 2 Destinie Gibbs Berenna Wise 4 Brandi Harvey-Carr 2 Aysia Bugg 3 Jasmine Whitney 6 Kaual Bradley 0 Cassidy Walsh 3 Alayna Gribble 4 Madison Serio Kallsta Walters	2nd	Total FG-FGA 3-7 1-6 6-10 1-10 3-8 1-2 2-4 0-2 0-0	3-Ptr FG-FGA 0-2 0-3 1-3 1-2 1-3 0-1 2-4 0-2 0-0	FT-FTA 0-0 5-6 1-1 0-0 1-2 0-0 0-2 0-0 0-0	Ret: 0 0 4 4 0 1 0 0 0 0 0	3-19 2-19 sound Def : 3 4 2 1 3 1 1 0 0 2	42 63 fot 3 8 6 1 4 1 2 0 0	PF 0 0 3 2 2 3 3 0 2	6 7 14 3 8 2 6 0	2 1 2 3 5 0 2 0 0	5 4 2 4 4 3 2 0 1	0 1 0 1 1 0 0 0	Sti 0 0 1 1 0 2 1 1 1 0 0 0	Mi 3 2 2 2 3 1 1 2
IFG % 1st Hair: 6-14 42.9%  Player T % 1st Hair: 6-8 75.0%  Player S with S wit	2nc-1 A	half: 2   half: 6   CC)   Total   FG-FGA   3-7   1-6   6-10   1-10   3-8   1-2   2-4   0-2   0-0   2-3   19-52   shalf: 10   10   10   10   10   10   10   10	3-Ptr FG-FGA 0-2 0-3 1-3 1-2 1-3 0-1 2-4 0-2 0-0 0-0	FT-FTA 0-0 5-6 1-1 0-0 1-2 0-0 0-2 0-0 0-0 7-11	Reb Off 0 4 4 0 1 0 0 1 1 0 0 1	3-19 2-19 3 ooung Def 3 4 2 1 3 1 1 0 0 2 1 18 9-52	42 63 is Tot 3 8 6 1 4 1 2 0 0 2 2 2 29	PF 0 0 3 2 2 3 3 0 2 2 2 17 5%	6 7 14 3 8 2 6 0 0	2 1 2 3 5 0 2 0 0	5 4 2 4 4 3 2 0 1	0 1 0 1 1 0 0 0 0	Stil 0 0 1 1 1 0 0 1 1 6	Mii 33 22 22 33 11 1 1 2 20 Deadli
IFO % 126 Hair. 6-14 42.9%  Player  Destinie Gibbo  Destinie Gibbo  Destinie Gibbo  Destinie Gibbo  Destinie Gibbo  Service Archive Gibbo  Service Archive Gibbo  Kauai Bradi Harvey-Carr  Aysia Bugg  Jasmine Whitney  Kauai Bradiey  Alayaa Gribbie  Madison Serio  Kaisiata Walters  Team  Totalis  Totalis  Serio Serio  Serio Serio Serio  Serio Serio Serio  Serio Serio Serio  Serio Serio Serio  Serio Serio Serio Serio  Serio Serio Seri	2nc	Total FG-FGA 3-7 1-6 6-10 1-10 2-4 0-2 2-3 19-52 thalf: 10 thalf:	3-Ptr FG-FGA 0-2 0-3 1-3 1-3 0-1 2-4 0-2 0-0 0-0	FT-FTA  0-0  5-6  1-1  0-0  1-2  0-0  0-0  7-11	Reb Off 0 4 4 0 0 1 0 0 0 1 1 1 0 0 1 1 1 1 1 1	3-19 2-19 sound Def ' 3 4 2 1 3 1 1 0 0 2 1 1 18 9-52	42 63 3 8 6 1 4 1 2 0 0 2 2 2 2 9	PF 0 0 3 3 2 2 3 3 0 0 2 2 2 17 5 5 % 5 %	6 7 14 3 8 2 6 0 0	2 1 2 3 5 0 2 0 0	5 4 2 4 4 3 2 0 1	0 1 0 1 1 0 0 0 0	Stil 0 0 1 1 1 0 0 1 1 6	Mi 3 3 2 2 2 2 3 3 1 1 1 2 2 2 2 2 2 2 2 2
Jist's Nict Natir. 6-14 429/ Pittsburgh 50 • (9-5, 0)  Pittsburgh 50 • (9-5, 0)  Player  Jist's Destrine Gibbs  Brenna Wise  Brenna Wise  Brenna Wise  Jayis Bugg  Jayis Bugg  Jayis Bugg  Jayis Bugg  Jayis Bugg  Jayis Hugg  Jayis Hugg  Layis Bugg  Layis Bugg  Jayis Bugg  Layis Bugg  Jayis Bugg  Layis Bugg	2nc	Total FG-FGA 3-7 1-6 6-10 1-10 2-4 0-2 2-3 19-52 thalf: 10 thalf:	3-Ptr FG-FGA 0-2 0-3 1-3 1-2 1-3 0-1 2-4 0-2 0-0 0-0	FT-FTA  0-0  5-6  1-1  0-0  1-2  0-0  0-0  7-11	Reb Off 0 4 4 0 0 1 0 0 0 1 1 1 0 0 1 1 1 1 1 1	3-19 2-19 3 ooung Def 3 4 2 1 3 1 1 0 0 2 1 18 9-52	42 63 3 8 6 1 4 1 2 0 0 2 2 2 2 9	PF 0 0 3 2 2 3 3 0 2 2 2 17 5%	6 7 14 3 8 2 6 0 0	2 1 2 3 5 0 2 0 0	5 4 2 4 4 3 2 0 1	0 1 0 1 1 0 0 0 0	Stil 0 0 1 1 1 0 0 1 1 6	Mii 33 22 22 33 11 1 1 2 20 Deadli
150 % 124 Maff   6-14   42.9%	2nc   2nc	Half: 2 half: 6  CC)  Total  FG-FGA  3-7  1-6  6-10  3-8  1-2  2-4  0-2  0-0  2-3  19-52  d half: 10  half: 3  half: 3  half: 3  ayo, Gina	3-Ptr FG-FGA 0-2 0-3 1-3 1-2 1-3 0-1 2-4 0-2 0-0 0-0 5-20 1-27 37.0 127.3 1-27.3 1-2 62.5	FT-FTA  0-0  5-6  1-1  0-0  1-2  0-0  0-0  7-11	Reb Off 0 4 4 0 0 1 0 0 0 1 1 1 0 0 1 1 1 1 1 1	3-19 2-19 sound Def ' 3 4 2 1 3 1 1 0 0 2 1 1 18 9-52	42 63 3 8 6 1 4 1 2 0 0 2 2 2 2 9	PF 0 0 3 3 2 2 3 3 0 0 2 2 2 17 5 5 % 5 %	6 7 14 3 8 2 6 0 0	2 1 2 3 5 0 2 0 0	5 4 2 4 4 3 2 0 1	0 1 0 1 1 0 0 0 0	Stil 0 0 1 1 1 0 0 1 1 6	Min 32 25 22 22 32 11 11 12 24 200 Deads
JEG % Let Nat! 6-14 42.9%  PIRESUMP 50 • (9-5, 0  PIRESUMP 50 • (9-5	2nc   2nc	Half: 2 half: 6  CC)  Total  FG-FGA  3-7  1-6  6-10  3-8  1-2  2-4  0-2  0-0  2-3  19-52  d half: 10  half: 3  half: 3  half: 3  ayo, Gina	3-Ptr FG-FGA 0-2 0-3 1-3 1-2 1-3 0-1 2-4 0-2 0-0 0-0 5-20 1-27 37.0 127.3 1-27.3 1-2 62.5	FT-FTA  0-0  5-6  1-1  0-0  1-2  0-0  0-0  7-11	Reb Off 0 4 4 0 0 1 0 0 0 1 1 1 0 0 1 1 1 1 1 1	3-19 2-19 sound Def ' 3 4 2 1 3 1 1 0 0 2 1 1 18 9-52	42 63 3 8 6 1 4 1 2 0 0 2 2 2 2 9	PF 0 0 3 3 2 2 3 3 0 0 2 2 2 17 5 5 % 5 %	6 7 14 3 8 2 6 0 0	2 1 2 3 5 0 2 0 0	5 4 2 4 4 3 2 0 1	0 1 0 1 1 0 0 0 0	Stil 0 0 1 1 1 0 0 1 1 6	Mi 3 3 2 2 2 2 3 3 1 1 1 2 2 2 2 2 2 2 2 2
JEG % Let Nat! 6-14 42.9%  PIRESUMP 50 • (9-5, 0  PIRESUMP 50 • (9-5	2nc   2nc	Half: 2 half: 6  CC)  Total  FG-FGA  3-7  1-6  6-10  3-8  1-2  2-4  0-2  0-0  2-3  19-52  d half: 10  half: 3  half: 3  half: 3  ayo, Gina	3-Ptr FG-FGA 0-2 0-3 1-3 1-2 1-3 0-1 2-4 0-2 0-0 0-0 5-20 1-27 37.0 127.3 1-27.3 1-2 62.5	FT-FTA  0-0  5-6  1-1  0-0  1-2  0-0  0-0  7-11	Reb Off 0 4 4 0 0 1 0 0 0 1 1 1 0 0 1 1 1 1 1 1	3-19 2-19 sound Def ' 3 4 2 1 3 1 1 0 0 2 1 1 18 9-52	42 63 3 8 6 1 4 1 2 0 0 2 2 2 2 9	PF 0 0 3 3 2 2 3 3 0 0 2 2 2 17 5 5 % 5 %	6 7 14 3 8 2 6 0 0	2 1 2 3 5 0 2 0 0	5 4 2 4 4 3 2 0 1	0 1 0 1 1 0 0 0 0	Stil 0 0 1 1 1 0 0 1 1 6	Mi 3 3 2 2 2 2 3 3 1 1 1 2 2 2 2 2 2 2 2 2
## STATE   STA	2nc   2nc	half: 2   half: 6	3-Ptr FG-FGA 0-2 0-3 1-3 1-2 1-3 0-1 2-4 0-2 0-0 0-0 5-20 1-27 37.0 1-12 27.3 1-8 62.5 Cross 1-None.	FT-FTA 0-0 5-6 1-1 0-0 1-2 0-0 0-2 0-0 0-0 0-0 7-11 9% Garr 5% Garr	Reb Off 0 4 4 0 0 1 0 0 0 1 1 1 0 0 1 1 1 1 1 1	3-19 2-19 3-4 2-1 3-1 1-1 0-0 2-1 18 9-52 7-11	42 63 fis Tot 3 8 6 1 4 1 2 0 0 0 2 2 2 2 9	PF 0 0 3 2 2 3 3 0 2 2 2 17 5 % 6 % 6 %	6 7 14 3 8 8 2 6 0 0 0 4	2 1 2 3 5 0 2 0 0 2 17	5 4 2 4 4 3 2 0 1 0 1 26	0 1 0 1 1 1 0 0 0 0 0 1 1	Stl 0 0 1 1 0 2 1 1 1 0 0 1 1 6 R	Mii 3 3 2 2 2 2 3 3 1 1 1 2 2 2 2 2 2 2 3 3 2 2 2 2
### State   1-16   42   42   42   42   42   42   42   4	f c 2nc 2nc 2nc 2nc 2nc 2nc 2nc 2nc 2nc 2	half: 2   half: 2   half: 2   half: 2   half: 2   half: 3   half: 3   half: 5   half	3-Ptr FG-FGA 0-2 0-3 1-3 1-2 1-3 0-1 2-4 0-2 0-0 0-0 5-20 1-27 37.0 1-27 37.0 1-27 37.0 1-27 37.0 1-27 37.0 1-28 62.5	FT-FTA 0-0 5-6 1-1 0-0 1-2 0-0 0-0 0-0 7-11 9% Gars 9% Gars	Reb Off 0 4 4 0 1 0 0 1 1 0 0 1 1 1 1 1 1 1 1 1	3-19 2-19 3-4 4 2 1 3 1 1 0 0 2 1 18 9-52 5-20 7-11	42 63 fis Tot 3 8 6 1 4 1 2 0 0 0 2 2 2 2 9	PF 0 0 0 3 2 2 3 3 3 0 2 2 2 17 55% 66%	6 7 14 3 8 8 2 6 0 0 4 50	2 1 2 3 5 0 0 2 0 0 2	5 4 2 4 4 3 2 0 1 0 1 26	0 1 0 1 1 1 0 0 0 0 0 1 1	Stil 0 0 0 1 1 0 0 0 1 1 6 6 6 6 6 6 6 6 6 6	Mii 33.2.2.2.2.3.1.1.1.2.2.2.2.3.3.1.2.2.2.2
FIG %) Let Hair. 6-14 d 22/9/ **Pri Sat Hair. 6-14 d 22/9/ **Private Hair. 6-15/9/ **Player. 20 Pestrine Gibbs Brenna Wise All Harvey-Carr 4 Brandi Harvey-Carr 4 Brandi Harvey-Carr 5 Brenna Wise Hair. 6-15/9/ **Brandi Harvey-Carr 6 Brandi Harvey-Carr 7 Gardin Harvey-Carr 7 Gard	2nc   2nc	half: 2   half: 6	3-Ptr FG-FGA 0-2 0-3 1-3 1-2 1-3 0-1 2-4 0-2 0-0 0-0 5-20 1-27 37.0 1-27 37.0 1-27 37.0 1-27 37.0 1-27 37.0 1-28 62.5	FT-FTA 0-0 5-6 1-1 0-0 1-2 0-0 0-2 0-0 0-0 0-0 7-11 9% Garr 5% Garr	Reb Off 0 4 4 4 0 1 1 0 0 0 1 1 1 1 1 1 1 1 1 1 1 1 1 1	3-19 2-19 3-4 2-1 3-1 1-1 0-0 2-1 18 9-52 7-11	42 63 fis Tot 3 8 6 1 4 1 2 0 0 0 2 2 2 2 9	PF 0 0 3 2 2 3 3 0 2 2 2 17 5 % 6 % 6 %	6 7 14 3 8 8 2 6 0 0 0 4	2 1 2 3 5 0 0 2 0 0 2	5 4 2 4 4 3 2 0 1 0 1 26	0 1 0 1 1 1 0 0 0 0 0 1 4	Stl 0 0 1 1 0 0 2 1 1 1 6 R	Mi 3 3 2 2 2 2 3 3 1 1 1 2 2 2 2 2 2 2 2 2
## STATE   STA	f f c 2nc 2nc 2nc 2nc 2nc 2nc 2nc 2nc 2nc 2	half: 2   half: 2   half: 2   half: 2   half: 2   half: 3   half: 3   half: 5   half	3-Ptr FG-FGA 0-2 0-3 1-3 1-2 1-3 0-1 2-4 0-2 0-0 0-0 5-20 1-27 37.0 1-27 37.0 1-27 37.0 1-27 37.0 1-27 37.0 1-28 62.5	FT-FTA 0-0 5-6 1-1 0-0 1-2 0-0 0-0 0-0 7-11 9% Gars 9% Gars	Reb Off 0 4 4 4 0 1 1 0 0 0 1 1 1 1 1 1 1 1 1 1 1 1 1 1	8-19 2-19 sounce Def 3 4 2 1 3 1 1 0 0 0 2 1 1 18 9-52 9-52 9-7-11	42 63 fis Tot 3 8 6 1 4 1 2 0 0 0 2 2 2 2 9	PF 0 0 3 2 2 3 3 0 2 2 2 17 In Paint 316 220	6 7 14 3 8 2 6 0 0 4 50	2 1 2 3 5 0 2 0 0 2 17	5 4 2 4 4 3 2 0 1 1 0 1 26	0 1 0 1 1 0 0 0 0 0 1 1 4	Stl 0 0 1 1 0 0 2 1 1 1 6 R	Mii 33 22 22 23 3 11 1 1 20 Deadt tebour 2

fficial Basketball Box				als F	inal	Sta	isti	cs					_	
14/14 Miami vs RV/														
1/05/17 7:02 pm at	Keyn	olas Co	iiseum	(Raieig	ın, r	i.C.,	'							
14/14 Miami 67 • 1	3-2 (2	-1 ACC	)											
		Total	3-Ptr		Rel	boun	ds							
Player		FG-FGA	FG-FGA	FT-FTA	Off	Def		PF	TP	Α	TO	Blk	Sti	Min
Keyanna Harris	×	3-5	0-0	0-0	0	3	3	4	6	0	1	0	1	20
Jessica Thomas	×	3-10	0-4	3-3	0	2	2	3	9	5	2	0	3	31
Keyona Hayes	*	8-13	0-1	2-6	4	6	10	2	18	1	2	1	2	35
Adrienne Motley	×	6-15	2-4	2-2	1	2	3	3	16	1	1	0	0	34
Erykah Davenport		1-5	0-0	1-2	5	3	8	5	3	0	3	0	0	19
Laura Cornelius		3-8	0-1	3-4	0	4	4	2	9	5	1	0	0	34
Shaneese Bailey		0-1	0-0	0-0	0	0	0	1	0	0	1	0	0	4
Nigia Greene		0-0	0-0	0-0	0	0	0	0	0	0	0	0	0	5
Emese Hof		3-3	0-0	0-0	0	0	0	0	6	0	4	1	0	12
Khaila Prather		0-0	0-0	0-2		3	9	U	U	0	0	0	U	ь
Team Totals		27-60	2-10	11-19	16	25	41	25	67	12	16	2	6	200
TOLAIS		27-60	2-10	11-19	10	25	41	25	0/	12	10	- 2	ol	200
FG % 1st Half: 15-32 46.9		half: 12			ne: 2			.0%						leadball
FG % 1st Half: 2-5 40.0 FT % 1st Half: 4-6 66.7		half: 0			ne:			.0%					R	ebounds
FI % 15t Hair: 4-6 66.7	% Zni	nair: /	-13 53.	8% Ga	ne: .	11-15	5/	.9%						
V/#23 NC State 64	12-4	(2-1 A	CC)											
		Total	3-Ptr		Rel	houn	ds							
Plaver		FG-FGA	FG-FGA	FT-FTA	Off	Def	Tot	PF	TP	Α	то	Blk	Stil	Min
Miah Spencer	×	6-12	0-2	4-5	1	2	3	4	16	5	4	0	1	32
Ashley Williams	×	1-4	1-4	0-0	0	6	6	4	3	2	2	0	1	35
Chelsea Nelson		4-6	0-1	3-5	2	2	4	3	11	0	1	0	1	20
Jennifer Mathurin	×	6-13	2-7	3-3	2	2	4	3	17	0	0	0	0	35
Dominique Wilson		3-11	1-4	3-4	1	5	6	3	10	4	1	0	2	38
Aislinn Konig		2-6	1-4	0-0	0	1	1	1	5	1	2	0	0	12
Kaila Ealey		0-0	0-0	0-0	1	0	1	0	0	0	1	0	0	4
DD Rogers		0-1	0-0	0-2	0	1	1	1	0	0	1	0	0	5
Erika Cassell		0-1	0-0	0-0	0	0	0	1	0	0	0	0	0	3
Akela Maize		1-1	0-0	0-0	1	0	1	3	2	0	0	0	0	9
Nae Nae Cole		0-0	0-0	0-2	0	1	1	0	0	0	0	0	0	7
Team		22.55	F 22	40.04	2	1	3	2.2				_	-	200
Totals		23-55	5-22	13-21	10	21	31	23	64	12	12	0	5	200
FG % 1st Half: 13-31 41.9			-24 41.		ne: 2									leadball
FG % 1st Half: 4-13 30.8 FT % 1st Half: 2-7 28.6		half: 1	-9 11. -14 78	1% Ga	ne:	5-22	22	.7%					R	ebounds 5
F1 70 15t Hall. 2-7 20.0	170 2110	i iidii. I.	-14 /6.	076 Ga	ne	13-21	01	.970						-
ficials: Karen Preato, Frank														
chnical fouls: #14/14 Miam tendance: 2574	-None.	RV/#23 f	IC State-I	None.										
uled Out: Miami: #21 Hof, I	0.31	2 in 4th	nuarter											
#30 Davenpor, E	. @ 3:0	3 in 4th o	uarter											
	1 st	2nd   3n	1 416	Total					Of	_	2nd	Fa		
core by periods 14/14 Miami	1st	2nd 3n		67		Poin	s	In Paint			2nd hano			Bench
14/14 Miami V/#23 NC State	23	9 12		64		UM	-	36	14		11	. 6	5	15
V/+23 NC State	123	9 14	1201	0-4		ST		34	22	2	13	9	)	7
st FG - UM 4th-01:17, ST 4th-0	0:17.								core ti					
rgest lead - UM by 11 4th-07:4 4 led for 24:28. ST led for 13:3	9. ST by	14 1st-01	11.						ead ch					

#7/6 Notre Dame vs #1 01/08/17 3:00 p.m. at			ter (Co	ral Gab	oles,	Fla	.,							
#7/6 Notre Dame 67 •	15-2	2, 3-1 A	cc											
		Total	3-Ptr			oun								
* Player		FG-FGA	FG-FGA	FT-FTA	Off	Def	Tot	PF	TP	Α	TO	Blk	Stl	M
3 Marina Mabrey	*	5-11	2-7	3-4	1	4	5	1	15	4	4	0	4	3
11 Brianna Turner	*	3-4	0-0	1-2	2	8	10	4	7	2	4	0	1	3
15 Lindsay Allen	*	3-7	0-1	1-1	0	2	2	2	7	7	1	0	0	2
24 Arike Ogunbowale	*	5-12	0-3	1-1	0	4	4	1	11	1	4		1	
33 Kathryn Westbeld	*	6-11	0-1	2-2	3	2	5	1	14	0	1	2	3	3
s Jackie Young		4-7	1-1	0-0	5	1	6	2	9	1	2		0	2
14 Mychal Johnson		0-0	0-0	0-0	0	1	1	3	0	0	0	0	1	1
20 Ali Patberg		0-0	0-0	0-2	0	0	0	2	0	1	2	0	0	1
21 Kristina Nelson		2-3	0-0	0-2	1	1	2	0	4	0	2	0	0	
22 Erin Boley		0-1	0-0	0-0	0	1	- 1	0	0	0	0	0	0	
Team					2	1	3				1			
Totals FG % 1st Half: 13-27 48.1% 3FG % 1st Half: 1-5 20.0% FT % 1st Half: 3-6 50.0%	2nd	half: 5	3-13 -29 51.7 -8 25.0 -8 62.5	1% Gan		25 8-56 3-13	39 50 23	16 .0% .1%	67	16		3		20 Dead sebos 4
Totals FG % 1st Half: 13-27 48.1% 3FG % 1st Half: 1-5 20.0% FT % 1st Half: 3-6 50.0%	2nd	half: 15 half: 2 half: 5	-29 51.7 -8 25.0	1% Gan 1% Gan	14 ne: 2 ne: 1	25 8-56 3-13	39 50 23 57	.0%	67	16		3		Dead
Totals  FG % 1st Half: 13-27 48.1% 3FG % 1st Half: 1-5 20.0% FT % 1st Half: 3-6 50.0% #14/14 Miami 55 • 13-	2nd	half: 15 half: 2 half: 5 -2 ACC Total	-29 51.7 -8 25.0 -8 62.5	% Gan 1% Gan 1% Gan	14 ne: 2 ne: i	25 8-56 3-13 3-14	39 50 23 57 ds	.0% .1% .1%			21		R	Dead lebo 4
Totals  FG % 1st Half: 13-27 48.1%  3FG % 1st Half: 1-5 20.0%  FT % 1st Half: 3-6 50.0%  #14/14 Miami 55 • 13-  ** Player	2nd	half: 15 half: 2 half: 5 -2 ACC Total	-29 51.7 -8 25.0 -8 62.5	% Gan 1% Gan 1% Gan	14 ne: 2 ne: i	25 8-56 3-13 3-14	39 50 23 57 ds Tot	.0% .1% .1%	67 TP		21	3 Blk	R	Dead lebo 4
Totals  FG % 1st Half: 13-27 48.1% 3FG % 1st Half: 1-5 20.0% FT % 1st Half: 3-6 50.0% #14/14 Miami 55 • 13-	2nd 2nd 3, 2	half: 15 half: 2 half: 5 -2 ACC Total FG-FGA	-29 51.7 -8 25.0 -8 62.5 3-Ptr FG-FGA	% Gan 1% Gan 1% Gan	14 ne: 2 ne: 1 ne: 1	25 8-56 3-13 3-14 soun	39 50 23 57 ds	.0% .1% .1%	TP	A	21 TO	Blk	Sti	M 1
Totals FG % 1st Half: 13-27 48.1% FG % 1st Half: 1-5 20.0% FT % 1st Half: 3-6 50.0% #14/14 Miami 55 • 13- ## Player  DE Keyanna Harris 30 Jessica Thomas	2nd 2nd 3, 2	half: 15 half: 2 half: 5 -2 ACC Total FG-FGA 1-2	-29 51.7 -8 25.0 -8 62.5 3-Ptr FG-FGA 0-1	% Gan % Gan % Gan FT-FTA	14 ne: 2 ne: 1 Ret Off	25 8-56 3-13 3-14 soun Def	39 50 23 57 ds Tot 2	.0% .1% .1%	TP 2	A 3	21 TO 2	Blk 0	Sti	M 1
Totals FG % 1st Half: 13-27 48.1% FG % 1st Half: 1-5 20.0% FT % 1st Half: 3-6 50.0% #14/14 Miami 55 • 13- ### Player Do Keyanna Harris	3, 2	half: 15 half: 2 half: 5 -2 ACC Total FG-FGA 1-2 6-11	-29 51.7 -8 25.0 -8 62.5 3-Ptr FG-FGA 0-1 2-5	% Gan % Gan % Gan FT-FTA 0-0 1-2	Ret Off	25 8-56 3-13 3-14 soun Def 2	39 50 23 57 ds Tot 2	.0% .1% .1%	TP 2 15	A 3 3	21 TO 2 2	Blk 0 0	Sti 1	M 1
Totals FG % 1st Half: 13-27 48.1% FG % 1st Half: 1-5 20.0% FT % 1st Half: 3-6 50.0% #14/14 Miami 55 • 13- Player CKeyanna Harris CKeyanna Harris CKeyanna Hayes	2nc 2nc 3, 2	half: 15 half: 2 half: 5 -2 ACC Total FG-FGA 1-2 6-11 1-6	-29 51.7 -8 25.0 -8 62.5 3-Ptr FG-FGA 0-1 2-5 0-1	96 Gan 96 Gan 96 Gan 1-2 0-0	14 ne: 2 ne: 1 Ret Off 0 1 2	25 8-56 3-13 3-14 soun Def 2 0 1	39 50 23 57 ds Tot 2	.0% .1% .1%	TP 2 15 2	A 3 3	70 2 2 1	Blk 0 0 0 0	Sti 1 3 0	M 1
Totals  Totals  FG % 1st Half: 13-27 48.1%  75 % 1st Half: 1-5 20.0%  FT % 1st Half: 3-6 50.0%  #14/14 Miami 55 • 13-  #2 Player  80 Keyanna Harris  30 Jessica Thomas  00 Keyona Hayes  21 Adrienne Motley  22 Erykah Davenport	2nc	half: 15 half: 2 half: 5 -2 ACC Total FG-FGA 1-2 6-11 1-6 4-13	-29 51.7 -8 25.0 -8 62.5 3-Ptr FG-FGA 0-1 2-5 0-1 2-4	FT-FTA 0-0 1-2 0-0 4-4	Ret Off 0 1 2 0	25 8-56 3-13 3-14 soun Def 2 0 1	39 50 23 57 ds Tot 2 1 3	.0% .1% .1% .1%	TP 2 15 2 14	A 3 3 1 0	TO 2 2 1 4	Blk 0 0 0 0 0	Stl 1 3 0 3	M 1
Totals  Totals  FG % 1st Half: 13-27 48.1%  75 % 1st Half: 1-5 20.0%  FT % 1st Half: 3-6 50.0%  #14/14 Miami 55 • 13-  #20 Keyanna Harris  75 % Keyanna Harris  75 % Keyanna Hayes  75 % Keyona Hayes  75 % Keyona Mayes  75 % Keyona Mayes  76 % Keyona Mayes  77 % Mayenport  76 % Mayenport  77 % Mayenport  77 % Mayenport  78 % Mayenport  78 % Mayenport  79 % Mayenport  70 % Mayenport	2nc	half: 15 half: 2 half: 5 -2 ACC Total FG-FGA 1-2 6-11 1-6 4-13 1-1	3-Ptr FG-FGA 0-1 2-5 0-1 2-4 0-0	FT-FTA 0-0 1-2 0-0 4-4 0-0	Reb Off 0 1 2 0	25 8-56 3-13 3-14 soun Def 2 0 1 1 4	39 50 23 57 ds Tot 2 1 3	.0% .1% .1% .2 3 0 2	TP 2 15 2 14 2	A 3 3 1 0 0	TO 2 2 1 4 3	Blk 0 0 0 0 0 0 0	Stl 1 3 0 3 3 3	M 1
Totals  FG %, LH Helf: 13-27 48,1%  FG %, LIS Helf: 15-20.0%  FT % LIS Helf: 3-5 50.0%  ##14/14 Miami 55 • 13-  ##12/14 Player  Do Keyanna Harris  Do Jessica Thomas  Low Loyona Hayes  Do Adrienne Motley  Do Hyah Davenport  Laura Cornelius	2nc	half: 15 half: 2 half: 5 -2 ACC Total FG-FGA 1-2 6-11 1-6 4-13 1-1	3-Ptr FG-FGA 0-1 2-5 0-0 0-3	FT-FTA 0-0 1-2 0-0 4-4 0-0 0-2	Ret Off 0 1 2 0 1 0	25 8-56 3-13 3-14 noun Def 2 0 1 1 4 3	39 50 23 57 ds Tot 2 1 3 1 5	.0% .1% .1% .2 3 0 2 1 2	TP 2 15 2 14 2 2	A 3 3 1 0 0 6	TO 2 2 1 4 3 2	Blk 0 0 0 0	Stl 1 3 0 3 3 1	M 11 2 2
Totals  Totals  FG % 1st Half: 13-27 48.1%  75 % 1st Half: 1-5 20.0%  FT % 1st Half: 3-6 50.0%  #14/14 Miami 55 • 13-  #20 Keyanna Harris  33 Jessica Thomas  Keyona Hayes  23 Adrienne Motley  Erykah Davenport  10 Laura Comelius  4 Shaneses Bailey	2nc	half: 15   half: 2   half: 2   half: 5   half: 5   half: 5   half: 7   half: 7   half: 7   half: 7   half: 1   hal	3-Ptr FG-FGA 0-1 2-5 0-1 2-4 0-0 0-3 0-0	FT-FTA 0-0 1-2 0-0 4-4 0-0 0-2 0-0	Ret Off 0 1 2 0 1 0 0 0	25 8-56 3-13 3-14 sound Def 2 0 1 1 4 3 0	39 57 ds Tot 2 1 3 1 5 3 0	.0% .1% .1% .2 .3 .0 .2 .1 .2 .2	TP 2 15 2 14 2 2 0	A 3 3 1 0 0 6	TO 2 2 1 4 3 2 2 2	Blk 0 0 0 0 0	Stl 1 3 0 3 3 1 0	M 11 2 2
Totals  Totals	2nc	half: 15 half: 2 half: 5 hal	3-Ptr FG-FGA 0-1 2-5 0-1 2-4 0-0 0-3 0-0 1-4	% Gan % Gan % Gan 9% Gan 1-2 0-0 4-4 0-0 0-2 0-0	Ret Off 0 1 2 0 0 0 0 0	25 8-56 3-13 3-14 sound Def 2 0 1 1 4 3 0 0	39 57 ds Tot 2 1 3 1 5 3 0 0	.0% .1% .1% .1% .1% .1%	TP 2 15 2 14 2 2 0 5	A 3 3 1 0 6 0	TO 2 2 1 4 3 3 2 2 0 0	Blk 0 0 0 0 0 0 0 0 0 0 0 0 0	Stil 1 3 0 3 3 3 1 0 0	M 1 2 2
Totals  Totals	2nc	half: 15   half: 2   half: 5   hal	3-Ptr FG-FGA 0-1 2-5 0-0 0-3 0-0 1-4 0-0	% Gan % Gan % Gan 7% Gan 7% Gan 70-0 1-2 0-0 4-4 0-0 0-2 0-0 0-0	Ret Off 0 1 2 0 0 0 0 0 0 0 0	25 8-56 3-13 3-14 soun Def 2 0 1 1 4 3 0 0	39 50 23 57 ds Tot 2 1 3 1 5 3 0 0 0	.0% .1% .1% 2 3 0 2 1 2 2 0 0	TP 2 15 2 14 2 2 0 5 0	A 3 3 1 0 0 6 0 0	TO 2 2 1 4 3 2 2 0 0 0	Blk 0 0 0 0 0 0 0 0 0 0 0 0 0 0 0 0 0 0 0	Stil 1 3 0 3 3 1 0 0 0 0	Dead lebo 4
Totals  Totals  Totals  To % 1st Helf 13-27 48, 1% 19-27  ##14/14 Miami 55 • 13-  ##14/14 Miami	2nc	H half: 15 half: 2 half: 2 half: 5 hal	3-Ptr FG-FGA 0-1 2-5 0-0 0-3 0-0 1-4 0-0	% Gan % Gan % Gan % Gan 7% Gan	Rek Off 0 1 2 0 0 0 0 0 0 2	25 8-56 3-13 3-14 sound Def 2 0 1 1 4 3 0 0 0 4	39 50 23 57 ds Tot 2 1 3 1 5 3 0 0 0 6	.0% .1% .1% .1% .1% .1% .1% .1% .1% .1% .1	TP 2 15 2 14 2 2 0 0 5 0 11	A 3 3 1 0 0 6 0 0 0	TO 2 2 1 4 3 3 2 2 0 0 1 1	Blk 0 0 0 0 0 0 0 0 0 0 1	Stil 1 3 0 3 3 1 0 0 0 1	M 1 2 2
Totals  Totals	2nc	H half: 15 half: 2 half: 2 half: 5 hal	3-Ptr FG-FGA 0-1 2-5 0-0 0-3 0-0 1-4 0-0	% Gan % Gan % Gan % Gan 7% Gan	Rek Off 0 1 1 2 0 0 0 0 0 0 0 0 2 2 2	25 8-56 3-13 3-14 sound Def 2 0 1 1 4 3 0 0 0 4 0	39 50 23 57 ds Tot 2 1 3 1 5 3 0 0 0 6 2	PF 2 3 0 2 1 2 2 0 0 3 1 1	TP 2 15 2 14 2 2 0 5 0 111 2	A 3 3 1 0 0 6 0 0 0	TO 2 2 1 4 3 2 2 0 0 0 1 0	Blk 0 0 0 0 0 0 0 0 0 0 1	Stil 1 3 0 3 3 1 0 0 0 1	M 1 1 2 2 3 1 1
Totals	2nc		3-Ptr FG-FGA 0-1 2-5 0-1 2-4 0-0 0-3 0-0 1-4 0-0 0-0 5-18	% Gan % Gan % Gan % Gan  FT-FTA 0-0 1-2 0-0 4-4 0-0 0-2 0-0 0-0 0-0 3-4 0-0 8-12	Rek Off 0 1 2 0 0 0 0 0 2 2 4 12	25 8-56 3-13 3-14 100un Def 2 0 1 1 4 3 0 0 0 4 0 1 1 1 6	39 50 23 57 ds Tot 2 1 3 1 5 3 0 0 0 6 2 2 5 2 2 3 2 3 2 3 2 3 4 3 4 3 4 3 4 3 4 3 4	PF 2 3 0 2 1 2 2 0 0 3 1 1	TP 2 15 2 14 2 2 0 5 0 111 2	A 3 3 1 0 0 6 0 0 0	TO 2 2 1 4 3 2 2 0 0 0 1 0 1	Blk 0 0 0 0 0 0 0 0 0 0 0 0 0 0 0 0 0 0 0	Stl 1 3 0 3 3 1 0 0 0 1 1 0 0	M 1 1 2 2 3 1 1
Totals	2nc	half: 15   half: 2   half: 5   half: 10   h	3-Ptr FG-FGA 0-1 2-5 0-1 2-4 0-0 0-3 0-0 1-4 0-0 0-0 5-18	% Gan % Gan % Gan 9% Gan 9% Gan 1-2 0-0 4-4 0-0 0-2 0-0 0-0 3-4 0-0 8-12	Reb 0ff 0 1 2 0 0 0 0 0 0 2 2 4	25 8-56 3-13 3-14 soun Def 2 0 1 1 4 3 0 0 0 4 0 0 1 1 1 1 1 1 1 1 1 1 1 1 1 1	39 50 23 57 ds Tot 2 1 3 1 5 3 0 0 0 6 2 5 5 7	PF 2 3 0 2 1 2 2 0 0 3 1 16	TP 2 15 2 14 2 2 0 5 0 111 2	A 3 3 1 0 0 6 0 0 0	TO 2 2 1 4 3 2 2 0 0 0 1 0 1	Blk 0 0 0 0 0 0 0 0 0 0 0 0 0 0 0 0 0 0 0	Stil 1 3 0 0 0 1 1 0 0 12	M 1 2 2 2 2 2

#15/16 Virginia Tech v 01/11/17 7:00 p.m. at	s #14/1	4 Miami				ics				
#15/16 Virginia Tech	75 • 15-	1. 2-1 ACC								
,		tal 3-Ptr		Reh	nunds					
## Player	lec.	FGA FG-FGA	LET. ETA	Off	Dof Tot	PF	TP	а то	DIL C	d Min
02 Sidney Cook		-9 O-3	2-4	1	7 8		4	0 5	0 2	
os Vanessa Panousis		6 1-5	4-4	0	2 2		9	1 0	0 (	
11 Regan Magarity	-	9 1-1	5-8	8	6 14		18	0 4	3 (	
12 Chanette Hicks		18 0-2	3-3	2	0 2		19	3 2	1	
25 Samantha Hill		17 4-9	1-2	ő	3 3		23	2 3	0 0	
10 Kendyl Brooks		-3 0-2	0-0	0	1 1		0	1 0	0 (	
14 Kaela Kinder		-2 0-0	0-0	0	0 0		2	0 0	0 0	
35 Tara Nahodil		-0 0-0	0-0	0	0 0		0	0 0	0 (	
Team	0	0-0	0-0	1	2 3		0	0 0	0 1	, -
Totals	27	-64 6-22	15-21		21 33		75	7 14	4	3 200
Totals	127	-04   0-22	113-21	1 12	21 3.	123	/ 21	, 14	٠.	1 200
FG % 1st Half: 14-31 45.29 3FG % 1st Half: 2-9 22.29 FT % 1st Half: 5-9 55.69	2nd hal 2nd hal	: 10-12 83.	8% Gar	ne: 6	7-64 4 5-22 2 5-21 7	7.3%				Deadball Rebounds 5
#14/14 Miami 82 • 14										
		tal 3-Ptr			ounds					
## Player		FGA FG-FGA					TP	A TO		
oo Keyanna Harris		-3 0-0	1-2	1	1 2		3	1 1	0 (	
03 Jessica Thomas		12 2-5	7-10	0	4 4		17	6 3	1 :	
20 Keyona Hayes		-5 0-1	1-2	2	1 3		3	0 3	2 (	
23 Adrienne Motley		13 2-3	2-4	1	2 3		18	4 0	0 :	
30 Erykah Davenport		-1 0-0	0-0	0	0 0		2	0 2	0 (	
01 Laura Cornelius		-8 1-4	2-2	0	6 6		13	2 1	0 2	
04 Shaneese Bailey		-0 0-0	0-0	0	0 0		0	0 0	0 (	
os Nigia Greene		-0 0-0	0-0	0	2 2		0	2 0	0 (	
12 Sarah Mortensen		-7 2-4	0-0	1	2 3		10	0 0	1 (	
21 Emese Hof		13 0-0	0-1	2	5 7		14	1 3	1 (	
25 Khaila Prather	1	-3 0-0	0-1	2	2 4		2	1 1	0 (	14
Team				3	1 4			1		
Totals	31	-65 7-17	13-22	12	26 38	20	82	17 15	5 !	200
FG % 1st Half: 13-30 43.39 3FG % 1st Half: 5-10 50.09 FT % 1st Half: 5-8 62.59 Officials: Maj Forsberg, Camero Technical fouls: #15/16 Virginia	2nd hal 2nd hal n Inouye, l	: 8-14 57. Roy Gulbeyan	6% Gar 1% Gar	ne: 7	1-65 4 7-17 4 3-22 5	1.2%				Deadball Rebounds 10
Attendance: 685										
Score by periods	1st 2nd	3rd 4th	Total			In	Off	2nd	Fast	
#15/16 Virginia Tech	18 17	23 17	75		Points	Paint 24	T/0	Chance 12	Break 4	
#14/14 Miami	17 19	21 25	82		VT UM	24 38	19 10	12 6	7	2 39
Last FG - VT 4th-00:15, UM 4th-01 Largest lead - VT by 9 1st-05:25, U VT led for 18:05. UM led for 16:46.	M by 10 4th					S	core tie	i - 8 time nged - 13	s. times.	

Official Basketball Box Score -- Game Totals -- Final Statistics

Official Basketball Box			ne Tota	ıls Fi	nal :	Stat	isti	cs						
14/14 Miami vs #9/8 1/15/17 1:32PM at KF			nter, Lo	uisville	, KY									
#14/14 Miami 59 • 14-			,		,									
14/14 MIAMI 59 • 14-	4, 3	Total	3-Ptr		Dok	oun	do							
# Player				FT-FTA				PF	TP	Α	то	DIII	stil	Min
Kevanna Harris	f	0-0	0-0	0-0	011	0	0	3	0	0	0	0	0	6
Keyanna Haves	f	5-6	0-0	0-0	0	2	2	3	10	2	3	0	1	29
Ervkah Davenport	r	1-4	0-0	0-0	2	3	5	0	2	0	1	0	ô	10
Jessica Thomas	a	4-11	0-4	3-4	0	2	2	2	11	5	2	0	3	37
3 Adrienne Motley	9	4-12	3-6	2-2	0	6	6	3	13	6	1	0	0	37
1 Laura Cornelius		3-8	2-5	0-0	1	2	3	3	8	1	3	0	1	22
4 Shaneese Bailey		0-1	0-0	0-0	0	0	0	1	0	0	0	0	0	3
s Nigia Greene		2-5	1-3	0-0	0	0	0	0	5	0	0	0	0	15
2 Sarah Mortensen		0-2	0-1	0-0	0	2	2	1	0	0	0	0	1	4
1 Emese Hof		5-7	0-0	0-0	2	3	5	3	10	1	1	1	1	26
s Khaila Prather		0-2	0-0	0-0	3	3	6	1	0	0	0	1	1	11
Team		24-58	6-19	5-6	0 8	23	31	20	59	15	11	2	8	200
Totals		24-58	6-19	5-6	8	23	31	20	59	15	11	2	8	200
FG % 1st Half: 10-29 34.5% FG % 1st Half: 3-11 27.3% FT % 1st Half: 2-2 100.0	2nd	half: 3	-8 37.5 -4 75.0	% Gar	ne: 2 ne: 6 ne:		31.	.4% .6% .3%						eadball ebounds 1,1
9/8 Louisville 63 • 16	-4,													
		Total	3-Ptr			oune								
# Player		4-11	n-n	FT-FTA 2-2	Off 4	Def 7	11	PF 0	TP 10	A	TO 2	BIK	Sti 2	Min 27
Myisha Hines-Allen     Mariva Moore	f	8-18	4-9	4-5	4	3	7	2	24	2	4	0	0	39
Cortnee Walton	r	2-4	0-0	0-0	2	4	6	4	4	0	0	0	0	24
n Briahanna lackson	a	5-11	0-1	1-2	1	4	5	4	11	4	1	0	3	37
s Asia Durr	9	2-12	1-5	3-5	3	5	8	1	8	4	3	0	1	38
3 Sam Fuehring	- 1	0-1	0-0	0-0	1	2	3	0	0	0	1	0	0	6
		0-1	0-0	0-0	0	0	0	0	0	0	0	0	0	3
s Taylor Johnson		0-1	0-0	0-0			0	0	0	0	1	0	0	1
					0	0								16
1 Kylee Shook		1-3	0-0	0-0	ō	1	1	1	2	0	0	0	0	
1 Kylee Shook 3 Jazmine Jones 4 Jessica Laemmle		1-3 0-0	0-0	0-0	0	0	1	0	0	0	0	0	0	0+
Kylee Shook Jazmine Jones Jessica Laemmle Bionca Dunham		1-3 0-0 2-3	0-0 0-0 0-0	0-0 0-0 0-0	0	0 0	0 3	0	0	0	0	0	0	6
Kylee Shook Jazmine Jones Jessica Laemmle Bionca Dunham Ciera Johnson		1-3 0-0	0-0	0-0	0 0 3	0 0 0	1 0 3	0	0	0	0	0	0	
Kylee Shook Jazmine Jones Jessica Laemmle Bionca Dunham Ciera Johnson Team		1-3 0-0 2-3 0-0	0-0 0-0 0-0 0-0	0-0 0-0 0-0 0-0	0 0 3 1 1 1	0 0 0 0	1 0 3 1	0	0 4 0	0	0 1 1	0 1 0	0	6
Kylee Shook Jazmine Jones Jessica Laemmle Bionca Dunham Ciera Johnson Team		1-3 0-0 2-3 0-0	0-0 0-0 0-0 0-0 5-15	0-0 0-0 0-0 0-0	0 0 3 1 1 20	1 0 0 0 0	1 0 3 1 1	0 0 0	0 4 0	0	0	0	0 0	6 3 200
I Kylee Shook Jazmine Jones Jessica Laemmle Bionca Dunham Ciera Johnson Team Totals FG % 1st Half: 14-38 36.8%	2no	1-3 0-0 2-3 0-0 24-65 half: 10 half: 3	0-0 0-0 0-0 0-0 5-15	0-0 0-0 0-0 0-0 10-14	0 0 3 1 1 1	1 0 0 0 0 26 4-65 5-15	1 0 3 1 1 46	0	0 4 0	0	0 1 1	0 1 0	0 0 0	6
1 Kylee Shook 3 Jazmine Jones 4 Jessica Laemmle 3 Bionca Dunham 0 Ciera Johnson Team Totals FG % 1st Half: 14-38 36.8%	2nd 2nd Lewis	1-3 0-0 2-3 0-0 24-65 d half: 10 d half: 3 d half: 8-	0-0 0-0 0-0 0-0 0-0 5-15 -27 37.0 -7 42.9 -12 66.3	0-0 0-0 0-0 0-0 10-14 1% Gar 1% Gar 1% Gar	0 0 3 1 1 20 ne: 2	1 0 0 0 0 26 4-65 5-15	1 0 3 1 1 46	0 0 0 12 9% 3%	0 4 0	0	0 1 1	0 1 0	0 0 0	200 leadball
1 Kylee Shook 3 Jazmine Jones 4 Jessica Laemmle 3 Bionca Dunham 0 Ciera Johnson Team 1 Totals	Lewis	1-3 0-0 2-3 0-0 24-65 d half: 10 d half: 3 d half: 8- s, Mark Re #9/8 Loui	0-0 0-0 0-0 0-0 0-0 5-15 -27 37.0 -7 42.9 -12 66.1 sch	0-0 0-0 0-0 0-0 10-14 1% Gar 1% Gar 1% Gar	0 0 3 1 1 20 ne: 2	1 0 0 0 26 24-65 5-15 0-14	1 0 3 1 1 46 36. 33. 71.	0 0 0 12 9% 3% 4%	63	0 0 0	0 1 1 14	0 1 0	0 0 0 6 R	6 3 200 readball abounds
1. Kylee Shook 3. Jazmine Jones 4. Jessica Laemmle 3. Blonca Dunham 6. Clera Johnson Team Totals F6. % 12 He He T 14-38 16. % 15 He He T 2-38 16. % 16 He T 3-38 17. % 15 He T 3-38 17.	Lewis	1-3 0-0 2-3 0-0 24-65 d half: 10 d half: 3 d half: 3 d half: 8 s, Mark Re #9/8 Loui	0-0 0-0 0-0 0-0 0-0 5-15 -27 37.0 -27 37.0 -27 37.0 -12 66.2	0-0 0-0 0-0 0-0 10-14 10-14 Gar % Gar ne.	0 0 3 1 1 20 ne: 2	1 0 0 0 0 26 4-65 5-15	1 0 3 1 1 46 36. 33. 71.	0 0 0 12 9% 3% 4%	63	0 0 0	0 1 1 1 14	0 1 0	0 0 0 0 R	200 leadball
1. Kylee Shook 3. Jazmine Jones 4. Jessica Laemmle 3. Bionca Dunham 5. Clera Johnson Team 7. Totals 7.6 % 1st Half: 14-38 36.8% F7 % 1st Half: 2-8 25.0% F7 % 1st Half: 2-8 25.0% F7 % 1st Half: 2-2 10.0. F7 % 1st Half: 3-8 25.0% Lendance: 10.16 diami-tendance: 10.1	Lewis	1-3 0-0 2-3 0-0 24-65 d half: 10 d half: 3 d half: 8- s, Mark Re #9/8 Loui	0-0 0-0 0-0 0-0 0-0 5-15 -27 37.0 -7 42.9 -12 66.1 sch	0-0 0-0 0-0 0-0 10-14 1% Gar 1% Gar 1% Gar	0 0 3 1 1 20 ne: 2 ne: 1	1 0 0 0 26 24-65 5-15 0-14	1 0 3 1 1 46 36. 33. 71.	0 0 0 12 9% 3% 4%	0 4 0 63	0 0 0	0 1 1 14	0 1 0	0 0 0 0 R	6 3 200 readball abounds 1

#14/14 Miami vs RV/#24 Syracuse 01/22/17 230 p.m. at Syracuse, N.Y. (Carrier Dome) #14/14 Miami 48 • 14-5, 3-4 ACC #15 ACC #16 ACC #16 ACC #17 ACC #17 ACC #17 ACC #18	Min 17 25 31 22 32 13 10 9
### 14/14 Miami 48 * 14-5, 3-4 ACC   Table   T	17 25 31 22 32 13 10 9
Total 3-Pt   Rebounds   Rebound	17 25 31 22 32 13 10 9
12   Payer	17 25 31 22 32 13 10 9
No Revona Hayes   1 3-7	17 25 31 22 32 13 10 9
12   Emese Hof	25 31 22 32 13 10 9
23 Adrienne Motley	31 22 32 13 10 9
Laura Comelius   0 -7   0 -5   0 -0   0   0   0   5   0   2   2   0   2     Days and Sand Sand Sand Sand Sand Sand Sand	32 13 10 9
32   Jessica Thomas   2-9   2-6   4-4   0   2   2   2   10   3   3   0   3	32 13 10 9
0x (expansa Harris         0-1         0-0         0-2         0 <td>13 10 9</td>	13 10 9
vs. Shanesee Balley         1.2         0.0         0.0         2         1.3         5         2         0         1         0           vs. Nigia Greene         0.2         0.2         0.0         1         0         1         0         0         1         0	10
is Nigia Greene*         0-2         0-2         0-0         1         0         1         0         0         0         0           2-Sarah Mortensen         0-4         0-1         0-2         1         3         4         1         0         0         0         0         0         0         1         1         0         0         0         0         0         1         1         0 <td>9</td>	9
2 Sărân Mortensen 0-4 0-1 0-2 1 3 4 1 0 0 2 0 0 0 Neydja Petthomme 0-0 0-0 1-2 0 0 0 0 1 1 0 0 0 0 0 2 2 2da Williams 0-0 0-0 0-0 1 1 1 0 0 0 0 0 0 0 0 0 2 2 Xada Williams 0-0 0-0 0-0 0 1 1 1 0 0 0 0 0 0 0 0 0 Neydja Petthompe 0-0 0-0 0-0 0-1 0 1 5 0 0 2 0 0 0 0 0 0 0 Neydja Dāvenport 0-1 0-0 0-2 2 0 0 2 2 0 0 2 0 0 0 0 0 0 0 0	
5         Neydja Petithomme         0-0         0-0         1-2         0         0         0         1         1         0         0           2         Zada Williams         0-0         0-0         0-0         0         1         1         0         0         0         0           5         Khalla Prather         0-0         0-0         0-0         1         0         1         5         0         2         0	
2 Zada Williams 0-0 0-0 0-0 0 1 1 0 0 0 0 0 0 0 S Maila Pather 0-0 0-0 0-0 1 0 1 1 0 0 0 0 2 0 0 Erykäh Dävenport 0-1 0-0 0-2 2 0 2 2 0 0 2 2 0 0 1 Serena-Hym Geldof 2-2 0-0 0-0 1 1 2 1 4 0 0 0 1	2
0 Erykah Davenport	4
0 Erykah Davenport	9
	8
Team 4 4 8	4
Totals   18-59   4-20   8-16   18 19 37 29 48 12 23 2 7	200
Total 3-Ptr Rebounds	
Player FG-FGA FG-FGA FT-FTA Off Def Tot PF TP A TO Blk Stil	Min 20
	37
o Brittney Sykes r 9-17 2-7 9-11 2 9 11 4 29 4 5 3 3 0 Briana Day c 2-6 0-0 2-2 6 8 14 2 6 1 1 2 1	30
1 Alexis Peterson 0 6-17 2-10 10-13 1 4 5 2 24 7 5 0 2	37
1 Gabby Cooper 9 4-11 3-10 0-0 0 1 1 2 11 1 0 0 2	37
2 Chelavne Bailey 0-1 0-0 0-0 0 0 0 0 0 0 0 1	1
1 Desiree Elmore 1-3 0-0 1-2 2 1 3 2 3 0 0 0 0	11
4 Abby Grant 0-0 0-0 0-0 0 0 0 0 0 0 0	
s Bria Day 1-1 0-0 3-4 3 3 6 3 5 0 1 3 1	4
Team 1 1 2 1	23
Totals 24-58 8-29 25-32 16 27 43 19 81 14 13 9 10	
Desiree Elmore 1-3 0-0 1-2 2 1 3 2 3 0 0 0 0 0 Abby Grant 0-0 0-0 0-0 0 0 0 0 0 0 0 0 0 0	
	- 4

ACC  tal 3-Ptr  GEGA FG-FGA FG	0-0 1-2 5-7 1-2 5-6 0-0 1-2 13-19 8% Gam 7% Gam 5% Gam	1 0 0 0 3 0 3 1 8 1 ne: 33-ne: 13- Rebo Off D	lef Tot 1 2 3 3 1 1 4 4 3 6 0 0 3 6 0 1 15 23 15 23 16 5 50 17 19 68	0 2 4 5 3 2 5 2 5	TP 4 8 8 22 26 23 0 5 5 88 8 8 19 24	0 2 5 4 1 0 1	TO E 1 1 4 4 3	4	Sti Min 1 21 21 35 23 36 3 39 0 6 1 26 29 200 Desaball Rebounds 3,1 36 1 26 26 0 24 1 24 36 0 34 1 24
FGA FG-FGA  70 -2 12 1-7 12 3-7 -18 1-2 112 4-4 -18 1-2 12 1-7 -18 1-2	0-0 1-2 5-7 1-2 5-6 0-0 1-2 13-19 8% Gam 56% Gam FT-FTA 2-2 0-0 0-0 7-7	Off D  1 0 0 0 3 0 3 1 8 1 8 1 Rebo Off D  4 2 1 0	lef Tot 1 2 3 3 1 1 4 4 4 3 6 0 0 0 3 6 0 1 1 5 23 6 6 5 50 6 6 7 1 6 8 6 6 7 1 6 8 6 6 7 1 6 8 6 6 7 1 6 8 6 6 7 1 6 8 6 6 7 1 6 8 6 7 1 6 7	0 2 4 5 3 2 5 2 5 2 1 8% 2.5% 2.4%	4 8 22 26 23 0 5 88	0 2 5 4 1 0 1 13	3 0 5 3 1 0 1 1 13	1 1 0 0 1 0 0 1 4	1 21 0 37 2 35 2 35 2 36 3 39 0 6 1 26 9 200 Deadball Rebounds 3,1
77 0-2 12 1-7 12 3-7 -18 1-2 12 4-4 12 4-4 12 2-2 0-2 -65 9-24 13 3-Ptr FGA FG-FGA FG-	0-0 1-2 5-7 1-2 5-6 0-0 1-2 13-19 8% Gam 56% Gam FT-FTA 2-2 0-0 0-0 7-7	1 0 0 0 3 0 3 1 8 1 ne: 33-ne: 13- Rebo Off D	1 2 3 3 1 1 4 4 4 3 6 0 0 0 3 6 0 1 1 5 23 1 1 5 24 37 1 1 9 68 1 1 5 2 1 5 5 6 1 5 5 6	0 2 4 5 3 2 5 2 5 2 1 8% 2.5% 2.4%	4 8 22 26 23 0 5 88	0 2 5 4 1 0 1 13	3 0 5 3 1 0 1 1 13	1 1 0 0 1 0 0 1 4	1 21 0 37 2 35 2 35 2 36 3 39 0 6 1 26 9 200 Deadball Rebounds 3,1
12 1-7 12 3-7 12 3-7 1-18 1-2 12 12 4-4 2-2 0-2 2-2 0-0 65 9-24 5: 5-12 41 5: 11-14 78  ACC  FGA FG-FGA FG-FGA 17 1-6 19 0-1 19 1-9	1-2 5-7 1-2 5-6 0-0 1-2 13-19 13-19 13-19 FT-FTA 2-2 0-0 0-0 7-7	0 0 0 3 0 3 1 8 1 ne: 33-ne: 9-ne: 13- Rebo Off D 4 2 1	3 3 1 1 1 4 4 4 3 6 0 0 3 6 0 1 1 5 23 3 3 6 6 5 50 6 6 1 6 1 6 1 6 1 6 1 6 1 6 1 6 1 6 1	2 4 4 5 3 2 5 5 214% PFF 3 2 1	8 22 26 23 0 5 88	2 5 4 1 0 1 13	0 5 3 1 0 1 1 13	1 0 1 0 0 1 4	0 37 2 35 2 36 3 39 0 6 1 26 9 200 Deadball Rebounds 3,1
12 3-7 18 1-2 12 4-4 12 0-2 0-0 65 9-24 13 12 11-14 78.  ACC  ACC  ACC  14-32 43. 15-11-14 78.  ACC  14-32 13-9tr 16-65 FGA FG-FGA FGA FG-FGA	5-7 1-2 5-6 0-0 1-2 13-19 13-19 5% Gam 6% Gam 6 Gam 0-0 0-0 7-7	0 0 3 0 3 1 8 1 ne: 33 ne: 9- ne: 13 Rebo Off D 4 2 1	1 1 4 4 4 3 6 0 0 3 6 0 1 15 23 -65 50 -24 37 -19 68 ounds lef Tot 6 10 3 5 5 6	4 5 3 2 5 21 .8% .5% .4%	22 26 23 0 5 88	5 4 1 0 1 13	5 3 1 0 1 1 13	0 1 0 0 1 4	2 35 2 36 3 39 0 6 1 26 9 200 Deadball Rebounds 3,1 Stt Min 0 26 0 21 0 26 0 34
1-18 1-2 12 4-4 1-2 0-2 10 0-6 15 9-24 11 14-32 43. 12 5-12 41. 13 1-14 78.  ACC  ACC 14 5-8 17 1-6 10 0-1 1-9 1-2	1-2 5-6 0-0 1-2 13-19 8% Gam 7% Gam 5% Gam 2-2 0-0 0-0 7-7	0 3 0 3 1 8 1 ne: 33-ne: 9-ne: 13- Rebo Off D 4 2 1	4 4 4 3 6 0 0 3 6 0 1 15 23 3 6 65 50 6 6 10 3 5 6 6 10 3 5 6	5 3 2 5 21 .8% .5% .4%	26 23 0 5 88	4 1 0 1 1 13	3 1 0 1 1 13	1 0 0 1 1 4	2 36 3 39 0 6 1 26 9 200 Deadball Rebounds 3,1 8tl Min 0 26 0 21 2 36 0 34
12 4-4 -2 0-2 -2 0-0 -65 9-24 :: 14-32 43. :: 5-12 41. **TEGA FG-FGA FG-	5-6 0-0 1-2 13-19 8% Gam 6% Gam 6-6% Gam FT-FTA 2-2 0-0 0-0 7-7	3 0 3 1 8 1 ne: 33-ne: 9-ne: 13- Rebo Off D 4 2 1	3 6 0 0 3 6 0 1 15 23 1-65 50 -24 37 -19 68 10 16 10 3 5 5 6	3 2 5 21 .8% .5% .4%	23 0 5 88 TP 8 8 8	1 0 1 13	1 0 1 13	0 0 1 4 4	3 39 0 6 1 26 9 200 Deadball Rebounds 3,1 Stl Min 0 26 0 21 2 36 0 34
-2 0-2 -2 0-0 -65 9-24 -2 14-32 43. -3 5-12 41. -3 11-14 78. -4 12 14. -5 0-0 -7 0-0 -7 0-0 -14 5-8 -8 17 1-6 -9 1-2	0-0 1-2 13-19 8% Gam 7% Gam 6% Gam 2-2 0-0 0-0 7-7	0 3 1 8 1 ne: 33- ne: 9- ne: 13- Rebo Off D 4 2 1	0 0 0 3 6 0 1 15 23 -65 50 -24 37 -19 68 ounds lef Tot 6 10 3 5 5 6	2 5 21 .8% .5% .4%	0 5 88 TP 8 8 19	0 1 13	0 1 13	0 1 4 4 0 2 0	0 6 1 26 9 200 Deadball Rebounds 3,1 St Min 0 26 0 21 2 36 0 34
-2 0-0 -65 9-24	1-2 13-19 8% Gam 7% Gam 65% Gam FT-FTA 2-2 0-0 0-0 7-7	3 1 8 1 ne: 33 ne: 9- ne: 13 Rebo Off D 4 2 1	3 6 0 1 15 23 -65 50 -24 37 -19 68 ounds sef Tot 6 10 3 5 5 6	5 21 .8% .5% .4% PF 3 2	5 88 TP 8 8	1 13 A 1 2 4	1 13 10 E 1 1 4	1 4 3lk S 0 2 0	1 26 9 200 Deadball Rebounds 3,1 St Min 0 26 0 21 2 36 0 34
-65   9-24   14-32   43.   5-12   41.   11-14   78.   ACC   tal   3-Ptr   FGA   FG-FGA   FG-FGA   7   0-0   14   5-8   17   1-6   10   0-1   1-9   1-2	13-19 8% Gam 7% Gam 6% Gam FT-FTA 2-2 0-0 0-0 7-7	1 8 1 ne: 33 ne: 9- ne: 13 Rebo Off D 4 2 1	0 1 15 23 -65 50 -24 37 -19 68 ounds lef Tot 6 10 3 5 5 6	21 .8% .5% .4% PF 3 2	TP 8 8 19	13 A 1 2 4	13 TO E 1 1 4	4 3lk 5 0 2	9 200 Deadball Rebounds 3,1  Stl Min 0 26 0 21 2 36 0 34
1: 14-32 43. 1: 5-12 41. 1: 11-14 78. ACC tal 3-Ptr FGA FG-FGA -5 0-0 -7 0-0 14 5-8 17 1-6 10 0-1 -9 1-2	8% Gam 7% Gam 6% Gam 1 FT-FTA 2-2 0-0 0-0 7-7	8 1 ne: 33- ne: 9- ne: 13- Rebo Off D 4 2 1 0	-65 50 -24 37 -19 68 ounds lef Tot 6 10 3 5 5 6	0.8% 0.5% 0.4% PF 3 2	TP 8 8 8 19	A 1 2 4	TO E	0 2 0	Deadball Rebounds 3,1 Stil Min 0 26 0 21 2 36 0 34
1: 14-32 43. 1: 5-12 41. 1: 11-14 78. ACC tal 3-Ptr FGA FG-FGA -5 0-0 -7 0-0 14 5-8 17 1-6 10 0-1 -9 1-2	8% Gam 7% Gam 6% Gam 1 FT-FTA 2-2 0-0 0-0 7-7	ne: 33-ne: 9-ne: 13- Rebo Off D 4 2 1	-65 50 -24 37 -19 68 ounds lef Tot 6 10 3 5 5 6	0.8% 0.5% 0.4% PF 3 2	TP 8 8 8 19	A 1 2 4	TO E	0 2 0	Deadball Rebounds 3,1 Stil Min 0 26 0 21 2 36 0 34
FGA FG-FGA -5 0-0 -7 0-0 14 5-8 17 1-6 10 0-1 -9 1-2	2-2 0-0 0-0 7-7	Off D 4 2 1 0	ef Tot 6 10 3 5 5 6	3 2 1	8 8 19	1 2 4	1 4	0 2 0	0 26 0 21 2 36 0 34
-5 0-0 -7 0-0 14 5-8 17 1-6 10 0-1 -9 1-2	2-2 0-0 0-0 7-7	4 2 1 0	6 10 3 5 5 6	3 2 1	8 8 19	1 2 4	1 4	0 2 0	0 26 0 21 2 36 0 34
-7 0-0 14 5-8 17 1-6 10 0-1 -9 1-2	0-0 0-0 7-7	1 0	3 5 5 6	2	8 19	2	1	2	0 21 2 36 0 34
14 5-8 17 1-6 10 0-1 -9 1-2	0-0 7-7	1 0	5 6	1	19	4	4	0	2 36 0 34
17 1-6 10 0-1 -9 1-2	7-7	0							0 34
10 0-1 -9 1-2									
-9 1-2		3	3 6	3	17	2	2	0	
	4-4		1 1	1	17	2	2	0	1 27
-1 0-1	0-0		0 1	2	0	0	1	0	0 5
-3 1-2	0-0	0	1 1	0	3	0	0	0	0 8
-2 0-0	0-0	2	2 4	0	0	0	1	0	1 5
4 0-0	0-0	1	3 4	3	4	0	0	0	0 14
		4	1 5						
-72 8-20	16-17	18 2	27 45	17	100	18	15	2	5 200
: 5-7 71. : 13-13 10	4% Gam	ne: 8-	20 40	.0%					Deadball Rebounds 1
/17 Miami-Key		is.							
3rd 4th	Total			In					
				22			9	9	5
31   25	100	U	JM	36	26	5	17	2	24
	: 19-30 63. : 5-7 71. : 13-13 10 orma Jones '17 Miami-Ke	: 19-30 63.3% Gan : 5-7 71.4% Gan : 13-13 100.0 Gan orma Jones '17 Miami-Keyanna Harr   3rd 4th Total   17 27 88	: 19-30 63.3% Game: 38 : 5-7 71.4% Game: 8 : 13-13 100.0 Game: 16 corma Jones 17 Miami-Keyanna Harris.	: 19-30 63.3% Game: 38-72 52 : 5-7 71.4% Game: 8-20 40 : 13-13 100.0 Game: 16-17 94 orma Jones :17 Miami-Keyanna Harris.	19-30 63.3% Game: 38-72 52.8% 19-7 71.4% Game: 8-70 40.0% 19-31 31 100.0 Game: 16-17 94.1% roma Jones 17 Maimi-Keyanna Harris: 3rd 4th Total 17 27 88 31 25 100 Feint No. 12 10 Feint Paint No. 12 11 Feint Paint No. 12 12 Feint No. 12 13 Feint No. 12 14 Feint No. 12 15 Feint No. 12 16 Feint No. 12 17 Feint No. 12 18 Feint No. 12 18 Feint No. 12 19 Feint No. 12 19 Feint No. 12 10 Feint	: 19-30 63.3% Game: 38-72 52.8% 19-32 19-3	1.9-10 6.3-1% Game: 38.77 5.28%; 1-5-7 1.1-4% Game: 36.24 6.00%; 13-13 100.0 Game: 16-17 94.1%  Troma Jones 17 Mismi-Kepanna Harris.  3rd 4th Total 17 17 27 88 Points Part 17 17 17 17 18 8 1 10 10 10 10 10 10 10 10 10 10 10 10 1	19-10 63-3%   Game: 8-17-7 82-8%   19-10 63-3%   Game: 8-20 40-0%   13-13 100.0   Game: 8-20 40-0%   13-13 100.0   Game: 16-17 94.1%   Formal Jones   17 Miami-Keyanna Harris.     18-10 100.0   18-	: 19-30 63.3% Game: 38-72 52.8% : 57-71.4% Game: 8-20 40.0% : 57-71.4% Game: 19-17 94.1% come long to the second lone: 19-17 94.1% come l

Official Basketball Box Boston College vs #17, 01/29/17 1:02 p.m. at	/17 M	1iam	i					cs						
Boston College 51 • 8-	14, 1													
		Tota				oun								
## Player			GA FG-FGA			Def		PF	TP		TO			Min
11 Emma Guy	f	1-6		1-1	1	2	3	3	3	1	3	2	1	21
14 Kailey Edwards	f	3-6		2-2	2	0	2	3	8	3	2	0	2	34
34 Mariella Fasoula	с	7-1		7-12	1	5	6	4	21	0	6	2	1	34
04 Taylor Ortlepp	9	2-5		0-0	0	2	2	1	4	2	6	0	3	25
23 Kelly Hughes	q	2-8		0-0	0	7	7	4	6	3	2	0	2	37
oz Georgia Pineau		2-4		0-0	2	5	7	4	4	1	10	1	2	24
21 Martina Mosetti		1-2		1-2	1	2	3	5	3	0	2	0	3	17
22 Emilee Daley		1-3		0-0	1	1	2	2	2	0	1	0	0	7
42 Katie Quandt		0-0	0-0	0-0	0	0	0	0	0	0	0	0	0	1
Team		40	45 2 42	44.47	3	3	6	26		40	2	_		200
Totals		19-4	45 2-12	11-17	11	27	38	26	51	10	34	5	14	200
FT % 1st Half: 1-2 50.09 #17/17 Miami 58 • 16				7% Gar	ne: 1	1-17		.7%						1
## Plaver			GA FG-FGA	FT-FTA		Def		PF	TP	А	то	RIL	SH	Min
21 Emese Hof	f	0-		0-0	1	2	3	-5	0	0	1	2	0	19
nı Laura Cornelius	g	5-6		2-2	2	1	3	1	15	1	6	0	0	28
03 Jessica Thomas	9	5-1	3 1-3	4-6	0	2	2	1	15	3	6	0	2	35
04 Shaneese Bailey	9	2-6		0-0	0	0	0	2	4	0	3	0	1	14
23 Adrienne Motley		2-8	B 1-3	4-4	0	1	1	1	9	0	4	2	3	31
00 Kevanna Harris		0-3	0-0	0-2	3	1	4	0	0	2	0	0	5	17
os Nigia Greene		0-0	0-0	0-0	0	1	1	ō	0	0	1	0	0	5
12 Sarah Mortensen		0-2	2 0-2	1-1	0	2	2	1	1	0	0	0	0	7
20 Kevona Haves		2-7	7 1-1	5-8	4	4	8	1	10	1	1	2	2	18
25 Khaila Prather		0-2	2 0-0	2-4	2	0	2	1	2	0	1	0	1	8
30 Erykah Davenport		1-5	5 0-0	0-1	2	2	4	4	2	0	3	1	5	18
Team					0	4	4				1			
Totals		17-5	52 6-13	18-28	14	20	34	17	58	7	27	7	19	200
FG % 1st Half: 11-33 33.39 3FG % 1st Half: 4-7 57.19 FT % 1st Half: 6-9 66.79	6 2nd	i half: i half: i half:		3% Gar	ne: 1 ne: 6 ne: 1	5-13	46	.2%						Deadba eboun 4
Officials: Rachelle Jones, Bob E Technical fouls: Boston College Attendance: 1868	-None.	#17/	17 Miami-No											
	1st		3rd 4th	Total		Point	_	In Paint	Off T/C		2nd hance	F		Bench
Score by periods		9	16 17	51		POINT	>	Paint 26	25		10	- 1		9
Boston College	9													
	10	22	12 14	58		UM		14	24		9	- 3	,	15

	/02/17 7:00 p.m. at	Wins	ston-Sa	lem, N	.C. (LJV	/M C	olise	eum	1)						
#1	6/16 Miami 79 • 17	-5, 6													
			Total	3-Ptr			ound								
	Player				FT-FTA				PF	TP		TO		Stl	Mi
00	Keyanna Harris	f	5-12	0-2	0-0	2	1	3	1	10	1	1	0	2	24
20	Keyona Hayes	f	1-2	0-0	1-4	3	0	3	4	3	1	1	0	3	18
30	Erykah Davenport	f	4-6	0-0	0-2	2	2	4	3	8	0	0	2	2	1.
03	Jessica Thomas	9	8-20	4-9	0-0	0	2	2	1	20	4	3	0	4	3
23	Adrienne Motley	q	5-13	1-6	5-6	2	3	5	1	16	5	2	0	1	2
01	Laura Cornelius		3-9	2-6	0-0	1	3	4	1	8	5	1	0	3	2
04	Shaneese Bailey		2-5	0-1	1-2	0	0	0	3	5	0	1	0	1	1
05	Nigia Greene		0-0	0-0	0-0	0	0	0	0	0	0	0	0	0	- :
12	Sarah Mortensen		1-1	1-1	0-0	0	1	1	1	3	1	0	0	0	_ (
15	Neydja Petithomme		0-0	0-0	0-0	0	1	1	0	0	0	0	0	0	0-
21	Emese Hof		2-2	0-0	0-0	2	7	9	3	4	0	3	1	2	2
	Zada Williams		0-0	0-0	0-0	0	1	1	0	0	0	0	1	0	- :
25	Khaila Prather		1-3	0-0	0-0	4	1	5	0	2	0	1	0	1	
51	Serena-Lynn Geldof		0-0	0-0	0-0	0	0	0	0	0	0	0	0	0	- :
	Team Totals		32-73		7-14	16	22	0 38			17		4		20
F	6 % 1st Half: 4-13 30.89 f % 1st Half: 5-10 50.09 ake Forest 56 • 13-9	6 2nd	ACC	-4 50.0	1% Gan	ne: I	3-25 7-14	32. 50.	.8% .0% .0%						ebou
Wa	「% 1st Half: 5-10 50.09 ake Forest 56 • 13-9	6 2nd	ACC Total	-4 50.0	1% Gan 1% Gan	ne:	3-25 7-14 sound	32. 50.	.0% .0%					R	ebou 4,1
W	f % 1st Half: 5-10 50.09 ake Forest 56 • 13-9 Player	, 4-5	ACC Total FG-FGA	-4 50.0 3-Ptr FG-FGA	96 Gan 96 Gan	Ret	3-25 7-14 iound Def	32. 50. ds	0% 0% PF	ТР		то		Sti	ebou 4,1 Mi
Wa ##	f % 1st Half: 5-10 50.0% ake Forest 56 • 13-9 Player Milan Quinn	6 2nd	ACC Total FG-FGA 2-7	3-Ptr FG-FGA 0-0	96 Gan 96 Gan FT-FTA 1-2	Ret Off	3-25 7-14 sound Def	32. 50. ds Tot 7	0% 0% PF 3	5	1	3	2	Sti 3	ebou 4,1 Mir
## 32 41	f % 1st Half: 5-10 50.09 ake Forest 56 • 13-9 Player Milan Quinn Elisa Penna	, 4-5	ACC Total FG-FGA 2-7 1-8	3-Ptr FG-FGA 0-0 1-5	% Gan % Gan FT-FTA 1-2 0-0	Ret Off	3-25 7-14 round Def 4 2	32. 50. ds Tot 7	0% 0% PF 3 5	5 3	1	3	2	Sti 3	Mii 3: 2:
## 32 41 02	r % 1st Half: 5-10 50.0%  ake Forest 56 • 13-9  Player  Milan Quinn  Elisa Penna  Amber Campbell	f 2nd	ACC Total FG-FGA 2-7 1-8 1-6	3-Ptr FG-FGA 0-0 1-5 0-0	FT-FTA 1-2 0-0 2-2	Ret Off 3	3-25 7-14 sound Def 4 2 2	32. 50. ds Tot 7	0% 0% PF 3 5	5 3 4	3 3	3 5 8	0	Sti 3 0 1	Mii 3: 2:
## 32 41 02 14	f % 1st Half: 5-10 50.09  ake Forest 56 • 13-9  Player  Milan Quinn  Elisa Penna  Amber Campbell  Alex Sharp	f 2nd	ACC Total FG-FGA 2-7 1-8 1-6 4-12	3-Ptr FG-FGA 0-0 1-5 0-0 0-1	FT-FTA 1-2 0-0 2-2 0-0	Ret Off 3 1 0	3-25 7-14 sound Def 4 2 2 7	32. 50. ds Tot 7 3 2	0% 0% PF 3 5 1	5 3 4 8	1 3 3	3 5 8 6	0 0 0	Stl 3 0 1 0	Mir 3: 24 2!
32 41 02 14 25	f % 1st Half: 5-10 50.09 ake Forest 56 ● 13-9 Player Milan Quinn Elisa Penna Amber Campbell Alex Sharp Ariel Stephenson	f 2nd	ACC Total FG-FGA 2-7 1-8 1-6 4-12 8-16	3-Ptr FG-FGA 0-0 1-5 0-0 0-1 2-4	FT-FTA 1-2 0-0 2-2 0-0 6-6	Ret Off 3 1 0 4 0	8-25 7-14 nound Def 4 2 2 7	32. 50. ds Tot 7 3 2 11	0% 0% 75 1 1 3	5 3 4 8 24	1 3 3 1 4	3 5 8 6 3	0 0 0 1	Stl 3 0 1 0 1 1	Mii 3: 24 2: 41
## 32 41 02 14 25 05	r % 1st Half: 5-10 50.0% ske Forest 56 • 13-9 Player Milan Quinn Elisa Penna Amber Campbell Alex Sharp Ariel Stephenson Clarisse Berranger	f 2nd	ACC Total FG-FGA 2-7 1-8 1-6 4-12 8-16 0-0	3-Ptr FG-FGA 0-0 1-5 0-0 0-1 2-4 0-0	FT-FTA 1-2 0-0 2-2 0-0 6-6 0-0	Ret Off 3 1 0 4 0 0	3-25 7-14 sound Def 4 2 2 7 2	32. 50. ds Tot 7 3 2 11 2	0% 0% 5 1 1 3	5 3 4 8 24 0	1 3 3 1 4 0	3 8 6 3 0	0 0 0 1	Stl 3 0 1 0 1 0 0	Mir 3: 24 41 31
## 32 41 02 14 25 05 15	r% 1st Half: 5-10 50.0% ake Forest 56 ● 13-9 Player Milan Quinn Elisa Penna Amber Campbell Alex Sharp Ariel Stephenson Clarisse Berranger Kortni Simmons	f 2nd	ACC Total FG-FGA 2-7 1-8 1-6 4-12 8-16 0-0 1-2	3-Ptr FG-FGA 0-0 1-5 0-0 0-1 2-4 0-0 0-0	FT-FTA 1-2 0-0 2-2 0-0 6-6 0-0 1-4	Ret Off 3 1 0 4 0 0 1	3-25 7-14 sound Def 4 2 2 7 2 1 0	32. 50. ds Tot 7 3 2 11 2 1	0% 0% PF 3 5 1 1 3 0	5 3 4 8 24 0 3	1 3 3 1 4 0	3 5 8 6 3 0	0 0 0 1 0	Stl 3 0 1 0 1 0 1 1 0 1	Min 3: 24 41 31
## 32 41 02 14 25 05 15 42	1% 1xt Half: 5-10 50.0%  ake Forest 56 • 13-9  Player  Milan Quinn  Elisa Penna  Amber Campbell  Alex Sharp  Ariel Stephenson  Clarisse Berranger  Kortni Simmons  Tyra Whitehead	f 2nd	ACC Total FG-FGA 2-7 1-8 1-6 4-12 8-16 0-0 1-2 4-5	3-Ptr FG-FGA 0-0 1-5 0-0 0-1 2-4 0-0 0-0	% Gan % Gan 1-2 0-0 2-2 0-0 6-6 0-0 1-4 0-0	Ret Off 3 1 0 0 4 0 0 1 1 1	3-25 7-14 sound Def 4 2 2 7 2 1 0 3	32. 50. ds Tot 7 3 2 11 2 1 1 4	0% 0% 75 1 1 3 0 0	5 3 4 8 24 0 3	1 3 3 1 4 0 1	3 5 8 6 3 0 1	0 0 0 1 0 0	Sti 3 0 1 0 1 0 1 2	Mii 3: 2: 4: 3: 1:
## 32 41 02 14 25 05 15 42	1 % 1st Half: 5-10 50.0% ake Forest 56 ● 13-9 Player Milan Quinn Elisa Penna Amber Campbell Alex Sharp Ariel Stephenson Clarisse Berranger Kortni Simmons Tyra Whitehead Ona Udob	f 2nd	ACC Total FG-FGA 2-7 1-8 1-6 4-12 8-16 0-0 1-2	3-Ptr FG-FGA 0-0 1-5 0-0 0-1 2-4 0-0 0-0	FT-FTA 1-2 0-0 2-2 0-0 6-6 0-0 1-4	Ret Off 3 1 0 4 0 0 1 1 1 1	3-25 7-14 nound Def 4 2 2 7 2 1 0 3	32 50 ds Tot 7 3 2 11 2 1 4 4	0% 0% PF 3 5 1 1 3 0	5 3 4 8 24 0 3	1 3 3 1 4 0	3 5 8 6 3 0	0 0 0 1 0	Stl 3 0 1 0 1 0 1 1 0 1	Mii 33 24 21 31
32 41 02 14 25	nes 1st half: 5-10 50.0%  ake Forest 56 • 13-9  Player  Milan Quinn  Elisa Penna  Amber Campbell  Alex Sharp  Ariel Stephenson  Clarisse Berranger  Kortni Simmons  Tyra Whitehead  Ona Udoh  Team	f 2nd	ACC Total FG-FGA 2-7 1-8 1-6 4-12 8-16 0-0 1-2 4-5 0-0	3-Ptr FG-FGA 0-0 1-5 0-0 0-1 2-4 0-0 0-0 0-0	FT-FTA 1-2 0-0 6-6 0-0 1-4 0-0 1-2	Ret Off 3 1 0 4 0 0 1 1 1 4	3-25 7-14 nound Def - 4 2 2 7 2 1 0 3 3	32 50 ds Tot 7 3 2 11 2 1 1 4 4 8	PF 3 5 1 1 3 0 0 1 5	5 3 4 8 24 0 3 8 1	1 3 3 1 4 0 1 0 0	3 5 8 6 3 0 1 2	2 0 0 0 1 0 0 0	Stil 3 0 1 0 1 1 0 1 2 0	Mii 3: 24: 41 31 11 11 11
## 32 41 02 14 25 05 15 42 44	ne state of some state of some some some some some some some some	f 2nd	ACC Total FG-FGA 2-7 1-8 1-6 4-12 8-16 0-0 1-2 4-5 0-0	3-Ptr FG-FGA 0-0 1-5 0-0 0-1 2-4 0-0 0-0 0-0 0-0	FT-FTA 1-2 0-0 2-2 0-0 6-6 0-0 1-4 0-0 1-2	Ret Off 3 1 0 4 0 0 1 1 1 1 4 1 5	3-25 7-14 sound Def	32 50 7 3 2 11 2 1 1 4 4 8	PF 3 5 1 1 3 0 0 1 5 5 19	5 3 4 8 24 0 3	1 3 3 1 4 0 1 0 0	3 5 8 6 3 0 1	0 0 0 1 0 0	Stl 3 0 1 0 1 0 1 2 0 8	Miii 3: 2- 4: 3: 3: 1: 1:
## 32 41 02 14 25 05 15 42 44	Ne st Helf: 5-10 50.09 Alee Forest 56 • 13-9 Player Milan Quinn Elisa Penna Elisa Penna Elisa Penna Elisa Penna Ariel Stephenson Clarisse Berranger Kortni Simmons Tyra Whitehead Ona Udoh Team Totals % ist Helf: 10-30 33.39	r r g g g 9	ACC Total FG-FGA 2-7 1-8 1-6 4-12 8-16 0-0 1-2 4-5 0-0	3-Ptr FG-FGA 0-0 1-5 0-0 0-1 2-4 0-0 0-0 0-0 0-0 3-10	FT-FTA 1-2 0-0 2-2 0-0 6-6 0-0 1-4 0-0 1-2	Reb Off 3 1 0 4 0 0 1 1 1 1 1 1 1 1 1 1 1	3-25 7-14 sound Def	32250. 7 3 2 11 2 1 1 4 4 8 8 43 37.	PF 3 5 1 1 3 0 0 1 5 5 19 5 %	5 3 4 8 24 0 3 8 1	1 3 3 1 4 0 1 0 0	3 5 8 6 3 0 1 2	2 0 0 0 1 0 0 0	Stl 3 0 1 0 1 1 2 0 8	Mii 3: 24: 41: 31: 11: 12: 20: 20: 20: 20: 20: 20: 20: 20: 20: 2
## 32 41 02 14 25 05 15 42 44	r% ist Half: 5-10 50.0%  ake Forest 56 • 13-9  Player  Milan Quinn  Elisa Penna Amber Campbell  Alex Sharp Ariel Stephenson  Clarisse Berranger  Korthi Simmons  Tyra Whitehead  Ona Udoh  Team  Totals  % 1st Half: 10-30 33.3%  % 1st Half: 2-7 28.6%	7	ACC Total FG-FGA 2-7 1-8 1-6 4-12 8-16 0-0 1-2 4-5 0-0 21-56 balf: 11	3-Ptr FG-FGA 0-0 1-5 0-0 0-1 2-4 0-0 0-0 0-0 3-10	FT-FTA 1-2 0-0 2-2 0-0 6-6 0-0 1-4 0-0 1-2 11-16	Ret Off 3 1 0 4 0 0 1 1 1 1 4 15 ne: 2 ne:	3-25 7-14 sound Def	32 50. ds Tot 7 3 2 11 2 1 1 4 4 8 8 43	PF 3 5 1 1 3 0 0 1 5 5 1 1 5 5 1 5 1 5 1 5 1 5 1 5 1	5 3 4 8 24 0 3 8 1	1 3 3 1 4 0 1 0 0	3 5 8 6 3 0 1 2	2 0 0 0 1 0 0 0	Stl 3 0 1 0 1 1 2 0 8	Mii 3: 24: 41: 31: 11: 12: 20: 20: 20: 20: 20: 20: 20: 20: 20: 2
99 32 41 02 14 25 05 15 42 44	ne state sta	f 2nd 6 2nd 6 2nd 6 2nd 6 2nd 6 2nd	ACC Total FG-FGA 2-7 1-8 1-6 4-12 8-16 0-0 1-2 4-5 0-0 21-56 half: 11 half: 1	3-Ptr FG-FGA 0-0 1-5 0-0 0-1 2-4 0-0 0-0 0-0 0-0 0-0 3-10 -26 42.1 -3 33.1 -6 33.3	FT-FTA 1-2 0-0 2-2 0-0 6-6 0-0 1-4 0-0 1-2 11-16	Reb Off 3 1 0 4 0 0 1 1 1 1 1 1 1 1 1 1 1	3-25 7-14 sound Def 4 2 2 7 2 1 0 3 3 4 28	32 50. ds Tot 7 3 2 11 2 1 1 4 4 8 8 43	PF 3 5 1 1 3 0 0 1 5 5 1 1 5 5 1 5 1 5 1 5 1 5 1 5 1	5 3 4 8 24 0 3 8 1	1 3 3 1 4 0 1 0 0	3 5 8 6 3 0 1 2	2 0 0 0 1 0 0 0	Stl 3 0 1 0 1 1 2 0 8	Mii 33. 24. 31. 31. 11. 12. 20. 20. 20.
## 32 41 02 14 25 05 15 42 44	r% ist Half: 5-10 50.0% Alee Forest 56 • 13-9 Player Milan Quinn Elisa Penna Amber Campbell Alex Sharp Ariel Stephenson Clarisse Berranger Kortni Simmons Tyra Whishead Team Totals % 1st Half: 10-30 33.3% % 1st Half: 2-7 28.6% % 1st Half: 2-7 9.10 9.00 % 1st Half: 9-10 9.00	f 2nd f 2nd f 2nd f 2nd f 2nd f 2nd f 2nd	ACC Total FG-FGA 2-7 1-8 1-6 4-12 8-16 0-0 1-2 4-5 0-0 21-56 half: 11 half: 1 half: 2 , Shanno	3-Ptr FG-FGA 0-0 1-5 0-0 0-1 2-4 0-0 0-0 0-0 0-0 3-10 -26 42.1 -3 33.3	FT-FTA 1-2 0-0 2-2 0-0 1-4 0-0 1-2 11-16 96 Gan	Ret Off 3 1 0 4 0 0 1 1 1 1 4 15 ne: 2 ne:	3-25 7-14 sound Def 4 2 2 7 2 1 0 3 3 4 28	32 50. ds Tot 7 3 2 11 2 1 1 4 4 8 8 43	PF 3 5 1 1 3 0 0 1 5 5 1 1 5 5 1 5 1 5 1 5 1 5 1 5 1	5 3 4 8 24 0 3 8 1	1 3 3 1 4 0 1 0 0	3 5 8 6 3 0 1 2	2 0 0 0 1 0 0 0	Stl 3 0 1 0 1 1 2 0 8	Mii 33. 24. 31. 31. 11. 12. 20. 20. 20.
## 32 41 02 14 25 05 15 42 44 FC 3FC Tecl	r% ist Half: 5-10 50.09 Meke Forest 56 • 13-9 Player Milan Quinn Elisa Penna Amber Campbell Alex Shapnenson Clarisse Berranger Kortni Simmons Tyra Whitehead Ona Udoh Team % 1st Half: 10-30 33-39 % 1st Half: 10-30 33-39 % 1st Half: 9-10 90.09 Lists: Joseph Wazzily, Westel	f 2nd f 2nd f 2nd f 2nd f 2nd f 2nd f 2nd	ACC Total FG-FGA 2-7 1-8 1-6 4-12 8-16 0-0 1-2 4-5 0-0 21-56 half: 11 half: 1 half: 2 , Shanno	3-Ptr FG-FGA 0-0 1-5 0-0 0-1 2-4 0-0 0-0 0-0 0-0 3-10 -26 42.1 -3 33.3	FT-FTA 1-2 0-0 2-2 0-0 1-4 0-0 1-2 11-16 96 Gan	Ret Off 3 1 0 4 0 0 1 1 1 1 4 15 ne: 2 ne:	3-25 7-14 sound Def 4 2 2 7 2 1 0 3 3 4 28	32 50. ds Tot 7 3 2 11 2 1 1 4 4 8 8 43	PF 3 5 1 1 3 0 0 1 5 5 1 1 5 5 1 5 1 5 1 5 1 5 1 5 1	5 3 4 8 24 0 3 8 1	1 3 3 1 4 0 1 0 0	3 5 8 6 3 0 1 2	2 0 0 0 1 0 0 0	Stl 3 0 1 0 1 1 2 0 8	Mii 33. 24. 31. 31. 11. 12. 20. 20. 20.
## 32 41 02 14 25 05 15 42 44 FC 3FC FI Official Technology	1% ist Harf. 5-10 50.0% kee Forest 56 • 13-9 Player Milan Quinn Elisa Penna Amber Campbell Alex Sharp Ariel Stephenson Clarises Beranger Kortul Simmons Ona Udoh Clarises Beranger Kortul Simmons Ona Udoh Clarises Paranger Kortul Simmons Ona Udoh Walter 10-30 33-36 Walter 10-30	f 2nd f 2nd f 2nd f 2nd f 2nd f 2nd f 2nd	ACC Total FG-FGA 2-7 1-8 1-6 4-12 8-16 0-0 1-2 4-5 0-0 21-56 half: 11 half: 1 half: 2 , Shanno	3-Ptr FG-FGA 0-0 1-5 0-0 0-1 2-4 0-0 0-0 0-0 0-0 3-10 -26 42.1 -3 33.1 -6 33.3 n Feck	FT-FTA 1-2 0-0 2-2 0-0 1-4 0-0 1-2 11-16 96 Gan	Ret Off 3 1 0 4 0 0 1 1 1 1 4 15 ne: 2 ne:	3-25 7-14 sound Def 4 2 2 7 2 1 0 3 3 4 28	32 50. ds Tot 7 3 2 11 2 1 1 4 4 8 8 43	PF 3 5 1 1 3 0 0 1 5 5 1 1 5 5 1 5 1 5 1 5 1 5 1 5 1	5 3 4 8 24 0 3 8 1	1 3 3 1 4 0 1 0 0	3 5 8 6 3 0 1 2	2 0 0 0 1 0 0 0	Stl 3 0 1 0 1 1 2 0 8	Mii 33. 24. 31. 31. 11. 12. 20. 20. 20.
## 32 41 02 14 25 05 15 42 44 FC 3FC FT Official Control of the Co	r% ist Half: 5-10 50.09 Meke Forest 56 • 13-9 Player Milan Quinn Elisa Penna Amber Campbell Alex Shapnenson Clarisse Berranger Kortni Simmons Tyra Whitehead Ona Udoh Team % 1st Half: 10-30 33-39 % 1st Half: 10-30 33-39 % 1st Half: 9-10 90.09 Lists: Joseph Wazzily, Westel	f 2nd 6 2nd 6 2nd 6 2nd 6 2nd 6 2nd 6 2nd 7 2nd 8 2nd 8 2nd 9 Dean None.	ACC Total FG-FGA 2-7 1-8 1-6 4-12 8-16 0-0 1-2 4-5 0-0 21-56 half: 11 half: 1 half: 2 , Shanno	3-Ptr FG-FGA 0-0 1-5 0-0 0-1 2-4 0-0 0-0 0-0 0-0 3-10 -26 42.3 -3 33.3 -6 33.3 n Feck est-None.	FT-FTA 1-2 0-0 2-2 0-0 1-4 0-0 1-2 11-16 96 Gan	Ret Off 3 1 0 4 0 0 1 1 1 1 4 15 ne: 2 ne:	3-25 7-14 sound Def 4 2 2 7 2 1 0 3 3 4 28	32250. ds Tot 7 3 2 11 2 1 4 4 4 8 43 37. 30. 68.	PF 3 5 1 1 3 0 0 1 5 5 1 1 5 5 1 5 1 5 1 5 1 5 1 5 1	5 3 4 8 8 24 0 3 8 1	1 3 3 1 4 0 1 0 0 0	3 5 8 6 3 0 1 2	2 0 0 0 1 0 0 0 0 0 3	Stil 3 0 1 1 0 1 1 2 0 8 8 I R	Mii 33. 24. 31. 31. 11. 12. 20. 20. 20.

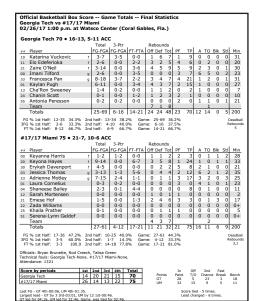
#16	6/16 Miami 71 • 17-	6. 6	-5 ACC												
	-,	-, -	Total	3-Ptr		Reb	oun	ds							
	Player		FG-FGA	FG-FGA	FT-FTA	Off	Def 1	Tot	PF	TP	Α	TO	Blk	Stil	Min
00	Kevanna Harris	f	0-2	0-0	0-0	0	1	1	4	0	0	2	1	0	8
20	Keyona Hayes	f	7-11	1-1	2-3	0	3	3	3	17	0	3	1	1	30
	Frykah Davennort		3-6	0-0	3-5	1	4	5	4	9	0	1	2	- 2	23
03	Jessica Thomas	g	6-15	2-7	2-3	0	1	1	0	16	2	5	0	1	38
23	Adrienne Motlev	9	4-11	0-1	1-2	0	0	0	4	9	3	1	0	2	32
01	Laura Cornelius		0-3	0-2	0-0	0	3	3	3	0	2	4	0	0	26
04	Shaneese Bailey		1-3	0-0	4-4	1	1	2	3	6	0	1	0	0	10
12	Sarah Mortensen		2-2	2-2	0-0	1	1	2	0	6	0	0	0	0	6
21	Emese Hof		1-6	0-0	2-2	2	3	5	4	4	0	1	1	0	18
	Khaila Prather Team		2-2	0-0	0-1	1 4	1	2	3	4	0	0	0	2	9
	Totals		26-61	5-13	14-20	10	21	31	28	71	7	18	5	8	200
3FG FT	% 1st Half: 13-27 48.1% % 1st Half: 2-6 33.3% % 1st Half: 4-7 57.1% /5 Florida State 80 4	2nd 2nd	half: 10	-7 42.9 -13 76.9	9% Gan	ne: 2 ne: 5 ne: 1	5-13	38	.5%						
3FG FT #5,	% 1st Half: 2-6 33.3% % 1st Half: 4-7 57.1% /5 Florida State 80 •	2nd 2nd	half: 3 half: 10 -2, 10-1 Total	-7 42.9 -13 76.9 L <b>ACC</b> 3-Ptr	9% Gan 9% Gan	ne: 5 ne: 1 Reb	5-13 4-20 Iouni	38. 70. ds	.5% .0%	теІ	Δ.	TO	RIL	R	teboun 4
3FG FT #5,	% 1st Half: 2-6 33.3% % 1st Half: 4-7 57.1% /5 Florida State 80 •	2nd 2nd	half: 3 half: 10 -2, 10-1 Total FG-FGA	-7 42.9 -13 76.9 L ACC 3-Ptr FG-FGA	9% Gar 9% Gar FT-FTA	ne: 1 Reb	4-20 ouni Def	38. 70. ds Tot	.5% .0%	TP 19	A 2	TO 2		R Stl	4 Min
3FG FT #5,	% 1st Half: 2-6 33.3% % 1st Half: 4-7 57.1% /5 Florida State 80 • Player Shakayla Thomas	2nd 2nd	half: 3 half: 10 -2, 10-1 Total FG-FGA 8-17	-7 42.9 -13 76.9 L <b>ACC</b> 3-Ptr	9% Gan 9% Gan	ne: 5 ne: 1 Reb	5-13 4-20 Iouni	38. 70. ds	.5% .0%	TP 19 11	A 2 0	TO 2 3	Blk 1	R	Min 29
3FG FT #5, #20 23	% 1st Half: 2-6 33.3% % 1st Half: 4-7 57.1% /5 Florida State 80 •	2nd 2nd 2nd	half: 3 half: 10 -2, 10-1 Total FG-FGA	I-7 42.9 I-13 76.9 I ACC 3-Ptr FG-FGA 0-0	% Gar % Gar FT-FTA 3-9	Reb	5-13 4-20 iouni Def	38 70 ds Tot	.5% .0% PF 2	19	2	2	1	Stl 0	Min 29
3FG FT #5, 20 23	% 1st Half: 2-6 33.3% % 1st Half: 4-7 57.1% /5 Florida State 80 4 Player Shakayla Thomas Ivey Slaughter	2nd 2nd 2nd 22-	half: 3 half: 10 -2, 10-1 Total FG-FGA 8-17 3-5	1-7 42.9 1-13 76.9 1 ACC 3-Ptr FG-FGA 0-0 0-1	FT-FTA 3-9 5-6	Ret Off 0	5-13 4-20 iouni Def 2 3	38 70 ds Tot 2 6	.5% .0% PF 2 4	19 11	2	2	1	Stl 0	Min 29 20 24
3FG FT #5, 20 23 10	% 1st Half: 2-6 33.3% % 1st Half: 4-7 57.1% /5 Florida State 80 • Player Shakayla Thomas Ivey Slaughter Leticia Romero	2nd 2nd 2nd	half: 3 half: 10 -2, 10-1 Total FG-FGA 8-17 3-5 3-5	ACC 3-Ptr FG-FGA 0-0 0-1 1-2	FT-FTA 3-9 5-6 2-2	Reb Off 0 3	6-13 4-20 iouni Def 2 3 4	38 70 ds Tot 2 6 7	.5% .0% PF 2 4	19 11 9	0	2 3 2	1 1	Stl 0 0 2	Min 29 20 24
#5, #5, #5, 20 23 10 12 32	% 1st Half: 2-6 33.3% % 1st Half: 4-7 57.1% /5 Florida State 80 4 Player Shakayla Thomas Ivey Slaughter Leticia Romero Brittany Brown	2nd	Page 10 10 10 10 10 10 10 10 10 10 10 10 10	1-7 42.9 1-13 76.9 1 ACC 3-Ptr FG-FGA 0-0 0-1 1-2 1-4	FT-FTA 3-9 5-6 2-2 4-6	Ret Off 0 3 3 0	6-13 4-20 iouni Def 2 3 4	38 70 ds Tot 2 6 7 4	.5% .0% PF 2 4 4	19 11 9 13	2 0 1 6	2 3 2 4	1 1 1 0	Stl 0 0 2 2 2	Min 29 20 24 35 35
#5, #5, #20 23 10 12 32	% 1st Half: 2-6 33.3% % 1st Half: 4-7 57.1% /5 Florida State 80 • Player Shakayla Thomas Ivey Slaughter Leticia Romero Brittany Brown Imani Wright	2nd	Page 10 10 10 10 10 10 10 10 10 10 10 10 10	3-Ptr FG-FGA 0-0 0-1 1-2 1-4 2-3	FT-FTA 3-9 5-6 2-2 4-6 1-3	Reb Off 0 3 3 0 0	5-13 4-20 iouni Def 2 3 4 4 3	38 70 ds Tot 2 6 7 4 3	.5% .0% PF 2 4 4 1 4	19 11 9 13 9	2 0 1 6 0	2 3 2 4 5	1 1 1 0	Stl 0 0 2 2 0	Min 29 20 24 35 35
#5, #5, #5, #8, 20, 23, 10, 12, 32, 11, 25,	% 1st Half: 2-6 33.3% % 1st Half: 4-7 57.1% /5 Florida State 80 4 Player Shakayla Thomas Ivey Slaughter Lettica Romero Brittany Brown Imani Wright Maria Conde	2nd	half: 3 half: 10 -2, 10-1 Total FG-FGA 8-17 3-5 3-5 4-9 3-8 0-4	3-Ptr FG-FGA 0-0 0-1 1-2 1-4 2-3 0-1	FT-FTA 3-9 5-6 2-2 4-6 1-3 0-0	Reb Off 0 3 3 0 0	5-13 4-20 louni Def 2 3 4 4 3	38 70 ds Tot 2 6 7 4 3 1 0 14	.5% .0% PF 2 4 4 1 4 3	19 11 9 13 9	2 0 1 6 0	2 3 2 4 5	1 1 1 0 1	Stl 0 0 2 2 0 2	Min 29 20 24 35 35 20
#5, #5, #10 112 123 111 125 150	% ist Haff: 2-6 33.3% ist Haff: 4-7 57.1% /5 Florida State 80 • Player Shakayla Thomas Ivey Slaughter Lettica Romero Brittany Brown Imani Wright Maria Conde Ama Depbeon Chatrice White Team	2nd	# half: 3 half: 10 -2, 10-1 Total FG-FGA 8-17 3-5 3-5 3-9 3-8 0-4 0-1 4-9	1-7 42.5 1-13 76.5 1-13 76.5 1-14 1-2 1-4 2-3 0-1 0-0	FT-FTA 3-9 5-6 2-2 4-6 1-3 0-0 10-10	Ret: 000 0 0 0 0 5 4	3-13 4-20 nouni Def 2 3 4 4 3 1 0 9 1	38 70 ds Tot 2 6 7 4 3 1 0 14 5	PF 2 4 4 1 4 3 3 2 2	19 11 9 13 9 0	2 0 1 6 0 1	2 3 2 4 5 0	1 1 1 0 1 0 1	Stl 0 0 2 2 0 2 0	Min 29 20 24 35 35 20
#5, #5, #10 112 123 111 125 150	% ist Haff: 2-6 33.3% ist Haff: 4-7 57.1% /5 Florida State 80 4 Player Shakayla Thomas Ivey Slaughter Letticia Romero Brittany Brown Imani Wright Maria Conde Ama Deubeon Chatrice White	2nd	5 half: 35 half: 10 h	1-7 42.5 1-13 76.5 1-13 76.5 1-14 1-2 1-4 2-3 0-1 0-0	FT-FTA 3-9 5-6 2-2 4-6 1-3 0-0 0-0	Ret: 000 0 0 0 0 5 4	3-13 4-20 nouni Def 2 3 4 4 3 1 0 9 1	38 70 ds Tot 2 6 7 4 3 1 0 14	PF 2 4 4 1 4 3 3 2 2	19 11 9 13 9 0	2 0 1 6 0 1 0	2 3 2 4 5 0	1 1 1 0 1 0 1	Stl 0 0 2 2 0 2 0	Min 29 20 24 35 35 20 9
3FG FT 20 22 31 10 12 32 11 25 50 FG FT Official Fechina Fechi	% ist wist: 2-6 33.9% ist wist: 3-7 57.1% ist wist: 4-7 57.1% ist	f f g g g g	## d half: 3 half: 10	1-7 42.9 1-13 76.9 1-13 76.9 1-2 3-Ptr FG-FGA 0-0 0-1 1-2 1-4 2-3 0-1 0-0 1-3 5-14 1-26 46.2 1-3 0.6 1-3 0.6 1-4 0.6 1-5 0.6	FT-FTA 3-9 5-6 2-2 4-6 1-3 0-0 10-10 25-36 Gar % Gar	Ret: 000 0 0 0 0 5 4	5-13 4-20 nouni Def 2 3 4 4 3 1 0 9 1 27 5-58 5-14	38 70 ds Tot 2 6 7 4 3 1 0 14 5 42 43 35	PF 2 4 4 1 4 3 3 2 23 .1% .7%	19 11 9 13 9 0 0	2 0 1 6 0 1 0	2 3 2 4 5 0 1	1 1 0 1 0 1 1	Stl 0 0 2 2 0 0 0 6	Min 29 20 24 35 35 20 9 28
3FG FT #5, #5 20 23 10 12 32 55 FG 3FG FT Official factors with the second seco	% Ist Half: 2-6 33.1% % Ist Half: 4-7 35.1% % Ist Half: 4-7 35.1% % Ist Half: 4-7 35.1% No Ist Half: 4-7 35.1% Ivey Slaughter Letticia Romero Brittany Brown Immani Winght Arna Deplacin Chatrica White Team Totals % Ist Half: 13-32 40.5% % Ist Half: 13-32 40.5% % Ist Half: 13-13 65.1% % Ist Half: 13-13 65.1% % Ist Half: 9-13 65.1% M Is	f f g g g g	# half: 3 half: 10  -2, 10-1  Total   FG-FGA   8-17  3-5  3-5  4-9  25-58  # half: 12 half: 12 half: 6 half: 16 half: 10 half: 16 half: 9 # 5/5 Flore	I-7 42.9 I-13 76.9 I-13 76.9 I-14 2-3 I-14 2-3 I-15 2-3 I-16 2-3 I-17 2-3 I-17 2-3 I-18	FT-FTA  3-9  5-6  2-2  4-6  1-3  0-0  10-10  25-36  2%  Gar  None.	Reb Off 0 3 3 0 0 0 0 5 4 15	5-13 4-20 nouni Def 2 3 4 4 3 1 0 9 1 27 5-58 5-14	38 70 ds Tot 2 6 7 4 3 1 0 14 5 42 43 35	PF 2 4 4 1 4 3 3 2 23 23 1% 7% 4%	19 11 9 13 9 0 0 19	2 0 1 6 0 1 0 0	2 3 2 4 5 0 1 1	1 1 0 1 0 1 1 1	Stl 0 0 2 2 0 0 0 6	Min 29 20 24 35 35 20 9 28 200 Deadbir
#5, #5, #5, #5, 20, 23, 10, 12, 32, 11, 25, 50, FG, 3FG, FT, Official Fectors Attention	% 1st Marit - 2-6 33.3% Visit Hair - 2-7 37.1% Visit Hair - 2-7 37.1	f f g g g g	half: 3   half: 10	-7 42.9 -13 76.9 ACC 3-Ptr FG-FGA 0-0 0-1 1-2 1-4 2-3 0-1 0-0 1-3 5-14 2-26 46.2 -3 0.0 -23 69.6 ida State-	FT-FTA 3-9 5-6 2-2 4-6 1-3 0-0 10-10  25-36 Gar None.	Reb Off 0 3 3 0 0 0 0 5 4 15	5-13 4-20 nouni Def 2 3 4 4 3 1 0 9 1 27 5-58 5-14 5-36	38, 70. ds Tot 2 6 7 4 3 1 0 14 5 42 43 35 69	PF 2 4 4 1 4 3 3 2 23 1.1% 1.7% 1.4%	19 11 9 13 9 0 0 19	2 0 1 6 0 1 0 0	2 3 2 4 5 0 1 1	1 1 1 0 1 1 0 1 1 1	Stl 0 0 2 2 0 0 0 6 E R	Min 29 20 24 35 35 20 9 28 200 Deadba
3FG FT #5, #220 223 10 112 332 111 225 550 FG 3FG FT Official Fector Mattern #16, #16, #16, #16, #16, #16, #16, #16,	% Ist Half: 2-6 33.1% % Ist Half: 4-7 35.1% % Ist Half: 4-7 35.1% % Ist Half: 4-7 35.1% No Ist Half: 4-7 35.1% Ivey Slaughter Letticia Romero Brittany Brown Immani Winght Arna Deplacin Chatrica White Team Totals % Ist Half: 13-32 40.5% % Ist Half: 13-32 40.5% % Ist Half: 13-13 65.1% % Ist Half: 13-13 65.1% % Ist Half: 9-13 65.1% M Is	f f g g g g	# half: 3 half: 10  -2, 10-1  Total   FG-FGA   8-17  3-5  3-5  4-9  25-58  # half: 12 half: 12 half: 6 half: 16 half: 10 half: 16 half: 9 # 5/5 Flore	FG-FGA 0-0 0-1 1-2 1-4 2-3 0-1 1-3 5-14 2-26 46.2 3-9tr 5-14 2-3 0.0 1-3 1-3 1-4 2-26 1-3 1-3 1-3 1-3 1-3 1-3 1-3 1-3 1-3 1-3	FT-FTA  3-9  5-6  2-2  4-6  1-3  0-0  10-10  25-36  2%  Gar  None.	Reb Off 0 3 3 0 0 0 0 5 4 15	5-13 4-20 nouni Def 2 3 4 4 3 1 0 9 1 27 5-58 5-14	38, 70. ds Tot 2 6 7 4 3 1 0 14 5 42 43 35 69	PF 2 4 4 1 4 3 3 2 23 23 1% 7% 4%	19 11 9 13 9 0 0 19	2 0 1 6 0 1 0 0	2 3 2 4 5 0 1 1	1 1 1 0 1 1 0 1 1 1	Sti 0 0 2 2 0 0 0 6 E R	Min 29 20 24 355 35 20 9 28 200 Deadba

Official Basketball Box Virginia vs #16/17 Mia 02/09/17 7:02 p.m. at	mi							ics						
Virginia 52 • 15-9, 4-7	ACC													
-		Total	3-Ptr		Rel	boun	ds							
## Player		FG-FGA	FG-FGA	FT-FTA	Off	Def	Tot	PF	TP	Α	то	Blk	Stl	Min
21 Lauren Moses	f	6-17	0-0	0-2	3	7	10	3	12	1	4	3	2	28
04 Dominique Toussaint	g	2-5	0-2	1-2	0	5	5	4	5	1	4	1	1	24
12 Breyana Mason	9	5-15	1-5	0-0	0	0	0	2	11	7	2	0	1	39
13 Jocelyn Willoughby	9	3-7	0-0	1-3	3	4	7	5	7	1	4	0	2	29
23 Aliyah Huland El	9	0-6	0-2	0-0	0	2	2	2	0	0	1	0	0	24
10 J'Kyra Brown		5-12	4-9	1-2	2	2	4	4	15	1	3	0	2	29
14 Lisa Jablonowski		0-1	0-0	0-0	1	0	1	0	0	0	0	0	0	10
30 Felicia Aiyeotan		1-1	0-0	0-0	0	0	0	0	2	0	4	0	0	7
32 Mone Jones		0-0	0-0	0-0	0	1	1	1	0	1	0	0	0	10
Team					6	3	9				1			
Totals		22-64	5-18	3-9	15	24	39	21	52	12	23	4	8	200
FG % 1st Half: 8-25 32.09 3FG % 1st Half: 2-6 33.39 FT % 1st Half: 0-0 0.09	6 2n 6 2n	d half: 3	I-39 35.9 -12 25.0 I-9 33.3	9% Gar	ne: I		27	1.4% 1.8% 1.3%						Deadball bebounds 5,1
#16/17 Miami 63 • 18	-6, 7													
		Total	3-Ptr			boun								
## Player			FG-FGA			Def			TP		TO			Min
oo Keyanna Harris	f	3-7	0-2	2-2	2	3	5	0	8	1	3	0	5	22
20 Keyona Hayes	f	7-11	0-0	0-0	5	8	13	4	14	2	4	0	3	31
30 Erykah Davenport	c	3-5	0-0	0-1	0	1	1	2	6	0	3	2	1	25
03 Jessica Thomas	9	5-13	1-6	4-8	0	5	5	0	15	3	3	0	1	38
23 Adrienne Motley	q	6-12	2-5	1-5	2	4	6	5	15	1	3	1	2	32
01 Laura Cornelius		0-5	0-2	0-2	0	2	2	0	0	2	2	0	2	22
04 Shaneese Bailey		1-2	0-0	3-4	0	1	1	0	5	0	0	0	0	9
12 Sarah Mortensen		0-0	0-0	0-0	0	0	0	0	0	0	0	0	0	3
21 Emese Hof		0-1	0-0	0-0	0	1	1	1	0	0	0	0	2	9
25 Khaila Prather		0-2	0-0	0-0	1	1	2	1	0	0	0	1	0	9
Team Totals		25-58	3-15	10-22	3 13	28	41	13	63	9	21	4	16	200
FG % 1st Half: 12-29 41.49 3FG % 1st Half: 1-7 14.39 FT % 1st Half: 1-3 33.39 Officials: Billy Smith, Bruce Mor	6 2n 6 2n	d half: 13 d half: 2 d half: 9	1-29 44.8 1-8 25.0 -19 47.4	3% Gar 3% Gar	ne: I	25-58 3-15	3 43 20	1.1%	95	,				Deadball Debounds 7
Technical fouls: Virginia-None. Attendance: 1008	#16/1	7 Miami-N	lone.											
Score by periods		2nd 3rd		Total				In	0		2nd		ist	
Virginia	12	6 13		52		Point VA	ts	Paint 24	T/		hanc	e Bri	eak	Bench 17
#16/17 Miami	21	5 15	22	63		UM		34	2		10		2	5
Last FG - VA 4th-00:32, UM 4th-02 Largest lead - VA None, UM by 15 vA led for 00:00. UM led for 39:46.	th-03:		or 00:11.						core ti ead ch					

Largest lead - UM by 24 4th-02:02, 1 UM led for 36:29. WF led for 01:44.	WF by Game	3 2nd-01: was tied f	31. or 01:47.				L	ead ch	ange	d - 2	times.		
Official Basketball Box 9	cor	e Gai	ne Tota	ıls Fi	nal:	Statist	ics				_	_	
Clemson vs #16/17 Mia													
02/12/17 2:02 p.m. at \	Wat	sco Cen	iter (Co	ral Gab	iles,	Fla.)							
Clemson 57 • 14-12, 3-	10 4	cc											
		Total	3-Ptr		Ret	ounds							
* Player		FG-FGA	FG-FGA	FT-FTA	Off	Def Tot	PF	TP	Α	то	Blk	Stl	Min
4 Ivy Atkism	f	1-1	0-0	1-2	1	1 2	2	3	0	1	0	0	20
o Nelly Perry	g	2-10	0-3	4-6	2	3 5	2	8	1	5	0	1	30
3 Victoria Cardaci	9	2-8	2-8	0-0	0	0 0		6	0	0	0	1	27
Danielle Edwards	9	3-12	0-3	4-5	0	1 1		10	5	6	1	1	36
Aliyah Collier	9	7-10	0-0	3-4	4	6 10		17	1	3	1	0	31
Siana Fields		1-3	1-3	0-0	0	0 0		3	2	1	0	0	26
Sirah Diarra		1-1	0-0	0-0	1	0 1	0	2	0	0	0	0	5
Kobi Thornton		3-6	0-0	2-4	4	1 5	4	8	1	0	3	1	25
Team					2	4 6		_		2		_	
Totals		20-51	3-17	14-21	14	16 30	20	57	10	18	5	4	200
G % 1st Half: 10-23 43.5%	2nc	half: 10	-28 35.7	% Gan	ne: 2	0-51 3	9.2%						Deadball
G % 1st Half: 2-7 28.6%	2nc	half: 1	10 10.0	1% Gan	ne:	3-17 1	7.6%					R	ebounds 6
FT % 1st Half: 8-12 66.7%	2nc	half: 6	-9 66.7	% Gan	ne: 1	4-21 6	5.7%						ь
#16/17 Miami 81 • 19-	6 8	-5 ACC											
-10, 1,	0, 0	Total	3-Ptr		Rel	ounds							
# Plaver		FG-FGA	FG-FGA	FT-FTA	Off	Def Tot	PF	TP	Α	то	Blk	Stil	Min
Kevanna Harris	f	3-5	0-0	0-0	2	3 9	2	6	1	- 1	0	0	20
Kevona Haves	f	1-3	0-0	2-2	0	1 1	2	4	2	3	0	1	17
Erykah Davenport	f	4-7	0-0	2-2	1	4 5	1	10	1	1	1	5	23
Jessica Thomas	a	5-8	2-4	6-7	0	1 1	2	18	0	1	0	2	24
Adrienne Motlev	9	7-14	1-4	0-0	0	1 1	0	15	4	0	0	2	27
Laura Cornelius		4-9	3-6	3-4	1	3 4		14	3	1	0	1	25
4 Shaneese Bailey		1-5	0-1	1-1	2	0 2		3	1	1	0	0	17
Nigia Greene		1-2	0-1	0-0	1	1 2		2	2	0	0	0	11
Sarah Mortensen		0-0	0-0	0-0	0	1 1		0	0	0	0	0	9
Neydja Petithomme		0-1	0-0	0-0	0	0 0		0	0	0	0	0	1
Emese Hof		1-1	0-0	3-5	0	1 1		5	0	1	0	1	8
Zada Williams						0 0	0	0	0	0	0	0	3
		0-0	0-0	0-0	0								
Khaila Prather		1-1	0-0	0-0	1	0 1	1	2	0	1	0	0	12
Khaila Prather Serena-Lynn Geldof					1 2	0 1	1				0	0	12 3
Khaila Prather Serena-Lynn Geldof Team		1-1 0-2	0-0	0-0 2-2	1 2 3	0 1 1 3 0 3	1	2	0	0	Õ	Ō	3
Khaila Prather Serena-Lynn Geldof		1-1	0-0	0-0	1 2 3	0 1 1 3 0 3	1	2	0	0	Õ	Ō	
Khaila Prather Serena-Lynn Geldof Team Totals G % 1st Half: 18-31 58.1%	2nc	1-1 0-2	0-0 0-0 6-16	0-0 2-2 19-23	1 2 3 13	0 1 1 3 0 3 17 30 8-58 4	1 16 3.3%	2	0	0	Õ	12	200 Deadball
Khaila Prather Serena-Lynn Geldof Team Totals G % 1st Half: 18-31 58.1% G % 1st Half: 3-6 50.0%	2nc	1-1 0-2 28-58 half: 10 half: 3	0-0 0-0 6-16 -27 37.0	0-0 2-2 19-23	1 2 3 13	0 1 1 3 0 3 17 30 8-58 4 5-16 3	1 1 16 8.3% 7.5%	2	0	0	Õ	12	200 Deadball ebounds
Khaila Prather Serena-Lynn Geldof Team Totals  G % 1st Half: 18-31 58.1% G % 1st Half: 3-6 50.0%	2nc	1-1 0-2 28-58 half: 10 half: 3	0-0 0-0 6-16 -27 37.0	0-0 2-2 19-23	1 2 3 13	0 1 1 3 0 3 17 30 8-58 4	1 1 16 8.3% 7.5%	2	0	0	Õ	12	200 Deadball
Khaila Prather Serena-Lynn Geldof Team Totals FG % 1st Half: 18-31 58.1% FG % 1st Half: 3-6 50.0% FT % 1st Half: 9-11 81.8%	2nd 2nd	1-1 0-2 28-58 half: 10 half: 3- half: 10	0-0 0-0 6-16 -27 37.0 -10 30.0 -12 83.3	0-0 2-2 19-23	1 2 3 13	0 1 1 3 0 3 17 30 8-58 4 5-16 3	1 1 16 8.3% 7.5%	2	0	0	Õ	12	200 Deadball ebounds
Khaila Prather     Serena-Lynn Geldof     Team     Totals     G% ist Half: 18-31	2nd 2nd er Rea	1-1 0-2 28-58 half: 10 half: 3- half: 10	0-0 0-0 6-16 -27 37.0 -10 30.0 -12 83.3	0-0 2-2 19-23	1 2 3 13	0 1 1 3 0 3 17 30 8-58 4 5-16 3	1 1 16 8.3% 7.5%	2	0	0	Õ	12	200 Deadball ebounds
S Khaila Prather 1 Serena-Lynn Geldof Team Totals F6 % 1st Half: 18-31 58.1% F6 % 1st Half: 3-6 50.0% F7 % 1st Half: 9-11 81.8% F7 % 1st Half: 9-11 81.8%	2nd 2nd er Rea	1-1 0-2 28-58 half: 10 half: 3- half: 10	0-0 0-0 6-16 -27 37.0 -10 30.0 -12 83.3	0-0 2-2 19-23	1 2 3 13	0 1 1 3 0 3 17 30 8-58 4 5-16 3	1 1 16 8.3% 7.5%	2	0	0	Õ	12	200 Deadball ebounds
s Khalia Prather  1 Serena-Lynn Geldof Team Totals FG % 1st Half: 18-31 58.1% FG % 1st Half: 3-6 50.0% FT % 1st Half: 9-11 81.8% fficials: Dennis DeMayo, Jennifichthical fouls: Clemson-None. tendance: 2312	2nd 2nd er Rea #16/1	1-1 0-2 28-58 half: 10 half: 3- half: 10 rac, Luis ( 17 Miami-	0-0 0-0 6-16 -27 37.0 -10 30.0 -12 83.3 Sonzalez None.	0-0 2-2 19-23 1% Gan 1% Gan	1 2 3 13	0 1 1 3 0 3 17 30 8-58 4 5-16 3	1 1 16 8.3% 7.5% 2.6%	2 2 81	14	10	1	12 R	200 Deadball ebounds
Skalia Prather Serena-Lynn Geldof Team Totals FG % 1st Helf: 18-21 58.1% FG % 1st Helf: 3-6 50.0% FT % 1st Helf: 3-6 50.0% Fff % 1st Helf: 3-6 10.0% Fffficials: Dennis DeMayo, Jennifi echnical fouls: Clemson-None. Istendance: 231.25 Score by periods	2nd 2nd er Re: #16/1	1-1 0-2 28-58 half: 10 half: 3- half: 10 rac, Luis ( 17 Miami-	0-0 0-0 6-16 -27 37.0 -10 30.0 -12 83.3 Sonzalez None.	0-0 2-2 19-23 1% Gan 1% Gan	1 2 3 13	0 1 3 0 3 17 30 8-58 4 5-16 3 9-23 8	1 1 16 8.3% 7.5% 2.6%	2 2 81	14	10 10	0	12	200 Deadball ebounds 5,1
25 Khaila Prather 5 Serena-Lynn Geldof Team Totals FG % 1st Haif: 18-31 58.1% 3/G % 1st Haif: 3-6 50.0% Ff % 1st Haif: 9-11 8.18% 7ff cists: Dennis DeMeys, Jennifi feethical folia: Germson-None. Attendance: 2312  Score by periods Cemson	2nd 2nd er Rea #16/1	1-1 0-2 28-58 half: 10 half: 3- half: 10 rac, Luis ( 17 Miami-	0-0 0-0 6-16 -27 37.0 -10 30.0 -12 83.3 Sonzalez None.	0-0 2-2 19-23 1% Gan 1% Gan	1 2 3 13	0 1 1 3 0 3 17 30 8-58 4 5-16 3 9-23 8	1 1 16 8.3% 7.5% 2.6%	81	0 0	1 0 10	0	12	200 Deadball ebounds 5,1

#16/17 Miami vs #13/ 02/19/17 1:00 PM at D			. (Came	eron In	door	Sta	ıdıu							
			•					•						
#16/17 Miami 70 • 19-	-7, 8	Total	3-Ptr		0-6	nund								
				FT-FTA										
** Player								PF	TP		TO			Min
oo Keyanna Harris	f	3-7 0-2	0-2	0-0 3-4	1	2	2	2	6	0	4	0	2	23
20 Keyona Hayes	f								3			2	0	
30 Erykah Davenport	f	1-1	0-0	4-6	0	2	0	3	6	0	1	0	1	18
03 Jessica Thomas	9	1-11					3	2	6				0	
23 Adrienne Motley	q	9-21	4-11	1-1	2	2	4	3	10	5	1	0	2	36 27
01 Laura Cornelius 04 Shaneese Bailey		0-2	0-0	2-2	1	2	3	1	20	0	0	0	2	8
os Nigia Greene		0-2	0-0	0-0	0	0	0	2	0	0	0	0	0	3
		2-2	2-2	0-0	0	0	0	0	6	0	0	0	0	2
12 Sarah Mortensen 21 Emese Hof		2-2	0-1	0-0	1	4	5	4	4	3	1	0	3	21
25 Khaila Prather		2-5	0-1	0-0	2	2	4	4	4	0	0	0	0	17
Team		2-3	0-0	0-0	2	2	4	4	-"	U	1	U	U	1/
Totals		23-67	7-28	17-22				26	70	17	12	2	11	200
FT % 1st Half: 6-7 85.7%	b 2nd		-15 73.3		ne: 1	7-22								
FT % 1st Half: 6-7 85.7% #13/14 Duke 83 • 24-4	b 2nd	half: 11	-15 73.3 3-Ptr	8% Gan	ne: 1	7-22 ound	77. Is .	0%	трІ	A	TO	Blk	R	ebound 6
FT % 1st Half: 6-7 85.7% #13/14 Duke 83 • 24-4	b 2nd	half: 11	-15 73.3 3-Ptr		ne: 1	7-22 ound	77. Is .	0% 3%	TP 12	A 0	TO 1	Blk 3		ebound
#13/14 Duke 83 • 24-4 ## Player  21 Kendall Cooper	4, 12	-3 ACC Total FG-FGA	-15 73.3 3-Ptr FG-FGA	% Gar	Reb	7-22 ound Def T	77. Is Fot	0% 3% PF					Sti	ebound 6
FT % 1st Half: 6-7 85.7% #13/14 Duke 83 • 24-4 *** Player 21 Kendall Cooper 22 Oderah Chidom	4, 12	Half: 11 FG-FGA 5-9	3-Ptr FG-FGA 0-0	FT-FTA	Reb Off	7-22 ound Def 1	77.	0% 3% PF 3	12	0	1	3	Sti 0	Min 23
FT % 1st Half: 6-7 85.7% #13/14 Duke 83 • 24-4  ## Player 22 Kendall Cooper 22 Oderah Chidom 04 Lexie Brown	4, 12	rhalf: 11 2-3 ACC Total FG-FGA 5-9 1-5	3-Ptr FG-FGA 0-0 0-1	FT-FTA 2-4 2-4	Reb Off	7-22 ound Def 1 3 5	77. Is Fot	0% 3% PF 3 4	12 4	0	1	3	Sti 0	Min 23 28
#13/14 Duke 83 • 24-4 #13/14 Duke 83 • 24-4 ##13/14 Duke 83 • 24-4 ### Player 21 Kendall Cooper 22 Oderah Chidom 24 Lexie Brown 15 Kyra Lambert	f f	Total FG-FGA 5-9 1-5 8-10	3-Ptr FG-FGA 0-0 0-1 4-4	FT-FTA 2-4 2-4 8-8	Reb Off 1 0 0	7-22 sound Def 1 3 5 2	77. Is Fot 4 5	0% 3% PF 3 4 3	12 4 28	0 4 2	1 4 4	3 1 0	Stl 0 0 2	Min 23 28 39
#13/14 Duke 83 • 24-4 #13/14 Duke 83 • 24-4 ## Player 21 Kendall Cooper 20 Oderah Chidom 24 Lexie Brown 25 Kyra Lambert 26 Rebecca Greenwell	f f g	FG-FGA 5-9 1-5 8-10 1-8	3-Ptr FG-FGA 0-0 0-1 4-4 0-1	FT-FTA 2-4 2-4 8-8 3-4	Reb Off 1 0 0	7-22 sound Def 1 3 5 2	77. Is Fot 4 5 2	0% 3% PF 3 4 3 0	12 4 28 5	0 4 2 3	1 4 4 2	3 1 0 0	Stl 0 0 2 1	Min 23 28 39 25
#13/14 Duke 83 • 24-4	f f g	FG-FGA 5-9 1-5 8-10 1-8 7-10	3-Ptr FG-FGA 0-0 0-1 4-4 0-1 1-2	FT-FTA 2-4 2-4 8-8 3-4 7-7	Reb Off 1 0 0 2 3	7-22 sound Def 1 3 5 2 3	77. Is Tot 4 5 2 5	0% 3% PF 3 4 3 0 3	12 4 28 5 22	0 4 2 3 4	1 4 4 2 5	3 1 0 0	Stl 0 0 2 1 0 3 0	Min 23 28 39 25 36 20 6
#13/14 Duke 83 • 24-4 ##13/14 Duke 83 • 24-4 ## Player 21 Kendall Cooper 20 Oderah Chidom ol Lexie Brown 15 Kyra Lambert 22 Rebecca Greenwell 05 Leaonna Odom 13 Crystal Primm	f f g	FG-FGA 5-9 1-5 8-10 1-8 7-10 4-6	3-Ptr FG-FGA 0-0 0-1 4-4 0-1 1-2 0-0	FT-FTA 2-4 2-4 8-8 3-4 7-7 3-3	Reb Off 1 0 0 2 3 2 0	7-22 sound Def 1 3 5 2 3 10	77. Is Fot 4 5 2 5 13 3 1	0% 3% PF 3 4 3 0 3 4 1	12 4 28 5 22 11 0	0 4 2 3 4 1 1	1 4 4 2 5 3 0	3 1 0 0 1 0 0 0	Stl 0 0 2 1 0 3	Min 23 28 39 25 36 20
#13/14 Duke 83 • 24 #13/14 Duke 85 • 24	f f g	FG-FGA 5-9 1-5 8-10 1-8 7-10 4-6 0-0	3-Ptr FG-FGA 0-0 0-1 4-4 0-1 1-2 0-0 0-0	FT-FTA 2-4 2-4 8-8 3-4 7-7 3-3 0-0	Reb Off 1 0 0 2 3 2 0 0	7-22 sound Def 1 3 5 2 3 10 :	77. Is Fot 4 5 2 5 13 3 1 0 2	PF 3 4 3 0 3 4 1	12 4 28 5 22 11 0	0 4 2 3 4 1	1 4 4 2 5 3 0 0	3 1 0 0 1 0 0	Stl 0 0 2 1 0 3 0	Min 23 28 39 25 36 20 6
FT % 1st Half: 6-7 85.7% #13/14 Duke 83 • 24-4 #19 Player 22 Mendall Cooper 22 Oderah Chidom 24 Lexie Brown 25 Kyra Lambert 26 Rebecca Greenwell 26 Leaonna Odom 27 Cystal Primm 27 Faith Suggs 28 Erin Mathias 28 Team	f f g	FG-FGA 5-9 1-5 8-10 1-8 7-10 4-6 0-0 0-2	3-Ptr FG-FGA 0-0 0-1 4-4 0-1 1-2 0-0 0-0 0-0	FT-FTA 2-4 2-4 8-8 3-4 7-7 3-3 0-0 0-0 1-2	Reb Off 1 0 0 2 3 2 0 0	7-22 Bound Def 1 3 5 2 3 10 1 1 0 1 4	77. Is Fot 4 5 2 5 13 3 1 0 2 4	PF 3 4 3 0 3 4 1 0 3	12 4 28 5 22 11 0 0	0 4 2 3 4 1 1 0	1 4 4 2 5 3 0 0 1	3 1 0 0 1 0 0 0	Stil 0 0 2 1 0 3 0 0 1	Min 23 28 39 25 36 20 6 3
FT % 1st half: 6-7 85.7% #13/14 Duke 83 • 24 #13/14 Duke 83 • 24 #13/14 Duke 83 • 24 #13/14 Event Province #13/14 Duke 83 • 24 #13/14 Event Province #13/14 Duke 83 • 24 #13/14 Duke 84 - 24 #13/14 Duke	f f g	FG-FGA 5-9 1-5 8-10 1-8 7-10 4-6 0-0 0-0	3-Ptr FG-FGA 0-0 0-1 4-4 0-1 1-2 0-0 0-0 0-0	FT-FTA 2-4 2-4 8-8 3-4 7-7 3-3 0-0 0-0	Reb Off 1 0 0 2 3 2 0 0	7-22 Bound Def 1 3 5 2 3 10 1 1 0 1 4	77. Is Fot 4 5 2 5 13 3 1 0 2 4	0% 3% PF 3 4 3 0 3 4 1	12 4 28 5 22 11 0 0	0 4 2 3 4 1 1	1 4 4 2 5 3 0 0 1	3 1 0 0 1 0 0 0	Sti 0 0 2 1 0 3 0 0	Min 23 28 39 25 36 20 6
FF % Let half: 6-7 85.7% #13/14 Duke 83 • 24 ## Player 21 Kendall Cooper 22 Oderah Chidom 34 Lexie Brown 34 Lexie Brown 35 Kyra Lambert 23 Rebecca Greenwell 36 Crystal Primm 36 Cartin Station 36 Crystal Primm 37 Crystal Primm 48 Faith Sugs 55 Earn Totals 56 % 18 Half: 13-36 500 57 % 18 Half: 5-36 500	f q q q	FG-FGA 5-9 1-5 8-10 1-8 7-10 4-6 0-0 0-2 26-50	3-Ptr FG-FGA 0-0 0-1 4-4 0-1 1-2 0-0 0-0 0-0 5-8	FT-FTA 2-4 2-4 8-8 3-4 7-7 3-3 0-0 1-2 26-32 2% Gar	Reb Off 1 0 0 2 3 2 0 0 1 0 9	7-22 sound Def 1 3 5 2 3 10 1 1 1 0 1 4 30 3 6-50 6-50 5-8	77. Is Fot 4 5 2 5 13 3 1 0 2 4 39 52. 62.	PF 3 4 3 0 3 4 1 0 3 3 21 0% 5%	12 4 28 5 22 11 0 0	0 4 2 3 4 1 1 0	1 4 4 2 5 3 0 0 1	3 1 0 0 1 0 0 0	Sti 0 0 2 1 0 3 0 0 1 7	Min 23 28 39 25 36 20 6 3 20 200 200 200 200 200 200 200 200 20
## 13/14 Duke 83 • 24 ## Player  21 Kendall Cooper  22 Kendall Cooper  23 Kendall Cooper  24 Kendall Cooper  25 Kyra Lambert  26 Kyra Lambert  26 Kyra Lambert  27 Kyra Lambert  26 Kyra Lambert  27 Kyra Lambert  28 Lambert  29 Lambert  20 Kyra Lambert  29 Lambert  20 Kyra Lamb	f f q q q P P P P P P P P P P P P P P P	Total FG-FGA 5-9 1-5 8-10 1-8 7-10 0-2 26-50 thalf: 13 thalf: 23 tair, Ange	3-Ptr FG-FGA 0-0 0-1 1-2 0-0 0-0 0-0 5-8 -24 54.2 -3 66.7 -29 79.3	FT-FTA 2-4 2-4 8-8 3-4 7-7 3-3 0-0 0-0 1-2 26-32 26-32 36-36 Garden	Reb Off 1 0 0 2 3 2 0 0 1 0 9	7-22 sound Def 1 3 5 2 3 10 1 1 1 0 1 4 30 3 6-50 6-50 5-8	77. Is Fot 4 5 2 5 13 3 1 0 2 4 39 52. 62.	PF 3 4 3 0 3 4 1 0 3 3 21 0% 5%	12 4 28 5 22 11 0 0	0 4 2 3 4 1 1 0	1 4 4 2 5 3 0 0 1	3 1 0 0 1 0 0 0	Sti 0 0 2 1 0 3 0 0 1 7	Min 23 28 39 25 36 20 6 3 20 200 Deadball
## 13/14 Duke 83 • 24 ## Player 21 Kendall Cooper 22 Kendall Cooper 23 Kendall Cooper 24 Kendall Cooper 25 Kyra Lambert 26 Kyra Lambert 26 Kyra Lambert 27 Kyra Lambert 27 Kyra Lambert 28 Leanna Odorn 26 Kyra Lambert 27 Kyra Lambert 27 Kyra Lambert 27 Kyra Lambert 27 Kyra Lambert 28 Lambert 28 Lambert 29 Kyra Lambert 20 Kyra Lamber	f f g g g q Fount None.	# Half: 11  2-3 ACC  Total  FG-FGA  5-9  1-5  8-10  1-8  7-10  4-6  0-0  0-2  26-50  3 half: 23  ain, Ange #13/14 D  2nd 3rd  2nd 3rd	3-Ptr FG-FGA 0-0 0-1 4-4 0-1 1-2 0-0 0-0 0-0 0-0 5-8 -24 54.2 -3 66.2 -29 79.3 lica Suffre uke-None	FT-FTA 2-4 8-8 3-4 7-7 3-3 0-0 1-2 26-32 26-32 E6 Garen	Reb Off 1 0 0 2 3 2 0 0 1 0 9	7-22 sound Def 1 3 5 2 3 10 : 1 1 0 1 4 330 : 6-50 5-8 6-32	77. Is Fot 4 5 2 5 13 3 1 0 2 4 39 52. 62. 81.	0% 3% PF 3 4 3 0 3 4 1 0 3 3 21	12 4 28 5 22 11 0 0 1	0 4 2 3 4 1 1 0 1	1 4 4 2 5 3 0 0 1 1 21	3 1 0 0 1 0 0 0 0 1 6	Stil 0 0 2 1 0 3 0 0 1 7 R	Min 23 28 39 25 36 20 6 3 20 2000 coadbal 4
Ff % 1st Half: 6-7 85.7% #13/14 Duke 83 • 24 #13/14 Duke 83 • 24 #13/14 Duke 83 • 24 #13/14 Classes	f f g g g q Fount None.	# Half: 11 P-3 ACC Total FG-FGA 5-9 1-5 8-10 1-8 7-10 4-6 0-0 0-2 26-50 # Half: 23 # Half: 24 # Half: 24 # Half: 24 # Half: 25 # Hal	3-Ptr FG-FGA 0-0 0-1 4-4 0-1 1-2 0-0 0-0 0-0 0-0 5-8 -24 54.2 -3 66.3 -27 79.3 lica Suffrauke-None	FT-FTA  2-4  2-4  8-8  3-4  7-7  3-3  0-0  1-2  26-32  26-32  6 Garden  6.	Reb Off 1 0 0 2 3 2 0 0 1 0 9	7-22 sound Def 1 3 5 2 3 10 1 1 1 0 1 4 30 3 6-50 6-50 5-8	77. Is Fot 4 5 2 5 13 3 1 0 2 4 39 52. 62. 81.	0% 3% 8 9 1 1 0 3 4 1 0 3 21 21	12 4 28 5 22 11 0 0 1	0 4 2 3 4 1 1 0 1	1 4 4 2 5 3 0 0 1 1 21	3 1 0 0 1 0 0 0 0 1 6	Stil 0 0 2 1 0 3 0 0 1 7 R	Min 23 28 39 25 36 20 6 3 20 200 200 Deadball

17/17 Miami vs Virgi	nia T													
2/23/17 7:00 PM at 0			eum, Bl	lacksbu	ırg, \	∕a.								
#17/17 Miami 79 • 20	-7. 9	-6 ACC												
		Total	3-Ptr		Reb	oun	ds							
# Plaver		FG-FGA	FG-FGA	FT-FTA	Off I	Def	Tot	PF	TP	А	то	Blk	SH	Min
Kevanna Harris	*	2-4	0-0	1-2	5	1	6	2	5	0	0	1	0	17
3 Jessica Thomas	*	1-8	1-6	4-6	0	5	5	3	7	4	2	0	0	30
Keyona Haves		6-11	0-0	6-9	2	3	5	4	18	1	2	1	1	24
3 Adrienne Motlev	*	8-17	2-7	8-11	3	4	7	2	26	1	2	1	2	36
Erykah Davenport		2-4	0-0	1-2	1	4	5	1	5	1	3	0	1	13
Laura Cornelius		2-7	2-4	0-0	2	4	6	1	6	2	2	0	0	31
Shaneese Bailey		0-2	0-0	0-0	0	0	0	2	0	0	0	0	0	6
s Nigia Greene		0-0	0-0	0-0	1	1	2	1	0	0	1	0	0	5
Sarah Mortensen		0-5	0-3	0-0	1	3	4	1	0	1	0	1	0	10
Emese Hof		6-9	0-0	0-1	2	4	6	3	12	2	1	2	0	20
Khaila Prather		0-1	0-0	0-4	3	2	5	2	0	0	1	1	0	8
Team					1	5	6							
Totals		27-68	5-20	20-35	21	36	57	22	79	12	14	7	4	200
FT % 1st Half: 9-13 69.29	% 2nd	d half: 4- d half: 11	-22 50.0	1% Gar	ne: 2 ne: 5 ne: 2	5-20	25.0	0%						eadball ebounds 10,1
FT % 1st Half: 9-13 69.29	% 2nd	d half: 4- d half: 11	-11 36.4 -22 50.0	1% Gar	ne: 5	5-20	25.0 57.:	0%						ebounds
FT % 1st Half: 9-13 69.29 /irginia Tech 69 • 16- # Player	% 2nd	half: 4- half: 11 -12 ACC Total FG-FGA	11 36.4 -22 50.0 3-Ptr FG-FGA	1% Gar 1% Gar FT-FTA	ne: 5 ne: 2 Reb	5-20 0-35 oun Def	25.0 57.: ds Tot	0% 1% PF	тр		то		Sti	ebounds 10,1 Min
FT % 1st Half: 9-13 69.2°  Firginia Tech 69 • 16-  # Player 2 Sidney Cook	12, 3	half: 4- half: 11 -12 ACC Total FG-FGA 1-1	11 36.4 -22 50.0 3-Ptr FG-FGA 1-1	FT-FTA	Reb	5-20 0-35 ioun Def	25.0 57.: ds Tot	0% 1% PF 3	3	1	1	0	Sti 0	Min 6
FT % 1st Half: 9-13 69.2°  Firginia Tech 69 • 16-  # Player 2 Sidney Cook	12, 3	half: 4- half: 11 -12 ACC Total FG-FGA 1-1 6-20	3-Ptr FG-FGA 1-1 3-12	6% Gar 0% Gar FT-FTA 0-0 2-2	Reb Off I	5-20 0-35 ioun Def 1 3	25.0 57.1 ds Tot 1	0% 1% PF 3 4	3 17	1	1	0	Sti 0	Min 6 35
FT % 1st Half: 9-13 69.26  Firginia Tech 69 • 16-  Player Sidney Cook S Vanessa Panousis Regan Magarity	12, 3	half: 4- half: 11 -12 ACC Total FG-FGA 1-1 6-20 3-6	3-Ptr FG-FGA 1-1 3-12 0-2	FT-FTA 0-0 2-2 2-3	Reb Off I	0-35 0-35 ioun Def 1 3 6	25.0 57.1 ds Tot 1 5	0% 1% PF 3 4 3	3 17 8	1 1 1	1 1 3	0	Sti 0 0	Min 6 35 26
FT % 1st Half: 9-13 69.26  Firginia Tech 69 • 16-  Player Sidney Cook Vanessa Panousis Regan Magarity Chanette Hicks	12, 3	half: 4- half: 11 -12 ACC Total FG-FGA 1-1 6-20 3-6 6-22	3-Ptr FG-FGA 1-1 3-12 0-2 0-3	FT-FTA 0-0 2-2 2-3 9-12	Reb Off I 0 2 4 2	5-20 0-35 noun Def 1 3 6	25.0 57 ds Tot 1 5 10 7	0% 1% PF 3 4 3 3	3 17 8 21	1 1 1 4	1 3 1	0 0 0 2	Stl 0 0 1 2	Min 6 35 26 37
FT % 1st Half: 9-13 69.24  Firginia Tech 69 • 16-  Player  Sidney Cook Vanessa Panousis Regan Magarity Chanette Hicks Samantha Hill	12, 3	Total FG-FGA 1-1 6-20 3-6 6-22 2-10	3-Ptr FG-FGA 1-1 3-12 0-2 0-3 1-4	FT-FTA 0-0 2-2 2-3 9-12 5-6	Reb Off I 0 2 4 2	0-35 0-35 00un Def 1 3 6 5 4	25.0 57.3 ds Tot 1 5 10 7	0% 1% PF 3 4 3 4	3 17 8 21 10	1 1 4 2	1 1 3 1	0 0 0 2	Sti 0 0 1 2 2 2	Min 6 35 26 37
FT % 1st Half: 9-13 69.26  Figinia Tech 69 • 16-  Player  Sidney Cook Vanessa Panousis Reqan Maqarity Chanette Hicks Samantha Hill Kendyl Brooks	12, 3	Total FG-FGA 1-1 6-20 3-6 6-22 2-10 2-7	3-Ptr FG-FGA 1-1 3-12 0-2 0-3 1-4 2-7	FT-FTA 0-0 2-2 2-3 9-12 5-6 0-0	Reb Off I 0 2 4 2 3	5-20 0-35 soun Def 1 3 6 5 4 3	25.0 57.1 ds Tot 1 5 10 7 7	0% 1% PF 3 4 3 3 4 3	3 17 8 21 10 6	1 1 1 4 2 0	1 1 3 1 1	0 0 0 2 0	Stl 0 0 1 2 2 1	Min 6 35 26 37 37
FT % 1st Half: 9-13 69.25  firginia Tech 69 • 16-  # Player 2 Sidney Cook 5 Vanessa Panousis A Regan Magarity 2 Chanette Hicks 5 Samantha Hill N Kendyl Brooks 4 Kaela Kinder	12, 3	half: 4- half: 11 -12 ACC Total FG-FGA 1-1 6-20 3-6 6-22 2-10 2-7 1-4	3-Ptr FG-FGA 1-1 3-12 0-2 0-3 1-4 2-7 0-0	FT-FTA 0-0 2-2 2-3 9-12 5-6 0-0 0-0	Reb Off I 0 2 4 2 3 1	0-35 0-35 00un Def 1 3 6 5 4 3	25.0 57.1 ds Tot 1 5 10 7 7 4	PF 3 4 3 3 4 3 0	3 17 8 21 10 6 2	1 1 4 2 0 0	1 1 3 1 1 1 0	0 0 0 2 0 0	Sti 0 0 1 2 2 1 1	Min 6 35 26 37 37 31
FT % 1st Half: 9-13 69.25  Firginia Tech 69 • 16-  Player  Sidney Cook  Vanessa Panousis  Regan Magarity  Chanette Hicks  Samantha Hill  Kendyl Brooks  Kaela Kinder  Tara Nahodil	12, 3	Half: 4-1   Half: 11   Half: 12	3-Ptr FG-FGA 1-1 3-12 0-2 0-3 1-4 2-7 0-0 0-0	FT-FTA 0-0 2-2 2-3 9-12 5-6 0-0 0-0	Reb Off I 0 2 4 2 3 1 0	5-20 0-35 noun Def 1 3 6 5 4 3 1 2	25.0 57.1 ds Tot 1 5 10 7 7 4 1	PF 3 4 3 3 4 3 0 3	3 17 8 21 10 6 2 2	1 1 4 2 0 0	1 1 3 1 1 1 0 0	0 0 0 2 0 0 0	Sti 0 0 1 2 2 1 1 0	Min 6 35 26 37 37 31 12
FT % 1st Half: 9-13 69.25  firginia Tech 69 • 16-  # Player 2 Sidney Cook 5 Vanessa Panousis a Regan Magarity 2 Chanette Hicks 5 Samantha Hill 5 Kendyl Brooks 4 Kaela Kinder 5 Tara Nahodil 5 Erinn Brooks	12, 3	half: 4- half: 11 -12 ACC Total FG-FGA 1-1 6-20 3-6 6-22 2-10 2-7 1-4	3-Ptr FG-FGA 1-1 3-12 0-2 0-3 1-4 2-7 0-0	FT-FTA 0-0 2-2 2-3 9-12 5-6 0-0 0-0	Reb Off I 0 2 4 2 3 1 0 0 2	5-20 0-35 noun Def 1 3 6 5 4 3 1 2 0	25.0 57.: ds Tot 1 5 10 7 7 4 1 1 2 2	PF 3 4 3 3 4 3 0	3 17 8 21 10 6 2	1 1 4 2 0 0	1 1 3 1 1 1 0 0	0 0 0 2 0 0	Sti 0 0 1 2 2 1 1	Min 6 35 26 37 37 31
FT % 1st half: 9-13 69,24  firginia Tech 69 • 16-  player  Player  Standard Magarity  Chanette Hicks  Samantha Hill  Kendyl Brooks  Kaela Kinder  Tara Nahodil  Erinn Brooks  Team	12, 3	1 half: 4-1 half: 11 -12 ACC Total FG-FGA 1-1 6-20 3-6 6-22 2-10 2-7 1-4 1-1 0-1	3-Ptr FG-FGA 1-1 3-12 0-2 0-3 1-4 2-7 0-0 0-0	FT-FTA 0-0 2-2 2-3 9-12 5-6 0-0 0-0 0-0	Reb Off I 0 2 4 2 3 1 0 0 2	5-20 0-35 noun Def 1 3 6 5 4 3 1 2 0	25.0 57.: ds Tot 1 5 10 7 7 4 1 2 2 3	PF 3 4 3 3 4 3 0 3 1	3 17 8 21 10 6 2 2 0	1 1 4 2 0 0 0	1 1 3 1 1 1 0 0 1	0 0 0 2 0 0 0	Sti 0 0 1 2 2 1 1 0 0 0	Min 6 35 26 37 37 31 12 4
FT % 1st Half: 9-13 69.25  firginia Tech 69 • 16-  # Player 2 Sidney Cook 5 Vanessa Panousis a Regan Magarity 2 Chanette Hicks 5 Samantha Hill 5 Kendyl Brooks 4 Kaela Kinder 5 Tara Nahodil 5 Erinn Brooks	12, 3	Half: 4-1   Half: 11   Half: 12	3-Ptr FG-FGA 1-1 3-12 0-2 0-3 1-4 2-7 0-0 0-0	FT-FTA 0-0 2-2 2-3 9-12 5-6 0-0 0-0	Reb Off I 0 2 4 2 3 1 0 0 2	5-20 0-35 noun Def 1 3 6 5 4 3 1 2 0	25.0 57.: ds Tot 1 5 10 7 7 4 1 2 2 3	PF 3 4 3 3 4 3 0 3	3 17 8 21 10 6 2 2	1 1 4 2 0 0	1 1 3 1 1 1 0 0	0 0 0 2 0 0 0	Sti 0 0 1 2 2 1 1 0	Min 6 35 26 37 37 31 12 4
FT % List helf: 9-13 69.2°  Iriginia Tech 69 • 16-  9 Player  2 Sidney Cook  3 Vanesso Panausis  Chanelte Hids  5 Samantha Hill  6 Kendyl Brooks  4 Kaela Kinder  5 Tara Nahodil  6 Erinn Brooks  Team  Totals  7 Wast Hill  7 Was	% 2nd	d half: 4-d half: 11  -12 ACC Total FG-FGA  1-1 6-20 3-6 6-22 2-10 2-7 1-4 1-1 0-1 22-72	3-Ptr FG-FGA 1-1 3-12 0-2 0-3 1-4 2-7 0-0 0-0 7-29	FT-FTA 0-0 2-2 2-3 9-12 5-6 0-0 0-0 0-0 18-23	Reb Off I 0 2 4 2 3 1 0 0 2 3 17	5-20 0-35 noun Def 1 3 6 5 4 3 1 2 0 0 25	25.1 57.: ds Tot 1 5 10 7 7 7 4 1 1 2 2 3 3 42 3	0% 1% PFF 3 4 3 3 4 3 0 3 1	3 17 8 21 10 6 2 2 0	1 1 4 2 0 0 0	1 1 3 1 1 1 0 0 1	0 0 0 2 0 0 0	Sti 0 0 1 2 2 1 1 0 0 0 7	Min 6 35 26 37 37 31 12 12 4
FT % 1st hair. 9-13 69.25  Virginia Tech 69 • 16-  Player  Player  Player  Player  Regan Magarity  Chanette Hicks  Samantha Hill  Kendyl Brooks  Kaela Kinder  Tan Nahodil  Erinn Brooks  Team  Team  Totals  R% sist hair. 10-32 31.38  R% sist hair. 4-13 30.86	12, 3  *  *  *  *  *  *  *  *  *  *  *  *  *	d half: 4-d half: 11 -12 ACC Total FG-FGA 1-1 6-20 3-6 6-22 2-10 2-7 1-4 1-1 0-1 22-72 d half: 12 d half: 12	3-Ptr FG-FGA 1-1 3-12 0-2 0-3 1-4 2-7 0-0 0-0 0-0 7-29	FT-FTA 0-0 2-2 2-3 9-12 5-6 0-0 0-0 0-0 18-23	Reb Off I 0 2 4 2 3 1 0 0 2 3 17	5-20 0-35 soun Def 1 3 6 5 4 3 1 2 0 0 0 25	25.1 57.: ds Tot 1 5 10 7 7 7 4 1 2 2 2 3 42 :	0% 1% PF 3 4 3 3 4 3 0 3 1	3 17 8 21 10 6 2 2 0	1 1 4 2 0 0 0	1 1 3 1 1 1 0 0 1	0 0 0 2 0 0 0	Sti 0 0 1 2 2 1 1 0 0 0 7	Min 6 35 26 37 37 31 12 12 4 200 Deadball ebounds
FT % 1st hair. 9-13 69.25  Virginia Tech 69 • 16-  Player  Player  Player  Player  Regan Magarity  Chanette Hicks  Samantha Hill  Kendyl Brooks  Kaela Kinder  Tan Nahodil  Erinn Brooks  Team  Team  Totals  R% sist hair. 10-32 31.38  R% sist hair. 4-13 30.86	12, 3  *  *  *  *  *  *  *  *  *  *  *  *  *	d half: 4-d half: 11  -12 ACC Total FG-FGA  1-1 6-20 3-6 6-22 2-10 2-7 1-4 1-1 0-1 22-72	3-Ptr FG-FGA 1-1 3-12 0-2 0-3 1-4 2-7 0-0 0-0 0-0 7-29	FT-FTA 0-0 2-2 2-3 9-12 5-6 0-0 0-0 0-0 18-23	Reb Off I 0 2 4 2 3 1 0 0 2 3 17	5-20 0-35 soun Def 1 3 6 5 4 3 1 2 0 0 0 25	25.1 57.: ds Tot 1 5 10 7 7 7 4 1 2 2 2 3 42 :	0% 1% PF 3 4 3 3 4 3 0 3 1	3 17 8 21 10 6 2 2 0	1 1 4 2 0 0 0	1 1 3 1 1 1 0 0 1	0 0 0 2 0 0 0	Sti 0 0 1 2 2 1 1 0 0 0 7	Min 6 35 26 37 37 31 12 12 4
Ff % Ist Half: 9-13 69.2' //irignian Tech 69 • 16-  p Player 2 Sidney Cook 5 Vanessa Panousis 1 Regan Magarity 2 Chanette Hicks 5 Samantha Hill 6 Kendyl Brooks 4 Kalela Kinder 7 Torals	* * * * * * * * * * * * * * * * * * *	d half: 4-d half: 11 -12 ACC Total FG-FGA 1-1 6-20 3-6 6-22 2-10 2-7 1-4 1-1 0-1 22-72 d half: 12 d half: 13 d half: 3-d half:	11 36.4 -22 50.0 3-Ptr FG-FGA 1-1 3-12 0-2 0-3 1-4 2-7 0-0 0-0 7-29 -40 30.0 16 18.8 -14 92.5 Humphrey	FT-FTA 0-0 2-2 2-3 9-12 5-6 0-0 0-0 18-23 9% Gar 9% Gar	Reb Off I 0 2 4 2 3 1 0 0 2 3 17	5-20 0-35 soun Def 1 3 6 5 4 3 1 2 0 0 0 25	25.1 57.: ds Tot 1 5 10 7 7 7 4 1 2 2 2 3 42 :	0% 1% PF 3 4 3 3 4 3 0 3 1	3 17 8 21 10 6 2 2 0	1 1 4 2 0 0 0	1 1 3 1 1 1 0 0 1	0 0 0 2 0 0 0	Sti 0 0 1 2 2 1 1 0 0 0 7	Min 6 35 26 37 37 31 12 12 4 200 Deadball ebounds
Ff % is tell; 9-13 69,22 ff ff wist helf; 9-13 69,22 ff ff friend and the ff	* * * * * * * * * * * * * * * * * * *	d half: 4-d half: 11 -12 ACC Total FG-FGA 1-1 6-20 3-6 6-22 2-10 2-7 1-4 1-1 0-1 22-72 d half: 12 d half: 13 d half: 3-d half:	11 36.4 -22 50.0 3-Ptr FG-FGA 1-1 3-12 0-2 0-3 1-4 2-7 0-0 0-0 7-29 -40 30.0 16 18.8 -14 92.5 Humphrey	FT-FTA 0-0 2-2 2-3 9-12 5-6 0-0 0-0 18-23 9% Gar 9% Gar	Reb Off I 0 2 4 2 3 1 0 0 2 3 17	5-20 0-35 soun Def 1 3 6 5 4 3 1 2 0 0 0 25	25.1 57.: ds Tot 1 5 10 7 7 7 4 1 2 2 2 3 42 :	0% 1% PF 3 4 3 3 4 3 0 3 1	3 17 8 21 10 6 2 2 0	1 1 4 2 0 0 0	1 1 3 1 1 1 0 0 1	0 0 0 2 0 0 0	Sti 0 0 1 2 2 1 1 0 0 0 7	Min 6 35 26 37 37 31 12 12 4 200 Deadball ebounds
Ff % is tell; 9-13 69,22 ff ff wist helf; 9-13 69,22 ff ff friend and the ff	* * * * * * * * * * * * * * * * * * *	d half: 4-d half: 11 -12 ACC Total FG-FGA 1-1 6-20 3-6 6-22 2-10 2-7 1-4 1-1 0-1 22-72 d half: 12 d half: 13 d half: 3-d half:	11 36.4 -22 50.0 3-Ptr FG-FGA 1-1 3-12 0-2 0-3 1-4 2-7 0-0 0-0 7-29 -40 30.0 16 18.8 -14 92.5 Humphrey	FT-FTA 0-0 2-2 2-3 9-12 5-6 0-0 0-0 18-23 9% Gar 9% Gar	Reb Off I 0 2 4 2 3 1 0 0 2 3 17	5-20 0-35 soun Def 1 3 6 5 4 3 1 2 0 0 0 25	25.1 57.: ds Tot 1 5 10 7 7 7 4 1 2 2 2 3 42 :	0% 1% PF 3 4 3 3 4 3 0 3 1	3 17 8 21 10 6 2 2 0	1 1 4 2 0 0 0	1 1 3 1 1 1 0 0 1	0 0 0 2 0 0 0	Sti 0 0 1 2 2 1 1 0 0 0 7	Min 6 35 26 37 37 31 12 12 4 200 Deadball ebounds
FT % 1st Half: 9-13 69.2' //irginia Tech 69 • 16-  # Player  # Player  # Player  # Player  # Player  # Player  # Reqan Magarity  # Chanette Hicks  # Samantha Hill  # Kendyl Brooks  # Kaela Kinder  # Kaela Kinder  # Tara Nahodil  # Errin Brooks  # Tara Nahodil  # Errin Brooks  # Tara Nahodil  # Frin Brooks  # Tara Nahodil  # Total  # Tot	* * * * * * * * * * * * * * * * * * *	d half: 4-d half: 11 -12 ACC Total FG-FGA 1-1 6-20 3-6 6-22 2-10 2-7 1-4 1-1 0-1 22-72 d half: 12 d half: 13 d half: 3-d half:	11 36.4 -22 50.0 3-Ptr FG-FGA 1-1 3-12 0-2 0-3 1-4 2-7 0-0 0-0 0-0 7-29 -40 30.0 16 18.8 -16 192.9 Humphreyech-None	FT-FTA 0-0 2-2 2-3 9-12 5-6 0-0 0-0 18-23 9% Gar 9% Gar	Reb Off I 0 2 4 2 3 1 0 0 2 2 3 1 7 ne: 2	5-20 0-35 noun Def 1 3 6 5 4 3 1 2 0 0 0 25 7-29 8-23	25.1. 57.::  ds Tot  1  5  10  7  7  4  1  2  2  3  42  : 30.4.  78.::	0% 1% PF 3 4 3 3 4 3 0 3 1 1 24 6% 1%	3 17 8 21 10 6 2 2 0	1 1 4 2 0 0 0 0	1 1 3 1 1 1 0 0 1 1 1 10	0 0 0 2 0 0 0 0 2 0	Stil 0 0 1 1 2 2 1 1 1 0 0 7 1 R	Min 6 35 26 37 31 12 12 4 200 Deadball 10
TT % 1st Neth 9-13 69.2 (firginia Tech 69 • 16-  **Player** 2 Sidney Cook** 5 Vanessa Panousis* 1 Reqan Macarity 2 Chanette Hicks 5 Samantha Hill 6 Kentryl Brooks 5 Samantha Hill 6 Samantha Hill 7 Sentryl Brooks 7 Samantha Hill 7 Sentryl Brooks 7 Samantha Hill 7	* * * * * * * * * * * * * * * * * * *	d half: 4-d half: 11  -12 ACC Total FG-FGA 1-1 6-20 3-6 6-22 2-10 2-7 1-4 1-1 0-1  22-72 d half: 12 d half: 3-d d half: 3-d d half: 3-d virginia T	11 36.4 -22 50.0 3-Ptr FG-FGA 1-1 3-12 0-2 0-3 1-4 2-7 0-0 0-0 0-0 7-29 -40 30.0 16 18.8 -16 192.9 Humphreyech-None	FT-FTA 0-0 2-2 2-3 9-12 5-6 0-0 0-0 0-0 18-23 0% Gar 9% Gar	Reb Off I 0 2 4 2 3 1 0 0 2 3 17 ne: 2	5-20 0-35 louin Def 1 3 6 5 4 3 1 2 0 0 25 2-72 7-29 8-23	25.1. 57.::  ds Tot  1  5  10  7  7  4  1  2  2  3  42  : 30.4.  78.::	0% 1% PFF 3 4 3 3 4 3 0 3 1 24 6% 1% 19 10 10 10 10 10 10 10 10 10 10 10 10 10	3 17 8 21 10 6 2 2 0	1 1 1 4 2 0 0 0 0	1 1 3 1 1 1 0 0 1 1 1 10	0 0 0 2 0 0 0 2 0 0 4	Stil 0 0 1 1 2 2 1 1 1 0 0 7 I R	Min 6 35 26 37 37 31 12 4 200 2000 deadball 1 bebounds 1
TT % 1st No. 9-12 60.2 (firginia Tech 69 • 16-  "Player 2 Sidney Cook 5 Vanessa Panousis 1 Regan Magarity 2 Ghanette Hidse 1 Regan Magarity 1	* * * * * * * * * * * * * * * * * * *	half: 4-d half: 11	3-Ptr FG-FGA 1-1 3-12 0-2 0-3 1-4 2-7 0-0 0-0 7-29 -40 30.0 16 18.8 1-14 92.9 Humphreyech-None	FT-FTA 0-0 2-2 2-3 9-12 5-6 0-0 0-0 0-0 18-23 9% Garay	Reb Off I 0 2 4 2 3 1 0 0 2 3 17 ne: 2	5-20 0-35 noun Def 1 3 6 5 4 3 1 2 0 0 0 25 7-29 8-23	25.1. 57.::  ds Tot  1  5  10  7  7  4  1  2  2  3  42  : 30.4.  78.::	0% 1% PF 3 4 3 3 4 3 0 3 1 1 24 6% 1%	3 17 8 21 10 6 2 2 0	1 1 1 4 2 0 0 0 0 0	1 1 3 1 1 1 0 0 1 1 1 10	0 0 0 2 0 0 0 0 2 0	Sti 0 0 1 2 2 1 1 1 0 0 7 1 R	Min 6 35 26 37 31 12 12 4 200 Deadball 10



Official Basketball Box S Georgia Tech vs #16/16 03/02/17 6:00 pm at th	6 Mia	ami				otat							
Georgia Tech 71 • 17-1				,,									
	-, -	Total	3-Ptr		Reb	ounc	is						
** Player		FG-FGA	FG-FGA	FT-FTA	Off	Def 1	Tot	PF T	el a	TO	Blk	Sti	Min
n Katarina Vuckovic	- 1	5-9	2-6	0-0	0	2	2	1 13	0	3	1	1	31
11 Elo Edeferioka	ſ	2-6	0-0	1-2	2	2	4	2 !		1	1	1	31
21 Zaire O'Neil	r	6-10	0-0	0-4	1	0	1	4 13	0	1	0	0	21
o Imani Tilford	a	3-11	0-0	5-6	1	2	3	5 1	1 5	5	1	1	35
33 Francesca Pan	9	2-10	1-6	0-0	1	0	1	3 !	2	2	0	0	28
1 Kaylan Pugh		8-12	0-0	5-9	2	3	5	3 2:	1	1	0	2	23
04 Anne Diouf		0-0	0-0	0-0	0	0	0	0 (		0	0	0	0+
s Chelsea Guimaraes		0-0	0-0	0-0	0	0	0	0 (	0 (0	0	0	0	2
24 Chanin Scott		1-2	0-0	0-0	2	3	5	1 2		1	1	0	20
ss Antonia Peresson		1-1	1-1	0-0	0	0	0	0 :	1	0	0	1	9
Team					6	1	7						
Totals		28-61	4-13	11-21	15	13	28 :	19 7:	10	14	4	6	200
		half: 10		5% Gan	ne: 1	1-21	52.4	196					6
#16/16 Miami 87 • 22-	./, 1	0-6 AC	С										
#16/16 Miami 87 • 22-	., 1	O-6 ACC	C 3-Ptr		Reb	ounc	is						
	., 1	Total		FT-FTA				PF TI	ol a	то	Blk	Sti	Min
Player	.7, 1	Total	3-Ptr	FT-FTA		Def 1		3 :		TO 1	Blk 1	Stl	
Player  Keyanna Harris	_	Total FG-FGA 1-1 8-11	3-Ptr FG-FGA	1-2 0-1	Off 0	0ef 1 3	Tot 1 3	3 1	0	1	1	1	18
Player  Keyanna Harris  Keyona Hayes  Erykah Davenport	ŕ	Total FG-FGA 1-1 8-11 3-5	3-Ptr FG-FGA 0-0 0-0 0-0	1-2 0-1 1-2	0 0 0 2	0ef 1 3 3	1 3 5	3 3 10 2	0 1	1 1 0	1 0 2	0 0	18 22 18
Player  Keyanna Harris  Keyona Hayes  Erykah Davenport  Jessica Thomas	r	Total FG-FGA 1-1 8-11 3-5 4-9	3-Ptr FG-FGA 0-0 0-0 0-0 1-2	1-2 0-1 1-2 0-0	0 0 0 2	1 3 3	1 3 5	3 10 2 2	0 1 0	1 1 0 2	1 0 2 0	1 0 0	18 22 18 28
Player  Keyanna Harris  Keyona Hayes  Frykah Davenport  Jessica Thomas  Adrienne Motley	f f	Total FG-FGA 1-1 8-11 3-5 4-9 6-9	3-Ptr FG-FGA 0-0 0-0 0-0 1-2 1-2	1-2 0-1 1-2 0-0 2-2	0 0 2 0	1 3 3 1	1 3 5 1	3 10 2 2 2 1	3 0 5 1 7 0 9 4 5 3	1 1 0 2 3	1 0 2 0 0	1 0 0 1	18 22 18 28 31
Player  O Keyanna Harris  Keyona Hayes  Erykah Davenport  S Adrienne Motley  Laura Cornelius	f f g	Total FG-FGA 1-1 8-11 3-5 4-9 6-9 2-5	3-Ptr FG-FGA 0-0 0-0 0-0 1-2 1-2 0-1	1-2 0-1 1-2 0-0 2-2 4-4	0 0 2 0 0	1 3 3 1 1	Tot 1 3 5 1 1	3 10 2 2 2 9 1 1! 2 1	3 0 5 1 7 0 9 4 5 3	1 1 0 2 3 5	1 0 2 0 0	1 0 0 1 1	18 22 18 28 31 30
Player  Keyanna Harris  Keyona Hayes  Frykah Davenport  Jessica Thomas  Adrienne Motley  Laura Cornellus  Shaneese Bailey	f f g	Total FG-FGA 1-1 8-11 3-5 4-9 6-9 2-5 3-4	3-Ptr FG-FGA 0-0 0-0 0-0 1-2 1-2 0-1 0-0	1-2 0-1 1-2 0-0 2-2 4-4 2-2	0 0 2 0 0 1	1 3 3 1 1 4 4	Tot 1 3 5 1 1 5	3 10 2 1 1 1 1 1 2 1 2 1 2 1 2 1 1 1 1 1	3 0 5 1 7 0 9 4 3 3 3 3	1 1 0 2 3 5	1 0 2 0 0 0	1 0 0 1 1 2 0	18 22 18 28 31 30 22
Player  Keyanna Harris  Keyona Hayes  Fykah Davenport  Jessica Thomas  Arienne Motley  Laura Cornellus  Shaneese Balley  Silgia Greene	f f g	Total FG-FGA 1-1 8-11 3-5 4-9 6-9 2-5 3-4 0-0	3-Ptr FG-FGA 0-0 0-0 0-0 1-2 1-2 0-1 0-0	1-2 0-1 1-2 0-0 2-2 4-4 2-2 0-0	0 0 0 2 0 0 1 1	1 3 3 1 1 4 4	Tot 1 3 5 1 1 5 0	3 10 2 1 1 1 1 2 1 1 2 1 1 1 1 1 1 1 1 1	8 0 5 1 7 0 9 4 5 3 3 3 3 2	1 1 0 2 3 5 1	1 0 2 0 0 0 0	1 0 0 1 1 2 0	18 22 18 28 31 30 22
Player  Keyanna Harris  Keyona Hayes  Erykah Davenport  Jessica Thomas  Arienne Motley  Laura Comelius  Shaneese Balley  Niglia Greene  Sarah Mortensen	f f g	Total FG-FGA 1-1 8-11 3-5 4-9 6-9 2-5 3-4 0-0 3-3	3-Ptr FG-FGA 0-0 0-0 0-0 1-2 1-2 0-1 0-0 0-0 1-1	1-2 0-1 1-2 0-0 2-2 4-4 2-2 0-0 0-0	0 0 0 2 0 0 1 1 1	1 3 3 1 1 4 4 0 0	Tot 1 3 5 1 1 5 5 0 1	3 10 2 2 1 1 1 1 2 1 2 1 0 0 0 0 0 0 0 0	8 0 5 1 7 0 9 4 5 3 8 3 8 2 0 0 7 0	1 1 0 2 3 5 1 0	1 0 2 0 0 0 0	1 0 0 1 1 2 0 0	18 22 18 28 31 30 22 1 8
Player Keyanna Harris Keyona Hayes Frykah Davenport Keyona Hayes Frykah Davenport Laura Sasica Thomas Adrienne Motley Laura Cornelius Shanease Balley Shigla Greene Granh Mortensen Lemese Hof	f f g	Total FG-FGA 1-1 8-11 3-5 4-9 6-9 2-5 3-4 0-0 3-3 7-11	3-Ptr FG-FGA 0-0 0-0 0-0 1-2 1-2 0-1 0-0 0-0 1-1 0-0	1-2 0-1 1-2 0-0 2-2 4-4 2-2 0-0 0-0	0 0 0 2 0 0 1 1 1 0	1 3 3 1 1 4 4 0 0	Tot 1 3 5 1 1 5 5 0 1 5	3 10 2 1 1 1 1 1 2 1 2 1 2 1 0 0 0 1 2 1 4	8 0 5 1 7 0 9 4 5 3 8 3 8 2 0 0 7 0	1 1 0 2 3 5 1 0	1 0 2 0 0 0 0 0 0	1 0 0 1 1 2 0 0 0	18 22 18 28 31 30 22 1 8
Player  Keyanna Harris Keyona Hayes Keyona Hayes Keyona Davenport Jessica Thomas Adrienne Motley Laura Cornelius Shaneses Bailey Kinjia Greene Sarah Mortensen Emese Hof Zada Williams	f f g	Total FG-FGA 1-1 8-11 3-5 4-9 6-9 2-5 3-4 0-0 3-3	3-Ptr FG-FGA 0-0 0-0 0-0 1-2 1-2 0-1 0-0 0-0 1-1	1-2 0-1 1-2 0-0 2-2 4-4 2-2 0-0 0-0	Off 0 0 2 0 0 1 1 1 0 1 2	1 3 3 1 1 4 4 0 0 0	Tot 1 3 5 1 1 5 5 0 1 5	3 10 2 2 1 1 1 1 2 1 2 1 0 0 0 0 0 0 0 0	8 0 5 1 7 0 9 4 5 3 8 3 8 2 0 0 7 0	1 1 0 2 3 5 1 0	1 0 2 0 0 0 0	1 0 0 1 1 2 0 0	18 22 18 28 31 30 22 1 8
Player  New York Name America  Keyanna Harris  Keyanna Hayes  Erykah Davenport  Jessica Thomas  Adrienne Mottey  Laura Comelius  Shaneese Bailey  Nigia Greene  Zarah Mortensen  Emess Hoft  Zada Williams  Team	f f g	Total FG-FGA 1-1 8-11 3-5 4-9 6-9 2-5 3-4 0-0 3-3 7-11 0-0	3-Ptr FG-FGA 0-0 0-0 0-0 1-2 1-2 0-1 0-0 0-0 1-1 0-0	1-2 0-1 1-2 0-0 2-2 4-4 2-2 0-0 0-0 0-0	Off 0 0 2 0 0 1 1 1 0 1 2 0	1 3 3 1 1 4 4 0 0 0 3 0	Tot 1 3 5 1 1 5 5 0 1 5 0 2	3 16 2 2 5 1 1! 2 8 0 0 0 0 1	8 0 5 1 7 0 9 4 5 3 8 3 8 2 0 0 0 0	1 1 0 2 3 5 1 0 1 2	1 0 2 0 0 0 0 0 0 0 0	1 0 0 1 1 2 0 0 0 0	18 22 18 28 31 30 22 1 8
00         Keyanna Harris           00         Keyona Hayes           00         Keyona Hayes           00         Erykah Davenport           01         Jessica Thomas           02         Adrienne Motley           03         Shaneese Bailey           05         Nigla Greene           12         Sarah Mortensen           02         Zada Williams           Team         Totals           70         18           70	f f g g g 2nd 2nd 2nd 2nd	Total FG-FGA 1-1 8-11 3-5 4-9 6-9 2-5 3-4 0-0 3-3 7-11 0-0 37-58 half: 17 i half: 15	3-Ptr FG-FGA 0-0 0-0 0-0 1-2 1-2 0-1 0-0 1-1 0-0 0-0 1-1 0-0 0-0	1-2 0-1 1-2 0-0 2-2 4-4 2-2 0-0 0-0 0-0 0-0 10-13	Off 0 0 2 0 0 1 1 1 0 1 2 0	Def 1 3 3 3 1 1 4 4 4 0 0 3 0 1 21 7-58	Tot 1 3 5 5 1 1 5 5 0 1 5 0 2 2 9 3 63.8	3 10 2 12 1 11 2 12 2 14 0 0 10 0 12 1 10 1 10 1 10 1 10 1 10 1	8 0 5 1 7 0 9 4 5 3 8 3 8 2 0 0 7 0	1 1 0 2 3 5 1 0	1 0 2 0 0 0 0 0 0	1 0 0 1 1 1 2 0 0 0 0 0 0	18 22 18 28 31 30 22 1 8 19 3
Player  Meyona Hayes  Keyona Hayes  Keyona Hayes  Frykah Davenport  Service And Davenport  Adrience Moties  Laura Cornelius  Meyona Concellus  Nances Bailey  Nigla Greene  Totals  To	f f f g g g 2ncc 2ncc 2ncc 2ncc 2ncc 2ncc 2nc	Total FG-FGA 1-1 8-11 3-5 4-9 6-9 2-5 3-4 0-0 3-3 7-11 0-0 37-58 i half: 17 i half: 5, Bruce M Neil. #16 forder managed Floridae of Florid	3-Ptr FG-FGA 0-0 0-0 0-0 1-2 0-1 0-0 0-0 1-1 0-0 0-0 1-1 0-0 0-0 3-6 -27 71.6 dorris v16 Miam	1-2 0-1 1-2 0-0 2-2 4-4 2-2 0-0 0-0 0-0 0-0 10-13 196 Gar 196 Gar i-None.	0 0 0 2 0 0 0 1 1 1 0 1 2 0 0 1 8 me: 3 me: 1	Def 1 3 3 3 1 1 4 4 4 0 0 0 3 0 1 21 7-58 3-6 0-13	Tot 1 3 5 1 1 1 5 5 0 1 1 5 5 0 2 2 2 9 3 63.8 50.0 76.5	3 16 2 2 1 1 1 2 1 2 1 2 1 2 1 1 1 2 1 1 1 2 1 1 1 1 1 1 1	8 0 6 1 7 0 9 4 6 3 8 3 8 2 0 0 0 0 0	1 1 0 2 3 5 1 0 1 2 0	1 0 2 0 0 0 0 0 0 0 0 0 0 6	1 0 0 1 1 2 0 0 0 0 0 0	18 22 18 28 31 30 22 1 8 19 3
Jesus Player  Meyona Hayes  Keyona Hayes  Keyona Hayes  Keyona Hayes  Keyona Hayes  Keyona Hayes  Jessica Thomas  Jessica Thom	f f f g g g 2nc	Total FG-FGA 1-1 8-11 3-5 4-9 6-9 2-5 3-4 0-0 3-3 7-11 0-0 37-58 d half: 17 d half: 5 , Bruce M Neil. #16 urnament eeed Floride 2nd 3rd 3rd 3rd 3rd 3rd 3rd 3rd 3rd 3rd 3r	3-Ptr FG-FGA 0-0 0-0 0-0 1-2 1-2 0-1 0-0 1-1 0-0 0-0 1-1 0-0 1-1 0-0 0-0	1-2 0-1 1-2 0-0 2-2 4-4 2-2 0-0 0-0 0-0 0-0 10-13	0 0 0 2 0 0 0 1 1 1 0 1 2 0 0 1 8 me: 3 me: 1	Def 1 3 3 3 1 1 4 4 4 0 0 0 3 0 1 21 7-58 3-6 0-13	Tot 1 3 5 1 1 5 5 0 1 5 5 0 2 2 2 9 1 63.8 50.6 76.9	3 14 2 2 2 1 1 1 2 4 2 4 0 0 0 1 2 1 4 1 1 1 1 1 1 1 1 1 1 1 1 1 1 1 1	8 0 1 1 1 1 1 1 1 1 1 1 1 1 1 1 1 1 1 1	1 1 0 2 3 5 1 0 1 2	1 0 2 0 0 0 0 0 0 0 0 0 0 6	1 0 0 1 1 2 0 0 0 0 0 0 0	18 22 18 28 31 30 22 1 8 19 3
Player  Meyona Hayes  Keyona Hayes  Keyona Hayes  Frykah Davenport  Service And Davenport  Adrience Moties  Laura Cornelius  Meyona Concellus  Nances Bailey  Nigla Greene  Totals  To	f f f g g g 2ncc 2ncc 2ncc 2ncc 2ncc 2ncc 2nc	Total FG-FGA 1-1 8-11 3-5 4-9 6-9 2-5 3-4 0-0 3-3 7-11 0-0 37-58 i half: 17 i half: 5, Bruce M Neil. #16 forder managed Floridae of Florid	3-Ptr FG-FGA 0-0 0-0 0-0 1-2 1-2 0-1 1-2 0-0 1-1 0-0 0-0 1-1 1-1 0-0 0-0 3-6 -27 63.0 -2 50.0 -7 71.4 lorris /16 Miam	1-2 0-1 1-2 0-0 2-2 4-4 2-2 0-0 0-0 0-0 0-0 10-13 196 Gar 196 Gar i-None.	0 0 0 2 0 0 0 1 1 1 0 1 1 2 0 1 1 8 nee: 3 nee: 1 1 5::00 p	Def 1 3 3 3 1 1 4 4 4 0 0 0 3 0 1 21 27 5 5 6 6 7 7 7 8 8 8 8 7 8 7 8 8 7 8 8 7 8 8 7 8 8 8 8 8 7 8	Tot 1 3 5 1 1 5 5 0 1 5 5 0 2 2 2 9 1 63.8 50.6 76.9	3 16 2 1 2 1 1 1 2 1 1 1 1 1 1 1 1 1 1 1	8 0 1 1 1 1 1 1 1 1 1 1 1 1 1 1 1 1 1 1	1 1 0 2 3 5 1 0 1 1 2 0	1 0 2 0 0 0 0 0 0 0 0 0 0 6	1 0 0 1 1 1 2 0 0 0 0 0 0 0 0	Deadba eboun 3,1

#16/16 Miami 56 • 23	-,-	Total	3-Ptr		Rel	oun	ds							
# Player		FG-FGA	FG-FGA	FT-FTA	Off	Def	Tot	PF	TP	Α	TO	Blk	Stl	Min
Kevanna Harris	f	2-5	0-1	0-0	2	1	3	0	4	2	1	1	1	18
o Kevona Haves	f	5-8	0-0	2-3	1	3	4	4	12	0	3	0	0	31
o Erykah Davenport	c	3-7	0-0	0-0	0	2	2	4	6	1	0	0	3	18
3 Jessica Thomas	g	2-9	0-4	0-0	0	7	7	1	4	3	1	0	1	32
Adrienne Motlev		6-11	0-2	0-0	2	1	3	1	12	1	3	0	0	36
Laura Cornelius		4-8	1-4	0-0	0	1	1	1	9	4	5	0	1	31
4 Shaneese Bailey		1-2	0-0	1-2	1	1	2	0	3	1	0	0	0	8
2 Sarah Mortensen		0-0	0-0	0-0	0	0	0	2	0	0	1	0	0	1
1 Emese Hof		2-5	0-0	2-2	1	5	6	1	6	0	0	1	0	25
Team					2	0	2							
Totals		25-55	1-11	5-7	9	21	30	14	56	12	14	2	6	200
FG % 1st Half: 1-5 20.09 FT % 1st Half: 4-5 80.09 F8/12 Florida State 54	2no	i half: 1 5-6, 13			ne:	5-7	71	.1% 4%					ĸ	ebounds 2
		Total	3-Ptr			oun								
# Player				FT-FTA					TP		TO			Min
Shakayla Thomas	f	6-14	0-0	1-2	1	2	3	2	13	1	2	1	2	33
3 Ivey Slaughter	f	2-5	0-0	0-2	4	5	9	4	4	1	4	0	0	23
Leticia Romero	g	5-11	3-5	1-2	2	4	6	2	14	5	5	0	0	36
2 Brittany Brown	9	3-12	1-4	0-0	3	6	9	1	7	4	2	0	3	36
2 Imani Wright	9	3-6	2-4	0-0	1	1	2	2	8	1	3	0	0	30
Maria Conde		0-0	0-0	0-0	0	0	0	2	0	0	0	0	0	14
4 Nicole Ekhomu		0-1	0-1	0-0	0	1	1	0	0	0	1	0	0	4
s Ama Degbeon		0-0	0-0	0-0	0	0	0	0	0	0	0	0	0	8
o Chatrice White		4-5	0-0	0-1	2	1	3	3	8	1	0	2	0	16
Team					0	1	1							
Totals		23-54	6-14	2-7	13	21	34	16	54	13	17	3	5	200
FG % 1st Half: 11-26 42.39 FG % 1st Half: 1-7 14.39 FT % 1st Half: 2-5 40.09	2no		-28 42.9 -7 71.4 -2 0.0	1% Gan	ne: 2 ne: 1		42	.6% !.9% !.6%					R	Deadball ebounds 2
fficials: Luis Gonzalez, Carla F echnical fouls: #16/16 Miami- ttendance: 3600 ame 10 (Quarterfinal 3) of the 7-seed Miami advances to fac	Vone. 2017	#8/12 Flo ACC Won	rida State	e-None.	at 2:	30 pr	n ET							
core by periods	1st			Total				In	Of		2nd	Fa		
16/16 Miami	18	15 15		56		Point	s	Paint 38	T/0		hance 15	Bre 4		Bench 18
8/12 Florida State	13	12 15	14	54		FLST		24	10		10	6		8
sst FG - UM 4th-04:20, FLST 4th- irgest lead - UM by 11 2nd-01:49 M led for 39:07. FLST led for 00:0	FLST	None. ne was tied	1 for 00:50								0 time d - 0 t			

Official Basketball Box Score -- Game Totals -- Final Statistics #16/16 Miami vs #8/12 Florida State

Official Basketball Box S #16/16 Miami vs #13/1 03/04/17 2:30 pm at th	1 D	uke				Stat	ist	ics						
#16/16 Miami 52 • 23-	8, 1	0-6 AC												
		Total	3-Ptr			ooun								
** Player		FG-FGA	FG-FGA	FT-FTA	Off	Def '	Tot	PF	TP	Α	TO	Blk	Stl	Min
oo Keyanna Harris	f	0-2	0-1	0-0	1	1	2	1	0	1	1	1	1	21
20 Keyona Hayes	f	7-11	0-1	3-6	2	7	9	3	17	0	3	0	1	34
30 Erykah Davenport	f	2-10	0-0	0-0	4	1	5	2	4	0	3	2	0	26
03 Jessica Thomas	9	4-11	0-4	1-2	0	2	2	2	9	3	0	0	2	37
23 Adrienne Motley	9	4-12	1-5	0-0	1	4	5	2	9	2	0	0	2	35
01 Laura Cornelius		2-8	1-6	1-2	1	0	1	2	6	3	2	0	2	26
04 Shaneese Bailey		0-0	0-0	0-0	0	0	0	2	0	0	2	0	0	3
12 Sarah Mortensen		0-0	0-0	0-0	0	0	0	0	0	0	0	0	0	2
21 Emese Hof		3-5	0-0	1-1	1	2	3	2	7	0	1	0	0	16
Team					2	2	4							
Totals		22-59	2-17	6-11	12	19	31	16	52	9	12	3	8	200
FG % 1st Half: 8-32 25.0% 3FG % 1st Half: 0-8 0.0% FT % 1st Half: 4-8 50.0% #13/11 Duke 57 • 27-4	2ni 2ni	i half: 2	1-9 22.2 1-3 66.2	2% Gar	ne: 2 ne: ne:	2-17	11							Deadball ebounds 3,1
		Total	3-Ptr		Ret	oune	ds							
** Player		FG-FGA	FG-FGA	FT-FTA	Off	Def :	Tot	PF	TP	А	то	Blk	Stl	Min
21 Kendall Cooper	f	2-7	0-0	0-0	2	3	5	2	4	2	1	2	0	16
22 Oderah Chidom	r	0-1	0-0	0-0	0	4	4	3	0	0	2	2	0	23
04 Lexie Brown	9	5-12	2-5	8-9	0	8	8	1	20	4	5	0	4	38
15 Kyra Lambert	9	2-5	1-3	1-2	0	3	3	3	6	3	2	0	1	27
23 Rehecca Greenwell	9	3-7	2-4	0-0	2	3	5	1	8	1	3	0	- 1	37
os Leaonna Odom	- 1	5-5	0-0	3-4	1	1	2	2	13	0	1	0	0	25
13 Crystal Primm		2-5	0-0	0-0	0	0	0	0	4	0	1	0	0	11
14 Faith Suggs		0-0	0-0	0-0	0	0	0	0	0	0	0	0	0	2
34 Lynee Belton		0-1	0-0	0-0	0	0	0	1	0	0	1	0	0	3
35 Frin Mathias		1-3	0-0	0-0	0	2	2	1	2	0	1	1	0	18
Team					2	0	2						_	
Totals		20-46	5-12	12-15	7	24	31	14	57	10	17	5	6	200
Officials: Bryan Brunette, Karen   Fechnical fouls: #16/16 Miami-N Attendance: 3600 Same 13 (Semifinal 2) of the 20.	2nd 2nd Preat lone.	d half: 4 d half: 10 o, Billy Si #13/11 D	nith ouke-None	1% Gar 1% Gar t.	ne: 2 ne: 1	5-12 2-15	41 80	7% 1.0%						Deadball ebounds 2,3
#3-seed Duke advances to face	#1-s	eed Notre	uame in	unampior	iship,	Sun :	at 1	p ET						
Score by periods	1st	2nd 3rd	1 4th	Total				In	Of	4	2nd	Fi	ıst	
#16/16 Miami	9	11 17		52		Point	s	Paint	T/4	0 0	hance	a Br	eak	Bench
	10	13 15	19	57		UM	E	30 18	14		9		2	13 19
Last FG - UM 4th-01:54, DUKE 4th-0 Largest lead - UM by 4 2nd-06:36, D		by 9 3rd-0	1:44.						core ti	ed - :			15.	

FGCU 60 • 26-9, 12-2	ASIIN													
. 000 00 - 20 3, 12 2		Total	3-Ptr		Reh	nunc	1s							
## Plaver		EC ECA	EC ECA	FT-FTA	Off	Dof 1	Tot	PF	TP		то	DIIL	CHI	Min
32 Rosemarie Julien	f	4-7	2-5	0-0	1	4	5	5	10	2	1	0	0	28
42 Tytionia Adderly	f	2-3	0-0	0-0	2	3	5	3	4	0	2	0	1	16
11 Frica Nelson		1-6	0-0	0-0	1	0	1	2	2	0	0	0	ô	18
13 Tordin Alexander	9	5-12	0-1	1-2	1	4	5	4	11	5	4	0	1	36
24 Taylor Gradinian	9	3-12	3-11	0-0	0	3	3	3	9	1	2	0	1	37
01 Jessica Cattani	q	7-4	1-7	0-0	0	0	0	2	5	2	0	0	2	17
20 Haley Laughter		3-6	3-6	0-0	0	0	0	0	9	1	0	1	0	20
21 Mikala McGhee		0-0	0-0	0-0	0	0	0	0	0	0	0	0	0	3
22 China Dow		4-14	0-5	2-4	1	3	4	2	10	3	2	0	1	25
Team		4-14	0.3	2.4	3	0	3	-	10	٥	1	J	-	23
Totals		24-64	9-34	3-6				21	60	14	12	1	6	200
	0% 2ni	half: 3	-16 43.8 -6 50.0		ne: 9		26.5 50.0						R	4,2
	4-8, 1	0-6 AC	C											
#10/10 miami 62 • 2	4-8, 1	O-6 AC	C 3-Ptr		Reb	ounc	is							
	4-8, 1	Total	3-Ptr	FT-FTA				PF	тр	А	то	Blk	Sti	Min
## Player	4-8, 1	Total	3-Ptr	FT-FTA 2-2				PF 1	TP 4	A 1	<u>то і</u>	Blk 2	Sti 2	
## Player 00 Keyanna Harris		Total FG-FGA	3-Ptr FG-FGA		Off	Def 1	Tot							29
Player Reyanna Harris Reyona Hayes	ŕ	Total FG-FGA 1-5	3-Ptr FG-FGA 0-3	2-2	Off 0	Def 1	Tot 3	1	4	1	3	2	2	29 34
Player Keyanna Harris Keyona Hayes Frykah Davenport	f	Total FG-FGA 1-5 7-11	3-Ptr FG-FGA 0-3 0-2	2-2 2-2	Off 0 3	Def 1 3 7	Tot 3 10	1 3	4 16	1	2	2	2	29 34 19
Player Reyanna Harris Keyanna Hayes Keyona Hayes Erykah Davenport Jessica Thomas	f f	Total FG-FGA 1-5 7-11 1-1	3-Ptr FG-FGA 0-3 0-2 0-0	2-2 2-2 2-2	Off 0 3 2	Def 1 3 7 6	3 10 8	1 3 2	4 16 4	1 0 0	2 2	2 1 0	2 0 2	29 34 19 37
Player  Keyanna Harris  Keyona Hayes  Erykah Davenport  Jessica Thomas  Adrienne Motley	f f f	Total FG-FGA 1-5 7-11 1-1 3-11	3-Ptr FG-FGA 0-3 0-2 0-0 0-2	2-2 2-2 2-2 3-4	Off 0 3 2 0	Def 1 3 7 6 2	3 10 8 2	1 3 2 0	4 16 4 9	1 0 0 2	3 2 2 3	2 1 0 0	2 0 2 0	29 34 19 37 23
Player O Keyanna Harris Keyona Hayes Erykah Davenport Sessica Thomas Adrienne Motley Laura Cornellus	f f f	Total FG-FGA 1-5 7-11 1-1 3-11 1-6	3-Ptr FG-FGA 0-3 0-2 0-0 0-2 0-2	2-2 2-2 2-2 3-4 2-2	Off 0 3 2 0	Def 1 3 7 6 2 2	Tot 3 10 8 2 2	1 3 2 0 5	4 16 4 9 4	1 0 0 2	3 2 2 3 1	2 1 0 0	2 0 2 0	29 34 19 37 23 28
00 Keyanna Harris 20 Keyona Hayes 30 Erykah Davenport 03 Jessica Thomas 3 Adrienne Motley 01 Laura Cornelius 04 Shaneese Bailey	f f f	Total FG-FGA 1-5 7-11 1-1 3-11 1-6 3-8	3-Ptr FG-FGA 0-3 0-2 0-0 0-2 0-2 1-5	2-2 2-2 2-2 3-4 2-2 0-0	Off 0 3 2 0 0	Def 1 3 7 6 2 2 6	Tot 3 10 8 2 2 7	1 3 2 0 5	4 16 4 9 4 7	1 0 0 2 1	3 2 2 3 1 4	2 1 0 0 0 0	2 0 2 0 0 0	29 34 19 37 23 28 8
Player  Keyanna Harris  Keyona Hayes  Frykah Davenport  Jessica Thomas  Adrienne Motley  Laura Cornelius  Shaneese Bailey	f f f	Total FG-FGA 1-5 7-11 1-1 3-11 1-6 3-8 1-2	3-Ptr FG-FGA 0-3 0-2 0-0 0-2 0-2 1-5 0-0	2-2 2-2 2-2 3-4 2-2 0-0 2-2	0 3 2 0 0 1	Def 1 3 7 6 2 2 6	Tot 3 10 8 2 2 7	1 3 2 0 5 1	4 16 4 9 4 7 4	1 0 0 2 1 2	3 2 2 3 1 4	2 1 0 0 0 0	2 0 2 0 0 2 0	29 34 19 37 23 28 8
Player  Keyanna Harris  Keyona Hayes  Fiykah Davenport  Jessica Thomas  Adrienne Motley  Laura Cornelius  Shaneese Bailey  Sarah Mortensen	f f f	Total FG-FGA 1-5 7-11 1-1 3-11 1-6 3-8 1-2 0-0	3-Ptr FG-FGA 0-3 0-2 0-0 0-2 0-2 1-5 0-0 0-0	2-2 2-2 2-2 3-4 2-2 0-0 2-2 0-0	0 3 2 0 0 1 0	Def 1 3 7 6 2 2 6 1	Tot 3 10 8 2 2 7 1	1 3 2 0 5 1 1	4 16 4 9 4 7 4 0	1 0 0 2 1 2 1 0	3 2 2 3 1 4 1	2 1 0 0 0 0 0	2 0 2 0 0 2 0 0	29 34 19 37 23 28 8
Player  Keyanna Harris  Keyona Hayes  Fixed Davenport  Laura Cornelius  Shaneese Bailey  Shaneese Hof  Learn Tease  Tease  Tease  Totals	f f f g q	Total FG-FGA 1-5 7-11 1-1 3-11 1-6 3-8 1-2 0-0 5-8	3-Ptr FG-FGA 0-3 0-2 0-0 0-2 0-2 1-5 0-0 0-0 0-0	2-2 2-2 3-4 2-2 0-0 2-2 0-0 4-6	Off 0 3 2 0 0 1 0 4 1	Def 1 3 7 6 2 2 6 1 0 1 2	Tot 3 10 8 2 2 7 1 0 5 3 41	1 3 2 0 5 1 1 0 3	4 16 4 9 4 7 4 0	1 0 0 2 1 2 1 0	3 2 2 3 1 4 1 0 2	2 1 0 0 0 0 0	2 0 2 0 0 2 0 0 0	29 34 19 37 23 28 8 2
Player	f f f g g q S5% 2nr 1% 2nr 1% 2nr 1% 2nr 16/16 d	Total FG-FGA 1-5 7-11 1-1 3-11 1-6 3-8 1-2 0-0 5-8 22-52 d half: 11 d half: 12 en, Kathle Miami-Nor	3-Ptr FG-FGA 0-3 0-2 0-0 0-2 1-5 0-0 0-0 1-14 -21 52.4 -5 0.0 -13 92.3	2-2 2-2 2-2 3-4 2-2 0-0 2-2 0+0 4-6 17-20	Off 0 3 2 0 0 1 0 4 1	Def 1 3 7 6 2 2 6 1 0 1 2 30 -	Tot 3 10 8 2 2 7 1 0 5 3 41	1 3 2 0 5 1 1 0 3	4 16 4 9 4 7 4 0 14	1 0 0 2 1 2 1 0	3 2 2 3 1 4 1 0 2	2 1 0 0 0 0 0 0	2 0 2 0 0 2 0 0 0	Min 29 34 19 37 23 28 8 2 20 200 2000 2000 3
Jay Player  Seyanna Harris  Se Keyona Hayes  Seyona Hayes  Derivah Davenport  Jessica Thomas  Andrene Mottey  San Laura Comelius  Shanesee Balley  Sarah Mortensen  Totals  Totals  Seyona Harris  Seyona	f f f g g q q S% 2nn 1% 2nn 1% 2nn tica Suffr#16/16 d J seedec	Total FG-FGA 1-5 7-11 1-1 3-11 1-6 3-8 1-2 0-0 5-8 22-52 I half: 13 half: 2 15 half: 10 half:	3-Ptr FG-FGA 0-3 0-2 0-0 0-2 0-2 1-5 0-0 0-0 1-14 -21 52.4 -5 0.0 -13 92.3 een Lonergee.	2-2 2-2 2-2 3-4 2-2 0-0 2-2 0-0 4-6 17-20 19% Gard 38% Gard 38% Gard 389 Gard	Off 0 3 2 0 0 1 0 4 1 11	Def 1 3 7 6 2 2 6 1 0 1 2 30 -	Tot 3 10 8 2 2 7 1 0 5 3 41	1 3 2 0 5 1 1 0 3 16 3 3 16	4 16 4 9 4 7 4 0 14	1 0 0 2 1 2 1 0 1	3 2 2 3 1 4 1 0 2 2 2 2	2 1 0 0 0 0 0 0 0 0 0 3	2 0 0 0 0 0 0 0	29 34 19 37 23 28 8 2 20 200
Jay Player  Jay Player  Keyanna Harris  Keyanna Hayes  Eyoka Davenport  Jessical Thomas  Jessical Thomas  Jessical Thomas  Shaneese Bailey  Team  Totals  For % 1st Haif: 1-13 13  Totals  Tota	f f f f g g q S	Total FG-FGA 1-5 7-11 1-1 3-11 1-6 3-8 1-2 0-0 5-8 22-52 14 half: 11 1 half: 0 half: 12 half: 13 half: 12 half: 13 half: 12 half: 13 half:	3-Ptr FG-FGA 0-3 0-2 0-0 0-2 0-2 1-5 0-0 0-0 1-14 -21 52.4 -5 0.0 -13 92.3 en Lonerge	2-2 2-2 2-2 3-4 2-2 0-0 2-2 0-0 4-6 17-20 1% Gar 9% Gar 3an	Off 0 3 2 0 0 0 1 0 0 4 1 11 ne: 2 ne: 1	Def 1 3 7 6 2 2 6 1 0 1 2 30 2-52 1-14 7-20	Tot 3 10 8 2 2 7 1 0 5 3 41 	1 3 2 0 5 1 1 0 3	4 16 4 9 4 7 7 4 0 14 62	1 0 0 2 1 2 1 0 1	3 2 2 3 1 4 1 0 2	2 1 0 0 0 0 0 0 0 0 3	2 0 2 0 0 2 0 0 0 0 8	29 34 19 37 23 28 8 2 20 200
player  to Keyanna Harris  Keyanna Hayes  Eykah Davenport  Jessica Thomas  Adrienne Motley  Adrienne Motley  Adrienne Motley  Adrienne Motley  Adrienne Motley  Adrienne Motley  Shancese Bailey  Sarah Mortensen  Totals  FG % 1st Half: 11-31 35,  FG % 1st Half: 19- 11.  FF % 1st Half: 5-7 71.  FF % 1st Half: 5-7 72.  FG % 1st Half: 10- 11.  FF % 1st Half: 5-7 72.	f f f g g q q S% 2nn 1% 2nn 1% 2nn tica Suffr#16/16 d J seedec	Total FG-FGA 1-5 7-11 1-1 3-11 1-6 3-8 1-2 0-0 5-8 22-52 I half: 13 half: 2 15 half: 10 half:	3-Ptr FG-FGA 0-3 0-2 0-0 0-2 1-5 0-0 0-0 1-14 -21 52.4 -13 92.3 sen Lonergne.	2-2 2-2 2-2 3-4 2-2 0-0 2-2 0-0 4-6 17-20 19% Gard 38% Gard 38% Gard 389 Gard	0ff 0 3 2 0 0 1 1 0 0 0 4 1 1 1 1 1 ne: 2 ne: 1 ne: 1	Def 1 3 7 6 2 2 6 1 0 1 2 30 2-52 1-14 7-20	Tot 3 10 8 2 2 7 1 0 5 3 41 	1 3 2 0 5 1 1 0 3 3 16	4 16 4 9 4 7 7 4 0 14 62	1 0 0 2 1 2 1 0 1	3 2 2 3 1 4 1 0 2 2 2 20	2 1 0 0 0 0 0 0 0 0 3	2 0 0 0 0 0 0 0 0 0 0 0 0 0 0 0 0 0 0 0	29 34 19 37 23 28 8 2 20 200 200 200 200 3

Official Basketball Box Score Game Totals Final Statistics Quinnipiac vs #16/16 Miami 03/20/17 9:00 pm at Watsco Center, Coral Gables, Fla.														
Quinnipiac 85 • 29-6, 17-	-3													
		Total	3-Ptr		Reb	oun	ds .							
## Player		FG-FGA	FG-FGA	FT-FTA	Off	Def	Tot	PF	TP	Α	то	Blk	Stil	Min
04 Paula Strautmane	f	4-8	1-2	2-2	2	9	11	3	11	7	3	1	2	35
21 Jen Fav	f	3-8	1-3	2-4	0	3	3	4	9	1	0	0	2	15
25 Arvn McClure	f	5-8	0-0	5-6	1	3	4	4	15	3	5	1	0	27
03 Adily Martucci	g	3-8	3-4	0-0	0	1	1	4	9	2	2	0	0	30
11 Edel Thornton	9	0-2	0-1	0-0	0	Ô	ô	0	ő	3	2	0	0	14
01 Vanessa Udoii	9	0-0	0-0	0-0	0	0	0	0	o	0	0	0	1	0
os Carly Fabbri		3-8	2-2	0-0	0	0	ő	3	8	4	0	0	Ô	31
13 Sarah Shewan		3-9	2-6	3-4	3	3	6	3	11	1	0	2	0	18
		7-9	6-8	2-4	1	4	5	2	22	3	1	1	1	30
35 Morgan Manz Team		7-9	0-8	2-4	2	2	4		22	3	1	1	1	30
Totals		20.00	15-26	44.20	9	25	34	23	85		13	5	6	200
3FG % 1st Helf: 9-15 60.0% 2nd helf: 6-11 54.5% Garne: 15-26 57.7% Rebounds FT% 1st Helf: 6-9 66.7% 2nd helf: 6-11 72.7% Garne: 14-20 70.0% 1 #16/16 Miami 78 • 24-9, 10-6 ACC														
		Total	3-Ptr		Reb	oun	ds							
** Player				FT-FTA				PF	теІ	А	то	Blk	Sti	Min
	ŕ			FT-FTA				PF 5	TP	Α 0	TO 1	Blk 1		Min 22
oo Keyanna Harris	f	FG-FGA	FG-FGA		Off	Def	Tot 5						Sti 2	
00 Keyanna Harris 20 Keyona Hayes	f f	FG-FGA 4-5	FG-FGA 2-2	0-1	Off 1	Def 4	Tot	5	10	0	1	1	2	22
00 Keyanna Harris 20 Keyona Hayes 30 Erykah Davenport	f f	FG-FGA 4-5 8-12	FG-FGA 2-2 0-1	0-1 5-6	Off 1 4	Def 4 4	Tot 5	5	10 21	0	1 2	1	2	22 32
00 Keyanna Harris 20 Keyona Hayes 30 Erykah Davenport 03 Jessica Thomas	f f g	FG-FGA 4-5 8-12 2-6	FG-FGA 2-2 0-1 0-0	0-1 5-6 1-2	Off 1 4 3	Def 4 4 5	Tot 5 8 8	5 3 2	10 21 5	0 4 0	1 2 1	1 0 1	2 1 0 2	22 32 19
00 Keyanna Harris 20 Keyona Hayes 30 Erykah Davenport 03 Jessica Thomas 23 Adrienne Motley	f f	4-5 8-12 2-6 8-18	2-2 0-1 0-0 3-4	0-1 5-6 1-2 6-8	Off 1 4 3 0	Def 4 4 5 1 3	Tot 5 8 8 1 4	5 3 2 2	10 21 5 25 9	0 4 0 4	1 2 1	1 0 1 0	2 1 0	22 32 19 39
00 Keyanna Harris 20 Keyona Hayes 30 Erykah Davenport 03 Jessica Thomas 23 Adrienne Motley	f f g	4-5 8-12 2-6 8-18 2-10	FG-FGA 2-2 0-1 0-0 3-4 0-3	0-1 5-6 1-2 6-8 5-8	Off 1 4 3 0	Def 4 4 5	Tot 5 8 8	5 3 2 2 1	10 21 5 25	0 4 0 4 3	1 2 1 1	1 0 1 0 2	2 1 0 2 2	22 32 19 39 34
00 Keyanna Harris 20 Keyona Hayes 30 Erykah Davenport 23 Adrienne Motley 01 Laura Cornelius	f f g	FG-FGA 4-5 8-12 2-6 8-18 2-10 1-4	FG-FGA 2-2 0-1 0-0 3-4 0-3 0-1	0-1 5-6 1-2 6-8 5-8 0-0	Off 1 4 3 0 1	Def 4 4 5 1 3 2	Tot 5 8 8 1 4 2 2	5 3 2 2 1 3	10 21 5 25 9 2	0 4 0 4 3 3	1 2 1 1 1 2	1 0 1 0 2	2 1 0 2 2	22 32 19 39 34 29
Keyanna Harris     Keyona Hayes     Erykah Davenport     Jessica Thomas     Adrienne Motley     Laura Cornelius     Shaneese Bailey     Emse Hof	f f g	FG-FGA 4-5 8-12 2-6 8-18 2-10 1-4 0-4 2-5	FG-FGA 2-2 0-1 0-0 3-4 0-3 0-1 0-0	0-1 5-6 1-2 6-8 5-8 0-0 0-0 2-2	Off 1 4 3 0 1 0 1	Def 4 4 5 1 3 2 1	Tot 5 8 8 1 4 2 2 2 2	5 3 2 2 1 3 0 4	10 21 5 25 9 2 0 6	0 4 0 4 3 3 0	1 2 1 1 1 2 0 3	1 0 1 0 2 0 0	2 1 0 2 2 0 1	22 32 19 39 34 29 10
00 Keyanna Harris 20 Keyona Hayes 20 Erykah Davenport 31 Jessica Thomas 21 Adrienne Motley Laura Cornelius 40 Shaneese Bailey 21 Emese Hof 22 Zada Williams	f f g	FG-FGA 4-5 8-12 2-6 8-18 2-10 1-4 0-4	FG-FGA 2-2 0-1 0-0 3-4 0-3 0-1 0-0	0-1 5-6 1-2 6-8 5-8 0-0	Off 1 4 3 0 1 0 1 0 0	Def 4 4 5 1 3 2 1 2	Tot 5 8 8 1 4 2 2 2 0	5 3 2 2 1 3 0	10 21 5 25 9 2	0 4 0 4 3 3	1 2 1 1 1 2 0	1 0 1 0 2 0	2 1 0 2 2 0 1	22 32 19 39 34 29 10
Keyanna Harris Keyona Hayes Erykah Davenport Sessica Thomas Arienne Motley Laura Cornelius Shaneese Bailey Employee Shaneese Hof	f f g	FG-FGA 4-5 8-12 2-6 8-18 2-10 1-4 0-4 2-5	FG-FGA 2-2 0-1 0-0 3-4 0-3 0-1 0-0	0-1 5-6 1-2 6-8 5-8 0-0 0-0 2-2	Off 1 4 3 0 1 0 1	Def 4 4 5 1 3 2 1	Tot 5 8 8 1 4 2 2 2 2	5 3 2 2 1 3 0 4 0	10 21 5 25 9 2 0 6	0 4 0 4 3 3 0 0	1 2 1 1 1 2 0 3	1 0 1 0 2 0 0	2 1 0 2 2 0 1	22 32 19 39 34 29 10 15 0+
oo         Keynana Harris           oo         Keynan Haryes           oo         Keynah Davenport           oo         Jessica Thomas           21         Adrienne Motley           oo         Laura Cornelius           oo         Shaneese Bailey           1         Emese Hof           22         Zada Williams           Team         Totals           76 % 1st Half: 11-29         37.9%           37G % 1st Half: 5-7         71.4%           77 % 1st Half: 9-11         81.0%           Officials: Finc Brewton, Tiffany Bird Technical folials: Guirneljus-Pones.	f f g q 2nc 2nc 2nc	FG-FGA 4-5 8-12 2-6 8-18 2-10 1-4 0-4 2-5 0-0 27-64 bhalf: 10 bhalf: 10	FG-FGA 2-2 0-1 0-0 3-4 0-3 0-1 0-0 0-0 5-11 -35 45.7 -4 0.0 -16 62.5	0-1 5-6 1-2 6-8 5-8 0-0 0-0 2-2 0-0	Off 1 4 3 0 1 0 1 0 0 3	Def 4 4 5 1 3 2 1 2 0 4 26 7-64 5-11	Tot 5 8 8 1 4 4 2 2 2 0 7 39 42 45	5 3 2 2 1 3 0 4 0	10 21 5 25 9 2 0 6	0 4 0 4 3 3 0 0	1 2 1 1 1 2 0 3 0	1 0 1 0 2 0 0 1	2 1 0 2 2 0 1 0 0	22 32 19 39 34 29 10 15 0+
00 Keyanna Harris 20 Keyanna Harris 20 Keyana Hayes 20 Eryikal Davenport 3 Jessikal Thomas 21 Adrienne Motley 21 Adrienne Motley 21 Emese Hof 22 Emese Hof 22 Emese Hof 22 Emese Hof 23 Emese Hof 24 Emese Hof 26 % 1st Haif: 11-29 37.9%, 27 (% 1st Haif: 27 71.4%, 27 (% 1st Haif: 27 71.4%, 27 (% 1st Haif: 2011 81.8%) 28 (% 1st Haif: 2011 81.8%) 29 (% 1st Haif: 25 01.8%) 20 (% 1st Haif: 25 01.8%) 21 (% 1st Haif: 25 01.8%) 22 (% 1st Haif: 25 01.8%) 23 (% 1st Haif: 25 01.8%) 24 (% 1st Haif: 25 01.8%) 25 (% 1st Haif: 25 01.8%) 26 (% 1st Haif: 25 01.8%) 26 (% 1st Haif: 25 01.8%) 26 (% 1st Haif: 25 01.8%) 27 (% 1st Haif: 25 01.8%) 28 (% 1st Haif: 25 01.8%) 29 (% 1st Haif: 25 01.8%) 20 (% 1st Haif: 25 01.8%) 21 (% 1st Haif: 25 01.8%) 22 (% 1st Haif: 25 01.8%) 23 (% 1st Haif: 25 01.8%) 24 (% 1st Haif: 25 01.8%) 25 (% 1st Haif: 25 01.8%) 26 (% 1st Haif: 25 01.8%) 26 (% 1st Haif: 25 01.8%) 26 (% 1st Haif: 25 01.8%) 27 (% 1st Haif: 25 01.8%) 27 (% 1st Haif: 25 01.8%) 28 (% 1st Haif: 25 01.8%) 29 (% 1st Haif: 25 01.8%) 20 (% 1st Hai	g q 2nc 2nc 2nc 2nc 41, Ti	FG-FGA 4-5 8-12 2-6 8-18 2-10 1-4 0-4 2-5 0-0 27-64 8 half: 16 8 half: 10 9 h	FG-FGA 2-2 0-1 0-0 3-4 0-3 0-1 0-0 0-0 0-0 5-11 -35 45.7 -4 0.0 -16 62.5 ser ii-None.	0-1 5-6 1-2 6-8 5-8 0-0 0-0 2-2 0-0 19-27 % Gan % Gan	Off 1 4 3 0 1 0 1 0 0 3 13	Def 4 4 5 1 3 2 1 2 0 4 26 7-64 5-11	Tot 5 8 8 1 4 4 2 2 2 0 7 39 42 45	5 3 2 2 1 3 0 4 0	10 21 5 25 9 2 0 6 0	0 4 0 4 3 3 0 0 0	1 2 1 1 1 2 0 3 0	1 0 1 0 2 0 0 0 1 0	2 1 0 2 2 0 1 0 0	22 32 19 39 34 29 10 15 0+
00 Keyanna Harris 20 Keyana Hayes 20 Eryikah Davenport 20 Jessica Thomas 21 Sessica Thomas 22 Jessica Thomas 23 Laura Cornelius 24 Laura Cornelius 25 Laura Cornelius 26 Laura Cornelius 27 Laura Cornelius 27 Laura Cornelius 27 Laura Cornelius 28 Laura Cornelius 29 Laura Cornelius 20 Laura Cornelius	g q 2nc 2nc 2nc 2nc 2nc st	FG-FGA 4-5 8-12 2-6 8-18 2-10 1-4 0-4 2-5 0-0 27-64 8 half: 16 9 h	FG-FGA 2-2 0-1 0-0 3-4 0-3 0-1 0-0 0-0 0-0 5-11 -35 45.7 -4 0.0 -16 62.5	0-1 5-6 1-2 6-8 5-8 0-0 0-0 2-2 0-0 19-27 19-27 % Gan	Off 1 4 3 0 1 0 0 1 0 0 3 13 13 ne: 2 ne: 1	Def 4 4 5 1 3 2 1 2 0 4 26 7-64 5-11 9-27	Tot 5 8 8 1 4 2 2 2 0 7 7 39 42 45 70	5 3 2 2 1 3 0 4 0	10 21 5 25 9 2 0 6 0	0 4 0 4 3 3 0 0 0	1 2 1 1 1 2 0 3 0	1 0 1 0 2 0 0 1 0	2 1 0 2 2 0 1 0 0	22 32 19 39 34 29 10 15 0+ 200 leadba ebound 7,2
00 Keyanna Harris 20 Keyanna Harris 20 Keyona Hayes 20 Erykah Davenport 20 Jessica Thomas 21 Adrienne Motley 21 Ernses Hof 22 Emese Hof 22 Emese Hof 22 Emese Hof 23 Emese Hof 24 Emese Hof 26 Totals 27 Totals 27 Totals 27 Totals 27 Totals 27 Harris 27 11 81.99 27 11 81.99 27 11 81.99 28 Totals 28 Totals 28 Totals 29 Totals 20 Harris 21 Harris 21 Harris 21 Harris 21 Harris 22 Harris 23 Harris 24 Harris 24 Harris 25 Harris 26 Harris 26 Harris 26 Harris 26 Harris 27 Harris 27 Harris 28	f f g q 2nc 2nc 2nc 2nc 5 st 5	FG-FGA 4-5 8-12 2-6 8-18 2-10 1-4 0-4 2-5 0-0 27-64 8 half: 16 8 half: 10 9 h	FG-FGA 2-2 0-1 0-0 3-4 0-3 0-1 0-0 0-0 0-0 5-11 -35 45.7 -4 0.0 -16 62.5 ser ii-None.	0-1 5-6 1-2 6-8 5-8 0-0 0-0 2-2 0-0 19-27 % Gan % Gan	Off 1 4 3 0 1 0 0 1 0 0 3 13 13 ne: 2 ne: 1	Def 4 4 5 1 3 2 1 2 0 4 26 7-64 5-11	Tot 5 8 8 8 1 4 2 2 2 0 7 7 39 42 45 70	5 3 2 2 1 3 0 4 0	10 21 5 25 9 2 0 6 0	0 4 0 4 3 3 0 0 0	1 2 1 1 1 2 0 3 0	1 0 1 0 2 0 0 1 0	2 1 0 2 2 0 1 0 0 8	22 32 19 39 34 29 10 15 0+



### Miami Player High/Low Analysis (as of Mar 20, 2017) All games

#### **Miami - INDIVIDUAL GAME HIGHS**

Points	26		Adrienne Motley at Virginia Tech (02/23/17)
. Cirres	25		Jessica Thomas vs Quinnipiac (03/20/17)
	24		Keyona Hayes vs Georgia Tech (02/26/17)
	24		Jessica Thomas vs North Carolina (01/26/17)
	24		Laura Cornelius at Pittsburgh (01/02/17)
Field Goals Made	9		Keyona Hayes vs Georgia Tech (02/26/17)
	9		Adrienne Motley at #13/14 Duke (02/19/17)
	9		Keyona Hayes at #9/10 Ohio State (12/01/16)
Field Goal Att.	21		Adrienne Motley at #13/14 Duke (02/19/17)
	20		Jessica Thomas at Wake Forest (02/02/17)
FG Pct (min 5 made)	1.000	(8-8)	Laura Cornelius at Pittsburgh (01/02/17)
,	1.000	(5-5)	Erykah Davenport vs Charlotte (11/16/16)
3-Point FG Made	6	, ,	Laura Cornelius at Pittsburgh (01/02/17)
	6		Laura Cornelius vs Texas Tech (11/27/16)
3-Point FG Att.	11		Adrienne Motley at #13/14 Duke (02/19/17)
	11		Adrienne Motley at #19/19 Kentucky (11/11/16)
3-Pt FG Pct (min 2 made)	1.000	(6-6)	Laura Cornelius at Pittsburgh (01/02/17)
,	1.000	(3-3)	Adrienne Motley vs Maine (12/20/16)
	1.000	(3-3)	Sarah Mortensen at FIU (12/16/16)
	1.000	(2-2)	Keyanna Harris vs Quinnipiac (03/20/17)
	1.000	(2-2)	Sarah Mortensen at #13/14 Duke (02/19/17)
	1.000	(2-2)	Sarah Mortensen at #5/5 Florida State (02/06/17)
	1.000	(2-2)	Keyanna Harris at #9/10 Ohio State (12/01/16)
Free Throws Made	13		Jessica Thomas at St. John's (11/20/16)
	8		Adrienne Motley at Virginia Tech (02/23/17)
Free Throw Att.	15		Jessica Thomas at St. John's (11/20/16)
	11		Adrienne Motley at Virginia Tech (02/23/17)
FT Pct (min 3 made)	1.000	(7-7)	Jessica Thomas vs North Carolina (01/26/17)
	1.000	(6-6)	Adrienne Motley at #9/10 Ohio State (12/01/16)
	1.000	(4-4)	Laura Cornelius vs Georgia Tech (03/02/17)
	1.000	(4-4)	Shaneese Bailey vs Georgia Tech (02/26/17)
	1.000	(4-4)	Shaneese Bailey at #5/5 Florida State (02/06/17)
	1.000	(4-4)	Adrienne Motley vs Boston College (01/29/17)
	1.000	(4-4)	Keyanna Harris vs North Carolina (01/26/17)
	1.000	(4-4)	Jessica Thomas at RV/#24 Syracuse (01/22/17)
	1.000	(4-4)	Adrienne Motley vs #7/6 Notre Dame (01/08/17)
	1.000	(4-4)	Jessica Thomas at Pittsburgh (01/02/17)
	1.000	(4-4)	Jessica Thomas at FIU (12/16/16)
	1.000	(3-3)	Jessica Thomas at RV/#23 NC State (01/05/17)
	1.000	(3-3)	Erykah Davenport vs Grambling State (11/25/16)
Rebounds	13		Keyona Hayes vs Virginia (02/09/17)
	11		Keyona Hayes at St. John's (11/20/16)
Assists	8		Adrienne Motley at #9/10 Ohio State (12/01/16)
	7		Jessica Thomas vs North Carolina (01/26/17)
	7		Jessica Thomas vs Maine (12/20/16)
	7		Adrienne Motley vs Albany (11/13/16)
	7		Laura Cornelius at #19/19 Kentucky (11/11/16)
Steals	5		Erykah Davenport vs Clemson (02/12/17)
	5		Keyanna Harris vs Virginia (02/09/17)
	5		Keyanna Harris vs Boston College (01/29/17)
	5		Erykah Davenport vs Boston College (01/29/17)
	5		Erykah Davenport vs Old Dominion (12/04/16)
Blocked Shots	3		Emese Hof vs Georgia Tech (03/02/17)

	3	Emese Hof vs Georgia Tech (02/26/17)
	3	Emese Hof vs Loyola Chicago (12/06/16)
	3	Adrienne Motley vs Texas Tech (11/27/16)
Turnovers	6	Jessica Thomas vs Boston College (01/29/17)
	6	Laura Cornelius vs Boston College (01/29/17)
	6	Jessica Thomas vs #7/7 Florida State (12/29/16)
	6	Jessica Thomas at St. John's (11/20/16)
Fouls	5	Keyanna Harris vs Quinnipiac (03/20/17)
	5	Adrienne Motley vs FGCU (03/18/17)
	5	Erykah Davenport vs Georgia Tech (02/26/17)
	5	Adrienne Motley vs Virginia (02/09/17)
	5	Emese Hof vs Boston College (01/29/17)
	5	Laura Cornelius at RV/#24 Syracuse (01/22/17)
	5	Shaneese Bailey at RV/#24 Syracuse (01/22/17)
	5	Khaila Prather at RV/#24 Syracuse (01/22/17)
	5	Emese Hof at RV/#24 Syracuse (01/22/17)
	5	Erykah Davenport at RV/#23 NC State (01/05/17)
	5	Emese Hof at RV/#23 NC State (01/05/17)
	5	Emese Hof vs #7/7 Florida State (12/29/16)
	5	Erykah Davenport at #9/10 Ohio State (12/01/16)
Minutes	42	Jessica Thomas at #9/10 Ohio State (12/01/16)
	39	Jessica Thomas vs Quinnipiac (03/20/17)
	38	Jessica Thomas vs Virginia (02/09/17)
	38	Jessica Thomas at #5/5 Florida State (02/06/17)
	37	Jessica Thomas vs FGCU (03/18/17)
	37	Jessica Thomas vs #13/11 Duke (03/04/17)
	37	Adrienne Motley at #9/8 Louisville (01/15/17)
	37	Jessica Thomas at #9/8 Louisville (01/15/17)
	37	Jessica Thomas vs Texas Tech (11/27/16)



### Miami Team High/Low Analysis (as of Mar 20, 2017) All games

#### **Miami - TEAM GAME HIGHS**

POINTS	100		NORTH CAROLINA (01/26/17)
	94		at #9/10 Ohio State (12/01/16)
	89		GRAMBLING STATE (11/25/16)
	87		vs Georgia Tech (03/02/17)
	82		#15/16 VIRGINIÀ TECH (01/11/17)
	82		at Pittsburgh (01/02/17)
FIELD GOALS MADE	38		NORTH CAROLINA (01/26/17)
	37		vs Georgia Tech (03/02/17)
FIELD GOAL ATTEMPTS	73		at Wake Forest (02/02/17)
	72		NORTH CAROLINA (01/26/17)
FIELD GOAL PERCENTAGE	.638	(37-58)	vs Georgia Tech (03/02/17)
	.528	(38-72)	NORTH CAROLINA (01/26/17)
3 PT FIELD GOALS MADE	12	,	vs Albany (11/13/16)
	10		LOYOLA CHICAGO (12/06/16)
	10		CHARLOTTE (11/16/16)
	10		at #19/19 Kentucky (11/11/16)
3 PT FG ATTEMPTS	31		LOYOLA CHICAGO (12/06/16)
	30		vs Albany (11/13/16)
	30		at #19/19 Kentucky (11/11/16)
3 PT FG PERCENTAGE	.526	(10-19)	CHARLOTTE (11/16/16)
	.500	(8-16)	at FIU (12/16/16)
	.500	(3-6)	vs Georgia Tech (03/02/17)
FREE THROWS MADE	26	,	at St. John's (11/20/16)
	25		at #9/10 Ohio State (12/01/16)
FREE THROW ATTEMPTS	39		at St. John's (11/20/16)
	35		at Virginia Tech (02/23/17)
FREE THROW PERCENTAGE	.941	(16-17)	NORTH CAROLINA (01/26/17)
	.889	(8-9)	MAINE (12/20/16)
REBOUNDS	57	,	at Virginia Tech (02/23/17)
	52		COPPIN STATE (12/19/16)
ASSISTS	21		CHARLOTTE (11/16/16)
	20		LOYOLA CHICAGO (12/06/16)
	20		vs Albany (11/13/16)
STEALS	19		at Wake Forest (02/02/17)
	19		BOSTON COLLEGE (01/29/17)
BLOCKED SHOTS	7		at Virginia Tech (02/23/17)
	7		BOSTON COLLEGE (01/29/17)
	7		at FIU (12/16/16)
	7		LOYOLÀ CHICAGÓ (12/06/16)
	7		at St. John's (11/20/16)
TURNOVERS	30		vs Albany (11/13/16)
	27		BOSTON COLLEGE (01/29/17)
FOULS	29		at RV/#24 Syracuse (01/22/17)
	28		at #5/5 Florida State (02/06/17)



#### Miami Season Schedule/Results & Leaders (as of Mar 20, 2017) All games

RECORD:	OVERALL	HOME	AWAY	NEUTRAL
ALL GAMES	24-9	14-2	7-5	3-2
CONFERENCE	10-6	6-2	4-4	0-0
NON-CONFERENCE	14-3	8-0	3-1	3-2

Date	Opponent		Score		Att.	High Points	High Rebounds
11/11/16	@at #19/19 Kentucky		66-82	L	4471	(16)Adrienne Motley	(10)Keyona Hayes
11/13/16	@vs Albany	W	77-53		150	(12)Laura Cornelius	(7)Keyona Hayes
11/16/16	CHARLOTTE	W	80-46		582	(18)Jessica Thomas	(9)Keyanna Harris
11/20/16	at St. John's	W	62-50		695	(16)Erykah Davenport	(11)Keyona Hayes
11/25/16	^GRAMBLING STATE	W	89-61		725	(14)Jessica Thomas	(8)Keyanna Harris
11/27/16	^TEXAS TECH	W	74-56		722	(22)Laura Cornelius	(10)Keyona Hayes
12/01/16	!at #9/10 Ohio State	Wot	94-89		4165	(23)Keyona Hayes	(10)Erykah Davenport
12/04/16	OLD DOMINION	W	66-56		537	(21)Jessica Thomas	(7)Keyona Hayes
12/06/16	LOYOLA CHICAGO	W	81-43		4989	(14)Nigia Greene	(9)Erykah Davenport
12/16/16	at FIU	W	69-49		470	(22)Adrienne Motley	(6)Laura Cornelius
12/19/16	#COPPIN STATE	W	75-35		601	(15)Adrienne Motley	(7)Sarah Mortensen
						(15)Erykah Davenport	
12/20/16	#MAINE	W	76-51		624	(21)Adrienne Motley	(10)Erykah Davenport
12/29/16	*#7/7 FLORIDA STATE		66-81	L	1780	(20)Jessica Thomas	(6)Emese Hof
01/02/17	*at Pittsburgh	W	82-50		904	(24)Laura Cornelius	(6)Keyanna Harris
							(6)Erykah Davenport
01/05/17	*at RV/#23 NC State	W	67-64			(18)Keyona Hayes	(10)Keyona Hayes
01/08/17	*#7/6 NOTRE DAME		55-67	L		(15)Jessica Thomas	(6)Emese Hof
01/11/17	*#15/16 VIRGINIA TECH	W	82-75		685	(18)Adrienne Motley	(7)Emese Hof
01/15/17	*at #9/8 Louisville		59-63	L	10016	(13)Adrienne Motley	(6)Adrienne Motley
							(6)Khaila Prather
01/22/17	*at RV/#24 Syracuse		48-81	L	1900	(12)Emese Hof	(6)Keyona Hayes
						(12)Adrienne Motley	
01/26/17	*NORTH CAROLINA	W	100-88			(24)Jessica Thomas	(10)Keyona Hayes
01/29/17	*BOSTON COLLEGE	W	58-51		1868	(15)Jessica Thomas	(8)Keyona Hayes
						(15)Laura Cornelius	
02/02/17	*at Wake Forest	W	79-56			(20)Jessica Thomas	(9)Emese Hof
02/06/17	*at #5/5 Florida State		71-80	L	3571	(17)Keyona Hayes	(5)Emese Hof
							(5)Erykah Davenport
02/09/17	*VIRGINIA	W	63-52		1008	(15)Jessica Thomas	(13)Keyona Hayes
						(15)Adrienne Motley	
02/12/17	*CLEMSON	W	81-57		2312	(18)Jessica Thomas	(5)Erykah Davenport
							(5)Keyanna Harris
02/19/17	*at #13/14 Duke		70-83	L		(23)Adrienne Motley	(5)Emese Hof
02/23/17	*at Virginia Tech	W	79-69			(26)Adrienne Motley	(7)Adrienne Motley
02/26/17	*GEORGIA TECH	W	75-70			(24)Keyona Hayes	(8)Keyona Hayes
03/02/17	+vs Georgia Tech	W	87-71		3145	(16)Keyona Hayes	(5)Shaneese Bailey
							(5)Emese Hof
							(5)Laura Cornelius
03/03/17	+vs #8/12 Florida State	W	56-54		3600	(12)Adrienne Motley	(7)Jessica Thomas
00/01/15						(12)Keyona Hayes	(2)
03/04/17	+vs #13/11 Duke		52-57	L		(17)Keyona Hayes	(9)Keyona Hayes
03/18/17	%FGCU	W	62-60			(16)Keyona Hayes	(10)Keyona Hayes
03/20/17	%vs Quinnipiac		78-85	L	1972	(25)Jessica Thomas	(8)Keyona Hayes
							(8)Erykah Davenport

<b>Attendance Summary</b>	Games	Attend	Avg/Game
Home	16	22608	1413
Away	12	35715	2976
Neutral	5	12467	2493
Total	33	70790	2145

<sup>\* =</sup> Conference game

@ = Kentucky Classic (Lexington, Ky.)

^ = Miami Thanksgiving Tournament (Coral Gables, Fla.)
! = ACC/Big Ten Challenge (Columbus, Ohio)

# = Miami Holiday Tournament (Coral Gables, Fla.)
+ = ACC Tournament (Conway, S.C.)
% = NCAA Tournament (Coral Gables, Fla.)



### Miami Team Game-by-Game (as of Mar 20, 2017) All games

#### TEAM STATISTICS

				Total	1	3-Point	ers	Free thr	ows		Rebou	ınds								
Opponent	Date	Score		fg-fga	pct	3fg-fga	pct	ft-fta	pct	off	def	tot	avg	pf	а	t/o	blk	stl	pts	avg
at #19/19 Kentucky	11/11/16	66-82	L	26-63	.413	10-30	.333	4-6	.667	10	23	33	33.0	19	16	18	1	6	66	66.0
vs Albany	11/13/16	77-53	W	29-64	.453	12-30	.400	7-12	.583	22	24	46	39.5	17	20	30	4	15	77	71.5
CHARLOTTE	11/16/16	80-46	W	31-63	.492	10-19	.526	8-11	.727	11	33	44	41.0	21	21	16	2	14	80	74.3
at St. John's	11/20/16	62-50	W	17-49	.347	2-8	.250	26-39	.667	14	34	48	42.8	20	9	22	7	8	62	71.2
GRAMBLING STATE	11/25/16	89-61	W	35-70	.500	9-25	.360	10-14	.714	14	29	43	42.8	16	18	11	4	10	89	74.8
TEXAS TECH	11/27/16	74-56	W	30-66	.455	8-25	.320	6-9	.667	15	24	39	42.2	12	12	9	6	6	74	74.7
at #9/10 Ohio State	12/01/16	94-89	Wot	31-67	.463	7-15	.467	25-32	.781	10	30	40	41.9	24	18	13	0	5	94	77.4
OLD DOMINION	12/04/16	66-56	W	22-58	.379	4-11	.364	18-25	.720	8	29	37	41.2	18	13	15	4	15	66	76.0
LOYOLA CHICAGO	12/06/16	81-43	W	33-71	.465	10-31	.323	5-10	.500	17	31	48	42.0	17	20	13	7	15	81	76.6
at FIU	12/16/16	69-49	W	23-57	.404	8-16	.500	15-22	.682	15	28	43	42.1	20	9	17	7	7	69	75.8
COPPIN STATE	12/19/16	75-35	W	30-61	.492	9-25	.360	6-12	.500	21	31	52	43.0	14	19	16	1	9	75	75.7
MAINE	12/20/16	76-51	W	31-60	.517	6-15	.400	8-9	.889	15	25	40	42.8	18	17	14	2	4	76	75.8
#7/7 FLORIDA STATE	12/29/16	66-81	L	23-49	.469	9-19	.474	11-19	.579	6	19	25	41.4	17	14	18	2	7	66	75.0
at Pittsburgh	01/02/17	82-50	W	31-59	.525	8-19	.421	12-19	.632	12	24	36	41.0	16	19	15	2	12	82	75.5
at RV/#23 NC State	01/05/17	67-64	W	27-60	.450	2-10	.200	11-19	.579	16	25	41	41.0	25	12	16	2	6	67	74.9
#7/6 NOTRE DAME	01/08/17	55-67	L	21-56	.375	5-18	.278	8-12	.667	12	16	28	40.2	16	13	18	1	12	55	73.7
#15/16 VIRGINIA TECH	01/11/17	82-75	W	31-65	.477	7-17	.412	13-22	.591	12	26	38	40.1	20	17	15	5	5	82	74.2
at #9/8 Louisville	01/15/17	59-63	L	24-58	.414	6-19	.316	5-6	.833	8	23	31	39.6	20	15	11	2	8	59	73.3
at RV/#24 Syracuse	01/22/17	48-81	L	18-59	.305	4-20	.200	8-16	.500	18	19	37	39.4	29	12	23	2	7	48	72.0
NORTH CAROLINA	01/26/17	100-88	W	38-72	.528	8-20	.400	16-17	.941	18	27	45	39.7	17	18	15	2	5	100	73.4
BOSTON COLLEGE	01/29/17	58-51	W	17-52	.327	6-13	.462	18-28	.643	14	20	34	39.4	17	7	27	7	19	58	72.7
at Wake Forest	02/02/17	79-56	W	32-73	.438	8-25	.320	7-14	.500	16	22	38	39.4	18	17	13	4	19	79	73.0
at #5/5 Florida State	02/06/17	71-80	L	26-61	.426	5-13	.385	14-20	.700	10	21	31	39.0	28	7	18	5	8	71	72.9
VIRGINIA	02/09/17	63-52	W	25-58	.431	3-15	.200	10-22	.455	13	28	41	39.1	13	9	21	4	16	63	72.5
CLEMSON	02/12/17	81-57	W	28-58	.483	6-16	.375	19-23	.826	13	17	30	38.7	16	14	10	1	12	81	72.8
at #13/14 Duke	02/19/17	70-83	L	23-67	.343	7-28	.250	17-22	.773	13	17	30	38.4	26	12	12	2	11	70	72.7
at Virginia Tech	02/23/17	79-69	W	27-68	.397	5-20	.250	20-35	.571	21	36	57	39.1	22	12	14	7	4	79	72.9
GEORGIA TECH	02/26/17	75-70	W	27-61	.443	4-12	.333	17-21	.810	11	21	32	38.8	21	16	11	6	9	75	73.0
vs Georgia Tech	03/02/17	87-71	W	37-58	.638	3-6	.500	10-13	.769	8	21	29	38.5	18	15	16	6	5	87	73.5
vs #8/12 Florida State	03/03/17	56-54	W	25-55	.455	1-11	.091	5-7	.714	9	21	30	38.2	14	12	14	2	6	56	72.9
vs #13/11 Duke	03/04/17	52-57	L	22-59	.373	2-17	.118	6-11	.545	12	19	31	38.0	16	9	12	3	8	52	72.2
FGCU	03/18/17	62-60	W	22-52	.423	1-14	.071	17-20	.850	11	30	41	38.1	16	8	20	3	6	62	71.9
vs Quinnipiac	03/20/17	78-85	L	27-64	.422	5-11	.455	19-27	.704	13	26	39	38.1	20	14	11	5	8	78	72.1
Miami		2379		889-2013	.442	200-593	.337	401-594	.675	438	819	1257	38.1	621	464	524	118	307	2379	72.1
Opponents		2085		760-1908	.398	178-599	.297	387-607	.638	414	745	1159	35.1	611	381	582	112	228	2085	63.2

Games played: 33 Points/game: 72.1 FG Pct: 44.2 3FG Pct: 33.7 FT Pct: 67.5 Rebounds/game: 38.1 Assists/game: 14.1 Turnovers/game: 15.9 Assist/turnover ratio: 0.9 Steals/game: 9.3 Blocks/game: 3.6



#### Miami Combined Team Statistics (as of Feb 26, 2017) Conference games

RECORD:	OVERALL	HOME	AWAY	NEUTRAL
ALL GAMES	10-6	6-2	4-4	0-0
CONFERENCE	10-6	6-2	4-4	0-0
NON-CONFERENCE	0-0	0-0	0-0	0-0

					Total		3-Poi	nt	F-Thro	W		Rebou	ınds									
##	Player	gp-gs	min	avg	fg-fga	fg%	3fg-fga	3fg%	ft-fta	ft%	off	def	tot	avg	pf	dq	а	to	blk	stl	pts	avg
23	Adrienne Motley	15-15	476	31.7	83-196	.423	29-74	.392	33-48	.688	13	30	43	2.9	35	1	36	26	4	22	228	15.2
03	Jessica Thomas	16-16	524	32.8	71-190	.374	23-82	.280	60-78	.769	1	38	39	2.4	26	0	58	49	2	28	225	14.1
20	Keyona Hayes	16-15	369	23.1	58-114	.509	2-7	.286	31-53	.585	34	49	83	5.2	35	0	17	26	11	18	149	9.3
01	Laura Cornelius	16-3	423	26.4	44-116	.379	25-64	.391	17-24	.708	11	44	55	3.4	31	1	49	39	0	18	130	8.1
21	Emese Hof	16-3	311	19.4	50-93	.538	0-1	.000	13-23	.565	22	50	72	4.5	53	4	17	23	18	12	113	7.1
30	Erykah Davenport	16-13	260	16.3	32-65	.492	0-0	.000	11-23	.478	23	36	59	3.7	40	2	6	27	9	22	75	4.7
00	Keyanna Harris	16-13	296	18.5	30-67	.448	2-13	.154	11-18	.611	20	26	46	2.9	27	0	15	23	4	22	73	4.6
04	Shaneese Bailey	16-2	149	9.3	19-44	.432	0-4	.000	20-23	.870	10	8	18	1.1	27	1	3	14	0	6	58	3.6
12	Sarah Mortensen	15-0	106	7.1	11-33	.333	8-21	.381	2-5	.400	5	18	23	1.5	13	0	5	3	2	2	32	2.1
51	Serena-Lynn Geldof	5-0	15	3.0	3-5	.600	0-0	.000	2-2	1.000	3	3	6	1.2	3	0	0	1	0	1	8	1.6
05	Nigia Greene	13-0	110	8.5	7-22	.318	4-18	.222	2-2	1.000	6	7	13	1.0	7	0	6	7	0	1	20	1.5
25	Khaila Prather	15-0	137	9.1	8-27	.296	0-0	.000	2-12	.167	25	16	41	2.7	23	1	1	9	3	7	18	1.2
22	Zada Williams	6-0	16	2.7	2-2	1.000	0-0	.000	0-0	.000	0	2	2	0.3	0	0	0	0	1	0	4	0.7
15	Neydja Petithomme	4-0	8	2.0	0-2	.000	0-0	.000	2-4	.500	0	2	2	0.5	1	0	1	0	0	1	2	0.5
	Team										40	32	72					10				
	Total	16	3200		418-976	.428	93-284	.327	206-315	.654	213	361	574	35.9	321	10	214	257	54	160	1135	70.9
	Opponents	16	3200		387-946	.409	84-290	.290	229-328	.698	231	377	608	38.0	326	-	197	294	59	117	1087	67.9

TEAM STATISTICS	UM	OPP
SCORING	1135	1087
Points per game	70.9	67.9
Scoring margin	+3.0	-
FIELD GOALS-ATT	418-976	387-946
Field goal pct	.428	.409
3 POINT FG-ATT	93-284	84-290
3-point FG pct	.327	.290
3-pt FG made per game	5.8	5.3
FREE THROWS-ATT	206-315	229-328
Free throw pct	.654	.698
F-Throws made per game	12.9	14.3
REBOUNDS	574	608
Rebounds per game	35.9	38.0
Rebounding margin	-2.1	-
ASSISTS	214	197
Assists per game	13.4	12.3
TURNOVERŠ	257	294
Turnovers per game	16.1	18.4
Turnover margin	+2.3	-
Assist/turnover ratio	8.0	0.7
STEALS	160	117
Steals per game	10.0	7.3
BLOCKS	54	59
Blocks per game	3.4	3.7
ATTENDANCE	11596	25914
Home games-Avg/Game	8-1450	8-3239
Neutral site-Avg/Game	-	0-0

Score by Periods	1st	2nd	3rd	4th	Totals
Miami	267	287	275	306	1135
Opponents	271	233	275	308	1087

	Date	Opponent		Score	Att.
*	12/29/16	#7/7 FLORIDA STATE	L	66-81	1780
*	01/02/17	at Pittsburgh	W	82-50	904
*	01/05/17	at RV/#23 NC State	W	67-64	2574
*	01/08/17	#7/6 NOTRE DAME	L	55-67	1546
*	01/11/17	#15/16 VIRGINIA TECH	W	82-75	685
*	01/15/17	at #9/8 Louisville	L	59-63	10016
*	01/22/17	at RV/#24 Syracuse	L	48-81	1900
*	01/26/17	NORTH CAROLINA	W	100-88	1076
*	01/29/17	BOSTON COLLEGE	W	58-51	1868
*	02/02/17	at Wake Forest	W	79-56	419
*	02/06/17	at #5/5 Florida State	L	71-80	3571
*	02/09/17	VIRGINIA	W	63-52	1008
*	02/12/17	CLEMSON	W	81-57	2312
*	02/19/17	at #13/14 Duke	L	70-83	4153
*	02/23/17	at Virginia Tech	W	79-69	2377
*	02/26/17	GEORGIA TECH	W	75-70	1321

<sup>\* =</sup> Conference game



#### Miami Combined Team Statistics (as of Mar 20, 2017) All games

F-Throw

Rebounds

RECORD:	OVERALL	HOME	AWAY	NEUTRAL
ALL GAMES	24-9	14-2	7-5	3-2
CONFERENCE	10-6	6-2	4-4	0-0
NON-CONFERENCE	14-3	8-0	3-1	3-2

3-Point

Total

##	Player	gp-gs	min	avg	fg-fga	fg%	3fg-fga	3fg%	ft-fta	ft%	off	def	tot	avg	pf	dq	а	to	blk	stl	pts	avg
23	Adrienne Motley	32-32	963	30.1	156-374	.417	55-149	.369	58-79	.734	24	69	93	2.9	69	2	86	53	12	34	425	13.3
03	Jessica Thomas	33-33	1063	32.2	138-374	.369	46-158	.291	107-137	.781	2	77	79	2.4	48	0	130	84	2	52	429	13.0
20	Keyona Hayes	33-32	807	24.5	135-250	.540	6-18	.333	63-99	.636	67	135	202	6.1	75	0	40	60	22	28	339	10.3
01	Laura Cornelius	31-6	799	25.8	87-215	.405	44-118	.373	31-41	.756	25	77	102	3.3	59	1	88	77	0	38	249	8.0
30	Erykah Davenport	33-30	609	18.5	95-168	.565	0-0	.000	33-60	.550	65	97	162	4.9	86	3	13	50	23	45	223	6.8
21	Emese Hof	31-3			87-169	.515	0-1	.000	27-45	.600	42	86	128	4.1	84	4	26	41	31	15	201	6.5
00	Keyanna Harris	33-27	662	20.1	65-153	.425	10-37	.270	19-35	.543	48	69	117	3.5	56	1	34	49	11	48	159	4.8
05	Nigia Greene	26-0	330	12.7	37-87	.425	23-62	.371	6-9	.667	12	17	29	1.1	14	0	16	17	2	12	103	4.0
04	Shaneese Bailey	33-2	333	10.1	36-86	.419	0-10	.000	36-43	.837	21	36	57	1.7	50	1	14	36	1	15	108	3.3
12	Sarah Mortensen	30-0	217	7.2		.377	16-40	.400	4-9	.444	18	32	50	1.7	28	0	13	13	2	4	72	2.4
51	Serena-Lynn Geldof	12-0	52	4.3	7-13	.538	0-0	.000	3-3	1.000	7	9	16	1.3	11	0	0	4	4	3	17	1.4
22	Zada Williams	14-0	47	3.4	8-10	.800	0-0	.000	3-4	.750	4	9	13	0.9	4	0	0	3	2	1	19	1.4
25	Khaila Prather	27-0	220	8.1	12-43	.279	0-0	.000	9-26	.346	41	26	67	2.5	36	1	1	19	6	11	33	1.2
15	Neydja Petithomme	7-0	13	1.9	0-2	.000	0-0	.000	2-4	.500	0	2	2	0.3	1	0	3	1	0	1	2	0.3
	Team				· ·						62	78	140		•	-		17		-	_	
	Total	33	6625		889-2013	.442	200-593	.337	401-594	.675	438		1257	38.1	621	13	464	524	118	307 2	2379	72.1
	Opponents	33	6625		760-1908	.398	178-599	.297	387-607	.638	414	745	1159	35.1	611	_	381	582	112	228 2	2085	63.2
TF	AM STATISTICS			UM	OF	P			Date	0	ppone	ent							Scor	·e	,	Att.
	ORING			379	208	35		@	11/11/16		#19/1		tuckv				L		66-8			471
Р	oints per game			2.1	63	.2		_	11/13/16		Albar						W		77-5			150
	coring margin			8.9		-			11/16/16	С	HARL	ÓTTE					W		80-4	6	į	582
	ELD GOALS-ATT		889-20		760-190				11/20/16	at	St. Jo	hn's					W		62-5			695
	ield goal pct			442	.39				11/25/16				STAT	Έ			W		89-6			725
	POINT FG-ATT		200-		178-59				11/27/16		EXAS						W		74-5			722
	-point FG pct			337	.29			!	12/01/16		#9/10						Wo		94-8			165
	-pt FG made per game REE THROWS-ATT		401-	6.1	387-60	.4			12/04/16		LD DC						W		66-5			537
	ree throw pct			594 675	.63				12/06/16			A CHI	CAGC	)			W		81-4			989
	Throws made per game			2.2	.0.				12/16/16		FIU		<b>T</b> E				W		69-4			470
	BOUNDS			257	115			#	12/19/16 12/20/16		OPPIN AINE	NSIA	IE				W		75-3 76-5			601 624
	ebounds per game			88.1	35			*	12/29/16				A STA	TE			VV L		76-3 66-8			780
	ebounding margin			3.0	00	-		*	01/02/17		Pittsb		1 3 I A	1_			W		82-5			904
	SISTS			464	38	31		*	01/05/17				State				W		67-6			574
Α	ssists per game		1	4.1	11	.5		*	01/08/17				DAME				Ľ		55-6			546
	IRNOVERŠ		į	524		32		*	01/11/17				NIA TI				w		82-7			685
Т	urnovers per game		1	5.9	17	.6		*	01/15/17		#9/8 I						L		59-6			016
	urnover margin		+	1.8		-		*	01/22/17				racuse				L		48-8			900
Α	ssist/turnover ratio			0.9	0	.7		*	01/26/17				OLINA				W		100-8	38	10	076
ST	EALS			307		28		*	01/29/17	В	OSTO	N CO	LLEGI	Ε			W		58-5	1	18	868
	teals per game			9.3		.9		*	02/02/17	at	Wake	Fore	st				W		79-5		4	419
	OCKS			118		12		*	02/06/17				a State	9			L		71-8			571
	locks per game		00	3.6		.4		*	02/09/17		RGIN						W		63-5			800
ΑI	TENDANCE		220	608	4818	52		*	02/12/17	C	LEMS	ON					W		81-5	7	23	312

Score by Periods	1st	2nd	3rd	4th	ОТ	Totals
Miami	580	584	589	616	10	2379
Opponents	511	450	548	571	5	2085

Home games-Avg/Game

Neutral site-Avg/Game

16-1413

12-2976

5-2493

02/19/17

02/23/17

02/26/17

at #13/14 Duke

at Virginia Tech

GEOŘGIA TECH

70-83

79-69

75-70

L

W

W

4153

2377

1321

<sup>03/02/17</sup> vs Georgia Tech 87-71 3145 W 3600 03/03/17 vs #8/12 Florida State W 56-54 03/04/17 vs #13/11 Duke 52-57 3600 % 03/18/17 **FGCU** 62-60 2232 W 78-85 1972 % 03/20/17 vs Quinnipiac

<sup>\* =</sup> Conference game

<sup>@ =</sup> Kentucky Classic (Lexington, Ky.)

<sup>^ =</sup> Miami Thanksgiving Tournament (Coral Gables, Fla.)

<sup>! =</sup> ACC/Big Ten Challenge (Columbus, Ohio)

<sup># =</sup> Miami Holiday Tournament (Coral Gables, Fla.)

<sup>+ =</sup> ACC Tournament (Conway, S.C.)

<sup>% =</sup> NCAA Tournament (Coral Gables, Fla.)