

MIAMI BASEBALL GAME NOTES Miami Athletic Communications • 5821 San Amaro Drive • Coral Gables, FL 33146

Web: TheUBaseball.com • Facebook: Facebook.com/TheUBaseball • Twitter: @CanesBaseball Home to four National Championships in the last 30 years (1982, 1985, 1991, 2001)

GAME INFORMATION

Date: April 19-21, 2013 Game Times: 7 p.m. | 7 p.m. | 1 p.m. Site: Coral Gables, Fla. | Alex Rodriguez Park (4,999)

Radio: WQAM 560 (all three games) WVUM 90.5 FM (all three games)

Video: Canes All-Access (\$) (Friday, Saturday) RSN/ESPN 3 (Sunday)

Live Stats: HurricaneSports.com Twitter Updates: @CanesBaseball Postgame Recap: HurricaneSports.com

All-Time Series:

Miami leads Clemson, 29-26-1 Last Meeting: Miami won, 4-2 (Clemson, S.C.) * April 1, 2012 Streak: Miami, 1 win Last Ten: Miami leads, 6-4

MIAMI

5-15,	8-10	ACC	

9

Last Game:	April 17, 2013 (Coral Gables, Fla.) •6-1 win, Bethune-Cookman
Head Coach: D1 Career: at UM:	Jim Morris (Elon, 1973) 1,379-603-4 (32nd season) 875-336-3 (20th season)
Twitter: Facebook: Blog:	@CanesBaseball / @Coach3Morris /TheUBaseball TheUBaseball.com
Clemson	26-11, 12-6 ACC
Last Game:	April 17, 2013 (Clemson, S.C.) • Postponed, Furman (rain)
Head Coach: D1 Career:	Jack Leggett (Maine, 1976) 1,250-705-1 (34th season) 873-415-1 (20th season)

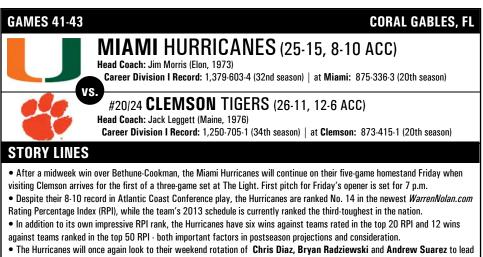
@BCUAthletics / @CookmanBaseball

MIAMI COMMUNICATIONS

Camron Ghorbi	Assistant Comm. Director
0: 305-284-3230	
C: 786-877-7329	
e: c.ghorbi@miami.edu	
t: @CamronGhorbi	

Twitter:





the way against the Tigers. All three starters rank in the top 20 in the Atlantic Coast Conference in ERA during conference play. Miami is 4-1 in its past five games, paced offensively over the span by David Thompson (five hits, one homerun, five RBI's) and captain Chantz Mack (seven hits, two runs, five walks, three steals). Mack is riding a season-best five-game hitting streak. • Two coaching legends will meet once again at The Light, as Miami head coach Jim Morris and Clemson skipper Jack Leggett will manage from opposite dugouts. The two have combined for over 2,500 wins in their history as Division I managers.

STARTING PITCHERS





5-1, 1.11 ERA

2-3, 3.86 ERA

Clemson Projected Rotation:

FRI: LHP Daniel Gossett, (5-2, 2.88 ERA) SAT: RHP Matthew Crownover (5-0, 2.54 ERA) SUN: RHP Clate Schmidt (3-1, 4.07 ERA)

FRI: LHP Chris Diaz 3-2, 1.78 ERA

SUN: LHP Andrew Suarez SAT: Bryan Radziewski

Pos.	#	Player	AVG.	AB	R	н	2B	3B	HR	RBI	SB
1B	27	Brad Fieger	.284	116	9	33	9	1	0	21	2-4
2B	7	Alex Hernandez	.277	137	30	38	10	0	1	20	3-10
SS	51	Brandon Lopez	.227	110	12	25	1	0	0	4	3-5
3B	19	David Thompson	.269	104	8	28	9	0	3	28	0-1
LF	9	Tyler Palmer	.254	59	9	15	2	0	0	5	4-6
CF	36	Dale Carey	.185	92	16	17	2	2	1	5	10-12
RF	2	Chantz Mack	.299	134	28	40	9	1	0	20	5-6
C	40	Garrett Kennedy	.254	67	7	17	1	0	1	8	0-1
DH	10	Alex San Juan	.313	128	12	40	5	1	1	16	2-3

MIAMI RESERVES											
Pos.	#	Player	AVG.	AB	R	Н	2B	3B	HR	RBI	SB
OF	41	Ricky Eusebio	.224	76	10	17	3	0	0	6	6-7
OF	8	Michael Broad	.250	96	12	24	4	0	1	15	2-4
OF	24	Grant Heyman	.184	38	1	7	1	1	0	4	2-2
1B	17	Christopher Barr	.235	85	22	20	1	1	0	5	6-8
3B	14	Esteban Tresgallo	.000	6	1	0	0	0	0	1	0-0



@CanesBaseball @HurricaneSports







2013 SCHEDULE (25-15, 8-10 ACC)

DATE	OPPONENT	TIME/RESULT
2/15	Rutgers	W, 5-4
2/16	Rutgers	W, 4-1 (7 inn.)
<u>2/17</u>	Rutgers	W, 7-0
2/20	at Florida Atlantic	W, 5-4 (11 inn.)
2/22	Milwaukee	W, 6-1
2/23	Milwaukee	W, 6-1
2/24	Milwaukee	W, 7-6
2/26	Saint Thomas	W, 5-4
2/27	Barry	W, 5-1
3/1	at Florida	W, 3-2
3/2	at Florida	L, 4-6
3/3	at Florida	L, 3-6
3/5	Maine	W, 6-2
3/6	Central Florida	W, 5-0
3/8	Duke*	L, 2-4
3/9	Duke*	L, 2-9
3/10	Duke*	W, 5-3
3/12	Illinois State	L, 17-6
<u>3/13</u>	Illinois State at North Carolina*	W, 9-2
3/15		W, 4-1
3/16	at North Carolina*	L, 2-14
3/17	at North Carolina*	L, 1-4
<u>3/19</u>	Columbia	W, 9-6
3/20	Columbia	W, 6-4
3/22	Virginia Tech*	W, 11-9
3/23	Virginia Tech*	W, 2-0
3/24	Virginia Tech*	L, 5-8 (10 inn.)
3/27	Florida Atlantic	L, 1-6
3/29	at Virginia*	L, 4-15
3/30	at Virginia*	L, 1-8
3/31	at Virginia*	W, 4-3
<u>4/3</u>	Bethune-Cookman	L, 3-5
<u>4/5</u>	Florida State*	L, 2-4
4/6	Florida State*	W, 6-0
4/7	Florida State*	L, 1-5
4/10	Stetson	W, 8-2
4/12	at Maryland*	W, 1-0 (<i>13 inn</i> .)
4/13	at Maryland*	W, 5-3
4/14	at Maryland*	L, 2-7
4/17	Bethune-Cookman	W, 6-1
4/19	Clemson*	7 p.m.
4/20	Clemson*	7 p.m.
4/21	Clemson*	1 p.m.
4/24	Florida Atlantic	6 p.m.
4/26	at Boston College*	2:30 p.m.
4/27	at Boston College*	1:30 p.m.
4/28	at Boston College*	1 p.m.
5/3	St. John's	7 p.m.
5/4	St. John's	7 p.m.
5/5	St. John's	1 p.m.
5/10	at Wake Forest*	6 p.m.
5/11	at Wake Forest*	4 p.m.
5/12	at Wake Forest*	1 p.m.
5/16	Georgia Tech*	7 p.m.
5/17	Georgia Tech*	7 p.m.
5/18	Georgia Tech*	1 p.m.

All home games (in bold) played at Alex Rodriguez Park at Mark Light Field

* indicates Atlantic Coast Conference game

2013 ROSTER

#	Name	Yr.	Pos.	B/T.
)	Roger Gonzalez	Fr.	C	S/R
	Miami, Fla. Florida Christian			
	Chantz Mack	Sr.	OF	L/L
ļ	Homestead, Fla. Archbishop Carroll Alexander Fernandez	Jr.	SS	R/R
	Southwest Ranches, Fla. Archbishop		55	N/ N
	Alexander Hernandez	Jr.	SS	R/R
	West Palm Beach, Fla. Palm Beach Ce			
3	Michael Broad	Sr.	OF	R/R
	Fort Lauderdale, Fla. Nova			
)	Tyler Palmer	Jr.	INF	R/R
	Pembroke Pines, Fla. University			
0	Alex San Juan	Sr.	С	R/R
	Miami, Fla. Christopher Columbus			
4	Esteban Tresgallo	Soph.	INF	R/R
	Guaynabo, Puerto Rico Colegio Maris	ta		
6	AJ Salcines	Jr.	LHP	L/L
	Miami, Fla. Florida Christian			
7	Christopher Barr	Fr.	1B/0F	L/L
	Royal Palm Beach, Fla. Royal Palm Be			
8	Chris Diaz	Soph.	LHP	L/L
_	Florida City, Fla. Gulliver Prep			
9	David Thompson	Fr.	1B/0F	R/R
	Miami, Fla. Westminster Christian		D 1	
22	Javi Salas	Jr.	RHP	R/R
	Coral Gables, Fla. Christopher Colum		05	1./0
4	Grant Heyman	Fr.	OF	L/R
	Pittsford, N.Y. Pittsford-Sutherland	1	INF	D /D
27	Brad Fieger	Jr.	INF	R/R
28	Naples, Fla. Naples Jace Herrera	R-Fr.	DUD	D/D
20		к-гі.	RHP	R/R
80	Apopka, Fla. Wekiva Andrew Suarez	R-Fr.	LHP	L/L
0	Miami, Fla. Christopher Columbus	к-гі.	LUL	L/L
31	Sam Abrams	R-Soph.	RHP	R/R
• •	Miami, Fla. Killian	к-зорп.	NILL	n/n
32	Adam Sargent	Jr.	RHP	R/R
~~	Miami, Fla. Palmetto Senior	л.	iun.	IVIN
34	Ryan Otero	R-Fr.	RHP	R/R
	Coral Gables, Fla. Ransom Everglades			
36	Dale Carey	Jr.	0F	R/R
-	Marietta, Ga. Wheeler			
37	Eric Nedeljkovic	Sr.	RHP	R/R
	Folsom, Calif. Sierra College			
10	Garrett Kennedy	Soph.	C	L/R
	Davie, Fla. Archbishop McCarthy	•		
1 1	Ricky Eusebio	Fr.	OF	R/R
	Homestead, Fla. Gulliver Prep			
12	Edgard Michelangeli	Fr.	INF	R/R
	Miami, Fla. Florida Christian			
1 3	Thomas Woodrey	Fr.	LHP	L/L
	Lighthouse Point, Fla. Cardinal Gibbo	ons		
15	Vince Kossak	Sr.	RHP	R/R
	Lake Worth, Fla. Trinity Christian			
6	John Lawroski	R-Soph.	INF	R/R
	Ocala, Fla. Birmingham Southern			
7	Enrique Sosa	Fr.	RHP	R/R
	Panama City, Panama Academia Inte	ramerican	a de Panar	na
51	Brandon Lopez	Fr.	SS	R/R
	Miramar, Fla. American Heritage			
52	Eric Whaley	Sr.	RHP	R/R
	Pompano Beach, Fla. Cardinal Gibbo	ns		
55	Frank Grandinette	Fr.	RHP	R/R
	Orlando, Fla. Boone			
		Jr.	LHP	L/L
7	Bryan Radziewski Miami, Fla. Florida Christian	л.	LIII	L/L

QUICK FACTS

THE UNIVERSITY	
Name of School	University of Miami
City, State, Zip	Coral Gables, FL, 33146
Founded	1925
Enrollment	15,629
Nickname	Hurricanes
School Colors	Orange (1665), Green (3435) & White
Mascot	Sebastian the Ibis
Ballpark Ale	x Rodriguez Park at Mark Light Field
Capacity	4,999
Affiliation	NCAA Division I
Conference	Atlantic Coast
President	Dr. Donna E. Shalala
Director of Athleti	
Ticket Office	(305) 284-2263
Athletics Website	HurricaneSports.com
PROGRAM HISTOR	(
First Year of Baseb	
All-Time Record	2,386-969-18 (.709)
Years in College Wor	
College World Seri	
National Champio	
*1982, 1985, 199	
Years in NCAA Regi	
NCAA Regional Reg	
Years in NCAA Super	
NCAA Super Region	nal Record 14-10
Last Postseason O	
Result	Coral Gables Regional
nesult	Lost, 12-2
TEAM INFORMATIO	N
2012 Overall Reco	
2012 Home Record	
ACC Home Recor	
2012 Away Record	9-9
ACC Away Recor	d 6-9
2012 Neutral Site	
ACC Record/Fini	
2012 Postseason R	
ACC Tournamen NCAA Coral Gabl	
NCAA CUI di Gabi	es regional 0-2
COACHING STAFF	
Head Coach	Jim Morris
Alma Mater	Elon, '73
Overall Record (Yrs.)	1,379-603-4 (32)
Record at UM (Yrs.)	875-336-3 (20)
Assistant Coach/Hi	
Alma Mater	Miami, '98
Assistant Coach/Pi	tching J.D. Arteaga Miami, '02
Alma Mater Volunteer Coach	Lou Palmisano
Alma Mater	Broward College, '03
Allia Mater	Diowalu College, 05
Director of Operat	
Associate Athletic	Trainer Kenny Johnson
ATHLETIC COMMUN	ICATIONS
	Communications / Baseball
Camron Ghorbi	c.ghorbi@miami.edu
Office	(305) 284-3230
Cell	786) 877-7329



3 JIM MORRIS 2001, 1999 & 1994 COACH OF THE YEAR • 2008 ACC COACH OF THE YEAR



In his 20th season at Miami, no other program nor head coach, has qualified for the College World Series as much as Morris and his Hurricanes. Miami, which has qualified for the NCAA Tournament an NCAA-record 40 consecutive years, has made it to Omaha in 11 of Morris' 19 seasons in Coral Gables. Morris set an NCAA record for guiding a program to the CWS in each of his first six years at UM. In addition, Morris won a record 13 consecutive NCAA Regionals from 1994-2006.

 Morris has directed the Hurricanes to a 875-336-3 (.724) mark since arriving in 1994. Including his 12 seasons at Georgia Tech (1982-93), Morris has forged a 1,379-603-4 (.696) Division I record in 31 + years as a head coach. Overall, Morris has been the head coach at the collegiate level for 34 seasons, spending the first four at DeKalb (Ga.) C.C. (now Georgia Perimeter College) from 1976-79, and has recorded a 1,510-644-4 (.701) mark

 In addition to carrying on Miami's great baseball reputation in the last 19 years, Morris personally led the charge in the construction of Alex Rodriguez Park, and logged hundreds of hours raising funds for the stadium project.

MORRIS IS A REGIONAL REGULAR

 Jim Morris earned his 28th consecutive NCAA regional bid in 2012 when he guided the Canes to one of 16 host sites for the first round of the postseason. He has led Miami to a regional in each of his 19 seasons (1994-2012), winning 15 of his last 19 appearances. The 13 consecutive regional championships (94-06) was an NCAA record. He also went to nine straight regionals from 1985-93 with Georgia Tech. Additionally, Miami has advanced to nine Super Regionals under Morris.

 Affectionately known as "3" by those surrounding the UM program, Morris led the 2012 Hurricanes to their 40th-straight NCAA Tournament. Five players from the 2012 team were selected in last year's Major League Baseball Draft: E.J. Encinosa, Eric Erickson, Steven Ewing, Peter O'Brien and Stephen Perez.

MORRIS IN 35th SEASON AS A COLLEGE COACH

 Morris currently has a 1,379-603-4 (.696) record at the Division I level. As a head coach overall, he has compiled a 1,510-644-4 (.701) record over 30-plus years.

 Jim Morris notched his milestone 1,000th win against his former school, Georgia Tech, with a 16-13 win on April 4, 2004. Thirteen days later, he notched win No. 500 at Miami with a 7-3 win against Florida State on April 17. Morris' 1,000th win as a head coach, including four years at DeKalb Junior College, came in a 5-3 win over Northeastern on March 23, 2001.

 Morris entered 2013 as the fifth-winningest active coach in Division I baseball history with 1,354 wins. His impressive win total ranks him No. 12 all-time for any coach, regardless of division.

 Including his time at DeKalb C.C., Morris won his 1,500th game as a head coach in Miami's 4-1 upset of No. 1 North Carolina on March 15, 2013 in Chapel Hill, N.C.



JIM MORRIS MAKING HISTORY

• The only coach in NCAA history to take a school to the College World Series in each of his first six years at a program. Morris has gone to Omaha with Miami in 11 of 19 seasons and led the Canes to 13 straight NCAA Regional Championships, an NCAA record.

 Named National Coach of the Year five times while at Miami by Baseball America in 1994 and by the ABCA and Collegiate Baseball in 1999 and 2001.

HONORS AND AWARDS

2008 Atlantic Coast Conference Coach of the Year
2006 Federal Bureau of Investigation (FBI) Citizens Academy.
2005 Recipient of the Iron Arrow - The highest honor bestowed upon a person by the University of Miami
2005 Elected to Orange Bowl Committee Board
2004 Golden Key Honor Society
2003 Inducted into the University of Miami Athletics Hall of Fame
2001 College World Series Champion
2001 Collegiate Baseball National Coach of the Year
1999 Collegiate Baseball National Coach of the Year
1999 Collegiate Baseball National Coach of the Year
1999 ABCA National and Regional Coach of the Year
1999 ABCA National and Regional Coach of the Year
1999 ABCA Atlantic Region Coach of the Year
1997 ABCA Atlantic Region Coach of the Year



TAKE A STAND...

 The Miami Hurricanes will continue on their five-game homestand when the Clemson Tigers arrive in Coral Gables for an Atlantic Coast Conference weekend series beginning Fri, April 19.

 After capturing its midweek game with a 6-1 win over Bethune-Cookman, Miami now has an impressive 19-8 (.704) mark at home in 2013, including a 9-3 (.750) record in midweek games.

 The series between the Tigers and the Hurricanes will be the first played at The Light since 2008, when then-No. 2 Miami captured a three-game sweep.

BUILDING MOMENTUM...

 In the latest Ratings Percentage Index (RPI) calculations from WarrenNolan.com (April 18), Miami is ranked No. 14 in the nation.
 Additionally, the projection site ranks Miami with the third-toughest schedule of any team in Division I.

• The Hurricanes have six wins against teams ranked in *Warren-Nolan*'s Top 20 RPI, and have 12 wins against Top 50 RPI teams.

 Miami's upcoming series with No. 20/24 Clemson will mark the team's fourth three-game series against a ranked foe in the past five weeks of the regular season.

STARTING OFF STRONG...

 Sophomore Chris Diaz has impressed as Friday night starter, delivering a team-best seven quality starts in nine chances this season. The Florida City, Fla., native ranks sixth in the ACC with an ERA of 1.78, and third in the conference with 60.2 innings pitched.

 Having surrendered just five runs all season, junior Bryan Radziewski boasts a team-best ERA of 1.11, good for third-best mark in the ACC. He has also recorded an eye-popping 55:10 strikeoutto-walk ratio through seven starts, while his 55 punchouts are the fifth-most in the conference. He has held opponents to a measley
 .158 batting average, the best mark of any pitcher in the ACC.

 Radziewski (1.29, No. 2), Diaz (2.38, No. 8) and sophomore Andrew Suarez (3.71, No. 17) all rank in the top 20 in ERA among ACC starters in conference competition this season.

CLOSING IT OUT...

 Senior Eric Nedeljkovic has been Miami's most reliable reliever out of the bullpen, and has allowed just two runs in 19.2 innings of work this season.

 Nedeljkovic recorded back-to-back saves in Miami's two wins against Maryland, setting the Terrapins offensive down in order to close out both games.

 The Folsom, Calif., native, who is tied for the most saves of any reliever in the conference (eight), has allowed only 12 hits in 18 appearances, and has a dominant 22:2 strikeout-to-walk ratio.

SCOUTING THE TIGERS...

 Clemson enters this weekend's series at The Light riding a 10-game winning streak, which has helped bolster the Tigers to their current 26-11 overall mark, including a 12-6 record in ACC play.

 The Tigers' weekend rotation, which has guided the team to the fourth-best team ERA in the ACC (3.15), is comprised of lefty Daniel Gossett (5-2, 2.88 ERA) and righthanders Matthew Crownover (5-0, 2.54) and Clate Schmidt (3-1, 4.07).

 Offensively, Clemson is powered by sophomore Tyler Slaton (.344 average, nine RBI's), junior Shane Kennedy (.328, 21 RBI's) and sophomore slugger Garrett Boulware (.316, seven homers, 31 RBI's).

WarrenNolan.com RPI Rankings April 18, 2013

	Strength of Schedule
1) Oregon State (29-6)	4
2) North Carolina (36-2)	44
3) Vanderbilt (33-5)	18
4) Louisiana State (35-3)	61
5) Florida State (31-6)	40
6) Oregon (28-8)	30
7) Virginia (32-6)	51
8) Cal State Fullerton (32-5)	74
9) Mississippi State (30-9)	20
10) Arizona State (22-11-1)	8
11) Florida (20-18)	1
12) South Alabama (27-11)	33
13) Virginia Tech (22-16)	2
14) Miami (23-15)	3
15) Indiana (26-8)	76
16) Clemson (26-11)	16
17) Georgia Tech (27-10)	34
18) South Carolina (28-10)	38
19) Mercer (30-10)	63
20) North Carolina State (28	3-10) 46

The Hurricanes in 2013

Overall	25-15
ACC Record	8-10
Home	19-8
Away	6-7
Neutral	0-0
Day	5-5
Night	20-10
vs. Left-hander	10-5
vs. Right-hander	15-10
In February	_ 9-0
In March	
In April	5-4
In May	0-0
In June	0-0
On Monday	0-0
On Tuesday	3-1
On Wednesday	7-2
On Thursday	0-0
On Friday	5-3
On Saturday	6-4
On Sunday	4-5
1-Run games	7-0
2-Run games	5-4
3-Run games	3-3
4-Run games	2-1
5 + Run games	8-7
In Extra Innings	2-1
Shutouts	5-0
Game 1 of a series	6-3
Game 2 of a series	5-4
Game 3 of a series	4-6
Scoring 0-2 runs	2-8
Scoring 3-5 runs	_ 11-5
Scoring 6-9 runs	_ 11-1
Scoring 10+ runs	1-0
Scores first	19-6
Opp. scores first	6-9
Out-hit opponent	
Out-hit by opponent	8-12

ACC STANDINGS								
ATLANTIC	Record	Conf	Winning %					
Florida State	31-6-0	13-5	.838					
Clemson	26-11-0	12-6	.703					
NC State	29-10-0	11-7	.744					
Maryland	20-18-0	5-13	.526					
Wake Forest	20-20-0	4-14	.500					
Boston College	6-30-0	0-17	.167					
COASTAL	Record	Conf	Winning %					
North Carolina	36-2-0	15-2	.947					
Virginia	32-6-0	13-5	.842					
Georgia Tech	27-10-0	11-7	.730					
Miami	25-15-0	8-10	.625					
Duke	22-17-0	8-10	.564					
Virginia Tech	22-16-0	7-11	.579					

CALL TO THE BULLPEN..

NAME	APP.	W-L	ERA	IP	R	ER	K
Salcines	20	3-3	7.17	21.1	20	17	23
Nedeljkovic	18	2-1	0.92	19.2	2	2	22
Gradinette	14	1-0	6.00	15.0	11	10	9
Woodrey	13	4-0	2.76	32.2	12	10	20
Whaley	12	1-1	6.46	23.2	18	17	22

MULTI-HIT GAMES ...

Number	Season Hits	Last
14	40	4/18 (BCU)
10	28	4/13 (MD)
9	38	4/18 (BCU)
8	40	4/6 (FSU)
8	33	3/15 (UNC)
6	25	3/27 (FAU)
	14 10 9 8 8	14 40 10 28 9 38 8 40 8 33

LAST TEN QUALITY STARTS..

Name	Opponent	Date	Decision
Chris Diaz	Virginia Tech	3/22	W
Bryan Radziewski	Virginia Tech	3/23	W
Andrew Suarez	Virginia Tech	3/24	ND
Bryan Radziewski	Virginia	3/30	L
Chris Diaz	Florida State	4/5	ND
Bryan Radziewski	Florida State	4/6	W
Javi Salas	Stetson	4/10	W
Chris Diaz	Maryland	4/12	ND
Bryan Radziewski	Maryland	4/13	W
Javi Salas	Bethune-Cookman	4/17	w

GAMEWINNING HITS/RBI..

Date	Opponent	Player	Hit	Inn.	Final
2/16	Rutgers	Kennedy	1B	B-9	5-4
2/16	Rutgers	Carey	3B	B-1	4-1
2/17	Rutgers	Mack	G/0	B-3	7-0
2/20	FAU	Fieger	1B	T-11	5-4
2/22	Milwaukee	Thompson	2B	B-1	6-1
2/23	Milwaukee	Thompson	2B	B-1	6-1
2/24	Milwaukee	Carey	HR	B-6	7-6
2/26	St. Thomas	Hernandez	1B	B-9	5-4
2 27	Barry	Kennedy	1B	B-2	5-1
3/1	Florida	Thompson	1B	T-9	3-2
3/5	Maine	Lopez	1B	B-2	6-2
3/6	UCF	Thompson	HR	B-1	5-0
3/10	Duke	Mack	1B	B-3	5-3
3/13	Illinois State	San Juan	1B	B-1	9-2
3/15	North Carolina	Hernandez	1B	T-5	4-1
3/19	Columbia	Mack	1B	B-1	9-6
3/20	Columbia	Lopez	G/0	B-8	6-4
3/22	Virginia Tech	Mack	3B	B-3	11-9
3/23	Virginia Tech	Barr	3B	B-5	2-0
3/30	Virginia	Fieger	1B	T-1	4-3
4/6	Florida State	Mack	1B	B-1	6-0
4/10	Stetson	Mack	1B	B-3	8-2
4/12	Maryland	Lopez	1B	T-13	1-0
4/13	Maryland	Thompson	HR	T-2	5-3
4/18	B-CU	Palmer	SF	B-4	6-1

GETTING DEFENSIVE...

• When healthy, Miami's infield defense has been one of the brightest spots on the season.

 The Hurricanes' 2013 infield features four newcomers: freshmen David Thompson & Christopher Barr on the corners, junior second baseman Alex Hernandez and freshman shortstop Brandon Lopez. Junior Brad Fieger completes the cast of regulars.

 The play of the Hurricanes infield has been the catalyst for a majority of the team's 36 double plays - the second-most of any team in the Atlantic Coast Conference.

• Miami has allowed just 21 stolen bases this season - the second-fewest of any team in the conference.

QUALITY AND QUANTITY...

 Head coach Jim Morris and his staff have received 19 quality starts from their pitchers this season - including two in the team's most weekend recent weekend series at Maryland.

 Chris Diaz set a new personal record by going eight innings against Virginia Tech on March 22, and matched the total last time out in a no decision against the Terrapins (April 12).

 Bryan Radziewski has dominated since being inserted into the weekend rotation. He has registered six straight quality starts and has a miniscule 1.29 ERA in conference play.

• Andrew Suarez delivered three straight quality starts against Duke (March 10), UNC (March 17) and Va Tech (March 24), and ranks 17th in the ACC with a 3.71 in conference play.

 In his last two starts, Javi Salas has recorded a 2-0 record with an 0.56 ERA (one earned run) in 16.0 innings of work - including his first career complete game against Stetson (April 10).

FOUNTAIN OF YOUTH...

 A number of the Hurricanes' most important contributors were part of a recruiting class ranked in the top 10 by national publications - including Baseball America and Collegiate Baseball.

 Despite starting just 22 games, Christopher Barr is reaching base at a .387 clip - the fourth-best mark among regular starters. He ranks third on the team with 19 walks.

 RHP Frank Grandinette ranks third on the team in appearances (14), just a handful shy of fellow bullpen regulars AJ Salcines (20) and Eric Nedeljkovic (18).

 Junior Alex Hernandez is one of just two Hurricanes to start all 40 games this season, and ranks fourth on the team with a .277 batting average. He leads the offense in several categories, including runs scored (30), doubles (10) and walks (22).

 Freshman David Thompson, who has started the past five games at third base after spending the majority of the first half of 2013 across the diamond, leads the team with 28 RBI's, three homeruns and a .442 slugging percentage.

HEATING UP...

 Miami is 4-1 over its past five games thanks in large part to the offensive contributions of senior Chantz Mack - hitting at a team-best .467 clip over that stretch (7-for-15, three RBI's).

 Junior Tyler Palmer hit first in the batting order in the team's win over Bethune-Cookman (April 17), and has five hits in his last 12 at bats. He also has three steals and three runs.

• Junior reliever AJ Salcines, who battled early season struggles, has not allowed a run since a March 30 outing at Virginia - a stretch spanning 6.0 innings over five appearances.

 Senior Eric Whaley has been a key factor out of the bullpen, and has not allowed a run since March 29 at Virginia - a stretch spanning 8.0 innings over four relief appearances.





@CanesBaseball @HurricaneSports

Miami vs. Clemson - Last Five

April 1, 2012 March 31, 2012 March 30, 2012 April 12, 2009 April 11, 2009 (G2/DH)

Miami 4, Clemson 2 Clemson 3, Miami 1 Clemson 3, Miami 1 Clemson 9, Miami 6 Clemson 9, Miami 1

UM vs. Clemson Series History

Series Record: 29-26-1, Miami leads In Coral Gables: 14-9-1, Miami leads In Clemson 8-13, Clemson leads Neutral: 7-4, Miami leads Most Runs, UM: 15 (April 5, 2008) Margin, UM: 10 (15-5, April 5, 2008) Most Runs, CU: 15 (May 19, 2005) Margin, CU: 13 (14-1, April 2, 2006) Longest Win Streak, UM: 5, twice Longest Win Streak, CU: 7 (4/20/2005-4/2/2006) Current Streak: Miami, one win



Remembering "The Wizard of College Baseball"

The Hurricanes have dedicated the 2013 season in memory of former head coach Ron Fraser, who passed away before the season after a hattle with Alzheimer's Disease.

Miami has taken special steps to remember "The Wizard of College Baseball," who helped guide the Hurricanes to over 1,200 wins and two national championships in his storied 30-year tenure as head coach.

During a special tribute night against Milwaukee on Feb. 23, head coach Jim Morris called for the "Grand Illusion," a trick play for which Fraser became instantly famous after the 1982 College World Series. A new outfield banner portraying the legendary coach was also unveiled by Fraser's wife Karen, his three daughters and five grandchildren during the game.

The Hurricanes are wearing patches in remembrance of Fraser; #1 patches adorn the right breast of each and every

jersey, while #1 decals have been placed on the back of each player's batting helmet.

A commemorative home plate painted on the field with the number 1, Fraser's retired jersey number, will remain all season. Fraser is one of 11 former Hurricanes players and coaches to have had their numbers immortalized.

HITTING STREAKS...

Name	Longest	Current
Brad Fieger	14	
Alex Hernandez	9	1
Alex San Juan	9	4
Michael Broad	7	
Brandon Lopez	7	
Chantz Mack	5	5
Tyler Palmer	5	1
Ricky Eusebio	5	
David Thompson	4	
Garrett Kennedy	4	1
Christopher Barr	4	
Dale Carey	3	
Roger Gonzalez	2	
Grant Heyman	2	

STARTING NINE...

Name (Games Started)	Position-GS	Position #2-GS
Alex Hernandez (40):	2B - 36	SS - 4
Chantz Mack (40):	RF - 37	CF - 2
Alex San Juan (37):	C - 20	DH - 17
Brandon Lopez (36):	SS - 36	
Brad Fieger (34):	3B - 33	1B - 1
Dale Carey (31):	CF - 31	
David Thompson (29):	1B - 19	3B - 5
Michael Broad (28):	LF - 14	DH - 14
Christopher Barr (22):	1B - 20	LF - 2
Garrett Kennedy (20)	C - 20	

MULTI-RBI GAMES ...PlayerNumberSeason RBI'sThompson928Mack520

l hompson	9	28	4/13 (MD)
Mack	5	20	4/10 (STET)
Broad	5	15	4/3 (BCU)
ieger	4	21	3/22 (VT)
San Juan	3	16	4/18 (BCU)

Last

HOMERUN TRACKER ...

Player	Number	Date	Opponent
Thompson	#1	Feb. 20	@ Florida Atlantic
Carey	#1	Feb. 24	Milwaukee
San Juan	#1	March 1	@ Florida
Kennedy	#1	March 3	@ Florida
Thompson	#2	March 6	UCF
Broad	#1	April 3	Bethune-Cookman
Hernandez	#1	April 6	Florida State
Thompson	#3	April 13	@ Maryland





PITCHER PROFILES

31 • SAM ABRAMS

• R/R • 5-9 • 160 • So. • Miami, Fla.

- Returned to the team in 2013 after a one-year hiatus
- Provides a different look out of the pen with sidearm delivery
 Local product, who carried a perfect 4.0 GPA at nearby Killian

CAREER STATISTICS

YEAR	ERA	W·L	APP	IP	Н	R	ER	BB	SO	B/AVG
2013	10.80	0.0	3	1.2	1	2	2	2	2	.200
2011	3.72	0-0	7	9.2	9	5	4	4	5	.243
CAREER	4.76	0-0	10	11.1	10	7	6	6	7	B/AVG .200 .243

CAREER HIGHS

Innings: 3.2 (March 4, 2011 vs. Florida) Hits: 2. four times

Earned Runs: 4 (March 26, 2011 vs. Georgia Tech) Strikeouts: 2, twice

4 • ALEX FERNANDEZ

R/R • 5-9 • 180 • So. • Southwest Ranches, Fla.

- Makes the permanent move to the mound after serving as both a pitcher and infielder as a freshman in 2012
- Registered nine appearances on the hill in 2012, finishing with a 2-0 record and a 2 84 FRA
- Struck out four batters across 6.1 combined innings of relief, allowing two earned runs in 2012

CAREER STATISTICS

YEAR	ERA	W-L	APP	IP	Н	R	ER	BB	SO	B/AVG
2013	9.00	0-0	8	10.0	8	10	10	6	8	.222
YEAR 2013 2012	2.84	2-0	9	6.1	7	2	2	5	4	.318
CAREER	6.71	2.0	17	16.1	15	12	12	11	12	

CAREER HIGHS

Innings: 3.0, twice

Hits: 3 (March 12, 2013 vs. Illinois State) Earned Runs: 5 (March 16, 2013 vs. North Carolina) Strikeouts: 3 (Feb. 27, 2013 vs. Barry)

55• FRANK GRANDINETTE

• R/R • 5-9 • 160 • So. • Miami, Fla.

- Three year letter winner at Boone High School (2010-12)
 His senior season he was 10-1 with 53 strikeouts, to go along
- with a 0.74 ERA

CAREER STATISTICS

 YEAR
 ERA
 W-L
 APP
 IP
 H
 R
 ER
 BB
 SO
 B/AVG

 2013
 6.00
 1-0
 14
 15.0
 18
 11
 10
 7
 9
 .321

CAREER HIGHS

Innings: 2.0, twice Hits: 3 (March 20, 2013 vs. Columbia) Earned Runs: 3 (March 22, 2013 vs. Virginia Tech) Strikeouts: 2, three times

28 • JACE HERRERA

• R/R • 6-4 • 210 • R-Fr. • Apopka, Fla.

- Five-year letterman at Wekiva High (2007-2011)
- Selected by the Red Sox in the 36th round of the 2011 Draft
- Missed 2012 while recovering from Tommy John surgery

CAREER STATISTICS

CAULT		113110								
YEAR	ERA	W·L	APP	IP	Н	R	ER	BB	SO	B/AVG
2013	0.00	0-0	3	3.2	5	0	0	2	1	.333
CAREE	R HIGH	S								
Innings	: 2.0 (Ma	rch 16,	2013 vs	. North	Caro	lina)				
Hits: 3	March 10	5, 2013	vs. Nort	th Caro	lina)					
Farned	Runs: N/	Δ								

Strikeouts: 1 (March 12, 2013 vs. Illinois State)

45 • VINCE KOSSAK

- R/R 6-0 186 Sr. Lake Worth, Fla.
- Transferred to Miami in 2012 from Palm Beach State College
- Served as a primary long relievers in his first season at Miami
- Factors as one of the team's key right-handed relievers in 2013

YEAR-BY-YEAR STATISTICS

YEAR	ERA	W-L	APP	IP	H	R	ER	BB	SO	B/AVG
2013	6.28	0-0	8	14.1	18	10	10	7	13	.310
2012	7.71	0-0	8	11.2	12	10	10	5	7	.255

CAREER 6.92 0.0 16 26.0 30 20 20 12 20

CAREER HIGHS

Innings: 3.0, twice Hits: 4, twice

RHP

RHP

RHP

RHP

Earned Runs: 5 (March 12, 2013 vs. Illinois State) Strikeouts: 3. three times

37 • ERIC NEDELJKOVIC

- R/R 6-0 175 Sr. Folsom, Calif.
- Has allowed just two runs in 18 appearances this season
- Allowed only five runs in 2012, the fewest among bullpen regulars
- Registered the second-lowest ERA among relievers at 1.78 in '12
- Ranked second on the team with 29 appearances in 2012

YEAR-BY-YEAR STATISTICS

YEAR	ERA	W·L	APP	IP	Н	R	ER	BB	SO	B/AVG
2013	0.92	2.1	18	19.2	12	2	2	2	22	.171
2012	1.78	0-1	29	25.1	27	10	5	6	18	.284
CAREER	1.40	2.1	47	45.0	39	12	7	8	40	
UNILLI	1.40	21	-17	40.0	00	12	'	0	40	

CAREER HIGHS Innings: 2.1 (Feb. 20, 2013 vs. FAU)

Hits: 3 twice

Earned Runs: 2 (April 5, 2013 vs. Florida State) Strikeouts: 4 (Feb. 24, 2013 vs. Milwaukee)

34 • RYAN OTERO

• R/R • 6-3 • 185 • R-Fr. • Coral Gables, Fla.

- Attended Ransom Everglades School in nearby Coconut Grove
- Attenued Ranson Evergiades School in hearby Cocond Grove
 During his senior season, batted .426 with four HR's & 31 RBI

YEAR-BY-YEAR STATISTICS

YEAR	ERA	W·L	APP	IP	Н	R	ER	BB	SO	B/AVG
2013	13.50	0-0	4	3.1	4	7	5	5	2	.267

CAREER HIGHS

Innings: 1.0, three times Hits: 3 (March 29, 2013 vs. Virginia) Earned Runs: 3 (March 12, 2013 vs. Illinois State) Strikeouts: 1, twice

16 • AJ SALCINES LHP

• L/L • 6·0 • 202 • Jr. • Miami, Fla

2013 Preseason All-America Third Team (NCBWA)

- 2013 NCBWA Stopper of the Year Watch List
- Named 2012 Team MVP after a dominant sophomore season
 Ranked second on the team with seven saves in 2012
- Tied for the Atlantic Coast Conference lead in appearances (39)
- Registered the lowest ERA on the entire pitching staff (1.40)

YEAR	ERA	W·L	APP	IP	H	R	ER	BB	SO	B/AVG
2013	7.17	3-3	20	21.1	27	20	17	9	23	.307
2012	1.40	3-0	39	38.2	26	10	6	11	44	.193
2011	5.27	1.0	18	27.1	33	18	16	13	27	.306
CAREEF	4.02	7.3	77	87.1	86	48	39	33	94	

CAREER HIGHS

Innings: 4.0 (March 23, 2011 vs. Florida Gulf Coast)

Hits: 5 (March 30, 2013 vs. Virginia) Earned Runs: 4 (March 30, 2013 vs. Virginia)

47 • ENRIQUE SOSA

5-9 • 180 • Fr. • Panama City, Panama

 Enrolled as a freshman before the start of the spring semester
 Attended Academia Interamericana de Panama in his native Panama City

RHP

RHP

CARFER STATISTICS

YEAR	ERA	W·L	APP	IP	Н	R	ER	BB	SO	B/AVG	
2013	6.43	0-0	5	7.0	8	5	5	6	3	.296	

CAREER HIGHS

RHP

RHP

RHP

Innings: 2.2 (March 12, 2013 vs. Illinois State) Hits: 3 (March 9, 2013 vs. Duke) Earned Runs: 2, twice Strikeouts: 2 (March 12, 2013 vs. Illinois State)

52• ERIC WHALEY

6-3 • 190 • Sr. • Pompano Beach, Fla.

2012 All-ACC Championship Team

- 2012 Preseason All-America Third Team (Louisville Slugger)

 Served as a starter in the weekend rotation for the second
 consecutive season in 2012
- Led all starters with a 2.68 ERA, the third-lowest figure of any member of the pitching staff
- Delivered 12 quality starts on the year in 14 chances

CAREER STATISTICS

CAREER STATISTICS

ERA

2.76 4-0

CAREER HIGHS

YEAR

2013

UANEL	11 31 4	113110	3								
YEAR	ERA	W·L	GS	IP	Н	R	ER	BB	SO	B/AVG	
2013	6.46	1-1	2	23.2	30	18	17	7	22	.303	
2012	2.68	4-4	14	90.2	95	37	27	20	63	.270	
2011	2.70	7-5	16	93.1	81	36	28	22	82	.233	
2010	4.28	5-1	4	48.1	46	27	23	17	51	.258	

CAREER 3.34 17.11 36 256.0 252 118 95 66 218

43 • THOMAS WOODREY LHP

6-3 • 190 • Fr. • Lighthouse Point, Fla.

 Will factor into the team's rotation in 2013 after an impressive fall campaign

Н

13 32.2 26 12 10

R ER BB

13 20

SO B/AVG

220

• Four-year letterman at nearby Cardinal Gibbons

W·L APP

Innings: 8.0 (March 5, 2013 vs Maine)

Earned Runs: 3 (Feb. 20, 2013 vs. FAU)

Strikeouts: 5 (Feb. 20, 2013 vs. FAU)

Hits: 7 (Feb. 20, 2013 vs. FAU)

Earned First-Team All-Broward recognition as a senior in 2012
 Totaled 22 wins over his four seasons of high school

IP

HITTER PROFILES

17 • CHRISTOPHER BARR 1B/OF

• L/L• 6·1 • 180 • Fr. • Royal Palm Beach, Fla.

- Earned his first career start in the series finale against Duke (March 10) and has been a key factor ever since
- Hit .405 with 30 stolen bases his senior year of high school
 Well-known for his glove and defensive prowess, he earned First
- Well-known for his glove and defensive prowess, he earned First Team All-Area distinction from the *Palm Beach Post* in 2012

CAREER STATISTICS

YEAR AVG GP-GS AB H R 2B 3B HR RBI 2013 .235 35-22 85 20 22 1 1 0 5 5 5 20 22 1 1 0 5 5 5 20 22 1 1 0 5 5 5 20 22 1 1 0 5 5 5 20 22 1 1 0 5 5 5 20 22 1 1 0 5 5 5 20 22 1 1 0 5 5 5 20 22 1 1 0 5 5 5 20 22 1 1 0 5 3 5 2 3 3 3 3 3 3 3 3 3 3 3 3 3 3 3 3 3 3</

INDIVIDUAL GAME HIGHS

At-bats: 5, three times Runs: 2, three times Hits: 3 (March 13, 2013 vs. Illinois State) RBI: 2 (April 10, 2013 vs. Stetson)

8 • MICHAEL BROAD

- R/R 5-10 196 Sr. Fort Lauderdale, Fla.
- Moved from the infield to the outfield for his senior season, where he figures to start in left field
- Belted four homeruns in 2012, including two grand slams, while adding 30 RBI's, good for fourth-most on the team

CAREER STATISTICS

YEAR	AVG	GP-GS	AB	Н	R	2B	3B	HR	RBI	
2013	.250	31-28	96	24	12	4	0	1	15	
2012	.243	54-48	173	42	28	10	1	4	30	
2011	.248	39-32	125	31	20	8	2	3	21	
2010	.343	51-39	143	49	33	7	3	7	28	
CAREER	.272	175-147	537	146	93	29	6	15	94	

INDIVIDUAL GAME HIGHS

At-bats: 7 (April 3, 2011 vs. Boston College)

Runs: 3, two times Hits: 3, five times

RBI: 5, two times

36 • DALE CAREY

• R/R • 6-2 • 184 • Jr. • Marietta, Ga.

 Saw action in every game but one in 2012, recording 58 starts during his sophomore season

 Recorded 214 at-bats and 58 hits as a sophomore, good for second-most on the team in both categories

CAREER STATISTICS

AVG	GP-GS	AB	Н	R	2B	3B	HR	RBI
.185	37-31	92	17	16	2	2	1	5
.271	58-58	214	58	42	11	2	2	20
.271	58-44	155	42	30	8	0	1	24
.252	153-133	461	116	88	21	4	4	49
								AVG GP-GS AB H R 2B 3B HR .185 37-31 92 17 16 2 2 1 .271 58-58 214 58 42 11 2 2 .271 58-54 215 42 30 8 0 1 .252 153-133 461 116 88 21 4 4

INDIVIDUAL GAME HIGHS

At-bats: 6, twice Buns: 3, four times


Hits: 3, four time Hits: 3, five times

RBI: 3 (May 7, 2011 vs. Hofstra)

41 • RICKY EUSEBIO

- R/R 5-10 175 Fr. Homestead, Fla.
- Recorded his first career hit in the series finale against Rutgers
 Earned *Rawlings All-American* Honorable Mention recognition as a senior in 2012
- Hit .430 with 4 homeruns, 20 RBI, and 20 stolen bases his senior season

CAREER STATISTICS



At-bats: 5, twice Runs: 2 (March 5, 2013 vs. Maine)

Hits: 2, twice RBI: 3 (March 22, 2013 vs. Virginia Tech)

/TheUBaseball

/MiamiHurricanes

27 • BRAD FIEGER

- R/R 6-1 193 Jr. Naples, Fla.
- Finished as the only player to start every game of the season in 2012, ranking first on the team with 59 starts
- Hit .295 as a soph., recording the second-highest average in 2012
- Led or tied for lead w/66 H, 224 ABs, 14 2B's and 92 total bases

CAREER STATISTICS

YEAR	AVG	GP-GS	AB	н	R	2B	3B	HR	RBI	
2013	.284	35-34	116	33	8	9	0	0	21	
2012	.295	59-59	224	66	29	14	0	4	39	
2011	.280	61-60	225	63	28	14	0	2	29	
CAREER	.287	155-153	565	162	65	37	0	6	89	

INDIVIDUAL GAME HIGHS

OF

OF

OF

At-bats: 7, twice Runs: 3 (April 29, 2011 vs. Florida Gulf Coast) Hits: 4, twice RBI: 5 (March 13, 2013 vs. Illinois State)

0 • ROGER GONZALEZ

- S/R 5-9 195 Fr. Miami, Fla.
- Three year letterman at Florida Christian, where he helped lead the team to three district titles
- First Team All-Dade selection as a senior, batting .457 with 5
- homers and 31 RBI
- Batted .456 with 5 homeruns and 35 RBI as a junior

CAREER STATISTICS

YEAR	AVG	GP-GS	AB	Н	R	2B	3B	HR	RBI	
2013	.357	14-0	14	5	1	1	0	0	1	

INDIVIDUAL GAME HIGHS

At-bats: 3 (March 12, 2013 vs. Illinois State) Runs: 1 (March 12, 2013 vs. Illinois State) Hits: 2 (March 12, 2013 vs. Illinois State) RBI: 1 (March 9, 2013 vs. Duke)

7 • ALEXANDER HERNANDEZ 2B

- R/R 5-8 170 Jr. West Palm Beach, Fla.
- One of two Hurricanes to play in all 40 games (Chantz Mack)
- Transferred to Miami after two seasons at Palm Beach State
- Will factor as a potential starter at both shortstop and second base, having impressed both defensively and offensively this fall
- Four year letterman at Palm Beach Central, where the team was district champions in three of his four years there

CAREER STATISTICS

YEAR	AVG	GP ·GS	AB	Н	R	2B	3B	HR	RBI	
2013	.277	40-40	137	38	30	10	0	1	20	

INDIVIDUAL GAME HIGHS

At-bats: 5, twice Runs: 3 (March 13, 2013 vs. Illinois State) Hits: 3 (Feb. 24, 2013 vs. Milwaukee) RBI: 2 (March 19, 2013 vs. Columbia)

24 • GRANT HEYMAN

- L/R 6-4 200 Fr. Pittsford, N.Y.
- Recorded his first career hit and RBI in the team's 7-0 shutout over Rutgers in the series finale
- Selected in the 11th round of the 2012 Draft by Toronto
- Four-year letterman in baseball, basketball and football
- Rawlings National High School Gold Glove Award recipient

CAREER STATISTICS

YEAR	AVG	GP-GS	AB	Н	R	2B	3B	HR	RBI	
2013	.184	22-8	38	7	1	1	1	0	4	

INDIVIDUAL GAME HIGHS

@CanesBaseball

@HurricaneSports

At-bats: 4, three times Runs: 1 (Feb. 27, 2013 vs. Barry) Hits: 2 (March 9, 2013 vs. Duke) RBI: 1, four times

40 • GARRETT KENNEDY

- L/R 6-1 200 So. Davie, Fla.
- Recorded a two-run walk-off single on Opening Day in the bottom of the ninth inning, his first career walk-off hit

C

OF

 Saw increased action late in 2012 due to a midseason hand injury suffered by fellow backstop Peter O'Brien

CAREER STATISTICS

3B

С

YEAR	AVG	GP-GS	AB	н	R	2B	3B	HR	RBI	
2013	.254	26-20	67	17	7	1	0	1	8	
2012	.165	40-31	85	14	6	0	0	0	4	
CAREER	.204	65-50	152	31	13	1	0	1	12	

INDIVIDUAL GAME HIGHS

At-bats: 5 (March 28, 2012 vs. St. Thomas) Runs: 1, seven times

Hits: 2, four times

RBI: 2, two times

51 • BRANDON LOPEZ SS

• R/R • 6-1 • 170 • Fr. • Miramar, Fla.

- Drafted in the 34th round by Toronto in the 2012 MLB Draft after a standout career at nearby American Heritage
- Has started 36 of 40 games this season at shortstop, missing just
- one due to an injury suffered in pregame practice
- Was rated the nation's 12th-best freshman by Baseball America

CAREER STATISTICS

YEAR	AVG	GP-GS	AB	Н	R	2B	3B	HR	RBI	
2013	.227	37-36	110	25	12	1	0	0	4	

INDIVIDUAL GAME HIGHS

At-bats: 4, eight times Runs: 2 (March 10, 2013 vs. Duke) Hits: 3 (March 1, 2013 vs. Florida) RBI: 2 (March 5, 2013 vs. Maine)

CAREER STATISTICS

AVG GP-GS AB H R 2B 3B HR RBI

299

.289

.232

.192

INDIVIDUAL GAME HIGHS

At-bats: 5, 11 times

Runs: 3, three times

Hits: 3, three times

BBI: 3. six times

OF

t. TheUBaseball.com

YEAR

2013

2012

2011

2010

2 • CHANTZ MACK

• L/L • 6-0 • 205 • Sr. • Homestead, Fla.

• Saw his role dramatically increase as a junior in 2012

134 40

R/R • 5-11 • 189 • Jr. • Pembroke Pines, Fla.

AB H

59 15

38 30 8 0

· Started at four different positions in his first season at Miami,

including first base, third base, right field and designated hitter

R 2B

39 10 0 4 25

• Transferred to Miami after spending his freshmen season at the

• Finished the year 3rd with a .289 AVG and 2nd with .399 OBP

• Named ACC All-Championship after hitting .400 with five RBI's

28 9

0 20

3

1 33

16

INF/OF

RBI

4 20

1

0

3 4 69

3B

2 0 0

UMiamiHurricanes

HR

6

2012 All-ACC Championship Team

40-40

55-45 166 48 24 5 2

58-36 138 32 21

9 • TYLER PALMER

GP-GS

26-14

46-44 152

69-55 211 53

University of Florida

CAREER STATISTICS

AVG .254

250

INDIVIDUAL GAME HIGHS

Runs: 3 (Feb. 26, 2012 vs. Albany) Hits: 3 (April 7, 2012 vs. North Carolina)

RBI: 3 (Feb. 26, 2012 vs. Albany)

At-bats: 6 (April 7, 2012 vs. North Carolina)

YEAR

2013

2012

CAREER .245

19-3 26 5 5 1 0 0 0

CAREER .269 169-121 464 125 78 21

HITTER PROFILES

10 • ALEX SAN JUAN

R/R • 5-11• 200 • Sr. • Miami, Fla.

• Has served as one of the team's most important hitters in 2013

C

1B

INF

- Notched his first career RBI and multihit game vs. Rutgers (2/17)
- · Cranked his first career homerun, a two-run no doubter, in Miami's 3-2 win over in-state rival Florida March 1
- Transferred to Miami after two seasons at Miami-Dade College

CAREER STATISTICS

YEAR	AVG	GP-GS	AB	Н	R	2B	3B	HR	RBI
2013	.313	37-37	128	40	12	5	1	1	16
2013 2012	.167	9-6	24	4	1	1	0	0	0
CAREER	.276	46-43	152	44	13	6	1	1	16

INDIVIDUAL GAME HIGHS At-bats: 5 (Feb. 20, 2013 vs. FAU)

Runs: 2 twice Hits: 4 (April 17, 2013 vs. Bethune-Cookman) RBI: 2, three time

19 • DAVID THOMPSON

• R/R • 6-2• 207 • Fr. • Miami, Fla.

- · Led the team with five RBI's during opening weekend against Rutgers, starting all three games in the clean-up spot
- Entering Friday, leads the team in HR's (three) and RBI's (28)
- · Four year letterman in baseball and football at nearby Westminster Christian - also a quarterback on the Hurricanes' football team

CAREER STATISTICS

YEAR	AVG	GP-GS	AB	Н	R	2B	3B	HR	RBI	
2013	.269	GP-GS 30-29	104	28	8	9	0	3	28	
INDIVI	DUAL G	AME HIG	GHS							

At-bats: 5 (March 1, 2013 vs. Florida)

Runs: 1 five times Hits: 2, eight times RBI: 3, three times

14 • ESTEBAN TRESGALLO

- R/R 6-1• 200 So. Guaynabo, Puerto Rico
- Opened his career with a 15-game hitting streak, a season-best
- stretch lasting from Feb. 17 March 13, 2012 Hit a walkoff homerun in the bottom of the 14th inning against
- North Carolina, a solo shot that cleared the leftfield fence Drafted by the Seattle Mariners in the 50th round of the 2011
- MLB Draft

CAREER STATISTICS

YEAR	AVG	GP-GS	AB	н	R	2B	3B	HR	RBI	
2013	.000	6-0	6	0	1	0	0	0	1	
YEAR 2013 2012								3	8	
CAREER	204	E4 40	145	04	20		1	•	0	

INDIVIDUAL GAME HIGHS

At-bats: 5, three times Runs: 4 (Feb. 24, 2012 vs. Albany) Hits: 2, seven times RBI: 2. three times



ALEX RODRIGUEZ PARK at MARK LIGHT FIELD

Renovations to Alex Rodriguez Park were thanks in large part to a \$3.9 million contribution by the New York Yankees' third baseman.The official announcement of his gift was made on Oct. 10, 2002.

Alex Rodriguez Park took form in a three-phase process:

 Phase I called for seating modifications, new dugouts, new stadium lighting and utility infrastructure and new rest rooms.

 Phase II entailed renovating below the grand stand area in addition to adding new concession areas.


 The final phase included adding a new clubhouse, weight room, training room, meeting room, video room and academic area. In addition, a new press box – along with four VIP suites – have been built atop the grandstand. This past offseason, addition seating was added down both lines while a new scoreboard was constructed in left field.

MAJOR DONOR LIST Alex Rodriguez

Paul & Swanee DiMare and Family Huizenga Family Foundation Nelson and Tillie Lancione Judi and Robert Newman Thomas Adams James Klotz Frank Russo ois Kerr Henry Burnett Mr. & Mrs. Gino DiMare The Herald Family Jeronimo Esteve

ROOM NAMING RIGHTS

The Huizenga Family Ticket Tower and Box Office Tillie and Nelson Lancione Press Box Judi and Robert Newman Computer/Academic Room Tommy Adams Baseball Coaches Locker Room FMS Bonds, Inc. UM Players Locker Room Frank M. Russo Weight Room Lois Kerr Home Team Dugout









LAST YEAR'S SERIES...

March 30, 2012 **HURRICANES FALTER IN SERIES OPENER**

CLEMSON, S.C. The eighth-ranked Miami Hurricanes resumed their conference schedule on Friday in South Carolina, dropping their series opener to Clemson University by a disappointing final score of 3-1.

It was the Tigers who struck first on Friday night, as Clemson opened the game's scoring in the very first inning. After Steve Wilkerson led off the action with a single to centerfield, Erickson was charged with a balk that moved Wilkerson to second base. Just when it looked like Erickson might get out of the inning unscathed, Phil Pohl ripped a ball up the middle that ricocheted off the pitcher and plated Wilkerson to give the Tigers a 1-0 advantage.

The Hurricanes struck back in the next frame, however, as Perez got the team going with a single to rightfield. After freshman Esteban Tresgallo walked, the second balk of the game was called on Tigers' righthander Kyle Brady, moving both runners up a base. On a weakly hit groundball to the second baseman, Jarred Mederos plated Perez and effectively tied the game at 1.1.

Miami hitters battled out some lengthy at bats against Brady, who threw his 95th and final pitch with only one out in the fourth inning. The Hurricanes drew five walks in the junior's brief stint, including an 11 pitch battle with Rodriguez in the third and a 10-pitch at-bat from Mederos.

While Brady struggled with his control, his counterpart on the mound managed the series opener in better fashion. Though he ended the game with a loss, the Sarasota, Fla. native utilized a strong combination of offspeed pitches against Tigers hitters, striking out six batters in his six innings of work. He allowed seven hits and three runs in his seventh start of the year.

It looked like Clemson would regain the lead in the bottom of the fifth, but Erickson pitched his way out of a jam caused by two infield errors. After an errant throw from Mederos gave the Tigers a runner on second to lead off the inning, Shaffer was intentionally walked by Erickson to bring up Pohl. The senior weakly hit a routine groundball to Perez that was bobbled by the second baseman, loading the bases for the Tigers.

Erickson couldn't get out of the next inning unharmed though, as the Tigers once again found themselves with a a runner on second base thanks to a fielding error by the Canes, this one by sophomore centerfielder Dale Carey on a slip in the outfield. After Jon McGibbon advanced to third on a groundout, Erickson uncharacteristically hit a batter to give the Tigers runners on the corners. A sacrifice fly from Thomas Brittle was enough to plate McGibbon, giving Clemson its first lead since the game's first inning. A double from Wilkerson down the leftfield line then plated Attansio, giving the Tigers a 3-1 lead.

Campbell effectively shut down the Hurricanes offense during his four inning relief stint, allowing only one hit and walking none while striking out seven batters. The Miami offense struggled to get anything going for nearly five full innings, as a single from Rony Rodriguez in the top of the eighth gave the Hurricanes their first hit since the third inning. Though Adam Sargent and Chris Diaz pitched well in relief of Erickson, Miami's inability to drive in runners (nine men left on base) cost the team its series opener at Doug Kinsmore Stadium.

March 31, 2012 **HURRICANES DROP GAME TWO TO CLEMSON 3-1**

CLEMSON, S.C. -- In another pitching battle at Doug Kingsmore Stadium, the eighth-ranked Miami Hurricanes dropped game two of their weekend series with the Clemson Tigers by a final score of 3-1.

For the second straight day, it was the Tigers who opened the game's scoring early in the contest. Junior righthander Eric Whaley (3-2), entering the game with an 0.44 ERA in three conference starts, nearly got out of a dicey jam unharmed before a bloop double to leftfield bounced out of the glove of a diving Rony Rodriguez. The basehit from Tyler Slaton plated catcher Spencer Kieboom, who had reached on a single earlier in the inning, to give Clemson an early 1-0 advantage.

Miami would strike back to tie the game in the fourth inning on a wild sequence that resulted in a Hurricanes' run. After Stephen Perez walked and stole second, a single from Brad Fieger to leftfield had Perez rounding third. Though the junior infielder slowed down a few steps after hitting the base, Fieger attempted to take second on the outfielder's throw to homeplate. Kieboom's toss from home sailed over the heads of the Tigers infielders, however, giving Perez an easy path home to tie the game at 1.1.

Though the Hurricanes (20-7) were charged with three fielding errors, Whaley did an impressive job managing the game to give his team a chance to pull out the victory. The Pompano Beach, Fla. native needed 86 pitches to get through six and two-thirds, allowing eight hits while striking out three.

The game remained tied at 1-1 until the decisive seventh inning, when Tigers' slugger Richie Shaffer hit a two-RBI double down the leftfield line to give his team the lead for good. Shaffer's double, his eleventh of the season, combined with a follow-up walk to Phil Pohl, meant the end to another effective outing from Whaley.

A bright spot for the Hurricanes has been the recentplay of the team's bullpen, and Saturday's game was another chapter in the story. With a scoreless 1.1 inning performance from AJ Salcines, the Hurricanes' bullpen has allowed only three earned runs in the past six games combined. Through their afternoon battle with Clemson, Salcines has allowed only three earned runs in his 15.1 innings of work in 2012.

Though Head Coach Jim Morris shook up the line-up in hopes of building steam, the Hurricanes struggled to produce much offense for the second straight night, collecting only seven hits and none for extra bases. The team was powered by twohit games from Rodriguez, centerfielder Dale Carey and third baseman Brad Fieger.

April 1, 2012 **No. 8 MIAMI TAKES SERIES** FINALE 4-2

CLEMSON, S.C. . There was not much offense to be found early on Sunday at Doug Kingsmore Stadium, but the eighthranked Miami Hurricanes battled their way to a series finale victory over the Clemson Tigers by a final score of 4-2.

For the first time all weekend, the Hurricanes used timely hitting deep into the game to give themselves a late advantage. After falling behind in the sixth inning, Miami led off the seventh with back to back singles from Chantz Mack and Michael Broad, while a game-winning two-RBI single from sophomore centerfielder Dale Carey gave Miami a decisive 3-2 advantage.

The first inning provided an all-too-familiar sight for Head Coach Jim Morris and his staff, as the Canes fell behind early for the third times in as many games.

The Hurricanes continued their offensive struggles from the first two games of the series, as they failed to connect for a hit off pitcher Kevin Pohle until the third inning. Freshman Esteban Tresgallo's single gave Miami its first baserunner of the day, and the Canes looked to have something going when freshman catcher Garrett Kennedy blooped a single into left-center

Miami would finally crack the scoreboard in the next inning, and for the second straight game it was an unusual sequence that resulted in a run.

After Perez flew out to left field to open the fourth, senior catcher Peter O'Brien blasted a single through the left side of the infield. On an attempted hit and run, O'Brien was thrown out at second base and Brad Fieger was called for batter intereference, which temporarily cleared the Clemson defense off the field in preparation for the next half-inning. But after gathering to discuss the play, the umpires ruled that Fieger would stay at-bat due to the out that occurred at second. Making the most of his extra pitches, Fieger promptly connected on a single to centerfield. He was driven in on the next play by a double laced to the wall in right field by Rony Rodriguez, tying the game at 1.1.

After a tough first inning, Ewing settled down well in his second conference start of the season. Clemson began the inning with back-to-back singles from Jay Baum and Richie Shaffer, giving the Tigers runners on the corners and no outs. After allowing an RBI single up the middle to Pohl, Ewing made a heads-up throw to third, picking off Shaffer for a big out. Kennedy then caught Pohl in a pickle between first and second, which looked to end a potential disastrous inning for the Canes, at that point only down 2-1.

After pitchers limited the damage, the Hurricanes offense showed signs of life with timely hits in the seventh inning. With Mike Kent coming on in relief of Pohle, Miami led off the frame with back to back singles from Mack and Broad. Reliever Jonathan Meyer was called upon next, and got Tresgallo and pinch hitter Julian Santos with two big outs, setting the stage for Carey.

The sophomore centerfielder, who entered the game hitting 3-for-7 on the weekend, connected on a rip up the middle that plated both Mack and Broad, giving the Canes their first lead of the weekend. A follow-up triple by Perez gave the Canes a 4-2 advantage, which would turn out to be the final margin of victory.









STARTING PITCHER NOTES...



18 CHRIS DIAZ

Soph. • LHP • L/L • 6-0, 195 lbs. • Florida City, Fla. • Combines a good fastball with arguably the best breaking ball of any pitcher on staff

Fastball sits in upper 80's to low 90's, and also boasts an impressive knuckle-curve, change-up, and pickoff move
Will be making his 12th career start for the Hurricanes Friday night against Clemson

YEAR-BY-YEAR STATISTICS

YEAR	ERA	W-L	GS	IP	H	R	ER	BB	SO	B/AVG
2013	1.78	3-2	9	60.2	66	17	12	11	37	.281
2012	4.18	2-1	2	32.1	35	17	15	13	20	.287
YEAR 2013 2012 Career	2.61	5-3	11	93.0	101	34	27	24	57	

Sophomore (2013)...

 Has delivered seven quality starts in nine chances this season, matching his careerhigh with eight innings last time out against Maryland (April 12)...

 Made his first start of the season against Rutgers (Feb. 16), going six innings and allowing five hits and allowing one unearned run, striking out five batters...

 Delivered another quality start against Milwaukee (Feb. 23), scattering six hits in a six-inning performance, allowing only one run...

 Went a then-career high seven innings against Florida, allowing zero runs but finishing with a no decision...

• Got tagged for a career high 11 hits against Duke (March 8)...

Matched a then-career best performance against No. 1 UNC, going seven innings and allowing just one earned run in delivering the Tar Heels their first loss of 2013...
Delivered the best start of his career against Virginia Tech (March 22), going a career-long eight innings while striking out a career-high six batters...

Freshman (2012)...

 Served as one of the team's key arms out of the bullpen in his first year as a Hurricane, registering 23 appearances...

 Made two starts on the year, finishing with a 4.18 ERA and a 2-1 record...

• Struck out 20 batters in 32.1 innings of work while walking 13 batters...

 Went three innings in his first career start against Florida Atlantic, striking out two batters in three scoreless frames...

High School/Prep...

• Played for Javi Rodriguez at Gulliver Prep...

Earned Miami Herald All-Dade First Team honors after going 7-2 on the mound with a 1.82 ERA and 63 strikeouts in his sophomore year...
Went 8-2 with 2.45 era and 66 strikeouts in his senior year, leading his team to the regional finals and earning Miami Herald All-Dade First Team honors for the third time...

Personal...

Son of Domitila Diaz... Majoring in Criminology with a minor in Sports Management... Has one sister (Jazmine) and one brother (Robert)..

CAREER HIGHS

Innings: 8.0, twice Hits: 11, March (8, 2013 vs. Duke) Earned Runs: 4 (March 13, 2012 vs. Illinois State) Strikeouts: 7 (April 5, 2013 vs. Florida State)



77 BRYAN RADZIEWSKI

B/AVG .158

250

.252

<u>Jr. • LHP • L/L • 5-10, 195 lbs. • Miami, Fla.</u> • Will be making his fifth start in the weekend rotation in 2013 against Clemson • Named a Baseball America Freshman All-American in 2011 after serving as the team's No. 1 starter • Missed nearly all of 2012 after season-ending

CAREE	R STA	TISTIC	s						
YEAR	ERA	W-L	GS	IP	H	R	ER	BB	SO
2013	1.11	5-1	7	40.2	22	9	5	10	55
2012	3.08	2-0	5	26.1	24	10	9	14	21
2011	3.35	9-2	16	91.1	87	48	34	37	92

CAREER 2.73 16-3 28 158.1 133 67 48 61 169

Junior (2013)...

 Will be making fifth third start of the season in the weekend rotation after starting the season in the midweek role while finishing rehab...

shoulder surgery

• Struck out a then-career high 11 batters in a March 6 win over UCF...

• Earned ACC Pitcher of the Week honors for a historic start against Virginia Tech (March 23), where he struck out 16 batters in a complete game shutout...

• Boasts a team-best ERA of 1.11, good for third-best mark in the ACC. He has also recorded an eve-popping 55:10 strikeout-to-walk ratio through seven starts.

• His 55 punchouts are the fifth-most in the conference, and he has held opponents to a measley .158 batting average, the best mark of any pitcher in the ACC.

Sophomore (2012)...

Recorded five starts before missing the rest of the year to season-ending surgery...
Finished with a 2-0 record and a 3.08 ERA in his limited action...

Freshman (2011)...

Named to the 2011 Baseball America Freshman All-America Second Team...
Finished the 2011 campaign with a team-leading nine wins, amassing a 9-2 record

with a team third-lowest 3.35 earned run average...
Started a team-high matching 16 games for the Hurricanes, including becoming the

first freshman in more than 20 years to start a season-opener on the hill... • Led the Atlantic Coast Conference in runners picked off (10), tied for fifth in starts

(16), tied for eighth in wins (9) and was 10th in batters struck out (92)..

High School/Prep...

• Played under head coach Ernie Padron at Florida Christian School...

• Finished his prep career with a record of 28-6 on the mound...

• On the mound, finished the year with 107 strikeouts and an 8-2 record, holding an ERA of 0.87...

• Led the Atlantic Coast Conference in runners picked off (10), tied for fifth in starts (16), tied for eighth in wins (9) and was 10th in batters struck out (92)..

Personal...

• Parents are Lilly and Paul Radziewski...

• Has an older brother, Kyle...

CAREER HIGHS

Innings: 9.0 (March 23, 2013 vs. Virginia Tech) Hits: 9, twice Earned Runs: 5, twice Strikeouts: 16 (March 23, 2013 vs. Virginia Tech)







STARTING PITCHER NOTES...



30 ANDREW SUAREZ

Soph. • LHP • L/L • 6-0, 205 lbs. • Miami, Fla. • Ranks as the Hurricanes' highest-drafted player, having been selected in the ninth round of the 2011 MLB Draft by the Toronto Blue Jays...

• Freshman campaign was cut short by season-ending shoulder surgery...

CAREER STATISTICS

YEAR	ERA	W·L	APP	IP	H	R	ER	BB	SO	B/AVG
2013	3.86	2-3	9	46.2	56	27	20	12	33	.306
YEAR 2013 2012									1	.462
CAREER	4.59	2-1	9	49.0	62	32	25	13	34	

Sophomore (2013)...

 Made his first career start against Rutgers (Feb. 17), pitching five strong innings to help the team clinch a three-game sweep...

 Struck out three Scarlet Knights batters in the win, scattering five hits while allowing zero runs...

 Earned his first collegiate victory against Milwaukee (Feb. 24), striking out a careerhigh five batters while allowing five hits and two earned runs...

• Picked up his first loss of the season at Florida (March 3), going a season-low 2.2 innings while getting tagged for five runs...

• Delivered three consecutive quality starts against Duke, UNC and Virginia Tech, including 6.2 innings against the Hokies (March 24)...

Freshman (2012)...

• Missed nearly the entire season rehabbing from surgery...

 Started and pitched three impressive innings against the Miami Marlins in the team's stadium-opening exhibition at Marlins Park...

High School/Prep...

Played at Christopher Columbus High School under head coach Joe Weber...

 Played club league for the Florida Legends and coaches Angel Herrera and Carlos Marts...

As a senior, helped Columbus to an 18-7 record...

• Tossed 34 complete innings, striking out 58 and collecting an ERA of 1.65 and a record of 5-3 on the campaign...

- Named All-Dade County First Team...
- AFLAC All-America performer...
- Selected Team MVP in 2011...

 Went 5-1 on the hill in 2010, picking up a 1.51 ERA and a team-leading 83 strikeouts...

• First Team All-Dade and FHSAA Class 6-A Pitcher of the Year...

Personal...

Majoring in Criminology... Parents are Yoaris and Jose Suarez... Has three siblings -Jose, Kevin and Unisis...

CAREER HIGHS

Innings: 7.0 (March 10, 2013 vs. Duke) Hits: 7 (March 24, 2013 vs. Virginia Tech) Earned Runs: 4 (March 3, 2013 vs. Florida) Strikeouts: 7 (March 17, 2013 vs. North Carolina)

2013 SCHEDULE (25-15, 8-10 ACC)

DATE	OPPONENT	TIME/RESULT
2/15		W, 5-4
2/15	<u>Rutgers</u> Rutgers	W, 3-4 W, 4-1 (7 inn.)
2/10	Rutgers	W, 7-0
2/20	at Florida Atlantic	W, 5-4 (11 inn.)
2/20	Milwaukee	W, 5-4 (11 mm.) W, 6-1
<u>2/23</u> 2/24	Milwaukee Milwaukee	<u> </u>
2/24	Saint Thomas	<u> </u>
-	Barry	
2/27	at Florida	W, 3-1 W, 3-2
3/1		
$\frac{3/2}{3/2}$	at Florida	<u> </u>
3/3	at Florida	L, 3-6
3/5	Maine	W, 6-2
3/6	Central Florida	W, 5-0
3/8	Duke*	L, 2-4
3/9	Duke*	L, 2-9
3/10	Duke*	W, 5-3
3/12	Illinois State	L, 17-6
3/13	Illinois State	W, 9-2
3/15	at North Carolina*	W, 4-1
<u>3/16</u>	at North Carolina*	L, 2-14
3/17	at North Carolina*	L, 1-4
3/19	Columbia	W, 9-6
3/20	Columbia	W, 6-4
3/22	Virginia Tech*	W, 11-9
<u>3/23</u>	Virginia Tech*	W, 2-0
3/24	Virginia Tech*	L, 5-8 (10 inn.)
3/27	Florida Atlantic	L, 1-6
3/29	at Virginia*	L, 4-15
3/30	at Virginia*	L, 1-8
3/31	at Virginia*	W, 4-3
4/3	Bethune-Cookman	L, 3-5
4/5	Florida State*	L, 2-4
4/6	Florida State*	W, 6-0
4/7	Florida State*	L, 1-5
4/10	Stetson	W, 8-2
4/12	at Maryland*	W, 1-0 (<i>13 inn</i> .)
4/13	at Maryland*	W, 5-3
4/14	at Maryland*	L, 2-7
4/17	Bethune-Cookman	W, 6-1
<u>4/19</u>	Clemson*	7 p.m.
4/20	Clemson*	7 p.m.
4/21	Clemson*	1 p.m.
4/24	Florida Atlantic	6 p.m.
4/26	at Boston College*	2:30 p.m.
4/27	at Boston College*	1:30 p.m.
4/28	at Boston College*	1 p.m.
5/3	St. John's	7 p.m.
5/4	St. John's	7 p.m.
5/5	St. John's	1 p.m.
5/10	at Wake Forest*	6 p.m.
5/11	at Wake Forest*	4 p.m.
5/12	at Wake Forest*	1 p.m.
5/16	Georgia Tech*	7 p.m.
5/17	Georgia Tech*	7 p.m.
5/18	Georgia Tech*	1 p.m.

All home games (in bold) played at Alex Rodriguez Park at Mark Light Field

* indicates Atlantic Coast Conference game









2013 University of Miami Baseball Game Results for Miami Hurricanes (as of Apr 18, 2013) (All games)



Date	Opponent		Score	Inns	Overall	ACC	Pitcher of record	Attend	Time
Feb 16, 2013	RUTGERS UNIVERSITY-1	W	5-4	9	1-0-0	0-0-0	A Salcines (W 1-0)	2787	2:52
Feb 16, 2013	RUTGERS UNIVERSITY-2	W	4-1	7	2-0-0	0-0-0	J Salas (W 1-0)	2981	2:07
Feb 17, 2013	RUTGERS UNIVERSITY	W	7-0	9	3-0-0	0-0-0	A Suarez (W 1-0)	2795	2:28
Feb 20, 2013	at Florida Atlantic	W	5-4	(11)	4-0-0	0-0-0	Nedeljkovic (W 1-0)	1074	3:53
Feb 22, 2013	MILWAUKEE PANTHERS	W	6-1	9	5-0-0	0-0-0	C Diaz (W 1-0)	2777	2:26
Feb 23, 2013	MILWAUKEE PANTHERS	W	6-1	9	6-0-0	0-0-0	J Salas (W 2-0)	2980	2:51
Feb 24, 2013	MILWAUKEE PANTHERS	W	7-6	9	7-0-0	0-0-0	Gradinette (W 1-0)	2507	2:49
Feb 26, 2013	ST. THOMAS BOBCATS	W	5-4	9	8-0-0	0-0-0	A Salcines (W 2-0)	2391	9:18
Feb 27, 2013	BARRY UNIVERSITY	W	5-1	9	9-0-0	0-0-0	T Woodrey (W 1-0)	2422	2:35
Mar 01, 2013	at Florida Gators	W	3-2	9	10-0-0	0-0-0	Nedeljkovic (W 2-0)	3412	3:08
Mar 02, 2013	at Florida Gators	L	4-6	9	10-1-0	0-0-0	A Salcines (L 2-1)	3899	3:16
Mar 03, 2013	at Florida Gators	L	3-6	9	10-2-0	0-0-0	A Suarez (L 1-1)	3786	3:01
Mar 05, 2013	MAINE BLACK BEARS	W	6-2	9	11-2-0	0-0-0	T Woodrey (W 2-0)	2294	2:45
Mar 06, 2013	UCF KNIGHTS	W	5-0	9	12-2-0	0-0-0	Radziewski (W 1-0)	2232	2:39
* Mar 08, 2013	DUKE BLUE DEVILS	L	2-4	9	12-3-0	0-1-0	C Diaz (L 1-1)	3026	3:05
* Mar 09, 2013	DUKE BLUE DEVILS	L	2-9	9	12-4-0	0-2-0	J Salas (L 2-1)	3030	3:23
* Mar 10, 2013	DUKE BLUE DEVILS	W	5-3	9	13-4-0	1-2-0	A Suarez (W 2-1)	3019	2:55
Mar 12, 2013	ILLINOIS STATE	L	6-17	9	13-5-0	1-2-0	E Whaley (L 0-1)	2242	3:48
Mar 13, 2013	ILLINOIS STATE	W	9-2	9	14-5-0	1-2-0	Radziewski (W 2-0)	2326	2:57
* Mar 15, 2013	at #1 North Carolina	W	4-1	9	15-5-0	2-2-0	C Diaz (W 2-1)	1435	2:46
* Mar 16, 2013	at #1 North Carolina	L	2-14	9	15-6-0	2-3-0	J Salas (L 2-2)	2405	3:17
* Mar 17, 2013	at #1 North Carolina	L	1-4	9	15-7-0	2-4-0	A Salcines (L 2-2)	1225	2:37
Mar 19, 2013	COLUMBIA LIONS	W	9-6	9	16-7-0	2-4-0	E Whaley (W 1-1)	2350	2:52
Mar 20, 2013	COLUMBIA LIONS	W	6-4	9	17-7-0	2-4-0	T Woodrey (W 3-0)	2300	3:05
* Mar 22, 2013	#24 VIRGINIA TECH HOKIES	W	11-9	9	18-7-0	3-4-0	C Diaz (W 3-1)	2428	2:59
* Mar 23, 2013	#24 VIRGINIA TECH HOKIES	W	2-0	9	19-7-0	4-4-0	Radziewski (W 3-0)	3315	2:24
* Mar 24, 2013	#24 VIRGINIA TECH HOKIES	L	5-8	(10)	19-8-0	4-5-0	A Salcines (L 2-3)	2576	3:26
Mar 27, 2013	FLORIDA ATLANTIC	L	1-6	9	19-9-0	4-5-0	J Salas (L 2-3)	2603	2:50
* Mar 29, 2013	at #5 Virginia Cavaliers	L	4-15	9	19-10-0	4-6-0	C Diaz (L 3-2)	3299	3:44
* Mar 30, 2013	at #5 Virginia Cavaliers	L	1-8	9	19-11-0	4-7-0	Radziewski (L 3-1)	4258	2:52
* Mar 31, 2013	at #5 Virginia Cavaliers	W	4-3	9	20-11-0	5-7-0	T Woodrey (W 4-0)	2760	3:17
Apr 03, 2013	BETHUNE-COOKMAN	L	3-5	9	20-12-0	5-7-0	J Salas (L 2-4)	2419	2:30
* Apr 05, 2013	#5 FLORIDA STATE	L	2-4	9	20-13-0	5-8-0	Nedeljkovic (L 2-1)	2739	3:08
* Apr 06, 2013	#5 FLORIDA STATE	W	6-0	9	21-13-0	6-8-0	Radziewski (W 4-1)	3642	2:55
* Apr 07, 2013	#5 FLORIDA STATE	L	1-5	9	21-14-0	6-9-0	A Suarez (L 2-2)	2567	2:32
Apr 10, 2013	STETSON HATTERS	W	8-2	9	22-14-0	6-9-0	J Salas (W 3-4)	2367	2:45
* Apr 12, 2013	at Maryland Terrapins	W	1-0	(13)	23-14-0	7-9-0	A Salcines (W 3-3)	2015	3:47
* Apr 13, 2013	at Maryland Terrapins	W	5-3	9	24-14-0	8-9-0	Radziewski (W 5-1)	705	3:16
* Apr 14, 2013	at Maryland Terrapins	L	2-7	9	24-15-0	8-10-0	A Suarez (L 2-3)	459	2:45
Apr 17, 2013	BETHUNE-COOKMAN	W	6-1	9	25-15-0	8-10-0	J Salas (W 4-4)	2266	2:47

* = Conference game

() extra inning game









2013 University of Miami Baseball Overall Statistics for Miami Hurricanes (as of Apr 17, 2013) (All games Sorted by Batting avg)



Record: 25-15 Home: 19-8 Away: 6-7 ACC: 8-10

Player	avg	gp-gs	ab	r	h	2b	3b	hr	rbi	tb	slg%	bb	hp	so	gdp	ob%	sf	sh	sb-att	ро	а	е	fld%
10 Alex San Juan	.313	37-37	128	12	40	5	1	1	16	50	.391	13	2	26	3	.382	1	2	2-3	129	15	2	.986
2 Chantz Mack	.299	40-40	134	28	40	9	1	0	20	51	.381	20	9	25	0	.418	2	3	5-6	80	0	2	.976
27 Brad Fieger	.284	35-34	116	9	33	9	0	0	21	42	.362	6	2	21	2	.323	3	1	2-4	29	52	6	.931
7 Alex Hernandez	.277	40-40	137	30	38	10	0	1	20	51	.372	22	6	22	1	.398	1	5	3-10	69	121	6	.969
19 David Thompson	.269	30-29	104	8	28	9	0	3	28	46	.442	11	2	21	2	.347	1	2	0-1	157	22	4	.978
51 Brandon Lopez	.227	37-36	110	12	25	1	0	0	4	26	.236	14	1	26	3	.320	0	3	3-5	52	103	8	.951
																_							
0 Roger Gonzalez	.357	14-0	14	1	5	1	0	0	1	6	.429	2	0	4	0	.412	1	0	0-0	4	0	0	1.000
9 Tyler Palmer	.254	26-14	59	9	15	2	0	0	5	17	.288	5	2	12	2	.328	1	6	4-6	28	12	3	.930
40 Garrett Kennedy	.254	26-20	67	7	17	1	0	1	8	21	.313	15	1	14	0	.398	0	0	0-1	149	18	0	1.000
8 Michael Broad	.250	31-28	96	12	24	4	0	1	15	31	.323	10	5	18	1	.351	0	1	2-4	19	0	0	1.000
17 Chris Barr	.235	35-22	85	22	20	1	1	0	5	23	.271	19	2	16	1	.387	0	2	6-8	202	17	3	.986
41 Ricky Eusebio	.224	31-19	76	10	17	3	0	0	6	20	.263	11	1	17	1	.322	2	8	6-7	45	2	3	.940
36 Dale Carey	.185	37-31	92	16	17	2	2	1	5	26	.283	14	3	21	1	.309	1	7	10-12	73	3	2	.974
24 Grant Heyman	.184	22-8	38	1	7	1	1	0	4	10	.263	4	4	11	1	.326	0	0	2-2	9	0	0	1.000
46 John Lawroski	.000	9-2	9	1	0	0	0	0	0	0	.000	0	0	6	0	.000	0	1	0-0	6	9	0	1.000
14 Esteban Tresgallo	.000	8-0	6	1	0	0	0	0	2	0	.000	1	2	3	0	.300	1	1	0-0	0	3	1	.750
Totals	.256	40	1271	179	326	58	6	8	160	420	.330	167	42	263	18	.358	14	42	45-69	1074	452	50	.968
Opponents	.264	40	1362	178	359	65	9	13	158	481	.353	115	31	283	31	.332	14	18	22-44	1037	434	48	.968

LOB - Team (321), Opp (288). DPs turned - Team (36), Opp (29). CI - Team (0), Opp (3). IBB - Team (3), D Thompson 1, A San Juan 1, B Fieger 1, Opp (4). Picked off - B Lopez 2, C Mack 1, A Hernandez 1, D Carey 1, T Palmer 1, A San Juan 1, C Barr 1.

			•	5				5				5/									
Player	era	w-I	app gs	cg	sho	sv	ip	h	r	er	bb	so	2b	3b	hr l	b∕avg	wp	hp	bk s	fas	sha_
77 Bryan Radziewski	1.11	5-1	87	1	1/2	0	40.2	22	9	5	10	55	4	0	0	.158	1	6	0	0	0
18 Chris Diaz	1.78	3-2	99	0	0/1	0	60.2	66	17	12	11	37	8	1	0	.281	3	2	0	0	2
43 Thomas Woodrey	2.76	4-0	13 3	0	0/0	1	32.2	26	12	10	13	20	5	1	1	.220	4	1	0	0	3
22 Javi Salas	3.14	4-4	10 10	1	0/0	0	57.1	58	28	20	15	33	10	1	2	.266	0	6	0	3	3
30 Andrew Suarez	3.86	2-3	99	0	0/1	0	46.2	56	27	20	12	33	12	3	2	.306	3	3	0	6	3
28 Jace Herrera	0.00	0-0	3 0	0	0/0	0	3.2	5	0	0	2	1	3	0	0	.333	0	0	0	0	0
32 Adam Sargent	0.00	0-0	1 0	0	0/0	0	0.1	0	0	0	1	0	0	0	0		2	0	0	0	1
37 Eric Nedeljkovic	0.92	2-1	18 0	0	0/2	8	19.2	12	2	2	2	22	3	0	0	.171	0	1	0	0	0
55 Frank Grandinette	6.00	1-0	14 0	0	0/1	0	15.0	18	11	10	7	9	2	0	0	.321	0	1	0	1	2
45 Vince Kossak	6.28	0-0	8 0	0	0/1	0	14.1	18	10	10	7	13	2	1	1	.310	1	1	0	2	0
47 Enrique Sosa	6.43	0-0	50	0	0/0	0	7.0	8	5	5	6	3	0	0	0	.296	3	0	0	0	0
52 Eric Whaley	6.46	1-1	12 2	0	0/3	0	23.2	30	18	17	7	22	6	2	3	.303	1	2	0	0	2
16 Aj Salcines	7.17	3-3	20 0	0	0/2	2	21.1	27	20	17	9	23	7	0	2	.307	0	4	0	1	0
4 Alexander Fernandez	9.00	0-0	8 0	0	0/1	0	10.0	8	10	10	6	8	1	0	1	.222	1	3	0	0	2
31 Sam Abrams	10.80	0-0	3 0	0	0/0	0	1.2	1	2	2	2	2	0	0	0	.200	1	1	0	1	0
34 Ryan Otero	13.50	0-0	4 0	0	0/0	0	3.1	4	7	5	5	2	2	0	1	.267	1	0	0	0	0
Totals	3.65	25-15	40 40	2	5/4	11	358.0	359	178	145	115	283	65	9	13	.264	21	31	0	14	18
Opponents	4.03	15-25	40 40	0	0/0	3	346.1	326	179	155	167	263	58	6	8	.256	33	42	4	14	42

(All games Sorted by Earned run avg)

PB - Team (7), G Kennedy 4, A San Juan 3, Opp (6). Pickoffs - Team (12), Radziewski 3, C Diaz 3, T Woodrey 2, A Fernandez 1, J Salas 1, Nedeljkovic 1, A Salcines 1, Opp (8). SBA/ATT - G Kennedy (12-19), A San Juan (8-16), J Salas (7-10), A Suarez (3-8), C Diaz (0-5), Radziewski (1-4), A Salcines (2-3), T Woodrey (1-3), E Whaley (1-3), A Fernandez (3-3), V Kossak (2-2), Nedeljkovic (1-1), Gradinette (0-1).



2013 University of Miami Baseball Games Summary for Miami Hurricanes (as of Apr 18, 2013) (All games)



Score k Miami H Oppone	lurrican	ngs les	1 24 16	2 15 13	3 23 34	4 17 18	5 19 20	6 26 20	7 24 6	8 21 31	9 8 17	EX 2 3	Т	otal 179 178
		Cc Non-Cc Hor Awa Ne Da Nig vs Le	when Overa onference onference ay game utral si ay game ont game oft start	all ce ce es es te es es es er	25-1 8-1 17- 19- 6- 5- 20- 10- 15-1	0 5 8 7 0 6 9 5				Afte	t t t t t	eadir railir tie eadir railir tie eadir railir tie		21-2 2-12 2-1 20-2 2-11 2-2 20-0 0-13 4-2
		1-Rัเ 2-Rเ 5+Rเ	nt start in gam in gam in gam a inning	es es es	7- 5- 8- 2-	0 4 7				Hit 0 1 2+	hon	ne ru	in	19-13 6-2 0-0
		Scoring	Shutou 0-2 rui 3-5 rui	ts ns	5- 2- 11-	9		Ор		ent 0 1	hon		ın	22-8 3-4 0-3
	0		6-9 rui 10+ rui	าร าร	11- 1-	1 0					1	erroi l erro erroi	or	9-1 12-7 4-7
	Ор	· · · · · · · · · · · · · · · · · · ·	0-2 rui 3-5 rui 6-9 rui 10+ rui	าร าร	15- 7- 3- 0-	5 7				o. mao	1	lerro	or	5-7 9-4 11-4
	Op	op. scor Sc	st innir red in 1 ores fir ores fir	st st	8- 2- 19- 6-	8 6)ut-hi ∙hit by H	opp		nt	17-1 8-12 0-2
Record Runs W-L	when 0 0-0	team s 1 1-4	scores 2 1-5	: 3 1-2		4 -2	5 7-1		5 -1	7 2-0		8 -0	9 2-0	10+ 1-0
Record Runs W-L	when 0 5-0	oppon 1 6-0	ent sc 2 4-0	ores: 3 3-0		4 -3	5 0-2		5 -3	7 0-1		8 -2	9 1-1	10+ 0-3
Record Inn. W-L	when 1 8-1	leadin 2 13-0	3	·: 4 17-0		5 9-2	6 21-2		7)-2	8 20-0				
Record Inn. W-L	when 1 2-5	trailin 2 4-8	g after 3 2-10	: 4 2-11		5 12	6 2-12		7 11	8 0-13				
Record Inn. W-L	when 1 15-9	2	f ter: 3 5-5	4 6-4		5 -1	6 2-1		7 -2	8 4-2				
Current Longest Longest	winnin	g strea	k: 10											
Home a Away at Total at	ttendan	ce: 30)732 (13 da	ates a	avg =	= 23	543) 64) 52)						



Individual Season/Career Summary for Miami Hurricanes (as of Apr 18, 2013) 2013 University of Miami Baseball (All games Sorted by Batting avg)



Record: 25-15 Home: 19-8 Away: 6-7 ACC: 8-10

	Sb-Att				3-10			0-0	14-19	0-2	19-31	6-8	6-7	24-33	2-2	0-0	3-4		
	SO	32	87	8	22	21	26	4	57	37	125	16	17	112	1	9	49		
	Нbр	~	15	4	9	7	. 	0	6	. 	19	7	. 	16	4	0	9		
	88	13	62	41	22	1	14	2	28	33	99	19	1	63	4	0	21		
	RBI	16	69	89	20	28	4	. 	25	12	94	വ	9	49	4	0	10		
	НŖ	-	4	9	-	m	0	0	4	-	15	0	0	4	0	0	m		
EER	2B 3B	-	Ś	0	0	0	0	0	0	0	9	, -	0	4		0			
CAR	2B	9	21	37	10	6	, -	, -	10	, -	29	, -	Ś	21	-	0	œ		
	т	44	125	162	89 89	28	25	വ	53	31	146	20	17	117	~	0	34		
	2	13	78	99	30	ω	12	-	39	13	93	22	10	88	-	-	23		
	AB	152	464	565	137	104	110	14	211	152	537	85	76	461	38	6	146		
					40-40			14-0	72-58	66-51	75-147	35-22	31-19	53-133	22-8	9-2	57-42		
					.277						-	.235		-					
				-		-			-		-		-		-		-	59	11
	Sb-Att							0	4-6	9	2-1	6-9	9	10-1	5	0	0	45-6	с с
	S	26	25	21	22	21	26	4	12	14	18	16	17	21	1	9	ŝ	263	000
	dqH	~	6	7	22 6	7	. 	0	7	. 	ഹ	2	. 	Ś	4	0	7	42	۰ ر
	BB	13	20	9	22	7	14	2	വ	15	10	19	7	14	4	0	-	167	115
	RBI	16	20	21	20	28	4	. 	ഹ	∞	15	വ	9	വ	4	0	2	160	150
	НR	-	0	0	. 	m	0	0	0	. 	. 	0	0	. 	0	0	0	ω	7,0
SON	3B				0			0	0	0	0	-	0	2	-	0	0	9	c
SEA	2B	ഹ	6	6	10	6	, -	, -	7	, -	4	, -	m	2	. –	0	0	28	45
	т	40	40	33	38	28	25	വ	15	17	24	20	17	17	~	0	0	326	250
	2	12	28	6	30	ω	12	, -	6	~	12	22	10	16	-	, -	-	179	170
	AB	128	134	116	137	104	110	14	59	67	96	85	76	92	38	6	9	1271	1267
	G-GS	37-37	10-40	35-34	40-40	30-29	37-36	14-0	26-14	26-20	31-28	35-22	31-19	37-31	22-8	9-2	8-0	40-40 1	Ľ
	Ū				.277 4							.235 3						.256 4	
	_	- -																	_
	Player	10 Alex San Juan	2 Chantz Mack	27 Brad Fieger	7 Alex Hernandez	19 David Thompson	51 Brandon Lopez	 0 Roger Gonzalez	9 Tyler Palmer	40 Garrett Kennedy	8 Michael Broad	17 Chris Barr	41 Ricky Eusebio	36 Dale Carey	24 Grant Heyman	46 John Lawroski	14 Esteban Tresgallo	Totals	Onnonate

34 20 57 88 BB 61 24 33 33 13 22929 88 666 666 51 111 111 55 23 23 23 23 95 95 23 23 23 23 5 5 5 **FR** 10 25 25 25 25 252 53 15 10 H 101 26 137 62 5 53 39 29 8 8 8 158.1 93.0 32.2 134.0 49.0 3.2 56.2 45.0 15.0 7.0 256.0 256.0 256.0 16.1 11.1 3.1 3.1 ₫ CAREER 10 00 S 0000 Sho 000000000000 00 10 S ß 28 11 15 10 00003600000 App 50 13 13 12 57 47 14 16 59 59 17 17 10 0-0 2-4 0-0 2-0 2-0 0-0 0-0 0-0 16-3 5-3 4-0 10-9 2-3 ž 0.00 3.65 3.65 11.40 6.00 6.23 6.23 6.43 3.34 6.61 4.76 6.61 13.50 ERA 2.73 2.61 2.61 3.69 4.59 0 22 23 23 283 283 263 263 9 6 115 167 BB 10 11 12 12 9 145 155 201155 20125 178 $\mathbf{x} \diamond$ 17 12 28 27 H 22 58 58 58 <u>359</u> 326 **IP** 40.2 60.2 32.2 57.1 46.2 358.0 346.1 3.2 0.1 19.2 14.1 7.0 7.0 23.2 23.2 23.2 3.1 3.1 3.1 SEASON 311 10 00 0007000800 S 0000 6 2 Sho - 0 000000000000 50 S 9 10 3 000000000000 40 40 App 0 13 10 18 14 12 20 20 20 3 3 3 40 25-15 15-25 5-1 3-2 4-4 2-3 Ν 3.65 4.03 1.78 2.76 3.14 3.86 0.00 0.92 0.92 0.92 6.00 6.28 6.43 6.45 6.43 6.46 7.17 7.17 7.17 7.17 13.50 ERA 28 Jace Herrera 32 Adam Sargent 37 Eric Nedeljkovic 55 Frank Grandinette 45 Vince Kossak 47 Enrique Sosa 52 Eric Whaley 16 Aj Salcines 4 Alexander Fernandez Thomas Woodrey Bryan Radziewski 77 Bryan Radziewsk 18 Chris Diaz 43 Thomas Woodrey 22 Javi Salas 30 Andrew Suarez 31 Sam Abrams 34 Ryan Otero Opponents Player Fotals

(All games Sorted by Earned run avg)



2013 University of Miami Baseball Miscellaneous Stats for Miami Hurricanes (as of Apr 18, 2013) (All games)



Multiple Hit Games	2	3	4	5+	Total
2 Chantz Mack	14	-	-	-	14
19 David Thompson	10	-	-	-	10
7 Alex Hernandez	8	1	-	-	9
27 Brad Fieger	6	2	-	-	8
10 Alex San Juan	7	-	1	-	8
51 Brandon Lopez	5	1	-	-	6
17 Chris Barr	4	1	-	-	5
8 Michael Broad	3	1	-	-	4
41 Ricky Eusebio	2	-	-	-	2
36 Dale Carey	2	-	-	-	2
9 Tyler Palmer	2	-	-	-	2
0 Roger Gonzalez	1	-	-	-	1
40 Garrett Kennedy	1	-	-	-	1
24 Grant Heyman	1	-	-	-	1
TEAM	66	6	1	0	73

Hitting Streaks	Longest	Current
27 Brad Fieger	14	-
7 Alex Hernandez	9	1
10 Alex San Juan	9	4
8 Michael Broad	7	-
51 Brandon Lopez	7	-
2 Chantz Mack	5	5
9 Tyler Palmer	5	1
41 Ricky Eusebio	5	-
19 David Thompson	4	-
40 Garrett Kennedy	4	1
17 Chris Barr	4	-
36 Dale Carey	3	-
0 Roger Gonzalez	2	-
24 Grant Heyman	2	-

Multiple RBI Games	2	3	4	5+	Total
19 David Thompson	6	3	-	-	9
8 Michael Broad	5	-	-	-	5
2 Chantz Mack	3	2	-	-	5
27 Brad Fieger	3	-	-	1	4
10 Alex San Juan	3	-	-	-	3
7 Alex Hernandez	1	-	-	-	1
51 Brandon Lopez	1	-	-	-	1
41 Ricky Eusebio	-	1	-	-	1
36 Dale Carey	1	-	-	-	1
17 Chris Barr	1	-	-	-	1
TEAM	24	6	0	1	31

Reached Base Streaks	Longest	Current
27 Brad Fieger	15	1
10 Alex San Juan	14	4
7 Alex Hernandez	13	1
2 Chantz Mack	13	5
17 Chris Barr	13	-
40 Garrett Kennedy	11	1
51 Brandon Lopez	10	2
41 Ricky Eusebio	10	-
36 Dale Carey	10	-
8 Michael Broad	8	1
19 David Thompson	7	6
9 Tyler Palmer	6	6
24 Grant Heyman	3	-
0 Roger Gonzalez	2	-