

# 2015 MIAMI BASEBALL GAME NOTES

Miami Athletic Communications • 5821 San Amaro Drive • Coral Gables, FL 33146

HurricaneSports.com • Facebook: Facebook.com/TheUBaseball • Twitter: @CanesBaseball • Instagram: @TheUBaseball Home to Four National Championships (1982, 1985, 1999, 2001) and 42 Consecutive NCAA Postseason Appearances

### **GAME INFORMATION**

Dates: March 25, 2015 Game Time: 6 p.m.

Site: Coral Gables, Fla. / Mark Light Field (4,999)

UM Student Radio: WVUM 90.5 FM | WVUM.org (all games) • Talent: Oliver Redsten, Sam Lubman, Peter Ariz

Live Stats: HurricaneSports.com

Twitter Updates: @CanesBaseball / @HurricaneSports

Postgame Recap: HurricaneSports.com

Series History: Miami leads, 13-1-0 Coral Gables: Miami leads, 8-1 Fort Myers: Miami leads, 5-0

Neutral Site: N/A

First Meeting: April 8, 2008 - Miami won, 4-2 (11 innings)

Last Meeting: March 10, 2015 - Miami won 15-4

Streak: Miami, five wins

### **#17 MIAMI**

#### 18-7, 6-3 ACC

2014: 44-19, 24-6 ACC (first place, Coastal)

Last Game: March 22, 2015

4-10 loss, at Wake Forest

Head Coach: Jim Morris (Elon, 1973) DI Career 1 453-638-4 (34th season) at UM: 949-371-3 (22nd season)

Projected Starter: SO LHP Danny Garcia (4-0, 1.66 ERA)

### FGCU

### 11-13-1, 0-0 A-Sun

2014: 39-22, 19-8 ASun (first place, conference)

Last Game: March 24, 2015


7-8 loss, USF

Head Coach: Dave Tollett (Tusculum, 1988) 445-251-2 (13th season) DI Career: at FGCU: 445-251-2 (13th season)

Projected Starter: JR RHP Jordan Desguin (2-0, 3.00 ERA)

### **UM ATHLETICS COMMUNICATIONS**

Camron Ghorbi (Miami, 2011) c.ghorbi@miami.edu | @CamronGhorbi (305) 284-3230 (office) (786) 877-7329 (cell)



### **GAME 26**

### CORAL GABLES, FL. (ALEX RODRIGUEZ PARK AT MARK LIGHT FIELD)

# #13 MIAMI HURRICANES (18-7, 6-3 ACC) Head Coach: Jim Morris (Elon, 1973)

Career Division I Record: 1,453-638-4 (34th season) | Record at Miami: 949-371-3 (22nd season)



### FLORIDA GULF COAST EAGLES (11-13-1, 0-0 A-Sun)

Head Coach: Dave Tollett (Tusculum, 1988)

Career Division I Record: 445-251-2 (13th season) | Record at FGCU: 445-251-2 (13th season)

### **MIDWEEK STORYLINES & NOTABLES**

- After winning its second straight ACC series at Wake Forest, Miami returns home for its final game vs. FGCU at 6 PM.
- UM has a 13-1 all-time series lead vs. FGCU, including a 2-0 mark in 2015. UM will go for the season sweep Wednesday.
- Miami saw its five-game ACC winning streak snapped in the finale vs. Wake. UM sits atop the Coastal Division at 6-3.
- Miami is ranked in the top 25 of every college baseball poll. The Hurricanes check in at #10 in Perfect Game's top 25, #13 by Baseball America, #15 by NCBWA, #16 in the Coaches' Poll, #18 by Collegiate Baseball & #21 by D1Baseball.com.
- Junior David Thompson was named ACC Co-Player of the Week Monday, earning the honor for the second straight week. Thompson batted .389 over Miami's four games, with two multi-HR games, four total homers (two grand slams) & 13 RBI.
- Miami's team on-base percentage (.422) is the second-highest mark in the ACC and the third-best mark nationwide.
- George Iskenderian is the only Cane to have reached base in all 25 games; Zack Collins has reached in all 24 he has played.
- Jim Morris became just the eighth coach in Division I baseball history to accumulate 1,400 wins last year. With a 25-4 win over Rutgers in early February, Morris moved into eighth in all-time wins (1,439) for any coach at a four-year college.
- A number of Hurricanes earned 2015 Preseason All-America accolades, including Zack Collins, Bryan Garcia, Andrew Suarez & David Thompson. Collins was a unanimous first-team selection on all major Preseason All-America lists.
- Miami captured the 2014 ACC Baseball Regular Season Championship, finishing atop the ACC with a 24-6 record.
- Miami's streak of 42 consecutive NCAA postseason appearances is the longest active streak in Division I athletics.

### **PROJECTED STARTERS**

Miami: LHP Danny Garcia 4-0, 1.66 ERA



FGCU: RHP Jordan Desguin 2-0, 3.00 ERA

### TOP PERFORMERS



### JR 3B David Thompson

- Named ACC Co-Player of the Week
- Ended week leading nation w/39 RBI
- · Riding career-best 14-game hit streak
- Slugging .732 highest mark on team
- Has played 3B, 1B and DH in 2015
- Career-high 7 RBI vs. Wake (3/20)



### SR C Garrett Kennedy

- Hit team-best .462 vs. WF (6-for-13)
- · Had two no-doubt HRs vs. Deacons
- Hitting .421 over last five games
- .369 average is second-best on team
- Has 16 BBs compared to just 7 Ks
- 11 starts at catcher, 7 starts at DH

01	1	TIAL STAR	TING LINEUP
s.	#	Player	AVG

ΓUΙ	FOILMHAL STANTING LINEOF											
Pos.	#	Player	AVG	AB	R	Н	2B	3B	HR	RBI	SB-SBA	
C	40	<b>Garrett Kennedy</b>	.369	65	16	24	5	0	3	11	0-0	
1B	17	Christopher Barr	.305	59	12	18	5	1	0	4	3-3	
2B	4	Johnny Ruiz	.230	61	7	14	0	1	0	10	0-0	
SS	7	George Iskenderian	.375	96	27	36	6	1	2	24	8-8	
3B	8	<b>David Thompson</b>	.361	97	22	35	8	2	8	39	1-3	
LF	45	Carl Chester	.293	99	22	29	4	1	4	13	7-10	
CF	2	Ricky Eusebio	.325	80	30	26	7	2	1	9	10-11	
RF	13	Willie Abreu	.284	88	14	25	3	0	1	17	2-2	
DH	0	Zack Collins	.259	85	21	22	4	2	2	14	6-6	



### UNIVERSITY INFORMATION

Location	Coral Gables, Fla.
Enrollment	15,629
Founded	1925
Nickname	Hurricanes
Colors	Orange (PMS 1665), Green (PMS 3435) and White
President	Donna E. Shalala
Athletics Director	Blake James
Conference	Atlantic Coast Conference
Stadium / Capacity	Alex Rodriguez Park at Mark Light Field / 4,999

### **BASEBALL COACHING / SUPPORT STAFF**

Head Coach	Jim Morris
Record at Miami / Seasons	949-371-3 (.717) / 21
Career Division I Record / Seasons	1,453-638-4 (.694) / 33
Career Coaching Record / Seasons	1,584-678-4 (.698) / 37

Assistant Coach / Recruiting Coordinator / Hitti	ing Gino DiMare (Miami, 1998)
Assistant Coach / Pitching	J.D. Arteaga (Miami, 2002)
Assistant Coach / Catchers	Michael DeLucia (Campbell, 2013)

Strength & Conditioning Coach	Brian Gabriel (Incarnate Word, 1996)
Athletic Trainer	Kenny Johnson (FIU, 2009)
Director of Baseball Operations / Camps	Robert "G.M." McDaniel (FIU, 2003)

### **PROGRAM HISTORY**

First Year of Baseball	1940
All-Time Program Record	2,423-980-18 (.708)
College World Series Appearances / Last	23 / 2008
College World Series Record	47-38 (.553)
NCAA Regional Appearances/ Last	43 / 2014
NCAA Regional Record	119-43 (.734)
Last Postseason Opponent	Texas Tech / 2014 Coral Gables Regional

### **TEAM INFORMATION**

2014 Overall Record	44-19
2014 ACC Record / Finish	24 - 6 / 1st Place (Coastal Division, ACC)
Letterwinners Returning / Lost	21 / 12

### **POSTSEASON HISTORY**

National Championships: 4 (1982, 1985, 1999, 2001)

ACC Championships: 1 (2008)

**College World Series Appearances: 23** (1974, 1978, 1979, 1980, 1981, 1982, 1984, 1985, 1986, 1988, 1989, 1992, 1994, 1995, 1996, 1997, 1998, 1999, 2001, 2003, 2004, 2006, 2008)

Super Regional Appearances: 10 (1999, 2000, 2001, 2002, 2003, 2004, 2005, 2006, 2008, 2010)

Super Regional Titles: 6 (1999, 2001, 2003, 2004, 2006, 2008)

NCAA Regional Appearances: 43 (1971, 1973, 1974, 1975, 1976, 1977, 1978, 1979, 1980, 1981, 1982, 1983, 1984, 1985, 1986, 1987, 1988, 1989, 1990, 1991, 1992, 1993, 1994, 1995, 1996, 1997, 1998, 1999, 2000, 2001, 2002, 2003, 2004, 2005, 2006, 2007, 2008, 2009, 2010, 2011, 2012, 2013, 2014)

**NCAA Regional Titles: 27** (1974, 1978, 1979, 1980, 1981, 1982, 1984, 1985, 1986, 1988, 1989, 1992, 1994, 1995, 1996, 1997, 1998, 1999, 2001, 2002, 2003, 2004, 2005, 2006, 2008, 2010)

### 2015 SCHEDULE (18-7, 6-3 ACC)

1				
DATE	DAY	OPPONENT	TIME (ET)	RESULT
Feb. 5	Thursday	First Pitch Banquet **	6:00 p.m.	
Feb. 7	Saturday	FanFest & Alumni Game **	4:00 p.m.	W (4-1)*
Feb. 13	Friday	RUTGERS	7:00 p.m.	W (5-2)
Feb. 14	Saturday	RUTGERS (G1)	2:00 p.m.	W (9-5)
Feb. 14	Saturday	RUTGERS (G2)	7:00 p.m.	W (9-3)
Feb. 15	Sunday	RUTGERS	1:00 p.m.	W (25-4)
Feb. 18	Wednesday	at FAU	6:30 p.m.	L (3-5)
Feb. 20	Friday	at Florida	7:00 p.m.	L (3-4)
Feb. 21	Saturday	at Florida	7:30 p.m.	W (7-2)
Feb. 22	Sunday	at Florida	1:00 p.m.	L (1-2)
Feb. 25	Wednesday	BARRY	6:00 p.m.	W (5-3)
Feb. 27	Friday	WRIGHT STATE	7:00 p.m.	W (8-7)
Feb. 28	Saturday	WRIGHT STATE	7:00 p.m.	W (4-3)
March 1	Sunday	WRIGHT STATE	1:00 p.m.	L (6-12)
March 3	Tuesday	at Miami Marlins (exhibition)	1:05 p.m.	L (1-7)
March 4	Wednesday	FGCU	6:00 p.m.	W (7-3)
March 7	Saturday	at Louisville* (G1)	1:00 p.m.	L (6-9)
March 7	Saturday	at Louisville* (G2)	4:10 p.m.	W (9-5)
March 8	Sunday	at Louisville*	1:00 p.m.	L (4-5)
March 10	Tuesday	at FGCU	6:30 p.m.	W (15-4)
March 11	Wednesday	STETSON	6:00 p.m.	W (7-0)
March 13	Friday	NC STATE*	7:00 p.m.	W (3-2) (10 inn.)
March 14	Saturday	NC STATE*	7:00 p.m.	W (9-2)
March 15	Sunday	NC STATE*	1:00 p.m.	W (6-0)
March 17	Tuesday	ARMY	6:00 p.m.	W (9-1)
March 20	Friday	at Wake Forest*	6:00 p.m.	W (15-2)
March 21	Saturday	at Wake Forest*	4:00 p.m.	W (12-7)
March 22	Sunday	at Wake Forest*	1:00 p.m.	L (4-10)
March 25	,	FGCU	6:00 p.m.	
March 27	Friday	at North Carolina*	6:30 p.m.	
March 28	Saturday	at North Carolina*	3:00 p.m.	
March 29	Sunday	at North Carolina*	1:00 p.m.	
A!! 4	Wadaaadaa	DETUUNE OOOKMAN	C-00	
April 1	Wednesday	BETHUNE-COOKMAN	6:00 p.m.	
April 3	Friday	DUKE*	7:00 p.m.	
April 4	Saturday	DUKE*	7:00 p.m.	
April 5	Sunday	DUKE*	1:00 p.m.	
April 8	Wednesday	FAU	6:00 p.m.	
April 10	Friday	VIRGINIA TECH* VIRGINIA TECH*	7:00 p.m.	
April 11	Saturday	VIRGINIA TECH*	7:00 p.m.	
April 12	Sunday Wednesday	UCF	1:00 p.m.	
April 15 April 17	Friday	at Virginia*	<b>6:00 p.m.</b> 6:00 p.m.	
April 18	Saturday	at Virginia*	4:00 p.m.	
April 19	Sunday	at Virginia*	1:00 p.m.	
April 22	Wednesday	FAU	6:00 p.m.	
April 24	Friday	FLORIDA STATE*	7:00 p.m.	
April 25	Saturday	FLORIDA STATE*	7:00 p.m. 7:00 p.m.	
April 26	Sunday	FLORIDA STATE*	1:00 p.m.	
	244		o kiiii	
May 2	Saturday	at Pittsburgh* (G1)	1:00 p.m.	
May 2	Saturday	at Pittsburgh* (G2)	7:00 p.m.	
May 3	Sunday	at Pittsburgh	1:00 p.m.	
May 6	Wednesday	BETHUNE-COOKMAN	6:00 p.m.	
May 8	Friday	NEW YORK TECH	7:00 p.m.	
May 9	Saturday	NEW YORK TECH	7:00 p.m.	
May 10	Sunday	NEW YORK TECH	1:00 p.m.	
May 14	Thursday	GEORGIA TECH*	7:00 p.m.	
May 15	Friday	GEORGIA TECH*	7:00 p.m.	
May 16	Saturday	GEORGIA TECH*	1:00 p.m.	
'	,	-		
May 20-24		2015 ACC Championship (Dur	ham, N.C)	
May 30 - J		2015 NCAA Baseball Champio		

May 30 · June 25 2015 NCAA Baseball Championship

Home games in **BOLD CAPS**, played at Mark Light Field in Coral Gables, Fla.







<sup>\*</sup> indicates Atlantic Coast Conference game

# JB35EB3U

### 2015 UNIVERSITY OF MIAMI BASEBALL ROSTER

No.	Name	Pos.	B/T	HT.	WT.	Year	Hometown / High School / Previous School
0	Zack Collins	C	L/R	6-3	220	Soph.	Pembroke Pines, Fla. / American Heritage
2	Ricky Eusebio	OF	R/R	5-11	195	Jr.	Homestead, Fla. / Gulliver Prep
4	Johnny Ruiz	INF	L/R	5-11	195	Soph.	Coral Gables, Fla. / Westminster Christian
7	George Iskenderian	INF	R/R	6-0	190	Jr.	Englewood Cliffs, N.J. / Don Bosco Prep (Indian River CC)
8	David Thompson	3B	R/R	6-2	220	Jr.	Miami, Fla. / Westminster Christian
9	Sebastian Diaz	INF	R/R	6-0	180	Soph.	Southwest Ranches, Fla. / University
10	Justin Smith	OF	R/R	6-2	205	Fr.	St. John's, Fla. / Bartram Trail
13	Willie Abreu	OF	L/L	6-4	225	Soph.	Hialeah, Fla. / Mater Academy
14	Danny Garcia	LHP	L/L	6-1	195	Soph.	Miami, Fla. / Westwood Christian
17	Christopher Barr	1B/0F	L/L	6-1	200	Soph.	Royal Palm Beach, Fla. / Royal Palm Beach
18	Michael Mediavilla	LHP	L/L	6-5	225	Fr.	Hialeah, Fla. / Mater Academy
19	Bryan Garcia	RHP	R/R	6-1	205	Soph.	Miami, Fla. / Christopher Columbus
22	Luke Spangler	LHP	L/L	6-0	160	Fr.	Cape Coral, Fla. / Cape Coral
24	Jacob Heyward	OF	R/R	6-3	201	Soph.	McDonough, Ga. / Eagle's Landing Christian
27	Ryan Otero	RHP	R/R	6-5	205	R-Jr.	Coral Gables, Fla. / Ransom Everglades School
28	Malik Rosier	OF	R/R	6-3	213	Fr.	Mobile, Ala. / Faith Academy
30	Andrew Suarez	LHP	L/L	6-2	205	R-Jr.	Miami, Fla. / Christopher Columbus
31	Sam Abrams	RHP	R/R	5-9	175	Sr.	Miami, Fla. / Killian
32	Andy Honiotes	RHP	R/R	6-3	190	Fr.	Geneva, III. / Geneva Community
34	Derik Beauprez	RHP	L/R	6-5	233	Soph.	Cherry Hills Village, Colo. / Cherry Creek
35	Devin Meyer	RHP	L/R	6-3	180	Fr.	Coral Springs, Fla. / Coral Springs Christian Academy
37	Keven Pimentel	RHP	R/R	6-3	224	Fr.	Huntington Station, N.Y. / Montverde Academy
38	Daniel Briggi	RHP	R/R	6-0	190	Sr.	Croton, N.Y. / Hendrick Hudson
39	Cooper Hammond	RHP	R/R	6-3	205	Soph.	Venice, Fla. / Venice Senior
40	Garrett Kennedy	C	L/R	6-1	210	Sr.	Davie, Fla. / Archbishop McCarthy
42	Edgar Michelangeli	INF	R/R	6-1	210	R-Soph.	Miami, Fla. / Florida Christian
43	Thomas Woodrey	LHP	L/L	6-3	205	Jr.	Lighthouse Point, Fla. / Cardinal Gibbons
44	Peter Crocitto	1B	R/R	6-0	205	Fr.	Palm City, Fla. / South Fork
45	Carl Chester	OF	R/R	6-0	190	Fr.	Longwood, Fla. / Lake Brantley
47	Enrique Sosa	RHP	R/R	5-10	180	Jr.	Panama City, Panama / Acad. Interamericana de Panama
49	Daniel Epstein	LHP	L/L	6-0	160	Fr.	Weston, Fla. / University School
51	Brandon Lopez	SS	R/R	6-1	190	Jr.	Miramar, Fla. / American Heritage
52	Daniel Sayles	LHP	L/L	6-4	212	Sr.	Wauwatosa, Wisc / Wauwatosa E / Sac. City College
55	Jesse Lepore	RHP	R/R	6-4	210	Fr.	Beverly Hills, Fla. / Trinity Catholic

Head Coach: Jim Morris, Elon (1973), 22nd season

Assistant Coaches: Gino DiMare, Miami (1998), 16th season

J.D. Arteaga, Miami (2002), 13th season Michael DeLucia, Campbell (2013), 1st season

Strength & Conditioning Coach: Brian Gabriel, Incarnate Word (1996), 2nd season Director of Baseball Operations & Camps: Robert McDaniel, FIU (2003), 15th season

Athletic Trainer: Kenny Johnson, FIU (2009), 3rd season

### **PRONUNCIATION GUIDE**

uh-BRAY-00 Willie Abreu Derik Beauprez boh-PRAY Peter Crocitto cruh-SHEE-toe Ricky Eusebio you-SAY-bee-oh George Iskenderian ehsk-in-DARE-ee-an le-POOR-ee Jesse Lepore Michael Mediavilla med-ee-uh-VEE-yuh Edgar Michelangeli my-cuh-LANJ-uh-lee Keven Pimentel pim-ehn-TELL Malik Rosier ro-ZHEER



### **JIM MORRIS**

### **HEAD COACH**

### THE HURRICANES SKIPPER

1999 & 2001 National Coach of the Year (*Collegiate Baseball*)
1999 & 2001 National Coach of the year (*ABCA*)
1994 Coach of the Year (*Baseball America*)
2008 ACC Coach of the Year

Entering his 22nd season at Miami, few programs have qualified for the College World Series as much as Jim Morris and his Hurricanes. Miami, which has qualified for the NCAA Tournament an NCAA-record 42 consecutive years, has made it to Omaha in 11 of Morris' 21 seasons in Coral Gables. Morris set an NCAA record for guiding a program to the CWS in each of his first six years at UM. In addition, Morris won a record 13 consecutive NCAA Regionals from 1994-2006.

Morris has directed the Hurricanes to a 949-371-3 (.717) mark since arriving in 1994. Including his 12 seasons at Georgia Tech (1982-93), Morris has forged a 1,453-638-4 (.694) Division I record in 33 years as a head coach. Overall, Morris has been the head coach at the collegiate level for 36 seasons, spending the first four at DeKalb (Ga.) C.C. (now Georgia Perimeter College) from 1976-79, and has recorded a 1,584-678-4 (.698) mark.

In addition to carrying on Miami's great baseball reputation in the last 20 years, Morris personally led the charge in the construction of Alex Rodriguez Park, and logged hundreds of hours raising funds for the stadium project.

### MORRIS IS A REGIONAL REGULAR

Jim Morris earned his 30th consecutive NCAA regional bid in 2014 when he guided the Canes to one of 16 host spots in the tournament. He has led Miami to a regional in each of his 21 seasons (1994-2014), winning 15 of those appearances. The 13 consecutive regional championships (1994-2006) was an NCAA record. He also went to nine straight regionals from 1985-93 with Georgia Tech. Additionally, Miami has advanced to nine Super Regionals under Morris.

Affectionately known as "3" by those surrounding the UM program, Morris led the 2014 Hurricanes to their 42nd-straight NCAA Tournament. Despite six signees being drafted in the 2013 MLB Draft, the Hurricanes reeled in a top-fve recruiting class by national publications, with Zack Collins named *Baseball America* National Freshman of the Year under his direction in 2014.

### MORRIS IN 36th SEASON AS HEAD COACH

Morris entered 2015 as the fourth-winningest active coach in Division I baseball with 1,435 wins. He wasted little time in moving up the record books, moving into sole possession of eighth-place in all-time wins (1,439) on Feb. 15 with a 25-4 win over Rutgers. Morris won his 1,500th game as a head coach in Miami's 4-1 upset of No. 1 North Carolina on March 15, 2013 in Chapel Hill, N.C.

Morris reached two coaching milestones in the first half of the 2014 season. He became just the eighth Division I coach to reach 1,400 wins in a 5-2 win over Boston College on March 8, and won his 900th game at Miami in a 7-1 upset of No. 3 Virginia on March 22.

Morris notched his milestone 1,000th win against Georgia Tech, with a 16-13 victory on April 4, 2004. Thirteen days later, he notched win No. 500 at Miami with a 7-3 win against Florida State on April 17. Morris' 1,000th win as a head coach, including time at DeKalb College, came in a 5-3 win over Northeastern in March 2001.



### **MAJOR LEAGUE GUIDANCE**

Over 150 professional baseball players have played under Morris during their college careers at Miami, Georgia Tech and DeKalb.

Among the players Morris coached at Miami that went on to play in the Major Leagues were Yonder Alonso (San Diego), Ryan Braun (Milwaukee), Pat Burrell (Tampa Bay), Alex Cora (New York Mets), Yasmani Grandal (San Diego), Bobby Hill (San Diego), Aubrey Huff (Detroit), Ryan Jackson (St. Louis), Chris Perez (Cleveland), Cesar Carrillo (San Diego), Brian Barton (St. Louis), Eddy Rodriguez (San Diego), Gaby Sanchez (Florida), Blake Tekotte (Chicago White Sox), Charlton Jimerson (Houston), Jay Tessmer (New York Yankees), Danny Valencia (Minnesota Twins), Jon Jay (St. Louis), Danny Graves (Cincinnati) and Jason Michaels (Houston).

Standout players under Morris from his days at Georgia Tech were Nomar Garciaparra (Los Angeles Dodgers), Jay Payton (Oakland A's) and Jason Varitek (Boston Red Sox).

Morris has also enjoyed success on the International scene. From 1989-90, Morris served as head coach of the USA Baseball team that won a Silver Medal in the 1989 Presidential Cup (Taiwan), Bronze Medal at the Goodwill Games and the 1990 International Baseball Association (IBA) World All-Star Game in Atlanta. At the Goodwill Games, his USA squad won two of three games against Cuba, marking the first time in history a senior-level team won a series with Cuba. In 1987, Morris served as pitching coach under Ron Fraser at the Pan American Games (Silver Medal).

### **FAMILY MAN**

Coach Morris and his wife Nhan live in Miami with their threeyear old son, James W. Morris IV (Will).









### **MIDWEEK NEWS & NOTES**

### SHORT-TERM LAYOVER

- · After winning a weekend series in Winston-Salem, N.C., Miami returns home for its midweek finale against FGCU before traveling to Chapel Hill, N.C. for another ACC road series vs. North Carolina
- Miami has a commanding 13-1 all-time series lead against the Eagles, and has won five straight matchups dating to 2014. The Canes are looking for their second straight season sweep of FGCU.
- The Hurricanes topped the Eagles **7-3** in the first meeting of 2015 (March 4) at Mark Light Field and, in their Swanson Stadium debut, mashed their way to a 15-4 win in Fort Myers on March 10.

### SIMPLY THE BEST...AGAIN

- David Thompson was named ACC Co-Player of the Week on March 23 after hitting .389 (7-for-18) and powering Miami to a 3-1 mark. It was the second straight weekly honor for Thompson, who was also named ACC Player of the Week on March 16.
- Thompson recorded two multi-home run games, two grand slams, four total home runs and 13 RBI in the prolific stretch, and led all Miami hitters with a 1.278 slugging percentage over the week.
- The junior third baseman recorded a career-best seven RBI in a 15-2 win over Wake Forest (March 20), and ended the week leading the nation with 39 RBI.
- Thompson carries a career-long 14-game hitting streak into Tuesday's game vs. FGCU. He is hitting .433 with eight homers and 33 RBI in 16 games playing third base.

### ONE-TWO PUNCH

- Despite the graduation of No. 1 & No. 2 hitters Dale Carey and Tyler Palmer, who combined in those roles in 62 of 63 games in 2014, freshman Carl Chester and junior Ricky Eusebio have delivered.
- Chester is batting .293 in 24 starts in leftfield, ranks second with four homers, and has the third-most hits with 29. He has hit lead off in every game he has played, and has a .386 on-base percentage.
- Eusebio is reaching base at a .team-best 518 clip, and leads the team in runs (30) and steals (10). His 22 walks are second-most, while his 11 HBPs are the most on the team and fifth-most nationwide.
  - The speedy duo has combined for 17-for-21 (80.9%) on steals.

### **HEATING UP**

- Among Miami's top performers in the series victory over Wake Forest: senior Garrett Kennedy (.462, two home runs, five RBI), freshman Carl Chester (.455, five hits, four runs), junior David Thompson (two home runs, eight RBI), junior George Iskenderian (five RBI, two steals) and junior Ricky Eusebio (five runs, two steals).
- Junior lefthander Thomas Woodrey has tossed at least 6.0 innings in all five of his starts - he has allowed two earned runs or less in four of his five starts on the mound.
- Over the last five games, sophomore slugger Zack Collins is hitting .375 (6-for-16) and is reaching base at a .500 clip.
- Over the last 10 games, the red-hot **David Thompson** is hitting .452 (19-for-42) with five doubles, one triple, seven home runs and 28 RBI. He is slugging 1.119 over that stretch with 10 runs scored.

### **ACC RECORDS: YEAR-BY-YEAR**

Year	Record	Finish (ACC/Div.)
2014	24-6	1st / 1st Coastal
2013	14-16	8th / 5th Coastal
2012	16-14	5th / 3rd Coastal
2011	19-10	4th / 4th Coastal
2010	20-10	3rd / 3rd Coastal
2009	18-12	5th / 3rd Coastal
2008	23-5	1st / 1st Coastal
2007	17-13	5th / 3rd Coastal
2006	17-13	5th / 4th Coastal
2005	19-10-1	3rd Place (no div.)

### **ACC OPENING SERIES**

Year	Series	Result
2015	@ Louisville	L (1-2)
2014	<b>Boston College</b>	W (3-0)
2013	Duke	L (1-2)
2012	<b>Boston College</b>	W (3-0)
2011	Virginia Tech	W (3-0)
2010	<b>Boston College</b>	W (2-1)
2009	NC State	W (3-0)
2008	<b>Boston College</b>	W (3-0)
2007	@ North Carolina	L (0-3)
2006	Virginia Tech	W (3-0)
2005	NC State	W (2-1)

### IN THE POLLS

Perfect Game: #10 Baseball America: #13 NCBWA: #15

USA Today Coaches' Poll: #16 Collegiate Baseball Newspaper: #18 D1Baseball.com: #21

### **OPENING DAY STARTERS**

- 2015 **Andy Suarez** vs. Rutgers (ND)
- 2014 Chris Diaz vs. Maine (W)
- 2013 Chris Diaz vs. Rutgers (W)
- 2012 Eric Erickson vs. Rutgers (W)
- 2011 Bryan Radziewski vs. Rutgers (ND)

### **WINNINGEST ACTIVE COACHES** (ENTERING 2015)

- 1) Augie Garrido (Texas) 1.920
- 2) Mike Martin (Florida State) 1,813
- 3) Mark Marguess (Stanford) 1,530
- 4) Jim Morris (Miami) 1,435
- 5) Jack Leggett (Clemson) 1,300

### **BASEBALL AMERICA T-25**

- 1) Louisiana State (SEC)
- 2) Vanderbilt (SEC)
- 3) Texas A&M (SEC)
- 4) Florida (SEC)
- 5) Texas Christian (Big 12)
- 6) *UCF (The American)*
- 7) Louisville \* (ACC)
- 8) Southern California (Pac 12)
- 9) UCLA (Pac 12)
- 10) Florida State \* (ACC)
- 11) Arizona State (Pac 12)
- 12) South Carolina (SEC)
- 13) **MIAMI** \* *(ACC)*
- 14) Rice (C-USA)
- 15) Dallas Baptist (MVC)
- 16) UC Santa Barbara (Big West)
- 17) Houston (The American)
- 18) Texas Tech (Big 12)
- 19) Texas (Big 12)
- 20) *Virginia* \* (*ACC*)
- 21) California (Pac 12)
- 22) Oregon (Pac 12)
- 23) Oklahoma State (Big 12)
- 24) Indiana (Big 10)
- 25) Illinois (Big 10)

### **PRESEASON ALL-AMERICANS**

### **Zack Collins**

- Golden Spikes Award Watch
- Baseball America (1st Team)
- Collegiate Baseball (1st)
- D1Baseball.com (1st)
- Perfect Game (1st)

### **Bryan Garcia**

- Stopper of the Year Watch
- NCBWA (1st Team)
- Collegiate Baseball (2nd)
- Perfect Game (3rd)

### **Andrew Suarez**

- Golden Spikes Award Watch
- Collegiate Baseball (2nd Team)

### **David Thompson**

- Baseball America (2nd Team)







<sup>\*</sup>bold italics indicates 2015 opponent\*

### **MIDWEEK NEWS & NOTES**

### **MILESTONES FOR MORRIS**

- After leading his team to a 44-19 record in 2014, head coach Jim Morris moved into ninth place all-time in college baseball history (regardless of Division, four-year colleges) with 1,435 wins.
- Morris wasted little time in moving up that list in 2015, taking over **sole possession of eighth place** when Miami topped Rutgers 25-4 on Feb. 15, 2015 - his 1,439th win as head coach.
- Morris ranks as the fourth-winningest among active Division I coaches by career victories (1,453) and fifth in winning percentage (.694). He is also the **second-winningest coach in ACC history**.
- Morris became just the eighth coach in the history of Division I baseball to accumulate 1,400 wins when Miami beat Boston College 5-2 on March 8, 2014.

### SHUT THEM DOWN

- Miami's bullpen has recorded a 2.42 ERA in 100.1 combined innings this season, and has been a key reason for UM's success.
- Among the Hurricanes' top arms out of the bullpen: sophomore All-American closer Bryan Garcia (1.15 ERA, four saves), freshman lefthander Michael Mediavilla (2.92 ERA, 14 appearances, 16 Ks, just four BBs), senior walk-on Daniel Briggi (1.98 ERA, 13 Ks) and righthanded sidewinder Cooper Hammond (3.38 ERA, 13 appearances).
- In Miami's sweep of NC State, relievers combined to toss 15.0 innings, surrendering just seven hits and two runs (1.20 ERA). In ACC play (27.1 innings), Miami's bullpen has combined to allow just three earned runs for a miniscule 0.99 ERA.
- Miami's staff ERA of 3.22 is the fifth-best mark in the ACC. while its 0.234 batting average against is also the fifth-best total.

### THERE'S NO PLACE LIKE HOME

- Miami is off to a 13-1 start at home through its first 14 games.
- UM finished the 2014 season with a 11-4 home record in ACC play, and a 23-10 overall home record. UM has won seven straight **home series** dating back to 2014, including all three series in 2015: Rutgers, Wright State and NC State.
- Miami is batting .326 at home compared to .290 on the road, and has a robust .449 team on-base percentage (.393 road).
- Junior David Thompson is batting .383 in 13 starts at home, and leads the team with 18 hits, 15 runs and 15 RBI. Ricky Eusebio is batting .375 at home with 14 walks and five steals.
- Miami's staff ERA is over a full run better at home (2.52) than on the road (4.31)
- Junior George Iskenderian (.381) and sophomore Zack Collins (.302) are among the few players hitting better on the road than at home through 24 games

### **RON FRASER STATUE DEDICATION DATE SET**

- The Ron Fraser Statue Dedication & Unveiling is set for Friday, April 24 at 4 p.m. on the DiMare Champions Plaza outside of Mark Light Field.
  - The statue dedication is open to the public, and admission is free. Tickets to the 7 p.m. game that night against Florida State are expected to sell out.

### **2014 RETURNING STAT LEADERS**

### **OFFENSE**

### **PITCHING**

Average: Zack Collins (.298) ERA (50 + IP): Bryan Garcia (1.75)

Games Played: Z. Collins / W. Abreu (61) Wins: Bryan Garcia (7) Games Started: Willie Abreu (59)

At Bats: Willie Abreu (220) Runs: Zack Collins (32)

Hits: Zack Collins / Willie Abreu (61)

**Doubles:** Zack Collins (14) Triples: Zack Collins (3) Home Runs: Zack Collins (11) Runs Batted In: Zack Collins (54) Total Bases: Zack Collins (114) SLG Percent.: Zack Collins (.556) Walks: Zack Collins (42)

OB Percent.: Zack Collins (.427) Stolen Bases: R. Eusebio / B. Lopez (6) Losses: Bryan Garcia (4) **Appearances:** Cooper Hammond (35)

Games Started: Andrew Suarez (16) Complete Games: Andrew Suarez (1)

Saves: Bryan Garcia (15)

Innings Pitched: Andrew Suarez (109.2) Hits Allowed: Andrew Suarez (108) Runs Allowed: Andrew Suarez (46) Ear. Runs Allowed: Andrew Suarez (36)

Walks: Bryan Garcia (19) Strikeouts: Andrew Suarez (87) Wild Pitches: Andrew Suarez (11) B/AVG Against: Bryan Garcia (.220)

### THE LAST TIME A HURRICANE...

Led Off Game with HR.... Back-to-Back Games with Leadoff HR ... Had Six Hits in a Game... Five Hits... Two Hits in One Inning...

Hit Three HR's in a Game...

Two HR's...

Hit Two HR's in One Inning...

Hit Pinch Hit HR... Hit Inside the Park HR... Hit Grand Slam...

Hit for the Cycle... Record 10 RBI in One Game...

Nine RBI... Eight RBI... Seven RBI... Six RBI...

Carl Chester (3/21/2015 vs. Wake Forest) Charlton Jimerson (6/09/2001, 6/11/2001) Mark Sobolewski (3/18/2008 vs. Cornell) Nathan Melendres (4/23/2011 vs. North Carolina) Jason Hagerty (3/7/2008 vs. Boston College) Scott Lawson (6/5/2010 vs. Texas A&M) David Thompson (3/20/2015 vs. Wake Forest) Kevin Brown (3/16/1999 vs. Ohio State) Sebastian Diaz (5/2/2014 vs. Alabama St.) Paco Figueroa (5/8/2005 vs. Jacksonville) David Thompson (3/20/2015 vs. Wake Forest) Gaby Sanchez (5/2/2003 vs. Pace) Kevin Brown (5/27/2001 vs. Stetson) Chad Rupp (4/25/1998 vs. FSU) Danny Valencia (4/9/2005 vs. Virginia) David Thompson (3/20/2015 vs. Wake Forest) David Thompson (3/10/2015 vs. FGCU)

Threw CG Shutout... Recorded Back-to-Back CG's... Recorded CG 1-Hit S/O... Recorded a Perfect Game... Recorded a No-Hitter (non-PG)... Struck Out 10 Batters... Recorded Three-Pitch Inning... Recorded Three Pickoffs in a Game...

Andrew Suarez (5/30/2014 vs. Bethune-Cookman) David Gil (5/12/2000, 5/27/2000) J.D. Cockroft (5/31/2003 vs. FAU) Javi Salas (3/4/2014 vs. Villanova) Alex Fernandez (3/18/1989 vs. Maine) Enrique Sosa (2/14/2015 vs. Rutgers) Chris Hernandez (6/2/2010 vs. Florida) Brian Walker (3/16/2001 vs. East Carolina)







### **MIDWEEK NEWS & NOTES**

### PICKING UP WHERE HE LEFT OFF

- Then-freshman Bryan Garcia was named the team's closer just prior to the 2014 season opener and rewarded the coaching staff with an All-American campaign (NCBWA, third team).
- Garcia has four saves in 12 appearances, and has allowed just two earned runs in 15.2 innings. He has 12 strikeouts so far, and now has 19 career saves - tied for ninth-most in UM history.
- An All-ACC Second Team selection as a reliever, Garcia set the Miami freshman saves record and tied for 11th-most saves nationally with 15 in 2014. He was a consensus Freshman All American first-team selection at reliever.

### #CARDIACCANES

- David Thompson's solo homer vs. NC State in the 10th inning (March 13) gave Miami its third walk-off win of the season.
- Miami picked up its first two walk-off wins of the 2015 season against Wright State, earning thrilling wins on back-to-back nights.
- Senior Garrett Kennedy connected on a two-run, two-out home run on Feb. 27, while Willie Abreu won the game on a bases-loaded single on Feb. 28.
- Miami has played six one-run games in 2015, and is 3-3 in those contests. The opening stretch continues a trend from last season for the Hurricanes, who were 16-3 in one-run games in 2014.

### **HIGH EXPECTATIONS**

- After capturing the 2014 ACC Regular Season Championship, the Hurricanes entered 2015 ranked in the top 15 of every major college baseball preseason poll.
- Miami was also ranked No. 10 by Perfect Game, No. 14 by Collegiate Baseball Newspaper, No. 14 in the USA Today Coaches Poll and No. 14 by D1Baseball.com.
- The Hurricanes feature a number of **Preseason All-Americans**, including reigning 2014 ACC Freshman of the Year Zack Collins (consensus), All-ACC closer Bryan Garcia and Washington Nationals' second-rounder & staff ace Andrew Suarez.
- Miami's recruiting class was ranked No. 2 nationwide by Perfect Game, and includes MLB Draft picks: George Iskenderian (34th round), OF Carl Chester (38th) and LHP Michael Mediavilla (40th).

### DEATH, TAXES & THE NCAA POSTSEASON

- The Miami Hurricanes extended their own college baseball record with their 42nd consecutive trip to the NCAA postseason in 2014. Miami has not missed the postseason since 1973.
- The Hurricanes' 42 straight trips to the NCAA postseason are the longest active postseason streak of any Division I program in any sport nationwide.
- Jim Morris has led teams to the NCAA postseason in 30 straight years - all 21 years at Miami and his final nine years at Georgia Tech. Miami has not missed the postseason since 1972.
- Miami is the only school in the state of Florida to have won a national championship; the Hurricanes won titles in 1982, 1985, 1999 and 2001.

### Perfect Game T-25

- 1) Louisiana State (SEC)
- 2) Texas Christian (Big 12)
- 3) Florida (SEC)
- 4) Vanderbilt (SEC)
- 5) Texas A&M (SEC)
- 6) Louisville \* (ACC)
- 7) UCLA (Pac 12)
- 8) South Carolina (SEC)
- 9) Florida State \* (ACC)
- 10) MIAMI (ACC)
- 11) Oregon State (Pac 12)
- 12) Arizona State (Pac 12)
- 13) UC-Santa Barbara (Big West)
- 14) *Virginia* \* *(ACC)*
- 15) *UCF (The American)*
- 16) Texas (Big 12)
- 17) Oregon (Pac 12)
- 18) North Carolina \* (ACC)
- 19) Houston (The American)
- 20) Florida Atlantic (C-USA)
- 21) Illinois (Big 10)
- 22) Southern California (Pac 12)
- 23) Texas Tech (Big 12)
- 24) Dallas Baptist (MVC)
- 25) Maryland (Big 10)

\*bold italics indicates 2015 opponent\*

### **Dropped Out:**

- Rice (C-USA)
- Indiana (Big 10)
- Mississippi State (SEC)

### MLB PLAYERS (since 1999)

- 1) Louisiana State 45
- 2) Stanford 41
- T-3) Arizona State 36
- T-3) Long Beach State 36
- T-5) MIAMI 35
- lT-5) Cal State Fullerton 35
- T-5) Southern California 35
- 8) UCLA 33
- l9) Florida State 30
- T-10) Arizona 28
- T-10) Texas 28

### **GAMEWINNING HITS / RBI**

- 2/13 Johnny Ruiz (1B)
- 2/14 Zack Collins (2B)
- 2/14 None (E-4)
- 2/15 Ricky Eusebio (2B)
- 2/21 **Brandon Lopez** (1B)
- 2/25 **Zack Collins** (groundout)
- 2127 **Garrett Kennedy (HR)**
- 2/28 Willie Abreu (1B)
- 3/4 **G. Iskenderian** (groundout)
- 3/7 Zack Collins (2B)
- 3/10 *None* (E-5)
- 3/11 Carl Chester (HR)
- 3/13 **David Thompson (HR)**
- 3/14 **Christopher Barr** (2B)
- 3/15 *None* (passed ball)
- 3/17 G. Iskenderian (walk)
- 3/20 G. Iskenderian (1B)
- 3/21 Carl Chester (HR)

### **HOME RUN TRACKER**


- 2/15 **David Thompson (3-R)**
- 2/15 Malik Rosier (solo)
- 2/19 Carl Chester (solo)
- 2/21 Zack Collins (3-R)
- 2/27 **Garrett Kennedy** (2-R)
- 3/1 Carl Chester (solo)
- 3/4 Zack Collins (solo)
- 3/10 **David Thompson** (2-R)
- 3/10 Willie Abreu (2-R)
- 3/11 Carl Chester (solo)
- 3/13 David Thompson (solo)
- 3/13 **George Iskenderian** (2-R)
- 3/15 **David Thompson** (2-R)
- 3/17 David Thompson (solo)
- 3/17 **David Thompson** (slam)
- 3/17 George Iskenderian (2-R)
- 3/20 **David Thompson** (slam)
- 3/20 **Garrett Kennedy** (2-R)
- 3/20 Ricky Eusebio (solo)
- 3/20 **David Thompson** (2-R)
- 3/21 Carl Chester (solo)
- 3/20 **Garrett Kennedy** (3-R)

### WVUM 90.5 FM / WVUM.org

Carries every Miami Hurricanes baseball









# 2015 MIAMI HURRICANES PHOTO ROSTER / SPOTTING CHART



#0 Zack Collins



#2 Ricky Eusebio



#4 Johnny Ruiz



**#7 George Iskenderian #8 David Thompson** 





#9 Sebastian Diaz



**#10 Justin Smith** 



#13 Willie Abreu




#14 Danny Garcia



**#17 Christopher Barr** 



#18 Michael Mediavilla



#19 Bryan Garcia



#22 Luke Spangler



#24 Jacob Heyward



#27 Ryan Otero



#28 Malik Rosier



#30 Andrew Suarez



#31 Sam Abrams




**#32 Andy Honiotes** 



#34 Derik Beauprez



#35 Devin Meyer




#37 Keven Pimentel



#38 Daniel Briggi




#39 Cooper Hammond



#40 Garrett Kennedy



#42 Edgar Michelangeli



#43 Thomas Woodrey



**#44 Peter Crocitto** 



#45 Carl Chester




#47 Enrique Sosa




#49 Daniel Epstein



#51 Brandon Lopez



**#52 Daniel Sayles** 



**#55 Jesse Lepore** 



### @CANESBASEBALL

### 2015 MIAMI HURRICANES BASEBALL PLAYER PROFILES

# **PITCHER PROFILES**

### 31 • SAM ABRAMS

### RHP

### 5-9 • 185 • SR • Miami, FL • Killian

- · One of team's standout performers through first 25 games
- Allowed one run in 3.1 innings last time in relief vs. NCST (3/13)
- Has started grad school at Miami for final year of eligibility
- · Provides different look out of bullpen with sidearm delivery
- Made season debut against Rutgers (2/14), allowing one BB
- · Local product, who carried a perfect 4.0 GPA in high school

#### CAREER STATISTICS

YEAR	ERA	W-L	APP	IP	Н	R	ER	BB	SO	B/AVG
2015 2014	1.59	0.0	4	5.2	6	1	1	5	1	.273
2014	6.75	0.0	4	2.2	3	2	2	0	3	.300
2013	10.80	0.0	3	1.2	1	2	2	2	2	.200
	3.72	0-0	7	9.2	9	5	4	4	5	.243
CAREER	/ 12	0.0	1.0	10 2	10	10	a	11	11	

#### CAREER HIGHS

Innings: 3.2, vs. Florida, 3/26/2011 Hits: 5, vs. NC State, 3/3/2015 Runs: 4, vs. Georgia Tech, 3/26/2011 Earned Runs: 4, vs. Georgia Tech, 3/26/2011 Strikeouts: 2, twice

Walks: 3, vs. NC State, 3/3/2015

### 34 • DERIK BEAUPREZ

### RHP

#### 6-5 • 233 • SO • Cherry Hills Vill., CO • Cherry Creek

- Tossed scoreless inning vs. Wake (3/20) with two Ks, two BBs
- Pitched scoreless eighth inning inning vs. Army (3/17)
- Lasted just 2.0 innings in last game started vs. Louisville (3/8) • Struggled vs. Wright State, allowed career-high 6R in 1.1IP (3/1)
- Drafted in 25th round of 2013 MLB Draft by Boston Red Sox
- Ranked No. 128 high school senior nationwide by Perfect Game
- Back-to-back first-team All-Colorado from Denver Post (2012-13)

### CAREER STATISTICS

YEAR	ERA	W-L	APP	IP	Н	R	ER	BB	SO	B/AVG
2015	9.45	1-1	8	13.1	17	14	14	11	13	.304
YEAR 2015 2014										.167
CAREER	4.11	2-1	14	35.0	30	16	16	19	28	-

#### CAREER HIGHS

Innings: 5.0. vs. FGCU, 3/26/2014 Hits: 6, vs. FAU, 2/18/2015 Runs: 6, vs. Wright State, 3/1/2015 Earned Runs: 6, vs. Wright State, 3/1/2015 Strikeouts: 4, vs. FGCU, 3/26/2014

Walks: 4, twice

### 38 • DANIEL BRIGGI

#### 6-0 • 190 • SR • Croton, N.Y. • Hendrick Hudson

- Allowed two earned runs in 2.0 innings last time vs. Wake (3/22)
- Allowed first run of career in relief outing vs. NC State (3/14)
- Career-long 4.0 IP with career-high 6 K's in W vs. FGCU (3/11)
- Senior walk-on, played club baseball for first three years at Miami
- Major is economics, planning for medical school after graduation

### CAREER STATISTICS

· · · · · · · · · · · · · · · · · · ·										
YEAR	ERA	W-L	APP	IP	Н	R	ER	BB	SO	B/AVG
2015	1 98	1.0	7	13.2	4	3	3	6	13	093

CAREER HIGHS Innings: 4.0, vs. FGCU, 3/11/2015 Hits: 1, four times Runs: 2, vs. Wake Forest, 3/22/2015 Earned Runs: 2, vs. Wake Forest, 3/22/2015 Strikenuts: 6 vs EGCII 3/11/2015

Walks: 2, vs. Wake Forest, 3/22/2015

TheUBaseball

MiamiHurricanes

### 19 • BRYAN GARCIA

### RHP

### 6-1 • 205 • SO • Miami, FL • Christopher Columbus

- Has allowed just two earned runs in 12 appearances (1.15 ERA)
- Two appearances vs. NCST (G1+G3): 4 IP, 0 H, 0 R, 0 BB, 4 K Picked up first loss of season in walk-off 5-4 defeat vs. UofL (3/8)
- Credited with fourth save of season in 9-5 win over UofL (3/7)
- Earned first win of season in 8-7 walk-off victory vs. WSU (2/28)
- Named to '15 NCBWA Stopper of the Year Watch List (top closer)
- UM freshman record w/15 saves NCBWA 3rd-Team All-American
- Finished with 1.75 ERA led all 2015 returners with seven wins
- 10 of 15 saves in 2014 requires more than one inning of work
- Named 2013 Class 6A-8A Pitcher of the Year by Miami Herald

#### CAREER STATISTICS

OMILLE	UIA	10111	,,,							
YEAR	ERA	W-L	APP	IP	Н	R	ER	BB	SO	B/AVG
2015	1.15	2-1	12	15.2	7	3	2	5	12	.143
2014	1.75	7-4	31	51.1	40	12	10	19	56	.220
CAREER	1.52	9-5	43	67.0	47	15	12	24	68	

#### **CAREER HIGHS**

Innings: 3.0, vs. FGCU, 3/19/2014 Hits: 3 seven times Runs: 2, vs. Virginia, 3/24/2014 Earned Runs: 2, vs. Virginia, 3/24/2014 Strikeouts: 4 twice Walks: 3. vs. Louisville, 3/8/2015

### 14 • DANNY GARCIA

#### LHP

#### 6-1 • 195 • SO • Miami, FL • Westwood Christian

- Tossed 1.2 scoreless innings of relief in finale vs. Wake (3/22)
- Picked up third straight midweek W vs. Army w / 7.0 IP (3/17)
- Struck out career-high 11 batters in 7.0 innings vs. STET (3/11)
- Dominated in 4.0 clean innings of relief vs. UofL (3/8)
- Picked up second W of '15 with 5.0 IP. 2 R. 4 K's vs. FGCU (3/4)
- Earned first career win vs. Barry (2/25), career-long 7.2 IP, 9 K's
- Earned first-team All-Dade from Miami Herald last two HS seasons

### **CAREER STATISTICS**

YEAR	ERA	W-L	APP	IP	Н	R	ER	BB	SO	B/AVG
2015	1.66	4-0	8	38.0	33	8	7	8	35	.241
2014	6.30	0-1	11	20.0	22	16	14	10	18	.282
CAREER	3.36	4-1	19	58.0	55	24	21	18	53	

### **CAREER HIGHS**

Innings: 7.2, vs. Barry, 2/25/2015 Hits: 9, twice Runs: 4. vs. UNC. 4/16/14 Earned Runs: 3, three times Strikeouts: 11, vs. Stetson, 3/11/2015

Walks: 2, three times

### 39 • COOPER HAMMOND

### RHP

#### 6-2 • 195 • SO • Venice, FL • Venice

- Team's top RH reliever out of pen 13 APP is second-most on UM
- Tagged for four hits, two earned runs in 1.2 IP vs. Wake (3/21)
- Played in all three games vs. WSU, picking up W in Game 1 (2/27)
- Tossed 2.0 scoreless innings in stint vs. Florida (2/20) Charged w/ loss vs. FAU (2/18), allowed 3 hits & 2 runs in 1.1 IP
- Made 2 APP vs. Rutgers: earned win on 2/13, save on 2/14
- Was one of team's top relievers, team-high 35 appearances in '14 • Named 2013 Sarasota-Herald Tribune 7A Player of the Year
- · Registered 9-0 record with 0.13 ERA in 56 innings as HS senior

CAREE	KSIA	11811	บร							
YEAR	ERA	W-L	APP	IP	Н	R	ER	BB	SO	B/AVG
2015	3.38	2-1	13	16.0	18	7	6	5	13	.290
2014	2.29	5-2	35	35.1	32	14	9	11	37	.252
CAREER	2.36	7-3	48	51.1	50	21	15	16	50	

### **CAREER HIGHS**

Innings: 2.1, vs. Texas Tech, 6/2/14 Runs: 2 five times Earned Runs: 2, three times Strikeouts: 3, four times Walks: 1, 16 times

### 32 • ANDY HONIOTES

### 6-3 • 190 • FR • Geneva, III. • Geneva Community

- Tossed scoreless inning last time out vs. FGCU (3/10)
- Made career debut on 2/15 vs. Rutgers, tossing one scoreless IP
- Earned MVP honors at 2011 Perfect Game National Games

#### CARFER STATISTICS

YEAR	ERA	W-L	APP	IP	Н	R	ER	BB	SO	B/AVG
2015	0.00	0-0	3	2.1	1	0	0	1	2	.167

#### 55 • JESSE LEPORE

#### RHP

RHP

### 6-4 • 210 • FR • Beverly Hills, Fla. • Trinity Catholic

- Tossed 1.0 scoreless inning last time out vs. Wake (3/20)
- Pitched scoreless innings vs. FGCU (3/10) and Stetson (3/11)
- Made career debut on 2/14 vs. Rutgers, allowing 1 ER in 1.1 IP
- Ranked No. 210 national high school prospect by Perfect Game
- Earned Pitcher of the Year from Ocala Star-Banner in 2014

#### CARFER STATISTICS

YEAR	ERA	W-L	APP	IP	Н	R	ER	BB	SO	B/AVG
2015	3.38	0-0	6	8.0	8	5	3	7	2	.250

#### **CAREER HIGHS**

Inninus: 2.0. vs. Florida, 2/20/2015 Hits: 4, vs. Wright State, 3/1/2015 Runs: 3, vs. Rutgers, 2/14/2015 (G2) Earned Runs: 2, vs. Florida, 2/20/2015 Strikeouts: 1. twice

### 18 • MICHAEL MEDIAVILLA

### LHP

### 6-5 • 225 • FR • Hialeah, Fla. • Mater Academy

- Has replaced Thomas Woodrey as team's go-to lefty reliever
- Low 90's fastball and excellent changeup among best pitches
- Struggled in 2 APP vs. Wake (3/21-22): Totaled 1.1 IP, 4 H, 3 ER
- Leads team with 14 appearances out of bullpen in first season
- Selected by Cincinnati Reds in 40th Round of 2014 MLB Draft
- Ranked No. 240 national high school prospect by Perfect Game
- Led Mater to '14 state championship & back-to-back district titles

#### CAREER STATISTICS

YEAR	ERA	W-L	APP	IP	Н	R	ER	BB	SO	B/AVG
2015	2.92	0-1	14	12.1	7	6	4	4	16	.167

CARFER HIGHS Innings: 1.2, vs. Florida, 2/20/2015 Hits: 2, three times

Earned Runs: 2, vs. Wake Forest, 3/22/2015

Strikeouts: 3, twice Walks: 1. four times

### 38 • RYAN OTERO

### RHP

6-5 • 205 • JR • Coral Gables, FL • Ransom Everglades

- Tossed scoreless eighth inning last time out vs. Wake (3/20)
- Emergency start vs. UF (2/20) when Andy Suarez was scratched
- Matched career-long with 3 IP vs. Gators, allowing 2 H & 1 R Pitched 1.1 scoreless innings in relief last time out vs. FAU (2/18)
- Went career-long 3 IP in win over Rutgers (2/14)
- Led team in strikeouts during fall ball, where he impressed Older brother Dan Otero plays for Oakland Athletics

### CAREER STATISTICS

YEAR	ERA	W-L	APP	IP	Н	R	ER	BB	SO	B/AVG
2015	5.28	0-0	8	15.1	14	10	9	5	8	.237
2014	0.00	0-0	1	0.1	1	0	0	0	1	.333
2013	13.50	0-0	4	3.1	4	7	5	5	2	.267

19 17 14 10 11

### CARFER HIGHS

Walks: 2. twice

Innings: 3.0, twice Hits: 5, vs. Wright State, 3/1/2015 Runs: 4. twice Earned Runs: 3, four times Strikeouts: 3, vs. FGCU, 3/10/2015

CAREER 6.63 0-0 13 19.0









### PLAYER PROFILES

### 52 • DANIEL SAYLES

#### LHP

6-4 • 212 • Jr. • Wauwatosa, Wisc. • Sacra. City Coll.

- Had emergency start vs. NCST (3/13), went just 0.2 innings
- Made season debut on 2/14 vs. RU, tossing 0.2 scoreless innings
- Made career debut with scoreless IP in win over Villanova (3/5/14)
- Spent two seasons at Sacramento City College

#### CARFER STATISTICS

YEAR	ERA	W-L	APP	IP	Н	R	ER	BB	SO	B/AVG
2015	10.80	0-0	5	1.2	4	3	2	1	0	.444
										B/AVG .444 .385
CAREER	9.65	0-1	10	5.1	9	7	5	3	3	

#### CAREER HIGHS

Inninas: 1.0. twice

Hits: 2, vs. Stetson, 3/12/2014 Runs: 3, vs. Stetson, 3/12/2014 Earned Runs: 3, vs. Stetson, 3/12/2014 Strikeouts: 2, vs. UCF, 3/18/2014

### **47 • ENRIQUE SOSA**

RHP

5-10 • 180 • JR • Panama City, Panama

- Among team's most improved players from 2014 to 2015
- Tagged for seven hits and five ER last time out vs. Wake (3/22)
- Went career-long 6.1 innings (1 R) and 6 K's in W vs. NCST (3/14)
- · Picked up second win of career vs. UofL (3/7) in doubleheader G2
- Went 6.0 innings vs. WSU, striking out five & walking three (2/28)
- Pitched 6.0 innings in quality start vs. Florida (2/22), left w/ND
- Dominated in 1st career start w/10 K's and earning W in 5.2 IP
- Set career high in strikeouts vs RU (10) W was first of his career
- True swing & miss curveball, low 90's fastball in repertoire
- . Made 11 appearances out of bullpen in 2014, totaling 15.1 IP

#### CAREER STATISTICS

YEAR	ERA	W-L	APP	IP	Н	R	ER	BB	SO	B/AVG
2015	3.62	3-2	6	32.1	32	15	13	13	32	.254
2014	7.04	0-1	11	15.1	12	14	12	11	14	.207
YEAR 2015 2014 2013 CAREER	6.43	0-0	5	7.0	8	5	5	6	3	.296
l										
CAREER	4.94	3-3	22	54.2	52	34	30	30	49	
ı										

### CAREER HIGHS

Innings: 6.1, vs. NC State, 3/14/2015

Hits: 7, three times

Runs: 5, vs. Wake Forest, 3/22/2015 Earned Runs: 5, vs. Wake Forest, 3/22/2015 Strikeouts: 10. vs. Rutgers, 2/14/2015

Walks: 3, three times

### 30 • ANDREW SUAREZ

6-2 • 205 • R-JR. • Miami, FL • Christopher Columbus Tagged for seven hits and four runs last start (W) vs. Wake (3/21)

- 1st start off injury: 6 IP, 3 H, 0 R, 0 BB, 7 K (W) vs. NCST (3/15) . Scratched from three starts with oblique strain suffered on 2/20
- Made season debut 2/13 on Opening Day: 5.0 IP, 2ER, 3K's (ND)
- Returned to UM after being selected in MLB Draft 2nd Rd. (WAS)
- Named to '15 Golden Spikes Award watch list, honoring top player
- 2014 All-ACC Third Team selection with team-high 109.2 innings
- Missed almost all freshman season (2012) due to shoulder surgery

### CAREER STATISTICS

YEAR	ERA	W-L	APP	IP	Н	R	ER	BB	SO	.281 .256 .282 .462
2015	2.81	2-0	3	16.0	18	6	5	3	13	.281
2014	2.95	6-3	16	109.2	108	46	36	15	87	.256
2013	3.95	3-5	15	86.2	94	47	38	19	57	.282
2012	19.29	0-0	3	2.1	6	5	5	1	1	.462

CAREER 3.52 11-8 37 214.2 226 104 84 38 161

### CAREER HIGHS

Innings: 9.0, four times Hits: 11, twice Runs: 7, twice Earned Runs: 7. twice Strikeouts: 10. twice

Walks: 5, vs. Wake Forest, 5/12/2013

#### 43 • THOMAS WOODREY LHP

6-3 • 205 • JR. • Lighthouse Point, FL • Card. Gibbons

- Went 6.0 innings for fifth straight start vs. Wake (2/20), just 1 ER
- Scratched from start vs. NCST (3/13) due to stomach virus
- Has made transition from bullpen to rotation for 2015
- Picked up first loss of career in start vs. UofL 11 H, 5 ER (3/7) Improved career record to 10-0 with 6.2 innings vs. Florida (2/20)
- First start since freshman YR on 2/14/2015: 6.0 IP, 2ER, 2K's (W)

#### CAREER STATISTICS

YEAR	ERA	W-L	APP	IP	Н	R	ER	BB	SO	B/AVG
2015	2.93	3-1	5	30.2	36	21	10	6	17	.293
2014	2.54	4.0	31	49.2	38	14	14	11	36	.221
2013	3.12	4.0	19	40.1	35	18	14	14	30	.230

CAREER 2.83 11-1 55 120.2 109 53 38 31

#### CAREER HIGHS

Innings: 8.0, vs. Maine, 3/5/2013 Hits: 11 vs Louisville 3/7/2015

Runs: 7, twice

Earned Runs: 5, vs. Louisville, 3/7/2015 Strikeouts: 5, three time: Walks: 5. vs. FAU. 2/20/2013

## HITTER PROFILES

### 13 • WILLIE ABREU

0F

6-4 • 225 • SO • Hialeah, FL • Mater Academy

- Batting .353 over his last six games (6-for-17), .284 for season
- Elected team captain alongside fellow sophomore Bryan Garcia
- HR vs. FGCU (3/10) was towering, landed in adjacent softball field
- Had career-high four hits (4-for-5) in finale vs Wright St. (3/1)
- Delivered walk-off single bottom nine in G2 vs. Wright St. (2/28)
- 2014 All-ACC third-team outfielder is among team's top hitters
- 61 hits in 2014 were tied for third-most among all Hurricanes Drafted in 14th round of 2013 MLB Draft by Cincinnati Reds
- Ranked No. 175 Draft-eligible prosect in 2013 by Perfect Game

### CARFER STATISTICS

YEAR	AVG	GP-GS	AB	R	Н	2B	3B	HR	RBI	SB-A
2015	.284	24-24	88	14	25	3	0	1	17	2-2
2014	.277	61-59	220	29	61	8	1	1	28	4-5
CAREE	R .279	85-83	308	43	86	11	1	2	45	6-7

#### CARFER HIGHS

At Bats: 7, vs. North Carolina, 5/16/2014 Runs: 3. twice

Hits: 4. vs. Wright State, 3/1/2015

RBI: 3, vs. Virginia, 3/24/2014

Steals: 1 four times Hitting Streak: 12 games

#### 17 • CHRISTOPHER BARR 1B

6-1 • 200 • SO • Royal Palm Beach, FL • RPBeach HS

- · Has started past nine games at first base leading into Wednesday
- Recorded first career three-hit game in win over Wake (3/21)
- Went 2-for-3 with 2B 3B namewinning hit vs. NC State (3/14)
- Finished Opening Weekend .347 (5-for-14), went 1-for-4 vs. FAU
- Missed 2014 season while recovering from surgery

### CAREER STATISTICS

CANE	EN 31 <i>1</i>	1110116	3							
YEAR	AVG	GP-GS	AB	R	Н	2B	3B	HR	RBI	SB-A
2015	.305	19-16	59	12	18	5	1	0	4	3-3
2013	.217	55-29	115	27	25	1	1	0	6	7-10
CARFE	R 247	74.45	174	30	43	6	2	n	10	10.13

#### CAREER HIGHS

At Bats: 5, twice Runs: 2, twice Hits: 2, six times

RBI: 3, vs. Virginia Tech, 3/22/2013 Walks: 2, vs. Virginia Tech, 3/22/2013 Steals: 2, vs. North Carolina, 3/17/2013

Hitting Streak: 5 games

### 45 • CARL CHESTER

6-0 • 190 • FR. • Longwood, FL • Lake Brantley

- Hit .455 vs. Wake (5-for-11), including leadoff HR in G2 (3/21)
- Offers dynamic speed seven steals tied for most on team
- 22 runs are tied for third-most on team, four home runs ranks 2nd
- . Led off game vs. Stetson (3/11) with towering solo HR to left field
- Selected in 38th round of 2014 MLB Draft by Milwaukee . Chosen by D1Baseball.com as pick for ACC Freshman of the Year

#### CADEED STATISTICS

OAIIE			•							
YEAR	AVG	GP-GS	AB	R	Н	2B	3B	HR	RBI	SB-A
2014	.293	24-24	99	22	29	4	1	4	13	7-10

#### CAREER HIGHS

At Bats: 6, vs. Wake Forest, 3/21/2015

Runs: 2, seven times

RBI: 2, vs. Wake Forest, 3/21/2015 Walks: 2, twice Hitting Streak: 7 games

### 0 • ZACK COLLINS

C/DH

0F

6-3 • 220 • SO • Pembroke Pines, Fla. • Amer. Heritage

- Riding five-game hitting streak into Wednesday vs. FGCU
- One of two players to reach base in every game he has played (24)
- Recorded career-best three runs scored vs. Wake Forest (3/20)
- 6th Baseball America National Freshman of the Year from Miami
- Ranked by Perfect Game as top 2016 Draft-eligible player in ACC
- Named ACC Freshman of the Year and to All-ACC Third Team at C
- Drafted by Cincinnati Reds in 27th round of 2013 MLB Draft

#### CAREER STATISTICS

YEAR	AVG	GP-GS	AB	R	Н	2B	3B	HR	RBI	SB-A
2015	.259	24-24	85	21	22	4	2	2	14	6-6
2014	.298	61-58	205	32	61	14	3	11	54	0-0
CARFEE	286	85.82	290	53	83	18	5	13	68	6.6

#### CAREER HIGHS

Hitting Streak: 9 games

At Bats: 6, twice Runs: 3, vs. Wake Forest, 3/20/2015 Hits: 4. vs. Notre Dame, 4/20/2014 RBI: 6. vs. NC State. 3/30/2014 Walks: 3, four times

### 44 • PETER CROCITTO

C/3B

6-0 • 205 • FR. • Palm City, FL • South Fork

- · Recorded first hit of career in first at bat
- . Seen action in 4 games, made diving stop at 3B vs. Wake (3/21)

#### CAREER STATISTICS

OMILE		*****	_							
YEAR	AVG	GP-GS	AB	R	Н	2B	3B	HR	RBI	SB-A
2015	.286	4-0	7	1	2	0	0	0	0	0-0

### 2 • RICKY EUSEBIO

0F

5-11 • 195 • JR • Homestead, FL • Gulliver Prep

- · Has reached base in 17 straight games; 10 steals leads team 11 HBPs are tied for fifth most in country - on-base machine
- Hit .364 & reached base at .533 clip vs. Wake, hit 1st career HR
- Ranks fourth in average (.325) and first in on-base percent. (.518)
- Excels on def., staff considers him among best def. UM CFs ever Named to first team All-Dade senior season by Miami Herald

### **CAREER STATISTICS**

/EAR	AVG	GP-GS	AB	R	Н	2B	3B	HR	RBI	SB-A	
2015	.325	25-25	80	30	26	7	2	1	9	8-9	
2014	.263	44-13	57	16	15	2	0	0	7	6-6	
2013	.221	47-23	95	14	21	3	0	0	8	8-9	

CAREER .267 116-61 232 60 62 12 2 1 24 22-24

### **CAREER HIGHS**

At Bats: 5, four times Runs: 3, twice Hits: 3, twice RBI: 3, three times Walks: 2, three times Steals: 2, four times

Hitting Streak: 5 games

@CanesBaseball





@Coach3Morris

### @CANESBASEBALL

### PLAYER PROFILES

### 28 • JACOB HEYWARD

0F

6-3 • 201 • SO • McDonough, GA • Eagle's Landing

- Went 1-for-4 in last start start vs. Army (3/17)
- Started finale vs. UofL (3/8) and FGCU (3/10) at DH
- Made first start of season vs. Barry (2/27), had two walks
- Saw action in all four games versus Rutgers, totaling 3 R & 2 RBI
- Drafted in the 38th round of the 2013 MLB Draft by Atlanta
- Ranked No. 196 senior overall (No. 11 in Georgia) by Perfect Game Younger brother of St. Louis Cardinals' outfielder Jacob Heyward

#### CAREER STATISTICS

YEAR	AVG	GP-GS	AB	R	Н	2B	3B	HR	RBI	SB-A
2015	.143	15-4	21	5	3	1	0	0	2	0-1
2014	.160	<b>GP-GS</b> 15-4 14-6	25	5	4	1	0	0	3	0-1
CAREER	.152	29-10	46	10	7	2	0	0	5	0-2

#### CAREER HIGHS

At Bats: 4, twice Runs: 2. twice

Hits: 3. vs. Duke. 5/24/2014 RBI: 3, vs. Duke, 5/10/2014 Walks: 1, five times Steals: N/A Hitting Streak: 2 games

### 7 • GEORGE ISKENDERIAN

INF

#### 6-0 • 190 • JR • Englewood Cliffs, NJ • IRCC

- · Riding 12-game hitting streak into Wednesday vs. FGCU
- · Leads team with .375 AVG, and perfect 8-for-8 on steal attempts
- Only player to have reached base in all 25 games this season
- Tied for lead with 9 multi-hit games; seven multi-RBI games is 2nd
- Made shift from SS to 3B (UF series) and back to SS (FGCU, 3/11)
- · Picked by St. Louis (34th RD) in MLB Draft out of Indian River CC
- · Played freshman season at South Carolina, hitting .250 with 6 RBI

### CAREER STATISTICS

YEAR	AVG	GP-GS	AB	R	Н	2B	3B	HR	RBI	SB-A
2015	.375	25-25	96	27	36	6	1	2	24	8-8

### CARFER HIGHS

At Bats: 5, seven times luns: 3, vs. Rutgers, 2/15/2015 Hits: 4, vs. Rutgers, 2/15/2015 RBI: 3. three times

Walks: 2, three times Steals: 2, twice

Hitting Streak: 12 games (current)

### 40 • GARRETT KENNEDY

6-1 • 210 • SR • Davie, Fla. • Archbishop McCarthy

- Riding career-best 11-game hit streak into Wednesday vs. FGCU
- · Hit two no-doubt home runs vs. Wake, led team with .462 AVG
- Went 3-for-8 with three runs scored in doubleheader vs. UofL (3/7)
- Hit two-run walk-off home run in hottom nine vs. Wright St. (2/27)
- Finished Opening Weekend .455 (5-for-11) with 6 R. 3 2B. 3 RBI • One of team's most experienced players, one of four seniors
- Saw action in 43 games in 2014, including 38 starts at catcher
- Connected in homers in back-to-back games against Florida in '14
- Named to 2014 Coral Gables Regional All-Tournament Team

#### CAREER STATISTICS

YEAR	AVG	GP-GS	AB	R	Н	2B	3B	HR	RBI	SB-A
2015	.369	22-18	65	16	24	5	0	3	11	0-0
2014	.231	43-38	117	14	27	3	0	2	16	1-1
2013	.282	45-39	124	17	35	4	0	3	16	0-2
2012	.165	GP-GS 22-18 43-38 45-39 40-31	85	6	14	0	0	0	4	0-1
		150.126								
CARFER	256	150.126	391	53	100	12	Π	8	47	1.4

#### CAREER HIGHS

At Bats: 5, five times Runs: 5, vs. Rutgers, 2/15/2015

Hits: 3. twice RBI: 3, twice

Walks: 3, vs. St. John's, 3/5/2013 Steals: 1 vs IICF 4/9/2014 Hitting Streak: 11 games (current)

### 51 • BRANDON LOPEZ

6-1 • 190 • JR • Miramar, FL • American Heritage

- Tied career high with three hits (3-for-4) in win over UofL (3/7)
- One of the top defensive infielders in the conference
- Has made 124 starts at shortstop in two+ seasons at Miami
- Hit .233 with 29 RBI and six steals as a sophomore in 2014 . Drafted in 34th round of 2012 MLB Draft by Toronto

#### CAREER STATISTICS

YEAR	AVG	GP-GS	AB	R	Н	2B	3B	HR	RBI	SB-A
2015	.294	11-10	34	3	10	2	0	0	6	0-0
2014	.233	56-56	189	23	44	6	1	0	29	6-11
2013	.243	59-58	181	17	44	1	0	1	15	5-7
						_				
CAREER	<b>3</b> .242	126-124	404	43	98	9	1	- 1	48	11-18

#### CARFER HIGHS

At Bats: 7, vs. North Carolina, 5/16/2014

Runs: 2. five times Hits: 3, five times RBI: 4. twice Walks: 3, twice

Steals: 2, vs. Clemson, 4/27/2014

### Hitting Streak: 7 games

#### 42 • EDGAR MICHELANGELI INF

6-1 • 210 • R-SO • Miami, FL • Florida Christian

- Went 1-for-4 in last start at DH vs. Army (3/17)
- Had career high two hits in start vs. FAU (Feb. 17)
- Two-run 2B on 2/14/2015 in 8th helped clinch win vs. Rutgers
- Made 18 appearances in first full season in '14, including 10 GS
- Made first start of career against Stetson on 3/12/14
- Sat out 2013 season due to NCAA transfer rules (Miami-Dade JC)

#### CAREER STATISTICS

YEAR	AVG	GP-GS	AB	R	Н	2B	3B	HR	RBI	SB-A
2015	.282	17-9	39	4	11	3	0	0	3	1-1
2014	.209	17-10	43	4	9	3	0	0	9	0-1
CARFFI	R 244	34-19	82	8	20	6	n	n	12	1.2

#### **CAREER HIGHS**

At Bats: 4, seven times Runs: 2, vs. Wright State, 2/27/2015 Hits: 2, vs. FAU, 2/17/2015

RBI: 2, twice Walks: 1, five times Hitting Streak: 4 games

### 4 • JOHNNY RUIZ

2B

- 5-11 195 SO Coral Gables, FL Westminster Chris.
- Has started past eight games at 2B, including full Wake series.
- Finished Wake series 4-for-11 (.363) with one run scored
- Connected on 3B and scored one run as substitute vs. FGCU (3/4)
- Delivered GWH on Opening Day, two-RBI single in 8th inning
- Batted .229 with seven doubles and 11 RBI in 2014
- Took over 3B midway thru '14 after Thompson suffered blood clot
- Named 2013 4A-2A Player of the Year by Miami Herald
- Hit .564 with five home runs and 40 RBI during senior season

### CARFER STATISTICS

YEAR	AVG	GP-GS	AB	R	Н	2B	3B	HR	RBI	SB-A
2015	.230	21-16	61	7	14	0	1	0	10	0-0
2014	.229	45-38	131	22	30	7	0	0	11	2-4
CAREE	R .229	66-54	192	29	44	7	0	0	21	2-4

#### CARFER HIGHS

At Bats: 5, vs. Rutgers, 2/15/2015 Runs: 2. four times Hits: 3, twice RBI: 3. vs. Rutgers, 2/13/2015

Walks: 2, six times Steals: 1, twice Hitting Streak: 6 games

### 28 • MALIK ROSIER

6-3 • 213 • FR • Mobile, AL • Faith Academy

- Had pinch hit single last time out versus Army (3/17)
- Had first career hits two-RBI 1B & solo HR 2/15/15 vs. Rutgers
- Four-year letterman at Faith Academy, speedy & can hit for power
- Played catcher first three seasons before switching to outfield
- · Hit over .400 junior season as starting catcher for Rams
- · Also playing quarterback for football team at Miami

#### CARFER STATISTICS

YEAR	AVG	GP-GS	AB	R	Н	2B	3B	HR	RBI	SB-A
2015	.600	4-0	5	1	3	0	0	1	3	0-0

#### **CAREER HIGHS**

SS

At Bats: 3, vs. Rutgers, 2/15/2015 Runs: 1, vs. Rutgers, 2/15/2015 Hits: 2, vs. Rutgers, 2/15/2015 RBI: 3, vs. Rutgers, 2/15/2015 Walks: N/A

Steals: N/A Hitting Streak: N/A

### 8 • DAVID THOMPSON

INF

0F

6-2 • 220 • JR • Miami, FL • Westminster Christian

- · Had two grand slams last week, and leads nation with 39 RBI
- Named ACC Co-POTW Monday after hitting .389 w/4 HR, 13 RBI in UM's 3-1 week; slugged 1.278 in four games, added 2 2B, 1 3B
- Recognized as NCBWA National Hitter of the Week on 3/16
- Riding career-long 14-game hit streak into Wednesday vs. FGCU
- Has started all 25 games of season 15 at 3B, 1 at DH, 9 at 1B
- Preseason All-America second-team selection by Basehall America
- Developed blood clot in arm midway though '14, missed 32 games
- Earned Freshman All-America honors from Perfect Game in 2013
- Was the first three-time Miami Herald Athlete of the Year winner
- State home run leader for single season (19) and career (55), breaking records set by Alex Rodriguez at same school/ballpark

#### **CAREER STATISTICS**

YEAR	AVG	GP-GS	AB	R	Н	2B	3B	HR	RBI	SB-A
2015	.361	25-25	97	22	35	8	2	8	39	1-3
2014	.278	30-30	108	15	30	6	1	0	15	0-1
2013	.286	52-51	182	22	52	14	0	6	46	3-5
CAREE	R .302	107-106	387	59	117	28	3	14	100	4-9

#### **CAREER HIGHS**

At Bats: 6, twice Runs: 3, twice Hits: 3, twice RBI: 6, vs. FGCU, 3/10/2015 Walks: 2. three times

Steals: 1, four times Hitting Streak: 11 games (current)

### 10 • JUSTIN SMITH

0F

6-2 • 205 • FR • St. John's, FL • Bartram Trail

- Went 1-for-4 in last start in outfield vs. Army (3/17)
- . Made first start of career Saturday vs. NC State (3/14)
- Connected for pinch hit single vs. Stetson (3/11)
- Had first career hit in first career at bat vs. Rutgers (2/14/2015) Saw action in three games vs. Rutgers, scored two runs
- Ranked No. 51 national high school prospect by Perfect Game
- Ranked No. 43 high school prospect by Baseball America Named Perfect Game First Team All-American from 2011-14

### CAREER STATISTICS

UMILL	LII 3 1 /	* 1 13 1 10	3							
YEAR	AVG	GP-GS	AB	R	Н	2B	3B	HR	RBI	SB-A
2015	21/	0.2	1./	2	2	n	n	n	n	0.0

### CARFER HIGHS

Hitting Streak: N/A

At Bats: 4, vs. Army, 3/17/2015 Runs: 1. three times Hits: 1, three times RRI: N/A Walks: 1. twice Steals: N/A











### 2015 Miami Hurricanes Baseball Overall Statistics for Miami (FL) (as of Mar 22, 2015) (All games Sorted by Batting avg)



Record: 18-7 Home: 13-1 Away: 5-6 ACC: 6-3

Player	avg	gp-gs	ab	r	h	2b	3b	hr	rbi	tb	slg%	bb	hp	so	gdp	ob%	sf	sh	sb-att	ро	а	<u>e</u> 1	fld%
George Iskenderian	.375	25-25	96	27	36	6	1	2	24	50	.521	14	3	19	1	.457	3	0	8-8	25	52	9	.895
Garrett Kennedy	.369	22-18	65	16	24	5	0	3	11	38	.585	16	0	7	1	.494	0	2	0-0	83	7	0	1.000
David Thompson	.361	25-25	97	22	35	8	2	8	39	71	.732	16	3	9	3	.454	3	1	1-3	87	43	3	.977
Ricky Eusebio	.325	25-25	80	30	26	7	2	1	9	40	.500	22	11	12	1	.518	1	4	10-11	60	1	0	1.000
Carl Chester	.293	24-24	99	22	29	4	1	4	13	47	.475	10	5	23	2	.386	0	3	7-10	31	1	1	.970
Willie Abreu	.284	24-24	88	14	25	3	0	1	17	31	.352	9	3	18	3	.370	0	4	2-2	42	5	0	1.000
Zack Collins	.259	24-24	85	21	22	4	2	2	14	36	.424	23	4	24	2	.438	0	0	6-6	101	10	2	.982
Malik Rosier	.600	4-0	5	1	3	0	0	1	3	6	1.200	0	1	0	0	.667	0	0	0-0	3	0	0	1.000
Sebastian Diaz	.364	7-3	11	3	4	0	0	0	3	4	.364	1	0	6	0	.385	1	0	1-1	7	5	3	.800
Christopher Barr	.305	19-16	59	12	18	5	1	0	4	25	.424	6	3	16	2	.397	0	1	3-3	136	11	1	.993
Brandon Lopez	.294	11-10	34	3	10	2	1	0	6	14	.412	3	2	6	0	.385	0	2	0-0	13	32	5	.900
Peter Crocitto	.286	4-0	7	1	2	0	0	0	0	2	.286	0	0	3	0	.286	0	0	0-0	6	1	0	1.000
Edgar Michelangeli	.282	17-9	39	4	11	3	0	0	3	14	.359	8	0	13	1	.404	0	2	1-1	18	18	2	.947
Johnny Ruiz	.230	21-16	61	7	14	0	1	0	10	16	.262	3	0	12	1	.262	1	3	0-0	31	56	2	.978
Justin Smith	.214	8-2	14	3	3	0	0	0	0	3	.214	2	2	6	0	.389	0	0	0-0	1	0	0	1.000
Jacob Heyward	.143	15-4	21	5	3	1	0	0	2	4	.190	5	2	6	0	.357	0	0	0-1	5	0	0	1.000
Totals	.308	25	861	191	265	48	11	22	158	401	.466	138	39	180	17	.422	9	22	39-46	663	272	34	.965
Opponents	.247	25	830	102	205	39	4	8	82	276	.333	80	23	177	14	.327	8	14	21-31	641	225	48	.947

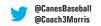
LOB - Team (240), Opp (190). DPs turned - Team (18), Opp (21). CI - Team (0), Opp (3). IBB - Team (1), Iskenderian 1, Opp (5). Picked off - Chester, C. 2, Thompson, D. 1, Michelangeli 1.

### (All games Sorted by Earned run avg)

Player	era	w-l	app gs	cg	sho	sv	ip	h	r	er	bb	so	2b	3b	hr	b/avg	wp	hp	bk s	sfa s	sha
Danny Garcia	1.66	4-0	8 5	0	0/1	0	38.0	33	8	7	8	35	2	1	0	.241	1	3	0	1	1
Thomas Woodrey	2.93	3-1	5 5	0	0/0	0	30.2	36	21	10	6	17	7	1	3	.293	0	4	1	2	3
Enrique Sosa	3.62	3-2	6 6	0	0/0	0	32.1	32	15	13	13	32	6	0	3	.254	4	4	0	1	0
Andy Honiotes	0.00	0-0	3 0	0	0/0	0	2.1	1	0	0	1	2	0	0	0	.167	0	1	0	0	0
Bryan Garcia	1.15	2-1	12 0	0	0/1	4	15.2	7	3	2	5	12	1	0	0	.143	2	0	0	0	2
Sam Abrams	1.59	0-0	4 0	0	0/1	0	5.2	6	1	1	5	1	2	0	0	.273	0	1	0	0	1
Daniel Briggi	1.98	1-0	7 0	0	0/0	0	13.2	4	3	3	6	13	2	0	0	.093	1	1	0	0	0
Andrew Suarez	2.81	2-0	3 3	0	0/1	0	16.0	18	6	5	3	13	4	0	2	.281	1	1	0	0	0
Michael Mediavilla	2.92	0-1	14 0	0	0/1	0	12.1	7	6	4	4	16	4	0	0	.167	2	1	0	2	3
Cooper Hammond	3.38	2-1	13 0	0	0/0	1	16.0	18	7	6	5	13	3	0	0	.290	0	3	0	0	3
Jesse Lepore	3.38	0-0	6 0	0	0/1	0	8.0	8	5	3	7	2	1	0	0	.250	1	0	1	0	0
Ryan Otero	5.28	0-0	8 2	0	0/0	1	15.1	14	10	9	5	8	4	1	0	.237	1	3	0	2	0
Derik Beauprez	9.45	1-1	8 3	0	0/0	0	13.1	17	14	14	11	13	3	0	0	.304	3	1	1	0	1
Daniel Sayles	10.80	0-0	5 1	0	0/0	0	1.2	4	3	2	1	0	0	1	0	.444	0	0	0	0	0
Totals	3.22	18-7	25 25	0	2/2	6	221.0	205	102	79	80	177	39	4	8	.247	16	23	3	8	14
Opponents	6.15	7-18	25 25	0	0/0	2	213.2	265	191	146	138	180	48	11	22	.308	31	39	1	9	22

PB - Team (3), Collins, Z. 3, Opp (7). Pickoffs - Team (6), Suarez, A. 2, Garcia, D. 2, Woodrey, T. 1, Collins, Z. 1, Opp (4).SBA/ATT - Collins, Z. (19-23), Hammond, C. (9-10), Kennedy, G. (2-7), Sosa, E. (2-5), Beauprez, D. (5-5), Garcia, D. (0-2), Sayles, D. (2-2), Otero, R. (2-2), Woodrey, T. (0-2), Honiotes, A. (0-1), Garcia, B. (0-1), Suarez, A. (1-1).









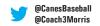
### 2015 Miami Hurricanes Baseball Overall Statistics for Miami (FL) (as of Mar 22, 2015) (All games Sorted by Fielding pct)



Player	c	ро	а	е	fld%	dр	sba	csb	sba%	pb	ci
Garrett Kennedy	90	83	7	0	1.000	0	2	5	.286	0	0
Ricky Eusebio	61	60	1	0	1.000	1	0	0		0	0
Willie Abreu	47	42	5	0	1.000	1	0	0		0	0
Thomas Woodrey	8	3	5	0	1.000	0	0	2	.000	0	0
Peter Crocitto	7	6	1	0	1.000	0	0	0		0	0
Jacob Heyward	5	5	0	0	1.000	0	0	0		0	0
Ryan Otero	4	2	2	0	1.000	0	2	0	1.000	0	0
Sam Abrams	3	1	2	0	1.000	0	0	0		0	0
Cooper Hammond	3	1	2	0	1.000	0	9	1	.900	0	0
Malik Rosier	3	3	0	0	1.000	0	0	0		0	0
Michael Mediavilla	3	0	3	0	1.000	0	0	0		0	0
Daniel Briggi	2	1	1	0	1.000	0	0	0		0	0
Justin Smith	1	1	0	0	1.000	0	0	0		0	0
Christopher Barr	148	136	11	1	.993	7	0	0		0	0
Zack Collins	113	101	10	2	.982	1	19	4	.826	3	0
Johnny Ruiz	89	31	56	2	.978	8	0	0		0	0
David Thompson	133	87	43	3	.977	9	0	0		0	0
Carl Chester	33	31	1	1	.970	0	0	0		0	0
Edgar Michelangeli	38	18	18	2	.947	7	0	0		0	0
Brandon Lopez	50	13	32	5	.900	7	0	0		0	0
George Iskenderian	86	25	52	9	.895	6	0	0		0	0
Danny Garcia	9	0	8	1	.889	0	0	2	.000	0	0
Sebastian Diaz	15	7	5	3	.800	2	0	0		0	0
Bryan Garcia	5	1	3	1	.800	1	0	1	.000	0	0
Andrew Suarez	4	0	3	1	.750	0	1	0	1.000	0	0
Derik Beauprez	6	3	1	2	.667	0	5	0	1.000	0	0
Enrique Sosa	3	2	0	1	.667	0	2	3	.400	0	0
Andy Honiotes	0	0	0	0	.000	0	0	1	.000	0	0
Daniel Sayles	0	0	0	0	.000	0	2	0	1.000	0	0
Jesse Lepore	0	0	0	0	.000	0	0	0		0	0
Totals	969	663	272	34	.965	18	21	10	.677	3	0
Opponents	914	641	225	48	.947	21	39	7	.848	7	3

Hitting minimums - 22 Games 1 AB
Pitching minimums - 1 Games 1.0 IP/Game







### **STARTERS SUMMARY**

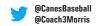
	1					Po	sitio	n								Batti	ng O	rder			
Player	GS	р	С	1b	2b	3b	SS	lf	cf	rf	of	dh	1st	2nd	3rd	4th	5th	6th	7th	8th	9th
David Thompson	25			9		15						1				6	9	9	1		
George Iskenderia	25					10	15								7	8		6	4		
Ricky Eusebio	25								25				1	24							
Zack Collins	24		14									10	١.		18	6					
Carl Chester	24							24					24								
Willie Abreu	24									24			١.			5	15	4			
Garrett Kennedy	18		11									7					1	5	12		
Johnny Ruiz	16				16								١.							6	10
Christopher Barr	16			16										1						8	7
Brandon Lopez	10						10						١.						2	2	6
Edgar Michelangel	9				7							2							5	4	
Enrique Sosa	6	6											١.								
Danny Garcia	5	5																			
Thomas Woodrey	5	5																			
Jacob Heyward	4									1		3								3	1
Andrew Suarez	3	3											١.								
Sebastian Diaz	3				2							1								2	1
Derik Beauprez	3	3											١.								
Ryan Otero	2	2																			
Justin Smith	2							1				1						1	1		
Daniel Sayles	1	1											.								

# Starting Lineup By Position (Team W-L record when starter)

PITCHER: Enrique Sosa Danny Garcia Thomas Woodrey Derik Beauprez Andrew Suarez Ryan Otero Daniel Sayles CATCHER:	6 5 3 3 2 1	(4-2) (5-0) (4-1) (0-3) (3-0) (1-1) (1-0)
Zack Collins Garrett Kennedy FIRST BASE:	14 11	(11-3) (7-4)
Christopher Barr David Thompson	16 9	(13-3) (5-4)
SECOND BASE: Johnny Ruiz Edgar Michelangeli Sebastian Diaz THIRD BASE:	16 7 2	(11-5) (5-2) (2-0)
David Thompson George Iskenderian SHORTSTOP:	15 10	(12-3) (6-4)
George Iskenderian Brandon Lopez LEFT FIELD:	15 10	(12-3) (6-4)
Carl Chester Justin Smith	24 1	(17-7) (1-0)
CENTER FIELD: Ricky Eusebio RIGHT FIELD:	25	(18-7)
Willie Abreu Jacob Heyward	24 1	(17-7) (1-0)
DESIGNATED HITTER: Zack Collins Garrett Kennedy Jacob Heyward Edgar Michelangeli David Thompson Justin Smith Sebastian Diaz	10 7 3 2 1 1	(6-4) (5-2) (2-1) (2-0) (1-0) (1-0) (1-0)

# Starting Lineup By Lineup Spot (Team W-L record when starter)

LEADOFF: Carl Chester Ricky Eusebio 2ND SPOT: Ricky Eusebio 2Christopher Barr 3RD SPOT: Zack Collins George Iskenderian CLEANUP: George Iskenderian 8 (6-2)
2ND SPOT: Ricky Eusebio 24 (17-7) Christopher Barr 1 (1-0) 3RD SPOT: Zack Collins 18 (13-5) George Iskenderian 7 (5-2) CLEANUP: George Iskenderian 8 (6-2)
2ND SPOT: Ricky Eusebio 24 (17-7) Christopher Barr 1 (1-0) 3RD SPOT: Zack Collins 18 (13-5) George Iskenderian 7 (5-2) CLEANUP: George Iskenderian 8 (6-2)
Ricky Eusebio 24 (17-7) Christopher Barr 1 (1-0) 3RD SPOT: Zack Collins 18 (13-5) George Iskenderian CLEANUP: George Iskenderian 8 (6-2)
Christopher Barr 1 (1-0) 3RD SPOT: Zack Collins 18 (13-5) George Iskenderian 7 (5-2) CLEANUP: George Iskenderian 8 (6-2)
3RD SPOT: Zack Collins 18 (13-5) George Iskenderian 7 (5-2) CLEANUP: George Iskenderian 8 (6-2)
Zack Collins 18 (13-5) George Iskenderian 7 (5-2) CLEANUP: George Iskenderian 8 (6-2)
George Iskenderian 7 (5-2) CLEANUP: George Iskenderian 8 (6-2)
CLEANUP: George Iskenderian 8 (6-2)
George Iskenderian 8 (6-2)
George iskenderian 6 (6-2)
7-al Callina ( (4.2)
Zack Collins 6 (4-2) David Thompson 6 (5-1)
Willie Abreu 5 (3-2)
5TH SPOT:
Willie Abreu 15 (11-4)
David Thompson 9 (6-3) Garrett Kennedy 1 (1-0)
6TH SPOT:
David Thompson 9 (7-2) George Iskenderian 6 (3-3)
George Iskenderian 6 (3-3)
Garrett Kennedy 5 (4-1) Willie Abreu 4 (3-1)
Willie Abreu ´ 4 (3-1)
Justin Smith 1 (1-0)
7TH SPOT:
Garrett Kennedy 12 (7-5)
Edgar Michelangeli 5 (5-0)
George Iskenderian 4 (4-0)
Edgar Michelangeli 5 (5-0) George Iskenderian 4 (4-0) Brandon Lopez 2 (1-1) David Thompson 1 (0-1)
David Thompson 1 (0-1)
Justin Smith 1 (1-0)
8TH SPOT:
Christopher Barr 8 (7-1)
Johnny Ruiz 6 (4-2)
Johnny Ruiz 6 (4-2) Edgar Michelangeli 4 (2-2)
Johnny Ruiz 6 (4-2) Edgar Michelangeli 4 (2-2) Jacob Heyward 3 (2-1) Brandon Lopez 2 (1-1) Sebastian Diaz 2 (2-0)
Brandon Lopez 2 (1-1)
Sebastian Diaz 2 (2-0)
9TH SPOT:
Johnny Ruiz 10 (7-3)
Christopher Barr 7 (5-2)
Brandon Lopez 6 (4-2)
Jacob Heyward 1 (1-0)
Sebastian Diaz 1 (1-0)







### 2015 Miami Hurricanes Baseball Games Summary for Miami (FL) (as of Mar 25, 2015) (All games)



Score I Miami ( Oppone	(FL)	ings	<b>1</b> 27 14	<b>2</b> 32 19	<b>3</b> 27 11	<b>4</b> 33 14	<b>5</b> 14 6	<b>6</b> 15 10	<b>7</b> 14 8	<b>8</b> 17 11	<b>9</b> 11 9	<b>EX</b> 1 0		otal 191 102
	ı	Co Non-Co Hon Awa Ne Do Nig Vs Le	when . Overa onference onference ay game eutral sit ay game ht game	all ce ce es te es es es	18- 6- 12- 13- 5- 0- 5- 13- 8-	3 4 1 6 0 5 2 2				Afte	t r 7 le t  r 8 le t	eadin railin tie eadin tie eadin railin tie	9 d 9 d 9 9	14-1 2-4 2-2 14-0 2-5 2-2 15-0 2-5 1-2
		1-Ri 2-Ri 5+Ri	ht starte un game un game un game ra inning Shutou	es es es Js	10- 3- 1- 10- 1- 2-	3 1 2 0		Oni	•	Hit 0 1 2+ ent 0	hom	ne ru e rur	n IS	7-5 5-2 6-0 12-5
			0-2 rur 3-5 rur 6-9 rur	าร	0- 4- 10-	1 4		OP		1	hon 2		n Is	6-2 0-0 4-1
	Or		10+ rur	าร	4- 8-	0					1	erro	or	7-3 7-3
	- 1		3-5 rur 6-9 rur 10+ rur	าร าร	8- 2- 0-	1			•	o. ma	1	erro	r	2-2 4-3 12-2
		pp. sco So	1st innir red in 1 cores fir cores fir	st st	9-: 5-: 13-: 5-:	4 3		(		out-hit hit by H	opp		nt	14-1 4-6 0-0
<b>Record</b> Runs W-L	0 0-0	1 0-1	scores: 2 0-0	3 1-2	2 1-	1 -2	5 2-0	6 1-		7 3-0		3 -0	9 5-0	10+ 4-0
Record Runs W-L	0 2-0	oppor 1 1-0	ent sco 2 5-1	ores: 3 4-0	2 2-		5 2-2	6 0-		7 2-0	`	3 -0	9 0-1	10+ 0-2
Inn.	1	2	<b>13-1</b>	4					, -0					
Inn.	1	2	<b>g after</b> 3 2-3	4	3-	5 -5	6 2-4	7 2-	, 5	8 2-5				
Record Inn. W-L	1	2	3	4 2-2		5 ·1	6 2-2	7 2-	, 2	8 1-2				

Current losing streak: 1 Longest winning streak: 8 Longest losing streak: 2

Home attendance : 34005 ( 14 dates avg = 2428 ) Away attendance : 23335 ( 11 dates avg = 2121 ) Total attendance: 57340 ( 25 dates avg = 2293 )











### **2015 Miami Hurricanes Baseball** Miscellaneous Stats for Miami (FL) (as of Mar 25, 2015) (All games)



<b>Multiple Hit Games</b>	2	3	4	5+	Total
David Thompson	5	3	1	-	9
George Iskenderian	5	3	1	-	9
Carl Chester	5	2	-	-	7
Ricky Eusebio	6	1	-	-	7
Zack Collins	7	-	-	-	7
Garrett Kennedy	5	1	-	-	6
Willie Abreu	5	-	1	-	6
Christopher Barr	4	1	-	-	5
Johnny Ruiz	3	-	-	-	3
Brandon Lopez	1	1	-	-	2
Edgar Michelangeli	1	-	-	-	1
Malik Rosier	1	-	-	-	1
TEAM	48	12	3	0	63

Multiple RBI Games	2	3	4	5+	Total
David Thompson	5	-	1	3	9
George Iskenderian	4	3	-	-	7
Willie Abreu	3	1	-	-	4
Garrett Kennedy	3	1	-	-	4
Zack Collins	-	3	-	-	3
Ricky Eusebio	1	1	-	-	2
Johnny Ruiz	1	1	-	-	2
Jacob Heyward	1	-	-	-	1
Malik Rosier	-	1	-	-	1
Edgar Michelangeli	1	-	-	-	1
Carl Chester	1	-	-	-	1
Brandon Lopez	-	1	-	-	1
TEAM	20	12	1	3	36

Hitting Streaks	Longest	Current
David Thompson	14	14
George Iskenderian	12	12
Garrett Kennedy	11	11
Willie Abreu	7	-
Carl Chester	7	3
Zack Collins	5	5
Christopher Barr	5	-
Ricky Eusebio	5	3
Brandon Lopez	4	-
Edgar Michelangeli	4	-
Sebastian Diaz	3	-
Johnny Ruiz	3	3
Jacob Heyward	2	1
Malik Rosier	2	2
Justin Smith	1	-
Peter Crocitto	1	1

Reached Base Streaks	Longest	Current
George Iskenderian	25	25
Zack Collins	24	24
Ricky Eusebio	17	17
David Thompson	17	17
Garrett Kennedy	16	16
Carl Chester	12	3
Willie Abreu	8	5
Christopher Barr	7	-
Edgar Michelangeli	5	2
Johnny Ruiz	5	3
Justin Smith	4	4
Brandon Lopez	4	-
Jacob Heyward	3	2
Sebastian Diaz	3	-
Malik Rosier	2	2
Peter Crocitto	1	1



