

## 2019-20 @CANESHOOPS GAME NOTES

Miami Athletics Communications • 5821 San Amaro Drive • Coral Gables, FL 33146 • HurricaneSports.com Associate Director of Communications: Alex Schwartz • Email: alexschwartz@miami.edu • Phone: 609-802-3674/305-284-3249 Twitter: @CanesHoops | Instagram: @CanesHoops | Facebook: /CanesHoops

#### TOUGH TESTS

The Hurricanes' strength of schedule ranks No. 4 per ESPN, through Feb. 9, with no other ACC team listed in the top 15.

#### STREAK SNAPPED

From 2014-15 to 2017-18, Miami, Duke, North Carolina and Virginia were the only teams with 10-plus ACC wins each year. 10

#### A DOZEN W'S

The Hurricanes won 12 straight games versus Boston College from 1/15/11 to 1/25/17 before dropping two of the last three.

#### TERRIFIC TRIO

Miami is the lone team with three of the ACC's top 20 scorers and 20 the only one with three players averaging at least 13.2 points.

Isaiah Wong, Dwayne Collins and Durand Scott are the only Miami freshmen to score 20-plus points in an ACC road game. **20** 

#### **SHARPSHOOTER**

With 257 made 3-pointers, DJ Vasiljevic is just one behind both Travis Best and Anthony Morrow for No. 25 in ACC history.

#### STARTING SPOTLIGHT

29.2 Harlond Beverly and Isaiah Wong are averaging a combined 29.2 points as starters after averaging 9.6 total as reserves.

#### **MILESTONES APPROACHING**

Jim Larrañaga's next win will give him 657 in his career, tying Ralph Miller for No. 37 all-time (min. 10 years at a DI school) and give him **350** in league play in 34 years as a DI coach. 350

#### **WINNING WAYS**

With a 656-443 career record, Jim Larrañaga ranks No. 10 in 656 victories among active DI coaches and places No. 38 all-time (min. 10 years at DI school). *More on pages 9-10* 

### 2019-20 SCHEDULE

DATE	OPPONENT	TIME/SCODE /TV/
OCT. 30	FLAGLER (EXHIB.)	TIME/SCORE (TV) W, 86-65 (ACCNX)
NOV. 5	#5/5 LOUISVILLE*	L, 87-74 (ACCN)
NOV. 8	FLORIDA ATLANTIC	W, 74-60 (RSN)
Nov. 12	at UCF	W, 79-70 (CBSSN)
NOV. 12	QUINNIPIAC	W, 80-52 (ACCNX)
Nov. 21	vs. Missouri State^	W, 74-70 (ESPNU)
Nov. 21	vs. RV/RV Florida^	L, 78-58 (ESPN2)
Nov. 24	vs. RV/ UConn^	L, 80-55 (ESPN2)
Dec. 2	at Illinois+	W, 81-79 (ESPN2)
DEC. 2	ALABAMA A&M	W, 88-74 (ACCN)
Dec. 14	vs. Temple&	W, 78-77 (ESPNU)
DEC. 17	COPPIN STATE	W, 91-60 (ACCN)
Dec. 31	at Clemson*	W, 73-68 (OT) (ACCN)
JAN. 4	#2/2 DUKE*	L, 95-62 (ESPN)
Jan. 7	at #13/11 Louisville*	L, 74-58 (ESPN2)
JAN. 12	PITTSBURGH*	W, 66-58 (ACCN)
Jan. 15	at NC State*	L, 80-63 (RSN)
JAN. 18	#9/9 FLORIDA STATE*	L, 83-79 (OT) (ACCN)
Jan. 21	at #8 Duke*	L, 89-59 (ESPN)
Jan. 25	at North Carolina*	L, 94-71 (ESPN2)
JAN. 28	VIRGINIA TECH*	W, 71-61 (ACCN)
Feb. 2	at Pittsburgh*	L, 62-57 (ACCN)
FEB. 5	NC STATE*	L, 83-72 (ACCN)
Feb. 8	at #8/8 Florida State*	L, 99-81 (ACCN)
FEB. 12	BOSTON COLLEGE*	7 p.m. (RSN)
FEB. 15	WAKE FOREST*	2 p.m. (RSN)
Feb. 19	at Virginia Tech*	9 p.m. (RSN)
Feb. 23	at Notre Dame*	6 p.m. (ACCN)
Feb. 29	at Georgia Tech*	6 p.m. / 8 p.m. (ACCN)
MARCH 4	VIRGINIA*	9 p.m. (ACCN)
MARCH 7	SYRACUSE*	4 p.m. (ACCN)
March 10-14	ACC Tournament (Greensboro, N.C.)	• • •

BOLD CAPS - home game, played at the Watsco Center in Coral Gables, Fla.

- ACC game
- ^ Charleston Classic (Charleston, S.C.)
- Big Ten/ACC Challenge (Champaign, III.)
- & Air Force Reserve Basketball Hall of Fame Invitational (Brooklyn, N.Y.)

All times Eastern and subject to change

### GAME 24 | FEB. 12, 2020 • 7 P.M. ET • CORAL GABLES, FLA.,



## MIAMI HURRICANES (11-12, 3-10 ACC)

Head Coach: Jim Larrañaga (Providence, 1971)

Record at UM: 186-109 (ninth season), Career Record: 656-443 (36th season)



## **BOSTON COLLEGE EAGLES** (12-12, 6-7 ACC)

Head Coach: Jim Christian (Rhode Island, 1988)

Record at BC: 74-112 (sixth season), Career Record: 316-266 (18th season)

All-Time: 24-26 (23-26 since rebirth) | Home: 13-11 | Away: 10-13 | Neutral: 1-2 | Coach L: 11-2 (11-2 at Miami) Streak: Lost 1 | Last Meeting: 64-57 road loss (2/17/19) | First Meeting: 72-69 road win (12/4/62)

#### **BROADCAST INFORMATION**

RSN • Play-by-Play: Evan Lepler • Color: Mike Gminski | FOX Sports Florida | https://es.pn/38ehHDS

WQAM 560 AM • Joe Zagacki • Danny Rabinowitz | WQAM.Radio.com

WMYM 990 AM • Broderick Zerpa • Jose Martinez • Lorenzo Berry • Daniel Ramirez | http://bit.ly/2rMyePq

WVUM 90.5 FM • Philip Capuzzi • Josh White | WVUM.org

#### **NEWS & NOTES**

#### **WALKING WOUNDED**

The Hurricanes have had eight or fewer healthy scholarship players in its last 11 games, including just six in one and only seven in two others. Five of Miami's 10 active scholarship players, including three primary starters, have missed at least one game due to injury, with four sitting out at least three contests and two missing at least 13. In total, Deng Gak (16), Keith Stone (13), Chris Lykes (four), Kameron McGusty (three) and Rodney Miller, Jr. (one) have missed a combined 37 games due to injury. More information can be found on page six.

In back-to-back games, Harlond Beverly (20 vs. NC State) and Isaiah Wong (23 at Florida State) became the fifth and sixth Miami true freshmen to log 20-point outings in the ACC era and the first such pair of teammates to do so the same season.

On Jan. 2, DJ Vasiljevic created a GoFundMe account to raise money for the New South Wales Rural Fire Service to aid its bushfire crisis relief in his home country of Australia. It has already generated over \$9,500, including \$145 from Vasiljevic, who is donating \$5 for every 3-pointer he makes in ACC play (29 in 13 outings thus far).

#### THE U TO THE LEAGUE

Miami is one of nine schools—just two are in the ACC—with at least one player selected in the NBA Draft each of the last three years, along with Duke, Kentucky, Michigan, Oregon, Purdue, Texas, UCLA and Villanova. Miami is also one of 11 schools with at least four total players picked in the NBA Draft over the past three years, joining Duke, Florida State, Gonzaga, Kentucky, Michigan, North Carolina, Oregon, UCLA, Villanova and Virginia. The Hurricanes are one of only seven teams on both of those lists. More information can be found on page five.

Jim Larrañaga ranks second at Miami with 186 victories and third with a .631 winning percentage. His six 20-win seasons at The U are the most of any coach and a third of the program's total. Coach L has also led Miami to all three of its 25-win campaigns, two of its three Sweet 16 berths and half of its eight NCAA Tournament trips.

#### **BOSTON COLLEGE**

The Eagles, 12-12 (6-7 ACC) on the season, are led by graduate student guard Derryck Thornton's 13.0 points and 3.5 assists per game. Boston College was voted No. 13 in the ACC preseason poll after going 14-17 (5-13) last year.

#### PROJECTED STARTERS

**DEJAN "DJ" VASILJEVIC** Sr. | G | 6-3 | 190 Melbourne, Australia 2019-20: 14.3 ppg, 4.2 rpg, 1.0 apg

ISAIAH WONG

**CAREER HIGHS** Pts: 25 Stl: 4 Reb: 10 Blk: 1 Ast: 5

**NOTES** Led ACC in 3P% in 2017-18 (41.1%); Sits top-four all-time at Miami in 3PM and 3PA

Fr. | G | 6-3 | 172 Piscataway, N.J. 2019-20: 5.9 ppg, 1.9 rpg, 0.8 apg

**CAREER HIGHS** Pts: 23 Stl: 3 Reb: 7 Blk: 1 Ast: 3 Min: 39

Min: 43

Started the last five games, averaging a team-high 15.8 points on a 56.8 FG%

**KEITH STONE** RSr. | F | 6-8 | 244 Deerfield Beach, Fla. 2019-20: 4.5 ppg, 3.1 rpg, 0.6 apg

CAREER HIGHS Pts: 23 Stl: 3 Reb: 10 Blk: 3 Min: 35 Ast: 3

**CAREER HIGHS** 

Stl: 3

Pts: 20

Ast: 5

NOTES Missed 13 games this season with knee injuries; Earned first Miami start on Feb. 8

HARLOND BEVERLY Fr. | G | 6-4 | 186 Detroit, Mich. 2019-20: 8.0 ppg, 2.1 rpg, 2.4 apg

Blk: 2 Reb: 5 Min: 40 Ast: 6 CAREER HIGHS Pts: 15 Stl: 3

Started the past five contests, averaging 13.4 points, 3.4 boards and 2.8 assists

Reb: 11

Blk: 3

Min: 41

NOTES ACC's lone player from New Zealand; Teamhigh five games with 10+ boards this year

SAM WAARDENBURG RJr. | F | 6-10 | 215 Auckland, New Zealand 2019-20: 6.4 ppg, 6.3 rpg, 1.2 apg

## ROSTER BREAKDOWN

	RICAL ROSTER					
NO.	NAME	POS	HT	WT	CL	HOMETOWN / LAST SCHOOL
0	Chris Lykes	G	5-7	165	Jr.	Mitchellville, Md. / Gonzaga College HS (D.C.)
1	Dejan "DJ" Vasiljevic	G	6-3	193	Sr.	Melbourne, Australia / Australian Institute of Sport
2	Isaiah Wong	G	6-3	170	Fr.	Piscataway, N.J. / Monsignor Bonner (Pa.)
3	Nysier Brooks	С	6-11	245	Sr.	Philadelphia, Pa. / Cincinnati / Advanced Prep International (Texas)
4	Keith Stone	F	6-8	244	RSr.	Deerfield Beach, Fla. / Florida / Zion Lutheran
5	Harlond Beverly	G	6-4	186	Fr.	Detroit, Mich. / Montverde Academy (Fla.)
11	Anthony Walker	F	6-9	208	Fr.	Baltimore, Md. / Brewster Academy (N.H.)
13	Filippos Gkogkos	G	6-3	190	Fr.	Athens, Greece / International School of Bucharest (Romania)
14	Rodney Miller, Jr.	С	7-0	238	RJr.	Laurelton, N.Y. / Oak Hill Academy (Va.)
15	Willie Herenton	G	6-1	173	Jr.	Lincolnshire, III. / Adlai Stevenson
21	Sam Waardenburg	F	6-10	215	RJr.	Auckland, New Zealand / Rangitoto College
22	Deng Gak	F	6-10	222	RSo.	Sydney, Australia / Blair Academy (N.J.)
23	Kameron McGusty	G	6-5	192	RJr.	Katy, Texas / Oklahoma / Sunrise Christian Academy (Kan.)
ALPHA <sup>I</sup>	BETICAL ROSTER					
NO.	NAME	POS	HT	WT	CL	HOMETOWN / LAST SCHOOL
5	Harlond Beverly	G	6-4	186	Fr.	Detroit, Mich. / Montverde Academy (Fla.)
3	Nysier Brooks	C	6-11	245	Sr.	Philadelphia, Pa. / Cincinnati / Advanced Prep International (Texas)
	Nysier Brooks Deng Gak		6-11 6-10	245 222	Sr. RSo.	
3 22 13		С				Philadelphia, Pa. / Cincinnati / Advanced Prep International (Texas)
3	Deng Gak	C F	6-10	222	RSo.	Philadelphia, Pa. / Cincinnati / Advanced Prep International (Texas) Sydney, Australia / Blair Academy (N.J.)
22	Deng Gak Filippos Gkogkos	C F G	6-10 6-3	222 193	RSo. Fr.	Philadelphia, Pa. / Cincinnati / Advanced Prep International (Texas) Sydney, Australia / Blair Academy (N.J.) Athens, Greece / International School of Bucharest (Romania)
22 13 15	Deng Gak Filippos Gkogkos Willie Herenton	C F G	6-10 6-3 6-1	222 193 173	RSo. Fr. Jr.	Philadelphia, Pa. / Cincinnati / Advanced Prep International (Texas) Sydney, Australia / Blair Academy (N.J.) Athens, Greece / International School of Bucharest (Romania) Lincolnshire, Ill. / Adlai Stevenson
3 5 3	Deng Gak Filippos Gkogkos Willie Herenton Chris Lykes	C F G G	6-10 6-3 6-1 5-7	222 193 173 165	RSo. Fr. Jr. Jr.	Philadelphia, Pa. / Cincinnati / Advanced Prep International (Texas) Sydney, Australia / Blair Academy (N.J.) Athens, Greece / International School of Bucharest (Romania) Lincolnshire, Ill. / Adlai Stevenson Mitchellville, Md. / Gonzaga College HS (D.C.)
3 5 3	Deng Gak Filippos Gkogkos Willie Herenton Chris Lykes Kameron McGusty	C F G G G	6-10 6-3 6-1 5-7 6-5	222 193 173 165 192	RSo. Fr. Jr. Jr. RJr.	Philadelphia, Pa. / Cincinnati / Advanced Prep International (Texas) Sydney, Australia / Blair Academy (N.J.) Athens, Greece / International School of Bucharest (Romania) Lincolnshire, Ill. / Adlai Stevenson Mitchellville, Md. / Gonzaga College HS (D.C.) Katy, Texas / Oklahoma / Sunrise Christian Academy (Kan.)
22 13 15	Deng Gak Filippos Gkogkos Willie Herenton Chris Lykes Kameron McGusty Rodney Miller, Jr.	C F G G G G	6-10 6-3 6-1 5-7 6-5 7-0	222 193 173 165 192 238	RSo. Fr. Jr. Jr. RJr. RJr.	Philadelphia, Pa. / Cincinnati / Advanced Prep International (Texas) Sydney, Australia / Blair Academy (N.J.) Athens, Greece / International School of Bucharest (Romania) Lincolnshire, Ill. / Adlai Stevenson Mitchellville, Md. / Gonzaga College HS (D.C.) Katy, Texas / Oklahoma / Sunrise Christian Academy (Kan.) Laurelton, N.Y. / Oak Hill Academy (Va.)
22 3 5 0 23 4	Deng Gak Filippos Gkogkos Willie Herenton Chris Lykes Kameron McGusty Rodney Miller, Jr. Keith Stone	C F G G G C F	6-10 6-3 6-1 5-7 6-5 7-0 6-8	222 193 173 165 192 238 244	RSo. Fr. Jr. Jr. RJr. RJr. RSr.	Philadelphia, Pa. / Cincinnati / Advanced Prep International (Texas) Sydney, Australia / Blair Academy (N.J.) Athens, Greece / International School of Bucharest (Romania) Lincolnshire, Ill. / Adlai Stevenson Mitchellville, Md. / Gonzaga College HS (D.C.) Katy, Texas / Oklahoma / Sunrise Christian Academy (Kan.) Laurelton, N.Y. / Oak Hill Academy (Va.) Deerfield Beach, Fla. / Florida / Zion Lutheran
22 3 5 0	Deng Gak Filippos Gkogkos Willie Herenton Chris Lykes Kameron McGusty Rodney Miller, Jr. Keith Stone Dejan "DJ" Vasiljevic	C F G G G G C F	6-10 6-3 6-1 5-7 6-5 7-0 6-8 6-3	222 193 173 165 192 238 244 190	RSo. Fr. Jr. Jr. RJr. RJr. RSr.	Philadelphia, Pa. / Cincinnati / Advanced Prep International (Texas) Sydney, Australia / Blair Academy (N.J.) Athens, Greece / International School of Bucharest (Romania) Lincolnshire, Ill. / Adlai Stevenson Mitchellville, Ill. / Adlai Stevenson Mitchellville, Ill. / Gonzaga College HS (D.C.) Katy, Texas / Oklahoma / Sunrise Christian Academy (Kan.) Laurelton, N.Y. / Oak Hill Academy (Va.) Deerfield Beach, Fla. / Florida / Zion Lutheran Melbourne, Australia / Australian Institute of Sport

#### COACHES & STAFF

Head Coach: Jim Larrañaga (Providence '71, ninth season)

Associate Head Coach: Chris Caputo (Westfield State [Mass.] '02, ninth season) Assistant Coach: Adam Fisher (Penn State '06, seventh season, fifth as AC)

Assistant Coach: Bill Courtney (Bucknell '92, first season)

Director of Basketball Operations: Lamont Franklin (UNC Wilmington '97, third season) Associate Director of Basketball Operations: Jeff Dyer (Delaware '14, third season)

Athletic Trainer: Cory Kaplan (Florida '14, first season)

Strength & Conditioning Coach: Phil Baier (Springfield [Mass.] '13, first season)

### RETURNERS (7)

Chris Lykes\* No 1 Dejan "DJ" Vasiljevic\* No. 14 Rodney Miller, Jr.+ Willie Herenton No 15 No. 21 Sam Waardenburg No. 22 Deng Gak Kameron McGusty+ No. 23

## **NEWCOMERS (6)**

No. 2 Isaiah Wong No. 3 Nysier Brooks<sup>^</sup> No. 4 Keith Stone No. 5 Harlond Beverly No. 11 Anthony Walker No. 13 Filippos Gkogkos

## FRESHMEN (4)

Isaiah Wong Harlond Beverly No 5 No. 11 Anthony Walker No. 13 Filippos Gkogkos

## SOPHOMORES (1)

No. 22 Deng Gak (RS)

## JUNIORS (5)

Chris Lykes Rodney Miller, Jr. (RS) No. 14 Willie Herenton Sam Waardenburg (RS) No. 21 No. 23 Kameron McGusty (RS)

## SENIORS (3)

Dejan "DJ" Vasiljevic No 1 No. 3 Nysier Brooks<sup>^</sup> No. 4 Keith Stone (RS)

## PRONUNCIATION GUIDE

Nysier Brooks: Nah-SEER Deng Gak: GACK

Filippos Gkogkos: Fili-EEP-Ose GO-Gose

## BY STATE/COUNTRY

#### MARYLAND (2)

No. 0 Chris Lykes No. 11 Anthony Walker

AUSTRALIA (2) No. 1 Dejan "DJ" Vasiljevic No. 22 Deng Gak

#### FLORIDA (1)

No. 4 Keith Stone

#### ILLINOIS (1)

No. 15 Willie Herenton

## MICHIGAN (1)

No. 5 Harlond Beverly

#### **NEW JERSEY (1)**

No. 2 Isaiah Wong

#### **NEW YORK (1)**

No. 14 Rodney Miller, Jr.

#### PENNSYLVANIA (1)

Nysier Brooks

#### TEXAS (1)

No. 23 Kameron McGusty

#### GREECE (1)

No. 13 Filippos Gkogkos

**NEW ZEALAND (1)** No. 21 Sam Waardenburg

## Willie Herenton: HEHR-In-Ton

Dejan Vasiljevic: DAY-On Vuh-SEE-Luh-Vitch Sam Waardenburg: WAR-Din-Berg

Jim Larrañaga: Lare-Uh-NAY-Guh Chris Caputo: Kuh-PEW-Toe Phil Baier: BUY-er

<sup>\*</sup> returning starter

<sup>+</sup> redshirted last season

<sup>^</sup> redshirting in 2019-20

## **PLAYER SPOTLIGHTS**



#0 CHRIS LYKES Jr. • G • 5-7 • 165 Mitchellville, Md.

	GP-GS	PPG	RPG	APG	MPG
2019-20	19-18	15.3	1.8	2.4	30.3
CAREER	83-60	13.4	1.9	2.7	28.3



#3 NYSIER BROOKS Sr. • C • 6-11 • 245 Philadelphia, Pa.

	GP-GS	PPG	RPG	APG	MPG
2019-20	-	-	-	-	-
CAREER	103-37	4.4	4.9	0.2	13.8



#11 ANTHONY WALKER
Fr. • F • 6-9 • 208
Baltimore, Md.

	GP-GS	PPG	RPG	APG	MPG
2019-20	19-0	3.4	2.4	0.2	13.6
CAREER	19-0	3.4	2.4	0.2	13.6



#15 WILLIE HERENTON
Jr. • G • 6-1 • 173
Lincolnshire, III.

	GP-GS	PPG	RPG	APG	MPG
2019-20	11-0	0.8	0.2	0.1	2.5
CAREER	27-0	0.9	0.1	0.0	2.1



#1 DEJAN "DJ" VASILJEVIC Sr. • G • 6-3 • 190 Melbourne, Australia

	GP-GS	PPG	RPG	APG	MPG
2019-20	23-23	14.3	4.2	1.0	34.6
CAREER	120-68	9.9	3.0	0.8	26.1




#4 KEITH STONE RSr. • F • 6-8 • 244 Deerfield Beach, Fla.

	GP-GS	PPG	RPG	APG	MPG
2019-20	10-1	4.5	3.1	0.6	17.5
CAREER	95-40	6.0	3.4	0.6	18.2



#13 FILIPPOS GKOGKOS
Fr. • G • 6-3 • 193
Athens, Greece

	GP-GS	PPG	RPG	APG	MPG
2019-20	6-0	0.0	0.5	0.0	2.2
CAREER	6-0	0.0	0.5	0.0	2.2



#21 SAM WAARDENBURG

RJr. • F • 6-10 • 215

Auckland, New Zealand

	GP-GS	PPG	RPG	APG	MPG
2019-20	23-23	6.4	6.3	1.2	29.4
CAREER	76-34	5.1	4.2	1.1	23.5



#22 DENG GAK RSo. • F • 6-10 • 222 Sydney, Australia

	GP-GS	PPG	RPG	APG	MPG
2019-20	7-0	1.7	2.0	0.1	12.0
CAREER	15-1	2.1	3.1	0.4	13.4



#2 ISAIAH WONG Fr. • G • 6-3 • 172 Piscataway, N.J.

		GP-GS	PPG	RPG	APG	MPG
2019-2	20	23-5	5.9	1.9	0.8	17.5
CARE	ER	23-5	5.9	1.9	0.8	17.5



#5 HARLOND BEVERLY Fr. • G • 6-4 • 186 Detroit, Mich.

	GP-GS	PPG	RPG	APG	MPG
2019-20	23-5	8.0	2.1	2.4	21.5
CAREER	23-5	8.0	2.1	2.4	21.5



#14 RODNEY MILLER, JR. RJr. • C • 7-0 • 238 Laurelton, N.Y.

	GP-GS	PPG	RPG	APG	MPG
2019-20	22-22	7.5	5.6	0.4	24.9
CAREER	52-22	3.8	2.7	0.2	12.6



#23 KAMERON McGUSTY

RJr. • G • 6-5 • 192

Katy, Texas

	GP-GS	PPG	RPG	APG	MPG
2019-20	20-18	13.2	4.3	1.9	30.2
CAREER	83-43	10.3	2.6	0.9	23.7



Plaver Scored 40+ Points

Miami Darius Rice (43), vs. Connecticut, 1/20/03 Opponent Sean Singletary (41), vs. Virginia, 3/1/08

Player Scored 35+ Points

Miami Jack McClinton (35), vs. North Carolina, 3/15/09
Opponent Xavier Rathan-Mayes (35), vs. Florida State, 2/25/15

Player Scored 30+ Points

Miami Bruce Brown, Jr. (30), vs. North Carolina, 1/28/17 Opponent Coby White (33), at North Carolina, 2/9/19

Two Players Scored 20 Points

Miami Chris Lykes (28), DJ Vasiljevic (20), at Illinois, 12/2/19
Opponent Vernon Carey, Jr. (24), Cassius Stanley (20), vs. Duke, 1/4/20

Three Players Scored 20+ Points

Miami Dwayne Colins (23), Brian Asbury (21), Jack McClinton (20), vs. Virginia Tech,

1/25/09

Opponent Travis Mays (40), Alvin Heggs (22), Lance Blanks (21), Texas, 2/22/89

Five (not 5+) Players Scored in Double Figures

Miami Chris Lykes (17), Keith Stone (13), Kameron McGusty (12), Rodney Miller, Jr. (11), DJ Vasiljevic (11), vs. Temple, 12/17/19 (Note: second consecutive game

with five players in double figures)

Opponent MJ Walker (14), Patrick Williams (14), Devin Vassell (13), Wyatt Wilkes (11),

Trent Forrest (10), at Florida State, 2/8/20

Six (not 6+) Players Scored in Double Figures

Miami Chris Lykes (18), Ja'Quan Newton (15), Dewan Huell (14), Lonnie Walker IV (13), Ebuka Izundu (12), DJ Vasiljevic (10), at North Carolina, 2/27/18

Opponent Phil Cofer (21), Braian Angola (18), CJ Walker (17), Terance Mann (14), MJ

Walker (13), Christ Koumadje (13), at Florida State, 1/27/18

Seven+ Players Scored in Double Figures

Miami Sheldon McClellan (18), Ja Quan Newton (15), James Palmer (14), Ebuka Izundu (11) Angel Rodriguez (11), Ivan Cruz Uceda (10), Anthony Lawrence II

(10), vs. Mississippi State 11/19/15

Player Grabbed 15+ Rebounds

Miami Ebuka Izundu (19), vs. Stephen F. Austin, 11/13/18
Opponent Tulio Da Silva (17), vs. Missouri State, 11/21/19

Player Grabbed 20+ Rebounds

Miami Reggie Johnson (20), vs. Florida Atlantic, 3/16/11
Opponent Kelly Wise (21), vs. Memphis, 12/21/00

Two Players Grabbed 10+ Rebounds

Miami Ebuka Izundu (14) & Anthony Lawrence II (11), vs. Pittsburgh, 3/5/19
Opponent Steven Enoch (12) & Jordan Nwora (12), vs. Louisville, 11/5/19

Three Players Grabbed 10+ Rebounds

Miami Mark Richardson (11), Eric Brown (10), Joe Wylie (10) vs. FIU, 3/6/89

Opponent Matt Harpring (12), Dion Glover (10), Michael Maddox (10), Georgia Tech, 12/27/97

Player Had 10+ Assists

Miami Bruce Brown, Jr. (10), vs. Gardner-Webb, 11/10/17

Opponent Markell Johnson (12), NC State, 2/5/20

Player Had 10+ Blocks

Miami Anthony King (10) vs. Florida Atlantic, 11/29/04 Opponent Jarvis Varnado (10), Mississippi State, 12/13/07

Player Had a Double-Double

Miami Rodney Miller, Jr. (13 pts, 13 reb), at Duke, 1/21/20

Opponent CJ Bryce (22 pts, 11 reb) & Markell Johnson (19 pts, 12 ast), NC State, 2/8/20

Player Had a Triple-Double

Miami Bruce Brown, Jr. (10 pts, 11 reb, 11 ast), vs. Gardner-Webb, 11/10/17 Opponent Brendan Haywood (18 pts, 14 reb, 10 blk), North Carolina, 12/4/00

Hit Last-Second Shot to Win

Miami Zach Johnson, jumper with 0.4 secs remaining vs. Clemson to win, 65-64, 2/13/19
Opponent Donte Ingram, Loyola Chicago, 3-pointer with 0.3 secs remaining to win, 64-62,

in NCAA Tournament, 3/15/18

Two Players Had Double-Doubles

Miami Anthony Lawrence II (27 pts, 11 reb) & Ebuka Izundu (14 pts, 14 reb), vs.

Pittsburgh, 3/5/19

Opponent CJ Bryce (22 pts. 11 reb) & Markell Johnson (19 pts. 12 ast), NC State, 2/8/20

Team Scored 100+ Points

Miami 105, vs. Mississippi State, 11/19/15 Opponent 103, at Florida State, 1/27/18

Team Scored 90-99 Points

Miami 91, vs. Coppin State, 12/21/19
Opponent 99, at Florida State, 2/8/20

Team Scored 50 Points in a Half

Miami 50, first half, at Illinois, 12/2/19
Opponent 50, first half, at Florida State, 2/8/20

Team Shot 50 Percent in Both Halves

**Miami** .520 (13-25) / .538 (14-26), vs. Pittsburgh, 1/12/20 **Opponent** .550 (22-40) / .621 (18-29), at North Carolina, 1/25/20

Team Shot 60 Percent in a Half

**Miami** .667 (20-30), first half, at Illinois, 12/2/19 **Opponent** .621 (18-29), at North Carolina, 1/25/20

Team Shot 70 Percent in a Half

Miami .720 (18-25), second half, vs. Middle Tennessee, 12/25/17

Team Shot 60 Percent in a Game

**Miami** .600 (30-50), vs. Middle Tennessee, 12/25/17 **Opponent** .600 (33-55), at Florida State, 1/27/18

Team Shot Under 30 Percent in a Game

**Miami** .279 (17-61), at Louisville, 1/7/20 **Opponent** .288 (15-52), vs. La Salle, 11/22/17

Team Won by 50+ Points

**Miami** 50, vs. Nova Southeastern (108-58), 11/16/09 **Opponent** 53, vs. Notre Dame (126-73), 2/22/86

Team won by 40-49 Points

Miami 49, vs. Western Carolina (92-43), 11/11/16
Opponent 41, at North Carolina (105-64), 1/31/07

Team Won by 30-39 Points

Miami 31, vs. Coppin State (91-60), 12/21/19
Opponent 33, vs. Duke (95-62), 1/4/20

Overtime

Miami won in overtime 73-68 (OT), at Clemson, 12/31/19 Miami lost in overtime 83-79 (OT), vs. Florida State, 1/18/20

Rankings

Miami defeated a ranked opponent
Miami lost to a ranked opponent
Miami defeated a top-10 opponent
Miami lost to a top-10 opponent
Miami defeated a top-five opponent
Miami lost to a top-five opponent

THE LAST TIME A MIAMI FRESHMAN...

Scored 30 Points: Bruce Brown, Jr. (30), vs. North Carolina, 1/28/17

Scored 20+ Points: Isaiah Wong (23), vs. Florida State, 2/5/20

Perfect from Field (5+ att): Reggie Johnson (RS), 8-of-8, vs. Wake Forest, 3/11/10 Perfect from 3-Pt (3+ att): Anthony Lawrence II, 4-of-4, vs. Notre Dame, 2/3/16 Perfect from FT Line (5+ att): Anthony Walker, 5-of-5, at North Carolina, 1/25/20

Isaiah Wong, 5-of-5, at North Carolina, 1/25/20

**10+ Rebounds:** Bruce Brown, Jr., 12, vs. George Washington, 12/22/16 **10+ Assists:** Bruce Brown, Jr., 10, vs. South Carolina State, 12/6/16

**5-9 Assists:** Harlond Beverly, 6, vs. Virginia Tech, 1/28/20 **5+ Steals:** Shane Larkin, 6, vs. North Carolina, 1/10/12

4+ Blocks: Raphael Akpejiori, 4, McNeese State, 11/24/10

**Double:** Bruce Brown, Jr. (14 pts, 12 reb), vs. George Washington, 12/22/16 **Triple-Double:** Bruce Brown, Jr. (11 pts, 11 reb, 10 ast), vs. South Carolina State, 12/6/16

@CANESHOOPS GAME 24

#### **UPCOMING CAREER MILESTONES**

Harlond Beverly is one rebound away from 50, five minutes from 500 and 16 points from 200 ... Chris Lykes is six free-throw attempts away from 300 ... Rodney Miller, Jr., is four points away from 200 and 10 rebounds from 150 ... Keith Stone is two blocks away from 50 ... DJ Vasiljevic is 10 points away from 1,200 ... Sam Waardenburg is 13 points away from 400 ... Anthony Walker is four rebounds away from 50 ... Isaiah Wong is three free-throw attempts away from 50, six rebounds from 50 and 15 points from 150.

#### STARTING LINEUPS

Miami has used just three starting fives thus far, going with the same one in the first 18 games.

- ~ Lykes/McGusty/Miller/Vasiljevic/Waardenburg: 18x, 10-8 record, most recent: 1/21/20
- ~ Beverly/Miller/Vasiljevic/Waardenburg/Wong: 4x, 1-3 record, most recent: 2/5/20
- ~ Beverly/Stone/Vasiljevic/Waardenburg/Wong: 1x, 0-1 record, most recent: 2/8/20

#### **EXCEEDING EXPECTATIONS**

In seven of Jim Larrañaga's eight seasons at Miami, the Hurricanes have finished higher in the final ACC standings than they were picked in the preseason poll.

Year	Pre	Final	Margin	Year	Pre	Final	Margin
2011-12	5th	t-4th	+1	2015-16	5th	t-2nd	+3
2012-13	5th	1st	+4	2016-17	9th	t-7th	+2
2013-14	12th	10th	+2	2017-18	4th	t-3rd	+1
2014-15	10th	t-6th	+4	2018-19	10th	t-11th	-1

#### BEATING THE BLUE BLOODS

During Jim Larrañaga's eight seasons at Miami, the Hurricanes have an 11-16 combined record against Duke (5-7) and North Carolina (6-9), good for the third-most wins—trailing only Duke and Virginia's 12—by any school against those two programs since 2011-12. They defeated at least one of the two in each of Coach L's first seven years, topping both in 2012-13 (four total wins) and 2016-17 (two). Prior to Jim Larrañaga's arrival, Miami was 4-31 all-time against the Blue Devils and Tar Heels. The Hurricanes are the only school with at least five victories by double digits, posting six. Miami and Duke are the only teams in the country with five road wins against those two schools since 2011-12. Additionally, Miami is the lone team with at least three triumphs by 15-plus, owning four, and joins Ohio State as the only schools with two decisions by 20-plus. Duke's most lopsided loss of the last eight years is to Miami (90-63 on 1/23/13) and North Carolina's second-most lopsided loss of that stretch is to the Hurricanes (87-61 on 2/9/13). In 2012-13, Miami became the first team to top both Duke and North Carolina by 20-plus since Maryland in 1974-75.

#### QUITE THE COACH

Jim Larrañaga is one of 20 active coaches with 650 career wins, including one of 11 at the DI level. He is the 64th of 66 NCAA coaches all-time to reach 650, including the 39th of 40 with DI experience and the 38th of 39 with at least 10 years at that level. Coach L ranks No. 16 all-time in ACC victories (regular season and ACC Tournament) with 92, including fifth among active coaches. He is also No. 20 all-time in total victories while serving as an ACC coach with 185, good for fifth-most among active coaches. In addition, Larrañaga is one of 17 coaches with 100-plus wins at three DI schools and one of just four such active coaches, alongside Nevada's Steve Alford, Kentucky's John Calipari and Oklahoma's Lon Kruger.

### **HEART OVER HEIGHT**

Chris Lykes is one of just 13 recruited scholarship players under 6'0 at a high-major program (Power Five and BIG EAST), five of whom are in the ACC. Only 11 of them are competing in 2019-20 and just nine began college at a high-major school. Standing 5'7, Lykes is the shortest of the bunch, with 5'9 Kihei Clark of Virginia the lone other one under 5'10. At 16.2 points per game, Lykes was the second-leading scorer in 2018-19 of high-major players under 6'0, trailing only 5'11 Markus Howard of Marquette (25.0), and No. 12 among all DI players under 6'0. Of the six high-major starters under 6'0 last season, Lykes and Howard are the lone returnees.

#### THE U TO THE LEAGUE (CONTINUED FROM PAGE 1)

Four Hurricanes have been selected in the NBA Draft over the past three years. In 2017, Davon Reed went No. 32 to the Suns. In 2018–the third time Miami has had two players picked (1968 and 1970)–Lonnie Walker went No. 18 to the Spurs and Bruce Brown, Jr., went No. 42 to the Pistons. Most recently, in 2019, Dewan Hernandez went No. 59 to the Raptors.

#### **MIAMI'S RECORD WHEN...**

	2019-2	0	Larrañ	aga
Record All games Home	All 11-12 6-4	ACC 3-10 2-4	At UM 186-109 105-34	<b>ACC</b> 83-72
Away Neutral	3-6 2-2	1-6	51-52	32-46
November	4-3	0-1	31-23 <b>44-14</b>	- 0-1
December	5-0	1-0	41-12	3-1
January February	<b>2-6</b> 0-3	<b>2-6</b> 0-3	<b>33-35</b> 41-28	<b>31-35</b> 41-28
March	-	_	27-19	9-7
April	-	-	0-1	0-0
vs. Top-10 opponents	0-5	0-5	8-23	7-20
vs. Top-25 (includes Top-10) vs. RV opponents (either poll)	0-5 <b>0-2</b>	0-5	19-50 <b>15-10</b>	13-39 <b>8-4</b>
vs. Teams over .500 on gameday	6-10	2-8	115-97	60-63
vs. Teams under .500 on gameday vs. Teams at .500 on gameday	3-1 2-1	0-1 1-1	<b>43-9</b> 24-3	<b>17-8</b> 6-1
While UM in Top 25	_	_	58-25	29-17
While UM is RV (only)	-	-	50-18	20-9
Leading at halftime	10-0	2-0	141-21	58-17
Trailing at halftime Tied at halftime	0-12 <b>1-0</b>	0-10 <b>1-0</b>	35-80 <b>10-8</b>	20-50 <b>4-5</b>
In overtime games	1-1	1-1	9-9	6-5
Single overtime	1-1 -	1-1 _	6-8	4-4
Double overtime Leading w/2:00 left in regulation	_ 11-1	_ 3-1	3-1 <b>172-12</b>	2-1 <b>75-7</b>
Trailing w/2:00 left in regulation	0-11	0-9	11-93	6-74
Tied w/2:00 left in regulation	-	-	3-2	1-1
UM shoots 50% or better from field	5-0	1-0	77-8	25-3
UM shoots 40-49% from field UM shoots under 40% from field	6-7 0-5	2-5 0-5	89-41 21-60	<b>48-33</b> 10-36
Opp. shoots 50% or better from field	2-8	0-6	16-42	9-26
Opp. shoots 40-49% from field	5-3	2-3	81-46	42-31
Opp. shoots under 40% from field UM shoots 70% or better from line	<b>4-1</b> 7-7	1-1 2-7	91-19 116-59	<b>33-13</b> 53-41
UM shoots under 70% from line	4-5	1-3	70-49	39-29
UM makes more 3-point FGs UM makes fewer 3-point FGs	7-3 <b>4-9</b>	2-3 <b>1-7</b>	102-41	46-32 <b>26-34</b>
3-point FGs are even	4-9 -	1- <i>1</i>	<b>53-52</b> 22-9	20-34 11-6
4+ Canes in double figures	7-2	0-2	99-29	39-21
3 Canes in double figures 2 or fewer Canes in double figures	4-7 <b>0-3</b>	2-7 <b>0-1</b>	66-40 <b>21-40</b>	35-24 <b>9-27</b>
Outrebounding opponent	3-2	1-2	116-32	46-22
Opponent outrebounds UM Tied in rebounds	7-10	1-8	60-76	33-48
UM records 10 or more steals	1-0 <b>0-1</b>	1-0 <b>0-1</b>	8-1 <b>25-10</b>	4-1 <b>9-7</b>
UM records 15 or more assists	3-0	-	61-7	26-6
UM commits fewer than 15 turnovers UM commits 15 or more turnovers	<b>8-9</b> 2-3	<b>1-7</b> 1-3	155-85 27-17	68-58 11-14
UM commits fewer turnovers than opp		1-5	107-43	46-28
UM commits more turnovers than opp. Tied in turnovers	3-7 <del>-</del>	2-5 <del>-</del>	61-47 <b>15-18</b>	28-32 9-12
UM scores 59 points or fewer	0-5	0-3	13-49	7-31
UM scores 60-69 points UM scores 70-79 points	1-2 <b>6-4</b>	1-2 <b>2-4</b>	45-30 <b>75-24</b>	26-16 <b>32-20</b>
UM scores 80-89 points	3-1	0-1	38-5	13-4
UM scores 90-99 points	1-0	-	14-1	4-1
UM scores 100 or more points Playing in morning	- 1-0	_	1-0 <b>4-1</b>	0-0
Playing in afternoon (12-4:59 p.m.)	4-6	1-4	62-40	34-29
Playing in evening (5 p.m. or later) Games decided by 3 points or fewer	<b>6-6</b> 2-0	2-6 _	118-67 26-19	<b>49-43</b> 15-12
Games decided by 4-10 points	5-2	3-2	58-41	31-32
Games decided by 11-19 points	2-5	0-5	60-33	26-18
Games decided by 20+ points	2-5	0-3	42-14	11-9

#### HAPPY AT HOME

The Hurricanes are 105-34 (.755) at the Watsco Center in Jim Larrañaga's nine seasons at the helm, including 55-14 (.797) over their last 69 outings. As a whole, Miami is 200-78 (.719) at the Watsco Center, which opened as the BankUnited Center Jan. 4, 2003. Prior to Coach L's arrival, the Hurricanes were 95-44 (.683) there.

#### Miami at the Watsco Center under Jim Larrañaga

Year	Overall	Non-Conf	ACC
2011-12	14-4	8-2	6-2
2012-13	14-1	6-0	8-1
2013-14	8-8	5-2	3-6
2014-15	12-6	7-2	5-4
2015-16	15-1	6-1	9-0
2016-17	14-2	7-0	7-2
2017-18	11-3	5-0	6-3
2018-19	11-5	6-1	5-4
2019-20	6-4	4-0	2-4
Totals	105-34	54-8	51-26

#### **CURRENT PRO CANES (23)**

#### **NBA (3)**

er Years T	eam
6-18 D	Detroit Pistons
6-18 T	oronto Raptors (two-way contract)
7-18 S	San Antonio Spurs
	6-18

#### **NFL (1)**

name	Letter rears	ream
Jimmy Graham	2005-09	Green Bay Packers

#### NBA G League (4)

Name	Letter Years	Team
Anthony Lawrence II	2015-19	Northern Arizona Suns
Sheldon Mac	2014-16	Canton Charge
Davon Reed	2015-18	Sioux Falls Skyforce
Angel Rodriguez	2014-16	Rio Grande Valley Vipers

#### International (15)

iliterilational (13)			
Name	Letter Years	Team	Country
Brian Asbury	2005-09	Naturtex-SZTE-Szedeak	Hungary
Rion Brown	2010-14	Panathinaikos BC OPAP	Greece
Ivan Cruz Uceda	2014-16	RETAbet Bilbao Basket	Spain
Guillermo Diaz	2003-06	Plateados de Fresnillo	Mexico
Julian Gamble	2008-11; 12-13	Virtus Pallacanestro Bologna	Italy
Malcolm Grant	2009-12	BC Pieno Žvaigždės	Lithuania
Gary Hamilton	2002-06	Saga Ballooners	Japan
Ebuka Izundu	2015-19	Real Betis	Spain
Tonye Jekiri	2012-16	ASVEL	France
DeQuan Jones	2008-12	Pallacanestro Trieste	Italy
Kenny Kadji	2011-13	Movistar Estudiantes	Spain
Anthony King	2003-08	Keravnos Strovolou B.C.	Cyprus
Shane Larkin	2011-13	Anadolu Efes	Turkey
Trey McKinney Jones	2011-13	Telekom Baskets Bonn	Germany
Kamari Murphy	2015-17	SC Rasta Vechta	Germany

#### TOP TOTALS

On Dec. 21, Hurricanes set program records in both 3-pointers made and attempted in their 91-60 victory over Coppin State at the Watsco Center. Miami went 18-of-38 from long range in the triumph, good for a stellar 47.4 shooting percentage.

#### PRIME PROGRAM

Through Jim Larrañaga's first eight seasons at Miami (2011-19), the Hurricanes had the fifth-most victories (175) of any team in the ACC for that full stretch. In addition, Miami matched Duke for the third-most road victories (47) and had the fourth-most wins away from home (97) of any such program. In ACC play only, the Hurricanes tied for the fourth-most victories (80) and registered the fourth-most road triumphs (31).

#### SHORT BENCH

With Deng Gak out for the remainder of the 2019-20 campaign, Miami has only nine available scholarship players. The Hurricanes had just eight to start the 2018-19 season and then played with only seven in the final 24 games, following Gak's previous injury. The last time Miami used double-digit scholarship players in the same game was Dec. 23, 2017, against New Mexico State in the Diamond Head Classic semifiinals in Honolulu. Miami had just six scholarship players for its game at North Carolina (Jan. 25), as Chris Lykes, Kameron McGusty and Keith Stone all sat out due to injury.

#### **MAJOR MINUTES**

In Miami's 73-68 overtime victory at Clemson Dec. 31, four Hurricanes played 40-plus minutes. It marked the first time since Miami joined the ACC (2004-05) that a quartet of Hurricanes reached that mark in the same game and the first time even three did so since Jan. 3, 2015, in an 89-80 double overtime loss at third-ranked Virginia. DJ Vasiljevic played a career-high 43 minutes in the victory, Chris Lykes logged a career-high-tying 41 minutes, Kameron McGusty posted a season-best 41 minutes and Sam Waardenburg notched a career-high 40 minutes.

Vasiljevic and Waardenburg played all 40 minutes Jan. 12 in Miami's 66-58 win over Pittsburgh. Prior to that, the last time even one Hurricane played a full game was McClellan's 50 minutes of action on Jan. 3, 2015. Two Hurricanes–Vasiljevic and Harlond Beverly–repeated the feat Feb. 5, 2020, in an 83-72 setback versus NC State.

From the final 7:51 of the first half at No. 13/11 Louisville (1/7) through the full 40 minutes against Pittsburgh (1/12) and the first 5:54 versus NC State (1/15), Vasiljevic played 73 minutes and 45 seconds of consecutive action across three games. Against the Panthers and Wolfpack, he also became the first Hurricane to log 79 minutes in a two-game, non-overtime stretch since Shane Larkin did so March 16-17, 2013, against NC State and North Carolina in Miami's ACC Tournament semifinal and championship wins.

#### WELCOME TO THE CLUB

Two Hurricanes have eclipsed 1,000 points during the 2019-20 season. DJ Vasiljevic did so in Miami's 78-77 triumph over Temple Dec. 17 in Brooklyn, N.Y., while Chris Lykes did so Dec. 31 in the win at Clemson. They are the 40th and 41st quadruple-digit scorers in program history, including the ninth and 10th to reach 1,000 in Jim Larrañaga's nine-year tenure. Lykes is the 26th Hurricane to hit that mark in fewer than four seasons.

#### **BALLIN' ABROAD**

Former Miami star Shane Larkin set the EuroLeague scoring record Nov. 29, 2019, tallying 49 points in Anadolu Efes' 103-75 victory over FC Bayern Munich. The 2013 ACC Player of the Year, as voted by the league coaches, Larkin took just 19 shots to amass his total and went 10-of-12 from 3-point range in the record-setting performance. Larkin also owns the EuroLeague championship game scoring record of 29 points, which he set May 19, 2019, in Anadolu Efes' 91-83 loss to CSKA Moscow. In addition, the Orlando, Fla., native holds the EuroLeague record for most points in a Final Four with 59 in 2019, as he tallied 30 in his team's 92-73 semifinal win over Lokomotiv Kuban Krasnodar two days before posting 29 in the title game, both in Vitoria-Gasteiz, Spain. The No. 18 pick in the 2013 NBA Draft, Larkin has played four seasons in the NBA (2013-16 and 2017-18) with four franchises.

### TRACKING VASILJEVIC

Below is DJ Vasiljevic's place on several Miami career leaderboard lists, as well as the all-time record-holder and those he is closing in on catching.

3-Pointers I	Vlade		
Rank	Name	Years	Total
1.	Jack McClinton	2006-09	286
3.	Darius Rice	2000-04	260
4.	DJ Vasiljevic	2016-pres.	257
	·	•	
3-Pointers /	Attempted		
Rank	Name	Years	Total
1.	Steven Edwards	1992-96	766
2.	Darius Rice	2000-04	755
3.	DJ Vasiljevic	2016-pres.	688
	•		
3-Point Per	centage (min. 75 3PA)		
Rank	Name	Years	Total
1.	Jack McClinton	2006-09	.440 (286-650)
12.	Anthony Lawrence II	2015-19	.3776 (142-376)
13.	Samarr Logan	1989-92	.3773 (100-265)
14.	Kevin Presto	1985-89	.375 (170-453)
15.	DJ Vasiljevic	2016-pres.	.374 (257-688)
16.	Doug Elliott	1989-91	.370 (50-135)
	ŭ		,
ACC-Only S	Scoring		
Rank	Name	Years	Total
1.	Jack McClinton	2006-09	888 (18.7)
6.	Dwayne Collins	2006-10	613 (9.9)
7.	DJ Vasiljevic	2016-pres.	598 (8.9)
		-	
ACC-Only 3	-Pointers Made		
ACC-Only 3	3-Pointers Made Name	Years	Total
•		<b>Years</b> 2006-09	<b>Total</b> 150
Rank	Name Jack McClinton		
Rank 1.	Name	2006-09	150
Rank 1. 2.	Name Jack McClinton	2006-09	150
Rank 1. 2.	Name Jack McClinton DJ Vasiljevic	2006-09	150
Rank 1. 2. ACC-Only 3	Name Jack McClinton DJ Vasiljevic -Pointers Attempted	2006-09 <b>2016-pres</b> .	150 <b>127</b>
Rank 1. 2. ACC-Only 3 Rank	Name Jack McClinton DJ Vasiljevic  -Pointers Attempted Name	2006-09 <b>2016-pres</b> .	150 127 Total
Rank 1. 2. ACC-Only 3 Rank 1.	Name Jack McClinton DJ Vasiljevic  -Pointers Attempted Name DJ Vasiljevic	2006-09 2016-pres. Years 2016-pres.	150 127 Total 382
Rank 1. 2. ACC-Only 3 Rank 1. 2.	Name Jack McClinton DJ Vasiljevic  -Pointers Attempted Name DJ Vasiljevic	2006-09 2016-pres. Years 2016-pres. 2006-09	150 127 Total 382
Rank 1. 2. ACC-Only 3 Rank 1. 2.	Name Jack McClinton DJ Vasiljevic  3-Pointers Attempted Name DJ Vasiljevic Jack McClinton  3-Point Percentage (min	2006-09 2016-pres. Years 2016-pres. 2006-09 1. 100 3PA) Years	150 127 Total 382 357
Rank 1. 2.  ACC-Only 3 Rank 1. 2.  ACC-Only 3	Name Jack McClinton DJ Vasiljevic  -Pointers Attempted Name DJ Vasiljevic Jack McClinton  -Point Percentage (min	2006-09 2016-pres. Years 2016-pres. 2006-09	150 127 Total 382 357
Rank 1. 2.  ACC-Only 3 Rank 1. 2.  ACC-Only 3 Rank	Name Jack McClinton DJ Vasiljevic  3-Pointers Attempted Name DJ Vasiljevic Jack McClinton  3-Point Percentage (min	2006-09 2016-pres. Years 2016-pres. 2006-09 1. 100 3PA) Years	150 127 Total 382 357
Rank 1. 2.  ACC-Only 3 Rank 1. 2.  ACC-Only 3 Rank 1.	Name Jack McClinton DJ Vasiljevic  -Pointers Attempted Name DJ Vasiljevic Jack McClinton  -Point Percentage (min Name Kenny Kadji	2006-09 2016-pres. Years 2016-pres. 2006-09 1. 100 3PA) Years 2011-13	150 127 Total 382 357 Total .437 (52-119) .348 (55-158)
Rank 1. 2.  ACC-Only 3 Rank 1. 2.  ACC-Only 3 Rank 110.	Name Jack McClinton DJ Vasiljevic  -Pointers Attempted Name DJ Vasiljevic Jack McClinton  -Point Percentage (min Name Kenny Kadji Sheldon McClellan	2006-09 2016-pres. Years 2016-pres. 2006-09 1. 100 3PA) Years 2011-13 2014-16	150 127 Total 382 357 Total .437 (52-119)
Rank 1. 2.  ACC-Only 3 Rank 1. 2.  ACC-Only 3 Rank 110. 11.	Name Jack McClinton DJ Vasiljevic  S-Pointers Attempted Name DJ Vasiljevic Jack McClinton  S-Point Percentage (min Name Kenny Kadji Sheldon McClellan Shane Larkin	2006-09 2016-pres. Years 2016-pres. 2006-09 1. 100 3PA) Years 2011-13 2014-16 2011-13	150 127 Total 382 357 Total .437 (52-119) .348 (55-158) .3359 (43-128)
Rank 1. 2.  ACC-Only 3 Rank 1. 2.  ACC-Only 3 Rank 110. 11. 12.	Name Jack McClinton DJ Vasiljevic  S-Pointers Attempted Name DJ Vasiljevic Jack McClinton  S-Point Percentage (min Name Kenny Kadji Sheldon McClellan Shane Larkin Rion Brown DJ Vasiljevic	2006-09 2016-pres. Years 2016-pres. 2006-09 1. 100 3PA) Years 2011-13 2014-16 2011-13 2010-14	Total .437 (52-119) .348 (55-158) .3359 (43-128) .3357 (91-271)
Rank 1. 2.  ACC-Only 3 Rank 1. 2.  ACC-Only 3 Rank 110. 11. 12.	Name Jack McClinton DJ Vasiljevic  3-Pointers Attempted Name DJ Vasiljevic Jack McClinton  3-Point Percentage (min Name Kenny Kadji Sheldon McClellan Shane Larkin Rion Brown DJ Vasiljevic  Minutes Played	2006-09 2016-pres. Years 2016-pres. 2006-09 1. 100 3PA) Years 2011-13 2014-16 2011-13 2010-14 2016-pres.	Total 382 357 Total .437 (52-119) .348 (55-158) .3359 (43-128) .3357 (91-271) .332 (127-382)
Rank 1. 2.  ACC-Only 3 Rank 1. 2.  ACC-Only 3 Rank 110. 11. 12  ACC-Only M Rank	Name Jack McClinton DJ Vasiljevic  B-Pointers Attempted Name DJ Vasiljevic Jack McClinton  B-Point Percentage (min Name Kenny Kadji Sheldon McClellan Shane Larkin Rion Brown DJ Vasiljevic  Minutes Played Name	2006-09 2016-pres. Years 2016-pres. 2006-09 1. 100 3PA) Years 2011-13 2014-16 2011-13 2010-14 2016-pres.	Total 382 357 Total .437 (52-119) .348 (55-158) .3359 (43-128) .3357 (91-271) .332 (127-382) Total (Avg.)
Rank 1. 2.  ACC-Only 3 Rank 1. 2.  ACC-Only 3 Rank 110. 11. 12  ACC-Only N Rank 1.	Name Jack McClinton DJ Vasiljevic  B-Pointers Attempted Name DJ Vasiljevic Jack McClinton  B-Point Percentage (min Name Kenny Kadji Sheldon McClellan Shane Larkin Rion Brown DJ Vasiljevic  Minutes Played Name Durand Scott	2006-09 2016-pres. Years 2016-pres. 2006-09 1. 100 3PA) Years 2011-13 2014-16 2011-13 2010-14 2016-pres. Years 2009-13	150 127 Total 382 357 Total .437 (52-119) .348 (55-158) .3359 (43-128) .3357 (91-271) .332 (127-382) Total (Avg.) 2,155 (32.7)
Rank 1. 2.  ACC-Only 3 Rank 1. 2.  ACC-Only 3 Rank 110. 11. 12  ACC-Only M Rank	Name Jack McClinton DJ Vasiljevic  S-Pointers Attempted Name DJ Vasiljevic Jack McClinton  S-Point Percentage (min Name Kenny Kadji Sheldon McClellan Shane Larkin Rion Brown DJ Vasiljevic  Minutes Played Name Durand Scott Anthony Lawrence II	2006-09 2016-pres. Years 2016-pres. 2006-09 1. 100 3PA) Years 2011-13 2014-16 2011-13 2010-14 2016-pres. Years 2009-13 2015-19	Total 382 357 Total .437 (52-119) .348 (55-158) .3359 (43-128) .3357 (91-271) .332 (127-382) Total (Avg.) 2,155 (32.7) 1,835 (25.8)
Rank 1. 2.  ACC-Only 3 Rank 1. 2.  ACC-Only 3 Rank 110. 11. 12  ACC-Only N Rank 1.	Name Jack McClinton DJ Vasiljevic  B-Pointers Attempted Name DJ Vasiljevic Jack McClinton  B-Point Percentage (min Name Kenny Kadji Sheldon McClellan Shane Larkin Rion Brown DJ Vasiljevic  Minutes Played Name Durand Scott	2006-09 2016-pres. Years 2016-pres. 2006-09 1. 100 3PA) Years 2011-13 2014-16 2011-13 2010-14 2016-pres. Years 2009-13	150 127 Total 382 357 Total .437 (52-119) .348 (55-158) .3359 (43-128) .3357 (91-271) .332 (127-382) Total (Avg.) 2,155 (32.7)

#### STANDING ALONE

Miami was home to the ACC's only candidate for the Senior CLASS Award in both men's (DJ Vasiljevic) and women's basketball (Beatrice Mompremier) from the initial lists of 30 sections.

## **TRACKING LYKES**

Below is Chris Lykes' place on several Miami career leaderboard lists, as well as the all-time record-holder and those he is closing in on catching.

ACC-Only Scoring						
Rank	Name	Years	Total (Avg.)			
1.	Jack McClinton	2006-09	888 (18.7)			
3.	Davon Reed	2013-17	752 (10.4)			
4.	Chris Lykes	2017-pres.	645 (14.3)			
ACC-Only Fi	eld Goals Made					
Rank	Name	Years	Total			
1.	Durand Scott	2009-13	293			
5.	Guillermo Diaz	2004-06	213			
6.	Chris Lykes	2017-pres.	209			
ACC-Only Fr	ee Throws Made					
Rank	Name	Years	Total			
T1.	Jack McClinton	2006-09	170			
T1.	Durand Scott	2009-13	170			
3.	Chris Lykes	2017-pres.	145			
ACC-Only Fr	ee Throws Attempted					
Rank	Name	Years	Total			
1.	Dwayne Collins	2006-10	249			
4.	Jack McClinton	2006-09	188			
5.	Chris Lykes	2017-pres.	183			
-	ee Throw Percentage (	min. 1 FTM per gam	•			
Rank	Name	Years	Total			
1.	Jack McClinton	2006-09	.904 (170-188)			
6.	Brian Asbury	2005-09	.806 (112-139)			
7.	Davon Reed	2013-17	.805 (128-159)			
8.	Malcolm Grant	2009-12	.804 (82-102)			
9.	Chris Lykes	2017-pres.	.792 (145-183)			
10.	Lance Hurdle	2007-09	.786 (77-98)			
11.	Manu Lecomte	2013-15	.784 (58-74)			
ACC-Only 3-	Pointers Made					
Rank	Name	Years	Total			
1.	Jack McClinton	2006-09	170			
6.	Rion Brown	2010-14	91			
T7.	Chris Lykes	2017-pres.	82			
ACC-Only 3-	Pointers Attempted					
Rank	Name .	Years	Total			
1.	Jack McClinton	2006-09	357			
6.	Adrian Thomas	2005-11	258			
7.	Chris Lykes	2017-pres.	250			
ACC-Only As	ssists					
Rank	Name	Years	Total (Avg.)			
1.	Anthony Harris	2004-07	187 (3.9)			
5.	Malcolm Grant	2009-12	132 (2.8)			
6.	Chris Lykes	2017-pres.	129 (2.9)			

### **NEW AT THE U**

The Hurricanes have three scholarship freshmen on the roster in guard Harlond Beverly (No. 54 in 247Sports' Composite rankings), forward Anthony Walker (No. 225) and guard Isaiah Wong (No. 79). The group placed No. 30 nationally in 247Sports' Composite rankings, including third among three-player classes and sixth in the ACC.

## 10 COMMITMENTS OF MIAMI BASKETBALL

Prior to each practice, 10 poster boards are placed on the baseline, each featuring one commitment of Miami basketball. The 10 are as follows:

- ~ We will set our defense every time.
- ~ We will pressure the man with the ball.
- ~ We will pack the lane to prevent penetration.
- ~ We will contest all shots, hands high. Without fouling.
- ~ We will block out, rebound and run.
- ~ We will run for layups and open threes.
- ~ We will share the ball.
- ~ We will penetrate the defense.
- ~ We will create good shots both inside and outside.
- ~ We will attack the offensive boards.

#### PERFECTION

The Miami men's basketball team posted its first perfect Graduate Success Rate (GSR) in 2018 and then repeated the feat in 2019. The Hurricanes' 100 score was 12 points above the national average in 2019 (88) and 13 above it in 2018 (87). In addition, University of Miami studentathletes as a whole tallied a 92 in 2019, the top mark of any DI school in Florida and tied for No. 20 of all Football Bowl Subdivision (FBS) schools.

### **HURRICANES GO ABROAD**

Miami went on a 10-day, eight-night foreign tour to Italy this past summer. From Aug. 9-18, the Hurricanes spent time sightseeing and exploring in Rome, Florence and Como, while also stopping in cities such as Lucca and Pisa. The team went 3-0 on the court during the trip, winning by an average of 18.0 points per game. DJ Vasiljevic led Miami in scoring (16.3), while Sam Waardenburg paced Miami in rebounding (10.0), Kameron McGusty did so in assists (4.3) and Chris Lykes did so in steals (3.0).

#### **COACHING CONTINUITY**

Miami's three assistant coaches are in the 35th combined season working for Jim Larrañaga. Associate head coach Chris Caputo is in his 18th year (nine at Miami, nine at George Mason), Bill Courtney is in his 10th (one at Miami, eight at George Mason, one at Bowling Green) and Adam Fisher is in his seventh (all at Miami). That is the second-highest total in the ACC, behind only the 40-year tally from North Carolina's three assistants. Florida State (31) is the lone other ACC school at the three-decade mark.

### PRESEASON PICK

Chris Lykes earned 2019-20 Preseason Second Team All-ACC accolades. He is the fourth ACC preseason honoree in program history, joining fellow guards Jack McClinton (2008-09), Malcolm Grant (2011-12) and Bruce Brown, Jr., (2017-18) on the list.

#### ATTENDANCE INCREASE

Miami has sold over 5,400 season tickets at the Watsco Center in each of the past four years, fulling selling out the season ticket allotment in three of them (noted with asterisks). The 22,962 season tickets sold over the last four years (2015-19) is good for a 95.9 percent increase over the 11,724 sold in Coach L's first four seasons (2011-15).

**2018-19:** 5,461 **2017-18:** 5,986\* **2016-17:** 5,965\* **2015-16:** 5,550\* **2014-15:** 3,427 **2013-14:** 3,674 **2012-13:** 2,372 **2011-12:** 2,251

#### **COACHING COORDINATORS**

Jim Larrañaga's assistant coaching staff is set up in a coordinator system. Associate head coach Chris Captuo, in his ninth year with the Hurricanes, is the defensive coordinator. Adam Fisher, in his seventh season at Miami (fifth as a coach) is the offensive coordinator. Bill Courtney, in his first year with the Hurricanes, handles the scout for every opponent.

## AP PRESEASON POLL

The Hurricanes will play at least seven games this year against teams in the preseason Associated Press Poll, all of which started in the top 11. Below is the full poll with the Hurricanes' 2019-20 opponents in bold.

Michigan State

Kentucky
 Kansas
 Duke (2x)
 Louisville (2x)
 Florida
 Maryland

Gonzaga
 North Carolina

1.

10. Villanova11. Virginia

12. Seton Hall13. Texas Tech

14. Memphis15. Oregon

16. Baylor 17. Utah Sta

17. Utah State18. Ohio State

19. Xavier20. St. Mary's

21. Arizona

22. LSU23. Purdue

24. Auburn

25. VCU

Miami has also has seven games against teams that received votes in the preseason AP Poll: Florida State (twice), Illinois, NC State (twice), Notre Dame and Syracuse.

#### **FAMILIAR FACES**

Associate head coach Chris Caputo is in his 18th season as a member of Jim Larrañaga's coaching staff, dating back to the 2002-03 campaign at George Mason. Only three assistants in the ACC have worked for their current head coach longer: North Carolina's Steve Robinson (25), Florida State's Stan Jones (23) and Notre Dame's Rod Balanis (20). In addition, Caputo and Larrañaga are both New York natives and graduates of Archbishop Molloy High School, where they played for the legendary Jack Curran. The only other Division I staffs in the country with two coaches who attended the same high school are East Tennessee, Southern Illinois and St. Mary's. The Salukis, with brothers Bryan and Brendan Mullins, are the lone other team in which the head coach is a part of the duo.

#### **ACC POLL**

Miami was picked to finish ninth in the ACC this year, two positions above where it finished the 2018-19 season. Below is the predicted order of finish with each team's point total and number of first-place votes.

1. Duke (1564, 51)

2. North Carolina (1493, 19)

3. Louisville (1448, 29)

4. Virginia (1405, 12)

5. Florida State (1157)

6. NC State (1038)

7. Notre Dame (915)

8. Syracuse (910)

9. Miami (768)

10. Pittsburgh (577)

11. Clemson (564)

12. Georgia Tech (437)13. Boston College (382)

13. Boston College (38214. Virginia Tech (334)

15. Wake Forest (328)

### **20-GAME SLATE**

This season, 2019-20, is the first of the 20-game ACC schedule. Miami still has the same two primary rivals (Florida State and Virginia Tech) it plays twice each year, while its other repeats are Duke, Louisville, NC State and Pittsburgh. Four of those six were picked top-six in the ACC preseason poll, including two in the top three. Next year, in 2020-21, the Hurricanes' repeat foes will be Boston College, Clemson, Florida State, North Carolina, Notre Dame and Virginia Tech.

### WELCOME TO THE U

The Hurricanes inked one recruit, Matt Cross, during the early signing period in November. A 6-foot-6, 225-pound forward from Beverly, Mass., Cross attends Brewster Academy in Wolfeboro, N.H., the alma mater of Miami freshman forward Anthony Walker. The consensus four-star, top-100 recruit checks in at No. 80 in the 247 Sports Composite rankings for the class of 2020. Cross chose Miami over schools such as Butler, Florida, Indiana. Iowa and Texas A&M.

#### HALL CALL

In 2020, Johnny Hemsley (1996-00) will become the 22nd Miami men's basketball player in the UM Sports Hall of Fame, joining a group that includes standouts such as Rick Barry, James Jones and John Salmons.

### **QUICK FACTS**

UNIVERSITY INFORMATION	
Location	Coral Gables, Fla.
Enrollment	17,840
Founded	1925
Nickname	Hurricanes
Colors	Orange (PMS 1665), Green (PMS 3435) and White
President	Dr. Julio Frenk
Director of Athletics	Blake James
Faculty Athletics Representative	Dr. Marvin Dawkins
Conference	Atlantic Coast Conference (joined in 2004)
Arena / Capacity	Watsco Center / 7,972
Ticket Office Phone	1-800-GO-CANES
Press Row Phone	305 <b>-</b> 284-2111
Website	HurricaneSports.com
Mailing Address	5821 San Amaro Drive, Coral Gables, FL 33146
COACHING STAFF	
Head Coach	Jim Larrañaga (Providence, 1971)
Record at Miami	186-109, 83-72 ACC (ninth season)
Career Record	656-443 (36th season)
Associate Head Coach	Chris Caputo (Westfield State [Mass.] '02, ninth season)
Assistant Coach	Bill Courtney (Bucknell '92, first season)
Assistant Coach	Adam Fisher (Penn State '06, seventh season, fifth as AC)
Director of Basketball Operations	Lamont Franklin (UNC Wilmington '97, third season)
Associate Director of Basketball Operati	
Athletic Trainer	Cory Kaplan (Florida '14, first season)
Strength & Conditioning Coach	Phil Baier (Springfield [Mass.] '13, first season)

## PROGRAM INFORMATION

First Year of Basketball All-Time Record All-Time ACC Record NCAA Tournament Appearance Last NCAA Tournament Oppon NIT Appearances 12 Last NIT Opponent	ent	0, '98, '99, 2000	, '02, '08, '13, '1 la Chicago, 201 '05, '06, '09, '11	126- 6, '17, '18 8- 8 (L, 64-62, Fir	779 (.576) 141 (.472) 10 record) rst Round) 12 record)
2018-19 Overall Record Home / Away / Neutral ACC Record / Finish Letter Winners Returning / Los Starters Returning / Lost Newcomers	t		6		14-18 0-10 / 3-3 13 / T-11th 6 / 6 2 / 3 extransfer)
RETURNING STARTERS	CL	POS	PPG	RPG	APG
Chris Lykes Dejan "DJ" Vasiljevic	Jr. Sr.	G G	16.2 11.8	2.7 4.5	3.2 1.2
KEY LOSSES (5.0+ PPG)		POS	PPG	RPG	APG
Ebuka Izundu (graduation) Anthony Lawrence II (graduation) Zach Johnson (graduation)	)	C G G	10.9 12.6 11.8	8.3 6.7 2.8	1.0 3.1 2.4
RETURNING NUMBERS		AVG/NUM	1	PCT	
Points Rebounds (excludes team rebou Assists Blocks Steals Starts	nds)	34.3 11.8 5.7 0.7 2.6 69 of 160		.478 .387 .443 .220 .387 .431	
NEWCOMERS		POS	HT	WT	CL
Harlond Beverly		G	6-4	170	Fr.
Nysier Brooks (redshirting)		C G	6-11 6-3	240 190	Sr. Fr.
Filippos Gkogkos (walk-on) Kameron McGusty (redshirted la.	et vear)	G	6-5	190	Fr. RJr.
Keith Stone	or yourj	F	6-8	253	RSr.
Anthony Walker		F	6-9	210	Fr.
Isaiah Wong		G	6-3	170	Fr.

#### **ELITE EIGHT SEASONS**

In his first eight seasons, Jim Larrañaga has led Miami to 20 more wins (175) than it had in any prior eight-year stretch (155 from 1958-66). The six 20-win campaigns in Coach L's tenure are over half of the program's previous total (11) and match the full prior total since the reberth (1985-86). Miami's four NCAA Tournament trips under Larrañaga are two shy of its previous total and one short of its prior post-reberth total. The Hurricanes' six postseason trips under Coach L are one shy of their record for an eight-year stretch (seven from 1994-02 and 2010-18), the latter of which features Coach L's first seven years.

**2011-12:** 20-13 (9-7 ACC; T4th); NIT Second Round **2012-13:** 29-7 (15-3 ACC; 1st), NCAA Tournament Sweet 16

**2013-14:** 17-16 (7-11 ACC; 10th), no postseason **2014-15:** 25-13 (10-8 ACC; T6th), NIT Final

2015-16: 27-8 (13-5 ACC; T2nd), NCAA Tournament Sweet 16 2016-17: 21-12 (10-8; T7th), NCAA Tournament First Round 2017-18: 22-10 (11-7; T3rd), NCAA Tournament First Round 2018-19: 14-18 (5-13 ACC; T11th), no postseason

### **WINNINGEST COACHES OF ALL-TIME**

All co	aches with 600+ o	hing seasons in Division I career victories are listed; Coaches in bold are still ac	tive
	ciudes games pia Name	yed through Feb. 9, 2020 Schools	Wins
1.		Army West Point, Duke	1,152
2.	Jim Boeheim	Syracuse	960
3.	Jim Calhoun	Northeastern, UConn, St. Joseph (CT)	908
4.	Bob Knight	Army West Point, Indiana, Texas Tech	902
5.	Roy Williams	Kansas, North Carolina	881
6.	Dean Smith	North Carolina	879
7.	Bob Huggins	Walsh (OH), Akron, Cincinnati, Kansas St., West Virginia	
8.	Adolph Rupp	Kentucky (2x)	876
9.	Jim Phelan	Mount St. Mary's	830
10.		Stony Brook, Villanova, UNLV, Cleveland St., Keiser (FL)	
11.	Eddie Sutton	Creighton, Arkansas, Kentucky, Oklahoma St., San Francisco	
12.	Rick Byrd	Maryville (TN), Lincoln Memorial, Belmont	805
13.	Lefty Driesell	Davidson, Maryland, James Madison, Georgia State	786
14.	Lute Olson	Long Beach State, Iowa, Arizona	781
15.	Lou Henson	Hardin-Simmons (TX), New Mexico St. (2x), Illinois	779
16.	Cliff Ellis	South Alabama, Clemson, Auburn, Coastal Carolina	777
17.	Bo Ryan	Wisconsin-Platteville, Milwaukee, Wisconsin	762
18.	Ed Diddle	Western Kentucky	759
19.	Henry Iba	Northwest Missouri State, Colorado, Oklahoma State	
20.	John Beilein	six schools	753
21.	Phog Allen	Baker (KS) (2x), Kansas (3x), Haskell (KS), Central Missouri	
22. 23.	John Chaney Norm Stewart	Cheyney (PA), Temple Northern Iowa, Missouri	741 729
25.	Jerry Tarkanian	Long Beach State, UNLV, Fresno State	729
25.	John Calipari	UMass, Memphis, Kentucky	726
26.	Ray Meyer	DePaul	724
27.	Jerry Slocum	Nyack (NY), Geneva (PA), Gannon (PA), Youngstown St.	
28.	Don Haskins	UTEP	719
29.	Rick Barnes	George Mason, Providence, Clemson, Texas, Tennessee	705
30.	Larry Hunter	Wittenberg, Ohio, Western Carolina	702
31.	Bill Self	Oral Roberts, Tulsa, Illinois, Kansas	700
32.		Montana, Stanford, California	677
33.	Denny Crum	Louisville	675
34.	Gary Williams	American, Boston College, Ohio State, Maryland	668
35.	John Wooden	Indiana State, UCLA	664
<b>36.</b> 37.	Dana Altman Ralph Miller	Marshall, Kansas State, Creighton, Oregon Wichita State, Iowa, Oregon State	<b>663</b> 657
38.	Jim Larrañaga	American Int'l (MA), Bowling Green, George Mason, Miami	
39.	Lon Kruger	six schools (currently at Oklahoma)	654
40.	Tom Penders	seven schools	649
41.	Gene Bartow	six schools	647
	Rick Pitino	Hawai'i, Boston U., Providence, Kentucky, Louisville	
43.	Billy Tubbs	Southwestern (TX), Lamar (2x), Oklahoma, TCU	641
44	Homer Drew	Bethel (IN), Indiana-South Bend, Valparaiso	640
45.		Pacific Lutheran (WA), Washington St., Washington	
46.		Montana Tech, Washington St. Oklahoma, Indiana, Houston	
47.	Hugh Durham	Florida State, Georgia, Jacksonville	633
48.	Greg Kampe	Oakland  Prophytorian The Citadal Florida (2v) NC State	624
50	Norm Sloan Tom Izzo	Presbyterian, The Citadel, Florida (2x), NC State	624 <b>623</b>
50. 51.	Tubby Smith	Michigan State seven schools (currently at High Point)	620
J1.	Stew Morrill	Montana, Colorado State, Utah State	620
53.	Ben Braun	Siena Heights (MI), Eastern Michigan, California, Rice	
54.	Steve Alford	six schools (currently at Nevada)	602
		,	

### ATHLETICS COMMUNICATIONS

Associate Director of Communications (MBB Primary)
Phone
Email
Twitter
Communications Assistant (MBB Co-Secondary)
Phone / Email
C: 7

Communications Assistant (MBB Co-Secondary)
Phone / Email

Twitter Instagram

Facebook Coach Larrañaga & Blake James Twitter y) Alex Schwartz
C: 609-802-3674 / O: 305-284-3249
alexschwartz@miami.edu
@AlexJSchwartz
Ashleigh Young
C: 786-423-1320 / ashleigh.young@miami.edu
Kevin Ivany
C: 305-389-6612 / ksi9@miami.edu
@CanesHoops | @MiamiHurricanes
@CanesHoops | MiamiHurricanes
/CanesHoops | / MiamiHurricanes
@CanesOops | / MiamiHurricanes
@CanesOops | / MiamiHurricanes



# HEAD COACH JIM LARRAÑAGA

NINTH SEASON AT MIAMI | 36TH SEASON OVERALL

### Alma Mater: Providence, 1971 | Hometown: Bronx, N.Y.

#### LARRAÑAGA'S CAREER

1971-76	Davidson Assistant Coach
1976-77	Geronemo BC Player/Coach
1977-79	American Int'l Head Coach
1979-86	Virginia Assistant Coach
1986-97	Bowling Green Head Coach
1997-2011	George Mason Head Coach
2011-pres.	Miami Head Coach

#### **EDUCATION**

Archbishop Molloy High School, 1967 Providence College, 1971 (B.A. Economics)

#### **NCAA APPEARANCES**

1999 - George Mason - First Round 2001 - George Mason - First Round 2006 - George Mason - Final Four 2008 - George Mason - First Round 2011 - George Mason - Second Round 2013 - Miami - Sweet 16 2016 - Miami - Sweet 16 2017 - Miami - First Round

#### **NIT APPEARANCES**

2018 - Miami - First Round

1990 - Bowling Green - First Round 1991 - Bowling Green - First Round 1997 - Bowling Green - First Round 2002 - George Mason - Opening Round 2004 - George Mason - Round of 16 2009 - George Mason - First Round 2012 - Miami - Round of 16 2015 - Miami - Final

#### **CIT APPEARANCES**

2010 - George Mason - First Round

#### **PLAYING CAREER**

Archbishop Molloy High School, 1963-67 Providence College, 1968-71 1971 NBA Draft sixth-round pick (Detroit) Geronemo BC (Belgium), 1976-77

#### NATIONAL COACHING HONORS

Associated Press - 2013 Naismith - 2013 Rupp - 2013 USBWA Henry Iba - 2013 Clair Bee - 2006

#### **REGION COACHING HONORS**

USBWA District IV - 2016, 2013 (2x) NABC All-District II - 2013

#### **CONFERENCE COACHING HONORS**

ACC - 2016, 2013 (2x) CAA - 2011, 1999 (2x) MAC - 1997

#### **TEAM SUCCESS**

18 postseason appearances (six at Miami) Nine NCAA Tournament beths (four at Miami) Eight NIT appearances (two at Miami) 12 20-win campaigns (six at Miami) 21 10-win conference seasons (six at Miami) In his eight seasons at the University of Miami, head coach Jim Larrañaga has led the Hurricanes to four NCAA Tournament appearances, including two trips to the Sweet 16, and won the 2013 ACC regular-season and tournament titles. He has been named the Associated Press, Naismith, USBWA and Henry Iba National Coach of the Year, twice was both the ACC and USBWA District Coach of the Year and was the 2013 NABC District Coach of the Year.

LARRAÑAGA'S CAREER RECORDS											
School	Years	Overall	Conf.								
American International	1977-79 (2)	27-26	n/a								
Bowling Green	1986-97 (11)	170-144	101-85								
George Mason	1997-2011 (14)	273-164	165-79								
Miami	2011-pres. (9)	186-109	83-72								
Overall	36	656-443	349-236								

Larrañaga has posted three 25-win seasons at UM – the only Miami coach to do so – and five in his career. He also has recorded six 20-win campaigns at Miami and 12 in his career. In conference action, the Canes have won nine or more league games in six of eight seasons, while prior to Larrañaga's arrival, Miami had never won more than eight ACC games in a season. Larrañaga has helped the Canes to 18 postseason victories, including four in the NCAA Tournament (three appearances), nine in the ACC Tournament (eight) and five in the NIT (two).

Miami's 47 total road wins in the past seven seasons are tied for the third-most among league teams and in that time the Canes are tied for fourth in conference wins (80), fourth in ACC road victories (31) and fifth in ACC home victories (49). In the six years prior to Larrañaga's arrival, when the ACC had only 12 teams, Miami was tied for ninth in ACC victories (36) and won just 10 total ACC road games.

Miami has seen unprecedented fan interest in the program under Larrañaga. For the third straight season in 2017-18, Miami sold out its season-ticket allotment at the Watsco Center. The 2015-16 season marked the first time in Miami Hurricanes' history that any team sold out of season tickets.

Miami played in its fourth NCAA Tournament in the past six years in 2017-18, claiming a No. 6 seed in the South Region. The Hurricanes tied for third in the ACC and finished the season with a 22-10 mark, including an 11-7 record in conference play. The Canes were nationally ranked for 15 weeks, reaching as high as No. 6 in the polls.

Freshman Lonnie Walker IV was named Honorable Mention All-ACC, becoming the first freshman all-conference honoree in program history. He also was named to the ACC All-Freshman Team. Miami earned road wins over then-No. 12 Minnesota and then-No. 9 North Carolina, the fourth straight year and the sixth time in Larrañaga's seven seasons that the Canes defeated two or more top-15 teams.

The 2015-16 Hurricanes played their way into the NCAA Tournament's Sweet 16 for the second time in four seasons, and just the third time in school history.

In 2012-13, Larrañaga helped Miami to a No. 2 national ranking by both the AP and USA TODAY and a No. 2 seed in the NCAA tournament. At the time, he was the 10th coach in the last 10 years to lead two top-10 programs, as Miami was No. 2 on Feb. 18, 2013, and George Mason was No. 8 in the final Top 25 poll in 2006.

Individually, Shane Larkin earned the ACC Player of the Year and Lute Olson National Player of the Year awards, as well as All-American status and finalist nods for the Bob Cousy, John Wooden and James Naismith player of the year honors before declaring early for the 2013 NBA Draft. Larkin was also the ACC Tournament MVP, on the ACC All-Defensive Team and a Defensive All-American. Durand Scott was the ACC Defensive Player of the Year.

Larrañaga came to Miami after serving as the head coach at George Mason for 14 seasons. He guided the program to five NCAA Tournament appearances (1999, 2001, 2006, 2008, 2011), including an unprecedented run to the 2006 Final Four that captured the nation's attention, as the Patriots defeated Michigan State, North Carolina, Wichita State and UConn along the way. Following that run, Larrañaga was selected the 2006 Clair Bee National Coach of the Year.

Larrañaga built the George Mason program

## WINNINGEST ACTIVE COACHES AT MAJOR SCHOOLS (600+ VICTORIES)

Rank	Name	School	Wins								
1.	Mike Krzyzewski	Duke	1,152								
2.	Jim Boeheim	Syracuse	960								
3.	Roy Williams	North Carolina	881								
4.	Bob Huggins	West Virginia	878								
5.	Cliff Ellis	Coastal Carolina	777								
6.	John Calipari	Kentucky	726								
7.	Rick Barnes	Tennessee	705								
8.	Bill Self	Kansas	700								
9.	Dana Altman	Oregon	663								
10.	Jim Larrañaga	Miami	656								
11.	Lon Kruger	Oklahoma	654								
12.	Kelvin Sampson	Houston	635								
13	Greg Kampe	Oakland	624								
14.	Tom Izzo	Michigan State	623								
15.	Tubby Smith	High Point	620								
16.	Steve Alford	Nevada	602								
List includ	List includes games played through Feb. 9, 2020										

into a perennial contender in the highly-regarded Colonial Athletic Association, winning more games than any other coach in program and conference history (273) en route to three conference titles (1999, 2001, 2008).

In 2006, Larrañaga became the first coach at a mid-major school to take his team to the Final Four in 27 years and earned the CAA's first NCAA tournament at-large berth in 20 years. Along the way, he led Mason to a school record in wins, its first-ever national ranking, its first-ever appearance in the Top 10 and its first wins over Top 10 teams.

Larrañaga served as the head coach at Bowling Green for 11 seasons (1986-1997) and at Division II American International for two seasons (1977-79).

At Bowling Green, he made an immediate impact in his first season. In 1986-87, the Falcons were the nation's most improved team under a first-year head coach that took over a program with a losing record, posting a 15-14 record for an eight-game improvement over the previous season. Larrañaga went on to record a 170-144 mark in 11 years at Bowling Green, earning 1997 Mid-American Conference Coach of the Year honors after leading Bowling Green to a 22-10 record, a conference regular season co-championship and a berth in the NIT. The 22 victories were the most by a Bowling Green team in 47 years and the 13 conference wins were the second- highest total in BGSU history.

Larrañaga's 170 victories at Bowling Green ranked second all-time on the Falcons' coaching list and he was only the second coach to record consecutive postseason appearances. Larrañaga led his squad to NIT berths in 1990 (18-11) and again in 1991 (17-13), the first time the Falcons enjoyed back-to-back postseason appearances since the early '60s. Bowling Green won better than 60 percent of its games in Larrañaga's last four years, recording a 70-44 mark during that stretch. The Falcons finished fourth or better in the MAC in five of Larrañaga's 11 seasons and he is among the winningest coaches in MAC history.

Larrañaga received his first head coaching position in 1977 when he was named to the post at American International, a Division II program in Springfield, Mass. Taking over a team that had suffered through five consecutive losing seasons prior to his arrival, Larrañaga turned AIC into a winning program in his first year and compiled a 28-25 mark in two seasons.

Larrañaga's first coaching opportunity came at Davidson College from 1971-76, serving as an assistant coach to Terry Holland. Davidson captured three Southern Conference regular-season championships and an NIT berth in his five years there, and he compiled a 47-12 record doubling as the freshman team coach. In 1976, he left Davidson and spent one season as player-coach for the Geronemo Basketball Club in Belgium.

After his two-year stint at American International, Larrañaga was reunited with Holland at the University of Virginia in April 1979. An assistant coach under Holland at UVA for seven seasons from 1979-86, he helped the Cavaliers reach the NCAA Final Four

on two occasions (1981 and 1984), finish in the top five of the AP and UPI polls and average more than 24 victories per season. The Cavaliers were 169-62, won three regular-season Atlantic Coast Conference championships and made four NCAA Tournament appearances in that span. Virginia also made a pair of NIT appearances.

## NOTABLE NBA PLAYERS COACHED

Name School Lee Blanks Virginia Frank Booker **Bowling Green** Bruce Brown, Jr. Miami Rick Carlisle Virginia Antonio Daniels **Bowling Green** Dewan Hernandez Miami DeQuan Jones Miami Jeff Jones Virginia Virginia Andrew Kennedy Jeff Lamp Virginia Shane Larkin Miami Lewis Latimore Virginia Sheldon Mac Miami Trey McKinney Jones Miami Jason Miskiri George Mason Olden Polynice Virginia Lee Raker Virginia Davon Reed Miami Ralph Sampson Virginia Tom Sheehey Virginia **Bowling Green** Clinton Venable Lonnie Walker IV Miami Othell Wilson Virginia

winning the NIT Championship in 1980. Larrañaga was on the staff during the careers of three-time National Player of the Year Ralph Sampson and NBA first-round draft choice Olden Polynice.

A 1971 graduate of Providence College with a degree in economics, Larrañaga was a four-year letterman for the Friars. As the team captain in his senior season, he led Providence to a 20-8 record and an NIT appearance. He graduated as the school's fifth all-time leading scorer with 1,258 points and was selected in the sixth round of the draft by the Detroit Pistons of the National Basketball Association. He was the team's top scorer as a sophomore and junior and was named New England's Division I Sophomore of the Year in 1969. He was inducted into the Providence College Hall of Fame in 1991.

Larrañaga and his wife, Liz, have two sons and four grandchildren. Their son, Jay, played for his father at Bowling Green, was the head coach of the NBDL's Erie Bayhawks and is now an assistant coach with the Boston Celtics. Jon was a member of his father's George Mason teams from 1999-2003, earning first team Academic All-America honors for NCAA Division I-AAA schools.

		Overall	Conf.		Post-
Year	School	W-L	W-L	Finish	Season
1977-78	American Int'l	14-13			
1978-79	American Int'l	13-13			
1986-87	Bowling Green	15-14	10-6	3	
1987-88	Bowling Green	12-16	7-9	t-5	
1988-89	Bowling Green	13-15	6-10	t-6	
1989-90	Bowling Green	18-11	9-7	t-3	NIT 0-1
1990-91	Bowling Green	17-13	9-7	t-4	NIT 0-1
1991-92	Bowling Green	14-15	8-8	5	
1992-93	Bowling Green	11-16	8-10	t-6	
1993-94	Bowling Green	18-10	12-6	t-2	
1994-95	Bowling Green	16-11	10-8	t-5	
1995-96	Bowling Green	14-13	9-9	t-6	
1996-97	Bowling Green	22-10	13-5	t-1	NIT 0-1
1997-98	George Mason	9-18	6-10	6	
1998-99	George Mason	19-11	13-3	1	NCAA 0-1
1999-2000	George Mason	19-11	12-4	t-1	
2000-01	George Mason	18-12	11-5	3	NCAA 0-1
2001-02	George Mason	19-10	13-5	2	NIT 0-1
2002-03	George Mason	16-12	11-7	4	
2003-04	George Mason	23-10	12-6	3	NIT 2-1
2004-05	George Mason	16-13	10-8	6	
2005-06	George Mason	27-8	15-3	t-1	NCAA 4-1
2006-07	George Mason	18-15	9-9	5	
2007-08	George Mason	23-11	12-6	2	NCAA 0-1
2008-09	George Mason	22-11	13-5	2	NIT 0-1
2009-10	George Mason	17-15	12-6	4	CIT 0-1
2010-11	George Mason	27-7	16-2	1	NCAA 1-1
2011-12	Miami	20-13	9-7	t-4	NIT 1-1
2012-13	Miami	29-7	15-3	1	NCAA 2-1
2013-14	Miami	17-16	7-11	10	
2014-15	Miami	25-13	10-8	t-6	NIT 4-1
2015-16	Miami	27-8	13-5	t-2	NCAA 2-
2016-17	Miami	21-12	10-8	t-7	NCAA 0-1
2017-18	Miami	22-10	11-7	t-3	NCAA 0-1
2018-19	Miami	14-18	5-13	t-11	
2019-20	Miami	11-12	3-10		
	Overall	656-443	349-2	36	16-18

#### STUDENT-ATHLETE HONORS

#### AT MIAMI

One All-American One USBWA District IV selection One Basketball Times All-District honoree One ACC Player of the Year One ACC Defensive Player of the Year One ACC Skip Prosser Award winner One ACC Tournament MVP Two ACC All-Rookie Team selections Three NABC Honors Court designees Four Preseason All-ACC Team choices Five ACC All-Defensive Team honorees Five ACC Rookies of the Week Six ACC All-Tournament picks Seven ACC Players of the Week Eight NBA players (five drafted) 15 All-ACC Team selections

#### PRIOR TO MIAMI

Two All-Americans
Two MAC Freshman of the Year honorees
Three Dean Ehlers Award winners
Four MAC All-Freshman Team picks
Eight CAA All-Rookie Team choices
Nine CAA All-Defensive Team picks
12 All-MAC Team selections
28 All-CAA Team designees





## HARLOND BEVERLY

Freshman | Guard | 6-4 | 186

### Detroit, Mich. | Montverde Academy (Fla.)

- 20-Point Games: One (one in 2019-20) - 10-Point Games: Eight (all in 2019-20)
- Five-Assist Games: Three (all in 2019-20)
- Size, skill and versatility give Miami the flexibility to play him at multiple positions on both offense and defense
- Brings a genuine, youthful enthusiam to the team and is fun for everyone to be around and play basketball with
- Logged 15 points on 6-of-11 shooting at UCF (11/12) in the first road game of his college career
- One of two players at the Charleston Classic to attempt six-plus free throws and make all of them, along with UConn's Christian Vital
- With six assists against Coppin State (12/21), became the first Miami freshman to tally at least five in a game since Chris Lykes did so against Pittsburgh on 1/31/18
- Limited to three minutes at No. 13/11 Louisville (1/7) due to upper back spasms
- Earned his first collegiate start at North Carolina (1/25) in place of the injured Chris Lykes
- In his first home start, scored six points in the final 42 seconds to help Miami to a win over Virginia Tech (1/28), tied his career highs in assists (six) and steals (three), plus set a new top mark in ACC points (13)
- Logged 20 points on 7-of-12 shooting in 40 minutes of action against NC State (2/5), becoming the first Miami freshman to tally 20 points in a game since 1/27/18 when Lonnie Walker IV had 23 versus Florida State
- Became the fifth Miami true freshmen-11th total showing-with a 20-point game in the program's ACC era (2004-05 to present), joining Lonnie Walker IV (three), Bruce Brown, Jr., (three), Durand Scott (three) and Dwayne Collins (one)
- Including redshirt freshmen, was the seventh-13th total performance-rookie with a 20-point game since Miami joined the ACC, as Deandre Burnett (one) and Reggie Johnson (one) also did so

High School: Graduated from Montverde Academy (Fla.) ... Consensus four-star recruit ... Tabbed as the No. 42 recruit nationally by Rivals, including ninth among shooting guards ... Ranked No. 69 in the country by 247Sports and No. 55 by ESPN ... Averaged 14.0 points per game in his lone year at Montverde, aiding the team to a 22-3 record and a No. 4 spot in the USA TODAY Super 25 Expert Rankings ... Scored a team-high 23 points in the GEICO Nationals semifinals against national champion IMG Academy ... Led Southfield Christian (Mich.) to the Class D state championship during his junior

2019-20			
Opposition	Ρ	R	Α
Louisville	9	1	<u>A</u>
Florida Atlantic	14	3	4
at UCF	15	1	4
Quinnipiac	10	3	3
vs. Missouri State	6	1	1
vs. Florida	2	2	1
vs. UConn	7	3	3
at Illinois	2	0	0
Alabama A&M	12	4	3
vs. Temple	6	0	1
Coppin State	3	4	6
at Clemson	3	3	1
Duke	6	1	1
at Louisville	2	0	0
Pittsburgh	6	1	5
at NC State	6	0	0
Florida State	8	3	3
at Duke	0	2	3
at North Carolina	9	3	2 6
Virginia Tech	13	4	6
at Pittsburgh	11	5	2
NC State	20	3	2 3 1
at Florida State	14	2	1
Boston College	-	-	-
Wake Forest	-	-	-
at Virginia Tech	-	-	-
at Notre Dame	-	-	-
at Georgia Tech	-	-	-
Virginia	-	-	-
Syracuse	-	-	-

BEVERI	LY CAREER / SEASON HIGHS
Points	
Career	20 vs NC State 2/5/20

Season: 20, vs. NC State, 2/5/20 ACC: 20, vs. NC State, 2/5/20

Rebounds

Career: 5, at Pittsburgh, 2/2/20 Season: 5, at Pittsburgh, 2/2/20 5, at Pittsburgh, 2/2/20

Assists

Career: 6\*, vs. Virginia Tech, 1/28/20 Season: 6\*, vs. Virginia Tech, 1/28/20 6, vs. Virginia Tech, 1/28/20

Steals

Career: 3\*, vs. Virginia Tech, 1/28/20 Season: 3\*, vs. Virginia Tech, 1/28/20 3\*, vs. Virginia Tech, 1/28/20

Blocked Shots

Career: 2, vs. Pittsburgh, 1/12/20 Season: 2, vs. Pittsburgh, 1/12/20 ACC: 2, vs. Pittsburgh, 1/12/20 Field Goals Made

Career: 7, vs. NC State, 2/5/20 Season: 7, vs. NC State, 2/5/20 ACC: 7, vs. NC State, 2/5/20

Field Goal Attempts

Career: 13\*, at Florida State, 2/8/20 Season: 13\*, at Florida State, 2/8/20 ACC: 13, at Florida State, 2/8/20

Free Throws Made

Career: 8, at Florida State, 2/8/20 Season: 8, at Florida State, 2/8/20 ACC: 8, at Florida State, 2/8/20

Free Throw Attempts

Career: 10, at Florida State, 2/8/20 Season: 10, at Florida State, 2/8/20 10, at Florida State, 2/8/20

3-Point Field Goals Made

Career: 2\*, vs. Quinnipiac, 11/16/19 Season: 2\*, vs. Quinnipiac, 11/16/19

ACC: 1\*, vs. NC State, 2/5/20
3-Point Field Goal Attempts

Career: 7, at Pittsburgh, 2/2/20 Season: 7, at Pittsburgh, 2/2/20 7, at Pittsburgh, 2/2/20

Minutes

Career: 40, vs. NC State, 2/5/20 Season: 40, vs. NC State, 2/5/20 40, vs. NC State, 2/5/20

\* Recorded more than once with most recent listed

season, tallying 23 points, seven rebounds, four assists, eight blocks and six steals in the title game ... Earned Associated Press Class D Player of the Year honors after averaging 16 points, six rebounds, six assists and three steals per game ... Helped his team to the Class D semifinals as a sophomore .. Attended University of Detroit Jesuit as a freshman and scored 51 points in a junior varsity game... Former Montverde basketball players include RJ Barrett, Jordan Caroline, Joel Embiid, Dakari Johnson, Luc Richard Mbah a Moute, D'Angelo Russell and Ben Simmons.

Personal: Full name is Harlond Terrill Beverly ... Goes by "H" ... Born May 31, 2001 ... Parents are Clayton and Rebecca Holmes ... Father works for an energy company and mother works in a senior citizen community ... Has a younger sister, Madison ... Majoring in finance ... Favorite athlete is CJ McCollum ... Best sports memory is playing in the 2019 GEICO Nationals ... Committed to Miami over Georgia, Indiana, Kansas and Michigan State.

CAREER	CAREER STATISTICS				Total			3-Po	int		Free	Throws	s		Rebo	unds							Scor	ring	
Year	GP	GS	Min	Avg	FG	FGA	Pct	FG	FGA	Pct	FT	FTA	Pct	Off	Def	Tot	Avg	PF	FO	Ast	TO	Blk	StI	Pts	Avg
2019-20	23	5	495	21.5	67	166	.404	13	52	.250	37	49	.755	9	40	49	2.1	43	0	55	61	5	17	184	8.0
TOTAL	23	5	495	21.5	67	166	.404	13	52	.250	37	49	.755	9	40	49	2.1	43	0	55	61	5	17	184	8.0





## Nysier Brooks

SENIOR | CENTER | 6-11 | 245



#### Philadelphia, Pa. | Cincinnati | Advanced Prep International (Texas)

- 10-Point Games: 14 (13 in 2018-19 at Cincinnati)
- 10-Rebound Games: Six (six in 2018-19 at Cincinnati)
- to communicate and make teammates/team better
- Expected to help elevate the Hurricanes on a national level once eligible
- Played against current Miami teammate Keith Stone on 12/9/18 when Brooks was at Cincinnati and Stone was at Florida

averaging 8.1 points, 6.3 rebounds and 1.5 blocks in 22.9 minutes ... Ranked among the AAC leaders in blocks (third at 1.5), offensive rebounds (fourth at 2.7) and rebounds (11th at 6.3) ... Posted three double-doubles ... Led the Bearcats in rebounds in 15 games ... Recorded at least two blocks in 17 games ... Scored 17 points on 5-of-8 shooting from the field and 7-of-8 shooting from the free throw line with eight rebounds against South Carolina State (12/22) ... Matched a career high, scoring 17 points on 6-of-8 shooting against UConn (1/12) ... Matched a career high with five blocks against Wichita State (2/17) ... Grabbed a careerhigh 12 rebounds against SMU (2/27) and Memphis (3/2) ... Tallied 16 points on 6-of-8 shooting with six rebounds and two blocks against Houston (3/10) ... Scored a team-high 13 points to go with a game-high nine rebounds against Wichita State (3/16) in the semifinals of the AAC Tournament ... Aided the Bearcats to a 28-7 (14-4 AAC) finish, including

2018-19 (at Cinc	inna	ti)	
Opposition	Ρ	R	1
Ohio State	7	6	(
North Carolina Central	5	7	
Milwaukee	12	10	(
Western Michigan	15	10	
vs. George Mason	3	3	(
vs. Ole Miss	4	4	
Arkansas-Pine Bluff	6	3	(
at UNLV	9	4	(
Northern Kentucky	10	2	(
Xavier	4	4	(
at Mississippi State	9	8	(
UCLA	14	6	1
South Carolina State	17	8	(
Tulane	0	2	•
at East Carolina	15	5	(
at Tulsa	2	4	•
UConn	17	6	•
USF	10	6	•
at Wichita State	8	10	(
Tulsa	8	7	(
at Temple	2	6	(
SMU	10	5	•
at Memphis	0	5	•
at Houston	7	10	(
Wichita State	3	6	(
UCF	9	7	(
at UConn	4	5	(
at SMU	8	12	(
Memphis	13	12	(
at UCF	2	3	(
Houston	16	6	
vs. SMU	7	8	
vs. Wichita State	13	9	(
vs. Houston	2	7	(
vs. lowa	11	5	(

2011-10 (at Cili				2010-11 (at Cili			
Opposition	Ρ	R	Α	Opposition	P	R	
Savannah State	3	7	0	Brown	1	1	
Western Carolina	4	8	2	Albany	1	1	
Coppin State	2	2	1	vs. Rhode Island	1	0	
vs. Buffalo	2	2	0	vs. Penn State	0	1	
vs. Richmond	2	1	0	Samford	10	4	
vs. Wyoming	2	2	0	Lipscomb	5	0	
Alabama State	9	1	0	at Iowa State	2	4	
at Xavier	0	0	0	Bowling Green	6	1	
vs. Florida	2	2	0	at Butler	0	0	
Mississippi State	0	1	0	Texas Southern	6	2	
at UCLA	2	1	0	Farleigh Dickinson	8	3	
Arkansas-Pine Bluff	7	1	0	Marshall	2	0	
Cleveland State	8	2	1	at Temple	0	2	
Memphis	6	3	0	Tulane	5	1	
at Temple	2	7	0	at Houston	0	1	
SMU	0	2	0	SMU	0	0	
at USF	6	2	0	at East Carolina	2	4	
at UCF	2	0	0	Temple	2	1	
East Carolina	8	5	1	at Tulane	0	3	
Temple	0	2	0	Xavier	4	3	
at Memphis	0	2	0	USF	-	-	
Houston	6	0	0	at Tulsa	-	-	
at UConn	0	0	0	UConn	-	-	
UCF	3	6	0	UCF	8	1	1
at SMU	4	5	1	at SMU	0	0	1
at Houston	0	5	0	at USF	1	1	1
Wichita State	0	0	0	Tulsa	3	2	1
UConn	2	3	1	Memphis	4	2	1
Tulsa	0	0	0	at UCF	2	1	1
at Tulane	4	3	0	Houston	0	2	1
at Wichita State	0	3	0	at UConn	0	0	1
vs. SMU	6	1	0	vs. Tulsa	0	3	1
vs. Memphis	0	0	0	at UConn	3	5	1
vs. Houston	0	1	0	vs. SMU	0	2	ı
vs. Georgia State	0	1	1	vs. Kansas State	1	1	
vs. Nevada	-	-	-	vs. UCLA	2	1	

Brown	1	1	0	
Albany	1	1	1	
vs. Rhode Island	1	0	0	
vs. Penn State	0	1	0	
Samford	10	4	0	
Lipscomb	5	0	0	
at Iowa State	2	4	0	
Bowling Green	6	1	0	
at Butler	0	0	0	
Texas Southern	6	2	0	
Farleigh Dickinson	8	3	0	
Marshall	2	0	0	
at Temple	0	2	0	
Tulane	5	1	0	
at Houston	0	1	0	
SMU	0	0	0	
at East Carolina	2	4	0	
Temple	2	1	0	
at Tulane	0	3	1	
Xavier	4	3	0	
USF	-	-	-	
at Tulsa	-	-	-	
UConn	-	-	-	
UCF	8	1	0	
at SMU	0	0	0	
at USF	1	1	0	
Tulsa	3	2	0	
Memphis	4	2	0	
at UCF	2	1	0	
Houston	0	2	0	
at UConn	0	0	0	
vs. Tulsa	0	3	0	
at UConn	3	5	0	
vs. SMU	0	2	0	
		4	^	

2016-17 (at Cincinnati)

**BROOKS CAREER / SEASON HIGHS** (Recorded at University of Cincinnati)

Career: 17\*, vs. UConn, 1/13/19

Season: N/A N/A Rebounds

Career: 12\*, vs. Memphis, 3/3/19

Season: N/A

Assists 3, vs. UCLA, 12/20/18 Career:

Season: N/A ACC: N/A

Steals Career: 3, at Tulsa, 1/10/19

Season: N/A ACC:

**Blocked Shots** Career: 5, vs. Wichita State, 2/17/19

Season: N/A N/A ACC: Field Goals Made

Career: 6\*, vs. Houston, 3/10/19

Season: N/A N/A Field Goal Attempts

Career: 12, at SMU, 2/27/19

Season: N/A ACC: N/A Free Throws Made

Career: 7, vs. South Carolina State, 12/22/18

Season: N/A ACC: N/A

Free Throw Attempts

Career: 9, at East Carolina, 1/5/19

Season: N/A

3-Point Field Goals Made

Career: N/A Season: N/A

3-Point Field Goal Attempts

Career: N/A Season: N/A ACC: N/A

Minutes

Career: 36<sup>^</sup>, vs. Houston, 3/17/19

Season: N/A ACC:

\* Recorded more than once with most recent listed

^ AAC Tournament

- As big and strong as he is, his greatest attribute is his ability

As a Junior at Cincinnati (2018-19): Started all 35 games,

winning the AAC Tournament and reaching the NCAA Tournament.

As a Sophomore at Cincinnati (2017-18): Started two of 35 games played, averaging 2.6 points, 2.3 rebounds and 0.6 blocks in 9.7 minutes . Pulled down three or more rebounds in 11 games ... Recorded at least one block in 10 conference games ... Blocked two shots each at No. 21 Xavier (12/2), at USF (1/13) and at Wichita State (3/4) ... Scored a season-high nine points on 3-of-3 shooting from the field in 13 minutes against Alabama State (11/27) ... Netted eight points on 4-of-5 shooting with two rebounds, a block and a steal in 12 minutes against Cleveland State (12/21) ... Tallied eight points with five rebounds in 11 minutes against ECU (1/20) ... Made his first collegiate start, pulling down a season-best eight rebounds with four points and two assists in 12 minutes against Western Carolina (11/13) ... Grabbed a team-high seven rebounds at Temple (1/4) ... Helped the Bearcats go 31-5 (16-2 AAC), sweep the AAC championships and make the NCAA Tournament Round of 32.

As a Freshman at Cincinnati (2016-17): Played in 33 games as a reserve, averaging 2.4 points, 1.6 rebounds and 0.7 blocks in 8.5 minutes ... Scored 10 points on 4-of-5 shooting with four rebounds and three blocks against Samford (11/23) ... Had eight points with three rebounds against Fairleigh Dickinson (12/17) ... Recorded a season-best five blocks with four rebounds at East Carolina (1/15) ... Tallied eight points in a season-high 16 minutes against USF (1/29) ... Grabbed a season-high five rebounds at UConn (3/5) ... Earned the Legion of Excellence award for the highest GPA (3.5) on the men's basketball team ... Cincinnati finished 30-6 (16-2 AAC) and advanced to the second round of the NCAA Tournament

High School: Graduated from Advanced Prep International (API) in Dallas ... Tabbed as a three-star prospect by 247Sports, ESPN and Rivals ... Considered the No. 207 recruit nationally by 247Sports, as well as No. 213 on its composite list ... Averaged eight points, eight rebounds and two blocks in his lone year at API, helping the team go 34-7 and win the league title ... Helped the team finish No. 24 in the USA TODAY Super 25 Expert Rankings, alongside teammate Terrance Ferguson, the No. 21 pick in the 2017 NBA Draft ... Attended Life Center Academy (N.J.) as a

junior, tallying 12 points and eight rebounds per game while playing for the No. 1 pick in the 1989 NBA Draft, Pervis Ellison ... Went to Archbishop Carroll (Pa.) as a sophomore and Imhotep Charter (Pa.) as a freshman, claiming the Class AAA state title at the latter.

Personal: Full name is Nysier Ta-Jhon Brooks ... Goes by Nas ... First name is pronounced Nah-SEER... Born Dec. 5, 1996 ... Parents are John Walter Mitchell and Monique Brooks ... Guardian is James Johns ... Has 10 siblings (two older sisters, three younger sisters and five younger brothers) ... Majoring in criminology with a minor in sociology ... Career goal is to be a children's psychologist ... Enjoys giving back to the youth in his community ... Made the Dean's List in two of his three years at Cincinnati ... Favorite athlete is Russell Westbrook because of his activity on the court and determination to be the best ... Best sports memory is getting a late-game stop at Wichita State in 2018 to clinch the AAC regular season title with the Bearcats ... Chose Miami because he felt it would help him get better on and off the court, as well as allow him to build a resume and gain the tools he needs for the workplace when he is done with basketball ... Committed to Miami over Baylor, Georgia, LSU, Texas Tech, UCLA, Virginia Tech and West Virginia.

CAREER	STAT	ISTIC	cs		Total			3-Po	int		Free	Throws	s		Rebo	ounds							Sco	ring	
Year	GP	GS	Min	Avg	FG	FGA	Pct	FG	FGA	Pct	FT	FTA	Pct	Off	Def	Tot	Avg	PF	FO	Ast	TO	Blk	Stl	Pts	Avg
2016-17*	33	0	279	8.5	28	53	.528	0	0	.000	23	40	.575	20	33	53	1.6	55	1	2	19	22	4	79	2.4
2017-18*	35	2	340	9.7	38	77	.494	0	0	.000	16	29	.552	32	49	81	2.3	54	0	8	22	20	12	92	2.6
2018-19*	35	35	802	22.9	99	185	.535	0	0	.000	84	133	.632	94	127	221	6.3	114	6	14	31	51	13	282	8.1
2019-20																									
TOTAL	103	37	1421	13.8	165	315	.524	0	0	.000	123	202	.609	146	355	501	4.9	223	7	24	72	93	29	453	4.4
* - at Uni	versit	y of C	Cincinn	ati																					



# DENG GAK

REDSHIRT SOPHOMORE | FORWARD | 6-10 | 222

Sydney, Australia | Blair Academy (N.J.)

- Suffered a season-ending injury to his right knee in practice the week before the Illinois (12/2) game and will miss the remainder of the 2019-20 season
- Missed the final 24 games of the 2018-19 season due to a serious left knee injury that needed surgery
- Height and length are exactly what Miami needs to protect the rim when the defense breaks down
- Offensive game is steadily improving
- Played against his brother, Gorjok, a redshirt junior center, in a competitive game for the first time in his life when Miami met Florida (11/22) in the Charleston Classic

As a Redshirt Freshman (2018-19): Played in eight games, including making one start ... Suffered season-

ending left knee injury on Dec. 1 against Yale ... Played at least 11 minutes

off the bench in each of his eight games ... Recorded six rebounds and three blocks in 14 minutes of action in his Miami debut against Lehigh (11/9) ... Scored first college points in win over Stephen F. Austin (11/13) ... Made first college start against Yale (12/1), scored five points in season-high 19 minutes.

As a Freshman (2017-18): Redshirted and did not compete.

High School: 2017 Jordan Brand Classic Regional Team ... Ranked No. 91 nationally by ESPN, including No. 16 among power forwards and first in New Jersey ... Joined current Hurricane Dejan Vasilievic on the Australian U19 team, averaging 4.0 points, 4.1 rebounds and 0.7 blocks for the Emus at the 2015 FIBA World Championship ... Played high school basketball at Australia's Centre of Excellence before attending Blair Academy in New Jersey ... Other Blair grads include NBA players Luol Deng, Charlie Villanueva and Royal Ivey ... Played on the AAU circuit for the PSA Cardinals ... Pangos All-American Camp Top 30 Cream of the Crop Game ... A long shot blocker who protects the rim with his

7-foot-5-inch wingspan ... A versatile big man who can run the floor and hit the mid-range jump shot ... Chose Miami over Connecticut, Florida and Kansas.

**Personal:** Born in Cairo and moved to Australia at three months old ... Of Dinka descent ... Older brother, Gorjok, plays basketball at Florida ... Moved to New Jersey in the fall of 2015 to begin his career at Blair Academy ... Majoring in sociology with a minor in sport administration.

CAREER	STAT	TISTI(	cs		Tota	il		3-Pc	int		Free	Throws	5		Rebo	ounds							Sco	ring	
Year	GP	GS	Min	Avg	FG	FGA	Pct	FG	FGA	Pct	FT	FTA	Pct	Off	Def	Tot	Avg	PF	FO	Ast	TO	Blk	Stl	Pts	Avg
2017-18	DN	P																							
2018-19	8	1	117	14.6	8	24	.333	0	1	.000	4	10	.400	16	17	33	4.1	15	0	5	3	9	1	20	2.5
2019-20	7	0	84	12.0	5	8	.625	0	0	.000	2	6	.333	4	10	14	2.0	7	0	1	2	4	4	12	1.7
TOTAL	15	1	201	13.4	13	32	.406	0	1	.000	6	16	.375	20	27	47	3.1	22	0	6	5	13	5	32	2.1

2019-20				2018-19
Opposition 2019-20	Р	R	Α	Opposition P R A
Louisville	2	2	0	Lehigh 0 6 1
Florida Atlantic	0	0	0	Stephen F. Austin 2 4 1
at UCF	4	2	0	Bethune-Cookman 2 3 0
Quinnipiac	4	4	0	vs. La Salle 4 7 1
vs. Missouri State	0	0	0	vs. Fresno State 2 1 1
vs. Florida	4	3	0	vs. Seton Hall 4 3 0
vs. UConn	0	3	1	Rutgers 1 6 1
at Illinois	-	-	-	vs. Yale 5 3 0
Alabama A&M	-	-	-	at Penn
vs. Temple	-	-	-	Houston Baptist
Coppin State	-	-	-	Florida Atlantic
at Clemson	-	-	-	Campbell
Duke	-	-	-	NC State
at Louisville	-	-	-	at Louisville
Pittsburgh	-	-	-	at Florida State
at NC State	-	-	-	Wake Forest
Florida State	-	-	-	North Carolina
at Duke	-	-	-	at Syracuse
at North Carolina	-	-	-	Florida State
Virginia Tech	-	-	-	Virginia Tech
at Pittsburgh	-	-	-	at Virginia
NC State	-	-	-	Notre Dame
at Florida State	-	-	-	at North Carolina
Boston College	-	-	-	Clemson
Wake Forest	-	-	-	at Boston College
at Virginia Tech	-	-	-	Georgia Tech
at Notre Dame	-	-	-	at Wake Forest
at Georgia Tech	-	-	-	at Duke
Virginia	-	-	-	Pittsburgh
Syracuse	-	-	-	at Virginia Tech
				vs. Wake Forest
	_	_	_	Marinia Trada

**GAK CAREER / SEASON HIGHS** Points Career: 5~, vs. Yale, 12/1/18 Season: 4~\*, vs. Florida, 11/22/19 ACC: 2, vs. Louisville, 11/5/19 Rebounds Career: 7~, vs. La Salle, 11/25/18 Season: 4, vs. Quinnipiac, 11/16/19 2, vs. Louisville, 11/5/19 Assists Career: 1~\*, vs. UConn, 11/24/19 Season: 1~, vs. UConn, 11/24/19 N/Á

Steals Career: 2, vs. Louisville, 11/5/19 Season: 2, vs. Louisville, 11/5/19 2, vs. Louisville, 11/5/19 Blocked Shots

Career: 3, vs. Lehigh, 11/9/18 Season: 2\*, vs. Quinnipiac, 11/16/19 ACC: 2, vs. Louisville, 11/5/19

Field Goals Made Career: 2~\*, vs. Florida, 11/22/19 Season: 2~\*, vs. Florida, 11/22/19 N/A ACC:

Field Goal Attempts Career: 6, vs. Stephen F. Austin, 1/13/18 Season: 3. vs. Quinnipiac. 11/16/19

ACC: N/A Free Throws Made

Career: 3~, vs. Yale, 12/1/18 Season: 2, at UCF, 11/12/19

ACC: N/A
Free Throw Attempts Career: 4~, vs. Yale, 12/1/18

Season: 3, at UCF, 11/12/19 1, vs. Louisville, 11/5/19 3-Point Field Goals Made

Career: N/A Season: N/A

3-Point Field Goal Attempts Career: 1, vs. Lehigh, 11/9/18

Season: N/A ACC: N/A Minutes

Career: 20~, vs. UConn, 11/24/19 Season: 20~, vs. UConn, 11/24/19 12, vs. Louisville, 11/5/19

<sup>\*</sup> Recorded more than once with most recent listed

<sup>~</sup> Regular season game at neutral site





# FILIPPOS GKOGKOS

#13

FRESHMAN | GUARD | 6-3 | 193

## Athens, Greece | International School of Bucharest (Romania)

- A brilliant student who has added an energetic personality to the team
- Solid shooter and ball-handler
- After playing five total minutes in the first 18 games of his career, saw six minutes of action at North Carolina (1/25)

**High School:** Graduated from the International School of Bucharest in Romania ... Played for Ka Sam Basketball Club ... Aided his team to a third-place finish in the Romanian Basketball Federation tournament in 2019 ... Ranked as a top-five player in the league after averaging 23 points, 12 rebounds and four assists per game ... Helped his team finish second in 2018 after tallying 20 points, 11 boards and five assists per contest ... Finished in fourth place in Romania in 2017 and took second in 2016 ... Competed in national and international fencing tournaments, including winning the Romanian U16 title in 2017 and U17 crown in 2018, as well as the Greek U20 championship in 2018 ... High school prefect and high honors receipt for his academic success.

**Personal:** Full name is Filippos Gkogkos ... Name is pronounced Fill-EEP-Ose GO-Gose ... Goes by Filip ... Born June 16, 2001 ... Parents are Anargyros Gkogkos and Theano Milla ... Father is a business executive and mother owns a company ... Has an older brother, Alexandros ... Intends to major in finance ... Favorite athlete is LeBron James because of his athletic ability, accomplishments, community involvement and personality ... Best sports memory is winning the Romanian national title in 2015, the year before starting high school ... Chose Miami because of its great business school, receiving an academic scholarship and the opportunities the University provides ... Also considered attending Drexel, Hofstra, North Carolina and San Diego.

Points	NI/A
Career:	N/A
Season:	
ACC:	N/A
Reboun	
Career:	
Season:	2, vs. Coppin State, 12/21/19
ACC:	1, at Florida State, 2/8/20
Assists	NI/A
Career:	
Season:	
ACC: Steals	N/A
	1 at North Carolina 1/25/20
Career:	1, at North Carolina, 1/25/20 1, at North Carolina, 1/25/20
Riocked	1, at North Carolina, 1/25/20
Siocked Career:	N/A
Season:	
ACC:	
	oals Made
Career:	
Season:	
ACC:	N/A N/A
	pal Attempts
Season.	2, at North Carolina, 1/25/20 2, at North Carolina, 1/25/20
	2, at North Carolina, 1/25/20
	rows Made
Career:	
Season:	
ACC:	
	row Attempts
Career:	
Season:	
ACC:	
	Field Goals Made
Career:	
Season:	
ACC:	
3-Point	Field Goal Attempts
Career:	
Season:	
ACC:	
Minutes	
	6, at North Carolina, 1/25/20
season:	6, at North Carolina, 1/25/20

CA	REER	STAT	ISTIC	CS		Tota			3-Po	int		Free	Throws	S		Rebo	ounds							Scor	ring	
Yea	ır	GP	GS	Min	Avg	FG	FGA	Pct	FG	FGA	Pct	FT	FTA	Pct	Off	Def	Tot	Avg	PF	FO	Ast	TO	Blk	Stl	Pts	Avg
201	9-20	6	0	13	2.2	0	3	.000	0	0	.000	0	0	.000	1	2	3	0.5	1	0	0	0	0	1	0	0.0
TO	ΓAL	6	0	13	2.2	0	3	.000	0	0	.000	0	0	.000	1	2	3	0.5	1	0	0	0	0	1	0	0.0





# WILLIE HERENTON

JUNIOR | GUARD | 6-1 | 173

### Lincolnshire, III. | Adlai Stevenson

- Has created a solid role within the program
- Terrific practice player who may earn some playing time because of his tenacious defense and 3-point shooting ability
- Wore No. 2 as a sophomore in 2018-19

As a Sophomore (2018-19): Joined team as walkon, but was awarded scholarship for remainder of season on Jan. 18 ... Played in 16 games, including 11 in conference action ... Hit 3-pointers in ACC play at Syracuse (1/24), Boston College (2/17) and Duke (3/2) ... Saw his first playing time in final minute of season opener against Lehigh (11/9) ... Scored first five Miami points against La Salle (11/22) ... Played two minutes, including final minute of first half, at Louisville (1/6) ... Played season-high four minutes at Boston College (2/17).

Opposition Louisville Florida Atlantic Opposition at UCF Bethune-Cookman vs. La Salle
vs. Fresno State
vs. Seton Hall
Rutgers
vs. Yale
at Penn
Houston Bantist Quinnipiac vs. Missouri State vs. Florida vs. UConn at Illinois Alabama A&M vs. Temple Houston Baptist Coppin State at Clemson Duke Florida Atlantic Campbell NC State at Louisville at Louisville at Florida State Wake Forest North Carolina Florida State at Duke at Syracuse Florida State Virginia Tech at North Carolina Virginia Tech at Pittsburgh at Virginia NC State at Florida State Boston College Notre Dame at North Carolina Clemson at Boston College Wake Forest at Virginia Tech at Notre Dame at Georgia Tech Georgia Tech at Wake Forest at Duke Virginia Syracuse Pittsburgh 0 1 0 vs. Virginia Tech

0

0

0

0

Career: 6, at North Carolina, 1/25/20 Season: 6, at North Carolina, 1/25/20 ACC: 6, at North Carolina, 1/25/20 Rebounds Career: 2, at North Carolina, 1/25/20 Season: 2, at North Carolina, 1/25/20 2, at North Carolina, 1/25/20 Assists Career: 1, at North Carolina, 1/25/20 Season: 1, at North Carolina, 1/25/20 1, at North Carolina, 1/25/20 Steals Career: 1\*, at North Carolina, 1/25/20 Season: 1\*, at North Carolina, 1/25/20 1, at North Carolina, 1/25/20 Blocked Shots Career: N/A Season: N/A ACC: N/A Field Goals Made Career: 2, at North Carolina, 1/25/20 Season: 2, at North Carolina, 1/25/20 ACC: 2, at North Carolina, 1/25/20 Field Goal Attempts Career: 3\*, at North Carolina, 1/25/20 Season: 3, at North Carolina, 1/25/20 ACC: 3, at North Carolina, 1/25/20 Free Throws Made Career: 2~, vs. La Salle, 11/22/18 Season: 1\*, at Florida State, 2/8/20 ACC: 1\*, at Florida State, 2/8/20 Free Throw Attempts Career: 2~, vs. La Salle, 11/22/18 Season: 1\*, at Florida State, 2/8/20 ACC: 1\*, at Florida State, 2/8/20 3-Point Field Goals Made Career: 1\*, at North Carolina, 1/25/20 Season: 1, at North Carolina, 1/25/20 1\*, at North Carolina, 1/25/20 3-Point Field Goal Attempts

HERENTON CAREER / SEASON HIGHS

High School: Graduated from Adlai Stevenson High School ... Named First Team All-Area and First Team All-Conference by the Daily Herald in 2017 ... Finished as one of the top 10 scorers in Stevenson history despite only playing one year as a full-time starter (2016-17) ... Averaged 17.2 ppg during his senior season, including 19.8 ppg during conference play ... Also averaged 1.8 spg ... Shot 51.0 percent from the field and 80.0 percent at the charity stripe during his senior campaign ... Went to Whitney Young Magnet High School in Chicago his first two years of high school ... Once named Prep Hoops Player of the Week for Illinois ... Played in every AAU Basketball National since the second grade ... Was home schooled up until high school.

Personal: Parents are Rodney and Andrea Herenton, both of whom attended Harvard University ... Has two brothers, Rodney and Samuel ... Rodney is a senior on the Stanford basketball team ... Named after his grandfather, Dr. Willie Herenton, who was a five-time Golden Glove Boxing Champion and whose jersey is retired at Lemoyne-Owen College

Season: 10, at North Carolina, 1/25/20 10, at North Carolina, 1/25/20

Career: 2, vs. Coppin State, 12/21/19

Season: 2, vs. Coppin State, 12/21/19

Career: 10, at North Carolina, 1/25/20

Minutes

1\*, at North Carolina, 1/25/20

\* Recorded more than once with most recent listed ~ Regular season game at neutral site

... His grandfather was also a five-term mayor of Memphis and the first African-American mayor in the state of Tennessee

... Enjoys international travel and entrepreneurialism ... Chose Miami because it was his dream school ... Majoring in economics with a minor in marketing.

CAREER	STAT	ISTIC	cs		Total			3-Po	int		Free	Throws	5		Rebo	unds							Sco	ring	
Year	GP	GS	Min	Avg	FG	FGA	Pct	FG	FGA	Pct	FT	FTA	Pct	Off	Def	Tot	Avg	PF	FO	Ast	TO	Blk	Stl	Pts	Avg
2018-19	16	0	30	1.9	4	11	.364	4	8	.500	2	2	1.000	1	1	2	0.1	2	0	0	0	0	0	14	0.9
2019-20	11	0	28	2.5	3	7	.429	1	4	.250	2	2	1.000	0	2	2	0.2	2	0	1	2	0	3	9	8.0
TOTAL	27	0	58	2.1	7	18	.389	5	12	.417	4	4	1.000	1	3	4	0.1	4	0	1	2	0	3	23	0.9



# CHRIS LYKES

Opposition

Louisville Florida Atlantic

at UCF Quinnipiac vs. Missouri State vs. Florida vs. UConn at Illinois Alabama A&M

vs. Temple Coppin State at Clemson Duke

at Louisville

Pittsburgh at NC State Florida State

at Duke at North Carolina Virginia Tech at Pittsburgh

NC State at Florida State Boston College

Wake Forest

at Virginia Tech at Notre Dame at Georgia Tech

at UCF

JUNIOR | GUARD | 5-7 | 165



### Mitchellville, Md. | Gonzaga College HS (D.C.)

R

- 20-Point Games: 14 (four in 2019-20)
- 10-Point Games: 58 (15 in 2019-20)
- Five-Assist Games: 15 (three in 2019-
- An offensive dynamo with the ability to get in the paint repeatedly against anybody
- Expected to be one of the top scorers in the ACC, but for the Hurricanes to excel, needs to distribute and make others better
- Wore No. 2 as a freshman in 2017-18
- Fourth player in Miami history to garner Preseason All-ACC honors, joining Jack McClinton (2008-09), Malcolm Grant (2011-12) and Bruce Brown, Jr. (2017-18)
- Second-leading returning scorer in the ACC (16.2 ppg)
- Placed No. 12 nationally in 2018-19 among players under
- 6-foot, including second among players in a high-major league (ACC, Big 12, BIG EAST, Big Ten, Pac-
- Shortest of the 13 recruited scholarship players at a high-major program this season
- Tied a career high with 28 points in Miami's win at Illinois (12/2), as well as set career bests in made field goals (11) and steals (four), finishing 11-of-15 from the floor after starting 9-of-11
- Scored 18 points on 7-of-9 shooting in the first half at Illinois, good for a career-best before the break the third-most of his career in any half, one shy of the 19 he posted twice in the second stanza against both Bethune-Cookman (11/17/18) and Wake Forest (1/12/19) last season
- Named MVP in Miami's victory over Temple (12/17) in the Air Force Reserve Basketball HOF Invitational at the Barclays Center after posting 17 points, a season-high six assists and a career-best five steals, as well as making the game-winning free throws with 4.4 seconds left
- Scored 27 points, one shy of his career best, in the overtime victory at Clemson (12/31), to eclipse 1,000 in his career, becoming the 41st Hurricane to reach quadruple digits, including the 26th in fewer than four years and the 10th under Jim Larrañaga
- Needed just 43 games to enter the top five on Miami's all-time ACC-only scoring list, doing so against Florida State (1/18) when he passed Dwayne Collins
- Tallied 24 points and set career highs in minutes (42) and blocks (two), plus tied his career high in made 3-pointers (six), in the Hurricanes' overtime setback versus ninth-ranked Florida State (1/18)
- After appearing in the first 82 contests of his career and making 52 consecutive starts, missed Miami's games versus North Carolina (1/25), Virginia Tech (1/28), Pittsburgh (2/2) and NC State (2/5) with a groin injury, then returned to action with 21 minutes off the bench at eighthranked Florida State (2/8)

As a Junior (2019-20): Preseason Second Team All-ACC ... Air Force Reserve Basketball HOF Invitational Game MVP (12/17)

#### As a Sophomore (2018-19): All-ACC Academic Team

Played and started in all 32 games ... Ranked ninth in ACC in overall scoring (16.2) and eighth in league play (15.9) ... was fifth in conference in free-throw shooting in ACC play at 80.8 percent (63-78) ... Racked up 10 games of 20 or more points, including six in conference action ... Scored in double figures in all but five games and 16 or more points in 20 games ... Upped his scoring average by 6.6 ppg (9.6 to 16.2), which was third highest among ACC players ... Played at least 30 minutes in 26 of 32 games ... Ranked No. 14 in ACC in minutes per game (33.8) and No. 16 in league-only action (34.8) ... Ranked fifth in ACC in free-throw shooting in conference games (63-78,

2018-19	,			2017-18	
Opposition 2010-13	P	R	Α	Opposition P R	Α
Lehigh	22	5	4	Gardner-Webb 3 1	1
Stephen F. Austin	20	2	6	Navy 8 1	2
Bethune-Cookman	21	2	6	Florida A&M 13 1	4
vs. La Salle	18	1	0	vs. La Salle 0 1	0
vs. Fresno State	17	5	2	North Florida 10 0	4
vs. Seton Hall	18	4	2	at Minnesota 10 1	0
Rutgers	8	2	4	vs. Princeton 5 1	2
vs. Yale	12	0	3	Boston University 8 0	0
at Penn	16	4	5	at George Washington 3 0	- 1
Houston Baptist	14	5	4	at Hawai'i 7 5	(
Florida Atlantic	12	1	7	vs. New Mexico State 1 1	(
Campbell	21	2	2	vs. Middle Tennessee 8 0	2
NC State	28	0	2	at Pittsburgh 10 1	(
at Louisville	18	4	4	at Georgia Tech 8 0	5
at Florida State	17	3	2	Florida State 18 1	2
Wake Forest	25	2	4	at Clemson 13 1	- 1
North Carolina	20	3	6	Duke 13 1	2
at Syracuse	8	3	2	at NC State 6 2	5
Florida State	1	2	2	Louisville 9 0	4
Virginia Tech	19	0	4	at Florida State 0 0	5
at Virginia	16	4	1	Pittsburgh 13 3	5
Notre Dame	11	3	1	at Virginia Tech 6 2	(
at North Carolina	27	2	4	Wake Forest 13 2	5
Clemson	21	4	2	at Boston College 16 3	2
at Boston College	10	2	4	Virginia 19 1	- 1
Georgia Tech	11	2	0	Syracuse 14 0	4
at Wake Forest	26	4	1	at Notre Dame 9 1	- 1
at Duke	4	3	2	Boston College 15 0	3
Pittsburgh	8	2	3	at North Carolina 18 1	4
at Virginia Tech	16	3	9	Virginia Tech 15 1	7
vs. Wake Forest	13	5	4	vs. North Carolina 6 1	- 1
vs. Virginia Tech	19	2	1	vs. Loyola Chicago 10 6	2

_				
	2017-18	_	_	
Ī	Opposition	7 3	1 1	_ <u>A</u>
	Gardner-Webb			
	Navy	8	1	2
	Florida A&M	13	1	4
	vs. La Salle	0	1	0
	North Florida	10		4
	at Minnesota	10	1	0
	vs. Princeton	5	1	2
	Boston University	8	0	0
	at George Washington		0	1
	at Hawai'i	7	5	0
	vs. New Mexico State		1	0
	vs. Middle Tennessee		0	2
	at Pittsburgh	10	1	0
	at Georgia Tech	8	0	5
	Florida State	18	1	2
	at Clemson	13	1	1
	Duke	13	1	2
	at NC State	6	2	5
	Louisville	9	0	4
	at Florida State	0	0	5
	Pittsburgh	13	3	5
	at Virginia Tech	6	2	0
	Wake Forest	13	2	5
	at Boston College	16	3	2
	Virginia	19	1	1
	Syracuse	14	0	4
	at Notre Dame	9	1	1
	Boston College	15	0	3
	at North Carolina	18	1	4
	Virginia Tech	15	1	7
	us North Carolina	6	4	4

LYKES CAREER / SEASON HIGHS

**Points** 

Career: 28\*, at Illinois, 12/2/19 Season: 28, at Illinois, 12/2/19 ACC: 28, vs. NC State, 1/3/19

Rebounds

Career: 6!, vs. Loyola Chicago, 3/15/18 Season: 4\*, at NC State, 1/15/20 4\*, at NC State, 1/15/20

Assists

Career: 9, at Virginia Tech, 3/8/19 Season: 6~, vs. Temple, 12/17/19 9, at Virginia Tech, 3/8/19

Steals

Career: 5~, vs. Temple, 12/17/19 Season: 5~, vs. Temple, 12/17/19 ACC: 3, at Virginia Tech, 3/8/19

Blocked Shots

Career: 2, vs. Florida State, 1/18/20 Season: 2, vs. Florida State, 1/18/20 2, vs. Florida State, 1/18/20

Field Goals Made

Career: 11, at Illinois, 12/2/19 Season: 11, at Illinois, 12/2/19 ACC: 10\*, at Clemson, 12/31/19

Field Goal Attempts

Career: 23, at North Carolina, 2/9/19 Season: 18, vs. Florida State, 1/18/20 ACC: 23, at North Carolina, 2/9/19

Free Throws Made

Career: 14, vs. Wake Forest, 1/12/19 Season: 8, at Louisville, 1/7/20 ACC: 14, vs. Wake Forest, 1/12/19

Free Throw Attempts

Career: 14, vs. Wake Forest, 1/12/19 Season: 9, at Illinois, 12/2/19

14, vs. Wake Forest, 1/12/19 3-Point Field Goals Made

Career: 6\*, vs. Florida State, 1/18/20 Season: 6, vs. Florida State, 1/18/20 6\*, vs. Florida State, 1/18/20

3-Point Field Goal Attempts Career: 11, at North Carolina, 2/9/19 Season: 10, vs. Florida State, 1/18/20 11, at North Carolina, 2/9/19

Minutes

Career: 42, vs. Florida State, 1/18/20 Season: 42, vs. Florida State, 1/18/20 42, vs. Florida State, 1/18/20 ACC:

Recorded more than once with most recent listed ! NCAA Tournament

~ Regular season game at neutral site

## CHRIS LYKES



80.8 percent) ... First Miami player to record three straight 20-point efforts since Shane Larkin in March 2013 ... Scored 20 or more points in each of the first three games this season, becoming first UM player since Joe Wylie in 1989 to do so ... Scored 22 points and also played then-career-best 39 minutes in season opener against Lehigh (11/9) ... Averaged 17.7 ppg in three games at Wooden Legacy ... Scored career-high 28 points on 10-of-15 shooting in ACC opener against NC State (1/3) ... Scored 25 points against Wake Forest (1/12), including 14-of-14 from free-throw line which is second-best FT performance in program history (Jack McClinton, 16-16 vs. NC State, March 7, 2009) ... Recorded 27 points in career-high 41 minutes at North Carolina (2/9), including 19 points in second half and overtime ... Scored 21 points in win over Clemson (2/13) ... Scored 26 points and hit career-high six 3-pointers at Wake Forest (2/26) ... Had streak of 21 straight made free throws snapped against Florida State (1/27) ... Scored 16 points and dished out career-high nine assists at Virginia Tech (3/8) ... Totaled 19 points and hit 3-pointers against Virginia Tech in ACC Tournament (3/13).

#### As a Freshman (2017-18): All-ACC Academic Team ... ACC Rookie of the Week (1/8)

Played in all 32 games, with 10 starts ... Averaged 9.6 points and 2.3 assists per game ... Shot 72 percent (59-82) from free-throw line ... Averaged 11.9 points per game in ACC play (second on team) ... Scored in double figures in 12 ACC games, including eight of last 10 in regular season ... Averaged team-high 12.8 points per game in the 12 games after Bruce Brown Jr.'s injury ... Averaged 12.1 ppg in his 10 starts ... Hit at least one 3-pointer in 26 of 32 games, including two or more in 17 contests ... Hit a 3-pointer and played 18 minutes in college debut against Gardner-Webb (11/10) ... Scored 13 points and dished out four assists in win over Florida A&M (11/16) ... Scored 10 points and added three steals in win at No. 12 Minnesota (11/29) ... Recorded 10 points (2-3 3FG) in ACC opener at Pitt (12/30) ... Scored eight points and handed out five assists at Georgia Tech (1/3) ... Recorded 18 points on 6-of-10 shooting in 25 minutes in win over Florida State (1/7) ... Named ACC Rookie of Week on Jan. 8 after GT/FSU performances ... Scored 13 points (3-5 3FG) at Clemson (1/13) ... Made first college start at NC State (1/21) ... Started and played season-high 33 minutes against Pitt, scoring 13 points and dishing out five assists (1/31) ... Scored 16 points at Boston College (2/10) ... Scored career-high 19 points (17 in second half) against Virginia (2/13) ... Scored 15 points, including 11 in the game's final four minutes, in comeback win over Boston College (2/24) ... Recorded team-high 18 points, including four 3-pointers, in victory at UNC (2/27) ... Scored 15 points and dished out season-high seven assists against Virginia Tech (3/3); hit goahead free throw with three seconds remaining.

High School: 2017 Jordan Brand Classic Regional Team ... Ranked No. 45 in the ESPN Top 100, No. 12 at his position and first in Maryland ... 2017 All-Met Player of the Year ... 2017 DC State Athletic Association MVP... 2016 Washington, D.C. Gatorade Player of the Year ... 2017 American Family Insurance third team ALL-USA Boys Basketball Team ... 2017 Max Preps All-American, fifth team ... Two-time Washington Catholic Athletic Conference (WCAC) Player of the Year ... As a senior, set school's career scoring record with 2,266 points ... Won 2017 Triple Crown of WCAC Championship, DC State Athletic Association (DCSAA) Championship and Alhambra Catholic Invitational Tournament ... Also won Gonzaga D.C. Classic and took third at Les Schwab Invitational (Ore.) ... Eagles finished No. 1 in D.C. area, according to *The Washington Post final* rankings ... Averaged 17.6 points, 4.2 assists and 2.9 rebounds while leading Gonzaga to a 32-5 overall and 15-3 region record ... As a junior, averaged 22.0 points, 4.3 assists, 3.7 rebounds and 2.7 steals. Knocked down 47.3 percent of shots from three and hit 74.9 percent at the line ... Led Eagles (24-10) to the semifinals in both the WCAC and DCSAA ... As a sophomore won the WCAC Championship ... Skilled ball-handler with a dynamic combination of quickness and shooting ability who can finish in traffic with contact or hit long-range threes ... Played AAU ball for Team Takeover on the EYBL circuit ... Chose Miami over offers from Villanova, Georgetown, Notre Dame and Stanford.

**Personal:** Born July 22, 1998, in Mitchellville, Md. ... Parents are Marvin and Vanessa Lykes ... Sport administration major with a marketing minor ... Has donated his time as a youth basketball instructor, as well as volunteering both at his church and the National Foundation for Cancer Research as a peer tutor.

CAREE	R STAT	TISTIC	cs		Total			3-Po	int		Free	Throws	s		Rebo	unds							Sco	ring	
Year	GP	GS	Min	Avg	FG	FGA	Pct	FG	FGA	Pct	FT	FTA	Pct	Off	Def	Tot	Avg	PF	FΟ	Ast	TO	Blk	StI	Pts	Avg
2017-18	32	10	690	21.6	100	249	.402	48	139	.345	59	82	.720	3	36	39	1.2	70	0	75	58	1	25	307	9.6
2018-19	32	32	1082	33.8	171	421	.406	61	192	.318	114	146	.781	14	72	86	2.7	72	0	103	93	1	43	517	16.2
2019-20	19	18	575	30.3	101	236	.428	34	90	.378	54	66	.818	4	30	34	1.8	49	1	46	41	6	21	290	15.3
TOTAL	83	60	2347	28.3	372	906	.411	143	421	.340	227	294	.772	21	138	159	1.9	191	1	224	192	8	89	1114	13.4



# KAMERON McGusty

REDSHIRT JUNIOR | GUARD | 6-5 | 192

## Katy, Texas | Oklahoma | Sunrise Christian Academy (Kan.)

- Multi-dimensional offensive player adds experience to the backcourt
- Improved his strength, ball handling and 3-point shooting while
- A quality complement to Chris Lykes and DJ Vasiljevic with the
- Played against current Miami teammate Keith Stone on 1/28/17
- Recorded the first double-digit rebounding output (10) and first double-double of his career in his first road game at Miami, a victory at UCF (11/12) in which he also paced the team in scoring (17) and
- Scored exactly 22 points for the fifth time in his career in Miami's win
- Recorded three-plus assists in six of his first nine games as a
- Tallied five-plus rebounds in eight of his first 17 games at Miami
- Twice connected on buzzer-beating jump-shots to end the first half this season, doing so both at UCF (11/12/19) and against Florida
- Set career highs in points (28) and made 3-pointers (nine) versus Coppin State (12/23), tied his top career mark in made field goals (nine) and set a season high in steals (three), plus equaled his best marks of the year in free throws made (five) and attempted (six)
- 2019-20 Opposition 2 3 10 3 5 5 3 Florida Atlantic at UCF Quinnipiac vs. Missouri State vs. Florida vs. UConn at Illinois Alabama A&M 13 21 12 3 6 10 3 0 2 1 0 vs. Temple Coppin State at Clemson Duke at Louisville Pittsburgh at NC State Florida State 19 2 15 13 at Duke at North Carolina Virginia Tech at Pittsburgh NC State at Florida State Boston College Wake Forest at Virginia Tech at Notre Dame at Georgia Tech

2017-18 (at Ok	lahom	a)	
Opposition	P	"R	Α
Omaha	9	3	0
Ball State	8	3	1
vs. Arkansas	7	2	1
vs. Portland	7	2	2
vs. Oregon	5	0	0
North Texas	6	2	1
UTSA	3	4	0
vs. USC	8	1	1
at Wichita State	13	1	0
Northwestern State	15	6	0
Northwestern	11	2	0
at TCU	22	2	0
Oklahoma State	15	2	1
at West Virginia	10	4	1
Texas Tech	5	4	0
TCU	3	0	0
at Kansas State	0	1	0
at Oklahoma State	5	2	0
Kansas	5	1	0
at Alabama	3	2	0
Baylor	5	2	0
at Texas	4	1	0
West Virginia	0	0	0
at Iowa State	0	0	0
at Texas Tech	13	1	0
Texas	9	0	0
at Kansas	22	3	0
Kansas State	4	2	0
at Baylor	6	4	1
Iowa State	18	2	0
vs. Oklahoma State	6	2	0
vs. Rhode Island	9	1	2

Opposition `	P	Ŕ	
Northwestern State	3	1	
vs. Tulane	4	2	2
vs. Northern Iowa	3	1	(
vs. Clemson	14	1	(
Abilene Christian	6	2	1
Northern Colorado	6	3	
at Wisconsin	11	1	(
Oral Roberts	8	3	2
Wichita State	0	0	(
Memphis	0	0	
vs. Auburn	4	2	
Baylor	9	2	(
at TCU	11	3	1
at Kansas State	20	1	(
Kansas	13	1	
Texas Tech	10	2	
at West Virginia	17	5	
Iowa State	19	2	(
at Texas	21	1	
Florida	10	2	(
Oklahoma State	22	4	- 2
at Texas Tech	16	3	
West Virginia	11	3	
at Iowa State	13	3	(
Texas	11	2	
at Oklahoma State	10	2	
at Baylor	13	1	
Kansas State	7	4	(
at Kansas	14	2	(
TCU	22	1	(
vs. TCU	9	7	
	3		

#### Career: 6, vs. Florida State, 1/18/20 Season: 6, vs. Florida State, 1/18/20 ACC: 6, vs. Florida State, 1/18/20 Steals

Rebounds

ACC:

Assists

Career: 5, vs. Texas, 2/14/17 Season: 3, vs. Coppin State, 12/21/19 ACC: 1\*, at Louisville, 1/7/20

McGUSTY CAREER / SEASON HIGHS

Career: 28, vs. Coppin State, 12/21/19

Season: 28, vs. Coppin State, 12/21/19

Career: 10~\*, vs. Temple, 12/17/19 Season: 10~\*, vs. Temple, 12/17/19

8, at NC State, 1/15/20

(Includes two years at University of Oklahoma)

19, vs. Pittsburgh, 1/12/20

**Blocked Shots** 

Career: 2, vs. Northern Colorado, 11/29/16 Season: 1, vs. Florida Atlantic, 11/8/19 N/A

Field Goals Made

Career: 9\*, vs. Coppin State, 12/21/19 Season: 9\*, vs. Coppin State, 12/21/19 8, vs. Pittsburgh, 1/12/20

Field Goal Attempts

Career: 18, at Clemson, 12/31/19 Season: 18, at Clemson, 12/31/19 18, at Clemson, 12/31/19

Free Throws Made

Career: 8, at Kansas State, 1/7/17 Season: 5\*, vs. Coppin State, 12/21/19 ACC: 3\*, vs. Florida State, 1/18/20

Free Throw Attempts

Career: 9, at Kansas State, 1/7/17 Season: 6\*, vs. Coppin State, 12/21/19 ACC: 5\*, vs. Florida State, 1/18/20

3-Point Field Goals Made

Career: 5, vs. Coppin State, 12/21/19 Season: 5, vs. Coppin State, 12/21/19 ACC: 3, at Louisville, 1/7/20

3-Point Field Goal Attempts

Career: 8, at Kansas, 2/9/18 Season: 7\*, vs. Coppin State, 12/21/19 7, at Louisville, 1/7/20

Minutes

Career: 44. vs. Iowa State. 1/21/17 Season: 41, at Clemson, 12/31/19 ACC: 41, at Clemson, 12/31/19

Recorded more than once with most recent listed

~ Regular season game at neutral site

#### - 20-Point Games: Nine (three in 2019-20)

- 10-Point Games: 43 (15 in 2019-20)
- 10-Rebound Games: Two (both in 2019-20)
- Double-Doubles: Two (both in 2019-20)
- redshirting in 2018-19
- ability to help bring out the best in them
- Wore No. 20 both years at Oklahoma
- when McGusty was at Oklahoma and Stone was at Florida
- tied his career best in assists (three)
- over Quinnipiac (11/16)
- Hurricane after doing so twice in two seasons at Oklahoma
- after doing so three times in two years as a Sooner

- Earned Co-ACC Player of the Week distinction on 12/23 after averaging 20.0 points on 58.3 percent shooting to go along with 7.5 boards in Miami's wins over Temple (12/17) and Coppin State (12/23), becoming the 10th Hurricane—13th total honor—to claim the award, including the first since Tonye Jekiri on 11/23/15
- After totaling five assists in his first six ACC games, amassed six, to go along with 15 points, in the overtime setback versus ninth-ranked Florida State (1/18)
- Did not play in the Hurricanes' game at North Carolina (1/25) due to back spasms, came off the bench for the first time against Virginia Tech (1/28) and then missed the contests versus Pittsburgh (2/2) and NC State (2/5) again due to back spasms, before returning at eighth-ranked Florida State (2/8) with eight minutes of play off the bench

#### As a Redshirt Junior (2019-20): Co-ACC Player of the Week (12/23)

As a Junior (2018-19): Transferred from the University of Oklahoma ... Sat out season in accordance with NCAA transfer rules.

#### As a Sophomore at the University of Oklahoma (2017-18): Preseason All-Big 12 Team Honorable Mention

Played in 32 games, making eight starts ... Averaged 8.0 points per game in 18.5 minutes per game ... Shot 42.3 percent from field, 33.3 percent from 3-point range and 75.0 percent from free-throw line ... Averaged 8.1 points and shot 40.0 percent (20-50) from 3-point range in Big 12 play ... Had nine games of double-digit scoring, including two games with 20-plus points ... Shot 4-of-6 from the field to score nine points against Omaha (11/12) ... Sunk a pair of 3-pointers and scored eight points against USC (12/8) ... Led Oklahoma reserves with a then-season-high 13 points at Wichita State (12/16), making 3-of-6 attempts from behind the arc ... Produced a career-high-tying 22 points against TCU (12/30) ... Came off bench to shoot 3-of-3 from deep and score 13 points at Texas Tech (2/13) ... Tied his career high with 22 points at Kansas (2/19) ... Scored 18 points with 4-of-7 3-point shooting against lowa State (3/2) Started and scored nine points in the NCAA Tournament Round of 64 against Rhode Island (3/15).

#### As a Freshman at the University of Oklahoma (2016-17): All Big-12 Team Honorable Mention ... Big 12 All-Newcomer Team ... Big 12 Newcomer of the Week (3/5)

Played in all 31 games with 17 starts ... Averaged 10.9 points and 2.2 rebounds in 24.9 minutes ... Shot 43.0 percent from the field, 35.2 percent from 3-point range and 77.8 percent from the line ... During conference play, led the Sooners with 14.4 points (No. 12 in Big 12), 2.3 rebounds and 1.0 steal in 30.7 minutes per game ... Shot 30of-79 (38.0 percent) from 3-point range in Big 12 games (No. 11 in Big 12) ... First Oklahoma freshman to earn All-Big 12 honors and All-Newcomer status since Tommy Mason-Griffin in 2009-10 ... Finished third in conference scoring among freshmen ... Had a double-figure scoring streak of 15 consecutive outings (Jan. 3-Feb. 21), the longest streak by a Sooner freshman since Jeff Webster (22) in 1990-91 and longest by any Big 12 freshman on the season ... Shot 4-of-4 from the field to score 11 points in first true road game at Wisconsin (12/3) ... Logged 20 points, shooting 5-of-9 from the field and 2-of-3 from 3-point range while making 8-of-9 foul shots, against Kansas State (1/7) ... Made his starting debut versus Kansas (1/10), scoring a team-best 13 points ... Notched 17 points at seventh-ranked West Virginia (1/18) ... Tallied 21 points at Texas (1/23) ... Posted 19 points against lowa State (1/21) ... Recorded a career-high 22 points against Oklahoma State (1/30) ... Scored 14 points against Kansas (2/27) ... Tied a career best with 22 points versus TCU (3/4).

High School: Graduated from Sunrise Christian Academy (Kan.) ... Consensus four-star, top-55 recruit ... Ranked as the No. 46 prospect, including the No. 10 shooting guard, by ESPN ... Tabbed as the No. 47 overall player, including seventh among shooting guards, by 247Sports, which placed him No. 41 on its composite list ... Listed as the nation's No. 51 recruit by Rivals ... Attended Seven Lakes High School (Texas) the first three years of his high school tenure ... Averaging 22 points, five rebounds and three rebounds as a junior, winning district offensive player of the year honors and helping team reach the third round of the state playoffs ... Became the first player in his district to win MVP as a sophomore after leading Seven Lakes to a perfect 14-0 mark in district play ... NBA standout Buddy Hield and former Miami basketball player Raphael Akpjeiori also attended Sunrise Christian Academy.

Personal: Full name is Kameron Alexander McGusty ... Goes by Kam ... Born Sept. 9, 1997 ... Parents are Kerol McGusty and Julie Winn ... Father played basketball at Stephen F. Austin ... Mother is a talent acquisition manager .. Has a younger half-sister, Kylie, a younger stepsister, Jayden, and a younger stepbrother, Jackson ... Majoring in sport administration with a minor in sociology ... Favorite athlete is LeBron James because of his influence . Chose Miami because of the opportunity to play and accomplish his goals ... Committed to Miami over Houston and Virginia Tech.

CAREER	STAT	ISTIC	cs		Total			3-Po	int		Free	Throw	s		Rebo	ounds							Sco	ring	
Year	GP	GS	Min	Avg	FG	FGA	Pct	FG	FGA	Pct	FT	FTA	Pct	Off	Def	Tot	Avg	PF	FO	Ast	TO	Blk	StI	Pts	Avg
2016-17*	31	17	771	24.9	125	291	.430	38	108	.352	49	63	.778	12	55	67	2.2	41	0	27	48	8	24	337	10.9
2017-18*	32	8	592	18.5	90	213	.423	34	102	.333	42	56	.750	12	50	62	1.9	34	0	11	26	1	11	256	8.0
2018-19	DNF	)																							
2019-20	20	18	603	30.2	98	223	.439	29	87	.333	39	52	.750	7	78	85	4.3	22	0	37	48	2	16	264	13.2
TOTAL	83	43	1966	23.7	313	727	.431	101	297	.340	130	171	.760	31	183	214	2.6	97	0	75	122	11	51	857	10.3
* - at Uni	versit	v of (	Oklahoi	ma																					





# RODNEY MILLER, JR.

REDSHIRT JUNIOR | CENTER | 7-0 | 238

## Laurelton, N.Y. | Oak Hill Academy (Va.)

- 10-Point Games: Eight (all in 2019-20)
- 10-Rebound Games: One (one in 2019-20)
- Double-Doubles: One (one in 2019-20)
- Expected to have a strong season as one of the most improved players in the ACC
- Back-to-the-basket game is extremely fundamental
- Both left and right jump hooks are very difficult to
- In Miami's season opener against No. 5 Louisville (11/5), earned his first collegiate start and set thencareer highs in points (six), rebounds (nine) and minutes (20), as well as field goals made (three) and attempted (five)
- In the next game, against Florida Atlantic (11/8), logged his first double-digit point total, first two assists and first two steals as a Hurricane, while also setting new highs in field goals made (five) and attempted (six), plus minutes (32)
- Placed ninth in field goal percentage at the Charleston Classic with a 55.0 percent clip (11-of-20)
- Playing in his home state of New York, logged 11 points, a career-high-tying nine boards and a careerhigh-tying five made field goals in the Hurricanes' victory over Temple (12/17) at the Barclays Center
- 2019-20 Opposition Louisville Florida Atlantic at UCF Quinnipiac vs. Missouri State vs. Florida vs. UConn at Illinois Alabama A&M 10 vs. Temple Coppin State at Clemson at Louisville Pittsburgh 7 8 13 4 8 4 3 0 0 0 0 0 1 0 at NC State at Duke at North Carolina Virginia Tech at Pittsburgh NC State at Florida State Boston College Wake Forest at Virginia Tech at Notre Dame at Georgia Tech

Syracuse

- Set career highs in points (16), made field goals (six) and made free throws (four), the latter since surpassed, at NC State (1/15)

finishing with 13 points and 13 rebounds, the latter the most by a Hurricane in 2019-20, in the setback versus eighth-ranked Duke

- After notching double-digit points three previous times in his career, did so five times in a six-game span from 1/15/20 to 2/2/20,

- In his first game action at Cameron Indoor Stadium, logged his first double-digit rebounding game and first double-double,

2017-18			
<u>Opposition</u>	Р	R	A
Gardner-Webb	0	1	0
Navy	4	0	0
Florida A&M	2	1	0
vs. La Salle	0	0	0
North Florida	-	-	-
at Minnesota	-	-	-
vs. Princeton	2	0	0
Boston University	-	-	-
at George Washington	-	-	-
at Hawai'i	-	-	-
vs. New Mexico State	0	1	0
vs. Middle Tennessee	2	0	0
at Pittsburgh	0	0	0
at Georgia Tech	0	0	0
Florida State	-	-	-
at Clemson	-	-	-
Duke	-	-	-
at NC State	-	-	-
Louisville	-	-	-
at Florida State	-	-	-
Pittsburgh	-	-	-
at Virginia Tech	2	3	0
Wake Forest	1	0	0
at Boston College	0	0	0
Virginia	-	-	-
Syracuse	-	-	-
at Notre Dame	0	0	0
Boston College	-	-	-
at North Carolina	-	-	-
Virginia Tech	2	0	0
vs. North Carolina	3	1	0
vs. Loyola Chicago	-	-	-

2016-17	_	_	
Opposition	P	R	<u>A</u>
Western Carolina	5	2	0
at North Florida	4	3	0
Penn	2	0	0
vs. Stanford	-	-	-
vs. Iowa State	-	-	-
vs. Florida	0	0	0
Rutgers	0	0	0
vs. Wofford	-	-	-
South Carolina State	0	2	0
Florida Atlantic	0	0	0
George Washington	-	-	-
Columbia	-	-	-
NC State	0	0	0
at Syracuse	0	0	0
Notre Dame	-	-	0
at Pittsburgh	0	0	
at Wake Forest	1	0	0
at Duke	-	-	-
Boston College	-	-	-
North Carolina	-	-	-
Florida State	0	0	0
at NC State	-	-	-
Virginia Tech	-	-	-
at Louisville	0	0	0
Georgia Tech	-	-	-
Clemson	-	-	-
at Virginia	-	-	-
Duke	-	-	-
at Virginia Tech	-	-	-
at Florida State	-	-	-
vs. Syracuse	-	-	-
vs. North Carolina	2	1	0
vs. Michigan State	0	1	0
J			Ĺ

## MILLER, JR. CAREER / SEASON HIGHS

Career: 16\*, at Pittsburgh, 2/2/20 Season: 16\*, at Pittsburgh, 2/2/20 ACC: 16\*, at Pittsburgh, 2/2/20

Rebounds

Career: 13, at Duke, 1/21/20 Season: 13, at Duke, 1/21/20 13, at Duke, 1/21/20

Assists

Career: 2\*, at Illinois, 12/2/19 Season: 2\*, at Illinois, 12/2/19 1\*, at Pittsburgh, 2/2/20

Steals

Career: 2\*, vs. NC State, 2/5/20 Season: 2\*, vs. NC State, 2/5/20 ACC: 2\*, vs. NC State, 2/5/20

Blocked Shots

Career: 2\*, at North Carolina, 1/25/20 Season: 2\*, at North Carolina, 1/25/20 ACC: 2\*, at North Carolina, 1/25/20

Field Goals Made

Career: 6\*, at Pittsburgh, 2/2/20 Season: 6\*, at Pittsburgh, 2/2/20 ACC: 6\*, at Pittsburgh, 2/2/20

Field Goal Attempts
Career: 9\*, at Pittsburgh, 2/2/20 Season: 9\*, at Pittsburgh, 2/2/20 ACC: 9, at Pittsburgh, 2/2/20

Free Throws Made

Career: 5, at Duke, 1/21/20 Season: 5, at Duke, 1/21/20 ACC: 5, at Duke, 1/21/20

Free Throw Attempts

Career: 6\*, at Duke, 1/21/20 Season: 6, at Duke, 1/21/20 6, at Duke, 1/21/20

3-Point Field Goals Made

Career: N/A Season: N/A

3-Point Field Goal Attempts

Career: N/A Season: N/A ACC: N/A

Minutes Career: 36, vs. Pittsburgh, 1/12/20 Season: 36, vs. Pittsburgh, 1/12/20 36, vs. Pittsburgh, 1/12/20

\* Recorded more than once with most recent listed

including hitting that mark in four consecutive outings - Suffered a left ankle injury versus NC State (2/5) that limited him to just 21 minutes and then kept him out of action at eighthranked Florida State (2/8)

As a Junior (2018-19): Redshirted and did not compete.

As a Sophomore (2017-18): Played in 15 games off bench, including seven in ACC play ... Averaged 1.1 points and 0.5 rebounds per game ... Scored four points in five minutes of action against Navy (11/12) ... Played season-high six minutes against Middle Tennessee (12/25) ... Scored two points and matched career high with three rebounds at Virginia Tech (2/3) ... Recorded three points in five minutes of action in ACC tournament against North Carolina (3/8).

As a Freshman (2016-17): Played 15 games ... Averaged 0.9 points, 0.6 rebounds, 0.1 blocks in 3.8 minutes per game ... Totaled 14 points, nine rebounds and one block in 57 minutes ... Hit 45.5 percent (5-of-11) from the field, and 44.4 percent (4of-9) at the line ... Season highs: 5 points vs. Western Carolina (11/11); 3 rebounds at North Florida (11/16); 1 blocked shot vs. NC State (12/31); 11 minutes at North Florida

(11/16) ... Played in six ACC games ... In ACC play, totaled one point in 10 minutes.

High School: Consensus four-star recruit, ranked No. 90 overall by Scout.com and No. 96 by 247.com ... As a center, was ranked No. 15 by ESPN and No. 17 by Scout.com ... Has a 7-foot-1-inch wingspan ... In 2014 participated in the Nike Elite 100 ... Played AAU ball for the NY Lightning ... Played freshman season at St. Benedict's (N.J.) ... On Oak Hill's Honor Court, a leadership committee where student members are chosen by the administration for their citizenship and sound ethical and moral judgment.

Personal: Born Dec. 29, 1996 ... Parents are Rodney, Sr., and Maria ... Has a sister, Sasha ... Majoring in sport administration ... Started playing basketball at age 11 and first dunk was at age 12, in the Rucker League ... While attending Eaglebrook School (Mass.) in seventh and eighth grade, also competed in middle school baseball and water polo.

CAREER	STAT	ISTIC	s		Total			3-Po	int		Free	Throws	6		Rebo	ounds							Scor	ing	
Year	GP	GS	Min	Avg	FG	FGA	Pct	FG	FGA	Pct	FT	FTA	Pct	Off	Def	Tot	Avg	PF	FO	Ast	TO	Blk	StI	Pts	Avg
2016-17	15	0	57	3.8	5	11	.455	0	0	.000	4	9	.444	4	5	9	0.6	6	0	0	1	1	0	14	0.9
2017-18	15	0	52	3.5	8	14	.571	0	0	.000	2	12	.167	3	4	7	0.5	7	0	0	3	1	0	18	1.2
2018-19	DNF	)																							
2019-20	22	22	547	24.9	71	121	.587	0	0	.000	22	38	.579	40	84	124	5.6	54	0	9	17	16	13	164	7.5
TOTAL	52	22	656	12.6	84	146	.575	0	0	.000	28	59	.475	47	93	140	2.7	67	0	9	21	18	13	196	3.8

(1/21)



# KEITH STONE



REDSHIRT SENIOR | FORWARD | 6-8 | 244

#### Deerfield Beach, Fla. | Florida | Zion Lutheran

- 20-Point Games: Three (zero in 2019-20)
- 10-Point Games: 20 (one in 2019-201
- 10-Rebound Games: One (zero in 2019-20)
- A consistent threat from 3-point
- Has the ability to switch all screens and guard smaller players
- Wore No. 25 his final three years at Florida after donning No. 23 during his redshirt season in 2015-16
- On 1/28/17, helped Florida to an 84-52 road win over current Miami teammate Kameron McGustv when he was at Oklahoma
- Also helped the Gators to a 66-60 victory in Newark, N.J., over current Miami teammate Nysier Brooks on 12/9/18 when Brooks was at Cincinnati
- Twice competed against Miami while at Florida, the first during his redshirt year when the Gators lost, 66-55, on 12/8/15 and the second

the Barclays Center

- in a 65-56 victory on 11/27/16 in Orlando, Fla., a game in which he logged his first double-digit point total (15)
- Played 14 minutes in his Miami debut in the victory at Illinois (12/2/19), his first action in 317 days after missing 26 games (19 at Florida and seven at Miami) due to a right knee injury suffered on 1/19/19 while with the Gators
- Opposition Florida Atlantic at UCF at UCF Quinnipiac vs. Missouri State vs. Florida vs. UConn at Illinois Alabama A&M vs. Temple Coppin State at Clemson Duke at Louisville Pittsburgh at NC State Florida State at Duke at North Carolina at Pittsburgh NC State at Florida State Boston College Wake Forest at Georgia Tech

1

- Earned his first start as a Hurricane, in place of the injured Rodney Miller, Jr., at eighth-ranked Florida State (2/8)

against Georgia ... Gators went 20-16 (9-9 SEC) and advanced to the NCAA Tournament Round of 32.

of 32 ... Helped the team finish 21-13 (11-7) and make the second round of the NCAA Tournament.

2018-19 (at Florida Opposition
at Florida State
Charleston Southern La Salle vs. Oklahoma
vs. Stanford
vs. Butler
North Florida
vs. West Virginia
Michigan State vs. FGCU at Arkansas Tennessee at Mississippi State at Georgia Texas A&M at TCU Ole Miss at Aubum at Tennessee Vanderbilt at Alabama at LSU Missouri at Vanderbilt Georgia LSU vs. Arkansas vs. LSU vs. Auburn vs. Nevada vs. Michigan

- In just his third game playing for Miami, scored 13 points on 4-of-5 shooting from the field and 5-of-7 shooting from the line to help the team defeat Temple (12/17) at

- Logged six points, a game-high nine rebounds and two assists in 27 minutes of action—the latter three marks all season highs—at Clemson (12/31) in his first

Suffered a left knee injury in advance of Miami's game at No. 13/11 Louisville (1/7) and missed six games before returning to action against Virginia Tech (1/28)

As a Redshirt Junior at Florida (2018-19): Averaged 6.1 points and 3.9 rebounds in 17 games with 13 starts ... Suffered a season-ending left knee injury at Georgia

(1/19) ... Scored in double figures three times in non-conference play ... Posted nine points and eight boards in the victory over West Virginia (12/4) in the Jimmy V

Classic at Madison Square Garden ... Logged a season-high 12 points in a win at Butler (12/29) ... Scored eight points in nine minutes in the aforementioned game

As a Redshirt Sophomore at Florida (2017-18): Averaged 8.8 points and 4.3 rebounds per game, starting 26 games and appearing in all 34 ... Scored 20-plus points

team with 22 points in the SEC Tournament game against Arkansas (3/9) ... Posted his first 10-rebound game versus Texas Tech (3/17) in the NCAA Tournament Round

three times ... Scored a then-career-high 18 points and set new career highs in made field goals (seven) and 3-pointers (four) in a win at No. 11 Texas A&M (1/2) ...

Tallied a career-high 23 points at Ole Miss (1/13) and shot 13-of-18 from the line, good for the most attempts by a Gator since Joakim Noah (22) in 2006 ... Led the

As a Redshirt Freshman at Florida (2016-17): Averaged 3.6 points and 2.2 rebounds in 34 appearances, all off the bench ... Tallied 15 points and eight rebounds against Miami (11/27) at the AdvoCare Invitational ... Led the team with 14 points in a win at Alabama (1/10) ... Scored 17 points in a victory at Georgia (1/14), including

making a go-ahead 3-pointer in overtime to give Florida the lead for good ... Helped the Gators go 27-9 (14-4 SEC) and reach the NCAA Tournament Elite Eight.

2017-18 (at Fi				2016-17 (at Fl			
Opposition	P	R	<u>A</u>	Opposition	P.	R	
Gardner-Webb	3	2	3	vs. FGCU	0	2	
North Florida	14	3	1	vs. Mercer	2	3	
New Hampshire	2	1	0	vs. St. Bonaventure	0	0	
vs. Stanford	5	3	1	vs. Belmont	4	1	
vs. Gonzaga	9	4	2	vs. Seton Hall	0	0	
vs. Duke	2	1	0	vs. Gonzaga	0	0	
Florida State	5	3	0	vs. Miami	15	8	
Loyola Chicago	8	5	0	at North Florida	8	1	
vs. Cincinnati	5	3	0	vs. Duke	3	1	
vs. Clemson	3	3	1	at Florida State	2	3	
James Madison	7	4	0	vs. Charlotte	10	4	
Incamate Word	6	4	0	Arkansas-Little Rock	5	2	
Vanderbilt	6	6	1	at Arkansas	5	0	
at Texas A&M	18	5	1	Ole Miss	0	1	
at Missouri	13	6	1	Tennessee	5	1	
Mississippi State	10	8	0	at Alabama	14	2	
at Ole Miss	23	8	2	Georgia	17	2	
Arkansas	7	3	0	at South Carolina	1	6	
at Kentucky	14	3	1	Vanderbilt	0	0	
South Carolina	2	2	1	at LSU	0	5	
Baylor	9	1	1	at Oklahoma	0	3	
at Georgia	5	6	1	Missouri	-	-	
Alabama	12	5	1	Kentucky	-	-	
LSU	15	3	0	at Georgia	0	5	
at South Carolina	3	6	0	Texas A&M	0	2	
Georgia	7	6	0	at Auburn	0	0	
at Vanderbilt	20	6	0	at Mississippi State	0	1	
at Tennessee	11	3	0	South Carolina	2	3	
Auburn	0	2	1	at Kentucky	0	1	
at Alabama	8	3	1	Arkansas	8	3	
Kentucky	10	6	2	at Vanderbilt	6	4	
vs. Arkansas	22	5	1	vs. Vanderbilt	6	5	
vs. St. Bonaventure	9	8	1	vs. East Tenn. State	0	3	
vs. Texas Tech	7	10	0	vs. Virginia	3	0	
				vs. Wisconsin	5	1	
				vs. South Carolina	2	1	

#### STONE CAREER / SEASON HIGHS (includes three years at University of Florida)

Career: 23, at Ole Miss, 1/13/18 Season: 13~, vs. Temple, 12/17/19 6, at Clemson, 12/31/19

Rebounds

Career: 10!, vs. Texas Tech, 3/17/18 Season: 9, at Clemson, 12/31/19 9, at Clemson, 12/31/19

Assists

Career: 3\*, vs. Gardner-Webb, 11/3/17 Season: 2, at Clemson, 12/31/19 2, at Clemson, 12/31/19

Steals

Career: 3\*, vs. Duke, 1/4/20 Season: 3, vs. Duke, 1/4/20 3, vs. Duke, 1/4/20

**Blocked Shots** 

Career: 3!\*, vs. St. Bonaventure, 3/15/18 Season: 1\*, at Pittsburgh, 2/2/20 ACC: 1, at Pittsburgh, 2/2/20

Field Goals Made

Career:  $8^{\circ}$ , vs. Arkansas, 3/9/18 Season:  $4^{\circ}$ , vs. Temple, 12/17/193, at Clemson, 12/31/19

Field Goal Attempts

Career: 14, at Texas A&M, 1/2/18 Season: 6, at Clemson, 12/31/19 6, at Clemson, 12/31/19

Free Throws Made

Career: 13, at Ole Miss, 1/13/18 Season: 5~, vs. Temple, 12/17/19 ACC: 4, vs. NC State, 2/5/20

Free Throw Attempts

Career: 18, at Ole Miss, 1/13/18 Season: 7~, vs. Temple, 12/17/19 4, vs. NC State, 2/5/20

3-Point Field Goals Made Career: 8<sup>\*</sup>, vs. Arkansas, 3/9/18 Season: 1\*, at Florida State, 2/8/20 1, at Florida State, 2/8/20

3-Point Field Goal Attempts

Career: 6\*, vs. Tennessee, 2/21/18 Season: 4, at Pittsburgh, 2/2/20 4, at Pittsburgh, 2/2/20

Minutes

Career: 35, at Ole Miss, 1/13/18 Season: 27, at Clemson, 12/31/19 27, at Clemson, 12/31/19

- \* Recorded more than once with most recent listed
- ~ Regular season game at neutral site
- I NCAA Tournament ^ SEC Tournament
- As a Freshman at Florida (2015-16): Redshirted and did not compete ... Gators finished 21-15 (9-9 SEC) and made the NIT quarterfinals.

High School: Graduated from Zion Lutheran ... Considered a four-star recruit by both ESPN and Rivals, as well as a three-star prospect by 247Sports ... Ranked No. 82 nationally, including seventh in the state and No. 13 nationally by ESPN ... Tabbed No. 94 overall by Rivals and No. 148 by 247Sports, placing No. 82 on the latter's composite list ... Named an FACA 2A All-State honoree as a senior ... Led his team to a 20-8 mark and an appearance in the 2A regional semifinals that year.

Personal: Full name is Keith Martin Stone ... Nicknames are K-Stone and K-Smooth ... Born Aug. 25, 1997 ... Parents are William Stone and Julia Nero ... Has an older brother, Jeremy, and a older sister, Kira ... Wears No. 4 because it was his number his last year of AAU basketball and as a dedication to someone close to him ... Graduated from the University of Florida in May 2018 and pursuing a master's degree in liberal arts at Miami . Favorite athletes are Carmelo Anthony and Jamal Mashburn ... Best sports memory is hitting a game winner against Ocala High School ... Chose Miami because it is close to home and he loved both the staff and the players ... Committed to Miami over Arizona, Arkansas, Maryland, Nevada, USC and others,

CAREER	STAT	ISTIC	cs		Tota			3-Po	int		Free	Throw	s		Rebo	ounds							Sco	ring	
Year	GP	GS	Min	Avg	FG	FGA	Pct	FG	FGA	Pct	FT	FTA	Pct	Off	Def	Tot	Avg	PF	FO	Ast	TO	Blk	Stl	Pts	Avg
2015-16*	DNF	)																							
2016-17*	34	0	410	12.1	44	104	.423	15	46	.326	20	31	.645	29	45	74	2.2	46	1	18	23	7	11	123	3.6
2017-18*	34	26	817	24.0	98	224	.438	39	92	.424	65	90	.722	53	94	147	4.3	91	1	24	46	29	20	300	8.8
2018-19*	17	13	326	19.2	34	87	.391	15	37	.405	20	33	.606	21	46	67	3.9	34	0	10	24	9	14	103	6.1
2019-20	10	1	175	17.5	14	39	.359	2	15	.133	15	19	.789	15	16	31	3.1	28	2	6	7	3	11	45	4.5
TOTAL	95	40	1728	18.2	190	454	.419	71	190	.374	120	173	.694	118	201	319	3.4	199	4	58	100	48	56	571	6.0
* - at Uni	versit	y of F	lorida																						





# DEJAN "DJ" VASILJEVIC

SENIOR | GUARD | 6-3 | 190

### Melbourne, Australia | Australian Institute of Sport

- 20-Point Games: Nine (three in 2019-
- 10-Point Games: 61 (19 in 2019-20)
- Two (one in 2019-20)
- One (zero in 2019-20)
- Double-Doubles:
- Considered by Jim
- Long-range shooting

4 10 2 at UCF at UCF Quinnipiac vs. Missouri State vs. Florida vs. UConn at Illinois Alabama A&M vs. Temple Coppin State at Clemson Duke at Louisville Pittsburgh at NC State Florida State at Duke at North Carolina Virginia Tech at Pittsburgh NC State at Florida State Boston College Wake Forest at Georgia Tech

Opposition
Lehigh
Stephen F. Austin Bethune-Cookman vs. La Salle
vs. Fresno State
vs. Seton Hall
Rutgers
vs. Yale
at Penn
Houston Bantist 17 10 13 Houston Baptist Florida Atlantic Campbell NC State 6 19 at Louisville at Florida State Wake Forest North Carolina at Syracuse Florida State Virginia Tech at Virginia Notre Dame at North Carolina Clemson 10 7 3 1 at Boston College Georgia Tech at Wake Forest at Duke 5 6 5 4 6 6 3 4 0 0 0 0 0 13 Pittsburgh at Virginia Tech vs. Wake Forest vs. Virginia Tech

Opposition Gardner-Webb Navy Florida A&M 15 vs. La Salle North Florida at Minnesota vs. Princeton
Boston University
at George Washington 20 vs. New Mexico State vs. Middle Tennessee at Pittsburgh at Georgia Tech Florida State at Clemson Duke at NC State Louisville at Florida State Pittsburgh at Virginia Tech Wake Forest at Boston College 8 14 Virginia Syracuse at Notre Dame 10 16 3 at North Carolina vs. Loyola Chicago

Opposition Western Carolina at North Florida Penn vs. Stanford vs. Iowa State vs. Florida Rutgers vs. Wofford South Carolina State Florida Atlantic George Washington Columbia NC State at Syracuse Notre Dame at Pittsburgh at Wake Forest at Duke Boston College North Carolina Florida State at NC State Virginia Tech at Louisville Georgia Tech Clemson at Virginia Duke at Virginia Tech at Florida State vs. Syracuse vs. North Carolina vs. Michigan State

2016-17

VASILJEVIC CAREER / SEASON HIGHS

25~, vs. Missouri State, 11/21/19 Season: 25~, vs. Missouri State, 11/21/19 ACC: 22, vs. Clemson, 2/13/19

Rebounds

Career: 10\*, vs. Quinnipiac, 11/16/19 Season: 10, vs. Quinnipiac, 11/16/19 10, vs. Notre Dame, 2/6/19

Career: 5~, vs. Seton Hall, 11/25/18 Season: 4, at UCF, 11/12/19 4\*, vs. Georgia Tech, 2/23/19

Steals

Career: 4, vs. Pittsburgh, 3/5/19 Season: 2\*, vs. Florida State, 1/18/20 4, vs. Pittsburgh, 3/5/19

Blocked Shots

Career: 1\*, vs. Clemson, 2/13/19

Season: N/A

1, vs. Clemson, 2/13/19 Field Goals Made

Career: 9,~ vs. Missouri State, 11/21/19 Season: 9~, vs. Missouri State, 11/21/19 ACC: 7\*, vs. Virginia Tech, 1/28/20

Field Goal Attempts

Career: 22, vs. NC State, 2/5/20 Season: 22, vs. NC State, 2/5/20 ACC: 22, vs. NC State, 2/5/20

Free Throws Made

Career: 8, vs. Coppin State, 12/21/19 Season: 8, vs. Coppin State, 12/21/19 6, at NC State, 1/15/20

Free Throw Attempts

Career: 8, vs. Coppin State, 12/21/19 Season: 8, vs. Coppin State, 12/21/19 5, at Clemson, 12/31/19

3-Point Field Goals Made

Career: 6\*, at Illinois, 12/2/19 Season: 6, at Illinois, 12/2/19 6\*, at Florida State, 1/27/18

3-Point Field Goal Attempts Career: 14, vs. NC State, 2/5/20 Season: 14, vs. NC State, 2/5/20 14, vs. NC State, 2/5/20

Minutes

Career: 43, at Clemson, 12/31/19 Season: 43, at Clemson, 12/31/19 43, at Clemson, 12/31/19

\* Recorded more than once with most recent listed

~ Regular season game at neutral site

# Opposition Louisville Florida Atlantic

- 10-Rebound Games:

- Five-Assist Games:

Two (one in 2019-20)

Larrañaga to be one of the best 3-point shooters he has coached

ability is his most

consistent asset, but is also very effective

getting in the paint and then making runners, floaters and a variety of layups

- Wore No. 4 as a freshman in 2016-17
- Led the ACC with a 41.1 percent 3-point mark in 2017-18, becoming the fifth Hurricane to pace the league and the first since Malcolm Grant in 2010-11
- Set new career highs in points (25) and made field goals (nine) in the win over Missouri State (11/21), starting 9-of-11 from the floor before finishing 9-of-13
- Finished tied for first at the Charleston Classic in 3-point percentage (50.0, 7-of-14), as well as eighth in scoring (14.7) and No. 10 in field goal percentage (54.8, 17-of-31)
- In the Hurricanes' win over Temple (12/17) at the Barclays Center, became the 40th player in program history to reach 1,000 career points, including the ninth under Jim Larrañaga
- Went 8-of-8 from the line against Coppin State (12/21), setting career highs in both makes and attempts
- Connected on at least one 3-pointer in the first 20 contests of both his junior and senior campaigns before going without a make in the 21st-snapping 33- and 22-game streaks-both years
- Selected as one of 30 Senior CLASS Award candidates in the country, including the only representative
- One of four Hurricanes with at least 250 made 3-pointers and one of four with at least 100 makes in ACC play, joining Jack McClinton as the lone players in both groups
- Ranks third all-time at Miami in 3-pointers attempted (688), fourth in 3-pointers made (257) and No. 15 in 3-point percentage (37.4)
- Started a GoFundMe page on 1/2 to raise money for the New South Wales Fire Service for its bushfire crisis relief efforts in his home country of Australia and is donating \$5 for every 3-pointer he makes in ACC play-currently at \$145 from 29 makes in 13 games-in a pledge that ESPN's Jay Bilas, Holly Rowe and Dan Shulman all matched on 1/4 before Miami's game against Duke

#### As a Senior (2019-20): Senior CLASS Award candidate

As a Junior (2018-19): Played in all 32 games, with 25 starts ... Finished sixth in ACC in 3-point field goals made (2.53/game) ... Hit three or more 3-pointers in 16 games ... Had streak of 33 consecutive games with at least one 3-pointer made snapped on Feb. 2 at Virginia (at the time, was longest active streak in ACC, third-longest in program history and 20th-longest in ACC history) ... Placed No. 21 in the ACC in minutes per game (32.0) ... Hit four 3-pointers and scored 16 points in season opener against Lehigh (11/9) ... Averaged 11.7 ppg and 5.7 rpg in three games at Wooden Legacy ... Hit season-high five 3-pointers and scored 19 points at Louisville (1/6) ... Recorded first-career double-double with 15 points and 10 rebounds against Notre Dame (2/6) ... Scored career-high 22 points in win over Clemson (2/13) and hit his first five 3-point

## DEJAN "DJ" VASILJEVIC



attempts to start the second half ... Posted 21 points, including five 3-pointers, against Georgia Tech (2/23) ... Scored 21 points against Wake Forest (3/12) and 17 versus Virginia Tech (3/13) in ACC Tournament, finishing 8-of-17 overall from 3-point range ... Played all 40 minutes for first time in career in the contest against the Hokies.

#### As a Sophomore (2017-18): All-ACC Academic Team

Played in all 32 games, with 20 starts ... Averaged 9.0 points and 2.5 rebounds per game ... Led ACC in 3-point FG percentage at 41.1 percent (67-163) ... Led team in 3-point field goals (67) ... Hit at least one 3-pointer in 29 of 32 games, including 20 games with two or more ... Hit at least one 3-pointer in 13 straight games to end season ... Connected 32-of-66 3-point attempts over last 11 games of season (.485) ... Made first college start in 2017-18 season opener against Gardner-Webb after coming off bench in all 33 games his freshman year ... After tough shooting night in opener, bounced back to score 16 points against Navy and 15 against Florida A&M ... Hit 3-of-5 from 3-point range and scored 11 points in win at No. 12 Minnesota (11/29) ... Scored career-high 20 points and hit 5-of-7 3-pointers in win over Princeton (12/2) ... Recorded 15 points and hit 3-of-6 3-pointers in win over Boston U. (12/5) ... Averaged 11.3 points and 4.3 rebounds in three games at Diamond Head Classic ... Hit six 3-pointers (five in second half) and matched career high with 20 points at Florida State (1/27) ... Scored 14 points, including nine in the first 5:26, in win at Virginia Tech (2/3) ... Scored 17 points at Boston College, including 11 of Miami's first 16 points (2/10) ... Perfect from field in win at UNC: 4-4 FG, 2-2 3FG, 10 points (2/27) ... Scored team-high 16 points, including 4-6 from 3-point range, in win over Virginia Tech (3/3) ... Hit 4-of-5 field-goal attempts and scored nine points with five rebounds in NCAA Tournament against Loyola Chicago (3/15).

#### As a Freshman (2016-17):

Miami Record Book Listings: Freshman – Season (since 2004-05): No. 1 3-point field goals made (51), No. 1 3-point field goals attempted (146), No. 5 3-point field goal percentage (34.9% / 51-146).

Freshman – Game (since 2004-05): T-No. 1 3-point field goals made (6), T-No. 1 3-point field goal attempts (12), No. 3 3-point field goal attempts (11).

Season: Played in all 33 games ... Averaged 6.0 points, 1.3 rebounds, 0.5 assists, 0.3 steals in 17.5 minutes per game ... Totaled 197 points, 44 rebounds, 15 assists, 11 steals in 577 minutes ... Hit 35.7 percent (65-182) from the field, 34.9 percent (51-146) from three and 80.0 percent (16-20) at the line ... Led or tied for team high in scoring once and steals twice ... Scored in double digits in eight games ... Notched 3-pointer in 26 outings ... Hit multiple 3-pointers in 13 games ... Multiple assists twice ... Season highs: 18 points at Syracuse, 1/4; 4 rebounds at Virginia, 2/20; 2 assists, twice; 1 steal, 10 times; 1 blocked shot vs. Stanford, 11/24; 29 minutes at Virginia, 2/20 ... Played in all 18 ACC games ... In ACC play averaged 5.3 points, 1.4 rebounds, 0.2 assists, 0.2 steals in 16.7 minutes ... In ACC play totaled 96 points, 25 rebounds, 4 assists and 4 steals in 301 minutes ... Connected on 34.4 percent (32-93) from the field, 33.3 percent (26-78) from three and 60.0 percent (6-10) at the line ... In two ACC Tournament games, averaged 9.5 points, 1.0 rebounds, 1.0 assists and 1.0 steals in 20.5 minutes per game ... Shot 6-18 from the field, 4-14 from three and 3-3 at the line ... In one NCAA Tournament game, had two points, two rebounds, one assist and one steal in 16 minutes ... Hit 1-3 from the field.

**High School:** Experience of playing in FIBA World Championships ... At 2015 FIBA U19 World Championships in Greece, averaged 13.3 points, 3.1 rebounds and 1.0 assists per game ... At 2014 FIBA U18 Oceania Championships, averaged of 12.6 points, 4.6 rebounds and 4.2 assists per game ... All-tournament team at the 2014 U17s, where he averaged 17.4 points, 6.6 rebounds and 1.3 assists per game and led team to silver medal ... Leading scorer at the 2013 FIBA Oceania U16 Championships, putting up 19.3 points, 3.7 rebounds and 1.0 assists per game ... Won national title with Victorian U18s team ... Captain of the U17 Australian team ... Played in the 2015 Basketball Without Borders Camp ... Participated in adidas Nations Tournament in Los Angeles ... Played at the Australian Institute of Sport (AIS) ... Played in U20 National Championships in Ipswich, averaging 16.3 points, 3.9 rebounds and 1.9 assists, hitting 48 percent of his shots, while notching 20-plus points in three games, with a high of 25 in his first outing.

Personal: Name is pronounced DAY-On Vuh-SEE-Luh-Vitch ... Goes by DJ ... Born April 26, 1997 in Calgary, Alberta, Canada, but moved to Melbourne, Australia, at age six ... Of Serbian descent ... Parents are Todor and Danijela Vasiljevic ... Both parents played semi-pro handball ... Has a younger sister, Ivana ... Started playing basketball at age 12 ... Shaping his game into the mold of Croatian scoring legend, Drazen Petrovic ... Chose to attend Miami over offers from LSU, Louisville and Stanford, among others ... Graduated in May 2019 after majoring in management and minoring in economics ... Enrolled in Miami's graduate sport administration program.

CAREER	STAT	ISTIC	cs		Total			3-Po	int		Free	Throws	6		Rebo	ounds							Sco	ring
Year	GP	GS	Min	Avg	FG	FGA	Pct	FG	FGA	Pct	FT	FTA	Pct	Off	Def	Tot	Avg	PF	FO	Ast	TO	Blk	StI	Pts Avg
2016-17	33	0	577	17.5	65	182	.357	51	146	.349	16	20	.800	5	39	44	1.3	31	0	15	13	1	11	197 6.0
2017-18	32	20	731	22.8	104	231	.450	67	163	.411	14	16	.875	15	65	80	2.5	49	0	14	16	2	13	289 9.0
2018-19	32	25	1024	32.0	125	312	.401	81	221	.367	45	49	.918	33	111	144	4.5	50	0	37	27	1	22	376 11.8
2019-20	23	23	795	34.6	113	265	.426	58	158	.367	44	49	.898	7	90	97	4.2	31	0	24	23	1	14	328 14.3
TOTAL	120	68	3127	26.1	407	990	.411	257	688	.374	119	134	.888	60	305	365	3.0	161	0	90	79	5	60	1190 9.9





# SAM WAARDENBURG

#21

REDSHIRT JUNIOR | FORWARD | 6-10 | 215

### Auckland, New Zealand | Rangitoto College

Opposition

Florida Atlantic

vs. UConn at Illinois Alabama A&M

vs. Temple

Coppin State at Clemson Duke

at Louisville Pittsburgh at NC State Florida State

at Duke

at North Carolina

Virginia Tech at Pittsburgh

Wake Forest at Virginia Tech at Notre Dame at Georgia Tech

NC State at Florida State Boston College

at UCF Quinnipiac vs. Missouri State vs. Florida

- 10-Point Games: 12 (five in 2019-20)
- 10-Rebound Games: Five (all in 2019-20)
- Has the potential to be Miami's best defender and is both bigger and stronger than he was the past two
- A quality 3-point shooter who can also drive to the rim and finish strong
- One of four players, just three of whom are on scholarship, from New Zealand in a high-major league (ACC, Big 12, BIG EAST, Big Ten, Pac-12 and SEC), along with DePaul's Flynn Cameron (Auckland), Washington's Sam Timmins (Dunedin) and TCU walkon Harrison Young (Auckland)
- Logged his first-career double-digit rebounding game by tallying 11 against Florida Atlantic (11/8) and finished one point shy of a double-double
- In the win over Alabama A&M (12/14), recorded a second straight double-digit scoring game for the first time in his career, as well as set career bests in both free throws made (five) and attempted (nine)
- Notched his first-career double-double in the win over Coppin State (12/23), posting a career-high 15 points and co-career-best 11 rebounds, as well as setting new

lone 3-pointer and all six of his free throws

top marks in made field goals (six) and 3-point attempts (five), plus matching his

top total in made 3-pointers (three) - Tied his career best and set a new ACC high with 15 points at eighth-ranked Florida State (2/8), making all four of his field goals, his

As a Redshirt Sophomore (2018-19): Played in all 32 games, with 11 starts ... Scored 10 points on perfect shooting (3-3 FG, 2-2 3FG, 2-2 FT) at Boston College (2/17) ... Scored 10 points in 36 minutes at Virginia (2/2) ... Recorded nine points in 30 minutes against Virginia Tech (1/30) ... Scored 13 points on 4-for-4 shooting against Florida State (1/27) ... Grabbed career-high nine rebounds and added six points and three assists in 26 minutes against Wake Forest (1/12) ... Recorded eight rebounds at Louisville (1/6) ... Scored career-high 14 points in 37 minutes at Penn (12/4) ... Averaged 7.0 ppg and 4.3 rpg in three games at Wooden Legacy ... Made first-career start and scored 11 points with career-high five rebounds in career-high 28 minutes in season opener against Lehigh (11/9).

As a Redshirt Freshman (2017-18): Played in 21 games off bench, including each of last 15 contests ... Averaged 3.3 points and 2.8 rebounds per game ... Shot 43.8 percent (14-32) from 3-point range ... Averaged 16.7 minutes per game in conference play ... Did not play in first three games of season (back) ... Made solid Miami debut with seven points and two rebounds in 12 minutes of action vs. La Salle (11/22) ... Scored nine points and added six rebounds against North Florida (11/25) ... Saw first action in ACC play in final minute of first half at NC State (1/21) ... Played 13 minutes off bench against Louisville and recorded career-high seven rebounds (1/24) ... Hit three straight 3-pointers in second half and scored career-high 12 points in win over Wake Forest (2/7) ... Nailed pair of 3-pointers and racked up three steals at Boston College (2/10) ... Played season-high 23 minutes and pulled down six rebounds in comeback win over Boston College (2/24).

As a Freshman (2016-17): Enrolled at Miami at the semester break ... Did not compete and redshirted.

5 11 6 6 10 10 3 11 at Virginia Tech vs. Wake Forest vs. Virginia Tech Virginia Tech vs. North Carolina

2018-19				2017-18			
Opposition 2010-13	Р	R	Α	Opposition 2011-10	Ρ	R	Α
_ehigh	11	5	2	Gardner-Webb	-	-	- 1
Stephen F. Austin	2	4	5	Navy	-	-	-
Bethune-Cookman	8	4	1	Florida A&M	-	-	-
s. La Salle	10	4	2	vs. La Salle	7	2	0
s. Fresno State	6	4	0	North Florida	9	6	1
s. Seton Hall	5	5	0	at Minnesota	0	1	0
Rutgers	2	3	0	vs. Princeton	0	4	0
s. Yale	0	0	0	Boston University	0	2	0
at Penn	14	3	0	at George Washington	-	-	-
Houston Baptist	6	3	1	at Hawai'i	-	-	-
Florida Atlantic	4	2	1	vs. New Mexico State	0	0	0
Campbell	2	4	1	vs. Middle Tennessee	-	-	-
VC State	0	0	0	at Pittsburgh	-	-	-
at Louisville	2	8	1	at Georgia Tech	-	-	-
at Florida State	4	0	0	Florida State	-	-	-
Wake Forest	6	9	3	at Clemson	-	-	-
North Carolina	5	3	3	Duke	-	-	-
at Syracuse	0	3	1	at NC State	0	0	0
lorida State	13	2	1	Louisville	0	7	1
/irginia Tech	9	6	3	at Florida State	5	1	0
at Virginia	10	3	0	Pittsburgh	4	4	1
Notre Dame	2	5	0	at Virginia Tech	3	5	0
at North Carolina	8	3	1	Wake Forest	12	3	1
Clemson	6	2	0	at Boston College	6	0	0
at Boston College	10	5	2	Virginia	6	0	0
Georgia Tech	7	2	1	Syracuse	2	4	0
at Wake Forest	4	1	3	at Notre Dame	6	2	0
at Duke	6	3	2	Boston College	4		1
Pittsburgh	0	1	2	at North Carolina	3	2	4
AMERICA TO SE	^	-	0	Affantata Tarak	0	_	4

vs. Loyola Chicago

WAARDENBURG CAREER / SEASON HIGHS **Points** Career: 15\*, at Florida State, 2/8/20 Season: 15\*, at Florida State, 2/8/20 ACC: Rebounds Career: 11\*, vs. Florida State, 1/18/20 Season: 11\*, vs. Florida State, 1/18/20 Career: 5, vs. Stephen F. Austin, 11/13/18 Season: 2\*, at Pittsburgh, 2/2/20

4, at North Carolina, 2/27/18 Steals Career: 3, at Boston College, 2/10/18 Season: 2\*, at Duke, 1/21/20 3, at Boston College, 2/10/18

Blocked Shots Career: 3~, vs. Temple, 12/17/19 Season: 3~, vs. Temple, 12/17/19 ACC: 2\*, vs. Pittsburgh, 1/12/20

15, at Florida State, 2/8/20

11, vs. Florida State, 1/18/20

Field Goals Made Career: 6, vs. Coppin State, 12/21/19 Season: 6, vs. Coppin State, 12/21/19 ACC: 4\*, at Florida State, 2/8/20

Field Goal Attempts Career: 10~, vs. La Salle, 11/22/18 Season: 9\*, vs. Pittsburgh, 1/12/20 9\*, vs. Pittsburgh, 1/12/20 ACC:

Free Throws Made Career: 6, at Florida State, 2/8/20 Season: 6, at Florida State, 2/8/20 ACC: 6, at Florida State, 2/8/20

Free Throw Attempts Career: 9, vs. Alabama A&M, 12/14/19 Season: 9, vs. Alabama A&M, 12/14/19

6, at Florida State, 2/8/20 3-Point Field Goals Made

Career: 3\*, vs. Coppin State, 12/21/19 Season: 3, vs. Coppin State, 12/21/19 3, vs. Wake Forest, 2/7/18

3-Point Field Goal Attempts Career: 5\*, at Clemson, 12/31/19 Season: 5\*, at Clemson, 12/31/19 5, at Clemson, 12/31/19 Minutes

Career: 41, vs. Florida State, 1/18/20 Season: 41, vs. Florida State, 1/18/20 41, vs. Florida State, 1/18/20

\* Recorded more than once with most recent listed

~ Regular season game at neutral site

High School: Won tournament MVP honors when he helped Rangitoto College win the SAS Secondary Schools National Championship. In the final game, he had 18 points, eight rebounds and four blocks ... Internationally, has represented New Zealand in the FIBA 3x3 U18 World Championship in Kazakhstan ... On the U17 team that won silver at the age-groups FIBA Oceania Championships ... Member of the U16 team that won bronze at the Australian State Championships ... Played in adidas Nations Tournament in Los Angeles, averaging 13.4 points and 6.4 rebounds in five outings, finishing 7-of-11 from long range in the event and to be named one of the top 10 players of the camp ... Played in the National Basketball Players Association (NBPA) Top 100 High School Basketball Camp in Charlottesville, Va. ... Named the most outstanding player at both the Nike All Asia Camp in Beijing and the Basketball Without Borders Camp in Australia ... Spent time with the Supercity Rangers and the Breakers Academy, which led him to a role as a development player for the SKYCITY Breakers ... Played games in the United States with Harbour Basketball.

Personal: Joins Hurricanes DJ Vasiljevic and Deng Gak, both of Australia, as the third player from the Australasia region of the South Pacific ... Majoring in geography with a minor in sociology ... Chose Miami over offers from Virginia, SMU and Utah

CAREER	STAT	ISTIC	cs		Total			3-Po	int		Free	Throw	3		Rebo	unds							Sco	ring	
Year	GP	GS	Min	Avg	FG	FGA	Pct	FG	FGA	Pct	FT	FTA	Pct	Off	Def	Tot	Avg	PF	FO	Ast	TO	Blk	Stl	Pts	Avg
2016-17	DNF	)																							
2017-18	21	0	310	14.8	24	58	.414	14	32	.438	7	8	.875	26	33	59	2.8	31	0	17	14	9	10	69	3.3
2018-19	32	11	798	24.9	56	134	.418	19	54	.352	39	52	.750	35	78	113	3.5	71	0	38	37	11	16	170	5.3
2019-20	23	23	677	29.4	52	118	.441	10	39	.256	34	51	.667	40	104	144	6.3	39	0	27	26	23	17	148	6.4
TOTAL	76	34	1785	23.5	132	310	.426	43	125	.344	80	111	.721	101	215	316	4.2	141	0	82	77	43	43	387	5.1





## ANTHONY WALKER

Freshman | Forward | 6-9 | 208

#11

### Baltimore, Md. | Brewster Academy (N.H.)

- 10-Point Games: One (one in 2019-20)
- Possesses tremendous long-term potential
- Expected to make an impact as a freshman, but will improve as he gains valuable experience
- Logged nine points and five rebounds versus fifth-ranked Louisville (11/5) in the first game of his career
- After playing 11 total minutes and logging three "DNPs" in the prior five games, saw 13 minutes of action in the game against Florida State (1/18) and followed that with a then-career-high 24 at Duke (1/21) in the Hurricanes' next outing
- Set career highs in points (14), field goals made (four) and attempted (eight), free throws made (five) and attempted (five), 3-point attempts (four) and minutes (25) at North Carolina (1/25), plus tied his high in made 3-pointers (one)

**High School:** Graduated from Brewster Academy (N.H.) ... Listed as a four-star prospect by ESPN, as well as a three-star recruit by 247Sports and Rivals ... Tabbed as the No. 33 power forward in the country by both 247Sports and Rivals ... McDonald's All-American Game nominee ... Helped Brewster win the National Prep Championships and a region championship, as well as reach the NEPSAC AAA title game, during his lone year with the team ... Led Perry Hall (Md.) to 4A state crowns, the first two in school history, as a junior and sophomore ... Attended Hope Academy (Ga.) as a freshman and did not play basketball ... Member of multiple high schools honor rolls ... Numerous NBA players have attended Brewster, including Will Barton, Donovan Mitchell, Thomas Robinson and TJ Warren.

**Personal:** Full name is Anthony Edward Walker III ... Born Feb. 9, 2001 ... Parents are Anthony Walker, Jr., and Towanda Hayes ... Has a younger brother, Darius ... Majoring in sociology ... Started playing competitive basketball as a 15-year-old sophomore ... Favorite athlete is Giannis Antetokounmpo ... Best sports memory is making a game-winning shot in the state playoffs as a junior ... Chose Miami because he felt was a great fit both basketballwise and academically ... Committed to Miami over Kansas, Maryland, Pittsburgh, Seton Hall and VCU.

2019-20			
Opposition	Р	R	Α
Louisville	9	5	0
Florida Atlantic	4	2	1
at UCF	6	2	1
Quinnipiac	4	3	1
vs. Missouri State	0	1	0
vs. Florida	4	1	0
vs. UConn	2	2	0
at Illinois	0	0	0
Alabama A&M	0	0	0
vs. Temple	-	-	-
Coppin State	3	2	0
at Clemson	-	-	-
Duke	0	0	0
at Louisville	0	0	0
Pittsburgh	-	-	-
at NC State	-	-	-
Florida State	2	3	0
at Duke	4	4	0
at North Carolina	14	3	0
Virginia Tech	7	4	0
at Pittsburgh	0	2	0
NC State	6	7	0
at Florida State	0	5	2
Boston College	-	-	-
Wake Forest	-	-	-
at Virginia Tech	-	-	-
at Notre Dame	-	-	-
at Georgia Tech	-	-	-
Virginia	-	-	-
Syracuse	-	-	-

### WALKER CAREER / SEASON HIGHS

Points
Career: 14, at North Carolina, 1/25/20
Season: 14, at North Carolina, 1/25/20
ACC: 14, at North Carolina, 1/25/20

Rebounds

Career: 7, vs. NC State, 2/5/20 Season: 7, vs. NC State, 2/5/20 ACC: 7, vs. NC State, 2/5/20

Assists

Career: 2, at Florida State, 2/8/20 Season: 2, at Florida State, 2/8/20 ACC: 2, at Florida State, 2/8/20

Steals

Career: 2, at UCF, 11/12/19 Season: 2, at UCF, 11/12/19 ACC: 1\*, at Florida State, 2/8/20

Blocked Shots

Career: 3~, vs. UConn, 11/24/19 Season: 3~, vs. UConn, 11/24/19 ACC: 2, vs. Virginia Tech, 1/28/20

Field Goals Made

Career: 4, at North Carolina, 1/25/20 Season: 4, at North Carolina, 1/25/20 ACC: 4, at North Carolina, 1/25/20

Field Goal Attempts

Career: 8, at North Carolina, 1/25/20 Season: 8, at North Carolina, 1/25/20 ACC: 8, at North Carolina, 1/25/20

Free Throws Made

Career: 5, at North Carolina, 1/25/20 Season: 5, at North Carolina, 1/25/20 ACC: 5, at North Carolina, 1/25/20

Free Throw Attempts

Career: 5, at North Carolina, 1/25/20 Season: 5, at North Carolina, 1/25/20 ACC: 5, at North Carolina, 1/25/20

3-Point Field Goals Made

Career: 1\*, at North Carolina, 1/25/20 Season: 1\*, at North Carolina, 1/25/20 ACC: 1\*, at North Carolina, 1/25/20

3-Point Field Goal Attempts

Career: 4, at North Carolina, 1/25/20 Season: 4, at North Carolina, 1/25/20 ACC: 4, at North Carolina, 1/25/20

Minutes

Career: 25, at North Carolina, 1/25/20 Season: 25, at North Carolina, 1/25/20 ACC: 25, at North Carolina, 1/25/20

~ Regular season game at neutral site

CAREER	<u> </u>					I		3-Po	int		Free	Throws	S		Rebo	ounds							Scor	ring	
Year	GP	GS	Min	Avg	FG	FGA	Pct	FG	FGA	Pct	FT	FTA	Pct	Off	Def	Tot	Avg	PF	FO	Ast	TO	Blk	Stl	Pts	Avg
2019-20	19	0	258	13.6	24	61	.393	3	18	.167	14	19	.737	20	26	46	2.4	23	0	5	13	15	12	65	3.4
TOTAL	19	0	258	13.6	24	61	.393	3	18	.167	14	19	.737	20	26	46	2.4	23	0	5	13	15	12	65	3.4

<sup>\*</sup> Recorded more than once with most recent listed



## ISAIAH WONG

Freshman | Guard | 6-3 | 172



## Piscataway, N.J. | Monsignor Bonner (Pa.)

- 20-Point Games: One (one in 2019-20)
- 10-Point Games: Five (all in 2019-20)
- High-octane scorer who is consistently in attack mode
- Aggressive player at both ends of the court
- After scoring 12 points in the prior eight games combined, logged a careerhigh eight at eighth-ranked Duke (1/21), adding career bests in free throws made (four) and attempted (six), plus steals (two)
- At North Carolina (1/25), finished with career highs in points (19), field goals made (six) and attempted (11), 3-pointers made (two) and attempted (six), made free throws (five) and minutes (35), plus tied his top marks in assists (three) and blocked shots (one)
- His 19 points versus the Tar Heels, which came in his first collegiate start in place of the injured Kameron McGusty, were the most by a Miami freshman since Lonnie Walker IV had the same total on 2/19/18 versus Notre Dame
- Scored in double figures in each of his first five starts after not tallying even nine points in a game through the first 18 outings of his career
- Set career highs in points (23), made field goals (eight) and field goals attempted (12), as well as tied his top mark in made free throws (five), at eighth-ranked Florida State (2/8)
- Against the Seminoles, became the eighth Miami freshman, including the sixth true freshman, to record a 20-point performance-14th total occurrence, including the 12th by a true rookie-in the ACC era (2004-05) and just the third of that group to do so on the road

High School: Graduated from Monsignor Bonner (Pa.) ... Consensus top-90, four-star recruit ... Ranked No. 78 nationally, including No. 12 among point guards, by Rivals ... Tabbed No. 83 in the country and No. 16 among shooting guards by ESPN ... Listed No. 87 overall, including No. 13 among combo guards, by 247Sports, as well as No. 79 nationally in its composite rankings ... McDonald's All-American Game nominee ... Helped Bonner go 22-6 and reach the 4A state finals his senior season, logging 29 points and eight rebounds in the title game ... Averaged 22.0 points and 7.4 rebounds per game, claiming a second straight Philadelphia Catholic League MVP distinction ... Posted 22.3 points and 6.9 boards per game as a junior, winning his first PCL MVP award ... Attended Notre Dame (N.J.) the first two years of his

high school tenure ... Won the Mercer County Tournament title as a freshman ... Notable Bonner alums include former NBA general managers John Nash and Ed Stafanski, La Salle head men's basketball coach Ashley Howard, Villanova head women's basketball coach Harry Perretta, 1973 Heisman Trophy winner John Cappelletti and 12-year NFL veteran Anthony Becht.

Personal: Full name is Isaiah Robert-Johan Wong ... Nickname is Zay ... Born Jan. 28, 2001 ... Parents are Terrence and Lachelle Wong ... Has two older brothers, Brian and Tyler, and a younger brother, Elijah ... Majoring in sport administration ... Favorite athlete is Kobe Bryant ... Best sports memory is making a game-winning shot against Roman Catholic in a league game as a senior ... Chose Miami because he felt it was a great opportunity and he could have a big role ... Committed to Miami over Clemson, Connecticut, Pittsburgh and Villanova.

CAREER	STAT	ISTI	cs		Tota			3-Po	int		Free	Throws	s		Rebo	ounds							Scor	ing	
Year	GP	GS	Min	Avg	FG	FGA	Pct	FG	FGA	Pct	FT	FTA	Pct	Off	Def	Tot	Avg	PF	FO	Ast	TO	Blk	StI	Pts	Avg
2019-20	23	5	403	17.5	44	108	.407	12	27	.444	35	47	.745	16	28	44	1.9	28	0	18	32	6	8	135	5.9
TOTAL	23	5	403	17.5	44	108	.407	12	27	.444	35	47	.745	16	28	44	1.9	28	0	18	32	6	8	135	5.9

Opposition Louisville Florida Atlantic at UCF Quinnipiac vs. Missouri State vs. Florida vs. UConn at Illinois Alabama A&M vs. Temple Coppin State at Clemson at Louisville Pittsburgh at NC State Florida State at Duke at North Carolina Virginia Tech at Pittsburgh NC State at Florida State Boston College 23 Wake Forest at Georgia Tech Virginia Syracuse

	WONG CAREER / SEASON HIGHS
0 A	Points
	Career: 23, at Florida State, 2/8/20
0	Season: 23, at Florida State, 2/8/20
2	ACC: 23, at Florida State, 2/8/20
0 0 2 2 1 3	Rebounds
3	Career: 7, vs. NC State, 2/5/20
0	Season: 7, vs. NC State, 2/5/20
0	ACC: 7, vs. NC State, 2/5/20
0 1 0 2 0	Assists
0	Career: 3*. at North Carolina, 1/25/2
0	Season: 3*, at North Carolina, 1/25/2
0	ACC: 3, at North Carolina, 1/25/20
0	Steals
0	Career: 3, vs. NC State, 2/5/20
3	Season: 3, vs. NC State, 2/5/20
1	ACC: 3 vs. NC State 2/5/20

areer: 3\*, at North Carolina, 1/25/20 eason: 3\*, at North Carolina, 1/25/20 3, at North Carolina, 1/25/20 eals areer: 3, vs. NC State, 2/5/20 eason: 3, vs. NC State, 2/5/20 3, vs. NC State, 2/5/20 Blocked Shots

Career: 1\*, at Pittsburgh, 2/2/20 Season: 1\*, at Pittsburgh, 2/2/20 ACC: 1\*, at Pittsburgh, 2/2/20 Field Goals Made

Career: 8, at Florida State, 2/8/20 Season: 8, at Florida State, 2/8/20 8. at Florida State. 2/8/20

Field Goal Attempts Career: 12, at Florida State, 2/8/20 Season: 12, at Florida State, 2/8/20 ACC: 12, at Florida State, 2/8/20

Free Throws Made Career: 5\*, at Florida State, 2/8/20 Season: 5\*, at Florida State, 2/8/20 ACC: 5\*, at Florida State, 2/8/20

Free Throw Attempts Career: 6\*, vs. NC State, 2/5/20 Season: 6\*, vs. NC State, 2/5/20 ACC: 6\*, vs. NC State, 2/5/20 3-Point Field Goals Made

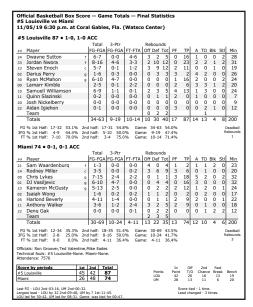
Career: 2\*, at Florida State, 2/8/20 Season: 2\*, at Florida State, 2/8/20 at Florida State, 2/8/20 3-Point Field Goal Attempts

Career: 6, at North Carolina, 1/25/20 Season: 6, at North Carolina, 1/25/20 6, at North Carolina, 1/25/20 Minutes

Career: 39\*, vs. NC State, 2/5/20 Season: 39\*, vs. NC State, 2/5/20 39\*, vs. NC State, 2/5/20

<sup>\*</sup> Recorded more than once with most recent listed

## **BOX SCORES**



Florida Atlantic 60 • 1-1	1. 0-	O C-US												
	., 0-	Total	3-Ptr		Reb	oun	ds							
Player		FG-FGA	FG-FGA	FT-FTA	Off i	Def	Tot	PF	TP	Α	то	Blk	Stil	Min
n Madiaw Niang	ſ	2-7	0-2	3-4	4	8	12	2	7	0	1	3	1	23
3 Javlen Sebree	- 1	1-10	0-6	1-2	1	3	4	0	3	1	0	1	0	24
s Karlis Silins	r	4-8	2-4	2-2	2	3	5	4	12	0	1	0	0	14
11 Michael Forrest	0	1-4	1-3	0-0	2	0	2	1	3	2	3	0	1	23
3 Richardson Maitre	9	1-4	0-0	0-0	0	2	2	0	2	3	1	1	1	18
o Cornelius Taylor		4-9	2-4	0-0	1	1	2	1	10	1	2	0	0	20
2 Everett Winchester		1-4	0-1	1-2	0	0	0	0	3	1	1	0	1	16
4 D.J. Robertson		0-2	0-0	0-0	0	1	1	1	0	2	1	1	0	7
s Carrington McCaskill		2-2	0-0	1-2	0	0	0	0	5	0	0	0	0	7
12 Aleksandar Zecevic		3-5	0-1	0-0	1	3	4	1	6	1	1	1	0	19
13 Kenan Blackshear		1-3	0-0	0-0	1	1	2	1	2	0	2	0	0	13
s Jailyn Ingram		3-7	1-1	0-0	2	4	6	1	7	0	1	0	0	12
is Dardan Kapiti		0-1	0-0	0-0	1	0	1	2	0	0	0	0	0	4
Team Totals		23-66	6-22	8-12	2	1	3				1	7		200
FG % 1st Half: 3-12 25.0% FT % 1st Half: 1-2 50.0%	2nd 2nd	half: 7	-31 38.7 -10 30.0 -10 70.0	N Gan 1% Gan 1% Gan		5-22 3-12 ooun	27 66	.8% .3% .7%	60	11	15		R	eboun 2
3FG % 1st Half: 3-12 25.0% FT % 1st Half: 1-2 50.0% Miami 74 ● 1-1, 0-1 ACC	2nd 2nd	half: 3- half: 7- Total	-31 38.7 -10 30.0 -10 70.0	N Gan 1% Gan 1% Gan	ne: 2 ne: 6 ne: 8	3-66 5-22 3-12	34 27 66	.8%	TP 9		TO 1 1 1		R	Min 29
3FG % 1st Half: 3-12 25.0% FT % 1st Half: 1-2 50.0% Miami 74 ● 1-1, 0-1 ACC	2nd 2nd	Total FG-FGA 4-9 5-6 6-14	3-31 38.7 -10 30.0 -10 70.0 3-Ptr FG-FGA 0-1	% Gan 1% Gan 1% Gan 1% Gan	Reb Off 1	3-66 5-22 3-12 soun Def 6 4 3	34 27 66 ds Tot 11 5	.8% .3% .7% PF 4 2	TP 9 12 15	A 2 2 2 2	TO 1 1 0	Blk 1 0 0	Sti 1 2 2	Min 29 32 28
## Player    15	2nd 2nd	Total FG-FGA 4-9 5-6	3-Ptr FG-FGA 0-1 0-0	FT-FTA 1-2 2-2 0-0	Reb Off I	3-66 5-22 3-12 soun Def 4 3	34 27 66 ds Tot 11 5 3	.8% .3% .7% PF 4 2 3 0	TP 9 12 15 8	A 2 2 2 2	TO 1 1 1	Blk 1	Sti 1	Min 29 32 28 27
## Player  1 Sam Waardenburg  4 Rodney Miller  1 D Vasiljevic  3 Kameron McGusty	2nd 2nd 2nd	Total FG-FGA 4-9 5-6 6-14 3-8 4-12	3-Ptr FG-FGA 0-1 0-0 1-6 2-4 0-4	FT-FTA 1-2 2-2 2-2 0-0 0-0	Reb Off I 0 0	3-66 5-22 3-12 soun Def 6 4 3 3	34 27 66 ds Tot 11 5 3	.8% .3% .7% PF 4 2 3 0	TP 9 12 15 8 8	A 2 2 2 1 1	TO 1 1 0 0	1 0 0 0	Stl 1 2 2 0 1	Min 29 32 28 27 28
## 25.0%   3-12   25.0%   17%   1st Half:   1-2   50.0%   ### 1   1-2   50.0%   ### 1   1-2   50.0%   ### 2   1-3   1-3   1-3   1-3   1-3   ### 2   1-3   1-3   1-3   1-3   1-3   ### 2   1-3   1-3   1-3   1-3   ### 2   1-3   1-3   1-3   1-3   ### 2   1-3   1-3   1-3   ### 2   1-3   1-3   1-3   ### 2   1-3   1-3   ### 2   1-3   1-3   ### 2   1-3   1-3   ### 2   1-3   1-3   ### 2   1-3   1-3   ### 2   1-3	f c g	Total FG-FGA 4-9 5-6 6-14 3-8 4-12 1-3	3-Ptr FG-FGA 0-1 0-0 1-6 2-4 0-0	FT-FTA 1-2 2-2 2-2 0-0 0-0 2-2	Reb Off   5 1 0 0 1	3-66 5-22 3-12 soun Def 6 4 3 3 3	34 27 66 ds Tot 11 5 3 3	.8% .3% .7% PF 4 2 3 0 0	TP 9 12 15 8 8	A 2 2 2 1 1 0	TO 1 1 0 0 0	Blk 1 0 0 0 1	Stl 1 2 2 0 1 0	Min 29 32 28 27 28 13
## 25.0% FT % 1st Half: 3-12 25.0% ## 1-2 50	f c g	Total FG-FGA 4-9 5-6 6-14 3-8 4-12 1-3 6-9	3-Ptr FG-FGA 0-1 0-0 1-6 2-4 0-0 2-3	FT-FTA 1-2 2-2 0-0 0-0 2-2 0-2	Reb Off 1 0 0 1	3-66 5-22 3-12 soun Def 6 4 3 3 0 3	34 27 66 ds Tot 11 5 3 3 1 3	.8% .3% .7% PF 4 2 3 0 0 0	TP 9 12 15 8 8 4 14	A 2 2 2 1 1 0 4	TO 1 1 0 0 0 1 2	Blk 1 0 0 0 1 0	Sti 1 2 2 0 1 0 1	Min 29 32 28 27 28 13 28
### 125.0%   3-12 25.0%   17%   11 the   125.0%   14   125.0%   14   125.0%   14   15   15   15   15   15   15   15	f c g	Total FG-FGA 4-9 5-6 6-14 3-8 4-12 1-3 6-9 1-5	3-Ptr FG-FGA 0-1 0-0 1-6 2-4 0-0 2-3 0-0	FT-FTA 1-2 2-2 2-2 0-0 0-2 2-4	Reb Off 1 0 0 1	3-66 5-22 3-12 00un Def 6 4 3 3 3 0 3	34 27 66 ds Tot 11 5 3 3 3 1 3 2	.8% .3% .7% PF 4 2 3 0 0 0 1	TP 9 12 15 8 8 4 14 4	A 2 2 2 1 1 0 4 1	TO 1 1 0 0 0 1 2	Blk 1 0 0 0 1 0 0 1 1	Sti 1 2 2 0 1 0 1 1 1	Min 29 32 28 27 28 13 28
## 25.0%   25.	f c g	Total FG-FGA 4-9 5-6 6-14 3-8 4-12 1-3 6-9	3-Ptr FG-FGA 0-1 0-0 1-6 2-4 0-0 2-3	FT-FTA 1-2 2-2 0-0 0-0 2-2 0-2	Reb Off 1 0 0 1 0	3-66 5-22 3-12 bound Def 6 4 3 3 0 3 1 0	34 27 66 ds Tot 11 5 3 3 3 1 3 2	.8% .3% .7% PF 4 2 3 0 0 0	TP 9 12 15 8 8 4 14	A 2 2 2 1 1 0 4	1 1 0 0 0 1 2 0	Blk 1 0 0 0 1 0	Sti 1 2 2 0 1 0 1	Min 29 32 28 27 28 13 28
### 125.0%   3-12 25.0%   17%   11 the   125.0%   14   125.0%   14   125.0%   14   15   15   15   15   15   15   15	f c g	Total FG-FGA 4-9 5-6 6-14 3-8 4-12 1-3 6-9 1-5	3-Ptr FG-FGA 0-1 0-0 1-6 2-4 0-0 2-3 0-0 0-0	FT-FTA 1-2 2-2 2-2 0-0 0-2 2-4	Reb Off 1 0 0 1 0 3	3-66 5-22 3-12 00un Def 6 4 3 3 3 0 3	34 27 66 ds Tot 11 5 3 3 3 1 3 2	.8% .3% .7% PF 4 2 3 0 0 0 1	TP 9 12 15 8 8 4 14 4	A 2 2 2 1 1 0 4 1	TO 1 1 0 0 0 1 2	Blk 1 0 0 0 1 0 0 1 1	Stl 1 2 2 0 1 1 0 1 1 0 0	Min 29 32 28 27 28 13 28 12
### 376 % 1 st Half: 3-12 25.0% ### 325.0% #	2nd 2nd f c g g g	Total FG-FGA 4-9 5-6 6-14 3-8 4-12 1-3 6-9 1-5 0-0 30-66 half: 16 half: 4 half: 4	3-Ptr FG-FGA 0-1 0-0 1-6 2-4 0-0 0-0 1-5-18 i-33 48.5-10 40.0 t-4 75.0 t-4 75.0 t-4 75.0 t-4 f-4 75.0 t-4 f-4 f-4 f-4 f-4 f-4 f-4 f-4 f-4 f-4 f	PM Gam 9% Gam 9% Gam 9% Gam 1-2 2-2 2-2 0-0 0-0 2-2 0-2 2-4 0-0 9-14	Reb Off 1 0 0 1 0 3	3-66 5-22 3-12 00un Def 6 4 3 3 3 0 5 28	34 27 66 ds Tot 11 5 3 3 3 1 3 2 0 8 39	.8% .3% .7% PF 4 2 3 0 0 0 1 1 0 0 0	TP 9 12 15 8 8 4 14 4 0 0	A 2 2 2 1 1 0 4 1 0	TO 1 1 0 0 0 1 2 0 0	Blk 1 0 0 0 1 0 0 0 1 0 0	Sti 1 2 2 0 1 0 0 1 1 1 0 0 8	Min 29 32 28 27 28 13 28 12 3
IF 0	f c g g g q 2nd	Total FG-FGA 4-9 5-6 6-14 3-8 4-12 1-3 6-9 1-5 0-0 30-66 half: 16 half: 4 half: 3 bey,Tony Miami-Ni	3-Ptr FG-FGA 0-1 0-0 1-6 2-4 0-0 2-3 0-0 0-0 5-18 i-33 48.5 10 40.0 Hendersoone.	PM Gam 9% Gam 9% Gam 9% Gam 1-2 2-2 2-2 0-0 0-0 2-2 0-2 2-4 0-0 9-14	Reb Off I 0 0 1 1 0 0 3 11 1 ne: 3	3-66 5-22 3-12 00un Def 6 4 3 3 3 0 5 28 0-66 5-18 9-14	34 27 66 ds Tot 111 5 3 3 3 1 3 2 0 8 39	.8% .3% .7% PF 4 2 3 0 0 0 1 1 0 0 .3%	TP 9 12 15 8 8 4 4 14 4 0 74	A 2 2 2 1 1 0 4 1 0	TO 1 1 0 0 0 1 2 0 0 1 6	Blk 1 0 0 0 1 0 0 1 0 3	Sti 1 2 2 0 1 1 0 0 8 E R	Min 29 32 28 27 28 13 28 12 3
## 12 # 12 # 12 # 12 # 12 # 12 # 12 # 1	2nd 2nd f c g g g q	Total FG-FGA 4-9 5-6 6-14 3-8 4-12 1-3 6-9 1-5 0-0 30-66 half: 16 half: 3 half	3-Ptr FG-FGA 0-1 0-0 1-6 2-4 0-0 2-3 0-0 5-18 1-33 48.5 10 40.6 1-4 75.0	PM Gam 9% Gam 9% Gam 9% Gam 1-2 2-2 2-2 0-0 0-0 2-2 0-2 2-4 0-0 9-14	Reb Off 1 0 0 1 0 1 1 0 3 11	3-66 5-22 3-12 00un Def 6 4 3 3 3 0 5 28	34 27 66 ds Tot 111 5 3 3 3 1 3 2 0 8 39	.8% .3% .7% PF 4 2 3 0 0 0 1 1 0 0 .3%	TP 9 12 15 8 8 4 4 14 4 0 74	A 2 2 2 2 1 1 0 4 1 0	TO 1 1 0 0 0 1 2 0 0 1 6	Blk 1 0 0 0 1 0 0 1 0 3	Sti 1 2 2 0 1 1 0 8 R	Min 29 32 28 27 28 13 28 12 3

Official Basketball Box Miami vs UCF 11/12/19 9:00 p.m. at														
Miami 79 • 2-1, 0-1 AC	c													
•		Total	3-Ptr		Ret	oun	ds							
## Plaver		FG-FGA	FG-FGA	FT-FTA	Off	Def	Tot	PF	TP	Α	то	Blk	StI	Min
21 Sam Waardenburg	f	1-4	0-1	0-1	1	1	2	3	2	1	1	0	0	18
14 Rodney Miller	c	4-5	0-0	0-0	3	3	6	4	8	0	0	0	0	21
00 Chris Lykes	g	2-6	1-2	6-7	0	1	1	4	11	3	5	0	1	30
01 DJ Vasilievic	9	6-12	2-7	2-2	1	3	4	2	16	4	1	0	2	34
23 Kameron McGusty	9	6-17	1-7	4-5	1	9	10	0	17	3	0	0	1	35
02 Isaiah Wong		0-0	0-0	0-0	1	0	1	0	0	0	0	0	0	7
os Harlond Beverly		6-11	1-2	2-4	0	1	1	0	15	4	2	0	0	25
11 Anthony Walker		3-6	0-1	0-0	1	1	2	1	6	1	0	2	2	18
22 Deng Gak		1-1	0-0	2-3	1	1	2	2	4	0	0	0	1	12
Team					3	1	4							
Totals		29-62	5-20	16-22	12	21	33	16	79	16	9	2	7	200
FG % 1st Half: 12-32 37.59 3FG % 1st Half: 2-13 15.49 FT % 1st Half: 4-6 66.79 UCF 70 • 1-1, 0-0 AAC	6 2nd		1-30 56.7 1-7 42.9 1-16 75.0	9% Gan	ne: 2 ne: : ne: 1	5-20	72	.8% .0% .7%						Deadball ebounds 3,1
				1					1				1	
## Player			FG-FGA						TP		TO			Min
35 Collin Smith	f	4-6	0-0	0-2	1	2	3	5	8	1	2	0	0	22
02 Matt Milon	9	2-10	1-7	1-2	3	2	5	0	6	0	1	0	3	23
04 Ceasar DeJesus	9	4-12 4-6	0-3	1-3	2	4	3 6	4	11	4	4	0	0	31
12 Dazon Ingram 20 Frank Bertz	g	5-7	3-5	0-0	3	2	5	0	13	4	0	0	0	30
20 Frank Bertz 03 Dre Fuller Jr.	9	0-0	0-0	0-0	0	1	1	0	13	1	0	0	0	4
os Avery Diggs		3-5	0-0	0-0	1	4	5	2	6	1	3	0	0	23
13 Brandon Mahan		1-4	0-0	0-0	1	0	1	0	2	0	1	1	0	8
14 Ibrahim Famo Doumh	i a	1-3	0-2	0-0	3	4	7	2	2	1	2	1	0	9
22 Darin Green Ir.	иа	5-9	3-7	0-1	1	2	3	2	13	0	0	0	1	20
Team		3-9	3-7	0-1	1	0	1	- 2	13	U	U	U	1	20
Totals		29-62	7-24	5-12	16	24	40	18	70	14	17	3	4	200
FG % 1st Half: 11-26 42.3° 3FG % 1st Half: 4-10 40.0° FT % 1st Half: 3-5 60.0° Officials: William Covington.Ch	6 2nd		-14 21.4 !-7 28.6	1% Gan	ne: 2 ne: ne:	7-24	29	.8% .2% .7%						Deadball ebounds 2
Technical fouls: Miami-Chris Ly Attendance: 7514	kes. U	CF-None.												
Score by periods	1st		otal			Point		In Paint	T/		2nd hann		nst	Rench
Miami	30		79			UM		38	2	1	8	1	.3	25
UCF	29	41	70			UCF		42	1		17		В	23
Last FG - UM 2nd-03:15, UCF 2nd- Largest lead - UM by 15 2nd-06:00 UM led for 34:33. UCF led for 04:3	, UCF b								core ti ead ch					

Oι	innipiac 52 • 0-2, 0	-0 MA	AC												
•			Total	3-Ptr		Rel	ooun	ds							
	Plaver		FG-FGA	FG-FGA	FT-FTA	Off	Def	Tot	PF	TP	l a	то	Blk	StI	Min
13	Aaron Falzon	f	1-6	1-6	0-0	0	0	0	2	3	1	3	0	1	25
25	Jacob Rigoni	f	5-12	3-8	0-0	0	3	3	1	13	1	1	0	Ô	27
45	Kevin Marfo	f	2-6	0-0	5-8	3	10	13	1	9	1	1	3	1	30
05	Tyrese Williams	9	2-7	0-4	0-0	1	4	5	3	4	2	2	1	1	26
22	Rich Kelly	9	2-12	1-8	2-2	1	3	4	1	7	õ	3	ô	ô	32
02	Matt Balanc	9	0-6	0-4	0-0	Ô	4	4	1	ó	2	1	0	0	24
03	Savion Lewis		8-13	0-0	0-0	0	3	3	2	16	1	1	0	0	26
04	Seth Pinkney		0-1	0-0	0-0	2	4	6	1	0	1	Ô	0	0	10
	Team				-	1	2	3	_	- 1				-	
	Totals		20-63	5-30	7-10	8	33	41	12	52	9	12	4	3	200
	T % 1st Half: 4-6 66.7 ami 80 • 3-1, 0-1 A		I half: 3	1-4 75.0	3% Gan		7-10		1.0%						2
	Player				FT-FTA		Def		PF	TP		то	Blk	Stil	Min
21	Sam Waardenburg	f	2-6	0-0	0-0	5	0	5	0	4	1	1	1	1	21
14	Rodney Miller		2-5	0-0	0-0	3	4	7	3	4	Ô	1	1	Ô	21
00	Chris Lykes		5-12	2-6	0-0	0	4	4	2	12	1	Ô	1	1	28
	DJ Vasilievic	9	4-11	3-9	2-2	0	10	10	1	13	1	1	0	Ô	28
01			7-11	4-6	4-4	0	3	3	Ô	22		5	0	1	33
01	Kameron McGusty	a									3				
	Kameron McGusty Isaiah Wong	9	2-8	1-1	2-2	1	0	1	0	7	2	0	0	0	15
23		9													
23	Isaiah Wong	9	2-8	1-1	2-2	1	0	1	0	7	2	0	0	0	15
23 02 05	Isaiah Wong Harlond Beverly	9	2-8 4-13	1-1 2-4	2-2 0-1	1	0	1 3	0	7 10	2	0	0	0	15 21
23 02 05 11	Isaiah Wong Harlond Beverly Anthony Walker	9	2-8 4-13 2-3	1-1 2-4 0-0	2-2 0-1 0-0	1 0	0 3 2	3	0 3	7 10 4	2 3	0 2 0	0	0 2 0	15 21 15
23 02 05 11	Isaiah Wong Harlond Beverly Anthony Walker Filippos Gkogkos	9	2-8 4-13 2-3 0-0	1-1 2-4 0-0 0-0	2-2 0-1 0-0 0-0	1 0 1 0	0 3 2 0 0 4	1 3 0 0 4	0 3 1 0	7 10 4 0	2 3 1 0	0 2 0 0	0 0 0	0 2 0 0	15 21 15 1
23 02 05 11 13	Isaiah Wong Harlond Beverly Anthony Walker Filippos Gkogkos Willie Herenton Deng Gak Team	9	2-8 4-13 2-3 0-0 0-0 2-3	1-1 2-4 0-0 0-0 0-0 0-0	2-2 0-1 0-0 0-0 0-0 0-0	1 0 1 0 0 0	0 3 2 0 0 4 5	1 3 3 0 0 4 5	0 3 1 0 1	7 10 4 0 0 4	2 3 1 0 0	0 2 0 0 1 0	0 0 0 0 0	0 2 0 0 1	15 21 15 1 2 1 2
23 02 05 11 13 15 22 FO 3FO F	Isaiah Wong Harlond Beverly Anthony Walker Filippos Gkogkos Willie Herenton Deng Gak Team Totals % 1st Half: 12-37 32-4 % 1st Half: 1-11 9.1 % 1st Half: 4-4 100 cials: Kellen Miliner, Kipp K	% 2nr % 2nr 1.0 2nr	2-8 4-13 2-3 0-0 0-0 2-3 30-72 half: 18 half: 11 half: 4	1-1 2-4 0-0 0-0 0-0 0-0 12-26 3-35 51.4 -15 73.3 1-5 80.0	2-2 0-1 0-0 0-0 0-0 0-0 0-0	1 0 1 0 0 0 0	0 3 2 0 0 4	1 3 0 0 4 5 45	0 3 1 0 1 1 1	7 10 4 0	2 3 1 0 0	0 2 0 0 1	0 0 0 0	0 2 0 0 1 0	15 21 15 1 2 15
23 02 05 11 13 15 22 FC 3FG Fec Atte	Isaiah Wong Harlond Beverly Anthony Walker Filippos Gkogkos Willie Herenton Deng Gak Team Totals 5 % 1st Half: 12-37 32.4 5 % 1st Half: 111 9.1 7 % 1st Half: 4-4 100	% 2nr % 2nr 1.0 2nr	2-8 4-13 2-3 0-0 0-0 2-3 30-72 8 half: 18 half: 4 Brian Do mi-None.	1-1 2-4 0-0 0-0 0-0 0-0 12-26 3-35 51.4 -15 73.3 1-5 80.0	2-2 0-1 0-0 0-0 0-0 0-0 0-0	1 0 1 0 0 0 0	0 3 2 0 0 4 5 35	1 3 0 0 4 5 45	0 3 1 0 1 1 1 12 .7%	7 10 4 0 0 4	2 3 1 0 0 0	0 2 0 0 1 0	0 0 0 0 0	0 2 0 0 1 0	15 21 15 1 2 15 200 200 200 200
23 02 05 11 13 15 22 FO 3FO Fector	Isaiah Wong Harlond Beverly Anthony Walker Filippos Gkogkos Willie Herenton Deng Gak Team Totals 76 % 1st Half: 12-37 32.4 76 % 1st Half: 1-11 9.1 76 % 1st Half: 4-4 100 ciais: Kellen Miliner, Kipp K bridger Gods: Quinniplac-TE- ndance: 4882	% 2nr % 2nr 1.0 2nr issinger AM. Mia	2-8 4-13 2-3 0-0 0-0 2-3 30-72 half: 18 half: 18 half: 4 Brian Do mi-None.	1-1 2-4 0-0 0-0 0-0 0-0 12-26 1-35 51.4 -15 73.3 1-5 80.0 rsey	2-2 0-1 0-0 0-0 0-0 0-0 0-0	1 0 1 0 0 0 0 10	0 3 2 0 0 4 5 35	1 3 3 0 0 4 5 45 45 45 88	0 3 1 0 1 1 1 12 .7% i.2%	7 10 4 0 0 4 80	2 3 1 0 0 0	0 2 0 0 1 0 1 9	0 0 0 0 0 0 2	0 2 0 0 1 0 6 R	15 21 15 1 2 15 200 200 200 200

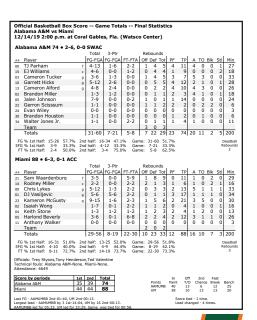
	/21/19 11:30 a.m. at ssouri State 70 • 2-3.			ı, s.t. (	ID Are	nd)									
			Total	3-Ptr			oun								
00	Player				FT-FTA					TP		TO		Stl	Mi
15	Lamont West	f	4-9	1-5	4-4	3	4	7	1	13	1	1	0	0	2
23	Kabir Mohammed	f	2-3	0-0	0-1 2-2	7	0	.3	2	4	3	1	0	1	1
30	Tulio Da Silva	f	5-15 2-4	0-2	0-0	2	10	17	3	12	4	5	0	0	3
00	Tyrik Dixon Keandre Cook	9	4-13	2-6	2-3	1	6	7	3	12	1	3	0	1	3
01	la'Monta Black	9	0-0	0-0	0-0	0	0	0	0	12	0	0	0	0	3
11	Isiaih Moslev		1-1	0-0	0-0	0	0	0	0	2	0	0	0	0	
74	Ford Cooper.Jr.		1-1	1-1	0-0	0	0	0	2	3	0	2	0	0	
33	losh Hall		1-4	0-1	0-0	1	0	1	2	2	1	0	0	0	1.
44	Gaige Prim		8-15	0-0	2-3	1	2	3	3	18	2	2	2	0	2
	Team		0 13	0.0	2.5	5	1	3	,	-0	-	-	-	- 0	-
	Totals		28-65	4-15	10-13			45	16	70	13	16	2	2	20
	ami 74 • 4-1, 0-1 ACC	:	Total	3-Ptr			oun								
	Player		FG-FGA	FG-FGA	FT-FTA	Off	Def	Tot		TP		то			
## 21	Player Sam Waardenburg	f	FG-FGA 0-1	FG-FGA 0-0	0-0	Off 1	Def	Tot 5	4	0	1	2	2	2	2
21 14	Player Sam Waardenburq Rodney Miller	f c	FG-FGA 0-1 4-8	FG-FGA 0-0 0-0	0-0 0-0	Off 1 3	Def 4 5	Tot 5	4	0	1 0	2	2	2	2
21 14 00	Player Sam Waardenburg Rodney Miller Chris Lykes	f c g	FG-FGA 0-1 4-8 3-14	FG-FGA 0-0 0-0 2-6	0-0 0-0 3-4	Off 1 3 0	Def '	Tot 5 8	4 3 3	0 8 11	0	2 1 0	2 1 0	2 1 1	3
21 14 00	Player Sam Waardenburg Rodney Miller Chris Lykes DJ Vasiljevic	f c 9	0-1 4-8 3-14 9-13	0-0 0-0 0-0 2-6 4-7	0-0 0-0 3-4 3-3	Off 1 3 0 0	Def 4 5 1 2	5 8 1 2	4 3 3 3	0 8 11 25	1 0 1	2 1 0	2 1 0 0	1 1 1	3 3
21 14 00 01 23	Player Sam Waardenburg Rodney Miller Chris Lykes DJ Vasiljevic Kameron McGusty	f c g	0-1 4-8 3-14 9-13 6-14	FG-FGA 0-0 0-0 2-6 4-7 2-7	0-0 0-0 3-4 3-3 5-6	Off 1 3 0 0	Def 4 5 1 2	5 8 1 2 5	4 3 3 3	0 8 11 25 19	1 0 1 1	2 1 0 1	2 1 0 0	1 1 1	3 3 3
21 14 00 01 23	Player Sam Waardenburg Rodney Miller Chris Lykes DJ Vasiljevic Kameron McGusty Isaiah Wong	f c 9	FG-FGA 0-1 4-8 3-14 9-13 6-14 2-3	FG-FGA 0-0 0-0 2-6 4-7 2-7 1-1	0-0 0-0 3-4 3-3 5-6 0-0	Off 1 3 0 0 0	Def 5 1 2 5 0	5 8 1 2 5	4 3 3 3 1	0 8 11 25 19 5	1 0 1 1 1 2	2 1 0 1 1	2 1 0 0 0	1 1 1 1 0	2 3 3 3 1
21 14 00 01 23	Player Sam Waardenburg Rodney Miller Chris Lykes DJ Vasiljevic Kameron McGusty Isaiah Wong Harlond Beverly	f c 9	0-1 4-8 3-14 9-13 6-14	FG-FGA 0-0 0-0 2-6 4-7 2-7	0-0 0-0 3-4 3-3 5-6	Off 1 3 0 0	Def 4 5 1 2	5 8 1 2 5	4 3 3 3	0 8 11 25 19	1 0 1 1	2 1 0 1	2 1 0 0	1 1 1	2 3 3 3 3 1 1
21 14 00 01 23 02 05	Player Sam Waardenburg Rodney Miller Chris Lykes DJ Vasiljevic Kameron McGusty Isaiah Wong	f c 9	FG-FGA 0-1 4-8 3-14 9-13 6-14 2-3 1-4	FG-FGA 0-0 0-0 2-6 4-7 2-7 1-1 0-1	0-0 0-0 3-4 3-3 5-6 0-0 4-4	Off 1 3 0 0 0 0	Def 5 1 2 5 0 1	Tot 5 8 1 2 5 0	4 3 3 3 1 1	0 8 11 25 19 5 6	1 0 1 1 1 2	2 1 0 1 1 1 2	2 1 0 0 0 0	1 1 1 1 0 0	2 3 3 3 1 1
21 114 000 01 23 02 05	Player Sam Waardenburg Rodney Miller Chris Lykes DJ Vasiljevic Kameron McGusty Isaiah Wong Harlond Beverly Anthony Walker	f c 9	FG-FGA 0-1 4-8 3-14 9-13 6-14 2-3 1-4 0-0	FG-FGA 0-0 0-0 2-6 4-7 2-7 1-1 0-1 0-0	0-0 0-0 3-4 3-3 5-6 0-0 4-4 0-0	Off 1 3 0 0 0 0 0	Def 4 5 1 2 5 0 1 0	Tot 5 8 1 2 5 0 1	4 3 3 3 1 1 1	0 8 11 25 19 5 6	1 0 1 1 1 2 1 0	2 1 0 1 1 1 2	2 1 0 0 0 0 0	1 1 1 0 0	2 3 3 3 1 1
21 114 000 01 23 02 05	Player Sam Waardenburg Rodney Miller Chris Lykes DJ Vasiljevic Kameron McGusty Isaiah Wong Harlond Beverly Anthony Walker Deng Gak	f c 9	FG-FGA 0-1 4-8 3-14 9-13 6-14 2-3 1-4 0-0	FG-FGA 0-0 0-0 2-6 4-7 2-7 1-1 0-1 0-0 0-0	0-0 0-0 3-4 3-3 5-6 0-0 4-4 0-0	Off 1 3 0 0 0 0 0 0	Def 4 5 1 2 5 0 1 0 0 0 0	Tot 5 8 1 2 5 0 1 1	4 3 3 3 1 1 1	0 8 11 25 19 5 6	1 0 1 1 1 2 1 0	2 1 0 1 1 1 2	2 1 0 0 0 0 0	1 1 1 0 0	2 3 3 3 1 1
21 14 00 01 23 02 05 11 22 FG 3FG	Player Sam Waardenburg Rodney Miller Chris Lykes DJ Wasiljevic Kameron McGusty Isaiah Wong Harlond Beverly Anthony Walker Deng Gak Team Totals % 1st Half: 12-25 48.0% % 1st Half: 5-10 50.0% 1st Half: 9-9 100.0	f c g g g q Q	FG-FGA 0-1 4-8 3-14 9-13 6-14 2-3 1-4 0-0 0-0 25-57 half: 13 half: 4- half: 6	FG-FGA 0-0 0-0 2-6 4-7 2-7 1-1 0-0 0-0 9-22 -32 40.6 12 33.3 -8 75.0	0-0 0-0 3-4 3-3 5-6 0-0 4-4 0-0 0-0	Off 1 3 0 0 0 0 0 0 1 0 2 7	Def 4 5 1 2 5 0 1 0 0 0 0	5 8 1 2 5 0 1 1 0 2 25 43 40	4 3 3 3 1 1 1 1 1 1 1 1 1 1 9%	0 8 11 25 19 5 6 0	1 0 1 1 1 2 1 0 0	2 1 0 1 1 1 2 1 0	2 1 0 0 0 0 0 0	1 1 1 0 0 0 0	2 3 3 3 1 1 1
21 14 00 01 23 02 05 11 22 FG 3FG Tech	Player Sam Waardenburg Rodney Miller Chris Lykes Dy Wasiljevel Laslah Wong Harlond Beverly Anthony Walker Deng Gak Team Totals 12.25 48.5%, 19.91 10.01 10.11 12.25 48.5%, 19.91 10.01 10.	f c g g g q 2nc	FG-FGA 0-1 4-8 3-14 9-13 6-14 2-3 1-4 0-0 0-0 25-57 half: 13 half: 4 half: 6 Antinio P. Miami-Anti	FG-FGA 0-0 0-0 2-6 4-7 1-1 0-1 0-0 0-0 9-22 -32 40.6 12 33.3 -8 75.0 etty thony Wa	0-0 0-0 3-4 3-3 5-6 0-0 4-4 0-0 0-0 15-17 5% Gan	Off 1 3 0 0 0 0 0 0 1 0 2 7	Def 4 5 1 2 5 0 1 0 0 0 18 15-57 9-22	5 8 1 2 5 0 1 1 0 2 25 43 40	4 3 3 3 1 1 1 1 1 1 1 1 1 1 1 2 9%	0 8 11 25 19 5 6 0 0	1 0 1 1 1 1 2 1 0 0	2 1 0 1 1 1 1 2 1 0	2 1 0 0 0 0 0 0 1 0	2 1 1 1 0 0 0 0	2 3 3 3 1 1 1 20 Deadli
21 14 00 01 23 02 05 11 22 FG 3FG FI Office Chair	Player Sam Waardenburg Rodney Miller Chris Lykes DJ Vasiljevic Kameron McGusty Kameron McGusty Kameron McGusty Harfond Beverity Maler Agony Walker Agony Walker Sey Walker Sey Maler Sey Let Half 12-25 48,0% % ist Half 12-25 48,0%	f c g g g q 2nc 2nc 2nc 2nc 2nc 1st	FG-FGA 0-1 4-8 3-14 9-13 6-14 2-3 1-4 0-0 0-0 25-57 half: 13 half: 4-1 half: 6 Antinio P Miami-Anti	FG-FGA 0-0 0-0 2-6 4-7 2-7 1-1 0-1 0-0 0-0 9-22 -32 40.6 12 33.3 -8 75.0 etty	0-0 0-0 3-4 3-3 5-6 0-0 4-4 0-0 0-0 15-17 5% Gan	Off 1 3 0 0 0 0 0 0 1 0 2 7	Def 4 5 1 2 5 0 1 1 0 0 0 18 18:5-57 9-22 5-17	Tot 5 8 1 2 5 0 1 1 0 2 25 43 40 88	4 3 3 3 1 1 1 1 1 1 1 1 1 1 1 1 1 1 1 1	0 8 11 25 19 5 6 0 0	1 0 1 1 1 1 2 1 0 0	2 1 0 1 1 1 1 2 1 0	2 1 0 0 0 0 0 0 1 0	2 1 1 1 1 0 0 0 0 6	2 3 3 3 3 1 1 1 20 Deadli sebou 0
21 14 00 01 23 02 05 11 22 FG 3FG FC Chair	Player Sam Waardenburg Rodney Miller Chris Lykes DU Vastijevic Namerom McGsty Kamerom McGsty Harlond Beverty Anthony Walker Deng Gak Team Totatls Was 12-35 48.0% % 1st Halt: 12-35 48.0% % 1st Halt: 12-35 48.0% Miller Samerom Miller Miller Samerom Miller Miller Samerom Miller	f c g g g q 2nc	FG-FGA 0-1 4-8 3-14 9-13 6-14 2-3 1-4 0-0 0-0 25-57 half: 13 half: 4-1 half: 6 Antinio P. Miami-Anti	FG-FGA 0-0 0-0 2-6 4-7 2-7 1-1 0-0 0-0 9-22 -32 40.6 112 33.5 -8 75.6 etty	0-0 0-0 3-4 3-3 5-6 0-0 4-4 0-0 0-0 15-17 5% Gan	Off 1 3 0 0 0 0 0 0 1 0 2 7	Def 4 5 1 2 5 0 1 1 0 0 0 18 15-57 9-22 5-17	Tot 5 8 1 2 5 0 1 1 0 2 25 43 40 88	4 3 3 3 1 1 1 1 1 1 1 1 1 1 1 1 1 1 1 1	0 8 11 25 19 5 6 0 0	1 0 1 1 1 1 2 1 0 0	2 1 0 1 1 1 1 2 1 0 9	2 1 0 0 0 0 0 1 0 0	2 1 1 1 1 0 0 0 0 0 6 I R	20 3 3 3 3 1 1 1 20 0 0 Bence 25
21 14 00 01 23 02 05 11 22 FG 3FG 6cch Wtte	Player Sam Waardenburg Rodney Miller Chris Lykes DU Vastijevic Namerom McGsty Kamerom McGsty Harlond Beverty Anthony Walker Deng Gak Team Totatls Was 12-35 48.0% % 1st Halt: 12-35 48.0% % 1st Halt: 12-35 48.0% Miller Samerom Miller Miller Samerom Miller Miller Samerom Miller	f c g g g q 2nc 2nc 2nc 2nc 2nc 1st	FG-FGA 0-1 4-8 3-14 9-13 6-14 2-3 1-4 0-0 0-0 25-57 half: 13 half: 4-1 half: 6 Antinio P. Miami-Anti	FG-FGA 0-0 0-0 2-6 4-7 2-7 1-1 0-1 0-0 0-0 9-22 -32 40.6 12 33.3 -8 75.0 etty	0-0 0-0 3-4 3-3 5-6 0-0 4-4 0-0 0-0 15-17 5% Gan	Off 1 3 0 0 0 0 0 0 1 0 2 7	Def 4 5 1 2 2 5 0 1 0 0 0 18 15-57 9-22 5-17	Tot 5 8 1 2 5 0 1 1 0 2 25 43 40 88	4 3 3 3 1 1 1 1 1 1 1 1 1 1 1 1 1 1 1 1	0 8 11 25 19 5 6 0 0	1 0 1 1 1 1 2 1 0 0	2 1 0 1 1 1 1 2 1 0 9	2 1 0 0 0 0 0 1 0 0	2 1 1 1 1 0 0 0 0 0 6 F	2 3 3 3 3 1 1 1 20 0 ebot 0

Official Basketball Box So Miami vs Florida 11/22/19 12:00 p.m. at						Stat	isti	cs						
Miami 58 • 4-2, 0-1 ACC														
		Total	3-Ptr			oun								
## Player				FT-FTA					TP		TO			Min
21 Sam Waardenburg	f	2-4	1-2 0-0	0-0	0	5	5	2	5	1	1	1	0	22
14 Rodney Miller	c		2-4		0	1	0	2	16	1 2	6	2	2	30
00 Chris Lykes	9	7-12		0-0	0			0		1	1			34
01 DJ Vasiljevic	9	3-9 3-12	2-5	2-2	0	1	1 5	3	10	3	1	0	0	30
23 Kameron McGusty	9	2-4	0-2	1-1	0	3	3	0	5	1	1	0	0	11
02 Isaiah Wong 05 Harlond Beverly		0-3	0-2	2-2	1	1	2	2	2	1	2	0	0	13
		2-5	0-2	0-0	0	1	1	2	4	0	0	1	1	19
11 Anthony Walker 15 Willie Herenton		0-0	0-0	0-0	0	0	0	0	0	0	0	0	0	2
22 Deng Gak		2-2	0-0	0-0	2	1	3	1	4	0	1	0	1	11
22 Deng Gak Team		2-2	0-0	0-2	1	3	4	1	4	U	1	U	1	11
Totals		23-55	7-19	5-11	7	21	28	13	EO	10	14	4	6	200
FG % 1st Half: 14-28 50.0% 3FG % 1st Half: 5-10 50.0% FT % 1st Half: 0-2 0.0% Florida 78 • 4-2, 0-0 SEC	2nc 2nc	I half: 2 I half: 5	-27 33.3 -9 22.3 -9 55.6	% Gan	ne: 2 ne: ne:	7-19 5-11	36 45	.8%						Deadball ebounds 3
		Total	3-Ptr			oun								
## Player				FT-FTA				PF	TP		TO		Stl	Min
11 Johnson, Keyontae	f	5-8	1-2	1-1	1	6	7	4	12	2	2	0	1	29
24 Blackshear,Kerry	f	6-12	3-4	5-6	3	8	11	1	20	5	2	1	1	35
02 Nembhard,Andrew	9	3-8	2-5	0-1	0	3	3	2	8	9	4	0	4	32
10 Locke, Noah	9	2-4	2-4	0-0	0	2	2	0	6	0	0	0	0	29
23 Lewis,Scottie	q	5-10	1-2	2-2	4	4	8	1	13	0	0	3	2	36
oo Glover,Ques		5-6	1-2	0-0	0	1	1	2	11	2	3	0	0	17
os Payne,Omar		3-6	0-0	0-1	1	4	5	2	6	0	0	1	0	14
21 Bassett,Dontay		0-0 1-2	0-0	0-0	0	0	0	0	0	0	0	0	0	3
33 Jitoboh, Jason		1-2	0-0	0-2				U	- 4	U	1	U	U	5
Team Totals		20.50	10-19	0.43	9	0	0		70	40		5	8	200
FG % 1st Half: 15-27 55.6% 3FG % 1st Half: 7-12 58.3% FT % 1st Half: 1-1 100.0 Officials: John Higgins, Ron Grov Technical fouls: Miami-None. Flori Attendance: 3245	2nd 2nd er, 3	I half: 15 I half: 3 I half: 7- Iohn Gaffr	-29 51.7 -7 42.9 12 58.3	% Gan	ne: 3 ne: 1 ne: 1	0-19	52	.6% .6% .5%	/8	18	12	5		200 Deadball ebounds
unaneston Classic Semifinal 1														
			otal					In	0		2nd	Fa		
	33		8			Point	s	Paint 26	T/		hanc 10	Bro		Bench 15
Florida	38	40 7	78			UF		26 30	1 2		10	í		15 19
Last FG - UM 2nd-00:34, UF 2nd-00:4 Largest lead - UM by 6 1st-14:28, UF UM led for 03:28. UF led for 34:27. G	by 2								core t					

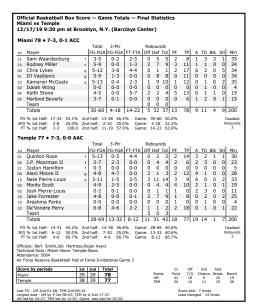
Mi	ami 55 • 4-3, 0-1 ACC														
			Total	3-Ptr		Ret	oun	ds							
	Player	- 1	FG-FGA	FG-FGA	FT-FTA	Off	Def	Tot	PF	TP	A	то	Blk	Sti	Min
21	Sam Waardenburg	f	3-6	0-0	0-0	2	3	5	1	6	0	2	0	1	23
14	Rodney Miller	c	5-8	0-0	0-0	0	1	1	2	10	0	1	0	0	17
00	Chris Lykes	9	3-6	0-2	1-1	0	1	1	3	7	1	1	0	0	22
	DJ Vasiljevic	9	5-9	1-2	0-0	0	3	3	1	11	1	0	0	0	32
		9	2-8	1-2	0-0	0	3	3	0	5	4	0	0	2	28
02	Isaiah Wong	- 1	3-5	1-2	0-0	0	1	1	1	7	3	1	1	0	20
05	Harlond Beverly	- 1	3-6	1-1	0-0	0	3	3	4	7	3	3	0	0	17
11	Anthony Walker	П	1-4	0-1	0-1	1	1	2	0	2	0	3	3	1	20
	Willie Herenton		0-0	0-0	0-0	0	0	0	0	0	0	0	0	0	1
22	Deng Gak	- 1	0-2	0-0	0-0	1	2	3	2	0	1	0	0	0	20
	Team	4				3	1	4				1		_	
	Totals	- 1	25-54	4-10	1-2	7	19	26	14	55	13	12	4	4	200
UC	onn 80 • 4-2, 0-0 AAC		Total	3-Ptr		Ret	1-2	ds	.0%						0,1
	Player		FG-FGA	FG-FGA	FT-FTA	Off	oun Def	Tot	PF	TP		то		Sti	Min
##	Player Tyler Polley	f	FG-FGA 2-4	FG-FGA 0-2	0-0	Off 0	ooun Def	Tot 1	PF 2	4	1	1	0	0	Min 15
## 12 23	Player Tyler Polley Akok Akok	f	2-4 2-6	FG-FGA 0-2 1-2	0-0	Off 0 1	Def 1 6	Tot 1 7	PF 2 0	4 5	1	1	0	0	Min 15 25
## 12 23 25	Player Tyler Polley Akok Akok Josh Carlton	f f c	2-4 2-6 7-8	FG-FGA 0-2 1-2 0-0	0-0 0-0 2-4	Off 0 1 3	Def 1 6 2	Tot 1 7 5	PF 2 0 1	4 5 16	0 3	1 0	6	0 0 2	Min 15 25 29
## 12 23 25 01	Player Tyler Polley Akok Akok Josh Carlton Christian Vital	f f c	2-4 2-6 7-8 5-10	0-2 1-2 0-0 2-4	0-0 0-0 2-4 2-2	0 1 3 0	Def 1 6 2	Tot 1 7 5	PF 2 0 1 1 1	4 5 16 14	1 0 3 0	1 1 0 0	0 6 0	0 0 2	Min 15 25 29 24
## 12 23 25 01 03	Player Tyler Polley Akok Akok Josh Carlton Christian Vital Alterique Gilbert	f f c	2-4 2-6 7-8 5-10 2-5	0-2 1-2 0-0 2-4 0-3	0-0 0-0 2-4 2-2 0-1	0 1 3 0	Def 1 6 2 5	Tot 7 5 5	PF 2 0 1 1 1 1	4 5 16 14 4	1 0 3 0 7	1 0 0 2	0 6 0 0	0 0 2 1	Min 15 25 29 24 27
## 12 23 25 01 03 00	Player Tyler Polley Akok Akok Josh Carlton Christian Vital	f f c	2-4 2-6 7-8 5-10	0-2 1-2 0-0 2-4	0-0 0-0 2-4 2-2	0 1 3 0	Def 1 6 2	Tot 1 7 5	PF 2 0 1 1 1	4 5 16 14	1 0 3 0	1 1 0 0	0 6 0	0 0 2	Min 15 25 29 24
## 12 23 25 01 03 00 02	Player Tyler Polley Akok Akok Josh Carlton Christian Vital Alterique Gilbert Jalen Gaffney James Bouknight	f f c	2-4 2-6 7-8 5-10 2-5 1-4	FG-FGA 0-2 1-2 0-0 2-4 0-3 1-2	0-0 0-0 2-4 2-2 0-1 0-0	0 1 3 0 0	1 6 2 5 3	Tot 7 5 5 3	PF 2 0 1 1 1 1 0	4 5 16 14 4 3	1 0 3 0 7	1 0 0 2 0	0 6 0 0 0	0 0 2 1 0	Min 15 25 29 24 27 13
12 23 25 01 03 00 02 05	Player Tyler Polley Akok Akok Josh Carlton Christian Vital Alterique Gilbert Jalen Gaffney James Bouknight	f f c	7-8 5-10 2-5 1-4 6-7	FG-FGA 0-2 1-2 0-0 2-4 0-3 1-2 1-1	0-0 0-0 2-4 2-2 0-1 0-0 0-0	0 1 3 0 0 0 1	Def 1 6 2 5 3 1	Tot 7 5 5 3	PF 2 0 1 1 1 1 0 1	4 5 16 14 4 3 13	1 0 3 0 7 1 2	1 0 0 2 0	0 6 0 0 0	0 0 2 1 0 0	Min 15 25 29 24 27 13 19
## 12 23 25 01 03 00 02 05 10	Player Tyler Polley Akok Akok Josh Carlton Christian Vital Alterique Gilbert Jalen Gaffney James Bouknight Isaiah Whaley Brendan Adams Sidney Wilson	f f c	7-8 5-10 2-5 1-4 6-7 2-5 4-9 1-2	FG-FGA 0-2 1-2 0-0 2-4 0-3 1-2 1-1 0-0 2-5 0-0	0-0 0-0 2-4 2-2 0-1 0-0 0-0 0-0 3-3 2-2	Off 0 1 3 0 0 0 1 2 1 2	Def 1 6 2 5 3 1 2 1 0 2	Tot 7 5 5 3 1 3 4	PF 2 0 1 1 1 1 0 1 2 1 1 1	4 5 16 14 4 3 13 4 13 4	1 0 3 0 7 1 2 0 2	1 1 0 0 2 0 1 0 0	0 6 0 0 0 0 0 1 0 2	0 0 2 1 0 0 1 0 0	Min 15 25 29 24 27 13 19
99 12 23 25 01 03 00 02 05 10 15 41	Player Tyler Polley Akok Akok Josh Cartton Josh Cartton Christian Vital Alterique Gilbert Jalen Gaffney James Bouknight Isaiah Whaley Brendan Adams Sidney Wilson Matt Garry	f f c	FG-FGA 2-4 2-6 7-8 5-10 2-5 1-4 6-7 2-5 4-9 1-2 0-0	FG-FGA 0-2 1-2 0-0 2-4 0-3 1-2 1-1 0-0 2-5 0-0 0-0	0-0 0-0 2-4 2-2 0-1 0-0 0-0 0-0 3-3 2-2 0-0	Off 0 1 3 0 0 0 1 2 1 2	1 6 2 5 3 1 2 1 0 2	Tot 7 5 3 1 3 1 4 0	PF 2 0 1 1 1 1 0 1 2 1 1 0 0	4 5 16 14 4 3 13 4 13 4	1 0 3 0 7 1 2 0 2 1 0	1 1 0 0 2 0 1 0 0 1	0 6 0 0 0 0 0 1 0 2	0 0 2 1 0 0 1 0 0	Min 15 25 29 24 27 13 19 11 21 14
99 12 23 25 01 03 00 02 05 10 15 41	Player Tyler Polley Akok Akok Josh Carlton Christian Vital Alterique Gilbert Jalen Gaffney James Bouknight Isaiah Whaley Brendan Adams Sidney Wilson Matt Garry Temi Alyegbusi	f f c	7-8 5-10 2-5 1-4 6-7 2-5 4-9 1-2	FG-FGA 0-2 1-2 0-0 2-4 0-3 1-2 1-1 0-0 2-5 0-0	0-0 0-0 2-4 2-2 0-1 0-0 0-0 0-0 3-3 2-2	Off 0 1 3 0 0 0 1 2 1 2 0	1 6 2 5 3 1 2 1 0 2	Tot 7 5 3 1 3 1 4 0	PF 2 0 1 1 1 1 0 1 2 1 1 1	4 5 16 14 4 3 13 4 13 4	1 0 3 0 7 1 2 0 2	1 1 0 0 2 0 1 0 0	0 6 0 0 0 0 0 1 0 2	0 0 2 1 0 0 1 0 0	Min 15 25 29 24 27 13 19 11 21
99 12 23 25 01 03 00 02 05 10 15 41	Player Tyler Polley Akok Akok Josh Carlton Christian Vital Alterique Gilbert Jalen Gaffney James Bouknight Leain Whaley Sidney Wilson Matt Garry Temi Alyegbusi Team	r c 9	2-4 2-6 7-8 5-10 2-5 1-4 6-7 2-5 4-9 1-2 0-0 0-0	FG-FGA 0-2 1-2 0-0 2-4 0-3 1-2 1-1 0-0 2-5 0-0 0-0	0-0 0-0 2-4 2-2 0-1 0-0 0-0 3-3 2-2 0-0 0-0	Off 0 1 3 0 0 0 1 2 1 2 0 0	Def 1 6 2 5 3 1 2 1 0 2 0 0 0	Tot 1 7 5 5 3 1 3 3 1 4 0 0 1	PF 2 0 1 1 1 0 1 2 1 1 0 0 0	4 5 16 14 4 3 13 4 13 4 0 0	1 0 3 0 7 1 2 0 2 1 0	1 0 0 2 0 1 0 0 1 0	0 6 0 0 0 0 0 1 0 2 0	0 0 2 1 0 0 1 0 0	Min 15 25 29 24 27 13 19 11 21 14 1
12 23 25 01 03 00 02 05 10 15	Player Tyler Polley Akok Akok Josh Carlton Christian Vital Alterique Gilbert Jalen Gaffney James Bouknight Isaiah Whaley Brendan Adams Sidney Wilson Matt Garry Temi Alyegbusi	r c 9	FG-FGA 2-4 2-6 7-8 5-10 2-5 1-4 6-7 2-5 4-9 1-2 0-0	FG-FGA 0-2 1-2 0-0 2-4 0-3 1-2 1-1 0-0 2-5 0-0 0-0	0-0 0-0 2-4 2-2 0-1 0-0 0-0 0-0 3-3 2-2 0-0	Off 0 1 3 0 0 0 1 2 1 2 0	1 6 2 5 3 1 2 1 0 2	Tot 7 5 3 1 3 1 4 0	PF 2 0 1 1 1 0 1 2 1 1 0 0 0	4 5 16 14 4 3 13 4 13 4 0 0	1 0 3 0 7 1 2 0 2 1 0	1 1 0 0 2 0 1 0 0 1	0 6 0 0 0 0 0 1 0 2	0 0 2 1 0 0 1 0 0	Min 15 25 29 24 27 13 19 11 21 14
98 12 23 25 01 03 00 02 05 10 15 41	Player Tyler Polley Akok Akok Josh Carlton Christian Vital Alterique Gilbert Jalen Gaffren Souknight James Bouknight James Bouknight James Bouknight James Madams Sidney Wilson Matt Garry Temi Alyegbusi Team Totals We set Heff: 15-20 51.7% 2	r r g g	FG-FGA 2-4 2-6 7-8 5-10 2-5 1-4 6-7 2-5 4-9 1-2 0-0 0-0 32-60 half: 17	FG-FGA 0-2 1-2 0-0 2-4 0-3 1-2 1-1 0-0 2-5 0-0 0-0 7-19	0-0 0-0 2-4 2-2 0-1 0-0 0-0 3-3 2-2 0-0 0-0	Off 0 1 3 0 0 0 1 2 1 2 0 0 1 1 2 1 1 1 1 1 1 1 1	Def 1 6 2 5 3 1 2 1 0 0 0 0 0 23 12-600	Tot 1 7 5 5 3 1 3 3 1 4 0 0 1 3 4	PF 2 0 1 1 1 1 0 1 2 1 1 1 0 0 0 10 3%	4 5 16 14 4 3 13 4 13 4 0 0	1 0 3 0 7 1 2 0 2 1 0	1 0 0 2 0 1 0 0 1 0	0 6 0 0 0 0 0 1 0 2 0	0 0 2 1 0 0 1 0 0 1	Min 15 25 29 24 27 13 19 11 21 14 1 1
98 12 23 25 01 03 00 02 05 10 15 41 45	Player Tyler Poliley Akok Akok Josh Cartton Christian Vitaber Christian Vitaber Jalen Caffriey James Bouknight Isaiah Whaley Brendan Adams Sidney Wilson Matt Garry Temi Alyegbusi Temi Alyegbusi Temi Alyegbusi 4, at a their. 15-20 5.17%, 2-2 4, at a their	r r c 9 9	2-4 2-6 7-8 5-10 2-5 1-4 6-7 2-5 4-9 1-2 0-0 0-0 32-60 half: 17 half: 4	FG-FGA 0-2 1-2 0-0 2-4 0-3 1-2 1-1 0-0 2-5 0-0 0-0 0-0 7-19	0-0 0-0 2-4 2-2 0-1 0-0 0-0 0-0 3-3 2-2 0-0 0-0	Off 0 1 3 0 0 0 1 2 1 2 0 0 1 1 2 1 1 1	Def 1 6 2 5 3 1 2 1 0 0 0 0 23 12-60 7-19	Tot 1 7 5 5 3 1 3 3 1 4 0 0 1 3 3 3 3 1 4 0 0 1 1 3 1 3 1 4 1 1 1 1 1 1 1 1 1 1 1 1 1	PF 2 0 1 1 1 1 0 1 2 1 1 1 0 0 0 10 3% 8%	4 5 16 14 4 3 13 4 13 4 0 0	1 0 3 0 7 1 2 0 2 1 0	1 0 0 2 0 1 0 0 1 0	0 6 0 0 0 0 0 1 0 2 0	0 0 2 1 0 0 1 0 0 1	Min 15 25 29 24 27 13 19 11 21 14 1
98 12 23 25 01 03 00 02 05 10 15 41 45	Player Tyler Poliley Akok Akok Josh Cartton Christian Vitaber Christian Vitaber Jalen Caffriey James Bouknight Isaiah Whaley Brendan Adams Sidney Wilson Matt Garry Temi Alyegbusi Temi Alyegbusi Temi Alyegbusi 4, at a their. 15-20 5.17%, 2-2 4, at a their	r r c 9 9	2-4 2-6 7-8 5-10 2-5 1-4 6-7 2-5 4-9 1-2 0-0 0-0 32-60 half: 17 half: 4	FG-FGA 0-2 1-2 0-0 2-4 0-3 1-2 1-1 0-0 2-5 0-0 0-0 7-19	0-0 0-0 2-4 2-2 0-1 0-0 0-0 0-0 3-3 2-2 0-0 0-0	Off 0 1 3 0 0 0 1 2 1 2 0 0 1 1 2 1 1 1 1 1 1 1 1	Def 1 6 2 5 3 1 2 1 0 0 0 0 23 12-60 7-19	Tot 1 7 5 5 3 1 3 3 1 4 0 0 1 3 3 3 3 1 4 0 0 1 1 3 1 3 1 4 1 1 1 1 1 1 1 1 1 1 1 1 1	PF 2 0 1 1 1 1 0 1 2 1 1 1 0 0 0 10 3% 8%	4 5 16 14 4 3 13 4 13 4 0 0	1 0 3 0 7 1 2 0 2 1 0	1 0 0 2 0 1 0 0 1 0	0 6 0 0 0 0 0 1 0 2 0	0 0 2 1 0 0 1 0 0 1	Min 15 25 29 24 27 13 19 11 21 14 1 1
12 23 25 01 03 00 02 05 10 15 41 45	Player Tyler Poliley Akok Akok Josh Cartton Christian Vitabet Josh Cartton Christian Vitabet Jalen Caffney James Bouknight Isalah Whaley Brendan Adams Sidney Wilson Matt Garry Temi Alyegbusi Temi Alyegbusi 10 10 10 10 10 10 10 10 10 10 10 10 10 1	f f c g g g	FG-FGA 2-4 2-6 7-8 5-10 2-5 1-4 6-7 2-5 4-9 1-2 0-0 0-0 32-60 half: 17 half: 4	FG-FGA 0-2 1-2 0-0 2-4 0-3 1-2 1-1 0-0 2-5 0-0 0-0 0-0 7-19 7-19 7-19 7-19	0-0 0-0 2-4 2-2 0-1 0-0 0-0 0-0 3-3 2-2 0-0 0-0	Off 0 1 3 0 0 0 1 2 1 2 0 0 1 1 2 1 1 1	Def 1 6 2 5 3 1 2 1 0 0 0 0 23 12-60 7-19	Tot 1 7 5 5 3 1 3 3 1 4 0 0 1 3 3 3 3 1 4 0 0 1 1 3 1 3 1 4 1 1 1 1 1 1 1 1 1 1 1 1 1	PF 2 0 1 1 1 1 0 1 2 1 1 1 0 0 0 10 3% 8%	4 5 16 14 4 3 13 4 13 4 0 0	1 0 3 0 7 1 2 0 2 1 0	1 0 0 2 0 1 0 0 1 0	0 6 0 0 0 0 0 1 0 2 0	0 0 2 1 0 0 1 0 0 1	Min 15 25 29 24 27 13 19 11 21 14 1 1
12 23 25 01 03 00 02 05 10 15 41 45 FC Office Tecl	Player Tyler Polley Akok Akok Josh Cartin Josh Cartin Akok Akok Akok Akok Josh Cartin Alterique Gilbert Jalen Gaffney James Bouknight Isalah Whaley Brendan Adams Matt Garry Matt Garry Matt Garry Matt Hall St. 19. 20 51.7% 12 18 18 19 19 10 10 10 10 10 10 10 10 10 10 10 10 10	f f c g g g	FG-FGA 2-4 2-6 7-8 5-10 2-5 1-4 6-7 2-5 4-9 1-2 0-0 0-0 32-60 half: 17 half: 4	FG-FGA 0-2 1-2 0-0 2-4 0-3 1-2 1-1 0-0 2-5 0-0 0-0 0-0 7-19 7-19 7-19 7-19	0-0 0-0 2-4 2-2 0-1 0-0 0-0 0-0 3-3 2-2 0-0 0-0	Off 0 1 3 0 0 0 1 2 1 2 0 0 1 1 2 1 1 1	Def 1 6 2 5 3 1 2 1 0 0 0 0 23 12-60 7-19	Tot 1 7 5 5 3 1 3 3 1 4 0 0 1 3 3 3 3 1 4 0 0 1 1 3 1 3 1 4 1 1 1 1 1 1 1 1 1 1 1 1 1	PF 2 0 1 1 1 1 0 1 2 1 1 1 0 0 0 10 3% 8%	4 5 16 14 4 3 13 4 13 4 0 0	1 0 3 0 7 1 2 0 2 1 0	1 0 0 2 0 1 0 0 1 0	0 6 0 0 0 0 0 1 0 2 0	0 0 2 1 0 0 1 0 0 1	Min 15 25 29 24 27 13 19 11 21 14 1 1
98 12 23 25 01 03 00 02 05 10 15 41 45 FC 3FC FC	Player Tyler Poliley Akok Akok Josh Cartton Christian Vitabet Josh Cartton Christian Vitabet Jalen Caffney James Bouknight Isalah Whaley Brendan Adams Sidney Wilson Matt Garry Temi Alyegbusi Temi Alyegbusi 10 10 10 10 10 10 10 10 10 10 10 10 10 1	r r g g g	FG-FGA 2-4 2-6 7-8 5-10 2-5 1-4 6-7 2-5 4-9 1-2 0-0 0-0 32-60 half: 17 half: 4	FG-FGA 0-2 1-2 0-0 2-4 0-3 1-2 1-1 0-0 2-5 0-0 0-0 0-0 7-19 7-19 7-19 7-19	0-0 0-0 2-4 2-2 0-1 0-0 0-0 0-0 3-3 2-2 0-0 0-0	Off 0 1 3 0 0 0 1 2 1 2 0 0 1 1 2 1 1 1	Def 1 6 2 5 3 1 2 1 0 0 0 0 23 12-60 7-19	Tot 1 7 5 5 3 1 3 3 1 4 0 0 1 3 3 3 3 1 4 0 0 1 1 3 1 3 1 4 1 1 1 1 1 1 1 1 1 1 1 1 1	PF 2 0 1 1 1 1 0 1 2 1 1 1 0 0 0 10 3% 8%	4 5 16 14 4 3 13 4 13 4 0 0	1 0 3 0 7 1 2 0 2 1 0	1 0 0 2 0 1 0 0 1 0	0 6 0 0 0 0 0 1 0 2 0	0 0 2 1 0 0 1 0 0 1	Min 15 25 29 24 27 13 19 11 21 14 1 1
12 23 25 01 03 00 02 05 10 15 41 45 Office Technology	Player Tyler Polley Akok Akok Josh Carlm Josh Carlm Josh Carlm Alterique Gilbert Jalen Gaffney James Bouknight Isalah Whaley Brendan Adams Matt Garn Matt Garn Temil Alyegbusi Teami Alyegbusi Teamin Aly	r r g g g g	FG-FGA 2-4 2-6 7-8 5-10 2-5 1-4 6-7 2-5 4-9 1-2 0-0 0-0 32-60 half: 17 half: 4 half: 6	FG-FGA 0-2 1-2 0-0 2-4 0-3 1-2 1-1 0-0 0-0 7-19 -31 54.8 -6 101 finey	0-0 0-0 2-4 2-2 0-1 0-0 0-0 0-0 3-3 2-2 0-0 0-0	Off 0 1 3 0 0 0 1 2 1 2 0 0 1 1 2 1 1 1	Def 1 6 2 5 3 1 2 1 0 0 0 0 23 12-60 7-19	Tot 1 7 5 5 3 1 3 3 1 4 0 0 1 3 3 3 3 1 4 0 0 1 1 3 1 3 1 4 1 1 1 1 1 1 1 1 1 1 1 1 1	PF 2 0 1 1 1 1 0 0 1 2 1 1 1 0 0 0 10 3% 88% 0.0%	4 5 16 14 4 3 13 4 13 4 0 0	1 0 3 0 7 1 2 0 2 1 0 0	1 1 0 0 0 2 0 1 0 0 0 1 0 0 0 0 0 6 6	0 6 0 0 0 0 0 0 0 0 2 0 0	0 0 2 1 0 0 0 1 0 0 0 1 0 0 0	Min 15 25 29 24 27 13 19 11 21 14 1 1
12 23 25 01 03 00 02 05 10 15 41 45 Office Technology	Player Tyler Poliley Akok Christian Vital Alterique Gilbert Jalen Gaffney Jalen Gaffney Jalen Gaffney Jalen Gaffney Jalen Gaffney String Wilson Matt Garry Temi Alyegbus Temi Alyegbus Totals Totals Visit Halt 3-10 30,0% 20 Visit Halt 3-10 30,0% 20 Labk: Kipp Kisanger, Ron Groov Labk: Kipp Kisange	r r c g g g	FG-FGA 2-4 2-6 7-8 5-10 2-5 1-4 6-7 2-5 4-9 1-2 0-0 0-0 32-60 half: 17 half: 4 half: 6 John Gaf	FG-FGA 0-2 1-2 0-0 2-4 0-3 1-2 1-1 0-0 2-5 0-0 0-0 0-0 7-19 7-19 7-19 7-19	0-0 0-0 2-4 2-2 0-1 0-0 0-0 0-0 3-3 2-2 0-0 0-0	Off 0 1 3 0 0 0 1 2 1 2 0 0 1 1 2 1 1 1	Def 1 6 2 5 3 1 2 1 0 0 0 0 23 12-60 7-19	Tot 1 7 5 5 3 1 3 3 3 1 4 4 0 0 1 3 3 4 5 3 3 6 7 5	PF 2 0 1 1 1 1 0 1 2 1 1 1 0 0 0 10 3% 8%	4 5 16 14 4 3 13 4 13 4 0 0	1 0 3 0 7 1 2 0 2 1 0 0	1 0 0 2 0 1 0 0 1 0	0 6 0 0 0 0 0 0 0 0 0 0 0 0 0 0 0 0 0 0	0 0 0 2 1 0 0 0 1 0 0 0 0 5 E R	Min 15 25 29 24 27 13 19 11 21 14 1 1

	02/19 7:00 p.m. at Cha	311	npaign	, 111. (3				,							
Mia	mi 81 • 5-3, 0-1 ACC														
			Total	3-Ptr			ooun								
	Player			FG-FGA						TP		TO			Min
		f	4-7	2-4	2-2	1	7	8	2	12	1	1	0	1	34
		c	1-2	0-0	0-0	1	1	2	3	2	2	0	1	0	25
		9	11-17	1-3	5-9	0	0	0	4	28	2	0	0	4	27
		9	7-11	6-9	0-0	0	3	3	2	20	0	1	0	0	37
		9	6-13	1-2	0-2	1	2	3	1	13	3	3	0	0	35
	Isaiah Wong	1	1-2	0-0	0-0	0	2	2	3	2	0	2	1	0	18
	Keith Stone		1-1	0-0	0-0	1	2	3	3	2	1	0	0	1	15
	Harlond Beverly		1-1	0-0	0-0	0	0	0	3	2	0	3	0	0	5
	Anthony Walker	_	0-0	0-0	0-0	0	0	0	0	0	0	0	0	1	4
	Team	4				0	2	2			_	1	_		
	Totals	-	32-54	10-18	7-13	4	19	23	21	81	9	11	2	7	200
FT				-6 66.7 -6 50.0		ne: 1	7-13	53	.8%						eboun 2
			Total	3-Ptr			oun								
	Player	1	FG-FGA	FG-FGA	FT-FTA	Off	Def	Tot	PF	TP	Α	TO	Blk	Stl	Min
	Giorgi Bezhanishvili	f	3-5	0-0	0-2	4	4	8	3	6	5	1	2	0	32
15		f c	3-5 8-8	0-0	0-2 7-8	4 2						1	2	0	
15	Kofi Cockburn						2 2	8 4 2	3 3 2	6 23 14	5 0 2	3	0	0	23
15 21 01	Kofi Cockburn Trent Frazier	c	8-8	0-0	7-8	2	4 2	8	3 3 2 1	6	5 0 2 3	3 2 3	0	0	23
15 21 01 10	Kofi Cockburn Trent Frazier Andres Feliz Ayo Dosunmu	c	8-8 4-7 4-8 5-14	0-0 4-5 0-1 0-4	7-8 2-2 3-5 2-2	0 0	4 2 2 6 0	8 4 2 6 0	3 3 2 1 3	6 23 14 11 12	5 0 2 3 4	3 2 3 2	0 0 0	0 0 0 2	23 34 25 36
15 21 01 10	Kofi Cockburn Trent Frazier Andres Feliz	c q	8-8 4-7 4-8	0-0 4-5 0-1 0-4 2-4	7-8 2-2 3-5 2-2 2-2	2 0 0 0	4 2 2 6 0 2	8 4 2 6 0 3	3 2 1 3 3	6 23 14 11 12 8	5 0 2 3 4 0	3 2 3 2 1	0 0 0 0	0 0 0 2 0	23 34 25 36 15
15 21 01 10 11 00	Kofi Cockburn Trent Frazier Andres Feliz Ayo Dosunmu Alan Griffin Kipper Nichols	c q	8-8 4-7 4-8 5-14 2-4 0-1	0-0 4-5 0-1 0-4 2-4 0-1	7-8 2-2 3-5 2-2 2-2 0-0	2 0 0 0 1	4 2 2 6 0 2	8 4 2 6 0 3 0	3 3 2 1 3 3	6 23 14 11 12 8 0	5 0 2 3 4 0	3 2 3 2 1	0 0 0 0 2	0 0 0 2 0 0	23 34 25 36 15
15 21 01 10 11 00 02 13	Kofi Cockburn Trent Frazier Andres Feliz Ayo Dosunmu Alan Griffin Kipper Nichols Benjamin Bosmans-Ver	c q	8-8 4-7 4-8 5-14 2-4 0-1 0-0	0-0 4-5 0-1 0-4 2-4 0-1 0-0	7-8 2-2 3-5 2-2 2-2 0-0 0-0	2 0 0 0 1 0	4 2 2 6 0 2 0	8 4 2 6 0 3 0	3 3 2 1 3 3 1	6 23 14 11 12 8 0	5 0 2 3 4 0 0	3 2 3 2 1 1	0 0 0 0 2 0	0 0 0 2 0 0 0	23 34 25 36 15 4
15 21 01 10 11 10 02 13	Kofi Cockburn Trent Frazier Andres Feliz Ayo Dosunmu Alan Griffin Kipper Nichols Benjamin Bosmans-Ver Da'Monte Williams	c q	8-8 4-7 4-8 5-14 2-4 0-1	0-0 4-5 0-1 0-4 2-4 0-1	7-8 2-2 3-5 2-2 2-2 0-0	2 0 0 0 1 0 0	4 2 6 0 2 0 0 6	8 4 2 6 0 3 0 7	3 3 2 1 3 3	6 23 14 11 12 8 0	5 0 2 3 4 0	3 2 3 2 1	0 0 0 0 2	0 0 0 2 0 0	23 34 25 36 15 4
.5 !1 .0 .1 .0 .1 .0 .2 .3	Kofi Cockburn Trent Frazier Andres Feliz Ayo Dosunmu Alan Griffin Kipper Nichols Benjamin Bosmans-Ver Da'Monte Williams Team	c q	8-8 4-7 4-8 5-14 2-4 0-1 0-0 2-6	0-0 4-5 0-1 0-4 2-4 0-1 0-0 0-2	7-8 2-2 3-5 2-2 2-2 0-0 0-0 1-2	2 0 0 0 1 0 0 1 2	4 2 6 0 2 0 0 6 0	8 4 2 6 0 3 0 7 2	3 2 1 3 3 1 0	6 23 14 11 12 8 0 0 5	5 0 2 3 4 0 0 0 2	3 2 3 2 1 1 0 0	0 0 0 0 2 0 0	0 0 0 2 0 0 0	23 34 25 36 15 4 27
15 21 01 10 11 00 02 13 20	Kofi Cockburn Trent Frazier Andres Feliz Ayo Dosunmu Alan Griffin Kipper Nichols Benjamin Bosmans-Ver Da'Monte Williams	c q	8-8 4-7 4-8 5-14 2-4 0-1 0-0	0-0 4-5 0-1 0-4 2-4 0-1 0-0	7-8 2-2 3-5 2-2 2-2 0-0 0-0	2 0 0 0 1 0 0	4 2 6 0 2 0 0 6	8 4 2 6 0 3 0 7	3 3 2 1 3 3 1	6 23 14 11 12 8 0	5 0 2 3 4 0 0 0 2	3 2 3 2 1 1	0 0 0 0 2 0	0 0 0 2 0 0 0	23 34 25 36 15 4 27
15 21 01 10 11 11 10 00 00 21 13 20 FG 3FG	Kofi Cockburn Trent Frazier Andres Feliz Ayo Dosummu Alan Griffin Kipper Nichols Benjamin Bosmans-Ver Da'Monte Williams Team Totals % 1st Half: 11-25 44.0% 2 % 1st Half: 3-8 37.5% 2 % 1st Half: 3-8 37.5% 2	g g g	8-8 4-7 4-8 5-14 2-4 0-1 0-0 2-6 28-53	0-0 4-5 0-1 0-4 2-4 0-1 0-0 0-2	7-8 2-2 3-5 2-2 2-2 0-0 0-0 1-2 17-23	2 0 0 0 1 0 0 1 2	4 2 6 0 2 0 6 0 2 2 2 8-53	8 4 2 6 0 3 0 7 2 32 32	3 3 2 1 3 3 1 0 1	6 23 14 11 12 8 0 0 5	5 0 2 3 4 0 0 0 2	3 2 3 2 1 1 0 0	0 0 0 0 2 0 0	0 0 0 2 0 0 0 2	23 34 25 36 15 4 4 27 200
15 21 01 10 11 10 00 02 13 20 FG 3FG FT	Kofi Cockburn Trent Frazier Andres Feliz Ayo Dosummu Alan Griffin Kipper Nichols Benjamin Bosmans-Ver Da'Monte Williams Team Totals % 1st Half: 11-25 44.0% 2 % 1st Half: 3-8 37.5% 2 % 1st Half: 3-8 37.5% 2	g g g nd nd nd	8-8 4-7 4-8 5-14 2-4 0-1 0-0 2-6 28-53 half: 17 half: 3 half: 11	0-0 4-5 0-1 0-4 2-4 0-1 0-0 0-2 6-17 -28 60.7 -9 33.3 -15 73.3	7-8 2-2 3-5 2-2 2-2 0-0 0-0 1-2 17-23	2 0 0 0 1 0 1 2 10	4 2 6 0 2 0 6 0 2 2 2 8-53	8 4 2 6 0 3 0 7 2 32 32	3 3 2 1 3 3 1 0 1	6 23 14 11 12 8 0 0 5	5 0 2 3 4 0 0 0 2	3 2 3 2 1 1 0 0	0 0 0 0 2 0 0	0 0 0 2 0 0 0 2	23 34 25 36 15 4 27 200 Deadba
15 21 01 10 11 00 02 13 20 FG 3FG FT Offici Tech Atter	Koff Cockburn Trent Frazier Andres Feliz Ayo Dosumnu Alan Griffin Kipper Nichole Kipper Nichole Bold March Bol	g g g g nd nd nd	8-8 4-7 4-8 5-14 2-4 0-1 0-0 2-6 28-53 half: 17 half: 11 to Borosk inois-Alam	0-0 4-5 0-1 0-4 2-4 0-1 0-0 0-2 6-17 -28 60.7 -15 73.3 i Griffin.	7-8 2-2 3-5 2-2 2-2 0-0 0-0 1-2 17-23	2 0 0 0 1 0 1 2 10	4 2 2 6 0 2 0 6 0 2 2 2 2 88-53 6-17 7-23	8 4 2 6 0 3 0 7 2 32 32 35 35 37 37	3 3 2 1 3 3 3 1 0 1 17 .8% .3% .9%	6 23 14 11 12 8 0 0 5	5 0 2 3 4 0 0 0 2 16	3 2 3 2 1 1 0 0	0 0 0 0 2 0 0 0	0 0 0 2 0 0 0 2 4	200 Deadba eboun 2
15 221 001 10 111 000 002 113 220 FG 3FG FT Official feech Atter	Kofi Cockburn Trent Frazier Andres Feliz Ayo Dosumnu Alan Griffin Kipper Nichols Benjamin Bosmans-Ver Da Monte Williams Team Totals % 1st Half: 11-25 44.0% 2 % 1st Half: 6-8 75.0% 2 % 1st Half: 6-8	g g g g nd nd nd	8-8 4-7 4-8 5-14 2-4 0-1 0-0 2-6 28-53 half: 17 half: 3 half: 11 to Borosk inois-Alam	0-0 4-5 0-1 0-4 2-4 0-1 0-0 0-2 6-17 -28 60.7 -15 73.3 Griffin.	7-8 2-2 3-5 2-2 2-2 0-0 0-0 1-2 17-23	2 0 0 0 1 0 1 2 10	4 2 2 6 0 2 0 0 6 0 2 2 2 8-53 6-17 7-23	8 4 2 6 0 3 0 7 2 32 32 35 35 37 37	3 3 2 1 3 3 1 0 1 17 8% 3% 9%	6 23 14 11 12 8 0 0 5	5 0 2 3 4 0 0 0 2 2	3 2 3 2 1 1 0 0 0	0 0 0 0 2 0 0 0 0	0 0 0 2 0 0 0 2 4	23 34 25 36 15 4 27 200 Deadba
15 21 01 10 11 11 000 002 13 20 FG 3FG FT Offici fech	Kofi Cockburn Trent Frazier Andres Feliz Ayo Dosumnu Alan Griffin Kipper Nichols Benjamin Bosmans-Ver Da Monte Williams Team Totalis % 1st Half: 11-25 44.0% 2 % 1st Half: 6-8 75.0% 2 % 1st Half: 6-8	g g g g nd nd nd	8-8 4-7 4-8 5-14 2-4 0-1 0-0 2-6 28-53 half: 17 half: 3 half: 11 to Borosk inois-Alam	0-0 4-5 0-1 0-4 2-4 0-1 0-0 0-2 6-17 -28 60.7 -15 73.3 i Griffin.	7-8 2-2 3-5 2-2 2-2 0-0 0-0 1-2 17-23	2 0 0 0 1 0 1 2 10	4 2 2 6 0 2 0 6 0 2 2 2 2 88-53 6-17 7-23	8 4 2 6 0 3 0 0 7 2 32 35 35 73	3 3 2 1 3 3 3 1 0 1 17 .8% .3% .9%	6 23 14 11 12 8 0 0 5	5 0 2 3 4 0 0 0 2 16	3 2 3 2 1 1 0 0	0 0 0 0 2 0 0 0 0	0 0 0 2 0 0 0 2 4	23 34 25 36 15 4 27 200 Deadbig

Official Basketball Box Score -- Game Totals -- Final Statistics Miami vs Illinois



## **BOX SCORES**



12/21/19 2:00 p.m. at C Coppin State 60 • 4-9, 0			-,				1							
coppin State 60 • 4-9, 0	-0 1	Total	3-Ptr		D-1	nun								
														ı
## Player	_			FT-FTA				PF	TP	A	TO		Stl	
10 Koby Thomas	f	4-10	0-1	4-6	3	7	10	3	12	1	1	0	0	33
ss Brendan Medley-Bacon		1-3	0-0	0-0	1	2	3	2	2	1	1	1	0	15
o Aaron Robinson	9	0-6	0-5	0-0	2	0	2	1	0	1	1	0	1	23
13 Dejuan Clayton	9	5-13	0-5	0-0	0	5	5	3	10	4	5	0	3	33
14 Andrew Robinson	9	1-12	1-6	4-5	3	2	5	1	7	0	3	0	0	25
1 Ibn Williams		4-10	3-7	0-1	0	1	1	3	11	2	1	0	1	23
3 Giir Ring		3-7	3-6	4-6	1	1	2	1	13	0	0	0	1	20
s Reggie James		1-2	0-0	1-1	1	1	2	0	3	2	1	0	2	17
o Jordan Hardwick		1-3	0-0	0-0	1	1	2	0	2	0	1	0	0	11
Team					3	5	8							
Totals		20-66	7-30	13-19	15	25	40	14	60	11	14	1	8	200
4iami 91 • 8-3, 0-1 ACC		f half: 9	-13 69.2	.76 Gaii	ne: 1	3-19	68	.4%						3
		Total	3-Ptr		Reb	oun	ds .							
Player		Total FG-FGA	3-Ptr FG-FGA	FT-FTA	Reb Off	oun Def	ds Tot	PF	TP	А	то		Stl	Min
Player Sam Waardenburg	f	Total FG-FGA 6-8	3-Ptr FG-FGA 3-5	FT-FTA	Reb Off I	ouni Def	ds Tot	PF 1	15	1	2	2	0	Mir 29
Player 1 Sam Waardenburg 4 Rodney Miller	c	Total FG-FGA 6-8 0-1	3-Ptr FG-FGA 3-5 0-0	FT-FTA 0-0 0-0	Reb Off 1	Def 7 5	ds Tot 11 5	PF 1 2	15 0	1	0	2	0	Min 29 21
Player Sam Waardenburg Rodney Miller Chris Lykes	c q	Total FG-FGA 6-8 0-1 5-8	3-Ptr FG-FGA 3-5 0-0 4-7	FT-FTA 0-0 0-0 2-4	Reb Off 1 4 0	Def 7 5 4	ds Tot 11 5 4	PF 1 2 1	15 0 16	1 1 3	2 0 4	2 1 0	0	Min 29 21 26
Player Sam Waardenburg Rodney Miller Chris Lykes D J Vasiljevic	c	Total FG-FGA 6-8 0-1 5-8 5-15	3-Ptr FG-FGA 3-5 0-0 4-7 3-11	FT-FTA 0-0 0-0 2-4 8-8	0 0 0 0	Def 7 5 4 1	ds Tot 11 5 4	PF 1 2 1 1 1	15 0 16 21	1 3 1	2 0 4 1	2 1 0 0	0 0 0 2	Min 29 21 26 27
Player 1 Sam Waardenburg 4 Rodney Miller 0 Chris Lykes 1 DJ Vasiljevic 3 Kameron McGusty	c q	Total FG-FGA 6-8 0-1 5-8 5-15 9-11	3-Ptr FG-FGA 3-5 0-0 4-7 3-11 5-7	FT-FTA 0-0 0-0 2-4 8-8 5-6	Reb 0ff   4 0 0 0 0 0	7 5 4 1	ds Tot 11 5 4 1 5	PF 1 2 1 1 2	15 0 16 21 28	1 3 1 2	2 0 4 1 4	2 1 0 0	0 0 0 2 3	Min 29 21 26 27 29
Player Sam Waardenburg Rodney Miller Chris Lykes Di Vasiljevic Kameron McGusty Isaiah Wong	q 9	Total FG-FGA 6-8 0-1 5-8 5-15 9-11 1-3	3-Ptr FG-FGA 3-5 0-0 4-7 3-11 5-7 1-2	FT-FTA 0-0 0-0 2-4 8-8 5-6 0-0	Reb 0ff 1 4 0 0 0 0	Def 7 5 4 1 5 2	ds Tot 11 5 4 1 5	PF 1 2 1 1 2 1 1	15 0 16 21 28 3	1 3 1 2 2	2 0 4 1 4 2	2 1 0 0 0	0 0 0 2 3	Min 29 21 26 27 29
Player Sam Waardenburq Rodney Miller Chris Lykes Di Vasiljevic Kameron McGusty Keith Stone	q 9	Total FG-FGA 6-8 0-1 5-8 5-15 9-11 1-3 0-2	3-Ptr FG-FGA 3-5 0-0 4-7 3-11 5-7 1-2 0-1	FT-FTA 0-0 0-0 2-4 8-8 5-6 0-0 2-2	Reb 0 0 0 0 0 0 0 0 0 0	Def 7 5 4 1 5 2 1	ds Tot 11 5 4 1 5 2	PF 1 2 1 1 2 1 2 1 2	15 0 16 21 28 3	1 1 3 1 2 2	2 0 4 1 4 2 0	2 1 0 0 0 1 1	0 0 0 2 3 0	Min 29 21 26 27 29 14
# Player  1 Sam Waardenburg  4 Rodney Miller  0 Chris Lykes  1 DJ Vasiljevic  Kameron McGusty  2 Isaiah Wong  4 Keith Stone  Harlond Bewerly	q 9	Total FG-FGA 6-8 0-1 5-8 5-15 9-11 1-3 0-2 1-3	3-Ptr FG-FGA 3-5 0-0 4-7 3-11 5-7 1-2 0-1 1-1	FT-FTA 0-0 0-0 2-4 8-8 5-6 0-0 2-2 0-0	Reb Off 4 0 0 0 0 0 0	Def 7 5 4 1 5 2 1 4	ds Tot 11 5 4 1 5 2 1	PF 1 2 1 1 2 1 2 1 2 1	15 0 16 21 28 3 2	1 1 3 1 2 2 0 6	2 0 4 1 4 2 0 1	2 1 0 0 0 1 1	0 0 0 2 3 0 1	Min 29 21 26 27 29 14 17 20
# Player  1 Sam Waardenburg  4 Rodney Miller  0 Chris Lykes  1 DJ Vasijevic  3 Kameron McGusty  2 Isaiah Wong  4 Keith Stone  5 Harlond Beverly  1 Anthony Walker	q 9	Total FG-FGA 6-8 0-1 5-8 5-15 9-11 1-3 0-2 1-3 1-2	3-Ptr FG-FGA 3-5 0-0 4-7 3-11 5-7 1-2 0-1 1-1 1-2	FT-FTA 0-0 0-0 2-4 8-8 5-6 0-0 2-2 0-0 0-0	Reb Off 1 4 0 0 0 0 0 0 0	Def 7 5 4 1 5 2 1 4 2	ds Tot 11 5 4 1 5 2 1 4 2	PF 1 2 1 1 2 1 2 1 1 1	15 0 16 21 28 3 2 3	1 1 3 1 2 2 0 6	2 0 4 1 4 2 0 1 3	2 1 0 0 0 1 1 1 0	0 0 0 2 3 0 1 1	Min 29 21 26 27 29 14 17 20 8
Player     Sam Waardenburq     Rodney Miller     Chris Lykes     DJ Vasiljevic     Kameron McGusty     Isaiah Wong     Keth Stone     Harlond Beverly     Anthony Walker     Arlthony Walker     Flilppos Gkogkos	q 9	Total FG-FGA 6-8 0-1 5-8 5-15 9-11 1-3 0-2 1-3 1-2 0-0	3-Ptr FG-FGA 3-5 0+0 4-7 3-11 5-7 1-2 0-1 1-1 1-2 0-0	FT-FTA 0-0 0-0 2-4 8-8 5-6 0-0 2-2 0-0 0-0	Reb Off 0 0 0 0 0 0 0 0	7 5 4 1 5 2 1 4 2 2	ds Tot 11 5 4 1 5 2 1 4 2 2	PF 1 2 1 1 2 1 1 1 1 1	15 0 16 21 28 3 2 3 0	1 1 3 1 2 2 0 6 0	2 0 4 1 4 2 0 1 3	2 1 0 0 1 1 1 0 1	0 0 0 2 3 0 1 1 0	Min 29 21 26 27 29 14 17 20 8
Player     Sam Waardenburg     Rodney Miller     Chris Lykes     DI Vasiljevic     Samon McGusty     Isaiah Wong     Keith Stone     Harlond Beverly     Anthony Walker     Filippos Gkogkos     Wille Herenton	q 9	Total FG-FGA 6-8 0-1 5-8 5-15 9-11 1-3 0-2 1-3 1-2	3-Ptr FG-FGA 3-5 0-0 4-7 3-11 5-7 1-2 0-1 1-1 1-2	FT-FTA 0-0 0-0 2-4 8-8 5-6 0-0 2-2 0-0 0-0	Reb 0ff 0 0 0 0 0 0 0 0 0	7 5 4 1 5 2 1 4 2 2	ds Tot 11 5 4 1 5 2 1 4 2 2 0	PF 1 2 1 1 2 1 2 1 1 1	15 0 16 21 28 3 2 3	1 1 3 1 2 2 0 6	2 0 4 1 4 2 0 1 3	2 1 0 0 0 1 1 1 0	0 0 0 2 3 0 1 1	Min 29 21 26 27 29 14 17 20 8
Player     Sam Waardenburq     Rodney Miller     Chris Lykes     DJ Vasiljevic     Kameron McGusty     Isaiah Wong     Keth Stone     Harlond Beverly     Anthony Walker     Arlthony Walker     Flilppos Gkogkos	q 9	Total FG-FGA 6-8 0-1 5-8 5-15 9-11 1-3 0-2 1-3 1-2 0-0	3-Ptr FG-FGA 3-5 0+0 4-7 3-11 5-7 1-2 0-1 1-1 1-2 0-0	FT-FTA 0-0 0-0 2-4 8-8 5-6 0-0 2-2 0-0 0-0	Reb Off 0 0 0 0 0 0 0 0 0	7 5 4 1 5 2 1 4 2 0 1	ds Tot 11 5 4 1 5 2 1 4 2 2 0 1	PF 1 2 1 1 2 1 1 1 1 0	15 0 16 21 28 3 2 3 3 0 0	1 1 3 1 2 2 0 6 0 0	2 0 4 1 4 2 0 1 3	2 1 0 0 1 1 1 0 1	0 0 0 2 3 0 1 1 0	Min 29 21 26 27 29 14 17 20 8
Is Player  15 Sam Waardenburg  16 Rodney Miller  16 Christ Lykes  16 Dit Saligner  16 Wasser Saligner  18 Kameron McGusty  16 Keith Stone  16 Hardond Bewerly  17 Anthony Walker  17 Willie Herenton  18 Telapse Gkogkos  18 Willie Herenton  18 Willie Herenton  18 Willie Horenton  18 Willie Herenton	g 9	Total FG-FGA 6-8 0-1 5-8 5-15 9-11 1-3 0-2 1-3 1-2 0-0 0-2	3-Ptr FG-FGA 3-5 0-0 4-7 3-11 5-7 1-2 0-1 1-1 1-2 0-0 0-2	FT-FTA 0-0 0-0 2-4 8-8 5-6 0-0 2-2 0-0 0-0 0-0 17-20	Reb 0ff   4 0 0 0 0 0 0 0 0 0 0 0 0 0 0 0 0 0 0 0	00uni 7 5 4 1 5 2 1 4 2 2 0 1 34	ds Tot 11 5 4 1 5 2 1 4 2 2 0 1 38	PF 1 2 1 1 2 1 1 2 1 1 1 0 0 13	15 0 16 21 28 3 2 3 0	1 1 3 1 2 2 0 6 0 0	2 0 4 1 4 2 0 1 3	2 1 0 0 1 1 1 0 1	0 0 0 2 3 0 1 1 0 0 0	Mirr 29 21 26 27 29 14 17 20 8 3 6 6
Ja Player  11 Sam Waardenburg  12 Rodney Miller  10 Christ Lykes  10 Di Vasijlewic  13 Kameron McGusty  13 Isalah Wong  14 Keith Stone  15 Harlond Beverly  1 Anthony Walker  15 Willie Herenton  Team  Totals  Totals	g g g	Total FG-FGA 6-8 0-1 5-8 5-15 9-11 1-3 0-2 1-3 1-2 0-0 0-2	3-Ptr FG-FGA 3-5 0-0 4-7 3-11 5-7 1-2 0-1 1-1 1-2 0-0 0-2	FT-FTA 0-0 0-0 2-4 8-8 5-6 0-0 2-2 0-0 0-0 0-0 17-20	Reb Off 1 4 0 0 0 0 0 0 0 0 0 0 0 0 0 0 0 0 0 0	00uni 7 5 4 1 5 2 1 4 2 2 0 1 34 8-55	ds Tot 11 5 4 1 5 2 1 4 2 2 0 1 38	PF 1 2 1 1 2 1 1 1 1 0 0 13 .9%	15 0 16 21 28 3 2 3 3 0 0	1 1 3 1 2 2 0 6 0 0	2 0 4 1 4 2 0 1 3 0	2 1 0 0 1 1 0 1 0	0 0 0 2 3 0 1 1 0 0 0	Mirror 29 21 26 27 29 14 17 20 8 3 6 6 200 Deadb
11 Sam Waardenburg 14 Rodney Miller 10 Chris Lykes 10 Di Vasiljevic 13 Kameron McGusty 12 Isaiah Wong 14 Keith Stone 15 Harlond Beverly 14 Anthony Walker 15 Filippos Gkogkos 15 Wille Herenton 16 Team 17 Totals 16 % 1st Half: 10-24 41.7% 16 % 1st Half: 6-17 35.3%	g g g	Total FG-FGA 6-8 0-1 5-8 5-15 9-11 1-3 0-2 1-3 1-2 0-0 0-2	3-Ptr FG-FGA 3-5 0-0 4-7 3-11 5-7 1-2 0-1 1-1 1-2 0-0 0-2	FT-FTA 0-0 0-0 2-4 8-8 5-6 0-0 2-2 0-0 0-0 0-0 17-20	Reb Off   4 0 0 0 0 0 0 0 0 0 0 0 0 0	7 5 4 1 5 2 1 4 2 2 0 1 34 8-55 8-38	ds Tot 11 5 4 1 5 2 1 4 2 2 0 1 38	PF 1 2 1 1 2 1 1 2 1 1 1 0 1 3 9% 4%	15 0 16 21 28 3 2 3 3 0 0	1 1 3 1 2 2 0 6 0 0	2 0 4 1 4 2 0 1 3 0	2 1 0 0 1 1 0 1 0	0 0 0 2 3 0 1 1 0 0 0	Mirror 29 21 26 27 29 14 17 20 8 3 6 6 200 Deadb
Is Player  Is Sam Waardenburg  Rodney Miller  O Chris Lykes  O Chris Lykes  Is Samenon McGusty  Is Saiah Wong  Keith Stone  Hardond Beverly  Anthony Walker  J Anthony Walker  Team  Totals  For % 1st Hair: 10-24 41.7%,  For % 1st Hair: 10-24 61.7 35.3%,  Totals  For Wast Hair: 10-24 9.8.9%	g g g 2nd 2nd 2nd	Total FG-FGA 6-8 0-1 5-8 5-15 9-11 1-3 0-2 1-3 1-2 0-0 0-2 28-55 d half: 18 d half: 12 d half: 9	3-Ptr FG-FGA 3-5 0-0 4-7 3-11 5-7 1-2 0-1 1-1 1-2 0-0 0-2 18-38 1-31 58.1 1-21 57.1 11 81.8	FT-FTA 0-0 0-0 2-4 8-8 5-6 0-0 2-2 0-0 0-0 0-0 17-20	Reb Off 1 4 0 0 0 0 0 0 0 0 0 0 0 0 0 0 0 0 0 0	7 5 4 1 5 2 1 4 2 2 0 1 34 8-55 8-38	ds Tot 11 5 4 1 5 2 1 4 2 2 0 1 38	PF 1 2 1 1 2 1 1 2 1 1 1 0 1 3 9% 4%	15 0 16 21 28 3 2 3 3 0 0	1 1 3 1 2 2 0 6 0 0	2 0 4 1 4 2 0 1 3 0	2 1 0 0 1 1 0 1 0	0 0 0 2 3 0 1 1 0 0 0	Min 29 21 26 27 29 14 17 20 8 3 6 6 200 Deadba
Ja Player  12 Sam Waardenburg  24 Rodney Miller  26 Chris Lykes  26 Day Saller  26 Saller  26 Saller  26 Saller  26 Saller  27 Saller  27 Saller  27 Saller  28 Saller  29 Saller  20 Saller  29 Saller  20 Saller  29 Saller  20 Salle	q g g g	Total FG-FGA 6-8 0-1 5-8 5-15 9-11 1-3 0-2 1-3 1-2 0-0 0-2 28-55 i half: 18 i half: 19 our,Jamie	3-Ptr FG-FGA 3-5 0-0 4-7 3-11 5-7 1-2 0-1 1-1 1-2 0-0 0-2 18-38 1-31 58.1 1-21 57.1 11 81.E	FT-FTA 0-0 0-0 2-4 8-8 5-6 0-0 2-2 0-0 0-0 17-20 17-20 % Gan % Gan	Reb 0 0 0 0 0 0 0 0 0 0 0 0 0 0 0 0 0 0 0	Def 7 5 4 1 5 2 1 4 2 2 0 1 34 8-55 8-38 7-20	ds Tot 11 5 4 1 5 2 1 4 2 2 0 1 38	PF 1 2 1 1 2 1 1 2 1 1 1 0 1 3 9% 4%	15 0 16 21 28 3 2 3 3 0 0	1 1 3 1 2 2 0 6 0 0	2 0 4 1 4 2 0 1 3 0	2 1 0 0 1 1 0 1 0	0 0 0 2 3 0 1 1 0 0 0	Min 29 21 26 27 29 14 17 20 8 3 6 6 200 Deadba
Jay Player  13 Sam Waardenburg  4 Rodney Miller  5 Christian Sam	q g g g	Total FG-FGA 6-8 0-1 5-8 5-15 9-11 1-3 0-2 1-3 1-2 0-0 0-2 28-55 i half: 18 i half: 19 our,Jamie	3-Ptr FG-FGA 3-5 0-0 4-7 3-11 5-7 1-2 0-1 1-1 1-2 0-0 0-2 18-38 1-31 58.1 1-21 57.1 11 81.E	FT-FTA 0-0 0-0 2-4 8-8 5-6 0-0 2-2 0-0 0-0 17-20 17-20 % Gan % Gan	Reb 0 0 0 0 0 0 0 0 0 0 0 0 0 0 0 0 0 0 0	Def 7 5 4 1 5 2 1 4 2 2 0 1 34 8-55 8-38 7-20	ds Tot 11 5 4 1 5 2 1 4 2 2 0 1 38	PF 1 2 1 1 2 1 1 2 1 1 1 0 1 3 9% 4%	15 0 16 21 28 3 2 3 3 0 0	1 1 3 1 2 2 0 6 0 0	2 0 4 1 4 2 0 1 3 0	2 1 0 0 1 1 0 1 0	0 0 0 2 3 0 1 1 0 0 0	Min 29 21 26 27 29 14 17 20 8 3 6 6 200 Deadba
Jay Player  13 Sam Waardenburg  4 Rodney Miller  5 Christian Sam	q g g g	Total FG-FGA 6-8 0-1 5-8 5-15 9-11 1-3 0-2 1-3 1-2 0-0 0-2 28-55 i half: 18 i half: 19 our,Jamie	3-Ptr FG-FGA 3-5 0-0 4-7 3-11 5-7 1-2 0-1 1-1 1-2 0-0 0-2 18-38 1-31 58.1 1-21 57.1 11 81.E	FT-FTA 0-0 0-0 2-4 8-8 5-6 0-0 2-2 0-0 0-0 17-20 17-20 % Gan % Gan	Reb 0 0 0 0 0 0 0 0 0 0 0 0 0 0 0 0 0 0 0	Def 7 5 4 1 5 2 1 4 2 2 0 1 34 8-55 8-38 7-20	ds Tot 11 5 4 1 5 2 1 4 2 2 0 1 38	PF 1 2 1 1 2 1 1 2 1 1 1 0 1 3 9% 4%	15 0 16 21 28 3 2 3 3 0 0	1 1 3 1 2 2 0 6 0 0	2 0 4 1 4 2 0 1 3 0	2 1 0 0 1 1 0 1 0	0 0 0 2 3 0 1 1 0 0 0	Min 29 21 26 27 29 14 17 20 8 3 6 6 200 Deadba
Jay Player  Jay Player  Sam Waardenburd  Rodney Miller  Rodney Miller  Rodney Miller  Jay Sasilyevic  Sal Kamenn McGusty  Sasilyevic  Sasila Wong  Keith Stonenry  Janthony Walker  Jarthony Walk	g g g g 2nd 2nd 2nd Schriy Th	Total FG-FGA 6-8 0-1 5-8 5-15 9-11 1-3 0-2 1-3 1-2 0-0 0-2 28-55 i half: 18 i half: 12 i half: 9- nur, Jamie nomas; TE	3-Ptr FG-FGA 3-5 0-0 4-7 3-11 5-7 1-2 0-1 1-1 1-2 0-0 0-2 18-38 1-31 58.1 1-21 57.1 11 81.E	FT-FTA 0-0 0-0 2-4 8-8 5-6 0-0 2-2 0-0 0-0 17-20 17-20 % Gan % Gan	Reb Off 1 4 0 0 0 0 0 0 0 0 0 0 0 0 0	7 5 4 1 5 2 1 4 2 2 2 0 1 34 8-55 8-38 8-7-20	ds Tot 11 5 4 1 5 2 1 4 2 2 0 1 38 5 47 85	PF 1 2 1 1 2 1 1 2 1 1 0	15 0 16 21 28 3 2 3 3 0 0	1 1 3 1 2 2 0 6 0 0 0	2 0 4 1 4 2 0 1 3 0 0	2 1 0 0 0 1 1 0 0 0 0 6	0 0 0 2 3 0 1 1 0 0 0	Min 29 21 266 27 29 14 17 20 8 3 6 6 200 Deadb.
Jay Player  13 Sam Waardenburg  4 Rodney Miller  5 Christian Sam	g g g g 2nd 2nd 2nd Schriy Th	Total FG-FGA 6-8 0-1 5-8 5-15 9-11 1-3 0-2 1-3 1-2 0-0 0-2 28-55 8 half: 18 8 half: 18 9 har, Jamie somas; TE	3-Ptr FG-FGA 3-5 0-0 4-7 3-11 5-7 1-2 0-1 1-1 1-2 0-0 0-2 18-38 1-31 58.1 1-21 57.1 1-11 81.8 Luckie	FT-FTA 0-0 0-0 2-4 8-8 5-6 0-0 2-2 0-0 0-0 17-20 17-20 % Gan % Gan	Reb Off 1 4 0 0 0 0 0 0 0 0 0 0 0 0 0	Def 7 5 4 1 5 2 1 4 2 2 0 1 34 8-55 8-38 7-20	ds Tot 11 5 4 1 5 2 1 4 2 2 2 0 1 38 5 85	PF 1 2 1 1 2 1 1 2 1 1 1 0	15 0 16 21 28 3 2 3 0 0	1 1 3 1 2 2 0 6 0 0 0 0	2 0 4 1 4 2 0 1 3 0 0	2 1 0 0 0 1 1 0 0 0 0 6	0 0 0 2 3 0 1 1 0 0 0 7	Min 29 21 26 27 29 14 17 20 8 3 6 6 200 Deadba

	i vs Clemson 1/19 4:00 p.m. at	Clen	nson, S.	.C. (Litt	lejohn	Colis	eur	n)							
Miam	ni 73 • 9-3, 1-1 AC	С													
			Total	3-Ptr			ound								
	ayer			FG-FGA						TP			Blk		Min
	am Waardenburg	f	3-8	1-5	0-0	1	5	6	0	7	2	1	1	1	40
	odney Miller	с	0-0	0-0	0-0	0	2	2	1	0	0	0	0	0	12
	hris Lykes	q	10-16	3-6	4-5	0	2	2	2	27	2	1	1	1	41
	J Vasiljevic	9	4-11	2-5	5-5	1	6	7	3	15	1	1	0	1	43
	ameron McGusty	9	7-18	1-4	0-0	0	3	3	1	15	1	2	0	0	41
	saiah Wong		0-0	0-0	0-0	0	1	1	2	0	0	2	0	0	5
	eith Stone		3-6	0-2	0-0	6	3	9	5	6	2	0	0	1	27
	arlond Beverly		1-5	1-3	0-0	0	3	3	2	3	1	5	0	3	16
	eam					0	3	3						_	
Te	otals		28-64	8-25	9-10	8	28	36	16	73	9	12	2	7	225
3FG % FT %	o 1st Half: 11-28 39.39 o 1st Half: 3-12 25.09 o 1st Half: 1-1 100.	5 2n 0 2n	half: 4	I-32 43.8 -12 33.3 I-4 100	3% OT:	3-4 1-1 4-5	1	5.0% 00.0 0.0%	G	ame: ame: ame:	8-2	25 3	13.8% 32.0% 90.0%	R	ebounds 0
Clem	son 68 • 6-7, 0-3	ACC	Total	3-Ptr			nun								
					ı — —.					1				1	
	ayer			FG-FGA						TP			Blk		Min
	amir Simms	f	8-14	1-2	4-5	4	4	8	0	21	4	1	2	2	41
	lyde Trapp	9	4-8	3-5	2-3	0	5	5	3	13	1	2	0	1	35
	urran Scott	9	5-9	0-3	0-0	1	2	3	3	10	2	2	0	2	42
	evin Mack	g	4-11	0-3	0-0	0	4	4	2	8	1	1	0	0	26
	ohn Newman III	q	3-9	0-2	1-1	1	6	7	0	7	2	2	0	1	29
	I-Amir Dawes		2-7	2-4	0-0	0	1	1	4	6	4	4	0	1	32
	unter Tyson		1-4	0-3	1-1	0	3	3	0	3	1	0	0	0	16
	rey Jemison		0-0	0-0	0-2	2	0	2	2	0	0	0	0	0	4
	eam		07.60	6.00	0.40	2	3	5				1	_	_	225
- 10	otals		27-62	6-22	8-12	10	28	38	14	68	15	13	2	7	225
3FG % FT %	o 1st Half: 11-26 42.39 o 1st Half: 4-11 36.49 o 1st Half: 0-2 0.09 s: Bert Smith,Bill Coving	6 2n 6 2n ton Jr	half: 6	!-7 28.6 i-8 75.0	% OT:	2-8 0-4 2-2	- 0	5.0% 0.0% 00.0	G	ame: ame: ame:	6-2	22 2	13.5% 27.3% 56.7%	, R	Neadball ebounds 1,1
Attenda	cal fouls: Miami-None. Cl ance: 5549 by periods	emso:	2nd 01	Total	-				In	Of		2nd	Fa		
Miami	of periods	26	36 11		┪		Point	5	Paint	T/1	o c	hano	e Bre	ak	Bench
Clemso	nn .	26	36 6	68	-		CII		28	8		10	6		9
	- UM OT-00:59, CU OT-01:		30   0	1 00	_		CU			core ti					9

1/04/20 8:00 p.m. at 0	Cora	Gable	J,u. ,			iicei	•							
#2 Duke 95 • 13-1, 3-0	ACC													
		Total	3-Ptr			ounc								
# Player				FT-FTA		Def 1			TP		TO			Min
1 Matthew Hurt	f	6-8	1-2	0-0	2	4	6	0	13	4	2	2	3	27
Vernon Carey	c	11-14	0-0	2-4	2	7	9	2	24	2	2	1	1	25
2 Cassius Stanley	q	8-11	2-2	2-4	2	3	5	2	20	2	1	0	1	26
3 Tre Jones	9	4-7	0-1	1-2	0	2	2	3	9	5	3	0	2	22
5 Alex O'Connell	9	2-6	0-2	0-0	0	2	2	1	4	0	0	0	1	10
Wendell Moore		3-7	0-0	0-0	3	1	4	1	6	2	3	0	0	21
2 Javin DeLaurier		1-2	0-0	4-4	2	1	3	2	6	1	0	0	0	13
3 Joey Baker		2-5	0-2	0-0	0	2	2	3	4	3	2	1	0	15
4 Jordan Goldwire		1-3	1-2	0-0	0	1	1	0	3	4	0	1	1	26
Jack White		1-3	1-2	0-0	1	2	3	2	3	0	1	0	0	13
o Justin Robinson		1-1	1-1	0-0	0	1	1	0	3	0	0	0	0	2
Team Totals		40-67	6-14	9-14	13	28	3 41	16	95		14	5	9	200
FG % 1st Half: 4-9 44.4% FT % 1st Half: 4-8 50.0%			-5 40.0 -6 83.3		ne: 6								R	eboun 3
FT % 1st Half: 4-8 50.0%	2nd	I half: 5	-6 83.3		ne: 9	9-14	64						R	
FT % 1st Half: 4-8 50.0% 4iami 62 • 9-4, 1-2 ACC	2nd	half: 5	-6 83.3 3-Ptr		Reb	9-14 Iounc	64 ds	.3%	трІ	A	то	Blk	Stil	3
FT % 1st Half: 4-8 50.0% <b>4iami 62 • 9-4, 1-2 ACC</b> • Player	2nd	half: 5	-6 83.3 3-Ptr	3% Gar	Reb	9-14 Iounc	64 ds	.3%	TP 11	A 0	то 1	Blk_		3 Min
FT % 1st Half: 4-8 50.0%  Miami 62 • 9-4, 1-2 ACC  Player  Sam Waardenburg	200	Total	-6 83.3 3-Ptr FG-FGA	FT-FTA	Reb Off	0-14 ound	ds Tot	.3% PF					Sti	Min 28
FT % 1st Half: 4-8 50.0%  Miami 62 • 9-4, 1-2 ACC  Player  Sam Waardenburg  Rodney Miller	2nd	Total FG-FGA 4-6	-6 83.3 3-Ptr FG-FGA 0-1	FT-FTA	Reb Off	ounc Def	ds Tot	.3% PF 0	11	0	1	1	Sti	Min 28 29
FT % 1st Half: 4-8 50.0%  fliami 62 • 9-4, 1-2 ACC  Player  Sam Waardenburg  Rodney Miller  Chris Lykes	2nc	Total FG-FGA 4-6 4-8	3-Ptr FG-FGA 0-1 0-0	FT-FTA 3-4 0-0	Reb Off	ounc Def 1	ds Tot 6	PF 0 3	11	0	1	1	Sti 1	Min 28 29 33
### A-8 50.0% #### A-8 50.0% ###################################	2nd	Total FG-FGA 4-6 4-8 2-15	3-Ptr FG-FGA 0-1 0-0 0-3	FT-FTA 3-4 0-0 4-4	Reb Off	9-14 nounce Def 1 5 2	ds Tot 6 3 1 4	PF 0 3 2	11 8 8	0 0 4	1 1 1	1 1 0	Stl 1 0 0 2 0	Min 28 29 33 34
FT % 1st Half: 4-8 50.0%  #iami 62 • 9-4, 1-2 ACC  # Player  1 Sam Waardenburg  4 Rodney Miller  0 Chris Lykes  1 DJ Vasiljevic  1 Kameron McGusty	f c g	Total FG-FGA 4-6 4-8 2-15 3-9	3-Ptr FG-FGA 0-1 0-0 0-3 1-3	FT-FTA 3-4 0-0 4-4 2-2	Reb Off	0-14 nounce Def 1 5 2 1 3	64 ds Tot 6 3 1	PF 0 3 2 1	11 8 8 9	0 0 4 1	1 1 1 2	1 1 0 0	Stl 1 0 0 2	Min 28 29 33 34 26
FT % 1st Half: 4-8 50.0%  Aliami 62 • 9-4, 1-2 ACC  Player  Sam Waardenburg  Rodney Miller  Ochris Lykes  DJ Vasiljevic  Kameron McGusty  Isaiah Wong	f c g	Total FG-FGA 4-6 4-8 2-15 3-9 4-7	3-Ptr FG-FGA 0-1 0-0 0-3 1-3 1-3	FT-FTA 3-4 0-0 4-4 2-2 3-5	Reb Off 1 1 0 1	0-14 0 ounc Def 1 5 2 1 3	ds Tot 6 3 1 4	PF 0 3 2 1 2	11 8 8 9 12	0 0 4 1	1 1 1 2 6	1 0 0 0	Stl 1 0 0 2 0	Min 28 29 33 34 26 8
FT % 1st Half: 4-8 50.0%  #iami 62 • 9-4, 1-2 ACC  # Player  1 Sam Waardenburg  4 Rodney Miller  0 Chris Lykes  1 DJ Vasiljevic  3 Kameron McGusty  2 Isaiah Wong  4 Keith Stone	f c g	Total FG-FGA 4-6 4-8 2-15 3-9 4-7 1-2	3-Ptr FG-FGA 0-1 0-0 0-3 1-3 1-3 0-0	FT-FTA 3-4 0-0 4-4 2-2 3-5 0-1	Reb Off 1 1 0 1 0	0-14 0 ound Def 1 5 2 1 3 0	64 ds Tot 6 3 1 4 0	PF 0 3 2 1 2 0	11 8 8 9 12 2	0 0 4 1 0 0	1 1 1 2 6	1 1 0 0 0 0	Stl 1 0 0 2 0 0 0	Min 28 29 33 34 26 8 17
FT % 1st Half: 4-8 50.0% flami 62 * 9-4, 1-2 ACC  Player 1 Sam Waardenburg 4 Rodney Miller 0 Chris Lykes 1 DJ Vasiljevic 3 Kameron McGusty 2 Isaiah Wong 4 Keith Stone 5 Harlond Beverly	f c g	Total FG-FGA 4-6 4-8 2-15 3-9 4-7 1-2 2-5	3-Ptr FG-FGA 0-1 0-0 0-3 1-3 1-3 0-0 0-1	FT-FTA 3-4 0-0 4-4 2-2 3-5 0-1 2-2	Reb Off 1 1 0 1 0 2	00unc Def 1 5 2 1 3 0	64 Tot 6 3 1 4 0 1 3	PF 0 3 2 1 2 0 4	11 8 8 9 12 2 6	0 0 4 1 0 0	1 1 1 2 6 1 0	1 1 0 0 0 0 0	Stl 0 0 2 0 0 3	Min 28 29 33 34 26 8 17
FT % 1st haff: 4-8 50.0%  flaimin 62 • 9-4, 1-2 ACC  player  Sam Waardenburg  Rodney Miller  Christ Lykes  U Vasiljevic  Sameron McGusty  Saiah Wong  Keith Stone  Harlond Beverly  Anthony Walker  Team	f c g	Total FG-FGA 4-6 4-8 2-15 3-9 4-7 1-2 2-5 3-6 0-0	3-Ptr FG-FGA 0-1 0-0 0-3 1-3 1-3 0-0 0-1 0-1	FT-FTA 3-4 0-0 4-4 2-2 3-5 0-1 2-2 0-0	Reb Off 1 1 0 1 0 2 1 0 3	Def 1 5 2 1 3 0 1	64 ds Tot 6 3 1 4 0 1 3	PF 0 3 2 1 2 0 4 1	11 8 8 9 12 2 6 6	0 0 4 1 0 0 0	1 1 1 2 6 1 0 3	1 0 0 0 0 0 0	Sti 1 0 0 2 0 0 3 0	Min 28 29 33 34 26 8 17
FT % 1st Helf: 4-8 50.0%  4lami 62 • 9-4, 1-2 ACC  Player  1 Sam Waardenburg  4 Rodney Miller  0 Chris Lykes  1 DJ Vasiljervic  1 Xameron McGusty  2 Isaiah Wong  4 Keith Stone  5 Harlond Beverly  1 Anthony Walker	f c g	Total FG-FGA 4-6 4-8 2-15 3-9 4-7 1-2 2-5 3-6	3-Ptr FG-FGA 0-1 0-0 0-3 1-3 1-3 0-0 0-1 0-1	FT-FTA 3-4 0-0 4-4 2-2 3-5 0-1 2-2 0-0	Reb Off 1 1 0 1 0 0 2 1	9-14 Def 1 5 2 1 3 0 1 1 0 0	ds Tot 6 3 1 4 0 1 3 1 0	PF 0 3 2 1 2 0 4 1 0	11 8 8 9 12 2 6 6	0 0 4 1 0 0 0	1 1 1 2 6 1 0 3	1 0 0 0 0 0 0	Sti 1 0 0 2 0 0 3 0	3 28 29 33 34 26 8 17
FT % 12 hat: 4-8 50.0%  **Wiami 62 • 9-4, 1-2 ACC  **Wiami 62 • 9-4, 1-2 ACC  **Wiami 62 • 9-4, 1-2 ACC  **Property 10 Sample Miller  **Complete Miller  **Complete Miller  **Complete Miller  **Complete Miller  **Di Vasiljevic  13 Kameron McGusty  13 Kameron McGusty  14 Samplete Miller  15 Harlond Bewerly  1 Anthony Waliker  Team  Totals  **Totals  **Tota	f c q g g g	Total FG-FGA 4-6 4-8 2-15 3-9 4-7 1-2 2-5 3-6 0-0 23-58 I half: 9 half: 0 half: 8	3-Ptr FG-FGA 0-1 0-0 0-3 1-3 1-3 0-0 0-1 0-1 0-0 2-12 25 36.0 -4 0.0 -9 88.5	FT-FTA 3-4 0-0 4-4 2-2 3-5 0-1 2-2 0-0 0-0 14-18	Reb Off 1 1 0 1 0 2 1 0 3	3-14 sound Def : 5 2 1 3 0 1 1 0 0 2 2 15 3 	ds Tot 6 3 1 4 0 1 3 1 0 5 24	PF 0 3 2 1 2 0 4 1 0 0 13 7% 7%	11 8 8 9 12 2 6 6	0 0 4 1 0 0 0 1	1 1 1 2 6 1 0 3	1 0 0 0 0 0 0 1	Sti 1 0 0 2 0 0 3 0 1 7	3 Min 28 29 33 34 26 8 17 19 6
FT % 1st Mair. 4-8 50.2006    Name	f c q g g g s 2ncc 2ncc 2ncc 2ncc 2ncc 2ncc 2ncc 2n	Total FG-FGA 4-6 4-8 2-15 3-9 4-7 1-2 2-5 3-6 0-0 23-58 half: 9 half: 8 dike SteplNone.	3-Ptr FG-FGA 0-1 0-0 0-3 1-3 0-0 0-1 0-0 2-12 25 36.0 -4 0.0 -9 88.9	FT-FTA 3-4 0-0 4-4 2-2 3-5 0-1 2-2 0-0 0-0 14-18	Reb Off 1 1 1 0 1 0 0 2 1 1 0 0 3 9	3-14 sound Def : 5 2 1 3 0 1 1 0 0 2 2 15 3 	ds Tot 6 3 1 4 0 1 3 1 0 5 24	PF 0 3 2 1 2 0 4 1 0 0 13 7% 7%	11 8 8 9 12 2 6 6 0	0 0 4 1 0 0 0 1 0	1 1 1 2 6 1 0 3 0	1 0 0 0 0 0 0 1	Sti 1 0 0 2 0 0 3 0 1 7	Min 28 29 33 34 26 8 17 19 6
FT % 1st Mar. 4-8 50.2006  Is player  Sam Waardenburg  Rodney Miller  D V Assilyer  Sam Waardenburg  Rodney Miller  D T V Assilyer  Sam Waardenburg  Rodney Miller  D V Assilyer  Sam Waardenburg  Rodney Miller  Team  Totals  Totals	f c g g g g 2ncc 2ncc 2ncc 2ncc 2ncc 2ncc	Total FG-FGA 4-6 4-8 2-15 3-9 4-7 1-2 2-5 3-6 0-0 23-58 Half: 9 Half: 8 Hike Stepli-None.	3-Ptr FG-FGA 0-1 0-0 0-3 1-3 0-0 0-1 0-1 0-0 2-12 2-5 36.0 9 88.9	FT-FTA 3-4 0-0 4-4 2-2 3-5 0-1 2-2 0-0 0-0 14-18	Reb Off 1 1 1 0 0 0 2 1 0 0 3 9	Def 1 5 2 1 3 0 1 1 0 0 2 15 3-58 2-12 4-18	64 ds Tot 6 3 1 4 0 1 3 1 0 5 24 3 77	PF 0 3 2 1 2 0 4 1 0 0 13 7% 8%	11 8 8 8 9 12 2 6 6 6 0	0 0 4 1 0 0 0 0 1 0	1 1 1 2 6 1 0 3 0	1 1 0 0 0 0 0 0 1 0	Sti 1 0 0 2 0 0 3 0 1 T R	Min 28 29 33 344 266 8 8 17 19 6 2000 seadbit eboun 2,1
FT % 1st heft: 4-8 50.0%  williami 62 9 9-4, 1-2.20C  pi Player  11 Sam Waardenburg  12 Sam Waardenburg  13 Sam Waardenburg  14 Sam Waardenburg  15 Sam Waardenburg  15 Sam Waardenburg  16 Sam Sam Waardenburg  16 Sam Sam Waardenburg  16 Sam	f c q g g g s 2ncc 2ncc 2ncc 2ncc 2ncc 2ncc 2ncc 2n	Total FG-FGA 4-6 4-8 2-15 3-9 4-7 1-2 2-5 3-6 0-0 23-58 Half: 9- H	3-Ptr FG-FGA 0-1 0-0 0-3 1-3 0-0 0-1 0-0 2-12 25 36.0 -4 0.0 -9 88.9	FT-FTA 3-4 0-0 4-4 2-2 3-5 0-1 2-2 0-0 0-0 14-18	Reb Off 1 1 0 0 0 2 1 1 0 0 3 9	3-14 sound Def : 5 2 1 3 0 1 1 0 0 2 2 15 3 	64 ds Tot 6 3 1 4 0 1 3 1 0 5 24 3 77	PF 0 3 2 1 2 0 4 1 0 0 13 7% 8%	11 8 8 9 12 2 6 6 0	0 0 4 1 0 0 0 0 1 0	1 1 1 2 6 1 0 3 0	1 1 0 0 0 0 0 0 1 0	Stl 1 0 0 2 0 0 3 0 1 7 FR	Min 28 29 33 34 26 8 17 19 6

Official Basketball Box So Miami vs #13/11 Louisvil		e Gar	ne Tota	ıls Fi	nal :	Sta	tisti	cs						
01/07/20 7:00 p.m. at Lo	oui	sville, k	(y. (KF	C Yum!	Cen	ter	)							
Miami 58 • 9-5, 1-3 ACC														
		Total	3-Ptr		Ret	our	ıds .							
## Player		FG-FGA	FG-FGA	FT-FTA	Off	Def	Tot	PF	TP	Α	TO	Blk	Stl	Min
21 Sam Waardenburg	f	1-4	1-3	2-2	2	8	10	4	5	2	2	1	1	30
14 Rodney Miller	с	0-3	0-0	0-1	0	6	6	3	0	0	0	0	1	21
00 Chris Lykes	9	4-16	2-6	8-8	1	3	4	2	18	2	1	1	0	38
01 DJ Vasiljevic	9	4-16	2-11	2-2	0	5	5	1	12	0	0	0	1	38
23 Kameron McGusty	q	6-13	3-7	3-5	2	5	7	2	18	1	1	0	1	37
02 Isaiah Wong		1-6	0-2	1-1	1	1	2	3	3	0	0	0	0	26
os Harlond Beverly		1-2	0-1	0-0	0	0	0	0	2	0	1	0	0	3
11 Anthony Walker		0-1	0-1	0-0	0	0	0	1	0	0	0	0	1	5
15 Willie Herenton		0-0	0-0	0-0	0	0	0	0	0	0	0	0	0	2
Team					1	2	3							
Totals		17-61	8-31	16-19	7	30	37	16	58	5	5	2	5	200
	2nd		-13 76.9		ne: 1			.8% .2%					R	ebound: 1
		Total	3-Ptr			our			1					
		FG-FGA	FG-FGA	FT-FTA	Off	Def	Tot	PF	TP		то			Min
24 Dwayne Sutton	f	FG-FGA 4-9	FG-FGA 0-2	1-2	Off	Def 13	Tot 13	2	9	3	2	2	1	35
24 Dwayne Sutton 33 Jordan Nwora	f	FG-FGA 4-9 6-12	FG-FGA 0-2 3-5	1-2 4-4	Off 0	Def 13 11	Tot 13 12	2	9 19	3	2	2	1	35 37
24 Dwayne Sutton 33 Jordan Nwora 23 Steven Enoch	f c	FG-FGA 4-9 6-12 4-12	FG-FGA 0-2 3-5 0-1	1-2 4-4 4-6	0 1 3	Def 13 11 7	Tot 13 12 10	2 3 1	9 19 12	3 4 1	1 0	0	1 1 0	35 37 22
24 Dwayne Sutton 33 Jordan Nwora 23 Steven Enoch 00 Lamarr Kimble	f c g	FG-FGA 4-9 6-12 4-12 0-4	0-2 3-5 0-1 0-0	1-2 4-4 4-6 0-0	0 1 3	Def 13 11 7	Tot 13 12 10 2	2 3 1	9 19 12 0	3 4 1 0	2 1 0	0 1 0	1 1 0 0	35 37 22 21
Dwayne Sutton Jordan Nwora Steven Enoch Lamarr Kimble Darius Perry	f c	FG-FGA 4-9 6-12 4-12 0-4 4-7	0-2 3-5 0-1 0-0 1-2	1-2 4-4 4-6 0-0 1-1	0 1 3 1	Def 13 11 7 1 2	Tot 13 12 10 2 2	2 3 1 1 3	9 19 12 0 10	3 4 1 0 3	2 1 0 0	0 1 0 0	1 0 0 0	35 37 22 21 25
24 Dwayne Sutton 33 Jordan Nwora 23 Steven Enoch 04 Lamarr Kimble 05 Darius Perry 05 Malik Williams	f c g	FG-FGA 4-9 6-12 4-12 0-4 4-7 4-8	FG-FGA 0-2 3-5 0-1 0-0 1-2 0-1	1-2 4-4 4-6 0-0 1-1 2-4	Off 0 1 3 1 0 2	Def 13 11 7 1 2 4	Tot 13 12 10 2 2 6	2 3 1 1 3 2	9 19 12 0 10	3 4 1 0 3	2 1 0 0 0 0	2 0 1 0 0 2	1 0 0 0 0	35 37 22 21 25 18
24 Dwayne Sutton 33 Jordan Nwora 33 Steven Enoch 00 Lamarr Kimble 02 Darius Perry 05 Malik Williams 10 Samuell Williamson	f c g	FG-FGA 4-9 6-12 4-12 0-4 4-7 4-8 3-3	FG-FGA 0-2 3-5 0-1 0-0 1-2 0-1 0-0	1-2 4-4 4-6 0-0 1-1 2-4 0-1	Off 0 1 3 1 0 2	Def 13 11 7 1 2 4 0	Tot 13 12 10 2 2 6	2 3 1 1 3 2	9 19 12 0 10 10	3 4 1 0 3 1	2 1 0 0 0 0 0	2 0 1 0 0 2	1 0 0 0 0 0	35 37 22 21 25 18 9
24 Dwayne Sutton 33 Jordan Nwora 35 Steven Enoch 00 Lamarr Kimble 02 Darius Perry 05 Malik Williams 05 Samuell Williamson 13 David Johnson	f c g	FG-FGA 4-9 6-12 4-12 0-4 4-7 4-8 3-3 1-2	FG-FGA 0-2 3-5 0-1 0-0 1-2 0-1 0-0 0-0	1-2 4-4 4-6 0-0 1-1 2-4 0-1 0-0	Off 0 1 3 1 0 2 1	Def 13 11 7 1 2 4 0	Tot 13 12 10 2 2 6 1	2 3 1 1 3 2 3 0	9 19 12 0 10 10 6 2	3 4 1 0 3 1 0 0	2 1 0 0 0 0 2 2	2 0 1 0 0 2 0	1 0 0 0 0 0	35 37 22 21 25 18 9
24 Dwayne Sutton 33 Jordan Nwora 25 Steven Enoch 00 Lamarr Kimble 02 Darius Perry 05 Malik Williams 10 Samuell Williamson 10 David Johnson 10 Ryan McMahon	f c g	FG-FGA 4-9 6-12 4-12 0-4 4-7 4-8 3-3	FG-FGA 0-2 3-5 0-1 0-0 1-2 0-1 0-0	1-2 4-4 4-6 0-0 1-1 2-4 0-1	Off 0 1 3 1 0 2 1 0	Def 13 11 7 1 2 4 0 0	Tot 13 12 10 2 2 6 1 0	2 3 1 1 3 2	9 19 12 0 10 10	3 4 1 0 3 1	2 1 0 0 0 0 0	2 0 1 0 0 2	1 0 0 0 0 0	35 37 22 21 25 18 9
24 Dwayne Sutton 33 Jordan Nwora 25 Steven Enoch 00 Lamarr Kimble 00 Darius Perry 05 Malik Williams 01 Samuell Williams 01 David Johnson 01 Ryan McMahon 02 Team	f c g	FG-FGA 4-9 6-12 4-12 0-4 4-7 4-8 3-3 1-2 2-5	FG-FGA 0-2 3-5 0-1 0-0 1-2 0-1 0-0 0-0 2-4	1-2 4-4 4-6 0-0 1-1 2-4 0-1 0-0 0-0	Off 0 1 3 1 0 2 1 0 0	Def 13 11 7 1 2 4 0 0	Tot 13 12 10 2 2 6 1 0 1	2 3 1 1 3 2 3 0 1	9 19 12 0 10 10 6 2 6	3 4 1 0 3 1 0 0 1	2 1 0 0 0 0 2 2 0	2 0 1 0 0 2 0 1	1 0 0 0 0 0 0	35 37 22 21 25 18 9 11 22
24 Dwayne Sutton 3 Jordan Nivora 25 Steven Enoch 26 Lamar Kimble 26 Darius Perry 27 Milk Williams 28 Darius Perry 28 Malik Williams 29 Darius Perry 29 Malik Williams 20 Samuell Williamson 30 Ryan McMahon Team Totals FG % 154 Half: 16-33 48.5% 376 % 154 Half: 5-10 50.0%	f c g g g	FG-FGA 4-9 6-12 4-12 0-4 4-7 4-8 3-3 1-2 2-5 28-62 half: 12 half: 12	FG-FGA 0-2 3-5 0-1 0-0 1-2 0-1 0-0 0-0 2-4	1-2 4-4 4-6 0-0 1-1 2-4 0-1 0-0 0-0	Off 0 1 3 1 0 2 1 0	Def 13 11 7 1 2 4 0 0 0 1 0 39	Tot 13 12 10 2 2 6 1 1 0 1 1 48	2 3 1 1 3 2 3 0 1 16	9 19 12 0 10 10 6 2 6	3 4 1 0 3 1 0 0	2 1 0 0 0 0 2 2	2 0 1 0 0 2 0	1 0 0 0 0 0 0	35 37 22 21 25 18 9 11 22 200
24 Dwayne Sutton 33 Jordan Nwora 25 Steven Enoch 26 Steven Enoch 26 Lamars Kimble 20 Darlus Perry 36 Malik Williamamson 31 David Johnson 30 Ryan McMahon Team Totals 56 % 1s that 1: 16-33 48.5% 57 % 1s that 1: 50 50.0% FT % 1s that 1: 69 66.7% 60 Steven S	f c g g g 2nd	FG-FGA 4-9 6-12 4-12 0-4 4-7 4-8 3-3 1-2 2-5 28-62   half: 12 half: 12 half: 6 Brian O'Cl Louisville-	FG-FGA 0-2 3-5 0-1 0-0 1-2 0-1 0-0 2-4 6-15 3-29 41.4 5-5 20.0 0-0 0-0 0-0 0-0 0-0 0-0 0-0 0-0 0-0	1-2 4-4 4-6 0-0 1-1 2-4 0-1 0-0 0-0	Off 0 1 3 1 0 2 1 0 0 1 9	Def 13 11 7 1 2 4 0 0 0 1 0 39	Tot 13 12 10 2 2 6 1 1 0 1 1 48	2 3 1 1 3 2 3 0 1 16 .2%	9 19 12 0 10 10 6 2 6	3 4 1 0 3 1 0 0 1	2 1 0 0 0 0 2 2 0	2 0 1 0 0 2 0 1 0	1 1 0 0 0 0 0 0 0 0	35 37 22 21 25 18 9 11 22 200
24 Dwayne Sutton 23 Ordan Nova 23 Steven Enoch 24 Steven Enoch 25 Extern Enoch 26 Extern Enoch 26 Extern Enoch 27 Extern Enoch 27 Extern Enoch 27 Extern Enoch 28 Extern Enoch	f c g g g 2nd	FG-FGA 4-9 6-12 4-12 0-4 4-7 4-8 3-3 1-2 2-5 28-62   half: 12   half: 6   Brian O'Ci   Louisville-	FG-FGA 0-2 3-5 0-1 0-0 1-2 0-1 0-0 0-0 2-4 6-15 2-29 41.4-5 20.6-7 0-0 0-0 1-2 0-0 0-0 0-0 0-0 0-0 0-0 1-2 0-0 0-0 0-0 0-0 0-0 0-0 0-0 0	1-2 4-4 4-6 0-0 1-1 2-4 0-1 0-0 0-0	Off 0 1 3 1 0 2 1 0 0 1 9	Def 13 11 7 1 2 4 0 0 1 0 39 88-62 6-15 2-18	Tot 13 12 10 2 2 6 1 0 1 1 1 48 2 48 3 66	2 3 1 1 3 2 3 0 1 16 .2% .0% .7%	9 19 12 0 10 10 6 2 6	3 4 1 0 3 1 0 0 1	2 1 0 0 0 0 2 2 0	2 0 1 0 0 2 0 1 0	1 1 0 0 0 0 0 0 0 0	35 37 22 21 25 18 9 11 22 200 leadball ebounds
24 Dwayne Sutton 33 Jordan Nwora 25 Steven Enoch 26 Steven Enoch 26 Lamark Rimble 20 Darlus Perry 20 Malik Williams 10 Samuell Williamson 30 Robert 30 Totals 37 Ge 31 Hair 1, 10 50, 10	f c g g g 2nd	FG-FGA 4-9 6-12 4-12 0-4 4-7 4-8 3-3 1-2 2-5 28-62 half: 12 half: 12 half: 6 Brian O'C Louisville-	FG-FGA 0-2 3-5 0-1 0-0 1-2 0-1 0-0 2-4 6-15 3-29 41.4 5-5 20.0 0-0 0-0 0-0 0-0 0-0 0-0 0-0 0-0 0-0	1-2 4-4 4-6 0-0 1-1 2-4 0-1 0-0 0-0	Off 0 1 3 1 0 2 1 0 0 1 9	Def 13 11 7 1 2 4 0 0 0 1 0 39	Tot 13 12 10 2 2 6 1 0 1 1 1 48 2 48 3 66	2 3 1 1 3 2 3 0 1 16 .2%	9 19 12 0 10 10 6 2 6	3 4 1 0 3 1 0 0 1	2 1 0 0 0 0 2 2 0	2 0 1 0 0 2 0 1 0	1 1 0 0 0 0 0 0 0 0 0 2 E	35 37 22 21 25 18 9 11 22 200
24 Dwayne Sutton 31 Jordan Nivora 25 Steven Enoch 26 Steven Enoch 26 Lamar Kimble 20 Darius Perry 20 Malik Williams 10 Samuell Williamson 30 Reyn McMahon 30 Reyn McMahon 30 Reyn McMahon 40 Reyn McMahon 50 R	f c g g g 2nd 2nd 2nd 2nd 2nd 2nd 312 13	FG-FGA 4-9 6-12 4-12 0-4 4-7 4-8 3-3 1-2 2-5  Z8-62 half: 12 half: 16 half: 6 Brian O'C Louisville- 2nd TG 22 5 31 7	FG-FGA 0-2 3-5 0-1 0-0 1-2 0-1 0-0 0-0 2-4 6-15 -29 41.4 -5 20.0 -9 66.7 onnell -None.	1-2 4-4 4-6 0-0 1-1 2-4 0-1 0-0 0-0	Off 0 1 3 1 0 2 1 0 0 1 9	Def 13 11 7 1 2 4 0 0 39 88-6:5 6-15 2-18	Tot 13 12 10 2 2 6 1 0 1 1 1 48 2 48 3 66	2 3 1 1 3 2 3 0 1 16 .2% .0% .7%	9 19 12 0 10 10 6 2 6	3 4 1 0 3 1 0 0 1	2 1 0 0 0 0 2 2 0 7	2 0 1 0 0 2 0 1 0 6	1 1 0 0 0 0 0 0 0 0 0 0 0 0 0 0 0 0	35 37 22 21 25 18 9 11 22 200 leadball abounds 1

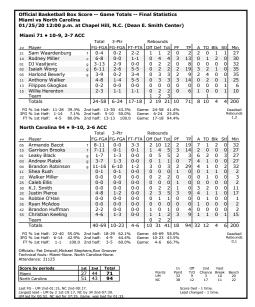
Official Basketball Box Score Game Totals Final Statistics Pittsburgh vs Miami 01/12/20 6:00 p.m. at Coral Gables, Fla. (Watsco Center)														
Pittsburgh 58 • 11-5, 2-	-3 A	СС												
		Total	3-Ptr		Ret	oun	ds							
: Player		FG-FGA	FG-FGA	FT-FTA	Off	Def	Tot	PF	TP	Α	TO	Blk	Stl	Min
o Eric Hamilton	f	0-2	0-0	0-0	1	2	3	1	0	0	0	0	0	14
Justin Champagnie	f	3-16	0-4	2-2	6	5	11	2	8	0	1	1	3	38
Xavier Johnson	q	1-5	0-2	2-2	1	1	2	3	4	3	4	0	1	24
2 Trey McGowens	9	6-16	1-3	5-5	0	3	3	2	18	7	3	0	1	39
4 Ryan Murphy	9	4-12	1-5	0-0	1	3	4	2	9	0	1	0	0	36
s Au'Diese Toney		4-7	1-2	0-2	3	2	5	0	9	1	0	0	0	23
Terrell Brown		5-6	0-0	0-0	2	2	4	3	10	0	0	1	0	26
Team					2	0	2				2			
Totals		23-64	3-16	9-11	16	18	34	13	58	11	11	2	5	200
fiami 66 • 10-5, 2-3 AC	с	Total	3-Ptr		Ret	ooun	ds							
# Plaver														
				FT-FTA	Off	Def	Tot	PF	TP	Α	TO	Blk	Sti	Min
1 Sam Waardenburg	f	3-9	n-4	FT-FTA 1-1	Off 2	Def 8	Tot 10	PF 1	TP 7	A 3	T0	Blk 2	Stl	Min 40
							10		7			2		
4 Rodney Miller	c	3-9	0-4	1-1	2	8	10 7	1		3	2		0	40
4 Rodney Miller 0 Chris Lykes	c g	3-9 3-6	0-4 0-0	1-1 1-3	2	8	10	1	7	3	2	2	0	40 36
4 Rodney Miller 10 Chris Lykes 11 DJ Vasiljevic	c	3-9 3-6 5-7	0-4 0-0 0-2	1-1 1-3 2-2	2 1 0	8 6 2	10 7 2	1 0 5	7 7 12	3 0 4	2 0 4	2 2 0	0 1 0	40 36 19
4 Rodney Miller 0 Chris Lykes 11 DJ Vasiljevic 13 Kameron McGusty	g 9	3-9 3-6 5-7 4-10	0-4 0-0 0-2 3-9	1-1 1-3 2-2 2-2	2 1 0 0	8 6 2 1	10 7 2 1	1 0 5 1	7 7 12 13	3 0 4 1	2 0 4 1	2 2 0 0	0 1 0 1	40 36 19 40
4 Rodney Miller 0 Chris Lykes 1 DJ Vasiljevic 3 Kameron McGusty 2 Isaiah Wong	g 9	3-9 3-6 5-7 4-10 8-12	0-4 0-0 0-2 3-9 3-7	1-1 1-3 2-2 2-2 0-0	2 1 0 0	8 6 2 1 3	10 7 2 1 3	1 0 5 1	7 7 12 13 19	3 0 4 1	2 0 4 1 3	2 0 0	0 1 0 1	40 36 19 40 37
Rodney Miller Chris Lykes DJ Vasiljevic Kameron McGusty Isaiah Wong	g 9	3-9 3-6 5-7 4-10 8-12 1-2	0-4 0-0 0-2 3-9 3-7 0-0	1-1 1-3 2-2 2-2 0-0 0-2	2 1 0 0 0 2	8 6 2 1 3	10 7 2 1 3 3	1 0 5 1 1	7 7 12 13 19 2	3 0 4 1 1 0	2 0 4 1 3	2 0 0 1	0 1 0 1 0	40 36 19 40 37 10
Rodney Miller Chris Lykes D Vasiljevic Kameron McGusty Sialah Wong Harlond Beverly	g 9	3-9 3-6 5-7 4-10 8-12 1-2	0-4 0-0 0-2 3-9 3-7 0-0	1-1 1-3 2-2 2-2 0-0 0-2	2 1 0 0 0 2	8 6 2 1 3 1	10 7 2 1 3 3	1 0 5 1 1	7 7 12 13 19 2 6	3 0 4 1 1 0	2 0 4 1 3 1 3	2 0 0 1	0 1 0 1 0	40 36 19 40 37 10 18
4 Rodney Miller 10 Chris Lykes 11 DJ Vasiljevic 13 Kameron McGusty 12 Isaiah Wong 15 Harlond Beverly Team 10 Totals 16 % 1st Half: 13-25 52.0% 16 % 1st Half: 41-2 33.3% 17 % 1st Half: 1-3 33.3%	g g g 2no 2no 2no	3-9 3-6 5-7 4-10 8-12 1-2 3-5 27-51 d half: 14 d half: 2-1 d half: 5-1	0-4 0-0 0-2 3-9 3-7 0-0 0-2 6-24 -26 53.8 -12 16.7 -7 71.4	1-1 1-3 2-2 2-2 0-0 0-2 0-0 6-10	2 1 0 0 0 2 0 4	8 6 2 1 3 1 1 3 25	10 7 2 1 3 3 1 7 34	1 0 5 1 1 1 3	7 7 12 13 19 2 6	3 0 4 1 1 0 5	2 0 4 1 3 1 3 2	2 0 0 1 0 2	0 1 0 1 0 0 1	40 36 19 40 37 10 18
4 Rodney Miller o Chris Lykes 1 DJ Vasiljevic 3 Kameron McGusty 2 Isalah Wong 5 Harlond Beverly Team Totals F6 % Ist Half: 13-25 52.0% F6 % Ist Half: 1-3 33.3% Ff % Ist Half: 1-3 33.3% fficials: Effey Anderson, Pat D	g g g g 2no 2no 2no riscol	3-9 3-6 5-7 4-10 8-12 1-2 3-5 27-51 d half: 14 d half: 2- d half: 5 l,Jamle Lu	0-4 0-0 0-2 3-9 3-7 0-0 0-2 6-24 -26 53.8 -12 16.7 -7 71.4	1-1 1-3 2-2 2-2 0-0 0-2 0-0 6-10	2 1 0 0 0 2 0 4 9	8 6 2 1 3 1 1 3 25	10 7 2 1 3 3 1 7 34	1 0 5 1 1 1 3 12 .9%	7 7 12 13 19 2 6	3 0 4 1 1 0 5	2 0 4 1 3 1 3 2	2 0 0 1 0 2	0 1 0 1 0 0 1	40 36 19 40 37 10 18 200 Deadball ebounds
4 Rodney Miller  o Chris Lykes  10 J Vasiljevic  12 Saalen McGusty  2 Isalah Wong  5 Harlond Beverly  Team  Totals  F5 % 1s Half. 13-25 52.0%  F6 % 1s Half. 13-23 53.3%  F7 % 1s Half. 13-33.3%  Grifficials: Seffrey Anderson, Pa.D  tendance: 6387  Score by periods	g g g g	3-9 3-6 5-7 4-10 8-12 1-2 3-5 27-51 d half: 14 d half: 2- d half: 5 Jamie Lumi-None.	0-4 0-0 0-2 3-9 3-7 0-0 0-2 6-24 -26 53.8 12 16.7 -7 71.4 ckie	1-1 1-3 2-2 2-2 0-0 0-2 0-0 6-10	2 1 0 0 0 2 0 4 9	8 6 2 1 3 1 1 3 25 7-51 6-24 6-10	10 7 2 1 3 3 1 7 34 52 25 60	1 0 5 1 1 1 1 3 12 .9% .0% .0%	7 7 12 13 19 2 6	3 0 4 1 1 0 5	2 0 4 1 3 1 3 2 16	2 2 0 0 1 0 2 7	0 1 0 1 0 0 1 1 8	40 36 19 40 37 10 18 200 Deadball ebounds
4 Rodney Miller o Chris Lykes 1 DJ Vasiljevic 1 DJ Vasiljevic 1 Saish Wong 5 Harlond Beverly Team Totals 10% 1st Half: 13-25 52,0% 15% 1st Half: 13-3 33,9% 15% 1st Half: 13-3 13,9% 15% 1st Half: 1	g g g g 2no 2no 2no riscol	3-9 3-6 5-7 4-10 8-12 1-2 3-5 27-51 d half: 14 d half: 2- d half: 5 Jamie Lumi-None.	0-4 0-0 0-2 3-9 3-7 0-0 0-2 6-24 -26 53.8 12 16.7 -7 71.4 ckie	1-1 1-3 2-2 2-2 0-0 0-2 0-0 6-10	2 1 0 0 0 2 0 4 9	8 6 2 1 3 1 1 3 25 7-51 5-24 6-10	10 7 2 1 3 3 1 7 34 52 25 60	1 0 5 1 1 1 1 3 12 .0% .0%	7 7 12 13 19 2 6	3 0 4 1 1 0 5	2 0 4 1 3 1 3 2 16	2 2 0 0 1 0 2 7	0 1 0 0 0 1 3 R	40 36 19 40 37 10 18 200 Deadball ebounds
4 Rodney Miller  o Chris Lykes  10 J Vasiljevic  12 Saalen McGusty  2 Isalah Wong  5 Harlond Beverly  Team  Totals  F5 % 1s Half. 13-25 52.0%  F6 % 1s Half. 13-23 53.3%  F7 % 1s Half. 13-33.3%  Grifficials: Seffrey Anderson, Pa.D  tendance: 6387  Score by periods	g g g g	3-9 3-6 5-7 4-10 8-12 1-2 3-5 27-51 d half: 14 d half: 2- d half: 5 d half: 5 Unil-None.	0-4 0-0 0-2 3-9 3-7 0-0 0-2 6-24 -26 53.8 12 16.7 -7 71.4 ckie	1-1 1-3 2-2 2-2 0-0 0-2 0-0 6-10	2 1 0 0 0 2 0 4 9	8 6 2 1 3 1 1 3 25 7-51 6-24 6-10	10 7 2 1 3 3 1 7 34 52 25 60	1 0 5 1 1 1 1 3 12 .9% .0% .0%	7 7 12 13 19 2 6	3 0 4 1 1 0 5	2 0 4 1 3 1 3 2 16	2 2 0 0 1 0 2 7	0 1 0 1 0 0 1 1 8	40 36 19 40 37 10 18 200 Deadball ebounds

01/15/20 7:00 p.m. at Miami 63 • 10-6, 2-4 A		igh, N.C	:. (PNC	Arena	)									
		Total	3-Ptr		Ret	ooun	ds							
u Plaver		FG-FGA	FG-FGA	FT-FTA	Off	Def	Tot	PF	TP	Α	то	Blk	StI	Min
1 Sam Waardenburg	f	0-2	0-0	1-2	1	2	3	3	1	0	0	1	1	27
4 Rodney Miller	c	6-8	0-0	4-5	4	3	7	4	16	0	1	0	1	31
0 Chris Lykes	g	6-14	1-5	7-7	3	1	4	3	20	1	5	0	0	35
o DJ Vasiljevic	9	4-9	2-5	6-7	1	6	7	2	16	1	1	0	0	39
3 Kameron McGusty	9	1-9	0-4	0-0	0	8	8	0	2	1	5	0	0	30
2 Isaiah Wong		0-6	0-0	2-4	4	2	6	2	2	0	0	0	1	20
5 Harlond Beverly		3-7	0-2	0-0	0	0	0	2	6	0	3	1	0	18
Filippos Gkogkos		0-0	0-0	0-0	0	0	0	0	0	0	0	0	0	
s Willie Herenton		0-0	0-0	0-0	0	0	0	0	0	0	0	0	0	0+
Team					4	1	5		_					
Totals		20-55	3-16	20-25	17	23	40	16	63	3	15	2	3	200
FT % 1st Half: 7-9 77.89 NC State 80 • 12-5, 3-1		i half: 13	-16 81	3% Gar	ne: 2	20-25	80	.0%						2,1
	, ,,,,		2 Dtv		Dok	20110	de							
. Player		Total	3-Ptr	let eta		Dof		ne	то		TO	DII.	CHI	Min
		Total FG-FGA	FG-FGA	FT-FTA	Off	Def	Tot		TP 19		TO 1		StI	
00 DJ Funderburk	f	Total		FT-FTA 8-11 2-2		Def 4	Tot 8	PF 3	TP 19	A 1	TO 2	Blk 1	0	Min 32 21
DJ Funderburk Manny Bates	f	Total FG-FGA 5-12	FG-FGA 1-2	8-11	Off 4	Def	Tot	3	19	1	2	1		32
DJ Funderburk Manny Bates Braxton Beverly	f	Total FG-FGA 5-12 1-1	FG-FGA 1-2 0-0	8-11 2-2	Off 4 1	Def 4 2	Tot 8	3	19	1	0	1	0	32 21
DJ Funderburk Manny Bates DF Braxton Beverly Markell Johnson	f f	Total FG-FGA 5-12 1-1 2-10	FG-FGA 1-2 0-0 2-8	8-11 2-2 0-0	Off 4 1	Def 4 2 2	Tot 8 3 2	3 1 1	19 4 6	1 0 1	2 0 0	1 3 0	0	32 21 29
DJ Funderburk Manny Bates DB Braxton Beverly Markell Johnson Devon Daniels	f f g	Total FG-FGA 5-12 1-1 2-10 4-10	1-2 0-0 2-8 1-1	8-11 2-2 0-0 1-1	Off 4 1 0	Def 4 2 2 4	Tot 8 3 2 4	3 1 1	19 4 6 10	1 0 1 4	2 0 0	1 3 0 1	0 0 0 4	32 21 29 35 29
DJ Funderburk Manny Bates Braxton Beverly Markell Johnson Devon Daniels Chase Graham	f f g	Total FG-FGA 5-12 1-1 2-10 4-10 7-11	1-2 0-0 2-8 1-1 1-2	8-11 2-2 0-0 1-1 0-0	Off 4 1 0 0	Def 4 2 2 4 2 0 2	Tot 8 3 2 4 2 0 3	3 1 1 1 4 0 4	19 4 6 10 15 0	1 0 1 4 1 0 2	2 0 0 1 1	1 3 0 1 0	0 0 4 2 0	32 21 29 35 29
DJ Funderburk Manny Bates Braxton Beverly Markell Johnson Devon Daniels Chase Graham Jericole Hellems	f f g	Total FG-FGA 5-12 1-1 2-10 4-10 7-11 0-0 4-7 3-5	FG-FGA 1-2 0-0 2-8 1-1 1-2 0-0	8-11 2-2 0-0 1-1 0-0 0-0	Off 4 1 0 0 0 0 1 1	Def 4 2 2 4 2 0 2	Tot 8 3 2 4 2 0 3	3 1 1 1 4 0 4 3	19 4 6 10 15 0 11 6	1 0 1 4 1 0 2 5	2 0 0 1 1 0 2	1 3 0 1 0 0 1 1	0 0 4 2 0 0 2	32 21 29 35 29 0+ 22 21
00 DJ Funderburk 15 Manny Bates 16 Braxton Beverly 11 Markell Johnson 16 Devon Daniels 17 Chase Graham 18 Jericole Hellems 18 C.J. Bryce 19 Danny Dixon	f f g	Total FG-FGA 5-12 1-1 2-10 4-10 7-11 0-0 4-7 3-5 1-1	FG-FGA 1-2 0-0 2-8 1-1 1-2 0-0 2-3 0-2 0-0	8-11 2-2 0-0 1-1 0-0 0-0 1-3 0-0 0-0	Off 4 1 0 0 0 0 1 1 1	Def 4 2 2 4 2 0 2 1	Tot 8 3 2 4 2 0 3 2	3 1 1 1 4 0 4 3 3	19 4 6 10 15 0 11 6 2	1 0 1 4 1 0 2 5 0	2 0 0 1 1 0 2 1 0	1 3 0 1 0 0 1 1 1	0 0 4 2 0 0 2	32 21 29 35 29 0+ 22 21 4
DJ Funderburk Manny Bates Braxton Beverly Markell Johnson Devon Daniels Chase Graham Jericole Hellems Jericole Hellems Danny Dixon Max Farthing	f f g	Total FG-FGA 5-12 1-1 2-10 4-10 7-11 0-0 4-7 3-5 1-1 1-1	FG-FGA 1-2 0-0 2-8 1-1 1-2 0-0 2-3 0-2 0-0 1-1	8-11 2-2 0-0 1-1 0-0 0-0 1-3 0-0 0-0 0-0	Off 4 1 0 0 0 0 1 1 1	Def 4 2 2 4 2 0 2 1 0	Tot 8 3 2 4 2 0 3 2 1	3 1 1 1 4 0 4 3 3	19 4 6 10 15 0 11 6 2	1 0 1 4 1 0 2 5 0	2 0 0 1 1 0 2 1 0 0	1 3 0 1 0 0 1 1 1 0	0 0 4 2 0 0 2 0	32 21 29 35 29 0+ 22 21 4 0+
100 DJ Funderburk 115 Manny Bates 116 Braxton Beverly 116 Markell Johnson 117 Devon Daniels 117 Devon Daniels 118 CJ. Brycole Hellems 119 CJ. Brycole 119 Danny Dixon 120 Max Farthing 121 Pat Andree	f f g	Total FG-FGA 5-12 1-1 2-10 4-10 7-11 0-0 4-7 3-5 1-1	FG-FGA 1-2 0-0 2-8 1-1 1-2 0-0 2-3 0-2 0-0	8-11 2-2 0-0 1-1 0-0 0-0 1-3 0-0 0-0	Off 4 1 0 0 0 0 1 1 1 1 0	Def 4 2 2 4 2 0 2 1 0 0 2	Tot 8 3 2 4 2 0 3 2 1 0 3	3 1 1 1 4 0 4 3 3	19 4 6 10 15 0 11 6 2	1 0 1 4 1 0 2 5 0	2 0 0 1 1 0 2 1 0	1 3 0 1 0 0 1 1 1	0 0 4 2 0 0 2	32 21 29 35 29 0+ 22 21 4
Day   Funderburk	f f 9 9	Total FG-FGA 5-12 1-1 2-10 4-10 7-11 0-0 4-7 3-5 1-1 1-1 1-3	FG-FGA 1-2 0-0 2-8 1-1 1-2 0-0 2-3 0-2 0-0 1-1 1-1	8-11 2-2 0-0 1-1 0-0 0-0 1-3 0-0 0-0 0-0 1-2	Off 4 1 0 0 0 0 1 1 1 1 4	Def 4 2 4 2 4 2 0 2 1 0 0 2 2	Tot 8 3 2 4 2 0 3 2 1 0 3 6	3 1 1 1 4 0 4 3 3 0 0	19 4 6 10 15 0 11 6 2 3 4	1 0 1 4 1 0 2 5 0 0	2 0 0 1 1 0 2 1 0 0	1 3 0 1 0 0 1 1 0 0	0 0 4 2 0 0 2 0 0	32 21 29 35 29 0+ 22 21 4 0+ 7
D DJ Funderburk S Manny Bates Braxton Beverly Markell Johnson Polymore S Braxton Beverly Markell Johnson Devolution S Braxton Beverly Markell Johnson Jericole Hellems Jericole Hellems John Dixon Devolution Totals FG % 1st Helf: 11-33 33.33	f f g g g	Total FG-FGA 5-12 1-1 2-10 4-10 7-11 0-0 4-7 3-5 1-1 1-1 1-3	FG-FGA 1-2 0-0 2-8 1-1 1-2 0-0 2-3 0-2 0-0 1-1 1-1	8-11 2-2 0-0 1-1 0-0 0-0 1-3 0-0 0-0 0-0 1-2	Off 4 1 0 0 0 0 1 1 1 1 0 1 4 13	Def 4 2 2 4 2 0 2 1 0 0 2 2 2 1 0 2 2 2	Tot 8 3 2 4 2 0 3 2 1 0 3 6 34 47	3 1 1 1 4 0 4 3 3 0 0	19 4 6 10 15 0 11 6 2	1 0 1 4 1 0 2 5 0 0	2 0 0 1 1 0 2 1 0 0	1 3 0 1 0 0 1 1 1 0	0 0 0 4 2 0 0 2 0 1	32 21 29 35 29 0+ 22 21 4 0+ 7
De Di Funderburk Si Manny Bates Braxton Beverty II Markell Johnson De Devon Daniels Chase Graham Jericole Hellems Jericole Hellems Jericole Hellems Jericole Hellems Archite Hellems Louis Harrier Louis Harrier Totals Totals For % 1st Haff: 11-33 33.33 FG % 1st Haff: 11-30 30.39 FG % 1st Haff	f f f 9 9 9 9 9 9	Total FG-FGA 5-12 1-1 2-10 4-10 7-11 0-0 4-7 3-5 1-1 1-1 1-3 29-61 d half: 18 d half: 6- d half: 6-	FG-FGA 1-2 0-0 2-8 1-1 1-2 0-0 2-3 0-2 0-0 1-1 1-1 9-20 -28 64.3 -8 62.5	8-11 2-2 0-0 1-1 0-0 0-0 1-3 0-0 0-0 0-0 1-2 13-19	Off 4 1 0 0 0 1 1 1 1 4	Def 4 2 2 4 2 0 2 1 0 0 2 2 2 2 1 0 2 2 2 1 0 2 2 2 1 1 1 1	Tot 8 3 2 4 2 0 3 2 1 0 3 6 34 4 4 7 4 4 7	3 1 1 1 4 0 4 3 3 0 0	19 4 6 10 15 0 11 6 2 3 4	1 0 1 4 1 0 2 5 0 0	2 0 0 1 1 0 2 1 0 0	1 3 0 1 0 0 1 1 0 0	0 0 0 4 2 0 0 2 0 1	32 21 29 35 29 0+ 22 21 4 0+ 7
De Di Funderburk Si Manny Bates Braxton Beverly Il Markell Johnson De Devon Daniels Chase Grahlems Chase	f f f g g g g g g g g g g g g g g g g g	Total FG-FGA 5-12 1-1 2-10 4-10 7-11 0-0 4-7 3-5 1-1 1-1 1-1 1-3 1-1 1-3 1-1 1-3 1-3 1-3	FG-FGA 1-2 0-0 2-8 1-1 1-2 0-0 2-3 0-2 0-0 1-1 1-1 9-20 -28 64.3 -8 62.5	8-11 2-2 0-0 1-1 0-0 0-0 1-3 0-0 0-0 0-0 1-2 13-19	Off 4 1 0 0 0 0 1 1 1 1 0 1 4 13	Def 4 2 2 4 2 0 0 2 1 0 0 2 2 2 2 1 1 0 9-61 9-20 13-19	Tot 8 3 2 4 2 0 3 2 1 0 3 6 3 4 4 9 9 9 9 9 9 9 9 9 9 9 9 9 9 9 9 9	3 1 1 1 4 0 4 3 3 3 0 0 0	19 4 6 10 15 0 11 6 2 3 4	1 0 1 4 1 0 2 5 0 0 0	2 0 0 1 1 0 2 1 0 0 0 7	1 3 0 1 0 0 1 1 0 0 0 7	0 0 0 4 2 0 0 2 0 1	32 21 29 35 29 0+ 22 21 4 0+ 7 200 Deadball ebounds
oo DJ Funderburk  Manny Bates  Braxton Beverly  Markell Johnson  Development  Jericole Hellems  Team  Totals  Totals  F6 % 1st Half: 11-33 33.33	f f f g g g g g g g g g g g g g g g g g	Total FG-FGA 5-12 1-1 2-10 4-10 7-11 0-0 4-7 3-5 1-1 1-1 1-1 1-1 1-1 1-1 1-1 1-1 1-1 1	FG-FGA 1-2 0-0 2-8 1-1 1-2 0-0 2-3 0-2 0-0 1-1 1-1 9-20 -28 64.3 10 60.6 -8 62.5	8-11 2-2 0-0 1-1 0-0 0-0 1-3 0-0 0-0 0-0 1-2 13-19	Off 4 1 0 0 0 0 1 1 1 1 0 1 4 13	Def 4 2 2 4 2 0 2 1 0 0 2 2 2 2 1 0 2 2 2 1 0 2 2 2 1 1 1 1	Tot 8 3 2 4 2 0 3 2 1 0 3 6 3 4 4 7 6 8	3 1 1 1 4 0 4 3 3 0 0 0	19 4 6 10 15 0 11 6 2 3 4	1 0 1 4 1 0 2 5 0 0 0 0	2 0 0 1 1 0 2 1 0 0 0 7	1 3 0 1 0 0 1 1 0 0 0 7	0 0 4 2 0 0 2 0 1 1 8	32 21 29 35 29 0+ 22 21 4 0+ 7

044	Official Basketball Box Score Game Totals Final Statistics												
	Florida State vs Miar		e Gai	ne rota	115 FI	nai S	tatisti	CS					
01,	/18/20 12:00 p.m. at	Co	ral Gabl	es, Fla.	(Wats	co Ce	nter)						
#9	Florida State 83 • 1	6-2.	6-1 AC	c									
		,	Total	3-Ptr		Rebo	ounds						
	Player		FG-FGA	FG-FGA	FT-FTA	Off D	ef Tot	PF	TP	Α.	то в	lk Stl	Min
01	RaiOuan Grav	f	1-2	0-0	0-0	1	2 3	4	2	0	2	0 2	14
10	Malik Osborne	f	2-4	0-1	2-3	1	4 5	3	6	0		1 1	31
03	Trent Forrest	g	4-9	0-0	4-4	2	1 3	1	12	5	3	1 2	39
23	M.J. Walker	g	6-15	4-9	3-3	0	0 0	3	19	2		1 1	23
24	Devin Vassell	9	9-16	2-5	3-4	3	8 11	1	23	5	4	2 3	37
00	RayQuan Evans		1-4	1-2	1-2	1	0 1	2	4	4		0 0	12
02	Anthony Polite Patrick Williams		4-9 0-4	2-6 0-2	0-0 2-2	2	3 5 2	1	10	3		0 5	31 17
04	Nathanael lack		0-4	0-2	0-0	0	0 0	1	0	1		0 0	1/
11	Dominik Oleiniczak		1-2	0-0	0-0	0	0 0	0	2	0		1 0	9
31	Wyatt Wilkes		1-4	1-3	0-0	0	1 1	1	3	1		0 0	11
3.	Team			1 3		3	2 5	-		-	1		
_	Totals		29-69	10-28	15-18		23 36	20	83	21		0 15	225
	7 % 1st Half: 3-6 50.0% ami 79 • 10-7, 2-5 A		d half: 7	-7 100 3-Ptr	).0 OT:	5-5 Rebo	100. ounds	0 G	ame:	15-1	.8 83	.3%	3
	Player		FG-FGA	FG-FGA	FT-FTA	Off D	ef Tot	PF	TP	Α.	то в	lk Sti	Min
21	Sam Waardenburg	f	3-9	0-2	1-2	3	8 11	4	7	1	0	1 1	41
14	Rodney Miller	c	2-4	0-0	0-0	3	5 8	4	4	0	1	0 0	25
00	Chris Lykes	g	9-18	6-10	0-3	0	0 0	1	24	2		2 1	42
01	DJ Vasiljevic	g	6-11	4-6	3-3	0	3 3	1	19	1		0 2	40
23	Kameron McGusty	q	6-10	0-2	3-5	0	1 1	2	15	6		0 1	36
02	Isaiah Wong Harlond Beverly		0-0 3-7	0-0 1-2	0-0 1-2	0	2 2 2 3	4	0	0		0 0	26
	Anthony Walker		0-3	0-2	2-2	2	1 3	2	2	0		1 0	13
11	Team		0-3	0-2	2-2	5	5 10	-	- 4	0	3	1 0	13
_	Totals		29-62	11-24	10-17		27 41	18	79	13		4 7	225
3FG FT	6 % 1st Half: 11-29 37.9% 6 % 1st Half: 4-11 36.4% 7 % 1st Half: 4-8 50.0%	2ni 2ni	d half: 14 d half: 5- d half: 6	-27 51.9 -10 50.0 -9 66.7	1% OT: 1% OT: 1% OT:	4-6 2-3 0-0	66.79 66.79 0.09	6 G	ame:	29-6 11-2	2 46 4 45 7 58	.8% I	Deadball Debounds 3
Tech Atte	cials: Mike Roberts,Tony Her nnical fouls: #9 Florida State ndance: 6212	-Non	e. Miami-l	None.	-			In	0		2nd	Fact	
	re by periods Florida State	31 31	38 14		+		oints	In Paint	T/				Bench
Mia		30	39 10		1		SU	30 28	2		7	15 11	21 10
Larg	FG - FSU OT-00:13, UM OT-00: est lead - FSU by 5 OT-01:27, U	10. JM by	9 2nd-05:2	0.	_			s	core t	led - 6	times.		

Mia	icial Basketball Box : ami vs #8 Duke /21/20 9:00 p.m. at								n)					
Mi	ami 59 • 10-8, 2-6 A	сс												
			Total	3-Ptr		Ret	ounds							
	Plaver		FG-FGA	FG-FGA	FT-FTA	Off	Def To	t PF	TP	A	то	Blk	Sti	Min
21	Sam Waardenburg	f	0-2	0-1	0-0	2		5 0		2	0	0	2	29
14	Rodnev Miller	c	4-8	0-0	5-6	4	9 1			0	1	0	0	27
00	Chris Lykes	9	3-13	1-4	2-2	0		1 1		0	1	0	1	26
01	DJ Vasilievic	9	5-11	2-6	0-0	0	3	3 0	12	0	3	0	0	28
23	Kameron McGustv	9	3-10	1-3	6-6	ō	4	4 1	13	1	3	ō	1	27
	Isaiah Wong	9	2-7	0-0	4-6	1		1 1		0	1	0	2	15
05	Harlond Beverly		0-6	0-3	0-0	ı		2 2		3	3	0	ñ	21
11	Anthony Walker		1-3	0-1	2-2	3		4 2		0	0	1	1	24
13	Filippos Gkogkos		0-0	0-0	0-0	ő		ا آه		0	0	ô	Ô	1
15	Willie Herenton		0-0	0-0	0-0	0		0 0		0	1	0	0	2
15	Team		0-0	0-0	0-0	1		ا ا		- 0	-	0	0	- 2
_	Totals		18-60	4-18	19-22			5 10	59	6	13	1	7	200
						•					13	-		
3FC FT	6 % 1st Half: 10-36 27.8% 6 % 1st Half: 1-10 10.0% 7 % 1st Half: 3-4 75.0% Duke 89 • 16-3, 6-2	2nd	i half: 16	-8 37.5	5% Gan	ne:	8-60 4-18 9-22	22.2%						Deadball ebounds 3
			Total	3-Ptr		Ret	ounds							
	Plaver		FG-FGA	FG-FGA	FT-FTA	Off	Def To	tl PF	TP	A	то	Blk	Stl	Min
21	Matthew Hurt	f	8-11	4-7	2-3	1	5	6 3	22	1	0	3	0	24
01	Vernon Carev	c	3-9	0-1	5-7	1		6 3	11	3	1	0	0	24
12		9	4-10	1-4	0-0	1		1 3	9	2	3	0	0	31
03	Tre Jones	9	6-13	2-4	2-2	0	6	6 1	16	6	1	0	1	35
14	Jordan Goldwire	9	2-3	0-1	0-0	3		5 3		5	0	0	2	34
12	Javin DeLaurier	9	2-2	0-0	1-1	2		9 3		0	4	2	0	14
13	Joev Baker		3-8	3-5	0-0	1		5 5		0	0	ñ	0	12
15			4-5	0-1	0-0	0		0 0		0	1	0	1	5
41	lack White		2-3	1-2	0-0	0		1 2		0	ô	2	1	18
50	Justin Robinson		0-0	0-0	0-0	0		1 0		1	0	0	Û	2
51	Mike Buckmire		0-0	0-0	0-0	0		ا ا		ô	0	0	0	ī
-	Team		0.0	0.0	0.0	0		2	Ŭ					•
_	Totals		34-64	11-25	10-13	9	30 3		89	18	10	7	5	200
3FC FT	6 % 1st Half: 17-33 51.5% 6 % 1st Half: 9-17 52.9% 7 % 1st Half: 5-7 71.4% cials: Ted Valentine, Jeff And	2nd	half: 5	-8 25.0 i-6 83.3	0% Gan	ne: 1	4-64 1-25 0-13	44.0%						Deadball ebounds 1
Atte	nnical fouls: Miami-None. #8 ndance: 9314 re by periods		-None.	otal				Te.			2nd		et	
Mia		24		59			Points	Pai			2nd Thanco			Bench
	Duke	48		39			UM	11	3 1	0	7	1	1	12
Last	FG - UM 2nd-02:31, DUKE 2nd est lead - UM None, DUKE by 3 ed for 00:00. DUKE led for 39:	-00:31 3 2nd-	08:22.		4		DUKE	41	Score t Lead ch	ied -		15.		27

## **BOX SCORES**



vie	ginia Tech 61 • 14-7, 5-		ACC												
VII	gilla reciror • 14-7, 5-	•	Total	3-Ptr		Reh	oun	ds							
	Player	I		FG-FGA	FT-FTA				PF	TP	Α	то	RIL	Stl	Min
n2	Landers Nolley II f	-	6-15	2-6	0-0	1	4	5	3	14	2	1	0	1	27
14	P.1. Horne f		2-7	2-3	0-0	1	3	4	2	6	1	1	2	1	37
03	Wabissa Bede o	н	0-5	0-1	1-4	1	1	2	ĩ	1	8	6	2	2	37
14	Nahiem Alleyne g		3-4	1-2	0-0	0	2	2	2	7	0	0	0	1	17
23	Tyrece Radford g		10-13	0-0	4-5	3	5	8	4	24	1	1	0	3	27
00	Hunter Cattoor		2-3	2-3	0-0	1	3	4	3	6	1	0	1	1	24
01	Isaiah Wilkins	1	1-8	1-5	0-0	0	1	1	0	3	1	0	0	2	13
15	Jalen Cone	ı	0-2	0-2	0-0	0	2	2	3	0	0	1	0	0	15
21	John Ojiako	1	0-2	0-0	0-0	0	1	1	1	ō	0	1	0	0	3
	Team	ı				0	2	2		-		1		Ť	_
	Totals	1	24-59	8-22	5-9	7	24	31	19	61	14	12	5	11	200
FT	% 1st Half: 4-9 44.4% 2n % 1st Half: 3-3 100.0 2n	nd		-33 45.5 -13 30.8 -6 33.3	% Gan	ne: 2 ne: 8 ne:		36	.7% .4% .6%						
FT	% 1st Half: 4-9 44.4% 2n	nd nd	half: 4- half: 2	13 30.8 -6 33.3 3-Ptr	% Gan % Gan	ne: 8	8-22 5-9 oun	36 55 ds	.4%						eboun
Mia	% 1st Half: 4-9 44.4% 2n % 1st Half: 3-3 100.0 2n ami 71 • 11-9, 3-7 ACC	nd nd	half: 4- half: 2 Total FG-FGA	13 30.8 -6 33.3 3-Ptr FG-FGA	% Gan % Gan	Reb	3-22 5-9 oun	36 55 ds Tot	.4% .6%	TP	А	то		Sti	eboun 2 Min
Mia	% 1st Half: 4-9 44.4% 2n % 1st Half: 3-3 100.0 2n ami 71 • 11-9, 3-7 ACC Player Sam Waardenburg f	nd nd	half: 4- half: 2 Total FG-FGA 3-4	13 30.8 -6 33.3 3-Ptr FG-FGA 1-1	% Gan % Gan	Reb	3-22 5-9 ouni Def	36 55 ds Tot 6	.4% .6% PF	9	1	2	0	Sti 1	Min 33
Mia	% 1st Half: 4-9 44.4% 2n % 1st Half: 3-3 100.0 2n ami 71 • 11-9, 3-7 ACC Player Sam Waardenburg f Rodney Miller c	nd nd	Total FG-FGA 3-4 5-6	3-Ptr FG-FGA 1-1 0-0	% Gan % Gan FT-FTA 2-3 1-1	Reb Off	8-22 5-9 ound Def 6 7	36 55 ds Tot 6 8	.4% .6% PF 2 3	9	1	2	0	Sti 1	Min 33 26
Mia	% 1st Half: 4-9 44.4% 2n % 1st Half: 3-3 100.0 2n ami 71 • 11-9, 3-7 ACC Player Sam Waardenburg f Rodney Miller c DJ Vasiljevic q	nd nd	Total FG-FGA 3-4 5-6 7-16	3-Ptr FG-FGA 1-1 0-0 2-8	% Gan % Gan FT-FTA 2-3 1-1 2-4	Reb Off I	8-22 5-9 ouni Def 6 7	36 55 ds Tot 6 8 7	.4% .6% PF 2 3	9 11 18	1 0 1	2 2 2	0 1 0	Sti 1 0	Min 33 26 37
Mia 21 14 01	% 1st Half: 4-9 44.4% 2n % 1st Half: 3-3 100.0 2n ami 71 • 11-9, 3-7 ACC   Player   Sam Waardenburg   f Rodney Miller   c DJ Vasiljevic   q Isaiah Wong   g	nd nd	Total FG-FGA 3-4 5-6 7-16 3-7	3-Ptr FG-FGA 1-1 0-0 2-8 1-2	% Gan % Gan FT-FTA 2-3 1-1 2-4 3-3	Reb Off I 0	8-22 5-9 ound Def 7 7 0	36 55 ds Tot 6 8 7	.4% .6% PF 2 3 1	9 11 18 10	1 0 1	2 2 2 1	0 1 0 1	Stl 1 0 1 0 0	Min 33 26 37 29
FT Mia	% 1st Half: 4-9 44.4% 2n / 44.4%	nd nd	Total FG-FGA 3-4 5-6 7-16 3-7 4-8	3-Ptr FG-FGA 1-1 0-0 2-8 1-2 1-1	% Gan % Gan  FT-FTA  2-3  1-1  2-4  3-3  4-4	Reb Off I 0 1	8-22 5-9 ound Def 7 7 0 4	36 55 ds Tot 6 8 7 1 4	.4% .6% PF 2 3 1 1 2	9 11 18 10 13	1 0 1 1 6	2 2 2 1 4	0 1 0 1	Sti 1 0 1 0 3	Min 33 26 37 29 31
FT Mia  ##  21  14  01  02  05  04	% 1st Half: 4-9 44.4% 2n   % 1st Half: 3-3 100.0 2n   mi 71 • 11-9, 3-7 ACC    Player   Sam Waardenburg	nd nd	Total FG-FGA 3-4 5-6 7-16 3-7 4-8 0-3	3-Ptr FG-FGA 1-1 0-0 2-8 1-2 1-1 0-1	% Gan % Gan  FT-FTA  2-3  1-1  2-4  3-3  4-4  0-0	Reb Off 0 1 0 1 0	8-22 5-9 ound Def 7 7 0 4	36 55 ds Tot 6 8 7 1 4	PF 2 3 1 1 2 1	9 11 18 10 13	1 0 1 1 6 0	2 2 2 1 4 0	0 1 0 1 0	Stl 1 0 1 0 3 0	Min 33 26 37 29 31 9
FT Mia 21 14 01 02 05 04	% 1st Half: 4-9 44.4% 2n   min 71 • 11-9, 3-7 ACC   Player   Sam Waardenburg	nd nd	half: 4- half: 2 Total FG-FGA 3-4 5-6 7-16 3-7 4-8 0-3 3-6	3-Ptr FG-FGA 1-1 0-0 2-8 1-2 1-1 0-1 0-0	% Gan  FT-FTA  2-3  1-1  2-4  3-3  4-4  0-0  1-1	Reb Off I 0 1 0 0 1 0 2	8-22 5-9 ound Def 6 7 7 0 4 1 2	36 55 ds Tot 6 8 7 1 4 1 4	PF 2 3 1 1 2 1 1 1	9 11 18 10 13 0 7	1 0 1 1 6 0	2 2 2 1 4 0 0	0 1 0 1 0 0 2	Sti 1 0 1 0 3 0 0 0	Min 33 26 37 29 31 9
FT Mia 21 14 01 02 05 04	% 1st Half: 4-9 44.4% 2n	nd nd	Total FG-FGA 3-4 5-6 7-16 3-7 4-8 0-3	3-Ptr FG-FGA 1-1 0-0 2-8 1-2 1-1 0-1	% Gan % Gan  FT-FTA  2-3  1-1  2-4  3-3  4-4  0-0	Reb Off 0 1 0 1 0 2	3-22 5-9 ound Def 7 7 0 4 1 2	36 55 ds Tot 6 8 7 1 4 1 4 2	PF 2 3 1 1 2 1	9 11 18 10 13	1 0 1 1 6 0	2 2 2 1 4 0 0 4	0 1 0 1 0	Stl 1 0 1 0 3 0	Min 33 26 37 29 31 9
FT Mia 21 14 01 02 05 04	% 1st Half: 4-9 44.4% 2n   mi 71 • 11-9, 3-7 ACC   Player	nd nd	half: 4- half: 2 Total FG-FGA 3-4 5-6 7-16 3-7 4-8 0-3 3-6 1-3	3-Ptr FG-FGA 1-1 0-0 2-8 1-2 1-1 0-0 1-2	% Gan % Gan 2-3 1-1 2-4 3-3 4-4 0-0 1-1 0-0	Reb Off I 0 1 0 0 2 1	3-22 5-9 sound Def 7 7 0 4 1 2	36 55 ds Tot 6 8 7 1 4 1 4 2 3	PF 2 3 1 1 2 1 1 1 1	9 11 18 10 13 0 7	1 0 1 1 6 0 0	2 2 2 1 4 0 0 4 1	0 1 0 1 0 0 2	Sti 1 0 1 0 3 0 0 0 0	Min 33 26 37 29 31 9
FT Mia 21 14 11 122 13 14 11 123	"% 1st Hait: 4-9 44.4% 2010.0 27 am 71 • 11-9, 3-7 ACC  Player  Sam Waardenburg f Rodney Miller  D) Vasilevic saish Wong 9 Harlond Beverly 4 Harlond Beverly 4 Kameron McGusty Team	nd nd	Total FG-FGA 3-4 5-6 7-16 3-7 4-8 0-3 3-6 1-3	3-Ptr FG-FGA 1-1 0-0 2-8 1-2 1-1 0-1 0-0 1-2	% Gan  FT-FTA  2-3  1-1  2-4  3-3  4-4  0-0  1-1  0-0	Reb Off 0 1 0 1 0 2 1 1 6	8-22 5-9 sound Def 7 7 0 4 1 2 1 2	36 55 ds Tot 6 8 7 1 4 1 4 2 3	PF 2 3 1 1 2 1 1 1 1 1 1 2	9 11 18 10 13 0 7	1 0 1 1 6 0	2 2 2 1 4 0 0 4	0 1 0 1 0 0 2	Sti 1 0 1 0 3 0 0 0 0 5	Min 33 26 37 29 31 9 13 22
FT Mia 21 14 01 102 05 04 11 23	% 1st Haif: 4-9 44.4% 3 100.0 2 nmi 71 • 11-9, 3-7 ACC player	nd nd	Total FG-FGA 3-4 5-6 7-16 3-7 4-8 0-3 3-6 1-3 26-53 half: 10	3-Ptr FG-FGA 1-1 0-0 2-8 1-2 1-1 0-0 1-2 6-15	% Gan  FT-FTA  2-3  1-1  2-4  3-3  4-4  0-0  1-1  0-0  13-16	Reb Off 0 1 0 0 1 0 0 2 1 1 6	8-22 5-9 ound Def 7 7 0 4 1 2 1 2 30 6-53	36 55 ds Tot 6 8 7 1 4 1 4 2 3 3 36	PF 2 3 1 1 2 1 1 1 1 1 1 1 2 1 1 1 1 1 1 1	9 11 18 10 13 0 7	1 0 1 1 6 0 0	2 2 2 1 4 0 0 4 1	0 1 0 1 0 0 2	Sti 1 0 1 0 3 0 0 0 0 5	Min 33 26 37 29 31 9 13 22
## 21 14 001 002 005 004 11 23 FG 3FG	% 1st Hait: 4-9 44.4% 20 100.0 27 20 21 21 21 21 21 21 21 21 21 21 21 21 21	nd nd	Total FG-FGA 3-4 5-6 7-16 3-7 4-8 0-3 3-6 1-3 26-53 half: 10 half: 2	3-Ptr FG-FGA 1-1 0-0 2-8 1-2 1-1 0-1 0-0 1-2 6-15 -25 40.0 -7 28.6	% Gan  FT-FTA  2-3  1-1  2-4  3-3  4-4  0-0  1-1  0-0  13-16  % Gan  % Gan	Reb Off 0 1 0 0 1 0 0 2 1 1 6	3-22 5-9 sound Def 6 7 7 0 4 1 2 1 2 30 6-53 3-15	36 55 ds Tot 6 8 7 1 4 1 4 2 3 3 36	PF 2 3 1 1 2 1 1 1 1 2 1 1 1 1 2 1 1 1 1 2 1 1 1 1 2 1 1 1 1 2 1 1 1 1 1 1 2 1 1 1 1 1 1 1 2 1	9 11 18 10 13 0 7	1 0 1 1 6 0 0	2 2 2 1 4 0 0 4 1	0 1 0 1 0 0 2	Sti 1 0 1 0 3 0 0 0 0 5	Min 33 26 37 29 31 9 13 22
FT Mia 21 14 11 12 15 16 11 12 17 18 18 18 18 18 18 18 18 18 18 18 18 18	% 1st Haif: 4-9 44.4% 20 100.0 27 100.0	nd nd	Total FG-FGA 3-4 5-6 7-16 3-7 4-8 0-3 3-6 1-3 26-53 half: 10 half: 2 half: 5	3-Ptr FG-FGA 1-1 0-0 1-2 1-1 0-0 1-2 6-15 -7 28.6 -7 71.4	% Gan  FT-FTA  2-3  1-1  2-4  3-3  4-4  0-0  1-1  0-0  13-16  % Gan  % Gan	Reb Off 0 1 0 0 1 0 0 2 1 1 6	3-22 5-9 sound Def 6 7 7 0 4 1 2 1 2 30 6-53 3-15	36 55 ds Tot 6 8 7 1 4 1 4 2 3 3 36	PF 2 3 1 1 2 1 1 1 1 2 1 1 1 1 2 1 1 1 1 2 1 1 1 1 2 1 1 1 1 2 1 1 1 1 1 1 2 1 1 1 1 1 1 1 2 1	9 11 18 10 13 0 7	1 0 1 1 6 0 0	2 2 2 1 4 0 0 4 1	0 1 0 1 0 0 2	Sti 1 0 1 0 3 0 0 0 0 5	Min 33 26 37 29 31 9 13 22 200 Deadba
FT Mia 21 14 21 14 21 15 35 4 11 23 FG FT Office	% 1st Hait: 4-9 44.4% 20 100.0 22 mmi 71 • 11-9, 3-7 ACC 2 mmi 71 • 11-	nd nd nd nd nd nd	half: 4- half: 2  Total FG-FGA 3-4 5-6 7-16 3-7 4-8 0-3 3-6 1-3  26-53 half: 10 half: 5 half: 5 half: 5	13 30.8 -6 33.3 3-Ptr FG-FGA 1-1 0-0 2-8 1-2 1-1 0-0 1-2 6-15 -7 28.6 -7 71.4	% Gan  FT-FTA  2-3  1-1  2-4  3-3  4-4  0-0  1-1  0-0  13-16  % Gan  % Gan	Reb Off 0 1 0 0 1 0 0 2 1 1 6	3-22 5-9 sound Def 6 7 7 0 4 1 2 1 2 30 6-53 3-15	36 55 ds Tot 6 8 7 1 4 1 4 2 3 3 36	PF 2 3 1 1 2 1 1 1 1 2 1 1 1 1 2 1 1 1 1 2 1 1 1 1 2 1 1 1 1 2 1 1 1 1 1 1 2 1 1 1 1 1 1 1 2 1	9 11 18 10 13 0 7	1 0 1 1 6 0 0	2 2 2 1 4 0 0 4 1	0 1 0 1 0 0 2	Sti 1 0 1 0 3 0 0 0 0 5	Min 33 26 37 29 31 9 13 22 200 Deadba
FT Mia 21 14 01 122 05 04 11 23 FG SFG FT	% 1st Haif: 4-9 44.4% 20 100.0 27 100.0	nd nd nd nd nd nd	half: 4- half: 2  Total FG-FGA 3-4 5-6 7-16 3-7 4-8 0-3 3-6 1-3  26-53 half: 10 half: 5 half: 5 half: 5	13 30.8 -6 33.3 3-Ptr FG-FGA 1-1 0-0 2-8 1-2 1-1 0-0 1-2 6-15 -7 28.6 -7 71.4	% Gan  FT-FTA  2-3  1-1  2-4  3-3  4-4  0-0  1-1  0-0  13-16  % Gan  % Gan	Reb Off 0 1 0 0 1 0 0 2 1 1 6	3-22 5-9 sound Def 6 7 7 0 4 1 2 1 2 30 6-53 3-15	36 55 ds Tot 6 8 7 1 4 1 4 2 3 3 36	PF 2 3 1 1 2 1 1 1 1 2 1 1 1 1 2 1 1 1 1 2 1 1 1 1 2 1 1 1 1 2 1 1 1 1 1 1 2 1	9 11 18 10 13 0 7	1 0 1 1 6 0 0	2 2 2 1 4 0 0 4 1	0 1 0 1 0 0 2	Sti 1 0 1 0 3 0 0 0 0 5	Min 33 26 37 29 31 9 13 22 200 Deadba
FT Mia 21 14 21 14 21 22 35 34 11 23 FG Gech	% 1st Haif: 4-9 44.4% 20 100.0 22 mmi 71 • 11-9, 3-7 ACC 2 mmi 71 • 11-	nd nd nd nd nd nd nd md	half: 4- half: 2  Total FG-FGA 3-4 5-6 7-16 3-7 4-8 0-3 3-6 1-3 26-53 half: 10 half: 2 half: 5 ai,Brian D iami-None	33.3 3-Ptr FG-FGA 1-1 0-0 2-8 1-2 1-1 0-1 0-0 1-2 6-15 -25 40.0 -7 28.6 -7 71.4 horsey e.	% Gan  FT-FTA  2-3  1-1  2-4  3-3  4-4  0-0  1-1  0-0  13-16  % Gan  % Gan	Reb Off 0 1 0 0 1 0 0 2 1 1 6	3-22 5-9 sound Def 6 7 7 0 4 1 2 1 2 30 6-53 3-15	36 55 ds Tot 6 8 7 1 4 1 4 2 3 3 36	PF 2 3 1 1 2 1 1 1 1 1 1 1 1 1 1 1 1 1 1 1	9 11 18 10 13 0 7 3	1 0 1 1 6 0 0 1	2 2 2 1 4 0 0 4 1 16	0 1 0 1 0 0 2 0	Sti 1 0 1 1 0 3 0 0 0 0 5	Min 33 26 37 29 31 9 13 22 200 Deadba
### FT ### ### ### ### ### ### ### ### #	% 1st Haif: 4-9 44.4% 20 100.0 2a min 71 + 11-9, 3-7 ACC Player 1 - 11-9, 3-7 ACC Player 6 Rodney Miller D Vasillevic c Rodney Miller D Vasillevic c Rodney Miller C Rodney Miller C Rodney Miller C Rodney Miller C Rodney Walker Kameron McGusty Team 1 - 12-12 S 7.1% 25 Miller 16-28 57.1% 25 Miller 16-28 57 Mill	nd nd nd nd nd nd nd md	half: 4-half: 2  Total FG-FGA 3-4 5-6 7-16 3-7 4-8 0-3 3-6 1-3  26-53 half: 10 half: 2 half: 5 ai,Brian D iami-None	13 30.8 -6 33.3 3-Ptr FG-FGA 1-1 0-0 2-8 1-2 1-1 0-0 1-2 6-15 -7 28.6 -7 71.4	% Gan  FT-FTA  2-3  1-1  2-4  3-3  4-4  0-0  1-1  0-0  13-16  % Gan  % Gan	Reb Off 1 0 1 0 0 2 1 1 6 ne: 2	3-22 5-9 sound Def 6 7 7 0 4 1 2 1 2 30 6-53 3-15	36 55 ds Tot 6 8 7 1 4 1 4 2 3 3 6 8 7 1 4 9 4 9 8 9 8 9 8 9 8 9 8 9 8 9 8 9 8 9	PF 2 3 1 1 2 1 1 1 1 2 1 1 1 1 2 1 1 1 1 2 1 1 1 1 2 1 1 1 1 2 1 1 1 1 1 1 2 1	9 11 18 10 13 0 7	1 0 1 1 6 0 0 1	2 2 2 1 4 0 0 4 1	0 1 0 1 0 0 2 0	Sti 1 0 1 1 0 3 0 0 0 5 8	Min 33 26 37 29 31 9 13 22 200 Deadba

Official Basketball Box : Miami vs Pittsburgh 02/02/20 12:00 p.m. a												
Miami 57 • 11-10, 3-8	ACC											
		Total	3-Ptr		Reb	ounds						
## Plaver		FG-FGA	FG-FGA	FT-FTA	Off I	Def To	t PF	TP	A TO	Blk	Stil	Min
21 Sam Waardenburg	f	1-6	0-4	3-4	1		5 0	5	2 2	1	0	37
14 Rodney Miller	c	6-9	0-0	4-4	2	2 .	4 3	16	1 2	1	2	33
01 DJ Vasilievic		3-11	0-4	4-5	1	8	9 1	10	1 2	0	0	39
02 Isaiah Wong	9	5-6	2-2	3-4	1	1	2 4	15	0 3	1	1	39
os Harlond Beverly	9	4-12	1-7	2-2	0	5	5 4	11	2 2		0	35
04 Keith Stone		0-4	0-4	0-0	1	2	3 1	0	1 1	1	1	14
11 Anthony Walker		0-1	0-1	0-0	1	1	2 1	0	0 1	0	0	6
15 Willie Herenton		0-0	0-0	0-0	0	0	0 1	0	0 0	0	0	0+
Team					0		1					
Totals		19-49	3-22	16-19	7	24 3	1 15	57	7 13	4	4	203
3FG % 1st Half: 2-10 20.0% FT % 1st Half: 2-4 50.0% Pittsburgh 62 • 14-8, 5	2nd		-12 8.3 I-15 93.3			6-19 i						2
## Plaver			FG-FGA	FT-FTA		Def To		TP	а то	Blk	Stl	Min
on Fric Hamilton	f	2-2	0-0	0-0	0		1 1	4	1 0	0	0	14
11 Justin Champagnie	f	3-9	0-1	3-4	5		9 4	9	2 1	0	1	37
1 Xavier Johnson	9	6-18	1-7	0-0	1	1	2 1	13	6 2	0	3	39
2 Trev McGowens	9	5-16	3-10	4-4	0	4	4 2	17	4 4	0	0	34
os Au'Diese Toney	9	6-15	1-5	2-3	5	5 1		15	0 0		2	40
04 Gerald Drumgoole Jr.		0-0	0-0	0-0	0		1 0	0	0 0		0	3
12 Abdoul Karim Couliba		1-3	0-0	0-0	1		1 0	2	0 0	0	0	10
21 Terrell Brown		1-3	0-0	0-0	3		6 3	2	0 1	1	0	16
31 Onyebuchi Ezeakudo		0-0	0-0	0-0	0		2 0	0	2 1	0	0	7
Team Totals		24-66	5-23	9-11	2 17	23 4	0 13	62	15 11	1	6	200
FG % 1st Half: 13-28 46.4% 3FG % 1st Half: 2-7 28.6% FT % 1st Half: 5-7 71.4%	2nd	i half: 11 i half: 3		% Gan	ne: 2	4-66 i-23	36.4%	02	15 11	1		eadba aboun 3,1
Officials: Jeffrey Clark,Ted Valer Fechnical fouls: Miami-Anthony Attendance: 9759	Walke	er. Pittsbu	rgh-Justin	Champa	gnie.							
Score by periods	1st		otal			Points	In Paint	Of T/0				Rench
Miami	33		57			UM	28	6	12	6		0
Pittsburgh	33	29 (	2			PIT	34	22	8	1	0	4
Last FG - UM 2nd-01:55, PIT 2nd-01 Largest lead - UM by 4 1st-18:38, P UM led for 02:25. PIT led for 33:48.	IT by I								ed - 4 tim enged - 5			

NC	State 83 • 15-8, 6-	6 AC		2.00										
			Total	3-Ptr		Rebo			1				1	
22	Player			FG-FGA					TP		TO		Stl	Min
00	DJ Funderburk	f	1-3	0-1	0-0		2 2 3 7	2	2	0	1	0	2	14
15	Manny Bates	f			0-2				10	1	4			36
11	Markell Johnson	9	6-12	2-6	7-8			1	19	12	4	0	0	36
13	C.J. Bryce Devon Daniels	9	8-16 5-14	3-6	4-5 1-1		0 11	3	14	2	4	0	1	39
02	Chase Graham	9	0-14	0-0	0-0		0 0	0	0	0	0	0	1	1
10	Braxton Beverly		5-9	4-7	0-0		2 2	2	14	1	2	0	2	29
21	Danny Dixon		1-1	0-0	0-0		0 0	3	2	0	0	0	0	3
31	Pat Andree		0-2	0-0	0-1		1 1	2	0	0	0	0	0	13
31	Team		0-2	0-2	0-0		1 3	- 2	۷	U	1	U	U	13
	Totals		31-62	9-22	12-17		6 35	20	83	16	17	5	8	200
	5 % 1st Half: 16-33 48.59			5-29 51.	7% Gan	ne: 31-	-62 50	.0%						eadball
FI	5 % 1st Half: 6-12 50.09 T % 1st Half: 6-10 60.09	% 2n		8-10 30.0 6-7 85.		ne: 9- ne: 12-							R	ebounds 2
Mia	T % 1st Half: 6-10 60.09 ami 72 • 11-11, 3-9	% 2n	f half:	6-7 85. 3-Ptr	7% Gan	ne: 12-	17 70 unds	1.6%	1					2
Mia	7% 1st Half: 6-10 60.09  ami 72 • 11-11, 3-9  Player	ACC	Total	6-7 85. 3-Ptr	7% Gan	Rebo	unds ef Tot	.6% PF	ТР		то		Stl	2 Min
## ## 21	7% 1st Half: 6-10 60.09  ami 72 • 11-11, 3-9  Player  Sam Waardenburg	ACC f	Total FG-FG/	3-Ptr FG-FGA	FT-FTA	Rebo Off De	-17 70 unds ef Tot 6 7	PF 3	5	0	1	0	Stl 0	Min 23
## ## 21 14	mi 72 • 11-11, 3-9 Player Sam Waardenburg Rodney Miller	ACC f	Total FG-FG/ 1-2 2-6	3-Ptr FG-FGA 0-0 0-0	FT-FTA 3-6 1-4	Rebo Off De	unds ef Tot 6 7 0 3	PF 3 0	5	0	1	0	Stl 0 2	Min 23 21
## 21 14 01	mi 72 • 11-11, 3-9  Player  Sam Waardenburg  Rodney Miller  D) Vasiljevic	ACC f	Total FG-FG/ 1-2 2-6 7-22	3-Ptr FG-FGA 0-0 0-0 3-14	FT-FTA 3-6 1-4 1-2	Rebo Off De 1 3	unds ef Tot 6 7 0 3 6 6	PF 3 0 4	5 5 18	0	1 2	0 1 0	Stl 0 2 1	Min 23 21 40
## 21 14 01 02	T % 1st Half: 6-10 60.04 ami 72 ● 11-11, 3-9 Player Sam Waardenburg Rodney Miller DJ Vasiljevic Isalah Wong	ACC f c	Total FG-FG/ 1-2 2-6 7-22 3-8	3-Ptr FG-FGA 0-0 0-0 3-14 1-2	FT-FTA 3-6 1-4 1-2 5-6	Rebo Off De 1 3 0	unds ef Tot 6 7 0 3 6 6 6 7	PF 3 0 4 3	5 5 18 12	0 0 1 2	1 2 2	0 1 0	Stl 0 2 1 3	Min 23 21 40 39
## 21 14 01 02 05	T % 1st Half: 6-10 60.00 ami 72 ● 11-11, 3-9 Player Sam Waardenburg Rodney Miller DJ Vasiljevic Isaiah Wong Harlond Beverly	ACC f	Total FG-FG/ 1-2 2-6 7-22 3-8 7-12	3-Ptr FG-FGA 0-0 0-0 3-14 1-2 1-6	FT-FTA 3-6 1-4 1-2 5-6 5-6	Rebo Off De 1 3 0 1 2	unds ef Tot 6 7 0 3 6 6 6 7 1 3	PF 3 0 4 3 1	5 18 12 20	0 0 1 2 3	1 2 2 5	0 1 0 0	Stl 0 2 1 3 1	Min 23 21 40 39 40
## 21 14 01 02 05 04	T % 1st Half: 6-10 60.00 ami 72 • 11-11, 3-9 Player Sam Waardenburg Rodney Miller DJ Vasiljevic Isaiah Wong Harlond Beverly Keith Stone	ACC f c	Total FG-FG/ 1-2 2-6 7-22 3-8 7-12 1-5	3-Ptr FG-FGA 0-0 0-0 3-14 1-2 1-6 0-1	FT-FTA 3-6 1-4 1-2 5-6 5-6 4-4	Rebo Off De 1 3 0 1 2	unds ef Tot 6 7 0 3 6 6 6 7 1 3 1 1	PF 3 0 4 3 1 3	5 18 12 20 6	0 0 1 2 3	1 1 2 2 5 1	0 1 0 0 0	Stl 0 2 1 3 1 2	23 21 40 39 40 15
## 21 14 01 02 05 04	T % 1st Half: 6-10 60.00 ami 72 • 11-11, 3-9  Player Sam Waardenburg Rodney Miller DJ Vasiljevic Isaiah Wong Harlond Beverly Keith Stone Anthony Walker	ACC f c	Total FG-FG/ 1-2 2-6 7-22 3-8 7-12 1-5 3-5	3-Ptr FG-FGA 0-0 0-0 3-14 1-2 1-6 0-1 0-0	FT-FTA 3-6 1-4 1-2 5-6 5-6 4-4 0-0	Rebo Off De 1 3 0 1 2 0 3	unds ef Tot 6 7 0 3 6 6 6 7 1 3 1 1 4 7	PF 3 0 4 3 1 3 3 3	5 18 12 20 6 6	0 0 1 2 3 1 0	1 1 2 2 5 1	0 1 0 0 0 0	Stl 0 2 1 3 1 2 1	23 21 40 39 40 15 21
## 21 14 01 02 05 04	7 % 1st Half: 6-10 60.06 ami 72 • 11-11, 3-9 Player Sam Waardenburg Rodney Miller DJ Vasilljevic Isalah Wong Harlond Beverly Keith Stone Anthony Walker Willie Herenton	ACC f c	Total FG-FG/ 1-2 2-6 7-22 3-8 7-12 1-5	3-Ptr FG-FGA 0-0 0-0 3-14 1-2 1-6 0-1	FT-FTA 3-6 1-4 1-2 5-6 5-6 4-4	Rebo Off Dr 1 3 0 1 2 0 3 0	unds ef Tot 6 7 0 3 6 6 6 7 1 3 1 1 4 7 0 0	PF 3 0 4 3 1 3	5 18 12 20 6	0 0 1 2 3	1 1 2 2 5 1 1 0	0 1 0 0 0	Stl 0 2 1 3 1 2	23 21 40 39 40 15
## 21 14 01 02 05 04	T % 1st Half: 6-10 60.00 ami 72 • 11-11, 3-9  Player Sam Waardenburg Rodney Miller DJ Vasiljevic Isaiah Wong Harlond Beverly Keith Stone Anthony Walker	ACC f c	Total FG-FG/ 1-2 2-6 7-22 3-8 7-12 1-5 3-5	3-Ptr FG-FGA 0-0 0-0 3-14 1-2 1-6 0-1 0-0	FT-FTA 3-6 1-4 1-2 5-6 5-6 4-4 0-0	Rebo Off De 1 3 0 1 2 0 3 0 5	unds ef Tot 6 7 0 3 6 6 6 7 1 3 1 1 4 7	PF 3 0 4 3 1 3 3 3	5 18 12 20 6 6	0 0 1 2 3 1 0	1 1 2 2 5 1	0 1 0 0 0 0	Stl 0 2 1 3 1 2 1	23 21 40 39 40 15 21
## 21 14 01 02 05 04 11 15 FG 3FG FT Office	Twi is the wist. 6-10. 60.0° ami 72 • 11-11, 3-9 Player Sam Waardenburg Rodney Miller DJ Vasiljevic Isalah Wong Harlond Beverly Keith Stone Anthony Walker Willie Herenton Team Totals 40, 14, 14, 14, 14, 14, 14, 14, 14, 14, 14	ACC  f c g g g g g  % 2nd % 2nd % 2nd % 2nd % 2nd % Anders	Total FG-FG/ 1-2 2-6 7-22 3-8 7-12 1-5 3-5 0-0 24-60 half: 1 h	3-Ptr FG-FGA 0-0 0-0 3-14 1-2 1-6 0-1 0-0 5-23 1-30 36-14 87.5 (roover	FT-FTA  3-6  1-4  1-2  5-6  5-6  4-4  0-0  0-0  19-28  Gam  Sw Gam  Gam	Rebo Off Do 1 3 0 1 2 0 3 0 5 15 2 ne: 24-ne: 5-ine: 19-	unds ef Tot 6 7 0 3 6 6 7 1 3 1 1 4 7 0 0 1 6 5 40 -60 40 23 21 -28 67	PF 3 0 4 3 1 3 3 0 17 1.0%	5 18 12 20 6 6	0 0 1 2 3 1 0	1 1 2 2 5 1 1 0	0 1 0 0 0 0 1	Stil 0 2 1 3 1 1 2 1 0 0 10 10	Min 23 21 40 39 40 15 21 1
## 21 14 01 02 05 04 11 15 FG 3FG FT Atte	Twist Hair 6-10 600 ami 72 • 11-11, 3-9 Player Sam Waardenburg Rodring William San Waardenburg Rodring Miller DJ Vasiljevic Isalah Wong Harlond Beverly Willie Hernton Toals Willie Hernton Toals Toals 1-1 6 16,7* % 15 Hair 13-30 43,33* % 15 Hair 15-12 41,7* house Hair 15-12 4	ACC  f c g g g g A6 2nm A6 2nm A6 2nm Anders Anders Anders	Total FG-FG/ 1-2 2-6 7-22 3-8 7-12 1-5 3-5 0-0 24-60 1 half: 1 half: 1 on,Ron Gerly, Mia	3-Ptr FG-FGA 0-0 0-0 3-14 1-2 1-6 0-1 0-0 0-0 5-23 1-30 36.1-17 23.14-16 87.1 groover mi-Sam V	FT-FTA  3-6  1-4  1-2  5-6  5-6  4-4  0-0  0-0  19-28  Gam  Sw Gam  Gam	Rebo Off Do 1 3 0 1 2 0 3 0 5 15 2 ne: 24-ne: 5-ine: 19-	unds ef Tot 6 7 0 3 6 6 7 1 3 1 1 4 7 0 0 1 6 5 40 -60 40 23 21 -28 67	PF 3 0 4 3 1 3 3 0 0 17 1.0%	5 5 18 12 20 6 6 6 0	0 0 1 2 3 1 0 0	1 1 2 2 5 1 1 0 1 14	0 1 0 0 0 0 0 1 0	Stl 0 2 1 3 1 2 1 0 10 10 R	23 21 40 39 40 15 21 1
## 21 14 01 02 05 04 11 15 FG 3FG FT Atte	"% is their. 6-10. 60.0" amil 72 • 11-11, 3-9 Player Sam Waardenburg Rodney Miller DJ Vasiljevic Isalah Wong Harlond Beverly Keith Stone Anthony Walker Willie Herenton Team Totals % is their. 13-30. 43.3" % is their. 13-30. 43.3" % is their. 15-12. 41.7" % is their. 5-12. 41.7" kis their. 5-12. 41.7" kis their. 5-12. 41.7" kis their. 5-12. 41.7"	ACC  f c g g g g g  % 2nd % 2nd % 2nd % 2nd % 2nd % Anders	Total FG-FG/FG/FG/FG/FG/FG/FG/FG/FG/FG/FG/FG/FG/F	3-Ptr FG-FGA 0-0 0-0 3-14 1-2 1-6 0-1 0-0 5-23 1-30 36-14 87.5 (roover	FT-FTA  3-6  1-4  1-2  5-6  5-6  4-4  0-0  0-0  19-28  Gam  Sw Gam  Gam	Rebo Off Dr 1 3 0 1 2 0 3 0 5 15 2 0 15 2 0 15 2 0 15 2 16 2 17 2 18 2 19 2 19 2 19 2 19 2 19 2 19 2 19 2 19	unds ef Tot 6 7 0 3 6 6 7 1 3 1 1 4 7 0 0 1 6 5 40 -60 40 23 21 -28 67	PF 3 0 4 3 1 3 3 0 17 1.0%	5 5 18 12 20 6 6 6 0	0 0 1 2 3 1 0 0	1 1 2 2 5 1 1 0	0 1 0 0 0 0 0 1 0	Stil 0 2 1 3 1 1 2 1 0 0 10 R	23 21 40 39 40 15 21 1

,	08/20 12:00 p.m.	at Tal	lahasse	e, Fla.	(Donal	d L. 1	Tuck	cer	CC)						
Mia	ımi 81 • 11-12, 3-1	O AC													
			Total	3-Ptr	FT-FTA		ound		PF	тр	Α	то		Stil	Min
M.	Player		7-5	1-3	1-2	2	Jef I	ot 3	2 2	1P 6	A 0	2	BIK	Sti 2	Min 29
1	Keith Stone Sam Waardenburg	f	4-4	1-3	6-6	1	2	3	2	15	1	0	0	1	30
1	DJ Vasilievic	9	5-13	2-8	0-0	2	1	3	3	12	2	0	0	0	30
2	Isaiah Wong	9	8-12	2-2	5-6	0	1	1	3	23	1	6	0	0	29
5	Harlond Beverly	9	3-13	0-2	8-10	1	1	2	1	14	1	3	Ö	1	28
0	Chris Lykes		3-9	2-3	0-0	0	1	1	4	8	0	1	0	0	21
1	Anthony Walker		0-3	0-2	0-0	1	4	5	2	0	2	0	1	1	21
3	Filippos Gkogkos Willie Herenton		0-1	0-0	0-0	1	0	1	0	0	0	0	0	0	2
3	Kameron McGusty		0-2	0-1	0-0	0	2	2	0	0	1	1	0	0	8
,	Team		0.2	0.2	0.0	1	2	3	0	- 0	-	-	0	٩	0
_	Totals		26-64	8-24	21-25	9	15	24	17	81	8	13	1	6	200
EC	% 1st Half: 16-31 51.6	96 2m	d half: 10	-33 30 1	194 Gan	ne: 2	6.64	40.	694						Deadba
FG	% 1st Half: 4-10 40.0	% 2ne	d half: 4	14 28.€	% Gan	ne: 8	3-24	33.	3%						ebouni
FT	% 1st Half: 11-12 91.7	% 2ni	d half: 10	-13 76.9	1% Gan	ne: 2	1-25	84.	0%						3,1
	Florida State 99 •			~											
*0	riorida State 99 •	20-3,	Total	3-Ptr			ound								
														1	
,	Player				FT-FTA			ot	PF	TP	A		Blk	Stl	Min
1	RaiQuan Gray Malik Osborne	f	1-3 2-3	0-0 2-2	0-0	0	4	4	2	6	1	0	0	0	12
3	Trent Forrest	g	3-6	0-1	4-4	2	4	6	1	10	6	3	0	2	23
3	Trent Forrest M.J. Walker	9	3-6 4-10 5-9	0-1 2-4 1-4	4-4 4-4 2-2	0	4		4	14	2	2	0	1	23 30 24
3 4	Trent Forrest	g	4-10	2-4	4-4		1	6	4		2		0	1	30
3 3 4 0	Trent Forrest M.J. Walker Devin Vassell RayQuan Evans Anthony Polite	9	4-10 5-9 3-5 1-2	2-4 1-4 1-1 0-1	4-4 2-2 1-2 0-0	0 2 2 1	1 3 2 7	6 1 5 4 8	4 1 0	14 13 8 2	3 3 0	2 1 0 3	0 0 0	0 0 1	30 24 17 17
3 4 0 2 4	Trent Forrest M.J. Walker Devin Vassell RayQuan Evans Anthony Polite Patrick Williams	9	4-10 5-9 3-5 1-2 5-9	2-4 1-4 1-1 0-1 2-3	4-4 2-2 1-2 0-0 2-2	0 2 2 1 3	1 3 2 7 2	6 1 5 4 8 5	4 1 0 1 4	14 13 8 2 14	2 3 3 0 1	2 1 0 3 3	0 1 0 0	1 0 0 1 1	30 24 17 17 20
3 4 0 2 4 5	Trent Forrest M.J. Walker Devin Vassell RayQuan Evans Anthony Polite Patrick Williams Balsa Koprivica	9	4-10 5-9 3-5 1-2 5-9 1-3	2-4 1-4 1-1 0-1 2-3 0-0	4-4 2-2 1-2 0-0 2-2 1-1	0 2 2 1 3	1 3 2 7 2 4	6 1 5 4 8 5 5	4 1 0 1 4	14 13 8 2 14 3	2 3 3 0 1	1 0 3 3	0 1 0 0 1	1 0 0 1 1	30 24 17 17 20 9
3 4 0 2 4 5	Trent Forrest M.J. Walker Devin Vassell RayQuan Evans Anthony Polite Patrick Williams Balsa Koprivica Nathanael Jack	9	4-10 5-9 3-5 1-2 5-9 1-3 0-2	2-4 1-4 1-1 0-1 2-3 0-0 0-2	4-4 2-2 1-2 0-0 2-2 1-1 0-0	0 2 2 1 3 1	1 3 2 7 2 4 0	6 1 5 4 8 5 0	4 1 0 1 4 1	14 13 8 2 14 3 0	2 3 0 1 0	1 0 3 3 2 0	0 0 0 1 0 0	1 0 0 1 1 0 0	30 24 17 17 20 9
3 4 0 2 4 5	Trent Forrest M.J. Walker Devin Vassell RayQuan Evans Anthony Polite Patrick Williams Balsa Koprivica Nathanael Jack Justin Lindner	9	4-10 5-9 3-5 1-2 5-9 1-3	2-4 1-4 1-1 0-1 2-3 0-0	4-4 2-2 1-2 0-0 2-2 1-1 0-0 0-0	0 2 2 1 3 1 0	1 3 2 7 2 4	6 1 5 4 8 5 0	4 1 0 1 4	14 13 8 2 14 3 0	2 3 3 0 1	1 0 3 3	0 1 0 0 1	1 0 0 1 1	30 24 17 17 20 9
3 4 0 2 4 5 1 2	Trent Forrest M.J. Walker Devin Vassell RayQuan Evans Anthony Polite Patrick Williams Balsa Koprivica Nathanael Jack	9	4-10 5-9 3-5 1-2 5-9 1-3 0-2 0-0	2-4 1-4 1-1 0-1 2-3 0-0 0-2 0-0	4-4 2-2 1-2 0-0 2-2 1-1 0-0	0 2 2 1 3 1	1 3 2 7 2 4 0	6 1 5 4 8 5 0 1 2	4 1 0 1 4 1 1 1	14 13 8 2 14 3 0 0 8 6	2 3 3 0 1 0 0 2	2 1 0 3 3 2 0	0 1 0 0 1 0 0	1 0 0 1 1 0 0 0	30 24 17 17 20 9 3 2 13
3 3 4 0 2 4 5 1 2 5	Trent Forrest M.J. Walker Devin Vassell RayQuan Evans Anthony Polite Patrick Williams Balsa Koprivica Nathanael Jack Justin Lindner Dominik Olejniczak Travis Light Harrison Prieto	9	4-10 5-9 3-5 1-2 5-9 1-3 0-2 0-0 3-4 2-2 1-1	2-4 1-4 1-1 0-1 2-3 0-0 0-2 0-0 0-0 2-2 0-0	4-4 2-2 1-2 0-0 2-2 1-1 0-0 0-0 2-2 0-0 0-0	0 2 2 1 3 1 0 0 2 0	1 3 2 7 2 4 0 1 0 0	6 1 5 4 8 5 0 1 2 0 1	4 1 0 1 4 1 1 1 0 0	14 13 8 2 14 3 0 0 8 6 2	2 3 3 0 1 0 0 2 0 0	2 1 0 3 3 2 0 1 3	0 1 0 0 1 0 0 0 2 0	1 0 0 1 1 0 0 0 0	30 24 17 17 20 9 3 2 13 1
3 3 4 0 2 4 5 1 2 5 0 0	Trent Forrest M.J. Walker Devin Vassell RayQuan Evans Anthony Polite Patrick Williams Balsa Koprivica Nathanael Jack Justin Lindner Dominik Olejniczak Travis Light Harrison Prieto Wyatt Wilkes	9	4-10 5-9 3-5 1-2 5-9 1-3 0-2 0-0 3-4 2-2 1-1 4-7	2-4 1-4 1-1 0-1 2-3 0-0 0-2 0-0 0-0 2-2 0-0 3-6	4-4 2-2 1-2 0-0 2-2 1-1 0-0 0-0 2-2 0-0 0-0	0 2 2 1 3 1 0 0 2 0 1	1 3 2 7 2 4 0 1 0 0 0	6 1 5 4 8 5 0 1 2 0 1	4 1 0 1 4 1 1 1 0 0 2	14 13 8 2 14 3 0 0 8 6 2 11	2 3 3 0 1 0 0 2 0 0	2 1 0 3 3 2 0 1 3 0 0	0 0 0 1 0 0 0 0 2 0	1 0 0 1 1 0 0 0 0 0	30 24 17 17 20 9 3 2 13 1 2
3 3 4 0 2 4 5 1 2 5 0 0	Trent Forrest M.3. Walker Devin Vassell RayQuan Evans Anthony Polite Patrick Williams Balsa Koprivica Nathanael Jack Justin Lindher Dominik Olejniczak Travis Light Harrison Prieto Wyatt Wilkes Will Miles	9	4-10 5-9 3-5 1-2 5-9 1-3 0-2 0-0 3-4 2-2 1-1	2-4 1-4 1-1 0-1 2-3 0-0 0-2 0-0 0-0 2-2 0-0	4-4 2-2 1-2 0-0 2-2 1-1 0-0 0-0 2-2 0-0 0-0	0 2 2 1 3 1 0 0 2 0 1 1	1 3 2 7 2 4 0 1 0 0 0 0	6 1 5 4 8 5 0 1 2 0	4 1 0 1 4 1 1 1 0 0	14 13 8 2 14 3 0 0 8 6 2	2 3 3 0 1 0 0 2 0 0	2 1 0 3 3 2 0 1 3 0 0	0 1 0 0 1 0 0 0 2 0	1 0 0 1 1 0 0 0 0	30 24 17 17 20 9 3 2 13 1
3 3 4 0 2 4 5 1 2 5 0 0	Trent Forrest M.J. Walker Devin Vassell RayQuan Evans Anthony Polite Patrick Williams Baisa Koprivica Nathanael Jack Justin Lindher Dominik Olejniczak Travis Light Harrison Prieto Wyatt Wilkes Will Miles Team	9	4-10 5-9 3-5 1-2 5-9 1-3 0-2 0-0 3-4 2-2 1-1 4-7 0-0	2-4 1-4 1-1 0-1 2-3 0-0 0-2 0-0 0-0 2-2 0-0 3-6 0-0	4-4 2-2 1-2 0-0 2-2 1-1 0-0 0-0 2-2 0-0 0-0 0-0	0 2 2 1 3 1 0 0 2 0 1 1 0	1 3 2 7 2 4 0 1 0 0 0 0 0	6 1 5 4 8 5 0 1 2 0 1	4 1 0 1 4 1 1 1 0 0 0 2	14 13 8 2 14 3 0 0 8 6 2 11 0	2 3 3 0 1 0 0 2 0 0 0 0	2 0 3 3 2 0 1 3 0 0	0 0 0 1 0 0 0 0 2 0	1 0 0 1 1 0 0 0 0 0	30 24 17 17 20 9 3 2 13 1 2 14
13 14 10 12 14 15 11 12 15 10 10 11 13	Trent Forrest M.J. Walker Devin Vassell RayQuan Evans Anthony Polite Patrick Williams Balsa Koprivica Nathanael Jack Justin Lindner Dominik Olejniczak Travis Light Harrison Prieto Wyatt Wilkes Will Miles Team	9 9	4-10 5-9 3-5 1-2 5-9 1-3 0-2 0-0 3-4 2-2 1-1 4-7 0-0	2-4 1-4 1-1 0-1 2-3 0-0 0-2 0-0 0-0 2-2 0-0 3-6 0-0	4-4 2-2 1-2 0-0 2-2 1-1 0-0 0-0 2-2 0-0 0-0 0-0 0-0	0 2 2 1 3 1 0 0 2 0 1 1 1 0 0	1 3 2 7 2 4 0 1 0 0 0 0 0	6 1 5 4 8 5 5 0 1 2 0 1 1 0 0 4 6	4 1 0 1 4 1 1 1 0 0 2 0	14 13 8 2 14 3 0 0 8 6 2 11	2 3 3 0 1 0 0 2 0 0	2 1 0 3 3 2 0 1 3 0 0	0 0 0 1 0 0 0 0 2 0 0	1 0 0 1 1 0 0 0 0 0 0	30 24 17 17 20 9 3 2 13 1 2 14 1
3 3 4 0 2 4 5 1 2 5 0 0 1 3	Trent Forrest M.J. Walker Devin Vassell RayQuan Evans Anthony Polite Patrick Williams Balsa Koprivica Nathaneal Jack Mathaneal Jack Dominik Olejniczak Travis Linht Harrison Prieto Wyatt Wilkes Will Miles Team Totals  9 1st Half: 18-31 S8.1	9 q	4-10 5-9 3-5 1-2 5-9 1-3 0-2 0-0 3-4 2-2 1-1 4-7 0-0	2-4 1-4 1-1 0-1 2-3 0-0 0-2 0-0 2-2 0-0 3-6 0-0	4-4 2-2 1-2 0-0 2-2 1-1 0-0 0-0 2-2 0-0 0-0 0-0 0-0	0 2 2 1 3 1 0 0 2 0 1 1 0 0 1 1 0	1 3 2 7 2 4 0 1 0 0 0 0 0 0 0 0 0 0 0 0 0 0 0 0 0	5 4 8 5 0 1 2 0 1 1 0 0 4 6	4 1 0 1 4 1 1 1 1 0 0 2 0	14 13 8 2 14 3 0 0 8 6 2 11 0	2 3 3 0 1 0 0 2 0 0 0 0	2 0 3 3 2 0 1 3 0 0	0 0 0 1 0 0 0 0 2 0 0	1 0 0 1 1 0 0 0 0 0 0	30 24 17 17 20 9 3 2 13 1 2 14 1
3 3 4 0 2 4 5 1 2 5 0 0 1 3	Trent Forrest M.J. Walker Devin Vassell RayQuan Evans Anthony Polite Patrick Williams Balsa Koprivica Nathanael Jack Justin Lindner Dominik Olejniczak Travis Light Harrison Prieto Wyatt Wilkes Will Miles Team	9 q	4-10 5-9 3-5 1-2 5-9 1-3 0-2 0-0 3-4 2-2 1-1 4-7 0-0	2-4 1-4 1-1 0-1 2-3 0-0 0-2 2-2 0-0 3-6 0-0 13-26	4-4 2-2 1-2 0-0 2-2 1-1 0-0 2-2 0-0 0-0 0-0 0-0 16-17	0 2 2 1 3 1 0 0 2 0 1 1 1 0 0	1 3 2 7 2 4 0 1 0 0 0 0 0 0 0 0 0 0 5 6 6 6 6 7	5 4 8 5 0 1 2 0 1 1 0 0 46	4 1 0 1 4 1 1 1 1 0 0 2 0	14 13 8 2 14 3 0 0 8 6 2 11 0	2 3 3 0 1 0 0 2 0 0 0 0	2 0 3 3 2 0 1 3 0 0	0 0 0 1 0 0 0 0 2 0 0	1 0 0 1 1 0 0 0 0 0 0	30 24 17 17 20 9 3 2 13 1 2 14 1
3 3 4 0 2 4 5 1 2 5 0 0 1 3	Trent Forrest M.J. Walker Devin Vassell RayQuan Evans Anthony Polite Patrick Williams Baltanoer Nace Baltanoer Nace Justin Lindner Dominik Olejniczak Travis Light Harrison Prieto Wyatt Wilkes Will Miles Team Totals % 1st Half: 8-31 S8.1 % 1st Half: 8-6 S0.0 1st Half: 6-6 100	9 9 9 9 9 2ni	4-10 5-9 3-5 1-2 5-9 1-3 0-2 0-0 3-4 2-2 1-1 4-7 0-0 35-66 d half: 17 d half: 5-6 d half: 10	2-4 1-4 1-1 0-1 2-3 0-0 0-2 0-0 0-0 2-2 0-0 3-6 0-0 13-26	4-4 2-2 1-2 0-0 2-2 1-1 0-0 2-2 0-0 0-0 0-0 0-0 16-17	0 2 2 1 3 1 0 0 2 0 1 1 0 0 16 ne: 3: ne: 1:	1 3 2 7 2 4 0 1 0 0 0 0 0 0 0 0 0 0 5 6 6 6 6 7	5 4 8 5 0 1 2 0 1 1 0 0 46	4 1 0 1 4 1 1 1 1 0 0 2 0	14 13 8 2 14 3 0 0 8 6 2 11 0	2 3 3 0 1 0 0 2 0 0 0 0	2 0 3 3 2 0 1 3 0 0	0 0 0 1 0 0 0 0 2 0 0	1 0 0 1 1 0 0 0 0 0 0	30 24 17 17 20 9 3 2 13 1 2 14 1
13 13 14 10 12 14 15 11 12 15 10 11 13 FG FF	Trent Forrest M.J. Walker Devin Vassell RayQuan Evans Anthony Polite RayQuan Evans Anthony Polite Balsa Koprivica Nathanael Jack Justin Lindnet Dominik Olejniczak Travis Light Harrison Prieto Will Miles Team Devin Miles Team Will Miles Mark SchnurgBrent H	96 2ni 96 2ni 96 2nno 1.0 2ni	4-10 5-9 3-5 1-2 5-9 1-3 0-2 0-0 3-4 2-2 1-1 4-7 0-3 5-66 d half: 17 d half: 5-66 d	2-4 1-4 1-1 0-1 2-3 0-0 0-2 0-0 0-0 2-2 0-0 3-6 0-0 13-26 -35 48.6 -11 90.5	4-4 2-2 1-2 0-0 2-2 1-1 0-0 2-2 0-0 0-0 0-0 0-0 16-17	0 2 2 1 3 1 0 0 2 0 1 1 0 0 16 ne: 3: ne: 1:	1 3 2 7 2 4 0 1 0 0 0 0 0 0 0 0 0 0 5 6 6 6 6 7	5 4 8 5 0 1 2 0 1 1 0 0 46	4 1 0 1 4 1 1 1 1 0 0 2 0	14 13 8 2 14 3 0 0 8 6 2 11 0	2 3 3 0 1 0 0 2 0 0 0 0	2 0 3 3 2 0 1 3 0 0	0 0 0 1 0 0 0 0 2 0 0	1 0 0 1 1 0 0 0 0 0 0	30 24 17 17 20 9 3 2 13 1 2 14 1
13 13 14 10 12 14 15 11 12 15 10 11 13 FG FF FF	Trent Forrest M.J. Walker Devin Vassell RayQuan Evans Anthony Polite Patrick Williams Baltanoer Nace Baltanoer Nace Justin Lindner Dominik Olejniczak Travis Light Harrison Prieto Wyatt Wilkes Will Miles Team Totals % 1st Half: 8-31 S8.1 % 1st Half: 8-6 S0.0 1st Half: 6-6 100	96 2ni 96 2ni 96 2nno 1.0 2ni	4-10 5-9 3-5 1-2 5-9 1-3 0-2 0-0 3-4 2-2 1-1 4-7 0-3 5-66 d half: 17 d half: 5-66 d	2-4 1-4 1-1 0-1 2-3 0-0 0-2 0-0 0-0 2-2 0-0 3-6 0-0 13-26 -35 48.6 -11 90.5	4-4 2-2 1-2 0-0 2-2 1-1 0-0 2-2 0-0 0-0 0-0 0-0 16-17	0 2 2 1 3 1 0 0 2 0 1 1 0 0 16 ne: 3: ne: 1:	1 3 2 7 2 4 0 1 0 0 0 0 0 0 0 0 0 0 5 6 6 6 6 7	5 4 8 5 0 1 2 0 1 1 0 0 46	4 1 0 1 4 1 1 1 1 0 0 2 0	14 13 8 2 14 3 0 0 8 6 2 11 0	2 3 3 0 1 0 0 2 0 0 0 0	2 0 3 3 2 0 1 3 0 0	0 0 0 1 0 0 0 0 2 0 0	1 0 0 1 1 0 0 0 0 0 0	30 24 17 17 20 9 3 2 13 1 2 14 1
13 14 10 12 14 15 11 12 15 10 11 13 FG FF echtte	Trent Forrest M.J. Walker Devin Vassell Rev, Quan Evane Patrick Williams Balsa Koprivica Nathanael Jack Justin Linders Dominik Olejniczak Harrison Prieto Wystt Wilkes Will Hells Fam Will Hells Fam Will Hells Fam Will Hells Fam Williams Will Hells Fam Will Hells Fam Williams William	% 2ni % 2ni % 2ni .0 2ni amptori	4-10 5-9 3-5 1-2 5-9 1-3 0-2 0-0 3-4 2-2 1-1 4-7 0-0 35-66 d half: 17 d half: 5 d half: 10 half: 10 ha	2-4 1-4 1-1 0-1 2-3 0-0 0-2 0-0 2-2 0-0 3-6 0-0 13-26	4-4 2-2 1-2 0-0 2-2 1-1 0-0 2-2 0-0 0-0 0-0 0-0 16-17	0 2 2 1 3 1 0 0 2 0 1 1 0 0 16 ne: 3: ne: 1:	1 3 2 7 2 4 0 1 0 0 0 0 0 0 0 0 0 0 5 6 6 6 6 7	5 4 8 5 0 1 2 0 1 1 0 0 46	4 1 0 1 4 1 1 1 1 1 1 0 0 0 2 0 0 0 0 0 0 0 0 0 0	14 13 8 2 14 3 0 0 8 6 6 2 11 0	2 3 3 0 1 0 0 0 2 0 0 0 0 0 0	2 1 0 3 3 2 0 1 3 0 0 1 0 0 1 0	0 1 0 0 1 0 0 0 0 2 0 0 0 0 0 0 4	1 0 0 1 1 1 0 0 0 0 0 0 0 0 0 0	30 24 17 17 20 9 3 2 13 1 2 14 1
13 14 10 10 12 14 15 11 12 15 10 10 11 11 13 FG echtte	Trent Forrest M.J. Walker Devin Vassell Savin Vassell Savi	9 9 9 9 9 9 9 9 9 9 9 9 9 9 9 9 9 9 9	4-10 5-9 3-5 1-2 5-9 1-3 0-2 0-0 3-4 2-2 1-1 4-7 0-0 35-66 d half: 17 d half: 17 d half: 10 d half:	2-4 1-4 1-1 0-1 2-3 0-0 0-2 0-0 2-2 0-0 3-6 0-0 13-26 13-26 13-26 13-26 13-35 48.6 10 50.6 13 Styons None.	4-4 2-2 1-2 0-0 2-2 1-1 0-0 2-2 0-0 0-0 0-0 0-0 16-17	0 2 2 1 3 1 0 0 2 0 1 1 1 0 0 0 1 1 1 0 0 0 1 1 1 1	1 3 2 7 2 4 0 0 1 0 0 0 0 0 0 0 0 0 0 5 5 6 6 6 6 7 7	6 1 5 4 8 5 0 1 1 0 0 46 5 5 5 0 1 1 5 5 0 9 4 9 9 9 9 9 9 9 9 9 9 9 9 9 9 9 9 9	4 1 0 1 4 1 1 1 1 1 0 0 2 0 0 0 0 0 0 0 0 0 0 0 0	14 13 8 2 14 3 0 0 8 6 6 2 11 0	2 3 3 0 1 0 0 0 0 0 0 0 0 0	2 1 0 3 3 2 0 1 1 3 0 0 1 0 1 0	0 1 0 0 0 1 0 0 0 0 0 0 0 0 0 0 0 0 0	1 0 0 1 1 1 0 0 0 0 0 0 0 0 0 0 0 0 0 0	30 24 17 27 20 9 3 2 13 1 2 14 1 2 200 0 0 0
officech tte	Trent Forrest M.J. Walker Devin Vassell Savin Vassell Savi	% 2ni % 2ni % 2ni .0 2ni amptori	4-10 5-9 3-5 1-2 5-9 1-3 0-2 0-0 3-4 2-2 1-1 4-7 0-0 35-66 d half: 17 d half: 5-d d half: 17 4-7	2-4 1-4 1-1 0-1 2-3 0-0 0-2 0-0 2-2 0-0 3-6 0-0 13-26	4-4 2-2 1-2 0-0 2-2 1-1 0-0 2-2 0-0 0-0 0-0 0-0 16-17	0 2 2 1 3 1 0 0 2 0 1 1 1 0 0 0 1 1 1 0 0 0 1 1 1 1	1 3 2 7 2 4 0 1 0 0 0 0 0 0 0 0 0 0 5 6 6 6 6 7	6 1 5 4 8 5 0 1 1 0 0 46 5 5 5 0 1 1 5 5 0 9 4 9 9 9 9 9 9 9 9 9 9 9 9 9 9 9 9 9	4 1 0 1 4 1 1 1 1 1 1 0 0 0 2 0 0 0 0 0 0 0 0 0 0	14 13 8 2 14 3 0 0 8 6 6 2 11 0	2 3 3 0 1 1 0 0 0 0 0 0 0 0 0 18	2 1 0 3 3 2 0 1 3 0 0 1 0 0 1 0	0 1 0 0 0 1 0 0 0 0 0 0 0 0 0 0 0 0 0	1 0 0 1 1 1 0 0 0 0 0 0 0 0 0 0 0 0 0 0	30 24 17 17 20 9 3 2 13 1 2 14 1



### Miami Player High/Low Analysis (as of Feb 08, 2020) All games

#### **Miami - INDIVIDUAL GAME HIGHS**

Points	28		Kameron McGusty vs Coppin State (12/21/19)
Tomes	28		Chris Lykes at Illinois (12/02/19)
	27		Chris Lykes at Clemson (12/31/19)
	25		DJ Vasiljevic vs Missouri State (11/21/19)
	24		Chris Lykes vs #9 Florida State (01/18/20)
Field Goals Made	11		Chris Lykes at Illinois (12/02/19)
ricia edale riade	10		Chris Lykes at Clemson (12/31/19)
Field Goal Att.	22		DJ Vasiljevic vs NC State (02/05/20)
	18		Chris Lykes vs #9 Florida State (01/18/20)
	18		Kameron McGusty at Clemson (12/31/19)
FG Pct (min 5 made)	.833	(5-6)	Isaiah Wong at Pittsburgh (02/02/20)
,	.833	(5-6)	Rodney Miller vs Virginia Tech (01/28/20)
	.833	(5-6)	DJ Vasiljevic vs Alabama A&M (12/14/19)
	.833	(5-6)	Rodney Miller vs Florida Atlantic (11/08/19)
3-Point FG Made	6	,	Chris Lykes vs #9 Florida State (01/18/20)
	6		DJ Vasiljevic at Illinois (12/02/19)
3-Point FG Att.	14		DJ Vasiljevic vs NC State (02/05/20)
	11		DJ Vasiljevic at #13/11 Louisville (01/07/20)
	11		DJ Vasiljevic vs Coppin State (12/21/19)
3-Pt FG Pct (min 2 made)	1.000	(2-2)	Isaiah Wong at #8 Florida State (02/08/20)
,	1.000	(2-2)	Isaiah Wong at Pittsburgh (02/02/20)
Free Throws Made	8	` ,	Harlond Beverly at #8 Florida State (02/08/20)
	8		Chris Lykes at #13/11 Louisville (01/07/20)
	8		DJ Vasiljevic vs Coppin State (12/21/19)
Free Throw Att.	10		Harlond Beverly at #8 Florida State (02/08/20)
	9		Sam Waardenburg vs Alabama A&M (12/14/19)
	9		Chris Lykes at Illinois (12/02/19)
FT Pct (min 3 made)	1.000	(8-8)	Chris Lykes at #13/11 Louisville (01/07/20)
	1.000	(8-8)	DJ Vasiljevic vs Coppin State (12/21/19)
	1.000	(7-7)	Chris Lykes at NC State (01/15/20)
	1.000	(6-6)	Sam Waardenburg at #8 Florida State (02/08/20)
	1.000	(6-6)	Kameron McGusty at #8 Duke (01/21/20)
	1.000	(5-5)	Isaiah Wong at North Carolina (01/25/20)
	1.000	(5-5)	Anthony Walker at North Carolina (01/25/20)
	1.000	(5-5)	DJ Vasiljevic at Clemson (12/31/19)
	1.000	(4-4)	Keith Stone vs NC State (02/05/20)
	1.000	(4-4)	Rodney Miller at Pittsburgh (02/02/20)
	1.000	(4-4)	Harlond Beverly vs Virginia Tech (01/28/20)
	1.000	(4-4)	Chris Lykes vs #2 Duke (01/04/20)
	1.000	(4-4)	Chris Lykes vs Temple (12/17/19)
	1.000	(4-4)	Harlond Beverly vs Missouri State (11/21/19)
	1.000	(4-4)	Kameron McGusty vs Quinnipiac (11/16/19)
	1.000	(3-3)	Isaiah Wong vs Virginia Tech (01/28/20)
	1.000	(3-3)	DJ Vasiljevic vs #9 Florida State (01/18/20)
	1.000	(3-3)	DJ Vasiljevic vs Missouri State (11/21/19)
Rebounds	13		Rodney Miller at #8 Duke (01/21/20)
	11		Sam Waardenburg vs #9 Florida State (01/18/20)
	11		Sam Waardenburg vs Coppin State (12/21/19)
	11		Sam Waardenburg vs Florida Atlantic (11/08/19)
Assists	6		Harlond Beverly vs Virginia Tech (01/28/20)
	6		Kameron McGusty vs #9 Florida State (01/18/20)
	6		Harlond Beverly vs Coppin State (12/21/19)
	6		Chris Lykes vs Temple (12/17/19)

Steals	5	Chris Lykes vs Temple (12/17/19)
	4	Chris Lykes at Illinois (12/02/19)
Blocked Shots	3	Sam Waardenburg vs Temple (12/17/19)
	3	Anthony Walker vs UConn (11/24/19)
Turnovers	6	Isaiah Wong at #8 Florida State (02/08/20)
	6	Chris Lykes vs #9 Florida State (01/18/20)
	6	Kameron McGusty vs #2 Duke (01/04/20)
	6	Chris Lykes vs Florida (11/22/19)
Fouls	5	Chris Lykes vs Pittsburgh (01/12/20)
	5	Keith Stone at Clemson (12/31/19)
	5	Keith Stone vs Temple (12/17/19)
Minutes	43	DJ Vasiljevic at Clemson (12/31/19)
	42	Chris Lykes vs #9 Florida State (01/18/20)
	41	Sam Waardenburg vs #9 Florida State (01/18/20)
	41	Kameron McGusty at Clemson (12/31/19)
	41	Chris Lykes at Clemson (12/31/19)

## Miami Team High/Low Analysis (as of Feb 08, 2020) All games

#### **Miami - TEAM GAME HIGHS**

POINTS	91		COPPIN STATE (12/21/19)
	88		ALABAMA A&M (12/14/19)
	81		at #8 Florida State (02/08/20)
	81		at Illinois (12/02/19)
	80		QUINNIPIÀC (11/16/19)
FIELD GOALS MADE	32		at Illinois (12/02/19)
	30		vs Temple (12/17/19)
	30		QUINNIPIAC (11/16/19)
	30		FLORIDA ATLANTIC (11/08/19)
	30		#5 LOUISVILLE (11/05/19)
FIELD GOAL ATTEMPTS	72		QUINNIPIAC (11/16/19)
	69		#5 LOUISVILLE (11/05/19)
FIELD GOAL PERCENTAGE	.593	(32-54)	at Illinois (12/02/19)
	.529	(27-51)	PITTSBURGH (01/12/20)
3 PT FIELD GOALS MADE	18	,	COPPIN STATE (12/21/19)
	12		QUINNIPIAC (11/16/19)
3 PT FG ATTEMPTS	38		COPPIN STATE (12/21/19)
	31		at #13/11 Louisville (01/07/20)
3 PT FG PERCENTAGE	.556	(10-18)	at Illinois (12/02/19)
	.474	(18-38)	COPPIN STATE (12/21/19)
FREE THROWS MADE	22		ALABAMA A&M (12/14/19)
	21		at #8 Florida State (02/08/20)
FREE THROW ATTEMPTS	30		ALABAMA A&M (12/14/19)
	28		NC STATE (02/05/20)
FREE THROW PERCENTAGE	.944	(17-18)	at North Carolina (01/25/20)
	.900	(9-10)	at Clemson (12/31/19)
REBOUNDS	45		QUINNIPIAC (11/16/19)
	41		#9 FLORIDA STATE (01/18/20)
ASSISTS	16		COPPIN STATE (12/21/19)
	16		ALABAMA A&M (12/14/19)
	16		at UCF (11/12/19)
STEALS	10		NC STATE (02/05/20)
	9		vs Temple (12/17/19)
BLOCKED SHOTS	7		PITTSBURGH (01/12/20)
	7		ALABAMA A&M (12/14/19)
TURNOVERS	24		#9 FLORIDA STATE (01/18/20)
	17		COPPIN STATE (12/21/19)
FOULS	21		at Illinois (12/02/19)
	18		#9 FLORIDA STATE (01/18/20)
	18		vs Missouri State (11/21/19)



## Miami Season Schedule/Results & Leaders (as of Feb 08, 2020) All games

RECORD:	OVERALL	HOME	AWAY	NEUTRAL
ALL GAMES	11-12	6-4	3-6	2-2
CONFERENCE	3-10	2-4	1-6	0-0
NON-CONFERENCE	8-2	4-0	2-0	2-2

<u>Date</u>	Opponent		Score		Att.	High Points	High Rebounds
11/05/19	*#5 LOUISVILLE		74-87	L	7576	(18)Chris Lykes	(9)Rodney Miller
11/08/19	FLORIDA ATLANTIC	W	74-60		5168	(15)Chris Lykes	(11)Sam Waardenburg
11/12/19	at UCF	W	79-70		7514	(17)Kameron McGusty	(10)Kameron McGusty
11/16/19	QUINNIPIAC	W	80-52		4882	(22)Kameron McGusty	(10)DJ Vasiljevic
11/21/19	#vs Missouri State	W	74-70		2914	(25)DJ Vasiljevic	(8)Rodney Miller
11/22/19	#vs Florida		58-78	L	3245	(16)Chris Lykes	(5)Sam Waardenburg
							(5)Kameron McGusty
11/24/19	#vs UConn		55-80	L	3122	(11)DJ Vasiljevic	(5)Sam Waardenburg
12/02/19	+at Illinois	W	81-79		11819	(28)Chris Lykes	(8)Sam Waardenburg
12/14/19	ALABAMA A&M	W	88-74		4649	(21)Kameron McGusty	(9)Sam Waardenburg
12/17/19	&vs Temple	W	78-77		5064	(17)Chris Lykes	(10)Kameron McGusty
12/21/19	COPPIN STATE	W	91-60		4963	(28)Kameron McGusty	(11)Sam Waardenburg
12/31/19	*at Clemson	Wot	73-68		5549	(27)Chris Lykes	(9)Keith Stone
01/04/20	*#2 DUKE		62-95	L	7049	(12)Kameron McGusty	(6)Sam Waardenburg
01/07/20	*at #13/11 Louisville		58-74	L	14980	(18)Kameron McGusty	(10)Sam Waardenburg
						(18)Chris Lykes	
01/12/20	*PITTSBURGH	W	66-58		6387	(19)Kameron McGusty	(10)Sam Waardenburg
01/15/20	*at NC State		63-80	L	15801	(20)Chris Lykes	(8)Kameron McGusty
01/18/20	*#9 FLORIDA STATE		79-83	Lot	6212	(24)Chris Lykes	(11)Sam Waardenburg
01/21/20	*at #8 Duke		59-89	L	9314	(13)Rodney Miller	(13)Rodney Miller
						(13)Kameron McGusty	
01/25/20	*at North Carolina		71-94	L	21125	(19)Isaiah Wong	(4)Rodney Miller
01/28/20	*VIRGINIA TECH	W	71-61		5197	(18)DJ Vasiljevic	(8)Rodney Miller
02/02/20	*at Pittsburgh		57-62	L	9759	(16)Rodney Miller	(9)DJ Vasiljevic
02/05/20	*NC STATE		72-83	L		(20)Harlond Beverly	(7)Anthony Walker
							(7)Isaiah Wong
							(7)Sam Waardenburg
02/08/20	*at #8 Florida State		81-99	L	11500	(23)Isaiah Wong	(5)Anthony Walker
						- · ·	

<sup>\* =</sup> Conference game

<sup>&</sup>amp; = Air Force Reserve Basketball Hall of Fame Invitational (Brooklyn, N.Y.)

Attendance Summary	Games	Attend	Avg/Game
Home	10	57247	5725
Away	9	107361	11929
Neutral	4	14345	3586
Total	23	178953	7781

## Miami Individual Double-Doubles (as of Feb 08, 2020) All games

Kameron McGusty
Kameron McGusty
Rodney Miller
DJ Vasiljevic
Sam Waardenburg
17 pts, 10 reb; at UCF, 11/12/19
12 pts, 10 reb; vs Temple, 12/17/19
13 pts, 13 reb; at #8 Duke, 01/21/20
13 pts, 10 reb; QUINNIPIAC, 11/16/19
15 pts, 11 reb; COPPIN STATE, 12/21/19

<sup># =</sup> Charleston Classic (Charleston, S.C.)

<sup>+ =</sup> Big Ten/ACC Challenge (Champaign, Ill.)



#### Miami Team Game-by-Game (as of Feb 08, 2020) All games

#### TEAM STATISTICS

				Total		3-Point	ers	Free thr	ows		Rebou	nds								
Opponent	Date	Score		fg-fga	pct	3fg-fga	pct	ft-fta	pct	off	def	tot	avg	pf	а	t/o	blk	stl	pts	avg
#5 LOUISVILLE	11/05/19	74-87	L	30-69	.435	10-24	.417	4-11	.364	13	22	35	35.0	13	12	10	4	6	74	74.0
FLORIDA ATLANTIC	11/08/19	74-60	W	30-66	.455	5-18	.278	9-14	.643	11	28	39	37.0	10	13	6	3	8	74	74.0
at UCF	11/12/19	79-70	W	29-62	.468	5-20	.250	16-22	.727	12	21	33	35.7	16	16	9	2	7	79	75.7
QUINNIPIAC	11/16/19	80-52	W	30-72	.417	12-26	.462	8-9	.889	10	35	45	38.0	12	12	9	5	6	80	76.8
vs Missouri State	11/21/19	74-70	W	25-57	.439	9-22	.409	15-17	.882	7	18	25	35.4	18	7	9	4	6	74	76.2
vs Florida	11/22/19	58-78	L	23-55	.418	7-19	.368	5-11	.455	7	21	28	34.2	13	10	14	4	6	58	73.2
vs UConn	11/24/19	55-80	L	25-54	.463	4-10	.400	1-2	.500	7	19	26	33.0	14	13	12	4	4	55	70.6
at Illinois	12/02/19	81-79	W	32-54	.593	10-18	.556	7-13	.538	4	19	23	31.8	21	9	11	2	7	81	71.9
ALABAMA A&M	12/14/19	88-74	W	29-56	.518	8-19	.421	22-30	.733	10	23	33	31.9	12	16	10	7	3	88	73.7
vs Temple	12/17/19	78-77	W	30-60	.500	4-18	.222	14-22	.636	5	32	37	32.4	13	9	11	4	9	78	74.1
COPPIN STATE	12/21/19	91-60	W	28-55	.509	18-38	.474	17-20	.850	4	34	38	32.9	13	16	17	6	7	91	75.6
at Clemson	12/31/19	73-68	Wot	28-64	.438	8-25	.320	9-10	.900	8	28	36	33.2	16	9	12	2	7	73	75.4
#2 DUKE	01/04/20	62-95	L	23-58	.397	2-12	.167	14-18	.778	9	15	24	32.5	13	6	15	3	7	62	74.4
at #13/11 Louisville	01/07/20	58-74	L	17-61	.279	8-31	.258	16-19	.842	7	30	37	32.8	16	5	5	2	5	58	73.2
PITTSBURGH	01/12/20	66-58	W	27-51	.529	6-24	.250	6-10	.600	9	25	34	32.9	12	14	16	7	3	66	72.7
at NC State	01/15/20	63-80	L	20-55	.364	3-16	.188	20-25	.800	17	23	40	33.3	16	3	15	2	3	63	72.1
#9 FLORIDA STATE	01/18/20	79-83	Lot	29-62	.468	11-24	.458	10-17	.588	14	27	41	33.8	18	13	24	4	7	79	72.5
at #8 Duke	01/21/20	59-89	L	18-60	.300	4-18	.222	19-22	.864	12	23	35	33.8	10	6	13	1	7	59	71.8
at North Carolina	01/25/20	71-94	L	24-58	.414	6-24	.250	17-18	.944	2	19	21	33.2	10	8	10	4	4	71	71.7
VIRGINIA TECH	01/28/20	71-61	W	26-53	.491	6-15	.400	13-16	.813	6	30	36	33.3	12	10	16	4	5	71	71.7
at Pittsburgh	02/02/20	57-62	L	19-49	.388	3-22	.136	16-19	.842	7	24	31	33.2	15	7	13	4	4	57	71.0
NC STATE	02/05/20	72-83	L	24-60	.400	5-23	.217	19-28	.679	15	25	40	33.5	17	7	14	2	10	72	71.0
at #8 Florida State	02/08/20	81-99	L	26-64	.406	8-24	.333	21-25	.840	9	15	24	33.1	17	8	13	1	6	81	71.5
Miami		1644		592-1355	.437	162-490	.331	298-398	.749	205	556	761	33.1	327	229	284	81	137	1644	71.5
Opponents		1733		667-1454	.459	177-504	.351	222-313	.709	276	611	887	38.6	382	372	292	100	146	1733	75.3

Games played: 23 Points/game: 71.5 FG Pct: 43.7 3FG Pct: 33.1 FT Pct: 74.9

Rebounds/game: 33.1 Assists/game: 10.0 Turnovers/game: 12.3 Assist/turnover ratio: 0.8 Steals/game: 6.0 Blocks/game: 3.5



## Miami Combined Team Statistics (as of Feb 08, 2020) Conference games only

RECORD:	OVERALL	HOME	AWAY	NEUTRAL
ALL GAMES	3-10	2-4	1-6	0-0
CONFERENCE	3-10	2-4	1-6	0-0
NON-CONFERENCE	0-0	0-0	0-0	0-0

					Total		3-Poir	nt	F-Thro	W		Rebou	ınds									
##	Player	gp-gs	min	avg	fg-fga	fg%	3fg-fga	3fg%	ft-fta	ft%	off	def	tot	avg	pf	dq	а	to	blk	stl	pts	avg
00	Chris Lykes	9-8	287	31.9	49-123	.398	17-43	.395	29-33	.879	4	12	16	1.8	23	1	20	22	4	5	144	16.0
01	DJ Vasiljevic	13-13	472	36.3	61-162	.377	29-95	.305	27-32	.844	6	55	61	4.7	18	0	13	16	0	9	178	13.7
23	Kameron McGusty	10-8	288	28.8	41-97	.423	12-39	.308	15-21	.714	3	29	32	3.2	12	0	14	31	1	4	109	10.9
14	Rodney Miller	12-12	311	25.9	41-71	.577	0-0	.000	17-27	.630	22	53	75	6.3	30	0	1	11	8	7	99	8.3
05	Harlond Beverly	13-5	312	24.0	39-103	.379	6-36	.167	23-28	.821	6	21	27	2.1	26	0	29	41	4	12	107	8.2
02	Isaiah Wong	13-5	274	21.1	31-73	.425	8-18	.444	28-40	.700	12	19	31	2.4	22	0	7	23	3	7	98	7.5
21	Sam Waardenburg	13-13	408	31.4	24-63	.381	4-24	.167	24-32	.750	20	58	78	6.0	20	0	17	12	11	10	76	5.8
11	Anthony Walker	10-0	152	15.2	14-36	.389	2-13	.154	12-14	.857	15	18	33	3.3	17	0	2	6	6	6	42	4.2
04	Keith Stone	6-1	111	18.5	8-28	.286	1-12	.083	7-8	.875	11	9	20	3.3	16	1	4	4	1	9	24	4.0
15	Willie Herenton	7-0	17	2.4	3-5	.600	1-2	.500	2-2	1.000	0	2	2	0.3	1	0	1	1	0	2	9	1.3
13	Filippos Gkogkos	4-0	9	2.3	0-3	.000	0-0	.000	0-0	.000	1	0	1	0.3	0	0	0	0	0	1	0	0.0
22	Deng Gak	1-0	12	12.0	0-0	.000	0-0	.000	0-1	.000	0	2	2	2.0	0	0	0	1	2	2	0	0.0
	Team										28	28	56					8				
	Total	13	2653		311-764	.407	80-282	.284	184-238	.773	128	306	434	33.4	185	2	108	176	40	74	886	68.2
	Opponents	13	2650		398-834	.477	105-275	.382	132-179	.737	152	351	503	38.7	226	0	224	162	62	96	1033	79.5

TEAM STATISTICS	UM	OPP
SCORING	886	1033
Points per game	68.2	79.5
Scoring margin	-11.3	-
FIELD GOALS-ATT	311-764	398-834
Field goal pct	.407	.477
3 POINT FG-ATT	80-282	105-275
3-point FG pct	.284	.382
3-pt FG made per game	6.2	8.1
FREE THROWS-ATT	184-238	132-179
Free throw pct	.773	.737
F-Throws made per game	14.2	10.2
REBOUNDS	434	503
Rebounds per game	33.4	38.7
Rebounding margin	-5.3	-
ASSISTS	108	224
Assists per game	8.3	17.2
TURNOVERS	176	162
Turnovers per game	13.5	12.5
Turnover margin	-1.1	-
Assist/turnover ratio	0.6	1.4
STEALS	74	96
Steals per game	5.7	7.4
BLOCKS	40	62
Blocks per game	3.1	4.8
ATTENDANCE	37585	88028
Home games-Avg/Game	6-6264	7-12575
Neutral site-Avg/Game	-	0-0

Score by Periods	1st	2nd	OT	Totals
Miami	404	461	21	886
Opponents	501	512	20	1033

	Date	Opponent		Score	Att.
*	11/05/19	#5 LOUISVILLE	L	74-87	7576
*	12/31/19	at Clemson	Wot	73-68	5549
*	01/04/20	#2 DUKE	L	62-95	7049
*	01/07/20	at #13/11 Louisville	L	58-74	14980
*	01/12/20	PITTSBURGH	W	66-58	6387
*	01/15/20	at NC State	L	63-80	15801
*	01/18/20	#9 FLORIDA STATE	Lot	79-83	6212
*	01/21/20	at #8 Duke	L	59-89	9314
*	01/25/20	at North Carolina	L	71-94	21125
*	01/28/20	VIRGINIA TECH	W	71-61	5197
*	02/02/20	at Pittsburgh	L	57-62	9759
*	02/05/20	NC STATE	L	72-83	5164
*	02/08/20	at #8 Florida State	L	81-99	11500

<sup>\* -</sup> Conference game



#### Miami Combined Team Statistics (as of Feb 08, 2020) All games

RECORD:	OVERALL	HOME	AWAY	NEUTRAL
ALL GAMES	11-12	6-4	3-6	2-2
CONFERENCE	3-10	2-4	1-6	0-0
NON-CONFERENCE	8-2	4-0	2-0	2-2

					Total		3-Poir	nt	F-Thro	W		Rebou	ınds									
##	Player	gp-gs	min	avg	fg-fga	fg%	3fg-fga	3fg%	ft-fta	ft%	off	def	tot	avg	pf	dq	а	to	blk	stl	pts	avg
00	Chris Lykes	19-18	575	30.3	101-236	.428	34-90	.378	54-66	.818	4	30	34	1.8	49	1	46	41	6	21	290	15.3
01	DJ Vasiljevic	23-23	795	34.6	113-265	.426	58-158	.367	44-49	.898	7	90	97	4.2	31	0	24	23	1	14	328	14.3
23	Kameron McGusty	20-18	603	30.2	98-223	.439	29-87	.333	39-52	.750	7	78	85	4.3	22	0	37	48	2	16	264	13.2
05	Harlond Beverly	23-5	495	21.5	67-166	.404	13-52	.250	37-49	.755	9	39	48	2.1	43	0	55	61	5	17	184	8.0
14	Rodney Miller	22-22	547	24.9	71-121	.587	0-0	.000	22-38	.579	40	85	125	5.7	54	0	9	17	16	13	164	7.5
21	Sam Waardenburg	23-23	677	29.4	52-118	.441	10-39	.256	34-51	.667	40	104	144	6.3	39	0	27	26	23	17	148	6.4
02	Isaiah Wong	23-5	403	17.5	44-108	.407	12-27	.444	35-47	.745	16	28	44	1.9	28	0	18	32	6	8	135	5.9
04	Keith Stone	10-1	175	17.5	14-39	.359	2-15	.133	15-19	.789	15	16	31	3.1	28	2	6	7	3	11	45	4.5
11	Anthony Walker	19-0	258	13.6	24-61	.393	3-18	.167	14-19	.737	20	26	46	2.4	23	0	5	13	15	12	65	3.4
22	Deng Gak	7-0	84	12.0	5-8	.625	0-0	.000	2-6	.333	4	10	14	2.0	7	0	1	2	4	4	12	1.7
15	Willie Herenton	11-0	28	2.5	3-7	.429	1-4	.250	2-2	1.000	0	2	2	0.2	2	0	1	2	0	3	9	8.0
13	Filippos Gkogkos	6-0	13	2.2	0-3	.000	0-0	.000	0-0	.000	1	2	3	0.5	1	0	0	0	0	1	0	0.0
	Team										42	46	88					12				
	Total	23	4653		592-1355	.437	162-490	.331	298-398	.749	205	556	761	33.1	327	3	229	284	81	137	1644	71.5
	Opponents	23	4650		667-1454	.459	177-504	.351	222-313	.709	276	611	887	38.6	382	1	372	292	100	146	1733	75.3

TEAM STATISTICS	UM	OPP
SCORING	1644	1733
Points per game	71.5	75.3
Scoring margin	-3.9	-
FIELD GOALS-ATT	592-1355	667-1454
Field goal pct	.437	.459
3 POINT FG-ATT	162-490	177-504
3-point FG pct	.331	.351
3-pt FG made per game	7.0	7.7
FREE THROWS-ATT	298-398	222-313
Free throw pct	.749	.709
F-Throws made per game	13.0	9.7
REBOUNDS	761	887
Rebounds per game	33.1	38.6
Rebounding margin	-5.5	-
ASSISTS	229	372
Assists per game	10.0	16.2
TURNOVERS	284	292
Turnovers per game	12.3	12.7
Turnover margin	+0.3	-
Assist/turnover ratio	0.8	1.3
STEALS	137	146
Steals per game	6.0	6.3
BLOCKS	81	100
Blocks per game	3.5	4.3
ATTENDANCE	57247	121706
Home games-Avg/Game	10-5725	9-11929
Neutral site-Avg/Game	-	4-3586

Score by Periods	1st	2nd	OT	Totals
Miami	763	860	21	1644
Opponents	808	905	20	1733

_	Date	Opponent		Score	Att.
*	11/05/19	#5 LOUISVILLE	L	74-87	7576
	11/08/19	FLORIDA ATLANTIC	W	74-60	5168
	11/12/19	at UCF	W	79-70	7514
	11/16/19	QUINNIPIAC	W	80-52	4882
#	11/21/19	vs Missouri State	W	74-70	2914
#	11/22/19	vs Florida	L	58-78	3245
#	11/24/19	vs UConn	L	55-80	3122
+	12/02/19	at Illinois	W	81-79	11819
	12/14/19	ALABAMA A&M	W	88-74	4649
&	12/17/19	vs Temple	W	78-77	5064
	12/21/19	COPPIN STATE	W	91-60	4963
*	12/31/19	at Clemson	Wot	73-68	5549
*	01/04/20	#2 DUKE	L	62-95	7049
*	01/07/20	at #13/11 Louisville	L	58-74	14980
*	01/12/20	PITTSBURGH	W	66-58	6387
*	01/15/20	at NC State	L	63-80	15801
*	01/18/20	#9 FLORIDA STATE	Lot	79-83	6212
*	01/21/20	at #8 Duke	L	59-89	9314
*	01/25/20	at North Carolina	L	71-94	21125
*	01/28/20	VIRGINIA TECH	W	71-61	5197
*	02/02/20	at Pittsburgh	L	57-62	9759
*	02/05/20	NC STATE	L	72-83	5164
*	02/08/20	at #8 Florida State	L	81-99	11500

<sup>\* =</sup> Conference game

<sup># =</sup> Charleston Classic (Charleston, S.C.)
+ = Big Ten/ACC Challenge (Champaign, Ill.)
& = Air Force Reserve Basketball Hall of Fame Invitational (Brooklyn, N.Y.)`