

2014 MIAMI BASEBALL GAME NOTES

Miami Athletic Communications • 5821 San Amaro Drive • Coral Gables, FL 33146

HurricaneSports.com • Facebook: Facebook.com/TheUBaseball • Twitter: @CanesBaseball • Instagram: @TheUBaseball Home to Four National Championships (1982, 1985, 1999, 2001) and 41 Consecutive NCAA Postseason Appearances

GAME INFORMATION

Dates: Wed., Feb. 19 Game Time: 6:00 p.m.

Site: Coral Gables, Fla. / Mark Light Field (4,999)

TV: Canes All-Access (HurricaneSports.com) (\$)

Student Radio: WVUM 90.5 FM Oliver Redsten, Harry Kroll, Nate Foy

Live Stats: HurricaneSports.com

Twitter Updates: @CanesBaseball / @HurricaneSports

Postgame Recap: HurricaneSports.com

Series: Miami leads, 53-11 Miami: Miami leads, 45-9 Boca Raton: Miami leads. 7-2 Neutral Site: Miami leads, 1-0 First Meeting: March 14, 1973 - L, 1-3 Last Meeting: April 24, 2013 - W, 6-4

Streak: Miami, one win

MIAMI 2-1, 0-0 ACC

2013: 37-25, 14-16 ACC (fifth, Coastal) Last Game: Feb. 16, 2014 (Coral Gables, Fla.)

11-2 win, Maine

Jim Morris (Elon. 1973) Head Coach DI Career: 1,393-614-4 (33rd season) at UM: 889-347-3 (21st season)

vs. FAU: 35-7-0

Starter: SR RHP Javi Salas (0-0, 0.00 ERA)

FAU 2-1, 0-0 Conference USA

37-22, 20-9 AEC (conference champions) 2013: .ast Game: Feb. 16, 2014 (Boca Raton, Fla.)

13-3 win, Notre Dame

Head Coach: John McCormack (Lynn, 1990) 175-120 (sixth season) Career: at FAU: 175-120 (sixth season)

Twitter: @FAU Baseball

SO LHP Brandon Rhodes (0-0, 0.00 ERA) Starter:

ATHLETICS COMMUNICATIONS

Camron Ghorbi Assistant Director of Communication

E: c.ghorbi@miami.edu



GAME 4

CORAL GABLES, FLA. (Alex Rodriguez Park at Mark Light Field)



11/16/17 **MIAMI HURRICANES** (2-1, 0-0 ACC)

Head Coach: Jim Morris (Elon. 1973)

Career Record: 1,393-614-4 (33rd season) | Record at Miami: 889-347-3 (21st season)

FAU OWLS (2-1, 0-0 Conference USA)


Head Coach: John McCormack (Lynn, 1990)

Career Record: 175-120 (sixth season) | Record at FAU: 175-120 (sixth season)

STORY LINES

- The Hurricanes open up their 2014 midweek schedule with a Wednesday night matchup against FAU. Miami won the season series in 2013, capturing two of three midweek matchups, including a thrilling 5-4 win in extra innings.
- Miami returns its entire starting rotation in 2014, including its trio of lefthanded weekend arms: Chris Diaz, Bryan Radziewski and Andrew Suarez. The three combined to give up just two earned runs on opening weekend.
- Miami is ranked in the top 20 in every major college baseball poll. The Hurricanes check in at No. 11 in Collegiate Baseball Newspaper's rankings, No. 16 from Baseball America and No. 17 in the USA Today Sports Coaches Poll.
- In addition to a number of returning starters on the mound and in the field, Miami welcomes a recruiting class ranked No. 4 by Collegiate Baseball and No. 6 by Baseball America. Four freshman Hurricanes were selected in the 2014 MLB Draft.
- The Hurricanes extended their college baseball record with their 41st consecutive postseason appearance in 2013, earning a spot in the Louisville Regional. Miami finished its postseason run with a 1-2 record at Jim Patterson Stadium.
- Miami's projected starter for Wednesday night, Javi Salas (0-0, 0.00 ERA) was named a team captain alongside fellow senior Tyler Palmer ahead of the 2014 season. He made his season debut in Saturday night's loss, pitching two innings.

MIAMI WEEKEND STARTERS



Miami: Javi Salas 0-0, 0.00 ERA



FAU: Brandon Rhodes 0-0, 0.00 ERA

P 01	POTENTIAL STARTING LINEUP											
Pos.	#	Player	AVG	AB	R	Н	2B	3B	HR	RBI	SB-SBA	
C	40	Garrett Kennedy	.125	8	1	1	1	0	0	3	0-0	
1B	0	Zack Collins	.000	11	1	0	0	0	0	0	0-0	
2B	4	Johnny Ruiz	.000	2	1	0	0	0	0	0	0-0	
3B	8	David Thompson	.200	10	2	2	2	0	0	1	0-0	
SS	7	Alex Hernandez	.333	9	2	3	1	0	0	3	0-0	
LF	9	Tyler Palmer	.300	10	3	3	0	0	1	2	0-1	
CF	36	Dale Carey	.455	11	2	5	0	0	0	1	3-4	
RF	13	Willie Abreu	.100	10	2	1	1	0	0	0	0-0	
DH	27	Brad Fieger	.500	4	1	2	1	0	0	2	0-0	









2014 SCHEDULE (2-1, 0-0 ACC)

2014	2CHEDOF	E (2-1, U-U AGG)	
DATE	DAY	OPPONENT	TIME (ET)
Feb. 14	Friday	MAINE (W, 6-1)	7:00 p.m.
Feb. 15	Saturday	MAINE (L, 1-3)	7:00 p.m.
Feb. 16	Sunday	MAINE (W, 11-2)	12:00 p.m.
Feb. 19	Wednesday	FLORIDA ATLANTIC	6:00 p.m.
Feb. 21	Friday	FLORIDA	7:00 p.m.
Feb. 22	Saturday	FLORIDA	7:00 p.m.
Feb. 23	Sunday	FLORIDA	1:00 p.m.
Feb. 26	Wednesday	at Miami Marlins (exhibition)	1:05 p.m.
Feb. 28	Friday	at Florida State	4:00 p.m.
March 1	Saturday	at Florida State	2:00 p.m.
March 2	Sunday	at Florida State	1:00 p.m.
March 4	Tuesday	VILLANOVA	6:00 p.m.
March 5	Wednesday	VILLANOVA	6:00 p.m.
March 7	Friday	BOSTON COLLEGE*	7:00 p.m.
March 8	Saturday	BOSTON COLLEGE*	7:00 p.m.
March 9	Sunday	BOSTON COLLEGE*	1:00 p.m.
March 11	Tuesday	BETHUNE-COOKMAN	6:00 p.m.
March 12	Wednesday	at Stetson	6:00 p.m.
March 14	Friday	at Georgia Tech*	7:00 p.m.
March 15	Saturday	at Georgia Tech*	7:30 p.m.
March 16	Sunday	at Georgia Tech*	1:00 p.m.
March 18	Tuesday	UCF	6:00 p.m.
March 19	Wednesday	at Florida Gulf Coast	6:30 p.m.
March 22	Saturday	VIRGINIA*	7:00 p.m.
March 23	Sunday	VIRGINIA*	7:00 p.m.
March 24	Monday	VIRGINIA*	7:00 p.m.
March 26	Wednesday	FLORIDA GULF COAST	6:00 p.m.
March 28	Friday	at North Carolina State*	6:30 p.m.
March 29	Saturday	at North Carolina State*	1:00 p.m.
March 30	Sunday	at North Carolina State*	1:00 p.m.
A	Wadaaaday	DETILINE COOKMAN	C-00
April 2	Wednesday	BETHUNE-COOKMAN	6:00 p.m.
April 4	Friday	at Virginia Tech* at Virginia Tech*	5:30 p.m.
April 5 April 6	Saturday Sunday	at Virginia Tech*	2:00 p.m. 1:00 p.m.
April 9	Wednesday	at UCF	6:30 p.m.
April 11	Friday	PITTSBURGH*	7:00 p.m.
April 12	Saturday	PITTSBURGH*	7:00 p.m.
April 13	Sunday	PITTSBURGH*	1:00 p.m.
April 16	Wednesday	FLORIDA ATLANTIC	6:00 p.m.
April 19	Saturday	NOTRE DAME*	7:00 p.m.
April 20	Sunday	NOTRE DAME*	7:00 p.m.
April 21	Monday	NOTRE DAME*	7:00 p.m.
April 23	Wednesday	at Florida Atlantic	6:00 p.m.
April 25	Friday	at Clemson*	6:30 p.m.
April 26	Saturday	at Clemson*	7:00 p.m.
April 27	Sunday	at Clemson*	1:00 p.m.
'	,		
May 2	Friday	ALABAMA STATE	7:00 p.m.
May 3	Saturday	ALABAMA STATE	7:00 p.m.
May 4	Sunday	ALABAMA STATE	1:00 p.m.
May 7	Wednesday	FLORIDA GULF COAST	7:00 p.m.
May 9	Friday	at Duke*	6:00 p.m.
May 10	Saturday	at Duke*	1:00 p.m.
May 11	Sunday	at Duke*	12:00 p.m.
May 15	Thursday	NORTH CAROLINA*	7:30 p.m.
May 16	Friday	NORTH CAROLINA*	7:30 p.m.
May 17	Saturday	NORTH CAROLINA*	12:00 p.m.
1			

May 20-25 2014 ACC Championship (Greensboro, N.C)
May 30 - June 25 2014 NCAA Baseball Championship

Home games in BOLD CAPS, played at Mark Light Field in Coral Gables, Fla.





UNIVERSITY INFORMATION

Location	Coral Gables, Fla.
Enrollment	15,629
Founded	1925
Nickname	Hurricanes
Colors	Orange (PMS 1665), Green (PMS 3435) and White
President	Donna E. Shalala
Athletics Director	Blake James
Conference	Atlantic Coast Conference
Stadium / Capacity	Alex Rodriguez Park at Mark Light Field / 4,999
Ticket Office Phone	305-284-2263

BASEBALL COACHING / SUPPORT STAFF

Head Coach	Jim Morris
Record at Miami / Seasons	889-347-3 (.717) / 20
Career Division I Record / Seasons	1,393-615-4 (.693) / 32
Career Coaching Record / Seasons	1,524-655-4 (.698) / 36

Assistant Coach / Recruiting Coordinator / Hitting Gino DiMare (Miami, 1998)
Assistant Coach / Pitching J.D. Arteaga (Miami, 2002)
Assistant Coach / Catchers Rich Witten (Coastal Carolina, 2011)

Strength & Conditioning Coach
Athletic Trainer

Brian Gabriel (Incarnate Word, 1996)
Kenny Johnson (FIU, 2009)

Director of Baseball Operations / Camps Robert "G.M." McDaniel (FIU, 2003)

PROGRAM HISTORY

First Year of Baseball	1940
All-Time Program Record	2,363-955-18 (.708)
College World Series Appearances / Last	23 / 2008
College World Series Record	47-38 (.553)
NCAA Regional Appearances/ Last	42 / 2013
NCAA Regional Record	116-41 (.739)
NCAA Super Regional Appearances / Last	10 / 2010
NCAA Super Regional Record	14-10 (.583)
Last Postseason Opponent	Oklahoma State / 2013
	Louisville (Ky.) Regional
Result	Lost, 1-7

POSTSEASON HISTORY

National Championships: 4 (1982, 1985, 1999, 2001)

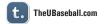
College World Series Appearances: 23 (1974, 1978, 1979, 1980, 1981, 1982, 1984, 1985, 1986, 1988, 1989, 1992, 1994, 1995, 1996, 1997, 1998, 1999, 2001, 2003, 2004, 2006, 2008)

Super Regional Appearances: 10 (1999, 2000, 2001, 2002, 2003, 2004, 2005, 2006, 2008, 2010)

Super Regional Titles: 6 (1999, 2001, 2003, 2004, 2006, 2008)

NCAA Regional Appearances: 42 (1971, 1973, 1974, 1975, 1976, 1977, 1978, 1979, 1980, 1981, 1982, 1983, 1984, 1985, 1986, 1987, 1988, 1989, 1990, 1991, 1992, 1993, 1994, 1995, 1996, 1997, 1998, 1999, 2000, 2001, 2002, 2003, 2004, 2005, 2006, 2007, 2008, 2009, 2010, 2011, 2012, 2013)

NCAA Regional Titles: 27 (1974, 1978, 1979, 1980, 1981, 1982, 1984, 1985, 1986, 1988, 1989, 1992, 1994, 1995, 1996, 1997, 1998, 1999, 2001, 2002, 2003, 2004, 2005, 2006, 2008, 2010)





^{*} indicates Atlantic Coast Conference game



BaseBal

No.	Name	Pos.	B/T	HT.	WT.	Year	Hometown / High School / Previous School
0	Zack Collins	С	L/R	6-3	220	Fr.	Pembroke Pines, Fla. / American Heritage
2	Laz Rivera	INF	R/R	6-0	180	Fr.	Miami, Fla. / Christopher Columbus
4	Johnny Ruiz	INF	L/R	5-11	195	Fr.	Coral Gables, Fla. / Westminster Christian
7	Alexander Hernandez	2B	R/R	5-8	170	Sr.	West Palm Beach, Fla. / Palm Beach Central / PBSC
8	David Thompson	3B	R/R	6-2	207	Soph.	Miami, Fla. / Westminster Christian
9	Tyler Palmer	OF	R/R	5-11	189	Sr.	Pembroke Pines, Fla. / University /Florida
10	John Lawroski	OF	R/R	5-10	180	Sr.	Ocala, Fla. / Trinity Catholic / Birmingham Southern
13	Willie Abreu	OF	L/L	6-3	225	Fr.	Hialeah, Fla. / Mater Academy
14	Danny Garcia	LHP	L/L	6-1	195	Fr.	Miami, Fla. / Westwood Christian
16	AJ Salcines	LHP	L/L	6-0	202	Sr.	Miami, Fla. / Florida Christian School
18	Chris Diaz	LHP	L/L	6-0	195	Jr.	Florida City, Fla. / Gulliver Prep
19	Bryan Garcia	RHP	R/R	6-1	195	Fr.	Miami, Fla. / Christopher Columbus
22	Javi Salas	RHP	R/R	6-4	227	Sr.	Coral Gables, Fla. / Christopher Columbus
24	Brad Zunica	1B/RHP	L/R	6-6	254	Fr.	Bradenton, Fla. / Lakewood Ranch
27	Brad Fieger	1B	R/R	6-1	193	Sr.	Naples, Fla. / Naples
28	Jacob Heyward	OF	R/R	6-1	201	Fr.	McDonough, Ga. / Eagle's Landing Christian
30	Andrew Suarez	LHP	L/L	6-0	205	R-Soph.	Miami, Fla. / Christopher Columbus
31	Sam Abrams	RHP	R/R	5-9	175	R-Jr.	Miami, Fla. / Killian
32	Adam Sargent	RHP	R/R	5-11	195	Sr.	Miami, Fla. / Miami Palmetto Senior
34	Derik Beauprez	RHP	L/R	6-5	233	Fr.	Cherry Hills Village, Colo. / Cherry Creek
36	Dale Carey	OF	R/R	6-2	207	Sr.	Marietta, Ga. / Wheeler
38	Ryan Otero	RHP	R/R	6-3	195	R-Soph.	Coral Gables, Fla. / Ransom Everglades School
39	Cooper Hammond	RHP	R/R	6-2	195	Fr.	Venice, Fla. / Venice Senior
40	Garrett Kennedy	C	L/R	6-1	205	Jr.	Davie, Fla. / Archbishop McCarthy
41	Ricky Eusebio	OF	R/R	5-10	175	Soph.	Homestead, Fla. / Gulliver Prep
42	Edgar Michelangeli	INF	R/R	6-0	205	R-Fr.	Miami, Fla. / Florida Christian
43	Thomas Woodrey	LHP	L/L	6-3	205	Soph.	Lighthouse Point, Fla. / Cardinal Gibbons
44	Sebastian Diaz	INF	R/R	6-1	170	Fr.	Southwest Ranches, Fla. / University
45	Chase Hodson	RHP	R/R	6-1	200	Jr.	Richmond, Texas / Travis / Alvin Community College
47	Enrique Sosa	RHP	R/R	5-8	180	Soph.	Panama City, Panama / Acad. Interamericana de Panama
48	Dylan White	LHP	L/L	6-5	230	Fr.	Sarasota, Fla. / Sarasota
49	Carlos Diaz	С	R/R	5-10	185	Fr.	Bayamon, Puerto Rico / Grandview Preparatory
51	Brandon Lopez	SS	R/R	6-1	170	Soph.	Miramar, Fla. / American Heritage
52	Daniel Sayles	LHP	L/L	6-4	212	Jr.	Wauwatosa, Wisc / Wauwatosa E / Sac. City College
77	Bryan Radziewski	LHP	L/L	5-9	195	R-Jr.	Miami, Fla. / Florida Christian School

Head Coach: Jim Morris, Elon (1973), 21st season

Assistant Coaches: Gino DiMare, Miami (1998), 15th season

J.D. Arteaga, Miami (2002), 12th season

Rich Witten, Coastal Carolina (2011), first season

Strength & Conditioning Coach: Brian Gabriel, Incarnate Word (1996), first season **Director of Baseball Operations & Camps:** Robert McDaniel, FIU (2003), 14th season

Athletic Trainer: Kenny Johnson, FIU (2009), second season Communications: Camron Ghorbi, Miami (2011), third season

PRONUNCIATION GUIDE

John Lawroski Luh-RAW-skee uh-BRAY-oo Willie Abreu **AJ Salcines** sal-SEE-ness Brad Zunica Z00-nick-uh FEE-ger Brad Fieger boh-PRAY Derik **Beauprez** Ricky Eusebio you-SAY-bee-oh Edgar Michelangeli mick-uh-LANG-uh-lee Bryan Radziewski rad-Z00-skee J.D. Arteaga are-tee-AH-gah











JIM MORRIS HEAD COACH

THE HURRICANES SKIPPER

1999 & 2001 National Coach of the Year (*Collegiate Baseball*)
1999 & 2001 National Coach of the year (*ABCA*)
1994 Coach of the Year (*Baseball America*)
2008 ACC Coach of the Year

In his 21st season at Miami, no other program nor head coach, has qualified for the College World Series as much as Morris and his Hurricanes. Miami, which has qualified for the NCAA Tournament an NCAA-record 41 consecutive years, has made it to Omaha in 11 of Morris' 20 seasons in Coral Gables. Morris set an NCAA record for guiding a program to the CWS in each of his first six years at UM. In addition, Morris won a record 13 consecutive NCAA Regionals from 1994-2006.

Morris has directed the Hurricanes to a 889-347-3 (.717) mark since arriving in 1994. Including his 12 seasons at Georgia Tech (1982-93), Morris has forged a 1,393-615-4 (.693) Division I record in 32 years as a head coach. Overall, Morris has been the head coach at the collegiate level for 36 seasons, spending the first four at DeKalb (Ga.) C.C. (now Georgia Perimeter College)from 1976-79, and has recorded a 1,524-655-4 (.698) mark.

In addition to carrying on Miami's great baseball reputation in the last 20 years, Morris personally led the charge in the construction of Alex Rodriguez Park, and logged hundreds of hours raising funds for the stadium project.

MORRIS IS A REGIONAL REGULAR

Jim Morris earned his 29th consecutive NCAA regional bid in 2013 when he guided the Canes to a No. 2 seed in the Louisville [Ky.] Regional. He has led Miami to a regional in each of his 20 seasons (1994-2013), winning 15 of his last 20 appearances. The 13 consecutive regional championships (94-06) was an NCAA record. He also went to nine straight regionals from 1985-93 with Georgia Tech. Additionally, Miami has advanced to nine Super Regionals under Morris.

Affectionately known as "3" by those surrounding the UM program, Morris led the 2013 Hurricanes to their 41st-straight NCAA Tournament. Despite six signees being drafted in the 2013 MLB Draft, the Hurricanes reeled in a top 5 recruiting class.

MORRIS IN 36th SEASON AS HEAD COACH

Morris enters 2014 as the fifth-winningest active coach in Division I baseball with 1,391 wins. His impressive win total ranks him No. 12 all-time for any coach, regardless of division. Including his time at DeKalb C.C., Morris won his 1,500th game as a head coach in Miami's 4-1 upset of No. 1 North Carolina on March 15, 2013 in Chapel Hill, N.C.

Morris currently has a 1,393-615-4 (.693) record at the Division I level. As a head coach overall, he has compiled a 1,524 655-4 (.698) record over 30-plus years.

Morris notched his milestone 1,000th win against his former school, Georgia Tech, with a 16-13 win on April 4, 2004. Thirteen days later, he notched win No. 500 at Miami with a 7-3 win against Florida State on April 17. Morris' 1,000th win as a head coach, including four years at DeKalb Junior College, came in a 5-3 win over Northeastern in March 2001



MAJOR LEAGUE GUIDANCE

Over 150 professional baseball players have played under Morris during their college careers at Miami, Georgia Tech and DeKalb.

Among the players Morris coached at Miami that went on to play in the Major Leagues were Yonder Alonso (San Diego), Ryan Braun (Milwaukee), Pat Burrell (Tampa Bay), Alex Cora (New York Mets), Yasmani Grandal (San Diego), Bobby Hill (San Diego), Aubrey Huff (Detroit), Ryan Jackson (St. Louis), Chris Perez (Cleveland), Cesar Carrillo (San Diego), Brian Barton (St. Louis), Eddy Rodriguez (San Diego), Gaby Sanchez (Florida), Blake Tekotte (Chicago White Sox), Charlton Jimerson (Houston), Jay Tessmer (New York Yankees), Danny Valencia (Minnesota Twins), Jon Jay (St. Louis), Danny Graves (Cincinnati) and Jason Michaels (Houston).

Standout players under Morris from his days at Georgia Tech were Nomar Garciaparra (Los Angeles Dodgers), Jay Payton (Oakland A's) and Jason Varitek (Boston Red Sox).

Morris has also enjoyed success on the International scene. From 1989-90, Morris served as head coach of the USA Baseball team that won a Silver Medal in the 1989 Presidential Cup (Taiwan), Bronze Medal at the Goodwill Games and the 1990 International Baseball Association (IBA) World All-Star Game in Atlanta. At the Goodwill Games, his USA squad won two of three games against Cuba, marking the first time in history a senior-level team won a series with Cuba. In 1987, Morris served as pitching coach under Ron Fraser at the Pan American Games (Silver Medal).

FAMILY MAN

Coach Morris and his wife Nhan live in Miami with their two-year old son, Will.









OPENING WEEKEND NEWS & NOTES

FAMILIAR FOE...

- The Miami Hurricanes open their challenging 2014 midweek slate with a Wednesday tilt against visiting FAU. Miami owns a 53-11 all-time advantage over the Owls, including a 45-9 mark at
- Head coach Jim Morris boasts an all-time mark of 35-7 against the Owls while at Miami. The Hurricanes have a 7-2 mark against FAU in Boca Raton and a 1-0 record in neutral site games.
- Miami captured the season series in 2013 by winning two of three games. The Hurricanes won a thrilling 5-4 affair in extra innings on the road on Feb. 20, 2013, lost 6-1 at home on March 27, but won the season series rubber match 6-4 on April 24.

STARTING OUT...

- Three freshmen were in head coach Jim Morris' Opening Day lineup: first baseman Zack Collins, designated hitter Willie Abreu and second baseman Johnny Ruiz. Shortstop Laz Rivera and designated hitter Jacob Heyward earned starts in game two against Maine.
- Three Hurricanes pitchers made their career-first appearances in the team's series victory over Maine: righthander Bryan Garcia, lefthander Danny Garcia and righthander Cooper Hammond.
- Four Hurricanes connected on their career-first basehits in Sunday's finale: Willie Abreu (double), Edgar Michelangeli (double), Laz Rivera (RBI single) and Brad Zunica (single).
- Miami starting pitchers combined to allow just two earned runs over 15 innings against Maine - one each from Chris Diaz and Andrew Suarez. Canes starters threw 27 strikeouts compared to just five walks.

HIGH EXPECTATIONS...

- Miami enters the 2014 season ranked among the 20 teams in every major college baseball poll. The Hurricanes are rated No. 11 in Collegiate Baseball Newspaper's preseason rankings, No. 16 by Baseball America and No. 17 in the USA Today coaches poll.
- The Hurricanes pitching staff is expected to lead the way in 2014. Friday and Saturday night starters Chris Diaz (1.64 ERA) and Bryan Radziewski (1.75) ranked second and third, respectively, in ERA among all ACC pitchers in 2013.
- Both Radziewski (29th round, St. Louis) and midweek starter Javi Salas (38th round, Minnesota) were selected in the 2013 MLB Draft but opted to return to school. Also returning is lefthander Andrew Suarez (3.95 ERA), who is expected to pitch on Sundays.

FRESHMEN PHENOMS...

- Joining the returning nucleus is a recruiting class ranked among the best nationwide. The group was rated No. 4 by Collegiate Basebali and No. 6 by Baseball America – its highest ranking from the publication since 2006.
- Four players from the recruiting class were selected in the 2013 MLB Draft but opted to play collegiately: outfielder Willie Abreu, first baseman/catcher Zack Collins, righthanded pitcher Derik Beauprez and outfielder Jacob Heyward.

MIAMI IN THE POLLS

National Rankings

- Collegiate Baseball Newspaper: #11
- Baseball America: #16
- USA Today Coaches Poll: #17
- NCBWA: #17
- Athlon Sports: #17
- Perfect Game: #20
- Sporting News: #21

OPENING DAY RESULTS

Jim Morris Era

2014	Maine	W, 6-3
2013	Rutgers	W, 6-2
2012	Rutgers	W, 6-2
2010	Rutgers	W, 12-1
2009	Rutgers	W, 6-1
2008	Cincinnati	W, 3-1
2007	Mercer	L, 5-6
2006	FIU	W, 17-3
2005	FIU	W, 7-0
2004	Florida	L, 0-3
2003	FIU	W, 12-7
2002	Tennessee	W, 5-4
2001	FAU	W, 9-3
2000	Lynn	W, 5-4
1999	Barry	W, 8-3
1998	Barry	W, 9-0
1997	Hawai'i	L, 2-3
1996	Barry	W, 25-0
1995	FAU	W, 5-2
1994	Barry	W, 8-0

OPENING DAY STARTERS

Past Five Seasons

- 2014 Chris Diaz vs. Maine (W)
- 2013 Chris Diaz vs. Rutgers (W)
- 2012 Eric Erickson vs. Rutgers (W)
- 2011 Bryan Radziewski vs. Rutgers (ND)
- 2010 Eric Erickson vs. Rutgers (W)

ON THE AIRWAVES

WQAM 560

2/21	Florida	/ p.m.
2/22	Florida	7 p.m.
2/21 2/22 2/23 3/22	Florida	1 p.m.
3/22	Virginia*	7 p.m.

3/24 Virginia* 7 p.m. 4/11 Pittsburgh* 7 p.m.

4/13 Pittsburgh* 1 p.m.

4/19 Notre Dame* 7 p.m.

4/20 Notre Dame* 7 p.m.

Notre Dame* 7 p.m. 4/21

5/15 **UNC*** 7:30 p.m. 5/16 UNC* 7:30 p.m.

5/17 **UNC*** Noon

WVUM 90.5 FM

Carries every Miami Hurricanes baseball game - both home & away

WHERE TO WATCH

l		
2/21	Florida	ESPN3
2/22	Florida	ESPN3
2/23	Florida	ESPN3
2/28	@Florida State	ESPN3
3/1	@Florida State	ESPN3
3/14	@Georgia Tech*	ESPN3
3/15	@Georgia Tech*	CSS/ESPN3
3/16	@Georgia Tech*	ESPN3
3/22	Virginia*	ESPN3
3/23	Virginia*	ESPN3
3/24	Virginia*	ESPNU
3/28	@NC State*	ESPN3
3/29	@NC State*	RSN
3/30	@NC State*	ESPN3
4/4	@Va Tech*	ESPN3
4/6	@Va Tech*	ESPN3
4/19	Notre Dame*	ESPN3
4/20	Notre Dame*	ESPN3
4/21	Notre Dame*	ESPNU
4/25	@Clemson*	CSS/ESPN3
4/26	@Clemson*	CSS/ESPN3
4/27	@Clemson*	CSS/ESPN3
5/11	@Duke*	RSN
5/15	North Carolina*	ESPN3
5/16	North Carolina*	ESPN3
5/17	North Carolina*	ESPNU









OPENING WEEKEND NEWS & NOTES

CANES LEGENDS RECOGNIZED...

- Alex Fernandez and Mike Fiore will be among the seven-member Class of 2014 to be inducted into the College Baseball Hall of Fame, the College Baseball Foundation announced.
- Fernandez and Fiore join former head coach Ron Fraser (Class of 2006), assistant coach/player Skip Bertman (2006) and pitcher Neal Heaton (2008) as University of Miami inductees into the College Baseball Hall of Fame.
- Fernandez was named Freshman of the Year and a first-team All-American in 1989, where he won 15 games with a 2.01 ERA and 177 strikeouts in 147 innings. A four-year UM starter, Fiore set 12 UM career batting marks, including hits (341), runs (258), doubles (63), runs batted in (235) and total bases (506).
- The 2014 class will be inducted into the National College Baseball Hall of Fame as part of the annual Night of Champions event on June 28 in Lubbock, Texas.

RADZIEWSKI EARNS PRESEASON ACCLAIM...

- Redshirt junior LHP Bryan Radziewski ended the 2013 season as the only Hurricane to earn All-ACC recognition (first team), and was named a 2014 preseason All-American by a number of publications, including Collegiate Baseball, The Sporting News and NCBWA.
- In 2013, Radziewski became the Hurricanes first All-American since 2010 with Louisville Slugger second-team honors from Collegiate Baseball and Rawlings third-team honors from ABCA.
- Radziewski finished the 2013 season with a 9-3 record and 1.78 ERA across 14 starts. He struck out a career-high 109 batters in 91.0 innings, including a 16-strikeout gem against Virginia Tech in his return to the weekend rotation.

CANES TOP ALUMNI IN ANNUAL MATCHUP...

- Junior LHP Andrew Suarez delivered four impressive innings in his start for the Hurricanes, allowing just one hit while striking out six, in a 12-0 victory over the Alumni at last week's Fan Fest.
- Miami fans were treated to a touch of nostalgia when the 2001 National Championship starting infield took the diamond in the bottom of the first. Third baseman Kevin Howard, shortstop Javy Rodriguez, second baseman Kris Clute and first baseman "Downtown" Kevin Brown received a warm round of applause.
- A fourth-inning grand slam from sophomore slugger David Thompson blew the game open, while pitchers AJ Salcines, Bryan Garcia, Adam Sargent, Enrique Sosa and Cooper Hammond combined to hold the Alumni to just one hit the rest of the way.

EARLY RETURNS...

- After an impressive season of pitching in 2013, the returning numbers for the 2014 pitching staff show reason for optimism: 442.0 innings (80.1%), 31 wins (83.7%), 357 strikeouts (79.8%), and 59 of 62 starts (95.1%).
- Not far behind are returning hitting numbers, including 353 hits (69.3%), **61 doubles** (73.4%), **174 RBI** (70.4%) and **12 of 14 home** runs (85.7%).

2013 TEAM LEADERS: RETURNERS

OFFENSE

PITCHING

Average: David Thompson (.286) Games Played: Alex Hernandez (62) Games Started: Alex Hernandez (62) At Bats: Alex Hernandez (225) Runs: Alex Hernandez (42) Hits: Alex Hernandez (60) **Doubles:** Alex Hernandez (16) Triples: Dale Carey (2)

Home Runs: David Thompson (6) Runs Batted In: David Thompson (46) Total Bases: David Thompson (84) **SLG Percent.**: David Thompson (.462) Walks: Garrett Kennedy (27)

OB Percent.: Garrett Kennedy (.417) Stolen Bases: Dale Carey (12)

ERA: Chris Diaz (1.64) Wins: Bryan Radziewski (9) Losses: Andrew Suarez (6) Appearances: AJ Salcines (28) Games Started: Chris Diaz (16) Complete Games: Bryan Radziewski (2) Saves: AJ Salcines (2)

Innings Pitched: Chris Diaz (109.2) Hits Allowed: Chris Diaz (101) Runs Allowed: Andrew Suarez (47)

Earned Runs Allowed: Andrew Suarez (38) Walks: Bryan Radziewski (30) Strikeouts: Bryan Radziewski (109) Wild Pitches: C. Diaz/T. Woodrev (4) B/AVG Against: Bryan Radziewski (.175)

THE LAST TIME A HURRICANE...

Led Off Game with HR.... Back-to-Back Games with Leadoff HR ... Had Six Hits in a Game... Five Hits... Two Hits in One Inning... Hit Three HR's in a Game... Two HR's... Hit Two HR's in One Inning... Hit Pinch Hit HR... Hit Inside the Park HR... Hit Grand Slam... Hit for the Cycle... Record 10 RBI in One Game... Nine RBI... Eight RBI... Seven RBI...

Zeke DeVoss (4/3/2011 vs. Boston College) Charlton Jimerson (6/09/2001, 6/11/2001) Mark Sobolewski (3/18/2008 vs. Cornell) Nathan Melendres (4/23/2011 vs. North Carolina) Jason Hagerty (3/7/2008 vs. Boston College) Scott Lawson (6/5/2010 vs. Texas A&M) Peter O'Brien (3/13/12 vs. Illinois State) Kevin Brown (3/16/1999 vs. Ohio State) Cade Kreuter (4/3/2011 vs. Boston College) Paco Figueroa (5/8/2005 vs. Jacksonville) Michael Broad (4/22/2012 vs. Florida) Gaby Sanchez (5/2/2003 vs. Pace) Kevin Brown (5/27/2011 vs. Stetson) Chad Rupp (4/25/1998 vs. FSU) Danny Valencia (4/9/2005 vs. Virginia) Blake Tekotte (4/12/2008 vs. Georgia Tech)

Recorded Back-to-Back CG's... Recorded CG 1-Hit S/O... Recorded a Perfect Game... Recorded a No-Hitter... Struck Out 10 Batters... Recorded Three-Pitch Inning... Recorded Three Pickoffs in a Game... Threw Four Wild Pitches... Hit Four Batters... Balked Twice...

Threw Complete Game Shutout... Bryan Radziewski (4/27/2013 vs. Virginia Tech) David Gil (5/12/2000, 5/27/2000) J.D. Cockroft (5/31/2003 vs. FAU) Kevin Sheary (3/14/1987 vs. Southern Illinois) Alex Fernandez (3/18/1989 vs. Maine) Chris Diaz (5/31/2013 vs. Oklahoma State) Chris Hernandez (6/2/2010 vs. Florida) Brian Walker (3/16/2001 vs. East Carolina) Chris Sheffield (5/5/2011 vs. Jacksonville) Iden Nazario (3/15/2009 vs. Duke) Enrique Garcia (6/8/2008 vs. Arizona)







2014 MIAMI HURRICANES BASEBALL

PITCHER PROFILES

31 • SAM ABRAMS

RHP

5-9 • 185 • JR • Miami, FL • Killian

- · Returned to team in 2013 after a one-year hiatus
- · Provides different look out of bullpen with sidearm delivery
- Saw action in three games last season, totaling 1.2 innings
- Local product, who carried a perfect 4.0 GPA in high school

CAREER STATISTICS

YEAR	ERA	W-L	APP	IΡ	Н	R	ER	BB	SO	B/AVG
2013	10.80	0-0	3	1.2	1	2	2	2	2	.200
										.200 .243
CAREER	4.76	0.0	10	11.1	10	7	6	6	7	

CAREER HIGHS

nnings: 3.2, vs. Florida, 3/26/2011

Hits: 2. four times

Runs: 4. vs. Georgia Tech. 3/26/2011 Earned Runs: 4, vs. Georgia Tech, 3/26/2011

Strikeouts: 2, twice Walks: 2. twice

34 • DERIK BEAUPREZ

RHP

- 6-5 233 FR Cherry Hills Vill., CO Cherry Creek
- Drafted in 25th round of 2013 MLB Draft by Boston Red Sox
- Ranked No. 128 high school senior nationwide by Perfect Game
- Selected to play in 2012 Under-Armour All-America Game
- · Could also see time as designated hitter
- . Hit .468 with five home runs and 26 RBI senior season
- . Back-to-back first-team All-Colorado from Denver Post (2012-13)

19 • BRYAN GARCIA RHP

6-1 • 195 • FR • Miami, FL • Christopher Columbus

- Named 2013 Class 6A-8A Pitcher of the Year by Miami Herald
- Finished senior season with 8-1 record, 82 strikeouts, 1,23 ERA
- . Garnered all-state honors from FACA, serving as team captain
- · Helped guide Explorers to first GMAC title since 2005 in final year
- Earned honorable mention All-Dade from Miami Herald junior year

CAREER STATISTICS

YEAR	ERA	W-L	APP	IP	Н	R	ER	BB	SO	B/AVG
2014	4.50	0-0	1	2.0	1	1	1	2	2	.143

14 • DANNY GARCIA

6-1 • 195 • FR • Miami, FL • Westwood Christian

- · Earned first-team All-Dade from Miami Herald last two seasons
- Recorded 5-2 record with 85 strikeouts and 1.85 ERA senior year
- · Helped guide Westwood Christian to first state title in history
- Holds high school's all-time record in strikeouts

CAREER STATISTICS

YEAR	ERA	W-L	APP	IP	Н	R	ER	BB	SO	B/AVG
2014	0.00	0.0	2	2.2	1	0	0	1	2	.111

39 • COOPER HAMMOND RHP

6-2 • 196 • FR • Venice, FL • Venice

- Third-team All-American honors from Baseball America in 2013
- Named 2013 Sarasota-Herald Tribune 7A Player of the Year
- · Earned first-team All-America honors from Louisville SLugger
- Registered 9-0 record with 0.13 ERA in 56 innings as senior
- 10 saves and 0.13 ERA are program single-season records

CARFER STATISTICS

YEAR	ERA	W-L	APP	IP	Н	R	ER	BB	SO	B/AVG
2014	9.00	0-0	1	1.0	2	2	1	0	1	B/AVG .400

45 • CHASE HODSON

RHP

RHP

6-2 • 200 • JR • Richmond, Texas • Alvin C.C.

- Played two seasons in junior college before transferring to Miami
- Could serve as one of primary righthanders out of bullpen
- Competed at Metropolitan C.C. (Kansas City) freshman year
- · Transferred to Alvin C.C. (Alvin, Texas) sophomore year

38 • RYAN OTERO

6-3 • 195 • SO • Coral Gables, FL • Ransom Everglades

- Made career debut against Duke on March 9, 2013
- · Recorded four appearances totaling 3.1 innings in 2013
- Redshirted freshman season in 2012
- Attended nearby Ransom Everglades for high school career
- Had 5-5 record with 2.52 ERA and five saves during senior year

CAREER STATISTICS

YEAR	ERA	W-L	APP	IP	Н	R	ER	BB	SO	B/AVG
2013	13.50	0-0	4	3.1	4	7	5	5	2	.267

CAREER HIGHS

Innings: 1.0, three times Hits: 3, vs. Virginia, 3/29/2013 Runs: 4 vs Virninia 3/29/2013 Earned Runs: 3, twice

Walks: 2. vs. Illinois State, 3/12/2013

16 • AJ SALCINES

LHP

6-0 • 202 • SR • Miami, FL • Christopher Columbus

- Finished among bullpen leaders in several categories in 2013
- Among bullpen arms, finished first in appearances (28), second in wins (three), first in strikeouts (30) and first in innings (29.2)
- Named 2012 Team MVP after dominant sophomore season
- Has nine saves over his career, including seven in 2012
- · Has totaled 75 appearances in first three seasons with 7-3 record

CAREER STATISTICS

YEAR	ERA	W-L	APP	IP	Н	R	ER	BB	SO	B/AVG
2014	0.00	0-0	1	0.1	0	0	0	0	1	.000
2013	7.28	3-3	28	29.2	35	27	24	14	30	.292
2012	1.40	3-0	39	38.2	26	10	6	11	44	.193
2011	5.27	1-0	18	27.1	33	18	16	13	27	.306
CAREER	4.76	0-0	10	11.1	10	7	6	6	7	

CAREER HIGHS

Walks: 2, four times

Innings: 4.0, vs. FGCU, 3/23/2011 Hits: 5, vs. Virginia, 3/30/2013 Runs: 4. twice Earned Runs: 4, twice Strikeouts: 4, twice

32 • ADAM SARGENT

RHP

5-11 • 195 • SR • Miami, Fla. • Palmetto Senior

- Missed first half of 2013 with arm tightness
- Made four relief appearances totaling 2.0 innings junior year
- Served as one of team's most reliable relievers in 2012
- Allowed just eight runs in 25.2 innings as sophomore, striking out 24 batters and allowing just 13 walks

CAREER STATISTICS

YEAR	ERA	W-L	APP	IP	Н	R	ER	BB	SO	B/AVG
2013	4.50	0-0	4	2.0	2	4	1	4	2	.250
2012	2.81	0-2	27	25.2	28	11	8	13	24	.267
2011	4.40	2-2	29	30.2	25	16	15	15	25	.227

CAREER 3.70 2-4 60 58.1 55 31 24 32

CAREER HIGHS

Walks: 2, twice

Innings: 3.0, vs. Appalachian State, 2/24/2011 Hits: 5. vs. Virginia, 4/30/2012 Runs: 4, vs. Barry, 4/13/2011 Earned Runs: 4, vs. Barry, 4/13/2011 Strikeouts: 3, four times

52 • DANIEL SAYLES

LHP

6-4 • 212 • Jr. • Wauwatosa, Wisc. • Sacra. City Coll

- Spent two seasons at Sac City College
- Named 2012-13 Male Scholar-Athlete of the Year in final season
- Threw 76.1 innings with 49 strikeouts and 3.77 ERA in 2013
- · Missed first year as Panther while recovering from Tommy John

47 • ENRIQUE SOSA

RHP

5-10 • 180 • SO • Panama City, Panama

- · Made five appearances freshman year in 2013, all out of bullpen
- Allowed five earned runs in 7.0 innings (6.40 ERA)
- Went career-high 2.2 innings against Illinois State (March 12)

CAREER STATISTICS

YEAR	ERA	W-L	APP	IP	Н	R	ER	BB	SO	B/AVG
2013	6.43	0-0	5	7.0	8	5	5	6	3	.296

CAREER HIGHS

Innings: 2.2, vs. Illinois State, 3/12/2013 Hits: 3, vs. Duke, 3/9/2013 Runs: 2. twice

Earned Runs: 2, twice Strikeouts: 2, vs. Illinois State, 3/12/2013

Walks: 2. twice

43 • THOMAS WOODREY

LHP

6-3 • 205 • SO. • Lighthouse Point, FL • Card. Gibbons

- . Saw action in 19 games with three starts in 2013
- Totaled 40.1 innings, fifth-most of any pitcher on staff
- Ended season with 4-0 record and 3.12 ERA
- Went career-high 8.0 innings against Maine on March 5, 2013
- Finished with 30 strikeouts compared to just 14 walks

CAREER 2.84 4-0 21 44.1 38 18 14 14 38

CAREER STATISTICS

				BB		B/AVG
4 N	3	n	n	0		
	J	U	U	U	8	.200
40.1	35	18	14	14	30	.230
	40.1	40.1 35	40.1 35 18	40.1 35 18 14	40.1 35 18 14 14	40.1 35 18 14 14 30

CAREER HIGHS

Innings: 8.0, vs. Maine, 3/5/2013 Hits: 7, vs. FAU, 2/20/2013 Runs: 3, vs. FAU, 2/20/2013 Earned Runs: 3, vs. FAU, 2/20/2013 Strikeouts: 5, vs. FAU, 2/20/2013 Walks: 5, vs. FAU, 2/20/2013

HITTER PROFILES

13 • WILLIE ABREU

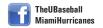
OF

6-4 • 225 • FR • Hialeah, FL • Mater Academy

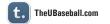
- Drafted by Cincinnati Reds in 14th round of 2013 MLB Draft • Ranked No. 66 high school senior nationwide by Perfect Game
- · Led Lions in batting average (.413), runs (34), triples (four), and
- home runs (six) senior year
- Earned Miami Herald first-team All-Dade recognition in 2013 Named third-team All-Dade by *Miami Herald* junior year in 2012
- Competed in Under-Armour All-America Game at Wrigley Field
- Won gold with Team USA at IBF 16U World Championships Ranked No. 175 Draft-eligible prosect in 2013 by Perfect Game and No. 202 by Baseball America

CAREER STATISTICS

YEAR	AVG	GP-GS	AB	R	Н	2B	3B	HR	RBI	SB-A
2014	.100	3-2	10	2	1	1	0	0	0	0.0









PLAYER PROFILES

0 • ZACK COLLINS

1B/C

6-3 • 220 • FR • Pembroke Pines, Fla. • Amer Heritage

- Drafted by Cincinnati Reds in 27th round of 2013 MLB Draft
- Ranked No. 31 high school senior nationwide by Perfect Game
- Hit. 388 with seven doubles, five home runs and 31 RBI in 2013
- · Selected to All-Broward first team by Sun-Sentinel final two years
- Named to All-Broward first team by *Miami Herald* in 2012 & 2013 and third team in 2011
- Ranked No. 110 Draft-eligible prospect by Perfect Game and No. 113 by Baseball America

CAREER STATISTICS

YEAR	AVG	GP-GS	AB	R	Н	2B	3B	HR	RBI	SB-A
2014	.000	3-3	11	1	0	0	0	0	0	SB-A 0-0

36 • DALE CAREY

0F

6-2 • 207 • SR • Marietta, Ga. • Wheeler

- Ranked No. 8 senior nationwide by Baseball America for 2014
- Saw action in 57 games in 2013, including 49 starts
- · Recorded 28 hits in 146 at bats (.192 average) with five doubles, two triples, one home run and 12 RBI
- · Poised for big senior season after adding close to 20 pounds of muscle in offseason
- Ranked second on team with 12 steals (12-for-17)
- Serves as one of team's most veteran players, having made 173 appearances and 151 starts in three seasons (2011-13)

CARFER STATISTICS

YEAR	AVG	GP-GS 3-3 57-49 58-58 58-44	AB	R	Н	2B	3B	HR	RBI	SB-A
2014	.455	3-3	11	2	5	0	0	0	1	3-4
2013	.192	57-49	146	22	28	5	2	1	12	12-17
2012	.271	58-58	214	42	58	11	2	2	20	9-14
2011	.271	58-44	155	30	42	8	0	1	24	5-7
l		176,154								
CARFER	253	176,154	526	96	133	24	4	4	57	29.42

CAREER HIGHS

At Bats: 6, twice Runs: 3, four times Hits: 3, five times RBI: 3, three times

Walks: 3, vs. Marvland, 3/23/2012

Steals: 2, three times

itting Streak: 9 games, 3/25/2012 - 4/7/2012

49 • CARLOS DIAZ

5-10 • 185 • FR • Bayamon, Puerto Rico

- Played at Grandview Preparatory School
- Selected to Rawlings Preseason All-America (Canada/Puerto Rico) Region Team in 2013
- Earned 2012 Perfect Game Underclass All-America honorable mention honors after junior season

CAREER STATISTICS

YEAR	AVG	GP-GS	AB	R	Н	2B	3B	HR	RBI	SB-A
2014	.000	2-0	1	0	0	0	0	0	0	SB-A 0-0

44 • SEBASTIAN DIAZ 0F

6-1 • 170 • FR • Southwest Ranches, FL • University

- Earned 2012 second-team All-Broward honors from Miami Herald
- Named All-Broward honorable mention by Miami Herald in 2011
- Garnered All-Broward honorable mention from Sun-Sentinel in back-to-back seasons (2011-12)

41 • RICKY EUSEBIO

5-10 • 175 • SO • Homestead, FL • Gulliver Prep

- Saw action in 47 games in his first season, including 23 starts
- Served as primary defensive replacement late in games
- Finished with 21 hits in 95 at bats (.221 average) and 14 runs
- Eight steals ranked fourth-most on team
- Drove in career-high three runs in win over Va Tech on March 22

41 • RICKY EUSEBIO (cont'd) 0F

- Four-year letterman at Gulliver Prep (2009-12)
- Named to first team All-Dade senior season by Miami Herald
- Hit .430 with four home runs, 20 RBI and 20 steals senior year

CADEED STATISTICS

OMILL			•							
YEAR	AVG	GP-GS	AB	R	Н	2B	3B	HR	RBI	SB-A
2014	.143	2-2	7	0	1	0	0	0	1	1-1
2013	.221	47-23	95	14	21	3	0	0	8	8-9
CAREE	R .216	49-25	102	14	22	3	0	0	9	9-10

CAREER HIGHS

At Bats: 5, twice Runs: 2. twice Hits: 2, twice

RBI: 3. vs. Virginia Tech. 3/22/2013 Walks: 2, vs. Virginia Tech, 3/22/2013

Steals: 2, vs. North Carolina, 3/17/2013 Hitting Streak: 5 games, 3/19/2013 - 3/24/2013

27 • BRAD FIEGER

1B

6-1 • 193 • SR • Naples, FL • Naples

- Returns for 2014 after consistently productive junior year in 2013
- Saw action in 56 contests, including 55 starts
- Ranked among team's offensive leaders, including hits (50, fifth), batting average (.279, fourth), doubles (13, third) and RBI (34, second)
- Active leader in games played (178), and has started 175 contests the past four seasons (2011-14)

CAREER STATISTICS

YEAR	AVG	GP-GS	AB	R	Н	2B	3B	HR	RBI	SB-A
2014	.500	2-1	4	1	2	1	0	0	2	0-0
2013	.279	56-55	179	14	50	13	0	0	34	2-4
2012	.295	59-59	224	29	66	14	0	4	39	3-4
2011	.280	61-60	225	28	63	14	0	2	29	1-1
CAREER	.286	177-175	632	72	181	42	0	6	104	6-9

CAREER HIGHS

At Bats: 7, twice Runs: 4, vs. FGCU, 4/29/2011 Hits: 4. twice

RBI: 5, vs. Illinois State, 3/13/2013 Walks: 5, vs. Illinois State, 3/13/2013

Steals: 1 six times

C

Hitting Streak: 14 games, 2/16/2013 - 3/18/2013

7 • ALEX HERNANDEZ

INF

5-8 • 170 • SR • West Palm Beach, FL • PB Central

- One of two Hurricanes to start all 62 games in 2013
- Ranks as the leader in multiple offensive categories among returners from 2013, including at bats (225), hits (60), runs (42) and walks (26)
- Hit career-first home run in 6-0 shutout of Florida State (Apil 6)
- Spent one season at UNF and another at Palm Beach State before transferring to Miami for final two seasons of eligibility

CAREER STATISTICS

YEAR	AVG	GP-GS	AB	R	Н	2B	3B	HR	RBI	SB-A
2014	.333	3-3	9	2	3	1	0	0	3	0-0
2013	.267	62-62	225	42	60	16	0	1	31	4-11
CAREEI	R .269	65-65	234	44	63	17	0	1	34	4-11

CARFER HIGHS

At Bats: 5, seven times Runs: 3, twice

RBI: 3. vs. St. John's, 5/3/2013 Walks: 3, twice

Steals: 1. four times Hitting Streak: 9 games, 2/16/2013 - 2/27/2013

28 • JACOB HEYWARD

6-3 • 201 • FR • McDonough, GA • Eagle's Landing

- Drafted in the 38th round of the 2013 MLB Draft by Atlanta
- Ranked No. 196 senior overall (No. 11 in Georgia) by Perfect Game
- Batted .331 with nine homers and 42 RBI senior year, guiding
- Eagle's Landing Christian Academy to Class A championship
- . Hit, 333 with six home runs and 30 RBI as iunion

CAREER STATISTICS

YEAR	AVG	GP-GS	AB	R	Н	2B	3B	HR	RBI	SB-A
2014	.000	2-1	4	0	0	0	0	0	0	0-0

40 • GARRETT KENNEDY

C

0F

6-1 • 205 • JR • Davie, Fla. • Archbishop McCarthy

- · Saw action in 45 games, including 39 starts behind the plate
- Served as team's primary catcher, where he impressed defensively
- Finished season with .282 average, third-best mark of any starter
- .417 on-base percentage and 27 walks ranked second on team Named to 2013 Louisville Regional All-Tournament Team
- Led team with seven hits in 20 postseason at bats (.350 AVG)

CAREER STATISTICS

YEAR	AVG	GP-GS	AB	R	Н	2B	3B	HR	RBI	SB-A
2014	.125	3-3	8	1	1	0	0	0	3	0-0
2013	.282	45-39	124	17	35	4	0	3	16	0-2
2012	.165	40-31	85	6	14	0	0	0	4	0-1

CAREER HIGHS

At Bats: 5, vs. St. Thomas, 3/28/2012

CAREER .234 88-73 217 24 50 4 0

Runs: 3, twice

Hits: 3. vs. Oklahoma State, 5/31/2013 RBI: 3, vs. Oklahoma State, 5/31/2013

Walks: 3, vs. St. John's, 3/5/2013

Steals: N/A

Hitting Streak: 4 games, 3/23/2013 - 3/30/2013

10 • JOHN LAWROSKI

INF/OF

5-10 • 180 • SR • Ocala, FL • Trinity Catholic

- · Saw action in 16 games, including two starts
- · Served as one of team's primary pinch-runners
- Went perfect 4-for-4 on stolen base attempts
- Scored career-first run in win over Columbia (March 20)
- Made career-first start at Virginia (March 30)
- Dual-snort athlete (baseball/football) at Birmingham Southern before transferring to Miami

CAREER STATISTICS

YEAR	AVG	GP-GS	AB	R	Н	2B	3B	HR	RBI	SB-A
2014	.000	1-0	1	0	0	0	0	0	0	0-0
2013	.000	16-2	12	2	0	0	0	0	0	4-4
CAREE	R .000	17-2	13	2	0	0	0	0	0	4-4

CAREER HIGHS

At Bats: 2, twice Runs: 1, twice Hits: N/A RBI: N/A Walks: N/A Steals: 1, four times

Hitting Streak: N/A

51 • BRANDON LOPEZ

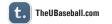
SS

6-1 • 170 • SO • Miramar, FL • American Heritage

- Saw action in 59 games at shortstop in 2013, including 58 starts
- Connected for 44 hits in 181 at bats (.243 average) Registered 10 multi-hit games in 2013 - fifth-most on team
- Hit career-first home run at Wake Forest (May 10)
- Drafted in 34th round of 2012 MLB Draft by Toronto Selected to All-Broward first team by Miami Herald in 2012









PLAYER PROFILES

42 • EDGAR MICHELANGELI INF

6-2 • 205 • SO • Miami, FL • Florida Christian

- Sat out 2012 season due to NCAA transfer regulations
- Three-vear letterwinner at Florida Christian
- Named second-team All-Dade by Miami Herald after junior season (2011) and senior season (2012)
- Hit .413 with six homeruns and 32 RBI as junior

CAREER STATISTICS

		GP-GS									
2014	1.000	1-0	1	1	1	1	0	0	0	0-0	

9 • TYLER PALMER

0F

5-11 • 189 • SR • Pembroke Pines, FL • University

- Saw action in 48 games in 2013, including starts in 36 games
- Named to 2013 Louisville Regional All-Tournament Team, delivering 3-for-4, two-run performance in win over OSU
- Started at four different positions: second base, third base, left field and right field
- · Recorded 38 hits in 152 at bats with 24 runs scored
- Hit four home runs with 20 RBI sophomore year in 2012

CAREER STATISTICS

YEAR	AVG	GP-GS	AB	R	Н	2B	3B	HR	RBI	SB-A
2014	.300	3-3	10	3	3	0	0	1	2	0-1
2013	.268	48-36	142	24	38	4	0	0	6	11-15
2012	.250	46-44	152	30	38	8	0	4	20	SB-A 0-1 11-15 10-13
CAREER	.260	97-83	304	57	79	12	0	5	28	21-29

CAREER HIGHS

At Bats: 6, vs North Carolina, 4/17/2012

Runs: 3. twice Hits: 3, four times RBI: 3, vs. Albany, 2/26/2012

Walks: 3, vs. Boston College, 3/10/2012

Steals: 2 twice

Hitting Streak: 7 games, 2/19/2012 - 3/12/2012

2 • LAZ RIVERA

INF

6-0 • 180 • FR • Miami, FL • Christopher Columbus

- Named to 2013 All-Dade second team by Miami Herald
- . Hit .373 with one home run, 13 RBI and 10 steals senior year
- Selected to compete for 6A-8A at 2013 All-Dade All-Star Game
- Earned 2012 All-Dade honorable mention from Miami Herald

CAREER STATISTICS

YEAR	AVG	GP-GS	AB	R	Н	2B	3B	HR	RBI	SB-A
2014	.500	2-1	2	1	1	0	0	0	1	1-1

4 • JOHNNY RUIZ

INF

5-11 • 195 • FR • Coral Gables, FL • Westminster Chr.

- Named 2013 4A-2A Player of the Year by Miami Herald
- Earned 2013 first-team All-Dade recognition from Miami Herald
- Hit .564 with five home runs and 40 RBI during senior season
- · Selected first-team All-Dade as junior by Miami Herald, hitting .505 with five home runs and 21 RBI

CARFER STATISTICS

YEAR	AVG	GP-GS	AB	R	Н	2B	3B	HR	RBI	SB-A
2014	.000	3-2	2	1	0	0	0	0	0	0-0

8 • DAVID THOMPSON

3B

6-2 • 207 • SO • Miami, FL • Westminster Christian

- · Saw action in 52 games, including 51 starts
- Earned Freshman All-America honors from Perfect Game in 2013
- Opened season at first base, switching to third base midseason
- · Led team in several offensive categories, including home runs (six), RBI (46), total bases (84) and multi-RBI games (14)
- Was the first three-time Miami Herald Athlete of the Year winner
- State home run leader for single season (19) and career (55)

8 • DAVID THOMPSON (cont'd) 3B

CAREER STATISTICS

YEAR	AVG	GP-GS	AB	R	Н	2B	3B	HR	RBI	SB-A
2014	.200	3-3	10	2	2	2	0	0	1	0-0
2013	.286	52-51	182	22	52	14	0	6	46	3-5
CAREE	R .281	55-54	192	24	54	16	0	6	47	3-5

CARFER HIGHS

At Bats: 5, five times

Runs: 3, vs. Georgia Tech, 5/17/2013

Hits: 2. 14 times

RBI: 5, vs. Georgia Tech. 5/17/2013

Walks: 2, three times

Hitting Streak: 9 names 5/3/2013 - 5/18/2013

24 • BRAD ZUNICA

1B

6-6 • 254 • FR • Brandeneton, FL • Lakewood Ranch


- Skipped senior year of high school to enroll full year early
- Named 2013 Bradenton Herald All-Area Player of the Year
- Batted .468 with eight home runs, 29 RBI and 27 runs in 2013
- Finished year 4-4 as pitcher with 2.60 ERA and 44 strikeouts

CAREER STATISTICS

YEAR	AVG	GP-GS	AB	R	Н	2B	3B	HR	RBI	SB-A
2014	.500	1-0	2	1	1	0	0	0	0	0-0

Alex Rodriguez Park at Mark Light Field: **Major Donor List:**


- Alex Rodriguez, Paul & Swanee DiMare and Family, Huizenga Family Foundation, Nelson & Tillie Lancione, Judi & Robert Newman. Tommy Adams, Jimmy Klotz, Frank Russo, Lois Kerr, Henry Burnett, Mr. & Mrs. Gino DiMare, The Herald Family, Jeronimo Esteve.
- The Huizenga Family Ticket Tower and Box Office, Tillie and Nelson Lancione Press Box. Judi and Robert Newman Computer/Academic Room, Tommy Adams Baseball Coaches Locker Room, FMS Bonds, Inc. UM Players Locker Room, Frank M. Russo Weight Room, Lois Kerr Home Team Dugout



ALEX RODRIGUEZ PARK AT MARK LIGHT FIELD

Renovations to Mark Light Field were thanks in large part to a \$3.9 million contribution by New York Yankees third baseman Alex Rodriguez. The official announcement of his gift was made on Oct. 10, 2002, while the park reopened as "Alex Rodriguez Park at Mark Light Field" in 2009.







U

STARTING PITCHER PROFILES



Sophomore (2013)...

Ranked among ACC leaders in several statistical categories after dominant campaign...Selected semifinalist for inaugural Gregg Olson Award honoring college baseball's breakout player... Earned 2013 All-ABCA second team recognition...Named Opening Day starter prior to team's series with Rutgers... Ended regular season ranked second in conference in ERA and innings pitched... Finished year with lowest ERA (1.64) and most innings (109.2) of any pitcher on staff... Delivered 14 quality starts (at least six innings, three earned runs or less) in 16 chances, including nine straight to end season...Held hitters to .250 average with 78 strikeouts, allowing just 20 earned runs... Allowed just two earned runs over six starts (44.1 innings) from April 5 through May 10, combining for 0.41 ERA...Recorded career-first double-digit strikeout game (10) in 7-0 win over Oklahoma State (May 31) at Louisville Regional.

Freshman (2012)...

Served as one of team's key arms out of bullpen in first year as a Hurricane, registering 23 appearances...Made two starts on year, finishing with 4.18 ERA and 2-1 record...Struck out 20 batters in 32.1 innings of work while walking 13 batters...Allowed only four extra-base hits (all doubles) all season... Registered then-career best six-inning scoreless streak stretching across six appearances from March 30 to April 18...Went three innings in first career start against Florida Atlantic, striking out two bat- ters in three scoreless frames...

CAREER HIGHS

Innings: 8.0, four times
Hits Allowed: 11, vs. Duke, 3/8/2013
Runs Allowed: 6, vs. Virginia, 3/29/2013
Earned Runs Allowed: 5, vs. Virginia, 3/29/2013
Strikeouts: 10, vs. Oklahoma State, 5/31/2013
Walks: 5, vs. Oklahoma State, 5/31/2013

CAREER STATISTICS

0711111										
YEAR	ERA	W-L	APP	IP	Н	R	ER	BB	SO	B/AVG
2014	1.80	1-0	1	5.0	6	1	1	3	7	.316
2013	1.64	7-5	16	109.2	101	29	20	27	78	.250
2012	4.18	2-1	23	32.1	35	17	15	13	20	.287
CAREER	2.20	10-6	40	147.0	142	47	36	43	105	



Redshirt Sophomore (2013)...

Recovered from 2012 season-ending shoulder surgery to deliver one of most dominant campaigns nationwide...Became program's first All-American since 2010, earning second-team Louisville Slugger honors (Collegiate Baseball)... Recognized as All-ACC first-team selection...Named to 2013 Golden Spikes Award Midseason Watch List by USA Baseball...Captured one of four nods on ABCA All-Atlantic Region first team...Earned third-team Rawlings All-America honors...Finished with a 9-3 record and 1.78 ERA in 14 starts...Struck out career-high 109 batters in 91.0 innings... Marked return to weekend rotation with complete game shutout of Virginia Tech (March 23), striking out career-best 16 batters - three shy of conference single-game record...

Sophomore (2012)...

Recorded five starts before missing rest of year to season-ending surgery... Finished with 2-0 record and 3.08 ERA in limited action...Struck out 21 batters in 26.1 innings of work...

Freshman (2011)...

Named to the 2011 *Baseball America* Freshman All-America Second Team... Finished the 2011 campaign with a team-leading nine wins, amassing a 9-2 record with a team third-lowest 3.35 earned run average... The Florida Christian School product started a team-high matching 16 games for the Hurricanes, and was the first freshman in over 20 years to start a season-opener on the hill.

CAREER HIGHS

Innings: 8.0, four times
Hits Allowed: 11, vs. Duke, 3/8/2013
Runs Allowed: 6, vs. Virginia, 3/29/2013
Earned Runs Allowed: 5, vs. Virginia, 3/29/2013
Strikeouts: 10, vs. Oklahoma State, 5/31/2013
Walks: 5, vs. Oklahoma State, 5/31/2013

CAREER STATISTICS

YEAR	ERA	W-L	APP	IP	Н	R	ER	BB	SO	B/AVG
2014	0.00	0-1	1	5.0	4	2	0	2	10	.222
2013	1.78	9-3	15	91.0	53	24	18	30	109	.175
2012 2011	3.08	2-0	5	26.1	24	10	9	14	21	.250
2011	3.35	9-2	16	91.1	87	48	34	37	92	.252
CAREER	2.57	20-6	37	213.2	168	84	61	83	232	









STARTING PITCHER PROFILES



Sophomore (2013)...

Recovered from shoulder surgery and made 15 starts as member of weekend rotation...Finished with 3-5 record and 3.95 ERA...Threw 86.2 innings, third-most of any pitcher on staff...Struck out 57 batters and issued 19 walks... Went 5.0 shutout innings in first career start against Rutgers (Feb. 17)... Allowed one earned run in 7.0 innings in 5-3 win over Duke (March 10)... Struck out career-high seven in 6.2 innings at North Carolina (March 17)... Named ACC Pitcher of the Week for complete-game shutout of Clemson (April 22)...Matched career high with seven strikeouts in 8.0 innings against Boston College (April 28)...Yielded one earned in 6.2 innings in 6-4 win over St. John's (May 5)...Totaled 12.0 innings in two postseason starts against North Carolina (May 23) and Oklahoma State (June 2) with eight strikeouts and one walk.

Freshman (2012)...

Missed nearly entire season rehabbing from surgery...Started and pitched thre impressive innings against the Miami Marlins in the team's stadium-opening exhibition at Marlins Park...

High School/Prep...

Played at Christopher Columbus High School under head coach Joe Weber...
Played club league for the Florida Legends and coaches Angel Herrera and
Carlos Marts... As a senior, helped Columbus to an 18-7 record... Tossed 34
complete innings, striking out 58 and collecting an ERA of 1.65 and a record of
5-3 on the campaign...

CAREER HIGHS

Innings: 9.0, vs. Clemson, 4/21/2013
Hits Allowed: 11, vs. North Carolina, 5/23/2013
Runs Allowed: 7, vs. North Carolina, 5/23/2013
Earned Runs Allowed: 7, vs. North Carolina, 5/23/2013
Strikeouts: 10, vs. Maine, 2/16/2014

Strikeouts: 10, vs. Maine, 2/16/2014 **Walks:** 5, vs. Wake Forest, 5/12/2013

CARFER STATISTICS

OWNER										
YEAR	ERA	W-L	APP	IP	Н	R	ER	BB	SO	B/AVG
2014	1.80	1-0	1	5.0	4	2	1	0	10	.200
2013										
2012	19.29	0-0	3	2.1	6	5	5	1	1	.462
CAREER	4.21	4-6	19	94.0	104	54	44	20	68	



Junior (2013)...

Drafted by Minnesota Twins in 38th round of 2013 Major League Baseball First-Year Player Draft (No. 1130 overall)...Named team captain...Opened season in weekend rotation before shifting to bullpen late in year...Made 11 starts in 17 total appearances, finishing season with 5-5 record and 3.18 ERA... Delivered three straight quality starts (six innings or more, three earned runs or less) to open season...Threw six shutout innings in season debut against Rutgers (Feb. 16)...Yielded just one earned run in six innings at Florida (March 2)...Twirled career-first complete game against Stetson (April 10), scattering seven hits...

Sophomore (2012)...

Served as the team's fourth starter for the final four midweek match-ups of the regular season...Made 19 appearances on the year, including five starts...Tied for second on the team with six wins, finishing with a 6-3 record...Recorded a 3.21 ERA in 47.2 innings pitched, allowing 17 earned runs...Ranked fourth on the team with 48 strikeouts..Registered the only double-digit strikeout performance of the year for Miami

Freshman (2011)...

Saw action in 21 games out of the bullpen as a freshman for the Hurricanes... Picked up a 0-2 record on the year with an ERA of 5.59... Combined for one shutout... Tossed 29 complete innings, allowing 22 runs (18 earned)...

CAREER HIGHS

Innings: 9.0, vs. Stetson, 4/10/2013 Hits Allowed: 8, twice

Runs Allowed: 7, vs. North Carolina, 3/16/2013

Earned Runs Allowed: 7, vs. North Carolina, 3/16/2013

Strikeouts: 10, vs. FAU, 4/24/2012


Walks: 3, twice

IC A	RFF	D CI	FATI	CTI	00
II - L	\KFF	K 🔨 I		``	

JOANNEEL !	,,,,,,,,	,								
YEAR	ERA	W-L	APP	IP	Н	R	ER	BB	SO	B/AVG
2014	0.00	0-0	1	2.0	3	0	0	1	3	.333
2013	3.18	5-5	17	70.2	68	36	25	19	44	.256
2012	3.21	6-3	19	47.2	48	26	17	16	48	.261
2011	5.59	0-2	21	29.0	31	22	18	8	13	.279
CAREER	4.21	11-10	58	149.1	150	84	70	44	121	







2013 University of Miami Baseball Miami Hurricanes at Florida Atlantic Feb 20, 2013 at Boca Raton, FL (FAU Stadium)

Miami Hurricanes 5 (4-0)

Florida Atlantic 4 (3-1)

ab	r	h	rbi	bb	so	ро	а	lob
5	2	1	0	0	1	5	0	1
5	0	1	0	0	0	2	2	0
5	1	1	1	0	2	3	0	0
3	1	1	2	2	1	10	0	0
0	1	0	0	0	0	1	0	0
5	0	0	0	0	0	2	0	0
5	0	1	0	0	2	10	2	1
5	0	2	1	0	2	0	1	0
5	0	3	0	0	1	0	0	1
3	0	0	0	1	1	0	5	3
0	0	0	0	0	0	0	0	0
0	0	0	0	0	0	0	0	0
0	0	0	0	0	0	0	1	0
0	0	0	0	0	0	0	0	0
0	0	0	0	0	0	0	0	0
41	5	10	4	3	10	33	11	6
	5 5 3 0 5 5 5 5 3 0 0 0 0	5 2 5 0 5 1 3 1 0 1 5 0 5 0 5 0 5 0 0 0 0 0 0 0 0 0	5 2 1 5 0 1 5 1 1 3 1 1 0 1 0 5 0 0 5 0 1 5 0 2 5 0 3 3 0 0 0 0 0 0 0 0 0 0 0 0 0 0	5 2 1 0 5 0 1 0 5 1 1 1 3 1 1 2 0 1 0 0 5 0 0 0 5 0 2 1 5 0 2 1 5 0 3 0 0 0 0 0 0 0 0 0 0 0 0 0 0 0 0 0 0 0 0 0 0 0 0 0 0 0 0 0 0 0 0 0 0 0 0 0 0 0 0 0 0 0 0 0 0 0 0 0 0 0 0 0 0 0 0 0 0 <	5 2 1 0 0 5 0 1 0 0 5 1 1 1 0 3 1 1 2 2 0 1 0 0 0 5 0 1 0 0 5 0 2 1 0 5 0 3 0 0 3 0 0 1 0 0 0 0 0 0 0 0 0 0 0 0 0 0 0 0 0 0 0 0 0 0 0 0 0 0 0 0 0 0 0 0 0 0 0 0 0 0 0 0 0 0 0 0 0 0 0 0 0 0 0 0 0 0 <td>5 2 1 0 0 1 5 0 1 0 0 0 5 1 1 1 0 2 3 1 1 2 2 1 0 1 0 0 0 0 5 0 0 0 0 0 5 0 2 1 0 2 5 0 2 1 0 2 5 0 2 1 0 2 5 0 3 0 0 1 3 0 0 1 1 0 0 0 0 0 0 0 0 0 0 0 0 0 0 0 0 0 0 0 0 0 0 0 0 0 0 0 0 0 0 0 0 0 0 0 0</td> <td>5 2 1 0 0 1 5 5 0 1 0 0 0 2 5 1 1 1 0 2 3 3 1 1 2 2 1 10 0 1 0 0 0 0 1 5 0 0 0 0 0 2 10 5 0 2 1 0 2 10 5 0 2 1 0 2 0 5 0 2 1 0 2 0 5 0 2 1 0 2 0 5 0 3 0 0 1 0 3 0 0 0 1 1 0 0 0 0 0 0 0 0 0 0 0 0 0 0 0 0 0 0 0</td> <td>5 2 1 0 0 1 5 0 5 0 1 0 0 0 2 2 5 1 1 1 0 2 3 0 3 1 1 2 2 1 10 0 0 1 0 0 0 0 1 0 5 0 0 0 0 0 2 0 1 5 0 2 1 0 2 0 1 2 5 0 2 1 0 2 0 1 2 0 1 2 0 1 2 0 1 2 0 1 0</td>	5 2 1 0 0 1 5 0 1 0 0 0 5 1 1 1 0 2 3 1 1 2 2 1 0 1 0 0 0 0 5 0 0 0 0 0 5 0 2 1 0 2 5 0 2 1 0 2 5 0 2 1 0 2 5 0 3 0 0 1 3 0 0 1 1 0 0 0 0 0 0 0 0 0 0 0 0 0 0 0 0 0 0 0 0 0 0 0 0 0 0 0 0 0 0 0 0 0 0 0 0	5 2 1 0 0 1 5 5 0 1 0 0 0 2 5 1 1 1 0 2 3 3 1 1 2 2 1 10 0 1 0 0 0 0 1 5 0 0 0 0 0 2 10 5 0 2 1 0 2 10 5 0 2 1 0 2 0 5 0 2 1 0 2 0 5 0 2 1 0 2 0 5 0 3 0 0 1 0 3 0 0 0 1 1 0 0 0 0 0 0 0 0 0 0 0 0 0 0 0 0 0 0 0	5 2 1 0 0 1 5 0 5 0 1 0 0 0 2 2 5 1 1 1 0 2 3 0 3 1 1 2 2 1 10 0 0 1 0 0 0 0 1 0 5 0 0 0 0 0 2 0 1 5 0 2 1 0 2 0 1 2 5 0 2 1 0 2 0 1 2 0 1 2 0 1 2 0 1 2 0 1 0

Player	ab	r	h	rbi	bb	so	ро	а	lob
Pittman cf	4	0	1	1	0	2	4	0	1
Jimenez ph/cf	2	0	1	0	0	0	2	0	2
Meyer dh	6	0	2	0	0	0	0	0	3
Nelson 1b	5	1	1	0	1	2	9	0	0
Buckley pr	0	0	0	0	0	0	0	0	0
Rocklein If	6	1	3	2	0	2	1	0	0
Keller rf	6	0	1	0	0	1	3	2	3
Spano c	4	0	0	0	1	2	11	0	0
Santiago 3b	5	2	2	0	0	0	0	1	3
Morales ss	4	0	3	0	0	1	1	4	0
Murrell 2b	3	0	1	1	1	0	2	5	1
Rhodes p	0	0	0	0	0	0	0	0	0
Sylvestri p	0	0	0	0	0	0	0	0	0
Logan p	0	0	0	0	0	0	0	0	0
Adams p	0	0	0	0	0	0	0	0	0
Tornabene p	0	0	0	0	0	0	0	0	0
Totals	45	4	15	4	3	10	33	12	13

Score by Innings	1	2	3	4	5	6	7	8	9	10	11	R	Н	E
Miami Hurricanes	0	0	0	0	0	2	0	2	0	0	1	5	10	0
Florida Atlantic	0	1	0	0	2	1	0	0	0	0	0	4	15	1

E - Morales(2). DP - UM 2; FAU 2. LOB - UM 6; FAU 13. 2B - T Palmer; C Mack; Jimenez(1). HR - D Thompson; Rocklein(1). HBP - Murrell. SH - Morales(1).

Miami Hurricanes	ip	h	r	er	bb	so	ab	bf	np	Florida Atlantic	ip	h	r	er	bb	so	ab	bf	np
Thomas Woodrey	4.2	7	3	3	1	5	20	22	84	Rhodes	5.1	6	2	2	1	4	20	21	83
Vince Kossak	1.1	3	1	1	0	1	6	6	18	Sylvestri	2.0	1	1	0	1	2	7	8	46
Frank Grandinette	1.0	1	0	0	0	0	4	4	13	3 Logan	0.1	0	0	0	0	1	1	1	6
Aj Salcines	1.2	3	0	0	1	2	8	10	44	4 Adams	2.1	2	1	1	0	2	9	9	43
Eric Nedeljkovic	2.1	1	0	0	1	2	7	8	38	3 Tornabene	1.0	1	1	1	1	1	4	5	27

Win - Nedeljkovic (1-0). Loss - Tornabene (0-1). Save - None.

WP - Sylvestri(1). HBP - by A Salcines (Murrell). Pitches/strikes: T Woodrey 84/51; V Kossak 18/11; Gradinette 13/9; A Salcines 44/25; Nedeljkovic 38/23; Rhodes 83/54; Sylvestri 46/28; Logan 6/4; Adams 43/25; Tornabene 27/14.

Umpires - HP: Lostaglio 1B: Salizar 3B: Mode Start: 6:30 pm Time: 3:53 Attendance: 1074

Weather: 75 ENE@8 Mostly Sunny









2013 University of Miami Baseball Florida Atlantic at Miami Hurricanes



Mar 27, 2013 at Coral Gables, Fla. (Alex Rodriguez Park)

Florida Atlantic 6 (16-9)

Miami Hurricanes 1 (19-9)

Player	ab	r	h	rbi	bb	so	ро	а	lob
Pittman cf	4	2	2	0	0	0	6	0	1
Meyer dh	5	0	2	1	0	1	0	0	0
Nelson 1b	4	0	0	1	0	1	8	0	1
Rocklein If	4	0	2	1	0	0	1	0	1
Keller ph/rf	1	0	0	0	0	0	0	0	0
Sanger rf	4	0	0	0	0	3	2	0	3
Jimenez rf/lf	0	0	0	0	0	0	0	0	0
Santiago 3b	4	0	1	0	0	1	0	1	0
Spano c	2	1	0	0	2	1	5	1	0
Morales ss	4	2	3	0	0	1	0	4	0
Buckley 2b	3	1	1	3	0	0	5	3	1
McGarry p	0	0	0	0	0	0	0	1	0
Rhodes p	0	0	0	0	0	0	0	0	0
Miller p	0	0	0	0	0	0	0	0	0
Alexander p	0	0	0	0	0	0	0	0	0
Sylvestri p	0	0	0	0	0	0	0	0	0
Totals	35	6	11	6	2	8	27	10	7

Player	ab	r	h	rbi	bb	so	ро	а	lob
Chris Barr 1b	4	1	0	0	0	0	8	0	2
Alex Hernandez 2b	4	0	0	0	0	0	1	3	3
Chantz Mack rf	4	0	1	0	0	0	4	0	0
Alex San Juan dh	3	0	1	1	0	2	0	0	0
Grant Heyman ph	1	0	0	0	0	1	0	0	0
Brad Fieger 3b	3	0	1	0	1	1	0	1	0
Tyler Palmer 3b	0	0	0	0	0	0	0	1	0
Michael Broad If	4	0	0	0	0	0	2	0	3
Ricky Eusebio cf	3	0	0	0	1	1	2	0	0
Garrett Kennedy c	3	0	1	0	1	0	9	2	1
Brandon Lopez ss	3	0	2	0	0	0	1	1	0
Roger Gonzalez ph/ss	1	0	1	0	0	0	0	0	0
Javi Salas p	0	0	0	0	0	0	0	0	0
Eric Whaley p	0	0	0	0	0	0	0	0	0
Thomas Woodrey p	0	0	0	0	0	0	0	1	0
Totals	33	1	7	1	3	5	27	9	9

 Score by Innings
 1
 2
 3
 4
 5
 6
 7
 8
 9
 R
 H
 E

 Florida Atlantic
 1
 0
 0
 0
 2
 3
 0
 0
 0
 6
 11
 0

 Miami Hurricanes
 1
 0
 0
 0
 0
 0
 0
 0
 0
 1
 7
 1

E - B Lopez(8). DP - FAU 1; Miami 1. LOB - FAU 7; Miami 9. 2B - Pittman(4). HR - Buckley(1). HBP - Pittman; C Barr. SH - Buckley(2). SF - Nelson(2). SB - A San Juan(1). CS - Santiago(1).

Florida Atlantic	ip	h	r	er	bb	so	ab	bf	np
McGarry	3.2	2	1	1	1	3	14	16	68
Rhodes	1.2	0	0	0	0	0	5	5	16
Miller	1.0	0	0	0	1	1	3	4	19
Alexander	1.2	3	0	0	1	1	7	8	30
Sylvestri	1.0	2	0	0	0	0	4	4	8

Miami Hurricanes	ip	h	r	er	bb	so	ab	bf	np
Javi Salas	5.0	7	3	1	1	4	19	23	89
Eric Whaley	2.0	3	3	3	1	3	9	10	43
Thomas Woodrey	2.0	1	0	0	0	1	7	7	24

Win - Rhodes (3-1). Loss - J Salas (2-3). Save - None.

WP - McGarry(3); T Woodrey(2). HBP - by McGarry (C Barr); by J Salas (Pittman). Pitches/strikes: McGarry 68/42; Rhodes 16/12; Miller 19/11; Alexander 30/18; Sylvestri 8/7; J Salas 89/59; E Whaley 43/29; T Woodrey 24/16.

Umpires - HP: Olindo Mattia 1B: Jessi Pereira 3B: Marcial Santos

Start: 6:03 p.m Time: 2:50 Attendance: 2603













2013 University of Miami Baseball Florida Atlantic at Miami Hurricanes



Apr 24, 2013 at Coral Gables, Fla. (Alex Rodriguez Park)

Florida Atlantic 4 (26-15)

Player	ab	r	h	rbi	bb	so	ро	а	lob	avg
Pittman cf	4	0	1	1	0	1	1	0	0	.321
Keller rf	4	0	0	0	0	1	3	0	2	.257
Sanger 2b	4	1	1	0	0	1	4	4	0	.352
Rocklein dh	4	1	2	1	0	0	0	0	0	.276
Spano c	4	1	1	0	0	0	3	1	0	.265
Santiago 3b	3	1	0	0	1	1	2	1	0	.280
Endris If	3	0	0	0	0	1	2	0	1	.280
Nelson ph	1	0	0	0	0	0	0	0	0	.282
Morales ss	3	0	1	1	0	0	3	3	0	.347
Murrell 1b	2	0	0	1	0	0	6	1	0	.222
Miller p	0	0	0	0	0	0	0	0	0	-
Logan p	0	0	0	0	0	0	0	0	0	-
Sylvestri p	0	0	0	0	0	0	0	1	0	-
Meiers p	0	0	0	0	0	0	0	0	0	
Totals	32	4	6	4	1	5	24	11	3	

Miami Hurricanes 6 (28-16)

Player	ab	r	h	rbi	bb	so	ро	а	lob	avg
Tyler Palmer If	4	2	1	0	0	2	2	0	1	.256
Ricky Eusebio If	0	0	0	0	0	0	0	0	0	.215
Alex Hernandez 2b	4	1	1	0	1	0	1	8	0	.285
Chantz Mack rf	4	0	1	2	1	0	1	0	1	.297
David Thompson 3b	4	0	0	0	1	1	1	2	3	.252
Alex San Juan dh	4	0	2	1	1	0	1	0	0	.306
Garrett Kennedy c	2	0	0	0	1	0	4	0	0	.241
John Lawroski pr	0	0	0	0	0	0	0	0	0	.000
Roger Gonzalez ph	1	0	0	0	0	0	0	0	2	.389
Brad Fieger 1b	4	1	1	0	0	0 10		0	2	.281
Chris Barr 1b	0	0	0	0	0	0	4	0	0	.239
Dale Carey cf	4	2	1	0	0	0	3	0	3	.196
Brandon Lopez ss	4	0	3	3	0	0	0	2	0	.258
Javi Salas p	0	0	0	0	0	0	0	1	0	-
Eric Nedeljkovic p	0	0	0	0	0	0	0	2	0	
Totals	35	6	10	6	5	3	27	15	12	

Score by Innings Н 6 8 9 Florida Atlantic 0 3 1 0 0 0 0 0 0 4 6 3 Miami Hurricanes 2 1 0 0 0 1 2 0 0 6 10 0

E - Santiago; Morales 2. LOB - FAU 3; Miami 12. 2B - Rocklein 2; A Hernandez; D Carey. HBP - G Kennedy. SH - T Palmer. SF - Murrell. SB - T Palmer; C Mack.

Florida Atlantic	ip	h	r	er	bb	so	ab	bf	np	era
Miller	4.0	5	3	3	3	2	17	21	83	2.18
Logan	2.0	4	1	1	0	0	10	10	37	2.01
Sylvestri	1.0	1	2	2	1	1	4	6	21	3.30
Meiers	1.0	0	0	0	1	0	4	5	20	5.62

Miami Hurricanes	ip	h	r	er	bb	so	ab	bf	np	era
Javi Salas	8.0	6	4	4	1	4	29	31	93	3.44
Eric Nedeljkovic	1.0	0	0	0	0	1	3	3	6	0.79

Win - J Salas (5-4). Loss - Sylvestri (3-1). Save - Nedeljkovic (10).

WP - Miller; Sylvestri. HBP - by Sylvestri (G Kennedy). Pitches/strikes: Miller 83/51; Logan 37/25; Sylvestri

21/11; Meiers 20/11; J Salas 93/64; Nedeljkovic 6/5.

Umpires - HP: Josh Miller 1B: AJ Lostaglio 3B: Joseph Judkowitz

Start: 6:00 p.m Time: 2:45 Attendance: 2380

Weather: 82 degrees, partly cloudy









2014 Miami Hurricanes Baseball

Overall Statistics for Miami Hurricanes (as of Feb 16, 2014)

(All games Sorted by Batting avg)



Record: 2-1 Home: 2-1 Away: 0-0 Conference: 0-0

Player	avg	gp-gs	ab	r	h	2b	3b	hr	rbi	tb	slg%	bb	hp	so	gdp	ob%	sf	sh	sb-att	ро	а	e fld%
Edgar Michelangeli	1.000	1-0	1	1	1	1	0	0	0	2	2.000	0	0	0	0	1.000	0	0	0-0	0	0	0 .000
Brad Fieger	.500	2-1	4	1	2	1	0	0	2	3	.750	0	0	0	0	.500	0	0	0-0	0	0	0 .000
Brad Zunica	.500	1-0	2	1	1	0	0	0	0	1	.500	0	0	0	0	.500	0	0	0-0	0	0	0 .000
Laz Rivera	.500	2-1	2	1	1	0	0	0	1	1	.500	0	1	0	0	.667	0	0	1-1	2	2	0 1.000
Dale Carey	.455	3-3	11	2	5	0	0	0	1	5	.455	3	0	1	0	.571	0	0	3-4	3	0	0 1.000
Alex Hernandez	.333	3-3	9	2	3	1	0	0	3	4	.444	2	0	1	0	.455	0	0	0-0	5	6	1 .917
Tyler Palmer	.300	3-3	10	3	3	0	0	1	2	6	.600	1	0	2	0	.364	0	2	0-1	4	0	0 1.000
David Thompson	.200	3-3	10	2	2	2	0	0	1	4	.400	1	0	3	0	.273	0	1	0-0	2	4	2 .750
Ricky Eusebio	.143	2-2	7	0	1	0	0	0	1	1	.143	1	0	2	0	.250	0	0	1-1	1	0	0 1.000
Garrett Kennedy	.125	3-3	8	1	1	1	0	0	3	2	.250	1	1	3	0	.300	0	0	0-0	41	2	0 1.000
Willie Abreu	.100	3-2	10	2	1	1	0	0	0	2	.200	0	0	3	0	.100	0	0	0-0	0	0	0 .000
Zack Collins	.000	3-3	11	1	0	0	0	0	0	0	.000	2	0	3	0	.154	0	0	0-0	19	4	0 1.000
Jacob Heyward	.000	2-1	4	0	0	0	0	0	0	0	.000	0	0	2	0	.000	0	0	0-0	0	0	0 .000
Johnny Ruiz	.000	3-2	2	1	0	0	0	0	0	0	.000	2	0	1	0	.500	0	3	0-0	0	2	2 .500
Carlos Diaz	.000	2-0	1	0	0	0	0	0	0	0	.000	0	0	0	0	.000	0	0	0-0	3	1	0 1.000
John Lawroski	.000	1-0	0	0	0	0	0	0	0	0	.000	0	0	0	0	.000	0	0	0-0	0	0	0 .000
Totals	.228	3	92	18	21	7	0	1	14	31	.337	13	2	21	0	.336	0	6	5-7	81	24	8 .929
Opponents	.233	3	103	8	24	1	0	0	6	25	.243	9	3	44	1	.313	0	4	2-4	75	24	6 .943

LOB - Team (20), Opp (30). DPs turned - Team (1). IBB - Team (0), Opp (1).

(All games Sorted by Earned run avg)

Player	era	w-l	арр	gs	сg	sho	sv	ip	h	r	er	bb	so	2b	3b	hr	b/avg	wp	hp	bk s	fa s	ha_
Bryan Radziewski	0.00	0-1	1	1	0	0/0	0	5.0	4	2	0	2	10	0	0	0	.222	1	1	0	0	2
Thomas Woodrey	0.00	0-0	2	0	0	0/0	0	4.0	3	0	0	0	8	0	0	0	.200	0	0	0	0	0
Danny Garcia	0.00	0-0	2	0	0	0/0	0	2.2	1	0	0	1	2	0	0	0	.111	0	1	0	0	0
Javi Salas	0.00	0-0	1	0	0	0/0	0	2.0	3	0	0	1	3	0	0	0	.333	0	0	0	0	0
AJ Salcines	0.00	0-0	1	0	0	0/0	1	0.1	0	0	0	0	1	0	0	0	.000	0	0	0	0	0
Andrew Suarez	1.80	1-0	1	1	0	0/0	0	5.0	4	2	1	0	10	0	0	0	.200	4	1	0	0	0
Chris Diaz	1.80	1-0	1	1	0	0/0	0	5.0	6	1	1	3	7	0	0	0	.316	0	0	0	0	1
Bryan Garcia	4.50	0-0	1	0	0	0/0	0	2.0	1	1	1	2	2	1	0	0	.143	0	0	0	0	1
Cooper Hammond	9.00	0-0	1	0	0	0/0	0	1.0	2	2	1	0	1	0	0	0	.400	0	0	0	0	0
Totals	1.33	2-1	3	3	0	0/0	1	27.0	24	8	4	9	44	1	0	0	.233	5	3	0	0	4
Opponents	5.40	1-2	3	3	0	0/0	1	25.0	21	18	15	13	21	7	0	1	.228	3	2	0	0	6

PB - Team (0), Opp (1). Pickoffs - Team (1), Diaz, C. 1. SBA/ATT - Kennedy, G. (1-2), Diaz, C. (1-2), Radziewski (1-1), Salas, J. (0-1).



