

MIAMI BASEBALL GAME NOTES

Miami Athletic Communications • 5821 San Amaro Drive • Coral Gables, FL 33146

Web: TheUBaseball.com • Facebook: Facebook.com/TheUBaseball • Twitter: @CanesBaseball

Home to four National Championships in the last 30 years (1982, 1985, 1991, 2001)

GAME INFORMATION

Date: April 5-7, 2013

Game Times: 7:30 p.m. | 7 p.m. | Noon

Site: Coral Gables, Fla. | A-Rod Park at Mark Light Field (4,999)

TV: CSS/ESPN 3 (Friday, Saturday)
ESPNU (Sunday)

Radio: WQAM 560 (all three games)

WVUM 90.5 FM (all three games)

Live Stats: HurricaneSports.com Twitter Updates: @CanesBaseball Postgame Highlights: HurricaneSports.com

All-Time Series:

Florida State leads Miami, 143-121-4 Last Meeting: Miami lost, 7-8 (Tallahassee, Fla.)

* April 22, 2012

Streak: Florida State, 3 wins Last Ten: Florida State leads, 7-3

MIAMI 20-12, 5-7 ACC

Last Game: April 3, 2013 (Coral Gables, Fla.)

•3-5 loss, Bethune-Cookman

 Head Coach:
 Jim Morris (Elon, 1973)

 Career:
 1,374-600-4 (32nd season)

 at UM:
 870-333-3 (20th season)

Twitter: @CanesBaseball / @Coach3Morris

Facebook: /TheUBaseball Blog: TheUBaseball.com

GAMES 33-35

CORAL GABLES, FL

MIAMI HURRICANES (20-12, 5-7 ACC)

Head Coach: Jim Morris (Elon, 1973)

Career Division I Record: 1,374-600-4 (32nd season) | at Miami: 870-333-3 (20th season)



#8 FLORIDA STATE SEMINOLES (25-4, 8-4 ACC)

Head Coach: Mike Martin (Florida State, 1966)

Career Division I Record: 1,748-598-4 (34th season) | at FSU: 1,748-598-4 (34th season)

STORY LINES

- Two of the most storied programs in college baseball renew their historic rivalry this weekend, as homestanding Miami
 welcomes No. 8 Florida State for a three-game series at The Light. First pitch for Friday's series opener is set for 7:30 p.m.
- Miami will be looking to win their second consecutive home ACC series after taking two of three against No. 22 Virginia Tech
 from March 22-24. The Canes boast a 16-6 record (.728 winning percentage) through their first 22 home contests of 2013.
- While Miami has just a 5-7 ACC record, the team's southpaw rotation of Chris Diaz, Bryan Radziewski and Andrew Suarez
 each rank in the top 20 in earned run average in conference play, highlighted by Radziewski at No. 2 (1.20 ERA).
- Miami's most recent Rating Percentage Index (RPI) rank was No. 19 by both Boyd's World and WarrenNolan.com. In addition, Warren Nolan ranks the Hurricanes' schedule as the second-toughest in the country.
- Among last season's top performers against FSU: Dale Carey (six hits, .500 AVG) and Michael Broad (grand slam, four RBI's)
- Jim Morris and Mike Martin rank among the winningest coaches in college baseball history. The counterparts have combined
 for over 3,000 wins in 66 combined years as Division I head coaches, and each rank among the top five in active total wins.

STARTING PITCHERS



FRI: LHP Chris Diaz 3-2, 2.38 ERA



SAT: Bryan Radziewski 3-1, 0.98 ERA



SUN: LHP Andrew Suarez 2-1, 2.92 ERA

Florida State Projected Rotation:

FRI: RHP Luke Weaver (3-0, 1.09 ERA)
SAT: LHP Brandon Leibrandt (4-2, 4.89 ERA)

SUN: RHP Scott Sitz (5-0, 0.69)

Florida State 25-4, 8-4 ACC

Last Game: April 2, 2013 (Tallahassee, Fla.)

• 12-9 win, Florida Gulf Coast

 Head Coach:
 Mike Martin (Florida State, 1966)

 Career:
 1,748-598-4 (34th season)

 at FSU:
 1,748-598-4 (34th season)

Twitter: @FSU Baseball

POTENTIAL STARTERS AVG. AB R Н 2B 3B HR RBI SB Pos Plaver Alex San Juan 10 10 .309 97 30 4 12 1-2 1B 17 **Christopher Barr** .291 55 19 16 0 3 6-7 1 1 2B Alex Hernandez .275 109 22 30 17 3-10 7 5 U U SS Brandon Lopez .235 85 10 20 3 3-4 51 N U U 3B 27 **Brad Fieger** .297 111 8 33 9 0 0 21 2-4 LF 8 Michael Broad .284 74 13 11 21 0 1-3 CF 36 73 **Dale Carev** .192 15 14 2 2 1 4 9-10 RF 2 **Chantz Mack** 278 108 25 30 7 N 16 2-3 1 DH 19 **David Thompson** .272 81 5 22 7 0 2 21 0-1

Pos.	#	Player	AVG.	AB	R	Н	2B	3B	HR	RBI	SB
C	40	Garrett Kennedy	.250	44	3	11	1	0	1	7	0-1
0F	41	Ricky Eusebio	.233	73	10	17	3	0	0	6	6-7
0F	9	Tyler Palmer	.195	41	6	8	2	0	0	1	1-2
0F	24	Grant Heyman	.188	32	1	6	1	1	0	4	1-1
3B	14	Esteban Tresgallo	.000	6	1	0	0	0	0	1	0-0

MIAMI COMMUNICATIONS

Camron Ghorbi Assistant Comm. Director 0: 305-284-3230

C: 786-877-7329

e: c.ghorbi@miami.edu t: @CamronGhorbi











2013 SCHEDULE (20-12, 5-7 ACC)

2013	JUILDULL (20-12,	, J-7 AUU
DATE	OPPONENT	TIME/RESULT
2/15	Rutgers	W, 5-4
2/16	Rutgers	W, 4-1 (7 inn.)
2/17	Rutgers	W, 7-0
2/20	at Florida Atlantic	W, 5-4 (11 inn.)
2/22	Milwaukee	W, 6-1
2/23	Milwaukee	W, 6-1
2/24	Milwaukee	W, 7-6
2/26	Saint Thomas	W, 5-4
2/27	Barry	W, 5-1
3/1	at Florida	W, 3-2
3/2	at Florida	L, 4-6
3/3	at Florida	L, 3-6
3/5	Maine Central Florida	W, 6-2 W, 5-0
3/6		
3/8	Duke*	L, 2-4
3/9	Duke*	L, 2-9
3/10	Duke*	W, 5-3
3/12	Illinois State	L, 17-6
3/13	Illinois State	W, 9-2
3/15	at North Carolina*	W, 4-1
3/16	at North Carolina*	L, 2-14
3/17	at North Carolina*	L, 1-4
3/19	Columbia	W, 9-6
3/20	Columbia	W, 6-4
3/22	Virginia Tech*	W, 11-9
3/23	Virginia Tech*	W, 2-0
3/24	Virginia Tech*	L, 5-8 (10 inn.)
3/27	Florida Atlantic	L, 1-6
3/29	at Virginia*	L, 4-15
3/30	at Virginia*	L, 1-8
3/31	at Virginia*	W, 4-3
4/3	Bethune-Cookman	L, 3-5
4/5	Florida State*	7 p.m.
4/6	Florida State*	7 p.m.
4/7	Florida State*	12 p.m.
4/10	Stetson	6 p.m.
4/12	at Maryland*	6:30 p.m.
4/13	at Maryland*	TBA
4/14	at Maryland*	1 p.m.
4/17	Bethune-Cookman	6 p.m.
4/19	Clemson*	7 p.m.
4/20	Clemson*	7 p.m.
4/21	Clemson*	<u> 1 p.m.</u>
4/24	Florida Atlantic	6 p.m.
4/26	at Boston College*	2:30 p.m.
4/27	at Boston College*	1:30 p.m.
4/28	at Boston College*	1 p.m.
5/3	St. John's	7 p.m.
5/4	St. John's	7 p.m.
5/5	St. John's	1 p.m.
5/10	at Wake Forest*	6 p.m.
5/11	at Wake Forest*	4 p.m.
5/12	at Wake Forest*	1 p.m.
5/16	Georgia Tech*	7 p.m.
5/17	Georgia Tech*	7 p.m.
5/18	Georgia Tech*	1 p.m.

All home games (**in bold**) played at Alex Rodriguez Park at Mark Light Field

2013 ROSTER

#	Name Parar Canada	Yr.	Pos.	B/T.
0	Roger Gonzalez	Fr.	C	S/R
2	Miami, Fla. Florida Christian Chantz Mack	Sr.	0F	L/L
_	Homestead, Fla. Archbishop Carroll	31.	UF	L/L
4	Alexander Fernandez	Jr.	SS	R/R
•	Southwest Ranches, Fla. Archbishop		33	II/ II
7	Alexander Hernandez	Jr.	SS	R/R
	West Palm Beach, Fla. Palm Beach C		33	11/11
В	Michael Broad	Sr.	0F	R/R
	Fort Lauderdale, Fla. Nova	51.	01	.,,,,
9	Tyler Palmer	Jr.	INF	R/R
	Pembroke Pines, Fla. University	···		.,
10	Alex San Juan	Sr.	C	R/R
	Miami, Fla. Christopher Columbus			
14	Esteban Tresgallo	Soph.	INF	R/R
	Guaynabo, Puerto Rico Colegio Mari	•		
16	AJ Salcines	Jr.	LHP	L/L
	Miami, Fla. Florida Christian			
17	Christopher Barr	Fr.	1B/0F	L/L
	Royal Palm Beach, Fla. Royal Palm B	each		
18	Chris Diaz	Soph.	LHP	L/L
	Florida City, Fla. Gulliver Prep			
19	David Thompson	Fr.	1B/0F	R/R
	Miami, Fla. Westminster Christian			
22	Javi Salas	Jr.	RHP	R/R
	Coral Gables, Fla. Christopher Colum			
24	Grant Heyman	Fr.	0F	L/R
	Pittsford, N.Y. Pittsford-Sutherland			
27	Brad Fieger	Jr.	INF	R/R
_	Naples, Fla. Naples		DUD	D /D
28	Jace Herrera	R-Fr.	RHP	R/R
	Apopka, Fla. Wekiva	D. F.	LUD	
30	Andrew Suarez	R-Fr.	LHP	L/L
11	Miami, Fla. Christopher Columbus	D Camb	DIID	D/D
31	Sam Abrams Miami, Fla. Killian	R-Soph.	RHP	R/R
32	Adam Sargent	Jr.	RHP	R/R
,,	Miami, Fla. Palmetto Senior	JI.	MIII	II/ II
34	Ryan Otero	R-Fr.	RHP	R/R
,,	Coral Gables, Fla. Ransom Everglade			11/11
36	Dale Carey	Jr.	0F	R/R
	Marietta, Ga. Wheeler	<i>,</i> , , , , , , , , , , , , , , , , , ,	O.	10/11
37	Eric Nedeljkovic	Sr.	RHP	R/R
	Folsom, Calif. Sierra College			.,,,,,
40	Garrett Kennedy	Soph.	C	L/R
	Davie, Fla. Archbishop McCarthy			
		F.,	0F	R/R
41	Ricky Eusebio	Fr.	UF	11/11
41	Ricky Eusebio Homestead, Fla. Gulliver Prep	Fr.	Ur	
	•	Fr.	INF	R/R
	Homestead, Fla. Gulliver Prep			
42	Homestead, Fla. Gulliver Prep Edgard Michelangeli			
42	Homestead, Fla. Gulliver Prep Edgard Michelangeli Miami, Fla. Florida Christian	Fr.	INF	R/R
42 43	Homestead, Fla. Gulliver Prep Edgard Michelangeli Miami, Fla. Florida Christian Thomas Woodrey	Fr.	INF	R/R
42 43	Homestead, Fla. Gulliver Prep Edgard Michelangeli Miami, Fla. Florida Christian Thomas Woodrey Lighthouse Point, Fla. Cardinal Gibb	Fr. Fr. ons	INF	R/R L/L
42 43 45	Homestead, Fla. Gulliver Prep Edgard Michelangeli Miami, Fla. Florida Christian Thomas Woodrey Lighthouse Point, Fla. Cardinal Gibb Vince Kossak Lake Worth, Fla. Trinity Christian John Lawroski	Fr. Fr. ons	INF	R/R L/L
42 43 45	Homestead, Fla. Gulliver Prep Edgard Michelangeli Miami, Fla. Florida Christian Thomas Woodrey Lighthouse Point, Fla. Cardinal Gibb Vince Kossak Lake Worth, Fla. Trinity Christian	Fr. Fr. ons Sr.	INF LHP RHP	R/R L/L R/R
42 43 45 46	Homestead, Fla. Gulliver Prep Edgard Michelangeli Miami, Fla. Florida Christian Thomas Woodrey Lighthouse Point, Fla. Cardinal Gibb Vince Kossak Lake Worth, Fla. Trinity Christian John Lawroski Ocala, Fla. Birmingham Southern Enrique Sosa	Fr. Fr. ons Sr. R-Soph. Fr.	INF LHP RHP INF	R/R L/L R/R R/R
42 43 45 46	Homestead, Fla. Gulliver Prep Edgard Michelangeli Miami, Fla. Florida Christian Thomas Woodrey Lighthouse Point, Fla. Cardinal Gibb Vince Kossak Lake Worth, Fla. Trinity Christian John Lawroski Ocala, Fla. Birmingham Southern Enrique Sosa Panama City, Panama Academia Interpress	Fr. Fr. ons Sr. R-Soph. Fr.	INF LHP RHP INF	R/R L/L R/R R/R
42 43 45 46 47	Homestead, Fla. Gulliver Prep Edgard Michelangeli Miami, Fla. Florida Christian Thomas Woodrey Lighthouse Point, Fla. Cardinal Gibb Vince Kossak Lake Worth, Fla. Trinity Christian John Lawroski Ocala, Fla. Birmingham Southern Enrique Sosa	Fr. Fr. ons Sr. R-Soph. Fr.	INF LHP RHP INF	R/R L/L R/R R/R
42 43 45 46 47	Homestead, Fla. Gulliver Prep Edgard Michelangeli Miami, Fla. Florida Christian Thomas Woodrey Lighthouse Point, Fla. Cardinal Gibb Vince Kossak Lake Worth, Fla. Trinity Christian John Lawroski Ocala, Fla. Birmingham Southern Enrique Sosa Panama City, Panama Academia Interpress	Fr. Fr. ons Sr. R-Soph. Fr. eramerican.	INF LHP RHP INF RHP a de Panan	R/R L/L R/R R/R R/R
42 43 45 46 47	Homestead, Fla. Gulliver Prep Edgard Michelangeli Miami, Fla. Florida Christian Thomas Woodrey Lighthouse Point, Fla. Cardinal Gibb Vince Kossak Lake Worth, Fla. Trinity Christian John Lawroski Ocala, Fla. Birmingham Southern Enrique Sosa Panama City, Panama Academia Internation Lopez	Fr. Fr. ons Sr. R-Soph. Fr. eramerican.	INF LHP RHP INF RHP a de Panan	R/R L/L R/R R/R R/R
42 43 45 46 47	Homestead, Fla. Gulliver Prep Edgard Michelangeli Miami, Fla. Florida Christian Thomas Woodrey Lighthouse Point, Fla. Cardinal Gibb Vince Kossak Lake Worth, Fla. Trinity Christian John Lawroski Ocala, Fla. Birmingham Southern Enrique Sosa Panama City, Panama Academia Intel Brandon Lopez Miramar, Fla. American Heritage	Fr. Fr. ons Sr. R-Soph. Fr. eramerican. Fr. Sr.	INF LHP RHP INF RHP a de Panan	R/R L/L R/R R/R R/R R/R R/R na R/R
42 43 45 46 47 51	Homestead, Fla. Gulliver Prep Edgard Michelangeli Miami, Fla. Florida Christian Thomas Woodrey Lighthouse Point, Fla. Cardinal Gibb Vince Kossak Lake Worth, Fla. Trinity Christian John Lawroski Ocala, Fla. Birmingham Southern Enrique Sosa Panama City, Panama Academia Intel Brandon Lopez Miramar, Fla. American Heritage Eric Whaley Pompano Beach, Fla. Cardinal Gibbo Frank Grandinette	Fr. Fr. ons Sr. R-Soph. Fr. eramerican. Fr. Sr.	INF LHP RHP INF RHP a de Panan	R/R L/L R/R R/R R/R R/R R/R na R/R
41 42 43 45 46 47 51 52	Homestead, Fla. Gulliver Prep Edgard Michelangeli Miami, Fla. Florida Christian Thomas Woodrey Lighthouse Point, Fla. Cardinal Gibb Vince Kossak Lake Worth, Fla. Trinity Christian John Lawroski Ocala, Fla. Birmingham Southern Enrique Sosa Panama City, Panama Academia Intel Brandon Lopez Miramar, Fla. American Heritage Eric Whaley Pompano Beach, Fla. Cardinal Gibbo	Fr. Fr. ons Sr. R-Soph. Fr. eramerican. Fr. Sr. ns	INF LHP RHP INF RHP a de Panan SS RHP	R/R L/L R/R R/R R/R R/R R/R R/R

QUICK FACTS

THE UNIVERSITY

Enrollment 15, Nickname Hurrica School Colors Orange (1665), Green (3435) & W Mascot Sebastian the Ballpark Alex Rodriguez Park at Mark Light F Capacity 4, Affiliation NCAA Divisi Conference President Dr. Donna E. Sha	146 925 629
City, State, Zip Founded Enrollment Nickname School Colors Mascot Ballpark Capacity Affiliation Conference President Coral Gables, FL, 33 Alex Rodrigues, FL, 33 Coral Gables, FL, 33 Alex Rodrigues, FL, 33 Alex Rodrigues, Gables, FL, 33 Alex Rodrigues, FL, 33 Alex Rodrigues, Gables, FL, 33 Alex Rodrigues, FL, 33 Alex Rodrigues, Gables, FL, 33 Alex Rodrigues, Gables, FL, 33 Alex Rodrigues, FL, 34 Al	146 925 629
Enrollment 15, Nickname Hurrica School Colors Orange (1665), Green (3435) & W Mascot Sebastian the Ballpark Alex Rodriguez Park at Mark Light F Capacity 4, Affiliation NCAA Divisi Conference Atlantic Co President Dr. Donna E. Sha	629
Nickname Hurrica School Colors Orange (1665), Green (3435) & W Mascot Sebastian the Ballpark Alex Rodriguez Park at Mark Light F Capacity 4, Affiliation NCAA Divisi Conference Atlantic Co President Dr. Donna E. Sha	
School Colors Mascot Ballpark Capacity Affiliation Conference President Orange (1665), Green (3435) & W Sebastian the Sebastian the Alex Rodriguez Park at Mark Light F Affiliation NCAA Divisi Conference Atlantic Co	
Mascot Sebastian the Ballpark Alex Rodriguez Park at Mark Light F Capacity 4, Affiliation NCAA Divisi Conference Atlantic Co President Dr. Donna E. Sha	nes
BallparkAlex Rodriguez Park at Mark Light FCapacity4,AffiliationNCAA DivisiConferenceAtlantic ConferencePresidentDr. Donna E. Sha	hite
Capacity 4, Affiliation NCAA Divisi Conference Atlantic Co President Dr. Donna E. Sha	
Affiliation NCAA Divisi Conference Atlantic Co President Dr. Donna E. Sha	ield
Conference Atlantic Co President Dr. Donna E. Sha	999
President Dr. Donna E. Sha	on I
- 1 - 2 - 1 - 2 - 1 - 1 - 1 - 1 - 1 - 1	ast
D CALL DIII	lala
Director of Athletics Blake Jai	nes
Ticket Office (305) 284-2	
Athletics Website HurricaneSports.	
	263

PROGRAM HISTORY First Year of Baseball

First Year of Baseball	1940
All-Time Record	2,381-966-18 (.709)
Years in College World Series/Last	23/2008
College World Series Record	47-38 (.553)
National Championships	4
*1982, 1985, 1999, 2001	
Years in NCAA Regional/Last	41/2012

NCAA Regional Record 116-41 (.739)
Years in NCAA Super Regional/Last 10/2010
NCAA Super Regional Record 14-10
Last Postseason Opponent Missouri State/2012
Coral Gables Regional

Coral Gables Regional Lost, 12-2

Broward College, '03

TEAM INCODMATION

Result

I EAM INFORMATION	
2012 Overall Record	36-23
2012 Home Record	25-10
ACC Home Record	10-5
2012 Away Record	9-9
ACC Away Record	6-9
2012 Neutral Site Record	2-4
ACC Record/Finish	16-14/3rd (Coastal)
2012 Postseason Record	2-4
ACC Tournament	2-2
NCAA Coral Gables Regional	0-2

COACHING STAFF

Alma Mater

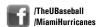
Head Coach	Jim Morris
Alma Mater	Elon, '73
Overall Record (Yrs.)	1,374-600-4 (31+)
Record at UM (Yrs.)	870-333-3 (19+)
Assistant Coach/Hitting	Gino DiMare
Alma Mater	Miami, '98
Assistant Coach/Pitching	J.D. Arteaga
Alma Mater	Miami, '02
Volunteer Coach	Lou Palmisano


Director of Operations
Associate Athletic Trainer

Robert "G.M." McDaniel
Kenny Johnson

ATHLETIC COMMUNICATIONS

Assistant Director of Communications / Baseball
Camron Ghorbi c.ghorbi@miami.edu
Office (305) 284-3230
Cell 786) 877-7329









^{*} indicates Atlantic Coast Conference game

3 JIM MORRIS 2001, 1999 & 1994 COACH OF THE YEAR • 2008 ACC COACH OF THE YEAR



In his 20th season at Miami, no other program nor head coach, has qualified for the College World Series as much as Morris and his Hurricanes. which has qualified for Miami, NCAA Tournament an NCAA-record consecutive years, has made it to Omaha in 11 of Morris' 19 seasons in Coral Gables. Morris set an NCAA record for guiding a program to the CWS in each of his first six years at UM. In addition, Morris won a record 13 consecutive NCAA Regionals from 1994-2006.

- Morris has directed the Hurricanes to a 870-333-3 (.724) mark since arriving in 1994. Including his 12 seasons at Georgia Tech (1982-93), Morris has forged a 1,374-600-4 (.696) Division I record in 31+ years as a head coach. Overall, Morris has been the head coach at the collegiate level for 34 seasons, spending the first four at DeKalb (Ga.) C.C. (now Georgia Perimeter College) from 1976-79, and has recorded a 1,505-641-4 (.701) mark
- In addition to carrying on Miami's great baseball reputation in the last 19 years, Morris personally led the charge in the construction of Alex Rodriguez Park, and logged hundreds of hours raising funds for the stadium project.

MORRIS IS A REGIONAL REGULAR

- Jim Morris earned his 28th consecutive NCAA regional bid in 2012 when he guided the Canes to one of 16 host sites for the first round of the postseason. He has led Miami to a regional in each of his 19 seasons (1994-2012), winning 15 of his last 19 appearances. The 13 consecutive regional championships (94-06) was an NCAA record. He also went to nine straight regionals from 1985-93 with Georgia Tech. Additionally, Miami has advanced to nine Super Regionals under Morris.
- Affectionately known as "3" by those surrounding the UM program, Morris led the 2012 Hurricanes to their 40th-straight NCAA Tournament. Five players from the 2012 team were selected in last year's Major League Baseball Draft: E.J. Encinosa, Eric Erickson, Steven Ewing, Peter O'Brien and Stephen Perez.

MORRIS IN 35th SEASON AS A COLLEGE COACH

- Morris currently has a 1.1374-600-4 (.696) record at the Division I level. As a head coach overall, he has compiled a 1,505-641-4 (.701) record over 30-plus vears.
- Jim Morris notched his milestone 1,000th win against his former school, Georgia Tech, with a 16-13 win on April 4, 2004. Thirteen days later, he notched win No. 500 at Miami with a 7-3 win against Florida State on April 17. Morris' 1,000th win as a head coach, including four years at DeKalb Junior 2004 Golden Key Honor Society College, came in a 5-3 win over Northeastern on March 23, 2001.
- Morris entered 2013 as the fifth-winningest active coach in Division I baseball history with 1.354 wins. His impressive win total ranks him No. 12 all-time for any coach, regardless of division.
- Including his time at DeKalb C.C., Morris won his 1,500th game as a head coach in Miami's 4-1 upset of No. 1 North Carolina on March 15, 2013 in Chapel Hill, N.C.



JIM MORRIS MAKING HISTORY

- · The only coach in NCAA history to take a school to the College World Series in each of his first six years at a program. Morris has gone to Omaha with Miami in 11 of 19 seasons and led the Canes to straight NCAA Regional Championships, an NCAA record.
- Named National Coach of the Year five times while at Miami by Baseball America in 1994 and by the ABCA and Collegiate Baseball in 1999 and 2001.

HONORS AND AWARDS

8 Atlantic Coast Conference Coach of the Year

2006 Federal Bureau of Investigation (FBI) Citizens Academy

2005 Recipient of the Iron Arrow - The highest honor bestowed upon a

person by the University of Miami

2005 Elected to Orange Bowl Committee Board

2003 Inducted into the University of Miami Athletics Hall of Fame

2001 College World Series Champion 2001 Collegiate Baseball National Coach of the Year

2001 ABCA National and Regional Coach of the Year

1999 College World Series Champion

1999 Collegiate Baseball National Coach of the Year

1999 ABCA National and Regional Coach of the Year 1999 Inducted into Georgia Tech Athletics Hall of Fame

1998 ABCA Atlantic Region Coach of the Year 1997 ABCA Atlantic Region Coach of the Year

1996-2001 NCAA Rules Committee Member



RIVALRY RENEWED...

- Two of the most storied programs in college baseball renew their historic rivalry this weekend, as homestanding Miami welcomes No. 8 Florida State for a three-game series at The Light. First pitch for Friday's series opener is set for 7:30 p.m.
- The Seminoles have had the edge over Miami of late, sweeping the 2012 regular season series in Tallahassee and capturing seven of the last ten games overall. The all-time series in Coral Gables is tied at 62-62-2.
- Head coaches Jim Morris and Mike Martin have combined for over 2,500 wins at their respective institutions, and both rank in the top five among winningest active college baseball coaches.

BUILDING MOMENTUM...

- In the latest Ratings Percentage Index rankings from Boyd's World and WarrenNolan.com, Miami is ranked No. 19 in RPI.
 Additionally, Warren Nolan has Miami with the second-toughest schedule in the nation.
- The Hurricanes have a 5-6 record against teams ranked in Baseball America's most recent Top 25 poll, including wins over No. 1 UNC, No. 5 Virginia and a series victory over No. 22 Virginia Tech.
- Miami's weekend set with No. 8 Florida State will mark the team's fourth straight series against a ranked foe.

STARTING OFF STRONG...

- Sophomore Chris Diaz has impressed as Friday night starter, delivering a team-best five quality starts in seven chances this season. The Florida City, Fla., native ranks 10th in the ACC with an ERA of 2.38, and went a career-long eight innings in his most recent win over Virginia Tech (March 22).
- Junior Bryan Radziewski boasts a team-best ERA of 0.98, having surrendered just three earned runs all season. He has also recorded an eye-popping 41:5 strikeout-to-walk ratio through five starts.
- Diaz (3.76, No. 20), Radziewski (1.20, No. 2) and sophomore Andrew Suarez (2.22, No. 14) all rank in the top 20 in ERA among ACC starters in conference competition this season.

CLOSING IT OUT...

- Senior Eric Nedeljkovic has been Miami's most reliable reliever out of the bullpen, and has not allowed a run in 16.2 innings of work this season.
- The Folsom, Calif., native, who ranks second in the Atlantic Coast Conference with six saves, has allowed only nine hits in 15 appearances, and has a dominant 18:2 strikeout-to-walk ratio.

LAST YEAR'S SERIES...

- Miami starter Eric Erickson matched a career-high with six earned runs allowed in the opener, as FSU struck for five late runs in an 11.2 win at Dick Howser Stadium.
- In a game two marred by a 97-minute rain delay, a four-run second inning would help the Seminoles earn a 6-1 decision.
- Michael Broad connected on his fourth career grand slam for Miami in a seven-run fourth inning in the series finale, but an RBI single in the bottom of the tenth inning earned FSU the series sweep.

UM vs. FSU Series History

Series Record: 143-121-4, FSU leads At Coral Gables: 62-62-2, series tied At Tallahassee 76-54-2, FSU leads Neutral: 5-5, series tied

Most Runs, UM: 19 (March 8, 1981) Margin, UM: 15 (19-4, March 8, 1981) Most Runs, FSU: 21 (April 17, 1957) Margin, FSU: 18 (21-3, April 17, 1957)

Longest Win Streak, UM: 7 (4/20/1977 - 3/31/1979) Longest Win Streak, FSU: 12 (4/9/1966-4/9/1971)

Current Streak: FSU, three wins





The Hurricanes in 2013

Overall	_ 20-12
ACC Record	5-7
Home	_ 16-6
Away	
Neutral	_ 0-0
Day	5-3
Night	15-9
vs. Left-hander	6-5
vs. Right-hander	14-7
In February	
In March	11-11
In April	0-1
In May	0-0
In June	0-0
On Monday	0-0
On Tuesday	3-1
On Wednesday	5-2
On Thursday	0-0
On Friday	4-2
On Saturday	4-4
On Sunday	4-3
1-Run games	6-0
2-Run games	4-3
3-Run games	3-3
4-Run games	2-0
5 + Run games	5-6
In Extra Innings	1-1
Shutouts	3-0
Game 1 of a series	5-2
Game 2 of a series	3-4
Game 3 of a series	4-4
Scoring 0-2 runs	1-6
Scoring 3-5 runs	10-5
Scoring 6-9 runs	8-1
Scoring 10+ runs	1-0
Scored in 1st inn.	7-4
Opp. scored in 1st	
Scores first	15-4
Opp. scores first	5-8
Out-hit opponent	13-1
Out hit hu ann	- 70

S	TAR	TING	NIN	E				
Р	С	1B	2B	SS	3B	LF	CF	RF
18	10	19	7	51	27	8	36	9
22	40	19	7	51	27	9	36	2
30	10	19	7	51	27	9	36	2
43	10	19	7	51	27	9	36	2
18	10	19	7	51	27	9	36	2
22	10	19	7	51	27	9	36	2
77	10	19	7	51	27	41	36	2
43	40	19	7	51	27	24	36	2
18	10	19	7	51	27	9	36	2
22	10	19	7	51	27	9	36	2
30	40	19	7	51	27	8	41	2 2 2 2 2 2
43	10	19	7	51	27	24	41	2
77	10	19	7	51	27	41	36	2
18	10	19	7	51	27	41	36	2
22	10	19	7	51	27	41	36	2 2 2 2 2
30	40	17	7	51	27	24	36	2
52	10	17	7	51	27	24	36	2
77	40	19	7	51	27	17	36	2
18	10	17	7	51	27	41	36	2
22	40	19	7	51	27	17	36	2 2 2 2
30	10	17	7	51	27	41	36	2
52	40	17	7	51	27	41	36	2
22	10	17	9	7	27	41	36	2
18	10	17	7	51	27	8	41	2
77	40	17	7	51	27	8	41	2
30	10	17	7	51	27	41	36	
22	40	17	7	51	27	8	41	2
18	10	17	7	51	27	41	36	2
77	40	17	46	7	27	8	41	2
30	40	17	46	7	27	8	41	2
22	40	19	41	7	27	8	36	2

BATT	ING	ORDE	R				
2	3	4	5	6	7	8	9
7	2	19	36	10	27	8	51
7	2	19	36	10	27	51	40
7		19	36	10	27	51	24
7	2	19	36	10	27	8	51
7		19	27	10	36	8	51
7	2	19	27	10	36	8	51
7	2	19	27	8	36	40	51
7		19	27	8	10	36	51
7	2	19	27	8	24	40	51
		19	27	8	10	36	51
7		19	27	10	8	36	51
7				10	8	51	40
							24
	2		27	10	8		36
7			27	10	8		36
7		27	19	10	24	51	36
7			10	24	36	40	51
7			10	19	24	36	51
7			10	19	40	51	36
							36
7		27	10	19	40	51	36
7		27	10	19	41	51	36
							36
7		10	27	41	9	8	36
			27	8		19	51
7		10	27	8	41	40	51
7	2	10	27	8	41	51	36
7	2	10	27	8	41	40	51
7	2	10	27	8	17	36	51
	2 7 7 7 7 7 7 7 7 7 7 7 7 7 7 7 7 7 7 7	2 3 7 2 7 2 7 2 7 2 7 2 7 2 7 2 7 2 7 2 7 2	2 3 4 7 2 19 7 2 19 7 2 19 7 2 19 7 2 19 7 2 19 7 2 19 7 2 19 7 2 19 7 2 19 7 2 19 7 2 19 7 2 19 7 2 19 7 2 19 7 2 19 7 2 19 7 2 19 7 2 19 7 2 19 7 2 27 7 2 27 7 2 27 7 2 27 7 2 27 7 2 </td <td>7 2 19 36 7 2 19 36 7 2 19 36 7 2 19 27 7 2 19 27 7 2 19 27 7 2 19 27 7 2 19 27 7 2 19 27 7 2 19 27 7 2 19 27 7 2 19 27 7 2 19 27 7 2 27 10 7 2 27 10 7 2 27 10 7 2 27 10 7 2 27 10 7 2 10 27 7 2 10 27 7 2 10 27 7 2 10 27 7 2 10 27<td>2 3 4 5 6 7 2 19 36 10 7 2 19 36 10 7 2 19 36 10 7 2 19 36 10 7 2 19 27 10 7 2 19 27 8 7 2 19 27 8 7 2 19 27 8 7 2 19 27 10 7 2 19 27 10 7 2 19 27 10 7 2 19 27 10 7 2 19 27 10 7 2 19 27 10 7 2 19 27 10 7 2 19 27 10 7 2 27</td><td>2 3 4 5 6 7 7 2 19 36 10 27 7 2 19 36 10 27 7 2 19 36 10 27 7 2 19 36 10 27 7 2 19 27 10 36 7 2 19 27 10 36 7 2 19 27 10 36 7 2 19 27 8 36 7 2 19 27 8 36 7 2 19 27 8 10 7 2 19 27 8 10 7 2 19 27 10 8 7 2 19 27 10 8 7 2 19 27 10 8</td><td>2 3 4 5 6 7 8 7 2 19 36 10 27 51 7 2 19 36 10 27 51 7 2 19 36 10 27 8 7 2 19 27 10 36 8 7 2 19 27 10 36 8 7 2 19 27 10 36 8 7 2 19 27 8 36 40 7 2 19 27 8 10 36 7 2 19 27 8 10 36 7 2 19 27 8 10 36 7 2 19 27 10 8 51 7 2 19 27 10 8 51 <</td></td>	7 2 19 36 7 2 19 36 7 2 19 36 7 2 19 27 7 2 19 27 7 2 19 27 7 2 19 27 7 2 19 27 7 2 19 27 7 2 19 27 7 2 19 27 7 2 19 27 7 2 19 27 7 2 27 10 7 2 27 10 7 2 27 10 7 2 27 10 7 2 27 10 7 2 10 27 7 2 10 27 7 2 10 27 7 2 10 27 7 2 10 27 <td>2 3 4 5 6 7 2 19 36 10 7 2 19 36 10 7 2 19 36 10 7 2 19 36 10 7 2 19 27 10 7 2 19 27 8 7 2 19 27 8 7 2 19 27 8 7 2 19 27 10 7 2 19 27 10 7 2 19 27 10 7 2 19 27 10 7 2 19 27 10 7 2 19 27 10 7 2 19 27 10 7 2 19 27 10 7 2 27</td> <td>2 3 4 5 6 7 7 2 19 36 10 27 7 2 19 36 10 27 7 2 19 36 10 27 7 2 19 36 10 27 7 2 19 27 10 36 7 2 19 27 10 36 7 2 19 27 10 36 7 2 19 27 8 36 7 2 19 27 8 36 7 2 19 27 8 10 7 2 19 27 8 10 7 2 19 27 10 8 7 2 19 27 10 8 7 2 19 27 10 8</td> <td>2 3 4 5 6 7 8 7 2 19 36 10 27 51 7 2 19 36 10 27 51 7 2 19 36 10 27 8 7 2 19 27 10 36 8 7 2 19 27 10 36 8 7 2 19 27 10 36 8 7 2 19 27 8 36 40 7 2 19 27 8 10 36 7 2 19 27 8 10 36 7 2 19 27 8 10 36 7 2 19 27 10 8 51 7 2 19 27 10 8 51 <</td>	2 3 4 5 6 7 2 19 36 10 7 2 19 36 10 7 2 19 36 10 7 2 19 36 10 7 2 19 27 10 7 2 19 27 8 7 2 19 27 8 7 2 19 27 8 7 2 19 27 10 7 2 19 27 10 7 2 19 27 10 7 2 19 27 10 7 2 19 27 10 7 2 19 27 10 7 2 19 27 10 7 2 19 27 10 7 2 27	2 3 4 5 6 7 7 2 19 36 10 27 7 2 19 36 10 27 7 2 19 36 10 27 7 2 19 36 10 27 7 2 19 27 10 36 7 2 19 27 10 36 7 2 19 27 10 36 7 2 19 27 8 36 7 2 19 27 8 36 7 2 19 27 8 10 7 2 19 27 8 10 7 2 19 27 10 8 7 2 19 27 10 8 7 2 19 27 10 8	2 3 4 5 6 7 8 7 2 19 36 10 27 51 7 2 19 36 10 27 51 7 2 19 36 10 27 8 7 2 19 27 10 36 8 7 2 19 27 10 36 8 7 2 19 27 10 36 8 7 2 19 27 8 36 40 7 2 19 27 8 10 36 7 2 19 27 8 10 36 7 2 19 27 8 10 36 7 2 19 27 10 8 51 7 2 19 27 10 8 51 <



Out-hit by opp.





2

10

27

27

41

7

19

8

40 46

40 46

40 36

GETTING DEFENSIVE...

- When healthy, Miami's infield defense has been one of the brightest spots on the season.
- Miami's 2013 infield features four newcomers: freshman first base platoon David Thompson & Christopher Barr, junior second baseman Alex Hernandez and freshman shortstop Brandon Lopez. Junior third baseman Brad Fieger completes the infield lineup.
- The play of the Hurricanes infield has been the catalyst for a majority of the team's 28 double plays - the third-most of any team in the Atlantic Coast Conference.

QUALITY AND QUANTITY...

- Head coach Jim Morris and his staff have received 13 quality starts from their starters this season - including three consecutive in its series victory over No. 22 Virginia Tech.
- Sophomore LHP Chris Diaz set a new personal record by going eight innings against the Hokies, allowing two earned runs.
- Junior LHP Bryan Radziewski allowed four runs but only two earned in his six-inning stint in Charlottesville against No. 5 Virginia.
- Sophomore Andrew Suarez delivered three straight quality starts against Duke (March 10), UNC (March 17) and Va Tech (March 24), and ranks 15th in the ACC with a 2.92 ERA.
- Freshman LHP Thomas Woodrey went eight innings against Maine in a midweek start (March 5), tied for the second-longest any pitcher has gone this season.

FOUNTAIN OF YOUTH...

- A number of the Hurricanes' most important contributors were part of a recruiting class ranked in the top 10 by national publications.
- Despite starting just 15 of the team's 32 games, 1B/OF Christopher Barr is reaching base at a team-best .466 clip. He ranks second on the team with 16 walks.
- RHP Frank Grandinette ranks third on the team in appearances (14), just one shy of teammates AJ Salcines and Eric Nedeljkovic.
- Junior Alex Hernandez has started all 32 games this season for Miami, and recently moved from second to shortstop due to an injury to teammate Brandon Lopez.
 - Freshman 1B David Thompson leads the team in RBI's (21).

SCOUTING THE SEMINOLES...

- After a 25-4 start to its season, Florida State finds itself in the top 10 of nearly every major collegiate baseball poll.
- The Seminoles are currently placed atop the Atlantic Division of the ACC with an 8-4 record in conference play.
- Offensively, Florida State ranks sixth in the ACC with a .285 team average. On the hill, FSU boasts a team ERA of just 2.62 - the third-best mark in the ACC.
- RHP Luke Weaver will be making his 2013 weekend debut, and is projected to start Friday's series opener. The Seminoles are without 2012 Freshman All-America Mike Compton, who will miss the season due to Tommy John surgery.
- Among the team's top hitters: Joze Brizuela (.343 average, 24 RBI's) and Stephen McGee (.326, four homeruns, 29 RBI's).
- On the hill, the Seminoles have been powered by starters
 Scott Sitz (0.69 ERA) and Weaver (1.09), as well as closer Robby
 Coles (1.04 ERA, 24 strikeouts, seven saves).

Miami vs. Florida State - Last Five

April 22, 2012 Florida State 8, Miami 7
April 21, 2012 Florida State 6, Miami 1
April 20, 2012 Florida State 11, Miami 2
May 1, 2011 Miami 5, Florida State 1
April 30, 2011 Florida State 1, Miami 0



Remembering "The Wizard of College Baseball"

The Hurricanes have dedicated the 2013 season in memory of former head coach Ron Fraser, who passed away before the season after a battle with Alzheimer's Disease.

Miami has taken special steps to remember "The Wizard of College Baseball," who helped guide the Hurricanes to over 1,200 wins and two national championships in his storied 30-year tenure as head coach.

During a special tribute night against Milwaukee on Feb.

23, head coach Jim Morris called for the "Grand Illusion,"
trick play for which Fraser became instantly famous after
the 1982 College World Series. A new outfield banner
portraying the legendary coach was also unveiled
by Fraser's wife Karen, his three daughters and five
grandchildren during the game.

The Hurricanes are wearing patches in remembrance of Fraser; #1 patches adorn the right breast of each and every jersey, while #1 decals have been placed on the back of each player's batting helmet.

A commemorative home plate painted on the field with the number 1, Fraser's retired jersey number, will remain all season.

ACC STANDINGS... ATLANTIC Winning % Record Conf Florida State 25-4-0 8-4 .862 Clemson 18-11-0 .621 NC State 21-10-0 5-7 .677 Wake Forest 17-14-0 4-8 .548 Maryland 16-12-0 4-8 .571 .185 Boston College 5-22-0 0 - 11COASTAL Record Conf Winning % North Carolina 26-2-0 9.2 .929 .900 Virginia 27-3-0 9.3 Georgia Tech 22-7-0 8-4 .759 Virginia Tech 21-9-0 7-5 .700 17-13-0 .567 Duke 6-6 .625 Miami 20-12-0 5-7

NAME	APP.	W-L	ERA	IP	R	ER	K
Nedeljkovic	15	2-0	0.00	16.2	0	0	18
Salcines	15	2-3	9.98	15.1	20	17	14
Gradinette	14	1-0	6.00	15.0	11	10	9
Whaley	9	1-1	8.66	17.2	18	17	17

MULTI-HIT GAMES								
Player	Number	Season Hits	Current Streak					
Mack	11	30	1					
Fieger	8	33						
Thompson	8	22						
Hernandez	7	30						
San Juan	6	30						
Lopez	5	20						
Barr	5	16						

QUALITY STARTS (6 IP, 3 ER or LESS)...

-			
Player	Opponent	Date	Decision
Chris Diaz	Rutgers	2/16	ND
Javi Salas	Rutgers	2/17	W
Chris Diaz	Milwaukee	2/22	W
Chris Diaz	Florida	3/1	ND
Javi Salas	Florida	3/2	ND
Thomas Woodrey	Maine	3/5	W
Andrew Suarez	Duke	3/10	W
Chris Diaz	North Carolina	3/15	W
Chris Diaz	Virginia Tech	3/22	W
Bryan Radziewski	Virginia Tech	3/23	W
Andrew Suarez	Virginia Tech	3/24	ND
Bryan Radziewski	Virginia	3/30	L

GAMEWINNING HITS/RBI...

Date	Opponent	Player	Hit	Inn.	Final
2/16	Rutgers	Kennedy	1B	B-9	5-4
2/16	Rutgers	Carey	3B	B-1	4-1
2/17	Rutgers	Mack	G/0	B-3	7-0
2/20	FAU	Fieger	1B	T-11	5-4
2/22	Milwaukee	Thompson	2B	B-1	6-1
2/23	Milwaukee	Thompson	2B	B-1	6-1
2/24	Milwaukee	Carey	HR	B-6	7-6
2/26	St. Thomas	Hernandez	1B	B-9	5-4
2 27	Barry	Kennedy	1B	B-2	5-1
3/1	Florida	Thompson	1B	T-9	3-2
3/5	Maine	Lopez	1B	B-2	6-2
3/6	UCF	Thompson	HR	B-1	5-0
3/10	Duke	Mack	1B	B-3	5-3
3/13	Illinois State	San Juan	1B	B-1	9-2
3/15	North Carolina	Hernandez	1B	T-5	4-1
3/19	Columbia	Mack	1B	B-1	9-6
3/20	Columbia	Lopez	G/0	B-8	6-4
3/22	Virginia Tech	Mack	3B	B-3	11-9
3/23	Virginia Tech	Barr	3B	B-5	2-0
3/30	Virginia	Fieger	1B	T-1	4-3







PITCHER PROFILES

31 • SAM ABRAMS

RHP

R/R • 5-9 • 160 • So. • Miami, Fla.

- Returnedto the team in 2013 after a one-year hiatus
- · Provides a different look out of the pen with sidearm delivery
- · Local product, who carried a perfect 4.0 GPA at nearby Killian

CAREER STATISTICS

YEAR	ERA	W-L	APP	IΡ	Н	R	ER	BB	SO	B/AVG
2013	10.80	0.0	3	1.2	1	2	2	2	2	.200
2011	3.72	0-0	7	9.2	9	5	4	4	5	.200 .243
CAREER	4.76	0.0	10	11.1	10	7	6	6	7	

CAREER HIGHS

nings: 3.2 (March 4, 2011 vs. Florida)

Hits: 2. four times

Earned Runs: 4 (March 26, 2011 vs. Georgia Tech)

Strikeouts: 2. twice

4 • ALEX FERNANDEZ

R/R • 5-9 • 180 • So. • Southwest Ranches, Fla.

- · Makes the permanent move to the mound after serving as both a pitcher and infielder as a freshman in 2012
- Registered nine appearances on the hill in 2012, finishing with a 2-O record and a 2.84 FRA
- · Struck out four batters across 6.1 combined innings of relief, allowing two earned runs in 2012

CAREER STATISTICS

YEAR	ERA	W-L	APP	ΙP	Н	R	ER	BB	SO	B/AVG
2013	9.31	0.0	7	9.2	8	10	10	6	8	.229
YEAR 2013 2012										.318
CAREER	6.75	2-0	16	16.0	15	12	12	11	12	

CAREER HIGHS

Inninas: 3.0. twice

Hits: 3 (March 12, 2013 vs. Illinois State) Earned Runs: 5 (March 16, 2013 vs. North Carolina) Strikeouts: 3 (Feb. 27, 2013 vs. Barry)

55● FRANK GRANDINETTE

RHP

- R/R 5-9 160 So. Miami, Fla.
- Three year letter winner at Boone High School (2010-12)
- His senior season he was 10-1 with 53 strikeouts, to go along with a 0.74 ERA

CAREER STATISTICS

YEAR	ERA	W-L	APP	IP	Н	R	ER	BB	SO	B/AVG
2013	6.00	1-0	14	15.0	18	11	10	7	9	.321

CAREER HIGHS

Innings: 2.0, twice

Hits: 3 (March 20, 2013 vs. Columbia)

Earned Runs: 3 (March 22, 2013 vs. Virginia Tech)

Strikeouts: 2. three times

28 • JACE HERRERA

RHP

- R/R 6-4 210 R-Fr. Apopka, Fla.
- Five-year letterman at Wekiva High (2007-2011)
- . Selected by the Red Sox in the 36th round of the 2011 Draft
- . Missed 2012 while recovering from Tommy John surgery

CAREER STATISTICS

	YEAR ERA W-L APP IP H R ER BB SO 2013 0.00 0.0 3 3.2 5 0 0 2 1												
YEAR	ERA	W-L	APP	ΙP	Н	R	ER	BB	SO	B/AVG			
2013	0.00	0.0	3	3.2	5	0	0	2	1	.333			

CAREER HIGHS

Innings: 2.0 (March 16, 2013 vs. North Carolina) Hits: 3 (March 16, 2013 vs. North Carolina)

Farned Runs: N/A

Strikeouts: 1 (March 12, 2013 vs. Illinois State)

45 • VINCE KOSSAK

- R/R 6-0 186 Sr. Lake Worth, Fla.
- Transferred to Miami in 2012 from Palm Beach State College
- · Served as a primary long relievers in his first season at Miami
- Factors as one of the team's key right-handed relievers in 2013

VEAR-RY-VEAR STATISTICS

YEAR	ERA	W-L	APP	IP	Н	R	ER	BB	SO	B/AVG
2013	6.28	0-0	8	14.1	18	10	10	7	13	.310
2012	7.71	0-0	8	11.2	12	10	10	5	7	.255
CAREER	6.92	0-0	16	26.0	30	20	20	12	20	

CAREER HIGHS

Innings: 3.0. twice

Earned Runs: 5 (March 12, 2013 vs. Illinois State)

Strikeouts: 3. three times

37 • ERIC NEDELJKOVIC

RHP

RHP

- R/R 6-0 175 Sr. Folsom, Calif.
- Has not allowed a run in 15 appearances this season
- Allowed only five runs in 2012, the fewest among bullpen regulars
- Registered the second-lowest ERA among relievers at 1.78 in '12
- Ranked second on the team with 29 appearances in 2012
- Went eight innings spanning seven appearances without allowing an earned run from March 21 to April 13

YEAR-BY-YEAR STATISTICS

YEAR	ERA	W-L	APP	IP	Н	R	ER	BB	SO	B/AVG
2013	0.00	2-0	15	16.2	9	0	0	2	18	.155
2012	1.78	0-1	29	25.1	27	10	5	6	18	.284
CADEEL	1 10	2.1	44	41.0	26	10	_	0	20	

CAREER HIGHS

Innings: 2.1 (Feb. 20, 2013 vs. FAU) Hits: 3 (May 23, 2012 vs. NC State) Farned Runs: 1 five times

Strikeouts: 4 (Feb. 24, 2013 vs. Milwaukee)

34 • RYAN OTERO

RHP

- R/R 6-3 185 R-Fr. Coral Gables, Fla.
- · Attended Ransom Everglades School in nearby Coconut Grove
- . During his senior season, batted .426 with four HR's & 31 RBI

YEAR-BY-YEAR STATISTICS

YEAR	ERA	W-L	APP	ΙP	Н	R	ER	BB	SO	B/AVG
2013	13.50	0-0	4	3.1	4	7	5	5	2	.267

CAREER HIGHS

Innings: 1 () three times Hits: 3 (March 29, 2013 vs. Virginia)

Earned Runs: 3 (March 12, 2013 vs. Illinois State)

Strikeouts: 1, twice

77 • BRYAN RADZIEWSKI LHP

- L/L 5-10 195 Jr. Miami, Fla.
- Recorded one of the best starts of his career, a two-hit shutout over No. 24 Virginia Tech, where he struck out 16 batters
- Recorded five starts before missing the rest of 2012 to seasonending shoulder surgery
- In 2011, named to the Baseball America Freshman All-America Second Team

CARFER STATISTICS

YEAR	ERA	W-L	GS	IP	Н	R	ER	BB	SO	B/AVG
2013	0.98	3-1	5	27.2	13	7	3	5	41	.137
2012	3.08	2-0	5	26.1	24	10	9	14	21	.250
2011	3.35	9-2	16	91.1	87	48	34	37	92	.252

CAREER 2.85 14-3 26 145.1 124 65 46 56 154

CARFER HIGHS

Innings: 9.0 (March 23, 2013 vs. Virginia Tech)

Hits: 9, two times

Earned Runs: 5, two times

Strikeouts: 16 (March 23, 2013 vs. Virginia Tech)

16 • AJ SALCINES

L/L • 6-0 • 202 • Jr. • Miami, Fla

2013 Preseason All-America Third Team (NCBWA) 2013 NCBWA Stopper of the Year Watch List

- Named 2012 Team MVP after a dominant sophomore season
- Ranked second on the team with seven saves in 2012
- Tied for the Atlantic Coast Conference lead in annearances (39)
- Registered the lowest ERA on the entire pitching staff (1.40)

CAREER STATISTICS

YEAR	ERA	W-L	APP	IP	Н	R	ER	BB	SO	B/AVG
2013	9.98	2-3	15	15.1	23	20	17	7	14	.348
2012	1.40	3-0	39	38.2	26	10	6	11	44	.193
2011	5.27	1-0	18	27.1	33	18	16	13	27	.306
CAREER	4.31	6-3	72	81.1	82	48	39	31	85	

CAREER HIGHS

Innings: 4.0 (March 23, 2011 vs. Florida Gulf Coast) Hits: 5 (March 30, 2013 vs. Virginia) Earned Runs: 4 (March 30, 2013 vs. Virginia)

47 • ENRIQUE SOSA

RHP

LHP

5-9 • 180 • Fr. • Panama City, Panama

- Enrolled as a freshman before the start of the spring semester
- Attended Academia Interamericana de Panama in his native Panama City

CAREER STATISTICS

YEAR	ERA	W-L	APP	IP	Н	R	ER	BB	SO	B/AVG
2013	6.43	0-0	5	7.0	8	5	5	6	3	.296

CAREER HIGHS

Innings: 2.2 (March 12, 2013 vs. Illinois State) Hits: 3 (March 9, 2013 vs. Duke) Earned Runs: 2, twice Strikeouts: 2 (March 12, 2013 vs. Illinois State)

52• ERIC WHALEY

RHP

6-3 • 190 • Sr. • Pompano Beach, Fla. 2012 All-ACC Championship Team

2012 Preseason All-America Third Team (Louisville Slugger)

- · Served as a starter in the weekend rotation for the second consecutive season in 2012
- Led all starters with a 2.68 ERA, the third-lowest figure of any member of the pitching staff
- · Delivered 12 quality starts on the year in 14 chances

CAREER STATISTICS

YEAR	ERA	W-L	GS	IP	Н	R	ER	BB	SO	B/AVG
2013	8.66	1-1	2	17.2	28	18	17	4	17	.354
2012	2.68	4-4	14	90.2	95	37	27	20	63	.270
2011	2.70	7-5	16	93.1	81	36	28	22	82	.233
2010	4.28	5-1	4	48.1	46	27	23	17	51	.258

CAREER 3.42 17-11 36 250.0 250 118 95 63 213

43 • THOMAS WOODREY LHP

6-3 • 190 • Fr. • Lighthouse Point, Fla.

- Will factor into the team's rotation in 2013 after an impressive fall
- campaign · Four-year letterman at nearby Cardinal Gibbons
- Earned First-Team All-Broward recognition as a senior in 2012
- · Totaled 22 wins over his four seasons of high school

CARFER STATISTICS

UNITE	חוטוו		,,,							
YEAR	ERA	W-L	APP	IP	Н	R	ER	BB	SO	B/AVG
2013	2 00	4.0	10	27 N	21	0	6	Ω	16	210i

CAREER HIGHS

Innings: 8.0 (March 5, 2013 vs Maine) Hits: 7 (Feb. 20, 2013 vs. FAU) Earned Runs: 3 (Feb. 20, 2013 vs. FAU) Strikeouts: 5 (Feb. 20, 2013 vs. FAU)

HITTER PROFILES

17 • CHRISTOPHER BARR 1B/0F

- L/L 6-1 180 Fr. Royal Palm Beach, Fla.
- · Earned his first career start in the series finale against Duke (March 10) and has been a key factor ever since
- · Hit .405 with 30 stolen bases his senior year of high school
- Well-known for his glove and defensive prowess, he earned First Team All-Area distinction from the Palm Beach Post in 2012

CAREER STATISTICS

		GP-GS								
2013	.291	27-15	55	16	19	1	1	0	3	

INDIVIDUAL GAME HIGHS

At-bats: 5, three times Runs: 2. three times

Hits: 3 (March 13, 2013 vs. Illinois State)

RBI: 1, three times

8 • MICHAEL BROAD

0F

- R/R 5-10 196 Sr. Fort Lauderdale, Fla.
- Moved from the infield to the outfield for his senior season, where he figures to start in left field
- Belted four homeruns in 2012, including two grand slams, while adding 30 RBI's, good for fourth-most on the team

CAREER STATISTICS

YEAR								HR	RBI	
2013	.284	25-22 54-48	74	21	11	4	0	1	13	
2012	.243	54-48	173	42	28	10	1	4	30	
2011	.248	39-32	125	31	20		2		21	
2010	.343	51-39	143	49	33	7	3	7	28	
CAREER	.278	169-141	515	143	92	29	6	15	92	

INDIVIDUAL GAME HIGHS

At-bats: 7 (April 3, 2011 vs. Boston College)

Runs: 3, two times Hits: 3. five times RBI: 5, two times

36 • DALE CAREY

0F

0F

- R/R 6-2 184 Jr. Marietta, Ga.
- Saw action in every game but one in 2012, recording 58 starts during his sophomore season
- Recorded 214 at-bats and 58 hits as a sophomore, good for second-most on the team in both categories

CAREER STATISTICS

YEAR	AVG	GP-GS	AB	Н	R	2B	3B	HR	RBI
2013	.192	30-25	73	14	15	2	2	1	4
2012	.271	58-58	214	58	42	11	2	2	20
2011	.271	GP-GS 30-25 58-58 58-44	155	42	30	8	0	1	24
CAREER	.258	146-127	442	114	87	21	4	4	48

INDIVIDU<u>al game highs</u>

At-bats: 6, twice Runs: 3. four times Hits: 3, five times

RBI: 3 (May 7, 2011 vs. Hofstra)

41 • RICKY EUSEBIO

- R/R 5-10 175 Fr. Homestead, Fla.
- · Recorded his first career hit in the series finale against Rutgers
- Earned Rawlings All-American Honorable Mention recognition as a senior in 2012
- . Hit .430 with 4 homeruns, 20 RBI, and 20 stolen bases his senior season

CAREER STATISTICS

YEAR	AVG	GP-GS	AB	Н	R	2B	3B	HR	RBI			
2013	.233	28-19	73	17	10	3	0	0	6			

INDIVIDUAL HIGHS

At-bats: 5, twice

Runs: 2 (March 5, 2013 vs. Maine)

Hits: 2. twice

RBI: 3 (March 22, 2013 vs. Virginia Tech)

27 • BRAD FIEGER

• R/R • 6-1 • 193 • Jr. • Naples, Fla.

- Finished as the only player to start every game of the season in 2012, ranking first on the team with 59 starts
- Hit .295 as a sonh., recording the second-highest average in 2012
- Led or tied for lead w/66 H, 224 ABs, 14 2B's and 92 total bases

CAREER STATISTICS

YEAR	AVG	GP-GS	AB	Н	R	2B	3B	HR	RBI	
2013	.297	32-32	111	33	8	9	0	0	21	
2012	.295	59-59	224	66	29	14	0	4	39	
2011	.280	61-60	225	63	28	14	0	2	29	
CADEED										
									00	

INDIVIDUAL GAME HIGHS

At-bats: 7, twice

Runs: 3 (April 29, 2011 vs. Florida Gulf Coast)

Hits: 4. twice

RBI: 5 (March 13, 2013 vs. Illinois State)

0 • ROGER GONZALEZ

• S/R • 5-9 • 195 • Fr. • Miami, Fla.

- Three year letterman at Florida Christian, where he helped lead the team to three district titles
- First Team All-Dade selection as a senior, batting .457 with 5 homers and 31 RBI
- Batted .456 with 5 homeruns and 35 RBI as a junior

CARFER STATISTICS

YEAR	AVG	GP-GS	AB	Н	R	2B	3B	HR	RBI	
2013	.455	10-0	11	5	1	1	0	0	1	

INDIVIDUAL GAME HIGHS

At-bats: 3 (March 12, 2013 vs. Illinois State) Runs: 1 (March 12, 2013 vs. Illinois State) Hits: 2 (March 12, 2013 vs. Illinois State) RBI: 1 (March 9, 2013 vs. Duke)

7 • ALEXANDER HERNANDEZ 2B

- R/R 5-8 170 Jr. West Palm Beach, Fla.
- · Opened his Hurricane career on a nine-game hitting streak
- Transferred to Miami after two seasons at Palm Beach State
- Will factor as a potential starter at both shortstop and second base, having impressed both defensively and offensively this fal
- Four year letterman at Palm Beach Central, where the team was district champions in three of his four years there

CARFER STATISTICS

OMILLE	UIAI	101100								
YEAR	AVG	GP-GS	AB	Н	R	2B	3B	HR	RBI	
2013	.275	32-32	109	30	22	5	0	0	17	

INDIVIDUAL GAME HIGHS

At-bats: 5, twice

Runs: 3 (March 13, 2013 vs. Illinois State) Hits: 3 (Feb. 24, 2013 vs. Milwaukee) RBI: 2 (March 19, 2013 vs. Columbia)

24 • GRANT HEYMAN

OF

- L/R 6-4 200 Fr. Pittsford, N.Y.
- · Recorded his first career hit and RBI in the team's 7-0 shutout over Rutgers in the series finale
- Selected in the 11th round of the 2012 Draft by Toronto
- · Four-year letterman in baseball, basketball and football
- · Rawlings National High School Gold Glove Award recipient

CAREER STATISTICS

YEAR	AVG	GP-GS	AB	Н	R	2B	3B	HR	RBI
2013	.188	18-7	32	6	1	1	1	0	4

INDIVIDUAL GAME HIGHS

At-bats: 4, three times

Runs: 1 (Feb. 27, 2013 vs. Barry) Hits: 2 (March 9, 2013 vs. Duke)

40 • GARRETT KENNEDY

• L/R • 6-1 • 185 • So. • Davie, Fla.

- Recorded a two-run walk-off single on Opening Day in the bottom of the ninth inning, his first career walk-off hit
- · Saw increased action late in 2012 due to a midseason hand injury suffered by fellow backstop Peter O'Brien

CAREER STATISTICS

3B

YEAR	AVG	GP-GS	AB	Н	R	2B	3B	HR	RBI
2013	.250	19-13	44	11	3	1	0	1	7
2012	.165	40-31	85	14	6	0	0	0	4
CAREER	10/	50.44	120	25	a	1	n	1	11

INDIVIDUAL GAME HIGHS

At-bats: 5 (March 28, 2012 vs. St. Thomas)

Runs: 1, seven times Hits: 2, three times

51 • BRANDON LOPEZ

SS

C

- R/R 6-1 170 Fr. Miramar, Fla.
- Drafted in the 34th round by Toronto in the 2012 MLB Draft after a standout career at nearby American Heritage
- Has started 26 of 27 games this season at shortstop, missing just one due to an injury suffered in pregame practice
- Was rated the nation's 12th-best freshman by Baseball America

CARFER STATISTICS

YEAR	AVG	GP-GS	AB	Н	R	2B	3B	HR	RBI		
2013	.235	29-28	85	20	10	0	0	0	3		

INDIVIDUAL GAME HIGHS

At-bats: 4, eight times

Runs: 2 (March 10, 2013 vs. Duke) Hits: 3 (March 1, 2013 vs. Florida) RBI: 2 (March 5, 2013 vs. Maine)

2 • CHANTZ MACK

0F

• L/L • 6-0 • 205 • Sr. • Homestead, Fla.

2012 All-ACC Championship Team

- Saw his role dramatically increase as a junior in 2012
- Finished the year 3rd with a .289 AVG and 2nd with .399 OBP
- · Named ACC All-Championship after hitting .400 with five RBI's

CAREER STATISTICS

YEAR	AVG	GP-GS	AB	Н	R	2B	3B	HR	RBI
2013	.278	32-32	108	30	25	7	1	0	16
2012	.289	55-45	166	48	24	5	2	1	33
2011	.232	58-36	138	32	21	6	0	3	16
2010	.192	19-3	26	5	5	1	0	0	0
CAREER	.260	164-116	438	115	75	19	3	4	65

INDIVIDUAL GAME HIGHS

At-bats: 5, 11 times Runs: 3, three times Hits: 3, three times RBI: 3. six times

9 • TYLER PALMER

INF/OF

- R/R 5-11 189 Jr. Pembroke Pines, Fla.
- · Started at four different positions in his first season at Miami, including first base, third base, right field and designated hitter
- · Transferred to Miami after spending his freshmen season at the University of Florida

CAREER STATISTICS

CAREER	ISIMI	131163							
YEAR	AVG	GP-GS	AB	Н	R	2B	3B	HR	RBI
2013	.195	19-9	41	8	6	2	0	0	1
2012	.250	46-44	152	38	30	8	0	4	20
CAREER	.236	64-53	193	46	36	10	0	4	21

INDIVIDUAL GAME HIGHS

At-bats: 6 (April 7, 2012 vs. North Carolina) Runs: 3 (Feb. 26, 2012 vs. Albany) Hits: 3 (April 7, 2012 vs. North Carolina) RBI: 3 (Feb. 26, 2012 vs. Albany)









HITTER PROFILES

10 • ALEX SAN JUAN

C

- R/R 5-11• 200 Sr. Miami, Fla.
- Has served as one of the team's most important hitters in 2013
- Notched his first career RBI and multihit game vs. Rutgers (2/17)
- Cranked his first career homerun, a two-run no doubter, in Miami's 3-2 win over in-state rival Florida March 1
- Transferred to Miami after two seasons at Miami-Dade College

CAREER STATISTICS

YEAR	AVG	GP-GS	AB	Н	R	2B	3B	HR	RBI
2013	.309	29-29	97	30	10	4	1	1	12
2012	.167	9-6	24	4	1	1	0	0	0
YEAR 2013 2012 Career	.282	38-35	121	34	11	5	1	1	12

INDIVIDUAL GAME HIGHS

At-bats: 5 (Feb. 20, 2013 vs. FAU) Runs: 2, twice

Runs: 2, twice Hits: 2, five times RBI: 2, twice

19 • DAVID THOMPSON

1B

- R/R 6-2 207 Fr. Miami, Fla.
- Led the team with five RBI's during opening weekend against Rutgers, starting all three games in the clean-up spot
- . Entering Wednesday, leads the team in HR's (two) and RBI's (21)
- Four year letterman in baseball and football at nearby Westminster Christian - also a quarterback on the Hurricanes' football team

CAREER STATISTICS

YEAR	AVG	GP-GS	AB	Н	R	2B	3B	HR	RBI
2013	.272	24-23	81	22	5	7	0	2	21

INDIVIDUAL GAME HIGHS

At-bats: 5 (March 1, 2013 vs. Florida)

Runs: 1, five times
Hits: 2, eight times
RBI: 3, twice

14 • ESTEBAN TRESGALLO INF

- R/R 6-1• 200 So. Guaynabo, Puerto Rico
- Opened his career with a 15-game hitting streak, a season-best stretch lasting from Feb. 17 - March 13, 2012
- Hit a walkoff homerun in the bottom of the 14th inning against North Carolina, a solo shot that cleared the leftfield fence
- Drafted by the Seattle Mariners in the 50th round of the 2011 MLB Draft

CARFER STATISTICS

YEAR	AVG	GP-GS	AB	Н	R	2B	3B	HR	RBI
2013	.000	6-0	6	0	1	0	0	0	1
YEAR 2013 2012	.243	49-42	140	34	22	8	1	3	8
CARFER	23/1	54.42	1/15	3/1	23	Q	1	3	a

INDIVIDUAL GAME HIGHS

At-bats: 5, three times Runs: 4 (Feb. 24, 2012 vs. Albany)

Hits: 2, seven times
RBI: 2, three times



ALEX RODRIGUEZ PARK at MARK LIGHT FIELD

Renovations to Alex Rodriguez Park were thanks in large part to a \$3.9 million contribution by the New York Yankees' third baseman. The official announcement of his gift was made on Oct.

Alex Rodriguez Park took form in a three-phase process:

- Phase I called for seating modifications, new dugouts, new stadium lighting and utility infrastructure and new rest rooms.
- Phase II entailed renovating below the grand stand area in addition to adding new concession areas.
- The final phase included adding a new clubhouse, weight room, training room, meeting room, video room and academic area. In addition, a new press box – along with four VIP suites – have been built atop the grandstand. This past offseason, addition seating was added down both lines while a new scoreboard was constructed in left field.

MAJOR DONOR LIST

Alex Rodriguez

Paul & Swanee DiMare and Family

Huizenga Family Foundation

Nelson and Tillie Lancione

Judi and Robert Newman

Thomas Adams

James Klotz

Frank Russo

Lois Kerr

Henry Burnett


Mr. & Mrs. Gino DiMare

The Herald Family

Jeronimo Esteve

ROOM NAMING RIGHTS

The Huizenga Family Ticket Tower and Box Office Tillie and Nelson Lancione Press Box Judi and Robert Newman Computer/Academic Room Tommy Adams Baseball Coaches Locker Room FMS Bonds, Inc. UM Players Locker Room Frank M. Russo Weight Room Lois Kerr Home Team Dugout











LAST YEAR'S SERIES...

April 20, 2012 CANES DROP SERIES OPENER TO SEMINOLES

TALLAHASSEE, Fla. Opening up one of the most anticipated series of the college baseball season, the No. 12 Miami Hurricanes dropped game one of their weekend set with the No. 2 Florida State Seminoles by a final score of 11-2.

On a perfect night for baseball at Dick Howser Stadium, veteran Eric Erickson entered the opener looking to extend his dominance over the team's in-state rival. Unfortunately for the Hurricanes (26-12, 12-7 ACC), the southpaw lasted only five innings against the Seminoles, matching a career-high with six earned runs allowed, as Miami fell to 7-6 on the road.

Shortstop Justin Gonzalez powered Florida State on Friday night, connecting for two homeruns and three RBI in a dominant showing from the team's offense. The Seminoles combined for 13 hits off Hurricanes pitchers, plating runs in five different innings.

It was the Canes who nearly opened the scoring with a bases-loaded opportunity in the top of the first, but came up empty as Seminoles' starter Brandon Leibrandt (4-1) got out of a tough jam.

After recording the first two outs of the inning, the freshman lefthander allowed his first of two walks in the inning to Chantz Mack. Brad Fieger then reached on a catcher's interference, while Stephen Perez helped load the bases on Leibrandt's second walk. But Rony Rodriguez, making his first start since April 7 after suffering a hand injury, flew out to deep right-center to end the threat.

The Seminoles (31-7, 17-2 ACC) struck for the game's first run in the bottom of the inning, as Sherman Johnson led off the game with his first of three doubles on the day. Back-to-back singles from Devon Travis and James Ramsey would load the base with no outs, but Erickson buckled down in his opening frame to hold the Seminoles to only one run. The veteran southpaw induced a foul-out from Jayce Boyd, a fielder's choice RBI from Stephen McGee and a strikeout of Jose Brizuela to get out of the inning with minimal damage and keep his team with in striking distance.

The Hurricanes would tie the game up at one run apiece in the third inning, keyed by a lead-off double from Tyler Palmer. In true "small-ball" fashion, sophomore centerfielder Dale Carey advanced Palmer to third with a perfect sacrifice bunt before Mack drove him in on a sacrifice fly to right field.

But after tying the game in the top half of the third, a defensive miscue from Mack would help the Seminoles regain the lead in the bottom of the frame. With Sherman Johnson on third after another lead-off double, Travis connected on a single to left that was bobbled by Mack, plating Johnson for the Noles' second run of the night.

Florida State would not relinquish the lead the rest of the way, as they tacked on four runs in the next two innings, including three in a crucial fifth inning, putting the Hurricanes away for good. Gonzalez delivered the knockout blow in a five-run seventh with his second homerun of the game, this one a two-run shot off reliever Alex San Juan, extending the Noles lead to 9-1.

April 21, 2012 HURRICANES TRIPPED UP BY FLORIDA STATE 6-1

TALLAHASSEE, Fla. -- The No. 12 Miami Hurricanes continued their series with the homestanding No. 2 Florida State Seminoles on Satruday, dropping their second straight contest with their in-state rivals by a final score of 6-1.

In a game marred by a 97-minute rain delay, defensive miscues and a lack of timely hits plagued the Hurricanes (26-13, 12-8 ACC) at Dick Howser Stadium. The team committed four errors leading to three unearned runs, all of which were charged to junior righthander Eric Whaley (3-3). The Pompano Beach, Fla. native issued a career-high six walks, lasting only four innings in his shortest stint of the season.

The Seminoles (32-7, 18-2 ACC) used a big four-run inning to build a lead they wouldn't relinquish, helped by two errors from the Hurricanes and a balk from Whaley. After Stephen McGee opened the second frame with a single, Jose Brizuela connected on a grounder to first base that looked like a potential double play ball. But Esteban Tresgallo's throw to Stephen Perez pulled the junior infielder off the bag, leaving both runners safe on the play. Both McGee and Brizuela would advance on the balk call, after which Whaley walked Justin Gonzalez to load the bases.

John Holland came up with an RBI single up the middle that would plate two, while a throwing error charged to centerfielder Dale Carey on the play advanced the remaining baserunners to second and third. The damage was not yet over, however, as back-to-back sacrifice flies from Seth Miller and leadoff hitter Sherman Johnson gave the Seminoles an early 4-0 advantage.

Similar to his fellow freshman Brandon Leibrandt on Friday night, Mike Compton (7-0) delivered an impressive pitching performance to keep the Seminoles in cruise control. Though he lasted just five innings, Compton allowed only five hits and struck out three batters

The Hurricanes loaded the bases in the sixth inning with no outs but were only able to score one run. After singles from Garrett Kennedy and Tyler Palmer, Stephen Perez made his way to first on a rare fielder's choice, no-out play. But Luke Weaver, who entered the game in place of Compton in a volatile situation, held the Hurricanes to only one run. After Chantz Mack hit a sacrifice fly to plate Kennedy, Weaver got Rony Rodriguez looking before inducing an inning-ending popout from Brad Fieger.

Chris Diaz, who entered the game in the fifth inning for Whaley, pitched well for Head Coach Jim Morris out of the bullpen. The freshman lefthander pitched 3.1 innings, allowing only two hits while striking out two batters. He was charged for a run that came nearly two hours after the batter originally reached base, as the rain delay took place with two outs in the eighth. The Seminoles plated two more runs after the 97-minute delay, clinching the series with a 6-1 win.

April 22, 2012 LATE RALLY CUT SHORT AS HURRICANES FALL 7-4

TALLAHASSEE, Fla. --The No. 12 Miami Hurricanes closed out their series with in-state rival No. 2 Florida State in disappointing fashion on Sunday, dropping the finale 8-7 in extra innings.

Powered by a seven-run inning where the Hurricanes sent 13 batters to the plate, Miami surged to its first lead of the weekend at a time when the team needed it most. Junior infielder Michael Broad connected on his fourth career grand slam off reliever Hunter Scantling in the offensive outburst, guiding the Hurricanes to an eventual 7-4 lead.

Unfortunately for the Hurricanes (26-14, 12-9 ACC), the Seminoles would strike for four runs in the last five innings, including a walk-off single by Sherman Johnson with one out in the ninth off closer E.J. Encinosa (2-3) that clinched the win and the series sweep for Florida State.

Despite collecting only three runs combined through the first two games of the series, the Canes shook off an early 4-0 deficit with a collection of big hits and an effective stretch from junior southpaw Steven Ewing.

After Stephen Perez singled his way on base with a perfect bunt to begin the fourth inning, Seminoles starter Scott Sitz issued a walk to Chantz Mack and back-to-back RBI singles to Rony Rodriguez and Dale Carey before being pulled by Head Coach Mike Martin. Hunter Scantling entered the game in relief and promptly issued another walk, this one to Brad Fieger, before Michael Broad stepped to the plate with the bases loaded.

The Fort Lauderdale, Fla. native, who hit a grand slam earlier this season in a win over Florida Atlantic, belted his second homerun of the year over the left field wall for the Hurricanes' first lead of the weekend at 6-4. Two more walks and an RBI double from Tyler Palmer would extend the lead to 7-4 by the end of a productive fourth frame.

Despite the offensive barrage, it looked like history would be repeating itself when the Seminoles (33-7, 19-2 ACC) plated four runs to open the game. But Ewing would settle down after his rough first frame, retiring 12 of the next 13 batters over the next four innings. He would exit the game after 6.1 innings of work with the game tied 7-7, finishing with seven strikeouts on 114 pitches.

AJ Salcines pitched effectively in relief, allowing only one hit and one walk through 2.2 innings. But the Seminoles struck for two hits off Encinosa, who entered the game in the tenth looking to extend an already lengthy game even deeper into extra innings. After Gio Alfonzo connected for his first career hit and later stole second base, Johnson plated Alonfzo for the gamewinner with a single through the right side.









2013 University of Miami Baseball Game Results for Miami Hurricanes (as of Apr 03, 2013) (All games)



Feb 16, 2013 RUTGERS UNIVERSITY-1 W 5-4 9 1-0-0 0-0-0 A Salcines (W 1-0) 2787 2:52 Feb 16, 2013 RUTGERS UNIVERSITY-2 W 4-1 7 2-0-0 0-0-0 J Salas (W 1-0) 2981 2:07 Feb 17, 2013 RUTGERS UNIVERSITY W 7-0 9 3-0-0 0-0-0 A Suarez (W 1-0) 2795 2:28 Feb 20, 2013 at Florida Atlantic W 5-4 (11) 4-0-0 0-0-0 Nedeljkovic (W 1-0) 1074 3:53 Feb 22, 2013 MILWAUKEE PANTHERS W 6-1 9 5-0-0 0-0-0 C Diaz (W 1-0) 2777 2:26 Feb 23, 2013 MILWAUKEE PANTHERS W 6-1 9 6-0-0 0-0-0 J Salas (W 2-0) 2980 2:51 Feb 24, 2013 MILWAUKEE PANTHERS W 7-6 9 7-0-0 0-0-0 Gradinette (W 1-0) 2507 2:49 Feb 26, 2013 ST. THOMAS BOBCATS W 5-4 9 8-0-0 0-0-0 A Salcines (W 2-0) 2391 9:18 Feb 27, 2013 BARRY UNIVERSITY W 5-1 9 9-0-0 0-0-0 T Woodrey (W 1-0) 2422 2:35 Mar 01, 2013 at Florida Gators W 3-2 9 10-0-0 0-0-0 Nedeljkovic (W 2-0) 3412 3:08 Mar 02, 2013 at Florida Gators L 4-6 9 10-1-0 0-0-0 A Salcines (L 2-1) 3899 3:16 Mar 03, 2013 at Florida Gators L 3-6 9 10-2-0 0-0-0 T Woodrey (W 2-0) 2294 2:45 Mar 06, 2013 UCF KNIGHTS W 5-0 9 12-2-0 0-0-0 Radziewski (W 1-0) 2232 2:39 *Mar 08, 2013 DUKE BLUE DEVILS L 2-4 9 12-3-0 0-1-0 C Diaz (L 1-1) 3026 3:05 *Mar 09, 2013 DUKE BLUE DEVILS L 2-9 9 12-4-0 0-2-0 J Salas (L 2-1) 3030 3:23
Feb 17, 2013 RUTGERS UNIVERSITY W 7-0 9 3-0-0 0-0-0 A Suarez (W 1-0) 2795 2:28 Feb 20, 2013 at Florida Atlantic W 5-4 (11) 4-0-0 0-0-0 Nedeljkovic (W 1-0) 1074 3:53 Feb 22, 2013 MILWAUKEE PANTHERS W 6-1 9 5-0-0 0-0-0 C Diaz (W 1-0) 2777 2:26 Feb 23, 2013 MILWAUKEE PANTHERS W 6-1 9 6-0-0 0-0-0 J Salas (W 2-0) 2980 2:51 Feb 24, 2013 MILWAUKEE PANTHERS W 7-6 9 7-0-0 0-0-0 Gradinette (W 1-0) 2507 2:49 Feb 26, 2013 ST. THOMAS BOBCATS W 5-4 9 8-0-0 0-0-0 A Salcines (W 2-0) 2391 9:18 Feb 27, 2013 BARRY UNIVERSITY W 5-1 9 9-0-0 0-0-0 T Woodrey (W 1-0) 2422 2:35 Mar 01, 2013 at Florida Gators L 4-6 9 10-1-0 0-0-0 Nedeljkovic (W 2-0) 3412 3:08 Mar 02, 2013 at Florida Gators L 3-6 9 10-2-0 0-0-0
Feb 20, 2013 at Florida Atlantic w 5-4 (11) 4-0-0 0-0-0 Nedeljkovic (W 1-0) 1074 3:53 Feb 22, 2013 MILWAUKEE PANTHERS w 6-1 9 5-0-0 0-0-0 C Diaz (W 1-0) 2777 2:26 Feb 23, 2013 MILWAUKEE PANTHERS w 6-1 9 6-0-0 0-0-0 J Salas (W 2-0) 2980 2:51 Feb 24, 2013 MILWAUKEE PANTHERS w 7-6 9 7-0-0 0-0-0 Gradinette (W 1-0) 2507 2:49 Feb 26, 2013 ST. THOMAS BOBCATS w 5-4 9 8-0-0 0-0-0 A Salcines (W 2-0) 2391 9:18 Feb 27, 2013 BARRY UNIVERSITY w 5-1 9 9-0-0 0-0-0 T Woodrey (W 1-0) 2422 2:35 Mar 01, 2013 at Florida Gators w 3-2 9 10-0-0 0-0-0 Nedeljkovic (W 2-0) 3412 3:08 Mar 02, 2013 at Florida Gators L 4-6 9 10-1-0 0-0-0 A Salcines (L 2-1) 3899 3:16 Mar 05, 2013 MAINE BLACK BEARS w 6-2 9 11-2-0 0-0-0 T
Feb 22, 2013 MILWAUKEE PANTHERS W 6-1 9 5-0-0 0-0-0 C Diaz (W 1-0) 2777 2:26 Feb 23, 2013 MILWAUKEE PANTHERS W 6-1 9 6-0-0 0-0-0 J Salas (W 2-0) 2980 2:51 Feb 24, 2013 MILWAUKEE PANTHERS W 7-6 9 7-0-0 0-0-0 Gradinette (W 1-0) 2507 2:49 Feb 26, 2013 ST. THOMAS BOBCATS W 5-4 9 8-0-0 0-0-0 A Salcines (W 2-0) 2391 9:18 Feb 27, 2013 BARRY UNIVERSITY W 5-1 9 9-0-0 0-0-0 T Woodrey (W 1-0) 2422 2:35 Mar 01, 2013 at Florida Gators W 3-2 9 10-0-0 0-0-0 Nedeljkovic (W 2-0) 3412 3:08 Mar 02, 2013 at Florida Gators L 4-6 9 10-1-0 0-0-0 A Salcines (L 2-1) 3899 3:16 Mar 03, 2013 at Florida Gators L 3-6 9 10-2-0 0-0-0 A Suarez (L 1-1) 3786 3:01 Mar 05, 2013 MAINE BLACK BEARS W 6-2 9 11-2-0 0-0-0 T Woodrey (W 2-0) 2294 2:45 Mar 06, 2013 UCF KNIGHTS W 5-0
Feb 23, 2013 MILWAUKEE PANTHERS W 6-1 9 6-0-0 0-0-0 J Salas (W 2-0) 2980 2:51 Feb 24, 2013 MILWAUKEE PANTHERS W 7-6 9 7-0-0 0-0-0 Gradinette (W 1-0) 2507 2:49 Feb 26, 2013 ST. THOMAS BOBCATS W 5-4 9 8-0-0 0-0-0 A Salcines (W 2-0) 2391 9:18 Feb 27, 2013 BARRY UNIVERSITY W 5-1 9 9-0-0 0-0-0 T Woodrey (W 1-0) 2422 2:35 Mar 01, 2013 at Florida Gators W 3-2 9 10-0-0 0-0-0 Nedeljkovic (W 2-0) 3412 3:08 Mar 02, 2013 at Florida Gators L 4-6 9 10-1-0 0-0-0 A Salcines (L 2-1) 3899 3:16 Mar 03, 2013 at Florida Gators L 3-6 9 10-2-0 0-0-0 A Suarez (L 1-1) 3786 3:01 Mar 05, 2013 MAINE BLACK BEARS W 6-2 9 11-2-0
Feb 24, 2013 MILWAUKEE PANTHERS W 7-6 9 7-0-0 0-0-0 Gradinette (W 1-0) 2507 2:49 Feb 26, 2013 ST. THOMAS BOBCATS W 5-4 9 8-0-0 0-0-0 A Salcines (W 2-0) 2391 9:18 Feb 27, 2013 BARRY UNIVERSITY W 5-1 9 9-0-0 0-0-0 T Woodrey (W 1-0) 2422 2:35 Mar 01, 2013 at Florida Gators W 3-2 9 10-0-0 0-0-0 Nedeljkovic (W 2-0) 3412 3:08 Mar 02, 2013 at Florida Gators L 4-6 9 10-1-0 0-0-0 A Salcines (L 2-1) 3899 3:16 Mar 03, 2013 at Florida Gators L 3-6 9 10-2-0 0-0-0 A Suarez (L 1-1) 3786 3:01 Mar 05, 2013 MAINE BLACK BEARS W 6-2 9 11-2-0 0-0-0 T Woodrey (W 2-0) 2294 2:45 Mar 06, 2013 UCF KNIGHTS W 5-0 9 12-2-0 0-0-0 Radziewski (W 1-0) 2232 2:39 * Mar 08, 2013
Feb 26, 2013 ST. THOMAS BOBCATS W 5-4 9 8-0-0 0-0-0 A Salcines (W 2-0) 2391 9:18 Feb 27, 2013 BARRY UNIVERSITY W 5-1 9 9-0-0 0-0-0 T Woodrey (W 1-0) 2422 2:35 Mar 01, 2013 at Florida Gators W 3-2 9 10-0-0 0-0-0 Nedeljkovic (W 2-0) 3412 3:08 Mar 02, 2013 at Florida Gators L 4-6 9 10-1-0 0-0-0 A Salcines (L 2-1) 3899 3:16 Mar 03, 2013 at Florida Gators L 3-6 9 10-2-0 0-0-0 A Suarez (L 1-1) 3786 3:01 Mar 05, 2013 MAINE BLACK BEARS W 6-2 9 11-2-0 0-0-0 T Woodrey (W 2-0) 2294 2:45 Mar 06, 2013 UCF KNIGHTS W 5-0 9 12-2-0 0-0-0 Radziewski (W 1-0) 2232 2:39 * Mar 08, 2013 DUKE BLUE DEVILS L 2-4 9 12-3-0 0-1-0 C Diaz (L 1-1) 3026 3:05
Feb 27, 2013 BARRY UNIVERSITY w 5-1 9 9-0-0 0-0-0 T Woodrey (W 1-0) 2422 2:35 Mar 01, 2013 at Florida Gators w 3-2 9 10-0-0 0-0-0 Nedeljkovic (W 2-0) 3412 3:08 Mar 02, 2013 at Florida Gators L 4-6 9 10-1-0 0-0-0 A Salcines (L 2-1) 3899 3:16 Mar 03, 2013 at Florida Gators L 3-6 9 10-2-0 0-0-0 A Suarez (L 1-1) 3786 3:01 Mar 05, 2013 MAINE BLACK BEARS W 6-2 9 11-2-0 0-0-0 T Woodrey (W 2-0) 2294 2:45 Mar 06, 2013 UCF KNIGHTS W 5-0 9 12-2-0 0-0-0 Radziewski (W 1-0) 2232 2:39 * Mar 08, 2013 DUKE BLUE DEVILS L 2-4 9 12-3-0 0-1-0 C Diaz (L 1-1) 3026 3:05
Mar 01, 2013 at Florida Gators w 3-2 9 10-0-0 0-0-0 Nedeljkovic (W 2-0) 3412 3:08 Mar 02, 2013 at Florida Gators L 4-6 9 10-1-0 0-0-0 A Salcines (L 2-1) 3899 3:16 Mar 03, 2013 at Florida Gators L 3-6 9 10-2-0 0-0-0 A Suarez (L 1-1) 3786 3:01 Mar 05, 2013 MAINE BLACK BEARS W 6-2 9 11-2-0 0-0-0 T Woodrey (W 2-0) 2294 2:45 Mar 06, 2013 UCF KNIGHTS W 5-0 9 12-2-0 0-0-0 Radziewski (W 1-0) 2232 2:39 * Mar 08, 2013 DUKE BLUE DEVILS L 2-4 9 12-3-0 0-1-0 C Diaz (L 1-1) 3026 3:05
Mar 02, 2013 at Florida Gators L 4-6 9 10-1-0 0-0-0 A Salcines (L 2-1) 3899 3:16 Mar 03, 2013 at Florida Gators L 3-6 9 10-2-0 0-0-0 A Suarez (L 1-1) 3786 3:01 Mar 05, 2013 MAINE BLACK BEARS W 6-2 9 11-2-0 0-0-0 T Woodrey (W 2-0) 2294 2:45 Mar 06, 2013 UCF KNIGHTS W 5-0 9 12-2-0 0-0-0 Radziewski (W 1-0) 2232 2:39 * Mar 08, 2013 DUKE BLUE DEVILS L 2-4 9 12-3-0 0-1-0 C Diaz (L 1-1) 3026 3:05
Mar 03, 2013 at Florida Gators L 3-6 9 10-2-0 0-0-0 A Suarez (L 1-1) 3786 3:01 Mar 05, 2013 MAINE BLACK BEARS W 6-2 9 11-2-0 0-0-0 T Woodrey (W 2-0) 2294 2:45 Mar 06, 2013 UCF KNIGHTS W 5-0 9 12-2-0 0-0-0 Radziewski (W 1-0) 2232 2:39 * Mar 08, 2013 DUKE BLUE DEVILS L 2-4 9 12-3-0 0-1-0 C Diaz (L 1-1) 3026 3:05
Mar 05, 2013 MAINE BLACK BEARS w 6-2 9 11-2-0 0-0-0 T Woodrey (W 2-0) 2294 2:45 Mar 06, 2013 UCF KNIGHTS w 5-0 9 12-2-0 0-0-0 Radziewski (W 1-0) 2232 2:39 * Mar 08, 2013 DUKE BLUE DEVILS L 2-4 9 12-3-0 0-1-0 C Diaz (L 1-1) 3026 3:05
Mar 06, 2013 UCF KNIGHTS w 5-0 9 12-2-0 0-0-0 Radziewski (W 1-0) 2232 2:39 * Mar 08, 2013 DUKE BLUE DEVILS L 2-4 9 12-3-0 0-1-0 C Diaz (L 1-1) 3026 3:05
* Mar 08, 2013 DUKE BLUE DEVILS L 2-4 9 12-3-0 0-1-0 C Diaz (L 1-1) 3026 3:05
•
* Mar 09 2013 DUKE BULE DEVUS 2-9 9 12-4-0 0-2-0 Salas (12-1) 3030 3:23
Mai 37, 2010 Botte Bede Bevies
* Mar 10, 2013 DUKE BLUE DEVILS w 5-3 9 13-4-0 1-2-0 A Suarez (W 2-1) 3019 2:55
Mar 12, 2013 ILLINOIS STATE L 6-17 9 13-5-0 1-2-0 E Whaley (L 0-1) 2242 3:48
Mar 13, 2013 ILLINOIS STATE w 9-2 9 14-5-0 1-2-0 Radziewski (W 2-0) 2326 2:57
* Mar 15, 2013 at #1 North Carolina w 4-1 9 15-5-0 2-2-0 C Diaz (W 2-1) 1435 2:46
* Mar 16, 2013 at #1 North Carolina L 2-14 9 15-6-0 2-3-0 J Salas (L 2-2) 2405 3:17
* Mar 17, 2013 at #1 North Carolina L 1-4 9 15-7-0 2-4-0 A Salcines (L 2-2) 1225 2:37
Mar 19, 2013 COLUMBIA LIONS w 9-6 9 16-7-0 2-4-0 E Whaley (W 1-1) 2350 2:52
Mar 20, 2013 COLUMBIA LIONS w 6-4 9 17-7-0 2-4-0 T Woodrey (W 3-0) 2300 3:05
* Mar 22, 2013 #24 VIRGINIA TECH HOKIES w 11-9 9 18-7-0 3-4-0 C Diaz (W 3-1) 2428 2:59
* Mar 23, 2013 #24 VIRGINIA TECH HOKIES w 2-0 9 19-7-0 4-4-0 Radziewski (W 3-0) 3315 2:24
* Mar 24, 2013 #24 VIRGINIA TECH HOKIES L 5-8 (10) 19-8-0 4-5-0 A Salcines (L 2-3) 2576 3:26
Mar 27, 2013 FLORIDA ATLANTIC L 1-6 9 19-9-0 4-5-0 J Salas (L 2-3) 2603 2:50
* Mar 29, 2013 at #5 Virginia Cavaliers L 4-15 9 19-10-0 4-6-0 C Diaz (L 3-2) 3299 3:44
* Mar 30, 2013 at #5 Virginia Cavaliers L 1-8 9 19-11-0 4-7-0 Radziewski (L 3-1) 4258 2:52
* Mar 31, 2013 at #5 Virginia Cavaliers w 4-3 9 20-11-0 5-7-0 T Woodrey (W 4-0) 2760 3:17

^{* =} Conference game









⁽⁾ extra inning game



2013 University of Miami Baseball Overall Statistics for Miami Hurricanes (as of Apr 03, 2013) (All games Sorted by Batting avg)



Record: 20-12 Home: 16-6 Away: 4-6 ACC: 5-7

Player	avg	gp-gs	ab	r	h	2b	3b	hr	rbi	tb	slg%	bb	hp	so	gdp	ob%	sf	sh	sb-att	ро	а	е	fld%
10 Alex San Juan	.309	29-29	97	10	30	4	1	1	12	39	.402	10	2	21	3	.382	1	2	1-2	120	15	2	.985
27 Brad Fieger	.297	32-32	111	8	33	9	0	0	21	42	.378	5	2	18	2	.331	3	1	2-4	19	50	5	.932
2 Chantz Mack	.278	32-32	108	25	30	7	1	0	16	39	.361	15	7	19	0	.394	2	1	2-3	68	0	1	.986
7 Alex Hernandez	.275	32-32	109	22	30	5	0	0	17	35	.321	21	4	13	1	.407	1	3	3-10	56	95	5	.968
19 David Thompson	.272	24-23	81	5	22	7	0	2	21	35	.432	7	2	17	2	.341	1	2	0-1	153	11	1	.994
51 Brandon Lopez	.235	29-28	85	10	20	0	0	0	3	20	.235	10	1	21	3	.323	0	2	3-4	39	76	8	.935
0 Roger Gonzalez	.455	10-0	11	1	5	1	0	0	1	6	.545	1	0	3	0	.462	1	0	0-0	4	0	0	1.000
17 Chris Barr	.291	27-15	55	19	16	1	1	0	3	19	.345	16	2	12	1	.466	0	2	6-7	131	8	3	.979
8 Michael Broad	.284	25-22	74	11	21	4	0	1	13	28	.378	9	4	12	1	.391	0	1	1-3	11	0	0	1.000
40 Garrett Kennedy	.250	19-13	44	3	11	1	0	1	7	15	.341	10	0	10	0	.389	0	0	0-1	92	12	0	1.000
41 Ricky Eusebio	.233	28-19	73	10	17	3	0	0	6	20	.274	11	1	16	1	.333	2	7	6-7	45	2	3	.940
9 Tyler Palmer	.195	19-9	41	6	8	2	0	0	1	10	.244	4	1	9	1	.283	0	6	1-2	25	12	0	1.000
36 Dale Carey	.192	30-25	73	15	14	2	2	1	4	23	.315	12	3	19	0	.330	0	6	9-10	57	3	2	.968
24 Grant Heyman	.188	18-7	32	1	6	1	1	0	4	9	.281	3	4	7	1	.333	0	0	1-1	8	0	0	1.000
46 John Lawroski	.000	7-2	9	1	0	0	0	0	0	0	.000	0	0	6	0	.000	0	1	0-0	6	9	0	1.000
14 Esteban Tresgallo	.000	7-0	6	1	0	0	0	0	2	0	.000	1	2	3	0	.300	1	1	0-0	0	3	1	.750
Totals	.261	32	1009	148	263	47	6	6	131	340	.337	135	35	206	16	.364	12	35	35-55	849	352	41	.967
Opponents	.269	32	1091	156	294	54	8	13	142	403	.369	92	24	219	24	.337	11	16	18-34	818	339	43	.964

LOB - Team (261), Opp (229). DPs turned - Team (28), Opp (25). CI - Team (0), Opp (3). IBB - Team (1), B Fieger 1, Opp (2). Picked off - A San Juan 1, B Lopez 1, C Mack 1, A Hernandez 1, D Carey 1.

(All games Sorted by Earned run avg)

Player	era	w-l	app g	. .	g	sho	sv	ip	h	r	er	bb	so	2b	3b	hr	b/avg	wp	hp	bk s	sfa s	sha_
77 Bryan Radziewski	0.98	3-1	6 5	;	1	1/1	0	27.2	13	7	3	5	41	3	0	0	.137	1	2	0	0	0
43 Thomas Woodrey	2.00	4-0	10 3	}	0	0/0	1	27.0	21	8	6	8	16	2	1	1	.210	2	1	0	0	2
18 Chris Diaz	2.38	3-2	7 7	'	0	0/0	0	45.1	53	15	12	9	25	7	1	0	.298	3	1	0	0	2
30 Andrew Suarez	2.92	2-1	7 7	'	0	0/1	0	37.0	38	18	12	8	25	10	2	2	.266	1	3	0	3	2
22 Javi Salas	4.14	2-4	8 8	3	0	0/0	O	41.1	47	25	19	13	25	8	1	2	.292	0	6	0	3	3
37 Eric Nedeljkovic	0.00	2-0	15 ()	0	0/1	6	16.2	9	0	0	2	18	2	0	0	.155	0	1	0	0	0
28 Jace Herrera	0.00	0-0	3 ()	0	0/0	0	3.2	5	0	0	2	1	3	0	0	.333	0	0	0	0	0
32 Adam Sargent	0.00	0-0	1 ()	0	0/0	0	0.1	0	0	0	1	0	0	0	0		2	0	0	0	1
55 Frank Grandinette	6.00	1-0	14 ()	0	0/1	0	15.0	18	11	10	7	9	2	0	0	.321	0	1	0	1	2
45 Vince Kossak	6.28	0-0	8 ()	0	0/1	0	14.1	18	10	10	7	13	2	1	1	.310	1	1	0	2	0
47 Enrique Sosa	6.43	0-0	5 ()	0	0/0	0	7.0	8	5	5	6	3	0	0	0	.296	3	0	0	0	0
52 Eric Whaley	8.66	1-1	9 2	<u>.</u>	0	0/1	0	17.2	28	18	17	4	17	6	2	3	.354	1	1	0	0	2
4 Alexander Fernandez	9.31	0-0	7 ()	0	0/1	0	9.2	8	10	10	6	8	1	0	1	.229	1	2	0	0	2
16 Aj Salcines	9.98	2-3	15 ()	0	0/1	2	15.1	23	20	17	7	14	6	0	2	.348	0	4	0	1	0
31 Sam Abrams	10.80	0-0	3 ()	0	0/0	0	1.2	1	2	2	2	2	0	0	0	.200	1	1	0	1	0
34 Ryan Otero	13.50	0-0	4 ()	0	0/0	0	3.1	4	7	5	5	2	2	0	1	.267	1	0	0	0	0
Totals	4.07	20-12	32 32	<u> </u>	1	3/2	9	283.0	294	156	128	92	219	54	8	13	.269	17	24	0	11	16
Opponents	4.15	12-20	32 32	2	0	0/0	3	273.1	263	148	126	135	206	47	6	6	.261	31	35	4	12	35

PB - Team (5), G Kennedy 3, A San Juan 2, Opp (4). Pickoffs - Team (9), C Diaz 3, Nedeljkovic 1, T Woodrey 1, J Salas 1, Radziewski 1, A Fernandez 1, A Salcines 1, Opp (5). SBA/ATT - A San Juan (8-16), G Kennedy (8-10), J Salas (7-10), A Suarez (2-6), A Salcines (2-3), E Whaley (1-3), C Diaz (0-3), T Woodrey (1-2), V Kossak (2-2), Radziewski (1-2), A Fernandez (1-1), Gradinette (0-1).



Score by innings

2013 University of Miami Baseball Games Summary for Miami Hurricanes (as of Apr 03, 2013) (All games)

1 2 3 4 5 6 7 8 9 EX Total



Miami Hurricanes Opponents		14 1	8 1	2 4	13 18	21 14	22 5	14 26	8 14	1 3		145 151
Confe Non-Confe Home (Away (Neutr	Overall erence erence games games al site games games games games starter	1 1	0-11 5-7 5-4 6-5 4-6 0-0 5-4 5-7 6-5 4-6					After 	tr tr tr tr tr	railin tie adin railin tie	9 9 9 9 9	17-1 2-9 1-1 16-1 2-8 1-2 16-0 0-10 3-1
1-Run (2-Run (5+Run (Extra ir	games games games		6-0 4-2 5-6 1-1					Hit 0 h 1 2+ h	hom	ne ru	n	16-10 4-1 0-0
	utouts 2 runs		3-0 1-6 0-4			Ор		ent 0 h 1	hom		n	17-4 3-4 0-3
6 10- Opponent 0-:	9 runs + runs		8-1 1-0						1	error erro error	or	7-1 9-6 4-4
3-1 6- 10-	5 runs 9 runs		6-2 3-6 0-3					o. mad 	1	erro	or	2-5 8-3 10-3
Scored in 1st Opp. scored Score Opp. score	in 1st es first	1	7-4 1-8 5-4 5-7			ı		ut-hit hit by Hi	opp		nt	13-1 7-9 0-1
	2	3 -1	4 3-2		5 6-1	<i>6</i>	5 -1	7 2-0	8 -0		9 2-0	10+ 1-0
	2	es: 3 2-0	4 4-2		5 0-0	<i>6</i> 2-	6 -3	7 0-0	6 -0		9 1-1	10+ 0-3
	3	4 3-0	5 15-1	,	6 17-1	7 16	7 1	8 16-0				
	3	4 2-8	5 4-9		6 2-9		7 -8	8 0-10				
	3	4 5-3	5 1-1		6 1-1		7 -2	8 3-1				
Current winning streak: Longest winning streak: Longest losing streak: 4												

Home attendance : 55381 (21 dates avg = 2637) Away attendance : 27553 (10 dates avg = 2755) Total attendance: 82934 (31 dates avg = 2675)

STARTING PITCHER NOTES...



18 CHRIS DIAZ

Soph. • LHP • L/L • 6-0, 195 lbs. • Florida City, Fla. • Combines a good fastball with arguably the best breaking ball of any pitcher on staff

- Fastball sits in upper 80's to low 90's, and also boasts an impressive knuckle-curve, change-up, and pickoff move
- Will be making his ninth career start for the Hurricanes Friday night against Virginia

		-						
Y	E#	۱R	٠ВҮ	-YE	AK	SIA	ATIS	STICS

ILAIID	I I LA		111011	00						
YEAR	ERA	W-L	APP	IP	Н	R	ER	BB	SO	B/AVG
2013	2.38	3-2	7	45.1	53	15	12	9	25	.277
YEAR 2013 2012										.287
CAREER	3 13	5-3	30	77.2	88	32	27	22	45	

Sophomore (2013)...

- Made his first start of the season against Rutgers (Feb. 16), going six innings and allowing five hits and allowing one unearned run, striking out five batters...
- Delivered another quality start against Milwaukee (Feb. 23), scattering six hits in a six-inning performance, allowing only one run...
- Went a then-career high seven innings against Florida, allowing zero runs but finishing with a no decision...
- Got tagged for a career-high 11 hits against Duke (March 8), but matched a career-high with five strikeouts..
- Matched a then-career best performance against No. 1 UNC, going seven innings and allowing just one earned run in delivering the Tar Heels their first loss of 2013...
- Delivered the best start of his career against Virginia Tech (March 22), going a career-long eight innings while striking out a career-high six batters...

Freshman (2012)...

- Served as one of the team's key arms out of the bullpen in his first year as a Hurricane, registering 23 appearances...
- Made two starts on the year, finishing with a 4.18 ERA and a 2-1 record...
- Struck out 20 batters in 32.1 innings of work while walking 13 batters...
- Went three innings in his first career start against Florida Atlantic, striking out two batters in three scoreless frames...

High School/Prep...

- Played for Javi Rodriguez at Gulliver Prep...
- Earned Miami Herald All-Dade First Team honors after going 7-2 on the mound with a 1.82 ERA and 63 strikeouts in his sophomore year...
- Went 8-2 with 2.45 era and 66 strikeouts in his senior year, leading his team to the regional finals and earning Miami Herald All-Dade First Team honors for the third time...

Personal...

Son of Domitila Diaz... Majoring in Criminology with a minor in Sports Management... Has one sister (Jazmine) and one brother (Robert)..

CAREER HIGHS

Innings: 8.0 (March 22, 2013 vs. Virginia Tech)
Hits: 11, March (8, 2013 vs. Duke)
Earned Runs: 4 (March 13, 2012 vs. Illinois State)
Strikeouts: 6 (March 22, 2013 vs. Virginia Tech)



77 BRYAN RADZIEWSKI

Jr. • LHP • L/L • 5-10, 195 lbs. • Miami, Fla.

- Will be making his second start in the weekend rotation of 2013
- Named a Baseball America Freshman All-American in 2011 after serving as the team's No. 1 starter
- Missed nearly all of 2012 after season-ending shoulder surgery

CAREER STATISTICS

CANEER										
YEAR	ERA	W-L	GS	IP	Н	R	ER	BB	SO	B/AVG
2013	0.98	3-1	5	27.2	13	7	3	5	41	.137
2012	3.08	2-0	5	26.1	24	10	9	14	21	.250
YEAR 2013 2012 2011	3.35	9-2	16	91.1	87	48	34	37	92	.252
CAREER	2.85	14-3	26	145.1	124	65	46	54	154	

Junior (2013)...

- Will be making his third start of the season in the weekend rotation after an impressive job in midweek role...
- Struck out a then-career high 11 batters in a March 6 win over UCF...
- Earned ACC Pitcher of the Week honors for a historic start against Virginia Tech (March 23), where he struck out 16 batters in a complete game shutout...

Sophomore (2012)...

- Recorded five starts before missing the rest of the year to season-ending surgery...
- Finished with a 2-0 record and a 3.08 ERA in his limited action...
- Struck out 21 batters in 26.1 innings of work...
- Delivered a quality start against then-No. 1 Florida (March 4), pitching 6.2 innings and allowing only three runs...
- Made his final appearance of the year in a midweek stint against Saint Thomas (Fla.), throwing three frames and allowing one run...

Freshman (2011)...

- Named to the 2011 Baseball America Freshman All-America Second Team...
- Finished the 2011 campaign with a team-leading nine wins, amassing a 9-2 record with a team third-lowest 3.35 earned run average...
- Started a team-high matching 16 games for the Hurricanes, including becoming the first freshman in more than 20 years to start a season-opener on the hill...
- Led the Atlantic Coast Conference in runners picked off (10), tied for fifth in starts (16), tied for eighth in wins (9) and was 10th in batters struck out (92)..

High School/Prep...

- Played under head coach Ernie Padron at Florida Christian School...
- Finished his prep career with a record of 28-6 on the mound...
- On the mound, finished the year with 107 strikeouts and an 8-2 record, holding an
- Led the Atlantic Coast Conference in runners picked off (10), tied for fifth in starts (16), tied for eighth in wins (9) and was 10th in batters struck out (92)..

Personal..

- Parents are Lilly and Paul Radziewski...
- Has an older brother, Kyle...

CAREER HIGHS

Innings: 9.0 (March 23, 2013 vs. Virginia Tech)
Hits: 9, twice
Earned Runs: 5, twice
Strikeouts: 16 (March 23, 2013 vs. Virginia Tech)

STARTING PITCHER NOTES...



30 ANDREW SUAREZ

Soph. • LHP • L/L • 6-0, 205 lbs. • Miami, Fla.

- Ranks as the Hurricanes' highest-drafted player, having been selected in the ninth round of the 2011 MLB Draft by the Toronto Blue Jays...
- Freshman campaign was cut short by season-ending shoulder surgery...
- Has delivered three consecutive quality starts...

CAREER STATISTICS

YEAR	ERA	W-L	APP	ΙP	Н	R	ER	BB	SO	B/AVG
2013	2.92	2-1	7	37.0	38	18	12	8	25	.266
2012	19.29	0-0	2	2.1	6	5	5	1	1	.462

CAREER 3.82 2-1 9 39.1 44 23 17 9 26

Sophomore (2013)...

- Made his first career start against Rutgers (Feb. 17), pitching five strong innings to help the team clinch a three-game sweep...
- Struck out three Scarlet Knights batters in the win, scattering five hits while allowing zero runs...
- Earned his first collegiate victory against Milwaukee (Feb. 24), striking out a career-high five batters while allowing five hits and two earned runs...
- Picked up his first loss of the season at Florida (March 3), going a season-low 2.2 innings while getting tagged for five runs...
- Delivered three consecutive quality starts against Duke, UNC and Virginia Tech, including 6.2 innings against the Hokies (March 24)...

Freshman (2012)...

- Missed nearly the entire season rehabbing from surgery...
- Started and pitched three impressive innings against the Miami Marlins in the team's stadium-opening exhibition at Marlins Park...

High School/Prep...

- Played at Christopher Columbus High School under head coach Joe Weber...
- Played club league for the Florida Legends and coaches Angel Herrera and Carlos Marts...
- As a senior, helped Columbus to an 18-7 record...
- Tossed 34 complete innings, striking out 58 and collecting an ERA of 1.65 and a record of 5-3 on the campaign...
- Named All-Dade County First Team...
- AFLAC All-America performer...
- Selected Team MVP in 2011...
- Went 5-1 on the hill in 2010, picking up a 1.51 ERA and a team-leading 83 strikeouts...
- First Team All-Dade and FHSAA Class 6-A Pitcher of the Year...

Personal...

Majoring in Criminology... Parents are Yoaris and Jose Suarez... Has three siblings -Jose, Kevin and Unisis...

CAREER HIGHS

Innings: 7.0 (March 10, 2013 vs. Duke)
Hits: 7 (March 24, 2013 vs. Virginia Tech)
Earned Runs: 4 (March 3, 2013 vs. Florida)
Strikeouts: 7 (March 17, 2013 vs. North Carolina)