**UNIVERSITY OF MIAMI** GAME 35 | NIT



CONTACT: Amy (Woodruff) LaBrie, Associate Communications Director 0: (305) 284-3241 | C: (813) 410-1194 A.Woodruff@miami.edu | @CanesHoops

#### **2014-15 SCHEDULE**

DATE	OPPONENT	TV	TIME/SCORE
Nov. 6	Eckerd College (exh.) Hurr	icaneSport	s.com W, 74-58
Nov. 14	[RV] Howard	ESPN3	W, 84-49
Nov. 17	[RV] at No. 8/7 Florida	ESPNU	W, 69-67
Nov. 20	[-/RV] vs. Drexel &	ESPNU	W, 66-46
Nov. 21	[-/RV] vs. Akron &	ESPNU	W, 79-51
Nov. 23	[-/RV] vs. Charlotte &	ESPN2	W, 77-58
Nov. 25	[17/20] at Charlotte &	FSN	W, 77-74
Nov. 28	[17/20] South Alabama	ESPN3	W, 87-75
Dec. 2	[15] No. 24/25 Illinois!	ESPN2	W, 70-61
Dec. 6	[15] Green Bay	ESPN3	L, 55-68
Dec. 8	[20/21] Savannah State	ESPN3	W, 70-39
Dec. 19	[18/19] Eastern Kentucky	ESPN3	L, 44-72
Dec. 22	[RV/RV] vs. Providence ^	FOX Spo	orts 1 L, 76-62
Dec. 30	College of Charleston	ESPN3	W, 67-40
Jan. 3	No. 3 Virginia *	ESPN2	L, 80-89 (20T)
Jan. 10	Boston College *	RSN	W, 60-56
Jan. 13	at No. 4 Duke *	ESPN2	W, 90-74
Jan. 17	at No. 12 Notre Dame *	ESPN2	L, 70-75
Jan. 22	[RV/RV] -/RV NC State *	ACCN	W, 65-60
Jan. 24	[RV/RV] at Syracuse *	ESPN2	W, 66-62
Jan. 28	[23] Georgia Tech *	RSN	L, 50-70
Feb. 1	[23] at Florida State *	ESPNU	L, 54-55
Feb. 3	No. 9/8 Louisville *	ACCN	L, 55-63
Feb. 8	Clemson *	ESPNU	W, 56-45
Feb. 11	at Wake Forest *	RSN	L, 70-72
Feb. 15	at Boston College *	ESPNU	W, 89-86 (20T)
Feb. 18	Virginia Tech *	RSN	W, 76-52
Feb. 21	at No. 12 Louisville *	ESPN	L, 53-55
Feb. 25	Florida State *	RSN	W, 81-77
Feb. 28	No. 15/18 North Carolina	* CBS	L, 64-73
March 4	at Pittsburgh *	RSN	W, 67-63
March 7	at Virginia Tech *	RSN	W, 82-61
ACC Touri	nament, Greensboro (N.C	•	
March 11	vs. Virginia Tech ESP	N2 /ACCI	N/E3 W, 59-49

March 11	vs. Virginia Tech	ESPN2 /ACCN/E3	W, 59-49
March 12	vs. No. 11/9 Notre l	Dame ESPN/ACCN	L, 63-70

#### **National Invitation Tournament**

March 17	vs. No. 7 NC Central	ESPN2	W, 75-71
March 21	vs. No. 6 Alabama	ESPN	11 a.m.

All home games are played at the BankUnited Center

Game times are ET and subject to change

[] Miami's/USA TODAY Ranking \* ACC game

! ACC/Big Ten Challenge Presented by DICK'S Sporting Goods

& Gildan Charleston Classic, S.C.

^ Brooklyn Hoops Holiday Invitational, Barclays Center, N.Y.

ACCN - ACC Network RSN - Regional Sports Network

All games can be heard on WQAM 560 and Canes All Access on HurricaneSports.com

#### **SOCIAL MEDIA**

Website: HurricaneSports.com

Twitter, Instagram, Facebook: @CanesHoops

#### **MIAMI MEDIA GUIDE**

Miami did not print media guides again this season. The Canes' stats, notes and almanac are online at: http://gocan.es/mbbnotes.



MIAMI

**HURRICANES** 

(22-12, 10-8)

**LEADERS** 



# **ALABAMA**

**CRIMSON TIDE** (19-14, 8-10)

## **LEADERS** Points per Game

Levi Randolph, 15.3 Sheldon McClellan, 14.7 Angel Rodriguez, 11.9 Rodney Cooper, 10.8

#### Rebounds per Game Tonye Jekiri, 10.1

**Assists per Game** Angel Rodriguez, 3.9

# **Points per Game**

Rebounds per Game Michael Kessens, 5.3

# Assists per Game Levi Randolph, 2.5

#### **SETTING THE SCENE**

March 21, 2015 | 11 a.m. BankUnited Center | Coral Gables, Fla.

TV: ESPN

**Radio:** 560 WQAM | 90.5 WVUM

Web: ESPN3





#### THE GAME

Second-seeded Miami hosts No. 6 seed Alabama in the second round of the National Invitation Tournament on March 21 at 11 a.m. in the BankUnited Center.

#### THE SERIES

Miami is 0-2 against Alabama, falling to the Crimson Tide in December of 1968 and in the 2011 NIT.

#### THE **BROADCASTS**

Catch the game on ESPN with Rich Hollenberg and Stan Heath making the call. Also tune in to the game on 560 WQAM Radio with Joe Zagacki, the Voice of the Hurricanes, and 90.5 WVUM, Miami's student station.

#### THE COACH

Head coach Jim Larrañaga has a 558-382 overall record in his 31st season as a head coach. He is 88-48 in his fourth season at the University of Miami, with a 41-29 mark in ACC play.

### THE **POLLS**

AP: Miami - NR; Alabama - NR USA TODAY: Miami - NR; Alabama - NR KenPom.com: Miami - 57; Alabama - 51 NCAA RPI: Miami - 65; Alabama - 85

#### THE WEATHER

Projected temperatures on game day: Coral Gables - 87/70. Tuscaloosa, Ala. - 72/55.

# GAME 35 | NIT - Page 2

#### 2014-15 ROSTER

NAME	POS.	HT.	WT.	YR.	HOMETOWN   PREVIOUS SCHOOL (S)
0 Ja'Quan Newton	G	6-2	185	Fr.	Philadelphia, Pa. / Neumann-Goretti HS
Last 3 ACC: 7.3 ppg, 2.7 apg,	2.7rpg C	areer mar	ks at ND: 1	6 pts, 5 a	st Leading scorer (1,972 p) in Philadelphia Catholic School League.
1 Deandre Burnett	G	6-2	195	RFr.	Miami, Fla. / Massanutten Military (Va.) / Carol City HS
8.6 ppg in last 3 games 8.	0 ppg in AC	C Tourney	13 pts, 3	rebs off	the bench at BC Third in nation in scoring as HS senior (37 ppg).
2 Joe Thomas	F	6-7	245	Gr.	Miami, Fla. / Niagara / Dr. Krop HS
ACC-best 5 rebounds at Duke	e, 4 pts at F	SU Playe	ed HS ball	with Ang	el Rodriguez Only senior or graduate on the team.
5 Davon Reed	G	6-6	208	So.	Ewing, N.J. / Princeton Day School (N.J.)
Started 7-7 FG and 3-3 3FG a	at Pitt 18	p, 8r vs. FS	U Feb. 25 .	19p, 6r	; 3a, 1s at BC Notched 19p, 5r, 2s against Louisville (Feb. 3).
10 Sheldon McClellan	G	6-5	205	RJr.	Houston, Texas / Texas / Bellaire
28 games with 10+ points	13.0 ppg,	5.5 rpg, 2.0	0 spg at AC	CT 20+	- pts at BC, vs. VT, at Pitt, at Charlotte 16p, 10r at NCST.
11 Mike Fernandez	G	6-1	190	So.	Coral Gables, Fla. / Belen Jesuit
Walk-on Scored first colle	giate points	(2) Nov. 1	14 against	Howard .	All-Dade County honorable mention two seasons.
12 James Palmer	G	6-5	200	Fr.	Washington, D.C. / St. John's College HS
5-5 from 3-point, 2-2 FT at V	T for 17 poi	ints on Ma	rch 7 Cai	n play po	sitions 1-4 No. 1 player in D.C. region by ESPN.
13 Angel Rodriguez	G	5-11	180	RJr.	Cupey, P.R. / Kansas State / Dr. Krop HS
25pts, 5a, 3s vs. Florida State	e Injured	R wrist vs.	FSU Av	g. 24.3 pp	og, 5.0g, 3.0 spg in 3 games against Top 8 teams (UF, UVa., Duke).
20 Manu Lecomte	G	5-11	170	So.	Brussels, Belgium / Athene des Pagodes
18p, 4r vs. NCCU 23 pts at	No. 4 Duke,	10-11 FT	5-6 fron	n 3-point	at VT FIBA U20 Division B 2014 All-Tourney Team for Belgium.
22 Omar Sherman	F	6-8	260	Fr.	Duncanville, Texas / Duncanville HS
13 points vs. Virginia with 3	from 3-poir	nt Hit 3-	pointer in	9 ACC ga	mes Smooth-shooting lefty Dropped 20 lbs since June arrival.
23 Tonye Jekiri	C	7-0	244	Jr.	Hialeah, Fla. / Champagnat Catholic / Port Harcourt, Nigeria
Led ACC with 10.9 rpg 15+	reb in 6 AC	C games	. 10p, 10r a	t Duke	13p, 15r at Louisville Only returner from 2013 ACC Championship.
33 Ivan Cruz Uceda	F	6-10	237	Jr.	Madrid, Spain / Harcum College (Pa.)
Trio of 3s vs. Clemson, UNC,	VT 18p, 5	ir, 1s at VT	Can hit	the 3 or p	play back to basket Avg. 14.6 ppg, 9.6 rpg and 2.0 assists in JuCo.
35 Chris Stowell	F	6-7	190	Fr.	Exeter, N.H. / Tilton School (N.H.) / Exeter HS
Walk-on Post grad year at	Tilton Scho	ol Can d	communica	ate in five	e languages: English, Spanish, Italian, Russian, Chinese & Hebrew.

**REDSHIRT** (Will sit 2014-15 season after transferring from Oklahoma State)

**21 Kamari Murphy\* F 6-9 216 Jr. Brooklyn, N.Y. / Oklahoma State / IMG / Lincoln HS** Led OSU in total rebounds and blocks as a sophomore ... Averaged 6.1 ppg and 6.3 rpg in 25.9 mpg during sophomore campaign.

#### **LARRAÑAGA BY THE NUMBERS**

- 5 Coach Jim Larrañaga is one of five ACC coaches with a Final Four appearance to his credit. In 2006, Larrañaga became the first coach at a mid-major school to take his team to the NCAA Final Four in 27 years.
- 7 Larrañaga is no stranger to the ACC. In his seven seasons as an assistant coach at Virginia, the Cavaliers participated in the NCAA Final Four in 1981 and 1984, won three ACC Championships and finished in the Top 5 of the rankings.
- 14 Larrañaga has made 14 postseason appearances in the past 24 years, including six NCAA tournaments.
- 31 Larrañaga is in his 31st year as a head coach and has successfully transitioned three institutions into successful programs: Miami, Bowling Green and George Mason.
  - 500 Coach L is one of five ACC coaches with 500 or more wins.

#### LARRAÑAGA - WHY MIAMI?

Along with returning to the best basketball conference in the country, Coach L had a few personal reasons for accepting the head coaching job at Miami. Coach's grandfather was from Cuba, where he produced the Larrañaga [lare-en-YAH-ga] cigar. Coach's father was raised in Key West before moving to The Bronx, N.Y., getting married and raising six children. Coach L was raised in The Bronx, but vacationed to Florida as a boy. He also has owned a house in Sarasota - which he bought from Dick Vitale's daughter - and three of his siblings have retired to Florida.

#### **CANES DEFEND HOME COURT**

The Hurricanes have notched double-digit home wins at the BankUnited Center in seven of the last eight seasons and 10 times in 12 full seasons calling the arena home.

## MIAMI AT HOME IN THE BANKUNITED CENTER

2002-03	4-5*	2009-10	12-4
2003-04	10-8	2010-11	13-4
2004-05	11-5	2011-12	14-4
2005-06	11-5	2012-13	14-1
2006-07	8-7	2013-14	8-8
2007-08	14-2	2014-15	11-6
2008-09	12-4	* arena op	ened Jan. 2003

#### MIAMI VS. ALABAMA (0-2)

Home: 0-0 Away: 0-2 Neutral: 0-0 Under Coach L: 0-0 Since rebirth in 1985: 0-1

Date	Result	Score	Location	
12/13/68	L	85-72	(a)	
3/23/11	L	79-64	(a)	NIT

#### **PRONUNCIATIONS**

Pla	ayers		
33	Ivan Cruz Uceda	E-von Cruise Ew-say-duh	
23	Tonye Jekiri	Tahn-yay Jah-keer-ee	
20	Manu Lecomte	Man-ew La-cont	
21	Kamari Murphy	Kuh-mar-ee	
5	Davon Reed	Dave-on	
35	Chris Stowell	Stole	
Co	aches		
Jim	n Larrañaga	Lare-uh-nay-guh	
Mie	chael Huger	Hue-gur	
Chi	ris Caputo	Ca-poo-toe	
Lo	cations		
Bel	en Jesuit	buh-lin	
Cup	oey, P.R.	kew-pay	
Cha	ampagnat School	schomp-un-vaht	

#### **CLASS BREAKDOWN**

Graduate	es	Joe Thomas
Seniors		None
Juniors		Ivan Cruz Uceda, Tonye Jekiri,
	Shel	don McClellan, Kamari Murphy,
		Angel Rodriguez
Sophom	ores	Mike Fernandez,
		Manu Lecomte, Davon Reed
Freshme	n	Deandre Burnett,
		Ja'Quan Newton, James Palmer,
		Omar Sherman, Chris Stowell

#### **GEOGRAPHIC BREAKDOWN**

Belgium		Manu Lecomte
Nigeria		Tonye Jekiri
Puerto R	ico	Angel Rodriguez
Spain		Ivan Cruz Uceda
United S	tates	
Florida	Deandre	Burnett, Mike Fernandez,
		Joe Thomas
New Han	npshire	Chris Stowell
New Jers	ey	Davon Reed
New York	(	Kamari Murphy
Pennsylv	ania	Ja'Quan Newton
Texas	Sheldon	McClellan, Omar Sherman
Washing	ton, D.C.	James Palmer

PRESEASON POLL	FINAL STANDINGS
October 2015	March 8, 2015
1. Duke	1. Virginia 16-2
2. North Carolina	2. Duke 14-3
3. Louisville	3. Notre Dame 14-4
4. Virginia	4. Louisville 12-6
5. Syracuse	5. North Carolina 11-6
6. Pitt	6. Miami 10-8
7. Notre Dame	7. NC State 10-8
8. Florida State	8. Syracuse 9-9
9. NC State	9. Clemson 8-10
10. Miami	10. Pittsburgh 8-10
11. Clemson	11. Florida State 8-10
12. Wake Forest	12. Wake Forest 5-13
13. Georgia Tech	13. Boston College 4-14

14. Georgia Tech 3-15

15. Virginia Tech 2-16

14. Boston College

15. Virginia Tech

#### **SERIES VS. ALABAMA**

Overall	UM trails 0-2
Games at Miami	0-0
Games at NCCU	0-2
Games on neutral courts	0-0
Current streak	Miami lost 2
Last meeting L, 79-64.	March 23, 2011
Larrañaga at UM vs. Alaban	na 0-0

#### DID YOU KNOW .....

Coach L became the first Miami coach to win 20+ games in his first two seasons at UM and only the third of 12 UM coaches to post three 20-win seasons.

Former Cane Rick Barry was named one of the Greatest Players in NBA History.

Miami native and former Cane James Jones won the 2010-2011 NBA All-Star Weekend 3-Point Contest and the NBA Championship in the 2011-2012 and 2012-13 seasons.

Six-time NBA All Star Amar'e Stoudemire enrolled at UM last year and is taking classes to earn his bachelor's degree.

UM is in its 11th season in the ACC.

Coach L led the George Mason Patriots to the Final Four with big wins over some of basketball's elite teams such as Michigan State, UNC and UConn. He was the first coach to take a mid-major to a Final Four in 27 years (Penn '79) when his team advanced in 2006.

In 14 years at George Mason, Larrañaga led the Patriots to five NCAA Tournament appearances (2011, 2008, 2006, 2001, 1999), including the 2006 Final Four.

Miami basketball received APR (academic progress rate) Public Recognition Awards for being among the top 10 percent in APR in their sport. Miami ranks in the top 10 percent NCAA men's basketball with a 990 APR.

The Miami Department of Athletics recorded a Graduation Success Rate (GSR) of 92 percent. Miami's department-wide GSR is tied for third among ACC schools and 10th overall among FBS programs. UM has exceeded the NCAA average GSR in each of the last 10 years.

According to latest US News & World Report rankings, the University of Miami is tied as the top academic institution in the state of Florida and ranks 48th nationally.

The Canes have averaged 20+ wins in each of the last eight seasons.

The Hurricanes have made at least one trey in 900 of 906 games since the NCAA adopted the 3-point shot in 1986.

Miami has held 759 of its last 760 opponents to less than 100 points. North Carolina was the last team to score 100+, defeating UM 105-64 on Jan. 31, 2007.

#### MIAMI VS. ALABAMA IN THE NIT

The last time Miami faced off against Alabama was in the 2011 NIT quarterfinals, when the Crimson Tide defeated the Canes 79-64 in Alabama. In the game, Durand Scott had 19 points, Reggie Johnson had 14 points and seven rebounds and DeQuan Jones added 12 points for Miami. For a complete box score, see page 4 of the notes.

#### **CANES SEEKING FIRST NIT SEMIFINAL**

Of the 32 teams in the 2015 NIT field, Arizona State and Illinois State have 12 appearances without making an NIT semifinal appearance. Miami is close behind with 11, and UTEP trials with 10. In Larrañaga's 31 years as a head coach, he has never coached a game in Madison Square Garden. He played in the World's Most Famous Arena multiple times while at Providence, and was an assistant coach for Virginia when the Cavaliers won the NIT in 1980.

#### POISE DOWN THE STRETCH

Miami hit 23-of-25 free throws against NC Central, including 10-of-11 (90.9%) in the final five minutes to earn the first round win. In the game, Manu Lecomte was 10-11 at the line, matching his career-best mark set at Duke this season. In three postseason games (ACC Tournament and NIT), Miami is 89.3 percent (25-28) at the line in the last five minutes of games, accounting for 25-of-36 points scored.

#### **BENCH POINTS KEY FOR HURRICANES**

Miami has scored 25+ points from the bench in 14 games this season, and 30+ in eight times, including four of the last six games. Miami's high is 34 against South Alabama and vs. Notre Dame in the ACC Tournament.

#### **CANES HIT 50 PERCENT FROM THE FIELD**

Both Miami and North Carolina Central knocked down more than half of their shots on March 17, with the Canes draining 22-of-44 (50%) and the Eagles going 26-49 (53.1%). Miami is 8-0 when hitting more than 50 percent of its shots this season, and 28-2 in Coach L's four-year UM career.

#### **POSTSEASON AWARDS FOR FOUR HURRICANES**

Junior forward Tonye Jekiri was named to the 2015 Coaches and ACSMA All-Atlantic Coast Conference Defensive Team. Jekiri also joined Sheldon McClellan and Angel Rodriguez as honorable mentions on the 2015 ACSMA All-ACC Team.

Sophomore guard Davon Reed was named to the All-ACC Academic Men's Basketball Team.

#### MIAMI'S ROAD WINS RANK TOP 11 NATIONALLY

Miami is one of 38 teams in the country, and one of 11 teams from a Top 8 conference, to win 10+ games away from its home arena this regular season. Gonzaga led the way with 14 road & neutral site victories.

The Canes have posted 10+ wins away from home in two of Coach L's four seasons at Miami. In 2012-13, Miami won 15 on the road, including five neutral-site games. This year, Miami was 10-5 away from the BankUnited Center, with a 3-1 neutral-site record, in the regular season.

#### MIXING UP THE STARTING LINEUP

Miami has used 11 starting lineups this season, and every scholarship player has started at least one game. For a complete listing, check page six of the notes.

#### **LARRAÑAGA IN ACC PLAY**

Since his arrival in 2011, Jim Larrañaga has recorded the top three win totals in ACC play in Miami history with 15-3 in 2013, 10-8 in 2015, and 9-7 in 2012. In 2014, Miami's record was 7-11, tied for the fifth-best mark. Miami's fourth-most wins were eight in 2007-08.

#### MIAMI'S TEAM, ONE YEAR AGO

A season ago, only three of Miami's guys were available to play for the Hurricanes, three were sitting out as redshirts, two were playing at other colleges and three were still seniors in high school. Tonye Jekiri, Manu Lecomte, Davon Reed - Playing for Miami.

Deandre Burnett, Sheldon McClellan, Angel Rodriguez - Redshirts, practicing with the Canes. Joe Thomas - at Niagara University; Ivan Cruz Uceda - at Harcum College (Ju-Co). Ja'Quan Newton, James Palmer, Omar Sherman - Seniors in high school.

#### EYEING MILESTONES - RODRIGUEZ TOPS 1,000 POINTS - JEKIRI TO PLAY 100 GAMES

With five points against Virginia Tech in the ACC Tournament, point guard Angel Rodriguez topped 1,000 career points. The native of Cupey, P.R., scored 640 points in two seasons at Kansas State and has recorded 382 points through 32 games at Miami, for a total of 1022.

Rodriguez has 126 assists this season, just shy of No. 10 on the season assists list at Miami. No. 10 Anthony Harris (2004-05) had 133, No. 9 Thomas Hocker ('87-88) had 136.

Rodriguez is No. 7 on the steals list with 59 this season. He now trails No. 6 Vernon Jennings (60), No. 5 Robert Hite (61), No. 4 Jerome Scott (70).

Junior Tonye Jekiri has played in 101 career games for the Hurricanes in three seasons. He also has 342 rebounds this season, trailing No. 6 Reggie Johnson (347), and No. 5 Mike McCoy (350).

#### **UM SINCE JOINING THE ACC IN 2004-05**

		ACC	ACC	ACC	T Post
Season	<b>Overall</b>	W-L	Rank/So	ed	Season
2004-05	16-13	7-9	t6/6	0-1	NIT 0-1
2005-06	18-16	7-9	t7/8	1-1	NIT 2-1
2006-07	12-20	4-12	12 / 12	1-1	
2007-08	23-11	8-8	t5/5	1-1	NCAA 1-1
2008-09	19-13	7-9	t7/9	0-1	NIT 1-1
2009-10	20-13	4-12	12 / 12	2-1	
2010-11	21-15	6-10	9/9	1-1	NIT 2-1
2011-12	20-13	9-7	t4/6	1-1	NIT 1-1
2012-13	29-7	15-3	1/1	3-0	NCAA 2-1
2013-14	17-16	7-11	10/10	1-1	
2014-15	22-12	10-8	6/6	1-1	NIT 1-0

#### SINCE THE ARRIVAL OF COACH L IN 2011-12 ...

- Miami is one of three schools with five or more wins in the ACC Tournament.
- Miami is one of four ACC schools with a winning record in the NCAA tournament.
- Miami's seeds in the ACC Tournament have been No. 1, No. 6 (2x) and No. 10.
- Miami is one of eight ACC teams to make an NCAA tournament appearance.
- Miami is one of five ACC teams to make an NIT appearance.
- One ACC Coach of the Year, one ACC Player of the Year, ACC Defensive Player of the Year, one ACC Tournament MVP, four ACC All-Tournament, one first-team All-ACC, one second-team All-ACC, three third-team All-ACC, five honorable mention All-ACC, one ACC All-Rookie Team and four ACC All-Defensive Team selections.
- Miami has the most lopsided win over Duke (27 points) and second-most lopsided wins over Boston College (27 points), North Carolina (26 points) and Florida State (24 points) of any ACC team.
- Miami has won eight ACC games by 20 or more points: Boston College (27, 22, 22 and 21), Duke (27), North Carolina (26, Florida State (24) and Virginia Tech (24).
- All 13 seniors have earned academic degrees from UM: Garrius Adams, Rion Brown, Julian Gamble, Malcolm Grant, Justin Heller, Reggie Johnson, DeQuan Jones, Kenny Kadji, Donnavan Kirk, Trey McKinney Jones, Ryan Quigtar, Durand Scott, Erik Swoope.

# IN THE THREE YEARS PRIOR TO THE ARRIVAL OF COACH L (2008-11) ...

- Miami posted the eighth-most ACC wins (17) in the league, ahead of NC State (16), Virginia (16) and Georgia Tech (14).
- Miami recorded 60 overall wins, seventh-most in the ACC.
- Miami's seeds in the ACC Tournament were No. 9 (twice) and No. 12.
- Miami was one of four ACC teams to not play in the NCAA tournament.
- $\bullet$  Miami was one of five ACC teams to play in the NIT.
- Miami had one first-team All-ACC, one third-team All-ACC, one honorable mention All-ACC, one ACC All-Rookie Team and one ACC Tournament Team selection.

#### **CANES IN THE POLLS**

	AP	USA TODAY	RPI	
11/10		RV		
11/17		RV		
11/24	17	20		
12/1	15	15	3	
12/8	20	21	23	
12/15	18	19	36	
12/22	RV	RV	30	
1/19	RV	RV	56	
1/26	23	23	38	

# GAME 35 | NIT - Page 4

#### MIAMI IN THE NIT

NIT Appearances 12th Overall Record 8-11

Second Round 2-2 Quarterfinals 0-3 First Round 6-6

- \* Miami is ranked the No. 2 seed for the third-straight appearance in the NIT, including the 2010-11 and 2011-12 seasons.
- \* The Canes are 8-11 in their 11 NIT appearances.
- \* UM is 6-6 in the first round, 2-2 in the second round and 0-3 in the quarterfinals of the NIT.
- Miami has won at least one game in the NIT in five-straight appearances, since 2006.
- \* Miami last hosted a pair of NIT games in 2012, when the Canes defeated No. 7 Valparaiso then lost to No. 6 Minnesota.
- \* In 2011, the Canes defeated No. 7 FAU and No. 3 Missouri State at home before falling at No. 1 Alabama.
- \* No current Hurricanes were on the 2012 NIT team. Only Tonye Jekiri has played in the postseason, the 2013 NCAA campaign.

#### MIAMI IN THE NIT RESULTS

minimi iii	THE MIT MESOLIS			
1960-61				
3/16/61	vs. St. Louis	L	58-56	New York, N.Y.
1962-63				
3/16/63	vs. St. Francis (N.Y.)	W	71-70	New York, N.Y.
3/19/63	vs. Providence	L	106-96	New York, N.Y.
1963-64				
3/12/64	vs. St. Joseph's (Pa.)	L	86-76	New York, N.Y.
1994-95				
3/15/95	at Penn State	L	62-56	University Park, Pa.
1996-97				
3/13/97	at Michigan	L	76-63	Ann Arbor, Mich.
2000-01				
3/14/01	at Auburn	L	60-58	Auburn, Ala.
2004-05				
3/15/05	at South Carolina	L	69-67	Columbia, S.C.
2005-06	Miami - No. 3 Seed			
3/15/06	Oklahoma State	W	62-59	Coral Gables, Fla.
3/20/06	at Creighton	W	53-52	Omaha, Neb.
3/22/06	at Michigan	L	71-65	Ann Arbor, Mich.
2008-09	Miami - No. 4 Seed			
3/18/09	at Providence	W	78-66	Providence, R.I.
3/20/09	at Florida	L	74-60	Gainesville, Fla.
2010-11	Miami - No. 2 Seed			
3/16/11	#7 Florida Atlantic	W	85-62	Coral Gables, Fla.
3/21/11	#3 Missouri State	W	81-72	Coral Gables, Fla.
3/23/11	at #1 Alabama	L	79-64	Tuscaloosa, Ala.
2011-12	Miami - No. 2 Seed			
3/14/12	#7 Valparaiso	W	66-50	Coral Gables, Fla.
3/19/12	#6 Minnesota	L	78-60	Coral Gables, Fla.
2014-15	Miami - No. 2 Seed			
3/17/15	#7 NC Central	W	75-71	Coral Gables, Fla.
3/21/15	#6 Alahama			Coral Gables, Fla.

Miami 21-15 Player		t-fg			. 44				nds		4	_		<u>.</u>	_	min
	0		0			fta 0	0	ue 1	1	þi	<b>ιρ</b>	0	2	0	0	22
	6	8	Ö	0			3	4	ż	3	14	0	4	ŏ	Ö	26
01 Durand Scott	-			ĭ					3		19	2	4	Õ	ĭ	26
03 Malcolm Grant	-		2	7		0	1	0	1	1	6	1	4	Ō	0	26
15 Rion Brown		4	0	2	0	1	1	4	5	1	2	1	0	0	0	22
10 Raphael Akpejiori	0	0		0	0	0	0	1	1	0	0	0	0	0	0	2
25 Garrius Adams	1	7	0	2	2	2	1	3	4	3	4	1	2		1	31
31 DeQuan Jones	4	8	0	0	4	6	3	2	5	2	12	0	1	0	3	30
32 Erik Swoope	0	0	0	0			0	0	0	0	0	0	0	0	0	2
45 Julian Gamble	3	3	0	0	1	2	2	4	6	4	7	0	1	0	0	13
TEAM							3		3				1			
Totals		57							36		64	5	19	0	5	200
TOTAL FG% 1st Half:													ame			
3-Pt. FG% 1st Half:	1-6	16.7	%		2nd	l Half	: 1-	91	1.1%	Ó		Ga	ame	:: 1	3.3	1%
F Throw % 1st Half:	5-9	55 6	%		2nd	Half	- 11	1-14	78	6%		Ga	ame	. 6	96	5%

Alabama 24-1	1		t-fg				٠.			nds							•
Player							fta									S	min
01 Green, JaMy	/chal f	5	8	0	0	4	6	1	4	5	4	14	1	2	1	4	24
05 Mitchell, To	ny f			2	5	2	2	2	7	9	4	16	2	2	2	0	33
44 Hines, Chris	í f	2	2	0	0	0	2	3	6	9	3	4	1	5	3	3	36
12 Releford, Tro			12			5		0	1	1		22	1	1	0	3	26
24 Davis, Charv	/ez g	1	7	1	7	2	2	0	4	4	2	5	3	3	0	1	32
02 Hankerson,	Charles	s 0	2	0	1	0		0	0	0	0	0	0	0	0	0	12
04 Engstrom, 0		0	0	0	0	0	0	0	0	0	0	0	0	0	0	0	0+
10 Eblen, Ben		0	0	0	0	1	3	0	1	1	1	1	1	1	0	1	14
21 Hillman, Se	nario	8	13	0	1	1	3	4	1	5	5	17	1	0	1	1	23
Totals		30	55	4	15	15	24	10	24	34	22	79	10	15	7	1	3200
TOTAL FG% 1s	t Half:	13-2	28 46	5.4	% :	2nd	l Hal	f: 1	7-27	63.	0%		Ga	ime	: 5	4.	5%
3-Pt. FG% 1s	t Half:	4-11	36.	4%	ό :	2nd	l Hal	f: 0-	40	.0%			Ga	ime	: 2	6.	7%
FThrow % 1s	t Half:	6-11	54.	5%	ó :	2nd	l Hal	f: 9-	13	69.2	%		Ga	me	: 6	2.	5%

Technical fouls: Miami	Attendance: 8612			
Score by Periods	1st	2nd	Total	
Miami	26	38	64	
Alabama	36	43	79	

000 to 1 . E. 1 W. H. . . . W. H. D. . . . 1 . 1 . 00 A . . 1

Points in the paint-UM 34,UA 46. Points off turnovers-UM 15,UA 29. 2nd chance points-UM 17,UA 12. Fast break points-UM 4,UA 16. Bench points-UM 23,UA 18. Score tied-1 time. Lead changed-1 time. Dentit points-ow 25,04 to 3,000 feet of 10 f

#### MIAMI NIT RECORDS

#### **POINTS**

vs. Providence, 3/19/63

vs. Creighton, 3/20/06

#### **FIELD GOALS MADE**

41 vs. Providence, 3/19/63 **LOW:** 

vs. Creighton, 3/20/06

#### FIELD GOALS ATTEMPTED

94 vs. Providence, 3/19/63 LOW:

44 (2x) last vs. NC Central, 3/18/15

#### FIELD GOAL PERCENTAGE

.600 (30-50) vs. Florida Atlantic, 3/16/11

.344 (21-61) vs. Minnesota, 3/19/12

#### THREE-POINT FG MADE\*

vs. South Carolina, 3/15/05 LOW:

vs. Alabama, 3/23/11

#### THREE-POINT FG ATTEMPTED\*

vs. Providence, 3/18/09 vs. South Carolina, 3/15/05

vs. Michigan, 3/13/97

#### 3-POINT FIELD GOAL PERCENTAGE

.500 (8-16) vs. NC Central, 3/17/15 LOW:

.133 (2-15) vs. Alabama, 3/23/11

#### **FREE THROWS MADE**

30 vs. St. Joseph's (Pa.), 3/12/64 LOW:

vs. Valparaiso, 3/14/12

#### FREE THROWS ATTEMPTED

vs. St. Joseph's (Pa.), 3/12/64 LOW: vs. Valparaiso, 3/14/12

vs. Michigan, 3/22/06

#### FREE-THROW PERCENTAGE

.920 (23-25) vs. NC Central, 3/17/15 LOW .583 (7-12) vs. Florida, 3/20/09

#### REBOUNDS

55 vs. Providence, 3/19/63 **LOW:** 

vs. St. Joseph's (Pa.), 3/12/64

# ASSISTS\*\*

vs. Valparaiso, 3/14/12 16 vs. Providence, 3/18/09 LOW:

vs. St. Joseph's (Pa.), 3/12/64

### STEALS\*

vs. Oklahoma State, 3/15/06

vs. FAU, 3/16/11

## TURNOVERS\*

19 vs. Alabama, 3/23/11 vs. Providence, 3/18/09

LOW:

vs. FAU, 3/16/11 vs. South Carolina, 3/15/05

#### **BLOCKS\***

vs. Missouri State, 3/21/11 vs. Michigan, 3/22/06 LOW:

vs. Alabama, 3/23/11

#### **FOULS**

26 vs. Penn State, 3/15/95 LOW:

vs. Valparaiso, 3/14/12

#### **OPPONENT NIT RECORDS**

#### **POINTS**

Providence, 3/19/63 LOW 50 Valparaiso, 3/14/12

#### **FIELD GOALS MADE**

Providence, 3/19/63 LOW: Penn State, 3/15/95

#### FIELD GOALS ATTEMPTED

Providence, 3/19/63 LOW: Oklahoma State, 3/15/06

45

#### FIELD GOAL PERCENTAGE

.596 (28-47) Michigan, 3/13/97 I OW

.333 (20-60) Providence, 3/18/09

#### THREE-POINT FG MADE\*

Missouri State, 3/21/11 LOW 4 (3x) last Alabama, 3/23/11

#### THREE-POINT FG ATTEMPTED\*

Missouri State, 3/21/11 LOW: Michigan, 3/13/97

#### 3-POINT FIELD GOAL PERCENTAGE

.533 (8-15) Michigan, 3/22/06 I OW

.185 (5-27) Valparaiso, 3/14/12

#### FREE THROWS MADE

Providence, 3/19/63 LOW: Creighton, 3/20/06

#### FREE THROWS ATTEMPTED

Providence, 3/19/63 LOW Creighton, 3/20/06

# FREE-THROW PERCENTAGE

.955 (21-22) Michigan, 3/22/06 I OW

.556 (10-18) South Carolina, 3/15/05

#### REBOUNDS

8

60 St. Joseph's (Pa.), 3/12/64 LOW FAU, 3/16/11 28 Creighton, 3/20/06

#### ASSISTS\*\*

Florida, 3/20/09 LOW 6 (2x) last FAU, 3/16/11

## STEALS\*

Alabama, 3/23/11 LOW-2 (3x) last Minnesota, 3/19/12

#### **TURNOVERS\***

Oklahoma State, 3/15/06 7 (2x) last Missouri State, 3/21/11

#### **BLOCKS**\*

Auburn, 3/14/01 LOW: 0 (3x) last NC Central, 3/17/15

#### FOULS\*

St. Joseph's (Pa.), 3/12/64 LOW:

9 (2x) last Michigan, 3/22/06

\*\*Stats begin in 1964 \* Stats not kept in 1963 or 1964

#### MIAMI RECORDS

#### POINTS SCORED

35 Rick Barry vs. St. Joseph's (Pa.), 3/12/64

#### FIELD GOALS MADE

13 Mike McCoy vs. St. Francis (N.Y.), 3/16/63

#### FIELD GOALS ATTEMPTED

24 Mike McCoy vs. St. Francis (N.Y.), 3/16/63

#### FIELD GOAL PERCENTAGE

.750 (6-8) Reggie Johnson vs. Alabama, 3/23/11

#### 3-POINT FIELD GOALS MADE

Jack McClinton vs. Providence, 3/18/09

# 3-POINT FG ATTEMPTED

14 Jack McClinton vs. Providence, 3/18/09

#### **3-POINT FG PERCENTAGE**

.571 (4-7) Rion Brown vs. Valparaiso, 3/14/12 .571 (4-7) Anthony Harris vs. So. Carolina, 3/15/05

#### FREE-THROWS MADE

19 Rick Barry vs. St. Joseph's (Pa.), 3/12/64

#### FREE-THROWS ATTEMPTED

22 Rick Barry vs. St. Joseph's (Pa.), 3/12/64

FREE-THROW PERCENTAGE 1.000 (10-10) Durand Scott vs. FAU, 3/16/11

#### REBOUNDS

20 (3x) last Reggie Johnson vs. FAU, 3/16/11

ASSISTS

# Davon Reed vs. NC Central, 3/17/15

STEALS John Salmons vs. Auburn, 3/14/01

BLOCKED SHOTS Anthony King vs. Michigan, 3/22/06

# **OPPONENT RECORDS**

#### POINTS SCORED

38 Ray Flynn (Providence), 3/19/63

#### **FIELD GOALS MADE**

16 Ray Flynn (Providence), 3/19/63

#### **FIELD GOALS ATTEMPTED**

26 Ray Flynn (Providence), 3/19/63

## FIELD GOAL PERCENTAGE

.900 (9-10) Rodney Williams (Minnesota), 3/19/12

#### **3-POINT FIELD GOALS MADE**

Adam Leonard (Missouri State), 3/21/11

# 3-POINT FIELD GOALS ATTEMPTED

11 (2x )last Kyle Weems (Missouri St.), 3/21/11

#### 3-POINT FIELD GOAL PERCENTAGE 1.000 (4-4) Julian Welch (Minnesota), 3/19/12

#### FREE-THROWS MADE

10 Lester Abram (Michigan), 3/22/06

#### FREE-THROWS ATTEMPTED

12 Jonathan Kale (Providence), 3/18/09

#### FREE-THROW PERCENTAGE

1.000 (10-10) Lester Abram (Michigan), 3/22/06

#### REBOUNDS

14 Larry Hofmann (St. Joseph's, Pa.),3/12/64

# ASSISTS

Travis Conlan (Michigan), 3/13/97

13 Kyle Davis (Auburn), 3/14/01

#### **STEALS**

4 (2x) last Ryan Broekhoff (Valparaiso), 3/14/12 BLOCKED SHOTS

# **UNIVERSITY OF MIAMI**

# GAME 35 | NIT - Page 5

#### **UM COMMUNICATIONS**

<b>MBB Conta</b>	ct Amy (Wo	Amy (Woodruff) LaBrie					
	Associate Director of	Communications					
Work/Cell	(305) 284-3241	/ (813) 410-1194					
E-mail	a.wood	lruff@miami.edu					
Ass't AD for Communications Tom Symonds							
Website	www.Huri	ricaneSports.com					

#### 2014-15 UM OUICK FACTS

zorr is om goren i					
Location	Coral Gables, Fla.				
Stadium	BankUnited Center (7,972)				
Press Row	305-284-2111				
Capacity	7,972				
Enrollment	15,629				
Founded	1925				
Colors	Orange, Green, White				
Nickname	Hurricanes				
Mascot	Sebastian the Ibis				
Conference	Atlantic Coast				
President	Dr. Donna E. Shalala				
<b>Director of Athletics</b>	Blake James				
Address	5821 San Amaro Drive				
	Coral Gables, Fla. 33146				

2013-14 Overall Record		17-16
Home/Away/Neutral	8-8/7	-6/2-2
2013-14 ACC Record / Finish	7-1	1 / 10th
Scholarship Players Returning /	Lost	2/6
Newcomers		9

Head Coach	Jim Larrañaga
Alma Mater	Providence, 1971
Record at UM	88-48 / 4th season
Overall Record	558-382 / 31st season

Eric Konkol	Wisconsin-Eau Claire, '00
Michael Huger	Bowling Green, '94
Chris Caputo	Westfield (Mass.) State, '02
Director of Operations	Adam Fisher
Assoc. Director of Opera	ations Jaime Vathielil
Athletic Trainer	Jason Robey
Strength & Conditionin	g Coach Steve Felde

#### HISTORY

First Season of Basketball	1926
Overall All-Time Record	961-717
Year UM Joined ACC	2004-05
NCAA Appearances	Seven
1960, 1998, 1999, 2000, 200	2, 2008, 2013
Last NCAA Appearance	L, 71-61
Sweet 16 vs. Ma	rquette, 2013
NIT Appearances	11
1961, 1963, 196	4, 1995, 1997,
2001, 2005, 2006, 200	9, 2011, 2015
Last NIT Appearance (2011)	L, 79-64
Quarterfinals vs. A	labama, 2011

#### COMMUNICATIONS POLICIES

All interview requests for assistant coaches or athletics department staff members must be approved and cleared by Amy (Woodruff) LaBrie in the UM Communications office. Credential requests are taken via e-mail to LaBrie (A.Woodruff@miami.edu). Any misuse of credentials will result in removal from the BankUnited Center and the permanent voiding of the credential. The UM locker room is closed at all times. For home games, Coach L and at least one Hurricane player will report to the media room for interviews following the opposing team's press conference.

#### LED (TIED) THE TEAM IN....

	Points	Rebounds	Assists	Steals	Blocks
Burnett	2		(1)	1 (3)	1
Cruz Uceda	(1)	(1)		1 (3)	1
Jekiri	2	26 (2)	(1)	(1)	12 (7)
Lecomte	2 (1)		5 (3)	(5)	
McClellan	15 (1)	3 (2)	3 (2)	4 (5)	(2)
Newton			2 (1)	(3)	(1)
Palmer			(1)	(1)	(4)
Reed	2	1 (1)	2 (2)	2 (5)	2 (4)
Rodriguez	9 (1)		17 (3)	15 (6)	1 (3)
Sherman				(4)	3 (2)
Thomas		1		1	1

#### STATS BREAKDOWNS

In Miami's 22 wins:

Five players average 8.5 ppg or better. Miami scores 73.3 ppg, shooting 46.7% FG.

The Canes average 34.8 rpg, 14.3 apg and 5.6 spg.

Angel Rodriguez averages 13.6 points, 39.9 FG%, 36.4 3FG%

Tonye Jekiri averages 10.8 rebounds, 2.0 blocks

Manu Lecomte averages 10.7 points, 48.3 FG%, 50.0 3FG%

In Miami's 12 losses:

Two players average 8.5 ppg or better.

Miami scores 60.0 ppg, shooting 38.1% FG.

The Canes average 31.3 rpg, 11.0 apg and 5.8 spg.

Angel Rodriguez averages 9.2 points, 23.6 FG%, 20.3 FG%

Tonye Jekiri averages 8.7 rebounds, 0.5 blocks

Manu Lecomte averages 3.5 points, 29.2 FG%, 34.8 3FG%

#### **CARDIAC CANES - YEAR TWO**

Miami has played 13 games this season that were decided by five points-or-less. The Canes had five losses by a total of 22 points in the month of February. Three of those games were decided by a total of five points.

In 2013-14, Miami led the ACC having played 13 games decided by five points-or-less or in OT.

<u>Difference</u>	1	2	3	4	5	7	8	9	10-14	15-19	20+
Won	-	1	2	5	1	-	-	1	2	3	7
Lost	1	2	-	-	1	1	1	2	2	-	2

#### **HOME VS. AWAY -- WINS VS. LOSSES**

Through 34 games, Miami is 22-12 overall, 11-6 at home, and 11-6 away from the BankUnited Center (7-4 on the road and 4-2 at neutral sites). Despite facing five Top 15 teams on the road - at No. 6/7 Florida, at No. 4 Duke, at No. 12 Notre Dame, at No. 12 Louisville, vs. No. 11/9 Notre Dame - Miami averages 3.2 ppg, 2.6 FG% and 6.9 3FG% better on the road than at home.

or or o better on the road than at nome.								
	PPG	FG%	3FG%	FT%	RPG	APG	SPG	
Home (17)	67.0	42.2	33.0	74.7	34.9	12.8	5.4	
Away (17)	70.2	44.8	39.9	74.0	32.3	13.4	5.9	
Wins (22)	73.3	46.7	41.3	76.5	34.8	14.3	5.6	
Losses (12)	60.0	38.1	28.5	69.7	31.3	11.0	5.8	

#### **CANES POST 20-WIN SEASON**

With a victory at Virginia Tech on March 7, Miami posted its third 20-win season in four years since the arrival of Jim Larrañaga. Since 2011-12, Coach L has tallied seasons of 20-13, 29-7, 17-16, and 22-12, for an average of 22.0 wins per season. Since joining the ACC in 2004-05, Miami posted three 20-win seasons before the arrival of Larrañaga, 23-11 in 2008, 20-13 in 2010 and 21-15 in 2011.

Player	10+ points	20+ points	7+ rebounds	2+ blocks	4+ assists	3+ steals
Burnett	6	1 1	1 1		1 1	
Cruz Uceda	4				-	
Jekiri	15		28	13	2	
Lecomte	13	2			5	
McClellan	27	4	8		4	3
Newton	2				2	
Palmer	4					
Reed	9		1	1	4	1
Rodriguez	18	4	1	2	18	9
Sherman	4		1	3		
Thomas			1	1		1

#### FIRSTS UNDER JIM LARRAÑAGA

First game: Nov. 11, 2011 vs. Tennessee Tech. W, 69-58.
First starting lineup: Malcolm Grant, Durand Scott, Garrius Adams, Erik Swoope, Kenny Kadji.
First opening tip: Miami — Kenny Kadji.
First UM FG: 18:38, Durand Scott, 3-pointer.
First lead: 18:38, 3-0.
First halftime score: Tennessee Tech 32, Miami 27.

First win: Nov. 11, 2011. Miami 69, Tennessee Tech 58. Attendance at first game: 3,600. First loss: Nov. 25, 2011 at Ole Miss, 64-61 (0T). First road win: Dec. 22, 2011 at Charlotte, 76-61. First ACC game: Jan. 7, 2012 at Virginia, L, 52-51. First ACC win: Jan. 18, 2012 vs. Clemson, 76-73.

First ACC regular season title: 2012-13

# JIM LARRAÑAGA = PROGRAM CHANGER In Coach L's Four Seasons at Miami ...

- ACC Regular Season and Tournament Championships
- .647 winning percentage
- Three 20-win seasons
- Three postseason appearances with four victories
- 15 ACC wins in 2013
- One All-American

#### Seven Seasons before Coach L at UM ...

- .561 winning percentage
- Best conference finish was fifth place
- One NCAA Tournament appearance
- Most ACC wins in a season was eight

#### In Coach L's 14 Seasons at George Mason ...

- .626 winning percentage
- 13 straight winning seasons
- A Final Four appearance
- Five trips to the NCAA tournament
- · Nine postseason appearances
- · First national ranking
- First appearance in Top 10First wins over Top 10 teams
- · Winningest coach in league history

#### Seven Seasons before Coach L at GMU...

- .340 winning percentage
- Seven straight losing seasons
- Zero postseason appearances
- Worst team in the CAA

#### PRO CANES

James Jones	Cleveland Cavaliers (NBA)
Shane Larkin	New York Knicks (NBA)
John Salmons	New Orleans Pelicans (NBA)
Jimmy Graham	New Orleans Saints (NFL)
Erik Swoope	Indianapolis Colts (NFL)
Trey McKinney Jones	Ft. Wayne Mad Ants (D-League)

Garrius Adams	Liege (Belgium)
Brian Asbury	Hapoel Eilat (Israel)
Rion Brown	Brussels (Belgium)
Guillermo Diaz	Arecibo (Puerto Rico)
Julian Gamble	Brussels (Belgium)
Lawrence Gilbert	Manizales (Colombia)
Malcolm Grant	Mississauga Power (Canada)
Gary Hamilton	Osaka Evessa (Japan)
Dequan Jones	Acqua Vitasnella Cantu (Italy)
Kenny Kadji	Banco di Sardegna Sassari (Italy)
Anthony King	Artland Dragons (Germany)
Donnavan Kirk	Michelin Etha Engomis Nicosia (Cyprus)
Darrius Rice	Karpos Sokoli (Greece)
Durand Scott	Happel Tel Aviv (Israel)

#### MCCLELLAN IMPROVES SHOOTING PERCENTAGES

Junior guard Sheldon McClellan has drastically improved his shooting percentages since arriving at Miami for the 2014-15 season, after spending two campaigns at Texas.

	FG%	3FG%	FT%	REB	PTS
McClellan 2014-15	49.9	36.3	81.3	4.5	14.7
McClellan 2012-13	38.2	27.3	83.3	3.9	13.5
McClellan 2011-12	44.8	31.0	75.6	3.3	11.3

#### COACHING STAFF LONGEVITY

Coach L's and his three assistant coaches have been coaching together for a combined 32 seasons. Chris Caputo has been with Coach L for 13 years, Eric Konkol is at 11 years and Michael Huger in his eighth season as an assistant. Huger also played for Larrañaga from 1989-93 at Bowling Green.

#### **COACHING COORDINATORS FOR MIAMI**

Miami's assistant coaching staff is set up in a coordinator system, with Eric Konkol as the offensive coordinator and schedule coordinator, Michael Huger manning the defense and Chris Caputo handling the scout for every opponent.

#### MCCLELLAN ON 16-MAN JERRY WEST AWARD WATCH LIST

Junior quard Sheldon McClellan was listed on the 16-player watch list for the inaugural 2015 Jerry West Shooting Guard of the Year Award, the Naismith Memorial Basketball Hall of Fame announced Feb. 19. Named after Hall of Famer and 1959 NCAA Final Four Most Valuable Player Jerry West, the annual honor in its inaugural year recognizes the top shooting guards in Division I men's college basketball. A national committee comprised of top college basketball personnel determined the watch list of 16 candidates.

#### MCCLELLAN LIGHTING UP THE NET

As national stats on March 18, guard Sheldon McClellan is hitting 49.9 percent of his field goals, which is the ...

- \* Top shooting percentage in the nation by a guard in the Big 5
- \* 12th-best shooting percentage by a guard in the nation
- \* 72nd-best shooting percentage in the nation (all positions)
- \* Top shooting percentage by a guard in the ACC

The Canes are 15-0 when McClellan shoots 50 percent or better in a game.

Among guards, he is ninth in the ACC in scoring.

In 18 games he has scored 15+ points, and 20+ in four outings. He has posted two double-doubles - 16p, 10r vs. NC State, 31p, 11r at Charlotte

#### JEKIRI'S JUNIOR SEASON NUMBERS CONTINUE TO IMPROVE

Junior Tonye Jekiri has posted 11 double-doubles in his last 22 games, including nine in ACC play. Jekiri has posted 10+ rebounds 19 times, and in 14 of the last 21 games. This season he has 10+ points in 15 outings.

Jekiri leads the ACC with 19 10+-rebound games.

The native of Nigeria has nearly doubled his output in points and rebounds each season as a Hurricane. The 7-footer is averaging 8.6 points and 10.2 rebounds this season, up from 4.2 ppg and 5.5 rpg his sophomore year and 1.4 points and 1.6 rebounds his rookie campaign.

#### JEKIRI'S SEASON-BY-SEASON PROGRESSION

Junior Tonye Jekiri has nearly doubled his rebounding and scoring outputs each season with the Hurricanes.

	FG%	FT%	REB	PTS
Jekiri-14-15	51.1 (114-223)	73.1	10.1	8.7
Jekiri-13-14	45.6 (57-12)	58.1	5.5	4.2
Jekiri 12-13	51.4 (18-35)	55.0	1.6	1.4
Jekiri 14-15 ACC	50.8 (65-128)	70.9	10.9	9.4
Jekiri 13-14 ACC	42.6 (29-68)	51.7	6.1	4.1
Jekiri 12-13 ACC	60.0 (12-20)	54.5	1.7	1.7

#### JEKIRI ONE OF THE TOP BIG MEN IN THE COUNTRY

As of NCAA.com stats on March 17, Tonye Jekiri is in the Top 15 in the country in rebounds among all players and the Top 2 among players in the Big 5 conferences.

	Reb/g	DReb/g	Total Reb	OReb/g
Actual	10.2	7.0	336	3.2
Overall rank	14th	12th	8th	46th
Big 5 rank	3rd	2nd	3rd	11th

#### CANES SHINE IN THE SECOND HALF

Junior guards Angel Rodriguez and Sheldon McClellan know how to finish a game. In 12 games, Rodriguez has scored doubledigit points in the second stanza, including 22 at Florida, 17 against Virginia, 15 at Duke, Wake Forest and vs. Florida State. Only three times (10 vs. Howard & Florida State, 11 vs. Providence) he has scored double-digits in the first stanza.

In 12 games, McClellan has scored double-digit points in the second half, including 21 at Charlotte, 17 vs. Florida State, 16 at Pittsburgh and 14 against Virginia Tech. He's scored 10+ in the first half in just five outings.

Their stats in all games are below.

Rodriguez	PPG	FG%	3FG%	FT%
Second half	7.8	41.1	35.8	75.7
First half	4.0	26.5	25.3	69.0
McClellan	PPG	FG%	3FG%	FT%
McClellan Second half	<b>PPG</b> 8.4	<b>FG%</b> 55.4	<b>3FG</b> % 43.3	<b>FT%</b> 82.5

#### MIAMI VS. RANKED OPPONENTS THIS SEASON

Miami is 3-6 against ranked teams this season, including 1-1 against Top 5 teams and 2-2 against Top 10 teams. In the six losses, one was a double-

#### **DOUBLE-DOUBLES IN 2014-15** Tonye Jekiri

12p, 10r - vs Providence, 12-22-14 13p, 15r - BOSTON COLLEGE, 01-10-15 10p, 10r - at Duke, 01-13-15 13p, 15r - at Syracuse, 01-24-15 10p, 10r - LOUISVILLE, 02-03-15

12p, 15r - at Boston College, 02-16-15 15p, 15r - VIRGINIA TECH, 02-18-15

13p, 15r - at Louisville, 02-21-15 12p, 11r - FLORIDA STATE, 02-25-15

10p, 11r - at PITT, 03-04-15

11p, 11r - vs. Notre Dame, 03-12-15

#### Sheldon McClellan

31p, 11r - at Charlotte, 11-25-14 16p, 10r - NC STATE, 01-22-15

#### 20-POINT GAMES IN 2014-15

31 - Sheldon McClellan at Charlotte (11-25-14)

25 - Angel Rodriguez vs Florida State (02-25-15)

25 - Angel Rodriguez vs Virginia (01-03-15)

24 - Sheldon McClellan at Boston College (02-16-15)

24 - Angel Rodriguez at Duke (01-13-15)

- Angel Rodriguez at Florida (11-17-14) 23 - Manu Lecomte at Duke (01-13-15)

21 - Sheldon McClellan vs Virginia Tech (02-18-15)

21 - Deandre Burnett vs Green Bay (12-06-14)

20 - Manu Lecomte at Virginia Tech (03-07-15)

20 - Sheldon McClellan at PITT (03-04-15)

#### MIAMI'S LARGEST IN 2014-15

Lead	37, vs. Howard, 11/14
Deficit	28, vs. Eastern Kentucky, 12/19
Margin of Victory	35, vs. Howard, 11/14
Margin of Defeat	28, vs. Eastern Kentucky, 12/19
Halftime Lead	28, at Virginia Tech, 3/7
Halftime Deficit 1	18 (2x) last vs. Notre Dame 3/12
Deficit in Win	15, at Florida, 11/17
Halftime Deficit ii	n Win 12, at Florida, 11/17
Lead in Loss	12, at Notre Dame, 1/17
Halftime Lead in	Loss 11, at Florida State, 2/1

overtime defeat against Virginia, and the Canes came up 6.1 ppg short in the other five outings. The Canes are 1-3 at home, 2-2 on the road and 0-1 at neutral sites vs. Top 25 opponents. See a complete list vs. ranked opponents since the arrival of Coach L on page 10.

#### **COACH L NOTCHES CAREER WIN NO. 550**

In his first victory against Syracuse, Coach Jim Larrañaga won his 550th career game. Larrañaga's 100th win came in 1991 against Kent State while at Bowling Green. While at George Mason, win No. 200 came in 1997 vs. Northeastern, No. 300 in 2003 against East Carolina and No. 400 in 2008 vs. William & Mary. In 2012, the Canes defeated Georgia Tech for Coach L's 500th.

#### **RODRIGUEZ AT HIS BEST AGAINST THE BEST**

In Miami's three games against Top 8 teams - No. 3 Virginia, No. 4 Duke and No. 8/7 Florida - Angel Rodriguez has put on a show, averaging 24.3 points and 5.0 assists.

Against Florida, he scored 22 of his 24 points in the final nine minutes, draining five second-half three-pointers to help Miami earn

The junior scored 17 points in the second half against the Cavaliers, knocking down three clutch free throws with 0.9 seconds left in regulation to send the game into overtime. In the two overtimes combined, he scored six points, including 4-4 at the line, and dished out three assists, accounting for 13 of Miami's 17 overtime points.

At Duke, Rodriguez scored eight-straight points — including two from long distance - to give Miami a decisive lead. He tallied 15 points and four steals in the second half at Cameron Indoor.

#### **STARTERS BY GAME**

Howard	Rodriguez	Lecomte	McClellan	Thomas	Jekiri
Florida	Rodriguez	Lecomte	McClellan	Thomas	Jekiri
Drexel	Rodriguez	Lecomte	McClellan	Thomas	Jekiri
Akron	Rodriguez	Lecomte	McClellan	Thomas	Jekiri
Charlotte	Rodriguez	Lecomte	McClellan	Thomas	Jekiri
Charlotte	Rodriguez	Lecomte	McClellan	Thomas	Jekiri
So. Alabama	Rodriguez	Lecomte	McClellan	Thomas	Jekiri
Illinois	Rodriguez	Lecomte	McClellan	Thomas	Jekiri
Green Bay	Rodriguez	Lecomte	McClellan	Thomas	Jekiri
Savannah St.	Rodriguez	Lecomte	McClellan	Thomas	Jekiri
Eastern Ky.	Rodriguez	Lecomte	McClellan	Thomas	Jekiri
Providence	Rodriguez	Lecomte	McClellan	Sherman	Jekiri
Charleston	Rodriguez	Lecomte	McClellan	Thomas	Jekiri
Virginia	Rodriguez	Lecomte	McClellan	Thomas	Jekiri
Boston Co.	Rodriguez	Burnett	McClellan	Sherman	Jekiri
Duke	Rodriguez	Burnett	McClellan	Sherman	Jekiri
Notre Dame	Rodriguez	Burnett	McClellan	Reed	Jekiri
NC State	Rodriguez	Reed	McClellan	Sherman	Jekiri
Syracuse	Rodriguez	Reed	McClellan	Sherman	Jekiri
Georgia Tech	Rodriguez	Reed	McClellan	Sherman	Jekiri
Florida State	Rodriguez	Reed	McClellan	Sherman	Jekiri
Louisville	Rodriguez	Lecomte	McClellan	Thomas	Jekiri
Clemson	Rodriguez	Newton	McClellan	Reed	Jekiri
Wake Forest	Rodriguez	Newton	McClellan	Reed	Jekiri
Boston Co.	Rodriguez	Palmer	McClellan	Reed	Jekiri
Virginia Tech	Rodriguez	Palmer	McClellan	Reed	Jekiri
Louisville	Rodriguez	Reed	McClellan	Sherman	Jekiri
Florida State	Rodriguez	Reed	McClellan	Sherman	Jekiri
North Carolina	Lecomte	Reed	McClellan	Thomas	Jekiri
Pittsburgh	Lecomte	Reed	McClellan	Cruz Uceda	Jekiri
Virginia Tech	Lecomte	Reed	McClellan	Palmer	Jekiri
Virginia Tech	Lecomte	Reed	McClellan	Palmer	Jekiri
Notre Dame	Lecomte	Reed	McClellan	Palmer	Jekiri
NC Central	Rodriguez	Reed	McClellan	Cruz Uceda	Jekiri

#### **RECORD BY STARTING LINEUP**

Rodriguez, Lecomte, McClellan, Thomas, Jekiri	10-4
Rodriguez, Lecomte, McClellan, Sherman, Jekiri	0-1
Rodriguez, Burnett, McClellan, Sherman, Jekiri	2-0
Rodriguez, Burnett, McClellan, Reed, Jekiri	0-1
Rodriguez, Reed, McClellan, Sherman, Jekiri	3-3
Rodriguez, Newton, McClellan, Reed, Jekiri	1-1
Rodriguez, Palmer, McClellan, Reed, Jekiri	2-0
Lecomte, Reed, McClellan, Thomas, Jekiri	0-1
Lecomte, Reed, McClellan, Cruz Uceda, Jekiri	1-0
Lecomte, Reed, McClellan, Palmer, Jekiri	2-1
Rodriguez, Reed, McClellan, Cruz Uceda, Jekiri	1-0
· · · · · · · · · · · · · · · · · · ·	

# GAME 35 | NIT - Page 7

#### **CANES IN SPAIN**

In August, the University of Miami embarked on a 10-day educational and competitive tour to Spain. The Canes were 4-0 against teams from Barcelona, Valencia and Madrid. In four games in Spain, Miami outscored its opponent 89.8 to 65.8 ppg and pulled down nearly twice as many rebounds, 51.8 to 27.0 per night. The Canes hit 51.8 percent from the field, 27.8 percent from three and 62.4 percent at the line. UM also averaged 17.8 assists and 13.3 steals per night.

Individually, four Canes averaged double digits, led by Sheldon McClellan (20.0), followed by Dre Burnett (14.3), Ja'Quan Newton (13.5) and James Palmer (11.5). Spaniard Ivan Cruz Uceda averaged 11.0 rebounds per game while Tonye Jekiri averaged 8.5 rpg. Senior Angel Rodriquez did not play any games in Spain due to injury.

#### THIS SEASON MIAMI HAS ...

- Defeated Duke and Syracuse on the road in the same season, the second time this has ever happened, and the first time since UNC did during the 1983-84 season
- Defeated three ranked teams: at No. 8/7 Florida, vs. No. 24/25 Illinois and at No. 4 Duke
- Defeated a pair of Top 7 teams in the same season, both on the road: No. 6/7 Florida and No. 4 Duke
- Won two true road games against ranked opponents for the first time since 1998-99: No. 6/7 Florida and No. 4 Duke
- Defeated Coach K (1,000 wins), Coach Boeheim (962), & Coach Donovan (496)
- Ended Duke's 41-game home winning streak, the longest active streak in Division I
- Snapped Duke's 19-game ACC home game winning streak
- Snapped Florida's streak of 33 consecutive home wins, which was the longest streak in school history
- Scored 90 points against Duke, the most points scored by an unranked opponent in a regulation win in Cameron Indoor Stadium since NC State's 96 points on Feb. 23, 1983.
- Dealt Duke the most lopsided loss (16 points) an unranked visitor has handed to a ranked Blue Devil team in the ACC era
- Defeated Syracuse at the Carrier Dome, in front of the largest collegiate crowd of the season to date (Jan. 24): 30,677

#### **SEASONS OF CHANGE**

Miami faced back-to-back seasons with roster turnover after losing six players from the 2012-13 ACC Championship season - five to graduation, one to NBA - then six seniors (5 scholarship) after the 2013-14 campaign.

#### CANE STRONG: UMBB IN THE WEIGHT ROOM

Under strength Coach Steve Felde (fell-dee), five Canes bench at least 300 pounds and eight bench press more than 250 pounds. Joe Thomas leads the way at 375, followed by Deandre Burnett (315), who is up 85 pounds since arriving at UM. Also in the 300-club are Angel Rodriguez (300/+60), Manu Lecomte (300/+85) and Mike Fernandez (300/+95).

#### **SWOOPE SIGNS WITH INDIANAPOLIS COLTS**

Erik Swoope, former Hurricane basketball player who never played football prior to walking into an NFL locker room this summer, was on the Colts practice squad this season and on Jan. 20, signed a reserve/future contract

#### LARKIN WITH KNICKS IN SECOND NBA SEASON

Former Cane Shane Larkin is in his second season in the NBA, playing for the New York Knicks after being traded from the Dallas Mavericks. Larkin is averaging 5.7 points, 2.0 rebounds, 2.5 assists and 1.2 steals in 22.3 minutes per game, through 61 games. He's shooting 42.5 percent from the field.

#### DARIUS RICE NAMED ACC LEGEND

Darius Rice has been named Miami's 2015 ACC Basketball Legend. A three-time All-BIG EAST Conference selection, the 6-foot-10 Rice was named to the BIG EAST All-Rookie Team and earned first team All-District 6 honors three times while at Miami. Rice led the Canes to the 2002 NCAA Tournament and the 2001 NIT. He ended his collegiate career with 1,865 points (16.1 ppg) and 666 rebounds (5.7 rpg).

#### LARRAÑAGA CONTRACT EXTENDED THROUGH 2022

The University of Miami extended Coach Jim Larrañaga's contract through May 31, 2022, Director of Athletics Blake James announced in September 2014. Larrañaga first signed a five-year contract inril 2011, then was granted a three-year extension in 2012.

#### ANTHONY LAWRENCE, JR. SIGNS NLI WITH CANES

Anthony Lawrence, Jr. has signed a National Letter of Intent to play basketball for the University of Miami.

Nicknamed "Amp," Lawrence is a 6-7, 200-pound guard/forward from Saint Petersburg, Fla., who led his Lakewood Senior High School team to the Class 5A state championship game as a junior. Lawrence scored 18 points in the championship game and totaled 25 rebounds in two state tournament games. Anthony's father, Anthony Lawrence Sr. was a two-year letterman at Miami from 1991-93.

#### **DARIUS RICE NAMED ACC LEGEND**

Darius Rice has been named Miami's 2015 ACC Basketball Legend. A three-time All-BIG EAST Conference selection, the 6-foot-10 Rice was named to the BIG EAST All-Rookie Team and earned first team All-District 6 honors three times while at Miami. Rice led the Canes to the 2002 NCAA Tournament and the 2001 NIT. He ended his collegiate career with 1,865 points (16.1 ppg) and 666 rebounds (5.7 rpg).

#### COACH L TIES TO THE ACC

Coach Jim Larrañaga was an assistant coach at Virginia from 1979-1986, under the leadership of Terry Holland. In those seven seasons, Larrañaga helped the Cavaliers to five NCAA appearances: Final Four twice, Elite Eight once, Sweet 16 once and Round of 64 once, as well as two NIT appearances, including the Championship and Quarterfinal round.

#### LARRAÑAGA MEMBER OF UM FACULTY

Coach Jim Larrañaga is an Adjunct Assistant Professor of Kinesiology and Sport Sciences at the University of Miami. Due to his head coaching responsibilities, Larrañaga is a guest lecturer at several different classes in the School of Education and Human Development throughout the semester.

#### **US NEWS AND WORLD REPORT**

According to latest US News & World Report rankings, the University of Miami is tied for the top academic institution in the state of Florida and ranks 48th nationally.

CANES TOP 100 NATIONAL	L <b>LY</b> (as i	of March 1
Angel Rodriguez	Rank	Actual
Steals Per Game	53	1.87
Total Steals	59	58.0
Sheldon McClellan	Rank	Actual
Field-Goal Percentage	72	49.7
Tonye Jekiri	Rank	Actual
Total Rebounds	8	336.0
Defensive Rebounds / Game	12	7.03
Rebounds Per Game	14	10.2
Double Doubles	41	11.0
	46	3.15
Offensive Rebounds / Game	TU	3.13

CANES IN NATIONAL STATS	(as of N	March 16)		
Category	Rank	Actual	Nat'l Leader	Actual
Turnovers Per Game	13	10.1	Wisconsin	7.4
Personal Fouls Per Game	18	15.5	Wisconsin	12.0
Fewest Turnovers	22	333.0	Wisconsin	252.0
Total 3-point FGM	28	261.0	VMI	342.0
Free-Throw Percentage	31	73.7	Illinois	79.4
3-pt Field Goal Attempts	32	723.0	VMI	1078.0
Assist Turnover Ratio	33	1.3	Davidson	1.8
3-Point Field Goals Per Game	37	7.9	VMI	11.4
Fewest Fouls	41	512.0	Wisconsin	409.0
Turnover Margin	78	1.4	Eastern Ky.	7.3
Won-Lost Percentage	86	63.6	Kentucky	100.0
Scoring Defense	86	63.1	Virginia	50.7
Scoring Margin	88	5.3	Kentucky	20.9
3-Point Field-Goal Percentage	89	36.1	UC Davis	45.0

UM RECORDS	GAME	ACC GAME
POINTS SCORED	59 - Rick Barry vs. Rollins, 1965	35 - Jack McClinton vs. North Carolina 02/15/09
FIELD GOAL %	1.000 (7-7) - Raymond Hicks vs. NC A&T, 2008	.900 (9-10) - Reggie Johnson at Duke 01/02/11
3-POINT FG	9 - Johnny Hemsley vs. Lafayette, 1999	7 (3x) last - Jack McClinton vs. North Carolina 02/15/09
3-POINT FG%	1.000 (5-5) (5x) last - Malcolm Grant vs. NC State, 2011	1.000 (5-5) - James Palmer at Virginia Tech 03/07/15
		1.000 (5-5) - Malcolm Grant at NC State 01/23/11
FT MADE	22 (2x) last - Rick Barry vs. Florida Southern, 1965	16 - Jack McClinton vs. NC State 03/07/09
FT %	1.000 (16-16) - Jack McClinton vs. NC State, 2009	1.000 (16-16) - Jack McClinton vs. NC State 03/07/09
REBOUNDS	29 - Rick Barry vs. Oklahoma City, 1965	17 - Tonye Jekiri vs. Clemson 02/08/15
ASSISTS	14 - Michael Gardner vs. Pittsburgh, 1993	9 (3x) last - Shane Larkin vs. North Carolina 02/09/13
STEALS	9 - Jerome Scott vs. FIU, 1991	6 - Shane Larkin at North Carolina 01/10/12
BLOCKED SHOTS	13 - Anthony King vs. Florida Atlantic, 2004	6 - Anthony King vs. Florida State 01/15/05

#### **2014-15 QUICK HITS**

- UM opened the season with nine scholarship players available. This is the second-straight season the Canes open the campaign with eight or more new players and only nine available scholarship players.
- Miami has 10 new players on the roster for 2014-15: Eight scholarship newcomers, one D-I transfer who must sit out and one walk-on.
- UM opened the 2014-15 campaign with just two players from the 2013-14 season, in sophomore Manu Lecomte and junior Tonye Jekiri. Sophomore Davon Reed was out through Dec. 5 with a lower extremity injury.
- Miami's 14-man roster includes players from five countries -Belgium, Nigeria, Puerto Rico, Spain, U.S. - six states - Florida, Texas, New York, Pennsylvania, New Jersey, New Hampshire - and Washington, D.C.
- There are no seniors playing for the Canes: One graduate student, five juniors, three sophomores and five freshmen.
- Three D-I transfers are eligible to play in 2014-15: Sheldon McClellan (Texas), Angel Rodriguez (Kansas State) and Joe Thomas (Niagara).
- The Canes lost six players including three starters and the team's top two scorers from the 2013-14 season, five to graduation and one transferred
- Miami lost five of its top seven players from 2013-14. To open the 2013-14 season, Miami had lost its top six players from the 2012-13 ACC Championship campaign.
- Without Reed, the Canes returned 11.9 points, 7.6 rebounds, 3.0 assists, 1.3 steals and 0.9 blocks per game from the 2013-14 season. A year ago, Miami opened the 2013-14 season returning 9.3 points, 5.1 rebounds, 1.1 assists, 0.8 steals and 0.5 blocks per game.
- For the second-straight season, Miami returned the fewest points per game (18.4) and rebounds per game (9.2) of all ACC schools.
- The Canes held opponents to just 59.5 points per game in 2013-14, which was ranked No. 11 of 345 teams in Division I. Miami also averaged 61.5 ppg, which was ranked No. 337.
- The Canes lost 10 games by five points or less, or in overtime, during the 2013-14 season, on their way to a 17-16 overall record.

#### MIAMI BASKETBALL - THE EARLY YEARS

The University of Miami basketball program was dormant for 14 years from 1971-1985. In 1983 Director of Athletics Sam Jankovich announced the resurrection of men's basketball at Miami, with the reinstatement vote by the UM Board of Trustees on Oct. 12, 1983. Head coach Bill Foster was hired March 21, 1984, adding assistants Clint Bryant, Seth Greenberg and Cesar Odio by July 1. Tim Harvey was the staff's first recruit, a 6-10, 240-pound center from Plainfield, N.J., who transferred from Georgia Tech.

On Oct. 15, 1984 the first men's basketball practice in 12 years was held on the patio in the center of campus, viewed by more than 200 students. Miami defeated The Citadel, 85-77, on Nov. 22, 1985, in the first game of the new era of UM basketball.

#### **NEW SCOREBOARD HUNG IN BANKUNITED CENTER**

Miami Hurricanes home basketball games will be more exciting this year as a new state-of-the-art center-hung scoreboard — made possible by a \$1 million Momentum2 campaign gift from FMSbonds, Inc. — will be unveiled for the 2014-15 season. The gift was made possible by FMSbonds, Inc. President James A. Klotz and Chairman Paul Feinsilver. Klotz is a long-time University of Miami Athletics donor and is a member of the Athletics Visiting Committee. The center-hung scoreboard is 24 feet wide by 17 feet tall (including ring). The main screen is 10'8.8" in height and the ring is 2'5". The main screen has 2,848 columns of resolution.

#### ATTITUDE, COMMITMENT AND CLASS

Attitude, commitment and class are the cornerstone values of the Miami basketball program. Attitude: Be positive. Life is 10% what happens to you and 90% how you react to it. Commitment: Make a total and unconditional commitment to our program. Be passionate about what you do. Class: Show pride and respect in yourself and our program. Be the best you can be in thought, word and deed.

#### DIVERSITY AT UM EXTENDS TO COURT

Five Miami players speak English as a second language: Ivan Cruz Uceda - Spanish (Spain); Mike Fernandez - Spanish (Cuba); Tonye Jekiri - African; Manu Lecomte - French; Angel Rodriguez - Spanish (Puerto Rico). UM is the academic home of nearly 1,700 foreign students of all socioeconomic backgrounds, from more than 110 countries as diverse as Peru, Pakistan, and Poland. Miami's diversilasio is evident in its full-time faculty, which is nearly 36 percent minority, making UM one of the most diverse major private research universities.

#### OUICK HITS

- In Miami's huddles, the guards stand to the left of Coach L and the forwards to the right, in ascending height order.
- Looking at UM's bench, assistant coach Huger & guards sit to the left of Coach L, while assistants Konkol & Caputo sit to the right with forwards.
- Coach L believes in the power of habits, referencing Stephen Covey's "7 Habits of Highly Effective People."
- Coach L often references his Franklin Covey planners from the past 15 years, all of which are in a cabinet above his desk.
- When plying for his job, Chris Caputo sent Coach L a heart and said, "I'd give my heart and soul to be on your staff."
- Coach L and assistant Michael Huger played pro basketball in Belgium, the home country of PG Manu Lecomte. The coaches never saw Lecomte play in person and Lecomte did not visit campus before arriving for classes.
- On June 27, 2013 sophomore Shane Larkin was the No. 18 pick in the NBA Draft.
- In 2013, Shane Larkin tested as the best all-around athlete of the 61 players at the NBA combine.

#### ABOUT THE HEAD COACH

- Coach L was influenced by his HS coach, the late Jack Curran, the winningest HS basketball & baseball (combined) coach in the nation.
- Coach L's son, Jon, plays pickup basketball games with President Obama and his son, Jay, is an assistant coach for the Boston Celtics.
- Coach L's family was originally from Spain and his grandfather was raised in Cuba. The family made Larrañaga Cigars.
- Coach L's father had a love for the open road, a trait he passed on to his son, who has a love for geography.
- Coach L has been the commissioner and his staff has coached at the Dwyane Wade Fantasy Camp in Miami.
- In Catholic school, Coach L's nun/teacher couldn't pronounce the ñ in Larrañaga, thus the current Lare-uh-nay-guh pronunciation.

#### ABOUT THE UNIVERSITY OF MIAMI

- Miami is tied for No. 1 in Florida & Top 50 in the nation in the U.S. News & World Report's annual "Best Colleges" rankings.
- Miami, a small, private university with 9,500 undergraduate students, has an 11:1 student to faculty ratio.
- Miami basketball ranks in the Top 10 percent nationally in Academic Progress Rates (APR).
- Miami is ranked No. 3 in the nation for Race/Class Interaction by The Princeton Review. More than 50% of UM students are minorities.
- Six-time NBA All-Star Amar'e Stoudemire took classes at The U to earn his bachelor's degree.
- At UM, more than 50 percent of classes for undergraduates have 16 or fewer students; over 75 percent have 27 or fewer students.

# **2015 NATIONAL INVITATION TOURNAMENT**



# GAME 35 | NIT - Page 9

MIAMI'S RECORD WHEN	2014-1	_		CH L
RECORD	ALL	ACC	AT UM	41.2
All games	22-12	10-8 5-4	88-48	41-2
Home	11-6 7-4	5-4	47-19 29-21	22-1
Away Neutral	4-2	3-4	12-8	19-1
November	7-0		19-6	
December	3-3		15-9	0-
January	4-3	4-3	18-11	16-1
February	4-5	4-5	20-14	19-1
March	4-1	2-0	16-8	6
Vs. Top 10 opponents	2-2	1-2	4-8	3-
Vs. Top 25 opponents (includes Top 10)	3-6	1-5	8-20	5-1.
Vs. RV opponents (either or both polls)	1-0	1-0	8-2	3-1
Vs. teams over .500 on game day Vs. teams under .500 on game day	12-10	7-6	51-41	26-2
Vs. teams at .500 on game day	8-2 2-0	3-2 0-0	25-6 11-1	11-: 4-i
While UM is in the top 25	4-4	0-0	20-8	12-
While UM is RV (only)	7-1	2-0	14-4	4-
Leading at halftime	13-3	2-3	66-12	27-
Trailing at halftime	7-8	6-5	18-34	10-1
Tied at halftime	1-1	1-0	5-2	3-
Single overtime			2-6	1-
Double overtime	1-1	1-1	3-1	2-
In overtime games (single+double)	1-1	1-1	5-7	3-
Leading with 2:00 left in regulation	19-2	8-2	79-6	37-
Trailing with 2:00 left in regulation Tied with 2:00 left in regulation	2-10	1-6	7-40 1-1	3-2 0-
, and the second				
UM shoots 50% or better from field	8-0	2-0	28-2	10-
UM shoots 40-49% from field	12-4	7-4	51-13	28-1
UM shoots under 40% from field	2-8	1-4	9-33	3-1
Opp. shoots 50% or better from field	2-4	0-2	5-13	2-
Opp. shoots 40-49% from field Opp. shoots under 40% from field	12-7 9-1	8-5 2-1	40-23 44-12	21-1
UM shoots 70% or better from the line	17-7	8-5	51-23	18- 22-1
UM shoots less than 70% from the line	5-5	2-3	37-25	19-1
UM makes more 3-point FGs	16-7	6-5	42-20	22-1
UM makes fewer 3-point FGs	2-4	2-2	29-19	14-1
3-point FGs are even	4-1	2-1	8-2	5-:
Four or more Canes in double figures	8-3	4-2	41-9	18-
Three Canes score in double figures	9-4	5-2	34-20	18-
Two or less Canes score in double figures	5-5	1-4	13-19	5-1
UM outrebounds opponent	14-2	6-1	58-17	25-1
Opp. outrebounds UM	6-10	4-7	26-31	15-1
Tied in rebounds	2-0		4-0	1-1
UM records 10 or more steals	4-1	1-0	13-4	4-
UM records 15 or more assists	9-1	4-1 o o	27-1	26.2
UM commits less than 15 turnovers	19-12 1-0	8-8	77-41	36-2 3-
UM commits 15 or more turnovers UM commits less turnovers than opp.	14-6	7-4	9-2 52-20	23-1
UM commits more turnovers than opp.	6-4	2-3	30-18	15-1
Tied in turnovers	2-2	1-1	6-9	3-
UM scores 59 points or less	2-6	1-4	9-25	5-1
UM scores between 60-69 points	7-3	4-1	25-14	13-
UM scores between 70-79 points	7-2	1-2	36-8	15-
UM scores between 80-89 points	5-1	3-1	13-1	5-
UM scores between 90-99 points	1-0	1-0	5-0	3-
UM scores 100 or more points			0-0	0-
Playing during the afternoon	4-5	4-4	29-15	16-1
Playing in the evening (5 p.m. or later)	18-7	6-4	58-32	25-1
Games decided by three points or less	3-3	1-3	10-11	5-
Games decided by four to 10 points	8-5	5-4	28-20	15-1
Games decided by 11-19 points	4-2	2-0	31-13	12-
Games decided by more than 20 points	7-2	2-1	19-4	9-

#### **UM SINCE THE ARRIVAL OF JIM LARRAÑAGA IN 2011**

- 2013 ACC Regular Season Champions
- 2013 ACC Tournament Champions
- Ranked No. 2/2 Miami's program high Feb. 18, 2013
- No. 1 seed at 2013 ACC Tournament
- No. 2 seed in 2013 NCAA Tournament
- Won school record 29 games in 2013
- Won 15 ACC games in 2013
- 14-game win streak (tied 1946-47 & 2001-02) from Jan. 2 Feb. 19, 2013
- 13-0 start in 2013 conference play, topping school-best nine ACC victories, which was set in 2011-12
   Sophomore Shane Larkin selected No. 18 in the 2013 NBA Draft by Atlanta Hawks, then traded to Dallas Mavericks
- All six seniors from 2013-14 championship season earned academic degree from UM: Garrius Adams, Julian Gamble, Reggie Johnson, Kenny Kadji, Trey McKinney Jones, Durand Scott
- Defeated No. 1 Duke, 90-63, on Jan. 23, 2013 in Coral Gables
- Defeated Duke twice within 12 months, at both Cameron Indoor Stadium and the BankUnited Center
- First team to beat Duke and UNC by 20+ points in the same season since Maryland in '74-75 season
- First team to beat Duke and UNC by 25+ points since the start of ACC play in 1953
- Defeated three teams in The Triangle in the same season: UNC, Duke & NC State
- In 2012-13 defeated three teams in the Top 20 for the first time since joining the ACC the last time was in 1999-00
- Five home sellouts of 7,972 fans vs. Duke, Florida State, North Carolina, Virginia and Clemson
- $\bullet$  Ended Duke's 41-game home winning streak, the longest active streak in Division I
- Snapped Duke's 19-game ACC home game winning streak
- Miami's 90 points scored against Duke are the most points scored by an unranked opponent in a regulation win in Cameron Indoor Stadium since NC State's 96 points on Feb. 23, 1983.
- Dealt Duke its last two regular-season losses by 16-or-more points: 27 (90-63) on Jan. 23, 2013 at Miami, and 16 (90-74) on Jan. 13, 2015 at Duke
- Handed Duke the most lopsided loss (16 points) an unranked visitor has handed to a ranked Blue Devil team in the ACC era
- Miami is the only team in the country to beat Duke three times
- Miami is the only team in the country to play Duke multiple times and have a winning record
- Dealt Duke two of its five overall and three ACC losses by 16-plus points
- Scored 90 points against Duke twice
- Won at Cameron Indoor Stadium twice
- Defeated a pair of Top 8 teams in the same season, both on the road: No. 6/7 Florida and No. 4 Duke
- Won two true road games against ranked opponents for the first time since 1998-99: No. 6/7 Florida and No. 4 Duke
- First team to defeated Duke and Syracuse on the road in the same season since the 1983-84 season (UNC).

#### **AWARDS**

- 2013 Coach of the Year Jim Larrañaga
- 2013 Naismith Coach of the Year Jim Larrañaga
- 2013 ACC Coach of the Year Jim Larrañaga
- 2013 Henry Iba National Coach of the Year Jim Larrañaga
- 2013 Adolph Rupp Cup Coach of the Year Jim Larrañaga
- 2013 ACC Player of the Year (Coaches) Shane Larkin
- 2013 ACC Defensive Player of the Year Durand Scott
- Nine All-ACC selections: Shane Larkin 1st team, Kenny Kadji 2nd team & 3rd team, Scott H.M. (twice), Rion Brown 3rd team, Tonye Jekiri H.M., Sheldon McClellan H.M., Angel Rodriguez H.M.
- Four All-ACC Defensive Team players: Shane Larkin, Durand Scott, Julian Gamble, Tonye Jekiri
- 2012 ACC All-Rookie Team Shane Larkin
- 2013 ACC All-Academic Team Raphael Akpejiori, 2014 ACC All-Academic Team Davon Reed
- 2013 ACC Tournament MVP Shane Larkin
- $\bullet Four ACC All-Tournament team nods: Shane Larkin (1st), Durand Scott (1st), Julian Gamble (2nd), Trey McKinney Jones (2nd)\\$
- Seven ACC Player of the Week awards: Reggie Johnson (2012), Durand Scott (2012 & 2013), Shane Larkin (2013), Angel Rodriquez (2014) and Sheldon McClellan (2014).
- One ACC Rookie of the Week: Shane Larkin (2012)
- NABC Honors Court: Raphael Akpejiori
- ACC Academic Honor Roll: Raphael Akpejiori, Justin Heller, Donnavan Kirk.

Victory	Date	Opponent	Score	School
50	02/10/88	Miami (Ohio)	65-59	Bowling Green
100	02/23/91	Kent State	84-57	Bowling Green
150	12/22/94	at Ohio State	59-50	Bowling Green
200	12/27/97	Northeastern	66-60	George Mason
250	12/20/00	Coastal Carolina	81-65	George Mason
300	12/02/03	East Carolina	76-65	George Mason
350	01/26/06	William & Mary	81-58	George Mason
400	02/27/08	William & Mary	68-59	George Mason
450	12/08/10	Loyola (Md.)	66-52	George Mason
500	01/05/12	at Georgia Tech	62-49	Miami
550	01/24/15	at Syracuse	66-62	Miami

	JNIVERSITY O	F MIA	MI											(	GAN	NE 3	35	NI	T -	Pa	age	10
						NON	-CONF	EREI	NCE G <i>I</i>	MES	(10 <sup>-</sup>	-3)										
##	Player	gp-gs	min	avg	fg-fga	fg%	3fg-fga	3fg%	ft-fta	ft%	off	def	tot	avg	pf	dq	a	to	blk	stl	pts	avg
10	Sheldon McClellan	13-13	416	32.0	77-140	.550	18-44	.409	32-41	.780	15	56	71	5.5	26	0	29	21	0	12	204	15.7
13	Angel Rodriguez	13-13	398	30.6	52-144	.361	29-74	.392	44-59	.746	6	33	39	3.0	28	1	54	34	7	30	177	13.6
20	Manu Lecomte	13-13	363	27.9	47-97	.485	26-59	.441	13-15	.867	7	16	23	1.8	22	0	25	16	0	7	133	10.2
01	Deandre Burnett	9-0	172	19.1	28-77	.364	13-42	.310	15-22	.682	8	25	33	3.7	6	0	5	7	2	6	84	9.3
23	Tonye Jekiri	13-13	371	28.5	37-72	.514	0-0	.000	22-29	.759	35	86	121	9.3	41	2	25	20	23	5	96	7.4
22	Omar Sherman	13-1	223	17.2	29-65	.446	9-29	.310	8-11	.727	12	32	44	3.4	22	0	6	4	8	2	75	5.8
12	James Palmer	13-0	220	16.9	23-51	.451	11-28	.393	1-5	.200	5	12	17	1.3	11	0	13	16	5	3	58	4.5
00	Ja'Quan Newton	13-0	159	12.2	12-27	.444	0-1	.000	21-31	.677	2	8	10	0.8	11	0	15	10	1	5	45	3.5
05	Davon Reed	5-0	68	13.6	3-11	.273	1-6	.167	5-5	1.000	4	8	12	2.4	9	0	7	4	1	3	12	2.4
02	Joe Thomas	13-12	202	15.5	9-18	.500	0-0	.000	3-12	.250	16	24	40	3.1	12	0	6	5	3	5	21	1.6
11	Mike Fernandez	2-0	4	2.0	1-1	1.000	0-0	.000	0-0	.000	0	0	0	0.0	0	0	0	0	0	0	2	1.0
35	Chris Stowell	2-0	4	2.0	0-1	.000	0-0	.000	0-0	.000	0	0	0	0.0	1	0	1	0	0	0	0	0.0
_	Team										21	29	50					4				
	Total	13	2600		318-704	.452	107-283	.378	164-230	.713	131	329	460	35.4	189	3	186	141	50	78	907	69.8
	Opponents	13	2600		301-751	.401	76-244	.311	98-162	.605	158	299	457	35.2	227	4	146	157	40	72	776	59.7
							ACC TO	OURN	IAMEN	IT (1-	1)											
##	Player	gp-gs	min	avg	fg-fga	fg%	3fg-fga	3fg%	ft-fta	ft%	off	def	tot	avg	pf	dq	а	to	blk	stl	pts	avg
10	Sheldon McClellan	2-2	77	38.5	9-20	.450	2-9	.222	6-8	.750	1	10	11	5.5	4	0	1	2	1	4	26	13.0
23	Tonye Jekiri	2-2	58	29.0	7-14	.500	0-0	.000	6-8	.750	4	15	19	9.5	9	1	1	1	1	0	20	10.0
13	Angel Rodriguez	2-0	34	17.0	5-11	.455	2-3	.667	8-13	.615	1	1	2	1.0	2	0	2	2	0	3	20	10.0
05	Davon Reed	2-2	66	33.0	5-16	.313	3-6	.500	3-5	.600	4	6	10	5.0	3	0	2	3	1	2	16	8.0

							ACC TO	OURN	AMEN	I <b>T (1</b> -1	I)											
##	Player	gp-gs	min	avg	fg-fga	fg%	3fg-fga	3fg%	ft-fta	ft%	off	def	tot	avg	pf	dq	а	to	blk	stl	pts	avg
10	Sheldon McClellan	2-2	77	38.5	9-20	.450	2-9	.222	6-8	.750	1	10	11	5.5	4	0	1	2	1	4	26	13.0
23	Tonye Jekiri	2-2	58	29.0	7-14	.500	0-0	.000	6-8	.750	4	15	19	9.5	9	1	1	1	1	0	20	10.0
13	Angel Rodriguez	2-0	34	17.0	5-11	.455	2-3	.667	8-13	.615	1	1	2	1.0	2	0	2	2	0	3	20	10.0
05	Davon Reed	2-2	66	33.0	5-16	.313	3-6	.500	3-5	.600	4	6	10	5.0	3	0	2	3	1	2	16	8.0
01	Deandre Burnett	2-0	40	20.0	6-15	.400	1-6	.167	3-3	1.000	0	1	1	0.5	4	0	0	0	0	2	16	8.0
33	Ivan CruzUceda	2-0	38	19.0	6-10	.600	2-5	.400	0-0	.000	1	6	7	3.5	3	0	0	1	0	0	14	7.0
20	Manu Lecomte	2-2	39	19.5	0-8	.000	0-3	.000	6-6	1.000	0	2	2	1.0	1	0	6	0	0	0	6	3.0
12	James Palmer	2-2	31	15.5	2-5	.400	0-1	.000	0-0	.000	2	3	5	2.5	1	0	2	3	1	0	4	2.0
22	Omar Sherman	1-0	8	8.0	0-2	.000	0-1	.000	0-0	.000	0	1	1	1.0	0	0	0	0	0	1	0	0.0
00	Ja'Quan Newton	2-0	9	4.5	0-1	.000	0-0	.000	0-0	.000	0	3	3	1.5	1	0	0	4	0	1	0	0.0
	Team										3	2	5									
	Total	2	400		40-102	.392	10-34	.294	32-43	.744	16	50	66	33.0	28	1	14	16	4	13	122	61.0
	Opponents	2	400		42-95	.442	12-37	.324	23-35	.657	9	48	57	28.5	36	0	23	21	8	9	119	59.5

	RANKED TEAMS UNDER COA k () Opponent rank AP/U.	ACH L SA TODAY	/
2011-12 12/06/11 01/07/12 01/10/12 02/05/12 02/11/12 02/15/12 02/26/12 03/09/12	Memphis (21/20) at Virginia * (21/23) at North Carolina * (3/3) [RV/-] at Duke * (7/5) at Florida State * (15/17) North Carolina * (8/7) Florida State * (15/16) vs. Florida State (17/17)	L L W (OT) L U	71-54 52-51 73-56 78-74 64-59 73-64 78-62 82-71
2012-13 11/28/12 12/23/12 1/23/13 2/2/13 3/2/13 3/28/13	Michigan State (13/14) vs. Arizona (4/5) [25/RV] Duke * (1/1) [14/15] at NC State * (19/19) [5/7] at Duke * (3/3) [5/4] vs. Marquette (15/16)	W L W W L L	67-59 69-50 90-63 79-78 79-76 71-61
2013-14 01/04/14 01/22/14 01/25/14 02/05/14 2/26/14	at Syracuse * (2/2) Duke * (18/18) Syracuse * (2/2) Pittsburgh * (25/22) at Virginia * (12/11)	L L L L (OT) L	49-44 67-46 49-44 59-55 65-40
2014-15 11/17/14 12/2/14 1/3/15 1/13/15 1/17/15 2/3/15 2/21/15 2/28/15 3/12/15	[RV] at Horida (8/7) [15] Illinois! (24/25) Virginia * (3/3) at Duke * (4/4) at Notre Dame * (12/12) Louisville * (9/8) at Louisville (12/12) North Carolina (15/18) Notre Dame (11/9)	W W L (20T) W L L L L	69-67 70-61 80-89 90-74 70-75 55-63 53-55 64-73 63-70

OVERTIM	E GAMES (37-44)							
Date	Opponent	W/L	Score	2/6/89	South Florida	W (20T)	106-104	1/2
12/29/48	Princeton	L (20T)	55-62	1/1/90	at George Mason	W (OT)	101-91	2/8
1/12/51	Tampa	L (OT)	75-77	1/18/90	Florida State	W (20T)	101-97	2/2
2/6/51	La Salle	W (0T)	77-75	12/19/90	at SMU	L (20T)	88-93	3/3
2/13/54	at Fla Southern	W (20T)	77-70	12/27/90	vs. Miami (Ohio)	L (20T)	99-101	3/9
12/30/58	Miami (Ohio)	L (0T)	87-89	2/11/91	Memphis State	L (0T)	82-83	1/1
1/2/60	South Carolina	W (0T)	107-106	3/4/92	Seton Hall	L (0T)	82-90	3/8
1/13/60	at Jacksonville	W (0T)	78-70	2/25/95	at Boston College	W (0T)	77-71	1/2
1/4/61	Miami (Ohio)	W (20T)	102-100	2/28/95	Pittsburgh	W (0T)	76-68	1/2
1/13/61	at Jacksonville	W (0T)	93-84	12/23/95	Clemson	L (0T)	52-66	2/7
1/6/62	Oklahoma City	L (0T)	113-118	2/20/96	at St. John's	W (20T)	96-91	
11/30/62	Florida	W (0T)	91-87	1/18/97	Georgetown	W (0T)	68-65	Cod
1/12/62	at Florida State	L (0T)	74-77	3/5/97	vs. St. John's	W (0T)	76-68	2/5
12/14/63	at Nevada	W (0T)	81-78	1/20/99	Connecticut	L (0T)	68-70	3/1
12/28/63	vs. Syracuse	L (0T)	85-86	3/5/00	St. John's	W (0T)	74-70	11/
2/15/64	at Loyola (N.O.)	W (0T)	97-90	1/15/02	Pittsburgh	W (0T)	76-69	12/
12/28/65	Louisville	L (0T)	84-85	1/19/02	Providence	W (20T)	102-96	2/1
2/1/69	Morehead State	W (0T)	92-91	3/7/02	vs. Georgetown	W (0T)	84-76	2/5
3/1/69	Florida State	L (0T)	86-89	12/3/02	at Florida Atlantic	L (0T)	73-74	12/
2/13/70	at Pepperdine	L (0T)	90-93	12/21/02	vs. Florida	L (20T)	93-94	11/
2/19/71	vs. Oklahoma City	L (OT)	91-94	1/4/03	North Carolina	W (0T)	64-61	11/
1/29/71	at Fla Southern	L (0T)	95-96	1/11/03	at Connecticut	L (0T)	80-83	11/
1/18/86	Arizona	L (0T)	74-81	2/8/03	Villanova	L (0T)	67-72	12/
12/29/86	vs. Yale	W (0T)	78-75	1/10/04	Pittsburgh	L (20T)	80-84	02/
1/24/87	Marquette	W (0T)	91-89	1/31/04	Georgetown	L (0T)	80-87	1/3
1/31/87	at San Diego St	W (OT)	83-82	2/4/04	at Rutgers	L (0T)	70-72	2/1
2/1/88	vs. Marist	W (0T)	79-76	2/11/04	Boston College	L (0T)	72-74	
2/4/88	Monmouth	L (0T)	62-64	11/27/04	vs. Xavier	L (0T)	70-83	
1/3/89	at Rutgers	W (0T)	99-94	2/6/05	Maryland	W (0T)	75-73	

104	1/29/06	at Florida State	W (0T)	84-78
-91	2/8/06	NC State	L (20T)	77-86
-97	2/28/07	at Clemson	L (0T)	70-74
-93	3/3/07	Florida State	L (0T)	90-98
101	3/9/07	vs. Boston College	L (0T)	71-74
-83	1/19/08	at NC State	L (0T)	77-79
-90	3/8/08	at Florida State	L (0T)	72-75
-71	1/25/09	Virginia Tech	L (0T)	83-88
-68	1/27/09	at NC State	L (0T)	81-84
-66	2/7/09	at Duke	L (0T)	75-78
-91				
-65	Coach L ar	rives		
-68	2/5/11	vs. Virginia	W (0T)	70-68
-70	3/10/11	vs. Virginia	W (0T)	69-62
-70	11/25/11	at Ole Miss	L (0T)	61-64
-69	12/17/11	vs. FAU	W (20T)	93-90
-96	2/1/12	Maryland	W (20T)	90-86
-76	2/5/12	at Duke	W (0T)	78-74
-74	12/25/12	vs. Indiana State	L (0T)	55-57
-94	11/08/13	St. Francis NY	L (0T)	62-66
-61	11/11/13	Georgia Southern	W (0T)	81-80
-83	11/28/13	vs. George Washington		63-71
-72	12/08/13	Virginia Tech	L (0T)	60-61
-84	02/05/14	Pittsburgh	L (0T)	55-59
-87	1/3/15	Virginia	L (20T)	80-89
-72	2/15/15	at Boston College	W (20T)	89-86
-74				



# HEAD COACH JIM LARRAÑAGA

Fourth Season | Providence, 1971

Hometown: The Bronx, N.Y. | Head Coach: American International, 1977-79 | Bowling Green, 1986-97 | George Mason, 1997-2011 | Miami, 2011-present

#### LARRAÑAGA'S CAREER

#### Head Coach

2011-pres. Miami 1997-2011 George Mason 1986-97 Bowling Green 1977-79 American International

#### **Assistant**

1979-86 Virginia 1971-76 Davidson Player / Coach

1977 Geronemo Basketball Club (Belgium)

#### **EDUCATION**

Providence College, 1971, B.A. Economics Archbishop Malloy High School, 1967

#### NCAA APPEARANCES

1999 - George Mason 2001 - George Mason

2006 - George Mason (Final Four)

2008 - George Mason 2011 - George Mason 2013 - Miami (Sweet 16)

#### **NIT APPEARANCES**

1990 - Bowling Green

1991 - Bowling Green

1997 - Bowling Green

2002 - George Mason

2004 - George Mason

2009 - George Mason 2012 - Miami

#### **PLAYING CAREER**

Geronemo Basketball Club (Belgium) 1976-77 Providence College, 1967-71 Archbishop Molloy, 1963-67

#### MISCELLANEOUS

AP, Naismith, Henry Iba Coach of the Year, 2013 ACC Coach of the Year, 2013 Clair Bee Coach of the Year, 2006 CAA Coach of the Year, 2011, 1999

#### **PERSONAL**

Born: Oct. 2, 1949 Hometown: The Bronx, N.Y.
Wife: Liz Sons: Jay and Jon

Jim Larrañaga was named the 12th head coach of the University of Miami men's basketball program on April 22, 2011.

After leading UM to the 2013 NCAA Sweet 16, and winning the school's first ACC regular season and tournament championships, Larrañaga was honored as the, Naismith, USBWA Henry Iba and ACC Coach of the Year. The Bronx native helped Miami to a No. 2 national ranking by both the and USA TODAY, and a No. 2 seed in the NCAA tournament. He is the 10th coach in the

last 10 years to lead two top-10 programs, as Miami was No. 2 on Feb. 18, 2013, and George Mason was No. 8 in the final Top 25 poll in 2006.

Larrañaga directed the Canes to a 27-point win over No. 1 Duke and three other 20+ point wins over ACC opponents that season, including North Carolina (+26), Florida State (+24) and Boston College (+22). UM's 29 overall and 15 ACC wins in 2012-13 were program-bests, as was the 14-game winning streak and 13-0 start in conference play. Other program firsts include defeating all three teams in the North Carolina Triangle in the same season, beating a trio of teams in the Top 20 since joining the ACC and hosting five home sellouts at the BankUnited Center.

Individually, Coach L saw Shane Larkin earn the ACC Player of the Year and Lute Olson National Player of the Year awards, as well as All-American status and finalist nods for the Bob Cousy, John Wooden and James Naismith player of the year honors before declaring early for the 2013 NBA Draft. Larkin was also the ACC Tournament MVP, on the All-ACC Defensive team and a defensive All-American. Durand Scott was the ACC Defensive Player of the Year, three players – Larkin, Scott and Kenny Kadji – were listed on all-conference teams and four were on the ACC All-Tournament Team – Larkin, Scott, Julian Gamble and Trey McKinney Jones. All six seniors on the Sweet 16 team earned academic degrees from the University of Miami and one player was listed on the All-ACC Academic Team.

Larrañaga came to Miami after serving as the head coach at George Mason for 14 seasons. He guided that program to five NCAA Tournament appearances (1999, 2001, 2006, 2008, 2011) - including an unprecedented run to the 2006 Final Four that captured the nation's attention, defeating Michigan State, North Carolina, Wichita State and UConn along the way. Following that run, he was selected the 2006 Clair Bee Coach of the Year. Larrañaga built the GMU Patriots' program into a perennial contender in the highly-regarded Colonial Athletic Association, winning more games (273) than any other coach in program and conference history en route to three conference titles

(1999, 2001, 2008). A two-time CAA Coach of the Year honoree, Larrañaga earned the accolade in 2011, leading the Patriots to a 27-7 overall record and 16-2 conference mark en route to the CAA regular-season title and their fifth NCAA Tournament appearance under his leadership. Seeded a program-best eighth in the NCAA Tournament, George Mason rallied from a double-digit deficit to defeat ninth-seeded Villanova, 61-57, before falling to overall No. 1 seed Ohio State in the third round. In 2006, Larrañaga became the first coach at a mid-major school to take his team to the Final Four in 27 years and earned an at-large berth for a CAA team for the first time in 20 years. Along the way, he led Mason to a school record in wins, the school's first national ranking, George Mason's first appearance in the Top 10 and the school's first wins over Top 10 teams.

With 29 years of head coaching experience, the native of The Bronx, N.Y., previously served as the head coach at Bowling Green for 11 seasons (1986-1997) and at Division II American International for two seasons (1977-79). His first coaching opportunity came at Davidson College, where he served as an assistant coach to Terry Holland. Davidson captured three Southern Conference regular-season championships and an NIT berth in his five years there, and he compiled a 47-12 record doubling as the freshman team coach. In 1976, he left Davidson and spent one season as player-coach for the Geronemo Basketball Club in Belgium. A 1971 graduate of Providence College with a degree in economics, Larrañaga was a four-year letterman for the Friars. As the team captain in his senior season, he led Providence to a 20-8 record and an NIT appearance. He graduated as the school's fifth all-time leading scorer with 1,258 points and was selected in the sixth round of the draft by the Detroit Pistons of the National Basketball Association. He was the team's top scorer as a sophomore and junior and was named New England's Division I Sophomore of the Year in 1969. He was inducted into the Providence College Hall of Fame in 1991.

Larrañaga, 65, and his wife, Liz, have two sons - Jay, who played for his father at Bowling Green and is an assistant coach with the Boston Celtics, and Jon, who was a member of his father's George Mason teams from 1999-2003 - and four grandchildren.

LARRAÑAGA'S CAREER RECORDS										
School	Years	0verall	Conference							
American International	1977-1979	27-26	none							
Bowling Green	1986-1997	170-144	101-85							
George Mason	1997-2011	273-164	165-79							
Miami	2011-pres.	88-48	41-29							
Overall	31	558-382	307-193							

#### **COACH JIM LARRAÑAGA AT A GLANCE**

2013 Coach of the Year 2006 Clair Bee Coach of the Year 2013 ACC Coach of the Year 2013 NABC All-District II Coach 2001 & 1999 CAA Coach of the Year 1999 CAA Coach of the Year 1997 MAC Coach of the Year Eight 20-win seasons 2013 Naismith Coach of the Year 2013 Henry Iba Coach of the Year 2013 Adolph Rupp Cup Coach of the Year 2013 USBWA District IV Coach of the Year Six NCAA tournament appearances 2013, 2011, 2008, 2006, 2001, 1999

2013, 2011, 2008, 2006, 2001, 199 Seven postseason NIT appearances 2012, '09, '04, '02, '97, '91, '90

Coached Shane Larkin - ACC Player of the Year, ACC Tournament MVP, USBWA All-District, Sporting News All-American, finalist for Cousy, Naismith & Wooden awards, All-ACC First Team and All-ACC Defensive Team

Coached Durand Scott - ACC Defensive Player of the Year, ACC Tournament First Team, All-ACC Third Team

Coached George Evans, who was a three-time CAA Player of the Year, the CAA Rookie of the Year, a three-time CAA Defensive Player of the Year and on the CAA All-Defensive Team three times.

Nine All-Atlantic Coast Conference selections

Four ACC All-Tournament team selections

Four coaches and three media ACC All-Defensive Team selections

28 All-Colonial Athletic Conference selections

Three All-America players

Nine CAA All-Defensive Team selections

Eight CAA All-Rookie Team selections

Three Dean Ehlers Award winners - given to the CAA player who best meets the criteria of academic achievement, leadership and community service.

Overall

Conference

Post-

12 All-MAC Conference selections

Coached Antonio Daniels - MAC Player of the Year and MAC Freshman of the Year Two MAC Freshman of the Year selections

Four MAC All-Freshman Team selections

#### LARRAÑAGA YEAR-BY-YEAR

		overali	Conte	rence	POST-
Year	School	W-L	W-L	Finish	Season
1977-78	American International	14-13			
1978-79	American International	13-13			
1986-87	Bowling Green	15-14	10-6	3	
1987-88	Bowling Green	12-16	7-9	t-5	
1988-89	Bowling Green	13-15	6-10	t-6	
1989-90	Bowling Green	18-11	9-7	t-3	NIT 0-1
1990-91	Bowling Green	17-13	9-7	t-4	NIT 0-1
1991-92	Bowling Green	14-15	8-8	5	
1992-93	Bowling Green	11-16	8-10	t-6	
1993-94	Bowling Green	18-10	12-6	t-2	
1994-95	Bowling Green	16-11	10-8	t-5	
1995-96	Bowling Green	14-13	9-9	t-6	
1996-97	Bowling Green	22-10	13-5	t-1	NIT 0-1
1997-98	George Mason	9-18	6-10	6	
1998-99	George Mason	19-11	13-3	1	NCAA 0-1
1999-00	George Mason	19-11	12-4	t-1	
2000-01	George Mason	18-12	11-5	3	NCAA 0-1
2001-02	George Mason	19-10	13-5	2	NIT 0-1
2002-03	George Mason	16-12	11-7	4	
2003-04	George Mason	23-10	12-6	3	NIT 2-1
2004-05	George Mason	16-13	10-8	6	
2005-06	George Mason	27-8	15-3	t-1	NCAA 4-1
2006-07	George Mason	18-15	9-9	5	
2007-08	George Mason	23-11	12-6	2	NCAA 0-1
2008-09	George Mason	22-11	13-5	2	NIT 0-1
2009-10	George Mason	17-15	12-6	4	CIT 0-1
2010-11	George Mason	27-7	16-2	1	NCAA 1-1
2011-12	Miami	20-13	9-7	t-4	NIT 1-1
2012-13	Miami	29-7	15-3	1	NCAA 2-1
2013-14	Miami	17-16	7-11	10	
2014-15	Miami	22-12	10-8	6	NIT 1-0
	Overall	558-382	307-19	93	11-14

#### **RECAPPING MIAMI AT DUKE, JAN. 13, 2015**

- \*With Miami's 16-point win at Cameron on Jan. 13, UM ended Duke's 41-game home winning streak, the longest active streak in Division I. The last team to defeat Duke at home was North Carolina on March 3, 2012, with an 18-point victory.
- \* Miami also snapped Duke's 19-game ACC home game winning streak.
- \* According to the Associated Press, Duke's loss to unranked Miami marked just the seventh home loss the Blue Devils have sustained in the last 242 games against unranked teams.
- \* Miami's 90 points scored against Duke are the most points scored by an unranked opponent in a regulation win in Cameron Indoor Stadium since NC State's 96 points on Feb. 23, 1983.
- \* Miami has dealt Duke its last two regular-season losses by 16-or-more points: 27 (90-63) on Jan. 23, 2013 at Miami, and 16 (90-74) on Jan. 13, 2015 at Duke.
- \* In a span of six days, Miami's men's and women's basketball teams both beat teams ranked No. 4 in the country with the men defeating Duke by 16 points, and the women taking down Notre Dame by 15 points. Miami and North Carolina are the only schools in the country with wins over top five teams in men's and women's basketball this season. Miami is the only one with wins over a top four team in both.

#### With back-to-back wins over Duke by NC State and Miami ...

- \*Duke was beaten in back-to-back regular season games for the first time since 2009 (Feb. 11, 101-87 to UNC; Feb. 15, 80-74 to Boston College).
- \*Duke was defeated in back-to-back games by 12+ for the first time since 1995-96 (March 8, 82-69 to Maryland; March 14, 75-40 to Eastern Michigan).
- \*Coach K lost consecutive conference games by 12+ for the first time since 1982-83. That same season, Duke lost its last two games by 12+ points, including a 43-point loss in the ACC Tournament to No. 2 Virginia, where Coach Jim Larrañaga was an assistant coach.

#### Miami's 16-point win over Duke ...

- \* is the most lopsided loss an unranked visitor has handed to a ranked Duke team in the ACC era.
- \* is the third time in the past 25 years Duke has lost a home game by more than 16 points. The other two were 88-70 vs. UNC on March 3, 2012 and 77-60 vs. NC State on Jan. 18, 1995.
- \* is the Blue Devils' worst defeat since the 18-point loss to Louisville on March 31, 2013 in the NCAA Tournament.
- \* is the fifth-largest home margin of defeat of Coach K's Duke career. In 526 home games, his worst home losses are: 24 to D. Smith ('83), 20 to D. Smith ('89), 18 to R. Williams ('12), 17 to Valvano ('83), 16 to Larrañaga ('15).

#### Since Coach L's arrival at Miami in 2011-12 ...

- \* Miami is the only team in the country to beat Duke three times.
- $\hbox{$^*$ Miami is the only team in the country to play Duke multiple times and have a winning record.}\\$
- \* Duke has five losses by 16-plus two of them are to Miami.
- \* Duke is 1-4 when allowing its opponent to score 90 points. Miami has two of those victories: 27 (90-63) on Jan. 23, 2013 at Miami, and 16 (90-74) on Jan. 13, 2015 at Duke. Syracuse and Kansas also won by scoring 90 points, both in 2013-14.
- \* In Miami's eight wins over ranked teams, the Canes have outscored their opponents by 10.4 points per game (621-538).
- \* Miami is the only ACC school with three wins over Duke and one of five ACC schools with multiple wins over the Blue Devils.
- \* Miami is the only ACC school with a winning record over Duke after playing multiple games. (ND is 1-0).

#### Since 2009-10 (Duke's last national championship year) ...

- \*Miami is the only team to win at Cameron Indoor Stadium twice.
- \*Duke has lost four home games half of them are to Miami.
- \*Duke has three ACC losses by 16-plus points two of them are to Miami.

#### With wins over No. 6/7 Florida and No. 4 Duke ...

- \* Miami has defeated a pair of Top 8 teams in the same season, both on the road.
- \* Miami has won two true road games against ranked opponents for the first time since 1998-99, when the Canes downed No. 9/10 St. John's 73-70, No. 18/17 Syracuse 76-63 and No. 2 Connecticut 73-71, all on their home courts.

#### **Team Notes**

- \* Miami's win over Duke marked its second win on the road over a Top 10 opponent. Earlier this season, Miami defeated then No. 8/7 Florida.
- \* The Hurricanes' win over No. 4 Duke is the highest ranked opponent Miami has defeated on the road since its 73-71 win over No. 2 Connecticut.
- \* Since the arrival of Jim Larrañaga at Miami, the Hurricanes have posted a 3-2 mark against Duke, earning three of UM's five all-time wins against the Blue Devils.
- \* Miami has outscored Duke 380-357 in those five games. The Canes have made 46.1 percent (135-293) of their shots while the Blue Devils have hit only 40.4 percent (127-314). From distance, Miami is 34-93 (36.6%) and Duke is 38-123 (30.9%). The Canes have out-rebounded Duke 196-194 and scored more points in the paint (164-152).

5 games	Points	FG%	3FG%	Reb	Points in Paint
Miami	380	46.1 (135-293)	36.6 (34-93)	196	164
Duke	357	40.4 (127-314)	30.9 (38-123)	194	152

- \* In the three games played at Cameron Indoor Stadium, Miami has outscored Duke 244-227. Unranked Miami defeated the No. 7/5 Blue Devils 78-74 in overtime in 2012, fell 79-76 to No. 3/3 Duke in 2013, when Miami was ranked No. 6/7, and defeated No. 4 Duke 90-74 in 2015. In those three games, there were 28 lead changes and 23 times the score was tied.
- \* Miami's 90 points against Duke were a season high. The Hurricanes' 56 second-half points were the most points Miami has scored in one half of play all year.
- \* Miami's matchup with Duke marked the Canes' third Top 10 opponent it has faced this season (No. 7 Florida, No. 3 Virginia and No. 4 Duke).
- \* With the win, Miami improved to 4-7 in ACC road openers since joining the league in 2004-05. They also hold a 3-5 mark against ranked teams in ACC road openers.
- \* Miami led by as many as 20 points with 1:09 remaining in the game.
- \* The Hurricanes outrebounded the Blue Devils by a 41-31 count and held a 51.8-43.9 shooting advantage.
- \* Miami scored 90 points for the fifth time in Coach L's UM career, and the third time in ACC play.
- \*The Canes shot 51.8 percent from the field and 50.0 percent (10-20) from three in the game, the sixth time this season Miami has hit more than 50 percent of its shots.
- \* UM scored 56 points (66.7 FG%) in the second half against the Blue Devils, a team that only allows opponents 62.7 points per game, on the average.

#### **Player Notes**

- \* Angel Rodriguez scored a game-high 24 points on 8-of-15 shooting. He fell just one point shy of his career-best point total of 25 points, which he set earlier this year against Virginia.
- \* Rodriguez scored in double figures for the 13th time this season and the fifth-consecutive game.
- \* Rodriguez also scored 20-or-more points for the third time this season.
- \* Manu Lecomte finished with a career-high 23 points on 5-of-10 shooting from the field.
- \* Lecomte finished in double figures for the ninth time this season.
- \* Sheldon McClellan also scored in double figures as he finished with 14 points. McClellan has scored in double figures in 13 straight games. He has scored in double figures in 14 games this season.
- \*Tonye Jekiri finished the game with a team-high 10 rebounds. Jekiri has pulled down 10-or-more rebounds in eight games this season, including the last three games.

#### **Head Coach Jim Larrañaga Notes**

- \* Coach Jim Larrañaga is two wins away from 550 career victories and one win away from 300 conference victories. He started the 2014-15 season with a 536-370 overall and 297-185 conference record in 30 years as a head coach.
- \* Larrañaga has a 548-374 overall record in his 31st season as a head coach, one of five ACC coaches with 500+ wins.
- \* He is 78-40 in his third season at the University of Miami, with a 33-22 mark in ACC play.
- \* Miami improved to 3-2 against Duke since the arrival of Coach Jim Larrañaga in 2011-12. Miami has outscored Duke 380-357 in those five games. Larrañaga has three of UM's five all-time wins against the Blue Devils.

# **UNIVERSITY OF MIAMI**

# GAME 35 | NIT - Page 13

MIAMI HIGHS	
Points	90, at Duke, 1/13
Points/Half	56 (2nd), at Duke, 1/13
Field Goals Made	32, vs. Akron, 11/21
Field Goal Att.	68, vs. Virginia, 1/3
Field Goal Pct.	59.3, vs. Akron, 11/21
3-Point FG Made	15, at Virginia Tech, 3/7
3-Point FG Att.	30, vs. Illinois, 12/2
Free Throws Made	31, vs. Florida State, 2/25
Free Throw Att.	38, vs. Florida State, 2/25
Rebounds	44, vs. Illinois, 12/2
Assists	21 (2x) last vs. Virginia Tech, 2/18
Steals	12 (3x) last at Duke, 1/13
Blocks	8, vs. South Alabama, 11/28
Turnovers	14, vs. Eastern Kentucky, 12/19
Bench Points	34 (2x) last vs. Notre Dame, 3/12
Victory Margin	35, vs. Howard, 11/14

OPPONENT HIGHS	
Points	89, Virginia, 1/3
Points/Half	54 (2nd), South Alabama, 11/28
Field Goals Made	32, South Alabama, 11/28
Field Goal Att.	79, South Alabama, 11/28
Field Goal Pct.	56.8, Georgia Tech, 1/28
3-Point FG Made	14, Eastern Kentucky, 12/19
3-Point FG Att.	30, Illinois, 12/2
Free Throws Made	27, Virginia, 1/3
Free Throw Att.	39, Virginia, 1/3
Rebounds	46, Green Bay, 12/6
Assists	19 (2x) last Boston College, 2/16
Steals	10, Howard, 11/14
Blocks	8, at Louisville, 2/21
Turnovers	19 (2x) last Savannah State, 12/8
Bench Points	36, Virginia Tech, 3/7
Victory Margin	28, Eastern Kentucky, 12/19

MIAMI LOWS	
Points	44, vs. Eastern Kentucky, 12/19
Points/Half	18 (2nd), at Florida State, 2/1
Field Goals Made	12, vs. Eastern Kentucky, 12/19
Field Goal Att.	41 (2x) last vs. Eastern Kentucky, 12/19
Field Goal Pct.	29.3, vs. Eastern Kentucky, 12/19
3-Point FG Made	4, vs. Florida State, 2/25
3-Point FG Att.	12, at Pittsburgh, 3/4
Free Throws Made	5 (3x) last at Louisville, 2/21
Free Throw Att.	6, vs. Drexel, 11/20
Rebounds	22, at Florida State, 2/1
Assists	5, vs. Notre Dame, 3/12
Steals	2 (2x), last vs. NC Central, 3/18
Blocks	0 (3x) last vs. Notre Dame, 3/12
Turnovers	5 (2x) last vs. Boston College, 1/10
Bench Points	5, vs. Florida State, 2/25
Victory Margin	2, at Florida, 11/17
OPPONENT INDIX	VIDUAL HIGHS

OPPONENT LOWS	
Points	39, Savannah State, 12/8
Points/Half	12 (1st), Charleston, 12/30
Field Goals Made	15, Savannah State, 12/8
Field Goal Att.	41, at Florida State, 2/1
Field Goal Pct.	28.6, Howard, 11/14
3-Point FG Made	2 (3x) last Georgia Tech, 1/28
3-Point FG Att.	9, at Florida State, 2/1
Free Throws Made	0, Clemson, 2/8
Free Throw Att.	4 (2x) last NC State, 1/22
Rebounds	21, NC Central, 3/17
Assists	5, Howard, 11/14
Steals	0, Virginia Tech, 3/7
Blocks	0 (3x) last NC State, 3/17
Turnovers	6 (2x) last Boston College, 1/10
Bench Points	0, Louisville, 2/3
Victory Margin	1, at Florida State, 2/1
	·

MIAM	INDIVIDUAL H	IIGHS
Points		31, Sheldon McClellan, at Charlotte, 11/25
Field G	oals Made	11, Sheldon McClellan, at Charlotte, 11/25
Field Go	oal Attempts	22, Angel Rodriguez, vs. Virginia, 1/3
3-Point	FG Made	5 (5x) last James Palmer and Manu Lecomte at VT, 3/7
3-Point	FG Attempts	10 (2x) last Deandre Burnett, vs. Illinois, 12/2
Free Th	rows Made	10 (3x) last Manu Lecomte, vs. NC Central, 3/17
Free Th	row Attempts	12 (2x), last Angel Rodriguez, vs. Florida State, 2/25
Rebour	ıds	17, Tonye Jekiri, vs. Clemson, 2/8
Assists		9, Angel Rodriguez, vs. Akron, 11/21
Blocks		5 (2x), Tonye Jekiri, last vs. Clemson, 2/8

OFFUNENT INDIVIDU	JAL NIGNO
Points	35, Xavier Rathan-Mayes, vs. Florida State, 2/25
Field Goals Made	13, Olivier Hanlan, at Boston College, 2/16
Field Goal Attempts	26, Olivier Hanlan, at Boston College, 2/16
3-Point FG Made	6 (2x), last Xavier Rathan-Mayes, vs. Florida State, 2/25
3-Point FG Attempts	12, Olivier Hanlan, at Boston College, 2/16
Free Throws Made	11, London Perrantes, Virginia, 1/3
Free Throw Attempts	12, London Perrantes, Virginia, 1/3
Rebounds	15, Jahlil Okafor, at Duke, 1/13
Assists	13, Kris Dunn, Providence, 12/22
Blocks	5, Carson Desrosiers, Providence, 12/22

## THE LAST TIME ...

#### **Player Scored 30 Points**

Miami Sheldon McClellan (31), at Charlotte, 11/25/14 Opponent Xavier Rathan-Mayes (35) Florida State, 2/25/15

#### **Player Scored 35 Points**

Miami Jack McClinton (35) vs. North Carolina, 3/15/09 Opponent Xavier Rathan-Mayes (35) Florida State, 2/25/15

#### **Player Scored 40 Points**

Miami Darius Rice (43) vs. Connecticut, 1/20/03 Opponent Sean Singletary (41), Virginia, 3/1/08

#### **Two Players Scored 20 Points**

Miami Angel Rodriguez (24), Manu Lecomte (23), at Duke, 1/13/15 Opponent T.J. Warren (24), Ralston Turner (22), NC State, 3/13/14

#### **Three Players Scored 20 Points**

Miami Dwayne Colins (23), Brian Asbury (21), Jack McClinton (20) vs. Virginia Tech, 1/25/09 Opponent Travis Mays (40), Alvin Heggs (22), Lance Blanks (21), Texas, 2/22/89

#### **Five Players Scored in Double Figures**

Miami Sheldon McClellan (24), Davon Reed (19), Deandre Burnett (13)
Tonye Jekiri (12), Manu Lecomte (10) at Boston College, 2/16/15
Opponent Steve Vasturia (16), Pat Connaughton (14), Jerian Grant (13),
Demetrius Jackson (12), Zach Auguste (11) vs. Notre Dame, 3/12/15

#### **Six Players Scored in Double Figures**

Miami James Kelly (17), Donnavan Kirk (15), Rion Brown (13), Manu Lecomte (12), Davon Reed (11), Garrius Adams (10) vs. Texas Southern, 11/14/13

#### **Player Grabbed 15 Rebounds**

Miami Tonye Jekiri (15) at Louisville, 2/21/15 Opponent Jahlil Okafor (15), at Duke, 1/13/15

#### **Two Players Grabbed 10 Rebounds**

Miami Tonye Jekiri (10), Sheldon McClellan (10), vs. NC State, 1/22/15 Opponent Brice Johnson (11) & J.P. Tokoto (10), North Carolina, 3/2/15

#### **Three Players Grabbed 10 Rebounds**

Miami Mark Richardson (11), Eric Brown (10), Joe Wylie (10) vs. FIU, 3/6/89

Opponent Matt Harpring (12), Dion Glover (10), Michael Maddox (10), Georgia Tech, 12/2/7/97

#### Player Had 10 Assists

Miami Durand Scott (10) vs. North Carolina Central, 11/14/09

Opponent Kris Dunn (13), Providence, 12/22/14

#### **Player Had 10 Blocks**

Miami Anthony King (10) vs. Florida Atlantic, 11/29/04 Opponent Jarvis Varnado (10), Mississippi State, 12/13/07

### Player Had a Double-Double

Miami Tonye Jekiri (11 pts, 11 rebs), vs. Notre Dame, 3/12/15 Opponent Montrezl Harrell (21 pts, 14 rebs), Louisville, 2/21/15

#### Player Had a Triple-Double

Miami Anthony King (11 pts, 10 reb, 13 blks) vs. Florida Atlantic, 11/29/04 Opponent Brendan Haywood (18 pts, 14 reb, 10 blks), North Carolina, 12/4/00

#### **Two Players Had Double-Doubles**

Miami Reggie Johnson (22 pts, 11 rebs) & Kenny Kadji (12 pts, 12 rebs), vs. Stetson, 11/9/12 Opponent Brice Johnson (22 pts, 11 rebs) & J.P. Tokoto (10 pts, 10 rebs), North Carolina, 2/28/15

#### **Team Scored 100 Points**

Miami 108 vs. Nova Southeastern, 11/16/09 Opponent 105, North Carolina, 1/31/07

#### Team Scored 50 Points in a Half

Miami 52, (2nd half) vs. Florida State, 2/25/15 Opponent 52, (2nd half) Florida State, 2/25/15

#### **Team Shot 50 Percent in Both Halves**

Miami .583 (14-24) / .600 (18-30) vs. Akron, 11/21/14 Opponent .563 (9-16) / .520 (13-25) at Florida State, 2/1/15

#### Team Shot 60 Percent in a Half

Miami .667 (18-27), second half, at Duke, 1/13/15 Opponent .625 (15-24), first half, Notre Dame, 3/12/15

#### Team Shot 70 Percent in a Half

Miami .739 (17-23), first half, at Florida State, 2/13/13

#### Team Shot 60 Percent in a Game

Miami .638 (30-47), at Florida State, 2/13/13 Opponent .622 (23-37), Clemson, 12/21/08

#### Team Shot Less Than 30 Percent in a Game

Miami .293 (12-41), vs. Eastern Kentucky, 12/19/14 Opponent .296 (16-54), Charleston, 12/30/14

# THE LAST TIME A MIAMI FRESHMAN ...

Scored 26+ Points:	Durand Scott, 29, vs. North Carolina, 3/02/10
Scored 20-25 Points:	Deandre Burnett, 21, vs. Green Bay, 12/6/14
Perfect from Field (5+ att):	Reggie Johnson (RS), 8-of-8, vs. Wake Forest, 3/11/10
Perfect from 3-Point Line:	James Palmer, 5-of-5, at Virginia Tech, 3/7/15
10+ Rebounds:	Reggie Johnson (RS), 12, vs. Virginia Tech, 03/12/10
10+ Assists:	Durand Scott, 10, vs. North Carolina Central, 11/14/09
5-9 Assists:	Ja'Quan Newton, 5, at Notre Dame, 1/17/15
5+ Steals:	Shane Larkin, 6, vs. North Carolina, 01/10/12
4+ Blocks:	Raphael Akpejiori, 4, McNeese State, 11/24/10
Double-Double:	Julian Gamble (RS), 13 points, 13 rebounds, North Florida, 12/31/08

# Miami 74, Eckerd 58 **Exhibition** 11-06-14 **BankUnited Center** CARTER, Altavious 1 3 0 1 0 0 1 1 COBB, Brian 1 1 0 0 0 0 3 0 1 1 2 1 2 1 0 0 1 11 3 0 3 3 2 1 1 0 0 11 3 2 5 32 COBB, Brian TF AM 20 52 7 19 1119 14 19 33 22 58 9 13 1 4 200 Totals TOTAL FG% 1st Half: 12-27 44.4% 2nd Half: 8-25 32.0% Game: 38.5% 1st Half: 4-9 44.4% 2nd Half: 3-10 30.0% 1st Half: 2-5 40.0% 2nd Half: 9-14 64.3% Game: 36.8% Game: 57.9% tot-fg 3-pt

Player								of	de	tot	pf	tp	a	to	b	s	min
22 Omar Sherman	f	3	8	1	5	3	4	3	1	4	4	10	1	1	3	0	26
02 Joe Thomas	q	1	1	0	0	0	2	1	4	5	4	2	1	0	1	0	20
10 Sheldon McClellan	ģ	7	10	3	5	7	10	1	2	3	1	24	3	3	0	0	33
13 Angel Rodriguez	ģ	2	6	0	3	7	9	0	3	3	3	11	6	2	0	5	30
20 Manu Lecomte	g	2	3	1	2	0	0		1	1	1	5	3	0	0	0	19
00 Ja'Quan Newton	-	2	4	0	0	0	0	1	0	1	2	4	1	1	0	0	15
01 Deandre Burnett		2	5	2	3	2	4	0	3	3	1	8	0	1	0	0	16
12 James Palmer		0	2	0	1	0	0	0	1	1	0	0	1	0	0	1	17
33 Ivan Cruz Uceda		4	6	0	1	2	2	2	6	8	1	10	0	1	0	1	24
TEAM								1	2	3							
Totals		23	45	7	20	21	31	9	23	32	17	74	16	9	4	7	200

TOTAL FG% 1st Half: 10-24 41.7% 2nd Half: 13-21 61.9% Game: 51 1% 3-Pt. FG% 1st Half: 4-12 33.3% 2nd Half: 3-8 37.5% FThrow% 1st Half: 5-6 83.3% 2nd Half: 16-25 64.0% Game: 35.0% Game: 67.7%

Officials: Raymond Styons, Jeff Nichols, Matt Potter Score by Periods 1st 2nd Total Eckerd College 30 28 58 University of Miami 29 45

Draval 0.3

Points in the paint-ECM 22,UM 28. Points off turnovers-ECM 13,UM 19. 2nd chance points-ECM 16,UM 7. Fast break points-ECM 0,UM 13. Bench points-ECM 24,UM 22. Score tied-6 times. Lead changed-11 times. Last FG-ECM 2nd-02:41, UM 2nd-00:14. Largest lead-ECM by 5 1st-05:18, UM by 16 2nd-00:14. ECM led for 08:28. UM led for 26:27. Game was tied for 04:30.

#### RV Miami 66, Drexel 46 Game 3 11-20-14 **TD Arena**

wahaumda

+++ f= 2 =+

Drexel 0-3	το	t-tg	3-	pτ			rei	pou	nas									
Player		fg	fga	fg	fga	ft	fta	of	de	tot	pf	tp	a	to	b	SI	min	
15 Bah, Mohamed	f	2	5	0	0	0	0	2	2	4	Ō	4	0	1	2	0	32	
24 Williams, Rodney	f	1	8	0	0	1	2	3	5	8	1	3	1	3	0	1	34	
11 Allen, Tavon	g	4	17	2	9	3	4	0	2	2	1	13	1	2	1	1	38	
13 London, Rashann	q	2	2	0	0	0	0	0	3	3	1	4	1	1	0	1	19	
14 Lee, Damion	ğ	2	6	2	4	3	4	2	4	6	0	9	2	0	2	0	37	
00 Derboghosian, Soor	en	0	0	0	0	0	0	1	0	1	2	0	0	2	0	0	6	
01 Wilson, Freddie		5	12	2	7	0	0	0	2	2	3	12	1	1	0	1	21	
02 Mojica, Sammy		0	0	0	0		0	0	1	1	1	0	1	0	0	0	5	
55 Myles, Tyshawn		0	1	0	0	1	2	0	1	1	1	1	0	0	0	0	8	
TEAM								2	~	4				1				
Totals		16	51	6	20	8	12	10	22	32	10	46	7	11	5	4	200	

TOTAL FG% 1st Half: 6-23 26.1% 2nd Half: 10-28 35.7% 3-Pt. FG% 1st Half: 3-10 30.0% 2nd Half: 3-10 30.0% Game: 31.4% Game: 30.0% FThrow % 1st Half: 5-6 83.3% 2nd Half: 3-6 50.0% Game: 66.7%

Miami 3-0				t-fg	3-	pt			rel	oou	nds								
			fg	fga	fg	fga	ft	fta	of	de	tot	pf	tp	a	to	b	S	min	
	02 Joe Thomas	f	1	3	0	0	0	0	0	3	3	2	2	0	0	0	0	21	
	23 Tonye Jekiri	C	4	9	0	0	0	0	3	10	13	3	8	4	2	2	0	29	
	10 Sheldon McClellan	q	2	7	1	3	0	0	1	4	5	0	5	3	1	0	1	32	
	13 Angel Rodriguez	g	5	13	3	6	2	3	0	3	3	3	15	4	1	2	3	31	
	20 Manu Lecomte	g	6	9	3	5	0	0	1	2	3	0	15	1	1	0	0	34	
	00 Ja'Quan Newton	_	2	3	0	0	3	3	0	1	1	1	7	3	4	0	1	19	
	12 James Palmer		2	3	2	2	0	0	0	0	0	0	6	0	0	0	0	12	
	22 Omar Sherman		3	10	2	5	0	0	3	3	6	1	8	0	0	1	0	22	
	TEAM								3		3								
	Totals		25	57	11	21	5	6	11	26	37	10	66	15	9	5	5	200	

TOTAL FG% 1st Half: 10-28 35.7% 2nd Half: 15-29 51.7% Game: 43 9% 3-Pt. FG% 1st Half: 4-9 44.4% 2nd Half: 7-12 58.3% F Throw % 1st Half: 4-5 80.0% 2nd Half: 1-1 100% Game: 52.4% Game: 83.3%

Officials: Ted Valentine, Kelly Self, Kip Kissinger

Score by Periods 2nd Total 20 28 26 38 46 66

Miami

Points in the paint-DREXEL 10,UM 22. Points off turnovers-DREXEL 8,UM 16. 2nd chance points-DREXEL 6,UM 13. Fast break points-DREXEL 2,UM 6. Bench points-DREXEL 13,UM 21. Score tied-1 time. Lead changed-5 times. Last FG-DREXEL 2nd-00:34, UM 2nd-00:52. Largest lead-DREXEL by 4 1st-16:50, UM by 22 2nd-00:52. DREXEL led for 08:05. UM led for 31:10. Game was tied for 00:45.

#### -/RV Miami 84, Howard 49 Game 1 11-14-14 **BankUnited Center**

Howard

tot-fg 3-pt rebounds fg fga fg fga ft fta of de tot of to a to b s mir

	ıycı		ıy	ıya	ıy	ıyc	111	ıta	U	uc	ιυι	μı	ιp	а	ιυ	v	э :	
	LINS, Damon	f	4	8	0	0	4	4	3	3	6	2	12	0	6	0	3	30
33 MII	LER, James	f	1	6	0	0	0	0	0	0	0	3	2	1	0	0	1	18
	YD,Marcel		2	3	0	0	0	0	3	1	4	2	4	1	1	0	0	15
01 CAI	RLŤON, James	q	2	10	0	3	0	1	1	4	5	5	4	1	1	2	0	18
11 DA	NIEL, Ĵames	q	3	15	1	8	3	4	0	2	2	1	10	0	3	0	5	25
00 MII	VGO, Dalique	-	0	2	0	2	0	0	1	1	2	0	0	0	0	0	0	9
04 MA	DISON, Ausar		0	2	0	1	0	0	0	0	0	2	0	2	1	0	1	13
10 HIL	L,Keon		0	1	0	0	0	0	0	0	0	0	0	0	1	0	0	4
	NGHAM,Solom			4	0	2	0	2	1	1	2	1	0	0	1	0	0	7
21 NO	RSWORTHY, Jar	ed	2	3	1	2	2	6	0	3	3	2	7	0	2	0	0	21
25 BO	YOMO, The odo	re	1	2	0	0	0	0	1	2	3	1	2	0	0	0	0	9
32 ST(	NE, Tyler		3	4	0	0	2	2	1	2	3	3	8	0	0	1	0	14
44 ELI	ISON, Oliver		0	3	0	0	0	2	2	2	4	0	0	0	1	0	0	17
TE/	M.								7	2	9							
Tot				63	2	18	11	21	20	23	43	22	49	5	17	3	10	200

1st Half: 8-34 23.5% 1st Half: 2-10 20.0% 1st Half: 3-7 42.9% 2nd Half: 10-29 34.5% Game: 28.6% Game: 11.1% Game: 52.4%

Miami		to	t-fq	3-	pt			re	bou	nds							
Player		fq	fga	fq	'fqa	ıft	fta	of	de	tot	pf	tp	a	to	b	s	min
02 Joe Thomas	f	2	2	0	0	0	1	3	2	5	ì	4	0	2	2	1	27
23 Tonye Jekiri	c	2	6	0	0	2	2	5	6	11	5	6	1	1	1	1	26
10 Sheldon McClellan	q	8	12	0	3	3	4	0	4	4	1	19	2	2	0	1	25
13 Angel Rodriguez	ğ	4	11	3	6	5	7	1	2	3	0	16	3	2	1	4	26
20 Manu Lecomte	ğ	5	9	3	6	1	1	1	1	2	4	14	3	1	0	2	21
00 Ja'Quan Newton	_	1	2	0	0	6	6	0	0	0	2	8	0	0	0	0	16
01 Deandre Burnett		2	11	1	3	4	4	1	3	4	2	9	1	2	0	1	20
11 Mike Fernandez		1	1	0	0	0	0	0	0	0	0	2	0	0	0	0	2
12 James Palmer		2	5	2	5	0	0	0	2	2	1	6	2	2	1	1	18
22 Omar Sherman		0	0	0	0	0	0	1	4	5	3	0	0	0	0	1	17
35 Chris Stowell		0	0	0	0	0	0	0	0	0	1	0	1	0	0	0	2
TEAM								1	6	7				1			
Totals		27	59	9	23	21	25	13	30	43	20	84	13	13	5	12	200
TOTAL FG% 1st Half	:	15-3	31 48	.4	% :	2nd	Hal	f: 12	2-28	3 42.	9%		G	ame	: 4	5.8	3%

TOTAL FG% 1st Half: 15-31 48.4% 2nd Half: 12-28 42.9% 3-Pt. FG% 1st Half: 51-24 17.7% 2nd Half: 41-11 36.4% FThrow% 1st Half: 10-13 76.9% 2nd Half: 11-12 91.7% Game: 39.1% Game: 84.0%

Officials: Bill Covington, Dwayne Gladden, William Humes Attendance: 4544 Score by Periods 1st 2nd Total **2nd Total** 28 49

Akron 2-1

Points in the paint-HOW-M 28,UM 32. Points off turnovers-HOW-M 16,UM 21. 2nd chance points-HOW-M 15,UM 15. Fast break points-HOW-M 10,UM 16. Bench points-HOW-M 17,UM 25. Score tied-0 times. Lead changed-0 times. Last FG-HOW-M 2nd-00:01, UM 2nd-01:25. Largest lead-HOW-M None, UM by 37 2nd-02:29. HOW-M led for 00:00. UM led for 39:26. Game was tied for 00:34.

tot-fa 3-pt

#### RV Miami 79, Akron 51 Game 4 11-21-14 **TD Arena**

rebounds

Player	fg	fga	fg	fg	a ft	fta	of	de	tot	pf	tp	а	to	b	s	min
02 CHEATHAM, Jr., Kwan f	1	6	0	2	2	2	1	1	2	4	4	0	0	1	0	20
21 McADAMS, Reggie f	0	3	0	3	0	0	0	1	1	4	0	1	0	0	1	12
34 FORSYTHE, Pat c	5	15	0	0	1	2	1	5	6	3	11	3	0	2	0	30
03 EVANS, Nyles o	1	3	0	1	0	0	0	0	0	0	2	1	0	0	0	11
14 ROBOTHAM, Noah o	4	9	2	3	0	0	0	3	3	0	10	2	3	0	0	35
04 IBITAYO, Deji	1	2	0	0	0	0	0	1	1	0	2	0	1	0	0	16
05 GLADDEN, B.J.	1	2	1	1	1	2	1	0	1	1	4	2	2	0	1	12
10 WALTERS, Malcoln	1 O	1	0	0	0	0	0	0	0	0	0	0	0	0	0	3
11 JACKSON, Aaron	0	0	0	0	0	0	0	1	1	0	0	1	0	0	0	4
15 KRETZER, Jake	4	8	3	4	0	0	6	0	6	2	11	1	1	0	1	18
23 JOHNSON, Isaiah	2	5	0	0	0	1	0	0	0	0	4	1	1	1	0	18
55 JACKSON, Antino	1	6	1	4	0	0	1	1	2	1	3	1	0	0	0	21
TEAM							4		4				1			
Totals	20	60	7	18	4	7	14	13	27	15	51	13	9	4	3	200
TOTAL FG% 1st Half:	13-3	34 3	8.2	%	2nd	l Hal	f: 7-	-26	26.9	%		G	ame	2: 3	3.	3%
3-Pt. FG% 1st Half:	4-10	40.	.0%	6	2nd	Hal	f: 3-	83	7.59	6		G	ame	2: 3	8.	9%
FThrow % 1st Half:	0-0	0.09	6		2nd	Hal	f: 4	-75	7.19	6		G	ame	e: 5	7.	1%

Miami 4-0		to	t-tq	3-	pt			re	bou	ınds							
Player		fg	fga	fg	<sup>'</sup> fga	ft	fta	of	de	tot	pf	tp	a	to	b	s	min
02 Joe Thomas	f	0	0	0	0	0	2	0	2	2	3	0	0	0	0	0	12
23 Tonye Jekiri	C	4	10	0	0				9	16	4	8	0	2	4	0	34
10 Sheldon McClellan	q	7	11	1	3	2	3	0	6	6	2	17	3	3	0	3	27
13 Angel Rodriguez	ğ	6	9	1	3	2	2	3	5	8	1	15	9	3	2	1	29
20 Manu Lecomte	q	6	7	2	3	0	0	1	0	1	2	14	5	0	0	0	32
00 Ja'Quan Newton	_	1	5	0	0	2	4	0	0	0	0	4	1	0	0	1	19
12 James Palmer		3	5	2	4	0	0	1	2	3	1	8	0	3	1	0	23
22 Omar Sherman		5	7	2	4	1	1	0	4	4	0	13	1	0	0	0	24
TEAM																	
Totals		32	54	8	17	7	12	12	28	40	13	79	19	11	7	5	200
TOTAL FG% 1st Half	: 1	14-2	24 58	3.3	% 2	2nd	Half	: 18	3-30	60.	0%		Ga	me	: 5	9.	3%

Game: 47 1%

Game: 58.3%

3-Pt. FG% 1st Half: 4-9 44.4% 2nd Half: 4-8 50.0% F Throw % 1st Half: 3-7 42.9% 2nd Half: 4-5 80.0%

Officials: Doug Shows, Pat Driscoll, Lamont Simpson Attendance: 855 2nd Total

Score by Periods 1st 30 21 51 35 44 79

Points in the paint-AKRON 20,UM 42. Points off turnovers-AKRON 9,UM 9. 2nd chance points-AKRON 12,UM 10. Fast break points-AKRON 0,UM 14. Bench points-AKRON 24,JM 25. Score tied-0 times. Lead changed-3 times. Last FG-AKRON 2nd-01:29, UM 2nd-00:55. Largest lead-AKRON by 5 1st-16:58, UM by 29 2nd-01:40. AKRON led for 07:25. UM led for 30:49. Game was tied for 01:37.

-/RV Miami 69, 8/7 F	Florida 67	Game 2
11-17-14	O'Connel	l Center

Miami 2-0		to	t-fg	3-	pt			re	bou	nds							
Player		fg	fga	fg	fga	ft	fta	of	de	tot	pf	tp	a	to	b	s	min
02 Joe Thomas	f	0	0	0	0	0	0	0	0	0	Ö	0	0	0	0	0	10
23 Tonye Jekiri	C	2	4	0	0	4	4	3	5	8	4	8	1	2	3	1	28
10 Sheldon McClellan	q	4	10	0	1	1	3	2	5	7	1	9	5	1	0	0	39
13 Angel Rodriguez	q	7	14	5	8	5	7	0	2	2	0	24	3	3	0	3	36
20 Manu Lecomte	ģ	1	3	1	3	0	0	0	1	1	4	3	1	3	0	0	22
00 Ja'Quan Newton	-	2	3	0	0	1	2	0	1	1	0	5	3	1	0	0	12
01 Deandre Burnett		1	2	0	1	0	0	0	0	0	0	2	0	0	0	0	6
12 James Palmer		4	9	2	3	0	0	0	0	0	2	10	0	3	0	0	27
22 Omar Sherman		3	4	1	2	1	1	0	4	4	1	8	1	0	1	0	20
TEAM								2	2	4							
Totals		24	49	9	18	12	17	7	20	27	12	69	14	13	4	4	200

TOTAL FG% 1st Half: 9-26 34.6% 2nd Half: 15-23 65.2% Game: 49.0% 1st Half: 2-8 25.0% 2nd Half: 7-10 70.0% Game: 50.0% F Throw % 1st Half: 1-1 100% 2nd Half: 11-16 68.8% Game: 70.6%

Flo	rida			t-fg							ınds							
	Player		fg	fga	fg	fga	ft	fta	of	de				a	to	b	s	min
30	Kurtz, Jacob	f	3	6	0	0	0	0	3	5	8	4	6	2	2	0	0	36
21	Horford, Jon	C	5	9	3	6	4	4	0	7	7	2	17	0	2	3	1	31
00	Hill, Kasey	g	1	9	0	1	0	0	1	1	2	3	2	8	2	0	1	33
01	Carter, Eli	g	8	9	3	4	2	2	0	1	1	5	21	2	3	0	1	29
	Frazier, Michael	g	6	11	1	2	0	0	0	2	2	0	13	1	1	1	2	36
03	Robinson, Devin	-	1	3	1	3	1	2	0	1	1	2	4	1	2	1	2	16
11	Chiozza, Chris		2	3	0	1	0	1	0	0	0	1	4	1	1	0	1	19
14	Edwards, Lexx		0	0	0	0	0	0	0	0	0	1	0	0	0	0	0	0+
	TEAM								1	2	3							
	Totals	2	6	50	8	17	7	9	5	19	24	18	67	15	13	5	8	200

TOTAL FG% 1st Half: 14-23 60.9% 2nd Half: 12-27 44.4% Game: 52.0% 3-Pt. FG% 1st Half: 3-8 37.5% 2nd Half: 5-9 55.6% FThrow % 1st Half: 2-3 66.7% 2nd Half: 5-6 83.3% Game: 47.1% Game: 77.8%

Officials: Pat Adams, Joe Lindsay, Ron Groover

Attendance: 11156

Score by Periods 2nd Total 48 33 34 67 Florida

Points in the paint-UM 22,UF 30. Points off turnovers-UM 12,UF 18. 2nd chance points-UM 7,UF 2. Fast break points-UM 8,UF 6. Bench points-UM 25,UF 8. Score tied-3 times. Lead changed-5 times. Last FG-UM 2nd-00:16, UF 2nd-01:01. Largest lead-UM by 3 2nd-03:25, UF by 15 2nd-17:05 UM led for 01:29. UF led for 37:42. Game was tied for 00:47

#### RV Miami 77, Charlotte 58 Game 5 11-23-14 TD Arena

Miami 5-0	το	t-tq	3-	pτ			re	bou	nas							
Player	fg	fga	fg	fga	ft	fta	of	de	tot	pf	tp	a	to	b	s	min
02 Joe Thomas f	0	1	0	0	0	0	2	1	3	0	0	2	0	0	1	11
23 Tonye Jekiri c	3	5	0	0	5	5	2	5	7	2	11	1	0	2	0	36
10 Sheldon McClellan g	9	15	0	2	1	1	3	5	8	3	19	3	3	0	1	36
13 Angel Rodriguez g	4	12	1	5	4	5	0	2	2	4	13	5	3	1	5	30
		13	3	10	0	0	0	0	0	0	15	2	0	0	1	36
00 Ja'Quan Newton	1	3	0	0	1	4	1	2	3	0	3	3	2	0	1	14
12 James Palmer	5	7	2	3	0	0	1	1	2	0	12	1	1	0	1	23
22 Omar Sherman	2	4	0	2	0	0	1	2	3	2	4	0	0	0	0	14
TEAM							1	3	4							
Totals	30	60	6	22	11	15	11	21	32	11	77	17	9	3	10	0200

TOTAL FG% 1st Half: 15-31 48.4% 2nd Half: 15-29 51.7% Game: 50.0% 3-Pt. FG% 1st Half: 4-14 28.6% 2nd Half: 2-8 25.0% FThrow % 1st Half: 4-6 66.7% 2nd Half: 7-9 77.8% Game: 73.3%

arlotte 3-1	to	t-fg	3-	pt			re	bou	ınds							
Player	fg	fga	fg	fga	ft	fta	of	de	tot	pf	tp	a	to	b	s	min
	0	5	0	0	0	0	4	3	7	4	0	2	2	1	0	29
	9	17	0	0	1	4	3	3	6	1	19	0	1	1	1	33
		0	0	0			0	1	1	0	0	0	0	0	0	5
	2	5	0	1	2	2	4	3	7	2	6	2	3	0	0	23
HENRY, Pierria g	5	12	1	4	0	0	0	5	5	2	11	2	6	1	1	34
DORN, Torin	2				1	2	0	4	4	1	5	2	2	0	1	25
WOODS, Keyshawr	1 3	7	2	4	0	0	0	2	2	0	8	0	4	0	2	29
BENKOVIC, İvan	3	4	3	4	0	0	0	0	0	2	9	0	0	0	0	18
BLAKLEY, Cameron	0	1	0	1	0	0	0	0	0	1	0	0	1	1	0	4
TEAM							1		1							
Totals	24	55	6	15	4	8	12	21	33	13	58	8	19	4	5	200
	Player CLAYTON, Willie f THORNE JR., M C OGBUEZE, Brax g WILLIAMS, Terr g HENRY, Pierria g DORN, Torin WOODS, Keyshawr BENKOVIC, Ivan BLAKLEY, Cameron TEAM	Player fg CLAYTON, Willie f 0 OGBUEZE, Brax g 0 WILLIAMS, Terr g 2 DORN, Torin 2 WOODS, Keyshawn 3 BENKOVIC, Ivan 3 BLAKLEY, Cameron 0 TEAM	Player   fg fg4   CLAYTON, Willie f   0   5   CLAYTON, Willie f   0   5   CLAYTON, William   C   9   1   0   0   0   0   0   0   0   0   0	Player   fg fg fg fg fg fc fg	Player	Player   Fig fga fg fga ft	Player   Fig fg/a fg/fg/a ft tac   LAYTON, Willie f 0   5   0   0   0   0	Player   Fig fga fg fga ft fta   Of CLAYTON, Willie f   O   S   O   O   O   O   A	Player   Fig 43 fg/5g at tta of declaryton, willing for 5 0 0 0 0 0 4 3 3 0 0 0 0 0 0 0 0 0 0 0 0	Player	Player   Fi foa fo foa fot foa fot tot pf   CLAYTON, Willie   Fi   S   O   O   O   O   A   3   7   4   THORNE JR., M   C   O   T   O   O   O   O   O   O   O   O	Player   Fig fga fg fga ft fta   of de tot pf tp	Player   Fig 7g 3 fg 7g 3 ft 7ta   7t 8   7t 8	Player   Fig fga fg fg a ft fta   of de tot pf ta   tot	Player   Fig foa fop fop a for tot   Fig foa fop fop a for tot   Fig fop a fop fop a for tot   Fig fop a f	Player   Fig 43 fg/5 at t ta   of de tot pf tp   a   to b   s   th/YON, willing   fo   5   0   0   0   0   4   3   7   4   0   2   2   1   0   1   1   1   1   1   1   1   1

TOTAL FG% 1st Half: 12-26 46.2% 2nd Half: 12-29 41.4% Game: 43.6% 3-Pt. FG% 1st Half: 4-8 50.0% 2nd Half: 2-7 28.6% FThrow % 1st Half: 3-6 50.0% 2nd Half: 1-2 50.0% Game: 40.0% Game: 50.0%

Officials: John Higgins, Kelly Self, Tony Greene Attendance: 1532

**Score by Periods** 1st 2nd Total 38 39 31 27 58 Charleston Classic Championship

Points in the paint-UM 44,CHA 30. Points off turnovers-UM 27,CHA 7. 2nd chance points-UM 21,CHA 10. Fast break points-UM 8,CHA 4. Bench points-UM 19,CHA 22. Score tied-6 times. Lead changed-6 times. Last FG-UM 2nd-00:14, CHA 2nd-02:49. Largest lead-UM by 23 2nd-08:12, CHA by 2 1st-13:13. UM led for 31:31. CHA led for 05:12. Game was tied for 03:03.

#### 17/20 Miami 77, Charlotte 74 Game 6 Halton Arena, Charlotte, N.C. 11-25-14

Miami 6-0	to	t-fg	3-	pt			re	bou	nds								
Player	fg	fga	fg	fga	ft	fta	of	de	tot	pf	tp	a	to	b	S	min	
02 Joe Thomas f	0	0	0	0	0	0	0	0	0	1	0	0	1	0	0	13	
23 Tonye Jekiri c	2	3	0	0	0	2	5	8	13	5	4	1	1	1	0	32	
10 Sheldon McClellan q	11	17	5	7	4	4	1	10	11	1	31	3	3	0	2	34	
13 Angel Rodriguez g	5	12	4	7	0	1	0	2	2	3	14	6	2	0	1	37	
20 Manu Lecomte g	7	13	4	5	0	0	1	0	1	1	18	1	2	0	1	36	
00 Ja'Quan Newton	0	1	0	0	0	0	0	0	0	2	0	0	0	0	0	7	
12 James Palmer	1	4	0	2	1	2	0	2	2	2	3	0	2	1	0	21	
22 Omar Sherman	3	7	1	2	0	0	1	4	5	2	7	1	0	0	0	20	
TEAM								1	1								
Total	29	57	14	23	5	9	8	27	35	17	77	12	11	2	4	200	

TOTAL FG% 1st Half: 15-34 44.1% 2nd Half: 14-23 60.9% 3-Pt. FG% 1st Half: 7-14 50.0% 2nd Half: 7-9 77.8% FThrow % 1st Half: 1-2 50.0% 2nd Half: 4-7 57.1% Game: 50.9% Game: 60.9%

Charlotte 3-2 tot-fg 3-pt rga fg fga ft fta of de tot pf tp a to b s min 21 CLAYTON, Willie f 4 6 0 0 3 6 2 3 5 1 11 0 2 0 1 2 2 0 0 2 2 2 1 2 THORNEJR, Mike c 8 11 0 0 1 13 3 2 5 1 11 0 0 0 2 0 0 2 7 1 0 GBUEZE, Brax g 4 9 3 7 2 3 0 0 0 0 2 13 2 2 0 0 0 2 4 1 3 White principles of the total p 0 0 0 0 0 0 0 0 1 0 29 59 6 22 1019 9 22 31 11 74 17 8 2 4 200 Totals

TOTAL FG% 1st Half: 16-28 57.1% 2nd Half: 13-31 41.9% 3-Pt. FG% 1st Half: 4-11 36.4% 2nd Half: 2-11 18.2% FThrow % 1st Half: 1-4 25.0% 2nd Half: 9-15 60.0% Game: 27 3%

Officials: Bryan Kersey, Karl Hess, Bill Covington Jr. Technical fouls: Miami-None. Charlotte-None.

Score by Periods Miami 38 39 30 39 37 37 Charlotte

Points in the paint-UM 24,CHA 44. Points off turnovers-UM 10,CHA 10. 2nd chance points-UM 9,CHA 12. Fast break points-UM 6,CHA 10. Bench points -UM 10, CHA 25. Score tied-0 times. Lead changed-3 times. Last FG-UM 2nd-05:20, CHA 2nd-01:04. Largest lead-UM by 13 2nd-05:20, CHA by 9 1st-07:36. UM led for 21:50. CHA led for 17:54. Game was tied for 00:15.

## 17/20 Miami 87, South Alabama 75 Game 7 11-28-14

So. Alabama 1-3	to	t-tg	3-	pt			re	bou	ınds							
Player	fg	fga	fg	fga	١ft	fta	of	de	tot	pf	tp	a	to	b	s	min
10 Boyanov, Georgi f	3	4	1	2	1	2	3	3	6	2	8	0	1	0	1	22
24 Ferguson, Dionte f	5	14	0	0	2	3	9	5	14	2	12	1	1	0	0	24
01 Williams, Ken g	7	19	2	9	0	0	1	3	4	0	16	2	0	1	4	31
04 Stevens, Barrington q	6	12	0	2	0	0	0	3	3		12	5	2	0	0	36
22 Brown, John g	1	5	0	0	0	0	1	0	1	1	2	3	1	0	2	22
02 Johnson, Taishaun	5	10	1	3	2	3	0	2	2	5	13	0	0	0	0	20
05 Lewis, Abdul	4	9	0	1	2	6	3	4	7	2	10	0	1	0	0	22
20 Whittingham, Tafari	1	5	0	1	0	0	1	0	1	1	2	0	0	1	0	9
32 Karazsia, Austin	0	0	0	0	0	0	0	0	0	2	0	0	0	0	0	4
33 Andjusic, Luka	0	1	0	0	0	0	0	1	1	0	0	0	0	0	0	10
TEAM							4		4							
Totals	32	79	4	18	7	14	22	21	43	19	75	11	6	2	7	200
TOTAL FG% 1st Half:	10-3	32 31	1.3	% 2	2nd	l Halt	f: 2	2-47	46.	8%		G	ame	2:4	0.	5%
3-Pt. FG% 1st Half: (	0-9	0.0%	6	7	2nd	l Halt	f: 4	94	4.49	6		G	ame	2: 2	2.	2%
F Throw % 1st Half:	1-6	16.7	%	- 2	2nd	Halt	f: 6-	-87	5.09	6		G	ame	-: 5	0.	0%

Miami 7-0		to	t-fg	3-	pt			re	bou	nds							
Player		fg	fga	fg	fga	ft	fta	of	de	tot	pf	tp	a	to	b	s	min
02 Joe Thomas	f	1	1	0	0	0	2	1	1	2	1	2	1	0	0	0	13
23 Tonye Jekiri	C	4	7	0	0	5	6	2	6	8	3	13	8	2	5	0	30
10 Sheldon McClellan	q	6	6	1	1	4	4	0	2	2	1	17	2	1	0	0	29
13 Angel Rodriguez	q	2	7	1	2	2	2	0	3	3	1	7	1	3	0	2	24
20 Manu Lecomte	ģ	3	6	2	3	6	6	1	2	3	1	14	5	0	0	1	28
00 Ja'Quan Newton	-	2	3	0	0	1	2	0	1	1	1	5	0	1	0	0	17
01 Deandre Burnett		4	9	2	4	0	0	1	1	2	0	10	0	0	1	0	16
12 James Palmer		3	7	0	3	0	1	2	2	4	0	6	3	0	1	0	23
22 Omar Sherman		6	11	1	3	0	0	1	6	7	3	13	1	2	1	0	20
TEAM									3	3							
Totals		31	57	7	16	18	323	8	27	35	11	87	21	9	8	3	200

Attendance: 4267 **Score by Periods** 2nd Total 21 54 Miami 43 44

Points in the paint-USA 40,UM 40. Points off turnovers-USA 6,UM 7. 2nd chance points-USA 13,UM 12. Fast break points-USA 6,UM 3. Bench points-USA 25,UM 34. Score tied-0 times. Lead changed-0 times. Last FG-USA 2nd-00:30, UM 2nd-02:02 Largest lead-USA None, UM by 24 1st-04:24. USA led for 00:00. UM led for 39:10. Game was tied for 00:50.

# **BankUnited Center**

riayei	19	ıya	ıy	ıya	111	ιιa	UI	ue	ιυι	μı	ιp	а	ιυ	n	2	
10 Boyanov, Georgi f	3	4	1	2	1	2	3	3	6	2	8	0	1	0	1	22
24 Ferguson, Dionte f	5	14	0	0	2	3	9	5	14	2	12	1	1	0	0	24
01 Williams, Ken g	7	19	2	9	0	0	1	3	4	0	16	2	0	1	4	31
04 Stevens, Barrington g	6	12	0	2	0	0	0	3	3	4	12	5	2	0	0	36
22 Brown, John g	1	5	0	0	0	0	1	0	1	1	2	3	1	0	2	22
02 Johnson, Taishaun	5	10	1	3	2	3	0	2	2	5	13	0	0	0	0	20
05 Lewis, Abdul	4	9	0	1	2	6	3	4	7	2	10	0	1	0	0	22
20 Whittingham, Tafar	i 1	5	0	1	0	0	1	0	1	1	2	0	0	1	0	9
32 Karazsia, Austin	0	0	0	0	0	0	0	0	0	2	0	0	0	0	0	4
33 Andiusic, Luka	0	1	0	0	0	0	0	1	1	0	0	0	0	0	0	10
TEAM							4		4							
Totals	32	79	4	18	7	14	22	21	43	19	75	11	6	2	7	200
TOTAL FG% 1st Half:	10-3	32 31	.3	%	2nd	Half	f: 22	2-47	46.	8%		Ga	ıme	e: 4	0.5	%
3-Pt. FG% 1st Half:	0-9	0.0%	ó		2nd	Halt	f: 4-	94	4.4%	ó		Ga	ıme	2: 2	2.2	%

TOTAL F6% 1st Half: 18-30 60.0% 2nd Half: 13-27 48.1% 3-Pt. F6% 1st Half: 47-57.1% 2nd Half: 39-33.3% FThrow% 1st Half: 3-5 60.0% 2nd Half: 15-18 83.3% Game: 43.8%

Technical fouls: USA-Johnson, Taishaun. Miami-None.

87 South Alabama- Johnson (fouled out)

### 20/21 Miami 70, Savannah State 39 Game 11 12-08-14 **BankUnited Center**

# **a to b s min**3 4 0 0 28 0 2 0 0 27 0 1 0 0 24 05 JENKINS, Javaris' \* 1 9 1 9 1 2 0 0 0 1 1 4 1 1 FRANCIS, Treyow \* 1 2 0 0 0 0 0 1 1 2 2 2 2 2 HALL, Freel \* 0 3 0 0 0 0 0 1 1 5 6 1 2 0 0 NORMAN, Jamal 1 2 0 0 0 0 0 0 1 5 6 1 2 0 1 FENNER, Alante 3 9 2 3 0 0 1 2 3 4 8 3 0 ARTER, Whitey 1 1 1 1 0 0 0 1 1 0 3 10 BRYANT, Demarcus 3 8 3 7 0 0 0 0 0 2 9 5 5 PEARSON, Brian 0 1 0 0 0 0 0 1 1 0 0 0 1 TEAM 2 4 0 3 0 2 0 0 2 0 0 2 18 0 1 0 2 2 1 0 0 1 2 0 0 0 1 0 0

1 3 4 1 1 9 15 24 18 39 10 19 0 7 200 15 46 7 20 2 6 Totals TOTAL F6% 1st Half: 9-23 39.1% 2nd Half: 6-23 26.1% 3-Pt. F6% 1st Half: 4-9 44.4% 2nd Half: 3-11 27.3% F Throw% 1st Half: 1-2 50.0% 2nd Half: 1-4 25.0% Game: 32.6% Game: 35.0% Game: 33.3%

Miami 9-1	to	t-fg	3-	pt			rel	oou	nds							
Player		fga	fg	fga	ft	fta	of	de	tot	pf	tp	a	to	b	s	min
02 Joe Thomas *	0	1	0	0	1	2	2	4	6	2	1	0	0	0	3	23
10 Sheldon McClellan *	4	5	1	1	6	6	2	2	4	3	15	3	2	0	2	29
13 Angel Rodriguez *	4	12	4	9	5	5	0	1	1	1	17	4	3	1	2	29
20 Manu Lecomte *	5	7	4	6	1	1	0	4	4	2	15	0	3	0	0	32
23 Tonye Jekiri *	4	6	0	0	0	2	1	8	9	1	8	3	2	1	1	27
00 Ja'Quan Newton	1	1	0	0	0	0	0	0	0	0	2	0	0	0	1	6
01 Deandre Burnett	1	4	0	1	2	2	1	1	2	0	4	0	2	0	0	15
05 Davon Reed	0	2	0	1	0	0	0	1	1	1	0	1	1	0	2	14
12 James Palmer	1	2	0	1	0	0	1	0	1	0	2	0	2	0	1	11
22 Omar Sherman	1	1	0	0	4	5	0	1	1	1	6	0	0	0	0	14
TEAM							2	3	5				1			
Totals	21	41	9	19	19	23	9	25	34	11	70	11	16	2	12	200
TOTAL FG% 1st Half: 9	9-20	45.0	0%	2	nd	Half	: 12	2-21	57.	1%		Ga	me	: 5	1.2	2%
3-Pt. FG% 1st Half: 4	4-9	44.4	%	2	nd	Half	: 5-	10 5	50.0	%		Ga	me	: 4	7.4	1%

F Throw % 1st Half: 12-15 80.0% 2nd Half: 7-8 87.5% Officials: Tim Comer, Anthony Franklin, Earl Walton Technical fouls: Savannah State-None. Miami-None.

Attendance: 4274 Score by Periods 2nd Total 16 36 23 34 39 70

Points in the paint-SSUM 12,UM 18. Points off turnovers-SSUM 17,UM 19. 2nd chance points-SSUM 7,UM 11. Fast break points-SSUM 5,UM 4. Bench points-SSUM 22,UM 14. Score tied-0 times. Lead changed-0 times. Last FG-SSUM 2nd-00:43, UM 2nd-01:04. Largest lead-SSUM None, UM by 33 2nd-02:27. SSUM led for 00:00. UM led for 39:34. Game was tied for 00:25.

#### 15 Miami 70, 24/25 Illinois 61 12-02-14 **BankUnited Center**

					_													
Illinois 6-1 Player				fg faa			ft	fta			nds		tn		to	h		min
			ij	iya	ij	iya								а	LU	'n		
32 Egwu, Ni		C	4	11	0	3	0	0	3	6	9	4	8	0	2	1	0	35
03 Starks, A	hmad	q	1	10	1	7	0	0	0	1	1	2	3	1	1	0	0	27
11 Cosby, A	aron	g	1	10	1	6	0	0	2	1	3	4	3	1	0	0	0	23
21 Hill, Mal	colm	q	5	10	1	3	2	5	2	4	6	2	13	3	3	0	0	27
24 Rice, Ray	vonte	ď	8	16	2	6	4	5	5	7	12	2	22	1	0	0	0	34
01 Tate, Jay	lon	_	0	0	0	0	2	2	0	0	0	2	2	1	1	0	0	13
12 Black, Le	ron		1	3	0	0	0	0	1	1	2	4	2	0	0	0	0	8
25 Nunn, Ke			3	6	2	5	0	0	0	4	4	0	8	0	0	0	1	29
31 Colbert,	Austin		0	3	0	0	0	0	1	1	2	0	0	0	0	0	0	4
TEAM									2	3	5							
Totals			23	69	7	30	8	12	16	28	44	20	61	7	7	1	1	200

TOTAL FG% 1st Half: 9-36 25.0% 2nd Half: 14-33 42.4% Game: 33.3% 3-Pt. FG% 1st Half: 3-17 17.6% 2nd Half: 4-13 30.8% F Throw % 1st Half: 3-6 50.0% 2nd Half: 5-6 83.3% Game: 23.3% Game: 66.7%

ami 8-0		to	t-fg	3-	pt			re	bou	nds							
Player		fg	fga	fg	fga	ft	fta	of	de	tot	pf	tp	a	to	b	s	min
Joe Thomas	f	0	1	0	0	2	2	0	0	0	0	2	0	0	0	0	11
			6	0	0			3	6	9	4	6	2	1	2	0	29
Sheldon McClellan	g	5	10	2	4	2	2	1	8	9	2	14	2	0	0	0	37
Angel Rodriguez	q	2	9	1	5	4	6	0	6	6	2	9	5	3	0	3	32
Manu Lecomte	g	4	8	2	5	5	7	2	1	3	3	15	1	0	0	0	35
Ja'Quan Newton	•	0	0	0	0	0	0	0	2	2	2	0	1	0	0	0	5
Deandre Burnett		7	16	3	10	2	2	1	7	8	0	19	0	0	0	1	24
James Palmer		0	2	0	1	0	0	0	0	0	0	0	0	0	0	0	9
Omar Sherman		1	6	1	5	2	2	0	1	1	3	5	1	0	1	0	18
TEAM								3	3	6				1			
Totals		22	58	9	30	17	21	10	34	44	16	70	12	5	3	4	200
	Player Joe Thomas Tonye Jekiri Sheldon McClellan Angel Rodriguez Manu Lecomte Ja'Quan Newton Deandre Burnett James Palmer Omar Sherman TEAM	Player Joe Thomas f Tonye Jekiri c Sheldon McClellan g Angel Rodriguez g Manu Lecomte Ja'Quan Newton Deandre Burnett James Palmer Omar Sherman TEAM	Player fg Joe Thoma ( ) 6 Tonye Jekiri ( ) 3 Sheldon McClellan ( ) 5 Angel Rodriguez ( ) 2 Manu Lecomte ( ) 4 Ja'Quan Newton ( ) 0 Deandre Burnett ( ) 7 James Palmer ( ) 0 Omar Sherman ( ) 1 TEAM	Player         fg fga           Joe Thomas         f 0         1           Lonye Jekiri         c 3         6         3           Sheldon McClellan         g 5         10           Angel Rodriguez         g 2         9         4         8           Ja Quan Newton         0         0         0         0           Deandre Burnett         7         16         James Palmer         0         2           Omar Sherman         1         6         1         6         1           IEAM         1         6         1         1         6         1         1         6         1         1         6         1         1         6         1         1         6         1         1         6         1         1         6         1         1         6         1         1         6         1         2	Player   fg fg fg fg fg fg Joe Thomas   f 0 1 0 1 0 0 1 0 0 1 0 0 0 0 0 0 0 0 0	Player   fg fgā fga do fba do flomas   fg fga fga do flomas   fg fga fga do flome   fg fg fga do fga do fg fga do fga do fg fg fg fga do fg fg fg fga do fg fg fg fg fga do fg	Player   Fig Fig Fig Fig Text	Player         fg fgå fgå fgå fgå tæ tt ta           Joe Thomas         3         6         0         0         0         2         2           Tonye Jekiri         3         6         0         0         0         0         0         2         2           Sheldon McGlellan         g         5         1         5         4         2         2         2         Angel Rodriguez         g         9         4         8         2         5         5         7         Ja         Ja         3         0<	Player   Fig Fga Fg*Fga Ft Fta   Of Joe Thomas   Fig Fga Fg*Fga Ft Fta   Of Joe Thomas   Fig Fga Fg*Fga Ft Fta   Of Joe Thomas   Fig Fg*Fga Fg*Fga Fg*Fga Fg*Fg*Fg*Fg*Fg*Fg*Fg*Fg*Fg*Fg*Fg*Fg*Fg*F	Player   fg   fg   fg   fg   ft   ft   ta   of   de   de   de   de   de   de   de   d	Player   fg fga fg fga ft fta   of de tot	Player   Fig figa fig figs   Fit   Fit	Player   fg fg fg fg fg fg ft ft ft   ft   ft	Player   Fig fga fg fga ft fta   of de tot pf tp   de loe   Indiana   fg fga fg fga ft fta   of de tot pf tp   de loe   Indiana   fg fga fg fga ft fta   of de tot pf tp   de loe   fg fga fg fga ft fta   of de tot pf tp   de loe   fg fga fg fga fta fta   fg fga fga	Player   fg fg fg fg fg ft st ta   of de tot pf tp   a   to	Player	Player   fg fg fg fg fg ft ft a   of de tot pf tp   a   to b   s

TOTAL FG% 1st Half: 10-26 38.5% 2nd Half: 12-32 37.5% 3-Pt. FG% 1st Half: 5-14 35.7% 2nd Half: 4-16 25.0% FThrow % 1st Half: 12-12 100% 2nd Half: 5-9 55.6% Game: 37 9% Game: 30.0%

Officials: Bill Covington Jr., Mike Eades, Sean Hull

1st 2nd Total Score by Periods 24 37 37 33 61 70

Points in the paint-ILL 26,UM 24. Points off turnovers-ILL 2,UM 9. 2nd chance points-ILL 21,UM 8. Fast break points-ILL 7,UM 0. Bench points-ILL 12,UM 24. Score tied-2 times. Lead changed-1 time. Last FG-ILL 2nd-01:08, UM 2nd-02:45. Largest lead-ILL by 3 1st-19:37, UM by 13 1st-00:26. III led for 00:54 LIM led for 37:09 Game was tied for 01:57

#### Eastern Ky. 72, 18/19 Miami 44 Game 12 12-19-14 **BankUnited Center**

 
 EKU 6-4 Player
 tot-fg
 3-pt
 top
 rebust
 t b
 rebust
 t b
 t c
 t c
 rebust
 t b
 t c
 t c
 t c
 t c
 t c
 t c
 t c
 t c
 t c
 t c
 t c
 t c
 t c
 t c
 t c
 t c
 t c
 t c
 t c
 t c
 t c
 t c
 t c
 t c
 t c
 t c
 t c
 t c
 t c
 t c
 t c
 t c
 t c
 t c
 t c
 t c
 t c
 t c
 t c
 t c
 t c
 t c
 t c
 t c
 t c
 t c
 t c
 t c
 t c
 t c
 t c
 t c
 t c
 t c
 t c
 t c
 t c
 t c
 t c
 t c
 t c
 t c
 t c
 t c
 t c
 t c
 t c
 t c
 t c
 t c
 t c
 t c
 t c
 t c
 t c
 t c
 t c
 t c
 t c
 t c
 t c
 t c
 t c
 t c< **a to b s r**5 2 1 1
2 1 0 2
1 3 0 0 1 1 2 3 4 1 0 0 0 21 1 3 4 1 17 3 2 0 1 36 0 0 0 0 0 0 0 0 0 0 0 0 + 

Miami 9-2	t	ot-f	g	3-	pt			re	bou	ınds							
Player		fg	fga	fg	fga	ft	fta	of	de	tot	pf	tp	a	to	b	s	min
02 Joe Thomas	f	1	2	0	0	0	1	1	1	2	Ō	2	0	2	0	0	20
23 Tonye Jekiri	C	0	1	0	0	2	2	0	6	6	2	2	0	1	0	1	18
10 Sheldon McClellar			9	3	7	3	6	0	1	1	4	14	1	3	0	0	32
13 Angel Rodriguez	g	0	6	0	5	1	3	1	0	1	3	1	2	2	0	2	28
20 Manu Lecomte	g	3	9	1	5	0	0	0	2	2	1	7	3	1	0	0	33
00 Ja'Quan Newton	-	0	1	0	0	2	2	1	1	2	2	2	3	0	1	0	19
01 Deandre Burnett		3	9	3	8	0	0	1	4	5	1	9	0	1	0	2	24
05 Davon Reed		1	3	1	2	4	4	2	2	4	2	7	0	3	0	0	18
12 James Palmer		0	0	0	0	0	0	0	1	1	0	0	0	1	0	0	4
22 Omar Sherman		0	1	0	0	0	0	0	0	0	1	0	0	0	2	0	4
TEAM								2		2							
Totals			41		27		18	8		26		44	9	14	3	5	200
TOTAL FG% 1st Hal	f: ı	6-19	31.	.6%	b Z	2nd	l Hal	f: 6-	-22	27.3	%		Ga	ame	2: 2	9.3	1%
3-Pt. FG% 1st Hal	f:،	4-11	36.	4%	6 2	2nd	l Hal	f: 4	-16	25.0	%		Ga	ame	: 2	9.6	5%
F Throw % 1st Hal	f: !	9-13	69.	.2%	b Z	2nd	l Hal	f: 3·	-56	0.0%	Ó		Ga	ame	2: 6	6.7	7%

Officials: Bill Covington, Ir., Jerry Heater, Chuck Jones Technical fouls: Eastern Kentucky-None. Miami-None. Attendance: 4467

Score by Periods 2nd Total Eastern Kentucky 25 19 44 Game Time: 1:51

Points in the paint-EKU 24,UM 6. Points off turnovers-EKU 20,UM 2. 2nd chance points-EKU 14,UM 2. Fast break points-EKU 2,UM 2. Bench points-EKU 15,UM 18. Score tied-1 time. Lead changed-0 times. Last FG-EKU 2nd-01:33, UM 2nd-01:58. Largest lead-EKU by 28 2nd-00:53, UM None. EKU led for 38:19. UM led for 00:00. Game was tied for 01:16.

#### Green Bay 68, No. 15 Miami 55 **Game 10** 12-06-14 **BankUnited Center**

Green Bay 6-2	to	t-fg	3-	pt			re	bou	nds							
Player		fga	fg	fga	ı ft	fta	of	de	tot	pf	tp	a	to	b	S	min
04 FOUSE, Jordan *	1	1	0	0	1	2	2	6	8	3	3	3	1	2	3	34
12 LOVE, Carrington *	6	11	1	3	7	8	2	7	9	3	20	3	5	2	4	36
15 MAYS, Greg *	5	12	0	2	0	2	1	1	2	2	10	1	3	0	1	34
24 SYKES, Keifer *	5	15	1	6	7	8	0	7	7	0	18	2	2	0	1	36
45 LOWE, Kenneth *	4	7	0	0	0	0	1	2	3	4	8	2	1	0	0	20
02 BOTZ, Turner	0	2	0	2	0	0	0	0	0	0	0	0	0	0	0	3
03 SMALL, Khalil	0	1	0	0	0	0	1	1	2	1	0	1	0	0	0	7
23 FRANCIS, Daeshon	0	1	0	0	0	0	1	1	2	1	0	0	0	0	0	11
34 MCKINNIE, Alfonzo	2	5	1	1	0	2	1	5	6	5	5	0	0	0	0	12
50 UWADIAE, Henry	2	2	0	0	0	1	2	1	3	1	4	0	1	1	0	7
TEAM							2	2	4							
Totals	25	57	3	14	15	23	13	33	46	20	68	12	13	5	9	200
TOTAL FG% 1st Half:	11-3	34 32	2.4	% 2	2nd	l Hal	f: 14	1-23	60.	9%		G	ame	e: 4	3.9	1%
3-Pt. FG% 1st Half:	2-10	20.	0%	6 2	2nd	l Hal	f: 1-	4 2	5.0%	ó		G	ame	e: 2	1.4	1%
F Throw % 1st Half:	1-5	20.0	%	7	2nd	l Hal	f: 14	4-18	77.	8%		G	ame	e: 6	5.2	!%

<b>min</b> 19
33
35
17
29
4
29
8
16
10
200
8%
0%
5%

Officials: Lamar Simpson, Jerry Heater, Tony Chiazza Technical fouls: Green Bay-None. Miami-None. Attendance: 4735

2nd Total Score by Periods 25 23 43 32 Green Bay 68 55 Miami

Points in the paint-GB 32,UM 28. Points off turnovers-GB 17,UM 14. 2nd chance points-GB 10,UM 13. Fast break points-GB 6,UM 6. Bench points-GB 9,UM 21. Score tied-1 time. Lead changed-1 time. Last FG-GB 2nd-02:12, UM 2nd-01:01. Largest lead-GB by 16 2nd-09:30, UM by 4 1st-17:21. GB led for 34:20. UM led for 03:13. Game was tied for 02:07.

#### Providence 76, RV/RV Miami 62 **Game 12** Barclays Center, Brooklyn, N.Y. 12-22-14

Miami 9-3	t	ot-f	g	3-	pt			re	bou	nds								
Player		fg	fga	fg	fga	ft	fta	of	de	tot	pf	tp	a	to	b	S	min	
22 Omar Sherman	f			0	3	0	2	1	1	2	1	6	0	0	0	0	19	
23 Tonye Jekiri	C	4	7	0	0	4	4	3	7	10	2	12	2	3	0	1	35	
10 Sheldon McClellan	q	6	15	2	8	3	3	2	2	4	3	17	1	2	0	2	38	
13 Angel Rodriguez	q	6	15	3	7	4	4	0	2	2	3	19	4	3	0	2	38	
20 Manu Lecomte	q	0	5	0	4	0	0	0	0	0	1	0	1	1	0	0	15	
00 Ja'Quan Newton	-	1	2	0	0	1	1	0	0	0	0	3	1	1	0	1	9	
01 Deandre Burnett		1	4	0	2	1	4	2	3	5	1	3	0	1	0	0	18	
02 Joe Thomas		1		0	0	0	0	1	1	2	0	2	1	0	0	0	10	
05 Davon Reed		0	3	0	3	0	0	0	2	2	3	0	2	0	1	0	10	
12 James Palmer		0	0	0	0	0	0	0	0	0	3	0	2	1	0	0	8	
TEAM								2	2	4								
Totals		22	59	5	27	13	18	11	20	31	17	62	14	12	1	6	200	
TOTAL FG% 1st Hall	f: 1	12-3	33 36	5.4	% 2	2nd	Halt	f: 1(	)-26	38.	5%		Ga	me	: 3	7.3	3%	
3-Pt. FG% 1st Hall	f: 1	1-13	37.7	%	2	2nd	Halt	f: 4-	14	28.6	%		Ga	me	: 1	8.5	6%	
F Throw % 1st Hal	f: 8	3-8	1009	6	2	2nd	Halt	f: 5-	10 5	50.0	%		Ga	me	: 7	2.2	2%	

Providence 10-3	to	t-f	g	3-	pt			re	bou	nds							
Player		fg	fga	fg	fga	ft	fta	of	de	tot	pf	tp	a	to	b	s	min
00 BENTIL, Ben	f	2	3	1	1	0	0	0	4	4	2	5	2	0	0	0	24
23 HENTON, LaDontae	ef.	10	19	2	5	3	5	0	5	5	3	25	0	2	0	1	39
33 DESROSIERS, Carsor	ıc	4	6	0	0	4	6	3	4	7	3	12	2	0	5	1	30
03 DUNN, Kris	q	6	8	0	1	3	3	0	5	5	2	15	13	5	0	3	37
21 LINDSEY, Jalen	ģ	1	3	1	3	0	0	0	1	1	0	3	0	1	0	0	15
13 CHUKWÚ, Pascha	ıľ	0	0	0	0	0	0	0	2	2	2	0	0	1	0	0	4
24 CARTWRIGHT, Kyror	1	1	4	0	2	1	1	0	0	0	2	3	0	2	0	1	19
25 HARRIS, Tyler		5	10	0	0	3	3	1	2	3	3	13	1	1	0	1	29
32 LOMOMBÁ, Junio	r	0	0	0	0	0	0	0	0	0	0	0	0	0	0	0	3
TEAM								2	6	8							
Totals		29	53	4	12	14	18	6	29	35	17	76	18	12	5	7	200
TOTAL FG% 1st Half	f: 1	4-2	7 51	.90	% 2	nd	Half	: 15	5-26	57.	7%		Ga	ıme	2: 5	4.7	7%
3-Pt. FG% 1st Half	f: 1	-7	14.3	%	2	nd	Half	: 3-	5 60	0.0%	ó		Ga	ıme	e: 3	3.3	3%
F Throw % 1st Half	f: 4	-6	56.7	%	2	nd	Half	: 10	)-12	83.	3%		Ga	ıme	2: 7	7.8	8%

Officials: Mike Roberts, Clarence Armstrong, Tim Clougherty Technical fouls: Miami-None. Providence-None. Attendance: 6519

Score by Periods	1st	2nd	Tota
Miami	33	29	62
Drovidonco	22	12	76

Points in the paint-UM 28,PC 48. Points off turnovers-UM 13,PC 13. 20rd chance points-UM 8,PC 19. Fast break points-UM 6,PC 20. Bench points-UM 8,PC 16. Score tied-2 times. Lead changed-6 times. Last FG-UM 2nd-01:45, PC 2nd-01:01. Largest lead-UM by 1 1st-18:44, PC by 17 2nd-04:42. UM led for 02:18. PC led for 36:57. Game was tied for 00:45

#### Miami 60, Boston College 56 **Game 15** 1-10-15 **BankUnited Center**

BC 7-7, 0-3	to	t-f	g	3-	pt			re	bou	ınds	,						
Player		fg	fga	fg	fga	ft	fta	of	de	tot	pf	tp	a	to	b	s	min
24 Clifford, Dennis	C .	2	7	0	0	2	3	2	2	4	2	6	0	0	1	0	23
01 Batten, Dimitri	q.	3	7	1	3	0	0	1	2	3	2	7	1	0	0	0	23
21 Hanlan, Olivier	g	7	18	4	8	1	3	0	4	4	3	19	4	1	0	0	37
22 Brown, Aaron	g.	2	6	1	4	0	2	0	7	7	0	5	4	1	0	1	36
33 Heckmann,Pat	g	0	1	0	1	0	0	0	2	2	1	0	0	2	0	0	14
00 Owens, Garland	٠.	2	2	0	0	0	0	0	2	2	2	4	0	0	0	0	16
04 Odio,Eddie		4	7	3	5	2	2	0	6	6	2	13	2	0	1	1	28
10 Perpiglia, Steve		0	0	0	0	0	0	0	0	0	2	0	0	1	0	0	3
11 Magarity, Will		1	4	0	1	0	0	2	3	5	2	2	0	1	1	0	17
23 Dragicevich, Alex		0	0	0	0	0	0	0	0	0	1	0	0	0	0	0	3
TEAM									1	1							
Totals		21	52	9	22	5	10	5	29	34	17	56	11	6	3	2	200

TOTAL FG%	1st Half: 9-27 33.3%	2nd Half: 12-25 48.0%	Game: 40.4%
3-Pt. FG%	1st Half: 3-11 27.3%	2nd Half: 6-11 54.5%	Game: 40.9%
FThrow %	1st Half: 0-0 0.0%	2nd Half: 5-10 50.0%	Game: 50.0%

Miami 11-4, 1-1	to	t-f	g	3-	pt			re	bou	nds							
Player		fg	fga	fg	fga	ft	fta	of	de	tot	pf	tp	a	to	b	s	min
22 Omar Sherman	f	2	5	1	4	0	0	1	2	3	2	5	2	0	0	2	28
23 Tonye Jekiri	C	5	7	0	0	3	6	1	14	15	2	13	0	2	3	1	36
01 Deandre Burnett	q	2	7	1	4	2	3	0	0	0	2	7	2	1	1	0	23
10 Sheldon McClellan	ģ	5	10	1	3	0	1	1	5	6	2	11	2	0	1	0	36
13 Angel Rodriguez	g	6	14	1	6	4	4	0	4	4	3	17	3	1	0	0	33
02 Joe Thomas	-	0	0	0	0	0	0	0	0	0	0	0	0	0	0	0	1
05 Davon Reed		0	1	0	1	0	0	0	2	2	1	0	0	0	0	0	16
12 James Palmer		0	0	0	0	0	0	0	0	0	0	0	0	0	0	0	3
20 Manu Lecomte		3	7	1	4	0	0	0	1	1	0	7	2	0	0	2	24
TEAM								1	1	2				1			
Totals		23	51	5	22	9	14	4	29	33	12	60	11	5	5	5	200

TOTAL FG% 1st Half: 11–28 39.3% 2nd Half: 12–23 52.2% 3-Pt. FG% 1st Half: 4-12 33.3% 2nd Half: 1-10 10.0% FThrow% 1st Half: 3-6 50.0% 2nd Half: 6-8 75.0% Game: 45.1% Game: 22.7% Game: 64 3%

Officials: Bill Covington, Jr., Louie Andrakakos, Bryan Kersey

Score by Periods Boston College Total 56 2nd 35 31 Miami 29 60

Points in the paint-BC 20,UM 30. Points off turnovers-BC 9,UM 6. 2nd chance points-BC 6,UM 4. Fast break points-BC 6,UM 4. Bench points-BC 19,UM 7. Score tied-2 times. Lead changed-2 times. Last FG-BC 2nd-02:32, UM 2nd-02:11. Largest lead-BC by 2 1st-18:44, UM by 13 1st-05:10. BC led for 00:24. UM led for 36:56. Game was tied for 01:57.

#### Miami 67, College of Charleston 40 Game 13 12-30-14 **BankUnited Center**

Charleston, 5-8	tot-	fg	3-	pt			re	bou	ınds							
Player	fg	fga	fg	fg	a ft	fta	of	de	tot	pf	tp	a	to	b	s	min
00 Gilmore, Donovan	* 0	0	0	0	0	0	0	3	3	1	0	0	0	0	0	8
o i baiu, Aujeiii	* 1	5	0	0	0	0	0	2	2	4	2	0	2	1	0	11
13 Chealey, Joe	* 3	14	0	4	2	4	1	3	4	4	8	3	2	1	0	33
22 Stitt, Anthony	* 3	10	1	4	0	0	0	4	4	2	7	0	4	0	1	34
24 Barry, Canyon	* 0	4	0	1	0	0	1	6	7	2	0	3	0	0	0	35
05 Pierre, Jr., Glen	2	5	0	0	2	2	1	1	2	2	6	0	1	0	1	15
10 Branin, Pat	0	2	0	2	0	0	0	0	0	3	0	0	0	0	0	8
11 Bailey, Evan	0	0	0	0	0	0	0	1	1	0	0	0	0	0	0	9
12 Johnson, Cameroi	1 3	7	1	2	0	0	1	2	3	1	7	1	2	0	0	26
15 O'Donohue, Terrance	0	2	0	1	0	0	1	0	1	3	0	0	0	0	0	7
33 Wishon, David	4	5	0	0	2	3	2	3	5	3	10	0	2	1	0	14
TEAM							4	2	6				1			
Totals	16	54	2	14	6	9	11	27	38	25	40	7	14	3	2	200
TOTAL FG% 1st Half:				6	2nd	Hal	f: 1(	)-27	37.	0%		G	ame	2: 2	9.6	5%
3-Pt. FG% 1st Half:						Hal						G	ame	2: 1	4.3	3%
F Throw % 1st Half:	0-0	0.09	6		2nd	Hal	f: 6-	96	6.7%	6		G	ame	2:6	6.7	7%

Miami 10-3	to	t-f	g	3-	pt			re	bou	nds							
Player		fg	fga	fg	fga	ı ft	fta	of	de	tot	pf	tp	a	to	b	s	min
02 Joe Thomas	*	0	2	0	0	0	0	2	0	2	0	0	0	0	0	0	12
10 Sheldon McClellan	*	4	7	1	1	2	3	1	1	2	1	11	0	0	0	0	25
13 Angel Rodriguez	*	5	9	2	5	3	6	1	4	5	2	15	3	3	0	0	23
20 Manu Lecomte	*	2	7	1	3	0	0	0	3	3	1	5	2	1	0	1	22
23 Tonye Jekiri	*	4	6	0	0	0	2	0	8	8	4	8	1	2	1	0	18
00 Ja'Quan Newton		1	1	0	0	4	7	0	0	0	1	6	0	0	0	0	12
01 Deandre Burnett		1	6	1	5	4	6	0	4	4	1	7	4	0	0	0	20
05 Davon Reed		2	2	0	0	1	1	2	3	5	1	5	4	0	0	0	18
11 Mike Fernandez		0	0	0	0	0	0	0	0	0	0	0	0	0	0	0	2
12 James Palmer		2	5	1	3	0	2	0	2	2	0	5	3	0	1	0	25
22 Omar Sherman		2	5	1	3	0	0	1	1	2	4	5	1	1	0	1	21
35 Chris Stowell		0	1	0	0	0	0	0	0	0	0	0	0	0	0	0	2
TEAM								3	3	6							
Totals.		23	51	7	20	14	27	10	29	39	15	67	18	7	2	2	200
TOTAL FG% 1st Hal	f: 1	12-2	28 42	2.9	% 2	2nd	l Half	f: 1	1-23	47.	8%		G	ame	: 4	5.	1%
3-Pt. FG% 1st Hal	f: 2	2-11	18.	2%	b i	2nd	l Half	f: 5	95	5.69	6		G	ame	:: 3	5.	)%
FThrow % 1st Hal	f: 6	5-12	2 50.	0%	ó i	2nd	Halt	f: 8	-15	53.3	%		G	ame	2: 5	1.	9%

Officials: Brian Dorsev, Tim Ebersole, Earl Watson

Attendance: 4/05			
Score by Periods	1st	2nd	Tota
Co. of Charleston	12	28	40
Miami	22	2.5	67

Miami 32 35 67
Points in the paint-COFC 22,UM 30. Points off turnovers-COFC 2,UM 13.
2nd chance points-COFC 12,UM 11. Fast break points-COFC 0,UM 4.
Bench points-COFC 23,UM 28. Score tied-0 times. Lead changed-0 times. Last FG-COFC 2nd-00:32, UM 2nd-04:33. Largest lead-COFC None, UM by 34 2nd-07:43. COFC led for 00:00. UM led for 39:35. Game was tied for 00:25.

#### Miami 90, 4/4 Duke 74 **Game 16** Cameron Indoor, Durham, N.C. 1-13-15

MIAMI 12-4, 2-1	τι		g		pτ					ınas							
Player		fg	fga	fg	fga	ft	fta	of	de	tot	pf	tp	a	to	b	s	min
22 Omar Sherman	f	3	4	2	3	0	0	0	1	1	3	8	0	0	0	0	22
23 Tonye Jekiri	c	3	5	0	0	4	6	2	8	10	3	10	0	2	1	4	37
01 Deandre Burnett	q	0	1	0	1	1	2	0	0			1	0	1	0	0	8
10 Sheldon McClellan	ğ	5	11	1	5	3	4	0	3	3	1	14	2	1	0	1	31
13 Angel Rodriguez	g	8	15	4	6	4	6	0	4	4	4	24	5	2	1	5	33
00 Ja'Quan Newton	-	2	3	0	0	0	1	1	1	2	2	4	3	4	0	0	10
02 Joe Thomas		0	1	0	0	0	0	1	4	5	1	0	0	0	0	0	10
05 Davon Reed		2	4	0	0	0	0	2	1	3	2	4	2	0	1	1	16
12 James Palmer		1	2	0	1	0	0	0	2	2	1	2	0	0	0	0	5
20 Manu Lecomte		5	10	3	4	10	11	0	1	1	2	23	2	1	0	1	28
TEAM																	
Totals		29	56	10	20	22	30	6	25	31	20	90	14	11	3	12	2200

TOTAL FG% 1st Half: 11-29 37.9% 2nd Half: 18-27 66.7% Game: 51.8% 3-Pt. FG% 1st Half: 4-11 36.4% 2nd Half: 6-9 66.7% Game: 50.0% F Throw % 1st Half: 8-14 57.1% 2nd Half: 14-16 87.5% Game: 73.3%

τo	t-tg	3-	pτ			rei	pou	nas							
fg	fga	fg	fga	ft	fta	of	de	tot	pf	tp	a	to	b	s	min
1	6	0	2	0	4	0	2	2	2	2	1	2	1	0	27
7	9	0	0	0	3	6	6	12	2	14	1	2	0	1	29
6	13	0	0	3	5	8	7	15	2	15	0	2	0	0	33
		4	7	0	0	0	6	6	3	18	4	2	0	0	38
2	9	0	3	2	2	1	1	2	3	6	2	2	0	0	27
1	2	0	1	2	2	1	0	1	0	4	0	1	0	0	8
0	0	0	0	1	2	0	1	1	4	1	1	1	0	0	6
5	14	2	8	2	2	0	0	0	4	14	3	3	0	2	26
0	0	0	0	0	0	0	0	0	2	0	0	0	0	1	6
						1	1	2							
29	66	6	21	10	20	17	24	41	22	74	12	15	1	4	200
	fg 1 7 6 7 2 1 0 5 0	fg fga 1 6 7 9 6 13 7 13 2 9 1 2 0 0 5 14	fg fga fg 1 6 0 7 9 0 6 13 0 7 13 4 2 9 0 1 2 0 0 0 0 5 14 2 0 0 0	fg fga fg fga 1 6 0 2 7 9 0 0 6 13 0 0 7 13 4 7 2 9 0 3 1 2 0 1 0 0 0 0 5 14 2 8 0 0 0 0	1 6 0 2 0 7 9 0 0 0 6 13 0 0 3 7 13 4 7 0 2 9 0 3 2 1 2 0 1 2 0 0 0 0 1 5 14 2 8 2 0 0 0 0	fg fgá fg fg fg ft fta 1 6 0 2 0 4 9 0 0 3 6 13 0 0 3 5 7 13 4 7 0 2 2 9 0 3 2 2 0 0 0 0 1 2 5 14 2 8 2 2 0 0 0 0 0	fg fga fg fga ft fta of 1 6 0 2 0 4 0 7 9 0 0 0 3 6 6 13 0 0 3 5 8 7 13 4 7 0 0 0 2 9 0 3 2 2 1 1 2 0 1 2 2 1 0 0 0 0 0 1 2 0 5 14 2 8 2 2 0 0 0 0 0 0 0 0	$\begin{array}{cccccccccccccccccccccccccccccccccccc$	$\begin{array}{cccccccccccccccccccccccccccccccccccc$	$\begin{array}{cccccccccccccccccccccccccccccccccccc$	$\begin{array}{cccccccccccccccccccccccccccccccccccc$	$ \begin{array}{cccccccccccccccccccccccccccccccccccc$	$\begin{array}{cccccccccccccccccccccccccccccccccccc$	$\begin{array}{cccccccccccccccccccccccccccccccccccc$	$\begin{array}{cccccccccccccccccccccccccccccccccccc$

TOTAL FG% 1st Half: 13-29 44.8% 2nd Half: 16-37 43.2% 3-Pt. FG% 1st Half: 3-9 33.3% 2nd Half: 3-12 25.0% Game: 43.9% Game: 28.6% F Throw % 1st Half: 6-11 54.5% 2nd Half: 4-9 44.4% Game: 50.0%

Officials: Roger Ayers, Jerry Heater, James Breeding Technical fouls: Miami-None. Duke-None. Attendance: 9314

Score by Periods	1st	2nd	Total
Miami	34	56	90
Duke	35	39	74

Points in the paint-UM 36,DU 38. Points off turnovers-UM 21,DU 14. 2nd chance points-UM 6,DU 15. Fast break points-UM 13,DU 3. Bench points-UM 33,DU 19. Score tied-8 times. Lead changed-6 times. Last FG-UM 2nd-01:09, DU 2nd-00:01. Largest lead-UM by 20 2nd-01:09, DU by 4 1st-09:06. UM led for 28:06. DU led for 07:10. Game was tied for 04:44.

#### 3/3 Virginia 89, Miami 80 (20T) **Game 14** 1-3-15 **BankUnited Center**

UVA 13-0, 1-0	t	ot-1			pt					ınds							
Player		fg	fga	fg	ifga	ft	fta	of	de	tot	pf	tp	a	to	b	s	min
10 Tobey, Mike	f	6	9	0	0	2	2	2	4	6	2	14	0	0	1	0	33
13 Gill, Ánthony	f	1	6	0	0	4	8	2	4	6	1	6	2	3	0	0	25
01 Anderson, Justin	n g	4	9	2	5	6	9	0	2	2	2	16	3	0	0	0	46
15 Brogdon, Malcolm	q	3	8	1	3	1	1	0	2	2	5	8	1	2	1	0	26
32 Perrantes,London	g	5	11	5	9	11	l 12	0	1	1	3	26	8	3	1	1	45
00 Hall,Devon	-	0	0	0	0	0	0	0	0	0	1	0	0	0	0	0	3
04 Shayok,Marial		3	6	2	4	1	2	0	5	5	1	9	3	0	2	2	31
05 Atkins, Darion		3	8	0	0	2	3	5	7	12	4	8	1	1	1	0	31
11 Nolte,Evan		1	1	0	0	0	2	0	1	1	4	2	1	0	0	0	10
TEAM								1	3	4							

26 58 1021 2739 10 29 39 23 89 19 9 6 3 250 TOTAL FG% 1st Half: 14-27 51.9% 2nd Half: 8-22 36.4% 3-Pt. FG% 1st Half: 5-7 71.4% 2nd Half: 5-9 44.4% 1st Half: 5-7 71.4% 2nd Half: 5-11 45.5% Game: 44.8% Game: 47.6% Game: 69.2%

UM 10-4, 0-1	t	ot-f	g	3-	pt			re	bou	ınds							
Player		fg	fga	fg	, fga	a ft	fta	of	de	tot	pf	tp	a	to	b	s	min
02 Joe Thomas	f	1	1	0	0	0	0	2	0	2	3	2	0	0	0	0	9
23 Tonye Jekiri	C	4	8	0	0	0	1	4	8	12	5	8	3	1	0	2	39
10 Sheldon McClellan	q	4	10	2	6	6	6	2	6	8	3	16	0	5	0	3	50
13 Angel Rodriguez	q	7	22	1	7	10	12	2	2	4	5	25	7	1	0	1	44
20 Manu Lecomte	q	0	3	0	1	0	0	0	0	0	2	0	1	0	0	0	10
00 Ja'Quan Newton	-	0	2	0	0	0	0	0	1	1	1	0	1	1	0	0	5
01 Deandre Burnett		5	9	2	5	0	1	0	2	2	2	12	0	0	0	0	33
05 Davon Reed		1	1	1	1	1	2	0	1	1	1	4	0	1	0	0	14
12 James Palmer		0	2	0	1	0	0	0	0	0	0	0	1	0	0	0	6
22 Omar Sherman		5	10	3	7	0	2	1	5	6	4	13	1	0	0	0	40-
TEAM								4	3	7				1			
Totals		27	68	9	28	17	24	15	28	43	26	80	14	10	0	6	250
TOTAL FG% 1st Hal	f: 9	9-25	36.	0%	6	2nd	Hal	f: 13	3-26	50.	0%		Ga	me	: 3	9.	7%
3-Pt. FG% 1st Hal	f: 2	2-9	22.2	%		2nd	Hal	f: 6-	12	50.0	%		Ga	me	: 3	2.	1%
FThrow % 1st Hall	f: (	0-0	0.09	6		2nd	Hal	f: 1	1-18	61.	1%		Ga	ame	: 7	0.8	8%

Officials: William Humes, Sean Hull, James Luckie Technical fouls: Virginia-None. Miami-None. Attendance: 5377

Score by Periods	1st	2nd	OT	OT2	Total
Virginia	38	25	8	18	89
Miami	20	43	8	9	80

Points in the paint-VA 20.UM 32, Points off turnovers-VA 11.UM 8. 2nd chance points-VA 10,UM 15. Fast break points-VA 0,UM 4. Bench points-VA 19,UM 29. Score tied-4 times. Lead changed-3 times. Last FG-VA 0T2-01:23, UM 0T2-00:07. Largest lead-VA by 19 1st-03:50, UM by 4 1st-18:17. VA led for 39:54. UM led for 07:17. Game was tied for 02:40.

#### No. 12 Notre Dame 75, Miami 70 **Game 17** 1-17-15 Notre Dame, Ind.

Mi	ami 12-4, 2-1	to		g		pt					nds							
	Player		fg	fga	fg	fga	ft	fta	of	de	tot	pf	tp	a	to	b	s	min
23	Tonye Jekiri		4	9	0	0	0	0	4	9	13	2	8	0	0	0	0	24
01	Deandre Burnett	q	0	0	0	0	0	0	0	1	1	1	0	0	2	0	0	6
05	Davon Reed	g	3	6	3	4	0	0	0	4	4	5	9	4	1	1	0	30
	Sheldon McClellan			13	2	6	3	3	0	2	2	0	17	1	1	1	1	36
13	Angel Rodriguez	g	1	10	1	7	1	2	0	1	1	3	4	4	1	0	0	31
00	Ja'Quan Newton	-	6	9	0	0	4	6	2	0	2	1	16	5	2	1	1	28
02	Joe Thomas		0	0	0	0	0	0	0	0	0	1	0	0	0	0	0	1
12	James Palmer		3	3	2	2	3	4	0	1	1	0	11	0	0	0	0	19
20	Manu Lecomte		1	4	1	2	0	0	1	0	1	0	3	1	1	0	1	15
22	Omar Sherman		0	1	0	1	0	0	0	1	1	0	0	0	0	0	0	7
33	Ivan Cruz Uceda		1	2	0	0	0	0	0	0	0	0	2	0	0	0	0	3
	TEAM								2	4	6							
	Totals		25	57	۵	22	11	115	۵	22	22	12	70	15	0	2	2	200

TOTAL FG% 1st Half: 11-31 35.5% 2nd Half: 14-26 53.8% Game: 43 9% 3-Pt. FG% 1st Half: 5-12 41.7% 2nd Half: 4-10 40.0% F Throw % 1st Half: 3-475.0% 2nd Half: 8-11 72.7% Game: 40.9%

No	tre Dame 17-2,	5-				pt					ınds							
	Player		fg	fga	fg	fga	ft	fta	of	de	tot	pf	tp	a	to	b	s	min
35	Bonzie Colson	f	1	3	0	0	2	2	0	3	3	Ō	4	0	0	2	1	12
11	Demetrius Jackson	q	4	10	1	6	1	2	2	3	5	2	10	4	1	0	2	38
22	Jerian Grant	ğ	8	10	2		5				0	2	23	8	3	1	1	38
24	Pat Connaughton	g	3	10	2	8	2	2	1	10	11	2	10	1	2	2	0	36
32	Steve Vasturia	q	5	8	1	4	0	0	0	5	5	3	11	3	0	1	1	34
01	Austin Torres	-	0	0	0	0	0	0	0	0	0	0	0	0	0	0	0	2
03	V.J. Beachem		5	11	3	7	0	0	0	2	2	1	13	1	0	1	0	31
30	Zach Auguste		1	3	0	0	2	2	2	2	4	0	4	0	2	0	1	9
	TEAM								2	1	3							
	Totals		27	55	9	28	12	14	7	26	33	10	75	17	8	7	6	200

TOTAL FG% 1st Half: 11-27 40.7% 2nd Half: 16-28 57.1% 3-Pt. FG% 1st Half: 2-13 15.4% 2nd Half: 7-15 46.7% Game: 49 1% F Throw % 1st Half: 5-6 83.3% 2nd Half: 7-8 87.5% Game: 85 7%

Officials: Mike Eades, Tim Comer, Lamar Simpson

Score by Periods	1st	2nd	Tota
Miami	30	40	70
Notre Dame	29	46	75

Points in the paint-UM 24,ND 32. Points off turnovers-UM 13,ND 12. 2nd chance points-UM 5,ND 9. Fast break points-UM 2,ND 6. Bench points-UM 32,ND 17. Score tied-5 times. Lead changed-1 time. Last EG-UM 2nd-00:01, ND 2nd-00:40 Largest lead-UM by 12 2nd-15:06, ND by 7 2nd-03:52. UM led for 28:49. ND led for 08:12. Game was tied for 02:44.

#### RV/RV Miami 65, NC State 60 **Game 18** BankUnited Center 1-22-15

NC State 13-7, 4-3	tot-f	q	3-	pt			rel	bou	nds							
Player	fg	fga	fg	<sup>'</sup> fga	ft	fta	of	de	tot	pf	tp	a	to	b	s	min
00 Abu, Adbul-Malik	* 9	14	0	0	1	1	2	3	5	1	19	0	0	0	0	30
01 Lacey, Trevor	* 4	13	2	7	0	0	0	5	5	1	10	2	1	0	1	35
12 Barber, Anthony	* 3	4	0	0	0	0	0	3	3	4	6	6	5	0	0	30
22 Turner, Ralston	* 3	12	3	8	0	0	2	3	5	3	9	1	0	0	0	34
32 Washington, Kyle	* 4	9	0	0	0	0	1	0	1	4	8	1	0	1	0	16
10 Freeman, Lennar	d 0	3	0	0	0	0	2	2	4	0	0	0	0	0	0	12
14 Martin, Caleb	0	0	0	0	0	0	0	0	0	1	0	0	0	0	0	5
15 Martin, Cody	2	2	0	0	0	1	0	1	1	5	4	2	1	0	0	19
21 Anya, BeeJay	1	3	0	0	2	2	1	4	5	2	4	0	3	1	0	20
TEÁM							1	3	4							
Totals	26	60	5	15	3	4	9	24	33	21	60	12	10	2	1	200
TOTAL FG% 1st Half	: 15	30 50	0.0	% 2	2nd	Half	: 1	1-30	36.	7%		Ga	ame	: 4	3.	3%
2 D+ FC0/ 1c+ Ual4	. 2 7	42 A	n/	-	200	H-H	· າ	0 1	r 00			C-		>	2	20/

Totals		5 3 4 9 24 33 21 60	12 10 2 1 200
TOTAL FG%		2nd Half: 11-30 36.7%	Game: 43.3%
3-Pt. FG%	1st Half: 3-7 42.9%	2nd Half: 2-8 25.0%	Game: 33.3%
F Throw %	1st Half: 0-1 0.0%	2nd Half: 3-3 100%	Game: 75.0%

Miami 13-5, 3-2		to	t-fg	3-	pt			re	bou	ınds							
Player		fg	fga	fg	fga	١ft	fta	of	de	tot	pf	tp	a	to	b	s	min
05 Davon Reed	*	4	6	2	3	0	0	0	1	1	2	10	2	0	0	1	31
10 Sheldon McClellan	*	4	8	1	3	7	7	2	8	10	0	16	3	0	0	0	32
13 Angel Rodriguez	*	2	8	2	5	8	10	0	0	0	2	14	6	3	1	1	30
22 Omar Sherman	*	4	10	2	5	0	0	1	1	2	2	10	2	0	3	0	32
23 Tonye Jekiri	*	2	3	0	0	2	2	1	9	10	3	6	0	1	1	0	34
00 Ja'Quan Newton		0	2	0	0	0	0	0	0	0	1	0	1	0	0	0	5
12 James Palmer		2	3	2	3	1	2	0	0	0	0	7	0	1	0	0	12
20 Manu Lecomte		0	3	0	1	0	0	0	0	0	0	0	1	1	0	1	12
33 Ivan CruzUceda		1	4	0	3	0	0	0	2	2	0	2	0	3	0	0	12
TEAM								1	5	6							
Totals			47	9	23	18	321	5	26			65	15	9	5	3	200
TOTAL FG% 1st Half	: 8	3-25	32	0%	'n 7	nd	l Halt	f• 11	1-22	50	0%		G	ame	۰ 4	0	4%

TOTAL FG% 1st Half: 8-25 32.0% 2nd Half: 11-22 50.0% 3-Pt. FG% 1st Half: 6-14 42.9% 2nd Half: 3-9 33.3% FThrow % 1st Half: 4-4 100% 2nd Half: 14-17 82.4% Officials: Sean Hull, Bryan Kersey, Terry Wymer Technical fouls: NC State-None. Miami-None.

Attendance: 6556			
Score by Periods	1st	2nd	Total
NC State	33	27	60
Miami	26	39	65
NC STATE 15 C.MARTIN	FOULED	OUT 1:32	2 2ND HALF

Points in the paint-ST 30,UM 18. Points off turnovers-ST 6,UM 11. 2nd chance points-ST 4,UM 2. Fast break points-ST 4,UM 9. Bench points-ST 8,UM 9. Score tied-4 times. Lead changed-5 times. Last FG-ST 2nd-00:23, UM 2nd-03:23. Largest lead-ST by 7 1st-01:29, UM by 9 2nd-04:39. ST led for 06:00. UM led for 30:39. Game was tied for 03:20.

tot-fa 3-nt

#### RV/RV Miami, 66 Syracuse 62 Game 19 **Carrier Dome**

rehounds

Miami (14-5) (4-2) tot-fr 3-nt

miuiii (17 3)	(~ ~)		LU	uy	•	P٤				DUU	iiius							
Player			fg	fga	fg	fga	ft	fta	of	de	tot	pf	tp	a	to	b	s	min
22 Omar Shern	nan	f	3	6	2	3	0	0	0	0	0	4	8	2	0	0	1	24
23 Tonye Jekiri		C	5	10	0	0	3	3	6	9	15	4	13	1	2	3	0	36
05 Davon Reed	l	q	4	5	3	4	0	0	0	2	2	2	11	1	1	0	0	26
10 Sheldon McCl	ellan	g	3	9	0	4	1	2	0	5	5	1	7	1	1	0	2	27
13 Angel Rodri	iguez	g	2	11	2	9	6	9	0	0	0	4	12	8	2	0	4	32
00 Ja'Quan Nev	wton	-	1	2	1	2	0	0	0	0	0	0	3	0	0	0	0	9
12 James Palm	ıer		1	3	0	2	0	0	0	1	1	1	2	1	1	0	0	12
20 Manu Lecor	nte		3	8	1	3	0	0	0	1	1	1	7	2	0	0	0	15
33 Ivan CruzUc	eda		1	2	1	2	0	0	0	5	5	2	3	1	1	0	0	19
TEAM									1	2	3							
Totals			23	56	10	129	10	14	7	25	32	19	66	17	8	3	7	200
TOTAL FG% 1s	t Half	f: '	11-2	25 44	4.0	% 2	2nd	Hal	f: 12	2-31	38.	7%		Ga	ame	: 4	1.	1%
3-Pt. FG% 1s	t Half	f: 4	1-12	2 33.	3%	5 2	2nd	Hal	f: 6·	-17	35.3	%		Ga	ame	2: 3	4.	5%
FThrow % 1s	t Half	f: (	0-0	0.09	6	2	2nd	Hal	f: 10	0-14	171.	4%		Ga	ame	: 7	1.	4%

Syı	acuse (14-6) (5-										ınds							
	Player		fg	fga	fg	fga	ft	fta	of	de	tot	pf	tp	a	to	b	s	min
00	Michael Gbinije	f	3	8	1	4	2	6	0	3	3	5	9	3	2	0	0	40-
21	Tyler Roberson	f	5	11	0	0	0	0	3	11	14	0	10	4	0	1	2	40
25	Rakeem Christmas	C	9	17	0	0	5	11	3	5	8	1	23	1	5	2	0	40
10	Trevor Cooney	q	5	11	3	9	1	2	1	4	5	2	14	4	4	0	3	40
14	Kaleb Joseph	g	1	4	1	1	0	0	0	1	1	2	3	2	2	0	0	21
04	Ron Patterson	-	1	3	1	2	0	0	0	1	1	3	3	2	0	0	1	19
	TEAM								3	5	8							
	Totals		24	54	6	16	8	19	10	30	40	13	62	16	13	3	6	200

TOTAL FG%	1st Half: 11-30 36.7%	2nd Half: 13-24 54.2%	Game: 44.4%
3-Pt. FG%	1st Half: 3-7 42.9%	2nd Half: 3-9 33.3%	Game: 37.5%
F Throw %	1st Half: 1-4 25.0%	2nd Half: 7-15 46.7%	Game: 42.1%

Officials: Michael Stephens, Tim Clougherty, John Gaffney Technical fouls: Miami-None. Syracuse-None.

Attendance: 30677

Game: 39.1%

Game: 85.7%

Score by Periods	1st	2nd	Total
Miami	26	40	66
Syracuse	26	36	62

Points in the paint-UM 20,SU 30. Points off turnovers-UM 13,SU 8. 2nd chance points-UM 13,SU 8. Fast break points-UM 4,SU 7. Bench points-UM 15,SU 3. Score tied-2 times. Lead changed-1 time. Last FG-UM 2nd-00:18, SU 2nd-00:17. Largest lead-UM by 12 2nd-13:13, SU by 1 1st-18:55. UM led for 37:04. SU led for 00:34. Game was tied for 01:49.

#### Georgia Tech 70, 23 Miami 50 Game 20 1-28-15 **BankUnited Center**

GT 10-10, 1-7 ACC	to	t-fq	3-	pt			re	bou	nds	,						
Player	fg	fga	fg	fga	ft	fta	of	de	tot	pf	tp	a	to	b	s	mir
03 Georges-Hunt, M f	10	12	0	1	4	6	2	4	6	1	24	3	3	1	3	36
13 Sampson, Robert f	1	3	1	1	4	4	1	4	5	2	7	0	0	0	1	23
04 Cox, Demarco c	4	6	0	0	2	2	0	7	7	2	10	0	0	0	0	29
02 Bolden, Chris q	6	11	1	4	0	0	0	4	4	1	13	2	3	0	1	33
10 Jorgenson, Travis q	1	2	0	1	4	4	0	3	3	2	6	3	3	0	2	24
00 Mitchell, Charles	2	5	0	0	0	0	0	1	1	1	4	0	1	0	0	14
05 Heyward, Corey	0	2	0	2	0	0	0	2	2	3	0	0	0	0	0	18
11 Heath, Josh	1	2	0	0	4	6	0	2	2	1	6	2	0	1	0	17
12 Stephens, Quinton	0	1	0	1	0	0	0	0	0	2	0	0	0	0	0	4
32 Doyle, Brooks	0	0	0	0	0	0	0	0	0	0	0	0	0	0	0	•
44 Lammers, Ben	0	0	0	0	0	0	0	1	1	0	0	0	0	0	0	
TEAM								1	1							
Totals		44	2	10		22	3		32		70	10	10	2	7	200
TOTAL FCO/ 1-4 11-16. *	12	11 [	7 1	n/ *	١	11-1	£. 1	יר ר	17	rn/		C-		. г	10	20/

Totals	25 44 2 10	) 1822 3 29 32 15 70	10 10 2 7 200
TOTAL FG%	1st Half: 12-21 57.1%	2nd Half: 13-23 56.5%	Game: 56.8%
3-Pt. FG%	1st Half: 2-4 50.0%	2nd Half: 0-6 0.0%	Game: 20.0%
F Throw %	1st Half: 8-10 80.0%	2nd Half: 10-12 83.3%	Game: 81.8%

00 Ja Quan Newton 1 1 0 0 1 2 0 0 0 0 1 Deandre Burnett 1 6 1 4 0 0 0 0 0		a to	b	s mi
23 Tonye Jekiri	10			
05 Davón Reed g 2 3 2 2 0 0 0 4 4 10 Sheldon McGlellan g 2 7 0 2 2 2 0 0 0 1 13 Angel Rodriguez g 0 8 0 5 0 0 1 1 0 0 Ja Quan Newton 1 1 0 0 1 2 0 0 0 0 1 Deandre Burnett 1 6 1 4 0 0 0 0 0		0 1	0	0 1
10 Sheldon McClellan g 2 7 0 2 2 2 0 0 0 0 13 Angel Rodriguez g 0 8 0 5 0 0 0 1 1 1 00 Ja′Quan Newton 1 1 0 0 1 2 0 0 0 0 1 Deandre Burnett 1 6 1 4 0 0 0 0 0		0 1	0	1 2
13 Angel Rodriguez g 0 8 0 5 0 0 0 1 1 0 0 Ja'Quan Newton 1 1 0 0 1 2 0 0 0 0 1 Deandre Burnett 1 6 1 4 0 0 0 0 0	3 6	0 1	1	1 3
00 Ja Quan Newton 1 1 0 0 1 2 0 0 0 0 1 Deandre Burnett 1 6 1 4 0 0 0 0 0		0 1	0	0 3
01 Deandre Burnett		5 4	0	2 1
		0 1	0	0
		0 1	0	0
02 Joe Thomas	2 2	1 0		0
12 James Palmer 3 6 0 2 0 0 0 2 2		0 0	0	0 1
20 Manu Lecomte 2 6 2 3 0 0 0 0 0	1 6	2 1	0	0 2
33 Ivan CruzUceda 2 6 1 4 0 0 1 3 4	0 5	1 0	0	0 1
TEAM 2 2 4		1		
Totals 19 55 6 26 6 9 10 19 29				4 20
TOTAL FG% 1st Half: 10-30 33.3% 2nd Half: 9-25 36.0				4.5%
3-Pt. FG% 1st Half: 4-17 23.5% 2nd Half: 2-9 22.2%				3.1%
F Throw % 1st Half: 2-2 100% 2nd Half: 4-7 57.1%		Gam	e. 6	6.7%

Officials: Bill Covington, Jr., Tony Greene, James Luckie Technical fouls: Georgia Tech-None. Miami-None. Attendance: 5031

Score by Periods	1st	2nd	Tota
	151	ZIIQ	1016
Georgia Tech	34	36	70
Miami	26	24	50

Points in the paint-GT 34,UM 20. Points off turnovers-GT 17,UM 14. Points in the paint-41 34,0M 20. Points off turnovers-41 17,0M 14. 2nd chance points-GT 4,0M 3. Bench points-GT 10,0M 25. Score tied-0 times. Lead changed-0 times. Last FG-GT 2nd-01:28, UM 2nd-00:21. Largest lead-GT by 24 2nd-01:28, UM None. GT led for 39:04. UM led for 00:00. Game was tied for 00:56.

#### Florida State 55, 23 Miami 54 Game 21 2-1-15 Tallahassee, Fla.

rehounds

Miami 14-7, 4-4		to	t-fg	3-	pt			re	bou	nds							
Player		fg	fga	fg	fga	١ft	fta	of	de	tot	pf	tp	a	to	b	S	min
22 Omar Sherman	f	0	1	0	1	2	2	0	1	1	1	2	1	2	0	0	17
23 Tonye Jekiri	C	2	6	0	0	0	0	2	3	5	4	4	0	0	1	1	31
05 Davon Reed	q	4	9	1	4	2	2	4	2	6	0	11	2	3	0	1	34
10 Sheldon McClellan	q	4	10	3	7	2	4	0	2	2	1	13	3	2	0	1	34
13 Angel Rodriguez	g	3	11	2	8	0	3	1	0	1	2	8	3	1	0	2	25
00 Ja'Quan Newton	_	1	1	0	0	0	0	0	0	0	0	2	1	0	0	0	4
02 Joe Thomas		2	2	0	0	0	0	1	0	1	4	4	1	0	0	0	24
12 James Palmer		0	1	0	0	0	0	0	1	1	0	0	0	0	0	0	3
20 Manu Lecomte		3	3	2	2	0	0	0	1	1	1	8	4	3	0	0	20
33 Ivan CruzUceda		1	3	0	2	0	0	0	1	1	3	2	0	0	0	0	8
TEAM								1	2	3							
Totals		20	47	8	24	6	11	9	13	22	16	54	15	11	1	5	200
TOTAL FG% 1st Ha 3-Pt. FG% 1st Ha F Throw % 1st Ha	f: (	5-1	5 40.	0%	6	2nc	l Halt I Halt I Halt	f: 2	9 2	2.2%	6		G	ame	2: 3	3.3	%
r IIIIOW % ISL na	1. 4	2-4	JU.U	70		ZIIU	Пан	1.4	-/ )	7.1%	0		U	11111	2. 0	4.3	70

130 12-10, 4-3	ιυι	TIY .	J-1	JL			16	vvu	IIU3							
Player	fg '	fga	fg	fga	ft	fta	of	de	tot	pf	tp	a	to	b	S	min
00 Cofer, Phil f	0	3 (	0	0	0	0	0	3	3	2	0	0	2	1	0	20
50 Ojo, Michael c	1	1 (	0	0	0	0	0	1	1	0	2	0	3	0	0	5
01 Bookert, Devon g	0	4 (	0	2	0	0	1	2	3	0	0	4	1	0	0	38
22 Rathan-Mayes, X g	2	7	1	4	0	2	2	4	6	3	5	3	1	0	0	36
32 Brandon, Montay q		7 .	1	1	3	5	2	4	6	1	18	1	2	1	3	37
05 Smith, Jarquez	4	8 (	0	1	1	1	2	1	3	2	9	0	2	1	0	21
11 Turpin, Kiel	5	6 (	0	0	0	0	0	0	0	2	10	1	2	0	0	19
15 Bojanovsky, Boris	2 .	4 (	0	0	4	4	0	1	1	2	8	0	1	0	2	16
24 Berwick, Robbie	1	1	1	1	0	0	0	0	0	0	3	0	2	0	0	4
40 Allen, Brandon	0	0 (	0	0	0	0	0	0	0	0	0	0	0	0	0	4
TEAM								2	2							
Totals	22	41	3	9	8	12	7	18	25	12	55	9	16	3	5	200
TOTAL FG% 1st Half: 9	-16	56.3	3%	2	nd	Half	: 13	3-25	52.	0%		Ga	ame	:: 5	3.7	'%
3-Pt. FG% 1st Half: 2	-54	10.09	%	2	nd	Half	: 1-	4 2	5.0%	ó		Ga	ame	:: 3	3.3	%
F Throw % 1st Half: 5	-86	52.59	%	2	nd	Half	: 3-	47	5.0%	ń		Ga	ame	: 6	6.7	1%

Officials: Michael Stephens, Larmar Simpson, Tim Comer Technical fouls: Miami-None, Florida State-None. Attendance: 7282

Score by Periods	1st	2nd	Total
Miami	36	18	54
Florida State	25	30	55

FSII 12-10 4-5

Points in the paint-UM 22,FS 28. Points off turnovers-UM 14,FS 12. 2nd chance points-UM 9,F5 5. Fast break points-UM 2,F5 4. Bench points-UM 16,F5 30. Score tied-4 times. Lead changed-10 times. Last FG-UM 2nd-03-46, F5 2nd-01-41. Largest lead-UM by 16 1st-03:12, F5 by 2 1st-18:35. UM led for 30:01. FS led for 04:28. Game was tied for 04:59.

#### 9/8 Louisville 63, Miami 55 Game 22 2-3-15 **BankUnited Center**

Louisville 19-3, 7-2	to	t-fg	3-	pt			re	bou	ınds	,						
Player	fg	fga	fg	fga	ft	fta	of	de	tot	pf	tp	a	to	b	s	min
24 HARRELL, Montrezl f	7	12	0	1	4	7	5	4	9	1	18	0	3	2	0	39
25 BLACKSHEAR, Wayne f		5	1	3	0	0	0	2	2	4	7	1	2	2	0	35
32 ONUAKU, Chinanuc	0	0	0	0	0	0	0	2	2	4	0	0	0	3	0	15
00 ROZIER, Terry q	8	17	2	8	4	5	0	6	6	1	22	0	2	0	3	38
03 JONES, Chris q	5	11	1	3	5	6	1	7	8	3	16	5	3	0	6	40-
01 GILL, Anton	0	0	0	0	0	0	0	0	0	0	0	0	0	0	0	0+
02 SNIDER, Quentin	0	0	0	0	0	0	0	0	0	0	0	0	0	0	0	2
10 JOHNSON, Jaylen	0	0	0	0	0	0	0	0	0	0	0	0	0	0	0	1
12 MATHIANG, Mangok	0	2	0	0	0	0	2	2	4	3	0	1	1	0	0	21
14 MAHMOUD, Anas	0	0	0	0	0	0	0	0	0	0	0	0	0	0	0	4
21 AARON, Shaqquan	0	1	0	0	0	0	0	0	0	0	0	0	1	0	0	5
TEAM							1	1	2							
Totals		48	4	15	13	318	9	24	33		63	7	12	7	9	200

TOTAL F69 1st Half: 15-22 68.2% 2nd Half: 8-26 30.8% 3-Pt. F6% 1st Half: 3-7 42.9% 2nd Half: 1-8 12.5% FThrow% 1st Half: 2-4 50.0% 2nd Half: 11-14 78.6% Game: 47.9% Game: 26.7% Game: 72.2%

Miami 14-8, 4-5		to	t-fg	3-	pt			rel	bou	nds							
Player		fg	fga	fg	fga	ı ft	fta	of	de	tot	pf	tp	a	to	b	s	min
02 Joe Thomas	f	0	0	0	0	0	0	0	0	0	1	0	0	0	0	0	8
23 Tonye Jekiri	C	5	14	0	0	0	0	6	4	10	2	10	2	1	0	0	32
10 Sheldon McClellan	q	2	5	0	1	2	2	0	2	2	1	6	0	1	0	2	25
13 Angel Rodriguez	g	2	9	0	3	2	2	0	1	1	5	6	1	2	0	0	24
20 Manu Lecomte	g	0	1	0	0	3	3	0	0	0	0	3	3	1	0	1	13
00 Ja'Quan Newton	-	0	5	0	2	3	4	0	1	1	0	3	1	2	0	0	19
05 Davon Reed		7	8	5	6	0	0	0	5	5	4	19	1	2	0	2	33
12 James Palmer		1	4	0	2	1	2	0	1	1	2	3	0	0	0	0	8
22 Omar Sherman		0	3	0	2	1	2	0	0	0	1	1	0	0	0	0	15
33 Ivan CruzUceda		1	4	1	3	1	2	1	3	4	0	4	0	2	1	2	23
TEAM								6	2	8							
Totals	1	8	53	6	19	13	17	13	19	32	16	55	8	11	1	7	200
TOTAL FG% 1st Hali	f: 9	9-24	137.	5%	Ď .	2nd	Half	f: 9-	29	31.0	%		Ga	ame	: 3	4.0	)%
3-Pt. FG% 1st Hal	f: :	3-7	42.9	%		2nd	Half	f: 3-	12	25.0	%		Ga	ame	:: 3	1.6	5%

2nd Half: 8-11 72 7%

Game: 76 5%

Officials: Sean Hull, Br	ian O'Con	nell, Mik	e Stuart	Attendance: 6563
Score by Periods	1st	2nd	Total	
Louisville	35	28	63	
Miami	26	20	EE	

FThrow % 1st Half: 5-6 83.3%

Points in the paint-LOU 20,UM 20. Points off turnovers-LOU 14,UM 11. 2nd chance points-LOU 4,UM 9. Fast break points-LOU 2,UM 4. Bench points-(LOU 0,UM 30. Score tied-0 times. Lead changed-0 times. Last FG-LOU 2nd-01:50, UM 2nd-02:43. Largest lead-LOU by 13 1st-08:56, UM None. LOU led for 38:52. UM led for 00:00. Game was tied for 00:44.

#### Miami 56, Clemson 45 Game 23 2-8-15 **BankUnited Center**

Clemson 14-9, 6-5		t-fg							nds							
Player	tg	tga	tg	tga	Ħτ	fta	ΟŤ	de	tot	рŧ	tp	a	to	b	s	min
05 BLOSSOMGAME *	3	5	0	1	0	0	1	3	4	1	6	0	1	0	0	27
12 HALL, Rod *	2	10	0	3	0	1	1	1	2	2	4	3	2	1	3	38
15 GRANTHAM, Donte *	4	9	2	6	0	0	2	5	7	0	10	2	1	1	2	30
20 ROPER, Jordan *	4	11	2	4	0	0	2	2	4	0	10	0	2	0	1	32
35 NNOKO, Landry *	1	8	0	0	0	0	3	1	4	2	2	2	1	1	0	27
01 AJUKWA, Austin	2	6	0	1	0	0	1	3	4	3	4	0	1	0	1	16
21 HARRISON, Damarcus	1	8	1	5	0	0	0	1	1	2	3	0	1	0	1	14
33 SMITH, Josh	3	4	0	0	0	0	0	2	2	1	6	0	0	0	0	11
50 DJITTE, Sidy	0	0	0	0	0	0	1	1	2	1	0	0	1	0	0	5
TEAM							5	1	6							
Totals	20	61	5	20	0	1	16	20	36	12	45	7	10	3	8	200
TOTAL FG% 1st Half: 1	11-2	28 39	9.3	% :	2nd	Half	f: 9-	33	27.3	%		Ga	ame	2:3	2.8	3%
3-Pt. FG% 1st Half: 3	3-9	33.3	%		2nd	Half	f: 2-	11	18.2	%		Ga	ame	: 2	5.0	)%
F Throw % 1st Half: 0	)-1	0.0%	6		2nd	Half	f: 0-	0 0	.0%			G	ame	2:0	.0	%

Miami 15-8, 5-5		tot-	-fg	3-	pt			re	bou	nds							
Player		fg 1	fga	fg	fga	ft	fta	of	de	tot	pf	tp	a	to	b	s	min
00 Ja'Quan Newton	*	0 '	1	0	0	1	4	0	1	1	1	1	1	2	0	0	17
05 Davon Reed	*	1 2	2	1	2	0	0	0	2	2	2	3	0	1	1	1	32
10 Sheldon McClellan	*	6 8	8	3	5	4	4	0	3	3	0	19	1	1	1	0	31
13 Angel Rodriguez	*	3 ′	12	1	6	2	2	0	2	2	2	9	5	3	0	2	36
23 Tonye Jekiri	*	3 7	7	0	0	0	0	5	12	17	2	6	2	3	5	0	34
02 Joe Thomas		0 (	0	0	0	0	0	1	0	1	0	0	0	1	0	1	3
12 James Palmer		1 !	5	0	2	0	0	1	2	3	0	2	0	0	0	0	11
20 Manu Lecomte		2 (	6	2	5	0	0	0	1	1	2	6	3	0	0	1	25
33 Ivan CruzUceda		3 8	8	3	6	1	2	3	2	5	0	10	0	0	0	0	11
TEAM								1	1	2							
Totals		19 4	49	10	26	8	12	11	26	37	9	56	12	11	7	5	200
TOTAL FG% 1st Half:	8	-28	28.	6%	2	nd	Half	: 1	1-21	52.	4%		Ga	me	: 3	8.8	3%
3-Pt. FG% 1st Half:	6	-15	40.	0%	2	nd	Half	: 4-	113	36.4	%		Ga	me	: 3	8.5	5%
F Throw % 1st Half:	2	-45	0.0	%	2	nd	Half	: 6-	8 7	5.0%	ó		Ga	me	:: 6	6.7	7%

Game: 66.7% Officials: Roger Ayers, Paat Driscoll, John Gaffney

Score by Periods	1st	2nd	Total
Clemson	25	20	45
Miami	2/	3.7	56

Points in the paint-CU 22,UM 16. Points off turnovers-CU 10,UM 13. 2nd chance points-CU 6,UM 8. Fast break points-CU 2,UM 3. Bench points-CU 13,UM 18. Score tied-4 times. Lead changed-9 times. Last FG-CU 2nd-03:11, UM 2nd-03:41. Largest lead-CU by 4 1st-11:22, UM by 14 2nd-11:11. CU led for 13:03. UM led for 22:38. Game was tied for 04:19.

# **GAME 35** | NIT - Page 18

#### Wake Forest 72, Miami 70 Game 24 Joel Coliseum 2-11-15

Miami 15-9, 5-6		to	t-fg	3-	pt			re	bou	nds							
Player		fg	fga	fg	fga	ft	fta	of	de	tot	pf	tp	a	to	b	S	min
23 Tonye Jekiri	C	3	4	0	0	0	0	0	3	3	5	6	0	0	0	1	21
00 Ja'Quan Newton	q	2	4	1	1	0	0	0	0	0	1	5	2	1	0	0	15
05 Davon Reed	q	6	13	2	8	3	4	0	4	4	3	17	0	0	0	5	36
10 Sheldon McClellan	q	4	9		4	2	4	2	6	8	1	11	5	1	0	0	36
13 Angel Rodriguez	ģ	3	8	1	4	8	10	1	2	3	4	15	2	3	0	0	26
02 Joe Thomas	_	0	0	0	0	0	0	0	0	0	1	0	0	0	0	0	2
12 James Palmer		2	4	0	1	2	2			3	1	6	1	0	0	0	14
20 Manu Lecomte		1	2	1	2	0	0	0	1	1	1	3	2	2	0	2	26
22 Omar Sherman		2	5	1	4	0	0	0	3	3	2	5	2	1	0	0	20
33 Ivan CruzUceda		1	4	0	2	0	0	1	2	3	0	2	0	0	0	0	4
TEAM								1		1							
Totals		24	53	7	26	15	20	6	23	29	19	70	14	8	0	8	200
TOTAL FG% 1st Half	: 1	3-2	27 48	3.1	% 2	2nd	Hal	f: 1	1-26	42.	3%		G	ame	: 4	5.3	1%
3-Pt. FG% 1st Half	: 5	-14	135.	7%	5 2	2nd	Hal	f: 2-	12	16.7	%		G	ame	2: 2	6.9	1%
F Throw % 1st Half	: 2	-4	50 0	%	- 7	nd	Halt	f 13	3-16	81	3%		G	ame	۰.7	5 (	1%

Wake Forest 12-13,	1-8	tot	-fq	3-р	t			reb	oui	ıds						
Player	fg	fga	fg	fga	ft	fta	of	de	tot	pf	tp	a	to	b	s	min
02 Thomas, Devin f	5	10	0	0	3	4	1	4	5	3	13	1	6	0	1	30
33 Rountree, Aaron f	1	2	0	0	0	0	1	1	2	1	2	3	0	0	0	19
44 Mitoglou, Dinos f	6	11	6	7	3	5	4	4	8	3	21	0	1	0	1	30
00 Miller-McIntyre g	3	9	1	3	1	2	0	6	6	1	8	7	1	0	1	29
10 Wilbekin, Mitchell g	3	8	2	6	1	2	0	2	2	0	9	3	1	0	1	31
01 Jones, Madison	0	1	0	0	0	0	1	3	4	1	0	4	2	0	0	16
11 McClinton, Greg	1	3	0	1	0	0	1	0	1	1	2	0	1	0	0	15
13 Leonard, Darius	6	9	2	4	0	2	5	2	7	2	14	0	1	0	0	14
25 Hudson, Cornelius	1	2	1	2	0	0	0	1	1	1	3	0	1	0	0	14
31 Washington, Andre	0	1	0	0	0	0	0	0	0	1	0	0	0	0	0	2
TEAM								1	1							
Totals	26	56	12	23	8	15	13	24	37	14	72	18	14	0	4	200

TOTAL FG% 1st Half: 15-28 53.6% 2nd Half: 11-28 39.3% 3-Pt. FG% 1st Half: 11-18 61.1% 2nd Half: 1-5 20.0% FThrow% 1st Half: 1-3 33.3% 2nd Half: 7-12 58.3% Game: 46 4% Game: 52.2% Game: 53.3%

Officials: Tim Nestor, Raymond Styons, Brian Dorsey Attendance: 9918 1st 2nd Total 33 37 70 Score by Periods
Miami 42 30

Minmi 17 10 7 7 + e+ fm 2 m+

Points in the paint-UM 34,WF 26. Points off turnovers-UM 17,WF 8. 2nd chance points-UM 11,WF 11. Fast break points-UM 4,WF 2. Bench points-UM 16,WF 19. Score tied-4 times. Lead changed-8 times. Last FG-UM 2nd-01:55, WF 2nd-01:31. Largest lead-UM by 4 2nd-03:20, WF by 12 1st-14:55. UM led for 05:56. WF led for 32:51. Game was tied for 01:13.

#### Miami 89, Boston College 86 Game 25 2-15-15 **Conte Forum**

Miami 16-9; 6	-6	to	t-tg	3-	pt			re	bou	ınds							
Player		fg	fga	fg	fga	ft	fta	of	de	tot	pf	tp	a	to	b	s	min
23 Tonye Jekiri	i c	2	9	0	0	8	10	5	10	15	4	12	0	4	4	1	47
05 Davon Reed	l g	6	10	3	4	4	6	0	6	6	4	19	3	1	0	1	45
10 Sheldon McC	Iellan g	8	15	4	7	4	4	0	4	4	2	24	3	0	0	0	48
12 James Palm	ner g	0	4	0	3	2	2	0	3	3	3	2	0	1	1	1	24
13 Angel Rodri			6	0	1	2	2	1	0	1	5	6	6	3	0	1	26
00 Ja'Quan Nev			1		0		0	0	0	0	0	0	0	0	0	0	2
01 Deandre Bu		3	5	2	4	5	7	1	2	3	1	13	1	2	0	1	18
02 Joe Thomas			1	0	0	0	0	0	1	1	0	0	0	0	0	0	5
20 Manu Lecor	mte	2	5	1	4	5	6	0	2	2	3	10	1	0	0	0	31
22 Omar Sherr	man	1	1	1	1	0	0	0	0	0	1	3	0	0	0	0	4
TEAM								1	1	2							
Totals			57				137	8		37			14	11	5	5	249
	t Half:						l Hal							ame			
	t Half:						l Hal						Ga	ame	: 4	5.	8%
F Throw % 1s	t Half:	6-8	75.0	%	2	2nd	l Hal	f: 12	2-14	185.	7%		Ga	ame	2: 8	1.	1%

BC	9-15; 1-1	11		to	t-fg	3-	pt			re	bou	nds							
	Player			fg	fga	fg	fga	ft	fta	of	de	tot	pf	tp	a	to	b	s	min
	Brown, A		f	2	9	0	4	6	8	0	3	3	4	10	4	1	0	1	43
	Batten,D		g	2		0	1	3	4	1	2	3	4	7	3	3	0	1	30
	Hanlan,C		ġ	13	26	5	12	1	2	1	7	8	2	32	4	1	0	3	49
	Clifford,D		ğ	3	7	0	0	4	5	0	4	4	4	10	1	1	1	0	28
	Heckman		ġ	4	7	1	2	4	4	4	4	8	5	13	6	3	3	0	47
	Owens,G		-	2	3	0	0	0	0	1	1	2	2	4	1	0	0	0	26
04	Odio,Edd	ie		0	0	0	0	0	0	0	0	0	3	0	0	0	0	0	4
	Perpiglia			0	0	0	0	0	0	0	0	0	0	0	0	0	0	0	1
	Magarity			4	7	2	5	0	1	0	3	3	2	10	0	1	0	0	18
	Cain Carr			0	0	0	0	0	0	0	0	0	1	0	0	0	0	0	2
23	Dragicev	ich,Alex		0	0	0	0	0	0	0	0	0	0	0	0	0	0	0	2
	TEAM									3	2	5				1			
	Totals				66				24			36							249
	AL FG%	1st Half							Hal							ame			
	t. FG%	1st Half							Hal							ame			
FTI	nrow %	1st Half	: :	5-7	71.4	%	2	2nd	Hal	f: 1	0-13	76.	9%		Ga	me	2: 7	5.0	0%

Officials: Louie Andrakakos, John Gaffney, Clarence Armstrong Technical fouls: Miami-None. Boston College-None.

Attenuance, 3013					
Score by Periods	1st	2nd	OT.	OT2	Total
Miami	28	38	10	13	89
Boston College	30	36	10	10	86

Points in the paint-UM 24,BC 40. Points off turnovers-UM 9,BC 16. 2nd chance points-UM 4,BC 8. Fast break points-UM 0,BC 4. Bench points-UM 26,BC 14. Score tied-15 times. Lead changed-15 times. Last FG-UM 072-02:27, BC 072-00:06. Largest lead-UM by 6 1st-16:19, BC by 7 2nd-08:27. UM led for 16:42. BC led for 21:57. Game was tied for 11:00.

#### Miami 76, Virginia Tech 52 Game 26 **BankUnited Center** 2-18-15

Va. lech 10-16, 2-1	П		tot	-10	3-p	)t			rei	oou	nds						
Player		fq	fqa	ı fğ	fqa	ı ft	fta	of	de	tot	pf	tp	a	to	b	s	min
01 Muller,Malik	*	2	5	0	3	1	1	0	2	2	Ò	5	1	4	0	0	21
03 Smith, Adam	*	5	9	3	5	2	3	0	2	2	1	15	0	2	1	1	25
10 Bibbs, Justin	*	3	9	3	6	2	4	0	0	0	1	11	2	0	0	0	33
13 Hill,Ahmed	*	2	7	1	2	1	2	2	0	2	4	6	3	1	1	1	32
24 Henry,Shane	*	0	2	0	0	1	2	0	1	1	2	1	0	1	0	1	11
11 Wilson, Devin		3	5	0	1	5	6	1	3	4	2	11	2	1	1	1	29
21 Pierce, Satchel		0	1	0	0	0	0	1	0	1	2	0	1	1	0	0	8
22 Beyer, Christian		0	2	0	0	0	0	1	0	1	2	0	1	0	0	0	17
23 Hudson, Jalen		0	3	0	2	1	2	0	1	1	2	1	0	1	0	0	9
25 Johnston, Will		1	3	0	2	0	0	0	2	2	1	2	0	0	0	1	15
TEAM									3	3							
Totals			46	7	21	13	20	5	14	19	17	52	10	11	3	5	200
TOTAL ECO/ 1ct Unit	f. (	າ າ.	127	50.	۷.	no	I LINE	f. 7	าา	210	10/		G	m	٠. ٥	4	2004

2nd Half: 7-22 51.6% 2nd Half: 2-7 28.6% 2nd Half: 10-16 62.5%

Miami 17-9	, 7-6		t-fg			_	_			nds					_		
Player		fq	fga	fq	fqa	a ft	fta	of	de	tot	pf	tp	a	to	b	S	min
05 Davon Re	ed *	3	7	0	3	3	5	1	2	3	2	9"	5	2	0	1	33
10 Sheldon N	1cClellan *	7	10	2	3	5	6	0	3	3	0	21	3	1	1	1	28
12 James Pa	lmer *	J	8	2	5	0	0	0	3	3	1	8	3	1	0	0	23
13 Angel Ro	driauez *	3	8	1	5	4	5	1	2	3	4	11	4	2	0	3	31
23 Tonve Jel	(iri *	6	7	0	0	3	4	7	8	15	1	15	2	1	2	1	28
00 Ja'Ouan I	lewton	0	0	0	0	0	0	0	0	0	0	0	1	0	0	0	5
01 Deandre	Burnett	0	3	0	2	2	2	1	0	1	1	2	2	2	0	0	17
02 Joe Thom	nas	0	0	0	0	0	0	0	1	1	0	0	0	0	0	0	7
11 Mike Ferr	nandez	0	1	0	1	0	0	0	0	0	1	0	0	0	0	0	1
20 Manu Le	comte	2	4	2	3	0	2	0	3	3	2	6	0	0	0	0	13
22 Omar Sho	erman	2	3	0	0	Ō	0	1	1	2	ī	4	1	2	1	Ō	10
33 Ivan Cruz	Uceda	0	0	Ō	Ō	Ō	Ō	Ó	1	ī	0	Ó	0	0	Ó	Ō	3
35 Chris Stor	well	Ō	Ō	Ō	Ō	Ō	Ō	Ō	Ó	0	Ō	Ō	Ō	Ō	Ō	Ō	1
TEAM		-	-	-	-	-	-	2	3	5	-	-	-	1	-	-	
Totals		26	51	7	22	17	24	13	27	40	13	76	21	12	4	6	200
TOTAL FG%	1st Half:	11-7	25 4	4.0	%	2nc	Hal	f: 1	5-26	557.	7%			ame			
3-Pt. FG%	1st Half:	3-1	1 27	39	h -	2nc	Hal	f· 4.	-11	36.4	%		G	ame	. 3	18	8%
F Throw %	1st Half:						Hal							ame			
			- 5.0							- 50.	, 0		-				- , -

Officials: Bill Covington, Jr., Raymond E. Styons, Jeffrey Anderson Technical fouls: Virginia Tech-TEAM. Miami-TEAM. Attendance: 5007

2nd 26 47 Score by Periods Virginia Tech Miami

Points in the paint-VT 14,UM 34. Points off turnovers-VT 11,UM 12. 2nd chance points-VT 3,UM 19. Fast break points-VT 6,UM 12. Bench points-VT 14,UM 12. Score tied-1 time. Lead changed-3 times. Last FG-VT 2nd-03:25, UM 2nd-03:41. Largest lead-VT by 6 1st-18:09, UM by 28 2nd-03:41. VT led for 10:08. UM led for 28:28. Game was tied for 01:24.

#### No. 12 Louisville 55, Miami 53 **Game 27** 2-21-15 **KFC Yum! Center**

MIAMI 1/-10,/-/			τ-τg							nas							
Plaver		fa	fga	fa	fga	ſŧ	fta	of	de	tot	pf	tp	a	to	b	8 1	min
22 Omar Sherman	f	3	7	1	4	0	0	0	1	1	2	7	0	1	1	1	20
23 Tonye Jekiri	C	6	12	0	0	1	3	6	9	15	3	13	1	0	0	0	34
05 Davon Reed	q	0	2		1		0		2			0	1	1	0	0	18
10 Sheldon McClellan			13				0		3			17	2	0	0	1	37
13 Angel Rodriguez	g	1			5		2	1	3		3	5	4	4	0	1	38
01 Deandre Burnet	t	3		1	1	2	2	0	0		1	9	0	2	0	0	16
02 Joe Thomas		0	0	0	0	0	0	1	0	1	1	0	0	0		0	5 3
12 James Palmer		0	0	0		0	0	0	0	0		0	0	0	1	0	3
20 Manu Lecomte		1	2				0	1		1		2	0	4			9
33 Ivan CruzUceda		0	4	0	2	0	0	1	4	5	1	0	1	1	0	1	20
TEAM								1		1							
Totals			56							34		53					200
TOTAL FG% 1st Hal																7.5	
3-Pt. FG% 1st Hal							Halt									1.6	
F Throw % 1st Hal	f: ˈ	1-2	50.0	%	- 2	2nd	Halt	f: 4	-58	0.0%	Ó		G	am	e: 7	1.4	%
Louisvillo 21-6 0-		to	t-fa	2.	nt			ro	hou	nde							

Louisville 21-6,9-5	το	t-tg	3-	pτ					ınas							
Player	fg	fga	fg	'fga	ft	fta	of	de	tot	pf	tp	a	to	b	s	min
24 HARRELL, Montrezl f	7	13	1	1	6	10	6	8	14	3	21	1	3	3	3	40
25 BLACKSHEAR, Wayne f	3	8	1	3	3	4	2	1	3	2	10	2	1	2	0	31
	0	0	0	0	1		5	3	8	3	1	1	0	2	1	26
		15	0	4	0	0	1	6	7	1	6	2	2	0	3	39
02 SNIDER, Quentin q			0	1		0	0	0	0	0	0	0	0	0	0	5
03 JONES, Chris	6	13	3	8	2	3	2	3	5	3	17	2	3	0	2	36
12 MATHIANG, Mangok	0	2	0	0	0	0	1	1	2	0	0	0	0	0	0	7
14 MAHMOUD, Anas		1	0	0	0	0	0	1	1	0	0	0	0	1	0	6
21 AARON, Shaqquan	0	2	0	1	0	0	0	1	1	0	0	0	1	0	0	9
23 LEVITCH, David	0	0	0	0	0	0	0	0	0	1	0	0	0	0	0	1
TEAM																
Totals	19	56	5	18	12	19	17	24	41	13	55	8	10	8	9	200

TOTAL FG% 1st Half: 7-29 24.1% 3-Pt. FG% 1st Half: 1-5 20.0% F Throw % 1st Half: 4-6 66.7% 2nd Half: 12-27 44.4% 2nd Half: 4-13 30.8% 2nd Half: 8-13 61.5% Game: 33.9% Game: 27.8% Game: 63.2%

Officials: Mike Eades, Earl Watson, Tim Comer Technical fouls: Miami-None. Louisville-HARRELL, Montrezl. Attendance: 21345

Score by Periods 2nd 24 36 Total 19

Points in the paint-UM 22,LOU 22. Points off turnovers-UM 3,LOU 11. 2nd chance points-UM 9,LOU 14. Fast break points-UM 0,LOU 4. Bench points-UM 11,LOU 17. Score tied-1 time. Lead changed-5 times. Last FG-UM 2nd-02:26, LOU 2nd-01:18. Largest lead-UM by 13 Tst-12:30, LOU by 4 2nd-14:38. UM led for 34:43. LOU led for 03:48. Game was tied for 01:29.

#### Miami 81, Florida State 77 Game 28 2-25-15 BankUnited Center

FSU 15-14, 7-9	tot-fg	3-pt		reb	ounds	;		
Plaver	fa fa	fa fa	ft fta	of	de tot	pf tp	a	to b s min
00 Cofer, Phil *	1 5	0 0	1 3		2 3	3 3	0	0 0 0 11
01 Bookert, Devon *	2 9	1 6	2 2	0	0 0	4 7	3	1 0 0 37
22 Rathan-Mayes *	10 19	6 11	9 11	0 -	4 4	4 35	5	2 0 0 36
32 Brandon, Montay *	4 5	0 0	3 5	0	5 5	1 11	0	3 0 2 36
50 Ojo, Michael ´*	1 1	0 0	0 0	0	3 3	1 2	0	0 0 0 15
04 Watkins, Dayshawi	n0 0	0 0	0 0	0	0 0	1 0	0	0 0 0 0+
05 Smith, Jarquez	2 4	1 1	0 0	0	1 1	1 5	0	2 0 0 20
11 Turpin, Kiel	1 2	0 0	1 2	1	0 1	3 3	0	1 0 0 11
15 Boianovsky, Boris	1 1	0 0	3 4	1	0 1	5 5	0	0 1 0 11
24 Berwick, Robbie	1 2	1 2	0 0	0	0 0	2 3	1	1 0 0 13
40 Allen, Brandon	1 2	1 1	0 0	0	1 1	3 3	0	0 0 1 10
TEAM				1	3 4			1
Totals	24 50	1021	1927	4	19 23	28 77	9	11 1 3 200

1st Half: 8-21 38.1% 1st Half: 2-8 25.0% 1st Half: 7-10 70.0% 2nd Half: 16-29 55.2% 2nd Half: 8-13 61.5% 2nd Half: 12-17 70.6% Game: 48.0%

Miami 18-10, 8-7	1	tot-fg	3-	·pt					ınds							
Player	-1	fg fga	fo	j fga	ıft	fta	of	de	tot	pf	tp	a	to	b	s	min
05 Davon Reed	* !	5 8	2	4	6	6	3	5	8	3	18	1	0	0	0	34
10 Sheldon McClellan *	٠ (	5 12	2	4	5	6	0	2	2	1	19	2	1	0	1	37
13 Angel Rodriguez *	٤ {	8 14	0	3	9	12	0	4	4	5	25	5	3	0	3	38
22 Omar Sherman *		1 4	0	1	0	0		0	2	3	2	1	1	1	0	17
	* :	3 4	0	0	6	8	3	8	11	4	12	0	3	1	1	32
01 Deandre Burnett	(	0 2	0	1	0	0	0	0	0	0	0	0	0	0	0	11
12 James Palmer	(	0 0	0	0	0	0	0	0	0	0	0	0	0	0	0	1
20 Manu Lecomte	(	0 1	0	1	0	0	0	1	1	1	0	0	1	0	0	11
33 Ivan CruzUceda	(	0 3	0	2	5	6	1	2	3	2	5	0	0	0	0	19
TEAM							1	5	6							
Totals	2	23 48	4	16	31	38	10	27	37	19	81	9	9	2	5	200

TOTAL FG% 1st Half: 10-25 40.0% 2nd Half: 13-23 56.5% 3-Pt. FG% 1st Half: 1-10 10.0% 2nd Half: 3-6 50.0% FThrow % 1st Half: 8-10 80.0% 2nd Half: 23-28 82.1% Game: 47.9% Game: 25.0% Game: 81.6%

Officials: Brian Dorsey, Tim Kelly, Jeffrey Anderson Technical fouls: Florida State-None. Miami-Sheldon McClellan. Attendance: 5857

**2nd Total**52 77
52 81 Score by Periods Florida State 1st 29

Points in the paint-FS 18,UM 28. Points off turnovers-FS 11,UM 14. 2nd chance points-FS 6,UM 10. Fast break points-FS 8,UM 2. Bench points-FS 19,UM 5. Score tied-6 times. Lead changed-5 times. Last FG-FS 2nd-00:20, UM 2nd-02:19. Largest lead-FS by 2 1st-17:57, UM by 18 2nd-04:52. FS led for 04:19. UM led for 30:05. Game was tied for 05:36.

#### 15/18 North Carolina 73, Miami 64 Game 29 2-28-15 **BankUnited Center**

UNC 20-9, 10-6		to	t-fg	3.	nt			re	hou	ınds							
Player		fq	fga	fq	fga	ft	fta					tp	а	to	b	s	min
03 Kennedy Meeks	*	2	5	0	0	0	0	1	4	5	1	4	1	3	1	0	27
05 Marcus Paige	*	5	12	3	6	4	4	0	1	1	4	17	2	1	0	1	35
11 Brice Johnson	*	11	15	0	0	0	1	3	8	11	1	22	2	0	0	2	30
13 J.P. Tokoto	*	3	10	0	1	4	6	3	7	10	1	10	6	4	0	4	33
44 Justin Jackson	*	2	5	1	2	6	8	1	3	4	2	11	0	1	1	0	33
00 Nate Britt		0	0	0	0	0	0	0	0	0	1	0	1	1	0	0	4
02 Joel Berry II		1	2	1	2	0	0	0	1	1	0	3	3	1	0	0	15
22 Isaiah Hićks		0	3	0	0	0	0	0	2	2	2	0	0	2	0	0	10
42 Joel James		2	5	0	0	2	2	0	3	3	3	6	1	0	0	0	13
TEAM								3	2	5				2			
Totals		26	57	5	11	16	521	11	31	42	15	73	16	15	2	7	200

TOTAL FG% 1st Half: 12-30 40.0% 2nd Half: 14-27 51.9% 3-Pt. FG% 1st Half: 3-6 50.0% 2nd Half: 2-5 40.0% FThrow % 1st Half: 5-8 62.5% 2nd Half: 11-13 84.6%

Mi	ami 18-11 8-8		to	t-fg	3-	pt			re	bou	nds	;						
	Player		fq	fga	fq	<sup>'</sup> fqa	ıft	fta	of	de	tot	pf	tp	a	to	b	s	min
02	Joe Thomas	*	1	1	0	0	0	0	1	0	1	2	2"	0	0	0	0	6
05	Davon Reed	*	1	8	0	4	0	1	0	3	3	2	2	2	1	0	0	26
10	Sheldon McClellan	*	4	10	2	6	1	2	0	1	1	4	11	0	2	0	1	25
20	Manu Lecomte	*	3	9	1	2	3	3	0	3	3	2	10	4	3	0	1	37
	Tonye Jekiri	*	2	6	0	0	2	4	1	6	7	2	6	0	1	3	0	35
	Ja'Quan Newton		5	7	0	1	0	0	0	1	1	3	10	4	3	0	1	21
01	Deandre Burnett		3	5	0	2	0	0	0	1	1	2	6	0	1	0	0	5
12	James Palmer		0	0	0	0	0	0	0	0	0	0	0	0	0	0	0	5
13	Angel Rodriguez		0	0	0	0	0	0	0	0	0	1	0	1	2	0	0	3
22	Omar Sherman		2	4	0	1	2	3	1	0	1	0	6	0	0	1	1	12
33	Ivan CruzUceda		3	7	3	7	2	2	1	1	2	1	11	0	0	0	1	25
	TEAM								2	6	8							
	Totals		24	57	6	23	10	15	6	22	28	19	64	11	13	4	5	200

TOTAL FG% 1st Half: 10-24 41.7% 2nd Half: 14-33 42.4% 3-Pt. FG% 1st Half: 3-12 25.0% 2nd Half: 3-11 27.3% FThrow% 1st Half: 7-10 70.0% 2nd Half: 3-5 60.0% Game: 42.1% Game: 26.1% Game: 66.7%

Officials: Tim Comer, James Luckie, Wally Rutecki Technical fouls: North Carolina-None. Miami-None. Attendance: 7972

Score by Periods 2nd Total North Carolina 41 30 34 64 Miami

Points in the paint-NC 24,UM 30. Points off turnovers-NC 17,UM 13. 2nd chance points-NC 5,UM 4. Fast break points-NC 13,UM 11. Bench points-NC 9,UM 33. Score tied-2 times. Lead changed-4 times. Last FG-NC 2nd-02:24, UM 2nd-00:29. Largest lead-NC by 11 2nd-01:45, UM by 2 1st-18:01. NC led for 37:08. UM led for 01:02. Game was tied for 01:50.

UNIVERSITY OF MIAMI		GAME 35   NIT - Page 19
Miami 67, Pittsburgh 63 Game 30 3-4-15 Petersen Events Center	Miami 82, Virginia Tech 61 Game 3 3-7-15 Cassell Coliseum	
Niami 19-11, 9-8   Tot-fg 3-pt   Tot-fg 3-	12 James Palmer g 5 10 5 5 2 2 3 1 4 2 17 1 1 0 0 20 Manu Lecomte g 6 8 5 6 3 4 0 1 1 4 2 0 0 0 0 0 0 0 Ja Quan Newton 2 6 0 1 4 4 0 4 4 1 8 3 1 0 0 0 1 Deandre Burnett 1 5 0 3 0 0 0 1 2 3 2 2 3 0 0 0 1 1 Mike Fernandez 0 0 0 0 0 0 0 0 0 0 0 0 0 0 0 0 0 2 20 Mar Sherman 1 1 1 1 1 0 0 0 0 0 0 3 3 0 0 0	10 8ibbs,Justin g 2 13 0 4 0 0 1 1 2 2 4 2 2 0 0 38 27 11 Wilson,Devin g 3 3 0 0 1 1 1 2 3 3 7 4 1 0 0 3 8 22 1 13 Hill,Ahmed g 4 10 1 2 1 3 0 6 6 4 10 2 0 0 1 2 3 2 2 0 0 8 14 12 1 1 1 1 1 1 1 1 1 1 1 1 1 1 1 1 1
PITT 19-12, 8-9   Player   Figure   F	11 Wilson,Devin	10
Notre Dame 70, Miami 63 Game 33	Miami 75, NC Central 71 Game 3	
3-12-15 Greensboro Coliseum	3-17-15 BankUnited Cente	
Miami 21-12         tot-fg 3-pt fg fga fg fga ft fta of de tot pf tp a         to b s min           23 Tonye Jekiri         f 3 6 0 0 5 6 3 8 11 5 11 0 1 0 0 34           05 Davon Reed         g 1 8 1 4 3 5 3 3 3 6 2 6 1 1 0 1 0 3           10 Sheldon McClellan g 4 11 0 5 2 2 1 4 5 2 10 1 2 0 4 37           12 James Palmer         g 1 4 0 1 0 0 2 0 2 1 2 1 0 0 0 15           20 Manu Lecomte         g 0 2 0 1 0 0 0 1 1 1 0 0 0 0 5	NC Central 25-8	in 106 139 128 188 140

Notre Dame 70, Miami	63	Game 33
3-12-15	Greensboro	Coliseum

Miami 21-12		to	t-tg	3-	pt			re	bou	nds								
Player		fg	fga	fg	fga	ft	fta	of	de	tot	pf	tp	a	to	b	s n	nin	
	f	3	6	0	0		6	3	8	11	5	11	0	1	0	0	34	
05 Davon Reed	q	1	8	1	4	3	5	3	3	6	2	6	1	1	0	1	30	
10 Sheldon McClellan	q	4	11	0	5	2	2	1	4	5	2	10	1	2	0	4	37	
12 James Palmer	q	1	4	0	1	0	0	2	0	2	1	2	1	0	0	0	15	
20 Manu Lecomte	ď	0	2	0	1	0	0	0	1	1	1	0	1	0	0	0	15	
00 Ja'Quan Newton	-	0	0	0	0	0	0	0	0	0	0	0	0	1	0	0	1	
01 Deandre Burnett		3	8	0	2	3	3	0	0	0	2	9	0	0	0	2	13	
13 Angel Rodriguez		4	7	2	2	5	9	0	0	0	2	15	1	2	0	2	24	
22 Omar Sherman		0	2	0	1	0	0	0	1	1	0	0	0	0	0	1	8	
33 Ivan CruzUceda		4	7	2	4	0	0	1	3	4	2	10	0	1	0	0	23	
TEAM								2	1	3								
Totals		20	55	5	20	18	25	12	21	33	17	63	5	8	0	10	200	

TOTAL FG% 1st Half: 10-29 34.5% 2nd Half: 10-26 38.5% 3-Pt. FG% 1st Half: 1-10 10.0% 2nd Half: 4-10 40.0% FThrow% 1st Half: 4-9 44.4% 2nd Half: 14-16 87.5% Game: 36.4% Game: 25.0% Game: 72.0%

Notre Dame 27-5		to	t-tg	3-	pt			re	bou	ınds								
Player		fg	fga	fg	fga	ft	fta	of	de	tot	pf	tp	a	to	b	s	min	
30 Zach Auguste	f	4	7	0	0	3	9	0	9	9	4	11	0	2	1	3	28	
11 Demetrius Jackson			10	1	4	1	2	2	3	5	2	12	3	0	1	0	38	
22 Jerian Grant	q	3	8	1	3	6	6	1	5	6	4	13	6	3	1	1	40	
24 Pat Connaughton	q	5	10	4	9	0	0	1	4	5	2	14	1	4	2	0	38	
32 Steve Vasturia	q	4	8	3	6	5	6	1	3	4	3	16	4	2	0	3	36	
01 Austin Torres	-	0	0	0	0	0	0	0	0	0	0	0	0	0	0	0	0+	
03 V.J. Beachem		0	0	0	0	4	4	0	1	1	0	4	1	0	0	0	14	
35 Bonzie Colson		0	0	0	0	0	0	0	1	1	3	0	0	1	2	0	6	
TEAM																		
Totals		21	43	9	22	19	27	5	26	31	18	70	15	12	7	7	200	

TOTAL FG% 1st Half: 15-24 62.5% 2nd Half: 6-19 31.6% 3-Pt. FG% 1st Half: 8-13 61.5% 2nd Half: 1-9 11.1% FThrow% 1st Half: 5-9 55.6% 2nd Half: 14-18 77.8% Game: 48.8% Game: 40.9% Game: 70.4%

Officials: Brian Dorsey, Tim Comer, Jerry Heater Attendance: 22026

 
 Score by Periods
 1st
 2nd
 Total

 Miami
 25
 38
 63

 Notre Dame
 43
 27
 70
 2015 New York Life ACC Tournament Game 10 - Quarterfinal

Points in the paint-UM 26,ND 22. Points off turnovers-UM 12,ND 12. 2nd chance points-UM 6,ND 5. Fast break points-UM 4,ND 8. Bench points-UM 34,ND 4. Score tied-2 times. Lead changed-2 times. Last FG-UM 2nd-00:25, ND 2nd-00:50. Largest lead-UM by 2 2nd-06:30, ND by 20 1st-01:34. UM led for 00:17. ND led for 37:21. Game was tied for 02:22.

NC Cellulai 23-0	LUI	L-IY	<b>J</b> -	μι			16	vvu	IIU3							
Player	fg	fga	fg	fga	ft	fta	of	de	tot	pf	tp	a	to	b	s	min
00 HOLMES, Dante *	3	6	1	2	0	0	2	1		4	7	2	1	0	1	36
02 PARKS, Jordan *	11	13	1	1	2	2	3	4	7	5	25	1	1	0	0	39
05 MCDONALD, Anthony *	2	7	2	7	0	0	0	1	1	2	6	2	1	0	0	28
10 JAWARA, Karamó *	4	12	1	4	1	2	1	3	4	3	10	1	2	0	2	38
11 HILLIARD, Nimrod *	4	8	3	3	8	10	0	1	1	1	19	5	3	0	0	40
04 CRAWFORD II, Kevin	0	0		0	0	0	0	0	0	0	0	0	0	0	0	0+
12 INGRAM, Jeremiah	2	3	0	0	0	0	1	3	4	0	4	0	0	0	1	16
13 HOOD, Enoch	0	0	0	0	0	0	0	0	0	0	0	0	0	0	0	2
20 FERGÚSON, Jamal	0	0	0	0	0	0	0	0	0	2	0	0	0	0	0	1
TEAM							1		1				1			
Totals	26	49	8	17	11	14	8	13	21	17	71	11	9	0	4	200
TOTAL FG% 1st Half: 9	9-20	45.	0%	2	nd	Hal	f: 1	7-29	58.	6%		Ga	ame	: 5	3.	1%

3-Pt. FG% 1st Half: 4-11 36.4% 2nd Half: 4-6 66.7% FThrow% 1st Half: 3-475.0% 2nd Half: 8-10 80.0% Game: 47.1% Game: 78.6%

Miami 22-12		to	t-fq	3-	pt			rel	bou	nds							
Player			fga	fg	fga	ft	fta	of	de	tot	pf	tp	a	to	b	s	min
05 Davon Reed	*	2	7	1	2	2	2	1	2	3	1	7	6	2	0	0	34
10 Sheldon McClellan	*	4	7	1	2	6	7	0	1	1	0	15	0	0	0	0	36
13 Angel Rodriguez	*	2	3	0	1	0	0	0	1	1	5	4	1	1	0	1	9
	*	5		0		1	1	3	3	6	4	11	2	2	2	0	33
33 Ivali Ciuzuceua	*	2	2	2	2	2	2	1	4	5	1	8	0	3	0	1	24
01 Deandre Burnett		3	7	2	6	2	2	1	1	2	2	10	0	0	0	0	23
02 Joe Thomas		0	0	0	0	0	0	0	0	0	0	0	0	0	0	0	3
12 James Palmer		0	1	0	0	0	0	1	1	2	0	0	1	0	0	0	4
20 Manu Lecomte		3	7	2	3	10	11	1	3	4	1	18	3	3	0	0	31
22 Omar Sherman		1	1	0	0	0	0	0	0	0	0	2	0	0	0	0	3
TEAM								1		1				1			
Totals		22	44	8	16	23	25	9	16	25	14	75	13	12	2	2	200
TOTAL FG% 1st Half:	1	4-3	30 46	57	% 2	no	Halt	f• ۸-	-14	57 1	%		G	ame	. 5	0 (	ን%

TOTAL FG% 1st Half: 14-30 46.7% 2nd Half: 8-14 57.1% 3-Pt. FG% 1st Half: 4-9 44.4% 2nd Half: 4-7 57.1% FThrow% 1st Half: 2-2 100% 2nd Half: 21-23 91.3% Game: 50.0% Game: 92.0%

Officials: Brian Shey, Chuck Jones, John Heatly Technical fouls: NC Central-None. Miami-None. Attendance: 1612 Score by Periods 1st 2nd Tota NC Central 25 46 71

 
 1st
 2nd
 Total

 25
 46
 71

 34
 41
 75
 Miami

Points in the paint-NCCUM 28, JM 24. Points off turnovers-NCCUM 21, JM 12. 2nd chance points-NCCUM 11, JM 6. Fast break points-NCCUM 5, JM 5. Bench points-NCCUM 4, JM 30. Score tied-1 time. Lead changed-0 times. Last FG-NCCUM 2nd-00:07, JM 2nd-01:52. Largest lead-NCCUM None, JM by 14 2nd-06:43. NCCUM led for 00:00. JM led for 39:11. Game was tied for 00:49.

Alabama at Miami	Game 35
3-21-15	BankUnited Center





# **DEANDRE BURNETT**

Redshirt Freshman | Guard | 6-2 | 195

# Miami, Fla. | Carol City HS | Massanutten Military Academy (Va.)

"There's basketball terminology to describe Deandre to a tee — two words: Bucket getter. He gets buckets. He just knows how to score." - Coach L

- Name is Deandre, but goes by Dre.
- · Scorer's DNA.
- · Attack mentality off the dribble.
- A pure scorer who can fill it up from deep, knock down medium range jumpers, drive to the basket, hit floaters, and also finish in transition.
- Loves the gym and working on his game; wants to be a great player.
- Throws his body into gaps and creates contact. Crafty and strong.
- Possesses an array of shots layup, floater, pull up jumper, 3-pointer.
- Max bench: 315, up 85 pounds since his arrival. 185 Bench: 20x.
- Took advantage of redshirt year, and made both himself and others better.
- 2012 Parade All-American.
- In 2013-14 scored 16 points in 22 minutes in the exhibition game, then injured wrist before regular season opener, forcing redshirt season.
- In Spain in August 2014, was the team's second-leading scorer at 14.3 ppg in four contests.
- As a high school senior, averaged 37 ppg, 5 apg and 6 rpg.
- Dropped 25 points and dished 11 assists against Hialeah, when Coach L was watching in the stands.
- Notched 45 points three times in his final prep season.
- Brother Dalvin Cook is a freshman football player at Florida State.
- Favorites: Food: Chicken Ramen Noodles. Pro athlete: Dwyane Wade. Cuban dish: Rice and beans. Quote: Only the strong survive. Ice cream: Vanilla.
- Best advice received: Never give up. Why UM: To stay close to my family in Miami. Started playing basketball: Ninth grade. Dream job: Basketball analyst. Favorite UM athlete: Sean Taylor.

**Burnett Season Highs** 

**Points** 

Season: 21, vs. Green Bay, 12/6/14 13, at Boston College, 2/16/15

Season: 8, vs. Illinois, 12/2/14 3 (2x) last at Virginia Tech, 3/7/15

Season: 4, vs. Charleston, 12/30/14 3, at Virginia Tech, 3/7/15

Steals

Season: 2 (3x) last vs. Notre Dame, 3/12/15 1 (2x) last at Pittsburgh, 3/4/15

**Blocked Shots** 

Season: 1 (4x) last vs. Boston College, 1/10/15 1 (2x) last at Pittsburgh, 3/4/15

Field Goals

Season: 8, vs. Green Bay, 12/6/14 5, vs. Virginia, 01/03/15

Field Goal Attempts

Season: 16 (2x) last vs. Green Bay, 12/6/14 ACC: 9, vs. Virginia, 01/03/15

Free Throws

Season: 5, at Boston College, 2/16/15 5, at Boston College, 2/16/15

Free Throw Attempts

Season: 7, at Boston College, 2/16/15 7, at Boston College, 2/16/15

3-Point Field Goals

Season: 3 (3x) last vs. Eastern Ky., 12/19/14 2 (2x) last at Boston College, 2/16/15

3-Point Field Goal Attempts Season: 10, vs. Illinois, 12/2/14 5, vs. Virginia, 01/03/15

Minutes

Season: 33, vs. Virginia, 01/03/15 ACC: 33, vs. Virginia, 01/03/15

High School: A 2012 Parade All-American, one of only two players from the state of Florida and one of five Atlantic Coast Conference recruits to earn the honor ... Third in the nation in scoring as a high school senior ... As a senior, averaged 37 ppg, 5 apg, and 6 rpg ... Notched 45 points three times in his final prep season ... Recorded 25 points and 11 assists in first game Coach L saw him play ... Class AA Player of the Year ... All-state ... First team Miami-Dade County ... As a junior, averaged 28 ppg ... Played for Barry Robinson at Carol City High School ... Earned varsity letters all four years ... On academic honor roll ... Played final year at Massanutten Military Academy in Virginia.

Personal: Name is Deandre, but goes by Dre ... Born Deandre Jammal Burnett on January 29, 1994 in Miami ... Son of Varondria Burnett and James Cook ... Brother to Dalvin, James, Daneisha, Jamiya, and Jameisha ... Brother Dalvin Cook is a freshman football player at Florida State ... Grew up a Canes fan ... Also recruited by South Carolina, Ole Miss, Marshall, Virginia, and La Salle ... Majoring in sports administration ... Played AAU for Team U ... Larrañaga's third signee from the state of Florida, joining former Hurricane Shane Larkin (Dr. Phillips) and current junior Tonye Jekiri (Champagnat).

BURNETT CA	REER ST	TATIS	TICS				3-Po	int		Fre	ee Thr	ows			Rebou	unds								Sco	ring
	GS Min.				GA	Pct.	FG	FGA	Pct.	FT	FI	A Pct	. 0	ff.	Def.	Tot.	Avg.	PF	F0	Ast.	TO	Blk	Stl	Pts.	Avg.
	3 418	17.4			51	.364	23	82	.280	34	46				37	49	2.0	27	0	13	19	4	10	167	7.0
BURNETT 2014-1	-			TOTAL			3-PT	,		EDE	E THRO	wc	REBO	MIND	٠.										
Opponent	Date	GS	Min	FG	FGA	Pct	3-F1.	FGA	Pct	FT	FTA	Pct		Def	Tot	Avg	PF	F0	Δ	TO	Blk	St		Pts	Avg
HOWARD	11-14-14	- 43	20	2	11	.182	1	3	.333	4	4	1.000	1	3	4	4.0	7	0	_ <u>^</u>	7	0	1	•	9	9.0
at Florida	11-17-14		6	1	2	.500	0	1	.000	0	0	.000	Ö	0	0	2.0	0	0	0	0	0	0		<del>)</del>	5.5
SOUTH ALABAMA	11-28-14		16	4	9	.444	2	4	.500	0	0	.000	1	1	2	2.0	0	0	0	0	1	0		10	7.0
ILLINOIS	12-02-14		24	7	16	.438	3	10	.300	2	2	1.000	1	7	8	3.5	0	0	0	0	0	1		19	10.0
GREEN BAY	12-06-14		29	8	16	.500	3	8	.375	2	4	.500	1	2	3	3.4	1	0	0	1	1	2		21	12.2
SAVANNAH STATE	12-08-14		15	1	4	.250	0	11	.000	2	2	1.000	1	1	2	3.2	0	0	0	2	0	0		4	10.8
EASTERN KENTUCK			24	3	9	.333	3	8	.375	0	0	.000	_1	4	5	3.4	1_	0	0	1	0	2		9	10.6
vs Providence	12-22-14		18	_1	4	.250	0	2	.000	1	4	.250	2	3	5	3.6	1_	0	0	1	0	0		3	9.6
CHARLESTON	12-30-14		20	<u> 1                                   </u>	6	.167	<u>1</u>	5	.200	4	6	.667	0	4	4	3.7	1_	0	4	0	0	0		7	9.3
VIRGINIA	01-03-15		33	5	9	.556	2	5	.400	0	<u> 1                                   </u>	.000	0	2	2	3.5	2	0	0	0	0	0		12	9.6
BOSTON COLLEGE	01-10-15		23	2	7	.286	<u>1</u>	4	.250	2	3	.667	0	0	0	3.2	2	0	2	<u> </u>	<u> </u>	0		7	9.4
at Duke	01-13-15		8	0	1	.000	0	1	.000	_1_	2	.500	0	0	0	2.9	1_	0	0	1	0	0		1	8.7
at Notre Dame	01-17-15	*	6	0	0	.000	0	0	.000	0	0	.000	0	1	_1_	2.8	1	0	0	2	0	0_		0	8.0
GEORGIA TECH	01-28-15		8	1	6	.167	_1	4	.250	0	0	.000	0	0	0	2.6		0	0	_1_	0	0		3	7.6
at Boston College	02-16-15		18	3	5	.600		4	.500	_5_		.714	1	2	3	2.6		0	1_		0	1_		13	8.0
VIRGINIA TECH	02-18-15		17	0	3	.000	0		.000		2	1.000		0		2.5		0			0	0			7.6
at Louisville	02-21-15		16	3	4	.750	<u> </u>	1	1.000			1.000	0	0	0	2.4		0	0		00	0		9	7.7
FLORIDA STATE	02-25-15		11_	0		.000	0		.000	0	0	.000	0	0	0	2.2	0	0	0		<u> </u>	0		0	7.3
NORTH CAROLINA	02-28-15		5	3	5	.600	0		.000	0_	<u> </u>	.000	0	1_		2.2		0	0		0			6	7.2
at PITT	03-04-15		18	0	5	.000	0	1	.000		2	1.000	0	2	3	2.2	<u> </u>	0	0	0	<u> </u>			2	7.0
at Virginia Tech	03-07-15		20	1	5	.200	- 0	3	.000	0	0	.000	1	<u> </u>	3	2.2	2	0		0	0				6.7
vs Virginia Tech	03-11-15		27	3	/	.429	1	4	.250	0	0	.000	0	1	1	2.1		0	0	0	0	0		9	6.7
vs Notre Dame NC CENTRAL	03-12-15		13 23	3	8	.375 .429	2	<u>2</u>	.000	<u> </u>	3	1.000	0	0	0	2.0	2	0	0	0	0	0		10	7.0
NCCENTRAL	03-17-15		23	<u>)</u>	/	.429		0	.333			1.000				2.0		U	- 0		- 0	- 0		10	



# IVAN CRUZ UCEDA Junior | Forward | 6-10 | 237

Madrid, Spain | Harcum College (Pa.)

- First name Ivan is pronounced E-von. Born in Madrid, Spain. First language is Spanish.
- European style game; Vlade Divac type of player.
- · Inside-outside threat.
- · Clever player. Will beat guys with his intelligence and skill.
- Very good passer.
- Transforming his body, getting leaner and stronger. Never consistently lifted weights before coming to Miami.
- Max bench: 235. 185 Bench: 9x.
- · Good instincts for offensive situations.
- Did not speak English before attending Harcum College.
- All-American (H.M.) and All-National Tournament Team at Harcum.
- Set school record for rebounds in game (29) and career (635) at Harcum.
- Averaged 14.6 points, 9.6 rebounds, 2.0 assists, 1.1 steals and 1.1 blocks per game at Harcum.
- Helped lead Harcum to the junior college national semifinals.
- Holds season record for 3-point percentage (45.5%).
- Favorites: Food: Cocido (chickpea-based stew from Madrid, Spain). Music: 80s Music, Otis Redding, Marvin Gaye. Movie: Gladiator. Book: Drazen Petrovic book. Pro athlete: Larry Bird. Cuban dish: Rice and beans with fried plantains.
- Biggest fear: Insects. Best advice received: Believe in yourself. Why UM: Coaches and location. Started playing basketball: 12 years old.

Ranked No. 55 overall by ESPN ... All-American (H.M.) ... All-National Tournament Team ... Averaged 14.6 points, 9.6 rebounds, 2.0 assists, 1.1 steals and 1.1 blocks in 23.3 minutes per game in second season ... Hit 62.5 percent from field, 45.5 percent from long range and 72.4 percent at line ...

Advanced to NJCAA Division I National Semifinals in Hutchinson, Kan., marking first final four appearance in school history ... In NJCAA Region XV Championship, hit 15 of team-best 21 points from behind 3-point line, making five of 10 tries, and grabbed 12 rebounds ... Set school record for rebounds in game (29) and career (635) ... Fourth-highest scorer in Harcum history with 957 points, sixth in blocked shots (76) ... Holds season record for 3-point percentage (45.5%) ... Honors Society.

#### Personal

First name Ivan is pronounced E-von ... Born Oct. 24, 1991 in Madrid, Spain ... Son of Jose Gabriel Cruz and Pilar Uceda ... Brother to Maria ... Father played pro basketball for Club Deportivo Cajamadrid in Spain ... Majoring in sports management ... Attended Giner de los Rios high school ... Played basketball for Estudiantes in Spain where he averaged 12 points and seven rebounds per game ... Also played for Club Baloncesto Alcobendas, Colegio Brains, Club Baloncesto Las Rozas ... Also recruited by Marquette, Ohio State, Penn State and Villanova.

CRUZ UCEDA CAREER STATISTICS Season GP GS Min. Avg. FG FGA								3-Po	int		Free	Throws	S		Rebo	unds								Sco	ring
Season	GP	GS	Min.	Avg.	FG	FGA	Pct.	FG	FGA	Pct.	FT	FTA	Pct.	Off.	Def.	Tot.	Avg.	PF	F0	Ast.	TO	Blk	Stl	Pts.	Avg.
2014-15	17	2	256	15.1	31	74	.419	17	46	.370	12	15	.800	14	41	55	3.2	16	0	3	12	1	6	91	5.4

CRUZ UCEDA 2014	CRUZ UCEDA 2014-15				L		3-PTS	;		FRE	E THRO	)WS	REB	OUNDS	5									
Opponent	Date	GS	Min	FG	FGA	Pct	3FG	FGA	Pct	FT	FTA	Pct	Off	Def	Tot	Avg	PF	F0	Α	TO	Blk	Stl	Pts	Avg
at Notre Dame	01-17-15		3	1	2	.500	0	0	.000	0	0	.000	0	0	0	0.0	0	0	0	0	0	0	2	2.0
NC STATE	01-22-15		12	1	4	.250	0	3	.000	0	0	.000	0	2	2	1.0	0	0	0	3	0	0	2	2.0
at Syracuse	01-24-15		19	1	2	.500	1	2	.500	0	0	.000	0	5	5	2.3	2	0	1	1	0	0	3	2.3
GEORGIA TECH	01-28-15		16	2	6	.333	1	4	.250	0	0	.000	1	3	4	2.8	0	0	1	0	0	0	5	3.0
at Florida State	02-01-15		8	1	3	.333	0	2	.000	0	0	.000	0	1	1	2.4	3	0	0	0	0	0	2	2.8
LOUISVILLE	02-03-15		23	1	4	.250	1	3	.333	1	2	.500	1	3	4	2.7	0	0	0	2	1	2	4	3.0
CLEMSON	02-08-15		11	3	8	.375	3	6	.500	1	2	.500	3	2	5	3.0	0	0	0	0	0	0	10	4.0
at Wake Forest	02-11-15		4	1	4	.250	0	2	.000	0	0	.000	1	2	3	3.0	0	0	0	0	0	0	2	3.8
VIRGINIA TECH	02-18-15		3	0	0	.000	0	0	.000	0	0	.000	0	1	1	2.8	0	0	0	0	0	0	0	3.3
at Louisville	02-21-15		20	0	4	.000	0	2	.000	0	0	.000	1	4	5	3.0	1	0	1	1	0	1	0	3.0
FLORIDA STATE	02-25-15		19	0	3	.000	0	2	.000	5	6	.833	1	2	3	3.0	2	0	0	0	0	0	5	3.2
NORTH CAROLINA	02-28-15		25	3	7	.429	3	7	.429	2	2	1.000	1	1	2	2.9	1	0	0	0	0	1	11	3.8
at PITT	03-04-15	*	9	2	4	.500	1	2	.500	0	0	.000	1	2	3	2.9	0	0	0	0	0	0	5	3.9
at Virginia Tech	03-07-15		22	7	11	.636	3	4	.750	1	1	1.000	2	3	5	3.1	3	0	0	1	0	1	18	4.9
vs Virginia Tech	03-11-15		15	2	3	.667	0	1	.000	0	0	.000	0	3	3	3.1	1	0	0	0	0	0	4	4.9
vs Notre Dame	03-12-15		23	4	7	.571	2	4	.500	0	0	.000	1	3	4	3.1	2	0	0	1	0	0	10	5.2
NC CENTRAL	03-17-15	*	24	2	2	1.000	2	2	1.000	2	2	1.000	1	4	5	3.2	1	0	0	3	0	1	8	5.4

## Cruz Uceda Season Highs

**Points** 

Season: 18, at Virginia Tech, 3/7/15 18, at Virginia Tech, 3/7/15

Rebounds

Season: 5 (5x) last vs. NC Central, 3/17/15 5 (4x) last at Virginia Tech, 3/7/15

Assists

Season: 1 (3x) last at Louisville, 2/21/15 1 (3x) last at Louisville, 2/21/15

Season: 2, vs. Louisville, 2/3/15 ACC: 2, vs. Louisville, 2/3/15

Blocked Shots

Season: 1, vs. Louisville, 2/3/15 1, vs. Louisville, 2/3/15

Field Goals

Season: 7, at Virginia Tech, 3/7/15 7, at Virginia Tech, 3/7/15 Field Goal Attempts

Season: 11, at Virginia Tech, 3/7/15 ACC: 11, at Virginia Tech, 3/7/15

Free Throws

Season: 5, vs. Florida State, 2/25/15 5, vs. Florida State, 2/25/15

Free Throw Attempts

Season: 6, vs. Florida State, 2/25/15 ACC: 6, vs. Florida State, 2/25/15

3-Point Field Goals

Season: 3 (3x) last at Virginia Tech, 3/7/15 3 (3x) last at Virginia Tech, 3/7/15

3-Point Field Goal Attempts

Season: 7, vs. North Carolina, 2/28/15 7, vs. North Carolina, 2/28/15 Minutes

Season: 25, vs. North Carolina, 2/28/15 25, vs. North Carolina, 2/28/15





# Tonye Jekiri

Junior | Center | 7-0 | 244

# Hialeah, Fla. | Champagnat Catholic School (Fla.) | Port Harcourt, Nigeria

# Gildan Charleston Classic All-Tournament Team ACSMA & Coaches 2015 All-ACC Defensive Team

2014-15 All-ACC Basketball Team, H.M.

"Tonye is playing with a lot more confidence than he did last season" — Coach L

Only remaining player from the 2013 ACC Championship and NCAA Sweet 16 team, after 10 graduated and one player jumped to the NBA.

Has only played basketball for five years after moving from Nigeria to South Florida in September 2010 to begin hoops career. Previously played soccer in Africa, but his height led him to hoops.

Gained 30 pounds from arrival on campus freshman year.

Ferrific learner who picks up concepts quickly.

Good passer for his size.
One of three players returning from the 2013-14 squad.

- Rebounder and shot blocker who is developing his offensive game.
- Can play with back to basket or step out for a 15-17-foot jump shot.
- Runs the floor like a guard and has unstoppable motor. Exceptionally fast and athletically gifted for

a big man.

- Saints fan because of former Hurricane Jimmy Graham.

- Second Florida recruit in Larrañaga era, following Shane Larkin.

- First time he saw snow was on a roadtrip to UMass on Dec. 1, 2012, during freshman season.

- Acclimated himself well from Nigeria to U.S. culture.

Chose jersey number 23 because July 23 is birthday.

Approach vertical: 37.
 185 Bench: 14x.
 Favorites: Food: Rice & chicken. Basketball movie: Love & Basketball. Sport besides basketball: Soccer.

· Why UM: The coaching staff.

 Jekiri on his arrival in the United States: "I remember I took a shower, was wondering where the water was coming from. In Africa you go fetch it with a bucket, or you see a tank that stores the water at the back of the house. Over here I was asking where the water was coming from. I kept looking because I'd been in the shower for so long and the water just kept coming out, didn't run out. That was one thing

High School: Rated the 17th-best center in the country by ESPN.com and No. 13 by Scout.com

... Averaged 20 points, 12 rebounds and 5 blocks per game as a senior ... Notched 45 points and 20 rebounds in regional semifinals and 18 points, 14 rebounds and six blocks in regional finals ... Led his team to the 2A state title game ... First team 2011-12 Boys Class 2A All-State Team ... First Team All-FISAA Tournament at state championships ... Orlando Sentinel's 2011-12 All-Florida boys basketball team ... Averaged 14 points and 10 rebounds per game as a junior with Champagnat, his first year of organized hoops ... Team MVP ... Team captain ... On the AAU circuit, played for Team Breakdown ... Dominated at the Source Hoops Elite Camp and led Team Breakdown to championships in the Breakdown Hoops Festival and the Big Shots Myrtle Beach I ... Can play with his back to the basket or step

out for a 10-12-foot shot ... Runs the floor like a guard and has an unstoppable motor.

Personal: Born July 23, 1994 in Nigeria ... Given name is Tonye Frank Jekiri (TAHN-yay Ja-KEER-EE) ... Son of Emilinia and Frank ... Brother to Tammie, Omiebi and Boma ... Majoring in sports administration ... Chose his jersey number 23 because July 23 is his birthday ... Originally from Nigeria, Jekiri moved to South Florida in September 2010 to begin his basketball career ... Previously played soccer ... Chose Miami over considerations from Virginia Tech, Clemson, Florida State, Auburn, Vanderbilt and Alabama ... Jekiri was Larrañaga's second recruit from the state of Florida, joining former Canes PG Shane Larkin from Orlando, Fla.

_	<u>//</u>	3

				ш				
2013-1	4				2012-1	3		
	P	R	Α	Ш		P	R	Α
Opposition St. Francis (NY)	6	9	1		Opposition at FGCU	İ	2	0
Ga. Southern	2	1	Ó	Ш	Jacksonville	Ó	ō	Ō
Texas Southern	4	4	0	Ш	Michigan State at Massachusetts	0	2	0
at C of Charleston	6	3 3 1	0	Ш	at Massachusetts	0	0	0
UCF	2	3	0	Ш	Charlotte	0	0	0
vs Geo. Wash.	2	1	1	Ш	at UCF	3 1	2	0
at CS Fullerton	4	4 3 7	0	Ш	at Hawai`i	1	0 2 0 2	0
vs Arizona State	0	3	0	Ш	vs. Arizona	0	2	0
at Nebraska	2	7	1	Ш	vs. Indiana State	0	0	0
Virginia Tech	2	7	0	Ш	La Salle	0	1	0
at Savannah St.	2 4 6 2 4 0 2 4 9	1	1	Ш	at Georgia Tech	2	2	0 0 0 1
La Salle	9	ż	0	Ш	at North Carolina	0	1	0
Loyola	10	4	2	Ш	Maryland	2	4	0
at Syracuse	5	3	2	Ш	at Boston College	0	1	1
at North Carolina	2	10	1	Ш	Duke	0 2 4	2	0
Florida State	2	7	1	Ш	Florida State	4	2	0
at Georgia Tech	5 2 2 0 8 3 0 4 3	3	0	Ш	at Virginia Tech	2	1	0
Duke	8	9	0	Ш	at NC State	0	2	1
Syracuse	3	5	4	Ш	Boston College North Carolina	0 2 2 2 0 2 2	4 2 2 0	0
at Maryland Norfolk State	Ü	6	0	Ш	North Carolina	2	2	0
Norfolk State	4	2	1	Ш	at Florida State	2	2	0
Pittsburgh NC State	3	4	0	Ш	at Clemson	0		0
NC State	0	4	0	Ш	Virginia	2	Ų	0
at Florida State	15	6	0	Ш	at Wake Forest	4	0 3 2	0
at Virginia Tech Notre Dame	0 2 5 4		0	Ш	Virginia Tech at Duke	2	0	0
	7	6 7	2	Ш	di Duke	0		0
Boston College	2	6	0	Ш	Georgia Tech Clemson	2	0	0
at Virginia at NC State	14	13	0	Ш	vs. Boston College	2	3	0
at NC State at Clemson		2	0		vs. NC State	0	0 3 1 3 1	0
Wake Forest	2 6	9	1		vs. North Carolina	1	1	0
vs Virginia Tech	5	12	2		vs. Pacific	6	5	0
vs NC State	6	9	1		vs. Illinois	4	5	1
V3 IVC State	U	,	'	П	VS. IIIIIIUIS	4	2	7

4			2012-1			
P	R	Α	Opposition at FGCU	P	R	Α
6 2 4 6 2 2 4 9 10 5 2 2 0 2 2 4 9 10 10 10 10 10 10 10 10 10 10 10 10 10	9	1	at FGCU	1	2	0
2	1 4 3 1 4 3 7 7	0 0 0 0 1 0	Jacksonville	0	0 2 0 0 2 0 2	0
4	4	0	Michigan State at Massachusetts	0	2	0
6	3	0	at Massachusetts	0	0	0
2	3	0	Charlotte at UCF	0	0	0
2	1	1	at UCF	3	2	0
4	4	0	at Hawai`i	3 1 0	0	0
0	3	0	vs. Arizona	0	2	0
2	7	1	vs. Indiana State	0	0	0
2	7	0	La Salle	0	1	0
4	1	1	at Georgia Tech at North Carolina	2	1 2 1	0
9	7	0	at North Carolina	0	1	0
10	4	2	Maryland	2	4	0
5	3	1 0 2 2 1	Maryland at Boston College Duke	0	1	1
2	4 3 10 7 3 9 5 6 2 4	1	Duke	2 4	2	0
2	/	1	Florida State	4	2	Ũ
Ü	3	0 0 4 0	at Virginia Tech at NC State	2	1	0
ŏ	9	Ų	at NC State	Ü	4	Ĭ
3	5	4	Boston College	2	4	Ŏ
Ü	6	0	North Carolina	2	2	Ŭ
4	4	1	at Florida State	2	2	Ŭ
3	4	Ü	at Clemson	Ų	Ŭ	Ŭ
10	4	Ü	Virginia at Wake Forest	2	U	Ŭ
15	0	U	Virginia Toch	7	3	U
2	2	U	Virginia Tech at Duke	4	2	Ü
2	9	4	Coorgia Toch	2	0	Ü
2	6	'n	Georgia Tech Clemson	2	2	0
1/	4 6 3 6 7 6 13 2 9 12	0 0 0 0 2 1 0 0 0 1 2 1	vs. Poston Collogo	2 0 2 2 2 0 2 2 4 2 0 2 0 2 1 1 0 1 1 1 1 1 1 1 1 1 1 1 1	1 2 2 1 2 4 2 2 0 0 3 2 0 0 3 1 5 2 0 0 3 1 5 2 0 0 0 0 0 0 0 0 0 0 0 0 0 0 0 0 0 0	000000000000000000000000000000000000000
7	1)	0	vs. Boston College vs. NC State	2	3	0
6	0	1	vs. North Carolina	1	1	0
5	12	2	vs. Pacific	6	5	0
6	9	1	vs. Illinois	4	2	1
U	,		V3. 111111013	-1		

#### Jekiri Season / Career Highs

**Points** 

Season: 15, vs. Virginia Tech, 2/18/15 15 (2x) last vs. Virginia Tech, 2/18/15 Career: ACC: 15 (2x) last vs. Virginia Tech, 2/18/15

Rebounds

Season: 17, vs. Clemson, 2/8/15 Career: 17, vs. Clemson, 2/8/15 17, vs. Clemson, 2/8/15

Season: 8, vs. South Alabama, 11/28/14 Career: 8, vs. South Alabama, 11/28/14 4, vs. Syracuse, 1/25/14

Season: 4, at Duke, 1/13/15 Career: 4, at Duke, 1/13/15 4, at Duke, 1/13/15

**Blocked Shots** 

Season: 5 (2x) last vs. Clemson, 2/8/15 Career: 5 (2x) last vs. Clemson, 2/8/15 5, vs. Clemson, 2/8/15

Field Goals

Season: 6(2x) last at Louisville, 2/21/15 Career: 6 (2x) last at Louisville, 2/21/15 6, (2x) last at Louisville, 2/21/15

Field Goal Attempts

Season: 14, vs. Louisville, 2/3/15 Career: 14, vs. Louisville, 2/3/15 14, vs. Louisville, 2/3/15

Free Throws

Season: 8, at Boston College, 2/16/15 Career: 8, at Boston College, 2/16/15 8, at Boston College, 2/16/15

Free Throw Attempts

Season: 10, at Boston College, 2/16/15 Career: 10, at Boston College, 2/16/15 10, at Boston College, 2/16/15

3-Point Field Goals

Season: -Career: --ACC:

3-Point Field Goal Attempts

Season: Career: --ACC:

Minutes Season: 47, at Boston College, 2/16/15 Career: 47, at Boston College, 2/16/15 47, at Boston College, 2/16/15

JEKIRI (	CARE	ER :	STATI:	STICS				3-Po	int		Free	Throws	5		Rebo	unds								Sco	ring
Season	GP	GS	Min.	Avg.	FG	FGA	Pct.	FG	FGA	Pct.	FT	FTA	Pct.	Off.	Def.	Tot.	Avg.	PF	F0	Ast.	TO	Blk	Stl	Pts.	Avg.
2012-13	34	0	235	6.9	18	35	.514	0	0	.000	11	20	.550	28	27	55	1.6	35	0	4	11	11	7	47	1.4
2013-14	33	16	705	21.4	57	125	.456	0	0	.000	25	43	.581	67	113	180	5.5	87	5	22	31	29	21	139	4.2
2014-15	34	34	1043	30.7	114	223	.511	0	0	.000	68	93	.731	107	235	342	10.1	106	5	41	49	50	19	296	8.7
ΤΩΤΔΙ	101	50	1023	10 6	120	383	103	Λ	n	በበበ	10/	156	667	202	375	577	5.7	ววย	10	67	01	an	17	/87	18

JEKIRI 2014-15				TOTA	L		3-PT	5		FRE	E THRO	)WS	REB	OUNDS	5									
Opponent	Date	GS	Min	FG	FGA	Pct	3FG	FGA	Pct	FT	FTA	Pct	Off	Def	Tot	Avg	PF	F0	Α	TO	Blk	Stl	Pts	Avg
HOWARD	11-14-14	*	26	2	6	.333	0	0	.000	2	2	1.000	5	6	11	11.0	5	1	1	1	1	1	6	6.0
at Florida	11-17-14	*	28	2	4	.500	0	0	.000	4	4	1.000	3	5	8	9.5	4	0	1	2	3	1	8	7.0
vs Drexel	11-20-14	*	29	4	9	.444	0	0	.000	0	0	.000	3	10	13	10.7	3	0	4	2	2	0	8	7.3
vs Akron	11-21-14	*	34	4	10	.400	0	0	.000	0	0	.000	7	9	16	12.0	4	0	0	2	4	0	8	7.5
<u>vs Charlotte</u>	11-23-14	*	36	3	5	.600	0	0	.000	5	5	1.000	2	5	_7	11.0	2	0	_1_	0	2	0	11	8.2
at Charlotte	11-25-14	*	32	2	3	.667	0	0	.000	0		.000	5	88	13	11.3	5	_1	_1_	_1	1	0	4	7.5
SOUTH ALABAMA	11-28-14	*	30	4	7	.571	0	0	.000	5	6	.833	2	6	8	10.9	3	0	8	2	5	0	13	8.3
ILLINOIS	12-02-14	*	29	3	6	.500	0	0	.000	0	0	.000	3	6	9	10.6	4	0	2	1	2	0	6	8.0
GREEN BAY	12-06-14	*	29	1	2	.500	0	0	.000	0	0	.000	1	2	3	9.8	2	0	1	1	_1	0	2	7.3
SAVANNAH STATE	12-08-14	*	27	4	6	.667	0	0	.000	0	2	.000	_1	8	9	9.7	1	0	3	2	_1	_1	8	7.4
EASTERN KENTUCK		*	18	0	_1	.000	0	0	.000		2	1.000	0	6	6	9.4	2	0	0_	_1	0	_1		6.9
vs Providence	12-22-14	*	35	4	_7	.571	0	0	.000	4	4	1.000	3	7	10	9.4	2	0	2_	3	0	_1	12	7.3
CHARLESTON	12-30-14	*	18	4	6	.667	0	0	.000	0		.000	0	8	8	9.3	4	0	_ <u>l</u> _		1	0	8	7.4
VIRGINIA	01-03-15	*	39	4	8	.500	0	0	.000	0	_]	.000	4	8	12	9.5	5	1		1	0		8	7.4
BOSTON COLLEGE	01-10-15	*	36	5		.714	0	0	.000	3	6	.500	1	14	15	9.9		0	0	2	3		13	7.8
at Duke	01-13-15	*	37	3	5	.600	0	0	.000	4	6	.667		8	10	9.9	3	0	0	2	1	4	10	7.9
at Notre Dame	01-17-15	*	24	4	9	.444	0	0	.000	0	0	.000	4	9	13	10.1		0	0	0	0	0	8	7.9
NC STATE	01-22-15	*	34	2	3	.667	0	0	.000			1.000	1	9	10	10.1	3	0	0	_1	_1	0	6	7.8
at Syracuse	01-24-15	*	36	5	10	.500	0	0	.000	3	3	1.000	6	9	15	10.3	4	0	1_	2	3	0	13	8.1
GEORGIA TECH	01-28-15	*	28	5	6	.833	0	0	.000	3	4	.750	4	5	9	10.3	3	0	0	_1	0	_1	13	8.4
at Florida State	02-01-15	*	31	2	6	.333	0	0	.000	0	0	.000	2	3	5	10.0	4	0	0	0	_1	_1	4	8.1
LOUISVILLE	02-03-15	*	32	5	<u>14</u>	.357	0	0	.000	0	0	.000	6	4	10	10.0		0		1	0	0	10	8.2
CLEMSON	02-08-15	*	34	3		.429	0	0	.000	0	0	.000	5	12	17	10.3		0		3	5	0	6	8.1
at Wake Forest	02-11-15	*	21	3	4	.750	0	0	.000	0	0	.000	0	3	3	10.0	5	1	0	0	0	_]	6	8.0
at Boston College	02-16-15	*	47	2	9	.222	0	0	.000	8	10	.800	5	10	15	10.2	4	0	0	4	4		12	8.2
VIRGINIA TECH	02-18-15	*	28	6	_7	.857	0	0	.000	3	4	.750	7	8	15	10.4	_1_	0	2	_1	2	_1	15	8.5
at Louisville	02-21-15	*	34	6	12	.500	0	0	.000	_1_	3	.333	6	9	15	10.6	3	0	_1_	0	0	0	13	8.6
FLORIDA STATE	02-25-15	*	32	3	_4	.750	0	0	.000	6	8	.750	3	8	<u>11</u>	10.6	4	0	0	3	_1	_1	12	8.8
NORTH CAROLINA	02-28-15	*	35	2	6	.333	0	0	.000	2	4	.500	<u>1</u>	6	7	10.4	2	0	0	1	3	0	6	8.7
at PITT	03-04-15	*	37	4	7	.571	0	0	.000	2	2	1.000	7	4	11	10.5	3	0		2	0	0	10	8.7
<u>at Virginia Tech</u>	03-07-15	*	16	1	4	.250	0	0	.000	2	2	1.000		2	3	10.2	0	0	_]_	2	0	<u> 1</u>	4	8.5
<u>vs Virginia Tech</u>	03-11-15	*	24	4	8	.500	0	0	.000	_1_		.500	<u> 1</u>	/	8	10.2	4	0	1_	0	1	0	9	8.6
<u>vs Notre Dame</u>	03-12-15	*	34	3	6	.500	0	0	.000	5	6	.833	3	8	_11	10.2	5	_1	0	1	0	0	11	8.6
NC CENTRAL	03-17-15	*	33	5	9	.556	0	0	.000	1_	_1	1.000	3	3	6	10.1	4	0	2	2	2	0	11	8.7

Season: 4(2x), last vs. NC Central, 3/17/15 Career: 5 (3x), last vs. Wake Forest, 3/8/14 5 (3x), last vs. Wake Forest, 3/8/14

Season: 5 (3x) last vs. Virginia Tech, 3/11/15 Career: 7, at North Carolina, 1/8/14

7, at North Carolina, 1/8/14

Season: 2 (3x), last at Wake Forest, 2/11/15 Career: 3, vs. Wake Forest, 3/8/14

3, vs. Wake Forest, 3/8/14

Career: 1, vs. Ga. Southern, 11/11/13

Season: 7 at Charlotte, 11/25/14

Career: 8, at Maryland, 1/29/14 8, at Maryland, 1/29/14

**Lecomte Season Highs** 

Season: 23, at Duke, 1/13/15 Career: 23, at Duke, 1/13/15 23, at Duke, 1/13/15

**Points** 

Assists

Steals

ACC:

Season:

Field Goals

Blocked Shots



# MANU LECOMTE Sophomore | Guard | 5-11 | 170

# Brussels, Belgium | Athene des Pagodes

- Manu Lecomte pronounced Man-ew La-cont (French).
- Increased strength since arriving at UM in 2013.
- Competed in Belgium's U16, U18 and U20 championships, leading Belgian team to championship game of FIBA U20 European Championships, Division B. Named to U20 Men Division B 2014 All-Tournament Team after averaging 20.0 points, 5.0 rebounds, 3.0 assists, 1.1 steals in 30.4 minutes per game.
- · Can shoot the three or pull up for jumpers.
- · Max bench: 300, up 85 pounds since his arrival. 185 Bench: 18x.
- One of three players returning from the 2013-14 squad.
- Played as an amateur at the pro level in Belgium since he was 16.
- Head coach Larrañaga and assistant coach Michael Huger both played pro ball in Belgium.
- Young collegiate player, turning 18 in August of his freshman year at Miami.
- Very good shooter who averages in upper 60s in five minutes of threes drill.
- · Adjusted well to American culture and has acclimated himself well to Miami.
- · Did not visit campus before attending UM.
- · Improved strength in short amount of time.
- Approach vertical: 35.5 | Bench max: 245 | 185 test: 11
- Very professional about his game, wants to improve, spends a lot of time working at it.
- First language is French. Mother is Cameroonian and father is Belgian.
- Played for second division Mons-Hainant Belfius in Belgium where he averaged 12.4 points, 2.8 rebounds, and 3.2 assists per game
- Favorites: Food: Spaghetti. Movie: Space Jam. Pro athlete: Tony Parker. Ice cream flavor: Strawberry.
- Biggest fear: Spiders. Best advice given: Visualize how you want to play. Why UM: Coaching staff. Started playing basketball: Age 4. Summer of 2014: Led Belgian team to championship game of FIBA U20 European Championships, Division B, held in Sarajevo, Bosnia & Herzegovina ... Named to U20 Men Division B 2014 All-Tournament Team ... Averaged 20.0 points, 5.0 rebounds, 3.0 assists, 1.1 steals in 30.4 minutes per game ... In eight games, averaged 47.1 percent from the field, including 53.8 percent from 2-point range, and was 79.5 percent at the line ... Ranked second in the tournament in points per game, fourth in field goals made and free throw percentage and seventh in free throws made ... Posted a 34-point night against Belarus, also recording four assists, three steals and three rebounds in the 21-point win ... Against Cyprus hit 11-of-13 from the line ... Drained four shots from long distance in two outings ... Six or more rebounds in four

games.

Personal: Full name is Emmanuel Lecomte ... Goes by Manu [man-ew] ... Last name pronounced La-conn-t ... Born Aug. 16, 1995 ... Son of Philippe and Marie ... Brother to Christina ... Played for second division Mons-Hainant Belfius in Belgium ... Majoring in economics ... Also played for Dexia Mons-Hainaut where he has averaged 12.4 points, 2.8 rebounds, and 3.2 assists per game ... A true point guard who can also shoot the three or pull up for jumpers ... Competed in Belgium's U16, U18 and U20 championships, most recently playing in the U18 European Championship, where he led his country in scoring with 12.0 ppg and 2.9 assists in eight outings ... Also recruited by Gonzaga, Creighton and UAB.



19 13 8 13 03540013522520 vs Virginia Tech vs NC State

Opposition St. Francis (NY) Ga. Southern UCF vs Geo. Wash. at CS Fullerton vs Arizona State at Nebraska Virginia Tech at Savannah State La Salle Loyola La Salle Loyola at Syracuse at North Carolina Florida State at Georgia Tech Duke Syracuse at Maryland Norfolk State Pittsburgh NC State at Florida State at Virginia Tech Notre Dame Boston College at Virginia at NC State at Clemson Wake Forest 0 3 1

Career: 13 (2x) last at Charlotte, 11/25/14 12, at Georgia Tech, 1/18/14 Free Throws Season: 10 (2x) last vs. NC Central, 3/17/15 Career: 10 (2x) last vs. NC Central, 3/17/15 10, at Duke, 1/13/15 Free Throw Attempts

**Field Goal Attempts** 

Season: 11 (2x) last vs. NC Central, 3/17/15 Career: 11 (2x) last vs. NC Central, 3/17/15 11, at Duke, 1/13/15

Season: 13 (2x) last at Charlotte, 11/25/14

3-Point Field Goals Season: 5, at Virginia Tech, 3/7/15 Career: 5, at Virginia Tech, 3/7/15 5, at Virginia Tech, 3/7/15

3-Point Field Goal Attempts Season: 10, vs. Charlotte, 11/23/14 Career: 10, vs. Charlotte, 11/23/14 6, at Virginia Tech, 3/7/15

Minutes

Season: 37, vs. North Carolina, 2/28/15 Career: 38, at North Carolina, 1/8/14 38, at North Carolina, 1/8/14

LECOM1	TE C#	AREI	ER STA	<b>TISTI</b>	CS			3-Pc	oint		Free	Throws	s		Rebo	unds								Sco	ring
Season	GP	GS	Min.	Avg.	FG	FGA	Pct.	FG	FGA	Pct.	FT	FTA	Pct.	Off.	Def.	Tot.	Avg.	PF	F0	Ast.	TO	Blk	Stl	Pts.	Avg.
2013-14	33	17	924	28.0	85	200	.425	27	68	.397	56	72	.778	23	47	70	2.1	63	0	77	58	1	21	253	7.7
2014-15	34	20	785	23.1	86	197	.437	51	109	.468	55	63	.873	10	38	48	1.4	47	0	63	38	0	17	278	8.2
TOTAL	67	37	1709	25.5	171	397	.431	78	177	.441	111	135	.822	33	85	118	1.8	110	0	140	96	1	38	531	7.9

LECOMTE 2014-1	5			TOT/	۱L		3-PTS	;		FRE	E THRO	ows	REBO	UNDS	;									
Opponent	Date	GS	Min	FG	FGA	Pct	3FG	FGA	Pct	FT	FTA	Pct	Off	Def	Tot	Avg	PF	FO	Α	TO	Blk	Stl	Pts	Avg
HÖWARD	11-14-14	*	21	5	9	.556	3	6	.500	1	1	1.000	1	1	2	2.0	4	0	3	1	0	2	14	14.0
at Florida	11-17-14	*	22	1	3	.333	1	3	.333	0	0	.000	0	1	1	1.5	4	0	1	3	0	0	3	8.5
vs Drexel	11-20-14	*	34	6	9	.667	3	5	.600	0	0	.000	1	2	3	2.0	0	0	1	1	0	0	15	10.7
vs Akron	11-21-14	*	32	5	6	.833	2	3	.667	0	0	.000	1	0	1	1.8	2	0	5	0	0	0	12	11.0
vs Charlotte	11-23-14	*	36	6	13	.462	3	10	.300	0	0	.000		0	0	1.4	0	0	2	0	0	1	15	11.8
at Charlotte	11-25-14	*	36	7	13	.538	4	5	.800	0	0	.000		0	1	1.3	1	0	1	2	0	1	18	12.8
SOUTH ALABAMA	11-28-14	*	28	3	6	.500	2	3	.667	6	6	1.000	1 .	2	3	1.6	1	0	5	0	0	_1	14	13.0
ILLINOIS	12-02-14	*	35	4	88	.500		5	.400	5	7	.714	2	<u>1</u>	3	1.8	3	0	_1_	0	0	0	15	13.3
GREEN BAY	12-06-14	*	17	0	2	.000	0	1	.000	0	0	.000		0	0	1.6	2	0	0	3	0	1	0	11.8
SAVANNAH STATE	12-08-14	*	32	5		.714	4	6	.667	1	_1	1.000	0 -	4	4	1.8	2	0	0	3	0	0	15	12.1
EASTERN KENTUCK		*	33	3	9	.333	_1	5	.200	0	0	.000	0	2	2	1.8	1	0	3	_1	0	0	7	11.6
vs Providence	12-22-14	*	15	0	5	.000	0	4	.000	0	0	.000		0	0	1.7	1	0	1	1	0	0	0	10.7
CHARLESTON	12-30-14	*	22	2		.286	_1	3	.333	0	0	.000	0	<u>3</u>	3	1.8	1	0	2	_1	0	_1	5	10.2
VIRGINIA	01-03-15	*	10	0	3	.000	0	_1	.000	0	0	.000	0	0	0	1.6	2	0	_1_	0	0	0	0	9.5
BOSTON COLLEGE	01-10-15		24	3	7	.429	1	4	.250	0	0	.000	0	1	1	1.6	0	0	2	0	0	2	7	9.3
<u>at Duke</u>	01-13-15		28	5	10	.500	3	4	.750	10	11	.909	0	<u> 1                                   </u>	_1	1.6	2	0	2	_1	0	_1	23	10.2
at Notre Dame	01-17-15		15	_1	4	.250	_1	2	.500	0	0	.000		0	1	1.5	0	0	_1_	_1	0	_1	3	9.8
NC STATE	01-22-15		12	0	3	.000	0	1	.000	0	0	.000		0	0	1.4	0	0	1	1	0	1	0	9.2
at Syracuse	01-24-15		15	3	8	.375	<u> 1                                   </u>	3	.333	0	0	.000	0	1	1	1.4	11	0	2	0	0	0		9.1
GEORGIA TECH	01-28-15		21	2	6	.333		3	.667	0	0	.000		0	0	1.4	1	0	2	_1	0	0	6	9.0
at Florida State	02-01-15		20	3	3	1.000	2	2	1.000	0	0	.000	0	1	1	1.3	1	0	4	3	0	0	8	8.9
LOUISVILLE	02-03-15	*	13	0	1	.000	0	0	.000	3	3	1.000		0	0	1.3	0	0	3	1	0	1	3	8.6
CLEMSON	02-08-15		25	2	6	.333	2	5	.400	0	0	.000	0	1	_1	1.3	2	0	_3	0	0	_1	6	8.5
at Wake Forest	02-11-15		26	1	2	.500	1	2	.500	0	0	.000	0	1	1	1.3	11	0	2	2	0	2	3	8.3
at Boston College	02-16-15		31	2	5	.400	<u> 1                                   </u>	4	.250	5	6	.833	0	2	2	1.3	3	0	_1_	0	0	0	10	8.4
VIRGINIA TECH	02-18-15		13	2	4	.500	2	3	.667	0	2	.000	0	3	3	1.3	2	0	0	0	0	0	6	8.3
at Louisville	02-21-15		9	1	2	.500	0	0	.000	0	0	.000		0	1	1.3	0	0	0	4	0	0	2	8.0
FLORIDA STATE	02-25-15		11	0	1	.000	0	1	.000	0	0	.000	0	1	1	1.3	11	0	0	1	0	0	0	7.8
NORTH CAROLINA	02-28-15	*	37	3	9	.333	_1	2	.500	3	3	1.000	0	<u>3</u>	3	1.4	2	0	4	3	0	_1	10	7.8
at PITT	03-04-15	*	18	2	3	.667	1	1	1.000	2	2	1.000	0	1	1	1.4	11	0	1	1	0	0	7	7.8
<u>at Virginia Tech</u>	03-07-15	*	24	6	8	.750	5	6	.833	3	4	.750	0	1	1	1.4	4	0	0	0	0	0	20	8.2
<u>vs Virginia Tech</u>	03-11-15	*	24	0	6	.000	0	2	.000	6	6	1.000	0	1	1	1.3	0	0	_5	0	0	0	6	8.1
vs Notre Dame	03-12-15	*	15	0	2	.000	0	_1	.000	0	0	.000	0	1	1	1.3	1	0	1_	0	0	0	0	7.9
NC CENTRAL	03-17-15		31	3	7	.429	2	3	.667	10	11	.909	1	3	4	1.4	1	0	3	3	0	0	18	8.2





# SHELDON McCLELLAN

Redshirt Junior | Guard | 6-5 | 205

# Houston, Texas | Texas | Bellaire

Midseason Watch List for Jerry West Award ACC Player of the Week - Dec. 1, 2014

2014-15 All-ACC Basketball Team, H.M.

"He's an extremely gifted athlete. Running, jumping , changing directions, balance. He's as high a level an athlete as I've coached in 43 years. He has a certain way of playing that's very, very good." — Coach L "No question, he's been one of the most talented quys we've ever been around." — Assistant Coach Eric

- Nickname is Mac.
- Tremendous redshirt year, making himself more of an offensive threat. A volume scorer.
- Good in transition, making a wide assortment of layups, both left and right handed.
- Now a proficient 3-point shooter, and worked on perimeter jump shot.
- Strength numbers are at highest levels of his career, including a 60-pound gain in bench press.
- Ability to get fouled a lot due to his attack mentality.
- Max bench: 285, up 80 pounds since his arrival. 185 Bench: 13x.
- Entertaining personality with a quick wit.
- Coaches want him to be the Carmelo Anthony of the team.
- · Grew up working on his game with John Lucas.
- Transferred from University of Texas in fall of 2013, sitting out 2013-14 due to NCAA transfer rules.
- Averaged 13.5 points and 3.9 rebounds as a sophomore for the Longhorns.
- Favorites: Food: Sloppy Joe and Chipotle. Movie: Chuckie. Pro athlete: Kyrie Irving. Quote: Elite. Ice
- Why UM: Coach L. Started playing basketball: Age 3.
- McClellan after watching Miami play in the 2013 NCAA Tournament games in Austin, Texas: "I liked the plays they ran, the open-court stuff, and the way they all seemed to be playing for each other. They seemed to be having fun, and the coaches seemed positive on the bench. I wish I had come here as a

"At UM, everything is positive, never any negative energy. Coach L is like a father on the court. I

love him to death. I like how positive he is, whether after a bad shot or reminding us to move on to the next play. That's how I liked to be pushed, not by negative reinforcement." - Sheldon McClellan

High School: No. 47 prospect nationally in the ESPNU 100 and No. 60 prospect by Rivals.com following senior season ... Averaged a team-best 25.6 points, 7.2 rebounds, 5.0 assists and 2.0 steals per game while helping Bellaire to a 20-9 mark and the first round of the Class 5A state playoffs ... Career-high 56 points in the season-opening win against Booker T. Washington ... Averaged 20 points per game while leading Bellaire to a 35-2 record and a trip to the Class 5A regional finals in his junior season ... Coached by Bruce Glover.

Personal: Born Dec. 21, 1992 in Houston, Texas ... Full name is Sheldon Reeves McClellan ... Son of Angel Johnson (mother) ... Brother to Justin Jones ... Majoring in liberal arts ... Played AAU for Houston Select ... Cousin Jawaan McClellan played basketball for Arizona and professionally overseas ... Favorite food is a homemade sloppy joe.

2011-	12			2012-13
Opposition	P	R	Α	Opposition P R A
Boston Univ.	6	1	2	Fresno State 20 2 0
Rhode Island	10 12	2	0	Coppin State 25 2 1 vs Chaminade 14 1 1
vs Oregon State vs NC State	12	5	1	vs Chaminade 14 1 1
vs NC State	16	3	0	vs USC 11 7 1 vs Mississippi St. 19 5 0
Sam Houston St.	12	6	0	vs Mississippi St. 19 5 0 Sam Houston St. 16 8 0 UT Arlington 14 5 1
North Texas	8	1	0	Sam Houston St. 16 8 0
at UCLA	8	2	0	UT Arlington 14 5 1
UT Arlington Texas State	23	6	0	vs Georgetown 12 4 0 vs UCLA 12 2 3 Texas State 10 8 2 North Carolina 18 6 3
Texas State	13	6	1	vs UCLA 12 2 3
Nichols State	12	3	1	Texas State 10 8 2
Temple	6	8	0	North Carolina 18 6 3
at North Carolina	16	3 8 2 2 4	0	at Michigan St. 13 2 0
Rice	19	2	0	Rice 14 9 0
at Iowa State	14	4	0	at Michigan St. 13 2 0 Rice 14 9 0 at Baylor 21 5 2 West Virginia 9 5 0
Oklahoma State	6	4	1	at Baylor 21 5 2 West Virginia 9 5 0 at lowa State 0 0 0
Texas A&M	7	0	1 2 2	at Iowa State 0 0 0
at Missouri	6	3	2	Kansas 18 1 1
at Kansas State	19	3	2	at Oklahoma 25 4 2
Kansas	11	5	1	Texas Tech 10 3 0
Iowa State	5	2	1	at Kansas State 15 4 1 TCU 15 3 0 at West Virginia 14 8 1 Oklahoma State 4 2 0
at Baylor Missouri	2	0	1	TCU 15 3 0
Missouri	2	3	0	at West Virginia 14 8 1 Oklahoma State 4 2 0
Texas Tech	5 2 2 17 15	3	1	Oklahoma State 4 2 0
at Texas A&M	15	3	0	Iowa State 18 8 0
Kansas State	11	/	0	at Kansas 7 4 0
at Oklahoma	13	5	0	at TCU 0 0 0
at Oklahoma St.	15	7	0	Kansas State 15 5 1
Baylor	13	5	0	Kansas State 15 5 1 Oklahoma 18 8 3 at Oklahoma St. 0 2 0
at Texas Tech	7	033520333752533224	1	at Oklahoma St. 0 2 0
Oklahoma	24	3	0	Baylor 23 1 0 at Texas Tech 27 4 2
at Kansas	6	2	2	at Texas Tech 27 4 2
vs Iowa State	9	2	0	vs TCU 12 1 1
vs Missouri	10	4	0	vs Kansas State 5 1 1
vs Cincinnati	10	2	3	at Houston 6 2 2

McClellan Season / Career Highs

**Points** 

Season: 31, at Charlotte, 11/25/14 Career: 31, at Charlotte, 11/25/14 ACC: 24, at Boston College, 2/16/15

Rebounds

Season: 11, at Charlotte, 11/25/14 Career: 11, at Charlotte, 11/25/14 10, vs. NC State, 1/22/15

Season: 5 (3x) last at Virginia Tech, 3/7/15 Career: 5 (3x) last at Virginia Tech, 3/7/15 5 (2x) last at Virginia Tech, 3/7/15

Season: 4, vs. Notre Dame, 3/12/15 Career: 4 (2x) last vs. Notre Dame, 3/12/15 3, vs. Virginia, 01/03/15

**Blocked Shots** 

Season: 1 (6x) last vs. Virginia Tech, 3/11/15 Career: 1 (12x), last vs. Virginia Tech, 3/11/15 1 (5x) last at Virginia Tech, 3/7/15

Field Goals

Season: 11, at Charlotte, 11/25/14 Career: 11, at Charlotte, 11/25/14 ACC: 8, at Boston College, 2/16/15 Field Goal Attempts

Season: 17, at Charlotte, 11/25/14 Career: 20, at Oklahoma, 1/21/13 16, at Pittsburgh, 3/4/15

Free Throws

Season: 7 (2x) last at Pittsburgh, 3/4/15 Career: 14, vs. Fresno State, 11/9/12 7 (2x) last at Pittsburgh, 3/4/15

**Free Throw Attempts** 

Season: 8, at Pittsburgh, 3/4/15 Career: 14, vs. Fresno State, 11/9/12 8, at Pittsburgh, 3/4/15

3-Point Field Goals

Season: 5, at Charlotte, 11/25/14 Career: 5, at Charlotte, 11/25/14 4, at Boston College, 2/16/15

3-Point Field Goal Attempts

Season: 8, vs. Providence, 12/22/14 Career: 9, vs. Oklahoma 2/29/12 7 (2x) last at Boston College, 2/16/15

Minutes

Season: 50, vs. Virginia, 01/03/15 Career: 50, vs. Virginia, 01/03/15 50, vs. Virginia, 01/03/15

MCCLEL	.LAN	CAI	REER S	STATIS	STICS			3-Po	int		Free	Throws	s		Rebo	unds								Sco	rina
Texas	GP	ĞS	Min.	Avg.	FG	FGA	Pct.	FG	FGA	Pct.	FT	FTA	Pct.	Off.	Def.	Tot.	Avg.	PF	ĘΟ	Ast.	ŢŌ	Blk	Stl	Pts.	Ąvg.
2011-12	34	9	879	25.9	129	288	.448	35	<del></del>	.310	90	119	.756	39	73	112	3.3	34	0	21	30	3	35	383	11.3
2012-13	34	15	929	27.3	136	356	.382	33	121	.273	155	186	.833	36	96	132	3.9	28	0	29	57	3	28	460	
TOTAL	68	24	1808	26.6	265	644	.411	68	234	.291	245	305	.803	75	169	244	3.6	62	0	50	87	6	63	843	12.4
Miami	GP	GS	Min.	Avg.	FG	FGA	Pct.	FG	FGA	Pct.	FT	FTA	Pct.	Off.	Def.	Tot.	Avg.	PF	F0	Ast.	TO	Blk	Stl	Pts.	
2014-15	34	34	1145	33.7	175	351	.499	49	135	.363	100	123	.813	27	127	154	4.5	52	0	67	44	6	33	499	14.7

MCCLELLAN 2014	4-15			TOTA	L		3-PTS			FRE	E THRO			OUNDS	5									
Opponent	Date	GS	Min	FG	FGA	Pct	3FG	FGA	Pct	FT	FTA	Pct	Off	Def	Tot	Avg	PF	F0	Α	TO	Blk	Stl	Pts	Avg
HOWARD	11-14-14	*	25	8	12	.667	0	3	.000	3	4	.750	0	4	4	4.0	1	0	2	2	0	1	19	19.0
at Florida	11-17-14	*	39	4	10	.400	0	1	.000	1	3	.333	2	5	7	5.5	1	0	5	1	0	0	9	14.0
vs Drexel	11-20-14	*	32	2	7	.286	1	3	.333	0	0	.000	1	4	5	5.3	0	0	3	1	0	1	5	11.0
vs Akron	11-21-14	*	27	7	11	.636	1	3	.333	2	3	.667	0	6	6	5.5	2	0	3	3	0	3	17	12.5
vs Charlotte	11-23-14	*	36	9	15	.600	0	2	.000	1	1	1.000	3	5	8	6.0	3	0	3	3	0	1	19	13.8
at Charlotte	11-25-14	*	34	11	17	.647	5	7	.714	4	4	1.000	1	10	11	6.8	1	0	3	3	0	2	31	16.7
SOUTH ALABAMA	11-28-14	*	29	6	6	1.000	1	1	1.000	4	4	1.000	0	2	2	6.1	1	0	2	1	0	0	17	16.7
ILLINOIS	12-02-14	*	37	5	10	.500	2	4	.500	2	2	1.000	1	8	9	6.5	2	0	2	0	0	0	14	16.4
GREEN BAY	12-06-14	*	33	7	16	.438	1	3	.333	1	2	.500	2	6	8	6.7	4	0	1	0	0	0	16	16.3
SAVANNAH STATE	12-08-14	*	29	4	5	.800	1	1	1.000	6	6	1.000	2	2	4	6.4	3	0	3	2	0	2	15	16.2
EASTERN KENTUCK	(Y12-19-14	*	32	4	9	.444	3	7	.429	3	6	.500	0	1	1	5.9	4	0	1	3	0	0	14	16.0
vs Providence	12-22-14	*	38	6	15	.400	2	8	.250	3	3	1.000	2	2	4	5.8	3	0	1	2	0	2	17	16.1
CHARLESTON	12-30-14	*	25	4	7	.571	1	1	1.000	2	3	.667	1	1	2	5.5	1	0	0	0	0	0	11	15.7
VIRGINIA	01-03-15	*	50	4	10	.400	2	6	.333	6	6	1.000	2	6	8	5.6	3	0	0	5	0	3	16	15.7
BOSTON COLLEGE	01-10-15	*	36	5	10	.500	1	3	.333	0	1	.000	1	5	6	5.7	2	0	2	0	1	0	11	15.4
at Duke	01-13-15	*	31	5	11	.455	1	5	.200	3	4	.750	0	3	3	5.5	1	0	2	1	0	1	14	15.3
at Notre Dame	01-17-15	*	36	6	13	.462	2	6	.333	3	3	1.000	0	2	2	5.3	0	0	1	1	1	1	17	15.4
NC STATE	01-22-15	*	32	4	8	.500	1	3	.333	7	7	1.000	2	8	10	5.6	0	0	3	0	0	0	16	15.4
at Syracuse	01-24-15	*	27	3	9	.333	0	4	.000	1	2	.500	0	5	5	5.5	1	0	1	1	0	2	7	15.0
GEÓRGIA TECH	01-28-15	*	30	2	7	.286	0	2	.000	2	2	1.000	0	0	0	5.3	1	0	0	1	0	0	6	14.6
at Florida State	02-01-15	*	34	4	10	.400	3	7	.429	2	4	.500	0	2	2	5.1	1	0	3	2	0	1	13	14.5
LOUISVILLE	02-03-15	*	25	2	5	.400	0	1	.000	2	2	1.000	0	2	2	5.0	1	0	0	1	0	2	6	14.1
CLEMSON	02-08-15	*	31	6	8	.750	3	5	.600	4	4	1.000	0	3	3	4.9	0	0	1	1	1	0	19	14.3
at Wake Forest	02-11-15	*	36	4	9	.444	1	4	.250	2	4	.500	2	6	8	5.0	1	0	5	1	0	0	11	14.2
at Boston College	02-16-15	*	48	8	15	.533	4	7	.571	4	4	1.000	0	4	4	5.0	2	0	3	0	0	0	24	14.6
VIRGINIA TECH	02-18-15	*	28	7	10	.700	2	3	.667	5	6	.833	0	3	3	4.9	0	0	3	1	1	1	21	14.8
at Louisville	02-21-15	*	37	7	13	.538	3	6	.500	0	0	.000	1	3	4	4.9	1	0	2	0	0	1	17	14.9
FLORIDA STATE	02-25-15	*	37	6	12	.500	2	4	.500	5	6	.833	0	2	2	4.8	1	0	2	1	0	1	19	15.0
NORTH CAROLINA	02-28-15	*	25	4	10	.400	2	6	.333	1	2	.500	0	1	1	4.6	4	0	0	2	0	1	11	14.9
at PITT	03-04-15	*	38	6	16	.375	1	4	.250	7	8	.875	2	2	4	4.6	2	0	4	2	0	1	20	15.1
at Virginia Tech	03-07-15	*	35	2	8	.250	0	4	.000	2	2	1.000	1	3	4	4.6	1	0	5	1	1	2	6	14.8
vs Virginia Tech	03-11-15	*	40	5	9	.556	2	4	.500	4	6	.667	0	6	6	4.6	2	0	0	0	1	0	16	14.8
vs Notre Dame	03-12-15	*	37	4	11	.364	0	5	.000	2	2	1.000	1	4	5	4.6	2	0	1	2	0	4	10	14.7
NC CENTRAL	03-17-15	*	36	4	7	.571	1	2	.500	6	7	.857	0	1	1	4.5	0	0	0	0	0	0	15	14.7



# KAMARI MURPHY

21

Junior | Forward | 6-9 | 216

# Brooklyn, N.Y. | Oklahoma State | IMG | Lincoln HS

- Transferred from Oklahoma State in fall of 2014. Sitting out 2014-15 season due to NCAA transfer rules.
- Explosive athlete with pogo-stick type hops.
- Takes pride in defense can guard positions 1-5.
- Treats practice like games, competing hard and wanting to win drills.
- Focused on increasing skill level to become a consistent perimeter shooter and gain a proficient inside-outside game.
- Led Cowboys in total rebounds and total blocks as a sophomore.
- Spent post-graduate year at IMG Academy in Bradenton, Fla.
- Graduated from Lincoln High School in Brooklyn, N.Y., same school that produced Stephon Marbury, Sebastian Telfair and Lance Stephenson.
- Also played football for two seasons in high school.
- Favorites: Food: Baked mac and cheese. Movies: Gone in 60 Seconds and Friday Night Lights. Pro athlete: LeBron James, Tiger Woods. Advice received: Life is not a sprint, it is a marathon. Ice cream flavor: Strawberry.
- Biggest fear: Bugs. Why UM: Coach L. Started playing basketball: Age 10.

#### As a Sophomore at Oklahoma State (2013-14)

Led Cowboys in total rebounds pulling down 199 for the season, as well as blocks with total of 40, despite missing the season opener vs MVSU ... Pulled down six rebounds and blocked two shots in first game of the season vs. Utah Valley ... Grabbed six rebounds and blocked career high four shots vs. Delaware State ... Recorded first career double-double with 10

2013-1		_		2012-1		_	
Opposition	P	Ŗ	Ą	Opposition	P	Ŗ	A
Utah Valley	. 4	6	1	UC Davis	7	6	0
Arkansas-Pine-Bluf		6	0	vs Akron	1	6	0
Memphis	5	7	1	vs Tennessee	4	7	1
at USF	0	5	2	vs NC State	4	10	1
vs Purdue	6	6	0	Portland State	9	5 5 7	0
vs Butler	10	8	2	at Virginia Tech	13	5	1 2 2
vs Memphis South Carolina	6	6 7	0	USF	8		2
South Carolina	8	7	0	Missouri State	4	9 7	2
vs Louisiana Tech	10	3	1	Central Arkansas	9	7	1
Delaware State	5	7	1	UT Arlington	2	1	0
vs Colorado	4	5	0	UT Arlington Tennessee Tech	12	5	0 2
Robert Morris	10	3 7 5 8 3 5 5 8	0	Gonzaga	0	1	ō
at Kansas State	2	3	1	at Kansas State	6	1	
Texas		5	1	TCU	4		3
at West Virginia	4	5	Ó	at Oklahoma	Ó	š	ő
at West Virginia TCU	8	8	ŏ	Texas Tech	5	6 3 5	0 3 0 2
at Kansas	12	ĭ	ĭ	at Baylor	Õ	Ŏ	ō
	0	ż		West Virginia	ŏ	ŏ	ŏ
West Virginia at Oklahoma	4	2 9 5	0	Iowa State	ŏ		ŏ
Baylor		ź	ō	at Kansas		1 5	ĭ
Iowa State	9	6	ŏ	Baylor	Q	4	il
at Texas Tech	4	6	1	at Texas	5	6	il
at Texas	10	10	ó	at Texas Tech	1	4	ó
Oklahoma	7	13	1	Oklahoma	7	4	ŏ
at Paylor	3	9		Kansas	0		0
at Baylor Texas Tech	10	6	2	nalisas at Wort Virginia	2	0	1
at TCU	6	11	1	at West Virginia at TCU	2	1	0
	8			di ICU	4	4	0
Kansas	ð	4	0	Texas	4 8 5 4 2 0 2 2 1 2	2	
Kansas State	4	6	0	at Iowa State	2	2	1
at <u>I</u> owa <u>S</u> tate	6	9	0	Kansas State	0	1	0
vs Texas Tech	2	1	0	vs Baylor	2	0	1
vs Kansas	6	6	0	vs Kańsas State	2	6	0
vs. Gonzaga	8	8	0	Oregon	4	6	0

Murphy	y Season / Career Highs
<b>Points</b>	•
Career:	13 at Virginia Tech, 12/1/12
Reboui	nds
Career:	13 vs. Oklahoma, 2/15/14
Assists	
Career:	3 (2x) last vs. Robert Morris, 12/30/13
Steals	
Career:	3 vs. Texas, 1/8/14
Blocke	d Shots
Career:	4 (3x) last vs. Texas, 1/8/14
Field G	oals
Career:	6 at Virginia Tech, 12/1/12
Field G	oal Attempts
Career:	11 vs. Gonzaga, 3/21/14
Free Th	rows
Career:	4 (2x) last vs. Kansas State, 3/3/14
	row Attempts
	6 vs. Texas Tech, 1/19/13
3-Point	t Field Goals
Career:	1 (2x) last vs. Central Ark., 12/16/12
3-Point	t Field Goal Attempts
	1 (4x) last vs. Central Ark., 12/16/12
Foul Di	squalifications
Career:	12 total
Minute	=
Career:	41 at Iowa State, 3/8/14

points and 10 rebounds at Texas ... Scored season high 12 points at Kansas ... Established career high with three steals and matched career high with four blocked shots vs. Texas ... Recorded second 10-point, eight-rebound effort of season against Robert Morris ... Perfect 5-of -5 from floor for 10 points vs. Louisiana Tech ... Ten points and eight rebounds vs. Butler ... Seven points, six boards and two shots vs. Arkansas-Pine Bluff ... Grabbed team-leading, season high 13 rebounds vs. Oklahoma (2/15) ... Eighth in blocks per game (1.3 bpg) and 15th in rebounding in Big 12.

#### As a Freshman at Oklahoma State (2012-13)

Grabbed six rebounds in semifinal game against Kansas State at Big 12 Championship ... Scored eight points, including six in first half, and grabbed four boards against Baylor ... Extremely efficient at Kansas, scoring four points, grabbing five rebounds and dishing out an assist in eight minutes ... Came off bench last five games after starting first 15 contests of season ... Careerhigh six trips to charity stripe vs Texas Tech ... Dished out career-best three assists vs TCU ... Scored 12 points against Tennessee Tech ... Scored career-high 13 points at Virginia Tech ... Recorded first collegiate double-figure rebounding game with career-high 10 boards vs sixth-ranked N.C. State ... Started first game as collegian in season opener against UC Davis ... Blocked four shots against the Aggies, tying for ninth-most by a Cowboy freshman in school history.

#### **High School**

Ranked No. 10 on HoopScoop's list of top fifth-year players in 2012 ... Spent post-graduate year at IMG Academy in Bradenton, Fla., and was starting forward for IMG ... Averaged 20 points, 10 rebounds and three assists for team that finished 28-2 against prep schools and was ranked among the top-five nationally ... Graduated from Lincoln High School in Brooklyn, N.Y. -- same school that produced Stephon Marbury, Sebastian Telfair and Lance Stephenson ... Team captain junior and senior seasons under head coach Dwayne Marton ... Averaged 17 points and more than 10 rebounds per game as senior ... Helped lead Railsplitters to PSAL Class-AA title game as senior and Brooklyn regular-season crown and borough title ... Ranked as No. 6 player in state of New York in 2011 according to HoopScoop ... Listed as one of four "standout players" at Super 16 Showcase in Hartford, Conn., in July of 2011 ... Also played football for two seasons in high school ... Recruited by UConn, Miami, Missouri, Louisville, Virginia, Virginia Tech, St. Johns, Rutgers, Florida and Florida State out of high school.

#### Personal

Born Kamari Michael Murphy on Dec. 14, 1993 ... Son of Michael Murphy and Kemel and Kaheem Draper ... Second oldest of six boys: Jacori, Kusamae, Maalik, Mikwan and Kieron ... Enjoys swimming, playing volleyball and football, and playing video games in his spare time.

MURPH	Y OK	(LAF	AMO	STATE	STAT	ISTIC	S	3-Pa	int		Free	e Throw	s	Reb	ounds									Scor	ing
Season	GP	GS	Min.	Avg.	FG	FGA	Pct.	FG	FGA	Pct.	FT	FTA	Pct.	Off.	Def.	Tot.	Avg.	PF	F0	Ast.	TO	Blk	Stl	Pts.	Āvg.
2012-13	33	15	596	18.1	53	115	.461	2	4	.500	18	35	.514	52	78	130	3.9	73	2	21	35	20	8	126	3.8
2013-14	33	21	855	25.9	82	153	.536	0	0	.000	36	63	.571	63	144	207	6.3	113	10	23	38	41	17	200	6.1
Totals	66	36	1451	22.0	135	268	.504	2	4	.500	54	98	.551	115	222	337	5.1	186	12	44	73	61	25	326	4.9

**Newton Season Highs** 





# Ja'Quan Newton Freshman | Guard | 6-2 | 185



Philadelphia, Pa. | Neumann-Goretti HS

"One of the things about Ja'Quan, is that he played in a very competitive league in high school and is versatile, so he can play with a lot of different types of guys. He knows how to score." - Coach L

- Competitor with a real feel for the game. Fearless and relentless. Passionate and energetic.
- Knack for getting in the lane off the dribble, then makes good decisions in the lane: floater, pass, dribble.
- Improved defensively and can play multiple positions, on and off of the ball.
- Getting stronger daily.
- Tremendous ability to finish 8-feet and in. Working to become a better 3-point shooter.
- Max bench: 236, up 60 pounds since his arrival. 185 Bench: 7x.
- Ranked No. 58 in ESPN's Top 100.

**NEWTON CAREER STATISTICS** 

- Ranked No. 1 in the state and is the 12th-best PG in the country by ESPN.
- Scored 1,972 career points in high school.
- Leading scorer in both the history of the Catholic School League in Philadelphia and in Neumann-Goretti history, Owns three PIAA state titles.
- Mother passed away March 2014 after 3-year battle with breast cancer, one day prior to state championship game in which Newton scored 33
- Played on Cherashore Playground basketball court at 10th and Olney in Philadelphia. Played in the Chosen League.
- Dad, Joe Newton, was NABC Division II national player of the year out of the University of Central Oklahoma.
- Favorites: Food: Fried chicken. Movie: Friday. Pro athlete: LeBron James. Subject in school: Math. Ice cream flavor: Vanilla. Cartoon: Tom and Jerry. Player when I was a kid: Allen Iverson.

3-Point

• Why UM: Style of play and city of Miami. Ideal job after hoops: Coach.

**Points** Season: 16, at Notre Dame, 1/17/15 16, at Notre Dame, 1/17/15 Rebounds Season: 4, at Virginia Tech, 3/7/15 ACC: 4, at Virginia Tech, 3/7/15 Assists Season: 5, at Notre Dame, 1/17/15 ACC: 5, at Notre Dame, 1/17/15 Steals Season: 1 (7x), last vs. North Carolina, 2/28/15 ACC: 1 (2x) last vs. North Carolina, 2/28/15

Blocked Shots Season: 1 (2x) last at Notre Dame, 1/17/15 1, at Notre Dame, 1/17/15

Field Goals Season: 6, at Notre Dame, 1/17/15

6, at Notre Dame, 1/17/15 Field Goal Attempts Season: 9, at Notre Dame, 1/17/15

9, at Notre Dame, 1/17/15 Free Throws

Season: 6, vs. Howard, 11/14/14

4 (2x) last at Virginia Tech, 3/7/15 **Free Throw Attempts** 

Season: 7, vs. Charleston, 12/30/14 6, at Notre Dame, 1/17/15

3-Point Field Goals

Season: 1 (2x) last at Wake Forest, 2/11/15 1 (2x) last at Wake Forest, 2/11/15

Scoring

3-Point Field Goal Attempts Season: 2 (2x) last vs. Louisville, 2/3/15 2 (2x) last vs. Louisville, 2/3/15

Minutes

Season: 33, at Pittsburgh, 3/4/15 33, at Pittsburgh, 3/4/15

High School: Ranked No. 58 in ESPN's Top 100 ... Ranked No. 1 in the state and is the 12th-best PG in the country by ESPN ... Catholic League MVP ... All-Catholic First Team ... Led team with 21.7 points Scored 1,972 career points in high school ... Guided the Saints to 22-4 record and sixth-straight Catholic League Championship ... Scored 15 of his 23 points in second half to seal the victory ... Started four-straight years in Catholic League Championship game ... Leading scorer in both the history of the Catholic School League in Philadelphia and in Neumann-Goretti history ... Secured a double-double with 14 points and 10 rebounds in first round of the Pennsylvania Interscholastic Athletic Association playoffs ... Scored 33 points and go-ahead bucket in overtime to win PIAA Class AAA Championship ... Consensus Top 60 player ... Averaged 18.0 points as a junior.

Personal: Born Ja'Quan Naasir Newton on August 23, 1995 in Philadelphia ... Son of the late Lisa Brown, and Joe Newton ... Brother to Cary Rudd and Miing Newton ... Mother passed away March 2014 after 3-year battle with breast cancer, one day prior to state championship game in which Newton scored 33 points ... NBPA Top 100 Camp ... LeBron James Skills Academy ... Played AAU ball for Team Final, the same squad as Miami teammate Davon Reed ... Also recruited by UCLA, Texas A&M and Minnesota.

Free Throws

Season         GP         GS         Min.         Avg.         FG         FGA         Pct.         FG         FGA         Pct.         FT         FTA         Pct.         Off.         Def.         Tot.         Avg.         PF         FO         Ast.         TO           2014-15         30         2         370         12.3         34         80         .425         2         8         .250         34         54         .630         5         23         28         0.9         27         0         39         31	Blk         Stl         Pts.         Avg.           2         8         104         3.5
2014-15 30 2 370 12.3 34 80 .425 2 8 .250 34 54 .630 5 23 28 0.9 27 0 39 31	
2011 15 30 2 370 1215 51 00 1125 2 0 1250 51 51 1050 5 25 20 0.7 27 0 37 51	2 0 101 3.3
NEWTON 2014-15 TOTAL 3-PTS FREE THROWS REBOUNDS	
Opponent Date GS Min FG FGA Pct 3FG FGA Pct FT FTA Pct Off Def Tot Avg PF FO A TO BIk	Stl Pts Avg
HÖWARD 11-14-14 16 1 2 .500 0 0 .000 6 6 1.000 0 0 0.0 2 0 0 0	0 8 8.0
at Florida 11-17-14 12 2 3 .667 0 0 .000 1 2 .500 0 1 1 0.5 0 0 3 1 0	0 5 6.5
vs Drexel 11-20-14 19 2 3 .667 0 0 .000 3 3 1.000 0 1 1 0.7 1 0 3 4 0	1 7 6.7
vs Akron 11-21-14 19 1 5 .200 0 0 .000 2 4 .500 0 0 0.5 0 0 1 0 0	1 4 6.0
vs Charlotte 11-23-14 14 1 3 .333 0 0 .000 1 4 .250 1 2 3 1.0 0 0 3 2 0	1 3 5.4
at Charlotte 11-25-14 7 0 1 .000 0 0 .000 0 0 .000 0 0 0 0.8 2 0 0 0 0	0 0 4.5
SOUTH ALABAMA 11-28-14 17 2 3 .667 0 0 .000 1 2 .500 0 1 1 0.9 1 0 0 1 0	0 5 4.6
	0 0 4.0
GREEN BAY 12-06-14 4 0 2 .000 0 1 .000 0 0 .000 0 0 0.9 0 0 0 1 0	0 0 3.6
SAVANNAH STATE 12-08-14 6 1 1 1.000 0 0 .000 0 0 .000 0 0 0 0.8 0 0 0 0	1 2 3.4
EASTERN KENTUCKY12-19-14 19 0 1 .000 0 0 .000 2 2 1.000 1 1 2 0.9 2 0 3 0 1	0 2 3.3
vs Providence 12-22-14 9 1 2 .500 0 0 .000 1 1 1.000 0 0 0 0.8 0 0 1 1 0	1 3 3.3
CHARLESTON 12-30-14 12 1 1 1.000 0 0 .000 4 7 .571 0 0 0 0.8 1 0 0 0 0	0 6 3.5
VIRGINIA 01-03-15 5 0 2 .000 0 0 .000 0 0 .000 0 1 1 0.8 1 0 1 1 0	0 0 3.2
at Duke 01-13-15 10 2 3 .667 0 0 .000 0 1 .000 1 1 2 0.9 2 0 3 4 0	0 4 3.3
at Notre Dame 01-17-15 28 6 9 .667 0 0 .000 4 6 .667 2 0 2 0.9 1 0 5 2 1	<u> </u>
NC STATE 01-22-15 5 0 2 .000 0 0 .000 0 0 .000 0 0 0 0.9 1 0 1 0 0	0 0 3.8
at Syracuse 01-24-15 9 1 2 .500 1 2 .500 0 0 .000 0 0 0 .8 0 0 0 0	0 3 3.8
GEÖRGIA TECH 01-28-15 7 1 1 1.000 0 0 .000 1 2 .500 0 0 0 0.8 3 0 0 1 0	0 3 3.7
at Florida State 02-01-15 4 1 1 1.000 0 0 .000 0 0 .000 0 0 0 0.8 0 0 1 0 0	0 2 3.7
LOUISVILLE 02-03-15 19 0 5 .000 0 2 .000 3 4 .750 0 1 1 0.8 0 0 1 2 0	0 3 3.6
CLEMSON 02-08-15 * 17 0 1 .000 0 0 .000 1 4 .250 0 1 1 0.8 1 0 1 2 0	0 1 3.5
at Wake Forest 02-11-15 * 15 2 4 .500 1 1 1.000 0 0 .000 0 0 0.7 1 0 2 1 0	0 5 3.6
at Boston College 02-16-15 2 0 1 .000 0 0 .000 0 0 .000 0 0 0 0.7 0 0 0 0	0 0 3.4
VIRGINIA TECH 02-18-15 5 0 0 .000 0 0 .000 0 0 .000 0 0 0 0.7 0 0 1 0 0	0 0 3.3
NORTH CAROLINA 02-28-15 21 5 7 .714 0 1 .000 0 0 .000 0 1 1 0.7 3 0 4 3 0	1 10 3.5
at PITT 03-04-15 33 2 8 .250 0 0 .000 0 2 .000 0 3 3 0.8 1 0 1 0 0	0 4 3.6
at Virginia Tech 03-07-15 22 2 6 .333 0 1 .000 4 4 1.000 0 4 4 0.9 1 0 3 1 0	0 8 3.7
vs Virginia Tech 03-11-15 8 0 1 .000 0 0 .000 0 0 .000 0 3 3 1.0 1 0 0 3 0	1 0 3.6
vs Notre Dame 03-12-15 1 0 0 .000 0 0 .000 0 0 .000 0 0 0 0 0	0 0 3.5
vs Notre Dame 03-12-15 1 0 0 .000 0 0 .000 0 0 .000 0 0 0.9 0 0 1 0	0 0 3.5



# JAMES PALMER Freshman | Guard | 6-5 | 200

12

Washington, D.C. | St. John's College HS

"Not necessarily as a freshman, but during the course of his career he could be one of our best players. James has size, he has skill, can pass, dribble, shoot, can shoot threes. He's very good. As he matures he's going to be a terrific player." — Coach L

- Intelligent with a high basketball IQ after playing at a high level in high school and AAU due to good coaching.
- Maturing physically and growing into his long limbs.
- Young player turned 18 in late July, prior to freshman year.
- · Can play positions 1-4.
- Makes tough left- and right-handed layups.
- Good pull-up jumper and can make 3-pointers.
- Max bench: 240, up 35 pounds since his arrival. 185 Bench: 7x.
- In Spain in August 2014, shot team best 68 percent from the floor and hit 57 percent (8-15) from distance en route to 11.5 ppg.
- Enjoys life and has a good sense of humor.
- Ranked No. 1 player in the D.C. region, by ESPN.
- · Played AAU ball for Team Takeover.
- Favorites: Food: Shrimp. Movie: Friday. Pro athletes: Kobe Bryant and Michael Jordan. Ice cream: Cookies and cream.
- Best advice received: Stay humble, stay hungry. Why UM: Great coaches, playing style and weather. Started playing basketball: Age 7.

**High School:** Ranked No. 1 player in the D.C. region, by ESPN ... Senior year averaged team-high 15.7 points per game ... Played in D.C. State Athletic Association semifinal ... Led Cadets to 27-4 record ... Helped squad to a 20-win season by averaging 12 points, five rebounds and two assists as a junior ... First team all-conference ... Team captain ... Coached by Sean McAloon at St. John's College HS.

Palmer Season Highs
Points
Season: 17. at Virginia

Season: 17, at Virginia Tech, 3/7/15 ACC: 17, at Virginia Tech, 3/7/15

Rebounds

Season: 4 (2x) last at Virginia Tech, 3/7/15 ACC: 4, at Virginia Tech, 3/7/15

Assists

Season: 3 (3x) last vs. Virginia Tech, 2/18/15 ACC: 3, vs. Virginia Tech, 2/18/15

Steals

Season: 1 (4x) last at Boston College, 2/16/15 ACC: 1, at Boston College, 2/16/15

Blocked Shots

Season: 1 (8x) last vs. Virginia Tech, 3/11/15 ACC: 1 (2x) last at Louisville, 2/21/15

Field Goals

Season: 5 (2x) last at Virginia Tech, 3/7/15 ACC: 5, at Virginia Tech, 3/7/15

ACC: 5, at Virginia T Field Goal Attempts

Season: 10, at Virginia Tech, 3/7/15 ACC: 10, at Virginia Tech, 3/7/15

Free Throws

Season: 3, at Notre Dame, 1/17/15

ACC: 3, at Notre Dame, 1/17/15

Free Throw Attempts
Season: 4, at Notre Dame, 1/17/15
ACC: 4, at Notre Dame, 1/17/15

3-Point Field Goals

Season: 5, at Virginia Tech, 3/7/15 ACC: 5, at Virginia Tech, 3/7/15 **3-Point Field Goal Attempts** 

Season: 5 (3x) last at Virginia Tech, 3/7/15 ACC: 5 (2x) last at Virginia Tech, 3/7/15

Minutes

Season: 27 (2x) last at Virginia Tech, 3/7/15 ACC: 27, at Virginia Tech, 3/7/15

Personal: Born James Alfred Palmer, Jr., on July 31, 1996 in Washington, D.C. ... Son of Diane McFadden and the late James Palmer, Sr. ... Brother to Tijree and Tijisha ... Played AAU ball for Team Takeover ... Also recruited by Memphis, Wake Forest, Rutgers, Cincinnati and Maryland.

PALMER CAI	REER ST <i>a</i>	<b>ITISTIC</b>	S			3-Po	int		Fre	e Throw	IS		Rebo	unds								Sco	ring
Season GP	GS Min.	Avg.	FG	FGA	Pct.	FG	FGA	Pct.	FT	FTA	Pct.	Off.	Def.	Tot.	Avg.	PF	F0	Ast.	TO	Blk	Stl	Pts.	Avg.
2014-15 34	5 456	13.4	47	114	.412	22	59	.373	12	19	.632	13	35	48	1.4	26	0	23	25	8	4	128	3.8
2011.15			.,		••••			.5.5		.,											•	0	5.0
DALMED 2014 1	-		TO	TAI		2 070			FDFF	TUDOWC		DEDAUM	D.C										
PALMER 2014-1	Date	GS Mi	TO1 n FG	FGA	Pct	3-PTS 3FG	FGA	Pct		THROWS FTA Po		REBOUN Off Def		Avg	PF	FO		TO	Blk	St		Pts	A
Opponent HOWARD	11-14-14	18		FUA_	.400	2 2	5	.400	0		. <b>L</b> 00	011 Dei	100	2.0	<u>гг</u>	0	<u>A</u>	<u>10</u>	DIK 1	<u> </u>		6	<b>Avg</b> 6.0
at Florida	11-14-14	27	<u>Z</u>	9	.444	2	3	.667	0		00	0 2	0	1.0	2	0	0	3	0	- 0		10	8.0
vs Drexel	11-17-14	12	7	3	.667	2	2	1.000	0		00	0 0	0	0.7	0	0	0		0	0		6	7.3
vs Akron	11-21-14	23	3	5	.600	2	4	.500	0		00	1 2	3	1.3	1	0	0	3	1	0		8	7.5
vs Charlotte	11-23-14	23	- 5	7	.714	2	3	.667	0		00	1 1	7	1.4	0	0	1	1	<u> </u>	1		12	8.4
at Charlotte	11-25-14	21	1		.250	0	2	.000	1		00	0 2	2	1.5	2	0	<u></u>	7	1	<u> </u>		3	7.5
SOUTH ALABAMA	11-28-14	23	3	7	.429	0	3	.000	0		00	2 2	4	1.9	0	0	3	0	1	0		6	7.3
ILLINOIS	12-02-14	9	0	2	.000	0	1	.000	0		00	0 0	0	1.6	0	0	0	0	<u>.</u>	0		0	6.4
GREEN BAY	12-06-14	16		2	.000	0	i	.000	0		00	0 0	0	1.4	2	0	2	1	0	0		0	5.7
SAVANNAH STATE	12-08-14	11	1	2	.500	0	1	.000	0		00	1 0	1	1.4	0	0	0	2	0	1		2	5.3
EASTERN KENTUC		4	0	0	.000	0	0	.000	0		00	0 1	1	1.4	0	0	0	1	0	0		0	4.8
vs Providence	12-22-14	8	0	0	.000	0	0	.000	0	0 .00	00	0 0	0	1.3	3	0	2	1	0	0		0	4.4
CHARLESTON	12-30-14	25	2	5	.400	1	3	.333	0		00	0 2	2	1.3	0	0	3	0	1	0		5	4.5
VIRGINIA	01-03-15	6	0	2	.000	0	1	.000	0	0 .00	00	0 0	0	1.2	0	0	1	0	0	0		0	4.1
BOSTON COLLEGE	01-10-15	3	0	0	.000	0	0	.000	0	0 .00	00	0 0	0	1.1	0	0	0	0	0	0		0	3.9
at Duke	01-13-15	5	1	2	.500	0	1	.000	0	0 .00	00	0 2	2	1.2	1	0	0	0	0	0		2	3.8
at Notre Dame	01-17-15	19	3	3	1.000	2	2	1.000	3	4 .75	50	0 1	1	1.2	0	0	0	0	0	0		11	4.2
NC STATE	01-22-15	12	2	3	.667	2	3	.667	1	2 .50	00	0 0	0	1.1	0	0	0	1	0	0		7	4.3
at Syracuse	01-24-15	12	1	3	.333	0	2	.000	0		00	0 1	1	1.1	1	0	1	1	0	0		2	4.2
GEÓRGIA TECH	01-28-15	19	3	6	.500	0	2	.000	0		00	0 2	2	1.2	1_	0	0	0	0	0		6	4.3
at Florida State	02-01-15	3	0	1	.000	0	0	.000	0		00	0 1	1	1.1	0	0	0	0	0	0		0	4.1
LOUISVILLE	02-03-15	8	1_	4	.250	0	2	.000	_1		00	0 1	1	1.1	2	0	0	0	0	0		3	4.0
CLEMSON	02-08-15	11	1	5	.200	0	2	.000	0		00	1 2	3	1.2	0	0	0	0	0	0		2	4.0
at Wake Forest	02-11-15	14	2	4	.500	0	1	.000	2		000	<u> 1 2 </u>	3	1.3	1_	0	1_	0	0	0		6	4.0
at Boston College	02-16-15	* 24	0	4	.000	0	3	.000	2		000	0 3	3	1.4	3	0	0	11	1	1_		_2	4.0
VIRGINIA TECH	02-18-15	* 23	3	8	.375	2	5	.400	0		00	0 3	3	1.4	1_	0	3	11	0	0		8	4.1
at Louisville	02-21-15	3	0	0	.000	0	0	.000	0		00	0 0	0	1.4	0	0	0	0	1	0		0	4.0
FLORIDA STATE	02-25-15	1_	0	0	.000	0	0	.000	0		00	0 0	0	1.3	0	0	0	0	0	0		0	3.8
NORTH CAROLINA	02-28-15	5	0	0	.000	0	0	.000	0		00	0 0	0	1.3	0	0	0	0	0	0		0	3.7
at PITT	03-04-15	6	0	2	.000	0	1	.000	0		00	0 0	0	1.2	2	0	0	1	0	0		0	3.6
<u>at Virginia Tech</u>	03-07-15	* 27	5	10	.500	5	5	1.000	2		000	3 1	4	1.3	2	0	1_	1_	0	0		17	4.0
<u>vs Virginia Tech</u>	03-11-15	* 16	1_		1.000	0	0	.000	0		00	0 3	3	1.4	0	0	1_	3	1	0		2	3.9
vs Notre Dame	03-12-15	* 15	1	4	.250	0	1	.000	0		00	2 0	2	1.4	1	0	1_	0	0	0		2	3.9
NC CENTRAL	03-17-15	4	0	1	.000	0	0	.000	0	0 .00	00	1 1	2	1.4	0	0	1_	0	0	0		0	3.8





# DAVON REED Sophomore | Guard | 6-6 | 208



Ewing, N.J. | Princeton Day School (N.J.)

#### All-ACC Academic Men's Basketball Team, 2015

"I really like the progress he's made. Everything he did last year he's doing better." — Coach L

- Focused. Structured. Determined. Competitive. True student of the game. Will do whatever it takes to win.
- A 3 guard who played out of position at the point his freshman season for Miami.
- One of three players returning from the 2013-14 squad.
- Can guard multiple positions, has long arms and a fierce tenacity.
- Mostly a catch-and-shoot guy.
- Improved both his ability to attack the basket and his layup-making skills.
- Improved bench 175 to 250 pounds in four months as a freshman.
- Good student. Professional approach to life and everything he does. Mature for his age.
- Approach vertical: 40.5 | Bench max: 250 | 185 test: 15x.
- Four-star swingman listed as a Top 100 player (No. 97) by Rivals.com and No. 78 in the Class of 2013 by ESPN
- Third-best talent in New Jersey and 18th best nationally at the shooting guard position, according to ESPN.com.
- Kevin Durant Skills Academy. McDonald's All-American candidate.
- 2,000 point scorer. Averaged 24 points and 10 rebounds as a senior.
- Youth Role Model Award from Join-Effort Princeton for both dedication to his community and excellence in his
- Favorites: Food: Italian. Movie: I am Legend. Book: Great Gatsby. Pro athlete: LeBron James. Quote: Dreams don't work unless you do. Subject in school: Science. Ice cream flavor: Chocolate chip cookie dough. Cuban dish: Pechuga de
- Best advice received: Do what makes you happy. Why UM: ACC basketball, Coach L and sunny south Florida. Started playing basketball: Age 5.

As a Sophomore (2014-15): Underwent surgery on left lower extremity Sept. 4 after being injured Sept. 2 ...

Expected to be sidelined until January, but returned Dec. 6 against Green Bay.

High School: Four-star swingman listed as a Top 100 player (No. 97) by Rivals.com and No. 78 in the Class of 2013 by ESPN ... Third-best talent in New Jersey and 18th best nationally at the shooting quard position, according to ESPN.com ... Rivals ranks him as 24th among shooting quards ... Kevin Durant Skills Academy ... 2,000 point scorer ... Äveraged 24 points and 10 rebounds as a senior ... McDonald's All-American candidate ... Prep B Player of the Year in New Jersey .. All-area player of the year twice ... Averaged 27 points and nine rebounds per game for Princeton Day School (N.J.) junior season ... Coached by Paris McClean ... Youth Role Model Award from Join-Effort Princeton for both dedication to his community and excellence in his personal life.

Personal: Name is pronounced Day-von ... Born Davon Malcolm Reed on June 11, 1995 ... Son of David and Rose Reed ... Brother to Miles ... Majoring in sports administration ... Played AAU ball with Team Final ... Chose Miami over offers from Wake Forest, Cincinnati, Xavier and Memphis

... Student-Athlete Advisory Committee representative at UM ... Book Buster (3.0 spring semester GPA) ... Athletic Director's Honor Roll (3.2 spring semester GPA) ... Dean's List (3.5 spring semester GPA) ... ACC Honor Roll.

2013-1	4		
Opposition St. Francis (NY)	P	R	Α
St. Francis (NY)	3	1	0
Ga. Southern	7	1	2
Texas Southern	11	3	3
at C of Charleston	3	2	3
UCF	17	5	1
vs Geo. Wash.	6	2	2
at CS Fullerton	9	3	2
vs Arizona State	19	1	2
at Nebraska	5	2	2
Virginia Tech at Savannah State	10	5	0
at Savannah State	8	1	1
La Salle	8	0	4
Loyola	8	2	7
at Syracuse	5	0	1
at North Carolina	0	2	0
Florida State	0	1	0
at Georgia Tech Duke	3	1 3 2 5 2 3 1 2 5 1 0 2 0 2 1 0 2 1	0
Duke	2	2	0
Syracuse at Maryland Norfolk State	16	2	0
at Maryland	6	1	1
Norfolk State	4	4	1
Pittsburgh	4	3	1
NC State	3	ļ	١
at Florida State	/	2	2
at Virginia Tech Notre Dame	2	2	Ų
Poston College	12	3	Ú
Boston College	2	4 3 1 2 2 3 0 1 0	<b>A</b> 0 2 3 3 1 2 2 2 2 0 1 4 7 1 0 0 0 0 0 1 1 1 1 2 0 0 0 0 0 1 0
at Virginia at NC State	2	١	0
at NC State at Clemson	2	1	0
Wake Forest	2	1	1
ve Virginia Toch	1/	1	'n
vs Virginia Tech vs NC State	3 7 11 3 17 6 9 19 5 10 8 8 8 5 0 0 3 2 16 4 4 3 7 5 12 5 5 3 3 14 9 14 9 15 16 16 16 16 16 16 16 16 16 16 16 16 16	0	1
vs ive state	,	U	١,

2013-1	4		
Opposition St. Francis (NY)	P	R	Α
St. Francis (NY)	3	1	0
Ga. Southern	7	1	2
Texas Southern	11	3	3
at C of Charleston UCF	3	2	3
UCF	17	5	1
vs Geo. Wash.	6	2	2
at CS Fullerton	9	3	2
vs Arizona State	19	1	2
at Nebraska	5	2	2
Virginia Tech at Savannah State	10	5	0
at Savannah State	8	1	1
La Salle	8	0	4
Loyola	8	2	7
Loyola at Syracuse at North Carolina	5	0	1
at North Carolina	0	2	0
l Florida State	0	1	0
at Georgia Tech Duke	3	0	0
Duke	2	2	0
Syracuse	16	2	0
Syracuse at Maryland Norfolk State Pittsburgh NC State	6	1	1
Norfolk State	4	4	11
Pittsburgh	4	3	11
NC State	3	ļ	1
at Florida State	/	2	2
at Virginia Tech Notre Dame	5	2	Ŭ
Notre Dame	12	3	Ņ I
Boston College at Virginia at NC State	Ú	13252312510202102214312230101	V
at virginia	7	ı	V
at NC State	2	1	V
at Clemson Wake Forest	3	1	1
vs Virginia Tech	3 7 11 3 17 6 9 19 5 10 8 8 8 5 0 0 3 2 16 6 4 4 3 7 5 12 5 12 5 12 5 13 14 16 16 16 16 16 16 16 16 16 16 16 16 16	1	0 2 3 3 1 1 2 2 2 2 2 0 0 0 0 0 0 0 0 0 0 0 0 0
vs virginia lech	14		U

#### Reed Season/Career Highs

**Points** 

19 (3x) last at Pittsburgh, 3/4/15 Season: Career: 19 (4x) last at Pittsburgh, 3/4/15 19 (3x) last at Pittsburgh, 3/4/15

Season: 8, vs. Florida State, 2/25/15 Career: 8, vs. Florida State, 2/25/15 8, vs. Florida State, 2/25/15

Assists

Season: 6, vs. NC Central, 3/17/15 Career: 7, vs. Loyola, 12/30/13 5, vs. Virginia Tech, 2/18/15 ACC:

Steals

Season: 5, at Wake Forest, 2/11/15 Career: 5, at Wake Forest, 2/11/15 at Wake Forest, 2/11/15

Blocked Shots

Season: 2, at Virginia Tech, 3/7/15 Career: 2, at Virginia Tech, 3/7/15 2, at Virginia Tech, 3/7/15

Field Goals

Season: 7 (2x) last at Pittsburgh, 3/4/15 Career: 7 (3x) last at Pittsburgh, 3/4/15 7 (2x) last at Pittsburgh, 3/4/15

**Field Goal Attempts** 

Season: 13, at Wake Forest, 2/11/15 Career: 13, at Wake Forest, 2/11/15 13, at Wake Forest, 2/11/15

Free Throws

Season: 6, vs. Florida State, 2/25/15 Career: 6, vs. Florida State, 2/25/15 6, vs. Florida State, 2/25/15

Free Throw Attempts

Season: 6 (2x) last vs. Florida State, 2/25/15 Career: 6 (3x) last vs. Florida State, 2/25/15 6 (2x) last vs. Florida State, 2/25/15 3-Point Field Goals

Season: 5, vs. Louisville, 2/3/15 Career: 5 (2x) last vs. Louisville, 2/3/15

5, vs. Louisville, 2/3/15 3-Point Field Goal Attempts

Season: 8, at Wake Forest, 2/11/15 Career: 8, vs. Arizona State, 12/1/13 8, at Wake Forest, 2/11/15

Minutes

Season: 45, at Boston College, 2/16/15 Career: 45, at Boston College, 2/16/15 45, at Boston College, 2/16/15

3011103	ici di /i	, , .	CC 110110																						
REED CAREER STATISTICS         3-Point Season         Free Throws         Rebounds         Rebounds         Scoring           Season 2013-14         33         10         683         20.7         71         207         .343         40         112         .357         35         53         .660         12         43         55         1.7         55         0         38         44         4         16         217         6           2014-15         26         17         685         26.3         67         138         .486         34         69         .493         32         42         .762         21         68         89         3.4         56         1         44         25         8         23         200         7           TOTAL         59         27         1368         23.2         138         345         .400         74         181         .409         67         95         .705         33         111         144         2.4         111         1         82         69         12         39         417         7														ring											
Season	GP	GS	Min.	Avg.	FG	FGA	Pct.	FG	FGA	Pct.	FT	FTA	Pct.	Off.	Def.	Tot.	Avg.	PF	F0	Ast.	T0	Blk	Stl	Pts.	Avg.
2013-14	33	10	683	20.7	71	207	.343	40	112	.357	35	53	.660	12	43	55	1.7	55	0	38	44	4	16	217	6.6
2014-15	26	17	685	26.3	67	138	.486	34	69	.493	32	42	.762	21	68	89	3.4	56	1	44	25	8	23	200	7.7
TOTAL	59	27	1368	23.2	138	345	.400	74	181	.409	67	95	.705	33	111	144	2.4	111	1	82	69	12	39	417	7.1

REED 2014-15				TOTA			3-PTS			EDE	E THRO	wc	DED	BOUNDS										
Opponent	Date	GS	Min	FG	FGA	Pct	3FG	FGA	Pct	FT	FTA	Pct	Off	Def	Tot	Ava	PF	FO	Α	TO	Blk	Stl	Pts	Avg
GREEN BAY	12-06-14	45	8	0	1	.000	0	0	.000	0	0	.000	0	0	0	0.0	7	0	0	0	0	1	0	0.0
SAVANNAH STATE	12-08-14		14	0	<del>.</del>	.000	0	1	.000	0	0	.000	0	1	1	0.5	1	0	1	1	0	<del></del>	0	0.0
EASTERN KENTUCK			18	1	3	.333	1	2	.500	4	4	1.000	2	2	4	1.7	2	0	Ö	3	0	0	7	2.3
vs Providence	12-22-14		10	0	3	.000	0	3	.000	0	0	.000	0	2	2	1.8	3	0	2	0	1	0	0	1.8
CHARLESTON	12-30-14		18	2	2	1.000	0	0	.000	1	1	1.000	2	3	5	2.4	1	0	4	0	0	0	5	2.4
VIRGINIA	01-03-15		14	1	1	1.000	1	1	1.000	1	2	.500	0	1	1	2.2	1	0	0	1	0	0	4	2.7
BOSTON COLLEGE	01-10-15		16	0	1	.000	0	1	.000	0	0	.000	0	2	2	2.1	1	0	0	0	0	0	0	2.3
at Duke	01-13-15		16	2	4	.500	0	0	.000	0	0	.000	2	1	3	2.3	2	0	2	0	1	1	4	2.5
at Notre Dame	01-17-15	*	30	3	6	.500	3	4	.750	0	0	.000	0	4	4	2.4	5	1	4	1	1	0	9	3.2
NC STATE	01-22-15	*	31	4	6	.667	2	3	.667	0	0	.000	0	1	1	2.3	2	0	2	0	0	1	10	3.9
at Syracuse	01-24-15	*	26	4	5	.800	3	4	.750	0	0	.000	0	2	2	2.3	2	0	1	1	0	0	11	4.5
GEÓRGIA TECH	01-28-15	*	30	2	3	.667	2	2	1.000	0	0	.000	0	4	4	2.4	3	0	0	1	1	1	6	4.7
<u>at Florida State</u>	02-01-15	*	34	4	9	.444	1	4	.250	2	2	1.000	4	2	6	2.7	0	0	2	3	0	1	11	5.2
LOUISVILLE	02-03-15		33	7	8	.875	5	6	.833	0	0	.000	0	5	5	2.9	4	0	_1_	2	0	2	19	6.1
CLEMSON	02-08-15	*	32	1	2	.500	1	2	.500	0	0	.000	0	2	2	2.8	2	0	0	1	11	1	3	5.9
at Wake Forest	02-11-15	*	36	6	13	.462	2	8	.250	3	4	.750	0	4	4	2.9	3	0	0	0	0	5	17	6.6
at Boston College	02-16-15	*	45	6	10	.600	3	4	.750	4	6	.667	0	6	6	3.1	4	0	3	_1	0	1	19	7.4
VIRGINIA TECH	02-18-15	*	33	3		.429	0	3	.000	3	5	.600	1	2	3	3.1	2	0	5	2	0	_1	9	7.4
<u>at Louisville</u>	02-21-15	*	18	0	2	.000	0	1	.000	0	0	.000	0	2	2	3.0	3	0	_1_	_1	0	0	0	7.1
FLORIDA STATE	02-25-15	*	34	5	88	.625	2	4	.500	6	6	1.000	3	5	88	3.3	3	0	_1_	0	0	0	18	7.6
NORTH CAROLINA	02-28-15	*	26	_1	88	.125	0	4	.000	0	_1	.000	0	3	3	3.2	2	0	2	_1	0	0	2	7.3
at PITT	03-04-15	*	33	_7	88	.875	3	3	1.000	2	2	1.000	1	2	3	3.2	1	0	3	0	0	2	19	7.9
at Virginia Tech	03-07-15	*	30	1	3	.333	1	1	1.000	1	2	.500	1	4	5	3.3	3	0	2	1	2	2	4	7.7
<u>vs Virginia Tech</u>	03-11-15	*	36	4	8	.500	2	2	1.000	0	0	.000	_1	3	4	3.3	_1_	0	_1_	2	_1	_1	10	7.8
vs Notre Dame	03-12-15	*	30	1	8	.125	1	4	.250	3	5	.600	3	3	6	3.4	2	0	1	1	0	1	6	7.7
NC CENTRAL	03-17-15	*	34	2	7	.286	1	2	.500	2	2	1.000	1	2	3	3.4	1	0	6	2	0	0	7	7.7

Season: 25 (2x) last vs. Florida State, 2/25/15 Career: 25 (2x) last vs. Florida State, 2/25/15 25 (2x) last vs. Florida State, 2/25/15

4 (5x) last vs. Florida State, 2/25/15

Rodriguez Season / Career Highs

Season: 8, vs. Akron, 11/21/14 Career: 8, vs. Akron, 11/21/14

Season: 9, vs. Akron, 11/21/14 Career: 10, twice

8, at Syracuse, 1/24/15

Season: 5 (2x) last at Duke, 1/13/15

Career: 5 (2x) last at Duke, 1/13/15

5, at Duke, 1/13/15

Season: 2 (2x), last vs. Akron, 11/21/14

Career: 2 (2x) last vs. Akron, 11/21/14

1 (2x) last vs. NC State, 1/22/15

Season: 8 (2x) last vs. Florida State, 2/25/15 Career: 8 (3x) last vs. Florida State, 2/25/15 8 (2x) last vs. Florida State, 2/25/15

**Points** 

Rebounds

Assists

ACC: Steals

**Blocked Shots** 

**Field Goals** 

Free Throws

**Field Goal Attempts** Season: 22, vs. Virginia, 01/03/15 Career: 22, vs. Virginia, 01/03/15 22, vs. Virginia, 01/03/15

Season: 10, vs. Virginia, 01/03/15

Career: 10, vs. Virginia, 01/03/15 10, vs. Virginia, 01/03/15



# ANGEL RODRIGUEZ

Redshirt Junior | Guard | 5-11 | 180

2012-13

Cupey, P.R. | Kansas State | Dr. Krop HS (Miami, Fla.)

2015 Bob Cousy Collegiate PG of the Year Award Preseason Watch List ACC Player of the Week - Nov. 24
2015 Oscar Robertson Trophy Preseason Watch List Gildan Charleston Classic Most Valuable Player
2014-15 All-ACC Basketball Team, H.M.

"He can get other people shots, he can score, but what he's really great at is directing traffic. He loves to direct traffic When you watch him play you'll think to yourself `You know, one day he's probably going to be a coach.' His court presence is outstanding. He does it at the defensive end of the floor, offensive end of the floor, just has a great all-around

"He's not affaid to bark out directions and motivate his teammates. His best attribute is his ability to generate confidence in his teammates." — Coach L

"Angel is a bulldog on defense, he's one of those guys that clenches his teeth, sinks his teeth into you and doesn't let you go. You've got to try and shake free from him. It's a great characteristic for a point guard and a great way for a coach to build the team defense." — Coach L - Hoor general. Voal and physical leader. — High energy. Quick side-to-side. — Ultra competitive. A buildog. Very physical. Will use his strength on defensive and to go to the rim. — Makes an array of layups, floaters and pull-up jumpers.

- Detensive minosec. Lakes pride in mis D.
   Makes an array of layups, inoders and pull-up jumpers.
   Gets the best out of others. Can create for teammates and score off the dribble.
   Max bench: 300, up 60 pounds since his arrival. 185 Bench: 15x.
   Played high school ball with teammate Joe Thomas at Miami Krop High School.
   Transferred from Kansas State in fall of 2013, sitting out 2013-14 due to NCAA transfer rules.
   As a sophomore at K-State (2012-13): NABC District 8 second team. All-Big 12 Second Team. Big 12 All-Defensive Team. Phillips 66 All-Championship Team. Big 12 Co-Champions.
- Ranked third in the Big 12 in assists, fourth in steals and fifth in assist-to-turnover ratio during his sophomore
- Born in San Juan, Puerto Rico. First language is Spanish. Left Puerto Rico at age 15 to come to the U.S. to play basketball. Transferred to Miami to be closer to home so his mother can watch his games.

Despite baseball being a pastime in Puerto Rico, never played because the action was too slow.

"Coming to Miami was the best decision I ever made in my life. There are just so many positive things ever came here. I got healthy. I met the great staff that we have, from top to bottom. I'm close to my family. I see my fir have a life other than basketball. So my mind is not just stuck in basketball. I kind of get my time to relax. I'm from I Rico, I get to go to the beach and kind of feel like I'm at home, too. And at the same time it motivates me to get to be to my family because it's something I don't want to take for granted any more. I'm enjoying every single momen spend with them. It motivates me to do good, and make them proud, because finally they're going get to see me

20111	_				2012 1	•			
Opposition Charleston So.	P	R	Α		Opposition	P	R	Α	
Charleston So.	5	2 2 2	1		Opposition North Dakota	13	2	2	1
Loyola Chicago UMES	7	2	2		Lamar	19	2 5 2	4	
UMES	5	2	1		Ala. Huntsville	10	5	6	
George Washington	0	0	1		North Florida	2	2	6	
at Virginia Tech	1	0	4		vs Delaware	12	4	6 5	
at Virginia Tech vs West Virginia	7	4	3		vs Michigan	10	3	6	
North Florida	6		1 4 3 2 7		USC Upstate	1	Ō	2	
Alabama	13	4 3 3 2	7		at George Washington	17	Ō	5	
vs So. Illinois	17	3	1		vs Gonzaga	14	Ō	3	
vs UTEP	16	ž	4		vs Gonzaga Texas Southern	9	ĭ	5	
vs Long Beach State	0		1		FLORIDA	4		3	
Howard	11	0	1 2		Oklahoma State		ż	8	
at Kansas	0	1	ō		at West Virginia	3 9	1 3 0 2 2 5	ž	
Missouri	3	2			at TCU	3	2	3	
Baylor	3 7	ō	4		Oklahoma	12	2	9	
Texas	4	1	2		Kansas	12	5	6 2 5 3 5 3 8 2 3 9 8	
at Oklahoma State	14	6	2 3 3 2 5 4 3 3 5 6		at Iowa State	9	1	6	
at Texas Tech	8	3	3		Texas	11	2	8	
Oklahoma	10	2	2		at Oklahoma	4	0	8 3 2 3	
at Iowa State	8	3	5		at Texas Tech	13	0	2	
Texas A&M	13	5	4		Iowa State	20	0 2 2	3	
Texas Tech	7	2	3		at Kansas	17	2	6	
at Texas	15	2	3		Baylor	22	5	10	
Kansas	0	2	5		West Virginia	11	0	7	
at Baylor	15	3	6		at Texas	16	2	6	
at Missouri	7	3	6		Texas Tech	16	4	7	
Iowa State	11	2	8		at Baylor	13	3	8	
at Texas A&M	13	2	5		at Baylor TCU	21	Ō	10	1
Oklahoma State	5	5	5		at Oklahoma State	10	5	6	ľ
vs Baylor	12	1	2		vs Texas	13	3		
vs Baylor vs Southern Miss	13	3 2 3 5 2 2 2 2 3 3 2 2 5 1 3 1 3	6 8 5 5 2 4		vs Oklahoma State	17	6	5 4	
vs Syracuse	12	4	1		vs Kansas	10	1	1	
,	_				vs La Salle	2	1	4	
				Ш			-		ı

2011-12

Opposition		n	м	Opposition		n	м	
Charleston So.	57 57 50 17 613 110 110 37 414 810 813 715 113 512 113	2	1	North Dakota	13	2 2 5 2 4	2	
Loyola Chicago	7	2	2 1 1 4 3 2 7	Lamar	19	2	4	
UMES	5	2	1	Ala. Huntsville	10	5	6	
George Washington	0	0	1	North Florida	2	2	6	
at Virginia Tech	1	2	4	vs Delaware	12	4	5	
at Virginia Tech vs West Virginia North Florida	7	4	3	vs Michigan	10	3	6	
North Florida	6	4	2	USC Upstate	1	0	2	
Alabama	13	3	7	at George Washington	17	0	5	
vs So. Illinois	17	3	1	vs Gonzaga Texas Southern	14	0	3	
vs UTEP	16	2	4	Texas Southern	9	1	5	
vs Long Beach State	0	0	1	FLORIDA	4	1	3	
Howard	11	3	2	Oklahoma State	3	3	8	
at Kansas	0	1	1 4 1 2 0 4 1 2 3 3 2 5 4 4 3 3 5 5 6 6 6 8 5 5 2 4	at West Virginia	4 3 9 3 12	1 3 0 2 2 5 1	6562535382398683236	
Missouri	3	2	4	at TCU	3	2	3	
Baylor Texas	7	0	1	Oklahoma	12	2	9	
Texas	4	1	2	Kansas	12	5	8	
at Oklahoma State	14	6	3	at Iowa State	9	1	6	
at Texas Tech	8	3	3	Texas	11	2	8	
Oklahoma	10	2	2	at Oklahoma	4	Ō	3	
at Iowa State	8	3	5	at Texas Tech	13	0 2 2	2	
Texas A&M	13	5	4	Iowa State	20	2	3	
Texas Tech	7	2	3	at Kansas	17	2	6	
at Texas	15	2	3	Baylor	22	5	10	
Kansas	0	2	5	West Virginia	11	0	7	
at Baylor at Missouri	15	3	6	at Texas	16	2	6 7	
at Missouri	7	3	6	Texas Tech	16	4	7	
Iowa State	11	2	8	at Baylor TCU	13	3	8	
at Texas A&M	13	2	5	TCU '	21	0	10	1
Oklahoma State	5	5	5	at Oklahoma State	10	5	6 5 4	
vs Baylor vs Southern Miss	12	1	2	vs Texas	13	3	5	
	13	3	4	vs Oklahoma State	17	6	4	
vs Syracuse	12	4	1	vs Kansas	10	1	1	
				vs La Salle	2	1	4	

**High School:** No. 4 prospect in the state of Florida by FloridaHoops.com... A three-year letterman at Dr. a senior ... Named first team All-Class 6A by the Florida Association of Basketball Coaches (FABC) ... All-Dade a senior ... mainted in the tearn in the state of the tear of the tear of the tear of the bistrict semifinals ... Helped the Lightning to a 26-6 record and its first trip to the Class 6A state final four as a junior in Miami Heralds 2009-10 Class 6A Player of the Year ... Erist team all-state. Second team All-Florida (all classification) and the control of the team of the tea ceani-ingli 25 points and eight executions in the focus to violate the state sentimes ... rested 9.9 kg. Country Day ... Led the team in scoring and assists as a sophomore en route to guiding the Lightning to district the summer after senior year of high school ... Coached by Marcos "Shakey" Rodriguez.

Personal: Angel Daniel Rodriguez Tiroche was born Dec. 5, 1992, in San Juan, Puerto Rico ... Left Puer Tricoche ... Has two younger brothers, Luis Rivera and Yaniel Rivera... Cousin, Javi Gonzalez, played three seasor including Louisville, Florida and N.C. State... Major is sports administration ... Enjoys singing and watching rea

Pct.

RODRIGUEZ CAREER STATISTICS K-State GP GS Min. Avg. FG

ver since friends. I n Puerto be close nt that I ne at the	lowa State at Texas A&M Oklahoma State vs Baylor vs Southern Miss vs Syracuse	11 2 8 13 2 5 5 5 5 12 1 2 13 3 4 12 4 1	at Baylor TCU at Oklahoma State vs Texas vs Oklahoma Stat vs Kansas vs La Salle	13 3 8 21 0 10 1 10 5 6 13 3 5 te 17 6 4 10 1 1 2 1 4	Free Throw Attempts Season: 12 (2x) last vs. Florida State, 2/25/1! Career: 12 (2x) last vs. Florida State, 2/25/1! ACC: 12 (2x) last vs. Florida State, 2/25/1! 3-Point Field Goals Season: 5, at Florida, 11/17/14	5								
Michael Krop High School in Miami, Fla Averaged 23 points and six assists as a County team by the Miami Herald Had the steal and game-winning basket in 13-6A title Posted 32 points against Carol City (2/10/11) in the District 13-6A in 2009-10 Averaged 20.9 points, seven assists and 3.9 rebounds as a junior Collected a points in the Regional Final win over Columbus 38 points in a win over Afrington district title First team All-Dade County by the Miami Herald Injured New during ACC: 9, at Syracuse, 1/24/15 ACC: 9, at Syracuse, 1/24/15 Minutes														
erto Rico at	points in the Regional Final win over Columbus 38 points in a win over Arlington ict title First team All-Dade County by the Miami Herald Injured knee during to Rico at age 15 to come to the U.S. to play basketball Mother is Jacqueline ons (2007-10) at NC State Received scholarship offers from a number of schools,													
Free 1	Throws FTA Pct.	Rebou Off. D		vg. PF F	Scoring FO Ast. TO BIk Stl Pts. Avg.									

2011-12 2012-13	32 33	7 33	694 930	21.7 28.2			2 . 9 .	.360 .361	32 55	101 160	.317 .344	73 90	106 109	.689 .826		61 51	79 69	2.5 2.1	89 70	4	101 173	85 78	1 41 0 50	265 375	8.3 11.4
Totals	65	40	1,624	25.0	19.	5 54	·I .	.360	87	261	.333	163	215	.758	36	112	148	2.3	159	5	274	163	1 91	640	9.8
Miami	GP	GS	<b>Min.</b> 906	<b>Avg</b> 28.3				<b>Pct.</b> .337	<b>FG</b> 48	<b>FGA</b> 158	Pct. .304	<b>FT</b> 114	<b>FTA</b> 153		<b>0f</b> 14	<b>f. De</b> 61			<b>PF</b> 89	F0	Ast.	<b>T0</b> 74	<b>Blk Stl</b> 9 59	Pts.	Avg.
2014-15	32	29	900	20.3			.0 .	.55/			.304						75	2.3	07	6	126	/4	9 59	382	11.9
RODRIGU Opponen		4-15 Da	••	GS		TOTAL FG	FGA	Pct	3-PT: 3FG	S FGA	Pct		THRO\ FTA	NS Pct	REBO Off		ot Av	a D	F FO	Α .	то	Blk	Stl	Pts	Avg
HOWARD			14-14		26 4		11	.364	3	6 6	.500	5	7 7	.714	1	) i	3.0		<u>r ru</u>	<u> </u>	7	1 1	<u> </u>	16	16.0
at Florida			17-14		36		14	.500	5	8	.625	5	7	.714	Ö	2 2	2.		0	3	3	Ö	3	24	20.0
vs Drexel			20-14		31 5		13	.385	3	6	.500	2	3	.667	0	3 3	2.		0	4	1	2	3	15	18.3
vs Akron			21-14	*	29 (	5	9	.667	1	3	.333	2	2	1.000	3	5 8	4.0		0	9	3	2	1	15	17.5
vs Charlott			23-14		30 4		12	.333	1	5	.200	4	5	.800	0	2 2	3.0		. 0	5	3	1	5	13	16.6
at Charlott			25-14		37 .	5	12	.417	4	7	.571	0	1	.000	0	2 2	3		0	6	2	0	11	14	16.2
SOUTH AL	<u>ABAMA</u>		28-14		24 2	2	7	.286	_1	2	.500	2	2	1.000	0	3 3	3		0	1_	3	0	2	7	14.9
ILLINOIS			02-14		32 2		9	.222	1	5	.200	4	6	.667	0	6 6	3.0		0	5	3	0	3	9	14.1
GREEN BAY			06-14		35 2		15	.133	_1	6	.167		8	.875	0	1 1	3		1_	3	3	0	2	12	13.9
SAVANNAL			08-14		29 4		12	.333	4	9	.444	_5	5	1.000	0	1 1	3.		0	4		1_			14.2
EASTERN K					28 (		6	.000	0	5	.000		3	.333	1	0	2.9		0			0		10	13.0
vs Provide			22-14				15 9	.400	3		.429	4	4	1.000	0	4 4	2.0		0	4		0	0	19	13.5
CHARLEST VIRGINIA	UN		30-14 03-15		23			.556 .318	<u> </u>	5 7	.400		6 12	.500 .833	1	4 5	3.0		<u>U</u>	3	3	0	1	15	13.6
BOSTON CO	NI ECE		10-15		44 7 33 6		<u>22</u> 14		1	6	.143 .167	10 4	4	1.000	0	<u> </u>	3.		<u> </u>	- /	<u> </u>	0	0	25 17	14.4 14.6
at Duke	JLLEGE		13-15		33 (		15	.429 .533	1 1	6	.667	4	6	.667	0	4 4	3.		0	2	<u> </u>	1	<u> </u>	24	15.2
at Notre D	ama.		17-15		30 <u>(</u>		10	.100	1	7	.143	<del>-4</del>	2	.500	0	4 4	· 3.,		0	<u> </u>	<u>Z</u>		0	4	14.5
NC STATE	airie		22-15		30 2		8	.250	7	5	.400	8	10	.800	0	0 0	2.9		0	- 4	3	1	1	14	14.5
at Syracus	Δ		24-15		32		<u>1</u> 1	.182	2	9	.222	6	9	.667	0	0 (	2		0	<u> </u>	<u> </u>	<u> </u>	<u> </u>	12	14.4
GEORGIA T			28-15		15 (		8	.000	<u> </u>	5	.000	0	ń	.000	0	1 1	2.		ň	5	<u> </u>	0	7	0	13.7
at Florida			01-15		25		11	.273	7	8	.250	0	3	.000	1	0 1	2.0		0	3	1	0	2	8	13.4
LOUISVILL			03-15		24	)	9	.222	0	3	.000	7	7	1.000	Ö	1 1	2.		1	1	<u> </u>	0	0	6	13.0
CLEMSON	_		08-15		36	3	12	.250	ĭ	6	.167	2	2	1.000	ŏ	2 2	2.		Ö	5	3	ŏ	2	9	12.9
at Wake Fo	rest		11-15	*	26		8	.375	1	4	.250	8	10	.800	1	2 3	2.		. 0	2	3	0	0	15	13.0
at Boston		02-	16-15	*	26 2	2	6	.333	0	1	.000	2	2	1.000	1	0 1	2.4		1	6	3	0	1	6	12.7
VIRGINIA T		02-	18-15	*	31 3	3	8	.375	1	5	.200	4	5	.800	1	2 3	2		0	4	2	0	3	11	12.6
at Louisvil	le	02-	21-15	*	38 ´	1	12	.083	1	5	.200	2	2	1.000	1	3 4	2.:	3	0	4	4	0	1	5	12.3
FLORIDA S			25-15	*	38 8		14	.571	0	3	.000	9	12	.750	0	4 4	2.0		1	5	3	0	3	25	12.8
NORTH CA			28-15		3 (		0	.000	0	0	.000	0	0	.000	0	0 (	2		0	1	2	0	0	0	12.3
<u>vs Virginia</u>			11-15		10	1	4	.250	0	_1	.000	3	4	.750	1	1 2	2		0	1	0	0	1	5	12.1
vs Notre D			12-15		24 4	1	7	.571	2	2	1.000	_5	9	.556	0	0 (	2.4		0	1_	2	0	2	15	12.2
NC CENTRA	٩L	03-	17-15	*	9 2	<u>/</u>	3	.667	0	1	.000	0	0	.000	0	1 1	2.:	5	1	1_	1	0	1	4	11.9

**Sherman Season Highs** 


Season: 13 (3x) last vs. Virginia, 01/03/15

Points

Minutes

Season: 40, vs. Virginia, 01/03/15 40, vs. Virginia, 01/03/15





# **O**MAR **S**HERMAN Freshman | Forward | 6-8 | 260

**Duncanville, Texas** | **Duncanville HS** 

"Omar has great hands and a great shooting touch, a beautiful jump hook inside and an outstanding 3-point shot." — Coach L

- · Smooth-shooting lefty.
- Inside-outside player who can drain a three or drop a baby hook.
- Dropped 20 pounds and has added strength since arriving on UM campus summer of 2014.
- Max bench: 275, up 50 pounds since his arrival. 185 Bench: 13x.
- Easy-going, steady personality with no highs or lows emotionally.
- Will play the power forward, possibly the four on offense and five on defense.
- No. 10 recruit in Texas and No. 19 center in the country, according to ESPN.
- No. 20 power forward in the country by Scout.com, No. 94 player overall.
- Favorites: Food: Asian or steak. Movie: Friday. Pro athlete: Kobe Bryant and Kareem Abdul Jabbar. Quote: Hard work beats talent when talent falls to hard work. Subject in school: History. Ice cream flavor: Orange sherbet.
- Best advice received: If you don't fall, how are you going to know what getting up is like. Why UM: Great opportunity, atmosphere, tradition and culture. Started playing basketball: Age 3. Plays the trombone.

High School: Four-star prospect by ESPN and Scout.com ... No. 20 power forward in the country by Scout.com, No. 94 player overall ... No. 10 recruit in Texas and No. 19 center in the country, says ESPN ... Helped Duncanville to 20-12 season, and berth in the regional quarterfinals of the Texas UIL Boys State Basketball Championships ... Led team with 17.1 points per game and 8.4 rebounds per game ... Coached by Kenny Boren.

Personal: Born Omar Rivas Sherman on November 14, 1995 in Dallas, Texas ... Son of Maricela Herron and Alphonso Sherman ... Has seven siblings with three brothers: D'Anthony, Alphonso Jr., Ja'mall and four sisters: Monique, Antecia, Christina and Geneva ... Majoring in business marketing and entrepreneurship ... Played AAU with Deron Williams Elite ... Chose Miami over Wichita State, North Texas and Weber State ... Cousin to Mergerson basketball family: Laramie (Navy), Mariana (Texas), Veronica (UT Arlington) and Luke (Texas State/Mid-America Christian).

5
(

$\angle$	$\angle$

ACC:	13, vs. Virginia, 01/03/15
Rebour	ıds
Season:	7, vs. South Alabama, 11/28/14
ACC:	6, vs. Virginia, 01/03/15
Assists	
Season:	2 (4x) last at Wake Forest, 2/11/15
ACC:	2 (4x) last at Wake Forest, 2/11/15
Steals	
Season:	2, vs. Boston College, 1/10/15
ACC:	2, vs. Boston College, 1/10/15
Blocked	Shots
Season:	3, vs. NC State, 1/22/15
ACC:	3, vs. NC State, 1/22/15
Field Go	oals
Season:	6, vs. South Alabama, 11/28/14
ACC:	5, vs. Virginia, 01/03/15
Field Go	oal Attempts
Season:	11, vs. South Alabama, 11/28/14
ACC:	10 (2x) last vs. NC State, 1/22/15
Free Th	rows
Season:	4, vs. Savannah State, 12/9/14
ACC:	2, vs. North Carolina, 2/28/15
	row Attempts
Season:	5, vs. Savannah State, 12/9/14
ACC:	3, vs. North Carolina, 2/28/15
3-Point	Field Goals
Season:	3, vs. Virginia, 01/03/15
ACC:	3, vs. Virginia, 01/03/15
3-Point	Field Goal Attempts
	7, vs. Virginia, 01/03/15
ACC:	7, vs. Virginia, 01/03/15

SHERMAN C	AREER S	TATIS	STICS			3-Pc	oint		Fre	ee Thro	ws			Rebo	unds								Sco	ring
Season GP	GS Min	. Avo	ı. F(	G FGA	Pct.	FG	FGA	Pct.	FT	FT/	Pct.	0	Off.	Def.	Tot.	Avg.	PF	F0	Ast.	TO	Blk	Stl	Pts.	Avg.
2014-15 32	9 527	16.	5 59	139	.424	23	72	.319	13	20	.650	2	:0	51	71	2.2	50	0	18	12	15	8	154	4.8
SHERMAN 2014-	15			TOTAL		3-PT	s		FRE	E THRO	vs	REB	OUND	S										
Opponent	Date	GS	Min	FG FC	iA Pct	3FG	FGA	Pct	FT	FTA	Pct	Off	Def	Tot	Avg	PF	F0	Α	TO	Blk	St	l	Pts	Avg
HÖWARD	11-14-14		17	0 0	.000	0	0	.000	0	0	.000	1	4	5	5.0	3	0	0	0	0	1		0	0.0
at Florida	11-17-14		20	3 4	.750	1	2	.500	1	1	1.000	0	4	4	4.5	1	0	1	0	1	0		8	4.0
vs Drexel	11-20-14		22	3 10		2	5	.400	0	0	.000	3	3	6	5.0	1	0	0	0	1	0		8	5.3
vs Akron	11-21-14		24	5 7	.714	2	4	.500	1		1.000	0	4	4	4.8	0	0	1	0	0	0		13	7.3
vs Charlotte	11-23-14		14	2 4	.500	0	2	.000	0	0	.000	1	2	3	4.4	2	0	0	0	0	0		4	6.6
at Charlotte	11-25-14		20	3 7	.429	1	2	.500	0	0	.000	1	4	5	4.5	2	0	1	0	0	0		7	6.7
SOUTH ALABAMA	11-28-14			6 11		1	3	.333	0	0	.000	1	6	7	4.9	3	0	1	2	1	0		13	7.6
ILLINOIS	12-02-14		18	1 6	.167	11	5	.200	2		1.000	0	1	1	4.4	3	0	1	0	1	0		5	7.3
GREEN BAY	12-06-14			0 2	.000	0	0	.000	0	0	.000	3	1	4	4.3	0	0	0	1	2	0		0	6.4
SAVANNAH STATE			14	<u>1 1</u>	1.000	0	0	.000	4	5	.800	0	1	1	4.0	1	0	0	0	0	0		6	6.4
EASTERN KENTUCI				0 1	.000	0	0	.000	0	0	.000	0	0	0	3.6	1_	0	0	0	2	0		0	5.8
vs Providence	12-22-14	*	.,	3 7	.429	0	3	.000	0	2	.000	1	1	2	3.5	1_	0	0	0	0	0		6	5.8
CHARLESTON	12-30-14		21	2 5	.400	1	3	.333	0	0	.000	1	1	2	3.4	4	0	_1_	11	0	1		5	5.8
VIRGINIA	01-03-15	v		5 10		3		.429	0	2	.000	1	5	6	3.6	4	0	_1_	0	0	0		13	6.3
BOSTON COLLEGE	01-10-15	*	28	2 5	.400	<u>1</u>	4	.250	0	0	.000	1	2	3	3.5		0		0	0			5	6.2
at Duke	01-13-15	*		3 4	.750		3	.667	0	0	.000	0	1	1	3.4	3	0	0	0	0	0		8	6.3
at Notre Dame	01-17-15	×	<u>,                                      </u>	0 1	.000	0		.000	0	0	.000	0	<u> </u>		3.2	0	0	0	0	0	0		0	5.9
NC STATE	01-22-15	*		4 10			5	.400	0	0	.000		<u> </u>	2	3.2		0	2	0	3	0		10	6.2
at Syracuse	01-24-15	*	24	3 6	.500		3	.667	0	0	.000	0	0	0	3.0	4	0		0	0	<u> </u>		8	6.3
GEORGIA TECH	01-28-15	*	•	0 5	.000	0	4	.000	0	0	.000	0	2	3	3.0		00	0		0	0		2	6.0
at Florida State LOUISVILLE	02-01-15 02-03-15		• •	0 1 0 3	.000	0	<u> </u>	.000		2	1.000 .500	0	1	0	2.9	<u> </u>	0	0	0	0	0		1	5.8 5.5
at Wake Forest	02-03-15			<u>0 3</u> 2 5	.000 .400	1	4	.000	0	0	.000	0	3	3	2.8	<u> </u>	0	2	1	0	0		5	5.5
at Boston College	02-11-15		4	<u> </u>	1.000	1	1	1.000	0	0	.000	0	0	0	2.8	<u>Z</u>	0	0	0	0	0		3	5.4
VIRGINIA TECH	02-16-15			2 3	.667	0	0	.000	0	0	.000	1	1	2	2.6		0	1	2	1	0		4	5.4
at Louisville	02-16-15	*	20	2 3	.429	1	4	.250	0	0	.000	0	1		2.6	<u> </u>	0	0		- 1	1		7	5.4
FLORIDA STATE	02-25-15	*	<u> 17</u>	1 4	.250	0	1	.000	0	0	.000	2	0	2	2.6	3	0	1	1	+	0		2	5.3
NORTH CAROLINA	02-23-15		12	1 4 2 4	.500	0	1	.000	2	3	.667	1	0	1	2.5	0	0	0	0	1	1		6	5.3
at PITT	03-04-15			0 1	.000	0	0	.000	0	0	.000	0	0	0	2.3	1	0	0	0	0	0		0	5.1
at Virginia Tech	03-04-15		7	<u>0 1</u> 1 1	1.000	1	1	1.000	0	0	.000	0	0	0	2.4	0	0	0	0	0	0		3	5.1
vs Notre Dame	03-07-13		8	0 2	.000	0	1	.000	0	0	.000	n	1	1	2.3	0	0	0	0	0	1		0	4.9
NC CENTRAL	03-12-13		3	1 1	1.000	0	0	.000	0	0	.000	0	0	0	2.2	0	0	0	0	0	0		2	4.8
AC CENTIME	05 11 15				1.000			.000							۷.۷									1.0



# JOE THOMAS Graduate | Forward | 6-7 | 245

2

Miami, Fla. | Niagara | Dr. Krop HS (Miami, Fla.)

- Strongest player on the current team and in program history for a Coach Larrañaga team. Benched 370 pounds on his first day, topping former record-holder Erik Swoope's 365 pounds.
- Coaches would like Thomas to model his game after Kenneth Faried with high energy, rebounding, screening and the dirty work.
- Scores primarily from dump offs and putbacks.
- Coachable player who works hard and is a hustle guy.
- Provides needed collegiate experience in the front court.
- Max bench: 375. 185 Bench: 23x.
- Played high school ball with teammate Angel Rodriguez at Miami Krop High School.
- Favorites: Food: Chicken alfredo. Movie: Antwone Fisher. Pro athlete: Charles Barkley and Scottie Pippen. Subject in school: Art. Ice cream flavor: Cookies and cream. Thing to do in Miami: Beach and fish. TV channel: Discovery.
- Why UM: Always wanted to be here, since I was a little kid. It's all about the U.

**High School:** Averaged 12 points, 10 rebounds and four assists as a senior ... Led Krop High School to the Florida Class 6A semifinals in 2010 ... Coached by Marcos "Shakey" Rodriguez.

**Personal:** Full name is Joseph Emory Thomas ... Born Sept. 6, 1991 in Miami, Fla. ... Son of Nicole Wells ... Has a brother, Tracelyn, and a sister, Kahaila ... Favorite athlete is Amar'e Stoudemire ... Earned degree in criminal justice from Niagara in May 2014 ... Pursuing a masters in community and social change at Miami ... Bench presses 370 pounds, topping former Canes record of 365 pounds, held by UM hooper turned Indianapolis Colt, Erik Swoope ... Student-Athlete Advisory Committee representative at UM.

2013-1	4			2012-13	3			2011-1	2		
Opposition at Seton Hall	P	R	Α	Opposition at Oregon State	Р	R	Α	Opposition Central Conn.	Р	R	Α
at Seton Hall	2	1	0	at Oregon State	4	4	1	Central Conn.	13	5	0
Buffalo	4	2	0	St. Francis (Pa.)	8	8 5 1 4 2	0	at Missouri	6	5 2 3 1 8	0
vs USC Upstate vs Western Carolina	4	1	0	Bucknell		5	0	vs South Dakota St.	2	2	0
vs Western Carolina	0	0	2	New Mexico State	0	1	0	at Mercer	3	3	0 1 0
at Kent State	2	0	1	vs St. Bonaventure	2	4	0	vs Sam Houston St.	6	1	0
at Penn	1	1	2	at Iona College at Central Michigan at Loyola Maryland	0	2	0	at Saint Francis	2 2 2 0 5	8	1
at Northwestern St.		2	1	at Central Michigan	4	3	0	Fairfield	2	6	0
at Arkansas State	0	0	0	at Loyola Maryland	4	5	0	lona	2	3	1
Siena	4	7	1	Hartford	2	1	0	Buffalo	0	Ō	0
Saint Peter's	4	0 7 3 3	0	Vermont	0	0	0	at Hartford	5	8	1
Davidson	0	3	3	at Notre Dame	2	3	1	Drexel	4	5	0
St. Bonaventure	4	0	0	Marist	Ō	0	0	at Quinnipiac UMBC	0	2	0
Brown	4	7	0	at Brown	0	1	0		4	3	1
at Rider University	13	11	0	at Saint Peter's	0	0	0	St. Bonaventure	4	4	1
at Iona College Monmouth	4	3	1	at Fairfield	5	2	0	at Loyola Maryland	2	3	0
Monmouth	0	3	0	Siena	0	3	0	at Iona College	2	5	0
Rider	6 4 0 2 7	3 7 2	0	Manhattan	0 5 0 0 2 2 4 0 3	0 2 3 2	0	at Siena	0 2 0	8 5 2 3 4 3 5 0 8 3 8 6 5	0
at Fairfield	4		0	at Siena	2	2	0	Saint Peter's	2	8	1 0 1
at Quinnipiac	0	1 2 3	0	Loyola	2	3	0	Marist		3	0
at Canisius	2	2	0	at Rider	4	2	0	at Canisius	6	8	1
Marist	7	3	0	at Marist	0	0	0	at Manhattan	2	6	0
at Siena	0	1	0	at Manhattan		0	0	Loyola Manhattan	6	5	0
at Marist	4	4	1	Northwestern State	2	1	0	Manhattan	1 2 0	4	0
lona	6	2 2 2 1	1	Rider	7	6	0	at Fairfield	2	0	0
Manhattan	4	2	0	Saint Peter's	4	3	0	at Rider		1	0
Canisius	0	2	0	vs Siena	6	3	0	Siena	0	1	0
at Manhattan	0	1	0	vs Iona	0	1	0	Rider	2	1	0
Fairfield	2	3	1	Maryland	0	4	2	Canisius	2	6	0
Qunnipiac	12	4	0					at Vermont	0 2 2 3 5 2	6 1 3 3	1
at Monmouth	2	1	0					at Saint Peter's	5	3	0
at Saint Peter's	9	4	0					at Marist		3	0
vs Marist	Ū	1	0					vs Canisius	15	6	0
vs Quinnipiac	5	3	0					Loyola	9	2	1

#### Thomas Season / Career Highs

Points

Season: 4 (3x) last at Florida State, 2/1/15 Career: 15 vs. Canisius, 3/2/12 ACC: 4, at Florida State, 2/1/15

Rebounds

Season: 13, vs. Green Bay, 12/6/14 Career: 13, vs. Green Bay, 12/6/14 ACC: 5, at Duke, 1/13/15

Assists

Season: 2, (2x) last vs. Green Bay, 12/6/14 Career: 3, vs. Davidson, 12/11/13 ACC: 1 (2x) last at Florida State, 2/1/15

Steals

Season: 3, vs. Savannah State, 12/9/14 Career: 3, vs. Savannah State, 12/9/14 ACC: 1, vs. Clemson, 2/8/15

Blocked Shots

Season: 2, vs. Howard, 11/14/14 Career: 4 vs. Siena, 12/6/13

Field Goals

Season: 2 (2x) last vs. Green Bay, 12/6/14 Career: 6 (3x), last vs. Quinnipiac, 2/2/14 ACC: 2, at Florida State, 2/1/15

Field Goal Attempts

Season: 3 (2x) last vs. Green Bay, 12/6/14 Career: 9 (2x), last vs. Quinnipiac, 2/2/14 ACC: 2, at Florida State, 2/1/15

Free Throws

Season: 2, vs. Illinois, 12/2/14 Career: 3 (2x) last vs. Canisius, 3/2/12

**Free Throw Attempts** 

Season: 2 (5x), last vs. Savannah State, 12/9/14 Career: 6 vs. Canisius, 3/2/12

ACC: 1, vs. Georgia Tech, 1/28/15

3-Point Field Goals

Career:

3-Point Field Goal Attempts

Career: Minutes

Season: 27, vs. Howard, 11/14/14 Career: 33 vs. Canisius, 3/2/12 ACC: 24, at Florida State, 2/1/15

THOMAS CAREER STATISTICS									int		Free Throws			Rebounds									Sco	ring	
Niagara	GP	GS	Min.	Avg.	FG	FGA	Pct.	FG	FGA	Pct.	FT	FTA	Pct.	Off.	Def.	Tot.	Avg.	PF	F0	Ast.	TO	Blk	Stl	Pts.	Avg.
2011-12	33	4	507	15.4	51	95	.537	0	0	.000	12	31	.387	56	65	121	3.7	86	4	10	28	26	15	114	3.5
2012-13	28	8	263	9.4	31	52	.596	0	0	.000	5	19	.263	28	39	67	2.4	52	1	4	12	15	7	67	2.4
2013-14	33	10	452	13.7	51	93	.548	0	0	.000	9	35	.257	37	50	87	2.6	80	3	14	23	27	7	111	3.4
TOTAL	94	22	1222	13.0	133	240	.554	0	0	.000	26	85	.306	121	154	275	2.9	218	8	28	63	68	29	292	3.1
Miami	GP	GS	Min.	Avg.	FG	FGA	Pct.	FG	FGA	Pct.	FT	FTA	Pct.	Off.	Def.	Tot.	Avg.	PF	F0	Ast.	TO	Blk	Stl	Pts.	Avg.
2014-15	28	15	297	10.6	14	25	.560	0	0	.000	3	13	.231	25	30	55	2.0	28	0	8	6	3	6	31	1.1

THOMAS 2014-15	i			TOTA	L		3-PTS	;		FRE	E THRO	ows	REB	OUNDS	5									
Opponent	Date	GS	Min	FG	FGA	Pct	3FG	FGA	Pct	FT	FTA	Pct	0ff	Def	Tot	Avg	PF	F0	Α	TO	Blk	Stl	Pts	Avg
HOWARD	11-14-14	*	27	2	2	1.000	0	0	.000	0	1	.000	3	2	5	5.0	1	0	0	2	2	1	4	4.0
at Florida	11-17-14	*	10	0	0	.000	0	0	.000	0	0	.000	0	0	0	2.5	0	0	0	0	0	0	0	2.0
vs Drexel	11-20-14	*	21	11	3	.333	0	0	.000	0	0	.000	0	3	3	2.7	2	0	0	0	0	0	2	2.0
vs Akron	11-21-14	*	12	1	1	1.000	0	0	.000	0	2	.000	0	2	2	2.5	3	0	0	0	0	0	2	2.0
<u>vs Charlotte</u>	11-23-14	*	11	0	1	.000	0	0	.000	0	0	.000	2	1	3	2.6	0	0	2	0	0	1	0	1.6
at Charlotte	11-25-14	*	13	0	0	.000	0	0	.000	0	0	.000	0	0	0	2.2	1	0	0	_1	0	0	0	1.3
SOUTH ALABAMA	11-28-14	*	13	1	1	1.000	0	0	.000	0	2	.000	1	1	2	2.1	1	0	_1	0	0	0	2	1.4
ILLINOIS	12-02-14	*	11	0	1	.000	0	0	.000	2	2	1.000	0	0	0	1.9	0	0	0	0	0	0	2	1.5
GREEN BAY	12-06-14	*	19	2	3	.667	0	0	.000	0	2	.000	4	9	13	3.1	2	0	_2_	0	_1	0	4	1.8
SAVANNAH STATE	12-08-14	*	23	0	_1	.000	0	0	.000	_1_	2	.500	2	4	6	3.4	2	0	0	0	0	3	1	1.7
	Y12-19-14	*	20	1	2	.500	0	0	.000	0	1	.000	1	1	2	3.3	0	0	0	2	0	0	2	1.7
vs Providence	12-22-14		10	_1	_1	1.000	0	0	.000	0	0	.000	_1_	_1	2	3.2	0	0	_1_	0	0	0	2	1.8
CHARLESTON	12-30-14	*	12	0	2	.000	0	0	.000	0	0	.000	2	0	2	3.1	0	0	0	0	0	0	0	1.6
VIRGINIA	01-03-15	*	9	1	1	1.000	0	0	.000	0	0	.000	2	0	2	3.0	3	0	0	0	0	0	2	1.6
BOSTON COLLEGE	01-10-15		1	0	0	.000	0	0	.000	0	0	.000	0	0	0	2.8	0	0	0	0	0	0	0	1.5
at Duke	01-13-15		10	0	_1	.000	0	0	.000	0	0	.000	_1_	4	5	2.9	_1_	0	0	0	0	0	0	1.4
<u>at Notre Dame</u>	01-17-15		1	0	0	.000	0	0	.000	0	0	.000	0	0	0	2.8	_1_	0	0	0	0	0	0	1.4
GEORGIA TECH	01-28-15		8	_1	_1	1.000	0	0	.000	0	1	.000	2	0	2	2.7		0		0	0	0	2	1.4
at Florida State	02-01-15		24	2	2	1.000	0	0	.000	0	0	.000	_1_	0	1	2.6	4	0	_1_	0	0	0	4	1.5
LOUISVILLE	02-03-15	*	8	0	0	.000	0	0	.000	0	0	.000	0	0	0	2.5	_1_	0	0	0	0	0	0	1.5
CLEMSON	02-08-15		3	0	0	.000	0	0	.000	0	0	.000	_1_	0	1	2.4	0	0	0	1	0	_1	0	1.4
at Wake Forest	02-11-15			0	0	.000	0	0	.000	0	0	.000	0	0	0	2.3	_1_	0	0	0	0	0	0	1.3
at Boston College	02-16-15		5	0	_1	.000	0	0	.000	0	0	.000	0	_1	1	2.3	0	0	0	0	0	0	0	1.3
<u>VIRGINIA TECH</u>	02-18-15		7	0	0	.000	0	0	.000	0	0	.000	0	1	1	2.2	0	0	0	0	0	0	0	1.2
at Louisville	02-21-15		5	0	0	.000	0	0	.000	0	0	.000	_1_	0	1	2.2	_1_	0	0	0	0	0	0	1.2
NORTH CAROLINA	02-28-15	*	6	1	1	1.000	0	0	.000	0	0	.000	1	0	1	2.1		0	0	0	0	0		1.2
at PITT	03-04-15		3	0	0	.000	0	0	.000	0	0	.000	0	0	0	2.0	0	0	0	0	0	0	0	1.1_
NC CENTRAL	03-17-15		3	0	0	.000	0	0	.000	0	0	.000	0	0	0	2.0	0	0	0	0	0	0	0	1.1

**Fernandez Career Highs** 

Season: 2, vs. Howard, 11/14/14

**Points** 





# MIKE FERNANDEZ

Sophomore | Guard | 6-1 | 190

99

## Coral Gables, Fla. | Belen Jesuit

- Local Coral Gables product. Walk on.
- Hard working. Plays hard on defense in practice, making others better.
- Dedicated to improving his game.
- Tremendous increase in strength since arriving in 2013.
- Max bench: 300, up 95 pounds since his arrival.
- Cuban descent. First language is Spanish.
- Despite an offer from Cornell, stayed in Miami to be close to cousin who has leukemia.
- Favorites: Food: Cuban. Cuban dish: Vaca frita (crispy beef), arroz con frijoles (rice and beans) y tres leches (three milks dessert). Movies: Godfather and Will Ferrell movies. Book: Mediations by Marcu Aurelius. Athlete: Rudy Garcia-Tolson (Paralympic runner). Quote: "Ubuntu" Nguni Bantu African for I am because we are. Ice cream flavor: Fish Food.
- Ideal profession: Business magnate and investor. Best piece of advice: Never take no for an answer. Started playing basketball: Fifth grade. Why UM: Why not?

As a Freshman (2013-14): Walk on ... Played in three games, including one ACC game against Boston College (2/22) ... Season highs: 2 minutes vs. Loyola 12/30.

**High School:** All-Dade county team honorable mention two years ... Dade vs. Palm Beach County all-star game ... Averaged 8.0 ppg senior year ... Hit 40 percent of field goals senior year ... Three-year varsity letterman ... Two-year starter at guard ... Coached by Jose Roca ... Honor roll ... Played water polo, winning second place at state ... Also on track team.

**Personal:** Born Michael Brandon Fernandez April 5, 1995 ... Son of Ilena and Joaquin Novoa and Mike and Constance Fernandez ... Brother to George, Alexander, Cristofer and Michelle Fernandez, and Joaquin Novoa ... Majoring in finance ... First language is Spanish ... Played AAU for Gold Coast: Team Miami ... Recruited by Cornell University.



# CHRIS STOWELL Freshman | Forward | 6-7 | 190

35

### Exeter, N.H. | Tilton School (N.H.) | Exeter HS


- Last name is pronounced stole.
- Walk on from New Hampshire who played postgraduate year at Tilton School.
- Foote Fellow at UM a program that is offered to a select number of incoming freshmen who have a record of curricular and co-curricular distinction in high school and exhibit an interest in and capacity for independent and self-motivated learning.
- Good athleticism and is improving his strength.
- Max bench: 260, up 70 pounds since his arrival. 185 Bench: 11x.
- Looking to expand his offensive game to shoot 3-pointers.
- Brother, Bill, played basketball at Plymouth State University.
- $\bullet \ Speaks \ English, Spanish, some \ Italian, \ a \ little \ Russian, and \ is \ learning \ Chinese \ and \ Hebrew. \\$
- Favorites: Food: Pasta with Italian meatballs. Movie: Transformers and Hoosiers. Book: Mind Gym by Gary Mack. Pro athlete: Derek Jeter. Quote: Winners never quit and quitters never win. Actor: Mark Harmon. Subject in school: Math. Ice cream flavor: Peanut butter. Cuban dish: Dulce de Ieche (caramel dessert).
- Biggest fear: Clowns. Ideal profession: Entrepreneur. Why UM: Best combination of academics and athletics. Started playing basketball: Age 4.

Tilton School: During post graduate year in 2013-14, won postseason coaches award ... Coached by Marcus O'Neil ... Honor roll.

**Eexter High School:** Helped Blue Hawks to state playoffs in both the 2011-12 and 2012-13 seasons ... Reached quarter-finals senior year ... In 2012-13 assisted team to championship game of the 50th Annual Queen City Invitational by scoring 10 points and going 6-for-6 from line in semi-final game ... Coached by Jeff Holmes at Exeter ... Twice earned scholar-athlete award ... Honor roll.

**Personal:** Born Christopher Michael Stowell on Dec. 29, 1994 in Exeter, N.H. ... Last name is pronounced Stoll ... Son of Bill and Maria ... Brother to Bill, Jr., who played basketball at Plymouth State University ... One of 560 students (out of 10,000 undergrads) to be named a Foote Fellow at UM - a program that is offered to select incoming freshmen who have a record of curricular and co-curricular distinction in high school and exhibit an interest in and capacity for independent and self-motivated learning ... Student-Athlete Advisory Committee representative at UM.

2014-1	15		
Opposition	P	R	Α
Howard	0	0	1
Charleston	0	0	0
Virginia Tech	0	0	0
at Virginia Tech	Ō	Ō	Ō



1 DEANDRE BURNETT RFr. | G | 6-2 | 195 Miami, Fla. | Carol City HS



33 IVAN CRUZ UCEDA Jr. | F | 6-10 | 237 Madrid, Spain | Harcum College (Pa.)



11 MIKE FERNANDEZ So. | G | 6-1 | 190 Coral Gables, Fla. | Belen Jesuit




23 TONYE JEKIRI Jr. | C | 7-0 | 244 Hialeah, Fla. | Champagnat Catholic



20 MANU LECOMTE So. | G | 5-11 | 170 Brussels, Belgium | Athene des Pagodes




10 SHELDON McCLELLAN RJr. | G | 6-5 | 205 Houston, Texas | Texas | Bellaire




KAMARI MURPHY

Jr. | F | 6-9 | 216

Brooklyn, N.Y. | Oklahoma St | IMG | Lincoln HS




JA'QUAN NEWTON
Fr. | G | 6-2 | 185
Philadelphia, Pa. | Neumann-Goretti




JAMES PALMER
Fr. | G | 6-5 | 200
Washington, D.C. | St. John's College HS



DAVON REED
So. | G | 6-6 | 208
Ewing, N.J. | Princeton Day




13 ANGEL RODRIGUEZ RJr. | G | 5-11 | 180 San Juan, P.R. | Kansas State | Dr. Krop HS



22
OMAR SHERMAN
Fr. | F | 6-8 | 260
Duncanville, Texas | Duncanville HS



35 CHRIS STOWELL Fr. | F | 6-7 | 190 Exeter, N.H. | Tilton School | Exeter HS



**JOE THOMAS**Gr. | F | 6-7 | 245
Miami, Fla. | Niagara | Dr. Krop HS



JIM LARRAÑAGA Head Coach



ERIC KONKOL Assistant Coach



MICHAEL HUGER
Assistant Coach



CHRIS CAPUTO
Assistant Coach



**ADAM FISHER** Director of Operations

## 2014-15 Miami Men's Basketball Miami Combined Team Statistics (as of Mar 17, 2015) All games

RECORD:	OVERALL	HOME	AWAY	NEUTRAL
ALL GAMES	22-12	11-6	7-4	4-2
CONFERENCE	10-8	5-4	5-4	0-0
NON-CONFERENCE	12-4	6-2	2-0	4-2

					Total		3-Point		F-Thro	w		Rebou	ınds									
##	Player	gp-gs	min	avg	fg-fga	fg%	3fg-fga	3fg%	ft-fta	ft%	off	def	tot	avg	pf	dq	а	to	blk	stl	pts	avg
10	Sheldon McClellan	34-34	1145	33.7	175-351	.499	49-135	.363	100-123	.813	27	127	154	4.5	52	0	67	44	6	33	499	14.7
13	Angel Rodriguez	32-29	906	28.3	110-326	.337	48-158	.304	114-153	.745	14	61	75	2.3	89	6	126	74	9	59	382	11.9
23	Tonye Jekiri	34-34	1043	30.7	114-223	.511	0-0	.000	68-93	.731	107	235	342	10.1	106	5	41	49	50	19	296	8.7
20	Manu Lecomte	34-20	785	23.1	86-197	.437	51-109	.468	55-63	.873	10	38	48	1.4	47	0	63	38	0	17	278	8.2
05	Davon Reed	26-17	685	26.3	67-138	.486	34-69	.493	32-42	.762	21	68	89	3.4	56	1	44	25	8	23	200	7.7
01	Deandre Burnett	24-3	418	17.4	55-151	.364	23-82	.280	34-46	.739	12	37	49	2.0	27	0	13	19	4	10	167	7.0
33	Ivan CruzUceda	17-2	256	15.1	31-74	.419	17-46	.370	12-15	.800	14	41	55	3.2	16	0	3	12	1	6	91	5.4
22	Omar Sherman	32-9	527	16.5	59-139	.424	23-72	.319	13-20	.650	20	51	71	2.2	50	0	18	12	15	8	154	4.8
12	James Palmer	34-5	456	13.4	47-114	.412	22-59	.373	12-19	.632	13	35	48	1.4	26	0	23	25	8	4	128	3.8
00	Ja'Quan Newton	30-2	370	12.3	34-80	.425	2-8	.250	34-54	.630	5	23	28	0.9	27	0	39	31	2	8	104	3.5
02	Joe Thomas	28-15	297	10.6	14-25	.560	0-0	.000	3-13	.231	25	30	55	2.0	28	0	8	6	3	6	31	1.1
11	Mike Fernandez	4-0	6	1.5	1-2	.500	0-1	.000	0-0	.000	0	0	0	0.0	1	0	0	0	0	0	2	0.5
35	Chris Stowell	4-0	6	1.5	0-1	.000	0-0	.000	0-0	.000	0	0	0	0.0	1	0	1	0	0	0	0	0.0
	Team										56	72	128					10				
	Total	34	6900		793-1821	.435	269-739	.364	477-641	.744	324	818	1142	33.6	526	12	446	345	106	193	2332	68.6
	Opponents	34	6901		800-1867	.428	214-629	.340	340-521	.653	346	790	1136	33.4	586	10	408	388	110	171	2154	63.4

TEAM STATISTICS	UM	OPP		Date	Opponent		Score	Att.
SCORING	2332	2154	_	11-14-14	HOWARD	W	84-49	4544
Points per game	68.6	63.4		11-17-14	at Florida	W	69-67	11156
Scoring margin	+5.2	-	&	11-20-14	vs Drexel	W	66-46	1131
FIELD GOALS-ATT	793-1821	800-1867	&	11-21-14	vs Akron	W	79-51	855
Field goal pct	.435	.428	&	11-23-14	vs Charlotte	W	77-58	1532
3 POINT FG-ATT	269-739	214-629		11-25-14	at Charlotte	W	77-74	7163
3-point FG pct	.364	.340		11-28-14	SOUTH ALABAMA	W	87-75	4267
3-pt FG made per game	7.9	6.3	%	12-02-14	ILLINOIS	W	70-61	6086
FREE THROWS-ATT	477-641	340-521		12-06-14	GREEN BAY	L	55-68	4735
Free throw pct	.744	.653		12-08-14	SAVANNAH STATE	W	70-39	4274
F-Throws made per game	14.0	10.0		12-19-14	EASTERN KENTUCKY	L	44-72	4467
REBOUNDS	1142	1136	۸	12-22-14	vs Providence	L	62-76	6519
Rebounds per game	33.6	33.4		12-30-14	CO. OF CHARLESTON	W	67-40	4705
Rebounding margin	+0.2	-	*	01-03-15	VIRGINIA	Lo2	80-89	5377
ASSISTS	446	408	*	01-10-15	BOSTON COLLEGE	W	60-56	6608
Assists per game	13.1	12.0	*	01-13-15	at Duke	W	90-74	9314
TURNOVERS	345	388	*	01-17-15	at Notre Dame	L	70-75	9149
Turnovers per game	10.1	11.4	*	01-22-15	NC STATE	W	65-60	6556
Turnover margin	+1.3	-	*	01-24-15	at Syracuse	W	66-62	30677
Assist/turnover ratio	1.3	1.1	*	01-28-15	GEÓRGIA TECH	L	50-70	5031
STEALS	193	171	*	02-01-15	at Florida State	L	54-55	7282
Steals per game	5.7	5.0	*	02-03-15	LOUISVILLE	L	55-63	6563
BLOCKS	106	110	*	02-08-15	CLEMSON	W	56-45	6351
Blocks per game	3.1	3.2	*	02-11-15	at Wake Forest	L	70-72	9918
ATTENDANCE	90012	179876	*	02-16-15	at Boston College	Wo2	89-86	3813
Home games-Avg/Game	17-5295	11-11435	*	02-18-15	VIRGINIA TECH	W	76-52	5007
Neutral site-Avg/Game	-	6-9015	*	02-21-15	at Louisville	L	53-55	21345
			*	02-25-15	FLORIDA STATE	W	81-77	5857
Score by Periods 1st	2nd OT OT		*	02-28-15	NORTH CAROLINA	L	64-73	7972
Miami 1046		2 2332	*	03-04-15	at Pittsburgh	W	67-63	10549
Opponents 950	1158 18 2	8 2154	*	03-07-15	at Virginia Tech	W	82-61	5421
				03-11-15	vs Virginia Tech	W	59-49	22026
				03-12-15	vs Notre Dame	L	63-70	22026

 $<sup>\&</sup>amp; = Gildan \ Charleston \ Classic, \ S.C.$ 

NC CENTRAL

75-71

1612

# 03-17-15

<sup>% =</sup> ACC-Big Ten Challenge
^ = Brooklyn Holiday Hoops Invitational, N.Y.
\* = Conference game

# 2014-15 Miami Men's Basketball Miami Team Game-by-Game Comparison (as of Mar 17, 2015) All games

Opponent	1st 2r	d S	core	Mar	Total FG	FG Pct	3-Pointers	3FG Pct	Free Throws	FT Pct	Rebou	unds	Assist	T/Over	Block	Steal	Fouls
HOWARD	45/21 39/	28 84	34-49	+35	27-59/18-63	.458/.286	9-23/2-18	.391/.111	21-25/11-21	.840/.524	43/43	-	15/5	13/17	5/3	12/10	20/22
Florida	21/33 48/	34 6	9-67	+2	24-49/26-50	.490/.520	9-18/8-17	.500/.471	12-17/7-9	.706/.778	27/24	+3	14/15	13/13	4/5	4/8	12/18
Drexel	28/20 38/	26 60	6-46	+20	25-57/16-51	.439/.314	11-21/6-20	.524/.300	5-6/8-12	.833/.667	37/32	+5	15/7	9/11	5/5	5/4	10/10
Akron	35/30 44/	21 79	9-51	+28	32-54/20-60	.593/.333	8-17/7-18	.471/.389	7-12/4-7	.583/.571	40/27	+13	19/13	11/9	7/4	5/3	13/15
Charlotte	38/31 39/	27 7	7-58	+19	30-60/24-55	.500/.436	6-22/6-15	.273/.400	11-15/4-8	.733/.500	32/33	(1)	17/8	9/19	3/4	10/5	11/13
Charlotte	38/37 39/	37 7	7-74	+3	29-57/29-59	.509/.492	14-23/6-22	.609/.273	5-9/10-19	.556/.526	35/31	+4	12/17	11/8	2/2	4/4	17/11
SOUTH ALABAMA	43/21 44/	54 8 <sup>-</sup>	37-75	+12	31-57/32-79	.544/.405	7-16/4-18	.438/.222	18-23/7-14	.783/.500	35/43	(8)	21/11	9/6	8/2	3/7	11/19
ILLINOIS	37/24 33/	37 70	0-61	+9	22-58/23-69	.379/.333	9-30/7-30	.300/.233	17-21/8-12	.810/.667	44/44	-	12/7	5/7	3/1	4/1	16/20
GREEN BAY	23/25 32/	43 5!	55-68	(13)	20-61/25-57	.328/.439	5-20/3-14	.250/.214	10-16/15-23	.625/.652	37/46	(9)	9/12	12/13	5/5	6/9	20/20
SAVANNAH STATE	34/23 36/	16 70	0-39	+31	21-41/15-46	.512/.326	9-19/7-20	.474/.350	19-23/2-6	.826/.333	34/24	+10	11/10	16/19	2/0	12/7	11/18
EASTERN KENTUCKY	25/27 19/	45 4	4-72	(28)	12-41/28-55	.293/.509	8-27/14-26	.296/.538	12-18/2-4	.667/.500	26/37	(11)	9/16	14/9	3/1	5/5	16/19
Providence	33/33 29/	43 62	2-76	(14)	22-59/29-53	.373/.547	5-27/4-12	.185/.333	13-18/14-18	.722/.778	31/35	(4)	14/18	12/12	1/5	6/7	17/17
CO. OF CHARLESTON	32/12 35/	28 6	7-40	+27	23-51/16-54	.451/.296	7-20/2-14	.350/.143	14-27/6-9	.519/.667	39/38	+1	18/7	7/14	2/3	2/2	15/25
VIRGINIA	20/38 43/	25 80	80-89	(9)	27-68/26-58	.397/.448	9-28/10-21	.321/.476	17-24/27-39	.708/.692	43/39	+4	14/19	10/9	0/6	6/3	26/23
BOSTON COLLEGE	29/21 31/	35 60	0-56	+4	23-51/21-52	.451/.404	5-22/9-22	.227/.409	9-14/5-10	.643/.500	33/34	(1)	11/11	5/6	5/3	5/2	12/17
Duke	34/35 56/	39 90	0-74	+16	29-56/29-66	.518/.439	10-20/6-21	.500/.286	22-30/10-20	.733/.500	31/41	(10)	14/12	11/15	3/1	12/4	20/22
Notre Dame	30/29 40/	46 70	0-75	(5)	25-57/27-55	.439/.491	9-22/9-28	.409/.321	11-15/12-14	.733/.857	32/33	(1)	15/17	8/8	3/7	3/6	13/10
NC STATE	26/33 39/	27 6	5-60	+5	19-47/26-60	.404/.433	9-23/5-15	.391/.333	18-21/3-4	.857/.750	31/33	(2)	15/12	9/10	5/2	3/1	10/21
Syracuse	26/26 40/	36 60	6-62	+4	23-56/24-54	.411/.444	10-29/6-16	.345/.375	10-14/8-19	.714/.421	32/40	(8)	17/16	8/13	3/3	7/6	19/13
GEORGIA TECH	26/34 24/	36 50	50-70	(20)	19-55/25-44	.345/.568	6-26/2-10	.231/.200	6-9/18-22	.667/.818	29/32	(3)	9/10	12/10	1/2	4/7	18/15
Florida State	36/25 18/	30 54	4-55	(1)	20-47/22-41	.426/.537	8-24/3-9	.333/.333	6-11/8-12	.545/.667	22/25	(3)	15/9	11/16	1/3	5/5	16/12
LOUISVILLE	26/35 29/	28 5!	55-63	(8)	18-53/23-48	.340/.479	6-19/4-15	.316/.267	13-17/13-18	.765/.722	32/33	(1)	8/7	11/12	1/7	7/9	16/16
CLEMSON	24/25 32/	20 5	6-45	+11	19-49/20-61	.388/.328	10-26/5-20	.385/.250	8-12/0-1	.667/.000	37/36	+1	12/7	11/10	7/3	5/8	9/12
Wake Forest	33/42 37/	30 70	0-72	(2)	24-53/26-56	.453/.464	7-26/12-23	.269/.522	15-20/8-15	.750/.533	29/37	(8)	14/18	8/14	0/0	8/4	19/14
Boston College	28/30 38/	36 89	89-86	+3	24-57/30-66	.421/.455	11-24/8-24	.458/.333	30-37/18-24	.811/.750	37/36	+1	14/19	11/11	5/4	5/5	23/27
VIRGINIA TECH	29/26 47/	26 70	6-52	+24	26-51/16-46	.510/.348	7-22/7-21	.318/.333	17-24/13-20	.708/.650	40/19	+21	21/10	12/11	4/3	6/5	13/17
Louisville	29/19 24/	36 53	3-55	(2)	21-56/19-56	.375/.339	6-19/5-18	.316/.278	5-7/12-19	.714/.632	34/41	(7)	9/8	13/10	2/8	4/9	15/13
FLORIDA STATE	29/25 52/	52 8 <sup>-</sup>	31-77	+4	23-48/24-50	.479/.480	4-16/10-21	.250/.476	31-38/19-27	.816/.704	37/23	+14	9/9	9/11	2/1	5/3	19/28
NORTH CAROLINA	30/32 34/	41 64	4-73	(9)	24-57/26-57	.421/.456	6-23/5-11	.261/.455	10-15/16-21	.667/.762	28/42	(14)	11/16	13/15	4/2	5/7	19/15
Pittsburgh	29/33 38/	30 6	7-63	+4	23-54/25-54	.426/.463	6-12/6-21	.500/.286	15-18/7-8	.833/.875	33/30	+3	10/18	7/8	1/5	4/2	12/16
Virginia Tech	46/18 36/	43 82	32-61	+21	26-56/22-48	.464/.458	15-25/6-15	.600/.400	15-17/11-17	.882/.647	31/27	+4	15/10	7/12	3/2	6/0	16/15
Virginia Tech	25/19 34/	30 59	9-49	+10	20-47/21-52	.426/.404	5-14/3-15	.357/.200	14-18/4-8	.778/.500	33/26	+7	9/8	8/9	4/1	3/2	11/18
Notre Dame	25/43 38/	27 63	3-70	(7)	20-55/21-43	.364/.488	5-20/9-22	.250/.409	18-25/19-27	.720/.704	33/31	+2	5/15	8/12	0/7	10/7	17/18
NC CENTRAL	34/25 41/	46 7!	75-71	+4	22-44/26-49	.500/.531	8-16/8-17	.500/.471	23-25/11-14	.920/.786	25/21	+4	13/11	12/9	2/0	2/4	14/17

Note: Game totals are displayed in the format TEAM/OPPONENT for each category

# 2014-15 Miami Men's Basketball Miami Season/Career Statistics (as of Mar 17, 2015) All games

SEASON STATISTICS

CAREER STATISTICS

SUMMARY	gp-gs mi			ft%	r/g		l blk	pts/g	gp-gs	min/g	fg%		ft%	r/g	a/g	stl	blk	pts/g
Sheldon McClellan		3.7 .49		.813	4.5	2.0 3		14.7	34-34	33.7	.499		.813	4.5	2.0	33	6	14.7
Angel Rodriguez		3.3 .33		.745	2.3	3.9 5		11.9	32-29		.337	.304	.745	2.3	3.9	59	9	11.9
Tonye Jekiri		0.7 .51		.731	10.1	1.2 1		8.7	101-50		.493		.667	5.7	0.7	47	90	4.8
Manu Lecomte		3.1 .43		.873	1.4	1.9 1		8.2	67-37		.431	.441	.822	1.8	2.1	38	1	7.9
Davon Reed		5.3 .48		.762	3.4	1.7 2		7.7	59-27		.400		.705	2.4	1.4	39	12	7.1
Deandre Burnett		7.4 .36		.739	2.0	0.5 1		7.0	24-3		.364		.739	2.0	0.5	10	4	7.0
Ivan CruzUceda		5.1 .41		.800	3.2		6 1	5.4	17-2		.419		.800	3.2	0.2	6	1	5.4
Omar Sherman	32-9 16	5.5 .42		.650	2.2	0.6	3 15	4.8	32-9		.424		.650	2.2	0.6	8	15	4.8
James Palmer		3.4 .41		.632	1.4		4 8	3.8	34-5		.412		.632	1.4	0.7	4	8	3.8
Ja'Quan Newton	30-2 12	2.3 .42	25 .250	.630	0.9	1.3	3 2	3.5	30-2	12.3	.425	.250	.630	0.9	1.3	8	2	3.5
Joe Thomas		0.6 .56		.231	2.0		6 3	1.1	28-15	10.6	.560		.231	2.0	0.3	6	3	1.1
Mike Fernandez	4-0	1.5 .50	.000	.000	0.0	0.0	0 0	0.5	7-0	1.4	.500	.000	.000	0.0	0.0	0	0	0.3
Chris Stowell	4-0	1.5 .00	.000	.000	0.0	0.3	0 0	0.0	4-0	1.5	.000	.000	.000	0.0	0.3	0	0	0.0
SCORING	fa fao	fa0/	2fa fan	2fa0/	ft-fta	<b>f</b> +0/	ntc	ntela	l fa fao	fa	o/ o-	fa fao	3fg%	ft fta	ft	0/	ntc	ntela
Sheldon McClellan	fg-fga 175-351		<b>3fg-fga</b> 49-135	.363	100-123	.813	pts 499	pts/g 14.7	<b>fg-fga</b> 175-35	fg 1 .49		<b>fg-fga</b> 9-135	.363	ft-fta 100-123	ft' .81		pts 499	pts/g 14.7
Angel Rodriguez	110-326		48-158		114-153	.745	382	11.9	110-326			8-158		114-153	.74		382	11.9
Tonye Jekiri	114-223	.511	0-0	.000	68-93	.743	296	8.7	189-383			0-136	.000	104-156	.66		482	4.8
Manu Lecomte	86-197		51-109	.468	55-63	.873	278	8.2	171-39			8-177	.441	111-135	.82		531	7.9
Davon Reed	67-138	.486	34-69	.400	32-42	.762	200	7.7	138-34			4-181	.409	67-95	.70		417	7.9
Deandre Burnett	55-151	.364	23-82	.280	34-46	.739	167	7.7	55-151			23-82	.280	34-46	.70		167	7.1
Ivan CruzUceda	31-74	.419	17-46	.370	12-15	.800	91	5.4	31-74	.41		23-02 17-46	.370	12-15	.73		91	5.4
	59-139	.419	23-72	.319	13-20	.650	154	4.8	59-139			23-72	.319	13-20	.65		154	4.8
Omar Sherman James Palmer	47-114	.424	22-59	.373	12-19	.632	128	3.8	47-114			23-72 22-59	.373	12-19	.63		128	3.8
Ja'Quan Newton	34-80	.412	22-39	.250	34-54	.630	104	3.5	34-80	.41		2-39	.250	34-54	.63		104	3.5
		.560	0-0	.000	34-54	.231	31			.56		0-0	.000	3-13			31	1.1
Joe Thomas	14-25							1.1	14-25						.23			
Mike Fernandez	1-2	.500	0-1	.000	0-0	.000	2	0.5	1-2	.50		0-1	.000	0-0	.00.		2	0.3
Chris Stowell	0-1	.000	0-0	.000	0-0	.000	0	0.0	0-1	.00	U	0-0	.000	0-0	.00	IU	0	0.0
TOTALS	o-reb	d-reb	t-reb	pf	fo	ast	to	a/to	o-re	b d-	reb	t-reb	pi		ast		to	a/to
Sheldon McClellan	27	127	154	52	0	67	44	1.5	2		27	154	52		67		44	1.5
Angel Rodriguez	14	61	75	89	6	126	74	1.7	1.		61	75	89		126		74	1.7
Tonye Jekiri	107	235	342	106	5	41	49	8.0	20:	2 3	375	577	228	10	67		91	0.7
Manu Lecomte	10	38	48	47	0	63	38	1.7	3	3	85	118	110	0	140		96	1.5
Davon Reed	21	68	89	56	1	44	25	1.8	3	3 1	11	144	111	1	82		69	1.2
Deandre Burnett	12	37	49	27	0	13	19	0.7	1:	2	37	49	27	0	13		19	0.7
Ivan CruzUceda	14	41	55	16	0	3	12	0.3	1.	4	41	55	16	0	3		12	0.3
Omar Sherman	20	51	71	50	0	18	12	1.5	2	0	51	71	50	0	18		12	1.5
James Palmer	13	35	48	26	0	23	25	0.9	1:	3	35	48	26	0	23		25	0.9
Ja'Quan Newton	5	23	28	27	0	39	31	1.3		5	23	28	27	0	39		31	1.3
Joe Thomas	25	30	55	28	0	8	6	1.3	2	5	30	55	28	0	8		6	1.3
Mike Fernandez	0	0	0	1	0	0	0	0.0		0	0	0	1	0	0		3	0.0
Chris Stowell	0	0	0	1	0	1	0	0.0		0	0	0	1	0	1		0	0.0