

# 2017 MIAMI BASEBALL GAME NOTES

Contact: Camron Ghorbi • Miami Athletic Communications • 5821 San Amaro Drive • Coral Gables, FL 33146

HurricaneSports.com • Facebook • Twitter • Instagram: @CanesBaseball

Home to Four National Championships (1982, 1985, 1999, 2001) and 44 Consecutive NCAA Postseason Appearances

### **SERIES INFORMATION**

Dates: Thursday, May 18, 2017 - Saturday, May 20, 2017 Game Times: 7:00 p.m. | 7:00 p.m. | 1:00 p.m. Site: Coral Gables, Fla. | Mark Light Field (4,999)

TV: ACC Network Extra (all home games)

Student Radio: WVUM 90.5 FM | WVUM.org (all games)

Flagship Radio: 560 WQAM | WQAM.com (all three games)

Twitter Updates: @CanesBaseball / @MiamiHurricanes

**Live Stats:** HurricaneSports.com **Postgame Recap:** HurricaneSports.com

Series History: Miami leads, 28-8 Coral Gables: Miami leads, 13-2 Blacksburg: Miami leads, 15-6

Neutral Site: N/A

First Meeting: April 8, 2005 - Miami won, 7-3 Last Meeting: March 13, 2016 - Miami won, 7-2

Streak: Miami, two wins

### MIAMI 26-26, 13-13 ACC

**2016:** 50-14, 21-7 ACC (first place, Coastal) **Last Game:** May 16, 2017 (Coral Gables, Fla.)

5-1 win, FGCU

 Head Coach:
 Jim Morris (Elon, 1973)

 DI Career:
 1,561-689-4 (36th season)

 at UM:
 1,057-445-3 (24th season)

**vs. VT:** 28-8-0

Thursday: JR LHP Jeb Bargfeldt (6-3, 2.28 ERA)
Friday: FR RHP Greg Veliz (4-4, 3.88 ERA)
Saturday: JR RHP Jesse Lepore (1-5, 4.72 ERA)

### **VIRGINIA TECH** 23-29, 9-18 ACC

2016: 19-36, 6-24 ACC (last place, Coastal Last Game: May 16, 2017 (Norfolk, Va.)

8-4 win, Old Dominion

**Head Coach:** Patrick Mason (Northeastern, 2007) **DI Career:** 90-123-1 (fourth season)

**at VT:** 90-123-1 (fourth season)

Twitter: @VT\_Baseball

Thursday: TBA Friday: TBA Saturday: TBA



### **GAMES 53-55**

### CORAL GABLES, Fla. (Alex Rodriguez Park at Mark Light Field)



# MIAMI HURRICANES (26-26, 13-13 ACC)

**Head Coach:** Jim Morris (Elon. 1973)

Career Division I Record: 1,561-689-4 (36th season) | Record at Miami: 1,057-445-3 (24th season)



### VIRGINIA TECH HOKIES (23-29, 9-18 ACC)


**Head Coach:** Patrick Mason (Northeastern, 2007)

Career Division I Record: 90-123-1 (fourth season) | Record at VT: 90-123-1 (fourth season)


### **WEEKEND STORY LINES & NEWS**

- Miami will wrap up the regular season with a three-game home series against Virginia Tech beginning Thursday, May 18.
- The Canes lead the all-time series by a commanding 28-8 margin, and won two of three games in Blacksburg in 2016.
- Junior leftthander Jeb Bargfeldt (6-3, 2.28 ERA) will start Thursday night; the Virginia Tech starting pitcher is TBD.
- Miami next travels to the 2017 ACC Baseball Championship in Louisville, Ky., and will open play either May 23 or May 24.
- Sophomore Romy Gonzalez leads the Hurricanes with 14 multi-hit games, 11 multi-RBI games, 11 home runs and 35 RBI.
- Junior Jeb Bargfeldt lowered his ERA to a team-best 2.28 with a complete game three-hitter at No. 10 Virginia (May 13).
- Head coach Jim Morris has the fifth-most wins in Division I history (1,561), the third-most wins among active coaches, a
   .695 winning percentage (sixth among active coaches), and 183 more wins than the next active coach Mike Fox of UNC.
- The Hurricanes had four different players earn Preseason All-America recognition; Michael Mediavilla, Jesse Lepore and Johnny Ruiz were recognized by Collegiate Baseball Newspaper while Carl Chester was honored by Baseball America.
- The Hurricanes made their 25th trip to the College World Series in 2016, finishing with a 50-14 record and a 21-9 mark in ACC play. Miami was the No. 3 national seed for the postseason, and won the 2016 ACC Regular Season Championship.
- The Canes had **seven** players selected in the 2016 MLB Draft, including Chicago White Sox' first-round pick **Zack Collins.**


### **PROJECTED STARTERS**



Game 1: LHP **Jeb Bargfeldt** 6-3, 2.28 ERA



Game 2: RHP **Greg Veliz** 4-4, 3.88 ERA



Game 3: RHP **Jesse Lepore** 1-5, 4.72 ERA

	POTENTIAL STARTING LINEUP										
Pos.	#	Player	AVG	AB	R	Н	2B	3B	HR	RBI	SB-SBA
С	40	Joe Gomez	.177	130	19	23	2	0	2	14	1-1
1B	17	<b>Christopher Barr</b>	.187	123	18	23	7	0	0	13	0-1
2B	10	Romy Gonzalez	.265	196	36	52	8	1	11	35	11-12
SS	4	Johnny Ruiz	.246	130	20	32	7	1	3	15	3-4
3B	16	Edgar Michelangeli	.197	147	18	29	2	0	3	18	2-3
LF	51	<b>James Davison</b>	.243	148	25	36	2	2	0	11	13-18
CF	9	Carl Chester	.270	200	34	54	10	0	4	30	8-14
RF	44	Michael Burns	.239	159	19	38	6	1	3	28	3-7
DH	21	<b>Hunter Tackett</b>	.235	81	13	19	3	0	2	13	1-3



#### 2017 SCHEDULE (26-26, 13-13 ACC) DATE TIME / RESULT DAY OPPONENT Feb. 13 Saturday FanFest & Alumni Game\*\* W. 9-2 Feb. 17 Friday **RUTGERS** W, 3-0 Feb. 18 Saturday RUTGERS W, 8-4 Feb. 19 Sunday **RUTGERS%** L, 6-17 Feb. 22 Wednesday at FIU postponed Feb. 24 at #2 Florida Friday 1.0-1 Feb. 25 Saturday at #2 Florida L, 0-2 Feb. 26 Sunday at #2 Florida L. 2-6 March 1 Wednesday at FAU W, 5-2 March 3 DARTMOUTH **Friday** L, 0-1 March 4 Saturday DARTMOUTH W. 3-2 March 5 Sunday **DARTMOUTH%** L, 0-5 March 7 Tuesday FILL L, 1-12 at FIU March 8 Wednesday L, 2-3 March 10 Friday **#23 GEORGIA TECH\*** W, 10-8 March 11 #23 GEORGIA TECH\* L. 5-7 (11) Saturday March 12 **#23 GEORGIA TECH\*%** Sunday W. 17-7 March 14 Tuesday MAINE W, 4-3 March 15 Wednesday MAINE W. 7-2 March 17 at NC State\* L, 3-5 Friday at NC State\* March 18 Saturday L. 2-5 March 19 at NC State\* W, 7-5 Sunday March 22 Wednesday FAU W, 7-5 at #8 North Carolina\* 1.2-7 March 24 Friday March 25 Saturday at #8 North Carolina\* L, 3-6 March 26 Sunday at #8 North Carolina\* W, 6-2 March 29 Wednesday at #12 FGCU L. 0-3 March 31 **WAKE FOREST\*** Friday L, 1-2 April 1 Saturday **WAKE FOREST\*%** W. 5-0 April 2 Sunday **WAKE FOREST\*%** L. 0-9 April 5 Wednesday ST. THOMAS (FL) W, 14-2 April 8 Saturday **DUKE\*** W, 9-7 April 9 Sunday **DUKE\*%** W, 7-0 April 10 **DUKE\*** L, 2-5 (10) Monday April 12 Wednesday **FGCU** L, 4-5 April 14 Friday at Pittsburgh\* (Game 1) L, 3-10 April 14 at Pittsburgh\* (Game 2) W 1-0 Friday April 15 at Pittsburgh\* W. 5-3 Saturday April 19 FAU W. 8-2 Wednesday April 21 FLORIDA STATE\*% Friday L. 3-6 April 22 Saturday FLORIDA STATE\*% W, 5-4 (10) April 23 Sunday FLORIDA STATE\*% cancelled April 25 Tuesday at FIU W, 8-7 April 26 Wednesday FIU L, 4-5 April 28 Friday at Boston College\* W. 3-0 April 29 Saturday at Boston College\* W, 14-5 April 30 Sunday at Boston College\* L, 2-9 May 5 **Friday BETHUNE-COOKMAN%** W. 6-5 May 6 Saturday **BETHUNE-COOKMAN%** L, 3-7 May 7 Sunday **BETHUNE-COOKMAN%** W, 7-1 May 10 Wednesday L, 2-5 May 13 at #10 Virginia\* (Game 1) W. 5-1 Saturday at #10 Virginia\* (Game 2) May 13 Saturday L. 6-13 May 14 Sunday at #10 Virginia\* L, 4-7 W, 5-1 May 16 **FGCU** Tuesday May 18 Thursday **VIRGINIA TECH\*%** 7:00 p.m. May 19 Friday **VIRGINIA TECH\*%** 7:00 p.m. **VIRGINIA TECH\*%** May 20 Saturday 1:00 p.m.

May 23-28 Tues.-Sun. 2017 ACC Championship (Louisville, Ky.)

Home games in CAPS, played at Mark Light Field in Coral Gables, Fla.

indicates Atlantic Coast Conference game

% indicates game will be carried on 560 WQAM | all games carried on WVUM 90.5 FM

### **UNIVERSITY INFORMATION**

Location Enrollment Founded Nickname	Coral Gables, Fla. 15,629 1925 Hurricanes
Colors	Orange (PMS 1665), Green (PMS 3435) and White
President	Dr. Julio Frenk
Athletics Director	Blake James
Conference	Atlantic Coast Conference
Stadium / Capacity	Alex Rodriguez Park at Mark Light Field / 4,999
Ticket Office Phone	305-284-2263

### **BASEBALL COACHING / SUPPORT STAFF**

Head Coach	Jim Morris
Record at Miami / Seasons	1,057-445-3 (.710) / 23
Career Division I Record / Seasons	1,561-689-4 (.697) / 35
Career Coaching Record / Seasons	1,692-728-4 (.702) / 39

Associate Head Coach / Recruiting Coor. / Hitting Gino DiMare (Miami, 1998)

Assistant Coach / Pitching J.D. Arteaga (Miami, 2002)

Assistant Coach / Catchers Norberto Lopez (Nova Southeastern, 1999)

Strength & Conditioning Coach
Athletic Trainer

Brian Gabriel (Incarnate Word, 1996)
H.R. Powell (Montclair State, 2013)

**Director of Baseball Operations / Camps** Robert "G.M." McDaniel (FIU, 2003)

### **PROGRAM HISTORY**

First Year of Baseball	1940
All-Time Program Record	2,531-1,030-18 (.710)
College World Series Appearances / Last	25 / 2016
College World Series Record	48-42 (.533)
NCAA Regional Appearances/ Last	45 / 2016
NCAA Regional Record	125-44 (.740)
NCAA Super Regional Appearances / Last	12 / 2016
NCAA Super Regional Record	18-11 (.621)
Last Postseason Opponent	UC Santa Barbara / 2016
	College World Series (Omaha, Neb.)
Docult	Lost 3-5

### **POSTSEASON HISTORY**

National Championships: 4 (1982, 1985, 1999, 2001)

**College World Series Appearances: 25** (1974, 1978, 1979, 1980, 1981, 1982, 1984, 1985, 1986, 1988, 1989, 1992, 1994, 1995, 1996, 1997, 1998, 1999, 2001, 2003, 2004, 2006, 2008, 2015, 2016)

**Super Regional Appearances: 12** (1999, 2000, 2001, 2002, 2003, 2004, 2005, 2006, 2008, 2010, 2015, 2016)


**Super Regional Titles: 8** (1999, 2001, 2003, 2004, 2006, 2008, 2015, 2016)

**NCAA Regional Appearances: 45** (1971, 1973, 1974, 1975, 1976, 1977, 1978, 1979, 1980, 1981, 1982, 1983, 1984, 1985, 1986, 1987, 1988, 1989, 1990, 1991, 1992, 1993, 1994, 1995, 1996, 1997, 1998, 1999, 2000, 2001, 2002, 2003, 2004, 2005, 2006, 2007, 2008, 2009, 2010, 2011, 2012, 2013, 2014, 2015, 2016)

**NCAA Regional Titles: 29** (1974, 1978, 1979, 1980, 1981, 1982, 1984, 1985, 1986, 1988, 1989, 1992, 1994, 1995, 1996, 1997, 1998, 1999, 2001, 2002, 2003, 2004, 2005, 2006, 2008, 2010, 2015, 2016)







# Rase Ba

### **2017 UNIVERSITY OF MIAMI BASEBALL ROSTER**

No.	Name	B/T	POS.	HT.	WT.	Year	Hometown / High School / Previous School
0	Gregory Veliz	L/R	RHP	6-2	205	Fr.	Key West, Fla. (North Broward Prep)
2	Randy Batista	S/R	INF	5-11	195	Sr.	Kissimmee, Fla. (Indian River) (Gateway)
4	Johnny Ruiz	L/R	INF	5-11	195	Sr.	Coral Gables, Fla. (Westminster Christian)
9	Carl Chester	R/R	OF	6-0	205	Jr.	Longwood, Fla. (Lake Brantley)
10	Romy Gonzalez	R/R	INF	6-2	200	So.	Miami, Fla. (American Senior)
16	Edgar Michelangeli	R/R	INF	6-1	210	RSr.	Miami, Fla. (Florida Christian)
17	Christopher Barr	L/L	1B	6-1	200	RSr.	Royal Palm Beach, Fla. (Royal Palm Beach)
18	Michael Mediavilla	R/L	LHP	6-5	225	Jr.	Hialeah, Fla. (Mater Academy)
19	Jeb Bargfeldt	L/L	LHP	6-0	175	Jr.	Owasso, Okla. (Cisco College) (Wichita St.) (Owasso)
21	<b>Hunter Tackett</b>	R/R	OF	6-3	186	Jr.	Knoxville, Tenn. (NW Fla. St.) (Auburn) (Anderson County)
22	Albert Maury, Jr.	R/R	RHP	6-2	205	Fr.	Miami, Fla. (Belen Jesuit)
24	Michael Amditis	R/R	C	5-11	190	Fr.	Boca Raton, Fla. (Boca Raton Community)
27	Daniel Epstein	L/L	LHP	6-0	175	RSo.	Weston, Fla. (University School)
28	Alex Sanchez	R/R	C	5-9	198	RSo.	Harlem, N.Y. (Galveston) (MCSM)
30	Michael Perez	R/R	RHP	6-1	210	RJr.	Miami, Fla. (Miami Dade College) (FIU) (Killian)
31	Barry Buchowski	R/R	OF	6-3	230	Sr.	Moorestown, N.J. (Indian River) (St. Augustine Prep)
32	Evan McKendry	R/R	RHP	6-3	210	Fr.	Pembroke Pines, Fla. (North Broward Prep)
34	Daniel Rivero	R/R	RHP	6-3	200	Fr.	Davie, Fla. (Pembroke Pines Charter)
35	Andrew Cabezas	R/R	RHP	6-0	180	So.	Miami Gardens, Fla. (Coral Gables Senior)
37	Keven Pimentel	R/R	RHP	6-3	225	So.	Huntington Station, N.Y. (Montverde Academy)
39	Cooper Hammond	R/R	RHP	6-3	205	RJr.	Venice, Fla. (Venice Senior)
40	Joe Gomez	S/R	C	6-0	190	Sr.	Wellington, Fla. (Indian River) (King Academy)
43	Nico Baldor	L/R	OF	6-1	190	Fr.	Tampa, Fla. (Jesuit)
44	Michael Burns	R/R	OF	5-9	180	RJr.	Littleton, Colo. (Cisco College) (Wichita St.) (Columbine)
45	Ryan Guerra	R/R	RHP	6-1	220	Sr.	Miami, Fla. (Broward) (Christopher Columbus)
51	James Davison	L/R	OF	5-7	150	Jr.	Dolton, III. (Howard College) (Morgan Park)
52	Frankie Bartow	R/R	RHP	6-3	200	So.	Miami, Fla. (TERRA)
53	<b>Anthony Masiello</b>	L/L	LHP	6-2	180	Fr.	Parkland, Fla. (North Broward Prep)
55	Jesse Lepore	R/R	RHP	6-4	215	Jr.	Beverly Hills, Fla. (Trinity Catholic)

**Head Coach:** Jim Morris, Elon (1973), 24th season

**Assistant Coaches:** Gino DiMare, Miami (1998), 18th season

J.D. Arteaga, Miami (2002), 15th season

Norberto Lopez, Nova Southeastern (1999), second season

Student Coach: Blake Tekotte, Miami

**Strength & Conditioning Coach:** Brian Gabriel, Incarnate Word (1996), fourth season **Director of Baseball Operations & Camps:** Robert McDaniel, FIU (2003), 15th season

**Athletic Trainer:** H.R. Powell, Montclair State (2013), second season Communications: Camron Ghorbi, Miami (2011), sixth season

### **PRONUNCIATION GUIDE**

Michael Amditis am-DEE-tiss J.D. Arteaga ar-tee-AH-gah Jeb Bargfeldt barg-feld Barry **Buchowski** buh-KOW-skee Frankie **Bartow** bar-TOE Andrew Cabezas kuh-BAY-suss Gino **DiMare** duh-MAWR-ee Jesse Lepore leh-POR-ee Anthony Masiello mawh-see-EHL-oh Michael **Mediavilla** med-EE-uh-VEE-uh Edgar Michelangeli my-cuh-LANJ-uh-lee Keven **Pimentel** PIM-in-tell Gregory **Veliz** vuh-LEEZ







### JIM MORRIS

### **HEAD COACH**

### THE HURRICANES SKIPPER

1999 & 2001 National Coach of the Year (*Collegiate Baseball*)
1999 & 2001 National Coach of the year (*ABCA*)
1994 Coach of the Year (*Baseball America*)
2008 ACC Coach of the Year

It doesn't matter if his roster is full of rookies or veterans, University of Miami head coach Jim Morris continues to produce some of college baseball's most consistent and dominant teams entering his 24th season in Coral Gables. With a talented staff around him, Morris' Hurricanes are continually the class of collegiate baseball, having won national titles in 1999 and 2001 and the ACC Baseball Regular Season Championship in 2008, 2014 and 2016.

In his 23-season tenure at Miami, no program has qualified for the College World Series as much as Morris and his Hurricanes. Miami, which has qualified for the NCAA Tournament a college baseball-record 44 consecutive years, has made it to Omaha in 13 of Morris' 23 seasons in Coral Gables - including most recently in 2016, when Miami was awarded the No. 3 national seed for the NCAA postseason.

Morris set an NCAA record for guiding a program to the CWS in each of his first six years at UM. In addition, Morris has won 17 of 23 NCAA Regional appearances at UM, including a record 13 straight to start his tenure in Coral Gables. His teams have qualified for NCAA Regionals for the last 32 years - all 23 at Miami and his final nine at Georgia Tech.

A three-time national coach of the year and 2008 Atlantic Coast Conference Coach of the Year, Morris has directed the Hurricanes to a 1,057-445-3 (.707) mark since arriving in 1994. Including his 12 seasons at Georgia Tech (1982-93), Morris has forged a 1,561-689-4 (.695) Division I record in 35 years as a head coach. Overall, Morris has been the head coach at the collegiate level for 39 seasons, spending the first four at DeKalb (Ga.) C.C. from 1976-79, and has recorded a 1,692-728-4 (.701) mark.

In addition to carrying on Miami's great baseball reputation in the last 23 years, Morris personally led the charge in the construction of Alex Rodriguez Park, and logged hundreds of hours raising funds for the stadium's renovation prior to its reopening in 2009.

Morris reached two coaching milestones in 2016, as he led the program to its 25th College World Series appearance in history, its third straight ACC Coastal Division title and the program's second ACC Regular Season Championship in a three-year span.

Morris became just the sixth coach in the history of Division I baseball to reach the 1,500-win plateau when Miami topped Louisville 8-4 in dramatic fashion on March 18, 2016. Eight days later, Miami topped Clemson 5-4 in 11 innings - also in walk-off fashion - to send Morris to his 1,000th win at the helm of the Hurricanes.

Under his direction, the Hurricanes set the program record for fielding percentage with a sparkling .983 mark in 2016, a figure that ranked best nationwide. Seven Hurricanes were selected in the 2016 Major League Baseball First-Year Player Draft, including the program's first first-round selection since 2010 in catcher Zack Collins (No. 10, Chicago White Sox). Morris also helped guide two Hurricanes to a pair of major awards: Collins became the first Hurricane to win the Johnny Bench Award as the nation's top collegiate catcher in 2016, while Bryan Garcia set the program saves record and became the first Hurricane to win the NCBWA Stopper of the Year Award.

Morris entered 2015 as among the winningest active coaches in Division I baseball with 1,435 wins. He wasted little time in moving up the record books, moving into sole



possession of eighth place in all-time wins (1,439) on Feb. 15 with a 25-4 win over Rutgers and then seventh place with a 9-5 win over Louisville on March 7 (1,445).

Miami captured the 2014 ACC Regular Season Championship under his watch, recording 24 wins in conference play for the first time in program history.

Morris reached two coaching milestones in the first half of the 2014 season. He became just the eighth Division I coach to reach 1,400 wins in a 5-2 win over Boston College on March 8, and won his 900th game at Miami in a 7-1 upset of No. 3 Virginia on March 22.

Among the players Morris coached at Miami that have gone on to play in the Major Leagues are Peter O'Brien (Kansas City), Chris Hermann (Arizona), Yasmani Grandal (Los Angeles Dodgers), Jemile Weeks (Boston), Danny Valencia (Oakland), Jon Jay (Chicago), Yonder Alonso (Oakland), Ryan Braun (Milwaukee), Ryan Jackson (St. Louis), Pat Burrell (Philadelphia), Alex Cora (New York Mets), Bobby Hill (San Diego), Aubrey Huff (Detroit), Chris Perez (Cleveland), Cesar Carrillo (San Diego), Brian Barton (St. Louis), Gaby Sanchez (Florida), Charlton Jimerson (Houston), Jay Tessmer (New York Yankees), Danny Graves (Cincinnati) and Jason Michaels (Houston), among many others. From his days at Georgia Tech include Nomar Garciaparra (Los Angeles), Jay Payton (Oakland) and Jason Varitek (Boston).

Morris has also enjoyed success on the international scene. From 1989-90, Morris served as head coach of the USA Baseball team that won a Silver Medal in the 1989 Presidential Cup (Taiwan), Bronze Medal at the Goodwill Games and the 1990 International Baseball Association (IBA) World All-Star Game in Atlanta.

### **FAMILY MAN**

Coach Morris and his wife Nhan live in Miami with their five-year old son. James W. Morris IV (Will).







# L U

### **WEEKEND NEWS & NOTES**

### **CANES WRAP UP REGULAR SEASON WITH VT**

- Miami will wrap up the regular season with a **three-game series** against **Virginia Tech** beginning Thursday, May 18 at 7 p.m. at Mark Light Field (ACC Network Extra, 560 WQAM, WVUM 90.5 FM)
- The Hurricanes lead the all-time series with the Hokies by a commanding **28-8 margin**, and won **two of three games** in the 2016 regular season series at English Field in Blacksburg, Va.
- Miami will next be traveling to Louisville, Ky., for the **2017 ACC Baseball Championship** and begin play either May 23 or May 24.
- Junior lefthander **Jeb Bargfeldt** (6-3, 2.28 ERA) will start the series opener Thursday night.

### WEEK IN REVIEW: UM TOPS FGCU TUESDAY, 5-1

- Freshman righthander **Evan McKendry** had the best outing of his young career to lead Miami past FGCU, **5-1**, Tuesday night at Mark Light Field to open a four-game homestand.
- Making the sixth start of his career, McKendry set a **career high** with **10 strikeouts** in a **career-long-tying seven innings** Tuesday. He allowed just two hits and two walks across 102 pitches.
- Junior lefthander **Jeb Bargfeldt** twirled a gem in the first game of a doubleheader at #10 Virginia on May 13, tossing the first complete game by a Cane since May 2015 to lead Miami to a 5-1 win.
- Bargfeldt allowed just three hits and one run, needing 107
   pitches to get through the best start of his Hurricanes career.
- Miami took a **4-0 lead in Game 2** of the doubleheader, but allowed eight runs in a second inning that ultimately doomed them in a 13-6 loss to set up a rubber match.
- Trailing for most of the game Sunday, the Hurricanes **tied the game 3-3 in the eighth** but allowed four runs in the home half of the inning, and fell 7-4 to drop the series.

# **HEATING UP: RUIZ, CHESTER ON HIT STREAKS**

- Senior **Johnny Ruiz** has been Miami's top performer at the plate for the last two weeks and is riding a **six-game hitting streak** into Thursday's series opener. Over that stretch, he is bating .474 (9-for 19) with two doubles, one home run, four RBI and a .643 OBP.
- Junior **Carl Chester**, hitting leadoff for the last four games and for the first time since a late February series at Florida, has batted .**412** (7-for-17) with six runs scored since being reinserted into the role on May 13. He is also riding a six-game hitting streak entering Thursday.
- Miami lefthander **Jeb Bargfeldt** has been the most consistent weekend starter for the Canes. In nine ACC starts, Bargfeldt is **5-2** with a **1.68 ERA**. He is holding ACC opponents to a **.173 average**.

### **UNC SNAPS STREAK OF UM COASTAL CROWNS**

- Miami won its **third straight ACC Coastal Division title** in 2016, posting a **21-7 record in ACC play** to earn the division crown.
- North Carolina clinched the 2017 Coastal Division crown this past weekend in a series against Virginia Tech (May 12-14), snapping Miami's impressive streak.
- Miami has won the ACC Regular Season Championship three times, most recently in **2016** when the Canes finished **21-7**.
- Since the beginning of the **2014** season, Miami has won **28 of its past 39 ACC series**. The Hurricanes went **8-2** in ACC series in **2014**, **7-3** in **2015**, **9-1** in **2016** and are **4-4-1** in **2017**.

### **SERIES RESULTS: LAST 10**

### Miami / Va Tech (Canes lead, 8-2)

2016	3/13	Blacksburg, Va.	W	7-2
2016	3/12	Blacksburg, Va.	W	11-6
2016	3/11	Blacksburg, Va.	L	3-14
2015	4/12	Coral Gables, Fla.	W	9-1
2015	4/11	Coral Gables, Fla.	W	14-4
2015	4/10	Coral Gables, Fla.	W	11-1
2014	4/6	Blacksburg, Va.	W	9-2
2014	4/5	Blacksburg, Va.	W	4-3
2014	4/4	Blacksburg, Va.	W	8-7
2013	3/24	Coral Gables, Fla.	L 5-	8 (10)
ı				

### **TEAM COMPARISON**

MIAMI		VT
.225	AVG	.281
29	HR	82
239	RUNS	348
.341	OBP	.374
3.84	ERA	5.85
405	K	430
.236	B/AVG	.300

### **UM IN THE POLLS: PRESEASON**

- Collegiate Baseball: #8
- USA Today Coaches Poll: #17
- D1Baseball.com: #21

### **LAST 5 OPENING DAY STARTERS**

2017	Jesse Lepore vs. Rutgers (W)
2017 2016 2015 2014	Thomas Woodrey vs. Rutgers (W)
2015	Andrew Suarez vs. Rutgers (ND)
2014	Chris Diaz vs. Maine (W)
2013	Chris Diaz vs. Rutgers (ND)

### **WINNINGEST ACTIVE COACHES (5/17)**

- 1) Mike Martin (Florida State) 1,932
- 2) Mark Marguess (Stanford) 1,619
- 3) **JIM MORRIS (Miami) 1,561**
- 4) Mike Fox (North Carolina) 1,378
- 5) Paul Mainieri (LSU) 1,360
- 6) John Anderson (Minnesota) 1,238
- 7) Keith Guttin (Missouri St.) 1,212
- 8) Danny Hall (Georgia Tech) 1,195
- 9) Wayne Graham (Rice) 1,139
- 10) Mike Gillespie (UC Irvine) 1,120

### **USA TODAY: MAY 15 POLL**

- 1) Oregon State
- 2) Louisville
- 3) North Carolina\*
- 4) Texas Tech
- 5) Florida\*
- 6) Louisiana State
- 7) Kentucky
- 8) Texas Christian
- 9) Virginia\*
- 10) Stanford
- 11) Long Beach State
- 12) Clemson
- 13) Mississippi State
- 14) Cal State Fullerton
- 15) Michigan
- 16) Arkansas
- 17) Southern Mississippi
- 18) Wake Forest\*
- 19) Arizona
- 20) St. John's
- 21) Missouri State
- 22) Texas A&M
- 23) Auburn
- 24) Oklahoma
- 25) South Florida

### **ACC PRESEASON POLL**

### Atlantic Division

- 1) Florida State (10) 93
- 2) Louisville (2) 79
- 3) Clemson (1) 66
- 4) NC State (1) 64
- 5) Wake Forest 38
- T-6) Boston College 26 T-6) Notre Dame - 26

### **Coastal Division**

- 1) North Carolina (6) 86
  - 2) Virginia (4) 84
  - 3) MIAMI (3) 77
- 4) Georgia Tech (1) 59
  - 5) Duke 40
  - 6) Virginia Tech 26
  - 7) Pittsburgh 20

### **Overall Champion:**

Florida State (10)

Tie - four teams (1)







<sup>\*</sup> indicates 2017 opponent

### **WEEKEND NEWS & NOTES**

### **SHUT IT DOWN**

• In his first season serving as closer, sophomore **Frankie Bartow** ranks **fourth** in the ACC with **11 saves**, including two vs. Pitt.

### **ROMY POWERING OFFENSE**

• Sophomore infielder **Romy Gonzalez** leads Miami in **home runs** (11), **RBI** (35) and **slugging percentage** (.485), and ranks second in **doubles** (8) and **steals** (11).

### **JEB! SHINING IN YEAR 1 AT MIAMI**

- Junior **Jeb Bargfeldt** has been among Miami's top performers this season in his first year as a Hurricane. He transferred to UM after spending 2015 at **Wichita State** and 2016 at **Cisco College** (TX).
- Bargfeldt has a **team-best 2.28 ERA** and has made 13 starts, all as a member of the weekend rotation. He is holding opponents to a .195 average, allowing just 19 earned runs in 75.0 innings.
- Bargfeldt has been particularly impressive in ACC play; he has compiled a **1.68 ERA** and a **5-2 record** in nine conference starts, surrendering just 10 earned runs in 53.2 innings.
- The Owasso, Okla., native, whose father is the head softball coach at Tulsa, has the **fourth-lowest ERA in the ACC** (2.28) and the **second-lowest ERA** in conference play (1.68).

### **MIAMI IS #MLBU**

No school in the ACC has had more players drafted than Miami, which has seen 280 players picked into the professional ranks - including seven in 2016. Since 1990, UM has produced 179 draft picks - 25 more than the next-highest ACC total (154, Clemson).

### ONE OF THE GAME'S TOP SKIPPERS

- Jim Morris' **1,561** wins at the Division I level are **fifth-most** in the history of college baseball and **third-most** among active skippers.
- Morris reached two major milestones in 2016 he became the **fifth coach** to reach **1,500** wins on March 18 against Louisville and won his **1,000th game at Miami** on March 26 vs. Clemson.

### **WELCOME TO THE LIGHT!**

- Miami has made College World Series trips in back-to-back seasons (2015 and 2016) thanks in large part to its **dominant play inside the confines of Alex Rodriguez Park at Mark Light Field.**
- Since the start of the 2015 season, Miami is a whopping **85-22** in its last **107 home games**. Miami finished **36-5** at home in 2015 and **34-6** at home in 2016. The Hurricanes went **13-2 in ACC play** at The Light in 2015 and **12-3 at home in ACC** play in 2016.

### **OFFENSE SPARKS SERIES WIN VS. JACKETS**

- Miami had 37 hits against the Yellow Jackets in its first ACC series win. The Hurricanes totaled 23 walks, reached base at a .486 clip as a team, and slugged .532 to win their third straight series against Georgia Tech dating to 2015.
- Miami's 37 hits agains Georgia Tech were more than its combined total in the **previous seven games** (36).

### **2016 TEAM LEADERS: RETURNERS**

### **OFFENSE**

### **PITCHING**

Average: J. Ruiz (.342) **ERA**: J. Lepore (2.20) **Games Played**: J. Ruiz / C. Chester (64) **Wins**: M. Mediavilla (11) **Games Started**: J. Ruiz / C. Chester (64) **Losses**: M. Mediavilla (2) At Bats: C. Chester (253) **Appearances**: F. Bartow (43) Runs: C. Chester (56) Starts: M. Mediavilla (18) Hits: C. Chester (85) Complete Games: N/A (0) **Doubles**: J. Ruiz (17) Saves: K. Pimentel (2) **Triples**: J. Ruiz / C. Barr (3) Innings: M. Mediavilla (103.1) Home Runs: E. Michelangeli (5) Hits Allowed: M. Mediavilla (88) Runs Batted In: J. Ruiz (57) Runs Allowed: M. Mediavilla (42) Total Bases: J. Ruiz (115) Earned Runs Allowed: M. Mediavilla (39) SLG Percent: J. Ruiz (.491) Walks: M. Mediavilla (43)

Walks: J. Ruiz (38)

On Base Percentage: J. Ruiz (.431)

Stolen Bases: C. Chester (16)

### THE LAST TIME A HURRICANE...

Led Off Game with HR....

Back-to-Back Games with Leadoff HR ...

Had Six Hits in a Game...

Five Hits...

Two Hits in One Inning...
Hit Three HR's in a Game...

Two HR's...

Carl Chester (3/21/2015 vs. Wake Forest)

Charlton Jimerson (6/09/2001, 6/11/2001)

Mark Sobolewski (3/18/2008 vs. Cornell)

George Iskenderian (6/12/2015 vs. FAU)

Zack Collins (3/6/2016 vs. Manhattan)

David Thompson (5/15/2015 vs. Georgia Tech)

Romy Gonzalez (5/5/2017 vs. Bethune-Cookman)

Hit Two HR's in One Inning...

Hit Pinch Hit HR...

Somy Gonzalez (5/5/2017 vs. Betnune-Cookman)

Kevin Brown (3/16/1999 vs. Ohio State)

Johnny Ruiz (4/8/2017 vs. Duke)

Hit Inside the Park HR...Paco Figueroa (5/8/2005 vs. Jacksonville)Hit Grand Slam...Michael Burns (4/22/2017 vs. Florida State)Hit for the Cycle...Gaby Sanchez (5/2/2003 vs. Pace)

Recorded 10 RBI in One Game...

Nine RBI...

Eight RBI...

Seven RBI...

Kevin Brown (5/27/2001 vs. Stetson)

David Thompson (5/15/2015 vs. Georgia Tech)

Danny Valencia (4/9/2005 vs. Virginia)

Michael Burns (3/12/2017 vs. Georgia Tech)

Jacob Heyward (5/16/2015 vs. Georgia Tech)

Threw Complete Game Shutout...

Recorded Back-to-Back CG's...

Recorded CG 1-Hit S/O...

Recorded a Perfect Game...

Recorded a No-Hitter (non-PG)...

Thomas Woodrey (5/14/2015 vs. Georgia Tech)

Javi Salas (3/4/2014 vs. Villanova)

Alex Fernandez (3/18/1989 vs. Maine)

Struck Out 10 Batters... Evan McKendry (5/16/2017 vs. FGCU)
Recorded Three-Pitch Inning... Chris Hernandez (6/2/2010 vs. Florida)
Recorded Three Pickoffs in a Game... Brian Walker (3/16/2001 vs. East Carolina)









### **WEEKEND NEWS AND NOTES**

### **HIGH EXPECTATIONS**

• UM was ranked in the **top 25 in three preseason polls**: **#8** by Collegiate Baseball, **#17** in the Coaches Poll and **#21** from D1Baseball.

### **DESTINATION: OMAHA**

- Miami made its second straight trip to the **College World Series** in **2016**, marking the program's 25th all-time trip to Omaha, Neb.
- Miami's 25 College World Series trips are the second-most of any program in the country. The Hurricanes have won 48 games in the College World Series, the fourth-most of any program; Miami's four national championships rank fifth-most.
- Since the NCAA began award national seeds prior to 1999, Miami has been **among the top eight seven seasons: 1999** (#1), **2001** (#2), **2003** (#8), **2004** (#3), **2008** (#1), **2015** (#5) and **2016** (#3).

### **FOUR TO WATCH**

- Four Hurricanes picked up 2017 Preseason All-America honors: junior outfielder **Carl Chester**. junior righthander **Jesse Lepore**, junior lefthander **Michael Mediavilla** and senior infielder **Johnny Ruiz**.
- Chester, a *Baseball America* Preseason All-America third-team selection, was among 55 players named to the initial watch list for the **2017 Golden Spikes Award** by USA Baseball on Feb. 15.
- Sophomore reliever **Frankie Bartow**, who was recognized as a Louisville Slugger Freshman All America last season, was named to the watch list for the **2017 Stopper of the Year Award** by NCBWA; former closer Bryan Garcia won the prestigious award in 2016.
- UM had three All-Americans in 2016: **Zack Collins** (several publications), **Garcia** (NCBWA) & **Mediavilla** (ABCA/Rawlings).

### **DEATH, TAXES & THE NCAA POSTSEASON**

- The Miami Hurricanes extended their own college baseball record with a **44th consecutive trip to the NCAA postseason** in 2016. Miami has made the postseason each year since 1973.
- The Hurricanes' 44 straight trips to the NCAA postseason are the **longest active postseason streak of any Division I program** in any sport nationwide.
- Miami's **25 College World Series trips** are the second-most of any program all-time, trailing only Texas.
- Jim Morris has led teams to the NCAA postseason in **32 straight** years all **23 years at Miami** & final nine years at Georgia Tech.
- Miami is the only school in the state of Florida to have won a national championship; UM won titles in 1982, 1985, 1999 & 2001.

### adidas RELEASES HERITAGE COLLECTION

- To gear up for the 2017 season, adidas Baseball partnered with Arizona State, Louisville, Miami, Mississippi State, Nebraska, N.C. State and Texas A&M to create the **adidas Baseball Heritage Collection**.
- Working with each school, adidas designers dove into the **archives, vaults** and **libraries** to research logos, word marks, styling and materials to create the retro looks.
- Retro Jersey dates for Miami's jersey: **1970s and '80s era Miami teams**. The jersey features iconic old English blocking with a classic fit and design lines along with modern moisture wicking materials. The cap features an old English gray "M" logo to complete the look.

### **MORRIS ERA: YEAR-BY-YEAR**

2017		26-26
2016	College World Series	50-14
2015	College World Series	50-17
2014	NCAA Regional	44-19
2013	NCAA Regional	37-25
2012	NCAA Regional	36-23
2011	NCAA Regional	38-23
2010	NCAA Super Regional	43-20
2009	NCAA Regional	38-22
2008	College World Series	53-11
2007	NCAA Regional	37-24
2006	College World Series	42-24
2005	NCAA Super Regional	41-19-1
2004	College World Series	50-13
2003	College World Series	45-17-1
2002	NCAA Super Regional	34-29
2001	<b>National Champions</b>	53-12
2000	NCAA Super Regional	41-19-1
1999	<b>National Champions</b>	50-13
1998	College World Series	51-12
1997	College World Series	51-18
1996	College World Series	40-14
1995	College World Series	48-17
1994	College World Series	49-14
1		

### **ACC YEAR-BY-YEAR RECORDS**

2017	13-13	Third Place, Coastal
2016	21-7	First Place, Coastal
2015	22-8	First Place, Coastal
2014	24-6	First Place, Coastal
2013	14-16	Fifth Place, Coastal
2012	16-14	Third Place, Coastal
2011	19-10	Fourth Place, Coastal
2010	20-10	Third Place, Coastal
2009	18-12	Third Place, Coastal
2008	23-5	First Place, Coastal
2007	17-13	Third Place, Coastal
2006	17-13	Fourth Place, Coastal
2005	19-10-1	Third Place, ACC*

\* no Atlantic / Coastal division split

### **GAMEWINNING HITS / RBI**

<b>DATE</b> 2/17 2/18 33/14 33/10 33/14 33/19 33/14 4/58 4/15 4/16 4/19 4/22 4/22 4/25 5/7 5/13	Rutgers Rutgers Rutgers @FAU Dartmouth Ga. Tech Maine Maine @NCST FAU @UNCC Wake St. Thomas Duke Pitt (2) Pitt FAU @FIU @BC @BC @BC Bethune Bethune	PLAYER Gonzalez Ruiz Davison N/A Burns Gonzalez Tackett Barr Gomez Burns N/A Sanchez Davidson Ruiz Chester Michelangeli Kichelangeli N/A N/A N/A Tackett Gonzalez Gomez Ruiz Gomez Ruiz Ruiz Ruiz	single sac fly E-6 pass. ball solo HR	INNING B-2 B-3 T-7 B-9 B-5 B-1 B-2 B-2 B-2 B-3 T-1 B-1 B-1 T-5 B-1 T-9 B-8 B-3 T-1 T-9 B-8 B-7
5/13	@Virginia	Ruiz		I-1
5/16	FGCU	Michelangeli		B-3

### **HOME RUN TRACKER (29)**

DATE 2/19         OPP. Rutgers (2/19)         PLAYER (2/19)         RUNS (2/19)         INNING (2/19)           2/26         @Florida (2/26)         Gonzalez (2/26)         Solo (2/26)         T-4           3/1         @FAU (2/26)         Gonzalez (2/26)         Solo (2/26)         T-8           3/1         Ga Tech (2/27)         Gomez (2/27)         Solo (2/27)         B-3           3/12         Ga. Tech (2/27)         Michelangeli (2/27)         B-3         B-3           3/14         Maine (2/27)         Gonzalez (2/27)         Solo (2/27)         B-3           3/17         @NCST (2/27)         Ruiz (2/27)         Solo (2/27)         B-8           3/17         @NCST (2/27)         Gomzalez (2/27)         R-2         R-2           4/5         St. Thomas (2/27)         Gonzalez (2/27)         R-2         R-2           4/8         Duke (2/27)         Michelangeli (2/27)         Solo (2/27)         R-2           4/15	ı				
	2/26 2/26 3/13 3/13 3/12 3/12 3/12 3/17 3/17 3/22 4/5 4/8 4/15 4/16 4/21 4/29 4/29 4/29 4/29 5/5 5/5 5/7 5/13	Rutgers @Florida @Florida @Florida @FAU Ga Tech Ga. Tech Maine @NCST @NCST FAU St. Thomas Duke Duke @Pitt (2) @Pitt Florida St. Florida St. Florida St. @BC @BC @BC @BC Bethune Bethune @Virginia	Gonzalez Gonzalez Gonzalez Chester Gomez Michelangeli Burns Gonzalez Ruiz Gonzalez Gomez Chester Gonzalez Ruiz Chester Michelangeli Michelangeli Michelangeli Gonzalez Burns Tackett Tackett Gonzalez Batista Burns Gonzalez Ruiz Gonzalez Ruiz Gonzalez Ruiz Gonzalez Gonzalez Ruiz Gonzalez Gonzalez Gonzalez Gonzalez Gonzalez Gonzalez Gonzalez Gonzalez Gonzalez Gonzalez Gonzalez Gonzalez Gonzalez Gonzalez Gonzalez Gonzalez	2-R solo solo solo solo solo solo solo sol	B-2 T-4 T-8 T-3 B-4 B-3 B-7 B-8 B-8 B-9 B-1 T-5 T-8 B-2 B-6 B-9 T-9 T-9 T-9 T-9 T-9 T-9







### **2017 MIAMI HURRICANES BASEBALL**

# PITCHER PROFILES

### 52 • FRANKIE BARTOW

- 6-3 200 SO Miami, Fla. TERRA
- 4th in ACC with 11 saves; last one against B-CU in Game 1 (5/5)
- Tossed 1-2-3 ninth inning last time out in win over FGCU (5/16)
- Blew first save of career against FIU (4/26), charged with loss
- 3 straight saves vs. Pitt (4/14, 4/15) and Game 1 vs. FIU (4/25)
- Picked up 1st loss of career (walkoff) in ninth inning at FIU (3/8) Earned 1st save of career with 1-2-3 9th in G1 vs. Rutgers (2/18)
- NCBWA Stopper of the Year watch list for nation's top reliever
- Earned Louisville Slugger Freshman All-America honors in 2016 Led nation in appearances as a freshman with 43, all in relief
- Sisters Ashley & Brittany are UM grads; sis Chelsey is UM student

BART	row	<b>CAREER</b>	STAT	ISTICS
------	-----	---------------	------	--------

YEAR	ERA	W-L	APP	IP	Н	R	ER	BB	SO.	SV	B/AVG
2017	3.20	1-3	24	25.1	27	11	9	8	16	11	.277
YEAR 2017 2016											
CAREER	2.87	7-3	67	81.2	83	32	26	18	45	11	.271

#### BARTOW CAREER HIGHS

Innings: 3.1, vs. Boston College, 6/12/2016

Hits: 5, vs. Duke, 4/10/2017

Runs: 3, three times (last vs. Duke, 4/10/2017) Earned Runs: 3, three times (last vs. Duke, 4/10/2017)

Strikeouts: 4. vs. Duke. 4/10/2017

Walks: 2, twice (last vs. Georgia Tech, 3/10/2017)

#### BARTOW GAME-BY-GAME

### SOPHOMORE (2017)

DATE	<u> OPPO.</u>	W-L	GS	<u>IP</u>	<u>H</u>	R	ER	BB	<u>SO</u>	SV	NP.
2/17	Rutgers			1.0	0	0	0	0	0	1	13
2/26	@Florida			1.0	1	0	0	2	1		16
3/1	@FAU			1.0	1	0	0	0	0	2	28
3/4	Dartmouth	W		1.0	0	0	0	0	0		7
3/8	@FIU	L		0.2	1	1	1	1	0		12
3/10	Ga Tech			1.0	2	1	1	2	1	3	25
3/15	Maine			1.1	2	0	0	0	1	4	14
3/19	@NC ST			1.0	0	0	0	0	0	5	11
3/22	FAU			0.1	1	1	1	0	0		11
3/26				1.1	1	0	0	0	0	6	16
3/29	@FGCU			1.1	0	0	0	0	2		19
4/1	Wake			1.0	2	0	0	0	0		11
4/10	Duke	L		1.2	5	3	3	0	4		41
4/12	FGCU			1.2	0	0	0	0	0		15
4/14	@Pitt (2)			1.0	0	0	0	0	0	7	16
4/15	@Pitt			2.0	3	1	1	0	0	8	20
4/25	FIU			1.0	0	0	0	0	1	9	13
4/26		L		0.2	3	2	0	1	1		25
4/28	@BC			1.0	1	0	0	0	1	10	19
5/5	Bethune			1.0	1	0	0	1	0	11	19
5/10	UCF			1.0	3	2	2	0	1		22
5/14	@UVA			0.1	0	0	0	1	1		8
5/16	FGCU			1.0	0	0	0	0	0		11

### TRUE FRESHMAN (2016)

DATE	OPPO.	W-L	GS	IP	Н	R	ER	BB	SO	SV	N
2/19	Rutgers			2.0	1	0	0	1	0		16
2/20	Rutgers			1.0	1	0	0	0	1		14
2/24	STU	W		2.0	0	0	0	0	0		18
2/27	Florida			2.1	3	1	1	0	1		3
3/2	FGCU			1.1	0	0	0	0	0		1
3/6	Manhattan			1.0	4	3	3	0	0		2
3/8	Maine			1.0	1	0	0	0	1		15
3/12	@Va Tech			0.0	3	1	1	0	0		10
3/13	@Va Tech			1.0	0	0	0	0	0		6
3/16	@UCF			1.0	1	0	0	0	0		10
3/19	Louisville			0.2	2	1	1	0	1		17
3/20	Louisville			1.0	0	0	0	1	0		1
3/23	Bethune			1.0	0	0	0	0	0		9
3/25	Clemson			1.0	0	0	0	1	0		2
3/26	Clemson	W		2.0	3	0	0	0	1		3
4/2	Carolina			0.2	0	0	0	0	1		6
4/3	Carolina			1.1	2	1	1	0	1		2
4/5	@FGCU			1.0	1	0	0	0	0		15
4/10	@ND			1.2	0	0	0	1	0		2
4/13	UCF			0.1	4	3	3	0	0		18
4/17	@Duke			1.0	0	0	0	1	0		12
4/20				1.2	2	0	0	0	2		2
4/22	Virginia			1.0	1	1	1	0	1		19

#### BARTOW GAME-BY-GAME (cont'd)

### TRUE FRESHMAN (2016)

DAIL	OPPO.	W-L	GS	IP.	Н.	R	ER	BB	50	SV	NP.
5/1	FAMU			1.1	1	0	0	0	2		19
5/5	FAU			1.0	1	0	0	0	1		12
5/8	@GTech			1.0	0	0	0	0	1		9
5/9	@GTech			2.0	1	0	0	1	2		23
5/13	Pitt	W		1.0	1	0	0	0	1		7
5/14	Pitt			1.1	3	0	0	0	0		17
5/15	Pitt			1.0	0	0	0	0	1		10
5/19	@FSU			2.0	2	0	0	0	0		19
5/21	@FSU (1)			2.0	3	2	0	0	3		36
5/25	GT%			2.0	0	0	0	1	0		19
5/26	NCST%	W		1.0	2	2	2	0	0		10
5/28	FSU%			1.0	1	2	2	1	0		23
6/3	Stetson +	W		0.1	1	0	0	0	0		9
6/4	LBSU +			1.0	0	0	0	0	1		12
6/5	LBSU +			2.0	2	1	0	0	2		29
6/10	BC\$			0.1	0	0	0	0	0		3
6/12	BC\$	W		3.1	4	1	1	1	1		51
6/18	Arizona#			1.0	1	0	0	0	1		16
6/20	UCSB#			2.2	2	2	1	1	0		31
4/23	Virginia			2.0	2	0	0	0	3		22

### 35 • ANDREW CABEZAS

6-0 • 180 • SO • Miami Gardens, Fla. • Coral Gables Sr.

- Ranks alone in 1st for appearances of any pitcher in the ACC (31)
- Has multiple K's in 17 of 31 relief appearances this season
- In 2 appearances vs. UVA: 3.0 IP. 5 H. 6 R. 2 K: leads UM w/66 Ks
- Impressive in ACC play: 2.93 ERA, 16 APP, 35 K's, 8 BB in 27.2 IP
- Electric fastball and wipeout slider make him a key asset in pen
- Two appearances vs Pitt: 3.1 combined IP, 4 H, 1 R, 0 BB, 3 K
- Tied career high w/5 Ks in just 2.1 innings vs. Duke (4/10)
- Started G3 of Super Regional vs. BC to help send UM to Omaha
- Coaches considered him best pitcher in Dade County senior year
- Drafted in 34th round of 2015 MLB Draft by Cleveland Indians

#### CABEZAS CAREER STATISTICS

TEAR	EKA	W-L	APP	IP	п	ĸ	EK	BB	30	21	B/AVG
2017	2.68	4-3	31	50.1	45	23	15	18	66	1	.233
2016	5.07	3-1	28	55.0	45	31	31	24	54	0	.217
CAREER	3.93	7-4	59	105.1	90	54	46	42	120	1	.230

#### **CABEZAS CAREER HIGHS**

Innings: 4.2, twice (last vs. Florida State, 5/19/2016) Hits: 4, six times (last at Virginia, 5/14/2017) Runs: 4, twice (last vs. Pittsburgh, 5/13/2016)
Earned Runs: 4, twice (last vs. Pittsburgh, 5/13/2016) Strikeouts: 5, five times (last vs. Duke, 4/10/2017) Walks: 3, three times (last at Virginia, 5/10/2017-2)

GS

#### CABEZAS GAME-BY-GAME

#### SOPHOMORE (2017) DATE OPPO W-I

DAIL	OPPO.	W-L	65	<u> </u>	<u> </u>	<u> </u>	<u>EK</u>	RR	20	<u> 57</u>	_N
2/17	Rutgers			2.0	1	0	0	1	2		33
2/19	Rutgers			1.1	4	3	3	1	1		26
2/25	@Florida			2.0	0	0	0	1	3		33
3/1	@FAU			2.0	0	0	0	0	1		22
3/3 D	artmouth			1.0	1	0	0	1	1		24
3/8	@FIU			2.0	2	1	1	0	3		23
3/10	Ga Tech			1.0	1	0	0	0	3		14
3/11	Ga Tech	L		3.0	1	2	0	1	5		38
3/14	Maine			2.0	1	0	0	0	3	1	22
3/17	@NC ST	L		1.0	2	2	2	2	1		26
3/19	@NC ST			3.0	2	1	1	0	3		34
3/25	@UNC			1.0	0	0	0	0	0		7
3/26	@UNC			1.1	4	0	0	0	1		35
3/29	@FGCU			0.1	3	2	2	1	0		22
3/31	Wake			2.0	0	0	0	0	5		28
4/1	Wake			0.1	0	0	0	0	0		4
4/9	Duke			1.0	1	0	0	0	1		11
4/10	Duke			2.1	1	0	0	1	5		4.
4/12	FGCU			1.0	2	3	0	2	2		35
4/15	@Pitt			1.1	4	1	1	0	1		23
4/22	FSU	W		3.1	2	1	1	0	4		4
4/25	@FIU	W		2.0	1	0	0	0	2		2
4/26	FIU			2.0	0	0	0	1	4		25
4/29	@BC	W		2.0	3	0	0	0	2		30
5/5	Bethune	W		1.0	0	0	0	0	2		14
5/7	Bethune			2.0	2	0	0	1	4		47
5/10	UCF			1.0	1	0	0	1	2		25
	@UVA (2)			0.2	1	3	3	3	1		26
5/14	@UVA	L		2.1	4	3	1	1	1		4
5/16	FGCU			1.0	1	1	0	0	1		16

#### CABEZAS GAME-BY-GAME (cont'd)

#### TRUE FRESHMAN (2016)

DATE	OPPO.	W-L	GS	IP	Н	R	ER	BB	SO	SV	NP
2/21	Rutgers			1.0	0	0	0	1	0		16
2/24	STU			3.2	4	4	4	1	2		47
2/28	Florida			1.2	3	3	1	1	1		36
3/5	Manhattan			1.0	2	2	2	2	2		34
3/9	Stetson			1.1	3	2	2	1	3		35
3/12	@Va Tech	W		3.0	1	0	0	1	5		42
3/16	@UCF			2.0	0	0	0	1	2		36
3/18	Louisville			2.1	1	0	0	1	3		34
3/20	Louisville			3.0	1	0	0	0	2		31
3/25	Clemson			0.2	2	3	3	1	1		22
3/26	Clemson			3.0	2	0	0	0	3		42
4/3	Carolina	W		2.1	2	0	0	0	4		38
4/10	@ND			0.1	2	1	1	1	0		16
4/13	UCF			1.0	1	0	0	1	2		18
4/15	@Duke			2.0	0	0	0	0	3		23
4/20	FAU	L		1.0	0	2	2	1	1		25
4/22	Virginia			3.1	1	0	0	0	3		43
4/24	Virginia			1.1	3	1	1	1	1		25
5/1	FAMU			0.1	2	0	0	0	0		9
5/9	@Ga Tech			1.0	1	1	1	0	2		14
5/13	Pitt		Χ	4.2	4	4	4	3	5		68
5/19	@FSU		Χ	4.2	3	2	2	3	3		99
5/26	NCST %			1.2	1	0	0	0	0		28
6/4	LBSU +	W		1.2	0	0	0	0	1		23
5/5	LBSU +			0.0	1	3	3	2	0		11
6/11	BC \$			2.1	2	1	1	0	2		37
6/12	BC \$		Χ	2.2	2	2	2	2	1		47
6/18	Arizona #			2.0	0	0	0	0	2		31

### 27 • DANIEL EPSTEIN

LHP

6-0 • 175 • R-SO • Weston, Fla. • University School

- Tossed one scoreless inning in Game 1 of DH at Pitt (4/14)
- Went career-long 2.0 scoreless innings in Game 1 at UNC (3/24)
- Pitched scoreless inning against FIU (3/7) in season debut
- Four-year letterwinner at University School in Weston

### **EPSTEIN CAREER STATISTICS**

YEAR	ERA	W-L	APP	IP	Н	R	ER	BB	SO	SV	B/AVG
2017	2.08	0-0	4	4.1	3	1	1	2	2	0	.176
2016	5.40	0-0	5	3.1	6	2	2	1	1	0	.400
CADEED	7 52	0-0	a	72	a	7	7	7	7	Λ	291

### **EPSTEIN CAREER HIGHS**

Innings: 2.0, at North Carolina, 3/24/2017 Hits: 2, twice (last vs. Florida A&M, 4/30/2016) Runs: 1, three times (last vs. Wake Forest, 4/2/2017 Earned Runs: 1, three times (last vs. Wake Forest, 4/2/2017 Strikeouts: 1, three times (last at Pittsburgh, 4/14/2017 [1]) Walks: 1, three times (last at Pittsburgh, 4/14/2017 [1])

### **EPSTEIN GAME-BY-GAME**

### REDSHIRT SOPHOMORE (2017)

DATE	OPPO.	W-L	GS	IP_	<u>H</u>	R	ER	BB	SO	SV	<u>NP</u>
3/7	FIU			1.0	1	0	0	0	1		17
3/24	@UNC			2.0	0	0	0	1	0		36
4/2	Wake			0.1	1	1	1	0	0		7
4/14	@Pitt			1.0	1	0	0	1	1		24
4/14	@PITT			1.0	- 1	U	U	- 1	ı		24

### REDSHIRT FRESHMAN (2016)

DATE	OPPO.	W-L	GS	IP	Н	R	ER	BB	SO	SV	NP
3/4 M	anhattan			1.0	1	0	0	0	0		12
3/11 @	Va Tech			0.1	2	1	1	1	0		17
4/16	@Duke			0.2	1	0	0	0	0		10
4/23	Virginia			0.1	0	0	0	0	0		4
4/30	FAMU			1.0	2	1	1	0	1		21

### 45 • RYAN GUERRA

RHP

6-1 • 220 • SR • Miami, Fla. • Broward • Columbus

- Went season-long 3.1 innings of relief last time vs. VA (5/13 G2)
- Needed one pitch to get inning-ending double play at BC (4/30)
- Named team captain prior to 2017 team along with Johnny Ruiz
- NCAA Regional Champ. vs. Long Beach: struck out side, got W
- Played at Broward College in 2014-15, led team to state tourney
- Older brother Rene Guerra played at Miami in 2008-2009

### **GUERRA CAREER STATISTICS**

YEAR	ERA	W-L	APP	IP	Н	R	ER	BB	SO	SV	B/AVG
2017	4.38	0-0	9	12.1	12	6	6	4	5	0	.261
2016	7.36	2-1	10	11.0	12	9	9	6	9	0	.267
CAREER	5.79	2-1	19	23.1	24	15	15	10	14	0	.264







### **PLAYER PROFILES**

#### **GUERRA CAREER HIGHS**

Innings: 3.2, at Virginia Tech, 3/11/2016

Hits: 3, three times (last at North Carolina, 3/24/2017) **Runs:** 4, twice (last vs. FIU, 3/7/2017) **Earned Runs:** 4, twice (last vs. FIU, 3/7/2017)

Strikeouts: 3, twice (last vs. Long Beach State, 6/5/2016)

Walks: 3, vs. Boston College, 6/10/2016

#### GUERRA GAME-BY-GAME

### SENIOR (2017)

DATE	OPPO.	W-L	GS	IP	_н_	R_	ER	BB	SO_	SV	NP
2/19	Rutgers			1.2	2	0	0	0	0		13
3/5 D	artmouth			1.0	0	0	0	1	0		17
3/7	FIU			0.0	3	4	4	0	0		12
3/12	Ga Tech			1.0	2	1	1	2	1		25
3/18	@NC ST			1.0	1	0	0	0	1		14
3/24	@UNC			3.0	3	1	1	2	2		46
4/2	Wake			0.2	1	0	0	0	0		6
4/30	@BC			0.2	0	0	0	0	0		1

ומטכן	UK (ZUID)										
DATE	OPPO.	W-L	GS	IP	Н	R	ER	BB	SO	SV	NP
3/11	@Va Tech			3.2	1	1	1	2	3		58
4/16	@Duke			1.0	1	1	1	0	0		14
5/1	FAMU			1.0	3	1	1	0	0		21
5/7	@GTech			1.1	1	1	1	0	1		11
5/8	@GTech			1.0	1	0	0	0	1		11
5/10	Bethune			1.0	2	0	0	0	1		14
5/14	Pitt	W		0.1	0	0	0	0	0		1
5/21	@FSU (2)	L		0.1	1	1	1	0	0		3
6/5	LBSU +	W		1.0	0	0	0	1	3		18
6/10	BC\$			0.1	2	4	4	3	0		33

### 22 • ALBERT MAURY, JR.

6-2• 205 • FR • Miami, Fla. • Belen Jesuit

- Made two appearances vs. BC (4/29 + 30): totaled 0.2 IP, 1 H, 0R
- Pitched scoreless ninth inning last midweek vs. FAU (4/20)
- Ranks second in appearances in relief (24), totaled 27.0 innings
- Charged with first career loss vs. FGCU (4/12): 0.2 IP, 1 R, 1 BB
- Made 2 appearances vs. Wake, allowed 2 H, 1 R, 2 BB in G2 (4/1)
- Pitched 1.0 scoreless inning in Game 2 at North Carolina (3/25)
- Made two appearances at NC State (Game 1 & 2), 1 ER in 2.0 IP
- 7th inning go-to pitcher joined the Hurricanes in January 2017
- Finished senior year with Wolverines with 7-3 record & 2.02 ERA Earned All-Dade recognition from Miami Herald in final season

### MAURY, JR. CAREER STATISTICS

YEAR 2017	ERA	W-L	APP	IP	Н	R	ER	BB	SO	SV	B/AVG
2017	3.67	2-1	24	27.0	26	12	11	15	16	0	.277

### MAURY JR. CAREER HIGHS

Innings: 2.2, vs. Georgia Tech, 3/10/2017 Hits: 4, vs. Georgia Tech, 3/11/2017 Runs: 4, vs. Georgia Tech, 3/11/2017 Earned Runs: 4, vs. Georgia Tech, 3/11/2017 Strikeouts: 2, three times (last at NC State, 3/17/2017)

Valks: 2, twice (last vs. Wake Forest, 4/1/2017)

### MAURY IR. GAMF-RY-GAME

#### FRESHMAN (2017)

DATE	OPPO.	W-L	GS	IP	Н	R	ER	BB	SO	SV	NP
2/19	Rutgers			2.1	3	0	0	0	0		25
2/24	@Florida			2.0	2	0	0	1	2		36
2/26	@Florida			1.0	1	1	1	0	0		15
3/1	@FAU			1.0	0	0	0	1	0		21
3/4 C	artmouth			2.0	0	0	0	2	2		30
3/8	@FIU			1.0	0	1	0	1	0		18
3/10	Ga Tech	W		2.2	1	0	0	0	4		35
3/11	Ga Tech			0.2	4	4	4	1	0		24
3/14	Maine			0.0	2	0	0	0	0		11
3/17	@NC ST			1.1	0	0	0	1	2		20
3/17	@NC ST			0.2	2	1	1	0	0		10
3/25	@UNC			1.0	0	0	0	0	0		12
3/31	Wake			1.0	1	0	0	1	1		23
4/1	Wake			0.2	2	1	1	2	0		19
4/5 S	t. Thomas			0.2	0	0	0	1	0		12
4/8	Duke	W		2.0	0	0	0	0	2		33
4/10	Duke			0.1	1	0	0	0	0		9
4/12	FGCU	L		0.2	1	1	1	1	0		14
4/20	FAU			1.0	0	0	0	0	0		22
4/21	FSU			1.2	1	0	0	1	2		24
4/25	@FIU			1.2	2	2	2	1	0		30
4/25	FIU			1.0	2	1	1	1	1		27
4/29	@BC			0.1	0	0	0	0	0		4
4/30	@BC			0.1	1	0	0	0	0		7
l											

### 32 • EVAN McKENDRY

**RHP** 

6-3 • 210 • FR • Pembroke Pines, Fla. • North Broward Prep

- Dominant outing vs. FGCU (5/16): 7.0 IP, 2 H, 0 R, 2 BB, 10 Ks
- 10 strikeouts was career high, 7.0 innings tied career-long outing
- Started vs. UCF (5/10): 6.0 IP, 5 H, 3 R, 7 strikeouts, 108 NP
- Tossed 3.1 innings of relief vs. Bethune (5/5): 2 H, 1 R, 2 BB, 3 Ks
- Moved to rotation as midweek in place of Greg Veliz (Sunday) Allowed 2 H, 2 R in relief outing in Game 2 at Carolina (3/25)
- Tossed 7.0 strong innings in 1st home start vs. Maine (3/14)
- Dominant 1st career start at FIU (3/8): 5.0 IP, 3 H, 0 R, 6 K (ND)
- Ranked No. 236 high school player in class by Perfect Game
- Finished senior year of high school w/1.50 ERA and 74 strikeouts
- Named to 2016 All-Broward First Team by Herald & Sun Sentinel

#### McKENDRY CAREER STATISTICS

YEAR ERA W	V-L APP	IΡ	н	R	ER	BB	SO	S۷	B/AVG
<b>2017</b> 3.24 4	4-2 16	58.1	48	29	21	22	57	0	.220

#### McKENDRY CAREER HIGHS

Innings: 7.0. twice (last vs. FGCU, 5/16/2017) Hits: 7, at FIU, 4/25/2017

Runs: 5, at FIU, 4/25/2017

**Earned Runs:** 4, at NC State, 3/18/2017 **Walks:** 3, twice (last at FIU, 4/25/2017) Strikeouts: 10, vs. FGCU, 5/16/2017

#### McKENDRY GAME-BY-GAME

### FRESHMAN (2017)

DAIL	OPPO.	W-L	GS	_IP_	_н_	K	EK	RR	20	21	NP
2/19	Rutgers			1.2	3	3	3	3	0		39
2/26	@Florida			2.0	2	2	0	1	0		34
3/1	@FAU	W		1.0	1	0	0	1	0		17
3/8	@FIU		Χ	5.0	3	0	0	1	6		82
3/14	Maine	W	Χ	7.0	5	3	2	2	6		99
3/18	@NC ST	L		4.0	4	4	4	1	3		60
3/25	@UNC			1.0	2	2	1	1	0		25
4/2	Wake			4.1	3	3	3	0	6		63
4/8	Duke			2.1	2	0	0	0	3		29
4/14	@Pitt (2)			1.0	1	0	0	2	1		22
4/19	FAU	W	Χ	6.0	4	2	2	1	6		78
4/25	@FIU		Χ	4.1	7	5	2	3	3		91
4/29	@BC			2.1	1	1	0	1	3		42
5/5	Bethune			3.1	2	1	1	2	3		56
5/10	UCF	L	Χ	6.0	5	3	3	1	7		108
5/16	FGCU	W	Χ	7.0	2	0	0	2	10		102

### **37 • KEVEN PIMENTEL**

6-3 • 225 • R-SO • Huntington Station, N.Y. • Montverde

- Struggled last time vs. UVA: 0.0 IP, 1 H, 1 ER, 2 BB, 13 pitches
- Allowed one hit, two runs in only appearance at BC (4/30)
- 2.1 scoreless innings of relief in W vs. FAU (3/22), just 23 pitches
- Served as team's primary long relief pitcher in first year in 2016

#### PIMENTEL CAREER STATISTICS

YEAR	ERA	W-L	APP	IΡ	н	R	ER	BB	SO	S۷	B/AVG
2017	5.40	0-0	15	23.1	23	15	14	14	20	0	.256
2016	3.67	2-0	18	34.1	45	18	14	13	20	2	.315
CAREER	4.37	2-0	33	57.2	68	33	28	27	40	2	.289

### PIMENTEL CAREER HIGHS

Innings: 5.2, vs. Stetson, 3/9/2016

Hits: 5, four times (last at Pittsburgh, 4/14/2017 [1])

Runs: 5, vs. Georgia Tech, 5/7/2016

Earned Runs: 4, vs. Georgia Tech, 5/7/2016

Strikeouts: 3, three times (last vs. Dartmouth, 3/5/2017) Walks: 2, six times (last at Virginia, 5/13/2017 [21)

#### PIMENTEL GAME-BY-GAME

#### REDSHIRT SOPHOMORE (2017)

DATE	OPPO.	W-L	GS	IP	Н	R	ER	BB	SO	SV	N
3/5 D	artmouth			3.0	0	0	0	1	3		34
3/7	FIU			1.2	3	2	2	2	1		3.
3/11	Ga Tech			1.1	1	0	0	0	1		16
3/12	Ga Tech			2.0	2	2	2	2	4		39
3/15	Maine			2.2	4	2	2	0	3		4
3/22	FAU			2.1	1	0	0	0	1		2
4/5 S	t. Thomas			1.0	0	0	0	0	1		16
4/9	Duke			2.0	1	0	0	2	1		3
4/14	@Pitt (1)			3.1	5	3	3	2	3		5
4/19	FAU			2.0	1	0	0	2	1		3
4/21	FSU			1.0	2	1	1	0	1		2
4/26	FIU			0.1	0	0	0	0	0		8
4/30	BC			0.2	1	2	1	0	0		19
5/13	@UVA (2)			0.0	1	1	1	2	0		13

#### PIMENTEL GAME-BY-GAME (cont'd)

#### REDSHIRT FRESHMAN (2016)

DATE	OPPO.	W-L	GS	IP.	<u>H</u>	R	ER	BB	SO	SV	<u>NP</u>	
4/30	@BC			0.2	1	2	1	0	0		19	
2/21	Rutgers			1.0	1	1	1	2	3		28	
2/28	Florida			1.0	1	0	0	0	0		18	
3/9	Stetson	W	Χ	5.2	4	0	0	0	2		81	
3/23	Bethune	W		3.0	4	2	2	0	2		42	
3/26	Clemson			2.0	3	2	2	0	2		33	
3/27	Clemson			1.2	5	2	2	1	0		32	
4/1	Carolina			2.0	3	1	1	2	3		38	
4/3	Carolina			0.1	0	0	0	0	0		2	
4/12	Nova			3.2	3	3	0	1	1		59	
4/16	@Duke			1.1	3	2	2	2	2		35	
4/24	Virginia			0.1	0	0	0	0	0		3	
4/29	FAMU			3.0	5	0	0	1	1	1	52	
5/1	FAMU			0.1	2	0	0	0	0		13	
	@Ga Tech			1.2	5	5	4	1	2		41	
5/10	Bethune			0.1	0	0	0	0	0		3	
5/17	FGCU			3.0	3	0	0	0	1	2	31	
5/21	@FSU (2)			3.0	3	0	0	2	1		46	
6/5	LBSU +			1.0	0	0	0	1	0		15	

### 34 • DANIEL RIVERO

6-3 • 200 • FR • Davie, Fla. • Pembroke Pines Charter

- Tossed 2 scoreless innings (1 H, 1 BB), last time out at UVA (5/13)
- Allowed 3 H, 2 R in relief outing in Game 1 at Pittsburgh (4/14)
- Immaculate inning vs. St. Thomas (8th): K'd the side / 9 pitches
- 1st UM immaculate inn. since Cesar Carrillo in '05 vs. Oral Roberts
- Totaled five strikeouts vs. Bobcats, has nine strikeouts this year
- Allowed 3 ER in 0.2 innings in appearance against FAU (3/22)
- Struck out 171 batters and recorded 12 career wins on the mound
- All-Broward by Herald and Sun Sentinel final year: 7-3, 2.00 ERA
- Father David Rivero is Chief of Police at University of Miami

### RIVERO CAREER STATISTICS

YEAR	ERA	W-L	APP	IΡ	Н	R	ER	BB	SO	SV	B/AVG
2017	8.38	0-0	7	9.2	10	9	9	6	13	0	.263

#### RIVERO CAREER HIGHS

Innings: 2.0, three times (last at Virginia, 5/13/2017 [2])

Hits: 3, at Pittsburgh, 4/14/2017 [1] Runs: 3, twice (last vs. FAU, 3/22/2017)

**Earned Runs**: 3, twice (last vs. FAU, 3/22/2017) Strikeouts: 2, vs. FIU, 3/7/2017 Walks: 2, twice (last vs. FAU, 3/22/2017)

### RIVERO GAME-BY-GAME

#### FRESHMAN (2017)

RHP

DATE	OPPO.	W-L	GS	IP	H	R	ER	BB	SO	SV	<u>NP</u>
2/19	Rutgers			1.0	2	3	3	2	1		28
3/7	FIU			1.0	1	0	0	0	2		14
3/22	FAU			0.2	1	3	3	2	1		19
4/5 St	. Thomas			2.0	0	0	0	0	5		19
4/10	Duke			1.0	2	1	1	0	1		17
4/14	@Pitt (1)			2.0	3	2	2	1	2		37
5/13 @	0UVA (2)			2.0	1	0	0	1	1		33

### 14 • MASON STUDSTILL

RHP

6-2 • 205 • FR • Titusville, Fla. • Rockledge Senior

- Selected in 22nd round of 2016 MLB Draft by Cleveland Indians
- Ranked No. 455 Draft-eligible prospect by Baseball America
- Ranked No. 234 player in high school class by Perfect Game

TEAR	EKA	W-L	APP	IP	п	ĸ	EK	ВВ	30	21	B/AVG
2017	18.00	0-0	1	1.2	3	3	3	3	0	0	.429

### STUDSTILL CAREER HIGHS

Hits: 1, vs. Rutgers, 2/18/2017 Runs: 2, vs. Rutgers, 2/18/2017 Earned Runs: 2, vs. Rutgers, 2/18/2017 **Strikeouts**: 2, vs. Rutgers, 2/18/2017 **Walks**: 1, vs. Rutgers, 2/18/2017

STUDSTILL CAREER STATISTICS

### STUDSTILL GAME-BY-GAME

### FRESHMAN (2017)

DATE OPPO. W-L GS IP H R 2/19 Rutgers





# **2017 MIAMI HURRICANES BASEBALL**

# HITTER PROFILES

### 24 • MICHAEL AMDITIS

5-11 • 190 • FR • Boca Raton, Fla.• Boca Raton

- · Hurt lower leg (3/1) at FAU, expected to miss rest of season
- Ranked 1st on UM with .357 AVG, 2nd w/5 hits at time of injury
- Selected in 37th round of 2016 MLB Draft by Cleveland Indians
- Ranked No. 295 Draft-eligible player by Perfect Game
- · Under Armour All-America Game selection during junior season
- Led Palm Beach County with 8 HR and 33 RBI junior year in 2015

### AMDITIS CAREER STATISTICS

YEAR	AVG	GP-GS	AB	R	Н	2B	3B	HR	RBI	SB-A	
2017	.357	6-5	14	1	5	1	0	0	3	0-0	

#### AMDITIS CAREER HIGHS

**At Bats:** 4, vs. Rutgers, 2/19/2017 Runs: 1, vs. Rutgers, 2/19/2017 Hits: 3, vs. Rutgers, 2/19/2017 RBI: 3, vs. Rutgers, 2/19/2017

### 43 • NICO BALDOR

OF

C

6-1 • 190 • FR • Tampa, Fla.• Jesuit

- Entered as pinch hitter in Game 2 of DH at UVA, went 0-for-3
- Been among team's more impressive contributors in 2nd half
- · Led team with .429 average (3-for-7) in 2 games vs. Florida St.
- Had first career RBI in Game 3 win at Carolina (3/26), sac fly
- Made first start at FAU (3/1) in RF; went 1-for-3 w/key 2B in rally
- Had first career hit on infield single in Game 3 vs. Rutgers (2/19)
- Four-year letterwinner at Jesuit; known for big arm & good bat
- Batted .350 with 25 RBI in final year at Jesuit in Tampa

### BALDOR CAREER STATISTICS

YEAR	AVG	GP-GS	AB	R	н	2B	3B	HR	RBI	SB-A	
2017	.246	32-14	65	3	16	3	0	0	3	0-0	

#### BALDOR CAREER HIGHS

At Bats: 5. twice (last vs. UCF. 5/10/2017) Hits: 2, twice (last at FIU, 4/25/2017) RBI: 1, three times (last at FIU, 4/25/2017) Walks: 2. vs. FIU. 4/26/2017 uns: 1, three times (last at FIU, 4/25/2017)

### 17 • CHRISTOPHER BARR

- 6-1 200 R-SR Royal Palm Beach, Fla.• Royal Palm Beach
- Had one walk, one sacrifice bunt in win over FGCU on Tuesday Streak of reaching base in 21 straight games ended at VA (5/13)
- Batted .300 (3-for-10) with .417 on-base in series win vs. Pitt
- Led team with four RBI in team's series win over Duke (4/8-10)
- First multi-hit game of season vs. Wake (4/2) 2-for-3, 2 2Bs
- Standout defensive player at first has been starter since 2013
- Among team's most veteran contributors & key team leaders
- Missed most of fall w/ back surgery, regaining strength & timing
- Father Jim Barr won college title w/Florida Southern in 1985
- Returned in 2015 after one-year hiatus due to shoulder injury

### BARR CAREER STATISTICS

YEAR	AVG	GP-GS	AB	R	Н	2B	3B	HR	RBI	SB-A
2017	.187	46-39	123	18	23	7	0	0	13	0-0
2016	.256	61-61	234	44	60	6	3	0	25	14-15
2015	.306	61-58	206	44	63	7	5	1	32	14-14
2016 2015 2014	.217	55-29	115	27	25	1	1	0	6	7-10
CAREER	.252	223-187	678	133	171	21	9	1	77	35-39

### BARR CAREER HIGHS

At Bats: 6, vs. Florida State, 4/24/2015

Runs: 3. three times (last vs. Florida A&M, 4/30/2016) Hits: 3. four times (last vs. Florida A&M. 4/30/2016) RBI: 3, four times (last vs. Pittsburgh, 5/15/2016) Walks: 2, four times (last at Georgia Tech, 5/8/2016) Steals: 2, three times (last vs. FGCU, 5/17/2016) Hitting Streak: 11 (2015-2016)

### 2 • RANDY BATISTA

INF

OF

- 5-11 195 SR Kissimmee, Fla. Indian River Gateway Streak of 20 straight games reaching base ended vs. BC Game 1
- Did not play in team's 3-game series against Bethune-Cookman
- First home run of season was 3-R shot in ninth at BC G2 (4/29)
- Set career high w/ three runs, 3rd multi-hit game vs. FAU (4/19)
- Batted .300 with three runs, four RBI in team's series vs. Duke
- Came up with clutch 2-out, 2-RBI double in G1 vs. Duke in 9th
- Had pinch hit at bats in all 3 games vs. UF; drew walk in Game 3 Saw action in Game 3 vs. Rutgers, had one pinch hit at bat
- Will challenge for starting spot in infield; can play second or SS
- First Cane since Frank Fleizach ('98) w/1st HR to be a grand slam
- Batted .333 at College World Series (3-for-9) with 12B, 1RBI

#### **RATISTA CARFFR STATISTICS**

YEAR	AVG	GP-GS	AB	R	Н	2B	3B	HR	RBI	SB-A
2017	.215	34-25	93	18	20	3	0	1	15	0-2
2016	.272	54-42	147	29	40	3	2	2	26	7-10
CAREER	.250	88-67	240	47	60	6	2	3	41	7-12

#### **BATISTA CAREER HIGHS**

At Bats: 6, at Georgia Tech, 5/9/2016

Runs: 2, eight times (last vs. Bethune-Cookman, 5/10/2016)

Hits: 4, twice (last at Georgia Tech, 5/9/2016) RBI: 4, vs. Florida A&M, 5/1/2016

Walks: 3, vs. Bethune-Cookman, 5/10/2016

### 31 • BARRY BUCHOWSKI

6-3 • 230 • SR • Moorestown, NJ • Indian River • Tulane • St. Augustine

- Started Game 2 vs. Florida State in LF; went 0-for-2 at plate
- One pinch hit appearance, drew BB in road win at UNC (3/26)
- Made first start of career at C vs. Maine (3/15), went 1-for-4, 1 R
- Started both games vs. FIU at DH, had RBI 2B in 3-2 loss (3/8)
- Saw action in 11 games in first season and totaled nine at bats.
- Totaled two hits and three RBI and scored one run
- Has as much raw player as any player on team; puts on BP show

### **BUCHOWSKI CAREER STATISTICS**

YEAR	AVG	GP-GS	AB	R	Н	2B	3B	HR	RBI	SB-A	
2017	.125	18-9	30	3	4	1	0	0	1	1-1	
2016	.222	11-0	9	1	2	1	0	0	3	0-0	
CAREER	.154	29-9	39	4	6	2	0	0	4	1-1	

### **BUCHOWSKI CAREER HIGHS**

At Bats: 4, vs. Maine, 3/15/2017

Runs: 1, three times (last at North Carolina, 3/26/2017) Hits: 1, five times (last vs. Maine, 3/15/2017)

**RBI:** 1, four times (last at FIU, 3/8/2017)

### 44 • MICHAEL BURNS

OF

- 5-9 180 JR Littleton, Colo. Cisco JC Wichita State Columbine Batted .308 (4-for-13) with one double, two RBI in series at UVA
- Had big series at BC: .455 (5-for-11), 2 2B, 1 HR, 2 RBI, .600 OBP
- Second grand slam & groundball led to GW E-6 in 10th vs. FSU
- Hard-hit grounder at SS Taylor Walls bad throw scored GW run
- Had three hits and two RBI in team's series at North Carolina
- Career-best 7 RBI including grand slam in finale vs. GTech (3/12)
- Said after game that grand slam was first at any level for him
- Infield single in G1 vs. UF was one of just two hits by Miami
- Spent freshman year at Wichita St. wih teammate Jeb Bargfeldt Diagnosed w/sarcoma in 2016 at Cisco College, now cancer-free
- Missed Junior College World Series while undergoing treatment
- Played in 41 games freshman year at Wichita St. with 21 starts

### BURNS CAREER STATISTICS

YEAR	AVG	GP-GS	AB	R	Н	2B	3B	HR	RBI	SB-A	
2017	.239	48-42	159	19	38	6	1	3	28	3-7	

**BURNS CAREER HIGHS** At Bats: 5, twice (last vs. Florida State, 4/22/2017)

Hits: 3, vs. Georgia Tech. 3/11/2017 **RBI:** 7, vs. Georgia Tech, 3/12/2017 Walks: 2, vs. Georgia Tech, 3/10/2017 Steals: 1, three times (last vs. Florida, 2/24/2017)

### 9 • CARL CHESTER

6-0 • 205 • JR • Longwood, Fla. • Lake Brantley

- 1-for-3 with solo home run, one walk in win over FGCU (5/16)
- Returned to leadoff vs. Virginia, batted .429 with 6 hits, 5 runs
- Batted .286 (4-for-14) with two doubles, two RBI in series at BC
- HR-robbing grab vs FSU on 4/26 was #1 play on SportsCenter
- Streak of 15 straight games reaching base ended vs. NCST (3/19)
- Named Preseason All-America Third Team by Baseball America
- 1 of 55 players on 2017 Golden Spikes watch list by USA Baseball Took big leap from Year 1 to Year 2; started all 64 games in CF
- Led team with 15 sacrifice hits, 16 steals, 19 HBPs as sophomore
- Dealt with nagging foot injury during fall, early parts of spring Fastest player on team - will start in CF, hit leadoff for Miami
- Selected in 38th round of 2014 MLB Draft by Milwaukee Brewers

#### CHESTER CAREER STATISTICS

YEAR	AVG	GP-GS	AB	R	Н	2B	3B	HR	RBI	SB-A
2017	.270	52-52	200	34	54	10	0	4	30	8-14
2016	.336	64-64	253	56	85	9	0	2	29	16-26
2015	.267	64-47	191	37	51	10	1	5	25	11-14

CAREER .295 180-163 644 127 190 29 1 11 84 35-54 **CHESTER CAREER HIGHS** At Bats: 6, vs. Wake Forest, 3/21/2015

Runs: 3, twice (last vs. Georgia Tech, 3/10/2017) Hits: 4, vs. Georgia Tech, 3/10/2017 RBI: 3, seven times (last vs. Pittsburgh, 5/13/2016)

Walks: 3, vs. Clemson, 3/26/2016 Steals: 3, vs. Pittsburgh, 5/15/2016 Hitting Streak: 9 (2017)

### 51 • JAMES DAVISON

OF

0F

5-7 • 150 • JR • Chicago, Ill. • Howard Coll.• Morgan Park

- Tied career high with 3 hits in finale vs. Bethune (3-for-4) (5/7)
- Led UM with .500 average (4-for-8) against vs FIU (4/25-26)
- Big diving catch in 9th inning helped seal win vs. NCST (3/19)
- Reached base all six plate appearances in finale vs. GTech (3/12)
- 1st multi-hit game of career in G2 vs. Florida (2-for-3) w/2 SBs
- Spent two seasons at Howard College in Big Spring, Texas
- Ended career at Howard w/.419 AVG, 14 HR, 36 SB, 69 RBI, 86 RS
- Named Chicago Public Schools' Player of the Year senior year Selected in 39th round of 2014 MLB Draft by Chicago White Sox

DAVIS	<u>UN CA</u>	KEEK 2	IAHS	1102						
YEAR	AVG	GP-GS	AB	R	Н	2B	3B	HR	RBI	SB-A
2017	.243	49-39	148	25	36	2	2	0	11	13-18

**DAVISON CAREER HIGHS** At Bats: 5, four times (last vs. Florida State, 4/21/2017) Hits: 3, three times (last vs. Bethune-Cookman, 5/7/2017)

Walks: 2, twice (last at Pittsburgh, 4/14/2017 [1])

Steals: 2, twice (last vs. Georgia Tech, 3/12/2017)

Runs: 5, vs. Georgia Tech. 3/12/2017 RBI: 2, vs. Maine, 3/15/2017

### 40 • JOE GOMEZ

- 6-0 190 SR Wellington, Fla. Indian River King's
- Has started 44 games at catcher; hit first HR vs. Ga Tech (3/11)
- Has reached base in 16 straight games entering Thursday game Hit second home run of career in win over FAU (3/22), solo to LF
- 2-RBI single in finale vs. NC State proved to be game-winning H
- Has seen the majority of time at catcher w/Mike Amditis injury
- Was team's primary backup catcher behind Zack Collins in '16 Helped lead high school to back-to-back district titles in '12/'13

### **GOMEZ CAREER STATISTICS**

YEAR	AVG	GP-GS	AB	R	Н	2B	3B	HR	RBI	SB-A
2017	.177	48-45	130	19	23	2	0	2	14	1-1
2016	.308	16-5	26	12	8	4	1	0	6	0-0
CAREER	.199	64-50	156	31	31	6	1	2	20	1-1

**GOMEZ CAREER HIGHS** At Bats: 5, Georgia Tech, 3/12/2017 Runs: 3, vs. Georgia Tech, 3/11/2017 Hits: 2. three times (last vs. FGCU, 5/16/2017) RBI: 3, at NC State, 3/19/2017

Walks: 2, twice (last vs. FAU, 4/19/2017)







### PLAYER PROFILES

### 10 • ROMY GONZALEZ

### INF

### 6-2 • 200 • SO • Miami, Fla. • American Senior

- Made 6 starts at 1B, 30 starts at 2B, 5 starts at 3B, 11 starts at SS
- Team-leading 14th multi-hit game in GM 1 win over UVA (5/13)
- Crushed 3-run home run in third inning, cleared LF bleachers
- Second multi-HR game of season in win over Bethune G1 (5/5)
- Had three hits, one home run, 2 RBI in series at Boston College
- Two-run home run in ninth at BC was game-winning hit (4/30)
- Leads team with 11 home runs and 35 RBI through 51 games
- Had three hits (3-for-11) with .385 on-base in series at Pittsburgh
- Drove in six RBI in team's series win over Georgia Tech (3/10-12)
- Had first multi-HR game (2 solo) of career in Game 3 at Florida
- Crushed 3rd pitch he saw of year over fence for 2-R HR vs. Ruto.
- Known for power bat, had 5 doubles, one HR. 10 RBI in 2016
- Full name is Roman, goes by "Romy"; played 2 seasons of HS FB

### GONZALEZ CAREER STATISTICS

YEAR	AVG	GP-GS	AB	R	Н	2B	3B	HR	RBI	SB-A	
2017	.265	52-52	196	36	52	8	1	11	35	11-12	
YEAR 2017 2016	.173	27-18	75	11	13	5	0	1	10	0-0	
CAREER	.240	79-70	271	47	65	13	1	12	45	11-12	

#### GONZALEZ CAREER HIGHS

At Bats: 5. several times (last vs. UCF. 5/10/2017) tuns: 3, vs. Manhattan, 3/5/2016 Hits: 3, twice (last vs. Wake Forest, 3/31/2017)

RBI: 3, twice (last at Virginia, 5/13/2017 [1[) Walks: 3, vs. Georgia Tech, 3/12/2017

### 16 • EDGAR MICHELANGELI

#### 6-1 • 210 • R-SR • Miami, Fla • Florida Christian

- 3-run double in third inning proved to be GWH vs. FGCU (5/16)
- Went 2-for-4 in win over Eagles, marking eighth multi-hit game
- Had two hits in Virginia series (2-for-9), both singles in Game 3 • Played two of three games at BC and batted .429 (3-for-7)
- Missed series opener at BC (4/29) due to academic obligation
- Entered as defensive replacement in Game 2 vs. FIU (4/26)
- Led team with .417 average in series win at Pitt: 2 HR, 4 RBI
- Solo HR led team to 1-0 win in G2; 2-R HR 8th insurance in G3
- Hit first home run of season in Game 3 win over GTech (3/12)
- Had one of Miami's two hits in Game 1 loss at Florida (2/24)
- Started all 3 games at 3B vs. Rutgers, led UM w/4 runs scored
- Key member of nation's #1 defense in 2016; just 3 errors at 3B
- .269 w/5 HR & 40 RBI in '16; epic 2-HR, 7 RBI G3 vs. BC in Supers

### MICHELANGELI CAREER STATISTICS

YEAR	AVG	GP-GS	AB	R	Н	2B	3B	HR	RBI	SB-A
2017	.197	47-46	147	18	29	2	0	3	18	2-3
2016	.269	62-61	219	35	59	8	1	5	40	1-3
2015	.231	36-10	65	10	15	4	0	0	6	1-1
2014	.196	18-10	46	4	9	3	0	0	9	2-3 1-3 1-1 0-1
										4.0
CAREER	277	107 107	477	C7	112	17	1	0	77	4.0

#### MICHELANGELI CAREER HIGHS

At Bats: 6, vs. Clemson, 3/26/2016 tuns: 3, vs. Manhattan, 3/5/2016 Hits: 4. vs. Clemson, 3/26/2016 RBI: 7. vs. Boston College, 6/12/2016 Walks: 2, vs. Wright State, 2/26/2015

### 4 • JOHNNY RUIZ

### 5-11 • 195 • JR • Coral Gables, FL • Westminster Chr.

- Over current six-game hitting streak: .474 (9-for-19), 2 2B, 4 RBI
- Batted .538 last week (7-for-13) with two doubles, two RBI
- Reached base at a .684 clip and batted .556 in series at UVA
- Named team captain prior to 2017 season with Ryan Guerra
- Returned after three-week hiatus vs. Bethune-Cookman (5/5-7)
- Two-run home run in finale vs. Wildcats was gamewinner (5/7)
- Hit game-winning, walk-off HR in Game 1 vs. Duke in 9th inning
- Made first two starts of season at shortstop in final 2 vs. Duke
- Streak of 21 straight games reaching base ended in G3 vs. Wake
- Slow start at plate in SR season but picking up steam offensively
- 28th round pick in MLB Draft by Houston, returned for senior yr
- Second-team All-ACC 2B batted .342 with 4 HR, 57 RBI in 2016
- Senior leader will be relied upon as Miami's top returning player

#### **RUIZ CAREER STATISTICS**

YEAR	AVG	GP-GS	AB	R	Н	2B	3B	HR	RBI	SB-A
2017	.246	40-39	130	20	32	7	1	3	15	2-3
2016	.342	64-64	234	46	80	17	3	4	57	3-7
2015	.315	47-21	108	16	34	3	1	0	19	0-0
2014	.229	45-38	131	22	30	7	0	0	11	2-4
CAREER	.292	196-162	603	105	176	34	5	7	102	7-14

#### **RUIZ CAREER HIGHS**

At Bats: 5, seven times (last at Duke, 4/17/2016)

**Runs:** 3, at Duke, 4/15/2016 Hits: 4, vs. Rutgers, 2/21/2016 RBI: 4, at Virginia Tech, 3/12/2016 Walks: 4 at Duke 4/15/2016 Steals: 1, seven times Hitting Streak: 10 games (2016)

### 0 • GREGORY VELIZ

### 1B/RHP

6-2 • 205 • FR • Key West, Fla. • North Broward Prep

- Moved to weekend rotation after serving as midweek starter
- Pitching against Florida State, game cancelled due to rain in 3rd
- Took no-hit bid into sixth inning, no-decision last time vs. FGCU
- Tied career high with seven strikeouts in win over FAU (3/22)
- Went career-long 6.1 innings in last start on the hill at FGCU
- First career triple and first career RBI in win over Carolina (3/26) Picked up first career win on hil in midweek W vs. Maine (3/15)
- Had first career hit on single against UF in series finale (2/27)
- Nearly had first home run of career in G2 at UF; warning track F8
- · Started Game 1 and 2 vs. Rutgers at 1B; also midweek starter · Was slated to make debut on mound vs. FIU on 3/22, postponed
- Did not record any hits in six at bats agains Scarlet Knights
- Ranked No. 304 '16 Draft-eligible prospect by Baseball America
- Ranked No. 127 high school player in class by Perfect Game
- Ranked No. 19 HS player in state of Florida by Perfect Game

#### VELIZ CADEED STATISTICS

YEAR	AVG	GP-GS	AB	R	Н	2B	3B	HR	RBI	SB-A
2017	108	15-11	37	1	4	Ω	1	Ω	1	0-0

#### **VELIZ CARFER HIGHS**

At Bats: 3, four times (last vs. Dartmouth, 3/3/2017) Hits: 1, four times (last at North Carolina, 3/26/2017)

RBI: 1. at North Carolina, 3/26/2017

### 28 • ALEX SANCHEZ

INF

5-9 • 198 • JR • Harlem, N.Y. • Galveston • MCSM

- · Started first game of career at catcher in Game 2 vs. Bethune
- Has made three starts at DH; career-high 4 walks vs. St. Thomas
- Sacrifice fly against Wake (4/1) was game-winning RBI
- Struck out in first at bat of career in Game 1 at Carolina (3/24) Spent two seasons at Galveston College in Galveston, Texas
- Four-year player at Manhattan Center for Science & Mathematics
- 2014 batting champ as senior in Public Schools Athletic League

#### CANCILEZ CADEED CTATICTICS

JANU	HEZ CA	INLLN 3	<u> 17113</u>	1163						
YEAR	AVG	GP-GS	AB	R	Н	2B	3B	HR	RBI	SB-A
2017	.000	14-4	14	3	0	0	0	0	2	1-1

### 21 • HUNTER TACKETT



6-3 • 186 • JR • Knoxville, Tenn. • NW Fla. St. • Auburn

- Tied for team lead with three RBI in series at No. 10 Virginia
- Breakout weekend vs. BC: .545 (6-for-11), 5 R, 2 HR, 6 RBI, 1 2B
- Slugged 1.182 for the weekend, had a .615 on-base percentage Recorded first career RBI on sac fly to right vs. St. Thomas (4/5)
- Streak of six straight games reaching base ended vs. Maine G1
- Started Game 1 & 3 vs. UF; had one walk in series finale (2/27)
- Started first two games of career in left vs. Rutgers (2/17-18)
- Had pinch hit at bat in Game 3 and drew a walk in 9th inning Named 2016 Florida Junior College Player of the Year at NWFSC
- Batted .434 with 10 home runs, 59 RBI and 21 stolen bases in '16
- Spent 2015 at Auburn; drafted in 36th round by MIL out of HS Expected to compete for starting spot in outfield; big-time bat

### TACKETT CAREER STATISTICS

YEAR	AVG	GP-GS	AB	R	Н	2B	3B	HR	RBI	SB-A
2017	.235	29-24	81	13	19	3	0	2	13	1-3

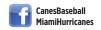
#### TACKETT CAREER HIGHS

At Bats: 4. three times (last vs. UCF, 5/10/2017) Runs: 3, at Boston College, 4/29/2017

Hits: 4, at Boston College, 4/29/2017 Walks: 1, nine times (last at Boston College, 4/29/2017)

Steals: 1. vs. Rutgers, 2/18/2017












# 19 JEB BARGFELDT JR LHP OWASSO, OKLA. 6-0, 175 LB



The Bargfeldt Profile

B/T: L/L

Favorite Sport (non-baseball): Football

High School: Owasso

Favorite Movie: Lone Survior

Junior College: Cisco (TX)

Favorite Actor: Matt Damon

Other College: Wichita State

Favorite Music Type: Country

Career Record: 6-3

Favorite Athlete (non-baseball): Russell Wilson

Career ERA: 2.28

Favorite Baseball Player: Madison Bumgarner

Major: Criminology / Minors: Communications, History

### Junior (2017)...

Made first start of Miami career against Rutgers (2/18), tossing 5.2 impressive innings...Scattered five hits and two runs (one earned) with five strike-outs... Father John, head coach of Tulsa softball team, and members of Golden Hurricanes softball were in town for tournament at nearby FAU and watched Jeb make Miami debut...Picked up hard-luck loss at Florida (2/25), tossing six innings and allowing just two runs in 2-0 shutout... Exited with no-decision but pitched six strong innings in eventual 3-2 win over Dartmouth (3/4)...Struck out career-best eight batters against Big Green... Has been teammate and roommate of fellow Hurricane Michael Burns for three years - first at Wichita State, then at Cisco College, now at Miami...Had start at NC State (3/18) cut short due to lightning and weather delay that listed over 90 minutes...Tossed 2.1 scoreless innings before delay hit in third inning... Gave up career-high four runs (three earned) on career-high five walks in 75-pitch performance at No. 8 North Carolina (3/25)....One of best starts of career in win over Wake Forest (4/1), striking out career-best 10 batters over career-long 7.0 innings...Allowed just one runner to reach as far as second base in victory...Tossed five shutout innings in win over Duke (April 9)...On four days' rest, extended shutout streak to 18.1 innings with five more shutout innings in the second game of a doubleheader at Pittsburgh (April 14)...Tossed career-long eight shutout innings in sparkling performance at Boston College (4/28)...Struggled vs. Bethune-Cookman (5/5), allowing five hits and four runs in just 3.2 innings...Twirled first complete game by a Hurricane hurler since May 2015 with nine innings of three-hit ball in road win at No. 10 Virginia (May 13)...Allowed just three hits and struck out six against Hoos.

### Before Miami...

Helped lead Cisco College to Junior College World Series in 2016...Finished only season with Wranglers with 12-1 record...Pitched at Wichita State in 2015 and finished 3-4 in 12 starts...Recorded 4.45 ERA in 58.2 innings with Shockers.

### High School/Prep...

Four-year letterwinner at Owasso...Helped lead team to 2013 state championship and perfect 36-0 record...Earned 2014 Rawlings Gold Glove...Named 2013 Louisville Slugger All-American.

### Personal...

Parents are John and Barbara...Has one brother and one sister...Father played professional baseball in Chicago Cubs organization and is current head softball coach at Tulsa...Mother works for Oklahoma Heart Institute

### **BARGFELDT CAREER STATISTICS**

Y	EAR	<b>ERA</b>	W-L	APP	IP	Н	R	ER	BB	<b>SO</b>	SV	B/AVG
												<b>B/AVG</b> .195
C	AREER	2.28	6-3	13	75.0	52	21	19	27	58	0	.195

### BARGFELDT CAREER HIGHS

Innings: 9.0, at Virginia, 5/13/2017 [1]
Hits: 7, vs. Florida State, 4/21/2017
Runs: 5, vs. Florida State, 4/21/2017
Earned Runs: 5, vs. Florida State, 4/21/2017
Strikeouts: 10, vs. Wake Forest, 4/1/2017
Walks: 5, at North Carolina, 3/25/2017


		Ba	rgfe	<u>ldt l</u>	n 20	<u>)17</u>			
DATE	OPPON.	W/L	IP	н	R	ER	ВВ	K	NP
2/18	Rutgers	W	5.2	5	2	1	2	5	86
2/25	@Florida	L	6.0	3	2	2	3	3	89
3/4	Dartmouth	ND	6.0	6	2	2	2	8	95
3/11	Ga Tech	MD	6.0	6	1	1	3	6	106
3/18	@NC State	ND	2.1	3	0	0	1	0	28
3/25	@UNC	L	5.0	2	4	3	5	2	75
4/1	Wake	W	7.0	3	0	0	1	10	101
4/9	Duke	W	5.0	6	0	0	2	3	101
4/14	@Pitt (2)	W	5.0	1	0	0	2	6	83
4/21	FSU	L	7.1	7	5	5	1	3	95
4/28	@BC	W	8.0	2	0	0	2	6	109
5/5	Bethune	ND	3.2	5	4	4	2	0	68
5/12	@Virginia	W	9.0	3	1	1	1	6	107







O GREG VELIZ FR RHP KEY WEST, FLA. 6-2, 205 LB.



The Veliz Profile Favorite Pitch: Fastball

**B/T:** L/R **Favorite Sport (non-baseball):** Basketball

High School: Key West / North Broward

Career Record: 4-4

Career ERA: 3.88

Favorite Movie: Hands of Stone

Favorite Actor: Will Ferrell

Favorite Music: Rap

\*2015 UNDER ARMOUR ALL-AMERICA Favorite Athlete (non-baseball): Johnny Manziel

Favorite Baseball Player: Yordano Ventura

Major: Pre-Medicine Track / Minors: Sports Admin

#### True Freshman (2017)...

Making first start as member of weekend rotation against Florida State...Has served as team's midweek starter...Has lowest opponent batting average (.152) of any pitcher in ACC...Made career debut at FAU (3/1), striking out five batters across four innings...Picked up first loss of career in seven-strikeout performance against FIU (3/7)...Earned first win of career with five shutout innings against Maine, striking out six batters...Won against FAU (3/22), striking out seven across 5.2 innings...Went career-long 6.1 innings despite picking up loss at FGCU (3/29)...Struck out six across 5.1 innings in win over St. Thomas (4/5)...No decision against FGCU (4/12), striking out four in 5.2 innings...Pltched 2.2 innings against Florida State before game was cancelled due to rain (4/23)...Tossed six solid innings in first official start as member of weekend rotation at Boston College (4/30), allowing four runs...Delivered dominant outing vs. Bethune-Cookman (5/7), striking out six batters and allowing just two hits in 6.0 innings...Surrendered one walk to pick up win vs. Wildcats...Tagged for career-high seven runs in just 1.2 innings in loss at Virginia (5/13).

### High School/Prep...

Four-year baseball letterwinner...Ranked No. 304 Draft-eligible prospect by Baseball America...Ranked No. 127 player in high school class and No. 19 player in state of Florida by Perfect Game...2015 Under Armour All-America Game selection.

### Personal...

Parents are Greg and Teri...Has two brothers, Eddie and Matthew, and two sisters, Ashley and Jordan...Undecided on intended major.

### VELIZ CAREER STATISTICS

YEAR	ERA	W-L	APP	ΙP	Н	R	ER	BB	SO	SV	B/AVG
2017	3.88	4-4	10	51.0	32	22	22	26	49	0	.175
CAREER	3.88	4-4	10	51.0	32	22	22	26	49	0	.175

### **VELIZ CAREER HIGHS**

Innings: 6.1, at FGCU, 3/29/2017 Hits: 6, at Virginia, 5/13/2017 [2] Runs: 7, at Virginia, 5/13/2017 [2] Earned Runs: 7, at Virginia, 5/13/2017 [2]

**Strikeouts**: 7, twice (last vs. FAU, 3/22/2017)


**Walks**: 4, vs. Maine, 3/15/2017

			Veliz	ln 2	<u> 2017</u>	_			
DATE	OPPON.	W/L	IP	н	R	ER	BB	K	NP
3/1	@FAU	ND	4.0	5	2	2	2	5	79
3/7	FIU	L	5.1	2	3	3	3	7	83
3/15	Maine	W	5.0	1	0	0	4	6	99
3/22	FAU	W	5.2	3	1	1	2	7	91
3/29	@FGCU	L	6.1	3	1	1	3	4	101
4/5	St. Thomas	W	5.1	5	2	2	1	6	93
4/12	FGCU	ND	5.2	1	1	1	3	4	87
4/30	@BC	L	6.0	4	4	4	3	3	107
5/7	Bethune	W	6.0	2	1	1	2	6	96
5/13	@Virginia (2)	L	1.2	6	7	7	3	1	52





### 55 JESSE LEPORE JR RHP BEVERLY HILLS, FLA. 6-4, 220 LB



The Lepore Profile Favorite Pitch: Fastball B/T: R/R Favorite Sport (non-ba

B/T: R/R Favorite Sport (non-baseball): Golf

High School: Trinity Catholic Favorite Movie: Forgetting Sarah Marshall

Career Record: 10-5 Favorite Actor: Will Ferrell

Career ERA: 3.21 Favorite Music Type: Country

\*2017 PRESEASON ALL-AMERICAN Favorite Athlete (non-baseball): Tom Brady

\*2016 ACADEMIC ALL-ACC Favorite Baseball Player: Noah Syndergaard

Major: Business Management / Minor: Sports Administration

### Junior (2017)...

Made first weekend start of career against Rutgers (2/17), earning Opening Day nod from head coach Jim Morris...Struck out seven batters and allowed just two his in six shutout innings to earn the victory against Scarlet Knights...Picked up first loss of career at Florida (2/24) despite tossing six innings and allowing just one run...Struck out six Gators batters and walked two in 94 pitches... Suffered another hard-luck loss in series opener vs. Dartmouth (3/3), falling 1-0 for second straight start...Pitched career-long eight innings, allowing just one run with six strikeouts and three walks...Tagged for career-high totals of eight hits and seven earned runs against Georgia Tech (3/10), but exited with no decision...Pitched 4.1 innings against Yellow Jackets...Allowed three earned runs in 5.2 innings at NC State (3/17)...Struck out six batters and walked one across 88 pitches, ended with no decision...Struggled with command in start at No. 8 North Carolina (3/24), setting a career mark wih five walks and zero strikeouts...Allowed seven hits and six runs (five earned) in 3.0+ innings against Tar Heels, throwing 87 pitches...Hard-luck loss in 6.0 innings vs. Wake Forest (3/31), allowing just one hit with five walks and four strikeouts...Made midweek start vs. FIU (4/26), allowing two runs in 5.0 innings...Tossed 6.1 innings of relief vs. Bethune-Cookman (5/6)...Surrendered three runs (one earned) in return to weekend rotation at No. 10 Virginia, tossing 5.0 efficient innings (5/14).

#### Sophomore (2016)...

Served as team's midweek starter and finished with 9-0 record and 2.20 ERA...Made 14 appearances, including 13 starts...Struck out 57 batters in 73.2 innings and held opponents to .221 average...Earned first win of career with seven-strikeout performance in 5.2 innings against FGCU (March 2)...Struck out six batters in win over Maine (March 8)...Earned back-to-back road wins at UCF (March 16) and at FGCU (April 5), combining for 10 strikeouts and two earned runs over 12 innings...Struck out career-high eight batters in win over FGCU (May 17) in final regular season start...Earned first win over ACC opponent with six innings against Georgia Tech (May 25) at ACC Championship in Durham, N.C...Started Coral Gables Regional finale vs. Long Beach State (June 5) but was removed after three innings due to injury...Did not pitch in NCAA Super Regional or College World Series.

### True Freshman (2015)...

Saw action in 10 games in first season and recorded 1.93 ERA...Struck out 10 batters in 14.0 innings...Made career debut vs. Rutgers (Feb. 14)...Tossed 2.0 innings at Florida (Feb. 20)...Recorded first career strikeout at FGCU (March 10)...Tossed 1.0 scoreless inning at Wake Forest (March 20)...Struck out two batters in 2.0 scoreless innings vs. Florida State (April 24)...Made final appearance of season vs. NYIT (May 8), striking out career-high four batters and surrendering just one hit.

### High School/Prep...

Ranked No. 210 national high school prospect by Perfect Game...Four-year letterwinner at Trinity Catholic...Led team to state championship in final season...Named 2014 FACA 4A Player of the Year of the Year and 2014 Florida Dairy Farmers 4A Player of the Year..Earned Pitcher of the Year recognition from Ocala Star-Banner in 2014...Finished final season with 8-1 record...Struck out 97 batters in 55.1 innings, allowing just five earned runs with 0.63 ERA...Struck out 111 batters junior season, finishing with 1.2 ERA.

#### Personal..

Son of John and Linda...Has two brothers, Jon (28) and Joe (25)...Won English Award and Student-Athlete Award in final year at Trinity Catholic...Boasted 4.4 cumulative GPA...Member of Spanish Honor Society...Intends to major in sports administration.

### LEPORE CAREER STATISTICS

YEAR	ERA	W-L	APP	ΙP	Н	R	ER	BB	SO	SV	B/AVG
2017	4.72	1-5	13	61.0	59	41	32	27	46	0	.260
2016	2.20	9-0	14	73.2	59	21	18	28	57	0	.221
2015	1.93	0-0	10	14.0	13	5	3	7	10	0	.260 .221 .236
CADEE	7 21	10-5	37	1/12 2	171	67	53	62	117	Ο	240

### **LEPORE CAREER HIGHS**

Innings: 8.0, vs. Dartmouth, 3/3/2017 Hits: 8, vs. Georgia Tech, 3/10/2017 Runs: 7, vs. Georgia Tech, 3/10/2017 Earned Runs: 7, vs. Georgia Tech, 3/10/2017 Strikeouts: 8, vs. FGCU, 5/17/2016

Walks: 5, twice (last vs. Wake Forest, 3/31/2017)

			<u>epor</u>	e III	201	17			
DATE	OPPON.	W/L	IP	Н	R	ER	BB	K	NP
2/17	Rutgers*	W	6.0	2	0	0	0	7	84
2/24	@Florida*	L	6.0	6	1	1	2	6	94
3/3	Dartmouth*	L	8.0	4	1	1	3	6	100
3/10	Ga Tech*	ND	4.1	8	7	7	1	2	83
3/17	@NC State*	ND	5.2	7	3	3	1	6	88
3/24	@UNC*	L	3.0+	7	6	5	5	0	87
3/31	Wake*	L	6.0	1	2	2	5	4	103
4/8	Duke*	ND	3.2	4	6	6	2	2	55
4/14	@Pitt (1)*	L	1.2	3	5	0	2	1	50
4/26	FIU*	ND	5.0	3	2	1	1	4	81
4/30	@BC	ND	0.1	3	3	3	1	0	20
5/6	Bethune	ND	6.1	7	2	2	1	6	87
5/14	@Virginia	ND	5.0	4	3	1	3	2	84








# 18 MICHAEL MEDIAVILLA JR LHP HIALEAH, FLA. 6-5, 225 LB.

Favorite Band: Zac Brown Band



The Mediavilla Profile Favorite Pitch: Fastball

Career ERA: 3.46

B/T: R/L Favorite Sport (non-baseball): Football

 High School: Mater Academy
 Favorite Movie: Benchwarmers

 Career Record: 18-9
 Favorite Actor: The Rock

\*2017 PRESEASON ALL-AMERICA Favorite Athlete (non-baseball): Tom Brady

\*2016 RAWLINGS ALL-AMERICA Favorite Baseball Player: Derek Jeter

\*2016 ALL-ACC SECOND TEAM Major: Sports Administration / Minors: Education

#### Junior (2017)...

Started series finale against Rutgers (2/19) and allowed six runs (three earned) in 3.1 innings...Made second start of season at Florida (2/26) and allowed three runs in 4.0 innings...Struck out six batters but walked four in 82-pitch outing... Allowed two earned runs in 5.0+ innings vs. Darmouth (3/5)...Picked up first win of season with six strong innings vs. Georgia Tech (3/12)...Set career mark with 11 strikeouts, all swinging, vs. Yellow Jackets...Earned second straight win with five effective innings at NC State (3/19)...Struck out three batters and allowed four runs (two earned) across 86 pitches against Wolfpack... Delivered best performance of season in win at No. 8 North Carolina (3/26), allowing just two runs in 6.1 innings across 97 pitches...Picked up win for third straight start in victory over Tar Heels...Struggled in last start vs. Wake Forest (4/2), lasted just 3.2 innings and allowed three runs...Threw 83 pitches and allowed three walks and scattered five hits...Tossed 5.2 innings allowing two runs and five walks against Duke (4/10), exiting with no decision...Picked up win to clinch series at Pittsburgh in finale (4/15), allowing one run in 5.2 innings...Struck out four baters and walked two across 76 pitches against Panthers...Threw 118 pitches across season-high 6.2 innings against Florida State (4/22), striking out 10 batters and allowing just three earned runs...Exited with no decision against Seminoles...Allowed four runs in 3.1 innings in start at Boston College (4/29).

#### Sophomore (2016)...

Recognized with second-team All-America honors from ABCA/Rawlings after shining in first season as membe of weekend rotation...Earned third-team All-ACC honors...Recorded 11-2 record and 3.40 ERA in 18 starts...Led all pitchers with 85 strikeouts in team-high 103.1 innings...Walked 43 batters...Held opponents to .233 average, lowest among weekend starters...Became Miami's first 11-game winner since 2008...Finished home regular season schedule with 7-0 record and 1.70 ERA in regular season...Tossed at least six innings in 12 of 18 starts, and went seven innings in five starts...Earned wins over six ranked teams in regular season...Struck out career-high nine batters in start at Virginia Tech (March 12)...Helped clinch first series victory over Florida State in Tallahassee since 2008 with six innings in Game 1 of doubleheader (May 21)...Allowed just two runs in six innings in start against Seminoles at ACC Championship in Durham, N.C. (May 28)...Exited with nodecision but tossed seven strong innings with six strikeouts against Long Beach State (June 4) in NCAA Coral Gables Regional start...Struck out seven batters in career-long 7.2 innings in NCAA Super Regional start vs. Boston College (June 10)...Started College World Series opener vs. Arizona (June 18), pitched five innings

### True Freshman (2015)...

Served as team's top lefthanded reliever in first season and turned in dominant campaign...Recognized with Louisville Slugger Freshman All-America honors from Collegiate Baseball Newspaper...Recorded 1.94 ERA in team-leading 37 appearances (lowest among qualifying relievers), totaling 53 strikeouts in 41.2 innings...Held opponents to paltry .182 batting average and finished with 3-2 record...53 strikeouts were most among all relievers and fifth-most on staff...Struck out more than one batter in 13 of 37 appearances...Made career debut on Opening Day vs. Rutgers (Feb. 13), tossing 0.2 innings with one strikeout...Made two relief appearances in team's series at Florida (Feb. 20-22) with three strikeouts...Set career high with four strikeouts in 2.0 clean innings of relief at North Carolina (March 28)... Tossed 2.0 innings in back-to-back NCAA Coral Gables Super Regional games vs. VCU (June 5-6) and combined to strike out five batters...Saw action in all three games of team's run at College World Series, tossing 3.2 combined innings with three combined strikeouts.

### High School/Prep...

Selected by Cincinnati Reds in 40th Round of 2014 MLB First-Year Player Draft...Ranked No. 240 national high school prospect by Perfect Game...Four-year letterwinner at Mater Academy...Helped lead Mater to 2014 state championship and back-to-back district championships...Finished career with 25-4 record and 237 strikeouts.

MEDIAV	ILLA C	akeek	SIAIIS	SIICS
YEAR	ERA	W-L	APP	IP

YEAR	ERA	W-L	APP	ΙP	Н	R	ER	BB	SO	SV	B/AVG
2017	4.58	4-5	15	59.0	61	45	30	37	54	0	.264
											.233
2015	1.94	3-2	37	41.2	26	13	9	19	53	0	.182
CAREE	<b>R</b> 3.46	18-9	70	203.0	175	100	78	99	192	0	.233

### MEDIAVILLA CAREER HIGHS

Innings: 7.2, vs. Boston College, 6/10/2016 Hits: 9, vs. Georgia Tech, 3/12/2017 Runs: 8, at Duke, 4/16/2016 Earned Runs: 8, at Duke, 4/16/2016 Strikeouts: 11, vs. Georgia Tech, 3/12/2017

**Walks**: 5, twice (last vs. Duke, 4/10/2017)

	<u>N</u>	1edia	villa	Sta	rts I	n 20	<u>17</u>		
DATE	OPPON.	W/L	IP	Н	R	ER	ВВ	K	NP
2/19	Rutgers	L	3.1	4	6	3	2	2	88
2/26	@Florida	L	4.0	5	3	3	4	6	82
3/5	Dartmouth	L	5.0+	7	5	2	2	3	90
3/12	Ga Tech	W	6.0	9	4	4	0	11	106
3/19	@NC State	W	5.0	3	4	2	4	3	86
3/26	@UNC	W	6.1	6	2	2	2	2	97
4/2	Wake	L	3.2	5	3	2	3	3	83
4/10	Duke	ND	5.2	4	2	2	5	3	97
4/15	@Pitt	W	5.2	5	1	1	2	4	76
4/22	FSU	ND	6.2	3	3	3	4	10	118
4/29	@BC	ND	3.1	5	4	3	3	2	65
5/6	Bethune	L	2.2	5	5	1	3	3	71











### 2017 Miami Hurricanes Baseball Overall Statistics for Miami (FL) (as of May 16, 2017) (All games Sorted by Batting avg)



Record: 26-26 Home: 17-13 Away: 9-13 ACC: 13-13

Player	avg	gp-gs	ab	r	h	2b	3b	hr	rbi	tb	slg%	bb	hp	so	gdp	ob%	sf	sh	sb-att	ро	а	е	fld%
Carl Chester	.270	52-52	200	34	54	10	0	4	30	76	.380	21	6	18	3	.355	1	3	8-14	131	2	1	.993
Romy Gonzalez	.265	52-52	196	36	52	8	1	11	35	95	.485	26	1	52	2	.351	2	1	11-12	105	119	8	.966
Johnny Ruiz	.246	40-39	130	20	32	7	1	3	15	50	.385	36	0	51	2	.410	0	3	3-4	52	79	5	.963
Nico Baldor	.246	32-14	65	3	16	3	0	0	3	19	.292	7	1	16	2	.324	1	2	0-0	23	1	1	.960
James Davison	.243	49-39	148	25	36	2	2	0	11	42	.284	16	9	44	2	.353	0	11	13-18	99	2	1	.990
Michael Burns	.239	48-42	159	19	38	6	1	3	28	55	.346	16	3	27	0	.318	1	2	3-7	74	1	4	.949
Hunter Tackett	.235	29-24	81	13	19	3	0	2	13	28	.346	13	6	22	0	.376	1	1	1-3	16	1	0	1.000
Brandon Gali	.229	29-20	70	8	16	2	1	0	10	20	.286	4	1	16	1	.280	0	2	4-5	38	50	5	.946
Randy Batista	.215	34-25	93	18	20	3	0	1	15	26	.280	18	2	28	2	.354	0	4	0-2	23	21	3	.936
Edgar Michelangeli	.197	47-46	147	18	29	2	0	3	18	40	.272	25	3	47	2	.322	2	4	2-3	25	65	10	.900
Christopher Barr	.187	46-39	123	18	23	7	0	0	13	30	.244	26	5	26	5	.351	0	7	0-1	326	23	4	.989
Joe Gomez	.177	48-45	130	19	23	2	0	2	14	31	.238	19	10	30	3	.327	0	6	1-1	341	39	4	.990
Michael Amditis	.357	6-5	14	1	5	1	0	0	3	6	.429	2	0	2	0	.438	0	0	0-0	33	1	2	.944
Barry Buchowski	.125	18-9	32	3	4	1	0	0	1	5	.156	3	5	15	0	.300	0	0	1-1	8	1	0	1.000
Gregory Veliz	.108	15-11	37	1	4	0	1	0	1	6	.162	3	3	14	0	.233	0	0	0-0	39	9	4	.923
Michael Perez	.077	8-2	13	0	1	0	0	0	1	1	.077	1	0	3	0	.143	0	0	0-0	2	0	4	.333
Alex Sanchez	.000	14-4	14	3	0	0	0	0	2	0	.000	5	0	7	0	.250	1	0	1-1	24	1	0	1.000
Totals	.225	52	1652	239	372	57	7	29	213	530	.321	241	55	418	24	.341	9	46	48-72	1379	492	62	.968
Opponents	.236	52	1716	242	405	69	6	40	221	606	.353	209	43	405	28	.330	23	32	44-51	1369	555	59	.970

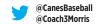
LOB - Team (396), Opp (403). DPs turned - Team (33), Opp (33). CI - Team (1), Gomez, J. 1, Opp (1).

### (All games Sorted by Earned run avg)

Player	era	w-l	app gs	cg	sho	sv	ip	h	r	er	bb	so	2b	3b	hr I	b/avg	wp	hp	bk s	sfa s	sha
Jeb Bargfeldt	2.28	6-3	13 13	1	0/3	0	75.0	52	21	19	27	58	8	1	9	.195	1	3	0	1	2
Evan McKendry	3.24	4-2	16 6	0	0/1	0	58.1	48	29	21	22	57	9	0	9	.220	1	6	1	3	6
Michael Mediavilla	4.58	4-5	15 12	0	0/0	0	59.0	61	45	30	37	54	13	0	6	.264	7	2	3	4	7
Jesse Lepore	4.72	1-5	13 11	0	0/1	0	61.0	59	41	32	27	46	11	2	5	.260	6	8	1	4	5
Cooper Hammond	0.00	0-0	2 0	0	0/0	0	2.0	3	0	0	0	1	1	0	0	.375	0	0	0	0	0
Daniel Epstein	2.08	0-0	4 0	0	0/0	0	4.1	3	1	1	2	2	0	0	1	.176	0	1	0	0	0
Andrew Cabezas	2.68	4-3	31 0	0	0/3	1	50.1	45	23	15	18	66	5	1	2	.233	4	5	0	0	5
Frankie Bartow	3.20	1-3	24 0	0	0/4	11	25.1	27	11	9	8	16	3	0	1	.278	2	1	0	3	1
Albert Maury Jr.	3.67	2-1	24 0	0	0/0	0	27.0	26	12	11	15	16	3	1	0	.277	3	3	0	6	4
Gregory Veliz	3.88	4-4	10 10	0	0/0	0	51.0	32	22	22	26	49	6	1	2	.175	3	10	0	1	1
Ryan Guerra	4.38	0-0	9 0	0	0/0	0	12.1	12	6	6	4	5	1	0	2	.261	0	1	0	1	0
Keven Pimentel	5.40	0-0	15 0	0	0/1	0	23.1	23	15	14	14	20	5	0	1	.256	4	2	0	0	1
Daniel Rivero	8.38	0-0	7 0	0	0/0	0	9.2	10	9	9	6	13	2	0	1	.263	3	1	0	0	0
Mason Studstill	18.00	0-0	1 0	0	0/0	0	1.0	1	2	2	1	2	0	0	1	.250	0	0	0	0	0
Michael Perez	99.00	0-0	2 0	0	0/0	0	0.0	3	5	5	2	0	2	0	0	1.000	0	0	0	0	0
Totals	3.84	26-26	52 52	1	4/4	12	459.2	405	242	196	209	405	69	6	40	.236	34	43	5	23	32
Opponents	4.06	26-26	52 52	1	6/5	10	456.1	372	239	206	241	418	57	7	29	.225	42	55	5	9	46

PB - Team (10), Gomez, J. 5, Sanchez, A. 2, Buchowski, B 2, Amditis, M. 1, Opp (8). Pickoffs - Team (7), Bargfeldt, J 3, Mediavilla 2, Cabezas, A. 1, Lepore, J. 1, Opp (5).









### 2017 Miami Hurricanes Baseball Conference statistics for Miami (FL) (as of May 14, 2017) (ACC games only Sorted by Batting avg)



Record: 13-13 Home: 6-5 Away: 7-8 ACC: 13-13

Player	avg	gp-gs	ab	r	h	2b	3b	hr	rbi	tb	slg%	bb	hp	so	gdp	ob%	sf	sh	sb-att	ро	а	е	fld%
Carl Chester	.314	26-26	105	20	33	10	0	1	20	46	.438	8	2	8	2	.371	1	3	5-6	66	0	0	1.000
Michael Burns	.289	24-22	83	12	24	3	1	3	21	38	.458	9	2	12	0	.372	0	2	0-2	45	0	2	.957
Johnny Ruiz	.286	18-17	56	12	16	3	0	2	9	25	.446	20	0	23	1	.474	0	2	0-0	34	47	3	.964
Romy Gonzalez	.265	26-26	102	14	27	2	1	4	15	43	.422	12	0	24	0	.336	2	0	4-5	52	52	6	.945
Nico Baldor	.265	16-7	34	1	9	1	0	0	2	10	.294	2	0	7	2	.297	1	2	0-0	17	1	1	.947
James Davison	.256	26-21	82	17	21	2	1	0	3	25	.305	8	5	22	0	.358	0	6	6-11	56	1	1	.983
Brandon Gali	.243	15-10	37	5	9	1	1	0	5	12	.324	2	1	11	0	.300	0	1	2-2	19	28	3	.940
Edgar Michelangeli	.225	21-21	71	7	16	0	0	3	10	25	.352	10	1	20	1	.325	1	2	0-0	17	23	5	.889
Christopher Barr	.212	23-20	66	11	14	7	0	0	8	21	.318	10	2	14	4	.333	0	5	0-1	158	18	2	.989
Randy Batista	.203	18-16	59	11	12	1	0	1	7	16	.271	8	2	18	1	.319	0	2	0-0	9	6	2	.882
Joe Gomez	.174	26-26	69	8	12	1	0	1	7	16	.232	10	8	16	1	.345	0	5	1-1	184	16	1	.995
	•																						
Hunter Tackett	.314	12-9	35	10	11	2	0	2	10	19	.543	3	3	8	0	.415	0	1	0-1	2	0	0	1.000
Gregory Veliz	.158	8-5	19	1	3	0	1	0	1	5	.263	1	2	6	0	.273	0	0	0-0	4	2	2	.750
Barry Buchowski	.056	12-5	18	1	1	0	0	0	0	1	.056	2	4	11	0	.292	0	0	1-1	0	0	0	.000
Alex Sanchez	.000	9-2	12	0	0	0	0	0	1	0	.000	1	0	5	0	.071	1	0	0-0	13	0	0	1.000
Michael Perez	.000	6-1	9	0	0	0	0	0	0	0	.000	1	0	3	0	.100	0	0	0-0	0	0	2	.000
Totals	.243	26	857	130	208	33	5	17	119	302	.352	107	32	208	12	.346	6	31	19-30	690	230	31	.967
Opponents	.246	26	881	134	217	38	3	20	125	321	.364	108	19	193	12	.337	13	15	22-26	699	282	30	.970

LOB - Team (204), Opp (213). DPs turned - Team (14), Opp (16). CI - Team (1), Gomez, J. 1.

### (ACC games only Sorted by Earned run avg)

Player	era	w-l	app gs	сg	sho	sv	ip	h	r	er	bb	so	2b	3b	hr	b/avg	wp	hp	bk s	sfa :	sha_
Jeb Bargfeldt	1.68	5-2	9 9	1	0/3	0	53.2	33	11	10	18	42	6	1	3	.174	1	1	0	1	2
Andrew Cabezas	2.93	2-3	16 0	0	0/2	0	27.2	26	13	9	8	35	3	0	2	.248	2	3	0	0	4
Michael Mediavilla	4.40	4-1	10 8	0	0/0	0	43.0	40	26	21	26	38	8	0	5	.245	4	2	1	2	6
Jesse Lepore	8.19	0-3	8 7	0	0/0	0	29.2	37	35	27	20	17	9	1	3	.303	6	5	1	3	1
Cooper Hammond	0.00	0-0	1 0	0	0/0	0	1.0	1	0	0	0	1	1	0	0	.250	0	0	0	0	0
Ryan Guerra	1.86	0-0	6 0	0	0/0	0	9.2	7	2	2	3	5	1	0	1	.206	0	0	0	1	0
Daniel Epstein	2.70	0-0	3 0	0	0/0	0	3.1	2	1	1	2	1	0	0	1	.154	0	1	0	0	0
Frankie Bartow	3.97	0-1	10 0	0	0/3	6	11.1	14	5	5	3	9	1	0	0	.304	1	1	0	2	0
Albert Maury Jr.	4.26	2-0	12 0	0	0/0	0	12.2	13	6	6	6	11	1	1	0	.283	1	1	0	4	0
Evan McKendry	4.80	0-1	6 0	0	0/1	0	15.0	14	10	8	5	16	4	0	3	.233	1	2	0	0	1
Daniel Rivero	5.40	0-0	3 0	0	0/0	0	5.0	6	3	3	2	4	1	0	0	.300	3	1	0	0	0
Keven Pimentel	8.71	0-0	8 0	0	0/1	0	10.1	14	11	10	9	10	3	0	1	.304	3	2	0	0	1
Gregory Veliz	12.91	0-2	2 2	0	0/0	0	7.2	10	11	11	6	4	0	0	1	.313	0	0	0	0	0
Totals	4.42	13-13	26 26	1	3/3	6	230.0	217	134	113	108	193	38	3	20	.246	22	19	2	13	15
Opponents	4.40	13-13	26 26	1	1/0	5	233.0	208	130	114	107	208	33	5	17	.243	19	32	1	6	31

PB - Team (2), Sanchez, A. 1, Gomez, J. 1, Opp (4). Pickoffs - Team (2), Lepore, J. 1, Mediavilla 1, Opp (3).












# **2017 Miami Hurricanes Baseball** Game Results for Miami (FL) (as of May 17, 2017) (All games)



Date	Opponent		Score	Inns	Overall	ACC	Pitcher of record	Attend	Time
Feb 17, 2017	RUTGERS	W	3-0	9	1-0-0	0-0-0	Lepore, J. (W 1-0)	3135	2:29
Feb 18, 2017	RUTGERS	W	8-4	9	2-0-0	0-0-0	Bargfeldt, J (W 1-0)	3109	3:01
Feb 19, 2017	RUTGERS	L	6-17	9	2-1-0	0-0-0	Mediavilla (L 0-1)	2614	4:00
Feb 24, 2017	at #2 Florida	L	0-1	9	2-2-0	0-0-0	Lepore, J. (L 1-1)	5385	2:36
Feb 25, 2017	at #2 Florida	L	0-2	9	2-3-0	0-0-0	Bargfeldt, J (L 1-1)	6160	2:28
Feb 26, 2017	at #2 Florida	L	2-6	9	2-4-0	0-0-0	Mediavilla (L 0-2)	5262	2:43
03/01/17	at Florida Atlantic	W	5-2	9	3-4-0	0-0-0	McKendry, E. (W 1-0)	1729	3:31
Mar 03, 2017	DARTMOUTH	L	0-1	9	3-5-0	0-0-0	Lepore, J. (L 1-2)	2113	2:14
Mar 04, 2017		W	3-2	9	4-5-0	0-0-0	Bartow, F. (W 1-0)	3088	2:50
Mar 05, 2017	DARTMOUTH	L	0-5	9	4-6-0	0-0-0	Mediavilla (L 0-3)	2627	2:41
Mar 07, 2017	FIU	L	1-12	9	4-7-0	0-0-0	Veliz, G. (L 0-1)	2440	2:58
Mar 08, 2017	at FIU	L	2-3	9	4-8-0	0-0-0	Bartow, F. (L 1-1)	1564	2:50
* Mar 10, 2017		W	10-8	9	5-8-0	1-0-0	Maury Jr., A (W 1-0)	2546	3:18
* Mar 11, 2017	#23 GEORGIA TECH	L	5-7	(11)	5-9-0	1-1-0	Cabezas, A. (L 0-1)	2577	4:17
* Mar 12, 2017		W	17-7	9	6-9-0	2-1-0	Mediavilla (W 1-3)	2957	3:23
Mar 14, 2017	MAINE	W	4-3	9	7-9-0	2-1-0	McKendry, E. (W 2-0)	2327	2:16
Mar 15, 2017	MAINE	W	7-2	9	8-9-0	2-1-0	Veliz, G. (W 1-1)	2431	3:02
* Mar 17, 2017	at NC State	L	3-5	9	8-10-0	2-2-0	Cabezas, A. (L 0-2)	2463	2:47
* Mar 18, 2017	at NC State	L	2-5	9	8-11-0	2-3-0	McKendry, E. (L 2-1)	2511	4:24
* Mar 19, 2017		W	7-5	9	9-11-0	3-3-0	Mediavilla (W 2-3)	2897	2:50
Mar 22, 2017	FLORIDA ATLANTIC	W	7-5	9	10-11-0	3-3-0	Veliz, G. (W 2-1)	2375	2:50
* Mar 24, 2017	at #8 North Carolina	L	2-7	9	10-12-0	3-4-0	Lepore, J. (L 1-3)	1063	3:08
* Mar 25, 2017	at #8 North Carolina	L	3-6	9	10-13-0	3-5-0	Bargfeldt, J (L 1-2)	2476	3:05
* Mar 26, 2017	at #8 North Carolina	W	6-2	9	11-13-0	4-5-0	Mediavilla (W 3-3)	1110	3:05
Mar 29, 2017	at #9 FGCU	L	0-3	9	11-14-0	4-5-0	Veliz, G. (L 2-2)	2074	2:26
* Mar 31, 2017	WAKE FOREST	L	1-2	9	11-15-0	4-6-0	Lepore, J. (L 1-4)	2844	2:56
* Apr 01, 2017	WAKE FOREST	W	5-1	9	12-15-0	5-6-0	Bargfeldt, J (W 2-2)	2880	2:52
* Apr 02, 2017	WAKE FOREST	L	0-9	9	12-16-0	5-7-0	Mediavilla (L 3-4)	2431	2:31
Apr 05, 2017	ST. THOMAS	W	14-2	9	13-16-0	5-7-0	Veliz, G. (W 3-2)	2446	3:24
* Apr 08, 2017		W	9-7	9	14-16-0	6-7-0	Maury Jr., A (W 2-0)	2839	2:53
* Apr 09, 2017		W	7-0	9	15-16-0	7-7-0	Bargfeldt, J (W 3-2)	2772	3:20
* Apr 10, 2017	DUKE	L	2-5	(10)	15-17-0	7-8-0	Bartow, F. (L 1-2)	2458	3:19
Apr 12, 2017	FGCU	L	4-5	9	15-18-0	7-8-0	Maury Jr., A (L 2-1)	2474	4:35
* Apr 14, 2017	at Pittsburgh-1	L	3-10	9	15-19-0	7-9-0	Lepore, J. (L 1-5)	338	3:21
* Apr 14, 2017	3	W	1-0	9	16-19-0	8-9-0	Bargfeldt, J (W 4-2)	737	2:50
* Apr 15, 2017	3	W	5-3	9	17-19-0	9-9-0	Mediavilla (W 4-4)	817	2:57
Apr 19, 2017		W	8-2	9	18-19-0	9-9-0	McKendry, E. (W 3-1)	2335	2:46
* Apr 21, 2017	FLORIDA STATE	L	3-6	9	18-20-0	9-10-0	Bargfeldt, J (L 4-3)	3523	3:20
* Apr 22, 2017		W	5-4	(10)	19-20-0	10-10-0	Cabezas, A. (W 1-2)	4999	3:19
Apr 25, 2017		W	8-7	9	20-20-0	10-10-0	Cabezas, A. (W 2-2)	1658	3:47
Apr 26, 2017	FIU	L	4-5	9	20-21-0	10-10-0	Bartow, F. (L 1-3)	2493	3:27
* Apr 28, 2017		W	3-0	9	21-21-0	11-10-0	Bargfeldt, J (W 5-3)	652	2:40
		W	14-5				Cabezas, A. (W 3-2)	1061	
* Apr 30, 2017	at Boston College	L	2-9	9	22-22-0		Veliz, G. (L 3-3)	527	2:49
May 05, 2017		W	6-5	9	23-22-0		Cabezas, A. (W 4-2)	2372	3:05
May 06, 2017	BETHUNE-COOKMAN	L	3-7	9	23-23-0	12-11-0	Mediavilla (L 4-5)	2587	3:15
May 07, 2017		W	7-1	9	24-23-0		Veliz, G. (W 4-3)	2433	3:23
May 10, 2017	UCF	L	2-5	9	24-24-0	12-11-0	McKendry, E. (L 3-2)	2416	3:24
* May 13, 2017	3	W	5-1	9	25-24-0	13-11-0	Bargfeldt, J (W 6-3)	3669	2:39
* May 13, 2017	at #10 Virginia-2		6-13	9	25-25-0	13-12-0		4129	3:52
* May 14, 2017	at #10 Virginia	L	4-7	9	25-26-0	13-13-0	, , ,	4211	3:27
May 16, 2017	FGCU	W	5-1	9	26-26-0	13-13-0	McKendry, E. (W 4-2)	2215	2:24

<sup>\* =</sup> Conference game







<sup>()</sup> extra inning game



# 2017 Miami Hurricanes Baseball Games Summary for Miami (FL) (as of May 17, 2017) (All games)



Score by innings	1	2	3	4	5	6	7	8	9	EX	Total
Miami (FL)	25	27	39	21	28	18	29	30	21	1	239
Opponènts	15	35	20	34	25	33	29	25	21	5	242

Decord when							
Record when Overall Conference Non-Conference Home games Away games Neutral site Day games Night games vs Left starter	26-26 13-13 13-13 17-13 9-13 0-0 10-11 16-15 8-3			After  After	6 leadii trailii tii 7 leadii trailii 8 leadii trailii	ng ed ng ng ed ng ng	20-4 5-21 1-1 21-1 2-23 3-2 21-1 1-22 4-3
vs Right starter 1-Run games 2-Run games 5+Run games Extra innings	18-23 6-6 5-3 7-8 1-2			1	ome ru home ri iome ru	un	9-22 13-2 4-2
Shutouts  Scoring 0-2 runs 3-5 runs	4-6 1-15 10-9			1	ome ru home ri 2+ Hi	un	14-13 6-8 6-5
6-9 runs 10+ runs	11-2 4-0				e 0 erro 1 err 2+ erro	or	12-9 9-3 5-14
Opponent 0-2 runs 3-5 runs 6-9 runs 10+ runs	14-4 8-9 4-9 0-4		Ор		e 0 erro 1 err 2+ erro	or	7-12 7-7 12-7
Scored in 1st inning Opp. scored in 1st Scores first Opp. scores first	10-4 3-7 18-8 8-18			-hit by	oppone oppone s are ti	nt	17-6 5-18 4-2
hen team scores: 0 1 2 3 -6 1-2 0-7 3-5	4 1-3	5 6-1	6 2-2	7 5-0	8 3-0	9 1-0	10+ 4-0

### Record wh Runs 0

W-L	0-6	1-2	0-7	3-5	1-3	6-1	2-2	5-0	3-0	1-0	4-0
Record	d when	oppor	nent so	ores:							

Runs	0	1	2	3	4	5	6	7	8	9	10+
W-L											

### Record when leading after:

Inn.	1	2	3	4	5	6	7	8
W-L	10-4	15-4	18-4	20-5	20-4	20-4	21-1	21-1

### Record when trailing after:

Inn.	1	2	3	4	5	6	7	8
W-L	2-7	3-15	2-17	3-18	4-20	5-21	2-23	1-22

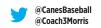
### Record when tied after:

Inn.	1	2	3	4	5	6	7	8
W-I	14-15	8-7	6-5	3-3	2-2	1-1	3-2	4-3

Current winning streak: 1 Longest winning streak: 3 Longest losing streak: 4

Home attendance : 80856 ( 30 dates avg = 2695 ) Away attendance : 52493 ( 22 dates avg = 2386 ) Total attendance: 133349 ( 52 dates avg = 2564 )











# 2017 Miami Hurricanes Baseball Miscellaneous Stats for Miami (FL) (as of May 17, 2017) (All games)



Multiple Hit Games	2	3	4	5+	Total
Carl Chester	13	-	1	-	14
Romy Gonzalez	13	1	-	-	14
James Davison	7	3	-	-	10
Michael Burns	7	2	-	-	9
Edgar Michelangeli	8	-	-	-	8
Johnny Ruiz	5	1	-	-	6
Joe Gomez	4	-	-	-	4
Hunter Tackett	3	-	1	-	4
Randy Batista	3	-	-	-	3
Brandon Gali	3	-	-	-	3
Christopher Barr	3	-	-	-	3
Nico Baldor	2	-	-	-	2
Michael Amditis	-	1	-	-	1
TEAM	71	8	2	0	81

<b>Multiple RBI Games</b>	2	3	4	5+	Total
Romy Gonzalez	8	3	-	-	11
Carl Chester	6	1	1	-	8
Michael Burns	1	2	1	1	5
Randy Batista	4	1	-	-	5
Edgar Michelangeli	3	1	-	-	4
Johnny Ruiz	3	1	-	-	4
Hunter Tackett	2	1	-	-	3
Joe Gomez	2	1	-	-	3
Christopher Barr	-	2	-	-	2
Brandon Gali	1	-	-	-	1
Michael Amditis	-	1	-	-	1
James Davison	1	-	-	-	1
TEAM	31	14	2	1	48

Hitting Streaks	Longest	Current
Carl Chester	9	6
Christopher Barr	8	-
Romy Gonzalez	8	1
Randy Batista	7	-
Johnny Ruiz	6	6
Edgar Michelangeli	5	2
Michael Burns	4	-
James Davison	4	3
Brandon Gali	4	1
Joe Gomez	3	1
Nico Baldor	3	-
Hunter Tackett	2	-
Michael Amditis	2	2
Michael Perez	1	-
Gregory Veliz	1	-
Barry Buchowski	1	-

Reached Base Streaks	Longest	Current
Christopher Barr	21	1
Johnny Ruiz	21	9
Randy Batista	20	-
Joe Gomez	16	16
Carl Chester	15	11
Romy Gonzalez	12	8
Michael Burns	10	-
Hunter Tackett	8	3
James Davison	8	3
Nico Baldor	7	-
Edgar Michelangeli	6	2
Brandon Gali	6	1
Barry Buchowski	5	-
Gregory Veliz	5	-
Alex Sanchez	2	-
Michael Perez	2	-
Michael Amditis	2	2





### 2017 Miami Hurricanes Baseball Team Game-by-Game for Miami (FL) (as of May 17, 2017) Batting (All games)

Date	Opponent	ab	r	h	rbi	2b	3b	hr	tb	bb	ibb	sb	CS	hbp	sac	sf	adp	k	DO	а	е	lob	avq
Feb 17	RUTGERS	30	3	4	2	1	0	1	8	3	0	0	0	0	0	0	<u>gup</u>	9	27	8	0	6	.133
Feb 18	RUTGERS	31	8	8	8	3	Ö	0	11	4	0	3	Ö	0	0	0	Ó	5	27	10	1	3	.197
Feb 19	RUTGERS	34	6	8	6	2	ŏ	Ö	10	10	Ô	3	1	2	0	Ö	ŏ	9	27	14	6	13	.211
Feb 24	at Florida	30	Õ	2	Õ	1	0	0	3	1	0	1	Ö	0	0	0	Õ	9	24	6	Ő	4	.176
Feb 25	at Florida	30	Õ	5	Ŏ	Ö	ŏ	Õ	5	3	Õ	2	1	Ŏ	Õ	Õ	1	13	24	8	1	6	.174
Feb 26	at Florida	30	2	5	2	Ö	Ö	2	11	5	0	0	Ó	1	1	0	i	11	24	15	3	8	.173
03/01/17	at Florida Atlantic	31	5	7	5	1	ŏ	1	11	5	ő	1	1	1	1	0	Ó	11	27	10	1	6	.181
Mar 03	DARTMOUTH	28	0	2	Ö	1	Ö	Ó	3	1	0	Ó	Ó	Ó	Ó	0	Ö	12	27	14	Ó	2	.168
Mar 04	DARTMOUTH	30	3	8	2	1	ŏ	0	9	2	1	1	ő	1	0	Ö	1	5	27	11	ő	5	.179
Mar 05	DARTMOUTH	35	0	8	0	Ó	0	0	8	1	Ó	Ó	0	1	0	0	Ó	8	27	12	3	10	.184
Mar 07	FIU	29	1	3	1	1	0	0	4	4	0	0	1	Ó	0	0	0	11	27	14	2	5	.178
Mar 08	at FIU	29	2	3	2	1	0	0	4	5	0	0	1	1	1	0	0	12	26	12	0	7	.172
*Mar 10	GEORGIA TECH	30	10	10	9	2	3	0	18	7	0	2	Ó	2	3	1	Ő	11	27	5	1	9	.184
*Mar 11	GEORGIA TECH	42	5	12	5	2	0	1	17	7	3	1	2	4	1	1	0	10	33	11	3	17	.194
*Mar 12	GEORGIA TECH	37	17	15	15	2	0	2	23	9	1	3	0	4	2	Ó	1	7	27	3	2	11	.210
Mar 14	MAINE	24	4	3	3	1	0	1	7	5	Ó	1	2	- 7	1	0	Ó	6	27	16	1	3	.206
Mar 15	MAINE	30	7	8	6	1	0	Ó	9	13	0	- 1	0	1	Ó	0	2	5	27	10	1	13	.209
*Mar 17	at NC State	28	3	5	3	Ó	0	2	11	5	0	Ó	1	Ó	2	1	1	13	24	9	Ó	6	.208
*Mar 18	at NC State	29	2	6	2	1	1	0	9	5	0	1	Ó	0	2	Ó	2	6	24	11	0	7	.208
*Mar 19	at NC State	35	7	6	5	Ó	Ó	0	6	6	0	1	0	1	0	0	0	9	27	11	2	8	.206
Mar 22	FLORIDA ATLANTIC	31	7	9	7	0	1	2	17	5	0	- 1	1	1	0	0	0	5	27	7	0	6	.210
*Mar 24	at North Carolina	30	2	5	1	0	Ó	0	5	5	0	Ó	Ó	Ó	0	0	2	11	24	7	2	6	.208
*Mar 25	at North Carolina	35	3	10	3	0	0	0	10	2	0	0	0	1	1	0	1	7	24	8	4	9	.212
*Mar 26	at North Carolina	35	6	7	5	0	1	0	9	2	0	1	0	1	1	1	0	5	27	8	0	7	.211
Mar 29	at FGCU	29	0	2	0	0	Ó	0	2	1	0	Ó	0	Ó	Ó	0	1	10	24	6	0	3	.206
*Mar 31	WAKE FOREST	32	1	7	1	2	0	0	9	1	0	2	0	2	2	0	Ó	12	27	10	3	9	.206
*Apr 01	WAKE FOREST	30	5	8	4	2	0	0	10	1	0	4	0	2	2	1	0	8	27	11	0	7	.209
*Apr 02	WAKE FOREST	30	0	3	0	2	0	0	5	Ó	0	0	0	0	0	Ó	0	5	27	11	2	3	.205
Apr 05	ST. THOMAS	33	14	8	12	1	0	1	12	16	0	5	0	1	0	0	0	4	27	4	0	12	.206
*Apr 08	DUKE	35	9	9	8	3	0	1	15	3	0	0	0	Ó	0	0	0	10	27	11	1	3	.208
*Apr 09	DUKE	32	7	9	7	1	0	1	13	6	0	0	0	1	3	0	0	3	27	8	Ó	11	.210
*Apr 10	DUKE	33	2	5	2	1	0	Ó	6	1	0	0	0	1	1	0	1	9	30	12	1	4	.209
Apr 12	FGCU	33	4	9	3	1	0	0	10	5	0	4	Õ	Ó	3	0	Ó	11	27	11	2	10	.211
*Apr 14	at Pittsburgh	32	3	9	3	1	0	0	10	5	0	1	2	4	1	0	1	8	24	8	2	12	.213
*Apr 14	at Pittsburgh	27	1	4	1	Ó	0	1	7	5	Õ	Ó	1	2	1	0	1	8	27	5	0	7	.211
*Apr 15	at Pittsburgh	33	5	10	5	1	0	1	14	4	0	0	1	0	2	0	Ó	7	27	14	Ö	7	.214
Apr 19	FLORIDA ATLANTIC	28	8	6	7	2	Õ	Ó	8	7	Õ	0	i	2	0	2	Õ	5	27	8	1	7	.214
*Apr 21	FLORIDA STATE	32	3	7	3	1	0	1	11	5	0	0	Ó	0	1	0	1	12	27	8	Ó	8	.214
*Apr 22	FLORIDA STATE	33	5	5	4	1	Õ	i	9	3	Õ	1	Õ	1	1	Õ	Ó	9	30	9	2	5	.212
Apr 25	at FIU	34	8	10	6	1	0	Ö	11	7	0	2	1	i	3	0	0	10	27	12	2	10	.214
Apr 26	FIU	31	4	6	4	Ó	1	Õ	8	6	Õ	0	ò	Ó	2	Õ	1	7	27	7	4	9	.214
*Apr 28	at Boston College	30	3	8	3	0	Ö	1	11	5	Õ	1	2	1	2	0	Ó	7	27	6	1	8	.215
*Apr 29	at Boston College	44	14	18	14	4	Õ	4	34	2	1	i	0	2	0	1	1	6	27	15	2	8	.221
*Apr 30	at Boston College	30	2	5	2	2	0	Ó	7	4	Ö	Ö	1	2	0	0	Ó	5	24	7	1	7	.220
May 05	BETHUNE-COOKMAN	32	6	8	4	1	ŏ	2	15	4	1	1	1	1	Ô	Ô	ŏ	5	27	9	Ö	7	.221
May 06	BETHUNE-COOKMAN	28	3	4	2	Ö	Ö	0	4	7	Ö	Ö	1	i	0	Ö	2	6	27	13	2	6	.219
May 07	BETHUNE-COOKMAN	31	7	11	6	1	ŏ	1	15	5	Õ	2	ò	4	2	1	1	1	27	7	0	12	.222
May 10	UCF	34	2	9	2	2	0	Ó	11	6	0	0	0	1	0	Ó	1	13	27	11	0	12	.223
*May 13	at Virginia	33	5	7	4	1	0	1	11	3	Õ	0	Õ	Ó	1	0	Ó	4	27	7	Ö	5	.223
*May 13	at Virginia	36	6	9	6	2	0	Ó	11	7	0	0	0	0	Ó	0	0	8	24	5	0	10	.224
*May 14	at Virginia	34	4	9	4	2	Õ	0	11	4	ő	Õ	1	1	2	0	Õ	8	24	10	2	10	.224
May 16	FGCU	30	5	8	4	1	Ö	1	12	3	Ö	1	1	2	1	0	Ö	7	27	7	1	7	.225
Totals		1652	239	372	213	57	7	29	530	241	7	48	24	55	46	9	24	418	1379	492	62	396	.225





### 2017 Miami Hurricanes Baseball Team Game-by-Game for Miami (FL) (as of May 17, 2017) Pitching (All games)

Date	Opponent	in	h	r	er	bb	S0	2b	3b	hr	wp	bk	hbp	dp	ibb	score	w-l	SV	era
Feb 17	RUTGERS	9.0	3	0	0	1	9	0	0	0	1 vv p	0	0	<u>up</u>	0	3-0	1-0		0.00
Feb 18	RUTGERS	9.0	9	4	3	3	7	0	0	2	Ó	0	1	2	0	8-4	2-0	1	1.50
				-									-		-			1	
Feb 19	RUTGERS	9.0	16	17	14	9	4	5	0	1	0	1	0	2	1	6-17	2-1	-	5.67
Feb 24	at Florida	8.0	8	1	1	3	8	0	1	0	0	0	1	1	0	0-1	2-2	1	4.63
Feb 25	at Florida	8.0	3	2	2	4	6	1	0	2	0	0	0	1	0	0-2	2-3	1	4.19
Feb 26	at Florida	8.0	9	6	4	7	7	3	0	0	1	0	0	1	0	2-6	2-4	1	4.24
03/01/17	at Florida Atlantic	9.0	7	2	2	4	6	2	0	0	0	0	2	1	0	5-2	3-4	2	3.90
Mar 03	DARTMOUTH	9.0	5	1	1	4	7	2	1	0	0	0	1	2	1	0-1	3-5	2	3.52
Mar 04	DARTMOUTH	9.0	6	2	2	4	10	0	0	2	0	0	1	2	0	3-2	4-5	2	3.35
Mar 05	DARTMOUTH	9.0	7	5	2	4	6	0	0	1	2	1	0	0	0	0-5	4-6	2	3.21
Mar 07	FIU	9.0	12	12	12	6	11	3	Õ	2	0	Ò	3	Ö	Ō	1-12	4-7	2	4.03
Mar 08	at FIU	8.2	6	3	2	3	9	Ĭ	Ŏ	0	Ŏ	Ŏ	Õ	Ŏ	Ĭ	2-3	4-8	2	3.87
*Mar 10	GEORGIA TECH	9.0	12	8	8	3	10	3	Ŏ	1	1	1	1	Õ	Ö	10-8	5-8	3	4.20
*Mar 11	GEORGIA TECH	11.0	12	7	5	5	12	4	Ŏ	Ö	Ö	Ó	1	Ŏ	ĭ	5-7	5-9	3	4.19
*Mar 12	GEORGIA TECH	9.0	12	7	7	2	15	4	0	4	1	0	Ó	Õ	Ö	17-7	6-9	3	4.38
Mar 14	MAINE	9.0	8	3	2	2	9	1	0	1	Ó	0	2	0	0	4-3	7-9	4	4.23
			7				-	1	-		1			-	-			-	
Mar 15	MAINE	9.0		2	2	4	10	1	0	0		0	2	0	0	7-2	8-9	5	4.09
*Mar 17	at NC State	8.0	9	5	5	4	9	4	0	0	3	0	0	0	0	3-5	8-10	5	4.17
*Mar 18	at NC State	8.0	10	5	5	2	4	2	1	0	1	0	0	1	0	2-5	8-11	5	4.24
*Mar 19	at NC State	9.0	5	5	3	4	6	1	0	1	0	0	1	1	0	7-5	9-11	6	4.18
Mar 22	FLORIDA ATLANTIC	9.0	6	5	5	4	9	1	0	2	0	0	3	0	0	7-5	10-11	6	4.22
*Mar 24	at North Carolina	8.0	10	7	6	8	2	0	0	0	0	0	2	0	0	2-7	10-12	6	4.32
*Mar 25	at North Carolina	8.0	4	6	4	6	2	1	1	2	0	0	1	0	0	3-6	10-13	6	4.33
*Mar 26	at North Carolina	9.0	11	2	2	2	3	0	0	0	0	0	1	1	0	6-2	11-13	7	4.23
Mar 29	at FGCU	8.0	6	3	3	4	6	1	0	0	0	0	0	0	0	0-3	11-14	7	4.20
*Mar 31	WAKE FOREST	9.0	2	2	2	6	10	0	0	0	1	0	1	2	0	1-2	11-15	7	4.11
*Apr 01	WAKE FOREST	9.0	7	1	1	3	10	1	0	0	1	0	0	1	0	5-1	12-15	7	3.99
*Apr 02	WAKE FOREST	9.0	11	9	8	4	9	1	Ŏ	4	2	Ŏ	1	Ö	Ŏ	0-9	12-16	7	4.14
Apr 05	ST. THOMAS	9.0	5	2	2	2	12	2	1	Ö	0	Ŏ	Ò	Õ	Õ	14-2	13-16	7	4.06
*Apr 08	DUKE	9.0	8	7	7	2	8	4	Ö	1	4	Õ	2	Õ	Õ	9-7	14-16	7	4.16
*Apr 09	DUKE	9.0	8	Ó	Ó	4	7	0	0	Ó	0	Õ	0	1	Õ	7-0	15-16	7	4.03
*Apr 10	DUKE	10.0	11	5	5	6	12	2	0	0	0	0	1	Ó	0	2-5	15-17	7	4.04
Apr 12	FGCU	9.0	4	5	2	6	6	0	0	0	1	0	1	1	0	4-5	15-17	7	3.98
		8.0		10	5		7	2	1	-			1	1		3-10	15-16	7	
*Apr 14	at Pittsburgh		12		0	6	-	0		0	2	0		•	0				4.02
*Apr 14	at Pittsburgh	9.0	2	0		4	9		0	0	1	0	0	0	0	1-0	16-19	8	3.91
*Apr 15	at Pittsburgh	9.0	12	3	3	2	5	2	0	0	0	1	1	2	0	5-3	17-19	9	3.88
Apr 19	FLORIDA ATLANTIC	9.0	5	2	2	3	7	0	0	1	1	0	0	1	0	8-2	18-19	9	3.83
*Apr 21	FLORIDA STATE	9.0	10	6	6	2	6	2	0	1	0	0	2	1	0	3-6	18-20	9	3.89
*Apr 22	FLORIDA STATE	10.0	5	4	4	4	14	0	0	2	1	0	0	1	0	5-4	19-20	9	3.88
Apr 25	at FIU	9.0	10	7	4	4	6	2	0	0	0	1	2	0	0	8-7	20-20	10	3.88
Apr 26	FIU	9.0	8	5	2	4	10	1	0	1	1	0	1	1	0	4-5	20-21	10	3.84
*Apr 28	at Boston College	9.0	3	0	0	2	7	0	0	0	0	0	0	0	0	3-0	21-21	11	3.74
*Apr 29	at Boston College	9.0	11	5	3	4	8	3	0	0	1	0	0	0	0	14-5	22-21	11	3.73
*Apr 30	at Boston College	8.0	9	9	8	4	3	1	0	1	1	0	1	1	0	2-9	22-22	11	3.83
May 05	BETHUNE-COOKMAN	9.0	8	5	5	5	5	1	Ō	2	Ó	Ō	Ó	Ó	Ō	6-5	23-22	12	3.86
May 06	BETHUNE-COOKMAN	9.0	12	7	3	4	9	i	Õ	1	ĭ	Ŏ	Õ	ĭ	Õ	3-7	23-23	12	3.84
May 07	BETHUNE-COOKMAN	9.0	6	1	1	3	10	1	Õ	Ö	2	Õ	2	2	Õ	7-1	24-23	12	3.78
May 10	UCF	9.0	9	5	5	2	12	2	Ö	2	1	Ö	1	0	Ö	2-5	24-24	12	3.81
*May 13	at Virginia	9.0	3	1	1	1	6	1	0	1	Ó	0	Ó	0	0	5-1	25-24	12	3.75
*May 13	at Virginia	8.0	10	13	13	12	5	0	0	1	2	0	1	1	0	6-13	25-25	12	3.73
*May 14	0	8.0	8	7	2	6	4	0	0	1	0	0	1	0	0	4-7	25-25	12	3.94
	at Virginia	9.0	3	1	0	2	11	0	0	0	0	0	1	0	0	4-7 5-1		12	
May 16	FGCU			242		209	405	69	6	40	34	5	43	33	4		26-26	12	3.84
Totals		459.2	405	242	196	209	400	US	U	40	34	Ü	43	33	4	239-242	26-26	12	3.04







### 2016 Miami Hurricanes Baseball #5 Miami (FL) at Virginia Tech Mar 11, 2016 at Blacksburg, Va. (English Field)



### Miami (FL) 3 (11-3,0-1 ACC)

### Virginia Tech 14 (10-5,1-0 ACC)

Player	ab	r	h	rbi	bb	so	ро	а	lob	Player
Carl Chester cf	4	0	1	0	1	0	1	0	0	Saige Jer
Christopher Barr 1b	4	0	0	0	0	2	6	0	2	Max Por
Peter Crocitto 1b	1	0	1	0	0	0	0	0	0	Logan B
Zack Collins c	2	1	2	1	1	0	4	0	0	Grant Ma
Joe Gomez c	2	0	1	0	0	0	2	0	1	Tom Stof
Jacob Heyward If	2	0	1	0	1	1	0	0	1	Phil Scire
Barry Buchowski If	1	0	0	0	0	1	1	0	0	Nick And
Johnny Ruiz 2b	3	1	1	0	0	0	2	2	0	Andrew N
Romy Gonzalez ph/3b	1	0	0	0	0	1	0	1	2	Ryan Tuf
Brandon Lopez ss	3	1	1	1	0	0	2	3	0	Matt Dau
Willie Abreu rf	3	0	0	0	0	1	3	1	0	Stevie N
Ryan Alvarez ph/rf	1	0	0	0	0	0	0	0	0	Sam Fra
Edgar Michelangeli 3b/2b	4	0	0	1	0	0	3	2	3	Chris Mea
Randy Batista dh	4	0	1	0	0	1	0	0	0	Packy Na
Thomas Woodrey p	0	0	0	0	0	0	0	1	0	Cole Kra
Isaiah Musa p	0	0	0	0	0	0	0	0	0	Joey Su
Ryan Guerra p	0	0	0	0	0	0	0	1	0	Totals
Daniel Epstein p	0	0	0	0	0	0	0	0	0	
Totals	35	3	9	3	3	7	24	11	9	

Player	ab	r	h	rbi	bb	so	ро	а	lob
Saige Jenco cf	4	4	3	1	1	0	2	0	0
Max Ponzurick ph	0	1	0	0	1	0	0	0	0
Logan Bible cf	0	0	0	0	0	0	1	0	0
Grant Maiorana dh	5	2	2	0	1	1	0	0	0
Tom Stoffel rf	5	1	4	5	1	0	0	0	0
Phil Sciretta 1b	5	1	2	2	1	0	14	1	2
Nick Anderson If	5	1	2	5	0	1	1	0	0
Andrew Mogg c	4	0	0	1	1	1	6	1	3
Ryan Tufts ss	3	2	1	0	1	0	1	4	0
Matt Dauby 2b	3	1	1	0	1	0	1	5	4
Stevie Mangrum ph	1	0	0	0	0	1	0	0	0
Sam Fragale 2b	0	0	0	0	0	0	0	2	0
Chris Meador 3b	3	1	0	0	1	1	0	2	1
Packy Naughton p	0	0	0	0	0	0	0	0	0
Cole Kragel p	0	0	0	0	0	0	1	0	0
Joey Sullivan p	0	0	0	0	0	0	0	0	0
Totals	38	14	15	14	9	5	27	15	11

Score by Innings	1	2	3	4	5	6	7	8	9	R	н_	<u>E</u>
Miami (FL)	0	2	0	0	1	0	0	0	0	3	9	1
Virginia Tech	5	1	3	0	3	0	0	2	Χ	14	15	0

E - Lopez, B.(2). DP - Hokies 1. LOB - Hurricanes 9; Hokies 11. 2B - Ruiz, J.(5); Lopez, B.(4). HR - Collins, Z.(4); Anderson, N.(1). HBP - Lopez, B.; Tufts, R.. SH - Meador, C.(1).

Miami (FL)	ip	h	r	er	bb	so	ab	bf	np
Thomas Woodrey	2.2	10	9	8	2	1	18	21	84
Isaiah Musa	1.1	2	3	3	4	1	5	9	35
Ryan Guerra	3.2	1	1	1	2	3	12	15	58
Daniel Epstein	0.1	2	1	1	1	0	3	4	17

Virginia Tech	ip	h	r	er	bb	so	ab	bf	np
Packy Naughton	6.2	8	3	3	3	6	27	31	107
Cole Kragel	1.1	0	0	0	0	1	4	4	19
Joey Sullivan	1.0	1	0	0	0	0	4	4	12

Win - Naughton, P. (2-1). Loss - Woodrey, T. (2-2). Save - None.

WP - Woodrey, T.(1). HBP - by Naughton, P. (Lopez, B.); by Guerra, R. (Tufts, R.). Pitches/strikes: Woodrey, T. 84/50; Musa, I. 35/15; Guerra, R. 58/33; Epstein, D. 17/9; Naughton, P. 107/66; Kragel, C. 19/12; Sullivan, J. 12/9.

Umpires - HP: Randy Watkins 1B: Randal Dulin 2B: Steve Sanders 3B: Junior Creech

Start: 5:32 pm Time: 3:03 Attendance: 1053

Weather: Overcast, 68F. Wind-Calm Musa, I. faced 4 batters in the 5th.









### 2016 Miami Hurricanes Baseball #5 Miami (FL) at Virginia Tech Mar 12, 2016 at Blacksburg, Va. (English Field)



### Miami (FL) 11 (12-3,1-1 ACC)

### Virginia Tech 6 (10-6,1-1 ACC)

Player	ab	r	h	rbi	bb	so	ро	а	lob
Carl Chester cf	3	2	1	2	0	0	2	0	0
Christopher Barr 1b	5	1	1	0	0	1	3	0	1
Zack Collins c	3	1	0	1	1	1	18	0	0
Jacob Heyward If	4	1	1	1	0	1	1	0	1
Johnny Ruiz 2b	4	1	3	4	1	1	1	1	0
Brandon Lopez ss	5	1	1	0	0	1	0	0	1
Willie Abreu rf	3	3	2	0	0	1	2	0	0
Edgar Michelangeli 3b	3	1	3	2	0	0	0	1	0
Randy Batista dh	3	0	0	0	0	1	0	0	1
Michael Mediavilla p	0	0	0	0	0	0	0	0	0
Andrew Cabezas p	0	0	0	0	0	0	0	0	0
Frankie Bartow p	0	0	0	0	0	0	0	0	0
Bryan Garcia p	0	0	0	0	0	0	0	0	0
Totals	33	11	12	10	2	7	27	2	4

Player	ab	r	h	rbi	bb	so	ро	а	lob
Saige Jenco cf	4	2	3	1	1	0	4	0	0
Packy Naughton dh	0	0	0	0	0	0	0	0	0
Logan Bible ph	1	1	1	0	0	0	0	0	0
Grant Maiorana ph/dh	4	1	1	2	0	3	0	0	0
Tom Stoffel rf	4	1	0	0	0	2	3	0	2
Phil Sciretta 1b	3	0	1	1	1	2	9	1	0
Nick Anderson If	4	0	1	2	1	1	0	0	4
Andrew Mogg c	4	0	2	0	1	2	6	3	0
Ryan Tufts ss	5	0	0	0	0	3	3	3	1
Matt Dauby 2b	5	1	1	0	0	3	2	4	4
Chris Meador 3b	3	0	0	0	0	2	0	0	0
Sam Fragale ph/3b	1	0	1	0	0	0	0	0	0
Kit Scheetz p	0	0	0	0	0	0	0	0	0
Connor Coward p	0	0	0	0	0	0	0	0	0
Aaron McGarity p	0	0	0	0	0	0	0	0	0
Totals	38	6	11	6	4	18	27	11	11

Score by Innings	1	2	3	4	5	6	7	8	9	R	Н	E
Miami (FL)	0	2	0	0	1	1	3	1	3	11	12	1
Virginia Tech	3	Ω	Λ	2	Ω	Ω	0	1	Λ	6	11	3

E - Barr, C.(1); Jenco, S.(1); Dauby, M.(4); Coward, C.(1). DP - Hokies 1. LOB - Hurricanes 4; Hokies 11. 2B - Chester, C.(5); Heyward, J.(3); Lopez, B.(5); Abreu, W. 2(3); Sciretta, P.(4); Anderson, N.(4); Fragale, S.(3). HR - Ruiz, J.(1); Maiorana, G.(2). HBP - Chester, C.; Abreu, W.; Stoffel, T.. SH - Michelangeli(2); Batista, R.(2). SF - Chester, C.(2); Collins, Z.(1); Heyward, J.(1); Sciretta, P.(1). SB - Chester, C.(3); Jenco, S. 2(5). CS - Ruiz, J.(2); Michelangeli(2).

Miami (FL)	ip	h	r	er	bb	so	ab	bf	np
Michael Mediavilla	4.0	7	5	4	2	9	19	23	109
Andrew Cabezas	3.0	1	0	0	1	5	10	11	42
Frankie Bartow	0.0	3	1	1	0	0	3	3	10
Bryan Garcia	2.0	0	0	0	1	4	6	7	30

Virginia Tech	ip	h	r	er	bb	so	ab	bf	np
Kit Scheetz	6.0	6	4	4	1	5	21	24	90
Connor Coward	2.0	5	4	2	0	2	8	11	38
Aaron McGarity	1.0	1	3	1	1	0	4	7	25

Win - Cabezas, A. (1-0). Loss - Coward, C. (0-1). Save - Garcia, B. (5). HBP - by Mediavilla (Stoffel, T.); by Scheetz, K. (Abreu, W.); by McGarity, A. (Chester, C.). Pitches/strikes: Mediavilla 109/66; Cabezas, A. 42/28; Bartow, F. 10/8; Garcia, B. 30/20; Scheetz, K. 90/59; Coward, C. 38/26; McGarity, A. 25/14.

Umpires - HP: Randal Dulin 1B: Steve Sanders 2B: Junior Creech 3B: Randy Watkins

Start: 1:01 pm Time: 3:21 Attendance: 1457 Weather: Overcast, 60F. Wind Out CF 6mp Bartow, F. faced 3 batters in the 8th.









### 2016 Miami Hurricanes Baseball #5 Miami (FL) at Virginia Tech Mar 13, 2016 at Blacksburg, Va. (English Field)



### Miami (FL) 7 (13-3,2-1 ACC)

### Virginia Tech 2 (10-7,1-2 ACC)

Player	ab	r	h	rbi	bb	so	ро	а	lob	<u>Player</u>	ab	r	h	rbi	bb	so	ро	а	lob
Carl Chester cf	3	1	2	0	0	1	1	0	0	Saige Jenco cf	5	1	1	0	0	2	2	0	0
Christopher Barr 1b	4	1	2	1	1	0	5	0	1	Grant Maiorana dh	2	1	0	0	2	0	0	0	1
Zack Collins c	3	2	2	4	2	0	10	0	0	Tom Stoffel rf	4	0	0	0	0	2	5	1	0
Jacob Heyward If	4	1	1	2	0	1	2	0	4	Phil Sciretta 1b	3	0	1	1	0	1	9	1	1
Johnny Ruiz 2b	3	0	0	0	1	1	5	1	0	Nick Anderson If	4	0	0	0	0	1	0	0	1
Brandon Lopez ss	4	0	0	0	0	0	0	2	1	Andrew Mogg c	3	0	1	0	1	0	6	1	0
Willie Abreu rf	4	0	0	0	0	2	4	0	0	Ryan Tufts ss	3	0	1	0	0	0	1	3	1
Edgar Michelangeli 3b	4	0	1	0	0	0	0	3	0	Matt Dauby 2b	4	0	1	0	0	3	3	4	3
Randy Batista dh	2	2	0	0	2	1	0	0	0	Sam Fragale 3b	4	0	0	0	0	1	0	0	1
Danny Garcia p	0	0	0	0	0	0	0	1	0	Jon Woodcock p	0	0	0	0	0	0	1	1	0
Frankie Bartow p	0	0	0	0	0	0	0	0	0	Aaron McGarity p	0	0	0	0	0	0	0	0	0
Bryan Garcia p	0	0	0	0	0	0	0	0	0	Cole Kragel p	0	0	0	0	0	0	0	0	0
Totals	31	7	8	7	6	6	27	7	6	Totals	32	2	5	1	3	10	27	11	8

Score by Innings	1	2	3	4	5	6	7	8	9	R	Н	<u> </u>
Miami (FL)	2	0	1	0	0	0	1	0	3	7	8	2
Virginia Tech	0	0	0	0	2	0	0	0	0	2	5	1

E - Ruiz, J.(1); Michelangeli(1); Fragale, S.(4). DP - Hurricanes 1. LOB - Hurricanes 6; Hokies 8. HR - Collins, Z.(5); Heyward, J.(1). HBP - Chester, C.; Heyward, J.; Tufts, R.. SH - Chester, C.(5). SF - Sciretta, P.(2). SB - Chester, C. 2(5); Barr, C.(5). CS - Heyward, J.(2).

Miami (FL)	ip	h	r	er	bb	so	ab	bf	n	2	Virginia Tech	ip	h	r	er	bb	so	ab	bf	np
Danny Garcia	7.0	5	2	0	3	7	26	31	10	6	Jon Woodcock	6.2	5	4	4	4	5	22	27	118
Frankie Bartow	1.0	0	0	0	0	0	3	3		6	Aaron McGarity	0.1	2	0	0	1	0	3	4	16
Bryan Garcia	1.0	0	0	0	0	3	3	3	13	3	Cole Kragel	2.0	1	3	3	1	1	6	9	40

Win - Garcia, D. (3-1). Loss - Woodcock, J. (1-3). Save - None. WP - Garcia, D.(1). HBP - by Garcia, D. (Tufts, R.); by Kragel, C. (Chester, C.); by Kragel, C. (Heyward, J.). Pitches/strikes: Garcia, D. 106/62; Bartow, F. 6/4; Garcia, B. 13/9; Woodcock, J. 118/66; McGarity, A. 16/8; Kragel, C. 40/23.

Umpires - HP: Steve Sanders 1B: Junior Creech 2B: Randy Watkins 3B: Randal Dulin

Start: 11:09 am Time: 2:36 Attendance: 357

Weather: Cloudy, 61F. Wind-Calm





