

## 2017 MIAMI BASEBALL GAME NOTES

Contact: Camron Ghorbi • Miami Athletic Communications • 5821 San Amaro Drive • Coral Gables, FL 33146 HurricaneSports.com • Facebook • Twitter • Instagram: @CanesBaseball

Home to Four National Championships (1982, 1985, 1999, 2001) and 44 Consecutive NCAA Postseason Appearances

### ACC CHAMPIONSHIP INFORMATION

Dates: Tuesday, May 23, 2017 - Sunday, May, 28, 2017

Game Times: • May 23 - 11 a.m. (vs. Georgia Tech) • May 25 - 3 p.m. (vs. Wake Forest)

Site: Louisville, Ky. | Louisville Slugger Field (13,131)

Miami in ACC Championship: 19-19 all-time, 1 title (2008)

TV: • RSN / ACC Network Extra Games (pool games/semis) • ESPN2 (Championship Game)

Student Radio: WVUM 90.5 FM | WVUM.org (all games)

Flagship Radio: 560 WQAM | WQAM.com (all games)

Twitter Updates: @CanesBaseball / @MiamiHurricanes Live Stats: the ACC.com

Postgame Recap: HurricaneSports.com

#6 MIAMI

### 29-26, 16-13 ACC

2016: Last Game:	50-14, 21-7 ACC (first place, Coastal) May 20, 2017 (Coral Gables, Fla.) 7-5 win, Virginia Tech (10 innings)						
Head Coach:	Jim Morris (Elon, 1973)						
DI Career:	1,564-689-4 (36th season)						
at UM:	1,060-445-3 (24th season)						
vs. GT:	37-27-0						
vs. WF:	30-11-0						

Starters: vs. GT: RHP Evan McKendry (4-2, 3.24 ERA) vs. WF: LHP Jeb Bargfeldt (7-3, 2.20 ERA)

#### **#10 GEORGIA TECH** 27-26. 11-19 ACC

Last Game:	May 20, 2017 (Atlanta, Ga.) 9-10 loss, Virginia
Head Coach: DI Career: at GT:	Danny Hall (Miami-Ohio, 1977) 1,196-620-1 (30th season) 988-503-1 (24th season)
Starting Pitcher:	RHP <b>Jake Lee</b> (4-2, 5.51 ERA)

**#3 WAKE FOREST** 38-17. 19-11 ACC

Last Game:	May 20, 2017 (Winston-Salem, N.C.) 14-4 win, Pittsburgh
Head Coach: DI Career: at Wake:	Tom Walter (Georgetown, 1991) 561-546 (21st season) 233-215 (eighth season)
Starting Pitcher:	TBD
ALL	






- UM is 19-19 all-time in the ACC Championship, having won two games in each of the last two tournaments in Durham, N.C.
- The Canes have one ACC Championship (2008) all-time and have made two Championship appearances (2008, 2012).
- Head coach Jim Morris has the fifth-most wins in Division I history (1,564), the third-most wins among active coaches, a .
- .695 winning percentage (sixth among active coaches), and 183 more wins than the next active coach Mike Fox of UNC. The Hurricanes made their 25th trip to the College World Series in 2016, finishing with a 50-14 record and a 21-9 mark in
- ACC play. Miami was the No. 3 national seed for the postseason, and won the 2016 ACC Regular Season Championship.

### **PROJECTED STARTERS**



4-2, 3.24 ERA



vs. Wake: LHP Jeb Bargfeldt 7-3, 2.20 ERA

	POTENTIAL STARTING LINEUP										
Pos.	#	Player	AVG	AB	R	Η	2B	3B	HR	RBI	SB-SBA
С	40	Joe Gomez	.203	138	20	28	2	0	3	16	1-1
1B	17	Christopher Barr	.203	133	18	27	7	1	0	13	0-1
2B	10	Romy Gonzalez	.263	209	36	55	8	1	11	36	13-15
SS	4	Johnny Ruiz	.243	140	22	34	7	1	4	20	4-5
3B	16	Edgar Michelangeli	.197	157	20	31	2	0	4	21	2-3
LF	51	James Davison	.242	157	27	38	2	2	0	11	14-19
CF	9	Carl Chester	.278	212	38	59	13	0	4	30	8-14
RF	44	Michael Burns	.244	168	20	41	8	1	3	30	3-7
DH	21	Hunter Tackett	.220	91	14	20	3	0	2	13	1-3

### 2017 SCHEDULE (29-26, 16-13 ACC)

2017	JUNEDULE	(29-20, 10-15  ACC)	
DATE	DAY		IME / RESULT
Feb. 13	Saturday	FanFest & Alumni Game**	W, 9-2
Feb. 17	Friday	RUTGERS	W, 3-0
Feb. 18	Saturday	RUTGERS	W, 8-4
Feb. 19	Sunday	RUTGERS%	L, 6-17
Feb. 22	Wednesday	at FIU	postponed
Feb. 24	Friday	at #2 Florida	L, 0-
Feb. 25	Saturday	at #2 Florida	L, 0-2
eb. 26	Sunday	at #2 Florida	L, 2-6
March 1	Wednesday	at FAU	W, 5-2
March 3	Friday	DARTMOUTH	L, 0-1
March 4	Saturday	DARTMOUTH	W, 3-2
March 5	Sunday	DARTMOUTH%	L, 0-5
March 7	Tuesday	FIU	L, 1-12
March 8	Wednesday	at FIU	L, 2-3
March 10	Friday	#23 GEORGIA TECH*	W, 10-8
March 11	Saturday	#23 GEORGIA TECH*	L, 5-7 (11)
March 12	Sunday	#23 GEORGIA TECH*%	W, 17-7
March 14	Tuesday	MAINE	W, 4-3
March 15	Wednesday	MAINE	W, 7-2
March 17	Friday	at NC State*	L, 3-5
March 18	Saturday	at NC State*	L, 2-5
March 19	Sunday	at NC State*	W, 7-5
March 22	Wednesday	FAU	W, 7-5
March 24	Friday	at #8 North Carolina*	L, 2-7
March 25	Saturday	at #8 North Carolina*	L, 3-6
March 26	Sunday	at #8 North Carolina*	W, 6-2
March 29	Wednesday	at #12 FGCU	L, 0-3
March 31	Friday	WAKE FOREST*	L, 1-2
April 1	Saturday	WAKE FOREST*%	W, 5-0
April 2	Sunday	WAKE FOREST*%	L, 0-9
April 5	Wednesday	ST. THOMAS (FL)	W, 14-2
April 8	Saturday	DUKE*	W, 9-7
April 9	Sunday	DUKE*%	W, 7-0
April 10	Monday	DUKE*	L, 2-5 (10)
April 12	Wednesday	FGCU	L, 4-5
April 14	Friday	at Pittsburgh* (Game 1)	L, 3-10
April 14	Friday	at Pittsburgh* (Game 2)	W, 1-0
April 15	Saturday	at Pittsburgh*	W, 5-3
April 19	Wednesday	FAU	W, 8-2
April 21	Friday	FLORIDA STATE*%	L, 3-6
April 22	Saturday	FLORIDA STATE*%	W, 5-4 (10)
April 23	Sunday	FLORIDA STATE*%	cancelled
April 25	Tuesday	at FIU	W, 8-7
April 26	Wednesday	FIU	L, 4-5
April 28	Friday	at Boston College*	W, 3-0
April 29	Saturday	at Boston College*	W, 14-5
April 30	Sunday	at Boston College*	L, 2-9
May 5	Friday	BETHUNE-COOKMAN%	W, 6-5
May 6	Saturday	BETHUNE-COOKMAN%	L, 3-7
1ay 7	Sunday	BETHUNE-COOKMAN%	W, 7-1
	Wednesday	UCF	L, 2-5
May 10	Saturday	at #10 Virginia* (Game 1)	Ŵ, 5-
-	-	at #10 Virginia* (Game 2)	L, 6-13
<b>May 10</b> May 13 May 13	Saturday		
May 13 May 13	Saturday Sunday	at #10 Virginia*	L, 4-,
May 13	-	at #10 Virginia* <b>FGCU</b>	L, 4-7 <b>W, 5-</b> 1
May 13 May 13 May 14 <b>May 16</b>	Sunday	J .	W, 5-1
May 13 May 13 May 14	Sunday Tuesday	FGCU	W, 5- W, 4-2
May 13 May 13 May 14 May 16 May 19 May 19	Sunday Tuesday Friday Friday	FGCU VIRGINIA TECH*% (Game 1) VIRGINIA TECH*% (Game 2)	W, 5-1 W, 4-2 W, 3-1
May 13 May 13 May 14 May 16 May 19	Sunday Tuesday Friday	FGCU VIRGINIA TECH*% (Game 1)	W, 5-1 W, 4-2

Home games in CAPS, played at Mark Light Field in Coral Gables, Fla.

\* indicates Atlantic Coast Conference game

# indicates ACC Championship Pod game in Louisville, Ky.

% indicates game will be carried on 560 WQAM | all games carried on WVUM 90.5 FM

### **UNIVERSITY INFORMATION**

Location	Coral Gables, Fla.
Enrollment	15,629
Founded	1925
Nickname	Hurricanes
Colors	Orange (PMS 1665), Green (PMS 3435) and White
President	Dr. Julio Frenk
Athletics Director	Blake James
Conference	Atlantic Coast Conference
Stadium / Capacity	Alex Rodriguez Park at Mark Light Field / 4,999
Ticket Office Phone	305-284-2263

### **BASEBALL COACHING / SUPPORT STAFF**

DAJEDALL COACHING / JO	
Head Coach Record at Miami / Seasons Career Division I Record / Seasons Career Coaching Record / Seasons	Jim Morris 1,060-445-3 (.710) / 23 1,564-689-4 (.697) / 35 1,695-728-4 (.702) / 39
Associate Head Coach / Recruiting Coor. / H Assistant Coach / Pitching Assistant Coach / Catchers Norbe	itting Gino DiMare (Miami, 1998) J.D. Arteaga (Miami, 2002) erto Lopez (Nova Southeastern, 1999)
Strength & Conditioning Coach Athletic Trainer	Brian Gabriel (Incarnate Word, 1996) H.R. Powell (Montclair State, 2013)
Director of Baseball Operations / Camps	Robert "G.M." McDaniel (FIU, 2003)
<b>PROGRAM HISTORY</b>	
First Year of Baseball All-Time Program Record College World Series Appearances / Last College World Series Record NCAA Regional Appearances / Last NCAA Regional Record NCAA Super Regional Appearances / Last NCAA Super Regional Record Last Postseason Opponent	1940 2,534-1,030-18 (.710) 25 / 2016 48-42 (.533) 45 / 2016 125-44 (.740) 12 / 2016 18-11 (.621) UC Santa Barbara / 2016 College World Series (Omaha, Neb.)
Result	Lost, 3-5

### POSTSEASON HISTORY

National Championships: 4 (1982, 1985, 1999, 2001)

College World Series Appearances: 25 (1974, 1978, 1979, 1980, 1981, 1982, 1984, 1985, 1986, 1988, 1989, 1992, 1994, 1995, 1996, 1997, 1998, 1999, 2001, 2003, 2004, 2006, 2008, 2015, 2016)

Super Regional Appearances: 12 (1999, 2000, 2001, 2002, 2003, 2004, 2005, 2006, 2008, 2010, 2015, 2016)

Super Regional Titles: 8 (1999, 2001, 2003, 2004, 2006, 2008, 2015, 2016)

NCAA Regional Appearances: 45 (1971, 1973, 1974, 1975, 1976, 1977, 1978, 1979, 1980, 1981, 1982, 1983, 1984, 1985, 1986, 1987, 1988, 1989, 1990, 1991, 1992, 1993, 1994, 1995, 1996, 1997, 1998, 1999, 2000, 2001, 2002, 2003, 2004, 2005, 2006, 2007, 2008, 2009, 2010, 2011, 2012, 2013, 2014, 2015, 2016)

NCAA Regional Titles: 29 (1974, 1978, 1979, 1980, 1981, 1982, 1984, 1985, 1986, 1988, 1989, 1992, 1994, 1995, 1996, 1997, 1998, 1999, 2001, 2002, 2003, 2004, 2005, 2006, 2008, 2010, 2015, 2016)







# Rasera

### **2017 UNIVERSITY OF MIAMI BASEBALL ROSTER**

No.	Name	B/T	POS.	HT.	WT.	Year	Hometown / High School / Previous School
0	Gregory Veliz	L/R	RHP	6-2	205	Fr.	Key West, Fla. (North Broward Prep)
2	Randy Batista	S/R	INF	5-11	195	Sr.	Kissimmee, Fla. (Indian River) (Gateway)
4	Johnny Ruiz	L/R	INF	5-11	195	Sr.	Coral Gables, Fla. (Westminster Christian)
9	Carl Chester	R/R	OF	6-0	205	Jr.	Longwood, Fla. (Lake Brantley)
10	Romy Gonzalez	R/R	INF	6-2	200	So.	Miami, Fla. (American Senior)
16	Edgar Michelangeli	R/R	INF	6-1	210	RSr.	Miami, Fla. (Florida Christian)
17	Christopher Barr	L/L	1B	6-1	200	RSr.	Royal Palm Beach, Fla. (Royal Palm Beach)
18	Michael Mediavilla	R/L	LHP	6-5	225	Jr.	Hialeah, Fla. (Mater Academy)
19	Jeb Bargfeldt	L/L	LHP	6-0	175	Jr.	Owasso, Okla. (Cisco College) (Wichita St.) (Owasso)
21	Hunter Tackett	R/R	OF	6-3	186	Jr.	Knoxville, Tenn. (NW Fla. St.) (Auburn) (Anderson County)
22	Albert Maury, Jr.	R/R	RHP	6-2	205	Fr.	Miami, Fla. (Belen Jesuit)
24	Michael Amditis	R/R	С	5-11	190	Fr.	Boca Raton, Fla. (Boca Raton Community)
27	Daniel Epstein	L/L	LHP	6-0	175	RSo.	Weston, Fla. (University School)
28	Alex Sanchez	R/R	С	5-9	198	RSo.	Harlem, N.Y. (Galveston) (MCSM)
30	Michael Perez	R/R	RHP	6-1	210	RJr.	Miami, Fla. (Miami Dade College) (FIU) (Killian)
31	Barry Buchowski	R/R	OF	6-3	230	Sr.	Moorestown, N.J. (Indian River) (St. Augustine Prep)
32	Evan McKendry	R/R	RHP	6-3	210	Fr.	Pembroke Pines, Fla. (North Broward Prep)
34	Daniel Rivero	R/R	RHP	6-3	200	Fr.	Davie, Fla. (Pembroke Pines Charter)
35	Andrew Cabezas	R/R	RHP	6-0	180	So.	Miami Gardens, Fla. (Coral Gables Senior)
37	Keven Pimentel	R/R	RHP	6-3	225	So.	Huntington Station, N.Y. (Montverde Academy)
39	Cooper Hammond	R/R	RHP	6-3	205	RJr.	Venice, Fla. (Venice Senior)
40	Joe Gomez	S/R	С	6-0	190	Sr.	Wellington, Fla. (Indian River) (King Academy)
43	Nico Baldor	L/R	OF	6-1	190	Fr.	Tampa, Fla. (Jesuit)
44	Michael Burns	R/R	OF	5-9	180	RJr.	Littleton, Colo. (Cisco College) (Wichita St.) (Columbine)
45	Ryan Guerra	R/R	RHP	6-1	220	Sr.	Miami, Fla. (Broward) (Christopher Columbus)
51	James Davison	L/R	OF	5-7	150	Jr.	Dolton, III. (Howard College) (Morgan Park)
52	Frankie Bartow	R/R	RHP	6-3	200	So.	Miami, Fla. (TERRA)
53	Anthony Masiello	L/L	LHP	6-2	180	Fr.	Parkland, Fla. (North Broward Prep)
55	Jesse Lepore	R/R	RHP	6-4	215	Jr.	Beverly Hills, Fla. (Trinity Catholic)

### Head Coach: Jim Morris, Elon (1973), 24th season Assistant Coaches: Gino DiMare, Miami (1998), 18th season

J.D. Arteaga, Miami (2002), 15th season

Norberto Lopez, Nova Southeastern (1999), second season

Student Coach: Blake Tekotte, Miami

Strength & Conditioning Coach: Brian Gabriel, Incarnate Word (1996), fourth season Director of Baseball Operations & Camps: Robert McDaniel, FIU (2003), 15th season Athletic Trainer: H.R. Powell, Montclair State (2013), second season Communications: Camron Ghorbi, Miami (2011), sixth season

### **PRONUNCIATION GUIDE**

Michael Amditis J.D. Arteaga Jeb Bargfeldt Barry Buchowski Frankie **Bartow** Andrew Cabezas Gino **DiMare** Jesse Lepore Anthony Masiello Michael Mediavilla Edgar Michelangeli Keven Pimentel Gregory Veliz

am-DEE-tiss ar-tee-AH-gah barg-feld buh-KOW-skee bar-TOE kuh-BAY-suss duh-MAWR-ee leh-POR-ee mawh-see-EHL-oh med-EE-uh-VEE-uh my-cuh-LANJ-uh-lee PIM-in-tell vuh-LEEZ







**3** JIM MORRIS

### HEAD COACH

### **THE HURRICANES SKIPPER**

1999 & 2001 National Coach of the Year (*Collegiate Baseball*) 1999 & 2001 National Coach of the year (*ABCA*) 1994 Coach of the Year (*Baseball America*) 2008 ACC Coach of the Year

It doesn't matter if his roster is full of rookies or veterans, University of Miami head coach Jim Morris continues to produce some of college baseball's most consistent and dominant teams entering his 24th season in Coral Gables. With a talented staff around him, Morris' Hurricanes are continually the class of collegiate baseball, having won national titles in 1999 and 2001 and the ACC Baseball Regular Season Championship in 2008, 2014 and 2016.

In his 23-season tenure at Miami, no program has qualified for the College World Series as much as Morris and his Hurricanes. Miami, which has qualified for the NCAA Tournament a college baseball-record 44 consecutive years, has made it to Omaha in 13 of Morris' 23 seasons in Coral Gables - including most recently in 2016, when Miami was awarded the No. 3 national seed for the NCAA postseason.

Morris set an NCAA record for guiding a program to the CWS in each of his first six years at UM. In addition, Morris has won 17 of 23 NCAA Regional appearances at UM, including a record 13 straight to start his tenure in Coral Gables. His teams have qualified for NCAA Regionals for the last 32 years - all 23 at Miami and his final nine at Georgia Tech.

A three-time national coach of the year and 2008 Atlantic Coast Conference Coach of the Year, Morris has directed the Hurricanes to a 1,060-445-3 (.707) mark since arriving in 1994. Including his 12 seasons at Georgia Tech (1982-93), Morris has forged a 1,564-689-4 (.695) Division I record in 35 years as a head coach. Overall, Morris has been the head coach at the collegiate level for 39 seasons, spending the first four at DeKalb (Ga.) C.C. from 1976-79, and has recorded a 1,695-728-4 (.701) mark.

In addition to carrying on Miami's great baseball reputation in the last 23 years, Morris personally led the charge in the construction of Alex Rodriguez Park, and logged hundreds of hours raising funds for the stadium's renovation prior to its reopening in 2009.

Morris reached two coaching milestones in 2016, as he led the program to its 25th College World Series appearance in history, its third straight ACC Coastal Division title and the program's second ACC Regular Season Championship in a three-year span.

Morris became just the sixth coach in the history of Division I baseball to reach the 1,500-win plateau when Miami topped Louisville 8-4 in dramatic fashion on March 18, 2016. Eight days later, Miami topped Clemson 5-4 in 11 innings - also in walk-off fashion - to send Morris to his 1,000th win at the helm of the Hurricanes.

Under his direction, the Hurricanes set the program record for fielding percentage with a sparkling .983 mark in 2016, a figure that ranked best nationwide. Seven Hurricanes were selected in the 2016 Major League Baseball First-Year Player Draft, including the program's first first-round selection since 2010 in catcher Zack Collins (No. 10, Chicago White Sox). Morris also helped guide two Hurricanes to a pair of major awards: Collins became the first Hurricane to win the Johnny Bench Award as the nation's top collegiate catcher in 2016, while Bryan Garcia set the program saves record and became the first Hurricane to win the NCBWA Stopper of the Year Award.

Morris entered 2015 as among the winningest active coaches in Division I baseball with 1,435 wins. He wasted little time in moving up the record books, moving into sole



possession of eighth place in all-time wins (1,439) on Feb. 15 with a 25-4 win over Rutgers and then seventh place with a 9-5 win over Louisville on March 7 (1,445).

Miami captured the 2014 ACC Regular Season Championship under his watch, recording 24 wins in conference play for the first time in program history.

Morris reached two coaching milestones in the first half of the 2014 season. He became just the eighth Division I coach to reach 1,400 wins in a 5-2 win over Boston College on March 8, and won his 900th game at Miami in a 7-1 upset of No. 3 Virginia on March 22.

Among the players Morris coached at Miami that have gone on to play in the Major Leagues are Peter O'Brien (Kansas City), Chris Hermann (Arizona), Yasmani Grandal (Los Angeles Dodgers), Jemile Weeks (Boston), Danny Valencia (Oakland), Jon Jay (Chicago), Yonder Alonso (Oakland), Ryan Braun (Milwaukee), Ryan Jackson (St. Louis), Pat Burrell (Philadelphia), Alex Cora (New York Mets), Bobby Hill (San Diego), Aubrey Huff (Detroit), Chris Perez (Cleveland), Cesar Carrillo (San Diego), Brian Barton (St. Louis), Gaby Sanchez (Florida), Charlton Jimerson (Houston), Jay Tessmer (New York Yankees), Danny Graves (Cincinnati) and Jason Michaels (Houston), among many others. From his days at Georgia Tech include Nomar Garciaparra (Los Angeles), Jay Payton (Oakland) and Jason Varitek (Boston).

Morris has also enjoyed success on the international scene. From 1989-90, Morris served as head coach of the USA Baseball team that won a Silver Medal in the 1989 Presidential Cup (Taiwan), Bronze Medal at the Goodwill Games and the 1990 International Baseball Association (IBA) World All-Star Game in Atlanta.

### FAMILY MAN

Coach Morris and his wife Nhan live in Miami with their five-year old son, James W. Morris IV (Will).









### **ACC CHAMPIONSHIP NEWS & NOTES**

### **CANES OPEN POSTSEASON PLAY IN LOUISVILLE**

• After sweeping its final regular season series with Virginia Tech, No. 6-seeded Miami will open its run at the **2017 ACC Championship** on Tuesday, May 23 vs. 10th-seeded Georgia Tech at 11 a.m. (RSN).

 The Hurricanes, Yellow Jackets and third-seeded Wake Forest are all members of **Pool C**; Miami plays the Demon Deacons on Thursday at 3 p.m., while Wake Forest and Tech square off Wednesday at 7 p.m.

• The winner of Pool C advances to Saturday's semifinal round, with games being played at 1 p.m. and 5 p.m. Sunday's ACC Championship Game is set for 1 p.m. and will be broadcast on ESPN2.

Miami has not missed the ACC Championship since joining the conference prior to 2005; UM's lone ACC title came in 2008. UM went 2-1 as the No. 1 seed at the 2016 ACC Championship; its last title game appearance came in 2012, an 8-5 loss to Georgia Tech.

• Freshman righthander **Evan McKendry** (4-2, 3.24 ERA) will start Tuesday opposite Georgia Tech righthander **Jake Lee** (4-2, 5.51 ERA).

• Junior lefthander **Jeb Bargfeldt** (7-3, 2.20 ERA) is expected to start Thursday afternoon; Wake Forest's starting pitcher is **TBA**.

### WEEK IN REVIEW: PERFECT IN FINAL STRETCH

• Thanks in large part to dominant starting pitching, the Hurricanes won all four games of a season-ending homestand to end with momentum heading into the 2017 ACC Championship.

• Freshman righthander **Evan McKendry** had the best outing of his young career to lead Miami past FGCU, **5-1**, Tuesday, May 16.

• Making the sixth start of his career, McKendry set a **career high** with **10 strikeouts** in a **career-long-tying seven innings** Tuesday. He allowed just two hits and two walks across 102 pitches.

• Junior lefthander **Jeb Bargfeldt** allowed one run in 7.0 innings, freshman **Greg Veliz** allowed one run in 8.0 innings, and junior J**esse Lepore** allowed two runs in 5.0 innings.

• Over the four games, UM's starting rotation compiled for a **1.33 ERA** in 27.0 innings with **31 strikeouts** compared to just five walks.

### **HEATING UP: RUIZ, CHESTER IMPRESSING**

• Junior **Carl Chester** has been Miami's top performer at the plate for the last two weeks and is riding a **nine-game hitting streak** into Tuesday's Championship opener. Over that stretch, he is bating .417 (15-for-36) with five doubles, 11 runs and a .488 on-base percentage.

• Senior **Johnny Ruiz**, has also been one of Miami's top performers over the last three weekends since returning to the starting lineup with an elbow nag. Ruiz has batted **.343** over those 11 games with 12 hits, two doubles, two home runs and a team-best nine RBI.

• Miami lefthander **Jeb Bargfeldt** has been the most consistent weekend starter for the Canes. In nine ACC starts, Bargfeldt is **6-2** with a **1.63 ERA**. He is holding ACC opponents to a .**172 average**.

### UNC SNAPS STREAK OF UM COASTAL CROWNS

Miami won its third straight ACC Coastal Division title in

- 2016, posting a 21-7 record in ACC play to earn the division crown.
  North Carolina clinched the 2017 Coastal Division crown in a
- series against Virginia Tech (May 12-14), snapping the impressive run. • Since the beginning of the **2014** season, Miami has won **29 of its**

**past 40 ACC series**. The Hurricanes went **8-2** in ACC series in **2014**, **7-3** in **2015**, **9-1** in **2016** and were **5-4-1** in **2017**.



**FINAL 2017 ACC STANDINGS** 

Atlantic Division

Overall

ACC

\* no Atlantic / Coastal division split

### WINNINGEST ACTIVE COACHES (5/21)

Mike Martin (Florida State) - 1,934
 Mark Marquess (Stanford) - 1,622
 JIM MORRIS (Miami) - 1,564
 Mike Fox (North Carolina) - 1,380
 Paul Mainieri (LSU) - 1,363
 John Anderson (Minnesota) - 1,239
 Keith Guttin (Missouri St.) - 1,213
 Danny Hall (Georgia Tech) - 1,196
 Wayne Graham (Rice) - 1,141
 Mike Gillespie (UC Irvine) - 1,121

### **USA TODAY: MAY 22 POLL**

- 1) Oregon State
- 2) North Carolina\*
- 3) Texas Tech
- 4) Florida\*
- 5) Louisville
- 6) Louisiana State
- 7) Texas Christian
- 8) Stanford
- 9) Kentucky
- 10) Virginia\*
- 11) Long Beach State
- 12) Southern Mississippi
- 13) Arkansas
- 14) Clemson
- 15) Michigan
- 16) Wake Forest\*
- 17) Arizona
- 18) Cal State Fullerton
- 19) Mississippi State
- 20) St. John's
- 21) Missouri State
- 22) UCF\*
- 23) Nebraska
- 24) Auburn
- 25) Texas A&M

\* indicates 2017 opponent

### ACC PRESEASON POLL

Atlantic Division 1) Florida State (10) - 93 2) Louisville (2) - 79 3) Clemson (1) - 66 4) NC State (1) - 64 5) Wake Forest - 38 T-6) Boston College - 26 T-6) Notre Dame - 26

<u>Coastal Division</u> 1) North Carolina (6) - 86 2) Virginia (4) - 84 3) **MIAMI (3) - 77** 4) Georgia Tech (1) - 59 5) Duke - 40 6) Virginia Tech - 26 7) Pittsburgh - 20

> Overall Champion: Florida State (10) Tie - four teams (1)





@CanesBaseball
@Coach3Morris

### **ACC CHAMPIONSHIP NEWS & NOTES**

### SHUT IT DOWN

• In his first season serving as closer, sophomore Frankie Bartow ranks **fourth** in the ACC with **12 saves**.

### **ROMY POWERING OFFENSE IN YEAR 2**

 Sophomore infielder Romy Gonzalez leads Miami in home runs (11), **RBI** (36) and **slugging percentage** (.469), and ranks second in doubles (8) and steals (13).

### **JEB! SHINING IN YEAR 1 AT MIAMI**

• Junior Jeb Bargfeldt has been among Miami's top performers this season in his first year as a Hurricane. He was named a Second Team All-ACC pitcher on Monday before the ACC Championship.

 Bargfeldt has a team-best 2.20 ERA and has made 14 starts, all as a member of the weekend rotation. He is holding opponents to a .192 average, allowing just 20 earned runs in 82.0 innings.

• Bargfeldt has been particularly impressive in ACC play; he has compiled a 1.63 ERA and a 6-2 record in 10 conference starts, surrendering just 11 earned runs in 60.2 innings.

 The Owasso, Okla., native, whose father is the head softball coach at Tulsa, has the fourth-lowest ERA in the ACC (2.20) and the lowest **ERA** of any starter in conference play (1.63).

### **MIAMI IS #MLBU**

 No school in the ACC has had more players drafted than Miami, which has seen 280 players picked into the professional ranks including seven in 2016. Since 1990, UM has produced 179 draft picks - 25 more than the next-highest ACC total (154, Clemson).

### ONE OF THE GAME'S TOP SKIPPERS

• Jim Morris' 1,564 wins at the Division I level are fifth-most in the history of college baseball and **third-most** among active skippers.

 Morris reached two major milestones in 2016 - he became the fifth coach to reach 1,500 wins on March 18 against Louisville and won his 1,000th game at Miami on March 26 vs. Clemson.

### WELCOME TO THE LIGHT!

 Miami has made College World Series trips in back-to-back seasons (2015 and 2016) thanks in large part to its dominant play inside the confines of Alex Rodriguez Park at Mark Light Field.

 Since the start of the 2015 season. Miami is a whopping 88-22 in its last 110 home games. Miami finished 36-5 at home in 2015 and 34-6 at home in 2016. The Hurricanes went 13-2 in ACC play at The Light in 2015 and 12-3 at home in ACC play in 2016.

### **OFFENSE SPARKS SERIES WIN VS. JACKETS**

 Miami had 37 hits against the Yellow Jackets in its first ACC series win. The Hurricanes totaled 23 walks, reached base at a .486 clip as a team, and slugged .532 to win their third straight series against Georgia Tech dating to 2015.

 Miami's 37 hits agains Georgia Tech were more than its combined total in the previous seven games (36).

### 2016 TEAM LEADERS: RETURNERS

### **OFFENSE**

Average: J. Ruiz (.342) Games Plaved: J. Ruiz / C. Chester (64) Wins: M. Mediavilla (11) Games Started: J. Ruiz / C. Chester (64) Losses: M. Mediavilla (2) At Bats: C. Chester (253) Runs: C. Chester (56) Hits: C. Chester (85) Doubles: J. Ruiz (17) **Triples**: J. Ruiz / C. Barr (3) Home Runs: E. Michelangeli (5) Runs Batted In: J. Ruiz (57) Total Bases: J. Ruiz (115) SLG Percent: J. Ruiz (.491) **Walks:** J. Ruiz (38) **On Base Percentage**: J. Ruiz (.431) Stolen Bases: C. Chester (16)

### PITCHING

**ERA**: J. Lepore (2.20) **Appearances**: F. Bartow (43) Starts: M. Mediavilla (18) **Complete Games**: N/A (0) Saves: K. Pimentel (2) Innings: M. Mediavilla (103.1) Hits Allowed: M. Mediavilla (88) Runs Allowed: M. Mediavilla (42) Earned Runs Allowed: M. Mediavilla (39) Walks: M. Mediavilla (43) Strikeouts: M. Mediavilla (85) Wild Pitches: A. Cabezas (5) B/AVG: J. Lepore (.221)

### THE LAST TIME A HURRICANE...

Led Off Game with HR.... Had Six Hits in a Game... Five Hits... Two Hits in One Inning... Hit Three HR's in a Game... Two HR's... Hit Two HR's in One Inning... Hit Pinch Hit HR... Hit Inside the Park HR... Hit Grand Slam... Hit for the Cycle...

Recorded 10 RBI in One Game... Nine RBI... Eight RBI... Seven RBI... Six RBI...

Recorded Back-to-Back CG's... Recorded CG 1-Hit S/O.... Recorded a Perfect Game... Recorded a No-Hitter (non-PG)...

Struck Out 10 Batters... Recorded Three-Pitch Inning... Recorded Three Pickoffs in a Game...

Carl Chester (3/21/2015 vs. Wake Forest) Back-to-Back Games with Leadoff HR ... Charlton Jimerson (6/09/2001, 6/11/2001) Mark Sobolewski (3/18/2008 vs. Cornell) George Iskenderian (6/12/2015 vs. FAU) Zack Collins (3/6/2016 vs. Manhattan) David Thompson (5/15/2015 vs. Georgia Tech) Romy Gonzalez (5/5/2017 vs. Bethune-Cookman) Kevin Brown (3/16/1999 vs. Ohio State) Johnny Ruiz (4/8/2017 vs. Duke) Paco Figueroa (5/8/2005 vs. Jacksonville) Michael Burns (4/22/2017 vs. Florida State) Gaby Sanchez (5/2/2003 vs. Pace)

> Kevin Brown (5/27/2001 vs. Stetson) David Thompson (5/15/2015 vs. Georgia Tech) Danny Valencia (4/9/2005 vs. Virginia) Michael Burns (3/12/2017 vs. Georgia Tech) Jacob Heyward (5/16/2015 vs. Georgia Tech)

Threw Complete Game Shutout... Thomas Woodrey (5/14/2015 vs. Georgia Tech) David Gil (5/12/2000, 5/27/2000) Thomas Woodrey (5/14/2015 vs. Georgia Tech) Javi Salas (3/4/2014 vs. Villanova) Alex Fernandez (3/18/1989 vs. Maine)

> Greg Veliz (5/19/2017 vs. Virginia Tech [2]) Chris Hernandez (6/2/2010 vs. Florida) Brian Walker (3/16/2001 vs. East Carolina)





### @CANESBASEBALL

### ACC CHAMPIONSHIP NEWS AND NOTES

### HIGH EXPECTATIONS

• UM was ranked in the top 25 in three preseason polls: #8 by Collegiate Baseball, #17 in the Coaches Poll and #21 from D1Baseball.

### **DESTINATION: OMAHA**

 Miami made its second straight trip to the College World Series in 2016, marking the program's 25th all-time trip to Omaha, Neb.

 Miami's 25 College World Series trips are the second-most of any program in the country. The Hurricanes have won 48 games in the College World Series, the **fourth-most** of any program; Miami's

four national championships rank fifth-most.

 Since the NCAA began award national seeds prior to 1999, Miami has been among the top eight seven seasons: 1999 (#1), 2001 (#2), 2003 (#8), 2004 (#3), 2008 (#1), 2015 (#5) and 2016 (#3),

### FOUR TO WATCH

• Four Hurricanes picked up 2017 Preseason All-America honors: junior outfielder Carl Chester. junior righthander Jesse Lepore, junior lefthander Michael Mediavilla and senior infielder Johnny Ruiz.

 Chester, a Baseball America Preseason All-America third-team selection, was among 55 players named to the initial watch list for the 2017 Golden Spikes Award by USA Baseball on Feb. 15.

 Sophomore reliever Frankie Bartow, who was recognized as a Louisville Slugger Freshman All America last season, was named to the watch list for the **2017 Stopper of the Year Award** by NCBWA; former closer Bryan Garcia won the prestigious award in 2016.

• UM had three All-Americans in 2016: Zack Collins (several publications), Garcia (NCBWA) & Mediavilla (ABCA/Rawlings).

### DEATH, TAXES & THE NCAA POSTSEASON

 The Miami Hurricanes extended their own college baseball record with a 44th consecutive trip to the NCAA postseason in 2016. Miami has made the postseason each year since 1973.

• The Hurricanes' 44 straight trips to the NCAA postseason are the longest active postseason streak of any Division I program in any sport nationwide.

 Miami's 25 College World Series trips are the second-most of any program all-time, trailing only Texas.

 Jim Morris has led teams to the NCAA postseason in 32 straight years - all 23 years at Miami & final nine years at Georgia Tech.

• Miami is the only school in the state of Florida to have won a national championship; UM won titles in 1982, 1985, 1999 & 2001.

### adidas RELEASES HERITAGE COLLECTION

• To gear up for the 2017 season, adidas Baseball partnered with Arizona State, Louisville, Miami, Mississippi State, Nebraska, N.C. State and Texas A&M to create the adidas Baseball Heritage Collection.

 Working with each school, adidas designers dove into the archives, vaults and libraries to research logos, word marks, styling and materials to create the retro looks.

 Retro Jersey dates for Miami's jersey: 1970s and '80s era Miami teams. The jersey features iconic old English blocking with a classic fit and design lines along with modern moisture wicking materials. The cap features an old English gray "M" logo to complete the look.

2017		29-26
2016	College World Series	50-14
2015	College World Series	50-17
2014	NCAA Regional	44-19
2013	NCAA Regional	37-25
2012	NCAA Regional	36-23
2011	NCAA Regional	38-23
2010	NCAA Super Regional	43-20
2009	NCAA Regional	38-22
2008	College World Series	53-11
2007	NCAA Regional	37-24
2006	College World Series	42-24
2005	NCAA Super Regional	41-19-1
2004	College World Series	50-13
2003	College World Series	45-17-1
2002	NCAA Super Regional	34-29
2001	National Champions	53-12
2000	NCAA Super Regional	41-19-1
1999	National Champions	50-13
1998	College World Series	51-12
1997	College World Series	51-18
1996	College World Series	40-14
1995	College World Series	48-17
1994	College World Series	49-14

**MORRIS ERA: YEAR-BY-YEAR** 

### ACC PRESEASON POLL

Atlantic Division 1) Florida State (10) - 93 2) Louisville (2) - 79 3) Clemson (1) - 66 4) NC State (1) - 64 5) Wake Forest - 38 T-6) Boston College - 26 T-6) Notre Dame - 26

### Coastal Division

1) North Carolina (6) - 86 2) Virginia (4) - 84 3) MIAMI (3) - 77 4) Georgia Tech (1) - 59 5) Duke - 40 6) Virginia Tech - 26 7) Pittsburgh - 20

#### **Overall Champion:**

Florida State (10) Tie - four teams (1)

DATE	OPP.	PLAYER	HIT/RBI	INNING
2/17	Rutgers	Gonzalez	2-R HR	B-2
2/18	Rutgers	Ruiz	4-3 RBI	B-3
3/1	@FAU	Davison	bunt 1B	T-7
3/4	Dartmouth	N/A	balk	B-9
3/10	Ga. Tech	Burns	4-3 RBI	B-5
3/11	Ga. Tech	Gonzalez	1B	B-1
3/14	Maine	Tackett	E-3	B-2
3/15	Maine	Barr	BB RBI	B-2
3/19	@NCST	Gomez	2-RBI 1B	B-3
3/22	FAU	Burns	RBI 1B	B-1
3/26	@UNC	N/A	E-2	T-1
4/1	Wake	Sanchez	Sac Fly	B-2
4/5		Davidson	BB RBI	B-2
4/8	Duke	Ruiz	3-R HR	B-9
4/9	Duke	Chester	3-R HR	B-1
4/15	Pitt (2)	Michelangeli		T-5
4/16	Pitt	Gonzalez	single	T-1
4/19	FAU	Michelangeli	5	B-1
.,	Florida St.	N/A	E-6	B-10
4/25	@FIU	N/A	pass. ball	
4/28	@BC	Tackett	solo HR	T-4
4/29	@BC	Gonzalez	2-R HR	T-9
5/5	Bethune	Gomez	2B	B-8
5/7	Bethune	Ruiz	2-R HR	B-3
1 '	@Virginia	Ruiz	2B	T-1
5/16	FGCU	Michelangeli		B-3
1.1	VT (1)	Ruiz	6-3 RBI	B-5
5/19	VT (2)	Gomez	HR	B-3
5/20	VT	Michelangeli	3-run HR	B-10

### **HOME RUN TRACKER (32)**

DATE	OPP.	PLAYER	RUNS	INNING
2/19	Rutgers	Gonzalez	2-R	B-2
2/26	@Florida	Gonzalez	solo	T-4
2/26	@Florida	Gonzalez	solo	T-8
3/1	@FAU	Chester	solo	T-3
3/11	Ga Tech	Gomez	solo	B-4
3/12	Ga. Tech	Michelangeli	2-R	B-3
3/12	Ga. Tech	Burns	slam	B-7
3/14	Maine	Gonzalez	3-R	B-3
3/17	@NCST	Ruiz	solo	B-8
3/17	@NCST	Gonzalez	solo	B-8
3/22	FAU	Gomez	solo	B-2
3/22	FAU	Chester	2-R	B-2
4/5	St. Thomas	Gonzalez	2-R	B-6
4/8	Duke	Ruiz	3-R	B-9
4/9	Duke	Chester	3-R	B-1
4/15	@Pitt (2)	Michelangeli	solo	T-5
4/16	@Pitt	Michelangeli	2-R	T-8
4/21	Florida St.	Gonzalez	solo	B-2
4/22	Florida St.	Burns	slam	B-3
4/28	@BC	Tackett	solo	T-4
4/29	@BC	Tackett	solo	T-6
4/29	@BC	Gonzalez	2-R	T-9
4/29	@BC	Batista	3-R	T-9
4/29	@BC	Burns	solo	T-9
5/5	Bethune	Gonzalez	2-R	B-1
5/5	Bethune	Gonzalez	solo	B-3
5/7	Bethune	Ruiz	2-R	B-3
5/13	@Virginia	Gonzalez	3-R	T-3
5/16	FGCU	Chester	solo	B-4
5/19	VT (2)	Gomez	solo	B-4
5/20	VT	Ruiz	2-R	B-3
5/20	VT	Michelangeli	3-R	B-10







### 2017 UNIVERSITY OF MIAMI BASEBALL GAME NOTES

### MIAMI IN THE ACC CHAMPIONSHIP

### 2005: Jacksonville, Fla. (0-2)

Wed., May 25 #6 NC State - 2 (WP: Brackman - 4-0) #3 Miami - 1 (LP: Carrillo - 12-2)

Thurs., May 26 #3 Miami - 1 (LP: Touchet - 3-5) #2 Clemson - 9 (WP: Cribb - 7-4)

### 2006: Jacksonville, Fla. (1-2)

Wed., May 24 #5 Miami - 1 (LP: Maine - 10-3) #4 Georgia Tech - 2 (WP: Wood - 9-4)

Thurs., May 25 #5 Miami - 4 (WP: Miguelez - 7-4) #8 Wake Forest - 1 (LP: Keadle - 5-4)

Fri., May 26 #4 Georgia Tech - 7 (WP: Hyatt - 3-0) #5 Miami - 4 (LP: Albir - 0-1)

### 2007: Jacksonville, Fla. (1-2)

Wed., May 23 #5 Miami - 4 (LP: Housey - 0-3) #4 Clemson - 5 (WP: Farina - 5-3)

Fri., May 25 #1 Florida State - 3 (LP: Strauss - 9-3) #5 Miami - 9 (WP: Erickson - 10-3)

Sat., May 26 #8 Wake Forest - 7 (LP: Garcia - 7-4) #5 Miami - 3 (WP: Hunter - 7-6)

### 2008: Jacksonville, Fla. (4-0)\*

Wed, May 21 #8 Clemson - 1 (LP: Mitchell - 6-5) #1 Miami - 7 (WP: Hernandez - 11-0)

Thurs., May 22 #1 Miami - 15 (WP: Gutierrez - 4-2) #2 Clemson - 13 (LP: Rulon - 3-1)

Sat.. Mav 24 #4 NC State - 2 (LP: Buchanan - 2-2) #1 Miami - 5 (WP: Garcia - 6-2)

Sun., May 25 (Championship Game) #1 Miami - 8 (WP: Gutierrez - 4-0) #6 Virginia - 4 (LP: McAnanaey - 4-5)

### MIAMI IN THE ACC CHAMPIONSHIP

2009: Durham, N.C. (1-2)

Wed., Mav 20 #5 **Miami** - 8 (WP: D. Gutierrez - 3-6) #4 Georgia Tech - 6 (LP: McGuire - 10-1)

Thurs., May 21 #1 Florida State - 4 (WP: Busch - 6-2) #5 Miami - 2 (LP: Hernandez - 7-4)

Fri., May 22 #8 Boston College 10 (WP: Dean - 6-4) #5 Miami - 1 (LP: Nazario - 6-4)

### 2010: Greensboro, N.C. (1-2)

Wed, May 26 #4 Miami - 9 (WP: Whaley - 6-1) #5 Florida State - 3 (LP: Gilmartin - 6-7)

<u> Thurs., May 27</u> #8 Boston College - 12 (WP: Moran - 8-5) #4 Miami - 10 (LP: Miller - 1-1)

Sat., May 29 #4 Miami - 8 (LP: Encinosa - 1-1) #1 Virginia - 12 (WP: Hultzen - 9-1)

### 2011: Durham, N.C. (2-1)

<u>Thurs., May 26</u> #5 Miami - 7 (WP: Salcines - 1-0) #4 North Carolina - 5 (LP: Orlan - 1-1)

Fri., May 27 #1 Virginia - 6 (WP: Thompson - 3-1) #5 Miami - 4 (LP: Miller - 2-1)

Sat.. Mav 28 #8 Wake Forest - 2 (LP: Stadler - 2-9) #5 Miami - 4 (WP: Encinosa - 5-5)

### 2012: Greenboro, N.C. (2-2)

Wed. Mav 23 #6 **Miami** - 2 (LP: Nedeljkovic - 0-2) #3 NC State - 3 (WP: Williams - 3-3)

Thurs.. Mav 24 #3 North Carolina - 3 (LP: Emanuel - 8-4) #6 **Miami** - 5 (WP: Ewing - 6-2)

Fri.. Mav 25 #4 Wake Forest - 3 (LP: Holmes - 7-3) #6 Miami - 6 (WP: Whaley - 4-4)

Sun., May 27 (Championship Game) #8 Georgia Tech - 8 (WP: Didrick - 2-0) #6 Miami - 5 (LP: Salas - 6-3)

### **MIAMI IN THE ACC CHAMPIONSHIP**

2013: Durham, N.C. (1-2)

Thurs., May 23 #8 **Miami** - 0 (LP: Suarez - 3-5) #1 North Carolina - 10 (WP: Emanuel - 9-3)

Fri., May 24 #4 NC State - 7 (WP: Woeck - 6-1) #8 Miami - 1 (LP: Diaz - 6-5)

Sat.. Mav 25 #8 Miami - 7 (WP: Radziewski - 9-2) #5 Clemson - 0 (LP: Schmidt - 3-4)

### 2014: Greensboro. N.C. (1-2)

Wed., May 21 #9 Georgia Tech - 6 (WP: Heddinger - 4-4) #1 Miami - 3 (LP: Hammond - 5-1)

Fri., May 22 #1 **Miami** - 2 (LP: Garcia - 5-4) #5 Clemson - 3 (WP: Moyer - 5-1)

Sat., May 25 #1 Miami - 6 (WP: Garcia - 6-4) #4 Duke - 5 (LP: Istler - 8-8)

2015: Durham, N.C. (2-1)

Wed., May 20 #7 Virginia - 5 (LP: Bettinger 4-4) #2 Miami - 9 (WP: Garcia 5-2)

Fri., May 22 #2 **Miami** - 4 (LP: Mediavilla 3-2) #6 NC State - 5 (WP: DeJuneas 3-3)

Sat., May 25 #3 Notre Dame - 5 (LP: Bass 3-1) #2 Miami - 6 (WP: Hammond 5-1)

### 2016: Durham, N.C. (2-1)

Wed., May 25 #9 Georgia Tech - 0 (LP: Lee 3-3) #1 **Miami** - 4 (WP: Lepore 9-0)

Thurs., May 26 #1 Miami - 8 (WP: Bartow 4-0) #5 NC State - 7 (LP: DeJuneas 2-3)

Sat., May 28 #1 Miami - 4 (LP: Meyer 1-1) #4 Florida State - 5 (WP: Byrd 1-0)







@CanesBaseball @Coach3Morris

### **2017 MIAMI HURRICANES BASEBALL**

RHP

### **PITCHER PROFILES**

### 52 • FRANKIE BARTOW

#### 6-3 • 200 • SO • Miami, Fla. • TERRA

- 4th in ACC with 12 saves; last one against Virginia Tech G2 (5/19)
- Allowed 3-run home run in finale vs. VT in 10th inning (5/20)
- Blew first save of career against FIU (4/26), charged with loss
- 3 straight saves vs. Pitt (4/14, 4/15) and Game 1 vs. FIU (4/25)
- Picked up 1st loss of career (walkoff) in ninth inning at FIU (3/8) .
- Earned 1st save of career with 1-2-3 9th in G1 vs. Rutgers (2/18)
- NCBWA Stopper of the Year watch list for nation's top reliever
- · Earned Louisville Slugger Freshman All-America honors in 2016
- Led nation in appearances as a freshman with 43. all in relief
- Sisters Ashley & Brittany are UM grads; sis Chelsey is UM student

#### BARTOW CAREER STATISTICS

YEAR	ERA	W-L	APP	IP	Н	R	ER	BB	SO	SV	B/AVG
2017	4.00	1-3	25	27.0	32	14	12	9	17	12	.296
YEAR 2017 2016											
CAREER	3.13	7-3	68	83.1	88	35	29	19	46	12	.278

BARTOW CAREER HIGHS

#### Innings: 3.1, vs. Boston College, 6/12/2016

Hits: 5, vs. Duke, 4/10/2017

Runs: 3, four times (last vs. Virginia Tech, 4/20/2017) Earned Runs: 3, three times (last vs. Virginia Tech, 4/20/2017)

Strikeouts: 4. vs. Duke, 4/10/2017 Walks: 2, twice (last vs. Georgia Tech, 3/10/2017)

#### BARTOW GAME-BY-GAME

#### SOPHOMORE (2017)

	UPIORE (2									
DATE		W-L GS		H	R	ER	BB	SO	SV	NP
2/17	Rutgers		1.0	0	0	0	0	0	1	13
2/26	@Florida		1.0	1	0	0	2	1		16
3/1	@FAU		1.0	1	0	0	0	0	2	28
3/4 C	Dartmouth	W	1.0	0	0	0	0	0		7
3/8	@FIU	L	0.2	1	1	1	1	0		12
3/10	Ga Tech		1.0	2	1	1	2	1	3	25
3/15	Maine		1.1	2	0	0	0	1	4	14
3/19	@NC ST		1.0	0	0	0	0	0	5	11
3/22	FAU		0.1	1	1	1	0	0		11
3/26	@UNC		1.1	1	0	0	0	0	6	16
3/29	@FGCU		1.1	0	0	0	0	2		19
4/1	Wake		1.0	2	0	0	0	0		11
4/10	Duke	L	1.2	5	3	3	0	4		41
4/12	FGCU	-	1.2	0	0	0	Ő	0		15
4/14	@Pitt (2)		1.0	Ő	0	Ő	õ	0	7	16
4/15	@Pitt		2.0	3	1	1	0	0	8	20
4/15	FIU		1.0	0	0	0	0	1	9	13
4/25	FIU	L	0.2	3	2	0	1	1	5	25
4/28	@BC	L	1.0	1	0	0	0	1	10	23 19
	-		1.0	1	0	0	1	0	10	
5/5 5/10	Bethune			3	-	2	0	-		19
	UCF		1.0	-	2		-	1		22
5/14	@UVA		0.1	0	0	0	1	1		8
5/16	FGCU		1.0	0	0	0	0	0	10	11
5/19	VT (2)		1.0	1	0	0	1	1	12	24
5/20	VT		0.2	4	3	3	0	0		15
TDUE	EDECUMA	N (2016)								
	FRESHMA		IP	н	P	FR	RR	50	sv	NP
DATE	OPPO.			<u>Н</u>	<b>R</b>	ER	<b>BB</b>	<b>SO</b>	SV	<b>NP</b>
<b>DATE</b> 2/19	OPPO. Rutgers		2.0	1	0	0	1	0	SV	16
<b>DATE</b> 2/19 2/20	OPPO. Rutgers Rutgers	W-L GS	2.0 1.0	1 1	0 0	0 0	1 0	0 1	SV	16 14
<b>DATE</b> 2/19 2/20 2/24	OPPO. Rutgers Rutgers STU		2.0 1.0 2.0	1 1 0	0 0 0	0 0 0	1 0 0	0 1 0	SV	16 14 18
DATE 2/19 2/20 2/24 2/27	OPPO. Rutgers Rutgers STU Florida	W-L GS	2.0 1.0 2.0 2.1	1 1 0 3	0 0 0 1	0 0 0 1	1 0 0 0	0 1 0 1	SV	16 14 18 36
DATE 2/19 2/20 2/24 2/27 3/2	OPPO. Rutgers Rutgers STU Florida FGCU	W-L GS	2.0 1.0 2.0 2.1 1.1	1 1 0 3 0	0 0 0 1 0	0 0 0 1 0	1 0 0 0 0	0 1 0 1 0	SV	16 14 18 36 11
DATE 2/19 2/20 2/24 2/27 3/2 3/6	OPPO. Rutgers Rutgers STU Florida FGCU Manhattan	W-L GS	2.0 1.0 2.0 2.1 1.1 1.0	1 1 3 0 4	0 0 1 0 <b>3</b>	0 0 1 0 <b>3</b>	1 0 0 0 0 0	0 1 0 1 0 0	SV	16 14 18 36 11 20
DATE 2/19 2/20 2/24 2/27 3/2 3/2 3/6 1 3/8	OPPO. Rutgers Rutgers STU Florida FGCU Manhattan Maine	W-L GS	2.0 1.0 2.0 2.1 1.1 1.0 1.0	1 0 3 0 4 1	0 0 1 0 <b>3</b> 0	0 0 1 0 <b>3</b> 0	1 0 0 0 0 0 0	0 1 0 1 0 0 1	SV	16 14 18 36 11 20 15
DATE 2/19 2/20 2/24 2/27 3/2 3/6 3/8 3/8 3/12	OPPO. Rutgers Rutgers STU Florida FGCU Manhattan Maine @Va Tech	W-L GS	2.0 1.0 2.0 2.1 1.1 1.0 1.0 0.0	1 0 3 0 4 1 3	0 0 1 0 <b>3</b> 0 1	0 0 1 0 <b>3</b> 0 1	1 0 0 0 0 0 0 0	0 1 0 1 0 0 1 0	SV	16 14 18 36 11 20 15 10
DATE 2/19 2/20 2/24 2/27 3/2 3/2 3/6 3/8 3/12 3/13	OPPO. Rutgers Rutgers STU Florida FGCU Manhattan Maine @Va Tech @Va Tech	W-L GS	2.0 1.0 2.0 2.1 1.1 1.0 1.0 0.0 1.0	1 0 3 0 4 1 3 0	0 0 1 0 <b>3</b> 0 1 0	0 0 1 0 <b>3</b> 0 1 0	1 0 0 0 0 0 0 0	0 1 0 1 0 0 1 0 0	SV	16 14 18 36 11 20 15 10 6
DATE 2/19 2/20 2/24 2/27 3/2 3/2 3/8 3/12 3/13 3/16	OPPO. Rutgers Rutgers STU Florida FGCU Manhattan Maine @Va Tech @Va Tech @UCF	W-L GS	2.0 1.0 2.0 2.1 1.1 1.0 1.0 0.0 1.0 1.0	1 0 3 0 4 1 3 0 1	0 0 1 0 <b>3</b> 0 1 0 0	0 0 1 0 <b>3</b> 0 1 0 0	1 0 0 0 0 0 0 0 0 0	0 1 0 1 0 0 1 0 0 0	SV	16 14 18 36 11 20 15 10 6 10
DATE 2/19 2/20 2/24 2/27 3/2 3/2 3/6 3/12 3/13 3/16 3/19	OPPO. Rutgers STU Florida FGCU Manhattan Maine @Va Tech @Va Tech @UCF Louisville	W-L GS	2.0 1.0 2.1 1.1 1.0 1.0 0.0 1.0 1.0 0.2	1 0 3 0 4 1 3 0 1 2	0 0 1 0 <b>3</b> 0 1 0 0 1	0 0 1 0 <b>3</b> 0 1 0 0 1	1 0 0 0 0 0 0 0 0 0 0	0 1 0 1 0 0 1 0 0 0 1	SV	16 14 18 36 11 20 15 10 6 10 17
DATE 2/19 2/20 2/24 2/27 3/2 3/2 3/8 3/12 3/13 3/16 3/19 3/20	OPPO. Rutgers Rutgers STU Florida FGCU flanhattan Maine @Va Tech @Va Tech @UCF Louisville Louisville	W-L GS	2.0 1.0 2.0 2.1 1.1 1.0 1.0 0.0 1.0 0.2 1.0	1 0 3 0 4 1 3 0 1 2 0	0 0 1 0 <b>3</b> 0 1 0 0 1 0 0	0 0 1 0 <b>3</b> 0 1 0 0 1 0 0	1 0 0 0 0 0 0 0 0 0 0 0 1	0 1 0 1 0 0 1 0 0 1 0 0	SV	16 14 18 36 11 20 15 10 6 10 17 11
DATE 2/19 2/20 2/24 2/27 3/2 3/2 3/12 3/12 3/13 3/16 3/19 3/20 3/23	OPPO. Rutgers STU Florida FGCU Manhattan Maine @Va Tech @Va Tech @UCF Louisville	W-L GS	2.0 1.0 2.0 2.1 1.1 1.0 1.0 0.0 1.0 0.2 1.0 1.0	1 0 3 0 4 1 3 0 1 2 0 0	0 0 1 0 <b>3</b> 0 1 0 0 1 0 0	0 0 1 0 <b>3</b> 0 1 0 0 1 0 0	1 0 0 0 0 0 0 0 0 0 0 0 0 1 0	0 1 0 1 0 0 1 0 0 1 0 0 1 0 0	SV	16 14 18 36 11 20 15 10 6 10 17
DATE 2/19 2/20 2/24 2/27 3/2 3/2 3/12 3/13 3/12 3/13 3/16 3/19 3/20 3/23 3/25	OPPO. Rutgers Rutgers STU Florida FGCU flanhattan Maine @Va Tech @Va Tech @UCF Louisville Louisville	W-L GS	2.0 1.0 2.0 2.1 1.1 1.0 1.0 0.0 1.0 0.2 1.0	1 1 0 3 0 4 1 3 0 1 2 0 0 0	0 0 1 0 <b>3</b> 0 1 0 0 1 0 0	0 0 1 0 <b>3</b> 0 1 0 0 1 0 0	1 0 0 0 0 0 0 0 0 0 0 0 1	0 1 0 1 0 0 1 0 0 1 0 0	SV	16 14 18 36 11 20 15 10 6 10 17 11
DATE 2/19 2/20 2/24 2/27 3/2 3/2 3/2 3/13 3/16 3/19 3/20 3/23 3/25 3/26	OPPO. Rutgers Rutgers STU Florida FGCU florida FGCU danhattan @Va Tech @Va Tech @Va Tech Louisville Louisville Bethune	W-L GS	2.0 1.0 2.0 2.1 1.1 1.0 1.0 0.0 1.0 0.2 1.0 1.0	1 1 0 3 0 4 1 3 0 1 2 0 0 0 3 3	0 0 1 0 <b>3</b> 0 1 0 0 1 0 0	0 0 1 0 <b>3</b> 0 1 0 0 1 0 0	1 0 0 0 0 0 0 0 0 0 0 0 0 1 0	0 1 0 1 0 0 1 0 0 1 0 0 1 0 0	SV	16 14 18 36 11 20 15 10 6 10 17 11 9
DATE 2/19 2/20 2/24 2/27 3/2 3/2 3/12 3/13 3/12 3/13 3/16 3/19 3/20 3/23 3/25	OPPO. Rutgers Rutgers STU Florida FGCU flanhattan @Va Tech @Va Tech @UVF Louisville Bethune Clemson	<u><u><u></u><u></u><u></u><u></u><u></u><u></u><u></u><u></u><u></u><u></u><u></u><u></u><u></u><u></u><u></u><u></u><u></u><u></u></u></u>	2.0 1.0 2.1 1.1 1.0 1.0 0.0 1.0 1.0 1.0 1.0 1.0 1	1 1 0 3 0 4 1 3 0 1 2 0 0 0	0 0 1 0 <b>3</b> 0 1 0 0 1 0 0 0	0 0 1 0 <b>3</b> 0 1 0 0 1 0 0 0 0	1 0 0 0 0 0 0 0 0 0 0 0 1 0	0 1 0 1 0 0 1 0 0 0 1 0 0 0	SV	16 14 18 36 11 20 15 10 6 10 17 11 9 21
DATE 2/19 2/20 2/24 2/27 3/2 3/2 3/2 3/13 3/16 3/19 3/20 3/23 3/25 3/26	OPPO. Rutgers Rutgers STU Florida FGCU Manhattan Maine @Va Tech @Va Tech @UCF Louisville Louisville Bethune Clemson Clemson	<u><u><u></u><u></u><u></u><u></u><u></u><u></u><u></u><u></u><u></u><u></u><u></u><u></u><u></u><u></u><u></u><u></u><u></u><u></u></u></u>	2.0 1.0 2.1 1.1 1.0 1.0 0.0 1.0 1.0 1.0 1.0 1.0 1	1 1 0 3 0 4 1 3 0 1 2 0 0 0 3 3	0 0 1 0 <b>3</b> 0 1 0 0 1 0 0 0 0 0	0 0 1 0 <b>3</b> 0 1 0 0 1 0 0 0 0 0	1 0 0 0 0 0 0 0 0 0 0 0 0 1 0 1 0	0 1 0 1 0 0 1 0 0 1 0 0 1 0 0	SV	16 14 18 36 11 20 15 10 6 10 17 11 9 21 30
DATE 2/19 2/20 2/24 2/27 3/2 3/8 3/12 3/8 3/12 3/13 3/16 3/19 3/20 3/23 3/25 3/26 4/2	OPPO. Rutgers Rutgers STU Florida FGCU Manhattan Maine @Va Tech @Va Tech @UVF Louisville Louisville Dethune Clemson Clemson Clemson	<u><u><u></u><u></u><u></u><u></u><u></u><u></u><u></u><u></u><u></u><u></u><u></u><u></u><u></u><u></u><u></u><u></u><u></u><u></u></u></u>	2.0 1.0 2.1 1.1 1.0 1.0 0.0 1.0 1.0 1.0 1.0 1.0 1	1 1 0 3 0 4 1 3 0 1 2 0 0 0 3 0	0 0 1 0 <b>3</b> 0 1 0 0 1 0 0 0 0 0 0 0	0 0 1 0 <b>3</b> 0 1 0 0 1 0 0 0 0 0 0 0	1 0 0 0 0 0 0 0 0 0 0 0 0 1 0 0	0 1 0 0 1 0 0 1 0 0 0 1 0 0 1 1	SV	16 14 18 36 11 20 15 10 6 10 17 11 9 21 30 6
DATE 2/19 2/20 2/24 2/27 3/2 3/6 3/13 3/13 3/16 3/19 3/20 3/23 3/25 3/26 4/2 4/3	OPPO. Rutgers Rutgers STU Florida FGCU 4anhattan Maine @Va Tech @Va Tech @Va Tech @UVa Fech Louisville Bethune Clemson Clemson Carolina Carolina	<u><u><u></u><u></u><u></u><u></u><u></u><u></u><u></u><u></u><u></u><u></u><u></u><u></u><u></u><u></u><u></u><u></u><u></u><u></u></u></u>	2.0 1.0 2.1 1.1 1.0 1.0 1.0 1.0 1.0 1.0 1	1 1 0 3 0 4 1 3 0 1 2 0 0 0 3 0 2	0 0 1 0 3 0 1 0 0 1 0 0 0 0 0 0 1	0 0 1 0 <b>3</b> 0 1 0 0 0 0 0 0 0 0 0 1	1 0 0 0 0 0 0 0 0 0 0 0 0 0 0 0 1 0	0 1 0 0 1 0 0 0 1 0 0 0 1 1 1 1	SV	16 14 18 36 11 20 15 10 6 10 17 11 9 21 30 6 20 15
DATE 2/19 2/20 2/24 2/27 3/2 3/8 3/12 3/13 3/16 3/19 3/20 3/23 3/25 3/26 4/2 4/3 4/5	OPPO. Rutgers Rutgers STU Florida FGCU 4anhattan Maine @VA Tech @UCF Louisville Louisville Louisville Bethune Clemson Clemson Carolina @FGCU	<u><u><u></u><u></u><u></u><u></u><u></u><u></u><u></u><u></u><u></u><u></u><u></u><u></u><u></u><u></u><u></u><u></u><u></u><u></u></u></u>	2.0 1.0 2.0 2.1 1.1 1.0 1.0 1.0 1.0 1.0 1.0 1	1 1 0 3 0 4 1 3 0 1 2 0 0 0 0 3 0 2 1	0 0 1 0 3 0 1 0 0 0 0 0 0 0 0 0 0 0 0 0	0 0 1 0 3 0 1 0 0 0 0 0 0 0 0 0 0 0 0 0	1 0 0 0 0 0 0 0 0 0 0 0 0 0 0 0 0 0 0 0	0 1 0 0 1 0 0 0 1 0 0 0 1 1 0 0 0 1 1 1 0	SV	16 14 18 36 11 20 15 10 6 10 17 11 9 21 30 6 20
DATE 2/19 2/20 2/24 2/27 3/2 3/6 3/13 3/16 3/19 3/20 3/23 3/25 3/26 4/2 4/3 4/5 4/10 4/13	OPPO. Rutgers Rutgers STU Florida FGCU Hanhatan Maine @Va Tech @VA Tech @UCF Louisville Bethune Clemson Carolina Carolina @FGCU @ND UCF	<u><u><u></u><u></u><u></u><u></u><u></u><u></u><u></u><u></u><u></u><u></u><u></u><u></u><u></u><u></u><u></u><u></u><u></u><u></u></u></u>	2.0 1.0 2.0 2.1 1.1 1.0 1.0 0.0 1.0 1.0 0.2 1.0 1.0 2.0 2.0 2.1 1.1 1.0 1.0 0.2 1.0 1.0 0.2 1.1 1.0 0.2 0.0 0.2 1.0 0.0 0.0 0.0 0.0 0.0 0.0 0.0 0.0 0.0	1 1 0 3 0 4 1 3 0 1 2 0 0 0 0 3 0 2 1 0	0 0 1 0 3 0 1 0 0 0 0 0 0 0 0 0 0 0 0 0	0 0 1 0 3 0 1 0 0 0 0 0 0 0 0 0 0 0 0 0	1 0 0 0 0 0 0 0 0 0 0 0 0 0 1 0 0 0 0 1	0 1 0 0 1 0 0 0 1 0 0 0 1 1 0 0 0 1 1 1 0 0 0	SV	16 14 18 36 11 20 5 10 6 10 7 11 9 21 30 6 20 15 23 18
DATE 2/19 2/20 2/24 2/27 3/2 3/6 1 3/8 3/12 3/13 3/16 3/19 3/20 3/23 3/25 3/26 4/2 4/3 4/5 4/10	OPPO. Rutgers Rutgers STU Florida FGCU 4anhattan @Va Tech @Va Tech @Va Tech @UCF Louisville Bethune Clemson Clemson Carolina Carolina @FGCU @ND	<u><u><u></u><u></u><u></u><u></u><u></u><u></u><u></u><u></u><u></u><u></u><u></u><u></u><u></u><u></u><u></u><u></u><u></u><u></u></u></u>	2.0 1.0 2.0 2.1 1.1 1.0 1.0 0.0 1.0 1.0 1.0 1.0 2.0 0.2 1.1 1.0 1.2	1 1 0 3 0 4 1 3 0 4 1 3 0 0 0 3 0 0 2 1 0 4	0 0 1 0 3 0 1 0 0 0 0 0 0 0 0 0 0 0 0 0	0 0 1 0 3 0 1 0 0 0 0 0 0 0 0 0 0 0 0 0	1 0 0 0 0 0 0 0 0 0 0 0 0 0 1 0 0 0 0 0	0 1 0 0 1 0 0 0 1 0 0 0 1 1 1 0 0 0 0	<u>sv</u>	16 14 18 36 11 20 5 10 6 10 7 11 9 21 30 6 20 15 23

#### BARTOW GAME-BY-GAME (cont'd)

TRUE FRESHMAN (2016)											
DATE	OPPO.	W-L	GS	IP	Н	R	ER	BB	S0	SV	NP
4/22	Virginia			1.0	1	1	1	0	1		19
5/1	FAMU			1.1	1	0	0	0	2		19
5/5	FAU			1.0	1	0	0	0	1		12
5/8	@GTech			1.0	0	0	0	0	1		9
5/9	@GTech			2.0	1	0	0	1	2		23
5/13	Pitt	W		1.0	1	0	0	0	1		7
5/14	Pitt			1.1	3	0	0	0	0		17
5/15	Pitt			1.0	0	0	0	0	1		10
5/19	@FSU			2.0	2	0	0	0	0		19
5/21	@FSU (1)			2.0	3	2	0	0	3		36
5/25	GT%			2.0	0	0	0	1	0		19
5/26	NCST%	W		1.0	2	2	2	0	0		10
5/28	FSU%			1.0	1	2	2	1	0		23
6/3	Stetson +	W		0.1	1	0	0	0	0		9
6/4	LBSU +			1.0	0	0	0	0	1		12
6/5	LBSU +			2.0	2	1	0	0	2		29
6/10	BC \$			0.1	0	0	0	0	0		3
6/12	BC \$	W		3.1	4	1	1	1	1		51
6/18	Arizona #			1.0	1	0	0	0	1		16
6/20	UCSB #			2.2	2	2	1	1	0		31
4/23	Virginia			2.0	2	0	0	0	3		22

### 35 • ANDREW CABEZAS

6-0 • 180 • SO • Miami Gardens, Fla. • Coral Gables Sr.

RHP

- Ranks alone in 1st for appearances of any pitcher in the ACC (33)
- Has multiple K's in 18 of 33 relief appearances this season
- In 2 appearances vs. Va Tech: 5.0 IP, 5 H, 1 R, 0 ER, 1 BB, 3 SOs
- Impressive in ACC play: 2.48 ERA, 18 APP, 38 K's, 9 BB in 32.2 IP
- Electric fastball and wipeout slider make him a key asset in pen .
- . Two appearances vs Pitt: 3.1 combined IP, 4 H, 1 R, 0 BB, 3 K
- . Tied career high w/5 Ks in just 2.1 innings vs. Duke (4/10)
- Started G3 of Super Regional vs. BC to help send UM to Omaha
- Coaches considered him best pitcher in Dade County senior year Drafted in 34th round of 2015 MLB Draft by Cleveland Indians

#### CARETAS CADEED STATISTICS

LADELA	S CAP	CER 3	IAIISI	ICS .							
YEAR	ERA	W-L	APP	IP	н	R	ER	BB	S0	SV	B/AVG
2017	2.44	4-3	33	55.1	50	24	15	19	69	2	.236
2016	5.07	3-1	28	55.0	45	31	31	24	54	0	.217
CAREER	3.93	7-4	61	110.1	95	55	46	43	123	2	.232

#### CABEZAS CAREER HIGHS

Innings: 4.2, twice (last vs. Florida State, 5/19/2016) Hits: 4. six times (last at Virginia, 5/14/2017) Runs: 4, twice (last vs. Pittsburgh, 5/13/2016) Earned Runs: 4, twice (last vs. Pittsburgh, 5/13/2016) Strikeouts: 5, five times (last vs. Duke, 4/10/2017) Walks: 3, three times (last at Virginia, 5/10/2017-2)

#### CABEZAS GAME-BY-GAME

SOPHOMORE (2017)											
DATE		W-L	GS	IP	Н	R	ER	BB	S0	SV	NP
2/17	Rutgers			2.0	1	0	0	1	2		33
2/19	Rutgers			1.1	4	3	3	1	1		26
2/25	@Florida			2.0	0	0	0	1	3		33
3/1	@FAU			2.0	0	0	0	0	1		22
	Dartmouth			1.0	1	0	0	1	1		24
3/8	@FIU			2.0	2	1	1	0	3		23
3/10	Ga Tech			1.0	1	0	0	0	3		14
3/11	Ga Tech	L		3.0	1	2	0	1	5		38
3/14	Maine			2.0	1	0	0	0	3	1	22
3/17	@NC ST	L		1.0	2	2	2	2	1		26
3/19	@NC ST			3.0	2	1	1	0	3		34
3/25	@UNC			1.0	0	0	0	0	0		7
3/26	@UNC			1.1	4	0	0	0	1		35
3/29	@FGCU			0.1	3	2	2	1	0		22
3/31	Wake			2.0	0	0	0	0	5		28
4/1	Wake			0.1	0	0	0	0	0		4
4/9	Duke			1.0	1	0	0	0	1		11
4/10	Duke			2.1	1	0	0	1	5		43
4/12	FGCU			1.0	2	3	0	2	2		35
4/15	@Pitt			1.1	4	1	1	0	1		23
4/22	FSU	W		3.1	2	1	1	0	4		43
4/25	@FIU	W		2.0	1	0	0	0	2		21
4/26	FIU			2.0	0	0	0	1	4		25
4/29	@BC	W		2.0	3	0	0	0	2		30
5/5	Bethune	W		1.0	0	0	0	0	2		14
5/7	Bethune			2.0	2	0	0	1	4		47
5/10	UCF			1.0	1	0	0	1	2		25
	@UVA (2)			0.2	1	3	3	3	1		26
5/14	@UVA	L		2.1	4	3	1	1	1		45
5/16	FGCU			1.0	1	1	0	0	1		16
5/19	VT (1)			2.0	2	1	0	0	1	2	25
5/20	VT			3.0	3	0	0	1	2		41

#### CABEZAS GAME-BY-GAME (cont'd)

TRUE FRESHMAN (2016)											
DATE	OPPO.	W-L	GS	IP	Н	R	ER	BB	SO	SV	NP
2/21	Rutgers			1.0	0	0	0	1	0		16
2/24	STU			3.2	4	4	4	1	2		47
2/28	Florida			1.2	3	3	1	1	1		36
3/5	Manhattan			1.0	2	2	2	2	2		34
3/9	Stetson			1.1	3	2	2	1	3		35
3/12	@Va Tech	W		3.0	1	0	0	1	5		42
3/16	@UCF			2.0	0	0	0	1	2		36
3/18	Louisville			2.1	1	0	0	1	3		34
3/20	Louisville			3.0	1	0	0	0	2		31
3/25	Clemson			0.2	2	3	3	1	1		22
3/26	Clemson			3.0	2	0	0	0	3		42
4/3	Carolina	W		2.1	2	0	0	0	4		38
4/10	@ND			0.1	2	1	1	1	0		16
4/13	UCF			1.0	1	0	0	1	2		18
4/15	@Duke			2.0	0	0	0	0	3		23
4/20		L		1.0	0	2	2	1	1		25
4/22				3.1	1	0	0	0	3		43
4/24				1.1	3	1	1	1	1		25
5/1	FAMU			0.1	2	0	0	0	0		9
5/9	@Ga Tech			1.0	1	1	1	0	2		14
5/13	Pitt		Х	4.2	4	4	4	3	5		68
5/19	@FSU		Х	4.2	3	2	2	3	3		99
5/26				1.2	1	0	0	0	0		28
6/4	LBSU +	W		1.2	0	0	0	0	1		23
5/5	LBSU +			0.0	1	3	3	2	0		11
6/11	BC \$			2.1	2	1	1	0	2		37
6/12	BC \$		Х	2.2	2	2	2	2	1		47
6/18	Arizona #			2.0	0	0	0	0	2		31

### 27 • DANIEL EPSTEIN

6-0 • 175 • R-SO • Weston, Fla. • University School

- Tossed one scoreless inning in Game 1 of DH at Pitt (4/14)
- Went career-long 2.0 scoreless innings in Game 1 at UNC (3/24)

LHP

RHP

- Pitched scoreless inning against FIU (3/7) in season debut
- Four-year letterwinner at University School in Weston

#### EPSTEIN CAREER STATISTICS

YEAR	ERA	W-L	APP	IP	н	R	ER	BB	S0	SV	B/AVG
2017	2.08	0-0	4	4.1	3	1	1	2	2	0	.176
2016	5.40	0-0	5	3.1	6	2	2	1	1	0	.400
CAREER	3.52	0-0	9	7.2	9	3	3	3	3	0	.281

#### EPSTEIN CAREER HIGHS

Innings: 2.0, at North Carolina, 3/24/2017

Hits: 2, twice (last vs. Florida A&M, 4/30/2016) Runs: 1, three times (last vs. Wake Forest, 4/2/2017

Earned Runs: 1, three times (last vs. Wake Forest, 4/2/2017

Strikeouts: 1, three times (last at Pittsburgh, 4/14/2017 [1]) Walks: 1, three times (last at Pittsburgh, 4/14/2017 [1])

#### EPSTEIN GAME-BY-GAME

REDSHIRT SOPHOMORE (2017)												
DATE	OPPO.	W-L	GS	IP	Н	R	ER	BB	SO	SV	NP	
3/7	FIU			1.0	1	0	0	0	1		17	
3/24	@UNC			2.0	0	0	0	1	0		36	
4/2	Wake			0.1	1	1	1	0	0		7	
4/14	@Pitt			1.0	1	0	0	1	1		24	
REDSH	IRT FRES	HMAN	(2016	j)								
DATE	OPPO.	W-L	GS	IP	Н	R	ER	BB	S0	SV	NP	

DAIL OFFO.	WV-L	03	117	<u> </u>	<u></u>	ER	DD	30	34	INP
3/4 Manhattan			1.0	1	0	0	0	0		12
3/11 @Va Tech			0.1	2	1	1	1	0		17
4/16 @Duke			0.2	1	0	0	0	0		10
4/23 Virginia			0.1	0	0	0	0	0		4
4/30 FAMU			1.0	2	1	1	0	1		21

### 45 • RYAN GUERRA

6-1 • 220 • SR • Miami, Fla. • Broward • Columbus

- Went season-long 3.1 innings of relief last time vs. VA (5/13 G2)
- Needed one pitch to get inning-ending double play at BC (4/30)
  - Named team captain prior to 2017 team along with Johnny Ruiz
  - NCAA Regional Champ. vs. Long Beach: struck out side, got W
  - Played at Broward College in 2014-15, led team to state tourney
  - Older brother Rene Guerra played at Miami in 2008-2009

#### GUERRA CAREER STATISTICS

CAREER         SAFI STATISTICS           VEAR         RA         W-L         APP         IP         H         R         ER         BB         SO         SV         B/AVG           2017         4.38         0-0         9         12.1         12         6         6         4         5         0         .261           2016         7.36         2-1         10         11.0         12         9         9         6         9         0         .267           CAREER         5.79         2-1         19         23.1         24         15         10         14         0         .264												
YEAR	ERA	W-L	APP	IP	н	R	ER	BB	S0	SV	B/AVG	
2017	4.38	0-0	9	12.1	12	6	6	4	5	0	.261	
2016	7.36	2-1	10	11.0	12	9	9	6	9	0	.267	
CAREER	5.79	2-1	19	23.1	24	15	15	10	14	0	.264	







### **PLAYER PROFILES**

#### GUERRA CAREER HIGHS

Innings: 3.2, at Virginia Tech, 3/11/2016 Hits: 3, three times (last at North Carolina, 3/24/2017) Runs: 4, twice (last vs. FIU, 3/7/2017) Earned Runs: 4, twice (last vs. FIU, 3/7/2017) Strikeouts: 3, twice (last vs. Long Beach State, 6/5/2016) Walks: 3, vs. Boston College, 6/10/2016

#### GUERRA GAME-BY-GAME

#### SENIOR (2017)

PENIO	R(2017)										
DATE	OPPO.	W-L	GS	IP	Н	R	ER	BB	SO	SV	NP
2/19	Rutgers			1.2	2	0	0	0	0		13
3/5 D	artmouth			1.0	0	0	0	1	0		17
3/7	FIU			0.0	3	4	4	0	0		12
3/12	Ga Tech			1.0	2	1	1	2	1		25
3/18	@NC ST			1.0	1	0	0	0	1		14
3/24	@UNC			3.0	3	1	1	2	2		46
4/2	Wake			0.2	1	0	0	0	0		6
4/30	@BC			0.2	0	0	0	0	0		1
оиии	R (2016)										
DATE		14/ 1	66	ID	. Ц	D	ED	DD	60	CV	ND

DATE	OPPO.	W-L	GS	IP	н	R	ER	BB	SO	SV	NP
3/11	@Va Tech			3.2	1	1	1	2	3		58
4/16	@Duke			1.0	1	1	1	0	0		14
5/1	FAMU			1.0	3	1	1	0	0		21
5/7	@GTech			1.1	1	1	1	0	1		11
5/8	@GTech			1.0	1	0	0	0	1		11
5/10	Bethune			1.0	2	0	0	0	1		14
5/14	Pitt	W		0.1	0	0	0	0	0		1
5/21	@FSU (2)	L		0.1	1	1	1	0	0		3
6/5	LBSU +	W		1.0	0	0	0	1	3		18
6/10	BC \$			0.1	2	4	4	3	0		33

### 39 • COOPER HAMMOND

#### 6-3 • 205 • R-JR • Venice, Fla. • Venice

- Had Tommy John surgery in May 2016, returned at BC (5/29)
- Tossed one scoreless inning last time out vs. Virginia Tech (5/20)
- Has made three appearances and totaled 3.0 IP, 4 H, 0 R, 2 Ks
- Second-half return should bolster UM bullpen for postseason
- Had served as Miami's top righthanded reliever for 1st two years
- Tied for team lead with 37 total appearances in 2015

#### HAMMOND CAREER STATISTICS

YEAR	ERA	W-L	APP	IP	н	R	ER	BB	S0	SV	B/AVG
2017	0.00	0-0	3	3.0	4	0	0	0	2	0	.333
2016	3.18	0-0	7	5.2	2	2	2	0	6	0	.100
2015	2.25	5-1	37	40.0	40	12	10	9	30	2	.260
2017 2016 2015 2014	2.29	5-2	35	35.1	32	14	9	11	37	2	.252
CAREER	2.33	10-3	79	81.0	74	28	21	20	73	4	.249

#### HAMMOND CAREER HIGHS

Innings: 2.1, vs. Texas Tech, 6/2/2014 Hits: 4, twice (last at Wake Forest, 3/21/2015) Runs: 3, vs. Florida, 6/13/2015 Earned Runs: 2, four times (last vs. Florida, 6/13/2015) Strikeouts: 4, at Pittsburgh, 5/3/2015 Walks: 2, vs. Florida State 4/24/2015

#### HAMMOND GAME-BY-GAME

#### REDSHIRT JUNIOR (2017) DATE OPPO. W-L GS IP ER BB SO SV NP R 4/29 @BC 1.0 0 0 0 5/7 Bethune 1.0 2 0 0 0 0 16 5/20 10 VT

### 22 • ALBERT MAURY, JR.

#### 6-2• 205 • FR • Miami, Fla. • Belen Jesuit

Earned win last time out, needing just five pitches vs. VT (5/20)

RHP

- Made two appearances vs. BC (4/29 + 30): totaled 0.2 IP, 1 H, OR
- Ranks third in appearances in relief (25), totaled 27.1 innings
- Charged with first career loss vs. FGCU (4/12): 0.2 IP, 1 R, 1 BB
- Made 2 appearances vs. Wake, allowed 2 H, 1 R, 2 BB in G2 (4/1)
- Pitched 1.0 scoreless inning in Game 2 at North Carolina (3/25)
- Made two appearances at NC State (Game 1 & 2), 1 ER in 2.0 IP
- 7th inning go-to pitcher joined the Hurricanes in January 2017
- Finished senior year with Wolverines with 7-3 record & 2.02 ERA
- Earned All-Dade recognition from *Miami Herald* in final season

#### MAURY, JR. CAREER STATISTICS

YEAR	ERA	W-L	APP	IP	н	R	ER	BB	S0	SV	B/AVG	
2017	3.62	3-1	25	27.1	26	12	11	15	16	0	.274	

#### MAURY JR. CAREER HIGHS

Innings: 2.2, vs. Georgia Tech, 3/10/2017 Hits: 4, vs. Georgia Tech, 3/11/2017 Runs: 4, vs. Georgia Tech, 3/11/2017 Earned Runs: 4, vs. Georgia Tech, 3/11/2017 Strikeouts: 2, three times (last at NC State, 3/17/2017) Walks: 2, twice (last vs. Wake Forest, 4/1/2017)

#### MAURY JR. GAME-BY-GAME

#### FRESHMAN (2017)

RHP

DATE	OPPO.	Ŵ-L	GS	IP	н	R	ER	BB	SO	SV	NP
2/19	Rutgers			2.1	3	0	0	0	0		25
2/24	@Florida			2.0	2	0	0	1	2		36
2/26	@Florida			1.0	1	1	1	0	0		15
3/1	@FAU			1.0	0	0	0	1	0		21
3/4 C	Dartmouth			2.0	0	0	0	2	2		30
3/8	@FIU			1.0	0	1	0	1	0		18
3/10	Ga Tech	W		2.2	1	0	0	0	4		35
3/11	Ga Tech			0.2	4	4	4	1	0		24
3/14	Maine			0.0	2	0	0	0	0		11
3/17	@NC ST			1.1	0	0	0	1	2		20
3/17	@NC ST			0.2	2	1	1	0	0		10
3/25	@UNC			1.0	0	0	0	0	0		12
3/31	Wake			1.0	1	0	0	1	1		23
4/1	Wake			0.2	2	1	1	2	0		19
4/5 S	t. Thomas			0.2	0	0	0	1	0		12
4/8	Duke	W		2.0	0	0	0	0	2		33
4/10	Duke			0.1	1	0	0	0	0		9
4/12	FGCU	L		0.2	1	1	1	1	0		14
4/20	FAU			1.0	0	0	0	0	0		22
4/21	FSU			1.2	1	0	0	1	2		24
4/25	@FIU			1.2	2	2	2	1	0		30
4/25	FIU			1.0	2	1	1	1	1		27
4/29	@BC			0.1	0	0	0	0	0		4
4/30	@BC			0.1	1	0	0	0	0		7
5/20	VT	W		0.1	0	0	0	0	0		5

### 37 • KEVEN PIMENTEL

6-3 • 225 • R-SO • Huntington Station, N.Y. • Montverde

- Struggled last time vs. UVA: 0.0 IP, 1 H, 1 ER, 2 BB, 13 pitches
- Allowed one hit, two runs in only appearance at BC (4/30)
- 2.1 scoreless innings of relief in W vs. FAU (3/22), just 23 pitches
- Served as team's primary long relief pitcher in first year in 2016

#### PIMENTEL CAREER STATISTICS

YEAR	ERA	W-L	APP	IP	н	R	ER	BB	S0	SV	B/AVG
2017	5.40	0-0	15	23.1	23	15	14	14	20	0	.256
2016	3.67	2-0	18	34.1	45	18	14	13	20	2	.315

CAREER	4.37	2-0	33	57.2	68	33	28	27	40	2	.289

#### PIMENTEL CAREER HIGHS

Innings: 5.2, vs. Stetson, 3/9/2016 Hits: 5, four times (last at Pittsburgh, 4/14/2017 [1]) Runs: 5, vs. Georgia Tech, 5/7/2016 Earned Runs: 4, vs. Georgia Tech, 5/7/2016 Strikeouts: 3, three times (last vs. Dartmouth, 3/5/2017) Walks: 2, six times (last at Virginia, 5/13/2017 [2])

#### PIMENTEL GAME-BY-GAME

REDSH	IRT SOPH	IOMOR	E (20	17)							
DATE	OPPO.	W-L	GS	IP	Н	R	ER	BB	SO	SV	NP
3/5 D	artmouth			3.0	0	0	0	1	3		34
3/7	FIU			1.2	3	2	2	2	1		33
3/11	Ga Tech			1.1	1	0	0	0	1		16
3/12	Ga Tech			2.0	2	2	2	2	4		39
3/15	Maine			2.2	4	2	2	0	3		46
3/22	FAU			2.1	1	0	0	0	1		23

PIMENTEL GAME-BY-GAME (cont'd)												
DATE	OPPO.	W-L	GS	IP	H	R	ER	BB	SO	SV	NP	
4/5 \$	St. Thomas			1.0	0	0	0	0	1		16	
4/9	Duke			2.0	1	0	0	2	1		31	
4/14	@Pitt (1)			3.1	5	3	3	2	3		55	
4/19	FAU			2.0	1	0	0	2	1		35	
4/21	FSU			1.0	2	1	1	0	1		24	
4/26	FIU			0.1	0	0	0	0	0		8	
4/30	BC			0.2	1	2	1	0	0		19	
5/13	@UVA (2)			0.0	1	1	1	2	0		13	

#### **REDSHIRT FRESHMAN (2016)**

DATE	OPPO.	W-L	GS	IP	Н	R	ER	BB	SO	SV	NP
4/30	@BC			0.2	1	2	1	0	0		19
2/21	Rutgers			1.0	1	1	1	2	3		28
2/28	Florida			1.0	1	0	0	0	0		18
3/9	Stetson	W	Х	5.2	4	0	0	0	2		81
3/23	Bethune	W		3.0	4	2	2	0	2		42
3/26	Clemson			2.0	3	2	2	0	2		33
3/27	Clemson			1.2	5	2	2	1	0		32
4/1	Carolina			2.0	3	1	1	2	3		38
4/3	Carolina			0.1	0	0	0	0	0		2
4/12	Nova			3.2	3	3	0	1	1		59
4/16	@Duke			1.1	3	2	2	2	2		35
4/24	Virginia			0.1	0	0	0	0	0		3
4/29	FAMU			3.0	5	0	0	1	1	1	52
5/1	FAMU			0.1	2	0	0	0	0		13
5/7	@Ga Tech			1.2	5	5	4	1	2		41
5/10	Bethune			0.1	0	0	0	0	0		3
5/17	FGCU			3.0	3	0	0	0	1	2	31
5/21	@FSU (2)			3.0	3	0	0	2	1		46
6/5	LBSU +			1.0	0	0	0	1	0		15

#### 34 • DANIEL RIVERO

6-3• 200 • FR • Davie, Fla. • Pembroke Pines Charter Tossed 2 scoreless innings (1 H. 1 BB), last time out at UVA (5/13)

I HP

- IOSSEG Z SCOTETESS IIITIIITISS (I H, I BB), Idst time out at UVA (5/1 Allowed 7.11, 2.0 in which exiting in Course 1 of Ditteleventh (4/14)
- Allowed 3 H, 2 R in relief outing in Game 1 at Pittsburgh (4/14)
   Immaculate inning vs. St. Thomas (8th): K'd the side / 9 pitches
- 1st UM immaculate inn. since Cesar Carrillo in '05 vs. Oral Roberts
- Totaled five strikeouts vs. Bobcats, has nine strikeouts this year
- Allowed 3 ER in 0.2 innings in appearance against FAU (3/22)
- Struck out 171 batters and recorded 12 career wins on the mound
  - All-Broward by Herald and Sun Sentinel final year: 7-3, 2.00 ERA
  - Father David Rivero is Chief of Police at University of Miami

#### RIVERO CAREER STATISTICS

YEAR	ERA	W-L	APP	IP	н	R	ER	BB	S0	SV	B/AVG
2017	8.38	0-0	7	9.2	10	9	9	6	13	0	.263

#### **RIVERO CAREER HIGHS**

Innings: 2.0, three times (last at Virginia, 5/13/2017 [2]) Hits: 3, at Pittsburgh, 4/14/2017 [1] Runs: 3, twice (last vs. FAU, 3/22/2017) Earned Runs: 3, twice (last vs. FAU, 3/22/2017) Strikeouts: 2, vs. FIU, 3/1/2017

Walks: 2, twice (last vs. FAU, 3/22/2017)

#### RIVERO GAME-BY-GAME

RHP

FRESH	IMAN (201	17)									
DATE	OPPO.	W-L	GS	IP	Н	R	ER	BB	SO	SV	NP
2/19	Rutgers			1.0	2	3	3	2	1		28
3/7	FIU			1.0	1	0	0	0	2		14
3/22	FAU			0.2	1	3	3	2	1		19
4/5 St	t. Thomas			2.0	0	0	0	0	5		19
4/10	Duke			1.0	2	1	1	0	1		17
4/14	@Pitt (1)			2.0	3	2	2	1	2		37
5/13 (	@UVA (2)			2.0	1	0	0	1	1		33









0F

SB-A

8-14

0F

SB-A

С

SB-A

1-1

1-1

0-0

### **2017 MIAMI HURRICANES BASEBALL**

С

OF

1B

### HITTER PROFILES

### 24 • MICHAEL AMDITIS

5-11 • 190 • FR • Boca Raton, Fla.• Boca Raton

- Hurt lower leg (3/1) at FAU, expected to miss rest of season
- Ranked 1st on UM with .357 AVG, 2nd w/5 hits at time of injury
- Selected in 37th round of 2016 MLB Draft by Cleveland Indians
- Ranked No. 295 Draft-eligible player by Perfect Game
- Under Armour All-America Game selection during junior season
- Led Palm Beach County with 8 HR and 33 RBI junior year in 2015

#### AMDITIS CAREER STATISTICS

AVG	GP-GS	AB	R	н	2B	3B	HR	RBI	SB-A
.357	6-5	14	1	5	1	0	0	3	0-0
									AVG         GP-GS         AB         R         H         2B         3B         HR         RBI           .357         6-5         14         1         5         1         0         0         3

#### AMDITIS CAREER HIGHS

At Bats: 4, vs. Rutgers, 2/19/2017 Runs: 1, vs. Rutgers, 2/19/2017 Hits: 3, vs. Rutgers, 2/19/2017 **RBI:** 3. vs. Rutgers. 2/19/2017

### 43 • NICO BALDOR

- 6-1 190 FR Tampa, Fla.• Jesuit
- Crucial 2-out BB to extend inning, help walk-off vs. VT (5/20)
- Entered as pinch hitter in Game 2 of DH at UVA, went 0-for-3
- Led team with .429 average (3-for-7) in 2 games vs. Florida St.
- Had first career RBI in Game 3 win at Carolina (3/26), sac fly
- Made first start at FAU (3/1) in RF; went 1-for-3 w/key 2B in rally
- Had first career hit on infield single in Game 3 vs. Rutgers (2/19)
- Four-year letterwinner at Jesuit; known for big arm & good bat
- Batted .350 with 25 RBI in final year at Jesuit in Tampa

#### BALDOR CAREER STATISTICS

YEAR	AVG	GP-GS	AB	ĸ	н	2B	3B	HR	KRI	SB-A	
2017	.242	33-14	66	4	16	3	0	0	3	0-0	
BALDO	OR CAI	REER HI	GHS								
At Bats	5 twic	e (last vs	UCE 5	/10/2	2017)						

Hits: 2, twice (last at FIU, 4/25/2017) **RBI**: 1, three times (last at FIU, 4/25/2017) Walks: 2. vs. FIU. 4/26/2017 uns: 1, three times (last at FIU, 4/25/2017)

### 17 • CHRISTOPHER BARR

6-1 • 200 • R-SR • Royal Palm Beach, Fla.• Royal Palm Beach

- Batted .400 (5-for-10) with one triple in series sweep of Va Tech
- Streak of reaching base in 21 straight games ended at VA (5/13)
- Batted .300 (3-for-10) with .417 on-base in series win vs. Pitt
- Led team with four RBI in team's series win over Duke (4/8-10)
- First multi-hit game of season vs. Wake (4/2) 2-for-3, 2 2Bs
- . Standout defensive player at first - has been starter since 2013
- Among team's most veteran contributors & key team leaders
- Missed most of fall w/ back surgery, regaining strength & timing
- Father Jim Barr won college title w/Florida Southern in 1985
- Returned in 2015 after one-year hiatus due to shoulder injury

#### BARR CAREER STATISTICS

YEAR										SB-A
2017	.203	49-42	133	18	27	7	0	0	13	0-0
2016	.256	61-61	234	44	60	6	3	0	25	14-15
2015	.306	61-58	206	44	63	7	5	1	32	14-14
2014	.217	55-29	115	27	25	1	1	0	6	7-10
CAREER	.254	226-190	688	133	175	21	9	1	77	35-39

#### BARR CAREER HIGHS

At Bats: 6, vs. Florida State, 4/24/2015 Runs: 3, three times (last vs. Florida A&M, 4/30/2016) Hits: 3, four times (last vs. Florida A&M, 4/30/2016) RBI: 3, four times (last vs. Pittsburgh, 5/15/2016) Walks: 2, four times (last at Georgia Tech, 5/8/2016) Steals: 2, three times (last vs. FGCU, 5/17/2016) Hitting Streak: 11 (2015-2016)

CanesBaseball

MiamiHurricanes

### 2 • RANDY BATISTA

#### 5-11 • 195 • SR • Kissimmee, Fla. • Indian River • Gateway

- Streak of 20 straight games reaching base ended vs. BC Game 1
- Did not play in team's 3-game series against Bethune-Cookman
- First home run of season was 3-R shot in ninth at BC G2 (4/29)
- Set career high w/ three runs, 3rd multi-hit game vs. FAU (4/19) .
- Batted .300 with three runs, four RBI in team's series vs. Duke Came up with clutch 2-out, 2-RBI double in G1 vs. Duke in 9th
- Had pinch hit at bats in all 3 games vs. UF; drew walk in Game 3
- Saw action in Game 3 vs. Rutgers, had one pinch hit at bat
- Will challenge for starting spot in infield; can play second or SS
- . First Cane since Frank Fleizach ('98) w/1st HR to be a grand slam
- Batted .333 at College World Series (3-for-9) with 12B, 1 RBI

#### **BATISTA CAREER STATISTICS**

YEAR	AVG	GP-GS	AB	R	Н	2B	3B	HR	RBI	SB-A
2017	.215	34-25	93	18	20	3	0	1	15	0-2
2016	.272	54-42	147	29	40	3	2	2	26	7-10
CAREER	.250	88-67	240	47	60	6	2	3	41	7-12

#### **BATISTA CAREER HIGHS**

At Bats: 6, at Georgia Tech, 5/9/2016 Runs: 2, eight times (last vs. Bethune-Cookman, 5/10/2016) Hits: 4, twice (last at Georgia Tech, 5/9/2016) RBI: 4, vs. Florida A&M, 5/1/2016 Walks: 3, vs. Bethune-Cookman, 5/10/2016

### 31 • BARRY BUCHOWSKI

- 6-3 230 SR Moorestown, NJ Indian River Tulane St. Augustine
- Started Game 2 vs. Florida State in LF; went 0-for-2 at plate
- One pinch hit appearance, drew BB in road win at UNC (3/26)
- Made first start of career at C vs. Maine (3/15), went 1-for-4, 1 R
- Started both games vs. FIU at DH, had RBI 2B in 3-2 loss (3/8)
- Saw action in 11 games in first season and totaled nine at bats
- . Totaled two hits and three RBI and scored one run

Has as much raw player as any player on team; puts on BP show

#### BUCHOWSKI CAREER STATISTICS

YEAR	AVG	GP-GS	AB	R	н	2B	3B	HR	RBI	SB-A	
2017	.125	18-9	30	3	4	1	0	0	1	1-1	
2016	.222	11-0	9	1	2	1	0	0	3	0-0	
CAREER	.154	29-9	39	4	6	2	0	0	4	1-1	

#### **BUCHOWSKI CAREER HIGHS**

At Bats: 4, vs. Maine, 3/15/2017 Runs: 1, three times (last at North Carolina, 3/26/2017) Hits: 1, five times (last vs. Maine, 3/15/2017) RBI: 1, four times (last at FIU, 3/8/2017)

### 44 • MICHAEL BURNS

- 5-9 180 JR Littleton, Colo. Cisco JC Wichita State Columbine
  - .293 average against ACC competition is second-highest on UM
- Batted .308 (4-for-13) with one double, two RBI in series at UVA
- Had big series at BC: .455 (5-for-11), 2 2B, 1 HR, 2 RBI, .600 OBP
- Second grand slam & groundball led to GW E-6 in 10th vs. FSU
- Hard-hit grounder at SS Taylor Walls bad throw scored GW run
- Career-best 7 RBI including grand slam in finale vs. GTech (3/12)
- Said after game that grand slam was first at any level for him Infield single in G1 vs. UF was one of just two hits by Miami
- Spent freshman year at Wichita St. wih teammate Jeb Bargfeldt
- Diagnosed w/sarcoma in 2016 at Cisco College, now cancer-free
- Missed Junior College World Series while undergoing treatment
- Played in 41 games freshman year at Wichita St. with 21 starts

BURNS	BURNS CAREER STATISTICS												
YEAR	AVG	GP-GS	AB	R	н	2B	3B	HR	RBI	SB-A			
2017	.244	51-45	168	20	41	8	1	3	30	3-7			

@CanesBaseball

@Coach3Morris

#### **BURNS CAREER HIGHS**

At Bats: 5, twice (last vs. Florida State, 4/22/2017) Hits: 3. vs. Georgia Tech. 3/11/2017 RBI: 7, vs. Georgia Tech, 3/12/2017 Walks: 2, vs. Georgia Tech, 3/10/2017 Steals: 1, three times (last vs. Florida, 2/24/2017)

### 9 • CARL CHESTER

**CHESTER CAREER STATISTICS** 

.278 55-55

.336 64-64 253 56 85

267 64-47 191 37 51 10 1 5 25 11-14

**CHESTER CAREER HIGHS** 

Hitting Streak: 9 (2017)

At Bats: 6, vs. Wake Forest, 3/21/2015

Hits: 4, vs. Georgia Tech, 3/10/2017 RBI: 3, seven times (last vs. Pittsburgh, 5/13/2016) Walks: 3, vs. Clemson, 3/26/2016 Steals: 3. vs. Pittsburgh, 5/15/2016

AVG GP-GS AB

CAREER .297 183-166 656 131 195 32

Runs: 3, twice (last vs. Georgia Tech, 3/10/2017)

51 · JAMES DAVISON

DAVISON CAREER STATISTICS

**Runs**: 5, vs. Georgia Tech, 3/12/2017 **RBI**: 2, vs. Maine, 3/15/2017

40 • **JOE GOMEZ** 

**GOMEZ CAREER STATISTICS** 

.308

GOMEZ CAREER HIGHS

RBI: 3. at NC State. 3/19/2017 Walks: 2, twice (last vs. FAU, 4/19/2017)

At Bats: 5, Georgia Tech, 3/12/2017

Runs: 3, vs. Georgia Tech, 3/11/2017

Hits: 2, three times (last vs. FGCU, 5/16/2017)

AVG GP-GS AB

16-5

CAREER .220 67-53 164 32 36

.203 51-48 138 20 28

DAVISON CAREER HIGHS

AVG GP-GS AB

5-7 • 150 • JR • Chicago, Ill. • Howard Coll.• Morgan Park

Has started 42 of 55 possible games - leads UM w/14 steals

Ranks third on Miami with 11 multi-hit games, includ. 3 3-hit GM

Led UM with .500 average (4-for-8) against vs FIU (4/25-26)

Big diving catch in 9th inning helped seal win vs. NCST (3/19)

Spent two seasons at Howard College in Big Spring, Texas

6-0 • 190 • SR • Wellington, Fla. • Indian River • King's

Led team with .583 average, 7 hits over final week of reg season

Has started 48 games at catcher; hit first HR vs. Ga Tech (3/11)

Has reached base in 19 straight games entering Tuesday's game

Hit second home run of career in win over FAU (3/22), solo to LF

Has seen the majority of time at catcher w/Mike Amditis injury

Was team's primary backup catcher behind Zack Collins in '16

Helped lead high school to back-to-back district titles in '12/'13

2 0 3 16

4

6 1 3 22

CanesBaseball

MiamiHurricanes

H 2B 3B HR RBI

1

0

6

R

26 12 8

R

.242 52-42 157 27 38 2

At Bats: 5, four times (last vs. Florida State, 4/21/2017) Hits: 3, three times (last vs. Bethune-Cookman, 5/7/2017)

Walks: 2, twice (last at Pittsburgh, 4/14/2017 [1])

Steals: 2, twice (last vs. Georgia Tech, 3/12/2017)

Reached base all six plate appearances in finale vs. GTech (3/12) 1st multi-hit game of career in G2 vs. Florida (2-for-3) w/2 SBs

Ended career at Howard w/.419 AVG, 14 HR, 36 SB, 69 RBI, 86 RS Named Chicago Public Schools' Player of the Year senior year Selected in 39th round of 2014 MLB Draft by Chicago White Sox

H 2B 3B HR RBI

2

0 11 14-19

INF

.

YEAR

2017

2016

2015

.

YEAR

2017

.

.

.

YFAR

2017

2016

0F

OF

- 6-0 205 JR Longwood, Fla. Lake Brantley
- 9-game hit streak batting .417, 15 hits, 11 runs over that stretch
- 1-for-3 with solo home run, one walk in win over FGCU (5/16)
- . Returned to leadoff vs. UVA, batted .429 with 6 hits, 5 runs
- HR-robbing grab vs FSU on 4/26 was #1 play on SportsCenter
- Streak of 15 straight games reaching base ended vs. NCST (3/19) .
- Named Preseason All-America Third Team by Baseball America
- 1 of 55 players on 2017 Golden Spikes watch list by USA Baseball

Dealt with nagging foot injury during fall, early parts of spring

Selected in 38th round of 2014 MLB Draft by Milwaukee Brewers

13 0 4 30

H 2B 3B HR RBI

0 2 29 16-26

1 11 84 35-54

Fastest player on team - will start in CF, hit leadoff for Miami

. Took big leap from Year 1 to Year 2; started all 64 games in CF Led team with 15 sacrifice hits, 16 steals, 19 HBPs as sophomore

R

212 38 59

### PLAYER PROFILES

### 10 · ROMY GONZALEZ

#### 6-2 • 200 • SO • Miami, Fla. • American Senior

- Made 6 starts at 1B, 33 starts at 2B, 5 starts at 3B, 11 starts at SS
- Team-leading 14th multi-hit game in GM 1 win over UVA (5/13)
- One of just two Hurricanes to start all 55 games this season Crushed 3-run home run in third inning, cleared LF bleachers
- Known for power bat, had 5 doubles, one HR, 10 RBI in 2016
- Full name is Roman, goes by "Romy"; played 2 seasons of HS FB
- Second multi-HR game of season in win over Bethune G1 (5/5)
- · Had three hits, one home run, 2 RBI in series at Boston College
- Two-run home run in ninth at BC was game-winning hit (4/30)
- Leads team in most offensive categories, includ. HR, RBI, SLG%
- Had three hits (3-for-11) with .385 on-base in series at Pittsburgh
- Drove in six RBI in team's series win over Georgia Tech (3/10-12)
- Had first multi-HR game (2 solo) of career in Game 3 at Florida
- Crushed 3rd pitch he saw of year over fence for 2-R HR vs. Rutg.

#### GONZALEZ CAREER STATISTICS

YEAR	AVG	GP-GS	AB	R	Н	2B	3B	HR	RBI	SB-A
2017	.265	55-55	209	- 56	55	8	1	- 11	- 36	13-15
2016	.173	27-18	75	11	13	5	0	1	10	0-0
CARFER	239	82-73	284	47	68	13	1	12	46	13-15

#### GONZALEZ CAREER HIGHS

At Bats: 5, several times (last vs. UCF, 5/10/2017) tuns: 3. vs. Manhattan. 3/5/2016 Hits: 3, twice (last vs. Wake Forest, 3/31/2017) **RBI:** 3, twice (last at Virginia, 5/13/2017 [1[) Walks: 3, vs. Georgia Tech, 3/12/2017

### 16 • EDGAR MICHELANGELI

### 6-1 • 210 • R-SR • Miami, Fla • Florida Christian

- Dramatic 3-R HR in 10th capped walk-off win in reg. seas finale
- Named to 2016 All-ACC Championship Team big HR vs. NCST
- I ed team with six RBI over final week of the regular season
- 3-run double in third inning proved to be GWH vs. FGCU (5/16)
- · Went 2-for-4 in win over Eagles, marking eighth multi-hit game
- Had two hits in Virginia series (2-for-9), both singles in Game 3
- Played two of three games at BC and batted .429 (3-for-7)
- Missed series opener at BC (4/29) due to academic obligation
- Entered as defensive replacement in Game 2 vs. FIU (4/26)
- Led team with .417 average in series win at Pitt: 2 HR, 4 RBI
- Solo HR led team to 1-0 win in G2; 2-R HR 8th insurance in G3
- . Hit first home run of season in Game 3 win over GTech (3/12)
- Had one of Miami's two hits in Game 1 loss at Florida (2/24)
- Started all 3 games at 3B vs. Rutgers, led UM w/4 runs scored
- Key member of nation's #1 defense in 2016; just 3 errors at 3B
- .269 w/5 HR & 40 RBI in '16; epic 2-HR, 7 RBI G3 vs. BC in Supers

#### MICHELANGELI CAREER STATISTICS

YEAR	AVG	GP-GS	AB	R	н	2B	3B	HR	RBI	SB-A
2017	.197	50-49	157	20	31	2	0	4	21	2-3
2016	.269	62-61	219	35	59	8	1	5	40	1-3
2015	.231	36-10	65	10	15	4	0	0	6	1-1
2014	.196	50-49 62-61 36-10 18-10	46	4	9	3	0	0	9	0-1
CAREER	.234	166-130	487	69	114	17	1	9	76	4-8

#### 

MICHELANGELI CAREER HIGHS
At Bats: 6, vs. Clemson, 3/26/2016
Runs: 3, vs. Manhattan, 3/5/2016
Hits: 4, vs. Clemson, 3/26/2016
RBI: 7, vs. Boston College, 6/12/2016
Walks: 2, vs. Wright State, 2/26/2015

CanesBaseball

MiamiHurricanes

### **4 · JOHNNY RUIZ**

INF

INF

- 5-11 195 JR Coral Gables, FL Westminster Chr.
- Since reinserted into lineup on May 5: .343 AVG, 2 HR, 9 RBI
- Game on Tuesday will mark 200th of career as a Hurricane INF
- Missed 14 games this season due to elbow nag, getting healthier
- Tied career high with four RBI, had 2-R HR in walk-off finale W
- Reached base at a .684 clip and batted .556 in series at UVA .
- . Named team captain prior to 2017 season with Ryan Guerra
- Returned after three-week hiatus vs. Bethune-Cookman (5/5-7)
- Two-run home run in finale vs. Wildcats was gamewinner (5/7)
- Hit game-winning, walk-off HR in Game 1 vs. Duke in 9th inning
- Made first two starts of season at shortstop in final 2 vs. Duke .
- Slow start at plate in SR season but picking up steam offensively
- 28th round pick in MLB Draft by Houston, returned for senior yr
- Second-team All-ACC 2B batted .342 with 4 HR. 57 RBI in 2016
- Senior leader will be relied upon as Miami's top returning player

#### **RUIZ CAREER STATISTICS**

YEAR	AVG	GP-GS	AB	R	н	2B	3B	HR	RBI	SB-A
2017	.243	43-42	140	22	34	7	1	4	20	4-5
2016	.342	64-64	234	46	80	17	3	4	57	3-7
2015	.315	47-21	108	16	34	3	1	0	19	0-0
2014	.229	45-38	131	22	30	7	0	0	11	2-4

CAREER .292 199-165 613 107 178 34 5 8 107 9-16

#### **RUIZ CAREER HIGHS**

At Bats: 5, seven times (last at Duke, 4/17/2016) Runs: 3, at Duke, 4/15/2016 Hits: 4, vs. Rutgers, 2/21/2016 RBI: 4, vs. Virginia Tech, 5/20/2017 Walks: 4, at Duke, 4/15/2016 Steals: 1, seven times Hitting Streak: 10 games (2016)

### 28 • ALEX SANCHEZ

#### 5-9 • 198 • JR • Harlem, N.Y. • Galveston • MCSM

- · Started first game of career at catcher in Game 2 vs. Bethune
- Has made three starts at DH; career-high 4 walks vs. St. Thomas
- Sacrifice fly against Wake (4/1) was game-winning RBI
- . Struck out in first at bat of career in Game 1 at Carolina (3/24)
- Spent two seasons at Galveston College in Galveston, Texas
- Four-year player at Manhattan Center for Science & Mathematics
- 2014 batting champ as senior in Public Schools Athletic League

#### SANCHEZ CAREER STATISTICS

YEAR	AVG	GP-GS	AB	R	Η	2B	3B	HR	RBI	SB-A
2017	.000	14-4	14	3	0	0	0	0	2	1-1

### 21 • HUNTER TACKETT

6-3 • 186 • JR • Knoxville, Tenn. • NW Fla. St. • Auburn

- · Tied for team lead with three RBI in series at No. 10 Virginia Breakout weekend vs. BC: .545 (6-for-11), 5 R, 2 HR, 6 RBI, 1 2B
- Slugged 1.182 for the weekend, had a .615 on-base percentage
- Recorded first career RBI on sac fly to right vs. St. Thomas (4/5)
- Streak of six straight games reaching base ended vs. Maine G1
- Started Game 1 & 3 vs. UF; had one walk in series finale (2/27)
- Started first two games of career in left vs. Rutgers (2/17-18)
- Had pinch hit at bat in Game 3 and drew a walk in 9th inning
- Named 2016 Florida Junior College Player of the Year at NWFSC .
- Batted .434 with 10 home runs, 59 RBI and 21 stolen bases in '16
- . Spent 2015 at Auburn; drafted in 36th round by MIL out of HS
- Expected to compete for starting spot in outfield; big-time bat

#### TACKETT CAREER STATISTICS

AVG GP-GS AB R H 2B 3B HR RBI YEAR SB-A 91 14 20 2017 .220 32-27 3 0 13

@CanesBaseball

@Coach3Morris

#### TACKETT CAREER HIGHS

#### At Bats: 4, three times (last vs. UCF. 5/10/2017) Runs: 3, at Boston College, 4/29/2017 Hits: 4, at Boston College, 4/29/2017 Walks: 1, nine times (last at Boston College, 4/29/2017) Steals: 1, vs. Rutgers, 2/18/2017

### 0 · GREGORY VELIZ

INF

.

2017

C

OF

VELIZ CAREER STATISTICS AVG GP-GS AB

RBI: 1. at North Carolina. 3/26/2017

15-11 37

At Bats: 3. four times (last vs. Dartmouth, 3/3/2017)

Hits: 1, four times (last at North Carolina, 3/26/2017)

.108

VELIZ CAREER HIGHS

6-2 • 205 • FR • Key West, Fla. • North Broward Prep

1B/RHP

SB-A

- Moved to weekend rotation after serving as midweek starter
- Pitching against Florida State, game cancelled due to rain in 3rd ٠
- Took no-hit bid into sixth inning, no-decision last time vs. FGCU
- Tied career high with seven strikeouts in win over FAU (3/22) Went career-long 6.1 innings in last start on the hill at FGCU .
- . First career triple and first career RBI in win over Carolina (3/26) Picked up first career win on hil in midweek W vs. Maine (3/15)

• Had first career hit on single against UF in series finale (2/27)

Nearly had first home run of career in G2 at UF; warning track F8

Started Game 1 and 2 vs. Rutgers at 1B; also midweek starter

Did not record any hits in six at bats agains Scarlet Knights

• Ranked No. 127 high school player in class by Perfect Game

R

1 Δ 0

· Ranked No. 304 '16 Draft-eligible prospect by Baseball America

Ranked No. 19 HS player in state of Florida by Perfect Game

H 2B 3B HR RBI

1

CanesBaseball

MiamiHurricanes

0

1 0-0

Was slated to make debut on mound vs. FIU on 3/22, postponed

@CANESBASEBALL

19	JEB BAR	GFELDT	JR	LHP	OWASSO, OKLA.	6-0, 175 LB.
		The Bargfeldt Profile		Favorite Pitch: Change	q	
	J	<b>B/T:</b> L/L		Favorite Sport (non-ba	seball): Football	
		High School: Owasso		Favorite Movie: Lone Su	irvior	
		Junior College: Cisco (TX)		Favorite Actor: Matt Da	mon	
R	and the second se	Other College: Wichita State		Favorite Music Type: Co	untry	
Na		Career Record: 7-3		Favorite Athlete (non-l	baseball): Russell Wilson	
		Career ERA: 2.20		Favorite Baseball Playe	r: Madison Bumgarner	
				Major: Criminology / M	inors: Communications, History	

#### Junior (2017)...

Made first start of Miami career against Rutgers (2/18), tossing 5.2 impressive innings...Scattered five hits and two runs (one earned) with five strikeouts... Father John, head coach of Tulsa softball team, and members of Golden Hurricanes softball were in town for tournament at nearby FAU and watched Jeb make Miami debut...Picked up hard-luck loss at Florida (2/25), tossing six innings and allowing just two runs in 2-0 shutout... Exited with no-decision but pitched six strong innings in eventual 3-2 win over Dartmouth (3/4)...Struck out career-best eight batters against Big Green... Has been teammate and roommate of fellow Hurricane Michael Burns for three years - first at Wichita State, then at Cisco College, now at Miami...Had start at NC State (3/18) cut short due to lightning and weather delay that listed over 90 minutes...Tossed 2.1 scoreless innings before delay hit in third inning... Gave up career-high four runs (three earned) on career-high five walks in 75-pitch performance at No. 8 North Carolina (3/25)....One of best starts of career in win over Wake Forest (4/1), striking out career-best 10 batters over career-long 7.0 innings...Allowed just one runner to reach as far as second base in victory...Tossed five shutout innings in win over Duke (April 9)...On four days' rest, extended shutout streak to 18.1 innings with five more shutout innings in the second game of a doubleheader at Pittsburgh (April 14)...Tossed career-long eight shutout innings in sparkling performance at Boston College (4/28)...Struggled vs. Bethune-Cookman (5/5), allowing five hits and four runs in just 3.2 innings...Twirled first complete game by a Hurricane hurler since May 2015 with nine innings of three-hit ball in road win at No. 10 Virginia (May 13)...Allowed just three hits and struck out six against Hoos.... Tossed seven innings and allowed just four hits and one run in win over Virginia Tech (May 19)...Named to All-ACC Second Team on Monday, May 22.

### Before Miami...

Helped lead Cisco College to Junior College World Series in 2016...Finished only season with Wranglers with 12-1 record...Pitched at Wichita State in 2015 and finished 3-4 in 12 starts...Recorded 4.45 ERA in 58.2 innings with Shockers.

#### High School/Prep...

Four-year letterwinner at Owasso...Helped lead team to 2013 state championship and perfect 36-0 record...Earned 2014 Rawlings Gold Glove...Named 2013 Louisville Slugger All-American.

### Personal...

Parents are John and Barbara...Has one brother and one sister...Father played professional baseball in Chicago Cubs organization and is current head softball coach at Tulsa...Mother works for Oklahoma Heart Institute

<b>EAR</b>	ERA	W-L	APP	IP	Н	R	ER	BB	SO	SV	B/AVG	
017	2.20	7-3	14	82.0	56	22	20	28	59	0	.192	
AREER	2.20	7-3	14	82.0	56	22	20	28	59	0	.192	
BARGFE				<u> </u>	F11							
nnings:		-	· · ·	· .	[IJ							
<b>Hits</b> : 7, v				· .	-							
<b>Runs</b> : 5, vs. Florida State, 4/21/2017												
,	Earned Runs: 5, vs. Florida State, 4/21/2017											
,	Runs: 5	, VS. FI	UTIUd 3	Sidle, 4	7 2 17 2	017						
,		,		,	, ,							

					_				
DATE	OPPON.	W/L	IP	н	R	ER	BB	K	NP
2/18	Rutgers	W	5.2	5	2	1	2	5	86
2/25	@Florida	L	6.0	3	2	2	3	3	89
3/4	Dartmouth	ND	6.0	6	2	2	2	8	95
3/11	Ga Tech	MD	6.0	6	1	1	3	6	106
3/18	@NC State	ND	2.1	3	0	0	1	0	28
3/25	@UNC	L	5.0	2	4	3	5	2	75
4/1	Wake	W	7.0	3	0	0	1	10	101
4/9	Duke	W	5.0	6	0	0	2	3	101
4/14	@Pitt (2)	W	5.0	1	0	0	2	6	83
4/21	FSU	L	7.1	7	5	5	1	3	95
4/28	@BC	W	8.0	2	0	0	2	6	109
5/5	Bethune	ND	3.2	5	4	4	2	0	68
5/12	@Virginia (1)	W	9.0	3	1	1	1	6	107
5/19	VT (1)	W	7.0	4	1	1	1	1	90







0	<b>GREG VEI</b>	LIZ FR I	RHP KEY WEST, FLA.	6-2, 205 LB.
		The Veliz Profile	Favorite Pitch: Fastball	
		<b>B/T:</b> L/R	Favorite Sport (non-baseball): Basketball	
		High School: Key West / North Brow	ard Favorite Movie: Hands of Stone	
R		Career Record: 5-4	Favorite Actor: Will Ferrell	
4		Career ERA: 3.51	Favorite Music: Rap	
		*2015 UNDER ARMOUR ALL-AMERIC	CA Favorite Athlete (non-baseball): Johnny Manziel	
	1		Favorite Baseball Player: Yordano Ventura	
			Major: Pre-Medicine Track / Minors: Sports Admin	
1				

### True Freshman (2017)...

Making first start as member of weekend rotation against Florida State...Has served as team's midweek starter...Has lowest opponent batting average (.152) of any pitcher in ACC...Made career debut at FAU (3/1), striking out five batters across four innings...Picked up first loss of career in seven-strikeout performance against FIU (3/7)...Earned first win of career with five shutout innings against Maine, striking out six batters...Won against FAU (3/22), striking out seven across 5.2 innings...Went career-long 6.1 innings despite picking up loss at FGCU (3/29)...Struck out six across 5.1 innings in win over St. Thomas (4/5)...No decision against FGCU (4/12), striking out four in 5.2 innings... Pltched 2.2 innings against Florida State before game was cancelled due to rain (4/23)...Tossed six solid innings in first official start as member of weekend rotation at Boston College (4/30), allowing four runs...Delivered dominant outing vs. Bethune-Cookman (5/7), striking out six batters and allowing just two hits in 6.0 innings...Surrendered one walk to pick up win vs. Wildcats...Tagged for career-high seven runs in just 1.2 innings in loss at Virginia (5/13)...One of most dominant pitching performances in recent history in win over Virginia Tech (5/19)...Flashing 96-to-98 MPH fastball, struck out career-high 13 batters in career-long 8.0 innings and did not walk a batter...Allowed just one run in dominant performance vs. Hokies.

### High School/Prep...

Four-year baseball letterwinner...Ranked No. 304 Draft-eligible prospect by Baseball America...Ranked No. 127 player in high school class and No. 19 player in state of Florida by Perfect Game...2015 Under Armour All-America Game selection.

### Personal...

Parents are Greg and Teri...Has two brothers, Eddie and Matthew, and two sisters, Ashley and Jordan...Undecided on intended major.

### VELIZ CAREER STATISTICS

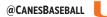
YEAR 2017	<b>ERA</b> 3.51	<b>W-L</b> 5-4	<b>APP</b> 11	<b>IP</b> 59.0	<b>H</b> 36	<b>R</b> 23	<b>ER</b> 23	<b>BB</b> 26	<b>SO</b> 62	<b>SV</b> 0	<b>B/AVG</b> .171		
CAREER	3.51	5-4	11	59.0	36	23	23	26	62	0	.171		
VELIZ CAREER HIGHS													
<u>VELIZ CAREER HIGHS</u> Innings: 8.0, vs. Virginia Tech, 5/19/2017 [2]													
<b>Hits</b> : 6, a	-												
<b>Runs</b> : 7, a	at Virg	inia, 5/	13/201	7 [2]									
Earned F			-			-							
Strikeou Walks: 4		-			19/20	17 [2]							

			Veliz	in 2	2017	_			
DATE	OPPON.	W/L	IP	н	R	ER	BB	к	NP
3/1	@FAU	ND	4.0	5	2	2	2	5	79
3/7	FIU	L	5.1	2	3	3	3	7	83
3/15	Maine	W	5.0	1	0	0	4	6	99
3/22	FAU	W	5.2	3	1	1	2	7	91
3/29	@FGCU	L	6.1	3	1	1	3	4	101
4/5	St. Thomas	W	5.1	5	2	2	1	6	93
4/12	FGCU	ND	5.2	1	1	1	3	4	87
4/30	@BC	L	6.0	4	4	4	3	3	107
5/7	Bethune	W	6.0	2	1	1	2	6	96
5/13	@Virginia (2)	L	1.2	6	7	7	3	1	52
5/19	VT (2)	W	8.0	4	1	1	0	13	105










### 55 JESSE LEPORE JR RHP BEVERLY HILLS, FLA. 6-4, 220 LB.



ONE	JK KIII		0 <del>-</del> , 220 E
The Lepore Profile	Favorite Pitch: Fast	ball	
<b>B/T:</b> R/R	Favorite Sport (non	n-baseball): Golf	
High School: Trinity Catholic	Favorite Movie: For	getting Sarah Marshall	
Career Record: 10-5	Favorite Actor: Will	l Ferrell	
Career ERA: 3.22	Favorite Music Type	e: Country	
*2017 PRESEASON ALL-AMERICA	AN Favorite Athlete (ne	on-baseball): Tom Brady	
*2016 ACADEMIC ALL-ACC	Favorite Baseball P	layer: Noah Syndergaard	
	Major: Business Mar	nagement / Minor: Sports Administration	

#### Junior (2017)...

Made first weekend start of career against Rutgers (2/17), earning Opening Day nod from head coach Jim Morris...Struck out seven batters and allowed just two his in six shutout innings to earn the victory against Scarlet Knights...Picked up first loss of career at Florida (2/24) despite tossing six innings and allowing just one run...Struck out six Gators batters and walked two in 94 pitches... Suffered another hard-luck loss in series opener vs. Dartmouth (3/3), falling 1-0 for second straight start...Pitched career-long eight innings, allowing just one run with six strikeouts and three walks...Tagged for career-high totals of eight hits and seven earned runs against Georgia Tech (3/10), but exited with no decision...Pitched 4.1 innings against Yellow Jackets...Allowed three earned runs in 5.2 innings at NC State (3/17)...Struck out six batters and walked one across 88 pitches, ended with no decision...Struggled with command in start at No. 8 North Carolina (3/24), setting a career mark wih five walks and zero strikeouts...Allowed seven hits and six runs (five earned) in 3.0+ innings against Tar Heels, throwing 87 pitches...Hard-luck loss in 6.0 innings vs. Wake Forest (3/31), allowing just one hit with five walks and four strikeouts...Made midweek start vs. FIU (4/26), allowing two runs in 5.0 innings...Tossed 6.1 innings of relief vs. Bethune-Cookman (5/6)...Surrendered three runs (one earned) in return to weekend rotation at No. 10 Virginia, tossing 5.0 efficient innings (5/14)...Struck out season-high-tying seven batters in 5.0 innings in no decision vs. Virginia Tech (5/20).

#### Sophomore (2016)...

Served as team's midweek starter and finished with 9-0 record and 2.20 ERA...Made 14 appearances, including 13 starts...Struck out 57 batters in 73.2 innings and held opponents to .221 average...Earned first win of career with seven-strikeout performance in 5.2 innings against FGCU (March 2)...Struck out six batters in win over Maine (March 8)...Earned back-to-back road wins at UCF (March 16) and at FGCU (April 5), combining for 10 strikeouts and two earned runs over 12 innings...Struck out career-high eight batters in win over FGCU (May 17) in final regular season start...Earned first win over ACC opponent with six innings against Georgia Tech (May 25) at ACC Championship in Durham, N.C...Started Coral Gables Regional finale vs. Long Beach State (June 5) but was removed after three innings due to injury...Did not pitch in NCAA Super Regional or College World Series.

#### True Freshman (2015)...

Saw action in 10 games in first season and recorded 1.93 ERA...Struck out 10 batters in 14.0 innings...Made career debut vs. Rutgers (Feb. 14)...Tossed 2.0 innings at Florida (Feb. 20)...Recorded first career strikeout at FGCU (March 10)...Tossed 1.0 scoreless inning at Wake Forest (March 20)...Struck out two batters in 2.0 scoreless innings vs. Florida State (April 24)...Made final appearance of season vs. NYIT (May 8), striking out career-high four batters and surrendering just one hit.

#### High School/Prep...

Ranked No. 210 national high school prospect by Perfect Game...Four-year letterwinner at Trinity Catholic...Led team to state championship in final season...Named 2014 FACA 4A Player of the Year and 2014 Florida Dairy Farmers 4A Player of the Year..Earned Pitcher of the Year recognition from Ocala Star-Banner in 2014...Finished final season with 8-1 record...Struck out 97 batters in 55.1 innings, allowing just five earned runs with 0.63 ERA...Struck out 111 batters junior season, finishing with 1.2 ERA.

#### Personal...

Son of John and Linda...Has two brothers, Jon (28) and Joe (25)...Won English Award and Student-Athlete Award in final year at Trinity Catholic...Boasted 4.4 cumulative GPA... Member of Spanish Honor Society...Intends to major in sports administration.

#### LEPORE CAREER STATISTICS

YEAR	ERA	W-L	APP	IP	Н	R	ER	BB	SO	SV	B/AVG
2017	4.64	1-5	14	66.0	61	43	34	29	53	0	.251
2016	2.20	9-0	14	73.2	59	21	18	28	57	0	.221
2015	1.93	0-0	10	14.0	13	5	3	7	10	0	.236
CAREER	3.22	10-5	37	148.2	133	69	55	64	120	0	.235
LEPORE	CARE	ER HIG	HS			7					
Innings	8.0, vs	s. Dartr	nouth,	3/3/20	)17						
<b>Hits</b> : 8, v	vs. Geo	rgia Te	ch, 3/1	0/2017							
Runs: 7,	vs. Geo	orgia Te	ech, 3/	10/2017	7						
Earned	Runs: 7	, vs. Ge	eorgia	Tech, 3	/10/2	017					
Strikeou	<b>its</b> : 8, v	/s. FGC	U, 5/17	7/2016							
Walks: 5	5, twice	e (last v	s. Wał	ke Fores	st, 3/3	31/20	17)				
1											

		L	epor	e In	201	7				
DATE	OPPON.	W/L	IP	н	R	ER	BB	к	NP	
2/17	Rutgers*	W	6.0	2	0	0	0	7	84	
2/24	@Florida*	L	6.0	6	1	1	2	6	94	
3/3	Dartmouth*	L	8.0	4	1	1	3	6	100	
3/10	Ga Tech*	ND	4.1	8	7	7	1	2	83	
3/17	@NC State*	ND	5.2	7	3	3	1	6	88	
3/24	@UNC*	L	3.0+	7	6	5	5	0	87	
3/31	Wake*	L	6.0	1	2	2	5	4	103	
4/8	Duke*	ND	3.2	4	6	6	2	2	55	
4/14	@Pitt (1)*	L	1.2	3	5	0	2	1	50	
4/26	FIU*	ND	5.0	3	2	1	1	4	81	
4/30	@BC	ND	0.1	3	3	3	1	0	20	
5/6	Bethune	ND	6.1	7	2	2	1	6	87	
5/14	@Virginia^	ND	5.0	4	3	1	3	2	84	
5/20	VT^	ND	5.0	2	2	2	2	7	78	







32 EVAN McKENDR	Y FR	RHP	PEMBROKE PINES, FLA.	6-3, 210 LB.
The McKe	ndry Profile	Favorite Pitch: Slider		
B/T: R/R		Favorite Sport (non-baseball): Fo	ootball	
High School	ol: North Broward Prep	Favorite Movie: 22 Jump Street		
Career Re	cord: 4-2	Favorite Actor: Kevin Hart		
Career ER	<b>A:</b> 3.24	Favorite Band / Aritst: Drake		
		Favorite Athlete (non-baseball):	Mike White	
		Favorite Baseball Player: Jose Fer	nandez	
		Major: Business / Minor: Sports A	dministration	

### True Freshman (2017)...

Has made six starts and 16 total appearances in first season as a Hurricane...Has compiled a 3.24 ERA with 4-2 record...57 strikeouts are fourth-most on team despite making just six starts...Start against Georgia Tech at ACC Championship will be first start against ACC competition...Has said he feels more comfortable as a starter than as a reliever...In six starts this season, has a 3-1 record with a 2.29 ERA... While starting, has totaled 38 strikeouts in 35.1 innings compared to 10 walks...Holding opponents to a .205 average in six starts...Coming off best start of his career, tying career-long outing with 7.0 innings in win over FGCU (May 16)...Struck out career-high 10 batters against FGCU and allowed just two hits across seven shutout innings.

### High School/Prep...

Four-year varsity letterwinner...Ranked No. 236 player in high school class by Perfect Game...Finished senior season at North Broward Prep with 1.50 ERA and 74 strikeouts in 56.0 innings...Named to 2016 All-Broward First Team by Miami Herald...Recognized with firstteam All-Broward 6A-2A honors by South Florida Sun Sentinel...Recorded 1.85 ERA with 66 strikeouts in 56.2 innings during junior year...2015 All-Broward second-team selection by Herald after junior season...2015 Honorable Mention All-Broward pick by Sentinel... Earned all-district recognition for final three years of high school.

### Personal....

Parents are Dan and Veronica McKendry...Has one brother, Brendan, who plays baseball at Flagler College...Intends to major in School of Business...Father Dan played collegiate soccer, mother Veronica member of college swimming & diving team.

### McKENDRY CAREER STATISTICS

YEAR	ERA	W-L	APP	IP	Η	R	ER	BB	SO	SV	<b>B/AVG</b> .220
2017	3.24	4-2	16	58.1	48	29	21	22	57	0	.220
CAREER	<b>8</b> 3.24	4-2	16	58.1	48	29	21	22	57	0	.220

#### McKENDRY CAREER HIGHS

Innings: 7.0 twice, (last vs. FGCU, 5/16/2017) Hits: 7, at FIU, 4/25/2017 **Runs**: 5, at FIU, 4/25/2017 **Earned Runs**: 4, at NC State, 3/18/2017 Strikeouts: 10, vs. FGCU, 5/16/2017 Walks: 3, twice (last at FIU, 4/25/2017)

DATE	OPPON.	W/L	IP	Н	R	ER	BB	K	NP
2/19	Rutgers	ND	1.2	3	3	3	3	0	39
2/26	@Florida	ND	2.0	2	2	0	1	0	34
3/1	@FAU	W	1.0	1	0	0	1	0	17
3/8	@FIU*	ND	5.0	3	0	0	1	6	82
3/14	Maine*	W	7.0	5	3	2	2	6	99
3/18	@NCST	L	4.0	4	4	4	1	3	60
3/25	@UNC	ND	1.0	2	2	1	1	0	25
4/2	Wake	ND	4.1	3	3	3	0	6	63
4/8	Duke	ND	2.1	2	0	0	0	3	29
4/14	@Pitt (2)	ND	1.0	1	0	0	2	1	22
4/19	FAU*	W	6.0	4	2	2	1	6	78
4/25	@FIU*	ND	4.1	7	5	2	3	3	91
4/29	@BC	ND	2.1	1	1	0	1	3	42
5/5	Bethune	ND	3.1	2	1	1	2	3	56
5/10	UCF*	L	6.0	5	3	3	1	7	108
5/16	FGCU*	W	7.0	2	0	0	2	10	102







### 2017 Miami Hurricanes Baseball Overall Statistics for Miami (FL) (as of May 20, 2017) (All games Sorted by Batting avg)



Record: 29-26 Home: 20-13 Away: 9-13 ACC: 16-13

Player	avg	gp-gs	ab	r	h	2b	3b	hr	rbi	tb	slg%	bb	hp	so	gdp	ob%	sf	sh	sb-att	ро	а	е	fld%
Carl Chester	.278	55-55	212	38	59	13	0	4	30	84	.396	22	6	20	3	.361	1	3	8-14	145	2	1	.993
Romy Gonzalez	.263	55-55	209	36	55	8	1	11	36	98	.469	26	1	55	3	.345	2	1	13-15	113	125	8	.967
Michael Burns	.244	51-45	168	20	41	8	1	3	30	60	.357	17	3	29	0	.321	2	4	3-7	82	2	4	.955
Johnny Ruiz	.243	43-42	140	22	34	7	1	4	20	55	.393	38	0	54	3	.404	0	4	4-5	53	85	5	.965
Nico Baldor	.242	33-14	66	4	16	3	0	0	3	19	.288	8	1	16	2	.329	1	2	0-0	23	1	1	.960
James Davison	.242	52-42	157	27	38	2	2	0	11	44	.280	17	9	47	2	.350	0	12	14-19	100	2	2	.981
Brandon Gali	.229	29-20	70	8	16	2	1	0	10	20	.286	4	1	16	1	.280	0	2	4-5	38	50	5	.946
Hunter Tackett	.220	32-27	91	14	20	3	0	2	13	29	.319	13	6	27	0	.351	1	1	1-3	16	1	0	1.000
Randy Batista	.215	34-25	93	18	20	3	0	1	15	26	.280	18	2	28	2	.354	0	4	0-2	23	21	3	.936
Christopher Barr	.203	49-42	133	18	27	7	1	0	13	36	.271	27	5	27	5	.358	0	7	0-1	348	23	4	.989
Joe Gomez	.203	51-48	138	20	28	2	0	3	16	39	.283	20	10	30	3	.345	0	8	1-1	366	40	4	.990
Edgar Michelangeli	.197	50-49	157	20	31	2	0	4	21	45	.287	26	3	52	2	.319	2	5	2-3	28	72	11	.901
Michael Amditis	.357	6-5	14	1	5	1	0	0	3	6	.429	2	0	2	0	.438	0	0	0-0	33	1	2	.944
Barry Buchowski	.125	18-9	32	3	4	1	0	0	1	5	.156	3	5	15	0	.300	0	0	1-1	8	1	0	1.000
Gregory Veliz	.108	15-11	37	1	4	0	1	0	1	6	.162	3	3	14	0	.233	0	0	0-0	39	9	4	.923
Michael Perez	.077	8-2	13	0	1	0	0	0	1	1	.077	1	0	3	0	.143	0	0	0-0	2	0	4	.333
Alex Sanchez	.000	14-4	14	3	0	0	0	0	2	0	.000	5	0	7	0	.250	1	0	1-1	24	1	0	1.000
Totals	.229	55	1744	253	399	62	8	32	226	573	.329	250	55	442	26	.342	10	53	52-77	1463	515	64	.969
Opponents	.234	55	1819	250	426	78	6	42	228	642	.353	214	46	431	29	.326	23	33	44-51	1446	584	62	.970

LOB - Team (414), Opp (423). DPs turned - Team (34), Opp (35). CI - Team (1), Gomez, J. 1, Opp (1).

### (All games Sorted by Earned run avg)

Player	era	w-l	app gs	cg	sho	sv	ip	h	r	er	bb	so	2b	3b	hr t	o/avg	wp	hp	bk s	fa s	sha
Jeb Bargfeldt	2.20	7-3	14 14	1	0/3	0	82.0	56	22	20	28	59	9	1	10	.192	1	3	0	1	2
Andrew Cabezas	2.44	4-3	33 0	0	0/3	2	55.1	50	24	15	19	69	8	1	2	.236	4	6	0	0	5
Evan McKendry	3.24	4-2	16 6	0	0/1	0	58.1	48	29	21	22	57	9	0	9	.220	1	6	1	3	6
Gregory Veliz	3.51	5-4	11 11	0	0/0	0	59.0	36	23	23	26	62	7	1	2	.171	4	10	0	1	1
Michael Mediavilla	4.58	4-5	15 12	0	0/0	0	59.0	61	45	30	37	54	13	0	6	.264	7	2	3	4	7
Jesse Lepore	4.64	1-5	14 12	0	0/1	0	66.0	61	43	34	29	53	12	2	5	.251	6	10	1	4	6
Cooper Hammond	0.00	0-0	3 0	0	0/0	0	3.0	4	0	0	0	2	2	0	0	.333	0	0	0	0	0
Daniel Epstein	2.08	0-0	4 0	0	0/0	0	4.1	3	1	1	2	2	0	0	1	.176	0	1	0	0	0
Albert Maury Jr.	3.62	3-1	25 0	0	0/0	0	27.1	26	12	11	15	16	3	1	0	.274	3	3	0	6	4
Frankie Bartow	4.00	1-3	26 0	0	0/4	12	27.0	32	14	12	9	17	5	0	2	.296	2	1	0	3	1
Ryan Guerra	4.38	0-0	90	0	0/0	0	12.1	12	6	6	4	5	1	0	2	.261	0	1	0	1	0
Keven Pimentel	5.40	0-0	15 0	0	0/1	0	23.1	23	15	14	14	20	5	0	1	.256	4	2	0	0	1
Daniel Rivero	8.38	0-0	70	0	0/0	0	9.2	10	9	9	6	13	2	0	1	.263	3	1	0	0	0
Mason Studstill	18.00	0-0	1 0	0	0/0	0	1.0	1	2	2	1	2	0	0	1	.250	0	0	0	0	0
Michael Perez	99.00	0-0	2 0	0	0/0	0	0.0	3	5	5	2	0	2	0	0 1	1.000	0	0	0	0	0
Totals	3.75	29-26	55 55	1	4/4	14	487.2	426	250	203	214	431	78	6	42	.234	35	46	5	23	33
Opponents	4.09	26-29	55 55	1	6/5	10	482.0	399	253	219	250	442	62	8	32	.229	44	55	5	10	53

PB - Team (10), Gomez, J. 5, Sanchez, A. 2, Buchowski, B 2, Amditis, M. 1, Opp (8). Pickoffs - Team (7), Bargfeldt, J 3, Mediavilla 2, Cabezas, A. 1, Lepore, J. 1, Opp (6).







### 2017 Miami Hurricanes Baseball Conference statistics for Miami (FL) (as of May 20, 2017) (ACC games only Sorted by Batting avg)



Record: 16-13 Home: 9-5 Away: 7-8 ACC: 16-13

1			I														I			1			
Player	avg	gp-gs	ab	r	h	2b	3b	hr	rbi	tb	slg%	bb	hp	SO	gdp	ob%	sf	sh	sb-att	ро	а	е	fld%
Carl Chester	.325	29-29	117	24	38	13	0	1	20	54	.462	9	2	10	2	.380	1	3	5-6	80	0	0	1.000
Michael Burns	.293	27-25	92	13	27	5	1	3	23	43	.467	10	2	14	0	.371	1	4	0-2	53	1	2	.964
Johnny Ruiz	.273	21-20	66	14	18	3	0	3	14	30	.455	22	0	26	2	.455	0	3	1-1	35	53	3	.967
Romy Gonzalez	.261	29-29	115	14	30	2	1	4	16	46	.400	12	0	27	1	.326	2	0	6-8	60	58	6	.952
James Davison	.253	29-24	91	19	23	2	1	0	3	27	.297	9	5	25	0	.352	0	7	7-12	57	1	2	.967
Christopher Barr	.237	26-23	76	11	18	7	1	0	8	27	.355	11	2	15	4	.348	0	5	0-1	180	18	2	.990
Edgar Michelangeli	.222	24-24	81	9	18	0	0	4	13	30	.370	11	1	25	1	.319	1	3	0-0	20	30	6	.893
Joe Gomez	.221	29-29	77	9	17	1	0	2	9	24	.312	11	8	16	1	.375	0	7	1-1	209	17	1	.996
Randy Batista	.203	18-16	59	11	12	1	0	1	7	16	.271	8	2	18	1	.319	0	2	0-0	9	6	2	.882
Hunter Tackett	.267	15-12	45	11	12	2	0	2	10	20	.444	3	3	13	0	.353	0	1	0-1	2	0	0	1.000
Nico Baldor	.257	17-7	35	2	9	1	0	0	2	10	.286	3	0	7	2	.308	1	2	0-0	17	1	1	.947
Brandon Gali	.243	15-10	37	5	9	1	1	0	5	12	.324	2	1	11	0	.300	0	1	2-2	19	28	3	.940
Gregory Veliz	.158	8-5	19	1	3	0	1	0	1	5	.263	1	2	6	0	.273	0	0	0-0	4	2	2	.750
Barry Buchowski	.056	12-5	18	1	1	0	0	0	0	1	.056	2	4	11	0	.292	0	0	1-1	0	0	0	.000
Alex Sanchez	.000	9-2	12	0	0	0	0	0	1	0	.000	1	0	5	0	.071	1	0	0-0	13	0	0	1.000
Michael Perez	.000	6-1	9	0	0	0	0	0	0	0	.000	1	0	3	0	.100	0	0	0-0	0	0	2	.000
Totals	.248	29	949	144	235	38	6	20	132	345	.364	116	32	232	14	.347	7	38	23-35	774	253	33	.969
Opponents	.242	29	984	142	238	47	3	22	132	357	.363	113	22	219	13	.330	13	16	22-26	776	311	33	.971

LOB - Team (222), Opp (233). DPs turned - Team (15), Opp (18). CI - Team (1), Gomez, J. 1.

### (ACC games only Sorted by Earned run avg)

Player	era	w-l	app gs	cg	sho	sv	ip	h	r	er	bb	so	2b	3b	hr	b/avg	wp	hp	bk s	fa :	sha
Jeb Bargfeldt	1.63	6-2	10 10	1	0/3	0	60.2	37	12	11	19	43	7	1	4	.172	1	1	0	1	2
Andrew Cabezas	2.48	2-3	18 0	0	0/2	1	32.2	31	14	9	9	38	6	0	2	.250	2	4	0	0	4
Michael Mediavilla	4.40	4-1	10 8	0	0/0	0	43.0	40	26	21	26	38	8	0	5	.245	4	2	1	2	6
Jesse Lepore	7.53	0-3	98	0	0/0	0	34.2	39	37	29	22	24	10	1	3	.283	6	7	1	3	2
Cooper Hammond	0.00	0-0	2 0	0	0/0	0	2.0	2	0	0	0	2	2	0	0	.250	0	0	0	0	0
Ryan Guerra	1.86	0-0	60	0	0/0	0	9.2	7	2	2	3	5	1	0	1	.206	0	0	0	1	0
Daniel Epstein	2.70	0-0	30	0	0/0	0	3.1	2	1	1	2	1	0	0	1	.154	0	1	0	0	0
Albert Maury Jr.	4.15	3-0	13 0	0	0/0	0	13.0	13	6	6	6	11	1	1	0	.277	1	1	0	4	0
Evan McKendry	4.80	0-1	60	0	0/1	0	15.0	14	10	8	5	16	4	0	3	.233	1	2	0	0	1
Daniel Rivero	5.40	0-0	3 0	0	0/0	0	5.0	6	3	3	2	4	1	0	0	.300	3	1	0	0	0
Frankie Bartow	5.54	0-1	12 0	0	0/3	7	13.0	19	8	8	4	10	3	0	1	.333	1	1	0	2	0
Gregory Veliz	6.89	1-2	33	0	0/0	0	15.2	14	12	12	6	17	1	0	1	.237	1	0	0	0	0
Keven Pimentel	8.71	0-0	8 0	0	0/1	0	10.1	14	11	10	9	10	3	0	1	.304	3	2	0	0	1
Totals	4.19	16-13	29 29	1	3/3	8	258.0	238	142	120	113	219	47	3	22	.242	23	22	2	13	16
Opponents	4.42	13-16	29 29	1	1/0	5	258.2	235	144	127	116	232	38	6	20	.248	21	32	1	7	38

PB - Team (2), Sanchez, A. 1, Gomez, J. 1, Opp (4). Pickoffs - Team (2), Lepore, J. 1, Mediavilla 1, Opp (4).









Individual Season/Career Summary for Miami (FL) (as of May 22, 2017) (All games Sorted by Batting avg) 2017 Miami Hurricanes Baseball



ACC: 16-13	
ay: 9-13	
13 Away:	
Home: 20-13	
: 29-26	
Record:	

						SEA	SON											0	AREE	Ŷ						
Player	Avg	G-GS		¥	Т	2B	38	HR				Ŭ /	Sb-Att		G-GS	AB			2B 3B	_				S	Sb-Att	
Carl Chester	.278	55-55		38 38	59	13			30				-14	<u> </u>	83-166	656			32	· -			I .	100	35-54	I
Romy Gonzalez	.263	55-55		36	55	ω	-		36				3-15		82-73	284			13					76	13-15	
Michael Burns	.244	51-45		20	4	∞	-		30				3-7		51-45	168			œ					29	3-7	
Johnny Ruiz	.243	43-42		22	34	7	-		20				-2	-	<u> 99-165</u>	613			34					152	9-16	
Nico Baldor	.242	33-14		4	16	ო	0		ო				0-		33-14	99			ო					16	0-0	
James Davison	.242	52-42		27	38	2	2		11				-19		52-42	157			2					47	14-19	
Brandon Gali	.229	29-20		∞	16	~	-		10				-2		29-20	02			2					16	4-5	
Hunter Tackett	.220	32-27		14	20	ო	0		13				ကု		32-27	91			ო					27	<u>ب</u>	
Randy Batista	.215	34-25		18	20	ო	0		15				-2		88-67	240			9					69	7-12	
Christopher Barr	.203	49-42		18	27	7	-	0	13	27	5	27 0	-1	.262 1	71-161	573	106	150	20	9	1 70	0 73	22	114	28-30	
Joe Gomez	.203	51-48		20	28	2	0		16				<u>-</u>		67-53	164			9					35	-	
Edgar Michelangeli	.197	50-49		20	31	2	0		21				<u>د</u> -	-	66-130	487			17					144	4-8	
Barry Buchowski	.125	18-9	32	ო	4	~	0		-				Ţ		18-9	32			~					15	<u>+</u>	
Michael Amditis	.357	6-5	14	-	5	-	0	0		2	0	2	0-0	.357	6-5	14	-	2	<del>.</del>	0			0	2	0-0	
Gregory Veliz	.108	15-11		-	4	0	-						0-	.108	15-11	37	-	4	0	-	0	1 3		4	0-0	
Michael Perez	.077	8-2		0	-	0	0						0-	.077	8-2	13	0	-	0	0				ო	0-0	
Alex Sanchez	000.	14-4		ო	0	0	0		2				<u>-</u>	000	14-4	14	ო	0	0	0				2	-	
Totals	.229	55-55	`	253	399	62	∞				55 442		-77													
Opponents	.234	55-55	`	250	426	78	9				-		-51													
								(A	l game	is Sort	ed by F	Earnec	All games Sorted by Earned run avg)	g)												
						< L	200						-							2						











#### 2017 Miami Hurricanes Baseball Game Results for Miami (FL) (as of May 22, 2017) (All games)



Date	Opponent		Score	Inns	Overall	ACC	Pitcher of record	Attend	Time
Feb 17, 2017	RUTGERS	W	3-0	9	1-0-0	0-0-0	Lepore, J. (W 1-0)	3135	2:29
Feb 18, 2017	RUTGERS	W	8-4	9	2-0-0	0-0-0	Bargfeldt, J (W 1-0)	3109	3:01
Feb 19, 2017	RUTGERS	L	6-17	9	2-1-0	0-0-0	Mediavilla (L 0-1)	2614	4:00
Feb 24, 2017	at #2 Florida	L	0-1	9	2-2-0	0-0-0	Lepore, J. (L 1-1)	5385	2:36
Feb 25, 2017	at #2 Florida	L	0-2	9	2-3-0	0-0-0	Bargfeldt, J (L 1-1)	6160	2:28
Feb 26, 2017	at #2 Florida	L	2-6	9	2-4-0	0-0-0	Mediavilla (L 0-2)	5262	2:43
03/01/17	at Florida Atlantic	W	5-2	9	3-4-0	0-0-0	McKendry, E. (W 1-0)	1729	3:31
Mar 03, 2017	DARTMOUTH	L	0-1	9	3-5-0	0-0-0	Lepore, J. (L 1-2)	2113	2:14
Mar 04, 2017	DARTMOUTH	W	3-2	9	4-5-0	0-0-0	Bartow, F. (W 1-0)	3088	2:50
Mar 05, 2017	DARTMOUTH	L	0-5	9	4-6-0	0-0-0	Mediavilla (L 0-3)	2627	2:41
Mar 07, 2017	FIU	L	1-12	9	4-7-0	0-0-0	Veliz, G. (L 0-1)	2440	2:58
Mar 08, 2017	at FIU	L	2-3	9	4-8-0	0-0-0	Bartow, F. (L 1-1)	1564	2:50
* Mar 10, 2017	#23 GEORGIA TECH	W	10-8	9	5-8-0	1-0-0	Maury Jr., A (W 1-0)	2546	3:18
* Mar 11, 2017	#23 GEORGIA TECH	L	5-7	(11)	5-9-0	1-1-0	Cabezas, A. (L 0-1)	2577	4:17
* Mar 12, 2017	#23 GEORGIA TECH	W	17-7	9	6-9-0	2-1-0	Mediavilla (W 1-3)	2957	3:23
Mar 14, 2017	MAINE	W	4-3	9	7-9-0	2-1-0	McKendry, E. (W 2-0)	2327	2:16
Mar 15, 2017	MAINE	W	7-2	9	8-9-0	2-1-0	Veliz, G. (W 1-1)	2431	3:02
* Mar 17, 2017	at NC State	L	3-5	9	8-10-0	2-2-0	Cabezas, A. (L 0-2)	2463	2:47
* Mar 18, 2017	at NC State	L	2-5	9	8-11-0	2-3-0	McKendry, E. (L 2-1)	2511	4:24
* Mar 19, 2017	at NC State	W	7-5	9	9-11-0	3-3-0	Mediavilla (W 2-3)	2897	2:50
Mar 22, 2017	FLORIDA ATLANTIC	W	7-5	9	10-11-0	3-3-0	Veliz, G. (W 2-1)	2375	2:50
* Mar 24, 2017	at #8 North Carolina	L	2-7	9	10-12-0	3-4-0	Lepore, J. (L 1-3)	1063	3:08
* Mar 25, 2017	at #8 North Carolina	L	3-6	9	10-13-0	3-5-0	Bargfeldt, J (L 1-2)	2476	3:05
* Mar 26, 2017	at #8 North Carolina	W	6-2	9	11-13-0	4-5-0	Mediavilla (W 3-3)	1110	3:05
Mar 29, 2017	at #9 FGCU	L	0-3	9	11-14-0	4-5-0	Veliz, G. (L 2-2)	2074	2:26
* Mar 31, 2017	WAKE FOREST	L	1-2	9	11-15-0	4-6-0	Lepore, J. (L 1-4)	2844	2:56
* Apr 01, 2017	WAKE FOREST	W	5-1	9	12-15-0	5-6-0	Bargfeldt, J (W 2-2)	2880	2:52
* Apr 02, 2017	WAKE FOREST	L	0-9	9	12-16-0	5-7-0	Mediavilla (L 3-4)	2431	2:31
Apr 05, 2017	ST. THOMAS	W	14-2	9	13-16-0	5-7-0	Veliz, G. (W 3-2)	2446	3:24
* Apr 08, 2017	DUKE	W	9-7	9	14-16-0	6-7-0	Maury Jr., A (W 2-0)	2839	2:53
* Apr 09, 2017	DUKE	W	7-0	9	15-16-0	7-7-0	Bargfeldt, J (W 3-2)	2772	3:20
* Apr 10, 2017	DUKE	L	2-5	(10)	15-17-0	7-8-0	Bartow, F. (L 1-2)	2458	3:19
Apr 12, 2017	FGCU	L	4-5	9	15-18-0	7-8-0	Maury Jr., A (L 2-1)	2474	4:35
* Apr 14, 2017	at Pittsburgh-1	L	3-10	9	15-19-0	7-9-0	Lepore, J. (L 1-5)	338	3:21
* Apr 14, 2017	at Pittsburgh-2	W	1-0	9	16-19-0	8-9-0	Bargfeldt, J (W 4-2)	737	2:50
* Apr 15, 2017	at Pittsburgh	W	5-3	9	17-19-0	9-9-0	Mediavilla (W 4-4)	817	2:57
Apr 19, 2017	FLORIDA ATLANTIC	W	8-2	9	18-19-0	9-9-0	McKendry, E. (W 3-1)	2335	2:46
* Apr 21, 2017	FLORIDA STATE	L	3-6	9	18-20-0	9-10-0	Bargfeldt, J (L 4-3)	3523	3:20
* Apr 22, 2017	FLORIDA STATE	W	5-4	(10)	19-20-0	10-10-0	Cabezas, A. (W 1-2)	4999	3:19
Apr 25, 2017	at FIU	W	8-7	9	20-20-0	10-10-0	Cabezas, A. (W 2-2)	1658	3:47
Apr 26, 2017	FIU	L	4-5	9	20-21-0	10-10-0	Bartow, F. (L 1-3)	2493	3:27
* Apr 28, 2017	at Boston College	W	3-0	9	21-21-0	11-10-0	Bargfeldt, J (W 5-3)	652	2:40
* Apr 29, 2017	at Boston College	W	14-5	9	22-21-0	12-10-0	Cabezas, A. (W 3-2)	1061	3:31
* Apr 30, 2017	at Boston College	L	2-9	9	22-22-0		Veliz, G. (L 3-3)	527	2:49
May 05, 2017	BETHUNE-COOKMAN	W	6-5	9	23-22-0	12-11-0	Cabezas, A. (W 4-2)	2372	3:05
May 06, 2017	BETHUNE-COOKMAN	L	3-7	9	23-23-0	12-11-0	Mediavilla (L 4-5)	2587	3:15
May 07, 2017	BETHUNE-COOKMAN	W	7-1	9	24-23-0	12-11-0	Veliz, G. (W 4-3)	2433	3:23
May 10, 2017	UCF	L	2-5	9	24-24-0	12-11-0	McKendry, E. (L 3-2)	2416	3:24
* May 13, 2017	at #10 Virginia-1	W	5-1	9	25-24-0	13-11-0	Bargfeldt, J (W 6-3)	3669	2:39
* May 13, 2017	at #10 Virginia-2	L	6-13	9	25-25-0	13-12-0	Veliz, G. (L 4-4)	4129	3:52
* May 14, 2017	at #10 Virginia	L	4-7	9	25-26-0	13-13-0	Cabezas, A. (L 4-3)	4211	3:27
May 16, 2017	FGCU	W	5-1	9	26-26-0	13-13-0	McKendry, E. (W 4-2)	2215	2:24
* May 19, 2017	VIRGINIA TECH-1	W	4-2	9	27-26-0	14-13-0	Bargfeldt, J (W 7-3)	-	2:44
* May 19, 2017	VIRGINIA TECH-2	W	3-1	9	28-26-0	15-13-0	Veliz, G. (W 5-4)	2737	2:26
* May 20, 2017	VIRGINIA TECH	W	7-5	(10)	29-26-0	16-13-0	Maury Jr., A (W 3-1)	3039	3:40

\* = Conference game

() extra inning game





# 2017 Miami Hurricanes Baseball Games Summary for Miami (FL) (as of May 22, 2017) (All games)



<b>Score by innings</b> Miami (FL) Opponents	<b>1</b> 25 15	<b>2</b> 27 35	<b>3</b> 43 21	<b>4</b> 22 34	<b>5</b> 29 27	<b>6</b> 19 34	<b>7</b> 30 29	<b>8</b> 31 26	<b>9</b> 21 21	<b>EX</b> 6 8	T	<b>otal</b> 253 250
Non-Co Hon Awa Ne Da Nig vs Le	when . Overa onference onference ay game sutral sil ay game ht game ht game ht starte	all ce ce es es te es es es er	29-2 16-1 13-1 20-1 9-1 0- 12-1 17-1 9- 20-2	3 3 3 0 1 5 3				 Afte  Afte	t t t t	eadin railin tie eadin railin tie eadin railin tie		22-4 5-21 2-1 2-3 4-2 23-1 1-22 5-3
1-Rī 2-Rī 5+Rī	un game un game un game a inning	es es es Js	6- 8- 7- 2-	6 3 8 2			•	2+	hon hom	ne ru e rur	in IS	10-22 14-2 5-2
Scoring		าร	4- 1-1	5		Ор		ent 0 1	hon		n	15-13 8-8 6-5
	3-5 rur 6-9 rur 10+ rur	าร าร	12- 12- 4-	2					1	error Lerro error	or	13-9 11-3 5-14
	0-2 rur 3-5 rur 6-9 rur 10+ rur	าร าร	16- 9- 4- 0-	9 9				o. mao	1	l erro	or	8-12 8-7 13-7
		st st	10- 3- 20- 9-1	7 8				out-hit hit by H	opp		nt	19-6 6-18 4-2
Record when teams Runs 0 1 W-L 0-6 1-2	<b>scores:</b> 2 0-7	3 4-5		4 -3	5 6-1		5 -2	7 6-0		8 -0	9 1-0	10+ 4-0
Record when oppon Runs 0 1 W-L 4-0 5-2	ent sco 2 7-2	or <b>es:</b> 3 2-2		1 -0	5 5-7	6 0-	5 -3	7 3-4		8 -0	9 0-2	10+ 0-4
<b>Record when leadin</b> Inn. 1 2 W-L 10-4 15-4	3	4		5 4	6 22-4	7 23		8 23-1				
<b>Record when trailin</b> Inn. 1 2 W-L 2-7 3-15	3	4 3-18		5 20	6 5-21	2-2		8 1-22				
<b>Record when tied a</b> Inn. 1 2 W-L 17-15 11-7	3	4 4-3		5 -2	6 2-1	- 4-	7 •2	8 5-3				
Current winning strea Longest winning strea Longest losing streak:	k: 4											
Home attendance : 8 Away attendance : 5 Total attendance : 139	6632( 2493( 9125( !	32 d 22 da 54 da	ates a ates a tes a	avg = avg = vg =	= 27 = 23 : 257	'07) 86) 76)						







### 2017 Miami Hurricanes Baseball Miscellaneous Stats for Miami (FL) (as of May 22, 2017) (All games)



Multiple Hit Games	2	3	4	5+	Total
Carl Chester	15	-	1	-	16
Romy Gonzalez	13	1	-	-	14
James Davison	8	3	-	-	11
Michael Burns	8	2	-	-	10
Edgar Michelangeli	8	-	-	-	8
Johnny Ruiz	6	1	-	-	7
Joe Gomez	6	-	-	-	6
Christopher Barr	4	-	-	-	4
Hunter Tackett	3	-	1	-	4
Brandon Gali	3	-	-	-	3
Randy Batista	3	-	-	-	3
Nico Baldor	2	-	-	-	2
Michael Amditis	-	1	-	-	1
TEAM	79	8	2	0	89

Multiple RBI Games	2	3	4	5+	Total
Romy Gonzalez	8	3	-	-	11
Carl Chester	6	1	1	-	8
Johnny Ruiz	3	1	1	-	5
Randy Batista	4	1	-	-	5
Edgar Michelangeli	3	2	-	-	5
Michael Burns	1	2	1	1	5
Hunter Tackett	2	1	-	-	3
Joe Gomez	2	1	-	-	3
Christopher Barr	-	2	-	-	2
Michael Amditis	-	1	-	-	1
James Davison	1	-	-	-	1
Brandon Gali	1	-	-	-	1
TEAM	31	15	3	1	50

Hitting Streaks	Longest	Current
Carl Chester	9	9
Christopher Barr	8	3
Romy Gonzalez	8	4
Randy Batista	7	-
Johnny Ruiz	6	1
Edgar Michelangeli	5	1
Michael Burns	4	-
Brandon Gali	4	1
Joe Gomez	4	4
James Davison	4	-
Nico Baldor	3	-
Hunter Tackett	2	-
Michael Amditis	2	2
Gregory Veliz	1	-
Barry Buchowski	1	-
Michael Perez	1	-

Reached Base Streaks	Longest	Current
Johnny Ruiz	21	1
Christopher Barr	21	4
Randy Batista	20	-
Joe Gomez	19	19
Carl Chester	15	14
Romy Gonzalez	12	11
Michael Burns	10	3
James Davison	8	1
Hunter Tackett	8	-
Nico Baldor	7	1
Brandon Gali	6	1
Edgar Michelangeli	6	1
Gregory Veliz	5	-
Barry Buchowski	5	-
Alex Sanchez	2	-
Michael Amditis	2	2
Michael Perez	2	-



### 2017 Miami Hurricanes Baseball Team Game-by-Game for Miami (FL) (as of May 22, 2017) Batting (All games)

Teb 17         RUTGERS         30         3         4         2         1         0         1         8         3         0         0         0         0         0         1         9         27         8         0         6         133           Feb 19         RUTGERS         34         6         8         6         2         0         10         10         10         0         0         0         0         9         27         14         6         13         211           Feb 22         at Florida         30         0         5         3         0         1         10         1         10         11         24         15         38         171         10         11         10         11         10         11         10         11         10         11         12         27         11         10         11         27         11         10         11         13         11         10         11         10         11         10         11         10         11         10         11         10         11         10         11         11         11         11         11         11	Date	Opponent	ab	r	h	rbi	2b	3b	hr	tb	bb	ibb	sb	CS	hbp	sac	sf	gdp	k	oq	а	e	lob	avq
Feb 18         RUTGERS         31         8         8         3         0         0         1         2         0         0         0         5         27         10         1         3         197           Feb 24         at Florida         30         0         2         0         0         0         1         1         0         0         0         9         27         14         6         13         211           Feb 25         at Florida         30         0         2         11         5         0         1         1         0         1         12         24         6         13         211         10         0         1         11         0         0         11         10         0         11         10         0         11         10         11         11         11         11         10         11				3					1					00				1	9			<u> </u>		
Feb 19       RUTCERS       34       6       8       6       2       0       10       10       10       10       10       10       10       1       1       1       1       0       1       1       1       1       0       1       1       1       1       1       0       1						8	3	-	Ó	-		Õ		-	-	-	-	Ó		27		-		
Feb 24         at Florida         30         0         2         0         1         0         1         0			34					Ō			10						Õ	Õ				6		
Feb 25       at Florida       30       0       5       0       0       0       1       1       24       8       1       6       173         0301/17       at Florida       30       2       5       2       0       0       1       0       1       1       0       0       1       1       0       0       1       1       0       0       1       1       0       0       1       1       0       0       1       1       0       0       1       1       0       0       1       1       0       0       1       1       1       0       1       1       1       1       1       1       1       1       1       1       1       1       1       1       1							1	Ō	Ō			Ō		Ó			Õ	Õ						
Feb 26         at Florida         30         2         5         2         0         0         1         1         1         0         1         1         24         6         3         8         7.7           Mar 03         DARTMOUTH         28         0         2         1         1         1         1         1         0         0         1         27         14         0         2         1         1         1         0         0         1         27         14         0         1         1         1         0         1         1         1         0         1         1         1         0         1         1         0         0         1         1         0         1         1         0         1         1         0         1         1         0         1         1         0         1         1         0         0         1         0         1         0         1         0         1         1         1         0         1         1         1         0         1         1         1         1         1         1         1         0         1         27							Ó	Ō	Ō		3		2					1	13				6	
OSOLUT7       at Florida Mantic       31       5       7       5       1       0       1       1       1       0       0       1       0       0       1       1       0       0       1       1       0       0       1       1       0       0       1       1       0       0       1       1       0       0       1       1       0       0       1       0       0       1       0       0       1       0       0       1       1       0       0       1       1       0       0       1       1       0       0       1       1       0       0       1       1       0       0       1       1       0       0       1       1       0       0       1       1       0       0       1       1       0       0       1       1       0       0       1       1       0       0       1       1       0       0       1       1       1       1       0       0       1       1       1       0       1       1       1       0       1       1       1       1       1       1       0 </td <td></td> <td></td> <td></td> <td>2</td> <td>5</td> <td></td> <td>Õ</td> <td>Ō</td> <td>2</td> <td></td> <td></td> <td>Ō</td> <td></td> <td>Ó</td> <td>1</td> <td>1</td> <td>Õ</td> <td>1</td> <td></td> <td></td> <td></td> <td>3</td> <td>8</td> <td></td>				2	5		Õ	Ō	2			Ō		Ó	1	1	Õ	1				3	8	
Mar 03         DARTMOUTH         28         0         2         0         1         0         0         0         0         0         0         1         2         7         14         0         2         16         0         0         0         0         0         0         0         0         0         0         0         0         0         0         0         1         0         0         0         0         0         0         0         0         0         0         1         0         0         1         0         0         0         0         0         0         1         0         0         1         0         0         1         0         0         0         0         0         0         0         0         0         1         0         0         0         0         0         1         1         0         0         0         1					-										1	1		Ó						-
Marcid       DARTMOUTH       30       3       8       2       1       0       9       2       1       1       0       0       1       5       27       11       0       5       27       11       0       5       27       12       3       10       0       0       0       1       0       0       0       0       0       0       0       0       0       0       0       0       10       0       0       0       11       10       0       0       11       0       0       11       27       14       2       17       17       17       15       10       11       10       10       10       11       10       10       10       11       10					2		1	Ō	0			Ō	0	Ó	0	Ó	Õ	Õ				0	2	
Mar 05         DARTMOUTH         35         0         8         0         0         0         0         1         0         0         0         0         0         0         0         0         0         0         0         0         0         0         0         0         0         0         1         0         0         0         0         1         0         0         1         0         0         1         1         0         1         1         0         0         1         1         0         0         1         1         0         0         1         1         0         0         1         1         0         0         1         1         0         0         1         1         0         0         1         1         0         0         1         1         0         0         1         1         0         0         1         1         0         0         1         1         0         0         1         1         0         0         0         1         1         1         0         0         0         1         1         1         1         1				3			1	Ō	Ō		2			Õ	1			1			11			
Mar 07         FIU         29         1         3         1         1         0         0         4         0         0         1         1         1         2         1         0         0         1         1         1         0         1         1         0         1         1         0         1         1         0         1         1         0         1         1         1         0         1         1         1         0         1         1         0         1         1         0         1         1         0         1         1         1         0         1         1         1         0         1         1         0         1         1         0         1							Ó					0	0		1			Ó						
Mar 08         al FIU         29         2         3         2         1         0         0         1         1         0         0         1         2         0         1         1         0         1         2         1         1         0         1         2         1 <t< td=""><td></td><td></td><td></td><td></td><td></td><td></td><td></td><td></td><td></td><td></td><td>4</td><td></td><td></td><td>-</td><td>Ó</td><td></td><td></td><td></td><td></td><td></td><td></td><td></td><td></td><td></td></t<>											4			-	Ó									
"Mar 10         GEORGIA TECH         30         10         10         9         2         3         0         10         10         9         2         3         0         10         10         11         27         3         1         2         4         1<					-	2	1	-	-	4	5	-	-	1	-	-	-	-						
"Mar 11         GEORGIA TECH         42         5         12         5         2         0         1         7         7         3         1         0         10         13         11         3         11         3         11         3         11         3         11         3         11         3         11         3         1         3         1         3         1         3         1         3         1         3         1         3         1         1         1         1         1         1         1         1         1         1         3         2         11         1         3         2         4         1         1         0         0         6         2         1         1         0         0         0         6         2         1         1         0         0         0         2         2         1         1         1         1         1         1         1         1         1         1         1         1         1         1         1         2         1         1         1         1         1         1         1         1         1         1 <th< td=""><td></td><td></td><td></td><td></td><td></td><td></td><td></td><td></td><td></td><td></td><td></td><td></td><td></td><td></td><td></td><td>3</td><td>-</td><td>-</td><td></td><td></td><td></td><td></td><td></td><td></td></th<>																3	-	-						
*Mar 12GEORGIA TECH371715152022391301001773211210Mar 14MAINE30786100913010025271011200Mar 15MAINE307861109101002111002111100211110021110002111000								-	-			-					1	-				3	-	
$ \begin{array}{c} Mar14 \\ Mar1kE \\ Mar15 \\ Mar15 \\ Mar16 \\ $								-	2	23		-	3		4	2		1						
Mar 15       MAINE       30       7       8       6       1       0       0       1       0       1       0       1       13       249       0       6       20       1       13       249       0       6       208         Mar 18       at NC State       25       7       6       5       0       0       0       2       1       1       0       9       5       0       1       0       0       2       1       1       0       0       2       1       1       0       0       2       1       1       0       0       2       1       0       0       2       1       0       0       0       2       1       1       1       0       0       0       2       1       1       1       0       2       1       2       0       2       0       0       0       0       0       0       0       0       0       0       0       0       0       0       0       0       0       0       1       0       1       1       0       1       1       0       1       1       0       1       1						3	1	-			5	Ó	-		1	1		Ó						
Mar 17         at NC State         28         3         5         3         0         0         2         1         1         13         24         9         0         6         20           Mar 18         at NC State         29         2         6         2         1         1         0         1         0         0         2         0         2         6         2         1         1         2         6         2         1         2         7         20           Mar 22         FLORIDA ATLANTIC         31         7         9         7         0         1         2         1         1         0         0         5         27         7         0         6         2         0			30	7			1	Ō	Ó			Ō	1		1	Ó	Õ	2				1		
*Mar 18         at NC State         29         2         6         2         1         1         0         9         5         0         1         0         0         2         0         2         6         24         11         0         7         2         11         2         17         5         0         1         1         1         0         0         0         5         27         7         0         6         210           Mar 22         at North Carolina         30         2         5         1         0         0         0         0         0         1         1         0         0         2         27         7         0         6         210           Mar 23         at North Carolina         35         6         7         0         1         0         0         0         0         1         1         0         5         277         1         0         3         2         1         0         0         0         0         0         0         1         1         0         0         1         1         0         1         1         0         1         1							Ó	Ō					Ó	1	0		1					0		
"Mar 19         at NC State         35         7         6         5         0         0         6         6         6         0         1         0         0         0         9         27         11         2         8         2         1         0														Ó	Ō		0	2						
Mar 22       FLORIDA ATLANTIC       31       7       9       7       0       1       2       17       5       0       1       1       1       0       0       5       27       7       0       6       210         "Mar 25       at North Carolina       35       3       10       3       0       0       0       0       0       0       0       0       0       0       1       1       0       1       7       24       8       4       9       212         "Mar 24       at North Carolina       35       6       7       5       0       1       0       0       1       1       0       1       7       2       6       200         "Mar 24       at North Carolina       35       8       4       2       0       0       0       0       0       1       1       1       0       1       1       0       1       1       0       1       1       1       0       1       1       0       0       1       1       0       1       1       0       0       1       1       0       1       1       1       1 <td></td> <td></td> <td></td> <td></td> <td></td> <td></td> <td>Ó</td> <td>Ó</td> <td>Ō</td> <td></td> <td></td> <td>Ō</td> <td>1</td> <td>Õ</td> <td>1</td> <td>0</td> <td>Õ</td> <td></td> <td></td> <td></td> <td></td> <td></td> <td>8</td> <td></td>							Ó	Ó	Ō			Ō	1	Õ	1	0	Õ						8	
"Mar 24         at North Carolina         30         2         5         1         0         1         1         0         1         7         24         8         4         9         212           "Mar 23         at North Carolina         35         6         7         5         0         1         0         1         1         1         0         5         27         8         0         7         211           Mar 31         WAKE FOREST         30         2         0         0         1         0         1         0 <t< td=""><td>Mar 22</td><td>FLORIDA ATLANTIC</td><td>31</td><td>7</td><td>9</td><td>7</td><td>Ó</td><td>1</td><td>2</td><td>17</td><td>5</td><td>0</td><td>1</td><td>1</td><td>1</td><td>0</td><td>Ó</td><td>Ó</td><td></td><td>27</td><td>7</td><td>0</td><td>6</td><td>.210</td></t<>	Mar 22	FLORIDA ATLANTIC	31	7	9	7	Ó	1	2	17	5	0	1	1	1	0	Ó	Ó		27	7	0	6	.210
"Mar 25         at North Carolina         35         6         7         5         0         1         0         1         1         0         1         7         24         8         4         9         211           "Mar 25         at North Carolina         35         6         7         5         0         1         0         1         1         0         5         27         8         0         7         211           Mar 23         at RGCU         WAKE FOREST         32         1         7         1         2         0         0         1         0         4         0         2         1         0         2         0         0         0         0         0         0         0         0         0         0         0         0         0         1         0         1         2         0         1         1         0         1         2         0         1         1         0         0         1         1         0         1         2         0         1         1         0         1         2         1         1         1         1 <th1< th=""> <th1< th="">         1</th1<></th1<>			30	2	5		0	0		5	5	0	0	0	0	0	0	2	11	24	7	2	6	
*Mar 26         at North Carolina         35         6         7         5         0         1         0         1         1         1         0         5         2         8         0         7         211           Mar 29         at FGCU         29         0         2         0         0         0         0         0         0         0         1         1         1         0         5         8         0         7         1         2         0         0         0         0         0         1         0         4         0         2         1         0         3         0         2         0         1         1         0         0         2         0         1         0         1         1         1         0         0         1         0         1         0         1         1         0         0         1         1         0         0         1         1         0         1         1         1         0         1         1         1         0         1         1         1         0         1         2         1         1         1 <th1< th=""> <th1< th=""></th1<></th1<>	*Mar 25		35		10	3	Ó	0	Ó	10		0	0	0	1	1		1	7	24	8	4	9	.212
Mar 29       at FGCU       29       0       2       0       1       0       <							Õ	1	Ō			Ō	1	Õ	1	1	1	Ó				0	7	
"Apr 01       WAKE FOREST       30       5       8       4       2       0       0       1       0       4       0       2       1       0       8       27       11       0       7       209         "Apr 02       WAKE FOREST       30       0       3       0       2       0       0       5       0       0       0       0       0       5       27       11       0       12       23       205         "Apr 08       DUKE       35       9       9       8       3       0       1       13       6       0       0       0       0       0       10       27       1       0       11       3       0       0       13       0       0       0       13       0       0       13       0       0       11       210       14       22       14       27       14       4       200       0       13       0       0       11       210       14       210       11       210       11       210       211       211       211       211       211       211       211       211       211       211       211       2	Mar 29						0	0	0		1	0	0	0	0	0	0	1	10			0	3	
"Apr 01       WAKE FOREST       30       5       8       4       2       0       0       1       0       4       0       2       1       0       8       27       11       0       7       209         "Apr 02       WAKE FOREST       30       0       3       0       2       0       0       5       0       0       0       0       0       5       27       11       0       12       23       205         "Apr 08       DUKE       35       9       9       8       3       0       1       13       6       0       0       0       0       0       10       27       1       0       11       3       0       0       13       0       0       0       13       0       0       13       0       0       11       210       14       22       14       27       14       4       200       0       13       0       0       11       210       14       210       11       210       11       210       211       211       211       211       211       211       211       211       211       211       211       2				1		1	2	Ō	Ō		1	Ō		Õ	2	2	Õ	Ó				3	9	
*Åpr 02         WAKE FOREST         30         0         3         0         2         0         0         0         0         0         0         0         0         5         27         11         2         3         205           Apr 05         ST. THOMAS         33         14         8         12         0         1         15         3         0         0         0         0         0         0         0         11         1         3         205           *Apr 09         DUKE         32         7         9         7         1         0         1         13         0         0         3         27         8         0         11         209           *Apr 10         DUKE         33         4         9         3         1         0         0         10         5         0         1         2         4         209           *Apr 14         at Pittsburgh         32         3         9         3         1         0         0         1         2         4         0         1         2         4         1         1         1         1         1         1	*Apr 01			5	8	4		Ō	Õ		1	Ō		Õ	2		1	Ō		27			7	
Apr 05       ST. THOMAS       33       14       8       12       1       0       1       12       16       0       5       0       1       0       0       0       4       27       4       0       12       206         *Apr 08       DUKE       32       7       9       7       1       0       1       13       6       0       0       0       0       0       10       27       11       1       3       208         *Apr 01       DUKE       32       2       5       2       1       0       1       5       0       4       0       1       9       30       12       1       4       209         Apr 14       at Pittsburgh       32       3       3       1       0       0       1       2       4       1       0       1       4       0       1       2       4       1       0       1       4       4       0       1       2       4       1       1       1       0       1       1       4       1       1       1       1       1       1       1       1       1       1						0		Ō	Ō		0	Ō	Ó	Õ			0	Ō				2	3	
*Apr 08         DUKE         35         9         9         8         3         0         1         15         3         0         0         0         0         0         10         11         13         208           *Apr 10         DUKE         33         2         5         2         1         0         1         13         6         0         0         0         11         12         11         14         210           *Apr 10         DUKE         33         4         9         3         1         0         0         1         0         11         23         0         11         210           *Apr 14         at Pittsburgh         32         3         9         3         1         0         0         10         5         0         1         2         4         1         0         11         10         11         2         10         11         2         10         11         2         0         11         2         10         11         5         0         0         10         11         2         10         11         2         10         11         2         2			33	14		12		Ō	1		16	Ō		Õ	1	Õ	Õ	Ō						
*Apr 09         DUKE         32         7         9         7         1         0         1         13         6         0         0         1         3         2         7         8         0         11         210           *Apr 10         DUKE         33         2         5         2         1         0         0         0         1         1         0         1         9         30         12         1         4         209           *Apr 14         at Pitisburgh         32         3         9         3         1         0         0         10         5         0         1         2         1         1         8         24         8         2         12         213           *Apr 14         at Pitisburgh         33         5         0         1         14         0         0         1         2         0         1         8         27         14         0         7         210         1         1         1         1         1         1         1         1         1         1         1         1         1         1         1         1         1         1				9	9		3	0	1					0	0	0	0	0	10		11	1		
*Apr 10       DUKE       33       2       5       2       1       0       0       6       1       0       0       1       1       0       1       9       30       12       1       4       .209         Apr 12       FGCU       33       4       9       3       1       0       10       5       0       4       0       0       11       27       11       2       10       .211         *Apr 14       at Pittsburgh       27       1       4       1       0       0       1       7       5       0       1       2       1       0       1       8       2       12       211         *Apr 14       at Pittsburgh       33       5       10       5       1       14       4       0       0       1       0       1       8       27       5       0       7       214         *Apr 14       at Pittsburgh       33       5       5       4       1       0       1       1       0       1       1       1       1       1       1       1       1       1       1       1       1       1       1		DUKE	32	7	9	7	1	0	1	13	6	0	0	0	1	3	0	Ó	3	27	8	0	11	
Apr 12       FGCU       33       4       9       3       1       0       0       10       5       0       4       0       0       31       27       11       2       10       211         *Apr 14       at Pittsburgh       32       3       9       3       1       0       0       10       5       0       1       2       4       1       0       1       8       27       11       2       10       211         *Apr 14       at Pittsburgh       33       5       10       5       1       0       1       14       4       0       0       1       0       1       8       27       7       14       0       7       211       1       2       10       7       211         *Apr 15       at Pittsburgh       33       5       10       5       1       0       1       14       4       0       1       1       2       1       213       7       211         *Apr 19       FLORIDA STATE       33       5       5       4       1       11       1       1       10       1       12       11       2       10<		DUKE	33	2	5	2	1	0	0	6	1	0	0	0	1	1	0	1	9	30	12	1	4	.209
*Åpr 14       at Pittsburgh       32       3       9       3       1       0       0       10       5       0       1       2       4       1       0       1       7       5       0       0       1       2       1       0       1       8       24       1       0       0       1       7       5       0       0       1       8       24       8       2       12       .213         *Apr 15       at Pittsburgh       33       5       10       5       1       0       1       7       5       0       1       22       1       0       1       8       24       8       2       12       .213         *Apr 15       at Pittsburgh       33       5       10       1       14       0       0       1       2       0       1	Apr 12	FGCU			9		1	0	0	10	5	0	4	0	0	3	0	0	11	27	11	2	10	.211
*Åpr 14       at Pittsburgh       27       1       4       1       0       0       1       7       5       0       0       1       2       1       0       1       8       27       5       0       7       .211         *Åpr 15       at Pittsburgh       33       5       10       5       1       0       1       14       4       0       0       1       0       2       0       0       7       27       14       0       7       .214         Åpr 19       FLORIDA ATLANTIC       28       8       6       7       2       0       1       15       0       0       0       1       0       1       15       0       0       0       1       10       1       10       0       1       11       0       0       9       30       9       2       5       .212         Åpr 25       at FIU       34       8       10       6       1       0       1       1       5       0       1       1       1       0       0       1       7       7       4       9       .214       *       *       Apr 20       1		at Pittsburgh	32	3	9		1	0	0	10	5	0	1	2	4	1	0	1	8	24	8		12	
*Åpr 15       at Pittsburgh       33       5       10       5       1       0       1       14       4       0       0       1       0       2       0       0       7       27       14       0       7       .214         Apr 19       FLORIDA ATLANTIC       28       8       6       7       2       0       0       8       7       0       0       1       2       0       2       0       5       27       8       1       7       .214         *Apr 21       FLORIDA STATE       32       3       7       3       1       0       1       9       3       0       1       1       0       1       2       0       1       1       0       1       2       0       1       1       0       1       2       0       1       1       1       0       2       0       1       1       2       0       1       1       0       1       1       2       0       1       1       1       0       1       1       2       0       1       1       2       1       1       1       1       1       1       1 </td <td></td> <td></td> <td></td> <td>1</td> <td>4</td> <td></td> <td>0</td> <td>0</td> <td>1</td> <td>7</td> <td></td> <td>0</td> <td>0</td> <td>1</td> <td>2</td> <td>1</td> <td>0</td> <td>1</td> <td>8</td> <td>27</td> <td></td> <td>0</td> <td>7</td> <td>.211</td>				1	4		0	0	1	7		0	0	1	2	1	0	1	8	27		0	7	.211
Apr 19       FLORIDA ATLANTIC       28       8       6       7       2       0       0       8       7       0       0       1       2       0       5       27       8       1       7       .214         *Apr 21       FLORIDA STATE       32       3       7       3       1       0       1       11       5       0       0       0       1       10       1       12       27       8       0       8       .214         *Apr 25       at FIU       34       8       10       6       1       0       0       1       7       0       2       1       1       0       0       9       3       0       1       7       2       10       2       1       1       0       0       1       7       2       1       2       0       1       7       2       1       2       1       1       0       0       1       1       8       1       1       1       1       1       0       0       1       2       0       1       1       1       1       1       1       1       1       1       1       1				5	10	5	1	0	1	14		0	0	1		2	0	0			14	0	7	
*Apr 21       FLORIDA STATE       32       3       7       3       1       0       1       11       5       0       0       0       1       0       1       12       27       8       0       8       .214         *Apr 22       FLORIDA STATE       33       5       5       4       1       0       1       9       3       0       1       0       0       9       30       9       2       5       .212         Apr 25       at FIU       31       4       6       4       0       1       0       8       0       0       0       0       1       7       7       4       9       .214         *Apr 28       at Boston College       30       3       8       3       0       0       1       1       5       0       1       2       0       0       7       27       6       1       8       .214         *Apr 29       at Boston College       30       2       5       2       2       0       7       4       0       0       1       1       0       0       5       24       7       1       7       .220 <td>Apr 19</td> <td>FLORIDA ATLANTIC</td> <td>28</td> <td>8</td> <td>6</td> <td>7</td> <td>2</td> <td>0</td> <td>0</td> <td>8</td> <td>7</td> <td>0</td> <td>0</td> <td>1</td> <td>2</td> <td>0</td> <td>2</td> <td>0</td> <td>5</td> <td>27</td> <td>8</td> <td>1</td> <td>7</td> <td>.214</td>	Apr 19	FLORIDA ATLANTIC	28	8	6	7	2	0	0	8	7	0	0	1	2	0	2	0	5	27	8	1	7	.214
*Apr 22       FLORIDA STATE       33       5       5       4       1       0       1       9       3       0       1       0       1       1       0       0       9       30       9       2       5       212         Apr 25       at FIU       34       8       10       6       1       0       0       11       7       0       2       1       1       3       0       0       10       27       12       2       10       214         Apr 26       FIU       31       4       6       4       0       1       0       8       6       0       0       0       2       0       1       7       27       7       4       9       214         *Apr 29       at Boston College       34       14       14       0       4       34       2       1       1       0       2       0       1       7       27       6       1       8       215       *       10       1       2       0       0       1       2       0       0       5       24       7       1       7       220       0       1       1 </td <td>*Apr 21</td> <td>FLORIDA STATE</td> <td>32</td> <td>3</td> <td>7</td> <td>3</td> <td>1</td> <td>0</td> <td>1</td> <td>11</td> <td>5</td> <td>0</td> <td>0</td> <td>0</td> <td>0</td> <td>1</td> <td>0</td> <td>1</td> <td>12</td> <td>27</td> <td>8</td> <td>0</td> <td>8</td> <td>.214</td>	*Apr 21	FLORIDA STATE	32	3	7	3	1	0	1	11	5	0	0	0	0	1	0	1	12	27	8	0	8	.214
Apr 25       at FIU       34       8       10       6       1       0       0       11       7       0       2       1       1       3       0       0       10       27       12       2       10       214         Apr 26       FIU       31       4       6       4       0       1       0       8       6       0       0       0       2       0       1       7       27       7       4       9       214         *Apr 28       at Boston College       30       3       8       3       0       0       1       12       0       0       7       27       6       1       8       .211         *Apr 29       at Boston College       44       14       18       14       4       0       4       34       2       1       1       0       0       5       24       7       1       7       .220         May 05       BETHUNE-COOKMAN       32       6       8       4       1       0       2       15       4       1       1       1       0       0       5       27       9       0       7       .221	*Apr 22		33		5	4	1	0	1	9		0	1	0	1	1	0	0	9	30	9	2	5	.212
Apr 26       FIU       31       4       6       4       0       1       0       8       6       0       0       0       2       0       1       7       27       7       4       9       .214         *Apr 28       at Boston College       30       3       8       3       0       0       1       11       5       0       1       2       1       2       0       0       7       27       6       1       8       .215         *Apr 29       at Boston College       44       14       18       14       4       0       4       34       2       1       1       0       2       0       1       1       6       27       15       2       8       .221         *Apr 30       at Boston College       30       2       5       2       2       0       0       1       1       1       1       0       0       5       24       7       1       7       .220         May 05       BETHUNE-COOKMAN       28       3       4       2       0       0       1       15       5       0       2       1       1	Apr 25	at FIU	34	8	10	6	1	0	0	11	7	0	2	1	1	3	0	0	10	27	12	2	10	.214
*Apr 28       at Boston College       30       3       8       3       0       0       1       11       5       0       1       2       1       2       0       0       7       27       6       1       8       .215         *Apr 29       at Boston College       44       14       18       14       4       0       4       34       2       1       1       0       2       0       1       1       6       27       15       2       8       .221         *Apr 30       at Boston College       30       2       5       2       2       0       0       7       4       0       0       1       1       0       0       5       24       7       1       7       .220         May 05       BETHUNE-COCKMAN       28       3       4       2       0       0       4       7       0       1       1       0       0       5       27       9       0       7       .221         May 06       BETHUNE-COCKMAN       31       7       11       6       1       0       1       15       5       0       2       0       1 <td></td> <td>FIU</td> <td>31</td> <td></td> <td>6</td> <td></td> <td>0</td> <td>1</td> <td>0</td> <td>8</td> <td>6</td> <td>0</td> <td></td> <td>0</td> <td>0</td> <td>2</td> <td>0</td> <td>1</td> <td>7</td> <td></td> <td></td> <td></td> <td>9</td> <td></td>		FIU	31		6		0	1	0	8	6	0		0	0	2	0	1	7				9	
*Apr 30       at Boston College       30       2       5       2       2       0       0       7       4       0       0       1       2       0       0       5       24       7       1       7       .220         May 05       BETHUNE-COOKMAN       32       6       8       4       1       0       2       15       4       1       1       1       0       0       5       27       9       0       7       .221         May 06       BETHUNE-COOKMAN       28       3       4       2       0       0       4       7       0       0       1       1       0       0       2       6       27       13       2       6       .219         May 07       BETHUNE-COOKMAN       31       7       11       6       1       0       1       15       5       0       2       0       4       2       1       1       1       1       1       2       7       0       12       .222         May 10       UCF       34       2       9       2       2       0       111       3       0       0       1       0		at Boston College	30	3	8	3	0	0	1	11	5	0	1	2	1	2	0	0	7	27	6	1	8	.215
*Apr 30       at Boston College       30       2       5       2       2       0       0       7       4       0       0       1       2       0       0       5       24       7       1       7       .220         May 05       BETHUNE-COOKMAN       32       6       8       4       1       0       2       15       4       1       1       1       0       0       5       27       9       0       7       .221         May 06       BETHUNE-COOKMAN       28       3       4       2       0       0       4       7       0       0       1       1       0       0       2       6       27       9       0       7       .221         May 06       BETHUNE-COOKMAN       31       7       11       6       1       0       1       15       5       0       2       0       4       2       1       1       1       1       2       2       0       11       6       0       0       1       13       27       11       0       12       .222         May 10       UCF       34       2       9       2	*Apr 29	at Boston College	44	14	18	14	4	0	4	34	2	1	1	0	2	0	1	1	6	27	15	2	8	.221
May 06       BETHUNE-COOKMAN       28       3       4       2       0       0       0       4       7       0       0       1       1       0       0       2       6       27       13       2       6       219         May 07       BETHUNE-COOKMAN       31       7       11       6       1       0       1       15       5       0       2       0       4       2       1       1       1       27       7       0       12       .222         May 10       UCF       34       2       9       2       2       0       0       1       16       0       0       1       0       0       1       13       27       11       0       12       .222         May 13       at Virginia       33       5       7       4       1       0       1       11       3       0       0       0       1       13       27       7       0       5       .223         *May 13       at Virginia       36       6       9       6       2       0       0       1       1       0       0       0       0       0       <		at Boston College	30	2	5	2	2	0	0	7	4	0	0	1	2	0	0	0	5	24	7	1	7	.220
May 06       BETHUNE-COOKMAN       28       3       4       2       0       0       4       7       0       0       1       1       0       0       2       6       27       13       2       6       219         May 07       BETHUNE-COOKMAN       31       7       11       6       1       0       1       15       5       0       2       0       4       2       1       1       1       27       7       0       12       .222         May 10       UCF       34       2       9       2       2       0       0       11       6       0       0       1       0       0       1       13       27       11       0       12       .223         *May 13       at Virginia       33       5       7       4       1       0       1       17       0       0       0       1       0       0       4       27       7       0       5       .223         *May 13       at Virginia       36       6       9       6       2       0       0       1       1       0       0       0       0       0       <	May 05	BETHUNE-COŎKMAN	32	6	8	4	1	0	2	15	4	1	1	1	1	0	0	0	5	27		0	7	.221
May 07       BETHUNE-COOKMAN       31       7       11       6       1       0       1       15       5       0       2       0       4       2       1       1       1       27       7       0       12       .222         May 10       UCF       34       2       9       2       2       0       0       11       6       0       0       1       10       0       1       13       27       11       0       12       .223         *May 13       at Virginia       33       5       7       4       1       0       1       11       3       0       0       0       1       13       27       11       0       12       .223         *May 13       at Virginia       36       6       9       6       2       0       11       7       0       0       0       1       12       0       1       12       0       0       1       12       0       0       4       10       21       .223         *May 14       at Virginia       34       4       9       4       2       0       1       1       2       0		BETHUNE-COOKMAN	28	3	4	2	0	0	0	4	7	0		1	1	0	0	2	6	27	13	2	6	.219
*May 13       at Virginia       33       5       7       4       1       0       1       11       3       0       0       0       1       0       1       10       1       11       3       0       0       0       1       0       1       11       3       0       0       0       1       0       1       11       3       0       0       0       1       10       0       1       10       11       10       11       10       11       10       11       10       11       10       1       12       0       0       0       1       12       0       0       7       0       5       .223         May 16       FGCU       30       5       8       4       1       0       1       12       1       0       0       1       1       2       1       0		BETHUNE-COOKMAN	31		11	6	1	0	1	15	5	0	2	0	4	2	1	1	1	27		0	12	.222
*May 13       at Virginia       33       5       7       4       1       0       1       11       3       0       0       0       1       0       1       10       1       11       3       0       0       0       1       0       1       11       3       0       0       0       1       0       1       11       3       0       0       0       1       10       0       1       10       11       10       11       10       11       10       11       10       11       10       1       12       0       0       0       1       12       0       0       7       0       5       .223         May 16       FGCU       30       5       8       4       1       0       1       12       1       0       0       1       1       2       1       0	May 10	UCF	34	2	9	2	2	0	0	11	6	0	0	0	1	0	0	1	13	27	11	0	12	.223
*May 13       at Virginia       36       6       9       6       2       0       0       11       7       0       1       1       2       0       0       1       1       2       0       0       1       1       2       0       0       1       1       2       0       0       7       27       7       1       2       22       1       0       1       1       2       1       0       1       1       2       1       0       1       1       2       1       0       1       1       2       1       0       1       1       2       1		at Virginia	33		7		1	0	1	11	3	0	0	0	0	1	0	0	4	27	7	0	5	.223
*May 14       at Virginia       34       4       9       4       2       0       0       1       1       2       0       8       24       10       2       10       .224         May 16       FGCU       30       5       8       4       1       0       1       12       3       0       1       1       2       0       0       7       27       7       1       7       .225         *May 19       VIRGINIA TECH       31       4       10       3       2       1       0       14       2       0       1       1       0       4       27       9       1       8       .227         *May 19       VIRGINIA TECH       28       3       8       3       2       0       1       10       0       3       0       1       10       27       7       1       4       .228         *May 19       VIRGINIA TECH       28       3       8       3       2       0       1       0       0       3       0       1       10       27       7       1       4       .228         *May 20       VIRGINIA TECH       33 <td></td> <td></td> <td></td> <td></td> <td>9</td> <td>6</td> <td>2</td> <td>0</td> <td>0</td> <td>11</td> <td>7</td> <td>0</td> <td>0</td> <td>0</td> <td>0</td> <td>0</td> <td>0</td> <td>0</td> <td>8</td> <td>24</td> <td>5</td> <td>0</td> <td>10</td> <td>.224</td>					9	6	2	0	0	11	7	0	0	0	0	0	0	0	8	24	5	0	10	.224
May 16       FGCU       30       5       8       4       1       0       1       12       3       0       1       1       2       1       0       7       27       7       1       7       .225         *May 19       VIRGINIA TECH       31       4       10       3       2       1       0       14       2       0       1       1       0       2       1       0       4       27       9       1       8       .227         *May 19       VIRGINIA TECH       28       3       8       3       2       0       1       13       0       0       1       0       2       1       0       4       27       9       1       8       .227         *May 19       VIRGINIA TECH       28       3       8       3       2       0       1       10       0       3       0       1       10       27       7       1       4       .228         *May 20       VIRGINIA TECH       33       7       9       7       1       0       2       16       7       0       2       0       1       10       30       7			34	4	9	4	2	0	0	11	4	0	0	1	1	2	0	0	8	24	10	2	10	.224
*May 19       VIRGINIA TECH       31       4       10       3       2       1       0       14       2       0       1       1       0       2       1       0       4       27       9       1       8       .227         *May 19       VIRGINIA TECH       28       3       8       3       2       0       1       10       0       3       0       1       10       27       7       1       4       .228         *May 20       VIRGINIA TECH       33       7       9       7       1       0       2       16       7       0       2       0       1       10       30       7       0       6       .229			30	5	8	4	1	0	1	12		0	1	1	2		0	0	7	27	7	1	7	.225
*May 19         VIRGINIA TECH         28         3         8         3         2         0         1         10         0         3         0         1         10         27         7         1         4         .228           *May 20         VIRGINIA TECH         33         7         9         7         1         0         2         0         0         2         0         1         10         27         7         1         4         .228           *May 20         VIRGINIA TECH         33         7         9         7         1         0         2         16         7         0         2         0         1         10         30         7         0         6         .229         .23         .23         .23         .23         .23         .24         .24         .25         .25         .26         .26         .27         .23         .23         .23         .23         .23         .23         .23         .23         .24         .25         .25         .25         .26         .27         .27         .27         .23         .23         .23         .23         .23         .23         .23         .23		VIRGINIA TECH	31		10	3	2	1	0		2	0	1	1		2	1	0	4		9	1	8	
<u>*May 20 VIRGINIA TECH 33 7 9 7 1 0 2 16 7 0 2 0 0 2 0 1 10 30 7 0 6 .229</u>			28	3	8	3	2	0	1	13		0	1	0	0		0	1	10	27	7	1	4	.228
Totals 1744 253 399 226 62 8 32 573 250 7 52 25 55 53 10 26 442 1463 515 64 414 .229		VIRGINIA TECH	33	7		7		0	2		7	0	2	0	0	2	0	1	10		7	0	6	
	Totals		1744	253	399	226	62	8	32	573	250	7	52	25	55	53	10	26	442	1463	515	64	414	.229





# 2017 Miami Hurricanes Baseball Team Game-by-Game for Miami (FL) (as of May 22, 2017) Pitching (All games)

Feb 1         RUTCERS         90         3         0         1         9         0         0         1         0         0         1         0         300         1.0         1         100 </th <th>Date</th> <th>Opponent</th> <th>ai</th> <th>h</th> <th>r</th> <th>er</th> <th>bb</th> <th>SO</th> <th>2b</th> <th>3b</th> <th>hr</th> <th>qw</th> <th>bk</th> <th>hbp</th> <th>dp</th> <th>ibb</th> <th>score</th> <th>W-l</th> <th>SV</th> <th>era</th>	Date	Opponent	ai	h	r	er	bb	SO	2b	3b	hr	qw	bk	hbp	dp	ibb	score	W-l	SV	era
Feb 18       RUTGERS       9.0       9       4       3       3       7       0       0       2       0       1       2       0       8.4       2.0       1       1.50         Feb 24       at Florida       8.0       8       1       1       3       8       0       1       0       0       1       10       0       0.1       0       0       1       0       0.1       0       0       0       1       10       0       0       0       0       0       1       10       0 <t< td=""><td></td><td></td><td>9.0</td><td></td><td>0</td><td></td><td></td><td></td><td></td><td></td><td></td><td></td><td></td><td></td><td>1</td><td></td><td></td><td></td><td>1</td><td></td></t<>			9.0		0										1				1	
Feb 19       RUTGERS       90       16       17       14       9       4       5       0       1       0       1       0       0.1       2       1       6.67         Feb 25       at Florida       8.0       3       2       2       4       6       1       0       0       1       0       0.1       0       0.2       2.3       1       1.19         Feb 26       at Florida       8.0       3       2       2       4       6       2       0       0       0       0       0.2       2.3       1       1.19         Mar 04       DARTMOUTH       90       6       2       2       4       6       0					-		3					Ó	-		2	-			1	
Feb24       at Florida       8.0       8       1       1       3       8       0       1       0       0       1       1       0       0.1       2.2       1       4.63         Feb25       at Florida       8.0       9       6       4       7       7       3       0       0       0       1       0       0.2       2.2       1       4.43         G30117       at Florida       8.0       9       6       4       7       2       1       0       0       1       0       0.2       2.2       4.5       2.352         Mar 05       DARTMOUTH       9.0       5       1       1       4       7       2       1       0 </td <td></td> <td>-</td> <td></td> <td></td> <td></td> <td></td> <td>1</td> <td></td>														-					1	
Feb 25       at Florida       8.0       3       2       2       4       6       1       0       2       0       0       1       0       0.2       2.3       1       4.19         GB2 (0)       At Florida       8.0       9       6       4       7       7.3       0       0       1       0       0.2       2.3       3.4       1       4.24         G30 (1)       ARTMOUTH       9.0       5       1       1       4       7       2       1       0       0       1       2       0       0.3       2       0.4       3.5       2       3.5       2       3.5       2       3.5       2       3.5       2       3.5       2       3.5       2       3.5       2       3.5       1       1       0       1       0       0       1       1       1       1       1       1       1       1<											Ó		Ó	-		Ó			1	
Feb 26         at Florida         80         9         6         4         7         7         3         0         1         0         1         0         2.6         2.4         1         2.4         3         0         0         1         0         5         2         3.4         2         3.90          Mar 03         DARTMOUTH         90         5         1         1         4         7         2         1         0         0         1         2         1         0.5         2         3.2         3.35           Mar 05         DARTMOUTH         9.0         7         5         2         4         6         0         1         1         1         0         0         1         1         1         0         1         1         1         0         1         1         1         0         1         1         1         0         1         1         1         0         1         1         1         0         1         1         1         0         1         1         1         1         1         1         1         1         1         1         1         1         1															1				1	
030/01/17       at Florida Altantic       9.0       7       2       2       4       6       2       0       0       0       1       1       0       5.2       3.4       2       3.55       2       3.55       2       3.55       2       3.55       2       3.55       2       3.55       2       3.55       2       3.55       2       3.55       2       3.55       2       3.55       2       3.55       2       3.55       2       3.55       2       3.55       2       3.55       2       3.55       2       3.55       2       3.55       1.1       1       1       0       0       0       0       1       2.4       4.5       2       3.55       1.2       4       0       0       0       1       1.0       0       1.2       4.7       2       3.4       1.0       1.0       0       0       0       1.1       1.0       0       0       0       1.1       1.0       0       0       0       0       0       0       0       0       1.1       0       1.1       0       0       1.1       0       1.1       0       1.1       0       0 <t< td=""><td></td><td></td><td></td><td></td><td></td><td></td><td></td><td>-</td><td></td><td></td><td></td><td>-</td><td></td><td>-</td><td>1</td><td>-</td><td></td><td></td><td>1</td><td></td></t<>								-				-		-	1	-			1	
Mar 03         DARTMOUTH         9.0         6         1         1         4         7         2         1         0         0         1         2         1         0         1         2         0         1         2         1         0         1         2         0         1         2         0         1         0         0         0         1         2         0         1         0         0         0         1         1         1         0         0         0         1         1         1         1         0         0         0         1         2         0         1 <th1< th="">         1         1</th1<>										-						-				
Mar 04       DARTMOUTH       9.0       6       2       2       4       10       0       0       2       0       1       2       0       3.2       4.4       5.2       3.3         Mar 05       DARTMOUTH       9.0       12       12       12       12       12       12       12       13       0       2       0       0       0       0       0       1.4       7.7       2       2.3       3.8         Mar 10       GEORGIA TECH       10.0       12       7       7       2       15       4       0       0       0       0       0       1       1       0       0       1.7       6.9       3       4.13       1.0       0       0       0       0       1       1.7       6.9       3       4.13       1.0       0       0       0       0       0       1.7       6.9       3       4.23       Mar 17       3.10       1.0       1.0       1.0       1.5       4.423       Mar 17       3.10       1.0       1.0       1.0       1.0       1.0       1.0       1.0       1.0       1.0       1.0       1.0       1.0       1.0       1.0       1				-						0	-	-			-	-				
Mar OS         DARTMOUTH         9.0         7         5         2         4         6         0         1         2         0						-				1			-	1						
$ \begin{array}{c c c c c c c c c c c c c c c c c c c $						2								1						
Mar 08         at Flu         82         6         3         2         3         9         1         0         0         0         0         1         1         1         1         0         10 <th10< th=""> <th10< th="">         10</th10<></th10<>							-				-					-				
"Mar 10         GEORGIA TECH         9.0         12         8         8         3         10         3         0         1         1         1         0         0         10         5-7         5-9         3         4.19           "Mar 14         GEORGIA TECH         9.0         12         7         7         2         15         4         0         0         0         1         0         0         1         0         0         1         0         0         1         0         0         1         0         0         1         0         0         1         0         0         1         0         0         1         0         0         1         0         1         0         1         0         1         0         1         0         1         0         1         0         1         0         1         0         1         0         1         0         1         0         0         1         0         0         1         0         0         1         0         0         1         0         0         1         1         1         0         0         1         1         <						12										-				
"Mar 11         GEORGIA TECH         11.0         12         7         5         5         12         4         0         0         0         1         5-7         5-9         3         4.19           Mar 14         MAINE         9.0         18         3         2         2         9         1         0         1         0         0         0         0         17-7         6-9         3         4.38           Mar 15         MAINE         9.0         7         2         2         4         0         0         0         0         7-2         8-9         5         4.09           "Mar 13         atNC State         8.0         10         5         5         4         9         1         0         0         1         0         7-5         9-11         6         4.24           Mar 24         at North Carolina         8.0         10         7         6         8         2         0         0         0         2         0         2         0         1         0         2         0         1         4.23         3         3         4         6         1         0         0         1 </td <td></td> <td></td> <td></td> <td></td> <td></td> <td></td> <td></td> <td></td> <td></td> <td>0</td> <td>0</td> <td>0</td> <td>0</td> <td>0</td> <td></td> <td>1</td> <td></td> <td>4-8</td> <td></td> <td></td>										0	0	0	0	0		1		4-8		
"Mar12         GEORGIA TECH         90         12         7         7         2         15         4         0         4         1         0         0         0         1         7         6-9         3         43           Mar15         MAINE         90         7         2         2         4         10         1         0         0         2         0         0         3.3         0         0         4.3           Mar15         MAINE         80         9         5         5         4         9         4         0         0         1         0         0         3.5         8.11         5         4.14           Mar19         at NC State         9.0         5         5         4         9         1         0         0         0         1         0         0         0         1.5         4.14           Mar22         CICRIDA TLANTIC         0         6         5         4         9         1         2         0         0         1         0         0         1         0         1.1         0         1         1         1<1         1         1         1         1	*Mar 10		9.0		8				3	0	1	1	1	1	0	0			3	4.20
Mari 14         MAINE         90         8         3         2         2         9         1         0         1         0         2         0         0         7.9         4         423           Mar 15         MAINE         80         9         5         5         4         9         4         0         0         0         0         7.2         8.9         5         4.09           Mar 17         atNC State         80         10         5         5         4         9         1         0         1         0         0         1         0         7.5         9-11         6         4.22           Mar 24         at North Carolina         80         10         7         6         8         2         0         0         0         1         0         7.5         9-11         6         4.22           Mar 25         at North Carolina         80         10         7         6         8         2         0         0         0         1         0         1         0         1.0         6         2         1.0         1         0         1.1         7.7         1.1         7.1         3	*Mar 11	GEORGIA TECH	11.0	12	7	5	5	12	4	0	0	0	0	1	0	1	5-7	5-9	3	4.19
Mari 14         MAINE         9.0         8         3         2         2         9         1         0         1         0         2         0         0         7.9         4         423           "Mar 15         MAINE         8.0         9         5         5         4         9         4         0         0         0         0         7.2         8.9         5         4.09           "Mar 18         atNC State         8.0         10         5         5         4         9         1         0         1         0         0         1         0         7.5         9-11         6         4.22           "Mar 24         at North Carolina         8.0         10         7         6         8         2         0         0         0         0         0         7.5         9-11         6         4.23           "Mar 25         at North Carolina         8.0         10         7         6         8         2         0         0         0         1         0         1.6         4.33           "Mar 29         at FocU         8.0         11         2         2         3         0         0 </td <td>*Mar 12</td> <td>GEORGIA TECH</td> <td>9.0</td> <td>12</td> <td>7</td> <td>7</td> <td>2</td> <td>15</td> <td>4</td> <td>0</td> <td>4</td> <td>1</td> <td>0</td> <td>0</td> <td>0</td> <td>0</td> <td>17-7</td> <td>6-9</td> <td>3</td> <td>4.38</td>	*Mar 12	GEORGIA TECH	9.0	12	7	7	2	15	4	0	4	1	0	0	0	0	17-7	6-9	3	4.38
Marits         MAINE         9.0         7         2         2         4         10         1         0         1         0         2         0         0         7.2         8.9         5         4.09           "Marits         at NC State         8.0         9         5         5         4         9         1         0         0         0         3.5         8-10         5         4.17           "Marits         at NC State         8.0         10         5         5         4         9         1         0         0         1         0         7.5         10-11         6         4.18           "Marits         at North Carolina         8.0         10         7         6         8         2         0         0         0         0         0         7.5         10-11         6         4.33           "Marits         at North Carolina         9.0         1         2         2         3         0	Mar 14		9.0	8	3	2			1	0	1	0	0	2	0	0	4-3	7-9	4	4.23
IMar 17         at NC State         8.0         9         5         5         4         9         4         0         0         3         0         0         0         3.5         8.10         5         4.17           Mar 19         at NC State         9.0         5         5         3         4         6         1         0         1         1         0         7.5         9.11         6         4.22           "Mar 24         at North Carolina         8.0         10         7         6         8         2         0         0         0         0         2.0         0         2.7         10-12         6         4.32           "Mar 25         at North Carolina         8.0         10         7         6         8         2         0         0         0         0         0         0         0         2.7         10-12         4.23           "Mar 25         at North Carolina         8.0         1         4         6         1         0         0         0         0         0         0         0         0         0         0         0         0         0         0         0         0         <		MAINE	9.0						1	Ó	0	1				0			5	
"Mar 18       at NC State       8.0       10       5       5       2       4       2       1       0       1       0       2.5       8.11       5       4.24         "Mar 12       FLORIDA ATLANTIC       9.0       6       5       5       4       9       1       0       2       0       0       0       7.5       9.11       6       4.22         "Mar 24       at North Carolina       8.0       0       7       6       8       2       0       0       0       0       2.7       10-12       6       4.32         "Mar 25       at North Carolina       9.0       11       2       2       2       3       0       0       0       0       1       0       0       2.7       10-13       6       4.33         "Mar 29       at North Carolina       9.0       11       2       2       2       3       0 <td></td> <td></td> <td></td> <td></td> <td></td> <td></td> <td>-</td> <td></td> <td>4</td> <td>-</td> <td></td> <td>3</td> <td>-</td> <td></td> <td></td> <td>-</td> <td></td> <td></td> <td></td> <td></td>							-		4	-		3	-			-				
Mar 19         at NC State         9.0         5         5         3         4         6         1         0         1         1         0         7-5         9-11         6         4.18           Mar 22         FLORIDA ATLANTIC         9.0         6         5         5         4         9         1         0         0         2.0         0         2.7         10-12         6         4.32           "Mar 23         at North Carolina         8.0         4         6         2         1         1         2         0         0         0         0         3.6         10-13         6         4.33           Mar 24         at North Carolina         8.0         6         3         3         4         6         1         0										-										
Mar 22         FLORIDA ATLANTIC         90         6         5         5         4         9         1         0         2         0         0         7         6         4         22           Mar 24         at North Carolina         80         10         7         6         8         2         0         0         0         2         0         0         2.7         10-13         6         4.33           "Mar 24         at North Carolina         9.0         1         2         2         3         0         0         0         1         0         0.6         1.1         7         4.23           "Mar 23         at North Carolina         9.0         1         2         2         2         1         0													-	-	1	-				
TMar 24         at North Carolina         8.0         10         7         6         8         2         0         0         0         2         0         0         2.7         10.12         6         4.33           "Mar 25         at North Carolina         9.0         11         2         2         2         3         0         0         0         0         0         0         3.4         6         1         0 <td></td> <td>-</td> <td></td> <td></td> <td></td> <td>0</td> <td></td> <td></td> <td></td> <td></td> <td></td>											-				0					
*Mar 25       at North Carolina       80       4       6       4       6       2       1       1       2       0       0       1       0       0       3.6       10.13       6       4.33         *Mar 26       at North Carolina       9.0       11       2       2       2       3       0       1       1       0       0       0       1       1       1       1       1										-		-	-			-				
*Mar 26         at North Carolina         9.0         11         2         2         2         3         0         0         0         0         1         1         0         6-2         11-13         7         4.23           Mar 29         at FGCU         8.0         6         3         3         4         6         1         0					-				-	-										
Mar 29       at FGCU       8.0       6       3       3       4       6       1       0												-	-		-	-			0	
'Mar 31       WAKE FOREST       9.0       2       2       2       6       10       0       0       1       0       1       2       0       1-2       11-15       7       4.11         'Apr 01       WAKE FOREST       9.0       7       1       1       3       10       1       0       0       1       0       5-1       12-15       7       3.19         'Apr 02       WAKE FOREST       9.0       5       2       2       2       2       1       0       0       0       0       0       0       1.41       7       3.19         ''Apr 03       DUKE       9.0       8       7       2       8       4       0       1       4       0       2       0       1       1       1.16       7       4.11         ''Apr 10       DUKE       9.0       8									0	-		-				-				
"Apr 01         WAKE FOREST         9.0         7         1         1         3         10         1         0         0         1         0         5.1         12.15         7         3.99           "Apr 02         WAKE FOREST         9.0         11         9         8         4         9         1         0         4         2         0         0         0         0         9.9         12.16         7         4.10           "Apr 03         DUKE         9.0         8         7         7         2         8         4         0         1         4         0         2         0 <th< td=""><td></td><td></td><td></td><td></td><td></td><td></td><td></td><td>-</td><td>1</td><td>-</td><td>-</td><td>0</td><td>-</td><td>-</td><td></td><td>-</td><td></td><td></td><td><u> </u></td><td></td></th<>								-	1	-	-	0	-	-		-			<u> </u>	
*Apr 02       WAKE FOREST       9.0       11       9       8       4       9       1       0       4       2       0       1       0       0       0.9       12-16       7       4.14         Apr 05       ST. THOMAS       9.0       5       2       2       2       1       0       1       1       0       0       0       <									0	-		1	-		2	-				
Apr 05       ST. THOMAS       9.0       5       2       2       2       1       0       0       0       0       14-2       13-16       7       4.06         "Apr 08       DUKE       9.0       8       7       7       2       8       4       0       1       4       0       2       0       0       9.7       14-16       7       4.06         "Apr 10       DUKE       9.0       8       0       0       4       7       0       0       0       0       1       0       0       7.7       14.16       7       4.03         "Apr 10       DUKE       9.0       4       5       2       6       6       0       0       1       0       0       2.5       15.17       7       4.04         "Apr 14       at Pittsburgh       8.0       12       10       5       2       2       0       0       1       1       0       1.0       1.0       1.0       1.0       1.0       1.0       1.0       1.0       1.0       1.0       1.0       1.0       1.0       1.0       1.0       1.0       1.0       1.0       2.0       1.0       3.83 </td <td>*Apr 01</td> <td></td> <td></td> <td></td> <td>-</td> <td></td> <td></td> <td></td> <td>1</td> <td>-</td> <td></td> <td></td> <td>-</td> <td>-</td> <td>1</td> <td></td> <td></td> <td></td> <td></td> <td></td>	*Apr 01				-				1	-			-	-	1					
*Åpr 08       DUKE       9.0       8       7       7       2       8       4       0       1       4       0       2       0       0       9.7       14.16       7       4.16         *Åpr 10       DUKE       10.0       11       5       5       6       12       2       0       0       0       1       0       7.7       4.04         Åpr 14       at Pittsburgh       8.0       12       10       5       6       7       2       1       0       1       0       4.5       15.18       7       3.98         *Åpr 14       at Pittsburgh       9.0       2       0       0       1       0       1       0       4.5       15.18       7       3.98         *Åpr 15       at Pittsburgh       9.0       12       3       3       2       5       2       0       0       1       1       0       4.5       15.18       7       3.98         *Åpr 15       at Pittsburgh       9.0       12       3       3       2       0       0       1       0       0       1       0       1       0       1       0       1       0 </td <td></td> <td></td> <td></td> <td></td> <td></td> <td></td> <td></td> <td></td> <td></td> <td>0</td> <td>-</td> <td></td> <td>-</td> <td>-</td> <td></td> <td>-</td> <td></td> <td></td> <td>7</td> <td></td>										0	-		-	-		-			7	
*Apr 09       DUKE       90       8       0       0       4       7       0       0       0       0       1       0       7-0       15-16       7       4.03         *Apr 10       DUKE       10.0       11       5       5       6       12       2       0       0       0       1       0       0       2.5       15-17       7       4.04         Apr 12       FGCU       9.0       4       5       2       6       6       7       2       1       0       2       0       1       1       0       3.10       15-18       7       3.98         *Apr 14       at Pittsburgh       9.0       2       0       0       0       1       1       0       3.10       15-19       7       4.02         *Apr 14       at Pittsburgh       9.0       12       3       2       5       2       0       0       1       1       0       0       1       1       0       1       1       0       1       1       0       1       1       0       1       1       0       1       1       0       1       1       0       1	Apr 05									1	0		-						7	
*Åpr 10       DUKE       10.0       11       5       5       6       12       2       0       0       0       1       0       0       2.5       15.17       7       4.04         Åpr 14       at Pittsburgh       8.0       12       10       5       6       7       2       1       0       2.5       15.18       7       3.98         *Åpr 14       at Pittsburgh       9.0       2       0       0       4       9       0       0       1       1       0       4.55       15.18       7       3.98         *Åpr 15       at Pittsburgh       9.0       12       3       3       2       5       2       0       0       1       1       0       0       1.0       16.19       8       3.91         *Åpr 15       at Pittsburgh       9.0       12       3       3       2       5       2       0       0       1       1       0       0       1.0       1.0       1       0       1       0       1       0       1.0       0       1       0       1       0       1       0       1       0       1       0       1       <	*Apr 08				-		2				•		0		0	-			7	
Apr 12       FGCU       9.0       4       5       2       6       6       0       0       1       0       1       1       0       4-5       15-18       7       3.98         "Apr 14       at Pittsburgh       8.0       12       10       5       6       7       2       1       0       2       0       1       1       0       4-5       15-18       7       3.98         "Apr 14       at Pittsburgh       9.0       2       0       0       4       9       0       0       0       0       0       0       10       16-19       8       3.91         "Apr 15       at Pittsburgh       9.0       12       3       3       2       5       2       0       0       1       1       0       0       1.0       1.0       1.0       1.0       1.0       1.0       1.0       1.0       1.1       0       0       0       0       1.0       1.0       1.0       1.0       0       1.0       0       1.0       0       1.0       1.0       1.0       1.0       0.0       1.0       1.0       1.0       1.0       1.0 <th1.0< th=""> <th1.0< th="">       1.0<!--</td--><td>*Apr 09</td><td></td><td>9.0</td><td>8</td><td></td><td></td><td></td><td></td><td>0</td><td>0</td><td>0</td><td>0</td><td>0</td><td>0</td><td>1</td><td>0</td><td></td><td></td><td>7</td><td></td></th1.0<></th1.0<>	*Apr 09		9.0	8					0	0	0	0	0	0	1	0			7	
Apr 12       FGCU       9.0       4       5       2       6       6       0       0       1       1       0       4-5       15-18       7       3.98         "Apr 14       at Pittsburgh       9.0       2       0       0       1       0       1       1       0       4-5       15-18       7       3.98         "Apr 14       at Pittsburgh       9.0       2       0       0       4       9       0       0       0       1       0       3-10       15-18       7       3.98         "Apr 15       at Pittsburgh       9.0       12       3       3       2       5       2       0       0       1       1       0       1-16-19       3.91         "Apr 15       at Pittsburgh       9.0       12       3       3       2       5       2       0       0       1       1       0       1-1       0       1       0       1-1       0       1       0       1       0       1       0       1       0       1       0       1       0       1       0       1       0       1       1       0       3.98       3.83 <td>*Apr 10</td> <td>DUKE</td> <td>10.0</td> <td>11</td> <td>5</td> <td>5</td> <td>6</td> <td>12</td> <td>2</td> <td>0</td> <td>0</td> <td>0</td> <td>0</td> <td>1</td> <td>0</td> <td>0</td> <td>2-5</td> <td>15-17</td> <td>7</td> <td>4.04</td>	*Apr 10	DUKE	10.0	11	5	5	6	12	2	0	0	0	0	1	0	0	2-5	15-17	7	4.04
*Åpr 14       at Pittsburgh       8.0       12       10       5       6       7       2       1       0       2       0       1       1       0       3-10       15-19       7       4.02         *Åpr 14       at Pittsburgh       9.0       2       0       0       4       9       0       0       1       0       0       0       1-0       16-19       8       3.91         *Åpr 15       at Pittsburgh       9.0       12       3       3       2       5       2       0       0       1       1       0       0       0       1.0       8.2       17.19       9       3.83         *Åpr 21       FLORIDA STATE       9.0       10       6       6       2       6       2       0       1       0       0       2       1       0       3.6       18-20       9       3.89         *Åpr 22       FLORIDA STATE       10.0       5       4       4       4       6       2       0       0       1       0       5.4       19.20       9       3.88         Åpr 26       FIU       9.0       10       7       4       4       6	Apr 12	FGCU	9.0	4	5	2	6	6	0	0	0	1	0	1	1	0	4-5	15-18	7	3.98
*Åpr 14       at Pittsburgh       9.0       2       0       0       4       9       0       0       0       1       0       0       0       1-0       16-19       8       3.91         *Åpr 15       at Pittsburgh       9.0       12       3       3       2       5       2       0       0       1       1       2       0       5-3       17-19       9       3.88         Åpr 19       FLORIDA ATLANTIC       9.0       5       2       2       3       7       0       0       1       1       0       8-2       18-19       9       3.88         *Apr 21       FLORIDA STATE       10.0       5       4       4       4       0       0       2       1       0       0       1       0       5-4       19-20       9       3.88         Åpr 25       at FIU       9.0       10       7       4       4       6       2       0       0       1       0       5-4       19-20       9       3.88         Åpr 26       FIU       9.0       8       5       2       4       10       1       1       0       1       1.5 <t< td=""><td>*Apr 14</td><td>at Pittsburgh</td><td></td><td>12</td><td>10</td><td>5</td><td>6</td><td>7</td><td>2</td><td>1</td><td>0</td><td>2</td><td>0</td><td>1</td><td>1</td><td>0</td><td>3-10</td><td>15-19</td><td>7</td><td></td></t<>	*Apr 14	at Pittsburgh		12	10	5	6	7	2	1	0	2	0	1	1	0	3-10	15-19	7	
*Apr 15       at Pittsburgh       9.0       12       3       3       2       5       2       0       0       1       1       2       0       5-3       17-19       9       3.88         Apr 19       FLORIDA ATLANTIC       9.0       5       2       2       3       7       0       0       1       1       0       0       1       0       8-2       18-19       9       3.83         *Apr 21       FLORIDA STATE       9.0       10       6       6       2       6       2       0       0       2       1       0       3-6       18-20       9       3.88         *Apr 22       FLORIDA STATE       10.0       5       4       4       4       0       0       2       1       0       0       3-6       18-20       9       3.88         Apr 25       at FIU       9.0       10       7       4       4       6       2       0       0       1       1       0       1       1       3.88       Apr 25       at Boston College       9.0       3       0       0       2       0       0       0       0       1.4.5       2.2.21       11			9.0				4	9	0	0	0		0	0	0	0	1-0	16-19	8	3.91
Apr 19       FLORIDA ĂTLANTIC       9.0       5       2       2       3       7       0       0       1       1       0       0       1       0       8-2       18-19       9       3.83         *Apr 21       FLORIDA STATE       9.0       10       6       6       2       6       2       0       1       0       0       2       1       0       3.66       18-20       9       3.83         *Apr 22       FLORIDA STATE       10.0       5       4       4       14       0       0       2       1       0       0       1       0       5.4       19.29       3.88         Apr 25       at FIU       9.0       10       7       4       4       6       2       0       0       1       1       0       4.5       2.221       10       3.88         Apr 26       FIU       9.0       3       0       0       2       7       0       0       0       0       0       14.5       2.221       11       3.73         *Apr 29       at Boston College       9.0       11       5       3       4       8       3       0       1	*Apr 15				3	3	2	5	2	0	0	0	1	1	2	0	5-3	17-19	9	
*Apr 21       FLORIDA STATE       9.0       10       6       6       2       6       2       0       1       0       0       2       1       0       3-6       18-20       9       3.89         *Apr 22       FLORIDA STATE       10.0       5       4       4       4       4       0       0       2       1       0       0       1       0       5-4       19-20       9       3.88         Apr 25       at FIU       9.0       10       7       4       4       6       2       0       0       1       0       5-4       19-20       9       3.88         Apr 26       FIU       9.0       8       5       2       4       10       1       0       1       0       4-5       20-20       10       3.84         *Apr 28       at Boston College       9.0       11       5       3       4       8       3       0       0       1       0       1       1       0       1       1.5       2.2-21       11       3.73         *Apr 29       at Boston College       8.0       9       8       4       3       1       0       1							3						Ó	Ó						
*Apr 22       FLORIDA STATE       10.0       5       4       4       14       0       0       2       1       0       0       1       0       5-4       19-20       9       3.88         Apr 25       at FIU       9.0       10       7       4       4       6       2       0       0       1       0       5-4       19-20       9       3.88         Apr 26       FIU       9.0       8       5       2       4       10       1       0       1       1       0       4-5       20-20       10       3.88         "Apr 28       at Boston College       9.0       3       0       0       2       7       0       0       0       0       1       1       0       4-5       20-21       11       3.84         "Apr 29       at Boston College       9.0       11       5       3       4       8       3       0       0       1       0       0       14-5       22-21       11       3.73         "Apr 30       at Boston College       8.0       9       8       5       5       5       1       0       2       0       0       0<								6			1	Ó	-		1					
Apr 25       at FIU       9.0       10       7       4       4       6       2       0       0       1       2       0       0       8-7       20-20       10       3.88         Apr 26       FIU       9.0       8       5       2       4       10       1       0       1       1       0       1       1       0       4-5       20-21       10       3.84         *Apr 28       at Boston College       9.0       3       0       0       2       7       0       0       0       0       0       3-0       21-21       11       3.74         *Apr 29       at Boston College       9.0       11       5       3       4       8       3       0       1       0       0       0       0       14-5       22-21       11       3.73         *Apr 30       at Boston College       8.0       9       9       8       4       3       1       1       1       0       1       1       0       2-9       22-22       11       3.73         May 05       BETHUNE-COOKMAN       9.0       12       7       3       4       9       1												-			1	-				
Apr 26       FIU       9.0       8       5       2       4       10       1       0       1       1       0       4.5       20-21       10       3.84         *Apr 28       at Boston College       9.0       3       0       0       2       7       0       <	Apr 25				-										-					
*Apr 28       at Boston College       9.0       3       0       0       2       7       0       0       0       0       0       0       3.0       21-21       11       3.74         *Apr 29       at Boston College       9.0       11       5       3       4       8       3       0       0       1       0       0       0       14-5       22-21       11       3.73         *Apr 30       at Boston College       8.0       9       9       8       4       3       1       0       1       1       0       2-9       22-22       11       3.83         May 05       BETHUNE-COOKMAN       9.0       8       5       5       5       1       0       2       0       0       0       0       6-5       23-22       12       3.84         May 06       BETHUNE-COOKMAN       9.0       6       1       1       3       10       1       0       0       2       0       2       0       2       0       2       0       2       0       2       0       2       0       2       0       1       0       3       3       3       3       <	Apr 26									-										3.84
*Apr 29       at Boston College       9.0       11       5       3       4       8       3       0       0       1       0       0       14-5       22-21       11       3.73         *Apr 30       at Boston College       8.0       9       9       8       4       3       1       0       1       1       0       2-9       22-22       11       3.83         May 05       BETHUNE-COOKMAN       9.0       8       5       5       5       1       0       2       0       0       0       6-5       23-22       12       3.86         May 06       BETHUNE-COOKMAN       9.0       12       7       3       4       9       1       0       1       1       0       3-7       23-23       12       3.86         May 07       BETHUNE-COOKMAN       9.0       6       1       1       3       10       1       0       0       2       0       2       2       0       2       1       3.73       3.88         May 07       BETHUNE-COOKMAN       9.0       6       1       1       3       10       1       0       1       0       0       2 </td <td>*Apr 28</td> <td></td> <td></td> <td></td> <td></td> <td></td> <td></td> <td></td> <td></td> <td>-</td> <td></td> <td></td> <td></td> <td></td> <td></td> <td>-</td> <td></td> <td></td> <td></td> <td></td>	*Apr 28									-						-				
*Apr 30       at Boston College       8.0       9       9       8       4       3       1       0       1       1       0       2-9       22-22       11       3.83         May 05       BETHUNE-COOKMAN       9.0       8       5       5       5       1       0       2       0       0       0       0       6-5       23-22       12       3.86         May 06       BETHUNE-COOKMAN       9.0       12       7       3       4       9       1       0       1       1       0       0       6-5       23-22       12       3.86         May 07       BETHUNE-COOKMAN       9.0       6       1       1       3       10       1       0       0       1       0       3-7       23-23       12       3.84         May 07       BETHUNE-COOKMAN       9.0       6       1       1       3       10       1       0       0       2       2       0       2       1       3.73       23-23       12       3.78         May 10       UCF       9.0       9       5       5       2       12       0       2       0       1       0       <				-					-	-				-						
May 05         BETHUNE-COČKMAN         9.0         8         5         5         5         1         0         2         0         0         0         6         6-5         23-22         12         3.86           May 06         BETHUNE-COOKMAN         9.0         12         7         3         4         9         1         0         1         1         0         3-7         23-23         12         3.84           May 07         BETHUNE-COOKMAN         9.0         6         1         1         3         10         1         0         0         2         0         2         0         2         0         2         0         2         0         2         0         2         0         2         0         2         0         2         0         2         0         2         0         2         0         2         0         1         0         0         2         0         2         0         2         1         1         1         0         0         1         0         0         2         2         2         2         2         2         1         2         3         1 <th1< td=""><td>*Apr 20</td><td></td><td></td><td></td><td></td><td></td><td></td><td></td><td></td><td>-</td><td>-</td><td></td><td></td><td>-</td><td>-</td><td>-</td><td></td><td></td><td></td><td></td></th1<>	*Apr 20									-	-			-	-	-				
May 06       BETHUNE-COOKMAN       9.0       12       7       3       4       9       1       0       1       1       0       0       1       0       3-7       23-23       12       3.84         May 07       BETHUNE-COOKMAN       9.0       6       1       1       3       10       1       0       0       2       0       2       2       0       7-1       24-23       12       3.78         May 10       UCF       9.0       9       5       5       2       12       2       0       2       1       0       1       0       0       2-5       24-24       12       3.78         May 13       at Virginia       9.0       3       1       1       1       6       1       0       1       0       0       2-5       24-24       12       3.81         *May 13       at Virginia       8.0       10       13       13       12       5       0       0       1       0       0       5-1       25-25       12       3.94         *May 14       at Virginia       8.0       8       7       2       6       4       0       0									1	-				•						
May 07       BETHUNE-COOKMAN       9.0       6       1       1       3       10       1       0       0       2       0       2       2       0       7-1       24-23       12       3.78         May 10       UCF       9.0       9       5       5       2       12       2       0       2       1       0       1       0       0       2-5       24-23       12       3.78         *May 13       at Virginia       9.0       3       1       1       1       6       1       0       1       0       0       2-5       24-24       12       3.81         *May 13       at Virginia       8.0       10       13       13       12       5       0       0       1       0       0       5-1       25-25       12       3.94         *May 14       at Virginia       8.0       8       7       2       6       4       0       0       1       0       0       4-7       25-26       12       3.94         *May 14       at Virginia       8.0       8       7       2       6       4       0       0       1       0       0									1	-			-			-				
May 10       UCF       9.0       9       5       5       2       12       2       0       2       1       0       1       0       0       2-5       24-24       12       3.81         *May 13       at Virginia       9.0       3       1       1       1       6       1       0       1       0       0       0       5-1       25-24       12       3.75         *May 13       at Virginia       8.0       10       13       13       12       5       0       0       1       0       0       5-1       25-25       12       3.94         *May 14       at Virginia       8.0       8       7       2       6       4       0       0       1       0       0       4-7       25-26       12       3.94         *May 14       at Virginia       8.0       8       7       2       6       4       0       0       1       0       0       4-7       25-26       12       3.94         *May 16       FGCU       9.0       6       2       1       1       2       1       0       1       0       0       5-1       26-26 <th< td=""><td></td><td></td><td></td><td></td><td>1</td><td></td><td></td><td></td><td>1</td><td></td><td></td><td></td><td>-</td><td></td><td>-</td><td>-</td><td></td><td></td><td></td><td></td></th<>					1				1				-		-	-				
*May 13       at Virginia       9.0       3       1       1       1       6       1       0       1       0       0       0       5-1       25-24       12       3.75         *May 13       at Virginia       8.0       10       13       13       12       5       0       0       1       2       0       1       1       0       6-13       25-25       12       3.94         *May 14       at Virginia       8.0       8       7       2       6       4       0       0       1       0       0       4-7       25-26       12       3.94         *May 14       at Virginia       8.0       8       7       2       6       4       0       0       1       0       0       4-7       25-26       12       3.91         May 16       FGCU       9.0       3       1       0       2       11       0       0       0       1       0       0       5-1       26-26       12       3.84         *May 19       VIRGINIA TECH       9.0       5       1       1       14       2       0       0       1       0       0       3.78	May 07				1		-			-	-		-	2		-				
*May 13       at Virginia       8.0       10       13       13       12       5       0       0       1       2       0       1       1       0       6-13       25-25       12       3.94         *May 14       at Virginia       8.0       8       7       2       6       4       0       0       1       0       0       4-7       25-26       12       3.91         May 16       FGCU       9.0       3       1       0       2       11       0       0       0       1       0       0       4-7       25-26       12       3.91         May 16       FGCU       9.0       3       1       0       2       11       0       0       0       1       0       0       5-1       26-26       12       3.91         *May 19       VIRGINIA TECH       9.0       6       2       1       1       2       0       1       0       0       0       3.78         *May 19       VIRGINIA TECH       9.0       5       1       1       14       2       0       1       0       0       3.1       28-26       14       3.73	May 10		9.0	9	5			12				1		1					12	
*May 14       at Virginia       8.0       8       7       2       6       4       0       1       0       1       0       0       4-7       25-26       12       3.91         May 16       FGCU       9.0       3       1       0       2       11       0       0       0       0       1       0       0       5-1       26-26       12       3.91         *May 19       VIRGINIA TECH       9.0       6       2       1       1       2       1       0       1       0       0       5-1       26-26       12       3.84         *May 19       VIRGINIA TECH       9.0       6       2       1       1       2       1       0       0       1       1       0       4-2       27-26       13       3.78         *May 19       VIRGINIA TECH       9.0       5       1       1       14       2       0       1       0       0       0       3-1       28-26       14       3.73         *May 20       VIRGINIA TECH       10.0       10       5       5       3       10       6       0       1       0       0       0       1			9.0	3	1														12	
May 16         FGCŬ         9.0         3         1         0         2         11         0         0         0         1         0         5-1         26-26         12         3.84           *May 19         VIRGINIA TECH         9.0         6         2         1         1         2         1         0         0         1         1         0         4-2         27-26         13         3.78           *May 19         VIRGINIA TECH         9.0         5         1         1         14         2         0         1         0         0         3.1         28-26         14         3.73           *May 20         VIRGINIA TECH         10.0         10         5         5         3         10         6         0         1         0         0         3.1         28-26         14         3.73           *May 20         VIRGINIA TECH         10.0         10         5         5         3         10         6         0         1         0         0         3.1         28-26         14         3.75						13								1	-				12	
*Maý 19         VIRGINIA TECH         9.0         6         2         1         1         2         1         0         1         0         4-2         27-26         13         3.78           *May 19         VIRGINIA TECH         9.0         5         1         1         14         2         0         1         0         0         3.71         28-26         14         3.73           *May 20         VIRGINIA TECH         10.0         10         5         5         3         10         6         0         1         0         0         3.71         28-26         14         3.73           *May 20         VIRGINIA TECH         10.0         10         5         5         3         10         6         0         1         0         0         2         0         1         7-5         29-26         14         3.75	*May 14				7									1					12	
*May 19       VIRGINIA TECH       9.0       6       2       1       1       2       1       0       1       0       4-2       27-26       13       3.78         *May 19       VIRGINIA TECH       9.0       5       1       1       14       2       0       1       0       0       3.71       28-26       14       3.73         *May 20       VIRGINIA TECH       10.0       10       5       5       3       10       6       0       1       0       0       0       3.71       28-26       14       3.73         *May 20       VIRGINIA TECH       10.0       10       5       5       3       10       6       0       1       0       0       2       0       1       7.5       29-26       14       3.75	May 16		9.0		1	0	2		0	0	0	0	0	1	0	0				
*May 19 VIRGINIA TECH 9.0 5 1 1 1 14 2 0 0 1 0 0 0 3-1 28-26 14 3.73 *May 20 VIRGINIA TECH 10.0 10 5 5 3 10 6 0 1 0 0 2 0 1 7-5 29-26 14 3.75	*May 19				2	1	1		1	0	1	0	0		1	0				
*May 20 VIRGINIA TECH 10.0 10 5 5 3 10 6 0 1 0 0 2 0 1 7-5 29-26 14 3.75	*May 19	VIRGINIA TECH		5	1	1	1		2	0	0	1	0	0	0	0				
Totals 487.2 426 250 203 214 431 78 6 42 35 5 46 34 5 253-250 29-26 14 3.75		VIRGINIA TECH		10		5		10	6	0			0	2		1	7-5	29-26		3.75
	Totals		487.2	426	250	203	214	431	78	6	42	35	5	46	34	5	253-250	29-26	14	3.75







### 2016 Miami Hurricanes Baseball #25 Georgia Tech vs #2 Miami (FL)



May 25, 2016 at Durham, N.C. (Durham Bulls Ath Pk)

### Georgia Tech 0 (36-21)

Miami	(FL)	4	(44-	10)	)
-------	------	---	------	-----	---

Player	ab	r	h	rbi	bb	so	ро	а	lob
Connor Justus ss	3	0	0	0	1	0	3	1	0
Wade Bailey 2b	4	0	0	0	0	0	3	1	0
Matt Gonzalez If	4	0	2	0	0	0	1	0	0
Kel Johnson dh	4	0	0	0	0	1	0	0	2
Tristin English 1b	4	0	1	0	0	0	6	2	0
Trevor Craport 3b	4	0	1	0	0	0	1	3	1
Brandt Stallings rf	2	0	1	0	2	0	1	0	0
Ryan Peurifoy cf	2	0	0	0	0	1	1	0	1
Keenan Innis ph/cf	1	0	0	0	1	0	2	0	0
Joey Bart c	3	0	0	0	0	1	5	1	2
Arden Pabst ph	1	0	0	0	0	1	0	0	3
Jake Lee p	0	0	0	0	0	0	0	0	0
Ben Parr p	0	0	0	0	0	0	1	1	0
Micah Carpenter p	0	0	0	0	0	0	0	0	0
Totals	32	0	5	0	4	4	24	9	9

Player	ab	r	h	rbi	bb	so	ро	а	lob
Carl Chester cf	3	0	1	0	0	0	6	0	0
Christopher Barr 1b	3	1	0	0	1	1	7	0	0
Zack Collins c	3	2	1	1	1	1	5	0	0
Brandon Lopez ss	4	1	1	1	0	1	2	3	0
Johnny Ruiz 2b	3	0	2	0	1	1	1	3	0
Willie Abreu rf	3	0	1	1	1	0	5	0	1
Randy Batista dh	2	0	0	1	0	1	0	0	2
Jacob Heyward If	3	0	0	0	0	0	0	0	2
Edgar Michelangeli 3b	2	0	0	0	1	0	1	1	0
Jesse Lepore p	0	0	0	0	0	0	0	0	0
Frankie Bartow p	0	0	0	0	0	0	0	1	0
Bryan Garcia p	0	0	0	0	0	0	0	0	0
Totals	26	4	6	4	5	5	27	8	5

Score by Innings	1	2	3	4	L	5	6		7	8	9	R	н	Ε
Georgia Tech	0	0	0	C	)	0	0	(	C	0	0	0	5	1
Miami (FL)	3	0	0	C	)	0	0	(	C	1	Х	4	6	1

E - Peurifoy, R(4); Ruiz, J.(7). DP - GT 1; UM 1. LOB - GT 9; UM 5. 2B - Gonzalez, M(15); Ruiz, J. 2(14). HR -Collins, Z.(12). SH - Chester, C.(11); Batista, R.(10). CS - Chester, C.(8).

Georgia Tech	ip	h	r	er	bb	so	ab	bf	r	ıр	<u>Miami (FL)</u>	ip	h	r	er	bb	so	ab	bf	np
Jake Lee	0.1	1	3	3	3	0	2	5	2	28	Jesse Lepore	6.0	3	0	0	2	3	22	24	77
Ben Parr	6.2	3	0	0	2	5	19	23	8	34	Frankie Bartow	2.0	0	0	0	1	0	5	6	19
Micah Carpenter	1.0	2	1	1	0	0	5	5	1	19	Bryan Garcia	1.0	2	0	0	1	1	5	6	21

Win - Lepore, J. (9-0). Loss - Lee, J (3-3). Save - None. Pitches/strikes: Lee, J 28/13; Parr, B 84/52; Carpenter, M 19/15; Lepore, J. 77/47; Bartow, F. 19/9; Garcia, B. 21/14.

Umpires - HP: Danny Collins 1B: Barry Chambers 2B: Danny Everett 3B: Jack Cox Start: 3:06 pm Time: 2:26 Attendance: 2170 Weather: Mostly Sunny, 86 degrees







### 2016 Miami Hurricanes Baseball #2 Miami (FL) vs #13 NC State



May 26, 2016 at Durham, N.C. (Durham Bulls Ath Pk)

### Miami (FL) 8 (45-10)

### NC State 7 (34-20)

Player	ab	r	h	rbi	bb	so	ро	а	lob
Carl Chester cf	5	0	1	0	0	1	1	0	2
Christopher Barr 1b	4	0	1	1	1	0	15	0	1
Zack Collins c	4	1	0	0	2	3	4	3	1
Brandon Lopez ss	3	2	3	2	1	0	1	4	0
Johnny Ruiz 2b	5	1	2	0	0	0	1	3	6
Willie Abreu rf	5	0	1	0	0	2	3	0	0
Randy Batista dh	3	1	0	1	2	2	0	0	1
Jacob Heyward If	3	1	1	0	2	2	1	0	0
Edgar Michelangeli 3b	4	2	2	3	1	0	1	1	2
Danny Garcia p	0	0	0	0	0	0	0	2	0
Andrew Cabezas p	0	0	0	0	0	0	0	3	0
Devin Meyer p	0	0	0	0	0	0	0	0	0
Frankie Bartow p	0	0	0	0	0	0	0	0	0
Bryan Garcia p	0	0	0	0	0	0	0	0	0
Totals	36	8	11	7	9	10	27	16	13

Player	ab	r	h	rbi	bb	so	ро	а	lob
Stephen Pitarra 2b	4	0	1	0	0	1	3	3	0
Evan Mendoza 3b	5	0	1	0	0	0	0	1	1
Storm Edwards pr	0	0	0	0	0	0	0	0	0
Preston Palmeiro 1b	5	1	2	0	0	1	11	0	2
Joe Dunand ss	5	1	3	0	0	1	1	3	1
Brock Deatherage rf	5	1	2	1	0	1	2	0	0
Andrew Knizner dh/c	5	2	2	0	0	0	1	0	2
Brett Kinneman lf	4	1	1	1	0	0	2	0	1
Chance Shepard c	4	1	2	4	0	0	7	4	1
Josh McLain cf	4	0	0	1	0	1	0	0	0
Sean Adler p	0	0	0	0	0	0	0	1	0
Evan Brabrand p	0	0	0	0	0	0	0	0	0
Travis Orwig p	0	0	0	0	0	0	0	1	0
Austin Staley p	0	0	0	0	0	0	0	0	0
Cody Beckman p	0	0	0	0	0	0	0	0	0
Tommy DeJuneas p	0	0	0	0	0	0	0	0	0
Totals	41	7	14	7	0	5	27	13	8

Score by Innings	1	2	3	4	5	6	7	8	9	R	н	Ε
Miami (FL)	0	0	2	0	2	0	0	1	3	8	11	0
NC State	0	0	0	5	0	0	0	2	0	7	14	1

E - Palmeiro(5). LOB - UM 13; ST 8. 2B - Ruiz, J.(15); Palmeiro(19); Shepard, C.(14). HR - Lopez, B.(2); Michelangeli(3); Shepard, C.(12). HBP - Lopez, B.; Pitarra. SH - Chester, C.(12); Barr, C.(11). SB - Barr, C.(14); Collins, Z.(1); Lopez, B.(4). CS - Batista, R.(2).

Miami (FL)	ip	h	r	er	bb	so	ab	bf	np	NC State	ір	h	r	er	bb	so	ab	bf	np
Danny Garcia	3.1	9	5	5	0	2	19	19	59	Sean Adler	2.1	0	1	1	6	2	6	12	58
Andrew Cabezas	1.2	1	0	0	0	0	6	6	28	Evan Brabrand	1.1	3	1	1	0	3	7	7	28
Devin Meyer	2.0	0	0	0	0	2	6	7	26	Travis Orwig	1.0	3	2	2	0	0	6	6	22
Frankie Bartow	1.0	2	2	2	0	0	5	5	10	Austin Staley	0.2	0	0	0	1	0	2	4	11
Bryan Garcia	1.0	2	0	0	0	1	5	5	23	Cody Beckman	2.1	3	1	1	0	4	9	10	33
										Tommy DeJuneas	1.1	2	3	3	2	1	6	9	33

Win - Bartow, F. (4-0). Loss - DeJuneas (2-3). Save - Garcia, B. (15). WP - Cabezas, A.(5); Adler 2(3); Brabrand(2); Staley(7); Beckman(4). HBP - by Meyer, D. (Pitarra); by DeJuneas (Lopez, B.). Pitches/strikes: Garcia, D. 59/41; Cabezas, A. 28/17; Meyer, D. 26/20; Bartow, F. 10/8; Garcia, B. 23/16; Adler 58/28; Brabrand 28/18; Orwig 22/16; Staley 11/4; Beckman 33/22; DeJuneas 33/17.

Umpires - HP: Barry Chambers 1B: Jacob Asher 2B: John Haggerty 3B: Danny Collins Start: 7:05 pm Time: 3:43 Attendance: 5692 Weather: Partly Cloudy, 88 degrees









### 2016 Miami Hurricanes Baseball #2 Miami (FL) vs #11 Florida State



a lob

1

3

0

May 28, 2016 at Durham, N.C. (Durham Bulls Ath Pk)

Player

Walls, Taylor ss

Sansone, John 3b

Lueck, Jackson If

Nieporte, Quincy dh Graganella, Nick pr/rf

Raleigh, Cal c

DeLuzio, Ben cf

Busby, Dylan 1b

Henderson, Matt 2b

Wells Jr., Steven rf

Truluck, Hank ph

Warmoth, Tyler p

Kinney, Matthew p

Haney, Chase p

Byrd, Alec p

Holton, Tyler p

0

Totals

H E

8 0

11

### Miami (FL) 4 (45-11)

### Florida State 5 (37-19)

ab

4

3 1 1 0

50200

3 2 0

3 1 3 2

0 0 0 0

5

5 1 4 3 0 1 8 0 0

3 0 0

3 0 0 0

1 0 0

0 0 0 0 0 0

0 0 0 0

0 0 0 0

0 0

0 0

35

0

r hrbi

1

0

0 0

0

5 11

0

0

0

0

0

0 0 0 0 0 0

5

0

bb so

1

0 11 2 4

1 0

0 0 0 0 2

2

1 0

10000

0 1

1

0 2

0

1

1

0 0

0 0

0 0

6 7 27 8 13

po

2

2 0 0

0 0 0

3

0

1 0 0

0 0 0

0 0 0

0 0 0

0 0

0

1 0

0 0

4 1

		-			_						
Player		ab	r	h	rbi	bb	<b>SO</b>	ро	а	lob	
Carl Chester cf		5	0	2	0	0	1	3	0	0	
Christopher Barr 1b		5	0	1	0	0	2	7	0	2	
Zack Collins c		3	0	0	0	1	1	8	1	0	
Brandon Lopez ss		4	0	0	0	0	1	0	3	3	
Johnny Ruiz 2b		3	0	0	0	1	3	3	3	0	
Willie Abreu rf		3	2	1	0	0	1	3	0	0	
Randy Batista dh		3	2	2	1	1	1	0	0	0	
Jacob Heyward If		3	0	1	1	1	1	1	0	1	
Edgar Michelangeli 3b		4	0	1	2	0	1	0	1	1	
Michael Mediavilla p		0	0	0	0	0	0	0	0	0	
Frankie Bartow p		0	0	0	0	0	0	0	0	0	
Thomas Woodrey p		0	0	0	0	0	0	0	0	0	
Bryan Garcia p		0	0	0	0	0	0	0	0	0	
Devin Meyer p		0	0	0	0	0	0	0	0	0	
Totals		33	4	8	4	4	12	25	8	7	
Score by Innings	1	2	3		4	5 (	5	7	8	9	F
Miami (FL)	0	1	0		1	0 (	)	0	0	2	4
Florida State	0	0	0		2	0 0	)	2	0	1	Ę

Note: 1 out, 3 runners LC	B when the game ended.	

DP - FS 2. LOB - UM 7; FS 13. 2B - Barr, C.(6); Abreu, W.(12); Batista, R.(2); Busby, D(13). 3B - Batista, R.(2). HR - Busby, D(10). HBP - Abreu, W.; Sansone, J 2. SB - Walls, T(13); Busby, D(11). CS - Chester, C.(9); Graganella(1).

Miami (FL)	ip	h	r	er	bb	so	ab	bf	np	Florida State
Michael Mediavilla	6.0	7	2	2	2	6	25	28	93	Holton, Tyler
Frankie Bartow	1.0	1	2	2	1	0	3	5	23	Kinney, Matt
Thomas Woodrey	0.1	1	0	0	0	0	2	2	3	Warmoth, Ty
Bryan Garcia	0.2	0	0	0	1	1	2	3	14	Haney, Chas
Devin Meyer	0.1	2	1	1	2	0	3	5	13	Byrd, Alec

Florida State	ip	h	r	er	bb	so	ab	bf	np
Holton, Tyler	7.0	7	2	2	2	9	26	28	94
Kinney, Matthew	1.0	0	0	0	0	1	3	3	9
Warmoth, Tyler	0.1	0	2	2	2	1	1	4	21
Haney, Chase	0.1	1	0	0	0	1	2	2	10
Byrd, Alec	0.1	0	0	0	0	0	1	1	6

Win - Byrd, A (1-0). Loss - Meyer, D. (1-1). Save - None.
WP - Byrd, A(2). HBP - by Mediavilla (Sansone, J); by Bartow, F. (Sansone, J); by Warmoth, T (Abreu, W.).
Pitches/strikes: Mediavilla 93/58; Bartow, F. 23/10; Woodrey, T. 3/2; Garcia, B. 14/8; Meyer, D. 13/4; Holton, T 94/61; Kinney, M 9/7; Warmoth, T 21/8; Haney, C 10/8; Byrd, A 6/5.

Umpires - HP: Danny Everett 1B: Fred Cannon 2B: Scott Kennedy 3B: Troy Fullwood Start: 3:37 pm Time: 3:05 Attendance: 4754 Weather: Partly Cloudy, 85 degrees Holton, T faced 1 batter in the 8th.







### 2017 Miami Hurricanes Baseball Overall Statistics for Miami (FL) (as of May 22, 2017) (2016 ACC Baseball Championship Sorted by Batting avg)



#### Record: 2-1 Home: 0-0 Away: 0-0 Neutral: 2-1 ACC: 0-0

Player	avg	gp-gs	ab	r	h	2b	Зb	hr	rbi	tb	slg%	bb	hp	so g	gdp	ob%	sf	sh	sb-att	ро	а	e fld%
Johnny Ruiz	.364	3-3	11	1	4	3	0	0	0	7	.636	2	0	4	0	.462	0	0	0-0	5	9	1 .933
Brandon Lopez	.364	3-3	11	3	4	0	0	1	3	7	.636	1	1	2	0	.462	0	0	1-1	3	10	0 1.000
Carl Chester	.308	3-3	13	0	4	0	0	0	0	4	.308	0	0	2	0	.308	0	2	0-2	10	0	0 1.000
Edgar Michelangeli	.300	3-3	10	2	3	0	0	1	5	6	.600	2	0	1	0	.417	0	0	0-0	2	3	0 1.000
Willie Abreu	.273	3-3	11	2	3	1	0	0	1	4	.364	1	1	3	1	.385	0	0	0-0	11	0	0 1.000
Randy Batista	.250	3-3	8	3	2	1	1	0	3	5	.625	3	0	4	0	.455	0	1	0-1	0	0	0 .000
Jacob Heyward	.222	3-3	9	1	2	0	0	0	1	2	.222	3	0	3	0	.417	0	0	0-0	2	0	0 1.000
Christopher Barr	.167	3-3	12	1	2	1	0	0	1	3	.250	2	0	3	0	.286	0	1	1-1	29	0	0 1.000
Zack Collins	.100	3-3	10	3	1	0	0	1	1	4	.400	4	0	5	0	.357	0	0	1-1	17	4	0 1.000
Totals	.263	3	95	16	25	6	1	3	15	42	.442	18	2	27	1	.391	0	4	3-6	79	32	1 .991
Opponents	.278	3	108	12	30	4	0	2	12	40	.370	10	3	16	1	.355	0	0	2-3	78	30	2 .982

LOB - Team (25), Opp (30). DPs turned - Team (1), Opp (3).

(2016 ACC Baseball	Championship	Sorted by	Earned run avg)
--------------------	--------------	-----------	-----------------

Player	era	w-l	app gs	cg	sho	sv	ip	h	r	er	bb	so	2b	3b	hr l	b/avg	wp	hp	bk s	sfa s	sha
Jesse Lepore	0.00	1-0	1 1	0	0/1	0	6.0	3	0	0	2	3	1	0	0	.136	0	0	0	0	0
Michael Mediavilla	3.00	0-0	1 1	0	0/0	0	6.0	7	2	2	2	6	1	0	1	.280	0	1	0	0	0
Frankie Bartow	9.00	1-0	3 0	0	0/1	0	4.0	3	4	4	2	0	0	0	1	.231	0	1	0	0	0
Danny Garcia	13.50	0-0	1 1	0	0/0	0	3.1	9	5	5	0	2	2	0	0	.474	0	0	0	0	0
Bryan Garcia	0.00	0-0	3 0	0	0/1	1	2.2	4	0	0	2	3	0	0	0	.333	0	0	0	0	0
Andrew Cabezas	0.00	0-0	1 0	0	0/0	0	1.2	1	0	0	0	0	0	0	0	.167	1	0	0	0	0
Thomas Woodrey	0.00	0-0	1 0	0	0/0	0	0.1	1	0	0	0	0	0	0	0	.500	0	0	0	0	0
Devin Meyer	3.86	0-1	2 0	0	0/0	0	2.1	2	1	1	2	2	0	0	0	.222	0	1	0	0	0
Totals	4.10	2-1	3 3	0	1/1	1	26.1	30	12	12	10	16	4	0	2	.278	1	3	0	0	0
Opponents	5.54	1-2	3 3	0	0/0	0	26.0	25	16	16	18	27	6	1	3	.263	6	2	0	0	4

