

## 2018 MIAMI BASEBALL GAME NOTES

Contact: Camron Ghorbi • Miami Athletic Communications • 5821 San Amaro Drive • Coral Gables, FL 33146
Website: HurricaneSports.com • Facebook • Twitter • Instagram: @CanesBaseball
Home to Four National Championships (1982, 1985, 1999, 2001) and 45 NCAA Postseason Appearances

#### **GAME INFORMATION**

Date: Wednesday, May 9, 2018 Game Times (ET): 7 p.m.

Site: Coral Gables, Fla. | Alex Rodriguez Park (4,999)

TV: ACC Network Extra (all home games)

Student Radio: WVUM 90.5 FM | WVUM.org (all games)

Twitter Updates: @CanesBaseball / @MiamiHurricanes

**Live Stats:** HurricaneSports.com **Postgame Recap:** HurricaneSports.com

Series History: Miami leads, 18-5-0 Coral Gables: Miami leads, 12-3 Fort Myers: Miami leads, 6-2

Neutral Site: N/A

First Meeting: April 8, 2008 - Miami won, 4-2 (11 innings)

Last Meeting: April 18, 2018 - Miami won, 8-1

Streak: Miami, one win

#### MIAMI 21-25, 11-13 ACC

**2017:** 31-27, 16-13 ACC (third place, Coastal) **Last Game:** May 6, 2018 (Coral Gables, Fla.) 12-11 win, Bethune-Cookman

 Head Coach:
 Jim Morris (Elon, 1973)

 DI Career:
 1,587-715-4 (37th season)

 at Miami:
 1,083-471-3 (25th season)

**vs. FGCU:** 18-5-0

Projected Starter JR RHP Andrew Cabezas (5-4, 4.60 ERA)

#### FGCU 31-15, 7-8 A-Sun

**2017:** 43-20, 13-8 A-Sun (third place, A-Sun) **Last Game:** May 6, 2018 (Fort Myers, Fla.)

1-16 loss, North Florida

 Head Coach:
 Dave Tollett (Tusculum, 1988)

 DI Career:
 372-248-1 (11th season)

 at FGCU:
 564-332-3 (16th season)

Twitter: @FGCU\_Baseball

Friday: JR RHP Evan Lumbert (6-2, 2.79 ERA)



#### GAME 47

#### CORAL GABLES, Fla. (Alex Rodriguez Park at Mark Light Field)



## MIAMI HURRICANES (21-25, 11-13 ACC)

Head Coach: Jim Morris (Elon. 1973)

**Career Division I Record:** 1,587-715-4 (37th season) | **Record at Miami:** 1,083-471-3 (25th season)

VS.

### FLORIDA GULF COAST EAGLES (18-27, 12-9 MEAC)

Acting Head Coach: Dave Tollett (Tusculum, 1988)


Career Division | Record: 372-248-1 (11th season) | Record at FGCU: 564-332-3 (16th season)

#### **MIDWEEK STORYLINES & NEWS**

- · Miami's 25th and final season under the direction of Jim Morris continues with a midweek game against FGCU (May 9).
- The Hurricanes lead the all-time series by a commanding 18-5 margin, including a 12-3 all-time mark in Coral Gables.
- UM is looking for a season series victory over the Eagles; the two teams have split the first two head-to-head matchups.
- Entering the week, Miami had the No. 2 strength of schedule nationwide according to WarrenNolan.com (from May 7).
- Morris, the fifth-winningest coach in the history of college baseball, has compiled 1,587 wins as a Division I head coach.
- Junior RHP **Andrew Cabezas** (5-4, 4.60 ERA) will start the game opposite Eagles junior RHP **Evan Lumbert** (6-2, 2.79).
- Last time out, Cabezas had his start ended when a rain delay hit in the second inning vs. Bethune-Cookman (May 6).
   Freshman Freddy Zamora leads all Hurricanes with 17 multi-hit games and ranks second on UM with a .310 average.
- The Canes were ranked No. 24 in the preseason USA TODAY coaches' poll released in late January. Miami also picked up a
- No. 9 preseason ranking from Perfect Game and a No. 20 preseason ranking from *Collegiate Baseball Newspaper*.

   UM added a recruiting class ranked as the eighth-best nationwide by *Baseball America* to a group of 15 returning players.
- Miami has qualified for the College World Series 25 times the second-most of any program nationwide, trailing only Texas (35). The Hurricanes' four national championships (1982, 1985, 1999, 2001) are tied for fifth-most all-time.

#### **PROJECTED STARTING PITCHERS**



Miami: RHP **Andrew Cabezas** 5-4, 4.60 ERA



FGCU: RHP **Evan Lumbert** 6-2, 2.79 ERA

	POSSIBLE STARTING LINEUP										
Pos.	#	Player	AVG	AB	R	Н	2B	3B	HR	RBI	SB-SBA
С	31	<b>Isaac Quinones</b>	.324	136	16	44	10	0	1	24	1-1
1B	28	Raymond Gil	.186	97	13	18	5	0	3	13	3-4
2B	9	Willy Escala	.278	158	21	44	5	0	1	9	7-13
3B	10	Romy Gonzalez	.265	170	25	45	6	2	4	24	15-18
SS	16	Freddy Zamora	.310	174	26	54	11	3	1	23	16-19
LF	21	<b>Hunter Tackett</b>	.223	103	15	23	2	1	0	14	1-3
CF	4	<b>Michael Burns</b>	.259	170	25	44	7	2	0	19	6-9
RF	44	<b>Dylan Cloonan</b>	.270	74	9	20	7	0	0	7	1-3
DH	2	Danny Reyes	.274	73	10	20	7	0	4	10	1-1

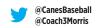


#### 2018 SCHEDULE (21-25, 11-13 ACC) FEBRUARY (3-5) DATE **OPPONENT** TIME / RESULT Feb. 13 Saturday FanFest & Alumni Game\*\* W. 2-0 Feb. 16 Friday **RUTGERS %** W. 7-1 Feb. 17 Feb. 18 Saturday RUTGERS W, 8-5 **RUTGERS %** L, 5-7 Sunday Wednesday MISSOURI L. 0-9 Feb. 21 Feb. 23 Friday FLORIDA L, 3-7 Feb. 24 Saturday **FLORIDA** L, 2-8 Feb. 25 Sunday FLORIDA % W. 2-0 Feb. 28 Wednesday at FAU % L. 4-5 MARCH (9-9) DATE DAY **OPPONENT** TIME / RESULT March 2 Friday MAINE % L. 1-6 March 3 Saturday MAINE W, 7-6 (16) March 4 Sunday MAINE % W, 7-1 March 7 at FIU % Wednesday 1.3-5 March 9 Friday **NOTRE DAME\*** % W, 3-0 March 10 Saturday NOTRE DAME\* (Game 1) W. 9-0 March 10 Saturday NOTRE DAME\* (Game 2) L, 5-9 (10) March 14 Wednesday at UCF W, 4-3 March 16 at Duke\* Friday 1.3-4 March 17 at Duke\* L, 1-4 Saturday March 18 at Duke\* W. 8-2 Sunday March 21 Wednesday FAU L, 9-11 March 23 **Friday** VIRGINIA\* W, 3-2 (11) March 24 **VIRGINIA\*** % Saturday W. 1-0 March 25 **VIRGINIA\*** W. 8-1 Sunday at Miami Marlins (exhibition) March 27 Tuesday 1.2-22 L, 0-1 March 28 Wednesday at FGCU March 30 Friday at Georgia Tech\* L. 1-6 March 31 Saturday at Georgia Tech\* L. 4-13 APRIL (6-11) TIME / RESULT DATE DAY **OPPONENT** Sunday at Georgia Tech\* April 1 1.1-4 Wednesday April 4 FΔII L. 4-7 April 6 **NORTH CAROLINA\* Friday** L, 4-8 (12) April 7 Saturday **NORTH CAROLINA\*** L. 6-9 April 8 Sunday **NORTH CAROLINA\* %** W, 7-5 (5) April 11 UCF Wednesday L. 0-4 April 13 Friday at Clemson\* W, 12-11 (12) April 14 Saturday at Clemson\* (Game 1) W, 6-1 April 14 Saturday at Clemson\* (Game 2) 1 3-8 April 18 Wednesday **FGCU** W, 8-1 April 20 PITTSBURGH\* % Friday L. 1-2 April 21 PITTSBURGH\* (Game 1) Saturday L, 0-3 PITTSBURGH\* (Game 1) April 21 Saturday W, 3-0 April 25 Wednesday FIU L, 6-14 at #14 Florida State\* L. 0-2 April 27 Friday April 28 Saturday at #14 Florida State\* 1.1-10 April 29 Sunday at #14 Florida State\* W, 11-5 MAY (3-0) DATE DAY OPPONENT TIME / RESULT May 4 **BETHUNE-COOKMAN%** Friday W, 4-2 May 5 Saturday **BETHUNE-COOKMAN** W, 8-7 May 6 May 9 Sunday **BETHUNE-COOKMAN%** W. 12-11 Wednesday **FGCU** 7 p.m. May 11 Friday at Virginia Tech\* 6 p.m. at Virginia Tech\* May 12 Saturday 3 p.m. May 13 Sunday at Virginia Tech\* 1 p.m. May 15 STETSON Tuesday 7 p.m. **BOSTON COLLEGE\*%** May 17 Thursday 7 p.m. May 18 May 19 **Friday BOSTON COLLEGE\*%** 7 p.m. **BOSTON COLLEGE\*%** Saturday 1 p.m. Tuesday - Sunday 2018 ACC Baseball Championship (Durham, N.C.) Mav 22-27 Home games in CAPS, played at Mark Light Field in Coral Gables, Fla.

indicates Atlantic Coast Conference game

% indicates game will be carried on 790 The Ticket | all games carried on WVUM 90.5 FM All home games carried on ACC Network Extra





#### **UNIVERSITY INFORMATION**

Location	Coral Gables, Fla.
Enrollment	15,629
Founded	1925
Nickname	Hurricanes
Colors	Orange (PMS 1665), Green (PMS 3435) and White
President	Dr. Julio Frenk
Athletics Director	Blake James
Conference	Atlantic Coast Conference
Stadium / Capacity	Alex Rodriguez Park at Mark Light Field / 4,999
Ticket Office Phone	305-284-2263

#### **BASEBALL COACHING / SUPPORT STAFF**

Head Coach	Jim Morris
Record at Miami / Seasons	1,083-471-3 (.710) / 24+
Career Division I Record / Seasons	1,587-715-4 (.697) / 36+
Career Coaching Record / Seasons	1,718-754-4 (.702) / 40+

Associate Head Coach / Recruiting Coor. / Hitting Gino DiMare (Miami, 1998)
Assistant Coach / Pitching J.D. Arteaga (Miami, 2002)
Assistant Coach / Catchers Norberto Lopez (Nova Southeastern, 1999)

Strength & Conditioning Coach
Athletic Trainer

Brian Gabriel (Incarnate Word, 1996)
H.R. Powell (Montclair State, 2013)

**Director of Baseball Operations / Camps** Robert "G.M." McDaniel (FIU, 2003)

#### **PROGRAM HISTORY**

First Year of Baseball	1940
All-Time Program Record	2,557-1,055-18 (.707)
College World Series Appearances / Last	25 / 2016
College World Series Record	48-42 (.533)
NCAA Regional Appearances/ Last	45 / 2016
NCAA Regional Record	125-44 (.740)
NCAA Super Regional Appearances / Last	12 / 2016
NCAA Super Regional Record	18-11 (.621)
Last Postseason Opponent	UC Santa Barbara / 2016
	College World Series (Omaha, Neb.)
Docult	Lost 3-5

.....

#### **POSTSEASON HISTORY**

National Championships: 4 (1982, 1985, 1999, 2001)

**College World Series Appearances: 25** (1974, 1978, 1979, 1980, 1981, 1982, 1984, 1985, 1986, 1988, 1989, 1992, 1994, 1995, 1996, 1997, 1998, 1999, 2001, 2003, 2004, 2006, 2008, 2015, 2016)

**Super Regional Appearances: 12** (1999, 2000, 2001, 2002, 2003, 2004, 2005, 2006, 2008, 2010, 2015, 2016)

**Super Regional Titles: 8** (1999, 2001, 2003, 2004, 2006, 2008, 2015, 2016)

**NCAA Regional Appearances: 45** (1971, 1973, 1974, 1975, 1976, 1977, 1978, 1979, 1980, 1981, 1982, 1983, 1984, 1985, 1986, 1987, 1988, 1989, 1990, 1991, 1992, 1993, 1994, 1995, 1996, 1997, 1998, 1999, 2000, 2001, 2002, 2003, 2004, 2005, 2006, 2007, 2008, 2009, 2010, 2011, 2012, 2013, 2014, 2015, 2016)

**NCAA Regional Titles: 29** (1974, 1978, 1979, 1980, 1981, 1982, 1984, 1985, 1986, 1988, 1989, 1992, 1994, 1995, 1996, 1997, 1998, 1999, 2001, 2002, 2003, 2004, 2005, 2006, 2008, 2010, 2015, 2016)

# JB35EB3LL

No.	Name	B/T	POS.	HT.	WT.	Year	Hometown / High School / Previous School
0	Gregory Veliz	L/R	RHP	6-2	205	So.	Key West, Fla. (North Broward Prep)
2	Danny Reyes	R/R	OF	6-2	215	Jr.	Miami Springs, Fla. (Broward) (Florida) (Mater Academy)
4	Michael Burns	R/R	OF	5-9	180	RSr.	Littleton, Colo. (Cisco College) (Wichita St.) (Columbine)
7	Chris McMahon	R/R	RHP	6-2	190	Fr.	West Chester, Pa. (West Chester Bayard Rustin)
9	Willy Escala	R/R	INF	5-10	180	Fr.	Miami, Fla. (South Dade)
10	Romy Gonzalez	R/R	INF	6-2	200	Jr.	Miami, Fla. (American Senior)
13	Tyler Paige	R/R	INF	5-10	185	Fr.	Miami, Fla. (Westminster Christian)
14	Evan McKendry	R/R	RHP	6-3	210	So.	Pembroke Pines, Fla. (North Broward Prep)
16	Freddy Zamora	R/R	INF	6-1	180	Fr.	Miami, Fla. (Miami Killian Senior)
18	Michael Mediavilla	R/L	LHP	6-5	225	Sr.	Hialeah, Fla. (Mater Academy)
19	Jeb Bargfeldt	L/L	LHP	6-0	175	Sr.	Owasso, Okla. (Cisco College) (Wichita St.) (Owasso)
21	<b>Hunter Tackett</b>	R/R	OF	6-3	186	Sr.	Knoxville, Tenn. (NW Fla. St.) (Auburn) (Anderson County)
22	Albert Maury, Jr.	R/R	RHP	6-2	205	Sp.	Miami, Fla. (Belen Jesuit)
24	Michael Amditis	R/R	C	5-11	190	RFr	Boca Raton, Fla. (Boca Raton Community)
27	Daniel Epstein	L/L	LHP	6-0	175	RJr.	Weston, Fla. (University School)
28	Raymond Gil	R/R	INF	6-0	215	Fr.	Miami, Fla. (Gulliver Prep)
30	Alex Toral	L/L	1B	6-1	225	Fr.	Davie, Fla. (Archbishop McCarthy)
31	Isaac Quinones	R/R	C	5-9	189	Fr.	Pembroke Pines, Fla. (West Broward)
32	Alex Ruiz	R/R	RHP	6-1	195	Fr.	Miami, Fla. (Westminster Christian)
34	Daniel Rivero	R/R	RHP	6-3	200	So.	Davie, Fla. (Pembroke Pines Charter)
35	Andrew Cabezas	R/R	RHP	6-0	180	Jr.	Miami Gardens, Fla. (Coral Gables Senior)
36	Jeremy Cook	L/L	LHP	6-1	205	Fr.	Weston, Fla. (Flanagan)
37	Kam Lane	R/R	OF	6-2	195	Jr.	Eagle, Idaho (Salt Lake Community College) (Eagle)
38	Connor Allen	L/L	1B	6-4	210	Fr.	Merritt Island, Fla. (Merritt Island)
39	Cooper Hammond	R/R	RHP	6-3	205	RSr.	Venice, Fla. (Venice Senior)
43	Gabe Rivera	R/R	OF	5-11	210	Fr.	Miami, Fla. (Miami Killian Senior)
44	Dylan Cloonan	L/L	LHP/OF	6-2	194	Fr.	Cutler Bay, Fla. (Westminster Christian)
45	Joe Sparber	R/R	C	6-1	205	Fr.	Lincroft, N.J. (Christian Brothers Academy)
47	Michael Perez	R/R	RHP	6-1	210	RSr.	Miami, Fla. (Miami Dade College) (FIU) (Killian)
51	Tony Jenkins	R/R	OF	6-0	190	Fr.	Rockledge, Fla. (Holy Trinity Episcopal)
52	Frankie Bartow	R/R	RHP	6-3	200	Jr.	Miami, Fla. (TERRA)
99	<b>Daniel Federman</b>	L/R	RHP	6-0	195	Fr.	Pembroke Pines, Fla. (Archbishop McCarthy)

**Head Coach:** Jim Morris, Elon (1973), 25th season

**Assistant Coaches:** Gino DiMare, Miami (1998), 19th season

J.D. Arteaga, Miami (2002), 16th season

Norberto Lopez, Nova Southeastern (1999), third season

**Student Coach**: Chris Diaz, Miami (first season)

**Strength & Conditioning Coach:** Brian Gabriel, Incarnate Word (1996), fifth season **Director of Baseball Operations & Camps:** Robert McDaniel, FIU (2003), 16th season


**Athletic Trainer:** H.R. Powell, Montclair State (2013), third season **Communications**: Camron Ghorbi, Miami (2011), seventh season

#### **PRONUNCIATION GUIDE**

Michael Amditis am-DEE-tiss J.D. Arteaga ar-tee-AH-gah Jeb Bargfeldt BARG-feld bar-TOE Frankie **Bartow** Andrew Cabezas kuh-BAY-suss duh-MAWR-ee Gino **DiMare** Michael Mediavilla med-EE-uh-VEE-uh Isaac Quinones keh-NYO-nez Danny **Reyes** RAY-iss Gregory Veliz vuh-LEEZ









#### **JIM MORRIS**

#### **HEAD COACH**

#### THE HURRICANES' SKIPPER

1999 & 2001 National Coach of the Year (*CBN*) 1999 & 2001 National Coach of the year (*ABCA*) 1994 Coach of the Year (*Baseball America*) 2008 ACC Coach of the Year



It doesn't matter if his roster is full of rookies or veterans, University of Miami head coach Jim Morris continues to produce some of college baseball's most consistent and dominant teams entering his 25th and final season in Coral Gables. With a talented staff around him, Morris' Hurricanes are continually the class of collegiate baseball, having won national titles in 1999 and 2001 and the ACC Baseball Regular Season Championship in 2008, 2014 and 2016.

In his 24-season tenure at Miami, no program has qualified for the College World Series as much as Morris and his Hurricanes. Miami, which has qualified for the NCAA Tournament on 45 occasions, has made it to Omaha in 13 of Morris' 24 seasons in Coral Gables - including most recently in 2016, when Miami was awarded the No. 3 national seed for the NCAA postseason.

Morris set an NCAA record for guiding a program to the CWS in each of his first six years at UM. In addition, Morris has won 17 of 23 NCAA Regional appearances at UM, including a record 13 straight to start his tenure in Coral Gables. His teams qualified for NCAA Regionals for a streak of 32 straight years, beginning with his final nine seasons (1985-1993) at Georgia Tech and his first 23 seasons at Miami (1994-2016).

A three-time national coach of the year and 2008 Atlantic Coast Conference Coach of the Year, Morris has directed the Hurricanes to a 1,083-468-3 (.703) mark since arriving in 1994. Including his 12 seasons at Georgia Tech (1982-93), Morris has forged a 1,587-713-4 (.693) Division I record in 36 years as a head coach. Overall, Morris has been the head coach at the collegiate level for 40-plus seasons, spending the first four at DeKalb (Ga.) C.C. from 1976-79, and has recorded a 1,718-751-4 (.698) mark.

In addition to carrying on Miami's great baseball reputation in the last 24 years, Morris personally led the charge in the construction of Alex Rodriguez Park, and logged hundreds of hours raising funds for the stadium's renovation prior to its reopening in 2009.

Two Hurricanes were selected in the 2017 Major League Baseball First-Year Player Draft; junior outfielder Carl Chester was selected in the 12th round by Tampa Bay and junior righhander Jesse Lepore was drafted in the 24th round by Colorado. The Hurricanes finished sixth in the overall ACC standings in 2017 and advanced to the semifinals of the ACC Championship in Louisville, Ky.

Morris reached two coaching milestones in 2016, as he led the program to its 25th College World Series appearance in history, its third straight ACC Coastal Division title and the program's second ACC Regular Season Championship in a three-year span.

Morris became just the sixth coach in the history of Division I baseball to reach the 1,500-win plateau when Miami topped Louisville 8-4 in dramatic fashion on March 18, 2016. Eight days later, Miami topped Clemson 5-4 in 11 innings - also in walk-off fashion - to send Morris to his 1,000th win at the helm of the Hurricanes.

Under his direction, the Hurricanes set the program record for fielding percentage with a sparkling .983 mark in 2016, a figure that ranked best nationwide. Seven Hurricanes were selected in the 2016 Major League Baseball First-Year Player Draft, including the program's first first-round selection since 2010 in catcher Zack Collins (No. 10, Chicago



White Sox). Morris also helped guide two Hurricanes to a pair of major awards: Collins became the first Hurricane to win the Johnny Bench Award as the nation's top collegiate catcher in 2016, while Bryan Garcia set the program saves record and became the first Hurricane to win the NCBWA Stopper of the Year Award.

Morris entered 2015 as among the winningest active coaches in Division I baseball with 1,435 wins. He wasted little time in moving up the record books, moving into sole possession of eighth place in all-time wins (1,439) on Feb. 15 with a 25-4 win over Rutgers and then seventh place with a 9-5 win over Louisville on March 7 (1,445).

Miami captured the 2014 ACC Regular Season Championship under his watch, recording 24 wins in conference play for the first time in program history. Morris reached two coaching milestones in the first half of the 2014 season. He became just the eighth Division I coach to reach 1,400 wins in a 5-2 win over Boston College on March 8, and won his 900th game at Miami in a 7-1 upset of No. 3 Virginia on March 22.

Among the players Morris coached at Miami that have gone on to play in the Major Leagues are Peter O'Brien (Kansas City), Chris Hermann (Arizona), Yasmani Grandal (Los Angeles Dodgers), Jemile Weeks (Boston), Danny Valencia (Oakland), Jon Jay (Chicago), Yonder Alonso (Oakland), Ryan Braun (Milwaukee), Ryan Jackson (St. Louis), Pat Burrell (Philadelphia), Alex Cora (New York Mets), Bobby Hill (San Diego), Aubrey Huff (Detroit), Chris Perez (Cleveland), Cesar Carrillo (San Diego), Brian Barton (St. Louis), Gaby Sanchez (Florida), Charlton Jimerson (Houston), Jay Tessmer (New York Yankees), Danny Graves (Cincinnati) and Jason Michaels (Houston), among many others. From his days at Georgia Tech include Nomar Garciaparra (Los Angeles), Jay Payton (Oakland) and Jason Varitek (Boston).

#### **FAMILY MAN**

Coach Morris and his wife Nhan live in Miami with their six-year old son, James W. Morris IV (Will).







#### MIAMI HOSTS FGCU IN SERIES RUBBER MATCH

- The University of Miami will continue its 25th and final season under the direction of head coach **Jim Morris** with a midweek game against visiting Florida Gulf Coast at Mark Light Field (May 9).
- The matchup marks Miami's second-to-last nonconference game of the year; the Hurricanes close with an ACC road series at Virginia Tech (May 11-13) and an ACC home series with Boston College (May 17-19), but also have a midweek matchup with Stetson on May 15.
- Miami carries a commanding 18-5 all-time series record against FGCU, including a 12-mark in games played at Mark Light Field. The two teams have split two matchups this season, with UM falling, 1-0, on March 28 in Fort Myers, Fla., and capturing an 8-1 win on April 18 at The Light; Wednesday marks the season series rubber match.
- Junior righthander **Andrew Cabezas** (5-4, 4.60 ERA) will oppose FGCU RHP **Evan Lumbert** (6-2, 2.79 ERA) Wednesday night at 7 PM.

#### **MORRIS CLOSING LEGENDARY 41-YEAR CAREER**

- Head coach **Jim Morris** the fifth-winningest coach in the history of Division I baseball and second-winningest active coach - is in his 25th and final season at the helm in Coral Gables in 2018. This season marks Morris' 41st as a head coach in the college baseball ranks.
- The "Jim Morris Final Season" logo will be painted behind home plate for all home games at The Light, and a jersey patch with the logo will adorn every one of the Hurricanes' uniform combos.

#### WEEKEND REWIND: BRING OUT THE BROOMS

- The Miami Hurricanes finished off their second sweep of the season by winning all three games against Bethune-Cookman from May 4-6 at Alex Rodriguez Park at Mark Light Field.
- Miami got back-to-back walk-off wins to earn the sweep in Games 2 and 3, with freshman **Dylan Cloonan** delivering the heroics Saturday and junior **Romy Gonzalez** playing the hero on Sunday.
- Miami batted .302 over the course of the weekend and scored 24 runs in three games, including 12 in the series finale. The Hurricanes totaled seven doubles, two home runs and 23 RBI in three games.

#### **REGULAR SEASON'S FINAL MONTH CONTINUES**

- The University of Miami continues the month of May the final month of the regular season - Wednesday against FGCU (May 9).
- The Hurricanes have just one nonconference game remaining after Wednesday, coming on May 15 vs. Stetson at The Light. UM has the No. 2 strength of schedule and No. 73 RPI (WarrenNolan.com).
- Miami has two Atlantic Coast Conference series remaining; three games at Virginia Tech (May 11-13) and three games at home against Boston College (May 17-19).

#### ZAMORA A FROSH ALL-AMERICA CANDIDATE

- Freshman shortstop **Freddy Zamora** has been one of Miami's top players in his first season, and leads the Hurricanes in several offensive categories in 2018.
- Zamora ranks first or is at least tied for first on Miami in hits (54). runs (26), at bats (174), doubles (11), triples (three), total bases (74), slugging percentage (.425) and on-base percentage (.404).
- Zamora ranks second on UM in walks (22), first in hit-by-pitch (6), first in steals (16) and attempts (17) and fewest strikeouts (16).

#### MODDIS FDA- VEAD RV VEAD

MO	RRIS ERA: YEAR BY	YEAR
2018		21-25
2017		31-27
2016	College World Series	50-14
2015	College World Series	50-17
2014	NCAA Regional	44-19
2013	NCAA Regional	37-25
2012	NCAA Regional	36-23
2011	NCAA Regional	38-23
2010	NCAA Super Regional	43-20
2009	NCAA Regional	38-22
2008	College World Series	53-11
2007	NCAA Regional	37-24
2006	College World Series	42-24
2005	NCAA Super Regional	41-19-1
2004	College World Series	50-13
2003	College World Series	45-17-1
2002	NCAA Super Regional	34-29
2001	<b>National Champions</b>	53-12
2000	NCAA Super Regional	41-19-1
1999	<b>National Champions</b>	50-13
1998	College World Series	51-12
1997	College World Series	51-18
1996	College World Series	40-14
1995	College World Series	48-17
l		

#### LAST TEN MATCHUPS (Miami, 6-4)

49-14

1994 College World Series

4/18/18	Miami 8, FGCU 1 (Coral Gables)
3/28/18	FGCU 1, Miami 0 (Fort Myers)
5/16/17	Miami 5, FGCU 1 (Coral Gables
4/12/17	FGCU 5, Miami 4(Coral Gables)
3/29/17	FGCU 3, Miami 0 (Fort Myers)
5/17/16	Miami 8, FGCU 3 (Coral Gables)
4/5/16	Miami 4, FGCU 0 (Fort Myers)
3/25/15	FGCU 8, Miami 1 (Coral Gables)
3/10/15	Miami 15, FGCU 4 (Fort Myers)
3/4/15	Miami 7, FGCU 3 (Coral Gables)

#### WINNINGEST ACTIVE COACHES (5/8)

- 1) Mike Martin (Florida State) 1,976
- 2) JIM MORRIS (Miami) 1.587
- 3) Mike Fox (North Carolina) 1,419
- 4) Paul Mainieri (LSU) 1,406
- 5) John Anderson (Minnesota) 1,277

#### USA TODAY POLL (5/7)

- 1) Florida\*
- 2) Stanford
- 3) Oregon State
- 4) North Carolina\*
- North Carolina State
- T-6) Clemson\*
- T-6) Arkansas
- 8) Mississippi
- 9) Southern Mississippi
- 10) Texas Tech
- 11) Duke\*
- 12) East Carolina
- 13) Florida State\*
- 14) UCLA
- 15) Georgia
- 16) Minnesota
- 17) Auburn
- 18) Texas
- 19) Kentucky
- 20) Texas A&M
- 21) Connecticut
- 22) Oklahoma State
- 23) Coastal Carolina
- 24) Tennessee Tech
- 25) Stetson\*

#### **2018 ACC PRESEASON POLL**

#### Atlantic Division

- 1) Florida State (13) 95
  - 2) Louisville 78
  - 3) Clemson 70
  - 4) NC State 53
- 5) Wake Forest (1) 52
- 6) Boston College 25
- 7) Notre Dame 19

#### **Coastal Division**

- 1) North Carolina (12) 96
  - 2) Virginia (2) 83
    - 3) Duke 62
    - 4) MIAMI 60
  - 5) Georgia Tech 46
  - 6) Virginia Tech 27
  - 7) Pittsburgh 18

#### **Overall Champion:**

Florida State (10)

North Carolina - 3

Wake Forest - 1







<sup>\*</sup> indicates 2018 opponent

#### YOUNGSTERS PRODUCING IN SECOND HALF

- Miami has started 10 different true freshman and one redshirt freshman this season and the results have been impressive. The Hurricanes also battled early injuries to some top contributors.
- Isaac Quinones leads the Hurricanes with a .324 average, and behind him is **Freddy Zamora** (.310). Freshman **Willy Escala** has started 45 of 46 games this year, while freshman **Daniel Federman** has one of the lowest ERAs on the team at 2.30. He has totaled 54.2 innings on the hill this year - fourth most on Miami.
  - Freshman 1B **Alex Toral** is second on UM with 20 walks this year.

#### FEDERMAN DOING IT ALL IN FIRST SEASON

- Freshman **Daniel Federman** has been impressive in many roles, including a midweek starter, despite picking up a loss in his last start.
- Federman's 2.30 ERA is lowest among all non-relief pitchers and the second-lowest mark among any Miami pitcher on staff.
- On March 28 against FGCU, Federman was a hard-luck loser in a 1-0 loss vs. the Eagles (March 28). Federman allowed just four hits and had a career-high seven strikeouts against the Eagles. The one run he allowed was unearned, as Miami fell in a pitchers' duel.
- Federman is holding opponents to a paltry .202 batting average this season. He has made four starts and totaled 21 appearances.

#### **UM RECOVERING FROM MIDYEAR INJURY BUG**

- Freshman Chris McMahon (meniscus), junior Danny Reyes (torn ligament in thumb) and redshirt freshman catcher **Michael Amditis** (bone bruise) were among the Canes battling early injuries.
- Amditis made his return with a start behind the plate on March 30 and McMahon returned the same day. McMahon has made five appearances this season, including three straight midweek starts.
- Reyes, who was hurt sliding on Feb. 25 against Florida, missed 25 games this season before returning in Game 1 at Clemson (April 13).
- The Hurricanes have already lost relievers Albert Maury, Jr., and **Alex Ruiz** to season-ending Tommy John surgeries.

#### CABEZAS ENJOYING MOVE TO THE ROTATION

- In the series finale against Duke on March 18, junior righthander **Andrew Cabezas** made his first start since a 2016 NCAA Super Regional game against Boston College.
- The results were impressive Cabezas tossed six shutout innings for Miami and struck out five batters. Since that game, Cabezas has been Miami's No. 3 starter and has been impressive in that role.
- He matched his outing with another six innings against No. 24 Virginia to finish off a sweep on March 25.
- More recently, Cabezas earned the first ACC Pitcher of the Week honors of his career for a dominant performance vs. Pitt on April 21.
- · Cabezas, who tossed seven innings at FSU in a win on April 29, di not complete his start against Bethune-Cookman last time out due to a lengthy rain delay that ended his afternoon on May 6.

#### HIGH EXPECTATIONS

• The Hurricanes were ranked in the top 25 in three preseason polls: #9 by Perfect Game, #20 by Collegiate Baseball Newspaper and #24 in the USA TODAY preseason coaches poll.

#### **2017 RETURNING TEAM LEADERS**

#### **OFFENSE**

Average: Amditis (.357) Games Plaved: Gonzalez (58) Games Started: Gonzalez (58) At Bats: Gonzalez (223) Runs: Gonzalez (37) Hits: Gonzalez (59) **Doubles**: Gonzalez (9)

**Triples**: Burns (3) Home Runs: Gonzalez (11)

Runs Batted In: Gonzalez (38) Total Bases: Gonzalez (103) **Slugging:** Gonzalez (.462)

Walks: Gonzalez (27) On-Base: Amditis (.438) **Steals**: Gonzalez (13)

#### **PITCHING**

**ERA**: Cabezas (2.15) Wins: Bargfeldt (7) Losses: Mediavilla (5) **Appearances**: Cabezas (35) **Starts:** Bargfeldt (15) Complete Games: Bargfeldt (1) Saves: Bartow (12) **Innings**: Barqfeldt (87.0) Hits Allowed: Bargfeldt/Mediavilla (62) Runs Allowed: Mediavilla (45) Earned Runs Allowed: Mediavilla (37) Walks: Mediavilla (40) Strikeouts: Cabezas (80) Wild Pitches: Mediavilla (9)

**B/AVG**: Veliz (.166)

#### THE LAST TIME A HURRICANE...

Led Off Game with HR.... Had Six Hits in a Game... Five Hits...

Two Hits in One Inning... Hit Three HR's in a Game... Two HR's...

Hit Two HR's in One Inning...

Hit Pinch Hit HR... Hit Inside the Park HR...

Hit Grand Slam... Hit for the Cycle...

Recorded 10 RBI in One Game...

Nine RBI... Eight RBI... Seven RBI... Six RBI...

Carl Chester (3/21/2015 vs. Wake Forest) Back-to-Back Games with Leadoff HR ... Charlton Jimerson (6/09/2001, 6/11/2001) Mark Sobolewski (3/18/2008 vs. Cornell) George Iskenderian (6/12/2015 vs. FAU) Zack Collins (3/6/2016 vs. Manhattan) David Thompson (5/15/2015 vs. Georgia Tech) Romy Gonzalez (5/5/2017 vs. Bethune-Cookman) Kevin Brown (3/16/1999 vs. Ohio State) Johnny Ruiz (4/8/2017 vs. Duke) Paco Figueroa (5/8/2005 vs. Jacksonville) Michael Burns (4/22/2017 vs. Florida State) Gaby Sanchez (5/2/2003 vs. Pace)

> Kevin Brown (5/27/2001 vs. Stetson) David Thompson (5/15/2015 vs. Georgia Tech) Danny Valencia (4/9/2005 vs. Virginia) Michael Burns (3/12/2017 vs. Georgia Tech) Jacob Heyward (5/16/2015 vs. Georgia Tech)

Threw Complete Game Shutout... Recorded Back-to-Back CG's... Recorded CG 1-Hit S/O... Recorded a Perfect Game... Recorded a No-Hitter (non-PG)...

Andrew Cabezas (4/21/2018 vs. Pitt (2)) David Gil (5/12/2000, 5/27/2000) Thomas Woodrey (5/14/2015 vs. Georgia Tech) Javi Salas (3/4/2014 vs. Villanova) Alex Fernandez (3/18/1989 vs. Maine)

Struck Out 10 Batters... Recorded Three-Pitch Inning... Recorded Three Pickoffs in a Game... Recorded Three-Pitch Inning...

Andrew Cabezas (4/21/2018 vs. Pitt (2)) Chris Hernandez (6/2/2010 vs. Florida) Brian Walker (3/16/2001 vs. East Carolina) Chris Hernandez (6/2/2010 vs. Florida)









#### McKENDRY SHINING IN SOPHOMORE SEASON

- Sophomore RHP Evan McKendry has been one of Miami's brighest stars this season, emerging as the top strikeoutp pitcher on staff in a breakthrough year.
- McKendry's 95 strikeouts were tied for the second-most in the ACC entering the week and his 11.8 strikeouts-per-nine ranking is the third-best in the ACC, behind only Griffin Roberts and RJ Freure.
- McKendry was named ACC Co-Pitcher of the Week on March 26. earning his third honor of the season and fourth by a Hurricane this year. He tossed seven shutout innings, striking out a career high-tying 12 batters in a 1-0 win over Virginia.
- McKendry tossed the first complete game of his career in a dominant effort at #8 Clemson on April 14, and followed that up with a nine-strikeout performance in 6.2 innings vs. Pitt on April 21.
- McKendry was also named ACC Pitcher of the Week Feb. 26 after helping Miami hand No. 1 Florida its first loss of the season on Feb. 25.

#### 'FAB-5' A BIG PART OF MIAMI INFIELD IN 2018

- Four true freshmen and one redshirt freshman comprised the University of Miami's starting infield during the opening weekend against Rutgers, marking the first time in Jim Morris' 25 years that such a young group started in the field. That group got even younger when an all-true freshman infield started in Miami's series at Duke.
- 1B Alex Toral, 2B Willy Escala, SS Freddy Zamora, 3B Raymond **Gil** and C **Michael Amditis** all started in each of the three games against Rutgers. C Isaac Quinones emerged as starting catcher in Amditis' absence after he suffered a bone bruise vs. FAU (Feb. 28).

#### FRESHMEN SEEING KEY ROLES IN FIRST YEARS

- UM's top four hitters Freddy Zamora (.310), Isaac Quinones (.324), Willy Escala (.278) and Dylan Cloonan (.270) - are freshmen.
- Of Miami's 14 players who have started 12 or more games, eight are freshmen - players above, as well as **Tony Jenkins** (18), **Raymond Gil** (26), **Alex Toral** (28) & **Gabe Rivera** (14).

#### **JEB! SOUTHPAW DELIVERING ON FRIDAYS**

- Senior lefthander **Jeb Bargfeldt**, an All-ACC Second Team selection a season ago, picked up where he left off in his first start of the season, tossing five innings to pick up a win against Rutgers on Opening Day.
- In 27 career starts at Miami, Bargfeldt has allowed two or fewer total runs in 18, including vs. Rutgers, Maine, Notre Dame, Virginia, Pittsburgh, Florida State and Bethune-Cookman this year.

### TORAL, RIVERA IN ELITE COMPANY WITH HRS

- Freshman 1B **Alex Toral** joined elite company when he swatted his first hit as a Hurricane over the fence for a three-run home run in a 7-5 win over Rutgers on Sat., Feb. 17.
- Toral became the first Hurricane to connect on a home run for his first collegiate hit since Chicago White Sox' first-round draft pick **Zack Collins** did so in 2014. The last player before Collins did it was Cleveland Indians' All-Star slugger Yonder Alonso in 2006.
- Freshman Gabe Rivera managed the same feat in a game against Georgia Tech on March 30, crushing a two-run homer. Rivera has two home runs and nine RBI this season in 19 games.

#### **MORRIS ERA: OPENING DAY**

#### Jim Morris Era (22-3)

2018	Rutgers	W, 7-1
2017	Rutgers	W, 3-0
2016	Rutgers	W, 4-1
2015	Rutgers	W, 5-2
2014	Maine	W, 6-3
2013	Rutgers	W, 5-4
2012	Rutgers	W, 6-2
2011	Rutgers	W, 2-1 (11)
2010	Rutgers	W, 12-1
2009	Rutgers	W, 6-1
2008	Cincinnati	W, 3-1
2007	Mercer	L, 5-6
2006	FIU	W, 17-3
2005	FIU	W, 7-0
2004	Florida	L, 0-3
2003	FIU	W, 12-7
2002	Tennessee	W, 5-4
2001	FAU	W, 9-3
2000	Lynn	W, 5-4
1999	Barry	W, 8-3
1998	Barry	W, 9-0
1997	Hawai'i	L, 2-3
1996	Barry	W, 25-0
1995	FAU	W, 5-2
1994	Barry	W, 8-0

#### **ACC YEAR-BY-YEAR RECORDS**

2018	11-13	T-Fourth Place, Coastal
2017	16-13	Third Place, Coastal
2016	21-7	First Place, Coastal
2015	22-8	First Place, Coastal
2014	24-6	First Place, Coastal
2013	14-16	Fifth Place, Coastal
2012	16-14	Third Place, Coastal
2011	19-10	Fourth Place, Coastal
2010	20-10	Third Place, Coastal
2009	18-12	Third Place, Coastal
2008	23-5	First Place, Coastal
2007	17-13	Third Place, Coastal
2006	17-13	Fourth Place, Coastal
2005	19-10-1	Third Place, ACC*
* no	o Atlantic	/ Coastal division split

### PERFECT GAME POLL (5/7)

- 1) Florida\*
- Stanford
- 2) 3) Oregon State
- 4) North Carolina State
- 5) Clemson\*
- 6) Mississippi
- Southern Mississippi
- Arkansas
- Texas Tech
- 10) North Carolina\*
- 11) Duke\*
- 12) East Carolina
- 13) Minnesota
- 14) Texas
- 15) Florida State\*
- 16) Auburn
- 17) Kentucky
- 18) UCLA
- 19) Indiana
- 20) Georgia
- 21) Texas A&M
- 22) South Florida 23) Stetson\*
- 24) Connecticut
- 25) Tennessee Tech

#### **COLLEGIATE BASEBALL POLL (5/7)**

- Stanford
- 2) Florida\*
- 3) North Carolina\*
- 4) Oregon State
- 5) Clemson\*
- Arkansas
- North Carolina State
- 8) UCLA
- 9) Georgia
- 10) Duke\*
- 11) South Carolina
- 12) Mississippi
- 13) Southern Mississippi
- 14) Oklahoma State
- 15) Michigan
- 16) Texas
- 17) St. John's
- 18) Minnesota
- 19) Texas Tech
- 20) Houston
- 21) Fast Carolina
- 22) Tennessee Tech
- 23) Texas A&M
- 24) Auburn
- 25) Florida State\*



<sup>\*</sup> indicates 2018 opponent

<sup>\*</sup> indicates 2018 opponent

#### SUAREZ CALLED UP BY SAN FRANCISCO

• Lefthander **Andrew Suarez** (2012-2015) became the 54th Hurricane to make it to MLB when he made his San Francisco debut in a start on April 11 and picked up his first win on May 6 at Atlanta.

#### **REYES ANOTHER IMPACT NEWCOMER**

- Junior outfielder **Danny Reyes** was another key addition to the Hurricanes this offseason after transferring in from Broward College.
- A power bat from Mater Academy and a native of Miami Springs, Fla., Reves missed every game since Feb. 25 with a torn ligament in his thumb before returning for the opener at Clemson (April 13).

#### THE DESTINATION IS THE SAME: OMAHA

- Miami made its second straight trip to the College World Series in 2016, marking the program's 25th all-time trip to Omaha, Neb.
- Miami's 25 College World Series trips are the second-most of any program in the country. The Hurricanes have won 48 games in the College World Series, the **fourth-most** of any program; Miami's four national championships rank fifth-most.
- Since the NCAA began award national seeds prior to 1999, Miami has been among the top eight seven times.

#### GIL. McMAHON PICK 'THE U' OVER 'THE SHOW'

- Freshmen Raymond Gil (37th round, Oakland) and Chris **McMahon** (33rd round, Atlanta) both spurned professional overtures for a career at Miami after being selected in the 2017 MLB Draft.
- McMahon was ranked No. 76 overall in Baseball America's list of the top 500 MLB Draft-eligible prospects. Fellow freshmen **Alex** Toral (No. 199), Gabe Rivera (No. 329) and Connor Allen (No. 440) also cracked Baseball America rankings.
- Miami's class was ranked as the eighth-best group nationwide by both Baseball America and D1Baseball in their yearly rankings.

#### **MIAMI IS #MLBU**

• No school in the ACC has had more players drafted than Miami, which has seen 282 players picked into the professional ranks including seven in 2016. Since 1990, UM has produced 181 draft picks - 18 more than the next-highest ACC total (163, Clemson).

#### "FROM THE CORNER OF PONCE & SAN AMARO"

- For the third consecutive season, every single one of the Miami Hurricanes' home baseball games at Mark Light Field will be broadcast and carried live on ACC Network Extra.
- 790 The Ticket (WAXY-AM) will be carrying 15 regular season games as well as all postseason baseball, including the ACC Championship and NCAA tournament. J
- Joe Zagacki, the Voice of the Hurricanes, will be carrying those games on 790 The Ticket.
- WVUM 90.5 FM, the student radio station at Miami, carries every Hurricanes Baseball game, home and away. They are live on local airwaves and also at WVUM.org.
- 990 AM ESPN Deportes has also picked up a selection of games, giving Miami fans three different radio outlets to tune into Hurricanes Baseball in 2018.

#### D1 Baseball Poll (5/7)

- Florida\* 2)
- Stanford
- 3) Oregon State
- 4) Mississippi
- **Arkansas**
- 6) North Carolina\*
- **UCLA**
- 8) North Carolina State
- 9) Texas Tech
- 10) Clemson\*
- 11) Southern Mississippi
- 12) East Carolina
- 13) Duke\*
- 14) Kentucky
- 15) Indiana
- 16) Florida State\*
- 17) Oklahoma State
- 18) Coastal Carolina
- 19) Connecticut
- 20) Minnesota
- 21) Texas A&M
- 22) South Florida
- 23) Vanderbilt
- 24) Texas
- 25) Tennessee Tech

#### GAME-WINNING HITS / RBI HIT/RBI

2/16	Rutgers	Amditis	FC RBI	B-2
2/17	Rutgers	Burns	2-RBI 1B	B-3
2/25	Florida	Burns	RBI 2B	B-5
3/3	Maine	Toral	RBI 1B	B-15
3/4	Maine	Jenkins	2-RBI 3B	B-4
3/9	ND	Tackett	2-RBI 2B	B-2
3/10	ND (1)	Escala	solo HR	B-3
3/14	at UCF	Quinones	6-3 g/o	T-6
3/18	at Duke	Perez	RBI 2B	T-1
3/23	Virginia	Gil	RBI 1B	B-11
3/24	Virginia	Gonzalez	RBI 3B	B-2
3/25	Virginia	Quinones	2-RBI 2B	B-1
4/8	UNC	Zamora	2-RBI 2B	B-5
4/13	Clemson	Zamora	RBI 1B	T-12
4/14	Clemson (1)	Gonzalez	2-RBI 2B	T-4
4/18	FGCU	Gonzalez	RBI 5-3	B-1
4/21	Pitt (2)	Burns	RBI 1B	B-2
4/29	@FSU	Quinones	3-R HR	T-5
5/4	B-CU	Tackett	Sac Fly	B-2
5/5	B-CU	Cloonan	RBI 1B	B-9
5/6	B-CU	Gonzalez	RBI 1B	B-9

#### **BASEBALL AMERICA POLL (5/7)**

l)	Florida*

- Stanford North Carolina\*
- 2) 3) 4) Oregon State
- 5) Mississippi
- **Arkansas**
- 7) North Carolina State
  - Clemson\*
- 9) Duke\*
- 10) Texas Tech
- 11) **UCLA**
- 12) Georgia
- 13) Southern Mississippi
- 14) East Carolina
- 15) Minnesota
- 16) Florida State\*
- 17) Texas
- 18) Auburn
- 19) Coastal Carolina
- 20) Oklahoma State
- 21) Kentucky
- 22) Stetson\*
- 23) South Florida
- 24) Tennessee Tech
- 25) Connecticut

#### **HOME RUN TRACKER (19)**

DATE	OPP.	PLAYER	RUNS	INNING
2/16	Rutgers	Reyes	2-R	B-3
2/17	Rutgers	Toral	3-R	B-3
2/23	Florida	Perez	2-R	B-1
2/28	at FAU	Perez	2-R	T-3
3/2	Maine	Gonzalez	solo	B-6
3/10	ND (1)	Escala	solo	B-3
3/21	FAU	Gil	solo	B-2
3/31	at GT	Rivera	2-R	T-7
4/1	at GT	Gonzalez	solo	T-3
4/7	UNC	Rivera	3-R	B-1
4/7	UNC	Zamora	solo	B-7
4/13	Clemson	Gonzalez	solo	T-2
4/21	Pitt (2)	Reyes	solo	B-4
4/25	FIU	Gonzalez	solo	B-7
4/25	FIU	Reyes	solo	B-7
4/28	@FSU	Gil	solo	T-8
4/29	@FSU	Quinones	3-R	T-5
5/6	B-CU	Gil	3-R	B-2
5/6	B-CU	Reves	solo	B-6







<sup>\*</sup> indicates 2018 opponent

<sup>\*</sup> indicates 2018 opponent



# 2018 Miami Hurricanes Baseball Games Summary for Miami (FL) (as of May 08, 2018) (All games)



Score by inn Miami (FL) Opponents	ings	1 19 33	2 34 23	3 31 12	4 27 26	5 21 26	6 18 24	7 15 15	8 20 35	9 14 25	EX 6 11		otal 205 230
				Afte	t t t  r 8 le t	eadin railin tie eadin railin tie eadin railin tie	9 9 9 9 9	18-4 1-18 1-3 17-2 1-19 2-4 16-1 2-21 2-3					
	2-Ru 5+Ru Extra	n game n game n game n game inning Shutou	es es es Js	15-1 7 3 8 3 5	4 4 8 2		Орі		Hit 0 1 . 2+ ent 0	hon hom	ne ru e run	n IS	14-16 6-7 1-2 17-12
		0-2 rur 3-5 rur 6-9 rur  0+ rur	IS IS	2-1: 5-1: 11-: 3-:	0 3				1  Mad	hon 2 de 0 1	ne ru + HR error I erro	n Rs rs or	3-7 1-6 6-5 9-9
0		3-5 rur 6-9 rur	IS IS	13- 4- 2-1 2-	7 1			• •	o. mad	de 0	l erro	rs or	6-11 6-13 9-4 6-8
Sci C	ored in 1: Opp. score Sco Opp. sco	ed in 1: ores fir:	st st	6-1 15-6	1 6		(		ut-hit hit by H	opp		nt	17-5 1-19 3-1
Record wher Runs 0 W-L 0-5	n team s 1 1-6	cores: 2 1-1	3 3-4	2-		5 0-2	<i>6</i> 1-		7 4-0		8 -0	9 1-1	10+ 3-0
Record wher Runs 0 W-L 5-0	n oppone 1 5-1	ent sco 2 3-2	ores: 3 1-1	0-		5 3-2	6 1-		7 1-3		8 -3	9 0-3	10+ 2-4
Record wher Inn. 1 W-L 4-5	n leading 2 10-5	3	4		5 -2	6 18-4	7 17		8 16-1				
Record wher Inn. 1 W-L 5-10	n trailing 2 7-12	3	4 3-12		5 14	6 1-18	7 1-		8 2-21				
Record wher Inn. 1 W-L 12-10	2	ter: 3 4-11	4 4-10		5 .9	6 1-3	7 2-		8 2-3				
Current winni Longest winni Longest losing	ng streak	<: 4											

Home attendance : 75891 ( 29 dates avg = 2616 ) Away attendance : 41396 ( 15 dates avg = 2759 ) Total attendance: 117287 ( 44 dates avg = 2665 )



#### 2018 Miami Hurricanes Baseball Overall Statistics for Miami (FL) (as of May 06, 2018) (All games Sorted by Batting avg)



Record: 21-25 Home: 16-14 Away: 5-11 ACC: 11-13

Player	avg	gp-gs	ab	r	h	2b	3b	hr	rbi	tb	slg%	bb	hp	SO 9	gdp	ob%	sf	sh	sb-att	ро	а	е	fld%_
Isaac Quinones	.324	37-36	136	16	44	10	0	1	24	57	.419	14	5	40	5	.401	2	0	1-1	253	20	1	.996
Freddy Zamora	.310	46-46	174	26	54	11	3	1	23	74	.425	22	6	16	2	.404	1	4	16-19	62	98	14	.920
Willy Escala	.278	45-45	158	21	44	5	0	1	9	52	.329	18	4	57	1	.367	0	4	7-13	90	124	6	.973
Dylan Cloonan	.270	27-18	74	9	20	7	0	0	7	27	.365	13	1	23	2	.386	0	1	1-3	25	1	2	.929
Romy Gonzalez	.265	44-44	170	25	45	6	2	4	24	67	.394	13	4	51	2	.330	1	2	15-18	46	51	3	.970
Michael Burns	.259	46-46	170	25	44	7	2	0	19	55	.324	23	5	33	2	.364	0	0	6-9	87	5	2	.979
Hunter Tackett	.223	33-30	103	15	23	2	1	0	14	27	.262	12	4	39	1	.320	3	3	1-3	51	1	1	.981
Michael Perez	.200	26-21	75	7	15	1	2	2	9	26	.347	12	2	24	3	.322	1	0	1-1	1	10	3	.786
Tony Jenkins	.187	27-18	75	9	14	2	1	0	6	18	.240	12	2	28	2	.315	0	0	2-7	34	0	1	.971
Raymond Gil	.186	38-26	97	13	18	5	0	3	13	32	.330	11	1	41	0	.273	1	3	3-4	139	29	8	.955
Alex Toral	.165	32-28	91	9	15	4	0	1	10	22	.242	20	3	39	Ο	.328	2	0	3-4	223	13	3	.987
	1		ı								i												
Kam Lane	.333	16-0	3	2	1	0	0	0	0	1	.333	0	0	1	0	.333	0	0	1-1	1	0	0	1.000
Danny Reyes	.274	19-19	73	10	20	7	0	4	10	39	.534	2	2	21	1	.308	1	0	1-1	12	0	0	1.000
Gabe Rivera	.232	20-14	56	6	13	2	1	2	9	23	.411	5	4	17	1	.333	1	0	0-1	23	2	3	.893
Michael Amditis	.206	21-18	68	8	14	3	0	0	8	17	.250	4	1	15	1	.257	1	1	0-0	154	11	3	.982
Tyler Paige	.067	14-4	15	4	1	0	0	0	2	1	.067	8	1	7	0	.417	0	1	0-1	12	14	1	.963
Connor Allen	.000	4-1	6	0	0	0	0	0	0	0	.000	0	1	5	0	.143	0	0	0-0	8	0	0	1.000
Joe Sparber	.000	4-0	1	0	0	0	0	0	0	0	.000	0	0	1	0	.000	0	0	0-0	2	1	0	1.000
Totals	.249	46	1545	205	385	72	12	19	187	538	.348	189	46	458	23	.346	14	19	58-86	1242	452	66	.963
Opponents	.240	46	1566	230	376	59	15	26	202	543	.347	179	39	409	23	.330	15	18	27-41	1232	407	44	.974

LOB - Team (376), Opp (345). DPs turned - Team (34), Opp (31).

### (All games Sorted by Earned run avg)

	Ī					ı						ı				ĺ					
Player	era	w-I	app gs	cg	sho	SV	ip	h	r	er	bb	SO	2b	3b	hr	b/avg	wp	hp	bk s	sfa s	<u>sha</u>
Daniel Federman	2.30	1-4	21 4	1	0/0	0	54.2	41	25	14	19	51	4	1	4	.202	3	0	0	4	3
Jeb Bargfeldt	3.62	3-4	12 12	1	0/1	Ο	79.2	72	32	32	22	57	12	3	6	.243	2	6	1	1	2
Evan McKendry	3.86	5-6	12 12	1	0/3	Ο	72.1	63	37	31	28	95	10	5	1	.230	10	7	0	1	3
Andrew Cabezas	4.60	5-4	17 8	2	1/1	2	60.2	46	34	31	34	67	10	1	1	.209	8	8	1	2	3
Cooper Hammond	1.99	2-2	22 0	0	0/1	3	22.2	31	14	5	3	18	6	0	2	.333	0	2	0	2	2
Frankie Bartow	2.67	3-0	18 0	0	0/2	3	30.1	24	10	9	11	25	0	0	2	.214	4	2	0	0	0
Greg Veliz	3.31	0-1	4 4	0	0/0	0	16.1	12	11	6	14	26	0	1	1	.197	4	3	1	1	1
Chris McMahon	3.86	1-1	5 3	0	0/0	0	23.1	19	11	10	7	18	5	2	1	.224	2	1	0	0	2
Jeremy Cook	4.82	0-0	21 0	0	0/0	0	18.2	20	11	10	18	17	1	1	2	.278	4	7	0	3	0
Dylan Cloonan	6.23	0-0	4 0	0	0/0	0	4.1	6	7	3	5	2	1	0	0	.316	0	0	0	0	0
Michael Mediavilla	7.52	0-3	15 3	0	0/0	0	26.1	34	30	22	15	31	6	1	5	.309	5	1	0	1	2
Daniel Epstein	14.54	1-0	7 0	0	0/0	0	4.1	8	7	7	1	1	4	0	1	.400	2	1	0	0	0
Daniel Rivero	27.00	0-0	1 0	0	0/0	0	0.1	0	1	1	2	1	0	0	0	.000	0	1	0	0	0
Totals	3.93	21-25	46 46	5	5/4	8	414.0	376	230	181	179	409	59	15	26	.240	44	39	3	15	18
Opponents	3.79	25-21	46 46	0	5/5	13	410.2	385	205	173	189	458	72	12	19	.249	40	46	4	14	19

PB - Team (14), Quinones, I. 7, Amditis, M. 7, Opp (9). Pickoffs - Team (8), Bargfeldt, J 3, McKendry, E. 3, Veliz, G. 1, Hammond, C. 1, Opp (5).



#### 2018 Miami Hurricanes Baseball Overall Statistics for Miami (FL) (as of May 06, 2018) (All games Sorted by Fielding pct)



Player	С	ро	а	е	fld%	dp	sba	csb	sba%	pb	ci
Cooper Hammond	13	3	10	0	1.000	0	4	3	.571	0	0
Danny Reyes	12	12	0	0	1.000	0	0	0		0	0
Frankie Bartow	8	2	6	0	1.000	0	0	1	.000	О	0
Connor Allen	8	8	0	0	1.000	2	0	0		0	0
Chris McMahon	8	3	5	0	1.000	0	2	0	1.000	0	0
Joe Sparber	3	2	1	0	1.000	0	0	0		0	0
Kam Lane	1	1	0	0	1.000	0	0	0		0	0
Isaac Quinones	274	253	20	1	.996	2	12	7	.632	7	0
Alex Toral	239	223	13	3	.987	14	0	0		0	0
Michael Amditis	168	154	11	3	.982	1	9	4	.692	7	0
Hunter Tackett	53	51	1	1	.981	1	0	0		0	0
Michael Burns	94	87	5	2	.979	0	0	0		0	0
Willy Escala	220	90	124	6	.973	25	0	0		0	0
Tony Jenkins	35	34	0	1	.971	0	0	0		0	0
Romy Gonzalez	100	46	51	3	.970	8	0	0		0	0
Tyler Paige	27	12	14	1	.963	1	0	0		0	0
Raymond Gil	176	139	29	8	.955	12	0	0		0	0
Jeb Bargfeldt	21	2	18	1	.952	1	2	4	.333	0	0
Dylan Cloonan	28	25	1	2	.929	0	0	0		0	0
Freddy Zamora	174	62	98	14	.920	20	0	0		0	0
Andrew Cabezas	12	4	7	1	.917	0	2	0	1.000	0	0
Gabe Rivera	28	23	2	3	.893	0	0	0		0	0
Michael Mediavilla	5	1	3	1	.800	0	0	1	.000	0	0
Michael Perez	14	1	10	3	.786	0	0	0		0	0
Daniel Federman	16	2	10	4	.750	0	2	1	.667	0	0
Greg Veliz	4	0	3	1	.750	0	4	0	1.000	0	0
Evan McKendry	14	1	8	5	.643	0	3	2	.600	0	0
Jeremy Cook	5	1	2	2	.600	0	1	2	.333	0	0
Daniel Epstein	0	0	0	0	.000	0	1	0	1.000	0	0
Daniel Rivero	0	0	0	0	.000	0	0	0		0	0
Totals	1760	1242	452	66	.963	34	27	14	.659	14	0
Opponents	1683	1232	407	44	.974	31	58	28	.674	9	0

Hitting minimums - 25 Games 5 AB
Pitching minimums - 1 Games 1.0 IP/Game



# 2018 Miami Hurricanes Baseball Games Summary for Miami (FL) (as of May 08, 2018) (All games)



Score by inn Miami (FL) Opponents	ings	1 19 33	2 34 23	3 31 12	4 27 26	5 21 26	6 18 24	7 15 15	8 20 35	9 14 25	EX 6 11		otal 205 230
				Afte	t t t  r 8 le t	eadin railin tie eadin railin tie eadin railin tie	9 9 9 9 9	18-4 1-18 1-3 17-2 1-19 2-4 16-1 2-21 2-3					
	2-Ru 5+Ru Extra	n game n game n game n game inning Shutou	es es es Js	15-1 7 3 8 3 5	4 4 8 2		Орі		Hit 0 1 . 2+ ent 0	hon hom	ne ru e run	n IS	14-16 6-7 1-2 17-12
		0-2 rur 3-5 rur 6-9 rur  0+ rur	IS IS	2-1: 5-1: 11-: 3-:	0 3				1  Mad	hon 2 de 0 1	ne ru + HR error I erro	n Rs rs or	3-7 1-6 6-5 9-9
0		3-5 rur 6-9 rur	IS IS	13- 4- 2-1 2-	7 1			• •	o. mad	de 0	l erro	rs or	6-11 6-13 9-4 6-8
Sci C	ored in 1: Opp. score Sco Opp. sco	ed in 1: ores fir:	st st	6-1 15-6	1 6		(		ut-hit hit by H	opp		nt	17-5 1-19 3-1
Record wher Runs 0 W-L 0-5	n team s 1 1-6	cores: 2 1-1	3 3-4	2-		5 0-2	<i>6</i> 1-		7 4-0		8 -0	9 1-1	10+ 3-0
Record wher Runs 0 W-L 5-0	n oppone 1 5-1	ent sco 2 3-2	ores: 3 1-1	0-		5 3-2	6 1-		7 1-3		8 -3	9 0-3	10+ 2-4
Record wher Inn. 1 W-L 4-5	n leading 2 10-5	3	4		5 -2	6 18-4	7 17		8 16-1				
Record wher Inn. 1 W-L 5-10	n trailing 2 7-12	3	4 3-12		5 14	6 1-18	7 1-		8 2-21				
Record wher Inn. 1 W-L 12-10	2	ter: 3 4-11	4 4-10		5 .9	6 1-3	7 2-		8 2-3				
Current winni Longest winni Longest losing	ng streak	<: 4											

Home attendance : 75891 ( 29 dates avg = 2616 ) Away attendance : 41396 ( 15 dates avg = 2759 ) Total attendance: 117287 ( 44 dates avg = 2665 )



#### 2018 Miami Hurricanes Baseball Miscellaneous Stats for Miami (FL) (as of May 08, 2018) (All games)



Multiple Hit Games	2	3	4	5+	Total
Freddy Zamora	13	2	2	-	17
Isaac Quinones	11	3	-	-	14
Willy Escala	11	1	-	-	12
Romy Gonzalez	6	2	2	-	10
Michael Burns	9	-	-	-	9
Danny Reyes	4	2	-	-	6
Hunter Tackett	5	1	-	-	6
Dylan Cloonan	3	1	-	-	4
Raymond Gil	3	1	-	-	4
Michael Perez	2	1	-	-	3
Michael Amditis	3	-	-	-	3
Gabe Rivera	1	2	-	-	3
Alex Toral	2	1	-	-	3
Tony Jenkins	2	-	-	-	2
TEAM	75	17	4	0	96

Multiple RBI Games	2	3	4	5+	Total
Isaac Quinones	3	-	2	1	6
Romy Gonzalez	4	1	-	-	5
Freddy Zamora	3	1	-	-	4
Michael Burns	3	1	-	-	4
Willy Escala	3	-	-	-	3
Gabe Rivera	2	1	-	-	3
Michael Perez	3	-	-	-	3
Raymond Gil	2	1	-	-	3
Tony Jenkins	2	-	-	-	2
Hunter Tackett	2	-	-	-	2
Danny Reyes	1	1	-	-	2
Michael Amditis	-	1	-	-	1
Alex Toral	-	1	-	-	1
Dylan Cloonan	1	-	-	-	1
TEAM	29	8	2	1	40

Hitting Streaks	Longest	Current
Isaac Quinones	14	5
Willy Escala	9	1
Michael Burns	7	6
Freddy Zamora	7	4
Romy Gonzalez	6	4
Michael Amditis	6	-
Tony Jenkins	5	-
Hunter Tackett	5	-
Dylan Cloonan	5	5
Danny Reyes	4	3
Michael Perez	3	-
Gabe Rivera	3	-
Alex Toral	3	-
Raymond Gil	2	2
Tyler Paige	1	-
Kam Lane	1	_

Reached Base Streaks	Longest	Current
Michael Burns	20	20
Willy Escala	17	5
Isaac Quinones	15	5
Freddy Zamora	14	14
Michael Perez	13	1
Hunter Tackett	8	1
Tony Jenkins	8	-
Romy Gonzalez	8	5
Gabe Rivera	7	1
Dylan Cloonan	7	7
Alex Toral	7	-
Raymond Gil	6	6
Michael Amditis	6	1
Danny Reyes	5	4
Tyler Paige	4	1
Connor Allen	1	-
Kam Lane	1	-



#### 2018 Miami Hurricanes Baseball Miscellaneous Stats for Miami (FL) (as of May 08, 2018) (All games)



## Starting Lineup By Position (Team W-L record when starter)

PITCHER: Jeb Bargfeldt Evan McKendry Andrew Cabezas Greg Veliz Daniel Federman Chris McMahon Michael Mediavilla CATCHER:	12 12 8 4 4 3 3	(5-7) (6-6) (6-2) (2-2) (1-3) (1-2) (0-3)
Isaac Quinones Michael Amditis	29 17	(15-14) (6-11)
FIRST BASE: Alex Toral Raymond Gil Romy Gonzalez Connor Allen	28 14 3 1	`(7-7)´
SECOND BASE: Willy Escala Tyler Paige	44 2	(20-24) (1-1)
THÍRD BAŠE: Romy Gonzalez Raymond Gil Michael Perez Tyler Paige SHORTSTÖP:	23 12 9 2	(10-13) (4-8) (5-4) (2-0)
Freddy Zamora Willy Escala LEFT FIELD:	45 1	(21-24) (0-1)
Hunter Tackett Michael Burns Dylan Cloonan Danny Reyes Tony Jenkins CENTER FIELD:	14 14 9 6 3	(8-6) (6-8) (4-5) (2-4) (1-2)
Michael Burns Tony Jenkins	32 14	
RIGHT FIELD: Hunter Tackett Gabe Rivera Romy Gonzalez Dylan Cloonan DESIGNATED HITTER:	16 14 9 7	(8-8) (5-9) (3-6) (5-2)
Danny Reyes Michael Perez Romy Gonzalez Isaac Quinones Dylan Cloonan Freddy Zamora Tony Jenkins Michael Amditis	13 12 9 7 2 1 1	(8-5) (3-9) (5-4) (2-5) (2-0) (0-1) (1-0) (0-1)

## Starting Lineup By Lineup Spot (Team W-L record when starter)

Freddy Zamora Tony Jenkins Michael Burns 2ND SPOT: Willy Escala Dylan Cloonan Michael Perez Tyler Paige Tony Jenkins Tony Jenkins Michael Burns Dylan Cloonan Michael Perez Tyler Paige Tony Jenkins Toly Tony Tony Jenkins Toly Tony Tony Jenkins Toly Tony Tony Tony Tony Tony Tony Tony Ton	LEADOFF:		
Tony Jenkins Michael Burns 7 (3-4) 2ND SPOT: Willy Escala 21 (9-12) Michael Burns 10 (4-6) Dylan Cloonan 10 (6-4) Michael Perez 3 (1-2) Tyler Paige 1 (1-0) 3RD SPOT: Romy Gonzalez 13 (6-7) Isaac Quinones 11 (4-7) Hunter Tackett 10 (5-5) Gabe Rivera 8 (4-4) Freddy Zamora 3 (2-1) Danny Reyes 1 (0-1) CLEANUP: Michael Perez 14 (6-8) Romy Gonzalez 13 (6-7) Danny Reyes 7 (3-4) Isaac Quinones 5 (3-2) Michael Burns 3 (2-1) Danny Reyes 7 (3-4) Isaac Quinones 5 (3-2) Michael Burns 15 (8-7) Romy Gonzalez 6 (3-3) Freddy Zamora 5 (2-3) Isaac Quinones 5 (2-3) Isaac Quinones 5 (2-3) Isaac Quinones 5 (2-3) Isaac Quinones 7 (2-3) Isaac Quinones 9 (2-3) Isaac Quinones 10-1) Burnter Tackett 10-1) Gabe Rivera 1 (0-1) Gabe Rivera 1 (1-0) Raymond Gil 1 (0-1) Gabe Rivera 1 (1-0) Raymond Gil 2 (2-0) Michael Amditis 3 (0-3) Dylan Cloonan 2 (1-1) Willy Escala 10 (6-4) Hunter Tackett 1 (0-1) Freddy Zamora 1 (1-0) Michael Perez 1 (1-0) Try Jenkins 5 (1-4) Romy Gonzalez 1 (1-0) Raymond Gil 3 (1-2) Raymond Gil 3 (1-2) Saac Quinones 3 (2-1) Raymond Gil 3 (1-2) Michael Burns 4 (4-4) Dylan Cloonan 5 (3-2) Tony Jenkins 5 (1-4) Romy Gonzalez 1 (0-1) Michael Perez 1 (0-1)		29	(13-16)
Micñael Burns 2ND SPOT: Willy Escala Michael Burns 10 (4-6) Dylan Cloonan Michael Perez Tyler Paige Tony Jenkins 3RD SPOT: Romy Gonzalez Isaac Quinones Hunter Tackett Gabe Rivera Burns Hunter Tackett Gabe Rivera Freddy Zamora Danny Reyes CLEANUP: Michael Perez Michael Burns Hunter Tackett Gabe Rivera Baca Quinones Michael Burns Hunter Tackett Gabe Rivera Isaac Quinones Danny Reyes Isaac Quinones Isaac Quinones Danny Reyes Isaac Quinones Danny Reyes Isaac Quinones Danny Reyes Alex Toral Hunter Tackett Michael Amditis Dylan Cloonan Willy Escala Raymond Gil Hunter Tackett In (0-1)  O-1)  O-1)  O-1)  O-1)  O-2)  O-2)  O-3  O-4)  O-3  O-4)  O-4)  O-1)  O-1)			
Willy Escala       21 (9-12)         Michael Burns       10 (4-6)         Dylan Cloonan       10 (6-4)         Michael Perez       3 (1-2)         Tyler Paige       1 (1-0)         Tony Jenkins       1 (0-1)         3RD SPOT:       3 (6-7)         Romy Gonzalez       13 (6-7)         Isaac Quinones       11 (4-7)         Hunter Tackett       10 (5-5)         Gabe Rivera       8 (4-4)         Freddy Zamora       3 (2-1)         Danny Reyes       7 (3-4)         Isaac Quinones       5 (3-2)         Michael Perez       14 (6-8)         Romy Gonzalez       13 (6-7)         Danny Reyes       7 (3-4)         Isaac Quinones       5 (3-2)         Michael Burns       3 (2-1)         Hunter Tackett       3 (1-2)         Gabe Rivera       1 (0-1)         5TH SPOT:       5 (2-3)         Michael Burns       15 (8-7)         Romy Gonzalez       6 (3-3)         Freddy Zamora       5 (2-3)         Jeak Toral       1 (0-1)         Michael Amditis       2 (1-1)         Gabe Rivera       1 (1-0)         Romy Gonzalez       6 (2-4			(3-4)
Micñael Burns Dylan Cloonan Michael Perez Tyler Paige Tony Jenkins 3RD SPOT: Romy Gonzalez Isaac Quinones Hunter Tackett Gabe Rivera Danny Reyes CLEANUP: Michael Perez Michael Burns Hunter Tackett Gabe Rivera Danny Reyes CLEANUP: Michael Perez Michael Burns Hunter Tackett Gabe Rivera  Freddy Zamora Danny Reyes CLEANUP: Michael Perez Michael Burns Hunter Tackett Gabe Rivera  Freddy Zamora Jasac Quinones Michael Burns Hunter Tackett Gabe Rivera  STH SPOT: Michael Burns Romy Gonzalez Freddy Zamora Jasac Quinones Janny Reyes Jalex Toral Hunter Tackett Michael Amditis Gabe Rivera Alex Toral Hunter Tackett Michael Burns Romy Gonzalez Gabe Rivera Jalex Toral Hunter Tackett Michael Amditis Gabe Rivera Alex Toral Romy Gonzalez Danny Reyes Michael Burns Jasac Quinones Ja	2ND SPOT:		• •
Dylan Cloonan Michael Perez         3 (1-2)           Tyler Paige         1 (1-0)           Tony Jenkins         1 (0-1)           3RD SPOT:         Romy Gonzalez           Romy Gonzalez         13 (6-7)           Isaac Quinones         11 (4-7)           Hunter Tackett         10 (5-5)           Gabe Rivera         8 (4-4)           Freddy Zamora         3 (2-1)           Danny Reyes         1 (0-1)           CLEANUP:         Michael Perez         14 (6-8)           Romy Gonzalez         13 (6-7)           Danny Reyes         7 (3-4)           Isaac Quinones         5 (3-2)           Michael Burns         3 (2-1)           Hunter Tackett         3 (1-2)           Gabe Rivera         1 (0-1)           5TH SPOT:         Michael Burns         15 (8-7)           Michael Burns         15 (8-7)           Isaac Quinones         5 (2-3)           Danny Reyes         5 (2-3)           Alex Toral         3 (2-1)           Michael Amditis         2 (1-1)           Gabe Rivera         1 (1-0)           Alex Toral         7 (3-4)           Romy Gonzalez         6 (2-4)           Danny Reyes			
Michael Perez         3         (1-2)           Tyler Paige         1         (1-0)           Tony Jenkins         1         (0-1)           3RD SPOT:         Romy Gonzalez         13         (6-7)           Isaac Quinones         11         (4-7)           Hunter Tackett         10         (5-5)           Gabe Rivera         8         (4-4)           Freddy Zamora         3         (2-1)           Danny Reyes         1         (0-1)           CLEANUP:         Michael Perez         14         (6-8)           Romy Gonzalez         13         (6-7)           Romy Gonzalez         13         (6-7)           Danny Reyes         7         (3-4)           Isaac Quinones         5         (3-2)           Michael Burns         3         (2-1)           Hunter Tackett         3         (1-2)           Michael Burns         5         (2-3)           Isaac Quinones         5         (2-3)           Danny Reyes         5         (2-3)           Alex Toral         3         (0-1)           Koral         1         (0-1)           Boral         1         (0-1) </td <td></td> <td></td> <td></td>			
Tyler Paige     Tony Jenkins     Tony Jenkins     Romy Gonzalez     Isaac Quinones     Hunter Tackett     Gabe Rivera     Freddy Zamora     Danny Reyes     CLEANUP:     Michael Perez     Michael Burns     Hunter Tackett     Gabe Rivera     Freddy Zamora     Danny Reyes     CLEANUP:     Michael Burns     Isaac Quinones     Michael Burns     Hunter Tackett     Gabe Rivera     Toal     Serody Gonzalez     Michael Burns     Hunter Tackett     Gabe Rivera     Toal     Isaac Quinones     Danny Reyes     Alex Toral     Michael Amditis     Gabe Rivera     Raymond Gil     GHT SPOT:     Michael Burns     Raymond Gil     GHT SPOT:     Michael Amditis     Gabe Rivera     Raymond Gil     GHT SPOT:     Michael Burns     Isaac Quinones     Danny Reyes     Se-7)     Romy Gonzalez     C-3)     Hunter Tackett     Michael Amditis     Gabe Rivera     Raymond Gil     GHT SPOT:     Michael Burns     Isaac Quinones     Raymond Gil     GHT SPOT:     Michael Burns     Isaac Quinones     Raymond Gil     GHT SPOT:     Michael Burns     Isaac Quinones     Alex Toral     Romy Gonzalez     Danny Reyes     Michael Amditis     Jula (0-1)     Willy Escala     Romy Gonzalez     Danny Reyes     Michael Amditis     Jula (1-0)     Willy Escala     Romy Gonzalez     Raymond Gil     Hunter Tackett     Freddy Zamora     Michael Perez     Tony Jenkins     Romy Gonzalez     Isaac Quinones     Raymond Gil     Hunter Tackett     Dylan Cloonan     Jula (1-0)     Michael Amditis     Gabe Rivera     Romy Gonzalez     Isaac Quinones     Raymond Gil     Michael Amditis     Gabe Rivera     Indichael Amditis     Gabe Rivera     Indichael Perez     I			
Tony Jenkins 3RD SPOT: Romy Gonzalez Isaac Quinones Hunter Tackett Gabe Rivera Freddy Zamora Danny Reyes CLEANUP: Michael Perez Romy Gonzalez Isaac Quinones Michael Burns Hunter Tackett Gabe Rivera Freddy Zamora Danny Reyes Tolanny Reyes To			
3RD SPOT:         Romy Gonzalez         13 (6-7)           Isaac Quinones         11 (4-7)           Hunter Tackett         10 (5-5)           Gabe Rivera         8 (4-4)           Freddy Zamora         3 (2-1)           Danny Reyes         1 (0-1)           CLEANUP:         Michael Perez         14 (6-8)           Romy Gonzalez         13 (6-7)           Danny Reyes         1 (3-4)           Isaac Quinones         5 (3-2)           Michael Burns         3 (2-1)           Hunter Tackett         3 (1-2)           Gabe Rivera         1 (0-1)           5TH SPOT:         Michael Burns           Michael Burns         15 (8-7)           Romy Gonzalez         6 (3-3)           Freddy Zamora         5 (2-3)           Isaac Quinones         5 (2-3)           Alex Toral         3 (0-3)           Hunter Tackett         3 (0-3)           Michael Amditis         2 (1-1)           Gabe Rivera         1 (1-0)           Alex Toral         7 (3-4)           Michael Amditis         3 (0-3)           Dylan Cloonan         2 (1-1)           Milyl Escala         2 (0-2)           Raymond Gil	<u>T</u> yler Paige		
Romy Gonzalez   13   (6-7)     Isaac Quinones   11   (4-7)     Hunter Tackett   10   (5-5)     Gabe Rivera   8   (4-4)     Freddy Zamora   3   (2-1)     Danny Reyes   1   (0-1)     CLEANUP:   Michael Perez   14   (6-8)     Romy Gonzalez   13   (6-7)     Danny Reyes   7   (3-4)     Isaac Quinones   5   (3-2)     Michael Burns   3   (2-1)     Hunter Tackett   3   (1-2)     Gabe Rivera   1   (0-1)     5TH SPOT:   Michael Burns   15   (8-7)     Romy Gonzalez   6   (3-3)     Freddy Zamora   5   (2-3)     Isaac Quinones   5   (2-3)     Isaac Quinones   5   (2-3)     Alex Toral   3   (0-3)     Hunter Tackett   3   (2-1)     Michael Amditis   2   (1-1)     Gabe Rivera   1   (1-0)     Raymond Gil   1   (0-1)     6TH SPOT:   Michael Burns   8   (3-5)     Isaac Quinones   8   (4-4)     Alex Toral   7   (3-4)     Romy Gonzalez   6   (2-4)     Danny Reyes   5   (4-1)     Michael Amditis   3   (0-3)     Dylan Cloonan   2   (1-1)     Willy Escala   2   (0-2)     Raymond Gil   2   (2-0)     Hunter Tackett   1   (0-1)     Freddy Zamora   1   (1-0)     Michael Perez   1   (1-0)     The SPOT:   Willy Escala   10   (6-4)     Hunter Tackett   10-1)     Freddy Zamora   1   (1-0)     Michael Perez   1   (1-0)     Michael Burns   3   (1-2)     Raymond Gil   3   (1-2)     Raymond Gil   3   (1-2)     Michael Burns   3   (1-2)     Alex Toral   3   (0-2)     Raymond Gil   3   (1-2)     Michael Amditis   2   (0-2)     Gabe Rivera   1   (0-1)     Michael Perez   1   (0-1)     Michael Perez   1   (0-1)	Tony Jenkins	1	(0-1)
Isaac Quinones		10	(/ 7)
Hunter Tackett         10         (5-5)           Gabe Rivera         8         (4-4)           Freddy Zamora         3         (2-1)           Danny Reyes         1         (0-1)           CLEANUP:         Michael Perez         14         (6-8)           Romy Gonzalez         13         (6-7)           Danny Reyes         7         (3-4)           Isaac Quinones         5         (3-2)           Michael Burns         3         (2-1)           Hunter Tackett         3         (1-2)           Gabe Rivera         1         (0-1)           5TH SPOT:         Michael Burns         15         (8-7)           Romy Gonzalez         6         (3-3)         Freddy Zamora         5         (2-3)           Isaac Quinones         5         (2-3)         Alex Toral         3         (0-3)           Hunter Tackett         3         (0-1)         6         (1-1)         6           6TH SPOT:         Michael Burns         8         (3-5)         1         3         (0-1)           6TH SPOT:         Michael Burns         8         (3-5)         4         4         4         4         4         4	Romy Gonzalez	13 11	(6-7)
Gabe Rivera         8         (4-4)           Freddy Zamora         3         (2-1)           Danny Reyes         1         (0-1)           CLEANUP:         Michael Perez         14         (6-8)           Romy Gonzalez         13         (6-7)           Danny Reyes         7         (3-4)           Isaac Quinones         5         (3-2)           Michael Burns         3         (2-1)           Hunter Tackett         3         (1-2)           Gabe Rivera         1         (0-1)           5TH SPOT:         Michael Burns         15         (8-7)           Romy Gonzalez         6         (3-3)         Freddy Zamora         5         (2-3)           Isaac Quinones         5         (2-3)         Alex Toral         3         (0-3)         Alex Toral         1         (0-1)           6TH SPOT:         Michael Burns         8         (3-5)         Isaac Quinones         8         (4-4)           Alex Toral         7         (3-4)         Romy Gonzalez         6         (2-4)           Danny Reyes         5         (4-1)         Michael Amditis         3         (0-3)           Dylan Cloonan         2	Hunter Tackett		
Freddy Zamora Danny Reyes         3 (2-1)           CLEANUP:         1 (0-1)           Michael Perez Romy Gonzalez Danny Reyes         13 (6-7)           Danny Reyes         7 (3-4)           Isaac Quinones Michael Burns Alex Toral Romy Gonzalez Freddy Zamora Susac Quinones Danny Reyes Susac Quinones Danny Reyes Susac Quinones Susac Pro			
Danny Reyes         1         (0-1)           CLEANUP:         Michael Perez         14         (6-8)           Romy Gonzalez         13         (6-7)           Danny Reyes         7         (3-4)           Isaac Quinones         5         (3-2)           Michael Burns         3         (2-1)           Hunter Tackett         3         (1-2)           Gabe Rivera         1         (0-1)           Freddy Zamora         5         (2-3)           Isaac Quinones         5         (2-3)           Danny Reyes         5         (2-3)           Alex Toral         3         (0-3)           Hunter Tackett         3         (2-1)           Michael Amditis         2         (1-1)           Gabe Rivera         1         (1-0)           Raymond Gil         1         (0-1)           6TH SPOT:         8         (3-5)           Michael Burns         8         (3-5)           Isaac Quinones         8         (4-4)           Alex Toral         7         (3-4)           Romy Gonzalez         6         (2-4)           Danny Reyes         5         (4-1)			
CLEANUP:       Michael Perez       14 (6-8)         Romy Gonzalez       13 (6-7)         Danny Reyes       7 (3-4)         Isaac Quinones       5 (3-2)         Michael Burns       3 (2-1)         Hunter Tackett       3 (1-2)         Gabe Rivera       1 (0-1)         5TH SPOT:       Michael Burns         Michael Burns       15 (8-7)         Romy Gonzalez       6 (3-3)         Freddy Zamora       5 (2-3)         Isaac Quinones       5 (2-3)         Alex Toral       3 (0-3)         Hunter Tackett       3 (2-1)         Michael Amditis       2 (1-1)         Gabe Rivera       1 (1-0)         Raymond Gil       1 (0-1)         6TH SPOT:       8 (3-5)         Michael Burns       8 (3-5)         Isaac Quinones       8 (4-4)         Alex Toral       7 (3-4)         Romy Gonzalez       6 (2-4)         Danny Reyes       5 (4-1)         Michael Amditis       3 (0-3)         Dylan Cloonan       2 (1-1)         Willy Escala       1 (0-1)         Hunter Tackett       1 (0-1)         Freddy Zamora       1 (1-0)         Michael P	Danny Payes	ე 1	
Michael Perez       14       (6-8)         Romy Gonzalez       13       (6-7)         Danny Reyes       7       (3-4)         Isaac Quinones       5       (3-2)         Michael Burns       3       (2-1)         Hunter Tackett       3       (1-2)         Gabe Rivera       1       (0-1)         5TH SPOT:       Michael Burns       15       (8-7)         Michael Burns       5       (2-3)         Isaac Quinones       5       (2-3)         Danny Reyes       5       (2-3)         Alex Toral       3       (0-3)         Hunter Tackett       3       (2-1)         Michael Amditis       2       (1-1)         Gabe Rivera       1       (1-0)         Alex Toral       7       (3-4)         Romy Gonzalez       6       (2-4)         Danny Reyes       5       (4-1)         Michael Burns       8       (3-5)         Isaac Quinones       8       (4-4)         Alex Toral       7       (3-4)         Romy Gonzalez       6       (2-4)         Danny Reyes       5       (4-1)         Michael Amditis		'	(0-1)
Romy Gonzalez       13 (6-7)         Danny Reyes       7 (3-4)         Isaac Quinones       5 (3-2)         Michael Burns       3 (1-2)         Gabe Rivera       1 (0-1)         5TH SPOT:       15 (8-7)         Michael Burns       15 (8-7)         Romy Gonzalez       6 (3-3)         Freddy Zamora       5 (2-3)         Isaac Quinones       5 (2-3)         Alex Toral       3 (0-3)         Hunter Tackett       3 (2-1)         Michael Amditis       2 (1-1)         Gabe Rivera       1 (1-0)         Raymond Gil       1 (0-1)         6TH SPOT:       8 (3-5)         Michael Burns       8 (3-5)         Isaac Quinones       8 (4-4)         Alex Toral       7 (3-4)         Romy Gonzalez       6 (2-4)         Danny Reyes       5 (4-1)         Michael Amditis       3 (0-3)         Dylan Cloonan       2 (1-1)         Willy Escala       2 (0-2)         Raymond Gil       2 (2-0)         Hunter Tackett       1 (0-1)         Freddy Zamora       1 (1-0)         Michael Perez       1 (1-0)         7TH SPOT:       1 (0-1)		14	(6-8)
Danny Reyes         7         (3-4)           Isaac Quinones         5         (3-2)           Michael Burns         3         (2-1)           Hunter Tackett         3         (1-2)           Gabe Rivera         1         (0-1)           5TH SPOT:         (0-1)         (0-1)           Michael Burns         15         (8-7)           Romy Gonzalez         6         (3-3)           Freddy Zamora         5         (2-3)           Isaac Quinones         5         (2-3)           Alex Toral         3         (0-3)           Hunter Tackett         3         (2-1)           Michael Amditis         2         (1-1)           Gabe Rivera         1         (0-1)           Alex Toral         7         (3-4)           Romy Gonzalez         6         (2-4)           Danny Reyes         5         (4-1)           Michael Amditis         3         (0-3)           Dylan Cloonan         2         (1-1)           Willy Escala         2         (0-2)           Hunter Tackett         1         (0-1)           Freddy Zamora         1         (1-0)           7TH			
Gabe Rivera       1       (0-1)         5TH SPOT:       Michael Burns       15       (8-7)         Romy Gonzalez       6       (3-3)         Freddy Zamora       5       (2-3)         Isaac Quinones       5       (2-3)         Danny Reyes       5       (2-3)         Alex Toral       3       (0-3)         Hunter Tackett       3       (2-1)         Michael Amditis       2       (1-1)         Gabe Rivera       1       (1-0)         Raymond Gil       1       (0-1)         6TH SPOT:       4       (1-0)         Michael Burns       8       (3-5)         Isaac Quinones       8       (4-4)         Alex Toral       7       (3-4)         Romy Gonzalez       6       (2-4)         Danny Reyes       5       (4-1)         Michael Amditis       3       (0-3)         Dylan Cloonan       2       (1-1)         Willy Escala       1       (0-4)         Hunter Tackett       1       (0-1)         Freddy Zamora       1       (1-0)         7TH SPOT:       1       (0-4)         Willy Escala	Danny Reves		(3-4)
Gabe Rivera       1       (0-1)         5TH SPOT:       Michael Burns       15       (8-7)         Romy Gonzalez       6       (3-3)         Freddy Zamora       5       (2-3)         Isaac Quinones       5       (2-3)         Danny Reyes       5       (2-3)         Alex Toral       3       (0-3)         Hunter Tackett       3       (2-1)         Michael Amditis       2       (1-1)         Gabe Rivera       1       (1-0)         Raymond Gil       1       (0-1)         6TH SPOT:       4       (1-0)         Michael Burns       8       (3-5)         Isaac Quinones       8       (4-4)         Alex Toral       7       (3-4)         Romy Gonzalez       6       (2-4)         Danny Reyes       5       (4-1)         Michael Amditis       3       (0-3)         Dylan Cloonan       2       (1-1)         Willy Escala       1       (0-4)         Hunter Tackett       1       (0-1)         Freddy Zamora       1       (1-0)         7TH SPOT:       1       (0-4)         Willy Escala	Isaac Ouinones	5	(3-2)
Gabe Rivera       1       (0-1)         5TH SPOT:       Michael Burns       15       (8-7)         Romy Gonzalez       6       (3-3)         Freddy Zamora       5       (2-3)         Isaac Quinones       5       (2-3)         Danny Reyes       5       (2-3)         Alex Toral       3       (0-3)         Hunter Tackett       3       (2-1)         Michael Amditis       2       (1-1)         Gabe Rivera       1       (1-0)         Raymond Gil       1       (0-1)         6TH SPOT:       4       (1-0)         Michael Burns       8       (3-5)         Isaac Quinones       8       (4-4)         Alex Toral       7       (3-4)         Romy Gonzalez       6       (2-4)         Danny Reyes       5       (4-1)         Michael Amditis       3       (0-3)         Dylan Cloonan       2       (1-1)         Willy Escala       1       (0-4)         Hunter Tackett       1       (0-1)         Freddy Zamora       1       (1-0)         7TH SPOT:       1       (0-4)         Willy Escala		3	(2-1)
Gabe Rivera       1       (0-1)         5TH SPOT:       Michael Burns       15       (8-7)         Romy Gonzalez       6       (3-3)         Freddy Zamora       5       (2-3)         Isaac Quinones       5       (2-3)         Danny Reyes       5       (2-3)         Alex Toral       3       (0-3)         Hunter Tackett       3       (2-1)         Michael Amditis       2       (1-1)         Gabe Rivera       1       (1-0)         Raymond Gil       1       (0-1)         6TH SPOT:       4       (1-0)         Michael Burns       8       (3-5)         Isaac Quinones       8       (4-4)         Alex Toral       7       (3-4)         Romy Gonzalez       6       (2-4)         Danny Reyes       5       (4-1)         Michael Amditis       3       (0-3)         Dylan Cloonan       2       (1-1)         Willy Escala       1       (0-4)         Hunter Tackett       1       (0-1)         Freddy Zamora       1       (1-0)         7TH SPOT:       1       (0-4)         Willy Escala		3	(1-2)
STH SPOT:       Michael Burns       15 (8-7)         Romy Gonzalez       6 (3-3)         Freddy Zamora       5 (2-3)         Isaac Quinones       5 (2-3)         Danny Reyes       5 (2-3)         Alex Toral       3 (0-3)         Hunter Tackett       3 (2-1)         Michael Amditis       2 (1-1)         Gabe Rivera       1 (1-0)         Raymond Gil       1 (0-1)         6TH SPOT:       8 (3-5)         Michael Burns       8 (3-5)         Isaac Quinones       8 (4-4)         Alex Toral       7 (3-4)         Romy Gonzalez       6 (2-4)         Danny Reyes       5 (4-1)         Michael Amditis       3 (0-3)         Dylan Cloonan       2 (1-1)         Willy Escala       2 (0-2)         Raymond Gil       2 (2-0)         Hunter Tackett       1 (0-1)         Freddy Zamora       1 (1-0)         Michael Perez       1 (1-0)         7TH SPOT:       Willy Escala       10 (6-4)         Hunter Tackett       8 (4-4)         Dylan Cloonan       5 (3-2)         Tony Jenkins       5 (1-4)         Romy Gonzalez       3 (1-2)		1	
Romy Gonzalez       6       (3-3)         Freddy Zamora       5       (2-3)         Isaac Quinones       5       (2-3)         Danny Reyes       5       (2-3)         Alex Toral       3       (0-3)         Hunter Tackett       3       (2-1)         Michael Amditis       2       (1-1)         Gabe Rivera       1       (1-0)         Raymond Gil       1       (0-1)         6TH SPOT:       8       (3-5)         Michael Burns       8       (3-5)         Isaac Quinones       8       (4-4)         Alex Toral       7       (3-4)         Romy Gonzalez       6       (2-4)         Danny Reyes       5       (4-1)         Michael Amditis       3       (0-3)         Dylan Cloonan       2       (1-1)         Willy Escala       1       (0-1)         Hunter Tackett       1       (0-1)         Freddy Zamora       1       (1-0)         7TH SPOT:       1       (0-1)         Willy Escala       10       (6-4)         Hunter Tackett       8       (4-4)         Dylan Cloonan       5       (3-2)			` ,
Romy Gonzalez       6       (3-3)         Freddy Zamora       5       (2-3)         Isaac Quinones       5       (2-3)         Danny Reyes       5       (2-3)         Alex Toral       3       (0-3)         Hunter Tackett       3       (2-1)         Michael Amditis       2       (1-1)         Gabe Rivera       1       (1-0)         Raymond Gil       1       (0-1)         6TH SPOT:       8       (3-5)         Michael Burns       8       (3-5)         Isaac Quinones       8       (4-4)         Alex Toral       7       (3-4)         Romy Gonzalez       6       (2-4)         Danny Reyes       5       (4-1)         Michael Amditis       3       (0-3)         Dylan Cloonan       2       (1-1)         Willy Escala       1       (0-1)         Hunter Tackett       1       (0-1)         Freddy Zamora       1       (1-0)         7TH SPOT:       1       (0-1)         Willy Escala       10       (6-4)         Hunter Tackett       8       (4-4)         Dylan Cloonan       5       (3-2)	Michael Burns	15	(8-7)
Raymond Gil       1 (0-1)         6TH SPOT:       (3-5)         Michael Burns       8 (4-4)         Alex Toral       7 (3-4)         Romy Gonzalez       6 (2-4)         Danny Reyes       5 (4-1)         Michael Amditis       3 (0-3)         Dylan Cloonan       2 (1-1)         Willy Escala       2 (0-2)         Raymond Gil       2 (2-0)         Hunter Tackett       1 (0-1)         Freddy Zamora       1 (1-0)         Michael Perez       1 (1-0)         7TH SPOT:       (6-4)         Willy Escala       10 (6-4)         Hunter Tackett       8 (4-4)         Dylan Cloonan       5 (3-2)         Tony Jenkins       5 (1-4)         Romy Gonzalez       3 (1-2)         Isaac Quinones       3 (2-1)         Raymond Gil       3 (1-2)         Michael Burns       3 (1-2)         Alex Toral       2 (2-0)         Michael Amditis       2 (0-2)         Gabe Rivera       1 (0-1)         Michael Perez       1 (0-1)	Romy Gonzalez		(3-3)
Raymond Gil       1 (0-1)         6TH SPOT:       (3-5)         Michael Burns       8 (4-4)         Alex Toral       7 (3-4)         Romy Gonzalez       6 (2-4)         Danny Reyes       5 (4-1)         Michael Amditis       3 (0-3)         Dylan Cloonan       2 (1-1)         Willy Escala       2 (0-2)         Raymond Gil       2 (2-0)         Hunter Tackett       1 (0-1)         Freddy Zamora       1 (1-0)         Michael Perez       1 (1-0)         7TH SPOT:       (6-4)         Willy Escala       10 (6-4)         Hunter Tackett       8 (4-4)         Dylan Cloonan       5 (3-2)         Tony Jenkins       5 (1-4)         Romy Gonzalez       3 (1-2)         Isaac Quinones       3 (2-1)         Raymond Gil       3 (1-2)         Michael Burns       3 (1-2)         Alex Toral       2 (2-0)         Michael Amditis       2 (0-2)         Gabe Rivera       1 (0-1)         Michael Perez       1 (0-1)	Freddy Zamora	5	
Raymond Gil       1 (0-1)         6TH SPOT:       (3-5)         Michael Burns       8 (4-4)         Alex Toral       7 (3-4)         Romy Gonzalez       6 (2-4)         Danny Reyes       5 (4-1)         Michael Amditis       3 (0-3)         Dylan Cloonan       2 (1-1)         Willy Escala       2 (0-2)         Raymond Gil       2 (2-0)         Hunter Tackett       1 (0-1)         Freddy Zamora       1 (1-0)         Michael Perez       1 (1-0)         7TH SPOT:       (6-4)         Willy Escala       10 (6-4)         Hunter Tackett       8 (4-4)         Dylan Cloonan       5 (3-2)         Tony Jenkins       5 (1-4)         Romy Gonzalez       3 (1-2)         Isaac Quinones       3 (2-1)         Raymond Gil       3 (1-2)         Michael Burns       3 (1-2)         Alex Toral       2 (2-0)         Michael Amditis       2 (0-2)         Gabe Rivera       1 (0-1)         Michael Perez       1 (0-1)		5	(2-3)
Raymond Gil       1 (0-1)         6TH SPOT:       (3-5)         Michael Burns       8 (4-4)         Alex Toral       7 (3-4)         Romy Gonzalez       6 (2-4)         Danny Reyes       5 (4-1)         Michael Amditis       3 (0-3)         Dylan Cloonan       2 (1-1)         Willy Escala       2 (0-2)         Raymond Gil       2 (2-0)         Hunter Tackett       1 (0-1)         Freddy Zamora       1 (1-0)         Michael Perez       1 (1-0)         7TH SPOT:       (6-4)         Willy Escala       10 (6-4)         Hunter Tackett       8 (4-4)         Dylan Cloonan       5 (3-2)         Tony Jenkins       5 (1-4)         Romy Gonzalez       3 (1-2)         Isaac Quinones       3 (2-1)         Raymond Gil       3 (1-2)         Michael Burns       3 (1-2)         Alex Toral       2 (2-0)         Michael Amditis       2 (0-2)         Gabe Rivera       1 (0-1)         Michael Perez       1 (0-1)	Danny Reyes	5	(2-3)
Raymond Gil       1 (0-1)         6TH SPOT:       (3-5)         Michael Burns       8 (4-4)         Alex Toral       7 (3-4)         Romy Gonzalez       6 (2-4)         Danny Reyes       5 (4-1)         Michael Amditis       3 (0-3)         Dylan Cloonan       2 (1-1)         Willy Escala       2 (0-2)         Raymond Gil       2 (2-0)         Hunter Tackett       1 (0-1)         Freddy Zamora       1 (1-0)         Michael Perez       1 (1-0)         7TH SPOT:       (6-4)         Willy Escala       10 (6-4)         Hunter Tackett       8 (4-4)         Dylan Cloonan       5 (3-2)         Tony Jenkins       5 (1-4)         Romy Gonzalez       3 (1-2)         Isaac Quinones       3 (2-1)         Raymond Gil       3 (1-2)         Michael Burns       3 (1-2)         Alex Toral       2 (2-0)         Michael Amditis       2 (0-2)         Gabe Rivera       1 (0-1)         Michael Perez       1 (0-1)		3	
Raymond Gil       1 (0-1)         6TH SPOT:       (3-5)         Michael Burns       8 (4-4)         Alex Toral       7 (3-4)         Romy Gonzalez       6 (2-4)         Danny Reyes       5 (4-1)         Michael Amditis       3 (0-3)         Dylan Cloonan       2 (1-1)         Willy Escala       2 (0-2)         Raymond Gil       2 (2-0)         Hunter Tackett       1 (0-1)         Freddy Zamora       1 (1-0)         Michael Perez       1 (1-0)         7TH SPOT:       (6-4)         Willy Escala       10 (6-4)         Hunter Tackett       8 (4-4)         Dylan Cloonan       5 (3-2)         Tony Jenkins       5 (1-4)         Romy Gonzalez       3 (1-2)         Isaac Quinones       3 (2-1)         Raymond Gil       3 (1-2)         Michael Burns       3 (1-2)         Alex Toral       2 (2-0)         Michael Amditis       2 (0-2)         Gabe Rivera       1 (0-1)         Michael Perez       1 (0-1)		3	
Raymond Gil       1 (0-1)         6TH SPOT:       (3-5)         Michael Burns       8 (4-4)         Alex Toral       7 (3-4)         Romy Gonzalez       6 (2-4)         Danny Reyes       5 (4-1)         Michael Amditis       3 (0-3)         Dylan Cloonan       2 (1-1)         Willy Escala       2 (0-2)         Raymond Gil       2 (2-0)         Hunter Tackett       1 (0-1)         Freddy Zamora       1 (1-0)         Michael Perez       1 (1-0)         7TH SPOT:       (6-4)         Willy Escala       10 (6-4)         Hunter Tackett       8 (4-4)         Dylan Cloonan       5 (3-2)         Tony Jenkins       5 (1-4)         Romy Gonzalez       3 (1-2)         Isaac Quinones       3 (2-1)         Raymond Gil       3 (1-2)         Michael Burns       3 (1-2)         Alex Toral       2 (2-0)         Michael Amditis       2 (0-2)         Gabe Rivera       1 (0-1)         Michael Perez       1 (0-1)		2	
6TH SPOT:       Michael Burns       8 (3-5)         Isaac Quinones       8 (4-4)         Alex Toral       7 (3-4)         Romy Gonzalez       6 (2-4)         Danny Reyes       5 (4-1)         Michael Amditis       3 (0-3)         Dylan Cloonan       2 (1-1)         Willy Escala       2 (0-2)         Raymond Gil       2 (2-0)         Hunter Tackett       1 (0-1)         Freddy Zamora       1 (1-0)         Michael Perez       1 (1-0)         7TH SPOT:       Willy Escala       10 (6-4)         Hunter Tackett       8 (4-4)         Dylan Cloonan       5 (3-2)         Tony Jenkins       5 (1-4)         Romy Gonzalez       3 (1-2)         Isaac Quinones       3 (2-1)         Raymond Gil       3 (1-2)         Michael Burns       3 (1-2)         Alex Toral       2 (2-0)         Michael Amditis       2 (0-2)         Gabe Rivera       1 (0-1)         Michael Perez       1 (0-1)		1	
Michael Burns       8       (3-5)         Isaac Quinones       8       (4-4)         Alex Toral       7       (3-4)         Romy Gonzalez       6       (2-4)         Danny Reyes       5       (4-1)         Michael Amditis       3       (0-3)         Dylan Cloonan       2       (1-1)         Willy Escala       2       (0-2)         Raymond Gil       2       (2-0)         Hunter Tackett       1       (0-1)         Freddy Zamora       1       (1-0)         Michael Perez       1       (1-0)         7TH SPOT:       (0-4)       (6-4)         Willy Escala       10       (6-4)         Hunter Tackett       8       (4-4)         Dylan Cloonan       5       (3-2)         Tony Jenkins       5       (1-4)         Romy Gonzalez       3       (1-2)         Isaac Quinones       3       (2-1)         Raymond Gil       3       (1-2)         Michael Burns       3       (1-2)         Alex Toral       2       (2-0)         Michael Amditis       2       (0-2)         Gabe Rivera       1 <td< td=""><td></td><td>ı</td><td>(0-1)</td></td<>		ı	(0-1)
Isaac Quinones       8 (4-4)         Alex Toral       7 (3-4)         Romy Gonzalez       6 (2-4)         Danny Reyes       5 (4-1)         Michael Amditis       3 (0-3)         Dylan Cloonan       2 (1-1)         Willy Escala       2 (0-2)         Raymond Gil       2 (2-0)         Hunter Tackett       1 (0-1)         Freddy Zamora       1 (1-0)         Michael Perez       1 (1-0)         7TH SPOT:       Willy Escala       10 (6-4)         Hunter Tackett       8 (4-4)         Dylan Cloonan       5 (3-2)         Tony Jenkins       5 (1-4)         Romy Gonzalez       3 (1-2)         Isaac Quinones       3 (2-1)         Raymond Gil       3 (1-2)         Michael Burns       3 (1-2)         Alex Toral       2 (2-0)         Michael Amditis       2 (0-2)         Gabe Rivera       1 (0-1)         Michael Perez       1 (0-1)		0	(2 E)
Alex Toral       7       (3-4)         Romy Gonzalez       6       (2-4)         Danny Reyes       5       (4-1)         Michael Amditis       3       (0-3)         Dylan Cloonan       2       (1-1)         Willy Escala       2       (0-2)         Raymond Gil       2       (2-0)         Hunter Tackett       1       (0-1)         Freddy Zamora       1       (1-0)         Michael Perez       1       (1-0)         7TH SPOT:       (0-4)       (0-4)         Willy Escala       10       (6-4)         Hunter Tackett       8       (4-4)         Dylan Cloonan       5       (3-2)         Tony Jenkins       5       (1-4)         Romy Gonzalez       3       (1-2)         Isaac Quinones       3       (2-1)         Raymond Gil       3       (1-2)         Michael Burns       3       (1-2)         Alex Toral       2       (2-0)         Michael Amditis       2       (0-2)         Gabe Rivera       1       (0-1)         Michael Perez       1       (0-1)	Isaac Ouinones		
Romy Gonzalez       6 (2-4)         Danny Reyes       5 (4-1)         Michael Amditis       3 (0-3)         Dylan Cloonan       2 (1-1)         Willy Escala       2 (0-2)         Raymond Gil       2 (2-0)         Hunter Tackett       1 (0-1)         Freddy Zamora       1 (1-0)         Michael Perez       1 (1-0)         7TH SPOT:       Willy Escala       10 (6-4)         Hunter Tackett       8 (4-4)         Dylan Cloonan       5 (3-2)         Tony Jenkins       5 (1-4)         Romy Gonzalez       3 (1-2)         Isaac Quinones       3 (2-1)         Raymond Gil       3 (1-2)         Michael Burns       3 (1-2)         Alex Toral       2 (2-0)         Michael Amditis       2 (0-2)         Gabe Rivera       1 (0-1)         Michael Perez       1 (0-1)		0 7	
Danny Reyes       5 (4-1)         Michael Amditis       3 (0-3)         Dylan Cloonan       2 (1-1)         Willy Escala       2 (0-2)         Raymond Gil       2 (2-0)         Hunter Tackett       1 (0-1)         Freddy Zamora       1 (1-0)         Michael Perez       1 (1-0)         7TH SPOT:       Willy Escala         Willy Escala       10 (6-4)         Hunter Tackett       8 (4-4)         Dylan Cloonan       5 (3-2)         Tony Jenkins       5 (1-4)         Romy Gonzalez       3 (1-2)         Isaac Quinones       3 (2-1)         Raymond Gil       3 (1-2)         Michael Burns       3 (1-2)         Alex Toral       2 (2-0)         Michael Amditis       2 (0-2)         Gabe Rivera       1 (0-1)         Michael Perez       1 (0-1)			
Michael Amditis       3 (0-3)         Dylan Cloonan       2 (1-1)         Willy Escala       2 (0-2)         Raymond Gil       2 (2-0)         Hunter Tackett       1 (0-1)         Freddy Zamora       1 (1-0)         Michael Perez       1 (1-0)         7TH SPOT:       Willy Escala       10 (6-4)         Hunter Tackett       8 (4-4)         Dylan Cloonan       5 (3-2)         Tony Jenkins       5 (1-4)         Romy Gonzalez       3 (1-2)         Isaac Quinones       3 (2-1)         Raymond Gil       3 (1-2)         Michael Burns       3 (1-2)         Alex Toral       2 (2-0)         Michael Amditis       2 (0-2)         Gabe Rivera       1 (0-1)         Michael Perez       1 (0-1)		5	
Dylan Cloonan       2 (1-1)         Willy Escala       2 (0-2)         Raymond Gil       2 (2-0)         Hunter Tackett       1 (0-1)         Freddy Zamora       1 (1-0)         Michael Perez       1 (1-0)         7TH SPOT:       Villy Escala         Willy Escala       10 (6-4)         Hunter Tackett       8 (4-4)         Dylan Cloonan       5 (3-2)         Tony Jenkins       5 (1-4)         Romy Gonzalez       3 (1-2)         Isaac Quinones       3 (2-1)         Raymond Gil       3 (1-2)         Michael Burns       3 (1-2)         Alex Toral       2 (2-0)         Michael Amditis       2 (0-2)         Gabe Rivera       1 (0-1)         Michael Perez       1 (0-1)	Michael Amditis		(0-3)
Freddy Zamora       1 (1-0)         Michael Perez       1 (1-0)         7TH SPOT:       (6-4)         Willy Escala       10 (6-4)         Hunter Tackett       8 (4-4)         Dylan Cloonan       5 (3-2)         Tony Jenkins       5 (1-4)         Romy Gonzalez       3 (1-2)         Isaac Quinones       3 (2-1)         Raymond Gil       3 (1-2)         Michael Burns       3 (1-2)         Alex Toral       2 (2-0)         Michael Amditis       2 (0-2)         Gabe Rivera       1 (0-1)         Michael Perez       1 (0-1)	Dylan Cloonan	2	
Freddy Zamora       1 (1-0)         Michael Perez       1 (1-0)         7TH SPOT:       (6-4)         Willy Escala       10 (6-4)         Hunter Tackett       8 (4-4)         Dylan Cloonan       5 (3-2)         Tony Jenkins       5 (1-4)         Romy Gonzalez       3 (1-2)         Isaac Quinones       3 (2-1)         Raymond Gil       3 (1-2)         Michael Burns       3 (1-2)         Alex Toral       2 (2-0)         Michael Amditis       2 (0-2)         Gabe Rivera       1 (0-1)         Michael Perez       1 (0-1)	Willy Escala	2	(0-2)
Freddy Zamora       1 (1-0)         Michael Perez       1 (1-0)         7TH SPOT:       (6-4)         Willy Escala       10 (6-4)         Hunter Tackett       8 (4-4)         Dylan Cloonan       5 (3-2)         Tony Jenkins       5 (1-4)         Romy Gonzalez       3 (1-2)         Isaac Quinones       3 (2-1)         Raymond Gil       3 (1-2)         Michael Burns       3 (1-2)         Alex Toral       2 (2-0)         Michael Amditis       2 (0-2)         Gabe Rivera       1 (0-1)         Michael Perez       1 (0-1)		2	(2-0)
Freddy Zamora       1 (1-0)         Michael Perez       1 (1-0)         7TH SPOT:       (6-4)         Willy Escala       10 (6-4)         Hunter Tackett       8 (4-4)         Dylan Cloonan       5 (3-2)         Tony Jenkins       5 (1-4)         Romy Gonzalez       3 (1-2)         Isaac Quinones       3 (2-1)         Raymond Gil       3 (1-2)         Michael Burns       3 (1-2)         Alex Toral       2 (2-0)         Michael Amditis       2 (0-2)         Gabe Rivera       1 (0-1)         Michael Perez       1 (0-1)		1	(0-1)
Michael Perez       1 (1-0)         7TH SPOT:       10 (6-4)         Willy Escala       10 (6-4)         Hunter Tackett       8 (4-4)         Dylan Cloonan       5 (3-2)         Tony Jenkins       5 (1-4)         Romy Gonzalez       3 (1-2)         Isaac Quinones       3 (2-1)         Raymond Gil       3 (1-2)         Michael Burns       3 (1-2)         Alex Toral       2 (2-0)         Michael Amditis       2 (0-2)         Gabe Rivera       1 (0-1)         Michael Perez       1 (0-1)			
Willy Escala       10 (6-4)         Hunter Tackett       8 (4-4)         Dylan Cloonan       5 (3-2)         Tony Jenkins       5 (1-4)         Romy Gonzalez       3 (1-2)         Isaac Quinones       3 (2-1)         Raymond Gil       3 (1-2)         Michael Burns       3 (1-2)         Alex Toral       2 (2-0)         Michael Amditis       2 (0-2)         Gabe Rivera       1 (0-1)         Michael Perez       1 (0-1)	Michael Perez	1	(1-0)
Hunter Tackett       8 (4-4)         Dylan Cloonan       5 (3-2)         Tony Jenkins       5 (1-4)         Romy Gonzalez       3 (1-2)         Isaac Quinones       3 (2-1)         Raymond Gil       3 (1-2)         Michael Burns       3 (1-2)         Alex Toral       2 (2-0)         Michael Amditis       2 (0-2)         Gabe Rivera       1 (0-1)         Michael Perez       1 (0-1)			
Michael Perez 1 (0-1)	Willy Escala		
Michael Perez 1 (0-1)		8	(4-4)
Michael Perez 1 (0-1)		5	(3-2)
Michael Perez 1 (0-1)		5	(1-4)
Michael Perez 1 (0-1)	Romy Gonzalez	3	
Michael Perez 1 (0-1)	Paymond Cil	ა ე	(Z-I) (1 2)
Michael Perez 1 (0-1)	Michael Purps	ა ე	
Michael Perez 1 (0-1)		ა ე	
Michael Perez 1 (0-1)		2	
Michael Perez 1 (0-1)		1	
. ()		1	
			( ')



#### 2018 Miami Hurricanes Baseball Miscellaneous Stats for Miami (FL) (as of May 08, 2018) (All games)



#### STARTERS SUMMARY

	ĺ					Po	sitio	n							ı	Batti	ng O	rder			
Player	GS	р	С	1b	2b	3b	SS	lf	cf	rf	of	dh	1st	2nd	3rd	4th	5th	6th	7th	8th	9th
Michael Burns	46							14	32				7	10		3	15	8	3		
Freddy Zamora	46						45					1	29		3		5	1		4	4
Willy Escala	45				44		1							21				2	10	5	7
Romy Gonzalez	44			3		23				9		9			13	13	6	6	3	2	1
Isaac Quinones	36		29									7			11	5	5	8	3	2	2
Hunter Tackett	30							14		16					10	3	3	1	8	5	
Alex Toral	28			28													3	7	2	3	13
Raymond Gil	26			14		12											1	2	3	8	12
Michael Perez	21					9						12		3		14		1	1	2	
Danny Reyes	19							6				13			1	7	5	5		1	
Dylan Cloonan	18							9		7		2		10				2	5	1	
Tony Jenkins	18							3	14			1	10	1					5		2
Michael Amditis	18		17									1					2	3	2	10	1
Gabe Rivera	14									14					8	1	1		1	3	
Jeb Bargfeldt	12	12																			
Evan McKendry	12	12																			
Andrew Cabezas	8	8																			
Greg Veliz	4	4																			
Tyler Paige	4				2	2								1							3
Daniel Federman	4	4																			
Michael Mediavilla	3	3																			
Chris McMahon	3	3																			
Connor Allen	1			1																	1



#### 2018 Miami Hurricanes Baseball Overall Statistics for Miami (FL) (as of May 08, 2018) (vs. FGCU in 2018 Sorted by Batting avg)



Record: 1-1 Home: 1-0 Away: 0-1 ACC: 0-0

Player	avg	gp-gs	ab	r	h	2b	3b	hr	rbi	tb	slg%	bb	hp	so ç	gdp	ob%	sf	sh	sb-att	ро	а	e fld%
Freddy Zamora	.429	2-2	7	3	3	2	0	0	1	5	.714	1	0	1	0	.500	0	1	0-0	0	5	0 1.000
Hunter Tackett	.143	2-2	7	1	1	0	0	0	0	1	.143	1	0	1	1	.250	0	0	0-0	4	0	0 1.000
Romy Gonzalez	.000	2-2	7	1	0	0	0	0	1	0	.000	0	0	2	0	.000	0	0	1-1	1	0	0 1.000
Michael Burns	.000	2-2	4	0	0	0	0	0	0	0	.000	2	2	2	0	.500	0	0	1-1	6	0	0 1.000
	1																					
Tony Jenkins	1.000	1-0	1	0	1	0	0	0	0	1	1.000	0	0	0	0	1.000	0	0	0-0	0	0	0 .000
Gabe Rivera	.750	1-1	4	0	3	0	1	0	1	5	1.250	0	1	1	0	.800	0	0	0-1	0	0	0 .000
Willy Escala	.667	1-1	3	0	2	0	0	0	0	2	.667	0	0	0	0	.667	0	0	0-0	2	3	0 1.000
Danny Reyes	.250	1-1	4	0	1	0	0	0	1	1	.250	0	0	0	0	.250	0	0	0-0	0	0	0 .000
Tyler Paige	.000	1-1	3	1	0	0	0	0	1	0	.000	2	0	0	0	.400	0	0	0-1	2	5	0 1.000
Dylan Cloonan	.000	1-1	3	0	0	0	0	0	0	0	.000	0	0	3	0	.000	0	0	0-0	2	0	0 1.000
Isaac Quinones	.000	1-1	3	0	0	0	0	0	0	0	.000	0	0	1	0	.000	0	0	0-0	7	0	0 1.000
Michael Perez	.000	1-1	3	0	0	0	0	0	0	0	.000	0	0	1	0	.000	0	0	0-0	0	0	0 .000
Michael Amditis	.000	1-1	3	1	0	0	0	0	0	0	.000	0	0	0	0	.000	0	1	0-0	10	0	0 1.000
Alex Toral	.000	1-1	2	1	0	0	0	0	0	0	.000	1	0	2	0	.333	0	0	0-0	9	1	0 1.000
Raymond Gil	.000	2-1	2	0	0	0	0	0	1	0	.000	1	0	2	0	.250	1	0	0-0	6	0	0 1.000
Totals	.196	2	56	8	11	2	1	0	6	15	.268	8	3	16	1	.324	1	2	2-4	51	14	1 .985
Opponents	.121	2	58	2	7	1	1	0	2	10	.172	1	1	17	0	.150	0	0	1-1	51	15	1 .985

LOB - Team (11), Opp (7). DPs turned - Team (0), Opp (1).

#### (vs. FGCU in 2018 Sorted by Earned run avg)

Player	era	w-I	app gs	cg	sho	sv	ip	h	r	er	bb	so	2b	3b	hr I	o/avg	wp	hp	bk s	sfa s	sha_
Daniel Federman	0.00	0-1	2 1	1	0/0	0	9.0	5	1	0	1	9	0	0	0	.156	0	0	0	0	0
Chris McMahon	1.12	1-0	1 1	0	0/0	0	8.0	2	1	1	0	8	1	1	0	.077	0	1	0	0	0
Totals	0.53	1-1	2 2	1	0/0	0	17.0	7	2	1	1	17	1	1	0	.121	0	1	0	0	0
Opponents	3.18	1-1	2 2	0	1/1	1	17.0	11	8	6	8	16	2	1	0	.196	6	3	0	1	2



#### 2018 Miami Hurricanes Baseball Overall Statistics for Miami (FL) (as of May 08, 2018) (vs. FGCU in 2018 Sorted by Fielding pct)



Player	С	ро	а	е	fld%	dp	sba	csb	sba%	pb	ci
Michael Amditis	10	10	0	0	1.000	0	0	0		0	0
Alex Toral	10	9	1	0	1.000	0	0	0		0	0
Isaac Quinones	7	7	0	0	1.000	0	1	0	1.000	0	0
Tyler Paige	7	2	5	0	1.000	0	0	0		0	0
Raymond Gil	6	6	0	0	1.000	0	0	0		0	0
Michael Burns	6	6	0	0	1.000	0	0	0		0	0
Willy Escala	5	2	3	0	1.000	0	0	0		0	0
Freddy Zamora	5	0	5	0	1.000	0	0	0		0	0
Hunter Tackett	4	4	0	0	1.000	0	0	0		0	0
Dylan Cloonan	2	2	0	0	1.000	0	0	0		0	0
Romy Gonzalez	1	1	0	0	1.000	0	0	0		0	0
Chris McMahon	1	1	0	0	1.000	0	0	0		0	0
Daniel Federman	2	1	0	1	.500	0	1	0	1.000	0	0
Danny Reyes	0	0	0	0	.000	0	0	0		0	0
Gabe Rivera	0	0	0	0	.000	0	0	0		0	0
Michael Perez	0	0	0	0	.000	0	0	0		0	0
Tony Jenkins	0	0	0	0	.000	0	0	0		0	0
Totals	66	51	14	1	.985	0	1	0	1.000	0	0
Opponents	67	51	15	1	.985	1	2	2	.500	0	0

Hitting minimums - 2 Games 4 AB
Pitching minimums - 1 Games 1.0 IP/Game



#### 2018 Miami Hurricanes Baseball Florida Gulf Coast at Miami (FL) Apr 18, 2018 at Coral Gables, Fla. (Alex Rodriguez Park)



#### Florida Gulf Coast 1 (25-10)

#### Miami (FL) 8 (16-20)

Player	ab	r	h	rbi	bb	so	ро	а	lob		Player
MOREY, Gage cf	4	0	1	0	0	0	4	0	0		Freddy
GONZALEZ, Eric 2b/ss	4	0	1	0	0	3	5	0	0		Tyler F
GILMORE, Kohl dh	3	0	0	0	0	0	0	0	0		Gabe F
STEVENS, Keith ph	1	0	0	0	0	1	0	0	0		Romy
GARCIA, Richie 3b	3	0	0	0	1	0	0	1	1		Danny
BRAIT, Alex c	3	0	0	0	0	1	4	2	0		Michae
KRZEMINSKI, Cameron ph	1	0	0	0	0	1	0	0	2		Hunter
HAYES, Jay 1b	2	0	0	0	0	1	5	0	0		Michae
LOVELL, Eli If	3	0	0	0	0	0	2	0	0		Alex To
COFFERS, Marc rf	3	1	1	0	0	1	3	0	0		Raym
PROFFITT, Christian ss	2	0	0	1	0	1	0	1	1		Chris N
EUSEBIO, Elijah ph	1	0	0	0	0	1	0	0	0		Danie
SMITH, Jake 2b	0	0	0	0	0	0	0	1	0		Totals
GRAY, Peyton p	0	0	0	0	0	0	0	0	0		
GRUSZECKI, Sebastian p	0	0	0	0	0	0	1	1	0		
HAMILTON, Parker p	0	0	0	0	0	0	0	0	0		
WILCOX, Bryan p	0	0	0	0	0	0	0	0	0		
Totals	30	1	3	1	1	10	24	6	4		
Score by Innings 1	2	3		4	5 6	<u> </u>	7	8	9	R	Н

Player	ab	r	h	rbi	bb	so	ро	а	lob
Freddy Zamora ss	5	3	3	1	0	0	0	3	0
Tyler Paige 2b	3	1	0	1	2	0	2	5	0
Gabe Rivera rf	4	0	3	1	Ο	1	0	0	0
Romy Gonzalez 3b	4	1	0	1	0	1	0	0	0
Danny Reyes dh	4	0	1	1	Ο	0	0	0	0
Michael Burns cf	1	0	0	0	2	0	3	0	1
Hunter Tackett If	3	1	1	0	1	0	2	0	3
Michael Amditis c	3	1	0	0	Ο	0	10	0	3
Alex Toral 1b	2	1	0	0	1	2	9	1	0
Raymond Gil ph/1b	Ο	0	0	1	Ο	0	0	0	0
Chris McMahon p	Ο	0	0	0	Ο	0	1	0	0
Daniel Federman p	0	0	0	0	0	0	0	0	0
Totals	29	8	8	6	6	4	27	9	7

 Score by Innings
 1
 2
 3
 4
 5
 6
 7
 8
 9
 R
 H
 E

 Florida Gulf Coast
 0
 0
 1
 0
 0
 0
 0
 0
 1
 3
 1

 Miami (FL)
 2
 2
 0
 0
 1
 0
 0
 3
 X
 8
 8
 0

E - HAMILTON(1). LOB - FGCU 4; Miami (FL) 7. 2B - MOREY(10); Zamora, F. 2(8). 3B - COFFERS(1); Rivera, G.(1). HBP - HAYES; Rivera, G.; Burns, M. SH - Amditis, M.(1). SF - Gil, R.(1). SB - Gonzalez, R.(9). CS - Paige, T.(1); Rivera, G.(1).

Florida Gulf Coast	ip	h	r	er	bb	SO	ab	bf	np
GRAY, Peyton	1.1	3	4	4	2	0	7	10	43
GRUSZECKI, Sebastian	3.1	2	1	1	3	2	11	15	62
HAMILTON, Parker	2.1	2	2	1	1	1	8	10	39
WILCOX, Bryan	1.0	1	1	0	0	1	3	4	15

Miami (FL)	ip	h	r	er	bb	so	ab	bf	np
Chris McMahon	8.0	2	1	1	0	8	26	27	89
Daniel Federman	1.0	1	0	0	1	2	4	5	23

Win - McMahon, C. (1-0). Loss - GRAY (2-2). Save - None.

WP - GRAY(3); GRUSZECKI 2(3); HAMILTON(2); WILCOX(3). HBP - by GRAY (Rivera, G.); by GRUSZECKI (Burns, M.); by McMahon, C. (HAYES). Pitches/strikes: GRAY 43/24; GRUSZECKI 62/36; HAMILTON 39/26; WILCOX 15/8; McMahon, C. 89/66; Federman, D. 23/16.

Umpires - HP: Jessi Pereira 1B: Joseph Judkowitz 2B: AJ Lostaglio 3B: Brandon Henson

Start: 6:02 p.m Time: 2:55 Attendance: 2197

HAMILTON faced 2 batters in the 8th.



#### 2018 Miami Hurricanes Baseball Miami (FL) at Florida Gulf Coast Mar 28, 2018 at Fort Myers, Fla. (Swanson Stadium)



#### Miami (FL) 0 (12-12)

#### Florida Gulf Coast 1 (19-5)

Player	ab	r	h	rbi	bb	so	ро	а	lob
Freddy Zamora ss	2	0	0	0	1	1	0	2	0
Dylan Cloonan If	3	0	0	0	0	3	2	0	0
Tony Jenkins ph	1	0	1	0	0	0	0	0	0
Hunter Tackett rf	4	0	0	0	0	1	2	0	2
Michael Burns cf	3	0	0	0	0	2	3	0	1
Isaac Quinones c	3	0	0	0	0	1	7	0	0
Romy Gonzalez 3b	3	0	0	0	0	1	1	0	0
Michael Perez dh	3	0	0	0	0	1	0	0	1
Willy Escala 2b	3	0	2	0	0	0	2	3	0
Raymond Gil 1b	2	0	0	0	1	2	6	0	0
Daniel Federman p	0	0	0	0	0	0	1	0	0
Totals	27	0	3	0	2	12	24	5	4

ab	r	h	rbi	bb	so	ро	а	lob
4	0	1	0	0	0	2	1	1
3	0	0	0	0	1	1	0	1
3	0	0	0	0	1	0	0	0
3	0	0	0	0	1	0	1	0
3	0	0	0	0	0	8	1	0
3	0	1	0	0	0	0	1	0
3	1	1	0	0	0	1	0	1
3	0	0	0	0	3	12	0	0
2	0	0	0	0	1	1	3	0
1	0	1	1	0	0	0	0	0
0	0	0	0	0	0	0	0	0
0	0	0	0	0	0	1	1	0
0	0	0	0	0	0	1	1	0
0	0	0	0	0	0	0	0	0
28	1	4	1	0	7	27	9	3
	4 3 3 3 3 3 3 2 1 0 0 0	4 0 3 0 3 0 3 0 3 0 3 1 3 0 2 0 1 0 0 0 0 0	4 0 1 3 0 0 3 0 0 3 0 0 3 0 1 3 1 1 3 0 0 2 0 0 1 0 1 0 0 0 0 0 0 0 0 0	4 0 1 0 3 0 0 0 3 0 0 0 3 0 0 0 3 0 0 0 3 0 1 0 3 1 1 0 3 0 0 0 2 0 0 0 1 0 1 1 0 0 0 0 0 0 0 0 0 0	4       0       1       0       0         3       0       0       0       0         3       0       0       0       0         3       0       0       0       0         3       0       1       0       0         3       1       1       0       0         2       0       0       0       0         1       0       1       1       0         0       0       0       0       0         0       0       0       0       0         0       0       0       0       0         0       0       0       0       0         0       0       0       0       0         0       0       0       0       0         0       0       0       0       0	4       0       1       0       0       0         3       0       0       0       0       1         3       0       0       0       0       1         3       0       0       0       0       0         3       0       1       0       0       0         3       1       1       0       0       0         3       0       0       0       0       3         2       0       0       0       0       1         1       0       1       1       0       0         0       0       0       0       0       0         0       0       0       0       0       0         0       0       0       0       0       0         0       0       0       0       0       0         0       0       0       0       0       0	4       0       1       0       0       0       2         3       0       0       0       0       1       1         3       0       0       0       0       1       0         3       0       0       0       0       0       8         3       0       1       0       0       0       0         3       1       1       0       0       0       1         3       0       0       0       0       0       1         3       0       0       0       0       0       1         3       0       0       0       0       0       1         4       0       0       0       0       0       1         5       0       0       0       0       0       0       0         6       0       0       0       0       0       0       0       0         7       0       0       0       0       0       0       0       0       0         8       0       0       0       0       0       0	4       0       1       0       0       0       2       1         3       0       0       0       0       1       1       0         3       0       0       0       0       1       0       0         3       0       0       0       0       0       1       0       1         3       0       1       0       0       0       0       1       0       1         3       1       1       0       0       0       1       0       0       1       0       0       1       0       0       0       1       0       0       0       1       0 <td< td=""></td<>

Score by Innings	1	2	3	4	5	6	7	8	9	R	Н	<u>    E</u>
Miami (FL)	0	0	0	0	0	0	0	0	0	0	3	1
Florida Gulf Coast	0	0	0	0	0	0	0	1	Χ	1	4	0

E - Federman, D.(3). DP - FGCU 1. LOB - UM 4; FGCU 3. HBP - Burns, M. SH - Zamora, F.(3). SB - Burns, M.(4); COFFERS(10).

Miami (FL)	ip	h	r	er	bb	SO	ab	bf	np
Daniel Federman	8.0	4	1	0	0	7	28	28	93

Florida Gulf Coast	ip	h	r	er	bb	so	ab	bf	np
LUMBERT, Evan	8.0	2	0	0	1	12	24	27	108
HERING, Kenton	1.0	1	0	0	1	0	3	4	22

Win - LUMBERT (4-0). Loss - Federman, D. (1-2). Save - HERING (4).

WP - LUMBERT(4). HBP - by LUMBERT (Burns, M.). Pitches/strikes: Federman, D. 93/62; LUMBERT 108/70; HERING 22/14.

Umpires - HP: Hank Himmanen 1B: Damien Beal 3B: Jeff Gosney

Start: 6:30 PM Time: 2:21 Attendance: 1982

Weather: 80 degrees, 11 mph