



MIAMI BASKETBALL

THE BASICS

Date/Time: Saturday, Feb. 9, 2019/Noon
Location: Chapel Hill, N.C./
 Dean E. Smith Center (21,750)
Television: Raycom; **Online:** TheACC.com
PxP: Wes Durham, Color: Brian Oliver
Radio: WQAM 560-AM (PxP: Joe Zagacki)
Satellite Radio: Sirius 133, XM 382, XM Internet 973
Series vs. UNC: UNC leads, 23-8
 Road: 4-10 | Home: 3-9 | Neutral: 1-4

2018-19 SCHEDULE/RESULTS

| OPPONENT | TV | TIME/SCORE |
|-----------------------------------|-------------|------------|
| OCTOBER | | |
| 30 BARRY (EXHIBITION) | ACCNE | W, 91-61 |
| NOVEMBER (5-2) | | |
| 9 LEHIGH | ACCNE | W, 83-62 |
| 13 STEPHEN F. AUSTIN | ESPNU | W, 96-58 |
| 17 BETHUNE-COOKMAN | ACCNE | W, 78-70 |
| 22 vs. La Salle ¹ | ESPNU | W, 85-49 |
| 23 vs. Fresno State ¹ | ESPN2 | W, 78-76 |
| 25 vs. Seton Hall ¹ | ESPN2 | L, 81-83 |
| 28 RUTGERS ² | ESPNU | L, 54-57 |
| DECEMBER (3-2) | | |
| 1 vs. Yale ³ | ESPN3 | L, 73-77 |
| 4 at Penn | ESPN+ | L, 75-89 |
| 19 HOUSTON BAPTIST | ACCNE | W, 80-73 |
| 22 FLORIDA ATLANTIC | ACCNE | W, 75-55 |
| 29 CAMPBELL | RSN | W, 73-62 |
| JANUARY (1-7) | | |
| 3 No. 18/19 NC STATE | ESPNU | L, 82-87 |
| 6 at Louisville | ESPNU | L, 73-90 |
| 9 at No. 13 Florida State | RSN | L, 62-68 |
| 12 WAKE FOREST | RSN | W, 76-65 |
| 19 No. 13/15 N. CAROLINA | ESPN2 | L, 76-85 |
| 24 at Syracuse | Raycom | L, 53-73 |
| 27 No. RV/23 FLORIDA STATE | ESPNU | L, 66-78 |
| 30 No. 12/11 VIRGINIA TECH | ESPN2 | L, 70-82 |
| FEBRUARY (1-1) | | |
| 2 at No. 3 Virginia | Raycom | L, 46-56 |
| 6 NOTRE DAME | ESPN2 | W, 62-47 |
| 9 at No. 8 North Carolina | Raycom | Noon |
| 13 CLEMSON | ESPN2 | 7 p.m. |
| 17 at Boston College | ESPNU | 6 p.m. |
| 23 GEORGIA TECH | RSN | 2 p.m. |
| 26 at Wake Forest | RSN | 7 p.m. |
| MARCH | | |
| 2 at Duke | CBS | 4 p.m. |
| 5 PITTSBURGH | Raycom | 8 p.m. |
| 8 at Virginia Tech | ESPN2 | 7 p.m. |
| 12-16 ACC Tournament ⁴ | ESPN/Raycom | |

BOLD CAPS denotes home games at Watsco Center, Coral Gables, Fla.

[#/#] denotes Miami's AP/USA TODAY ranking

* ACC game

¹ Wooden Legacy, Fullerton, Calif.; ² ACC/Big Ten Challenge

³ HoopHall Miami Invitational, AmericanAirlines Arena (Miami, Fla.)

⁴ Spectrum Center, Charlotte, N.C.

All times Eastern and subject to change

ATHLETICS COMMUNICATIONS

Assistant AD for Communications & Content:

Andy Fledderjohann (Men's Basketball Contact)

Email: afledderjohann@miami.edu

Cell Phone: 434-906-0075

Twitter/Instagram/Facebook: @CanesHoops

GAME 23 • FEB. 9, 2019 • NOON • CHAPEL HILL, N.C.



MIAMI HURRICANES (10-12, 2-8 ACC)

Head Coach: Jim Larrañaga (Providence, '71)

Record at UM: 171-91 (8th season), **Career Record:** 641-425 (35th season)



8/8 NORTH CAROLINA TAR HEELS (18-4, 8-1 ACC)

Head Coach: Roy Williams (North Carolina, '72)

Record at UNC: 442-130 (16th season), **Career Record:** 860-231 (31st season)

THINGS TO KNOW

- Miami is the only team among basketball's six power conferences with five players averaging at least 11 ppg apiece.
- Of Miami's 11 ACC games (counting Saturday at UNC), nine of the opponents are currently ranked or were ranked at the time.
- UM has led in the second half in 17 of its 22 games.
- Chris Lykes is ninth in the ACC in overall scoring (16.7) and 10th in conference play (16.3 ppg).
- Zach Johnson is one of 15 players nationally with 1,500 career points and 350 assists.
- As a team Miami ranks sixth nationally in fewest fouls per game (14.3).
- On Jan. 28 the NCAA ruled junior forward Dewan Hernandez ineligible for the rest of the season and 40 percent of the 2019-20 season.

MIAMI-NORTH CAROLINA SERIES

North Carolina owns a 23-8 edge in the all-time series with Miami. UM has won six of the last 11 meetings.

UNC prevailed in the teams' first meeting this season, 84-75, on Jan. 19 in Coral Gables.

The teams split two games last season, with UM prevailing, 91-88, on Feb. 27 in Chapel Hill on JaQuan Newton's 40-foot buzzer beater and UNC countering with an 82-65 win in the ACC Tournament quarterfinals.

Jim Larrañaga is 7-8 in his career against North Carolina, including 6-7 while at Miami.

THE RANKED OPPONENTS KEEP COMING

Miami is facing its seventh top-25 opponent, with each coming in an 11-game span. UM is 0-6 against ranked teams this season.

The Canes are 19-41 against ranked opponents under Jim Larrañaga. UM's last win against a ranked team came on Feb. 27, 2018, a 91-88 buzzer-beating victory versus then-No. 9 UNC in Chapel Hill.

UM is 56-156 all-time against top-25 teams, including 29-71 in ACC play.

THE ACC GRIND CONTINUES

To put it mildly, Miami's ACC slate has been tough. Seven of the Canes' first nine league games were against teams that are currently ranked or were ranked at the time – most of any ACC team.

Nine of Miami's 18 conference games pit the Canes against teams currently ranked in the AP Top 25. UM plays a league-high nine games against ACC teams that currently are ranked in the top 25.

The Canes' challenging conference schedule includes home-and-homes with Florida State, North Carolina and Virginia Tech, all of which are currently ranked in the top 25.

THE MAGNIFICENT SEVEN

Miami has primarily played with a rotation of seven players. UM currently has seven scholarship student-athletes available, plus Willie Herenton, a former walk-on who recently was awarded a scholarship for the remainder of the school year.

Chris Lykes (33.3, 10th), Anthony Lawrence (32.4, 15th) and Zach Johnson (31.2, 23rd) rank among the ACC's top 25 in minutes played.

The rotation was shortened to seven when Deng Gak went down with a season-ending injury on Dec. 1.

BALANCE ON OFFENSE

Five Miami players are averaging at least 11 points per game apiece.

The Canes are the lone team among basketball's six power conferences with five players averaging 11 or more points per game.

The five: Chris Lykes (16.5), Zach Johnson (13.1), Anthony Lawrence (11.7), Ebuka Izundu (11.1) and DJ Vasiljevic (11.1).

CLOSE, BUT NOT QUITE

Despite its 12 losses, Miami has been in nearly every game this season.

UM has held a lead in the second half in 17 of 22 games this season. The Canes did not hold a second-half lead against Penn, Syracuse, FSU (Jan. 27), Virginia Tech and Virginia.

The Canes trailed by one in the second half at three different points at Syracuse.

PROJECTED STARTING LINEUP

| Pos. No. | Name | Yr. | Ht. | Wt. | PPG | RPG | APG | Of Note |
|-----------------|-----------------------|-------|------|-----|------|-----|------|---|
| G 0 | Chris Lykes | So. | 5-7 | 157 | 16.5 | 2.6 | 3.3 | Scored 20 points on Jan. 19 against UNC |
| G 1 | Dejan (DJ) Vasiljevic | Jr. | 6-3 | 184 | 11.1 | 4.5 | 1.3 | First career double-double on Weds (15p, 10r) |
| G 3 | Anthony Lawrence II | Sr. | 6-7 | 207 | 11.7 | 5.6 | 2.6 | Nearing UM career top 10 in games played, steals |
| G 5 | Zach Johnson | R-Sr. | 6-2 | 192 | 13.1 | 3.1 | 2.3 | 1 of 15 active players nationally w/1,500 pts/350 ast |
| C 15 | Ebuka Izundu | Sr. | 6-10 | 232 | 11.1 | 8.8 | 1.3* | Nine games of double-figure rebounds this season |
| RESERVES | | | | | | | | |
| G 2 | Willie Herenton | So | 6-1 | 178 | 1.0 | 0.0 | 0.0 | Walk-on who earned scholarship on Jan. 18 |
| G 10 | Dominic Proctor | So. | 6-6 | 180 | 0.0 | 0.0 | 0.0 | Joined team as walk-on for 2018-19 season |
| G 13 | Anthony Mack | R-Fr. | 6-6 | 214 | 2.9 | 1.2 | 0.8 | Hit two 3-pointers and scored six points at Syracuse |
| F 21 | Sam Waardenburg | R-So. | 6-10 | 216 | 5.5 | 3.6 | 1.1 | Averaged 8.5 ppg, 29.3 mpg in last four games |

*Blocks per game

BROADCAST BULLET POINTS



0 CHRIS LYKES

So. • 5-7 • 157 • Guard
Mitchellville, Md. • Gonzaga HS

2018-19: 16.5 ppg, 2.6 rpg, 3.3 apg, 1.5 spg

- Ninth in ACC in overall scoring; 10th in ACC play (16.3 ppg)
- Has third-highest scoring increase in ACC this season (+6.9 ppg)
- Second-leading scorer among players under 6-feet tall in basketball's six power conferences (Markus Howard, Marquette, 24.6 ppg)
- Named to All-ACC Academic Team last season
- Had offseason surgery on right shoulder



1 DJ VASILJEVIC

Jr. • 6-3 • 184 • Guard
Melbourne, Australia • Australian Institute of Sport

2018-19: 11.1 ppg, 4.5 rpg

- Fourth in ACC in 3FG (2.59/game), eighth in 3FG% (39.6%)
- 175 career 3FG made (eighth in UM history)
- Led ACC in 3-point shooting last season (41.1%)
- Named to All-ACC Academic Team last season
- Named top Australian junior in college hoops by FOX Sports Australia
- Lost 20 lbs during offseason; also had offseason foot surgery



2 WILLIE HERENTON

So. • 6-1 • 178 • Guard
Lincolnshire, Ill. • Stevenson HS

2018-19: 1.0 ppg, 0.0 rpg

- Walk-on for 2018-19 season but awarded scholarship on Jan. 18
- Finished as one of top scorers in Stevenson HS history despite playing one year as full-time starter
- Home schooled until high school
- Brother Rodney is junior on Stanford basketball team
- Parents, Rodney and Andrea, both attended Harvard



3 ANTHONY LAWRENCE II

Sr. • 6-7 • 207 • Guard
St. Petersburg, Fla. • Lakewood Senior HS

2018-19: 11.7 ppg, 5.6 rpg, 2.6 apg, 1.3 spg

- Has played in 120 career games (team-high 63 ACC games)
- Nearing UM career top 10 in games played and steals
- Was point guard in high school
- Father, Anthony Sr., played at UM from 1991-94



5 ZACH JOHNSON

R-Sr. • 6-2 • 192 • Guard
Miami, Fla. • Florida Gulf Coast • Norland HS

2018-19: 13.1 ppg, 3.1 rpg, 2.3 apg, 1.7 spg

- Graduate transfer from Florida Gulf Coast
- 1 of 15 active players nationally w/1,500 pts and 350 assists
- Has scored 1,633 points and played in 125 career games (both team highs); FGCU's fourth all-time leading scorer
- First-Team All-A-Sun pick last season (16.1 ppg, 3.3 rpg, 3.0 apg)
- Earned bachelor's degree in legal studies from FGCU




10 DOMINIC PROCTOR

So. • 6-6 • 180 • Guard
Las Vegas, Nev. • Bishop Gorman HS

2018-19: 0.0 ppg, 0.0 rpg

- Walked on for 2018-19 season
- Was 14th-ranked player in Nevada in 2017 per 24/7 Sports
- Father (Michael) played basketball at Cornell



13 ANTHONY MACK

R-Fr. • 6-6 • 214 • Guard
Las Vegas, Nev. • Wyoming • Blair Academy (N.J.)

2018-19: 2.9 ppg, 1.2 rpg

- Averaging 18.2 mins and 3.6 ppg in last 13 games (total of five points in 33 minutes in team's first nine games)
- Transfer from University of Wyoming who was granted waiver for immediate eligibility for this season
- High school teammates with Deng Gak at Blair Academy (N.J.)



14 RODNEY MILLER JR.

Jr. • 7-0 • 255 • Center
Laurelton, N.Y. • Oak Hill Academy

2018-19: has not played

- Redshirting 2018-19 season
- Lost 25 pounds during the offseason
- Has played in 30 career games



15 EBUKA IZUNDU

Sr. • 6-10 • 232 • Center
Nigeria/Charlotte, N.C. • Victory Christian Center

2018-19: 11.1 ppg, 8.8 rpg, 1.3 bpg

- Fourth in ACC in rebounds and fifth in double-doubles (6)
- UVA game marked his 100th career game
- Last season: 5.0 ppg and 3.8 rpg per game; shot 69.2%
- Named to ACC Academic Honor Roll for first time last year
- Moved to U.S in 2013 at age 17; grew up playing soccer, then started playing basketball in 2011



21 SAM WAARDENBURG

R-So. • 6-10 • 216 • Forward
Auckland, New Zealand • Rangitoto College

2018-19: 5.5 ppg, 3.6 rpg

- Started 11 games; averaging 25.0 minutes per game
- Averaging 10.7 ppg in last three games
- Played in 21 games off bench, including each of last 15 contests, last season (averaged 3.3 ppg and 2.8 rpg)
- Shot 43.8 percent (14-32) from 3-point range last year



22 DENG GAK

R-Fr. • 6-10 • 211 • Forward
Sydney, Australia • Blair Academy (N.J.)

2018-19: 2.5 ppg, 4.1 rpg, 1.1 bpg (8 games)

- Out for season (left knee injury suffered Dec. 1 vs. Yale)
- Redshirted 2017-18 season and has put on about 20 pounds since he arrived at UM
- Brother, Gorjok, is junior center at Florida



23 KAMERON MCGUSTY

Jr. • 6-5 • 192 • Guard
Katy, Texas • Oklahoma • Sunrise Christian Academy (Kansas)

2018-19: Redshirt Season

- Sitting out 2018-19 season per NCAA transfer regulations
- 9.4 ppg, 2.0 rpg in 63 career games (25 starts) at Oklahoma
- Was Big 12 All-Freshman Team selection in 2017
- Father, Kerol, played college basketball at Stephen F. Austin

MEDIA INFORMATION

COVERING THE CANES

All interview requests for student-athletes, coaches or staff must be approved by Andy Fledderjohann in the UM Communications office. Please provide at least one day to coordinate interviews.

Any misuse of credentials will result in removal from the Watsco Center and the permanent voiding of the credential.

The Miami locker room is closed at all times. For home games, head coach Jim Larrañaga and at least one UM player will report to the media room for interviews following the opposing team's press conference. For road games, Larrañaga will be available in the media room and players are available by request outside the locker room.

PRESS CREDENTIALS

Media members interested in obtaining season or game credentials should apply online at www.sportssystem.com/miami/basketball.

Credential requests should be submitted no later than seven days prior to the game. Credentials that cannot be mailed will be held for pickup at the will call table at the Watsco Center. You must have a press pass to be admitted to the media area and the press room.

PHOTO CREDENTIALS

All photographers and camera operators must wear a visible credential issued by the Miami Athletics Communications Department. Photographers work from the baselines at both ends of the court at Watsco Center. Live television is given top priority for courtside space.

ACC TELECONFERENCE SCHEDULE

The ACC Men's Basketball Weekly Teleconference continues each Monday through March 4, beginning at 10:30 a.m. Each coach will have 10 minutes to make an opening statement and answer questions.

Please contact Andy Fledderjohann for the call-in information.

There will be an replay of each teleconference at www.theacc.com/podcasts.aspx each Monday afternoon. Coaches whose teams play on Monday evening will not participate in that day's teleconference.

Jim Larrañaga's schedule for the remaining teleconferences, as well as the opposing coaches for the Miami games that week:

| Date | Larrañaga Time | Opposing Coach |
|------|----------------|--|
| 2/11 | 11 a.m. | Brownell 10:40 a.m. Christian 10:30 a.m. |
| 2/18 | 11 a.m. | Pastner 10:50 a.m. |
| 2/25 | 11 a.m. | Manning 11:20 a.m. Krzyszewski 12:10 p.m. |
| 3/4 | 11 a.m. | Capel 11:30 a.m. B. Williams 12:30 p.m. |

LAST TIME OUT: MIAMI 62, ND 47

Miami blew past Notre Dame, 62-47, Wednesday night at the Watsco Center. The 47 points marked the fewest points for an opponent since Miami held La Salle to 46 points last season.

DJ Vasiljevic recorded his first career double-double with 15 points and a career-high 10 boards. Anthony Lawrence II also had a double-double with 11 points and a game-high 12 rebounds.

Ebuka Izundu recorded 14 points (7-7 FG) and seven boards.

Overall, the Hurricanes shot 27-of-62 (43.5 percent) from the field, while Miami held the Fighting Irish to just 18-of-56 (32.1 percent) from the field, marking a season low for a UM opponent.

Notre Dame shot just 4-of-28 (14.3 percent) from beyond the arc, including 1-of-24 after opening the game by converting its three of its first four attempts.

NOTING THE NOTRE DAME GAME

- Notre Dame's 47 points marked the fewest allowed in regulation in conference play since the Canes gave up 43 in regulation at Virginia on Feb. 20, 2017.
- Miami led at the half for the first time since the Louisville game on Jan. 6. The Canes trailed or were tied at the half in each of the last seven games.
- Notre Dame's 23-point first half matched the fewest points allowed in any half by Miami this season (23 in first half vs. Florida Atlantic on Dec. 22).
- The Canes snapped a five-game losing streak, the program's longest in eight seasons with Jim Larrañaga at the helm.
- Miami tied a season low with four made 3-pointers (also four at FSU on Jan. 9 and Virginia on Feb. 2).
- Miami had two players with double-doubles in the same game for the first time since Kamari Murphy and Davon Reed on March 17, 2016, against Buffalo in the NCAA Tournament.

- Anthony Lawrence II recorded his fourth career double-double and second this season with 11 points and 12 rebounds.
- DJ Vasiljevic picked up his first career double-double with 15 points and a career-high 10 boards.

HERNANDEZ RULED INGELIGIBLE

Junior forward Dewan Hernandez was ruled ineligible by the NCAA on Jan. 28.

The NCAA announced Hernandez must sit the remainder of the 2018-19 season and 40 percent of the 2019-20 season "for entering into an agreement with and accepting benefits from an agent."

A 6-11 junior forward, Hernandez averaged 11.4 ppg and 6.7 rpg last season and started all 32 games.

LYKES PACES OFFENSE

Chris Lykes is averaging 16.5 ppg and ranks ninth in the ACC in scoring. He is averaging 16.3 ppg in conference games, which is 10th among all ACC players.

He owns seven 20-point games this season, which is seventh most among ACC players and has upped his scoring average by 6.9 ppg from his freshman season, marking the third-largest increase among ACC players.

Lykes has scored in double figures in 19 of 22 outings, including 15 games of 16 or more points. He scored a career-high 28 points in the ACC opener against NC State.

CAREER STATISTICS VS. NORTH CAROLINA

| | GP-S | PPG | RPG | APG | BPG | SPG |
|-------------|------|------|-----|-----|-----|-----|
| Izundu | 6-1 | 6.3 | 4.2 | 0.7 | 0.8 | 0.5 |
| Johnson | 1-0 | 17.0 | 5.0 | 3.0 | 0.0 | 2.0 |
| Lawrence | 6-5 | 9.3 | 3.3 | 1.7 | 1.2 | 1.7 |
| Lykes | 3-3 | 14.7 | 1.7 | 3.7 | 0.0 | 1.3 |
| Mack | 1-1 | 0.0 | 1.0 | 0.0 | 0.0 | 0.0 |
| Vasiljevic | 5-0 | 5.6 | 1.8 | 0.2 | 0.0 | 0.4 |
| Waardenburg | 3-0 | 3.3 | 2.7 | 3.3 | 1.0 | 0.7 |

JAN. 19: UNC 85, MIAMI 76

Chris Lykes led Miami with 20 points and six assists, but UNC pulled away in the second half for an 85-76 win on Jan. 19 in Coral Gables.

Cameron Johnson hit back-to-back 3-pointers with 6 1/2 minutes left after Miami pulled to within a point. He finished with a game-high 22 points.

There were 18 lead changes, but the last came with 17 minutes to go when Garrison Brooks finished a dunk to put the Tar Heels ahead to stay.

UNC held a 38-23 advantage on the boards.

LAST TIME AT UNC: MIAMI 91, UNC 88

Ja'Quan Newton hit a running 30-footer at the horn to help Miami upset No. 9 North Carolina 91-88 in a wild finish on Feb. 28 in Chapel Hill. Newton's heave off his left foot came immediately after UNC's Joel Berry II hit a tough 3 of his own to tie the game with 4.1 seconds left.

Miami's 91 points matched its most points in regulation in a road ACC game since UM joined the league for the 2004-05 season (91 at UVA, 1/12/05).

Chris Lykes scored 18 points to lead Miami, which shot 55 percent despite squandering a 16-point second-half lead. Berry led UNC with 31 points.

CHRIS LYKES: HEART OVER HEIGHT

At 5-foot-7, Chris Lykes is the shortest player on any team in basketball's six power conferences (ACC, Big East, Big Ten, Big 12, Pac-12, SEC).

Within these conferences, he is the second-leading scorer among players under 6-feet tall at 16.5 ppg (Markus Howard, 5-11, Marquette, 24.6 ppg).

He is one of six players under 6-feet tall to regularly be a starter this year, joining Howard, Aaron Calixte (Oklahoma), Justin Coleman (Arizona), Jared Harper (Auburn) and Tremont Waters (LSU).

The other five players in this group all are at least 5-10.

IZUNDU CONTINUES BREAKOUT YEAR

Ebuka Izundu has stepped into a starting role this season and averaged 11.1 ppg and a team-high 8.8 rebounds per game (5.0 ppg, 3.8 rpg last season).

Izundu has produced six double-doubles.

He ranks second in the ACC in offensive rebounds (3.36/game), ranks fourth overall in rebounds (8.8), fourth in double-doubles and ninth in blocks (1.32/game).

Ebuka Izundu: Year-by-Year Progression

| Year | G-GS | PPG | RPG | MPG |
|---------|-------|------|-----|------|
| 2015-16 | 15-0 | 2.1 | 1.3 | 5.3 |
| 2016-17 | 32-7 | 4.2 | 3.0 | 13.0 |
| 2017-18 | 32-2 | 5.0 | 3.8 | 14.6 |
| 2018-19 | 22-22 | 11.1 | 8.8 | 28.5 |

QUICK FACTS

| | |
|-----------------------|---|
| Location | Coral Gables, Fla. |
| Enrollment | 17,348 |
| Founded | 1925 |
| Nickname | Hurricanes |
| Colors | Orange (PMS 1665), Green (3435) and White |
| President | Dr. Julio Frenk |
| Director of Athletics | Blake James |
| Conference | Atlantic Coast (joined 2004) |
| Arena/Capacity | Watsco Center/7,972 |
| Press Row | 305-284-2111 |

COACHING STAFF

| | |
|-------------------------------|--|
| Head Coach | Jim Larrañaga (Providence, '71) |
| Record at Miami | 171-91 (8th season) |
| Career Record | 641-425 (35th season) |
| Assoc. Head Coach | Chris Caputo (Westfield [Mass.] St, '02) |
| Assistant Coach | Alvin "Pooh" Williamson (Tulsa, '95) |
| Assistant Coach | Adam Fisher (Penn State, '06, '09) |
| Dir of BB Ops | Lamont Franklin (UNC Wilmington, '97) |
| Associate Director of Ops | Jeff Dyer (Delaware, '14) |
| Strength & Conditioning Coach | Casey Cathrall (Ithaca, '12) |
| Assistant Athletic Trainer | Javier Jimenez (Temple, '06) |

PROGRAM HISTORY

| | |
|--|------------------------|
| First Year of Basketball | 1926 |
| All-Time Record | 1,042-761 (.579) |
| Under Jim Larrañaga | 171-91 (.651; 8 years) |
| All-Time ACC Record | 120-126 (.486) |
| Under Jim Larrañaga | 77-57 (.571) |
| ACC Regular-Season Championships | 1 (2013) |
| ACC Tournament Championships | 1 (2013) |
| NCAA Tournament Appearances | 10 |
| 1960, '98, '99, 2000, '02, '08, '13, '16, '17, '18 | |
| All-Time Record in NCAA Tournament | 8-10 |
| Last NCAA Postseason Finish | 2018 First Round |
| NIT Appearances | 12 |
| 1961, '63, '64, '95, '97, 2001, '05, '06, '09, '11, '12, '15 | |
| All-Time Record in NIT | 11-12 |
| Last NIT Finish | 2015 Runner-Up |

CANES IN PRO BASKETBALL/FOOTBALL

Years at Miami in parentheses

NBA

| | |
|----------------------------|-------------------|
| Bruce Brown Jr. (2016-18) | Detroit Pistons |
| Lonnie Walker IV (2017-18) | San Antonio Spurs |

NFL

| | |
|------------------------|--------------------|
| Jimmy Graham (2005-09) | Green Bay Packers |
| Erik Swoope (2010-14) | New Orleans Saints |

G-League

| | |
|---------------------------|--------------------------|
| Kamari Murphy (2015-17) | Long Island Nets |
| Davon Reed (2013-17) | Fort Wayne Mad Ants |
| Angel Rodriguez (2014-16) | Rio Grande Valley Vipers |
| Durand Scott (2009-13) | Long Island Nets |

International

| | |
|-------------------------------|--|
| Rion Brown (2010-14) | Promitheas (Greece) |
| Ivan Cruz Uceda (2014-16) | Bilbao Basket (Spain) |
| Guillermo Diaz (2003-06) | San Lorenzo de Almagro (Argentina) |
| Julian Gamble (2008-13) | Nanterre 92 (France) |
| Malcolm Grant (2009-12) | KK Mornar Bar (Montenegro) |
| Tonye Jekiri (2012-16) | Gaziantep Basketbol (Turkey) |
| Reggie Johnson (2009-13) | Rain or Shine Elasto Painters (Philippine Basketball League) |
| DeQuan Jones (2008-12) | Hapoel Holon (Israeli Premier League) |
| Kenny Kadji (2011-13) | Tofaş (Turkey) |
| Shane Larkin (2011-13) | Anadolu Efes (Turkey) |
| Trey McKinney Jones (2011-13) | Chiba Jets Funabashi (Japanese B.League) |
| JaQuan Newton (2015-18) | Miasto Szkła Krosno (Poland) |
| Darius Rice (2000-04) | Plaza Fernando Valerio (Dominican Republic) |

JOHNSON IN ELITE 1,500/350 CLUB

Zach Johnson is one of 15 active players nationally to score 1,500 career points and rack up 350 career assists.

Johnson has scored 1,633 career points (1,344 at Florida Gulf Coast, 289 at UM) and owns 371 career assists (321 at FGCU, 50 at UM).

Johnson ranks 39th nationally in career scoring and 51st in assists among active Division I players. He is averaging 13.1 ppg this season.

VASILJEVIC AMONG ACC 3-PT LEADERS

DJ Vasiljevic is 57-for-144 (39.6%) from 3-point range and averaging 11.1 ppg.

He is fourth in the ACC in 3-pointers made and 3-pointers per game (2.59) and eighth in 3-point field goal percentage.

Vasiljevic led the ACC in 3-point field goal percentage last season (41.1%), becoming the fifth Hurricane to top the conference in 3-point shooting (first since Malcolm Grant in 2011).

VASILJEVIC 3-POINT STREAK ENDS AT 33

DJ Vasiljevic went 0-for-3 from 3-point range last Saturday at Virginia, snapping a streak of 33 straight games with at least one made 3-pointer. It was the longest active streak in the ACC. UVA's Kyle Guy (21) now owns the longest active streak.

It was the third-longest streak in Miami history and tied for the 20th longest in ACC history with Duke's Jon Scheyer (2010) and Trajan Langdon (1998-99) and Wake Forest's Randolph Childress (1994-95).

The program record is 35 straight games, set by Malcolm Grant (2011-12) and McClinton (2008-09). The ACC record is 69 straight, set by Georgia Tech's Dennis Scott during the 1988-90 seasons.

WAARDENBURG ON UPWARD SWING

Sam Waardenburg has stepped up in the last four games, averaging 8.5 points per game in 29.2 minutes per contest.

During that stretch, he is shooting 11-24 (.458) from the field, 4-8 from 3-point range and 8-10 from the free-throw line.

In the nine games prior to this stretch, he averaged 3.2 ppg.

MACK PROVIDING VALUABLE MINUTES

Anthony Mack has given Miami valuable minutes off the bench in the last 13 games, averaging 18.2 minutes and 3.6 points per game in that span.

He has played in all 10 ACC contests, averaging 18.4 minutes per game and making five starts, including the first contest against UNC.

He scored a career-high nine points against Wake Forest, including a pair of 3-pointers.

He scored five total points in 33 minutes while playing in five of UM's first nine games.

HERENTON EARNS SCHOLARSHIP

Sophomore guard Willie Herenton was awarded an athletic scholarship for the spring semester on Jan. 18 by Miami head coach Jim Larrañaga.

Herenton served as a team manager last season before joining the team as a student-athlete last summer.

GAK OUT FOR SEASON

Redshirt freshman forward Deng Gak will miss the remainder of the season after suffering a left-knee injury on Dec. 1 against Yale.

He had surgery Dec. 18 to repair the injured knee.

CANES SIGN TWO TO 2019-20 NLI

Miami announced Nov. 14 the signing of Anthony Walker and Isaiah Wong to National Letters of Intent for the 2019-20 school year.

Walker and Wong are four-star recruits and rated among the top 100 players nationally in the Rivals recruiting rankings. Walker is a 6-foot-9, 210-pound power forward from Nottingham, Md. Wong is a 6-foot-3, 170-pound guard from Trenton, N.J.

Isaiah Wong (6-3, 170, Guard, Trenton, N.J.)

- Athletic combo guard is consensus 4-star recruit
- Ranked No. 71 nationally, No. 10 guard by Rivals
- Also ranked No. 78 nationally, No. 16 guard and No. 3 recruit in New Jersey on ESPN100 list
- 22.2 ppg, 6.9 rpg, 3.3 apg last year for Monsignor Bonner/Archbishop Prendergast Catholic HS
- Played for AAU team WE-R1 last year; averaged 19.3 ppg and shot 45 percent from 3-point range
- Picked Miami over Villanova, UConn, Clemson and Pittsburgh

Anthony Walker (6-9, 210, F, Nottingham, Md.)

- Rated as 4-star recruit by Rivals; listed No. 76 nationally by Rivals and No. 17 power forward
- Helped Perry Hall (Baltimore, Md.) to back-to-back state championships, including its first-ever state championship in 2016-17
- Averaged 18.0 ppg and 7.0 rpg for Perry Hall
- Transferred to Brewster Academy for senior year
- Plays for Baltimore's Team BBC AAU program
- Picked Miami over Pitt, Illinois and Boston College

He averaged 2.5 ppg and 4.1 rpg in eight games. He made his first career start against Yale and played a season-high 19 minutes in that contest.

MILLER JR. TO REDSHIRT

Junior center Rodney Miller Jr. will redshirt the 2018-19 season.

Miller lost 25 pounds during the offseason.

He averaged 1.1 points in 3.6 minutes per game in 30 games during his first two seasons.

THE WATSCO ADVANTAGE

Miami is 96-30 (.762) at home under Jim Larrañaga. The Canes have won 46 of their last 57 games at the Watsco Center.

In its 17th year at the Watsco Center (formerly BankUnited Center), Miami is 189-75 (.716) on its home court.

In eight years under Larrañaga, Miami is 46-22 in ACC action at home and 50-8 in non-conference play.

Miami at Watsco Center Under Jim Larrañaga

| Year | Overall | N-C | ACC |
|---------------|--------------|-------------|--------------|
| 2011-12 | 14-4 | 8-2 | 6-2 |
| 2012-13 | 14-1 | 6-0 | 8-1 |
| 2013-14 | 8-8 | 5-2 | 3-6 |
| 2014-15 | 12-6 | 7-2 | 5-4 |
| 2015-16 | 15-1 | 6-1 | 9-0 |
| 2016-17 | 14-2 | 7-0 | 7-2 |
| 2017-18 | 11-3 | 5-0 | 6-3 |
| 2018-19 | 8-5 | 6-1 | 2-4 |
| Totals | 96-30 | 50-8 | 46-22 |

IN THE POLLS (FEB. 4)

| ASSOCIATED PRESS | | USA TODAY COACHES | |
|------------------|----------------|-------------------|-------------------|
| Rk | Team | Rk | Team |
| 1 | Tennessee (48) | 1 | Tennessee (32) |
| 2 | Duke (12) | 2 | Duke |
| 3 | Virginia (4) | 3 | Virginia |
| 4 | Gonzaga | 4 | Gonzaga |
| 5 | Kentucky | 5 | Kentucky |
| 6 | Nevada | 6 | Nevada |
| 7 | Michigan | 7 | Michigan |
| 8 | North Carolina | 8 | North Carolina |
| 9 | Michigan State | 9 | Marquette |
| 10 | Marquette | 10 | Virginia Tech |
| 11 | Virginia Tech | 11 | Michigan State |
| 12 | Houston | 12 | Houston |
| 13 | Kansas | 13 | Villanova |
| 14 | Villanova | 14 | Kansas |
| 15 | Purdue | 15 | Purdue |
| 16 | Louisville | 16 | Iowa State |
| 17 | Iowa State | 17 | Louisville |
| 18 | Texas Tech | 18 | Texas Tech |
| 19 | Wisconsin | 19 | Wisconsin |
| 20 | Iowa | 20 | Iowa |
| 21 | LSU | 21 | Mississippi State |
| 22 | Florida State | 22 | Louisiana State |
| 23 | Buffalo | 23 | Cincinnati |
| 24 | Maryland | 24 | Florida State |
| 25 | Cincinnati | 25 | Buffalo |

2018-19 Miami opponents listed in *italics*

MIAMI IN THE POLLS

| Date | AP | USA Today | NET | KenPom |
|---------|---------|-----------|-----|--------|
| Pre | RV (10) | RV (2) | - | 21 |
| Nov. 12 | RV (16) | n/a | - | 20 |
| Nov. 19 | RV (18) | RV (22) | - | 22 |
| Nov. 26 | RV (10) | RV (30) | 63 | 22 |
| Dec. 3 | NR | NR | 84 | 35 |
| Dec. 10 | NR | NR | 107 | 45 |
| Dec. 17 | NR | NR | 103 | 46 |
| Dec. 24 | NR | NR | 80 | 48 |
| Dec. 31 | NR | NR | 92 | 56 |
| Jan. 7 | NR | NR | 93 | 67 |
| Jan. 14 | NR | NR | 90 | 68 |
| Jan. 21 | NR | NR | 96 | 71 |
| Jan. 28 | NR | NR | 116 | 103 |
| Feb. 4 | NR | NR | 110 | 93 |

*NOTE: Votes in parentheses

OFFENSE CONTINUES TO HIT 70 POINTS

Miami has eclipsed the 70-point plateau in 16 of 22 games this season. The Canes are 9-7 when breaking the 70-point mark this year.

The Canes are 114-22 when scoring 70 or more points under Larrañaga and 48-4 when breaking the 80-point barrier.

CANES TO VISIT ITALY IN AUGUST

The UM men's basketball team will head abroad next summer as the Canes will take a foreign tour of Italy from August 9-18, 2019.

The 10-day tour will include visits to Rome, Florence and Como. The Canes are scheduled to play four exhibition games, with at least one at each stop on the trip.

Once every four years, college basketball programs are permitted to embark on a foreign tour and given 10 extra summer practices to prepare.

Miami's last foreign tour was to Spain in 2014.

CANES LOOK TO BUILD ON ACC SUCCESS

Miami scored 10 or more league victories in five of Jim Larrañaga's first seven years, including the last four seasons.

The Canes join Virginia, Duke and UNC as the lone teams to win 10 or more ACC games each of the last four years.

Prior to Larrañaga's arrival, Miami never had won 10 ACC games in a season.

Miami finished with 11 ACC wins last season, its third-most conference wins since joining the league in 2004-05.

CANES LOOK TO TOP ACC EXPECTATIONS ONCE AGAIN

Miami was picked 10th in the Operation Basketball 2018-19 Preseason Poll, released Oct. 25 following a vote of the league's media.

In each of Jim Larrañaga's first seven seasons, Miami finished the year in a standing that exceeded its preseason ACC ranking.

Miami's preseason ACC rankings, followed by their finishes, under Larrañaga:

| | |
|-----------------------|----------------------|
| 2018-19: 10th | 2017-18: 4th – t-3rd |
| 2016-17: 9th – t-7th | 2015-16: 5th – t-2nd |
| 2014-15: 10th – t-6th | 2013-14: 12th – 10th |
| 2012-13: 5th – 1st | 2011-12: 5th – t-4th |

WHO'S GONE

Miami lost three players from its 2017-18 squad, each of whom started at least 18 games: Lonnie Walker IV, Bruce Brown Jr. and Ja'Quan Newton.

Walker was an Honorable Mention All-ACC pick and ACC All-Freshman Team honoree last year. He was selected 18th overall in the NBA Draft by the San Antonio Spurs.

Brown started 19 games before missing the remainder of the season with a foot injury. He was picked 42nd overall in the NBA Draft by Detroit.

Newton played in 127 career games (seventh in program history) and finished with 1,134 career points.

PROGRAM EARNS PERFECT GSR

The Miami men's basketball program earned its first perfect GSR rating, coming in 19 percent above the NCAA average of 81 percent.

The GSR measures graduation rates at Division I institutions and includes students transferring into the institutions. The most recent Division I Graduation Success Rates are based on the four entering classes from 2008-09 to 2011-12

TEAM CAPTAINS

Miami has five team co-captains this season: Dewan Hernandez, Ebuka Izundu, Zach Johnson, Anthony Lawrence II, Chris Lykes and DJ Vasiljevic.

Hernandez, Lawrence and Vasiljevic are team captains for the second straight season.

SELLING OUT THE WATSCO CENTER

Miami sold out its season ticket allotment for all home games at the Watsco Center for each of the last three seasons.

Fans bought over 5,500 season tickets for each of the last three years, more than doubling the total number of season tickets sold in Jim Larrañaga's first season in Coral Gables.

Season Tickets Per Year (Under Larrañaga)

| | | |
|----------------|----------------|----------------|
| 2017-18: 5,986 | 2016-17: 5,965 | 2015-16: 5,500 |
| 2014-15: 3,427 | 2013-14: 3,674 | 2012-13: 2,372 |
| 2011-12: 2,251 | | |

MIAMI'S RECORD WHEN ...

| Record | 2018-19 | | Larranaga | |
|--------------------------------------|---------|-----|-----------|-------|
| | All | ACC | At UM | ACC |
| All games | 10-12 | 2-8 | 171-91 | 77-57 |
| Home | 8-5 | 2-4 | 96-30 | 46-22 |
| Away | 0-5 | 0-4 | 48-41 | 31-35 |
| Neutral | 2-2 | - | 28-20 | - |
| November | 5-2 | - | 40-11 | - |
| December | 3-2 | - | 36-12 | 2-1 |
| January | 1-7 | 1-7 | 31-29 | 29-29 |
| February | 1-1 | 1-1 | 39-22 | 39-22 |
| March | 0-0 | 0-0 | 25-16 | 8-5 |
| April | 0-0 | - | 0-1 | 0-0 |
| vs. Top-10 opponents | 0-1 | 0-1 | 8-16 | 7-13 |
| vs. Top-25 (includes Top-10) | 0-6 | 0-6 | 19-41 | 13-31 |
| vs. RV opponents (either poll) | 0-2 | 0-2 | 14-8 | 7-4 |
| vs. Teams over .500 on game day | 5-11 | 1-8 | 108-82 | 57-51 |
| vs. Teams under .500 on game day | 2-0 | 0-0 | 38-7 | 15-6 |
| vs. Teams at .500 on game day | 3-1 | 1-0 | 21-2 | 5-0 |
| While UM in Top 25 | 0-0 | 0-0 | 58-25 | 29-17 |
| While UM is RV (only) | 5-3 | 0-0 | 50-18 | 20-9 |
| Leading at halftime | 7-3 | 1-2 | 128-20 | 54-16 |
| Trailing at halftime | 3-7 | 1-5 | 34-63 | 19-36 |
| Tied at halftime | 0-2 | 0-1 | 9-8 | 3-5 |
| In overtime games | 0-0 | 0-0 | 8-8 | 5-4 |
| Single overtime | 0-0 | 0-0 | 5-6 | 3-2 |
| Double overtime | 0-0 | 0-0 | 3-1 | 2-1 |
| Leading w/2:00 left in regulation | 10-0 | 2-0 | 157-10 | 69-5 |
| Trailing w/2:00 left in regulation | 0-11 | 0-8 | 11-77 | 6-61 |
| Tied w/2:00 left in regulation | 0-1 | 0-0 | 3-2 | 1-1 |
| UM shoots 50% or better from field | 5-1 | 0-0 | 71-8 | 24-3 |
| UM shoots 40-49% from field | 4-7 | 2-5 | 81-32 | 44-26 |
| UM shoots under 40% from field | 1-4 | 0-3 | 20-51 | 9-28 |
| Opp. shoots 50% or better from field | 0-5 | 0-2 | 14-32 | 9-19 |
| Opp. shoots 40-49% from field | 3-6 | 0-5 | 72-40 | 37-25 |
| Opp. shoots under 40% from field | 7-0 | 2-0 | 87-17 | 32-11 |
| UM shoots 70% or better from line | 7-8 | 2-6 | 105-47 | 48-30 |
| UM shoots less than 70% from line | 3-4 | 0-2 | 66-43 | 38-25 |
| UM makes more 3-point FGs | 6-4 | 1-1 | 93-36 | 42-27 |
| UM makes fewer 3-point FGs | 1-7 | 0-6 | 48-40 | 24-25 |
| 3-point FGs are even | 3-1 | 1-1 | 21-8 | 11-5 |
| 4+ Canes in double figures | 8-6 | 1-3 | 89-23 | 36-15 |
| 3 Canes in double figures | 2-5 | 1-4 | 62-33 | 33-17 |
| 2 or fewer Canes in double figures | 0-1 | 0-1 | 20-35 | 8-25 |
| Outrebounding opponent | 6-2 | 1-1 | 111-29 | 43-19 |
| Opp. outrebounds UM | 3-9 | 1-7 | 52-60 | 31-36 |
| Tied in rebounds | 1-0 | 0-0 | 7-1 | 3-1 |
| UM records 10 or more steals | 3-1 | 1-1 | 24-7 | 8-4 |
| UM records 15 or more assists | 4-0 | 1-0 | 57-5 | 25-4 |
| UM commits fewer than 15 turnovers | 6-10 | 0-7 | 143-72 | 64-48 |
| UM commits 15 or more turnovers | 3-2 | 1-1 | 25-12 | 10-9 |
| UM commits fewer turnovers than opp. | 8-6 | 1-4 | 96-35 | 43-21 |
| UM commits more turnovers than opp. | 2-5 | 1-4 | 57-39 | 25-26 |
| Tied in turnovers | 0-1 | 0-0 | 15-16 | 9-10 |
| UM scores 59 points or fewer | 0-3 | 0-2 | 13-41 | 7-26 |
| UM scores 60-69 points | 1-2 | 1-2 | 43-28 | 24-14 |
| UM scores 70-79 points | 5-5 | 1-2 | 67-18 | 29-14 |
| UM scores 80-89 points | 3-2 | 0-1 | 34-3 | 12-2 |
| UM scores 90-99 points | 1-0 | 0-0 | 13-1 | 4-1 |
| UM scores 100 or more points | 0-0 | 0-0 | 1-0 | 0-0 |
| Playing during morning | 2-0 | 0-0 | 3-1 | - |
| Playing during afternoon | 4-2 | 1-2 | 56-31 | 32-23 |
| Playing in evening (5 p.m. or later) | 4-10 | 1-6 | 110-58 | 45-34 |
| Games decided by 3 points or fewer | 1-2 | 0-0 | 23-17 | 14-10 |
| Games decided by 4-10 points | 2-5 | 0-4 | 52-38 | 28-29 |
| Games decided by 11-19 points | 3-4 | 2-3 | 56-26 | 24-12 |
| Games decided by 20+ points | 4-1 | 0-1 | 40-9 | 11-5 |

CANES UNVEIL BLACK HISTORY MONTH UNIFORMS

In celebration of Black History Month, adidas has unveiled a collection of NCAA uniforms inspired by the creativity, passion and expression of the early 20th century's Harlem Renaissance.

Miami debuted its Celebrating Black Culture uniforms for the Virginia game and will wear the special green uniforms for each of their four road games in February.

Considered one of the most influential movements in African American history, the Harlem Renaissance was a creative movement that kindled a new cultural identity. In this era, the Renaissance ballroom became a place that epitomized basketball culture as local teams perfected their game on the same wooden floors that were also used for ballroom dance events and jazz shows. Together, the Harlem community infused their spirit of dance & sport within their day to day lives, and created an indisputable marriage between music, culture, and the game.

Inspired by the wooden floors of the ballrooms where basketball became culture, each adidas team jersey also includes patterns which mimic the fabrics and prints of the 1920s that became a means of self-expression and community pride. Each uniform features a unique bean stitch texture around the team name, the word "BALLROOM" on the inner waistband of each short, and a "Celebrating Black Culture" patch. The collection also includes a series corresponding footwear silhouettes which echo the colors of the jazz ballrooms so important to the era. Each detail is meant to be an homage to the art, poetry, sounds and sport of the Renaissance, and to those driving their passion forward.

COACHING COORDINATORS

Miami's assistant coaching staff is set up in a coordinator system. Adam Fisher serves as the team's offensive coordinator, while Chris Caputo handles the defense. Pooh Williamson manages the scout for every opponent.

PROCTOR JOINS ROSTER AS WALK-ON

Dominic Proctor joined the roster as a walk-on just prior to the start of the regular season.

A 6-foot-6 guard, Proctor played at Bishop Gorman High School in Las Vegas, where he won a pair of state championships.

He was the 14th-ranked player in Nevada in 2017 according to 24/7 Sports and the 103rd-ranked shooting guard in the nation per 24/7.

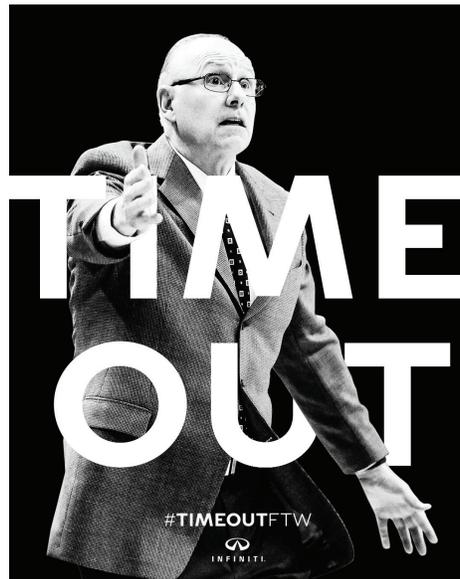
ANOTHER 20-WIN CAMPAIGN UNDER LARRAÑAGA

Miami recorded 22 wins last season, its sixth 20-win campaign in seven years under Jim Larrañaga, and tied for the 10th most wins in a season in school history.

He is the first coach in program history to post six 20-win seasons. Bruce Hale (1954-67) recorded five 20-win campaigns from 1954-67.

DRAFT SUCCESS

For just the third time in program history, Miami had two student-athletes selected in the NBA Draft last season. The others were 1968 and 1970.



VOTE LARRAÑAGA

This NCAA basketball season, @INFINITIUSA is giving \$1M to @CoachesVsCancer. Fans can show their support in the fight against cancer by voting for University of Miami head coach Jim Larrañaga at InfinitiTimeout.com.

Fans also can show support by posting of photo of themselves taking a timeout and include #CoachJimLarranaga on Instagram or Twitter.

The program lasts until March 11.

Lonnie Walker IV was chosen 18th overall by the San Antonio Spurs.

Bruce Brown Jr. was picked in the second round by Detroit with the 42nd overall pick.

10 COMMITMENTS OF MIAMI BASKETBALL

- We will set our defense every time.
- We will pressure the man with the ball.
- We will pack the lane to prevent penetration.
- We will contest all shots, hands high. Without fouling.
- We will block out, rebound and run.
- We will run for layups and open threes.
- We will share the ball.
- We will penetrate the defense.
- We will create good shots both inside and outside.
- We will attack the offensive boards.

LARRAÑAGA 11TH IN WINS AMONG ACTIVE D-I NCAA COACHES

Entering the season, Jim Larrañaga ranked 11th in career wins among active Division I coaches with 631. Of those 11, four are in the Naismith Memorial Basketball Hall of Fame, including three from the Atlantic Coast Conference.

Now in his 35th season as a head coach, Larrañaga ranks 44th in all-time NCAA victories among Division I head coaches.

In his career, Larrañaga won 27 games at American International, 170 at Bowling Green and 273 at George Mason, and he now has 171 at Miami. He is one of 15 coaches all-time with 100 or more wins at three D-I schools, four of whom are actively coaching.

RECORDS WATCH

CAREER 3-POINT FIELD GOALS MADE

| | |
|--|------------|
| 1. Jack McClinton, 2006-09 | 286 |
| 2. Steven Edwards, 1992-96 | 265 |
| 3. Darius Rice, 2000-04 | 260 |
| 4. Robert Hite, 2002-06 | 228 |
| 5. Malcolm Grant, 2009-12 | 223 |
| 6. Adrian Thomas, 2005-11 | 204 |
| 7. Davon Reed, 2013-17 | 202 |
| 8. DJ Vasiljevic, 2016-present..... | 175 |
| 9. Rion Brown, 2010-14 | 174 |
| Guillermo Diaz, 2003-06 | 174 |

3-POINT FIELD GOALS ATTEMPTED

| | |
|------------------------------------|-----|
| 1. Steven Edwards, 1992-96 | 766 |
| 2. Darius Rice, 2000-04 | 755 |
| 3. Jack McClinton, 2006-09 | 650 |
| 4. Robert Hite, 2002-05 | 593 |
| 5. Malcolm Grant, 2009-12 | 576 |
| 6. Rion Brown, 2010-14 | 523 |
| 7. Adrian Thomas, 2005-11 | 521 |
| 8. Davon Reed, 2013-17 | 512 |
| 9. Johnny Hemsley, 1996-2000 | 487 |
| 10. Guillermo Diaz, 2003-06 | 458 |

DJ Vasiljevic, 2016-present..... 453

CAREER 3-POINT FG PERCENTAGE (MIN. 75 ATT.)

| | |
|---|------------|
| 1. Jack McClinton, 2006-09 (286-650)..... | 440 |
| 2. Manu Lecomte, 2014-15 (79-182)..... | 434 |
| 3. Thomas Hocker, 1987-90 (53-125)..... | 424 |
| 4. Trevor Burton, 1989-93 (75-189)..... | 397 |
| 5. Davon Reed, 2013-17 (202-512)..... | 395 |
| 6. Adrian Thomas, 2005-11 (204-521)..... | 392 |
| 7. Malcolm Grant, 2009-12 (223-576)..... | 387 |
| 8. DJ Vasiljevic, 2016-present (175-451) . | 386 |
| 9. Trey McKinney Jones, 2011-13 (99-257)..... | 385 |
| 10. Robert Hite, 2002-06 (228-593)..... | 384 |

CAREER STEALS

| | |
|------------------------------------|-----|
| 1. Kevin Norris, 1994-98 | 208 |
| 2. Vernon Jennings, 1996-2000..... | 199 |
| 3. John Salmons, 1998-2002..... | 192 |
| 4. Robert Hite, 2002-06 | 187 |
| 5. Jerome Scott, 1988-92 | 187 |
| 6. Jake Morton, 1988-93..... | 167 |
| 7. Durand Scott, 2009-13..... | 166 |
| 8. Kevin Presto, 1985-89 | 154 |
| 9. Mike Simmons, 1998-2003 | 141 |
| 10. Steven Edwards, 1992-96 | 138 |

Anthony Lawrence II, 2015-present 134

GAMES PLAYED

| | |
|---|-----|
| 1. Tonye Jekiri, 2012-16..... | 139 |
| 2. Rion Brown, 2010-14..... | 136 |
| 3. Durand Scott, 2009-13..... | 132 |
| 4. Davon Reed, 2013-17..... | 131 |
| 5. Brian Asbury, 2005-09 | 130 |
| 6. Julian Gamble, 2008-13..... | 129 |
| 7. Anthony King, 2003-08 | 126 |
| 8. Elton Tyler, 1997-2000, 2001-02..... | 124 |
| John Salmons, 1998-2002..... | 124 |
| 10. James Jones, 1999-2003 | 122 |

Anthony Lawrence II, 2015-present 120

TEAM HIGHS/LOWS

MIAMI - TEAM GAME HIGHS

| | | |
|-----------------|--------------|------------------------------|
| POINTS | 96 | STEPHEN F. AUSTIN (11/13/18) |
| FG MADE | 37 | STEPHEN F. AUSTIN (11/13/18) |
| FIELD GOAL ATT. | 69 | STEPHEN F. AUSTIN (11/13/18) |
| FIELD GOAL PCT. | .545 (24-44) | CAMPBELL (12/29/18) |
| | .545 (30-55) | vs Seton Hall (11/25/18) |
| | .545 (30-55) | vs La Salle (11/22/18) |
| 3 PT FG MADE | 14 | LEHIGH (11/9/18) |
| 3 PT FG ATT. | 32 | LEHIGH (11/9/18) |
| 3 PT FG PCT. | .500 (12-24) | STEPHEN F. AUSTIN (11/13/18) |
| FT MADE | 23 | LEHIGH (11/9/18) |
| FT ATT. | 32 | LEHIGH (11/9/18) |
| FT PCT. | .833 (15-18) | vs Yale (12/1/18) |
| REBOUNDS | 45 | LEHIGH (11/09/18) |
| ASSISTS | 22 | STEPHEN F. AUSTIN (11/13/18) |
| STEALS | 11 | VIRGINIA TECH (1/30/19) |
| BLOCKED SHOTS | 9 | LEHIGH (11/9/18) |
| TURNOVERS | 19 | vs La Salle (11/22/18) |
| FOULS | 20 | vs Fresno State (11/23/18) |

OPPONENT - GAME HIGHS

| | | |
|-----------------|--------------|----------------------------|
| POINTS | 90 | at Louisville (1/6/19) |
| FG MADE | 34 | at Penn (12/4/18) |
| | 34 | vs Seton Hall (11/25/18) |
| | 69 | at Louisville (1/6/19) |
| FIELD GOAL ATT. | 69 | at Penn (12/4/18) |
| FIELD GOAL PCT. | .596 (34-57) | at Penn (12/4/18) |
| 3 PT FG MADE | 14 | at Syracuse (1/24/19) |
| 3 PT FG ATT. | 32 | CAMPBELL (12/29/18) |
| 3 PT FG PCT. | .600 (12-20) | FLORIDA STATE (1/27/19) |
| FT MADE | 14 | NC STATE (1/3/19) |
| FT ATT. | 21 | LEHIGH (11/9/18) |
| FT PCT. | 1.000 (7-7) | NOTRE DAME (2/6/19) |
| REBOUNDS | 51 | NC STATE (1/3/19) |
| ASSISTS | 26 | NORTH CAROLINA (1/19/19) |
| STEALS | 12 | CAMPBELL (12/29/18) |
| BLOCKED SHOTS | 11 | at Syracuse (1/24/19) |
| TURNOVERS | 20 | vs Fresno State (11/23/18) |
| FOULS | 25 | vs Fresno State (11/23/18) |

MIAMI - GAME LOWS

| | | |
|-----------------|--------------|---------------------------|
| POINTS | 46 | at Virginia (2/2/19) |
| FG MADE | 17 | at Virginia (2/2/19) |
| FIELD GOAL ATT. | 44 | CAMPBELL (12/29/18) |
| FIELD GOAL PCT. | .338 (22-65) | RUTGERS (11/28/18) |
| 3 PT FG MADE | 4 | NOTRE DAME (2/6/19) |
| | 4 | at Virginia (2/2/19) |
| | 4 | at Florida State (1/9/19) |
| 3 PT FG ATT. | 18 | at Florida State (1/9/19) |
| 3 PT FG PCT. | .182 | NOTRE DAME (2/6/19) |
| FT MADE | 3 | RUTGERS (11/28/18) |
| FT ATT. | 5 | NOTRE DAME (2/6/19) |
| FT PCT. | .429 (3-7) | RUTGERS (11/28/18) |
| REBOUNDS | 23 | NORTH CAROLINA (1/19/19) |
| ASSISTS | 6 | at Virginia (2/2/19) |
| STEALS | 2 | at Penn (12/4/18) |
| BLOCKED SHOTS | 0 | at Florida State (1/9/19) |
| | 0 | at Louisville (1/6/19) |
| TURNOVERS | 7 | at Virginia (2/2/19) |
| | 7 | at Penn (12/4/18) |
| FOULS | 8 | at Syracuse (1/24/19) |

OPPONENT - GAME LOWS

| | | |
|-----------------|--------------|------------------------------|
| POINTS | 47 | NOTRE DAME (2/6/19) |
| FG MADE | 18 | NOTRE DAME (2/6/19) |
| FIELD GOAL ATT. | 52 | at Virginia (2/2/19) |
| FIELD GOAL PCT. | .321 (18-56) | NOTRE DAME (2/6/19) |
| 3 PT FG MADE | 2 | vs La Salle (11/22/18) |
| 3 PT FG ATT. | 13 | STEPHEN F. AUSTIN (11/13/18) |
| 3 PT FG PCT. | .080 (2-25) | vs La Salle (11/22/18) |
| FT MADE | 3 | RUTGERS (11/28/18) |
| FT ATT. | 6 | RUTGERS (11/28/18) |
| FT PCT. | .500 (3-6) | RUTGERS (11/28/18) |
| REBOUNDS | 28 | VIRGINIA TECH (1/30/19) |
| | 28 | at Syracuse (1/24/19) |
| | 28 | vs La Salle (11/22/18) |
| ASSISTS | 6 | LEHIGH (11/9/18) |
| STEALS | 1 | at Louisville (1/6/19) |
| BLOCKED SHOTS | 0 | WAKE FOREST (1/12/19) |
| | 0 | CAMPBELL (12/29/18) |
| | 0 | FLORIDA ATLANTIC (12/22/18) |
| TURNOVERS | 6 | at Syracuse (1/24/19) |
| FOULS | 8 | at Syracuse (1/24/19) |

INDIVIDUAL HIGHS/LOWS

MIAMI INDIVIDUAL GAME HIGHS

| | | |
|---------------------|-------------|--|
| Points | 28 | Chris Lykes vs NC State (1/3/19) |
| Field Goals Made | 11 | Ebuka Izundu vs Stephen F. Austin (11/13/18) |
| Field Goal Att. | 17 | Chris Lykes vs Lehigh (11/9/18) |
| FG Pct (min 5 made) | 1.000 (7-7) | Ebuka Izundu vs Notre Dame (2/6/19) |
| 3-Point FG Made | 5 | DJ Vasiljevic at Louisville (1/6/19) |
| | 5 | Zach Johnson vs Campbell (12/29/18) |
| 3-Point FG Att. | 10 | DJ Vasiljevic vs HBU (12/19/18) |
| | 10 | DJ Vasiljevic vs Yale (12/1/18) |
| Free Throws Made | 14 | Chris Lykes vs Wake Forest (1/12/19) |
| Free Throw Att. | 14 | Chris Lykes vs Wake Forest (1/12/19) |
| Rebounds | 19 | Ebuka Izundu vs Stephen F. Austin (11/13/18) |
| Assists | 8 | Anthony Lawrence vs. FAU (12/22/18) |
| Steals | 3 | 12 times |
| Blocked Shots | 4 | Ebuka Izundu vs HBU (12/19/18) |
| | 4 | Ebuka Izundu vs Stephen F. Austin (11/13/18) |
| Turnovers | 6 | Anthony Lawrence vs Wake Forest (1/12/19) |
| | 6 | Chris Lykes vs Campbell (12/29/18) |
| Minutes | 39 | Zach Johnson at Virginia (2/2/19) |
| | 39 | Chris Lykes vs Lehigh (11/9/18) |

OPPONENT INDIVIDUAL GAME HIGHS

| | | |
|---------------------|-------------|--|
| Points | 29 | Miye Oni, Yale (12/1/18) |
| | 29 | Malik Maitland, Bethune-Cookman (11/17/18) |
| Field Goals Made | 11 | Nickeil Alexander-Walker, Va. Tech (1/30/19) |
| | 11 | Malik Maitland, Bethune-Cookman (11/17/18) |
| Field Goal Att. | 21 | Chris Clemons, Campbell (12/29/18) |
| | 21 | Braxton Huggins, Fresno State (11/23/18) |
| FG Pct (min 5 made) | 1.000 (8-8) | Michael Nzei, Seton Hall (11/25/18) |
| 3-Point FG Made | 6 | MJ Walker, Florida State (1/27/19) |
| | 6 | Elijah Hughes, at Syracuse (1/24/19) |
| 3-Point FG Att. | 12 | Myles Powell, Seton Hall (11/25/18) |
| Free Throws Made | 8 | Miye Oni, Yale (12/1/18) |
| Free Throw Att. | 10 | Miye Oni, Yale (12/1/18) |
| Rebounds | 15 | Nate Grimes, Fresno State (11/23/18) |
| Assists | 9 | Ryan McMahon, at Louisville (1/6/19) |
| Steals | 6 | Nickeil Alexander-Walker, Va. Tech (1/30/19) |
| Blocked Shots | 5 | Paschal Chukwu, at Syracuse (1/24/19) |
| Turnovers | 8 | Lance Tejada, Lehigh (11/9/18) |

MIAMI'S LARGEST IN 2018-19

| | |
|--|--------------------------------------|
| Lead..... | 40 (2H) vs. Stephen F. Austin, 11/13 |
| Deficit..... | 23 (2H) at Syracuse, 1/19 |
| Halftime Lead | 31 vs. La Salle, 11/22 |
| Halftime Deficit | 17 vs. Florida State, 1/27 |
| Margin of Victory | 38 vs. Stephen F. Austin, 11/13 |
| Margin of Defeat | 20 at Syracuse, 1/24 |
| Deficit in Win | 9 (1H) vs. Notre Dame, 2/6 |
| Halftime Deficit in Win | 4 vs. Fresno State, 11/23 |
| Lead in Loss | 15 (1H) at Louisville, 1/6 |
| | 15 (2H) vs. Yale, 12/1 |
| Halftime Lead in Loss | 10 vs. Yale, 12/1 |
| Most Points in First Half..... | 53 vs. Stephen F. Austin, 11/13 |
| Fewest Points in First Half..... | 21 at Virginia, 2/2 |
| Opponent Most Points in 1st Half | 50 at Penn, 1/24 |
| Opponent Fewest Points in 1st Half | 23 vs. Notre Dame, 2/6 |
| | 23 vs. FAU, 12/22 |
| Most Points in 2nd Half..... | 48 vs. Bethune-Cookman, 11/17 |
| Fewest Points in 2nd Half..... | 24 at Syracuse, 1/24 |
| | 24 vs. Yale, 12/1 |
| Opponent Most Points in 2nd Half..... | 50 at Louisville, 1/6 |
| | 50 vs. NC State, 1/3 |
| Opponent Fewest Points in 2nd Half..... | 24 vs. Notre Dame, 2/6 |

MIAMI'S MOST POINTS FROM

| | |
|---------------------|-------------------------------------|
| Turnovers..... | 30, SFA, 11/13 |
| Paint | 46, SFA, 11/13 |
| Second Chance | 19, at Syracuse, 1/24 |
| Fast Break | 14, NC State, 1/3 |
| Bench | 26, 3 times, last vs. NC State, 1/3 |

OPPONENTS' MOST POINTS FROM

| | |
|---------------------|---------------------------|
| Turnovers..... | 22, Virginia Tech, 1/30 |
| Paint | 56, vs. Seton Hall, 11/25 |
| Second Chance | 24, Wake Forest, 1/12 |
| Fast Break | 14, at Penn, 12/4 |
| Bench | 41, at Florida State, 1/9 |

2018-19 STARTERS BY GAME

| Opp. | Guard | Guard | Guard | Forward | Center |
|----------|-------|------------|----------|-------------|------------------|
| Lehigh | Lykes | Vasiljevic | Lawrence | Waardenburg | Izundu |
| SFA | Lykes | Vasiljevic | Lawrence | Waardenburg | Izundu |
| BCU | Lykes | Vasiljevic | Lawrence | Waardenburg | Izundu |
| La Salle | Lykes | Vasiljevic | Lawrence | Waardenburg | Izundu |
| Fresno | Lykes | Vasiljevic | Lawrence | Waardenburg | Izundu |
| S. Hall | Lykes | Vasiljevic | Johnson | Lawrence | Izundu |
| Rutgers | Lykes | Vasiljevic | Johnson | Lawrence | Izundu |
| Yale | Lykes | Johnson | Lawrence | Gak | Izundu (1; 0-1) |
| Penn | Lykes | Vasiljevic | Lawrence | Waardenburg | Izundu |
| HBU | Lykes | Vasiljevic | Lawrence | Waardenburg | Izundu |
| FAU | Lykes | Vasiljevic | Lawrence | Waardenburg | Izundu |
| Campbell | Lykes | Vasiljevic | Lawrence | Waardenburg | Izundu |
| NC State | Lykes | Vasiljevic | Lawrence | Waardenburg | Izundu |
| at LOU | Lykes | Johnson | Mack | Lawrence | Izundu |
| at FSU | Lykes | Johnson | Mack | Lawrence | Izundu |
| Wake | Lykes | Johnson | Mack | Lawrence | Izundu |
| UNC | Lykes | Johnson | Mack | Lawrence | Izundu |
| at SYR | Lykes | Vasiljevic | Lawrence | Waardenburg | Izundu (11; 8-3) |
| FSU | Lykes | Johnson | Mack | Lawrence | Izundu (5; 1-4) |
| VT | Lykes | Vasiljevic | Johnson | Lawrence | Izundu |
| UVA | Lykes | Vasiljevic | Johnson | Lawrence | Izundu |
| ND | Lykes | Vasiljevic | Johnson | Lawrence | Izundu (5; 1-4) |

THE LAST TIME ...

Player Scored 30 Points

Miami Bruce Brown (30) vs. North Carolina, 1/28/17
Opponent Joel Berry (31) at North Carolina, 2/27/18

Player Scored 35 Points

Miami Jack McClinton (35) vs. North Carolina, 3/15/09
Opponent Xavier Rathan-Mayes (35) vs. Florida State, 2/25/15

Player Scored 40 Points

Miami Darius Rice (43) vs. Connecticut, 1/20/03
Opponent Sean Singletary (41) vs. Virginia, 3/1/08

Two Players Scored 20 Points

Miami Chris Lykes (28), Zach Johnson (21), vs. NC State, 1/3/19
Opponent Braxton Huggins (28), Deshon Taylor (25), Fresno State, 11/23/18

Three Players Scored 20 Points

Miami Dwayne Colins (23), Brian Asbury (21), Jack McClinton (20) vs. Virginia Tech, 1/25/09
Opponent Travis Mays (40), Alvin Heggs (22), Lance Blanks (21), Texas, 2/22/89

Five (not 5+) Players Scored in Double Figures

Miami Chris Lykes (18), DJ Vasiljevic (15), Zach Johnson (12),
Ebuka Izundu (10), Sam Waardenburg (10) vs. La Salle, 11/22/18
Opponent Cameron Johnson (22), Kenny Williams (16), Coby White (15),
Luke Maye (14), Nassir Little (12) vs. North Carolina, 1/19/19

Six (not 6+) Players Scored in Double Figures

Miami Chris Lykes (18), Ja'Quan Newton (15), Dewan Huell (14), Lonnie Walker (13),
Ebuka Izundu (12), DJ Vasiljevic (10) at North Carolina, 2/27/18
Opponent Phil Cofer (21), Braian Angola (18), CJ Walker (17), Terance Mann (14),
MJ Walker (13), Christ Koumadje (13) at Florida State, 1/27/18

Seven+ Players Scored in Double Figures

Miami Sheldon McClellan (18), Ja'Quan Newton (15), James Palmer (14), Ebuka
Izundu (11) Angel Rodriguez (11), Ivan Cruz Uceda (10), Anthony Lawrence Jr. (10)
vs. Mississippi State 11/19/15

Player Grabbed 15 Rebounds

Miami Ebuka Izundu (19), vs. Stephen F. Austin, 11/13/18
Opponent Brice Johnson (15) vs. North Carolina, 2/20/16

Player Grabbed 20 Rebounds

Miami Reggie Johnson (20), vs. Florida Atlantic, 3/16/11
Opponent Kelly Wise (21), vs. Memphis, 12/21/00

Two Players Grabbed 10 Rebounds

Miami Anthony Lawrence II (11 pts, 12 reb) & DJ Vasiljevic (15 pts, 10 reb)
vs. Notre Dame, 2/6/19
Opponent Luke Maye (13) and Theo Pinson (11), vs. North Carolina, 3/9/18

Three Players Grabbed 10 Rebounds

Miami Mark Richardson (11), Eric Brown (10), Joe Wylie (10) vs. FIU, 3/6/89
Opponent Matt Harpring (12), Dion Glover (10), Michael Maddox (10), Ga. Tech, 12/27/97

Player Had 10 Assists

Miami Bruce Brown (10), vs. Gardner-Webb, 11/10/17
Opponent John Gillon (11), at Syracuse, 1/4/17

Player Had 10 Blocks

Miami Anthony King (10) vs. Florida Atlantic, 11/29/04
Opponent Jarvis Varnado (10), Mississippi State, 12/13/07

Player Had a Double-Double

Miami Anthony Lawrence II (11 pts, 12 reb) & DJ Vasiljevic (15 pts, 10 reb)
vs. Notre Dame, 2/6/19
Opponent Terance Mann (10 pts, 10 reb), vs. Florida State, 1/27/19

Player Had a Triple-Double

Miami Bruce Brown (10 pts, 11 reb, 11 ast), vs. Gardner-Webb, 11/10/17
Opponent Brendan Haywood (18 pts, 14 reb, 10 blks), North Carolina, 12/4/00

Hit Last-Second Shot to Win Game

Miami Ja'Quan Newton, 3-pointer at buzzer at UNC to win, 91-88, 2/27/18
Opponent Donte Ingram, Loyola Chicago, 3-pointer at buzzer to win, 64-62,
in NCAA Tournament, 3/15/18

Two Players Had Double-Doubles

Miami Anthony Lawrence II (11 pts, 12 reb) & DJ Vasiljevic (15 pts, 10 reb)
vs. Notre Dame, 2/6/19
Opponent Theo Pinson (25 pts, 11 ast) & Luke Maye (14 pts, 10 reb), at UNC, 2/27/18

Team Scored 100 Points

Miami 105 vs. Mississippi State, 11/19/15
Opponent 103 at Florida State, 1/27/18

Team Scored 90-99 Points

Miami 96 vs. Stephen F. Austin, 11/13/18
Opponent 90 at Louisville, 1/6/19

Team Scored 50 Points in a Half

Miami 53 (1st half) vs. Stephen F. Austin, 11/13/18
Opponent 50 (2nd half) at Louisville, 1/6/19

Team Shot 50 Percent in Both Halves

Miami .583 (14-24) / .500 (10-20), vs. Campbell, 12/29/18
Opponent .500 (13-26) / .680 (17-25), Virginia Tech, 1/30/19

Team Shot 60 Percent in a Half

Miami .667 (16-24), first half, vs. Seton Hall, 11/25/18
Opponent .680 (17-25), second half, Virginia Tech, 1/30/19

Team Shot 70 Percent in a Half

Miami .720 (18-25), second half, vs. Middle Tennessee, 12/25/17

Team Shot 60 Percent in a Game

Miami .600 (30-50) vs. Middle Tennessee, 12/25/17
Opponent .600 (33-55) at Florida State, 1/27/18

Team Shot Less Than 30 Percent in a Game

Miami .293 (12-41) vs. Eastern Kentucky, 12/19/14
Opponent .290 (18-62) vs. South Carolina State, 12/6/16

Team Won by 50+ Points

Miami 50 vs. Nova Southeastern (108-58), 11/16/09
Opponent 53 vs. Notre Dame (126-73), 2/22/86

Team won by 40-49 Points

Miami 49 vs. Western Carolina (92-43), 11/11/16
Opponent 41 at North Carolina (105-64), 1/31/07

Team Won by 30-39 Points

Miami 36 vs. La Salle (85-49), 11/22/18
Opponent 32 at Charlotte (95-63), 11/28/00

Overtime

Miami won in overtime 78-75 (OT) vs. Louisville, 1/24/18
Miami lost in overtime 103-94 (OT) at Florida State, 1/27/18

Rankings

Miami defeated a ranked opponent 91-88 at No. 9 North Carolina, 2/27/18
Miami lost to a ranked opponent 56-46 at No. 3 Virginia, 2/2/19
Miami defeated a top 5 opponent 64-61 vs. No. 3 Virginia, 2/22/16
Miami lost to a top 5 opponent 56-46 at No. 3 Virginia, 2/2/19

THE LAST TIME A MIAMI FRESHMAN ...

Scored 30 Points: Bruce Brown (30), vs. North Carolina, 1/28/17

Scored 20+ Points: Lonnie Walker IV (23), at Florida State, 1/27/18

Perfect from Field (5+ att): Reggie Johnson (RS), 8-of-8, vs. Wake Forest, 3/11/10

Perfect from 3-Pt (3+ att): Anthony Lawrence, 4-of-4, vs. Notre Dame, 2/3/16

10+ Rebounds: Bruce Brown, 12, vs. George Washington, 12/22/16

10+ Assists: Bruce Brown, 10, vs. South Carolina State, 12/6/16

5-9 Assists: Chris Lykes, 5, vs. Pitt, 1/31/18

5+ Steals: Shane Larkin, 6, vs. North Carolina, 1/10/12

4+ Blocks: Raphael Akpejori, 4, McNeese State, 11/24/10

Double-Double: Bruce Brown (14 pts, 12 reb), vs. George Washington, 12/22/16

Triple-Double: Bruce Brown (11 pts, 11 reb, 10 ast), vs. South Carolina State, 12/6/16



JIM LARRAÑAGA

8TH SEASON AT MIAMI (171-91)
35TH SEASON AS HEAD COACH (641-425)

PERSONAL

Hometown Bronx, N.Y.
Born Oct. 2, 1949
Family Wife: Liz, Sons: Jay and Jon
Grandchildren: Tia, James, Jon Temple, Henry
Education Providence College, 1971, B.A. Economics
Archbishop Molloy High School, 1967

PLAYING CAREER

Geronemo Basketball Club (Belgium), 1976-77
Providence College, 1967-71
Archbishop Molloy, 1963-67

COACHING EXPERIENCE

Head Coach

2011-present Miami
1997-2011 George Mason
1986-97 Bowling Green
1977-79 American International

Assistant Coach

1979-86 Virginia
1971-76 Davidson

Player/Coach

1977 Geronemo Basketball Club (Belgium)

IN THE HISTORY BOOKS

- 11th winningest active Division I head coach
- 44th in wins all-time among Division I head coaches
- Owns second-most coaching wins in Miami program history
- 13th in career ACC home game win percentage (.687, 46-21)
- 16th in career wins in ACC games (86)
- 21st in career wins while in ACC (171)

COACHING HONORS

AP, Naismith, Iba, Rupp Coach of the Year, 2013
NABC All-District II, 2013
USBWA District IV Coach of the Year, 2013, 2016
Clair Bee National Coach of the Year, 2006
ACC Coach of the Year, 2013, 2016
CAA Coach of the Year, 1999, 2011
MAC Coach of the Year, 1997

TEAM HONORS

18 Postseason appearances
Nine NCAA tournament appearances
1999, 2001, 2006, 2008, 2011, 2013, 2016, 2017, 2018
Three Sweet 16 appearances ('06, '13, '16), One Final Four ('06)
Eight postseason NIT appearances
1990, 1991, 1997, 2002, 2004, 2009, 2012, 2015
12 20-win seasons

NOTABLE NBA PLAYERS COACHED

Lance Blanks (UVA) Frank Booker (BGSU) Bruce Brown Jr. (UM)
Rick Carlisle (UVA) Antonio Daniels (BGSU) Jeff Jones (UVA)
Andrew Kennedy (UVA) Jeff Lamp (UVA) Shane Larkin (UM)
Lewis Latimore (UVA) Sheldon Mac (UM) Jason Miskiri (GMU)
Olden Polynice (UVA) Lee Raker (UVA) Davon Reed (UM)
Ralph Sampson (UVA) Tom Sheehy (UVA) Clinton Venable (BGSU)
Lonnie Walker IV (UM) Othell Wilson (UVA)

STUDENT-ATHLETE HONORS

At Miami

- One All-American
- One USBWA All-District IV selection
- One Basketball Times All-District
- One ACC Player of the Year
- One ACC Defensive Player of the Year
- One ACC Tournament MVP
- 14 All-ACC postseason selections
- Five ACC-All-Defensive Team selections
- One ACC All-Rookie Team selection
- Four ACC Academic Honor Roll picks
- Seven ACC Players of the Week
- One ACC Rookie of the Week
- Six ACC All-Tournament team selections
- Two NIT All-Tournament Team picks
- Two NABC Honors Court selections

Prior to Miami

- Two All-Americans
- 28 All-CAA selections
- Nine CAA All-Defensive Team picks
- Eight CAA All-Rookie Team picks
- Three Dean Ehlers Award winners (given to CAA player who best meets criteria of academic achievement, leadership and community service)
- 12 All-MAC selections
- Two MAC Freshman of Year selections
- Four MAC All-Freshman Team picks

YEAR-BY-YEAR RESULTS

| Year | School | Overall | | Conference | |
|--------------------|----------------|-----------------------|---------------------|------------|---------------------------|
| | | W-L | W-L | Finish | Postseason |
| 1977-78 | American Int'l | 14-13 | - | - | - |
| 1978-79 | American Int'l | 13-13 | - | - | - |
| AIC Totals | | 27-26 | - | - | - |
| 1986-87 | Bowling Green | 15-14 | 10-6 | 3 | - |
| 1987-88 | Bowling Green | 12-16 | 7-9 | t-5 | - |
| 1988-89 | Bowling Green | 13-15 | 6-10 | t-6 | - |
| 1989-90 | Bowling Green | 18-11 | 9-7 | t-3 | NIT First Round (0-1) |
| 1990-91 | Bowling Green | 17-13 | 9-7 | t-4 | NIT First Round (0-1) |
| 1991-92 | Bowling Green | 14-15 | 8-8 | 5 | - |
| 1992-93 | Bowling Green | 11-16 | 8-10 | t-6 | - |
| 1993-94 | Bowling Green | 18-10 | 12-6 | t-2 | - |
| 1994-95 | Bowling Green | 16-11 | 10-8 | t-5 | - |
| 1995-96 | Bowling Green | 14-13 | 9-9 | t-6 | - |
| 1996-97 | Bowling Green | 22-10 | 13-5 | t-1 | NIT First Round (0-1) |
| BGSU Totals | | 170-144 | 101-85 (MAC) | - | - |
| 1997-98 | George Mason | 9-18 | 6-10 | 6 | - |
| 1998-99 | George Mason | 19-11 | 13-3 | 1 | NCAA First Round (0-1) |
| 1999-00 | George Mason | 19-11 | 12-4 | t-1 | - |
| 2000-01 | George Mason | 18-12 | 11-5 | 3 | NCAA First Round (0-1) |
| 2001-02 | George Mason | 19-10 | 13-5 | 2 | NIT First Round (0-1) |
| 2002-03 | George Mason | 16-12 | 11-7 | 4 | - |
| 2003-04 | George Mason | 23-10 | 12-6 | 3 | NIT Third Round (2-1) |
| 2004-05 | George Mason | 16-13 | 10-8 | 6 | - |
| 2005-06 | George Mason | 27-8 | 15-3 | t-1 | NCAA Final Four (4-1) |
| 2006-07 | George Mason | 18-15 | 9-9 | 5 | - |
| 2007-08 | George Mason | 23-11 | 12-6 | 2 | NCAA First Round (0-1) |
| 2008-09 | George Mason | 22-11 | 13-5 | 2 | NIT First Round (0-1) |
| 2009-10 | George Mason | 17-15 | 12-6 | 4 | CIT First Round (0-1) |
| 2010-11 | George Mason | 27-7 | 16-2 | 1 | NCAA Second Round (1-1) |
| GMU Totals | | 273-164 | 165-79 (CAA) | - | - |
| 2011-12 | Miami | 20-13 | 9-7 | t-4 | NIT Second Round (1-1) |
| 2012-13 | Miami | 29-7 | 15-3 | 1 | NCAA Sweet 16 (2-1) |
| 2013-14 | Miami | 17-16 | 7-11 | 10 | - |
| 2014-15 | Miami | 25-13 | 10-8 | 6 | NIT Finals (4-1) |
| 2015-16 | Miami | 27-8 | 13-5 | t-2 | NCAA Sweet 16 (2-1) |
| 2016-17 | Miami | 21-12 | 10-8 | t-7 | NCAA First Round (0-1) |
| 2017-18 | Miami | 22-10 | 11-7 | t-3 | NCAA First Round (0-1) |
| 2018-19 | Miami | 10-12 | 2-8 | - | - |
| UM Totals | | 171-91 | 77-57 (ACC) | - | - |
| OVERALL | | 641-425 | 343-221 | 9 | NCAA, 8 NIT, 1 CIT |
| 2 years | American Int'l | 27-26 (.509) | | | |
| 11 years | Bowling Green | 170-144 (.541) | | | |
| 14 years | George Mason | 273-164 (.625) | | | |
| 8 years | Miami | 171-91 (.653) | | | |
| 35 years | | 641-425 (.601) | | | |

2018-19 Miami Men's Basketball
Miami Combined Team Statistics (as of Feb 06, 2019)
All games

| RECORD: | OVERALL | HOME | AWAY | NEUTRAL |
|----------------|---------|------|------|---------|
| ALL GAMES | 10-12 | 8-5 | 0-5 | 2-2 |
| CONFERENCE | 2-8 | 2-4 | 0-4 | 0-0 |
| NON-CONFERENCE | 8-4 | 6-1 | 0-1 | 2-2 |

| ## | Player | gp-gs | min | avg | Total | | 3-Point | | F-Throw | | Rebounds | | | | pf | dq | a | to | blk | stl | pts | avg |
|----------------|------------------|-------|------|------|----------|------|---------|------|---------|-------|----------|-----|-----|------|-----|----|-----|-----|-----|-----|------|------|
| | | | | | fg-fga | fg% | 3fg-fga | 3fg% | ft-fga | ft% | off | def | tot | avg | | | | | | | | |
| 00 | Chris Lykes | 22-22 | 733 | 33.3 | 121-279 | .434 | 38-121 | .314 | 82-107 | .766 | 9 | 48 | 57 | 2.6 | 51 | 0 | 73 | 67 | 1 | 33 | 362 | 16.5 |
| 05 | Zach Johnson | 22-11 | 687 | 31.2 | 99-237 | .418 | 28-86 | .326 | 63-97 | .649 | 7 | 62 | 69 | 3.1 | 39 | 0 | 50 | 43 | 9 | 37 | 289 | 13.1 |
| 03 | Anthony Lawrence | 22-22 | 712 | 32.4 | 91-204 | .446 | 35-102 | .343 | 40-55 | .727 | 16 | 108 | 124 | 5.6 | 43 | 0 | 58 | 55 | 18 | 29 | 257 | 11.7 |
| 01 | DJ Vasiljevic | 22-16 | 674 | 30.6 | 78-190 | .411 | 57-144 | .396 | 31-34 | .912 | 19 | 79 | 98 | 4.5 | 37 | 0 | 29 | 20 | 0 | 12 | 244 | 11.1 |
| 15 | Ebuka Izundu | 22-22 | 628 | 28.5 | 102-155 | .658 | 1-3 | .333 | 39-57 | .684 | 74 | 119 | 193 | 8.8 | 65 | 4 | 25 | 33 | 29 | 17 | 244 | 11.1 |
| 21 | Sam Waardenburg | 22-11 | 549 | 25.0 | 41-104 | .394 | 11-38 | .289 | 28-39 | .718 | 25 | 55 | 80 | 3.6 | 44 | 0 | 25 | 28 | 5 | 9 | 121 | 5.5 |
| 13 | Anthony Mack | 18-5 | 285 | 15.8 | 19-66 | .288 | 13-47 | .277 | 1-2 | .500 | 3 | 18 | 21 | 1.2 | 19 | 0 | 15 | 11 | 1 | 6 | 52 | 2.9 |
| 22 | Deng Gak | 8-1 | 117 | 14.6 | 8-24 | .333 | 0-1 | .000 | 4-10 | .400 | 16 | 17 | 33 | 4.1 | 15 | 0 | 5 | 3 | 9 | 1 | 20 | 2.5 |
| 02 | Willie Herenton | 8-0 | 14 | 1.8 | 2-3 | .667 | 2-3 | .667 | 2-2 | 1.000 | 0 | 0 | 0 | 0.0 | 0 | 0 | 0 | 0 | 0 | 0 | 8 | 1.0 |
| 10 | Dominic Proctor | 1-0 | 1 | 1.0 | 0-0 | .000 | 0-0 | .000 | 0-0 | .000 | 0 | 0 | 0 | 0.0 | 0 | 0 | 0 | 0 | 0 | 0 | 0 | 0.0 |
| Team | | | | | | | | | | | 27 | 32 | 59 | | 1 | | 5 | | | | | |
| Total..... | | 22 | 4400 | | 561-1262 | .445 | 185-545 | .339 | 290-403 | .720 | 196 | 538 | 734 | 33.4 | 314 | 4 | 280 | 265 | 72 | 144 | 1597 | 72.6 |
| Opponents..... | | 22 | 4397 | | 585-1313 | .446 | 175-526 | .333 | 197-276 | .714 | 227 | 566 | 793 | 36.0 | 384 | 10 | 319 | 305 | 69 | 129 | 1542 | 70.1 |

| TEAM STATISTICS | UM | OPP | Date | Opponent | Score | Att. |
|------------------------|----------|----------|------------|-------------------|---------|-------|
| SCORING | 1597 | 1542 | 11/09/18 | LEHIGH | W 83-62 | 6799 |
| Points per game | 72.6 | 70.1 | 11/13/18 | STEPHEN F. AUSTIN | W 96-58 | 6066 |
| Scoring margin | +2.5 | - | 11/17/18 | BETHUNE-COOKMAN | W 78-70 | 6322 |
| FIELD GOALS-ATT | 561-1262 | 585-1313 | 1 11/22/18 | vs La Salle | W 85-49 | 866 |
| Field goal pct | .445 | .446 | 1 11/23/18 | vs Fresno State | W 78-76 | 906 |
| 3 POINT FG-ATT | 185-545 | 175-526 | 1 11/25/18 | vs Seton Hall | L 81-83 | 1589 |
| 3-point FG pct | .339 | .333 | 2 11/28/18 | RUTGERS | L 54-57 | 6376 |
| 3-pt FG made per game | 8.4 | 8.0 | 3 12/01/18 | vs Yale | L 73-77 | 5749 |
| FREE THROWS-ATT | 290-403 | 197-276 | 12/04/18 | at Penn | L 75-89 | 3019 |
| Free throw pct | .720 | .714 | 12/19/18 | HOUSTON BAPTIST | W 80-73 | 6553 |
| F-Throws made per game | 13.2 | 9.0 | 12/22/18 | FLA. ATLANTIC | W 75-55 | 6222 |
| REBOUNDS | 734 | 793 | 12/29/18 | CAMPBELL | W 73-62 | 6789 |
| Rebounds per game | 33.4 | 36.0 | * 01/03/19 | NC STATE | L 82-87 | 6983 |
| Rebounding margin | -2.7 | - | * 01/06/19 | at Louisville | L 73-90 | 15050 |
| ASSISTS | 280 | 319 | * 01/09/19 | at Florida State | L 62-68 | 10531 |
| Assists per game | 12.7 | 14.5 | * 01/12/19 | WAKE FOREST | W 76-65 | 7197 |
| TURNOVERS | 265 | 305 | * 01/19/19 | NORTH CAROLINA | L 76-85 | 7131 |
| Turnovers per game | 12.0 | 13.9 | * 01/24/19 | at Syracuse | L 53-73 | 21058 |
| Turnover margin | +1.8 | - | * 01/27/19 | FLORIDA STATE | L 66-78 | 7122 |
| Assist/turnover ratio | 1.1 | 1.0 | * 01/30/19 | VIRGINIA TECH | L 70-82 | 6860 |
| STEALS | 144 | 129 | * 02/02/19 | at Virginia | L 46-56 | 13978 |
| Steals per game | 6.5 | 5.9 | * 02/06/19 | NOTRE DAME | W 62-47 | 6372 |
| BLOCKS | 72 | 69 | | | | |
| Blocks per game | 3.3 | 3.1 | | | | |
| ATTENDANCE | 86792 | 72746 | | | | |
| Home games-Avg/Game | 13-6676 | 5-12727 | | | | |
| Neutral site-Avg/Game | - | 4-2278 | | | | |

* = Conference game
1 = Wooden Legacy, Fullerton, Calif.
2 = ACC/Big Ten Challenge
3 = Hoophall Miami Invitational, Miami, Fla.

| Score by Periods | 1st | 2nd | Totals |
|------------------|-----|-----|--------|
| Miami | 801 | 796 | 1597 |
| Opponents | 734 | 808 | 1542 |

2018-19 Miami Men's Basketball
Miami Combined Team Statistics (as of Feb 06, 2019)
ACC games only

| RECORD: | OVERALL | HOME | AWAY | NEUTRAL |
|----------------|----------------|-------------|-------------|----------------|
| ALL GAMES | 2-8 | 2-4 | 0-4 | 0-0 |
| CONFERENCE | 2-8 | 2-4 | 0-4 | 0-0 |
| NON-CONFERENCE | 0-0 | 0-0 | 0-0 | 0-0 |

| ## | Player | gp-gs | min | avg | Total | | 3-Point | | F-Throw | | Rebounds | | | | pf | dq | a | to | blk | stl | pts | avg |
|----------------|------------------|-------|------|------|---------|------|---------|------|---------|------|----------|-----|-----|------|-----|----|-----|-----|-----|-----|-----|------|
| | | | | | fg-fga | fg% | 3fg-fga | 3fg% | ft-fa | ft% | off | def | tot | avg | | | | | | | | |
| 00 | Chris Lykes | 10-10 | 337 | 33.7 | 54-126 | .429 | 16-57 | .281 | 39-47 | .830 | 7 | 17 | 24 | 2.4 | 19 | 0 | 28 | 24 | 1 | 12 | 163 | 16.3 |
| 05 | Zach Johnson | 10-8 | 333 | 33.3 | 46-121 | .380 | 13-43 | .302 | 24-38 | .632 | 2 | 35 | 37 | 3.7 | 17 | 0 | 21 | 21 | 3 | 20 | 129 | 12.9 |
| 03 | Anthony Lawrence | 10-10 | 307 | 30.7 | 31-76 | .408 | 14-39 | .359 | 22-32 | .688 | 7 | 41 | 48 | 4.8 | 20 | 0 | 22 | 25 | 5 | 10 | 98 | 9.8 |
| 15 | Ebuka Izundu | 10-10 | 300 | 30.0 | 41-67 | .612 | 0-1 | .000 | 16-24 | .667 | 34 | 48 | 82 | 8.2 | 32 | 1 | 10 | 17 | 4 | 6 | 98 | 9.8 |
| 01 | DJ Vasiljevic | 10-5 | 285 | 28.5 | 32-82 | .390 | 22-63 | .349 | 8-10 | .800 | 8 | 35 | 43 | 4.3 | 16 | 0 | 6 | 4 | 0 | 7 | 94 | 9.4 |
| 21 | Sam Waardenburg | 10-2 | 245 | 24.5 | 16-40 | .400 | 6-15 | .400 | 13-17 | .765 | 15 | 24 | 39 | 3.9 | 22 | 0 | 12 | 13 | 2 | 3 | 51 | 5.1 |
| 13 | Anthony Mack | 10-5 | 184 | 18.4 | 11-42 | .262 | 7-29 | .241 | 1-2 | .500 | 1 | 13 | 14 | 1.4 | 9 | 0 | 9 | 7 | 1 | 4 | 30 | 3.0 |
| 02 | Willie Herenton | 4-0 | 9 | 2.3 | 1-2 | .500 | 1-2 | .500 | 0-0 | .000 | 0 | 0 | 0 | 0.0 | 0 | 0 | 0 | 0 | 0 | 0 | 3 | 0.8 |
| Team | | | | | | | | | | | 12 | 11 | 23 | | 1 | | 3 | | | | | |
| Total..... | | 10 | 2000 | | 232-556 | .417 | 79-249 | .317 | 123-170 | .724 | 86 | 224 | 310 | 31.0 | 136 | 1 | 108 | 114 | 16 | 62 | 666 | 66.6 |
| Opponents..... | | 10 | 2000 | | 273-596 | .458 | 91-254 | .358 | 94-123 | .764 | 109 | 261 | 370 | 37.0 | 157 | 4 | 166 | 122 | 33 | 60 | 731 | 73.1 |

LAST 5 GAMES

| RECORD: | OVERALL | HOME | AWAY | NEUTRAL |
|----------------|----------------|-------------|-------------|----------------|
| ALL GAMES | 1-4 | 1-2 | 0-2 | 0-0 |
| CONFERENCE | 1-4 | 1-2 | 0-2 | 0-0 |
| NON-CONFERENCE | 0-0 | 0-0 | 0-0 | 0-0 |

| ## | Player | gp-gs | min | avg | Total | | 3-Point | | F-Throw | | Rebounds | | | | pf | dq | a | to | blk | stl | pts | avg |
|----------------|------------------|-------|------|------|---------|------|---------|------|---------|-------|----------|-----|-----|------|----|----|----|----|-----|-----|-----|------|
| | | | | | fg-fga | fg% | 3fg-fga | 3fg% | ft-fa | ft% | off | def | tot | avg | | | | | | | | |
| 05 | Zach Johnson | 5-4 | 160 | 32.0 | 23-60 | .383 | 8-23 | .348 | 4-6 | .667 | 0 | 12 | 12 | 2.4 | 9 | 0 | 11 | 9 | 2 | 9 | 58 | 11.6 |
| 00 | Chris Lykes | 5-5 | 163 | 32.6 | 20-60 | .333 | 5-33 | .152 | 10-16 | .625 | 5 | 7 | 12 | 2.4 | 9 | 0 | 10 | 13 | 1 | 8 | 55 | 11.0 |
| 03 | Anthony Lawrence | 5-5 | 169 | 33.8 | 16-44 | .364 | 5-21 | .238 | 10-13 | .769 | 6 | 29 | 35 | 7.0 | 5 | 0 | 14 | 10 | 1 | 5 | 47 | 9.4 |
| 01 | DJ Vasiljevic | 5-4 | 149 | 29.8 | 16-46 | .348 | 9-35 | .257 | 5-5 | 1.000 | 5 | 19 | 24 | 4.8 | 8 | 0 | 4 | 3 | 0 | 5 | 46 | 9.2 |
| 15 | Ebuka Izundu | 5-5 | 151 | 30.2 | 19-27 | .704 | 0-0 | .000 | 5-8 | .625 | 11 | 22 | 33 | 6.6 | 16 | 1 | 3 | 7 | 2 | 4 | 43 | 8.6 |
| 21 | Sam Waardenburg | 5-1 | 139 | 27.8 | 11-26 | .423 | 4-9 | .444 | 8-10 | .800 | 7 | 12 | 19 | 3.8 | 15 | 0 | 5 | 9 | 2 | 3 | 34 | 6.8 |
| 13 | Anthony Mack | 5-1 | 65 | 13.0 | 4-17 | .235 | 3-11 | .273 | 0-0 | .000 | 1 | 2 | 3 | 0.6 | 1 | 0 | 3 | 3 | 0 | 2 | 11 | 2.2 |
| 02 | Willie Herenton | 2-0 | 4 | 2.0 | 1-2 | .500 | 1-2 | .500 | 0-0 | .000 | 0 | 0 | 0 | 0.0 | 0 | 0 | 0 | 0 | 0 | 0 | 3 | 1.5 |
| Team | | | | | | | | | | | 11 | 6 | 17 | | 1 | | 2 | | | | | |
| Total..... | | 5 | 1000 | | 110-282 | .390 | 35-134 | .261 | 42-58 | .724 | 46 | 109 | 155 | 31.0 | 64 | 1 | 50 | 56 | 8 | 36 | 297 | 59.4 |
| Opponents..... | | 5 | 1000 | | 124-262 | .473 | 45-114 | .395 | 43-54 | .796 | 34 | 131 | 165 | 33.0 | 59 | 1 | 78 | 63 | 25 | 34 | 336 | 67.2 |

Miami Game-by-Game Highs (as of Feb 06, 2019)
All games

| Opponent | Date | Score | Points | Rebounds | Assists | Steals | Blocked shots |
|--------------------------------|----------------------|----------------|------------------------------------|---|--|---|---|
| LEHIGH | 11/09/18 | 83-62 | 22-Chris Lykes | 12-Anthony Lawrence | 4-Chris Lykes | 3-Anthony Lawrence | 3-Deng Gak Ebuka Izundu Anthony Lawrence |
| STEPHEN F. AUSTIN | 11/13/18 | 96-58 | 22-Ebuka Izundu | 19-Ebuka Izundu | 6-Chris Lykes | 3-Ebuka Izundu Chris Lykes | 4-Ebuka Izundu |
| BETHUNE-COOKMAN vs La Salle | 11/17/18 11/22/18 | 78-70 85-49 | 21-Chris Lykes 18-Chris Lykes | 9-Anthony Lawrence 8-Ebuka Izundu | 6-Chris Lykes 5-Zach Johnson | 3-DJ Vasiljevic 2-Chris Lykes Anthony Lawrence | 3-Ebuka Izundu 2-Anthony Lawrence |
| vs Fresno State | 11/23/18 | 78-76 | 24-Zach Johnson | 6-Ebuka Izundu | 3-Zach Johnson Anthony Lawrence | 3-Chris Lykes | 1-Ebuka Izundu |
| vs Seton Hall | 11/25/18 | 81-83 | 18-Chris Lykes Zach Johnson | 5-Ebuka Izundu Sam Waardenburg DJ Vasiljevic | 5-DJ Vasiljevic | 2-Chris Lykes | 2-Ebuka Izundu |
| RUTGERS | 11/28/18 | 54-57 | 16-Anthony Lawrence | 12-Ebuka Izundu | 4-Anthony Lawrence Chris Lykes | 3-Zach Johnson | 2-Anthony Lawrence Zach Johnson |
| vs Yale | 12/01/18 | 73-77 | 19-Ebuka Izundu | 9-Ebuka Izundu | 5-Zach Johnson | 2-Anthony Lawrence | 2-Deng Gak Ebuka Izundu |
| at Penn | 12/04/18 | 75-89 | 17-Zach Johnson | 7-Ebuka Izundu | 5-Chris Lykes | 2-Ebuka Izundu | 1-Zach Johnson Anthony Lawrence |
| HOUSTON BAPTIST | 12/19/18 | 80-73 | 17-Anthony Lawrence | 11-Ebuka Izundu | 4-Chris Lykes DJ Vasiljevic | 3-Zach Johnson Anthony Lawrence | 4-Ebuka Izundu |
| FLA. ATLANTIC CAMPBELL | 12/22/18 12/29/18 | 75-55 73-62 | 19-Ebuka Izundu 22-Zach Johnson | 13-Ebuka Izundu 8-Ebuka Izundu Anthony Lawrence | 8-Anthony Lawrence 3-Anthony Lawrence | 3-Chris Lykes 2-Chris Lykes Zach Johnson Anthony Lawrence | 3-Ebuka Izundu 1-Zach Johnson Anthony Lawrence Sam Waardenburg Ebuka Izundu |
| NC STATE | 01/03/19 | 82-87 | 28-Chris Lykes | 11-Ebuka Izundu | 4-Zach Johnson | 2-Zach Johnson Anthony Lawrence | 1-Anthony Lawrence |
| at Louisville | 01/06/19 | 73-90 | 19-Zach Johnson DJ Vasiljevic | 10-Ebuka Izundu | 4-Chris Lykes | 3-Zach Johnson | None |
| at Florida State | 01/09/19 | 62-68 | 17-Chris Lykes | 9-Ebuka Izundu | 4-Anthony Mack | 2-Zach Johnson | None |
| WAKE FOREST | 01/12/19 | 76-65 | 25-Chris Lykes | 11-Ebuka Izundu | 4-Chris Lykes | 2-Zach Johnson | 2-Anthony Lawrence |
| NORTH CAROLINA | 01/19/19 | 76-85 | 20-Chris Lykes | 8-Ebuka Izundu | 6-Chris Lykes | 2-Zach Johnson Chris Lykes | 1-Anthony Lawrence Ebuka Izundu |
| at Syracuse | 01/24/19 | 53-73 | 11-DJ Vasiljevic | 10-Ebuka Izundu | 3-Anthony Lawrence | 2-Chris Lykes Anthony Lawrence | 1-Chris Lykes |
| FLORIDA STATE | 01/27/19 | 66-78 | 20-Zach Johnson | 7-Anthony Lawrence | 4-Anthony Lawrence Zach Johnson | 2-Zach Johnson DJ Vasiljevic | 2-Ebuka Izundu |
| VIRGINIA TECH at Virginia | 01/30/19 02/02/19 | 70-82 46-56 | 19-Chris Lykes 16-Chris Lykes | 9-Anthony Lawrence 11-Ebuka Izundu | 4-Chris Lykes 3-Anthony Lawrence | 3-Zach Johnson 1-Ebuka Izundu DJ Vasiljevic Sam Waardenburg Chris Lykes Zach Johnson Anthony Lawrence | 1-Zach Johnson 1-Zach Johnson Sam Waardenburg |
| NOTRE DAME | 02/06/19 | 62-47 | 15-DJ Vasiljevic | 12-Anthony Lawrence | 3-Zach Johnson | 3-Zach Johnson | 1-Sam Waardenburg |

Miami Team Game-by-Game Comparison (as of Feb 06, 2019) All games

| Opponent | 1st | 2nd | Score | Mar | Total FG | FG Pct | 3-Pointers | 3FG Pct | Free Throws | FT Pct | Rebounds | Assist | T/Over | Block | Steal | Fouls |
|-------------------|-------|-------|-------|------|-------------|-----------|-------------|-----------|-------------|-----------|----------|--------|--------|-------|-------|-------|
| LEHIGH | 38/26 | 45/36 | 83-62 | +21 | 23-61/21-61 | .377/.344 | 14-32/8-21 | .438/.381 | 23-32/12-21 | .719/.571 | 45/44 | 15/6 | 11/18 | 9/4 | 8/5 | 17/24 |
| STEPHEN F. AUSTIN | 53/32 | 43/26 | 96-58 | +38 | 37-69/24-61 | .536/.393 | 11-23/4-13 | .478/.308 | 11-18/6-7 | .611/.857 | 41/34 | 22/8 | 8/18 | 6/4 | 10/5 | 11/15 |
| BETHUNE-COOKMAN | 30/31 | 48/39 | 78-70 | +8 | 26-65/27-59 | .400/.458 | 8-26/6-18 | .308/.333 | 18-24/10-13 | .750/.769 | 38/40 | 12/12 | 11/14 | 6/5 | 7/5 | 15/25 |
| La Salle | 49/18 | 36/31 | 85-49 | +36 | 30-55/21-60 | .545/.350 | 8-19/2-25 | .421/.080 | 17-21/5-9 | .810/.556 | 39/28 | 15/9 | 19/20 | 4/3 | 7/6 | 14/22 |
| Fresno State | 37/41 | 41/35 | 78-76 | +2 | 25-57/27-58 | .439/.466 | 7-22/9-23 | .318/.391 | 21-28/13-18 | .750/.722 | 29/43 | 12/16 | 11/20 | 1/5 | 7/4 | 20/25 |
| Seton Hall | 45/45 | 36/38 | 81-83 | (2) | 30-55/34-65 | .545/.523 | 7-20/6-23 | .350/.261 | 14-18/9-14 | .778/.643 | 29/30 | 11/15 | 16/13 | 4/1 | 4/5 | 18/21 |
| RUTGERS | 24/28 | 30/29 | 54-57 | (3) | 22-65/24-59 | .338/.407 | 7-28/6-24 | .250/.250 | 3-7/3-6 | .429/.500 | 43/40 | 12/10 | 13/14 | 5/8 | 5/8 | 12/13 |
| Yale | 49/39 | 24/38 | 73-77 | (4) | 26-63/30-58 | .413/.517 | 6-26/4-18 | .231/.222 | 15-18/13-17 | .833/.765 | 33/35 | 12/15 | 11/11 | 4/2 | 5/7 | 16/15 |
| Penn | 36/50 | 39/39 | 75-89 | (14) | 28-58/34-57 | .483/.596 | 6-20/13-23 | .300/.565 | 13-19/8-12 | .684/.667 | 24/34 | 10/23 | 7/9 | 2/3 | 2/4 | 16/18 |
| HOUSTON BAPTIST | 40/33 | 40/40 | 80-73 | +7 | 29-57/27-55 | .509/.491 | 11-28/11-23 | .393/.478 | 11-17/8-14 | .647/.571 | 35/29 | 17/15 | 14/17 | 7/1 | 9/5 | 13/14 |
| FLA. ATLANTIC | 46/23 | 29/32 | 75-55 | +20 | 29-57/20-60 | .509/.333 | 9-28/9-29 | .321/.310 | 8-10/6-9 | .800/.667 | 35/35 | 21/11 | 12/16 | 4/0 | 10/3 | 13/16 |
| CAMPBELL | 37/26 | 36/36 | 73-62 | +11 | 24-44/23-64 | .545/.359 | 12-24/6-32 | .500/.188 | 13-21/10-13 | .619/.769 | 33/31 | 13/13 | 18/13 | 4/0 | 8/12 | 13/19 |
| NC STATE | 45/37 | 37/50 | 82-87 | (5) | 28-61/31-68 | .459/.456 | 10-25/11-30 | .400/.367 | 16-29/14-18 | .552/.778 | 29/51 | 12/17 | 7/16 | 1/3 | 7/4 | 14/23 |
| Louisville | 41/40 | 32/50 | 73-90 | (17) | 24-56/33-69 | .429/.478 | 10-26/13-31 | .385/.419 | 15-20/11-15 | .750/.733 | 35/39 | 7/19 | 13/7 | 0/1 | 4/1 | 16/16 |
| Florida State | 29/33 | 33/35 | 62-68 | (6) | 20-54/27-64 | .370/.422 | 4-18/6-26 | .222/.231 | 18-22/8-13 | .818/.615 | 31/38 | 10/15 | 12/9 | 0/3 | 3/7 | 15/20 |
| WAKE FOREST | 32/33 | 44/32 | 76-65 | +11 | 23-48/25-73 | .479/.342 | 11-25/7-33 | .440/.212 | 19-23/8-9 | .826/.889 | 37/39 | 16/11 | 15/12 | 5/0 | 5/7 | 12/20 |
| NORTH CAROLINA | 37/37 | 39/48 | 76-85 | (9) | 27-55/33-60 | .491/.550 | 9-21/9-20 | .429/.450 | 13-18/10-14 | .722/.714 | 23/38 | 13/26 | 11/15 | 2/1 | 7/7 | 15/19 |
| Syracuse | 29/32 | 24/41 | 53-73 | (20) | 20-59/26-53 | .339/.491 | 8-29/14-30 | .276/.467 | 5-6/7-8 | .833/.875 | 39/28 | 11/22 | 13/6 | 1/11 | 4/7 | 8/8 |
| FLORIDA STATE | 28/45 | 38/33 | 66-78 | (12) | 23-55/28-50 | .418/.560 | 7-29/12-20 | .241/.600 | 13-18/10-14 | .722/.714 | 26/34 | 11/20 | 10/14 | 3/4 | 5/5 | 17/17 |
| VIRGINIA TECH | 27/34 | 43/48 | 70-82 | (12) | 23-56/30-51 | .411/.588 | 12-33/9-19 | .364/.474 | 12-14/13-15 | .857/.867 | 27/28 | 14/13 | 16/15 | 1/3 | 11/11 | 12/14 |
| Virginia | 21/28 | 25/28 | 46-56 | (10) | 17-50/22-52 | .340/.423 | 4-21/6-17 | .190/.353 | 8-15/6-10 | .533/.600 | 24/42 | 6/16 | 7/14 | 2/6 | 6/5 | 14/10 |
| NOTRE DAME | 28/23 | 34/24 | 62-47 | +15 | 27-62/18-56 | .435/.321 | 4-22/4-28 | .182/.143 | 4-5/7-7 | .800/1000 | 39/33 | 8/7 | 10/14 | 1/1 | 10/6 | 13/10 |

Note: Game totals are displayed in the format TEAM/OPPONENT for each category

Miami Points-Rebounds-Assists (as of Feb 06, 2019)
All games

| Opponent | Date | Score | 00 | 01 | 02 | 03 | 05 | 10 | 13 | 15 | 21 | 22 |
|----------|----------|-------|------------|------------|-----------|-----------|------------|-----------|-----------|------------|----------|----------|
| | | | LYKES,CHRI | VASILJEVIC | HERENTON, | LAWRENCE, | JOHNSON,ZA | PROCTOR,D | MACK,ANTH | IZUNDUJEBU | WAARDENB | GAK,DENG |
| LEHIGH | 11/09/18 | 83-62 | W 22-5-4 | 16-3-2 | 0-0-0 | 19-12-2 | 5-0-3 | DNP | 0-0-0 | 10-9-1 | 11-5-2 | 0-6-1 |
| SFA | 11/13/18 | 96-58 | W 20-2-6 | 17-4-0 | 0-0-0 | 18-3-3 | 15-3-4 | DNP | DNP | 22-19-3 | 2-4-5 | 2-4-1 |
| BCU | 11/17/18 | 78-70 | W 21-2-6 | 20-5-2 | DNP | 13-9-2 | 9-3-0 | DNP | DNP | 5-4-1 | 8-4-1 | 2-3-0 |
| vs LAS | 11/22/18 | 85-49 | W 18-1-0 | 15-7-3 | 5-0-0 | 6-5-3 | 12-4-5 | 0-0-0 | 5-0-0 | 10-8-1 | 10-4-2 | 4-7-1 |
| vs FRES | 11/23/18 | 78-76 | W 17-5-2 | 12-5-1 | DNP | 7-5-3 | 24-2-3 | DNP | 0-0-1 | 10-6-1 | 6-4-0 | 2-1-1 |
| vs HALL | 11/25/18 | 81-83 | L 18-4-2 | 8-5-5 | DNP | 17-2-1 | 18-3-2 | DNP | DNP | 11-5-1 | 5-5-0 | 4-3-0 |
| RU | 11/28/18 | 54-57 | L 8-2-4 | 3-3-0 | DNP | 16-8-4 | 12-4-2 | DNP | DNP | 12-12-1 | 2-3-0 | 1-6-1 |
| vs YALE | 12/01/18 | 73-77 | L 12-0-3 | 17-6-1 | DNP | 9-8-3 | 11-3-5 | DNP | 0-2-0 | 19-9-0 | 0-0-0 | 5-3-0 |
| at PENN | 12/04/18 | 75-89 | L 16-4-5 | 10-3-0 | DNP | 9-3-2 | 17-1-1 | DNP | 0-1-0 | 9-7-2 | 14-3-0 | DNP |
| HBU | 12/19/18 | 80-73 | W 14-5-4 | 13-5-4 | DNP | 17-5-2 | 9-1-2 | DNP | 6-4-2 | 15-11-2 | 6-3-1 | DNP |
| FAU | 12/22/18 | 75-55 | W 12-1-7 | 9-5-3 | 0-0-0 | 17-8-8 | 6-3-0 | DNP | 8-0-2 | 19-13-0 | 4-2-1 | DNP |
| CAMP | 12/29/18 | 73-62 | W 21-2-2 | 10-4-2 | DNP | 11-8-3 | 22-5-2 | DNP | 3-0-1 | 4-8-2 | 2-4-1 | DNP |
| ST | 01/03/19 | 82-87 | L 28-0-2 | 6-3-1 | DNP | 12-6-3 | 21-5-4 | DNP | 5-2-0 | 10-11-2 | 0-0-0 | DNP |
| at UL | 01/06/19 | 73-90 | L 18-4-4 | 19-4-0 | 0-0-0 | 4-1-1 | 19-4-0 | DNP | 3-3-1 | 8-10-0 | 2-8-1 | DNP |
| at FS | 01/09/19 | 62-68 | L 17-3-2 | 6-5-1 | 0-0-0 | 14-4-2 | 6-6-0 | DNP | 2-2-4 | 13-9-1 | 4-0-0 | DNP |
| WF | 01/12/19 | 76-65 | W 25-2-4 | 14-4-0 | DNP | 3-2-2 | 8-5-3 | DNP | 9-3-1 | 11-11-3 | 6-9-3 | DNP |
| NC | 01/19/19 | 76-85 | L 20-3-6 | 3-3-0 | DNP | 18-0-0 | 17-5-3 | DNP | 0-1-0 | 13-8-1 | 5-3-3 | DNP |
| at SU | 01/24/19 | 53-73 | L 8-3-2 | 11-8-1 | 3-0-0 | 8-7-3 | 9-1-1 | DNP | 6-0-1 | 8-10-2 | 0-3-1 | DNP |
| FS | 01/27/19 | 66-78 | L 1-2-2 | 12-3-0 | 0-0-0 | 11-7-4 | 20-4-4 | DNP | 0-2-0 | 9-3-0 | 13-2-1 | DNP |
| VT | 01/30/19 | 70-82 | L 19-0-4 | 8-1-2 | DNP | 15-9-2 | 10-4-1 | DNP | 5-0-2 | 4-2-0 | 9-6-3 | DNP |
| at VA | 02/02/19 | 46-56 | L 16-4-1 | 0-2-0 | DNP | 2-0-3 | 10-3-2 | DNP | 0-0-0 | 8-11-0 | 10-3-0 | DNP |
| ND | 02/06/19 | 62-47 | W 11-3-1 | 15-10-1 | DNP | 11-12-2 | 9-0-3 | DNP | 0-1-0 | 14-7-1 | 2-5-0 | DNP |

Official Basketball Box Score -- Game Totals -- Final Statistics
Lehigh vs Miami
11/09/18 7:00 pm at Coral Gables, FL (Watsco Center)

Lehigh 62 - 1-1

Table with 13 columns: Player, FG-FGA, 3-Ptr, FT-FTA, Rebounds, PF, TP, A TO Blk, Stl, Min. Includes player stats for Andree Pat, Karnik, Leufroy, Tejada, Cohen, Bennett, Wilson, Foley, Wilson, Lynch, and Team totals.

Miami 83 - 1-0

Table with 13 columns: Player, FG-FGA, 3-Ptr, FT-FTA, Rebounds, PF, TP, A TO Blk, Stl, Min. Includes player stats for Sam Waardenburg, Ebuka Izundu, Chris Lykes, DJ Vasiljevic, Anthony Lawrence, Willie Herenton, Zach Johnson, Anthony Mack, and Deng Gak, plus Team totals.

Officials: Jeff Clark, Jemel Spearman, Anthony Franklin
Technical fouls: Lehigh-None. Miami-None.
Attendance: 6799

Score by periods table with columns: 1st, 2nd, Total. Shows 26-36-62 for Lehigh and 38-45-83 for Miami.

Last FG - LEHIGH 2nd-00:13, UM 2nd-01:26.
Largest lead - LEHIGH by 2 1st-19:14, UM by 24 2nd-01:26.
LEHIGH led for 00:10, UM led for 39:04. Game was tied for 00:46.

Official Basketball Box Score -- Game Totals -- Final Statistics
Stephen F. Austin vs Miami
11/13/18 7:00 pm at Coral Gables, FL (Watsco Center)

Stephen F. Austin 58 - 2-1

Table with 13 columns: Player, FG-FGA, 3-Ptr, FT-FTA, Rebounds, PF, TP, A TO Blk, Stl, Min. Includes player stats for Davonte Fitzgerald, Nathan Bain, Samuli Nieminen, Kevon Harris, Shannon Bogues, Jock Hughes, Mitchell Seraille, Oddyest Walker, Aaron Walton, Karl Nicholas, and Jovan Grujic, plus Team totals.

Miami 96 - 2-0

Table with 13 columns: Player, FG-FGA, 3-Ptr, FT-FTA, Rebounds, PF, TP, A TO Blk, Stl, Min. Includes player stats for Sam Waardenburg, Ebuka Izundu, Chris Lykes, DJ Vasiljevic, Anthony Lawrence, Willie Herenton, Zach Johnson, and Deng Gak, plus Team totals.

Officials: Ted Valentine, Jamie Luckie, Job Hartness
Technical fouls: Stephen F. Austin-None. Miami-None.
Attendance: 6066

Score by periods table with columns: 1st, 2nd, Total. Shows 32-26-58 for Stephen F. Austin and 53-43-96 for Miami.

Last FG - SFA 2nd-00:14, UM 2nd-00:33.
Largest lead - SFA None, UM by 40 2nd-00:33.
SFA led for 00:00, UM led for 38:04. Game was tied for 01:56.

Official Basketball Box Score -- Game Totals -- Final Statistics
Bethune-Cookman vs Miami
11/17/18 2:00 pm at Coral Gables, FL (Watsco Center)

Bethune-Cookman 70 - 2-3

Table with 13 columns: Player, FG-FGA, 3-Ptr, FT-FTA, Rebounds, PF, TP, A TO Blk, Stl, Min. Includes player stats for Soufuiyane Diakite, Shawntrez Davis, Malik Maitland, Houston Smith, Mark Gordon, Wali Parks, Leon Redd, Cletrell Pope, and Dondre Duffus, plus Team totals.

Miami 78 - 3-0

Table with 13 columns: Player, FG-FGA, 3-Ptr, FT-FTA, Rebounds, PF, TP, A TO Blk, Stl, Min. Includes player stats for Sam Waardenburg, Ebuka Izundu, Chris Lykes, DJ Vasiljevic, Anthony Lawrence, Zach Johnson, and Deng Gak, plus Team totals.

Officials: Mike Roberts, Mark Schnur, Bill Covington Jr
Technical fouls: Bethune-Cookman-Shawntrez Davis; Cletrell Pope. Miami-None.
Attendance: 6322

Score by periods table with columns: 1st, 2nd, Total. Shows 31-39-70 for Bethune-Cookman and 30-48-78 for Miami.

Last FG - BCU 2nd-01:24, UM 2nd-00:33.
Largest lead - BCU by 2 1st-15:55, UM by 11 2nd-16:12.
BCU led for 01:20, UM led for 20:26. Game was tied for 18:14.

Official Basketball Box Score -- Game Totals -- Final Statistics
La Salle vs Miami
11/22/18 11:30 am at Titan Gym

La Salle 49 - 0-5

Table with 13 columns: Player, FG-FGA, 3-Ptr, FT-FTA, Rebounds, PF, TP, A TO Blk, Stl, Min. Includes player stats for BROOKINS, KIMBROUGH, POWELL, BEATY, CARTER, MOULTRIE, DEAS, CROSWELL, MOSELY, LAFOND, and SULLIVAN, plus Team totals.

Miami 85 - 4-0

Table with 13 columns: Player, FG-FGA, 3-Ptr, FT-FTA, Rebounds, PF, TP, A TO Blk, Stl, Min. Includes player stats for Sam Waardenburg, Ebuka Izundu, Chris Lykes, DJ Vasiljevic, Anthony Lawrence, Willie Herenton, Zach Johnson, Dominic Proctor, Anthony Mack, and Deng Gak, plus Team totals.

Officials: Chris Rastatter, Ed Crenshaw, Tommy Short
Technical fouls: La Salle-TEAM. Miami-None.
Attendance: 866

Score by periods table with columns: 1st, 2nd, Total. Shows 18-31-49 for La Salle and 49-36-85 for Miami.

Last FG - LAS 2nd-04:49, UM 2nd-00:25.
Largest lead - LAS by 2 1st-19:40, UM by 36 2nd-00:25.
LAS led for 02:04, UM led for 37:17. Game was tied for 00:39.

Official Basketball Box Score -- Game Totals -- Final Statistics
Miami vs Fresno State
11/23/18 11:00 am at Titan Gym

Miami 78 • 5-0

| # | Player | Total | | 3-Ptr | | Rebounds | | | PF | TP | A | TO | Blk | Stl | Min |
|----------------------|------------------|-------|-------|-----------------|-------|----------|-----|-------------|----|-------|----|----|-----|-------------------|-----|
| | | FG | FGA | FG | FGA | FT | FTA | Off | | | | | | | |
| 21 | Sam Waardenburg | 1 | 1-5 | 0-2 | 4-5 | 1 | 3 | 4 | 2 | 6 | 0 | 0 | 0 | 1 | 24 |
| 15 | Ebuka Izundu | c | 3-3 | 0-0 | 4-5 | 1 | 5 | 6 | 5 | 10 | 1 | 0 | 1 | 0 | 21 |
| 00 | Chris Lykes | g | 6-16 | 2-8 | 3-4 | 0 | 5 | 5 | 3 | 17 | 2 | 4 | 0 | 3 | 35 |
| 01 | DJ Vasiljevic | g | 4-10 | 4-7 | 0-0 | 1 | 4 | 5 | 2 | 12 | 1 | 2 | 0 | 0 | 38 |
| 03 | Anthony Lawrence | g | 2-5 | 0-1 | 3-3 | 1 | 4 | 5 | 3 | 7 | 3 | 5 | 0 | 1 | 31 |
| 05 | Zach Johnson | g | 8-16 | 1-4 | 7-11 | 1 | 1 | 2 | 3 | 24 | 3 | 0 | 0 | 2 | 34 |
| 13 | Anthony Mack | g | 0-1 | 0-0 | 0-0 | 0 | 0 | 0 | 1 | 0 | 1 | 0 | 0 | 0 | 5 |
| 22 | Deng Gak | g | 1-1 | 0-0 | 0-0 | 1 | 0 | 1 | 1 | 2 | 1 | 0 | 0 | 0 | 12 |
| Team | | | | | 1 | | 0 | | 1 | | | | | 0 | |
| Totals | | | 25-57 | 7-22 | 21-28 | 7 | 22 | 29 | 20 | 78 | 12 | 11 | 1 | 7 | 200 |
| FG % 1st Half: 13-31 | | 41.9% | | 2nd half: 12-26 | | 46.2% | | Game: 25-57 | | 43.9% | | | | Deadball Rebounds | 2 |
| 3FG % 1st Half: 4-12 | | 33.3% | | 2nd half: 3-10 | | 30.0% | | Game: 7-22 | | 31.8% | | | | | |
| FT % 1st Half: 7-9 | | 77.8% | | 2nd half: 14-19 | | 73.7% | | Game: 21-28 | | 75.0% | | | | | |

Fresno State 76 • 2-2

| # | Player | Total | | 3-Ptr | | Rebounds | | | PF | TP | A | TO | Blk | Stl | Min |
|----------------------|--------------------|-------|-------|-----------------|-------|----------|-----|-------------|----|-------|----|----|-----|-------------------|-----|
| | | FG | FGA | FG | FGA | FT | FTA | Off | | | | | | | |
| 20 | BITTNER, Sam | f | 2-4 | 0-2 | 0-0 | 3 | 2 | 5 | 3 | 4 | 6 | 0 | 0 | 0 | 33 |
| 32 | GRIMES, Nate | f | 4-9 | 0-0 | 1-2 | 5 | 10 | 15 | 2 | 9 | 1 | 1 | 4 | 0 | 27 |
| 00 | WILLIAMS, New | g | 3-7 | 2-4 | 0-0 | 1 | 4 | 5 | 4 | 8 | 0 | 3 | 1 | 30 | |
| 04 | HUGGINS, Braxton | g | 10-21 | 5-10 | 3-4 | 1 | 3 | 4 | 5 | 28 | 0 | 2 | 0 | 0 | 31 |
| 21 | TAYLOR, Deshon | g | 8-14 | 2-6 | 7-8 | 0 | 2 | 2 | 4 | 25 | 3 | 6 | 0 | 3 | 32 |
| 03 | McWILLIAMS, Johnny | g | 0-0 | 0-0 | 0-0 | 0 | 1 | 1 | 1 | 0 | 1 | 0 | 0 | 0 | 3 |
| 11 | GRAY, Christian | g | 0-1 | 0-0 | 2-4 | 0 | 1 | 1 | 2 | 2 | 0 | 1 | 0 | 0 | 10 |
| 13 | AGAU, Aguir | g | 0-0 | 0-0 | 0-0 | 0 | 0 | 0 | 1 | 0 | 0 | 2 | 0 | 0 | 3 |
| 35 | ROJAS, Lazaro | g | 0-0 | 0-0 | 0-0 | 0 | 0 | 0 | 0 | 0 | 0 | 1 | 0 | 0 | 3 |
| 55 | BLACKWELL, Noah | g | 0-2 | 0-1 | 0-0 | 0 | 3 | 3 | 3 | 0 | 5 | 4 | 0 | 0 | 28 |
| Team | | | | | 3 | | 4 | | 7 | | | | | 0 | |
| Totals | | | 27-58 | 9-23 | 13-18 | 13 | 30 | 43 | 25 | 76 | 16 | 20 | 5 | 4 | 200 |
| FG % 1st Half: 15-25 | | 60.0% | | 2nd half: 12-33 | | 36.4% | | Game: 27-58 | | 46.6% | | | | Deadball Rebounds | 1 |
| 3FG % 1st Half: 4-9 | | 44.4% | | 2nd half: 5-14 | | 35.7% | | Game: 9-23 | | 39.1% | | | | | |
| FT % 1st Half: 7-10 | | 70.0% | | 2nd half: 6-8 | | 75.0% | | Game: 13-18 | | 72.2% | | | | | |

Officials: Mike Greenstein, Kevin Brill, Rick Batsell
 Technical fouls: Miami-None, Fresno State-None.
 Attendance: 906

| Score by periods | 1st | 2nd | Total | In | Off | 2nd | Fast | Bench |
|------------------|-----|-----|-------|----|-----|-----|------|-------|
| Miami | 37 | 41 | 78 | 28 | 8 | 13 | 0 | 2 |
| Fresno State | 41 | 35 | 76 | 28 | 8 | 13 | 0 | 2 |

Last FG - UM 2nd-00:01, FS 2nd-02:33.
 Largest lead - UM by 6 2nd-16:43, FS by 5 1st-17:51.
 UM led for 15:39, FS led for 17:00. Game was tied for 07:21.
 Score tied - 12 times.
 Lead changed - 11 times.

Official Basketball Box Score -- Game Totals -- Final Statistics
Miami vs Seton Hall
11/25/18 7:30 pm at Titan Gym

Miami 81 • 5-1

| # | Player | Total | | 3-Ptr | | Rebounds | | | PF | TP | A | TO | Blk | Stl | Min |
|----------------------|------------------|-------|-------|-----------------|-------|----------|-----|-------------|----|-------|----|----|-----|-------------------|-----|
| | | FG | FGA | FG | FGA | FT | FTA | Off | | | | | | | |
| 15 | Ebuka Izundu | c | 3-4 | 1-1 | 4-6 | 1 | 4 | 5 | 4 | 11 | 1 | 2 | 2 | 0 | 21 |
| 00 | Chris Lykes | g | 7-13 | 2-5 | 2-2 | 0 | 4 | 4 | 8 | 18 | 2 | 5 | 0 | 2 | 37 |
| 01 | DJ Vasiljevic | g | 3-8 | 2-5 | 0-0 | 0 | 5 | 5 | 0 | 8 | 5 | 0 | 0 | 0 | 34 |
| 03 | Anthony Lawrence | g | 8-16 | 0-5 | 1-2 | 0 | 2 | 2 | 4 | 17 | 1 | 4 | 1 | 1 | 32 |
| 05 | Zach Johnson | g | 5-7 | 2-3 | 6-6 | 3 | 3 | 2 | 18 | 2 | 4 | 0 | 0 | 37 | |
| 21 | Sam Waardenburg | g | 2-4 | 0-1 | 1-2 | 0 | 5 | 5 | 1 | 5 | 0 | 2 | 0 | 1 | 24 |
| 22 | Deng Gak | g | 2-3 | 0-0 | 0-0 | 2 | 1 | 3 | 3 | 4 | 0 | 1 | 1 | 0 | 15 |
| Team | | | | | 1 | | 2 | | 2 | | | | | 0 | |
| Totals | | | 30-55 | 7-20 | 14-18 | 4 | 25 | 29 | 18 | 81 | 11 | 16 | 4 | 4 | 200 |
| FG % 1st Half: 16-24 | | 66.7% | | 2nd half: 14-31 | | 45.2% | | Game: 30-55 | | 54.5% | | | | Deadball Rebounds | 2.1 |
| 3FG % 1st Half: 3-8 | | 37.5% | | 2nd half: 4-12 | | 33.3% | | Game: 7-20 | | 35.0% | | | | | |
| FT % 1st Half: 10-12 | | 83.3% | | 2nd half: 4-6 | | 66.7% | | Game: 14-18 | | 77.8% | | | | | |

Seton Hall 83 • 4-2

| # | Player | Total | | 3-Ptr | | Rebounds | | | PF | TP | A | TO | Blk | Stl | Min |
|----------------------|--------------------|-------|-------|-----------------|------|----------|-----|-------------|----|-------|----|----|-----|-------------------|-----|
| | | FG | FGA | FG | FGA | FT | FTA | Off | | | | | | | |
| 01 | NZEI, Michael | f | 8-8 | 0-0 | 5-7 | 1 | 3 | 4 | 2 | 21 | 0 | 0 | 0 | 0 | 33 |
| 23 | MAMUKELASHVILI, S. | f | 4-12 | 1-4 | 0-0 | 0 | 5 | 5 | 2 | 9 | 3 | 0 | 1 | 1 | 30 |
| 00 | McKNIGHT, Quincy | g | 7-9 | 1-1 | 1-2 | 1 | 3 | 4 | 3 | 16 | 5 | 1 | 0 | 3 | 33 |
| 13 | POWELL, Myles | g | 6-15 | 4-12 | 1-1 | 1 | 2 | 3 | 2 | 17 | 2 | 4 | 0 | 0 | 37 |
| 22 | CALE, Myles | g | 1-4 | 0-2 | 1-2 | 0 | 5 | 5 | 3 | 3 | 1 | 1 | 0 | 0 | 14 |
| 02 | NELSON, Anthony | g | 0-0 | 0-0 | 0-0 | 0 | 0 | 0 | 3 | 0 | 2 | 4 | 0 | 0 | 5 |
| 14 | RHODEN, Jared | g | 4-7 | 0-2 | 0-0 | 2 | 2 | 4 | 2 | 8 | 1 | 1 | 0 | 1 | 24 |
| 15 | THOMPSON, Taurean | g | 3-8 | 0-1 | 1-2 | 1 | 1 | 2 | 2 | 7 | 1 | 1 | 0 | 0 | 14 |
| 35 | REYNOLDS, Shavar | g | 0-1 | 0-1 | 0-0 | 0 | 1 | 1 | 1 | 0 | 0 | 1 | 0 | 0 | 7 |
| 33 | GILL, Romaro | g | 1-1 | 0-0 | 0-0 | 0 | 0 | 0 | 1 | 2 | 0 | 0 | 0 | 0 | 3 |
| Team | | | | | 1 | | 2 | | 2 | | | | | 0 | |
| Totals | | | 34-65 | 6-23 | 9-14 | 7 | 23 | 30 | 21 | 83 | 15 | 13 | 1 | 5 | 200 |
| FG % 1st Half: 19-33 | | 57.6% | | 2nd half: 15-32 | | 46.9% | | Game: 34-65 | | 52.9% | | | | Deadball Rebounds | 3 |
| 3FG % 1st Half: 3-11 | | 27.3% | | 2nd half: 3-12 | | 25.0% | | Game: 6-23 | | 26.1% | | | | | |
| FT % 1st Half: 4-7 | | 57.1% | | 2nd half: 5-7 | | 71.4% | | Game: 9-14 | | 64.3% | | | | | |

Officials: Michael Irving, Chris Rastatter, Mike Greenstein
 Technical fouls: Miami-None, Seton Hall-None.
 Attendance: 1589

| Score by periods | 1st | 2nd | Total | In | Off | 2nd | Fast | Bench |
|------------------|-----|-----|-------|----|-----|-----|------|-------|
| Miami | 45 | 36 | 81 | 28 | 9 | 13 | 0 | 2 |
| Seton Hall | 45 | 38 | 83 | 28 | 9 | 13 | 0 | 2 |

Last FG - UM 2nd-03:23, HALL 2nd-04:48.
 Largest lead - UM by 6 1st-12:18, HALL by 7 2nd-06:22.
 UM led for 12:29, HALL led for 20:37. Game was tied for 06:47.
 Score tied - 12 times.
 Lead changed - 16 times.

Official Basketball Box Score -- Game Totals -- Final Statistics
Rutgers vs Miami
11/28/18 7:15 pm at Coral Gables, FL (Watsco Center)

Rutgers 57 • 5-1

| # | Player | Total | | 3-Ptr | | Rebounds | | | PF | TP | A | TO | Blk | Stl | Min |
|----------------------|-------------------|-------|-------|-----------------|-----|----------|-----|-------------|----|-------|----|----|-----|-------------------|-----|
| | | FG | FGA | FG | FGA | FT | FTA | Off | | | | | | | |
| 05 | Eugene Omoruyi | f | 5-12 | 1-3 | 0-0 | 1 | 3 | 4 | 3 | 11 | 1 | 5 | 1 | 1 | 32 |
| 02 | Shaquille Doorson | c | 0-0 | 0-0 | 1-3 | 4 | 6 | 10 | 0 | 1 | 0 | 0 | 1 | 0 | 26 |
| 00 | Geo Baker | g | 7-17 | 2-6 | 0-0 | 0 | 7 | 7 | 2 | 16 | 6 | 4 | 2 | 0 | 39 |
| 32 | Peter Kiss | g | 5-10 | 2-6 | 0-0 | 0 | 3 | 3 | 0 | 12 | 0 | 1 | 1 | 3 | 26 |
| 03 | Issa Thiam | g | 2-7 | 1-5 | 2-2 | 0 | 7 | 7 | 1 | 7 | 1 | 1 | 2 | 2 | 30 |
| 11 | Mamadou Doucoure | g | 0-1 | 0-0 | 0-0 | 1 | 0 | 1 | 0 | 0 | 0 | 0 | 0 | 0 | 2 |
| 15 | Myles Johnson | g | 0-1 | 0-0 | 0-0 | 0 | 2 | 2 | 2 | 0 | 1 | 1 | 0 | 1 | 12 |
| 22 | Caleb McConnell | g | 0-0 | 0-0 | 0-0 | 0 | 0 | 0 | 0 | 0 | 0 | 0 | 0 | 0 | 1 |
| 23 | Montez Mathis | g | 2-4 | 0-1 | 0-1 | 0 | 1 | 1 | 2 | 4 | 0 | 1 | 0 | 1 | 13 |
| 24 | Ron Harper Jr. | g | 3-7 | 0-3 | 0-0 | 2 | 2 | 4 | 3 | 6 | 1 | 1 | 1 | 0 | 19 |
| Team | | | | | 0 | | 1 | | 1 | | | | | 0 | |
| Totals | | | 24-59 | 6-24 | 3-6 | 8 | 32 | 40 | 13 | 57 | 10 | 14 | 8 | 8 | 200 |
| FG % 1st Half: 13-31 | | 41.9% | | 2nd half: 11-28 | | 39.3% | | Game: 24-59 | | 40.7% | | | | Deadball Rebounds | 1 |
| 3FG % 1st Half: 2-11 | | 18.2% | | 2nd half: 4-13 | | 30.8% | | Game: 6-24 | | 25.0% | | | | | |
| FT % 1st Half: 0-0 | | 0.0% | | 2nd half: 3-6 | | 50.0% | | Game: 3-6 | | 50.0% | | | | | |

Miami 54 • 5-2

| # | Player | Total | | 3-Ptr | | Rebounds | | | PF | TP | A | TO | Blk | Stl | Min |
|----|------------------|-------|------|-------|-----|----------|-----|-----|----|----|---|----|-----|-----|-----|
| | | FG | FGA | FG | FGA | FT | FTA | Off | | | | | | | |
| 15 | Ebuka Izundu | c | 5-8 | 0-1 | 2-2 | 4 | 8 | 12 | 2 | 12 | 1 | 2 | 1 | 0 | 26 |
| 00 | Chris Lykes | g | 3-11 | 2-6 | 0-0 | 0 | 2 | 2 | 2 | 8 | 4 | 5 | 0 | 1 | 32 |
| 01 | DJ Vasiljevic | g | 1-8 | 1-6 | 0-0 | 2 | 1 | 3 | 3 | 3 | 0 | 2 | 0 | 0 | 38 |
| 03 | Anthony Lawrence | g | 6-13 | 4-8 | 0-0 | 1 | 7 | 8 | 1 | 16 | 4 | | | | |

Official Basketball Box Score -- Game Totals -- Final Statistics
Miami vs Penn
12/04/18 7:00 pm at Philadelphia, PA (The Palestra)

Miami 75 - 54

| # | Player | Total | | | 3-Ptr | | | Rebounds | | | PF | TP | A | TO | Blk | Stl | Min |
|----------------------|------------------|-------|-----------------|----|-------|-------------|-----|----------|----------|----|----|----|----|----|-----|-----|----------|
| | | FG | FGA | FT | FTA | Off | Def | Tot | | | | | | | | | |
| 21 | Sam Waardenburg | 5 | 7 | 2 | 3 | 2 | 1 | 3 | 2 | 14 | 0 | 1 | 0 | 0 | 0 | 37 | |
| 15 | Ebuka Izundu | 4 | 8 | 0 | 0 | 1 | 1 | 4 | 3 | 7 | 5 | 9 | 2 | 0 | 0 | 26 | |
| 00 | Chris Lykes | 5 | 15 | 0 | 4 | 6 | 4 | 4 | 4 | 16 | 5 | 4 | 0 | 0 | 0 | 31 | |
| 01 | DJ Vasiljevic | 4 | 7 | 2 | 5 | 0 | 2 | 1 | 3 | 10 | 0 | 0 | 0 | 0 | 0 | 34 | |
| 03 | Anthony Lawrence | 3 | 6 | 1 | 2 | 0 | 3 | 3 | 2 | 9 | 2 | 1 | 1 | 1 | 0 | 34 | |
| 05 | Zach Johnson | 7 | 14 | 1 | 5 | 2 | 3 | 1 | 1 | 0 | 17 | 1 | 1 | 1 | 0 | 29 | |
| 13 | Anthony Mack | 0 | 1 | 0 | 1 | 0 | 1 | 1 | 0 | 0 | 0 | 0 | 0 | 0 | 0 | 9 | |
| Team | | | | | 1 | 1 | 2 | | | | | | | | | | |
| Totals | | 28 | 58 | 6 | 20 | 13 | 19 | 9 | 15 | 24 | 16 | 75 | 10 | 7 | 2 | 2 | 200 |
| FG % 1st Half: 14-27 | | 51.9% | 2nd half: 14-31 | | 45.2% | Game: 28-58 | | 48.3% | Deadball | | | | | | | | Rebounds |
| 3FG % 1st Half: 4-8 | | 50.0% | 2nd half: 2-12 | | 16.7% | Game: 6-20 | | 30.0% | | | | | | | | | 2 |
| FT % 1st Half: 4-7 | | 57.1% | 2nd half: 9-12 | | 75.0% | Game: 13-19 | | 68.4% | | | | | | | | | |

Penn 89 - 72

| # | Player | Total | | | 3-Ptr | | | Rebounds | | | PF | TP | A | TO | Blk | Stl | Min |
|-----------------------|------------------|-------|-----------------|----|-------|-------------|-----|----------|----------|----|----|----|---|----|-----|-----|----------|
| | | FG | FGA | FT | FTA | Off | Def | Tot | | | | | | | | | |
| 00 | Max Rothschild | 1 | 2 | 0 | 0 | 3 | 4 | 0 | 2 | 2 | 3 | 5 | 3 | 2 | 1 | 2 | 18 |
| 25 | AJ Brodeur | 9 | 15 | 0 | 0 | 1 | 7 | 8 | 3 | 18 | 6 | 3 | 1 | 2 | 2 | 35 | |
| 02 | Antonio Woods | 2 | 6 | 0 | 2 | 3 | 4 | 0 | 5 | 5 | 1 | 7 | 4 | 0 | 0 | 35 | |
| 12 | Devon Goodman | 6 | 10 | 3 | 5 | 1 | 1 | 2 | 4 | 16 | 4 | 2 | 1 | 0 | 0 | 34 | |
| 20 | Bryce Washington | 3 | 7 | 1 | 5 | 0 | 2 | 1 | 3 | 5 | 7 | 0 | 0 | 0 | 0 | 21 | |
| 03 | Jake Silpe | 3 | 4 | 3 | 4 | 1 | 2 | 0 | 6 | 6 | 2 | 10 | 5 | 0 | 0 | 25 | |
| 05 | Jackson Donahue | 1 | 1 | 1 | 1 | 0 | 0 | 1 | 0 | 3 | 0 | 0 | 0 | 0 | 0 | 5 | |
| 23 | Michael Wang | 9 | 12 | 5 | 6 | 0 | 2 | 4 | 0 | 23 | 1 | 2 | 0 | 0 | 0 | 27 | |
| Team | | | | | 2 | 1 | 3 | | | | | | | | | | |
| Totals | | 34 | 57 | 13 | 23 | 8 | 12 | 34 | 18 | 89 | 23 | 9 | 3 | 4 | 4 | 200 | |
| FG % 1st Half: 19-29 | | 65.5% | 2nd half: 15-28 | | 53.6% | Game: 34-57 | | 59.6% | Deadball | | | | | | | | Rebounds |
| 3FG % 1st Half: 11-18 | | 61.1% | 2nd half: 2-5 | | 40.0% | Game: 13-23 | | 56.5% | | | | | | | | | 3 |
| FT % 1st Half: 1-2 | | 50.0% | 2nd half: 7-10 | | 70.0% | Game: 8-12 | | 66.7% | | | | | | | | | |

Officials: Nathan Farrell, Alfred Smith, Lamar Simpson
Technical fouls: Miami-None, Penn-None.
Attendance: 3019

| Score by periods | 1st | 2nd | Total |
|------------------|-----|-----|-------|
| Miami | 36 | 39 | 75 |
| Penn | 50 | 39 | 89 |

| | In | Off | 2nd | Fast | Bench |
|--------|-------|-----|--------|-------|-------|
| Points | Paint | T/O | Chance | Break | |
| UM | 34 | 9 | 9 | 6 | 17 |
| PENN | 42 | 10 | 14 | 14 | 36 |

Last FG - UM 2nd-01:32, PENN 2nd-01:25.
Largest lead - UM by 4 1st-18:29, PENN by 19 2nd-10:39.
UM led for 01:47, PENN led for 37:20. Game was tied for 00:53.
Score tied - 1 time.
Lead changed - 1 time.

Official Basketball Box Score -- Game Totals -- Final Statistics
Houston Baptist vs Miami
12/19/18 7:00 pm at Coral Gables, FL (Watsco Center)

Houston Baptist 73 - 37

| # | Player | Total | | | 3-Ptr | | | Rebounds | | | PF | TP | A | TO | Blk | Stl | Min |
|----------------------|----------------------|-------|-----------------|----|-------|-------------|-----|----------|----------|----|----|----|----|----|-----|-----|----------|
| | | FG | FGA | FT | FTA | Off | Def | Tot | | | | | | | | | |
| 02 | Philip McKenzie | 5 | 7 | 2 | 3 | 3 | 4 | 3 | 1 | 4 | 1 | 15 | 2 | 1 | 0 | 1 | 34 |
| 15 | Edward Hardt | 7 | 14 | 0 | 0 | 2 | 5 | 7 | 3 | 14 | 1 | 4 | 0 | 1 | 0 | 31 | |
| 00 | Ian DuBose | 4 | 11 | 1 | 5 | 1 | 3 | 2 | 3 | 2 | 10 | 3 | 6 | 1 | 2 | 27 | |
| 04 | Stephen O'Suij | 1 | 2 | 1 | 1 | 0 | 0 | 1 | 1 | 3 | 2 | 0 | 0 | 0 | 0 | 15 | |
| 23 | Oliver Lynch-Daniels | 6 | 10 | 5 | 7 | 2 | 4 | 4 | 3 | 19 | 3 | 3 | 0 | 0 | 0 | 34 | |
| 03 | Jackson Stent | 0 | 0 | 0 | 0 | 0 | 1 | 1 | 0 | 1 | 0 | 1 | 0 | 0 | 0 | 6 | |
| 02 | Jalon Gates | 3 | 8 | 2 | 6 | 0 | 0 | 0 | 1 | 8 | 0 | 0 | 0 | 0 | 0 | 16 | |
| 30 | Braxton Bonds | 0 | 2 | 0 | 1 | 2 | 4 | 7 | 1 | 2 | 3 | 2 | 0 | 1 | 0 | 28 | |
| 32 | Benjamin Uloko | 1 | 1 | 0 | 0 | 0 | 1 | 1 | 1 | 2 | 0 | 1 | 0 | 0 | 0 | 9 | |
| Team | | | | | 1 | 0 | 1 | | | | | | | | | | |
| Totals | | 27 | 55 | 11 | 23 | 8 | 14 | 7 | 22 | 29 | 14 | 73 | 15 | 17 | 1 | 5 | 200 |
| FG % 1st Half: 13-30 | | 43.3% | 2nd half: 14-25 | | 56.0% | Game: 27-55 | | 49.1% | Deadball | | | | | | | | Rebounds |
| 3FG % 1st Half: 6-12 | | 50.0% | 2nd half: 5-11 | | 45.5% | Game: 11-23 | | 47.8% | | | | | | | | | 2 |
| FT % 1st Half: 1-6 | | 16.7% | 2nd half: 7-8 | | 87.5% | Game: 8-14 | | 57.1% | | | | | | | | | |

Miami 80 - 64

| # | Player | Total | | | 3-Ptr | | | Rebounds | | | PF | TP | A | TO | Blk | Stl | Min |
|----------------------|------------------|--------|-----------------|----|-------|-------------|-----|----------|----------|----|----|----|----|----|-----|-----|----------|
| | | FG | FGA | FT | FTA | Off | Def | Tot | | | | | | | | | |
| 21 | Sam Waardenburg | 2 | 3 | 0 | 1 | 2 | 3 | 4 | 6 | 1 | 1 | 1 | 1 | 1 | 2 | 24 | |
| 15 | Ebuka Izundu | 6 | 8 | 0 | 0 | 3 | 4 | 7 | 11 | 0 | 15 | 2 | 1 | 4 | 2 | 34 | |
| 00 | Chris Lykes | 5 | 9 | 1 | 2 | 3 | 5 | 1 | 4 | 5 | 1 | 14 | 4 | 4 | 0 | 31 | |
| 01 | DJ Vasiljevic | 4 | 12 | 3 | 10 | 2 | 4 | 5 | 2 | 13 | 4 | 0 | 0 | 0 | 0 | 34 | |
| 03 | Anthony Lawrence | 6 | 12 | 4 | 7 | 1 | 4 | 5 | 1 | 17 | 2 | 3 | 2 | 3 | 3 | 33 | |
| 05 | Zach Johnson | 4 | 8 | 1 | 3 | 0 | 1 | 1 | 3 | 9 | 2 | 4 | 0 | 3 | 2 | 27 | |
| 13 | Anthony Mack | 2 | 5 | 0 | 0 | 2 | 2 | 4 | 2 | 6 | 2 | 1 | 0 | 0 | 0 | 17 | |
| Team | | | | | 0 | 1 | 1 | | | | | | | | | | |
| Totals | | 29 | 57 | 11 | 28 | 11 | 17 | 10 | 25 | 35 | 13 | 80 | 17 | 14 | 7 | 9 | 200 |
| FG % 1st Half: 15-28 | | 53.6% | 2nd half: 14-29 | | 48.3% | Game: 29-57 | | 50.9% | Deadball | | | | | | | | Rebounds |
| 3FG % 1st Half: 8-17 | | 47.1% | 2nd half: 3-11 | | 27.3% | Game: 11-28 | | 39.3% | | | | | | | | | 2 |
| FT % 1st Half: 2-2 | | 100.0% | 2nd half: 9-15 | | 60.0% | Game: 11-17 | | 64.7% | | | | | | | | | |

Officials: Bill Covington Jr., AJ Desai, Bert Smith
Technical fouls: Houston Baptist-None, Miami-DJ Vasiljevic.
Attendance: 6553

| Score by periods | 1st | 2nd | Total |
|------------------|-----|-----|-------|
| Houston Baptist | 33 | 40 | 73 |
| Miami | 40 | 40 | 80 |

| | In | Off | 2nd | Fast | Bench |
|--------|-------|-----|--------|-------|-------|
| Points | Paint | T/O | Chance | Break | |
| HBU | 30 | 16 | 3 | 8 | 12 |
| UM | 30 | 24 | 17 | 13 | 15 |

Last FG - HBU 2nd-00:14, UM 2nd-00:58.
Largest lead - HBU by 1 2nd-13:26, UM by 13 2nd-06:30.
HBU led for 00:06, UM led for 39:12. Game was tied for 00:42.
Score tied - 1 time.
Lead changed - 2 times.

Official Basketball Box Score -- Game Totals -- Final Statistics
Fla. Atlantic vs Miami
12/22/18 2:00 pm at Coral Gables, FL (Watsco Center)

Fla. Atlantic 55 - 84

| # | Player | Total | | | 3-Ptr | | | Rebounds | | | PF | TP | A | TO | Blk | Stl | Min |
|----------------------|--------------------|-------|-----------------|----|-------|-------------|-----|----------|----------|----|----|----|----|----|-----|-----|----------|
| | | FG | FGA | FT | FTA | Off | Def | Tot | | | | | | | | | |
| 00 | Jaylen Sobree | 6 | 14 | 4 | 7 | 2 | 2 | 0 | 1 | 1 | 2 | 18 | 1 | 3 | 0 | 0 | 28 |
| 01 | Madiaw Niang | 2 | 6 | 0 | 2 | 0 | 4 | 6 | 2 | 4 | 1 | 2 | 0 | 1 | 1 | 26 | |
| 25 | Karlis Silins | 0 | 0 | 0 | 0 | 0 | 0 | 0 | 0 | 0 | 0 | 0 | 0 | 0 | 0 | 6 | |
| 03 | Anthony Adger | 7 | 14 | 5 | 9 | 0 | 4 | 4 | 2 | 19 | 2 | 4 | 0 | 2 | 3 | 31 | |
| 23 | Richardson Maitre | 0 | 4 | 0 | 2 | 0 | 0 | 1 | 1 | 1 | 0 | 0 | 1 | 0 | 0 | 14 | |
| 10 | Kevaughn Ellis | 0 | 1 | 0 | 1 | 0 | 0 | 0 | 0 | 2 | 0 | 0 | 0 | 0 | 0 | 14 | |
| 11 | Michael Forrest | 2 | 9 | 0 | 4 | 1 | 2 | 0 | 4 | 4 | 3 | 5 | 4 | 0 | 0 | 29 | |
| 12 | Aleksandar Zecevic | 1 | 4 | 0 | 0 | 2 | 3 | 2 | 5 | 0 | 4 | 1 | 1 | 0 | 0 | 14 | |
| 21 | Simeon Lepichev | 2 | 5 | 0 | 1 | 2 | 4 | 3 | 7 | 2 | 5 | 1 | 1 | 0 | 0 | 31 | |
| 24 | Cedric Jackson | 0 | 3 | 0 | 0 | 0 | 0 | 0 | 0 | 2 | 0 | 0 | 0 | 0 | 0 | 7 | |
| Team | | | | | 2 | 5 | 7 | | | | | | | | | | |
| Totals | | 20 | 60 | 9 | 29 | 6 | 9 | 11 | 24 | 35 | 16 | 55 | 11 | 16 | 0 | 3 | 200 |
| FG % 1st Half: 9-30 | | 30.0% | 2nd half: 11-30 | | 36.7% | Game: 20-60 | | 33.3% | Deadball | | | | | | | | Rebounds |
| 3FG % 1st Half: 4-15 | | 26.7% | 2nd half: 5-14 | | 35.7% | Game: 9-29 | | 31.0% | | | | | | | | | 1 |
| FT % 1st Half: 1-2 | | 50.0% | 2nd half: 5-7 | | 71.4% | Game: 6-9 | | 66.7% | | | | | | | | | |

Miami 75 - 74

| # | Player | Total | | | 3-Ptr | | | Rebounds | | | PF | TP | A | TO | Blk | Stl | Min |
|----------------------|------------------|--------|----------------|----|-------|-------------|-----|----------|----------|----|----|----|----|----|-----|-----|----------|
| | | FG | FGA | FT | FTA | Off | Def | Tot | | | | | | | | | |
| 21 | Sam Waardenburg | 1 | 5 | 1 | 4 | 0 | 2 | 2 | 1 | 4 | 1 | 2 | 0 | 0 | 0 | 29 | |
| 15 | Ebuka Izundu | 9 | 11 | 0 | 0 | 2 | 11 | 13 | 1 | 19 | 0 | 1 | 3 | 2 | 3 | 31 | |
| 00 | Chris Lykes | 5 | 12 | 0 | 4 | 2 | 0 | 1 | 1 | 4 | 12 | 7 | 2 | 0 | 3 | 29 | |
| 01 | DJ Vasiljevic | 3 | 7 | 3 | 7 | 0 | 0 | 5 | 5 | 0 | 9 | 3 | 1 | 0 | 1 | 33 | |
| 03 | Anthony Lawrence | 6 | 12 | 3 | 8 | 2 | 2 | 6 | 8 | 2 | 17 | 8 | 3 | 0 | 1 | 33 | |
| 02 | Willie Herenton | 0 | 0 | 0 | 0 | 0 | 0 | 0 | 0 | 0 | 0 | 0 | 0 | 0 | 0 | 1 | |
| 05 | Zach Johnson | 2 | 6 | 0 | 2 | 0 | 3 | 3 | 3 | 6 | 0 | 1 | 1 | 2 | 2 | 23 | |
| 13 | Anthony Mack | 3 | 4 | 2 | 3 | 0 | 0 | 0 | 0 | 2 | 8 | 2 | 0 | 0 | 1 | 21 | |
| Team | | | | | 0 | 3 | 3 | | | | | | | | | | |
| Totals | | 29 | 57 | 9 | 28 | 8 | 10 | 4 | 31 | 35 | 13 | 75 | 21 | 12 | 4 | 10 | 200 |
| FG % 1st Half: 20-34 | | 58.8% | 2nd half: 9-23 | | 39.1% | Game: 29-57 | | 50.9% | Deadball | | | | | | | | Rebounds |
| 3FG % 1st Half: 5-13 | | 38.5% | 2nd half: 4-15 | | 26.7% | Game: 9-28 | | 32.1% | | | | | | | | | 2 |
| FT % 1st Half: 1-1 | | 100.0% | 2nd half: 7-9 | | 77.8% | Game: 8-10 | | 80.0% | | | | | | | | | |

Officials: Clarence Armstrong, Tim Comer, Raymie Styons
Technical fouls: Fla. Atlantic-None, Miami-None.
Attendance: 6222

| Score by periods | 1st | 2nd | Total |
|------------------|-----|-----|-------|
| Fla. Atlantic | 23 | 32 | 55 |
| Miami | 46 | 29 | 75 |

| | In | Off | 2nd | Fast | Bench |
|--------|-------|-----|--------|-------|-------|
| Points | Paint | T/O | Chance | Break | |
| FAU | 20 | 15 | 11 | 5 | 14 |
| UM | 34 | 21 | 7 | 9 | 14 |

Last FG - FAU 2nd-01:11, UM 2nd-02:20.
Largest lead - FAU None, UM by 32 2nd-10:43.
FAU led for 00:00, UM led for 39:11. Game was tied for 00:40.
Score tied - 0 times.
Lead changed - 0 times.

Official Basketball Box Score -- Game Totals -- Final Statistics
Campbell vs Miami
12/29/18 4:00 pm at Coral Gables, FL (Watsco Center)

Campbell 62 - 67

| # | Player | Total | | | 3-Ptr | | | Rebounds | | | PF | TP | A | TO | Blk | Stl | Min |
|---|--------|-------|-----|--|-------|--|--|----------|--|--|----|----|---|----|-----|-----|-----|
| | | FG | FGA | | | | | | | | | | | | | | |

Official Basketball Box Score -- Game Totals -- Final Statistics
NC State vs Miami
01/03/19 7:00 pm at Coral Gables, Fla. (Watsco Center)

NC State 87 • 13-1, 1-0 ACC

| # | Player | Total | | | 3-Ptr | | | Rebounds | | | PF | TP | A | TO | Blk | Stl | Min |
|--------|------------------|--------|--------|--------|--------|--------|--------|----------|-----|-----|----|----|---|----|-----|-----|-----|
| | | FG-FGA | FG-FGA | FT-FTA | FG-FGA | FG-FGA | FT-FTA | Off | Def | Tot | | | | | | | |
| 33 | Wyatt Walker | c | 3-7 | 0-0 | 3-4 | 8 | 3 | 11 | 4 | 9 | 0 | 2 | 0 | 0 | 23 | | |
| 02 | Torin Dorn | g | 3-9 | 0-3 | 1-2 | 0 | 6 | 6 | 1 | 7 | 3 | 1 | 1 | 2 | 33 | | |
| 10 | Braxton Beverly | g | 4-12 | 3-10 | 0-0 | 2 | 2 | 4 | 3 | 11 | 6 | 4 | 0 | 0 | 30 | | |
| 13 | C.J. Bryce | g | 4-10 | 0-3 | 2-2 | 3 | 6 | 9 | 3 | 10 | 2 | 1 | 0 | 0 | 25 | | |
| 24 | Devon Daniels | g | 7-10 | 2-2 | 3-4 | 1 | 7 | 8 | 3 | 19 | 0 | 3 | 1 | 0 | 32 | | |
| 00 | Derek Funderburk | g | 3-3 | 1-1 | 1-2 | 1 | 3 | 4 | 5 | 8 | 0 | 1 | 1 | 2 | 16 | | |
| 04 | Jericole Helles | g | 1-7 | 1-4 | 0-0 | 0 | 2 | 2 | 1 | 3 | 0 | 0 | 0 | 0 | 12 | | |
| 05 | Eric Lockett | g | 0-2 | 0-1 | 0-0 | 2 | 0 | 2 | 1 | 0 | 1 | 0 | 0 | 0 | 6 | | |
| 11 | Markell Johnson | g | 6-8 | 4-6 | 4-4 | 0 | 4 | 4 | 2 | 20 | 5 | 4 | 0 | 0 | 23 | | |
| Team | | | | | | 1 | 0 | 1 | | | | | | | | | |
| Totals | | | 31-68 | 11-30 | 14-18 | 18 | 33 | 51 | 23 | 87 | 17 | 16 | 3 | 4 | 200 | | |

FG % 1st Half: 14-38 36.8% 2nd half: 17-30 56.7% Game: 31-68 45.6% Deadball Rebounds 3
3FG % 1st Half: 5-18 27.8% 2nd half: 6-12 50.0% Game: 11-30 36.7%
FT % 1st Half: 4-6 66.7% 2nd half: 10-12 83.3% Game: 14-18 77.8%

Miami 82 • 8-5, 0-1 ACC

| # | Player | Total | | | 3-Ptr | | | Rebounds | | | PF | TP | A | TO | Blk | Stl | Min |
|--------|------------------|--------|--------|--------|--------|--------|--------|----------|-----|-----|----|----|---|----|-----|-----|-----|
| | | FG-FGA | FG-FGA | FT-FTA | FG-FGA | FG-FGA | FT-FTA | Off | Def | Tot | | | | | | | |
| 21 | Sam Waardenburg | f | 0-2 | 0-1 | 0-0 | 0 | 0 | 0 | 4 | 0 | 0 | 1 | 0 | 0 | 15 | | |
| 15 | Ebuka Izundu | c | 4-8 | 0-1 | 2-5 | 7 | 4 | 11 | 2 | 10 | 2 | 1 | 0 | 0 | 36 | | |
| 00 | Chris Lykes | g | 10-15 | 3-4 | 5-6 | 0 | 0 | 0 | 3 | 28 | 2 | 2 | 0 | 1 | 35 | | |
| 01 | DJ Vasiljevic | g | 1-5 | 1-4 | 3-4 | 0 | 3 | 3 | 1 | 6 | 1 | 0 | 0 | 1 | 27 | | |
| 03 | Anthony Lawrence | g | 4-7 | 3-4 | 1-4 | 1 | 5 | 6 | 1 | 12 | 3 | 2 | 1 | 2 | 28 | | |
| 05 | Zach Johnson | g | 7-17 | 2-5 | 5-10 | 1 | 4 | 5 | 1 | 21 | 4 | 1 | 0 | 2 | 32 | | |
| 13 | Anthony Mack | g | 2-7 | 1-6 | 0-0 | 0 | 2 | 2 | 2 | 5 | 0 | 0 | 0 | 1 | 27 | | |
| Team | | | | | | 0 | 2 | 2 | | | | | | | | | |
| Totals | | | 28-61 | 10-25 | 16-29 | 9 | 20 | 29 | 14 | 82 | 12 | 7 | 1 | 7 | 200 | | |

FG % 1st Half: 17-34 50.0% 2nd half: 11-27 40.7% Game: 28-61 45.9% Deadball Rebounds 4
3FG % 1st Half: 5-11 45.5% 2nd half: 5-14 35.7% Game: 10-25 40.0%
FT % 1st Half: 6-13 46.2% 2nd half: 10-16 62.5% Game: 16-29 55.2%

Officials: Brent Hampton, Doug Shows, Ted Valentine
Technical fouls: NC State-None, Miami-None.
Attendance: 6983

| Score by periods | 1st | 2nd | Total |
|------------------|-----|-----|-------|
| NC State | 37 | 50 | 87 |
| Miami | 45 | 37 | 82 |

| Points | In | Off | 2nd | Fast | Bench |
|--------|----|-----|-----|------|-------|
| ST | 36 | 10 | 19 | 13 | 31 |
| UM | 30 | 20 | 8 | 14 | 26 |

Last FG - ST 2nd-03:41, UM 2nd-00:03.
Largest lead - ST by 7 1st-05:46, UM by 10 2nd-09:53.
ST led for 16:23, UM led for 22:29. Game was tied for 01:08.
Score tied - 3 times.
Lead changed - 7 times.

Official Basketball Box Score -- Game Totals -- Final Statistics
Miami vs Louisville
01/06/19 6:00 pm at Louisville, Ky. (KFC Yum! Center)

Miami 73 • 8-6 (0-2 ACC)

| # | Player | Total | | | 3-Ptr | | | Rebounds | | | PF | TP | A | TO | Blk | Stl | Min |
|--------|------------------|--------|--------|--------|--------|--------|--------|----------|-----|-----|----|----|---|----|-----|-----|-----|
| | | FG-FGA | FG-FGA | FT-FTA | FG-FGA | FG-FGA | FT-FTA | Off | Def | Tot | | | | | | | |
| 15 | Ebuka Izundu | c | 1-5 | 0-0 | 6-7 | 5 | 5 | 10 | 3 | 8 | 0 | 3 | 0 | 0 | 26 | | |
| 00 | Chris Lykes | g | 6-12 | 2-5 | 4-5 | 1 | 3 | 4 | 1 | 18 | 4 | 2 | 0 | 0 | 33 | | |
| 03 | Anthony Lawrence | g | 1-6 | 1-5 | 1-2 | 0 | 1 | 1 | 3 | 4 | 1 | 2 | 0 | 1 | 24 | | |
| 05 | Zach Johnson | g | 7-14 | 1-4 | 4-6 | 0 | 4 | 4 | 1 | 19 | 0 | 3 | 0 | 0 | 37 | | |
| 13 | Anthony Mack | g | 1-3 | 1-2 | 0-0 | 0 | 3 | 3 | 3 | 3 | 1 | 0 | 0 | 0 | 21 | | |
| 01 | DJ Vasiljevic | g | 7-11 | 5-8 | 0-0 | 0 | 4 | 4 | 3 | 19 | 0 | 0 | 0 | 0 | 32 | | |
| 02 | Willie Herenton | g | 0-0 | 0-0 | 0-0 | 0 | 0 | 0 | 0 | 0 | 0 | 0 | 0 | 0 | 2 | | |
| 21 | Sam Waardenburg | g | 1-5 | 0-2 | 0-0 | 4 | 4 | 8 | 2 | 2 | 1 | 2 | 0 | 0 | 25 | | |
| Team | | | | | | 1 | 0 | 1 | | | | | | | | | |
| Totals | | | 24-56 | 10-26 | 15-20 | 11 | 24 | 35 | 16 | 73 | 7 | 13 | 0 | 4 | 200 | | |

FG % 1st Half: 12-25 48.0% 2nd half: 12-31 38.7% Game: 24-56 42.9% Deadball Rebounds 2
3FG % 1st Half: 7-14 50.0% 2nd half: 3-12 25.0% Game: 10-26 38.5%
FT % 1st Half: 10-12 83.3% 2nd half: 5-8 62.5% Game: 15-20 75.0%

Louisville 90 • 10-4 (1-0 ACC)

| # | Player | Total | | | 3-Ptr | | | Rebounds | | | PF | TP | A | TO | Blk | Stl | Min |
|--------|---------------------|--------|--------|--------|--------|--------|--------|----------|-----|-----|----|----|---|----|-----|-----|-----|
| | | FG-FGA | FG-FGA | FT-FTA | FG-FGA | FG-FGA | FT-FTA | Off | Def | Tot | | | | | | | |
| 24 | Dwayne Sutton | f | 4-9 | 1-5 | 4-5 | 4 | 3 | 7 | 1 | 13 | 2 | 1 | 0 | 0 | 34 | | |
| 33 | Jordan Nwora | f | 8-16 | 3-6 | 1-1 | 1 | 6 | 7 | 1 | 20 | 1 | 1 | 0 | 1 | 37 | | |
| 23 | Steven Enoch | c | 3-5 | 0-0 | 0-0 | 0 | 2 | 2 | 2 | 6 | 0 | 1 | 0 | 0 | 13 | | |
| 01 | Christen Cunningham | g | 4-8 | 3-5 | 0-1 | 0 | 4 | 4 | 2 | 11 | 5 | 1 | 0 | 0 | 35 | | |
| 02 | Darius Perry | g | 0-1 | 0-1 | 2-2 | 0 | 0 | 0 | 2 | 2 | 0 | 2 | 0 | 0 | 4 | | |
| 00 | Akoy Agau | g | 0-1 | 0-0 | 0-0 | 0 | 0 | 0 | 0 | 1 | 0 | 1 | 0 | 0 | 3 | | |
| 03 | Jo Griffin | g | 0-0 | 0-0 | 0-0 | 0 | 0 | 0 | 0 | 0 | 0 | 0 | 0 | 0 | 0+ | | |
| 04 | Khwan Fore | g | 1-2 | 1-1 | 0-0 | 0 | 1 | 1 | 2 | 3 | 1 | 0 | 0 | 0 | 13 | | |
| 05 | Malik Williams | g | 8-14 | 2-4 | 1-2 | 6 | 5 | 11 | 2 | 19 | 0 | 0 | 1 | 0 | 23 | | |
| 13 | VJ King | g | 2-3 | 0-0 | 0-0 | 3 | 0 | 3 | 2 | 4 | 1 | 0 | 0 | 0 | 10 | | |
| 30 | Ryan McMahon | g | 3-10 | 3-9 | 3-4 | 0 | 3 | 3 | 2 | 12 | 9 | 0 | 0 | 0 | 28 | | |
| Team | | | | | | 1 | 0 | 1 | | | | | | | | | |
| Totals | | | 33-69 | 13-31 | 11-15 | 15 | 24 | 39 | 16 | 90 | 19 | 7 | 1 | 1 | 200 | | |

FG % 1st Half: 13-30 43.3% 2nd half: 20-39 51.3% Game: 33-69 47.8% Deadball Rebounds 1
3FG % 1st Half: 5-15 33.3% 2nd half: 8-16 50.0% Game: 13-31 41.9%
FT % 1st Half: 9-13 69.2% 2nd half: 2-2 100.0% Game: 11-15 73.3%

Officials: A.J. Desai, John Gaffney, Jamie Luckie
Technical fouls: Miami-None, Louisville-None.
Attendance: 15050

| Score by periods | 1st | 2nd | Total |
|------------------|-----|-----|-------|
| Miami | 41 | 32 | 73 |
| Louisville | 40 | 50 | 90 |

| Points | In | Off | 2nd | Fast | Bench |
|--------|----|-----|-----|------|-------|
| UM | 22 | 7 | 7 | 4 | 21 |
| UL | 26 | 11 | 18 | 10 | 38 |

Last FG - UM 2nd-01:05, UL 2nd-01:19.
Largest lead - UM by 15 1st-09:28, UL by 18 2nd-03:50.
UM led for 24:20, UL led for 14:51. Game was tied for 00:49.
Score tied - 1 time.
Lead changed - 2 times.

Official Basketball Box Score -- Game Totals -- Final Statistics
Miami vs Florida State
01/09/19 9:00 pm at the Tucker Center - Tallahassee, Florida

Miami 62 • 8-7, 0-3 ACC

| # | Player | Total | | | 3-Ptr | | | Rebounds | | | PF | TP | A | TO | Blk | Stl | Min |
|--------|------------------|--------|--------|--------|--------|--------|--------|----------|-----|-----|----|----|---|----|-----|-----|-----|
| | | FG-FGA | FG-FGA | FT-FTA | FG-FGA | FG-FGA | FT-FTA | Off | Def | Tot | | | | | | | |
| 15 | Ebuka Izundu | c | 6-10 | 0-0 | 1-1 | 5 | 4 | 9 | 4 | 13 | 1 | 2 | 0 | 0 | 27 | | |
| 00 | Chris Lykes | g | 5-12 | 1-3 | 6-6 | 0 | 3 | 3 | 17 | 2 | 0 | 0 | 1 | 35 | | | |
| 03 | Anthony Lawrence | g | 4-9 | 1-3 | 5-6 | 0 | 4 | 4 | 3 | 14 | 2 | 4 | 0 | 0 | 32 | | |
| 05 | Zach Johnson | g | 2-11 | 0-3 | 2-4 | 1 | 5 | 6 | 3 | 6 | 0 | 5 | 0 | 2 | 34 | | |
| 13 | Anthony Mack | g | 1-6 | 0-3 | 0-0 | 0 | 2 | 2 | 0 | 4 | 0 | 0 | 0 | 0 | 26 | | |
| 01 | DJ Vasiljevic | g | 2-6 | 2-6 | 0-1 | 2 | 3 | 5 | 2 | 6 | 1 | 0 | 0 | 0 | 29 | | |
| 02 | Willie Herenton | g | 0-0 | 0-0 | 0-0 | 0 | 0 | 0 | 0 | 0 | 0 | 0 | 0 | 0 | 3 | | |
| 21 | Sam Waardenburg | g | 0-0 | 0-0 | 4-4 | 0 | 0 | 0 | 0 | 4 | 0 | 0 | 0 | 0 | 14 | | |
| Team | | | | | | 0 | 2 | 2 | | | | | | | | | |
| Totals | | | 20-54 | 4-18 | 18-22 | 8 | 23 | 31 | 15 | 62 | 10 | 12 | 0 | 3 | 200 | | |

FG % 1st Half: 7-24 29.2% 2nd half: 13-30 43.3% Game: 20-54 37.0% Deadball Rebounds 2,4
3FG % 1st Half: 2-10 20.0% 2nd half: 2-8 25.0% Game: 4-18 22.2%
FT % 1st Half: 13-15 86.7% 2nd half: 5-7 71.4% Game: 18-22 81.8%

Florida State 68 • 13-2, 1-1 ACC

| # | Player | Total | | | 3-Ptr | | | Rebounds | | | PF | TP | A | TO | Blk | Stl | Min |
|--------|--------------------|--------|--------|--------|--------|--------|--------|----------|-----|-----|----|----|---|----|-----|-----|-----|
| | | FG-FGA | FG-FGA | FT-FTA | FG-FGA | FG-FGA | FT-FTA | Off | Def | Tot | | | | | | | |
| 00 | Cofer, Phil | f | 3-8 | 1-4 | 0-0 | 2 | 4 | 6 | 1 | 7 | 2 | 1 | 0 | 0 | 29 | | |
| 21 | Koumadje, Christ | c | 0-6 | 0-0 | 1-2 | 3 | 2 | 5 | 3 | 1 | 2 | 0 | 0 | 0 | 14 | | |
| 03 | Forrest, Trent | g | 2-8 | 0-3 | 2-4 | 1 | 5 | 6 | 0 | 6 | 1 | 2 | 1 | 2 | 27 | | |
| 14 | Mann, Terance | g | 3-5 | 1-1 | 0-0 | 2 | 4 | 6 | 2 | 7 | 2 | 2 | 0 | 1 | 28 | | |
| 23 | Walker, MJ | g | 2-6 | 0-4 | 2-2 | 0 | 3 | 3 | 1 | 6 | 2 | 1 | 1 | 2 | 20 | | |
| 01 | Gray, RaiQuan | g | 3-4 | 0-1 | 0-0 | 1 | 2 | 3 | 1 | 6 | 3 | 1 | 0 | 1 | 17 | | |
| 05 | Savoy, PJ | g | 4-10 | 2-8 | 0-0 | 0 | 1 | 1 | 1 | 10 | 0 | 0 | 0 | 1 | 17 | | |
| 11 | Nichols, David | g | 5-8 | 1-3 | 2-3 | 0 | 1 | 1 | 3 | 13 | 3 | 1 | 0 | 0 | 22 | | |
| 13 | Polite, Anthony | g | 0-0 | 0-0 | 0-0 | 0 | 0 | 0 | 0 | 2 | 0 | 0 | 0 | 0 | 2 | | |
| 24 | Vassell, Devin | g | 1-2 | 1-2 | 0-0 | 0 | 0 | 0 | 0 | 1 | 3 | 0 | 0 | 0 | 7 | | |
| 25 | Kabengele, Mfiondu | g | 4-7 | 0-0 | 1-2 | 2 | 5 | 7 | 5 | 9 | 0 | 1 | 1 | 0 | 17 | | |
| Team | | | | | | 0 | 0 | 0 | | | | | | | | | |
| Totals | | | 27-64 | 6-26 | 8-13 | 11 | 27 | 38 | 20 | 68 | 15 | 9 | 3 | 7 | 200 | | |

FG % 1st Half: 13-33 39.4% 2nd half: 14-31 45.2% Game: 27-64 42.2% Deadball Rebounds 4,1
3FG % 1st Half: 3-15 20.0% 2nd half: 3-11 27.3% Game: 6-26 23.1%
FT % 1st Half: 4-5 80.0% 2nd half: 4-8 50.0% Game: 8-13 61.5%

Officials: Mike Eades, Pat Driscoll, Tim Clougherty
Technical fouls: Miami-None, Florida State-None.
Attendance: 10531

| Score by periods | 1st | 2nd | Total |
|------------------|-----|-----|-------|
| Miami | 29 | 33 | 62 |
| Florida State | 33 | 35 | 68 |

| Points | In | Off | 2nd | Fast | Bench |
|--------|----|-----|-----|------|-------|
| UM | 28 | 10 | 7 | 5 | 10 |
| FS | 36 | 11 | 10 | 8 | 41 |

Last FG - UM 2nd-00:56, FS 2nd-00:29.
Largest lead - UM by 3 1st-16:49, FS by 13 2nd-07:15.
UM led for 09:24, FS led for 27:48. Game was tied for 02:44.
Score tied - 4 times.
Lead changed - 6 times.

Official Basketball Box Score -- Game Totals -- Final Statistics
Wake Forest vs Miami
01/12/19 2:00 pm at Coral Gables, Fla. (Watsco Center)

Wake Forest 65 • 7-8 (0-3 ACC)

| # | Player | Total | | | 3-Ptr | | | Rebounds | | | PF | TP | A | TO | Blk | Stl | Min |
|----|-------------------|--------|--------|--------|--------|--------|--------|----------|-----|-----|----|----|---|----|-----|-----|-----|
| | | FG-FGA | FG-FGA | FT-FTA | FG-FGA | FG-FGA | FT-FTA | Off | Def | Tot | | | | | | | |
| 10 | Jaylen Hoard | f | 3-12 | 0-0 | 0-0 | 4 | 7 | 11 | 5 | 6 | 0 | 4 | 0 | 0 | 34 | | |
| 35 | Ikenna Smart | f | 2-3 | 0-0 | 0-0 | 2 | 3 | 5 | 1 | 4 | 0 | 0 | 0 | 0 | 14 | | |
| 00 | Brandon Childress | g | 2-12 | 2-9 | 5-5 | 1 | 2 | 3 | 4 | 11 | | | | | | | |

Official Basketball Box Score -- Game Totals -- Final Statistics
North Carolina vs Miami
 01/19/19 12:00 pm at Coral Gables, Fla. (Watsco Center)

North Carolina 85 - 134 (4-1 ACC)

| # | Player | Total | | | 3-Ptr | | | Rebounds | | | PF | TP | A | TO | Blk | Stl | Min |
|--|------------------|--------|--------------|-------------|--------------|-----------|-----------|-----------|-----------|-----------|-----------|-----------|----------|----------|------------|-----|-----|
| | | FG-FGA | FG-FGA | FT-FTA | FG-FGA | FG-FGA | FT-FTA | Off | Def | Tot | | | | | | | |
| 15 | Garrison Brooks | 1 | 2-5 | 0-0 | 0-0 | 2 | 5 | 7 | 3 | 4 | 0 | 2 | 0 | 0 | 0 | 28 | |
| 32 | Luke Maye | 1 | 7-13 | 0-2 | 0-0 | 2 | 7 | 9 | 4 | 14 | 4 | 2 | 0 | 0 | 28 | | |
| 02 | Coby White | g | 6-12 | 1-5 | 2-2 | 0 | 5 | 5 | 0 | 15 | 8 | 3 | 0 | 3 | 33 | | |
| 13 | Cameron Johnson | g | 8-14 | 5-7 | 1-1 | 4 | 3 | 7 | 2 | 22 | 2 | 3 | 0 | 0 | 35 | | |
| 24 | Kenny Williams | g | 6-9 | 3-5 | 1-3 | 2 | 2 | 4 | 2 | 16 | 7 | 0 | 0 | 0 | 34 | | |
| 00 | Seventh Woods | g | 0-0 | 0-0 | 0-0 | 0 | 0 | 0 | 1 | 0 | 0 | 2 | 0 | 0 | 4 | | |
| 01 | Leaky Black | g | 0-1 | 0-0 | 0-0 | 0 | 2 | 2 | 1 | 0 | 0 | 1 | 0 | 0 | 6 | | |
| 03 | Andrew Platek | g | 1-1 | 0-0 | 0-0 | 0 | 0 | 0 | 0 | 2 | 0 | 0 | 0 | 0 | 3 | | |
| 04 | Brandon Robinson | g | 1-1 | 0-1 | 0-0 | 0 | 0 | 0 | 2 | 0 | 4 | 1 | 0 | 0 | 16 | | |
| 05 | Nassir Little | g | 3-4 | 0-0 | 6-8 | 1 | 1 | 2 | 4 | 12 | 1 | 1 | 1 | 2 | 13 | | |
| 42 | Brandon Huffman | g | 0-0 | 0-0 | 0-0 | 0 | 0 | 0 | 0 | 0 | 0 | 0 | 0 | 0 | 0+ | | |
| Totals | | | 33-60 | 9-20 | 10-14 | 13 | 25 | 38 | 19 | 85 | 26 | 15 | 1 | 7 | 200 | | |
| FG % 1st Half: 15-30 50.0% 2nd half: 18-30 60.0% Game: 33-60 55.0% | | | | | | | | | | | | | | | | | |
| 3FG % 1st Half: 4-10 40.0% 2nd half: 5-10 50.0% Game: 9-20 45.0% | | | | | | | | | | | | | | | | | |
| FT % 1st Half: 3-4 75.0% 2nd half: 7-10 70.0% Game: 10-14 71.4% | | | | | | | | | | | | | | | | | |

Miami 76 - 98 (1-4 ACC)

| # | Player | Total | | | 3-Ptr | | | Rebounds | | | PF | TP | A | TO | Blk | Stl | Min |
|--|------------------|--------|--------------|-------------|--------------|----------|-----------|-----------|-----------|-----------|-----------|-----------|----------|----------|------------|-----|-----|
| | | FG-FGA | FG-FGA | FT-FTA | FG-FGA | FG-FGA | FT-FTA | Off | Def | Tot | | | | | | | |
| 15 | Ebuka Izundu | c | 6-10 | 0-0 | 1-1 | 3 | 5 | 8 | 3 | 13 | 1 | 1 | 1 | 1 | 32 | | |
| 00 | Chris Lykes | g | 8-16 | 4-8 | 0-0 | 1 | 2 | 3 | 2 | 20 | 6 | 3 | 0 | 2 | 36 | | |
| 03 | Anthony Lawrence | g | 5-7 | 3-4 | 5-6 | 0 | 0 | 0 | 4 | 18 | 0 | 1 | 1 | 1 | 30 | | |
| 05 | Zach Johnson | g | 5-12 | 0-3 | 7-10 | 0 | 5 | 5 | 2 | 17 | 3 | 3 | 0 | 2 | 36 | | |
| 13 | Anthony Mack | g | 0-2 | 0-2 | 0-0 | 0 | 1 | 1 | 2 | 0 | 0 | 1 | 0 | 0 | 18 | | |
| 01 | DJ Vasiljevic | g | 1-5 | 1-2 | 0-0 | 1 | 2 | 3 | 1 | 3 | 0 | 1 | 0 | 1 | 22 | | |
| 21 | Sam Waardenburg | g | 2-3 | 1-2 | 0-1 | 1 | 2 | 3 | 1 | 5 | 3 | 1 | 0 | 0 | 26 | | |
| Totals | | | 27-55 | 9-21 | 13-18 | 6 | 17 | 23 | 15 | 76 | 13 | 11 | 2 | 7 | 200 | | |
| FG % 1st Half: 12-29 41.4% 2nd half: 15-26 57.7% Game: 27-55 49.1% | | | | | | | | | | | | | | | | | |
| 3FG % 1st Half: 7-14 50.0% 2nd half: 2-7 28.6% Game: 9-21 42.9% | | | | | | | | | | | | | | | | | |
| FT % 1st Half: 6-9 66.7% 2nd half: 7-9 77.8% Game: 13-18 72.2% | | | | | | | | | | | | | | | | | |

Officials: Brent Hampton, Jeffrey Anderson, Bret Smith
 Technical fouls: North Carolina-None, Miami-None.
 Attendance: 7131

| Score by periods | 1st | 2nd | Total |
|------------------|-----|-----|-------|
| North Carolina | 37 | 48 | 85 |
| Miami | 37 | 39 | 76 |

| | Points | In | Off | 2nd | Fast | Bench |
|----|--------|-------|-----|--------|-------|-------|
| | | Paint | T/O | Chance | Break | |
| NC | 32 | 13 | 14 | 6 | 14 | 14 |
| UM | 32 | 10 | 10 | 5 | 8 | 8 |

Score tied - 6 times.
Lead changed - 18 times.

Last FG - NC 2nd-00:47, UM 2nd-00:13.
 Largest lead - NC by 12 2nd-00:28, UM by 4 1st-14:08.
 NC led for 27:46, UM led for 05:52. Game was tied for 06:22.

Official Basketball Box Score -- Game Totals -- Final Statistics
Florida State vs Miami
 01/27/19 6:00 pm at Coral Gables, FL (Watsco Center)

Florida State 78 - 15-5 (3-4)

| # | Player | Total | | | 3-Ptr | | | Rebounds | | | PF | TP | A | TO | Blk | Stl | Min |
|--|--------------------|--------|--------------|--------------|--------------|----------|-----------|-----------|-----------|-----------|-----------|-----------|----------|----------|------------|-----|-----|
| | | FG-FGA | FG-FGA | FT-FTA | FG-FGA | FG-FGA | FT-FTA | Off | Def | Tot | | | | | | | |
| 21 | Koumadje, Christ | c | 4-5 | 0-0 | 1-2 | 0 | 4 | 4 | 4 | 9 | 0 | 1 | 1 | 0 | 11 | | |
| 03 | Forrest, Trent | g | 2-4 | 0-1 | 0-0 | 1 | 3 | 4 | 1 | 4 | 6 | 2 | 0 | 3 | 32 | | |
| 05 | Savoy, PJ | g | 2-5 | 2-4 | 1-1 | 0 | 2 | 2 | 0 | 7 | 1 | 0 | 0 | 1 | 13 | | |
| 14 | Mann, Terance | g | 4-8 | 2-2 | 0-0 | 3 | 7 | 10 | 3 | 10 | 4 | 2 | 0 | 0 | 34 | | |
| 23 | Walker, MJ | g | 7-10 | 6-7 | 2-2 | 0 | 2 | 2 | 1 | 22 | 5 | 1 | 1 | 0 | 35 | | |
| 00 | Cofer, Phil | g | 1-3 | 1-2 | 1-2 | 0 | 1 | 1 | 1 | 4 | 1 | 1 | 0 | 0 | 19 | | |
| 01 | Gray, RaiQuan | g | 1-2 | 0-0 | 0-0 | 0 | 2 | 2 | 1 | 2 | 0 | 1 | 0 | 1 | 10 | | |
| 11 | Nichols, David | g | 0-0 | 0-0 | 1-2 | 0 | 1 | 1 | 4 | 1 | 2 | 2 | 0 | 0 | 12 | | |
| 13 | Polite, Anthony | g | 1-2 | 0-1 | 0-0 | 0 | 0 | 0 | 0 | 2 | 1 | 1 | 0 | 0 | 7 | | |
| 24 | Vassell, Devin | g | 0-2 | 0-1 | 0-0 | 0 | 0 | 0 | 0 | 0 | 0 | 0 | 0 | 0 | 3 | | |
| 25 | Kabengele, Mfiondu | g | 6-9 | 1-2 | 4-5 | 1 | 5 | 6 | 2 | 17 | 0 | 3 | 2 | 0 | 24 | | |
| Totals | | | 28-50 | 12-20 | 10-14 | 6 | 28 | 34 | 17 | 78 | 20 | 14 | 4 | 5 | 200 | | |
| FG % 1st Half: 17-31 54.8% 2nd half: 11-19 57.9% Game: 28-50 56.0% | | | | | | | | | | | | | | | | | |
| 3FG % 1st Half: 7-11 63.6% 2nd half: 5-9 55.6% Game: 12-20 60.0% | | | | | | | | | | | | | | | | | |
| FT % 1st Half: 4-7 57.1% 2nd half: 6-7 85.7% Game: 10-14 71.4% | | | | | | | | | | | | | | | | | |

Miami 66 - 9-10 (1-6)

| # | Player | Total | | | 3-Ptr | | | Rebounds | | | PF | TP | A | TO | Blk | Stl | Min |
|---|------------------|--------|--------------|-------------|--------------|----------|-----------|-----------|-----------|-----------|-----------|-----------|----------|----------|------------|-----|-----|
| | | FG-FGA | FG-FGA | FT-FTA | FG-FGA | FG-FGA | FT-FTA | Off | Def | Tot | | | | | | | |
| 15 | Ebuka Izundu | c | 3-4 | 0-0 | 3-4 | 0 | 3 | 3 | 5 | 9 | 0 | 1 | 2 | 0 | 28 | | |
| 00 | Chris Lykes | g | 0-12 | 0-7 | 1-2 | 2 | 0 | 2 | 1 | 1 | 2 | 3 | 0 | 1 | 28 | | |
| 03 | Anthony Lawrence | g | 4-8 | 0-3 | 3-5 | 2 | 5 | 7 | 1 | 11 | 4 | 3 | 1 | 0 | 35 | | |
| 05 | Zach Johnson | g | 8-12 | 4-7 | 0-0 | 0 | 4 | 4 | 4 | 20 | 4 | 1 | 0 | 2 | 29 | | |
| 13 | Anthony Mack | g | 0-3 | 0-1 | 0-0 | 1 | 1 | 2 | 0 | 0 | 0 | 0 | 0 | 0 | 19 | | |
| 01 | DJ Vasiljevic | g | 4-11 | 1-8 | 3-0 | 3 | 3 | 3 | 2 | 12 | 0 | 0 | 0 | 2 | 35 | | |
| 02 | Willie Herenton | g | 0-1 | 0-1 | 0-0 | 0 | 0 | 0 | 0 | 0 | 0 | 0 | 0 | 0 | 2 | | |
| 21 | Sam Waardenburg | g | 4-4 | 2-2 | 3-4 | 0 | 2 | 2 | 4 | 13 | 1 | 1 | 0 | 0 | 24 | | |
| Totals | | | 23-55 | 7-29 | 13-18 | 8 | 18 | 26 | 17 | 66 | 11 | 10 | 3 | 5 | 200 | | |
| FG % 1st Half: 9-25 36.0% 2nd half: 14-30 46.7% Game: 23-55 41.8% | | | | | | | | | | | | | | | | | |
| 3FG % 1st Half: 3-12 25.0% 2nd half: 4-17 23.5% Game: 7-29 24.1% | | | | | | | | | | | | | | | | | |
| FT % 1st Half: 7-11 63.6% 2nd half: 6-7 85.7% Game: 13-18 72.2% | | | | | | | | | | | | | | | | | |

Officials: Jerry Heater, John Gaffney, Ron Groover
 Technical fouls: Florida State-None, Miami-None.
 Attendance: 7122

| Score by periods | 1st | 2nd | Total |
|------------------|-----|-----|-------|
| Florida State | 45 | 33 | 78 |
| Miami | 28 | 38 | 66 |

Last FG - FS 2nd-00:50, UM 2nd-00:10.
 Largest lead - FS by 21 2nd-07:44, UM None.
 FS led for 39:47, UM led for 00:00. Game was tied for 00:13.

Official Basketball Box Score -- Game Totals -- Final Statistics
Miami vs Syracuse
 1/24/19 8:05 p.m. at Carrier Dome, Syracuse, N.Y.

Miami 53 - (9-9) (1-5)

| # | Player | Total | | | 3-Ptr | | | Rebounds | | | PF | TP | A | TO | Blk | Stl | Min |
|--|------------------|--------|--------------|-------------|------------|-----------|-----------|-----------|----------|-----------|-----------|-----------|----------|----------|------------|-----|-----|
| | | FG-FGA | FG-FGA | FT-FTA | FG-FGA | FG-FGA | FT-FTA | Off | Def | Tot | | | | | | | |
| 21 | Sam Waardenburg | f | 0-2 | 0-1 | 0-0 | 1 | 2 | 3 | 3 | 0 | 1 | 5 | 0 | 0 | 22 | | |
| 15 | Ebuka Izundu | c | 3-7 | 0-0 | 2-2 | 4 | 6 | 10 | 2 | 8 | 2 | 1 | 0 | 0 | 37 | | |
| 00 | Chris Lykes | g | 4-15 | 0-8 | 0-0 | 1 | 2 | 3 | 1 | 8 | 2 | 3 | 1 | 2 | 32 | | |
| 01 | DJ Vasiljevic | g | 4-9 | 3-8 | 0-0 | 3 | 5 | 8 | 1 | 11 | 1 | 0 | 0 | 0 | 33 | | |
| 03 | Anthony Lawrence | g | 2-8 | 1-4 | 3-4 | 1 | 6 | 7 | 0 | 8 | 3 | 2 | 0 | 2 | 34 | | |
| 02 | Willie Herenton | g | 1-1 | 1-1 | 0-0 | 0 | 0 | 0 | 0 | 3 | 0 | 0 | 0 | 0 | 2 | | |
| 05 | Zach Johnson | g | 4-13 | 1-5 | 0-0 | 0 | 1 | 1 | 0 | 9 | 1 | 1 | 0 | 0 | 26 | | |
| 13 | Anthony Mack | g | 2-4 | 2-2 | 0-0 | 0 | 0 | 0 | 0 | 6 | 1 | 0 | 0 | 0 | 14 | | |
| Totals | | | 20-59 | 8-29 | 5-6 | 15 | 24 | 39 | 8 | 53 | 11 | 13 | 1 | 4 | 200 | | |
| FG % 1st Half: 10-29 34.5% 2nd half: 10-30 33.3% Game: 20-59 33.9% | | | | | | | | | | | | | | | | | |
| 3FG % 1st Half: 5-17 29.4% 2nd half: 3-12 25.0% Game: 8-29 27.6% | | | | | | | | | | | | | | | | | |
| FT % 1st Half: 4-4 100.0% 2nd half: 1-2 50.0% Game: 5-6 83.3% | | | | | | | | | | | | | | | | | |

Syracuse 73 - (14-5) (5-1)

| # | Player | Total | | | 3-Ptr | | | Rebounds | | | PF | TP | A | TO | Blk | Stl | Min |
|----|-----------------|--------|--------|--------|--------|--------|--------|----------|-----|-----|----|----|---|----|-----|-----|-----|
| | | FG-FGA | FG-FGA | FT-FTA | FG-FGA | FG-FGA | FT-FTA | Off | Def | Tot | | | | | | | |
| 11 | Oshae Brissett | f | 2-8 | 0-2 | 3-3 | 1 | 2 | 3 | 1 | 7 | 2 | 1 | 1 | 0 | 26 | | |
| 33 | Elijah Hughes | f | 8-13 | 6-9 | 0-0 | 0 | 3 | 3 | 0 | 22 | 3 | 0 | 3 | 3 | 37 | | |
| 13 | Paschal Chukwu | c | 3-3 | 0-0 | 0-0 | 0 | 4 | 4 | 3 | 6 | 0 | 0 | 5 | 0 | 21 | | |
| 23 | Frank Howard | g | 3-7 | 3-6 | 0-0 | 1 | 1 | 2 | 1 | 9 | 1 | 1 | 1 | 1 | 27 | | |
| 25 | Tyus Battle | g | 3-8 | 1-5 | 3-3 | 1 | 5 | 6 | 0 | 10 | 9 | 0 | 0 | 0 | 36 | | |
| 05 | Jalen Carey | g | 0-1 | 0-0 | 0-0 | 0 | 0 | 0 | 0 | 0 | 0 | 0 | 1 | 0 | 3 | | |
| 20 | Robert Braswell | g | 0-1 | 0-0 | 0-0 | 0 | 0 | 0 | 0 | 0 | 0 | 0 | 0 | 0 | 2 | | |
| 21 | Marek Dolezal | g | 2-3 | 1-2 | 0-0 | 1 | 4 | 5 | 0 | 5 | 2 | 0 | 0 | 0 | 23 | | |
| 34 | Bourama Sidibe | g | 1-2 | 0-0 | 0-0 | 0 | 1 | 1 | 2 | 2 | 0 | 2 | 0 | 3 | 10 | | |
| 35 | Buddy Boehem | g | 4-7 | 3-6 | 1-2 | 0 | 3 | 3 | 1 | 12 | 2 | 0 | 0 | 0 | | | |

Official Basketball Box Score -- Game Totals -- Final Statistics

Miami vs Virginia
02/02/19 2:00 pm at Charlottesville, Va. (JPJ Arena)

Miami 46 - 9-12 (1-8 ACC)

| # | Player | Total | | | 3-Ptr | | | Rebounds | | | PF | TP | A | TO | Blk | Stl | Min |
|-----------------|------------------|--------|--------|--------|-----------|--------|--------|----------|-------|-------|-------------------|----|---|----|-----|-----|-----|
| | | FG-FGA | FG-FGA | FT-FTA | FG-FGA | FG-FGA | FT-FTA | Off | Def | Tot | | | | | | | |
| 15 | Ebuka Izundu | c | 4-7 | 0-0 | 0-2 | 3 | 8 | 11 | 4 | 8 | 0 | 1 | 0 | 1 | 34 | | |
| 00 | Chris Lykes | c | 5-13 | 2-7 | 4-7 | 1 | 3 | 4 | 3 | 16 | 1 | 0 | 0 | 1 | 35 | | |
| 01 | DJ Vasiljevic | g | 0-3 | 0-3 | 0-0 | 0 | 2 | 2 | 0 | 0 | 0 | 1 | 0 | 1 | 16 | | |
| 03 | Anthony Lawrence | g | 0-7 | 0-5 | 2-2 | 0 | 0 | 0 | 1 | 2 | 3 | 1 | 0 | 1 | 34 | | |
| 05 | Zach Johnson | g | 4-10 | 1-2 | 1-2 | 0 | 3 | 3 | 3 | 10 | 2 | 2 | 1 | 1 | 39 | | |
| 13 | Anthony Mack | g | 0-1 | 0-1 | 0-0 | 0 | 0 | 0 | 0 | 0 | 0 | 1 | 0 | 0 | 6 | | |
| 21 | Sam Waardenburg | g | 4-9 | 1-3 | 1-2 | 1 | 2 | 3 | 3 | 10 | 0 | 1 | 1 | 1 | 36 | | |
| Team | | | | | | 0 | 1 | 1 | | | | | | | | | |
| Totals | | | 17-50 | 4-21 | 8-15 | 5 | 19 | 24 | 14 | 46 | 6 | 7 | 2 | 6 | 200 | | |
| FG % 1st Half: | | | 7-25 | 28.0% | 2nd half: | 10-25 | 40.0% | Game: | 17-50 | 34.0% | Deadball Rebounds | | | | | | |
| 3FG % 1st Half: | | | 3-12 | 25.0% | 2nd half: | 1-9 | 11.1% | Game: | 4-21 | 19.0% | 5 | | | | | | |
| FT % 1st Half: | | | 4-7 | 57.1% | 2nd half: | 4-8 | 50.0% | Game: | 8-15 | 53.3% | | | | | | | |

Virginia 56 - 20-1 (8-1 ACC)

| # | Player | Total | | | 3-Ptr | | | Rebounds | | | PF | TP | A | TO | Blk | Stl | Min |
|-----------------|-----------------|--------|--------|--------|-----------|--------|--------|----------|-------|-------|-------------------|----|---|----|-----|-----|-----|
| | | FG-FGA | FG-FGA | FT-FTA | FG-FGA | FG-FGA | FT-FTA | Off | Def | Tot | | | | | | | |
| 25 | Marnadi Diakite | f | 4-7 | 0-0 | 3-4 | 5 | 1 | 6 | 4 | 11 | 0 | 2 | 3 | 0 | 31 | | |
| 33 | Jack Salt | c | 3-5 | 0-0 | 1-1 | 2 | 7 | 9 | 1 | 7 | 0 | 1 | 0 | 0 | 18 | | |
| 00 | Kihei Clark | g | 3-5 | 2-3 | 1-3 | 0 | 5 | 5 | 1 | 9 | 6 | 6 | 0 | 0 | 37 | | |
| 05 | Kyle Guy | g | 4-15 | 2-8 | 0-0 | 0 | 4 | 4 | 1 | 10 | 3 | 0 | 0 | 1 | 38 | | |
| 12 | De'Andre Hunter | g | 6-13 | 1-2 | 1-2 | 1 | 5 | 6 | 2 | 14 | 2 | 2 | 1 | 2 | 39 | | |
| 02 | Braxton Key | g | 2-5 | 1-3 | 0-0 | 1 | 7 | 8 | 1 | 5 | 4 | 2 | 2 | 2 | 27 | | |
| 24 | Marco Anthony | g | 0-0 | 0-0 | 0-0 | 0 | 0 | 0 | 0 | 0 | 0 | 0 | 0 | 0 | 1 | | |
| 30 | Jay Huff | g | 0-2 | 0-1 | 0-0 | 1 | 1 | 2 | 0 | 0 | 1 | 1 | 0 | 0 | 9 | | |
| Team | | | | | | 2 | 0 | 2 | | | | | | | | | |
| Totals | | | 22-52 | 6-17 | 6-10 | 12 | 30 | 42 | 10 | 56 | 16 | 14 | 6 | 5 | 200 | | |
| FG % 1st Half: | | | 11-28 | 39.3% | 2nd half: | 11-24 | 45.8% | Game: | 22-52 | 42.3% | Deadball Rebounds | | | | | | |
| 3FG % 1st Half: | | | 3-9 | 33.3% | 2nd half: | 3-8 | 37.5% | Game: | 6-17 | 35.3% | 3 | | | | | | |
| FT % 1st Half: | | | 3-4 | 75.0% | 2nd half: | 3-6 | 50.0% | Game: | 6-10 | 60.0% | | | | | | | |

Officials: Lamar Simpson, Jeff Clark, Mike Roberts
Technical fouls: Miami-None, Virginia-None.
Attendance: 13978

| Score by periods | 1st | 2nd | Total |
|------------------|-----|-----|-------|
| Miami | 21 | 25 | 46 |
| Virginia | 28 | 28 | 56 |

Last FG - UM 2nd-00:28, VA 2nd-02:37.
Largest lead - UM by 2 1st-11:08, VA by 13 2nd-02:37.
UM led for 01:12, VA led for 35:12. Game was tied for 03:36.

| Points | In | Off | 2nd | Fast | Bench |
|--------|----|-----|-----|------|-------|
| UM | 24 | 4 | 6 | 3 | 10 |
| VA | 26 | 8 | 14 | 6 | 5 |

Score tied - 3 times.
Lead changed - 2 times.

Official Basketball Box Score -- Game Totals -- Final Statistics

Notre Dame vs Miami
02/06/19 7:00 pm at Coral Gables, Fla. (Watso Center)

Notre Dame 47 - 12-11 (2-8 ACC)

| # | Player | Total | | | 3-Ptr | | | Rebounds | | | PF | TP | A | TO | Blk | Stl | Min |
|-----------------|----------------|--------|--------|--------|-----------|--------|--------|----------|-------|--------|-------------------|----|---|----|-----|-----|-----|
| | | FG-FGA | FG-FGA | FT-FTA | FG-FGA | FG-FGA | FT-FTA | Off | Def | Tot | | | | | | | |
| 33 | John Mooney | f | 4-9 | 1-5 | 2-2 | 0 | 6 | 6 | 3 | 11 | 2 | 3 | 0 | 0 | 26 | | |
| 03 | Prentiss Hubb | g | 1-7 | 1-6 | 0-0 | 2 | 1 | 3 | 1 | 3 | 2 | 6 | 0 | 3 | 32 | | |
| 05 | D.J. Harvey | g | 4-8 | 2-5 | 4-4 | 0 | 2 | 2 | 0 | 14 | 0 | 2 | 0 | 1 | 29 | | |
| 10 | T.J. Gibbs | g | 1-9 | 0-6 | 0-0 | 0 | 2 | 2 | 2 | 2 | 2 | 1 | 0 | 0 | 35 | | |
| 13 | Nikola Djogo | g | 2-6 | 0-3 | 0-0 | 1 | 6 | 7 | 1 | 4 | 1 | 0 | 0 | 1 | 21 | | |
| 11 | Juwan Durham | g | 4-6 | 0-0 | 0-0 | 2 | 2 | 4 | 2 | 8 | 0 | 1 | 1 | 1 | 13 | | |
| 14 | Nate Laszewski | g | 2-6 | 0-2 | 1-1 | 2 | 2 | 4 | 0 | 5 | 0 | 1 | 0 | 0 | 19 | | |
| 15 | Chris Doherty | g | 0-0 | 0-0 | 0-0 | 0 | 0 | 0 | 0 | 0 | 0 | 0 | 0 | 0 | 2 | | |
| 23 | Dane Goodwin | g | 0-5 | 0-1 | 0-0 | 0 | 3 | 3 | 1 | 0 | 0 | 0 | 0 | 0 | 23 | | |
| 25 | Liam Nelligan | g | 0-0 | 0-0 | 0-0 | 0 | 0 | 0 | 0 | 0 | 0 | 0 | 0 | 0 | 0+ | | |
| Team | | | | | | 2 | 0 | 2 | | | | | | | | | |
| Totals | | | 18-56 | 4-28 | 7-7 | 9 | 24 | 33 | 10 | 47 | 7 | 14 | 1 | 6 | 200 | | |
| FG % 1st Half: | | | 8-25 | 32.0% | 2nd half: | 10-31 | 32.3% | Game: | 18-56 | 32.1% | Deadball Rebounds | | | | | | |
| 3FG % 1st Half: | | | 3-14 | 21.4% | 2nd half: | 1-14 | 7.1% | Game: | 4-28 | 14.3% | 0 | | | | | | |
| FT % 1st Half: | | | 4-4 | 100.0% | 2nd half: | 3-3 | 100.0% | Game: | 7-7 | 100.0% | | | | | | | |

Miami 62 - 10-12 (2-8 ACC)

| # | Player | Total | | | 3-Ptr | | | Rebounds | | | PF | TP | A | TO | Blk | Stl | Min |
|-----------------|------------------|--------|--------|--------|-----------|--------|--------|----------|-------|-------|-------------------|----|---|----|-----|-----|-----|
| | | FG-FGA | FG-FGA | FT-FTA | FG-FGA | FG-FGA | FT-FTA | Off | Def | Tot | | | | | | | |
| 15 | Ebuka Izundu | c | 7-7 | 0-0 | 0-0 | 3 | 4 | 7 | 2 | 14 | 1 | 0 | 0 | 1 | 30 | | |
| 00 | Chris Lykes | g | 5-10 | 0-4 | 1-1 | 1 | 2 | 3 | 2 | 11 | 1 | 2 | 0 | 2 | 31 | | |
| 01 | DJ Vasiljevic | g | 5-14 | 3-9 | 2-2 | 2 | 8 | 10 | 2 | 15 | 1 | 2 | 0 | 2 | 34 | | |
| 03 | Anthony Lawrence | g | 5-13 | 1-4 | 0-0 | 3 | 9 | 12 | 3 | 11 | 2 | 1 | 0 | 2 | 37 | | |
| 05 | Zach Johnson | g | 4-12 | 0-2 | 1-2 | 0 | 0 | 0 | 1 | 9 | 3 | 2 | 0 | 3 | 33 | | |
| 13 | Anthony Mack | g | 0-2 | 0-2 | 0-0 | 0 | 1 | 1 | 0 | 0 | 0 | 1 | 0 | 0 | 8 | | |
| 21 | Sam Waardenburg | g | 1-4 | 0-1 | 0-0 | 2 | 3 | 5 | 3 | 2 | 0 | 2 | 1 | 0 | 27 | | |
| Team | | | | | | 0 | 1 | 1 | | | | | | | | | |
| Totals | | | 27-62 | 4-22 | 4-5 | 11 | 28 | 39 | 13 | 62 | 8 | 10 | 1 | 10 | 200 | | |
| FG % 1st Half: | | | 12-29 | 41.4% | 2nd half: | 15-33 | 45.5% | Game: | 27-62 | 43.5% | Deadball Rebounds | | | | | | |
| 3FG % 1st Half: | | | 1-9 | 11.1% | 2nd half: | 3-13 | 23.1% | Game: | 4-22 | 18.2% | 1.1 | | | | | | |
| FT % 1st Half: | | | 3-3 | 100.0% | 2nd half: | 1-2 | 50.0% | Game: | 4-5 | 80.0% | | | | | | | |

Officials: James Breeding, Pat Driscoll, AJ Desai
Technical fouls: Notre Dame-None, Miami-None.
Attendance: 6372

| Score by periods | 1st | 2nd | Total |
|------------------|-----|-----|-------|
| Notre Dame | 23 | 24 | 47 |
| Miami | 28 | 34 | 62 |

Last FG - ND 2nd-01:09, UM 2nd-00:38.
Largest lead - ND by 9 1st-17:21, UM by 18 2nd-08:27.
ND led for 13:55, UM led for 25:05. Game was tied for 01:00.

| Points | In | Off | 2nd | Fast | Bench |
|--------|----|-----|-----|------|-------|
| ND | 24 | 6 | 4 | 9 | 13 |
| UM | 34 | 16 | 16 | 3 | 2 |

Score tied - 1 time.
Lead changed - 5 times.



22 DENG GAK

R-Fr • 6-10 • 211 • Forward
 Sydney, Australia
 Blair Academy (N.J.)

2018-19 HIGHLIGHTS

- Suffered season-ending left knee injury on Dec. 1 against Yale
- Played at least 11 minutes off the bench in each of his eight games this season
- Made first college start against Yale (12/1), scored five points in season-high 19 minutes
- Scored first college points in win over Stephen F. Austin (11/13)
- Recorded six rebounds and three blocks in 14 minutes of action in his Miami debut against Lehigh (11/9)

2018-19 GAME-BY-GAME

| | GS | Min | FG | Pct | 3FG | Pct | FT | Pct | O-D-T | Avg | PF | FO | A | TO | Blk | Stl | Pts | Avg |
|-------------------|------|-----|-------|-----|------|-----|------|-------|-------|-----|----|----|---|----|-----|-----|-----|-----|
| Lehigh | 14 | 0-3 | .000 | 0-1 | .000 | 0-2 | .000 | 1-5-6 | 6.0 | 3 | 0 | 1 | 0 | 3 | 0 | 0 | 0.0 | |
| Stephen F. Austin | 17 | 1-6 | .167 | 0-0 | .000 | 0-2 | .000 | 3-1-4 | 5.0 | 2 | 0 | 1 | 0 | 1 | 1 | 2 | 1.0 | |
| Bethune-Cookman | 11 | 1-2 | .500 | 0-0 | .000 | 0-0 | .000 | 2-1-3 | 4.3 | 0 | 0 | 0 | 1 | 2 | 0 | 2 | 1.3 | |
| vs La Salle | 15 | 2-4 | .500 | 0-0 | .000 | 0-0 | .000 | 3-4-7 | 5.0 | 3 | 0 | 1 | 0 | 0 | 0 | 4 | 2.0 | |
| vs Fresno State | 12 | 1-1 | 1.000 | 0-0 | .000 | 0-0 | .000 | 1-0-1 | 4.2 | 1 | 0 | 1 | 0 | 0 | 0 | 2 | 2.0 | |
| vs Seton Hall | 15 | 2-3 | .667 | 0-0 | .000 | 0-0 | .000 | 2-1-3 | 4.0 | 3 | 0 | 0 | 1 | 1 | 0 | 4 | 2.3 | |
| Rutgers | 14 | 0-3 | .000 | 0-0 | .000 | 1-2 | .500 | 2-4-6 | 4.3 | 2 | 0 | 1 | 0 | 0 | 0 | 1 | 2.1 | |
| vs Yale | * 19 | 1-2 | .500 | 0-0 | .000 | 3-4 | .750 | 2-1-3 | 4.1 | 1 | 0 | 0 | 1 | 2 | 0 | 5 | 2.5 | |
| at Penn | DNP | | | | | | | | | | | | | | | | | |
| Houston Baptist | DNP | | | | | | | | | | | | | | | | | |
| Florida Atlantic | DNP | | | | | | | | | | | | | | | | | |
| Campbell | DNP | | | | | | | | | | | | | | | | | |
| NC State | DNP | | | | | | | | | | | | | | | | | |
| at Louisville | DNP | | | | | | | | | | | | | | | | | |
| at Florida State | DNP | | | | | | | | | | | | | | | | | |
| Wake Forest | DNP | | | | | | | | | | | | | | | | | |
| North Carolina | DNP | | | | | | | | | | | | | | | | | |
| at Syracuse | DNP | | | | | | | | | | | | | | | | | |
| Florida State | DNP | | | | | | | | | | | | | | | | | |
| Virginia Tech | DNP | | | | | | | | | | | | | | | | | |
| at Virginia | DNP | | | | | | | | | | | | | | | | | |
| Notre Dame | DNP | | | | | | | | | | | | | | | | | |

CAREER HIGHS

Points

Career: 5 vs. Yale, 12/1/18

ACC: -

Rebounds

Career: 7 vs. La Salle, 11/25/18

ACC: -

Assists

Career: 1 5x, last vs. Rutgers, 11/28/18

ACC: -

Steals

Career: 1 Stephen F. Austin, 11/13/18

ACC: -

Blocked Shots

Career: 3 Lehigh, 11/9/18

ACC: -

Field Goals

Career: 2 2x, last vs. Seton Hall, 11/25/18

ACC: -

Field-Goal Attempts

Career: 6 Stephen F. Austin, 11/13/18

ACC: -

Free Throws

Career: 3 vs. Yale, 12/1/18

ACC: -

Free-Throw Attempts

Career: 4 vs. Yale, 12/1/18

ACC: -

3-Point Field Goals

Career: -

ACC: -

3-Point Field-Goal Attempts

Career: 1 Lehigh, 11/9/18

ACC: -

Minutes

Career: 19 vs. Yale, 12/1/18

ACC: -

GAK'S CAREER STATISTICS

| Season | GP | GS | Min. | Avg. | FG | FGA | Pct. | 3-Point | FG | FGA | Pct. | Free Throws | FT | FTA | Pct. | Rebounds | Off. | Def. | Tot. | Avg. | PF | FO | Ast. | TO | Blk | Stl | Scoring | Pts. | Avg. |
|--------------|----------|----------|------------|-------------|----------|-----------|-------------|----------|----------|-------------|----------|-------------|-------------|-----------|-----------|-----------|------------|-----------|----------|----------|----------|----------|----------|-----------|------------|-----|---------|------|------|
| 2018-19 | 8 | 1 | 117 | 14.6 | 8 | 24 | .333 | 0 | 1 | .000 | 4 | 10 | .400 | 16 | 17 | 33 | 4.1 | 15 | 0 | 5 | 3 | 9 | 1 | 20 | 2.5 | | | | |
| TOTAL | 8 | 1 | 117 | 14.6 | 8 | 24 | .333 | 0 | 1 | .000 | 4 | 10 | .400 | 16 | 17 | 33 | 4.1 | 15 | 0 | 5 | 3 | 9 | 1 | 20 | 2.5 | | | | |



2 WILLIE HERENTON

So. • 6-1 • 178 • Guard
Lincolnshire, Illinois
Stevenson HS

2018-19 HIGHLIGHTS

- Joined team as walk-on for 2018-19 season, but awarded scholarship on Friday, Jan. 18
- Hit 3-pointer at Syracuse (1/24)
- Played two minutes, including final minute of first half, at Louisville (1/6)
- Scored first five Miami points against La Salle (11/22)
- Saw his first playing time in final minute of season opener against Lehigh (11/9)

2018-19 GAME-BY-GAME

| | GS | Min | FG | Pct | 3FG | Pct | FT | Pct | O-D-T | Avg | PF | FO | A | TO | Blk | Stl | Pts | Avg |
|-------------------|-----|-----|-----|-------|-----|-------|-----|-------|-------|-----|----|----|---|----|-----|-----|-----|-----|
| Lehigh | 0 | | 0-0 | .000 | 0-0 | .000 | 0-0 | .000 | 0-0-0 | 0.0 | 0 | 0 | 0 | 0 | 0 | 0 | 0 | 0.0 |
| Stephen F. Austin | 2 | | 0-0 | .000 | 0-0 | .000 | 0-0 | .000 | 0-0-0 | 0.0 | 0 | 0 | 0 | 0 | 0 | 0 | 0 | 0.0 |
| Bethune-Cookman | DNP | | | | | | | | | | | | | | | | | |
| vs La Salle | 2 | | 1-1 | 1.000 | 1-1 | 1.000 | 2-2 | 1.000 | 0-0-0 | 0.0 | 0 | 0 | 0 | 0 | 0 | 0 | 5 | 1.7 |
| vs Fresno State | DNP | | | | | | | | | | | | | | | | | |
| vs Seton Hall | DNP | | | | | | | | | | | | | | | | | |
| Rutgers | DNP | | | | | | | | | | | | | | | | | |
| vs Yale | DNP | | | | | | | | | | | | | | | | | |
| at Penn | DNP | | | | | | | | | | | | | | | | | |
| Houston Baptist | DNP | | | | | | | | | | | | | | | | | |
| Florida Baptist | 1 | | 0-0 | .000 | 0-0 | .000 | 0-0 | .000 | 0-0-0 | 0.0 | 0 | 0 | 0 | 0 | 0 | 0 | 0 | 1.3 |
| Campbell | DNP | | | | | | | | | | | | | | | | | |
| NC State | DNP | | | | | | | | | | | | | | | | | |
| at Louisville | 2 | | 0-0 | .000 | 0-0 | .000 | 0-0 | .000 | 0-0-0 | 0.0 | 0 | 0 | 0 | 0 | 0 | 0 | 0 | 1.0 |
| at Florida State | 3 | | 0-0 | .000 | 0-0 | .000 | 0-0 | .000 | 0-0-0 | 0.0 | 0 | 0 | 0 | 0 | 0 | 0 | 0 | 0.8 |
| Wake Forest | DNP | | | | | | | | | | | | | | | | | |
| North Carolina | DNP | | | | | | | | | | | | | | | | | |
| at Syracuse | 2 | | 1-1 | 1.000 | 1-1 | 1.000 | 0-0 | .000 | 0-0-0 | 0.0 | 0 | 0 | 0 | 0 | 0 | 0 | 3 | 1.1 |
| Florida State | 2 | | 0-1 | .000 | 0-1 | .000 | 0-0 | .000 | 0-0-0 | 0.0 | 0 | 0 | 0 | 0 | 0 | 0 | 0 | 1.0 |
| Virginia Tech | DNP | | | | | | | | | | | | | | | | | |
| at Virginia | DNP | | | | | | | | | | | | | | | | | |
| Notre Dame | DNP | | | | | | | | | | | | | | | | | |

CAREER HIGHS

Points

Career: 5 vs. La Salle, 11/22/18

ACC: 3 at Syracuse, 1/24/19

Rebounds

Career: -

ACC: -

Assists

Career: -

ACC: -

Steals

Career: -

ACC: -

Blocked Shots

Career: -

ACC: -

Field Goals

Career: 1 2x, last at Syracuse, 1/24/19

ACC: 1 at Syracuse, 1/24/19

Field-Goal Attempts

Career: 1 2x, last at Syracuse, 1/24/19

ACC: 1 at Syracuse, 1/24/19

Free Throws

Career: 2 vs. La Salle, 11/22/18

ACC: -

Free-Throw Attempts

Career: 2 vs. La Salle, 11/22/18

ACC: -

3-Point Field Goals

Career: 1 2x, last at Syracuse, 1/24/19

ACC: 1 at Syracuse, 1/24/19

3-Point Field-Goal Attempts

Career: 1 2x, last at Syracuse, 1/24/19

ACC: 1 2x, last vs. Florida State, 1/27/19

Minutes

Career: 3 at Florida State, 1/9/19

ACC: 3 at Florida State, 1/9/19

HERENTON'S CAREER STATISTICS

| Season | GP | GS | Min. | Avg. | 3-Point | | | Free Throws | | | Rebounds | | | | Scoring | | | | | | | | | | | | | |
|---------|----|----|------|------|---------|-----|------|-------------|-----|------|----------|------|-------|------|---------|----|------|----|-----|-----|------|------|---|---|---|---|---|-----|
| | | | | | FG | FGA | Pct. | FG | FGA | Pct. | Off. | Def. | Tot. | Avg. | PF | FO | Ast. | TO | Blk | Stl | Pts. | Avg. | | | | | | |
| 2018-19 | 8 | 0 | 14 | 1.8 | 2 | 3 | .667 | 2 | 3 | .667 | 2 | 2 | 1.000 | 0 | 0 | 0 | 0.0 | 0 | 0 | 0 | 0 | 0 | 0 | 0 | 0 | 0 | 8 | 1.0 |



10 DOMINIC PROCTOR

So. • 6-6 • 190 • Guard
Las Vegas, Nevada
Bishop Gorman HS

2018-19 HIGHLIGHTS

- Made first Miami appearance in final minute of Wooden Legacy game against La Salle (11/22)
- Joined team as walk-on for 2018-19 season

CAREER HIGHS

Points

Career: -

ACC: -

Rebounds

Career: -

ACC: -

Assists

Career: -

ACC: -

Steals

Career: -

ACC: -

Blocked Shots

Career: -

ACC: -

Field Goals

Career: -

ACC: -

Field-Goal Attempts

Career: -

ACC: -

Free Throws

Career: -

ACC: -

Free-Throw Attempts

Career: -

ACC: -

3-Point Field Goals

Career: -

ACC: -

3-Point Field-Goal Attempts

Career: -

ACC: -

Minutes

Career: 1 vs. La Salle, 11/22/18

ACC: -



15 EBUKA IZUNDU

Sr. • 6-10 • 232 • Center
Charlotte, North Carolina / Lagos, Nigeria
Victory Christian Center

2018-19 HIGHLIGHTS

- Second in ACC and 16th nationally in offensive rebounds (3.36/game)
- Fourth in ACC and 49th nationally in rebounding (8.8); 10th in ACC in blocks (1.32/game)
- Has nine 10-rebound games (third in ACC)
- Owns six double-doubles this season (tied for fourth most among ACC players)
- Had 19 points and 13 rebounds against FAU (12/22); first UM player to record back-to-back double-doubles since Tonye Jekiri in November 2015
- Recorded double-double with 15 points, 11 rebounds in career-high 34 minutes against Houston Baptist (12/19)
- Posted double-double with 12 points, 12 rebounds against Rutgers (11/28); missed several stretches in game with cramps
- Averaged 10.3 ppg and 6.3 rpg in three games at Wooden Legacy; scored in double figures in each game
- Had career night against Stephen F. Austin (11/13), recording career highs in points (22), rebounds (19), blocks (four) and assists (three). He also tied a career best with three steals.
- It was the most rebounds by a UM player since Reggie Johnson piled up 20 boards on March 16, 2011, against FAU.
- Just missed double-double in opener with 10 points, nine rebounds against Lehigh (11/9)

2018-19 GAME-BY-GAME

| | GS | Min | FG | Pct | 3FG | Pct | FT | Pct | O-D-T | Avg | PF | FO | A | TO | Blk | Stl | Pts | Avg | |
|-------------------|------|-------|-------|-----|-------|-----|-------|---------|-------|-----|----|----|---|----|-----|-----|------|------|--|
| Lehigh | * 28 | 3-5 | .600 | 0-0 | .000 | 4-6 | .667 | 4-5-9 | 9.0 | 3 | 0 | 1 | 2 | 3 | 0 | 10 | 10.0 | | |
| Stephen F. Austin | * 32 | 11-13 | .846 | 0-0 | .000 | 0-1 | .000 | 11-8-19 | 14.0 | 1 | 0 | 3 | 0 | 4 | 3 | 22 | 16.0 | | |
| Bethune-Cookman | * 27 | 2-8 | .250 | 0-0 | .000 | 1-2 | .500 | 3-1-4 | 10.7 | 5 | 1 | 1 | 2 | 3 | 0 | 5 | 12.3 | | |
| vs La Salle | * 23 | 5-5 | 1.000 | 0-0 | .000 | 0-0 | .000 | 2-6-8 | 10.0 | 4 | 0 | 1 | 5 | 1 | 1 | 10 | 11.8 | | |
| vs Fresno State | * 21 | 3-3 | 1.000 | 0-0 | .000 | 4-5 | .800 | 1-5-6 | 9.2 | 5 | 1 | 1 | 0 | 1 | 0 | 10 | 11.4 | | |
| vs Seton Hall | * 21 | 3-4 | .750 | 1-1 | 1.000 | 4-6 | .667 | 1-4-5 | 8.5 | 4 | 0 | 1 | 2 | 2 | 0 | 11 | 11.3 | | |
| Rutgers | * 26 | 5-8 | .625 | 0-1 | .000 | 2-2 | 1.000 | 4-8-12 | 9.0 | 2 | 0 | 1 | 2 | 1 | 0 | 12 | 11.4 | | |
| vs Yale | * 29 | 8-11 | .727 | 0-0 | .000 | 3-4 | .750 | 2-7-9 | 9.0 | 2 | 0 | 0 | 2 | 0 | 2 | 0 | 19 | 12.4 | |
| at Penn | * 26 | 4-8 | .500 | 0-0 | .000 | 1-1 | 1.000 | 4-3-7 | 8.8 | 5 | 1 | 2 | 0 | 0 | 2 | 9 | 12.0 | | |
| Houston Baptist | * 34 | 6-8 | .750 | 0-0 | .000 | 3-4 | .750 | 4-7-11 | 9.0 | 0 | 0 | 2 | 1 | 4 | 2 | 15 | 12.3 | | |
| Florida Atlantic | * 31 | 9-11 | .818 | 0-0 | .000 | 1-2 | .500 | 2-11-13 | 9.4 | 1 | 0 | 0 | 1 | 3 | 2 | 19 | 12.9 | | |
| Campbell | * 30 | 2-4 | .500 | 0-0 | .000 | 0-0 | .000 | 2-6-8 | 9.3 | 1 | 0 | 2 | 1 | 1 | 1 | 4 | 12.2 | | |
| NC State | * 36 | 4-8 | .500 | 0-1 | .000 | 2-5 | .400 | 7-4-11 | 9.4 | 2 | 0 | 2 | 1 | 0 | 0 | 10 | 12.0 | | |
| at Louisville | * 26 | 1-5 | .200 | 0-0 | .000 | 6-7 | .857 | 5-5-10 | 9.4 | 3 | 0 | 0 | 3 | 0 | 0 | 8 | 11.7 | | |
| at Florida State | * 27 | 6-10 | .600 | 0-0 | .000 | 1-1 | 1.000 | 5-4-9 | 9.4 | 4 | 0 | 1 | 1 | 0 | 0 | 13 | 11.8 | | |
| Wake Forest | * 28 | 5-7 | .714 | 0-0 | .000 | 1-2 | .500 | 3-8-11 | 9.5 | 4 | 0 | 3 | 4 | 1 | 1 | 11 | 11.8 | | |
| North Carolina | * 32 | 6-10 | .600 | 0-0 | .000 | 1-1 | 1.000 | 3-5-8 | 9.4 | 3 | 0 | 1 | 1 | 1 | 1 | 13 | 11.8 | | |
| at Syracuse | * 37 | 3-7 | .429 | 0-0 | .000 | 2-2 | 1.000 | 4-6-10 | 9.4 | 2 | 0 | 2 | 1 | 0 | 0 | 8 | 11.6 | | |
| Florida State | * 28 | 3-4 | .750 | 0-0 | .000 | 3-4 | .750 | 0-3-3 | 9.1 | 5 | 1 | 0 | 1 | 2 | 0 | 9 | 11.5 | | |
| Virginia Tech | * 22 | 2-2 | 1.000 | 0-0 | .000 | 0-0 | .000 | 1-1-2 | 8.8 | 3 | 0 | 0 | 4 | 0 | 2 | 4 | 11.1 | | |
| at Virginia | * 34 | 4-7 | .571 | 0-0 | .000 | 0-2 | .000 | 3-8-11 | 8.9 | 4 | 0 | 0 | 1 | 0 | 1 | 8 | 11.0 | | |
| Notre Dame | * 30 | 7-7 | 1.000 | 0-0 | .000 | 0-0 | .000 | 3-4-7 | 8.8 | 2 | 0 | 1 | 0 | 0 | 1 | 14 | 11.1 | | |

| IZUNDU'S CAREER STATISTICS | | | | | | | | | | | 3-Point | | | Free Throws | | | Rebounds | | | | | Scoring | | | |
|----------------------------|------------|-----------|-------------|-------------|------------|------------|-------------|----------|----------|-------------|-----------|------------|-------------|-------------|------------|------------|------------|------------|----------|-----------|-----------|-----------|-----------|------------|------------|
| Season | GP | GS | Min. | Avg. | FG | FGA | Pct. | FG | FGA | Pct. | FT | FTA | Pct. | Off. | Def. | Tot. | Avg. | PF | FO | Ast. | TO | Blk | Stl | Pts. | Avg. |
| 2015-16 | 15 | 0 | 79 | 5.3 | 10 | 16 | .625 | 0 | 0 | .000 | 12 | 19 | .632 | 13 | 6 | 19 | 1.3 | 17 | 0 | 3 | 5 | 3 | 2 | 32 | 2.1 |
| 2016-17 | 32 | 7 | 417 | 13.0 | 53 | 98 | .541 | 0 | 0 | .000 | 29 | 42 | .690 | 47 | 50 | 97 | 3.0 | 75 | 2 | 6 | 27 | 25 | 7 | 135 | 4.2 |
| 2017-18 | 32 | 2 | 467 | 14.6 | 72 | 104 | .692 | 0 | 0 | .000 | 16 | 34 | .471 | 56 | 64 | 120 | 3.8 | 76 | 1 | 8 | 27 | 20 | 15 | 160 | 5.0 |
| 2018-19 | 22 | 22 | 628 | 28.5 | 102 | 155 | .658 | 1 | 3 | .333 | 39 | 57 | .684 | 74 | 119 | 193 | 8.8 | 65 | 4 | 25 | 33 | 29 | 17 | 244 | 11.1 |
| TOTAL | 101 | 33 | 1591 | 15.8 | 237 | 373 | .635 | 1 | 3 | .333 | 96 | 152 | .632 | 190 | 239 | 429 | 4.2 | 233 | 7 | 42 | 92 | 77 | 41 | 571 | 5.7 |

SEASON/CAREER HIGHS

Points
 Season: 22 Stephen F. Austin, 11/13/18
 Career: 22 Stephen F. Austin, 11/13/18
 ACC: 16 at NC State, 2/4/17

Rebounds
 Season: 19 Stephen F. Austin, 11/13/18
 Career: 19 Stephen F. Austin, 11/13/18
 ACC: 11 3x, last at Virginia, 2/2/19

Assists
 Season: 3 Wake Forest, 1/12/19
 Career: 3 Wake Forest, 1/12/19
 ACC: 3 Wake Forest, 1/12/19

Steals
 Season: 3 Stephen F. Austin, 11/13/18
 Career: 3 2x, last vs. SFA, 11/13/18
 ACC: 3 at Notre Dame, 2/19/18

Blocked Shots
 Season: 4 2x, last vs. HBU, 12/19/18
 Career: 4 2x, last vs. HBU, 12/19/18
 ACC: 3 Notre Dame, 1/12/17

Field Goals
 Season: 11 Stephen F. Austin, 11/13/18
 Career: 11 Stephen F. Austin, 11/13/18
 ACC: 7 3x, last vs. Notre Dame, 2/6/19

Field-Goal Attempts
 Season: 13 Stephen F. Austin, 11/13/18
 Career: 13 Stephen F. Austin, 11/13/18
 ACC: 10 3x, last vs. UNC, 1/19/19

3-Point Field Goals
 Season: 1 vs. Seton Hall, 11/25/18
 Career: 1 vs. Seton Hall, 11/25/18
 ACC: -

3-Point Field Goal Attempts
 Season: 1 vs. Seton Hall, 11/25/18
 Career: 1 vs. Seton Hall, 11/25/18
 ACC: -

Free Throws
 Season: 6 at Louisville, 1/6/19
 Career: 6 at Louisville, 1/6/19
 ACC: 6 at Louisville, 1/6/19

Free-Throw Attempts
 Season: 7 at Louisville, 1/6/19
 Career: 7 2x, last vs. Louisville, 1/6/19
 ACC: 7 at Louisville, 1/6/19

Minutes
 Season: 37 at Syracuse, 1/24/19
 Career: 37 at Syracuse, 1/24/19
 ACC: 37 at Syracuse, 1/24/19

CAREER DOUBLE-DOUBLES (7)
 14p, 10r vs. Gardner-Webb, 11/10/17
 22p, 19r vs. Stephen F. Austin, 11/13/18
 12p, 12r vs. Rutgers, 11/28/18
 15p, 11r vs. Houston Baptist, 12/19/18
 19p, 13r vs. Florida Atlantic, 12/22/18
 10p, 11r vs. NC State, 1/3/19
 11p, 11r vs. Wake Forest, 1/12/19



5 ZACH JOHNSON

R-Sr. • 6-2 • 192 • Guard
Miami, Florida
Florida Gulf Coast Univ./Norland HS

CAREER

- Ranks 39th nationally in career scoring among active Division I players (1,633)
- Also ranks 21st nationally in career steals (183), 28th in games (125) and 53rd in assists (371)
- One of 15 active players nationally with 1,500 career points and 350 career assists
- Owns 16 career 20-point games

2018-19 HIGHLIGHTS

- Hit 8-of-12 field goals and scored 20 points against Florida State (1/27)
- Scored 21 points in ACC opener against NC State; marks second time in his career he has scored 20-plus in back-to-back games
- Scored 22 points (5-6 3FG) against Campbell to reach 1,500 career points (12/29)
- Named to Wooden Legacy All-Tournament Team
- Averaged 18.0 ppg in three games at Wooden Legacy
- Made first Miami start at Wooden Legacy in championship game vs. Seton Hall (11/25)
- Scored season-high 24 points, including go-ahead putback dunk with 0.6 seconds remaining, in win over Fresno State (11/23)
- Played 22 minutes and scored five points in Miami debut against Lehigh (11/9)

2018-19 GAME-BY-GAME

| | GS | Min | FG | Pct | 3FG | Pct | FT | Pct | O-D-T | Avg | PF | FO | A | TO | Blk | Stl | Pts | Avg |
|-------------------|------|------|------|-----|------|------|-------|-------|-------|-----|----|----|---|----|-----|-----|------|-----|
| Lehigh | 22 | 2-6 | .333 | 1-3 | .333 | 0-1 | .000 | 0-0-0 | 0.0 | 1 | 0 | 3 | 4 | 0 | 2 | 5 | 5.0 | |
| Stephen F. Austin | 28 | 5-11 | .455 | 3-5 | .600 | 2-4 | .500 | 1-2-3 | 1.5 | 1 | 0 | 4 | 3 | 0 | 0 | 15 | 10.0 | |
| Bethune-Cookman | 29 | 3-10 | .300 | 0-3 | .000 | 3-6 | .500 | 1-2-3 | 2.0 | 2 | 0 | 0 | 0 | 1 | 1 | 9 | 9.7 | |
| vs La Salle | 27 | 3-8 | .375 | 1-3 | .333 | 5-7 | .714 | 0-4-4 | 2.5 | 0 | 0 | 5 | 1 | 0 | 1 | 12 | 10.3 | |
| vs Fresno State | 34 | 8-16 | .500 | 1-4 | .250 | 7-11 | .636 | 1-1-2 | 2.4 | 3 | 0 | 3 | 0 | 0 | 2 | 24 | 13.0 | |
| vs Seton Hall | * 37 | 5-7 | .714 | 2-3 | .667 | 6-6 | 1.000 | 0-3-3 | 2.5 | 2 | 0 | 2 | 2 | 0 | 0 | 18 | 13.8 | |
| Rutgers | * 37 | 6-15 | .400 | 0-4 | .000 | 0-3 | .000 | 2-2-4 | 2.7 | 2 | 0 | 2 | 2 | 2 | 3 | 12 | 13.6 | |
| vs Yale | * 35 | 3-9 | .333 | 0-2 | .000 | 5-5 | 1.000 | 0-3-3 | 2.8 | 2 | 0 | 5 | 1 | 0 | 1 | 11 | 13.3 | |
| at Penn | 29 | 7-14 | .500 | 1-5 | .200 | 2-3 | .667 | 0-1-1 | 2.6 | 0 | 0 | 1 | 1 | 1 | 0 | 17 | 13.7 | |
| Houston Baptist | 27 | 4-8 | .500 | 1-3 | .333 | 0-2 | .000 | 0-1-1 | 2.4 | 3 | 0 | 2 | 4 | 0 | 3 | 9 | 13.2 | |
| Florida Atlantic | 23 | 2-6 | .333 | 0-2 | .000 | 2-2 | 1.000 | 0-3-3 | 2.5 | 3 | 0 | 0 | 1 | 1 | 2 | 6 | 12.5 | |
| Campbell | 26 | 5-6 | .833 | 5-6 | .833 | 7-9 | .778 | 0-5-5 | 2.7 | 3 | 0 | 2 | 3 | 1 | 2 | 22 | 13.3 | |
| NC State | 32 | 7-17 | .412 | 2-5 | .400 | 5-10 | .500 | 1-4-5 | 2.8 | 1 | 0 | 4 | 1 | 0 | 2 | 21 | 13.9 | |
| at Louisville | * 37 | 7-14 | .500 | 1-4 | .250 | 4-6 | .667 | 0-4-4 | 2.9 | 1 | 0 | 0 | 3 | 0 | 3 | 19 | 14.3 | |
| at Florida State | * 34 | 2-11 | .182 | 0-3 | .000 | 2-4 | .500 | 1-5-6 | 3.1 | 3 | 0 | 0 | 5 | 0 | 2 | 6 | 13.7 | |
| Wake Forest | * 34 | 2-7 | .286 | 2-5 | .400 | 2-2 | 1.000 | 0-5-5 | 3.3 | 1 | 0 | 3 | 0 | 1 | 2 | 8 | 13.4 | |
| North Carolina | * 36 | 5-12 | .417 | 0-3 | .000 | 7-10 | .700 | 0-5-5 | 3.4 | 2 | 0 | 3 | 3 | 0 | 2 | 17 | 13.6 | |
| at Syracuse | 26 | 4-13 | .308 | 1-5 | .200 | 0-0 | .000 | 0-1-1 | 3.2 | 0 | 0 | 1 | 1 | 0 | 0 | 9 | 13.3 | |
| Florida State | * 29 | 8-12 | .667 | 4-7 | .571 | 0-0 | .000 | 0-4-4 | 3.3 | 4 | 0 | 4 | 1 | 0 | 2 | 20 | 13.7 | |
| Virginia Tech | * 33 | 3-13 | .231 | 2-7 | .286 | 2-2 | 1.000 | 0-4-4 | 3.3 | 1 | 0 | 1 | 3 | 1 | 3 | 10 | 13.5 | |
| at Virginia | * 39 | 4-10 | .400 | 1-2 | .500 | 1-2 | .500 | 0-3-3 | 3.3 | 3 | 0 | 2 | 2 | 1 | 1 | 10 | 13.3 | |
| Notre Dame | * 33 | 4-12 | .333 | 0-2 | .000 | 1-2 | .500 | 0-0-0 | 3.1 | 1 | 0 | 3 | 2 | 0 | 3 | 9 | 13.1 | |

JOHNSON'S CAREER STATISTICS

| Season | GP | GS | Min. | Avg. | FG | FGA | Pct. | 3-Point | | Free Throws | | Rebounds | | | | Scoring | | | | | | | | | |
|--------------|------------|-----------|-------------|-------------|------------|-------------|-------------|------------|------------|-------------|------------|------------|-------------|-----------|------------|------------|------------|------------|----------|------------|------------|-----------|------------|-------------|-------------|
| | | | | | | | | FG | FGA | Pct. | FT | FTA | Pct. | Off. | Def. | Tot. | Avg. | Pts. | Avg. | | | | | | |
| 2015-16* | 35 | 20 | 941 | 26.9 | 141 | 298 | .473 | 27 | 71 | .380 | 78 | 120 | .650 | 11 | 78 | 89 | 2.5 | 83 | 2 | 115 | 82 | 19 | 31 | 387 | 11.1 |
| 2016-17* | 33 | 32 | 967 | 29.3 | 136 | 357 | .381 | 54 | 157 | .344 | 67 | 106 | .632 | 18 | 75 | 93 | 2.8 | 77 | 2 | 102 | 88 | 12 | 45 | 393 | 11.9 |
| 2017-18* | 35 | 35 | 1134 | 32.4 | 203 | 433 | .469 | 69 | 176 | .392 | 89 | 114 | .781 | 15 | 100 | 115 | 3.3 | 72 | 2 | 104 | 79 | 5 | 70 | 564 | 16.1 |
| 2018-19 | 22 | 11 | 687 | 31.2 | 99 | 237 | .418 | 28 | 86 | .326 | 63 | 97 | .649 | 7 | 62 | 69 | 3.1 | 39 | 0 | 50 | 43 | 9 | 37 | 289 | 13.1 |
| Total | 125 | 89 | 3727 | 29.8 | 579 | 1325 | .437 | 178 | 490 | .363 | 297 | 437 | .680 | 51 | 316 | 366 | 2.9 | 271 | 6 | 371 | 292 | 47 | 183 | 1633 | 13.1 |

* at Florida Gulf Coast

SEASON/CAREER HIGHS

Points

Season: 24 vs. Fresno State, 11/23/18
 Career: 37* vs. Lipscomb, 3/4/18
 ACC: 21 NC State, 1/3/19

Rebounds

Season: 6 at Florida State, 1/9/19
 Career: 7* North Florida, 1/29/18
 ACC: 6 at Florida State, 1/9/19

Assists

Season: 5 2x, last vs. Yale, 12/1/18
 Career: 9* at Georgia Southern, 12/4/16
 ACC: 4 2x, last vs. Florida St., 1/27/19

Steals

Season: 3 4x, last vs. N. Dame, 2/6/19
 Career: 4* 8x, last vs. Lipscomb, 2/17/18
 ACC: 3 3x, last vs. N. Dame, 2/6/19

Field Goals Made

Season: 8 vs. Fresno State, 11/23/18
 Career: 11* 2x, last vs. Stetson, 2/26/18
 ACC: 7 NC State, 1/3/19

Field Goals Attempted

Season: 17 NC State, 1/3/19
 Career: 19* 2x, last vs. Lipscomb, 3/4/18
 ACC: 17 NC State, 1/3/19

Free Throws Made

Season: 7 3x, last vs. UNC, 1/19/19
 Career: 9* at Lipscomb, 1/14/17
 ACC: 7 UNC, 1/19/19

Free Throws Attempted

Season: 11 vs. Fresno State, 11/23/18
 Career: 15* Siena, 12/9/16
 ACC: 10 2x, last vs. UNC, 1/19/19

3-Point Field Goals Made

Season: 5 Campbell, 12/29/18
 Career: 9* vs. Lipscomb, 3/4/18
 ACC: 2 3x, last vs. Wake, 1/12/19

3-Point Field Goals Attempted

Season: 6 Campbell, 12/29/18
 Career: 13* vs. Lipscomb, 3/4/18
 ACC: 5 2x, last vs. Wake, 1/12/19

Minutes

Season: 39 at Virginia, 2/2/19
 Career: 42* 2x, last at USC Upstate, 2/18/17
 ACC: 39 at Virginia, 2/2/19

*while at Florida Gulf Coast



3 ANTHONY LAWRENCE II

Sr. • 6-7 • 207 • Guard
St. Petersburg, Florida
Lakewood Senior HS

CAREER

- Fifth in career rebounds (519) among active ACC players
- Needs three steals and two games to reach Miami's career top 10 in each category

2018-19 HIGHLIGHTS

- Ranks 15th in ACC in minutes played (32.4/game)
- Notched second double-double of season with 11 points, 12 boards against Notre Dame (2/6)
- Recorded 15 points and nine boards against Virginia Tech (1/30)
- Scored 18 points against North Carolina (1/19)
- Approached a triple-double with 17 points, eight rebounds and career-high eight assists against FAU (12/22)
- Averaged 10.0 ppg in three games at Wooden Legacy
- Scored 17 points in Wooden Legacy championship game against Seton Hall (11/25)
- Recorded double-double (19 pts, 12 rebs) in season opener against Lehigh (11/9)

| 2017-18 | | | | 2016-17 | | | | 2015-16 | | | |
|---------------|----|----|---|----------------|----|---|---|----------------|----|---|---|
| Opponent | P | R | A | Opponent | P | R | A | Opponent | P | R | A |
| Gard-Webb | 3 | 7 | 1 | WCU | 14 | 5 | 1 | UTRGV | 1 | 2 | 0 |
| Navy | 10 | 7 | 2 | at N. Florida | 4 | 4 | 0 | Louisiana | 12 | 6 | 4 |
| Florida A&M | 11 | 4 | 1 | Penn | 0 | 3 | 2 | vs. Miss. St. | 10 | 4 | 2 |
| vs. La Salle | 7 | 10 | 5 | vs Stanford | 18 | 3 | 1 | vs. Utah | 0 | 0 | 2 |
| N. Florida | 14 | 4 | 3 | vs Iowa State | 6 | 2 | 0 | vs. Butler | 7 | 1 | 1 |
| at Minnesota | 8 | 7 | 4 | vs Florida | 2 | 3 | 2 | Northeastern | 0 | 1 | 0 |
| vs. Princeton | 5 | 10 | 3 | Rutgers | 8 | 4 | 0 | at Nebraska | 13 | 7 | 0 |
| Boston U. | 5 | 2 | 6 | vs Wofford | 3 | 5 | 1 | Charlotte | 9 | 1 | 1 |
| at GW | 5 | 9 | 3 | SC State | 5 | 7 | 1 | Charleston | 11 | 2 | 1 |
| at Hawaii | 11 | 4 | 0 | FAU | 13 | 6 | 0 | at La Salle | 2 | 2 | 3 |
| vs. NMSU | 4 | 4 | 1 | GW | 2 | 2 | 2 | Princeton | 0 | 1 | 0 |
| vs. MTSU | 9 | 5 | 2 | Columbia | 10 | 5 | 1 | Syracuse | 1 | 2 | 0 |
| at Pitt | 12 | 6 | 2 | NC State | 6 | 5 | 1 | Florida State | 0 | 0 | 0 |
| at Ga. Tech | 9 | 12 | 1 | at Syracuse | 0 | 0 | 1 | at Virginia | 0 | 1 | 0 |
| FSU | 1 | 12 | 0 | Notre Dame | 6 | 9 | 1 | at Clemson | 3 | 1 | 0 |
| at Clemson | 16 | 4 | 0 | at Pittsburgh | 9 | 5 | 2 | at BC | 0 | 0 | 1 |
| Duke | 13 | 7 | 1 | at Wake | 16 | 0 | 2 | Wake Forest | 0 | 0 | 0 |
| at NC State | 15 | 3 | 4 | at Duke | 0 | 0 | 0 | at NC State | 0 | 0 | 0 |
| Louisville | 2 | 6 | 1 | Boston Coll. | 7 | 6 | 1 | Notre Dame | 18 | 2 | 0 |
| at FSU | 19 | 5 | 1 | North Carolina | 3 | 4 | 4 | at Ga Tech | 5 | 3 | 3 |
| Pittsburgh | 10 | 10 | 3 | Florida State | 2 | 2 | 1 | Pittsburgh | 2 | 1 | 0 |
| at Va. Tech | 25 | 13 | 2 | at NC State | 19 | 4 | 2 | at Florida St | 3 | 1 | 1 |
| Wake Forest | 4 | 4 | 2 | Virginia Tech | 12 | 4 | 3 | Virginia Tech | 5 | 2 | 0 |
| at BC | 6 | 9 | 4 | at Louisville | 7 | 3 | 3 | at UNC | 11 | 4 | 2 |
| Virginia | 2 | 7 | 2 | Georgia Tech | 4 | 4 | 2 | Virginia | 1 | 3 | 2 |
| Syracuse | 4 | 4 | 5 | Clemson | 10 | 4 | 5 | Louisville | 3 | 2 | 1 |
| at ND | 7 | 6 | 6 | at Virginia | 4 | 6 | 5 | at Notre Dame | 0 | 1 | 2 |
| BC | 13 | 9 | 0 | Duke | 2 | 3 | 2 | at Va Tech | 2 | 4 | 0 |
| at UNC | 6 | 3 | 2 | at Va Tech | 18 | 5 | 1 | vs. Va Tech | 4 | 2 | 1 |
| Va. Tech | 8 | 6 | 3 | vs Florida St | 2 | 1 | 1 | vs. Virginia | 5 | 4 | 0 |
| vs. UNC | 12 | 6 | 1 | vs Syracuse | 3 | 2 | 4 | vs. Buffalo | 0 | 0 | 0 |
| vs. Loyola | 4 | 3 | 1 | vs UNC | 6 | 3 | 1 | vs. Wichita St | 0 | 2 | 0 |
| | | | | vs Mich. State | 3 | 3 | 0 | vs. Villanova | 8 | 1 | 0 |

SEASON/CAREER HIGHS

- Points**
 Season: 19 Lehigh, 11/9/18
 Career: 25 at Virginia Tech, 2/3/18
 ACC: 25 at Virginia Tech, 2/3/18
- Rebounds**
 Season: 12 2x, last vs. N. Dame, 2/6/19
 Career: 13 at Virginia Tech, 2/3/18
 ACC: 13 at Virginia Tech, 2/3/18
- Assists**
 Season: 8 Florida Atlantic, 12/22/18
 Career: 8 Florida Atlantic, 12/22/18
 ACC: 6 at Notre Dame, 2/19/18
- Steals**
 Season: 3 2x, last vs. HBU, 12/19/18
 Career: 5 Duke, 1/15/18
 ACC: 5 Duke, 1/15/18
- Blocked Shots**
 Season: 3 Lehigh, 11/9/18
 Career: 3 6x, last vs. Lehigh, 11/9/18
 ACC: 3 2x, last at Virginia Tech, 2/3/18
- Field Goals**
 Season: 8 2x, last vs. Seton Hall, 11/25/18
 Career: 9 at Virginia Tech, 2/3/18
 ACC: 9 at Virginia Tech, 2/3/18
- Field-Goal Attempts**
 Season: 16 vs. Seton Hall, 11/25/18
 Career: 16 vs. Seton Hall, 11/25/18
 ACC: 13 2x, last vs. N. Dame, 2/6/19
- Free Throws**
 Season: 5 3x, last vs. UNC, 1/19/19
 Career: 6 North Florida, 11/25/17
 ACC: 5 2x, last vs. UNC, 1/19/19
- Free-Throw Attempts**
 Season: 6 3x, last vs. UNC, 1/19/19
 Career: 7 North Florida, 11/25/17
 ACC: 6 2x, last vs. UNC, 1/19/19
- 3-Point Field Goals**
 Season: 4 3x, last vs. HBU, 12/19/18
 Career: 4 6x, last vs. HBU, 12/19/18
 ACC: 4 3x, last at Florida State, 1/27/18
- 3-Point Field-Goal Attempts**
 Season: 8 3x, last vs. FAU, 12/22/18
 Career: 9 5x, at Virginia Tech, 2/27/17
 ACC: 9 4x, at Virginia Tech, 2/27/17
- Minutes**
 Season: 38 Rutgers, 11/28/18
 Career: 40 at Virginia, 2/20/17
 ACC: 40 at Virginia, 2/20/17

CAREER DOUBLE-DOUBLES (4)

- 10p, 10r vs. Pitt, 1/31/18
- 25p, 13r at Virginia Tech, 2/3/18
- 19p, 12r vs. Lehigh, 11/9/18
- 11p, 12r vs. Notre Dame, 2/6/19

2018-19 GAME-BY-GAME

| | GS | Min | FG | Pct | 3FG | Pct | FT | Pct | O-D-T | Avg | PF | FO | A | TO | Blk | Stl | Pts | Avg |
|-------------------|----|-----|------|------|-----|------|-----|-------|---------|------|----|----|---|----|-----|-----|-----|------|
| Lehigh | * | 35 | 5-9 | .556 | 4-7 | .571 | 5-6 | .833 | 1-11-12 | 12.0 | 2 | 0 | 2 | 0 | 3 | 3 | 19 | 19.0 |
| Stephen F. Austin | * | 31 | 8-12 | .667 | 2-4 | .500 | 0-0 | .000 | 0-3-3 | 7.5 | 0 | 0 | 3 | 1 | 1 | 2 | 18 | 18.5 |
| Bethune-Cookman | * | 37 | 4-11 | .364 | 1-5 | .200 | 4-4 | 1.000 | 2-7-9 | 8.0 | 1 | 0 | 2 | 4 | 0 | 1 | 13 | 16.7 |
| vs La Salle | * | 32 | 3-8 | .375 | 0-4 | .000 | 0-0 | .000 | 0-5-5 | 7.3 | 2 | 0 | 3 | 4 | 2 | 2 | 6 | 14.0 |
| vs Fresno State | * | 31 | 2-5 | .400 | 0-1 | .000 | 3-3 | 1.000 | 1-4-5 | 6.8 | 3 | 0 | 3 | 5 | 0 | 1 | 7 | 12.6 |
| vs Seton Hall | * | 32 | 8-16 | .500 | 0-5 | .000 | 1-2 | .500 | 0-2-2 | 6.0 | 4 | 0 | 1 | 4 | 1 | 1 | 17 | 13.3 |
| Rutgers | * | 36 | 6-13 | .462 | 4-8 | .500 | 0-0 | .000 | 1-7-8 | 6.3 | 1 | 0 | 4 | 0 | 2 | 1 | 16 | 13.7 |
| vs Yale | * | 37 | 4-13 | .308 | 1-8 | .125 | 0-0 | .000 | 1-7-8 | 6.5 | 3 | 0 | 3 | 2 | 0 | 2 | 9 | 13.1 |
| at Penn | * | 34 | 3-6 | .500 | 1-2 | .500 | 2-4 | .500 | 0-3-3 | 6.1 | 2 | 0 | 2 | 1 | 1 | 0 | 9 | 12.7 |
| Houston Baptist | * | 33 | 6-12 | .500 | 4-7 | .571 | 1-2 | .500 | 1-4-5 | 6.0 | 1 | 0 | 2 | 3 | 2 | 3 | 17 | 13.1 |
| Florida Atlantic | * | 33 | 6-12 | .500 | 3-8 | .375 | 2-2 | 1.000 | 2-6-8 | 6.2 | 2 | 0 | 8 | 3 | 0 | 1 | 17 | 13.5 |
| Campbell | * | 34 | 5-11 | .455 | 1-4 | .250 | 0-0 | .000 | 0-8-8 | 6.3 | 2 | 0 | 3 | 3 | 1 | 2 | 11 | 13.3 |
| NC State | * | 28 | 4-7 | .571 | 3-4 | .750 | 1-4 | .250 | 1-5-6 | 6.3 | 1 | 0 | 3 | 2 | 1 | 2 | 12 | 13.2 |
| at Louisville | * | 24 | 1-6 | .167 | 1-5 | .200 | 1-2 | .500 | 0-1-1 | 5.9 | 3 | 0 | 1 | 2 | 0 | 1 | 4 | 12.5 |
| at Florida State | * | 32 | 4-9 | .444 | 1-3 | .333 | 5-6 | .833 | 0-4-4 | 5.8 | 3 | 0 | 2 | 4 | 0 | 0 | 14 | 12.6 |
| Wake Forest | * | 24 | 1-3 | .333 | 1-2 | .500 | 0-1 | .000 | 0-2-2 | 5.6 | 4 | 0 | 2 | 6 | 2 | 1 | 3 | 12.0 |
| North Carolina | * | 30 | 5-7 | .714 | 3-4 | .750 | 5-6 | .833 | 0-0-0 | 5.2 | 4 | 0 | 0 | 1 | 1 | 1 | 18 | 12.4 |
| at Syracuse | * | 34 | 2-8 | .250 | 1-4 | .250 | 3-4 | .750 | 1-6-7 | 5.3 | 0 | 0 | 3 | 2 | 0 | 2 | 8 | 12.1 |
| Florida State | * | 35 | 4-8 | .500 | 0-3 | .000 | 3-5 | .600 | 2-5-7 | 5.4 | 1 | 0 | 4 | 3 | 1 | 0 | 11 | 12.1 |
| Virginia Tech | * | 29 | 5-8 | .625 | 3-5 | .600 | 2-2 | 1.000 | 0-9-9 | 5.6 | 0 | 0 | 2 | 3 | 0 | 0 | 15 | 12.2 |
| at Virginia | * | 34 | 0-7 | .000 | 0-5 | .000 | 2-2 | 1.000 | 0-0-0 | 5.3 | 1 | 0 | 3 | 1 | 0 | 1 | 2 | 11.7 |
| Notre Dame | * | 37 | 5-13 | .385 | 1-4 | .250 | 0-0 | .000 | 3-9-12 | 5.6 | 3 | 0 | 2 | 1 | 0 | 2 | 11 | 11.7 |

LAWRENCE'S CAREER STATISTICS

| Season | GP | GS | Min. | Avg. | FG | FGA | Pct. | 3FG | 3FGA | Pct. | FT | FTA | Pct. | Off. | Def. | Tot. | Avg. | PF | FO | Ast. | TO | Blk | Stl | Pts. | Avg. |
|--------------|------------|-----------|-------------|-------------|------------|------------|-------------|------------|------------|-------------|------------|------------|-------------|------------|------------|------------|------------|------------|----------|------------|------------|-----------|------------|------------|------------|
| 2015-16 | 33 | 0 | 397 | 12.0 | 47 | 92 | .511 | 18 | 42 | .429 | 24 | 40 | .600 | 29 | 34 | 63 | 1.9 | 39 | 0 | 27 | 13 | 11 | 17 | 136 | 4.1 |
| 2016-17 | 33 | 18 | 857 | 26.0 | 72 | 173 | .416 | 35 | 99 | .354 | 45 | 62 | .726 | 27 | 97 | 124 | 3.8 | 78 | 1 | 57 | 47 | 15 | 42 | 224 | 6.8 |
| 2017-18 | 32 | 31 | 975 | 30.5 | 100 | 214 | .467 | 38 | 88 | .432 | 43 | 63 | .683 | 45 | 163 | 208 | 6.5 | 81 | 2 | 74 | 53 | 31 | 46 | 281 | 8.8 |
| 2018-19 | 22 | 22 | 712 | 32.4 | 91 | 204 | .446 | 35 | 102 | .343 | 40 | 55 | .727 | 16 | 108 | 124 | 5.6 | 43 | 0 | 58 | 55 | 18 | 29 | 257 | 11.7 |
| TOTAL | 120 | 71 | 2941 | 24.5 | 310 | 683 | .454 | 126 | 331 | .381 | 152 | 220 | .691 | 117 | 402 | 519 | 4.3 | 241 | 3 | 216 | 168 | 75 | 134 | 898 | 7.5 |



CHRIS LYKES

So. • 5-7 • 157 • Guard
 Mitchellville, Maryland
 Gonzaga College HS

2018-19 HIGHLIGHTS

- Owns seven games of 20 or more points this season (seventh most in ACC)
- Scored in double figures in all but three games and 16 or more points in games this season
- Has upped his scoring average by 6.9 ppg this season (9.6 to 16.5), which ranks third among ACC players
- Has played at least 30 minutes in 18 of 22 games (ranks 10th in ACC in minutes played)
- Had streak of 21 straight made free throws snapped on Jan. 27 vs. FSU; tied for first among all ACC players in free-throw shooting in conference games (87.2%, 34-for-39)
- Scored 25 points against Wake Forest, including 14-of-14 from free-throw line which is second best FT performance in program history (Jack McClinton, 16-16 vs. NC State, March 7, 2009)
- Scored career-high 28 points on 10-of-15 shooting in ACC opener against NC State (1/3)
- Averaged 17.7 ppg in three games at Wooden Legacy
- Scored 20 or more points in each of the first three games this season, becoming first UM player since Joe Wylie in 1989 to do so to begin a season
- First UM player to record three straight 20-point efforts since Shane Larkin put up 20 or more points in consecutive games in 2013
- Scored 22 points and also played career-best 39 minutes in season opener against Lehigh (11/9)

2018-19 GAME-BY-GAME

| | GS | Min | FG | Pct | 3FG | Pct | FT | Pct | O-D-T | Avg | PF | FO | A | TO | Blk | Stl | Pts | Avg |
|-------------------|----|-----|-------|------|-----|-------|-------|-------|-------|-----|----|----|---|----|-----|-----|-----|------|
| Lehigh | * | 39 | 5-17 | .294 | 4-8 | .500 | 8-11 | .727 | 1-4-5 | 5.0 | 3 | 0 | 4 | 2 | 0 | 2 | 22 | 22.0 |
| Stephen F. Austin | * | 28 | 7-12 | .583 | 2-5 | .400 | 4-5 | .800 | 0-2-2 | 3.5 | 1 | 0 | 6 | 1 | 0 | 3 | 20 | 21.0 |
| Bethune-Cookman | * | 36 | 7-16 | .438 | 3-8 | .375 | 4-5 | .800 | 0-2-2 | 3.0 | 3 | 0 | 6 | 2 | 0 | 2 | 21 | 21.0 |
| vs La Salle | * | 29 | 5-7 | .714 | 1-1 | 1.000 | 7-8 | .875 | 0-1-1 | 2.5 | 2 | 0 | 0 | 3 | 0 | 2 | 18 | 20.3 |
| vs Fresno State | * | 35 | 6-16 | .375 | 2-8 | .250 | 3-4 | .750 | 0-5-5 | 3.0 | 3 | 0 | 2 | 4 | 0 | 3 | 17 | 19.6 |
| vs Seton Hall | * | 37 | 7-13 | .538 | 2-5 | .400 | 2-2 | 1.000 | 0-4-4 | 3.2 | 4 | 0 | 2 | 5 | 0 | 2 | 18 | 19.3 |
| Rutgers | * | 32 | 3-11 | .273 | 2-6 | .333 | 0-0 | .000 | 0-2-2 | 3.0 | 2 | 0 | 4 | 5 | 0 | 1 | 8 | 17.7 |
| vs Yale | * | 34 | 5-13 | .385 | 1-5 | .200 | 1-2 | .500 | 0-0-0 | 2.6 | 3 | 0 | 3 | 5 | 0 | 1 | 12 | 17.0 |
| at Penn | * | 31 | 5-15 | .333 | 0-4 | .000 | 6-8 | .750 | 0-4-4 | 2.8 | 4 | 0 | 5 | 4 | 0 | 0 | 16 | 16.9 |
| Houston Baptist | * | 31 | 5-9 | .556 | 1-2 | .500 | 3-5 | .600 | 1-4-5 | 3.0 | 1 | 0 | 4 | 4 | 0 | 0 | 14 | 16.6 |
| Florida Atlantic | * | 29 | 5-12 | .417 | 0-4 | .000 | 2-2 | 1.000 | 0-1-1 | 2.8 | 4 | 0 | 7 | 2 | 0 | 3 | 12 | 16.2 |
| Campbell | * | 35 | 7-12 | .583 | 4-8 | .500 | 3-8 | .375 | 0-2-2 | 2.8 | 2 | 0 | 2 | 6 | 0 | 2 | 21 | 16.6 |
| NC State | * | 35 | 10-15 | .667 | 3-4 | .750 | 5-6 | .833 | 0-0-0 | 2.5 | 3 | 0 | 2 | 2 | 0 | 1 | 28 | 17.5 |
| at Louisville | * | 33 | 6-12 | .500 | 2-5 | .400 | 4-5 | .800 | 1-3-4 | 2.6 | 1 | 0 | 4 | 2 | 0 | 0 | 18 | 17.5 |
| at Florida State | * | 35 | 5-12 | .417 | 1-3 | .333 | 6-6 | 1.000 | 0-3-3 | 2.7 | 3 | 0 | 2 | 2 | 0 | 1 | 17 | 17.5 |
| Wake Forest | * | 35 | 5-11 | .455 | 1-4 | .250 | 14-14 | 1.000 | 0-2-2 | 2.6 | 1 | 0 | 4 | 2 | 0 | 0 | 25 | 17.9 |
| North Carolina | * | 36 | 8-16 | .500 | 4-8 | .500 | 0-0 | .000 | 1-2-3 | 2.6 | 2 | 0 | 6 | 3 | 0 | 2 | 20 | 18.1 |
| at Syracuse | * | 32 | 4-15 | .267 | 0-8 | .000 | 0-0 | .000 | 1-2-3 | 2.7 | 1 | 0 | 2 | 3 | 1 | 2 | 8 | 17.5 |
| Florida State | * | 28 | 0-12 | .000 | 0-7 | .000 | 1-2 | .500 | 2-0-2 | 2.6 | 1 | 0 | 2 | 3 | 0 | 1 | 1 | 16.6 |
| Virginia Tech | * | 37 | 6-10 | .600 | 3-7 | .429 | 4-6 | .667 | 0-0-0 | 2.5 | 2 | 0 | 4 | 5 | 0 | 2 | 19 | 16.8 |
| at Virginia | * | 35 | 5-13 | .385 | 2-7 | .286 | 4-7 | .571 | 1-3-4 | 2.6 | 3 | 0 | 1 | 0 | 0 | 1 | 16 | 16.7 |
| Notre Dame | * | 31 | 5-10 | .500 | 0-4 | .000 | 1-1 | 1.000 | 1-2-3 | 2.6 | 2 | 0 | 1 | 2 | 0 | 2 | 11 | 16.5 |

2017-18

| Opponent | P | R | A |
|---------------|----|---|---|
| Gard-Webb | 3 | 1 | 1 |
| Navy | 8 | 1 | 2 |
| Florida A&M | 13 | 1 | 4 |
| vs. La Salle | 0 | 1 | 0 |
| N. Florida | 10 | 0 | 4 |
| at Minnesota | 10 | 1 | 0 |
| vs. Princeton | 5 | 1 | 2 |
| Boston U. | 8 | 0 | 0 |
| at GW | 3 | 0 | 1 |
| at Hawai'i | 7 | 5 | 0 |
| vs. NMSU | 1 | 1 | 0 |
| vs. MTSU | 8 | 0 | 2 |
| at Pitt | 10 | 1 | 0 |
| at Ga. Tech | 8 | 0 | 5 |
| FSU | 18 | 1 | 2 |
| at Clemson | 13 | 1 | 1 |
| Duke | 13 | 1 | 2 |
| at NC State | 6 | 2 | 5 |
| Louisville. | 9 | 0 | 4 |
| at FSU | 0 | 0 | 5 |
| Pittsburgh | 13 | 3 | 5 |
| at Va. Tech | 6 | 2 | 0 |
| Wake Forest | 13 | 2 | 5 |
| at BC | 16 | 3 | 2 |
| Virginia | 19 | 1 | 1 |
| Syracuse | 14 | 0 | 4 |
| at ND | 9 | 1 | 1 |
| BC | 15 | 0 | 3 |
| at UNC | 18 | 1 | 4 |
| Va. Tech | 15 | 1 | 7 |
| vs. UNC | 6 | 1 | 1 |
| vs. Loyola | 10 | 6 | 2 |

SEASON/CAREER HIGHS

- Points**
 Season: 28 NC State, 1/3/19
 Career: 28 NC State, 1/3/19
 ACC: 28 NC State, 1/3/19
- Rebounds**
 Season: 5 3x, last vs. HBU, 12/19/18
 Career: 6 vs. Loyola Chicago, 3/15/18
 ACC: 4 2x, last at Virginia, 2/2/19
- Assists**
 Season: 7 Florida Atlantic, 12/22/18
 Career: 7 2x, last vs. FAU, 12/22/18
 ACC: 7 Virginia Tech, 3/3/18
- Steals**
 Season: 3 3x, last vs. FAU, 12/22/18
 Career: 3 4x, last vs. FAU, 12/22/18
 ACC: 2 5x, last vs. N. Dame, 2/6/19
- Blocked Shots**
 Season: 1 at Syracuse, 1/24/19
 Career: 1 2x, last at Syracuse, 1/24/19
 ACC: 1 2x, last at Syracuse, 1/24/19
- Field Goals**
 Season: 10 NC State, 1/3/19
 Career: 10 NC State, 1/3/19
 ACC: 10 NC State, 1/3/19
- Field-Goal Attempts**
 Season: 17 Lehigh, 11/9/18
 Career: 17 Lehigh, 11/9/18
 ACC: 16 2x, last vs. UNC, 1/19/19
- Free Throws**
 Season: 14 Wake Forest, 1/12/19
 Career: 14 Wake Forest, 1/12/19
 ACC: 14 Wake Forest, 1/12/19
- Free-Throw Attempts**
 Season: 14 Wake Forest, 1/12/19
 Career: 14 Wake Forest, 1/12/19
 ACC: 14 Wake Forest, 1/12/19
- 3-Point Field Goals**
 Season: 4 3x, last vs. UNC, 1/19/19
 Career: 4 4x, last vs. UNC, 1/19/19
 ACC: 4 2x, last vs. UNC, 1/19/19
- 3-Point Field-Goal Attempts**
 Season: 8 5x, last at Syracuse, 1/24/19
 Career: 10 Syracuse, 2/17/18
 ACC: 10 Syracuse, 2/17/18
- Minutes**
 Season: 39 Lehigh, 11/9/18
 Career: 39 Lehigh, 11/9/18
 ACC: 37 Virginia Tech, 1/30/19

| LYKES' CAREER STATISTICS | | | | | | | | | | | | 3-Point | | | | Free Throws | | | Rebounds | | | | Scoring | | |
|--------------------------|-----------|-----------|-------------|-------------|------------|------------|-------------|-----------|------------|-------------|------------|------------|-------------|-----------|-----------|-------------|------------|------------|----------|------------|------------|----------|-----------|------------|-------------|
| Season | GP | GS | Min. | Avg. | FG | FGA | Pct. | FG | FGA | Pct. | FT | FTA | Pct. | Off. | Def. | Tot. | Avg. | PF | FO | Ast. | TO | Blk | Stl | Pts. | Avg. |
| 2017-18 | 32 | 10 | 690 | 21.6 | 100 | 249 | .402 | 48 | 139 | .345 | 59 | 82 | .720 | 3 | 36 | 39 | 1.2 | 70 | 0 | 75 | 58 | 1 | 25 | 307 | 9.6 |
| 2018-19 | 22 | 22 | 733 | 33.3 | 121 | 279 | .434 | 38 | 121 | .314 | 82 | 107 | .766 | 9 | 48 | 57 | 2.6 | 51 | 0 | 73 | 67 | 1 | 33 | 362 | 16.5 |
| TOTAL | 54 | 32 | 1423 | 26.4 | 221 | 528 | .419 | 86 | 260 | .331 | 141 | 189 | .746 | 12 | 84 | 96 | 1.8 | 121 | 0 | 148 | 125 | 2 | 58 | 669 | 12.4 |



13 ANTHONY MACK

R-Fr. • 6-6 • 214 • Guard
 Las Vegas, Nevada
 Univ. of Wyoming/Blair Academy (N.J.)

2018-19 HIGHLIGHTS

- Scored season-high nine points in 27 minutes against Wake Forest (1/12)
- Made first college start at Louisville (1/6)
- Played 27 minutes off bench in ACC opener against NC State (1/3)
- Scored six points against HBU (12/19) and eight against FAU (12/22)
- Played eight minutes in his Miami debut in season opener vs. Lehigh (11/9)
- Joined team this summer after transferring from Wyoming
- Granted waiver from NCAA to gain immediate eligibility following transfer

CAREER HIGHS

Points

Career: 9 Wake Forest, 1/12/19
 ACC: 9 Wake Forest, 1/12/19

Rebounds

Career: 4 Houston Baptist, 12/19/18
 ACC: 3 2x, last vs. Wake Forest, 1/12/19

Assists

Career: 4 at Florida State, 1/9/19
 ACC: 4 at Florida State, 1/9/19

Steals

Career: 2 Virginia Tech, 1/30/19
 ACC: 2 Virginia Tech, 1/30/19

Blocked Shots

Career: 1 Wake Forest, 1/12/19
 ACC: 1 Wake Forest, 1/12/19

Field Goals

Career: 3 2x, last vs. Wake Forest, 1/12/19
 ACC: 3 Wake Forest, 1/12/19

Field-Goal Attempts

Career: 7 2x, last vs. Wake Forest, 1/12/19
 ACC: 7 2x, last vs. Wake Forest, 1/12/19

Free Throws

Career: 1 Wake Forest, 1/12/19
 ACC: 1 Wake Forest, 1/12/19

Free-Throw Attempts

Career: 2 Wake Forest, 1/12/19
 ACC: 2 Wake Forest, 1/12/19

3-Point Field Goals

Career: 2 4x, last at Syracuse, 1/24/19
 ACC: 2 2x, last at Syracuse, 1/24/19

3-Point Field-Goal Attempts

Career: 6 NC State, 1/3/19
 ACC: 6 NC State, 1/3/19

Minutes

Career: 27 2x, last vs. Wake Forest, 1/12/19
 ACC: 27 2x, last vs. Wake Forest, 1/12/19

2018-19 GAME-BY-GAME

| | GS | Min | FG | Pct | 3FG | Pct | FT | Pct | O-D-T | Avg | PF | FO | A | TO | Blk | Stl | Pts | Avg |
|------------------|---------------|-----|------|-----|-------|-----|------|-------|-------|-----|----|----|---|----|-----|-----|-----|-----|
| Lehigh | 8 | 0-4 | .000 | 0-4 | .000 | 0-0 | .000 | 0-0-0 | 0.0 | 1 | 0 | 0 | 0 | 0 | 0 | 0 | 0 | 0.0 |
| SFA | DNP | | | | | | | | | | | | | | | | | |
| Bethune-Cookman | DNP | | | | | | | | | | | | | | | | | |
| vs La Salle | 15 | 2-4 | .500 | 1-2 | .500 | 0-0 | .000 | 0-0-0 | 0.0 | 3 | 0 | 0 | 0 | 2 | 0 | 1 | 5 | 2.5 |
| vs Fresno State | 5 | 0-1 | .000 | 0-0 | .000 | 0-0 | .000 | 0-0-0 | 0.0 | 1 | 0 | 1 | 0 | 0 | 0 | 0 | 0 | 1.7 |
| vs Seton Hall | DNP | | | | | | | | | | | | | | | | | |
| Rutgers | DNP (illness) | | | | | | | | | | | | | | | | | |
| vs Yale | 12 | 0-3 | .000 | 0-1 | .000 | 0-0 | .000 | 0-2-2 | 0.5 | 1 | 0 | 0 | 0 | 1 | 0 | 0 | 0 | 1.3 |
| at Penn | 9 | 0-1 | .000 | 0-1 | .000 | 0-0 | .000 | 0-1-1 | 0.6 | 0 | 0 | 0 | 0 | 0 | 0 | 0 | 0 | 1.0 |
| Houston Baptist | 17 | 2-5 | .400 | 2-5 | .400 | 0-0 | .000 | 2-2-4 | 1.2 | 2 | 0 | 2 | 1 | 0 | 0 | 0 | 6 | 1.8 |
| Florida Atlantic | 21 | 3-4 | .750 | 2-3 | .667 | 0-0 | .000 | 0-0-0 | 1.0 | 2 | 0 | 2 | 0 | 0 | 0 | 1 | 8 | 2.7 |
| Campbell | 14 | 1-2 | .500 | 1-2 | .500 | 0-0 | .000 | 0-0-0 | 0.9 | 0 | 0 | 1 | 0 | 0 | 0 | 0 | 3 | 2.8 |
| NC State | 27 | 2-7 | .286 | 1-6 | .167 | 0-0 | .000 | 0-2-2 | 1.0 | 2 | 0 | 0 | 0 | 0 | 0 | 1 | 5 | 3.0 |
| at Louisville | * 21 | 1-3 | .333 | 1-2 | .500 | 0-0 | .000 | 0-3-3 | 1.2 | 3 | 0 | 1 | 0 | 0 | 0 | 0 | 3 | 3.0 |
| at Florida State | * 26 | 1-6 | .167 | 0-3 | .000 | 0-0 | .000 | 0-2-2 | 1.3 | 0 | 0 | 4 | 0 | 0 | 0 | 0 | 2 | 2.9 |
| Wake Forest | * 27 | 3-7 | .429 | 2-5 | .400 | 1-2 | .500 | 0-3-3 | 1.4 | 1 | 0 | 1 | 3 | 1 | 1 | 9 | 3.4 | |
| North Carolina | * 18 | 0-2 | .000 | 0-2 | .000 | 0-0 | .000 | 0-1-1 | 1.4 | 2 | 0 | 0 | 1 | 0 | 0 | 0 | 0 | 3.2 |
| at Syracuse | 14 | 2-4 | .500 | 2-2 | 1.000 | 0-0 | .000 | 0-0-0 | 1.3 | 0 | 0 | 1 | 0 | 0 | 0 | 0 | 6 | 3.4 |
| Florida State | * 19 | 0-3 | .000 | 0-1 | .000 | 0-0 | .000 | 1-1-2 | 1.3 | 0 | 0 | 0 | 0 | 0 | 0 | 0 | 0 | 3.1 |
| Virginia Tech | 18 | 2-7 | .286 | 1-5 | .200 | 0-0 | .000 | 0-0-0 | 1.3 | 1 | 0 | 2 | 1 | 0 | 2 | 5 | 3.3 | |
| at Virginia | 6 | 0-1 | .000 | 0-1 | .000 | 0-0 | .000 | 0-0-0 | 1.2 | 0 | 0 | 0 | 1 | 0 | 0 | 0 | 0 | 3.1 |
| Notre Dame | 8 | 0-2 | .000 | 0-2 | .000 | 0-0 | .000 | 0-1-1 | 1.2 | 0 | 0 | 0 | 1 | 0 | 0 | 0 | 0 | 2.9 |

MACK'S CAREER STATISTICS

| Season | GP | GS | Min. | Avg. | FG | FGA | Pct. | 3-Point FG | 3-Point FGA | Pct. | Free Throws FT | Free Throws FTA | Pct. | Rebounds Off. | Rebounds Def. | Rebounds Tot. | Avg. | PF | FO | Ast. | TO | Blk | Stl | Pts. | Avg. |
|---------|----|----|------|------|----|-----|------|------------|-------------|------|----------------|-----------------|------|---------------|---------------|---------------|------|----|----|------|----|-----|-----|------|------|
| 2018-19 | 18 | 5 | 285 | 15.8 | 19 | 66 | .288 | 13 | 47 | .277 | 1 | 2 | .500 | 3 | 18 | 21 | 1.2 | 19 | 0 | 15 | 11 | 1 | 6 | 52 | 2.9 |



1 DEJAN (DJ) VASILJEVIC

Jr. • 6-3 • 184 • Guard
Melbourne, Australia
Australian Institute of Sport

CAREER

- With 175 career 3-pointers, he is eighth in career 3-point field goals made at Miami
- Currently owns eighth-best career 3-point percentage (.386) in program history

2018-19 HIGHLIGHTS

- Fourth in ACC in 3-pointers per game (2.59) and eighth in 3-point percentage (.396)
- Had streak of 33 consecutive games with at least one 3-pointer made snapped on Feb. 2 at Virginia (at the time, was longest active streak in ACC, third longest in program history and 20th longest in ACC history)
- Hit three or more 3-pointers in 12 games this season
- Recorded first career double-double with 15 points and 10 rebounds against Notre Dame (2/6)
- Hit season-high five 3-pointers and scored 19 points at Louisville (1/6)
- Averaged 11.7 ppg and 5.7 rpg in three games at Wooden Legacy
- Hit four 3-pointers and scored 16 points in season opener against Lehigh (11/9)

| Opponent | 2017-18 | | | 2016-17 | | | |
|---------------|---------|---|---|-------------------|----|---|---|
| | P | R | A | P | R | A | |
| Gard-Webb | 7 | 2 | 0 | WCU | 11 | 2 | 2 |
| Navy | 16 | 3 | 0 | at North Florida | 13 | 1 | 0 |
| Florida A&M | 15 | 4 | 2 | Penn | 11 | 0 | 1 |
| vs. La Salle | 8 | 1 | 0 | vs Stanford | 3 | 1 | 1 |
| N. Florida | 2 | 2 | 0 | vs Iowa State | 5 | 0 | 0 |
| at Minnesota | 11 | 2 | 0 | vs Florida | 0 | 0 | 0 |
| vs. Princeton | 20 | 3 | 1 | Rutgers | 3 | 1 | 1 |
| Boston U. | 15 | 5 | 0 | vs Wofford | 6 | 2 | 0 |
| at GW | 10 | 1 | 0 | SC State | 17 | 2 | 2 |
| at Hawai'i | 6 | 3 | 0 | FAU | 2 | 2 | 0 |
| vs. NMSU | 15 | 5 | 1 | GW | 6 | 3 | 0 |
| vs. MTSU | 13 | 5 | 1 | Columbia | 3 | 1 | 1 |
| at Pitt | 3 | 2 | 0 | NC State | 3 | 2 | 0 |
| at Ga. Tech | 3 | 1 | 0 | at Syracuse | 18 | 0 | 0 |
| FSU | 8 | 3 | 4 | Notre Dame | 3 | 0 | 1 |
| at Clemson | 0 | 0 | 0 | at Pittsburgh | 6 | 2 | 1 |
| Duke | 0 | 2 | 0 | at Wake Forest | 3 | 0 | 0 |
| at NC State | 6 | 4 | 0 | at Duke | 0 | 1 | 0 |
| Louisville. | 0 | 0 | 0 | Boston College | 3 | 1 | 0 |
| at FSU | 20 | 2 | 0 | North Carolina | 3 | 1 | 0 |
| Pittsburgh | 8 | 3 | 0 | Florida State | 3 | 1 | 0 |
| at Va. Tech | 14 | 1 | 0 | at NC State | 0 | 1 | 0 |
| Wake Forest | 9 | 5 | 1 | Virginia Tech | 5 | 1 | 0 |
| at BC | 17 | 6 | 0 | at Louisville | 3 | 0 | 0 |
| Virginia | 5 | 0 | 0 | Georgia Tech | 13 | 2 | 1 |
| Syracuse | 6 | 3 | 1 | Clemson | 5 | 3 | 1 |
| at ND | 3 | 0 | 0 | at Virginia | 10 | 4 | 0 |
| BC | 8 | 2 | 1 | Duke | 0 | 2 | 0 |
| at UNC | 10 | 3 | 0 | at Virginia Tech | 9 | 1 | 0 |
| Va. Tech | 16 | 1 | 1 | vs Florida State | 9 | 3 | 0 |
| vs. UNC | 6 | 1 | 0 | vs Syracuse | 13 | 1 | 1 |
| vs. Loyola | 9 | 5 | 1 | vs North Carolina | 6 | 1 | 1 |
| | | | | vs Michigan St. | 2 | 2 | 1 |

2018-19 GAME-BY-GAME

| | GS | Min | FG | Pct | 3FG | Pct | FT | Pct | O-D-T | Avg | PF | FO | A | TO | Bk | Stl | Pts | Avg |
|-------------------|----|-----|------|------|------|------|-----|-------|--------|-----|----|----|---|----|----|-----|-----|------|
| Lehigh | * | 26 | 5-10 | .500 | 4-7 | .571 | 2-2 | 1.000 | 0-3-3 | 3.0 | 3 | 0 | 2 | 2 | 0 | 0 | 16 | 16.0 |
| Stephen F. Austin | * | 30 | 4-9 | .444 | 4-7 | .571 | 5-5 | 1.000 | 1-3-4 | 3.5 | 3 | 0 | 0 | 1 | 0 | 0 | 17 | 16.5 |
| Bethune-Cookman | * | 32 | 5-12 | .417 | 4-9 | .444 | 6-6 | 1.000 | 2-3-5 | 4.0 | 1 | 0 | 2 | 2 | 0 | 3 | 20 | 17.7 |
| vs La Salle | * | 28 | 5-8 | .625 | 3-5 | .600 | 2-2 | 1.000 | 0-7-7 | 4.8 | 0 | 0 | 3 | 2 | 0 | 0 | 15 | 17.0 |
| vs Fresno State | * | 38 | 4-10 | .400 | 4-7 | .571 | 0-0 | .000 | 1-4-5 | 4.8 | 2 | 0 | 1 | 2 | 0 | 0 | 12 | 16.0 |
| vs Seton Hall | * | 34 | 3-8 | .375 | 2-5 | .400 | 0-0 | .000 | 0-5-5 | 4.8 | 0 | 0 | 5 | 0 | 0 | 0 | 8 | 14.7 |
| Rutgers | * | 38 | 1-8 | .125 | 1-6 | .167 | 0-0 | .000 | 2-1-3 | 4.6 | 3 | 0 | 0 | 2 | 0 | 0 | 3 | 13.0 |
| vs Yale | | 28 | 5-12 | .417 | 4-10 | .400 | 3-3 | 1.000 | 1-5-6 | 4.8 | 3 | 0 | 1 | 1 | 0 | 1 | 17 | 13.5 |
| at Penn | * | 34 | 4-7 | .571 | 2-5 | .400 | 0-0 | .000 | 2-1-3 | 4.6 | 3 | 0 | 0 | 0 | 0 | 0 | 10 | 13.1 |
| Houston Baptist | * | 34 | 4-12 | .333 | 3-10 | .300 | 2-2 | 1.000 | 1-4-5 | 4.6 | 2 | 0 | 4 | 0 | 0 | 0 | 13 | 13.1 |
| Florida Atlantic | * | 33 | 3-7 | .429 | 3-7 | .429 | 0-0 | .000 | 0-5-5 | 4.6 | 0 | 0 | 3 | 1 | 0 | 1 | 9 | 12.7 |
| Campbell | * | 34 | 3-5 | .600 | 1-3 | .333 | 3-4 | .750 | 1-3-4 | 4.6 | 1 | 0 | 2 | 3 | 0 | 0 | 10 | 12.5 |
| NC State | * | 27 | 1-5 | .200 | 1-4 | .250 | 3-4 | .750 | 0-3-3 | 4.5 | 1 | 0 | 1 | 0 | 0 | 1 | 6 | 12.0 |
| at Louisville | | 32 | 7-11 | .636 | 5-8 | .625 | 0-0 | .000 | 0-4-4 | 4.4 | 3 | 0 | 0 | 0 | 0 | 0 | 19 | 12.5 |
| at Florida State | | 29 | 2-6 | .333 | 2-6 | .333 | 0-1 | .000 | 2-3-5 | 4.5 | 2 | 0 | 1 | 0 | 0 | 0 | 6 | 12.1 |
| Wake Forest | | 26 | 5-9 | .556 | 4-8 | .500 | 0-0 | .000 | 0-4-4 | 4.4 | 1 | 0 | 0 | 0 | 0 | 0 | 14 | 12.2 |
| North Carolina | | 22 | 1-5 | .200 | 1-2 | .500 | 0-0 | .000 | 1-2-3 | 4.4 | 1 | 0 | 0 | 1 | 0 | 1 | 3 | 11.6 |
| at Syracuse | * | 33 | 4-9 | .444 | 3-8 | .375 | 0-0 | .000 | 3-5-8 | 4.6 | 1 | 0 | 1 | 0 | 0 | 0 | 11 | 11.6 |
| Florida State | | 35 | 4-11 | .364 | 1-8 | .125 | 3-3 | 1.000 | 0-3-3 | 4.5 | 2 | 0 | 0 | 0 | 0 | 2 | 12 | 11.6 |
| Virginia Tech | * | 31 | 3-9 | .333 | 2-7 | .286 | 0-0 | .000 | 0-1-1 | 4.3 | 3 | 0 | 2 | 0 | 0 | 0 | 8 | 11.5 |
| at Virginia | * | 16 | 0-3 | .000 | 0-3 | .000 | 0-0 | .000 | 0-2-2 | 4.2 | 0 | 0 | 0 | 1 | 0 | 1 | 0 | 10.9 |
| Notre Dame | * | 34 | 5-14 | .357 | 3-9 | .333 | 2-2 | 1.000 | 2-8-10 | 4.5 | 2 | 0 | 1 | 2 | 0 | 2 | 15 | 11.1 |


SEASON/CAREER HIGHS

- Points**
 Season: 20 Bethune-Cookman, 11/17/18
 Career: 20 3x, last vs. Bethune, 11/17/18
 ACC: 20 at Florida State, 1/27/18
- Rebounds**
 Season: 10 Notre Dame, 2/6/19
 Career: 10 Notre Dame, 2/6/19
 ACC: 10 Notre Dame, 2/6/19
- Assists**
 Season: 5 vs. Seton Hall, 11/25/18
 Career: 5 vs. Seton Hall, 11/25/18
 ACC: 4 Florida State, 1/7/18
- Steals**
 Season: 3 Bethune-Cookman, 11/17/18
 Career: 3 Bethune-Cookman, 11/17/18
 ACC: 2 4x, last vs. Notre Dame, 2/6/19
- Blocked Shots**
 Season: -
 Career: 1 3x, last vs. Boston U., 12/5/17
 ACC: -
- Field Goals**
 Season: 7 at Louisville, 1/6/19
 Career: 7 3x, last at Louisville, 1/6/19
 ACC: 7 2x, last at Louisville, 1/6/19
- Field-Goal Attempts**
 Season: 14 Notre Dame, 2/6/19
 Career: 14 Notre Dame, 2/6/19
 ACC: 14 Notre Dame, 2/6/19
- Free Throws**
 Season: 6 Bethune-Cookman, 11/17/18
 Career: 6 Bethune-Cookman, 11/17/18
 ACC: 3 2x, last vs. Florida State, 1/27/19
- Free-Throw Attempts**
 Season: 6 Bethune-Cookman, 11/17/18
 Career: 6 Bethune-Cookman, 11/17/18
 ACC: 4 NC State, 1/3/19
- 3-Point Field Goals**
 Season: 5 at Louisville, 1/6/19
 Career: 6 2x, last at Florida St., 1/27/18
 ACC: 6 2x, last at Florida St., 1/27/18
- 3-Point Field-Goal Attempts**
 Season: 10 2x, last vs. HBU, 12/19/18
 Career: 12 at Syracuse, 1/4/17
 ACC: 12 at Syracuse, 1/4/17
- Minutes**
 Season: 38 2x, last vs. Rutgers, 11/28/18
 Career: 38 2x, last vs. Rutgers, 11/28/18
 ACC: 35 3x, last vs. Florida State, 1/27/19

CAREER DOUBLE-DOUBLES (1)

15p, 10r vs. Notre Dame, 2/6/19

| VASILJEVIC'S CAREER STATISTICS | | | | | | | | | | 3-Point | | | Free Throws | | | Rebounds | | | | Scoring | | | | | |
|--------------------------------|-----------|-----------|-------------|-------------|------------|------------|-------------|------------|------------|-------------|-----------|-----------|-------------|-----------|------------|------------|------------|------------|----------|-----------|-----------|----------|-----------|------------|------------|
| Season | GP | GS | Min. | Avg. | FG | FGA | Pct. | FG | FGA | Pct. | FT | FTA | Pct. | Off. | Def. | Tot. | Avg. | PF | FO | Ast. | TO | Bk | Stl | Pts. | Avg. |
| 2016-17 | 33 | 0 | 577 | 17.5 | 65 | 182 | .357 | 51 | 146 | .349 | 16 | 20 | .800 | 5 | 39 | 44 | 1.3 | 31 | 0 | 15 | 13 | 1 | 11 | 197 | 6.0 |
| 2017-18 | 32 | 20 | 731 | 22.8 | 104 | 231 | .450 | 67 | 163 | .411 | 14 | 16 | .875 | 15 | 65 | 80 | 2.5 | 49 | 0 | 14 | 16 | 2 | 13 | 289 | 9.0 |
| 2018-19 | 22 | 16 | 674 | 30.6 | 78 | 190 | .411 | 57 | 144 | .396 | 31 | 34 | .912 | 19 | 79 | 98 | 4.5 | 37 | 0 | 29 | 20 | 0 | 12 | 244 | 11.1 |
| TOTAL | 87 | 36 | 1982 | 22.8 | 247 | 603 | .410 | 175 | 453 | .386 | 61 | 70 | .871 | 39 | 183 | 222 | 2.6 | 117 | 0 | 58 | 49 | 3 | 36 | 730 | 8.4 |



21 SAM WAARDENBURG

R-So. • 6-10 • 216 • Forward
 Henderson, New Zealand
 Rangitoto College

2018-19 HIGHLIGHTS

- Scored 10 points in 36 minutes at Virginia (2/2)
- Recorded nine points in 30 minutes against Virginia Tech (1/30)
- Scored 13 points on 4-for-4 shooting against Florida State (1/27)
- Grabbed career-high nine rebounds and added six points and three assists in 26 minutes against Wake Forest (1/12)
- Recorded eight rebounds at Louisville (1/6)
- Scored career-high 14 points in 37 minutes at Penn (12/4)
- Averaged 7.0 ppg and 4.3 rpg in three games at Wooden Legacy
- Made first career start and scored 11 points with career-high five rebounds in career-high 28 minutes in season opener against Lehigh (11/9)

2018-19 GAME-BY-GAME

| | GS | Min | FG | Pct | 3FG | Pct | FT | Pct | O-D-T | Avg | PF | FO | A | TO | Blk | Stl | Pts | Avg |
|-------------------|----|-----|------|-------|-----|-------|-----|-------|-------|-----|----|----|---|----|-----|-----|-----|------|
| Lehigh | * | 28 | 3-7 | .429 | 1-2 | .500 | 4-4 | 1.000 | 3-2-5 | 5.0 | 1 | 0 | 2 | 1 | 0 | 1 | 11 | 11.0 |
| Stephen F. Austin | * | 33 | 1-6 | .167 | 0-2 | .000 | 0-1 | .000 | 0-4-4 | 4.5 | 3 | 0 | 5 | 2 | 0 | 1 | 2 | 6.5 |
| Bethune-Cookman | * | 27 | 4-6 | .667 | 0-1 | .000 | 0-1 | .000 | 1-3-4 | 4.3 | 3 | 0 | 1 | 0 | 0 | 0 | 8 | 7.0 |
| vs La Salle | * | 28 | 4-10 | .400 | 1-3 | .333 | 1-2 | .500 | 1-3-4 | 4.3 | 0 | 0 | 2 | 2 | 1 | 0 | 10 | 7.8 |
| vs Fresno State | * | 24 | 1-5 | .200 | 0-2 | .000 | 4-5 | .800 | 1-3-4 | 4.2 | 2 | 0 | 0 | 0 | 0 | 1 | 6 | 7.4 |
| vs Seton Hall | | 24 | 2-4 | .500 | 0-1 | .000 | 1-2 | .500 | 0-5-5 | 4.3 | 1 | 0 | 0 | 2 | 0 | 1 | 5 | 7.0 |
| Rutgers | | 17 | 1-7 | .143 | 0-3 | .000 | 0-0 | .000 | 1-2-3 | 4.1 | 0 | 0 | 0 | 2 | 0 | 0 | 2 | 6.3 |
| vs Yale | | 6 | 0-0 | .000 | 0-0 | .000 | 0-0 | .000 | 0-0-0 | 3.6 | 1 | 0 | 0 | 0 | 0 | 0 | 0 | 5.5 |
| at Penn | * | 37 | 5-7 | .714 | 2-3 | .667 | 2-3 | .667 | 2-1-3 | 3.6 | 2 | 0 | 0 | 1 | 0 | 0 | 14 | 6.4 |
| Houston Baptist | * | 24 | 2-3 | .667 | 0-1 | .000 | 2-2 | 1.000 | 1-2-3 | 3.5 | 4 | 0 | 1 | 1 | 1 | 1 | 6 | 6.4 |
| Florida Atlantic | * | 29 | 1-5 | .200 | 1-4 | .250 | 1-2 | .500 | 0-2-2 | 3.4 | 1 | 0 | 1 | 2 | 0 | 0 | 4 | 6.2 |
| Campbell | * | 27 | 1-4 | .250 | 0-1 | .000 | 0-0 | .000 | 0-4-4 | 3.4 | 4 | 0 | 1 | 2 | 1 | 1 | 2 | 5.8 |
| NC State | * | 15 | 0-2 | .000 | 0-1 | .000 | 0-0 | .000 | 0-0-0 | 3.2 | 4 | 0 | 0 | 1 | 0 | 0 | 0 | 5.4 |
| at Louisville | | 25 | 1-5 | .200 | 0-2 | .000 | 0-0 | .000 | 4-4-8 | 3.5 | 2 | 0 | 1 | 2 | 0 | 0 | 2 | 5.1 |
| at Florida State | | 14 | 0-0 | .000 | 0-0 | .000 | 4-4 | 1.000 | 0-0-0 | 3.3 | 0 | 0 | 0 | 0 | 0 | 0 | 4 | 5.1 |
| Wake Forest | | 26 | 2-4 | .500 | 1-1 | 1.000 | 1-2 | .500 | 3-6-9 | 3.6 | 0 | 0 | 3 | 0 | 0 | 0 | 6 | 5.1 |
| North Carolina | | 26 | 2-3 | .667 | 1-2 | .500 | 0-1 | .000 | 1-2-3 | 3.6 | 1 | 0 | 3 | 1 | 0 | 0 | 5 | 5.1 |
| at Syracuse | * | 22 | 0-2 | .000 | 0-1 | .000 | 0-0 | .000 | 1-2-3 | 3.6 | 3 | 0 | 1 | 5 | 0 | 0 | 0 | 4.8 |
| Florida State | | 24 | 4-4 | 1.000 | 2-2 | 1.000 | 3-4 | .750 | 0-2-2 | 3.5 | 4 | 0 | 1 | 1 | 0 | 0 | 13 | 5.3 |
| Virginia Tech | | 30 | 2-7 | .286 | 1-2 | .500 | 4-4 | 1.000 | 3-3-6 | 3.6 | 2 | 0 | 3 | 0 | 0 | 2 | 9 | 5.5 |
| at Virginia | | 36 | 4-9 | .444 | 1-3 | .333 | 1-2 | .500 | 1-2-3 | 3.6 | 3 | 0 | 0 | 1 | 1 | 1 | 10 | 5.7 |
| Notre Dame | | 27 | 1-4 | .250 | 0-1 | .000 | 0-0 | .000 | 2-3-5 | 3.6 | 3 | 0 | 0 | 2 | 1 | 0 | 2 | 5.5 |

2017-18

| Opponent | P | R | A |
|---------------|-----|---|---|
| Gard-Webb | DNP | | |
| Navy | DNP | | |
| Florida A&M | DNP | | |
| vs. La Salle | 7 | 2 | 0 |
| N. Florida | 9 | 6 | 1 |
| at Minnesota | 0 | 1 | 0 |
| vs. Princeton | 0 | 4 | 0 |
| Boston U. | 0 | 2 | 0 |
| at GW | DNP | | |
| at Hawai'i | DNP | | |
| vs. NMSU | 0 | 0 | 0 |
| vs. MTSU | DNP | | |
| at Pitt | DNP | | |
| at Ga. Tech | DNP | | |
| FSU | DNP | | |
| at Clemson | DNP | | |
| Duke | DNP | | |
| at NC State | 0 | 0 | 0 |
| Louisville. | 0 | 7 | 1 |
| at FSU | 5 | 1 | 0 |
| Pittsburgh | 4 | 4 | 1 |
| at Va. Tech | 3 | 5 | 0 |
| Wake Forest | 12 | 3 | 1 |
| at BC | 6 | 0 | 0 |
| Virginia | 6 | 0 | 0 |
| Syracuse | 2 | 4 | 0 |
| at ND | 6 | 2 | 0 |
| BC | 4 | 6 | 1 |
| at UNC | 3 | 2 | 4 |
| Va. Tech | 0 | 5 | 1 |
| vs. UNC | 2 | 3 | 3 |
| Loyola | 0 | 2 | 4 |

SEASON/CAREER HIGHS

Points

Season: 14 at Penn, 12/4/18
 Career: 14 at Penn, 12/4/18
 ACC: 13 Florida State, 1/27/19

Rebounds

Season: 9 Wake Forest, 1/12/19
 Career: 9 Wake Forest, 1/12/19
 ACC: 9 Wake Forest, 1/12/19

Assists

Season: 5 Stephen F. Austin, 11/13/18
 Career: 5 Stephen F. Austin, 11/13/18
 ACC: 4 at North Carolina, 2/27/18

Steals

Season: 2 Virginia Tech, 1/30/19
 Career: 3 at Boston College, 2/10/18
 ACC: 3 at Boston College, 2/10/18

Blocked Shots

Season: 1 5x, last vs. Notre Dame, 2/6/19
 Career: 2 vs. North Carolina, 3/8/18
 ACC: 1 6x, last vs. Notre Dame, 2/6/19

Field Goals

Season: 4 4x, last at Virginia, 2/2/19
 Career: 4 5x, last at Virginia, 2/2/19
 ACC: 4 2x, last at Virginia, 2/2/19

Field-Goal Attempts

Season: 10 La Salle, 11/22/18
 Career: 10 La Salle, 11/22/18
 ACC: 9 at Virginia, 2/2/19

Free Throws

Season: 4 4x, last vs. Virginia Tech, 1/30/19
 Career: 4 4x, last vs. Virginia Tech, 1/30/19
 ACC: 4 2x, last vs. Virginia Tech, 1/30/19

Free-Throw Attempts

Season: 5 vs. Fresno State, 11/23/18
 Career: 5 vs. Fresno State, 11/23/18
 ACC: 4 4x, last vs. Virginia Tech, 1/30/19

3-Point Field Goals

Season: 2 2x, last vs. Florida State, 1/27/19
 Career: 3 Wake Forest, 2/7/18
 ACC: 3 Wake Forest, 2/7/18

3-Point Field-Goal Attempts

Season: 4 Florida Atlantic, 12/22/18
 Career: 4 3x, last vs. FAU, 12/22/18
 ACC: 4 2x, last at Notre Dame, 2/19/18

Minutes

Season: 37 at Penn, 12/4/18
 Career: 37 at Penn, 12/4/18
 ACC: 36 at Virginia, 2/2/19

| WAARDENBURG'S CAREER STATISTICS | | | | | | | | | | 3-Point | | | | Free Throws | | | Rebounds | | | | Scoring | | | | |
|---------------------------------|-----------|-----------|------------|-------------|-----------|------------|-------------|-----------|-----------|-------------|-----------|-----------|-------------|-------------|-----------|------------|------------|-----------|----------|-----------|-----------|-----------|-----------|------------|------------|
| Season | GP | GS | Min. | Avg. | FG | FGA | Pct. | FG | FGA | Pct. | FT | FTA | Pct. | Off. | Def. | Tot. | Avg. | PF | FO | Ast. | TO | Blk | Stl | Pts. | Avg. |
| 2017-18 | 21 | 0 | 310 | 14.8 | 24 | 58 | .414 | 14 | 32 | .438 | 7 | 8 | .875 | 26 | 33 | 59 | 2.8 | 31 | 0 | 17 | 14 | 9 | 10 | 69 | 3.3 |
| 2018-19 | 22 | 11 | 549 | 25.0 | 41 | 104 | .394 | 11 | 38 | .289 | 28 | 39 | .718 | 25 | 55 | 80 | 3.6 | 44 | 0 | 25 | 28 | 5 | 9 | 121 | 5.5 |
| TOTAL | 43 | 11 | 859 | 20.0 | 65 | 162 | .401 | 25 | 70 | .357 | 35 | 47 | .745 | 51 | 88 | 139 | 3.2 | 75 | 0 | 42 | 42 | 14 | 19 | 190 | 4.4 |

2018-19 MIAMI BASKETBALL ROSTER

NUMERICAL

| No. | Name | Yr. | Pos. | Ht. | Wt. | Hometown/Previous School |
|-----|------------------------------|-------|------|------|-----|---|
| 0 | Chris Lykes | So. | G | 5-7 | 157 | Mitchellville, Md./Gonzaga College HS |
| 1 | Dejan (DJ) Vasiljevic | Jr. | G | 6-3 | 184 | Melbourne, Australia/Australian Institute of Sport |
| 2 | Willie Herenton | So. | G | 6-1 | 178 | Lincolnshire, Ill./Stevenson HS |
| 3 | Anthony Lawrence II | Sr. | G | 6-7 | 207 | St. Petersburg, Fla./Lakewood Senior HS |
| 5 | Zach Johnson | R-Sr. | G | 6-2 | 192 | Miami, Fla./Florida Gulf Coast Univ./Norland HS |
| 10 | Dominic Proctor | So. | G | 6-6 | 190 | Las Vegas, Nev./Bishop Gorman HS |
| 13 | Anthony Mack | R-Fr. | G | 6-6 | 214 | Las Vegas, Nev./Wyoming/Blair Academy (N.J.) |
| 14 | Rodney Miller Jr. | Jr. | C | 7-0 | 255 | Laurelton, N.Y./Oak Hill Academy |
| 15 | Ebuka Izundu | Sr. | C | 6-10 | 232 | Charlotte, N.C./Victory Christian Center |
| 21 | Sam Waardenburg | R-So. | F | 6-10 | 216 | Auckland, New Zealand/Rangitoto College |
| 22 | Deng Gak | R-Fr. | F | 6-10 | 211 | Sydney, Australia/Blair Academy (N.J.) |
| 23 | Kameron McGusty [^] | Jr. | G | 6-5 | 192 | Katy, Texas/Oklahoma/Sunrise Christian Acad. (Kan.) |

ALPHABETICAL

| No. | Name | Yr. | Pos. | Ht. | Wt. | Hometown/Previous School |
|-----|------------------------------|-------|------|------|-----|---|
| 2 | Willie Herenton | So. | G | 6-1 | 178 | Lincolnshire, Ill./Stevenson HS |
| 22 | Deng Gak | R-Fr. | F | 6-10 | 211 | Sydney, Australia/Blair Academy (N.J.) |
| 15 | Ebuka Izundu | Sr. | C | 6-10 | 232 | Charlotte, N.C./Victory Christian Center |
| 5 | Zach Johnson | R-Sr. | G | 6-2 | 192 | Miami, Fla./Florida Gulf Coast Univ./Norland HS |
| 3 | Anthony Lawrence II | Sr. | G | 6-7 | 207 | St. Petersburg, Fla./Lakewood Senior HS |
| 0 | Chris Lykes | So. | G | 5-7 | 157 | Mitchellville, Md./Gonzaga College HS |
| 13 | Anthony Mack | R-Fr. | G | 6-6 | 214 | Las Vegas, Nev./Wyoming/Blair Academy (N.J.) |
| 23 | Kameron McGusty [^] | Jr. | G | 6-5 | 192 | Katy, Texas/Oklahoma/Sunrise Christian Acad. (Kan.) |
| 14 | Rodney Miller Jr. | Jr. | C | 7-0 | 255 | Laurelton, N.Y./Oak Hill Academy |
| 10 | Dominic Proctor | So. | G | 6-6 | 190 | Las Vegas, Nev./Bishop Gorman HS |
| 1 | Dejan (DJ) Vasiljevic | Jr. | G | 6-3 | 184 | Melbourne, Australia/Australian Institute of Sport |
| 21 | Sam Waardenburg | R-So. | F | 6-10 | 216 | Auckland, New Zealand/Rangitoto College |

[^] sitting out 2018-19 season per NCAA transfer regulations

Head Coach: Jim Larrañaga, Providence '71, eighth season

Associate Head Coach: Chris Caputo, Westfield State (Mass.) '02, eighth season

Assistant Coach: Alvin "Pooh" Williamson, Tulsa '95, first season

Assistant Coach: Adam Fisher, Penn State '06, fourth season

Director of Operations: Lamont Franklin, UNC Wilmington '97, second season

Strength & Conditioning Coach: Casey Cathrall, Ithaca College '12, first season

Athletic Trainer: Javier Jimenez, Temple '06, third season

Associate Director of Operations: Jeff Dyer, Delaware '14, second season

PRONUNCIATION GUIDE

Gak..... Gack
 Herenton..... HAIR-un-tun
 Ebuka Izundu..... ee-BOO-kuh ee-ZOON-du
 DJ Vasiljevic Vuh-SEE-luh-vitch
 Waardenburg..... WAR-dun-berg

HC Jim Larrañaga LARE-uh-NAY-guh
 AC Chris Caputo..... Cuh-POO-toe
 SC Casey Cathrall Cuh-THRALL
 AT Javier Jimenez..... Hah-VEE-air Him-EN-ez

ROSTER BY CLASS

Seniors (3)

Ebuka Izundu
 Zach Johnson
 Anthony Lawrence II

Sophomores (4)

Willie Herenton
 Chris Lykes
 Dominic Proctor

Juniors (3)

Kameron McGusty
 Rodney Miller Jr.
 DJ Vasiljevic

Sam Waardenburg

Freshmen (2)

Deng Gak
 Anthony Mack

ROSTER BY STATE

2 Florida
 2 Nevada
 1 Illinois
 1 Maryland
 1 New York
 1 Texas

ROSTER BY COUNTRY

8 United States
 2 Australia
 1 New Zealand
 1 Nigeria

GEOGRAPHIC BREAKDOWN

UNITED STATES

Florida

Zach Johnson
 Anthony Lawrence II

Illinois

Willie Herenton

Maryland

Chris Lykes

Nevada

Anthony Mack
 Dominic Proctor

New York

Rodney Miller Jr.

Texas

Kameron McGusty

INTERNATIONAL

Australia

DJ Vasiljevic
 Deng Gak

New Zealand

Sam Waardenburg

Nigeria

Ebuka Izundu

TV/RADIO ROSTER



0 CHRIS LYKES
So. • G • 5-7 • 157
Mitchellville, Md.
Gonzaga College HS



1 DEJAN (DJ) VASILJEVIC
Jr. • G • 6-3 • 184
Melbourne, Australia
Australian Institute of Sport



2 WILLIE HERENTON
So. • G • 6-1 • 178
Lincolnshire, Ill.
Stevenson HS



3 ANTHONY LAWRENCE II
Sr. • G • 6-7 • 207
St. Petersburg, Fla.
Lakewood Senior HS



5 ZACH JOHNSON
R-Sr. • G • 6-2 • 192
Miami, Fla.
Florida Gulf Coast/Norland HS




10 DOMINIC PROCTOR
So. • G • 6-6 • 190
Las Vegas, Nev.
Bishop Gorman HS




13 ANTHONY MACK
R-Fr. • G • 6-6 • 214
Las Vegas, Nev.
Wyoming/Blair Academy (N.J.)



14 RODNEY MILLER JR.
Jr. • C • 7-0 • 255
Laurelton, N.Y.
Oak Hill Academy



15 EBUKA IZUNDU
Sr. • C • 6-10 • 232
Charlotte, N.C.
Victory Christian Center



21 SAM WAARDENBURG
R-So. • F • 6-10 • 216
Auckland, New Zealand
Rangitoto College



22 DENG GAK
R-Fr. • F • 6-10 • 211
Sydney, Australia
Blair Academy (N.J.)



23 KAMERON MCGUSTY
Jr. • G • 6-5 • 192
Katy, Texas
Oklahoma/Sunrise Christian Acad. (Kan.)



JIM LARRAÑAGA
Head Coach



CHRIS CAPUTO
Associate Head Coach



ALVIN "POOH" WILLIAMSON
Assistant Coach



ADAM FISHER
Assistant Coach



LAMONT FRANKLIN
Director of Operations