

# 2016 MIAMI BASEBALL GAME NOTES

Miami Athletic Communications • 5821 San Amaro Drive • Coral Gables, FL 33146

HurricaneSports.com • Twitter & Instagram: @CanesBaseball • Facebook: Facebook.com/TheUBaseball
Home to Four National Championships (1982, 1985, 1999, 2001) and 43 Consecutive NCAA Postseason Appearances

# **SERIES INFORMATION**

Dates: Thursday, May 19, 2016 - Saturday, May, 21, 2016 Game Times: 6:00 p.m. | 6:00 p.m. | 6:00 p.m. Site: Tallahassee, Fla. | Dick Howser Stadium (6,700)

TV: ESPN3 | WatchESPN (all three games)

Student Radio: WVUM 90.5 FM | WVUM.org (all games)

Live Stats: Seminoles.com

In-Game Updates: @CanesBaseball / @MiamiHurricanes

Postgame Recap: HurricaneSports.com

Series History: Florida State leads, 147-126-4 Coral Gables: Miami leads, 66-64-3 Tallahassee: Florida State leads, 78-55-1

Neutral: Series tied, 5-5

First Meeting: March 22, 1951 - Miami won, 11-2 Last Meeting: April 26, 2015 - Miami won, 12-0

Streak: Miami, one win

#### #4 MIAMI

#### 41-9, 19-6 ACC

2015: 50-17, 22-8 ACC (College World Series)
Last Game: May 17, 2016 (Coral Gables, Fla.)

8-3 win, FGCU

Head Coach: Jim Morris (Elon, 1973)
DI Career: 1,526-658-4 (35th season)
at UM: 1,022-414-3 (23rd season)

**vs. FSU:** 55-52-1

Thursday: FR RHP Andrew Cabezas (2-1, 5.18 ERA)
Friday: SOPH LHP Michael Mediavilla (9-1, 3.14 ERA)
Saturday: JR LHP Danny Garcia (9-3, 3.19 ERA)

#### **#14 FLORIDA STATE** 33-17, 15-8 ACC

**2015**: 44-21, 17-13 ACC (NCAA Super Regional)

Last Game: May 15, 2016

4-3 win, Duke (Durham, N.C.)

 Head Coach:
 Mike Martin (Florida State, 1966)

 DI Career:
 1,890-666-4 (37th season)

 at FSU:
 1,890-666-4 (37th season)

Twitter: @FSUBaseball

 Thursday:
 SO RHP Drew Carlton (6-3, 4.24 ERA)

 Friday:
 FR RHP Cole Sands (4-5, 4.08 ERA)

 Saturday:
 R-SO RHP Ed Voyles (1-1, 2.81 ERA)

#### **MIAMI ATHLETICS COMMUNICATIONS**

Camron Ghorbi (Miami, 2011) c.ghorbi@miami.edu | @CamronGhorbi (305) 284-3230 (office) (786-877-7329 (cell)





#### **GAMES 51-53**

#### TALLAHASSEE, FLA. (Dick Howser Stadium)

# #4 MIA Head Coach: Career Divis

#4 MIAMI HURRICANES (41-9, 19-6 ACC)

Head Coach: Jim Morris (Elon, 1973)

Career Division I Record: 1,526-658-4 (35th season) | Record at UM: 1,022-414-3 (23rd season)



#14 FLORIDA STATE SEMINOLES (33-17, 15-8 ACC)

Head Coach: Mike Martin (Florida State, 1966)

Career Division I Record: 1,890-666-4 (37th season) | Record at FSU: 1,890-666-4 (37th season)


# #RIVALRYWEEKEND STORYLINES & NEWS

- No. 4 Miami wraps up its regular season in Tallahassee, Fla., with a rivalry series against Florida State from May 19-21.
- UM is riding a seven-game winning streak into Thursday's series opener, and has won three straight weekend series.
- . The Hurricanes clinched their third straight ACC Coastal Division title on May 15, and have a 19-6 mark in ACC play.
- By virtue of its Coastal title, Miami is assured of a top-two seed at the 2016 ACC Baseball Championship in Durham, N.C.
- In the most recent NCAA RPI release on May 16, UM was ranked No. 3 with 13 wins against the current RPI top 25 (13-7).
- Head coach Jim Morris won his 1,000th game at the University of Miami in a 5-4 walk-off win over Clemson on March 26. With a 4-0 victory over FGCU on April 5, Morris moved past Larry Hays (1,508) into fifth in all-time Division I wins.
- Miami's .982 fielding percentage through May 16 was the fourth-best mark in the country & the ACC's best percentage.
- Senior Brandon Lopez has reached base in 34 straight games, and ranks 3rd in the ACC with a .404 batting average.
- Junior Zack Collins enters the weekend ranked 3rd among active Division I players in career homers (36) & 3rd in RBI (172).
- Junior Bryan Garcia sits in a tie for second in all-time saves (37) at Miami; he is the nation's active leader in career saves.
- . Sophomore Michael Mediavilla and junior Danny Garcia are aiming to become Miami's first 10-game winner since 2010.
- . Both Collins and Garcia were named to the Midseason Watch List for the 2016 Golden Spikes Award by USA Baseball.
- The Hurricanes made their 24th trip to the College World Series in 2015, finishing 50-17 overall and 22-8 in ACC play.

#### #RIVALRYWEEKEND PROJECTED STARTERS



Game 1: Andrew Cabezas 2-1, 5.18 ERA



Game 2: Michael Mediavilla 9-1, 3.14 ERA



Game 3: Danny Garcia 9-3, 3.19 ERA

	POTENTIAL STARTING LINEUP										
Pos.	#	Player	AVG	AB	R	Н	2B	3B	HR	RBI	SB-SBA
C	0	Zack Collins	.379	145	39	55	8	0	10	48	0-3
1B	17	Christopher Barr	.284	183	35	52	4	3	0	23	13-14
2B	4	Johnny Ruiz	.348	187	38	65	11	1	2	47	3-7
3B	16	Edgar Michelangeli	.275	171	28	47	5	1	2	24	1-3
SS	51	Brandon Lopez	.404	166	38	67	12	0	1	37	3-4
LF	24	<b>Jacob Heyward</b>	.229	170	38	39	9	0	6	33	7-10
CF	9	Carl Chester	.350	197	52	69	8	0	2	26	16-21
RF	13	Willie Abreu	.276	185	39	51	11	1	9	47	5-7
DH	2	Randy Batista	.293	99	22	29	0	1	2	17	6-7



		E (41-9, 19-6 ACC)	
FEBRUARY			
DATE	DAY	OPPONENT	TIME / RESULT
Feb. 13	Saturday	FanFest & Alumni Game**	W, 17-4
Feb. 19	Friday	RUTGERS	W, 4-1
Feb. 20	Saturday	RUTGERS	W, 2-0
Feb. 21	Sunday	RUTGERS	W, 8-1
Feb. 24	Wednesday	ST. THOMAS (FL)	W, 7-6 (10
Feb. 26	Friday	#1 FLORIDA	L, 0-5
Feb. 27	Saturday	#1 FLORIDA	W, 5-3
Feb. 28	Sunday	#1 FLORIDA	L, 3-7
MARCH (15	-		
DATE	DAY	OPPONENT	TIME / RESULT
March 1	Tuesday	at Miami Marlins (exhibition	
March 2	Wednesday	FGCU	W, 6-2
March 4	Friday	MANHATTAN	W, 10-0
March 5	Saturday	MANHATTAN	W, 14-4
March 6	Sunday	MANHATTAN	W, 7-4
March 8	Tuesday	MAINE	W, 6-2
March 9	Wednesday	STETSON	W, 4-2
March 11	Friday	at Virginia Tech*	L, 3-14
March 12	Saturday	at Virginia Tech*	W, 8-6
March 13	Sunday	at Virginia Tech*	W, 7-2
March 16	Wednesday	at UCF	W, 5-2
March 18	Friday	LOUISVILLE*	W, 8-4
March 19	Saturday	LOUISVILLE*	W, 6-3
March 20	Sunday	LOUISVILLE*	L, 3-4
March 23	•	BETHUNE-COOKMAN	W. 5-4
March 25	Friday	CLEMSON*	W, 9-8
March 26	Saturday	CLEMSON*	W, 5-4
March 27	Sunday	CLEMSON*	W. 10-5
March 30	Wednesday	at FAU	cancelled
	11		
APKIL (12:4	F)		
APRIL (12-4 Date	DAY	OPPONENT	
DATE		OPPONENT NORTH CAROLINA*	
DATE April 1 April 2	DAY		W, 10-4
DATE April 1	DAY Friday	NORTH CAROLINA*	W, 10-4 W, 7-3
DATE April 1 April 2	DAY Friday Saturday	NORTH CAROLINA* NORTH CAROLINA*	W, 10-4 W, 7-3 W, 7-4
DATE April 1 April 2 April 3	DAY Friday Saturday Sunday	NORTH CAROLINA* NORTH CAROLINA* NORTH CAROLINA*	W, 10-4 W, 7-3 W, 7-4 W, 4-0
DATE April 1 April 2 April 3 April 5	DAY Friday Saturday Sunday Tuesday	NORTH CAROLINA* NORTH CAROLINA* NORTH CAROLINA* at FGCU	W, 10-4 W, 7-3 W, 7-4 W, 4-0 cancelled
DATE April 1 April 2 April 3 April 5 April 8 April 9	Priday Saturday Sunday Tuesday Saturday	NORTH CAROLINA* NORTH CAROLINA* NORTH CAROLINA* at FGCU at Notre Dame* (1)	W, 10-4 W, 7-3 W, 7-4 W, 4-0 cancelled cancelled
DATE April 1 April 2 April 3 April 5 April 8 April 9 April 10	Friday Saturday Sunday Tuesday Saturday Saturday Saturday Sunday	NORTH CAROLINA* NORTH CAROLINA* NORTH CAROLINA* at FGCU at Notre Dame* (1) at Notre Dame* (2)	W, 10-4 W, 7-3 W, 7-4 W, 4-0 cancelled V, 10-2
DATE April 1 April 2 April 3 April 5 April 8 April 9 April 10 April 12	Pay Friday Saturday Sunday Tuesday Saturday Saturday Sunday Tuesday	NORTH CAROLINA* NORTH CAROLINA* NORTH CAROLINA* at FGCU at Notre Dame* (1) at Notre Dame*	W, 10-4 W, 7-3 W, 7-4 W, 4-C <i>cancelled</i> cancelled W, 10-2 W, 8-3
DATE April 1 April 2 April 3 April 5 April 8 April 9 April 10 April 12 April 12	Pay Friday Saturday Sunday Tuesday Saturday Saturday Sunday Tuesday Wednesday	NORTH CAROLINA* NORTH CAROLINA* NORTH CAROLINA* at FGCU at Notre Dame* (1) at Notre Dame* (2) at Notre Dame* NOVA SOUTHEASTERN UCF	W, 10-4 W, 7-3 W, 7-4 W, 4-C <i>cancelled</i> w, 10-2 W, 8-3 W, 8-4
DATE April 1 April 2 April 3 April 5 April 8 April 9 April 10 April 12 April 13 April 13 April 13	Friday Saturday Sunday Tuesday Saturday Saturday Sunday Tuesday Wednesday Friday	NORTH CAROLINA* NORTH CAROLINA* NORTH CAROLINA* at FGCU at Notre Dame* (1) at Notre Dame* (2) at Notre Dame* NOVA SOUTHEASTERN UCF at Duke*	W, 10-4 W, 7-3 W, 7-4 W, 4-C <i>cancelled</i> w, 10-2 W, 8-3 W, 8-4 W, 14-2
DATE April 1 April 2 April 3 April 5 April 8 April 9 April 10 April 12 April 13 April 13 April 15 April 15	Friday Saturday Sunday Tuesday Saturday Saturday Sunday Tuesday Wednesday Friday Saturday	NORTH CAROLINA* NORTH CAROLINA* NORTH CAROLINA* at FGCU at Notre Dame* (1) at Notre Dame* (2) at Notre Dame* NOVA SOUTHEASTERN UCF at Duke* at Duke*	W, 10-4 W, 7-3 W, 7-4 W, 4-C <i>cancelled</i> W, 10-2 W, 8-3 W, 8-4 W, 14-2 L, 5-12
DATE April 1 April 2 April 3 April 5 April 8 April 9 April 10 April 12 April 13 April 15 April 15 April 16 April 17	Friday Saturday Sunday Tuesday Saturday Saturday Sunday Tuesday Wednesday Friday Saturday Sunday	NORTH CAROLINA* NORTH CAROLINA* NORTH CAROLINA* at FGCU at Notre Dame* (1) at Notre Dame* (2) at Notre Dame* NOVA SOUTHEASTERN UCF at Duke* at Duke* at Duke*	W, 10-4 W, 7-3 W, 7-4 W, 4-C <i>cancelled</i> W, 10-2 W, 8-3 W, 8-4 W, 14-2 L, 5-12 W, 9-C
DATE April 1 April 2 April 3 April 5 April 8 April 9 April 10 April 12 April 13 April 15 April 15 April 16 April 17 April 20	Friday Saturday Sunday Tuesday Saturday Saturday Sunday Tuesday Wednesday Friday Saturday Sunday Wednesday Wednesday Wednesday	NORTH CAROLINA* NORTH CAROLINA* NORTH CAROLINA* at FGCU at Notre Dame* (1) at Notre Dame* (2) at Notre Dame* NOVA SOUTHEASTERN UCF at Duke* at Duke* at Duke*	W, 10-4 W, 7-3 W, 7-4 W, 4-( <i>cancellet</i> W, 10-2 W, 8-3 W, 8-4 W, 14-2 L, 5-12 W, 9-0 L, 3-4
DATE April 1 April 2 April 3 April 5 April 9 April 10 April 10 April 12 April 15 April 15 April 16 April 17 April 20 April 20 April 20	DAY Friday Saturday Sunday Tuesday Saturday Saturday Saturday Sunday Tuesday Wednesday Friday Saturday Sunday Wednesday Friday Sunday Wednesday Friday	NORTH CAROLINA* NORTH CAROLINA* NORTH CAROLINA* at FGCU at Notre Dame* (1) at Notre Dame* (2) at Notre Dame* NOVA SOUTHEASTERN UCF at Duke* at Duke* at Duke* FAU VIRGINIA*	W, 10-4 W, 7-5 W, 7-4 W, 4-( cancellet cancellet W, 10-2 W, 8-5 W, 14-2 L, 5-12 W, 9-0 L, 3-4 L, 5-6
DATE April 1 April 2 April 3 April 5 April 8 April 10 April 10 April 12 April 13 April 15 April 16 April 17 April 20 April 20 April 22 April 22	DAY Friday Saturday Sunday Tuesday Saturday Saturday Sunday Tuesday Wednesday Friday Sunday Wednesday Friday Sunday Wednesday Friday Saturday Saturday Saturday	NORTH CAROLINA* NORTH CAROLINA* NORTH CAROLINA* at FGCU at Notre Dame* (1) at Notre Dame* (2) at Notre Dame* NOVA SOUTHEASTERN UCF at Duke* at Duke* at Duke* fau VIRGINIA* VIRGINIA*	W, 10-4 W, 7-3 W, 7-4 W, 4-0 cancellet cancellet W, 10-2 W, 8-3 W, 8-4 W, 14-2 L, 5-12 W, 9-0 L, 3-4 W, 9-2
DATE April 1 April 2 April 3 April 5 April 9 April 10 April 12 April 13 April 15 April 17 April 17 April 20 April 20 April 22 April 23 April 23 April 24	DAY Friday Saturday Sunday Tuesday Saturday Saturday Sunday Tuesday Wednesday Friday Sunday Wednesday Friday Sunday Wednesday Friday Sunday Wednesday Friday Sunday	NORTH CAROLINA* NORTH CAROLINA* NORTH CAROLINA* at FGCU at Notre Dame* (1) at Notre Dame* (2) at Notre Dame* NOVA SOUTHEASTERN UCF at Duke* at Duke* at Duke* FAU VIRGINIA* VIRGINIA* VIRGINIA*	W, 10-4 W, 7-3 W, 7-4 W, 4-C cancellec cancellec W, 10-2 W, 8-3 W, 8-4 W, 14-2 L, 5-12 W, 9-0 L, 3-4 L, 5-6 W, 9-2 L, 3-7
DATE April 1 April 2 April 3 April 5 April 8 April 10 April 10 April 12 April 13 April 15 April 16 April 17 April 20 April 20 April 22 April 22	DAY Friday Saturday Sunday Tuesday Saturday Saturday Sunday Tuesday Wednesday Friday Sunday Wednesday Friday Sunday Wednesday Friday Saturday Saturday Saturday	NORTH CAROLINA* NORTH CAROLINA* NORTH CAROLINA* at FGCU at Notre Dame* (1) at Notre Dame* (2) at Notre Dame* NOVA SOUTHEASTERN UCF at Duke* at Duke* at Duke* fau VIRGINIA* VIRGINIA*	W, 10-4 W, 7-3 W, 7-4 W, 4-0 cancellec cancellec W, 10-2 W, 8-3 W, 8-4 W, 14-2 L, 5-12 W, 90-2 L, 3-7 W, 9-2 L, 3-7 W, 13-3
DATE April 1 April 2 April 3 April 5 April 8 April 10 April 10 April 12 April 15 April 15 April 16 April 17 April 20 April 20 April 22 April 23 April 24 April 29 April 30	DAY Friday Saturday Sunday Tuesday Saturday Saturday Sunday Tuesday Wednesday Friday Saturday Sunday Wednesday Friday Sunday Wednesday Friday Sunday Wednesday Friday Sunday Friday Saturday Sunday Friday Saturday Sunday	NORTH CAROLINA* NORTH CAROLINA* NORTH CAROLINA* at FGCU at Notre Dame* (1) at Notre Dame* (2) at Notre Dame* NOVA SOUTHEASTERN UCF at Duke* at Duke* at Duke* t Duke* YIRGINIA* VIRGINIA* VIRGINIA* VIRGINIA* FLORIDA A&M	W, 10-4 W, 7-3 W, 7-4 W, 4-0 cancellec cancellec W, 10-2 W, 8-3 W, 8-4 W, 14-2 L, 5-12 W, 90-2 L, 3-7 W, 9-2 L, 3-7 W, 13-3
DATE April 1 April 2 April 3 April 5 April 8 April 10 April 12 April 12 April 15 April 15 April 16 April 17 April 20 April 22 April 22 April 23 April 24 April 29 April 30 MAY (9-1)	Priday Saturday Sunday Tuesday Saturday Saturday Saturday Sunday Tuesday Wednesday Friday Sunday Wednesday Friday Sunday Wednesday Friday Saturday Sunday Friday Saturday Saturday Saturday Saturday Saturday Saturday Saturday	NORTH CAROLINA* NORTH CAROLINA* NORTH CAROLINA* at FGCU at Notre Dame* (1) at Notre Dame* (2) at Notre Dame* NOVA SOUTHEASTERN UCF at Duke* at Duke* fAU VIRGINIA* VIRGINIA* VIRGINIA* FLORIDA A&M FLORIDA A&M	W, 10-4 W, 7-3 W, 7-4 W, 4-0 cancelled cancelled W, 10-2 W, 8-3 W, 8-4 W, 14-2 L, 5-12 W, 9-0 L, 3-4 L, 5-6 W, 9-2 L, 3-7 W, 11-2
DATE April 1 April 2 April 3 April 5 April 8 April 10 April 12 April 13 April 15 April 16 April 17 April 20 April 20 April 22 April 22 April 23 April 24 April 29 April 30 MAY (9-1) DATE	Pay Friday Saturday Sunday Tuesday Saturday Saturday Saturday Sunday Tuesday Wednesday Friday Sunday Wednesday Friday Sunday Wednesday Friday Saturday Sunday Friday Saturday Saturday Saturday Saturday Saturday Saturday	NORTH CAROLINA* NORTH CAROLINA* NORTH CAROLINA* at FGCU at Notre Dame* (1) at Notre Dame* (2) at Notre Dame* NOVA SOUTHEASTERN UCF at Duke* at Duke* FAU VIRGINIA* VIRGINIA* VIRGINIA* FLORIDA A&M FLORIDA A&M	W, 10-4 W, 7-3 W, 7-4 W, 4-0 cancelled cancelled W, 10-2 W, 8-3 W, 8-4 W, 14-2 L, 5-12 W, 9-0 L, 3-4 L, 5-6 W, 9-2 L, 3-7 W, 11-2
DATE April 1 April 2 April 3 April 5 April 8 April 10 April 12 April 13 April 15 April 16 April 17 April 20 April 22 April 22 April 23 April 24 April 29 April 30 MAY (9-1) DATE May 1	DAY Friday Saturday Sunday Tuesday Saturday Saturday Sunday Tuesday Wednesday Friday Saturday Sunday Wednesday Friday Sunday Friday Saturday Saturday Saturday Saturday Sunday Friday Saturday Sunday Friday Saturday Sunday	NORTH CAROLINA* NORTH CAROLINA* NORTH CAROLINA* at FGCU at Notre Dame* (1) at Notre Dame* (2) at Notre Dame* NOVA SOUTHEASTERN UCF at Duke* at Duke* at Duke* FAU VIRGINIA* VIRGINIA* VIRGINIA* FLORIDA A&M FLORIDA A&M	W, 10-4 W, 7-3 W, 7-4 W, 4-C cancellec cancellec W, 10-2 W, 8-3 W, 8-4 W, 14-2 L, 5-12 W, 9-0 L, 3-4 L, 5-6 W, 9-2 L, 3-7 W, 11-2 TIME / RESULT
DATE April 1 April 2 April 3 April 5 April 8 April 10 April 12 April 13 April 15 April 16 April 17 April 20 April 20 April 22 April 24 April 29 April 30 MAY (9-1) DATE May 1	DAY Friday Saturday Sunday Tuesday Saturday Saturday Saturday Sunday Tuesday Wednesday Friday Saturday Sunday Wednesday Friday Saturday Saturday Saturday Saturday Sunday Friday Saturday Sunday Friday Saturday Sunday Friday Saturday Sunday Friday Saturday	NORTH CAROLINA* NORTH CAROLINA* NORTH CAROLINA* at FGCU at Notre Dame* (1) at Notre Dame* (2) at Notre Dame* NOVA SOUTHEASTERN UCF at Duke* at Duke* at Duke* fAU VIRGINIA* VIRGINIA* VIRGINIA* FLORIDA A&M FLORIDA A&M FAU	W, 10-4 W, 7-3 W, 7-4 W, 4-C cancellec cancellec W, 10-2 W, 8-3 W, 8-4 W, 14-2 L, 5-12 W, 9-2 L, 3-7 W, 13-3 W, 11-2 TIME / RESULT W, 5-2
DATE April 1 April 2 April 3 April 5 April 8 April 9 April 10 April 12 April 15 April 16 April 17 April 20 April 22 April 22 April 24 April 23 April 24 April 30 MAY (9-1) DATE May 1 May 4 May 7	DAY Friday Saturday Sunday Tuesday Saturday Saturday Sunday Tuesday Wednesday Friday Saturday Sunday Wednesday Friday Sunday Friday Saturday Saturday Saturday Saturday Saturday Sunday Friday Saturday Sunday Friday Saturday Saturday Saturday	NORTH CAROLINA* NORTH CAROLINA* NORTH CAROLINA* at FGCU at Notre Dame* (1) at Notre Dame* (2) at Notre Dame* NOVA SOUTHEASTERN UCF at Duke* at Duke* at Duke* fAU VIRGINIA* VIRGINIA* VIRGINIA* FLORIDA A&M FLORIDA A&M FAU at Georgia Tech*	W, 10-4 W, 7-3 W, 7-4 W, 4-C cancellec cancellec W, 10-2 W, 8-3 W, 8-4 W, 14-2 L, 5-12 W, 9-2 L, 3-7 W, 13-3 W, 11-2 TIME / RESULT W, 5-2 L, 1-12
DATE April 1 April 2 April 3 April 5 April 8 April 9 April 10 April 12 April 15 April 16 April 17 April 20 April 22 April 23 April 24 April 29 April 30 MAY (9-1) DATE May 1 May 4 May 7 May 8	DAY Friday Saturday Sunday Tuesday Saturday Saturday Saturday Sunday Tuesday Wednesday Friday Saturday Sunday Wednesday Friday Saturday Sunday Thursday Saturday Sunday	NORTH CAROLINA* NORTH CAROLINA* NORTH CAROLINA* at FGCU at Notre Dame* (1) at Notre Dame* (2) at Notre Dame* NOVA SOUTHEASTERN UCF at Duke* at Duke* at Duke* fAU VIRGINIA* VIRGINIA* VIRGINIA* FLORIDA A&M FLORIDA A&M FAU at Georgia Tech* at Georgia Tech*	W, 10-4 W, 7-3 W, 7-4 W, 4-C cancellec cancellec W, 10-2 W, 8-3 W, 8-4 W, 14-2 L, 5-12 W, 9-2 L, 3-7 W, 13-3 W, 11-2 TIME / RESULT W, 5-2 L, 1-12 W, 5-2 L, 1-12 W, 12-7
DATE April 1 April 2 April 3 April 5 April 8 April 9 April 10 April 12 April 15 April 16 April 17 April 20 April 22 April 23 April 24 April 29 April 30 MAY (9-1) MAY (9-1) MAY 4 May 7 May 8 May 9	DAY Friday Saturday Sunday Tuesday Saturday Saturday Saturday Sunday Tuesday Wednesday Friday Saturday Sunday Wednesday Friday Saturday Sunday Friday Saturday Sunday Thursday Saturday Sunday Friday Saturday Sunday Friday Saturday Sunday Friday Saturday	NORTH CAROLINA* NORTH CAROLINA* NORTH CAROLINA* at FGCU at Notre Dame* (1) at Notre Dame* (2) at Notre Dame* NOVA SOUTHEASTERN UCF at Duke* at Duke* at Duke* fAU VIRGINIA* VIRGINIA* VIRGINIA* FLORIDA A&M FLORIDA A&M FAU at Georgia Tech* at Georgia Tech* at Georgia Tech*	W, 10-4 W, 7-3 W, 7-4 W, 4-0 cancellec cancellec W, 10-2 W, 8-3 W, 8-4 W, 14-2 L, 5-12 W, 9-0 L, 3-4 L, 5-6 W, 9-2 L, 3-7 W, 11-2 TIME / RESULT W, 12-7 W, 12-7 W, 17-6
DATE April 1 April 2 April 3 April 5 April 9 April 10 April 10 April 15 April 15 April 16 April 17 April 20 April 22 April 22 April 23 April 24 April 29 April 30 MAY (9-1) DATE May 1 May 4 May 7 May 8 May 9 May 10	DAY Friday Saturday Sunday Tuesday Saturday Saturday Saturday Sunday Tuesday Wednesday Friday Saturday Sunday Wednesday Friday Saturday Sunday Thursday Saturday Sunday	NORTH CAROLINA* NORTH CAROLINA* NORTH CAROLINA* at FGCU at Notre Dame* (1) at Notre Dame* (2) at Notre Dame* NOVA SOUTHEASTERN UCF at Duke* at Duke* at Duke* fAU VIRGINIA* VIRGINIA* VIRGINIA* FLORIDA A&M FLORIDA A&M FAU at Georgia Tech* at Georgia Tech*	W, 10-4 W, 7-3 W, 7-4 W, 4-0 cancellec cancellec W, 10-2 W, 8-3 W, 8-4 W, 14-2 L, 5-12 W, 9-0 L, 3-4 L, 5-6 W, 9-2 L, 3-7 W, 11-2 TIME / RESULT W, 12-7 W, 12-7 W, 17-6
DATE April 1 April 2 April 3 April 5 April 8 April 9 April 10 April 12 April 15 April 16 April 17 April 20 April 22 April 23 April 24 April 29 April 30 MAY (9-1) MAY (9-1) MAY 4 May 7 May 8 May 9	DAY Friday Saturday Sunday Tuesday Saturday Saturday Saturday Sunday Tuesday Wednesday Friday Saturday Sunday Wednesday Friday Saturday Sunday Friday Saturday Sunday Thursday Saturday Sunday Friday Saturday Sunday Friday Saturday Sunday Friday Saturday	NORTH CAROLINA* NORTH CAROLINA* NORTH CAROLINA* at FGCU at Notre Dame* (1) at Notre Dame* (2) at Notre Dame* NOVA SOUTHEASTERN UCF at Duke* at Duke* at Duke* fAU VIRGINIA* VIRGINIA* VIRGINIA* FLORIDA A&M FLORIDA A&M FAU at Georgia Tech* at Georgia Tech* at Georgia Tech*	W, 10-4 W, 7-3 W, 7-4 W, 4-0 cancellec cancellec W, 10-2 W, 8-3 W, 8-4 W, 14-2 L, 5-12 W, 9-0 L, 3-4 L, 5-6 W, 9-2 L, 3-7 W, 11-2 TIME / RESULT W, 12-7 W, 12-7 W, 12-7 W, 17-6 W, 14-7
DATE April 1 April 2 April 3 April 5 April 9 April 10 April 10 April 15 April 15 April 17 April 17 April 20 April 22 April 22 April 24 April 29 April 29 April 30 MAY (9-1) DATE May 1 May 7 May 8 May 9 May 10 May 13	DAY Friday Saturday Sunday Tuesday Saturday Saturday Saturday Sunday Tuesday Wednesday Friday Saturday Sunday Wednesday Friday Saturday Sunday Thursday Sunday Thursday Sunday Monday Tuesday	NORTH CAROLINA* NORTH CAROLINA* NORTH CAROLINA* at FGCU at Notre Dame* (1) at Notre Dame* (2) at Notre Dame* NOVA SOUTHEASTERN UCF at Duke* at Duke* at Duke* at Duke* FAU VIRGINIA* VIRGINIA* VIRGINIA* FLORIDA A&M FLORIDA A&M FAU at Georgia Tech* at Georgia Tech* at Georgia Tech* BETHUNE-COOKMAN	W, 10-4 W, 7-3 W, 7-4 W, 4-0 cancellect cancellect W, 10-2 W, 8-3 W, 8-4 W, 14-2 L, 5-12 W, 9-2 L, 3-7 W, 13-3 W, 11-2 TIME / RESULT W, 12-7 W, 5-2 L, 1-12 W, 17-6 W, 14-7 W, 7-6 W, 14-7
DATE April 1 April 2 April 3 April 5 April 8 April 9 April 10 April 12 April 15 April 15 April 15 April 17 April 20 April 20 April 22 April 22 April 23 April 24 April 29 April 30 MAY (9-1) DATE May 1 May 7 May 8 May 9 May 10 May 13 May 14	DAY Friday Saturday Sunday Tuesday Saturday Saturday Saturday Sunday Tuesday Wednesday Friday Saturday Sunday Wednesday Friday Saturday Sunday Friday Sunday Tuesday Friday Tuesday Friday	NORTH CAROLINA* NORTH CAROLINA* NORTH CAROLINA* at FGCU at Notre Dame* (1) at Notre Dame* (2) at Notre Dame* NOVA SOUTHEASTERN UCF at Duke* at Duke* at Duke* at Duke* FAU VIRGINIA* VIRGINIA* VIRGINIA* VIRGINIA* FLORIDA A&M FLORIDA A&M FAU at Georgia Tech* at Georgia Tech* at Georgia Tech* BETHUNE-COOKMAN PITTSBURGH*	W, 10-4 W, 7-3 W, 7-4 W, 4-0 cancellect cancellect W, 10-2 W, 8-3 W, 8-4 W, 14-2 L, 5-12 W, 9-2 L, 3-7 W, 13-3 W, 11-2  TIME / RESULT W, 12-7 W, 5-2 L, 1-12 W, 17-6 W, 14-3 W, 7-6 W, 4-3 (11)
DATE April 1 April 2 April 3 April 5 April 8 April 10 April 10 April 15 April 15 April 17 April 20 April 20 April 22 April 23 April 24 April 29 April 29 April 30 MAY (9-1) DATE May 1 May 7 May 8 May 9 May 10 May 13 May 14 May 15	DAY Friday Saturday Sunday Tuesday Saturday Saturday Saturday Sunday Tuesday Wednesday Friday Saturday Sunday Wednesday Friday Saturday Sunday Friday Saturday	NORTH CAROLINA* NORTH CAROLINA* NORTH CAROLINA* at FGCU at Notre Dame* (1) at Notre Dame* (2) at Notre Dame* NOVA SOUTHEASTERN UCF at Duke* at Duke* at Duke* fAU VIRGINIA* VIRGINIA* VIRGINIA* VIRGINIA* FLORIDA A&M FLORIDA A&M FLORIDA A&M FAU at Georgia Tech* at Georgia Tech* at Georgia Tech* BETHUNE-COOKMAN PITTSBURGH* PITTSBURGH*	W, 10-4 W, 7-3 W, 7-4 W, 4-0 cancellect cancellect W, 10-2 W, 8-3 W, 8-4 W, 14-2 L, 5-12 W, 9-0 L, 3-7 W, 13-3 W, 11-2 TIME / RESULT W, 12-7 W, 5-2 L, 1-12 W, 12-7 W, 7-6 W, 14-3 (11 W, 8-4
DATE April 1 April 2 April 3 April 5 April 8 April 10 April 10 April 15 April 15 April 15 April 17 April 20 April 20 April 20 April 22 April 23 April 24 April 29 April 29 April 30 MAY (9-1) DATE May 1 May 7 May 8 May 9 May 10 May 13 May 14 May 15 May 17	DAY Friday Saturday Sunday Tuesday Saturday Sunday Tuesday Wednesday Friday Sunday Wednesday Friday Saturday Sunday Wednesday Friday Saturday Sunday Tuesday Tuesday  DAY Sunday Thursday Saturday Sunday Thursday Saturday Sunday Thursday Sunday Tuesday Friday Saturday	NORTH CAROLINA* NORTH CAROLINA* NORTH CAROLINA* at FGCU at Notre Dame* (1) at Notre Dame* (2) at Notre Dame* NOVA SOUTHEASTERN UCF at Duke* at Duke* at Duke* fAU VIRGINIA* VIRGINIA* VIRGINIA* VIRGINIA* FLORIDA A&M FLORIDA A&M FAU at Georgia Tech* at Georgia Tech* at Georgia Tech* BETHUNE-COOKMAN PITTSBURGH* PITTSBURGH* PITTSBURGH* FICTURE AROLINA* PITTSBURGH* FITTSBURGH* FITTSBURGH* FITTSBURGH* FITTSBURGH* FITTSBURGH*	TIME / RESULT  W, 10-4  W, 7-3  W, 7-4  W, 4-C  cancellecc  W, 10-2  W, 8-3  W, 8-4  W, 14-2  L, 5-12  W, 9-0  L, 3-4  L, 5-6  W, 9-2  L, 3-7  W, 11-2  TIME / RESULT  W, 12-7  W, 12-7  W, 17-6  W, 14-3  (11-12  W, 12-6  W, 14-3  (11-12  W, 12-7  W, 14-6  W, 14-3  (11-12  W, 14-6  W, 8-3  6:00 0.m
DATE April 1 April 2 April 3 April 5 April 8 April 9 April 10 April 12 April 15 April 15 April 16 April 20 April 20 April 20 April 20 April 22 April 23 April 24 April 29 April 30 MAY (9-1) DATE May 1 May 7 May 8 May 9 May 10 May 13 May 14 May 15 May 17 May 17 May 17 May 17 May 19	DAY Friday Saturday Sunday Tuesday Saturday Sunday Tuesday Wednesday Friday Saturday Sunday Wednesday Friday Saturday Sunday Thursday Saturday Sunday Thursday Sunday Tuesday Friday Saturday Sunday Tuesday Sunday Tuesday Tuesday Thursday	NORTH CAROLINA* NORTH CAROLINA* NORTH CAROLINA* at FGCU at Notre Dame* (1) at Notre Dame* (2) at Notre Dame* NOVA SOUTHEASTERN UCF at Duke* at Duke* at Duke* fAU VIRGINIA* VIRGINIA* VIRGINIA* VIRGINIA* FLORIDA A&M FLORIDA A&M FAU at Georgia Tech* at Georgia Tech* at Georgia Tech* BETHUNE-COOKMAN PITTSBURGH* PITTSBURGH* PITTSBURGH* FGCU at Florida State*	W, 10-4 W, 7-3 W, 7-4 W, 4-0 cancellec cancellec W, 10-2 W, 8-3 W, 8-4 W, 14-2 L, 5-12 W, 9-2 L, 3-7 W, 11-2  TIME / RESULT W, 12-7 W, 5-2 L, 1-12 W, 12-7 W, 14-7 W, 7-6 W, 4-3 (11 W, 8-3 6:00 p.m
DATE April 1 April 2 April 3 April 5 April 8 April 10 April 10 April 15 April 15 April 15 April 17 April 20 April 20 April 20 April 22 April 23 April 24 April 29 April 29 April 30 MAY (9-1) DATE May 1 May 7 May 8 May 9 May 10 May 13 May 14 May 15 May 17	DAY Friday Saturday Sunday Tuesday Saturday Sunday Tuesday Wednesday Friday Sunday Wednesday Friday Saturday Sunday Wednesday Friday Saturday Sunday Tuesday Tuesday  DAY Sunday Thursday Saturday Sunday Thursday Saturday Sunday Thursday Sunday Tuesday Friday Saturday	NORTH CAROLINA* NORTH CAROLINA* NORTH CAROLINA* at FGCU at Notre Dame* (1) at Notre Dame* (2) at Notre Dame* NOVA SOUTHEASTERN UCF at Duke* at Duke* at Duke* fAU VIRGINIA* VIRGINIA* VIRGINIA* VIRGINIA* FLORIDA A&M FLORIDA A&M FAU at Georgia Tech* at Georgia Tech* at Georgia Tech* BETHUNE-COOKMAN PITTSBURGH* PITTSBURGH* PITTSBURGH* FICTURE AROLINA* PITTSBURGH* FITTSBURGH* FITTSBURGH* FITTSBURGH* FITTSBURGH* FITTSBURGH*	W, 10-4 W, 7-3 W, 7-4 W, 4-0 cancelleccancellec W, 10-2 W, 8-3 W, 8-4 W, 14-2 L, 5-12 W, 9-2 L, 3-7 W, 13-3 W, 11-2 TIME / RESULT W, 12-7 W, 5-2 L, 1-12 W, 12-7 W, 7-6 W, 14-3 (11 W, 8-4 W, 8-3



Location	Coral Gables, Fla.
Enrollment	15,629
Founded	1925
Nickname	Hurricanes
Colors	Orange (PMS 1665), Green (PMS 3435) and White
President	Dr. Julio Frenk
Athletics Director	Blake James
Conference	Atlantic Coast Conference
Stadium / Capacity	Alex Rodriguez Park at Mark Light Field / 4,999
Ticket Office Phone	305-284-2263

# **BASEBALL COACHING / SUPPORT STAFF**

Head Coach	Jim Morris
Record at Miami / Seasons	1,022-414-3 (.719) / 22+
Career Division I Record / Seasons	1,526-658-4 (.695) / 34+
Career Coaching Record / Seasons	1,656-697-4 (.700) / 38+
-	

Associate Head Coach / Hitting / Recruiting Coor. Gino DiMare (Miami, 1998)
Assistant Coach / Pitching J.D. Arteaga (Miami, 2002)
Assistant Coach / Catchers Norberto Lopez (Nova Southeastern, 1999)

Strength & Conditioning Coach
Athletic Trainer

Brian Gabriel (Incarnate Word, 1996)
H.R. Powell (Montclair State, 2013)

Director of Baseball Operations / Camps Robert "G.M." McDaniel (FIU, 2003)

# PROGRAM HISTORY

First Year of Baseball	1940
All-Time Program Record	2,493-998-18 (.708)
College World Series Appearances / Last	24 / 2015
College World Series Record	48-40 (.545)
NCAA Regional Appearances/ Last	44 / 2015
NCAA Regional Record	122-44 (.735)
NCAA Super Regional Appearances / Last	11 / 2015
NCAA Super Regional Record	16-10 (.615)
Last Postseason Opponent	Florida / 2015
	College World Series (Omaha, Neb.)
Result	Inst 2-10

# **POSTSEASON HISTORY**

National Championships: 4 (1982, 1985, 1999, 2001)

**College World Series Appearances: 24** (1974, 1978, 1979, 1980, 1981, 1982, 1984, 1985, 1986, 1988, 1989, 1992, 1994, 1995, 1996, 1997, 1998, 1999, 2001, 2003, 2004, 2006, 2008, 2015)

**Super Regional Appearances: 11** (1999, 2000, 2001, 2002, 2003, 2004, 2005, 2006, 2008, 2010, 2015)

Super Regional Titles: 7 (1999, 2001, 2003, 2004, 2006, 2008, 2015)

**NCAA Regional Appearances: 44** (1971, 1973, 1974, 1975, 1976, 1977, 1978, 1979, 1980, 1981, 1982, 1983, 1984, 1985, 1986, 1987, 1988, 1989, 1990, 1991, 1992, 1993, 1994, 1995, 1996, 1997, 1998, 1999, 2000, 2001, 2002, 2003, 2004, 2005, 2006, 2007, 2008, 2009, 2010, 2011, 2012, 2013, 2014, 2015)

**NCAA Regional Titles: 28** (1974, 1978, 1979, 1980, 1981, 1982, 1984, 1985, 1986, 1988, 1989, 1992, 1994, 1995, 1996, 1997, 1998, 1999, 2001, 2002, 2003, 2004, 2005, 2006, 2008, 2010, 2015)









	2016 UNIVERSITY OF MIAMI BASEBALL ROSTER						
No.	Name	Pos.	B/T	HT.	WT.	Year	Hometown / High School / Previous School
0	Zack Collins	С	L/R	6-3	220	Jr.	Pembroke Pines, Fla. / American Heritage
2	Randy Batista	INF	S/R	6-0	185	Jr.	Kissimmee, Fla. / Gateway / Indian River St.
4	Johnny Ruiz	INF	L/R	5-11	195	Jr.	Coral Gables, Fla. / Westminster Christian
9	Carl Chester	OF	R/R	6-0	200	Soph.	Longwood, Fla. / Lake Brantley
10	Romy Gonzalez	INF	R/R	6-2	200	Fr.	Miami, Fla. / American Senior
13	Willie Abreu	OF	L/L	6-4	225	Jr.	Hialeah, Fla. / Mater Academy
14	Danny Garcia	LHP	L/L	6-1	195	Jr.	Miami, Fla. / Westwood Christian
16	Edgar Michelangeli	INF	R/R	6-1	210	R-Jr.	Miami, Fla. / Florida Christian
17	Christopher Barr	1B	L/L	6-1	200	R-Jr.	Royal Palm Beach, Fla. / Royal Palm Beach
18	Michael Mediavilla	LHP	L/L	6-5	225	Soph.	Hialeah, Fla. / Mater Academy
19	Bryan Garcia	RHP	R/R	6-1	205	Jr.	Miami, Fla. / Christopher Columbus
21	Isaiah Musa	RHP	R/R	6-0	170	Fr.	Miami, Fla. / Westminster Christian
24	Jacob Heyward	OF	R/R	6-3	210	Jr.	McDonough, Ga. / Eagle's Landing Christian
27	Daniel Epstein	LHP	L/L	6-0	160	R-Fr.	Weston, Fla. / University School
31	Barry Buchowski	OF	R/R	6-3	215	Jr.	Moorestown, N.J. / St. Augustine / Indian River St.
35	Devin Meyer	RHP	L/R	6-3	190	R-Fr.	Coral Springs, Fla. / Coral Springs Christian
36	Ryan Alvarez	OF	L/R	6-1	185	Fr.	Miami, Fla. / Christopher Columbus
37	Keven Pimentel	RHP	R/R	6-3	225	R-Fr.	Huntington Station, N.Y. / Montverde Academy
39	Cooper Hammond	RHP	R/R	6-3	205	Jr.	Venice, Fla. / Venice Senior
40	Joe Gomez	C	S/R	6-0	190	Jr.	Wellington, Fla. / King / Indian River St.
41	Alex MacDonagh	C	R/R	6-0	177	Fr.	Milton, Mass. / Milton Academy
43	Thomas Woodrey	LHP	L/L	6-3	205	Sr.	Lighthouse Point, Fla. / Cardinal Gibbons
44	Peter Crocitto	C/1B	R/R	6-0	205	Soph.	Palm City, Fla. / South Fork
45	Ryan Guerra	RHP	R/R	6-1	220	R-Jr.	Miami, Fla. / Christopher Columbus
47	Enrique Sosa	RHP	R/R	5-10	180	Sr.	Panama City, Panama / Academia Interamericana
51	Brandon Lopez	SS	R/R	6-1	190	Sr.	Miramar, Fla. / American Heritage
52	Frankie Bartow	RHP	R/R	6-3	180	Fr.	Miami, Fla / TERRA
53	Andrew Cabezas	RHP	R/R	6-0	180	Fr.	Miami, Fla. / Coral Gables Senior
55	Jesse Lepore	RHP	R/R	6-4	210	Soph.	Beverly Hills, Fla. / Trinity Catholic

Head Coach: Jim Morris, Elon (1973), 23rd season

Assistant Coaches: Gino DiMare, Miami (1998), 17th season

J.D. Arteaga, Miami (2002), 14th season

Norberto Lopez, Nova Southeastern (1999), first season

**Strength & Conditioning Coach:** Brian Gabriel, Incarnate Word (1996), third season **Director of Baseball Operations & Camps:** Robert McDaniel, FIU (2003), 14th season

Athletic Trainer: H.R. Powell, Montclair State (2013), first season Communications: Camron Ghorbi, Miami (2011), fifth season

#### **PRONUNCIATION GUIDE**

Willie Abreu uh-BRAY-oo Barry Buchowski buh-KOW-skee Frankie Bartow bar-TOE Andrew Cabezas kuh-BAY-suss Peter Crocitto cruh-SHEE-toe Jesse Lepore leh-POR-ee Michael Mediavilla med-EE-uh-VEE-uh Edgar Michelangeli my-cuh-LANJ-uh-lee MOOSE-uh Isaiah Musa Keven Pimentel PIM-in-tell J.D. Arteaga are-tee-AH-gah









# **JIM MORRIS**

# **HEAD COACH**

#### THE HURRICANES SKIPPER

1999 & 2001 National Coach of the Year (*Collegiate Baseball Newspaper*)
1999 & 2001 National Coach of the Year (ABCA)
1994 Coach of the Year (*Baseball America*)
2008 ACC Coach of the Year

It doesn't matter if his roster is full of rookies or veterans, University of Miami head coach Jim Morris continues to produce some of college baseball's most consistent and dominant teams in his 23rd season in Coral Gables. With a talented staff around him, Morris' Hurricanes are continually the class of collegiate baseball, having won national titles in 1999 and 2001 and the ACC Baseball Regular Season Championship in both 2008 and 2014.

In his 22-plus season tenure at Miami, no program has qualified for the College World Series as much as Morris and his Hurricanes. Miami, which has qualified for the NCAA Tournament a college baseball-record 43 consecutive years, has made it to Omaha in 12 of Morris' 22 seasons in Coral Gables - including most recently in 2015, when Miami was awarded the No. 5 national seed heading into the NCAA postseason.

Morris set an NCAA record for guiding a program to the CWS in each of his first six years at UM. In addition, Morris has won 16 of 22 NCAA Regional appearances at UM, including a record 13-straight to start his tenure in Coral Gables. His teams have qualified for NCAA Regionals for the last 31 years - 22 at Miami and nine at Georgia Tech.

A three-time national coach of the year and 2008 Atlantic Coast Conference Coach of the Year, Morris has directed the Hurricanes to a 1,022-414-3 (.709) mark since arriving in 1994. Including his 12 seasons at Georgia Tech (1982-93), Morris has forged a 1,526-658-4 (.697) Division I record in 33 years as a head coach. Overall, Morris has been the head coach at the collegiate level for 37 seasons, spending the first four at DeKalb (Ga.) C.C. from 1976-79, and has recorded a 1,656-697-4 (.700) mark.


In addition to carrying on Miami's great baseball reputation in the last 22 years, Morris personally led the charge in the construction of Alex Rodriguez Park, and logged hundreds of hours raising funds for the stadium's renovation prior to its reopening in 2009.

Morris became just the sixth coach in the history of Division I baseball to reach the 1,500win plateau when Miami topped Louisville 8-4 in dramatic fashion on March 18, 2016. A walk-off grand slam from junior Willie Abreu gave Morris his 1,500th.

In 2015, Morris led the Hurricanes to their second straight ACC Coastal Division title, the 24th College World Series appearance in program history, and reached the 50-win mark for the 12th time in his 22 seasons.

Miami captured the 2014 ACC Regular Season Championship under his watch, recording 24 wins in conference play for the first time in program history. The conference win total set a new record for the program and tied the ACC's all-time single-season win total.

Morris reached two coaching milestones in the first half of the 2014 season. He became just the eighth Division I coach to reach 1,400 wins in a 5-2 win over Boston College on March 8, and won his 900th game at Miami in a 7-1 upset of No. 3 Virginia on March 22. The Hurricanes, who have never missed the Atlantic Coast Conference Championship since joining the ACC in 2004, qualified for their 10th straight conference tournament under Morris and earned a Regional host spot for their 42nd consecutive postseason trip.



Morris has reached a number of other coaching milestones in his time in Coral Gables. His 1,000th Division-I game on April 4, 2004, at his old stomping grounds at Georgia Tech. He also achieved another milestone during the 2004 season, winning his 500th game at the helm of the Miami program. Morris' 500th win came just a few weeks following his 1,000th overall win as a Division-I head coach by beating Florida State 7-3 on April 17.

Over 150 professional baseball players have played under Morris during their college careers at Miami, Georgia Tech and DeKalb.

Among the players Morris coached at Miami that went on to play in the Major Leagues were Ryan Braun (Milwaukee), Pat Burrell (Tampa Bay), Alex Cora (New York Mets), Bobby Hill (San Diego), Aubrey Huff (Detroit), Chris Perez (Cleveland), Cesar Carrillo (San Diego), Brian Barton (St. Louis), Gaby Sanchez (Florida), Charlton Jimerson (Houston), Jay Tessmer (New York Yankees), and Danny Graves (Cincinnati) and Jason Michaels (Houston). Several more Hurricanes during the Morris tenure are right on the cusp of making the show, including Mike Rodriguez (Houston), David Gil (Cincinnati) and Jon Jay (St. Louis). Standout players under Morris from his days at Georgia Tech were Nomar Garciaparra (Los Angeles Dodgers), Jay Payton (Oakland A's) and Jason Varitek (Boston Red Sox).

Morris has also enjoyed success on the International scene. From 1989-90, Morris served as head coach of the USA Baseball team that won a Silver Medal in the 1989 Presidential Cup (Taiwan), Bronze Medal at the Goodwill Games and the 1990 International Baseball Association (IBA) World All-Star Game in Atlanta.

# **FAMILY MAN**

Coach Morris and his wife Nhan live in Miami with their four-year old son, James W. Morris IV (Will).







# L U

# #RIVALRYWEEKEND NEWS & NOTES

# **CANES END REGULAR SEASON IN TALLY**

- No. 4 Miami will wrap up its regular season with a three-game ACC series against No. 14 **Florida State** at Dick Howser Stadium in **Tallahassee, Fla.**, from May 19-21.
- The Hurricanes trail the all-time series 147-126-4, including a 78-55-1 deficit in Tallahassee. Miami is looking to clinch its second ACC Regular Season Championship in three years this weekend.
- Freshman righthander **Andrew Cabezas** will be making the second start of his career in Thursday's opener opposite FSU's **Drew Carlton**.

# THREE STRAIGHT COASTAL CROWNS

- The Hurricanes clinched their third straight ACC Coastal
   Division title on May 15 at Mark Light Field, guaranteeing a top-two seed at the upcoming 2016 ACC Baseball Championship in Durham, N.C.
- The division crown is the **fourth all-time for Miami**, who have also claimed titles in **2008**, **2014** and **2015**.
- Miami has a chance to lock up the third ACC Regular Season Championship in program history this week against Florida State.

# MIAMI RANKED IN TOP FOUR OF EVERY POLL

- The Hurricanes were ranked as high as **No. 2** in polls released on May 16; Miami was ranked No. 2 in *Collegiate Baseball Newspaper*, No. 3 by D1Baseball and *USA TODAY* Coaches Poll, and was **No. 4** by *Baseball America*, Perfect Game and NCBWA.
- Miami was ranked **No. 1** in **five of six polls** released Monday, April 25 marking the first time the Hurricanes were No. 1 in **back-to-back** weeks (April 18, April 25) since **June 3, 2008 and June 10, 2008**.

#### **CLIMBING UP THE RECORD BOOKS**

- Closer Bryan Garcia entered the year with the fifth-most saves in Miami history (25), and recorded his ACC-leading 12th save of 2016 against Pittsburgh on May 13.
  - 37 career saves are the most by **any active pitcher** in the nation.
- Garcia is chasing the all-time record for saves in a career for a Miami reliever, which is 39 held by George Huguet (2001-2004).
- Garcia needs one more to move past **Rick Raether** (1984-86) into sole possession of second place (38) and is two behind **Huguet** to move into a tie for first (39).

# MORRIS EARNS MILESTONE WINS IN STYLE

- With a walk-off grand slam by junior Willie Abreu vs. Louisville on March 18, Miami head coach Jim Morris became just the sixth coach in history of Division I baseball to reach the 1,500-win milestone.
- A little over a week later, Morris became the **second coach** in the history of Miami baseball to win **1,000 games** when the Hurricanes walked off against Clemson 5-4 on **March 26** (Ron Fraser 1,267).

#### **HEATING UP**

- Riding a career-best 14-game hitting streak, senior **Brandon Lopez** has raised his average to .404 the **ACC's third-best average**.
- Lopez has reached base in **34 consecutive games** the longest active stretch for any Miami player, surpassing **Zack Collins'** stretch of **33 straight** games reaching base which ended April 29.
- Lopez leads the team with 12 doubles, ranks second with 66 hits and is slugging .494 the second-highest mark of any UM player.

# **SERIES RESULTS: LAST 10**

Cange / Comingles (FCII leads 7.3)

Calles   Sellillinies (L20 legns 1.					
2015	4/26	Coral Gables, Fla.	W 12-0		
2015	4/25	Coral Gables, Fla.	L 5-15		
2015	4/24	Coral Gables, Fla.	L 7-8		
2014	3/2	Tallahassee, Fla.	L 6-13		
2014	3/1	Tallahassee, Fla.	L 2-10		
2014	2/28	Tallahassee, Fla.	W 3-1		
2013	4/7	Coral Gables, Fla.	L 1-5		
2013	4/6	Coral Gables, Fla.	W 6-0		
2013	4/5	Coral Gables, Fla.	L 2-4		

#### TEAM COMPARISON

4/22 Tallahassee, Fla.

2012

HURRICANES		SEMINOLES
.307	AVG	.299
35	HR	41
362	RUNS	373
.405	<u>OBP</u>	.406
3.56	<u>ERA</u>	3.59
343	<u>so</u>	410
.254	B/AVG	.242

# **IN THE POLLS: MAY 16**

- Collegiate Baseball Newspaper: #2
- D1Baseball.com: #3
- USA TODAY Coaches Poll: #3
- Baseball America: #4
- Perfect Game: #4
- NCBWA: #4

# **WINNINGEST ACTIVE COACHES**

- 1) Augie Garrido (Texas) 1,969
- 2) Mike Martin (Florida State) 1,889
- 3) Mark Marguess (Stanford) 1,576
- 4) JIM MORRIS (Miami) 1,526
- 5) Jim Gilligan (Lamar) 1,348
- 6) Mike Fox (North Carolina) 1,333
- 7) Paul Mainieri (LSU) 1,311
- 8) Pete Dunn (Stetson) 1,307
- 9) John Anderson (Minnesota) 1,201
- 10) Keith Guttin (Missouri State) 1,170

# **BASEBALL AMERICA TOP 25**

- 1) Florida\*
- 2) Texas A&M
- 3) Mississippi State
- 4) **MIAMI**
- 5) Texas Tech
- 6) Mississippi
- 7) Louisville\*
- B) Louisiana State
- 9) Virginia\*
- 10) South Carolina
- 11) Tulane
- 12) Vanderbilt
- 13) Southern Mississippi
- 14) Florida State\*
- 15) Texas Christian
- 16) Rice

L 7-8

- 17) Florida Atlantic\*
- 18) Cal State Fullerton
- 19) North Carolina State
- 20) Oklahoma State
- 21) Minnesota
- 22) Coastal Carolina
- 23) Clemson\*
- 24) Bryant
- 25) Long Beach State

# **ACC STANDINGS**

#### **Atlantic Division**

1		
	Overall	<u>ACC</u>
Louisville	43-10	19-8
Florida State	33-17	15-8
NC State	32-17	13-12
Clemson	35-18	13-14
Wake Forest	32-20	13-14
Boston College	e 29-18	11-14
Notre Dame	27-24	11-14

#### **Coastal Division**

1		
	Overall	ACC
MIAMI	41-9	19-6
Virginia	33-18	16-11
Georgia Tech	34-18	12-14
North Carolina	33-19	12-15
Duke	31-21	12-15
Pitt	25-24	10-16
Virginia Tech	19-33	6-21







<sup>\*</sup> indicates 2016 opponent

# #RIVALRYWEEKEND NEWS & NOTES

# **COLLINS, GARCIA SPIKES CANDIDATES**

- Miami juniors Zack Collins and Bryan Garcia were among the 60 players named to the midseason watch list for the **2016 Golden** Spikes Award, USA Baseball announced Wednesday, April 20.
- Miami was one of just eight schools to have multiple players listed; former third baseman **David Thompson** was a 2015 Golden Spikes Award semifinalist. Pat Burrell (1998) was UM's only winner.

# ONE OF THE ACC'S COMPLETE TEAMS

• Miami & Louisville are the only tACC teams to rank in the top three of three major stats: batting average, ERA and fielding percentage.

# **USA TODAY** TABS MIAMI #3 PROGRAM

- In a ranking of Division I baseball programs by "athletic competitiveness, academic quality, return on investment and leadership, Miami was ranked the No. 3 program in America by USA Today.
  - Miami trailed only Vanderbilt & LSU in the list released on March 4.

#### **COLLINS AMONG NATION'S BEST**

• As of games through May 16, junior slugger Zack Collins ranked among the nation's active career leaders in a number of hitting categories: home runs (36, T-3rd), RBI (170, T-4th), walks (158, 1st), and on-base percentage (.470, 2nd).

#### **GOLD GLOVE DEFENSE**

- In the newest NCAA Division I statistics released May 16, Miami had the fourth-best fielding percentage in the country and the best fielding percentage in the ACC at .982.
- Miami has made just 34 errors in 2016, compared to 80 by opponents. The Hurricanes had made 61 errors at this point in 2015 (49 games) - a year where Miami made it to the College World Series.
- The Hurricanes' starting infield of third baseman Edgar Michelangeli (2), shortstop Brandon Lopez (5), second baseman Johnny Ruiz (6) and first baseman Christopher Barr (2) have combined for just 15 errors.

#### **BUILDING A RESUME**

- In early Preseason 'Field of 64 projections' by both Baseball America and D1Baseball.com in May, Miami was projected to be the No. 2 national seed for the NCAA postseason.
- In the most recent NCAA RPI release of 2016 on May 16, Miami was No. 3. The Hurricanes have 13 wins against the NCAA RPI top 25 (13-7) and are 24-8 against the RPI top 100 by WarrenNolan.com

#### **WOODREY SENIOR CLASS AWARD FINALIST**

- Senior lefthander Thomas Woodrey was recognized as one of 10 finalists for the 2016 Senior CLASS Award - an acronym standing for "Celebrating Loyalty and Achievement for Staying in School"
- The award focuses on the total student-athlete and encourages students to make a positive impact as leaders in their communities.

#### MIDWEEK WARRIORS

 Miami finished the year 12-1 in midweek games, including a 10-1 home mark. UM beat FGCU 8-3 in its final midweek game on May 17.

#### @CanesBasebal @Coach3Morris

# **2015 TEAM LEADERS: RETURNERS**

# **OFFENSE**

Average: Jacob Heyward (.327) Games Played: Z. Collins / W. Abreu (66) Games Started: Z. Collins / W. Abreu (66)

At Bats: Zack Collins (242) Runs: Zack Collins (61) Hits: Zack Collins (73) Doubles: Zack Collins (14) Triples: Z. Collins/C. Barr (5) Home Runs: Zack Collins (15) Runs Batted In: Zack Collins (70)

Total Bases: Zack Collins (142) SLG Percent.: Zack Collins (.587) Walks: Zack Collins (57)

OB Percent.: Zack Collins (.445) Stolen Bases: Christopher Barr (14)

# **PITCHING**

ERA: Thomas Woodrey (2.88)

Wins: T Woodrey / D Garcia / E Sosa (7)

Losses: Enrique Sosa (5)

APP: C. Hammond / M. Mediavilla (37) Starts: T. Woodrey / E. Sosa (17) Complete Games: Thomas Woodrey (1)

Saves: Bryan Garcia (10) Innings: Thomas Woodrey (103.0) Hits Allowed: Thomas Woodrey (90) Runs Allowed: Thomas Woodrev (50) E. Runs Allowed: Enrique Sosa (39)

Walks: Enrique Sosa (31) Strikeouts: Danny Garcia (80) Wild Pitches: Enrique Sosa (8) B/AVG: Thomas Woodrey (.234)

# THE LAST TIME A HURRICANE...

Led Off Game with HR....

Back-to-Back Games with Leadoff HR ... Had Six Hits in a Game...

Five Hits...

Two Hits in One Inning...

Hit Three HR's in a Game...

Two HR's...

Hit Two HR's in One Inning...

Hit Pinch Hit HR...

Hit Inside the Park HR...

Hit Grand Slam...

Hit for the Cycle...

Recorded 10 RBI in One Game...

Nine RBI... Eight RBI...

Seven RBI... Six RBI...

Threw Complete Game Shutout... Recorded Back-to-Back CG's... Recorded CG 1-Hit S/O... Recorded a Perfect Game...

Recorded a No-Hitter (non-PG)...

Struck Out 10 Batters... Recorded Three-Pitch Inning...

Carl Chester (3/21/2015 vs. Wake Forest) Charlton Jimerson (6/09/2001, 6/11/2001) Mark Sobolewski (3/18/2008 vs. Cornell) George Iskenderian (6/12/2015 vs. FAU) Zack Collins (3/6/2016 vs. Manhattan) David Thompson (5/15/2015 vs. Georgia Tech) Willie Abreu (5/8/2016 vs. Georgia Tech) Kevin Brown (3/16/1999 vs. Ohio State) Sebastian Diaz (5/2/2014 vs. Alabama St.)

Paco Figueroa (5/8/2005 vs. Jacksonville)

Randy Batista (5/1/2016 vs. Florida A&M)


Gaby Sanchez (5/2/2003 vs. Pace)

Kevin Brown (5/27/2001 vs. Stetson) David Thompson (5/15/2015 vs. Georgia Tech) Danny Valencia (4/9/2005 vs. Virginia) David Thompson (3/20/2015 vs. Wake Forest) Jacob Heyward (5/16/2015 vs. Georgia Tech)

Thomas Woodrey (5/14/2015 vs. Georgia Tech) David Gil (5/12/2000, 5/27/2000) Thomas Woodrey (5/14/2015 vs. Georgia Tech) Javi Salas (3/4/2014 vs. Villanova) Alex Fernandez (3/18/1989 vs. Maine)

Thomas Woodrey (3/4/2016 vs. Manhattan)

Chris Hernandez (6/2/2010 vs. Florida) Recorded Three Pickoffs in a Game... Brian Walker (3/16/2001 vs. East Carolina)



# u 🚺

# #RIVALRYWEEKEND NEWS & NOTES

#### **WALK-OFF WILLIE**

- Junior right fielder Willie Abreu has earned the nickname "Walk Off Willie" after connecting on walk-off home runs on back-to-back Friday nights vs. Louisville (March 18) and Clemson (March 25).
- Abreu's first walk-off was a grand slam against Cardinals All American closer Zack Burdi, the second shot was a two-run HR vs. Clemson.

#### HAPPY HOMECOMING FOR HEYWARD

- Largely thanks to a career day from junior **Jacob Heyward**, Miami won its rubber game with host **Georgia Tech** at Russ Chandler Stadium Monday, May 9 to secure its **tenth series victory of 2016**.
- Heyward, a native of McDonough, Ga., had five RBI one shy of his career high - with a pair of two-RBI doubles and a solo home run.

#### **DESTINATION: OMAHA**

- Miami made its return to the College World Series in 2015, marking the program's first trip to Omaha, Neb., since 2008. Miami's 24 College World Series trips are the second-most of any program.
- The Hurricanes have won **48 games** in the College World Series, the **fourth-most** of any program nationwide; Miami's **four national championships** (1982, 1985, 1999, 2001) rank **fifth-most**.

# MIAMI SWEEPS TAR HEELS AT THE LIGHT

- The Hurricanes captured their **fourth straight series over No. 9 North Carolina** and **fifth straight series** of 2016 from April 1-3.
- The series win was Miami's third straight over North Carolina and sixth in the last seven years dating back to 2010.
- Miami won the head-to-head series in 2010, 2011, 2012, 2014,
   2015 and 2016, and lost the series in 2013 in Chapel Hill, N.C.

#### CANES HAND CARDS 1ST ACC SERIES LOSS

- By capturing the **first two games** of a weekend series against **#4 Louisville** (8-4 in Game 1, 6-3 in Game 2) from March 18-20, Miami handed UofL its **first ACC series loss** since joining te conference.
- UM is now 19-6 in ACC play through its first nine weekends, having won eight of its first nine ACC series.

# MIAMI HANDS #1 FLORIDA FIRST LOSS

- Miami dropped **two of three** in its weekend series with No. 1 Florida at Mark Light Field from Feb. 26-28; the Hurricanes **won Game 2** by a final score of **5-3**, but dropped Games 1 and 3.
- The Hurricanes got five strong innings from lefthander Michael Mediavilla (2-0) in Game 2 and four RBI from sluger Zack Collins.
- The Game 2 5-3 win was played in front of a **sellout crowd of 4,999**; over **13,000 fans** made their way through the gates that series.

#### **HIGH EXPECTATIONS**

- Miami was ranked in the top 10 in preseason polls from nearly every major college baseball outlet, including a No. 4 ranking from Collegiate Baseball Newspaper and a No. 6 ranking from several outlets.
- Miami's preseason ranking of No. 4 from Collegiate Baseball Newspaper was its highest from the publication since 2005; its No. 6 ranking from Baseball America was its highest from BA since 2007.

# **MORRIS ERA: YEAR-BY-YEAR**

2016		41-9
2015	College World Series	50-17
2014	NCAA Regional	44-19
2013	NCAA Regional	37-25
2012	NCAA Regional	36-23
2011	NCAA Regional	38-23
2010	NCAA Super Regional	43-20
2009	NCAA Regional	38-22
2008	College World Series	53-11
2007	NCAA Regional	37-24
2006	College World Series	42-24
2005	NCAA Super Regional	41-19-
2004	College World Series	50-13
2003	College World Series	45-17-
2002	NCAA Super Regional	34-29
2001	<b>National Champions</b>	53-12
2000	NCAA Super Regional	41-19-
1999	<b>National Champions</b>	50-13
1998	College World Series	51-12
1997	College World Series	51-18
1996	College World Series	40-14
1995	College World Series	48-17
1994	College World Series	49-14

#### **ACC YEAR-BY-YEAR RECORDS**

2016	19-6	First Place, Coastal
2015	22-8	First Place, Coastal
2014	24-6	First Place, Coastal
2013	14-16	Fifth Place, Coastal
2012	16-14	Third Place, Coastal
2011	19-10	Fourth Place, Coastal
2010	20-10	Third Place, Coastal
2009	18-12	Third Place, Coastal
2008	23-5	First Place, Coastal
2007	17-13	Third Place, Coastal
2006	17-13	Fourth Place, Coastal
2005	19-10-1	Third Place, ACC*
I		

#### \* no Atlantic / Coastal division split

# **GAMEWINNING HITS / RBI**

2/19 2/20 2/21 2/24 2/27	Rutgers Rutgers Rutgers St. Thomas Florida	Abreu HR (4th) Chester 1B (5th) Ruiz 1B (1st) Heyward E-1 (10th) Collins 1B (3rd)
3/2	FGCU	Collins HR (5th)
3/4	Manhattan	Ruiz 1B (1st)
3/5	Manhattan	N/A (E-1, 3rd)
3/6	Manhattan	Ruiz 1B (3rd)
3/8	Maine	Batista 1B (6th)
3/9	Stetson	Abreu 1B (2nd)
3/12	at Virginia Tech	Chester 2B (7th)
3/13	at Virginia Tech	Heyward HR (1st)
3/16	at UCF	Ruiz 1B (5th)
3/18	Louisville	Abreu HR (9th)
3/19	Louisville	Heyward HR (4th)
3/23	Bethune-Cookman	Gonzalez 1B (6th)
3/25	Clemson	Abreu HR (9th)
3/26	Clemson	Michelangeli 1B (11th
3/27	Clemson	Crocitto 1B (4th)
1/1	North Carolina	Collins 2B (5th)
1/2	North Carolina	Lopez 2B (3rd)
1/3	North Carolina	N/A (wild pitch, 5th)
1/5	at FGCU	Ruiz 1B (6th)
1/10	at Notre Dame	Collins 2B (3rd)
1/12	Nova Southeast.	Gomez sac fly (2nd)
1/13	UCF	Lopez walk (1st)
1/15	at Duke	Ruiz 2B (4th)
1/17	at Duke	Chester 1B (3rd)
1/23	Virginia	Lopez 1B (6th)
1/29	Florida A&M	Abreu 2B (4th)
1/30	Florida A&M	Lopez 1B (1st)
5/1	Florida A&M	Heyward FC (3rd)
5/5	FAU	Lopez 1B (1st)
5/8	Georgia Tech	Lopez 1B (1st)
5/9	Georgia Tech	Gonzalez 1B (4th)
5/10	Bethune-Cookman	Collins HR (1st)
5/13	Pittsburgh	Chester HR (8th)
5/14	Pittsburgh	Heyward HR (11th)
5/15 5/17	Pittsburgh FGCU	Lopez 1B (5th)
)     /	rucU	Lopez 1B (1st)

# **HOME RUN TRACKER (35)**

Date	Game	Player	RBI	INN.
2/19	Rutgers	Abreu	solo	4th
3/2	FGCU	Collins	solo	1st
3/2	FGCU	Collins	2-R	5th
3/5	Manhattan	Collins	2-R	3rd
3/9	Stetson	Abreu	3-R	4th
3/11	Va. Tech	Collins	solo	5th
3/12	Va. Tech	Ruiz	solo	2nd
3/13	Va. Tech	Heyward	2-R	1st
3/13	Va. Tech	Collins	3-R	8th
3/18	Louisville	Abreu	3-R	2nd
3/18	Louisville	Abreu	slam	9th
3/19	Louisville	Heyward	2-R	4th
3/20	Louisville	Collins	solo	6th
3/25	Clemson	Abreu	2-R	11 th
4/10	Notre Dame	Collins	3-R	6th
4/16	Duke	Abreu	3-R	6th
4/17	Duke	Collins	3-R	3rd
4/22	Virginia	Heyward	solo	6th
4/22	Virginia	Michelangeli	solo	9th
4/23	Virginia	Michelangeli	solo	7th
4/23	Virginia	Heyward	3-R	8th
4/23	Virginia	Abreu	solo	8th
4/24	Virginia	Collins	2-R	4th
4/29	Florida A&M	Chester	2-R	6th
4/29	Florida A&M	Lopez	solo	8th
5/1	Florida A&M	Batista	slam	7th
5/7	Georgia Tech	Gonzalez	solo	9th
5/8	Georgia Tech	Ruiz	2-R	3rd
5/8	Georgia Tech	Abreu	solo	3rd
5/8	Georgia Tech	Abreu	2-R	7th
5/8	Georgia Tech	Batista	3-R	9th
5/9	Georgia Tech	Heyward	solo	8th
5/10	Bethune	Collins	solo	1st
5/13	Pittsburgh	Chester	3-R	8th



Hevward

11 th

Pittsburgh



# #RIVALRYWEEKEND NEWS & NOTES

#### MIAMI ADDS ANOTHER MAJOR LEAGUER

- Arizona Diamondbacks slugger Peter O'Brien became the 53rd former University of Miami player to play in Major League Baseball when he was called up late in 2015.
- O'Brien joined a group that now includes Oakland A's teammates Yonder Alonso and Danny Valencia, San Diego Padres outfielder Jon Jay & infielder Jemile Weeks, Dodgers All-Star Yasmani Grandal, new D-Back Chris Herrmann, and Milwaukee All-Star Ryan Braun.
- Miami had five players selected in the 2015 MLB Draft: lefthander Andrew Suarez, third baseman David Thompson, infielder George Iskenderian, catcher Garrett Kennedy and outfielder Ricky Eusebio.

# DEATH, TAXES & THE NCAA POSTSEASON

- The Miami Hurricanes extended their own college baseball record with their 43rd consecutive trip to the NCAA postseason in 2015. Miami has not missed the postseason since 1973.
- The Hurricanes' 43 straight trips to the NCAA postseason are the longest active postseason streak of any Division I program in any sport nationwide.
- Jim Morris has led teams to the NCAA postseason in 31 straight years - all 22 years at Miami and his final nine years at Georgia
- Miami is the only school in the state of Florida to have won a national championship; UM won titles in 1982, 1985, 1999 & 2001.

#### THE MILKSHAKE RACE

• The Wizard (16 wins), The Omaha Express (10) and the Jayro (one) race after the third inning every weekend at The Light.

# **ESPN NETWORK TO CARRY HOME SCHEDULE**

- All 37 of UM's home games will be carried on the ESPN Networks in 2016 - Miami is the only ACC school to have its entire home schedule carried.
- In total, 46 of Miami's 55 games are tentatively slated for broadcast on ESPN Networks.
- 560 WQAM, the flagship radio station for Miami Athletics, is slated to carry 15 regular season games throughout the 2016 season. WVUM 90.5 FM carries every game, home and away.

# **HURRICANES TOP ALUMNI IN EXHIBITION**

- In its annual exhibition against the program's alumni, the 2016 Hurricanes won 17-4 on Saturday, Feb 13.
- Roughly 2,000 fans made their way thorugh the gates for Fan Fest and the Alumni Game, which featured a number of Hurricane greats taking part in pregame ceremonies.
- MLB All-Star Yasmani Grandal, former Marlins first-round Draft pick and retired number honoree Charles "CJ" Johnson and 2015 Miami staff ace **Andy Suarez**, with about 50 others, were introduced.
- Alumni taking part in the game included "Downtown" **Kevin** Brown, former MLB outfielder Brian Barton, fan favorite Jose Trujillo and sidewinder Sam Abrams, who was a key member of Miami's 2015 CWS team.
- Sophomore Carl Chester finished the Alumni game 3-for-6 with four RBI, while junior Johnny Ruiz went 3-for-4 with four runs scored.

# D1BASEBALL POLL

- 1) Florida\*
- 2) Texas A&M
- 3) MIAMI
- 4) Mississippi State
- 5) Louisville\*
- 6) Texas Tech
- 7) Mississippi
- 8) Virginia\*
- 9) Florida State
- 10) Louisiana State
- 11) South Carolina
- 12) Vanderbilt
- North Carolina State 13)
- 14) Tulane
- 15) Rice
- 16) Texas Christian
- 117) Southern Mississippi
- Cal State Fullerton 18)
- 19) Clemson\*
- 20) Coastal Carolina
- 21) Oklahoma State
- 22) Georgia Tech\*
- 23) Washington
- 24) Minnesota
- 25) Florida Atlantic\*

# **PERFECT GAME TOP 25**

- 1) Florida\*
- 2) Texas A&M
- 3) Mississippi State
- 4) MIAMI
- 5) Louisville\*
- 6) Mississippi
- 7) Texas Tech
- 8) South Carolina
- 9) Louisiana State
- 10) Tulane
- **|**11) Vanderbilt
- 12) Oklahoma State
- 13) **UNC** Wilmington
- 14) Virginia\*
- 15) Texas Christian
- 16) **Brvant**
- 17) Florida State\*
- 18) Southern Mississippi
- North Carolina State
- 20) Coastal Carolina
- 21) Florida Atlantic\*
- 22) Rice
- 23) Clemson\*
- 24) Cal State Fullerton
- 25) Minnesota

# **COLLEGIATE BASEBALL POLL**

- Florida\*
- 2) MIAMI\*
- 3) Texas A&M
- 4) Louisville\*
- 5) Mississippi State
- 6) **South Carolina**
- Texas Tech
- 8) Florida State\* 9) Virginia\*
- 10) Vanderbilt
- 111) Louisiana State
- 12) Mississippi
- 13) Tulane
- 14) Oklahoma State
- 115) North Carolina State
- 16) Texas Christian
- 17) Washington
- 18) Southern Mississippi
- Cal State Fullerton 19)
- 20) Arizona State
- 21) Arizona
- 22) Louisiana-Lafayette
- 23) South Alabama
- 24) Rice
- 25) Coastal Carolina

# **USA TODAY COACHES POLL**

- Florida\* (28)
- Texas A&M (3)
- 3) MIAMI
- 4) Mississippi State
- 5) Louisville\*
- 6) Florida State\*
- **|**7) Vanderhilt
- 8) South Carolina
- 9) Texas Christian
- 10) Texas Tech
- 111) Mississippi
- 12) North Carolina State
- 13) Louisiana State
- 14) Virginia\*
- 115) Oklahoma State
- 16) Florida Atlantic\*
- 17) Oregon State
- 18) UC Santa Barbara
- 19) Michigan
- 20) Arizona
- 21) Rice
- 22) North Carolina\*
- (23) Coastal Carolina
- 24) Clemson\*
- Georgia Tech\*







# **2016 MIAMI HURRICANES BASEBALL**

# **PITCHER PROFILES**

# 52 • FRANKIE BARTOW RHP

6-3 • 180 • FR • Miami, FL • TERRA

- Has impressed as one of team's primary relievers in first season
- Team leader in appearances (31), been mostly used in 8th inning
- Has tossed 10.2 scoreless innings over last 8 appearances (4/23)
- Picked up team's "Rookie of the Year" and "Fan Favorite" awards
- Enters week tied for second in ACC in total appearances
- Earned W vs Clemson (3/26); 2 shutout innings, Morris' 1,000th W
- Heavy sink on FB leads to groundballs strikeout rate is up of late
- Pitching coach JD Arteaga says freshman has "no fear on mound"
- Sisters Ashley & Brittany are UM grads; sis Chelsey is UM student

#### CAREER STATISTICS

YEAR									SO	SV
2016	2.63	3-0	31	37.2	38	11	11	6	21	0

DATE OPPO. W-L GS IP H R ER BB SO SV NP

#### BARTOW CAREER HIGHS

Innings: 2.1, vs. Florida, 2/27/2016 Hits: 4, twice (last vs. UCF, 4/13/2016) Runs: 3, twice (last vs. UCF, 4/13/2016) Earned Runs: 3, twice (last vs. UCF, 4/13/2016) Strikeouts: 3, vs. Virginia, 4/23/2016 Walks: 1, six times (last at Georgia Tech, 5/9/2016)

#### BARTOW GAME-BY-GAME

DAIL	. UFFU.	AA-F	นง	IF	п	n	En	DD	30	JV	IVE
2/19	Rutgers			2.0	1	0	0	1	0		16
2/20	Rutgers			1.0	1	0	0	0	1		14
2/24	STU	W		2.0	0	0	0	0	0		18
2 27	Florida			2.1	3	1	1	0	1		36
3/2	FGCU			1.1	0	0	0	0	0		11
3/6 I	Manhattan			1.0	4	3	3	0	0		20
3/8	Maine			1.0	1	0	0	0	1		15
3/12	@Va Tech			0.0	3	1	1	0	0		10
3/13	@Va Tech			1.0	0	0	0	0	0		6
3/16	@UCF			1.0	1	0	0	0	0		10
3/19	Louisville			0.2	2	1	1	0	1		17
3/20	Louisville			1.0	0	0	0	1	0		11
3/23	Bethune			1.0	0	0	0	0	0		9
3/25	Clemson			1.0	0	0	0	1	0		21
3/26	Clemson	W		2.0	3	0	0	0	1		30
4/2	Carolina			0.2	0	0	0	0	1		6
4/3	Carolina			1.1	2	1	1	0	1		20
4/5	@FGCU			1.0	1	0	0	0	0		15
4/10	@ND			1.2	0	0	0	1	0		23
4/13	UCF			0.1	4	3	3	0	0		18
4/17	@Duke			1.0	0	0	0	1	0		12
4/20	FAU			1.2	2	0	0	0	2		22
4/22	Virginia			1.0	1	1	1	0	1		19
4/23	Virginia			2.0	2	0	0	0	3		22
5/1	FAMU			1.1	1	0	0	0	2		19
5/5	FAU			1.0	1	0	0	0	1		12
5/8	@GTech			1.0	0	0	0	0	1		9
5/9	@GTech			2.0	1	0	0	1	2		23
5/13	Pitt	W		1.0	1	0	0	0	1		7
5/14	Pitt			1.1	3	0	0	0	0		17
5/15	Pitt			1.0	0	0	0	0	1		10

#### 27 • DANIEL EPSTEIN LHP

6-0 • 175 • R-FR • Weston, FL • University School

- Got last out of W vs. UVA (4/23); pitched ninth vs. FAMU (4/30)
- Tossed 0.2 innings of clean relief in loss to Duke (April 16)
- Made career debut vs. Manhattan (3/4) and allowed just one 1B
- Four-year letterwinner at University School in Weston
- Finished senior season with 1.40 ERA and .321 batting average

#### CAREER STATISTICS

YEAR	ERA	W-L	APP	IP	Н	R	ER	BB	SO	SV
YEAR 2016	5.40	0-0	5	3.1	6	2	2	1	1	0

#### EPSTEIN CAREER HIGHS

Innings: 1.0, twice (last vs. Florida A&M, 4/30/2016) Hits: 2, twice (last vs. Florida A&M, 4/30/2016) Runs: 1, twice (last vs. Florida A&M, 4/30/2016) Earned Runs: 1, twice (last vs. Florida A&M, 4/30/2016)

Walks: 1, at Virginia Tech, 3/11/2016

#### EPSTEIN GAME-BY-GAME

DATE	OPPO.	W-L	GS	IP	Н	R	ER	BB	SO	SV	NP
3/4 M	anhattan			1.0	1	0	0	0	0		12
3/11 (	@Va Tech			0.1	2	1	1	1	0		17
4/16	@Duke			0.2	1	0	0	0	0		10
4/23	Virginia			0.1	0	0	0	0	0		4
4/30	FAMU			1.0	2	1	1	0	1		21

#### 19 • BRYAN GARCIA RHP

6-1 • 205 • JR • Miami, FL • Christopher Columbus

- Picked up ACC-leading 12th save of season vs. Pitt on May 13
- Blew save in Game 2 vs. Pitt on May 13, allowing tying run in 9th
- Blown save vs. Pitt was only second of season; has been dominant
- 2nd in UM history 37 career saves, nation's active career leader
- Has already surpassed 2015 save total (10); 45-12 K:BB ratio
   Among team's most vocal leaders, force in locker room & on field
- Midseason Watch List addition for 2016 Golden Spikes Award
- Preseason Watch List for Stopper of the Year Award (top closer)
- 3rd-team All-ACC relief pitcher in back-to-back years (2014/2015)
- Two-year team captain, two-time ACC All-Academic Team pick

#### CAREER STATISTICS

YEAR	ERA	W-L	APP	IP	Н	R	ER	BB	SO	SV
2016	2.20	2-0	25	28.2	18	10	7	12	45	12
2015	2.50	6-2	35	39.2	29	12	11	20	38	10
2014	1.75	7-4	31	51.1	40	12	10	19	56	15
CAREER	2 11	15.6	Q1	1102	97	3/1	28	51	130	37

#### GARCIA CARFER HIGHS

Hinings: 3.0, three times (last vs. Texas Tech, 6/1/2014) Hits: 4, vs. Pittsburgh, 5/13/2016 Runs: 4, vs. Virginia, 4/18/2015 Strikeouts: 4, vs. Virginia, 4/18/2015 Strikeouts: 4, six times (last vs. UCF, 4/13/2016)

Walks: 3, four times (last vs. NC State, 5/22/2015)

#### GARCIA GAME-BY-GAME

DATE OPPO.	W-L	GS IP	Н	R	ER	BB	SO	SV	NP
2/19 Rutgers		1.0	0	0	0	1	1	1	22
2/20 Rurgers		1.0	0	0	0	0	2	2	11
2/27 Florida		0.1	1	0	0	0	1	3	10
3/2 FGCU		1.0	0	0	0	0	3		17
3/6 Manhattan		1.0	1	1	1	0	0		16
3/9 Stetson		2.0	1	0	0	2	4	4	40
3/12 @Va Tech		2.0	0	0	0	1	4	5	30
3/13 @Va Tech		1.0	0	0	0	0	3		13
3/16 @UCF		1.0	1	0	0	0	1	6	23
3/18 Louisville	W	1.0	0	0	0	0	2		11
3/19 Louisville		1.1	2	1	1	0	3	7	28
3/23 Bethune		1.0	0	0	0	1	0	8	13
3/25 Clemson	W	2.0	3	3	3	1	3		42
4/2 Carolina		1.0	0	0	0	0	2		11
4/3 Carolina		1.1	1	0	0	0	1	9	10
4/5 @FGCU		1.0	0	0	0	0	1		13
4/13 UCF		1.2	0	0	0	1	4	10	26
4/17 @Duke		1.0	0	0	0	0	1		22
4/20 FAU		0.1	0	0	0	1	0		5
4/24 Virginia		1.1	2	2	0	2	1		37
5/1 FAMU		1.1	0	0	0	0	3		19
5/5 FAU		1.0	0	0	0	0	1	11	7
5/9 @GTech		1.0	0	0	0	0	1		9
5/13 Pitt		1.0	4	2	2	0	1	12	25
5/14 Pitt		1.0	2	1	0	2	2		30

#### 45 • RYAN GUERRA RHP

6-1 • 220 • JR • Miami, FL • Christopher Columbus

- Has seen increasing action; 2 app. vs. GT, also vs. B-CU, Pittsburgh
- Needed just one pitch to earn first career win vs. Pitt (5/14)
- Goes right after hitters; good mentality on mound, attacks batters
- Made career debut vs. VT (3/1): 3.2 IP, 1 H, 1 ER, 2 BB, 3 Ks

# Older brother Rene played at Miami in 2008-2009; "great makeup"

# CAREER STATISTICS

YEAR	ERA	W-L	APP	IP	Н	R	ER	BB	SO	SV
2016	3.86	1-0	7	9.1	9	4	4	2	6	0

#### **GUERRA CAREER HIGHS**

Innings: 3.2, at Virginia Tech, 3/11/2016 Hits: 3, vs. Florida A&M, 4/30/2016 Runs: 1, three times (last vs. Florida A&I

Runs: 1, three times (last vs. Florida A&M, 4/30/2016)
Earned Runs: 1, three times (last vs. Florida A&M, 4/30/2016)

Strikeouts: 3, at Virginia Tech, 3/11/2016 Walks: 2, at Virginia Tech, 3/11/2016

#### GUERRA GAME-BY-GAME

DATE	OPPO.	W-L	GS	IP	Н	R	ER	BB	SO	SV	NP
3/11	@Va Tech			3.2	1	1	1	2	3		58
4/16	@Duke			1.0	1	1	1	0	0		14
5/1	FAMU			1.0	3	1	1	0	0		21
5/7	@GTech			1.1	1	1	1	0	1		11
5/8	@GTech			1.0	1	0	0	0	1		11
5/10	Bethune			1.0	2	0	0	0	1		14
5/14	Pitt	W		0.1	0	0	0	0	0		1

# 39 • COOPER HAMMOND

6-3 • 205 • JR • Venice, FI • Venice

- Had Tommy John surgery on Monday, May 9 out for season
- Was pulled from game vs. Maine with arm injury (3/8)

#### CAREER STATISTICS

YEAR	ERA	W-L	APP	IP	Н	R	ER	BB	SO	SV
2016	3.18	0-0	7	5.2	2	2	2	0	6	0
2015	2.25	5-1	37	40.0	40	12	10	9	30	2
2014	2.29	5-2	35	35.1	32	14	9	11	37	2

CAREER 2.33 10-3 79 81.0 74 28 21 20 73

#### 35 • DEVIN MEYER

RHP

RHP

6-3 • 190 • R-FR • Coral Springs, FL • Cor. Sp. Christian

- Seen increasing action out of bullpen of late; 12.1 IP, 1.46 ERA
- Allowed only 2nd ER of season last time out vs. Pitt (5/15)
- Career-long 3.0 innings vs. Duke (4/16) 2.0 IP vs. FAMU (4/3)
- Was progressing well in spring 2015 before suffering nerve injury

#### MEYER CAREER STATISTICS

YEAR	ERA	W-L	APP	IP	Н	R	ER	BB	SO	SV
2016	1.46	0-0	7	12.1	7	3	2	5	6	0

#### MEYER CAREER HIGHS

Innings: 3.0 at Duke, 4/16/2016 Hits: 3 at Duke, 4/16/2016

Runs: 1, three times (last vs. Pittsburgh, 5/15/2016)

Earned Runs: 1, twice (last vs. Pittsburgh, 5/15/2016)

Strikeouts: 3, at Duke, 4/16/2016 Walks: 3, vs. Pittsburgh, 5/15/2016

#### MEYER GAME-BY-GAME

DATE	OPPO.	W-L	GS	IP	Н	R	ER	ВВ	SO	SV	NP
2/26	Florida			1.0	0	0	0	0	0		13
3/5 M	lanhattan			1.0	1	0	0	1	0		21
4/16	@Duke			3.0	3	1	1	1	3		55
4/30	FAMU			2.0	1	0	0	0	2		22
5/10	Bethune			2.0	1	1	0	0	0		25
5/13	Pitt			2.1	1	0	0	0	1		16
5/15	Pitt			1.0	0	1	1	3	0		28

#### 21 • ISAIAH MUSA

KHP

6-0 • 170 • FR • Miami, FL • Westminster Christian

- Tagged for career-high 4 ER last time out vs. Florida A&M (5/1)
- Retired CU's Seth Beer for final out of sweep vs. Tigers (3/27)
- Ranked No. 255 nationally in *Perfect Game*'s senior rankings

#### CAREER STATISTICS

YEAR	ERA	W-L	APP	IP	Н	R	ER	BB	SO	SV
2016	7.84	0-0	11	10.1	8	9	9	11	8	0

#### **MUSA CAREER HIGHS**

Innings: 2.0, vs. Maine, 3/8/2016 Hits: 2, twice (last vs. Virginia, 4/23/2016) Runs: 4, vs. Florida A&M, 5/1/2016 Earned Runs: 4, vs. Florida A&M, 5/1/2016 Strikeouts: 2, twice (last at Duke, 4/15/2016) Walks: 4, at Virginia Tech, 3/11/2016

#### MUSA GAME-BY-GAME

DATE	OPPO.	W-L	GS	IP	Н	R	ER	ВВ	SO	SV	NP
2/28	Florida			1.0	1	0	0	1	0		13
3/5 1	Manhattan			1.0	0	0	0	1	1		16
3/8	Maine			2.0	1	0	0	1	2		35
3/11	@Va Tech			1.1	2	3	3	4	1		35
3/27	Clemson			0.1	0	0	0	0	0		4
4/10	@ND			1.0	0	0	0	2	1		23
4/12	Nova			1.1	0	0	0	0	1		22
4/15	@Duke			1.0	0	0	0	0	2		14
4/16	@Duke			0.1	0	0	0	0	0		6







# **PLAYER PROFILES**

#### MUSA GAME-BY-GAME (continued)

DATE	OPPO. Virginia FAMU	W-L	GS	IP	Н	R	ER	ВВ	SO	sv	NP
4/23	Virginia			0.2	2	2	2	1	0		25
5/1	FAMU			0.1	2	4	4	1	0		20

# 37 • KEVEN PIMENTEL

- 6-3 225 R-FR Huntington Station, N.Y. Montverde
- Three scoreless inning to close win over FGCU, earn save (5/17)
- Earned first career save with 3.0 scoreless IP G1 vs. FAMU (4/29)
- Has served as team's primary long relief pitcher in first season Delivered impressive first career start vs. Stetson: 5.2 IP, 2 H, 0 R
- Started vs. Marlins in exhibition, held his own: 4 IP. 6 H. 3 ER
- Broke arm junior year of high school; ranked #105 by Perfect Game

#### CAREER STATISTICS

YEAR	ERA	W-L	APP	IP	Н	R	ER	BB	SO	SV
2016	4.15	2-0	16	40.1	42	18	14	10	19	2

#### PIMENTEL CAREER HIGHS

Inninus: 5.2, vs. Stetson, 3/9/2016

Hits: 5, three times (last at Georgia Tech, 5/7/2016)

Runs: 5, vs. Georgia Tech, 5/7/2016 Earned Runs: 4, vs. Georgia Tech, 5/7/2016

Strikeouts: 3, vs. North Carolina, 4/1/2016 Walks: 2, three times (last at Duke, 4/16/2016)

#### PIMENTEL GAME-BY-GAME

DATE	OPPO.	W-L	GS	IP	Н	R	ER	BB	SO	SV	NP
2/21	Rutgers			1.0	1	1	1	2	3		28
2/28	Florida			1.0	1	0	0	0	0		18
3/9	Stetson	W	Х	5.2	4	0	0	0	2		81
3/23	Bethune	W		3.0	4	2	2	0	2		42
3/26	Clemson			2.0	3	2	2	0	2		33
3/27	Clemson			1.2	5	2	2	1	0		32
4/1	Carolina			2.0	3	1	1	2	3		38
4/3	Carolina			0.1	0	0	0	0	0		2
4/12	Nova			3.2	3	3	0	1	1		59
4/16	@Duke			1.1	3	2	2	2	2		35
4/24	Virginia			0.1	0	0	0	0	0		3
4/29	FAMU			3.0	5	0	0	1	1	1	52
5/1	FAMU			0.1	2	0	0	0	0		13
5/7	@GTech			1.2	5	5	4	1	2		41
5/10	Bethune			0.1	0	0	0	0	0		3
5/17	FGCU			3.0	3	0	0	0	1		31

# 43 • THOMAS WOODREY

- 6-3 205 SR Lighthouse Point, Fla. Cardinal Gibbons
- · Started season in rotation before moving to pen prior to Pitt series Has made 14 appearances in 2016, including 11 games started
- Made two relief appearances vs. Pitt and recorded 3.1 scoreless IP
- Second-team All-ACC selection a season ago as starting pitcher
- One of 10 Senior CLASS Award finalists excellence on & off field
- UM bullpen was lacking experienced lefthanded arm before move
- Pitched first two seasons as top lefthanded reliever in 2013/2014
- Has career record of 20-6 in four seasons, among top contributors

#### CAREER STATISTICS

YEAR	ERA	W-L	APP	IP	Н	R	ER	BB	SO	SV
2016	5.15	5-4	14	64.2	76	43	37	25	37	0
2015	2.88	7-2	17	103.0	90	50	33	24	62	0
2014	2.54	4-0	31	49.2	38	14	14	11	36	0
2016 2015 2014 2013	3.12	4-0	19	40.1	36	18	14	14	30	0
CAREER	3.42	20-6	81	257.2	240	125	98	74	165	

#### **WOODREY CAREER HIGHS**

Innings: 5.2, vs. Stetson, 3/9/2016

Hits: 5, three times (last at Georgia Tech, 5/7/2016)

Runs: 5. vs. Georgia Tech. 5/7/2016 Earned Runs: 4, vs. Georgia Tech, 5/7/2016

Strikeouts: 3, vs. North Carolina, 4/1/2016

Walks: 2, three times (last at Duke, 4/16/2016)

# HITTER PROFILES

# 13 • WILLIE ABREU

6-4 • 225 • JR • Hialeah, FL • Mater Academy

- Hitting .350 over last 10 games with 2 home runs and 10 RBI
- 9 HRs is 2nd-most on team, more than his 1st 2 yrs. combined (7)
- Mom Rosie, who had stroke in May '15, came to final home game
- 2-HR, 4-hit game helped key 12-2 win in G2 at Georgia Tech (5/8) Posted .525 average in series vs. FAMU - 6 hits, 2 2Bs, 4 RBI
- "Walk-Off Willie" 2nd walk-off Friday night homer vs. Clem (3/25)
- Walk-off grand slam vs. Louisville (3/18) capped 2 HR, 7 RBI game
- Two-year team captain, described as "heart & soul" of Hurricanes
- Toolset stacks up among nation's best; rocket arm & big LH power
- Drafted in 14th round of 2013 MLB Draft by Cincinnati Reds

ARREIL CARFER STATISTICS

ADIIL	, ,,,,,,,,									
YEAR	AVG	GP-GS	AB	R	Н	2B	3B	HR	RBI	SB-A
2016	.276	50-50	185	39	51	11	1	9	47	5-7
2015	.288	66-66	229	44	66	10	1	6	47	4-4
2014	.277	61-59	220	29	61	8	1	1	28	4-5

CAREER .281 177-175 634 112 178 29 3 16 122 13-16

#### **ABREU CAREER HIGHS**

Hitting Streak: 13 games (2015)

At Bats: 7, vs. North Carolina, 5/16/2014 Runs: 3. three times (last vs. Columbia, 6/1/2015) Hits: 4, three times (last at Georgia Tech, 5/8/2016) RBI: 7, vs. Louisville, 3/19/2016 Walks: 2, 10 times (last vs. FGCU, 3/2/2016) Steals: 1, 12 times (last at Notre Dame, 4/10/2016)

#### 36 • RYAN ALVAREZ

6-1 • 185 • FR • Miami, FL • Christopher Columbus

- Has served as one of team's top bats off bench in 2016
- Recorded first hit of career vs. Nova Southeastern 8th inning 1B
- Four-year letterman and two-time Miami Herald All-Dade honoree

#### CAREER STATISTICS

CANE	En 311	4113116	J							
YEAR	AVG	GP-GS	AB	R	Н	2B	3B	HR	RBI	SB-A
2016	357	15-0	14	1	5	1	Π	Λ	1	n-n

**ALVAREZ CAREER HIGHS** 

#### At Bats: 2, vs. Manhattan, 3/5/2016

Runs: 1, at Duke, 4/15/2016

Hits: 1, five times (last vs. Bethune-Cookman, 5/10/2016) RRI: 1 at Duke 4/15/2016

Walks: 1, vs. UCF, 4/13/2016

# 17 • CHRISTOPHER BARR

6-1 • 200 • R-JR • Royal Palm Beach, FL • R. Palm Beach

- Two runs, two steals last time out in win over FGCU (5/17)
- Tied career high with three RBI in finale vs. Pittsburgh (5/15)
- Hit .308 with four hits, three runs in series win at Georgia Tech
- Missed three games w/hamstring pull, returned for Virginia series
- Team-best 27-for-28 dating to beginning of 2015 in steal attempts
- Rated No. 37 first baseman by D1Baseball.com; stellar defensively
- Single in ninth inning in finale broke up no-hitter by Florida (2/28) Father Jim won college championship w/Florida Southern in 1985
- Returned in 2015 after one-year hiatus due to shoulder injury

#### CARFER STATISTICS

YEAR	AVG	GP-GS	AB	R	Н	2B	3B	HR	RBI	SB-A
2016	.284	47-47	183	35	52	4	3	0	23	13-14
2015	.306	61-58	206	44	63	7	5	1	32	14-14
2013	.217	55-29	115	27	25	1	1	0	6	7-10
CAREER	.278	163-134	504	106	140	12	9	1	61	34-38

#### BARR CAREER HIGHS

Hitting Streak: 11 (2015-2016)

At Bats: 6, vs. Florida State, 4/24/2015 Runs: 3. three times (last vs. Florida A&M, 4/30/2016) Hits: 3, four times (last vs. Florida A&M, 4/30/2016) RBI: 3, three times (last vs. Columbia, 6/1/2015) Walks: 2, three times (last vs. UCF, 4/1/2015) Steals: 2, twice (last vs. Maine, 3/8/2016)

# 2 • RANDY BATISTA

INF

5-11 • 170 • JR • Kissimmee, FL • Indian River State

- Went 2-for-4 last time out vs. FGCU (5/17); 6th multi-hit game
- Hit second home run of career in 12-2 win over Georgia Tech (5/8)
- Grand slam vs. FAMU capped career-best four-hit game (4-for-5)
- First Cane since Frank Fleizach ('98) w/1st HR to be a grand slam
- Has started 29 games, mostly at designated hitter in 8- or 9-hole Spray hitter who has shown good discipline - 18 BBs in 118 PAs

BAIIS	IAGA	IREER 9	IAII	SIIL	٠,٥					
YEAR	AVG	GP-GS	AB	R	Н	2B	3B	HR	RBI	SB-A
2016	293	41-29	99	22	29	Π	1	2	17	6-7

0F

**BATISTA CAREER HIGHS** At Bats: 6, at Georgia Tech, 5/9/2016

Runs: 2. eight times (last vs. Bethune-Cookman, 5/10/2016)

Hits: 4, twice (last at Georgia Tech, 5/9/2016)

RBI: 4, vs. Florida A&M, 5/1/2016 Walks: 3. vs. Bethune-Cookman, 5/10/2016

Steals: 1, five times (last at Georgia Tech, 5/9/2016)

#### 31 • BARRY BUCHOWSKI

0F

CF

6-3 • 215 • JR • Moorestown, NJ • Indian River State

- Went 2-for-2 with double, 2 RBI in two pinch hit at bats vs. Duke
- Four-year high school letterman started college career at Tulane

#### DIICHUMONI CADEED STATISTICS

DUCII	OWSK	IUMILL	.11 3 1	MIII	110	J				
YEAR	AVG	GP-GS	AB	R	Н	2B	3B	HR	RBI	SB-A
2016	222	11.0	q	1	2	1	n	n	3	0.0

#### **BUCHOWSKI CAREER HIGHS**

At Bats: 2, vs. Manhattan, 3/5/2016 Runs: 1, at Duke, 4/15/2016

Hits: 1, three times (last vs. Florida A&M, 5/1/2016)

RBI: 1. at Duke. 4/15/2016

#### 9 • CARL CHESTER

6-0 • 200 • SO • Longwood, FL • Lake Brantley

- Team-high 23rd multi-hit game of season last time vs. FGCU (5/17)
- 3-R HR in eighth inning vs. Pitt (5/13) was game-winning hit
- First 3-steal game of career in finale vs. Pitt: 16 SBs is team-high Recorded 1st HR of season G1 vs. FAMU - batted .417 vs. Rattlers
- Has been catalyst for offense in leadoff role .442 OBP (14 HBP)
- Ranks 3rd on UM with .350 average; 52 runs leads all players
- Reached base 13x in team's series with Clemson 5x in G2 & G3
- Showed power with five HRs in '15; also is fastest player on team
- Ranked No. 59 college prospect for 2017 Draft by D1Baseball.com Scored game-winning run as pinch runner vs. Arkansas at CWS
- Selected in 38th round of 2014 MLB Draft by Milwaukee Brewers

#### CAREER STATISTICS

1B

YEAR	AVG	GP-GS	AB	R	Н	2B	3B	HR	RBI	SB-A
2016	.350	50-50	197	52	69	8	0	2	26	16-21
2015	.267	64-47	191	37	51	10	1	5	25	11-14
CAREE	R .309	114-97	388	89	120	18	1	7	51	27-35

**CHESTER CAREER HIGHS** At Bats: 6, vs. Wake Forest, 3/21/2015 Runs: 3, at Notre Dame, 4/10/2016

Hits: 3, seven times (last vs. Pittsburgh, 5/15/2016) RBI: 3, seven times (last vs. Pittsburgh, 5/13/2016)

Walks: 3, vs. Clemson, 3/26/2016 Steals: 3, vs. Pittsburgh, 5/15/2016 Hitting Streak: 7, twice (last in 2016)

# 0 • ZACK COLLINS

C

6-3 • 220 • JR • Pembroke Pines, Fla. • Amer Heritage

- .379 average is 7th-best in ACC; 60 BB is 1st, .555 OBP is 2nd
- Connected on team-leading 10th HR of year last week vs. Bethune
- Projected as first-round MLB Draft pick in upcoming 2016 Draft
- Regarded as one of nation's most disciplined & talented hitters 159 career walks is most among active D1 players; 36 HRs T-3rd
- 172 career RBI 3rd-most among active D1 players; .470 OBP 2nd
- Returning leader in H, 2B, 3B, HR, RBI, OBP, SLG, BB, TB, runs 1 of just 50 on Golden Spikes Award Watch List by USA Baseball
- Rawlings 3T All-America in 2015; tied for sixth in nation w/70 RBI Rated No. 2 catcher in country entering 2016 by D1Baseball.com
- Drafted by Cincinnati Reds in 27th round of 2013 MLB Draft







# **PLAYER PROFILES**

COLLINS CAREER STATISTICS AVG GP-GS AB Н 2B 3B HR RBI SB-A R .379 48-48 145 39 55 2016 8 0 10 0.3 48 61 73 2014 298 61-58 205 32 61 n-n CAREER .319 175-172 592 132 189 36 8 36 172

COLLINS CAREER HIGHS

At Bats: 8, vs. Florida State, 4/24/2015 Runs: 4. vs. NYIT. 5/8/2015 Hits: 4, twice (last vs. NYIT, 5/8/2015) RBI: 6, at NC State, 3/30/2014 Walks: 4, vs. Clemson, 3/26/2016 litting Streak: 15 games (2015)

#### **44 • PETER CROCITTO**

1B/3B

C

3B

6-0 • 205 • SO • Palm City, FL • South Fork

- · Has started 13 games this season seen most time at DH
- Swung hat well in fall and spring, impressed in practices

CAREER STATISTICS

YEAR	AVG	GP-GS	AB	R	Н	2B	3B	HR	RBI	SB-A
2016	.222	24-13	54	8	12	2	0	0	2	0-0
2015	.389	<b>GP-GS</b> 24-13 14-0	18	4	7	4	0	0	4	0-0
CADEED	264	20 12	72	12	10	c	n	n	c	0.0

#### CROCITTO CAREER HIGHS

At Bats: 4, twice (last vs. FAU, 4/20/2016) Runs: 1, three times (last vs. Florida State, 4/25/2015) Hits: 2, vs. Rutgers, 2/19/2016 RBI: 1, four times (last at Pittsburgh, 5/2/2015)

litting Streak: 3 games

# 40 • JOE GOMEZ

6-0 • 190 • JR • Wellington, FL • Indian River State

Started final two games of FAMU series while Collins sat w/illness

• Made first start of career vs. Nova: 2B & had game winning RBI

CAREER STATISTICS

YEAR	AVG	GP-GS	AB	R	Н	2B	3B	HR	RBI	SB-A	
2016	.364	14-4	22	12	8	4	1	0	5	<b>SB-A</b> 0-0	

#### GOMEZ CARFER HIGHS

At Bats: 4. vs. Florida A&M. 5/1/2016 Runs: 2, three times (last vs. Florida A&M, 5/1/2016)

lits: 2, vs. Manhattan, 3/4/2016

RBI: 1, four times (last vs. Florida A&M, 4/29/2016) Walks: 1, twice (last vs. Florida A&M, 4/30/2016)

#### **10 • ROMY GONZALEZ**

6-2 • 200 • FR • Miami, FL • American Senior

- Hit first home run of career in series opener vs. Georgia Tech (5/7)
- Only freshman in Opening Day lineup starter at third base
- Heralded recruit w/RH power Miami Herald All-Dade (2013-15)
- Batted .420 with four HRs and 36 RBI senior season at American

#### CARFER STATISTICS

YEAR	AVG	GP-GS	AB	R	Н	2B	3B	HR	RBI	SB-A
2016	.178	25-18	73	11	13	5	0	1	10	0-0

#### GONZALEZ CAREER HIGHS

At Bats: 5, at Georgia Tech, 5/9/2016 uns: 3, vs. Manhattan, 3/5/2016 Hits: 3, vs. Bethune-Cookman, 5/10/2016

RBI: 2, four times (last vs. Bethune-Cookman, 5/10/2016)

Walks: 2, vs. St. Thomas, 2/24/2016 litting Streak: 4 games (2016)

#### 24 • JACOB HEYWARD 0F

6-3 • 210 • JR • McDonough, GA • Eagle's Landing Christian

- Hit walk-off solo home run in 11th inning vs. Pittsburgh on 5/14
- Had five RBI game in finale at Ga Tech; RBI 2B, 1 BB vs. Bethune
- Hit two home runs in series vs. Virginia; 6 HRs is 3rd-most on UM
- Ranks second on team with 37 walks; .397 OBP despite .229 AVG
- Coaches think his toolset stacks up against nation's best
- 2015 CWS All-Tourney pick; hero w/walkoff hit & HR vs. Arkansas
- Older brother is new Chicago Cubs outfielder Jason Heyward

#### **HEYWARD CAREER STATISTICS** H 2R 3R HR RRI

LEAN	AIG	u. uu	n.	•••	•••	20	UD			ODA
2016	.229	50-50	170	38	39	9	0	6	33	7-10
2015	.327	56-22	110	37	36	4	0	4	24	7-9
2014	.205	24-11	44	8	9	2	0	0	4	0-1
CAREER	.259	130-83	324	83	84	15	0	10	61	14-20

#### **HEYWARD CAREER HIGHS**

At Bats: 6, vs. St. Thomas, 2/24/2016

Runs: 3, five times (last at Georgia Tech, 5/9/2016) Hits: 3, five times (last at Georgia Tech, 5/9/2016)

RBI: 6, vs. Georgia Tech, 5/16/2015

Walks: 3, at UCF, 3/16/2016 Steals: 2. twice (last vs. Maine, 3/8/2016) Hitting Streak: 8 games (2015)

# 51 • BRANDON LOPEZ

#### 6-1 • 190 • SR • Miramar, FL • American Heritage

- 3 RBI in W vs. FGCU (5/17); 4-YR starter has blossomed this year
- Ranks third in ACC in batting average (.404) hitting 4th for UM
- · Reached base in 34 straight games, career-best 14-GM hit streak
- Ranks second on UM in hits (67), leads team in 2B (12) .494 SLG
- . Batted .727 vs. FAMU (8-for-11) offensive numbers are way up
- · Crushed first home run since freshman year in Game 1 vs. Rattlers
- Has been among team's most reliable defensive players in four vrs
- · Has started 205 games at SS since freshman season in 2013

#### CAREER STATISTICS

YEAR	AVG	GP-GS	AB	R	Н	2B	3B	HR	RBI	SB-A	
2016	.404	44-44	166	38	67	12	0	1	37	3-4	
2015	.303	49-47	165	29	50	9	2	0	23	1-2	
2014	.233	56-56	189	23	44	6	1	0	29	6-11	
2013	.243	59-58	181	17	44	1	0	1	15	5-7	

CAREER .288 208-205 711 107 205 28 3 2 104 15-23

#### **LOPEZ CAREER HIGHS**

At Bats: 7, vs. North Carolina, 5/16/2014

Runs: 4, vs. Florida A&M, 4/29/2016

Hits: 3. nine times (last vs. Florida A&M, 4/30/2016) RBI: 4, three times (last at Georgia Tech, 5/8/2016)

Walks: 3, twice (last at Clemson, 4/27/2014)

Steals: 2, at Clemson, 4/27/2014 Hitting Streak: 13 games (current)

# 16 • EDGAR MICHELANGELI

6-1 • 210 • R-JR • Miami, FL • Florida Christian

- Leads team with .467 average in last five games (7-for-15)
- Had five hits in team's series with Pittsburgh, incl. 3-for-3 in G1
- Hit solo home runs in back-to-back games vs. Virginia (4/22, 4/23)
- · Homers were first two of his career; has seven XBHs, 23 RBI
- 1 of players who has stepped up after major departures from '15
- Impressively has made just two errors defensively at third base
- Walk-off 1B vs. Clemson (3/26) in 11th was 4th hit: Morris 1K win

#### CAREER STATISTICS

UMILL	317	1113110								
YEAR	AVG	GP-GS	AB	R	Н	2B	3B	HR	RBI	SB-A
2016	.269	47-46	167	26	45	5	1	2	23	1-3
2015	.231	36-10	65	10	15	4	0	0	6	1-1
2014	.196	18-10	46	4	9	3	0	0	9	0-1
CAREE	R .248	101-66	278	40	69	12	1	2	38	2-5

#### MICHELANGELI CAREER HIGHS

At Bats: 6, vs. Clemson, 3/26/2016 Runs: 3, vs. Manhattan, 3/5/2016 Hits: 4. vs. Clemson, 3/26/2016 RBI: 3, at Notre Dame, 4/10/2016 Walks: 2, vs. Wright State, 2/26/2015 Hitting Streak: 4 games, twice (last 2016)

# 4 • JOHNNY RUIZ

5-11 • 195 • JR • Coral Gables, FL • Westminster Chr.

- One of team's top producers offensively .348 AVG w/47 RBI
- Career-long 10-game hitting streak was snapped in Pitt finale
- Hit .538 in team's series at Ga Tech: 7-for-13, 1 2B, 1 HR, 5 runs
- Batted .700 (7-for-10) with 5 RS, 1 2B, 1 3B, 8 RBI vs. FAMU
- · Flourishing in first season as regular starter at second base
- Big game in Duke opener: reached in all 6 PA (4 BB), had GWH 2B
- · Started at SS on Opening Day, has seen most time at second Named 2013 4A-2A Player of the Year by Miami Herald

#### RUIZ CAREER STATISTICS

YEAR	AVG	GP-GS	AB	R	Н	2B	3B	HR	RBI	SB-A
2016	.348	50-50	187	38	65	11	1	2	47	3-7
2015	.315	47-21	108	16	34	3	1	0	19	0-0
2014	.229	45-38	131	22	30	7	0	0	11	2-4

#### CAREER .303 142-109 426 76 129 21 2 2 77

#### RUIZ CAREER HIGHS

At Bats: 5, seven times (last at Duke, 4/17/2016)

Runs: 3. at Duke. 4/15/2016 Hits: 4, vs. Rutgers, 2/21/2016 RBI: 4, at Virginia Tech, 3/12/2016 Walks: 4, at Duke, 4/15/2016

Steals: 1 four times Hitting Streak: 6 games (2014)

# START-BY-START (2016)

# #43 THOMAS WOODREY

DATE	OPP	W-L	IP	н	R	ER	ВВ	SO	NP
2/19	Rutgers	W	5.0	4	1	1	1	4	91
2/26	Florida	L	5.0	7	5	5	2	0	81
3/4	Manhattan	W	8.0	2	0	0	1	10	95
3/11	@Va Tech	L	2.2	10	9	8	2	1	84
3/18	Louisville	ND	5.2	8	4	4	1	3	96
3/25	Clemson	ND	5.1	5	2	1	4	4	103
4/1	N. Carolina	W	7.0	4	3	2	3	2	102
4/15	@Duke	W	6.0	6	2	1	3	1	95
4/22	Virginia	L	4.2	8	5	5	1	1	84
4/29	Florida A&M	W	6.0	7	3	3	3	6	109
5/7	Georgia Tech	L	5.0	11	6	5	3	5	87

# **#18 MICHAEL MEDIAVILLA**

DATE	OPP	W-L	IP	Н	R	ER	BB	SO	NP
2/20	Rutgers	W	6.0	3	0	0	0	7	88
2 27	Florida	W	5.0	2	1	1	4	4	98
3/5	Manhattan	W	6.0	4	2	1	4	5	106
3/12	@Va Tech	ND	4.0	7	5	4	2	9	109
3/19	Louisville	W	7.0	5	1	1	1	4	87
3/26	Clemson	ND	4.0	3	2	2	4	6	100
4/2	N. Carolina	W	7.1	4	3	3	1	6	112
4/10	@Not. Dame	W	6.0	4	1	1	3	3	97
4/16	@Duke	L	1.2	8	8	8	1	0	47
4/23	Virginia	W	6.0	1	0	0	5	4	91
4/30	Florida A&M	W	5.0	3	0	0	2	4	73
5/8	Georgia Tech	W	7.0	8	2	2	1	5	100
5/14	Pittsburgh	ND	6.2	7	2	2	1	3	94

# **#14 DANNY GARCIA**

DATE	OPP	W-L	IP	Н	R	ER	BB	SO	NP
2/21	Rutgers	W	7.0	2	0	0	1	4	92
2/28	Florida	L	5.1	7	4	3	2	1	91
3/6	Manhattan	W	6.0	5	0	0	0	3	75
3/13	@Va Tech	W	7.0	5	2	0	3	7	106
3/20	Louisville	L	5.0	4	4	3	4	1	76
3/27	Clemson	W	7.0	8	3	3	1	3	98
4/3	N. Carolina	ND	3.2	6	3	3	4	3	77
4/12	Nova*	W	4.0	4	0	0	1	1	49
4/17	@Duke	W	7.0	8	0	0	1	3	92
4/24	Virginia	L	6.0	6	4	4	3	2	94
5/1	Florida A&M	W	5.1	6	3	3	2	3	88
5/9	Georgia Tech	W	5.0	6	5	5	1	3	85
5/15	Pittsburgh	W	5.0	6	3	2	4	4	91

# **#55 JESSE LEPORE**


DATE	OPP	W-L	IP	Н	R	ER	ВВ	SO	NP
2/24	STU	ND	4.0	6	2	2	1	1	48
3/2	FGCU	W	5.2	6	2	2	0	7	90
3/8	Maine	W	6.0	6	1	1	1	6	84
3/16	@UCF	W	5.0	6	2	2	4	3	84
3/23	Bethune	ND	4.0	3	2	2	3	3	83
4/5	@FGCU	W	7.0	2	0	0	1	7	101
4/13	UCF	W	6.0	2	1	1	4	6	90
4/20	FAU	ND	6.0	4	2	2	4	1	96
5/5	FAU	W	7.0	4	2	2	1	6	91
5/10	Bethune	W	5.0	7	3	0	1	2	101
5/17	FGCU	W	6.0	6	3	3	2	8	105





# J

# PITCHER PROFILES



#### Freshman (2016)...

Will be making second collegiate start of career Thursday vs. Florida State... Had efficent first career start on May 13 vs Pittsburgh: 4.2 IP, 4 H, 4 R, 3 BB, 5 Ks...Said he was "speechless" upon hearing news regarding first start...Had been among team's top arms out of bullpen prior to moving to rotation...Wipeout slider among best pitches on staff - also good fastball...Has been strong in ACC play: 3.33 ERA, 2-0, 32 K & 8 BB in 27.0 IP...Allowed one earned run in two relief appearances vs. Virginia: 4.2 IP, 1 BB, 4 Ks...Charged with first loss of career vs. FAU (4/20): 1.0 + IP, 2 ER...Earned first career win with 3.0 scoreless innings vs. VT (3/11)...Coaches considered him best pitcher in Dade County senior year.

#### High School / Prep...

Drafted in 34th round of 2015 Major League Baseball Draft by Cleveland... Played final two seasons of high school career at Coral Gables Senior HS, earning *Miami Herald* first-team All-Dade honors in 2015...Was third-team All-Dade selection by *Herald* as junior in 2014...Honorable Mention selection sophomore season at Mater Academy...Finished senior season at Coral Gables with 6-3 record and 84 strikeouts...Recorded 0.39 ERA with just eight walks.

#### Personal...

Parents are Armando and Haydee Cabezas...Intends to major in sports administration.

#### **CAREER HIGHS**

Innings: 4.2, vs. Pittsburgh, 5/13/2016
Hits: 4, twice (last vs. Pittsburgh, 5/13/2016)
Runs: 4, twice (last vs. Pittsburgh, 5/13/2016)
Earned Runs: 4, twice (last vs. Pittsburgh, 5/13/2016)
Strikeouts: 5, twice (last vs. Pittsburgh, 5/13/2016)
Walks: 3, vs. Pittsburgh, 5/13/2016

#### CAREER STATISTICS

YEAR	ERA	W-L	APP	IP	Н	R	ER	BB	SO	B/AVG
YEAR 2016	5.18	2-1	21	40.0	36	23	23	17	45	.245
CAREER	5.18	2-1	21	40.0	36	23	23	17	45	.245



#### Sophomore (2016)...

Dazzled in first career start, striking out seven batters over six shutout innings to earn a win over Rutgers (Feb. 20)...Earned second straight victory with five solid innings vs. No. 1 Florida (Feb. 27), allowing just one earned run...Struck out five batters in 106-pitch outing, allowing four hits, one earned run and four walks to earn third win of season over Manhattan (March 5)...Tossed seven innings, earned win vs. No. 4 Louisville (3/19)..Allowed three runs in career-long 7.1 innings with five strikeouts in win over UNC (4/2)...Improved to 6-0 with 6.0 innings of one-run ball at Notre Dame (4/10)...Allowed career-high totals of eight hits & eight earned at Duke (4/16)...Six shutout innings for win vs. UVA (4/23)...Five shutout innings vs. FAMU to improve to 7-0 at home (8-1 overall)...59 strikeouts are most among all starters.

#### True Freshman (2015)...

Served as team's top lefthanded reliever in first season and turned in dominant campaign...Recognized with Louisville Slugger Freshman All-America honors from *Collegiate Baseball Newspaper*...Recorded 1.94 ERA in team-leading 37 appearances (lowest among qualifying relievers), totaling 53 strikeouts in 41.2 innings...Held opponents to paltry .182 batting average and finished with 3-2 record...Saw action in all three games of team's run at College World Series...

#### High School/Prep...

Selected by Cincinnati Reds in 40th Round of 2014 MLB First-Year Player Draft...Ranked No. 240 national high school prospect by Perfect Game...Helped lead Mater to 2014 state championship...Finished pitching career with 25-4 record and 237 strikeouts...Hit seven home runs with 143 RBI over four seasons, including three home runs and 41 RBI in final year...

#### **CAREER HIGHS**

Innings: 7.1, vs. North Carolina, 4/1/2016

Hits Allowed: 8, twice (last at Georgia Tech, 5/8/2016)

Runs Allowed: 8, at Duke, 4/16/2016

Earned Runs Allowed: 8, at Duke, 4/16/2016

Strikeouts: 9, at Virginia Tech, 3/12/2016

Walks: 5, vs. Virginia, 4/23/2016

# CAREER STATISTICS

OMILLEIT	<u> </u>									
YEAR	ERA	W-L	APP	IP	Н	R	ER	BB	SO	B/AVG
2016	3.14	9-1	13	71.2	59	27	25	29	59	.226
2015	1.94	3-2	37	41.2	26	13	9	19	53	.182
CAREER	2.70	12-3	50	113.1	85	40	34	48	112	







# PITCHER PROFILES



#### Junior (2016)...

Made first start as member of rotation against Rutgers (Feb. 21) and tossed seven shutout innings...Had strong start in win over Manhattan - 6.0 IP, 5 H, 0 R, 0 BB, 3 Ks (March 6)...Allowed two unearned runs and five hits in start at Virginia Tech (3/13) - 7 SO in 7.0 IP...Tied season-long seven innings vs. Clemson (3/27) - earned win, threw 98 pitches...Earned win on 50 pitch count vs. Nova Southeastern (4/12), tossing four shutout innings...Picked up second win in five days with 7.0 shutout innings at Duke (4/17)...Tied for team high ninth win with five solid innings vs. Pittsburgh (5/15).

#### Sophomore (2015)...

Served as one of team's top pitchers in second season, ending year as No. 4 starter and primary left-handed long reliever...Recorded 3.69 ERA and led all pitchers with 80 strikeouts...83.0 innings were third-most among all pitchers... Tossed 7.2 innings with one earned run and nine strikeouts vs. Barry (Feb. 25)...Helped clinch NCAA Coral Gables Regional with 6.0 innings in finale vs. Columbia (June 1)... Made three relief appearances in CWS (June 13-17), including 2.0 innings in CWS finale vs. Florida (June 17).

#### Freshman (2014)...

Saw action in 11 games, including three starts...Recorded career-first start against Villanova (March 5), allowing two runs with eight strikeouts.

#### High School/Prep...

Earned first-team All-Dade recognition from *Miami Herald* for final two seasons at Westwood Christian...Recorded 5-2 record with 1.85 ERA as senior, guiding WC to first state championship history...Program's all-time record in strikeouts.

#### **CAREER HIGHS**

Innings: 7.2, vs. Barry, 2/25/2015
Hits Allowed: 11, vs. FGCU, 3/25/2015
Runs Allowed: 7, vs. FGCU, 3/25/2015
Earned Runs Allowed: 5, vs. FGCU, 3/25/2015
Strikeouts: 11, vs. Stetson, 3/11/2015
Walks: 4, three times (last vs. Pittsburgh, 5/15/2016)

#### CAREER STATISTICS

YEAR	ERA	W-L	APP	IP	Н	R	ER	BB	SO	B/AVG
2016	3.19	9-3	13	73.1	73	31	26	27	38	.266
2015	3.69	7-1	23	83.0	88	37	34	17	80	.275
2014										
CAREER	3.78	16-5	47	176.1	183	84	74	54	136	



#### Sophomore (2016)...

Made first career start vs. St. Thomas (Feb. 24) and allowed six hits over four innings, exited with no-decision...Tossed 5.2 innings and had career-high seven strikeouts in second start vs. FGCU (March 2), picking up first win of career... Earnd win with line of 6.0 innings, 6 H, 1 R, 1 BB, 6 Ks vs. Maine (March 8)... Won for third straight decision with 5.0+ at UCF (March 16)...Delivered one of best starts of career in win over FGCU (April 5): 7.0 IP, 0 R, 7 Ks...Earned second straight win over UCF (April 13) with 6.0 IP, 2 H, 1 R, 6 Ks...Went at least 6.0 IP for third straight start, exited with no decision vs. FAU (4/20)...Picked up win with seven innings vs. FAU (5/5), striking out six and allowing two runs.

# Freshman (2015)...

Saw action in 10 games in first season and recorded 1.93 ERA...Struck out 10 batters in 14.0 innings...Made final appearance of season vs. NYIT (May 8), striking out career-high four batters and surrendering just one hit.

#### High School/Prep

Ranked No. 210 national high school prospect by Perfect Game...Four-year letterwinner at Trinity Catholic...Led team to state championship in final season... Earned Pitcher of the Year recognition from Ocala Star-Banner in 2014... Finished final season with 8-1 record...Struck out 97 batters in 55.1 innings, allowing just five earned runs with 0.63 ERA...Struck out 111 batters junior season, finishing with 1.2 ERA.

#### High School/Prep...

Son of John and Linda...Has two brothers, Jon (25) and Joe (23)...Won English Award and Student-Athlete Award in final year at Trinity Catholic...Boasted 4.4 cumulative GPA...Member of Spanish Honor Society...

#### **CAREER HIGHS**

Innings: 7.0, at FGCU, 4/5/2016

Hits Allowed: 6, four times (last at UCF, 3/16/2016)

Runs Allowed: 3, twice (last vs. FGCU, 5/17/2016)

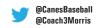
Earned Runs Allowed: 3, vs. FGCU, 5/17/2016

Strikeouts: 8, vs. FGCU, 5/17/2016

Walks: 4, three times (last vs. FAU, 4/20/2016)

# CAREER STATISTICS

OAIIEEII	DIAIIO	1100								
YEAR	ERA	W-L	APP	IP	Н	R	ER	BB	SO	B/AVG
2016	2.37	8-0	12	64.2	53	20	17	25	51	.227
YEAR 2016 2015	1.93	0-0	10	14.0	13	5	3	7	10	.236
CAREER	2.29	8-0	22	78.2	66	25	20	32	61	







# 2016 Miami Hurricanes Baseball Overall Statistics for Miami (FL) (as of May 17, 2016) (All games Sorted by Batting avg)



Record: 41-9 Home: 32-6 Away: 9-3 ACC: 19-6

Player	avg	gp-gs	ab	r	h	2b	3b	hr	rbi	tb	slg%	bb	hp	so	gdp	ob%	sf	sh	sb-att	ро	а	е	fld%
Brandon Lopez	.404	44-44	166	38	67	12	0	1	37	82	.494	18	4	22	7	.468	2	7	3-4	63	115	5	.973
Zack Collins	.379	48-48	145	39	55	8	0	10	48	93	.641	60	2	35	2	.555	4	0	0-3	298	17	4	.987
Carl Chester	.350	50-50	197	52	69	8	0	2	26	83	.421	20	14	25	3	.442	2	10	16-21	145	2	1	.993
Johnny Ruiz	.348	50-50	187	38	65	11	1	2	47	84	.449	28	2	39	3	.426	6	2	3-7	108	127	6	.975
Randy Batista	.293	41-29	99	22	29	0	1	2	17	37	.374	19	4	27	2	.423	1	9	6-7	8	19	2	.931
Christopher Barr	.284	47-47	183	35	52	4	3	0	23	62	.339	16	9	31	4	.363	4	10	13-14	388	29	2	.995
Willie Abreu	.276	50-50	185	39	51	11	1	9	47	91	.492	13	7	48	3	.346	0	6	5-7	122	4	2	.984
Edgar Michelangeli	.275	48-47	171	28	47	5	1	2	24	60	.351	12	2	46	4	.324	3	4	1-3	33	79	2	.982
Jacob Heyward	.229	50-50	170	38	39	9	0	6	33	66	.388	37	11	40	3	.397	1	2	7-10	83	2	1	.988
			i								i												
Joe Gomez	.364	14-4	22	12	8	4	1	0	5	14	.636	2	3	4	0	.464	1	1	0-0	42	2	0	1.000
Ryan Alvarez	.357	15-0	14	1	5	1	0	0	1	6	.429	1	1	5	0	.438	0	0	0-0	3	0	0	1.000
Peter Crocitto	.222	24-13	54	8	12	2	0	0	2	14	.259	2	2	10	2	.276	0	1	0-0	34	2	0	1.000
Barry Buchowski	.222	11-0	9	1	2	1	0	0	3	3	.333	0	1	4	0	.273	1	0	0-0	4	0	0	1.000
Romy Gonzalez	.178	25-18	73	11	13	5	0	1	10	21	.288	3	1	21	2	.221	0	4	0-0	6	22	5	.848
Totals	.307	50	1675	362	514	81	8	35	323	716	.427	231	63	357	35	.405	25	56	54-76	1356	512	34	.982
Opponents	.254	50	1696	203	430	63	6	42	192	631	.372	171	26	343	35	.328	18	24	25-41	1276	521	82	.956

LOB - Team (414), Opp (376). DPs turned - Team (39), Opp (42). CI - Team (0), Opp (2).

# (All games Sorted by Earned run avg)

Player	era	w-I	ann ac	cq	sho	sv	ip	h	r	er	bb	so	2b	3b	br I	b/avg	wp	hn	hk a	efo d	c <b>h</b> a
			app gs											30							
Jesse Lepore	2.37	8-0	12 11	0	0/1	0	64.2	53	20	17	25	51	6	1	5	.227	3	2	0	3	2
Michael Mediavilla	3.14	9-1	13 13	0	0/1	0	71.2	59	27	25	29	59	13	0	6	.226	2	5	0	5	2
Danny Garcia	3.19	9-3	13 13	0	0/1	0	73.1	73	31	26	27	38	10	0	11	.266	1	2	1	2	7
Thomas Woodrey	5.15	5-4	14 11	0	0/1	0	64.2	79	43	37	26	38	6	0	9	.307	2	4	0	1	7
Devin Meyer	1.46	0-0	7 0	0	0/0	0	12.1	7	3	2	5	6	1	0	1	.171	1	1	0	0	0
Bryan Garcia	2.20	2-0	25 0	0	0/3	12	28.2	18	10	7	12	45	4	0	2	.171	2	0	0	0	1
Frankie Bartow	2.63	3-0	31 0	0	0/3	0	37.2	38	11	11	6	21	9	1	1	.273	0	2	1	3	1
Cooper Hammond	3.18	0-0	7 0	0	0/1	0	5.2	2	2	2	0	6	1	0	0	.100	0	0	0	0	0
Ryan Guerra	3.86	1-0	7 0	0	0/0	0	9.1	9	4	4	2	6	2	0	1	.243	0	1	0	0	0
Keven Pimentel	4.15	2-0	16 1	0	0/0	2	30.1	42	18	14	10	19	8	3	4	.326	1	2	1	2	2
Andrew Cabezas	5.18	2-1	21 1	0	0/0	0	40.0	36	23	23	17	45	1	1	2	.245	4	5	2	1	2
Daniel Epstein	5.40	0-0	5 0	0	0/1	0	3.1	6	2	2	1	1	1	0	0	.400	1	0	0	1	0
Isaiah Musa	7.84	0-0	11 0	0	0/0	0	10.1	8	9	9	11	8	1	0	0	.211	0	2	0	0	0
Totals	3.56	41-9	50 50	0	4/4	14	452.0	430	203	179	171	343	63	6	42	.254	17	26	5	18	24
Opponents	6.14	9-41	50 50	1	1/0	4	425.1	514	362	290	231	357	81	8	35	.307	49	63	5	25	56

PB - Team (3), Collins, Z. 3, Opp (5). Pickoffs - Team (16), Garcia, D. 6, Mediavilla 4, Lepore, J. 3, Woodrey, T. 2, Cabezas, A. 1, Opp (12).









# 2016 Miami Hurricanes Baseball Conference statistics for Miami (FL) (as of May 15, 2016) (ACC games only Sorted by Batting avg)



Record: 19-6 Home: 12-3 Away: 7-3 ACC: 19-6

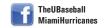
Player	avg	gp-gs	ab	r	h	2b	3b	hr	rbi	tb	slg%	bb	hp	so	gdp	ob%	sf	sh	sb-att	ро	а	е	fld%
Zack Collins	.385	25-25	78	23	30	7	0	6	28	55	.705	34	0	17	0	.552	4	0	0-2	161	7	1	.994
Brandon Lopez	.356	25-25	101	18	36	6	0	0	20	42	.416	10	2	12	6	.425	0	5	1-1	31	58	3	.967
Johnny Ruiz	.337	25-25	98	23	33	6	0	2	19	45	.459	17	0	24	3	.427	2	1	1-3	51	64	5	.958
Carl Chester	.337	25-25	104	23	35	3	0	1	13	41	.394	10	7	13	2	.426	1	5	7-8	80	2	1	.988
Willie Abreu	.300	25-25	100	24	30	8	0	7	30	59	.590	5	4	24	1	.358	0	2	3-3	63	2	2	.970
Randy Batista	.278	21-17	54	13	15	0	1	1	7	20	.370	9	1	18	0	.385	1	6	4-4	0	1	0	1.000
Christopher Barr	.269	23-23	93	18	25	3	2	0	12	32	.344	10	2	18	3	.346	2	6	5-5	189	12	2	.990
Edgar Michelangeli	.264	24-24	91	14	24	3	1	2	12	35	.385	6	1	27	0	.313	1	2	0-1	19	47	2	.971
Jacob Heyward	.211	25-25	90	21	19	6	0	6	22	43	.478	18	6	21	2	.374	1	0	1-2	42	1	0	1.000
	1																						
Joe Gomez	.400	6-1	5	3	2	0	1	0	1	4	.800	1	0	0	0	.500	0	1	0-0	13	0	0	1.000
Barry Buchowski	.400	5-0	5	1	2	1	0	0	2	3	.600	0	0	2	0	.400	0	0	0-0	2	0	0	1.000
Ryan Alvarez	.333	7-0	6	1	2	0	0	0	1	2	.333	0	1	3	0	.429	0	0	0-0	0	0	0	.000
Peter Crocitto	.250	11-7	28	6	7	1	0	0	1	8	.286	1	1	4	1	.300	0	0	0-0	18	2	0	1.000
Romy Gonzalez	.188	7-3	16	2	3	0	0	1	4	6	.375	0	0	4	0	.188	0	1	0-0	0	2	0	1.000
Totals	.303	25	869	190	263	44	5	26	172	395	.455	121	25	187	18	.398	12	29	22-29	678	241	19	.980
Opponents	.273	25	872	125	238	40	4	27	118	367	.421	97	14	174	17	.351	10	13	12-19	656	272	45	.954

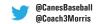
LOB - Team (211), Opp (203). DPs turned - Team (20), Opp (19). CI - Team (0), Opp (1).

# (ACC games only Sorted by Earned run avg)

Player	era	w-I	app gs	cg	sho	sv	ip	h	r	er	bb	so	2b	3b	hr	b/avg	wp	hp	bk s	sfa s	sha
Andrew Cabezas	3.33	2-0	12 1	0	0/0	0	27.0	21	10	10	8	32	0	0	1	.221	3	2	2	1	2
Danny Garcia	3.94	5-2	8 8	0	0/1	0	45.2	49	24	20	21	26	9	0	8	.275	1	1	1	2	5
Michael Mediavilla	4.17	5-1	9 9	0	0/0	o	49.2	47	24	23	19	39	12	0	6	.253	1	4	0	4	2
Thomas Woodrey	5.85	2-3	9 7	0	0/0	0	40.0	55	31	26	18	18	5	0	5	.333	1	3	0	1	4
Frankie Bartow	1.83	2-0	17 0	0	0/1	0	19.2	18	4	4	5	13	4	1	1	.257	0	0	1	2	0
Devin Meyer	2.84	0-0	3 0	0	0/0	0	6.1	4	2	2	4	4	1	0	1	.182	1	0	0	0	0
Bryan Garcia	3.60	2-0	12 0	0	0/1	4	15.0	14	9	6	6	24	4	0	1	.233	1	0	0	0	0
Ryan Guerra	3.68	1-0	5 0	0	0/0	0	7.1	4	3	3	2	5	1	0	1	.154	0	1	0	0	0
Daniel Epstein	6.75	0-0	3 0	0	0/0	0	1.1	3	1	1	1	0	0	0	0	.429	0	0	0	0	0
Isaiah Musa	9.64	0-0	6 0	0	0/0	0	4.2	4	5	5	7	4	0	0	0	.235	0	1	0	0	0
Keven Pimentel	10.61	0-0	7 0	0	0/0	0	9.1	19	12	11	6	9	4	3	3	.413	0	2	1	0	0
Totals	4.42	19-6	25 25	0	1/1	4	226.0	238	125	111	97	174	40	4	27	.273	8	14	5	10	13
Opponents	6.54	6-19	25 25	0	0/0	3	218.2	263	190	159	121	187	44	5	26	.303	21	25	2	12	29

PB - Team (2), Collins, Z. 2, Opp (3). Pickoffs - Team (7), Mediavilla 3, Garcia, D. 2, Woodrey, T. 1, Cabezas, A. 1, Opp (6).











# 2016 Miami Hurricanes Baseball Game Results for Miami (FL) (as of May 17, 2016) (All games)

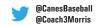


Date	Opponent		Score	Inns	Overall	ACC	Pitcher of record	Attend	Time
Feb 19, 2016	RUTGERS	W	4-1	9	1-0-0	0-0-0	Woodrey, T. (W 1-0)	3299	2:28
Feb 20, 2016	RUTGERS	W	2-0	9	2-0-0	0-0-0	Mediavilla (W 1-0)	3047	2:23
Feb 21, 2016	RUTGERS	W	8-1	9	3-0-0	0-0-0	Garcia, D. (W 1-0)	2888	2:52
Feb 24, 2016	ST. THOMAS	W	7-6	(10)	4-0-0	0-0-0	Bartow, F. (W 1-0)	2470	10:1
Feb 26, 2016	#1 FLORIDA	L	0-5	9	4-1-0	0-0-0	Woodrey, T. (L 1-1)	4147	2:25
Feb 27, 2016	#1 FLORIDA	W	5-3	9	5-1-0	0-0-0	Mediavilla (W 2-0)	4999	3:24
Feb 28, 2016	#1 FLORIDA	L	3-7	9	5-2-0	0-0-0	Garcia, D. (L 1-1)	4784	3:03
Mar 02, 2016	FLORIDA GULF COAST	W	6-2	9	6-2-0	0-0-0	Lepore, J. (W 1-0)	2289	2:50
Mar 04, 2016	MANHATTAN	W	10-0	9	7-2-0	0-0-0	Woodrey, T. (W 2-1)	2608	2:32
Mar 05, 2016	MANHATTAN	W	14-4	9	8-2-0	0-0-0	Mediavilla (W 3-0)	2734	3:03
Mar 06, 2016	MANHATTAN	W	7-4	9	9-2-0	0-0-0	Garcia, D. (W 2-1)	2659	2:29
Mar 08, 2016	MAINE	W	6-2	9	10-2-0	0-0-0	Lepore, J. (W 2-0)	2411	2:38
Mar 09, 2016	STETSON	W	4-2	9	11-2-0	0-0-0	Pimentel, K. (W 1-0)	2393	2:37
* Mar 11, 2016	at Virginia Tech	L	3-14	9	11-3-0	0-1-0	Woodrey, T. (L 2-2)	1053	3:03
* Mar 12, 2016	at Virginia Tech	W	11-6	9	12-3-0	1-1-0	Cabezas, A. (W 1-0)	1457	3:21
* Mar 13, 2016	at Virginia Tech	W	7-2	9	13-3-0	2-1-0	Garcia, D. (W 3-1)	357	2:36
Mar 16, 2016	at UCF	W	5-2	9	14-3-0	2-1-0	Lepore, J. (W 3-0)	2434	3:35
* Mar 18, 2016	#4 LOUISVILLE	W	8-4	9	15-3-0	3-1-0	Garcia, B. (W 1-0)	2905	3:19
* Mar 19, 2016	#4 LOUISVILLE	w	6-3	9	16-3-0	4-1-0	Mediavilla (W 4-0)	3316	3:07
* Mar 20, 2016	#4 LOUISVILLE	L	3-4	9	16-4-0	4-2-0	Garcia, D. (L 3-2)	2503	2:47
Mar 23, 2016	BETHUNE-COOKMAN	W	5-4	9	17-4-0	4-2-0	Pimentel, K. (W 2-0)	2430	2:33
* Mar 25, 2016	#17 CLEMSON	w	9-8	9	18-4-0	5-2-0	Garcia, B. (W 2-0)	2811	3:58
* Mar 26, 2016	#17 CLEMSON	W	5-4	(11)	19-4-0	6-2-0	Bartow, F. (W 2-0)	3246	4:28
* Mar 27, 2016	#17 CLEMSON	W	10-5	9	20-4-0	7-2-0	Garcia, D. (W 4-2)	2480	3:05
* Apr 01, 2016	#9 NORTH CAROLINA	W	10-3	9	21-4-0	8-2-0	Woodrey, T. (W 3-2)	3243	3:28
* Apr 02, 2016	#9 NORTH CAROLINA	W	7-3	9	22-4-0	9-2-0	Mediavilla (W 5-0)	3441	2:47
* Apr 03, 2016	#9 NORTH CAROLINA	W	7-3	9	23-4-0	10-2-0	Cabezas, A. (W 2-0)	3125	3:30
Apr 05, 2016	at Florida Gulf Coast	W	4-0	9	24-4-0	10-2-0	Lepore, J. (W 4-0)	2254	2:46
* Apr 10, 2016	at Notre Dame	W	10-2	9	25-4-0	11-2-0	Mediavilla (W 6-0)	400	3:10
Apr 12, 2016	NOVA SOUTHEASTERN	W	8-3	9	26-4-0	11-2-0	Garcia, D. (W 5-2)	2395	2:47
	UCF			9	27-4-0		Lepore, J. (W 5-2)		3:36
Apr 15, 2016	at Duke	W	8-4	9	28-4-0	11-2-0 12-2-0	• • • • •	2661 673	
* Apr 16, 2016		W	14-2				Woodrey, T. (W 4-2)		3:46
* Apr 16, 2016	at Duke	L	5-12	9	28-5-0	12-3-0 13-3-0	Mediavilla (L 6-1)	817	2:56
* Apr 17, 2016	at Duke	W	9-0	9	29-5-0		Garcia, D. (W 6-2)	667	2:34
Apr 20, 2016	#21 FAU	L	3-4	9	29-6-0	13-3-0	Cabezas, A. (L 2-1)	2333	3:00
* Apr 22, 2016	VIRGINIA	L	5-6	9	29-7-0	13-4-0	Woodrey, T. (L 4-3)	3015	4:37
* Apr 23, 2016	VIRGINIA	W	9-2	9	30-7-0		Mediavilla (W 7-1)	4099	3:02
* Apr 24, 2016	VIRGINIA	L	3-7	9	30-8-0	14-5-0	Garcia, D. (L 6-3)	2837	3:33
Apr 29, 2016	FLORIDA A&M	W	13-3	9	31-8-0	14-5-0	Woodrey, T. (W 5-3)	2754	2:58
Apr 30, 2016	FLORIDA A&M	W	11-2	9	32-8-0	14-5-0	Mediavilla (W 8-1)	3420	3:05
May 01, 2016	FLORIDA A&M	W	12-7	9	33-8-0	14-5-0	Garcia, D. (W 7-3)	2931	3:14
May 05, 2016	#19 FAU	W	5-2	9	34-8-0	14-5-0	Lepore, J. (W 6-0)	2546	2:47
* May 07, 2016	at #20 Georgia Tech	L	1-12	9	34-9-0	14-6-0	Woodrey, T. (L 5-4)	2099	3:06
* May 08, 2016	at #20 Georgia Tech	W	12-2	9	35-9-0	15-6-0	Mediavilla (W 9-1)	1519	2:55
* May 09, 2016	at #20 Georgia Tech	W	17-6	9	36-9-0	16-6-0	Garcia, D. (W 8-3)	1516	3:04
May 10, 2016	BETHUNE-COOKMAN	W	14-7	9	37-9-0	16-6-0	Lepore, J. (W 7-0)	2356	3:33
* May 13, 2016	PITTSBURGH	W	7-6	9	38-9-0	17-6-0	Bartow, F. (W 3-0)	2715	2:55
* May 14, 2016	PITTSBURGH	W	4-3	(11)	39-9-0	18-6-0	Guerra, R. (W 1-0)	2984	3:59
* May 15, 2016	PITTSBURGH	W	8-4	9	40-9-0	19-6-0	Garcia, D. (W 9-3)	3169	3:38
May 17, 2016	FLORIDA GULF COAST	W	8-3	9	41-9-0	19-6-0	Lepore, J. (W 8-0)	2383	2:49

<sup>\* =</sup> Conference game

<sup>()</sup> extra inning game









# 2016 Miami Hurricanes Baseball Games Summary for Miami (FL) (as of May 17, 2016) (All games)



Score k Miami (l Oppone	FĽ)	ngs	<b>1</b> 34 30	<b>2</b> 29 31	<b>3</b> 41 22	<b>4</b> 50 11	<b>5</b> 50 21	<b>6</b> 47 17	<b>7</b> 35 19	<b>8</b> 35 32	<b>9</b> 38 20	<b>EX</b> 3 0		otal 362 203
		Co Non-Co Hom Awa Ne Da Nigl vs Le	when. Overa inference inference game ity game ity game ity game ity game ity game ity game	III ee ee es ee es ee es	41-9 19-6 22-3 32-6 9-3 0-0 12-5 29-4 16-3	6 3 6 3 0 5 4 3				After After	tr t tr  8 le	railing tie ading railing tie	g g g g g	37-0 2-7 2-2 38-0 1-8 2-1 38-0 1-9 2-0
		1-Ru 2-Ru 5+Ru Extra	nt starte in game in game in game a inning Shutou	es es es  s	25-6 6-3 3-0 19-4 3-0 4-7	3 ) 4 )		Opr		lit 0 h 1 . 2+ h	home	ne run	n S	22-3 13-5 6-1 22-2
	S	Scoring	0-2 rur 3-5 rur 6-9 rur	IS IS	1-2 9-7 18-0	2 7 )		966		1  Mac	hom 2- le 0 (	ne ru + HR error	n s s	11-4 8-3 26-2
	Орј	ponent	10+ rur 0-2 rur 3-5 rur 6-9 rur	IS IS	13-0 17-0 17-3	)			Орр	 . mac	2+ de 0 d	erro error error erro	s s	8-5 7-2 2-5 14-1
	Op	red in 1 op. scor Sc	st inninged in 1st ores first ores first ores	g st st	0-3 18-3 8-3 28-3 13-8	3 7 1		(	Oı	 ut-hit nit by	2+ opp	error onen	s t t	25-3 32-0 6-9 3-0
<b>Record</b> Runs W-L	<b>when</b> 0 0-1	<b>team</b> 1 0-1	scores: 2 1-0	3 0-5	4 4-		5 5-2	6 3-		7 6-0	8 -6		9 3-0	10+ 13-0
<b>Record</b> Runs W-L	0	1	ent sc 2 11-0	3	4		5 1-1	6 4-		7 2-2	{ 1-	3 -0	9 0-0	10+ 0-3
Record Inn. W-L	<b>when</b> 1 16-1	2	<b>g after</b> 3 23-1	4	5 34		6 37-0	7 38		8 38-0				
Record Inn. W-L	<b>when</b> 1 7-5	trailin 2 10-7	3	: 4 4-7	5 3-	8	6 2-7	7 1-		8 1-9				
Record Inn. W-L	1	tied a <sup>2</sup> 11-1	3	4 8-2		1	6 2-2	7 2-		8 2-0				











# 2016 Miami Hurricanes Baseball Miscellaneous Stats for Miami (FL) (as of May 17, 2016) (All games)

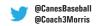


Multiple Hit Games	2	3	4	5+	Total
Carl Chester	16	7	-	-	23
Brandon Lopez	15	7	-	-	22
Zack Collins	17	3	-	-	20
Johnny Ruiz	12	7	1	-	20
Willie Abreu	14	2	1	-	17
Christopher Barr	13	2	-	-	15
Edgar Michelangeli	7	5	1	-	13
Jacob Heyward	5	2	-	-	7
Randy Batista	3	1	2	-	6
Romy Gonzalez	-	1	-	-	1
Peter Crocitto	1	-	-	-	1
Joe Gomez	1	-	-	-	1
TEAM	104	37	5	0	146

Multiple RBI Games	2	3	4	5+	Total
Zack Collins	5	4	2	1	12
Willie Abreu	7	2	1	2	12
Johnny Ruiz	5	4	2	-	11
Brandon Lopez	7	2	1	-	10
Jacob Heyward	5	1	-	1	7
Christopher Barr	5	1	-	-	6
Edgar Michelangeli	4	1	-	-	5
Randy Batista	1	3	1	-	5
Carl Chester	4	1	-	-	5
Romy Gonzalez	4	-	-	-	4
Barry Buchowski	1	-	-	-	1
TEAM	48	19	7	4	78

Hitting Streaks	Longest	Current
Brandon Lopez	14	14
Johnny Ruiz	10	-
Christopher Barr	9	3
Carl Chester	7	2
Jacob Heyward	6	1
Edgar Michelangeli	5	2
Joe Gomez	5	1
Zack Collins	4	-
Randy Batista	4	2
Romy Gonzalez	4	3
Willie Abreu	4	-
Peter Crocitto	3	-
Ryan Alvarez	2	1
Barry Buchowski	2	-

Reached Base Streaks	Longest	Current
Brandon Lopez	34	34
Zack Collins	33	9
Carl Chester	16	13
Johnny Ruiz	16	-
Jacob Heyward	13	7
Willie Abreu	11	-
Christopher Barr	9	3
Joe Gomez	8	1
Edgar Michelangeli	7	2
Randy Batista	7	7
Romy Gonzalez	4	3
Peter Crocitto	3	-
Ryan Alvarez	3	1
Barry Buchowski	2	-







# 2015 Miami Hurricanes Baseball Overall Statistics for Miami (FL) (as of May 17, 2016) (2015 FSU Series Sorted by Batting avg)



Record: 1-2 Home: 1-2 Away: 0-0 ACC: 1-2

Player	avg	gp-gs	ab	r	h	2b	3b	hr	rbi	tb	slg%	bb	hp	so g	jdp	ob%	sf	sh	sb-att	po	а	e 1	fld%
George Iskenderian	.600	3-3	10	7	6	2	0	0	2	8	.800	4	1	0	0	.733	0	0	1-1	9	9	0	1.000
Brandon Lopez	.429	3-3	14	1	6	1	1	0	0	9	.643	2	0	1	0	.500	0	1	0-0	7	9	1	.941
Jacob Heyward	.400	3-0	5	1	2	0	0	0	2	2	.400	0	0	0	0	.400	0	0	0-0	1	0	0	1.000
Christopher Barr	.357	3-3	14	2	5	0	0	0	0	5	.357	1	0	2	0	.400	0	1	0-0	31	3	0	1.000
Zack Collins	.313	3-3	16	2	5	0	0	1	3	8	.500	0	0	7	0	.313	0	0	0-1	6	1	0	1.000
Carl Chester	.300	3-3	10	3	3	2	0	0	0	5	.500	1	1	0	0	.417	0	1	0-0	8	1	1	.900
Willie Abreu	.300	3-3	10	1	3	0	0	1	4	6	.600	1	1	3	0	.385	1	0	0-0	6	1	0	1.000
Ricky Eusebio	.267	3-3	15	2	4	1	0	0	2	5	.333	0	1	5	1	.313	0	1	0-0	8	0	0	1.000
Johnny Ruiz	.250	3-0	4	1	1	0	0	0	0	1	.250	0	0	2	0	.250	0	0	0-0	0	0	0	.000
Garrett Kennedy	.214	3-3	14	1	3	0	0	1	2	6	.429	1	0	2	0	.267	0	0	0-0	22	3	1	.962
Justin Smith	.200	3-0	5	0	1	0	0	0	0	1	.200	0	0	2	0	.200	0	0	0-0	2	0	0	1.000
David Thompson	.083	3-3	12	2	1	0	0	1	4	4	.333	3	0	2	0	.250	1	0	0-0	1	7	0	1.000
Peter Crocitto	.667	2-0	3	1	2	2	0	0	1	4	1.333	0	0	0	0	.667	0	0	0-0	0	0	0	.000
Edgar Michelangeli	.000	2-0	2	0	0	0	0	0	0	0	.000	0	0	0	1	.000	0	0	0-0	3	1	1	.800
Malik Rosier	.000	1-0	1	0	0	0	0	0	0	0	.000	0	0	1	0	.000	0	0	0-0	0	0	0	.000
Totals	.311	3	135	24	42	8	1	4	20	64	.474	13	4	27	2	.383	2	4	1-2	105	45	4	.974
Opponents	.303	3	132	23	40	8	0	3	20	57	.432	16	4	29	5	.392	1	4	3-4	102	32	4	.971


LOB - Team (32), Opp (29). DPs turned - Team (5), Opp (3).

# (2015 FSU Series Sorted by Earned run avg)

Player	era	w-I	app gs	cg	sho	sv	ip	h	r	er	bb	so	2b	3b	hr	b/avg	wp	hp	bk s	sfa :	sha_
Enrique Sosa	0.00	1-0	1 1	0	0/1	0	6.0	6	0	0	1	5	0	0	0	.273	0	2	0	0	0
Danny Garcia	2.70	0-0	2 0	0	0/1	0	3.1	2	1	1	0	5	1	0	0	.182	0	0	0	0	1
Derik Beauprez	3.00	0-1	1 C	0	0/0	0	3.0	2	1	1	1	2	0	0	0	.200	1	0	0	0	0
Thomas Woodrey	5.40	0-0	1 1	0	0/0	0	6.2	9	4	4	1	1	3	0	2	.333	0	1	1	0	1
Andrew Suarez	27.00	0-1	1 1	0	0/0	0	3.1	11	12	10	2	3	3	0	1	.500	0	0	0	0	0
	•																				
Andy Honiotes	0.00	0-0	1 C	0	0/0	0	2.0	0	0	0	2	2	0	0	0	.000	0	0	0	0	0
Jesse Lepore	0.00	0-0	1 0	0	0/0	0	2.0	2	0	0	0	2	0	0	0	.286	0	0	0	0	0
Cooper Hammond	0.00	0-0	2 0	0	0/1	0	1.2	1	0	0	2	1	0	0	0	.200	0	0	0	0	0
Michael Mediavilla	0.00	0-0	1 0	0	0/0	0	1.1	1	0	0	1	3	0	0	0	.250	0	0	0	0	0
Daniel Briggi	0.00	0-0	1 C	0	0/0	0	0.1	0	0	0	1	0	0	0	0	.000	0	0	0	0	0
Sam Abrams	3.38	0-0	2 0	0	0/0	0	2.2	3	1	1	0	2	1	0	0	.429	0	1	0	1	1
Bryan Garcia	4.50	0-0	1 C	0	0/0	0	2.0	1	1	1	3	3	0	0	0	.167	0	0	0	0	1
Ryan Otero	40.50	0-0	1 C	0	0/0	0	0.2	2	3	3	2	0	0	0	0	.500	1	0	0	0	0
Totals	5.40	1-2	3 3	0	1/1	0	35.0	40	23	21	16	29	8	0	3	.303	2	4	1	1	4
Opponents	4.76	2-1	3 3	0	0/0	0	34.0	42	24	18	13	27	8	1	4	.311	5	4	0	2	4

PB - Team (0), Opp (1). Pickoffs - Team (2), Collins 1, Abrams, S. 1.











# 2015 Miami Hurricanes Baseball #12 Florida State at #13 Miami (FL) Apr 24, 2015 at Coral Gables, Fla. (Mark Light Field)



#### Florida State 8 (32-12,15-7 ACC)

#### Miami (FL) 7 (30-12,15-7 ACC)

Player	ab	r	h	rbi	bb	so	ро	а	lob	Player	ab	r	h	rbi	bb	so	ро	а	lob
Josh Delph rf	7	1	5	0	1	0	4	0	0	Ricky Eusebio cf	7	1	1	1	0	3	5	0	2
John Sansone 2b	6	0	0	0	0	2	3	3	1	Garrett Kennedy c	8	0	0	0	0	2	13	2	2
DJ Stewart If	6	1	1	1	2	1	8	0	1	George Iskenderian 2b	4	3	1	0	3	0	7	4	0
Quincy Nieporte 1b	5	2	3	2	2	1	9	1	0	Zack Collins dh	8	0	2	1	0	4	0	0	1
Chris Marconcini dh	4	0	0	0	0	0	0	0	3	David Thompson 3b	5	0	0	1	2	0	0	3	0
Darren Miller ph/dh	1	0	0	1	1	1	0	0	1	Willie Abreu rf	4	0	1	1	1	1	3	0	0
Gage West ph/dh	2	0	0	0	0	1	0	0	1	Jacob Heyward pr/rf	2	1	0	0	0	0	1	0	2
Dylan Busby 3b	8	1	3	1	0	3	2	1	3	Brandon Lopez ss	5	0	2	0	2	1	2	2	1
Ben DeLuzio cf	7	1	1	0	0	0	9	1	0	Christopher Barr 1b	6	1	2	0	1	1	12	3	6
Taylor Walls ss	6	0	1	1	1	1	2	1	2	Carl Chester If	4	1	2	0	0	0	5	1	0
Danny De La Calle c	6	2	2	1	2	3	13	1	1	Johnny Ruiz ph	1	0	0	0	0	1	0	0	0
Boomer Biegalski p	0	0	0	0	0	0	0	0	0	Justin Smith If	2	0	0	0	0	0	2	0	0
Dylan Silva p	0	0	0	0	0	0	0	0	0	Thomas Woodrey p	0	0	0	0	0	0	0	1	0
Alec Byrd p	0	0	0	0	0	0	0	0	0	Daniel Briggi p	0	0	0	0	0	0	0	0	0
Jim Voyles p	0	0	0	0	0	0	0	0	0	Cooper Hammond p	0	0	0	0	0	0	0	1	0
Billy Strode p	0	0	0	0	0	0	0	1	0	Michael Mediavilla p	0	0	0	0	0	0	0	0	0
Cobi Johnson p	0	0	0	0	0	0	0	2	0	Bryan Garcia p	0	0	0	0	0	0	0	0	0
Alex Deise p	0	0	0	0	0	0	0	0	0	Danny Garcia p	0	0	0	0	0	0	0	0	0
Will Zirzow p	0	0	0	0	0	0	1	0	0	Sam Abrams p	0	0	0	0	0	0	0	2	0
Totals	58	8	16	7	9	13	51	11	15	Derik Beauprez p	0	0	0	0	0	0	1	0	0
										Totals	56	7	11	4	9	13	51	19	14

Score by Innings	1	2	3	4	5	6	7	8	9	10	11	12	13	14	15	16	17	R	Н	Ε
Florida State	0	1	0	1	2	0	0	0	0	0	1	0	1	1	0	0	1	8	16	3
Miami (FL)	0	0	0	0	0	1	3	0	0	0	1	0	1	1	0	0	0	7	11	0

E - Busby, D.(12); DeLaCalle,D(5); Silva, D.(2). DP - FS 1; Miami 2. LOB - FS 15; Miami 14. 2B - Delph, J.(8); Nieporte, Q. 2(6); Busby, D. 2(11); Chester, C. 2(7). HR - Nieporte, Q.(4); DeLaCalle,D(7). HBP - Delph, J.; Nieporte, Q.; Iskenderian. SH - Sansone, J. 3(4); DeLuzio, B.(1); Eusebio, R.(6); Lopez, B.(5); Barr, C.(9); Chester, C.(5). SF - Walls, T.(2); Thompson, D.(4); Abreu, W.(1). SB - DeLuzio, B.(7); Iskenderian(15). CS - Collins, Z.(1).

Florida State	ip	h	r	er	bb	so	ab	bf	np	Miami (FL)	ip	h	r	er	bb	so	ab	bf	
Boomer Biegalski	5.1	2	1	0	3	5	19	23	99	Thomas Woodrey 6	5.2	9	4	4	1	1	27	30	
Dylan Silva	1.0	1	3	1	2	0	3	7	25	Daniel Briggi C	0.1	0	0	0	1	0	1	2	
Alec Byrd	0.0	1	0	0	0	0	1	1	2	Cooper Hammond C	0.2	0	0	0	2	1	2	4	
Jim Voyles	0.1	0	0	0	0	0	0	1	5	Michael Mediavilla 1	1.1	1	0	0	1	3	4	5	
Billy Strode	2.1	1	0	0	1	1	7	8	38	Bryan Garcia 2	2.0	1	1	1	3	3	6	10	
Cobi Johnson	4.0	4	3	2	1	6	14	17	67	Danny Garcia 1	1.1	2	1	1	0	1	5	6	
Alex Deise	0.1	0	0	0	1	1	1	2	9	Sam Abrams 1	1.2	1	1	1	0	2	3	6	
Will Zirzow	3.2	2	0	0	1	0	11	13	51	Derik Beauprez 3	3.0	2	1	1	1	2	10	11	

Win - Zirzow, W. (1-0). Loss - Beauprez, D. (1-2). Save - None.

WP - Biegalski, B(4); Johnson, C. 2(9); Deise, A.(1); Zirzow, W.(2); Beauprez, D.(5). HBP - by Biegalski, B (Iskenderian); by Woodrey, T. (Delph, J.); by Abrams, S. (Nieporte, Q.). BK - Woodrey, T.(2). Pitches/strikes: Biegalski, B 99/52; Silva, D. 25/11; Byrd, A. 2/1; Voyles, J. 5/4; Strode, B. 38/24; Johnson, C. 67/41; Deise, A. 9/3; Zirzow, W. 51/31; Woodrey, T. 85/53; Briggi, D. 10/3; Hammond, C. 18/9; Mediavilla 29/15; Garcia, B. 41/20; Garcia, D. 19/13; Abrams, S. 17/11; Beauprez, D. 32/21.

Umpires - HP: Frank Sylvester 1B: Barry Chambers 3B: Troy Fullwood

Start: 7:11pm Time: 6:00 Attendance: 4189

Byrd, A. faced 1 batter in the 7th.









# 2015 Miami Hurricanes Baseball #12 Florida State at #13 Miami (FL)



Apr 25, 2015 at Coral Gables, Fla. (Mark Light Field)

#### Florida State 15 (33-12,16-7 ACC)

#### Miami (FL) 5 (30-13,15-8 ACC)

Player	ab	r	h	rbi	bb	so	ро	а	lob	<u>Player</u>	ab	r	h	rbi	bb	so	ро	а	lob
Josh Delph rf	3	2	1	0	1	1	1	0	0	Ricky Eusebio cf	3	0	2	1	0	0	1	0	0
Steven Wells, Jr. rf	2	0	0	0	0	1	1	0	0	Jacob Heyward If	2	0	2	2	0	0	0	0	0
John Sansone 2b	3	3	2	0	1	0	0	3	0	Christopher Barr 1b	4	0	1	0	0	0	14	0	0
Hank Truluck ph/2b	2	0	1	0	0	1	1	1	0	Malik Rosier ph	1	0	0	0	0	1	0	0	0
DJ Stewart If	3	3	3	0	1	0	1	0	0	George Iskenderian 2b	2	1	1	0	1	0	0	2	1
Hayden Kelly If	1	0	0	0	1	1	2	0	0	Johnny Ruiz 3b	2	0	0	0	0	1	0	0	1
Quincy Nieporte 1b	4	2	2	3	0	0	4	1	1	Willie Abreu rf	3	0	1	0	0	1	0	1	0
Darren Miller 1b	2	0	0	0	0	0	4	0	1	Justin Smith rf	2	0	1	0	0	1	0	0	1
Chris Marconcini dh	4	2	2	4	1	0	0	0	0	David Thompson 3b	3	0	0	0	0	1	0	2	1
Dylan Busby 3b	4	1	2	4	1	1	1	2	0	Edgar Michelangeli 2b	1	0	0	0	0	0	2	1	0
Ben DeLuzio cf	4	0	0	0	0	1	0	0	2	Zack Collins c	4	0	1	0	0	1	6	1	3
Nick Graganella cf	1	0	0	0	0	1	1	1	0	Brandon Lopez ss	4	1	2	0	0	0	2	5	0
Taylor Walls ss	5	0	2	1	0	0	4	3	0	Garrett Kennedy dh	2	0	1	1	0	0	0	0	0
Danny De La Calle c	3	2	2	1	0	0	3	0	1	Peter Crocitto ph/dh	2	1	1	0	0	0	0	0	0
Gage West c	2	0	0	0	0	0	3	1	2	Carl Chester If/cf	3	2	0	0	0	0	2	0	0
Mike Compton p	0	0	0	0	0	0	1	0	0	Andrew Suarez p	0	0	0	0	0	0	0	2	0
Taylor Folsom p	0	0	0	0	0	0	0	0	0	Ryan Otero p	0	0	0	0	0	0	0	0	0
Jim Voyles p	0	0	0	0	0	0	0	1	0	Sam Abrams p	0	0	0	0	0	0	0	0	0
Totals	43	15	17	13	6	7	27	13	7	Andy Honiotes p	0	0	0	0	0	0	0	1	0
										Jesse Lepore p	0	0	0	0	0	0	0	1	0
										Totals	38	5	13	4	1	6	27	16	8

Score by Innings	1	2	3	4	5	6	7	8	9	R	Н	<u>E</u>
Florida State	0	0	5	7	3	0	0	0	0	15	17	1
Miami (FL)	0	2	0	0	1	0	0	0	2	5	13	3

E - Walls, T.(15); Michelangeli(3); Lopez, B.(8); Chester, C.(3). DP - FS 1; Miami 1. LOB - FS 7; Miami 8. 2B - Delph, J.(9); Busby, D. 2(13); Eusebio, R.(10); Iskenderian(9); Lopez, B.(3); Crocitto, P.(3). 3B - Lopez, B.(2). HR - DeLaCalle, D(8). HBP - Chester, C.. SB - Stewart, D.(5); Nieporte, Q.(1).

Florida State	ip h	r	er	bb	so	ab	bf	np	<u> </u>	Miami (FL)	ip	h	r	er	bb	so	ab	bf	np
Mike Compton	8.0 11	3	2	1	4	33	34	108	3	Andrew Suarez	3.1	11	12	10	2	3	22	24	66
Taylor Folsom	0.0 2	2	1	0	0	2	3	16	•	Ryan Otero	0.2	2	3	3	2	0	4	6	27
Jim Voyles	1.0 0	0	0	0	2	3	3	9	)	Sam Abrams	1.0	2	0	0	0	0	4	4	19
										Andy Honiotes	2.0	0	0	0	2	2	6	8	35
										Jesse Lepore	2.0	2	0	0	0	2	7	7	20


Win - Compton, M. (2-1). Loss - Suarez, A. (4-1). Save - None.
WP - Otero, R.(2). HBP - by Folsom, T. (Chester, C.). PB - West, G.(4). Pitches/strikes: Compton, M. 108/76;
Folsom, T. 16/10; Voyles, J. 9/7; Suarez, A. 66/42; Otero, R. 27/14; Abrams, S. 19/12; Honiotes, A. 35/19; Lepore, J. 20/13.

Umpires - HP: Barry Chambers 1B: Troy Fullwood 3B: Frank Sylvester

Start: 7:05 p.m Time: 3:04 Attendance: 4650

Otero, R. faced 3 batters in the 5th. Honiotes, A. faced 2 batters in the 8th. Folsom, T. faced 3 batters in the 9th.











# 2015 Miami Hurricanes Baseball #12 Florida State at #13 Miami (FL) Apr 26, 2015 at Coral Gables, Fla. (Mark Light Field)



#### Florida State 0 (33-13,16-8 ACC)

#### Miami (FL) 12 (31-13,16-8 ACC)

Player	ab	r	h	rbi	bb	so	ро	а	lob
Josh Delph rf	3	0	0	0	0	1	0	0	2
Steven Wells, Jr. rf/p	1	0	0	0	0	0	0	0	1
John Sansone 2b	4	0	1	0	0	1	0	2	0
DJ Stewart If	3	0	2	0	0	0	1	0	0
Hayden Kelly If	1	0	0	0	0	1	0	0	0
Quincy Nieporte 1b	2	0	0	0	0	0	6	0	0
Will Zirzow p	0	0	0	0	0	0	0	1	0
Cobi Johnson ph	1	0	0	0	0	0	0	0	0
Billy Strode rf	0	0	0	0	0	0	1	0	0
Chris Marconcini dh/1b	4	0	0	0	0	2	1	1	2
Dylan Busby 3b	3	0	0	0	0	1	0	2	2
Darren Miller 3b	1	0	0	0	0	1	0	0	0
Ben DeLuzio cf	2	0	1	0	0	1	3	0	0
Nick Graganella ph/cf	1	0	0	0	0	1	2	0	0
Taylor Walls ss	1	0	1	0	1	0	2	2	0
Hank Truluck ph/ss	1	0	1	0	0	0	0	0	0
Danny De La Calle c	2	0	1	0	0	0	5	0	0
Gage West c	1	0	0	0	0	0	3	0	0
Drew Carlton p	0	0	0	0	0	0	0	0	0
Bryant Holtmann p	0	0	0	0	0	0	0	0	0
Alec Byrd p	0	0	0	0	0	0	0	0	0
Totals	31	0	7	0	1	9	24	8	7

Player	ab	r	h	rbi	bb	so	ро	а	lob
Ricky Eusebio cf	5	1	1	0	0	2	2	0	3
Christopher Barr 1b	4	1	2	0	0	1	5	0	3
Johnny Ruiz ph/3b	1	1	1	0	0	0	0	0	0
George Iskenderian 2b	4	3	4	2	0	0	2	3	0
Edgar Michelangeli ph/2b	1	0	0	0	0	0	1	0	0
Zack Collins dh	4	2	2	2	0	2	0	0	0
Peter Crocitto ph/dh	1	0	1	1	0	0	0	0	0
David Thompson 3b/1b	4	2	1	3	1	1	1	2	2
Willie Abreu rf	3	1	1	3	0	1	3	0	0
Jacob Heyward rf/lf	1	0	0	0	0	0	0	0	1
Garrett Kennedy c	4	1	2	1	1	0	9	1	0
Brandon Lopez ss	5	0	2	0	0	0	3	2	1
Carl Chester If	3	0	1	0	1	0	1	0	0
Justin Smith ph/rf	1	0	0	0	0	1	0	0	0
Enrique Sosa p	0	0	0	0	0	0	0	1	0
Cooper Hammond p	0	0	0	0	0	0	0	1	0
Danny Garcia p	0	0	0	0	0	0	0	0	0
Totals	41	12	18	12	3	8	27	10	10

Score by Innings	1	2	3	4	5	6	7	8	9	R	<u>H</u>	<u>E</u>
Florida State	0	0	0	0	0	0	0	0	0	0	7	0
Miami (FL)	3	1	4	2	1	0	1	0	Χ	12	18	1

E - Kennedy, G.(1). DP - FS 1; Miami 2. LOB - FS 7; Miami 10. 2B - Iskenderian(10); Crocitto, P.(4). HR - Collins, Z.(6); Thompson, D.(11); Abreu, W.(3); Kennedy, G.(5). HBP - Nieporte, Q.; Graganella,N; Eusebio, R.; Abreu, W.. CS - DeLuzio, B.(3).

Florida State	ip	h	r	er	bb	so	ab	bf	np
Drew Carlton	2.1	7	7	7	1	2	13	14	60
Bryant Holtmann	0.1	1	1	1	2	0	2	4	22
Alec Byrd	2.2	7	3	3	0	3	15	17	52
Will Zirzow	1.2	2	1	1	0	1	7	7	25
Steven Wells, Jr.	1.0	1	0	0	0	2	4	4	16

Miami (FL)	ip	h	r	er	bb	so	ab	bf	np
Enrique Sosa	6.0	6	0	0	1	5	22	25	87
Cooper Hammond	1.0	1	0	0	0	0	3	3	11
Danny Garcia	2.0	0	0	0	0	4	6	6	24

Win - Sosa, E. (6-3). Loss - Carlton, D. (3-3). Save - None.

HBP - by Sosa, E. (Nieporte, Q.); by Byrd, A. (Eusebio, R.); by Byrd, A. (Abreu, W.); by Sosa, E. (Graganella, N). Pitches/strikes: Carlton, D. 60/42; Holtmann, B. 22/9; Byrd, A. 52/37; Zirzow, W. 25/17; Wells Jr., S 16/10; Sosa,

E. 87/53; Hammond, C. 11/6; Garcia, D. 24/17.

Umpires - HP: Troy Fullwood 1B: Frank Sylvester 3B: Barry Chambers

Start: 1:06 p.m Time: 2:54 Attendance: 3289

Sosa, E. faced 1 batter in the 7th.





