

2016 MIAMI BASEBALL GAME NOTES

Miami Athletic Communications • 5821 San Amaro Drive • Coral Gables, FL 33146 HurricaneSports.com • Twitter & Instagram: @CanesBaseball • Facebook: Facebook.com/TheUBaseball

Home to Four National Championships (1982, 1985, 1999, 2001) and 43 Consecutive NCAA Postseason Appearances

GAME INFORMATION

Date: Wednesday, March 16, 2016 Game Times: 6:30 p.m. Site: Orlando, Fla. | Jay Bergman Field (3,600)

Student Radio: WVUM 90.5 FM | WVUM.org (all games)

Live Stats: UCFKnights.com Twitter Updates: @CanesBaseball / @MiamiHurricanes Postgame Recap: HurricaneSports.com

Series History: Miami leads, 19-5 Coral Gables: Miami leads, 12-5 Orlando/Kissimmee: Miami leads, 6-0 Neutral: Miami leads, 1-0 First Meeting: May 11, 1985 - Miami lost, 6-7 Last Meeting: April 15, 2015 - Miami won, 4-2 Streak: Miami, two wins

#6 MIAMI

13-3, 2-1 ACC

2015. 50-17, 22-8 ACC (first place, Coastal) Last Game: March 13, 2016 (Blacksburg, Va.) 7-2 win, Virginia Tech Head Coach: Jim Morris (Elon, 1973) **DI Career:** 1,498-651-4 (35th season) 994-407-3 (23rd season) at UM: vs UCF: 9-4-0

Starting Pitcher: SO RHP Jesse Lepore (2-0, 2.41 ERA)

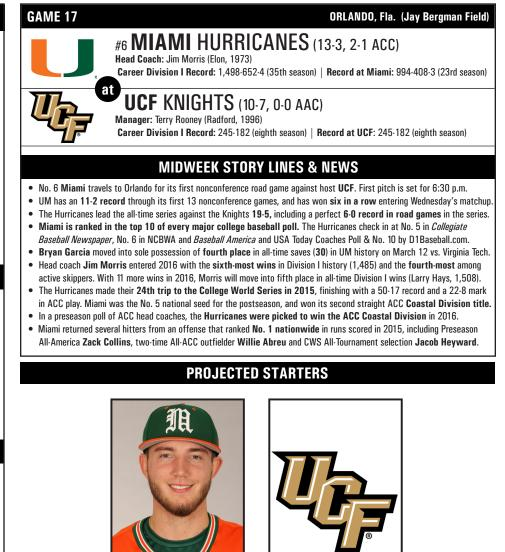
UCF 10-7, 0-0 AAC 2015: 31-27, 10-14 The American March 13, 2016 (Orlando, Fla.) Last Game: 11-7 win, LIU Terry Rooney (Radford, 1996) Head Coach: **DI Career:** 245-182 (eighth season) at UCF: 245-182 (eighth season) Twitter: **@UCF** Baseball

Starting Pitcher: JR RHP Juan Pimentel (0-2, 7.63 ERA)

MIAMI ATHLETICS COMMUNICATIONS

Camron Ghorbi (Miami, 2011) c.ghorbi@miami.edu | @CamronGhorbi (305) 284-3230 (office) (786-877-7329 (cell)





Miami: Jesse Lepore 2-1, 3.00 ERA



	POTENTIAL STARTING LINEUP										
Pos.	#	Player	AVG	AB	R	H	2B	3B	HR	RBI	SB-SBA
C	0	Zack Collins	.400	45	12	18	0	0	5	19	0-1
1B	17	Christopher Barr	.288	59	10	17	1	1	0	7	5-5
2B	4	Johnny Ruiz	.368	57	7	21	5	0	1	18	1-3
SS	51	Brandon Lopez	.324	34	8	11	5	0	0	4	0-1
3B	16	Edgar Michelangeli	.340	53	9	18	1	0	0	8	0-2
LF	24	Jacob Heyward	.231	52	11	12	3	0	1	6	2-4
CF	9	Carl Chester	.351	57	15	20	5	0	0	7	5-8
RF	13	Willie Abreu	.259	54	11	14	3	0	2	10	0-2
DH	2	Randy Batista	.222	27	3	6	0	0	0	2	0-1

2016 SCHEDULE (13-3, 2-1 ACC)

DAY Saturday Friday Saturday Sunday Wednesday Friday Saturday Tuesday Wednesday Friday Saturday Saturday Sunday Tuesday	OPPONENT FanFest & Alumni Game** RUTGERS RUTGERS ST. THOMAS (FL) #1 FLORIDA #1 FLORIDA #1 FLORIDA at Miami Marlins (exhibitior FGCU MANHATTAN MANHATTAN	W, 6-2
Friday Saturday Sunday Wednesday Friday Saturday Sunday Tuesday Wednesday Friday Saturday Sunday	RUTGERS RUTGERS ST. THOMAS (FL) #1 FLORIDA #1 FLORIDA #1 FLORIDA at Miami Marlins (exhibition FGCU MANHATTAN	W, 4-1 W, 2-0 W, 8-1 W, 7-6 (10) L, 0-5 W, 5-3 L, 3-7 I) L, 1-5 W, 6-2
Saturday Sunday Wednesday Friday Saturday Sunday Tuesday Wednesday Friday Saturday Sunday	RUTGERS RUTGERS ST. THOMAS (FL) #1 FLORIDA #1 FLORIDA #1 FLORIDA at Miami Marlins (exhibition FGCU MANHATTAN	W, 2-0 W, 8-1 W, 7-6 (10) L, 0-5 W, 5-3 L, 3-7 I) L, 1-5 W, 6-2
Sunday Wednesday Friday Saturday Sunday Tuesday Wednesday Friday Saturday Sunday	RUTGERS ST. THOMAS (FL) #1 FLORIDA #1 FLORIDA #1 FLORIDA at Miami Marlins (exhibition FGCU MANHATTAN	W, 8-1 W, 7-6 (10) L, 0-5 W, 5-3 L, 3-7 L, 1-5 W, 6-2
Wednesday Friday Saturday Sunday Tuesday Wednesday Friday Saturday Sunday	ST. THOMAS (FL) #1 FLORIDA #1 FLORIDA #1 FLORIDA at Miami Marlins (exhibition FGCU MANHATTAN	W, 7-6 (10) L, 0-5 W, 5-3 L, 3-7 I) L, 1-5 W, 6-2
Friday Saturday Sunday Tuesday Wednesday Friday Saturday Sunday	#1 FLORIDA #1 FLORIDA #1 FLORIDA at Miami Marlins (exhibition FGCU MANHATTAN	L, 0-5 W, 5-3 L, 3-7 I) L, 1-5 W, 6-2
Saturday Sunday Tuesday Wednesday Friday Saturday Sunday	#1 FLORIDA #1 FLORIDA at Miami Marlins (exhibition FGCU MANHATTAN	W, 5-3 L, 3-7 I) L, 1-5 W, 6-2
Sunday Tuesday Wednesday Friday Saturday Sunday	#1 FLORIDA at Miami Marlins (exhibition FGCU MANHATTAN	L, 3-7 1) L, 1-5 W, 6-2
Tuesday Wednesday Friday Saturday Sunday	at Miami Marlins (exhibitior FGCU MANHATTAN	n) L, 1-5 W, 6-2
Wednesday Friday Saturday Sunday	FGCU Manhattan	W, 6-2
Friday Saturday Sunday	MANHATTAN	
Saturday Sunday		
Sunday	MANHATTAN	W, 10-0
		W, 14-4
l uesday	MANHATTAN	W, 7-4
	MAINE	W, 6-2
Wednesday	STETSON	W, 4-2
Friday	at Virginia Tech*	L, 3-14
Saturday	at Virginia Tech*	W, 8-6
Sunday Wednesday	at Virginia Tech*	W, 7-2
		6:30 p.m
		7:00 p.m. 9:00 p.m.
'		8:00 p.m. 2:30 p.m.
		2:30 p.m. 6:00 p.m.
		6:00 p.m 7:00 p.m
		7:00 p.m.
		1:00 p.m
'		6:30 p.m
Troundoudy	utino	0.00 p
Friday	NORTH CAROLINA*	7:00 p.m
		7:00 p.m
		1:00 p.m
,		6:30 p.m
,		6:05 p.m
,		4:05 p.m
,		1:05 p.m
•		6:00 p.m
,		6:00 p.m
,		1:00 p.m
		1:00 p.m
		6:00 p.m 7:00 p.m
,		7:00 p.m 7:00 p.m
		7:00 p.m 1:00 p.m
'		7:00 p.m 7:00 p.m
Saturday	FLORIDA A&M	7:00 p.m 7:00 p.m
Quardan		4.00
•		1:00 p.m
•		7:00 p.m
	5	7:00 p.m
,	5	4:00 p.m
,		7:00 p.m
•		7:00 p.m
•		7:00 p.m
•		7:00 p.m
		1:00 p.m
		7:00 p.m
		6:00 p.m
Friday Saturday	at Florida State* at Florida State*	6:00 p.m 1:00 p.m
	at Fiorina Stato"	
	Wednesday Friday Saturday Sunday Wednesday Friday Saturday Sunday Wednesday Friday Saturday Sunday Tuesday Friday Saturday Sunday Wednesday Friday Saturday Sunday Wednesday Friday Saturday Sunday Wednesday Friday Saturday Sunday Wednesday Friday Saturday Sunday Wednesday Friday Saturday Sunday Wednesday Friday Saturday Sunday Friday Saturday Sunday Wednesday Friday Saturday Sunday Friday Saturday Sunday Friday Saturday Sunday Friday Saturday Sunday Friday Saturday Sunday Friday Sunday Friday Sunday Friday Sunday Friday Sunday Friday Sunday Tuesday Friday Sunday Tuesday Friday	Wednesdayat UCFFridayLOUISVILLE*SaturdayLOUISVILLE*SundayLOUISVILLE*WednesdayBETHUNE-COOKMANFridayCLEMSON*SaturdayCLEMSON*SundayCLEMSON*SundayCLEMSON*Wednesdayat FAUFridayNORTH CAROLINA*SundayNORTH CAROLINA*SundayNORTH CAROLINA*SundayNORTH CAROLINA*Sundayat FGUFridayat Notre Dame*Saturdayat Notre Dame*Sundayat Notre Dame*Sundayat Notre Dame*Sundayat Duke*Sundayat Duke*Sundayat Duke*Saturdayat Duke*Sundayat Duke*Saturdayat Duke*Sundayat Duke*Sundayat Duke*SundayFAUFridayVIRGINIA*SaturdayFLORIDA A&MSaturdayat Georgia Tech*Sundayat Georgia Tech*Sundayat Georgia Tech*Sundayat Georgia Tech*Sundayat Georgia Tech*SundayBETHUNE-COOKMANFridayPITTSBURGH*SaturdayPITTSBURGH*SundayPITTSBURGH*SundayAt Georgia Tech*SundayPITTSBURGH*SundayPITTSBURGH*SundayAt FIORIDA State*

May 24-29 Tues.-Sun. 2016 ACC Championship (Durham, N.C)

Home games in CAPS, played at Mark Light Field in Coral Gables, Fla. * indicates Atlantic Coast Conference game

* indicates Atlantic Coast Conference game

UNIVERSITY INFORMATION

Location	Coral Gables, Fla.
Enrollment	15,629
Founded	1925
Nickname	Hurricanes
Colors	Orange (PMS 1665), Green (PMS 3435) and White
President	Dr. Julio Frenk
Athletics Director	Blake James
Conference	Atlantic Coast Conference
Stadium / Capacity	Alex Rodriguez Park at Mark Light Field / 4,999
Ticket Office Phone	305-284-2263

BASEBALL COACHING / SUPPORT STAFF

Head Coach	Jim Morris
Record at Miami / Seasons	994-408-3 (.719) / 22+
Career Division I Record / Seasons	1,498-652-4 (.695) / 34+
Career Coaching Record / Seasons	1,628-691-4 (.700) / 38+
Associate Head Coach / Hitting / Recruiting	Coor. Gino DiMare (Miami, 1998)
Assistant Coach / Pitching	J.D. Arteaga (Miami, 2002)
Assistant Coach / Catchers North	berto Lopez (Nova Southeastern, 1999)
Strength & Conditioning Coach	Brian Gabriel (Incarnate Word, 1996)
Athletic Trainer	H.R. Powell (Montclair State, 2013)
Director of Baseball Operations / Camps	Robert "G.M." McDaniel (FIU, 2003)

PROGRAM HISTORY

First Year of Baseball	1940
All-Time Program Record	2,465-993-18 (.708)
College World Series Appearances / Last	24 / 2015
College World Series Record	48-40 (.545)
NCAA Regional Appearances/ Last	44 / 2015
NCAA Regional Record	122-44 (.735)
NCAA Super Regional Appearances / Last	11 / 2015
NCAA Super Regional Record	16-10 (.615)
Last Postseason Opponent	Florida / 2015
	College World Series (Omaha, Neb.)
Result	Lost, 2-10

POSTSEASON HISTORY

National Championships: 4 (1982, 1985, 1999, 2001)

College World Series Appearances: 24 (1974, 1978, 1979, 1980, 1981, 1982, 1984, 1985, 1986, 1988, 1989, 1992, 1994, 1995, 1996, 1997, 1998, 1999, 2001, 2003, 2004, 2006, 2008, 2015)

Super Regional Appearances: 11 (1999, 2000, 2001, 2002, 2003, 2004, 2005, 2006, 2008, 2010, 2015)

Super Regional Titles: 7 (1999, 2001, 2003, 2004, 2006, 2008, 2015)

NCAA Regional Appearances: 44 (1971, 1973, 1974, 1975, 1976, 1977, 1978, 1979, 1980, 1981, 1982, 1983, 1984, 1985, 1986, 1987, 1988, 1989, 1990, 1991, 1992, 1993, 1994, 1995, 1996, 1997, 1998, 1999, 2000, 2001, 2002, 2003, 2004, 2005, 2006, 2007, 2008, 2009, 2010, 2011, 2012, 2013, 2014, 2015)

NCAA Regional Titles: 28 (1974, 1978, 1979, 1980, 1981, 1982, 1984, 1985, 1986, 1988, 1989, 1992, 1994, 1995, 1996, 1997, 1998, 1999, 2001, 2002, 2003, 2004, 2005, 2006, 2008, 2010, 2015)



@CanesBaseball @Coach3Morris



@CANESBASEBALL

325EB3

2016 UNIVERSITY OF MIAMI BASEBALL ROSTER

No.	Name	Pos.	B/T	HT.	WT.	Year	Hometown / High School / Previous School
0	Zack Collins	С	L/R	6-3	220	Jr.	Pembroke Pines, Fla. / American Heritage
2	Randy Batista	INF	S/R	6-0	185	Jr.	Kissimmee, Fla. / Gateway / Indian River St.
4	Johnny Ruiz	INF	L/R	5-11	195	Jr.	Coral Gables, Fla. / Westminster Christian
9	Carl Chester	OF	R/R	6-0	200	Soph.	Longwood, Fla. / Lake Brantley
10	Romy Gonzalez	INF	R/R	6-2	200	Fr.	Miami, Fla. / American Senior
13	Willie Abreu	OF	L/L	6-4	225	Jr.	Hialeah, Fla. / Mater Academy
14	Danny Garcia	LHP	L/L	6-1	195	Jr.	Miami, Fla. / Westwood Christian
16	Edgar Michelangeli	INF	R/R	6-1	210	R-Jr.	Miami, Fla. / Florida Christian
17	Christopher Barr	1B	L/L	6-1	200	R-Jr.	Royal Palm Beach, Fla. / Royal Palm Beach
18	Michael Mediavilla	LHP	L/L	6-5	225	Soph.	Hialeah, Fla. / Mater Academy
19	Bryan Garcia	RHP	R/R	6-1	205	Jr.	Miami, Fla. / Christopher Columbus
21	Isaiah Musa	RHP	R/R	6-0	170	Fr.	Miami, Fla. / Westminster Christian
24	Jacob Heyward	OF	R/R	6-3	210	Jr.	McDonough, Ga. / Eagle's Landing Christian
27	Daniel Epstein	LHP	L/L	6-0	160	R-Fr.	Weston, Fla. / University School
31	Barry Buchowski	OF	R/R	6-3	215	Jr.	Moorestown, N.J. / St. Augustine / Indian River St.
35	Devin Meyer	RHP	L/R	6-3	190	R-Fr.	Coral Springs, Fla. / Coral Springs Christian
36	Ryan Alvarez	OF	L/R	6-1	185	Fr.	Miami, Fla. / Christopher Columbus
37	Keven Pimentel	RHP	R/R	6-3	225	R-Fr.	Huntington Station, N.Y. / Montverde Academy
39	Cooper Hammond	RHP	R/R	6-3	205	Jr.	Venice, Fla. / Venice Senior
40	Joe Gomez	С	S/R	6-0	190	Jr.	Wellington, Fla. / King / Indian River St.
41	Alex MacDonagh	С	R/R	6-0	177	Fr.	Milton, Mass. / Milton Academy
43	Thomas Woodrey	LHP	L/L	6-3	205	Sr.	Lighthouse Point, Fla. / Cardinal Gibbons
44	Peter Crocitto	C/1B	R/R	6-0	205	Soph.	Palm City, Fla. / South Fork
45	Ryan Guerra	RHP	R/R	6-1	220	R-Jr.	Miami, Fla. / Christopher Columbus
47	Enrique Sosa	RHP	R/R	5-10	180	Sr.	Panama City, Panama / Academia Interamericana
51	Brandon Lopez	SS	R/R	6-1	190	Sr.	Miramar, Fla. / American Heritage
52	Frankie Bartow	RHP	R/R	6-3	180	Fr.	Miami, Fla / TERRA
53	Andrew Cabezas	RHP	R/R	6-0	180	Fr.	Miami, Fla. / Coral Gables Senior
55	Jesse Lepore	RHP	R/R	6-4	210	Soph.	Beverly Hills, Fla. / Trinity Catholic

Head Coach: Jim Morris, Elon (1973), 23rd season Assistant Coaches: Gino DiMare, Miami (1998), 17th season J.D. Arteaga, Miami (2002), 14th season Norberto Lopez, Nova Southeastern (1999), first season Strength & Conditioning Coach: Brian Gabriel, Incarnate Word (1996), third season Director of Baseball Operations & Camps: Robert McDaniel, FIU (2003), 14th season

Athletic Trainer: H.R. Powell, Montclair State (2013), first season

Communications: Camron Ghorbi, Miami (2011), fifth season

PRONUNCIATION GUIDE

Willie Abreu	uh-BRAY-oo
Barry Buchowski	buh-KOW-skee
Frankie Bartow	bar-TOE
Andrew Cabezas	kuh-BAY-suss
Peter Crocitto	cruh-SHEE-toe
Jesse Lepore	leh-POR-ee
Michael Mediavilla	med-EE-uh-VEE-uh
Edgar Michelangeli	my-cuh-LANJ-uh-lee
Isaiah Musa	M00SE-uh
Keven Pimentel	PIM-in-tell
J.D. Arteaga	are-tee-AH-gah





3 JIM MORRIS

HEAD COACH

THE HURRICANES SKIPPER

1999 & 2001 National Coach of the Year (*Collegiate Baseball*) 1999 & 2001 National Coach of the year (*ABCA*) 1994 Coach of the Year (*Baseball America*) 2008 ACC Coach of the Year

It doesn't matter if his roster is full of rookies or veterans, University of Miami head coach Jim Morris continues to produce some of college baseball's most consistent and dominant teams in his 23rd season in Coral Gables. With a talented staff around him, Morris' Hurricanes are continually the class of collegiate baseball, having won national titles in 1999 and 2001 and the ACC Baseball Regular Season Championship in both 2008 and 2014.

In his 22-plus season tenure at Miami, no program has qualified for the College World Series as much as Morris and his Hurricanes. Miami, which has qualified for the NCAA Tournament a college baseball-record 43 consecutive years, has made it to Omaha in 12 of Morris' 22 seasons in Coral Gables - including most recently in 2015, when Miami was awarded the No. 5 national seed heading into the NCAA postseason.

Morris set an NCAA record for guiding a program to the CWS in each of his first six years at UM. In addition, Morris has won 16 of 22 NCAA Regional appearances at UM, including a record 13-straight to start his tenure in Coral Gables. His teams have qualified for NCAA Regionals for the last 31 years - 22 at Miami and nine at Georgia Tech.

A three-time national coach of the year and 2008 Atlantic Coast Conference Coach of the Year, Morris has directed the Hurricanes to a 994-408-3 (.706) mark since arriving in 1994. Including his 12 seasons at Georgia Tech (1982-93), Morris has forged a 1,498-652-4 (.694) Division I record in 33 years as a head coach. Overall, Morris has been the head coach at the collegiate level for 37 seasons, spending the first four at DeKalb (Ga.) C.C. from 1976-79, and has recorded a 1,628-693-4 (.698) mark.


In addition to carrying on Miami's great baseball reputation in the last 22 years, Morris personally led the charge in the construction of Alex Rodriguez Park, and logged hundreds of hours raising funds for the stadium's renovation prior to its reopening in 2009.

In 2015, Morris led the Hurricanes to their second straight ACC Coastal Division title, the 24th College World Series appearance in program history, and reached the 50-win mark for the 12th time in his 22 seasons.

Morris entered 2015 as among the winningest active coaches in Division I baseball with 1,435 wins. He wasted little time in moving up the record books, moving into sole possession of eighth place in all-time wins (1,439) on Feb. 15 with a 25-4 win over Rutgers and then seventh place with a 9-5 win over Louisville on March 7 (1,445).

Miami captured the 2014 ACC Regular Season Championship under his watch, recording 24 wins in conference play for the first time in program history. The conference win total set a new record for the program and tied the ACC's all-time single-season win total.

Morris reached two coaching milestones in the first half of the 2014 season. He became just the eighth Division I coach to reach 1,400 wins in a 5-2 win over Boston College on March 8, and won his 900th game at Miami in a 7-1 upset of No. 3 Virginia on March 22. The Hurricanes, who have never missed the Atlantic Coast Conference Championship since joining the ACC in 2004, qualified for their 10th straight conference tournament under Morris and earned a Regional host spot for their 42nd consecutive postseason trip.



Morris has reached a number of other coaching milestones in his time in Coral Gables. His 1,000th Division-I game on April 4, 2004, at his old stomping grounds at Georgia Tech. He also achieved another milestone during the 2004 season, winning his 500th game at the helm of the Miami program. Morris' 500th win came just a few weeks following his 1,000th overall win as a Division-I head coach by beating Florida State 7-3 on April 17.

Over 150 professional baseball players have played under Morris during their college careers at Miami, Georgia Tech and DeKalb.

Among the players Morris coached at Miami that went on to play in the Major Leagues were Ryan Braun (Milwaukee), Pat Burrell (Tampa Bay), Alex Cora (New York Mets), Bobby Hill (San Diego), Aubrey Huff (Detroit), Chris Perez (Cleveland), Cesar Carrillo (San Diego), Brian Barton (St. Louis), Gaby Sanchez (Florida), Charlton Jimerson (Houston), Jay Tessmer (New York Yankees), and Danny Graves (Cincinnati) and Jason Michaels (Houston). Several more Hurricanes during the Morris tenure are right on the cusp of making the show, including Mike Rodriguez (Houston), David Gil (Cincinnati) and Jon Jay (St. Louis). Standout players under Morris from his days at Georgia Tech were Nomar Garciaparra (Los Angeles Dodgers), Jay Payton (Oakland A's) and Jason Varitek (Boston Red Sox).

Morris has also enjoyed success on the International scene. From 1989-90, Morris served as head coach of the USA Baseball team that won a Silver Medal in the 1989 Presidential Cup (Taiwan), Bronze Medal at the Goodwill Games and the 1990 International Baseball Association (IBA) World All-Star Game in Atlanta.

FAMILY MAN

Coach Morris and his wife Nhan live in Miami with their four-year old son, James W. Morris IV (Will).









MIDWEEK NEWS & NOTES

CANES TRAVEL TO ORLANDO, PLAY UCF

• After capturing a road series win in its opening ACC weekend against Virginia Tech in Blacksburg, sixth-ranked Miami travels to Orlando and Jay Bergman Field Wednesday for a matchup with UCF.

• The Hurricanes carry a 19-5 lead in the all-time series against the Knights, including a perfect 6-0 mark in road games (Kissimmee Orlando). Miami bested the Knights 4-2 at home in 2015, and won 6-5 in its last trip to Orlando in 2014.

• Miami has an 11-2 mark in its first 13 nonconference games, and have won six straight nonconference games entering Wednesday.

MILESTONES IN SIGHT FOR MORRIS

• With two more victories in 2016, head coach Jim Morris will become just the sixth coach in the history of Division I baseball to reach the 1,500-win milestone (1,498).

• Morris, who has won **994 games** during his illustrious 22-year-plus tenure, is six wins away from becoming the second coach in Miami history to reach 1,000 wins at the helm (Ron Fraser - 1,267).

• With 11 more wins, Morris will move past Larry Hays (1,508) as the fifth-winningest coach in Division I baseball history by victories.

• Since his arrival in 1994, Miami's 994 wins are sixth-most in D1.

COMEBACK CANES TOP HOKIES

• After dropping its ACC opener 14-3 on March 11 in Blacksburg, Miami came back to win the final two games of the series (11-6, 7-2) against the host Hokies at English Field.

• The road series win marked Miami's fourth in its last five ACC road trips dating to 2015, and the Hurricanes' fourth straight series win over the Hokies overall. UM is 28-8 all-time against Virginia Tech.

• Miami's offense led the way in the series win, connecting for 29 hits, seven doubles and four home runs. The Canes reached base at a .381 clip and hit a combined .293 over the weekend.

• Offensive leaders for Miami over the weekend included junior Zack Collins (.500 [4-for-8], two home runs, six RBI, four walks), sophomore Carl Chester (.400, four hits, three runs, three steals) and junior Johnny Ruiz (.400, first career home run, four RBI).

USA TODAY TABS MIAMI #3 PROGRAM

• In a ranking of Division I baseball programs by athletic competitiveness, academic quality, return on investment and leadership, Miami was ranked the No. 3 program in America by USA Today.

• Miami trailed only Vanderbilt & LSU in the list released on March 4.

CLIMBING UP THE RECORD BOOKS

• Closer Bryan Garcia entered the year with the fifth-most saves in Miami history (25), and recorded back-to-back saves against Rutgers (Feb. 19-20); his fifth save of 2016 was Virginia Tech on March 12.

• Garcia's five saves in 2016 are the XX-most in the ACC.

• Garcia is chasing the all-time record for saves in a career, which is 39 - held by George Huguet (2001-2004). Garcia's 15 saves as a freshman in 2014 tied for the seventh-most in a single season.

· Garcia moved past Danny Graves (1992-94) for sole possession of fourth place last time out (30), and needs four more to tie Robbie Morrison (1996-98) for third (34), seven more to tie Rick Raether (1984-86) for second (37) and is nine behind **Huquet** for first (39).

SERIES HISTORY: LAST 10



TEAM COMPARISON

HURRICAN	KNIGHTS	
.297	AVG	.261
9	HR	10
97	RUNS	104
.396	OBP	.367
3.31	ERA	5.01
122	SO	128
.231	B/AVG	.257

IN THE POLLS: WEEK 4 (March 14)

- Collegiate Baseball Newspaper: #5
- NCBWA: #6
- Baseball America: #6
- USA Today Coaches Poll: #6
- Perfect Game: #9
- D1Baseball.com: #10

WINNINGEST ACTIVE COACHES

1) Augie Garrido (Texas) - 1,957 2) Mike Martin (Florida State) - 1,870 3) Mark Marguess (Stanford) - 1,561 4) JIM MORRIS (Miami) - 1,498 5) Jim Gilligan (Lamar) - 1,328 6) Mike Fox (North Carolina) - 1,315 7) Pete Dunn (Stetson) - 1,293 8) Paul Mainieri (LSU) - 1,291 9) John Anderson (Minnesota) - 1,179 10) Keith Guttin (Missouri State) - 1,150

BASEBALL AMERICA TOP 25

1) Florida*

- 2) Texas A&M
- 3) **Oregon State**
- 4) Louisville*
- 5) Vanderbilt
- 6) MIAMI
- 7) Louisiana State
- 8) **Texas Christian**
- 9) California
- 10) Virginia*
- 11) North Carolina*
- 12) Mississippi*
 - 13) Florida State*
 - 14) UCLA
- 15) Mississippi State
- 16) Louisiana-Lafayette
- 17) Arkansas
- 18) Michigan
- 19) Oregon
- 20) Houston
- 21) North Carolina State
- 22) Oklahoma State
- 23) College of Charleston
- 24) Long Beach State
- 25) Michigan State

indicates 2016 opponent

ACC PRESEASON POLL

Atlantic Division 1) Louisville (14) - 98 2) Florida State - 74 3) NC State - 72 4) Notre Dame - 50 5) Clemson - 46 6) Wake Forest - 35 7) Boston College - 17

Coastal Division

1) MIAMI (13) - 97 2) Virginia (1) - 80 3) North Carolina - 71 4) Georgia Tech - 58 5) Duke - 38 6) Virginia Tech - 30 7) Pittsburgh - 18

Overall Champion: Louisville (14)



MIDWEEK NEWS & NOTES

HEATING UP

 Miami went 4-1 last week, and got strong offensive performances from Jacob Heyward (.353, 2 2B, 1 HR, 4 RBI), Johnny Ruiz (.333, 6-for-18, 1 HR, 4 RBI) and Zack Collins (.333, 2 HR, 6 RBI, .500 OBP).

• On the hill: Danny Garcia (7.0 IP, 5 H, 0 ER, 7 Ks), Bryan Garcia (5.0 IP, 1 H, 3 BB, 11 Ks, two saves) and Keven Pimentel (first win).

LOOKING FOR A THREE-PEAT

• Miami won its second straight ACC Coastal Division title in 2015, posting a 22-8 record in ACC play to earn the division crown.

• The Hurricanes, who were picked to win the ACC Coastal Division once again in 2016, have won 46 ACC games over the past two seasons - the second-best two-year stretch by any program since ACC expanded to a 30-game conference schedule prior to 2005.

 Miami has won the ACC Regular Season Championship twice, most recently in 2014 when the Canes finished 24-6; the Hurricanes won the ACC regular season crown & ACC Tournament in 2008.

CANES SWEEP JASPERS

 Miami cruised to a weekend sweep of Manhattan at Mark Light Field from March 4-6; the Hurricanes outscored the Jaspers 31-8 in the three-game series, while the staff recorded a collective 2.33 ERA.

• Among Miami's top performers at the plate against the Jaspers were Edgar Michelangeli (.750, 9-for-12, 3 RBI), junior Zack Collins (.625, 5-for-8, 1 HR, 5 RBI) & sophomore Carl Chester (.400, 4-for 10, 5 runs, 3 RBI); UM hit .371 as a team and recorded 39 hits vs. MC.

• Senior lefthander Thomas Woodrey delivered a brilliant start against the Jaspers in the series opener, tossing eight shutout innings, allowing two hits, one walk and striking out a career-best 10 batters.

 In 20 combined innings against Manhattan, Miami's starting pitchers went 3-0, allowed 11 hits, surrendered one earned run and totaled 18 strikeouts and just five walks (0.45 combined ERA).

MIAMI HANDS #1 FLORIDA FIRST LOSS

• Miami dropped two of three in its weekend series with No. 1 Florida at Mark Light Field from Feb. 26-28; the Hurricanes won Game 2 by a final score of 5-3, but dropped Games 1 and 3.

• The Hurricanes got five strong innings from lefthander Michael Mediavilla (2-0) Saturday and four RBI from sluger Zack Collins.

• Saturday's 5-3 win was played in front of a sellout crowd of 4,999; over 13,000 fans made their way through the gates to see the annual rivalry between the Hurricanes and Gators.

OPENING WEEKEND SWEEP

• Led by dominant performances from the starting rotation, Miami opened its 2016 season with a sweep of visiting Rutgers Feb. 19-21.

• Lefthanders Thomas Woodrey (5 IP, 1 ER), Michael Mediavilla (6 IP, O R, 7 K) and Danny Garcia (7 IP, O R, 4 K) combined for a 0.50 ERA with two walks and 15 strikeouts in 18 innings of work.

• Junior Johnny Ruiz led the offense with a .667 (6-for-9) average against the Scarlet Knights.

2015 TEAM LEADERS: RETURNERS

OFFENSE

Average: Jacob Heyward (.327) Games Played: Z. Collins / W. Abreu (66) Games Started: Z. Collins / W. Abreu (66) At Bats: Zack Collins (242) Runs: Zack Collins (61) Hits: Zack Collins (73) Doubles: Zack Collins (14) Triples: Z. Collins/C. Barr (5) Home Runs: Zack Collins (15) Runs Batted In: Zack Collins (70) Total Bases: Zack Collins (142) SLG Percent.: Zack Collins (.587) Walks: Zack Collins (57) **OB Percent.**: Zack Collins (.445) Stolen Bases: Christopher Barr (14)

PITCHING

ERA: Thomas Woodrey (2.88) Wins: T Woodrey / D Garcia / E Sosa (7) Losses: Enrique Sosa (5) APP: C. Hammond / M. Mediavilla (37) Starts: T. Woodrey / E. Sosa (17) **Complete Games:** Thomas Woodrey (1) Saves: Bryan Garcia (10) Innings: Thomas Woodrev (103.0) Hits Allowed: Thomas Woodrey (90) Runs Allowed: Thomas Woodrev (50) E. Runs Allowed: Enrique Sosa (39) Walks: Enrique Sosa (31) Strikeouts: Danny Garcia (80) Wild Pitches: Enrique Sosa (8) B/AVG: Thomas Woodrey (.234)

THE LAST TIME A HURRICANE...

Led Off Game with HR.... Back-to-Back Games with Leadoff HR ... Had Six Hits in a Game... Five Hits... Two Hits in One Inning... Hit Three HR's in a Game... Two HR's... Hit Two HR's in One Inning... Hit Pinch Hit HR.... Hit Inside the Park HR... Hit Grand Slam... Hit for the Cycle...

Recorded 10 RBI in One Game... Nine RBI... Eight RBI... Seven RBI... Six RBI...

Threw Complete Game Shutout... Recorded Back-to-Back CG's... Recorded CG 1-Hit S/O... Recorded a Perfect Game... Recorded a No-Hitter (non-PG)...

Struck Out 10 Batters... **Recorded Three-Pitch Inning...** Recorded Three Pickoffs in a Game... Brian Walker (3/16/2001 vs. East Carolina)

Carl Chester (3/21/2015 vs. Wake Forest) Charlton Jimerson (6/09/2001, 6/11/2001) Mark Sobolewski (3/18/2008 vs. Cornell) George Iskenderian (6/12/2015 vs. FAU) Zack Collins (3/6/2016 vs. Manhattan) David Thompson (5/15/2015 vs. Georgia Tech) Zack Collins (3/2/2016 vs. FGCU) Kevin Brown (3/16/1999 vs. Ohio State) Sebastian Diaz (5/2/2014 vs. Alabama St.) Paco Figueroa (5/8/2005 vs. Jacksonville) David Thompson (5/15/2015 vs. Georgia Tech) Gaby Sanchez (5/2/2003 vs. Pace)

Kevin Brown (5/27/2001 vs. Stetson) David Thompson (5/15/2015 vs. Georgia Tech) Danny Valencia (4/9/2005 vs. Virginia) David Thompson (3/20/2015 vs. Wake Forest) Jacob Heyward (5/16/2015 vs. Georgia Tech)

Thomas Woodrey (5/14/2015 vs. Georgia Tech) David Gil (5/12/2000, 5/27/2000) Thomas Woodrey (5/14/2015 vs. Georgia Tech) Javi Salas (3/4/2014 vs. Villanova) Alex Fernandez (3/18/1989 vs. Maine)

> Andrew Suarez (4/4/2015 vs. Duke) Chris Hernandez (6/2/2010 vs. Florida)







MIDWEEK NEWS & NOTES

HIGH EXPECTATIONS

• Miami was ranked in the **top 10 in preseason polls** from nearly every major college baseball outlet, including a **No. 4** ranking from *Collegiate Baseball Newspaper* and a **No. 6** ranking from several outlets.

• Miami's preseason ranking of No. 4 from *Collegiate Baseball Newspaper* was its **highest from the publication since 2005**; its No. 6 ranking from *Baseball America* was its highest from BA since **2007**.

DESTINATION: OMAHA

 Miami made its return to the College World Series in 2015, marking the program's first trip to Omaha, Neb., since 2008. Miami's 24 College World Series trips are the second-most of any program.

• The Hurricanes have won **48 games** in the College World Series, the **fourth-most** of any program nationwide; Miami's **four national championships** (1982, 1985, 1999, 2001) rank **fifth-most**.

ONES TO WATCH

• Two Hurricanes picked up 2016 Preseason All-America honors: junior catcher **Zack Collins** and junior closer **Bryan Garcia**.

• Collins, a unanimous Preseason All-America candidate, was among the 50 players named to the initial watch list for the **Golden Spikes Award** by USA Baseball. He was also named to last year's list.

 Garcia, who was recognized by Louisville Slugger and Perfect Game, was named to the watch list for the Stopper of the Year Award by NCBWA for the second straight year.

• Both players have earned All-America recognition in their two-year Hurricane careers; Collins was a **third-team ABCA/Rawlings All America** choice last season, while Garcia was a **NCBWA third-team All American** after his freshman year in 2014.

• UM had three All-Americans in 2015: David Thompson (unanimous), George Iskenderian (NCBWA) & Collins (ABCA).

MIAMI ADDS ANOTHER MAJOR LEAGUER

• Arizona Diamondbacks slugger **Peter O'Brien** became the **53rd** former University of Miami player to play in Major League Baseball when he was called up late in 2015.

• O'Brien joined a 2015 group that included now Oakland A's teammates **Yonder Alonso** and **Danny Valencia**, new San Diego Padres outfielder **Jon Jay**, Dodgers All-Star catcher **Yasmani Grandal**, new D-Backs catcher/outfielder **Chris Herrmann**, infielders **Ryan Jackson** and **Jemile Weeks** and Milwaukee All-Star **Ryan Braun**.

• Miami had five players selected in the 2015 MLB Draft: lefthander Andrew Suarez, third baseman David Thompson, infielder George Iskenderian, catcher Garrett Kennedy and outfielder Ricky Eusebio.

ESPN NETWORK TO CARRY HOME SCHEDULE

 All 37 of Miami's home games will be carried on the ESPN Networks in 2016; 35 games will be broadcast on ESPN3, while a pair of games against Louisville are tentatively slated for ESPNU.

• In total, **46 of Miami's 55 games** are tentatively slated for broadcast on ESPN Networks.

• 560 WQAM, the flagship radio station for Miami Athletics, is tentatively slated to carry 15 regular season games throughout the 2016 season. WVUM 90.5 FM carries every game, home and away.

2016		13-3	
2015	College World Series	50-17	
2014	NCAA Regional	44-19	
2013	NCAA Regional	37-25	
2012	NCAA Regional	36-23	
2011	NCAA Regional	38-23	
2010	NCAA Super Regional		
2009	NCAA Regional	38-22	
	College World Series	53-11	
	0	37-24	
	College World Series		
	NCAA Super Regional		
	College World Series		
	College World Series		
	NCAA Super Regional		
	National Champions		
	NCAA Super Regional		
	National Champions		
	College World Series		
1994	College World Series	49-14	

MORRIS ERA: YEAR-BY-YEAR

ACC YEAR-BY-YEAR RECORDS

2016	2-1	Coastal Division
2015	22-8	First Place, Coastal
2014	24-6	First Place, Coastal
2013	14-16	Fifth Place, Coastal
2012	16-14	Third Place, Coastal
2011	19-10	Fourth Place, Coastal
2010	20-10	Third Place, Coastal
2009	18-12	Third Place, Coastal
2008	23-5	First Place, Coastal
2007	17-13	Third Place, Coastal
2006	17-13	Fourth Place, Coastal
2005	19-10-1	Third Place, ACC

D1BASEBALL TOP 25

1)	Florida*	
2)	Vanderbilt	
3)	Texas A&M	
4)	Oregon State	
5)	Louisville*	
6)	North Carolina*	
7)	Louisiana State	
8)	Texas Christian	
9)	Mississippi	
10)	MIAMI	
11)	Florida State*	
· ·	California	
13)	North Carolina S	tate
14)	Arkansas	
15)	Mississippi State	9
1 '	South Carolina	
1 '	East Carolina	
	Virginia*	
19)	Clemson*	
20)	UCLA	
21)	Oregon	
	Long Beach Stat	
· ·	Cal State Fullert	
	Louisiana-Lafaye	tte
25)	Oklahoma State	
* indic	ates 2016 oppon:	ent
G/	AMEWINNING	
2/19	Rutgers	Abreu HR (4
2/20	Rutaers	Chester 1B

2/19	Rutgers	Abreu HR (4th)
2/20	Rutgers	Chester 1B (5th)
2/21	Rutgers	Ruiz 1B (1st)
2/24	St. Thomas	Heyward E-1 (10th)
2/27	Florida	Collins 1B (3rd)
3/2	FGCU	Collins HR (5th)
3/4	Manhattan	Ruiz 1B (1st)
3/5	Manhattan	N/A (E-1, 3rd)
3/6	Manhattan	Ruiz 1B (3rd)
3/8	Maine	Batista 1B (6th)
3/9	Stetson	Abreu 1B (2nd)
3/12	Virginia Tech	Chester 2B (7th)
3/13	Virginia Tech	Heyward HR (1st)

RBI

Date		Player	RBI	INN
2/19	Rutgers	Abreu	solo	4th
3/2	FGCU	Collins	solo	1st
3/2	FGCU	Collins	2-R	5th
3/5	Manhatta	n Collins	2-R	3rd
3/9	Stetson	Abreu	3-R	4th
3/11	Va. Tech	Collins	solo	5th
3/12	Va. Tech	Ruiz	solo	2nc
3/13	Va. Tech	Heyward	2-R	1s1
3/13	Va. Tech	Collins	3-R	8th





2016 MIAMI HURRICANES BASEBALL

RHP

RHP

LHP

RHP

PITCHER PROFILES

52 • FRANKIE BARTOW

6-3 • 180 • FR • Miami, FL • TERRA

- · Has served as one of team's primary relievers in first season
- Pitched one scoreless inning last time out vs. Virginia Tech (3/13)
- Earned 1st win of career vs. St. Thomas 2.0 scoreless innings
- Pitching coach JD Arteaga says freshman has "no fear on mound"
- Was second-team All-Dade honoree by Miami Herald in final year
- · Finished final season with 6-3 record and 3.05 ERA on the mound
- Sisters Ashley & Brittany are UM grads; sis Chelsey is UM student

CAREER STATISTICS

YEAR	ERA	W·L	APP	IP	H	R	ER	BB	SO	SV
2016	3.86	1-0	9	11.2	13	5	5	1	3	0

CAREER HIGHS

nnings: 2.1, vs. Florida, 2/27/2016 Hits: 4, vs. Manhattan, 3/6/2016 Runs: 3, vs. Manhattan, 3/6/2016

Earned Runs: 3, vs. Manhattan, 3/6/2016 Strikeouts: 1, three times (last vs. Maine, 3/8/2016)

Walks: 1, vs. Rutgers, 2/19/2016

53 • ANDREW CABEZAS

- 6-0 180 FR Miami Gardens, FL Coral Gables Sr.
- Earned first career win with 3.0 scoreless innings vs. VT (3/11)
- Struck out career-high five batters, dominated vs. Hokies in win
- Made debut against Rutgers in G3 and tossed one scoreless IP
- Drafted in 34th round of 2015 MLB Draft by Cleveland Indians
- · Earned All Dade recognition from Miami Herald in final three years
- Finished senior season at Gables with 84 strikeouts and 0.39 FRA

CAREER STATISTICS

YEAR 2016	ERA	W·L	APP	IP	Н	R	ER	BB	SO	SV
2016	8.49	1-0	6	11.2	13	11	11	7	13	0

CAREER HIGHS

Innings: 3.2, vs. St. Thomas, 2/24/2016 Hits: 4, vs. St. Thomas, 2/24/2016 Buns: 4. vs. St. Thomas. 2/24/2016 Earned Runs: 4, vs. St. Thomas, 2/24/2016 Strikeouts: 5, vs. Virginia Tech, 3/11/2016 Walks: 2, vs. Manhattan, 3/5/2016

27 • DANIEL EPSTEIN

6-0 • 175 • R-FR • Weston, FL • University School

· Made career debut vs. Manhattan (3/4) and allowed just one 1B

- · Four-year letterwinner at University School in Weston
- Finished senior season with 1.40 ERA and .321 batting average

CAREER STATISTICS

YEAR	ERA	W·L	APP	IP	Н	R	ER	BB	SO	SV
2016	6.75	0-0	2	1.1	3	1	1	1	0	0

19 • BRYAN GARCIA

- 6-1 205 JR Miami, FL Christopher Columbus
- 4th place in UM history with 30th save of career vs. VT on 3/12
- Recorded back-to-back six-out saves vs. Stetson (3/9) & VT (3/12)
- · Preseason All-America pick by Perfect Game & Louisville Slugger · Preseason Watch List for Stopper of the Year Award (top closer)
- Refined his changeup in offseason, coaches call it "out" pitch
- Pitched in all three UM games at CWS in 2015: 2.2 IP, 0 R, 4 K's
- 3rd-team All-ACC relief pitcher in back-to-back years (2014/2015)
- Two-year team captain, two-time ACC All-Academic Team pick
- Named 2013 Class 6A-8A Pitcher of the Year by Miami Herald

CAREER STATISTICS

TheUBaseball

MiamiHurricanes

LANCEN	I STA	11911	5							
YEAR	ERA	W·L	APP	IP	H	R	ER	BB	SO	SV
2016	0.96	0-0	8	9.1	3	1	1	4	18	4
2015	2.50	6-2	35	39.2	29	12	11	20	38	10
2016 2015 2014	1.75	7-4	31	51.1	40	12	10	19	56	15
CAREER	1.97	13-6	74	100.1	72	25	22	43	112	29

BRYAN GARCIA CAREER HIGHS

Innings: 3.0, three times (last vs. Texas Tech, 6/1/2014) Hits: 3, 10 times (last vs. Virginia, 4/18/2015) Runs: 4, vs. Virginia, 4/18/2015 Earned Runs: 4, vs. Virginia, 4/18/2015 Strikeouts: 4, five times (last vs. Virginia Tech, 3/12/2016) Walks: 3, four times (last vs. NC State, 5/22/2015)

45 • RYAN GUERRA

- 6-1 220 JR Miami, FL Christopher Columbus
- Made career debut vs. VT (3/1): 3.2 IP, 1 H, 1 ER, 2 BB, 3 Ks
- Made Miami debut in exhibition vs. Marlins, allowed 1R in 9th .
- Played at Broward College in 2014-15, led team to state tourney
- Older brother Rene played at Miami in 2008-2009
- Described by coaches as having "great makeup" locker room guy

CAREER STATISTICS

 ERA
 W·L
 APP
 IP

 2.45
 0·0
 1
 3.2
 R ER BB 1 1 2 VFAR **H** 1 SO SV 0

39 • COOPER HAMMOND

6-3 • 205 • JR • Venice, FL • Venice

- Was pulled from game last time out vs. Maine with arm injury (3/8)
- . Has served as Miami's top righthanded reliever for both years
 - Tied for team lead with 37 total appearances in 2015
- Named 2013 Sarasota-Herald Tribune 7A Player of the Year

CAREER STATISTICS

YEAR	ERA	W·L	APP	IP	Н	R	ER	BB	SO	SV
2016	3.18	0-0	7	5.2	2	2	2	0	6	0
2015	2.25	5-1	37	40.0	40	12	10	9	30	2
2014	2.29	5-2	35	35.1	32	14	9	11	37	2
CARFER	233	10.3	79	81 N	74	28	21	20	73	4

CAREER 2.33 10.3 79 81.0 74 28 21 20 73

CAREER HIGHS

Innings: 2.1, vs. Texas Tech, 6/2/2014 Hits: 4, twice (last at Wake Forest, 3/21/2015) Runs: 3, vs. Florida, 6/13/2015 Earned Runs: 2, four times (last vs. Florida, 6/13/2015) Strikeouts: 4, at Pittsburgh, 5/3/2015 Walks: 2, vs. Florida State, 4/24/2015

35 • DEVIN MEYER

- 6-3 190 R-FR Coral Springs, FL Cor. Sp. Christian
- One scoreless inning vs. Manhattan (3/5), allowed one hit, one BB
- Made career debut in opener vs. Florida, tossed scoreless inning
- Was progressing well in spring 2015 before suffering nerve injury
- Coaching staff has worked on regaining arm strength & velo
- All-County first-team recognition by Miami Herald junior season

CAREER STATISTICS

ERA W-L APP R ER BB SO SV YEAR IP н 0.00 0.0 2 2.0 1 0 0 1 0 0

21 • ISAIAH MUSA RHP

- 6-0 170 FR Miami, FL Westminster Christian
 - Allowed three eanred runs in 1.1 inning stint vs. VT last time (3/11) Tossed scoreless inning (1K, 1 BB) vs. Manhttan (3/5)
 - Banked No. 255 nationally in Perfect Game's senior rankings
 - Four-year letterwinner at nearby Westminster Christian
- Sister Kaitlyn plays softball at FIU, also has sister Katrina

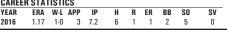
CAREER STATISTICS

YEAR W-L APP IP R ER BB SO SV ERA H 2016 5.06 0.0 4 5.1 4 3 3 7 4 0

37 • KEVEN PIMENTEL

- 6-3 225 R-FR Huntington Station, N.Y. Montverde
- Delivered impressive first career start vs. Stetson: 5.2 IP. 2 H. 0 R
- Started vs. Marlins in exhibition, held his own: 4 IP, 6 H, 3 ER
- Made career debut vs. Rutgers, allowed one run but K'd the side
- Ranked No. 105 national high school prospect by Perfect Game
- Broke arm in high school that caused loss of velocity; missed 2015

CARFER STATISTICS



@CanesBaseball

@Coach3Morris

HITTER PROFILES

OF

SB-A

0-2

4-4

4-5

8.11

OF

SB-A

SB-A

14.14

5-5

INF

SB-A

<u>۱</u>.1

1B

13 • WILLIE ABREU

RHP

RHP

.

٠

YFAR

2016 .259

2015 .288

2014 .277

CAREER STATISTICS

CAREER HIGHS

AVG GP-GS AB

16-16 54

At Bats: 7, vs. North Carolina, 5/16/2014

Hits: 4, twice (last at Virginia, 4/19/2015) RBI: 5, vs. Columbia, 6/1/2015

Hitting Streak: 13 games (2015)

CAREER STATISTICS

CAREER STATISTICS

.306

BARR CAREER HIGHS

AVG GP-GS AB

CAREER .276 132-103 380 81 105

At Bats: 6, vs. Florida State, 4/24/2015

Runs: 3, twice (last vs. NYIT, 5/10/2015)

Hits: 3, three times (last vs. Maine, 3/8/2016)

Walks: 2, three times (last vs. UCF, 4/1/2015)

Steals: 2, twice (last vs. Maine, 3/8/2016)

Hitting Streak: 11 (2015-2016)

CAREER STATISTICS

.222 12.7 27 3 6 Λ Λ Λ

AVG GP-GS

RBI: 3, three times (last vs. Columbia, 6/1/2015)

2 • RANDY BATISTA

AB R

61-58 206

55-29 115 27 25

YEAR

2016

٠

YEAR

2016 .288 16-16 59 10 17

2015

2013 .217

•

YEAR

2016

RHP

RHP

AVG GP-GS .000 4-0

66-66 229

61-59 220

CAREER .280 143-141 503 84 141 21

Runs: 3, three times (last vs. Columbia, 6/1/2015)

Walks: 2, nine times (last vs. Bethune-Cookman, 4/1/2015)

Steals: 1, eight times (last vs. Virginia Tech, 4/11/2015)

36 • RYAN ALVAREZ

6-4 • 225 • JR • Hialeah, FL • Mater Academy

· Had two-RBI single that helped seal win over Maine (3/8)

Had two doubles in Miami's comeback win over VT in G2 (3/12)

Drove in all 4 of team's runs (1B, 3-R HR) in W over Stetson (3/9)

Two-year team captain, described as "heart & soul" of Hurricanes

Toolset stacks up among nation's best; rocket arm & big LH power

Ranked No. 70 Draft-eligible college prospect by D1Baseball.com

3

8

3B HB BBI

6 47

0 2 10

1

1 1 28

2 9 85

Drafted in 14th round of 2013 MLB Draft by Cincinnati Reds

R H 2B

44 66 10

29

11 14

61

6-1 • 185 • FR • Miami, FL • Christopher Columbus

R H 0 0

6-1 • 200 • R-JR • Royal Palm Beach, FL • R. Palm Beach

· Had three hits (3-for-13) with one RBI in series win over VT

Rated No. 37 first baseman in country by D1Baseball.com

One of best defensive first baseman in recent Miami history

Made 100th start of career last Wednesday vs. Stetson (3/9)

Returned in 2015 after one-year hiatus due to shoulder injury

Single in ninth inning in finale broke up no-hitter by Florida (2/28)

Father Jim won college championship w/Florida Southern in 1985

1 1

1 1 0 6 7.10

9 7 1 45 26-29

5-11 • 170 • JR • Kissimmee, FL • Indian River State

• Started all three games vs. VT at DH; went 1-for-9 with 2 BBs

Had game-tying and game-winning hits in win over Maine (3/8)

Coaches say he is a "spray" hitter: battled light elbow ini. in spring

Brother Roman Jr. played four years college and some pro baseball

H 2B 3B HR RBI

CanesBaseball

MiamiHurricanes

Tied career high with three hits in win over Maine (3/8)

R Н 2B

44 63 7

AB 4

17 • CHRISTOPHER BARR

· Four-year letterman and two-time Miami Herald All-Dade honoree

• Known for bat in HS, hit .392 with four HR and 46 RBI senior year

2B

0

3B HR RBI

3B HR RBI

5 1 32

0

7

0 0 0 0-0

С

INF

SB-A

1.4

INF

SB-A

0.0

3.7

18 1.3

0 19

LOPEZ CAREER HIGHS At Bats: 7. vs. North Carolina, 5/16/2014

Steals: 2, at Clemson, 4/27/2014 Hitting Streak: 7 games (2013)

C

3B

OF

.

.

•

•

•

•

•

•

•

YEAR

2016 .340 15-15 53 9 18 1 0 0 8 0-2

2015

2014

•

•

•

•

•

•

.

YEAR

2016

2015

2014

SS

CAREER STATISTICS

.368

315 47.21 108 16 34

229

CAREER HIGHS

AVG GP-GS AB

At Bats: 5. vs. Rutgers, 2/15/2015

Hits: 4, vs. Rutgers, 2/21/2016

RBI: 4, at Virginia Tech, 3/12/2016 Walks: 2, eight times (last vs. Duke, 4/5/2015)

Hitting Streak: 6 games (2014)

16-16 57 7 21

45-38 131

CAREER .287 108-75 296 45 85 15

Runs: 2, five times (last vs. Duke, 5/10/2014)

Steals: 1 twice (last at Virginia Tech, 4/6/2014)

CAREER STATISTICS

.231

.196 18-10 46 4

CAREER 256

CAREER HIGHS

AVG GP-GS

Runs: 3, vs. Manhattan, 3/5/2016

Walks: 2, vs. Wright State, 2/26/2015

Hitting Streak: 4 games, twice (last 2016)

4 • JOHNNY RUIZ

36-10 65

AB R H 2B 3B HR RBI

69-35 164 23 42

At Bats: 5, twice (last vs. Manhattan, 3/5/2016)

Hits: 3, four times (last at Virginia Tech, 3/12/2016)

RBI: 2, five times (last at Virginia Tech, 3/12/2016)

10

15 4 0 0 6 1.1

9

5-11 • 195 • JR • Coral Gables, FL • Westminster Chr.

Batted .400 (4-for-10) with first career HR in series at Va. Tech

Has switched between hitting fourth and fifth in lineup in 2016

Moved to cleanup before FGCU (3/2), went 1-for-3 with 2B & BB Posted team-high .400 average vs. Gators (4-for-10) with four RBI

Bases-clearing double in finale in ninth cut UF lead from 7-0 to 7-3

Led UM with .667 AVG vs. Rutgers, including 4 hits in Sunday G3

Started at SS on Opening Day, has seen most time at second

Named 2013 4A-2A Player of the Year by Miami Herald

R H

22 30 7

Hit .315 sophomore year in 21 starts - had 19 RBI and 16 runs

Hit .564 with five home runs and 40 RBI during senior season

2B 3B HR RBI

5 0

3 1

CanesBaseball

MiamiHurricanes

0 0 11 2-4

1 1 48

Second on team in multi-hit games (six) and RBI (18)

Runs: 2, 10 times (last vs. Stetson, 3/9/2016)

Hits: 3, five times (last vs. Manhattan, 3/4/2016)

RBI: 4, twice (last vs. Boston College, 3/7/2014) Walks: 3, twice (last at Clemson, 4/27/2014)

Intends to major in biochemistry

41 • ALEX MACDONAGH

6-0 • 177 • FR • Milton, MA • Milton Academy

Joined team in spring as walk-on \cdot will add to catcher depth

Two-year letterwinner in baseball at Milton Academy

16 • EDGAR MICHELANGELI

6-1 • 210 • R-JR • Miami, FL • Florida Christian

• Hit 5-for-18 (.278) with three RBI last week in five games

.340 average through first 15 starts is fourth-highest on UM

Had one hit in team's series with Florida, started all three games

Started all three games vs. Rutgers (2 DH, 1 2B) - hit .182 (2-11)

Saw action in 36 games in 2015 - has played in 11 of 12 games

Can play both third base and second base - will be factor in INF

Saw action in two postseason games, including CWS debut vs. UF

Sat out 2013 season due to NCAA transfer rules (Miami-Dade Coll)

3 0 0 9 0.1

8 0 0 23

Hit .231 with four doubles and six RBI in 65 at bats in 2015

PLAYER PROFILES

31 • BARRY BUCHOWSKI

6-3 • 215 • JR • Moorestown, NJ • Indian River State

- Had first career RBI sacrifice fly in team's series vs. Manhattan
- Made Miami debut in finale vs. Rutgers as replacement leftfielder
- Four-year high school letterman started college career at Tulane

CAREER STATISTICS

YEAR AVG GP-GS AB R H 2B 3B HR RBI SB-A 2016 .000 4-0 2 0 0 0 0 1 0-0

9 • CARL CHESTER

6-0 • 200 • SO • Longwood, FL • Lake Brantley

- Catalyst vs. VT: 4-for-10, 3 RS, 3-3 SB, 1 BB, 2 HBP, .500 OBP
- .443 on-base percentage is second-best on team to Collins
- Reached base three times (2-for-3, HBP) in win over Stetson (3/9)
- Showed power with five HRs in '15; also is fastest player on team
- Ranked No. 59 college prospect for 2017 Draft by D1Baseball.com
- Scored game-winning run as pinch runner vs. Arkansas at CWS
- Selected in 38th round of 2014 MLB Draft by Milwaukee Brewers
- Ranked No. 69 high school prospect by *Baseball America* in 2014

CAREER STATISTICS

BI SB-A 7 5-8 25 11-14	Ā
7 59	
/ 5.0	3
25 11-14	1
32 16-22	2
	25 11-14 32 16-22

CAREER HIGHS

At Bats: 6, vs. Wake Forest, 3/21/2015 Runs: 2, nine times (last vs. Bethune-Cookman, 5/6/2015) Hits: 3, three times (last vs. FGCU, 3/2/2016) RBI: 2, twice (last vs. Virginia Tech, 4/11/2015) HUM: P. C. State (State State)

Walks: 2, twice (last at Wake Forest, 3/20/2015)

Hitting Streak: 7 (2015)

0 • ZACK COLLINS

6-3 • 220 • JR • Pembroke Pines, Fla. • Amer Heritage

- Has reached base in 11 straight games; .576 OBP is team high
- Hit .333 last week (5-for-15) w/two home runs, six RBI, .500 OBP
- Had fourth career multi-HR game vs. FGCU (3/2) 5 HRs team-high
- Returning leader in H, 2B, 3B, HR, RBI, OBP, SLG, BB, TB, runs
- 1 of just 50 on Golden Spikes Award Watch List by USA Baseball
- Rawlings 3T All-America in 2015; tied for sixth in nation w/70 RBI
- Rated No. 2 catcher in country entering 2016 by D1Baseball.com
- Ranked No. 17 Draft-eligible college prospect by D1Baseball.com
- Became 1st Cane since Y. Alonso (2006) w/HR as career-first hit
- Drafted by Cincinnati Reds in 27th round of 2013 MLB Draft

CAREER STATISTICS

YEAR	AVG	GP-GS 16-16 66-66 61-58	AB	R	Н	2B	3B	HR	RBI	SB-A
2016	.400	16-16	45	12	18	0	0	5	19	0-1
2015	.302	66-66	242	61	73	14	5	15	70	7-8
2014	.298	61-58	205	32	61	14	3	11	54	0-0
CAREER	.309	143-140	492	105	152	28	8	31	143	7-9

CAREER HIGHS

At Bats: 8, vs. Florida State, 4/24/2015 Runs: 4, vs. NYIT. 5/8/2015

Hits: 4, twice (last vs. NYIT, 5/8/2015)

RBI: 6, at NC State, 3/30/2014 Walks: 3, seven times (last vs. St. Thomas, 2/24/2016)

Hitting Streak: 15 games (2015)

44 • PETER CROCITTO

6-0 • 205 • SO • Palm City, FL • South Fork

- Had one double and one run scored in last start vs. Florida (2/27)
- Will see increased role in 2016 after hitting .389 in 2015
- Swung bat well in fall and spring, impressed in practices
- Four-year letterman at South Fork; named team MVP in final year

CAREER STATISTICS

TheUBaseball

MiamiHurricanes

UNILLI		110110	•								
YEAR	AVG	GP-GS	AB	R	Н	2B	3B	HR	RBI	SB-A	
2016	.250	8-4	16	1	4	1	0	0	0	0-0	
2015	.389	14-0	18	4	7	4	0	0	4	0-0	
CAREER	.303	22-4	34	5	11	5	0	0	4	0-0	

CROCITTO CAREER HIGHS

OF

CF

C

1B/3B

At Bats: 4, vs. Rutgers, 2/19/2016 Runs: 1, three times (last vs. Florida State, 4/25/2015) Hits: 2, vs. Rutgers, 2/19/2016 RBI: 1, four times (last at Pittsburgh, 5/2/2015) Hitting Streak: 3 games

40 • JOE GOMEZ

6-0 • 190 • JR • Wellington, FL • Indian River State

- Saw action in all three games vs. Manahttan went went 3-for-4
- Played two seasons at Indian River State before moving to Miami
- Will serve as primary backup catcher to Zack Collins in 2016
- Helped lead team to back-to-back district title at King's Academy

CAREER STATISTICS

YEAR	AVG	GP-GS	AB	R	Н	2B	3B	HR	RBI	SB-A
2016	.750	3-0	4	3	3	1	0	0	2	0-0

10 • ROMY GONZALEZ

6-2 • 200 • FR • Miami, FL • American Senior

- Had opened career on four-game hitting streak in 1st four starts
- Scored five runs and had two RBI in team's series with Manhattan
- Only freshman in Opening Day lineup starter at third base
- Heralded recruit w/RH power · Miami Herald All-Dade (2013-15)
- Checked in at No. 44 in D1Baseball's college freshman rankings
- Batted .420 with four HRs and 36 RBI senior season at American

CAREER STATISTICS

YEAR	AVG	GP-GS	AB	R	н	2B	3B	HR	RBI	SB-A	
2016	.143	13-12	42	7	6	4	0	0	2	0-0	

24 • JACOB HEYWARD

6-3 • 210 • JR • McDonough, GA • Eagle's Landing Christian

- Belted first home run of season last time out (2R) vs. VT (3/13)
- Led team with .353 average in five starts last week (6-for-17)
- Highlight reel catch was #2 on SportsCenter Top 10 on March 5
 Had breakout season in second year emerging as starting LE
- Had breakout season in second year, emerging as starting LF
 Coaches think his toolset stacks up against nation's best
- Coaches think his toolset stacks up against nation's best
 Ranked No. 65 Draft-eligible college prospect by D1Baseball.com
- Ranked No. 65 Drant-engible conege prospect by DTBasedan.com
 2015 CWS All-Tourney pick: hero w/walkoff hit & HR vs. Arkansas
- 2010 GWS All-Tourney pick, nero w/walkoff fill & Hn vs. Alkalisas
 Older buddes is seen Objects O be set Colder based becault
- Older brother is new Chicago Cubs outfielder Jason Heyward

CAREER STATISTICS

YEAR	AVG	GP-GS	AB	R	Н	2B	3B	HR	RBI	SB-A
2016	.231	16-16	52	11	12	3	0	1	6	2-4
2015	.327	56-22	110	37	36	4	0	4	24	7-9
2014	.205	24-11	44	8	9	2	0	0	4	0-1

CAREER .279	96-49	204	56	57	8	0	5	34	9-14

CAREER HIGHS

At Bats: 5, three times (last vs. Columbia, 6/1/2015) Runs: 3, four times (last vs. Maine, 3/8/2016)

Hits: 3, four times (last vs. Maine, 3/8/2016)

LOPEZ CAREER STATISTICS

.303

.243 59.58 181 17 44 1 0

49-47 165 29 50 9

CAREER .257 175-172 579 77 149 21

YEAR AVG GP-GS AB

2016 .324 10·10 34 8 11 5 0 0 4 0·1

2015

2014 .233 56-56 189 23 44 6

2013

RBI: 6, vs. Georgia Tech, 5/16/2015 Walks: 2, three times (last vs. Georgia Tech, 5/15/2015)

Steals: 2, twice (last vs. Maine, 3/8/2016) Hitting Streak: 8 games (2015)

51 • BRANDON LOPEZ

6-3 • 210 • JR • McDonough, GA • Eagle's Landing Christian

Had .295 average last week (5-for-17) w/ five doubles. .400 OBP

- · Went 2-for-3 with two doubles, two runs scored vs. Stetson (3/9)
- One of just 3 seniors on team (Woodrey, Sosa) four-year starter
- Had big season for Miami in CWS run in 2015, hitting .303
- Has started 172 games at SS since freshman season in 2013
 Ranked No. 37 shortston nationwide by D1Baseball.com
- Finished 3-for-3 at the plate in CWS debut against Florida in 2015
- Known for highlight-reel plays in infield and powerful arm at SS
- Started 2016 season on bench to suspension missed 6 games

H 2B 3B HR RBI SB-A

23

15 5-7

0 29 6-11

3 1 71

2 0

1.2

12.20

R

@CanesBaseball

@Coach3Morris

STARTING PITCHER PROFILES



Senior (2016)...

Made first career start on Opening Day and struck out four batters over five innings to earn a victory over Rutgers (Feb. 19)..Struck out career high 10 batters over eight shutout innings last time out vs. Manhattan (March 4)...One of 30 candidates for Senior CLASS Award, recognizing excellence on & off diamond.

Junior (2015)...

Stepped up in first season as starting pitcher, tossed at least 6.0 innings in every regular season start but one and earned second-team All-ACC recognition... Second among all pitchers with seven wins and first with 103.0 innings...2.88 ERA was lowest among weekend starters...Tossed first completegame, one-hit shutout by Miami pitcher since J.D. Cockroft in 2003...Moved up to Friday night role after Florida series, beginning vs Wright State (Feb. 20).

Sophomore (2014)...

Served as one of team's most reliable relievers, finishing with 31 appearances totaling 49.2 innings...Recorded 2.54 ERA – third-lowest among bullpen regulars...19 of 31 appearances were of more than one inning...Made six postseason appearances: three in ACC Championship (May 21-24), and three in Coral Gables Regional (May 31-June 2).

Freshman (2013)...

Saw action in 19 games including three starts...Totaled 40.1 innings, fifth-most of any pitcher on staff...Ended season with 4-0 record and 3.12 ERA...Opened season as midweek starter before shifting to bullpen.

CAREER HIGHS

Innings: 9.0, vs. Georgia Tech, 5/14/2015 Hits Allowed: 11, vs. Louisville, 3/7/2015 Runs Allowed: 9, at Virginia Tech, 3/11/2016 Earned Runs Allowed: 8, at Virginia Tech, 3/11/2016 Strikeouts: 10, vs. Manhattan (3/4/2016) Walks: 5, vs. FAU, 2/20/2013

CAREER S	STATIS	TICS								
YEAR	ERA	W·L	APP	IP	Η	R	ER	BB	SO	B/AVG
2016	6.10	2-2	4	20.2	23	15	14	6	15	.284
2015	2.88	7-2	17	103.0	90	50	33	24	62	.234
2014	2.54	4-0	31	49.2	38	14	14	11	36	.221
2013	3.12	4-0	19	40.1	35	18	14	14	30	.230
CAREER	3.16	17-4	71	213.2	186	97	75	55	143	



Sophomore (2016)...

Dazzled in first career start, striking out seven batters over six shutout innings to earn a win over Rutgers (Feb. 20)...Earned second straight victory with five solid innings vs. No. 1 Florida (Feb. 27), allowing just one earned run...Struck out five batters in 106-pitch outing, allowing four hits, one earned run and four walks to earn third win of season over Manhattan (March 5)...Struck out nine batters but got no-decision after allowing five runs at Virginia Tech (3/12).

True Freshman (2015)...

Served as team's top lefthanded reliever in first season and turned in dominant campaign...Recognized with Louisville Slugger Freshman All-America honors from *Collegiate Baseball Newspaper*...Recorded 1.94 ERA in team-leading 37 appearances (lowest among qualifying relievers), totaling 53 strikeouts in 41.2 innings...Held opponents to paltry .182 batting average and finished with 3-2 record...53 strikeouts were most among all relievers and fifth-most on staff... Totaled four strikeouts in ACC Baseball Championship outing vs. Notre Dame (May 23), where he pitched 2.1 innings...Tossed 2.0 innings in back-to-back NCAA Coral Gables Super Regional games vs. VCU (June 5-6) and combined to strike out five batters...Saw action in all three games of team's run at College World Series, tossing 3.2 combined innings with three combined strikeouts.

High School/Prep...

Selected by Cincinnati Reds in 40th Round of 2014 MLB First-Year Player Draft...Ranked No. 240 national high school prospect by Perfect Game...Helped lead Mater to 2014 state championship...Finished pitching career with 25-4 record and 237 strikeouts...Hit seven home runs with 143 RBI over four seasons, including three home runs and 41 RBI in final year...

CAREER HIGHS

Innings: 6.0, tiwce (last vs. Manhattan, 3/5/2016) Hits Allowed: 7, at Virginia Tech, 3/12/2016 Runs Allowed: 5 at Virginia Tech, 3/12/2016 Earned Runs Allowed: 4, at Virginia Tech, 3/12/2016 Strikeouts: 9, at Virginia Tech, 3/12/2016 Walks: 4, twice (last vs. Manhattan, 3/5/2016)

YEAR	ERA	W-L	APP	IP	H	R	ER	BB	SO	B/AVG
2016	2.57	3-0	4	21.0	16	8	6	10	25	.208
2015	1.94	3-2	37	41.2	26	13	9	19	53	.182
CAREER	2 15	6.2	/11	62.2	12	21	15	29	78	







STARTING PITCHER PROFILES



Junior (2016)...

Made first start as member of rotation against Rutgers (Feb. 21) and tossed seven shutout innings...Rebounded with strong start in win over Manhattan · 6.0 IP, 5 H, 0 R, 0 BB, 3 Ks (March 6)...Allowed two unearned runs and five hits in start at Virginia Tech (3/13), with seven strikeouts over seven innings.

Sophomore (2015)...

Served as one of team's top pitchers in second season, ending year as No. 4 starter and primary left-handed long reliever...Made 23 appearances with 11 starts...Recorded 3.69 ERA and led all pitchers with 80 strikeouts...83.0 innings were third-most among all pitchers...Walked 17 batters...Tied for second on team with seven wins (7-1)...Tossed 7.2 innings with one earned run and nine strikeouts vs. Barry to pick up first win of his season (Feb. 25)...Struck out career-best 11 batters in 7.0 scoreless innings against Stetson (March 11)... Helped clinch NCAA Coral Gables Regional with 6.0 innings in finale vs. Columbia (June 1)... Made three relief appearances in College World Series (June 13-17), including 2.0 innings in CWS finale vs. Florida (June 17).

Freshman (2014)...

Saw action in 11 games, including three starts...Finished with 18 strikeouts... Recorded career-first start against Villanova (March 5), allowing two runs while striking out career-high eight...Struck out 11 batters in three starts.

High School/Prep...

Earned first-team All-Dade recognition from *Miami Herald* for final two seasons at Westwood Christian...Recorded 5-2 record with 1.85 ERA as senior, guiding WC to first state championship history...Program's all-time record in strikeouts.

CAREER HIGHS

Innings: 7.2, vs. Barry, 2/25/2015 Hits Allowed: 11, vs. FGCU, 3/25/2015 Runs Allowed: 7, vs. FGCU, 3/25/2015 Earned Runs Allowed: 5, vs. FGCU, 3/25/2015 Strikeouts: 11, vs. Stetson, 3/11/2015 Walks: 3, at Virginia Tech, 3/13/2016

CAREER S	STATIS	TICS								
YEAR	ERA	W-L	APP	IP	H	R	ER	BB	SO	B/AVG
2016	1.07	3-1	4	25.1	19	6	3	6	15	.218
2015	3.69	7-1	23	83.0	88	37	34	17	80	.275
2014	6.30	0-1	11	20.0	22	16	14	10	18	.282
CAREER	3.98	10-3	38	128.1	129	59	51	33	113	



Sophomore (2016)...

Made first career start vs. St. Thomas (Feb. 24) and allowed six hits over four innings, exited with no-decision...Pitched three scoreless innings of relief vs. Florida (Feb. 26)...Tossed career-best 5.2 innings and had career-high seven strikeouts in second start vs. FGCU (March 2), picking up first win of career... Earnd win with line of 6.0 innings, 6 H, 1 R, 1 BB, 6 Ks vs. Maine (March 8).

Freshman (2015)...

Saw action in 10 games in first season and recorded 1.93 ERA...Struck out 10 batters in 14.0 innings...Made career debut vs. Rutgers (Feb. 14)...Tossed 2.0 innings at Florida (Feb. 20)...Struck out two batters in 2.0 scoreless innings vs. Florida State (April 24)...Made final appearance of season vs. NYIT (May 8), striking out career-high four batters and surrendering just one hit.

High School/Prep

Ranked No. 210 national high school prospect by Perfect Game...Four-year letterwinner at Trinity Catholic...Led team to state championship in final season... Named 2014 FACA 4A Player of the Year and 2014 Florida Dairy Farmers 4A Player of the Year..Earned Pitcher of the Year recognition from Ocala Star-Banner in 2014...Finished final season with 8-1 record...Struck out 97 batters in 55.1 innings, allowing just five earned runs with 0.63 ERA...Struck out 111 batters junior season, finishing with 1.2 ERA.

High School/Prep...

Son of John and Linda...Has two brothers, Jon (25) and Joe (23)...Won English Award and Student-Athlete Award in final year at Trinity Catholic...Boasted 4.4 cumulative GPA...Member of Spanish Honor Society...Intends to major in sports administration.

CAREER HIGHS

Innings: 6.0, vs. Maine, 3/8/2016 Hits Allowed: 6, three times (last vs. Maine, 3/8/2016) Runs Allowed: 3, vs. Rutgers, 2/14/2015 (G2) Earned Runs Allowed: 2, three times (last vs. FGCU, 3/2/2016) Strikeouts: 7, 5.2, vs. FGCU, 3/2/2016 Walks: 3 vs. Florida, 2/26/2016

CAREER S	STATIS ⁻	TICS								
YEAR	ERA	W-L	APP	IP	H	R	ER	BB	SO	B/AVG
2016	2.41	2-0	4	18.2	19	5	5	5	15	.283
2015	1.93	0-0	10	14.0	13	5	3	7	10	.236
CAREER	2.36	2-0	14	32.2	32	10	8	12	25	









2016 Miami Hurricanes Baseball Overall Statistics for Miami (FL) (as of Mar 13, 2016) (All games Sorted by Batting avg)



Record: 13-3 Home: 11-2 Away: 2-1 ACC: 2-1

	1				-												۱.			I		
Player	avg	gp-gs	ab	r	h	2b	<u>3b</u>	hr	rbi	tb	slg%	bb	hp	SO Q	gdp	ob%	sf	sh	sb-att	ро	а	e fld%
Zack Collins	.400	16-16	45	12	18	0	0	5	19	33	.733	19	1	9	2	.576	1	0	0-1	111	5	3 .975
Johnny Ruiz	.368	16-16	57	7	21	5	0	1	18	29	.509	7	1	7	1	.433	2	0	1-3	42	40	1 .988
Carl Chester	.351	16-16	57	15	20	5	0	0	7	25	.439	4	7	8	0	.443	2	5	5-8	34	0	0 1.000
Edgar Michelangeli	.340	15-15	53	9	18	1	0	0	8	19	.358	4	0	8	2	.386	0	2	0-2	9	20	1 .967
Brandon Lopez	.324	10-10	34	8	11	5	0	0	4	16	.471	2	3	7	1	.410	0	1	0-1	17	25	2.955
Christopher Barr	.288	16-16	59	10	17	1	1	0	7	20	.339	5	5	11	0	.380	2	1	5-5	127	10	1 .993
Willie Abreu	.259	16-16	54	11	14	3	0	2	10	23	.426	5	1	21	0	.333	0	3	0-2	38	1	0 1.000
Jacob Heyward	.231	16-16	52	11	12	3	0	1	6	18	.346	12	2	16	0	.388	1	1	2-4	21	1	1 .957
Randy Batista	.222	12-7	27	3	6	0	0	0	2	6	.222	4	1	7	1	.344	0	2	0-1	6	14	0 1.000
Romy Gonzalez	.143	13-12	42	7	6	4	0	0	2	10	.238	2	1	13	1	.200	0	3	0-0	6	15	3.875
Joe Gomez	.667	4-0	6	3	4	1	0	0	2	5	.833	0	1	1	0	.714	0	0	0-0	9	1	0 1.000
Peter Crocitto	.250	8-4	16	1	4	1	0	0	0	5	.313	1	1	3	0	.333	0	1	0-0	4	0	0 1.000
Ryan Alvarez	.000	4-0	4	0	0	0	0	0	0	0	.000	0	0	1	0	.000	0	0	0-0	1	0	0 1.000
Barry Buchowski	.000	4-0	2	0	0	0	0	0	1	0	.000	0	0	2	0	.000	1	0	0-0	2	0	0 1.000
Totals	.297	16	508	97	151	29	1	9	86	209	.411	65	24	114	8	.396	9	19	13-27	432	172	13 .979
Opponents	.231	16	532	59	123	14	1	10	56	169	.318	52	8	122	9	.308	3	7	8-13	404	154	22 .962

LOB - Team (124), Opp (111). DPs turned - Team (9), Opp (12).

(All games Sorted by Earned run avg)

Player	era	w-l	app gs	cg	sho	sv	ip	h	r	er	bb	so	2b	3b	hr	b/avg	wp	hp	bk s	sfa s	sha
Danny Garcia	1.07	3-1	44	0	0/0	0	25.1	19	6	3	6	15	0	0	0	.218	1	2	0	1	2
Jesse Lepore	2.41	2-0	4 3	0	0/0	0	18.2	19	5	5	5	15	2	0	3	.275	1	1	0	0	1
Michael Mediavilla	2.57	3-0	4 4	0	0/1	0	21.0	16	8	6	10	25	3	0	1	.208	1	2	0	2	0
Thomas Woodrey	6.10	2-2	4 4	0	0/1	0	20.2	23	15	14	6	15	1	0	4	.284	1	1	0	0	3
Devin Meyer	0.00	0-0	2 0	0	0/0	0	2.0	1	0	0	1	0	0	0	0	.167	0	0	0	0	0
Bryan Garcia	0.96	0-0	8 0	0	0/1	5	9.1	3	1	1	4	18	0	0	1	.097	1	0	0	0	0
Keven Pimentel	1.17	1-0	31	0	0/0	0	7.2	6	1	1	2	5	1	0	0	.200	1	0	0	0	0
Ryan Guerra	2.45	0-0	1 0	0	0/0	0	3.2	1	1	1	2	3	0	0	0	.083	0	1	0	0	0
Cooper Hammond	3.18	0-0	7 C	0	0/1	0	5.2	2	2	2	0	6	1	0	0	.100	0	0	0	0	0
Frankie Bartow	3.86	1-0	9 0	0	0/1	0	11.2	13	5	5	1	3	5	0	0	.283	0	0	0	0	1
Isaiah Musa	5.06	0-0	4 C	0	0/0	0	5.1	4	3	3	7	4	0	0	0	.211	0	0	0	0	0
Daniel Epstein	6.75	0-0	2 0	0	0/1	0	1.1	3	1	1	1	0	0	0	0	.429	0	0	0	0	0
Andrew Cabezas	8.49	1-0	6 0	0	0/0	0	11.2	13	11	11	7	13	1	1	1	.277	1	1	0	0	0
Totals	3.31	13-3	16 16	0	2/2	5	144.0	123	59	53	52	122	14	1	10	.231	7	8	0	3	7
Opponents	4.81	3-13	16 16	1	1/0	0	134.2	151	97	72	65	114	29	1	9	.297	10	24	2	9	19

PB - Team (0), Opp (1). Pickoffs - Team (7), Lepore, J. 3, Garcia, D. 2, Woodrey, T. 1, Mediavilla 1, Opp (4).







minut mmmm,

2016 Miami Hurricanes Baseball Overall Statistics for Miami (FL) (as of Mar 13, 2016) (All games Sorted by Fielding pct)

Player	c	ро	а	е	fld%	dp	sba	csb	sba%	pb	ci
Willie Abreu	39	38	1	0	1.000	0	0	0		0	0
Carl Chester	34	34	0	0	1.000	0	0	0		0	0
Randy Batista	20	6	14	0	1.000	2	0	0		0	0
Joe Gomez	10	9	1	0	1.000	0	0	0		0	0
Michael Mediavilla	10	2	8	0	1.000	0	5	0	1.000	0	0
Jesse Lepore	7	0	7	0	1.000	1	0	2	.000	0	0
Thomas Woodrey	6	1	5	0	1.000	0	0	2	.000	0	0
Frankie Bartow	6	1	5	0	1.000	0	0	0		0	0
Peter Crocitto	4	4	0	0	1.000	1	0	0		0	0
Andrew Cabezas	3	1	2	0	1.000	0	1	0	1.000	0	0
Barry Buchowski	2	2	0	0	1.000	0	0	0		0	0
Cooper Hammond	2	0	2	0	1.000	0	1	0	1.000	0	0
Keven Pimentel	1	0	1	0	1.000	0	0	0		0	0
Ryan Alvarez	1	1	0	0	1.000	0	0	0		0	0
Ryan Guerra	1	0	1	0	1.000	0	0	0		0	0
Christopher Barr	138	127	10	1	.993	8	0	0		0	0
Johnny Ruiz	83	42	40	1	.988	9	0	0		0	0
Zack Collins	119	111	5	3	.975	0	8	2	.800	0	0
Edgar Michelangeli	30	9	20	1	.967	3	0	0		0	0
Jacob Heyward	23	21	1	1	.957	0	0	0		0	0
Brandon Lopez	44	17	25	2	.955	3	0	0		0	0
Danny Garcia	10	0	9	1	.900	1	0	1	.000	0	0
Romy Gonzalez	24	6	15	3	.875	0	0	0		0	0
Daniel Epstein	0	0	0	0	.000	0	0	0		0	0
Devin Meyer	0	0	0	0	.000	0	0	0		0	0
Isaiah Musa	0	0	0	0	.000	0	1	0	1.000	0	0
Bryan Garcia	0	0	0	0	.000	0	0	0		0	0
Totals	617	432	172	13	.979	9	8	5	.615	0	0
Opponents	580	404	154	22	.962	12	13	14	.481	1	0

Hitting minimums - 9 Games 3 AB Pitching minimums - 1 Games 1.0 IP/Game







2016 Miami Hurricanes Baseball Games Summary for Miami (FL) (as of Mar 15, 2016) (All games)



Score I Miami (Oppone	(FL)	ngs	1 9 12	1	2 1 3	3 10 9	4 17 4	5 7 5	6 7 5	7 15 8	8 10 10	9 10 3	EX 1 0	т	otal 97 59
	F	Non-Co Hom Awa Ne Da Nigl vs Le	Over onferen ne gam ay gam utral si ay gam nt gam ft start	all ce es es te es es es		13- 2- 11- 2- 0- 4- 9- 7- 6-	1 2 2 1 0 2 1				After	- 7 le - 7 le t - 8 le	railir tie eadir railir tie		12-0 1-3 0-0 13-0 0-3 0-0 12-0 1-3 0-0
		1-Rัเ 2-Rเ 5+Rเ	nt start In gam In gam In gam a innin	es es es		1- 3- 5- 1-	0 0 2				2+	hor าom	ne ru e rur	มท าร	7-2 4-1 2-0
		Scoring	Shutou			2- 1-	_		Ор		ent 0 1	hor		ın	7-1 5-1 1-1
			3-5 ru 6-9 ru 10+ ru	ns ns		3- 6- 3-	2 0				Мас	le 0	erro L erro erro	rs or	6-1 3-2 4-0
	Op		0-2 ru 3-5 ru 6-9 ru 10+ ru	ns ns		8- 3- 2- 0-	1 1				o. mac	1	l erro	or	1-2 7-0 5-1
	Scored in 1st inning Opp. scored in 1st Scores first Opp. scores first)ut-hit •hit by Hi	opp		nt	12-0 1-3 0-0
Record Runs W-L	l when 0 0-1	team s 1 0-0	2 1-0		3 -2		1 -0	5 1-0	6 2-		7 3-0		8 -0	9 0-0	10+ 3-0
Record Runs W-L	l when 0 2-0	oppon 1 2-0	ent sc 2 4-0		es: 3 -0	2 2-	1 -0	5 0-1	6 2-	5 •0	7 0-1		8 -0	9 0-0	10+ 0-1
Record Inn. W-L	l when 1 6-0	leadin 2 8-0	3	4	4 -0		5 -0	6 12-0	7 13		8 12-0				
Record Inn. W-L	1 when 1 2-3	trailin 2 1-3	g afte r 3 2-3	4	4 -3		5 ·3	6 1-3		, .3	8 1-3				
Record Inn. W-L	1 when 1 5-0	tied af 2 4-0	ter: 3 4-0		4 -0		5 •0	6 0-0		, •0	8 0-0				
Current Longest Longest	t winnin	ig strea	k: 6												
Home a Away a Total at	ittendar ttendan tendan	nce: 4 ice: 2 ce: 43	0728(867(595(1	13 3 0 16 0	3 da date date	ates a es av es av	avg /g = /g =	= 31 955 2724	32) ;) 4)						







2016 Miami Hurricanes Baseball Miscellaneous Stats for Miami (FL) (as of Mar 15, 2016) (All games)



Multiple Hit Games	2	3	4	5+	Total
Zack Collins	7	-	-	-	7
Carl Chester	4	2	-	-	6
Johnny Ruiz	3	2	1	-	6
Edgar Michelangeli	1	4	-	-	5
Willie Abreu	5	-	-	-	5
Christopher Barr	4	1	-	-	5
Brandon Lopez	2	1	-	-	3
Peter Crocitto	1	-	-	-	1
Randy Batista	1	-	-	-	1
Joe Gomez	1	-	-	-	1
Jacob Heyward	-	1	-	-	1
TEAM	29	11	1	0	41

Hitting Streaks	Longest	Current
Christopher Barr	5	2
Brandon Lopez	4	-
Johnny Ruiz	4	-
Edgar Michelangeli	4	2
Zack Collins	4	1
Carl Chester	4	4
Romy Gonzalez	4	-
Joe Gomez	3	3
Jacob Heyward	3	3
Willie Abreu	2	-
Randy Batista	2	-
Peter Crocitto	1	1

Multiple RBI Games	2	3	4	5+	Total
Zack Collins	1	2	2	-	5
Johnny Ruiz	1	2	1	-	4
Edgar Michelangeli	3	-	-	-	3
Willie Abreu	2	-	1	-	3
Carl Chester	2	-	-	-	2
Brandon Lopez	1	-	-	-	1
Randy Batista	1	-	-	-	1
Jacob Heyward	1	-	-	-	1
Romy Gonzalez	1	-	-	-	1
Christopher Barr	1	-	-	-	1
TEAM	14	4	4	0	22

Reached Base Streaks	Longest	Current
Zack Collins	11	11
Brandon Lopez	8	-
Jacob Heyward	7	3
Christopher Barr	7	2
Carl Chester	6	4
Edgar Michelangeli	6	2
Johnny Ruiz	6	6
Willie Abreu	4	-
Romy Gonzalez	4	-
Joe Gomez	3	3
Peter Crocitto	2	1
Randy Batista	2	1







2015 Miami Hurricanes Baseball #19 UCF at #9 Miami (FL)

Apr 15, 2015 at Coral Gables, Fla. (Mark Light Field)



a lob

4

2

0

0

1

0

0

0 0

9

0 0

3 0

0 2

0 0

6 0

0 0

UCF 2 (25-13)

Miami (FL) 4 (29-9)

Player	ab	r	h	rbi	bb	so	ро	а	lob	Player	ab	r	h	rbi	bb	so	ро	а
MOORE, Dylan ss	4	0	1	0	0	1	2	2	0	Ricky Eusebio cf	4	0	1	0	1	1	2	0
MARSH, Kyle lf	3	1	1	0	1	0	4	0	1	Garrett Kennedy dh	3	0	1	2	1	0	0	0
VASQUEZ, James 1b	2	0	0	0	0	0	5	0	1	George Iskenderian 2b	4	1	0	0	0	1	3	3
WILLIAMS, Tommy 3b	4	1	1	1	0	1	0	4	1	Zack Collins c	4	0	1	1	0	0	6	1
BARBER, Erik rf	4	0	1	1	0	1	2	0	0	David Thompson 3b	3	0	1	0	1	0	1	0
DIORIO, Matt dh	3	0	0	0	1	2	0	0	0	Willie Abreu rf	3	1	1	1	0	1	1	0
HEISER, Logan c	3	0	0	0	1	0	5	2	0	Jacob Heyward rf	1	0	1	0	0	0	1	0
GELLINGER, Kam 2b	3	0	0	0	0	2	5	1	0	Brandon Lopez ss	3	1	1	0	0	1	1	6
WOODS, JoMarcos cf	3	0	0	0	0	0	1	0	1	Christopher Barr 1b	1	0	1	0	2	0	10	0
HOWELL, Robby p	0	0	0	0	0	0	0	0	0	Carl Chester If	3	1	1	0	0	1	2	1
HUKARI, Harrison p	0	0	0	0	0	0	0	1	0	Danny Garcia p	0	0	0	0	0	0	0	0
Totals	29	2	4	2	3	7	24	10	5	Daniel Briggi p	0	0	0	0	0	0	0	0
										Michael Mediavilla p	0	0	0	0	0	0	0	0
										Cooper Hammond p	0	0	0	0	0	0	0	0
										Bryan Garcia p	0	0	0	0	0	0	0	0
										Totals	29	4	9	4	5	5	27	11

Score by Innings	1	2	3	4	5	6	7	8	9	R	н	E
UCF	1	0	0	1	0	0	0	0	0	2	4	2
Miami (FL)	0	1	1	0	0	0	2	0	Х	4	9	0

E - HOWELL, R. 2(2). DP - UCF 1; Miami 1. LOB - UCF 5; Miami 9. HR - WILLIAMS, T.(5); Abreu, W.(2). HBP -VASQUEZ, J. 2; Chester, C.. SH - Lopez, B.(3); Barr, C.(5). SB - Iskenderian(14); Chester, C.(10).

UCF	ip	h	r	er	bb	so	ab	bf	np
HOWELL, Robby	5.1	4	2	2	3	2	19	23	89
HUKARI, Harrison	2.2	5	2	2	2	3	10	14	41

Miami (FL)	ip	h	r	er	bb	so	ab	bf	np
Danny Garcia	5.1	4	2	2	2	3	18	21	93
Daniel Briggi	1.0	0	0	0	1	2	3	4	16
Michael Mediavilla	0.2	0	0	0	0	1	2	2	11
Cooper Hammond	1.0	0	0	0	0	0	3	4	14
Bryan Garcia	1.0	0	0	0	0	1	3	3	12

Win - Mediavilla (2-1). Loss - HUKARI, H. (4-2). Save - Garcia, B. (8).

WP - Garcia, D.(3). HBP - by Garcia, D. (VASQUEZ, J.); by HOWELL, R. (Chester, C.); by Hammond, C. (VASQUEZ, J.). Pitches/strikes: HOWELL, R. 89/48; HUKARI, H. 41/29; Garcia, D. 93/52; Briggi, D. 16/9; Mediavilla 11/6; Hammond, C. 14/10; Garcia, B. 12/8.

Umpires - HP: AJ Lostaglio 1B: Josh Miller 3B: Joseph Judkowitz Start: 6:03 p.m Time: 2:54 Attendance: 2184 Weather: 82 deg. Partly Cloudy SE12mph





