

2017 MIAMI BASEBALL GAME NOTES

Contact: Camron Ghorbi • Miami Athletic Communications • 5821 San Amaro Drive • Coral Gables, FL 33146 HurricaneSports.com • Facebook • Twitter • Instagram: @CanesBaseball

a to Four National Championshing (1092–109E–1000, 2001) and 44 Consecutive NCAA Destease

Home to Four National Championships (1982, 1985, 1999, 2001) and 44 Consecutive NCAA Postseason Appearances

SERIES INFORMATION

Dates: Saturday, April 8, 2017 - Monday, April 10, 2017 Game Times: 7 p.m. | 2 p.m. | 7 p.m. Site: Coral Gables, Fla. / Mark Light Field (4,999)

TV: • ACC Network Extra (Saturday, Sunday)
 • ESPNU (Monday only)

Flagship Radio: 560 WQAM | WQAM.com (Sunday only)

Student Radio: WVUM 90.5 FM | WVUM.org (all games)

Spanish Radio: Radio Actualidad 1020 y 1040 (Saturday only)

Twitter Updates: @CanesBaseball / @MiamiHurricanes Live Stats: HurricaneSports.com Postgame Recap: HurricaneSports.com

Series History: Miami leads, 35-8 Coral Gables: Miami leads, 19-6 Durham: Miami leads, 15-2 Neutral: Miami leads, 1-0 First Meeting: March 28, 1966 - Miami lost, 1-3 (10) Last Meeting: April 17, 2016 - Miami won, 9-0 Streak: Miami, one win

MIAMI 13-

13-16, 5-7 ACC

2016: Last Game:	50-14, 21-7 ACC (first place, Coastal) April 5, 2017 (Coral Gables, Fla.) 14-2 win, St. Thomas (FL)
Head Coac DI Caree at UM: vs. Duke	er: 1,548-679-4 (36th season) 1,044-435-3 (24th season)
Saturday: Sunday: Monday:	JR RHP Jesse Lepore (1-4, 4.38 ERA) JR LHP Jeb Bargfeldt (2-2, 2.13 ERA) JR LHP Michael Mediavilla (3-4, 4.86 ERA)
DUIVE	


DUKE	16-15, 5-7 ACC
2016: Last Game:	33-24, 14-15 ACC (third place, Coastal) April 2, 2017 (Durham, N.C.) 2-6 loss, Pittsburgh
Head Coacl D1 Careo at Duke	er: 524-433-3 (17h season)
Twitter:	@DukeBASE
Saturday: Sunday: Monday:	FR LHP Adam Laskey (2-2, 7.29 ERA)

IPS TO OMAH




WEEKEND STORY LINES & NEWS

- Miami continues an eight-game homestand with a weekend series against Duke at Mark Light Field (ACC Network Extra).
- The Canes lead the all-time series with the Blue Devils 35-8, including a 19-6 lead in games played at Mark Light. The Hurricanes are 9-1 in their last 10 games against Duke, and swept the Blue Devils at Durham Bulls Athletic Park in 2016.
- Last time out, Miami topped St. Thomas (FL) 14-2 on Wed., April 5; 14 runs were the second-most scored by UM all year.
- Junior righthander Jesse Lepore (2-2, 2.39 ERA) will oppose Duke lefty Mitch Stallings (3-2, 4.18 ERA) in the opener.
- Sophomore Romy Gonzalez leads Miami with nine multi-hit games, eight multi-RBI games, six home runs and 22 RBI.
 Head coach Jim Morris has the fifth-most wins in Division I history (1,548), the third-most wins among active coaches, a
- .695 winning percentage (sixth among active coaches), and 189 more wins than the next active coach Mike Fox of UNC. • The Hurricanes had four different players earn Preseason All-America recognition; Michael Mediavilla, Jesse Lepore and
- Johnny Ruiz were recognized by Collegiate Baseball Newspaper while Carl Chester was honored by Baseball America.
- The Hurricanes made their 25th trip to the College World Series in 2016, finishing with a 50-14 record and a 21-9 mark in
- ACC play. Miami was the No. 3 national seed for the postseason, and won the **2016 ACC Regular Season Championship**. • The Canes had **seven** players selected in the 2016 MLB Draft, including Chicago White Sox' first-round pick **Zack Collins**.




<u>Game 1</u>: RHP **Jesse Lepore** 1-4, 4.38 ERA

PROJECTED STARTERS



<u>Game 2</u>: LHP **Jeb Bargfeldt** 2-2, 2.13 ERA



Game 3: LHP **Michael Mediavilla** 3-4, 4.86 ERA

			POTEN	TIAL	STAR	TING	LINEL	JP			
Pos.	#	Player	AVG	AB	R	Н	2B	3B	HR	RBI	SB-SBA
С	40	Joe Gomez	.147	68	8	10	0	0	2	7	0-0
1B	17	Christopher Barr	.125	56	9	7	3	0	0	3	0-0
2B	16	Edgar Michelange	li .154	78	10	12	1	0	1	8	2-3
SS	7	Brandon Gali	.250	60	7	15	2	1	0	9	3-4
3B	10	Romy Gonzalez	.271	107	22	29	6	1	6	22	9-9
LF	51	James Davison	.231	78	12	18	1	1	0	7	8-11
CF	9	Carl Chester	.266	109	18	29	5	0	2	15	5-7
RF	44	Michael Burns	.255	98	10	25	2	1	1	17	3-5
DH	28	Alex Sanchez	.000	9	3	0	0	0	0	2	1-1

2017 SCHEDULE (13-16, 5-7 ACC)

		(15-10, 5-/ ACC)	
DATE	DAY Saturday	OPPONENT FanFest & Alumni Game**	TIME / RESULT
Feb. 13 Feb. 17	Saturday Fridav	RUTGERS	W, 9-2 W, 3-0
Feb. 17 Feb. 18	Saturday	RUTGERS	W, 3-0 W, 8-4
Feb. 10	•		
	Sunday Wednesdav	RUTGERS% at FIU	L, 6-17
Feb. 22			postponed
Feb. 24	Friday	at #2 Florida	L, 0-
Feb. 25	Saturday	at #2 Florida	L, 0-2
eb. 26	Sunday	at #2 Florida	L, 2-6
March 1	Wednesday	at FAU	W, 5-2
March 3	Friday	DARTMOUTH	L, 0-'
March 4	Saturday	DARTMOUTH	W, 3-2
March 5	Sunday	DARTMOUTH%	L, 0-5
March 7	Tuesday	FIU	L, 1-12
March 8	Wednesday	at FIU	L, 2-3
March 10	Friday	#23 GEORGIA TECH*	W, 10-8
March 11	Saturday	#23 GEORGIA TECH*	L, 5-7 (11)
March 12	Sunday	#23 GEORGIA TECH*%	W, 17-7
March 14	Tuesday	MAINE	W, 4-3
March 15	Wednesday	MAINE	W, 7-2
March 17	Friday	at NC State*	L, 3-5
March 18	Saturday	at NC State*	L, 2-5
March 19	Sunday	at NC State*	W, 7-5
March 22	Wednesday	FAU	W, 7-5
March 24	Friday	at #8 North Carolina*	Ĺ, 2-7
March 25	Saturday	at #8 North Carolina*	L, 3-6
March 26	Sunday	at #8 North Carolina*	W, 6-2
March 29	Wednesday	at #12 FGCU	L, 0-3
March 31	Friday	WAKE FOREST*	L, 1-2
April 1	Saturday	WAKE FOREST*%	W, 5-0
April 2	Sunday	WAKE FOREST*%	L, 0-9
April 5	Wednesday	ST. THOMAS (FL)	W, 14-2
April 8	Saturday	DUKE*	7:00 p.m
April 9	Sunday	DUKE*%	2:00 p.m
April 10	Monday	DUKE*	7:00 p.m
April 12	Wednesday	FGCU	6:00 p.m
April 14	Friday	at Pittsburgh*	6:00 p.m
April 15	Saturday	at Pittsburgh*	3:00 p.m
April 16	Sunday	at Pittsburgh*	1:00 p.m
April 19	Wednesdav	FAU	6:00 p.m
April 21	Friday	FLORIDA STATE*%	7:00 p.m
April 22	Saturday	FLORIDA STATE*%	7:00 p.m
April 23	Sunday	FLORIDA STATE*%	1:00 p.m
April 26	Wednesday	FIU	6:00 p.m
April 28	Friday	at Boston College*	2:30 p.m
April 29	Saturday	at Boston College*	1:30 p.m
April 30	Sunday	at Boston College*	1:00 p.m
	Friday		7.00
May E	Friday	BETHUNE-COOKMAN%	7:00 p.m
	Cohund	BETHUNE-COOKMAN%	7:00 p.m
May 6	Saturday	DETININE CONTRACTOR	1:00 p.m
May 6 May 7	Sunday	BETHUNE-COOKMAN%	•
May 6 May 7 May 10	Sunday Wednesday	UCF	7:00 p.m
May 6 May 7 May 10 May 12	Sunday Wednesday Friday	UCF at Virginia*	7:00 p.m 6:00 p.m
May 6 May 7 May 10 May 12 May 13	Sunday Wednesday Friday Saturday	UCF at Virginia* at Virginia*	7:00 p.m 6:00 p.m 4:00 p.m
May 5 May 6 May 7 May 10 May 12 May 13 May 14	Sunday Wednesday Friday Saturday Sunday	UCF at Virginia* at Virginia* at Virginia*	7:00 p.m 6:00 p.m 4:00 p.m 1:00 p.m
May 6 May 7 May 10 May 12 May 13 May 14 May 16	Sunday Wednesday Friday Saturday Sunday Tuesday	UCF at Virginia* at Virginia* at Virginia* FGCU	7:00 p.m 6:00 p.m 4:00 p.m 1:00 p.m 7:00 p.m
May 6 May 7 May 10 May 12 May 13 May 14 May 16 May 18	Sunday Wednesday Friday Saturday Sunday Tuesday Thursday	UCF at Virginia* at Virginia* at Virginia* FGCU VIRGINIA TECH*%	7:00 p.m 6:00 p.m 4:00 p.m 1:00 p.m 7:00 p.m 7:00 p.m
May 6 May 7 May 10 May 12 May 13	Sunday Wednesday Friday Saturday Sunday Tuesday	UCF at Virginia* at Virginia* at Virginia* FGCU	7:00 p.m 6:00 p.m 4:00 p.m 1:00 p.m 7:00 p.m

May 23-28 Tues.-Sun. 2017 ACC Championship (Louisville, Ky.)

Home games in CAPS, played at Mark Light Field in Coral Gables, Fla.

indicates Atlantic Coast Conference game

% indicates game will be carried on 560 WQAM | all games carried on WVUM 90.5 FM

UNIVERSITY INFORMATION

Location	Coral Gables, Fla.
Enrollment	15,629
Founded	1925
Nickname	Hurricanes
Colors	Orange (PMS 1665), Green (PMS 3435) and White
President	Dr. Julio Frenk
Athletics Director	Blake James
Conference	Atlantic Coast Conference
Stadium / Capacity	Alex Rodriguez Park at Mark Light Field / 4,999
Ticket Office Phone	305-284-2263

BASEBALL COACHING / SUPPORT STAFF

DAGEDALE COACHING / 50	
Head Coach Record at Miami / Seasons Career Division I Record / Seasons Career Coaching Record / Seasons	Jim Morris 1,044-435-3 (.710) / 23 1,548-679-4 (.697) / 35 1,679-718-4 (.702) / 39
Associate Head Coach / Recruiting Coor. / H Assistant Coach / Pitching Assistant Coach / Catchers Norb	litting Gino DiMare (Miami, 1998) J.D. Arteaga (Miami, 2002) erto Lopez (Nova Southeastern, 1999)
Strength & Conditioning Coach Athletic Trainer	Brian Gabriel (Incarnate Word, 1996) H.R. Powell (Montclair State, 2013)
Director of Baseball Operations / Camps	Robert "G.M." McDaniel (FIU, 2003)
PROGRAM HISTORY	
First Year of Baseball All-Time Program Record College World Series Appearances / Last College World Series Record NCAA Regional Appearances / Last NCAA Regional Record NCAA Super Regional Appearances / Last NCAA Super Regional Record Last Postseason Opponent	1940 2,518-1,020-18 (.710) 25 / 2016 48-42 (.533) 45 / 2016 125-44 (.740) 12 / 2016 18-11 (.621) UC Santa Barbara / 2016 College World Series (Omaha, Neb.)
	concere from series (ornalid, Neb.)

Result

POSTSEASON HISTORY

National Championships: 4 (1982, 1985, 1999, 2001)

College World Series Appearances: 25 (1974, 1978, 1979, 1980, 1981, 1982, 1984, 1985, 1986, 1988, 1989, 1992, 1994, 1995, 1996, 1997, 1998, 1999, 2001, 2003, 2004, 2006, 2008, 2015, 2016)

Super Regional Appearances: 12 (1999, 2000, 2001, 2002, 2003, 2004, 2005, 2006, 2008, 2010, 2015, 2016)

Super Regional Titles: 8 (1999, 2001, 2003, 2004, 2006, 2008, 2015, 2016)

NCAA Regional Appearances: 45 (1971, 1973, 1974, 1975, 1976, 1977, 1978, 1979, 1980, 1981, 1982, 1983, 1984, 1985, 1986, 1987, 1988, 1989, 1990, 1991, 1992, 1993, 1994, 1995, 1996, 1997, 1998, 1999, 2000, 2001, 2002, 2003, 2004, 2005, 2006, 2007, 2008, 2009, 2010, 2011, 2012, 2013, 2014, 2015, 2016)

NCAA Regional Titles: 29 (1974, 1978, 1979, 1980, 1981, 1982, 1984, 1985, 1986, 1988, 1989, 1992, 1994, 1995, 1996, 1997, 1998, 1999, 2001, 2002, 2003, 2004, 2005, 2006, 2008, 2010, 2015, 2016)





Lost, 3-5

JB35EB3LL

2017 UNIVERSITY OF MIAMI BASEBALL ROSTER

No.	Name	B/T	POS.	HT.	WT.	Year	Hometown / High School / Previous School
0	Gregory Veliz	L/R	RHP / INF	6-2	205	Fr.	Key West, Fla. (North Broward Prep)
2	Randy Batista	S/R	INF	5-11	195	Sr.	Kissimmee, Fla. (Indian River) (Gateway)
4	Johnny Ruiz	L/R	INF	5-11	195	Sr.	Coral Gables, Fla. (Westminster Christian)
7	Brandon Gali	R/R	INF	5-11	170	Jr.	Louisville, Ky. (Polk State) (Eastern)
9	Carl Chester	R/R	OF	6-0	205	Jr.	Longwood, Fla. (Lake Brantley)
10	Romy Gonzalez	R/R	3B	6-2	200	So.	Miami, Fla. (American Senior)
14	Mason Studstill	R/R	RHP	6-2	205	Fr.	Titusville, Fla. (Rockledge Senior)
16	Edgar Michelangeli	R/R	INF	6-1	210	RSr.	Miami, Fla. (Florida Christian)
17	Christopher Barr	L/L	1B	6-1	200	RSr.	Royal Palm Beach, Fla. (Royal Palm Beach)
18	Michael Mediavilla	R/L	LHP	6-5	225	Jr.	Hialeah, Fla. (Mater Academy)
19	Jeb Bargfeldt	L/L	LHP	6-0	175	Jr.	Owasso, Okla. (Cisco College) (Wichita St.) (Owasso)
21	Hunter Tackett	R/R	OF	6-3	186	Jr.	Knoxville, Tenn. (NW Fla. St.) (Auburn) (Anderson County)
22	Albert Maury, Jr.	R/R	RHP	6-2	205	Fr.	Miami, Fla. (Belen Jesuit)
24	Michael Amditis	R/R	С	5-11	190	Fr.	Boca Raton, Fla. (Boca Raton Community)
27	Daniel Epstein	L/L	LHP	6-0	175	RSo.	Weston, Fla. (University School)
28	Alex Sanchez	R/R	С	5-9	198	RSo.	Harlem, N.Y. (Galveston) (MCSM)
30	Michael Perez	R/R	RHP	6-1	210	RJr.	Miami, Fla. (Miami Dade College) (FIU) (Killian)
31	Barry Buchowski	R/R	OF	6-3	230	Sr.	Moorestown, N.J. (Indian River) (St. Augustine Prep)
32	Evan McKendry	R/R	RHP	6-3	210	Fr.	Pembroke Pines, Fla. (North Broward Prep)
34	Daniel Rivero	R/R	RHP	6-3	200	Fr.	Davie, Fla. (Pembroke Pines Charter)
35	Andrew Cabezas	R/R	RHP	6-0	180	So.	Miami Gardens, Fla. (Coral Gables Senior)
37	Keven Pimentel	R/R	RHP	6-3	225	So.	Huntington Station, N.Y. (Montverde Academy)
39	Cooper Hammond	R/R	RHP	6-3	205	RJr.	Venice, Fla. (Venice Senior)
40	Joe Gomez	S/R	С	6-0	190	Sr.	Wellington, Fla. (Indian River) (King Academy)
43	Nico Baldor	L/R	OF	6-1	190	Fr.	Tampa, Fla. (Jesuit)
44	Michael Burns	R/R	OF	5-9	180	RJr.	Littleton, Colo. (Cisco College) (Wichita St.) (Columbine)
45	Ryan Guerra	R/R	RHP	6-1	220	Sr.	Miami, Fla. (Broward) (Christopher Columbus)
47	Enrique Sosa	R/R	RHP	5-10	180	RSr.	Panama City, Panama (Academia Interamericana)
51	James Davison	L/R	OF	5-7	150	Jr.	Dolton, III. (Howard College) (Morgan Park)
52	Frankie Bartow	R/R	RHP	6-3	200	So.	Miami, Fla. (TERRA)
53	Anthony Masiello	L/L	LHP	6-2	180	Fr.	Parkland, Fla. (North Broward Prep)
55	Jesse Lepore	R/R	RHP	6-4	215	Jr.	Beverly Hills, Fla. (Trinity Catholic)

Head Coach: Jim Morris, Elon (1973), 24th season
 Assistant Coaches: Gino DiMare, Miami (1998), 18th season

 J.D. Arteaga, Miami (2002), 15th season
 Norberto Lopez, Nova Southeastern (1999), second season

 Student Coach: Blake Tekotte, Miami
 Strength & Conditioning Coach: Brian Gabriel, Incarnate Word (1996), fourth season
 Director of Baseball Operations & Camps: Robert McDaniel, FIU (2003), 15th season
 Athletic Trainer: H.R. Powell, Montclair State (2013), second season

Communications: Camron Ghorbi, Miami (2011), sixth season

PRONUNCIATION GUIDE

Micl J.D.

Jeb

Barı

Fran

And

Gino Brai

Jess

Antl

Mich

Edg Keve Greg

hael Amditis	am-DEE-tiss
Arteaga	are-tee-AH-gah
Bargfeldt	barg-feld
ry Buchowski	buh-KOW-skee
nkie Bartow	bar-TOE
drew Cabezas	kuh-BAY-suss
o DiMare	duh-MAWR-ee
ndon Gali	GAL-ee
se Lepore	leh-POR-ee
hony Masiello	mawh-see-EHL-oh
hael Mediavilla	med-EE-uh-VEE-uh
jar Michelangeli	my-cuh-LANJ-uh-lee
en Pimentel	PIM-in-tell
gory Veliz	vuh-LEEZ





3 JIM MORRIS

HEAD COACH

THE HURRICANES SKIPPER

1999 & 2001 National Coach of the Year (*Collegiate Baseball*) 1999 & 2001 National Coach of the year (*ABCA*) 1994 Coach of the Year (*Baseball America*) 2008 ACC Coach of the Year

It doesn't matter if his roster is full of rookies or veterans, University of Miami head coach Jim Morris continues to produce some of college baseball's most consistent and dominant teams entering his 24th season in Coral Gables. With a talented staff around him, Morris' Hurricanes are continually the class of collegiate baseball, having won national titles in 1999 and 2001 and the ACC Baseball Regular Season Championship in 2008, 2014 and 2016.

In his 23-season tenure at Miami, no program has qualified for the College World Series as much as Morris and his Hurricanes. Miami, which has qualified for the NCAA Tournament a college baseball-record 44 consecutive years, has made it to Omaha in 13 of Morris' 23 seasons in Coral Gables - including most recently in 2016, when Miami was awarded the No. 3 national seed for the NCAA postseason.

Morris set an NCAA record for guiding a program to the CWS in each of his first six years at UM. In addition, Morris has won 17 of 23 NCAA Regional appearances at UM, including a record 13 straight to start his tenure in Coral Gables. His teams have qualified for NCAA Regionals for the last 32 years - all 23 at Miami and his final nine at Georgia Tech.

A three-time national coach of the year and 2008 Atlantic Coast Conference Coach of the Year, Morris has directed the Hurricanes to a 1,044-435-3 (.707) mark since arriving in 1994. Including his 12 seasons at Georgia Tech (1982-93), Morris has forged a 1,548-679-4 (.695) Division I record in 35 years as a head coach. Overall, Morris has been the head coach at the collegiate level for 39 seasons, spending the first four at DeKalb (Ga.) C.C. from 1976-79, and has recorded a 1,679-718-4 (.701) mark.

In addition to carrying on Miami's great baseball reputation in the last 23 years, Morris personally led the charge in the construction of Alex Rodriguez Park, and logged hundreds of hours raising funds for the stadium's renovation prior to its reopening in 2009.

Morris reached two coaching milestones in 2016, as he led the program to its 25th College World Series appearance in history, its third straight ACC Coastal Division title and the program's second ACC Regular Season Championship in a three-year span.

Morris became just the sixth coach in the history of Division I baseball to reach the 1,500-win plateau when Miami topped Louisville 8-4 in dramatic fashion on March 18, 2016. Eight days later, Miami topped Clemson 5-4 in 11 innings - also in walk-off fashion - to send Morris to his 1,000th win at the helm of the Hurricanes.

Under his direction, the Hurricanes set the program record for fielding percentage with a sparkling .983 mark in 2016, a figure that ranked best nationwide. Seven Hurricanes were selected in the 2016 Major League Baseball First-Year Player Draft, including the program's first first-round selection since 2010 in catcher Zack Collins (No. 10, Chicago White Sox). Morris also helped guide two Hurricanes to a pair of major awards: Collins became the first Hurricane to win the Johnny Bench Award as the nation's top collegiate catcher in 2016, while Bryan Garcia set the program saves record and became the first Hurricane to win the NCBWA Stopper of the Year Award.

Morris entered 2015 as among the winningest active coaches in Division I baseball with 1,435 wins. He wasted little time in moving up the record books, moving into sole



possession of eighth place in all-time wins (1,439) on Feb. 15 with a 25-4 win over Rutgers and then seventh place with a 9-5 win over Louisville on March 7 (1,445).

Miami captured the 2014 ACC Regular Season Championship under his watch, recording 24 wins in conference play for the first time in program history.

Morris reached two coaching milestones in the first half of the 2014 season. He became just the eighth Division I coach to reach 1,400 wins in a 5-2 win over Boston College on March 8, and won his 900th game at Miami in a 7-1 upset of No. 3 Virginia on March 22.

Among the players Morris coached at Miami that have gone on to play in the Major Leagues are Peter O'Brien (Kansas City), Chris Hermann (Arizona), Yasmani Grandal (Los Angeles Dodgers), Jemile Weeks (Boston), Danny Valencia (Oakland), Jon Jay (Chicago), Yonder Alonso (Oakland), Ryan Braun (Milwaukee), Ryan Jackson (St. Louis), Pat Burrell (Philadelphia), Alex Cora (New York Mets), Bobby Hill (San Diego), Aubrey Huff (Detroit), Chris Perez (Cleveland), Cesar Carrillo (San Diego), Brian Barton (St. Louis), Gaby Sanchez (Florida), Charlton Jimerson (Houston), Jay Tessmer (New York Yankees), Danny Graves (Cincinnati) and Jason Michaels (Houston), among many others. From his days at Georgia Tech include Nomar Garciaparra (Los Angeles), Jay Payton (Oakland) and Jason Varitek (Boston).

Morris has also enjoyed success on the international scene. From 1989-90, Morris served as head coach of the USA Baseball team that won a Silver Medal in the 1989 Presidential Cup (Taiwan), Bronze Medal at the Goodwill Games and the 1990 International Baseball Association (IBA) World All-Star Game in Atlanta.

FAMILY MAN

Coach Morris and his wife Nhan live in Miami with their five-year old son, James W. Morris IV (Will).









WEEKEND NEWS & NOTES

MIAMI CONTINUES HOMESTAND WITH DUKE

• The Hurricanes will continue an **eight-game homestand** with a weekend series against visiting **Duke** from April 8-10 at Alex Rodriguez Park at Mark Light Field (ACC Network Extra, ESPNU).

 Miami carries a 35-8 all-time series lead against the Blue Devils. and has won nine of the last 10 matchups - including a three-game sweep of Duke at Durham Bulls Athletic Park (April 15-17) in 2016.

• The two teams enter the weekend tied for fourth in the ACC Coastal standings with a 5-7 conference record. The series was moved to Saturday-Sunday-Monday with Monday's game being showcased on ESPNU. Games 1 and 2 are live on ACC Network Extra.

• Miami junior righthander Jesse Lepore (1-4, 4.38 ERA) will start opposite Duke's Mitch Stallings (3-2, 4.18 ERA) Saturday night.

LAST TIME OUT: CANES TOP ST. THOMAS. 14-2

• Thanks largely to its offense drawing a **season-high 16 walks**, Miami topped visiting NAIA school St. Thomas, 14-2, on April 5. The win was Miami's 24th in a row over the Bobcats.

• Freshman **Greg Veliz** delivered another strong start for Miami. allowing just two runs over 5.1 innings. He struck out six batters and surrendered just one walk to pick up the win (3-2).

• Sophomore Romy Gonzalez crushed his sixth home run of the season, a two-run shot, to lead the offense. He finished 2-for-5 and now has a team-leading 22 RBI.

• The win marked Miami's fourth straight midweek victory at home, while Veliz tossed at least 5.0 innings for his fifth straight start.

HEATING UP: GONZALEZ, BARGFELDT IMPRESS

• Sophomore Romy Gonzalez has been among Miami's top offensive performers, and is bating .317 over his last five games with six hits, one home run and a team-high .526 slugging percentage.

 Miami lefthander Jeb Bargfeldt has been the most consistent weekend starter for the Hurricanes. In four ACC starts, Bargfeldt is 1-1 with a 1.77 ERA. He is holding ACC opponents to a .182 average.

 Sophomore Andrew Cabezas has been among Miami's top performers out of the bullpen this season. In the last 10 games, he has made a team-high six appearances and totaled **nine strikeouts** compared to one walk in 8.0 combined innings with a 3.38 ERA.

• Serving as the team's midweek starter, freshman Greg Veliz has been impressive, boasting a 2.56 ERA and a .165 opponent average.

LOOKING FOR A FOUR-PEAT

Miami won its third straight ACC Coastal Division title in

seasons - the most wins in a three-year stretch by any program since ACC expanded to a 30-game conference schedule in 2005.

• Miami has won the ACC Regular Season Championship three times, most recently in 2016 when the Canes finished 21-7; UM won the ACC regular season crown & ACC Tournament in 2008.

 The Hurricanes have won four ACC Coastal Division titles (2008. 2014, 2015, 2016) in history and **one ACC Championship** (2008).

• Since the beginning of the 2014 season, Miami has won 25 of its past 34 ACC series. The Hurricanes went 8-2 in ACC series in 2014, 7-3 in 2015, 9-1 in 2016 and are 1-3 in 2017.

SERIES RESULTS: LAST 10

Miami / Duke (Canes lead, 9-1)

2016	4/17	Durham, N.C.	W	9-0	
2016	4/16	Durham, N.C.	L	5-12	
2016	4/15	Durham, N.C.	W	14-2	
2015	4/5	Coral Gables, Fla.	W	10-0	
2015	4/4	Coral Gabels, Fla.	W	3-2	
2015	4/3	Coral Gables, Fla.	W	4-3	
2014	5/24%	Greensboro, N.C.	W	6-5 (12)	
2014	5/11	Durham, N.C.	W	4-3	
2014	5/10	Durham, N.C.	W	9-1	
2014	5/9	Durham, N.C.	W	6-1	

% indicates ACC Championship Pool play game

TEAM COMPARISON

MIAMI		DUKE
.206	AVG	.277
13	HR	26
123	RUNS	199
.325	OBP	.350
4.06	ERA	4.81
228	К	264
.239	B/AVG	.256

UM IN THE POLLS: PRESEASON

- Collegiate Baseball: #8
- USA Today Coaches Poll: #17
- D1Baseball.com: #21

LAST 5 OPENING DAY STARTERS

2017 Jesse Lepore vs. Rutgers (W)

- 2016 Thomas Woodrey vs. Rutgers (W)
- 2015 Andrew Suarez vs. Rutgers (ND)
- 2014 Chris Diaz vs. Maine (W) 2013 Chris Diaz vs. Rutgers (ND)

WINNINGEST ACTIVE COACHES (4/6)

1) Mike Martin (Florida State) - 1,918 2) Mark Marguess (Stanford) - 1,600 3) JIM MORRIS (Miami) - 1,548 4) Mike Fox (North Carolina) - 1,359 5) Paul Mainieri (LSU) - 1,344 6) John Anderson (Minnesota) - 1,227 7) Keith Guttin (Missouri St.) - 1,194 8) Danny Hall (Georgia Tech) - 1,185 9) Wayne Graham (Rice) - 1,124 10) Mike Gillespie (UC Irvine) - 1,113

USA TODAY: APRIL 3 POLL

- **Oregon State** 1)
- 2) Louisville
- 3) **Texas Christian**
- 4) Clemson
- 5) North Carolina*
- 6) Texas Tech
- 7) Florida*
- 8) Arizona
- 9) South Carolina
- 10) Kentuckv
- 11) Auburn
- 12) St. John's
- 13) LSU
- 14) Oklahoma
- 15) Arkansas
- 16) Cal State Fullerton
- 17) FGCU*
- 18) Virginia*
- 19) Florida State*
- 20) Southern Miss
- 21) Michigan
- 22) Wake Forest*
- 23) Stanford
- 24) San Diego
- 25) Mississippi State

indicates 2017 opponent

ACC PRESEASON POLL

Atlantic Division 1) Florida State (10) - 93 2) Louisville (2) - 79 3) Clemson (1) - 66 4) NC State (1) - 64 5) Wake Forest - 38 T-6) Boston College - 26 T-6) Notre Dame - 26

Coastal Division

1) North Carolina (6) - 86 2) Virginia (4) - 84 3) MIAMI (3) - 77 4) Georgia Tech (1) - 59 5) Duke - 40 6) Virginia Tech - 26 7) Pittsburgh - 20

> **Overall Champion:** Florida State (10) Tie - four teams (1)



@CanesBaseball

@Coach3Morris



2016, posting a **21-7 record in ACC play** to earn the division crown. The Hurricanes have won 67 ACC games in the prior three

WEEKEND NEWS & NOTES

SUPER SOPHOMORES: CABEZAS & BARTOW

 Two of Miami's top contributors out of the bullpen have been sophomore righthanders Frankie Bartow and Andrew Cabezas.

• Over the past 15 games, Cabezas has made nine appearances and has 18 strikeouts compared to four walks in his last 14.0 innings. He has compiled an impressive 3.21 ERA over the stretch, and earned his first save with two scoreless innings on March 14 vs. Maine.

 Bartow leads UM with six saves and has a 2.25 ERA in 12.0 innings. He was a Louisville Slugger Freshman All-America in 2016.

ONE OF THE GAME'S TOP SKIPPERS

• Jim Morris' 1.548 wins at the Division I level are fifth-most in the history of college baseball and **third-most** among active skippers.

 Miami's first ACC series against Georgia Tech pitted two of the winningest coaches in college baseball history: Morris and Georgia Tech's Danny Hall (1,182), who replaced Morris in Atlanta when Morris was named Miami's head coach prior to the **1994** season.

• Morris reached two major milestones in 2016 - he became the fifth coach to reach 1,500 wins on March 18 against Louisville and won his 1,000th game at Miami on March 26 vs. Clemson.

OFFENSE SPARKS SERIES WIN VS. JACKETS

 Miami had 37 hits against the Yellow Jackets in its most recent ACC series win. The Hurricanes totaled 23 walks, reached base at a .486 clip as a team, and slugged .532 to win their third straight series against Georgia Tech dating to 2015.

• Junior Carl Chester batted .500 for the week (10-for-20) for Miami, including a .615 (8-for-13) average against the Jackets. He recorded a .666 on-base percentage and .846 slugging percentage.

• Junior James Davison started at leadoff all three games against the Jackets and thrived; he reached base at a .588 clip and scored a team-best seven runs. He batted .417 for the weekend.

 Miami's 37 hits agains Georgia Tech were more than its combined total in the previous seven games (36). UM had double-digit hit totals in each game - 10 in Game 1, 12 in Game 2 and 15 in Game 3.

WELCOME TO THE LIGHT!

 Miami has made College World Series trips in back-to-back seasons (2015 and 2016) thanks in large part to its **dominant play** inside the confines of Alex Rodriguez Park at Mark Light Field.

• Since the start of the 2015 season, Miami is a whopping **79-15** in its last **94 home games**, including its 2017 Opening Weekend series against Rutgers and opening ACC home series against Georgia Tech.

• Miami finished **36-5** at home in 2015 and **34-6** at home in 2016. The Hurricanes went 13-2 in ACC play at The Light in 2015 and 12-3 at home in ACC play in 2016.

HIGH EXPECTATIONS

• Miami was ranked in the **top 25 in preseason polls** from three major college baseball outlets, including a No. 8 ranking from Collegiate Baseball Newspaper, No. 17 the USA Today Coaches Poll and a No. 21 ranking from D1Baseball.

 Miami have won three straight ACC Coastal Division titles and have won the ACC Regular Season two of the past three years.





2016 TEAM LEADERS: RETURNERS

OFFENSE

Average: J. Ruiz (.342) Games Plaved: J. Ruiz / C. Chester (64) Wins: M. Mediavilla (11) Games Started: J. Ruiz / C. Chester (64) Losses: M. Mediavilla (2) At Bats: C. Chester (253) Runs: C. Chester (56) Hits: C. Chester (85) Doubles: J. Ruiz (17) **Triples**: J. Ruiz / C. Barr (3) Home Runs: E. Michelangeli (5) Runs Batted In: J. Ruiz (57) Total Bases: J. Ruiz (115) SLG Percent: J. Ruiz (.491) Walks: J. Ruiz (38) On Base Percentage: J. Ruiz (.431) Stolen Bases: C. Chester (16)

PITCHING

ERA: J. Lepore (2.20) **Appearances**: F. Bartow (43) Starts: M. Mediavilla (18) **Complete Games**: N/A (0) Saves: K. Pimentel (2) Innings: M. Mediavilla (103.1) Hits Allowed: M. Mediavilla (88) Runs Allowed: M. Mediavilla (42) Earned Runs Allowed: M. Mediavilla (39) Walks: M. Mediavilla (43) Strikeouts: M. Mediavilla (85) Wild Pitches: A. Cabezas (5) **B/AVG**: J. Lepore (.221)

THE LAST TIME A HURRICANE...

Led Off Game with HR.... Had Six Hits in a Game... Five Hits... Two Hits in One Inning... Hit Three HR's in a Game... Two HR's... Hit Two HR's in One Inning... Hit Pinch Hit HR...

Hit Inside the Park HR... Hit Grand Slam... Hit for the Cycle...

Recorded 10 RBI in One Game... Nine RBI... Eight RBI... Seven RBI... Six RBI...

Recorded Back-to-Back CG's... Recorded CG 1-Hit S/O.... Recorded a Perfect Game... Recorded a No-Hitter (non-PG)...

Struck Out 10 Batters... Recorded Three-Pitch Inning... Recorded Three Pickoffs in a Game...

Carl Chester (3/21/2015 vs. Wake Forest) Back-to-Back Games with Leadoff HR ... Charlton Jimerson (6/09/2001, 6/11/2001) Mark Sobolewski (3/18/2008 vs. Cornell) George Iskenderian (6/12/2015 vs. FAU) Zack Collins (3/6/2016 vs. Manhattan) David Thompson (5/15/2015 vs. Georgia Tech) Romy Gonzalez (2/26/2017 vs. Florida) Kevin Brown (3/16/1999 vs. Ohio State) Sebastian Diaz (5/2/2014 vs. Alabama St.) Paco Figueroa (5/8/2005 vs. Jacksonville) Michael Burns (3/12/2017 vs. Georgia Tech) Gaby Sanchez (5/2/2003 vs. Pace)

> Kevin Brown (5/27/2001 vs. Stetson) David Thompson (5/15/2015 vs. Georgia Tech) Danny Valencia (4/9/2005 vs. Virginia) Michael Burns (3/12/2017 vs. Georgia Tech) Jacob Heyward (5/16/2015 vs. Georgia Tech)

Threw Complete Game Shutout... Thomas Woodrey (5/14/2015 vs. Georgia Tech) David Gil (5/12/2000, 5/27/2000) Thomas Woodrey (5/14/2015 vs. Georgia Tech) Javi Salas (3/4/2014 vs. Villanova) Alex Fernandez (3/18/1989 vs. Maine)

> Jeb Bargfeldt (4/1/2017 vs. Wake Forest) Chris Hernandez (6/2/2010 vs. Florida) Brian Walker (3/16/2001 vs. East Carolina)



GAMEWINNING HITS / D

@CANESBASEBALL

WEEKEND NEWS AND NOTES

DESTINATION: OMAHA

Miami made its second straight trip to the College World Series

in 2016, marking the program's 25th all-time trip to Omaha, Neb. Miami's 25 College World Series trips are the second-most of

any program in the country. The Hurricanes have won **48** games in the College World Series, the **fourth-most** of any program; Miami's

four national championships rank fifth-most.

 Since the NCAA began award national seeds prior to 1999, Miami has been among the top eight seven seasons: 1999 (#1), 2001 (#2), 2003 (#8), 2004 (#3), 2008 (#1), 2015 (#5) and 2016 (#3).

 The Hurricanes have never missed the College World Series when earning a **national seed**, making it all eight times they've earned the distinction.

FOUR TO WATCH

• Four Hurricanes picked up 2017 Preseason All-America honors: iunior outfielder Carl Chester, iunior righthander Jesse Lepore, iunior lefthander Michael Mediavilla and senior infielder Johnny Ruiz.

 Chester, a Baseball America Preseason All-America third-team selection, was among 55 players named to the initial watch list for the 2017 Golden Spikes Award by USA Baseball on Feb. 15.

· Sophomore reliever Frankie Bartow, who was recognized as a Louisville Slugger Freshman All America last season, was named to the watch list for the 2017 Stopper of the Year Award by NCBWA; former closer Bryan Garcia won the prestigious award in 2016.

• UM had three All-Americans in 2016: Zack Collins (several publications), Garcia (NCBWA) & Mediavilla (ABCA/Rawlings).

DEATH, TAXES & THE NCAA POSTSEASON

• The Miami Hurricanes extended their own college baseball record with a 44th consecutive trip to the NCAA postseason in 2016. Miami has made the postseason each year since 1973.

• The Hurricanes' 44 straight trips to the NCAA postseason are the longest active postseason streak of any Division I program in any sport nationwide.

 Miami's 25 College World Series trips are the second-most of any program all-time, trailing only Texas.

 Jim Morris has led teams to the NCAA postseason in 32 straight years - all 23 years at Miami & final nine years at Georgia Tech.

 Miami is the only school in the state of Florida to have won a national championship; UM won titles in 1982, 1985, 1999 & 2001.

adidas RELEASES HERITAGE COLLECTION

• To gear up for the 2017 season, adidas Baseball partnered with Arizona State, Louisville, Miami, Mississippi State, Nebraska, N.C. State and Texas A&M to create the adidas Baseball Heritage Collection.

• Working with each school, adidas designers dove into the archives, vaults and libraries to research logos, word marks, styling and materials to create the retro looks.

• Retro Jersey dates for Miami's jersey: 1970s and '80s era Miami teams. The jersey features iconic old English blocking with a classic fit and design lines along with modern moisture wicking materials. The cap features an old English gray "M" logo to complete the look.

 The Hurricanes baseball team is in its second season wearing adidas uniforms and apparel.

2017		13-16	
2016	College World Series	50-14	
2015	College World Series	50-17	
2014	NCAA Regional	44-19	
2013	NCAA Regional	37-25	
2012	NCAA Regional	36-23	
2011	NCAA Regional	38-23	
2010	NCAA Super Regional	43-20	
2009	NCAA Regional	38-22	
2008	College World Series	53-11	
2007	NCAA Regional	37-24	
2006	College World Series	42-24	
2005	NCAA Super Regional	41-19-1	
2004	College World Series	50-13	
2003	College World Series	45-17-1	
2002	NCAA Super Regional	34-29	
2001	National Champions	53-12	
2000	NCAA Super Regional	41-19-1	
1999	National Champions	50-13	
1998	College World Series	51-12	
1997	College World Series	51-18	
1996	College World Series	40-14	
1995	College World Series	48-17	
1994	College World Series	49-14	
1		I	

MORRIS ERA: YEAR-BY-YEAR

ACC YEAR-BY-YEAR RECORDS

17	5-7	T-Fourth Place, Coastal
16	21-7	First Place, Coastal
15	22-8	First Place, Coastal
14	24-6	First Place, Coastal
13	14-16	Fifth Place, Coastal
12	16-14	Third Place, Coastal
11	19-10	Fourth Place, Coastal
10	20-10	Third Place, Coastal
09	18-12	Third Place, Coastal
80	23-5	First Place, Coastal
07	17-13	Third Place, Coastal
06	17-13	Fourth Place, Coastal
05	19-10-1	Third Place, ACC*

* no Atlantic / Coastal division split

INNIING B-2 B-3 T-7 B-9 B-5 B-1 B-2 B-2 B-3 B-1 T-1 B-2 B-2 B-2 B-2
HIT/RBI 2-R HR 4-3 RBI bulk 4-3 RBI 1B E-3 BB RBI 2-RBI 1B RBI 1B RBI 1B E-2 Sac Fly
PLAYER Gonzalez Ruiz Davison N/A Burns Gonzalez Tackett Barr Gomez Burns N/A Sanchez
OPP. Rutgers Rutgers @FAU Dartmouth Ga. Tech Ga. Tech Maine Maine @NCST
DATE 2/17 2/18 3/1 3/4 3/10 3/11 3/14 3/15 3/19 3/22

HOME RUN TRACKER (13)

DATE OPP. PLAYER RUNS INNING 2/19 Rutgers Gonzalez 2-R B-2 2/26 @Florida Gonzalez solo T-4 2/26 @Florida Gonzalez solo T-8 3/1 @FAU Chester solo T-3 3/11 Ga Tech Gomez solo B-4 3/12 Ga. Tech Michelangeli 2-R B-3 3/12 Ga. Tech Burns slam B-7 3/14 Maine Gonzalez solo B-8 3/17 @NCST Ruiz solo B-8 3/17 @NCST Gomez solo B-8 3/22 FAU Chester 2-R B-2 3/25 St. Thomas Gonzalez <th></th> <th></th> <th></th> <th></th> <th></th>					
Anine Gonzalez 3-R B-3 \$/17 @NCST Ruiz solo B-8 \$/17 @NCST Gonzalez solo B-8 \$/17 @NCST Gonzalez solo B-8 \$/22 FAU Gomez solo B-2 \$/22 FAU Chester 2-R B-2	2/19 2/26 2/26 3/1 3/11 3/12	Rutgers @Florida @Florida @FAU Ga Tech Ga. Tech	Gonzalez Gonzalez Gonzalez Chester Gomez Michelangeli	2-R solo solo solo 2-R	B-2 T-4 T-8 T-3 B-4 B-3
4/3 SELLIQUIAS GUU/ale/ /-R B-D	3/12 3/14 3/17 3/17 3/17 3/22	Ga. Tech Maine @NCST @NCST FAU FAU	Burns Gonzalez Ruiz Gonzalez Gomez Chester	slam 3-R solo solo solo	B-7 B-3 B-8 B-8 B-2

CanesBaseball

MiamiHurricanes





20

20

20

20 20'

20'

20

20

20

20

20

20

20

2017 MIAMI HURRICANES BASEBALL

RHP

PITCHER PROFILES

52 • FRANKIE BARTOW

6-3 • 200 • SO • Miami, Fla. • TERRA

- Tossed 1.1 scoreless innings with two strikeouts at FGCU (3/29)
- Pitched final 1.1 innings to earn 6th save Game 3 vs. UNC (3/27)
- Earned fifth save of season at NC State (3/19), scoreless ninth
- Picked up 1st loss of career (walkoff) in ninth inning at FIU (3/8)
- Earned 1st save of career with 1-2-3 9th in G1 vs. Rutgers (2/18) .
- NCBWA Stopper of the Year watch list for nation's top reliever
- Earned Louisville Slugger Freshman All-America honors in 2016
- Led nation in appearances as a freshman with 43. all in relief
- One of just two relief pitchers named to ACC All-Freshman team
- Sisters Ashley & Brittany are UM grads; sis Chelsey is UM student

BARTOW CAREER STATISTICS

YEAR 2017 2016	ERA	W-L	APP	IP	Н	R	ER	BB	SO	SV	B/AVG
2017	2.25	1-1	12	12.0	11	3	3	5	5	6	.250
2016	2.72	6-0	43	56.1	56	21	17	10	29	0	.268
CAREER	2.63	7-1	55	68.1	67	24	20	15	34	6	.263

BARTOW CAREER HIGHS

Innings: 3.1, vs. Boston College, 6/12/2016 Hits: 4, three times (last vs. Boston College, 6/12/2016) Runs: 3, twice (last vs. UCF, 4/13/2016) Earned Runs: 3, twice (last vs. UCF, 4/13/2016) Strikeouts: 3. twice (last at Florida State, 5/21/2016 [1]) Walks: 2, twice (last vs. Georgia Tech, 3/10/2017)

BARTOW GAME-BY-GAME

SOPHOMORE (2017)

Z/17 Rutgers 1.0 0 0 0 0 1 13 Z/26 @Florida 1.0 1 0 0 2 1 1 S/4 @FAU 1.0 1 0 0 0 0 2 28 S/4 Dartmouth 1.0 0 0 0 0 0 7 S/8 @FIU L 0.2 1 1 1 0 0 7 S/10 Ga Tech 1.0 2 1 1 1 0 0 0 0 5 11 S/15 Maine 1.1 1 0 0 0 0 0 1 1 1 1 0 0 0 0 1 1 1 1 0 0 0 0 0 1 1 1 1 1 1 1 1 1 1 1		OMORE (2	01/)									
P26 @FTorida 1.0 1 0 0 2 1 16 K1 @FAU 1.0 1 0 0 0 0 2 28 K4 Dartmouth 1.0 1 1 1 1 1 1 1 1 1 1 2 1 3 25 K10 Ga Tech 1.0 2 1 1 2 1 3 25 K15 Maine 1.1 1 0 0 0 0 1 4 14 K19 @INC ST 1.0 0 0 0 0 0 1 1 1 K26 @UNC 1.1 1 0 0 0 0 0 0 0 1 1 K27 FGCU 1.1 0 0 0 0 0 0 1 1 1 1 1 1 1	DATE	OPPO.	W-L	GS						SO	SV	
$ \begin{array}{c c c c c c c c c c c c c c c c c c c $	2/17	Rutgers			1.0	0	0	0	0	0	1	13
7/4 Dartmouth 1.0 0 0 0 0 7 7/4 Dartmouth 1.0 2 1 1 1 1 0 12 7/8 @FIU L 0.2 1 1 1 1 0 12 7/10 Ga Tech 1.0 2 1 1 2 1 3 25 5/15 Maine 1.1 1 0 0 0 0 5 11 7/22 FAU 0.1 1 1 1 0 0 0 5 11 7/26 @UNC 1.1 1 0 0 0 0 1 14 7/27 Wake 1.0 2 0 0 0 1 14 7/27 Florida 2.1 3 1 1 0 0 1 14 7/27 Florida 2.1 3 1 1 0 1 15 7/27 Florida 2.1 3 1 0 <td>2/26</td> <td>@Florida</td> <td></td> <td></td> <td>1.0</td> <td>1</td> <td>0</td> <td>0</td> <td>2</td> <td>1</td> <td></td> <td>16</td>	2/26	@Florida			1.0	1	0	0	2	1		16
NB @FIU L 0.2 1 1 1 1 0 12 VIO Ga Tech 1.0 2 1 1 2 1 3 25 VIO Ga Tech 1.0 2 0 0 0 1 4 14 VIO @NC ST 1.0 0 0 0 0 0 11 VIO FAU 0.1 1 1 1 0 0 0 6 16 VIO 1.1 1 0 0 0 0 1 1 1 VI Wake 1.0 2 0 0 0 0 1 1 VI Wake 1.0 0 0 0 0 0 1 4 3 3 0 0 1 1 4 3 3 0 0 1 1 1 1 1 1 <td>3/1</td> <td>@FAU</td> <td></td> <td></td> <td>1.0</td> <td>1</td> <td>0</td> <td>0</td> <td>0</td> <td>0</td> <td>2</td> <td>28</td>	3/1	@FAU			1.0	1	0	0	0	0	2	28
K/10 GaTech 1.0 2 1 1 2 1 3 25 K/15 Maine 1.1 2 0 0 0 1 4 14 K/15 Maine 1.1 2 0 0 0 0 5 11 K/22 FAU 0.1 1 1 0 0 0 0 0 1 1 K/22 FAU 0.1 1 1 0 0 0 0 0 0 0 1 1 K/29 @FGCU 1.1 0 0 0 0 0 0 1 1 0 0 0 1 1 1 0 0 0 1 1 1 0 0 0 1 1 1 1 1 1 1 0 0 0 1 1 1 1 1 1 1	3/4 C	Dartmouth			1.0	0	0	0	0	0		7
K/10 GaTech 1.0 2 1 1 2 1 3 25 K/15 Maine 1.1 2 0 0 0 1 4 14 K/15 Maine 1.1 2 0 0 0 0 5 11 K/22 FAU 0.1 1 1 0 0 0 0 0 1 1 K/22 FAU 0.1 1 1 0 0 0 0 0 0 0 1 1 K/29 @FGCU 1.1 0 0 0 0 0 0 1 1 0 0 0 1 1 1 0 0 0 1 1 1 0 0 0 1 1 1 1 1 1 1 0 0 0 1 1 1 1 1 1 1	3/8	@FIU	L		0.2	1	1	1	1	0		12
K/15 Maine 1.1 2 0 0 0 1 4 14 K/19 @NC ST 1.0 0 0 0 0 0 0 5 11 K/20 FAU 0.1 1 1 0 0 0 0 6 16 K/20 @FGCU 1.1 1 0 0 0 0 2 19 K/1 Wake 1.0 2 0 0 0 1 14 K/29 @FGCU 1.1 0 0 0 0 1 1 K BR FR FR BB SO SV NP K Toright SU 0 0 0 1 14 14 K Wake 1.0 0 0 0 0 0 0 11 K Maine 1.0 0 0 0 0		<u> </u>									3	
K/19 @NC ST 1.0 0 0 0 0 5 11 K/22 FAU 0.1 1 1 1 0 0 0 5 11 K/22 FAU 0.1 1 1 0 0 0 0 0 11 K/26 @UNC 1.1 0 0 0 0 0 0 0 11 K OPO W-L GS IP H R ER BB SO SV NP Z/19 Rutgers 1.0 1 0 0 0 0 1 14 Z/27 Florida 2.1 3 1 1 0 0 1 3 Z/27 Florida 2.1 3 1 1 0 0 1 1 3 Z/27 Florida 0.0 3 1 0 0 1 1									0			
K/22 FAU 0.1 1 1 1 0 0 11 K/26 @UNC 1.1 1 0 0 0 0 0 6 16 K/26 @UNC 1.1 0 0 0 0 0 0 0 0 11 K/29 @FGCU 1.1 0 0 0 0 0 0 0 0 11 K/4 Wake 1.0 2 0 0 0 0 0 0 1 14 K/1 Wake 1.0 1 0 0 0 1 14 K/27 Florida 2.1 3 1 1 0 1 14 K/24 STU W 2.0 0 0 0 1 13 3 0 0 10 11 36 10 0 10 10 10 10 10 <td></td> <td></td> <td></td> <td></td> <td></td> <td></td> <td>-</td> <td></td> <td>-</td> <td></td> <td></td> <td></td>							-		-			
N26 @UNC 1.1 1 0 0 0 6 16 K29 @FGCU 1.1 0 0 0 0 2 19 K1 Wake 1.0 2 0 0 0 0 11 RESHMAN (2016) DATE OPPO. W-L GS IP H R ER BB SO SV NP V/19 Rutgers 2.0 1 0 0 1 14 V20 Rutgers 1.0 1 0 0 0 1 14 V27 Florida 2.1 3 1 0 0 0 0 1 V27 Florida 2.1 3 1 0 0 0 1 10 V12 @VA Tech 0.0 3 1 1 0 1 10 V12 @VA Tech 1.0 0 0 0 1 1		<u> </u>				-	-	-	-	-	5	
1/29 @FGCU 1.1 0 0 0 2 19 1/1 Wake 1.0 2 0 0 0 0 2 19 1/1 Wake 1.0 2 0 0 0 0 11 FRESHMAN (2016) DATE OPPO, W-L GS IP H R ER BB SO SV NP 2/10 Rutgers 2.0 1 0 0 1 0 1 4 2/27 Florida 2.1 3 1 1 0 0 0 1 36 2/27 Florida 1.1 0 0 0 0 1 1 37 3/2 GCL 1.1 0 0 0 0 1 1 37 3/2 GCL 1.1 0 0 0 0 1 1 1 1 1									-	-	6	
4/1 Wake 1.0 2 0 0 0 0 11 RESHMAN (2016) DATE OPPO, W-L GS IP H R E E BS SO SV NP P/19 Rutgers 2.0 1 0 0 1 0 16 2/20 Rutgers 2.0 1 0 0 1 0 16 2/20 Rutgers 1.0 1 0 0 0 0 1 14 2/27 Florida 2.1 3 1 1 0 1 36 5/12 GN arch 1.0 4 3 3 0 0 10 5/12 Wa Tech 1.0 0 0 0 0 0 10 5/12 Wa Tech 1.0 0 0 0 0 0 10 5/12 Wa Tech 1.0 0 0 0 0 0 0 10 7/20 <		<u> </u>					-	-	-	-	0	
FRESHMAN (2016) GS IP H R ER BB SO SV NP 2/19 Rutgers 2.0 1 0 0 1 0 1 1 0 2/20 Rutgers 1.0 1 0 0 0 1 1 1 2/20 Rutgers 1.0 1 0 0 0 0 0 1 1 1 2/27 Florida 2.1 3 1 1 0 0 0 0 0 1 1 5/12 @Va Tech 0.0 3 1 1 0 0 0 0 0 0 10 1 17 6/16 @UCF 1.0 1 0 0 0 0 0 10 11 17 7/20 Louisville 0.2 2 1 1 0 10 11 11 13		<u> </u>										
DATE OPPO. W-L GS IP H R ER BB SO SV NP 2/19 Rutgers 2.0 1 0 0 1 0 0 1 0 1 0 1 0 1 0 1 0 1 1 0 1 1 0 1 1 1 1 0 1 1 1 1 1 1 1 1 1 0 1 1 0 1 1 0 0 1 1 0 0 1 1 0 0 1 1 0 0 1 1 0 0 1 1 0 0 1 1 1 0 1 1 0 1 1 1 1 1 1 1 1 1 1 1 1 1 1 1 1 1 1 1	4/1	WdKe			1.0	Z	0	0	0	0		
DATE OPPO. W-L GS IP H R ER BB SO SV NP 2/19 Rutgers 2.0 1 0 0 1 0 0 1 0 1 0 1 0 1 0 1 0 1 1 0 1 1 0 1 1 1 1 0 1 1 1 1 1 1 1 1 1 0 1 1 0 1 1 0 0 1 1 0 0 1 1 0 0 1 1 0 0 1 1 0 0 1 1 0 0 1 1 1 0 1 1 0 1 1 1 1 1 1 1 1 1 1 1 1 1 1 1 1 1 1 1	FRES	HMAN (20	16)									
$\begin{array}{cccccccccccccccccccccccccccccccccccc$	DATE			GS	IP	Н	R	ER	BB	SO	sv	NP
$\begin{array}{c ccccccccccccccccccccccccccccccccccc$	2/19	Rutgers			2.0	1	0	0	1	0		16
$\begin{array}{c ccccccccccccccccccccccccccccccccccc$	2/20	Rutgers			1.0	1	0	0	0	1		14
$ \begin{array}{cccccccccccccccccccccccccccccccccccc$	2/24	STU	W		2.0	0	0	0	0	0		18
$ \begin{array}{cccccccccccccccccccccccccccccccccccc$		Florida			2.1	3	1	1	0	1		36
%6 Maine 1.0 4 3 3 0 0 20 %8 Maine 1.0 1 0 0 0 1 15 %12 @Va Tech 1.0 0 0 0 0 0 0 10 %13 @Va Tech 1.0 0 0 0 0 0 0 0 0 0 0 10 %13 @Va Tech 1.0 1 0 0 0 0 0 0 0 0 0 0 0 0 0 0 0 10 11 %19 Louisville 1.0 0 0 0 0 0 0 10 21 1 0 0 11 11 %252 Clemson W 2.0 3 0 0 0 13 0 0 12 0 0 11 10 10 <td< td=""><td></td><td></td><td></td><td></td><td></td><td>0</td><td>0</td><td>0</td><td>0</td><td>0</td><td></td><td>11</td></td<>						0	0	0	0	0		11
1/8 Maine 1.0 1 0 0 1 15 5/12 @Va Tech 0.0 3 1 1 0 0 10 5/13 @Va Tech 1.0 0 0 0 0 0 0 0 5/13 @Va Tech 1.0 0 0 0 0 0 0 0 0 0 0 0 0 10 5/13 @Va Tech 1.0 0 0 0 0 0 0 0 0 0 0 1 17 5/14 Louisville 1.0 0 0 0 0 0 1 17 5/25 Clemson W 2.0 3 0 0 1 30 5/26 Clemson W 2.0 3 0 0 1 6 10 20 5/26 Gerolina 1.1 2 1						-		-	-	-		
						-	-		-	-		
							-	-	-			
$ \begin{array}{cccccccccccccccccccccccccccccccccccc$		<u> </u>							-			
$ \begin{array}{cccccccccccccccccccccccccccccccccccc$		<u> </u>					-	-	-	-		
$ \begin{array}{cccccccccccccccccccccccccccccccccccc$							-	-	-	-		
$ \begin{array}{cccccccccccccccccccccccccccccccccccc$									-			
							-					
$ \begin{array}{cccccccccccccccccccccccccccccccccccc$						-	-	-	-	-		
$ \begin{array}{cccccccccccccccccccccccccccccccccccc$												
$ \begin{array}{cccccccccccccccccccccccccccccccccccc$			W									
									-			
$ \begin{array}{c ccccccccccccccccccccccccccccccccccc$									-			
		<u> </u>					-	-	-	-		
$ \begin{array}{cccccccccccccccccccccccccccccccccccc$		@ND			1.2	-	-	-	1	0		23
$ \begin{array}{c ccccccccccccccccccccccccccccccccccc$		UCF			0.1	4	3	3	-	0		18
	4/17											
V/23 Virginia 2.0 2 0 0 0 3 22 5/1 FAMU 1.1 1 0 0 0 2 19 5/5 FAU 1.0 1 0 0 0 1 12 5/5 FAU 1.0 1 0 0 0 1 12 5/8 @GTech 2.0 1 0 0 1 2 23 5/9 @GTech 2.0 1 0 0 1 2 23 5/13 Pitt 1.1 3 0 0 0 1 7 5/15 Pitt 1.1 0 0 0 1 10 5/15 Pitt 1.0 0 0 0 1 10 5/15 Pitt 1.0 0 0 0 0 19 5/21 @FSU(1) 2.0 3 2 </td <td>4/20</td> <td>FAU</td> <td></td> <td></td> <td>1.2</td> <td>2</td> <td>0</td> <td>0</td> <td>0</td> <td>2</td> <td></td> <td>22</td>	4/20	FAU			1.2	2	0	0	0	2		22
$ \begin{array}{c ccccccccccccccccccccccccccccccccccc$	4/22	Virginia			1.0	1	1	1	0	1		19
7/5 FAU 1.0 1 0 0 0 1 12 7/8 @GTech 1.0 0 0 0 1 9 7/9 @GTech 2.0 1 0 0 1 2 23 7/13 Pitt W 1.0 1 0 0 0 1 7 5/14 Pitt 1.1 3 0 0 0 1 10 5/15 Pitt 1.0 0 0 0 1 10 5/15 Pitt 1.0 0 0 0 1 10 5/17 Pitt 1.0 0 0 0 1 10 5/19 @FSU 2.0 2 0 0 0 19 5/21 @FSU 2.0 0 0 1 0 19 5/25 GT% 2.0 0 0 1 0	4/23	Virginia			2.0	2	0	0	0	3		22
7/5 FAU 1.0 1 0 0 0 1 12 7/8 @GTech 1.0 0 0 0 1 9 7/9 @GTech 2.0 1 0 0 1 2 23 7/13 Pitt W 1.0 1 0 0 0 1 7 5/14 Pitt 1.1 3 0 0 0 1 10 5/15 Pitt 1.0 0 0 0 1 10 5/15 Pitt 1.0 0 0 0 1 10 5/17 Pitt 1.0 0 0 0 1 10 5/19 @FSU 2.0 2 0 0 0 19 5/21 @FSU 2.0 0 0 1 0 19 5/25 GT% 2.0 0 0 1 0	5/1	FAMU			1.1	1	0	0	0	2		19
5/8 @GTech 1.0 0 0 0 1 9 5/9 @GTech 2.0 1 0 0 1 2 23 5/13 Pitt W 1.0 1 0 0 1 7 5/15 Pitt 1.1 3 0 0 0 1 7 5/15 Pitt 1.0 0 0 0 0 1 10 5/15 Pitt 1.0 0 0 0 0 1 10 5/15 Pitt 1.0 0 0 0 0 1 10 5/19 @FSU 2.0 2 0 0 0 19 5/21 @FSU(1) 2.0 3 2 0 0 3 36 5/25 GT% 2.0 0 0 1 0 19	5/5								0			
	5/8						-	-	-			
j/13 Pitt W 1.0 1 0 0 0 1 7 j/14 Pitt 1.1 3 0 0 0 17 j/15 Pitt 1.0 0 0 0 1 10 j/19 @FSU 2.0 2 0 0 0 19 j/21 @FSU(1) 2.0 3 2 0 0 3 36 j/25 GT% 2.0 0 0 1 0 19		<u> </u>										
7/14 Pitt 1.1 3 0 0 0 17 5/15 Pitt 1.0 0 0 0 1 10 5/19 @FSU 2.0 2 0 0 0 19 5/19 @FSU 2.0 2 0 0 0 19 5/21 @FSU(1) 2.0 3 2 0 0 3 36 7/25 GT% 2.0 0 0 1 0 19			W				-					
5/15 Pitt 1.0 0 0 0 1 10 //9 @FSU 2.0 2 0 0 0 19 //21 @FSU(1) 2.0 3 2 0 0 3 36 //21 @FSU(1) 2.0 0 0 1 0 19 //25 GT% 2.0 0 0 1 0 19			**						-			
5/19 @FSU 2.0 2 0 0 0 19 9/21 @FSU 10 2.0 3 2 0 0 3 36 5/25 GT% 2.0 0 0 1 0 19 36							-	-	-	-		
<i>j</i> /21 @FSU (1) 2.0 3 2 0 0 3 36 <i>j</i> /25 GT% 2.0 0 0 1 0 19							-	-	-			
5/25 GT% 2.0 0 0 1 0 19							-	-	-			
									-			
5/26 NCST% W 1.0 2 2 2 0 0 10										-		
	5/26	NCST%	W		1.0	2	2	2	0	0		10

BARTOW GAME-BY-GAME (cont'd)

TRUE EDESHMAN (2016)

TROL			.,									
DATE	OPPO.	W-L	GS	IP	Н	R	ER	BB	S0	SV	NP	
5/28	FSU%			1.0	1	2	2	1	0		23	
6/3	Stetson +	W		0.1	1	0	0	0	0		9	
6/4	LBSU +			1.0	0	0	0	0	1		12	
6/5	LBSU +			2.0	2	1	0	0	2		29	
6/10	BC \$			0.1	0	0	0	0	0		3	
6/12	BC \$	W		3.1	4	1	1	1	1		51	
6/18	Arizona #			1.0	1	0	0	0	1		16	
6/20	UCSB #			2.2	2	2	1	1	0		31	

35 • ANDREW CABEZAS

- 6-0 180 SO Miami Gardens, Fla. Coral Gables Sr.
- Tied career high w/5 Ks in just 2.0 innings vs. Wake Forest (4/1)
- Pltched in final two games at UNC: 2.1 innings, 4 H, 0 R, 1 K
- Electric fastball and wipeout slider make him a key asset in pen
- Recorded first career save vs. Maine (3/14), 2.0 scoreless, 3 Ks •
- Started G3 of Super Regional vs. BC to help send UM to Omaha
- Coaches considered him best pitcher in Dade County senior year ٠
- . Drafted in 34th round of 2015 MLB Draft by Cleveland Indians

CABEZAS CAREER STATISTICS

YEAR	ERA	W-L	APP	IP	Н	R	ER	BB	S0	SV	B/AVG
2017	3.20	0-2	16	25.1	22	11	9	8	32	1	.229
2016	5.07	3-1	28	55.0	45	31	31	24	54	0	.227

CAREER 4.49 3-3 44 80.1 67 42 40 32 86 1 .228

CABEZAS CAREER HIGHS

Innings: 4.2, twice (last vs. Florida State, 5/19/2016) Hits: 4, four times (last at North Carolina, 3/26/2017) Runs: 4, twice (last vs. Pittsburgh, 5/13/2016) Earned Runs: 4, twice (last vs. Pittsburgh, 5/13/2016) Strikeouts: 5, four times (last vs. Wake Forest, 3/31/2017) Walks: 3. twice (last vs. Florida State, 5/19/2016)

CABEZAS GAME-BY-GAME

SOPH	IOMORE (2	017)									
DATE	OPPO.	W-L	GS	IP	н	R	ER	BB	SO	SV	NP
2/17	Rutgers			2.0	1	0	0	1	2		33
2/19	Rutgers			1.1	4	3	3	1	1		26
2/25	@Florida			2.0	0	0	0	1	3		33
3/1	@FAU			2.0	0	0	0	0	1		22
	Dartmouth			1.0	1	0	0	1	1		24
3/8	@FIU			2.0	2 1	1	1 0	0	3		23
3/10	Ga Tech			1.0	1	2	0	1	3		14
3/11 3/14	Ga Tech Maine	L		3.0 2.0	1	2	0	0	5 3	1	38 22
3/14	@NC ST	L		2.0	2	2	2	2	5 1	1	22
3/19	@NC ST @NC ST	L		3.0	2	1	1	0	3		20 34
3/25	@UNC 31			1.0	0	0	0	0	0		7
3/26	@UNC			1.1	4	0	Ő	0	1		35
3/29	@FGCU			0.1	3	2	2	1	Ó		22
3/31	Wake			2.0	0	0	0	0	5		28
4/1	Wake			0.1	Ő	Ő	Ő	0	0		4
., .	mane			0	0	0	Ū	0	0		
TRUE	FRESHMA	N (201	5)								
DATE		W-L	GS	IP	Н	R	ER	BB	S0	SV	NP
2/21	Rutgers			1.0	0	0	0	1	0		16
2/24	STU			3.2	4	4	4	1	2		47
2/28	Florida			1.2	3	3	1	1	1		36
	Manhattan			1.0	2	2	2	2	2		34
3/9 3/12	Stetson	w		1.1 3.0	3 1	2 0	2 0	1	3 5		35
3/12	@Va Tech @UCF	VV		3.0 2.0	0	0	0	1	2		42 36
3/18	Louisville			2.0	1	0	0	1	2		30 34
	Louisville			3.0	1	0	0	0	2		31
3/25	Clemson			0.2	2	3	3	1	1		22
3/26	Clemson			3.0	2	0	0	0	3		42
4/3	Carolina	W		2.1	2	0	Ő	0	4		38
4/10	@ND			0.1	2	1	1	1	0		16
4/13	UCF			1.0	1	0	0	1	2		18
4/15	@Duke			2.0	0	0	0	0	3		23
4/20	FAU	L		1.0	0	2	2	1	1		25
4/22	Virginia			3.1	1	0	0	0	3		43
4/24	Virginia			1.1	3	1	1	1	1		25
5/1	FAMU			0.1	2	0	0	0	0		9
5/9	@Ga Tech			1.0	1	1	1	0	2		14
5/13	Pitt		Х	4.2	4	4	4	3	5		68
5/19	@FSU		Х	4.2	3	2	2	3	3		99
5/26	NCST %			1.2	1	0	0	0	0		28
6/4	LBSU +	W		1.2	0	0	0	0	1		23
5/5	LBSU +			0.0	1	3	3	2	0		11
6/11	BC \$		V	2.1	2	1	1	0	2		37
6/12 6/18	BC \$		Х	2.2	2 0	2 0	2 0	2 0	1 2		47 31
0/18	Arizona #			2.0	U	U	U	U	2		51

27 · DANIEL EPSTEIN

6-0 • 175 • R-SO • Weston, Fla. • University School

- Went career-long 2.0 scoreless innings in Game 1 at UNC (3/24)
- Pitched scoreless inning against FIU (3/7) in season debut
- Did not see any game action in first season, redshirted Four-year letterwinner at University School in Weston .

EPSTEIN CAREER STATISTICS YEAR ERA W-L APP IP H R ER BB SO SV B/AVG													
YEAR	ERA	W-L	APP	IP	н	R	ER	BB	S0	SV	B/AVG		
2017	2.70	0-0	3	3.1	2	1	1	1	1	0	.154		
2016	5.40	0-0	5	3.1	6	2	2	1	1	0	.154 .400		

8 6.2 8 3 3 2 2 0 .300

EPSTEIN CAREER HIGHS

CAREER 4.05 0-0

RHP

Innings: 2.0, at North Carolina, 3/24/2017 Hits: 2, twice (last vs. Florida A&M, 4/30/2016) Runs: 1, three times (last vs. Wake Forest, 4/2/2017 Earned Runs: 1, three times (last vs. Wake Forest, 4/2/2017

Strikeouts: 1, twice (last vs. FIU, 3/7/2017)

EPSTEIN GAME-BY-GAME

4/16 @Duke

4/23

4/30

Virginia

FAMU

DATE	OPPO.	W-L	GS	IP	H	R	ER	BB	SO	SV	NP
3/7	FIU			1.0	1	0	0	0	1		17
3/24	@UNC			2.0	0	0	0	1	0		36
4/2	Wake			0.1	1	1	1	0	0		7
REDSH	IRT FRES	HMAN	(2016	j)							
DATE	OPPO.	W-L	GS	IP	Н	R	ER	BB	SO	SV	NP
3/4 M	anhattan			1.0	1	0	0	0	0		12
3/11 @	va Tech			0.1	2				0		17

45 • RYAN GUERRA

RHP

10

4

21

0

0

0

0

I HP

6-1 • 220 • SR • Miami, Fla. • Broward • Columbus

0.2 1 0 0 0 0

0.1 0 0

1.0 2 1

- Named team captain prior to 2017 team along with Johnny Ruiz Went season-long 3.0 IP in G1 at UNC (3/24), allowing 1 R, 2 Ks
- Tossed ninth inning in finale vs. Georgia Tech (3/12), allowed 1 R
- Tossed 1.2 scoreless innings of relief in finale vs. Rutgers (2/19)
- Totaled 11.0 innings across 10 appearances in first season at UM
- NCAA Regional Champ. vs. Long Beach: struck out side, got W .
- Played at Broward College in 2014-15, led team to state tourney
- Older brother Rene Guerra played at Miami in 2008-2009

GUERRA CAREER STATISTICS

UULKKA			Alisti								
YEAR	ERA	W-L	APP	IP	Н	R	ER	BB	SO	SV	B/AVG
2017	6.48	0-0	7	8.1	11	6	6	3	3	0	.324
2016	7.36	2-1	10	11.0	12	9	9	6	9	0	.267
CAREER	6.98	2-1	17	19.1	23	15	15	9	12	0	.290

GUERRA CAREER HIGHS

Innings: 3.2, at Virginia Tech, 3/11/2016 Hits: 3, three times (last at North Carolina, 3/24/2017) Runs: 4, twice (last vs. FIU, 3/7/2017) Earned Runs: 4. twice (last vs. FIU, 3/7/2017) Strikeouts: 3. twice (last vs. Long Beach State. 6/5/2016) Walks: 3, vs. Boston College, 6/10/2016

GUERRA GAME-BY-GAME

SENIOR (2017)										
DATE OPPO.	W-L	GS	IP	Н	R	ER	BB	SO	SV	NP
2/19 Rutgers			1.2	2	0	0	0	0		13
3/5 Dartmouth			1.0	0	0	0	1	0		17
3/7 FIU			0.0	3	4	4	0	0		12
3/12 Ga Tech			1.0	2	1	1	2	1		25
3/18 @NC ST			1.0	1	0	0	0	1		14
3/24 @UNC			3.0	3	1	1	2	2		46
4/2 Wake			0.2	1	0	0	0	0		6
DATE OPPO.	W-L	GS	IP	Н	R	ER	BB	SO	SV	NP
3/11 @Va Tech			3.2	1	1	1	2	3		58
4/16 @Duke			1.0	1	1	1	0	0		14
5/1 FAMU			1.0	3	1	1	0	0		21
5/7 @GTech			1.1	1	1	1	0	1		11
5/8 @GTech			1.0	1	0	0	0	1		11
5/10 Bethune			1.0	2	0	0	0	1		14
5/14 Pitt	W		0.1	0	0	0	0	0		1
5/21 @FSU (2)	1		0.1	1	1	1	0	0		3
6/5 LBSU +	w		1.0	0	0	0	1	3		18







RHP

PLAYER PROFILES

22 • ALBERT MAURY, JR.

6-2• 205 • FR • Miami, Fla. • Belen Jesuit

Tossed 0.2 innings of relief last time out vs. St. Thomas (4/5)

RHP

RHP

- Made 2 appearances vs. Wake, allowed 2 H, 1 R, 2 BB in G2 (4/1)
- Pitched 1.0 scoreless inning in Game 2 at North Carolina (3/25)
- Ranks second in appearances in relief (12), totaled 15.2 innings
- Made two appearances at NC State (Game 1 & 2), 1 ER in 2.0 IP . 7th inning go-to pitcher joined the Hurricanes in January 2017
- Finished senior year with Wolverines with 7-3 record & 2.02 ERA
- Earned All-Dade recognition from Miami Herald in final season

MAURY, JR. CAREER STATISTICS

YEAR											
2017	3.50	1-0	15	18.0	18	8	7	11	11	0	.281

MALIRY IR CAREER HIGHS

MAURY JR. GAME-BY-GAME

FRESHMAN (2017)

DATE	OPPO.	W-L	GS	IP	н	R	ER	BB	SO	SV	NP
2/19	Rutgers			2.1	3	0	0	0	0		25
2/24	@Florida			2.0	2	0	0	1	2		36
2/26	@Florida			1.0	1	1	1	0	0		15
3/1	@FAU			1.0	0	0	0	1	0		21
3/4 D	artmouth			2.0	0	0	0	2	2		30
3/8	@FIU			1.0	0	1	0	1	0		18
3/10	Ga Tech			2.2	1	0	0	0	4		35
3/11	Ga Tech			0.2	4	4	4	1	0		24
3/14	Maine			0.0	2	0	0	0	0		11
3/17	@NC ST			1.1	0	0	0	1	2		20
3/17	@NC ST			0.2	2	1	1	0	0		10
3/25	@UNC			1.0	0	0	0	0	0		12
3/31	Wake			1.0	1	0	0	1	1		23
4/1	Wake			0.2	2	1	1	2	0		19
4/5 S	t. Thomas			0.2	0	0	0	1	0		12

32 • EVAN McKENDRY

6-3 • 210 • FR • Pembroke Pines, Fla. • North Broward Prep

Struggled in finale vs. Wake: 4.1 IP, 3 H, 3 R but had 6 strikeouts

- Allowed 2 H, 2 R in relief outing in Game 2 at Carolina (3/25)
- Tossed 7.0 strong innings in 1st home start vs. Maine (3/14)
- Dominant 1st career start at FIU (3/8): 5.0 IP, 3 H, 0 R, 6 K (ND)
- Ranked No. 236 high school player in class by Perfect Game .
- . Finished senior year of high school w/1.50 ERA and 74 strikeouts
- Named to 2016 All-Broward First Team by Herald & Sun Sentinel

McKENDRY CAREER STATISTICS

YEAR	ERA	W-L	APP	IP	Н	R	ER	BB	S0	SV	B/AVG
YEAR 2017	4.50	2-1	8	26.0	23	17	13	10	21	0	.240

McKENDRY CAREER HIGHS

Innings: 7.0, vs. Maine, 3/14/2017 Hits: 5. vs. Maine. 3/14/2017 Runs: 4, at NC State, 3/18/2017 Earned Runs: 4, at NC State, 3/18/2017 Walks: 3. vs. Rutgers. 2/19/2017 Strikeouts: 6, three times (last vs. Wake Forest, 4/2/2017)

McKENDRY GAME-BY-GAME

ESHMAN (2017)

LLKES											
DATE	OPPO.	W-L	GS	IP	Н	R	ER	BB	SO	SV	NP
2/19	Rutgers			1.2	3	3	3	3	0		39
2/26 3/1 3/8 3/14	@Florida			2.0	2	2	0	1	0		34
3/1	@FAU	W		1.0	1	0	0	1	0		17
3/8	@FIU		Х	5.0	3	0	0	1	6		82
3/14	Maine	W	Х	7.0	5	3	2	2	6		99
3/18 3/25 4/2	@NC ST	L		4.0	4	4	4	1	3		60
3/25	@UNC			1.0	2	2	1	1	0		25
4/2	Wake			41	3	3	3	0	6		63

37 • KEVEN PIMENTEL

6-3 • 225 • R-SO • Huntington Station, N.Y. • Montverde

- Tossed one scoreless inning last time out vs. St. Thomas (4/5)
- Struggled in Game 3 vs. Wake: 0.0 IP 1H 2 FR 1BB 5 pitches
- . 2.1 scoreless innings of relief in W vs. FAU (3/22), just 23 pitches
- Key outing in Game 3 vs. Ga Tech: 2.0 IP w/depleted bullpen Served as team's primary long relief pitcher in first year in 2016

PIMEN'	PIMENTEL CAREER STATISTICS (EAR ERA W-L APP IPH R ER BB SO SV B/AVG														
YEAR	ERA	W-L	APP	IP	н	R	ER	BB	S0	SV	B/AVG				
2017	5.54	0-0	7	13.0	12	8	8	6	13	0	.250				
2016	3.67	2-0	18	34.1	45	18	14	13	20	2	.315				

CAREER 4.18 2-0 25 47.1 57 26 22 19 33 2 .300

PIMENTEL CAREER HIGHS

Innings: 5.2, vs. Stetson, 3/9/2016 Hits: 5. three times (last at Georgia Tech. 5/7/2016) Runs: 5, vs. Georgia Tech, 5/7/2016 Earned Runs: 4, vs. Georgia Tech, 5/7/2016 Strikeouts: 3, three times (last vs. Dartmouth, 3/5/2017) Walks: 2, five imes (last vs. Georgia Tech, 3/12/2017)

PIMENTEL GAME-BY-GAME

REDSHIRT SOPHOMORE (2017)

DATE	OPPO.	W-L	GS	IP	Н	R	ER	BB	SO	SV	NP
3/5 Da	artmouth			3.0	0	0	0	1	3		34
3/7	FIU			1.2	3	2	2	2	1		33
3/11	Ga Tech			1.1	1	0	0	0	1		16
3/12	Ga Tech			2.0	2	2	2	2	4		39
3/15	Maine			2.2	4	2	2	0	3		46
3/22	FAU			2.1	1	0	0	0	1		23
4/5 St	. Thomas			1.0	0	0	0	0	1		16

REDSHIRT FRESHMAN (2016)

DATE	OPPO.	W-L	GS	IP	Н	R	ER	BB	SO	SV	NP
2/21	Rutgers			1.0	1	1	1	2	3		28
2/28	Florida			1.0	1	0	0	0	0		18
3/9	Stetson	W	Х	5.2	4	0	0	0	2		81
3/23	Bethune	W		3.0	4	2	2	0	2		42
3/26	Clemson			2.0	3	2	2	0	2		33
3/27	Clemson			1.2	5	2	2	1	0		32
4/1	Carolina			2.0	3	1	1	2	3		38
4/3	Carolina			0.1	0	0	0	0	0		2
4/12	Nova			3.2	3	3	0	1	1		59
4/16	@Duke			1.1	3	2	2	2	2		35
4/24	Virginia			0.1	0	0	0	0	0		3
4/29	FAMU			3.0	5	0	0	1	1	1	52
5/1	FAMU			0.1	2	0	0	0	0		13
5/7	@Ga Tech			1.2	5	5	4	1	2		41
5/10	Bethune			0.1	0	0	0	0	0		3
5/17	FGCU			3.0	3	0	0	0	1	2	31
5/21	@FSU (2)			3.0	3	0	0	2	1		46
6/5	LBSU +			1.0	0	0	0	1	0		15

34 • DANIEL RIVERO

- 6-3• 200 FR Davie, Fla. Pembroke Pines Charter
- immaculate inning vs. St. Thomas (8th): K'd the side / 9 pitches

I HP

- 1st UM immaculate inn. since Cesar Carrillo in '05 vs. Oral Roberts
- Totaled five strikeouts vs. Bobcats, has nine strikeouts this year
- Allowed 3 ER in 0.2 innings in appearance against FAU (3/22)
- Struck out 171 batters and recorded 12 career wins on the mound
- All-Broward by Herald and Sun Sentinel final year: 7-3, 2.00 ERA

RIVERO CAREER STATISTICS

YEAR	ERA	W-L	APP	IP	н	R	ER	BB	S0	SV	B/AVG
2017	11.57	0-0	4	4.2	4	6	6	4	9	0	.222

RIVERO CAREER HIGHS

Innings: 1.0. twice (last vs. FIU. 3/7/2017) Hits: 2 vs. Rutgers, 2/19/2017 Runs: 3, twice (last vs. FAU, 3/22/2017) Earned Runs: 3, twice (last vs. FAU, 3/22/2017) Strikeouts: 2, vs. FIU, 3/7/2017

Walks: 2, twice (last vs. FAU, 3/22/2017)

RIVERO GAME-BY-GAME

EDECUMAN (2017)

TREON		.,										
DATE	OPPO.	W-L	GS	IP	Н	R	ER	BB	SO	SV	NP	
2/19	Rutgers			1.0	2	3	3	2	1		28	
3/7	FIU			1.0	1	0	0	0	2		14	
3/22	FAU			0.2	1	3	3	2	1		19	
4/5 St	. Thomas			2.0	0	0	0	0	5		19	

47 • ENRIQUE SOSA

- 5-10 180 R-SR Panama City, Panama Acad. Interamericana
- Had season-ending shoulder surgery in January 2016, missed yr Served as Sunday starter on 2015 team that made it to Omaha

SOSA CAREER STATISTICS

RHP

YEAR	ERA	W-L	APP	IP	н	R	ER	BB	SO	SV	B/AVG
2015	4.35	7-5	17	80.2	79	43	39	31	71	0	.256
2014	7.04	0-1	11	15.1	12	14	12	11	14	0	.207
2013	6.43	0-0	5	7.0	8	5	5	6	3	0	.296
CAREER	4.89	7-6	33	103.0	99	62	56	48	88	0	

SOSA CAREER HIGHS

Innings: 7.0, vs. Virginia Tech, 4/12/2015 Hits: 9, at North Carolina, 3/29/2015 Runs: 7, at North Carolina, 3/29/2015 Earned Runs: 7, at North Carolina, 3/29/2015 Strikeouts: 10, vs. Rutgers, 2/14/2015 Walks: 4, at Pittsburgh, 5/3/2015

SOSA GAME-BY-GAME

JUNI	OR (2015)										
DATE	OPPO.	W-L	GS	IP	Н	R	ER	BB	SO	SV	NP
2/14	Rutgers	W	Х	5.2	1	0	0	2	10		94
2/22	@Florida	L	Х	6.0	7	2	2	2	3		87
2/28	Wright St		Х	6.0	6	3	2	3	5		92
3/7 @	Douisville	W	Х	5.0	4	4	3	3	3		86
3/15	NCST	W	Х	6.1	7	1	1	0	6		93
3/22	@Wake	L	Х	3.1	7	5	5	3	5		77
3/29	@UNC	L	Х	2.2	9	7	7	2	0		62
4/5	Duke	W	Х	6.1	1	0	0	1	3		62
4/12	Va Tech	W	Х	7.0	3	1	1	0	6		81
4/19	@Virginia		Х	4.2	9	5	4	2	2		81
4/26	FSU	W	Х	6.0	6	0	0	1	5		87
5/3	@Pit		Х	4.1	3	3	3	4	3		
5/10	NYIT	W	Х	6.0	1	1	1	2	6		75
5/16	Ga Tech		Х	4.2	8	4	4	0	6		80
5/23	ND		Х	1.2	1	2	1	3	1		33
	Columbia+	L	Х	4.0	3	2	2	3	7		79
6/17	Florida #	L	Х	1.0	3	3	3	0	0		30
	IOMORE (2										
DATE		W-L	GS	IP	H	R	ER	BB	SO	SV	NP
3/1	@FSU			1.0	0	0	0	2	2		26
3/11	Bethune			2.2	2	0	0	2	4		48
3/18	UCF			2.0	2 2	4	3 3	2 0	0		45
3/23	Virginia			0.2		4		-			21
4/2	Bethune			1.0	0	0	0	0	0		15
4/4	@Va Tech			2.0	0 2	0 2	0 2	0	1		26
4/9 4/20	@UCF			0.1 1.1	2	2	2	2	1		10 22
4/20	ND @FAU			0.2	3	3	3	2	0		16
· ·	<u> </u>			2.0	5 0	0	0	1	3		
5/2 5/16	Ala. State			2.0 1.2	0	0	0	1	3 2		27 31
01 /C	UNC (2)			I.Z	0	0	0	1	Z		31
EDEC	HMAN (201	13)									
DATE		W-L	GS	IP	н	R	ER	BB	SO	sv	NP
2/26	STU			1.0	1	0	0	0	0	••	15
3/9	Duke			1.2	3	1	1	2	1		39
3/12	Illinois St.			2.2	2	0	0	2	2		48
3/19	Columbia			1.2	1	2	2	1	0		19
3/22	Va Tech			0.0	1	2	2	1	Ő		10
-,						-	-		-		
4											
12	4 • MA	150	NS	sтU	D):					F	SHD

6-2• 205 • FR • Titusville, Fla. • Rockledge Senior

Selected in 22nd round of 2016 MLB Draft by Cleveland Indians

- Ranked No. 455 Draft-eligible prospect by Baseball America Ranked No. 234 player in high school class by Perfect Game

STUDSTILL CAREER STATISTICS

YEAR	ERA	W-L	APP	IP	Н	R	ER	BB	S0	SV	B/AVG
2017	18.00	0-0	1	1.2	3	3	3	3	0	0	.429

STUDSTILL CAREER HIGHS

Hits: 1, vs. Rutgers, 2/18/2017 Runs: 2, vs. Rutgers, 2/18/2017 Earned Runs: 2, vs. Rutgers, 2/18/2017 Strikeouts: 2, vs. Rutgers, 2/18/2017 Walks: 1, vs. Rutgers, 2/18/2017

STUDSTILL GAME-BY-GAME

FRESHM/	AN C	2017)	

DATE	OPPO.	W-L	GS	IP	н	R	ER	BB	SO	SV	NP	
2/19	Rutgers			1.0	1	2	2	1	2		17	







- Father David Rivero is Chief of Police at University of Miami

2017 MIAMI HURRICANES BASEBALL

С

OF

1B

HITTER PROFILES

24 • MICHAEL AMDITIS

- 5-11 190 FR Boca Raton, Fla.• Boca Raton
- Hurt lower leg (3/1) at FAU, expected to miss considerable time
- Had started Game 1 and Game 3 of both weekend series at C
- Ranked 1st on UM with .357 AVG. 2nd w/5 hits at time of injury
- Selected in 37th round of 2016 MLB Draft by Cleveland Indians
- Ranked No. 295 Draft-eligible player by Perfect Game
- Under Armour All-America Game selection during junior season
- Missed senior season while recovering from labrum surgery
- Led Palm Beach County with 8 HR and 33 RBI junior year in 2015

AMDITIS CAREER STATISTICS

YEAR	AVG	GP-GS	AB	R	н	2B	3B	HR	RBI	SB-A
2017	.357	6-5	14	1	5	1	0	0	3	SB-A 0-0

AMDITIS CAREER HIGHS

At Bats: 4, vs. Rutgers, 2/19/2017 uns: 1, vs. Rutgers, 2/19/2017 Hits: 3, vs. Rutgers, 2/19/2017 RBI: 3, vs. Rutgers, 2/19/2017

43 • NICO BALDOR

6-1 • 190 • FR • Tampa, Fla.• Jesuit

- Had first career RBI in Game 3 win at Carolina (3/26), sac fly
- Made first start at FAU (3/1) in RF; went 1-for-3 w/key 2B in rally
- Walked in G2 vs. UF as pinch hitter; among top bats off bench
- Had first career hit on infield single in Game 3 vs. Rutgers (2/19)
- Four-year letterwinner at Jesuit; known for big arm & good bat
- Batted .350 with 25 RBI in final year at Jesuit in Tampa

BALDOR CAREER STATISTICS

YEAR	AVG	GP-GS	AB	R	Н	2B	3B	HR	RBI	SB-A
2017	.182	GP-GS 13-2	11	1	2	1	0	0	1	0-0

BAI DOR CAREER HIGHS

At Bats: 3. at FAU. 3/1/2017 Hits: 1, twice (last at FAU, 3/1/2017) **RBI**: 1, at North Carolina, 3/26/2017 Walks: 1. twice (last at FAU, 3/1/2017) uns: 1, at FAU, 3/1/2017

17 • CHRISTOPHER BARR

6-1 • 200 • R-SR • Royal Palm Beach, Fla.• Royal Palm Beach

- Two walks, scored one run in midweek W over St. Thomas (4/5)
- First multi-hit game of season vs. Wake (4/2) 2-for-3.2.2Bs.
- Walked twice and scored two runs in finale at NC State (3/19) .
- Standout defensive player at first has been starter since 2013
- Among team's most veteran contributors & key team leaders
- . Missed most of fall w/ back surgery, regaining strength & timing
- Games 1 & 2 as def. replacement vs. Rutgers, started G3 at 1B
- Career .258 hitter with 17 doubles, nine triples, 66 RBI, 35-39 SB
- Father Jim Barr won college title w/Florida Southern in 1985
- Returned in 2015 after one-year hiatus due to shoulder injury

BARR CAREER STATISTICS

YEAR										
2017	.125	24-17	56	9	7	3	0	0	3	0-0
2016	.256	61-61	234	44	60	6	3	0	25	14-15
2015	.306	61-58	206	44	63	7	5	1	32	14-14
2014	.217	55-29	115	27	25	1	1	0	6	7-10
CAREER	.254	201-165	611	124	155	17	9	1	67	35-39

BARR CAREER HIGHS

At Bats: 6, vs. Florida State, 4/24/2015 Runs: 3, three times (last vs. Florida A&M, 4/30/2016) Hits: 3. four times (last vs. Florida A&M. 4/30/2016) RBI: 3, four times (last vs. Pittsburgh, 5/15/2016) Walks: 2, four times (last at Georgia Tech, 5/8/2016) Steals: 2, three times (last vs. FGCU, 5/17/2016) Hitting Streak: 11 (2015-2016)

CanesBaseball

MiamiHurricanes

2 · RANDY BATISTA

5-11 • 195 • SR • Kissimmee, Fla. • Indian River • Gateway

- Has reached base in eight straight games entering Saturday's G1
- Had two hits in five at bats in team's recent series at Carolina
- Hit in leadoff position in W over FAU (3/22), 0-for-3 w/2 walks Tied for team lead with three runs scored in series at NC State
- Had game-tying 2-run 1B in eventual win vs. Dartmouth (3/4) .
- Had pinch hit at bats in all 3 games vs. UF; drew walk in Game 3
- Saw action in Game 3 vs. Rutgers, had one pinch hit at bat
- Will challenge for starting spot in infield: can play second or SS
- First Cane since Frank Fleizach ('98) w/1st HR to be a grand slam
- Batted .333 at College World Series (3-for-9) with 12B, 1 RBI

BATISTA CAREER STATISTICS

YEAR	AVG	GP-GS	AB	R	Н	2B	3B	HR	RBI	SB-A
2017	.176	18-10	34	4	6	0	0	0	4	0-1
2016	.272	54-42	147	29	40	3	2	2	26	7-10
CAREER	.254	72-52	181	33	46	3	2	2	30	7-11

BATISTA CAREER HIGHS

At Bats: 6, at Georgia Tech, 5/9/2016 Runs: 2, eight times (last vs. Bethune-Cookman, 5/10/2016) Hits: 4, twice (last at Georgia Tech, 5/9/2016) RBI: 4, vs. Florida A&M, 5/1/2016 Walks: 3 vs Bethune-Cookman 5/10/2016

31 • BARRY BUCHOWSKI

- 6-3 230 SR Moorestown NI Indian River Tulane St Augustine
- One pinch hit appearance, drew BB in road win at UNC (3/26)
- Made first start of career at C vs. Maine (3/15), went 1-for-4, 1 R .
- Started both games vs. FIU at DH, had RBI 2B in 3-2 loss (3/8)
- Saw action in 11 games in first season and totaled nine at bats
- Totaled two hits and three RBI and scored one run
- Has as much raw player as any player on team; puts on BP show

BUCHOWSKI CAREER STATISTICS

YEAR	AVG	GP-GS	AB	R	Н	2B	3B	HR	RBI	SB-A
2017	.167	10-4	18	3	3	1	0	0	1	1-1
2016	.222	11-0	9	1	2	1	0	0	3	0-0
CAREE	R .185	20-4	27	4	5	2	0	0	4	1-1

BUCHOWSKI CAREER HIGHS

At Bats: 4, vs. Maine, 3/15/2017 **Runs:** 1 three times (last at North Carolina 3/26/2017) Hits: 1, five times (last vs. Maine, 3/15/2017) RBI: 1, four times (last at FIU, 3/8/2017)

44 • MICHAEL BURNS

- 5-9 180 JR Littleton, Colo. Cisco JC Wichita State Columbine
- Big game vs. St. Thomas 2-for-3, 2 runs, 1 walk in victory
- Second with seven multi-hit games, third w/3 multi-RBI games
- Had three hits and two RBI in team's recent series at Carolina .
- Career-best 7 RBI including grand slam in finale vs. GT (3/12)
- . Said after game that grand slam was first at any level for him
- . Started in RF for first 2 games vs. UF, missed G3 w/ankle ding
- Infield single in G1 vs. UF was one of just two hits by Miami
- Started in right for all three games vs. Rutgers, went 3-for-12
- Spent freshman year at Wichita St. wih teammate Jeb Bargfeldt
- . Diagnosed w/sarcoma in 2016 at Cisco College, now cancer-free
- Missed Junior College World Series while undergoing treatment Played in 41 games freshman year at Wichita St. with 21 starts

BURNS CAREER STATISTICS

H 2B 3B YEAR AVG GP-GS AB R HR RBI SB-A .255 27-26 98 10 25 2 2017 1 1 17 3-5

@CanesBaseball

@Coach3Morris

BURNS CAREER HIGHS

At Bats: 5, vs. Rutgers, 2/19/2017 Hits: 3, vs. Georgia Tech, 3/11/2017 RBI: 7, vs. Georgia Tech, 3/12/2017 Walks: 2, vs. Georgia Tech. 3/10/2017 Steals: 1, twice (last vs. Florida, 2/24/2017)

9 • CARL CHESTER

CHESTER CAREER STATISTICS

.266 29-29

.336 64-64 253 56 85 9 0

267 64-47 191 37 51 10 1 5 25 11-14

Hitting Streak: 9 (2017)

CHESTER CAREER HIGHS

At Bats: 6, vs. Wake Forest, 3/21/2015

Hits: 4, vs. Georgia Tech, 3/10/2017 RBI: 3, seven times (last vs. Pittsburgh, 5/13/2016) Walks: 3, vs. Clemson, 3/26/2016 Steals: 3. vs. Pittsburgh, 5/15/2016

AVG GP-GS AB

CAREER .298 157-140 553 111 165 24

Runs: 3, twice (last vs. Georgia Tech, 3/10/2017)

51 · JAMES DAVISON

DAVISON CAREER STATISTICS

At Bats: 5, vs. Georgia Tech, 3/12/2017

Runs: 5, vs. Georgia Tech, 3/12/2017

RBI: 1, twice (last at FAU, 3/1/2017)

Walks: 2, vs. Rutgers, 2/19/2017

Steals: 2, at Florida, 2/24/2017

GALI CAREER STATISTICS

At Bats: 5, vs. Rutgers, 2/19/2017

GALI CAREER HIGHS

AVG GP-GS AB

.250 20-18 60

Runs: 2, twice (last at North Carolina, 3/26/2017)

Hits: 2, three times (last at North Carolina, 3/26/2017)

RBI: 1, seven times (last at North Carolina, 3/26/2017)

.231

DAVISON CAREER HIGHS

AVG GP-GS AB R 26-21 78 12 18

Hits: 3. twice (last at North Carolina, 3/25/2017)

7 • BRANDON GALI

5-7 • 150 • JR • Chicago, III. • Howard Coll.• Morgan Park

• Went 1-for-2 w/1 run, 1 RBI, 1 walk in win over St. Thomas (4/5)

Had multi-hit performances in first two games vs. Wake Forest

Big diving catch in 9th inning helped seal win vs. NCST (3/19) Reached base all six plate appearances in finale vs. GTech (3/12)

Scored five runs in finale and scored seven runs against Jackets 1st multi-hit game of career in G2 vs. Florida (2-for-3) w/2 SBs

Ended career at Howard w/.419 AVG, 14 HR, 36 SB, 69 RBI, 86 RS

Selected in 39th round of 2014 MLB Draft by Chicago White Sox

1

H 2B 3B HR RBI

Named Chicago Public Schools' Player of the Year senior year

Spent two seasons at Howard College in Big Spring, Texas

5-11 • 170 • JR • Louisville, Ky. • Polk State • Eastern

Started last 11 games at SS, has seen action in 20 games this yr

Started at beginning of season and again beg. G2 at NC State

Had a 1B in 7th inning rally that tied the game 2-2 at FAU (3/1)

Spent two seasons at Polk State before joining UM this past fall

Helped lead Eagles to conference championships in 2015/2016

H 2B 3B HR RBI

CanesBaseball

MiamiHurricanes

R

7 15 2 1 0 9 3-4

Replaced Johnny Ruiz at shortstop early due to elbow injury Started at short and had one hit, one run scored in Alumni Game

INF

•

YEAR

2017

2016

2015

.

.

.

YFAR

.

.

VEAD

2017

2017

OF

OF

- 6-0 205 JR Longwood, Fla. Lake Brantley
- Scored two runs, had one hit, one walk in win over St. Thomas

0F

SB-A

OF

SB-A

INF

SB-A

- Totaled three hits in series vs. Wake: tied for UM lead w/ 29 hits
- Had one hit in each of team's three games in series at Carolina
- Went 2-for-3 w/ 2-R HR, two runs scored in win over FAU (3/22) Streak of 15 straight games reaching base ended vs. NCST (3/19) .
- Named Preseason All-America Third Team by Baseball America
- 1 of 55 players on 2017 Golden Spikes watch list by USA Baseball
- Took big leap from Year 1 to Year 2; started all 64 games in CF
- Led team with 15 sacrifice hits, 16 steals, 19 HBPs as sophomore

R

109 18 29 5 0 2 15 5-7

. Dealt with nagging foot injury during fall, early parts of spring Fastest player on team - will start in CF, hit leadoff for Miami

Selected in 38th round of 2014 MLB Draft by Milwaukee Brewers

H 2B 3B HR RBI

1 9 69 32-47

2

29 16-26

1B/RHP

PLAYER PROFILES

$40 \textbf{ } \bullet \textbf{ JOE GOMEZ}$

- 6-0 190 SR Wellington, Fla. Indian River King's
- Scored one run, drew two walks in win over St. Thomas (4/5)
- Hit second home run of career in win over FAU (3/22), solo to LF
- Has started 23 games at catcher; hit first HR vs. Ga Tech (3/11)
 2-RBI single in finale vs. NC State proved to be game-winning H
- Expected to see majority of time at catcher w/Amditis injury
- Caught Game 2 against Florida and finished 1-for-2 at the plate
- Was team's primary backup catcher behind Zack Collins in '16
- Helped lead high school to back-to-back district titles in '12/'13

GOMEZ CAREER STATISTICS

YEAR	AVG	GP-GS	AB	R	н	2B	3B	HR	RBI	SB-A	
2017	.147	25-23	68	8	10	0	0	2	7	0-0	
2016	.308	16-5	26	12	8	4	1	0	6	0-0	
CAREER	.191	41-28	94	20	18	4	1	2	13	0-0	

GOMEZ CAREER HIGHS

At Bats: 5, Georgia Tech, 3/12/2017 Runs: 3, vs. Georgia Tech, 3/11/2017 Hits: 2, twice (last Georgia Tech, 3/11/2017) RBI: 3, at NC State, 3/19/2017 Walks: 1, twice (last vs. Florida A&M, 4/30/2016)

10 • ROMY GONZALEZ

- 6-2 200 SO Miami, Fla. American Senior
- Top offensive player; leads UM w/9 multi-hit games, 8 multi-RBI
- Made 6 starts at 1B, 7 starts at 2B, 5 starts at 3B, 11 starsts at SS
- Among top offen. contributors vs. Wake: four hits, 12B, 2 steals
- Leads team with six home runs and 22 RBI through 29 games
- Drove in six RBI in team's series win over Georgia Tech (3/10-12)
- Had first multi-HR game (2 solo) of career in Game 3 at Florida
- Will be counted on to replace some offense lost from 2016 team
- Crushed 3rd pitch he saw of year over LF fence for 2-R HR vs. RU
- Known for power bat, had 5 doubles, one HR, 10 RBI in 2016
- Full name is Roman, goes by "Romy"; played 2 seasons of HS FB

GONZALEZ CAREER STATISTICS

YEAR	AVG	GP-GS	AB	R	н	2B	3B	HR	RBI	SB-A
2017	.271	29-29	107	22	29	6	1	6	22	9-9
YEAR 2017 2016										
CAREER	.231	56-47	182	33	42	11	1	7	32	9-9

GONZALEZ CAREER HIGHS

At Bats: 5, several times (last vs. St. Thomas, 4/5/2017) Runs: 3, vs. Manhattan, 3/5/2016 Hits: 3, vs. Bethune-Cookman, 5/10/2016 RBI: 2, nine times (last vs. Georgia Tech, 3/12/2017) Walks: 2, vs. St. Thomas, 2/24/2016

16 • EDGAR MICHELANGELI

6-1 • 210 • R-SR • Miami, Fla • Florida Christian

- Riding season-long three-game hitting streak into Saturday's G1
- Made 100th career start at Miami in win over FAU (3/22)
- Hit first home run of season in Game 3 win over GTech (3/12)
- Had one of Miami's two hits in Game 1 loss at Florida (2/24)
- Started all 3 games at 3B vs. Rutgers, led UM w/4 runs scored
- Key member of nation's #1 defense in 2016; just 3 errors at 3B
- .269 w/5 HR & 40 RBI in '16; epic 2-HR, 7 RBI G3 vs. BC in Supers

MICHELANGELI CAREER STATISTICS

YEAR	AVG	GP-GS	AB	R	Н	2B	3B	HR	RBI	SB-A
2017	.154	25-25	78	10	12	1	0	1	8	0-1
2016	.269	25-25 62-61	219	35	59	8	1	5	40	1-3
2015	.231	36-10	65	10	15	4	0	0	6	1-1
2014	.196	18-10	46	4	9	3	0	0	9	0-1
CAREER	.232	141-106	408	59	95	16	1	6	63	2-6

MICHELANGELI CAREER HIGHS

At Bats: 6, vs. Clemson, 3/26/2016 Runs: 3, vs. Manhattan, 3/5/2016 Hits: 4, vs. Clemson, 3/26/2016 RBI: 7, vs. Boston College, 6/12/2016 Walks: 2, vs. Wright State, 2/26/2015

CanesBaseball

MiamiHurricanes

4 · JOHNNY RUIZ

С

INF

INF

5-11 • 195 • JR • Coral Gables, FL • Westminster Chr.

- Named team captain prior to 2017 season with Ryan Guerra
- Streak of 21 straight games reaching base ended in G3 vs. Wake
- First triple of season and scored one run in win vs. FAU (3/22)
- Slow start at plate in senior season but will be top contributor
- Could be starting shortstop but began yr at DH with elbow nag
- Key hit in 7th inning rally a FAU: two-RBI 1B to deep left field
- 28th round pick in MLB Draft by Houston, returned for senior yr
- Second-team All-ACC 2B batted .342 with 4 HR, 57 RBI in 2016 Senior leader will be relied upon as Miami's top returning player

RUIZ CAREER STATISTICS

NUL C	ANLL	V JIVII	21162							
YEAR	AVG	GP-GS	AB	R	Н	2B	3B	HR	RBI	SB-A
2017	.183	28-28	93	13	17	5	1	1	7	1-2
2016	.342	64-64	234	46	80	17	3	4	57	3-7
2015	.315	47-21	108	16	34	3	1	0	19	0-0
2014	.229	45-38	131	22	30	7	0	0	11	2-4

CAREER .284 184-151 566 97 161 32 5 5 94 6-13

RUIZ CAREER HIGHS

At Bats: 5, seven times (last at Duke, 4/17/2016) Runs: 3, at Duke, 4/15/2016 Hits: 4, vs. Rutgers, 2/21/2016 RBI: 4, at Virginia Tech, 3/12/2016 Walks: 4, at Duke, 4/15/2016 Steals: 1, five times Hitting Streak: 10 games (2016)

0 · GREGORY VELIZ

INF

(

OF

SB-A

- 6-2 205 FR Key West, Fla. North Broward Prep
- Tied career high with seven strikeouts in win over FAU (3/22)
- Went career-long 6.1 innings in last start on the hill at FGCU
- · Has hit ball very hard when in lineup, unlucky offensively
- First career triple and first career RBI in win over Carolina (3/26)
- Picked up first career win on hil in midweek W vs. Maine (3/15)
- Had first career hit on single against UF in series finale (2/27)
- Nearly had first home run of career in G2 at UF; warning track F8
- Started Game 1 and 2 vs. Rutgers at 1B; also midweek starter
- Was slated to make debut on mound vs. FIU on 3/22, postponed
- Did not record any hits in six at bats agains Scarlet Knights
- Ranked No. 304 '16 Draft-eligible prospect by Baseball America
- Ranked No. 127 high school player in class by Perfect Game
- Ranked No. 19 HS player in state of Florida by Perfect Game

CanesBaseball

MiamiHurricanes

VELIZ CAREER STATISTICS

YEAR	AVG	GP-GS	AB	R	Н	2B	3B	HR	RBI	SB-A
2017	.108	15-11	37	1	4	0	1	0	1	0-0

VELIZ CAREER HIGHS

At Bats: 3, four times (last vs. Dartmouth, 3/3/2017) Hits: 1, four times (last at North Carolina, 3/26/2017) RBI: 1, at North Carolina, 3/26/2017

28 • ALEX SANCHEZ

- 5-9 198 JR Harlem, N.Y. Galveston MCSM
- · Has started past 3 games at DH; drew 4 walks vs. St. Thomas
- Sacrifice fly against Wake (4/1) was game-winning RBI
- Struck out in first at bat of career in Game 1 at Carolina (3/24)
- Spent two seasons at Galveston College in Galveston, Texas
- Four-year player at Manhattan Center for Science & Mathematics
- 2014 batting champ as senior in Public Schools Athletic League

SANCHEZ CAREER STATISTICS

TACKETT CAREER STATISTICS

.147

TACKETT CAREER HIGHS At Bats: 3, six times (last at FlU, 3/8/2017) Runs: 1, vs. Rutgers, 2/18/2017 Hits: 2, vs. Dartmouth, 3/5/2017 Walks: 1, six times (last at FlU, 3/8/2017) Steals: 1, vs. Rutgers, 2/18/2017

AVG GP-GS AB

14-10 34

YEAR

2017

YEAR	AVG	GP-GS	AB	R	Н	2B	3B	HR	RBI	SB-A
2017	.000	6-3	9	3	0	0	0	0	2	1-1

21 • HUNTER TACKETT

6-3 • 186 • JR • Knoxville, Tenn. • NW Fla. St. • Auburn

- Recorded first career RBI on sac fly to right vs. St. Thomas (4/5)
- Started in LF vs. FAU (3/22), has made 10 starts this season
- Streak of six straight games reaching base ended vs. Maine G1
- Started Game 1 & 3 vs. UF; had one walk in series finale (2/27)
- Started first two games of career in left vs. Rutgers (2/17-18)
- Had pinch hit at bat in Game 3 and drew a walk in 9th inning
- Named 2016 Florida Junior College Player of the Year at NWFSC
- Batted .434 with 10 home runs, 59 RBI and 21 stolen bases in '16

H 2B 3B HR RBI

0 0 1 1-1

5 0

Spent 2015 at Auburn; drafted in 36th round by MIL out of HS
 Expected to compete for starting spot in outfield: big-time bat

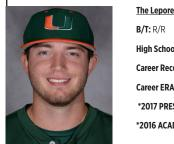
R

1

@CanesBaseball

@Coach3Morris

55JESSE LEPOREJRRHPBEVERLY HILLS, FLA.6-4, 220 LB.



The Lepore Profile	Favorite Pitch: Fastball
B/T: R/R	Favorite Sport (non-baseball): Golf
High School: Trinity Catholic	Favorite Movie: Forgetting Sarah Marshall
Career Record: 10-2	Favorite Actor: Will Ferrell
Career ERA: 2.84	Favorite Music Type: Country
*2017 PRESEASON ALL-AMERICAN	Favorite Athlete (non-baseball): Tom Brady
*2016 ACADEMIC ALL-ACC	Favorite Baseball Player: Noah Syndergaard
	Major: Business Management / Minor: Sports Administration

Junior (2017)...

Made first weekend start of career against Rutgers (2/17), earning Opening Day nod from head coach Jim Morris...Struck out seven batters and allowed just two his in six shutout innings to earn the victory against Scarlet Knights...Picked up first loss of career at Florida (2/24) despite tossing six innings and allowing just one run...Struck out six Gators batters and walked two in 94 pitches... Suffered another hard-luck loss in series opener vs. Dartmouth (3/3), falling 1-0 for second straight start...Pitched career-long eight innings, allowing just one run with six strikeouts and three walks...Tagged for career-high totals of eight hits and seven earned runs against Georgia Tech (3/10), but exited with no decision...Pitched 4.1 innings against Yellow Jackets...Allowed three earned runs in 5.2 innings at NC State (3/17)...Struck out six batters and walked one across 88 pitches, ended with no decision...Struggled with command in start at No. 8 North Carolina (3/24), setting a career mark wih five walks and zero strikeouts...Allowed seven hits and six runs (five earned) in 3.0+ innings against Tar Heels, throwing 87 pitches...Hard-luck loss in 6.0 innings vs. Wake Forest (3/31), allowing just one hit with five walks and four strikeouts.

Sophomore (2016)...

Served as team's midweek starter and finished with 9-0 record and 2.20 ERA...Made 14 appearances, including 13 starts...Struck out 57 batters in 73.2 innings and held opponents to .221 average...Earned first win of career with seven-strikeout performance in 5.2 innings against FGCU (March 2)...Struck out six batters in win over Maine (March 8)...Earned back-to-back road wins at UCF (March 16) and at FGCU (April 5), combining for 10 strikeouts and two earned runs over 12 innings...Struck out career-high eight batters in win over FGCU (May 17) in final regular season start...Earned first win over ACC opponent with six innings against Georgia Tech (May 25) at ACC Championship in Durham, N.C...Started Coral Gables Regional finale vs. Long Beach State (June 5) but was removed after three innings due to injury...Did not pitch in NCAA Super Regional or College World Series.

True Freshman (2015)...

Saw action in 10 games in first season and recorded 1.93 ERA...Struck out 10 batters in 14.0 innings...Made career debut vs. Rutgers (Feb. 14)...Tossed 2.0 innings at Florida (Feb. 20)...Recorded first career strikeout at FGCU (March 10)...Tossed 1.0 scoreless inning at Wake Forest (March 20)...Struck out two batters in 2.0 scoreless innings vs. Florida State (April 24)...Pitched 1.0 scoreless inning vs. Bethune-Cookman (May 6) with two strikeouts...Made final appearance of season vs. NYIT (May 8), striking out career-high four batters and surrendering just one hit.

High School/Prep...

Ranked No. 210 national high school prospect by Perfect Game...Four-year letterwinner at Trinity Catholic...Led team to state championship in final season...Named 2014 FACA 4A Player of the Year and 2014 Florida Dairy Farmers 4A Player of the Year..Earned Pitcher of the Year recognition from Ocala Star-Banner in 2014...Finished final season with 8-1 record...Struck out 97 batters in 55.1 innings, allowing just five earned runs with 0.63 ERA...Struck out 111 batters junior season, finishing with 1.2 ERA.

Personal...

Son of John and Linda...Has two brothers, Jon (28) and Joe (25)...Won English Award and Student-Athlete Award in final year at Trinity Catholic...Boasted 4.4 cumulative GPA...Member of Spanish Honor Society...Intends to major in sports administration.

LEPORE CAREER STATISTICS

YEAR	ERA	W-L	APP	IP	Н	R	ER	BB	SO	SV	B/AVG	
2017	4.38	1-4	7	39.0	35	20	19	17	31	0	.248	
2016	2.20	9-0	14	73.2	59	21	18	28	57	0	.221	
2015	1.93	0-0	10	14.0	13	5	3	7	10	0	.236	
CAREEI	R 2.84	10-4	31	126.2	107	46	40	52	98	0	.231	

LEPORE CAREER HIGHS

Innings: 8.0, vs. Dartmouth, 3/3/2017 Hits: 8, vs. Georgia Tech, 3/10/2017 Runs: 7, vs. Georgia Tech, 3/10/2017 Earned Runs: 7, vs. Georgia Tech, 3/10/2017 Strikeouts: 8, vs. FGCU, 5/17/2016 Walks: 5, twice (last vs. Wake Forest, 3/31/2017)


			epor	<u> </u>	201	<u>.</u>			
DATE	OPPON.	W/L	IP	н	R	ER	BB	K	NP
2/17	Rutgers	W	6.0	2	0	0	0	7	84
2/24	@Florida	L	6.0	6	1	1	2	6	94
3/3	Dartmouth	L	8.0	4	1	1	3	6	100
3/10	Ga Tech	ND	4.1	8	7	7	1	2	83
3/17	@NC State	ND	5.2	7	3	3	1	6	88
3/24	@UNC	L	3.0+	7	6	5	5	0	87
3/31	Wake	L	6.0	1	2	2	5	4	103







19JEB BARGFELDTJRLHPOWASSO, OKLA.6-0, 175 LB.



The Bargfeldt Profile	Favorite Pitch: Changeup
B/T: L/L	Favorite Sport (non-baseball): Football
High School: Owasso	Favorite Movie: Lone Survior
Junior College: Cisco (TX)	Favorite Actor: Matt Damon
Other College: Wichita State	Favorite Music Type: Country
Career Record: 2-2	Favorite Athlete (non-baseball): Russell Wilson
Career ERA: 2.13	Favorite Baseball Player: Madison Bumgarner
	Major: Criminology / Minors: Communications, History

Junior (2017)...

Made first start of Miami career against Rutgers (2/18), tossing 5.2 impressive innings...Scattered five hits and two runs (one earned) with five strikeouts... Father John, head coach of Tulsa softball team, and members of Golden Hurricanes softball were in town for tournament at nearby FAU and watched Jeb make Miami debut...Picked up hard-luck loss at Florida (2/25), tossing six innings and allowing just two runs in 2-0 shutout... Exited with no-decision but pitched six strong innings in eventual 3-2 win over Dartmouth (3/4)...Struck out career-best eight batters against Big Green... Has been teammate and roommate of fellow Hurricane Michael Burns for three years - first at Wichita State, then at Cisco College, now at Miami...Had start at NC State (3/18) cut short due to lightning and weather delay that listed over 90 minutes...Tossed 2.1 scoreless innings before delay hit in third inning...Gave up career-high four runs (three earned) on career-high five walks in 75-pitch performance at No. 8 North Carolina (3/25). Best start of career in win over Wake Forest (4/1), striking out career-best 10 batters over career-long 7.0 innings...Allowed just one runner to reach as far as second base in victory.

Before Miami...

Helped lead Cisco College to Junior College World Series in 2016...Finished only season with Wranglers with 12-1 record...Pitched at Wichita State in 2015 and finished 3-4 in 12 starts...Recorded 4.45 ERA in 58.2 innings with Shockers.

High School/Prep...

Four-year letterwinner at Owasso...Helped lead team to 2013 state championship and perfect 36-0 record...Earned 2014 Rawlings Gold Glove...Named 2013 Louisville Slugger All-American.

Personal...

Parents are John and Barbara...Has one brother and one sister...Father played professional baseball in Chicago Cubs organization and is current head softball coach at Tulsa...Mother works for Oklahoma Heart Institute

BARGFELDT CAREER STATISTICS

YEAR	ERA	W-L	APP	IP	Н	R	ER	BB	SO	SV	B/AVG			Ba	rgfe	ldt l	n 20	<u>)17</u>			
2017	2.13	2-2	7	38.0	28	11	9	17	34	0	.201	DATE	OPPON.	W/L	IP	н	R	ER	BB	к	NP
			_									2/18	Rutgers	W	5.2	5	2	1	2	5	86
CAREER	2.13	2-2	7	38.0	28	11	9	17	34	0	.201	2/25	@Florida	L	6.0	3	2	2	3	3	89
												3/4	Dartmouth	ND	6.0	6	2	2	2	8	95
												3/11	Ga Tech	MD	6.0	6	1	1	3	6	106
BARGFE				-								3/18	@NC State	ND	2.1	3	0	0	1	0	28
nnings:												3/25	@UNC	L	5.0	2	4	3	5	2	75
Hits : 6, t Runs : 4,			-			/2017)					4/1	Wake	W	7.0	3	0	0	1	10	101
Earned F	Runs: 3	s, at No	orth Ca	rolina,	3/25/	2017															
Strikeou	ts : 10,	vs. Wa	ke For	est, 4/	1/2017	7															
Walks: 5	, at No	rth Ca	rolina,	3/25/2	2017																







18	MICHAEL	MEDIAVILLA J	JR	LHP	HIALEAH, FLA.	6-5, 225 LB.
		The Mediavilla Profile	Fa	avorite Pitch: Fastball		
		B/T: R/L	Fa	avorite Sport (non-ba	seball): Football	
C		High School: Mater Academy	Fa	avorite Movie: Benchw	armers	
	12	Career Record: 17-8	Fa	avorite Actor: The Roc	k	
1	The second secon	Career ERA: 3.33	Fa	avorite Band: Zac Brow	vn Band	
		*2017 PRESEASON ALL-AMERICA	Fa	avorite Athlete (non-b	baseball): Tom Brady	
		*2016 RAWLINGS ALL-AMERICA	Fa	avorite Baseball Playe	r: Derek Jeter	
		*2016 ALL-ACC SECOND TEAM	м	aior: Sports Administr	ation / Minors: Education	

Junior (2017)...

Started series finale against Rutgers (2/19) and allowed six runs (three earned) in 3.1 innings...Made second start of season at Florida (2/26) and allowed three runs in 4.0 innings...Struck out six batters but walked four in 82-pitch outing... Allowed two earned runs in 5.0+ innings vs. Darmouth (3/5)...Picked up first win of season with six strong innings vs. Georgia Tech (3/12)...Set career mark with 11 strikeouts, all swinging, vs. Yellow Jackets...Earned second straight win with five effective innings at NC State (3/19)...Struck out three batters and allowed four runs (two earned) across 86 pitches against Wolfpack... Delivered best performance of season in win at No. 8 North Carolina (3/26), allowing just two runs in 6.1 innings across 97 pitches...Picked up win for third straight start in victory over Tar Heels...Struggled in last start vs. Wake Forest (4/2), lasted just 3.2 innings and allowed three runs...Threw 83 pitches and allowed three walks and scattered five hits.

Sophomore (2016)...

Recognized with second-team All-America honors from ABCA/Rawlings after shining in first season as membe of weekend rotation...Earned third-team All-ACC honors...Recorded 11-2 record and 3.40 ERA in 18 starts...Led all pitchers with 85 strikeouts in team-high 103.1 innings...Walked 43 batters...Held opponents to .233 average. lowest among weekend starters...Became Miami's first 11-game winner since 2008...Finished home regular season schedule with 7-0 record and 1.70 ERA in regular season...Tossed at least six innings in 12 of 18 starts, and went seven innings in five starts...Earned wins over six ranked teams in regular season...Struck out career-high nine batters in start at Virginia Tech (March 12)...Helped clinch first series victory over Florida State in Tallahassee since 2008 with six innings in Game 1 of doubleheader (May 21)...Allowed just two runs in six innings in start against Seminoles at ACC Championship in Durham, N.C. (May 28)...Exited with nodecision but tossed seven strong innings with six strikeouts against Long Beach State (June 4) in NCAA Coral Gables Regional start...Struck out seven batters in career-long 7.2 innings in NCAA Super Regional start vs. Boston College (June 10)...Started College World Series opener vs. Arizona (June 18), pitched five innings

True Freshman (2015)...

Served as team's top lefthanded reliever in first season and turned in dominant campaign...Recognized with Louisville Slugger Freshman All-America honors from Collegiate Baseball Newspaper...Recorded 1.94 ERA in team-leading 37 appearances (lowest among gualifying relievers), totaling 53 strikeouts in 41.2 innings...Held opponents to paltry. 182 batting average and finished with 3-2 record...53 strikeouts were most among all relievers and fifth-most on staff...Struck out more than one batter in 13 of 37 appearances...Made career debut on Opening Day vs. Rutgers (Feb. 13), tossing 0.2 innings with one strikeout...Made two relief appearances in team's series at Florida (Feb. 20-22) with three strikeouts...Set career high with four strikeouts in 2.0 clean innings of relief at North Carolina (March 28)... Tossed 2.0 innings in back-to-back NCAA Coral Gables Super Regional games vs. VCU (June 5-6) and combined to strike out five batters...Saw action in all three games of team's run at College World Series, tossing 3.2 combined innings with three combined strikeouts.

High School/Prep...

Selected by Cincinnati Reds in 40th Round of 2014 MLB First-Year Player Draft...Ranked No. 240 national high school prospect by Perfect Game...Four-year letterwinner at Mater Academy...Helped lead Mater to 2014 state championship and back-to-back district championships...Finished career with 25-4 record and 237 strikeouts.

MEDIAVILLA CAREER STATISTICS

YEAR	ERA	W-L	APP	IP	Н	R	ER	BB	SO	SV	B/AVG
2017	4.86	3-4	7	33.1	39	27	18	17	30	0	.285
2016	3.40	11-2	18	103.1	88	42	39	43	85	0	.233
2015	1.94	3-2	37	41.2	26	13	9	19	53	0	.182
CAREEF	R 3.33	17-8	62	178.1	153	82	66	79	168	0	.233
MEDIAV	ILLA C	AREER	HIGH	<u>S</u>							
Innings	: 7.2, vs	. Bosto	n Colle	ege, 6/	10/20)16					
Hits : 8, 1	twice (l	ast at (Georgia	a Tech,	5/8/2	2016)					
Runs: 8	, at Duk	e, 4/16	/2016								
Earned	Runs: 8	3, at Du	ke, 4/1	16/2016	5						
Strikeo	u ts : 11, v	vs. Geo	rgia Te	ech, 3/1	2/20	17					
Walks: !	5, vs. Vi	rginia,	4/23/2	2016							

	000001		diav						
DATE	OPPON.	W/L	IP	н	R	ER	BB	К	NP
2/19	Rutgers	L	3.1	4	6	3	2	2	88
2/26	@Florida	L	4.0	5	3	3	4	6	82
3/5	Dartmouth	L	5.0+	7	5	2	2	3	90
3/12	Ga Tech	W	6.0	9	4	4	0	11	106
3/19	@NC State	W	5.0	3	4	2	4	3	86
3/26	@UNC	W	6.1	6	2	2	2	2	97
4/2	Wake	L	3.2	5	3	2	3	3	83









2017 Miami Hurricanes Baseball Overall Statistics for Miami (FL) (as of Apr 07, 2017) (All games Sorted by Batting avg)



Record: 13-16 Home: 10-7 Away: 3-9 ACC: 5-7

	I		I								1					1							
Player	avg	gp-gs	ab	r	h	2b	3b	hr	rbi	tb	slg%	bb	hp	SO	gdp	ob%	sf	sh	sb-att	ро	а	e	fld%
Romy Gonzalez	.271	29-29	107	22	29	6	1	6	22	55	.514	13	0	27	1	.344	2	1	9-9	60	60	5	.960
Carl Chester	.266	29-29	109	18	29	5	0	2	15	40	.367	11	4	9	3	.352	1	2	5-7	59	2	0	1.000
Michael Burns	.255	27-26	98	10	25	2	1	1	17	32	.327	9	2	15	0	.330	0	2	3-5	55	1	4	.933
Brandon Gali	.250	20-18	60	7	15	2	1	0	9	19	.317	4	1	10	1	.308	0	2	3-4	32	43	5	.938
James Davison	.231	26-21	78	12	18	1	1	0	7	21	.269	8	7	23	1	.355	0	5	8-11	53	0	0	1.000
Johnny Ruiz	.183	28-28	93	13	17	5	1	1	7	27	.290	24	0	41	1	.350	0	2	1-2	36	53	3	.967
Edgar Michelangeli	.154	25-25	78	10	12	1	0	1	8	16	.205	15	2	28	0	.305	0	0	2-3	13	36	4	.925
Joe Gomez	.147	25-23	68	8	10	0	0	2	7	16	.235	7	4	24	2	.266	0	3	0-0	179	22	4	.980
Christopher Barr	.125	24-17	56	9	7	3	0	0	3	10	.179	13	1	14	3	.300	0	2	0-0	154	8	2	.988
Michael Amditis	.357	6-5	14	1	5	1	0	0	3	6	.429	2	0	2	0	.438	0	0	0-0	33	1	2	.944
Nico Baldor	.182	13-2	11	1	2	1	0	0	1	3	.273	2	0	5	1	.286	1	0	0-0	2	0	0	1.000
Randy Batista	.176	18-10	34	4	6	0	0	0	4	6	.176	9	1	12	1	.364	0	1	0-1	8	10	0	1.000
Barry Buchowski	.167	10-4	18	3	3	1	0	0	1	4	.222	3	3	8	0	.375	0	0	1-1	8	1	0	1.000
Hunter Tackett	.147	14-10	34	1	5	0	0	0	1	5	.147	7	0	12	0	.293	0	0	1-1	14	1	0	1.000
Gregory Veliz	.108	15-11	37	1	4	0	1	0	1	6	.162	3	3	14	0	.233	0	0	0-0	39	5	4	.917
Alex Sanchez	.000	6-3	9	3	0	0	0	0	2	0	.000	4	0	5	0	.286	1	0	1-1	8	0	0	1.000
Michael Perez	.000	3-0	3	0	0	0	0	0	1	0	.000	0	0	0	0	.000	0	0	0-0	0	0	2	.000
Totals	.206	29	907	123	187	28	6	13	109	266	.293	134	28	249	14	.325	5	20	34-45	764	282	38	.965
Opponents	.239	29	955	134	228	44	5	25	121	357	.374	117	25	228	17	.334	11	12	28-34	760	304	37	.966

LOB - Team (211), Opp (223). DPs turned - Team (19), Opp (21). CI - Team (1), Gomez, J. 1.

(All games Sorted by Earned run avg)

Player	era	w-l	app g	s	cg	sho	sv	ip	h	r	er	bb	so	2b	3b	hr b	/avg	wp	hp	bk s	fa s	sha
Jeb Bargfeldt	2.13	2-2	7	7	0	0/0	0	38.0	28	11	9	17	34	5	1	6	.201	0	3	0	0	0
Gregory Veliz	2.56	3-2	6	6	0	0/0	0	31.2	19	9	9	15	35	5	1	1	.165	1	7	0	1	0
Jesse Lepore	4.38	1-4	7	7	0	0/1	0	39.0	35	20	19	17	31	7	1	1	.248	3	5	1	1	2
Michael Mediavilla	4.86	3-4	7	7	0	0/0	0	33.1	39	27	18	17	30	8	0	5	.285	3	1	2	1	1
Frankie Bartow	2.25	1-1	12	0	0	0/1	6	12.0	11	3	3	5	5	1	0	1	.250	1	0	0	2	1
Daniel Epstein	2.70	0-0	3	0	0	0/0	0	3.1	2	1	1	1	1	0	0	1	.154	0	1	0	0	0
Andrew Cabezas	3.20	0-2	16	0	0	0/1	1	25.1	22	11	9	8	32	4	1	0	.229	2	3	0	0	2
Albert Maury Jr.	3.50	1-0	15	0	0	0/0	0	18.0	18	8	7	11	11	1	1	0	.281	1	1	0	3	2
Evan McKendry	4.50	2-1	8	2	0	0/0	0	26.0	23	17	13	10	21	6	0	5	.240	1	3	0	2	4
Keven Pimentel	5.14	0-0	8	0	0	0/0	0	14.0	12	8	8	6	14	3	0	1	.235	3	0	0	0	0
Ryan Guerra	6.48	0-0	7	0	0	0/0	0	8.1	11	6	6	3	3	1	0	2	.324	0	1	0	1	0
Daniel Rivero	11.57	0-0	4	0	0	0/0	0	4.2	4	6	6	4	9	1	0	1	.222	0	0	0	0	0
Mason Studstill	18.00	0-0	1	0	0	0/0	0	1.0	1	2	2	1	2	0	0	1	.250	0	0	0	0	0
Michael Perez	99.00	0-0	2	0	0	0/0	0	0.0	3	5	5	2	0	2	0	01	.000	0	0	0	0	0
Totals	4.06	13-16	29 2	29	0	1/1	7	254.2	228	134	115	117	228	44	5	25	.239	15	25	3	11	12
Opponents	3.73	16-13	29 2	29	1	6/5	8	253.1	187	123	105	134	249	28	6	13	.206	23	28	4	5	20

PB - Team (8), Gomez, J. 5, Buchowski, B 2, Amditis, M. 1, Opp (3). Pickoffs - Team (6), Mediavilla 2, Bargfeldt, J 2, Cabezas, A. 1, Lepore, J. 1, Opp (2).







2017 Miami Hurricanes Baseball Conference statistics for Miami (FL) (as of Apr 02, 2017) (ACC games only Sorted by Batting avg)



Record: 5-7 Home: 3-3 Away: 2-4 ACC: 5-7

	I		1								I					I				I			
Player	avg	gp-gs	ab	r	h	2b	3b	hr	rbi	tb	slg%	bb	hp	SO (gdp	ob%	sf	sh	sb-att	ро	а	е	fld%
Romy Gonzalez	.326	12-12	46	8	15	1	1	1	8	21	.457	6	0	11	0	.389	2	0	4-4	24	19	3	.935
Carl Chester	.313	12-12	48	9	15	5	0	0	10	20	.417	4	1	3	2	.370	1	2	4-4	22	0	0	1.000
Michael Burns	.289	12-12	45	5	13	0	1	1	12	18	.400	4	1	7	0	.360	0	2	0-0	31	0	2	.939
Brandon Gali	.286	9-8	28	4	8	1	1	0	4	11	.393	2	1	5	0	.355	0	1	1-1	13	21	3	.919
James Davison	.283	12-12	46	10	13	1	1	0	2	16	.348	3	5	9	0	.389	0	3	5-8	32	0	0	1.000
Johnny Ruiz	.205	12-12	39	8	8	2	0	1	4	13	.333	14	0	19	0	.415	0	2	0-0	26	34	2	.968
Joe Gomez	.200	12-12	35	5	7	0	0	1	6	10	.286	3	3	13	1	.317	0	3	0-0	91	8	1	.990
Christopher Barr	.160	10-7	25	5	4	3	0	0	0	7	.280	4	0	6	3	.276	0	2	0-0	58	5	2	.969
Gregory Veliz	.158	8-5	19	1	3	0	1	0	1	5	.263	1	2	6	0	.273	0	0	0-0	4	0	2	.667
Edgar Michelangeli	.120	8-8	25	2	3	0	0	1	4	6	.240	5	1	8	0	.290	0	0	0-0	8	5	2	.867
Hunter Tackett	.333	2-0	3	0	1	0	0	0	0	1	.333	0	0	1	0	.333	0	0	0-0	0	0	0	.000
Randy Batista	.235	7-5	17	3	4	0	0	0	0	4	.235	2	1	7	0	.350	0	1	0-0	0	0	0	.000
Alex Sanchez	.000	4-2	8	0	0	0	0	0	1	0	.000	0	0	4	0	.000	1	0	0-0	0	0	0	.000
Barry Buchowski	.000	5-1	5	1	0	0	0	0	0	0	.000	2	2	4	0	.444	0	0	1-1	0	0	0	.000
Michael Perez	.000	2-0	2	0	0	0	0	0	0	0	.000	0	0	0	0	.000	0	0	0-0	0	0	1	.000
Nico Baldor	.000	5-0	2	0	0	0	0	0	1	0	.000	0	0	1	1	.000	1	0	0-0	1	0	0	1.000
Totals	.239	12	393	61	94	13	5	5	53	132	.336	50	17	104	7	.346	5	16	15-18	318	105	19	.957
Opponents	.251	12	418	64	105	21	2	12	57	166	.397	49	9	92	6	.339	5	2	10-13	321	124	21	.955

LOB - Team (99), Opp (102). DPs turned - Team (6), Opp (9). CI - Team (1), Gomez, J. 1.

(ACC games only Sorted by Earned run avg)

Player	era	w-l	app gs	cg	sho	sv	ip	h	r	er	bb	so	2b	3b	hr	b/avg	wp	hp	bk s	fa :	sha
Jeb Bargfeldt	1.77	1-1	44	0	0/0	0	20.1	14	5	4	10	18	4	1	1	.182	0	1	0	0	0
Andrew Cabezas	2.13	0-2	8 0	0	0/0	0	12.2	10	5	3	3	18	2	0	0	.208	1	2	0	0	1
Michael Mediavilla	4.29	3-1	44	0	0/0	0	21.0	23	13	10	9	19	4	0	4	.271	1	1	0	0	1
Jesse Lepore	8.05	0-2	44	0	0/0	0	19.0	23	18	17	12	12	5	0	1	.303	3	3	1	1	0
Frankie Bartow	2.08	0-0	4 0	0	0/0	3	4.1	5	1	1	2	1	0	0	0	.278	1	0	0	1	0
Ryan Guerra	3.18	0-0	4 0	0	0/0	0	5.2	6	2	2	2	3	1	0	1	.273	0	0	0	1	0
Daniel Epstein	3.86	0-0	2 0	0	0/0	0	2.1	1	1	1	1	0	0	0	1	.111	0	1	0	0	0
Albert Maury Jr.	6.75	1-0	70	0	0/0	0	8.0	10	6	6	5	7	1	1	0	.323	1	0	0	2	0
Evan McKendry	7.71	0-1	3 0	0	0/0	0	9.1	9	9	8	2	9	3	0	3	.237	1	1	0	0	0
Keven Pimentel	10.80	0-0	3 0	0	0/0	0	3.1	4	4	4	3	5	1	0	1	.286	2	0	0	0	0
Totals	4.75	5-7	12 12	0	0/0	3	106.0	105	64	56	49	92	21	2	12	.251	10	9	1	5	2
Opponents	4.21	7-5	12 12	1	1/0	4	107.0	94	61	50	50	104	13	5	5	.239	13	17	1	5	16

PB - Team (1), Gomez, J. 1, Opp (1). Pickoffs - Team (2), Mediavilla 1, Lepore, J. 1.









2017 Miami Hurricanes Baseball Game Results for Miami (FL) (as of Apr 07, 2017) (All games)



Date	Opponent		Score	Inns	Overall	ACC	Pitcher of record	Attend	Time
Feb 17, 2017	RUTGERS	W	3-0	9	1-0-0	0-0-0	Lepore, J. (W 1-0)	3135	2:29
Feb 18, 2017	RUTGERS	W	8-4	9	2-0-0	0-0-0	Bargfeldt, J (W 1-0)	3109	3:01
Feb 19, 2017	RUTGERS	L	6-17	9	2-1-0	0-0-0	Mediavilla (L 0-1)	2614	4:00
Feb 24, 2017	at #2 Florida	L	0-1	9	2-2-0	0-0-0	Lepore, J. (L 1-1)	5385	2:36
Feb 25, 2017	at #2 Florida	L	0-2	9	2-3-0	0-0-0	Bargfeldt, J (L 1-1)	6160	2:28
Feb 26, 2017	at #2 Florida	L	2-6	9	2-4-0	0-0-0	Mediavilla (L 0-2)	5262	2:43
03/01/17	at Florida Atlantic	W	5-2	9	3-4-0	0-0-0	McKendry, E. (W 1-0)	1729	3:31
Mar 03, 2017	DARTMOUTH	L	0-1	9	3-5-0	0-0-0	Lepore, J. (L 1-2)	2113	2:14
Mar 04, 2017	DARTMOUTH	W	3-2	9	4-5-0	0-0-0	Bartow, F. (W 1-0)	3088	2:50
Mar 05, 2017	DARTMOUTH	L	0-5	9	4-6-0	0-0-0	Mediavilla (L 0-3)	2627	2:41
Mar 07, 2017	FIU	L	1-12	9	4-7-0	0-0-0	Veliz, G. (L 0-1)	2440	2:58
Mar 08, 2017	at FIU	L	2-3	9	4-8-0	0-0-0	Bartow, F. (L 1-1)	1564	2:50
* Mar 10, 2017	#23 GEORGIA TECH	W	10-8	9	5-8-0	1-0-0	Maury Jr., A (W 1-0)	2546	3:18
* Mar 11, 2017	#23 GEORGIA TECH	L	5-7	(11)	5-9-0	1-1-0	Cabezas, A. (L 0-1)	2577	4:17
* Mar 12, 2017	#23 GEORGIA TECH	W	17-7	9	6-9-0	2-1-0	Mediavilla (W 1-3)	2957	3:23
Mar 14, 2017	MAINE	W	4-3	9	7-9-0	2-1-0	McKendry, E. (W 2-0)	2327	2:16
Mar 15, 2017	MAINE	W	7-2	9	8-9-0	2-1-0	Veliz, G. (W 1-1)	2431	3:02
* Mar 17, 2017	at NC State	L	3-5	9	8-10-0	2-2-0	Cabezas, A. (L 0-2)	2463	2:47
* Mar 18, 2017	at NC State	L	2-5	9	8-11-0	2-3-0	McKendry, E. (L 2-1)	2511	4:24
* Mar 19, 2017	at NC State	W	7-5	9	9-11-0	3-3-0	Mediavilla (W 2-3)	2897	2:50
Mar 22, 2017	FLORIDA ATLANTIC	W	7-5	9	10-11-0	3-3-0	Veliz, G. (W 2-1)	2375	2:50
* Mar 24, 2017	at #8 North Carolina	L	2-7	9	10-12-0	3-4-0	Lepore, J. (L 1-3)	1063	3:08
* Mar 25, 2017	at #8 North Carolina	L	3-6	9	10-13-0	3-5-0	Bargfeldt, J (L 1-2)	2476	3:05
* Mar 26, 2017	at #8 North Carolina	W	6-2	9	11-13-0	4-5-0	Mediavilla (W 3-3)	1110	3:05
Mar 29, 2017	at #9 FGCU Eagles	L	0-3	9	11-14-0	4-5-0	Veliz, G. (L 2-2)	2074	2:26
* Mar 31, 2017	WAKE FOREST	L	1-2	9	11-15-0	4-6-0	Lepore, J. (L 1-4)	2844	2:56
* Apr 01, 2017	WAKE FOREST	W	5-1	9	12-15-0	5-6-0	Bargfeldt, J (W 2-2)	2880	2:52
* Apr 02, 2017	WAKE FOREST	L	0-9	9	12-16-0	5-7-0	Mediavilla (L 3-4)	2431	2:31
Apr 05, 2017	ST. THOMAS	w	14-2	9	13-16-0	5-7-0	Veliz, G. (W 3-2)	2446	3:24

* = Conference game

() extra inning game









. . . 2017 Miami Hurricanes Baseball Games Summary for Miami (FL) (as of Apr 07, 2017) (All games)

_

_ ----- - - -



Score Miami Oppone		ings	1 10 9	2 15 11	3 19 9	4 17 19	5 15 17	6 10 17	7 17 20	8 17 15	9 3 15	EX 0 2		otal 123 134
oppon					2		- /	-,		10	10	-		201
		Non-Co Hon Aw Ne Di Nig vs Le	Overa onference onference ay game eutral si ay game ht game eft start	all ce ce es es te es es es er	13-16 5-7 8-9 10-7 3-9 0-0 3-7 10-9 2-2	7 7 7 9 0 7 9				Afte Afte	t t t t t	eadin railin tie eadin railin tie eadin railin tie	gd g gd g	$11-2 \\ 1-13 \\ 1-1 \\ 12-0 \\ 0-15 \\ 1-1 \\ 12-0 \\ 0-14 \\ 1-2$
		1-Ří 2-Ri 5+Ri	ht start un game un game un game a inning	es es es	11-14 2-4 3-3 3-5 0-1	4 3 5				Hit 0 1 2+	hon	ne ru	n	7-13 4-1 2-2
		Scoring	Shutou 0-2 rui 3-5 rui	ts ns	1-6 0-12 5-3	2		Орј		ent 0 1	hon		n	6-10 3-2 4-4
			6-9 rui 10+ rui	าร าร	5-1 3-0	1)					1	erroi Lerro erroi	or	6-6 5-1 2-9
	Oţ		0-2 rui 3-5 rui 6-9 rui 10+ rui	าร าร	7-4 4-5 2-5 0-2	5				o. ma	1	l erro	or	3-7 2-5 8-4
				st st	4-1 2-5 8-3 5-13	5		(Dut-hil -hit by H	opp		nt	8-4 4-11 1-1
Recor Runs W-L	d whe n 0 0-6	1 0-2	scores : 2 0-4	3 2-2	4 1-		5 2-1	6 1-		7 3-0		8 -0	9 0-0	10+ 3-0
Record Runs W-L	d whe n 0 1-0	1 1 1-2	ent sc 2 5-2	ores: 3 1-2	4 1-		5 2-3	6 0-		7 1-2		8 -0	9 0-1	10+ 0-2
Record Inn. W-L	1		3	4						8 12-0				
Record Inn. W-L	d whe n 1 1-5			4			6 1-13	-	, 15	8 0-14				
Record Inn. W-L	1		3	4 1-3	5 1-	2	6 1-1	-	, 1	8 1-2				

.







2017 Miami Hurricanes Baseball Team Game-by-Game for Miami (FL) (as of Apr 07, 2017) Batting (All games)

Date	Opponent	ab	r	h	rbi	2b	3b	hr	tb	bb	ibb	sb	CS	hbp	sac	sf	gdp	k	ро	а	е	lob	avg
Feb 17	RUTGERS	30	3	4	2	1	0	1	8	3	0	0	0	0	0	0	1	9	27	8	0	6	.133
Feb 18	RUTGERS	31	8	8	8	3	0	0	11	4	0	3	0	0	0	0	0	5	27	10	1	3	.197
Feb 19	RUTGERS	34	6	8	6	2	0	0	10	10	0	3	1	2	0	0	0	9	27	14	6	13	.211
Feb 24	at Florida	30	0	2	0	1	0	0	3	1	0	1	0	0	0	0	0	9	24	6	0	4	.176
Feb 25	at Florida	30	0	5	0	0	0	0	5	3	0	2	1	0	0	0	1	13	24	8	1	6	.174
Feb 26	at Florida	30	2	5	2	0	0	2	11	5	0	0	0	1	1	0	1	11	24	15	3	8	.173
03/01/17	at Florida Atlantic	31	5	7	5	1	0	1	11	5	0	1	1	1	1	0	0	11	27	10	1	6	.181
Mar 03	DARTMOUTH	28	0	2	0	1	0	0	3	1	0	0	0	0	0	0	0	12	27	14	0	2	.168
Mar 04	DARTMOUTH	30	3	8	2	1	0	0	9	2	1	1	0	1	0	0	1	5	27	11	0	5	.179
Mar 05	DARTMOUTH	35	0	8	0	0	0	0	8	1	0	0	0	1	0	0	0	8	27	12	3	10	.184
Mar 07	FIU	29	1	3	1	1	0	0	4	4	0	0	1	0	0	0	0	11	27	14	2	5	.178
Mar 08	at FIU	29	2	3	2	1	0	0	4	5	0	0	1	1	1	0	0	12	26	12	0	7	.172
*Mar 10	GEORGIA TECH	30	10	10	9	2	3	0	18	7	0	2	0	2	3	1	0	11	27	5	1	9	.184
*Mar 11	GEORGIA TECH	42	5	12	5	2	0	1	17	7	3	1	2	4	1	1	0	10	33	11	3	17	.194
*Mar 12	GEORGIA TECH	37	17	15	15	2	0	2	23	9	1	3	0	4	2	0	1	7	27	3	2	11	.210
Mar 14	MAINE	24	4	3	3	1	0	1	7	5	0	1	2	1	1	0	0	6	27	16	1	3	.206
Mar 15	MAINE	30	7	8	6	1	0	0	9	13	0	1	0	1	0	0	2	5	27	10	1	13	.209
*Mar 17	at NC State	28	3	5	3	0	0	2	11	5	0	0	1	0	2	1	1	13	24	9	0	6	.208
*Mar 18	at NC State	29	2	6	2	1	1	0	9	5	0	1	0	0	2	0	2	6	24	11	0	7	.208
*Mar 19	at NC State	35	7	6	5	0	0	0	6	6	0	1	0	1	0	0	0	9	27	11	2	8	.206
Mar 22	FLORIDA ATLANTIC	31	7	9	7	0	1	2	17	5	0	1	1	1	0	0	0	5	27	7	0	6	.210
*Mar 24	at North Carolina	30	2	5	1	0	0	0	5	5	0	0	0	0	0	0	2	11	24	7	2	6	.208
*Mar 25	at North Carolina	35	3	10	3	0	0	0	10	2	0	0	0	1	1	0	1	7	24	8	4	9	.212
*Mar 26	at North Carolina	35	6	7	5	0	1	0	9	2	0	1	0	1	1	1	0	5	27	8	0	7	.211
Mar 29	at FGCU Eagles	29	0	2	0	0	0	0	2	1	0	0	0	0	0	0	1	10	24	6	0	3	.206
*Mar 31	WAKE FOREST	32	1	7	1	2	0	0	9	1	0	2	0	2	2	0	0	12	27	10	3	9	.206
*Apr 01	WAKE FOREST	30	5	8	4	2	0	0	10	1	0	4	0	2	2	1	0	8	27	11	0	7	.209
*Apr 02	WAKE FOREST	30	0	3	0	2	0	0	5	0	0	0	0	0	0	0	0	5	27	11	2	3	.205
Apr 05	ST. THOMAS	33	14	8	12	1	0	1	12	16	0	5	0	1	0	0	0	4	27	4	0	12	.206
Totals		907	123	187	109	28	6	13	266	134	5	34	11	28	20	5	14	249	764	282	38	211	.206





Date	Opponent	ip	h	r	er	bb	SO	2b	3b	hr	wp	bk	hbp	dp	ibb	score	W-	SV	era
Feb 17	RUTGERS	9.0	3	0	0	1	9	0	0	0	1	0	0	1	0	3-0	1-0	1	0.00
Feb 18	RUTGERS	9.0	9	4	3	3	7	0	0	2	0	0	1	2	0	8-4	2-0	1	1.50
Feb 19	RUTGERS	9.0	16	17	14	9	4	5	0	1	0	1	0	2	1	6-17	2-1	1	5.67
Feb 24	at Florida	8.0	8	1	1	3	8	0	1	0	0	0	1	1	0	0-1	2-2	1	4.63
Feb 25	at Florida	8.0	3	2	2	4	6	1	0	2	0	0	0	1	0	0-2	2-3	1	4.19
Feb 26	at Florida	8.0	9	6	4	7	7	3	0	0	1	0	0	1	0	2-6	2-4	1	4.24
03/01/17	at Florida Atlantic	9.0	7	2	2	4	6	2	0	0	0	0	2	1	0	5-2	3-4	2	3.90
Mar 03	DARTMOUTH	9.0	5	1	1	4	7	2	1	0	0	0	1	2	1	0-1	3-5	2	3.52
Mar 04	DARTMOUTH	9.0	6	2	2	4	10	0	0	2	0	0	1	2	0	3-2	4-5	2	3.35
Mar 05	DARTMOUTH	9.0	7	5	2	4	6	0	0	1	2	1	0	0	0	0-5	4-6	2	3.21
Mar 07	FIU	9.0	12	12	12	6	11	3	0	2	0	0	3	0	0	1-12	4-7	2	4.03
Mar 08	at FIU	8.2	6	3	2	3	9	1	0	0	0	0	0	0	1	2-3	4-8	2	3.87
*Mar 10	GEORGIA TECH	9.0	12	8	8	3	10	3	0	1	1	1	1	0	0	10-8	5-8	3	4.20
*Mar 11	GEORGIA TECH	11.0	12	7	5	5	12	4	0	0	0	0	1	0	1	5-7	5-9	3	4.19
*Mar 12	GEORGIA TECH	9.0	12	7	7	2	15	4	0	4	1	0	0	0	0	17-7	6-9	3	4.38
Mar 14	MAINE	9.0	8	3	2	2	9	1	0	1	0	0	2	0	0	4-3	7-9	4	4.23
Mar 15	MAINE	9.0	7	2	2	4	10	1	0	0	1	0	2	0	0	7-2	8-9	5	4.09
*Mar 17	at NC State	8.0	9	5	5	4	9	4	0	0	3	0	0	0	0	3-5	8-10	5	4.17
*Mar 18	at NC State	8.0	10	5	5	2	4	2	1	0	1	0	0	1	0	2-5	8-11	5	4.24
*Mar 19	at NC State	9.0	5	5	3	4	6	1	0	1	0	0	1	1	0	7-5	9-11	6	4.18
Mar 22	FLORIDA ATLANTIC	9.0	6	5	5	4	9	1	0	2	0	0	3	0	0	7-5	10-11	6	4.22
*Mar 24	at North Carolina	8.0	10	7	6	8	2	0	0	0	0	0	2	0	0	2-7	10-12	6	4.32
*Mar 25	at North Carolina	8.0	4	6	4	6	2	1	1	2	0	0	1	0	0	3-6	10-13	6	4.33
*Mar 26	at North Carolina	9.0	11	2	2	2	3	0	0	0	0	0	1	1	0	6-2	11-13	7	4.23
Mar 29	at FGCU Eagles	8.0	6	3	3	4	6	1	0	0	0	0	0	0	0	0-3	11-14	7	4.20
*Mar 31	WAKE FOREST	9.0	2	2	2	6	10	0	0	0	1	0	1	2	0	1-2	11-15	7	4.11
*Apr 01	WAKE FOREST	9.0	7	1	1	3	10	1	0	0	1	0	0	1	0	5-1	12-15	7	3.99
*Apr 02	WAKE FOREST	9.0	11	9	8	4	9	1	0	4	2	0	1	0	0	0-9	12-16	7	4.14
Apr 05	ST. THOMAS	9.0	5	2	2	2	12	2	1	0	0	0	0	0	0	14-2	13-16	7	4.06
Totals		254.2	228	134	115	117	228	44	5	25	15	3	25	19	4	123-134	13-16	7	4.06

2017 Miami Hurricanes Baseball Team Game-by-Game for Miami (FL) (as of Apr 07, 2017) Pitching (All games)







2016 Miami Hurricanes Baseball #1 Miami (FL) at Duke Apr 15, 2016 at Durham, N.C. (DBAP)

Е н

1

7 2



Miami (FL) 14 (28-4,12-2 ACC)

Duke 2 (19-16,6-10 ACC)

Player		ab	r	h	rbi	bb	so	ро	а	lob		Playe	r
Carl Chester cf		4	1	0	0	1	. 1	1	0	0		Jimmy	Y
Christopher Barr 1b		4	0	1	1	C	0 (8	2	1		Chris	Ρ
Peter Crocitto 1b		2	1	1	0	C	0 (3	0	0		Peter	Ζ
Zack Collins c		4	1	1	0	1	. 1	4	0	0		Jack L	_a
Joe Gomez ph/c		0	1	0	0	1	. 0	2	0	0		Cris P	e
Jacob Heyward If		3	2	1	1	2	2 0	0	0	0		Zack	K
Barry Buchowski ph/lf		1	0	1	2	C	0 (0	0	0		Micha	e
Johnny Ruiz 2b		2	3	2	4	4	0	0	1	0		Jalen	Ρ
Brandon Lopez ss		6	0	1	1	C) 3	3	4	8		Max M	1i
Willie Abreu rf		5	2	3	3	C	0 (4	0	0		Griff	ir
Edgar Michelangeli 3b		3	2	0	0	2	2 0	0	1	0		Bailey	, ,
Randy Batista dh		3	0	0	0	C) 3	0	0	1		Kevi	n
Ryan Alvarez ph		1	1	1	1	C	0 (0	0	0		Jam	e
Thomas Woodrey p		0	0	0	0	C	0 (2	3	0		Al Pe	35
Andrew Cabezas p		0	0	0	0	C	0 (0	2	0		Nick	ł
Isaiah Musa p		0	0	0	0	C	0 (0	0	0		Karl	E
Totals		38	14	12	13	11	. 8	27	13	10		Zack	(
												Luke	<u>,</u>
												Totals	;
Score by Innings	1	2	3		4	5	6	7	8	9	R	н	
Miami (FL)	0	1	0		3	0	3	0	0	7	14	12	
Duke	0	2	0		0	0	0	0	0	0	2	7	

Player	ab	r	h	rbi	bb	so	ро	а	lob
Jimmy Herron cf	3	0	2	0	1	0	3	0	0
Chris Proctor c	4	0	1	0	0	0	8	0	0
Peter Zyla rf	3	0	0	0	0	0	1	0	1
Jack Labosky 3b	4	1	2	0	0	0	0	3	1
Cris Perez dh	4	1	0	0	0	1	0	0	2
Zack Kone ss	3	0	0	0	0	1	2	5	0
Michael Smiciklas If	2	0	1	2	2	1	2	1	0
Jalen Phillips 1b	4	0	1	0	0	2	10	0	0
Max Miller 2b	3	0	0	0	0	1	1	0	3
Griffin Conine ph	1	0	0	0	0	0	0	0	0
Bailey Clark p	0	0	0	0	0	0	0	0	0
Kevin Lewallyn p	0	0	0	0	0	0	0	2	0
James Ziemba p	0	0	0	0	0	0	0	0	0
Al Pesto p	0	0	0	0	0	0	0	1	0
Nick Hendrix p	0	0	0	0	0	0	0	0	0
Karl Blum p	0	0	0	0	0	0	0	0	0
Zack Kesterson p	0	0	0	0	0	0	0	0	0
Luke Whitten p	0	0	0	0	0	0	0	0	0
Totals	31	2	7	2	3	6	27	12	7

E - Ruiz, J.(4); Labosky, J.(5); Kone, Z.(6). DP - Miami 3. LOB - Miami 10; Duke 7. 2B - Collins, Z.(6); Heyward, J.(6); Ruiz, J.(7); Abreu, W. 2(8); Phillips, J.(3). HBP - Chester, C.; Zyla, P.. SH - Batista, R.(6); Kone, Z.(4). SB - Chester, C.(8).

Miami (FL)	ip	h	r	er	bb	so	ab	bf	np
Thomas Woodrey	6.0	6	2	1	3	1	21	26	95
Andrew Cabezas	2.0	1	0	0	0	3	7	7	23
Isaiah Musa	1.0	0	0	0	0	2	3	3	14

Duke	ip	h	r	er	bb	so	ab	bf	np
Bailey Clark	3.0	4	4	4	3	2	12	15	61
Kevin Lewallyn	2.1	2	2	2	2	1	9	12	41
James Ziemba	0.1	1	1	1	2	1	2	5	21
Al Pesto	2.0	0	0	0	0	2	6	6	23
Nick Hendrix	0.1	0	0	0	0	0	1	1	6
Karl Blum	0.0	0	2	2	2	0	0	2	13
Zack Kesterson	0.2	3	5	5	2	1	5	7	34
Luke Whitten	0.1	2	0	0	0	1	3	3	15

Win - Woodrey, T. (4-2). Loss - Clark, B. (3-4). Save - None.

WP - Lewallyn, K.(2); Kesterson, Z(2). HBP - by Woodrey, T. (Zyla, P.); by Ziemba, J. (Chester, C.). BK - Blum, K.(1). Pitches/strikes: Woodrey, T. 95/48; Cabezas, A. 23/16; Musa, I. 14/12; Clark, B. 61/32; Lewallyn, K. 41/24; Ziemba, J. 21/8; Pesto, A. 23/17; Hendrix, N. 6/4; Blum, K. 13/5; Kesterson, Z 34/19; Whitten, L. 15/10.

Umpires - HP: Donald Gilmore 1B: Frank Neves 2B: Greg Howard 3B: Mark Humphreys Start: 6 pm Time: 3:46 Attendance: 673 Weather: 65 degrees, partly Clark, B. faced 4 batters in the 4th.





2016 Miami Hurricanes Baseball #1 Miami (FL) at Duke Apr 16, 2016 at Durham, N.C. (DBAP)



Miami (FL) 5 (28-5,12-3 ACC)

Duke 12 (20-16,7-10 ACC)

Player		ab	r	h	rbi	b	b	so	ро	а	lo	b
Carl Chester cf		4	0	0	0		0	0	6	0	(0
Johnny Ruiz 2b		5	0	0	0		0	2	1	2		1
Zack Collins c		1	1	0	0		3	0	5	0	(0
Jacob Heyward If		2	2	0	0		1	0	2	0		1
Brandon Lopez ss		2	1	1	0		2	1	1	2	(0
Willie Abreu rf		4	1	2	5		0	0	2	0	2	2
Edgar Michelangeli 3b		4	0	0	0		0	2	0	0	2	2
Peter Crocitto 1b		4	0	0	0		0	1	7	1	(0
Randy Batista dh		3	0	0	0		0	1	0	0	(0
Ryan Alvarez ph		1	0	0	0		0	1	0	0	(0
Michael Mediavilla p		0	0	0	0		0	0	0	2	(0
Keven Pimentel p		0	0	0	0		0	0	0	1	(0
Devin Meyer p		0	0	0	0		0	0	0	0	(0
Ryan Guerra p		0	0	0	0		0	0	0	0	(0
Daniel Epstein p		0	0	0	0		0	0	0	0	(0
Isaiah Musa p		0	0	0	0		0	0	0	0	(<u>0</u>
Totals		30	5	3	5		6	8	24	8	(6
Score by Innings	1	2	3		4	5	6		7	8	9	R
Miami (FL)	2	0	0		0	0	3		0	0	0	5
Duke	3	6	1		1	0	0)	0	1	Х	12

Player	ab	r	h	rbi	bb	so	ро	а	lob
Jimmy Herron cf/lf	5	2	3	0	0	0	4	0	0
Chris Proctor c	4	2	2	1	1	0	8	0	0
Jack Labosky 3b/p	4	2	2	3	1	1	0	3	0
Justin Bellinger 1b	4	2	1	2	1	1	14	0	4
Peter Zyla rf	4	1	1	3	0	0	0	0	0
Zack Kone ss	5	1	5	3	0	0	0	3	0
Michael Smiciklas If	4	1	1	0	0	2	1	0	1
Evan Dougherty cf	1	0	0	0	0	0	0	0	1
Cris Perez dh	3	1	1	1	0	1	0	0	1
Ryan Day 2b	0	0	0	0	0	0	0	0	0
Max Miller 2b/3b	3	0	0	0	1	0	0	4	0
Trent Swart p	0	0	0	0	0	0	0	0	0
Kellen Urbon p	0	0	0	0	0	0	0	1	0
Totals	37	12	16	13	4	5	27	11	7

E - Collins, Z.(4). LOB - Miami 6; Duke 7. 2B - Herron, J.(13); Labosky, J.(13); Bellinger, J(4). 3B - Zyla, P.(3); Kone, Z.(1). HR - Abreu, W.(6); Labosky, J.(5); Kone, Z.(1); Perez, C.(2). HBP - Chester, C.; Heyward, J.. SH - Perez, C.(4). SF - Zyla, P.(4). SB - Miller, M.(9). CS - Kone, Z.(5).

<u>H E</u>

3 1

0

16

Miami (FL)	ip	h	r	er	bb	so	ab	bf	np
Michael Mediavilla	1.2	8	8	8	1	0	10	13	47
Keven Pimentel	1.1	3	2	2	2	2	7	9	35
Devin Meyer	3.0	3	1	1	1	3	12	13	55
Ryan Guerra	1.0	1	1	1	0	0	4	4	14
Daniel Epstein	0.2	1	0	0	0	0	3	3	10
Isaiah Musa	0.1	0	0	0	0	0	1	1	6

Duke	ip	h	r	er	bb	so	ab	bf	np
Trent Swart	2.2	1	2	2	5	3	9	14	59
Kellen Urbon	4.1	2	3	3	1	2	15	17	73
Jack Labosky	2.0	0	0	0	0	3	6	7	26

Win - Urbon, K. (5-1). Loss - Mediavilla (6-1). Save - None. WP - Mediavilla(2). HBP - by Urbon, K. (Heyward, J.); by Labosky, J. (Chester, C.). Pitches/strikes: Mediavilla 47/30; Pimentel, K. 35/17; Meyer, D. 55/37; Guerra, R. 14/10; Epstein, D. 10/5; Musa, I. 6/3; Swart, T. 59/32; Urbon, K. 73/47; Labosky, J. 26/17.

Umpires - HP: Frank Neves 1B: Greg Howard 2B: Mark Humphreys 3B: Donald Gilmore Start: 1 pm Time: 2:56 Attendance: 817 Weather: 66 degrees, mostly sunny Guerra, R. faced 1 batter in the 8th.









2016 Miami Hurricanes Baseball #1 Miami (FL) at Duke Apr 17, 2016 at Durham, N.C. (DBAP)



Miami (FL) 9 (29-5,13-3 ACC)

Duke 0 (20-17,7-11 ACC)

Player	ab	r	h	rbi	bb	so	ро	а	lob
Carl Chester cf	5	2	2	1	0	0	3	0	0
Johnny Ruiz 2b	5	2	2	1	0	3	4	1	0
Zack Collins c	4	1	1	3	1	0	4	0	0
Jacob Heyward If	5	0	1	1	0	1	4	0	0
Brandon Lopez ss	5	0	2	2	0	1	2	1	0
Willie Abreu rf	4	0	0	0	1	0	1	0	2
Edgar Michelangeli 3b	4	0	1	0	0	1	0	5	2
Peter Crocitto 1b	4	1	1	0	0	0	8	1	2
Randy Batista dh	3	2	2	0	0	0	0	0	0
Barry Buchowski ph	1	1	1	0	0	0	0	0	0
Danny Garcia p	0	0	0	0	0	0	1	1	0
Frankie Bartow p	0	0	0	0	0	0	0	1	0
Bryan Garcia p	0	0	0	0	0	0	0	0	0
Totals	40	9	13	8	2	6	27	10	6

Player	ab	r	h	rbi	bb	so	ро	а	lob
Jimmy Herron cf	4	0	2	0	0	0	3	0	0
Chris Proctor c/dh	4	0	1	0	0	1	6	0	1
Jack Labosky 3b	3	0	1	0	1	0	3	1	0
Justin Bellinger 1b	3	0	0	0	1	0	4	2	1
Peter Zyla rf	4	0	0	0	0	0	3	0	3
Zack Kone ss	4	0	2	0	0	0	0	1	0
Michael Smiciklas If	3	0	0	0	0	1	3	0	2
Griffin Conine ph	1	0	0	0	0	1	0	0	0
Cris Perez dh/c	4	0	1	0	0	1	1	0	0
Max Miller 2b	3	0	1	0	0	0	1	2	1
Brian McAfee p	0	0	0	0	0	0	2	0	0
Nick Hendrix p	0	0	0	0	0	0	0	0	0
Ryan Day p	0	0	0	0	0	0	1	0	0
Mitch Stallings p	0	0	0	0	0	0	0	0	0
Totals	33	0	8	0	2	4	27	6	8

Score by Innings	1	2	3	4	5	6	7	8	9	R	н	<u> </u>
Miami (FL)	0	0	4	0	3	0	0	0	2	9	13	0
Duke	0	0	0	0	0	0	0	0	0	0	8	1

E - Proctor, C.(1). DP - Miami 2. LOB - Miami 6; Duke 8. 2B - Crocitto, P.(2); Buchowski(1); Labosky, J.(14). HR - Collins, Z.(8). SB - Herron, J.(14).

Miami (FL)	ip	h	r	er	bb	so	ab	bf	np	Duke	ip	h	r	er	bb	so	ab	bf	
Danny Garcia	7.0	8	0	0	1	3	27	28	92	Brian McAfee	5.0	10	7	7	0	3	25	25	
Frankie Bartow	1.0	0	0	0	1	0	3	4	12	Nick Hendrix	1.2	0	0	0	0	1	5	5	
Bryan Garcia	1.0	0	0	0	0	1	3	3	22	Ryan Day	1.1	0	0	0	1	1	4	5	
										Mitch Stallings	1.0	3	2	2	1	1	6	7	

Win - Garcia, D. (6-2). Loss - McAfee, B. (5-3). Save - None. WP - Stallings, M(2). Pitches/strikes: Garcia, D. 92/58; Bartow, F. 12/6; Garcia, B. 22/15; McAfee, B. 74/51; Hendrix, N. 13/10; Day, R. 19/10; Stallings, M 21/14.

Umpires - HP: Greg Howard 1B: Mark Humphreys 2B: Donald Gilmore 3B: Franks Neves Start: 1 pm Time: 2:34 Attendance: 667 Weather: 67 degrees, sunny



