

2015 MIAMI BASEBALL GAME NOTES

Miami Athletic Communications • 5821 San Amaro Drive • Coral Gables, FL 33146

HurricaneSports.com • Facebook: Facebook.com/TheUBaseball • Twitter: @CanesBaseball • Instagram: @TheUBaseball Home to Four National Championships (1982, 1985, 1999, 2001) and 42 Consecutive NCAA Postseason Appearances

SERIES INFORMATION

Dates: March 20-22, 2015

Game Times: 6 p.m. | 4 p.m. | 1 p.m.

Site: Winston-Salem, N.C. / WF Baseball Park (5,298)

TV: ESPN3 (all three games)

• Talent: Stan Cotten (PXP), Lary Sorensen (color)

UM Student Radio: WVUM 90.5 FM | WVUM.org (all games)

• Talent: Peter Ariz, Alejandro Narciso

Live Stats: WakeForestSports.com

Twitter Updates: @CanesBaseball / @HurricaneSports

Postgame Recap: HurricaneSports.com

Series: Miami leads, 30-8-0 Coral Gables: Miami leads, 15-2 Winston-Salem: Miami leads, 11-4 Neutral Site: Miami leads, 4-2

First Meeting: February 25, 1984 - Miami won, 8-1 Last Meeting: May 12, 2013 - Miami lost, 3-9

Streak: Wake Forest, two wins

#17 MIAMI

16-6, 4-2 ACC

2014: 44-19, 24-6 ACC (first place, Coastal)

Last Game: March 17, 2015

9-1 win, vs. Army

Head Coach: Jim Morris (Elon, 1973)
DI Career: 1,451-637-4 (34th season)
at UM: 947-370-3 (22nd season)

Friday: JR LHP Thomas Woodrey (2-1, 3.28 ERA)
Saturday: R-JR LHP Andy Suarez (1-0, 1.64 ERA)
Sunday: JR RHP Enrique Sosa (3-1, 2.48 ERA)

WAKE FOREST

14-8, 3-3 ACC

2014: 30-26, 15-15 ACC (fourth place, Atlantic)

Last Game: March 17, 2015

6-2 win, Connecticut

 Head Coach:
 Tom Walter (Georgetown, 1991)

 DI Career:
 573-481 (19th season)

 at WF:
 690-425 (19th season)

 Friday:
 SR RHP Matt Pirro (5-0, 2.51 ERA)

 Saturday:
 SO RHP Will Craig (0-0, 5.00 ERA)

 Sunday:
 SO RHP Connor Johnstone (1-1, 8.31 ERA)

UM ATHLETICS COMMUNICATIONS

Camron Ghorbi (Miami, 2011) c.ghorbi@miami.edu | @CamronGhorbi (305) 284-3230 (office) (786) 877-7329 (cell)





GAMES 23-25

WINSTON-SALEM, N.C. (WAKE FOREST BASEBALL PARK)



#17 MIAMI HURRICANES (16-6, 4-2 ACC)

Head Coach: Jim Morris (Elon, 1973)

Career Division I Record: 1,451-637-4 (34th season) | Record at Miami: 947-370-3 (22nd season)



WAKE FOREST DEMON DEACONS (14-8, 3-3 ACC)


Head Coach: Tom Walter (Georgetown, 1991)

Career Division I Record: 574-481 (19th season) | Record at Wake Forest: 148-153 (sixth season)

WEEKEND STORYLINES & NOTABLES

- After wrapping up a perfect 5-0 homestand, No. 17 Miami hits the road for an ACC weekend series with Wake Forest.
- UM has a 30-8-0 all-time series lead against Wake Forest, but dropped the 2013 series (2 of 3) in Winston-Salem, N.C.
- Miami is riding a six-game winning streak, including its most recent sweep of NC State (March 6-8) at Mark Light Field.
- Miami is ranked in the top 25 of every college baseball poll. The Hurricanes check in at #10 in Perfect Game's top 25, #17 by Baseball America, #17 by NCBWA, #18 in the Coaches' Poll, #20 by Collegiate Baseball & #25 by D1Baseball.com.
- Junior David Thompson was named ACC Player of the Week and NCBWA National Hitter of the Week Monday.
 Thompson batted .524 (11-for-21) in a 5-0 week, with three multi-hit games, two doubles, three home runs and 13 RBI.
- Miami's team on-base percentage (.416) is tied for the highest mark in the ACC and eighth-best mark nationwide.
- George Iskenderian is the only Cane to have reached base in all 22 games; Zack Collins has reached in all 21 he has played.
- Jim Morris became just the eighth coach in Division I baseball history to accumulate 1,400 wins last year. With a 25-4
 win over Rutgers in early February, Morris moved into eighth in all-time wins (1,439) for any coach at a four-year college.
- A number of Hurricanes earned 2015 Preseason All-America accolades, including Zack Collins, Bryan Garcia, Andrew Suarez & David Thompson. Collins was a unanimous first-team selection on all major Preseason All-America lists.
- . Miami captured the 2014 ACC Baseball Regular Season Championship, finishing atop the ACC with a 24-6 record.
- Miami's streak of 42 consecutive NCAA postseason appearances is the longest active streak in Division I athletics.


PROJECTED STARTERS



Game 1: LHP **Thomas Woodrey** 2-1, 3.28 ERA



Game 2: LHP **Andy Suarez** 1-0, 1.64 ERA



Game 2: RHP **Enrique Sosa** 3-1, 2.48 ERA

P01	POTENTIAL STARTING LINEUP													
Pos.	#	Player	AVG	AB	R	Н	2B	3B	HR	RBI	SB-SBA			
C	0	Zack Collins	.247	73	17	18	3	2	2	14	5-5			
1B	17	Christopher Barr	.311	45	9	14	5	1	0	4	3-3			
2B	4	Johnny Ruiz	.200	50	6	10	0	1	0	10	0-0			
SS	7	George Iskenderian	.395	81	23	32	5	1	2	19	6-6			
3B	8	David Thompson	.357	84	19	30	6	1	6	31	1-3			
LF	45	Carl Chester	.273	88	18	24	3	1	3	10	7-10			
CF	2	Ricky Eusebio	.319	69	25	22	5	2	0	8	8-9			
RF	13	Willie Abreu	.275	80	12	22	3	0	1	15	1-1			
DH	40	Garrett Kennedy	.346	52	13	18	4	0	1	6	0-0			



UNIVERSITY INFORMATION

Location	Coral Gables, Fla.
Enrollment	15,629
Founded	1925
Nickname	Hurricanes
Colors	Orange (PMS 1665), Green (PMS 3435) and White
President	Donna E. Shalala
Athletics Director	Blake James
Conference	Atlantic Coast Conference
Stadium / Capacity	Alex Rodriguez Park at Mark Light Field / 4,999

BASEBALL COACHING / SUPPORT STAFF

Head Coach	Jim Morris
Record at Miami / Seasons	947-370-3 (.717) / 21
Career Division I Record / Seasons	1,451-637-4 (.694) / 33
Career Coaching Record / Seasons	1,582-677-4 (.698) / 37

Assistant Coach / Recruiting Coordinator / HittingGino DiMare (Miami, 1998)Assistant Coach / PitchingJ.D. Arteaga (Miami, 2002)Assistant Coach / CatchersMichael DeLucia (Campbell, 2013)

Strength & Conditioning Coach
Athletic Trainer
Brian Gabriel (Incarnate Word, 1996)
Kenny Johnson (FIU, 2009)
Director of Baseball Operations / Camps
Robert "G.M." McDaniel (FIU, 2003)

PROGRAM HISTORY

First Year of Baseball	1940
All-Time Program Record	2,421-979-18 (.708)
College World Series Appearances / Last	23 / 2008
College World Series Record	47-38 (.553)
NCAA Regional Appearances/ Last	43 / 2014
NCAA Regional Record	119-43 (.734)
Last Postseason Opponent	Texas Tech / 2014 Coral Gables Regional

TEAM INFORMATION

2014 Overall Record	44-19
2014 ACC Record / Finish	24 - 6 / 1st Place (Coastal Division, ACC)
Letterwinners Returning / Lost	21 / 12

POSTSEASON HISTORY

National Championships: 4 (1982, 1985, 1999, 2001)

ACC Championships: 1 (2008)

College World Series Appearances: 23 (1974, 1978, 1979, 1980, 1981, 1982, 1984, 1985, 1986, 1988, 1989, 1992, 1994, 1995, 1996, 1997, 1998, 1999, 2001, 2003, 2004, 2006, 2008)

Super Regional Appearances: 10 (1999, 2000, 2001, 2002, 2003, 2004, 2005, 2006, 2008, 2010)

Super Regional Titles: 6 (1999, 2001, 2003, 2004, 2006, 2008)

NCAA Regional Appearances: 43 (1971, 1973, 1974, 1975, 1976, 1977, 1978, 1979, 1980, 1981, 1982, 1983, 1984, 1985, 1986, 1987, 1988, 1989, 1990, 1991, 1992, 1993, 1994, 1995, 1996, 1997, 1998, 1999, 2000, 2001, 2002, 2003, 2004, 2005, 2006, 2007, 2008, 2009, 2010, 2011, 2012, 2013, 2014) NCAA Regional Titles: 27 (1974, 1978, 1979, 1980, 1981, 1982, 1984, 1985,

NCAA Regional Titles: 27 (1974, 1978, 1979, 1980, 1981, 1982, 1984, 1985, 1986, 1988, 1989, 1992, 1994, 1995, 1996, 1997, 1998, 1999, 2001, 2002, 2003, 2004, 2005, 2006, 2008, 2010)





2015	SCHED	ULE (16-6, 4-2 A	CC)	
DATE	DAY	OPPONENT	TIME (ET)	RESULT
Feb. 5	Thursday	First Pitch Banquet **	6:00 p.m.	IILOOLI
Feb. 7	Saturday	FanFest & Alumni Game **	4:00 p.m.	W (4-1)*
Feb. 13	Friday	RUTGERS	7:00 p.m.	W (5-2)
Feb. 14	Saturday	RUTGERS (G1)	2:00 p.m.	W (9-5)
Feb. 14	Saturday	RUTGERS (G2)	7:00 p.m.	W (9-3)
Feb. 15	Sunday	RUTGERS	1:00 p.m.	W (25-4)
Feb. 18	Wednesday	at FAU	6:30 p.m.	L (3-5)
Feb. 20	Friday	at Florida	7:00 p.m.	L (3-4)
Feb. 21	Saturday	at Florida	7:30 p.m.	W (7-2)
Feb. 22	Sunday	at Florida	1:00 p.m.	L (1-2)
Feb. 25	Wednesday	BARRY	6:00 p.m.	W (5-3)
Feb. 27	Friday	WRIGHT STATE	7:00 p.m.	W (8-7)
Feb. 28	Saturday	WRIGHT STATE	7:00 p.m.	W (4-3)
March 1	Sunday	WRIGHT STATE	1:00 p.m.	L (6-12)
March 3	Tuesday	at Miami Marlins (exhibition)	1:05 p.m.	L (1-7)
March 4	Wednesday	FGCU	6:00 p.m.	W (7-3)
March 7	Saturday	at Louisville* (G1)	1:00 p.m.	L (6-9)
March 7	Saturday	at Louisville* (G2)	4:10 p.m.	W (9-5)
March 8	Sunday	at Louisville*	1:00 p.m.	L (4-5)
March 10	Tuesday	at FGCU	6:30 p.m.	W (15-4)
March 11	Wednesday	STETSON	6:00 p.m.	W (7-0)
March 13	Friday	NC STATE*	7:00 p.m.	W (3-2) (10 inn.)
March 14	Saturday	NC STATE*	7:00 p.m.	W (9-2)
March 15	Sunday	NC STATE*	1:00 p.m.	W (6-0)
March 17	Tuesday	ARMY	6:00 p.m.	W (9-1)
March 20	Friday	at Wake Forest*	6:00 p.m.	
March 21	Saturday	at Wake Forest*	4:00 p.m.	
March 22	Sunday	at Wake Forest*	1:00 p.m.	
March 25	Wednesday	FGCU	6:00 p.m.	
March 27	Friday	at North Carolina*	6:30 p.m.	
March 28	Saturday	at North Carolina*	3:00 p.m.	
March 29	Sunday	at North Carolina*	1:00 p.m.	
April 1	Wednesday	BETHUNE-COOKMAN	6:00 p.m.	
April 3	Friday	DUKE*	7:00 p.m.	
April 4	Saturday	DUKE*	7:00 p.m.	
April 5	Sunday	DUKE*	1:00 p.m.	
April 8	Wednesday	FAU	6:00 p.m.	
April 10	Friday	VIRGINIA TECH*	7:00 p.m.	
April 11	Saturday	VIRGINIA TECH*	7:00 p.m.	
April 12	Sunday	VIRGINIA TECH*	1:00 p.m.	
April 15	Wednesday	UCF	6:00 p.m.	
April 17	Friday	at Virginia*	6:00 p.m.	
April 18	Saturday	at Virginia*	4:00 p.m.	
April 19	Sunday	at Virginia*	1:00 p.m.	
April 22	Wednesday	FAU	6:00 p.m.	
April 24 April 25	Friday Saturday	FLORIDA STATE* FLORIDA STATE*	7:00 p.m. 7:00 p.m.	
April 26	Sunday	FLORIDA STATE*	1:00 p.m.	
			-	
May 2	Saturday	at Pittsburgh* (G1)	1:00 p.m.	
May 2	Saturday	at Pittsburgh* (G2)	7:00 p.m.	
May 3	Sunday	at Pittsburgh	1:00 p.m.	
May 6	Wednesday	BETHUNE-COOKMAN	6:00 p.m.	
May 8	Friday	NEW YORK TECH	7:00 p.m.	
May 9	Saturday	NEW YORK TECH	7:00 p.m.	
May 10	Sunday	NEW YORK TECH*	1:00 p.m.	
May 14	Thursday	GEORGIA TECH*	7:00 p.m.	
May 15	Friday	GEORGIA TECH*	7:00 p.m.	
May 16	Saturday	GEORGIA TECH*	1:00 p.m.	
May 20-24		2015 ACC Championship (Dur	ham, N.C)	

May 20-24 2015 ACC Championship (Durham, N.C)
May 30 - June 25 2015 NCAA Baseball Championship

Home games in BOLD CAPS, played at Mark Light Field in Coral Gables, Fla.



^{*} indicates Atlantic Coast Conference game

JB35EB3U

2015 UNIVERSITY OF MIAMI BASEBALL ROSTER

No.	Name	Pos.	B/T	HT.	WT.	Year	Hometown / High School / Previous School
0	Zack Collins	C	L/R	6-3	220	Soph.	Pembroke Pines, Fla. / American Heritage
2	Ricky Eusebio	OF	R/R	5-11	195	Jr.	Homestead, Fla. / Gulliver Prep
4	Johnny Ruiz	INF	L/R	5-11	195	Soph.	Coral Gables, Fla. / Westminster Christian
7	George Iskenderian	INF	R/R	6-0	190	Jr.	Englewood Cliffs, N.J. / Don Bosco Prep (Indian River CC)
8	David Thompson	3B	R/R	6-2	220	Jr.	Miami, Fla. / Westminster Christian
9	Sebastian Diaz	INF	R/R	6-0	180	Soph.	Southwest Ranches, Fla. / University
10	Justin Smith	OF	R/R	6-2	205	Fr.	St. John's, Fla. / Bartram Trail
13	Willie Abreu	OF	L/L	6-4	225	Soph.	Hialeah, Fla. / Mater Academy
14	Danny Garcia	LHP	L/L	6-1	195	Soph.	Miami, Fla. / Westwood Christian
17	Christopher Barr	1B/0F	L/L	6-1	200	Soph.	Royal Palm Beach, Fla. / Royal Palm Beach
18	Michael Mediavilla	LHP	L/L	6-5	225	Fr.	Hialeah, Fla. / Mater Academy
19	Bryan Garcia	RHP	R/R	6-1	205	Soph.	Miami, Fla. / Christopher Columbus
22	Luke Spangler	LHP	L/L	6-0	160	Fr.	Cape Coral, Fla. / Cape Coral
24	Jacob Heyward	OF	R/R	6-3	201	Soph.	McDonough, Ga. / Eagle's Landing Christian
27	Ryan Otero	RHP	R/R	6-5	205	R-Jr.	Coral Gables, Fla. / Ransom Everglades School
28	Malik Rosier	OF	R/R	6-3	213	Fr.	Mobile, Ala. / Faith Academy
30	Andrew Suarez	LHP	L/L	6-2	205	R-Jr.	Miami, Fla. / Christopher Columbus
31	Sam Abrams	RHP	R/R	5-9	175	Sr.	Miami, Fla. / Killian
32	Andy Honiotes	RHP	R/R	6-3	190	Fr.	Geneva, III. / Geneva Community
34	Derik Beauprez	RHP	L/R	6-5	233	Soph.	Cherry Hills Village, Colo. / Cherry Creek
35	Devin Meyer	RHP	L/R	6-3	180	Fr.	Coral Springs, Fla. / Coral Springs Christian Academy
37	Keven Pimentel	RHP	R/R	6-3	224	Fr.	Huntington Station, N.Y. / Montverde Academy
38	Daniel Briggi	RHP	R/R	6-0	190	Sr.	Croton, N.Y. / Hendrick Hudson
39	Cooper Hammond	RHP	R/R	6-3	205	Soph.	Venice, Fla. / Venice Senior
40	Garrett Kennedy	C	L/R	6-1	210	Sr.	Davie, Fla. / Archbishop McCarthy
42	Edgar Michelangeli	INF	R/R	6-1	210	R-Soph.	Miami, Fla. / Florida Christian
43	Thomas Woodrey	LHP	L/L	6-3	205	Jr.	Lighthouse Point, Fla. / Cardinal Gibbons
44	Peter Crocitto	1B	R/R	6-0	205	Fr.	Palm City, Fla. / South Fork
45	Carl Chester	OF	R/R	6-0	190	Fr.	Longwood, Fla. / Lake Brantley
47	Enrique Sosa	RHP	R/R	5-10	180	Jr.	Panama City, Panama / Acad. Interamericana de Panama
49	Daniel Epstein	LHP	L/L	6-0	160	Fr.	Weston, Fla. / University School
51	Brandon Lopez	SS	R/R	6-1	190	Jr.	Miramar, Fla. / American Heritage
52	Daniel Sayles	LHP	L/L	6-4	212	Sr.	Wauwatosa, Wisc / Wauwatosa E / Sac. City College
55	Jesse Lepore	RHP	R/R	6-4	210	Fr.	Beverly Hills, Fla. / Trinity Catholic

Head Coach: Jim Morris, Elon (1973), 22nd season

Assistant Coaches: Gino DiMare, Miami (1998), 16th season

J.D. Arteaga, Miami (2002), 13th season Michael DeLucia, Campbell (2013), 1st season

Strength & Conditioning Coach: Brian Gabriel, Incarnate Word (1996), 2nd season Director of Baseball Operations & Camps: Robert McDaniel, FIU (2003), 15th season

Athletic Trainer: Kenny Johnson, FIU (2009), 3rd season

PRONUNCIATION GUIDE

uh-BRAY-00 Willie Abreu Derik Beauprez boh-PRAY Peter Crocitto cruh-SHEE-toe Ricky Eusebio you-SAY-bee-oh George Iskenderian ehsk-in-DARE-ee-an le-POOR-ee Jesse Lepore Michael Mediavilla med-ee-uh-VEE-yuh Edgar Michelangeli my-cuh-LANJ-uh-lee Keven Pimentel pim-ehn-TELL Malik Rosier ro-ZHEER



JIM MORRIS

HEAD COACH

THE HURRICANES SKIPPER

1999 & 2001 National Coach of the Year (*Collegiate Baseball*)
1999 & 2001 National Coach of the year (*ABCA*)
1994 Coach of the Year (*Baseball America*)
2008 ACC Coach of the Year

Entering his 22nd season at Miami, few programs have qualified for the College World Series as much as Jim Morris and his Hurricanes. Miami, which has qualified for the NCAA Tournament an NCAA-record 42 consecutive years, has made it to Omaha in 11 of Morris' 21 seasons in Coral Gables. Morris set an NCAA record for guiding a program to the CWS in each of his first six years at UM. In addition, Morris won a record 13 consecutive NCAA Regionals from 1994-2006.

Morris has directed the Hurricanes to a 947-370-3 (.717) mark since arriving in 1994. Including his 12 seasons at Georgia Tech (1982-93), Morris has forged a 1,450-637-4 (.694) Division I record in 33 years as a head coach. Overall, Morris has been the head coach at the collegiate level for 36 seasons, spending the first four at DeKalb (Ga.) C.C. (now Georgia Perimeter College) from 1976-79, and has recorded a 1,581-677-4 (.698) mark.

In addition to carrying on Miami's great baseball reputation in the last 20 years, Morris personally led the charge in the construction of Alex Rodriguez Park, and logged hundreds of hours raising funds for the stadium project.

MORRIS IS A REGIONAL REGULAR

Jim Morris earned his 30th consecutive NCAA regional bid in 2014 when he guided the Canes to one of 16 host spots in the tournament. He has led Miami to a regional in each of his 21 seasons (1994-2014), winning 15 of those appearances. The 13 consecutive regional championships (1994-2006) was an NCAA record. He also went to nine straight regionals from 1985-93 with Georgia Tech. Additionally, Miami has advanced to nine Super Regionals under Morris.

Affectionately known as "3" by those surrounding the UM program, Morris led the 2014 Hurricanes to their 42nd-straight NCAA Tournament. Despite six signees being drafted in the 2013 MLB Draft, the Hurricanes reeled in a top-fve recruiting class by national publica tions, with Zack Collins named *Baseball America* National Freshman of the Year under his direction in 2014.

MORRIS IN 36th SEASON AS HEAD COACH

Morris entered 2015 as the fourth-winningest active coach in Division I baseball with 1,435 wins. He wasted little time in moving up the record books, moving into sole possession of eighth-place in all-time wins (1,439) on Feb. 15 with a 25-4 win over Rutgers. Morris won his 1,500th game as a head coach in Miami's 4-1 upset of No. 1 North Carolina on March 15, 2013 in Chapel Hill, N.C.

Morris reached two coaching milestones in the first half of the 2014 season. He became just the eighth Division I coach to reach 1,400 wins in a 5-2 win over Boston College on March 8, and won his 900th game at Miami in a 7-1 upset of No. 3 Virginia on March 22.

Morris notched his milestone 1,000th win against Georgia Tech, with a 16-13 victory on April 4, 2004. Thirteen days later, he notched win No. 500 at Miami with a 7-3 win against Florida State on April 17. Morris' 1,000th win as a head coach, including time at DeKalb College, came in a 5-3 win over Northeastern in March 2001.



MAJOR LEAGUE GUIDANCE

Over 150 professional baseball players have played under Morris during their college careers at Miami, Georgia Tech and DeKalb.

Among the players Morris coached at Miami that went on to play in the Major Leagues were Yonder Alonso (San Diego), Ryan Braun (Milwaukee), Pat Burrell (Tampa Bay), Alex Cora (New York Mets), Yasmani Grandal (San Diego), Bobby Hill (San Diego), Aubrey Huff (Detroit), Ryan Jackson (St. Louis), Chris Perez (Cleveland), Cesar Carrillo (San Diego), Brian Barton (St. Louis), Eddy Rodriguez (San Diego), Gaby Sanchez (Florida), Blake Tekotte (Chicago White Sox), Charlton Jimerson (Houston), Jay Tessmer (New York Yankees), Danny Valencia (Minnesota Twins), Jon Jay (St. Louis), Danny Graves (Cincinnati) and Jason Michaels (Houston).

Standout players under Morris from his days at Georgia Tech were Nomar Garciaparra (Los Angeles Dodgers), Jay Payton (Oakland A's) and Jason Varitek (Boston Red Sox).

Morris has also enjoyed success on the International scene. From 1989-90, Morris served as head coach of the USA Baseball team that won a Silver Medal in the 1989 Presidential Cup (Taiwan), Bronze Medal at the Goodwill Games and the 1990 International Baseball Association (IBA) World All-Star Game in Atlanta. At the Goodwill Games, his USA squad won two of three games against Cuba, marking the first time in history a senior-level team won a series with Cuba. In 1987, Morris served as pitching coach under Ron Fraser at the Pan American Games (Silver Medal).

FAMILY MAN

Coach Morris and his wife Nhan live in Miami with their threeyear old son, James W. Morris IV (Will).









WEEKEND NEWS & NOTES

HIT THE ROAD

- No. 17 Miami carries a six-game winning streak into Winston Salem, N.C. for a series against Wake Forest at WF Baseball Park.
- Miami has a commanding 30-8 all-time series lead against the Demon Deacons, including 16 of the last 20 matchups. UM dropped its most recent series with Wake Forest, falling in two of three on the road in 2013. The two teams did not meet during the 2014 season.
- Wake Forest is off to a 14-8 start in 2015, but lost two of three during its most recent ACC series with Florida State. The Demon Deacons won two of three in their 1st ACC series with Virginia Tech.

SIMPLY THE BEST

- David Thompson was named ACC Player of the Week and NCBWA National Hitter of the Week on March 16 after hitting .524 (11-for-21) in a perfect 5-0 week for Miami (March 9-15).
- Thompson recorded three multi-hit games, two doubles, three home runs and 13 RBI in the prolific week, and led all Miami hitters with a 1.048 slugging percentage over the five-game stretch.
- He continued his dominance at the plate with a 2-for-5 showing against Army (March 17) that included two homers (one was a grand slam) and five more RBI. He leads Miami with six homers & 31 RBI.
 - Thompson carries an 11-game hitting streak into Friday vs. Wake.

SHUT THEM DOWN

- Miami's bullpen has recorded a 1.93 ERA in 88.2 combined innings, and has allowed just four earned runs over its last 41.1 innings (the last 10 games) dating back to March 4 - good for an 0.87 ERA.
- Among the Hurricanes' top arms out of the bullpen: sophomore All-American closer **Bryan Garcia** (0.66 ERA, four saves), freshman lefthander Michael Mediavilla (0.82 ERA, 12 appearances, 16 Ks, just three BBs), senior walk-on **Daniel Briggi** (0.77 ERA, 12 Ks) and righthanded sidewinder Cooper Hammond (2.51 ERA, 12 appearances).
- In Miami's sweep of NC State, relievers combined to toss 15.0 innings, surrendering just seven hits and two runs (1.20 ERA). In ACC play (27.1 innings), Miami's bullpen has combined to allow just three earned runs for a miniscule 0.99 ERA.
- Miami's staff ERA of 2.86 is the fourth-best mark in the ACC. while its 0.234 batting average against is also the fourth-best total.

ONE-TWO PUNCH

- Despite the graduation of 1-2 hitters Dale Carey and Tyler Palmer, who combined in those roles in 62 of 63 games in 2014 freshman Carl Chester and junior Ricky Eusebio have delivered.
- Chester is batting .273 in 21 starts in leftfield, ranks second with three homers, and is one of six players with 20 or more hits (24, third-most).
- Eusebio is **reaching base at a .515 clip**, and leads the team in runs (25) and steals (eight). His 20 walks and nine HBPs are both team-highs, and he has reached base in 14 straight games.
 - The speedy duo has combined for 15-for-24 on steal attempts.

ACC RECORDS: YEAR-BY-YEAR

Year	Record	Finish (ACC/Div.)
2014	24-6	1st / 1st Coastal
2013	14-16	8th / 5th Coastal
2012	16-14	5th / 3rd Coastal
2011	19-10	4th / 4th Coastal
2010	20-10	3rd / 3rd Coastal
2009	18-12	5th / 3rd Coastal
2008	23-5	1st / 1st Coastal
2007	17-13	5th / 3rd Coastal
2006	17-13	5th / 4th Coastal
2005	19-10-1	3rd Place (no div.)

ACC OPENING SERIES

Year	Series	Result
2015	@ Louisville	L (1-2)
2014	Boston College	W (3-0)
2013	Duke	L (1-2)
2012	Boston College	W (3-0)
2011	Virginia Tech	W (3-0)
2010	Boston College	W (2-1)
2009	NC State	W (3-0)
2008	Boston College	W (3-0)
2007	@ North Carolina	L (0-3)
2006	Virginia Tech	W (3-0)
2005	NC State	W (2-1)
ı		

IN THE POLLS

Perfect Game: #10 Baseball America: #17 NCBWA: #17

USA Today Coaches' Poll: #18 Collegiate Baseball Newspaper: #20 D1Baseball.com: #25

OPENING DAY STARTERS

- 2015 **Andy Suarez** vs. Rutgers (ND)
- 2014 Chris Diaz vs. Maine (W)
- 2013 **Chris Diaz** vs. Rutgers (W)
- 2012 Eric Erickson vs. Rutgers (W)
- 2011 Bryan Radziewski vs. Rutgers (ND)

WINNINGEST ACTIVE COACHES (ENTERING 2015)

- 1) Augie Garrido (Texas) 1.920
- 2) Mike Martin (Florida State) 1,813
- 3) Mark Marguess (Stanford) 1,530
- 4) Jim Morris (Miami) 1,435
- 5) Jack Leggett (Clemson) 1,300

BASEBALL AMERICA T-25

- 1) Louisiana State (SEC)
- 2) Florida (SEC)
- 3) Texas Christian (Big 12)
- 4) Vanderbilt (SEC)
- 5) Texas A&M (SEC)
- 6) South Carolina (SEC)
- 7) **UCF (The American)**
- 8) Southern California (Pac 12)
- 9) UCLA (Pac 12)
- 10) Rice (C-USA)
- 11) Louisville * (ACC)
- 12) Texas Tech (Big 12)
- 13) Florida State * (ACC)
- 14) *Virginia* * *(ACC)*
- 15) Oregon (Pac 12)
- 16) Arizona State (Pac 12)
- 17) MIAMI* (ACC)
- 18) Dallas Baptist (MVC)
- 19) UC Santa Barbara (Big West)
- 20) Mississippi State (SEC)
- 21) Texas (Big 12)
- 22) Houston (The American)
- 23) Georgia Tech * (ACC)
- 24) Indiana (Big 10)
- 25) Illinois (Big 10)

PRESEASON ALL-AMERICANS

Zack Collins

- Golden Spikes Award Watch
- Baseball America (1st Team)
- Collegiate Baseball (1st)
- D1Baseball.com (1st)
- Perfect Game (1st)

Bryan Garcia

- Stopper of the Year Watch
- NCBWA (1st Team)
- Collegiate Baseball (2nd)
- Perfect Game (3rd)

Andrew Suarez

- Golden Spikes Award Watch
- Collegiate Baseball (2nd Team)

David Thompson

- Baseball America (2nd Team)







^{*}bold italics indicates 2015 opponent*

WEEKEND NEWS & NOTES

MILESTONES FOR MORRIS

- After leading his team to a 44-19 record in 2014, head coach Jim Morris moved into ninth place all-time in college baseball history (regardless of Division, four-year colleges) with 1,435 wins.
- Morris wasted little time in moving up that list in 2015, taking over **sole possession of eighth place** when Miami topped Rutgers 25-4 on Feb. 15, 2015 - his 1,439th win as head coach.
- Morris ranks as the fourth-winningest among active Division I coaches by career victories (1,451) and fifth in winning percentage (.694). He is also the **second-winningest coach in ACC history**.
- Morris became just the eighth coach in the history of Division I baseball to accumulate 1,400 wins when Miami beat Boston College 5-2 on March 8, 2014.

THERE'S NO PLACE LIKE HOME

- Miami is off to a 13-1 start at home through its first 14 games.
- UM finished the 2014 season with a 11-4 home record in ACC play, and a 23-10 overall home record. UM has won seven straight home series dating, including all three series in 2015: Rutgers, Wright State and NC State.
- Miami is batting .326 at home compared to just .265 on the road, and has a robust .449 team on-base percentage (.364 road).
- Junior David Thompson is batting .383 in 13 starts at home, and leads the team with 18 hits, 15 runs and 15 RBI. Ricky Eusebio is batting .375 at home with 14 walks and five steals.
- Miami's staff ERA is over a full run better at home (2.52) than on the road (3.71)
- Junior George Iskenderian (.452) and sophomore Zack Collins (.290) are both hitting better on the road than home through 21 games

PICKING UP WHERE HE LEFT OFF

- Then-freshman Bryan Garcia was named the team's closer just prior to the 2014 season opener and rewarded the coaching staff with an All-American campaign (NCBWA, third team).
- Garcia has four saves in 10 appearances, and has allowed just one earned run in 13.2 innings. He has 12 strikeouts so far, and now has 19 career saves - tied for ninth-most in UM history.
- An All-ACC Second Team selection as a reliever, Garcia set the Miami freshman saves record and tied for 11th-most saves **nationally** with **15** in 2014. He was a consensus Freshman All American first-team selection at reliever.

#CARDIACCANES

- David Thompson's solo homer vs. NC State in the 10th inning (March 13) gave Miami its third walk-off win of the season.
- Miami picked up its **first two walk-off wins** of the 2015 season against Wright State, earning thrilling wins on back-to-back nights.
- Senior Garrett Kennedy connected on a two-run, two-out home run on Feb. 27, while Willie Abreu won the game on a bases-loaded single on Feb. 28.
- Miami has played six one-run games in 2015, and is 3-3 in those contests. The opening stretch continues a trend from last season for the Hurricanes, who were 16-3 in one-run games in 2014.

2014 RETURNING STAT LEADERS

OFFENSE

Triples: Zack Collins (3)

Walks: Zack Collins (42)

Home Runs: Zack Collins (11)

Runs Batted In: Zack Collins (54)

SLG Percent.: Zack Collins (.556)

OB Percent.: Zack Collins (.427)

Stolen Bases: R. Eusebio / B. Lopez (6)

Total Bases: Zack Collins (114)

PITCHING

Average: Zack Collins (.298) **ERA (50 + IP)**: Bryan Garcia (1.75)

Games Played: Z. Collins / W. Abreu (61) Wins: Bryan Garcia (7) Games Started: Willie Abreu (59) Losses: Bryan Garcia (4)

At Bats: Willie Abreu (220) **Appearances:** Cooper Hammond (35)

Runs: Zack Collins (32) Games Started: Andrew Suarez (16) Hits: Zack Collins / Willie Abreu (61) **Complete Games**: Andrew Suarez (1) **Doubles:** Zack Collins (14)

Saves: Bryan Garcia (15)

Innings Pitched: Andrew Suarez (109.2) Hits Allowed: Andrew Suarez (108) Runs Allowed: Andrew Suarez (46) Ear. Runs Allowed: Andrew Suarez (36)

Walks: Bryan Garcia (19) Strikeouts: Andrew Suarez (87) Wild Pitches: Andrew Suarez (11) B/AVG Against: Bryan Garcia (.220)

THE LAST TIME A HURRICANE...

Led Off Game with HR.... Back-to-Back Games with Leadoff HR ... Had Six Hits in a Game...

Five Hits...

Two Hits in One Inning... Hit Three HR's in a Game...

Two HR's...

Hit Two HR's in One Inning...

Hit Pinch Hit HR... Hit Inside the Park HR... Hit Grand Slam...

Hit for the Cycle...

Record 10 RBI in One Game...

Recorded Three Pickoffs in a Game...

Nine RBI... Eight RBI... Seven RBI... Six RBI...

Charlton Jimerson (6/09/2001, 6/11/2001) Mark Sobolewski (3/18/2008 vs. Cornell) Nathan Melendres (4/23/2011 vs. North Carolina) Jason Hagerty (3/7/2008 vs. Boston College) Scott Lawson (6/5/2010 vs. Texas A&M) David Thompson (3/17/2015 vs. Army) Kevin Brown (3/16/1999 vs. Ohio State) Sebastian Diaz (5/2/2014 vs. Alabama St.) Paco Figueroa (5/8/2005 vs. Jacksonville) David Thompson (3/17/2015 vs. Army) Gaby Sanchez (5/2/2003 vs. Pace) Kevin Brown (5/27/2001 vs. Stetson) Chad Rupp (4/25/1998 vs. FSU) Danny Valencia (4/9/2005 vs. Virginia) Blake Tekotte (4/12/2008 vs. Georgia Tech) David Thompson (3/10/2015 vs. FGCU)

Carl Chester (3/11/2015 vs. Stetson)

Threw CG Shutout... Andrew Suarez (5/30/2014 vs. Bethune-Cookman) Recorded Back-to-Back CG's... David Gil (5/12/2000, 5/27/2000) Recorded CG 1-Hit S/O... J.D. Cockroft (5/31/2003 vs. FAU) Recorded a Perfect Game... Javi Salas (3/4/2014 vs. Villanova) Recorded a No-Hitter (non-PG)... Alex Fernandez (3/18/1989 vs. Maine) Struck Out 10 Batters... Enrique Sosa (2/14/2015 vs. Rutgers) Recorded Three-Pitch Inning... Chris Hernandez (6/2/2010 vs. Florida)







Brian Walker (3/16/2001 vs. East Carolina)

WEEKEND NEWS & NOTES

HIGH EXPECTATIONS

- After capturing the 2014 ACC Regular Season Championship, the Hurricanes entered 2015 ranked in the top 15 of every major college baseball preseason poll.
- Miami was also ranked No. 10 by Perfect Game, No. 14 by Collegiate Baseball Newspaper, No. 14 in the USA Today Coaches Poll and No. 14 by D1Baseball.com.
- The Hurricanes feature a number of Preseason All-Americans, including reigning 2014 ACC Freshman of the Year Zack Collins (consensus), All-ACC closer Bryan Garcia and Washington Nationals' second-rounder & staff ace Andrew Suarez.
- Miami's recruiting class was ranked No. 2 nationwide by Perfect Game, and includes MLB Draft picks: George Iskenderian (34th round), OF Carl Chester (38th) and LHP Michael Mediavilla (40th).

DEATH, TAXES & THE NCAA POSTSEASON

- The Miami Hurricanes extended their own college baseball record with their 42nd consecutive trip to the NCAA postseason in 2014. Miami has not missed the postseason since 1973.
- The Hurricanes' 42 straight trips to the NCAA postseason are the longest active postseason streak of any Division I program in any sport nationwide.
- Jim Morris has led teams to the NCAA postseason in 30 straight years - all 21 years at Miami and his final nine years at Georgia Tech. Miami has not missed the postseason since 1972.
- Miami is the only school in the state of Florida to have won a national championship; the Hurricanes won titles in 1982, 1985, 1999 and 2001.

SPIKES & STOPPER WATCH LISTS

- In addition to Preseason All-America accolades, Zack Collins and Andrew Suarez were among the 50 players on the watch list for the USA Baseball Golden Spikes Award.
- Miami was one of just seven programs with multiple players on the watch list for the Golden Spikes Award. The only Spikes winner in program history is Pat Burrell (1998).
- Sophomore closer Bryan Garcia was named to NCBWA's Stopper of the Year watch list, recognizing the top closer in the country.
- Zack Collins was named to the Johnny Bench Award Watch List, honoring the top college catcher, in in early March.

"THE LIGHT" RANKED AMONG BEST PARKS

- In recent rankings released by Stadium Journey, Alex Rodriguez at Mark Light Field was ranked the No. 27 overall experience and second-best experience in all of college baseball.
- Miami drew over 100,000 fans to "The Light" in 2014, averaging over 2,500 fans per game. The Hurricanes finished 23-10 at home last season.
- The famous "Mark Light Milkshake" stand has begun its 30th year of operation in 2015. In 2013, the 250,000th milkshake was sold - follow @MarkLightShake on Twitter and Instagram for more.
 - Miami is 13-1 in its first 14 home games at Mark Light in 2015.

Perfect Game T-25

- 1) Florida (SEC)
- 2) Texas Christian (Big 12)
- 3) Louisiana State (SEC)
- 4) Vanderbilt (SEC)
- 5) South Carolina (SEC)
- 6) Texas A&M (SEC)
- 7) Virginia * (ACC)
- 8) Louisville * (ACC)
- 9) UCLA (Pac 12)
- 10) MIAMI (ACC)
- 11) Florida State * (ACC)
- 12) Oregon (Pac 12)
- 13) UC-Santa Barbara (Big West)
- 14) Texas Tech (Big 12)
- 15) *UCF (The American)*
- 16) Oregon State (Pac 12)
- 17) North Carolina * (ACC)
- 18) Texas (Big 12)
- 19) *FAU (C-USA)*
- 20) Arizona State (Pac 12)
- 21) Houston (The American)
- 22) Rice (C-USA)
- 23) Southern California (Pac 12)
- 24) Indiana (Big 10)
- 25) Mississippi State (SEC)

bold italics indicates 2015 opponent

Dropped Out:

Arkansas

MLB PLAYERS (since 1999)

- 1) Louisiana State 45
- 12) Stanford 41
- T-3) Arizona State 36
- T-3) Long Beach State 36
- T-5) MIAMI 35
- T-5) Cal State Fullerton 35
- lT-5) Southern California 35
- 8) UCLA 33
- 9) Florida State 30
- T-10) Arizona 28
- T-10) Texas 28

GAMEWINNING HITS / RBI

- 2/13 Johnny Ruiz (1B)
- 2/14 Zack Collins (2B)
- 2/14 None (E-4)
- 2/15 Ricky Eusebio (2B)
- 2/21 **Brandon Lopez** (1B)
- 2/25 Zack Collins (groundout)
- 2/27 **Garrett Kennedy (HR)**
- 2/28 Willie Abreu (1B)
- 3/4 **G. Iskenderian** (groundout)
- 3/7 Zack Collins (2B)
- 3/10 *None* (E-5)
- 3/11 Carl Chester (HR)
- 3/13 **David Thompson** (HR)
- 3/14 Christopher Barr (2B)
- 3/15 None (passed ball)
- 3/17 G. Iskenderian (walk)

HOME RUN TRACKER

- 2/15 **David Thompson** (3-R)
- 2/15 Malik Rosier (solo)
- 2/19 Carl Chester (solo)
- 2/21 Zack Collins (3-R)
- 2/27 **Garrett Kennedy** (2-R)
- 3/1 Carl Chester (solo)
- 3/4 Zack Collins (solo)
- 3/10 **David Thompson** (2-R)
- 3/10 Willie Abreu (2-R)
- 3/11 Carl Chester (solo)
- 3/13 **David Thompson** (solo)
- 3/13 **George Iskenderian** (2-R)
- 3/15 **David Thompson** (2-R)
- 3/17 David Thompson (solo)
- 3/17 **David Thompson** (slam)
- 3/17 **George Iskenderian** (2-R)

ON THE AIRWAVES

WQAM 560

- 4/3 Duke* 7 p.m.
- 4/10 Virginia Tech* 7 p.m.
- Virginia Tech* 1 p.m. 4/12
- 4/24 Florida State* 7 p.m.
- 4/25 Florida State* 7 p.m.
- 4/26 Florida State* 1 p.m.

WVUM 90.5 FM

Carries every Hurricanes baseball game







2015 MIAMI HURRICANES PHOTO ROSTER / SPOTTING CHART



#0 Zack Collins



#2 Ricky Eusebio



#4 Johnny Ruiz



#7 George Iskenderian #8 David Thompson





#9 Sebastian Diaz



#10 Justin Smith



#13 Willie Abreu




#14 Danny Garcia



#17 Christopher Barr



#18 Michael Mediavilla



#19 Bryan Garcia



#22 Luke Spangler



#24 Jacob Heyward



#27 Ryan Otero



#28 Malik Rosier



#30 Andrew Suarez



#31 Sam Abrams




#32 Andy Honiotes



#34 Derik Beauprez



#35 Devin Meyer




#37 Keven Pimentel



#38 Daniel Briggi




#39 Cooper Hammond



#40 Garrett Kennedy



#42 Edgar Michelangeli



#43 Thomas Woodrey



#44 Peter Crocitto



#45 Carl Chester




#47 Enrique Sosa




#49 Daniel Epstein



#51 Brandon Lopez



#52 Daniel Sayles



#55 Jesse Lepore



RHP

2015 MIAMI HURRICANES BASEBALL PLAYER PROFILES

PITCHER PROFILES

31 • SAM ABRAMS

RHP

5-9 • 185 • SR • Miami, FL • Killian

- · One of team's standout performers through first month
- . Allowed one run in 3.1 innings last time in relief vs. NCST (3/13)
- · Has started grad school at Miami for final year of eligibility
- · Provides different look out of bullpen with sidearm delivery
- Made season debut against Rutgers (2/14), allowing one BB
- · Local product, who carried a perfect 4.0 GPA in high school

CAREER STATISTICS

YEAR	ERA	W-L	APP	IP	Н	R	ER	BB	SO	B/AVG
2015	1.59	0.0	4	5.2	6	1	1	5	1	.273
2014	6.75	0.0	4	2.2	3	2	2	0	3	.300
2013	10.80	0.0	3	1.2	1	2	2	2	2	.200
2015 2014 2013 2011	3.72	0.0	7	9.2	9	5	4	4	5	.243
CARFER	Δ 12	n.n	18	19 2	19	10	q	11	11	

CAREER HIGHS

Innings: 3.2, vs. Florida, 3/26/2011 Hits: 5, vs. NC State, 3/3/2015 Runs: 4, vs. Georgia Tech, 3/26/2011 Earned Runs: 4, vs. Georgia Tech, 3/26/2011 Strikeouts: 2, twice

Walks: 3, vs. NC State, 3/3/2015

34 • DERIK BEAUPREZ RHP

6-5 • 233 • SO • Cherry Hills Vill., CO • Cherry Creek

- Pitched scoreless eighth inning last time out vs. Army (3/17)
- Lasted just 2 O innings in last start vs. Louisville (3/8)
- Struggled vs. Wright State, allowed career-high 6R in 1.1IP (3/1)
- Tossed 2.1 scoreless in relief against Florida (2/21)
- Drafted in 25th round of 2013 MLB Draft by Boston Red Sox
- Ranked No. 128 high school senior nationwide by Perfect Game
- Back-to-back first-team All-Colorado from Denver Post (2012-13)

CAREER STATISTICS

YEAR	ERA	W-L	APP	IΡ	Н	R	ER	BB	SO	B/AVG
2015	10.22	1-1	7	12.1	17	14	14	9	11	.321
										.321 .167
CAREER	4.24	2-1	13	34.0	30	16	16	17	28	

CAREER HIGHS

Innings: 5.0. vs. FGCU, 3/26/2014 Hits: 6, vs. FAU, 2/18/2015 Runs: 6, vs. Wright State, 3/1/2015 Earned Runs: 6, vs. Wright State, 3/1/2015 Strikeouts: 4, vs. FGCU, 3/26/2014 Walks: 4, twice

38 • DANIEL BRIGGI

6-0 • 190 • SR • Croton, N.Y. • Hendrick Hudson

- Allowed first run of career last time out vs. NC State (3/14) • Career-long 4.0 IP with career-high 6 K's in W vs. FGCU (3/11)
- Made career debut versus RU (2/15), throwing two clean innings
- Senior walk-on, played club baseball for first three years at Miami
- Major is economics, planning for medical school after graduation

CARFER STATISTICS

YEAR	ERA	W-L	APP	IP	Н	R	ER	BB	SO	B/AVG
YEAR 2015	0.77	1-0	6	11.2	3	1	1	4	12	.119

CAREER HIGHS

Walks: 1, four times

Innings: 4.0, vs. FGCU, 3/11/2015 Hits: 1, three times Runs: 1, vs. NC State, 3/14/2015 Earned Runs: 1, vs. NC State, 3/14/2015 Strikeouts: 6, vs. FGCU, 3/11/2015

19 • BRYAN GARCIA

- 6-1 205 SO Miami, FL Christopher Columbus • Has allowed just one earned run in 10 appearances (0.66 ERA)
- Two appearances vs. NCST (G1+G3): 4 IP, 0 H, 0 R, 0 BB, 4 K
- Picked up first loss of season in walk-off 5-4 defeat vs. UofL (3/8)
- Credited with fourth save of season in 9-5 win over UofL (3/7)
- Earned first win of season in 8-7 walk-off victory vs. WSU (2/28)
- Named to '15 NCBWA Stopper of the Year Watch List (top closer)
- UM freshman record w/15 saves NCBWA 3rd-Team All-American
- Finished with 1.75 ERA led all 2015 returners with seven wins
- 10 of 15 saves in 2014 requires more than one inning of work
- Named 2013 Class 6A-8A Pitcher of the Year by Miami Herald

CAREER STATISTICS

YEAR	ERA	W-L	APP	IP	Н	R	ER	BB	SO	B/AVG
2015	0.66	2-1	10	13.2	5	2	1	4	12	.119
2014	1.75	7-4	31	51.1	40	12	10	19	56	.220
040550	4.50	۰.		05.0	45			00	00	

CAREER HIGHS

Innings: 3.0, vs. FGCU, 3/19/2014 Hits: 3 seven times Runs: 2, vs. Virginia, 3/24/2014 Earned Runs: 2, vs. Virginia, 3/24/2014 Strikeouts: 4, twice Walks: 3. vs. Louisville, 3/8/2015

14 • DANNY GARCIA

LHP

RHP

RHP

6-1 • 195 • SO • Miami, FL • Westwood Christian

- Picked up third straight midweek W vs. Army w / 7.0 IP (3/17)
- Struck out career-high 11 batters in 7.0 innings vs. STET (3/11)
- Dominated in 4.0 clean innings of relief vs. UofL (3/8)
- Picked up second W of '15 with 5.0 IP, 2 R, 4 K's vs. FGCU (3/4)
- Earned first career win vs. Barry (2/25), career-long 7.2 IP, 9 K's
- . Tossed 3.0 innings in start vs. Rutgers (2/15), exiting with ND
- Earned first-team All-Dade from Miami Herald last two HS seasons

CAREER STATISTICS

YEAR	ERA	W-L	APP	IP	Н	R	ER	BB	SO	B/AVG
2015	1.73	40	7	36.1	31	8	7	8	34	.235
2014	6.30	0-1	11	20.0	22	16	14	10	18	.282
CADEED	2 26	11	10	EG 1	E2	2/	21	10	52	

CAREER HIGHS

Innings: 7.2, vs. Barry, 2/25/2015 Hits: 9, twice Runs: 4. vs. UNC. 4/16/14 Earned Runs: 3, three times Strikeouts: 11, vs. Stetson, 3/11/2015

Walks: 2, three times

39 • COOPER HAMMOND

6-2 • 195 • SO • Venice, FL • Venice

- · Team's top righthanded reliever out of pen 12 APP is team-high
- Has not allowed a run in last four appearances (5.2 innings)
- Played in all three games vs. WSU, picking up W in Game 1 (2/27)
- Tossed 2.0 scoreless innings in stint vs. Florida (2/20)
- Charged w/ loss vs. FAU (2/18), allowed 3 hits & 2 runs in 1.1 IP
- Made 2 APP vs. Rutgers: earned win on 2/13, save on 2/14
- Was one of team's top relievers, team-high 35 appearances in '14
- Named 2013 Sarasota-Herald Tribune 7A Player of the Year
- Registered 9-0 record with 0.13 ERA in 56 innings as HS senior

CAREER STATISTICS

YEAR	ERA	W-L	APP	IP	Н	R	ER	BB	SO	B/AVG
2015	2.51	2-1	12	14.1	14	5	4	4	13	.264
2014	2.29	5-2	35	35.1	32	14	9	11	37	.252
CAREER	2.36	7-3	47	49.2	46	19	13	15	50	

CAREER HIGHS

Innings: 2.1, vs. Texas Tech, 6/2/14 Hits: 4, vs. Texas Tech, 6/2/14 Runs: 2 four times Earned Runs: 2, twice Strikeouts: 3, three time: Walks: 1, 15 times

32 • ANDY HONIOTES

6-3 • 190 • FR • Geneva, III. • Geneva Community

- Tossed scoreless inning last time out vs. FGCU (3/10)
- Made career debut on 2/15 vs. Rutgers, tossing one scoreless IP
- Earned MVP honors at 2011 Perfect Game National Games

CARFER STATISTICS

YEAR	ERA	W-L	APP	IP	Н	R	ER	BB	SO	B/AVG
2015	0.00	0-0	3	2.1	1	0	0	1	2	.167

55 • JESSE LEPORE

RHP

6-4 • 210 • FR • Beverly Hills, Fla. • Trinity Catholic

- Pitched scoreless innings vs. FGCU (3/10) and Stetson (3/11)
- Made career debut on 2/14 vs. Rutgers, allowing 1 ER in 1.1 IP
- Ranked No. 210 national high school prospect by Perfect Game
- Earned Pitcher of the Year from Ocala Star-Banner in 2014

CAREER STATISTICS

YEAR	ERA	W-L A	PP	IP	Н	R	ER	BB	SO	B/AVG
2015	3.86	0-0	5	7.0	7	5	3	6	1	.250

CARFER HIGHS

Innings: 2.0, vs. Florida, 2/20/2015 Hits: 4, vs. Wright State, 3/1/2015 Runs: 3, vs. Rutgers, 2/14/2015 (G2) Earned Runs: 2, vs. Florida, 2/20/2015 Strikeouts: 1, vs. FGCU, 3/10/2015

18 • MICHAEL MEDIAVILLA LHP

6-5 • 225 • FR • Hialeah, Fla. • Mater Academy

- · Has replaced Thomas Woodrey as team's go-to lefty reliever
- Low 90's fastball and excellent changeup among best pitches
- Has 12 appearances out of bullpen, tied for most on team
- Has allowed one hit last eight appearances (11 K's, 2 BB's, 0 R) Selected by Cincinnati Reds in 40th Round of 2014 MLB Draft
- Ranked No. 240 national high school prospect by Perfect Game
- Led Mater to '14 state championship & back-to-back district titles

CAREER STATISTICS

YEAR	ERA	W-L	APP	IP	Н	R	ER	BB	SO	B/AVG
2015	0.82	0-1	12	11.0	3	3	1	3	16	.083

CARFER HIGHS

Innings: 1.2. vs. Florida, 2/20/2015 Hits: 2, vs. Florida, 2/20/2015 Runs: 2, vs. Louisville, 3/7/2015 Earned Runs: 1, vs. Florida, 2/20/2015 Strikeouts: 3, twice

Walks: 1, vs. Rutgers, 2/15/2015

38 • RYAN OTERO

RHP

6-5 • 205 • JR • Coral Gables, FL • Ransom Everglades

- . Tossed scoreless ninth inning last time out vs. Army (3/17) Emergency start vs. UF (2/20) when Andy Suarez was scratched
- Matched career-long with 3 IP vs. Gators, allowing 2 H & 1 R
- Pitched 1.1 scoreless innings in relief last time out vs. FAU (2/18)
- Went career-long 3 IP in win over Rutgers (2/14)
- Could factor into weekend rotation in redshirt junior season Led team in strikeouts during fall ball, where he impressed
- Older brother Dan Otero plays for Oakland Athletics

CAREER STATISTICS

YEAR	ERA	W-L	APP	IP	Н	R	ER	BB	SO	B/AVG
2015	5.65	0-0	7	14.1	14	10	9	5	7	.250
2014	0.00	0-0	1	0.1	1	0	0	0	1	.333
2013	13.50	0-0	4	3.1	4	7	5	5	2	.267

19 17 14 10 10

CAREER HIGHS

Walks: 2, twice

Innings: 3.0, twice Hits: 5, vs. Wright State, 3/1/2015 Runs: 4. twice Earned Runs: 3, four times Strikeouts: 3, vs. FGCU, 3/10/2015

CAREER 7.00 0-0 23 18.0







PLAYER PROFILES

52 • DANIEL SAYLES

LHP

6-4 • 212 • Jr. • Wauwatosa, Wisc. • Sacra. City Coll.

- Had emergency start vs. NCST (3/13), went just 0.2 innings
- Made season debut on 2/14 vs. RU, tossing 0.2 scoreless innings
- Made career debut with scoreless IP in win over Villanova (3/5/14)
- · Spent two seasons at Sacramento City College

CAREER STATISTICS

YEAR	ERA	W-L	APP	IP	Н	R	ER	BB	SO	B/AVG
2015	10.80	0-0	5	1.2	4	3	2	1	0	.444
2014	7.36	0-1	5	3.2	5	4	3	2	3	B/AVG .444 .385
CAREER	9.65	0-1	10	5.1	9	7	5	3	3	

CAREER HIGHS

Walks: 1, twice

nnings: 1.0, twice Hits: 2, vs. Stetson, 3/12/2014 Runs: 3, vs. Stetson, 3/12/2014 Earned Runs: 3, vs. Stetson, 3/12/2014 Strikeouts: 2, vs. UCF, 3/18/2014

47 • ENRIQUE SOSA

RHP

5-10 • 180 • JR • Panama City, Panama

- Among team's most improved players from 2014 to 2015
- Went career-long 6.1 innings (1 R) and 6 K's in W vs. NCST (3/14)
- Picked up second win of career vs. UofL (3/7) in doubleheader G2
- Went 6.0 innings vs. WSU, striking out five & walking three (2/28)
- Pitched 6.0 innings in quality start vs. Florida (2/22), left w/ND
- Dominated in 1st career start w/10 K's and earning W in 5.2 IP
- Set career high in strikeouts vs RU (10) · W was first of his career
- True swing & miss curveball, low 90's fastball in repertoire
- . Made 11 appearances out of bullpen in 2014, totaling 15.1 IP

CAREER STATISTICS

YEAR	ERA	W-L	APP	IP	Н	R	ER	BB	SO	B/AVG
2015	2.48	3-1	5	29.0	25	10	8	10	27	.227
2014	7.04	0-1	11	15.1	12	14	12	11	14	.207
YEAR 2015 2014 2013										
CAREER	4.80	3-2	21	51.1	45	29	25	27	44	

CAREER HIGHS

Innings: 6.1, vs. NC State, 3/14/2015

Hits: 7. twice Runs: 4, vs. Virginia, 3/23/2014 Earned Runs: 4, vs. Virginia, 3/23/2014

Strikeouts: 10, vs. Rutgers, 2/14/2015

Walks: 3, twice

30 • ANDREW SUAREZ LHP

6-2 • 205 • R-JR. • Miami, FL • Christopher Columbus

- 1st start off injury: 6 IP, 3 H, 0 R, 0 BB, 7 K (W) vs. NCST (3/15) • Scratched from last three starts with oblique strain during bullpen prior to scheduled start vs. Florida (2/20)
- Made season debut 2/13 on Opening Day: 5.0 IP, 2ER, 3K's (ND)
- Returned to UM after being selected in MLB Draft 2nd Rd. (WAS)
- Named to '15 Golden Spikes Award watch list, honoring top player
- 2014 All-ACC Third Team selection with team-high 109.2 innings
- Missed almost all freshman season (2012) due to shoulder surgery

CARFER STATISTICS

YEAR	ERA	W-L	APP	IP	Н	R	ER	BB	SO	B/AVG
2015	1.64	1-0	2	11.0	11	2	2	2	10	.262
2014 2013	2.95	6-3	16	109.2	108	46	36	15	87	.256
2013	3.95	3-5	15	86.2	94	47	38	19	57	.282
2012	19.29	0-0	3	2.1	6	5	5	1	1	.462
l										
CAREER	3.47	10-8	36	209.2	219	100	81	37	158	

CAREER HIGHS

Innings: 9.0, four times Hits: 11. twice Runs: 7, twice Earned Runs: 7, twice Strikenuts: 10 twice

Walks: 5, vs. Wake Forest, 5/12/2013

43 • THOMAS WOODREY

6-3 • 205 • JR. • Lighthouse Point, FL • Card. Gibbons

- Scratched from last start vs. NCST (3/13) due to stomach virus
- Has made transition from bullnen to rotation for 2015
- Picked up first loss of career in start vs. UofL 11 H, 5 ER (3/7)
- Tagged for seven runs vs. Wright State but just one earned (2/27) Improved career record to 10-0 with 6.2 innings vs. Florida (2/20)
- First start since freshman YR on 2/14/2015: 6.0 IP, 2ER, 2K's (W)
- · Had 31 appearances in 2014, all out of bullpen 2.54 ERA

CAREER STATISTICS

YEAR	ERA	W-L	APP	IP	Н	R	ER	BB	SO	B/AVG
2015	3.28	2-1	4	24.2	30	19	9	5	13	.300
2014	2.54	4-0	31	49.2	38	14	14	11	36	.221
2013	3.12	4-0	19	40.1	35	18	14	14	30	.230
CAREER	2.90	10-1	54	114.2	103	51	37	30	79	

CAREER HIGHS

Innings: 8.0, vs. Maine, 3/5/2013 Hits: 11, vs. Louisville, 3/7/2015

Runs: 7, twice

Farned Runs: 5 vs. Louisville, 3/7/2015 Strikeouts: 5, three times Walks: 5, vs. FAU, 2/20/2013

HITTER PROFILES

13 • WILLIE ABREU

0F

LHP

6-4 • 225 • SO • Hialeah, FL • Mater Academy

- HR vs. FGCU (3/10) was towering, landed in adjacent softball field
- Elected team captain alongside fellow sophomore Bryan Garcia
- Seven-game hitting streak was snapped in finale vs. UofL (3/8)
- Had career-high four hits (4-for-5) in finale vs Wright State (3/1)
- Delivered walk-off single bottom nine in G2 vs. WSU (2/28)
- 2014 All-ACC third-team outfielder is among team's top hitters
- 61 hits in 2014 were tied for third-most among all Hurricanes
- Drafted in 14th round of 2013 MLB Draft by Cincinnati Reds Ranked No. 175 Draft-eligible prosect in 2013 by Perfect Game
- CAREER STATISTICS

AVG	GP-GS	AB	R	Н	2B	3B	HR	RBI	SB-A
.275	21-21	80	12	22	3	0	1	15	1-1
.277	61-59	220	29	61	8	1	1	28	4-5
.277	82-80	300	41	83	11	1	2	43	5-6
	.275 .277	.275 21-21 .277 61-59	.275 21-21 80 .277 61-59 220	.275 21-21 80 12 .277 61-59 220 29	.275 21-21 80 12 22 .277 61-59 220 29 61	.275 21-21 80 12 22 3 .277 61-59 220 29 61 8	.275 21-21 80 12 22 3 0 .277 61-59 220 29 61 8 1	.275 21-21 80 12 22 3 0 1 .277 61-59 220 29 61 8 1 1	AVG GP-GS AB R H 2B 3B HR RBI .275 21-21 80 12 22 3 0 1 15 .277 61-59 220 29 61 8 1 1 2 28 .277 82-80 300 41 83 11 1 2 43

CARFER HIGHS

At Bats: 7, vs. North Carolina, 5/16/2014

Runs: 3, twice

Hits: 4, vs. Wright State, 3/1/2015 RBI: 3, vs. Virginia, 3/24/2014 Walks: 2. nine times

Steals: 1, four times Hitting Streak: 12 games

17 • CHRISTOPHER BARR

1B

6-1 • 200 • SO • Royal Palm Beach, FL • RPBeach HS

- Has started past six games at first base heading into Friday
- . Went 2-for-3 with 2B, 3B, gamewinning hit vs. NC State (3/14)
- Finished Opening Weekend .347 (5-for-14), went 1-for-4 vs. FAU
- Missed 2014 season while recovering from surgery

CARFER STATISTICS

YEAR	AVG	GP-GS	AB	R	Н	2B	3B	HR	RBI	SB-A
2015	.311	16-13	45	9	14	5	1	0	4	3-3
2013	.217	55-29	115	27	25	1	1	0	6	7-10

CAREER .241 71-42 160 36 39

CAREER HIGHS

At Bats: 5, twice Runs: 2 twice Hits: 2, six times

RBI: 3, vs. Virginia Tech, 3/22/2013 Walks: 2, vs. Virginia Tech, 3/22/2013 Steals: 2, vs. North Carolina, 3/17/2013 Hitting Streak: 5 games

45 • CARL CHESTER

6-0 • 190 • FR. • Longwood, FL • Lake Brantley

- 12-game streak of reaching base was snapped vs. NCST (3/15)
- Offers dynamic speed seven steals tied for most on team
- 18 runs are third-most on team, three home runs are second-most
- Led off game vs. Stetson (3/11) with towering solo HR to left field
- Selected in 38th round of 2014 MLB Draft by Milwaukee
- Chosen by D1Baseball.com as pick for ACC Freshman of the Year

CAREER STATISTICS

0											
YEAR	AVG	GP-GS	AB	R	Н	2B	3B	HR	RBI	SB-A	
2014	.273	21-21	88	18	24	3	1	3	10	7-10	

CAREER HIGHS

At Rats: 5 seven times Runs: 2. six times

Hits: 3, vs. Wright State, 2/282/2015

RBI: 1, 10 times

Walks: 2, vs. Louisville, 3/7/2015 Hitting Streak: 7 games

0 • ZACK COLLINS

C/DH

0F

6-3 • 220 • SO • Pembroke Pines, Fla. • Amer, Heritage

- Had sixth multi-hit game of season last time out vs. NCST (3/15)
- One of just two players to reach base in all 21 games this season
- Mashed second HR and finished 2-for-3 with 3B vs. FGCU (3/4)
- 6th Baseball America National Freshman of the Year from Miami
- Ranked by Perfect Game as top 2016 Draft-eligible player in ACC
- Named ACC Freshman of the Year and to All-ACC Third Team at C
- · Drafted by Cincinnati Reds in 27th round of 2013 MLB Draft

CAREER STATISTICS

YEAR	AVG	GP-GS	AB	R	Н	2B	3B	HR	RBI	SB-A
2015	.247	21-21	73	16	17	3	2	2	14	5-5
2014	.298	61-58	205	32	61	14	3	11	54	0-0
CARFE	R 281	82.79	278	48	78	17	5	13	68	5.5

CAREER HIGHS

At Bats: 6, twice Runs: 2, nine times

Hits: 4, vs. Notre Dame, 4/20/2014 RBI: 6, vs. NC State, 3/30/2014

Walks: 3. four times Hitting Streak: 9 games

44 • PETER CROCITTO

6-0 • 205 • FR. • Palm City, FL • South Fork · Recorded first hit of career in first at bat

CAREER STATISTICS

AVG GP-GS AB 2B 3B HR RBI SB-A 200 2-0 5 0 1 0 Π N-N

2 • RICKY EUSEBIO

0F

C/3B

5-11 • 195 • JR • Homestead, FL • Gulliver Prep

- Has reached base in 14 straight games; eight steals leads team
- Five-game hitting streak snapped in opener vs. NC State (3/13)
- Ranks fourth in average (.319) and first in on-base percent. (.515)
- Excels on def., staff considers him among best def. UM CFs ever Named to first team All-Dade senior season by Miami Herald

CAREER STATISTICS												
YEAR	AVG	GP-GS	AB	R	Н	2B	3B	HR	RBI	SB-A		
2015	.319	22-22	69	25	22	5	2	0	8	8-9		
2014	.263	44-13	57	16	15	2	0	0	7	6-6		
2013	.221	47-23	95	14	21	3	0	0	8	8-9		

CAREER .262 113-58 221 55 58 10 3 0 23 22-24

CAREER HIGHS

At Bats: 5, four times Runs: 3, twice Hits: 3, twice RBI: 3, three times Walks: 2, three times Steals: 2 four times Hitting Streak: 5 games





PLAYER PROFILES

28 • JACOB HEYWARD

0F

6-3 • 201 • SO • McDonough, GA • Eagle's Landing

- Went 1-for-4 last time out in start vs. Army (3/17)
- Started finale vs. UofL (3/8) and FGCU (3/10) at DH
- Made first start of season vs. Barry (2/27), had two walks
- $\bullet~$ Saw action in all four games versus Rutgers, totaling 3 R & 2 RBI
- Drafted in the 38th round of the 2013 MLB Draft by Atlanta Ranked No. 196 senior overall (No. 11 in Georgia) by Perfect Game
- Younger brother of St. Louis Cardinals' outfielder Jacob Heyward

CAREER STATISTICS

YEAR	AVG	GP-GS	AB	R	Н	2B	3B	HR	RBI	SB-A
2015	.143	13-4	21	4	3	1	0	0	2	0-1
2014	.160	GP-GS 13-4 14-6	25	5	4	1	0	0	3	0-1
CAREE	R .152	27-10	46	9	7	2	0	0	5	0-2

CAREER HIGHS

At Bats: 4, twice Runs: 2. twice

Hits: 3. vs. Duke. 5/24/2014 RBI: 3, vs. Duke, 5/10/2014 Walks: 1, five times Steals: N/A Hitting Streak: 2 games

7 • GEORGE ISKENDERIAN INF

6-0 • 190 • JR • Englewood Cliffs, NJ • IRCC

- Tied for team lead w/ 8 multi-hit games four games with 3+ hits
- Leads team with .395 AVG, and perfect 6-for-6 on steal attempts Only player to have reached base in all 22 games this season
- · Riding nine-game hitting streak into Friday's game versus Wake
- Made shift from SS to 3B (Florida) and back to SS (FGCU 3/11)
- · Picked by St. Louis (34th RD) in MLB Draft out of Indian River CC
- · Played freshman season at South Carolina, hitting .250 with 6 RBI

CAREER STATISTICS

YEAR	AVG	GP-GS	AB	R	Н	2B	3B	HR	RBI	SB-A
2015	.395	22-22	81	23	32	5	1	2	19	6-6

CARFER HIGHS

At Bats: 5, four times

luns: 3, vs. Rutgers, 2/15/2015 Hits: 4, vs. Rutgers, 2/15/2015 RBI: 3, vs. Rutgers, 2/14/2015 Walks: 2, twice

Steals: 2, vs. Louisville, 3/7/2015 Hitting Streak: 9 games (current)

40 • GARRETT KENNEDY

6-1 • 210 • SR • Davie, Fla. • Archbishop McCarthy

- · Riding eight-game hitting streak into Friday's opener vs. Wake
- · Has reached base in 12 straight games heading into Friday
- Went 3-for-8 with three runs scored in doubleheader vs. UofL (3/7)
- Hit two-run walk-off home run in hottom nine vs. Wright St. (2/27)
- Finished Opening Weekend .455 (5-for-11) with 6 R. 3 2B. 3 RBI • One of team's most experienced players, one of four seniors
- Saw action in 43 games in 2014, including 38 starts at catcher
- Connected in homers in back-to-back games against Florida in '14
- Named to 2014 Coral Gables Regional All-Tournament Team

CAREER STATISTICS

YEAR	AVG	GP-GS	AB	R	Н	2B	3B	HR	RBI	SB-A
2015	.346	19-15	52	13	18	4	0	1	6	0-0
2014	.231	43-38	117	14	27	3	0	2	16	1-1
2013	.282	45-39	124	17	35	4	0	3	16	0-2
2012	.165	GP-GS 19-15 43-38 45-39 40-31	85	6	14	0	0	0	4	0-1
CAREER	.249	147-123	378	50	94	11	0	6	42	1-4

CAREER HIGHS

At Bats: 5, four time: Runs: 5, vs. Rutgers, 2/15/2015

Hits: 3. twice RBI: 3, vs. Oklahoma State, 5/31/2013 Walks: 3, vs. St. John's, 3/5/2013 Steals: 1 vs IICF 4/9/2014 Hitting Streak: 8 games (current)

51 • BRANDON LOPEZ

6-1 • 190 • JR • Miramar, FL • American Heritage

- Tied career high with three hits (3-for-4) in win over UofL (3/7)
- Has served as starting SS since return from suspension (2/21)
- One of the top defensive infielders in the conference
- Has made 124 starts at shortstop in two + seasons at Miami Hit .233 with 29 RBI and six steals as a sophomore in 2014
- Drafted in 34th round of 2012 MLB Draft by Toronto

CAREER STATISTICS

YEAR	AVG	GP-GS	AB	R	Н	2B	3B	HR	RBI	SB-A
2015	.303	10-10	33	3	10	2	0	0	6	0-0
2014	.233	56-56	189	23	44	6	1	0	29	6-11
2013	.243	59-58	181	17	44	1	0	1	15	5-7
CAREE	R .239	125-124	403	43	104	9	1	1	48	11-18

CARFER HIGHS

At Bats: 7, vs. North Carolina, 5/16/2014

Runs: 2, five times Hits: 3. five times RBI: 4, twice Walks: 3, twice

Steals: 2, vs. Clemson, 4/27/2014 Hitting Streak: 7 games

42 • EDGAR MICHELANGELI INF

6-1 • 210 • R-SO • Miami, FL • Florida Christian

- Went 1-for-4 in last start at DH vs. Army (3/17)
- Had career high two hits in start vs. FAU (Feb. 17)
- Two-run 2B on 2/14/2015 in 8th helped clinch win vs. Rutgers
- Made 18 appearances in first full season in '14, including 10 GS
- Made first start of career against Stetson on 3/12/14
- Sat out 2013 season due to NCAA transfer rules (Miami-Dade JC)

CARFER STATISTICS

YEAR	AVG	GP-GS	AB	R	Н	2B	3B	HR	RBI	SB-A
2015	.289	16-9	38	4	11	3	0	0	3	1-1
2014	.209	17-10	43	4	9	3	0	0	9	0-1
CAREER	.247	33-19	81	8	20	6	0	0	12	1-2

CAREER HIGHS

At Bats: 4, seven times Runs: 2, vs. Wright State, 2/27/2015

Hits: 2, vs. FAU, 2/17/2015 RRI-2 twice

Walks: 1, five times Hitting Streak: 4 games

4 • JOHNNY RUIZ

5-11 • 195 • SO • Coral Gables, FL • Westminster Chris.

- Has started past five games at second, including full NCST series
- Went 2-for-4 in start at second base vs. Stetson (3/11)
- Connected on 3B and scored one run as substitute vs. FGCU (3/4)
- Started Opening Weekend at 2B, finishing with 3 H & 5 RBI
- Delivered GWH on Opening Day, two-RBI single in 8th inning
- Batted .229 with seven doubles and 11 RBI in 2014
- Took over 3B midway thru '14 after Thompson suffered blood clot Named 2013 4A-2A Player of the Year by Miami Herald
- Hit .564 with five home runs and 40 RBI during senior season

CAREER STATISTICS													
YEAR	AVG	GP-GS	AB	R	Н	2B	3B	HR	RBI	SB-A			
2015	.200	18-13	50	5	10	0	1	0	10	0-0			
2014	.229	45-38	131	22	30	7	0	0	11	2-4			
CADEED	221	G2 E1	101	27	40	7	n	n	21	2.4			

CAREER HIGHS

At Bats: 5, vs. Rutgers, 2/15/2015 Runs: 2. four times Hits: 3, twice RBI: 3, vs. Rutgers, 2/13/2015 Walks: 2, six times Steals: 1, twice

Hitting Streak: 6 games

28 • MALIK ROSIER

6-3 • 213 • FR • Mobile, AL • Faith Academy

- Had pinch hit single last time out versus Army (3/17)
- Had first career hits two-RBI 1B & solo HR 2/15/15 vs. Rutgers
- Four-year letterman at Faith Academy, speedy & can hit for power
- · Played catcher first three seasons before switching to outfield
- Hit over .400 junior season as starting catcher for Rams
- · Also playing quarterback for football team at Miami

CAREER STATISTICS

YEAR	AVG	GP-GS	AB	К	н	2B	3B	HK	KBI	SB-A
2015	.600	4-0	5	1	3	0	0	1	3	0-0

CAREER HIGHS

SS

At Bats: 3, vs. Rutgers, 2/15/2015 Runs: 1, vs. Rutgers, 2/15/2015 Hits: 2, vs. Rutgers, 2/15/2015 RBI: 3, vs. Rutgers, 2/15/2015 Walks: N/A

Steals: N/A Hitting Streak: N/A

8 • DAVID THOMPSON

INF

0F

6-2 • 220 • JR • Miami, FL • Westminster Christian

- Had first multi-HR game last time out vs. Army (3/17) incl. GSlam
- Named ACC POTW Monday after hitting .524 w/3 HR, 13 RBI in perfect 5-0 week; slugged 1.048 in five games, added 2 2Bs
- Recognized as NCBWA National Hitter of the Week on 3/16
- Dominant night vs. FGCU (3/10): career-high 4 hits, 6 RBI (4-for-6)
- Riding 11-game hitting streak into Friday's opener vs. Wake
- Has started all 22 games of season 12 at 3B, 1 at DH, 9 at 1B
- Preseason All-America second-team selection by Baseball America
- · Developed blood clot in arm midway though '14, missed 32 games
- Earned Freshman All-America honors from Perfect Game in 2013
- Was the first three-time Miami Herald Athlete of the Year winner State home run leader for single season (19) and career (55). breaking records set by Alex Rodriguez at same school/ballpark

CARFER STATISTICS

UNITE	OANEEN OTATIOTIO													
YEAR	AVG	GP-GS	AB	R	Н	2B	3B	HR	RBI	SB-A				
2015	.357	22-22	84	19	30	6	1	6	31	1-3				
2014	.278	30-30	108	15	30	6	1	0	15	0-1				
2013	.286	52-51	182	22	52	14	0	6	46	3-5				
CAREE	R .298	104-103	374	56	112	26	2	12	92	4.9				

CAREER HIGHS

At Bats: 6, twice Runs: 3, twice Hits: 3, twice

RBI: 6, vs. FGCU, 3/10/2015 Walks: 2, three times Steals: 1. four times Hitting Streak: 11 games (current)

10 • JUSTIN SMITH

0F

6-2 • 205 • FR • St. John's, FL • Bartram Trail

- Went 1-for-4 in start last time out vs. Army (3/17) • Made first start of career Saturday vs. NC State (3/14)
- Connected for pinch hit single vs. Stetson (3/11)
- Had first career hit in first career at bat vs. Rutgers (2/14/2015)
- Saw action in three games vs. Rutgers, scored two runs • Ranked No. 51 national high school prospect by Perfect Game
- Ranked No. 43 high school prospect by Baseball America Named Perfect Game First Team All-American from 2011-14

CAREE	R ST	ATISTIC	S							
YEAR	AVG	GP-GS	AB	R	Н	2B	3B	HR	RBI	SB-A
2015	.250	7-2	12	3	3	0	0	0	0	0-0

CAREER HIGHS At Bats: 4, vs. Army, 3/17/2015 Runs: 1, three times Hits: 1, three times RBI: N/A

Walks: 1, twice Steals: N/A Hitting Streak: N/A











2015 Miami Hurricanes Baseball Overall Statistics for Miami (FL) (as of Mar 18, 2015) (All games Sorted by Batting avg)



Record: 16-6 Home: 13-1 Away: 3-5 ACC: 4-2

Player	avg	gp-gs	ab	r	h	2b	3b	hr	rbi	tb	slg%	bb	hp	so	gdp	ob%	sf	sh	sb-att	ро	а	e fld%
George Iskenderian	.395	22-22	81	23	32	5	1	2	19	45	.556	14	3	15	1	.490	2	0	6-6	20	49	8 .896
David Thompson	.357	22-22	84	19	30	6	1	6	31	56	.667	15	3	7	2	.462	2	1	1-3	86	35	2 .984
Garrett Kennedy	.346	19-15	52	13	18	4	0	1	6	25	.481	14	0	6	1	.485	0	2	0-0	67	6	0 1.000
Ricky Eusebio	.319	22-22	69	25	22	5	2	0	8	31	.449	20	9	10	0	.515	1	2	8-9	51	1	0 1.000
Willie Abreu	.275	21-21	80	12	22	3	0	1	15	28	.350	5	3	15	3	.341	0	4	1-1	36	5	0 1.000
Carl Chester	.273	21-21	88	18	24	3	1	3	10	38	.432	8	4	21	1	.360	0	2	7-10	27	1	0 1.000
Zack Collins	.247	21-21	73	17	18	3	2	2	14	31	.425	19	4	22	2	.427	0	0	5-5	98	9	2 .982
Johnny Ruiz	.200	18-13	50	6	10	0	1	0	10	12	.240	2	0	11	1	.226	1	2	0-0	28	47	2 .974
Malik Rosier	.600	4-0	5	1	3	0	0	1	3	6	1.200	0	1	0	0	.667	0	0	0-0	3	0	0 1.000
Sebastian Diaz	.364	7-3	11	3	4	0	0	0	3	4	.364	1	0	6	0	.385	1	0	1-1	7	5	3 .800
Christopher Barr	.311	16-13	45	9	14	5	1	0	4	21	.467	5	3	13	2	.415	0	1	3-3	112	8	1 .992
Brandon Lopez	.303	10-10	33	3	10	2	1	0	6	14	.424	3	2	6	0	.395	0	2	0-0	13	31	5 .898
Edgar Michelangeli	.289	16-9	38	4	11	3	0	0	3	14	.368	7	0	12	1	.400	0	2	1-1	17	18	2 .946
Justin Smith	.250	7-2	12	3	3	0	0	0	0	3	.250	2	1	4	0	.400	0	0	0-0	0	0	0 .000
Peter Crocitto	.167	3-0	6	0	1	0	0	0	0	1	.167	0	0	3	0	.167	0	0	0-0	6	0	0 1.000
Jacob Heyward	.143	13-4	21	4	3	1	0	0	2	4	.190	4	1	6	0	.308	0	0	0-1	2	0	0 1.000
Totals	.301	22	748	160	225	40	10	16	134	333	.445	119	34	157	14	.416	7	18	33-40	585	239	31 .964
Opponents	.236	22	725	83	171	30	4	6	65	227	.313	67	18	159	13	.314	6	12	19-28	560	204	42 .948

LOB - Team (208), Opp (160). DPs turned - Team (16), Opp (17). CI - Team (0), Opp (2). IBB - Team (1), Iskenderian 1, Opp (5). Picked off - Chester, C. 2, Thompson, D. 1, Michelangeli 1.

(All games Sorted by Earned run avg)

Player	era	w-l	app gs	сg	sho	sv	ip	h	r	er	bb	so	2b	3b	hr	b/avg	wp	hp	bk s	sfa :	sha
Danny Garcia	1.73	4-0	7 5	0	0/1	0	36.1	31	8	7	8	34	1	1	0	.235	1	3	0	0	1
Enrique Sosa	2.48	3-1	5 5	0	0/0	0	29.0	25	10	8	10	27	5	0	2	.227	2	3	0	1	0
Thomas Woodrey	3.28	2-1	4 4	0	0/0	0	24.2	30	19	9	5	13	6	1	3	.300	0	2	1	2	2
	ı															ı					
Andy Honiotes	0.00	0-0	3 0	0	0/0	0	2.1	1	0	0	1	2	0	0	0	.167	0	1	0	0	0
Bryan Garcia	0.66	2-1	10 0	0	0/1	4	13.2	5	2	1	4	12	0	0	0	.119	1	0	0	0	2
Daniel Briggi	0.77	1-0	6 0	0	0/0	0	11.2	3	1	1	4	12	2	0	0	.083	1	0	0	0	0
Michael Mediavilla	0.82	0-1	12 0	0	0/1	0	11.0	3	3	1	3	16	2	0	0	.083	1	1	0	1	2
Sam Abrams	1.59	0-0	4 0	0	0/1	0	5.2	6	1	1	5	1	2	0	0	.273	0	1	0	0	1
Andrew Suarez	1.64	1-0	2 2	0	0/1	0	11.0	11	2	2	2	10	2	0	1	.262	0	0	0	0	0
Cooper Hammond	2.51	2-1	12 0	0	0/0	1	14.1	14	5	4	4	13	2	0	0	.264	0	3	0	0	3
Jesse Lepore	3.86	0-0	5 0	0	0/1	0	7.0	7	5	3	6	1	1	0	0	.250	1	0	1	0	0
Ryan Otero	5.65	0-0	7 2	0	0/0	1	14.1	14	10	9	5	7	4	1	0	.250	1	3	0	2	0
Derik Beauprez	10.22	1-1	7 3	0	0/0	0	12.1	17	14	14	9	11	3	0	0	.321	3	1	1	0	1
Daniel Sayles	10.80	0-0	5 1	0	0/0	0	1.2	4	3	2	1	0	0	1	0	.444	0	0	0	0	0
Totals	2.86	16-6	22 22	0	2/2	6	195.0	171	83	62	67	159	30	4	6	.236	11	18	3	6	12
Opponents	6.07	6-16	22 22	0	0/0	2	186.2	225	160	126	119	157	40	10	16	.301	28	34	1	7	18

PB - Team (3), Collins, Z. 3, Opp (6). Pickoffs - Team (5), Garcia, D. 2, Woodrey, T. 1, Suarez, A. 1, Collins, Z. 1, Opp (4).SBA/ATT - Collins, Z. (17-21), Hammond, C. (8-9), Kennedy, G. (2-6), Beauprez, D. (5-5), Sosa, E. (2-4), Otero, R. (2-2), Sayles, D. (2-2), Woodrey, T. (0-2), Garcia, D. (0-2), Garcia, B. (0-1), Honiotes, A. (0-1).









2015 Miami Hurricanes Baseball Overall Statistics for Miami (FL) (as of Mar 18, 2015) (All games Sorted by Fielding pct)



Player	С с	ро	а	e	fld%	dр	sba	csb	sba%	pb	ci
Garrett Kennedy	73	67	6	0	1.000	0	2	4	.333	0	0
Ricky Eusebio	52	51	1	0	1.000	1	0	0		0	0
Willie Abreu	41	36	5	0	1.000	1	0	0		0	0
Carl Chester	28	27	1	0	1.000	0	0	0		0	0
Peter Crocitto	6	6	0	0	1.000	0	0	0		0	0
Thomas Woodrey	6	3	3	0	1.000	0	0	2	.000	0	0
Ryan Otero	4	2	2	0	1.000	0	2	0	1.000	0	0
Malik Rosier	3	3	0	0	1.000	0	0	0		0	0
Sam Abrams	3	1	2	0	1.000	0	0	0		0	0
Cooper Hammond	3	1	2	0	1.000	0	8	1	.889	0	0
Jacob Heyward	2	2	0	0	1.000	0	0	0		0	0
Michael Mediavilla	2	0	2	0	1.000	0	0	0		0	0
Daniel Briggi	1	0	1	0	1.000	0	0	0		0	0
Christopher Barr	121	112	8	1	.992	6	0	0		0	0
David Thompson	123	86	35	2	.984	8	0	0		0	0
Zack Collins	109	98	9	2	.982	1	17	4	.810	3	0
Johnny Ruiz	77	28	47	2	.974	7	0	0		0	0
Edgar Michelangeli	37	17	18	2	.946	7	0	0		0	0
Brandon Lopez	49	13	31	5	.898	7	0	0		0	0
George Iskenderian	77	20	49	8	.896	5	0	0		0	0
Danny Garcia	9	0	8	1	.889	0	0	2	.000	0	0
Sebastian Diaz	15	7	5	3	.800	2	0	0		0	0
Derik Beauprez	6	3	1	2	.667	0	5	0	1.000	0	0
Enrique Sosa	3	2	0	1	.667	0	2	2	.500	0	0
Bryan Garcia	3	0	2	1	.667	0	0	1	.000	0	0
Andrew Suarez	2	0	1	1	.500	0	0	0		0	0
Daniel Sayles	0	0	0	0	.000	0	2	0	1.000	0	0
Jesse Lepore	0	0	0	0	.000	0	0	0		0	0
Andy Honiotes	0	0	0	0	.000	0	0	1	.000	0	0
Justin Smith	0	0	0	0	.000	0	0	0		0	0
Totals	855	585	239	31	.964	16	19	9	.679	3	0
Opponents	806	560	204	42	.948	17	33	7	.825	6	2

Hitting minimums - 18 Games 1 AB
Pitching minimums - 1 Games 1.0 IP/Game









2015 Miami Hurricanes Baseball Conference statistics for Miami (FL) (as of Mar 19, 2015) (ACC games only Sorted by Batting avg)



Record: 4-2 Home: 3-0 Away: 1-2 ACC: 4-2

Player	avg	gp-gs	ab	r	h	2b	3b	hr	rbi	tb	slg%	bb	hp	so	gdp	ob%	sf	sh	sb-att	ро	а	e fld%
George Iskenderian	.480	6-6	25	7	12	2	0	1	5	17	.680	2	1	3	0	.536	0	0	2-2	10	14	3 .889
David Thompson	.318	6-6	22	3	7	2	0	2	8	15	.682	4	1	2	0	.429	1	0	0-0	28	6	0 1.000
Zack Collins	.273	6-6	22	3	6	1	0	0	2	7	.318	6	0	8	0	.429	0	0	1-1	27	3	1 .968
Willie Abreu	.231	6-6	26	4	6	1	0	0	5	7	.269	0	0	8	2	.231	0	1	0-0	9	3	0 1.000
Ricky Eusebio	.211	6-6	19	5	4	1	0	0	2	5	.263	4	4	4	0	.444	0	1	1-2	15	0	0 1.000
Carl Chester	.136	6-6	22	5	3	1	0	0	2	4	.182	4	2	8	0	.321	0	2	2-2	11	0	0 1.000
Johnny Ruiz	.125	6-5	16	1	2	0	0	0	2	2	.125	2	0	3	0	.211	1	1	0-0	11	19	0 1.000
Garrett Kennedy	.400	5-4	15	4	6	0	0	0	1	6	.400	5	0	2	0	.550	0	0	0-0	14	0	0 1.000
Brandon Lopez	.400	3-3	10	1	4	1	1	0	3	7	.700	1	1	1	0	.500	0	1	0-0	2	8	2 .833
Christopher Barr	.400	3-3	10	2	4	2	1	0	1	8	.800	1	0	2	1	.455	0	1	1-1	28	1	0 1.000
Sebastian Diaz	.167	3-1	6	1	1	0	0	0	1	1	.167	0	0	5	0	.167	0	0	0-0	2	3	3 .625
Jacob Heyward	.000	3-1	4	0	0	0	0	0	0	0	.000	0	0	1	0	.000	0	0	0-0	0	0	0 .000
Edgar Michelangeli	.000	1-0	1	0	0	0	0	0	0	0	.000	0	0	1	0	.000	0	0	0-0	0	0	0 .000
Justin Smith	.000	1-1	1	1	0	0	0	0	0	0	.000	1	0	1	0	.500	0	0	0-0	0	0	0 .000
Totals	.276	6	199	37	55	11	2	3	32	79	.397	30	9	49	3	.392	2	7	7-8	160	64	9 .961
Opponents	.227	6	203	23	46	12	1	1	18	63	.310	21	4	40	1	.311	0	5	6-7	156	54	9 .959

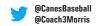
LOB - Team (56), Opp (50). DPs turned - Team (2), Opp (4). CI - Team (0), Opp (2). IBB - Team (0), Opp (4). Picked off - Thompson, D. 1.

(ACC games only Sorted by Earned run avg)

Player	era	w-I	арр д	5 (g	sho	sv	ip	h	r	er	bb	so	2b	3b	hr	b/avg	wp	hp	bk s	sfa s	sha
Bryan Garcia	0.00	1-1	4 ()	0	0/1	1	7.1	1	1	0	3	7	0	0	0	.043	0	0	0	0	2
Andrew Suarez	0.00	1-0	1	L	0	0/1	0	6.0	3	0	0	0	7	1	0	0	.143	0	0	0	0	0
Enrique Sosa	3.18	2-0	2 2	2	0	0/0	0	11.1	11	5	4	3	9	2	0	1	.239	2	1	0	0	0
Thomas Woodrey	7.50	0-1	1	L	0	0/0	0	6.0	11	7	5	0	5	3	1	0	.407	0	0	1	0	2
Cooper Hammond	0.00	0-0	3 ()	0	0/0	0	4.0	3	0	0	2	4	1	0	0	.231	0	2	0	0	0
Danny Garcia	0.00	0-0	1 ()	0	0/0	0	4.0	2	0	0	0	1	0	0	0	.154	0	0	0	0	0
Michael Mediavilla	0.00	0-0	4 ()	0	0/0	0	3.2	0	2	0	2	4	0	0	0	.000	0	0	0	0	0
Sam Abrams	1.59	0-0	3 ()	0	0/1	0	5.2	6	1	1	4	1	2	0	0	.273	0	1	0	0	1
Daniel Briggi	3.38	0-0	3 ()	0	0/0	0	2.2	2	1	1	2	0	2	0	0	.200	0	0	0	0	0
Daniel Sayles	13.50	0-0	2	L	0	0/0	0	0.2	3	2	1	1	0	0	0	0	.600	0	0	0	0	0
Derik Beauprez	18.00	0-0	1 :	L	0	0/0	0	2.0	4	4	4	4	2	1	0	0	.400	1	0	0	0	0
Totals	2.70	4-2	6	5	0	1/1	1	53.1	46	23	16	21	40	12	1	1	.227	3	4	1	0	5
Opponents	4.67	2-4	6	5	0	0/0	1	52.0	55	37	27	30	49	11	2	3	.276	7	9	0	2	7

PB - Team (0), Opp (3). Pickoffs - Team (0), Opp (1). SBA/ATT - Collins, Z. (6-7), Hammond, C. (2-3), Sayles, D. (2-2), Beauprez, D. (1-1), Sosa, E. (1-1).











2015 Miami Hurricanes Baseball Conference statistics for Miami (FL) (as of Mar 19, 2015) (ACC games only Sorted by Fielding pct)



Player	С	ро	а	е	fld%	dp	sba	csb	sba%	pb	ci
David Thompson	34	28	6	0	1.000	1	0	0		0	0
Johnny Ruiz	30	11	19	0	1.000	1	0	0		0	0
Christopher Barr	29	28	1	0	1.000	0	0	0		0	0
Ricky Eusebio	15	15	0	0	1.000	0	0	0		0	0
Garrett Kennedy	14	14	0	0	1.000	0	0	0		0	0
Willie Abreu	12	9	3	0	1.000	1	0	0		0	0
Carl Chester	11	11	0	0	1.000	0	0	0		0	0
Sam Abrams	3	1	2	0	1.000	0	0	0		0	0
Bryan Garcia	2	0	2	0	1.000	0	0	0		0	0
Cooper Hammond	1	0	1	0	1.000	0	2	1	.667	0	0
Thomas Woodrey	1	1	0	0	1.000	0	0	0		0	0
Daniel Briggi	1	0	1	0	1.000	0	0	0		0	0
Enrique Sosa	1	1	0	0	1.000	0	1	0	1.000	0	0
Danny Garcia	1	0	1	0	1.000	0	0	0		0	0
Zack Collins	31	27	3	1	.968	1	6	1	.857	0	0
George Iskenderian	27	10	14	3	.889	0	0	0		0	0
Brandon Lopez	12	2	8	2	.833	1	0	0		0	0
Sebastian Diaz	8	2	3	3	.625	0	0	0		0	0
Michael Mediavilla	0	0	0	0	.000	0	0	0		0	0
Derik Beauprez	0	0	0	0	.000	0	1	0	1.000	0	0
Daniel Sayles	0	0	0	0	.000	0	2	0	1.000	0	0
Jacob Heyward	0	0	0	0	.000	0	0	0		0	0
Andrew Suarez	0	0	0	0	.000	0	0	0		0	0
Justin Smith	0	0	0	0	.000	0	0	0		0	0
Edgar Michelangeli	0	0	0	0	.000	0	0	0		0	0
Totals	233	160	64	9	.961	2	6	1	.857	0	0
Opponents	219	156	54	9	.959	4	7	1	.875	3	2

Hitting minimums - 6 Games 1 AB
Pitching minimums - 1 Games 1.0 IP/Game







STARTERS SUMMARY

	1					Po	sitio	n								Batti	ng O	rder			
Player	GS	р	С	1b	2b	3b	SS	lf	cf	rf	of	dh	1st	2nd	3rd	4th	5th	6th	7th	8th	9th
George Iskenderia	22					10	12								4	8		6	4		
Ricky Eusebio	22								22				1	21							
David Thompson	22			9		12						1				6	6	9	1		
Zack Collins	21		13									8			18	3					
Willie Abreu	21									21						5	15	1			
Carl Chester	21							21					21								
Garrett Kennedy	15		9									6					1	5	9		
Christopher Barr	13			13										1						5	7
Johnny Ruiz	13				13															6	7
Brandon Lopez	10						10												2	2	6
Edgar Michelangel	9				7							2							5	4	
Enrique Sosa	5	5																			
Danny Garcia	5	5																			
Jacob Heyward	4									1		3								3	1
Thomas Woodrey	4	4																			
Sebastian Diaz	3				2							1								2	1
Derik Beauprez	3	3																			
Justin Smith	2							1				1						1	1		
Ryan Otero	2	2																			
Andrew Suarez	2	2																			
Daniel Sayles	1	1											.								

Starting Lineup By Position (Team W-L record when starter)

PITCHER: Enrique Sosa Danny Garcia Thomas Woodrey Derik Beauprez Andrew Suarez Ryan Otero Daniel Sayles CATCHER:	5 5 4 3 2 2 1	(4-1) (5-0) (3-1) (0-3) (2-0) (1-1) (1-0)
Zack Collins Garrett Kennedy FIRST BASE:	13 9	(10-3) (6-3)
Christopher Barr David Thompson SECOND BASE:	13 9	(11-2) (5-4)
Johnny Ruiz Edgar Michelangeli Sebastian Diaz THIRD BASE:	13 7 2	(9-4) (5-2) (2-0)
David Thompson George Iskenderian SHORTSTOP:	12 10	(10-2) (6-4)
George Iskenderian Brandon Lopez LEFT FIELD:	12 10	(10-2) (6-4)
Carl Chester Justin Smith	21 1	(15-6) (1-0)
CENTER FIELD: Ricky Eusebio RIGHT FIELD:	22	(16-6)
Willie Abreu Jacob Heyward DESIGNATED HITTER:	21 1	(15-6) (1-0)
Zack Collins Garrett Kennedy Jacob Heyward Edgar Michelangeli David Thompson Justin Smith Sebastian Diaz	8 6 3 2 1 1	(5-3) (4-2) (2-1) (2-0) (1-0) (1-0) (1-0)

Starting Lineup By Lineup Spot (Team W-L record when starter)

LEADOFF:		
Carl Chester Ricky Eusebio 2ND SPOT:	21 1	(15-6) (1-0)
Ricky Eusebio Christopher Barr	21 1	(15-6) (1-0)
3RD SPOT: Zack Collins George Iskenderian	18 4	(13-5) (3-1)
CLEANUP: George Iskenderian David Thompson Willie Abreu Zack Collins 5TH SPOT:	8 6 5 3	(6-2) (5-1) (3-2) (2-1)
Willie Abreu David Thompson Garrett Kennedy 6TH SPOT:	15 6 1	(11-4) (4-2) (1-0)
David Thompson George Iskenderian Garrett Kennedy Justin Smith Willie Abreu	9 6 5 1 1	(7-2) (3-3) (4-1) (1-0) (1-0)
7TH SPOT: Garrett Kennedy Edgar Michelangeli George Iskenderian Brandon Lopez David Thompson Justin Smith	9 5 4 2 1 1	(5-4) (5-0) (4-0) (1-1) (0-1) (1-0)
8TH SPOT: Johnny Ruiz Christopher Barr Edgar Michelangeli Jacob Heyward Brandon Lopez Sebastian Diaz 9TH SPOT:	6 5 4 3 2 2	(4-2) (5-0) (2-2) (2-1) (1-1) (2-0)
Johnny Ruiz Christopher Barr Brandon Lopez Jacob Heyward Sebastian Diaz	7 7 6 1	(5-2) (5-2) (4-2) (1-0) (1-0)









2015 Miami Hurricanes Baseball Games Summary for Miami (FL) (as of Mar 19, 2015) (All games)




Score b Miami (f Opponer	ĒL) nts		1 21 11	2 24 16	3 20 10	4 33 11	5 14 5	6 13 7	7 9 7	8 17 7	9 8 9	EX 1 0		otal 160 83
	F	Non-Cor Hom Awa Net Da Nigh vs Lef	Overanference game y game utral sit y game t game t game t starte	ee ee es ee es ee es	16-6 4-2 12-4 13-1 3-1 0-6 4-4 12-2 8-2	2 4 1 5 0 4 2			ļ	After After	tı 7 le tı 8 le tı	railin tie adin railin tie	9 9 9 9 9	12-1 2-3 2-2 12-0 2-4 2-2 13-0 2-4 1-2
		2-Ru 5+Ru Extra	n game n game n game n game inning Shutout	:S :S :S S	8-4 3-3 1-3 8-3 1-0 2-0	3 1 1 0		Opp	•••	t 0 h 1 2+ h	hom ome	e run	n s	7-4 5-2 4-0 11-5
	Ş	Scoring		ıS	0-: 4-:	1		Oppo		1	hom		n	5-1 0-0
			6-9 rur .0+ rur	ıs	10-2 2-0	2					1	error erro error	r	4-1 5-2 7-3
	Op		3-5 rur 6-9 rur	IS IS	7-: 8-: 1-: 0-:	3 1		C		made	1	erro	r	2-2 4-2 10-2
	Oı	red in 1: pp. score Sco Opp. sco	ed in 19 ores firs	st st	7-2 4-3 11-3 5-3	3 3		0	Out ut-hi	t-hit t by Hit	opp	onen onen e tie	ţ	12-1 4-5 0-0
Record Runs W-L	when 0 0-0	team s 1 0-1	cores: 2 0-0	3 1-2	4 1-		5 2-0	6 1-2	. 3	7 3-0	1-		9 5-0	10+ 2-0
Record Runs W-L	when 0 2-0	oppone 1 1-0	ent sco 2 4-1	7 3 4-0	4 2-		5 2-2	6 0-0	1	7 L-0	8 0-		9 0-1	10+ 0-1
Record Inn. W-L	when 1 7-1	leading 2 10-1	3 11-0	: 4 12-0	5 12	; -1	6 12-1	7 12-0) 1	8 3-0				
Record Inn. W-L	1	2	3	4	5 3-	; 4	6 2-3	7 2-4		8 2-4				
Record Inn. W-L	when 1 6-2	tied af (2 2-1	t er: 3 3-3	4 2-2	5 1-	1	6 2-2	7 2-2	1	8 L-2				
_			_											

Current winning streak: 6 Longest winning streak: 6 Longest losing streak: 2

Home attendance : 34005 (14 dates avg = 2428) Away attendance : 21212 (8 dates avg = 2651) Total attendance: 55217 (22 dates avg = 2509)











2015 Miami Hurricanes Baseball Miscellaneous Stats for Miami (FL) (as of Mar 19, 2015) (All games)



Multiple Hit Games	2	3	4	5+	Total
David Thompson	5	2	1	-	8
George Iskenderian	4	3	1	-	8
Carl Chester	5	1	-	-	6
Ricky Eusebio	5	1	-	-	6
Zack Collins	6	-	-	-	6
Willie Abreu	4	-	1	-	5
Christopher Barr	4	-	-	-	4
Garrett Kennedy	2	1	-	-	3
Johnny Ruiz	2	-	-	-	2
Brandon Lopez	1	1	-	-	2
Edgar Michelangeli	1	-	-	-	1
Malik Rosier	1	-	-	-	1
TEAM	40	9	3	0	52

Multiple RBI Games	2	3	4	5+	Total
David Thompson	5	-	1	2	8
George Iskenderian	4	2	-	-	6
Willie Abreu	3	1	-	-	4
Zack Collins	-	3	-	-	3
Johnny Ruiz	1	1	-	-	2
Ricky Eusebio	1	1	-	-	2
Garrett Kennedy	2	-	-	-	2
Edgar Michelangeli	1	-	-	-	1
Malik Rosier	-	1	-	-	1
Jacob Heyward	1	-	-	-	1
Brandon Lopez	-	1	-	-	1
TEAM	18	10	1	2	31

Hitting Streaks	Longest	Current
David Thompson	11	11
George Iskenderian	9	9
Garrett Kennedy	8	8
Carl Chester	7	-
Willie Abreu	7	2
Ricky Eusebio	5	-
Edgar Michelangeli	4	1
Brandon Lopez	4	2
Christopher Barr	3	3
Sebastian Diaz	3	-
Zack Collins	3	2
Johnny Ruiz	3	-
Malik Rosier	2	2
Jacob Heyward	2	1
Justin Smith	1	1
Peter Crocitto	1	-

Reached Base Streaks	Longest	Current
George Iskenderian	22	22
Zack Collins	21	21
David Thompson	14	14
Ricky Eusebio	14	14
Garrett Kennedy	13	13
Carl Chester	12	-
Willie Abreu	8	2
Christopher Barr	7	3
Edgar Michelangeli	5	1
Johnny Ruiz	5	-
Brandon Lopez	4	4
Jacob Heyward	3	1
Sebastian Diaz	3	-
Justin Smith	3	3
Malik Rosier	2	2
Peter Crocitto	1	-



