13-14 Schedule

0	8-23		
		Home	4-9
ACC	2/1 2/653	Road	3-11
Streak	Lost 2	Neutral	1-3
	/IBER (3-4)		
Fri 8	at Providence	Fox Sports 1 L	
Sun 10	· · · · · · · · · · · · · · · · · · ·		L, 86-7
Thu 14	Toledo# Florida Atlantic#	ESPN3 ESPNU	L, 95-9
	vs. Connecticut#	ESPNU ESPN2	W, 82-79
Fri 22	vs. Washington#	ESPINZ	L, 72-70 W, 89-78
Tue 26	Sacred Heart		75-67 (ot
	IBER (1-5 • 0-1 ACC	,	
	at Purdue\$	ESPN2	L, 88-6
Sun 8	at USC	Pac 12 Networ	
	Maryland*	ESPNU	L, 88-80
	Philadelphia Univ.	ESPN3	W, 67-5
Sun 22	at Auburn	CSS Sports	L, 77-6
Sat 28	vs. VCU%	Fox Sports 2	L, 69-5
JANUA	RY (2-5 • 2-4 ACC)		
	at Harvard	Ivy League DN	L, 73-5
Sat 4	Clemson*	RSN/ESPN3	L, 62-6
Sat 11	at Virginia Tech*	RSN/ESPN3	W, 62-5
	Syracuse*	ESPNU	L, 69-5
	at North Carolina*	ESPN	L, 82-7
Tue 21	Georgia Tech*	ESPNU	L, 68-6
Wed 29	Virginia Tech*	RSN/ESPN3	W, 76-52
FEBRU,	ARY (1-7 • 1-7 ACC)		
	at Notre Dame*		76-73 (ot
Wed 5	at Virginia*	ESPN2	L, 77-6
Sat 8	Duke*	ESPN	L, 89-6
	at Georgia Tech*	RSN/ESPN3	L, 74-7
	Notre Dame*	ESPNU	L, 73-69
Wed 19	at Syracuse* at Miami*	ESPN2 W,	62-59 (ot
Sat 22 Wed 26		ACCN/ESPN3 ACCN/ESPN3	
	4 (1-2 • 1-2 ACC) at Wake Forest*	RSN/ESPN3	W, 80-72
Tue 4	Florida State*	ESPNU	L, 74-70
	at NC State*	ESPNU	L, 78-68
	vs. Georgia Tech^	ESPN2/ACCN	7 p.m
	ACC Tournament	ESPN Network	
	ACC Tournament	ESPN Network	
Sat 15	ACC Tournament	ESPN/ACCN	.,
Sun 16	ACC Tournament	ESPN/ACCN	
*		A	CC game
٨		2014 ACC Tour	rnament
@ Co	aches vs. Cancer Mas		
w ده	Bo:	sachusetts Tripi ston, Mass. (TD	Garden)

Big Ten/ACC Challenge Ś

BROOKLYN HOOPS Winter Festival **Barclays** Center



HEAD COACH Steve Donahue • fourth season • Ursinus '84

%

ASSOCIATE HEAD COACH	
Nat Graham • fourth season • Pennsylvania (97	

ASSISTANT COACHES Akbar Waheed • fourth season • Niagara '99 Izzi Metz • third season • Hobart '98

DIRECTOR OF OPERATIONS Woody Kampmann • fourth season • Hobart '05





2013 BASKETBALL 2014



BC OPENS ACC TOURNEY WITH GTECH

Georgia Tech on Wednesday night at 7 p.m.

Thursday night.

Virginia Tech.

• Boston College opens the 2014 ACC Tournament by facing

• The Eagles are the #14 seed while the Yellow Jackets are #11.

• The winner of the game will take on #6 Clemson at 9 p.m. on

• Georgia Tech won both regular season meetings this year.

Georges-Hunt went the length of the floor and hit a 3-pointer

• The Eagles enter the tournament having lost four of its last five.

#WeAreBC

It won, 68-60, in Chestnut Hill and then in Atlanta, Marcus

with 0.7 left to give the Yellow Jackets the win, 74-71.

The lone win came at Wake Forest on March 1, 80-72. Georgia Tech has won its last two games, including triumphs over #7/7 Syracuse at the Carrier Dome and at home against

Overall Home: 4-9 Road: 3-11 Neutral: 1-3 Last 5: 1-4 Last 10: 2-8

INSIDE THE SERIES

First meeting								
December 31, 1946 (L, 54,50)								
at Boston Arena								
Last meeting								
February 13, 2014 (L, 74-71)								
at McCamish Pavilion								



On Television: ESPN2
Play-by-Play: Dan Shulman Color: Sean Farnham Producer: Matthew Bartley
Dn Television:
On Radio & Online Audio:
Social Media / In-game updates:@BCHoopNews, @GTMBK Use hashtags: #BCvsGT #ACCTourney #BCHoops

STORYLINES 11111111111

BC IN THE ACC TOURNAMENT

- Boston College is 7-8 all-time in the ACC Tournament.
- BC has not advanced past the guarterfinal round since 2007.

• It reached the ACC Tournament championship game in its first season in the conference in 2006 and advanced to the semifinals the following year.

• The Eagles went 1-1 last year in the tournament. They beat Georgia Tech in the opening round, 84-64, behind Olivier Hanlan's freshman record 41 points.

• BC then lost to #9/10 Miami in the guarterfinals, 69-58. The Hurricanes closed that game on a 14-3 run to take the win.

N

LAST GAME STARTERS

		PPG	RPG	APG	MPG	LAST GAME at NC State/NOTES
	#5 KC Caudill Jr. • Center • 6-11 • 277 Brea Olinda/Brea, CA	1.7	1.4	0.4	8.1	3 points, 3 rebounds in 21 minutes Averaged 19.7 minutes in last three games
	#12 Ryan Anderson Jr. • Forward • 6-8 • 219 Long Beach Poly/Lakewood, CA	14.3	7.1	1.5	31.0	15 points, 5 rebounds in 36 minutes ACC active leader in double-doubles (19)
	#21 Olivier Hanlan So. • Guard • 6-4 • 181 New Hampton (NH)/Aylmer, Quebec	18.6	3.4	2.9	36.1	29 points (10-for-17 FG), 5 assists in 32 minutes Third player in BC history to reach 1,000 points as sophomore
	#25 Joe Rahon So. • Guard • 6-2 • 192 Torrey Pines/San Diego, CA	9.0	3.4	3.2	33.3	8 points, 4 rebounds, 2 assists in 31 minutes Eighth in the ACC in assist/turnover ratio (2.32) during league play
0	#33 Patrick Heckmann Jr. • Guard • 6-5 • 211 Theresianum Gymnasium/Mainz, Ge	5.5 ermany	2.1	0.8	15.7	2 rebounds in 15 minutes 10+ points in four of last five games



Contact: Matt Lynch lynchfz@bc.edu

BC QUICK FACTS

UNIVERSITY INFORMATION

Location	Chestnut Hill, Mass.
Founded	
Nickname	Eagles
Colors	Maroon and Gold
Enrollment	
	14,400 (total)
Colors	Maroon and Gold
Home Rink	. Silvio O. Conte Forum (8,606)
President	Rev. William P. Leahy, S.J.
NCAA Faculty Representative	Robert Taggart
Athletics Director	Brad Bates
Sr. Associate Athletic Director	/Basketball Administrator
	John Kane
Assistant Director / Media Co	ntact Matt Lynch
BC Athletics Website	bceagles.com

BASKETBALL STAFF

Name (Alma Mater, Year)	Title
Steve Donahue (Ursinus '84)	Head Coacl
Nat Graham (Penn '97)	Associate Head Coacl
Akbar Waheed (Niagara '99)	Assistant Coacl
Izzi Metz (Hobart '98)	Assistant Coacl
Woody Kampmann (Hobart '05)	Dir. of Basketball Ops

PROGRAM HISTORY

Affiliation	NCAA Division
Conference	Atlantic Coast Conference
First Season	
Total Seasons	
Overall Record	
NCAA Tournament Appearances	
ACC Regular Season Titles	C
ACC Tournament Titles	C
ACC Tournament Record	
All-Americans	

BASKETBALL INFORMATION

2012-13 Overall Record16-	-17
2012-13 ACC Record (Finish)	th)
Lettermen Returning / Lost12	2/1
Newcomers	4
2013-14 Captains Ryan Anderson, Joe Rahon, Danny Rul	bin

ATHLETICS COMMUNICATIONS

Address 321 Conte Fo	orum, Chestnut Hill, MA 02467
Contact	Matt Lynch
Email	lynchfz@bc.edu
Office Phone	(617) 552-2193
Secondary Contact	Dominique Oliveto
Email	dominique.oliveto@bc.edu
Office Phone	617-552-1188
BC Athletics Twitter Feed	@BCSportsNews
Basketball Twitter Feed	@BCHoopNews
Hashtag	#BCHoops
	#\M/oAroBC

FEBRUARY 13 AT GEORGIA TECH

• Marcus Georges-Hunt hit a 3-pointer with 0.7 seconds left to push Georgia Tech past Boston College, 74-71, on February 13 at McCamish Pavilion.

• Sophomore Olivier Hanlan scored a game-high 21 points.

• Junior **Ryan Anderson** recorded 13 points, four assists and a career-high four steals. Sophomore **Joe Rahon** scored 11 points and dished out four assists.

• Hanlan sparked the first run of the game with Boston College trailing, 16-13. He scored eight of the nine unanswered Eagle points to put them ahead, 22-16.

• BC held the lead the rest of the half, but Georgia Tech was able to cut the deficit to one at the break, 35-34.

• Boston College controlled much of the second half and led 69-64 with 3:18 left after a Rahon layup.

• Georgia Tech scored the next six points to take a 70-69 lead with 22 seconds left.

• Hanlan hit a baseline jumper with three seconds left to give the lead back to BC, but Georges-Hunt sealed the win with a 3-pointer with 0.7 seconds left.

JANUARY 21 VS. GEORGIA TECH

• Boston College cut a 19-point first-half deficit to 57-56 with 4:44 left in the game, but Georgia Tech pulled away after that for a 68-60 victory on January 21 in Conte Forum.

• Sophomore **Olivier Hanlan** scored a team-high 19 points, going 8-for-10 from the floor. Junior **Lonnie Jackson** scored 14 points.

• Georgia Tech opened the game on a 16-3 run over the first 4:47. The Yellow Jackets hit their first seven shots of the game. Trae Golden had seven of those points.

• The Yellow Jackets then extended their lead to 34-15 at the 6:31 mark thanks to a 12-2 run.

• Boston College scored nine unanswered points over three minutes to cut the deficit to 34-24. Jackson sparked the run with a trey.

• Georgia Tech extended its lead to 42-27 at halftime.

• The Eagles scored 10 unanswered points early in the second half to cut the deficit to 50-42. That turned into a 19-5 run that trimmed it to 55-51 with 9:34 left.

• BC knocked the deficit down to 57-56, but Georgia Tech scored the next five points to make it 62-56 with 1:35 left.

BOSTON COLLEGE 71									
NAME	FG	3FG	FT	R	ΤР	Α	то	MIN	
Owens	2-4	1-2	2-2	2	7	1	0	19	
Magarity	1-2	0-0	0-0	4	2	1	0	18	
Anderson	5-11	0-0	3-4	3	13	4	0	35	
Hanlan	8-15	3-5	2-3	2	21	1	1	35	
Rahon	5-9	1-3	0-1	0	11	4	2	32	
Odio	1-2	0-0	0-0	4	2	2	0	22	
Caudill	0-0	0-0	0-0	0	0	0	0	4	
Jackson	3-6	2-4	1-2	1	9	0	1	19	
Dragicevich	0-2	0-1	0-0	1	0	0	0	8	
Heckmann	2-2	2-2	0-0	0	6	1	0	8	
Totals	27-53	9-17	8-12	19	71	14	5	200	
GEORGIA TECH	74								
NAME	FG	3FG	FT	R	ΤР	Α	то	MIN	
Georges-Hunt	5-10	1-3	4-4	5	15	1	0	36	
Holsey	6-9	0-0	3-5	9	15	2	1	23	
Miller	6-8	0-0	6-7	1	18	2	2	35	
Bolden	3-8	1-4	1-1	1	8	1	2	27	
Heyward	2-4	2-2	0-0	4	6	5	3	33	
Poole, Jr.	0-3	0-0	0-0	0	0	0	0	3	
Carter, Jr.	5-7	0-1	0-2	5	10	1	1	24	
Stephens	1-2	0-1	0-0	5	2	1	2	12	
Wamer	0-1	0-1	0-0	1	0	1	0	7	
Totals	28-52	4-12	14-19	36	74	14	11	200	

FEBRUARY 13 BOX SCORE

JANUARY 21 BOX SCORE									
GEORGIA TECH 68									
NAME	FG	3FG	FT	R	TP	Α	то	MIN	
Georges-Hunt	4-9	0-2	1-1	5	9	1	1	29	
Holsey	6-7	0-0	1-2	3	13	2	3	33	
Miller	2-4	0-0	0-2	3	4	2	2	28	
Golden	6-14	4-8	8-8	3	24	2	1	34	
Heyward	1-1	1-1	0-0	5	3	2	0	26	
Poole, Jr.	1-3	0-0	0-0	2	2	0	1	10	
Bolden	4-6	3-3	0-0	3	11	1	0	22	
Stephens	0-0	0-0	0-0	2	0	0	1	9	
Morris	1-4	0-1	0-0	3	2	0	1	9	
Totals	25-48	8-15	10-13	32	68	10	10	200	
BOSTON COLLI									
NAME	FG	3FG	FT	R	TP	Α	то	MIN	
Odio	2-6	0-1	4-6	4	8	0	1	26	
Anderson	0-5	0-0	4-4	4	4	1	0	28	
Jackson	5-14	4-11	0-0	4	14	2	0	34	
Hanlan	8-10	2-3	1-1	1	19	2	1	37	
Rahon	2-8	0-3	0-0	2	4	2	1	38	
Owens	0-1	0-0	0-0	1	0	0	0	1	
Magarity	0-0	0-0	1-2	0	1	0	1	2	
Dragicevich	1-3	1-3	0-0	0	3	0	0	9	
Heckmann	3-5	1-2	0-0	1	7	0	0	25	
Totals	21-52	8-23	10-13	20	60	7	4	200	

2013-14 ACC STANDINGS

			ACC -						OVERA	LL			
Team	W	L	Pct	НМ	RD	w	L	Pct	НМ	RD	NU	Strk	_
Virginia	16	2	.889	9-0	7-2	25	6	.806	15-2	7-4	3-0	L1	
Syracuse	14	4	.778	7-2	7-2	27	4	.871	16-2	8-2	3-0	W1	
Duke	13	5	.722	9-0	4-5	24	7	.774	17-0	4-5	3-2	W1	
North Carolina	13	5	.722	8-1	5-4	23	8	.742	15-3	6-5	2-0	L1	
Pittsburgh	11	7	.611	4-5	7-2	23	8	.742	13-5	7-2	3-1	W1	
Clemson	10	8	.556	6-3	4-5	19	11	.633	13-3	4-7	2-1	L1	
NC State	9	9	.500	5-4	4-5	19	12	.613	13-6	6-6	0-0	W2	
Maryland	9	9	.500	7-2	2-7	17	14	.548	12-4	2-8	3-2	W2	
Florida State	9	9	.500	4-5	5-4	18	12	.600	9-5	6-6	3-1	L1	
Miami	7	11	.389	3-6	4-5	16	15	.516	8-8	7-6	1-1	W1	
Georgia Tech	6	12	.33	3-6	3-6	15	16	.484	10-7	5-7	0-2	W2	
Wake Forest	6	12	.333	5-4	1-8	16	15	.516	14-4	1-9	1-2	L1	
Notre Dame	6	12	.333	5-4	1-8	15	16	.484	13-6	1-9	1-1	L2	
Boston College	4	14	.222	1-8	3-6	8	23	.258	4-9	3-11	1-3	L2	
Virginia Tech	2	16	.111	1-8	1-8	9	21	.300	8-10	1-8	0-3	L6	



USA TODAY COACHES POLL

(italics indicate BC opponent)

(Italics indicate BC opponent)						
	Record Poin					
1	Florida (25)	29-2	793			
2	Wichita State (7)	34-0	775			
3	Villanova	28-3	721			
4	Arizona	28-3	678			
5	Louisville	26-5	654			
6	Duke	24-7	591			
7	San Diego State	27-3	584			
8	Virginia	25-6	581			
9	Michigan	23-7	536			
10	Kansas	23-8	509			
11	Syracuse	27-4	497			
12	Cincinnati	26-5	447			
13	Wisconsin	25-6	440			
14	Creighton	24-6	384			
15	North Carolina	23-8	350			
16	Iowa State	23-7	269			
17	Saint Louis	26-5	252			
18	Oklahoma	23-8	221			
19	Memphis	23-8	195			
20	New Mexico	24-6	177			
21	Connecticut	24-7	152			
22	Michigan State	23-8	129			
23	Southern Methodist	23-8	94			
24	Ohio State	23-8	84			
25	Virginia Commonwealth	24-7	71			

Others receiving votes: Kentucky 43, Gonzaga 32, Texas 27, Oregon 21, Southern Miss 21, Stephen F. Austin 17, Baylor 15, Iowa 10, *Harvard 8, Massachusetts 8,* Nebraska 5, *Pittsburgh 3*, Louisiana Tech 3, Kansas State 1, George Washington 1, Oklahoma State 1

Dropped out: Kentucky 24, Iowa 25



(italics indicate BC opponent)

	(italies indicate be of	oponency	
		Record	Points
1	Florida (50)	29-2	1,610
2	Wichita State (15)	34-0	1,574
3	Villanova	28-3	1,454
4	Arizona	28-3	1,435
5	Louisville	26-5	1,237
6	Virginia	25-6	1,186
7	Duke	24-7	1,185
8	Michigan	23-7	1,143
8	San Diego State	27-3	1,143
10	Kansas	23-8	1,087
11	Syracuse	27-4	1,055
12	Wisconsin	25-6	973
13	Cincinnati	26-5	922
14	Creighton	24-6	752
15	North Carolina	23-8	709
16	Iowa State	23-7	572
17	Oklahoma	23-8	472
18	Saint Louis	26-5	433
19	Memphis	23-8	367
20	New Mexico	24-6	344
21	Connecticut	24-7	330
22	Michigan State	23-8	318
23	Virginia Commonwealth	24-7	205
24	Ohio State	23-8	165
25	Southern Methodist	23-8	152

Others receiving votes: Gonzaga 82, Stephen F. Austin 56, Oregon 39, Texas 31, *Harvard 27*, Kentucky 19, Baylor 18, UCLA 14, Nebraska 8, Iowa 4, Tennessee 2, North Carolina Central 1, George Washington 1

Dropped out: Iowa 24, Kentucky 25

A GAME FOR THE AGES

• Sophomore **Olivier Hanlan** went off for an ACC freshman record 41 points in Boston College's 84-64 win over Georgia Tech in last season's ACC Tournament opener.

HANLAN'S LINE								
NAME	FG	3FG	FT	R	ΤР	Α	то	MIN
Hanlan	14-18	8-10	5-6	5	41	2	2	36

• It was the most points scored in a tournament game since

1970 and the third-most all-time. It was the most points ever scored in a first round game.

• Hanlan also recorded five rebounds, three assists and two steals. He went 14-for-18 from the field and 8-for-10 from beyond the arc.

• He finished the day by hitting his last 12 shots.

• His eight 3-pointers tied the ACC Tournament freshman record set by Mark Price and was one short of the overall record.

• It was the most points scored by a BC player since Tyrese Rice had 46 versus North Carolina on March 1, 2008.

BC SCHEDULE RANKED 2ND TOUGHEST BY KENPOM

• Boston College established one of the toughest non-conference schedules in the country this season.

• BC's opponents in November are a combined 125-91 this year. UMass, Toledo and Connecticut each have at least 23 victories while Providence has 20.

• The Eagles' opposition in the month of December is a combined 106-78 with VCU reaching 24 wins. BC also faced 26-4 Harvard, the Ivy League champions, on January 1.

• All of the Eagles opponents are a combined 506-324 - a .610 winning percentage.

• According to the 2014 Pomeroy College Basketball Ratings, Boston College has the second toughest schedule in the country. BC's opponents have the top-ranked defense in the nation while their offenses are ranked sixth.

• BC has played nine teams currently ranked in the top 50 of ESPN's daily RPI, including six in the top 20.

OFFENSIVE EFFICIENCY

• According to the 2014 Pomeroy College Basketball Ratings, Boston College features the 27th-most efficient offense in the country and fifth best in the ACC behind #7/6 Duke, #11/11 Syracuse, Pittsburgh and #6/8 Virginia.

• KenPom defines its adjusted offensive efficiency as an estimate of the offensive efficiency (points scored per 100 possessions) a team would have against the average D-I defense.

NOTING THE HOME WIN AGAINST VIRGINIA TECH

• The 24-point margin of victory was the second-largest for BC in ACC play since the Eagles began league play in 2005. The Eagles defeated Georgia Tech, 112-73, in 2008.

• Boston College hit 14 3-pointers in the game which tied a Conte Forum record. BC also hit 14 against Hartford on January 31, 2007. The Eagles hit 14 as a team last year in the ACC Tournament against Georgia Tech.

LARGEST ACC VICTORIES						
Opponent	Date	Score	Margin			
Wake Forest	January 12, 2008	112-73	+39			
Virginia Tech	January 29, 2014	76-52	+24			
Virginia Tech	February 3, 2007	80-59	+21			
Virginia Tech	February 24, 2010	80-60	+20			

BC matched a season-high with 19 assists and its seven

turnovers were the second-fewest this year. The +12 assist number was the best all season.

• The Eagles' eight steals were a season high and seven blocks matched a season high.

- Boston College had a 24-1 advantage in points off turnovers in the game.
- The Eagles started the game 8-for-12 from the floor.

#WeAreBC

• BC was 7-for-12 from beyond the arc in the first 20 minutes.

STATISTICAL ANALYSIS

EAGLES			Yellow Jackets
SCORING AVERAGE	68.6	66.5	SCORING AVERAGE
SCORING DEFENSE	73.6	66.6	SCORING DEFENSE
SCORING MARGIN	-5.0	-0.1	SCORING MARGIN
FIELD GOAL PERCENTAGE	.447	.434	FIELD GOAL PERCENTAGE
FIELD GOAL PERCENTAGE DEFENSE	.468	.421	FIELD GOAL PERCENTAGE DEFENSE
3-POINT PERCENTAGE	.353	.315	3-POINT PERCENTAGE
3-POINT PERCENTAGE DEFENSE	.373	.333	3-POINT PERCENTAGE DEFENSE
FREE THROW PERCENTAGE	.740	.685	FREE THROW PERCENTAGE
REBOUNDING AVERAGE	29.7	35.8	REBOUNDING AVERAGE
REBOUNDING MARGIN	-3.4	+2.6	REBOUNDING MARGIN
TURNOVER AVERAGE	11.3	12.2	TURNOVER AVERAGE
TURNOVER MARGIN	-1.9	-2.0	TURNOVER MARGIN

SITUATIONAL RECORDS

BC shoots 50 percent or better	2-6
BC shoots 40-49 percent	6-12
BC shoots 30-39 percent	0-5
BC shoots below 30 percent	0-0
Opponent shoots 50 percent or better	0-11
Opponent shoots 40-49 percent	4-11
Opponent shoots 30-39 percent	4-1
Opponent shoots below 30 percent	0-0
BC shoots better from the field	6-3
BC shoots same/worse from the field	2-20
BC leads at the half	5-5
BC is tied at the half	0-2
BC is losing at the half	3-16
BC commits fewer turnovers	3-7
BC commits more turnovers	3-14
Turnovers are even	2-2
BC has more rebounds	6-6
Opponent has more rebounds	1-17
Rebounds are even	1-0
BC shoots 70 percent or better on free throws	6-13
BC makes more free throws	5-9
BC scores less than 50 points	0-1
BC scores 50-59 points	0-4
BC scores 60-69 points	3-9
BC scores 70-79 points	2-7
BC scores 80-89 points	3-1
BC scores 90 or more points	0-1
Opponent scores less than 50 points	0-0
Opponent scores 50-59 points	4-0
Opponent scores 60-69 points	1-6
Opponent scores 70-79 points	3-10
Opponent scores 80-89 points	0-6 0-1
Opponent scores 90 or more points	0-1
BC bench outscores opponent bench	4-9
Leading with 10 minutes to play	6-4
Leading with 5 minutes to play	6-3
Leading with 1 minute to play	5-2
Trailing with 10 minutes to play	2-18
Trailing with 5 minutes left to play	1-19
Trailing with 1 minute left to play	2-20
Tied with 10 minutes left to play	0-1
Tied with 5 minutes left to play	1-1
Tied with 1 minute left to play	1-1
Games decided by 1-4 points	3-8
Games decided by 5-10 points	2-7
Games decided by 11 points or more	3-8
In overtime	2-2

EAGLES RANK 35TH IN FREE THROW PERCENTAGE

• As of March 7, Boston College ranked 35th in the country	
in free throw percentage at 73.8 percent.	

• BC hit more free throws through 10 games than it had

attempts in the first 10 games of last season. • Sophomore Olivier Hanlan ranks sixth in the ACC in free

throw percentage at .819 (181-for-221).

• Junior Ryan Anderson is 151-for-206 (.733).

• Hanlan (7.1) and Anderson (6.6) are second and third in

the ACC in free throw attempts per game, respectively.

• Last season, Boston College shot 71 percent from the stripe.

HANLAN REACHES 1,000

• Sophomore Olivier Hanlan scored his 1,000th point against Pittsburgh on February 26. • He became just the third player in Boston College

history to reach 1,000 points in his sophomore season, joining Troy Bell (1999-2001) and Craig Smith (2002-04) on that list. Bell and Smith are first and second at BC in career scoring, respectively. • In addition, Hanlan is the 29th player in ACC history

ACC FT MADE - LAST 2 YEARS						
School	Games	FT	FTA	FT%		
Olivier Hanlan, BC	64	307	389	.789		
Ryan Anderson, BC	63	261	383	.681		
Dez Wells, MD	70	236	301	.784		
James Michael McAdoo, UNO	C 66	225	410	.549		
Okaro White, FSU	63	222	277	.801		

ACC 1,000-PT	SCORERS AS	S SOPHON	IORES
Player	School	Years	Points
15. Jeff Lamp	Virginia	1977-79	1,126
16. Ralph Sampson	Virginia	1979-81	1,093
17. Olivier Hanlan	Boston College	2012-14	1,084
J.J. Redick	Duke	2003-04	1,084
Rodney Rogers	Wake Forest	1991-92	1,084
20. Terrell Stoglin	Maryland	2011-12	1,066

to reach the 1,000-point plateau during his sophomore season. He is the first Eagle on that chart.

• Hanlan is the 41st player in Boston College history to score 1,000 points.

ASSIST/TURNOVER RATIO

• Boston College has taken care of the ball the last 13 games, committing just 118 turnovers - a 9.1 per game average. It had a season-low four against Georgia Tech which was a Conte Forum record. • BC averaged 12.9 turnovers per game in the first 18 games of the season. • The Eagles committed single-digit turnovers in seven consecutive games from January 21 to February 16. It was the first time that happened since BC joined the ACC for the 2005-06 season.

- BC has 146 assists in the last 13 games and matched a season high with 19 (on 24 baskets) against Virginia Tech.
- The Eagles had a 24-1 points off turnovers margin against the Hokies.

• BC committed 12 first half turnovers at #1/1 Syracuse that led to 17 points. After halftime, the Eagles turned the ball over just five times for four Orange points.

- BC has committed less than 11 turnovers in eight of the last 13 games.
- Boston College ranks seventh in the ACC during league play in assist/turnover ratio (1.20).

HANLAN AFTER HALFTIME

• Sophomore Olivier Hanlan has averaged 11.7 points							
	• 139 of his 362 second-half/overtime points (38 percent) have come at the foul line where he is shooting 139-for-170						
(.818) after halftime - 77 percent of his free throw atte	•		overtime.				
• In the first half at Providence, he had four points. He		0					
 In the first half vs. Massachusetts, he had two points 							
• The Aylmer, Quebec native scored 13 points in the se	0						
Hanlan took control of the game against Florida Atlan	ntic, scoring 27 of his	38 points in	the secon	d half. He	was 7-for-		
14 from the floor and 10-for-12 from the foul line.							
• He scored 21 of his 26 points in the second half again		t 15-for-16 f	rom the f	oul line. T	hose 15		
free throws are the most in the ACC in a game this yea							
• He tallied 20 of his 28 points at Auburn in the second							
 Hanlan scored 22 points in the second half against Cl 							
 He was perfect from the field against Georgia Tech, g 	going 4-for-4 from the	floor and 2-	for-2 from	the foul	line for 10		
points.							
• Hanlan scored all 14 of his points at #20/21 Virginia i							
• At #1/1 Syracuse, Hanlan scored 16 points in the sec	ond half and overtime	. He was 1-f	or-5 from	the floor	in the first		
half but 5-for-9 in the second and overtime.							
 Hanlan has led the Eagles in scoring in the second has 	0						
 Hanlan ranks third in the ACC in scoring (18.6) and see 	eventh in field goal pe	rcentage (.4	50).				
ANDERSON REACHES 1,000	1.000 1	POINT SC	ORING	LIST			
 Junior Ryan Anderson became the 40th player 	Player	Years	Games	Points	Average		
in Boston College history to reach the 1,000-point	20. Corey Raji	2007-11	126	1,316	10.4		
plateau when he scored 14 points against Maryland.	21 Stove Adelman	1965-68	75	1 2 8 7	17.2		

• Anderson scored his 1,000th point on a baseline jumper that tied the score at 70-70. • He has 1,267 points (13.6 per game) in his career which currently ranks 24th in BC history.

1,000 POINT SCORING LIST							
Player	Years	Games	Points	Average			
20. Corey Raji	2007-11	126	1,316	10.4			
21. Steve Adelman	1965-68	75	1,287	17.2			
22. Uka Agbai	1999-2004	131	1,277	9.7			
23. Jim O'Brien	1968-71	78	1,273	16.5			
24. Ryan Anderson	2011-14	93	1,267	13.6			



ANDERSON'S NUMBERS

• Junior Ryan Anderson is averaging 14.3 points and 7.1 rebounds per game this season.

- He had 21 points and six rebounds at Providence and then recorded 22 points, seven rebounds, three assists and three blocks against Massachusetts.
- It was the second-straight season he started out with consecutive 20-point games. He has reached the 20-point plateau five times in his career. He had three such games last season.
- The Lakewood, CA product had game highs of 28 points and 11 rebounds against Sacred Heart.
- Anderson is the ACC active leader in career double-doubles with 19. Senior Travis McKie of Wake Forest has 17.
- His 17th double-double came against Philadelphia on December 15 when he had 10 points and 13 rebounds.
- His 18th came at North Carolina with 11 points and 12 rebounds and then his 19th came vs. Notre Dame when he had 11 and 11.
- Anderson recorded 18 points, eight rebounds and a career-high five blocks against Virginia Tech and then had 21 points and six rebounds at Notre Dame.
- He had game highs with 20 points and seven rebounds at #20/21 Virginia.
- He scored 24 points 15 in the second half to lead BC to a win at Wake Forest. He was 14-for-16 from the foul line.
- Anderson ranks ninth in the ACC in rebounding and 11th in scoring.

RAHON FILLING UP STAT SHEET

- Sophomore Joe Rahon has been putting up numbers in a few different categories in the last 17 games.
- He is averaging 8.6 points, 3.3 rebounds, 3.6 assists and 1.0 steal per game since January 4.
- The San Diego, CA product leads the team in assists (61) and has just 26 turnovers in that span a 2.35 assist/turnover ratio.
- Rahon matched a season high with seven rebounds against Clemson and had three steals.
- He scored 13 points at North Carolina while dishing out six assists. He had just one turnover in the game.
- Against Virginia Tech, he recorded 20 points, six assists and five rebounds. He was 5-for-8 from beyond the arc.
- He recorded 13 points, four rebounds and three steals at Notre Dame. At home against the Irish, he had 13 points, four rebounds, four assists and two steals.
- Rahon has had at least four assists in nine of the last 17 games.
- During conference play, Rahon ranks eighth in the ACC in assist/turnover ratio (2.32).

JACKSON FINDS STROKE

Junior Lonnie Jackson was Boston College's most prodcutive player in a four-game span from January 11-21, averaging 15.8 points per game.

• He was 22-for-42 (.524) from the floor and 19-for-34 (.559) from 3-point land.

• Prior to the first Virginia Tech game, Jackson averaged 4.4 points per game. He was 17-for-55 (.309) from the field and 14-for-45 (.311) from long range.

- The Valencia, CA, product scored a game-high 17 points and had six rebounds in the win at Virginia Tech.
- Fourteen of his points came in the first half when he went 5-for-7 from the floor and 4-for-5 from beyond the arc.
- Jackson was quiet in the second half, but was called upon when BC had the ball with 30 seconds left and down, 59-58. He hit
- a 3-pointer to put BC ahead for good.
- Then against #2/2 Syracuse, Jackson hit a season-high six 3-pointers for a team-best 18 points.

• He continued his hot shooting at North Carolina, going 5-for-7 from the floor and 4-for-6 from beyond the arc for 14 points. He also scored 14 points against Georgia Tech and 15 at Notre Dame.

• In conference action, Jackson is second in the ACC in 3-point percentage (.426) and eighth in 3-pointers made (2.22).

ODIO'S IMPROVEMENT

- Like classmate Lonnie Jackson, junior Eddie Odio has also found a rhythm from beyond the arc.
- He is 13-for-23 (.565) from 3-point land in the last 19 games and 32-for-55 (.582) from the floor.
- The Miami, FL set a new career high with 12 points at North Carolina, going 3-for-4 from long range.
- Odio also went 3-for-4 from three at Harvard on New Year's Day. He matched his previous career high there with 11 points.
- Before the calender turned to 2014, Odio was shooting 4-for-15 (.267) from long range and averaging 3.6 points.
- In 2014, he is a stellar 12-for-21 (.571) from three and averaging 4.6 points.

OWENS HAS BEST GAME

- Freshman Garland Owens had the best game of his young career on December 12 against Maryland.
- He recorded season highs with 16 points, six field goals and four 3-pointers.
- Owens was 6-for-8 from the floor and 4-for-5 from beyond the arc. He also had three boards.
- The Gaithersburg, MD product sparked a pair of runs off the bench against the Terrapins.
- The Eagles went on a 16-6 run to cut the deficit to 27-25 in the first half. Owens had half of those points with a dunk and a pair of 3-pointers.
- Owens then scored six of the eight BC unanswered points in the second half that gave BC its first lead at 57-56.
- Owens averages 3.7 points and 1.8 rebounds per game in 15.3 minutes.

CLIFFORD TO APPLY FOR REDSHIRT

K

- Junior Dennis Clifford has battled a knee injury the last two seasons.
- During his freshman season, Clifford played in all 31 games and made 25 starts. He averaged 26.9 minutes, 9.1 points and 4.7 rebounds.
- Last year, the Bridgewater, MA product was limited on the court. He only missed three games, but he averaged just 14.6 minutes per game. He averaged 2.8 points and 3.2 rebounds.

#WeAreBC

- Clifford missed the first 14 games this year but made his season debut against Clemson. He played 12 minutes, and had three rebounds and a block.
- He was a huge factor in the win at Virginia Tech, playing 21 minutes and recording six points and six rebounds.

- The Hokies were 10-for-33 (.303) from the floor when he was in the game. They were 10-for-24 (.417) when he was on the bunch.
- Virginia Tech was also 4-for-15 (.267) on layups, tips, or dunks when Clifford was on the floor.
- Clifford will forego the rest of the season to apply for a redshirt.



CAUDILL HAS CAREER GAMES

- Junior KC Caudill recorded 11 points, five rebounds and two assists in 21 minutes of play at USC.
- Caudill is from Brea, CA, which is about 25 miles from Los Angeles and the home of the Trojans.
- In front of friends and family, he set or tied career highs in points, rebounds, assists, field goals (3), free throws made and attempted (5-for-8), and minutes.
- Entering the game, Caudill had not scored more than four points since January 19, 2012 at NC State his freshman year.
- Caudill played a career-high 23 minutes at Wake Forest on March 1. He had five points and a career-high five rebounds.
- He has averaged 19.7 minutes in the last three games. His career average is 8.1 minutes per game.

THE NEW GUYS

- All four healthy newcomers have spent time on the court this year (freshman Darryl Hicks is out for the season recovering from a torn ACL).
- Junior Alex Dragicevich, a transfer from Notre Dame, has started 13 times. He is averaging 3.9 points and 1.4 rebounds per game. He had eight points off the bench against Virginia Tech.
 Freshman Garland Owens has appeared in 29 games and has four starts. He is averaging 15.3 minutes a contest and scored 16 points against Maryland.
- Freshman Will Magarity has played in 29 games, averaging 10.5 minutes. He had a vital offensive rebound and putback with 1:30 left against Florida Atlantic to extend BC's lead to 75-71.
- Freshman Sam Donahue made his collegiate debut at Providence and has appeared in 12 contests.

HANLAN NAMED ACC CO-PLAYER OF WEEK

- Sophomore Olivier Hanlan was named Atlantic Coast Conference Co-Player of the Week on November 18.
- Hanlan shared the honor with Duke's Jabari Parker, who was also named Rookie of the Week.
- Hanlan averaged 28.0 points, 4.0 rebounds and 4.0 assists as Boston College went 1-1 last week. He was 15-for-26 from the field (.577), 6-for-14 from 3-point land (.429) and 20-for-23 from the foul line (.870).
- He scored 18 points and dished out a career-high six assists against Toledo.
- He then scored a regular season career-high 38 points (27 after halftime) to lead BC to its first win of the year over Florida Atlantic. He was 11-for-19 from the field and 12-for-14 from the foul line.
- It was the third-most points scored in the ACC this season.

CANADA, EH?

- Sophomore **Olivier Hanlan** is one of three active players in the ACC to hail from Canada (Florida State's Xavier Rathan-Mayes, Syracuse's Tyler Ennis).
- He is already the career scoring leader for Canadians in the conference with 1,084 points. He topped Duke's Greg Newton who scored 812 points from 1994-97.
- The Aylmer, Quebec (about 10 miles west of Ottawa) product is the 10th player in ACC history from The True North.
 Hanlan also ranked sixth among Canadians nationally in scoring last year. Gonzaga's Kelly Olynyk led the way with 17.6 points per game.

ACC CANADIANS										
Player (School)	Years	Games	Points	PPG						
Olivier Hanlan (BC)	2012-14	64	1,084	16.9						
Greg Newton (Duke)	1994-97	107	812	7.6						
Dan Meagher (Duke)	1982-85	118	756	6.4						
Tyler Ennis (Syracuse)	2013-14	30	384	12.4						
Pasha Bains (Clemson)	2000-01	51	266	5.2						

JOE GOES OFF

- Sophomore Joe Rahon averaged 10.6 points in the first five games of the season, then he went off for 22 points against Washington in the 2K Classic finale.
- He was particularly good in the first half, scoring 16 points while going 6-for-8 from the floor. He was 4-for-5 from beyond the arc as well.
- Rahon also had four rebounds and three assists.
- The San Diego, Calif., product had a pair of games last year when he hit six 3-pointers.
- Rahon then scored 19 points against Sacred Heart on November 26, including nine in the overtime period. He outscored the Pioneers by himself in overtime, 9-6.
- In those two games, Rahon averaged 20.5 points while going 13-for-20 from the floor (.650), 6-for-11 from 3 (.545) and 9-for-10 (.900) from the foul line.

RAHON NAMED TO ALL-ACC ACADEMIC TEAM

- Sophomore Joe Rahonwas named to the 2014 All-ACC Academic Men's Basketball Team.
- To be eligible for consideration, a student-athlete must have earned a 3.00 grade point average for the previous semester and maintained a 3.00 cumulative average during his academic career.
- It is the second All-ACC academic honor for Rahon in as many seasons.

JACK MAGEE NAMED ACC LEGEND

• Former men's basketball star Jack Magee was named Boston College's representative in the 2014 ACC Men's Basketball Legends Class, announced January 29 by Commissioner John Swofford.

• Magee was the leading scorer on the first Boston College team to reach the NCAA Tournament in 1957-58, averaging 15.5 points per game in leading the Eagles to a 16-6 record in his first of two seasons at BC. He and fellow BC Hall of Famer George Giersch were the heroes of the 1958 game against Holy Cross, when the Eagles defeated the Crusaders, 73-68.

• Magee then led the Eagles to a 17-9 record as a senior, again leading the team in scoring with 13.1 points per game. He earned honorable mention NABC All-District honors in 1958.

• After two years in the Army, Magee returned to BC as an assistant coach to Bob Cousy (1964-66) before becoming head coach at Georgetown, where he posted a six-year record of 68-79 (.463). He led the Hoyas to an 18-7 record in 1969-70.

• He was inducted into the Boston College Varsity Club Athletic Hall of Fame in 1986. Originally a native of The Bronx, N.Y., he currently lives in Fairfax, Va.

• The complete 2014 legends class includes: Wayne "Tree" Rollins (Clemson), Gene Banks (Duke), Al Thornton (Florida State), Travis Best (Georgia Tech), John Lucas (Maryland), Steve Edwards (Miami), Eric Montross (North Carolina), Julius Hodge (NC State), Pat Garrity (Notre Dame), Don Hennon (Pittsbugh), Dave Bing (Syracuse), Terry Holland (Virginia), Bobby Stevens (Virginia Tech), Sam Ivy (Wake Forest).

2012-13 ALL-ACC PERFORMERS

Junior Ryan Anderson earned All-ACC Third Team honors and sophomore Olivier Hanlan was the only unanimous choice on the All-ACC Freshman Team last season and was the ACC
Freshman of the Year.

• Anderson ranked fourth in the ACC in rebounding (8.0) and eighth in scoring (14.9). He had eight double-doubles last year which ranked sixth in the conference. His nine 20-point games ranked third in the league and his nine 10-rebound games ranked fifth. He was also second in the ACC with three "20 and 10" games.

• Hanlan was the only freshman named on all 77 ballots for the All-Freshman Team. He also received honorable mention recognition on All-ACC voting. Hanlan was the only freshman to rank in the top six in points (15.4), rebounds (4.2) and assists (2.3) among the rookie class. He ranked sixth in the ACC in conference scoring (15.7) and was eighth overall (14.6).

#WeAreBC

• BC is the only team in the ACC that had a unanimous choice on the All-Freshman Team in each of the last two seasons. Anderson accomplished the same feat in 2011-12.

TWO WOUNDED WARRIORS JOIN EAGLES FOR 2K CLASSIC

• Master Sergeant William Ramos and Sergeant Ryan Casavant served as honorary captains for Boston College during its four games in the 2K Sports Classic benefiting Wounder Warrior Project. They traveled with the team down to New York City for the two games at Madison Square Garden.

• Ramos served in the Marine Corps for many years and is currently in the Massachusetts Army National Guard as well as an officer at a state prison. Ramos has been deployed during the Gulf War (1990-91) and in Iraq (2004-05). Ramos held various positions throughout his military career including Senior Drill Instructor, Military Ordnance and Military Police Operations. He currently commands the 26th Maneuver Enhancement Brigade (Homeland Response Force) and volunteered to assist at the Boston Marathon as he typically does for many local events. After the tragic events of that morning, he was reactivated for duty throughout the week.

• Casavant served for several years as a Sergeant in the United States Marine Corps and did two combat tours in Afghanistan (2004) and Iraq (2005). Casavant recently finished his undergrad in psychology and sociology and is currently in grad school for Vocational Rehab counseling focusing on veterans. His goal is to continue to serve his country by providing service to those returning home with PTSD. Casavant is active in WWP programs and has attended several BC football games.

THE FRESHMAN OF THE YEAR

• Sophomore Olivier Hanlan earned the ACC Freshman of the Year award from both the Atlantic Coast Sports Media Association (ACSMA) and the ACC coaches last season.

• Hanlan earned 43 of the 77 votes cast by ACSMA members. Duke's Rasheed Sulaimon finished second with 15 votes and NC State's T.J. Warren had 12. He received 10 of a possible 11 votes from the coaches.

• Hanlan was the first conference rookie of the year winner for Boston College since Troy Bell won Big East Rookie of the Year honors in 1999-2000. Hanlan was the fifth winner from BC to earn a conference rookie of the year award.

• "It is a great honor for him and well deserved, mostly because he is someone who is putting a great amount of work in to improve both on and off the basketball court," head coach **Steve Donahue** said. "It is also a credit to his teammates for trusting him with the ball quite a bit. Their unselfishness has made him better as well."

SUMMER CAMPS

- There were only three schools in the country to have a player at both the Big Man Skills Academy and the Point Guard Skills Academy this past summer: BC, California and Oregon.
- Junior Ryan Anderson particpated in the Nike Big Man Skills Academy while sophomore Olivier Hanlan took part in the Nike Point Guard Skills Academy.
- In addition, Hanlan was invited to the camps run by Chris Paul and Lebron James.

RAHON'S FIRST YEAR

• Olivier Hanlan received a lot of the accolades, but Joe Rahon was just as important to the team's success down the stretch.

• Rahon ranked seventh in the ACC in assists (3.7) and eighth in assist/turnover ratio (1.8) while playing a team-high 35.6 minutes a game which ranked third in the conference. He ranked second among conference freshmen in the first two categories.

• He was third on the team with 10.1 points per game which ranked sixth among ACC freshmen.

• Rahon was one of five rookies in the ACC to rank in the top six in two categories (of points, rebounds, asssists) among his classmates. He ranked fifth in points and second in assists.

THE ENERGY OF ODIO

- Junior Eddie Odio averaged 4.3 points and 3.4 rebounds last season, but his defensive presence and ability to spark the team was his biggest impact.
- Tim Brando nicknamed him "The Human Pogo" for his quick and electric jumping ability.
- Odio, who averaged 19.1 minutes a game last year, put down 20 dunks 17 in the last 14 games alone.
- In addition, his dunks are huge and ignite the arena. His two slams against Duke landed him on SportsCenter's weekend top 10.
- The Miami, Fla., product can stand in the paint with anyone. He had games of four and six blocks. Those six stuffs against Maryland were the second-most in a game in the ACC last year.

JACKSON'S RANGE

- Junior Lonnie Jackson was fourth on team last year with 8.7 points per game, but could take over at any point.
- He averaged a team-high 16.8 points from December 31 to January 16 a span of five games.
- Jackson scored 22 points at Virginia Tech and then followed that up with a season-high 23 at Wake Forest.
- The Valencia, Calif., product led the team in 3-pointers (65) and free throw percentage (.831). He ranked sixth in the ACC in 3-pointers (2.0).
- During conference games, Jackson ranked fourth in the ACC in 3-point percentage (.432) and seventh in 3-pointers made (2.1).
- He missed the first three games of the season with a hamstring injury. He made his season-debut against Florida Atlantic, playing 16 minutes and handing out a game-high four assists.

HECKMANN'S CONTRIBUTIONS

K

- Junior Patrick Heckmann made 23 starts for the Eagles last year and averaged 8.0 points, 2.5 rebounds and 1.5 assists per game.
- He averaged 6.6 points, 2.3 rebounds and 1.3 assists in league games, and reached double-digit scoring 12 times.
- The Mainz, Germany product spent the summer training with the German national team.

RUBIN LEADS USA TO GOLD IN 19TH MACCABIAH

• Senior Danny Rubin scored 25 points to lead the United States past Argentina, 87-76, in the gold medal match of the 19th Maccabiah Games in Jerusalem on July 29, 2013.

• The United States team went 4-1 in pool play with its only loss coming in the opener against Argentina. Rubin broke out when he scored a game-high 22 points against Russia in the fourth game of Group A. He then scored 21 in the finale versus Guinea-Bissau.

• The Americans drew Israel in the semifinals and came away with a 77-73 victory. Rubin scored 11 points in that game. A rematch against Argentina decided the gold medal, and the United States avenged its only loss with an 87-76 triumph. Rubin led the U.S. with 25 points.

• The Chevy Chase, Md., product averaged 15.3 points per game during the tournament.

EAGLES PICKED EIGHTH IN ACC PRESEASON POLL

- Boston College was voted eighth in the Atlantic Coast Conference preseason poll. The Eagles received 457 votes.
- Duke (805 points) was selected to win the regular season conference title and earned 50 first-place votes. Syracuse (753) came in second with three first-place votes and North Carolina (668) rounded out the top three and earned the final first-place vote.
- Virginia (612), Notre Dame (608), Pittsburgh (477) and Maryland (473) were voted fourth, fifth, sixth, and seventh, respectively, before the Eagles.
- The rest of the preseason ballot in order was: Florida State (334), NC State (332), Georgia Tech (311), Miami (224), Wake Forest (220), Clemson (141) and Virginia Tech (65).



@BCHoopNews

ANDERSON NOMINATED FOR GOOD WORKS TEAM

• Junior Ryan Anderson has been named a nominee for the 2014 Allstate NABC Good Works Team, announced December 3 by the National Association of Basketball Coaches (NABC) and Allstate Insurance Company.

• The award recognizes a select group of college basketball student-athletes who have made significant contributions to the greater good of their communities through volunteerism and civic service.

• In its second year, the Allstate NABC and WBCA Good Works Teams honor players at all levels of college basketball who represent the sport's finest in the areas of leadership and charitable achievements amongst their peers. The student-athletes nominated for this prestigious award embody the true spirit of teamwork and giving back.

The 2014 nominees uphold impressive service resumes detailing unique and inspiring stories of servitude. From volunteering with sick and underprivileged children to lobbying state legislature for new laws that could help save lives, this exceptional group of young men and women demonstrate the positive impact student-athletes can have on and off the court.
 From the 118 NABC nominees and 84 WBCA nominees, special voting panels will select two 10-member teams comprised of five student-athletes from the NCAA Division I level and

five student-athletes from NCAA Divisions II, III and the NAIA. The final roster of 20 award recipients will be unveiled in February.

ANDERSON, RAHON AND RUBIN ARE 2013-14 CAPTAINS

• Senior Danny Rubin, junior Ryan Anderson and sophomore Joe Rahon will serve as the captains of the 2013-14 men's basketball team.

• Rubin is the most tenured player on the team. He has appeared in 75 games and made 24 starts. He is the only senior on this year's squad.

• Anderson was an All-ACC Third Team performer last season after averaging 14.9 points and 8.0 rebounds a game. He ranked fourth in the conference in rebounding and free throw attempts, eighth in scoring, and ninth in field goal percentage. The Lakewood, Calif., resident also ranked sixth in the ACC with eight double-doubles. He led the Eagles in rebounding and was second in scoring.

• Rahon was one of two players to start all 33 games last year. He averaged 10.1 points, 3.2 rebounds and 3.7 assists per game. He led the Eagles in minutes (35.6) and assists, was second in steals (33), third in points and fourth in rebounds. Rahon ranked third in the ACC in minutes, seventh in assists and eighth in assist/turnover ratio (1.8). The San Diego, Calif., product ranked second among all ACC freshmen in assists and fifth in points.

• It marks the second time in program history that two players from California will serve as captains. Jared Dudley (San Diego) and Sean Marshall (Rialto) were the captains of the 2006-07 team.

EAGLES IN THE NBA

• There are currently two former Eagles playing professionally in the NBA.

• Jared Dudley was the 22nd overall pick of the 2007 draft, taken by the Charlotte Bobcats. He played for the Phoenix Suns from 2008-13 before he was traded to the LA Clippers prior to the 2013-14 season.

• Reggie Jackson was drafted 24th overall by the Oklahoma City Thunder in 2011.

 Other former Eagles playing professionally around the world include Troy Bell (Italy), Louis Hinnant (Hungary), Sean Marshall (Turkey), Corey Raji (Luxembourg), Tyrese Rice (Isreal), Craig Smith (Israel), Joe

Trapani (Belgium) and Andrew Van Nest (Austria).

DONAHUE RECOGNIZED BY AMERICAN CANCER SOCIETY

• Head Coach Steve Donahue was presented with the 2013 American Cancer Society Sandra C. Labaree New England Volunteer Values Award during the first half of Boston College's football season opener against Villanova.

• The American Cancer Society annually recognizes 45 Society volunteers from New England whose actions and service in the fight against cancer most exemplify the organization's values.

• "I think it's my responsibility with the position I'm in to try and do as much as I can for Coaches vs. Cancer and the American Cancer Society because I think I can make an impact," Donahue said. "If that helps others get involved - which I think it has a tendency to do - then I really feel a deep responsibility to do that. I worked for Fran Dunphy at Penn. I saw how much he was involved, the impact he had and the impact we can make as head coaches against this deadly disease. It's just the right thing to do."

• Donahue has spearheaded the annual Boston College Coaches vs. Cancer 5K Classic and the Coaches vs. Cancer Tip-Off Breakfast. The 5K has raised more than \$16,000 to date with the third annual race being held on September 14.

EAGLE GRADUATION SUCCESS RATE FIFTH IN THE NATION

• Boston College ranks fifth in the nation for overall Graduation Success Rate (GSR) in all sports among FBS (Football Bowl Subdivision) schools, according to data released by the NCAA on October 24. BC's GSR score of 96 was topped only by Notre Dame (99), Duke (98), Stanford (97) and Northwestern (97).

• Only nine other schools received an overall GSR of over 90: Wake Forest (94), Rice (94), Miami, Fla. (92), Vanderbilt (91), Air Force (90), Army (90), Illinois (90), Navy (90), Virginia Tech (90).

• In addition, the football team's score of 94 was best in the Atlantic Coast Conference and tied for third in the nation. Only eight FBS institutions received a football GSR of 90 or better. Those schools are Northwestern (97), Rice (96), Boston College (94), Notre Dame (94), Stanford (93), Air Force (93), Duke (92) and Boise State (91).

• Fourteen BC sports teams received a perfect GSR score of 100. Those teams included men's fencing, men's golf, men's skiing, men's swimming, women's basketball, women's rowing, women's field hockey, women's ice hockey, softball, women's skiing, women's soccer, women's swimming, women's tennis and women's volleyball.

• The NCAA developed the Graduation Success Rate as part of its academic reform initiative to more accurately assess the academic success of student-athletes. The rate holds institutions accountable for transfer students unlike the federal graduation rate. The GSR also accounts for midyear enrollees and is calculated for every sport.

EAGLES IN THE NBA									
Player	Team (W-L)	G-GS	MPG	PPG	RPG	APG			
Jared Dudley	LA Clippers (44-20)	62-42	25.1	7.3	2.2	1.5			
Reggie Jackson	Oklahoma City (46-17)	63-30	28.4	13.3	3.7	4.0			
(stats as of 3/10)									



DICK KELLEY, 1965-2014 How many times have we heard the expression "he died doing what he loved"?

For Dick Kelley, who loved working for Boston College - especially with its basketball team - this was not possible. Amyotrophic lateral sclerosis (ALS) robbed him of that ability some time ago. But what happened Thursday evening in a room on the 22nd floor of Massachusetts General Hospital had to come very close. The two people Dick loved most - his parents, Ann and Ed - sat by his hospital bed and relayed play-by-play of the Boston College-Georgia Tech basketball game. Shortly thereafter, Dick closed his eyes one final time and passed peacefully. Boston College basketball; Ann; Ed; heaven.

Though many people have loved Boston College equally, none loved the Jesuit institution more than Dick Kelley. After graduating from BC and working for two years in the BU Sports Information office, Dick returned to 321 Conte Forum and never left. In his 22 years as the primary contact for BC men's basketball, he touched the lives of hundreds of coaches, co-workers, student-athletes, media members and colleagues. He also contributed mightily to other programs such as men's ice hockey, soccer and football.

He preached his mantra of "positive and humble" to the likes of Craig Smith, Jared Dudley, Pete Mitchell, Matt Ryan, Mike Mottau, Chris Kreider and hundreds of others, no doubt helping them perfect their grammar and interview skills along the way. The skills he inherited from his teacher parents were evident in his tough love approach with Eagle student-athletes. He once famously told Matt Ryan "You're a Boston College graduate, why don't you sound like it once in a while?".

Dick was well known as a mentor to dozens of sports information student assistants and interns through the years. His no-nonsense, tough love approach fooled few, as his heart of gold inevitably won them over. Many of his protégés have gone on to highly successful careers in college athletics, professional football, network television, journalism and other fields. Dick received many accolades on a professional level and last February was given the US Basketball Writers Association's Most Courageous Award prior to the BC-Virginia basketball game before the longest standing ovation in the history of Conte Forum. Following the game, which BC won on a last-second shot, the entire team mobbed him on press row, a testament to the program's affection for a man who devoted so much of his life to his work.

In addition to his parents, Dick is survived by brother Ted and his wife Carrie, brother Patrick, nephews Michael and Ryan and nieces Emma and Meghan.

Donations may be made in Dick's honor to Compassionate Care ALS, P. O. Box 1052, W. Falmouth, MA 02574 or at www.CCALS.org.







@BCHoopNews

	SCORING	1st	2nd	OT	-	Final
	Boston College	31	39	8	-	78
HC	Providence	27	43	12	-	82
5	November 8, 2013	Dunki	in' Donuts	Center	Provide	nce, RI

GAME SUMMARY

Sophomore Olivier Hanlan scored 23 points and junior Ryan Anderson recorded 21 points and six rebounds as Boston College lost in overtime at Providence. 82-78. at the Dunkin' Donuts Center.

The game was back and forth all night as the largest lead of the game was six points. There were 10 ties and 10 lead changes.

Providence held the largest lead of the first half at 14:19 with a 12-7 advantage. The Eagles stayed close and closed out the half on an 11-2 run in the final 4:37 to take a 31-27 lead into the locker room. Anderson had six of the 11 points in that span.

The Friars went on a 13-7 run early in the second half to take a 40-38 lead at the 14:04 mark. PC held the lead for most of the half and had a 62-56 advantage with 3:27 left in regulation. Boston College fought back with a 9-2 run to take a 65-64 lead with 1:24 to go. Hanlan had five of the points in that run.

Providence's Bryce Cotton hit a pair of free throws to give the Friars a 70-67 with 25 seconds left. Hanlan took BC's last possession of regulation to the hoop and drew an andone after a goaltending call. He hit the free throw to send the game into overtime.

Hanlan nailed a 3-pointer to give BC a 78-76 lead with 1:42 left in the extra session, but Providence scored the final six points - all foul shots - to take the win.

BOX SCORE												
BOSTON COLLEGE 78												
NAME	FG	3FG	FT	R	ΤР	Α	то	MIN				
Odio	1-4	0-1	2-2	3	4	1	0	36				
Anderson	7-12	0-1	7-8	6	21	0	4	37				
Hanlan	6-15	3-6	8-9	2	23	3	4	37				
Dragicevich	2-4	0-1	0-0	0	4	2	2	28				
Rahon	5-10	1-3	2-3	3	13	5	4	39				
Owens	2-2	1-1	0-0	1	5	0	1	22				
Magarity	1-1	1-1	0-1	1	3	0	1	4				
Donahue	0-1	0-1	0-0	0	0	0	0	0+				
Rubin	0-0	0-0	0-0	0	0	0	0	0+				
Heckmann	2-2	0-0	1-1	2	5	0	1	22				
Totals	26-51	6-15	20-24	20	78	11	17	225				

PROVIDENC	PROVIDENCE 82									
NAME	FG	3FG	FT	R	ΤР	Α	то	MIN		
Batts	2-11	0-0	4-4	3	8	1	2	29		
Henton	5-9	0-1	5-7	13	15	2	3	43		
Harris	1-6	0-4	2-2	5	4	4	4	38		
Fortune	4-7	3-6	4-4	2	15	1	0	29		
Cotton	9-20	1-4	9-10	6	28	4	6	45		
Kofane	1-1	0-0	0-1	0	2	0	0	4		
Goldsbroug	h 0-0	0-0	2-2	1	2	0	1	5		
Bancroft	0-0	0-0	1-2	0	1	0	0	10		
Desrosiers	2-2	0-0	3-4	5	7	1	0	22		
Totals	24-56	4-15	30-36	36	82	13	16	225		

		SCORING	1st	2nd	-	Final
		Toledo	40	55	-	95
ian i	5	Boston College	48	44	-	92

November 14, 2013 | Conte Forum | Chestnut Hill, MA

GAME SUMMARY

Sophomore Olivier Hanlan led five Boston College scorers in double figures with 18 points, but the Eagles lost to Toledo, 95-92, in the Regional Round of the 2K Classic benefiting Wounded Warrior Project.

Hanlan was 8-for-9 from the foul line and dished out a team-high six assists. Junior Ryan Anderson and sophomore Joe Rahon both scored 15 points. They had six and five rebounds, respectively. Freshman Garland Owens was 5-for-7 from the floor and had 12 points while junior Patrick Heckmann had 10.

The pace was fast from the opening whistle and the teams traded buckets for the first 11 minutes. Boston College had a 29-26 lead at the 8:33 mark and then the Eagles went on a 10-2 run over the next 2:25 to open up an 11-point lead.

BC took a 48-40 lead into the half.

Hanlan hit a 3-pointer to start the second half but Toledo kept it close the entire way. BC had an 84-76 lead with 3:38 to play before Toledo went on a decisive 14-2 run over the next three minutes to take a 90-86 lead. It was the Rockets first lead since 4-2

Toledo had a 92-89 lead but Heckmann drew a foul attempting a 3-pointer with eight seconds left. He hit the first two but missed the last one to cut the lead to one. Anderson had a pair of foul shots with BC down, 94-91. with two seconds left. He hit the first one and then missed purposely on the second, but Toledo got the rebound to seal the win.

30 11

BOX SCORE										
TOLEDO 95										
NAME	FG	3FG	FT	R	ΤР	Α	то	MIN		
Weatherspoor	4-9	0-0	5-8	4	13	0	1	29		
Boothe	6-10	0-0	5-6	4	17	1	0	34		
Drummond	6-9	1-1	7-7	5	20	1	0	25		
Pearson	4-8	0-0	1-2	3	9	0	2	34		
Brown	8-14	0-2	7-8	2	23	10	1	31		
Williams	1-2	0-1	0-0	0	2	0	1	11		
Lauf	0-0	0-0	4-6	1	4	1	1	16		
Garber	2-2	0-0	0-0	2	4	0	0	9		
Smith	1-2	1-2	0-0	0	3	0	0	11		
Totals	32-56	2-6	29-37	31	95	13	6	200		

BOSTON COLLEGE 92

NAME	FG	3FG	FT	R	ΤР	Α	то	MIN
Odio	4-9	1-5	0-0	3	9	0	0	37
Anderson	4-10	0-2	7-10	5	15	1	1	33
Dragicevich	2-4	1-2	3-3	2	8	1	0	17
Hanlan	4-7	2-4	8-9	4	18	6	3	29
Rahon	4-9	2-6	5-5	6	15	1	5	32
Owens	5-7	1-2	1-1	3	12	0	1	27
Caudill	0-0	0-0	0-0	0	0	0	0	1
Magarity	1-2	0-1	1-3	1	3	1	0	9
Rubin	0-0	0-0	2-2	0	2	0	0	2
Heckmann	2-3	0-1	6-7	2	10	4	0	13
Totals	26-51	7-23	33-40	27	92	14	10	200

Game	

SCORING Final 1st 2nd **Boston College** 36 37 73 Massachusetts 32 54 86

BOSTON COLLEGE 73

0-1 0-1 0-0

8-16

5-11

3-8

1-3 1-2 0-0

0-0 0-0 0-0 0 0 1 0 10

0-0

5-10

6-12 5-5 3-4 1 20 3 3 36

0-0 0-0 0-0 0 0 0 0 1

3-5

0-0

2-2

1-4

12-15 0-0

2-12 0-0

0-0 0-0

0-0 0-0

2-2 3-3 2 11 2 1 27

FG 3FG FT

0-2

1-5 0-1 0-0

BOX SCORE

R TP A TO MIN

0

0 0

R TP A TO MIN

0

5 1 0 17

9 0 0 21

0 0 0

2 10

1 1

0 1

1

29 1

1

1

0 0 1 13

8 2 2 34

19 2 4 29

3

0 0

0 0

1

7 22 3 4 34

2

2

1 2

24-55 8-20 17-22 27 73 14 16 200

2 2 0 2 17

3-4 12 27

4 4 0 0 7

32-65 6-11 16-24 44 86 7 13 200

0-0 0-0 0-0 0 0 0

0-0 0

0-0 0-0 0

2-3 8 12 1 2 34

3-4 4 7 2 5 36

0-0 3-5 2

0-0 0-0 0

1-3 2-4 3

0-0 0-0

FG 3FG FT

1-1 5-6

1-4 8-12

2-4 0-0 3 8 4 1 39

1-6 1-1 7

November 10, 2013 | TD Garden | Boston, MA

NAME

Hanlan

Rahon

Owens

Caudill

Magarity

Donahue

Totals

NAME

Carter

Putnev

Lalanne

Gordon

Williams

Dvson

Esho

Santee

Davis

Berger

Totals

Bergantino

Anderson

Dragicevich 3-9

Cain Carney 1-1

Heckmann 3-6

MASSACHUSETTS 86

Odio

GAME SUMMARY

Junior Ryan Anderson recorded 22 points and seven rebounds as BC lost to UMass, 86-73. in the Coaches vs. Cancer Massachusetts Tripleheader at TD Garden.

Anderson was 8-for-16 from the floor and 5-for-6 from the line. He also had three blocks and three assists. Sophomore Olivier Hanlan scored 19 points and junior Patrick Heckmann had 11 points off the bench.

The first 12 minutes were tight and found the teams tied, 19-19, before Massachusetts scored six unanswered points to take a 25-19 lead with 6:50 left in the half. BC stormed back with a 9-2 run to take a 28-27 lead with Anderson scoring six of the points. The Eagles' lead reached six points with 1:31 to go and they took a 36-32 lead into the break.

Boston College extended its lead early in the second half by scoring nine of the first 13 points to build a 45-36 lead at the 16:44 mark. It was all UMass from there as it tied the game by scoring the next nine points. That was part of a 31-9 run that gave the Minutemen a 67-54 lead with 7:52 left.

The BC deficit never went under 10 points the rest of the way.

UMass was sparked by Cady Lalanne and Chaz Williams in the second half. The pair combined for 33 of the 54 second half points.

Lalanne finished with 27 points and 12 rebounds while Williams scored 20 points. Sampson Carter recorded 12 points and eight boards.

SCORING	1st	2nd	-	Final
Florida Atlantic	34	45	-	79
Boston College	39	43	-	82

November 17, 2013

GAME SUMMARY

Sophomore Olivier Hanlan scored 38 points and classmate Joe Rahon recorded 17 points and seven rebounds to lead Boston College past Florida Atlantic, 82-79, in Conte Forum

Hanlan went 12-for-14 from the line and 11-for-19 from the field. Rahon was 6-for-9 from the floor.

Florida Atlantic scored the game's first seven points, but the Eagles recovered with a 10-0 run triggered by a 3-pointer from junior Alex Dragicevich to take a 12-9 lead at the 13:13 mark. The rest of the half remained tight as the teams traded buckets the rest of the way. Rahon came through with a halfcourt shot at the buzzer to give BC a 39-34 lead into the locker room.

The Eagles held an 11-point lead at the 12:36 mark of the second half. The Owls then went on a 19-9 run to cut the lead to 66-65 with 4:03 left in the game.

Florida Atlantic stayed within five the rest of the way, but BC went 12-for-14 from the foul line down the stretch to maintain the win. Freshman Will Magarity had a big offensive rebound and put-back with 1:25 left to make it 75-71.

Pablo Bertone led Florida Atlantic with 27 points. Justin Raffington logged a doubledouble with 15 points and 11 rebounds, and Dragan Sekelja had 11 points.

#WeAreBC

Conte Forum Chestnut Hill, MA										
BOX SCORE										
FLORIDA ATLANTIC 79										
NAME	FG	3FG	FT	R	ΤР	А	то	MIN		
Raffington	5-9	0-1	5-6	11	15	0	1	30		
Sekelja	4-7	0-0	3-6	3	11	2	3	34		
Botley	1-5	0-3	2-2	3	4	2	1	29		
Morrow	0-2	0-0	2-2	2	2	2	0	17		
Bertone	10-20	3-5	4-5	2	27	1	2	36		
Johnson	3-8	1-2	2-2	1	9	0	0	18		
Lacunza	0-1	0-0	0-0	0	0	0	0	6		
Trapp	3-4	0-0	1-2	4	7	1	1	17		
Penn	2-2	0-0	0-0	1	4	0	0	13		

28-58 4-11 19-25 36 79 8 8 200

11 27

BOSTON COLLEGE 82

Totals

DOSTON CO	LLEGE	82						
NAME	FG	3FG	FT	R	ΤР	Α	то	MIN
Owens	2-4	0-1	0-0	1	4	2	0	22
Anderson	2-10	0-0	3-4	7	7	2	1	27
Hanlan	11-19	4-10	12-14	4	38	2	2	37
Rahon	6-9	2-3	3-3	7	17	1	1	35
Heckmann	0-2	0-2	6-6	2	6	1	2	21
Caudill	1-2	0-0	0-0	0	2	0	0	8
Magarity	1-1	0-0	0-0	2	2	0	1	16
Jackson	1-6	1-5	0-0	3	3	4	0	16
Dragicevich	1-1	1-1	0-0	0	3	2	1	14
Rubin	0-1	0-0	0-0	1	0	0	0	4
Totals	25-55	8-22	24-27	31	82	14	8	200

SCORING	1st	2nd	-	Final
#18/18 Connecticut	37	35	-	72
Boston College	34	36	-	70

November 21, 2013 | Madison Square Garden | New York, NY

GAME SUMMARY Junior Ryan Anderson had 22 points and seven rebounds but Boston College lost to #18/18 Connecticut, 72-70, in the 2K Classic benefiting Wounded Warrior Project at Madison Square Garden.

Anderson was a perfect 11-for-11 from the foul line. Sophomore **Olivier Hanlan** scored 19 points and junior **Alex Dragicevich** had 10.

Connecticut had a 51-40 lead with 12:51 to play but BC was able to cut the deficit to 68-65 with 1:40 remaining. A couple of Hanlan free throws made it 68-67 with 42 seconds left, and then Shabazz Napier hit one of two foul shots to make it a two-point game.

A Hanlan drive to the hoop rimmed out and then Ryan Boatright hit a pair of free throws to make it 71-67 with eight seconds to go. Hanlan hit a tough 3-pointer to cut it to one, and a Napier foul shot gave UConn another two-point lead. BC had one last chance, but Boatright blocked junior Lonnie Jackson's 3-pointer as time expired.

Deandre Daniels scored a game-high 23 points for the Huskies while Napier had 20.

		BO	k sco	RE				
CONNECTIO	CUT 72							
NAME	FG	3FG	FT	R	ΤР	А	то	MIN
Volan	1-2	0-0	0-0	2	2	0	0	11
Daniels	8-15	2-5	5-5	6	23	0	2	34
Boatright	2-8	0-2	5-6	5	9	4	1	32
Vapier	6-17	0-3	8-10	4	20	2	0	38
Calhoun	2-8	0-2	5-6	3	9	0	0	28
Samuel	0-0	0-0	0-0	0	0	0	0	3
Giffey	1-3	1-2	2-2	1	5	0	0	16
Dlander	0-0	0-0	0-0	0	0	0	0	3
acey	1-1	0-0	0-0	1	2	0	0	4
Kromah	0-1	0-0	0-0	1	0	1	0	17
Brimah	1-1	0-0	0-0	1	2	0	0	14
lotals	22-56	3-14	25-29	32	72	7	3	200

BOSTON COLLEGE 70

NAME	FG	3FG	FT	R	ΤР	Α	то	MIN
Magarity	3-5	0-2	0-0	4	6	3	0	17
Anderson	5-8	1-2	11-11	7	22	1	2	30
Owens	0-1	0-0	0-0	1	0	1	0	20
Hanlan	5-14	2-4	7-8	5	19	3	1	36
Rubin	1-3	1-3	0-0	1	3	0	0	8
Odio	1-2	0-0	0-0	1	2	1	0	15
Caudill	0-0	0-0	0-0	0	0	0	0	3
Jackson	2-6	2-6	2-2	2	8	2	2	22
Dragicevich	2-3	2-3	4-4	3	10	1	2	25
Rahon	0-6	0-5	0-0	1	0	1	2	23
Heckmann	0-0	0-0	0-0	0	0	0	0	1
Totals	19-48	8-25	24-25	33	70	13	10	200

	SCORING	1st	2nd	OT	-	Final
	Sacred Heart	34	27	6	-	67
5	Boston College	27	34	14	-	75

November 26, 2013 | Conte Forum | Chestnut Hill, MA

GAME SUMMARY

Junior **Ryan Anderson** recorded game highs of 28 points and 11 rebounds to lead Boston College past Sacred Heart in overtime, 75-67, in Conte Forum.

Anderson was 8-for-13 from the floor and 12-for-14 from the foul line. It was his 16th career double-double. Sophomore **Joe Rahon** scored 19 points and outscored the Pioneers in overtime, 9-6. He was 7-for-8 from the line. Sophomore **Olivier Hanlan** had 15 points, five rebounds and four assists.

Sacred Heart was hot from the field to start the game, going 11-for-15 and hitting its first six 3-pointers. The Pioneers had a 17-14 lead and then scored the next seven points to build a 10-point lead at the 11:26 mark. Chris Evans had five of the points in the run.

The Pioneers kept the cushion the rest of the half, but Boston College cut the lead to 34-27 on the last possession when freshman Sam Donahue found classmate Garland Owens in the lane for a layup.

BC started the second half on a 10-2 run to earn its first lead of the game, 37-36. Hanlan had four of the points in that span. Regulation was tight the rest of the way and neither team scored in the last 2:48.

Rahon and the Eagles took over in the overtime period. Junior **Lonnie Jackson** opened the frame with a 3-pointer and BC stretched its lead to 71-63 with 1:23 left. The Pioneers never got closer than six points.

		BO	x sco	RE				
SACRED HE	ART 67							
NAME	FG	3FG	FT	R	ΤР	Α	то	MIN
Montes	1-5	0-2	0-0	1	2	1	1	12
Walton	0-0	0-0	0-0	2	0	0	2	17
Kelley	2-12	0-3	2-2	3	6	3	5	35
Gaetano	5-11	4-7	2-2	3	16	4	1	41
Evans	5-10	2-4	6-7	4	18	0	3	37
Abdel Latif	1-1	0-0	1-2	3	3	0	0	14
Edukugho	1-1	0-0	1-5	3	3	0	2	14
Glowiak	5-9	2-5	3-3	7	15	1	1	34
Falzon	2-6	0-0	0-0	1	4	0	0	21
Totals	22-55	8-21	15-21	29	67	9	15	225
BOSTON CO	DLLEGE	75						
NAME	EC	250	CT.	D	то	۸	то	84181

NAME	FG	3FG	FT	R	ΤР	Α	то	MIN
Magarity	1-2	0-0	1-2	0	3	2	0	19
Anderson	8-13	0-3	12-14	11	28	1	4	40
Hanlan	4-10	1-5	6-6	5	15	4	4	42
Dragicevich	0-2	0-2	0-2	2	0	0	0	15
Rahon	5-8	2-5	7-8	3	19	2	0	34
Owens	1-1	0-0	0-0	4	2	0	0	21
Odio	0-1	0-0	0-0	2	0	1	2	20
Caudill	0-0	0-0	0-0	0	0	0	0	2
Donahue	0-1	0-1	0-0	0	0	1	0	1
Jackson	1-6	1-4	0-0	3	3	1	2	22
Rubin	0-0	0-0	0-0	0	0	0	0	1
Heckmann	2-4	1-3	0-0	2	5	0	1	8
Totals	22-48	5-23	26-32	33	75	12	13	225

6	
š	
8	
Ō	
G	

November 22, 2013	Madi	son Square Gar	den Ne	w York, NY
Washington	34	44	-	78
Boston College	46	43	-	89
SCORING	1st	2nd	-	Final

GAME SUMMARY

Sophomore **Joe Rahon** scored 22 points, including four 3-pointers in Boston College's first-half barrage from beyond the arc, and the Eagles beat Washington 89-78 in the thirdplace game of the 2K Classic benefiting the Wounded Warrior Project.

The Eagles started the game by making eight of 11 3-point attempts, including Rahon making four in as many attempts in a 2:40 span as Boston College went on to a 46-34 halftime lead.

Boston College cooled off from long range in the second half (3 of 10) but the Huskies never got closer than nine points as the Eagles went 6 of 6 from the free-throw line in the final 2 minutes.

Sophomore Olivier Hanlan had 20 points for Boston College while junior Ryan Anderson had 18 and seven rebounds. C.J. Wilcox had a career-high 30 points.

going 6 of 7 on 3s, for the Huskies. Boston College led by as many as 18 points

-- 59-41 with 15:04 to play -- and Washington was never able to get closer than nine points. The last time the Huskies were that close was 78-69 with 3:25 left and Lonnie Jackson hit a 3 and then the Eagles started their run of free throws.

Boston College shot 55.9 percent for the game (33 of 59), while the Huskies shot 49.2 percent (29 of 59).

		BOX	SCO	RE				
BOSTON CO	LLEGE	89						
NAME	FG	3FG	FT	R	ТΡ	Α	то	MIN
Magarity	3-6	0-1	0-0	4	6	1	3	17
Anderson	7-11	1-1	3-4	7	18	3	1	30
Hanlan	7-13	2-7	4-5	2	20	4	0	37
Dragicevich	4-8	1-5	0-0	4	9	1	0	34
Rahon	8-12	4-6	2-2	4	22	3	4	36
Owens	0-0	0-0	0-0	0	0	0	1	1
Odio	0-0	0-0	0-0	1	0	1	0	13
Caudill	1-2	0-0	2-2	1	4	0	0	5
Jackson	3-7	3-5	1-2	7	10	2	0	20
Heckmann	0-0	0-0	0-0	1	0	0	0	7
Totals	33-59	11-25	12-15	34	89	15	9	200

ON 78							
FG	3FG	FT	R	ΤР	Α	то	MIN
3-6	0-0	2-2	6	8	2	1	26
s 3-9	0-0	0-0	3	6	5	1	32
4-6	1-1	1-2	8	10	4	0	38
3-10	1-2	3-6	5	10	4	2	31
11-17	6-7	2-2	1	30	4	1	38
4-8	2-4	1-2	1	11	0	1	21
0-1	0-1	0-0	0	0	0	0	1
0-0	0-0	0-0	0	0	0	0	2
1-2	0-0	1-2	1	3	0	1	11
29-59	10-15	10-16	27	78	19	9	200
	FG 3-6 55 3-9 4-6 3-10 11-17 4-8 0-1 0-0 1-2	FG 3FG 3-6 0-0 3s 3-9 0-0 4-6 1-1 3-10 1-2 11-17 6-7 4-8 2-4 0-1 0-1 0-0 0-0 1-2 0-0	FG 3FG FT 3-6 0-0 2-2 is 3-9 0-0 0-0 4-6 1-1 1-2 3-10 1-2 3-6 11-17 6-7 2-2 4-8 2-4 1-2 0-1 0-1 0-0 0-1 0-1 0-0 0-0 0-0 0-0 1-2 0-0 1-2	FG 3FG FT R 3-6 0-0 2-2 6 is 3-9 0-0 0-0 3 4-6 1-1 1-2 8 3-10 1-2 3-6 5 11-17 6-7 2-2 1 4-8 2-4 1-2 1 0-1 0-1 0-0 0 0-0 0-0 0-0 0	FG 3FG FT R TP 3-6 0-0 2-2 6 8 is 3-9 0-0 0-0 3 6 4-6 1-1 1-2 8 10 3-10 1-2 3-6 5 10 11-17 6-7 2-2 1 30 4-8 2-4 1-2 1 11 0-1 0-1 0-0 0 0 0-10 0-0 0 0 0 1-2 0-0 1-2 1 3	FG 3FG FT R TP A 3-6 0-0 2-2 6 8 2 is 3-9 0-0 0-0 3 6 5 4-6 1-1 1-2 8 10 4 3-10 1-2 3-6 5 10 4 1-17 6-7 2-2 1 30 4 4-8 2-4 1-2 1 11 0 0-1 0-1 0-0 0 0 0 0 0-0 0-0 0-0 0 0 0 0 0 1-2 0-0 1-2 1 3 0 0	FG 3FG FT R TP A TO 3-6 0-0 2-2 6 8 2 1 is 3-9 0-0 0-0 3 6 5 1 4-6 1-1 1-2 8 10 4 0 3-10 1-2 3-6 5 10 4 2 11-17 6-7 2-2 1 30 4 1 4-8 2-4 1-2 1 11 0 1 0-1 0-1 0-0 0 0 0 0 0 0-1 0-1 0-0 0 0 0 0 1 1-2 0-0 1-2 1 3 0 1

	SCORING	1st	2nd	-	Final
	Boston College	34	33	-	67
5	Purdue	49	39	-	88

December 4, 2013 | Mackey Arena | West Lafayette, IN

GAME SUMMARY

Junior **Ryan Anderson** scored 16 points as the Boston College men's basketball team lost at Purdue, 88-67, in the Big Ten/ACC Challenge at Mackey Arena.

Anderson also brought in six rebounds. Sophomore Olivier Hanlan had 15 points to go along with eight boards. Junior Alex Dragicevich scored 13 points while classmate Eddie Odio had his most complete game of the season with seven points, six rebounds and three blocks.

The two teams were tied midway through the first half, 20-20, before Purdue went on a 21-5 run over the next six minutes to take a 41-25 lead with 4:31 to go. Kendall Stephens had the first eight points of the run.

The Boilermakers took a 49-34 lead into the half and maintained that lead the rest of the way. The closest BC got was 13 points which it did twice.

Terone Johnson led all scorers with 18 for Purdue. Ronnie Johnson had 15 points and six assists, and Jay Simpson tallied eight points and eight rebounds.

					·			
		вох	SCOR	E				
BOSTON CO	LLEGE	67						
NAME	FG	3FG	FT	R	ΤР	Α	то	MIN
Odio	3-5	1-2	0-0	6	7	1	2	27
Anderson	4-7	0-0	8-10	5	16	0	1	25
Hanlan	6-15	1-5	2-3	8	15	3	3	36
Dragicevich	4-8	3-7	2-5	1	13	1	1	20
Rahon	1-6	1-4	0-0	4	3	3	1	31
Owens	0-3	0-2	0-0	2	0	0	1	11
Perpiglia	1-1	0-0	0-0	0	2	0	0	1
Caudill	0-2	0-0	2-2	2	2	1	1	3
Magarity	1-2	0-1	2-3	3	4	0	2	12
Cain Carney		0-0	0-0	0	0	0	0	1
Jacobs	0-0	0-0	0-0	0	0	0	0	1
Donahue	0-2	0-2	0-0	2	0	0	0	3
Jackson	2-4	1-3	0-1	2	5	3	1	18
Rubin	0-2	0-1	0-0	0	0	1	0	7
Heckmann	0-1	0-0	0-0	0	0	0	0	4
Totals	22-58	7-27	16-24	37	67	13	13	200
Totals PURDUE 88	22-58	7-27	16-24	37	67	13	13	200
PURDUE 88 NAME	FG	3FG	FT	R	тр	A	то	MIN
PURDUE 88	FG n 3-4	3FG 1-1	FT 0-0	R 3	TP 7	A 1	TO 0	MIN 22
PURDUE 88 NAME Smothermai Simpson	FG n 3-4 4-9	3FG 1-1 0-0	FT 0-0 0-1	R 3 8	TP 7 8	A 1 1	TO 0 0	MIN 22 17
PURDUE 88 NAME Smotherma Simpson T. Johnson	FG n 3-4 4-9 8-15	3FG 1-1 0-0 1-3	FT 0-0 0-1 1-1	R 3 8 3	TP 7 8 18	A 1 1 1	TO 0 0 0	MIN 22 17 27
PURDUE 88 NAME Smothermat Simpson T. Johnson R. Johnson	FG n 3-4 4-9 8-15 5-12	3FG 1-1 0-0 1-3 0-1	FT 0-0 0-1 1-1 5-8	R 3 8 3 3	TP 7 8 18 15	A 1 1 1 6	TO 0 0 0 4	MIN 22 17 27 29
PURDUE 88 NAME Smothermai Simpson T. Johnson R. Johnson Stephens	FG n 3-4 4-9 8-15 5-12 4-5	3FG 1-1 0-0 1-3 0-1 3-3	FT 0-0 0-1 1-1 5-8 0-0	R 3 8 3 3 1	TP 7 8 18 15 11	A 1 1 1 6 0	TO 0 0 0 4 0	MIN 22 17 27 29 10
PURDUE 88 NAME Smothermar Simpson T. Johnson R. Johnson Stephens Carter	FG n 3-4 4-9 8-15 5-12 4-5 2-6	3FG 1-1 0-0 1-3 0-1 3-3 2-4	FT 0-0 0-1 1-1 5-8 0-0 0-0	R 3 3 3 1 0	TP 7 8 18 15 11 6	A 1 1 6 0 1	TO 0 0 4 0 0	MIN 22 17 27 29 10 15
PURDUE 88 NAME Smotherman Simpson T. Johnson R. Johnson Stephens Carter McKeeman	FG n 3-4 4-9 8-15 5-12 4-5 2-6 0-0	3FG 1-1 0-0 1-3 0-1 3-3 2-4 0-0	FT 0-0 0-1 1-1 5-8 0-0 0-0 0-0	R 3 3 3 1 0 1	TP 7 8 18 15 11 6 0	A 1 1 1 6 0 1 0	TO 0 0 4 0 0 0	MIN 22 17 27 29 10 15 2
PURDUE 88 NAME Smothermal Simpson T. Johnson R. Johnson Stephens Carter McKeeman Toyra	FG n 3-4 4-9 8-15 5-12 4-5 2-6 0-0 0-0	3FG 1-1 0-0 1-3 0-1 3-3 2-4 0-0 0-0	FT 0-0 0-1 1-1 5-8 0-0 0-0 0-0 0-0 0-0	R 3 3 1 0 1 0	TP 7 8 18 15 11 6 0 0	A 1 1 1 6 0 1 0 0	TO 0 0 0 4 0 0 0 0 0	MIN 22 17 27 29 10 15 2 1
PURDUE 88 NAME Smotherman Simpson T. Johnson R. Johnson Stephens Carter McKeeman Toyra Scott	FG n 3-4 4-9 8-15 5-12 4-5 2-6 0-0 0-0 2-5	3FG 1-1 0-0 1-3 0-1 3-3 2-4 0-0 0-0 0-0 0-0	FT 0-0 0-1 1-1 5-8 0-0 0-0 0-0 0-0 0-0 0-0	R 3 8 3 3 1 0 1 0 0 0	TP 7 8 18 15 11 6 0 0 4	A 1 1 1 6 0 1 0 0 2	TO 0 0 0 4 0 0 0 0 0 0	MIN 22 17 27 29 10 15 2 1 13
PURDUE 88 NAME Smotherman Simpson T. Johnson R. Johnson Stephens Carter McKeeman Toyra Scott Hammons	FG n 3-4 4-9 8-15 5-12 4-5 2-6 0-0 0-0 2-5 3-4	3FG 1-1 0-0 1-3 0-1 3-3 2-4 0-0 0-0 0-0 0-0	FT 0-0 0-1 1-1 5-8 0-0 0-0 0-0 0-0 0-0 0-0 1-2	R 3 8 3 1 0 1 0 0 8	TP 7 8 18 15 11 6 0 0 4 7	A 1 1 1 6 0 1 0 0 2 3	TO 0 0 4 0 0 0 0 0 0 0 0	MIN 22 17 27 29 10 15 2 1 13 20
PURDUE 88 NAME Smothermai Simpson T. Johnson R. Johnson Stephens Carter McKeeman Toyra Scott Hammons Brown	FG n 3-4 4-9 8-15 5-12 4-5 2-6 0-0 0-0 2-5 3-4 1-1	3FG 1-1 0-0 1-3 0-1 3-3 2-4 0-0 0-0 0-0 0-0 0-1 0-0	FT 0-0 0-1 1-1 5-8 0-0 0-0 0-0 0-0 0-0 0-0 1-2 0-0	R 3 8 3 3 1 0 1 0 0 8 0	TP 7 8 18 15 11 6 0 0 4 7 2	A 1 1 1 6 0 1 0 0 2 3 0	TO 0 0 0 4 0 0 0 0 0 0 0 0 0	MIN 22 17 27 29 10 15 2 1 13 20 1
PURDUE 88 NAME Smothermai Simpson T. Johnson R. Johnson Stephens Carter McKeeman Toyra Scott Hammons Brown Beshears	FG n 3-4 4-9 8-15 5-12 4-5 2-6 0-0 0-0 2-5 3-4 1-1 0-0	3FG 1-1 0-0 1-3 0-1 3-3 2-4 0-0 0-0 0-0 0-0 0-1 0-0 0-0	FT 0-0 0-1 1-1 5-8 0-0 0-0 0-0 0-0 0-0 0-0 1-2 0-0 0-0	R 3 8 3 3 1 0 1 0 8 0 0 8 0 0	TP 7 8 18 15 11 6 0 4 7 2 0	A 1 1 1 6 0 1 0 0 2 3 0 0	TO 0 0 0 4 0 0 0 0 0 0 0 0 0 0	MIN 22 17 27 29 10 15 2 1 13 20 1 1 1
PURDUE 88 NAME Smotherman Simpson T. Johnson R. Johnson Stephens Carter McKeeman Toyra Scott Hammons Brown Beshears Peck	FG n 3-4 4-9 8-15 5-12 4-5 2-6 0-0 0-0 2-5 3-4 1-1 0-0 2-4	3FG 1-1 0-0 1-3 0-1 3-3 2-4 0-0 0-0 0-0 0-0 0-1 0-0 0-0 0-1	FT 0-0 0-1 1-1 5-8 0-0 0-0 0-0 0-0 0-0 0-0 1-2 0-0 0-0 0-0 0-0	R 3 8 3 3 1 0 1 0 8 0 0 4	TP 7 8 18 15 11 6 0 4 7 2 0 4	A 1 1 1 6 0 1 0 0 2 3 0 0 0 0	TO 0 0 0 4 0 0 0 0 0 0 0 0 0 0 1	MIN 22 17 27 29 10 15 2 1 13 20 1 1 1 17
PURDUE 88 NAME Smothermai Simpson T. Johnson R. Johnson Stephens Carter McKeeman Toyra Scott Hammons Brown Beshears	FG n 3-4 4-9 8-15 5-12 4-5 2-6 0-0 0-0 2-5 3-4 1-1 0-0	3FG 1-1 0-0 1-3 0-1 3-3 2-4 0-0 0-0 0-0 0-0 0-1 0-0 0-0	FT 0-0 0-1 1-1 5-8 0-0 0-0 0-0 0-0 0-0 0-0 1-2 0-0 0-0	R 3 8 3 3 1 0 1 0 8 0 0 8 0 0	TP 7 8 18 15 11 6 0 4 7 2 0	A 1 1 1 6 0 1 0 0 2 3 0 0	TO 0 0 0 4 0 0 0 0 0 0 0 0 0 0	MIN 22 17 27 29 10 15 2 1 13 20 1 1 1

36-69 7-14 9-15 39 88 20 8 200

Totals

SCORING	1st	2nd	-	Final
Boston College	32	30	-	62
USC	32	46	-	78

December 8, 2013 | Galen Center | Los Angeles, CA

GAME SUMMARY			BO	(sco	RE				
Sophomore Joe Rahon recorded 11 points,	BOSTON CC	LLEGE	62						
nine assists and six rebounds as the Boston	NAME	FG	3FG	FT	R	ΤР	Α	то	MIN
College men's basketball team lost at USC,	Odio	2-5	1-2	0-0	4	5	1	0	26
78-62, in the Galen Center.	Anderson	5-11	1-3	2-5	3	13	0	1	23
Rahon's nine assists were a career high.	Jackson	3-10	3-9	0-0	2	9	1	1	26
Junior KC Caudill set career highs with	Dragicevich	0-4	0-4	0-0	1	0	0	0	15
11 points and five rebounds. Junior Ryan	Rahon	5-12	1-7	0-0	6	11	9	2	39
Anderson led the team with 13 points.	Owens	0-0	0-0	0-0	0	0	0	0	0+
Boston College opened the game on an	Caudill	3-5	0-0	5-8	5	11	2	2	21
11-4 run over the first 4:11. Anderson and	Magarity	1-2	0-0	2-2	0	4	0	0	6
Rahon combined for the 11 points and BC's	Hanlan	2-5	2-5	0-0	4	6	0	3	29
California players scored the first 13. USC	Rubin	1-3	1-3	0-0	1	3	0	0	9
settled in and eventually tied the game, 20-20,	Heckmann	0-2	0-2	0-0	1	0	0	1	6
midway through the half.	Totals	22-59	9-35	9-15	27	62	13	10	200
BC responded with five-straight points,									
but then the Trojans responded with seven	USC 78								
unanswered of their own to take its first lead	NAME	FG	3FG	FT	R	ΤР	Α	то	MIN
1									

with 3:45 left. D.J. Haley started the run with an and-one on a layup. Rahon hit a runner as time expired to tie the game, 32-32, at halftime.

The Trojans started the second half on an 11-3 run to take a 43-35 lead at the 17:20 mark. The Eagles never cut the game to one possession the rest of the way.

USC had five players in double figures. led by Julian Jacobs with 16 points. He also had eight rebounds and five assists. Nikola Jovanovic had 15 points while Pe'Shon Howard and Roschon Prince had 14 apiece.

Anderson	5-11	1-3	2-5	3	13	0	1	23	
Jackson	3-10	3-9	0-0	2	9	1	1	26	
Dragicevich	0-4	0-4	0-0	1	0	0	0	15	
Rahon	5-12	1-7	0-0	6	11	9	2	39	
Owens	0-0	0-0	0-0	0	0	0	0	0+	
Caudill	3-5	0-0	5-8	5	11	2	2	21	
Magarity	1-2	0-0	2-2	0	4	0	0	6	
Hanlan	2-5	2-5	0-0	4	6	0	3	29	
Rubin	1-3	1-3	0-0	1	3	0	0	9	
Heckmann	0-2	0-2	0-0	1	0	0	1	6	
Totals	22-59	9-35	9-15	27	62	13	10	200	
USC 78									
USC 78 NAME	FG	3FG	FT	R	ΤР	A	то	MIN	
	FG 6-11	3FG 0-2	FT 3-3	R 7	TP 15	A 1	то 0	MIN 23	
NAME									
NAME Jovanovic	6-11	0-2	3-3	7	15	1	0	23	
NAME Jovanovic Oraby	6-11 2-5	0-2 0-0	3-3 0-1	7 5	15 4	1 1	0 3	23 23	
NAME Jovanovic Oraby Howard	6-11 2-5 4-12	0-2 0-0 3-9	3-3 0-1 3-4	7 5 2	15 4 14	1 1 4	0 3 3	23 23 35	
NAME Jovanovic Oraby Howard Jacobs	6-11 2-5 4-12 5-7	0-2 0-0 3-9 2-2	3-3 0-1 3-4 4-6	7 5 2 8	15 4 14 16	1 1 4 5	0 3 3 4	23 23 35 36	
NAME Jovanovic Oraby Howard Jacobs Wesley	6-11 2-5 4-12 5-7 5-12	0-2 0-0 3-9 2-2 1-2	3-3 0-1 3-4 4-6 1-2	7 5 2 8 5	15 4 14 16 12	1 1 4 5 3	0 3 3 4 2	23 23 35 36 38	
NAME Jovanovic Oraby Howard Jacobs Wesley Prince	6-11 2-5 4-12 5-7 5-12 4-7	0-2 0-0 3-9 2-2 1-2 0-0	3-3 0-1 3-4 4-6 1-2 6-6	7 5 2 8 5 5	15 4 14 16 12 14	1 1 4 5 3 0	0 3 3 4 2 0	23 23 35 36 38 19	
NAME Jovanovic Oraby Howard Jacobs Wesley Prince Bryan	6-11 2-5 4-12 5-7 5-12 4-7 0-1	0-2 0-0 3-9 2-2 1-2 0-0 0-1	3-3 0-1 3-4 4-6 1-2 6-6 0-0	7 5 2 8 5 5 0	15 4 14 16 12 14 0	1 1 4 5 3 0 1	0 3 4 2 0 0	23 23 35 36 38 19 5	

SCORING	1st	2nd	-	Final
Philadelphia Univ.	25	25	-	50
Boston College	33	34	-	67

December 15, 2013 | Conte Forum | Chestnut Hill, MA

Totals

GAME SUMMARY

Sophomore Olivier Hanlan led the Eagles with 14 points and junior Rvan Anderson recorded his 17th career double-double as Boston College defeated Philadelphia University, 67-50, at Conte Forum.

Hanlan also tallied six rebounds and four assists. Anderson recorded 10 points and 13 rebounds. Junior Alex Dragicevich had 12 points and four rebounds, and freshman Will Magarity scored 10 points off the bench.

Boston College opened the game on a 12-4 run over the first 5:43. Hanlan had five of those points and Magarity had four. The Eagles' lead reached nine points at 19-10 midway through the half, but Philadelphia was able to cut the lead to 24-21 with 2:48 remaining.

BC went on a quick 9-4 run to close out the half to take a 33-25 lead into the locker room.

The Rams whittled the lead down to 43-41 with 11:32 left in the game, but BC scored 12 of the next 13 points to build a 55-42 lead at the 7:09 mark. Hanlan and Dragicevich both connected on 3-pointers in the decisive run. Philadelphia never got closer than eight

points the rest of the way.

30 11

The Rams were led by Derek Johnson who had 15 points and seven rebounds. Nick Christian scored 12 points and Nick Schlitzer added 10.

		BOX	sco	RE				
PHILADELPH	HIA 50							
NAME	FG	3FG	FT	R	ТΡ	Α	то	MIN
Alexis	3-9	0-0	0-0	6	6	1	2	32
Johnson	5-15	3-9	2-4	7	15	3	1	40
Gibbs	3-8	1-5	0-0	1	7	4	1	40
Christian	5-11	0-3	2-2	4	12	1	0	40
Schlitzer	4-13	0-6	2-2	2	10	1	1	40
Huggins	0-1	0-0	0-0	2	0	0	0	8
Totals	20-57	4-23	6-8	24	50	10	5	200
BOSTON COLLEGE 67								
200101100	LECOL							
NAME	FG	3FG	FT	R	ΤР	А	то	MIN
			FT 0-3	R 13	TP 10	A 2	то 0	MIN 29
NAME	FG	3FG						
NAME Anderson	FG 5-11	3FG 0-0	0-3	13	10	2	0	29
NAME Anderson Dragicevich	FG 5-11 4-6	3FG 0-0 4-5	0-3 0-0	13 4	10 12	2 4	0	29 21
NAME Anderson Dragicevich Caudill	FG 5-11 4-6 0-2	3FG 0-0 4-5 0-0	0-3 0-0 0-0	13 4 2	10 12 0	2 4 1	0 2 1	29 21 14
NAME Anderson Dragicevich Caudill Hanlan	FG 5-11 4-6 0-2 5-13	3FG 0-0 4-5 0-0 2-8	0-3 0-0 0-0 2-2	13 4 2 6	10 12 0 14	2 4 1 4	0 2 1 4	29 21 14 38
NAME Anderson Dragicevich Caudill Hanlan Rahon	FG 5-11 4-6 0-2 5-13 0-1	3FG 0-0 4-5 0-0 2-8 0-1	0-3 0-0 0-0 2-2 0-0	13 4 2 6 2	10 12 0 14 0	2 4 1 4 1	0 2 1 4 2	29 21 14 38 16
NAME Anderson Dragicevich Caudill Hanlan Rahon Owens	FG 5-11 4-6 0-2 5-13 0-1 4-5	3FG 0-0 4-5 0-0 2-8 0-1 1-2	0-3 0-0 0-0 2-2 0-0 0-0	13 4 2 6 2 4	10 12 0 14 0 9	2 4 1 4 1	0 2 1 4 2 0	29 21 14 38 16 20
NAME Anderson Dragicevich Caudill Hanlan Rahon Owens Odio	FG 5-11 4-6 0-2 5-13 0-1 4-5 1-2	3FG 0-0 4-5 0-0 2-8 0-1 1-2 0-1	0-3 0-0 0-0 2-2 0-0 0-0 3-4	13 4 2 6 2 4 5	10 12 0 14 0 9 5	2 4 1 4 1 1 1	0 2 1 4 2 0 3	29 21 14 38 16 20 25
NAME Anderson Dragicevich Caudill Hanlan Rahon Owens Odio Magarity	FG 5-11 4-6 0-2 5-13 0-1 4-5 1-2 5-7	3FG 0-0 4-5 0-0 2-8 0-1 1-2 0-1 0-0	0-3 0-0 2-2 0-0 0-0 3-4 0-0	13 4 2 6 2 4 5 2	10 12 0 14 0 9 5 10	2 4 1 4 1 1 1 0	0 2 1 4 2 0 3 0	29 21 14 38 16 20 25 12

27-54 8-22 5-9 43 67 19 14 200

	SCORING	1st	2nd	-	Final
	Maryland	42	46	-	88
U	Boston College	36	44	-	80

NAME

Wells

Cleare

Peters

Layman

Mitchell

Faust

Ram

Graham

BOSTON COLLEGE 80

Totals

NAME

Anderson

Smotrvcz

December 12, 2013 | Conte Forum | Chestnut Hill, MA

FG

3-8

MARYLAND 88

BOX SCORE

R TP A TO MIN

2 12

26

36

17 1

3

9 1 1 23

2 14 3

2 0

1 12-18 1-3 8-11 5 33 0 2 35

3FG FT

3-7 0-0

5-8 0-0 4-5

1-3 0-0 0-0 4

1-1 0-0 2-2 4 4 0

5-10 2-5 1-2 2 13 0 0

4-9 2-7 1-2 2 11 1 2 29

0-0 0-0 0-0 0 0 1 0 1

1-1 0-0 0-0 4 2 0 0 21

32-58 8-22 16-22 29 88 6 11 200

FG 3FG FT R TP A TO MIN

6-8 0-1 2-2 8 14 2 1 31

Dragicevich 0-2 0-2 3-4 0 3 0 0 14

GAME SUMMARY

Sophomore Olivier Hanlan scored 26 points and freshman Garland Owens added 16 as Boston College lost to Marvland, 88-80. in Conte Forum.

Hanlan also dished out a career-high eight assists and added five rebounds. He was 15-for-16 from the stripe. Owens' 16 points was a season high. He was 6-for-8 from the field and 4-for-5 from beyond the arc. Junior Ryan Anderson recorded 14 points and eight rebounds, and became the 40th player in Boston College history to score 1,000 points.

Maryland held an early 7-6 lead and then went on a 16-5 run to give it a 23-11 advantage at the 12:07 mark. BC recovered with a 16-6 run surged by an alley-oop and two treys by Owens to close the gap to 27-25 with 5:23 left in the half.

The Terrapins answered back in the fina minutes of the half to take a 42-36 lead into the locker room.

Maryland was ahead, 56-49, with 12:02 the clock when Boston College scored the n eight points to take its first lead of the game 57-56. Owens had six of those points during the stretch.

Anderson hit a jumper to tie the game at 70 - his 1,000th point - with 4:41 left to play The Terps scored the next two baskets and never lost the lead again.

Maryland was led by Dez Wells who scored a game-high 33 points to go along with five rebounds.

	Caudill	2-2	0-0	0-0	3	4	0	2	18
l .	Hanlan	5-14	1-4	15-16	5	26	8	4	35
0	Rahon	3-9	2-7	1-2	2	9	4	2	32
	Owens	6-8	4-5	0-0	3	16	1	0	19
on	Odio	0-0	0-0	0-1	1	0	0	0	14
next	Magarity	1-4	0-1	0-0	1	2	1	0	18
ie,	Jackson	1-2	0-1	1-2	2	3	1	0	14
g	Rubin	0-0	0-0	0-0	0	0	0	0	1
	Heckmann	1-2	1-1	0-0	0	3	0	0	4
at	Totals	25-51	8-22	22-27	28	80	17	9	200
у.									

SCORING	1st	2nd	-	Final
Boston College	24	43	-	67
Auburn	37	40	-	77

December 22, 2013 | Auburn Arena | Auburn, Al

GAME SUMMARY

Sophomore Olivier Hanlan scored 28 points as Boston College lost at Auburn, 77-67, at Auburn Arena.

Hanlan was 8-for-14 from the floor and 9-for-11 from the foul line. Twenty of his points came in the second half. Junior Rvan Anderson had 11 points and six rebounds.

The first half was fairly tight the entire way but Auburn held the lead for the last 10 minutes. Hanlan cut the BC deficit to 28-24 at the 3:31 mark with a pair of free throws, but the Tigers scored the last nine points of the half to build a 37-24 lead. Tahj Shamsid-Deen hit a 3-pointer as time expired.

Auburn started where it left off in the second half and scored the first seven points to build a 44-24 lead. Boston College responded with the next seven points to stop the bleeding. Freshman Will Magarity had four of the points and Hanlan capped the run with a 3-pointer.

Auburn held a 56-38 lead with 14:10 left in the game. but BC went on a 15-5 run over the next eight minutes to cut it to 61-53. Hanlan had six of the points in that run. The Eagles ran out of gas though and couldn't get closer than eight points the rest of the way.

KT Harrell led all scorers with 29 points for Auburn. Chris Denson added 15 and Shamsid-Deen had 14.

	II AIC	IIa		Jui	, /			
		BOX	SCOR	RE				
BOSTON CO	ILLEGE	67						
NAME	FG	3FG	FT	R	ΤР	Α	то	MIN
Odio	1-4	0-1	2-4	3	4	1	3	24
Anderson	3-7	0-1	5-8	6	11	3	2	15
Hanlan	8-14	3-8	9-11	4	28	1	1	37
Dragicevich	1-2	1-1	0-0	1	3	0	1	12
Rahon	1-3	0-1	1-2	3	3	1	0	32
Owens	0-2	0-2	0-0	3	0	0	0	24
Magarity	2-2	0-0	3-4	2	7	1	3	16
Donahue	1-2	1-2	0-0	0	3	0	0	1
Jackson	0-0	0-0	0-0	1	0	1	1	9
Rubin	0-1	0-1	0-0	0	0	0	0	3
Heckmann	3-9	2-6	0-0	8	8	2	2	27
Totals	20-46	7-23	20-29	34	67	10	13	200
AUBURN 77	7							
	50	250	ET.	п	то	•	то	

AUDUKIN //								
NAME	FG	3FG	FT	R	ΤР	Α	то	MI
Payne	1-3	0-0	0-0	7	2	2	1	30
Dixon-Tatun	n 2-4	0-0	0-1	5	4	3	1	20
Harrell	10-17	6-10	3-3	2	29	3	0	35
Denson	4-14	1-6	6-8	4	15	4	1	38
Shamsid-Dee	n 5-7	2-3	2-3	1	14	1	2	31
Wade	1-1	1-1	0-0	0	3	0	0	3
Canada	0-1	0-1	0-1	1	0	1	1	10
Granger	0-0	0-0	0-0	0	0	1	0	7
Griciunas	1-2	0-0	0-0	0	2	0	0	2
Griffin	0-2	0-1	5-5	2	5	0	1	12
Atewe	1-1	0-0	1-1	2	3	0	0	12
Totals	25-52	10-22	17-22	26	77	15	7	200

SCORING	1st	2nd	-	Final
Boston College	17	33	-	50
VCU	22	47	-	69

December 28, 201	L3 Barclays Center	Brooklyn, NY

GAME SUMMARY			BO	x sco	RE				
Sophomore Olivier Hanlan scored a game-	BOSTON CO	LLEGE	50						
high 17 points as Boston College lost to VCU,	NAME	FG	3FG	FT	R	ΤР	Α	то	MIN
69-50, at the Barclays Center as part of the	Anderson	6-9	0-0	1-2	7	13	0	3	25
BROOKLYN HOOPS Winter Festival.	Hanlan	3-10	1-7	10-14	5	17	3	7	38
Hanlan was 10-for-14 from the foul line	Dragicevich	2-4	0-1	0-0	3	4	0	2	21
and scored 13 of his points in the second	Rahon	1-7	1-4	0-0	3	3	2	5	31
half. He also had five rebounds. Junior Ryan	Heckmann	0-3	0-1	0-0	2	0	1	2	17
Anderson recorded 13 points and seven	Owens	2-4	0-2	0-0	3	4	1	2	21
boards.	Odio	3-5	1-2	0-0	4	7	1	0	24
Boston College started the game with an	Magarity	0-0	0-0	2-2	0	2	1	0	6
8-3 lead that forced VCU to take the game's	Jackson	0-2	0-1	0-0	1	0	1	2	17
first timeout. Anderson and Hanlan combined	Totals	17-44	3-18	13-18	36	50	10	23	200
for the eight points. The Rams responded									
with a 10-2 run over the next three minutes	VCU 69								
to take a 13-10 lead at 11:07. BC scored seven	NAME	FG	3FG	FT	R	ΤР	Α	то	MIN
unanswered points over 6:40 to take a 17-16	Reddic	6-7	0-0	2-4	8	14	1	1	28
lead, but VCU scored the half's last six points	Weber	1-5	0-1	4-4	5	6	6	1	26
to take a 22-17 lead into the locker room.	Brandenberg	g 5-10	3-6	0-0	5	13	1	1	28
There were four ties and four lead changes	Burgess	1-5	0-2	2-2	0	4	0	3	20
in the first 20 minutes.	Graham	6-12	1-6	0-1	6	13	2	3	27
The Rams scored the first six points of the	Lyles	0-3	0-1	0-0	0	0	0	0	3
second half to build a 28-17 lead at the 17:17	Lewis	1-5	0-3	0-0	0	2	3	0	16
mark. That was part of a 27-10 start to the	Shannon	1-3	0-0	0-0	1	2	0	0	7
second half for VCU which gave it a 49-27 lead	Brooks	1-3	1-3	0-0	1	3	0	0	6
near the midway point. Boston College was	Alie-Cox	0-0	0-0	0-0	1	0	0	1	9
never closer than 16 points the rest of the	Burston	0-0	0-0	0-0	0	0	0	0	1
way.	Guest	0-0	0-0	0-0	1	0	0	1	9
VCU was led by Juvonte Reddic who had 14	Johnson	5-12	1-4	1-1	1	12	0	0	20
points and eight rebounds. Rob Bradenberg	Totals	27-65	6-26	9-12	34	69	13	11	200
and Treveon Graham both had 13 points, and									
Malvin Johnson had 12 points off the banch									

Melvin Johnson had 12 points off the bench. SCORING 1st 2nd Clemson 31 31 Boston College 43 17 January 4, 2014 | Conte Forum | Chestnut Hill, MA GAME SUMMARY BOX SCORE CLEMSON 62 BC HIGHLIGHTS Sophomore Olivier Hanlan led all scorers NAME FG 3FG FT R TP A TO MIN with 27 points and scored 22 in the second Blossomgame 1-3 0-1 0-0 0 1-3 half. He also had five rebounds. McDaniels 6-12 3-5 9 • Junior Ryan Anderson scored 13 points Nnoko 3-5 0-0 2-2 2 while sophomore Joe Rahon recorded seven Hall 4-7 2-3 2-4 2 12 7 rebounds, five points and four assists. Roper 4-7 2-3 5-5 1 15 0 Filer 2-4 0-1 0-0 1 TURNING POINT Harrison 1-6 1-1 0-0 2 Clemson started the game on a 10-2 run that Smith 1-6 0-0 0-0 3 Boston College never recovered from. There Djambo 0-1 0-1 0-0 0 were no ties or lead changes. 0-0 0-0 0-0 6 0 0 0 Diitte Totals 22-51 6-13 12-16 31 62 11 9 HOW IT HAPPENED • After the 10-2 Tiger run, BC closed the gap **BOSTON COLLEGE 60** to 12-10 with 13:23 left. NAME FG 3FG FT R TP A TO MIN The Clemson defense held the Eagles to Odio 2-3 1-1 0-0 4 seven points the rest of the half and closed 2-10 0-0 9-11 13 0 Anderson 2 the first half on a 19-7 run to take a 31-17 lead Jackson 2-4 2-4 1-2 3

Hanlan

Rahon

Owens

Magaritv

Clifford

Totals

Dragicevich 0-1

7-16

2-7

0-0 0-0 3-4

0-0

0-0

4-7 9-12 5 27 0 3 39

0-3 1-3

0-0 0-0

0-0 0-0

0-0 0-0

• BC began the second half on a 19-8 run to cut the deficit to 39-36 with 11:38 remaining. • The Eagles trailed, 56-47, with 3:23 left in the game, but trimmed it down to 59-56 with 46 seconds on the clock

 Clemson's Adonis Filer hit a tough jumper with 10 seconds left to make it 61-56 but a layup and a free throw on an and-1 by Hanlan cut it to 61-59.

 Hanlan had two shots with BC losing, 62-60, with 1.3 left. Hanlan missed the first and then had to miss the second, but Clemson secured the rebound and the game.

	Harvard	39	34	-	
	January 1, 2014	Lavie	tes Pavilion	Cambridg	ge, N
GA	ME SUMMARY			BOX SCORE	
GA	IVIE SUIVIIVIART			DON SCORE	

NAME

Anderson

Heckmann

Hanlan

Rahon

Owens

Magarity

Jackson

Totals

NAME

Casey

Rivard

Curry

Travis

Okolie

Totals

Chambers

Saunders

Cummins

HARVARD 73

Moundou-Missi 3-4

Odio

2nd

33

BOSTON COLLEGE 58

FG

4-7 3-4 0-0

3-12 1-5 6-7 2 13 2 3 38

4-9 1-4 1-2

1-4 0-3 0-0 2 2 0 0 17

1-2 0-1 0-0

FG

1-7

1-5 0-4 0-0 1 2 1 0 35

3-9

8-10

2-4 0-0 0-0 0

3-4

1-2 0-0 3-4 4 5 0 1 12

2-3

6-12 0-0

3FG FT

1-2 1-1 0-0 0

Dragicevich 0-0 0-0 0-0 0 0 0 0

3FG FT

1-4 0-0 3 7 5 1 34

0-0 5-7 4

0-0 0-0 1

0-0 2-2 3 8 0 1 20

5-9

Final

58

73

ЛΑ

R TP A TO MIN

1

3 0 0

R TP A TO MIN

4 2 28

11 0 0

4 0 0 7

4 0 1 10

4 36

18

MIN

23

30

38

34

34

2

21

18

200

2 38

36

3

24

5

11 0 2 28

9 17 1

10 2

3

2

2 2 1 0 11

20-50 6-20 12-18 24 58 9 10 200

0-2 0-2 0-0 0 0 4 0

0-0 9-10 10 11

1-1 4-5 6 21 2

24-48 2-9 23-28 36 73 12 10 200

1st

25

Junior Ryan Anderson recorded 17 points and nine rebounds as Boston College lost at Harvard, 73-58, on New Year's Day at Lavietes Pavilion.

SCORING

Boston College

It was the first time the Eagles had played at Lavietes since 1991.

Anderson was 6-for-12 from the floor. Sophomore Olivier Hanlan scored 13 points and junior Eddie Odio matched a career high with 11 points. Sophomore Joe Rahon added 10 points.

Harvard started the game with an 8-1 run and led 10-6 before breaking the game open. Seven unanswered points turned into a 23-7 run over 9:38 to build a 33-13 lead with 3:17 left in the half. BC responded with seven unanswered of its own and then Rahon scored the last five points of the half to cut the halftime deficit to 39-25.

BC came out with the momentum in the second half and started with a 12-4 run to cut the lead to 43-37. Hanlan and Rahon combined for eight of the 12 points. The Eagles stayed within striking distance and brought the Harvard lead down to 56-51 with 7:33 remaining.

The Crimson responded with seven unanswered points to build the lead back to 63-51 with five minutes left and BC was unable to get it within single digits again.

Wesley Saunders led all scorers with 21 points for Harvard. Kyle Casey recorded 11 points and 10 rebounds.

a	SCORING	1st	2nd	-	Final
	Boston College	32	30	-	62
	Virginia Tech	34	25	-	59

January 11, 2014 | Cassell Coliseum | Blacksburg, VA

GAME SUMMARY

BC HIGHLIGHTS
 Junior Lonnie Jackson hit a 3-pointer - his
only points of the half - with 27 seconds left in
the game to give Boston College a 61-59 lead.
 Jackson led all scorers with 17 points. He
also had six rebounds.
 Sophomore Olivier Hanlan recorded 14
points and four rebounds.
• Junior Ryan Anderson scored six points and
registered 12 rebounds.
TURNING POINT
Jackson hit a 3-nointer with 27 seconds left in

the game to give Boston College a 61-59 lead.

HOW IT HAPPENED

• There were nine ties and 10 lead changes in the first 20 minutes. Virginia Tech had a 34-32 halftime lead.

• The Hokies went on a 7-2 run to make it a 56-55 lead with 4:13 left in the second half.

• Sophomore Joe Rahon connected on a

3-pointer at the 2:54 mark to give the Eagles a 58-56 lead.

• Virginia Tech's C.J. Barksdale answered back with a trey to give the lead back to the Hokies with 1:36 left to play.

 Jackson hit the decisive 3-pointer with 27 seconds left in the game to give BC a 61-59 advantage.

2nd	-	Final
30	-	62
25	-	59

BOX SCORE

BOSTON CO	DLLEGE	62					
NAME	FG	3FG	FT	R	ΤР	Α	то
Odio	2-5	1-3	2-2	2	7	0	1
Anderson	2-5	0-0	2-6	12	6	2	3
Jackson	6-11	5-8	0-0	6	17	2	0
Hanlan	5-15	2-8	2-2	4	14	1	3
Rahon	2-4	1-1	1-2	4	6	5	2
Magarity	0-0	0-0	0-0	2	0	0	1
Clifford	3-4	0-0	0-0	6	6	1	0
Heckmann	2-7	1-6	1-2	1	6	2	0
Totals	22-51	10-26	8-14	38	62	13	10

VIRGINIA LE	CH 59							
NAME	FG	3FG	FT	R	ΤР	А	то	MIN
van Zegeren	1-2	0-0	0-0	4	2	0	1	27
Eddie	3-14	1-6	3-3	8	10	1	2	30
Barksdale	4-8	2-2	1-2	3	11	0	0	30
Wilson	3-4	1-1	2-8	6	9	4	0	30
Emelogu	2-9	1-3	3-4	4	8	2	1	24
Smith	5-16	2-9	0-0	1	12	1	1	26
Beyer	1-1	0-0	1-2	1	3	0	1	9
Johnston	0-1	0-1	0-0	2	0	0	0	10
Thompson	1-2	0-0	2-2	5	4	0	0	13
Wood	0-0	0-0	0-0	0	0	0	0	1
Totals	20-57	7-22	12-21	38	59	8	6	200



Final

62

60

2 0 0 12

0

37 2

23

18

200

1 28

5

6 33

16 1 4 35

8 1 0 19

Δ 1 1 18

3 1 1 14

2 0 1 17

0 0 0 7

5 0

7 0 1 22

3 1 0 17

0 0 0

7 5 4 0 38

1

2

0 0 0 0 6 3 0 0 2 12 15-41 7-15 23-32 33 60 5 13 200

#WeAreBC

into the break.

SCORING	1st	2nd	-	Final
#2/2 Syracuse	32	37	-	69
Boston College	30	29	-	59

January 13. 2014 | Conte Forum | Chestnut Hill. MA

January 13, 2014	Conte Foi	um		esun		····,	101/	•	
GAME SUMMARY			BO	x sco	RE				
BC HIGHLIGHTS	SYRACUSE 6	59							
• Junior Lonnie Jackson scored a team-high 18	NAME	FG	3FG	FT	R	ΤР	Α	то	MIN
points and went 6-for-9 from beyond the arc.	Fair	4-13	0-1	4-4	6	12	1	2	39
Junior Ryan Anderson recorded 14 points	Christmas	2-3	0-0	0-0	1	4	0	1	14
and five rebounds.	Moussa Kei	ta 1-1	0-0	0-0	3	2	0	2	27
 Sophomore Olivier Hanlan had 13 points 	Cooney	8-13	2-5	3-4	4	21	0	0	35
and six assists. Classmate Joe Rahon	Ennis	4-11	2-4	2-3	3	12	5	1	40
registered nine points, six rebounds and four	Gbinije	0-1	0-0	1-2	1	1	0	1	5
assists.	Grant	5-10		6-6	8	16	1	1	37
	Roberson	0-1	0-0		1	1	0	0	3
TURNING POINT	Totals	24-53	4-10	17-21	28	69	7	8	200
Boston College held a 51-46 lead, but Syracuse									
scored 14 unanswered points over the span	BOSTON CC								
of 4:04 in the second half to take a 60-51 lead	NAME	FG	3FG		R				MIN
with 6:05 left.	Odio	2-2	0-0	1-3	6	5	3	2	36
	Anderson	4-7		6-13		14		4	37
HOW IT HAPPENED	Jackson	6-10		0-0	2		1	1	33
 Syracuse made the first run of the game, an 	Hanlan	2-7			3	13	6	2	39
8-1 spurt that gave it a 16-8 lead.	Rahon	3-7	3-6	0-0	6	9	4	5	38
 Boston College responded with an 11-2 run 	Magarity	0-0	0-0	0-0	0	0	0	1	5
to take a 19-18 lead. Sophomore Joe Rahon	Donahue	0-0	0-0	0-0	0	0	0	0	1
hit a pair of 3-pointers in the stretch.	Dragicevich		0-0	0-0	0	0	0	0	2
 The Orange scored 10 unanswered points 	Heckmann	0-1	0-1	0-0	0	0	0	1	8
over 2:26 to take a 32-23 lead with 2:28 left in	Totals	17-34	9-21	16-26	24	59	14	16	200
the first half.									
BC closed the half by scoring the last seven									
points to cut the lead to 32-30.									
• Syracuse led 35-30, then BC went on a 15-2									
run to take a 45-37 lead with 15:52 left.									
• The Orange whittled the lead down and then									
scored 14 unanswered to take a 60-51 lead.									
• The Eagles only got as close as six the rest									
of the way.									

19	<u>SCORING</u> Georgia Tech Boston College	1st 42 27	2nd 26 33		<u>Final</u> 68 60
C	January 21, 2	2014 Conte	e Forum C	hestnut Hil	I, MA

GAME SUMMARY			BO	k sco	RE				
BC HIGHLIGHTS	GEORGIA T	ECH 68							
 Boston College trailed by as many as 19 	NAME	FG	3FG	FT	R	ΤР	Α	то	MIN
points in the first half, but closed the gap to	Georges-Hur	nt 4-9	0-2	1-1	5	9	1	1	29
57-56 with 4:44 left in the game. Georgia Tech	Holsey	6-7	0-0	1-2	3	13	2	3	33
scored the next five points to put the game	Miller	2-4	0-0	0-2	3	4	2	2	28
out of reach.	Golden	6-14	4-8	8-8	3	24	2	1	34
 Sophomore Olivier Hanlan scored a team- 	Heyward	1-1	1-1	0-0	5	3	2	0	26
high 19 points, going 8-for-10 from the floor.	Poole, Jr.	1-3	0-0	0-0	2	2	0	1	10
 Junior Lonnie Jackson scored 14 points. 	Bolden	4-6	3-3	0-0	3	11	1	0	22
	Stephens	0-0	0-0	0-0	2	0	0	1	9
TURNING POINT	Morris	1-4	0-1	0-0	3	2	0	1	9
Georgia Tech started the game on a 16-3 run,	Totals	25-48	8-15	10-13	32	68	10	10	200
a deficit that BC could never tie. The Eagles									
cut the lead down to 57-56 with 4:44 left, but	BOSTON CC								
Georgia Tech pulled away in the end.	NAME	FG	3FG	FT	R	ΤР			MIN
	Odio	2-6	0-1	4-6	4	8	0	1	26
HOW IT HAPPENED	Anderson	0-5	0-0	4-4	4	4	1	0	28
 Georgia Tech opened the game on a 16-3 	Jackson	5-14			4	14	2	0	34
run over the first 4:47. The Yellow Jackets	Hanlan	8-10	2-3	1-1	1	19	2	1	37
hit their first seven shots of the game. Trae	Rahon	2-8	0-3	0-0	2	4	2	1	38
Golden had seven of those points.	Owens	0-1	0-0	0-0	1	0	0	0	1
The Yellow Jackets then extended their lead	Magarity	0-0	0-0	1-2	0	1	0	1	2
to 34-15 at the 6:31 mark.	Dragicevich		1-3	0-0	0	3	0	0	9
 Boston College scored nine unanswered 	Heckmann	3-5	1-2	0-0	1	7	0	0	25
points over three minutes to cut the deficit to 34-24.	Totals	21-52	8-23	10-13	20	60	7	4	200
• Georgia Tech extended its lead to 42-27 at halftime.									
• The Eagles went on a 19-5 run that trimmed									
it to 55-51 with 9:34 left.									
BC knocked the deficit down to 57-56, but									
Georgia Tech scored the next five points to									
ocorgia reen scorea the next five points to									

make it 62-56 with 1:35 left.

Game	
dame	

à	1st	2nd	-	Final
ollege	32	39	-	71
irolina	36	46	-	82
ary 18 2	01/ Dean F	Smith Contor	Chane	

29-55 4-12 20-30 29 82 19 12 200

76

GAME SUMMARY

Janua

SCORING Boston C North Ca

GAME SUMMARY			BOX	(SCOI	₹E				
BC HIGHLIGHTS	BOSTON CO	LLEGE	71						
 Junior Ryan Anderson recorded his 18th 	NAME	FG	3FG	FT	R	ΤР	Α	то	MIN
career double-double with 11 points and 12	Odio	4-6	3-4	1-2	2	12	2	0	26
rebounds.	Anderson	3-9	0-0	5-5	12	11	1	3	26
 Sophomore Joe Rahon recorded 13 points 	Jackson	5-7	4-6	0-0	1	14	0	4	32
and six assists.	Hanlan	3-9	1-4	9-12	3	16	4	6	35
 Junior Lonnie Jackson went 4-for-6 from the 	Rahon	4-11	3-6	2-3	2	13	6	1	38
beyond the arc for 14 points.	Dragicevich	0-1	0-1	0-0	1	0	0	0	9
 Junior Eddie Odio scored a career-high 12 	Magarity	1-2	0-0	1-2	2	3	0	2	16
points and sophomore Olivier Hanlan had 16.	Heckmann	1-2	0-1	0-0	2	2	1	1	10
	Owens	0-1	0-1	0-2	3	0	0	1	7
TURNING POINT	Donahue	0-0	0-0	0-0	2	0	1	0	1
Boston College trailed the Tar Heels, 56-55,	Totals	21-48	11-23	18-26	32	71	15	18	200
with 10:15 left in the game, but North Carolina									
went on a decisive 9-2 run to build a 65-57	NORTH CAR								
	NAME	FG	3FG	FT	R	тр	A		MIN
went on a decisive $9-2$ run to build a 65-57 lead at the 6:54 mark.	NAME Tokoto	FG 5-8	3FG 0-1	4-4	5	14	6	3	31
went on a decisive 9-2 run to build a 65-57 lead at the 6:54 mark. HOW IT HAPPENED	NAME Tokoto Simmons	FG 5-8 0-0	3FG 0-1 0-0	4-4 0-0	5 0	14 0	6 1	3 0	31 8
went on a decisive 9-2 run to build a 65-57 lead at the 6:54 mark. HOW IT HAPPENED • North Carolina made the first run of the	NAME Tokoto Simmons McAdoo	FG 5-8 0-0 6-9	3FG 0-1 0-0 0-0	4-4 0-0 5-10	5 0 6	14 0 17	6 1 1	3 0 2	31 8 36
went on a decisive 9-2 run to build a 65-57 lead at the 6:54 mark. HOW IT HAPPENED • North Carolina made the first run of the game, a 16-2 stretch over 3:40 to take a 20-9	NAME Tokoto Simmons McAdoo McDonald	FG 5-8 0-0 6-9 3-11	3FG 0-1 0-0 0-0 2-7	4-4 0-0 5-10 2-4	5 0 6 2	14 0 17 10	6 1 1 4	3 0 2 0	31 8 36 27
went on a decisive 9-2 run to build a 65-57 lead at the 6:54 mark. HOW IT HAPPENED • North Carolina made the first run of the game, a 16-2 stretch over 3:40 to take a 20-9 lead at the 13:08 mark.	NAME Tokoto Simmons McAdoo McDonald Paige	FG 5-8 0-0 6-9 3-11 7-10	3FG 0-1 0-0 0-0 2-7 2-4	4-4 0-0 5-10 2-4 5-7	5 0 6 2 2	14 0 17 10 21	6 1 1 4 4	3 0 2 0 3	31 8 36 27 39
went on a decisive 9-2 run to build a 65-57 lead at the 6:54 mark. HOW IT HAPPENED • North Carolina made the first run of the game, a 16-2 stretch over 3:40 to take a 20-9 lead at the 13:08 mark. • Boston College responded with a 13-4 run	NAME Tokoto Simmons McAdoo McDonald Paige James	FG 5-8 0-0 6-9 3-11 7-10 0-1	3FG 0-1 0-0 0-0 2-7 2-4 0-0	4-4 0-0 5-10 2-4 5-7 0-0	5 0 6 2 2 1	14 0 17 10 21 0	6 1 1 4 4 0	3 0 2 0 3 0	31 8 36 27 39 4
 went on a decisive 9-2 run to build a 65-57 lead at the 6:54 mark. HOW IT HAPPENED North Carolina made the first run of the game, a 16-2 stretch over 3:40 to take a 20-9 lead at the 13:08 mark. Boston College responded with a 13-4 run to pull within a bucket, 24-22, with 8:28 left. 	NAME Tokoto Simmons McAdoo McDonald Paige James Johnson	FG 5-8 0-0 6-9 3-11 7-10 0-1 4-7	3FG 0-1 0-0 0-0 2-7 2-4 0-0 0-0	4-4 0-0 5-10 2-4 5-7 0-0 0-0	5 0 6 2 2 1 5	14 0 17 10 21 0 8	6 1 1 4 4 0 0	3 0 2 0 3 0 1	31 8 36 27 39 4 21
went on a decisive 9-2 run to build a 65-57 lead at the 6:54 mark. HOW IT HAPPENED • North Carolina made the first run of the game, a 16-2 stretch over 3:40 to take a 20-9 lead at the 13:08 mark. • Boston College responded with a 13-4 run to pull within a bucket, 24-22, with 8:28 left. Odio hit two of BC's three treys in that span.	NAME Tokoto Simmons McAdoo McDonald Paige James Johnson Britt	FG 5-8 0-0 6-9 3-11 7-10 0-1 4-7 1-4	3FG 0-1 0-0 0-0 2-7 2-4 0-0 0-0 0-0	4-4 0-0 5-10 2-4 5-7 0-0 0-0 0-0	5 0 6 2 2 1 5 0	14 0 17 10 21 0 8 2	6 1 4 4 0 0 2	3 0 2 0 3 0 1 1	31 8 36 27 39 4 21 10
 went on a decisive 9-2 run to build a 65-57 lead at the 6:54 mark. HOW IT HAPPENED North Carolina made the first run of the game, a 16-2 stretch over 3:40 to take a 20-9 lead at the 13:08 mark. Boston College responded with a 13-4 run to pull within a bucket, 24-22, with 8:28 left. Odio hit two of BC's three treys in that span. The Tar Heels led at the half, 36-32. 	NAME Tokoto Simmons McAdoo McDonald Paige James Johnson Britt Meeks	FG 5-8 0-0 6-9 3-11 7-10 0-1 4-7 1-4 3-4	3FG 0-1 0-0 2-7 2-4 0-0 0-0 0-0 0-0	4-4 0-0 5-10 2-4 5-7 0-0 0-0 0-0 4-5	5 0 6 2 1 5 0 6	14 0 17 10 21 0 8 2 10	6 1 1 4 4 0 0 2 0	3 0 2 0 3 0 1 1 1	31 8 36 27 39 4 21 10 15
went on a decisive 9-2 run to build a 65-57 lead at the 6:54 mark. HOW IT HAPPENED • North Carolina made the first run of the game, a 16-2 stretch over 3:40 to take a 20-9 lead at the 13:08 mark. • Boston College responded with a 13-4 run to pull within a bucket, 24-22, with 8:28 left. Odio hit two of BC's three treys in that span.	NAME Tokoto Simmons McAdoo McDonald Paige James Johnson Britt	FG 5-8 0-0 6-9 3-11 7-10 0-1 4-7 1-4	3FG 0-1 0-0 0-0 2-7 2-4 0-0 0-0 0-0	4-4 0-0 5-10 2-4 5-7 0-0 0-0 0-0	5 0 6 2 2 1 5 0	14 0 17 10 21 0 8 2	6 1 4 4 0 0 2	3 0 2 0 3 0 1 1	31 8 36 27 39 4 21 10

SCORING 2nd Final 1st Virginia Tech 33 19 52

46

Totals

January 29, 2014 | Conte Forum | Chestnut Hill, MA

30

GAME SUMMARY

Boston College

• North Carolina made a decisive 9-2 run over

the next 3:21 to build a 65-57 lead.

BC HIGHLIGHTS • Sophomore Joe Rahon recorded 20 points, six assists and five rebounds. He was 7-for-11 from the floor and 5-for-8 from beyond the arc. Both his field goals and 3-pointers were season highs.

• Junior Ryan Anderson had 18 points, eight rebounds and a career-high five blocks. He was 6-for-8 from the floor.

• Junior Patrick Heckmann scored 14 points off the bench and sophomore Olivier Hanlan added 11.

TURNING POINT

Boston College scored 11 unanswered points as part of a 16-7 run to start the game. The Eagles held a lead of at least six points the rest of the way.

HOW IT HAPPENED

• Boston College started the game on a 16-7 run in which both Heckmann and Rahon hit a pair of 3-pointers.

• The Eagles expanded its lead to 38-23 at the 4:05 mark thanks to a 12-4 run over 4:41. Junior Lonnie Jackson capped the run with a 3-pointer.

• BC took a 46-33 lead into the half.

• The Eagles scored the first eight points of the second half to build their lead to 54-33. • The BC lead was never less than 20 points the rest of the way and reached 30 points, 76-46, with 6:39 left in the game.

				-				
		BOX	SCOR	E				
VIRGINIA TE								
NAME	FG	3FG	FT	R	ТΡ	А	то	MIN
van Zegeren		0-0	0-0	6	4	0	0	17
Eddie	8-13	3-6	4-6	10	23	0	1	32
Wood	0-3	0-0	1-2	3	1	0	1	13
Wilson	1-5	0-1	3-7	1	5	1	3	38
Emelogu	3-11	1-4	1-2	0	8	2	2	32
Raines	1-3	0-0	0-0	0	2	2	1	8
Donlon	0-0	0-0	0-0	0	0	0	0	2
Beyer	3-5	0-0	1-2	6	7	1	1	27
Johnston	0-3	0-3	0-0	2	0	2	1	16
Thompson	0-5	0-0	2-2	3	2	0	1	15
Totals	18-53	4-14	12-21	34	52	8	12	200
BOSTON CO	LLEGE	79						
NAME	FG	3FG	FT	R	ΤР	А	то	MIN
				-				
Odio	1-2	0-1	0-0	3	2	1	1	17
Odio Anderson	1-2 6-8	0-1 0-0	0-0 6-8	3 8	2 18	1 1	1 2	17 28
					-	-	-	
Anderson	6-8	0-0	6-8	8	18	1	2	28
Anderson Jackson	6-8 1-6	0-0 1-6	6-8 0-0	8 2	18 3	1 5	2 0	28 29
Anderson Jackson Hanlan	6-8 1-6 2-5	0-0 1-6 2-5	6-8 0-0 5-6	8 2 1	18 3 11	1 5 2	2 0 0	28 29 22
Anderson Jackson Hanlan Rahon	6-8 1-6 2-5 7-11	0-0 1-6 2-5 5-8	6-8 0-0 5-6 1-2	8 2 1 5	18 3 11 20	1 5 2 6	2 0 0 2	28 29 22 34
Anderson Jackson Hanlan Rahon Owens	6-8 1-6 2-5 7-11 0-3	0-0 1-6 2-5 5-8 0-1	6-8 0-0 5-6 1-2 0-0	8 2 1 5 0	18 3 11 20 0	1 5 2 6 1	2 0 0 2 0	28 29 22 34 10
Anderson Jackson Hanlan Rahon Owens Perpiglia	6-8 1-6 2-5 7-11 0-3 0-0	0-0 1-6 2-5 5-8 0-1 0-0	6-8 0-0 5-6 1-2 0-0 0-0	8 2 1 5 0 1	18 3 11 20 0 0	1 5 2 6 1 0	2 0 0 2 0 0	28 29 22 34 10 2
Anderson Jackson Hanlan Rahon Owens Perpiglia Caudill	6-8 1-6 2-5 7-11 0-3 0-0 0-0 0-0	0-0 1-6 2-5 5-8 0-1 0-0 0-0	6-8 0-0 5-6 1-2 0-0 0-0 0-0	8 2 1 5 0 1 0	18 3 11 20 0 0 0	1 5 2 6 1 0	2 0 2 0 0 0 0	28 29 22 34 10 2 1
Anderson Jackson Hanlan Rahon Owens Perpiglia Caudill Magarity	6-8 1-6 2-5 7-11 0-3 0-0 0-0 0-0	0-0 1-6 2-5 5-8 0-1 0-0 0-0 0-0	6-8 0-0 5-6 1-2 0-0 0-0 0-0 0-0	8 2 1 5 0 1 0 2	18 3 11 20 0 0 0 0 0	1 5 2 6 1 0 1 0	2 0 2 0 0 0 0 0 0	28 29 22 34 10 2 1 6
Anderson Jackson Hanlan Rahon Owens Perpiglia Caudill Magarity Cain Carney	6-8 1-6 2-5 7-11 0-3 0-0 0-0 0-0 0-0	0-0 1-6 2-5 5-8 0-1 0-0 0-0 0-0 0-0	6-8 0-0 5-6 1-2 0-0 0-0 0-0 0-0 0-0	8 2 1 5 0 1 0 2 0	18 3 11 20 0 0 0 0 0 0 0	1 5 2 6 1 0 1 0 0	2 0 2 0 0 0 0 0 0 0	28 29 22 34 10 2 1 6 2
Anderson Jackson Hanlan Rahon Owens Perpiglia Caudill Magarity Cain Carney Jacobs	6-8 1-6 2-5 7-11 0-3 0-0 0-0 0-0 0-0 0-0	0-0 1-6 2-5 5-8 0-1 0-0 0-0 0-0 0-0 0-0	6-8 0-0 5-6 1-2 0-0 0-0 0-0 0-0 0-0 0-0 0-0	8 2 1 5 0 1 0 2 0 1	18 3 11 20 0 0 0 0 0 0 0 0 0	1 5 2 6 1 0 1 0 0 0 0	2 0 2 0 0 0 0 0 0 0 0	28 29 22 34 10 2 1 6 2 2

0-0 0-0 0-0 0 0 0 2

24-54 14-3714-18 35 76 19 7 200

Heckmann 5-11 4-9 0-0 2 14 0 0 21

@BCHoopNews Rubin

Totals

	SCORING	1st	2nd	ОТ	-	Final
Ë 🖱 🖪	Boston College	29	37	7	-	73
	Notre Dame	26	40	10	-	76
<u> </u>	February 1, 20	14 Pur	cell Pavilio	n Notr	e Dame,	IN

			-						
GAME SUMMARY	BOX SCORE								
BC HIGHLIGHTS	BOSTON COLLEGE 73								
 Junior Ryan Anderson had 21 points, six 	NAME	FG	3FG	FT	R	ΤР	Α	то	MIN
rebounds and 3 assists. He was 9-for-10 from	Anderson	6-10	0-0	9-10	6	21	3	1	33
the foul line.	Jackson	5-8	3-6	2-2	3	15	3	0	35
• Junior Lonnie Jackson recorded 15 points	Hanlan	2-5	1-3	0-1	4	5	1	1	37
and three assists while sophomore Joe Rahon	Dragicevich	2-3	2-3	1-2	1	7	2	2	25
had 13 points and four rebounds.	Rahon	4-9	1-3	4-4	4	13	2	0	39
	Owens	1-2	0-1	0-0	1	2	1	0	9
TURNING POINT	Odio	1-3	0-1	2-2	2	4	0	2	21
Notre Dame's Eric Atkins hit a 3-pointer with	Heckmann	2-7	0-4	2-3	4	6	2	2	26
two seconds left in overtime to give the Irish	Totals	23-47	7-21	20-24	27	73	14	8	225
the 76-73 win.									
	NOTRE DAM	1E 76							
HOW IT HAPPENED	NAME	FG	3FG	FT	R	ΤР	Α	то	MIN
• BC scored the first six points of the second	Auguste	4-8	0-0	2-6	8	10	0	1	20
half to build a 35-26 lead - the largest of the	Sherman	3-6	0-0	1-2	4	7	4	1	26
game.	Atkins	9-17	2-4	4-5	3	24	3	1	45
 Notre Dame responded by going on a 10-2 	Connaughtor	n 6-12	4-9	1-1	9	17	1	0	45
run over the next three minutes to cut the	Vasturia	1-5	1-4	0-0	4	3	2	4	35
deficit to one.	Beachem	4-8	2-5	0-0	0	10	0	0	20
 BC had a 66-63 lead with 16 seconds left 	Jackson	1-6	0-1	1-1	3	3	2	2	26
in regulation. Garrick Sherman hit a bucket	Knight	1-1	0-0	0-0	1	2	0	0	8
to cut the deficit to one. After BC missed the	Totals	29-63	9-23	9-15	36	76	12	9	225
front end of a 1-and-1, Atkins was fouled with									
0.7 seconds left.									
• He hit the first of a 1-and-1 and then missed									
the second to force overtime.									
 Anderson hit a pair of free throws with 									
35 seconds left in overtime to tie the game,									
73-73.									
Atkins waited until the last moment to take									
the final shot and connected on the game-									
winner.									

	1				
	SCORING	1st	2nd	-	Final
	#11/11 Duke	39	50	-	89
Z 3	Boston College	35	33	-	68

February 8, 2014 | Conte Forum | Chestnut Hill, MA

GAME SUMMARY			BO	k sco	RE				
BC HIGHLIGHTS	DUKE 89								
 Sophomore Olivier Hanlan scored a team- 	NAME	FG	3FG	FT	R	ΤР	Α	то	MIN
high 25 points, going 8-for-16 from the floor.	Parker	12-17	0-1	5-10	16	29	1	2	38
He was also 7-for-8 from the free throw line	Hood	3-9	2-4	1-2	5	9	1	4	30
and dished out four assists.	Jefferson	3-3	0-0	2-2	6	8	1	1	29
 Junior Ryan Anderson scored 12 points and 	Thornton	2-4	2-4	0-0	0	6	6	0	27
grabbed six rebounds.	Sulaimon	2-8	2-4	4-4	2	10	6	1	25
 Sophomore Joe Rahon notched 11 points 	Cook	7-10	5-7	2-2	1	21	3	0	26
and three assists.	Jones	3-3	0-0	0-0	1	6	0	0	6
	Hairston	0-0	0-0	0-0	0	0	0	0	2
TURNING POINT	Ojeleye	0-0	0-0	0-0	0	0	0	0	8
Duke scored 18 unanswered points over a	Dawkins	0-2	0-1	0-0	1	0	0	0	8
span of 4:09 in the second half to build a 71-	Pagliuca	0-1	0-0	0-0	1	0	0	0	1
44 lead at the 9:19 mark.	Totals	32-57	11-21	14-20	37	89	18	8	200
HOW IT HAPPENED	BOSTON CO	LLEGE	68						
• Duke started the game on an 11-4 run in the	NAME	FG	68 3FG	FT	R	ТР	А		MIN
• Duke started the game on an 11-4 run in the first 4:12.	NAME Anderson			FT 4-6	R 6	12	2	3	34
• Duke started the game on an 11-4 run in the	NAME	FG	3FG						
• Duke started the game on an 11-4 run in the first 4:12.	NAME Anderson	FG 4-8	3FG 0-0	4-6	6	12	2	3	34
 Duke started the game on an 11-4 run in the first 4:12. Boston College responded with a 12-5 run 	NAME Anderson Jackson	FG 4-8 3-6 8-16	3FG 0-0 2-4	4-6 1-2	6 3	12 9	2 1	3 1	34 28
 Duke started the game on an 11-4 run in the first 4:12. Boston College responded with a 12-5 run over the next five minutes to tie it, 16-16, at 	NAME Anderson Jackson Hanlan	FG 4-8 3-6 8-16	3FG 0-0 2-4 2-7	4-6 1-2 7-8	6 3 4	12 9 25 5 11	2 1 4	3 1 1	34 28 38
 Duke started the game on an 11-4 run in the first 4:12. Boston College responded with a 12-5 run over the next five minutes to tie it, 16-16, at the midway point of the half. Hanlan scored 	NAME Anderson Jackson Hanlan Dragicevich	FG 4-8 3-6 8-16 2-7	3FG 0-0 2-4 2-7 1-5	4-6 1-2 7-8 0-0	6 3 4 2	12 9 25 5	2 1 4 0	3 1 1 0	34 28 38 26
 Duke started the game on an 11-4 run in the first 4:12. Boston College responded with a 12-5 run over the next five minutes to tie it, 16-16, at the midway point of the half. Hanlan scored six of the 12 BC points. 	NAME Anderson Jackson Hanlan Dragicevich Rahon	FG 4-8 3-6 8-16 2-7 4-7	3FG 0-0 2-4 2-7 1-5 3-4	4-6 1-2 7-8 0-0 0-0	6 3 4 2 2	12 9 25 5 11	2 1 4 0 3	3 1 1 0 2	34 28 38 26 28
 Duke started the game on an 11-4 run in the first 4:12. Boston College responded with a 12-5 run over the next five minutes to tie it, 16-16, at the midway point of the half. Hanlan scored six of the 12 BC points. Neither team held more than a two- 	NAME Anderson Jackson Hanlan Dragicevich Rahon Owens	FG 4-8 3-6 8-16 2-7 4-7 1-3	3FG 0-0 2-4 2-7 1-5 3-4 0-2	4-6 1-2 7-8 0-0 0-0 1-4	6 3 4 2 2 2	12 9 25 5 11 3	2 1 4 0 3 1	3 1 1 0 2 0	34 28 38 26 28 22
 Duke started the game on an 11-4 run in the first 4:12. Boston College responded with a 12-5 run over the next five minutes to tie it, 16-16, at the midway point of the half. Hanlan scored six of the 12 BC points. Neither team held more than a two-possession lead in the last 10 minutes and 	NAME Anderson Jackson Hanlan Dragicevich Rahon Owens Odio	FG 4-8 3-6 8-16 2-7 4-7 1-3 1-1	3FG 0-0 2-4 2-7 1-5 3-4 0-2 1-1	4-6 1-2 7-8 0-0 0-0 1-4 0-0	6 3 4 2 2 2 3	12 9 25 5 11 3 3	2 1 4 0 3 1 0	3 1 1 0 2 0 0	34 28 38 26 28 22 15
 Duke started the game on an 11-4 run in the first 4:12. Boston College responded with a 12-5 run over the next five minutes to tie it, 16-16, at the midway point of the half. Hanlan scored six of the 12 BC points. Neither team held more than a two-possession lead in the last 10 minutes and Duke took a 39-35 lead into the locker room. 	NAME Anderson Jackson Hanlan Dragicevich Rahon Owens Odio Caudill	FG 4-8 3-6 8-16 2-7 4-7 1-3 1-1 0-0	3FG 0-0 2-4 2-7 1-5 3-4 0-2 1-1 0-0	4-6 1-2 7-8 0-0 0-0 1-4 0-0 0-0	6 3 4 2 2 2 3 0	12 9 25 5 11 3 3 0	2 1 4 0 3 1 0 0	3 1 1 0 2 0 0 0 0	34 28 38 26 28 22 15 0+
 Duke started the game on an 11-4 run in the first 4:12. Boston College responded with a 12-5 run over the next five minutes to tie it, 16-16, at the midway point of the half. Hanlan scored six of the 12 BC points. Neither team held more than a two-possession lead in the last 10 minutes and Duke took a 39-35 lead into the locker room. The Blue Devils started the second half by 	NAME Anderson Jackson Hanlan Dragicevich Rahon Owens Odio Caudill Jacobs Donahue Rubin	FG 4-8 3-6 8-16 2-7 4-7 1-3 1-1 0-0 0-0	3FG 0-0 2-4 2-7 1-5 3-4 0-2 1-1 0-0 0-0	4-6 1-2 7-8 0-0 0-0 1-4 0-0 0-0 0-0	6 3 4 2 2 3 0 0	12 9 25 5 11 3 0 0	2 1 4 0 3 1 0 0 0	3 1 1 0 2 0 0 0 0 0	34 28 38 26 28 22 15 0+ 1
 Duke started the game on an 11-4 run in the first 4:12. Boston College responded with a 12-5 run over the next five minutes to tie it, 16-16, at the midway point of the half. Hanlan scored six of the 12 BC points. Neither team held more than a two-possession lead in the last 10 minutes and Duke took a 39-35 lead into the locker room. The Blue Devils started the second half by scoring eight of the first nine points to build a 	NAME Anderson Jackson Hanlan Dragicevich Rahon Owens Odio Caudill Jacobs Donahue	FG 4-8 3-6 8-16 2-7 4-7 1-3 1-1 0-0 0-0 0-0	3FG 0-0 2-4 2-7 1-5 3-4 0-2 1-1 0-0 0-0 0-0	4-6 1-2 7-8 0-0 0-0 1-4 0-0 0-0 0-0 0-0	6 3 4 2 2 3 0 0 0	12 9 25 5 11 3 0 0 0	2 1 4 0 3 1 0 0 0 0 0	3 1 1 0 2 0 0 0 0 0 0 0 0	34 28 38 26 28 22 15 0+ 1 1
 Duke started the game on an 11-4 run in the first 4:12. Boston College responded with a 12-5 run over the next five minutes to tie it, 16-16, at the midway point of the half. Hanlan scored six of the 12 BC points. Neither team held more than a two-possession lead in the last 10 minutes and Duke took a 39-35 lead into the locker room. The Blue Devils started the second half by scoring eight of the first nine points to build a 47-36 lead - the first double-digit advantage of the game. Eighteen unanswered Duke points near the 	NAME Anderson Jackson Hanlan Dragicevich Rahon Owens Odio Caudill Jacobs Donahue Rubin	FG 4-8 3-6 8-16 2-7 4-7 1-3 1-1 0-0 0-0 0-0 0-0 0-0	3FG 0-0 2-4 2-7 1-5 3-4 0-2 1-1 0-0 0-0 0-0 0-0 0-0 0-1	4-6 1-2 7-8 0-0 0-0 1-4 0-0 0-0 0-0 0-0 0-0 0-0 0-0	6 3 4 2 2 2 3 0 0 0 0 0 0	12 9 25 5 11 3 0 0 0 0	2 1 4 0 3 1 0 0 0 0 0 0 0 0 0	3 1 1 0 2 0 0 0 0 0 0 0 0 0 0	34 28 38 26 28 22 15 0+ 1 1 3
 Duke started the game on an 11-4 run in the first 4:12. Boston College responded with a 12-5 run over the next five minutes to tie it, 16-16, at the midway point of the half. Hanlan scored six of the 12 BC points. Neither team held more than a two-possession lead in the last 10 minutes and Duke took a 39-35 lead into the locker room. The Blue Devils started the second half by scoring eight of the first nine points to build a 47-36 lead - the first double-digit advantage of the game. 	NAME Anderson Jackson Hanlan Dragicevich Rahon Owens Odio Caudill Jacobs Donahue Rubin Heckmann	FG 4-8 3-6 8-16 2-7 4-7 1-3 1-1 0-0 0-0 0-0 0-0 0-0 0-2	3FG 0-0 2-4 2-7 1-5 3-4 0-2 1-1 0-0 0-0 0-0 0-0 0-0 0-1	4-6 1-2 7-8 0-0 0-0 1-4 0-0 0-0 0-0 0-0 0-0 0-0 0-0	6 3 4 2 2 2 3 0 0 0 0 0 0	12 9 25 5 11 3 0 0 0 0 0 0	2 1 4 0 3 1 0 0 0 0 0 0 0 0 0	3 1 1 0 2 0 0 0 0 0 0 0 0 0 1	34 28 38 26 28 22 15 0+ 1 1 3 4

SCORING 2nd 1st **Boston College** 21 46 #20/21 Virginia 40 37

Eebruary 5 201/	John Paul Jones Arena	Charlottesville VA
repluary 5, 2014	John Paul Johes Arena	Charlottesville, VA

Final

67

77

GAME SUMMARY

U

GAME SUMMARY BOX SCORE									
BC HIGHLIGHTS	BOSTON CO	LLEGE	67						
 Junior Ryan Anderson led Boston College in 	NAME	FG	3FG	FT	R	ТΡ	Α	то	MIN
points (20) and rebounds (7). He went 8-for-11	Odio	2-3	1-2	0-2	4	5	1	0	22
from the floor.	Anderson	8-11	0-0	4-9	7	20	0	1	34
• Junior Lonnie Jackson tallied 12 points while	Jackson	4-6	4-6	0-1	2	12	1	2	27
sophomore Olivier Hanlan scored 14 points -	Hanlan	4-10	2-6	4-5	2	14	3	2	39
all in the second half.	Rahon	2-7	0-3	2-2	3	6	5	1	36
	Owens	2-4	2-4	0-1	4	6	1	0	18
TURNING POINT	Caudill	0-0	0-0	0-0	0	0	1	0	1
Virginia scored 15 unanswered points over a	Magarity	0-0	0-0	0-0	0	0	0	0	2
6:42 span in the first half to take a 20-5 lead	Donahue	0-1	0-1	0-0	0	0	0	0	0+
that BC never recovered from.	Dragicevich	2-3	0-1	0-0	1	4	0	0	9
	Rubin	0-1	0-0	0-0	1	0	0	0	3
HOW IT HAPPENED	Heckmann	0-4	0-4	0-0	1	0	0	1	9
Virginia made the first big run of the game	Totals	24-50	9-27	10-20	27	67	12	7	200
• Virginia made the first big run of the game by scoring 15 unanswered points over 6:42 to	Totals	24-50	9-27	10-20	27	67	12	7	200
5 5 5	Totals VIRGINIA 7		9-27	10-20	27	67	12	7	200
by scoring 15 unanswered points over 6:42 to			9-27 3FG	10-20 FT	27 R	67 TP		,	200 MIN
by scoring 15 unanswered points over 6:42 to take a 20-5 lead at the 9:52 mark.	VIRGINIA 7	7						,	
by scoring 15 unanswered points over 6:42 to take a 20-5 lead at the 9:52 mark. • With the Cavalier lead at 30-17, UVa closed	VIRGINIA 7 NAME	7 FG	3FG	FT	R	тр	A	то	MIN
by scoring 15 unanswered points over 6:42 to take a 20-5 lead at the 9:52 mark. • With the Cavalier lead at 30-17, UVa closed out the first half on a 10-4 run to build a 40-21	VIRGINIA 7 NAME Mitchell	7 FG 3-4	3FG 0-0	FT 1-4	R 6	TP 7	А 3	, то 1	MIN 24
 by scoring 15 unanswered points over 6:42 to take a 20-5 lead at the 9:52 mark. With the Cavalier lead at 30-17, UVa closed out the first half on a 10-4 run to build a 40-21 advantage at the break. 	VIRGINIA 7 NAME Mitchell Tobey	FG 3-4 0-3	3FG 0-0 0-0	FT 1-4 0-0	R 6	TP 7 0	A 3 0	, TO 1 0	MIN 24 7
 by scoring 15 unanswered points over 6:42 to take a 20-5 lead at the 9:52 mark. With the Cavalier lead at 30-17, UVa closed out the first half on a 10-4 run to build a 40-21 advantage at the break. A 7-0 BC run cut the deficit to 47-33 at the 	VIRGINIA 7 NAME Mitchell Tobey Harris	FG 3-4 0-3 3-7	3FG 0-0 0-0 1-4	FT 1-4 0-0 2-5	R 6 0 1	TP 7 0 9	A 3 0 2	TO 1 0 0	MIN 24 7 22
 by scoring 15 unanswered points over 6:42 to take a 20-5 lead at the 9:52 mark. With the Cavalier lead at 30-17, UVa closed out the first half on a 10-4 run to build a 40-21 advantage at the break. A 7-0 BC run cut the deficit to 47-33 at the 13:26 mark of the second half. Sophomore 	VIRGINIA 7 NAME Mitchell Tobey Harris Brogdon	FG 3-4 0-3 3-7 4-11	3FG 0-0 0-0 1-4 1-3	FT 1-4 0-0 2-5 8-9	R 6 1 11	TP 7 0 9 17	A 3 0 2 7	TO 1 0 1	MIN 24 7 22 35
 by scoring 15 unanswered points over 6:42 to take a 20-5 lead at the 9:52 mark. With the Cavalier lead at 30-17, UVa closed out the first half on a 10-4 run to build a 40-21 advantage at the break. A 7-0 BC run cut the deficit to 47-33 at the 13:26 mark of the second half. Sophomore Olivier Hanlan and freshman Garland Owens 	VIRGINIA 7 NAME Mitchell Tobey Harris Brogdon Perrantes	FG 3-4 0-3 3-7 4-11 2-6	3FG 0-0 0-0 1-4 1-3 1-2	FT 1-4 0-0 2-5 8-9 0-0	R 6 1 11 5	TP 7 0 9 17 5	A 3 0 2 7 1	TO 1 0 1 1 0	MIN 24 7 22 35 35
 by scoring 15 unanswered points over 6:42 to take a 20-5 lead at the 9:52 mark. With the Cavalier lead at 30-17, UVa closed out the first half on a 10-4 run to build a 40-21 advantage at the break. A 7-0 BC run cut the deficit to 47-33 at the 13:26 mark of the second half. Sophomore Olivier Hanlan and freshman Garland Owens hit a pair of 3-pointers in that span. 	VIRGINIA 7 NAME Mitchell Tobey Harris Brogdon Perrantes Anderson	FG 3-4 0-3 3-7 4-11 2-6 5-9	3FG 0-0 1-4 1-3 1-2 0-2	FT 1-4 0-0 2-5 8-9 0-0 3-5	R 6 1 11 5 4	TP 7 0 9 17 5 13	A 3 0 2 7 1 4	TO 1 0 1 0 2	MIN 24 7 22 35 35 24
 by scoring 15 unanswered points over 6:42 to take a 20-5 lead at the 9:52 mark. With the Cavalier lead at 30-17, UVa closed out the first half on a 10-4 run to build a 40-21 advantage at the break. A 7-0 BC run cut the deficit to 47-33 at the 13:26 mark of the second half. Sophomore Olivier Hanlan and freshman Garland Owens hit a pair of 3-pointers in that span. UVa was up 71-52 with 4:47 left before BC 	VIRGINIA 77 NAME Mitchell Tobey Harris Brogdon Perrantes Anderson Jones	FG 3-4 0-3 3-7 4-11 2-6 5-9 0-0	3FG 0-0 1-4 1-3 1-2 0-2 0-0	FT 1-4 0-0 2-5 8-9 0-0 3-5 0-0	R 6 1 11 5 4 0	TP 7 0 9 17 5 13 0	A 3 0 2 7 1 4 0	TO 1 0 1 0 2 0	MIN 24 7 22 35 35 24 0+
by scoring 15 unanswered points over 6:42 to take a 20-5 lead at the 9:52 mark. • With the Cavalier lead at 30-17, UVa closed out the first half on a 10-4 run to build a 40-21 advantage at the break. • A 7-0 BC run cut the deficit to 47-33 at the 13:26 mark of the second half. Sophomore Olivier Hanlan and freshman Garland Owens hit a pair of 3-pointers in that span. • UVa was up 71-52 with 4:47 left before BC cut the lead down to 73-67 with 39 seconds	VIRGINIA 77 NAME Mitchell Tobey Harris Brogdon Perrantes Anderson Jones Nolte	FG 3-4 0-3 3-7 4-11 2-6 5-9 0-0 2-5	3FG 0-0 1-4 1-3 1-2 0-2 0-0 1-3	FT 1-4 0-0 2-5 8-9 0-0 3-5 0-0 2-6	R 6 0 1 11 5 4 0 3	TP 7 9 17 5 13 0 9	A 3 0 2 7 1 4 0 0	TO 1 0 1 0 2 0 1	MIN 24 7 22 35 35 24 0+ 19

• Malcolm Brogdon hit the Eagles did not convert on the next trip down the floor, which sealed the game.

	SCORING	1st	2nd	-	Final
21	Boston College Georgia Tech	35	36	-	71
4	Georgia Tech	34	40	-	74

February 13, 2014 | McCamish Pavilion | Atlanta, GA

GAME SUMMARY

BC HIGHLIGHTS • Sophomore Olivier Hanlan scored a gamehigh 21 points. • Junior Ryan Anderson recorded 13 points, four assists and a career-high four steals. • Sophomore Joe Rahon scored 11 points and

dished our four assists.

TURNING POINT

After Hanlan hit a baseline jumper to give BC a 71-70 lead with three seconds left, Marcus Georges-Hunt went the length of the floor and hit a 3-pointer with 0.7 left to give Georgia Tech the win.

HOW IT HAPPENED

• Hanlan sparked the first run of the game with Boston College trailing, 16-13. He scored eight of the nine unanswered Eagle points to put them ahead, 22-16.

• BC held the lead the rest of the half, but Georgia Tech was able to cut the deficit to one at the break, 35-34.

 Boston College controlled much of the second half and led 69-64 with 3:18 left after a Rahon layup.

• Georgia Tech scored the next six points to take a 70-69 lead with 22 seconds left. Hanlan hit a baseline jumper with three seconds left to give the lead back to BC, but Georges-Hunt sealed the win with a 3-pointer with 0.7 seconds left.

BOX SCORE										
BOSTON CO	LLEGE	71								
NAME	FG	3FG	FT	R	ΤР	Α	то	MIN		
Owens	2-4	1-2	2-2	2	7	1	0	19		
Magarity	1-2	0-0	0-0	4	2	1	0	18		
Anderson	5-11	0-0	3-4	3	13	4	0	35		
Hanlan	8-15	3-5	2-3	2	21	1	1	35		
Rahon	5-9	1-3	0-1	0	11	4	2	32		
Odio	1-2	0-0	0-0	4	2	2	0	22		
Caudill	0-0	0-0	0-0	0	0	0	0	4		
Jackson	3-6	2-4	1-2	1	9	0	1	19		
Dragicevich	0-2	0-1	0-0	1	0	0	0	8		
Heckmann	2-2	2-2	0-0	0	6	1	0	8		
Totals	27-53	9-17	8-12	19	71	14	5	200		

GEORGIA TI	ECH 74							
NAME	FG	3FG	FT	R	ΤР	Α	то	MIN
Georges-Hun	t 5-10	1-3	4-4	5	15	1	0	36
Holsey	6-9	0-0	3-5	9	15	2	1	23
Miller	6-8	0-0	6-7	1	18	2	2	35
Bolden	3-8	1-4	1-1	1	8	1	2	27
Heyward	2-4	2-2	0-0	4	6	5	3	33
Poole, Jr.	0-3	0-0	0-0	0	0	0	0	3
Carter, Jr.	5-7	0-1	0-2	5	10	1	1	24
Stephens	1-2	0-1	0-0	5	2	1	2	12
Wamer	0-1	0-1	0-0	1	0	1	0	7
Totals	28-52	4-12	14-19	36	74	14	11	200





	SCORING	1st	2nd	-	Final
	Notre Dame	38	35	-	73
25	Boston College	35	34	-	69
0	February 16,	2014 Con	te Forum C	hestnut Hi	I, MA

resruary 10, 2014	conterio	- unit		icsui		,		~	
GAME SUMMARY			BO	x sco	RE				
BC HIGHLIGHTS	NOTRE DAM	/IE 73							
• Junior Ryan Anderson recorded 11 points,	NAME	FG	3FG	FT	R	ΤР	Α	то	MIN
11 rebounds, three assists and two steals. It	Connaughtor	n 7 -14	0-4	3-3	5	17	4	0	40
was his 19th career double-double.	Auguste	4-6	0-0	2-3	3	10	0	1	20
 Sophomore Olivier Hanlan scored a game- 	Sherman	3-7	0-0	2-4	5	8	2	2	26
high 18 points while adding four rebounds and	Atkins	6-12	4-5	0-0	5	16	4	3	40
three assists.	Vasturia	1-4	1-3	4-5	3	7	1	0	30
 Sophomore Joe Rahon registered 13 points, 	Beachem	1-3	1-1	2-2	1	5	0	0	13
four rebounds, four assists and a pair of steals.	Burgett	0-0	0-0	0-0	1	0	2	0	12
	Knight	5-7	0-0	0-0	9	10	1	1	19
TURNING POINT	Totals	27-53	6-13	13-17	32	73	14	7	200
After Boston College had cut the deficit to one									
point early in the in the second half, Notre	BOSTON CO	LLEGE	69						
Dame responded with a 10-2 run to build a	NAME	FG	3FG	FT	R	ТΡ	Α	то	MIN
55-46 lead.	Owens	3-8	2-3	0-0	1	8	0	1	24
	Magarity	1-3	0-0	0-0	3	2	0	1	17
HOW IT HAPPENED	Anderson	5-13	0-0	1-2	11	11	3	0	35
 The first half featured all six ties and six lead 	Hanlan	6-14		5-6	4	18	3	1	38
changes in the game.	Rahon	3-7	2-4	5-6	4	13	4	1	35
 The Irish lead reached six points, 35-29, with 	Odio	2-3	0-0	2-2	5	6	3	1	24
just under two minutes to go in the first half.	Jackson	1-3	1-3	0-0	1	3	1	1	18
 Notre Dame took a 38-35 lead into the 	Dragicevich	0-0	0-0	0-0	0	0	0	0	1
locker room.	Heckmann	2-2	1-1		1	8	1	0	8
 Boston College scored seven unanswered 	Totals	23-53	7-14	16-21	30	69	15	7	200
points early in the second to cut an eight-point									
deficit to 45-44.									
 The Irish responded with a 10-2 run to build 									
a 55-46 lead.									
 BC cut the lead back down to four, 63-59, 									
with 3:12 to go, but the Irish built its lead back									
up to 10 points with 36 seconds on the clock.									

	SCORING	1st	2nd	-	Final
97	Boston College	22	20	-	42
	Miami	27	42	-	69

February 22, 2014 | BankUnited Center | Coral Gables, FL

GAME SUMMARY			BO	k sco	RE				
BC HIGHLIGHTS	BOSTON CO	LLEGE	42						
• Junior Patrick Heckmann scored a team-high	NAME	FG	3FG	FT	R	ΤР	Α	то	MIN
15 points which was a season high. He had 13	Anderson	3-8	0-0	2-2	6	8	1	0	27
points in the first half and contributed four	Jackson	1-7	0-5	0-2	5	2	1	1	30
rebounds.	Hanlan	2-7	1-4	6-8	6	11	2	2	39
 Sophomore Olivier Hanlan recorded 11 	Rahon	1-5	0-2	2-2	1	4	2	2	33
points and six rebounds.	Heckmann	6-10	3-6	0-1	4	15	1	3	34
	Owens	0-2	0-1	0-0	1	0	0	0	8
TURNING POINT	Perpiglia	0-1	0-1	0-0	0	0	0	0	1
Miami scored seven unanswered points early	Odio	1-2	0-0	0-0	3	2	0	0	15
in the second half to extend its lead to 41-28	Magarity	0-0	0-0	0-0	0	0	0	0	2
with 14:08 left. BC was never within eight	Cain Carney	0-0	0-0	0-0	1	0	0	0	1
points after that.	Jacobs	0-0	0-0	0-0	0	0	0	0	1
	Donahue	0-1	0-1	0-0	0	0	0	0	2
HOW IT HAPPENED	Dragicevich	0-0	0-0	0-0	0	0	0	1	3
 Miami started the game on a 14-6 run, but 	Rubin	0-0	0-0	0-0	0	0	0	0	4
Boston College responded with an 11-4 run	Totals	14-43	4-20	10-15	29	42	7	10	200
over the next 5:17 to cut the deficit to one.									
Heckmann hit a pair of 3-pointers in that span.	MIAMI 69								
 The Hurricanes recovered with a quick 7-2 	NAME	FG	3FG	FT	R	ΤР	А	то	MIN
spurt that built the lead back to 27-19. They	Akpejiori	0-1	0-0	0-0	3	0	1	1	17
took a 27-22 lead into the half.	Kirk	2-6	0-0	1-2	1	5	0	0	16
 Miami scored seven unanswered points 	Brown	8-14	4-7	2-2	5	22	2	0	32
early in the second half to extend its lead to	Swoope	5-8	0-0	4-6	9	14	4	0	38
41-28 with 14:08 left.	Adams	3-10	2-4	2-4	6	10	2	0	32
 BC couldn't get closer than eight points the 	Reed	0-1	0-1	0-0	0	0	0	0	14
rest of the way.	Fernandez	0-0	0-0	0-0	0	0	0	0	1
	Heller	1-1	0-0	0-0	0	2	0	0	1
	Lecomte	5-7	1-2	0-0	3	11	1	2	31
	Jekiri	2-7	0-0	1-2	7	5	1	0	18
	Totals		7-14			69		3	200



BC HIGHLIGHTS

46-42 lead at the 6:12 mark.

force the overtime.

(

Syracuse	25	25	9	-	59
			•		= 0
n College	17	33	12	-	62
NG	1st	2nd	OT	-	Final

BOX SCORE

February 19, 2014 | Carrier Dome | Syracuse, NY

GAME SUMMARY

BC HIGHLIGHTS	BOSTON CO	DLLEGE	62						
• Sophomore Olivier Hanlan recorded a game-	NAME	FG	3FG	FT	R	ΤР	Α	то	MIN
high 20 points - 16 after halftime.	Odio	2-2	1-1	0-0	8	5	1	1	25
 Junior Lonnie Jackson scored 10 points 	Anderson	4-10	0-0	1-2	14	9	4	5	40
while adding three assists and two rebounds.	Jackson	2-7	2-6	4-4	2	10	3	3	41
 Jackson hit all four of his free throws down 	Hanlan	6-14	4-9	4-4	0	20	3	3	45
the stretch in OT to seal the win.	Rahon	3-10	3-4	0-0	4	9	2	1	44
Junior Ryan Anderson grabbed a game-high	Caudill	0-0	0-0	0-0	0	0	0	0	4
14 rebounds to go with nine points.	Magarity	0-0	0-0	0-0	0	0	0	0	1
	Heckmann	4-6	1-2	0-0	4	9	2	0	25
TURNING POINT	Totals	21-49	11-22	9-10	40	62	15	17	225
Boston College went on a 29-12 run in the									
buston conege went on a 23-12 run in the									
second half to take a 46-42 lead at the 6:12	SYRACUSE	59							
0	SYRACUSE NAME	59 FG	3FG	FT	R	тр	A	то	MIN
second half to take a 46-42 lead at the 6:12			3FG 0-0	FT 3-6	R 6	TP 11	A 3	то 2	MIN 41
second half to take a 46-42 lead at the 6:12	NAME	FG							
second half to take a 46-42 lead at the 6:12 mark.	NAME Grant	FG 4-9	0-0	3-6	6	11	3	2	41
second half to take a 46-42 lead at the 6:12 mark. HOW IT HAPPENED	NAME Grant Fair	FG 4-9 7-23	0-0 0-1	3-6 6-6	6 11	11 20	3 2	2 1	41 45
second half to take a 46-42 lead at the 6:12 mark. <u>HOW IT HAPPENED</u> • Syracuse closed the first half by scoring the	NAME Grant Fair Christmas	FG 4-9 7-23 1-6	0-0 0-1 0-0	3-6 6-6 7-10	6 11 11	11 20 9	3 2 0	2 1 1	41 45 39
second half to take a 46-42 lead at the 6:12 mark. HOW IT HAPPENED • Syracuse closed the first half by scoring the last seven points to take a 25-17 lead into the	NAME Grant Fair Christmas Cooney	FG 4-9 7-23 1-6 2-8	0-0 0-1 0-0 1-6	3-6 6-6 7-10 0-0	6 11 11 0	11 20 9 5	3 2 0 0	2 1 1 0	41 45 39 40
second half to take a 46-42 lead at the 6:12 mark. HOW IT HAPPENED • Syracuse closed the first half by scoring the last seven points to take a 25-17 lead into the locker room. • Syracuse scored the first five points of the second to make it 12 unanswered points	NAME Grant Fair Christmas Cooney Ennis Gbinije Keita	FG 4-9 7-23 1-6 2-8 6-14 0-2 0-0	0-0 0-1 0-0 1-6 1-3 0-2 0-0	3-6 6-6 7-10 0-0 1-2 0-0 0-0	6 11 11 0 8 0 0	11 20 9 5 14 0 0	3 2 0 0 6 3 0	2 1 1 0 2	41 45 39 40 43 15 2
second half to take a 46-42 lead at the 6:12 mark. HOW IT HAPPENED • Syracuse closed the first half by scoring the last seven points to take a 25-17 lead into the locker room. • Syracuse scored the first five points of the	NAME Grant Fair Christmas Cooney Ennis Gbinije	FG 4-9 7-23 1-6 2-8 6-14 0-2 0-0	0-0 0-1 0-0 1-6 1-3 0-2 0-0	3-6 6-6 7-10 0-0 1-2 0-0	6 11 11 0 8 0 0	11 20 9 5 14 0	3 2 0 0 6 3 0	2 1 1 0 2 0	41 45 39 40 43 15

• Hanlan and junior Patrick Heckmann hit 3-pointers to give the Eagles a 56-52 lead with 2:55 to play.

• A layup by Heckmann gave the Eagles a one-

point lead, 58-57, with 44 seconds left.

• Hanlan hit a layup with 47 seconds left to

Jackson hit all four of his free throw

attempts down the stretch to seal the win.

	SCORING	1st	2nd	-	Final
20	Pittsburgh	35	31	-	66
40	Pittsburgh Boston College	26	33	-	59

February 26, 2014 | Conte Forum | Chestnut Hill, MA

GAME SUMMARY

BC HIGHLIGHTS • Sophomore Olivier Hanlan scored a gamehigh 25 points, going 10-for-15 from the floor. Hanlan became the 41st player in Boston College history to reach 1,000 points. He is just the third player to do it in his sophomore season.

 Junior Patrick Heckmann scored 15 points for the second game in a row. He added four rebounds.

TURNING POINT

Pittsburgh went on a 21-4 run early in the first half to take a lead that Boston College could not come back from.

HOW IT HAPPENED

• Boston College started the game with a quick 7-2 run, but Pittsburgh responded with a 21-4 run over the next six minutes to build a 23-11 lead.

• The Pitt lead reached as many as 15 points with 5:24 left, but the Eagles brought the deficit down to 35-26 at the break. • With the Panthers leading 42-29, BC scored

eight unanswered points over 2:15 to cut the lead to 42-37. • Hanlan brought the Eagles closer, to 49-45

with 8:51 left, with a pair of free throws. • Pitt's Talib Zanna scored the next four points to build the advantage back up to 53-45. • BC never got closer than five points the rest of the way.

		BOX	SCOR	ε				
PITTSBURG	iH 66							
NAME	FG	3FG	FT	R	ΤР	Α	то	MIN
Young	1-5	0-1	1-2	2	3	1	1	16
Patterson	5-12	4-7	2-2	5	16	5	5	36
Zanna	7-10	0-0	7-8	6	21	1	2	28
Robinson	0-1	0-0	0-1	4	0	3	0	33
Wright	6-9	0-0	2-2	6	14	2	4	36
Artis	2-4	1-1	2-2	2	7	0	3	17
Randall	1-2	0-0	0-0	3	2	0	0	9
Jones	0-0	0-0	0-0	0	0	0	1	3
Newkirk	1-3	0-1	1-2	2	3	3	0	22
Totals	23-46	5-10	15-19	33	66	15	17	200

BOSTON COLLEGE 59

NAME	FG	3FG	FT	R	ΤР	Α	то	MIN
Magarity	1-3	0-1	0-0	0	2	0	0	17
Anderson	2-6	0-0	6-7	5	10	1	4	28
Hanlan	10-15	1-4	4-7	1	25	3	1	39
Rahon	0-3	0-3	0-0	1	0	5	1	24
Heckmann	5-6	3-4	2-6	4	15	0	1	25
Owens	3-5	0-0	1-2	3	7	0	2	30
Odio	0-2	0-1	0-0	2	0	0	1	14
Jackson	0-2	0-2	0-0	2	0	0	1	13
Dragicevich	0-2	0-1	0-0	0	0	1	0	10
Totals	21-44	4-16	13-22	18	59	10	11	200



E Gai

BC HIGHLIGHTS

	SCORING	1st	2nd	-	Final
	Boston College	30	50	-	80
	Wake Forest	24	48	-	72
U	March 1, 2014	Lawrence Jo	el Coliseum	Winston-	Salem, NC

GAME SUMMARY			BO	x sco	RE				
BC HIGHLIGHTS	BOSTON CO	LLEGE	80						
 Junior Ryan Anderson scored a game-high 	NAME	FG	3FG	FT	R	ΤР	Α	то	MIN
24 points to go along with seven rebounds. He	Magarity	1-2	0-1	0-0	1	2	0	0	12
was 14-for-16 from the foul line.	Anderson	5-10	0-0	14-16	7	24	1	1	33
Sophomore Olivier Hanlan scored 17 points	Hanlan	3-10	2-5	9-10	4	17	2	1	36
while junior Lonnie Jackson added 12.	Rahon	1-5	1-2	1-4	2	4	3	0	25
Junior Patrick Heckmann had 10 points and	Heckmann	3-12	1-4	3-4	5	10	1	3	24
five boards.	Owens	2-2	0-0	2-4	3	6	0	0	18
 Junior KC Caudill played a career-high 23 	Odio	0-0	0-0	0-0	2	0	0	0	9
minutes and recorded seven rebounds and	Caudill	2-2	0-0	1-2	7	5	1	0	23
five points.	Jackson	4-7	2-5	2-2	1	12	2	3	20
	Totals	21-50	6-17	32-42	36	80	10	9	200
TURNING POINT									
Wake Forest held a 42-40 lead, but BC scored	WAKE FORE	ST 72							
eight unanswered points in a 16-3 run to take	NAME	FG	3FG	FT	R	ТΡ	Α		MIN
a 56-45 lead with 9:50 left.	Thomas	3-5		12-16	3	18	1	3	38
	McKie	6-12	3-8	3-4	4	18	0	1	36
HOW IT HAPPENED	Adala Moto		0-0	1-1	3	3	0	0	14
 BC held a 30-24 halftime lead. 	Miller-McIntyr	e 3-7	1-3	3-4	1	10	2	2	31
 The Demon Deacons held a 42-40 lead, 	Williams	5-8	2-5	1-1	4	13	3	1	35
but BC scored eight unanswered points in a	Jones	1-1	0-0	0-0	0	2	3	1	12
16-3 run to take a 56-45 lead with 9:50 left.	Overton	0-2	0-2	0-0	0	0	1	2	7
Anderson and Heckmann combined for 11	Rountree	0-2	0-2	0-0	0	0	0	0	6
points in that stretch.	Cavanaugh	1-3	0-1	6-6	5	8	1	2	21
Wake Forest scored the next five points to	Totals	20-43	6-21	26-32	21	72	11	12	200
make it 56-51, but could not come back the									
rest of the way.									
• Wake cut the lead to 66.62 but Anderson									

• Wake cut the lead to 66-63, but Anderson scored the game's next five points to put the game away.

scored the next seven points and went on a 15-3 run to take a 71-61 lead with 1:37 left.

3011

Thomas	3-5	0-0	12-16	3	18	1	3	38
McKie	6-12	3-8	3-4	4	18	0	1	36
Adala Moto	1-3	0-0	1-1	3	3	0	0	14
Miller-McInty	re 3-7	1-3	3-4	1	10	2	2	31
Williams	5-8	2-5	1-1	4	13	3	1	35
Jones	1-1	0-0	0-0	0	2	3	1	12
Overton	0-2	0-2	0-0	0	0	1	2	7
Rountree	0-2	0-2	0-0	0	0	0	0	6
Cavanaugh	1-3	0-1	6-6	5	8	1	2	21
Totals	20-43	6-21	26-32	21	72	11	12	200

		SCORING	1st	2nd	-	Final
	74	Boston College	31	37	-	68
	51	NC State	42	36	-	78
71						

March 9, 2014 | PNC Arena | Raleigh, NC

GAME SUMMARY			BO	x sco	RE				
GAME HIGHLIGHTS	BOSTON CO	DLLEGE	68						
Sophomore Olivier Hanlan scored 29 points	NAME	FG	3FG	FT	R	ΤР	Α	то	MIN
to go along with five assists. He was 10-for-17	Caudill	1-2	0-0	1-2	3	3	0	1	21
from the floor and 7-for-8 from the foul line.	Anderson	6-15	0-0	3-3	5	15	1	0	36
 Junior Ryan Anderson added 15 points and 	Hanlan	10-17	2-5	7-8	2	29	5	1	32
five rebounds.	Rahon	3-8	1-4	1-1	4	8	2	2	31
 NC State's T.J. Warren scored 42 points, 	Heckmann	0-4	0-2	1-2	2	1	0	0	15
going 14-for-23 from the field and 14-for-	Owens	2-2	0-0	1-2	0	5	0	0	14
17 from the charity stripe. He also had 13	Odio	0-0	0-0	0-0	0	0	0	1	6
rebounds, three assists and three steals.	Magarity	2-6	1-1	0-0	6	5	0	1	17
	Jackson	0-3	0-3	2-2	1	2	2	2	22
TURNING POINT	Dragicevich	0-0	0-0	0-0	0	0	0	0	5
NC State scored seven unanswered points in	Rubin	0-0	0-0	0-0	0	0	0	0	1
part of a 15-3 run which gave it a 71-61 lead	Totals	24-57	4-15	16-20	27	68	10	8	200
with 1:37 left in the game.									
	NC STATE 7	-							
HOW IT HAPPENED	NAME	FG	3FG	FT	R	ТΡ	Α		MIN
Boston College had a 20-19 lead before NC	Lewis	3-5	2-3	0-0	4	8	5	1	24
State scored eight unanswered points to take	Vandernber	0	0-0	0-0	6	2	1	1	14
a 27-20 advantage. T.J. Warren had four of the	Turner	2-6	1-3	0-0	2	5	2	0	17
points in that span.	Warren	14-23		14-17		42	3	2	39
• The Eagles scored six of the next eight points	Washingtor		0-0	2-2	0	4	0	1	19
to cut the deficit to 29-26 with 5:09 left in the	Barber	1-2	0-0	4-4	0	6	3	0	16
first half.	Lee	4-7	1-2	2-2	1	11	1	3	25
The Wolfpack finished the half with a 13-5	Freeman	0-4	0-0	0-0	5	0	0	0	26
run to take a 42-31 lead at the break.	Anya	0-1	0-0	0-2	2	0	0	0	20
• BC scored 15 unanswered points early in the	Totals	26-53	4-10	22-27	37	78	15	9	200
second half to take a 47-46 lead. Anderson									
second half to take a 47-46 lead. Anderson had seven of the 15 points in that 4:47 span. • With the Eagles on top, 58-56, NC State									

	March 4, 202
30	Boston College
	Florida State
	SCORING

	1st	2nd	-	Final
te	33	41	-	74
lege	33	37	-	70
arch 4, 2014	Conte Fo	orum Cł	nestnut Hill, N	ΛA

FLORIDA STATE 74

GAME SUMMARY

BCHIGHLIGHTS		FLORIDA
• Sophomore Olivier Hanlan le	ed Boston	NAME
College with 20 points, four as	sists and two	White
steals.		Ojo
• Sophomore Joe Rahon recor	ded 11 points	Thomas
and five rebounds.		Miller
• Junior Patrick Heckmann sco	red 13 points	Brandon
off the bench while adding six	rebounds and	Bookert
three assists.		Smith
		Gilchrist
TURNING POINT		Bojanovs
Boston College held a 68-67 le	ad with 2:03	Totals
left, but Florida State scored th	ie next four	
points (the last with 20 second	ls left) to build	BOSTON
a 71-68 lead.		NAME
		Caudill
HOW IT HAPPENED		Anderso
• BC held a 68-67 lead with 2:0)3 remaining,	Hanlan
but Florida State's Okaro White	e hit a short	Rahon
jumper to give the Noles the le	ead.	Rubin

er to give the Noles the le jun • Following a BC turnover, FSU burned some clock and then missed a shot. The Seminoles grabbed the offensive rebound and made a foul shot to make it 70-68.

• Another BC turnover on an inbounds gave Florida State the ball back. It converted 1 of 2 free throws for a 71-68 lead.

• Hanlan drove the lane for a quick layup and then FSU hit a pair of free throws with 12 seconds left to keep the lead at three.

• BC had two good looks from beyond the arc

in its final possession, but neither connected and Florida State held on for the win.

=	neiu	011	101	uie	wiii.

White	9-12	0-2	6-7	5	24	0	1	38	
Ojo	0-1	0-0	0-0	0	0	1	0	18	
Thomas	9-14	3-5	5-6	6	26	2	2	36	
Miller	2-6	1-4	1-3	4	6	3	3	26	
Brandon	0-2	0-0	1-2	3	1	2	1	33	
Bookert	3-6	2-3	1-2	2	9	1	3	25	
Smith	0-0	0-0	0-0	0	0	0	0	1	
Gilchrist	0-0	0-0	0-0	0	0	0	1	2	
Bojanovsky	2-3	0-0	4-7	2	8	1	0	21	
Totals	25-44	6-14	18-27	22	74	10	11	200	
BOSTON CO	LLEGE	70							
NAME	FG	3FG	FT	R	ТΡ	Α	то	MIN	
Caudill	0-0	0-0	0-0	2	0	1	2	15	
Anderson	3-5	0-0	1-2	6	7	1	1	28	
Hanlan	8-16	3-6	1-2	2	20	4	4	36	
Rahon	4-9	1-5	2-3	5	11	2	3	29	
Rubin	1-2	1-2	0-0	0	3	0	0	3	
Owens	1-2	1-1	0-0	2	3	0	0	16	
Odio	2-2	1-1	0-0	0	5	0	1	14	
Magarity	1-3	0-1	0-0	2	2	0	0	18	
Jackson	2-5	2-5	0-0	1	6	2	2	16	
Heckmann	4-6	2-4	3-3	6	13	3	2	25	
Totals	26-50	11-25	7-10	29	70	13	16	200	

BOX SCORE

FG 3FG FT R TP A TO MIN

Game Came	SCORING Boston College Georgia Tech March 12, 2014	1st	2nd pro Coliseum	Greensbor	Final
	GAME SUMMARY		вох	SCORE	

THE LAST TIME BOSTON COLLEGE...

Won in overtime Lost in overtime Played two overtimes Beat a No. 1 team Beat a top 10 team Beat a team ranked 11-25 Won by 30+ points Won by 40+ points Won by 50+ points Scored 100 points Scored 90 points Scored 50 or more points in one half Scored fewer than 50 points Both teams scored 100 points Allowed 100 points Allowed fewer than 50 points Allowed fewer than 40 points Shot 67% or better from the field Shot 60% or better from the field Shot under 35% from the field Shot under 30% from the field Shot 55% or better in both halves Shot 50% or better in both halves Held opponent under 30% from the field Made 45 or more field goals Made 10 or more 3-pointers Made 14 or more 3-pointers Did not make a 3-pointer (19.9 feet) Did not make a 3-pointer (20.6 feet) Attempted more than 50 free throws Attempted 50 free throws Made 30 free throws Shot 90% from the foul line (10 attempts) Shot 90% from the foul line (20 attempts) Had 50 or more rebounds Had 25 or fewer rebounds Had 20 or more assists Had 15 or more steals Blocked 10 or more shots Forced 30 or more turnovers Had five players score in double figures Had six or more players score in double figures Overcame a double-digit halftime deficit

THE LAST TIME A BOSTON COLLEGE PLAYER ...

Scored 49 points Scored 40 or more points Scored 30 or more points Two players had 20 points Three players had 20 points Made 20 field goals Made six or more 3-pointers Made seven or more 3-pointers Made nine or more 3-pointers Attempted 20 free throws Made 10 or more free throws Made 15 or more free throws Made 18 or more free throws Was perfect with 15 or more free throws Had 31 rebounds Had 20 rebounds Had 15 or more rebounds Two players had 10 rebounds Two players had a double-double Shot 100% from the field (min. 10) Had 10 or more asissts Had 15 or more assists Had eight steals Had 10 or more blocks Had 13 blocks Had a triple-double

R

@BCHoopNews

62-59 at #1/1 Syracuse - February 19, 2014 76-73 at Notre Dame - February 1, 2014 Rhode Island 78, BC 72 - January 2, 2012 BC 62, Syracuse 59 (ot) - February 19, 2014 BC 80, Duke 74 - February 15, 2009 BC 64, No. 15 Florida State 60 - February 8, 2012 BC 79, St. Francis 49 - November 12, 2010 BC 87, Long Island 46 - November 30, 2004 BC 132, Bentley 79 - December 11, 1982 112 vs. Wake Forest - January 12, 2008 92 vs. Toledo - November 14, 2013 54 (second half) at Virginia Tech - January 9, 2013 42 at Miami - February 22, 2014 BC 107, Rhode Island 105 - January 12, 1965 106 vs. North Carolina - February 1, 2011 49 vs. Auburn - November 21, 2012 32 vs. NJIT - January 5, 2010 68.8% vs. Hartford - January 31, 2007 66.1% vs. Wake Forest - January 12, 2008 32.6% at Miami - February 22, 2014 26.9% at North Carolina - February 19, 2011 55.0% (first), 60.9% (second) vs. Harvard - December 4, 2012 54.2% (first), 50.0% (second) vs. Florida State - March 4, 2014 29.7% vs. Stony Brook - December 11, 2011 45 vs. New Hampshire - December 2, 1991 11 vs. Florida State - March 4, 2014 14 vs. Virginia Tech - January 29, 2014 vs. Syracuse - March 11, 2004 vs. Shawnee State - November 20, 2005 56 vs. Hartford - December 23, 1995 50 at Wake Forest - February 8, 2006 32 at Wake Forest - March 1. 2014 90.0% (9-for-10) at #1/1 Syracuse - February 19, 2014 96.0% (24-for-25) vs. Connecticut - November 21, 2013 50 vs. Maine - December 23, 2008 22 vs. Harvard - December 29, 2011 21 vs. Bryant - December 18, 2011 15 vs. Rutgers - February 22, 2004 11 vs. Miami - January 15, 2008 30 vs. Virginia Tech - January 31, 2001 5 at North Carolina - January 18, 2014 6 vs. Wake Forest - January 12, 2008 Maryland 40, BC 29 at half - January 27, 2009

John Austin (49) vs. Georgetown - February 21, 1964 Olivier Hanlan (41) vs. Georgia Tech - March 14, 2013 Olivier Hanlan (38) vs. Florida Atlantic - November 17, 2013 Joe Rahon (22) and Olivier Hanlan (20) vs. Washington - November 22, 2013 Tyrese Rice (26), Jared Dudley (23) and Sean Marshall (22) vs. Florida State - January 23, 2007 Jim Hooley (21) vs. Brandeis - February 14, 1962 Lonnie Jackson (6) vs. Syracuse - January 13, 2014 Olivier Hanlan (8) vs. Georgia Tech - March 14, 2013 Dana Barros (9) at Pittsburgh - January 7, 1989 Jared Dudley (21) vs. UW-Milwaukee - March 19, 2005 Rvan Anderson (14) at Wake Forest - March 1. 2014 Olivier Hanlan (15) vs. Maryland - December 12, 2013 Jared Dudley (18) vs. UW-Milwaukee - March 19, 2005 Troy Bell (17-for-17) vs. Iowa State - December 11, 2001 Terry Driscoll (31) vs. Fordham - February 8, 1969 Danya Abrams (20) vs. Providence - January 22, 1994 Ryan Anderson (19) vs. New Hampshire - December 16, 2012 Ryan Anderson (14) and Dennis Clifford (10) vs. Bryant - November 25, 2012 Marshall (30-10) and Williams (19-10) vs. Duquesne - December 28, 2006 Corey Raji (12-for-12) vs. Maine - December 23, 2008 Reggie Jackson (10) vs. Holy Cross - January 22, 2010 Jim O'Brien (18) vs. Le Moyne - December 16, 1970 Troy Bell (8) vs. Syracuse - February 7, 2001 Tyrelle Blair (11) at Maryland - December 9, 2008 Sean Williams (13) vs. Duquesne - December 28, 2006 Sean Williams (19 points, 13 blocks, 10 rebounds) vs. Duquesne - December, 2006

Roster Information

BY POSITION Total Players (17)

Guards (9)

Steve Perpiglia • Sophomore Darryl Hicks • Freshman Drew Jacobs • Sophomore Sam Donahue • Freshman Lonnie Jackson • Junior Olivier Hanlan • Sophomore Joe Rahon • Sophomore Danny Rubin • Senior Patrick Heckmann • Junior

Forwards (6)

Garland Owens • Freshman Eddie Odio • Junior Will Magarity • Freshman Ryan Anderson • Junior John Cain Carney • Junior Alex Dragicevich • Junior

Centers (2)

KC Caudill • Junior Dennis Clifford • Junior

BY CLASS

Seniors: 1 (5%) Danny Rubin • Guard

Juniors: 8 (47%)

Eddie Odio • Forward KC Caudill • Center Ryan Anderson • Forward John Cain Carney • Forward Lonnie Jackson • Guard Alex Dragicevich • Forward Dennis Clifford • Center Patrick Heckmann • Guard

Sophomores: 4 (24%)

Steve Perpiglia • Guard Drew Jacobs • Guard Olivier Hanlan • Guard Joe Rahon • Guard

Freshmen: 4 (24%)

Garland Owens • Forward Darryl Hicks • Guard Will Magarity • Forward Sam Donahue • Guard

PRONUNCIATIONS

KC Caudill Alex Dragicevich Olivier Hanlan Joe Rahon Steve Perpiglia Akbar Waheed CODDLE DRAG-a-vitch oh-LIV-ee-ay RAY—Hahn per-PEEL-ee-ah OCK-bar wah-HEED

BOSTON COLLEGE NUMERICAL ROSTER

					—	
No	. Name	CI.	Pos.	Ht.	Wt.	High School/Hometown
0	Garland Owens	FR	F	6-5	202	Magruder/Gaithersburg, MD
1	Steve Perpiglia	SO	G	5-10	170	Malvern Prep/Broomall, PA
4	Eddie Odio	JR	F	6-7	213	Christopher Columbus/Miami, FL
5	KC Caudill	JR	С	6-11	277	Brea Olinda/Brea, CA
10	Darryl Hicks	FR	G	6-2	179	Trinity/Louisville, KY
11	Will Magarity	FR	F	6-11	227	Norrkoping BBK/Stockholm, Sweden
12	Ryan Anderson	JR	F	6-8	219	Long Beach Poly/Lakewood, CA
13	John Cain Carney	JR	F	6-8	219	The Shipley School/Philadelphia, PA
14	Drew Jacobs	SO	G	6-2	183	West Morris Mendham/Mendham, NJ
15	Sam Donahue	FR	G	6-1	178	Northfield Mount Hermon/Pawcatuck, CT
20	Lonnie Jackson	JR	G	6-3	178	Valencia/Valencia, CA
21	Olivier Hanlan	SO	G	6-4	181	New Hampton (NH)/Aylmer, Quebec
23	Alex Dragicevich	JR	F	6-7	207	Glenbrook North/Northbrook, IL
24	Dennis Clifford	JR	С	7-0	247	Milton Academy/Bridgewater, MA
25	Joe Rahon	SO	G	6-2	192	Torrey Pines/San Diego, CA
31	Danny Rubin	SR	G	6-6	192	Landon School/Chevy Chase, MD
33	Patrick Heckmann	JR	G	6-5	211	Theresianum Gymnasium/Mainz, Germany

BOSTON COLLEGE ALPHABETICAL ROSTER

_						
No	. Name	Cl.	Pos.	Ht.	Wt.	High School/Hometown
12	Ryan Anderson	JR	F	6-8	219	Long Beach Poly/Lakewood, CA
13	John Cain Carney	JR	F	6-8	219	The Shipley School/Philadelphia, PA
5	KC Caudill	JR	С	6-11	277	Brea Olinda/Brea, CA
24	Dennis Clifford	JR	С	7-0	247	Milton Academy/Bridgewater, MA
15	Sam Donahue	FR	G	6-1	178	Northfield Mount Hermon/Pawcatuck, CT
23	Alex Dragicevich	JR	F	6-7	207	Glenbrook North/Northbrook, IL
21	Olivier Hanlan	SO	G	6-4	181	New Hampton (NH)/Aylmer, Quebec
33	Patrick Heckmann	JR	G	6-5	211	Theresianum Gymnasium/Mainz, Germany
10	Darryl Hicks	FR	G	6-2	179	Trinity/Louisville, KY
20	Lonnie Jackson	JR	G	6-3	178	Valencia/Valencia, CA
14	Drew Jacobs	SO	G	6-2	183	West Morris Mendham/Mendham, NJ
11	Will Magarity	FR	F	6-11	227	Norrkoping BBK/Stockholm, Sweden
4	Eddie Odio	JR	F	6-7	213	Christopher Columbus/Miami, FL
0	Garland Owens	FR	F	6-5	202	Magruder/Gaithersburg, MD
1	Steve Perpiglia	SO	G	5-10	170	Malvern Prep/Broomall, PA
25	Joe Rahon	SO	G	6-2	192	Torrey Pines/San Diego, CA
31	Danny Rubin	SR	G	6-6	192	Landon School/Chevy Chase, MD

BOSTON COLLEGE COACHES AND CAPTAINS

Head Coach	Steve Donahue (Ursinus '84)
Associate Head Coach	Nat Graham (Pennsylvania '97)
Assistant Coach	Akbar Waheed (Niagara '99)
Assistant Coach	Izzi Metz (Hobart '98)
Director of Basketball Operations	
Video Coordinator	Dan McDermott (Boston College '04)
Graduate Manager	
	Brad Fadem (Boston College '13)
	Scott Gallon (Springfield '00)
Strength Coach	Nick Asermelly (Springfield '03)
Team Chaplain	Jeremy Clarke, S.J.
Team Chaplain	Greg Kalscheur, S.J.
Captains	Ryan Anderson, Joe Rahon, Danny Rubin





@BCHoopNews

Steve Donahue is in his fourth season as the head basketball coach at Boston College. He assumed the position on April 7, 2010 after serving 10 years as the head coach at Cornell.

In his first season at the Heights, Donahue guided the Eagles to a 21-13 record, including a 9-7 mark in Atlantic Coast Conference action. BC earned a berth in the National Invitation Tournament and advanced to the second round.

Donahue established an up-tempo style of play that season and allowed the Eagles to lead the ACC in field goals made, and rank second in three-point field goal percentage and assist-turnover ratio, and third in assists.

The 2011-12 Eagles were an entirely new team as Donahue lost 10 lettermen and all five of his starters from the previous year. He brought in 11 newcomers and regularly started four freshmen. BC went 9-22, but beat No. 15 Florida State at home, 64-60, on February 8, 2012.

Last season, BC showed marked improvement and finished the season at 16-17, winning four of its last five games. Olivier Hanlan, who averaged 15.4 points per game, earned ACC Freshman of the Year honors from both the media and coaches, and Ryan Anderson garnered All-ACC Third Team accolades. The Eagles return all but one player from last year's squad and will be the most experienced team in the ACC in 2013-14.

Prior to taking the Boston College job, Donahue led Cornell to three consecutive lvy League titles (2008-2010) and a trip to the 2010 NCAA Sweet 16.

In his 10 seasons leading the Big Red, Donahue totaled a 146-138 record. Cornell achieved the best Ivy record over the last five years (55-15) and Donahue was recognized for his work by being named a court coach by USA Basketball for the Under-18 national team trials in Washington, D.C., in July of 2008. Donahue coached and/or recruited seven of the school's top 13 all-time leading scorers, two Ivy League Player of the Year selections, two Ivy League Rookie of the Year players, eight NABC All-District selections, six Academic All-District picks and two Academic All-Americans.

Under his guidance, the Big Red recorded a perfect 14-0 Ivy League mark in 2007-08, joining Penn and Princeton as the only league schools to achieve that record. Cornell reached new heights in 2009-10, winning the program's third straight Ivy League title en route to an Ivy League-record 29 wins, the program's first NCAA win, and a trip to the Sweet 16. Cornell climbed as high as No. 22 nationally in the ESPN/USA Today Coaches' Poll, the program's first national ranking in 59 years, and set an Ivy League record for three-pointers in a season (326). The team also set single-season school records in points (2,545), field goals (913), assists (543) and blocked shots (127). The Big Red won the MSG Holiday Festival with a victory over St. John's, Cornell's first win over a Big East school since 1969, and captured a season-opening win at Alabama, the team's first win over a school from the Southeastern Conference since 1972. Cornell went 11-1 at home and won 18 games away from home, the most among any Division I school. The most attention was given to Cornell's effort in a 71-66 loss at No. 1 Kansas, a game the Big Red led with less than one minute to play. The Big Red then shocked the college basketball world as a No. 12 seed, knocking out both fifth-seeded Temple and fourth-seeded Wisconsin by double figures.

For his efforts, Donahue was named the Clair Bee Coach of the Year, the NABC District 4 Coach of the Year, the midseason Hugh Durham Coach of the Year by collegeinsider.com as the top mid-major coach in the country, and was a finalist for both the Hugh Durham Award and the Jim Phelan Award for national coach of the year. Cornell earned its second consecutive Ivy League title in 2008-09, becoming the first team other than Penn or Princeton to win consecutive outright championships in conference history. The Big Red went 21-10 and won the Ancient Eight by three games with its 11-3 mark. It was the first time Cornell had posted consecutive 20-win seasons.

The 2007-08 district Coach of the Year according to the National Association of Basketball Coaches (NABC), the United States Basketball Writers' Association (USBWA) and CollegeInsider.com (Hugh Durham National Mid-Major Coach of the Year finalist), Donahue directed the 2007-08 Big Red to a 22-6 record and the program's first Ivy title in 20 years.

Off the court, Donahue expects his players to succeed in the classroom and contribute in their community. Cornell players made frequent appearances in local schools, speaking to students on the importance of a good education.

Renowned as a top recruiter and for his offensive mind while an assistant at the University of Pennsylvania, Donahue learned the trade from some of the nation's top coaches. Donahue served as an assistant coach and recruiting coordinator under Fran Dunphy at Penn for 10 years. During his tenure as a Quaker assistant, he was heavily involved in the recruitment of five of Penn's top 20 all-time scorers. He was also instrumental in the Quakers winning six Ivy League titles in his last eight years there, advancing to the NCAA Tournament five times and earning national recognition with a top 25 ranking.

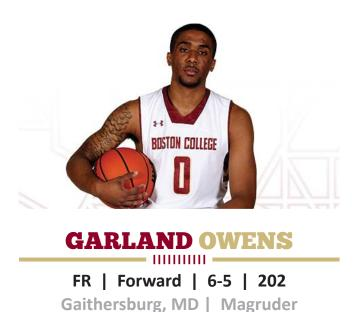
Prior to joining Dunphy's staff at Penn, Donahue coached for two seasons under Hall of Fame coach Herb Magee at Philadelphia University. During his two seasons there, the Rams won 20 games each season and also competed in the 1989 NCAA Division II tournament.

Donahue served as an assistant for current Lafayette head coach Fran O'Hanlon at Monsignor Bonner HS, helping to guide Bonner to the 1987-88 Philadelphia Catholic League championship. He began his coaching career at Springfield (Pa.) HS under Skip Werley, his former college coach. He served as head coach of the junior varsity and assistant coach for the varsity team for three seasons.

He played both baseball and basketball at Ursinus College, earning four letters in both sports. He served as basketball team captain as a senior. In his freshman season, Donahue helped the basketball squad finish 23-8 and advance to the NCAA Division III tournament's semifinal round. The following year, Ursinus advanced to the tournament's quarterfinal round. He graduated in 1984 with a bachelor's degree in economics and business administration.

Donahue and his wife, Pamela, have four children, Taylor (17), Matthew (16), Katie (11) and Jack (10).

OVERALL RECORD	RECORD AT BC	RECORD AT CORNELL
200-213	54-75	146-138





CAREER HIGHS

Points	
Rebounds	
Assists	
Blocks	
Steals	
Field Goals Made	
3-Pointers Made	
Free Throws Made	
Minutes	

2013-14: Scored seven points and played a season-high 30 minutes vs. Pittsburgh (2/26) ... tallied eight points against Notre Dame (2/16) ... scored seven points at Georgia Tech (2/13) ... scored a season-high 16 points, going 6-for-8 from the floor and 4-for-5 from beyond the arc vs. Maryland (12/12) ... earned first collegiate start against Florida Atlantic (11/17) ... scored 12 points off the bench vs. Toledo (11/14/13) ... made his BC debut at Providence (11/8) and scored five points in 22 minutes.

NOTES: Spent a postgrad year at Massanutten Military Academy in Virginia after graduating from Magruder ... Montgomery County Sentinal Player of the Year as a senior ... earned All-Sentinal first-team and all-league first-team honors from the *Washington Post* ... honorable mention all-metropolitan selection by the *Washington Post* ... played in the 39th annual Capital Classic all-star game ... led Magruder to the 4A state title as a senior ... all-time leading rebounder for the Colonels.





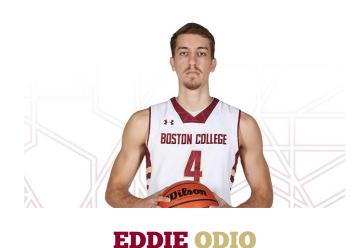
CAREER HIGHS

Points	
Rebounds	1 (2x) last vs. Virginia Tech (1/29/14)
Assists	
Blocks	
Steals	
Field Goals Made	
3-Pointers Made	
Free Throws Made	
Free Throw Attempts	
Minutes	

2013-14: Scored first career bucket at Purdue (12/4).

NOTES: Earned all-league first team and all-city third team honors as a senior ... led Malvern Prep to consecutive Inter-Ac championships as a junior and senior; the Friars' first outright titles in 25 years ... was the starting point guard those two seasons; the team went a combined 52-10 ... averaged 12.5 points, 6.4 assists and 5.3 rebounds per game as a senior.





JR | Forward | 6-7 | 213 Miami, FL | Christopher Columbus

CAREER STATS

YEAR	GP-GS	MIN	FG-A	PCT	3FG-A	PCT	FTM-A	PCT	REB	PTS	Α	то	В	S
11-12	24-0	5.9	8-20	.400	0-3	.000	5-13	.385	1.0	0.9	4	5	3	4
12-13	33-8	19.1	57-119	.479	8-36	.222	21-32	.656	3.4	4.3	17	17	22	17
13-14	30-15	21.5	45-89	.506	16-36	.444	19-30	.633	3.0	4.2	22	25	24	8
Car.	87-23	16.3	110-228	.482	24-75	.320	45-75	.600	2.6	3.3	43	47	49	29

CAREER HIGHS

Points	
Rebounds	
Assists	
Blocks	6 vs. Maryland (2/19/13)
Steals	
Field Goals Made	
3-Pointers Made	
Free Throws Made	
Minutes	

2013-14: Scored a career-high 12 points, going 3-for-4 from beyond the arc at North Carolina (1/18) ... matched previous career-high with 11 points at Harvard (1/1) and hit a career-high three 3-pointers ... had seven points and four rebounds vs. VCU (12/28) ... recorded seven points, six rebounds and three blocks at Purdue (12/4) ... scored nine points vs. Toledo (11/14) ... had four points and three rebounds at Providence (11/8).

2012-13: Second on the team with 20 dunks and had 17 in the last 14 games ... second on the team with 22 blocks, but had a team-high 20 in conference play ... scored a career-high 11 points off the bench vs. Georgia Tech ... appeared in all 33 games last year and averaged 19.1 minutes per contest; averaged 4.3 points and 3.4 rebounds

NOTES: His father, Cesar, is the head basketball coach at Barry University (1994-present) ... played his first schoolboy years at Miami Christian, before transferring to Christopher Columbus HS prior to the 2009-10 academic year ... earned All-Dade 6A first-team honors as a junior and senior at Christopher Columbus.





Career Stats 11111111111111 PC₁ YEAR GP-GS MIN FG-A PCT REB PTS Α TO 11-12 28-6 9.8 23-48 .479 0-1 .000 15-25 .600 1.1 2.2 15 25 5 1 12-13 10-0 3.5 5-8 .625 0-0 .000 0-0 .000 0.9 1.0 2 3 1 0 13-14 18-4 8.1 10-19 .526 0-0 .000 11-16 .668 1.4 1.7 8 11 2 0 .507 .634 1.8 25 39 Car. 56-10 8.1 38-75 0-1 .000 26-41 1.2 8 1

CAREER HIGHS

D. 1.1.	11 -1 1166 (12/0/12)
Points	11 at USC (12/8/13)
Rebounds	7 at Wake Forest (3/1/14)
Assists	2 (5x) last at USC (12/8/13)
Blocks	2 vs. Penn State (11/30/11)
Steals	1 at NC State (1/19/12)
Field Goals Made	
3-Pointers Made	
Free Throws Made	
Free Throw Attempts	
Minutes	


2013-14: Played a career-high 23 minutes at Wake Forest (3/1), recording five points and a career-high seven rebounds ... tied or established new career highs in points (11), rebounds (5), assists (2), field goals (3), free throws (5-for-8) and minutes (21) at USC (12/8) ... made his season debut against Massachusetts (11/10).

2012-13: Appeared in 10 games; averaged 1.0 points and 0.9 rebound in 3.5 minutes.

NOTES: Earned Parade All-America second-team honors as a senior at Brea-Olinda High School ... was a three-year All-CIF Southern Section Division 3A selection (first team in 2010-11, second team in 2008-09 and 2009-10) ... his uncle, Clint Myers, is the head softball coach at Auburn.







FR | Guard | 6-2 | 179 Louisville, KY | Trinity




CAREER HIGHS

Points
Rebounds
Assists
Blocks
Steals
Field Goals Made
3-Pointers Made
Free Throws Made
Free Throw Attempts
Free Throw Attempts Minutes

2013-14: Will sit out the season to recover from a torn ACL.

NOTES: Played his final two seasons at Trinity after playing a year at Shelby County and North Oldham ... one of five finalists for Kentucky's Mr. Basketball award as a senior; averaged 16.0 points and 5.3 rebounds ... led Trinity to the Seventh Region Tournament finals ... led the Shamrocks to the state title by averaging 12.1 points as a junior.





2013-14: Grabbed a season-high six rebounds at NC State (3/9) ... scored a season-high 10 points on 5-for-7 shooting vs. Philadelphia (12/15) ... earned starts vs. Connecticut (11/21), Washington (11/22) and Sacred Heart (11/26) ... made BC debut at Providence (11/8) and hit a 3-pointer.

NOTES: Played for Sweden's U-20 National Team ... averaged 6.9 points and 5.3 rebounds in 21 minutes per game for club team, Eco Orebro, in 2012-13; also hit 32 percent of his 3-pointers ... played for Sweden in the U-18 European Championship, averaging 7.6 points and 5.1 rebounds in nine games ... represented his country in the U-16 European Championship, averaging 15.6 points and 7.0 rebounds in eight games.





 RYAN ANDERSON

 JR | Forward | 6-8 | 219

 Lakewood, CA | Long Beach Poly

CAREER STATS

YEAR	GP-GS	MIN	FG-A	PCT	3FG-A	PCT	FTM-A	PCT	REB	PTS	А	то	В	S
11-12	31-28	29.9	125-289	.433	23-84	.274	74-110	.673	7.4	11.2	30	48	17	14
12-13	32-32	31.6	182-382	.476	3-14	.214	110-177	.621	8.0	14.9	50	62	16	21
13-14	31-31	31.0	144-296	.486	4-15	.267	151-206	.733	7.1	14.3	45	60	20	23
Car.	94-91	30.9	451-968	.466	30-113	.265	335-493	.680	7.5	13.5	125	170	53	58

Career Highs

Points	
Rebounds	
Assists	
Blocks	5 vs. Virginia Tech (1/29/14)
Steals	4 at Georgia Tech (2/13/14)
Field Goals Made	
3-Pointers Made	
Free Throw Attempts	
Minutes	

2013-14: Scored 24 points, going 14-for-16 from the foul line, and added seven rebounds at Wake Forest (3/1) ... notched his fourth double-double of the year vs. Notre Dame (2/16) with 11 points and 11 boards ... recorded 20 points (8-for-11 FG) and 7 rebounds at Virginia (2/5) ... had 21 points, 6 rebounds and three assists at Notre Dame (1/1/) ... recorded 18 points, 8 rebounds and 5 blocks vs. Virginia Tech (1/29) ... notched 18th career double-double with 11 points and 12 boards at North Carolina (1/18) ... registered 10 points and 13 rebounds against Philadelphia (12/15) ... became the 40th player in BC history to scoree 1,000 points when he had 14 vs. Maryland (12/12) ... recorded game highs with 28 points and 11 rebounds vs. Sacred Heart ... recorded 22 points and seven rebounds vs. UConn (11/21).

2012-13: All-ACC Third Team selection ... ranked fourth in the ACC in rebounding (8.0), eighth in scoring (14.9) and ninth in shooting percentage (.475) ... sixth in the ACC with eight double-doubles.

NOTES: Earned Gatorade State Player of the Year honors as a senior at Long Beach Poly High School ... earned California Mr. Basketball Player of the Year honors and was the first player from the state's all-time winningest program to win the award.



	CAREER STATS													
VEAD	CD CC	N/INI						DCT	DED	DTC	^	то	D	c
<u>11-12</u>	<u>GP-GS</u> 10-0		0-4				FTM-A 0-0					_		
12-13	7-0	1.3	0-1	.000		.000								
13-14	4-0	1.3	1-1		0-0	.000	0-0							
Car.	21-0	1.7	1-6	.167	0-0	.000	0-0	.000	0.4	0.1	2	1	0	0
Car.	21-0	1.7	1-6	.167	0-0	.000	0-0	.000	0.4	0.1	2	1	0	0




Points	
Rebounds	
Assists	
Blocks	
Steals	
Field Goals Made	
3-Pointers Made	
Free Throws Made	
Minutes	

13-14: Scored first career basket vs. UMass (11/10).

2012-13: Appeared in seven games last year, including three ACC contests ... battled a foot injury early in the season.

NOTES: Played his freshman and sophomore seasons at Julia R. Masterman HS before transferring to The Shipley School prior to the 2009-10 year ... earned All-Main Line second-team honors as a senior forward at The Shipley School ... gained All-Main Line honorable mention accolades as a junior.

@BCHoopNews



SO | Guard | 6-2 | 183 Mendham, NJ | West Morris Mendham

CAREER STATS


SP-GS	MIN	FG-A	PCT	3FG-A	PCT	FTM-A	PCT	REB	PTS	А	то	В	S
8-0	2.4	1-2	.500	0-0	.000	0-0	.000	0.3	0.3	0	3	0	1
4-0	1.3	0-1	.000	0-1	.000	0-0	.000	0.3	0.0	0	0	0	0
12-0	2.0	1-3	.333	0-1	.000	0-0	.000	0.3	0.2	0	3	0	1
12-0	2.0	1-3	.555	0-1	.000	0-0	.000	0.5	0.2	0	3	0	
	8-0 4-0	8-0 2.4 4-0 1.3	8-0 2.4 1-2 4-0 1.3 0-1	8-0 2.4 1-2 .500 4-0 1.3 0-1 .000	8-0 2.4 1-2 .500 0-0 4-0 1.3 0-1 .000 0-1	8-0 2.4 1-2 .500 0-0 .000 4-0 1.3 0-1 .000 0-1 .000	8-0 2.4 1-2 .500 0-0 .000 0-0 4-0 1.3 0-1 .000 0-1 .000 0-0	8-0 2.4 1-2 .500 0-0 .000 0-0 .000 4-0 1.3 0-1 .000 0-1 .000 0-0 .000	8-0 2.4 1-2 .500 0-0 .000 0-0 .000 0.3 4-0 1.3 0-1 .000 0-1 .000 0-0 .000 0.3	8-0 2.4 1-2 .500 0-0 .000 0-0 .000 0.3 0.3 4-0 1.3 0-1 .000 0-1 .000 0-0 .000 0.3 0.3	8-0 2.4 1-2 .500 0-0 .000 0-0 .000 0.3 0.3 0 4-0 1.3 0-1 .000 0-1 .000 0-0 .000 0.3 0.3 0	8-0 2.4 1-2 .500 0-0 .000 0-0 .000 0.3 0.3 0 3 4-0 1.3 0-1 .000 0-1 .000 0-0 .000 0.3 0.0 0 0	


CAREER HIGHS

Points	
Rebounds	
Assists	
Blocks	
Steals	
Field Goals Made	
3-Pointers Made	
Free Throws Made	
Free Throw Attempts	
Minutes	

2012-13: Appeared in eight games off the bench.

NOTES: earned All-Morris County first-team honors and All-Group 3 third-team accolades as a senior ... named to the NJAC All-National Division team after leading the Minutemen to a 21-6 record and a share of the division title ... recorded 30 or more points in five games as a senior, including a 36-point performance in a win vs. Morris Knolls ... ranked among the top 20 scorers in New Jersey as a senior and served as team captain.





2013-14: Scored first career points at Auburn (12/22), hitting a 3-pointer ... made collegiate debut at Providence (11/8).

NOTES: Led Northfield Mount Hermon to the National Prep Championship title as a senior and earned honorable mention All-NEPSAC AAA honors ... tied the NMH school record for 3-pointers in a career with 96 ... led NMH to the NEPSAC AAA league title as a junior ... was a 1,000-point scorer at Stonington in two seasons ... holds the Stonington record for 3-pointers in a game (10) ... earned first team all-state honors as a junior at Stonington.







JR | Guard | 6-3 | 178 Valencia, CA | Valencia

CAREER STATS

YEAR	GP-GS	MIN	FG-A	PCT	3FG-A	PCT	FTM-A	PCT	REB	PTS	Α	то	В	S
11-12	31-24	27.3	74-187	.396	57-143	.399	52-66	.788	2.5	8.3	51	52	9	29
12-13	33-19	29.3	84-220	.382	65-170	.382	54-65	.831	2.7	8.7	62	51	1	29
13-14	28-12	23.5	65-163	.399	52-134	.388	17-26	.654	2.3	7.1	50	33	4	20
Car.	92-55	26.9	223-570	.391	174-447	.389	123-157	.783	2.5	8.1	163	136	14	78


CAREER HIGHS

Points	
Rebounds	
Assists	
Blocks	
Steals	3 (8x) last vs. Virginia Tech (1/29/14)
Field Goals Made	
3-Pointers Made	
Free Throws Made	8 at Maryland (2/16/12)
Free Throw Attempts	
Minutes	

2013-14: Had 12 points at Wake Forest (3/1) ... scored 10 points and went 4-for-4 from the foul line in the final 26 seconds of overtime to seal the win at #1/1 Syracuse (2/19) ... scored 12 points at Virginia (2/5) ... notched 15 points and three assists at Notre Dame (1/1) ... scored 14 points - 11 in the second half - against Georgia Tech (1/21) ... had 14 points and 3 steals at North Carolina (1/18) ... hit six 3-pointers and scored a team-high 18 points vs. #2/2 Syracuse (1/13) ... recorded 17 points - 14 in the first half - and six rebounds at Virginia Tech (1/11); hit the game-winning 3-pointer with 27 seconds left.

2012-13: Ranked sixth in the ACC in 3-pointers (2.0) ... ranked fourth in the ACC in 3-point percentage (.432) and seventh in 3-pointers made (2.1) during conference contests ... averaged a team-high 16.8 points from December 31 to January 16 ... had a season-high 23 points at Wake Forest.

NOTES: Completed his high-school career as Valencia High School's career leader in scoring (1,989), three-point field goals made (184), free throws made (541), assists (403) and steals (247) ... earned *LA Daily News* Player of the Year accolades and *LA Times* all-star honors in 2010-11.



CAREER 🕈 PCT GP-GS MIN FG-A PCT REB PTS TO YEAR FTM-A А 12-13 33-33 34.2 166-363 .457 50-127 .394 126-168 .750 4.2 15.4 75 73 2 38 31-30 36.1 168-373 .450 59-171 .345 181-221 .819 18.6 91 76 2 25 13-14 3.4 Car. 64-63 35.1 334-736 .454 109-298 .366 307-389 .789 3.8 16.9 166 149 4 63

CAREER HIGHS

Points	41 vs. Georgia Tech (3/14/13)
Rebounds	
Assists	
Blocks	1 (4x) last at Miami (2/22/14)
Steals	5 at Virginia Tech (1/9/13)
Field Goals Made	
3-Pointers Made	8 vs. Georgia Tech (3/14/13)
Free Throws Made	15 (2x) last vs. Maryland (12/12/13)
Free Throw Attempts	
Minutes	

2013-14: Tallied 29 points and five assists at NC State (3/9) ... had 20 points and four assists vs. Florida State (3/4) ... scored 25 points vs. Pittsburgh (2/26) and became the third sophomore in BC history to reach 1,000 points ... scored 20 points - 16 after halftime - at #1/1 Syracuse (2/19) ... scored a game-high 21 points at Georgia Tech (2/13) ... had 25 points, four rebounds and four assists vs. #11/11 Duke ... recorded 27 points - 22 in second half - and five rebounds vs. Clemson (1/4) ... scored 28 points, including 20 in the second half, at Auburn (12/22) ... tallied 26 points and a career-high eight assists vs. Maryland (12/12) ... scored 38 points vs. Florida Atlantic (11/17), going 11-for-19 from the floor and 12-for-14 from the foul line ... scored a team-high 23 points at Providence (11/8) with 19 after halftime.

2012-13: ACC Freshman of the Year ... only unanimous choice to the All-ACC Freshman Team ... All-ACC honorable mention ... led ACC freshmen in scoring (15.4) and was fifth overall ... sixth in the league in points per game (15.7) during conference play ... four-time ACC Rookie of the Week ... scored in double figures in all but five games.

NOTES: Earned first team all-NEPSAC AAA team honors as a senior ... led his 15th-ranked team in the country to a 26-9 record in the NEPSAC AAA League ... part of the Canadian U19 National team that competed in Latvia for the 2011 FIBA World Championships ... also part of the Canadian U17 National team that finished third in the 2010 FIBA World Championships in Germany.







JR | Forward | 6-7 | 207 Northbrook, IL | Glenbrook North

	CAREER STATS													
YEAR	GP-GS	MIN	FG-A	PCT	3FG-A	PCT	FTM-A	PCT	REB	PTS	A	TO	В	S
13-14	27-13	15.2	34-82	.415	20-58	.345	16-23	.696	1.4	3.9	19	18	12	14

CAREER HIGHS

Points	
Rebounds	
Assists	7 vs. Delaware State (11/18/11) ND
Blocks	2 at Notre Dame (1/1/14)
Steals	
Field Goals Made	8 vs. Pittsburgh (12/27/11) ND
3-Pointers Made	
Free Throws Made	
Minutes	
ND career highs from Notre Dame	

2013-14: Recorded 10 points vs. Philadelphia (12/15), going 4-for-5 from beyond the arc ... scored 13 points at Purdue (12/4) and 10 points vs. UConn (11/21) ... tallied eight points and seven rebounds vs. UMass (11/10) ... made his BC debut at Providence (11/8).

2012-13: Sat out the 2012-13 season after transferring from Notre Dame.

NOTES: One of three players to appear in all 34 games in 2011-12 for the Irish; made 10 starts ... played an average of 20.9 minutes per game; averaged 6.6 points, 1.8 rebounds and 1.2 assists per game ... averaged 6.0 points, 1.6 rebounds and 1.0 assist in Big East contests ... scored in double figures seven times.



CAREER STATS

YEAR	GP-GS	MIN	FG-A	PCT	3FG-A	PCT	FTM-A	PCT	REB	PTS	Α	TO	В	S
11-12	31-25	26.9	108-207	.522	2-10	.200	59-89	.663	4.7	8.9	35	79	29	12
12-13	30-14	14.6	31-65	.477	2-4	.500	19-34	.559	3.2	2.8	15	27	26	5
13-14	2-0	16.5	3-4	.750	0-0	.000	0-0	.000	4.5	3.0	2	2	0	6
Car.	63-39	20.7	144-277	.520	4-14	.286	78-123	.634	4.0	5.9	51	108	57	17



Points	
Rebounds	
Assists	4 at Wake Forest (2/25/12)
Blocks	
Field Goals Made	6 (2x) last vs. FIU (11/11/12)
3-Pointers Made	1 (4x) last at College of Charleston (11/18/12)
Free Throws Made	
Minutes	

2013-14: Will apply for a medical redshirt after playing in two games ... had six points and six rebounds in 21 minutes at Virginia Tech (1/11) ... made season debut against Clemson (1/4) and played 12 minutes ... missed the first 14 games of the season recovering from knee surgery.

2012-13: Averaged 3.0 points and 3.2 rebounds while battling a sore knee.

NOTES: Played three years at Bridgewater-Raynham HS (starter in 2007-08 and 2008-09) ... transferred to Milton Academy, where he played two seasons ... earned NEPSAC All-New England Class A Player of the Year honors as a senior at Milton Academy ... twice captured All-Independent School League first-team honors ... was also a two-time Patriot Ledger All-Scholastic selection.







SO | Guard | 6-2 | 192

San Diego, CA | Torrey Pines

YEAR	GP-GS	MIN	FG-A	PCT	3FG-A	PCT	FTM-A	PCT	REB	PTS	Α	то	В	S
12-13	33-33	35.6	106-263	.403	49-141	.348	73-103	.709	3.2	10.1	123	68	4	33
13-14	31-30	33.3	96-236	.407	44-124	.355	44-60	.733	3.4	9.0	99	56	4	21
Car.	64-63	34.5	202-499	.405	93-265	.351	117-163	.718	3.3	9.6	222	124	8	54

CAREER HIGHS

Points	
Rebounds	
Assists	
Blocks	
Steals	
Field Goals Made	
3-Pointers Made	
Free Throws Made	
Minutes	

2013-14: Notched 20 points, 6 assists and 5 rebounds vs. Virginia Tech (1/29), going 5-for-8 from beyond the arc ... had 13 points and six assists at North Carolina (1/18) ... recorded nine points, six rbeounds and four assists against #2/2 Syracuse (1/13) ... had seven rebounds, four assists and three steals vs. Clemson (1/4) ... scored 10 points at Harvard (1/1) ... dished out a career-high 9 assists to go along with 11 points and six boards at USC (12/8) ... had 19 points and outscored Sacred Heart (11/26) in overtime, 9-6 ... scored 22 points on 8-for-12 shooting against Washington (11/22) ... recorded 17 points and seven rebounds vs. Florida Atlantic (11/17) ... registered 15 points and six rebounds vs. Toledo (11/14) ... had 13 points and a game-high five assists at Providence (11/8).

2012-13: Ranked third in the ACC in minutes (35.6), seventh in assists (3.7) and eighth in assist/turnover ratio (1.8) ... third on the team with 10.1 points ... two-time ACC Rookie of the Week.

NOTES: Led Torrey Pines to three CIF Championship games and one CIF title ... earned all-state honors from Cal-Hi Sports all three seasons ... was named first team All-CIF and first team All-North County as a junior and senior ... twice earned Palomar League Player of the Year honors.



				CA	REE	R 🔊	TAT	S						
							H -							
YEAR	GP-GS	MIN	FG-A	PCT	3FG-A	PCT	FTM-A	PCT	REB	PTS	Α	TO	В	S
10-11	29-23	16.8	40-94	.426	33-76	.434	6-10	.600	1.6	4.1	16	17	6	9
11-12	19-1	6.8	7-25	.280	7-18	.389	0-0	.000	0.7	1.1	7	7	1	0
12-13	26-0	6.3	8-27	.296	7-24	.292	2-3	.667	0.5	1.0	2	3	0	4
13-14	15-2	3.4	3-13	.231	3-10	.300	2-2	1.000	0.3	0.7	1	0	0	0
Car.	89-26	10.3	58-158	.367	50-128	.391	10-15	.667	1.0	2.2	26	27	7	13

CAREER HIGHS 111111111111111

Points	
Rebounds	
Assists	
Blocks	2 vs. Virginia (1/19/11)
Field Goals Made	5 vs. Holy Cross (11/22/10)
3-Pointers Made	
Free Throw Attempts	
Minutes	

2013-14: Earned a start against UConn (11/21) ... hit a pair of free throws vs. Toledo (11/14).

2012-13: Appeared in 25 games and averaged 6.4 minutes a contest.

NOTES: Earned All-Gazette and All-Montgomery County Sentinel honors as a senior guard at the Landon School ... All-Met honorable mention accolades; averaged 18.0 points per game in 2009-10 ... his brother, Alex, played basketball at Williams College.





 PATRICK HECKMANN

 JR | Guard | 6-5 | 211

 Mainz, Germany | Theresianum Gymnasium

CAREER STATS

YEAR	GP-GS	MIN	FG-A	PCT	3FG-A	PCT	FTM-A	PCT	REB	PTS	Α	то	В	S
11-12	22-9	22.0	56-122	.459	15-43	.349	56-78	.718	3.0	8.3	37	65	3	10
12-13	33-23	23.3	81-178	.455	42-112	.375	61-75	.813	2.5	8.0	49	41	12	31
13-14	30-7	15.7	54-126	.429	25-74	.338	31-43	.721	2.1	5.5	25	25	4	9
Car.	85-39	20.3	191-426	.448	82-229	.358	148-196	.755	2.4	7.2	110	131	19	50

Career Highs

Points	
Rebounds	8 (3x) last at Auburn (12/22/13)
Assists	
Blocks	2 at Penn State (11/28/12)
Steals	
Field Goals Made	
3-Pointers Made	
Free Throws Made	
Free Throw Attempts	
Minutes	

2013-14: Recorded 10 points and five rebounds at Wake Forest (3/1) ... had 15 points and four rebounds vs. Pittsburgh (2/26) ... scored a season-high 15 points at Miami (2/22) ... scored nine points, including five in overtime, at #1/1 Syracuse (2/19) ... scored eight points in eight minutes off the bench vs. Notre Dame (2/16) ... scored a season-high 14 points off the bench against Virginia Tech (1/29) ... scored 10 points off the bench vs. Toledo (11/14) ... scored 11 points off the bench vs. UMass (11/10).

2012-13: Fifth on the team with 7.7 points per game ... scored 15 points at #6/6 Duke on February 24.

NOTES: Played the 2010-11 season with TV Langen in Germany's 3rd League ProB ... also played for the SG Rheinhessen U-19 team in 2010-11; averaged 24.2 points, 9.5 rebounds and 2.2 assists per game.





BOSTON COLLEGE STATISTICS: POINTS-REBOUNDS-ASSISTS

DUSTUN	COLLE	ge r	JIAIIS			I S-KE	BUUN	D2-4 3	91919
a	D :	<u>_</u>	00	01	04	05	11	12	13
Opponent at Providence College	Date 11/8/13	Score 78-82	OWENS,GARL	DNP	ODIO,EDDIE 4-3-1	CAUDILL,KC DNP	MAGARITY,W 3-1-0	ANDERSON,R 21-6-0	CARNEY, JOH DNP
vs Massachusetts TOLEDO	11/10/13 11/14/13	73-86	L 3-2-0 L 12-3-0	DNP	0-1-0 9-3-0	0-0-0 0-0-0	0-0-1 3-1-1	22-7-3 15-5-1	2-1-0 DNP
FAU	11/17/13	82-79	w 4-1-2	DNP	DNP	2-0-0	2-2-0	7-7-2	DNP
vs Connecticut vs Washington	11/21/13 11/22/13		L 0-1-1 W 0-0-0	DNP DNP	2-1-1 0-1-1	0-0-0 4-1-0	6-4-3 6-4-1	22-7-1 18-7-3	DNP DNP
SACRED HEART at Purdue	11/26/13 12/4/13		W 2-4-0 L 0-2-0	DNP 2-0-0	0-2-1 7-6-1	0-0-0 2-2-1	3-0-2 4-3-0	28-11-1 16-5-0	DNP 0-0-0
at USC	12/8/13	62-78	L 0-0-0	DNP	5-4-1	11-5-2	4-0-0	13-3-0	DNP
MARYLAND PHILADELPHIA UNIV.		67-50	L 16-3-1 W 9-4-1	DNP DNP	0-1-0 5-5-1	4-3-0 0-2-1	2-1-1 10-2-0	14-8-2 10-13-2	DNP DNP
at Auburn vs VCU	12/22/13 12/28/13	67-77 50-69	L 0-3-0 L 4-3-1	DNP DNP	4-3-1 7-4-1	DNP DNP	7-2-1 2-0-1	11-6-3 13-7-0	DNP DNP
at Harvard CLEMSON	1/1/14 1/4/14	58-73	L 2-2-1 L 3-1-1	DNP DNP	11-3-0 5-4-0	DNP DNP	3-0-0 0-2-0	17-9-1 13-2-0	DNP DNP
at Virginia Tech	1/11/14	62-59	w DNP	DNP	7-2-0	DNP	0-0-0	6-12-2	DNP
SYRACUSE at North Carolina	1/13/14 1/18/14	59-69 71-82	L 0-0-0 L 0-3-0	DNP DNP	5-6-3 12-2-2	DNP DNP	0-0-0 3-2-0	14-5-0 11-12-1	DNP DNP
GEORGIA TECH VIRGINIA TECH	1/21/14 1/29/14		L 0-1-0 W 0-0-1	DNP 0-1-0	8-4-0 2-3-1	DNP 0-0-1	1-0-0 0-2-0	4-4-1 18-8-1	DNP 0-0-0
at Notre Dame	2/1/14		L 2-1-1	DNP DNP	4-2-0 5-4-1	DNP	DNP	21-6-3 20-7-0	DNP DNP
at Virginia DUKE	2/5/14 2/8/14	68-89	L 3-2-1	DNP	3-3-0	0-0-1 0-0-0	0-0-0 DNP	12-6-2	DNP
at Georgia Tech NOTRE DAME	2/13/14 2/16/14	71-74 69-73	L 7-2-1 L 8-1-0	DNP DNP	2-4-2 6-5-3	0-0-0 DNP	2-4-1 2-3-0	13-3-4 11-11-3	DNP DNP
at Syracuse at Miami	2/19/14 2/22/14		W DNP L 0-1-0	DNP 0-0-0	5-8-1 2-3-0	0-0-0 DNP	0-0-0 0-0-0	9-14-4 8-6-1	DNP 0-1-0
PITTSBURGH	2/26/14	59-66	L 7-3-0	DNP	0-2-0	DNP	2-0-0	10-5-1	DNP
at Wake Forest FLORIDA STATE	3/1/14 3/4/14		W 6-3-0 L 3-2-0	DNP DNP	0-2-0 5-0-0	5-7-1 0-2-1	2-1-0 2-2-0	24-7-1 7-6-1	DNP DNP
at NC State	3/9/14	68-78	L 5-0-0	DNP	0-0-0	3-3-0	5-6-0	15-5-1	DNP
Opponent	Date	Score	14 JACOBS,DRE	15 DONAHUE,SA	20 JACKSON,LO	21 Hanlan,oli	23 DRAGICEVIC	24 CLIFFORD,D	25 RAHON,JOE
at Providence College	11/8/13	78-82	L DNP	0-0-0	DNP	23-2-3	4-0-2	DNP	13-3-5
vs Massachusetts TOLEDO	11/10/13 11/14/13	73-86 92-95	L DNP L DNP	0-0-0 DNP	DNP DNP	19-2-2 18-4-6	8-7-2 8-2-1	DNP DNP	8-3-4 15-6-1
FAU	11/17/13	82-79	w DNP	DNP	3-3-4	38-4-2	3-0-2	DNP	17-7-1
vs Connecticut vs Washington	11/21/13 11/22/13	89-78	L DNP W DNP	DNP DNP	8-2-2 10-7-2	19-5-3 20-2-4	10-3-1 9-4-1	DNP DNP	0-1-1 22-4-3
SACRED HEART at Purdue	11/26/13 12/4/13		W DNP L 0-0-0	0-0-1 0-2-0	3-3-1 5-2-3	15-5-4 15-8-3	0-2-0 13-1-1	DNP DNP	19-3-2 3-4-3
at USC MARYLAND	12/8/13 12/12/13	62-78	L DNP L DNP	DNP DNP	9-2-1 3-2-1	6-4-0 26-5-8	0-1-0 3-0-0	DNP DNP	11-6-9 9-2-4
PHILADELPHIA UNIV.	12/15/13	67-50	w DNP	0-0-0	5-1-4	14-6-4	12-4-4	DNP	0-2-1
at Auburn vs VCU	12/22/13 12/28/13		l DNP L DNP	3-0-0 DNP	0-1-1 0-1-1	28-4-1 17-5-3	3-1-0 4-3-0	DNP DNP	3-3-1 3-3-2
at Harvard CLEMSON	1/1/14 1/4/14	58-73 60-62	L DNP L DNP	DNP DNP	0-0-4 7-3-0	13-2-2 27-5-0	0-0-0 0-0-0	DNP 0-3-0	10-2-1 5-7-4
at Virginia Tech SYRACUSE	1/11/14 1/13/14		W DNP L DNP	DNP 0-0-0	17-6-2 18-2-1	14-4-1 13-3-6	DNP 0-0-0	6-6-1 DNP	6-4-5 9-6-4
at North Carolina	1/18/14	71-82	l DNP	0-2-1	14-1-0	16-3-4	0-1-0	DNP	13-2-6
GEORGIA TECH VIRGINIA TECH	1/21/14 1/29/14		L DNP w 0-1-0	DNP 0-0-0	14-4-2 3-2-5	19-1-2 11-1-2	3-0-0 8-4-2	DNP DNP	4-2-2 20-5-6
at Notre Dame at Virginia	2/1/14 2/5/14	73-76 67-77	L DNP L DNP	DNP 0-0-0	15-3-3 12-2-1	5-4-1 14-2-3	7-1-2 4-1-0	DNP DNP	13-4-2 6-3-5
DUKĔ	2/8/14	68-89	L 0-0-0	0-0-0	9-3-1	25-4-4	5-2-0	DNP	11-2-3
at Georgia Tech NOTRE DAME	2/13/14 2/16/14	71-74 69-73	L DNP L DNP	DNP DNP	9-1-0 3-1-1	21-2-1 18-4-3	0-1-0 0-0-0	DNP DNP	11-0-4 13-4-4
at Syracuse at Miami	2/19/14 2/22/14		w DNP L 0-0-0	DNP 0-0-0	10-2-3 2-5-1	20-0-3 11-6-2	DNP 0-0-0	DNP DNP	9-4-2 4-1-2
PITTSBURGH at Wake Forest	2/26/14 3/1/14	59-66	L DNP W DNP	DNP DNP	0-2-0 12-1-2	25-1-3 17-4-2	0-0-1 DNP	DNP DNP	0-1-5 4-2-3
FLORIDA STATE	3/4/14	70-74	l DNP	DNP	6-1-2	20-2-4	DNP	DNP	11-5-2
at NC State	3/9/14	68-78	L DNP 31	DNP 33	2-1-2	29-2-5	0-0-0	DNP	8-4-2
Opponent	Date	Score	RUBIN, DANN	HECKMANN,P					
at Providence College vs Massachusetts	11/8/13 11/10/13	78-82 73-86	L 0-0-0 L DNP	5-2-0 11-2-2					
TOLEDO FAU	11/14/13 11/17/13		L 2-0-0 W 0-1-0	11-2-2 10-2-4 6-2-1					
vs Connecticut	11/21/13 11/22/13	70-72	L 3-1-0	0-0-0					
vs Washington SACRED HEART	11/26/13	75-67	w DNP w 0-0-0	0-1-0 5-2-0					
at Purdue at USC	12/4/13 12/8/13	67-88 62-78	L 0-0-1 L 3-1-0	0-0-0 0-1-0					
MARYLAND PHILADELPHIA UNIV.	12/12/13	80-88	L 0-0-0 W DNP	3-0-0 2-1-1					
at Auburn	12/22/13	67-77	L 0-0-0	8-8-2					
vs VCU at Harvard	12/28/13 1/1/14	50-69 58-73	L DNP L DNP	0-2-1 2-2-0					
CLEMSON at Virginia Tech	1/4/14 1/11/14	60-62 62-59	L DNP W DNP	DNP 6-1-2					
SYRĂCUSE at North Carolina	1/13/14 1/18/14	59-69 71-82	L DNP L DNP	0-0-0 2-2-1					
GEORGIA TECH	1/21/14	60-68	l DNP	7-1-0					
VIRGINIA TECH at Notre Dame	1/29/14 2/1/14	73-76	w 0-0-0 L DNP	14-2-0 6-4-2					
at Virginia DUKE	2/5/14 2/8/14	67-77 68-89	L 0-1-0 L 0-0-0	0-1-0 0-0-0					
at Georgia Tech NOTRE DAME	2/13/14 2/16/14	71-74 69-73	l DNP	6-0-1 8-1-1					
at Syracuse	2/19/14	62-59	w DNP	9-4-2					
at Miami PITTSBURGH	2/22/14 2/26/14	42-69 59-66	L 0-0-0 L DNP	15-4-1 15-4-0					
at Wake Forest FLORIDA STATE	3/1/14 3/4/14	80-72	w DNP L 3-0-0	10-5-1 13-6-3					
at NC State	3/9/14		L 0-0-0	1-2-0					

@BCHoopNews

N

11 22

30

K

																						III	i T								
Fouls	27/28	23/21	24/28	20/25	20/20	13/16	21/24	18/19	20/16	24/22	10/10	21/21	13/15	22/17	14/22	12/13	17/20	23/22	10/14	18/12	14/15	28/23	19/16	16/10	17/16	19/12	13/16	16/19	23/25	24/13	24/16
Steal	3/7	5/9	5/8	3/0	1/6	2/4	4/3	4/6	4/6	5/5	3/7	4/4	3/11	4/6	5/3	2/5	3/13	6/L	3/4	8/2	5/3	2/6	3/5	8/3	5/3	4/7	<i>L/</i> 0	10/4	9/L	4/6	5/4
Block	1/4	4/3	1/0	5/2	1/6	3/2	2/1	7/4	3/5	0/4	3/0	2/2	4/2	3/6	1/2	3/6	3/0	2/6	4/1	7/2	6/3	1/1	1/5	2/3	2/3	3/4	5/1	3/2	0/1	3/3	1/5
T/Over	17/16	16/13	10/6	8/8	10/3	6/6	13/15	13/8	10/12	9/11	14/5	13/7	23/11	10/10	13/9	10/6	16/8	18/12	4/10	7/12	8/9	J/6	9/8	5/11	L/L	17/7	10/3	11/17	9/12	16/11	8/9
Assist	11/13	14/7	14/13	14/8	13/7	15/19	12/9	13/20	13/15	17/6	19/10	10/15	10/13	9/12	5/11	13/8	14/7	15/19	7/10	19/8	14/12	12/17	11/18	14/14	15/14	15/14	7/11	10/15	10/11	13/10	10/15
spu	(16)	(17)	(4)	(2)	,	7+	+4	(2)	(17)	(1)	+19	8+	+2	(12)	+2		(4)	+3	(12)	+	(6)	(13)	(14)	(17)	(2)	+3	(8)	(15)	+15	7+	(10)
Rebounds	20/36	27/44	27/31	31/36	33/32	34/27	33/29	37/39	27/44	28/29	43/24	34/26	36/34	24/36	33/31	38/38	24/28	32/29	20/32	35/34	27/36	27/40	23/37	19/36	30/32	40/37	29/37	18/33	36/21	29/22	27/37
FT Pct	833/.833	773/.667	825/.784	889/.760	960/.862	800/.625	813/.714	.667/.600	.600/.783	815/.727	556/.750	.690/.773	722/.750	667/.821	719/.750	.571/.571	615/.810	.692/.667	769/.769	778/.571	.833/.600	500/.559	.650/.700	.6671.737	762/.765	900/.708	667/.625	591/.789	762/.813	700/.667	800/.815
	.83	LT.	.82	.88	96.		.81	99.	.60	.81	.55	69.	.72	.66		.57	.61	69.	.76	LT.	.83	.50	92.	.66	.76	.90			.76	.70	.80
Free Throws	20-24/30-36	17-22/16-24	33-40/29-37	24-27/19-25	24-25/25-29	12-15/10-16	26-32/15-21	16-24/9-15	9-15/18-23	22-27/16-22	5-9/6-8	20-29/17-22	13-18/9-12	12-18/23-28	23-32/12-16	8-14/12-21	16-26/17-21	18-26/20-30	10-13/10-13	14-18/12-21	20-24/9-15	10-20/19-34	13-20/14-20	8-12/14-19	16-21/13-17	9-10/17-24	10-15/10-16	13-22/15-19	32-42/26-32	7-10/18-27	16-20/22-27
3FG Pct	.400/.267	.400/.545	.304/.333	.364/.364	.320/.214	.440/.667	.217/.381	.259/.500	.257/.375	.364/.364	.364/.174	.304/.455	.167/.231	.300/.222	.467/.462	.385/.318	.429/.400	.478/.333	.348/.533	.378/.286	.333/.391	.333/.286	.375/.524	.529/.333	.500/.462	.500/.167	.200/.500	.250/.500	.353/.286	.440/.429	.267/.400
3-Pointers	6-15/4-15	8-20/6-11	7-23/2-6	8-22/4-11	8-25/3-14	11-25/10-15	5-23/8-21	7-27/7-14	9-35/6-16	8-22/8-22	8-22/4-23	7-23/10-22	3-18/6-26	6-20/2-9	7-15/6-13	10-26/7-22	9-21/4-10	11-23/4-12	8-23/8-15	14-37/4-14	7-21/9-23	9-27/4-14	9-24/11-21	9-17/4-12	7-14/6-13	11-22/2-12	4-20/7-14	4-16/5-10	6-17/6-21	11-25/6-14	4-15/4-10
FG Pct	.510/.429	.436/.492	.510/.571	.455/.483	.396/.393	.559/.492	.458/.400	.379/.522	.373/.466	.490/.552	.500/.351	.435/.481	.386/.415	.400/.500	.366/.431	.431/.351	.500/.453	.438/.527	.404/.521	.444/.340	.489/.460	.480/.482	.460/.561	.509/.538	.434/.509	.429/.323	.326/.473	.477/.500	.420/.465	.520/.568	.421/.491
Total FG	26-51/24-56	24-55/32-65	26-51/32-56	25-55/28-58	19-48/22-56	33-59/29-59	22-48/22-55	22-58/36-69	22-59/27-58	25-51/32-58	27-54/20-57	20-46/25-52	17-44/27-65	20-50/24-48	15-41/22-51	22-51/20-57	17-34/24-53	21-48/29-55	21-52/25-48	24-54/18-53	23-47/29-63	24-50/27-56	23-50/32-57	27-53/28-52	23-53/27-53	21-49/20-62	14-43/26-55	21-44/23-46	21-50/20-43	26-50/25-44	24-57/26-53
Mar	(4)	(13)	(3)	+3	(2)	+1	8+	(21)	(16)	(8)	+17	(10)	(19)	(15)	(2)	+3	(10)	(11)	(8)	+24	(3)	(10)	(21)	(3)	(4)	+3	(27)	(_)	8+	(4)	(10)
Score	78-82	73-86	92-95	82-79	70-72	89-78	75-67	67-88	62-78	80-88	67-50	67-77	50-69	58-73	60-62	62-59	59-69	71-82	89-09	76-52	73-76	67-77	68-89	71-74	69-73	62-59	42-69	59-66	80-72	70-74	68-78
2nd	39/43	37/54	44/55	43/45	36/35	43/44	34/27	33/39	30/46	44/46	34/25	43/40	33/47	33/34	43/31	30/25	29/37	39/46	33/26	30/19	37/40	46/37	33/50	36/40	34/35	33/25	20/42	33/31	50/48	37/41	37/36
1st	31/27	36/32	48/40	39/34	34/37	46/34	27/34	34/49	32/32	36/42	33/25	24/37	17/22	25/39	17/31	32/34	30/32	32/36	27/42		29/26	21/40	35/39	35/34	35/38	17/25	22/27	26/35	30/24	33/33	31/42
Opponent	Providence College	Massachusetts	TOLEDO	FAU	Connecticut	Washington	SACRED HEART	Purdue	USC	MARYLAND	PHILADELPHIA UNIV.	Auburn	VCU	Harvard	CLEMSON	Virginia Tech	SYRACUSE	North Carolina	GEORGIA TECH	VIRGINIA TECH	Notre Dame	Virginia	DUKE	Georgia Tech	NOTRE DAME	Syracuse	Miami	PITTSBURGH	Wake Forest	FLORIDA STATE	NC State

#WeAreBC

Note: Game totals are displayed in the format TEAM/OPPONENT for each category

N

11 22

BOSTON COLLEGE STATISTICS: GAME-BY-GAME COMPARISON

BOSTON COLLEGE STATISTICS: ACC

Overall record: 4-14 Conf: 4-14 Home: 1-8 Away: 3-6 Neutral: 0-0

					Total		3-Poir	nt	F-Thro	w	Rebounds													
##	Player	gp-gs	min	avg	fg-fga	fg%	3fg-fga	3fg%	ft-fta	ft%	off	def	tot	avg	pf	dq	а	to	blk	stl	pts	avg		
21	Olivier Hanlan	18-18	655	36.4	99-215	.460	34-93	.366	99-121	.818	7	46	53	2.9	43	1	54	37	2	14	331	18.4		
12	Ryan Anderson	18-18	576	32.0	74-159	.465	0-1	.000	82-112	.732	47	80	127	7.1	35	0	28	34	13	16	230	12.8		
25	Joe Rahon	18-18	608	33.8	53-136	.390	27-71	.380	23-35	.657	12	46	58	3.2	35	0	65	28	0	18	156	8.7		
20	Lonnie Jackson	18-11	471	26.2	51-114	.447	40-94	.426	14-21	.667	8	34	42	2.3	29	1	27	23	3	18	156	8.7		
33	Patrick Heckmann	17-4	289	17.0	40-89	.449	20-54	.370	15-26	.577	8	29	37	2.2	43	2	14	15	3	5	115	6.8		
00	Garland Owens	16-2	233	14.6	23-47	.489	10-21	.476	10-21	.476	8	19	27	1.7	29	0	7	4	1	5	66	4.1		
04	Eddie Odio	18-8	357	19.8	25-44	.568	9-17	.529	12-20	.600	13	42	55	3.1	53	1	13	12	12	4	71	3.9		
24	Dennis Clifford	2-0	33	16.5	3-4	.750	0-0	.000	0-0	.000	2	7	9	4.5	3	0	1	2	2	0	6	3.0		
23	Alex Dragicevich	14-3	149	10.6	9-27	.333	6-20	.300	6-8	.750	1	9	10	0.7	15	0	5	4	6	4	30	2.1		
05	KC Caudill	9-3	87	9.7	5-6	.833	0-0	.000	2-4	.500	5	10	15	1.7	19	0	4	6	0	0	12	1.3		
11	Will Magarity	16-4	158	9.9	9-25	.360	1-5	.200	2-4	.500	10	13	23	1.4	23	1	2	7	5	2	21	1.3		
31	Danny Rubin	7-1	17	2.4	1-3	.333	1-2	.500	0-0	.000	1	0	1	0.1	2	0	0	0	0	0	3	0.4		
13	John Cain Carney	2-0	3	1.5	0-0	.000	0-0	.000	0-0	.000	1	0	1	0.5	0	0	0	0	0	0	0	0.0		
01	Steve Perpiglia	2-0	3		0-1	.000	0-1	.000	0-0	.000	0	1	1	0.5	0	0	0	0	0	0	0	0.0		
15	Sam Donahue	6-0	7		0-6	.000	0-5	.000	0-0	.000	2	0	2	0.3	1	0	1	0	0	0	0	0.0		
14	Drew Jacobs	3-0	4		0-1	.000	0-1	.000	0-0	.000	1	0	1	0.3	0	0	0	0	0	0	0	0.0		
	Team	00		1.0	01	.000	01	.000	00	.000	23	30	53	0.0	1	U	Ū	12	Ū	Ū	0	0.0		
	Total	18	3650		392-877	.447	148-385	.384	265-372	.712	149	366		28.6	331	6	221	184	47	86	1197	66.5		
	Opponents	18	3650		453-959	.472	105-272		276-394	.701	202	387	589		306	-	220			95 ·		71.5		
TF	AM STATISTICS			BC	OP				Date		opone								Scor			Att.		
	ORING			197	128			*	12/12/13										80-8			516		
	oints per game			6.5	71				* 12/12/13 MARYLAND * 1/4/14 CLEMSON								L		60-6 60-6		5268			
	coring margin		-5.0 -					* 1/11/14 at Virginia Tech									W		62-5			972		
	ELD ĞOALŠ-ATT		392-	877	453-95	59			1/13/14	5							L		59-6			8606		
	ield goal pct			447	.47				1/18/14	at	North	Carol	lina				L		71-8	2		115		
	POINT FG-ATT		148-3		105-27				* 1/21/14 GEORGIA TECH								L		60-6			789		
	point FG pct			384	.38			* 1/29/14 VIRGINIA TECH									W		76-5			2964		
	pt FG made per game EE THROWS-ATT		265-3	8.2 272	5 276-39				2/1/14	at Notre Dame							Lo		73-76 67-77			8955 10853		
	ree throw pct			712 712	.70				* 2/5/14 at Virginia								L	L 68-89				10853 8606		
	Throws made per game			4.7	15				2/8/14 2/13/14		DUKE at Georgia Tech						L		00-0 71-7					
	BOUNDS			515	58				2/16/14		NOTRE DAME						L		, , , 69-7			3104 7138		
R	ebounds per game		2	28.6	32	.7			2/19/14		at Syracuse						Wo		62-5			716		
	ebounding margin			4.1		-		*	2/22/14		Miam						L		42-6			517		
	SISTS			221	22			*	2/26/14		TTSB						L		59-6			329		
	ssists per game			2.3 184	12 16				3/1/14		Wake						W		80-7			705		
	RNOVERS urnovers per game			0.2		.3			3/4/14				AIE				L		70-7			273		
	urnover margin			0.2	/	-			3/9/14	al	NC St	late					L		68-7	Ö	14	316		
	ssist/turnover ratio			1.2	1	.3		* =	Conferen	ce dan	۱e													
	EALS			86		95			oomeren	ee gun	10													
	teals per game			4.8		.3																		
	OCKS			47		52																		
	locks per game			2.6		.9																		
				489	10225																			
	ome games-Avg/Game eutral site-Avg/Game		7-40	832	9-1136 0-	-0																		
IN				-	0.	0																		
		st 2nd			otals																			
	ston College 53				197																			
Op	ponents 61	13 655	5 19	1	287																			

@BCHoopNews

N

11 22

K

BOSTON COLLEGE STATISTICS: OVERALL

Overall record: 8-23 Conf: 4-14 Home: 4-9 Away: 3-11 Neutral: 1-3

	DI .	Total					3-Point F-Throw					inds											
##	Player	gp-gs	min	avg	fg-fga		3fg-fga	3fg%	ft-fta	ft%	0ff	def	tot	avg			<u>a</u>		blk		pts	avg	
21	Olivier Hanlan	31-30	1118		168-373		59-171		181-221	.819	12	94 145	106	3.4	80	2	91 45	76		25	576	18.6	
12	Ryan Anderson	31-31			144-296	.486	4-15		151-206	.733	75	145	220	7.1	64	0	45	60 E 4	20		443	14.3	
25	Joe Rahon	31-30			96-236	.407		.355	44-60	.733	20	85	105	3.4	64	0	99 50	56		21	280	9.0	
20	Lonnie Jackson	28-12			65-163		52-134	.388	17-26	.654	15	49	64	2.3	47	1	50	33		20	199	7.1	
33	Patrick Heckmann	30-7			54-126	.429	25-74	.338	31-43	.721	11	51	62	2.1	64 05	4	25	25	4	9	164	5.5	
04	Eddie Odio	30-15		21.5	45-89	.506	16-36	.444	19-30	.633	23	68	91	3.0	85	2	22	25	24	8	125	4.2	
23	Alex Dragicevich	27-13		15.2	34-82	.415	20-58	.345	16-23	.696	5	33	38	1.4	30	0	19	18	12	14	104	3.9	
00	Garland Owens	29-4		15.3	41-81	.506	14-36	.389	11-22	.500	18	35	53	1.8	57	1	13	12	4	6	107	3.7	
24	Dennis Clifford	2-0		16.5	3-4	.750	0-0	.000	0-0	.000	2	7	9	4.5	3	0	1	2	2	0	6	3.0	
11	Will Magarity	29-7			29-57	.509	3-12	.250	13-21	.619	21	21	42	1.4	51	1	12	17	8	5	74	2.6	
05	KC Caudill	18-4	146	8.1	10-19	.526	0-0	.000	11-16	.688	10	15	25	1.4	27	0	8	11	2	0	31	1.7	
31	Danny Rubin	15-2	51	3.4	3-13	.231	3-10	.300	2-2	1.000	3	1	4	0.3	7	0	1	0	0	0	11	0.7	
01	Steve Perpiglia	3-0	4	1.3	1-2	.500	0-1	.000	0-0	.000	0	1	1	0.3	0	0	0	0	0	0	2	0.7	
13	John Cain Carney	4-0	5	1.3	1-1	1.000	0-0	.000	0-0	.000	2	0	2	0.5	0	0	0	0	0	0	2	0.5	
15	Sam Donahue	12-0	13	1.1	1-12	.083	1-11	.091	0-0	.000	3	1	4	0.3	3	0	2	0	0	0	3	0.3	
14	Drew Jacobs	4-0	5	1.3	0-1	.000	0-1	.000	0-0	.000	1	0	1	0.3	0	0	0	0	0	0	0	0.0	
	Team										40	54	94		1			15					
	Total	31	6300		695-1555	.447	241-683	.353	496-670	.740	261	660	921	29.7	583	11	388	350	86	131	2127	68.6	
	Opponents	31	6300		801-1713	.468	177-475	.373	502-690	.728	345	682	1027	33.1	566	-	381	291	89	172	2281	73.6	
TE	AM STATISTICS			BC	OF				Date	0	opone	ent							Scor	е		Att.	
	ORING			127	228				11/8/13	at	Provi	dence	Colle	ge			Lo	t	78-8	2	11	102	
	oints per game			6.8	73	.6			11/10/13	VS	Mass	achus	setts	-			L		73-8	6		037	
	coring margin			-5.0	001 17	-			11/14/13		DLED(C					L		92-9			538	
	ELD GOALS-ATT		695-1		801-17				11/17/13	FÆ							W		82-7			653	
	ield goal pct POINT FG-ATT		.447 .468 241-683 177-475						11/21/13		Conn						L		70-7			064 051	
	point FG pct		241-	.3				11/22/13 vs Washington 11/26/13 SACRED HEART								W		89-7 75-6			051 140		
	pt FG made per game			7.8		.7		Jrdue					Wot /5-6 L 67-8										
	EE THROWS-ATT		496-		502-69				\$ 12/4/13 at Purdue 12/8/13 at USC										62-78			3853	
F	ree throw pct			740	.72	28			12/12/13								L		80-8		3516		
	Throws made per game			6.0	16				12/15/13								W				1265		
	BOUNDS			921	102				12/22/13		at Auburn						L		67-77			622	
	ebounds per game			29.7 -3.4	33	. I			12/28/13	vs VCU							L		50-6			203	
	ebounding margin SISTS			-3.4 388	38	- 21			1/1/14		Harva						L		58-7 60-6			195	
	ssists per game			2.5	12				1/4/14 1/11/14		_EMS Virgin		~h				L		оо-о 62-5			268 972	
	RNOVERS			350	29				1/13/14		(RAC		11				L		59-6			506	
	urnovers per game			1.3		.4		*	1/18/14		North		lina				L		71-8			115	
Т	urnover margin			-1.9		-		*	1/21/14		EORG						L		60-6			789	
	ssist/turnover ratio			1.1		.3			1/29/14		RGIN						W		76-5		2	964	
	EALS			131	17				2/1/14		Notre		5				Lo		73-7			955	
		als per game 4.2 5.5						2/5/14		Virgin	ia					L		67-7			853		
	CKS 86 89 cks per game 2.8 2.9						* 2/8/14 DUKE								L		68-8			606			
	ocks per game 2.8 2.9 FENDANCE 52094 170306					 2/13/14 at Georgia Tech 2/16/14 NOTRE DAME 									L					104			
	Home games-Avg/Game 13-4007 14-9782						2/10/14 2/19/14		Syrac		E				L		69-73 62-59 2			138 716			
Neutral site-Avg/Game - 4-8339							2/22/14		Miam						Wo L		42-6		26716 5517				
-									2/26/14		TTSB		4				L					329	
		st 2n			otals			*	3/1/14		Wake						W		80-7			705	
		60 112			2127				3/4/14	FL	.ORID	A ST					L		70-7		2	273	
Op	ponents 10	55 118	9 3	/ 2	2281			*	3/9/14	at	NC S	tate					L		68-7	8	14	316	

* = Conference game

#WeAreBC

N

11 27

36 11

R