

2019 MIAMI BASEBALL GAME NOTES

Contact: David Villavicencio • Miami Athletic Communications • 5821 San Amaro Drive • Coral Gables, FL 33146

Website: HurricaneSports.com • Facebook • Twitter • Instagram: @CanesBaseball

Home to Four National Championships (1982, 1985, 1999, 2001) and 45 NCAA Postseason Appearances

SERIES INFORMATION

Dates: Friday, May 3, 2019 - Sunday, May 5, 2019 **Game Times (ET):** 7:00 p.m. | 7:00 p.m. | 1:00 p.m. **Site:** Coral Gables, Fla. | Mark Light Field (4,999)

TV: ACC Network Extra (all home games)

Flagship Radio: 790 The Ticket (Saturday)

Student Radio: WVUM 90.5 FM | WVUM.org (all games)

Twitter Updates: @CanesBaseball / @MiamiHurricanes

Live Stats: HurricaneSports.com **Postgame Recap:** HurricaneSports.com

Series History: Miami leads, 37-6 Coral Gables: Miami leads, 37-6

First Meeting: Feb. 15, 1983 - Miami won, 12-3 **Last Meeting:** May 6, 2018 - Mlami won, 12-11

Streak: Miami, four wins

#21 MIAMI 31-14, 14-10 ACC

2018: 28-26, 16-13 ACC (third place, Coastal) **Last Game:** May 24, 2018 (Durham, N.C.)

1-7 loss, vs. Clemson

Head Coach: Gino DiMare (Miami, 1992)
Career: 31-14 (first season)
at Miami: 31-14 (first season)

vs. Bethune: 0-0

Friday: R-JR RHP Brian Van Belle (6-2, 3.32 ERA)
Saturday: FR RHP Slade Cecconi (5-3, 4.36 ERA)
Sunday: JR RHP Tyler Keysor (5-0, 4.28 ERA)

BETHUNE-COOKMAN 16-32, 9-12 MEAC

2018: 24-34, 14-10 MEAC (third place, Southern) May 20, 2018 (Daytona Beach, Fla.)

9-12 loss, vs North Carolina A&T

Head Coach: Jonathan Hernandez (University of Phoenix, 2014)

Career: 16-32 (first season) **at BCU:** 16-32 (first season)

Twitter: @BCUDiamondCats

Friday: JR RHP Anthony Maldonado (2-4, 3.61 ERA)
Saturday: JR RHP Brady Norris (2-0, 2.84 ERA)
Sunday: JR RHP Isaak Gutierrez (2-3, 3.57 ERA)



GAMES 46-48

CORAL GABLES, Fla. (Alex Rodriguez Park at Mark Light Field)



#21 **MIAMI** HURRICANES (31-14, 14-10 ACC)

Head Coach: Gino DiMare (Miami, 1992)

Career Division I Record: 31-14 (first season) | Record at Miami: 31-14 (first season)



VS

BETHUNE-COOKMAN WILDCATS (16-32, 9-12 MEAC)


Head Coach: Jonathan Hernandez (University of Phoenix, 2014)

Career Division | Record: 16-32 (first season) | **Record at Bethune-Cookman:** 16-32 (first season)


WEEKEND STORYLINES & NEWS

- Miami opens its final non-conference series of the season, welcoming **Bethune-Cookman** for three games at The Light.
- The Canes lead the all-time series, 37-6, and have won four straight meetings and nine of the last 10 between the teams.
- Redshirt junior RHP Brian Van Belle (6-2, 3.32 ERA) will oppose BCU junior RHP Anthony Maldonado (2-4, 3.61 ERA Friday.
- In his last start, Van Belle threw 8.1 shutout innings, striking out eight and allowing just four hits against Virginia Tech.
- Sophomore **Raymond Gil** leads the Canes with a .342 batting average and 21 of his 52 hits in 2019 are for extra bases.
- Miami has two of the top 10 run producers in the ACC: **Adrian Del Castillo** (3rd, 55) and **Alex Toral** (T-8th, 45).
- First baseman **Alex Toral** is tied for the ACC lead with 17 home runs. Miami's 56 home runs are fifth in the ACC.
- Freshman **Adrian Del Castillo** has reached in 41 of 45 games and began his career with a 15-game hitting streak.
- Freshman Jordan Lala is tied for second in the ACC with 19 stolen bases and ninth in the conference with 47 runs scored.
- The Canes, who finished 28-26 a season ago, added a recruiting class ranked No. 10 nationwide by Baseball America and
- D1 Baseball to a group of 19 returning players from a 2018 team that finished 16-13 in ACC play.
- Miami has qualified for the College World Series 25 times the second-most of any program nationwide, trailing only Texas (36). The Hurricanes' four national championships (1982, 1985, 1999, 2001) are tied for fifth-most all-time.


PROJECTED STARTERS



Game 1: RHP **Brian Van Belle** 6-2, 3.32 ERA, 62.1 IP



<u>Game 2</u>: RHP **Slade Cecconi** 5-3, 4.36 ERA, 53.2 IP



<u>Game 3:</u> RHP **Tyler Keysor** 5-0, 4.28 ERA, 33.2 IP

			POTEN	TIAL	STAR	TING	LINEU	JP			
Pos.	#	Player	AVG	AB	R	Н	2B	3B	HR	RBI	SB-SBA
C	24	Michael Amditis	.284	116	20	33	4	0	6	18	1-2
1B	30	Alex Toral	.250	156	35	39	3	0	17	45	1-1
2B	27	Anthony Vilar	.289	166	37	48	11	1	2	27	0-1
SS	16	Freddy Zamora	.290	162	38	47	10	0	6	39	11-14
3B	16	Raymond Gil	.342	152	26	52	12	0	9	30	1-1
LF	43	Gabe Rivera	.286	70	19	20	2	2	4	21	4-4
CF	28	Jordan Lala	.284	155	47	44	6	0	3	12	19-22
RF	44	Adrian Del Castillo	.331	175	41	58	17	0	6	55	1-1
DH	10	JP Gates	.321	84	12	27	7	11	2	20	0-1
INF	9	Willy Escala	.300	40	10	12	4	1	0	7	6-6
OF	35	Chad Crosbie	.225	40	6	9	0	0	0	3	3-4
OF	41	Chet Moore	.182	22	2	4	0	0	0	3	0-0
OF	51	Tony Jenkins	.253	87	23	22	4	0	0	11	9-11



2019 SCHEDULE (31-14, 14-10 ACC) FEBRUARY (6-2) DATE DAY **OPPONENT** TIME / RESULT FEB 9 Saturday FanFest & Alumni Game (exh.) W, 4-2 FEB. 15 W. 19-3 **RUTGERS%** Friday FEB. 16 Saturday W. 7-1 **RUTGERS%** FEB. 17 Sunday **RUTGERS**^ W, 9-3 FEB. 20 Wednesday FAU W, 11-4 Friday at #4 Florida W. 5-2 Feb. 22 Feb. 23 Saturday at #4 Florida L, 3-9 Feb. 24 Sunday at #4 Florida L, 1-4 Feb. 27 Wednesday at FIU# W, 10-8 MARCH (12-8) DATE MAR. 1 MAR. 2 MAR. 3 MAR. 6 MAR. 8 MAR. 9 MAR. 10 MAR. 12 MAR. 13 DAY OPPONENT TIME / RESULT UMBC% Friday W. 8-2 Saturday UMBC W, 3-2 W, 20-1 Sunday **UMBC% APPALACHIAN STATE** Wednesday W. 6-1 **GEORGIA TECH*** L, 4-5 (10 inn.) Friday **GEORGIA TECH*%** Saturday W, 6-5 **GEORGIA TECH*** W, 9-6 Sunday **JACKSON STATE** Tuesday W, 4-3 JACKSON STATE Wednesday W. 8-1 Mar. 15 Friday at #8 North Carolina^a W. 6-4 Mar. 16 Saturday at #8 North Carolina* L, 3-9 Mar. 17 **MAR. 19** at #8 North Carolina* L. 5-8 Sunday COLUMBIA Tuesday Cancelled MAR. 20 MAR. 22 MAR. 23 Wednesday COLUMBIA L, 2-4 Friday NC STATE* L, 3-6 L, 6-7 Saturday NC STATE* **MAR. 24** Mar. 27 Sunday NC STATE*%^ L, 4-6 Wednesday at FAU W. 16-6 Mar. 29 Friday at Pittsburgh* W. 13-10 Mar. 30 Saturday at Pittsburgh* L, 10-11 Mar. 31 Sunday at Pittsburgh* W, 5-3 APRIL (13-4) **OPPONENT** DATE DAY TIME / RESULT APR. 3 L, 4-6 Wednesday FAU APR. 5 FLORIDA STATE* Ŵ, 11-0 **Friday** APR. 6 FLORIDA STATE*% W, 4-0 Saturday APR. 7 FLORIDA STATE* L. 5-6 Sunday APR. 9 W. 13-9 Tuesday **FGCU** Apr. 10 Wednesday at. FGCU W, 10-1 Apr. 13 at Virginia* W. 9-6 Saturday Apr. 13 Saturday at Virginia* W, 2-1 at Virginia* Anr 14 Sunday W 3-1 Apr. 16 Tuesday **FGCU** W. 13-4 Apr. 18 Thursday at Louisville* L, 5-7 Apr. 19 Friday at Louisville* W, 16-11 Apr. 20 Saturday at Louisville* L. 6-9 APR. 24 Wednesday FIU# W. 18-10 APR. 26 **VIRGINIA TECH*%** Friday W. 4-3 APR. 27 **VIRGINIA TECH*%** W. 1-0 Saturday VIRGINIA TECH*% APR. 28 Sunday W, 2-0 MAY (0-0) DATE MAY 3 MAY 4 MAY 5 MAY 8 DAY OPPONENT TIME / RESULT BETHUNE-COOKMAN Friday 7 p.m. 7 p.m.. Saturday **BETHUNE-COOKMAN%** Sunday BETHUNE-COOKMAN[^] 1 p.m. Wednesday UCF% 7 p.m. at Wake Forest* May 10 Friday 6 p.m. May 11 Saturday at Wake Forest 4 p.m. May 13 Monday at Wake Forest*@ 7 p.m. MAY 16 MAY 17 Thursday **DUKE*%** 7 p.m. **DUKE*%** Friday 7 p.m. **MAY 18** Saturday DUKE*% 1 p.m. May 21-26 Tuesday-Sunday 2019 ACC Tournament (Durham, N.C.) Home games in CAPS, played at Mark Light Field in Coral Gables, Fla. * indicates Atlantic Coast Conference game % indicates game will be carried on 790 The Ticket @ indicates game will be televised on ESPN U indicates game will be carried on 990 ESPN Deportes All games carried on WVUM 90.5 FM

UNIVERSITY INFORMATION

Location Enrollment Founded	Coral Gables, Fla. 17,348 1925
Nickname	Hurricanes
Colors	Orange (PMS 1665), Green (PMS 3435) and White
President	Dr. Julio Frenk
Athletics Director	Blake James
Conference	Atlantic Coast Conference
Stadium / Capacity	Alex Rodriguez Park at Mark Light Field / 4,999
Ticket Office Phone	305-284-2263

BASEBALL COACHING / SUPPORT STAFF

Head Coach	Gino DiMare
Record at Miami	31-14 (first season)
Career Overall Record	31-14 (first season)

Associate Head Coach / Pitching

Assis. Coach / Recruiting / Catchers

Assistant Coach / Infielders

J.D. Arteaga (Miami, 2002)

Norberto Lopez (Nova Southeastern, 1999)

Bo Durkac (Virginia Tech, 1995)

Strength & Conditioning CoachBrian Gabriel (Incarnate Word, 1996)Athletic TrainerH.R. Powell (Montclair State, 2013)

Director of Baseball Operations / Camps Robert "G.M." McDaniel (FIU, 2003)

PROGRAM HISTORY

First Year of Baseball	1940
All-Time Program Record	2,630-1,096-18 (.702)
College World Series Appearances / Last	25 / 2016
College World Series Record	48-42 (.533)
NCAA Regional Appearances/ Last	45 / 2016
NCAA Regional Record	125-44 (.740)
NCAA Super Regional Appearances / Last	12 / 2016
NCAA Super Regional Record	18-11 (.621)
Last Postseason Opponent	UC Santa Barbara / 2016
	College World Series (Omaha, Neb.)
Docult	Lost 3-5

POSTSEASON HISTORY

National Championships: 4 (1982, 1985, 1999, 2001)

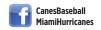
College World Series Appearances: 25 (1974, 1978, 1979, 1980, 1981, 1982, 1984, 1985, 1986, 1988, 1989, 1992, 1994, 1995, 1996, 1997, 1998, 1999, 2001, 2003, 2004, 2006, 2008, 2015, 2016)

Super Regional Appearances: 12 (1999, 2000, 2001, 2002, 2003, 2004, 2005, 2006, 2008, 2010, 2015, 2016)

Super Regional Titles: 8 (1999, 2001, 2003, 2004, 2006, 2008, 2015, 2016)


NCAA Regional Appearances: 45 (1971, 1973, 1974, 1975, 1976, 1977, 1978, 1979, 1980, 1981, 1982, 1983, 1984, 1985, 1986, 1987, 1988, 1989, 1990, 1991, 1992, 1993, 1994, 1995, 1996, 1997, 1998, 1999, 2000, 2001, 2002, 2003, 2004, 2005, 2006, 2007, 2008, 2009, 2010, 2011, 2012, 2013, 2014, 2015, 2016)

NCAA Regional Titles: 29 (1974, 1978, 1979, 1980, 1981, 1982, 1984, 1985, 1986, 1988, 1989, 1992, 1994, 1995, 1996, 1997, 1998, 1999, 2001, 2002, 2003, 2004, 2005, 2006, 2008, 2010, 2015, 2016)



All home games carried on ACC Network Extra







2019 UNIVERSITY OF MIAMI BASEBALL ROSTER

No.	Name	B/T	POS.	HT.	WT.	Year	Hometown / High School / Previous School
0	Gregory Veliz	RHP	L/R	6-2	200	Jr.	Key West, Fla. / North Broward Prep
2	Freddy Zamora	INF	R/R	6-1	190	So.	Miami, Fla. / Miami Killian
4	Dylan Cloonan	OF/ LHP	L/L	6-2	195	So.	Cutler Bay, Fla. / Westminster Christian
7	Christopher McMahon	RHP	RHP	6-2	205	So.	West Chester, Pa. / West Chester Bayard Rustin
9	Willy Escala	INF	R/R	5-10	185	So.	Miami, Fla. / South Dade
10	JP Gates	LHP/UT	L/L	6-1	210	Fr.	Brooksville, Fla. / Nature Coast
13	Tyler Paige	INF	R/R	5-8	180	So.	Miami, Fla. / Westminster Christian
14	Evan McKendry	RHP	R/R	6-3	200	Jr.	Pembroke Pines, Fla. / North Broward Prep
16	Raymond Gil	INF	R/R	6-0	220	So.	Miami, Fla. / Gulliver Prep
17	Joe Sparber	RHP	R/R	6-1	210	So.	Lincroft, N.J. / Christian Brothers Academy
19	Mark Mixon	RHP	R/R	6-2	180	Jr.	Ponte Vedra Fla. / South Georgia State / Ponte Vedra
21	Slade Cecconi	RHP	R/R	6-4	212	Fr.	Oviedo, Fla. / Trinity Prep
22	Albert Maury, Jr.	RHP	R/R	6-2	200	R-So.	Miami, Fla. / Belen Jesuit
24	Michael Amditis	C	R/R	5-10	190	R-So.	Boca Raton, Fla. / Boca Raton Community
27	Anthony Vilar	INF	L/R	5-10	190	Fr.	Miami, Fla. / Westminster Christian
28	Jordan Lala	OF	L/R	5-10	175	Fr.	Tampa, Fla. / Steinbrenner
30	Alejandro Toral	INF	L/L	6-1	220	So.	Davie, Fla. / Archbishop McCarthy
31	Isaac Quinones	C	R/R	5-9	195	So.	Pembroke Pines, Fla. / West Broward
32	Alex Ruiz	RHP	R/R	6-1	200	R-Fr.	Miami, Fla / Westminster Christian
34	Daniel Rivero	RHP	R/R	6-3	215	Jr.	Davie, Fla. / Pembroke Pines Charter
35	Chad Crosbie	OF	L/R	5-10	195	Jr.	Mission Viejo, Calif. / Saddleback J.C. / Trabuco Hills
36	Jeremy Cook	LHP	L/L	6-1	195	So.	Weston, Fla. / Flanagan
38	Luis Tuero	INF	L/R	5-11	180	Fr.	Hialeah, Fla. / Monsignor Pace
40	Austin Pollak	OF	R/R	5-9	185	Fr.	Miami, Fla. / Miami Country Day
41	Chet Moore	OF	R/R	5-8	180	Fr.	Hattiesburg, Miss. / Satellite Beach
43	Gabe Rivera	OF	R/R	5-11	215	So.	Miami, Fla. / Miami Killian
44	Adrian Del Castillo	C	L/R	5-11	205	Fr.	Miami, Fla. / Gulliver Prep
47	Tyler Keysor	RHP	R/R	6-5	225	Jr.	Windermere, Fla. / Eastern Florida State College / Olympia
51	Tony Jenkins	OF	R/R	6-0	190	So.	Rockledge, Fla. / Holy Trinity Episcopal
53	Brian Van Belle	RHP	R/R	6-2	180	R-Jr.	Pembroke Pines, Fla. / Broward College / Archbishop McCarthy
55	Bailey Mantilla	LHP	L/L	6-1	240	Fr.	Hialeah, Fla. / Plantation American Heritage
99	Daniel Federman	RHP	L/R	6-0	200	So.	Pembroke Pines, Fla. / Archbishop McCarthy

Head Coach: 6 Gino DiMare (1st season, 20th season at Miami, Miami '92)

Associate Head Coach: 33 J.D. Arteaga (17th season, Miami '97)

Assistant Coaches: 8 Norberto Lopez (4th season, Nova Southeastern '99)

49 Bo Durkac (1st season, Virginia Tech '95)

Strength & Conditioning Coach: Brian Gabriel, Incarnate Word (1996), sixth season **Director of Baseball Operations & Camps:** Robert McDaniel, FIU (2003), 17th season

Athletic Trainer: H.R. Powell, Montclair State (2013), fourth season **Communications**: David Villavicencio (1st season, Miami '09)

PRONUNCIATION GUIDE

Michael Amditis am-DEE-tiss ar-tee-AH-gah J.D. Arteaga Slade **Cecconi** sih-CO-nee Adrian **Del Castillo** Del Cas-TEE-yoh Gino **DiMare** duh-MAWR-ee Bo **Durkac DURR-kack** Tyler **Keysor** KY-zor Bailey **Mantilla** man-TEE-yah Albert Maury, Jr. MAOW-reee Isaac Quinones keen-YOH-nez **Luis Tuero** loo-EESE too-EH-row Gregory **Veliz** vuh-LEEZ

Anthony Vilar







vee-LAR



GINO DIMARE

HEAD COACH

THE HURRICANES' SKIPPER

UM Associate Head Coach 2011-2018 UM Assistant Head Coach 2008 UM Assistant Coach 1998-2007 UM Outfielder 1989-92



Gino DiMare became the ninth head baseball coach in University of Miami history prior to the 2019 season.

DiMare previously served as associate head coach in charge of hitting, as well as the baseball program's recruiting coordinator. Overall, 2018 marked DiMare's 19th year as a member of the Hurricanes baseball staff. DiMare rejoined the University of Miami baseball program after three years away from the program in 2011. Prior to his exit in 2008, DiMare served as the Canes recruiting coordinator and hitting coach over his final nine seasons. He held the title of assistant head coach during the 2008 season - a year the Canes won the Atlantic Coast Conference championship before advancing to the College World Series.

The Hurricanes qualified for their second straight College World Series berth and 25th in program history in 2016. Under DiMare's guidance as hitting coach, five field players (Zack Collins - first round, Willie Abreu - sixth round, Brandon Lopez - 10th round, Jacob Heyward - 18th round, Johnny Ruiz - 28th round) were selected in the 2016 MLB First-Year Player Draft. Collins was named a first-team All-American by several publications, and became Miami's first first-round draft pick since Yasmani Grandal in 2010 when he was selected by the Chicago White Sox with the No. 10 overall pick.

In 2015, DiMare guided the Hurricanes to the No. 1 national ranking in offense. Miami scored 547 runs over the season, which ranked first nationally at an average of 8.16 runs per game. Miami's offense, which ranked No. 7 nationally in batting average (.307) and No. 2 in on-base percentage (.417), led the way to the team's 24th College World Series appearance in program history and second straight ACC Coastal Division title.

DiMare's impact on the program was felt immediately upon his return in 2012, as the first recruiting class under his watch was ranked among the top 10 by two national publications. Miami's incoming 2012 freshman class was ranked No. 10 by Baseball America, its first top-10 ranking from BA since 2006, and No. 9 by Collegiate Baseball. One of those newcomers, third baseman David Thompson, earned Freshman All-America honors from Perfect Game following the conclusion of the 2013 season.

Previously, DiMare helped recruit and coach players such as Yonder Alonso, Ryan Braun, Jon Jay, Gaby Sanchez, Danny Valencia and Jemile Weeks - all of whom have reached the big leagues in recent years. DiMare's accomplishments on the recruiting scene during his nine years in the capacity of recruiting coordinator are as impressive as the Hurricanes' annual postseason results. His 2001 class was rated among the top five nationally and his 2003 class was ranked among the top 15 nationally.

UM's 2008 recruiting class, which was targeted primarily by DiMare, was ranked second by Collegiate Baseball and fifth by Baseball America prior to the 2007 season. That includes Braun, the 2005 ACC Player of the Year and Cesar Carrillo, the ACC's Pitcher of the Year that same season. Braun and Carrillo were also Miami's two first-round draft picks in 2005. DiMare has also kept Florida's top talent home, including 2006 first-round pick Chris Perez (Holmes Beach) and second-round pick Jay (Miami).

DiMare's offensive teams also proved to be some of the best in the history of the Hurricanes program. UMiami's offense ranked among the top 10 in school history in eight of DiMare's nine seasons as the club's hitting instructor. The 2005 team hit .321, the seventh-best team batting average in school history and the 2004 squad finished the season with a .330 batting average, which ranks fourth in school history. UM's .310 average in 2006 was only bested by five teams that were not under the guidance of DiMare. dating back 62 years.



The 1999 Hurricanes posted the third-best batting average in school history with a .333 mark, while the 2000 team finished with a .323 batting average that ranks sixth all time. Miami batted .315 in 2003 and .314 in 2002 (10th). The 2008 team that advanced to the College World Series and spent much of the season atop the national collegiate baseball polls finished the year hitting at a school eighth-best .320 average, while also ranking tied for second in home runs (106), fourth in slugging percentage (.541), eighth in total bases (1,202) and RBI (517), tied for ninth in doubles (135) and 10th in hits (711).

DiMare has long been associated with the Miami baseball program. First, he was a fan as a kid growing up in South Florida. Then, DiMare was a player for the Hurricanes following a stellar career at Miami Westminster Christian. He was a standout outfielder for the Canes from 1989-92, with a career batting average of .290. He currently ranks among UM's leaders in career games played (243), career stolen bases (93) and total sacrifices (36). In 1991, DiMare led the Hurricanes with a .353 batting average.

Following his career in Coral Gables, he was signed as a free agent by the Boston Red Sox. He played the 1992-93 seasons in the Red Sox minor league system in Winter Haven and Ft. Lauderdale. Upon returning to Miami, DiMare spent the 1996 season as an assistant coach at Westminster - the 1996 High School National Champions. DiMare then returned to UM in 1997 and was a volunteer coach for three seasons, in charge of outfielders and base running.

DiMare currently resides in Miami with his wife Denise and four daughters: Nicolette, Gianna, Giselle and Gina.





WEEKEND NEWS & NOTES

No. 21 CANES WELCOME BETHUNE-COOKMAN

- The University of Miami will continue its first season under the direction of head coach **Gino DiMare** with a weekend series against Bethune-Cookman at Alex Rodriguez Park at Mark Light Field.
- The Hurricanes lead the all-time series, 37-6, and have won the last four games vs. the Wildcats.
- Bethune-Cookman (16-32) fell at Jacksonville (5-0) and at FIU (2-0) heading into this weekend's series.

HURRICANES CLIMBING IN TOP 25 RANKINGS

- The University of Miami baseball program is ranked for the third consecutive week.
- The Hurricanes (31-14, 14-10 ACC) debuted at No. 23 in the Baseball America Top 25, marking the fifth different major publication to rank Miami in 2019.
- The Canes climbed to No. 21 in both the USA Today Coaches Poll and the D1Baseball Top 25. Miami also moved up to No. 24 in Collegiate Baseball's NCAA Div. I Baseball Poll and to No. 20 in the NCBWA Division I Poll
- The Canes are ranked in all five major polls for the first time since the final poll of the 2016 season.

HURRICANES FLEXING MUSCLE AT THE PLATE

- After a game-winning homer in Sunday's finale vs. Virginia Tech. the Canes have hit 56 home runs over 45 games in 2019.
- UM, which is fifth in the ACC with 56 homers, matched its 2018 season total of 23 home runs after just 15 games in 2019.
 - Miami is tied for 18th nationally in home runs as a team.
- 1B Alex Toral is tied for the ACC lead with a team-best 17 home runs, while 3B **Raymond Gil** is second on the team with nine homers.
 - Ten different Hurricanes have hit at least one home run in 2019.

"EL CABALLO" DEL CASTILLO DELIVERING

- Freshman Adrian Del Castillo opened his career with a 15-game hit streak and has reached base in 41 of 45 games in 2019.
- Del Castillo has been entrenched in the middle of Miami's lineup, batting third six times and cleanup 39 times.
- Del Castillo's 58 hits, 55 RBI and 17 doubles lead the Hurricanes. He has a team-high 17 multi-hit games and 13 multi-RBI outings.
- His 13 multi-RBI games are the most by a Hurricane freshman since Zack Collins posted 15 in 2014.
- A versatile player, Del Castillo has started double-digit games at catcher (11), right field (17) and designated hitter (16) and made one start at third base.

PITCHERS PUNCHING OUT COMPETITION

- Four Canes entered the week ranked in the top 25 in the ACC in strikeouts: Evan McKendry (13th, 65 K), Brian Van Belle (T-16th, 61), Slade Cecconi (T-23rd, 57) and Greg Veliz (T-25th, 56).
- Junior right-hander **Evan McKendry** has had eight or more strikeouts in six starts in 2019 and is averaging 10.51 K/9.
- Junior right-hander **Greg Veliz** is averaging 15.12 K/9 and has seven saves in his first season as Miami's closer.
- Redshirt junior right-hander **Brian Van Belle** is tied for seventh in the ACC with 21 batters struck out looking.

USA TODAY COACHES POLL - 4/29

- UCLA
- 2) 3) Vanderbilt
- Stanford
- 4) Oregon State
- 5) Louisville*
- 6) Arkansas
- Mississippi State
- 8) Georgia
- 9) Georgia Tech*
- 10) East Carolina
- 111) North Carolina*
- 12) Texas Tech
- 13) UC Santa Barbara
- 14) Louisiana State
- 15) Mississippi
- 16) Arizona State
- 17) Texas A&M
- 18) **Baylor**
- 19) NC State*
- 20) West Virginia

21) Miami

- 22) Indiana
- 23) Tennessee
- **l**24) UC Irvine
- 25) Florida State*/Missouri

* indicates 2019 opponent

CANES IN THE POLLS - 4/29/19

- USA Today Coaches Poll: #21
- Baseball America Top 25: #21
- **D1Baseball Top 25:** #23
- Collegiate Baseball Top 25: #24
- NCBWA Top 25: #20

2019 ACC PRESEASON POLL

Atlantic Division

- 1. Louisville (7) 90
- 2. Florida State (6) 86
 - 3. Clemson (1) 71
 - 4. NC State 53
 - 5. Wake Forest 49
- 6. Notre Dame 24
- 7. Boston College 19

Coastal Division

- 1. North Carolina (13) 97
 - 2. Virginia (1) 64
 - Duke 64

4. MIAMI - 61

- 5. Georgia Tech 59 6. Pitt - 24
- 7. Virginia Tech 23

Overall Champion:

Louisville

BASEBALL AMERICA TOP 25 - 4/29

- 1) 2) 3) 4) 5) 6) 7) **UCLA**
- Stanford
- Vanderbilt
- Oregon State
- Arkansas
- Mississippi State
- Louisville*
- 8) Georgia
- 9) East Carolina
- lιόι Georgia Tech*
- 111) Texas Tech
- 12) Louisiana State
- 13) UC Santa Barbara
- 114) North Carolina*
- 15) Texas A&M
- 16) **Baylor**
- 17) West Virginia
- 18) Mississippi
- 19) UC Irvine
- 20) Arizona State
- 21) NC State*
- 22) Indiana
- 23) Miami
- 24) Missouri
- 25) **Brigham Young**
 - * indicates 2019 opponent

D1 BASEBALL TOP 25 - 4/29

- UCI A
- Stanford
- Oregon State
- Vanderbilt
- Arkansas
- Mississippi State
- Louisville*
- 1) 2) 3) 4) 5) 6) 7) 8) 9) Georgia Tech*
- Georgia
- 10) East Carolina
- 111) Texas Tech
- 12) Louisiana State
- 13) Mississippi
- 14) Texas A&M
- 15) North Carolina*
- 16) Baylor
- 17) West Virginia
- 18) UC Santa Barbara
- 19) Indiana
- NC State*

20) 21) Miami

- 22) 23) Arizona State Florida State*
- 24) Missouri
- 25) **UC Irvine**
 - * indicates 2019 opponent







U

WEEKEND NEWS & NOTES

TOUCH 'EM ALL, TORAL!

- Sophomore **Alex Toral's** 17 home runs are tied for the ACC lead and are tied for sixth by a single player in Division I this season.
- Toral had a huge weekend at then-No. 8 Louisville, hitting a home run in each of the three games against the Cardinals.
- Over the last 10 games, Toral is 9-for-32 (.281) with a double, three home runs, 10 RBI and six runs scored.

LALA IN THE LEADOFF SPOT

- Freshman OF **Jordan Lala** began the season as a bottom of the order spark in the Miami lineup, but moved into the leadoff spot against FIU on Feb. 27 and has excelled.
- In 36 games as a leadoff hitter, Lala is batting .285 with a .450 OBP, five doubles, three homers, 39 runs scored, 35 walks, 15 stolen bases and 11 RBI.

AMDITIS & McKENDRY LEADING THE WAY

• The University of Miami players and coaches combined to select junior RHP **Evan McKendry** and redshirt sophomore C **Michael Amditis** as team captains for the 2019 season.

THREE FRESHMEN AMONG NATION'S BEST

- Baseball America rated three Miami freshmen among the Top 50 for the 2019 season: RHP **Slade Cecconi** was #12, LHP/UT **JP Gates** ranked #16 and C **Adrian Del Castillo** came in at #31.
- Cecconi, who was drafted by the Baltimore Orioles in the 38th round, is Miami's midweek starter.
- Gates is a late-inning reliever and will also get at-bats as a designated hitter and pinch hitter.
- Del Castillo, who was a 36th round pick of the White Sox, projects as a middle of the order bat that can play a variety of positions.

EXPERIENCED YOUTH

- Miami's roster features 25 underclassmen, tied for most in the ACC with Notre Dame.
 - The Canes have zero seniors and seven juniors on the 2019 roster.
- Nine sophomores on the 2019 roster appeared in 20+ games in 2018, with eight on the current roster starting at least 21 games a year ago.

MIAMI BASEBALL ENTERS 75TH SEASON

- The 2019 season is the 75th in Miami Hurricanes baseball history.
- The Hurricanes enter the season with a new leader, as **Gino DiMare** embarks on his first season at the helm of the Canes after spending 20 years as a coach and four years as a player at Miami.
- DiMare, who is the ninth head coach in program history, follows the footsteps of legendary head coaches **Ron Fraser** and **Jim Morris**.
- After starting the season 12-3, DiMare has the most wins over the first 15 games by a first-year head coach in UM history.
- The Hurricanes have accomplished a lot in advance of their 75th season: national championships in 1982, 1985, 1999 and 2001, 25 trips to the College World Series, an NCAA record 44 consecutive NCAA Tournament appearances and an NCAA record 30 NCAA Regional titles.
- Miami's program has also produced 49 All-Americans, while 61 different Hurricanes have gone on to play Major League Baseball.

2018 RETURNING TEAM LEADERS

OFFENSE

Average: Zamora (.303) Games Played: Zamora (54) Games Started: Zamora (54) At Bats: Zamora (211)

> Runs: Zamora (32) Hits: Zamora (64)

Doubles: Zamora (12) **Triples**: Zamora (4)

Home Runs: Gil (3)
Runs Batted In: Zamora (28)

Total Bases: Zamora (87)

Slugging: Zamora (.412) Walks: Zamora (24) On-Base: Paige (.448) Steals: Zamora (20)

PITCHING

ERA: Federman (2.25)
Wins: McKendry (7)
Losses: McKendry (6)
Appearances: Federman (23)
Starts: McKendry (14)
Complete Games: Federman/McKendry (1)

Saves: --- (0)
Innings: McKendry (87.0)
Hits Allowed: McKendry (79)
Runs Allowed: McKendry (44)
Earned Runs Allowed: McKendry (34)
Walks: McKendry (33)

Walks: McKendry (33) Strikeouts: McKendry (114) Wild Pitches: McKendry (11) B/AVG: Veliz (.188)

THE LAST TIME A HURRICANE...

Led Off Game with HR...

Back-to-Back Games with Leadoff HR...

Had Six Hits in a Game...

Five Hits...

Two Hits in One Inning...

Hit Three HRs in a Game...

Hit Two HRs in a Game...

Hit Two HRs in One Inning...

Hit Pinch Hit HR...

Hit Walk-off HR...

Hit Inside the Park HR...

Hit Grand Slam...

Hit for the Cycle...

Recorded 10 RBI in One Game...

Nine RBI... Eight RBI...

Seven RBI...

Six RBI...

Threw Complete Game Shutout...
Recorded Back-to-Back CG's...
Recorded CG 1-Hit S/O...
Recorded a Perfect Game...
Recorded a No-Hitter (non-PG)...

Struck Out 10 Batters... Recorded Three-Pitch Inning... Recorded Three Pickoffs in a Game... Jordan Lala (3/27/2019 at FAU)
Charlton Jimerson (6/09/2001, 6/11/2001)
Mark Sobolewski (3/18/2008 vs. Cornell)
George Iskenderian (6/12/2015 vs. FAU)
Zack Collins (3/6/2016 vs. Manhattan)
David Thompson (5/15/2015 vs. Georgia Tech)
Raymond Gil (3/27/2019 at FAU)
Kevin Brown (3/16/1999 vs. Ohio State)
Dylan Cloonan (3/9/2019 vs. Georgia Tech)
Freddy Zamora (3/9/2019 vs. Georgia Tech)
Paco Figueroa (5/8/2005 vs. Jacksonville)
Gabe Rivera (4/10/2019 at FGCU)
Gaby Sanchez (5/2/2003 vs. Pace)

Kevin Brown (5/27/2001 vs. Stetson)
David Thompson (5/15/2015 vs. Georgia Tech)
Danny Valencia (4/9/2005 vs. Virginia)
Michael Burns (3/12/2017 vs. Georgia Tech)
Jacob Heyward (5/16/2015 vs. Georgia Tech)

Jeb Bargfeldt (5/17/2018 vs. Boston College) David Gil (5/12/2000, 5/27/2000) Thomas Woodrey (5/14/2015 vs. Georgia Tech) Javi Salas (3/4/2014 vs. Villanova) Alex Fernandez (3/18/1989 vs. Maine)

Chris McMahon (3/2/2019 vs. UMBC) Chris Hernandez (6/2/2010 vs. Florida) Brian Walker (3/16/2001 vs. East Carolina)







և 🚺

WEEKEND NEWS & NOTES

NEW FACES IN NEW PLACES

- Miami has 13 newcomers on the 2019 roster, with 10 freshmen and three JUCO transfers joining the 18 letterwinners from a year ago.
- Freshmen Slade Cecconi, JP Gates, Adrian Del Castillo, Jordan Lala and Anthony Vilar have been key players early, along with JUCO transfer OF Chad Crosbie and RHPs Tyler Keysor and Mark Mixon.

THE DESTINATION IS THE SAME: OMAHA

- Miami made its second straight trip to the **College World Series** in **2016**, marking the program's 25th all-time trip to Omaha. Neb.
- Miami's 25 College World Series trips are the second-most of any program in the country. The Hurricanes have won 48 games in the College World Series, the fourth-most of any program; Miami's four national championships rank fifth-most.
- Since the NCAA began award national seeds prior to 1999, Miami has been **among the top eight seven seasons: 1999** (#1), **2001** (#2), **2003** (#8), **2004** (#3), **2008** (#1), **2015** (#5) and **2016** (#3).

RECRUITING CLASS AMONG NATION'S ELITE

- The University of Miami's recruiting class was ranked among the nation's best by a number of publications heading into 2019.
- Miami's class was ranked as the No. 8 class by DI Baseball and the 10th-best group nationwide by Baseball America in their yearly rankings.

THREE CANES PICK 'THE U' OVER 'THE SHOW'

- Freshmen Adrian Del Castillo (36th round, White Sox), Anthony Vilar (37th round, Cubs) and Slade Cecconi (38th round, Orioles) all spurned professional overtures for a career at Miami after being selected in the 2018 MLB Draft.
- Cecconi (#2), Del Castillo (#8) and Vilar (#48) were among the Top 50 Impact Freshmen in the ACC according to D1Baseball.com. Freshman LHP/UT **JP Gates** was ranked 10th among ACC freshmen.

MIAMI IS #MLBU

• No school in the ACC has had **more players drafted than Miami**, which has seen **288** players picked into the professional ranks - including six in 2018. Since 1991, UM has produced **185 draft picks** - 22 more than the next-highest ACC total (163, Clemson).

"FROM THE CORNER OF PONCE & SAN AMARO"

- For the fourth consecutive season, every single Miami Hurricanes' home baseball game at Mark Light Field will be broadcast and carried live on ACC Network Extra.
- 790 The Ticket (WAXY-AM) will be carrying 15 regular season games as well as all postseason baseball, including the ACC Championship and NCAA tournament. Joe Zagacki, the Voice of the Hurricanes, will be carrying those games on 790 The Ticket.
- WVUM 90.5 FM, the student radio station at Miami, carries every Hurricanes Baseball game, home and away. They are live on local airwayes and also at WVUM.org.
 - 990 AM ESPN Deportes will carry nine games in Spanish in 2019.

COLLEGIATE BASEBALL POLL - 4/29

- 1) UCLA
- 2) Vanderbilt
- 3) Stanford
- 4) Louisville*
- 5) Oregon State
- 6) Arkansas
- 7) Mississippi State
- 8) UC Santa Barbara
- 9) Georgia
- 10) Fast Carolina
- 11) North Carolina*
- 12) Arizona State
- 13) Louisiana State
- 14) Georgia Tech*
- 15) Baylor
- 16) Texas Tech
- 17) Mississippi
- 18) UC Irvine
- 19) Texas A&M
- 20) NC State*
- 21) Oklahoma State
- 22) Michigan
- 23) Indiana
- 24) Miami
- 25) Florida State*
 - * indicates 2019 opponent

LAST TEN MATCHUPS (Miami, 9-1)

| 5/6/18 | Miami 12, BCU 11 (Coral Gables) |
|---------|---------------------------------|
| 5/5/18 | Miami 8, BCU 7 (Coral Gables) |
| 5/4/18 | Miami 4, BCU 2 (Coral Gables) |
| 5/7/17 | Miami 7, BCU 1 (Coral Gables) |
| 5/6/17 | BCU 7, Miami 3 (Coral Gables) |
| 5/5/17 | Miami 6, BCU 5 (Coral Gables) |
| 5/10/16 | Miami 14, BCU 7 (Coral Gables) |
| 3/23/16 | Miami 5, BCU 4 (Coral Gables) |
| 5/6/15 | Miami 14, BCU 0 (Coral Gables) |
| 4/1/15 | Miami 13, BCU 3 (Coral Gables) |
| 1 | |

ACC YEAR-BY-YEAR RECORDS

| 2018 | 16-13 | Third Place, Coastal | | | | | |
|------|--|-----------------------|--|--|--|--|--|
| 2017 | 16-13 | Third Place, Coastal | | | | | |
| 2016 | 21-7 | First Place, Coastal | | | | | |
| 2015 | 22-8 | First Place, Coastal | | | | | |
| 2014 | 24-6 | First Place, Coastal | | | | | |
| 2013 | 14-16 | Fifth Place, Coastal | | | | | |
| 2012 | 16-14 | Third Place, Coastal | | | | | |
| 2011 | 19-10 | Fourth Place, Coastal | | | | | |
| 2010 | 20-10 | Third Place, Coastal | | | | | |
| 2009 | 18-12 | Third Place, Coastal | | | | | |
| 2008 | 23-5 | First Place, Coastal | | | | | |
| 2007 | 17-13 | Third Place, Coastal | | | | | |
| 2006 | 17-13 | Fourth Place, Coastal | | | | | |
| 2005 | 19-10-1 | Third Place, ACC* | | | | | |
| * no | * no Atlantic / Coastal division split | | | | | | |

GAME-WINNING HITS/RBI

| DATE | OPP. | PLAYER | HIT / RBI | INNING |
|------|------------|--------------|-----------------|--------|
| 2/15 | Rutgers | Zamora | 2B / 1 RBI | B-1 |
| 2/16 | Rutgers | Toral | HR / 2 RBI | B-4 |
| 2/17 | Rutgers | Vilar | 2B / 1 RBI | B-3 |
| 2/22 | @Florida | Amditis | HR / 1 RBI | B-7 |
| 2/27 | @FIU | Zamora | 1B / 2 RBI | T-3 |
| 3/1 | UMBC | Del Castillo | 1B / 1 RBI | B- |
| 3/2 | UMBC | Vilar | 1B | B-8 |
| 3/3 | UMBC | Toral | 1B / 1 RBI | B- |
| 3/6 | App State | Lala | HR / 1 RBI | B- |
| 3/9 | GT | Zamora | HR / 2 RBI | B-9 |
| 3/10 | GT | Gil | 2B / 1 RBI | B-4 |
| 3/12 | Jackson St | Del Castillo | Sac Fly / 1 RBI | B-5 |
| 3/13 | Jackson St | Del Castillo | 1B / 1 RBI | B-5 |
| 3/15 | @UNC | Gil | 2B / 1 RBI | T-4 |
| 3/27 | @FAU | Lala | HR / 1 RBI | T-1 |
| 3/29 | @Pitt | Rivera | BB / 1 RBI | T-2 |
| 4/5 | FSU | Toral | HR / 4 RBI | B-5 |
| 4/6 | FSU | Rivera | HR / Solo | B-3 |
| 4/9 | FGCU | Del Castillo | 2B / 3 RBI | B-2 |
| 4/10 | @FGCU | Lala | 1B / 1 RBI | T-3 |
| 4/13 | @UVA [G1] | Del Castillo | HR / 3 RBI | T-3 |
| 4/13 | @UVA [G2] | Jenkins | 2B / 1 RBI | T-4 |
| 4/14 | @UVA | Gates | HR/1RBI | T-4 |
| 4/24 | FIU | Jenkins | BB / 1 RBI | B-4 |
| 4/26 | VT | Rivera | 1B / 2 RBI | B-8 |
| 4/27 | VT | Toral | SF9 / 1 RBI | B-2 |
| 4/28 | VT | Del Castillo | HR / 2 RBI | B-4 |

HOME RUN TRACKER (56)

| 0 /15 | 0 | 7 | 0.0 | |
|-------|-------------|--------------|----------------|-----|
| 2/15 | Rutgers | Zamora | 2-R | B-2 |
| 2/16 | Rutgers | Toral | 2-R | B-6 |
| 2/17 | Rutgers | Toral | 2-R | B-4 |
| 2/20 | FAU | Toral | solo | B-6 |
| 2/20 | FAU | Toral | solo | B-8 |
| 2/22 | @Florida | Toral | 2-R | T-2 |
| 2/22 | @Florida | Amditis | solo | T-7 |
| 2/23 | @Florida | Gil | 3-R | T-6 |
| 2/24 | @Florida | Del Castillo | solo | T-4 |
| 2/27 | @FIU | Toral | solo | T-7 |
| 2/27 | @FIU | Gil | solo | T-7 |
| 3/3 | UMBC | Vilar | 2-R | B-2 |
| 3/3 | UMBC | Gil | solo | B-3 |
| 3/3 | UMBC | Zamora | GS | B-4 |
| 3/3 | UMBC | Gil | 2-R | B-4 |
| 3/3 | UMBC | Toral | 3-R | B-5 |
| 3/6 | App State | Lala | solo (leadoff) | B-1 |
| 3/8 | GT | Gil | solo | B-4 |
| 3/9 | GT | Amditis | solo | B-4 |
| 3/9 | GT | Cloonan | solo (PH) | B-7 |
| 3/9 | GT | Zamora | 2-R (walkoff) | B-9 |
| 3/10 | GT | Zamora | 2-R | B-1 |
| 3/10 | GT | Toral | solo | B-7 |
| 3/13 | Jackson St | Toral | 3-R | B-5 |
| 3/16 | @UNC | Toral | 2-R | T-4 |
| 3/17 | @UNC | Del Castillo | 3-R | T-1 |
| 3/17 | @UNC | Zamora | solo | B-8 |
| 3/22 | NC State | Toral | solo | B-8 |
| 3/23 | NC State | Amditis | 2-R | B-9 |
| 3/23 | NC State | Gates | 2-R (PH) | B-9 |
| 3/27 | @FAU | Lala | solo (leadoff) | T-1 |
| 3/27 | @FAU | Gil | 2-R | T-1 |
| 3/27 | @FAU | Toral | solo | T-1 |
| 3/27 | @FAU | Gil | 2-R | T-8 |
| 3/29 | @Pitt | Del Castillo | 2-R | T-4 |
| 3/30 | @Pitt | Del Castillo | 3-R | T-6 |
| 3/30 | @Pitt | Gil | solo (PH) | T-9 |
| 4/3 | FAU | Rivera | solo | B-2 |
| 4/5 | FSU | Toral | GS | B-5 |
| 4/6 | FSU | Rivera | solo | B-3 |
| 4/7 | FSU | Amditis | 2-R | B-4 |
| 4/7 | FSU | Zamora | solo | B-9 |
| 4/10 | @FGCU | Vilar | 2-R | T-3 |
| 4/10 | @FGCU | Toral | solo | T-5 |
| 4/10 | @FGCU | Rivera | GS | T-7 |
| 4/13 | @UVA [G1] | | 3-R | T-3 |
| 4/13 | @UVA [G1] | | solo | T-8 |
| 4/13 | @UVA [G2] | | solo | T-6 |
| 4/14 | @UVA | Gates | solo | T-4 |
| 4/14 | @UVA | Amditis | 2-R | T-6 |
| 4/18 | @Louisville | | solo | T-5 |
| 4/19 | @Louisville | | GS | T-8 |
| 4/20 | @Louisville | | 3-R | T-1 |
| 4/24 | FIU | Rivera | 2-R | B-2 |
| 4/24 | FIU | Amditis | solo | B-5 |
| 4/28 | VT | Del Castillo | 2-R | B-4 |
| 1,720 | • • | De. Cubillo | - 11 | 5 4 |
| 1 | | | | |







2019 MIAMI HURRICANES BASEBALL

PITCHER PROFILES

36 • JEREMY COOK I HP

6-1 • 195 • SO • Weston, Fla. • Flanagan

- Returns as left-handed specialist out of the pen in 2019
- Pitched in 22 games as a freshman, posting 4.58 ERA in 19.2 IP
- Four-year varsity letterwinner at Flanagan, impressive HS career
- Named first-team all-county during junior year by Sun Sentinel
- Second-team all-county by Miami Herald in junior & senior year

| COOK CAREER STATISTICS |
|------------------------|
|------------------------|

| YEAR | ERA | W-L | APP | IΡ | Н | R | ER | BB | SO. | SV | B/AVG |
|----------------------|------|-----|-----|------|----|----|----|----|-----|----|-------|
| 2018 | 4.58 | 0-0 | 22 | 19.2 | 21 | 11 | 10 | 20 | 18 | 0 | .280 |
| YEAR
2018
2019 | | | | | | | | | | | |
| CAREER | 4.61 | 0-1 | 31 | 27.1 | 28 | 15 | 14 | 27 | 19 | 0 | .272 |

COOK CAREER HIGHS

Innings: 3.0, vs. Maine, 3/3/2018 Hits: 3, twice (last vs. FGCU, 4/9/2019) Runs: 3, vs. FGCU, 4/9/2019 Earned Runs: 3, vs. FGCU, 4/9/2019

Strikeouts: 2, five times (last vs. FIU, 4/25/2018)

Walks: 3. vs. Rutgers, 2/17/2018

COOK GAME-BY-GAME

| OMORE | |
|-------|--|

| DATE | OPPO. | W-L | GS | IP | Н | R | ER | BB | SO | SV | NP |
|--------|------------|-----|----|-----|---|---|----|----|----|----|----|
| 3/3 | UMBC | | | 1.0 | 0 | 0 | 0 | 0 | 0 | | 16 |
| 3/10 | Ga Tech | | | 1.0 | 2 | 0 | 0 | 1 | 0 | | 19 |
| 3/17 | @UNC | | | 2.2 | 1 | 0 | 0 | 1 | 1 | | 50 |
| 3/22 | NC State | | | 0.2 | 0 | 0 | 0 | 1 | 0 | | 11 |
| 3/27 | @FAU | | | 1.0 | 1 | 0 | 0 | 0 | 0 | | 9 |
| 3/29 | @Pitt | | | 0.0 | 0 | 0 | 0 | 1 | 0 | | 4 |
| 3/30 | @Pitt | L | | 0.0 | 0 | 1 | 1 | 1 | 0 | | 6 |
| 4/9 | FGCU | | | 0.0 | 3 | 3 | 3 | 0 | 0 | | 11 |
| 4/18 @ | Louisville | | | 1.1 | 0 | 0 | 0 | 2 | 0 | | 29 |
| | | | | | | | | | | | |

EDECHMAN (2018)

| FRESHMAN (2018) | | | | | | | | | | | |
|-----------------|----------|-----|----|-----|---|---|----|----|----|----|----|
| DATE | OPPO. | W-L | GS | IP | Н | R | ER | BB | SO | SV | NP |
| 2/17 | Rutgers | | | 1.0 | 1 | 2 | 2 | 3 | 1 | | 31 |
| 2/18 | Rutgers | | | 0.2 | 0 | 0 | 0 | 2 | 1 | | 15 |
| 2/21 | MIzzou | | | 0.2 | 0 | 0 | 0 | 2 | 0 | | 21 |
| 2/24 | Florida | | | 0.2 | 0 | 0 | 0 | 2 | 0 | | 23 |
| 2/28 | @FAU | | | 0.2 | 0 | 0 | 0 | 0 | 2 | | 12 |
| 3/2 | Maine | | | 0.2 | 1 | 0 | 0 | 0 | 0 | | 12 |
| 3/3 | Maine | | | 3.0 | 2 | 0 | 0 | 1 | 2 | | 40 |
| 3/7 | @FIU | | | 0.1 | 0 | 0 | 0 | 0 | 0 | | 2 |
| 3/17 | @Duke | | | 1.0 | 1 | 1 | 1 | 1 | 2 | | 19 |
| 3/18 | @Duke | | | 0.1 | 1 | 0 | 0 | 0 | 1 | | 9 |
| 3/23 | Virginia | | | 2.1 | 0 | 0 | 0 | 1 | 1 | | 29 |
| 3/25 | Virginia | | | 1.1 | 2 | 0 | 0 | 1 | 0 | | 21 |
| 3/30 | @Ga Tech | | | 0.2 | 2 | 1 | 1 | 0 | 1 | | 16 |
| 3/31 | @Ga Tech | | | 0.0 | 2 | 1 | 1 | 1 | 0 | | 7 |
| 4/6 | UNC | | | 0.2 | 1 | 0 | 0 | 0 | 0 | | 22 |
| 4/7 | UNC | | | 1.0 | 0 | 0 | 0 | 0 | 2 | | 11 |
| 4/21 | Pitt (1) | | | 1.1 | 2 | 1 | 1 | 0 | 1 | | 24 |
| 4/25 | FIU | | | 1.1 | 3 | 1 | 1 | 0 | 2 | | 27 |
| 4/28 | @FSU | | | 0.0 | 0 | 2 | 2 | 2 | 0 | | 11 |
| 5/5 | Bethune | | | 0.0 | 0 | 0 | 0 | 1 | 0 | | 7 |
| 5/6 | Bethune | | | 1.0 | 2 | 2 | 1 | 1 | 1 | | 18 |
| 5/13 | @Va Tech | | | 1.0 | 1 | 0 | 0 | 2 | 1 | | 23 |
| | | | | | | | | | | | |

99 • DANIEL FEDERMAN RHP

6-0 • 200 • FR • Pembroke Pines, Fla. • Archbishop McCarthy

- Will be a key late inning arm for the Canes in 2019
- Named 2018 Freshman All-American by Collegiate Baseball
- Led 2018 Canes with a 2.25 ERA in 60.0 IP with 54 strikeouts
- Four-year varsity letterwinner at Archbishop McCarthy
- #348 by Perfect Game in its top-400 freshmen rankings
- Helped lead team to three state championships & national title

FEDERMAN CAREER STATISTICS

| YEAR | ERA | W-L | APP | IP | Н | R | ER | BB | SO | SV | B/AVG |
|----------------------|------|-----|-----|------|----|----|----|----|----|----|-------|
| 2018 | 2.25 | 2-4 | 23 | 60.0 | 45 | 27 | 15 | 22 | 54 | 0 | .203 |
| YEAR
2018
2019 | | | | | | | | | | | |
| CAREER | 2.37 | 4-7 | 47 | 95.0 | 79 | 42 | 35 | 33 | 94 | 7 | .223 |

FEDERMAN CAREER HIGHS

Innings: 8.0. at FGCU, 3/28/2018 Hits: 6. vs. FAU. 3/21/2018 uns: 4, twice (last vs. NC State, 3/24/2019) Earned Runs: 4, vs. FAU, 4/4/2018

Strikeouts: 7 at EGCIT 3/28/2019

Walks: 2, seven times (last at UNC, 3/17/2019)

SOPHOMORE (2019)

FEDERMAN GAME-BY-GAME

| •••• | | , | | | | | | | | | |
|--------|-------------|-----|----|-----|---|---|----|----|----|----|----|
| DATE | OPPO. | W-L | GS | IP | Н | R | ER | BB | SO | SV | N |
| 2/16 | Rutgers | | | 1.0 | 0 | 0 | 0 | 0 | 1 | | 8 |
| 2/17 | Rutgers | | | 2.0 | 4 | 3 | 2 | 1 | 2 | | 34 |
| 2/22 | @Florida | | | 2.0 | 1 | 0 | 0 | 1 | 2 | 1 | 32 |
| 2/27 | @FIU | | | 1.0 | 4 | 2 | 2 | 0 | 1 | | 18 |
| 3/2 | UMBC | | | 1.0 | 1 | 0 | 0 | 1 | 2 | 2 | 15 |
| | App State | | | 0.1 | 0 | 0 | 0 | 0 | 0 | 3 | 3 |
| 3/8 | Ga Tech | L | | 2.0 | 1 | 1 | 1 | 0 | 3 | | 30 |
| 3/10 | Ga Tech | | | 1.0 | 3 | 1 | 1 | 0 | 2 | | 18 |
| 3/12 J | ackson St | | | 1.0 | 0 | 0 | 0 | 0 | 1 | 4 | 8 |
| 3/15 | @UNC | | | 1.0 | 1 | 0 | 0 | 0 | 0 | 5 | 7 |
| 3/17 | @UNC | | | 1.0 | 2 | 1 | 0 | 2 | 1 | | 29 |
| 3/23 | NC State | | | 0.2 | 0 | 0 | 0 | 0 | 1 | | 5 |
| 3/24 | NC State | L | | 1.1 | 3 | 4 | 1 | 1 | 0 | | 37 |
| 3/27 | @FAU | | | 1.0 | 0 | 0 | 0 | 0 | 1 | | 7 |
| 3/29 | @Pitt | W | | 1.2 | 1 | 0 | 0 | 0 | 2 | | 17 |
| 3/29 | @Pitt | | | 2.0 | 3 | 0 | 0 | 1 | 2 | | 44 |
| 4/6 | FSU | | | 1.0 | 1 | 0 | 0 | 0 | 2 | | 18 |
| 4/7 | FSU | | | 2.0 | 1 | 0 | 0 | 1 | 4 | | 27 |
| 4/9 | FGCU | | | 1.0 | 2 | 0 | 0 | 1 | 2 | | 21 |
| 4/13 | @UVA | | | 2.2 | 1 | 0 | 0 | 0 | 2 | 6 | 33 |
| 4/14 | @UVA | | | 1.0 | 0 | 0 | 0 | 0 | 1 | | 8 |
| | @Louisville | L | | 2.1 | 4 | 3 | 3 | 1 | 2 | | 39 |
| 4/26 | VT | W | | 2.0 | 0 | 0 | 0 | 0 | 2 | | 14 |
| 4/28 | VT | | | 3.0 | 1 | 0 | 0 | 1 | 4 | 7 | 46 |
| | | | | | | | | | | | |

FRESHMAN (2018)

| DATE | OPPO. | W-L | GS | ΙP | Н | R | ER | BB | SO | SV | NP |
|------|----------|-----|----|-----|---|---|----|----|----|----|----|
| 2/16 | Rutgers | | | 2.0 | 0 | 0 | 0 | 2 | 2 | | 34 |
| 2/18 | Rutgers | | | 2.2 | 2 | 0 | 0 | 0 | 1 | | 48 |
| 2/21 | MIzzou | | | 1.0 | 1 | 0 | 0 | 1 | 1 | | 25 |
| 2/23 | Florida | | | 2.0 | 2 | 2 | 1 | 1 | 1 | | 40 |
| 2/28 | @FAU | | | 1.2 | 0 | 0 | 0 | 0 | 2 | | 14 |
| 3/2 | Maine | | | 0.2 | 0 | 2 | 0 | 1 | 1 | | 14 |
| 3/3 | Maine | | | 2.0 | 2 | 1 | 1 | 1 | 2 | | 41 |
| 3/7 | @FIU | L | | 2.2 | 1 | 1 | 1 | 0 | 2 | | 30 |
| 3/10 | ND (2) | | | 2.0 | 2 | 0 | 0 | 1 | 3 | | 34 |
| 3/14 | @UCF | W | * | 5.0 | 3 | 3 | 1 | 2 | 5 | | 76 |
| 3/21 | FAU | | * | 6.0 | 6 | 3 | 2 | 2 | 5 | | 96 |
| 3/28 | @FGCU | L | * | 8.0 | 4 | 1 | 0 | 0 | 7 | | 93 |
| 4/4 | FAU | L | * | 4.0 | 5 | 4 | 4 | 2 | 4 | | 68 |
| 4/7 | UNC | | | 2.2 | 3 | 2 | 2 | 1 | 1 | | 44 |
| 4/14 | @Clemson | (2) | | 2.1 | 2 | 0 | 0 | 1 | 2 | | 37 |
| 4/18 | FGCU | | | 1.0 | 1 | 0 | 0 | 1 | 2 | | 23 |
| 4/20 | Pitt | L | | 2.0 | 1 | 1 | 1 | 0 | 3 | | 21 |
| 4/25 | FIU | | | 1.0 | 0 | 0 | 0 | 0 | 2 | | 11 |
| 4/28 | @FSU | | | 1.0 | 2 | 3 | 0 | 0 | 3 | | 24 |
| 5/5 | Bethune | | | 2.2 | 3 | 2 | 1 | 1 | 1 | | 44 |
| 5/6 | Bethune | | | 2.1 | 1 | 0 | 0 | 2 | 1 | | 41 |
| 5/11 | @Va Tech | W | | 2.1 | 1 | 0 | 0 | 1 | 0 | | 29 |
| 5/13 | @Va Tech | | | 3.0 | 3 | 2 | 1 | 2 | 3 | | 52 |
| | | | | | | | | | | | |

10 • JP GATES

LHP/UT

- 6-1 210 FR Brooksville, Fla. Nature Coast
- · Impressive lefty opened the season late-inning reliever
- Two-way player with a powerful lefty bat that can play 1B & DH
- Named No. 16 freshman nationally by Baseball America
- Ranked No. 10 Impact Freshman in ACC by D1 Baseball
- 2018 Perfect Game All-American
- Posted 1.05 ERA, nine wins, six CG, 135 K over 14 starts (80 IP)
- Threw a perfect game in HS in which all 15 outs were strikeouts

GATES CAREER STATISTICS

| YEAR | ERA | W-L | APP | IΡ | Н | R | ER | BB | S0 | SV | B/AVG |
|------|------|-----|-----|------|----|----|----|----|----|----|-------|
| 2019 | 5.17 | 1-1 | 18 | 15.2 | 16 | 11 | 9 | 16 | 18 | 0 | .271 |

GATES CAREER HIGHS

Innings: 2.1. at UNC. 3/16/19 Hits: 4, vs FGCU, 4/9/19

Runs: 3, three times (last vs FGCU, 4/9/19) Earned Runs: 3, twice (last vs FGCU, 4/9/19) Strikeouts: 3. vs Rutgers, 2/16/19 Walks: 5, at Pitt, 3/30/19

GATES GAME-BY-GAME

FRESHMAN (2019)

| DATE | OPPO. | W-L | GS | IP | Н | R | ER | BB | SO | SV | NP |
|------|-----------|-----|----|-----|---|---|----|----|----|----|----|
| 2/16 | Rutgers | | | 1.0 | 1 | 0 | 0 | 0 | 3 | | 18 |
| 2/23 | @Florida | L | | 0.0 | 2 | 3 | 3 | 2 | 0 | | 19 |
| 3/1 | UMBC | | | 1.0 | 0 | 0 | 0 | 0 | 2 | | 10 |
| 3/6 | App State | | | 1.0 | 0 | 0 | 0 | 0 | 0 | | 15 |
| 3/8 | Ga Tech | | | 1.0 | 0 | 0 | 0 | 2 | 1 | | 24 |
| 3/9 | Ga Tech | | | 0.2 | 1 | 0 | 0 | 1 | 1 | | 18 |
| | | | | | | | | | | | |

3/15 @UNC 0.1 0 0 0 3/17 @UNC 2.1 38 1.1 13 NC State 3/27 @FAU 0.1 0 8 41 @Pitt 1.0 0 3/30 4/9 FGCU 0.2 38 1.0 12 4/16 FGCU 4/19 @Louisville W 10 0 0 0 0 15 1.0 22 4/24 FIU 0 0 0 10 4/26

0 0

47 • TYLER KEYSOR

RHP

6-5 • 225 • JR • Windermere, Fla. • Eastern Florida State College

- · Hard-throwing RHP will be in the mix to throw late innings
- Played two seasons at EFSC, appearing in 29 games
- Went 5-5 with a 2.32 ERA and 80 Ks over 14 outings in 2018

Was ranked a Top 50 JUCO Prospect for the 2018 class

KEYSOR CAREER STATISTICS

| YEAR | ERA | W-L | APP | IP | Н | R | ER | BB | SO. | SV | B/AV0 |
|------|------|-----|-----|------|----|----|----|----|-----|----|-------|
| 2019 | 4.28 | 5-0 | 18 | 33.2 | 37 | 19 | 16 | 13 | 28 | 0 | .274 |

KEYSOR CAREER HIGHS

Innings: 4.2, vs Virginia Tech, 4/28/19 Hits: 4, twice (last vs FGCU, 4/16/19)
Runs: 3, three times (last at Pitt, 3/30/19) Earned Runs: 3, three times (last at Pitt, 3/30/19) Strikeouts: 7, vs Virginia Tech, 4/28/19 Walks: 2, twice (last vs FGCU, 4/9/19)

KEYSOR GAME-BY-GAME

ILINIOD (2010)

| JUNIO | JK (2019) | | | | | | | | | | |
|--------|-------------|-----|----|-----|---|---|----|----|----|----|----|
| DATE | OPPO. | W-L | GS | IP | Н | R | ER | BB | SO | SV | NP |
| 2/17 | Rutgers | | | 1.0 | 2 | 0 | 0 | 0 | 1 | | 15 |
| 2/20 | FAU | | | 1.0 | 1 | 0 | 0 | 0 | 0 | | 10 |
| 2/23 | @Florida | | | 0.1 | 2 | 3 | 3 | 1 | 1 | | 15 |
| 2/27 | @FIU | W | | 2.2 | 3 | 3 | 3 | 1 | 3 | | 51 |
| 3/1 | UMBC | | | 1.0 | 0 | 0 | 0 | 0 | 0 | | 11 |
| 3/9 | Ga Tech | W | | 2.0 | 3 | 1 | 1 | 1 | 1 | | 32 |
| 3/12 . | Jackson St | | * | 4.0 | 3 | 2 | 2 | 2 | 2 | | 60 |
| 3/20 | Columbia | | | 1.0 | 1 | 0 | 0 | 0 | 1 | | 9 |
| 3/22 | NC State | | | 0.1 | 0 | 0 | 0 | 1 | 0 | | 8 |
| 3/23 | NC State | | | 1.0 | 1 | 1 | 1 | 0 | 1 | | 12 |
| 3/29 | @Pitt | | | 0.1 | 2 | 2 | 0 | 1 | 1 | | 19 |
| 3/30 | @Pitt | | | 1.1 | 3 | 3 | 3 | 1 | 2 | | 28 |
| 4/3 | FAU | | | 2.0 | 4 | 1 | 1 | 1 | 1 | | 33 |
| 4/9 | FGCU | W | | 2.0 | 0 | 0 | 0 | 2 | 1 | | 34 |
| 4/16 | FGCU | W | * | 3.0 | 4 | 1 | 0 | 0 | 3 | | 46 |
| 4/19 | @Louisville | | | 3.0 | 2 | 0 | 0 | 1 | 2 | | 60 |
| 4/24 | FIU | | * | 3.0 | 3 | 2 | 2 | 1 | 1 | | 40 |
| 4/28 | VT | W | * | 4.2 | 3 | 0 | 0 | 0 | 7 | | 74 |

55 • BAILEY MANTILLA

LHP

- 6-1 240 FR Hialeah, Fla. Plantation American Heritage
- Freshman southpaw will open the season as a lefty reliever
- Made Miami debut throwing 2.0 scoreless innings vs FSU on 4/5
- Had a 2.05 ERA and 141 strikeouts over 116.1 IP in high school.

MANTILLA CAREER STATISTICS

| YEAR | ERA | W-L | APP | IΡ | н | R | ER | BB | SO | SV | B/AVG |
|------|------|-----|-----|------|----|---|----|----|----|----|-------|
| 2019 | 5.23 | 0-0 | 9 | 10.1 | 16 | 8 | 6 | 4 | 11 | 0 | .340 |

MANTILLA CAREER HIGHS

Innings: 2.0. twice (last vs. FGCU, 4/16/2019) Hits: 5, vs FIU, 4/24/2019

Runs: 4, vs FIU, 4/24/2019 Earned Runs: 3, vs FIU, 4/24/2019 Strikeouts: 3 vs. FGCU, 4/9/2019

Walks: 1, four times (last at Louisville, 4/19/2019)

MANTILLA GAME-BY-GAME

| | 11117111 (20 | ., | | | | | | | | | |
|------|--------------|-----|----|-----|---|---|----|----|-----|----|----|
| DATE | OPPO. | W-L | GS | IP | Н | R | ER | BB | SO. | SV | NP |
| 4/5 | FSU | | | 2.0 | 1 | 0 | 0 | 1 | 2 | | 31 |
| 4/9 | FGCU | | | 1.0 | 2 | 1 | 0 | 0 | 3 | | 27 |
| 4/10 | @FGCU | | | 1.1 | 0 | 0 | 0 | 0 | 2 | | 17 |
| 4/13 | @UVA | | | 1.0 | 1 | 1 | 1 | 1 | 1 | | 20 |
| 4/16 | FGCU | | | 2.0 | 2 | 0 | 0 | 1 | 0 | | 32 |
| 4/18 | @Louisville | | | 1.0 | 2 | 1 | 1 | 0 | 1 | | 18 |
| 4/19 | @Louisville | | | 0.1 | 2 | 0 | 0 | 1 | 0 | | 12 |
| 4/24 | FIU | | | 1.0 | 5 | 4 | 3 | 0 | 1 | | 18 |
| 426 | VT | | | 0.2 | 1 | 1 | 1 | 0 | 1 | | 10 |
| | | | | | | | | | | | |







PLAYER PROFILES

22 • ALBERT MAURY, JR.

RHP

6-2 • 200 • R-SO • Miami, Fla. • Belen Jesuit

- Missed first two weeks due to injury but will be key in pen
- Missed all of 2018 season due to Tommy John surgery
- Ranked third on team in appearances with 25 in 2017
- Struck out 16 batters in 27.1 innings, played key role in first year
- Finished senior year with Wolverines with 7-3 record & 2.02 ERA

MAURY, JR. CAREER STATISTICS

| YEAR | ERA | W-L | APP | IP | Н | R | ER | BB | SO | SV | B/AVG |
|----------------------|------|-----|---------|----------|---------|---------|--------|--------|----------|----|-------|
| 2017 | 3.62 | 3-1 | 25 | 27.1 | 26 | 12 | 11 | 15 | 16 | 0 | .274 |
| 2018 | | Di | d not p | lay. Red | dshirte | ed to p | preser | ve eli | gibility | / | |
| 2017
2018
2019 | 6.52 | 1-0 | 16 | 19.1 | 18 | 18 | 14 | 11 | 18 | 0 | .250 |
| l | | | | | | | | | | | |
| CAREER | 4.82 | 4-1 | 41 | 46.2 | 44 | 30 | 25 | 26 | 34 | 0 | .263 |

MAURY JR. CAREER HIGHS

Innings: 2.2, vs. Georgia Tech, 3/10/2017 Hits: 6, at Louisville, 4/19/2019 Runs: 5, at Louisville, 4/19/2019 Earned Runs: 5, at Louisville, 4/19/2019 Strikeouts: 3, vs FIU, 4/24/2019

Walks: 2, five times (last at Louisville, 4/18/2019)

MAURY JR. GAME-BY-GAME

REDSHIRT SOPHOMORE (2019)

| DATE | OPPO. | W-L | GS | IP | Н | R | ER | BB | SO | SV | NP |
|--------|-------------|-----|----|-----|---|---|----|----|----|----|----|
| 3/1 | UMBC | | | 1.0 | 0 | 0 | 0 | 0 | 2 | | 10 |
| 3/3 | UMBC | | | 1.0 | 0 | 0 | 0 | 0 | 1 | | 13 |
| 3/10 | Ga Tech | | | 0.1 | 1 | 3 | 3 | 2 | 0 | | 15 |
| 3/12 . | Jackson St | W | | 2.0 | 1 | 1 | 0 | 0 | 0 | | 24 |
| 3/16 | @UNC | | | 1.0 | 2 | 0 | 0 | 1 | 1 | | 23 |
| 3/20 | Columbia | | | 1.0 | 1 | 1 | 1 | 0 | 1 | | 14 |
| 3/24 | NC State | | | 1.0 | 0 | 0 | 0 | 0 | 1 | | 12 |
| 3/27 | @FAU | | | 0.1 | 0 | 0 | 0 | 1 | 0 | | 13 |
| 3/29 | @Pitt | | | 1.0 | 1 | 1 | 1 | 0 | 0 | | 17 |
| 4/3 | FAU | | | 2.0 | 0 | 0 | 0 | 0 | 3 | | 26 |
| 4/7 | FSU | | | 1.1 | 1 | 1 | 0 | 0 | 3 | | 25 |
| 4/9 | FGCU | | | 1.0 | 1 | 2 | 0 | 1 | 2 | | 19 |
| 4/16 | FGCU | | | 1.2 | 3 | 3 | 3 | 2 | 0 | | 45 |
| 4/18 | @Louisville | | | 0.2 | 0 | 1 | 1 | 2 | 1 | | 19 |
| 4/19 | @Louisville | | | 2.0 | 6 | 5 | 5 | 1 | 0 | | 50 |
| 4/24 | FIU | | | 2.0 | 0 | 0 | 0 | 1 | 3 | | 30 |

TRUE FRESHMAN (2017)

| DATE | OPPO. | W-L | GS | IP | Н | R | ER | BB | SO. | SV | NP |
|-------|-----------|-----|----|-----|---|---|----|----|-----|----|----|
| 2/19 | Rutgers | | | 2.1 | 3 | 0 | 0 | 0 | 0 | | 25 |
| 2/24 | @Florida | | | 2.0 | 2 | 0 | 0 | 1 | 2 | | 36 |
| 2/26 | @Florida | | | 1.0 | 1 | 1 | 1 | 0 | 0 | | 15 |
| 3/1 | @FAU | | | 1.0 | 0 | 0 | 0 | 1 | 0 | | 21 |
| 3/4 C | artmouth | | | 2.0 | 0 | 0 | 0 | 2 | 2 | | 30 |
| 3/8 | @FIU | | | 1.0 | 0 | 1 | 0 | 1 | 0 | | 18 |
| 3/10 | Ga Tech | W | | 2.2 | 1 | 0 | 0 | 0 | 4 | | 35 |
| 3/11 | Ga Tech | | | 0.2 | 4 | 4 | 4 | 1 | 0 | | 24 |
| 3/14 | Maine | | | 0.0 | 2 | 0 | 0 | 0 | 0 | | 11 |
| 3/17 | @NC ST | | | 1.1 | 0 | 0 | 0 | 1 | 2 | | 20 |
| 3/17 | @NC ST | | | 0.2 | 2 | 1 | 1 | 0 | 0 | | 10 |
| 3/25 | @UNC | | | 1.0 | 0 | 0 | 0 | 0 | 0 | | 12 |
| 3/31 | Wake | | | 1.0 | 1 | 0 | 0 | 1 | 1 | | 23 |
| 4/1 | Wake | | | 0.2 | 2 | 1 | 1 | 2 | 0 | | 19 |
| 4/5 S | t. Thomas | | | 0.2 | 0 | 0 | 0 | 1 | 0 | | 12 |
| 4/8 | Duke | W | | 2.0 | 0 | 0 | 0 | 0 | 2 | | 33 |
| 4/10 | Duke | | | 0.1 | 1 | 0 | 0 | 0 | 0 | | 9 |
| 4/12 | FGCU | L | | 0.2 | 1 | 1 | 1 | 1 | 0 | | 14 |
| 4/20 | FAU | | | 1.0 | 0 | 0 | 0 | 0 | 0 | | 22 |
| 4/21 | FSU | | | 1.2 | 1 | 0 | 0 | 1 | 2 | | 24 |
| 4/25 | @FIU | | | 1.2 | 2 | 2 | 2 | 1 | 0 | | 30 |
| 4/26 | FIU | | | 1.0 | 2 | 1 | 1 | 1 | 1 | | 27 |
| 4/29 | @BC | | | 0.1 | 0 | 0 | 0 | 0 | 0 | | 4 |
| 4/30 | @BC | | | 0.1 | 1 | 0 | 0 | 0 | 0 | | 7 |
| 5/20 | VT | W | | 0.1 | 0 | 0 | 0 | 0 | 0 | | 5 |

19 · MARK MIXON

6-2• 180 • JR • Ponte Vedra, Fla. • South Ga. State

- Sidewinding right-hander will be late inning option in 2019
- · Threw a scoreless inning vs. FAU in Hurricane debut on Feb. 20
- Went 6-1 with 3.09 ERA & 92 Ks over 75.2 IP in 2018
- Named second team all-conference as sophomore at S. Ga. St.
- Went 2-1 with 15 Ks and one save as freshman in 2017.

MIXON CAREER STATISTICS

| YEAR | ERA | W-L | APP | IP | Н | R | ER | BB | SO | SV | B/AVG |
|------|------|-----|-----|------|----|---|----|----|----|----|-------|
| 2019 | 1.33 | 2-0 | 19 | 20.1 | 20 | 7 | 3 | 9 | 21 | 0 | .244 |

MIXON CAREER HIGHS nings: 2.1, vs FGCU, 4/9/19 Hits: 4. at Louisville, 4/19/19

Runs: 3, twice (vs FIU, 4/24/19) Earned Runs: 2, vs FIU, 4/24/19 Strikeouts: 3. vs FSU, 4/7/19 Walks: 2, twice (vs FIU, 3/6/19)

MIXON GAME-BY-GAME

IIIIIAD (2010)

| JUNIOR (2019) |) | | | | | | | | |
|------------------|-----|-------|---|---|----|----|----|----|----|
| DATE OPPO | W-L | GS IP | Н | R | ER | BB | SO | SV | NP |
| 2/20 FAL | l | 1.0 | 0 | 0 | 0 | 1 | 10 | | 16 |
| 2/23 @Florida | 1 | 1.0 | 2 | 1 | 1 | 1 | 1 | | 25 |
| 3/3 UMB0 | | 1.0 | 1 | 0 | 0 | 0 | 1 | | 15 |
| 3/6 App State | | 0.2 | 1 | 0 | 0 | 2 | 0 | | 19 |
| 3/13 Jackson St | | 1.0 | 1 | 0 | 0 | 0 | 2 | | 16 |
| 3/22 NC State | | 0.1 | 0 | 0 | 0 | 0 | 1 | | 7 |
| 3/27 @FAL | l | 1.0 | 0 | 0 | 0 | 0 | 2 | | 15 |
| 3/30 @Pit | | 2.0 | 2 | 0 | 0 | 0 | 1 | | 23 |
| 4/7 FSU | l | 1.0 | 0 | 0 | 0 | 0 | 3 | | 17 |
| 4/9 FGCL | l | 2.1 | 0 | 0 | 0 | 0 | 2 | | 26 |
| 4/10 @FGCL | l | 1.2 | 1 | 0 | 0 | 0 | 2 | | 28 |
| 4/13 @UVA | W | 1.1 | 0 | 0 | 0 | 0 | 1 | | 12 |
| 4/14 @UVA | i. | 0.1 | 1 | 0 | 0 | 0 | 0 | | 7 |
| 4/16 FGCL | l | 0.1 | 1 | 0 | 0 | 0 | 0 | | 14 |
| 4/18 @Louisville | 2 | 1.0 | 2 | 0 | 0 | 0 | 1 | | 17 |
| 4/19 @Louisville | 2 | 1.2 | 4 | 3 | 0 | 1 | 2 | | 38 |
| 4/24 FIL | J W | 2.0 | 2 | 3 | 2 | 2 | 1 | | 40 |
| 4/26 VT | | 0.0 | 1 | 0 | 0 | 1 | 0 | | 7 |
| 4/28 V | | 0.2 | 1 | 0 | 0 | 1 | 1 | | 13 |

34 • DANIEL RIVERO

RHP

6-3 • 215 • JR • Davie, Fla. • Pembroke Pines Charter

- · Hard-thrower with strong stuff can be veteran arm out of pen
- Made just one appearance in injury-plagued 2018 season
- Immaculate inning vs. St. Thomas in '17 (8th): K'd the side / 9 pitches
- 1st UM immaculate inn. since Cesar Carrillo in '05 vs. Oral Roberts
- All-Broward by Herald and Sun Sentinel final year: 7-3, 2.00 ERA
- Father David Rivero is Chief of Police at University of Miami

RIVERO CAREER STATISTICS

| YEAR | ERA | W-L | APP | IP | Н | R | ER | BB | SO | SV | B/AVG |
|--------|-------|-----|-----|------|----|----|----|----|----|----|-------|
| 2017 | 8.38 | 0-0 | 7 | 9.2 | 10 | 9 | 9 | 6 | 13 | 0 | .263 |
| 2018 | 27.00 | 0-0 | 1 | 0.1 | 0 | 1 | 1 | 2 | 1 | 0 | .00 |
| CARFFR | 9.00 | 0-0 | 8 | 10.0 | 10 | 10 | 10 | 8 | 14 | 0 | 256 |

RIVERO CAREER HIGHS

Innings: 2.0, three times (last at Virginia, 5/13/2017 [2]) **Hits:** 3, at Pittsburgh, 4/14/2017 [1]

Runs: 3, twice (last vs. FAU, 3/22/2017) Earned Runs: 3, twice (last vs. FAU, 3/22/2017) Strikeouts: 2, vs. FIU, 3/7/2017 Walks: 2, three times (last vs. Mizzou, 2/21/2018)

RIVERO GAME-BY-GAME SOPHOMORE (2018)

| DATE | OPPO. | W-L | GS | ΙP | Н | R | ER | BB | SO | SV | NP | | |
|------|--------|-----|----|-----|---|---|----|----|----|----|----|--|--|
| 2/21 | Mizzou | | | 0.1 | 0 | 1 | 1 | 2 | 1 | | 17 | | |

FRESHMAN (2017)

| DATE | OPPO. | W-L | GS | IP | Н | R | ER | BB | SO | SV | NP |
|------|------------|-----|----|-----|---|---|----|----|----|----|----|
| 2/19 | Rutgers | | | 1.0 | 2 | 3 | 3 | 2 | 1 | | 28 |
| 3/7 | FIU | | | 1.0 | 1 | 0 | 0 | 0 | 2 | | 14 |
| 3/22 | FAU | | | 0.2 | 1 | 3 | 3 | 2 | 1 | | 19 |
| 4/5 | St. Thomas | | | 2.0 | 0 | 0 | 0 | 0 | 5 | | 19 |
| 4/10 | Duke | | | 1.0 | 2 | 1 | 1 | 0 | 1 | | 17 |
| 4/14 | @Pitt (1) | | | 2.0 | 3 | 2 | 2 | 1 | 2 | | 37 |
| 5/13 | @UVA (2) | | | 2.0 | 1 | 0 | 0 | 1 | 1 | | 33 |

32 • ALEX RUIZ

RHP

- 6-1 200 R-FR Miami, Fla. Westminster Christian Missed entire 2018 season due to Tommy John surgery
- Three-year varsity letterwinner at Westminster Christian
- Older brother Johnny was four-year player at Miami (2014-17)
- Helped lead team to 2015 state championship at Westminster

RUIZ CAREER STATISTICS

| YEAR | ERA | W-L | APP | ΙP | Н | R | ER | BB | SO | SV | B/AVG |
|------|------|-----|-----|-----|---|---|----|----|----|----|-------|
| 2019 | 2.45 | 0-0 | 4 | 3.2 | 5 | 1 | 1 | 1 | 4 | 0 | .294 |

RUIZ CAREER HIGHS

Innings: 1.0, three times (last vs FGCU, 4/16/19)

Hits: 2. at FGCU. 4/10/19 Runs: 1, at FGCU, 4/10/19 Earned Runs: 1, at FGCU, 4/10/19 Strikeouts: 2, twice (last vs FGCU, 4/16/19)

Walks: 1, at FGCU, 4/10/19

RUIZ GAME-BY-GAME

REDSHIRT FRESHMAN (2019)

| DATE | OPPO. | W-L | GS | IP | Н | R | ER | BB | SO | SV | NP |
|------|-------|-----|----|-----|---|---|----|----|----|----|----|
| 3/3 | UMBC | | | 1.0 | 1 | 0 | 0 | 0 | 0 | | 23 |
| 3/16 | @UNC | | | 0.2 | 1 | 0 | 0 | 0 | 0 | | 12 |
| 4/10 | @FGCU | | | 1.0 | 2 | 1 | 1 | 1 | 2 | | 34 |
| 4/16 | FGCU | | | 1.0 | 1 | 0 | 0 | 0 | 2 | | 13 |

0 • GREG VELIZ

RHP

- 6-2 200 JR Key West, Fla. North Broward Prep Power right-hander who has experience starting and relieving
- High-leverage relief arm that has served as set-up man in 2019
- Four-pitch mix / arguably has the best "stuff" on the team
- Was a 2018 Cape Cod League All-Star as a reliever
- Posted consectuive seasons with BAA below .200

VELIZ CAREER STATISTICS

| YEAR | ERA | W-L | APP | IP | Н | R | ER | ВВ | SO | SV | B/AVG |
|--------|------|-----|-----|-------|----|----|----|----|-----|----|-------|
| 2017 | 3.38 | 6-4 | 12 | 61.1 | 36 | 23 | 23 | 33 | 66 | 0 | .166 |
| 2018 | 3.12 | 0-1 | 5 | 17.1 | 12 | 11 | 6 | 14 | 26 | 0 | .188 |
| 2019 | 2.70 | 1-1 | 24 | 33.1 | 26 | 12 | 10 | 19 | 56 | 7 | .206 |
| CAREER | 3.13 | 7-6 | 41 | 112.0 | 74 | 46 | 39 | 66 | 148 | 7 | .182 |

VELIZ CAREER HIGHS

Innings: 8.0, vs Virginia Tech, 5/19/2017 **Hits:** 6, at Virginia, 5/13/2017 [2] Runs: 7, at Virginia, 5/13/2017 [2] Earned Runs: 7, at Virginia, 5/13/2017 [2] **Strikeouts:** 13, vs Virginia Tech, 5/19/2017 **Walks:** 7, vs. Wake Forest, 5/26/2017

VELIZ GAME-BY-GAME

| JUNIUK (2019) | | | | | | | | | | |
|------------------|-----|----|-----|---|---|----|----|----|----|----|
| DATE OPPO. | W-L | GS | IP | Н | R | ER | BB | SO | SV | NP |
| 2/16 Rutgers | | | 3.0 | 1 | 0 | 0 | 3 | 3 | 1 | 51 |
| 2/20 FAU | | | 2.0 | 3 | 1 | 1 | 1 | 3 | | 38 |
| 2/24 @Florida | | | 2.0 | 3 | 1 | 1 | 1 | 2 | | 37 |
| 2/27 @FIU | | | 1.1 | 1 | 1 | 1 | 1 | 1 | | 19 |
| 3/2 UMBC | W | | 2.0 | 2 | 1 | 1 | 0 | 4 | | 29 |
| 3/6 App State | | | 1.0 | 1 | 0 | 0 | 1 | 2 | | 22 |
| 3/8 Ga Tech | | | 1.0 | 0 | 0 | 0 | 1 | 1 | | 14 |
| 3/9 Ga Tech | | | 1.0 | 2 | 1 | 1 | 1 | 1 | | 15 |
| 3/12 Jackson St | | | 2.0 | 0 | 0 | 0 | 0 | 6 | | 26 |
| 3/15 @UNC | | | 2.0 | 0 | 0 | 0 | 2 | 4 | | 28 |
| 3/17 @UNC | | | 1.1 | 0 | 0 | 0 | 0 | 2 | | 21 |
| 3/20 Columbia | | | 1.2 | 2 | 0 | 0 | 0 | 3 | | 30 |
| 3/23 NC State | | | 1.1 | 4 | 1 | 1 | 1 | 3 | | 38 |
| 3/24 NC State | | | 0.2 | 0 | 0 | 0 | 1 | 2 | | 13 |
| 3/29 @Pitt | | | 1.2 | 2 | 3 | 3 | 4 | 3 | 2 | 58 |
| 3/31 @Pitt | | | 0.2 | 0 | 0 | 0 | 1 | 2 | 3 | 15 |
| 4/6 FSU | | | 1.0 | 0 | 0 | 0 | 0 | 1 | | 9 |
| 4/7 FSU | L | | 1.0 | 2 | 2 | 0 | 0 | 2 | | 26 |
| 4/9 FGCU | | | 1.0 | 1 | 0 | 0 | 0 | 3 | | 19 |
| 4/13 @UVA | | | 2.0 | 0 | 0 | 0 | 1 | 3 | 4 | 30 |
| 4/14 @UVA | | | 1.0 | 1 | 0 | 0 | 0 | 0 | 5 | 16 |
| 4/20 @Louisville | | | 1.0 | 1 | 1 | 1 | 0 | 2 | | 22 |
| 4/26 VT | | | 1.0 | 0 | 0 | 0 | 0 | 2 | 6 | 12 |
| 4/27 VT | | | 0.2 | 0 | 0 | 0 | 0 | 1 | 7 | 7 |
| | | | | | | | | | | |

SOPHOMORE (2018)

| DATE | OPPO. | W-L | GS | IP | Н | R | ER | BB | SO | SV | NP |
|--------|-----------|-----|----|-----|---|---|----|----|----|----|-----|
| 2/17 | Rutgers | | * | 3.0 | 2 | 2 | 2 | 5 | 5 | | 84 |
| 2/24 | Florida | L | * | 5.1 | 4 | 4 | 1 | 3 | 5 | | 102 |
| 3/3 | Maine | | * | 4.0 | 3 | 1 | 1 | 5 | 8 | | 97 |
| 3/10 N | otre Dame | | * | 4.0 | 3 | 4 | 2 | 1 | 8 | | 79 |
| 5/12 @ | | | | 1.0 | 0 | 0 | 0 | 0 | 0 | | 9 |

FRESHMAN (2017) DATE OPPO. W-L GS IP

| 3/1 | @FAU | | * | 4.0 | 5 | 2 | 2 | 2 | 5 | 79 |
|-------|--------------|---|---|-----|---|---|---|---|----|-----|
| 3/7 | FIU | L | * | 5.1 | 2 | 3 | 3 | 3 | 7 | 83 |
| 3/15 | Maine | W | * | 5.0 | 1 | 0 | 0 | 4 | 6 | 99 |
| 3/22 | FAU | W | * | 5.2 | 3 | 1 | 1 | 2 | 7 | 91 |
| 3/29 | @FGCU | L | | 6.1 | 3 | 1 | 1 | 3 | 4 | 101 |
| 4/5 5 | St. Thomas | W | * | 5.1 | 5 | 2 | 2 | 1 | 6 | 93 |
| 4/12 | FGCU | | * | 5.2 | 1 | 1 | 1 | 3 | 4 | 87 |
| 4/30 | @BC | L | * | 6.0 | 4 | 4 | 4 | 3 | 3 | 107 |
| 5/7 | Bethune | W | * | 6.0 | 2 | 1 | 1 | 2 | 6 | 96 |
| 5/13 | @UVA (2) | L | * | 1.2 | 6 | 7 | 7 | 3 | 1 | 52 |
| 5/19 | Va. Tech (2) | W | * | 8.0 | 4 | 1 | 1 | 0 | 13 | 105 |
| 5/26 | Wake | W | | 21 | Ω | Ω | Ω | 7 | 4 | 64 |

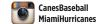
R

ER BB SO SV



MiamiHurricanes





2018 MIAMI HURRICANES BASEBALL

HITTER PROFILES

24 • MICHAEL AMDITIS

5-10 • 190 • R-SO • Boca Raton, Fla.• Boca Raton

- · Team captain is the lone third-year hitter on 2019 roster
- · Played in 24 games during injury-plagued sophomore season
- Had four multi-hit games and three multi-RBI games in 2018
- · Broke bone in left leg in 7th game and missed rest of fresh. year
- Ranked 1st on UM with .357 AVG, 2nd w/5 hits at time of injury
- Selected in 37th round of 2016 MLB Draft by Cleveland Indians
- Under Armour All-America Game selection during junior season

AMDITIS CAREER STATISTICS

| | | GP-GS | | | | | | | | SB-A |
|--------|------|----------------|-----|----|----|----|---|---|----|------|
| 2017 | .357 | 6-5 | 14 | 1 | 5 | 1 | 0 | 0 | 3 | 0-0 |
| 2018 | .225 | 24-21
36-33 | 80 | 9 | 18 | 5 | 0 | 0 | 14 | 0-0 |
| 2019 | .284 | 36-33 | 116 | 20 | 33 | 4 | 0 | 6 | 18 | 1-2 |
| CAREER | .267 | 66-59 | 210 | 30 | 56 | 10 | 0 | 6 | 35 | 1-2 |

AMDITIS CARFER HIGHS

At Bats: 5, four times (last at Louisville, 4/19/2019)

uns: 3, vs FIU, 4/24/2019

Hits: 3, four times (last vs FIU, 4/24/2019) 2B: 2. at Virginia Tech. 5/12/2018

RBI: 3, four times (last at Virginia Tech, 5/13/2018)

4 • DYLAN CLOONAN

OF/LHP

6-2 • 195 • SO • Cutler Bay, Fla. • Westminster Christian

- Hit game-tying pinch hit HR vs Georgia Tech on March 9, 2019
- Saw action in 34 games, making 24 starts as a freshman hitter
- Hit. 289 with 28 hits, four doubles, 14 RBI and slugged .402
- Four-year letterwinner at Westminster Christian, won states in '15
- Served as team captain in 2017 and won team's slugger award
- Recognized with first-team All-Dade honors senior year

CLOONAN CAREER STATISTICS

| YEAR | AVG | GP-GS | AB | R | Н | 2B | 3B | HR | RBI | SB-A |
|--------|------|-------|-----|----|----|----|----|----|-----|---------------------------|
| 2018 | .289 | 34-24 | 97 | 11 | 28 | 9 | 1 | 0 | 14 | 1-3 |
| 2019 | .244 | 16-11 | 45 | 5 | 11 | 2 | 0 | 1 | 4 | SB-A
1-3
1-2 |
| CAREER | .275 | 53-35 | 142 | 16 | 39 | 11 | 1 | 1 | 18 | 2-5 |

CLOONAN CAREER HIGHS

At Bats: 6, vs. Maine, 3/3/2018 Hits: 3, at Duke, 3/18/2018 HR: 1, vs Georgia Tech, 3/9/19

RBI: 2, three times (last at Virginia Tech. 5/12/2018) Walks: 3, twice (last at Virginia Tech, 5/13/2018) eals: 1 twice (last, vs Jackson State, 3/13/2019)

35 • CHAD CROSBIE

5-10 • 195 • JR • Mission Viejo, Calif. • Saddleback JC

- · Could see time both in corner outfield spots
- Hit. 277 with 7 2B, 3 HR, 37 BB and .423 OBP at Saddleback in '18
- Spent 2017 at UC San Diego, where he hit .322, 10 2B & 2 HR Two-year letterwinner in HS: two-time All-CIF baseball team
- Also standout football player in HS, first team all-CIF
- Played RB and led team with CIF Championship in 2014

CDOCDIE CADEED STATISTICS

| CITOSD | - | VEFIX 21 | 71121 | 100 | | | | | | | |
|--------------|------|----------|-------|-----|---|----|----|----|-----|------|--|
| YEAR | AVG | GP-GS | AB | R | Н | 2B | 3B | HR | RBI | SB-A | |
| YEAR
2019 | .225 | 28-8 | 40 | 6 | 9 | 0 | 0 | 0 | 3 | 3-3 | |
| CAREER | .225 | 28-8 | 40 | 6 | 9 | 0 | 0 | 0 | 3 | 3-3 | |

CROSBIE CAREER HIGHS

At Bats: 4, twice (last vs. App State, 3/6/2019)

Runs: 2. vs FIU. 4/24/2019 Hits: 2. vs FIU. 4/24/2019

RBI: 1, three times (last 2, vs FIU, 4/24/2019)

44 • ADRIAN DEL CASTILLO

5-11 • 205 • FR • Miami, Fla. • Gulliver Prep

- An impact middle of the order bat that can play all over the field
- 15-game hit streak to start career tied for longest since 2013
- Was Miami's top hitter in fall; Orange & Green World Series MVP Rated No. 31 freshman nationally by Baseball America
- Ranked No. 8 Impact Freshman in ACC by D1 Baseball
- 36th round pick of Chicago White Sox in 2018 MLB Draft
- First team All-Dade after he hit. 530 with 15 HR and 39 RBI in '18
- Hit .435 with six home runs in '17, Hit .449 with 8 HR in '16

DEL CASTILLO CAREER STATISTICS

| YEAR | AVG | GP-GS | AB | R | Н | 2B | 3B | HR | RBI | SB-A |
|--------|------|-------|-----|----|----|----|----|----|-----|------|
| 2019 | .331 | 45-45 | 175 | 41 | 58 | 17 | 0 | 6 | 55 | 1-1 |
| CAREER | .331 | 45-45 | 175 | 41 | 58 | 17 | 0 | 6 | 55 | 1-1 |

DEL CASTILLO CAREER HIGHS

At Bats: 6, vs. Rutgers, 2/15/2019 **Runs:** 2, nine times (last vs FIU, 4/24/2019)

Hits: 3, three times, (last vs FGCU, 4/16/2019) 2B: 2, twice (last vs FGCU, 4/16/2019) HR: 1 six times (last vs Virginia Tech 4/28/2019)

RBI: 4, five times (last vs FGCU, 4/16/2019)

9 • WILLY ESCALA

INF

5-10 • 185 • SO • Miami, Fla. • South Dade

- Was Opening Day 3B after making 53 starts at 2B in '18
- Two of three hits in 2019 are for extra bases (12B and 13B)
- Hit .280 with 6 2B, 2 HR, 11 RBI, 7 SB and 25 runs scored in '18
- Ranked third on '18 team with 51 hits, 63 total bases and 22 walks
- Four-year varsity letterwinner at South Dade Senior HS
- Batted .354 in senior year at South Dade; batted .377 as junior
- Helped lead team to state title in 2015 and three district titles
- Intends to major in business management; has three sisters

CCCALA CADEED CTATICTICS

| ESCAL | <u>A CAR</u> | EEK 31/ | <u> 111511</u> | LS | | | | | | | |
|--------|--------------|---------|----------------|----|----|----|----|----|-----|-------|--|
| YEAR | AVG | GP-GS | AB | R | Н | 2B | 3B | HR | RBI | SB-A | |
| 2018 | .280 | 54-53 | 182 | 25 | 51 | 6 | 0 | 2 | 11 | 7-14 | |
| 2019 | .300 | 26-8 | 40 | 10 | 12 | 4 | 1 | 0 | 7 | 6-6 | |
| | | | | | | | | | | | |
| CAREER | .284 | 79-61 | 222 | 35 | 63 | 10 | 1 | 2 | 18 | 13-20 | |

ESCALA CAREER HIGHS

At Bats: 7, at Clemson, 4/13/2018 Runs: 3, vs. Bethune Cookman, 5/6/2018 Hits: 3, twice (last vs. Notre Dame, 5/22/2018)

RBI: 3, vs Rutgers, 2/15/19

Walks: 2, three times (last vs. Bethune, 5/6/2018) Steals: 2, three times (last vs FIU, 4/24/2019)

10 • JP GATES

6-1 • 210 • FR • Brooksville, Fla. • Nature Coast

- Two-way player with a powerful lefty bat that can play 1B & DH
- Named No. 16 freshman nationally by Baseball America
- Ranked No. 10 Impact Freshman in ACC by D1 Baseball
- 2018 Perfect Game All-American
- Had 22 extra-base hits, 10 2B, 10 HR and 48 RBI in high school
- Father, Jonathan, played baseball at Flagler College

CATES CADEED STATISTICS

| GAIES | CARE | EK SIMI | 13116 | <u> </u> | | | | | | | _ |
|--------|------|---------|-------|----------|----|----|----|----|-----|------|---|
| YEAR | AVG | GP-GS | AB | R | Н | 2B | 3B | HR | RBI | SB-A | |
| 2019 | .321 | 26-22 | 84 | 12 | 27 | 7 | 1 | 2 | 20 | 0-1 | |
| CADEED | 721 | 26-22 | 9.4 | 12 | 27 | 7 | 1 | 2 | 20 | 0-1 | |

GATES CAREER HIGHS

At Bats: 5, twice (last vs FIU, 4/24/2019)

Hits: 3, vs FSU, 4/7/2019)

2B: 1, seven times, (last at Louisville. 4/20/2019) HR: 1, twice (last at Virginia, 4/14/2019) RBI: 3. twice (last vs FIU. 4/24/2019)

16 • RAYMOND GIL

INF

6-0 • 220 • SO • Miami, Fla. • Gulliver Prep

- Powerful corner infielder who is Miami's returning HR leader
- Had two hits and made #SCTop10 catch vs. FAU on Feb. 20
- Played in 46 games, making 34 starts as a freshman
- Hit. 234 with 6 2B, 3 HR, 19 RBI and 19 runs scored in 2018
- Selected in 37th round of 2017 MLB Draft by Oakland
- Ranked #60 by Perfect Game in its top-400 freshmen rankings
- 4-year letterwinner at Gulliver Prep: led team to 2 district titles
- Played w/Team USA 14U, 15U & 17U teams and won silver medal Recognized with Miami Herald All-Dade honors senior year
- Finished high school career with .350 average, 13 HRs & 80 RBI

GIL CADEED STATISTICS

| OIL CA | ****** | JIMIIJI | 100 | | | | | | | |
|--------|--------------|---------|-----|----|----|----|-----|----|-----|------|
| YEAR | AVG | GP-GS | AB | R | Н | 2B | 3B | HR | RBI | SB-A |
| 2018 | .234 | 46-34 | 128 | 19 | 30 | 6 | 1 | 3 | 19 | 3-4 |
| 2019 | .342 | 43-41 | 152 | 26 | 52 | 12 | 0 | 9 | 30 | 1-1 |
| | | | | | | | | | | |
| CVDEE |) 207 | 20_75 | 220 | 45 | 27 | 19 | - 1 | 12 | /Q | 1-5 |

GIL CAREER HIGHS

At Bats: 5, 12 times (last at Louisville, 4/19/2019)

Runs: 3. at FAU. 3/27/2019 Hits: 4, vs UMBC, 3/3/2019 HR: 2, twice, (last at FAU, 3/27/2019) RBI: 5, at FAU 3/27/2019 Walks: 3, vs Virginia Tech, 4/17/2019

51 • TONY JENKINS

OF

6-0 • 190 • SO • Rockledge, Fla. • Holy Trinity Episcopa

- Opening Day CF started 2019 on four-game hit streak
- Recorded first career three-hit game vs. FAU on Feb. 20
- Played in 35 games with 25 starts as freshman in 2018
- Had four multi-hit games and three multi-RBI games in 2018
- Stole 44 bases to break county record as a HS junior in 2016 Full name is Matey Antonio Jenkins, Jr. but goes by 'Tony'

JENKINS CAREER STATISTICS

| YEAR | AVG | GP-GS | AB | R | Н | 2B | 3B | HR | RBI | SB-A |
|--------|------|-------|-----|----|----|----|----|----|-----|-------|
| 2018 | .218 | 35-25 | 101 | 19 | 22 | 3 | 1 | 2 | 12 | 4-9 |
| 2019 | .253 | 37-25 | 87 | 23 | 22 | 4 | 0 | 0 | 11 | 9-11 |
| | | | | | | | | | | |
| CAREER | .234 | 72-50 | 188 | 42 | 44 | 7 | 1 | 2 | 23 | 13-20 |

JENKINS CAREER HIGHS

At Bats: 5, four times (last at FGCU, 4/10/2019)

Runs: 4. at Virginia Tech. 5/12/2018 Hits: 3, vs. FAU, 2/20/2019 HR: 2, at Virginia Tech, 5/12/2018 RBI: 4, at Virginia Tech. 5/12/2018

Walks: 3, three times (last at Louisville, 4/19/2019)

28 • JORDAN LALA

OF

- 5-10 195 FR Tampa, Fla. Steinbrenner
- · Speedy outfielder that can play all three spots
- First career HR was a leadoff shot vs. App State on 3/6/19 Missed the fall due to injury, but is ready to play on Opening Day
- Played varsity baseball all four years, hitting over. 400 in final 3


Was team captain in 2018 and team MVP in 2017 and 2018

LALA CAREER STATISTICS

| YEAR | AVG | GP-GS | AB | R | Н | 2B | 3B | HR | RBI | SB-A |
|--------|------|-------|-----|----|----|----|----|----|-----|-------|
| 2019 | .284 | 44-44 | 155 | 47 | 44 | 6 | 0 | 3 | 12 | 19-22 |
| CAREER | .284 | 44-44 | 155 | 47 | 44 | 6 | 0 | 3 | 12 | 19-22 |

LALA CAREER HIGHS At Bats: 6, twice (last at Pitt, 3/30/2019) Runs: 3, twice (last at Pitt, 3/29/2019) Hits: 3, vs App State, 3/6/2019 **2B:** 1, six times (last at Virginia, 4/13/2019) **HR:** 1, three times, (last at Virginia, 4/13/2019)

Walks: 3, vs Jackson State, 3/13/2019 SB: 3, twice (last at Virginia, 4/13/2019)







PLAYER PROFILES

41 • CHET MOORE

OF

5-8 • 180 • FR • Hattiesburg, Miss. • Satellite Beach

- Versatile outfielder that can play all three spots
- Started all three games in RF vs. Rutgers on opening weekend
- One of the top hitters for the Hurricanes in the fall
- Team captain and All-Conference in 2017-2018
- Hit. 405 with 10 doubles and five homers as a senior in 2018
- Also played soccer and football at Satellite Beach

| MOORE | CAR | EER | STA | TISTI | cs |
|-------|-----|-----|-----|-------|----|
| | | | | | |

| YEAR
2019 | | | | | | | | | | | |
|--------------|------|------|----|---|---|---|---|---|---|-----|--|
| CAREER | .182 | 16-5 | 22 | 2 | 4 | 0 | 0 | 0 | 3 | 0-0 | |

MOORE CAREER HIGHS

At Bats: 3, four times (last vs Georgia Tech, 3/9/2019) Runs: 1. twice. (last at FAU. 3/27/2019). Hits: 1, four times (last at FGCU, 4/10/2019)

RBI: 2, vs FIU, 4/24/2019 Walks: 1, vs Rutgers, 2/16/2019

13 • TYLER PAIGE

INF

• 180 • S0 • Miami, Fla. • Westminster Christian

- Versatile infielder that can play all over the diamond
- Saw action in 17 games, making four starts as a freshman
- Reached base at a .588 clip during ACC play in 2018
- Four-year varsity letterwinner at Westminster Christian
- Batted .330 with four home runs and 25 RBI junior year

PAIGE CAREER STATISTICS

| YEAR | AVG | GP-GS | AB | R | Н | 2B | 3B | HR | RBI | SB-A | |
|--------|------|-------|----|---|---|----|----|----|-----|------|--|
| 2018 | .111 | 17-4 | 18 | 4 | 2 | 0 | 0 | 0 | 4 | 1-2 | |
| 2019 | .111 | 10-0 | 9 | 3 | 1 | 1 | 0 | 0 | 1 | 0-0 | |
| CAREER | .111 | 27-4 | 27 | 7 | 3 | 1 | 0 | 0 | 5 | 1-2 | |

PAIGE CAREER HIGHS

At Bats: 4, vs. UCF, 4/11/2018 Runs: 2, at Florida State, 4/29/2018 **RBI**: 2, at Virginia Tech, 5/13/2018 Walks: 2, twice (last vs. FGCU. 4/18/2018) Steals: 1, at Virginia Tech, 5/13/2018

40 • AUSTIN POLLAK

INF/OF

5-9 • 185 • FR • Miami, Fla. • Miami Country Day

- Primarily a second baseman, but can also play the outfield
- Played six years of varsity baseball at MCD, four-time captain
- All-Dade honorable mention after hitting .415 with four HR in '18
- Father, Jay, played football at Northwestern

POLLAK CAREER STATISTICS

| YEAR | AVG | GP-GS | AB | R | Н | 2B | 3B | HR | RBI | SB-A | |
|-------|--------|-------|----|---|---|----|----|----|-----|------|--|
| 2019 | .000 | 4-0 | 4 | 0 | 0 | 0 | 0 | 0 | 0 | 0-0 | |
| CAREE | R .000 | 4-0 | 4 | 0 | 0 | 0 | 0 | 0 | 0 | 0-0 | |

POLLAK CAREER HIGHS

At Bats: 1, four times (last vs FGCU, 4/16/19)

31 • ISAAC QUIÑONES

5-9 • 195 • SO • Pembroke Pines, Fla. • West Broward

- Freshman All-American by Collegiate Baseball in 2018
- Hit .291 with 10 2B, 1 HR and 24 RBI while starting 44 at C
- Named 2018 Hurricanes' Rookie of the Year
- Three-year varsity letterwinner at West Broward High School
- Honorable Mention all-county Sun Sentinel & Miami Herald in '17
- Batted .293 with one home run and 19 RBI in final HS season
- Sister Rosali graduated from Miami, also has a brother, Ivan

QUIÑONES CAREER STATISTICS

| YEAR | AVG | GP-GS | AB | R | Н | 2B | 3B | HR | RBI | SB-A |
|--------|------|-------|-----|----|----|----|----|----|-----|------|
| 2018 | .291 | 45-44 | 165 | 20 | 48 | 10 | 0 | 1 | 24 | 1-2 |
| 2019 | .100 | 13-1 | 10 | 2 | 1 | 0 | 0 | 0 | 0 | 0-0 |
| CAREER | .280 | 58-45 | 175 | 22 | 49 | 10 | 0 | 1 | 24 | 1-2 |

QUIÑONES CAREER HIGHS

At Bats: 6, three times (last vs. Bethune, 5/6/2018) **Runs:** 1, 21 times (last vs FIU, 4/24/2019) Hits: 3, three times (last vs. Bethune, 5/6/2018) RRI: 5 at Florida State 4/29/2018

Walks: 2, three times (last at Virginia Tech, 5/11/2018)

43 • GABE RIVERA

OF

5-11 • 215 • SO • Miami, Fla. • Miami Killian

- · Powerful corner outfielder that can be a middle of the order bat
- Saw action in 22 games with 14 starts, hitting .224 with 5 XBH
- Had three multi-hit games and three multi-RBI games in 2018
- Three-year varsity letterwinner that led team to state title
- Named Class 9A player of the year and hitter of the year in 2017

RIVERA CAREER STATISTICS

| YEAR | AVG | GP-GS | AB | R | Н | 2B | 3B | HR | RBI | SB-A |
|--------|------|-------|-----|----|----|----|----|----|-----|------|
| 2018 | .224 | 22-14 | 58 | 6 | 13 | 2 | 1 | 2 | 9 | 0-1 |
| 2019 | .286 | 27-19 | 70 | 19 | 20 | 2 | 2 | 4 | 21 | 4-4 |
| CAREER | .258 | 49-33 | 128 | 25 | 33 | 4 | 3 | 6 | 30 | 4-5 |

RIVERA CAREER HIGHS

At Bats: 5, at FAU, 3/27/2019

Runs: 2, five times (last vs FIU, 4/24/2019) Hits: 3. three times (last vs. Bethune, 5/6/2018) HR: 1, six times (last vs FIU, 4/24/2019)

GS: 1, at FGCU, 4/10/19

RRI: 4 twice (last at EGCLI 4/10/19) Walks: 2, at Clemson, 4/13/2018

30 • ALEX TORAL

1B

- 6-1 220 SO Davie, Fla. Archbishop McCarthy
- Powerful bat was Opening Day starter at 1B
- Hit four homers over first four games; 2 HR on Feb. 20 vs. FAU
- Saw action in 33 games with 28 starts and three multi-hit games
- First Cane since Zack Collins to homer for first NCAA hit
- Four-year varsity letterwinner at Archbishop McCarthy
- Two-time Under Armour and Perfect Game All-American pick
- ± 2 overall prospect among college freshmen by Perfect Game
- Ranked No. 199 MLB Draft-eligible prospect by Baseball America
- Ranked No. 198 MLB Draft prospect by MLB Pipeline (MLB.com)
- Honor roll student all four years of high school business major

TORAL CAREER STATISTICS

| YEAR | AVG | GP-GS | AB | R | Н | 2B | 3B | HR | RBI | SB-A |
|--------|------|-------|-----|----|----|----|----|----|-----|------|
| 2018 | .161 | 33-28 | 93 | 9 | 15 | 4 | 0 | 1 | 11 | 3-4 |
| 2019 | .250 | 45-45 | 156 | 35 | 39 | 3 | 0 | 17 | 45 | 1-1 |
| CAREER | .217 | 78-73 | 249 | 44 | 54 | 7 | 0 | 18 | 56 | 4-5 |

TORAL CAREER HIGHS

At Bats: 7, vs. Maine, 3/3/2018 Runs: 3. vs FAU. 2/20/2019

Hits: 3, five times (last at Louisville, 4/19/2019)

HR: 2. vs FAU. 2/20/2019

RBI: 4, four times (last at Louisville, 4/19/2019)

Walks: 3, vs. FGCU, 4/9/2019

38 • LUIS TUERO

5-11 • 180 • FR • Hialeah, Fla. • Monsignor Pace

- Versatile athlete that can play all over the infield and outfield
- Made first career start vs. FAU on Feb. 20, playing RF
- Helped Pace win Class 5A State Championship in 2018
- Batted 468 with one homer and 14 RBI as a senior
- Named to Miami Herald All-Dade Class 6A-2A First Team in 2018

TUERO CAREER STATISTICS

| YEAR | AVG | GP-GS | AB | R | Н | 2B | 3B | HR | RBI | SB-A |
|--------|------|-------|----|---|----|----|----|----|-----|------|
| 2019 | .333 | 14-11 | 36 | 6 | 12 | 3 | 0 | 0 | 2 | 1-2 |
| CAREER | .333 | 14-11 | 36 | 6 | 12 | 3 | 0 | 0 | 2 | 1-2 |

TUERO CAREER HIGHS

At Bats: 4, twice (last vs. Georgia Tech, 3/8/19) Runs: 1, six times (last vs. Georgia Tech. 3/8/19) Hits: 2, three times (last vs App State, 3/6/2019) Walks: 1, four times (last vs App State, 3/6/2019)

27 • ANTHONY VILAR

5-10 • 190 • FR • Miami, Fla. • Westminster Christian

- Opening Day starter at second base went 7-for-11 vs. Rutgers
- 37th round pick of Chicago Cubs in 2018 MLB Draft
- Team MVP and team captain as junior and senior at WCS Hit .457 with 12 HR as a senior and .500 with 10 HR as a junior
- .434 with 10 home runs, 59 RBI and 21 stolen bases in 2016
- Member of WCS state championship team in 2015
- Father, Henry, played baseball at Miami from 1990-91

VILAR CAREER STATISTICS

| YEAR | AVG | GP-GS | AB | R | Н | 2B | 3B | HR | RBI | SB-A |
|--------|--------------|-------|-----|----|----|----|----|----|-----|------|
| 2019 | . 289 | 45-45 | 166 | 37 | 48 | 11 | 1 | 2 | 27 | 0-1 |
| CADEED | 280 | 15-15 | 166 | 37 | 18 | 11 | 1 | 2 | 27 | 0-1 |

VILAR CAREER HIGHS

At Bats: 5, 11 times (last vs FIU, 4/24/2019) Runs: 4, twice (last at FAU, 3/27/2019) Hits: 4, twice (last at FAU, 3/27/2019) 2B: 2. vs Rutgers, 2/17/2019 **RBI**: 3, twice (last vs. FIU, 4/24/2019) Walks: 3, three times (last vs FGCU, 4/16/2019)

16 • FREDDY ZAMORA

6-1 • 190 • SO • Miami, Fla. • Miami Killian Senior

- Opening Day SS with All-America potential; Five-tool player
- Named ACC Player of the Week on March 11, 2019
- Freshman All-American by Collegiate Baseball in 2018
- Named to 2018 ACC All-Freshman Team
- Started all 54 games as freshman, leading team in most categories
- Four-year varsity letterwinner at Miami Killian Senior Ranked #53 by Perfect Game in its top-400 freshmen rankings
- Helped lead team to district title and GMAC title senior year
- Earned 2017 and 2016 first-team All-Dade from Miami Herald
- Batted .430 during junior season and batted .400 senior year Father, Freddy, was a professional baseball player in Nicaragua

| ZAMU | KA CA | KEEK DI | AHS | 1162 | | | | | | |
|------|-------|---------|-----|------|-----|----|----|----|-----|-------|
| YEAR | AVG | GP-GS | AB | R | Н | 2B | 3B | HR | RBI | SB-A |
| 2018 | .303 | 54-54 | 211 | 32 | 64 | 12 | 4 | 1 | 28 | 20-24 |
| 2019 | .290 | 41-41 | 162 | 38 | 47 | 10 | 0 | 6 | 39 | 11-14 |
| 2018 | .298 | 95-95 | 373 | 70 | 111 | 22 | 4 | 7 | 67 | 31-38 |

ZAMORA CAREER HIGHS

At Bats: 6, four times (last at Pitt, 3/29/2019) Runs: 3, four times (last at Pitt, 3/29/2019) Hits: 4, three times (last at Pitt, 3/29/2019) 2B: 2, four times (last vs. Georgia Tech, 3/8/19) HR: 1, seven times (last vs FSU, 4/7/19) RBI: 5 at Pitt 3/29/2019

Walks: 2, nine times (last at Louisville, 4/19/19)







14 EVAN McKENDRY

RHP

JR

PEMBROKE PINES, FLA.

6-3. 200 LE



2018 ALL-ACC THIRD TEAM 2018 ALL-ACC ACADEMIC

The McKendry Profile

B/T: R/R

High School: North Broward Prep

Career Record: 17-9

Career ERA: 3.97

Favorite Pitch: Change-up

Favorite Sport (non-baseball): Football

Favorite Movie: 22 Jump Street **Favorite Actor:** Kevin Hart

Favorite Band / Aritst: Drake

Favorite Athlete (non-baseball): Mike White

Favorite Baseball Player: Jose Fernandez

Major: Business / Minor: Sports Administration

Sophomore (2018): Enjoyed breakout season on mound serving as one of team's weekend starters...Recognized with third-team All-ACC recognition...Earned three ACC Pitcher of the Week honors over course of season...Posted 7-6 record with 3.52 ERA...Struck out team-high 114 batters in 87.0 innings...Allowed 34 earned runs and held opponents to .239 average...Compiled first 100-strikeout season by Miami pitcher since 2014...Struck out 10 or more batters in four of 14 starts and eight or more batters nine times...Finished 5-5 with 3.25 ERA and 82 strikeouts in 66.2 innings in ACC play...Earned first ACC Pitcher of the Week honor of career with six shutout innings and eight strikeouts vs. Florida (Feb. 25)...Struck out 10 batters and allowed just one run in win over Maine (March 4)...Improved to 3-1 with career-high 12 strikeouts across six innings in Game 1 of doubleheader vs. Notre Dame (March 10), earning ACC Pitcher of the Week honors for second time in three weeks...Tied career high with 12 strikeouts across seven shutout innings vs. Virginia (March 24) to earn fourth win, earning ACC Co-Pitcher of the Week honors...Picked up fifth win in first complete game of career in Game 1 of doubleheader at Clemson (April 14)...Allowed just one run and struck out five vs. Tigers...Struck out nine in 6.2 innings in loss vs. Pittsburgh (April 21)...Credited with sixth win with 8.0 innings at Virginia Tech (May 12) in final road start...Struck out eight Hokies...Shined in final start of season, striking out 11 – one shy of career high – and allowing zero earned runs in 6.2 innings against Boston College (May 18).

2017 ALL-ACC ACADEMIC

True Freshman (2017): Made 18 appearances with seven starts in first season...Posted 4-2 record and 4.10 ERA in 63.2 innings...Compiled 64 strikeouts and held oppenents to .236 average in impressive rookie campaign...63.2 innings and 64 strikeouts were third-most on team...Made career debut with 1.2 innings of relief against Rutgers (Feb. 19)...Picked up first win of career with scoreless inning of relief at FAU (March 1)...Totaled 5.0 shutout innings with six strikeouts and no walks in first start of career at FIU (March 8)...Went 7.0 innings, struck out six batters, surrendered two runs and earned second win of career in start against Maine (March 14)...Fanned six batters in 4.1 innings of relief against Wake Forest (April 2)...Threw 6.0 innings and allowed two earned runs with six strikeouts in win over FAU (April 19)...Delivered efficient outing vs. UCF (May 10), striking out seven batters in 6.0 innings, but picked up loss...Compiled career-high 10 strikeouts over career-long-tying 7.0 shutout innings vs. FGCU (May 16) in final midweek start of season...Allowed just two hits and two walks against Eagles...Started ACC Championship opener vs. Georgia Tech (May 23) in Louisville, Ky., and surrendered five runs with four strikeouts in first start against ACC competition.

High School/Prep: Four-year varsity letterwinner...Ranked No. 236 player in high school class by Perfect Game...Finished senior season at North Broward Prep with 1.50 ERA and 74 strikeouts in 56.0 innings...Named to 2016 All-Broward First Team by Miami Herald...Recognized with first-team All-Broward 6A-2A honors by South Florida Sun Sentinel...Recorded 1.85 ERA with 66 strikeouts in 56.2 innings during junior year...2015 All-Broward second-team selection by Herald after junior season...2015 Honorable Mention All-Broward pick by Sentinel...Earned all-district recognition for final three years of high school.

Personal: Parents are Dan and Veronica McKendry...Has one brother, Brendan, who plays baseball at Flagler College...Intends to major in School of Business...Father Dan played collegiate soccer, mother Veronica member of college swimming & diving team

McKENDRY CAREER STATISTICS

| YEAR | ERA | W-L | APP | ΙP | Н | R | ER | BB | SO | SV | B/AVG |
|--------|------|------|-----|-------|-----|-----|----|----|-----|----|-------|
| 2017 | 4.10 | 4-2 | 18 | 63.2 | 57 | 37 | 29 | 27 | 64 | 0 | .236 |
| 2018 | 3.52 | 7-6 | 14 | 87.0 | 79 | 44 | 34 | 33 | 114 | 0 | .239 |
| 2019 | 4.53 | 6-1 | 10 | 55.2 | 63 | 34 | 28 | 15 | 65 | 0 | .273 |
| Career | 3.97 | 17-9 | 42 | 206.1 | 199 | 115 | 91 | 75 | 243 | 0 | .248 |

McKENDRY CAREER HIGHS

Innings: 9.0, at Clemson, 4/14/2018 Hits: 12, vs NC State, 3/22/2019


Runs: 7 (3x), last vs. North Carolina, 4/7/2018 Earned Runs: 7, vs. North Carolina, 4/7/2018 Strikeouts: 12 (2x), last vs. Virginia, 3/24/2018 Walks: 4 (2x), last vs. North Carolina, 4/7/2018

| | | Mc | Kend | dry I | n 20 | <u> </u> | | | |
|----------|------------------|-----------|-----------|---------|--------|----------|----|----|-----|
| DATE | OPPON. | W/L | IP | н | R | ER | ВВ | K | NP |
| 2/15 | Rutgers* | W | 6.0 | 4 | 3 | 2 | 1 | 8 | 83 |
| 2/22 | @Florida* | W | 7.0 | 4 | 2 | 2 | 1 | 9 | 91 |
| 3/1 | UMBC* | W | 6.0 | 3 | 2 | 0 | 2 | 8 | 85 |
| 3/8 | Ga Tech* | ND | 6.0 | 9 | 4 | 4 | 1 | 5 | 97 |
| 3/15 | @UNC* | W | 5.2 | 6 | 4 | 3 | 3 | 3 | 94 |
| 3/22 | NC State* | L | 6.1 | 12 | 6 | 6 | 1 | 11 | 109 |
| 3/29 | @Pitt* | ND | 4.1 | 9 | 4 | 4 | 2 | 8 | 84 |
| 4/5 | Florida St.* | W | 7.0 | 3 | 0 | 0 | 2 | 9 | 98 |
| 4/13 | @UVA* | W | 6.1 | 10 | 6 | 4 | 1 | 3 | 101 |
| 4/19 | @Louisville* | ND | 1.0 | 3 | 3 | 3 | 1 | 1 | 25 |
| * indica | tes game started | d; others | are relie | ef appe | arance | S | | | |





7 CHRIS McMAHON SO RHP WEST CHESTER, PA. 6-2, 205 LB.



The McMahon Profile Favorite Pitch: Fastball

B/T: R/R **Favorite Sport (non-baseball):** Basketball

High School: West Chester Bayard Rustin Favorite Movie: The Sandlot

Career Record: 3-3 Favorite Actor: Will Ferrell

Career ERA: 4.22 Favorite Band / Artist: Meek Mill

Favorite Athlete (non-baseball): Kobe Bryant

Favorite Baseball Player: Chase Utley
Major: Business Management

True Freshman (2018): Made six appearances and four starts in first season...Posted 4.44 ERA and 18 strikeouts in 26.1 innings...Finished 1-1 in first year...Missed first month of season due to offseason meniscus surgery...Made career debut with 2.1 innings of relief at Georgia Tech (March 31)...Collected first two strikeouts of career against Yellow Jackets...Allowed three runs in 3.0 innings vs. FAU (April 4)...Made first start of career vs. UCF (April 11), scattering four hits in 4.2 scoreless innings...Delivered best start of career vs. FGCU (April 18), tossing 8.0 dominant frames and allowing just one run to pick up first win...Struck out eight batters vs. Eagles and issued zero walks in 89-pitch outing...Struck out four in 5.1 innings in loss vs. FIU (April 25)...Made final start of season at Virginia Tech (May 13), allowing three earned runs in 3.0 innings.

High School/Prep: Selected in 33rd round of 2017 Major League Baseball First-Year Player Draft by Atlanta...Three-year letterwinner at West Chester Rustin...Helped lead team to league championships all three seasons of high school...Earned first-team all-conference recognition each year of career...Named conference's "Player of the Year" in 2017...Went 8-0 on hill and finished with 0.77 ERA senior year...Batted .437 in final year and .417 in junior year...Ranked No. 76 overall in Baseball America's list of top 500 MLB Draft prospects...Also played basketball and soccer at West Chester...First-team all-conference selection in final season playing soccer.

Personal: Parents are Jim and Jo Anne...Intends to major in finance...Honor roll student all four years of high school.

McMAHON CAREER STATISTICS

| YEAR | ERA | W-L | APP | IP | Н | R | ER | BB | SO | SV | B/AVG |
|--------|------|-----|-----|------|----|----|----|----|----|----|--------------|
| 2018 | 4.44 | 1-1 | 6 | 26.1 | 25 | 15 | 13 | 9 | 18 | 0 | .248 |
| 2019 | 4.10 | 2-2 | 9 | 48.1 | 39 | 24 | 22 | 21 | 53 | 0 | .248
.229 |
| CAREER | 4.22 | 3-3 | 15 | 74.2 | 64 | 39 | 35 | 30 | 71 | 0 | .236 |

McMAHON CAREER HIGHS

Innings: 8.0, vs. FGCU, 4/18/2018 Hits: 7, twice (last vs Pitt, 3/30/19) Runs: 6, twice (last vs Pitt, 3/30/19) Earned Runs: 6, twice (last vs Pitt, 3/30/19)

Editied Ruils. 0, twice (last vs Pitt, 5/30/19)

Strikeouts: 10, vs. UMBC, 3/2/2019 **Walks**: 5, at UNC, 3/16/2019

| DATE | OPPON. | W/L | IP | Н | R | ER | BB | K | NP |
|------|--------------|-----|-----|---|---|----|----|----|----|
| 2/16 | Rutgers* | W | 5.0 | 3 | 1 | 1 | 2 | 4 | 81 |
| 2/23 | @Florida* | ND | 6.2 | 5 | 2 | 2 | 2 | 7 | 97 |
| 3/2 | UMBC* | ND | 6.0 | 3 | 1 | 0 | 2 | 10 | 99 |
| 3/9 | Ga Tech* | ND | 5.1 | 5 | 3 | 3 | 2 | 6 | 94 |
| 3/16 | @UNC* | L | 4.0 | 5 | 6 | 6 | 5 | 3 | 93 |
| 3/23 | NC State* | L | 6.0 | 6 | 5 | 4 | 1 | 9 | 91 |
| 3/30 | @Pitt* | ND | 3.2 | 7 | 6 | 6 | 3 | 1 | 97 |
| 4/6 | Florida St.* | W | 7.0 | 3 | 0 | 0 | 3 | 9 | 95 |
| 4/13 | @UVA* | ND | 4.2 | 2 | 0 | 0 | 1 | 4 | 67 |





BRIAN VAN BELLE 53

R-JR RHP

PEMBROKE PINES, FLA.



The Van Belle Profile

B/T: R/R

Favorite Sport (non-baseball): Basketball

High School: Archbishop McCarthy Favorite Movie: The Benchwarmers Previous School: Broward College Favorite Actor: Zach Galifianakis

Career Record: 6-2 Favorite Band / Aritst: Kodak Black

Career ERA: 332 Favorite Athlete (non-baseball): Kobe Bryant

Favorite Baseball Player: Jacob DeGrom

Favorite Pitch: Circle Change-Up

Major: Sport Admnistration / Minor: Criminology

Redshirt Junior (2019): Made collegiate debut vs. Rutgers, earning his first Division I win after scattering five hits over six shutout innings while striking out five and walking just one (Feb. 17).

Prior to Miami: Spent three seasons at Broward College, missing first two due to injury...Named to 2018 FCSAA All-Academic Team...Helped Seahawks win Southern Conference Championship in 2018...Made 11 starts in 2018, going 5-1 with a 4.15 ERA and striking out 48 while walking 11 over 65 innings pitched.

High School: Played for four years at Archbishop McCarthy...Earned three varsity letters...2013 & 2015 FHSAA Class 6A state champions.

Personal: Parents are Mike and Jackie Van Belle...has two sisters, Kimberly and Lindsay...intends to major in sport administration.

VAN BELLE CAREER STATISTICS

| YEAR | ERA | W-L | APP | ΙP | Н | R | ER | BB | SO | SV | B/AVG |
|--------|---------------|-----|-----|------|----|----|----|----|----|----|-------|
| 2019 | 3.32 | 6-2 | 11 | 62.1 | 60 | 27 | 23 | 18 | 61 | 0 | .250 |
| CAREEI | R 3.32 | 6-2 | 11 | 62.1 | 60 | 27 | 23 | 18 | 61 | 0 | .250 |

VAN BELLE CAREER HIGHS

Innings: 8.1, vs Virginia Tech, 4/27/2019 Hits: 7, four times (last at Virginia, 4/14/2019)

Runs: 7, at UNC, 3/17/2019

Earned Runs: 6, at UNC, 3/17/2019 **Strikeouts**: 9, vs. UMBC, 3/3/2019 Walks: 5, at Louisville, 4/20/2019

| DATE | OPPON. | W/L | IP | Н | R | ER | BB | K | NP |
|------|----------------|-----|-----|---|---|----|----|---|-----|
| 2/17 | Rutgers* | W | 6.0 | 5 | 0 | 0 | 1 | 5 | 79 |
| 2/24 | @Florida* | L | 6.0 | 7 | 3 | 2 | 2 | 2 | 92 |
| 3/3 | UMBC* | W | 5.0 | 2 | 1 | 0 | 1 | 9 | 78 |
| 3/10 | Ga Tech* | W | 6.2 | 6 | 2 | 2 | 2 | 4 | 108 |
| 3/17 | @UNC* | L | 3.0 | 7 | 7 | 6 | 0 | 5 | 56 |
| 2/24 | NC State* | ND | 6.0 | 7 | 2 | 2 | 1 | 7 | 91 |
| 3/31 | @Pitt* | W | 6.1 | 4 | 3 | 2 | 2 | 9 | 108 |
| 4/7 | Florida St.* | ND | 3.2 | 6 | 3 | 3 | 1 | 6 | 79 |
| 4/14 | @UVA* | W | 6.2 | 7 | 1 | 1 | 1 | 6 | 78 |
| 4/20 | @Louisville* | ND | 4.2 | 5 | 5 | 5 | 5 | 0 | 91 |
| 4/27 | Virginia Tech* | W | 8.1 | 4 | 0 | 0 | 2 | 8 | 104 |





21 SLADE CECCONI FR RHP OVIEDO, FLA. 6-4, 212 LB.



The Cecconi Profile

B/T: R/R

High School: Trinity Prep **Career Record:** 5-3

Career ERA: 4.36

Favorite Pitch: Located Fastball

Favorite Sport (non-baseball): Football

Favorite Movie: Forrest Gump
Favorite Actor: Johnny Depp

Favorite Band/Artist: J. Cole and Drake

Favorite Athlete (non-baseball): LeBron James

Favorite Baseball Player: Max Scherzer

Major: Undeclared

True Freshman (2019): Made collegiate debut vs. Rutgers, allowing just two hits and striking out a pair over two innings of relief (Feb. 16).

High School: Selected in the 38th round of the 2018 Major League Baseball First-Year Player Draft by the Baltimore Orioles...2018 Under Amour All-American, 2018 Perfect Game All-American and 2018 Rawlings First Team All-American...Rated the No. 39 overall 2018 draft prospect by Perfect Game, No. 62 by MLB Pipeline...Five-year varsity letterman at Trinity Prep, where he was named Offensive Player of the Year in 2018 and team MVP in 2017.... Member of Team USA development program and 2018 40-man roster.

Personal: Parents are TJ and Kelly Cecconi...Has one brother, Cole...Intends to major in health sciences

CECCONI CAREER STATISTICS

| | | | | | | | | | | | B/AVG |
|--------|------|-----|----|------|----|----|----|----|----|---|-------|
| 2019 | 4.36 | 5-3 | 11 | 53.2 | 51 | 28 | 26 | 16 | 57 | 0 | .243 |
| CAREER | 4.36 | 5-3 | 11 | 53.2 | 51 | 28 | 26 | 16 | 57 | 0 | .243 |

CECCONI CAREER HIGHS

Innings: 7.0, vs. Jackson State, 3/13/2019

Hits: 7, three times (last vs. Louisville, 4/18/2019)

Runs: 6, at FAU, 3/27/2019

Earned Runs: 6, at FAU, 3/27/2019

Strikeouts: 9, vs. Virginia Tech, 4/26/2019

Walks: 4, at FIU, 2/27/2019

| DATE | OPPON. | W/L | IP | Н | R | ER | BB | K | NP |
|------|----------------|-----|-----|---|---|----|----|---|-----|
| 2/16 | Rutgers | ND | 2.0 | 2 | 0 | 0 | 0 | 2 | 38 |
| 2/20 | FAU* | W | 5.0 | 4 | 3 | 2 | 0 | 5 | 74 |
| 2/27 | @FIU* | ND | 4.0 | 5 | 2 | 2 | 4 | 4 | 84 |
| 3/6 | App State* | W | 6.0 | 4 | 1 | 1 | 1 | 8 | 88 |
| 3/13 | Jackson St.* | W | 7.0 | 7 | 1 | 1 | 2 | 5 | 113 |
| 3/20 | Columbia* | L | 5.1 | 5 | 3 | 2 | 2 | 3 | 86 |
| 3/27 | @FAU* | W | 5.1 | 6 | 6 | 6 | 2 | 6 | 89 |
| 4/3 | FAU* | L | 5.0 | 7 | 5 | 5 | 0 | 4 | 98 |
| 4/10 | @FGCU* | W | 5.0 | 0 | 0 | 0 | 4 | 7 | 90 |
| 4/18 | @Louisville* | L | 4.0 | 7 | 5 | 5 | 0 | 4 | 84 |
| 4/26 | Virginia Tech* | ND | 5.0 | 4 | 2 | 2 | 1 | 9 | 101 |









2019 Miami Hurricanes Baseball Game Results for Miami (FL) (as of May 02, 2019) (All games)



| Date | Opponent | | Score | Inns | Overall | ACC | Pitcher of record | Attend | Time |
|----------------|-----------------------|----|-------|------|----------|---------|----------------------|--------|------|
| Feb 15, 2019 | RUTGERS | W | 19-3 | 9 | 1-0-0 | 0-0-0 | McKendry, E. (W 1-0) | 2785 | 3:30 |
| Feb 16, 2019 | RUTGERS | W | 7-1 | 9 | 2-0-0 | 0-0-0 | McMahon, C. (W 1-0) | 2902 | 3:21 |
| Feb 17, 2019 | RUTGERS | W | 9-3 | 9 | 3-0-0 | 0-0-0 | Van Belle, B (W 1-0) | 2211 | 3:21 |
| Feb 20, 2019 | FAU | W | 11-4 | 9 | 4-0-0 | 0-0-0 | Cecconi, S. (W 1-0) | 2141 | 3:16 |
| Feb 22, 2019 | at #3 Florida | W | 5-2 | 9 | 5-0-0 | 0-0-0 | McKendry, E. (W 2-0) | 4775 | 3:04 |
| Feb 23, 2019 | at #3 Florida | L | 3-9 | 9 | 5-1-0 | 0-0-0 | Gates, J. (L 0-1) | 6206 | 3:09 |
| Feb 24, 2019 | at #3 Florida | L | 1-4 | 9 | 5-2-0 | 0-0-0 | Van Belle, B (L 1-1) | 4398 | 2:39 |
| Feb 27, 2019 | at FIU | W | 10-8 | 9 | 6-2-0 | 0-0-0 | Keysor, T. (W 1-0) | 1923 | 4:02 |
| Mar 01, 2019 | UMBC | W | 8-2 | 9 | 7-2-0 | 0-0-0 | McKendry, E. (W 3-0) | 2353 | 2:31 |
| Mar 02, 2019 | UMBC | W | 3-2 | 9 | 8-2-0 | 0-0-0 | Veliz, G. (W 1-0) | 2434 | 3:01 |
| Mar 03, 2019 | UMBC | W | 20-1 | 9 | 9-2-0 | 0-0-0 | Van Belle, B (W 2-1) | 2101 | 3:01 |
| Mar 06, 2019 | APPALACHIAN STATE | W | 6-1 | 9 | 10-2-0 | 0-0-0 | Cecconi, S. (W 2-0) | 2023 | 3:12 |
| * Mar 08, 2019 | GEORGIA TECH | L | 4-5 | (10) | 10-3-0 | 0-1-0 | Federman, D. (L 0-1) | 2729 | 3:06 |
| * Mar 09, 2019 | GEORGIA TECH | W | 6-5 | 9 | 11-3-0 | 1-1-0 | Keysor, T. (W 2-0) | 2801 | 3:05 |
| * Mar 10, 2019 | GEORGIA TECH | W | 9-6 | 9 | 12-3-0 | 2-1-0 | Van Belle, B (W 3-1) | 2320 | 3:05 |
| Mar 12, 2019 | JACKSON STATE | W | 4-3 | 9 | 13-3-0 | 2-1-0 | Maury Jr., A (W 1-0) | 1950 | 2:33 |
| Mar 13, 2019 | JACKSON STATE | W | 8-1 | 9 | 14-3-0 | 2-1-0 | Cecconi, S. (W 3-0) | 1986 | 2:51 |
| * Mar 15, 2019 | at #8 North Carolina | W | 6-4 | 9 | 15-3-0 | 3-1-0 | McKendry, E. (W 4-0) | 1773 | 3:28 |
| * Mar 16, 2019 | at #8 North Carolina | L | 3-9 | 9 | 15-4-0 | 3-2-0 | McMahon, C. (L 1-1) | 2480 | 3:00 |
| * Mar 17, 2019 | at #8 North Carolina | L | 5-8 | 9 | 15-5-0 | 3-3-0 | Van Belle, B (L 3-2) | 2146 | 2:50 |
| Mar 20, 2019 | COLUMBIA | L | 2-4 | 9 | 15-6-0 | 3-3-0 | Cecconi, S. (L 2-1) | 2130 | 2:54 |
| * Mar 22, 2019 | #5 NC STATE | L | 3-6 | 9 | 15-7-0 | 3-4-0 | McKendry, E. (L 4-1) | 2729 | 3:03 |
| * Mar 23, 2019 | #5 NC STATE | L | 6-7 | 9 | 15-8-0 | 3-5-0 | McMahon, C. (L 1-2) | 2868 | 2:51 |
| * Mar 24, 2019 | #5 NC STATE | L | 4-6 | 9 | 15-9-0 | 3-6-0 | Federman, D. (L 0-2) | 2589 | 3:15 |
| Mar 27, 2019 | at FAU | W | 16-6 | 9 | 16-9-0 | 3-6-0 | Cecconi, S. (W 4-1) | 1125 | 3:04 |
| * Mar 29, 2019 | at Pittsburgh | W | 13-10 | 9 | 17-9-0 | 4-6-0 | Federman, D. (W 1-2) | 429 | 4:12 |
| * Mar 30, 2019 | at Pittsburgh | L | 10-11 | 9 | 17-10-0 | 4-7-0 | Cook, J. (L 0-1) | 440 | 4:01 |
| * Mar 31, 2019 | at Pittsburgh | W | 5-3 | 9 | 18-10-0 | 5-7-0 | Van Belle, B (W 4-2) | 201 | 3:26 |
| Apr 03, 2019 | FAU | L | 4-6 | 9 | 18-11-0 | 5-7-0 | Cecconi, S. (L 4-2) | 2327 | 2:45 |
| * Apr 05, 2019 | FLORIDA STATE | W | 11-0 | 9 | 19-11-0 | 6-7-0 | McKendry, E. (W 5-1) | 3227 | 2:52 |
| * Apr 06, 2019 | FLORIDA STATE | W | 4-0 | 9 | 20-11-0 | 7-7-0 | McMahon, C. (W 2-2) | 4115 | 2:57 |
| * Apr 07, 2019 | FLORIDA STATE | L | 5-6 | 9 | 20-12-0 | 7-8-0 | Veliz, G. (L 1-1) | 2781 | 3:31 |
| Apr 09, 2019 | FLORIDA GULF COAST | W | 13-9 | 9 | 21-12-0 | 7-8-0 | Keysor, T. (W 3-0) | 1849 | 4:31 |
| Apr 10, 2019 | at Florida Gulf Coast | W | 10-1 | 9 | 22-12-0 | 7-8-0 | Cecconi, S. (W 5-2) | 1488 | 3:31 |
| *Apr 13, 2019 | at Virginia-1 | W | 9-6 | 9 | 23-12-0 | 8-8-0 | McKendry, E. (W 6-1) | 2989 | 3:18 |
| * Apr 13, 2019 | at Virginia-2 | W | 2-1 | 9 | 24-12-0 | 9-8-0 | Mixon, M. (W 1-0) | 3666 | 3:07 |
| * Apr 14, 2019 | at Virginia | W | 3-1 | 9 | 25-12-0 | 10-8-0 | Van Belle, B (W 5-2) | 4209 | 3:04 |
| Apr 16, 2019 | FLORIDA GULF COAST | W | 13-4 | 9 | 26-12-0 | 10-8-0 | Keysor, T. (W 4-0) | 1961 | 3:50 |
| * Apr 18, 2019 | at #7 Louisville | L | 5-7 | 9 | 26-13-0 | 10-9-0 | Cecconi, S. (L 5-3) | 1004 | 3:08 |
| * Apr 19, 2019 | at #7 Louisville | W | 16-11 | 9 | 27-13-0 | 11-9-0 | Gates, J. (W 1-1) | 486 | 3:35 |
| * Apr 20, 2019 | at #7 Louisville | L | 6-9 | 9 | 27-14-0 | 11-10-0 | Federman, D. (L 1-3) | 521 | 3:20 |
| Apr 24, 2019 | FIU | W | 18-10 | 9 | 28-14-0 | 11-10-0 | Mixon, M. (W 2-0) | 2239 | 3:44 |
| * Apr 26, 2019 | VIRGINIA TECH | W | 4-3 | 9 | 29-14-0 | 12-10-0 | Federman, D. (W 2-3) | 2272 | 3:20 |
| * Apr 27, 2019 | VIRGINIA TECH | w | 1-0 | 9 | 30-14-0 | 13-10-0 | Van Belle, B (W 6-2) | 3484 | 2:41 |
| * Apr 28, 2019 | VIRGINIA TECH | W | 2-0 | 9 | 31-14-0 | 14-10-0 | Keysor, T. (W 5-0) | 1988 | 2:57 |
| , .p. 20, 2013 | | ** | | , | J1 1 1 U | 1.100 | ,, (** 5 0) | 1,000 | 2.57 |

() extra inning game









2019 Miami Hurricanes Baseball Overall Statistics for Miami (FL) (as of May 02, 2019) (All games Sorted by Batting avg)



Record: 31-14 Home: 20-7 Away: 11-7 ACC: 14-10


| Player | avg | gp-gs | ab | r | h | 2b | 3b | hr | rbi | tb | slg% | bb | hp | so | gdp | ob% | sf | sh | sb-att | ро | а | e | fld% |
|------------------------|------|-------|------|-----|-----|----|-----|----|-----|-----|------|-----|----|-----|-----|------|----|----|--------|------|-----|----|-------|
| 16 Raymond Gil | .342 | 43-41 | 152 | 26 | 52 | 12 | 0 | 9 | 30 | 91 | .599 | 23 | 2 | 52 | 3 | .435 | 0 | 0 | 1-1 | 34 | 48 | 11 | .882 |
| 44 Adrian Del Castillo | .331 | 45-45 | 175 | 41 | 58 | 17 | 0 | 6 | 55 | 93 | .531 | 20 | 6 | 15 | 3 | .410 | 4 | 0 | 1-1 | 130 | 5 | 0 | 1.000 |
| 2 Freddy Zamora | .290 | 41-41 | 162 | 38 | 47 | 10 | 0 | 6 | 39 | 75 | .463 | 25 | 4 | 25 | 4 | .392 | 3 | 0 | 11-14 | 49 | 92 | 18 | .887 |
| 27 Anthony Vilar | .289 | 45-45 | 166 | 37 | 48 | 11 | 1 | 2 | 27 | 67 | .404 | 39 | 3 | 37 | 4 | .429 | 2 | 1 | 0-1 | 61 | 111 | 6 | .966 |
| 24 Michael Amditis | .284 | 36-33 | 116 | 20 | 33 | 4 | 0 | 6 | 18 | 55 | .474 | 17 | 1 | 15 | 2 | .381 | 0 | 1 | 1-2 | 290 | 30 | 4 | .988 |
| 28 Jordan Lala | .284 | 44-44 | 155 | 47 | 44 | 6 | 0 | 3 | 12 | 59 | .381 | 41 | 6 | 34 | 4 | .446 | 2 | 0 | 19-22 | 90 | 1 | 2 | .978 |
| 51 Tony Jenkins | .253 | 37-25 | 87 | 23 | 22 | 4 | 0 | 0 | 11 | 26 | .299 | 14 | 6 | 14 | 2 | .385 | 2 | 2 | 9-11 | 63 | 1 | 2 | .970 |
| 30 Alex Toral | .250 | 45-45 | 156 | 35 | 39 | 3 | 0 1 | 17 | 45 | 93 | .596 | 31 | 2 | 51 | 0 | .375 | 3 | 0 | 1-1 | 324 | 23 | 3 | .991 |
| | ı | | ı | | | | | | | | | | | | | | | | | | | | |
| 38 Luis Tuero | .333 | 14-11 | 36 | 6 | 12 | 3 | 0 | 0 | 2 | 15 | .417 | 4 | 0 | 4 | 1 | .400 | 0 | 0 | 1-2 | 6 | 1 | 1 | .875 |
| 10 JP Gates | .321 | 26-22 | 84 | 12 | 27 | 7 | 1 | 2 | 20 | 42 | .500 | 5 | 1 | 19 | 0 | .359 | 2 | 0 | 0-1 | 3 | 3 | 0 | 1.000 |
| 9 Willy Escala | .300 | 26-8 | 40 | 10 | 12 | 4 | 1 | 0 | 7 | 18 | .450 | 3 | 1 | 13 | 1 | .364 | 0 | 1 | 6-6 | 11 | 24 | 4 | .897 |
| 43 Gabe Rivera | .286 | 27-19 | 70 | 19 | 20 | 2 | 2 | 4 | 21 | 38 | .543 | 7 | 3 | 22 | 2 | .370 | 1 | 0 | 4-4 | 41 | 0 | 2 | .953 |
| 4 Dylan Cloonan | .244 | 16-11 | 45 | 5 | 11 | 2 | 0 | 1 | 4 | 16 | .356 | 2 | 0 | 14 | 1 | .271 | 1 | 0 | 1-2 | 20 | 1 | 0 | 1.000 |
| 35 Chad Crosbie | .225 | 28-8 | 40 | 6 | 9 | 0 | 0 | 0 | 3 | 9 | .225 | 3 | 1 | 14 | 0 | .295 | 0 | 0 | 3-4 | 16 | 0 | 0 | 1.000 |
| 41 Chet Moore | .182 | 16-5 | 22 | 2 | 4 | 0 | 0 | 0 | 3 | 4 | .182 | 1 | 2 | 6 | 0 | .269 | 1 | 0 | 0-0 | 7 | 1 | 0 | 1.000 |
| 13 Tyler Paige | .111 | 10-0 | 9 | 3 | 1 | 1 | 0 | 0 | 1 | 2 | .222 | 1 | 0 | 5 | 0 | .200 | 0 | 0 | 0-0 | 0 | 3 | 0 | 1.000 |
| 31 Isaac Quinones | .100 | 13-1 | 10 | 2 | 1 | 0 | 0 | 0 | 0 | 1 | .100 | 3 | 0 | 4 | 0 | .308 | 0 | 0 | 0-0 | 32 | 1 | 0 | 1.000 |
| 40 Austin Pollak | .000 | 4-0 | 4 | 0 | 0 | 0 | 0 | 0 | 0 | 0 | .000 | 0 | 0 | 3 | 0 | .000 | 0 | 0 | 0-0 | 0 | 0 | 0 | .000 |
| 7 Chris McMahon | .000 | 1-1 | 0 | 0 | 0 | 0 | 0 | 0 | 0 | 0 | .000 | 0 | 0 | 0 | 0 | .000 | 0 | 0 | 0-0 | 1 | 10 | 0 | 1.000 |
| Totals | .288 | 45 | 1529 | 332 | 440 | 86 | 5 | 56 | 298 | 704 | .460 | 239 | 38 | 347 | 27 | .392 | 21 | 5 | 58-72 | 1197 | 393 | 59 | .964 |
| Opponents | .253 | 45 | 1549 | 208 | 392 | 72 | 7 | 31 | 185 | 571 | .369 | 161 | 35 | 433 | 17 | .334 | 13 | 19 | 29-38 | 1160 | 369 | 43 | .973 |

LOB - Team (340), Opp (372). DPs turned - Team (24), Opp (36).


(All games Sorted by Earned run avg)

| Player | era | w-l | app gs | cg | sho | sv | ip | h | r | er | bb | so | 2b | 3b | hr | b/avg | wp | hp | bk s | sfa : | sha |
|----------------------|------|-------|--------|----|-----|----|-------|-----|-----|-----|-----|-----|----|----|----|-------|----|----|------|-------|-----|
| 53 Brian Van Belle | 3.32 | 6-2 | 11 11 | 0 | 0/1 | 0 | 62.1 | 60 | 27 | 23 | 18 | 61 | 11 | 0 | 7 | .250 | 2 | 7 | 0 | 1 | 0 |
| 7 Chris McMahon | 4.10 | 2-2 | 9 9 | 0 | 0/1 | 0 | 48.1 | 39 | 24 | 22 | 21 | 53 | 9 | 1 | 2 | .229 | 0 | 4 | 0 | 1 | 4 |
| 21 Slade Cecconi | 4.36 | 5-3 | 11 10 | 0 | 0/0 | 0 | 53.2 | 51 | 28 | 26 | 16 | 57 | 14 | 0 | 5 | .243 | 2 | 6 | 1 | 3 | 1 |
| 14 Evan McKendry | 4.53 | 6-1 | 10 10 | 0 | 0/1 | 0 | 55.2 | 63 | 34 | 28 | 15 | 65 | 15 | 1 | 5 | .273 | 3 | 4 | 0 | 1 | 1 |
| | | | | | | | | | | | | | | | | | | | | | |
| 19 Mark Mixon | 1.33 | 2-0 | 19 0 | 0 | 0/1 | 0 | 20.1 | 20 | 7 | 3 | 9 | 21 | 2 | 1 | 0 | .244 | 2 | 3 | 1 | 0 | 1 |
| 32 Alex Ruiz | 2.45 | 0-0 | 4 0 | 0 | 0/0 | 0 | 3.2 | 5 | 1 | 1 | 1 | 4 | 1 | 0 | 0 | .294 | 0 | 0 | 1 | 0 | 0 |
| 99 Daniel Federman | 2.57 | 2-3 | 24 0 | 0 | 0/2 | 7 | 35.0 | 34 | 15 | 10 | 11 | 40 | 4 | 0 | 1 | .258 | 2 | 1 | 0 | 4 | 3 |
| 0 Greg Veliz | 2.70 | 1-1 | 24 0 | 0 | 0/2 | 7 | 33.1 | 26 | 12 | 10 | 19 | 56 | 5 | 0 | 3 | .206 | 3 | 2 | 0 | 0 | 1 |
| 47 Tyler Keysor | 4.28 | 5-0 | 18 4 | 0 | 0/1 | 0 | 33.2 | 37 | 19 | 16 | 13 | 28 | 5 | 0 | 3 | .274 | 1 | 2 | 0 | 1 | 2 |
| 36 Jeremy Cook | 4.70 | 0-1 | 9 0 | 0 | 0/0 | 0 | 7.2 | 7 | 4 | 4 | 7 | 1 | 0 | 0 | 2 | .250 | 1 | 1 | 0 | 0 | 0 |
| 10 JP Gates | 5.17 | 1-1 | 18 1 | 0 | 0/1 | 0 | 15.2 | 16 | 11 | 9 | 16 | 18 | 2 | 3 | 1 | .271 | 3 | 0 | 0 | 0 | 2 |
| 55 Bailey Mantilla | 5.23 | 0-0 | 9 0 | 0 | 0/1 | 0 | 10.1 | 16 | 8 | 6 | 4 | 11 | 1 | 0 | 0 | .340 | 1 | 0 | 0 | 0 | 1 |
| 22 Albert Maury, Jr. | 6.52 | 1-0 | 16 0 | 0 | 0/0 | 0 | 19.1 | 18 | 18 | 14 | 11 | 18 | 3 | 1 | 2 | .250 | 4 | 5 | 0 | 2 | 3 |
| Totals | 3.88 | 31-14 | 45 45 | 0 | 4/4 | 14 | 399.0 | 392 | 208 | 172 | 161 | 433 | 72 | 7 | 31 | .253 | 24 | 35 | 3 | 13 | 19 |
| Opponents | 6.94 | 14-31 | 45 45 | 0 | 0/0 | 11 | 386.2 | 440 | 332 | 298 | 239 | 347 | 86 | 5 | 56 | .288 | 61 | 38 | 5 | 21 | 5 |

PB - Team (7), Del Castillo 4, Amditis, M. 3, Opp (5). Pickoffs - Team (5), Cecconi, S. 2, Van Belle, B 2, Veliz, G. 1, Opp (8).









2019 Miami Hurricanes Baseball Conference statistics for Miami (FL) (as of May 02, 2019) (ACC games only Sorted by Batting avg)



Record: 14-10 Home: 7-5 Away: 7-5 ACC: 14-10

| Player | avg | gp-gs | ab | r | h | 2b : | 3b I | hr | rbi | tb | slg% | bb | hp | so | gdp | ob% | sf | sh | sb-att | ро | а | e f | fld% |
|------------------------|------|-------|-----|-----|-----|------|------|----|-----|-----|------|-----|----|-----|-----|------|----|----|--------|-----|-----|-----|-------|
| 16 Raymond Gil | .306 | 24-23 | 85 | 13 | 26 | 9 | 0 | 3 | 14 | 44 | .518 | 13 | 0 | 33 | 1 | .398 | 0 | 0 | 0-0 | 13 | 27 | 6 | .870 |
| 10 JP Gates | .302 | 18-15 | 53 | 7 | 16 | 4 | 0 | 2 | 12 | 26 | .491 | 5 | 1 | 16 | 0 | .361 | 2 | 0 | 0-0 | 1 | 2 | 0 | 1.000 |
| 2 Freddy Zamora | .299 | 21-21 | 87 | 19 | 26 | 3 | 0 | 4 | 21 | 41 | .471 | 11 | 2 | 13 | 3 | .382 | 2 | 0 | 7-9 | 26 | 45 | 10 | .877 |
| 44 Adrian Del Castillo | .283 | 24-24 | 92 | 20 | 26 | 6 | 0 | 5 | 26 | 47 | .511 | 11 | 2 | 13 | 2 | .364 | 2 | 0 | 1-1 | 35 | 1 | 0 | 1.000 |
| 24 Michael Amditis | .262 | 23-23 | 84 | 13 | 22 | 3 | 0 | 4 | 12 | 37 | .440 | 9 | 1 | 11 | 2 | .340 | 0 | 0 | 0-0 | 208 | 20 | 4 | .983 |
| 51 Tony Jenkins | .261 | 18-7 | 23 | 7 | 6 | 1 | 0 | 0 | 2 | 7 | .304 | 6 | 2 | 5 | 0 | .452 | 0 | 0 | 1-2 | 23 | 0 | 0 | 1.000 |
| 28 Jordan Lala | .250 | 24-24 | 92 | 18 | 23 | 3 | 0 | 1 | 2 | 29 | .315 | 19 | 4 | 19 | 1 | .400 | 0 | 0 | 7-10 | 60 | 0 | 2 | .968 |
| 27 Anthony Vilar | .241 | 24-24 | 87 | 13 | 21 | 5 | 0 | 0 | 12 | 26 | .299 | 22 | 1 | 17 | 4 | .400 | 0 | 1 | 0-0 | 30 | 64 | 1 | .989 |
| 30 Alex Toral | .200 | 24-24 | 85 | 14 | 17 | 2 | 0 | 7 | 19 | 40 | .471 | 12 | 1 | 30 | 0 | .303 | 1 | 0 | 1-1 | 180 | 12 | 2 | .990 |
| | 1 | | | | | | | | | | | | | | | | | | | | | | |
| 31 Isaac Quinones | .333 | 4-0 | 3 | 0 | 1 | 0 | 0 | 0 | 0 | 1 | .333 | 0 | 0 | 0 | 0 | .333 | 0 | 0 | 0-0 | 2 | 0 | 0 | 1.000 |
| 43 Gabe Rivera | .227 | 17-12 | 44 | 9 | 10 | 2 | 1 | 1 | 7 | 17 | .386 | 5 | 1 | 14 | 2 | .320 | 0 | 0 | 1-1 | 23 | 0 | 0 | 1.000 |
| 4 Dylan Cloonan | .214 | 9-8 | 28 | 3 | 6 | 1 | 0 | 1 | 4 | 10 | .357 | 2 | 0 | 9 | 0 | .258 | 1 | 0 | 0-0 | 14 | 1 | 0 | 1.000 |
| 38 Luis Tuero | .200 | 2-1 | 5 | 1 | 1 | 1 | 0 | 0 | 0 | 2 | .400 | 0 | 0 | 1 | 0 | .200 | 0 | 0 | 0-0 | 0 | 0 | 0 | .000 |
| 9 Willy Escala | .188 | 12-4 | 16 | 2 | 3 | 2 | 0 | 0 | 1 | 5 | .313 | 0 | 0 | 5 | 1 | .188 | 0 | 1 | 2-2 | 6 | 12 | 0 | 1.000 |
| 41 Chet Moore | .125 | 6-2 | 8 | 1 | 1 | 0 | 0 | 0 | 0 | 1 | .125 | 0 | 0 | 3 | 0 | .125 | 0 | 0 | 0-0 | 1 | 0 | 0 | 1.000 |
| 35 Chad Crosbie | .111 | 11-3 | 9 | 1 | 1 | 0 | 0 | 0 | 0 | 1 | .111 | 2 | 0 | 6 | 0 | .273 | 0 | 0 | 0-1 | 3 | 0 | 0 | 1.000 |
| 13 Tyler Paige | .000 | 3-0 | 1 | 1 | 0 | 0 | 0 | 0 | 0 | 0 | .000 | 0 | 0 | 1 | 0 | .000 | 0 | 0 | 0-0 | 0 | 0 | 0 | .000 |
| 7 Chris McMahon | .000 | 1-1 | 0 | 0 | 0 | 0 | 0 | 0 | 0 | 0 | .000 | 0 | 0 | 0 | 0 | .000 | 0 | 0 | 0-0 | 0 | 7 | 0 | 1.000 |
| Totals | .257 | 24 | 802 | 142 | 206 | 42 | 1 2 | 28 | 132 | 334 | .416 | 117 | 15 | 196 | 16 | .359 | 8 | 2 | 20-27 | 636 | 213 | 28 | .968 |
| Opponents | .267 | 24 | 831 | 124 | 222 | 44 | 2 2 | 20 | 112 | 330 | .397 | 97 | 21 | 230 | 11 | .356 | 7 | 12 | 17-22 | 632 | 198 | 15 | .982 |

LOB - Team (170), Opp (208). DPs turned - Team (16), Opp (21).

(ACC games only Sorted by Earned run avg)

| | l | | | | | ı | | | | | | - 1 | | | | ı | | | | | |
|----------------------|-------|-------|--------|----|-----|----|-------|-----|-----|-----|-----|-----|----|----|----|-------|----|----|------|-------|------------|
| Player | era | w-l | app gs | cg | sho | sv | ip | h | r | er | bb | so | 2b | 3b | hr | b/avg | wp | hp | bk s | sfa s | <u>sha</u> |
| 99 Daniel Federman | 2.19 | 2-3 | 15 0 | 0 | 0/2 | 3 | 24.2 | 22 | 10 | 6 | 7 | 28 | 4 | 0 | 1 | .239 | 2 | 1 | 0 | 3 | 2 |
| 53 Brian Van Belle | 4.17 | 4-1 | 8 8 | 0 | 0/1 | 0 | 45.1 | 46 | 23 | 21 | 14 | 45 | 11 | 0 | 6 | .257 | 1 | 7 | 0 | 0 | 0 |
| 7 Chris McMahon | 5.58 | 1-2 | 6 6 | 0 | 0/1 | 0 | 30.2 | 28 | 20 | 19 | 15 | 32 | 6 | 0 | 2 | .250 | 0 | 2 | 0 | 0 | 3 |
| 14 Evan McKendry | 5.89 | 3-1 | 7 7 | 0 | 0/1 | 0 | 36.2 | 52 | 27 | 24 | 11 | 40 | 11 | 0 | 5 | .325 | 3 | 4 | 0 | 1 | 1 |
| | | | | | | | | | | | | | | | | | | | | | |
| 19 Mark Mixon | 0.00 | 1-0 | 9 0 | 0 | 0/1 | 0 | 8.1 | 11 | 3 | 0 | 3 | 10 | 1 | 1 | 0 | .314 | 1 | 0 | 1 | 0 | 1 |
| 32 Alex Ruiz | 0.00 | 0-0 | 1 0 | 0 | 0/0 | 0 | 0.2 | 1 | 0 | 0 | 0 | 0 | 0 | 0 | 0 | .333 | 0 | 0 | 0 | 0 | 0 |
| 36 Jeremy Cook | 1.59 | 0-1 | 6 0 | 0 | 0/0 | 0 | 5.2 | 3 | 1 | 1 | 7 | 1 | 0 | 0 | 0 | .158 | 1 | 1 | 0 | 0 | 0 |
| 0 Greg Veliz | 3.12 | 0-1 | 15 0 | 0 | 0/2 | 6 | 17.1 | 12 | 8 | 6 | 12 | 29 | 3 | 0 | 1 | .188 | 3 | 1 | 0 | 0 | 1 |
| 10 JP Gates | 3.12 | 1-0 | 9 0 | 0 | 0/1 | 0 | 8.2 | 4 | 4 | 3 | 13 | 7 | 0 | 0 | 1 | .160 | 0 | 0 | 0 | 0 | 2 |
| 47 Tyler Keysor | 3.55 | 2-0 | 7 1 | 0 | 0/1 | 0 | 12.2 | 14 | 7 | 5 | 5 | 14 | 2 | 0 | 1 | .264 | 1 | 1 | 0 | 0 | 0 |
| 55 Bailey Mantilla | 5.40 | 0-0 | 5 0 | 0 | 0/1 | 0 | 5.0 | 7 | 3 | 3 | 3 | 5 | 1 | 0 | 0 | .350 | 1 | 0 | 0 | 0 | 1 |
| 21 Slade Cecconi | 7.00 | 0-1 | 2 2 | 0 | 0/0 | 0 | 9.0 | 11 | 7 | 7 | 1 | 13 | 3 | 0 | 1 | .289 | 1 | 2 | 1 | 2 | 0 |
| 22 Albert Maury, Jr. | 12.27 | 0-0 | 7 0 | 0 | 0/0 | 0 | 7.1 | 11 | 11 | 10 | 6 | 6 | 2 | 1 | 2 | .355 | 1 | 2 | 0 | 1 | 1 |
| Totals | 4.46 | 14-10 | 24 24 | 0 | 4/4 | 9 | 212.0 | 222 | 124 | 105 | 97 | 230 | 44 | 2 | 20 | .267 | 15 | 21 | 2 | 7 | 12 |
| Opponents | 5.72 | 10-14 | 24 24 | 0 | 0/0 | 7 | 210.2 | 206 | 142 | 134 | 117 | 196 | 42 | 1 | 28 | .257 | 24 | 15 | 1 | 8 | 2 |

PB - Team (2), Amditis, M. 2, Opp (4). Pickoffs - Team (2), Van Belle, B 1, Veliz, G. 1, Opp (4).







2019 Miami Hurricanes Baseball Team Game-by-Game for Miami (FL) (as of May 02, 2019) Batting (All games)

| Date | Opponent | ab | r | h | rbi | 2b | 3b | hr | tb | bb | ibb | s b | cs | hbp | sac | sf | gdp | k | ро | а | е | lob | avg |
|---------|----------------------|------|-----|-----|-----|----|----|----|-----|-----|-----|-----|-----|-----|-----|----|-----|------|-----|-----|----|-----|------|
| Feb 15 | RUTGERS | 44 | 19 | 20 | 18 | 6 | 1 | 2 | 34 | 5 | 0 | 3 | 0 | 1 | 0 | 0 | 1 | 8 | 27 | 9 | 1 | 7 | .455 |
| Feb 16 | RUTGERS | 33 | 7 | 9 | 6 | 2 | 0 | 1 | 14 | 7 | 0 | 2 | 0 | 0 | 0 | 0 | 0 | 10 | 27 | 12 | 2 | 9 | .377 |
| Feb 17 | RUTGERS | 35 | 9 | 10 | 5 | 4 | 0 | 0 | 14 | 6 | 0 | 1 | 0 | 3 | 0 | 0 | 0 | 11 | 27 | 7 | 1 | 11 | .348 |
| Feb 20 | FAU | 33 | 11 | 12 | 10 | 2 | 0 | 2 | 20 | 5 | 0 | 2 | 1 | 2 | 0 | 2 | 1 | 7 | 27 | 6 | 1 | 7 | .352 |
| Feb 22 | at Florida | 39 | 5 | 13 | 5 | 1 | 0 | 2 | 20 | 3 | 0 | 0 | 0 | 0 | 1 | 0 | 0 | 7 | 27 | 12 | 1 | 11 | .348 |
| Feb 23 | at Florida | 30 | 3 | 6 | 3 | 1 | 0 | 1 | 10 | 4 | 1 | 2 | 0 | 3 | 1 | 0 | 2 | 6 | 24 | 4 | 0 | 8 | .327 |
| Feb 24 | at Florida | 33 | 1 | 8 | 1 | 0 | 0 | 1 | 11 | 2 | 0 | 0 | 1 | 0 | 0 | 0 | 1 | 10 | 24 | 8 | 1 | 7 | .316 |
| Feb 27 | at FIU | 33 | 10 | 11 | 9 | 1 | 0 | 2 | 18 | 7 | 0 | 2 | 1 | 1 | 0 | 2 | 0 | 9 | 27 | 4 | 2 | 6 | .318 |
| Mar 01 | UMBC | 32 | 8 | 10 | 7 | 3 | 0 | 0 | 13 | 6 | 0 | 2 | 0 | 0 | 0 | 0 | 0 | 3 | 27 | 10 | 4 | 6 | .317 |
| Mar 02 | UMBC | 34 | 3 | 10 | 1 | 3 | 0 | 0 | 13 | 6 | 1 | 3 | 0 | 1 | 0 | 0 | 0 | 7 | 27 | 6 | 1 | 14 | .315 |
| Mar 03 | UMBC | 45 | 20 | 19 | 19 | 5 | 1 | 5 | 41 | 6 | 0 | 1 | 0 | 1 | 0 | 0 | 0 | 7 | 27 | 8 | 2 | 8 | .327 |
| Mar 06 | APPALACHIAN ST | 31 | 6 | 11 | 4 | 0 | 0 | 1 | 14 | 6 | 0 | 1 | 0 | 0 | 0 | 1 | 1 | 7 | 27 | 11 | 1 | 8 | .329 |
| *Mar 08 | GEORGIA TECH | 38 | 4 | 10 | 4 | 4 | 0 | 1 | 17 | 1 | 1 | 0 | 1 | 3 | 0 | 0 | 0 | 9 | 30 | 13 | 2 | 8 | .324 |
| *Mar 09 | GEORGIA TECH | 37 | 6 | 10 | 6 | 1 | 0 | 3 | 20 | 2 | 0 | 2 | 0 | 0 | 0 | 0 | 0 | 8 | 27 | 9 | 0 | 7 | .320 |
| *Mar 10 | GEORGIA TECH | 36 | 9 | 10 | 7 | 2 | 1 | 2 | 20 | 4 | 1 | 1 | 0 | 1 | 0 | 0 | 0 | 12 | 27 | 10 | 0 | 8 | .317 |
| Mar 12 | JACKSON STATE | 26 | 4 | 5 | 4 | 1 | 0 | 0 | 6 | 6 | 0 | 3 | 1 | 1 | 0 | 2 | 0 | 6 | 27 | 11 | 1 | 7 | .311 |
| Mar 13 | JACKSON STATE | 30 | 8 | 7 | 8 | 1 | 0 | 1 | 11 | 10 | 1 | 4 | 0 | 2 | 0 | 0 | 2 | 7 | 27 | 12 | 2 | 10 | .307 |
| *Mar 15 | at North Carolina | 33 | 6 | 10 | 5 | 1 | 0 | 0 | 11 | 6 | 0 | 0 | 0 | 0 | 0 | 2 | 1 | 9 | 27 | 13 | 1 | 8 | .307 |
| *Mar 16 | at North Carolina | 29 | 3 | 5 | 3 | 1 | 0 | 1 | 9 | 1 | 0 | 0 | 0 | 0 | 0 | 0 | 2 | 7 | 24 | 13 | 1 | 0 | .301 |
| *Mar 17 | at North Carolina | 33 | 5 | 7 | 5 | 1 | 0 | 2 | 14 | 4 | 0 | 0 | 0 | 0 | 0 | 0 | 2 | 3 | 24 | 7 | 2 | 5 | .297 |
| Mar 20 | COLUMBIA | 32 | 2 | 6 | 1 | 1 | 0 | 0 | 7 | 3 | 0 | 2 | 0 | 1 | 0 | 0 | 1 | 4 | 27 | 11 | 2 | 7 | .292 |
| *Mar 22 | NC STATE | 31 | 3 | 7 | 3 | 1 | 0 | 1 | 11 | 6 | 0 | 0 | 0 | 2 | 0 | 0 | 0 | 7 | 27 | 10 | 1 | 9 | .289 |
| *Mar 23 | NC STATE | 36 | 6 | 11 | 5 | 1 | 0 | 2 | 18 | 1 | 0 | 4 | 0 | 2 | 0 | 0 | 1 | 10 | 27 | 6 | 2 | 6 | .290 |
| *Mar 24 | NC STATE | 33 | 4 | 9 | 4 | 3 | 0 | 0 | 12 | 4 | 0 | 0 | 1 | 0 | 0 | 2 | 1 | 9 | 27 | 6 | 3 | 8 | .289 |
| Mar 27 | at FAU | 41 | 16 | 16 | 13 | 2 | 0 | 4 | 30 | 5 | 0 | 1 | 0 | 1 | 0 | 1 | 0 | 7 | 27 | 8 | 0 | 5 | .294 |
| *Mar 29 | at Pittsburgh | 38 | 13 | 14 | 13 | 1 | 0 | 1 | 18 | 13 | 1 | 1 | 0 | 0 | 0 | 1 | 1 | 8 | 27 | 6 | 2 | 12 | .297 |
| *Mar 30 | at Pittsburgh | 42 | 10 | 15 | 10 | 2 | 0 | 2 | 23 | 5 | 0 | 0 | 0 | 0 | 0 | 1 | 1 | 7 | 24 | 11 | 2 | 11 | .300 |
| *Mar 31 | at Pittsburgh | 36 | 5 | 10 | 3 | 3 | 0 | 0 | 13 | 1 | 0 | 1 | 1 | 2 | 0 | 0 | 1 | 6 | 27 | 5 | 1 | 7 | .299 |
| Apr 03 | FAU | 33 | 4 | 11 | 4 | 1 | 0 | 1 | 15 | 4 | 0 | 0 | 1 | 0 | 1 | 1 | 1 | 1 | 27 | 10 | 0 | 8 | .300 |
| *Apr 05 | FLORIDA STATE | 32 | 11 | 8 | 10 | 1 | 0 | 1 | 12 | 7 | 1 | 0 | 1 | 1 | 0 | 0 | 0 | 9 | 27 | 15 | 0 | 5 | .299 |
| *Apr 06 | FLORIDA STATE | 30 | 4 | 6 | 4 | 2 | 0 | 1 | 11 | 5 | 0 | 2 | 0 | 0 | 0 | 0 | 0 | 12 | 27 | 7 | 0 | 7 | .296 |
| *Apr 07 | FLORIDA STATE | 34 | 5 | 10 | 5 | 3 | 0 | 2 | 19 | 6 | 1 | 0 | 0 | 0 | 0 | 0 | 0 | 10 | 27 | 4 | 3 | 8 | .296 |
| Apr 09 | FLORIDA GULF CO | | 13 | 13 | 11 | 5 | 0 | 0 | 18 | 11 | 0 | 2 | 0 | 2 | 0 | 2 | 0 | 11 | 27 | 5 | 2 | 13 | .298 |
| Apr 10 | at Florida Gulf Coas | 37 | 10 | 14 | 9 | 0 | 0 | 3 | 23 | 6 | 0 | 2 | 2 | 0 | 0 | 0 | 0 | 8 | 27 | 6 | 1 | 6 | .301 |
| *Apr 13 | at Virginia | 39 | 9 | 13 | 9 | 2 | 0 | 2 | 21 | 5 | 1 | 1 | 0 | 0 | 0 | 0 | 0 | 8 | 27 | 7 | 2 | 8 | .302 |
| *Apr 13 | at Virginia | 34 | 2 | 6 | 2 | 2 | 0 | 1 | 11 | 3 | 1 | 3 | 0 | 0 | 0 | 0 | 0 | 8 | 27 | 8 | 0 | 8 | .298 |
| *Apr 14 | at Virginia | 32 | 3 | 6 | 3 | 1 | 0 | 2 | 13 | 6 | 1 | 2 | 0 | 1 | 1 | 0 | 0 | 3 | 27 | 10 | 1 | 10 | .296 |
| Apr 16 | FLORIDA GULF CO | 36 | 13 | 10 | 10 | 4 | 0 | 0 | 14 | 7 | 0 | 3 | 0 | 1 | 0 | 0 | 0 | 9 | 27 | 9 | 3 | 7 | .295 |
| *Apr 18 | at Louisville | 35 | 5 | 9 | 4 | 4 | 0 | 1 | 16 | 0 | 0 | 0 | 0 | 0 | 0 | 0 | 0 | 12 | 24 | 10 | 2 | 3 | .294 |
| *Apr 19 | at Louisville | 34 | 16 | 8 | 14 | 3 | 0 | 1 | 14 | 16 | T | 0 | 0 | 2 | 0 | 0 | 2 | 4 | 27 | 12 | 2 | 9 | .293 |
| *Apr 20 | at Louisville | 31 | 6 | 6 | 6 | 1 | 0 | 1 | 10 | 4 | 0 | T | 2 | 1 | 0 | 0 | 0 | 10 | 24 | 11 | 0 | 3 | .290 |
| Apr 24 | FIU | 35 | 18 | 13 | 18 | 1 | 2 | 2 | 24 | 7 | 0 | 2 | 0 | 3 | 0 | 2 | 1 | 6 | 27 | 11 | 3 | 5 | .292 |
| *Apr 26 | VIRGINIA TECH | 28 | 4 | 6 | 4 | 1 | 0 | 0 | 7 | 4 | 1 | 0 | 0 | 0 | 0 | 1 | 1 | 11 | 27 | 3 | 1 | 5 | .291 |
| *Apr 27 | VIRGINIA TECH | 23 | 1 | 5 | 1 | 0 | 0 | 0 | 5 | 10 | 2 | 1 | 0 | 0 | 0 | 1 | 3 | 5 | 27 | 10 | 0 | 9 | .290 |
| *Apr 28 | VIRGINIA TECH | 28 | 2 | 5 | 2 | 1 | 0 | 1 | 704 | 3 | 1.5 | 1 | 1 1 | 0 | 1 | 0 | 0 | 9 | 27 | 7 | 0 | 340 | .288 |
| Totals | | 1529 | 332 | 440 | 298 | 86 | 5 | 56 | 704 | 239 | 15 | 58 | 14 | 38 | 5 | 21 | 21 | 3471 | 197 | 393 | 59 | 340 | .288 |





2019 Miami Hurricanes Baseball Team Game-by-Game for Miami (FL) (as of May 02, 2019) Pitching (All games)

| Date Opponent ip h r er bb so 2b 3b hr wp bk hbp dp ibb | score w-l | sv era |
|--|---------------|---------|
| Feb 15 RUTGERS 9.0 5 3 2 4 11 2 0 0 0 0 0 | 19-3 1-0 | 1 2.00 |
| Feb 16 RUTGERS 9.0 6 1 1 2 10 0 1 0 0 1 1 0 | 7-1 2-0 | 1 1.50 |
| Feb 17 RUTGERS 9.0 11 3 2 2 8 0 0 0 0 0 1 0 | 9-3 3-0 | 1 1.67 |
| Feb 20 FAU 9.0 8 4 3 2 8 4 0 0 0 0 1 0 0 | 11-4 4-0 | 1 2.00 |
| Feb 22 at Florida 9.0 5 2 2 2 1 1 0 0 0 0 0 | 5-2 5-0 | 2 2.00 |
| Feb 23 at Florida 8.0 11 9 9 6 9 3 2 0 3 0 1 0 0 | 3-9 5-1 | 2 3.23 |
| Feb 24 at Florida 8.0 10 4 3 3 4 1 0 1 0 1 0 | 1-4 5-2 | 2 3.25 |
| Feb 27 at FIU 9.0 13 8 8 6 9 1 0 3 1 0 1 0 0 | 10-8 6-2 | 2 3.86 |
| Mar 01 UMBC 9.0 3 2 0 2 12 0 0 0 0 0 0 0 | 8-2 7-2 | 2 3.42 |
| Mar 02 UMBC 9.0 6 2 1 3 16 1 0 1 0 0 0 0 | 3-2 8-2 | 3 3.17 |
| Mar 03 UMBC 9.0 5 1 0 1 11 0 0 0 0 0 0 0 | 20-1 9-2 | 3 2.88 |
| Mar 06 APPALACHIAN ST 9.0 6 1 1 4 10 1 0 0 0 0 1 0 | 6-1 10-2 | 4 2.72 |
| *Mar 08 GEORGIA TECH 10.0 10 5 5 4 10 1 0 3 1 0 1 2 1 | 4-5 10-3 | 4 2.87 |
| *Mar 09 GEORGIA TECH 9.0 11 5 5 5 9 5 0 0 1 0 0 1 1 | 6-5 11-3 | 4 3.02 |
| *Mar 10 GEORGIA TECH 9.0 12 6 6 5 6 1 0 1 1 0 1 3 0 | 9-6 12-3 | 4 3.22 |
| Mar 12 JACKSON STATE 9.0 4 3 2 2 9 1 0 1 0 0 0 1 0 | 4-3 13-3 | 5 3.15 |
| Mar 13 JACKSON STATE 9.0 9 1 1 2 8 2 0 0 0 0 1 0 0 | 8-1 14-3 | 5 3.02 |
| *Mar 15 at North Carolina 9.0 7 4 3 6 7 0 0 1 1 0 1 1 0 | 6-4 15-3 | 6 3.02 |
| *Mar 16 at North Carolina 8.0 10 9 8 9 5 0 0 1 0 0 1 3 0 | 3-9 15-4 | 6 3.30 |
| *Mar 17 at North Carolina 8.0 10 8 6 3 9 2 0 3 1 0 1 0 2 | 5-8 15-5 | 6 3.46 |
| Mar 20 COLUMBIA 9.0 9 4 3 2 8 2 0 0 1 0 1 0 0 | 2-4 15-6 | 6 3.44 |
| *Mar 22 NC STATE 9.0 13 6 6 3 12 4 0 1 0 0 0 0 | 3-6 15-7 | 6 3.55 |
| *Mar 23 NC STATE 9.0 11 7 6 2 14 1 0 2 0 0 0 0 | 6-7 15-8 | 6 3.66 |
| *Mar 24 NC STATE 9.0 10 6 3 3 10 3 0 0 0 0 0 0 | 4-6 15-9 | 6 3.63 |
| Mar 27 at FAU 9.0 8 6 6 3 9 3 0 2 0 0 1 1 0 | 16-6 16-9 | 6 3.73 |
| *Mar 29 at Pittsburgh 9.0 15 10 8 8 14 3 0 2 2 0 1 1 0 | 13-10 17-9 | 7 3.90 |
| *Mar 30 at Pittsburgh 8.0 12 11 11 10 5 3 0 1 1 1 1 0 0 | 10-11 17-10 | 7 4.18 |
| *Mar 31 at Pittsburgh 9.0 7 3 2 4 13 0 0 0 1 0 3 2 0 | 5-3 18-10 | 8 4.10 |
| Apr 03 FAU 9.0 11 6 6 1 8 1 0 0 0 0 0 1 | 4-6 18-11 | 8 4.17 |
| *Apr 05 FLORIDA STATE 9.0 4 0 0 3 11 0 0 0 0 1 1 0 | 11-0 19-11 | 8 4.03 |
| *Apr 06 FLORIDA STATE 9.0 4 0 0 3 12 0 0 0 0 0 0 0 | 4-0 20-11 | 8 3.89 |
| *Apr 07 FLORIDA STATE 9.0 10 6 3 2 18 3 0 2 0 0 0 1 | 5-6 20-12 | 8 3.87 |
| Apr 09 FLORIDA GULF CO 9.0 13 9 6 5 14 0 1 2 2 0 3 0 0 | 13-9 21-12 | 8 3.93 |
| Apr 10 at Florida Gulf Coas 9.0 3 1 1 5 13 2 0 0 0 1 1 0 | 10-1 22-12 | 8 3.84 |
| *Apr 13 at Virginia 9.0 11 6 4 1 5 3 0 0 1 0 0 0 | 9-6 23-12 | 9 3.85 |
| *Apr 13 at Virginia 9.0 3 1 1 3 9 1 0 0 0 0 1 0 | 2-1 24-12 | 10 3.77 |
| *Apr 14 at Virginia 9.0 9 1 1 1 7 2 1 0 0 0 1 0 0 | 3-1 25-12 | 11 3.69 |
| Apr 16 FLORIDA GULF CO 9.0 11 4 3 3 7 2 0 0 0 1 1 1 0 | 13-4 26-12 | 11 3.67 |
| *Apr 18 at Louisville 8.0 11 7 7 4 7 3 0 1 0 1 2 1 0 | 5-7 26-13 | 11 3.77 |
| *Apr 19 at Louisville 9.0 17 11 8 5 7 4 1 2 1 0 1 0 0 | 16-11 27-13 | 11 3.88 |
| *Apr 20 at Louisville 8.0 10 9 9 6 4 3 0 0 2 0 2 0 1 | 6-9 27-14 | 11 4.02 |
| Apr 24 FIU 9.0 13 10 7 4 8 0 0 1 1 0 2 0 0 | 18-10 28-14 | 11 4.09 |
| *Apr 26 VIRGINIA TECH 9.0 6 3 3 3 15 1 0 0 1 0 1 0 0 | 4-3 29-14 | 12 4.06 |
| *Apr 27 VIRGINIA TECH 9.0 4 0 0 2 9 1 0 0 0 2 0 0 | 1-0 30-14 | 13 3.97 |
| *Apr 28 VIRGINIA TECH 9.0 5 0 0 2 12 0 0 0 1 0 1 0 0 | 2-0 31-14 | 14 3.88 |
| Totals 399.0 392 208 172 161 433 72 7 31 24 3 35 24 7 3 | 332-208 31-14 | 14 3.88 |







2019 Miami Hurricanes Baseball Games Summary for Miami (FL) (as of May 02, 2019) (All games)



| Score
Miami
Oppone | (FL) | ings | 1
36
20 | 2
28
11 | 3
32
18 | 4
49
22 | 5
38
31 | 6
51
29 | 7
43
28 | 8
41
30 | 9
14
18 | EX 0 1 | | otal
332
208 |
|------------------------------|---|--|--|---|--|--------------------------------------|----------------------|----------------------|----------------------|-----------------------|--------------------------------------|--|-------------|---|
| | | Non-Co
Hon
Awa
Ne
Do
Nig
Vs Le | Over. onference game ay game eutral si ay game ht game eft start | all
ce
ce
es
es
te
es
es | 31-1-
14-1
17
20-
11-
0
10-
21- | 0
4
7
7
0
7
7
3 | | | | Afte | t
r 7 le
t
t
r 8 le
t | eadin
railin
tie
eadin
railin
tie
eadin
railin
tie | 9 9 9 9 9 9 | 27-2
1-11
3-1
29-0
1-11
1-3
30-1
1-12
0-1 |
| | | 1-Ří
2-Rí
5+Rí | ht start
un gam
un gam
un gam
a innin | es
es
es | 21-1
6-4
5-4
14-2
0- | 4
4
2 | | | | Hit 0
1
2+ | hon | ne ru | n | 10-2
9-8
12-4 |
| | | Scoring | | 0
2
9 | | Op | | ent 0
1
 | hon | | n | 21-5
5-5
5-4 | | |
| | 3-5 runs 7-9
6-9 runs 9-2
10+ runs 12-1 | | | | | | | | | | 1 | error
Lerror
error | r | 8-3
12-3
11-8 |
| | Ol | | 3-5 ru
6-9 ru
10+ ru | าร
าร | 14-6
9-3
5-16
3-3 | 3
0 | | | | o. mad | 1 | Lerro | r | 9-7
12-5
10-2 |
| | | | | st
st | 13-4
6-1
22-6
9-8 | 5
6 | | | C
Out- | ut-hit
hit by
H | opp | oner
oner
re tie | nt | 18-1
9-9
4-4 |
| Record
Runs
W-L | d wher
0
0-0 | 1
1
1-1 | scores
2
2-1 | 3
2-3 | 2
3- | - | 5
2-3 | | 5
-2 | 7
1-0 | | 8
-0 | 9
3-0 | 10+
12-1 |
| Record
Runs
W-L | 0 | 1
7-0 | 2 | 3 | 4 | 1
-2 | 5
1-1 | | 5
-4 | 7
0-2 | | 8
-1 | 9
1-3 | 10+
3-1 |
| Record
Inn.
W-L | d wher
1
11-3 | 1 leadi n
2
13-4 | i g afte i
3
18-5 | 4 | | 5
2 | 6
27-2 | - | 7
1-0 | 8
30-1 | | | | |
| Record
Inn.
W-L | d whe r
1
3-4 | trailin
2
4-3 | 3 | 4
2-5 | | 5
-9 | 6
1-11 | - | 7
11 | 8
1-12 | | | | |

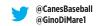


Inn.

Record when tied after:

1

2



7

8

6

5

4







2019 Miami Hurricanes Baseball Miscellaneous Stats for Miami (FL) (as of May 02, 2019) (All games)



| Multiple Hit Games | 2 | 3 | 4 | 5+ | Total |
|---------------------------|----|----|---|----|-------|
| 44 Adrian Del Castillo | 14 | 3 | - | - | 17 |
| 16 Raymond Gil | 8 | 5 | 1 | - | 14 |
| 27 Anthony Vilar | 11 | 1 | 2 | - | 14 |
| 2 Freddy Zamora | 7 | 5 | 1 | - | 13 |
| 24 Michael Amditis | 9 | 2 | - | - | 11 |
| 28 Jordan Lala | 10 | 1 | - | - | 11 |
| 30 Alex Toral | 3 | 4 | - | - | 7 |
| 51 Tony Jenkins | 5 | 1 | - | - | 6 |
| 10 JP Gates | 5 | 1 | - | - | 6 |
| 43 Gabe Rivera | 4 | - | - | - | 4 |
| 9 Willy Escala | 3 | - | - | - | 3 |
| 38 Luis Tuero | 3 | - | - | - | 3 |
| 4 Dylan Cloonan | 2 | - | - | - | 2 |
| 35 Chad Crosbie | 1 | - | - | - | 1 |
| TEAM | 85 | 23 | 4 | 0 | 112 |

| Multiple RBI Games | 2 | 3 | 4 | 5+ | Total |
|------------------------|----|----|----|----|-------|
| 30 Alex Toral | 7 | 2 | 4 | - | 13 |
| 44 Adrian Del Castillo | 5 | 3 | 5 | - | 13 |
| 2 Freddy Zamora | 5 | 1 | 2 | 1 | 9 |
| 27 Anthony Vilar | 5 | 2 | - | - | 7 |
| 16 Raymond Gil | 2 | 3 | - | 1 | 6 |
| 10 JP Gates | 3 | 2 | - | - | 5 |
| 43 Gabe Rivera | 2 | - | 2 | - | 4 |
| 24 Michael Amditis | 4 | - | - | - | 4 |
| 9 Willy Escala | 1 | 1 | - | - | 2 |
| 41 Chet Moore | 1 | - | - | - | 1 |
| 28 Jordan Lala | 1 | - | - | - | 1 |
| 51 Tony Jenkins | 1 | - | - | - | 1 |
| TEAM | 37 | 14 | 13 | 2 | 66 |

| Hitting Streaks | Longest | Current |
|------------------------|---------|---------|
| 44 Adrian Del Castillo | 15 | 1 |
| 10 JP Gates | 14 | - |
| 2 Freddy Zamora | 10 | 1 |
| 28 Jordan Lala | 8 | - |
| 27 Anthony Vilar | 7 | - |
| 16 Raymond Gil | 7 | - |
| 51 Tony Jenkins | 6 | - |
| 9 Willy Escala | 5 | 5 |
| 38 Luis Tuero | 5 | - |
| 30 Alex Toral | 5 | 2 |
| 4 Dylan Cloonan | 5 | - |
| 43 Gabe Rivera | 5 | 1 |
| 24 Michael Amditis | 4 | - |
| 35 Chad Crosbie | 2 | 2 |
| 41 Chet Moore | 1 | - |
| 31 Isaac Quinones | 1 | - |
| 13 Tyler Paige | 1 | - |
| | | |

| Reached Base Streaks | Longest | Current |
|-----------------------------|---------|---------|
| 28 Jordan Lala | 25 | - |
| 44 Adrian Del Castillo | 23 | 1 |
| 27 Anthony Vilar | 22 | 9 |
| 10 JP Gates | 17 | - |
| 2 Freddy Zamora | 17 | 2 |
| 16 Raymond Gil | 15 | 3 |
| 30 Alex Toral | 13 | 2 |
| 43 Gabe Rivera | 13 | 4 |
| 51 Tony Jenkins | 10 | - |
| 24 Michael Amditis | 9 | - |
| 9 Willy Escala | 5 | 5 |
| 38 Luis Tuero | 5 | - |
| 4 Dylan Cloonan | 5 | - |
| 35 Chad Crosbie | 3 | 2 |
| 41 Chet Moore | 3 | - |
| 13 Tyler Paige | 1 | - |
| 31 Isaac Quinones | 1 | 1 |









2019 Miami Hurricanes Baseball Miscellaneous Stats for Miami (FL) (as of May 02, 2019) (All games)



Starting Lineup By Position (Team W-L record when starter)

| PITCHER: 53 Brian Van Belle 21 Slade Cecconi 14 Evan McKendry 7 Chris McMahon 47 Tyler Keysor 10 JP Gates CATCHER: | 11
10
10
9
4
1 | (6-5)
(7-3)
(8-2)
(5-4)
(4-0)
(1-0) |
|--|---|--|
| 24 Michael Amditis
44 Adrian Del Castillo
31 Isaac Quinones
FIRST BASE: | 33
11
1 | (21-12)
(9-2)
(1-0) |
| 30 Alex Toral
SECOND BASE: | 45 | (31-14) |
| 27 Anthony Vilar
9 Willy Escala
THIRD BASE: | 41
4 | (27-14)
(4-0) |
| 16 Raymond Gil
9 Willy Escala
44 Adrian Del Castillo
SHORTSTOP: | 41
3
1 | (28-13)
(2-1)
(1-0) |
| 2 Freddy Zamora
27 Anthony Vilar
LEFT FIELD: | 41
4 | (27-14)
(4-0) |
| 28 Jordan Lala
43 Gabe Rivera
4 Dylan Cloonan
35 Chad Crosbie | 24
10
9
2 | (7-3) |
| CENTER FIELD:
51 Tony Jenkins
28 Jordan Lala
RIGHT FIELD: | 25
20 | (19-6)
(12-8) |
| 44 Adrian Del Castillo 43 Gabe Rivera 38 Luis Tuero 35 Chad Crosbie 41 Chet Moore 4 Dylan Cloonan 9 Willy Escala DESIGNATED HITTER: 10 JP Gates 44 Adrian Del Castillo 38 Luis Tuero 7 Chris McMahon | 17
9
6
6
5
1
1
22
16
5 | (11-6)
(8-1)
(4-2)
(4-2)
(4-1)
(0-1)
(0-1)
(15-7)
(10-6)
(4-1)
(1-0) |
| 4 Dylan Cloonan | 1 | (1-0) |

Starting Lineup By Lineup Spot (Team W-L record when starter)

| LEADOFF: | | |
|--|---------------------------------|----------------|
| 28 Jordan Lala | 36 | (25-11) |
| 51 Tony Jenkins | 9 | `(6-3)´ |
| 2ND SPOT:
27 Anthony Vilar | 42 | (30-12) |
| / Freddy /amora | 2 | (0-2) |
| 28 Jordan Lala | 1 | (1-0) |
| 3RD SPOT:
2 Freddy Zamora | 39 | (27-12) |
| 44 Adrian Del Castillo | 6 | (4-2) |
| CLEANUP: | 20 | (27 12) |
| 44 Adrian Del Castillo
16 Raymond Gil | 39
5 | (27-12) |
| 10 JP Gates
5TH SPOT: | 1 | (3-2)
(1-0) |
| 5TH SPOT: | 24 | |
| 30 Alex Toral
16 Raymond Gil | 24
18 | |
| 10 JP Gates | 2 | (2-0) |
| 24 Michael Amditis | 2
1 | (2-0)
(1-0) |
| 6TH SPOT: | 18 | (11-7) |
| 16 Raymond Gil
10 JP Gates | 12 | (8-4) |
| 30 Alex Toral | 7 | (6-1) |
| 24 Michael Amditis | 5
1 | (5-0) |
| 4 Dylan Cloonan
7 Chris McMahon | 1 | (0-1)
(1-0) |
| 27 Anthony Vilar | ī | (0-1) |
| 7TH SPOT: | 4.0 | (0.5) |
| 24 Michael Amditis
38 Luis Tuero | 13
10 | (8-5)
(7-3) |
| 4 Dylan Cloonan | | (3-4) |
| 4 Dylan Cloonan
51 Tony Jenkins | 5 | (5-0) |
| 43 Gabe Rivera | 3 | (1-2)
(3-0) |
| 28 Jordan Lala
10 JP Gates | 7
5
3
2
2 | (2-0) |
| 30 Alex Toral | 2 | (2-0) |
| 8TH SPOT: | 12 | (6.7) |
| 24 Michael Amditis
30 Alex Toral | 13
12 | (6-7)
(9-3) |
| 10 JP Gates | 4 | |
| 51 Tony Jenkins | 4
3
2 | (4-0) |
| 43 Gabe Rivera
27 Anthony Vilar | 3 | (3-0)
(1-1) |
| 41 Chet Moore | 2 | (2-0) |
| 35 Chad Crosbie | 2
2
1 | (2-0)
(2-0) |
| 31 Isaac Quinones | 1
1 | (1-0)
(1-0) |
| 4 Dylan Cloonan
9 Willy Escala | 1 | (0-1) |
| 9TH SPÓT: | | . , |
| 43 Gabe Rivera | 13
7 | (11-2) |
| 51 Tony Jenkins
9 Willy Escala | 7 | (4-3)
(6-1) |
| 35 Chad Crosbie | 6 | (4-2) |
| 28 Jordan Lala | 4 | (2-2) |
| 41 Chet Moore
4 Dylan Cloonan | 7
6
4
3
2
1
1 | (2-1)
(0-2) |
| 38 Luis Tuero | 1 | (1-0) |
| 24 Michael Amditis | 1 | (1-0) |
| 10 JP Gates | 1 | (0-1) |





2019 Miami Hurricanes Baseball Miscellaneous Stats for Miami (FL) (as of May 02, 2019) (All games)



STARTERS SUMMARY

| | - 1 | Position | | | | | | | | | | Batting Order | | | | | | | | | |
|--------------------|-----|----------|----|----|----|----|----|----|----|----|----|---------------|-----|-----|-----|-----|-----|-----|-----|-----|-----|
| Player | GS | р | С | 1b | 2b | 3b | SS | lf | cf | rf | of | dh | 1st | 2nd | 3rd | 4th | 5th | 6th | 7th | 8th | 9th |
| 44 Adrian Del Cas | 45 | | 11 | | | 1 | | | | 17 | | 16 | | | 6 | 39 | | | | | |
| 30 Alex Toral | 45 | | | 45 | | | | | | | | | ١. | | | | 24 | 7 | 2 | 12 | |
| 27 Anthony Vilar | 45 | | | | 41 | | 4 | | | | | | | 42 | | | | 1 | | 2 | |
| 28 Jordan Lala | 44 | | | | | | | 24 | 20 | | | | 36 | 1 | | | | | 3 | | 4 |
| 2 Freddy Zamora | 41 | | | | | | 41 | | | | | | | 2 | 39 | | | | | | |
| 16 Raymond Gil | 41 | | | | | 41 | | | | | | | | | | 5 | 18 | 18 | | | |
| 24 Michael Amditi | 33 | | 33 | | | | | | | | | | | | | | 1 | 5 | 13 | 13 | 1 |
| 51 Tony Jenkins | 25 | | | | | | | | 25 | | | | 9 | | | | | | 5 | 4 | 7 |
| 10 JP Gates | 22 | 1 | | | | | | | | | | 22 | . | | | 1 | 2 | 12 | 2 | 4 | 1 |
| 43 Gabe Rivera | 19 | | | | | | | 10 | | 9 | | | ١. | | | | | | 3 | 3 | 13 |
| 4 Dylan Cloonan | 11 | | | | | | | 9 | | 1 | | 1 | . | | | | | 1 | 7 | 1 | 2 |
| 53 Brian Van Belle | 11 | 11 | | | | | | | | | | | ١. | | | | | | | | |
| 38 Luis Tuero | 11 | | | | | | | | | 6 | | 5 | | | | | | | 10 | | 1 |
| 14 Evan McKendry | 10 | 10 | | | | | | | | | | | ١. | | | | | | | | |
| 21 Slade Cecconi | 10 | 10 | | | | | | | | | | | . | | | | | | | | |
| 7 Chris McMahon | 10 | 9 | | | | | | | | | | 1 | ١. | | | | | 1 | | | |
| 9 Willy Escala | 8 | | | | 4 | 3 | | | | 1 | | | | | | | | | | 1 | 7 |
| 35 Chad Crosbie | 8 | | | | | | | 2 | | 6 | | | | | | | | | | 2 | 6 |
| 41 Chet Moore | 5 | | | | | | | | | 5 | | | | | | | | | | 2 | 3 |
| 47 Tyler Keysor | 4 | 4 | | | | | | | | | | | | | | | | | | | |
| 31 Isaac Quinones | 1 | | 1 | | | | | | | | | | | | | | | | | 1 | |



